

WOMEN'S BASKETBALL

#14 Kentucky Wildcats vs. #3 Tennessee Lady Volunteers

March 3 at 8:30 p.m. ET

Bon Secours Wellness Arena (16,000) in Greenville, S.C.

UK Athletics Communication and Public Relations · (859) 396-0368 · UKathletics.com Cami Moore · (859) 396-0368 · camiranmoore@uky.edu



TV - SEC Network PBP: Courtney Lyle Analyst: Carolyn Peck Radio - UK Sports Network PBP: Darren Headrick 630AM WLAP (Lexington)

Live Stats statb.us/b/459797

Tickets (home games) UKathletics.com/tickets Reserved - \$10 General Admission - \$8 Kids/Seniors - \$5

Follow the Cats Twitter: @KentuckyWBB Instagram: @KentuckyWBB Facebook: /KentuckyWBB

	2022-23 KENTUCKY SCHEDULE						
Novembe	or .						
2	PIKEVILLE (EXH)		W, 93-45				
7	RADFORD	SEC NETWORK+	W, 82-78				
11	MOREHEAD STATE	SEC NETWORK+	W, 73-48				
13	COASTAL CAROLINA	SEC NETWORK+	w, 79-53				
17	BELLARMINE	SEC NETWORK+	W, 63-45				
21	vs. #14/14 Virginia Tech^	FloHoops	L, 82-74				
23	vs. Dayton^	FloHoops	W, 70-44				
Decembe	er						
4	UNC-GREENSBORO	SEC NETWORK+	W, 82-56				
7	at Minnesota	Big Ten Network+	W, 80-74				
11	RV/#24 LOUISVILLE	ESPN	L, 86-72				
16	MURRAY STATE	SEC NETWORK	L, 51-44				
18	NR/RV FGCU	SEC NETWORK+	L, 69-63				
21	OHIO UNIVERSITY	SEC NETWORK+	W, 95-86				
29	at Missouri*	SEC Network	L, 74-71				
January							
1	#24/23 ARKANSAS*	SEC NETWORK+	L, 71-50				
5	at Georgia*	SEC Network	L, 64-60				
8	#7/6 LSU*	SEC NETWORK+	L, 67-48				
12	#1/1 SOUTH CAROLINA*	SEC NETWORK+	L, 95-66				
15	at Florida*	SEC Network	W, 81-75				
22	at Mississippi State*	SEC Network	L, 77-76				
26	AUBURN*	SEC NETWORK+	L, 71-68				
29	MISSOURI*	SEC NETWORK	W, 77-54				
February							
2	at #1/1 South Carolina*	SEC Network	L, 87-69				
9	ALABAMA*	SEC NETWORK+	L, 72-65				
13	at Ole Miss*	SEC Network	L, 74-52				
16	GEORGIA*	SEC NETWORK+	L, 50-40				
19	at Vanderbilt*	SEC Network+	L, 79-57				
23	at Texas A&M*	SEC Network	L, 74-67				
26	RV/NR TENNESSEE*	SEC NETWORK	L, 83-63				
March							
1-5	SEC Tournament						
1	#11 Florida%	SEC Network	W, 72-57				
2	#6 Alabama&	SEC Network	W, 71-58				

All time in ET

3

BOLD / ALL CAPS – Home game

#3 Tennessee\$

^ – Baha Mar Hoops Pink Flamingo Championship (Baha Mar Grand Ballroom in Nassau, Bahamas)

SEC Network

8:30 p.m. ET

- SEC game

% – SEC Women's Basketball Tournament First Round (Bon Secours Wellness Arena in Greenville, S.C.)

& - SEC Women's Basketball Tournament Second Round (Bon Secours Wellness Arena in Greenville, S.C.)

\$ - SEC Women's Basketball Tournament Quarterfinals (Bon Secours Wellness Arena in Greenville, S.C.)



Record: 12-18, 2-14 SEC

Home: 7-10 | Away: 2-7 | Neutral: 3-1 Ranking: NR (AP) / NR (Coaches) Last Game: def. Alabama (N), 71-58 Head Coach: Kyra Elzy (Tennessee, '99/'01) Overall: 49-39 (.557) (Third Season) at UK: 49-39 (.557) (Third Season)



Record: 21-10, 13-3 SEC

Home: 14-4 | Away: 6-4 | Neutral: 1-2 Ranking: RV (AP) / NR (Coaches) Last Game: def. Kentucky (H), 83-63 Head Coach: Kellie Harper (Tennessee, '99) Overall: 369-245 (.601) (19th Season) at UT: 84-37 (.694) (Fourth Season)

QUICK FACTS

- The University of Kentucky women's basketball team is in its 49th season in 2022-23, holding an 894-587 (.604) overall record.
- Kentucky is making its 14th **straight** SEC Tournament Quarterfinals appearance and its 33rd overall. The 14 straight appearances in the quarterfinals is the longest active streak in the league (next is South Carolina's 12).
- With Kentucky's 2-0 stretch in the 2023 Southeastern Conference Women's Basketball Tournament, it improved to a winning record in all-time games in the tournament (43-42).
- The Wildcats have won six straight games in the SEC Tournament, which is the longest winning streak in the tournament in program history and the eighth longest winning streak in tournament history.
- Kyra Elzy has a 7-1 record in the SEC Tournament, which ties Melanie Balcomb of Vanderbilt for the best eight-game start for a head coach in tournament history.
- This is the fourth straight season that Kentucky has won at least one game in the tournament. In fact, UK has won at least one game in the tournament in 13 of the last 14.
- The Wildcats are coming off a historical run last season, claiming the 2022 SEC Women's Basketball Tournament title as the No. 7 seed, defeating the top-ranked team in the nation South Carolina, 64-62, at Bridgestone Arena in Nashville, Tennessee, last March. In fact, UK became the first team in the history of the tournament to defeat the Nos. 1, 2 and 3 seeds en route to the tournament title.
- In Kentucky's win over Alabama in the second round, sophomore guard Jada Walker scored a career-high 24 points on 11-of-16 shooting, including 2-of-2 from long range. She added three rebounds, seven assists and a career-high tying six steals in 38 minutes of action. Her six steals tied the program record for most steals in an SEC Tournament game.
- In Kentucky's win over Alabama in the second round, junior guard Maddie Scherr scored 19 points with three rebounds, four assists, six blocks and two steals in 40 minutes. Her six rebounds set a new program record for most blocks in an SEC Tournament game.
 In Kentucky's win against Florida in the first round, graduate forward Ade-
- bola Adeyeye scored 11 points with a career-best 17 rebounds in the game
- for her second double-double of the season.

 The Wildcats are averaging 47.0 percent from the floor in the SEC Tournament, holding their opponents to 34.8 percent. The Cats are averaging 71.5 ppg in the tournament, holding their opponents to 57.5 ppg. Four Wildcats are averaging double-digit scoring through the two games, including Jada Walker (18.5), Maddie Scherr (14.5), Eniya Russell (12.0) and Robyn Benton (10.0).
- Kentucky shot 44.3 percent against Florida and 50.0 percent against Alabama, which are its top-two scoring performances since Jan. 29 (51.8 percent against Missouri).
- The Wildcats are 4-0 this season when shooting above .500.





2022-23 KENTUCKY ROSTER

	NUMERICAL							
No.	Name	Pos.	CI.	Ht.	Hometown / High School / Previous College			
0	Tionna Herron	С	6-4	Fr.	Desoto, Texas / Desoto High School			
1	Robyn Benton	G	5-9	Gr.	Conyers, Ga. / Greater Atl. Christian Aca. / Auburn			
2	Saniah Tyler	G	5-6	Fr.	Florissant, Mo. / Incarnate Word Academy			
3	Kennedy Cambridge	G	5-8	Fr.	Nashville, Tenn. / Ensworth HS			
4	Eniya Russell	G	6-1	Jr.	Baltimore, Md. / Saint Vincent Pallotti HS / S. Carolina			
5	Blair Green	G	6-2	Gr.	Harlan County, Ky. / Harlan County HS			
11	Jada Walker	G	5-7	So.	Richmond, Va. / Henrico HS			
13	Ajae Petty	F	6-3	Jr.	Baltimore, Md. / Baltimore Polytechnic Inst. / LSU			
20	Amiya Jenkins	G	5-10	Fr.	Lawrenceburg, Ky. / Anderson County HS			
21	Nyah Leveretter	F	6-3	Jr.	Blythewood, S.C. / Westwood HS			
22	Maddie Scherr	G	5-11	Jr.	Florence, Ky. / Ryle HS / Oregon			
23	Cassidy Rowe	G	5-6	Fr.	Virgie, Ky. / Shelby Valley HS			
24	Zennia Thomas	F	6-2	Fr.	Lyndhurst, Ohio / Warrensville Heights HS			
25	Adebola Adeyeye	F	6-2	Gr.	Brampton, Ontario / The Rock School / Buffalo			
34	Emma King	G	5-10	Sr.	Stanford, Ky. / Lincoln County HS			

ALPHABETICAL							
No.	Name	Pos.	CI.	Ht.	Hometown / High School / Previous College		
25	Adebola Adeyeye	F	6-2	Gr.	Brampton, Ontario / The Rock School / Buffalo		
1	Robyn Benton	G	5-9	Gr.	Conyers, Ga. / Greater Atl. Christian Aca. / Auburn		
3	Kennedy Cambridge	G	5-8	Fr.	Nashville, Tenn. / Ensworth HS		
5	Blair Green	G	6-2	Gr.	Harlan County, Ky. / Harlan County HS		
0	Tionna Herron	C	6-4	Fr.	Desoto, Texas / Desoto High School		
20	Amiya Jenkins	G	5-10	Fr.	Lawrenceburg, Ky. / Anderson County HS		
34	Emma King	G	5-10	Sr.	Stanford, Ky. / Lincoln County HS		
21	Nyah Leveretter	F	6-3	Jr.	Blythewood, S.C. / Westwood HS		
13	Ajae Petty	F	6-3	Jr.	Baltimore, Md. / Baltimore Polytechnic Inst. / LSU		
23	Cassidy Rowe	G	5-6	Fr.	Virgie, Ky. / Shelby Valley HS		
4	Eniya Russell	G	6-1	Jr.	Baltimore, Md. / Saint Vincent Pallotti HS / S. Carolina		
22	Maddie Scherr	G	5-11	Jr.	Florence, Ky. / Ryle HS / Oregon		
24	Zennia Thomas	F	6-2	Fr.	Lyndhurst, Ohio / Warrensville Heights HS		
2	Saniah Tyler	G	5-6	Fr.	Florissant, Mo. / Incarnate Word Academy		
11	Jada Walker	G	5-7	So.	Richmond, Va. / Henrico HS		

Coaching Staff

Head Coach: Kyra Elzy (Tennessee, 1999, 2001) – 3rd season, 11th at Kentucky **Assoc. Head Coach:** Niya Butts (Tennessee, 2000; Tennessee Tech, 2002) – 2nd season, 12th at UK **Assistant Coach:** Amber Smith (Kentucky, 2011) – 5th season, 12th at UK (*player/support staff*) **Assistant Coach:** Jen Hoover (Wake Forest, 1991) – 1st season

PRONUNCIATION

ADEBOLA ADEYEYE	ADD-IE-BOLA ADD-IE-YAY-YAY
TIONNA HERRON	TEA-ON-UH HAIR-IN
AMIYA JENKINS	UH-ME-UH
NYAH LEVERETTER	NIGH-UH LEV-ER-ETT-ER
ENIYA RUSSELL	EH-NIGH-UH
MADDIE SCHERR	SHEER
ZENNIA THOMAS	ZE-NIGH-UH
SANIAH TYLER	SUH-NIGH-UH

BY CLASS

Graduate Students (3)

Adebola Adeyeye Robyn Benton Blair Green

Seniors (1)

Emma King

Juniors (4)

Nyah Leveretter Ajae Petty Eniya Russell Maddie Scherr

Sophomores (1)

Jada Walker

Freshmen (6)

Kennedy Cambridge
Tionna Herron
Amiya Jenkins
Cassidy Rowe
Zennia Thomas
Saniah Tyler

BY HEIGHT

5-6	Cassidy Rowe
	Saniah Tyler
5-7	Jada Walker
5-8	Kennedy Cambridge
5-9	Robyn Benton
5-10	Amiya Jenkins
	Emma King
5-11	Maddie Scherr
6-1	Eniya Russell
6-2	Adebola Adeyeye
	Blair Green
	Zennia Thomas
6-3	Nyah Leveretter
	Ajae Petty
6-4	Tionna Herron





2022-23 KENTUCKY TV / RADIO CHART



C - 6-4 - Fr. Desoto, Texas (Desoto High School)



G - 5-9 - Gr. Conyers, Ga. (Greater Atlanta Christian/Auburn)



G - 5-6 - Fr. Florissant, Mo. (Incarnate Word Academy)



G - 5-8 - Fr. Nashville, Tenn. (Ensworth HS)



G - 6-1 - Jr.
Baltimore, Md.
(Saint Vincent Pallotti HS/
South Carolina)



G - 6-2 - Gr. Harlan County, Ky. (Harlan County HS)



JADA WALKER 11 G - 5-7 - So.

Richmond, Va.



F - 6-3 - Jr. Baltimore, Md. (Baltimore Polytechnic Inst./LSU)



G - 5-10 - Fr. Lawrenceburg, Ky. (Anderson County HS)



F - 6-3 - Jr. Blythewood, S.C. (Westwood HS)



G - 5-11 - Jr. Florence, Ky. (Ryle HS/Oregon)



G - 5-6 - Fr. Virgie, Ky. (Shelby Valley HS)



F - 6-2 - Fr. Lyndhurst, Ohio (Warrensville Heights HS)



F - 6-2 - Gr. Brampton, Ontario (The Rock School/Buffalo)



G - 5-10 - Sr. Stanford, Ky. (Lincoln County HS)



Head Coach Third Season (11th Overall at Kentucky)



Associate Head Coach Seventh Season (12th Overall at Kentucky)



AMBER SMITH

Assistant Coach Fifth Season (12th Overall at Kentucky)



Assistant Coach First Season (First Overall at Kentucky)



Assistant Athletics Director Director of Operations Ninth Season (14th Overall at Kentucky)





NATIONAL POLLS (WEEK 17

	THE ASSOCIATED PRESS TOP 25	
1	South Carolina (28)	29-0
2	Indiana	26-2
3	Utah	25-3
4	LSU	27-1
5	Maryland	24-5
6	Stanford	27-4
7	Iowa	23-6
8	Virginia Tech	24-4
9	UConn	25-5
10	Notre Dame	24-4
11	Villanova	25-5
12	Texas	22-7
13	Duke	24-5
14	Ohio State	23-6
15	Gonzaga	27-3
16	Oklahoma	22-5
17	Michigan	21-8
18	North Carolina	20-9
19	UCLA	22-8
20	Colorado	22-7
21	Arizona	21-8
22	UNLV	27-2
23	Iowa State	18-8
24	Middle Tennessee	23-4
25	South Florida	25-5

Other UK opps receiving votes: Tennessee 31, Florida Gulf Coast 13, Ole Miss 13, Louisville 8

USA TODAY/COACHES PRESEASON TOP 25

1	South Carolina (32)	29-0
2	Indiana	26-2
3	LSU	27-1
4	Utah	26-3
4 5	Stanford	27-4
6	Maryland	24-5
7	lowa	23-6
8	Virginia Tech	24-4
9	Uconn	26-5
10	Notre Dame	24-4
11	Villanova	26-5
12	Duke	24-5
13	Oklahoma	22-5
14	Ohio State	23-6
15	Gonzaga	27-3
16	UCLA	22-8
17	Texas	22-8
18	Michigan	21-8
19	North Carolina	20-9
20	Arizona	21-8
21	Colorado	23-7
22	South Florida	25-5
23	Iowa State	18-8
24	Florida Gulf Coast	28-3
25	UNLV	27-2

Other UK opps receiving votes: Tennessee 10, Ole Miss 9, Louisville 1

	WEEK-BY-WEEK	
DATE	AP	COACHES
Preseason		RV
Week 2		
Week 3		
Week 4		
Week 5		
Week 6		
Week 7		
Week 8		
Week 9		
Week 10		
Week 11		
Week 12		
Week 13		
Week 14		
Week 15		
Week 16		

BY THE BIG BLUE NUMBERS

Kentucky natives on the team

wins in Kentucky Women's Basketball history

number of wins for Kentucky inside Memorial Coliseum

former Miss Kentucky Basketballs on the team

percent graduation rate for four-year players under Coach Elzy at Kentucky

years of collegiate coaching experience as a full-time assistant or head coach for Elzy, Butts, Smith and Hoover combined

wins by Kyra Elzy as head coach of the Kentucky Wildcats

straight semesters with a overall team GPA above a 3.0

number of newcomers on the team

straight seasons ranking top 25 in national attendance

NCAA Tournament appearances since 2009-10 season

Kyra Elzy is the eighth head coach in program history





KENTUCKY'S RECORD WHEN

PROBABLE STARTERS



#1	ROBYN BEI	NTON G	GR. 5-9		
	PPG	RPG	APG	SPR	MPG
YR	16.2	2.6	2.1	1.9	29.8
SEC	17.1	2.3	1.9	1.9	31.1

Had 20 points against Florida in First Round ... Ranked sixth in the league with 16.2 ppg overall this season ... Currently second in the SEC in FT% (83.1, 103-124) ... Has scored in double digits in 26 of 28 games this season ... Has made a 3-pointer in 19 of the last 22 games ... Joined the 1,000-point club after 19 points at Georgia on Jan. 5.

#5 B	LAIR GRE	EN G G	R. 6-2				
	PPG	RPG	APG	SPR	MPG		
YR	7.8	2.6	1.1	0.3	28.0		
SEC	6.8	2.0	1.2	0.4	29.2		

Played all 40 minutes against Alabama in Second Round ... In that game, had six points, four rebounds and two assists ... Had back-to-back, double-digit scoring games vs. Georgia on Feb. 16 (12 pts) and at Vanderbilt on Feb. 19 (11 pts) ... Sat out last season with a ruptured Achilles.



#11 JADA WALKER G 30 5-7								
	PPG	RPG	APG	SPR	MPG			
YR	12.9	3.1	3.1	2.6	30.6			
SEC	12.1	2.9	2.3	2.1	31.6			

Had career-high 24 points against Alabama in Second Round, adding seven assists and career-high tying six steals ... Her six steals tied a program record for most steals in SEC Tournament ... Leading the conference in steals (77) and in steals per game (2.6) ... Fourth in the league in FT% (81.7, 76-93) ... Has scored in double digits in 20 games this season.

#22	MADDIE S	CHERR 0	G JR 5-	11			
	PPG	RPG	APG	SPR	MPG		
YR	11.6	5.2	4.3	2.1	31.7		
SEC	14.9	5.1	3.1	2.3	34.0		

Had 19 points, six blocks, three rebounds, four assists and two steals against Alabama in Second Round ... Her six blocks are program record for most blocks in SEC Tournament ... Recorded career-high 27 points against Tennessee, scoring 14 points in the fourth quarter ... First in the SEC and second in the nation in FT% (91.9, 79-86) ... Also ranked top five in the SEC in assists (120), assists per game (4.3) and steals (58).

#25	ADEBOLA	ADEYEYE	F GR.	6-2					
	PPG RPG SPG BPR MP								
YR	YR 4.7 5.0 0.7 0.5 17.4								
YR SEC	4.9	5.0	0.7	0.8	18.1				

Recorded career-high 17 rebounds and 11 points against Florida in First Round ... Had back-to-back, double-digit scoring games vs. Georgia on Feb. 16 (11 pts) and at Vanderbilt on Feb. 19 (13 pts).

20-POINT SCORING GAMES					
ROBYN	BENTON	10			
23	vs. Missouri	02/27/20			
22	vs. DePaul	12/09/21			
20	vs. Louisville	12/11/22			
22	vs. Ohio	12/21/22			
22	at Missouri	12/29/22			
29	at Florida	01/15/23			
24	at Mississippi State	01/22/23			
24	at South Carolina	02/02/23			
21	at Texas A&M	02/23/23			
20	vs. Florida	03/01/23			
JADA W	ALKER	6			
21	at LSU	01/30/22			
21	vs. Mississippi State	03/03/22			
21	vs. Coastal Carolina	11/13/22			
20	vs. UNC-Greensboro	12/04/22			
22	at Mississippi State	01/22/23			
24	vs. Alabama	03/02/23			
MADDIE	SCHERR	3			
22	vs. LSU	01/08/22			
25	vs. South Carolina	01/12/23			
27	vs. Tennessee	02/26/23			
BLAIR GREEN 1					
22	vs. Vanderbilt	01/17/21			

CAREER DOUBLE-DOUBLES

ADEBOLA ADEYEYE (8 CAREER)

2019-20 (2)

at Miami (OH)	01/04/20	16 pts, 14 rbs
Eastern Michigan	01/04/20	14 pts, 14 rbs
Eastern Michigan	01/10/20	14 pts, 14 rus
2020-21 (1)		
` '	12/12/20	1.4
Akron	12/13/20	14 pts, 10 rbs
(-)		
2021-22 (3)		
Oklahoma	11/21/21	12 pts, 13 rbs
Akron	01/19/22	16 pts, 10 rbs
at Ohio	01/24/22	12 pts, 10 rbs
	• •	' '
2022-23 (1)		
Georgia	02/16/23	11 pts, 10 rbs
vs. Florida	01/01/23	11 pts, 17 rbs
1311101100	01,01,10	11 pts, 17 . 55
JADA WALKER (1 CA	RFFR)	
2022-23 (1)	,	
Coastal Carolina	11/13/22	21 pts, 10 asts
Coastal Calolilla	11/13/22	21 pts, 10 asts
AJAE PETTY (2 CARE	EB)	
•	LIII	
2022-23 (2)	40/04/00	40 . 40 .
UNC-Greensboro	12/04/22	10 pts, 12 rbs
at Minnesota	12/07/22	16 pts, 12 rbs

KENTUCKY'S RECORD	WHEN	
	ALL	SEC
Leading or tied at halftime	10-3	1-3
Trailing at halftime	2-15 4-0	1-11 1-0
Shoot 50 percent or higher Shoot 60 percent or higher	0-0	0-0
Shoot less than 50 percent	8-18	1-14
Shoot higher percentage than opp.	7-1	1-0
Shoot lower percentage than opp	5-17 2-2	1-14 0-2
Opp. shoot 50 percent or higher Opp. shoot 60 percent or higher	1-1	0-2
Opp. shoot worse than 50 percent	10-15	2-11
Score less than 60 points	0-6	0-5
Score 60 or more points	12-12 11-4	2-9 2-2
Score 70 or more points Score 80 or more points	5-0	1-0
Score 90 or more points	1-0	0-0
Score 100 or more points	0-0	0-0
Opp. score less than 50 points	3-0 9-18	0-0 2-14
Opp. score 50 or more points Opp. score 60 or more points	4-16	1-13
Opp. score 70 or more points	4-13	1-11
Opp. score 80 or more points	1-5	0-3
Opp. score 90 or more points	0-1 0-0	0-1 0-0
Opp. score 100 or more points Outrebound or same as opponent	8-7	1-6
Outrebounded by opponent	4-11	1-8
Commit fewer turnovers than opp.	10-10	2-7
Commit same turnovers as opp.	1-1	0-1
Commit more turnovers than opp. Commit single digit turnovers	1-7 0-0	0-6 0-0
Force 20 or more turnovers	9-5	2-4
Force 25 or more turnovers	4-2	0-2
Force 30 or more turnovers	2-0	0-0
Make 6 or more 3-pointers Make 5 or fewer 3-pointers	4-9 8-9	1-8 1-6
Opp. make 6 or more 3-pointers	6-6	2-5
Opp. make 5 or fewer 3-pointers	6-12	0-9
Game decided by 10 pts or less:	4-10	1-7
Game decided by 1-5 pts: Game decided by 6-10 pts:	1-4 3-6	0-4 1-3
Game decided by 11-15 pts:	2-1	0-0
Game decided by 16+ pts:	6-7	1-7
Overtime games:	0-0	0-0 2-14
Televised games: SEC Network+	11-17 6-8	2-14 0-7
Big Ten Network+	1-0	N/A
ESPNU	0-0	0-0
ESPN2 ESPN	0-0 0-1	0-0 0-0
SEC Network	4-8	2-7
Games vs. AP ranked opponents:	0-5	0-4
Games vs. AP Top 10	0-3	0-3
Games following a loss: Games following a win:	5-13 6-5	2-11 0-3
More points in the paint than opp.:	9-3	1-1
Fewer points in the paint than opp.:	3-14	1-13
Same points in the paint than opp.:	0-1	0-0
More points off turnovers: Fewer points off turnovers:	12-6 0-11	2-5 0-9
Same points off turnovers:	0-1	0-0
More bench points than opp.:	8-7	0-4
Fewer bench points than opp.:	3-12	1-11
Same bench points as opp.: More 2nd-chance points than opp.:	0-0 8-7	0-0 1-4
Fewer 2nd-chance points than opp.:	4-9	1-8
Same 2nd-chance points as opp.:	0-2	0-2
At least one UK player scores 10+:	12-18	2-14
At least two UK players score 10+: At least three UK players score 10+	12-17 11-10	2-13 2-8
At least four UK players score 10+:	3-1	1-1
At least five UK players score 10+:	1-0	0-0
At least six UK players score 10+:	0-0	0-0
At least seven UK players score 10+: At least eight UK players score 10+:	0-0 0-0	0-0 0-0
On Monday:	1-2	0-0
On Tuesday:	0-0	0-0
On Wednesday:	4-0	0-0
On Thursday:	2-8 1-1	0-8 0-0
On Friday: On Saturday:	0-0	0-0
On Sunday:	4-7	2-5
In November:	5-1	0-0
In December: In January:	3-4 2-6	0-1 2-6
In February:	0-7	0-7
In March:	2-0	0-0
In April:	0-0	0-0





UK IN	NCAA/S	SEC S	TATS	
TEA	M (AS OF	MARCH	l 1)	
Category	NCAA Rar	nk SI	C Rank	Stat
Ast/TO Ratio	193		11	0.79
Asts/game	136		6	13.7
Blks/game	55		7	4.1
FG%	199		11	40.2
FG% defense	298		13	42.9
Fouls/game	323		13	19.7
FT Attempts	112		10	18.1
FT%	131		4	72.4
FT Made/game	93		8	13.1
Reb. margin	270		12	-3.3
Def. Rebs/game	334		13	21.6
Off. Rebs/game	82		7	12.7
Rebs/game	265		12	34.34
Scoring Def.	282		12	68.8
Scoring Margin	212		12	-1.3
Scoring Off.	136		10	67.6
Steals/game	42		3	9.7
3FG Atm./game	235		7	16.9
3FG%	262		12	28.7
3FG% defense	255		12	32.5
3FG/game	260		9	4.9
TO margin	62		4	3.03
TOs Forced	18		2	20.34
TOs/game	264		13	17.3
W-L%	260		13	37.9
INDIVIDUAL		NCAA	SEC	STAT
Assist/TO Ratio		INCAA	JEC	JIAI
Maddie Scherr		140	8	1.57
Assists Maddie Scherr		92	5	116
Assists Per Game				
Maddie Scherr Field Goal Percent		76	3	4.3
Robyn Benton		242	14	39.2
Free-Throw Percer		2		
Maddie Scherr Robyn Benton	•	2 81	2	92.2 83.1
Jada Walker		108	4	81.7
Free Throws Robyn Benton		90	7	103
Points		50		103
Robyn Benton		106	6	453
Points Per Game Robyn Benton		84	5	16.8
Steals				
Jada Walker Maddie Scherr		29 110	<u>1</u> 4	<u>71</u> 56
Steals Per Game		110		
Jada Walker		39	1	2.45
Maddie Scherr Robyn Benton		91 172	<u>6</u> 7	2.07 1.85
I				

STA		
- I A		

UK career statistical superlatives among current players:

Most Games Played for UK:

Blair Green, 120

Most Games Started:

Jada Walker, 52

Consecutive Games Started:

Blair Green, 48 Jada Walker, 48

Games with Double-Figure Scoring:

	2022-23	Career
Robyn Benton	26	65
Jada Walker	20	37
Maddie Scherr	16	20
Blair Green	11	28
Ajae Petty	8	9
Adebola Adeyeye	2	24
Eniva Russell	2	4

Current Streak of Consecutive Games Played with Double-Figure Scoring:

Maddie Scherr, 4 Jada Walker, 3 Eniya Russell, 1

Current Streak of Consecutive Games with Double-Figure Rebounding:

Games with a Double-Double:

	<u> 2022-23</u>	Career
Adebola Adeyeye	2	8
Ajae Petty	2	2
lada Walker	1	1

Current Streak of Consecutive Games with Double-Double:

40-point games: 2022-23 Career

30-point games: Career

20-point games: Career Robyn Benton 10 Jada Walker 4 6 Maddie Scherr 3 3 Blair Green 1

Current Streak of Consecutive 20-point games: Jada Walker, 1

Current Streak of Consecutive Games with a 3-pointer:

Jada Walker, 1 Eniya Russell, 1 Maddie Scherr, 1

Current Streak of Consecutive Games with at least one steal:

Maddie Scherr, 4 Jada Walker, 3 Robyn Benton, 2





STARTING LINEUP RECORDS							
Team	G	G	G	G	F	Result	
PIKEVILLE (EXH)	WALKER	SCHERR	BENTON	GREEN	LEVERETTER	W, 93-45	
RADFORD	WALKER	SCHERR	BENTON	GREEN	LEVERETTER	W, 82-78	
MOREHEAD ST.	WALKER	SCHERR	BENTON	GREEN	LEVERETTER	w, 73-48	
COASTAL CAROLINA	WALKER	SCHERR	BENTON	GREEN	LEVERETTER	w, 79-53	
BELLARMINE	WALKER	SCHERR	BENTON	GREEN	LEVERETTER	W, 63-45	
vs. No. 14/14 Va. Tech	WALKER	SCHERR	BENTON	GREEN	ADEYEYE	L, 82-74	
vs. Dayton	WALKER	SCHERR	BENTON	GREEN	ADEYEYE	W, 70-44	
UNC-GREENSBORO	WALKER	SCHERR	BENTON	GREEN	ADEYEYE	W, 82-56	
at Minnesota	WALKER	SCHERR	BENTON	GREEN	ADEYEYE	W, 80-74	
RV/NO. 24 LOUISVILLE	WALKER	SCHERR	BENTON	GREEN	ADEYEYE	L, 86-72	
MURRAY STATE	WALKER	SCHERR	BENTON	GREEN	LEVERETTER	L, 51-44	
NR/RV FGCU	WALKER	SCHERR	BENTON	GREEN	LEVERETTER	L, 69-63	
OHIO UNIVERSITY	WALKER	SCHERR	BENTON	GREEN	LEVERETTER	W, 95-86	
at Missouri	WALKER	SCHERR	BENTON	GREEN	LEVERETTER	L, 74-71	
NO. 24/23 ARKANSAS	WALKER	SCHERR	KING	GREEN	LEVERETTER	L, 71-50	
at Georgia	WALKER	SCHERR	BENTON	GREEN	LEVERETTER	L, 64-60	
NO. 7/6 LSU	WALKER	SCHERR	BENTON	GREEN	LEVERETTER	L, 67-48	
NO. 1/1 S. CAROLINA	WALKER	SCHERR	BENTON	GREEN	LEVERETTER	L, 95-66	
at Florida	WALKER	SCHERR	BENTON	GREEN	LEVERETTER	W, 81-75	
at Mississippi State	WALKER	SCHERR	BENTON	GREEN	LEVERETTER	L, 77-76	
AUBURN	WALKER	SCHERR	BENTON	GREEN	LEVERETTER	L, 71-68	
MISSOURI	WALKER	SCHERR	BENTON	GREEN	LEVERETTER	W, 77-54	
at No. 1/1 South Carolina	WALKER	SCHERR	BENTON	GREEN	LEVERETTER	L, 87-69	
ALABAMA	WALKER	SCHERR	BENTON	GREEN	LEVERETTER	L, 72-65	
at Ole Miss	WALKER	SCHERR	BENTON	GREEN	LEVERETTER	L, 74-52	
GEORGIA	WALKER	CAMBRIDGE	GREEN	LEVERETTER	ADEYEYE	L, 50-40	
at Vanderbilt	WALKER	BENTON	GREEN	LEVERETTER	ADEYEYE	L, 79-57	
at Texas A&M	WALKER	SCHERR	KING	GREEN	ADEYEYE	L, 74-67	
RV/NR TENNESSEE	WALKER	SCHERR	BENTON	GREEN	ADEYEYE	L, 83-73	
vs. Florida	WALKER	SCHERR	BENTON	GREEN	ADEYEYE	W, 72-57	
vs. Alabama	WALKER	SCHERR	BENTON	GREEN	ADEYEYE	W, 71-58	
Record by Lineups:							
5-3	WALKER	SCHERR	BENTON	GREEN	ADEYEYE		
7-11	WALKER	SCHERR	BENTON	GREEN	LEVERETTER		
0-1	WALKER	SCHERR	KING	GREEN	LEVERETTER		
0-1	WALKER	SCHERR	KING	GREEN	ADEYEYE		
0-1	WALKER	BENTON	GREEN	LEVERETTER	ADEYEYE		
0-1	WALKER	CAMBRIDGE	GREEN	LEVERETTER	ADEYEYE		
<u> </u>	**/ \L!\L!\	C/ IIII DI III D G L	SILLIA				

bold indicates last starting lineup used

COMEBACK CATS (LARGEST COMEBACKS)

- -19 Miami (Ohio), 53-34, 16:27 in second half, (won, 77-71) 11/21/00 1.
- 2 -18 Miami (Ohio), 14:35 in second half, (won, 108-102, OT) 12/21/02
 - -18 Middle Tenn., 31-13, 3:54 in first half, (won, 68-66) 1/8/89
- Oregon State, 38-21, 2:29 in first half (won 73-70) 11/25/04 4. -17
 - -17 WKU, 30-47, 17:09 in second half, (won 76-63) 12/22/03
 - -17 Villanova, 19-2, 11:52 in first half (won 63-54) 12/29/96
- 7. -16 Florida, 30-14, 8:09 in second quarter (won 81-75) 01/15/23
 - -16 Louisville, 32-16, 6:44 in first half (won 77-68) 12/7/14
 - South Carolina, 30-46 in second half, (won, 78-74) 2/14/13 -16
 - -16
 - Vanderbilt, 53-37, 11:19 in second half (won, 74-68) 1/6/89
 - -16 Ole Miss, 24-8, 6:51 in first half (won, 69-61) 2/8/07
- South Carolina, 45-30, 4:45 in third quarter (won, 64-62) 03/06/22 11. -15
 - -15 Mississippi State, 72-57, 7:10 in fourth quarter (won, 81-74) 2/15/22
 - -15 Mississippi State, 54-39, 15:18 in second half (won, 76-67) 3/6/15
- 12. -14 Baylor, 40-26, 18:31 in the second half (won, 74-64) 11/17/14
 - -14 Louisville, 21-7, 11:16 in first half (won 69-64) 12/1/13
 - Louisville, 35-21, 15:08 in second half (won, 48-47) 2/2/12
 - -14 Florida, 20-6, 12:46 in first half (won, 71-67) 3/2/12
 - -14 Mississippi St., 40-26, 18:52 in second half (won, 76-65) 3/6/10
 - Xavier, 40-26, 18:49 in second half (won, 67-62) 3/24/05 -14
 - -14 Toledo, 32-18, 5:43 in second half (won, 85-76) 3/24/90
 - Auburn, 22-8, 8:36 in first half (won 91-90 2OT) 2/2/86 -14
 - -14 Indiana, 28-14, 6:44 in second quarter (won 72-68) 12/6/2020





WHEN WAS THE LAST TIME...

SCORING

A player scored 40+ points: 43, Rhyne Howard, at Alabama, 1-9-20 A player scored 30+ points: 32, Rhyne Howard vs. LSU, 3-4-22 A player scored 25+ points: 27, Maddie Scherr vs. Tennessee, 2-26-23 A player scored 20+ points: 24, Jada Walker vs. Alabama, 3-2-23 Player came off the bench to score 20 or more points: 21, Robyn Benton at Texas A&M, 2-23-23

Two players score 20 or more points in a game: 24, Robyn Benton; 22, Jada Walker at Mississippi State, 1-22-23

Three players had 20 or more points in a game: vs. Morehead St., 11-18-15 (28, Alexis Jennings; 22, Janee Thompson; 21 Makayla Epps)

Two players score 30 points or more in a game: n/a

A player record five or more consecutive 20-plus point games: 8 by Rhyne Howard (20 at Arkansas, 2-9-20; 26 vs. MSU, 2-16-20; 21 at Ole Miss, 2-20-20; 24 vs. SC, 2-23-20; 25 vs. UGA, 2-27-20; 26 at VU, 3-1-20; 24 vs. Tennessee, 3-6-20; 26 vs. Miss. St., 3-7-20)

A player record four or more consecutive 20-plus point games: 4 by Rhyne Howard (24 vs. Ole Miss, 1-23-22; 29 at Auburn, 1-25-22; 25 at Vanderbilt, 1-27-22; 23 at LSU, 1-30-22)

A player record three or more consecutive 20-plus point games: 3 by Dre'una Edwards (24 at Alabama, 2-13-22; 23 vs. Miss. State, 2-15-22; 20 vs. Vanderbilt, 2-17-22)

A player record back-to-back 20-plus point games: Robyn Benton (29, at Florida, 1-15-23; 24, at Mississippi State, 1-22-23)

A player record four or more consecutive 25-plus point games: 5 by Rhyne Howard (26 vs. UofL, 12-15-19; 29 at Cal, 12-21-19; 28 at South Carolina, 1-2-20; 37 vs. Tennessee, 1-5-20; 43 at Alabama, 1-9-20)

A player record back-to-back 30-plus point games: Rhyne Howard 37 vs. Tennessee, 1-5-20; 43 at Alabama, 1-9-20

A player score 20+ points in the 1st half: 24, Rhyne Howard vs. Auburn, 2-27-22

A player score 20+ points in the 2nd half and OT: 20, Dre'una Edwards at Mizzou, 2-24-22

A player hit a last-second shot to win the game: Dre'una Edwards vs. S. Carolina, 3-6-22 (hit the game-winning 3 with 4.4 remaining in the contest to put Kentucky up 64-62)

A freshman score 25 points or more: 25, Rhyne Howard vs. Missouri, 3-8-19

All five starters in double figures: vs. Oklahoma, 3-21-16 No player scored in double figures: vs. LSU, 1-16-03

DOUBLE-DOUBLES

A player record a double-double: Adebola Adeyeye (11pts/17rbs) vs. Florida, 3-1-23

10-20 Game: Evelyn Akhator (14pts/23rebs) vs. Ohio State, 3-19-17 20-20 Game: Valerie Still (42 pts/20 rbs) vs. Charleston, 12-19-82 20-10 Game: Jada Walker (21pts/10asts) vs. Coastal Carolina, 11-13-22 30-10 Game: Dre'una Edwards (30pts/10rebs) at Mizzou, 2-24-22 More than one player with a double-double in the same game:

Rhyne Howard (19pts/12rebs) and Dre'una Edwards (30pts/10rebs) at Mizzou, 2-24-22

Three players with a double-double in the same game: Alexis
Jennings (28pts/13rebs), Evelyn Akhator (12pts, 16rebs),
Makayla Epps (21pts, 11rebs,12asts) vs. Morehead State, 11-18-15

A player record back-to-back double-doubles: Ajae Petty (10pts/12rebs) vs. UNC-Greensboro, 12-4-22; (16pts/12rebs) at Minnesota, 12-7-22

More than one player record back-to-back double-doubles:

Rhyne Howard (29pts/10rebs) and Dre'una Edwards (17pts/13rebs)at Arkansas, 2-20-22; Rhyne Howard (19pts/12rebs) and Dre'una Edwards (30pts/10rebs) at Mizzou, 2-24-22

Double-Double in Points and Rebs: Adebola Adeyeye (11pts/17rbs) vs.

Florida, 3-1-23

Double-Double in Points and Assists: Jada Walker (21pts/10asts) vs. Coastal Carolina, 11-13-22

Double-Double in Points and Blocks: n/a

Double-Double in Points and Steals: Chasity Patterson (17pts/10stls) vs. Wofford, 12-19-30

A player record four or more consecutive double-doubles: 5 by Dre'una Edwards (11pts/12rebs) vs. SC Upstate, 12-19-21; (14pts/14rebs) vs. UofL, 12-12-21, (17pts/11rebs) vs. Merrimack, 12-5-21, (19pts/10rebs) vs. WVU, 12-1-21, (122pts/11rebs) vs. La Salle, 11-27-21

A player record five or more consecutive double-doubles: 5 by Dre'una Edwards (11pts/12rebs) vs. SC Upstate, 12-19-21; (14pts/14rebs) vs. UofL, 12-12-21, (17pts/11rebs) vs. Merrimack, 12-5-21, (19pts/10rebs) vs. WVU, 12-1-21, (122pts/11rebs) vs. La Salle, 11-27-21

A player record a triple-double in a game: (3rd in school history) Rhyne Howard, vs. Winthrop, (22pts, 10ast, 10 rebs) 11-21-21

FIELD GOALS

Made 12 FG in a game: 14, Dre'una Edwards at Mizzou, 2-24-22
Made 13 FG in a game: 14, Dre'una Edwards at Mizzou, 2-24-22
Made 14 FG in a game: 14, Dre'una Edwards at Mizzou, 2-24-22
Made 15 FG in a game: 18, Makayla Epps vs. Mississippi State, 1-12-15
Made 16 FG in a game: 18, Makayla Epps vs. Mississippi State, 1-12-15
Made 17 FG in a game: 18, Makayla Epps vs. Mississippi State, 1-12-15
Made 18 FG in a game: 18, Makayla Epps vs. Mississippi State, 1-12-15
A player record a perfect game (at least five FGs made): Makayla
Epps vs. Middle Tennessee, 12-12-14 (6-of-6 FGs)

5 or more players score in double figures: 5 vs. Ohio (12-21-22) -Benton (22), Petty (15), Walker (14), Green (14), Russell (14)

6 or more players score in double figures: 6 vs. WCU (12-18-18) - Wyatt (16), Morris (13), Howard (18), Murray (11), Paschal (11), Roper (12)

7 or more players score in double figures: 8 vs. Lipscomb (11-21-13) - Stallworth (14), Walker (10), Thompson (16), Goss (18), Evans (12), O'Neill (11), Pinkett (15), Harper (12)

FIELD GOALS ATTEMPTED

Attempted 29 FG in a game: 30, Makayla Epps vs. Miss. State, 1-12-15 Attempted 28 FG in a game: 30, Makayla Epps vs. Miss. State, 1-12-15 Attempted 27 FG in a game: 27, Rhyne Howard vs. Tennessee, 1-5-20 Attempted 26 FG in a game: 26, Rhyne Howard at Ole Miss, 2-4-21 Attempted 25 FG in a game: 25, Rhyne Howard vs. Ole Miss, 2-28-21 Attempted 24 FG in a game: 24, Rhyne Howard vs. Georgia, 3-5-21 Attempted 23 FG in a game: 23, Rhyne Howard vs. Ole Miss, 1-23-22 Attempted 22 FG in a game: 22, Robyn Benton vs. Ohio, 12-21-22 Attempted 21 FG in a game: 21, Maddie Scherr vs. Tennessee, 2-26-23 Attempted 20 FG in a game: 21, Maddie Scherr vs. Tennessee, 2-26-23

THREE-POINTERS

A player with 5 in a game: 5, Maddie Scherr vs. South Carolina, 1-12-23 A player with 6 in a game: 6, Rhyne Howard vs. LSU, 3-4-22 A player with 7 in a game: *8, Rhyne Howard vs. Auburn, 2-27-22 A player with 8 in a game: *8, Rhyne Howard vs. Auburn, 2-27-22 Attempted 10 or more in a game: 13, Rhyne Howard vs. Auburn, 2-27-22 Made 7+ in back-to-back games: *7, Rhyne Howard vs. Tennessee, 1-5-20; 7, Rhyne Howard at Alabama, 1-9-20

FREE THROWS

Made 10 FT in a game: 13, Robyn Benton at South Carolina, 2-2-23 Made 11 FT in a game: 13, Robyn Benton at South Carolina, 2-2-23 Made 12+ FT in a game: 13, Robyn Benton at South Carolina, 2-2-23 Made 13+ FT in a game: 13, Robyn Benton at South Carolina, 2-2-23



WHEN WAS THE LAST TIME ...

Attempted 10 FT in a game: 14, Robyn Benton at South Carolina, 2-2-23 Attempted 11 FT in a game: 14, Robyn Benton at South Carolina, 2-2-23 Attempted 12 FT in a game: 14, Robyn Benton at South Carolina, 2-2-23 Attempted 15+ FTs in a game: 15, Makayla Epps vs. Miami,11-11-16 Hit 100% (10+ attempts): 10-of-10, Robyn Benton at Florida, 1-15-23

REBOUNDS

A player with 10+ rebounds: 17, Adebola Adeyeye vs. Florida, 3-1-23 A player with 11+ rebounds: 17, Adebola Adeyeye vs. Florida, 3-1-23 A player with 12+ rebounds: 17, Adebola Adeyeye vs. Florida, 3-1-23 A player with 13+ rebounds: 17, Adebola Adeyeye vs. Florida, 3-1-23 A player with 14+ rebounds: 17, Adebola Adeyeye vs. Florida, 3-1-23 A player with 15+ rebounds: 17, Adebola Adeyeye vs. Florida, 3-1-23 A player with 16+ rebounds: 17, Adebola Adeveye vs. Florida, 3-1-23 A player with 17+ rebounds: 17, Adebola Adeyeye vs. Florida, 3-1-23 A player with 18+ rebounds: 23, Evelyn Akhator vs. Ohio St., 3-19-17 A player with 19+ rebounds: 23, Evelyn Akhator vs. Ohio St., 3-19-17 A player with 20+ rebounds: 23, Evelyn Akhator vs. Ohio St., 3-19-17 A player with 21+ rebounds: 23, Evelyn Akhator vs. Ohio St., 3-19-17 A player with 25+ rebounds: *27, Valerie Still vs. National College, 2-9-82 A player with back-to-back games with 15+ rebounds: Evelyn Akhator 15 rebs at Alabama (1-12-17); 16 rebs vs. Georgia (1-15-17) 10+ Rebs in 3 consecutive games: 3, Rhyne Howard (Jan. 27-Feb. 6, 2022) 10+ Rebs in four consecutive games: 5, Dre'una Edwards (Nov. 27-Dec. 19, 2022)

10+ Rebs in five consecutive games: 5, Dre'una Edwards (Nov. 27-Dec. 19, 2022)

10+ Rebs in six consecutive games: 7, Eleia Roddy (2008)

Two players grab 10+ rebounds in a game: 12, Rhyne Howard and 10, Dre'una Edwards at Mizzou, 2-24-22

Three players grab 10+ rebounds in a game: 16, Akhator; 13, Jennings; 11, Epps vs. Morehead State, 11-18-15

ASSISTS

A player with 8+ assists in a game: 8, Maddie Scherr, 1-29-23
A player with 9+ assists in a game: 11, Maddie Scherr, 11-23-22
A player with 10+ assists in a game: 11, Maddie Scherr, 11-23-22
A player with 11+ assists in a game: 11, Maddie Scherr, 11-23-22
A player with 12+ assists in a game: 12, Makayla Epps vs. Morehead State, 11-18-15

BLOCKS

A player with 5 or more blocks in a game: 6, Maddie Scherr vs. Alabama, 3-2-23

A player with 6 or more blocks in a game: 6, Maddie Scherr vs. Alabama, 3-2-23

A player with 7 or more blocks in a game: *7, DeNesha Stallworth vs. Texas A&M, 2-18-13

STEALS

A player with 5 steals in a game: 6, Jada Walker vs. Alabama, 3-2-23
A player with 6 steals in a game: 6, Jada Walker vs. Alabama, 3-2-23
A player with 7 steals in a game: 7, Rhyne Howard vs. Tennessee, 2-11-21
A player with 8 steals in a game: 10, Chasity Patterson vs. Wofford, 12-19-20
A player with 9 steals in a game: 10, Chasity Patterson vs. Wofford, 12-19-20
A player with 10 steals in a game: 10, Chasity Patterson vs. Wofford, 12-19-20
A player with 11 or more steals in a game: *11, Leslie Nichols vs.
Louisville, 2-14-86

MINUTES

Played every minute of a game: 40, Blair Green vs. Alabama, 3-2-23; 40, Maddie Scherr vs. Alabama, 3-2-23

Played over 40 minutes: 44, Rhyne Howard vs. TAMU, 2-6-22

Played over 45 minutes: 45, Makayla Epps & Makenzie Cann at Louisville, 12-4-16

Played over 50 minutes: 51, Kastine Evans vs. Baylor - 4OT, 12-6-13

FOULS

Four or more UK players foul out in a game: Jennifer Humphrey, Sarah Elliott, Chanté Bowman, Brittany Edelen vs. Louisville, 12-3-06

THE LAST TIME KENTUCKY...

Won a game by 20 or more pts: +23 (77-54) vs. Missouri, 1-29-23 Won an SEC game by 20 or more pts: +23 (77-54) vs. Missouri, 1-29-23 Won a game by 30 or more pts: +34 (90-56) vs. Merrimack, 12-5-21 Won an SEC game by 30 or more pts: +42 (94-52) at Ole Miss, 2-20-20 Won a game by 40 or more pts: +45 (92-47) vs. Winthrop, 11-21-21 Won an SEC game by 40 or more points: +42 (94-52) at Ole Miss, 2-20-20 Won a game by 50 or more pts: +61 (98-37) vs. Wofford, 12/19/20 Won an SEC game by 50 or more pts: *+53 (100-47) vs. Miss. St., 1-17-13 Won a game by 60 or more pts: +61 (98-37) vs. Wofford, 12/19/20 Won a game by 70 or more pts: +75 (100-25) vs. Jacksonville St.,11-15-11 Scored 100 pts or more in a game: 100 vs. Evansville, 12-5-17 Scored 100 pts or more in an SEC game: 108 vs. Ole Miss, 2-13-14 Scored 90 points or more in a game: 95 vs. Ohio, 12-21-22 Scored 90 points or more in three straight games: 96 vs. Wagner, 11-10-13; 103 vs. Georgia Southern, 11-13-13; 96 vs. Central Michigan, 11-17-13

Scored 90 points or more in four straight games: 4 - 96 vs. Wagner, 11-10-13; 103 vs. Georgia Southern, 11-13-13; 96 vs. Central Michigan, 11-17-13, 116 vs. Lipscomb 11-12-13

Scored 80 points or more in a game: 81 at Florida, 1-15-23 Scored 50 points or more in the first half: 50 vs. Winthrop, 11-21-21 Scored 50 points or more in the second half: 50 vs. Florida, 3-1-23 Scored 60 points or more in first half: 60 vs. Grambling, 12-29-13 Scored 60 points or more in second half: 62 vs. Ohio, 12-21-22 Lost a game by 20 or more points: -20 (83-63) vs. Tennessee, 2-26-23

Lost a game by 30 or more points: -30 (93-63) vs. South Carolina, 3-5-16 Lost a game by 40 or more points: -44 (39-83) vs. Tennessee, 1-27-2001 Lost an SEC game by 40 or more pts: -44 (39-83) vs. Tennessee, 1-27-01 Lost a game by 50 or more points: -72 (38-110) vs. Tennessee, 1-21-01 Lost a game by 60 or more points: -72 (38-110) vs. Tennessee, 1-21-01 Lost a game by 70 or more points: -72 (38-110) vs. Tennessee, 1-21-01 Allowed 100 points: 103 by Arkansas, 2-3-20

Allowed 90 or more points: 95 by South Carolina, 1-12-23 Scored fewer than 50 points: 40 vs. Georgia, 02-16-23 Scored fewer than 40 points: 36 vs. LSU, 12-18-2005

Scored fewer than 25 points in a half: 22 (1st) vs. Florida, 3-1-23
Scored fewer than 20 points in a half: 16 (1st) vs. Georgia, 02-16-23
Held opponent to 50 points or fewer: 50 vs. Georgia, 02-16-23
Held opponent to 40 points or fewer: 44 vs. SC Upstate, 12-19-21
Held opponent to 30 points or fewer: 24 by Jackson St., 11-29-15
Held opponent to 20 pts or fewer in the 1st half: 17 vs. Dayton, 11-23-22

Held opponent to 20 pts or fewer in the 2nd half: 16 vs. Presby., 11-9-21
Held SEC opp. to 20 pts or fewer in the 1st half: 18 vs. Missouri, 1-31-21
Held an opponent to 10 points or fewer in the first half: *9 by
Charleston Southern, 12-10-04

Held an opponent to 10 points or fewer in the second half: *7 by Jackson St., 11-29-15

Won a game after trailing at the half: vs. Alabama, 3-2-23 (32-26) Won a game after trailing 10+ at the half: Indiana, 12-6-20 (36-23) Won an SEC game after trailing at the half: vs. Alabama, 3-2-23 (32-26) Won after trailing at the half at home: Vanderbilt, 2-17-22 (36-34) Won after trailing at the half on the road: at Florida, 1-15-23 (36-30) Scored 100 or more points and lost: n/a
Scored 80 points or more and lost: vs. DePaul, 12-9-21 (94-85)





WHEN WAS THE LAST TIME ...

Scored 50 points or fewer and won: 50 at Virginia, 11-16-19 Game decided by one point: at Mississippi State, 1/22/23 (77-76) Game decided by two points: vs. S. Carolina, 3-6-22 (64-62) Game decided by three points: vs. Auburn, 1-22-223 (L, 71-68) Shot 50 percent or better vs. nonconference opponent: 58.2% (32-of-55) vs. UNC-Greensboro, 12-4-22

Shot 50 percent or better vs. SEC opponent: 50.0% (27-of-54) vs. Alabama, 3-2-23

Shot 50 percent or better in consecutive games: 50.9% (29-57), vs. WVU, 12-1-21; 53.7% (36-67), vs. Merrimack, 12-5-21

Shot 55 percent or better: 58.2% (32-of-55) vs. UNC-Greensboro, 12-4-22

Shot 60 percent or better: 64.7 vs. Alabama, 1-25-18

Shot 70 percent or higher in a half: 71.4 (1st half) vs. Middle Tenn., 12-15-18

Shot 60 percent or higher from 3: 60.0 vs. Middle Tenn., 12-15-18

Shot 30 percent or lower: 28.0 vs. Georgia, 02-16-23

Shot 20 percent or lower: 20.0 vs. Georgia, (12-of-60), 3-02-07 **Shot 15 percent or lower in a half:** 13.6 (1st half) vs. USC (3-of-22), 2.2.08

Held an opponent to lower than 30 percent: 26.4% (14-of-53) by Dayton, 11-23-22

Held an opponent to lower than 20 percent: 15.6% (7-of-45) by Jackson State, 11-29-15

Held an opponent to lower than 15 percent in a half: 8.5% (1st half) vs. Wofford, 12-19-20

Opponent shot 50 percent or better: 63.6% by South Carolina, 1/12/23 Opponent shot 60 percent or better: 63.6% by South Carolina, 1/12/23

Opponent shot 50 percent or better in consecutive games: Two straight - Florida, 58.0% (29-of-50), 1-31-16; South Carolina, 52.0% (26-of-50), 2-4-16

Did not hit a 3-pointer: vs. DePaul, 12-9-21 (0-of-14)

Held opponent without a **3-pointer**: South Carolina, 12-23-20 (0-of-5) Held consecutive opponents without a **3-pointer**: Delaware State,

11-10-12 (0-of-0) and Baylor, 11-13-12 (0-3)

Opponent hit 10 or more 3-pointers: 13 by Alabama, 2-9-23

Hit 10 or more 3-pointers: 10 at Missouri, 12-29-22 Hit 11 or more 3-pointers: 12 vs. Tennessee, 3-5-21 Hit 12 or more 3-pointers: 12 vs. Tennessee, 3-5-21 Hit 13 or more 3-pointers: 14 at Miss. State, 1-3-21 Hit 16 or more 3-pointers: *16 at Alabama, 1-9-20

Hit 10+ 3s in three straight games: *Four straight - Charlotte 10 (12/04), Samford 11 (12/08), Winthrop 13 (12/11), UofL (12/15)

Pulled down 60 or more rebounds: *67 vs. Morehead State, 11-18-15 Pulled down 65 or more rebounds: *67 vs. Morehead State, 11-18-15

Had 20 or more Reb. than Opp: 23 vs. UNA, 11-11-21 (50-27) Had 30 or more assists in a game: 30 vs. Merrimack, 12-5-21

Had 20 or more assists in a game: 25 vs. Ohio, 12-21-22

Had 20 or more assists in three straight games: 3 - 23 vs. Auburn, 2-27-2022; 20 vs. Miss. State, 3-3-22; 20 vs. LSU, 3-4-22

Had 20 or more assists in four straight games: 32 vs. Morehead St., 11-18-15; 24 vs. Colorado 11-22-15; 26 vs. Eastern Michigan 11-25-15; 22 vs. Jackson State 11-29-15

Had 20 or more assists in five straight games: 26 vs. Louisville (2/23/82); 25 vs. Alabama (2/26/82); 29 vs. LSU (2/27/82), 27 vs. Tennessee (2/28/82) and 24 vs. Illinois (3/14/82)

Had 19 or more blocks in a game: *19 vs. North Carolina A&T, 12-6-05 Had 10 or more blocks in a game: 10 vs. WVU, 12-1-21

Opponent had 10 or more blocks in a game: 14 at S. Carolina, 2-2-23

Had 15 or more steals in a game: 17 at Florida, 1-15-23 Had 20 or more steals in a game: 23 vs. Alabama State, 11-7-18

Had 25 or more steals in a game: *28 vs. West Virginia, 12-12-93 Opponent had 15 or more steals in a game: 17 by LSU, 1-17-19

Forced 30 or more turnovers in a game: 32 vs. Coastal Carolina, 11-11-22 Forced 30 or more turnovers in an SEC game: 31 vs. Tennessee, 3-3-13 Forced 40 or more turnovers in a game: 43 vs. Alabama State, 11-7-18 Committed 30 or more turnovers in a game: 30 at Florida, 1-31-16 Committed 30 or more turnovers and won: 34 vs. Green Bay, 3-19-12 Committed five turnovers or fewer: 5 vs. NC State, 3-25-19

Committed 10 turnovers or fewer in a noncon game: 10 vs. Radford, 11/7/22

Committed 10 turnovers or fewer in an SEC game: 7 vs. Tennessee, 3-5-21 Opponent committed fewer than 10 turnovers: 8 by LSU, 1-30-22

Attempted 40 FT: 42 vs. Tennessee St., 3-20-15

Attempted fewer than five FT: 4 vs. Murray State, 12-16-22

Made 30 FT: 31 vs. Tennessee St., 3-20-15

Made 40 FT: 49* vs. Baylor, 12-6-13

Hit 100 percent from the free-throw line (min. 10 made): *12-of-12 vs. Missouri, 1-13-13

Won an overtime game: at Miss. State, 1-3-21, (92-86) (A) 10T Lost an overtime game: vs. Missouri, 3-8-19 (70-68) (N) 10T Played a double-overtime game: vs. Miss. State, 2-12-15 (92-90) (H) Played a triple-overtime game: vs. Baylor, 12-6-13 (133-130) (N) 40T Played a quadruple-overtime game: vs. Baylor, 12-6-13 (133-130) (N) 40T Started three freshmen in a game: (Evans, Conwright, Drake) vs. UTC, 12-11-10

Started four freshmen in a game: (Mendeng, Helm, Hawthorne, Stoglin) vs. Tennessee, 1-27-2001

Defeated a Top-5 opponent: 3-6-22 - NR UK 64 - #1/1 vs. S. Carolina 62 (N) - SEC Tournament Championship

Defeated a Top-10 opponent: 3-6-22 - NR UK 64 - #1/1 vs. S. Carolina 62 (N) - SEC Tournament Championship

Defeated a Top-25 opponent: 3-6-22 - NR UK 64 - #1/1 vs. S. Carolina 62 (N) - SEC Tournament Championship

Defeated a Top-25 non-conference opponent at home: 1-6-22 - #21/20 UK 84 - vs. #15/14 Georgia 76 (H)

Defeated a Top-25 non-conference opponent on the road: 11-15-15 - #17/18 UK 68 - #15/15 Arizona State 64 (A)

Defeated a Top-25 opponent at a neutral site: 3-6-22 - NR UK 64 - #1/1 vs. S. Carolina 62 (N) - SEC Tournament Championship

Defeated a Top-10 SEC opponent at home: 2-11-21 - #20/18 UK 71 - vs. #16/19 Tennessee 64 (H)

Defeated a Top-25 SEC opponent at home: 1-6-22- #21/20 UK 84 - vs. #15/14 Georgia 76 (H)

Defeated a Top-25 opponent on the road: 2-25-21- #19/17 UK 62 - vs. #17/18 Georgia 58 (A)

Defeated a Top-25 SEC opponent on the road: 1-3-21- #13/11 UK 92 - vs. #12/13 Mississippi State 86 (A)

Defeated a Top-10 opponent on the road: 12-7-14 - UK 77 - #7/7 Louisville 68 (A)

Defeated a Top-10 SEC opponent on the road: 2-16-14 - UK 75 - #8/8 Tennessee 71 (A)

Was defeated by an unranked opp. (while ranked) at home: vs. Ole Miss (63-54), 1-23-22 (#23/22)

Was defeated by an unranked opp. (while ranked) on the road: at Ole Miss (60-72), 2-4-21 (#15/14)

Was defeated by an unranked opp. (while ranked) at a neutral site: vs. Iowa (86-72), 3-23-21 (#18/19)

^{*} Denotes a school record





MISCELLANEOUS AND SPECIALTY STATS

LEADING SCORER		TECHNICAL FOULS	
Robyn Benton	14	Kentucky	5
Jada Walker	8	Robyn Benton	3
Maddie Scherr	4	Ajae Petty	1
Blair Green	3	Kyra Elzy	1
Adebola Adeyeye	1	Kentucky Bench	1
• •		Opponent	3
LEADING REBOUNDER		Opponent Bench	1
Ajae Petty	11		
Adebola Adeyeye	9	UK'S FIRST SUBSTITUTION	- 4 -
Maddie Scherr	5 5	Adebola Adeyeye	15
Nyah Leveretter Blair Green	2	Ajae Petty Emma King	9 3
Robyn Benton	1	Kennedy Cambridge	2
Jada Walker	1	Amiya Jenkins	2
Kennedy Cambridge	1	Eniya Russell	2
,		Nyah Leveretter	1
LEADER IN ASSISTS			
Maddie Scherr	18	FIRST TO SCORE	
Jada Walker	10	Blair Green	6
Blair Green Robyn Benton	2 2	Robyn Benton Maddie Scherr	6 4
Kennedy Cambridge	1	Jada Walker	1
Eniva Russell	1	Nyah Leveretter	1
Cassidy Rowe	1	Adebola Adeyeye	1
Nyah Leveretter	1	, ,	
		JUMP BALLS CONTROLLED	
CHARGES DRAWN	22	Kentucky	8
Kentucky Jada Walker	33 8	Opponent	22
Emma King	7	RUNS OF 10 OR BETTER	
Adebola Adeyeye	6	Kentucky	15
Saniah Tyler	3	Opponent	16
Kennedy Cambridge	3		
Cassidy Rowe	2	LARGEST HALFTIME LEAD	
Maddie Scherr	2	vs. UNC-Greensboro	27
Robyn Benton	1 1	LADCEST HALFTING LEAD (CO	-61
Zennia Thomas Opponent	20	vs. Missouri	19
Орропент	20	V3. IVII330UTT	13
10-SEC. BACKCOURT VIOLATION FO	ORCED	LARGEST HALFTIME DEFICIT	
Kentucky	2	vs. No. 14/14 Virginia Tech	-21
Opponent		LARCECT HALFTING DEFICIT	(CEC)
5-SEC. OUT-OF-BOUNDS CALLS FO	ORCED	vs. RV/NR Tennessee	-17
Kentucky	1	vs. Kv/ WK Territessee	1,
Opponent	3	LARGEST UK LEAD	
		vs. Coastal Carolina	38
SHOT CLOCK VIOLATIONS FO		LABORET LIK WIN	
Kentucky	14 14	vs. Coastal Carolina	26
Opponent	14	vs. Dayton	26
20-POINT SCORING GAMES		vs. UNC-Greensboro	26
Robyn Benton	8		
Jada Walker	4	LARGEST UK WIN (SEC)	
Maddie Scherr	3	vs. Missouri	23
20 DOINT SCORING CAMES		LARCEST LIV DEFICIT	
30-POINT SCORING GAMES		vs. No. 1/1 LSU	-29
		vs. No. 1/1 South Carolina	-29
40-POINT SCORING GAMES		,	
		LARGEST UK DEFICIT (SEC)	
		at Vanderbilt	-30
DOUBLE-FIGURE SCORING GA		LARGEST UK LOSS	
Robyn Benton Jada Walker	26 20	vs. No. 1/1 South Carolina	-29
Maddie Scherr	16	vs. No. 1/1 30dtil Carolilla	-23
Blair Green	11	LARGEST UK LOSS (SEC)	
Ajae Petty	8	vs. No. 1/1 South Carolina	-29
Adebola Adeyeye	2		
Eniya Russell	2	MOST CONSECUTIVE POINTS	
DOUBLE-FIGURE REBOUND G	ANTE	vs. Morehead State	18
Adebola Adeyeye	2	MOST CONSECUTIVE POINTS	(SEC)
Ajae Petty	2	vs. No. 1/1 South Carolina	16
Maddie Scherr	1	•	
Nyah Leveretter	1	MOST CONSECUTIVE OPP. PO	
20 DILLE DEDCLINE		vs. No. 24/23 Arkansas	16
20-PLUS REBOUNDING GAME	-5	vs. No. 1/1 South Carolina at Vanderbilt	16 16
		at validerblit	10
SEASON DOUBLE-DOUBLES		MOST CONSECUTIVE OPP. PTS	(SEC)
Adebola Adeyeye	2	vs. No. 24/23 Arkansas	16
Ajae Petty	2	vs. No. 1/1 South Carolina	16
Jada Walker	1	at Vanderbilt	16

			SP	ECIALTY ST	TATS		
	5	PP - Points in the paint;	POT - Poir	its off turno	overs; 2nd -	Second-ch	ance points;
	3	FB - Fast break points; B	P - Bench	points			
	1 1						
	1		KENT	JCKY/OPP	ONENT		
	3	Opponent	PP	POT	2nd	FB	BP
	1	Radford	56/40	18/10	21/12	6/2	25/12
		Morehead State	30/28	38/14	4/14	6/4	31/33
TION		Coastal Carolina	42/26	27/10	10/14	26/2	25/17
	15	<u>Bellarmine</u>	22/24	24/8	16/8	16/0	15/14
	9 3	No. 14/14 Virginia Tech	48/40	29/14	10/19	5/12	27/9
	2	Dayton	32/26	28/9	12/9	18/3	28/14
	2	UNC-Greensboro	44/32	29/10	20/11	10/6	27/26
	2	at Minnesota	44/36	26/21	12/9	12/21	26/2
	1	RV/No. 24 Louisville	38/38	14/14	19/22	2/6	22/25
		Murray State	30/26	9/11	8/7	2/2	14/10
	6	NR/RV FGCU	28/30	14/32	14/6	8/4	10/22
	6	Ohio	42/44	25/9	23/2	5/4	39/27
	4	at Missouri	18/32	36/22	5/19	4/12	8/19
	1	No. 24/23 Arkansas	28/34	10/33	9/9	10/4	8/12
	1	at Georgia	24/28	18/30	13/14	5/13	13/14
	1	No. 7/6 LSU	18/34	22/29	12/14	2/14	5/10
LLED		No. 1/1 S. Carolina	32/62	20/25	17/17	2/21	10/39
LLLD	8	at Florida	38/40	28/13	12/14	10/9	10/13
	22	at Mississippi State	20/46	21/18	7/15	16/8	7/17
		Auburn	26/42	18/32	11/6	2/13	11/28
ER		Missouri	26/22	28/8	14/10	10/0	11/19
	15 16	at No. 1/1 S. Carolina	14/62	13/17	12/21	11/26	13/48
	16	Alabama	28/16	16/;13	17/2	2/4	17/15
EAD		at Ole Miss	20/36	11/15	3/16	10/10	30/28
LAU	27	Georgia	18/26	6/15	8/6	0/8	7/19
	_,	at Vanderbilt	36/42	8/26	16/9	2/12	21/8
EAD (SE	c)	at Texas A&M	24/38	13/12	9/12	5/11	35/17
	19	Tennessee	30/50	23/15	10/13	4/14	4/29
		vs. Florida	38/32	17/16	16/9	17/6	9/26
DEFICIT ech		vs. Alabama	34/28	22/0	4/8	10/1	18/16
		TOTAL 9	28/1,060	-	364/347	18/4 236/255 SON TOTA	526/588
		TOTAL 9 CLUTCH FRE (final three minut	28/1,060 E THROW	611/510 S - INDIVI	364/347 DUAL/SEA	236/255 SON TOTA a six-point	526/588 LS
ecn DEFICIT (SEC)	CLUTCH FRE (final three minut Player	28/1,060 E THROW	611/510 'S - INDIVI lation and FT-FTA	364/347 DUAL/SEA	236/255 SON TOTA a six-point Pct.	526/588 LS
	SEC) -17	CLUTCH FRE (final three minut Player Cassidy Rowe	28/1,060 E THROW	611/510 'S - INDIVI lation and FT-FTA 4-4	364/347 DUAL/SEA	236/255 SON TOTA a six-point Pct. 1.000	526/588 LS
	SEC) -17 38	CLUTCH FRE (final three minut Player Cassidy Rowe Amiya Jenkins	28/1,060 E THROW	611/510 S - INDIVI lation and FT-FTA 4-4 4-4	364/347 DUAL/SEA	236/255 SON TOTA a six-point Pct. 1.000 1.000	526/588 LS
	SEC) -17 38	CLUTCH FRE (final three minut Player Cassidy Rowe Amiya Jenkins Nyah Leveretter	28/1,060 E THROW	611/510 'S - INDIVI lation and FT-FTA 4-4 4-4 2-2	364/347 DUAL/SEA	236/255 SON TOTA a six-point Pct. 1.000 1.000 1.000	526/588 LS
	38 26 26	CLUTCH FRE (final three minut Player Cassidy Rowe Amiya Jenkins Nyah Leveretter Eniya Russell	28/1,060 E THROW	611/510 (S - INDIVI) lation and FT-FTA 4-4 4-4 2-2 2-2	364/347 DUAL/SEA	236/255 SON TOTA a six-point Pct. 1.000 1.000 1.000 1.000	526/588 LS
	SEC) -17 38	CLUTCH FRE (final three minut Player Cassidy Rowe Amiya Jenkins Nyah Leveretter Eniya Russell Maddie Scherr	28/1,060 E THROW	4-4 4-4 2-2 2-2 16-19	364/347 DUAL/SEA	236/255 SON TOTA a six-point Pct. 1.000 1.000 1.000 1.000 .842	526/588 LS
	38 26 26 26 26	CLUTCH FRE (final three minut Player Cassidy Rowe Amiya Jenkins Nyah Leveretter Eniya Russell Maddie Scherr Eniya Russell	28/1,060 E THROW	4-4 4-4 2-2 2-2 16-19 4-5	364/347 DUAL/SEA	236/255 SON TOTA a six-point Pct. 1.000 1.000 1.000 1.000 .842 .800	526/588 LS
DEFICIT (38 26 26	CLUTCH FRE (final three minut Player Cassidy Rowe Amiya Jenkins Nyah Leveretter Eniya Russell Maddie Scherr Eniya Russell Adebola Adeyeye	28/1,060 E THROW	611/510 'S - INDIVI lation and FT-FTA 4-4 4-4 2-2 2-2 16-19 4-5 4-5	364/347 DUAL/SEA	236/255 SON TOTA a six-point Pct. 1.000 1.000 1.000 1.000 842 .800 .800	526/588 LS
DEFICIT (38 26 26 26 26	CLUTCH FRE (final three minut Player Cassidy Rowe Amiya Jenkins Nyah Leveretter Eniya Russell Maddie Scherr Eniya Russell Adebola Adeyeye Robyn Benton	28/1,060 E THROW	611/510 /S - INDIVI lation and FT-FTA 4-4 4-4 2-2 2-2 16-19 4-5 4-5 10-13	364/347 DUAL/SEA	236/255 SON TOTA a six-point Pct. 1.000 1.000 1.000 1.000 842 .800 .800 .769	526/588 LS
DEFICIT (38 26 26 26 26 23	CLUTCH FRE (final three minut Player Cassidy Rowe Amiya Jenkins Nyah Leveretter Eniya Russell Maddie Scherr Eniya Russell Adebola Adeyeye Robyn Benton Jada Walker	28/1,060 E THROW	611/510 'S - INDIVI lation and FT-FTA 4-4 4-4 2-2 2-2 16-19 4-5 4-5	364/347 DUAL/SEA	236/255 SON TOTA a six-point Pct. 1.000 1.000 1.000 1.000 842 .800 .800 .769 .692	526/588 LS
DEFICIT (S	38 26 26 26 23 -29	CLUTCH FRE (final three minut Player Cassidy Rowe Amiya Jenkins Nyah Leveretter Eniya Russell Maddie Scherr Eniya Russell Adebola Adeyeye Robyn Benton	28/1,060 E THROW	611/510 (S - INDIVI) lation and FT-FTA 4-4 4-4 2-2 2-2 16-19 4-5 4-5 10-13 9-13	364/347 DUAL/SEA	236/255 SON TOTA a six-point Pct. 1.000 1.000 1.000 1.000 842 800 .800 .769 .692 .250	526/588 LS
DEFICIT (38 26 26 26 26 23	CLUTCH FRE (final three minut Player Cassidy Rowe Amiya Jenkins Nyah Leveretter Eniya Russell Maddie Scherr Eniya Russell Adebola Adeyeye Robyn Benton Jada Walker Kennedy Cambridge	28/1,060 E THROW	611/510 (S - INDIVI) lation and FT-FTA 4-4 4-4 2-2 2-2 16-19 4-5 4-5 10-13 9-13 1-4	364/347 DUAL/SEA	236/255 SON TOTA a six-point Pct. 1.000 1.000 1.000 1.000 842 .800 .800 .769 .692	526/588 LS
C)	38 26 26 26 23 -29	CLUTCH FRE (final three minut Player Cassidy Rowe Amiya Jenkins Nyah Leveretter Eniya Russell Maddie Scherr Eniya Russell Adebola Adeyeye Robyn Benton Jada Walker Kennedy Cambridge Blair Green	28/1,060 E THROW	611/510 S - INDIVI lation and FT-FT 4-4 4-4 2-2 2-2 16-19 4-5 4-5 10-13 9-13 1-4 1-2	364/347 DUAL/SEA	236/255 SON TOTA a six-point Pct. 1.000 1.000 1.000 842 800 800 .769 .692 .250	526/588 LS
DEFICIT (S	38 26 26 26 23 -29	CLUTCH FRE (final three minut Player Cassidy Rowe Amiya Jenkins Nyah Leveretter Eniya Russell Maddie Scherr Eniya Russell Adebola Adeyeye Robyn Benton Jada Walker Kennedy Cambridge Blair Green Zennia Thomas	28/1,060 E THROW	611/510 (S - INDIVI) lation and FT-FTA 4-4 4-4 2-2 2-2 16-19 4-5 4-5 10-13 9-13 1-4 1-2 1-4	364/347 DUAL/SEA	236/255 SON TOTA a six-point Pct. 1.000 1.000 1.000 2.0000 2.0	526/588 LS
C)	38 26 26 26 26 27 28 29	CLUTCH FRE (final three minut Player Cassidy Rowe Amiya Jenkins Nyah Leveretter Eniya Russell Maddie Scherr Eniya Russell Adebola Adeyeye Robyn Benton Jada Walker Kennedy Cambridge Blair Green Zennia Thomas Ajae Petty TOTAL LARGEST LEAD IN 1ST 1	E THROW es of regu	611/510 S - INDIVI lation and FT-FTA 4-4 4-4 2-2 2-2 16-19 4-5 4-5 10-13 9-13 1-4 1-2 1-4 0-1 58-77	364/347 DUAL/SEA: overtime in	236/255 SON TOTA a six-point Pct. 1.000 1.000 1.000 1.000 842 .800 .800 .769 .692 .250 .500 .250 .000 .753	526/588 LS game)
C) ina (SEC)	38 26 26 26 26 27 29 29 29	CLUTCH FRE (final three minut Player Cassidy Rowe Amiya Jenkins Nyah Leveretter Eniya Russell Maddie Scherr Eniya Russell Adebola Adeyeye Robyn Benton Jada Walker Kennedy Cambridge Blair Green Zennia Thomas Ajae Petty TOTAL	E THROW es of regu	611/510 S - INDIVI lation and FT-FTA 4-4 4-4 2-2 2-2 16-19 4-5 4-5 10-13 9-13 1-4 1-2 1-4 0-1 58-77	364/347 DUAL/SEA: overtime in	236/255 SON TOTA a six-point Pct. 1.000 1.000 1.000 1.000 842 .800 .800 .769 .692 .250 .500 .250 .000 .753	526/588 LS game)
C)	38 26 26 26 26 27 29 29 29	CLUTCH FRE (final three minut Player Cassidy Rowe Amiya Jenkins Nyah Leveretter Eniya Russell Maddie Scherr Eniya Russell Adebola Adeyeye Robyn Benton Jada Walker Kennedy Cambridge Blair Green Zennia Thomas Ajae Petty TOTAL LARGEST LEAD IN 1ST 1 vs. UNC-Greensboro	E THROW es of regu	611/510 (S - INDIVI) lation and FT-FTA 4-4 4-4 2-2 2-2 16-19 4-5 4-5 10-13 9-13 1-4 1-2 1-4 0-1 58-77	364/347 DUAL/SEA overtime in RGEST 1ST H	236/255 SON TOTA a six-point Pct. 1.000 1.000 1.000 842 .800 .800 .769 .692 .250 .500 .250 .000 .753	T IN SEC WIN
c) ina (SEC) ina ina	26 26 26 26 23 -29 -29 -30	CLUTCH FRE (final three minut Player Cassidy Rowe Amiya Jenkins Nyah Leveretter Eniya Russell Maddie Scherr Eniya Russell Adebola Adeyeye Robyn Benton Jada Walker Kennedy Cambridge Blair Green Zennia Thomas Ajae Petty TOTAL LARGEST LEAD IN 1ST I vs. UNC-Greensboro	E THROW es of regu HALF	611/510 (S - INDIVI) (Iation and FT-FTA 4-4 4-4 2-2 2-2 16-19 4-5 10-13 9-13 1-4 1-2 1-4 0-1 58-77 LAF 29 LAF	364/347 DUAL/SEA: overtime in RGEST 1ST H Florida RGEST 2ND R	236/255 SON TOTA a six-point Pct. 1.000 1.000 1.000 842 .800 .800 .769 .692 .250 .500 .250 .000 .753	T IN SEC WIN -16 T IN SEC WIN
C)	26 26 26 26 23 -30 -29 -29 -29	CLUTCH FRE (final three minut Player Cassidy Rowe Amiya Jenkins Nyah Leveretter Eniya Russell Maddie Scherr Eniya Russell Adebola Adeyeye Robyn Benton Jada Walker Kennedy Cambridge Blair Green Zennia Thomas Ajae Petty TOTAL LARGEST LEAD IN 1ST 1 vs. UNC-Greensboro	E THROW es of regu HALF	611/510 (S - INDIVI) (Iation and FT-FTA 4-4 4-4 2-2 2-2 16-19 4-5 10-13 9-13 1-4 1-2 1-4 0-1 58-77 LAF 29 LAF	364/347 DUAL/SEA overtime in RGEST 1ST H	236/255 SON TOTA a six-point Pct. 1.000 1.000 1.000 842 .800 .800 .769 .692 .250 .500 .250 .000 .753	T IN SEC WIN
ina (SEC) ina POINTS	26 26 26 26 23 -29 -29 -30 -29 -29 18	CLUTCH FRE (final three minut Player Cassidy Rowe Amiya Jenkins Nyah Leveretter Eniya Russell Maddie Scherr Eniya Russell Adebola Adeyeye Robyn Benton Jada Walker Kennedy Cambridge Blair Green Zennia Thomas Ajae Petty TOTAL LARGEST LEAD IN 1ST I vs. UNC-Greensboro	HALF THALF HALF	## Company of the com	364/347 DUAL/SEA: overtime in RGEST 1ST H Florida RGEST 2ND R	236/255 SON TOTA a six-point Pct. 1.000 1.000 1.000 1.000 842 800 .800 .769 .692 .250 .500 .250 .000 .753	526/588 LS game) T IN SEC WIN -16 T IN SEC WIN -10
c) ina (SEC) ina POINTS	26 26 26 26 23 -29 -29 -29 -8 (SEC)	CLUTCH FRE (final three minut Player Cassidy Rowe Amiya Jenkins Nyah Leveretter Eniya Russell Maddie Scherr Eniya Russell Adebola Adeyeye Robyn Benton Jada Walker Kennedy Cambridge Blair Green Zennia Thomas Ajae Petty TOTAL LARGEST LEAD IN 1ST Ivs. UNC-Greensboro LARGEST DEFICIT IN 1S vs. No. 14/14 Virginia Te LARGEST LEAD IN 2ND vs. Coastal Carolina	HALF CHALF CHALF	611/510 (S - INDIVI) (Iation and FT-FTA 4-4 4-4 2-2 2-2 16-19 4-5 4-5 10-13 9-13 1-4 1-2 1-4 0-1 58-77 LAF 29 LAF vs. LO No	364/347 DUAL/SEA: overtime in RGEST 1ST H Florida RGEST 2ND H Alabama NGEST WIF V. 7 - Nov. 1	236/255 SON TOTA a six-point Pct. 1.000 1.000 1.000 1.000 842 800 .800 .769 .692 .250 .500 .250 .000 .753 HALF DEFICE WNING STE	TIN SEC WIN -16 TIN SEC WIN -10 REAK 4 games
ina (SEC) ina POINTS	26 26 26 26 23 -29 -29 -30 -29 -29 18	CLUTCH FRE (final three minut Player Cassidy Rowe Amiya Jenkins Nyah Leveretter Eniya Russell Maddie Scherr Eniya Russell Adebola Adeyeye Robyn Benton Jada Walker Kennedy Cambridge Blair Green Zennia Thomas Ajae Petty TOTAL LARGEST LEAD IN 1ST I vs. UNC-Greensboro LARGEST DEFICIT IN 1ST I vs. Coastal Carolina LARGEST DEFICIT IN 2ND	HALF THALF THALF THALF THALF	## Company of the com	RGEST 1ST Helorida RGEST 2ND HAlabama NGEST WII V. 7 - Nov. 1 NGEST SEC	236/255 SON TOTA a six-point Pct. 1.000 1.000 1.000 1.000 842 800 .800 .769 .250 .500 .250 .000 .753 MALF DEFICE WNING STE	TIN SEC WIN -16 TIN SEC WIN -10 REAK 4 games
c) ina (SEC) ina POINTS	26 26 26 26 27 29 -29 -29 -29 -29 -29 -18 (SEC) 16 16 16 16 16 16 16 1	CLUTCH FRE (final three minut Player Cassidy Rowe Amiya Jenkins Nyah Leveretter Eniya Russell Maddie Scherr Eniya Russell Adebola Adeyeye Robyn Benton Jada Walker Kennedy Cambridge Blair Green Zennia Thomas Ajae Petty TOTAL LARGEST LEAD IN 1ST Ivs. UNC-Greensboro LARGEST DEFICIT IN 1S vs. No. 14/14 Virginia Te LARGEST LEAD IN 2ND vs. Coastal Carolina	HALF THALF THALF THALF THALF	## Company of the com	RGEST 1ST H Florida RGEST 2ND F Alabama NGEST WIF V. 7 - Nov. 1 NGEST SEC . 15	236/255 SON TOTA a six-point Pct. 1.000 1.000 1.000 1.000 842 800 .800 .769 .250 .500 .250 .000 .753 MALF DEFICE WNING STE	TIN SEC WIN -16 TIN SEC WIN -10 REAK 4 games 5 STREAK 1 game
ina (SEC) ina POINTS POINTS	26 26 26 26 27 29 -29 -29 -29 -29 -29 -18 (SEC) 16 16 16 16 16 16 16 1	CLUTCH FRE (final three minut Player Cassidy Rowe Amiya Jenkins Nyah Leveretter Eniya Russell Maddie Scherr Eniya Russell Adebola Adeyeye Robyn Benton Jada Walker Kennedy Cambridge Blair Green Zennia Thomas Ajae Petty TOTAL LARGEST LEAD IN 1ST IV vs. UNC-Greensboro LARGEST DEFICIT IN 1S vs. No. 14/14 Virginia Te LARGEST LEAD IN 2ND vs. Coastal Carolina LARGEST DEFICIT IN 2ND vs. Coastal Carolina	HALF THALF THALF THALF THALF	## Company of the com	RGEST 1ST Helorida RGEST 2ND HAlabama NGEST WII V. 7 - Nov. 1 NGEST SEC	236/255 SON TOTA a six-point Pct. 1.000 1.000 1.000 1.000 842 800 .800 .769 .250 .500 .250 .000 .753 MALF DEFICE WNING STE	TIN SEC WIN -16 TIN SEC WIN -10 REAK 4 games
ina (SEC) ina POINTS POINTS	-29 -29 -29 -29 -29 -29 -18 (SEC) 16 110 110 110	CLUTCH FRE (final three minut Player Cassidy Rowe Amiya Jenkins Nyah Leveretter Eniya Russell Maddie Scherr Eniya Russell Adebola Adeyeye Robyn Benton Jada Walker Kennedy Cambridge Blair Green Zennia Thomas Ajae Petty TOTAL LARGEST LEAD IN 1ST I vs. UNC-Greensboro LARGEST DEFICIT IN 1ST I vs. Coastal Carolina LARGEST DEFICIT IN 2ND	HALF THALF THALF THALF THALF THALF	## Company of the com	RGEST 1ST Hellorida RGEST 2ND HALABAMA RGEST WIF V. 7 - Nov. 1 RGEST SEC . 15 . 29	236/255 SON TOTA a six-point Pct. 1.000 1.000 1.000 1.000 842 800 .800 .769 .692 .250 .500 .250 .000 .753 MALF DEFICE WINNING STE	TIN SEC WIN -16 TIN SEC WIN -10 REAK 4 games 6 STREAK 1 game 1 game
ina (SEC) POINTS POINTS OPP. PO	SEC -17 38 26 26 26 26 26 27 29 -29 -29 -29 -29 18 (SEC) 16 INTS 16 16 16 16 16 16 16 1	CLUTCH FRE (final three minut Player Cassidy Rowe Amiya Jenkins Nyah Leveretter Eniya Russell Maddie Scherr Eniya Russell Adebola Adeyeye Robyn Benton Jada Walker Kennedy Cambridge Blair Green Zennia Thomas Ajae Petty TOTAL LARGEST LEAD IN 1ST Ivs. UNC-Greensboro LARGEST DEFICIT IN 1SVs. No. 14/14 Virginia Te LARGEST LEAD IN 2ND vs. Coastal Carolina LARGEST DEFICIT IN 2ND at Vanderbilt LARGEST LEAD IN LOSS	HALF THALF THALF THALF THALF THALF	## Company of the com	RGEST 1ST H Florida RGEST 2ND F Alabama NGEST WIF V. 7 - Nov. 1 NGEST SEC . 15	236/255 SON TOTA a six-point Pct. 1.000 1.000 1.000 1.000 842 800 .800 .769 .692 .250 .500 .250 .000 .753 BALF DEFICE WINING STREA	TIN SEC WIN -16 TIN SEC WIN -10 REAK 4 games 6 STREAK 1 game 1 game
ina (SEC) ina POINTS ina OPP. PO	SEC -17 38	CLUTCH FRE (final three minut Player Cassidy Rowe Amiya Jenkins Nyah Leveretter Eniya Russell Maddie Scherr Eniya Russell Adebola Adeyeye Robyn Benton Jada Walker Kennedy Cambridge Blair Green Zennia Thomas Ajae Petty TOTAL LARGEST LEAD IN 1ST IV vs. UNC-Greensboro LARGEST DEFICIT IN 1S vs. No. 14/14 Virginia Te LARGEST LEAD IN 2ND vs. Coastal Carolina LARGEST LEAD IN LOSS at Missouri LARGEST LEAD IN LOSS at Missouri	HALF THALF THA	## Company of the com	RGEST 1ST H Clorida RGEST 2ND H Alabama NGEST WII V. 7 - Nov. 1 NGEST SEC . 15 . 29 NGEST LOS 0. 2 - Feb. 20	236/255 SON TOTA a six-point Pct. 1.000 1.000 1.000 1.000 842 .800 .800 .769 .692 .250 .500 .250 .000 .753 HALF DEFICE NNING STREA	TIN SEC WIN -16 TIN SEC WIN -10 REAK 4 games 5 STREAK 1 game 1 game 7 games
ina (SEC) POINTS POINTS OPP. PO	-29 -29 -29 -29 -29 -16 -18 (SEC) 16 (SEC)	CLUTCH FRE (final three minut Player Cassidy Rowe Amiya Jenkins Nyah Leveretter Eniya Russell Maddie Scherr Eniya Russell Adebola Adeyeye Robyn Benton Jada Walker Kennedy Cambridge Blair Green Zennia Thomas Ajae Petty TOTAL LARGEST LEAD IN 1ST IVS. UNC-Greensboro LARGEST LEAD IN 2ND vs. Coastal Carolina LARGEST LEAD IN 2ND vs. Coastal Carolina LARGEST LEAD IN LOSS at Missouri	HALF THALF THA	## Company of the com	RGEST 1ST H Florida RGEST 2ND H Alabama NGEST WIF V. 7 - Nov. 1 NGEST SEC . 15 . 29 NGEST LOS D. 2 - Feb. 2 RGEST ROA	236/255 SON TOTA a six-point Pct. 1.000 1.000 1.000 1.000 842 800 .800 .769 .692 .250 .500 .250 .000 .753 BALF DEFICE WINNING STREA	TIN SEC WIN -16 TIN SEC WIN -10 REAK 4 games 5 STREAK 1 game 1 game AK 7 games
ina (SEC) ina POINTS ina OPP. PO	SEC -17 38	CLUTCH FRE (final three minut Player Cassidy Rowe Amiya Jenkins Nyah Leveretter Eniya Russell Maddie Scherr Eniya Russell Adebola Adeyeye Robyn Benton Jada Walker Kennedy Cambridge Blair Green Zennia Thomas Ajae Petty TOTAL LARGEST LEAD IN 1ST IV vs. UNC-Greensboro LARGEST DEFICIT IN 1S vs. No. 14/14 Virginia Te LARGEST LEAD IN 2ND vs. Coastal Carolina LARGEST LEAD IN LOSS at Missouri LARGEST LEAD IN LOSS at Missouri	HALF THALF THA	S - INDIVI lation and FT-FTA 4-4 4-4 2-2 2-2 16-19 4-5 4-5 10-13 9-13 1-4 1-2 1-4 0-1 58-77 LAF 28 LO 30 Jan	RGEST 1ST H Clorida RGEST 2ND H Alabama NGEST WII V. 7 - Nov. 1 NGEST SEC . 15 . 29 NGEST LOS 0. 2 - Feb. 20	236/255 SON TOTA a six-point Pct. 1.000 1.000 1.000 1.000 842 800 .800 .769 .692 .250 .500 .250 .000 .753 BALF DEFICE WINNING STREA	TIN SEC WIN -16 TIN SEC WIN -10 REAK 4 games 5 STREAK 1 game 1 game 7 games

B - Fast break points; BP - Bench points								
KENTUCKY/OPPONENT								
Opponent	PP	POT	2nd	FB	BP			
Radford	56/40	18/10	21/12	6/2	25/12			
Morehead State	30/28	38/14	4/14	6/4	31/33			
Coastal Carolina	42/26	27/10	10/14	26/2	25/17			
Bellarmine	22/24	24/8	16/8	16/0	15/14			
No. 14/14 Virginia Tecl	n 48/40	29/14	10/19	5/12	27/9			
Dayton	32/26	28/9	12/9	18/3	28/14			
JNC-Greensboro	44/32	29/10	20/11	10/6	27/26			
at Minnesota	44/36	26/21	12/9	12/21	26/2			
RV/No. 24 Louisville	38/38	14/14	19/22	2/6	22/25			
Murray State	30/26	9/11	8/7	2/2	14/10			
NR/RV FGCU	28/30	14/32	14/6	8/4	10/22			
Ohio	42/44	25/9	23/2	5/4	39/27			
at Missouri	18/32	36/22	5/19	4/12	8/19			
No. 24/23 Arkansas	28/34	10/33	9/9	10/4	8/12			
at Georgia	24/28	18/30	13/14	5/13	13/14			
No. 7/6 LSU	18/34	22/29	12/14	2/14	5/10			
No. 1/1 S. Carolina	32/62	20/25	17/17	2/21	10/39			
at Florida	38/40	28/13	12/14	10/9	10/13			
at Mississippi State	20/46	21/18	7/15	16/8	7/17			
Auburn	26/42	18/32	11/6	2/13	11/28			
Missouri	26/22	28/8	14/10	10/0	11/19			
at No. 1/1 S. Carolina	14/62	13/17	12/21	11/26	13/48			
Alabama	28/16	16/;13	17/2	2/4	17/15			
at Ole Miss	20/36	11/15	3/16	10/10	30/28			
Georgia	18/26	6/15	8/6	0/8	7/19			
at Vanderbilt	36/42	8/26	16/9	2/12	21/8			
at Texas A&M	24/38	13/12	9/12	5/11	35/17			
Tennessee	30/50	23/15	10/13	4/14	4/29			
vs. Florida	38/32	17/16	16/9	17/6	9/26			
vs. Alabama	34/28	22/9	4/8	18/4	18/16			
TOTAL	928/1,060	611/510	364/347	236/255	526/588			
CLUTCH FREE THROWS - INDIVIDUAL/SEASON TOTALS								
(final three minu								
laver FT-FTA Pct								

(final <u>three</u> minutes of	•	,
Player	FT-FTA	Pct.
Cassidy Rowe	4-4	1.000
Amiya Jenkins	4-4	1.000
Nyah Leveretter	2-2	1.000
Eniya Russell	2-2	1.000
Maddie Scherr	16-19	.842
Eniya Russell	4-5	.800
Adebola Adeyeye	4-5	.800
Robyn Benton	10-13	.769
Jada Walker	9-13	.692
Kennedy Cambridge	1-4	.250
Blair Green	1-2	.500
Zennia Thomas	1-4	.250
Ajae Petty	0-1	.000
TOTAL	58-77	.753

ST LEAD IN 1ST HALF		LARGEST 1ST HALF DEFICIT	N SEC WIN
C-Greensboro	29	at Florida	-16
ST DEFICIT IN 1ST HALF		LARGEST 2ND HALF DEFICIT	IN SEC WIN
14/14 Virginia Tech	-28	vs. Alabama	-10
ST LEAD IN 2ND HALF		LONGEST WINNING STRE	AK
stal Carolina	38	Nov. 7 - Nov. 17	4 games
ST DEFICIT IN 2ND HALF	:	LONGEST SEC WINNING S	TREAK
derbilt	-30	Jan. 15	1 game
ST LEAD IN LOSS		Jan. 29	1 game
ouri	12	LONGEST LOSING STREAM	(
		Feb. 2 - Feb. 26	7 games
ST 1ST HALF DEFICIT IN	WIN		
da	-16	LARGEST ROAD CROWD	
		at No. 1 South Carolina	12,743
ST 2ND HALF DEFICIT IN V	WIN		
da	-6		



WILDCATS IN THE SEC TOURNAMENT

SEC TOURNAMENT RECORDS

TEAM RECORDS

Most Points In a Game

UK: 106 vs. Mississippi State 1/30/1981 Opp: 100 (Tennessee) 3/5/1988

Fewest Points In a Game

UK: 40 vs. Georgia 3/2/2007 Opp: 38 (Georgia) 3/9/2013

Most Rehounds

UK: 57 vs. Arkansas 3/6/1992 Opp: 61 (Florida) 3/2/1990

Fewest Rebounds

UK: 25 vs. LSU 3/4/2006 and 25 vs. Alabama 2/26/1982 Opp: 26 (Mississippi State) 2/28/2002

Highest Field Goal Percentage

UK: 66.7% vs. Mississippi State 1/30/1981 Opp: 58.0% (LSU) 3/1/2001

Lowest Field Goal Percentage UK: 20.0% vs. Georgia 3/2/2007 Opp: 22.2% (Georgia) 3/9/2013

Highest Free Throw Percentage

UK: 94.7% vs. Missouri 3/8/19 Opp: 93.3% (Auburn) 3/3/2005

Lowest Free Throw Percentage UK: 30.4% (7-of-23) vs. Florida 3/2/1990 Opp: 40.0% (Mississippi St.) 2/23/1985, (LSU) 3/4/11

Highest 3-Point Field Goal Percentage UK: 62.5% vs. Vanderbilt 3/4/1988 Opp: 77.8% (UGA) 3/5/2009

Lowest 3-Point Field Goal Percentage

UK: 0.0% vs. LSU 3/1/2001 0.0% vs. Missouri 3/8/19 Opp: 0.0% (Tennessee) 3/4/1995

Field Goals Made

UK: 37 vs. Alabama 2/26/1982 Opp: 37 (Tennessee) 3/5/1988 37 (South Carolina) 3/5/2016

10 Team Format UK Seed

Field Goals Attempted

UK: 85 vs. Alabama 3/7/1992 Opp: 82 (Tennessee) 3/5/1988

3-Point Field Goals Made

UK: 12 vs. Tennessee 3/5/2022 Opp: 16 (Tennessee) 3/6/11

3-Point Field Goals Attempted

UK: 24, 3x, last vs. Tennessee 3/5/2022 Opp: 33 (South Carolina) 3/4/1994

Free Throws Made

UK: 30 vs. LSU 2/26/1999 Opp: 34 (LSU) 3/3/2012

Free Throws Attempted UK: 40 vs. LSU 2/26/1999

40 vs. LSU 3/3/2016 Opp: 43 (LSU) 3/3/2012

UK: 29 vs. LSU 2/27/1982 Opp: 29 (Tennessee) 3/28/1982

UK: 14 vs. Vanderbilt 3/8/2013; LSU 2/26/1999; Auburn 1/31/1981 Opp: 13 (Alabama) 3/7/1992

Blocked Shots

UK: 8 vs. Texas A&M 3/10/13; LSU 2/26/1999 LSU 3/4/2022 Opp: 10 (Tennessee) 2x 3/6/11 and 3/6/2020

Turnovers- High

UK: 25 vs. Mississippi State 2/23/1985 Opp: 28 (Mississippi State) 3/6/2010

UK: 5 vs. South Carolina 3/8/2014 Opp: 6 (South Carolina) 3/4/17

Margin of Victory

24 vs. Auburn 3/4/1995 and MSU 1/30/1981

Margin of Defeat

34 (Tennessee) 3/5/1988

INDIVIDUAL RECORDS BY KENTUCKY

Valerie Still vs. LSU 2/27/1982

Jennifer Humphrey vs. Arkansas 3/1/2007

Field Goals Made

Valerie Still vs. Tennessee 2/28/1982

13 Valerie Still vs. Mississippi State 1/30/1981

Field Goals Attempted

Jodie Whitaker vs. Tennessee 3/5/1988 Makayla Epps vs. So. Carolina 3/4/17

26 Rhyne Howard vs Miss. State 3/7/2020

Free Throws Made

Stacey Reed vs. South Carolina 3/4/1994

A'dia Mathies vs. Mississippi St. 3/6/2010

Free Throws Attempted

Stacey Reed vs. South Carolina 3/4/1994

3-Point Goals Made

Rhyne Howard vs. LSU 3/4/2022

3-Point Goals Attempted

Shaunda Roberts vs. Auburn 3/1/1996

13

Keyla Snowden vs. LSU 3/3/2012 Jennifer O'Neill vs. Texas A&M 3/10/2013

Assists

Patty Jo Hedges vs. LSU 2/27/1982

Steals

Valerie Still vs. Auburn 1/31/1981

Leslie Nichols vs. LSU 3/1/1986

Taylor Murray vs. Missouri 3/8/19

52-79

Maddie Scherr vs. Alabama 3/2/2023

Sandy Harding vs. Georgia 3/8/1987

Laurie Hudgens vs. Miss. State 2/23/85

INDIVIDUAL RECORDS BY OPPONENTS

29 Seimone Augustus (LSU) 3/4/2006 Sophie Cunningham (Missouri) 3/8/19

Rickea Jackson (Miss. State) 3/7/20 29

Lori Monroe (Auburn) 3/3/1983

Tiffany Clarke (Vanderbilt) 3/5/2011

Field Goals Made

Sonya Meadows (Mississippi State) 1/30/1981

Seimone Augustus (LSU) 3/4/2006

Field Goals Attempted

Daisy Casher (MSU) 2/23/1985 Kayla Pointer (LSU) 3/4/2022

Free Throws Made

Shannon Johnson (South Carolina) 3/4/1994

Free Throws Attempted

Shannon Johnson (South Carolina) 3/4/1994

3-Point Goals Made

Angie Biorklund (Tennessee) 3/6/2011

Jasmine Lister (Vanderbilt) 3/8/2013

3-Point Goals Attempted

Christi Timmons (USC) 3/4/1994

Hannah Cook (Alabama) 3/3/17 12

Assists

Lea Henry (UT) 2/28/1982

Steals

Armelie Lumanu (MSU) 3/6/2010

Tamari Key (Tennessee) 3/6/2020

Bonita Branch (LSU) 3/1/1986

Armelie Lumanu (MSU) 3/6/2010

KENTUCKY'S SEC TOURNAMENT HISTORY

TO LES	im Format OK	seea			
1980	Knoxville		Alabama (QF)	77-69	W
			Ole Miss (SF)	62-79	L
1981	Baton Rouge		Miss. State (QF)	106-82	W
			Auburn (SF)	66-70	L
			Georgia (Con.)	62-72	L
1982	Lexington		Florida (1st)	89-87	W
			Alabama (QF)	82-76	W
			LSU (SF)	85-71	W
			Tennessee (F)	80-74	W
1983	Knoxville	E2	Auburn (QF)	70-85	L
1984	Athens	E3	LSU (QF)	81-91	L
1985	Lexington	E4	Miss. State (1st)	55-58	L
1986	Athens	6	LSU (QF)	66-67	L
1987	Albany	7	Florida (1st)	75-53	W
			Georgia (QF)	64-67	L
1988	Albany	10	Vanderbilt (1st)	75-67	W
			Tennessee (QF)	66-100	L
1989	Albany	8	Florida (1st)	64-67	L
1990	Albany	8	Florida (1st)	54-70	L
1991	Albany	5	LSU (QF)	79-96	L
	ım Format	UK S			
1992	Albany	6	Arkansas (1st)	79-63	W
			Alabama (QF)	95-87	W
			Tennessee (SF)	84-90	L
1993	Chattanooga	6	Miss. State (1st)	84-73	W
			Vanderbilt (QF)	61-68	L
1994	Chattanooga	7	South Carolina (1st)	83-80	W
			Vanderbilt (QF)	67-72	L
1995	Chattanooga	9	Auburn (1st)	75-51	W
			Tennessee (QF)	62-74	L
1996	Chattanooga	12	Auburn (1st)	43-58	L
1997	Chattanooga	10	Arkansas (1st)	60-71	L
1998	Columbus	8	Miss. State (1st)	48-67	L
1999	Chattanooga	7	Ole Miss (1st)	75-59	W
			LSU (QF)	81-71	W
			Georgia (SF)	62-68	L
2000	Chattanooga	9	Alabama (1st)	67-63	W
			Georgia (QF)	45-63	L
2001	Memphis	12	LSU (1st)	57-72	L
2002	Nashville	12	Miss. State (1st)	75-72	W
			LSU (QF)	62-74	L
2003	N. Little Rock	9	Auburn (1st)	62-68	L
2004	Nashville	11	Vanderbilt (1st)	41-60	L
2005	Greenville	10	Auburn (1st)	57-62	L
2006	N. Little Rock	4	Florida (QF)	88-70	W

2007	Duluth, Ga.	7	Arkansas (1st)	72-57	W
			Georgia (QF)	40-72	L
2008	Nashville	4	Georgia (QF)	57-50	W
			LSU (SF)	49-66	L
2009	N. Little Rock	10	Georgia (1st)	64-82	L
2010	Duluth, Ga.	2	Auburn (QF)	65-54	W
			Miss.State (SF)	76-65	W
			Tennessee (F)	62-70	L
2011	Nashville	2	LSU (QF)	60-58	W
			Vanderbilt (SF)	69-56	W
			Tennessee (F)	65-90	L
2012	Nashville	1	Florida (QF)	71-67	W
			LSU (SF)	61-72	L
14 Tea	m Format	UKS	ieed		
2013	Duluth, Ga.	2	Vanderbilt (QF)	76-65	W
			Georgia (SF)	60-38	W
			Texas A&M (F)	67-75	L
2014	Duluth, Ga.	4	Florida (QF)	75-70	W
			South Carolina (SF)	68-58	W
			Tennessee (F)	70-71	L
2015	Little Rock, Ark	. 6	Vanderbilt (2nd)	67-61	W
			Miss. State (QF)	76-67	W
			Tennessee (SF)	75-64	L
2016	Jacksonville, Fla	. 4	LSU (2nd)	79-71	W
			Florida (QF)	92-69	W
			South Carolina (SF)	93-63	L
2017	Greenville, S.C.	4	Alabama (QF)	65-55	W
			South Carolina (SF)	89-77	L
2018	Nashville	9	Alabama (2nd)	71-64	W
			Miss. State (QF)	81-54	L
2019	Greenville, S.C.		Missouri (QF)	70-68ot	L
2020	Greenville, S.C.	3	Tennessee (QF)	86-65	W
			Miss. State (SF)	77-59	L
2021	Greenville, S.C.	5	Florida (2nd)	72-64	W
			Georgia (QF)	66-78	L
2022	Nashville	7	Miss. State (2nd)	83-67	W
			LSU (QF)	78-63	W
			Tennessee (SF)	83-74	W
			South Carolina (F)	64-62	W
2023	Greenville	14	Florida (1st)	72-57	W
	Greenville		Alabama (2nd)	71-58	W
	Greenville		Tennessee (QF)		

KENTUCKY IN THE SEC TOURNAMENT (1980-2022)

SEC TOURNAMENT RECORD: 43-42 (.506)

First Round Games: 12-11 (.422) Second Round Games: 6-0 (1.000) Quarterfinal Games: 17-15 (.516) Semifinal Games: 6-11 (.352) Consolation Game: 0-1 (.000)

Championship Games: 2-4 (.200) 1982 - W, Tennessee, 80-74 (H)

2010 - L, Tennessee, 70-62 (N) 2011 - L, Tennessee, 90-65 (N)

2013 - L, Texas A&M, 75-67 (N) 2014 - L, Tennessee, 71-70 (N) 2022 - W, South Carolina, 64-62 (N)

SEC Championship Titles: 2

	UK vs. SEC	Elzy Era
vs. Alabama:	7-0	1-0
vs. Arkansas:	2-1	0-0
vs. Auburn:	2-5	0-0
vs. Florida:	8-2	2-0
vs. Georgia:	2-7*	0-1
vs. LSU:	5-8	1-0
vs. Ole Miss:	1-1	0-0
vs. Missouri	0-1	0-0
vs. Mississippi St.:	6-4	1-0
vs. South Carolina:	3-2	1-0
vs. Tennessee:	3-7	1-0
vs. Texas A&M:	0-1	0-0
and Manager de State	4.3	0.0

^{*}Includes 1981 consolation game vs. Georgia





2022-23 COMBINED STATS



2022-23 Kentucky Women's Basketball Combined Team Statistics All games

Page 1/1 as of Mar 03, 2023

 Game Records

 Record
 Overall
 Home
 Away
 Neutral

 ALL GAMES
 12-18
 7-10
 2-7
 3-1

 CONFERENCE
 2-14
 1-7
 1-7
 0-0

 NON-CONFERENCE
 10-4
 6-3
 1-0
 3-1

Score by Periods						
Team	1st	2nd	3rd	4th	ОТ	тот
Kentucky	471	428	547	584	0	2030
Opponents	467	464	557	566	0	2054

Team Box Score

NI -	Diaman				Total		3-Poir	nt	F-Thr	ow		Reb	ounds									
NO.	Player	GP-GS	MIN	AVG	FG-FGA	FG%	3FG-3FGA	3FG%	FT-FTA	FT%	OFF	DEF	TOT	AVG	PF	DQ	Α	то	BLK	STL	PTS	AVG
1	BENTON, Robyn	28-27	834:41	29.8	154-399	.386	42-139	.302	103-124	.831	23	50	73	2.6	65	1	60	70	19	52	453	16.2
11	WALKER, Jada	30-30	919:10	30.6	144-344	.419	24-74	.324	76-93	.817	20	72	92	3.1	76	4	93	82	5	77	388	12.9
22	SCHERR, Maddie	28-28	886:19	31.7	105-275	.382	35-105	.333	79-86	.919	42	103	145	5.2	72	3	120	76	29	58	324	11.6
5	GREEN, Blair	30-30	840:58	28.0	98-266	.368	28-106	.264	10-18	.556	26	51	77	2.6	55	0	33	44	7	10	234	7.8
13	PETTY, Ajae	28-0	416:04	14.9	68-126	.540	0-0	.000	19-49	.388	50	82	132	4.7	52	0	17	53	21	18	155	5.5
25	ADEYEYE, Adebola	30-11	523:08	17.4	59-107	.551	0-0	.000	24-33	.727	56	95	151	5.0	96	6	13	27	16	20	142	4.7
4	RUSSELL, Eniya	22-0	240:27	10.9	29-81	.358	6-20	.300	19-32	.594	12	20	32	1.5	26	1	22	31	5	8	83	3.8
20	JENKINS, Amiya	25-0	221:45	8.9	29-78	.372	3-17	.176	21-31	.677	12	22	34	1.4	22	0	9	29	1	8	82	3.3
3	CAMBRIDGE, Kennedy	19-1	273:19	14.4	21-43	.488	3-12	.250	7-20	.350	16	28	44	2.3	31	1	23	26	3	21	52	2.7
21	LEVERETTER, Nyah	26-21	517:20	19.9	20-57	.351	0-0	.000	26-37	.703	51	51	102	3.9	59	1	6	35	15	10	66	2.5
34	KING, Emma	24-2	203:49	8.5	12-43	.279	3-21	.143	3-4	.750	0	12	12	0.5	14	0	14	16	5	5	30	1.3
24	THOMAS, Zennia	10-0	44:19	4.4	4-8	.500	0-0	.000	1-6	.167	2	5	7	0.7	5	0	1	1	1	0	9	0.9
2	TYLER, Saniah	9-0	25:12	2.8	2-11	.182	2-7	.286	0-1	.000	0	2	2	0.2	7	0	0	1	0	2	6	0.7
23	ROWE, Cassidy	13-0	53:31	4.1	1-6	.167	0-3	.000	4-4	1.000	0	2	2	0.2	4	0	4	4	0	1	6	0.5
Tea	ım										64	58	122					21				
Tot	tal	30	6000		746-1844	.405	146-504	.290	392-538	.729	374	653	1027	34.2	584	17	415	516	127	290	2030	67.7
Op	ponents	30	6000		751-1755	.428	146-447	.327	406-566	.717	387	742	1129	37.6	538	9	452	609	142	205	2054	68.5

Team Statistics

	UK	OPP
Scoring	2030	2054
Points per game	67.7	68.5
Scoring margin	-0.8	-
Field goals-att	746-1844	751-1755
Field goal pct	.405	.428
3 point fg-att	146-504	146-447
3-point FG pct	.290	.327
3-pt FG made per game	4.9	4.9
Free throws-att	392-538	406-566
Free throw pct	.729	.717
F-Throws made per game	13.1	13.5
Rebounds	1027	1129
Rebounds per game	34.2	37.6
Rebounding margin	-3.4	-
Assists	415	452
Assists per game	13.8	15.1
Turnovers	516	609
Turnovers per game	17.2	20.3
Turnover margin	+3.1	-
Assist/turnover ratio	0.8	0.7
Steals	290	205
Steals per game	9.7	6.8
Blocks	127	142
Blocks per game	4.2	4.7
Winning streak	2	-
Home win streak	0	-
Attendance	62813	34836
Home games-Avg/Game	17-3695	9-3871
Neutral site-Avg/Game	-	4-4054

Team Results

Date	Opponent		Score	Att.
11/07/2022	Radford	W	82-78	2911
11/11/2022	Morehead St.	W	73-48	3015
11/13/2022	Coastal Carolina	W	79-53	3012
11/17/2022	Bellarmine	W	63-45	2935
11/21/2022	vs Virginia Tech	L	74-82	200
11/23/2022	vs Dayton	W	70-44	200
12/04/2022	UNC Greensboro	W	82-56	2958
12/07/2022	at Minnesota	W	80-74	2495
12/11/2022	Louisville	L	72-86	7927
12/16/2022	Murray St.	L	44-51	3178
12/18/2022	FGCU	L	63-69	3267
12/21/2022	Ohio	W	95-86	3126
12/29/2022	at Missouri	L	71-74	3258
01/01/2023	Arkansas	L	50-71	3284
01/05/2023	at Georgia	L	60-64	1931
01/08/2023	LSU	L	48-67	3410
01/12/2023	South Carolina	L	66-95	4016
01/15/2023	at Florida	W	81-75	1625
01/22/2023	at Mississippi St.	L	76-77	5130
01/26/2023	Auburn	L	68-71	3123
01/29/2023	Missouri	W	77-54	3914
02/02/2023	at South Carolina	L	69-87	12743
02/09/2023	Alabama	L	65-72	3277
02/13/2023	at Ole Miss	L	52-74	2391
02/16/2023	Georgia	L	40-50	3308
02/19/2023	at Vanderbilt	L	57-79	2468
02/23/2023	at Texas A&M	L	67-74	2795
02/26/2023	Tennessee	L	63-83	6152
03/01/2023	vs Florida	W	72-57	8125
03/02/2023	vs Alabama	W	71-58	7691





2022-23 SEC COMBINED STATS



2022-23 Kentucky Women's Basketball Combined Team Statistics In Conference games

Page 1/1 **as of Feb 26, 2023**

Game Records

Record	Overall	Home	Away	Neutral
ALL GAMES	2-14	1-7	1-7	0-0
CONFERENCE	2-14	1-7	1-7	0-0
NON-CONFERENCE	0-0	0-0	0-0	0-0

score by Perious						
Team	1st	2nd	3rd	4th	ОТ	тот
Kentucky	245	208	248	309	0	1010
Opponents	247	283	320	317	0	1167

Team Box Score

NI -	DI				Tota	ıl	3-Poir	nt	F-Thro	ow		Rebo	unds	;								
NO.	Player	GP-GS	MIN	AVG	FG-FGA	FG%	3FG-3FGA	3FG%	FT-FTA	FT%	OFF	DEF	тот	AVG	PF	DQ	Α	то	BLK	STL	PTS	AVG
1	BENTON, Robyn	14-13	435:29	31.1	74-203	.365	23-72	.319	69-82	.841	11	21	32	2.3	38	1	27	44	11	26	240	17.1
22	SCHERR, Maddie	14-14	475:46	34.0	66-163	.405	25-60	.417	51-55	.927	15	57	72	5.1	37	1	44	46	10	32	208	14.9
11	WALKER, Jada	16-16	505:35	31.6	73-201	.363	14-44	.318	33-40	.825	9	37	46	2.9	35	2	36	40	1	34	193	12.1
5	GREEN, Blair	16-16	467:23	29.2	43-129	.333	18-61	.295	4-5	.800	10	22	32	2.0	29	0	19	21	5	7	108	6.8
25	ADEYEYE, Adebola	16-4	289:27	18.1	33-59	.559	0-0	.000	12-20	.600	33	47	80	5.0	60	5	7	18	13	11	78	4.9
13	PETTY, Ajae	14-0	181:05	12.9	17-42	.405	0-0	.000	7-16	.438	19	32	51	3.6	17	0	7	23	10	10	41	2.9
21	LEVERETTER, Nyah	14-14	301:35	21.5	11-30	.367	0-0	.000	17-25	.680	29	30	59	4.2	38	1	3	20	6	6	39	2.8
3	CAMBRIDGE, Kennedy	13-1	201:04	15.5	11-28	.393	2-10	.200	4-16	.250	11	20	31	2.4	23	1	14	23	2	17	28	2.2
20	JENKINS, Amiya	14-0	86:38	6.2	9-30	.300	1-3	.333	8-12	.667	5	10	15	1.1	10	0	1	11	0	1	27	1.9
4	RUSSELL, Eniya	12-0	109:31	9.1	9-34	.265	1-5	.200	4-7	.571	4	12	16	1.3	11	0	8	19	1	3	23	1.9
34	KING, Emma	12-2	94:54	7.9	7-16	.438	2-6	.333	1-2	.500	0	7	7	0.6	10	0	3	7	3	1	17	1.4
24	THOMAS, Zennia	5-0	25:24	5.1	3-5	.600	0-0	.000	0-2	.000	0	2	2	0.4	3	0	1	0	1	0	6	1.2
23	ROWE, Cassidy	7-0	21:60	3.1	1-3	.333	0-2	.000	0-0	.000	0	0	0	0.0	1	0	2	1	0	0	2	0.3
2	TYLER, Saniah	3-0	04:10	1.4	0-1	.000	0-1	.000	0-0	.000	0	0	0	0.0	0	0	0	0	0	0	0	0.0
Tea	ım										37	29	66					13				
Tot	al	16	3200		357-944	.378	86-264	.326	210-282	.745	183	326	509	31.8	312	11	172	286	63	148	1010	63.1
Op	ponents	16	3200		431-944	.457	80-229	.349	225-311	.723	208	414	622	38.9	276	2	262	300	86	123	1167	72.9

Team Statistics

	UK	OPI
Scoring	1010	1167
Points per game	63.1	72.9
Scoring margin	-9.8	-
Field goals-att	357-944	431-944
Field goal pct	.378	.457
3 point fg-att	86-264	80-229
3-point FG pct	.326	.349
3-pt FG made per game	5.4	5.0
Free throws-att	210-282	225-311
Free throw pct	.745	.723
F-Throws made per game	13.1	14.1
Rebounds	509	622
Rebounds per game	31.8	38.9
Rebounding margin	-7.1	
Assists	172	262
Assists per game	10.8	16.4
Turnovers	286	300
Turnovers per game	17.9	18.8
Turnover margin	+0.9	-
Assist/turnover ratio	0.6	0.9
Steals	148	123
Steals per game	9.3	7.7
Blocks	63	86
Blocks per game	3.9	5.4
Winning streak	0	
Home win streak	0	
Attendance	30484	32341
Home games-Avg/Game	8-3811	8-4043
Neutral site-Avg/Game	-	0-0

Team Results

Date	Opponent		Score	Att.
12/29/2022	at Missouri	L	71-74	3258
01/01/2023	Arkansas	L	50-71	3284
01/05/2023	at Georgia	L	60-64	1931
01/08/2023	LSU	L	48-67	3410
01/12/2023	South Carolina	L	66-95	4016
01/15/2023	at Florida	W	81-75	1625
01/22/2023	at Mississippi St.	L	76-77	5130
01/26/2023	Auburn	L	68-71	3123
01/29/2023	Missouri	W	77-54	3914
02/02/2023	at South Carolina	L	69-87	12743
02/09/2023	Alabama	L	65-72	3277
02/13/2023	at Ole Miss	L	52-74	2391
02/16/2023	Georgia	L	40-50	3308
02/19/2023	at Vanderbilt	L	57-79	2468
02/23/2023	at Texas A&M	L	67-74	2795
02/26/2023	Tennessee	L	63-83	6152



25.0% 0.0% 0.0% 50% 33.3% 25.0% 100% 53.8% 0.0% 77.8% 9.1%

0-2 0-0 3-15 0-5 2-4 4-12 1-4 4-4 7-13 0-0 7-9 17-52 1-11

7-12 3-5 0-0 4-14 1-5 0-4 12-19 4-7 0-1 7-13 2-8 3-6 30-58 10-23

at FG%
3PT%
FT%
and FG%
3PT%
FT%
3PT%
FT%
3PT%
FT%
3PT%
FT%
3PT%
FT%
3PT%
FT%

KENTUCKY 72, MOREHEAD STATE 48 - FINAL

Nov. 11, 2022 • Lexington, Ky. (Memorial Coliseum)

Official Basketball Box Score - Final Morehead St. at Kentucky

2022-23 GAME-BY-GAME BOX SCORES

EXH KENTUCKY 93, PIKEVILLE 45 - FINAL [EXH]

Nov. 2, 2022 • Lexington, Ky. (Memorial Coliseum)

																Of	Ticlals	: Titta	y Bird, Je	Bery S	nith, Dran	don Enterl
ike	ille - 45		Re	cord: 0-			_			_		_	_	_	_	_		_	_			
				FG M.A	3P	FT			Inds		uls	TP	AS	то	ST	Blo	CKS	+/-			ng By Pı	
	Name	-	Min	M-A 1-8	M-A 0-2	M-A	OR O	DR 1		O.			Ţ,				1	-		3% 2T%	3-16	18.8%
21	Bailey Frazier	F	19:25	0-2	0-2	3-3	5	0	1 5	1	0	5	1	4	0	1		-39 -18		P1%	1-6	16.79
22	Morgan Stamper	G					2	3	5		3	6	0				1	-18				
3	Hailey Free		21:56	2-4	0-0	2-2				0				1	0	0	0		2 nd F		2-14	14.39
10	Mary Englert	G	23:36	4-18	1-7	3-4	2	1	3	1	3	12	1	5		0	0	-27		PT%	1-7	14.39
30	Sierra Feltner	G	24:39	2-7	1-3	0-0	3	4	7	2	1	5	2	4	0	1	1	-33		T%	2-4	509
33	Hannah Roberts		17:49	1-9	0-3	2-2	0	2	2	0	2	4	1	0	2	0	0	-8	3rd F	G%	4-16	25.09
32	Katie Collopy		12:08	1-1	0-0	3-4	0	3	3	2	3	5	0	1	0	0	0	-7	31	PT%	1-5	20.09
23	Abby Adkins		10:52	0-1	0-0	0.0	1	0	1	1	1	0	0	1	0	0	0	-15	F	T%	5-5	1009
2	Allie Stone		15:47	0-4	0-1	0.0	0	1	1	1	3	0	0	2	0	0	1	-22	4th F	G%	4-16	25.09
34	Willa Davis		09:49	0-0	0-0	0.0	0	0	0	5	0	0	0	2	0	0	0	-21	31	PT%	0-2	0.09
20	Julia Parker		09:03	0-2	0-2	0.0	0	0	0	0	0	0	1	0	0	0	0	-2	F	T%	9-11	81.89
14	Sheridan Robbins		05:32	1-3	1-1	0-0	0	0	0	0	0	3	0	1	0	0	0	-13	GM F	G%	13-62	21.09
0	Bailey Birchfield		07:28	0-0	0-0	0-0	0	2	2	1	0	0	0	0	0	0	0	-5	38	2616	3-20	15.09
	Brooklyn Frazier		80:80	1-3	0-1	3-5	0	2	2	0	3	5	0	1	0	0	0	-1	F	T%	16-20	80.09
11 ea	п		08:08				2	3	5			0		0				Ė			16-20 Ball Rebo	
	п		08:08			3-5 16-20		3		14			6	0 25	3	2	4	-1 -48 ONE				80.09 ounds: 3,
ota	п				3-20	16-20	15	3 22	5		21	0 45	6 Te	0 25 echn	3 ical	2 Fou	4 ls::N	-48 ONE		Dead		ounds: 3.
ota	n ils			13-62 cord: 0-	3-20		2 15	3 22 bou	37	14 For	21	0	6	0 25 echn	3	2 Fou	4	-48	s	Dead	Ball Rebo	ounds: 3,
ota	n uls ucky - 93	F	Re	13-62 cord: 0-	3-20 0 3P	16-20	2 15	3 22 bou	5 37 nds	14 For	21 uls	0 45	6 Te	0 25 echn	3 ical	2 Four	4 ls::N	-48 ONE	S 1st F	Dead	Ball Rebo	ariod
ota	n ils seky - 93	F	Re	13-62 cord: 0- FG M-A	3-20 0 3P M-A	16-20 FT B-A	15 Re	3 22 bou	5 37 nds Tot	14 For	21 uls	0 45 TP	6 Te	0 25 schn	3 ical	Four Blc as	4 ls::N	-48 ONE	9 1 st F	Dead I	ng By Po	ariod 44.41 33.31
ota ota ent 21	n seky - 93 Name Nyah Leveretter		Min 13:53	13-62 cord: 0- FG M-A 3-4	3-20 0 3P M-A	16-20 FT M-A 0-0	15 Re on 2	3 22 bou pr	5 37 nds tor 3	For 3	21 uls	0 45 TP 6	6 Te	0 25 echn TO	3 ical ST	Fou Blc BS	4 ls::N lcks lla 0	-48 ONE +/-	31 1st Fi	Dead I	ng By Pr 12-27 1-3	ariod 44.41 33.31
ota ota ent 21 1 5	n seky - 93 Name Nyah Leveretter Robyn Benton	G	Min 13:53 20:22	13-62 cord: 0- FG M-A 3-4 6-12	3-20 3P M-A 0-0 1-2	FT N-A 0-0 1-1	2 15 Re on 2	3 22 bou pr 1	5 37 nds tot 3 2	For pr 3	21 uls FD	0 45 TP 6 14	AS	TO 0	3 ical ST 0 3	Four Blo BS 0 0	4 ls::N lcks BA 0 0	-48 ONE +/- 19 32	S 1 st F 3i F 2 rd F	Dead I	ng By Pr 12-27 1-3 0-0	arlod 44.49 33.39 50.09
000 21 1 5	n seky - 93 Name Nyah Leveretter Robyn Benton Blair Green	G	Min 13:53 20:22 20:19	13-62 cord: 0- FG M-A 3-4 6-12 4-14	3-20 0 3P M-A 0-0 1-2 0-5	FT M-A 0-0 1-1 0-0	2 15 Re on 2	3 22 bou pr 1 1 4	5 37 nds 101 3 2 7	14 For pr 3 1 2	21 uls ro 1 1	0 45 TP 6 14 8	6 Te	0 25 echn 0 0 0 3	ST 0 3 0	Blc ns	4 Is::N Is::	-48 ONE +/- 19 32 21	1 st F 3i F 2 nd F	Dead I	ng By Pr 12-27 1-3 0-0 9-18	ariod 44.49 33.39 50.09 0.09
000 21 1 5 11 22	n sis seeky - 93 Name Nyah Leveretter Robyn Benton Blair Green Jada Walker	G G	Min 13:53 20:22 20:19 18:50	13-62 cord: 0- FG M-A 3-4 6-12 4-14 7-12	3-20 3P M-A 0-0 1-2 0-5 0-1	FT M-A 0-0 1-1 0-0 0-0	2 15 08 2 1 3	3 22 bou pr 1 1 4 2	5 37 nds 101 3 2 7 3	14 For pr 3 1 2 2	21 uls ro 1 1 0	0 45 TP 6 14 8 14	6 Te	0 25 schri	3 ical ST 0 3 0	Blc BS 0 0 0	4 Is::N Icks IIA 0 0 1	+/+ 19 32 21 25	S 1 st F 3i F 2 nd F 3i F	hootii G% PT% T% G% PT%	ng By Pr 12-27 1-3 0-0 9-18 0-2 0-0	ariod 44.41 33.31 01 50.01 01
000 21 1 5 11 22 13	n seky - 93 Name Nyah Leveretter Robyn Benton Blair Green Jada Walker Maddie Scherr	G G	Min 13:53 20:22 20:19 18:50 19:19	13-62 FG M-A 3-4 6-12 4-14 7-12 5-7	3-20 3P M-A 0-0 1-2 0-5 0-1 2-2	FT M-A 0-0 1-1 0-0 1-1	2 15 08 2 1 3 1	3 22 bou pr 1 1 4 2 2	5 37 nds 101 3 2 7 3 3	14 For 3 1 2 2	21 uls ro 1 1 0 1 2	0 45 TP 6 14 8 14 13	6 Te	0 25 schn 0 0 3 1 0	3 ical ST 0 3 0 1 2	Blc BS 0 0 0 0 3	4 Is::N Is::	-48 ONE 19 32 21 25 34	S 1 st F 3s F 3s ^d F 3s ^d F	hootis G% PT% T% G% PT% T%	ng By Pr 12-27 1-3 0-0 9-18 0-2 0-0 14-20	ariod 44.49 33.39 99 50.09 0.09
100 100 100 110 111 1122 113 125	n Name Nyah Leveretter Robyn Benton Blair Green Jada Walker Maddie Scherr Ajae Petty	G G	Min 13:53 20:22 20:19 18:50 19:19 21:25	13-62 FG M-A 3-4 6-12 4-14 7-12 5-7 7-10	3-20 3P M-A 0-0 1-2 0-5 0-1 2-2 0-0	FT MA 0-0 1-1 0-0 0-0 1-1 1-5	2 15 08 2 1 3 1 1 3	3 22 bou pr 1 1 4 2 2 3	5 37 nds 101 3 2 7 3 3 6	14 For 3 1 2 2 0 3	21 uls rD 1 1 0 1 2 4	0 45 TP 6 14 8 14 13 15	6 Te	0 25 chn 0 0 3 1 0 3	3 ical ST 0 3 0 1 2 4	2 Four Blc BS 0 0 0 0 0 3	4 Is::N cks nA 0 0 1 0 0 0	-48 ONE 19 32 21 25 34 27	3 1 st F 3 2 ^{sd} F 3 3 F 3 S F 3 S F	hootii G% PT% T% G% PT% T%	ng By Pr 12-27 1-3 0-0 9-18 0-2 0-0 14-20 2-3	ariod 44.41 33.31 50.01 0.01 70.01 68.71
100 100 100 110 111 1122 113 125	n Is Name Nyah Laveretter Robyn Benton Blair Green Jada Walker Maddie Scherr Ajae Petty Adebola Adeyeye	G G	Min 13:53 20:22 20:19 18:50 19:19 21:25 18:23	13-62 FG M-A 3-4 6-12 4-14 7-12 5-7 7-10 4-9	3-20 3P M-A 0-0 1-2 0-5 0-1 2-2 0-0 0-0	FT N-A 0-0 1-1 0-0 0-0 1-1 1-5 0-0	2 15 08 2 1 3 1 1 3 7	3 22 bou pr 1 1 4 2 2 3 8	5 37 nds ror 3 2 7 3 3 6 15	14 For 3 1 2 2 0 3 2	21 uls ro 1 1 0 1 2 4 0	0 45 TP 6 14 8 14 13 15 8	6 Te AS 1 2 0 0 3 1 3	0 25 schn 0 0 3 1 0 3 0	3 ical ST 0 3 0 1 2 4 1	2 Foul Blc 0 0 0 0 3 1	4 ds::N	-48 ONE 19 32 21 25 34 27 29	3 rd F 2 rd F 3 rd F 3 rd F 3 rd F	Dead I	ng By Pr 12-27 1-3 0-0 9-18 0-2 0-0 14-20 2-3 1-1	seriod 44.49 33.39 09 50.09 09 70.09 66.79 1009
000 21 1 5 11 22 13 25 34 4	n Name Nyah Leveretter Robyn Benton Blair Green Jada Walker Adebola Adeyeye Emma King	G G	Min 13:53 20:22 20:19 18:50 19:19 21:25 18:23 17:10	13-62 FG M-A 3-4 6-12 4-14 7-12 5-7 7-10 4-9 2-6	3-20 3P M-A 0-0 1-2 0-5 0-1 2-2 0-0 0-0 0-2	FT M-A 0-0 1-1 0-0 1-1 1-5 0-0 0-0	2 15 08 2 1 3 1 1 3 7 0	3 22 bou pr 1 1 4 2 2 3 8 1	5 37 nds TOT 3 2 7 3 3 6 15	14 For pr 3 1 2 2 0 3 2 1	21 uls ro 1 1 0 1 2 4 0 0	0 45 TP 6 14 8 14 13 15 8 4	AS 1 2 0 0 3 1 3 2	0 25 TO 0 0 3 1 0 3 0 0	3 ical ST 0 3 0 1 2 4 1 0	2 Foul Blc BS 0 0 0 0 3 1 0 0	4 ls::N lcks BA 0 0 0 1 0 0 0 0 0	-48 ONE 19 32 21 25 34 27 29 13	3 1 st F 3 1 5 5 5 5 5 5 5 5 5 5 5 5 5 5 5 5 5 5	hootings, pro-	ng By Pr 12-27 1-3 0-0 9-18 0-2 0-0 14-20 2-3 1-1 8-24	seriod 44.49 33.39 09 50.09 09 70.09 66.79 1009 33.39
000 000 21 1 5 11 22 13 25 34 4 20	n his	G G	Min 13:53 20:22 20:19 18:50 19:19 21:25 18:23 17:10 19:30	13-62 FG M-A 3-4 6-12 4-14 7-12 5-7 7-10 4-9 2-6 4-9 1-4	3-20 3P M-A 0-0 1-2 0-5 0-1 2-2 0-0 0-0 0-2 0-0	FT B-A 0-0 1-1 0-0 1-1 1-5 0-0 1-3 0-0	2 15 0 1 3 1 1 3 7 0 3 1	3 22 bou pr 1 1 4 2 2 3 8 1 5	5 37 nds ror 3 2 7 3 3 6 15 1 8	14 For pr 3 1 2 2 0 3 2 1 2	21 uls rD 1 1 0 1 2 4 0 0 2 0	0 45 14 8 14 13 15 8 4 9 2	AS 1 2 0 0 3 1 3 2 3 3 3	0 25 TO 0 0 3 1 0 3 0 0 4 1	3 ical 0 3 0 1 2 4 1 0 1 0	2 Foul Blc 0 0 0 0 0 3 1 0 0 0	4 ls::N locks BA 0 0 1 0 0 0 0 0 1 1	-48 ONE 19 32 21 25 34 27 29 13 17	1 st F 3st F 2 rd F 3s rd F 3s rd F 3s rd F	Dead I	ng By Pr 12-27 1-3 0-0 9-18 0-2 0-0 14-20 2-3 1-1 8-24 0-5	artiod 44.49 33.39 09 50.09 00 70.09 66.79 1009 33.39 0.09
000 21 1 5 11 22 13 25 34 4 20 23	n Is Is Name Robyn Benton Blair Green Jadde Walker Madde Scherr Alae Petry Adebola Adeyeye Emma King Emiya Bussel Amiya Jerkins Cassidy Rowe Cassidy Rowe	G G	Min 13:53 20:22 20:19 18:50 19:19 21:25 18:23 17:10 19:30 14:49	13-62 FG M-A 3-4 6-12 4-14 7-12 5-7 7-10 4-9 2-6 4-9 1-4 0-2	3-20 0 3P M-A 0-0 1-2 0-5 0-1 2-2 0-0 0-0 0-0 0-0 0-0 0-0	FT M-A 0-0 1-1 0-0 1-1 1-5 0-0 0-0 1-3 0-0	2 15 0 1 3 1 1 3 7 0 3 1 0 3	3 22 bou pr 1 1 4 2 2 3 8 1 5 3	5 37 nds Tor 3 2 7 3 3 6 15 1 8 4	14 For 3 1 2 2 0 3 2 1 2 3 2 3 2 3	21 uls FD 1 1 0 1 2 4 0 0 2	0 45 14 8 14 13 15 8 4 9 2 0	AS 1 2 0 0 3 1 3 2 3	0 25 schn 0 0 3 1 0 3 0 4 1 1	3 ical 3 0 1 2 4 1 0 1 0 0	2 Foul Blc 0 0 0 0 3 1 0 0 0 0	4 ds::N	-48 ONE 19 32 21 25 34 27 29 13 17 17	3 rd F 3 rd F 3 rd F 3 rd F 3 rd F	hootings, pro-	ng By Pr 12-27 1-3 0-0 9-18 0-2 0-0 14-20 2-3 1-1 8-24 0-5 3-9	artiod 44.49 33.39 50.09 0.09 70.09 66.79 1009 33.39 0.09 33.39
000 000 21 1 5 11 22 13 25 34 4 20	n his	G G	Min 13:53 20:22 20:19 18:50 19:19 21:25 18:23 17:10 19:30 14:49 12:30	13-62 FG M-A 3-4 6-12 4-14 7-12 5-7 7-10 4-9 2-6 4-9 1-4	3-20 3P M-A 0-0 1-2 0-5 0-1 2-2 0-0 0-0 0-2 0-0	FT B-A 0-0 1-1 0-0 1-1 1-5 0-0 1-3 0-0	2 15 0 1 3 1 1 3 7 0 3 1	3 22 bou pr 1 1 4 2 2 3 8 1 5 3 2	5 37 nds tot 3 2 7 3 3 6 15 1 8 4 2	14 For 3 1 2 2 0 3 2 1 2 3 1 2 1 2	21 uls rD 1 1 0 1 2 4 0 0 2 0 2	0 45 14 8 14 13 15 8 4 9 2	6 Te AS 1 2 0 0 3 1 3 2 3 3 3 3	0 25 TO 0 0 3 1 0 3 0 0 4 1	3 ical 0 3 0 1 2 4 1 0 1 0	2 Foul Blc 0 0 0 0 0 3 1 0 0 0	4 s::N BA 0 0 0 0 0 0 0 1 0 0	-48 ONE 19 32 21 25 34 27 29 13 17	3 1st F 3 2sd F 3 3sd F 3 sd F 3 sd F 4 st F GM F	hootings, pro-	ng By Pr 12-27 1-3 0-0 9-18 0-2 0-0 14-20 2-3 1-1 8-24 0-5	ounds: 3,

1 KENTUCKY 82, RADFORD 78 - FINAL

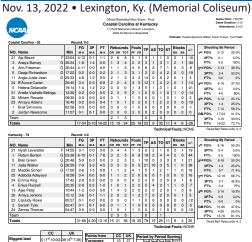
Nov. 7, 2022 • Lexington, Ky. (Memorial Coliseum) # FG% 3PT% FT% od FG% 3PT% FT% d FG% 3PT% FT% 3PT% FT% 3PT% FT% 3PT% FT% 7-14 0-1 7-14 0-2 6-7 6-12 3-6 1-4 10-16 2-6 4-5 30-56 7-18 series | Ser

										Dead Ball Rebounds: 6, 0 Totals 30-58 10-23 3-1	1 4	23 2	27 1	8
UK	Points from	RAD	UK	Peri	od b	y Pe	riod	Sco	oring	•				
(3 rd 1:23)	Turnovers	10	18		1st	2nd	3rd	4th	TOT	EAG UK Points from	- 11	EAG	ш	11
	Paint	40	56	RAD	10	200	10	20	TO	Biggest lead 0 (1st 10:00) 31 (4th 5:44) Turnovers		14	38	41
	Second Chance	12	21	nau	10	20	10	20	70	Best Scoring Run 9(3rd 4:10) 18(3rd 6:03) Paint	\rightarrow	28	30	41
	Fast Breaks	2	6	HK	10	24	21	10	82	Lead Changes 0 Second Ch			30	41
32:43	Bench	12	25	UK	10	24	21	15	02	Times Tied 0 Fast Break		14	4	41
										Time with Lead 00:00 38:47 Bench		33	31	41
										lime with Lead 00:00 38:47 Bench	_	33	31	J٤

2

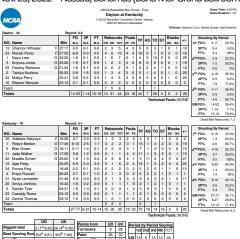
NC44

3 KENTUCKY 79, COASTAL CAROLINA 53 - FINAL



6	Kentucky 70, Dayton 44 - FINAL

Nov. 23, 2022 • Nassau, Bahamas (Baha Mar Grand Ballroom)



KENTUCKY 63, BELLARMINE 45 - FINAL

VC	24						Be	llarr 122 M	nine morial 3 Wor	at I	Ken	uck	у		_				on. Nekeeba Tho	Game Di Attend	me: 7:00 PM tration: 2:04 fance: 2,935
ellan	mine - 45		Res	ord: 0-	3										0	mea	is: unc	brews			
				FG	3P	FT		bou		Fo	uls	TP	AS	то	ST		cks	+/-		ng By P	
	Name	F	Min 23:10	M-A 3-10	M-A 0-0	M-A 0-0	OR 3	DR 4	7		n n				-	n	DA 1		1 st FG% 3PT%	4-12 0-2	33.3%
	Cam Browning									3		6	0	1	1			-5	3P1%	1-2	50%
	Sheniqua Coatney	F	24:45	0-1	0-0	3-4 0-0	1	6	7	5	6	3	0	5	0	0	0	-11	and FG%	3.14	
	Claire Knies	G	20:45	3-8	0-1	3.3	0	0	2	2	2	9	2	1	0	0	0	-18 -19			21.4%
	Jayla Butler	G		1-8	1-3	4-6	1	4	5	3	5	7	3	10	0	1	1	-19	3PT% FT%	1-1	100.0%
	Hayley Harrison	G	36:23		0-0				6	1	2	7	0	0	0	2		-13		1-2	50%
	Gracie Merkle		14:52	3-3	0-0	1-3	1	5	6		4	4	0				0		3rd FG%	6-13	46.2%
	Miyah Brown Mankenzie Keelin		24:02	2-6	1-4	0-2	2	3	4	4	0	3	0	1	0	0	1	-4	3PT%	1-2	50.0%
	Mackenzie Keelin Bralee Trice		24:01 03:47	0-0	0-0	0-0		3	0	0	0		0		0	0			FT%	3-4	75%
					0-0		0		0	0	1	0	0	1	0	0	0	1 -2	4th FG%	3-12	25.0%
	Amaya Curry		01:17	0-0		0.0	0	0						1		0	0		3PT%	0-4	0.0%
	Lydia Reimbold		00:59	0-0	0-0	0-0	3	0	1	0	0	0	0	0	0	0	0	-2	FT%	6-10	60%
Cear									5					0	_	_	_		GM FG%	16-51	31.4%
Total	ls			16-51	2.9	11-18	13	30	43	20	20	45	8	27	1	3	4	-18 ONE	3PT% FT%	2-9	22.2% 61.1%
																					ounds: 3, 1
				FG	3P	FT			ınds		ouls	TP	ΔS	то	ST		ocks	4/-		ng By Pi	eriod
	Name		Min	M-A	M-A	M-A	OF	R DR	тот	PF	FD					85	DA	+/-	1st FG%	ng By Pi 3-18	eriod 16.7%
21	Nyah Leveretter	F	13:40	M-A 0-2	M-A 0-0	M-A 2-2	2	DR O	TOT 2	2	2	2	0	1	0	0	0	+/- 5	1st FG% 3PT%	3-18 0-6	16.7% 0.0%
21	Nyah Leveretter Robyn Benton	G	13:40 26:38	M-A 0-2 5-13	M-A 0-0 1-7	M-A 2-2 0-2	2	0 2	2 2	2 1	2	2	0	1 1	0 2	0 0	0 0	21	1 st FG% 3PT% FT%	3-18 0-6 6-10	16.7% 0.0% 60%
21 1 5	Nyah Leveretter Robyn Benton Blair Green	G	13:40 26:38 26:59	M-A 0-2 5-13 6-15	M-A 0-0 1-7 2-7	M-A 2-2 0-2 1-2	0 0 3	0 2 2	2 2 5	2 1 2	2 1	2 11 15	0 1	1 1 2	0 2 0	0 0 1	0 0 0	21 16	1st FG% 3PT% FT% 2nd FG%	3-18 0-6 6-10 11-16	16.7% 0.0% 60% 68.8%
21 1 5	Nyah Leveretter Robyn Benton Blair Green Jada Walker	G	13:40 26:38 26:59 27:44	M-A 0-2 5-13 6-15 4-12	M-A 0-0 1-7 2-7 0-4	M-A 2-2 0-2 1-2 6-6	0 0 3 5	0 2 2 2	2 2 5 7	2 1 2 3	2 1 1 4	2 11 15 14	0 1 1 2	1 1 2 2	0 2 0 5	0 0 1 0	0 0 0 1	21 16 17	1st FG% 3PT% FT% 2nd FG% 3PT%	3-18 0-6 6-10 11-16	16.7% 0.0% 60% 68.8% 25.0%
21 1 5 11 22	Nyah Leveretter Robyn Benton Blair Green Jada Walker Maddie Scherr	G	13:40 26:38 26:59 27:44 30:52	M-A 0-2 5-13 6-15 4-12 2-7	M-A 0-0 1-7 2-7 0-4 0-3	M-A 2-2 0-2 1-2 6-6 2-2	2 0 3 5	0 2 2 2 2 2	2 2 5 7 5	2 1 2 3 0	2 1 1 4 2	2 11 15 14 6	0 1 1 2 8	1 2 2 2	0 2 0 5 2	0 0 1 0	0 0 0 1	21 16 17 18	1st FG% 3PT% FT% 2nd FG% 3PT% FT%	3-18 0-6 6-10 11-16 1-4 2-2	16.7% 0.0% 60% 68.8% 25.0% 100%
21 1 5 11 22 25	Nyah Leveretter Robyn Benton Blair Green Jada Walker Maddie Scherr Adebola Adeyeye	G	13:40 26:38 26:59 27:44 30:52 16:30	M-A 0-2 5-13 6-15 4-12 2-7 2-4	M-A 0-0 1-7 2-7 0-4 0-3 0-0	M-A 2-2 0-2 1-2 6-6 2-2 2-2	2 0 3 5 3	0 2 2 2 2 4	2 2 5 7 5 5	2 1 2 3 0 2	2 1 1 4 2 2	2 11 15 14 6	0 1 1 2 8 0	1 2 2 2 1	0 2 0 5 2	0 0 1 0 1 0	0 0 0 1 0	21 16 17 18 0	1st FG% 3PT% FT% 2nd FG% 3PT% FT% 3rd FG%	3-18 0-6 6-10 11-16 1-4 2-2 6-19	16.7% 0.0% 60% 68.8% 25.0% 100% 31.6%
21 1 5 11 22 25 34	Nyah Leveretter Robyn Benton Blair Green Jada Walker Maddie Scherr Adebola Adeyeye Emma King	G	13:40 26:38 26:59 27:44 30:52 16:30 13:34	M-A 0-2 5-13 6-15 4-12 2-7 2-4 0-1	M-A 0-0 1-7 2-7 0-4 0-3 0-0 0-1	M-A 2-2 0-2 1-2 6-6 2-2 2-2 0-0	2 0 3 5 3 1	0 2 2 2 2 4 0	2 2 5 7 5 5 0	2 1 2 3 0 2	2 1 1 4 2 2 3	2 11 15 14 6 6	0 1 1 2 8 0	1 1 2 2 2 1	0 2 0 5 2 0	0 0 1 0 1 0	0 0 0 1 0 0	21 16 17 18 0 -3	1st FG% 3PT% FT% 2nd FG% 3PT% FT% 3rd FG% 3PT%	3-18 0-6 6-10 11-16 1-4 2-2 6-19 1-6	16.7% 0.0% 60% 68.8% 25.0% 100% 31.6%
21 1 5 11 22 25 34 13	Nyah Leveretter Robyn Benton Blair Green Jada Walker Maddie Scherr Adebola Adeyeye Emma King Ajae Petty	G	13:40 26:38 26:59 27:44 30:52 16:30 13:34 18:36	M-A 0-2 5-13 6-15 4-12 2-7 2-4 0-1 2-7	M-A 0-0 1-7 2-7 0-4 0-3 0-0 0-1 0-0	M-A 2-2 0-2 1-2 6-6 2-2 2-2 0-0 1-2	2 0 3 5 3 1 0 3	0 2 2 2 2 4 0 4	2 2 5 7 5 5 0 7	2 1 2 3 0 2 1 3	2 1 1 4 2 2 3 2	2 11 15 14 6 6 0 5	0 1 1 2 8 0 0	1 1 2 2 2 1 0 2	0 2 0 5 2 0 1	0 0 1 0 1 0 1	0 0 0 1 0 0 0	21 16 17 18 0 -3 14	1st FG% 3PT% FT% 2nd FG% 3PT% FT% 3rd FG% 3PT% FT%	3-18 0-6 6-10 11-16 1-4 2-2 6-19 1-6 2-2	16.7% 0.0% 60% 68.8% 25.0% 100% 31.6% 16.7% 100%
21 1 5 11 22 25 34 13	Nyah Leveretter Robyn Benton Blair Green Jada Walker Maddie Scherr Adebola Adeyeye Emma King Ajae Petty Amiya Jenkins	G	13:40 26:38 26:59 27:44 30:52 16:30 13:34 18:36 12:42	M-A 0-2 5-13 6-15 4-12 2-7 2-4 0-1 2-7 0-3	M-A 0-0 1-7 2-7 0-4 0-3 0-0 0-1 0-0	M-A 2-2 0-2 1-2 6-6 2-2 2-2 0-0 1-2 1-2	2 0 3 5 3 1 0 3	0 2 2 2 2 4 0 4 2	2 2 5 7 5 5 0 7 2	2 1 2 3 0 2 1 3 2	2 1 1 4 2 2 3 2	2 11 15 14 6 6 0 5	0 1 1 2 8 0 0 1	1 1 2 2 2 1 0 2	0 2 0 5 2 0 1 2	0 0 1 0 1 0 1 0	0 0 0 1 0 0 0 1 0	21 16 17 18 0 -3 14 -1	1st FG% 3PT% FT% 2nd FG% 3PT% FT% 3rd FG% 3PT% FT% 4th FG%	3-18 0-6 6-10 11-16 1-4 2-2 6-19 1-6 2-2 1-14	25.0% 18.7% 0.0% 60% 68.8% 25.0% 100% 31.6% 18.7% 100% 7.1%
21 1 5 11 22 25 34 13 20 2	Nyah Leveretter Robyn Benton Blair Green Jada Walker Maddie Scherr Adebola Adeyeye Emma King Ajae Petty Amiya Jenkins Saniah Tyler	G	13:40 26:38 26:59 27:44 30:52 16:30 13:34 18:36 12:42 04:15	M-A 0-2 5-13 6-15 4-12 2-7 2-4 0-1 2-7 0-3 0-1	M-A 0-0 1-7 2-7 0-4 0-3 0-0 0-1 0-0 0-1	M-A 2-2 0-2 1-2 6-6 2-2 2-2 0-0 1-2 1-2 0-0	0 0 3 5 3 1 0 3 0 0 0	0 2 2 2 2 4 0 4 2 1	2 2 5 7 5 5 0 7 2	2 1 2 3 0 2 1 3 2 3	2 1 1 4 2 2 3 2 1 0	2 11 15 14 6 6 0 5	0 1 1 2 8 0 0 1 0	1 1 2 2 2 1 0 2 1	0 2 0 5 2 0 1 2 0 1	0 0 1 0 1 0 1 1 0 0	0 0 0 1 0 0 0 0 1 0	21 16 17 18 0 -3 14 -1	1st FG% 3PT% FT% 2nd FG% 3PT% FT% 3rd FG% 3PT% FT% 4th FG% 3PT%	3-18 0-6 6-10 11-16 1-4 2-2 6-19 1-6 2-2 1-14 1-8	25.0% 16.7% 0.0% 60% 68.8% 25.0% 100% 31.6% 16.7% 100% 7.1%
21 1 5 11 22 25 34 13 20 2 23	Nyah Leveretter Robyn Benton Blair Green Jada Walker Maddie Scherr Adebola Adeyeye Emma King Ajae Petty Amiya Jenkins Saniah Tyler Cassidy Rowe	G	13:40 26:38 26:59 27:44 30:52 16:30 13:34 18:36 12:42 04:15 04:15	M-A 0-2 5-13 6-15 4-12 2-7 2-4 0-1 2-7 0-3 0-1 0-1	M-A 0-0 1-7 2-7 0-4 0-3 0-0 0-1 0-0 0-1 0-0 0-1	M-A 2-2 0-2 1-2 6-6 2-2 2-2 0-0 1-2 1-2 0-0 2-2	2 0 3 5 3 1 0 3 0 0	2 2 2 4 0 4 2 1 1	2 2 5 7 5 5 0 7 2 1	2 1 2 3 0 2 1 3 2 3 0 2 1 3 0 2	2 1 4 2 2 3 2 1 0	2 11 15 14 6 6 0 5 1 0 2	0 1 1 2 8 0 0 1 0 0	1 1 2 2 2 1 0 2 1 1	0 2 0 5 2 0 1 2 0 1	0 0 1 0 1 0 0 0 0 0	0 0 0 1 0 0 0 0 1 0	21 16 17 18 0 -3 14 -1 1	1st FG% SPT% FT% 2nd FG% SPT% FT% 3rd FG% SPT% FT% 4th FG% SPT% FT%	3-18 0-6 6-10 11-16 1-4 2-2 6-19 1-6 2-2 1-14 1-8 8-10	26/04 16.7% 0.0% 60% 68.8% 25.0% 100% 31.6% 10.0% 7.1% 12.5% 80%
21 5 11 22 25 34 13 20 2 23 24	Nyah Leveretter Robyn Benton Blair Green Jada Walker Maddie Scherr Adebola Adeyeye Emma King Ajae Pethy Amiya Jenkins Saniah Tyler Cassidy Rowe Zennia Thomas	G	13:40 26:38 26:59 27:44 30:52 16:30 13:34 18:36 12:42 04:15	M-A 0-2 5-13 6-15 4-12 2-7 2-4 0-1 2-7 0-3 0-1	M-A 0-0 1-7 2-7 0-4 0-3 0-0 0-1 0-0 0-1	M-A 2-2 0-2 1-2 6-6 2-2 2-2 0-0 1-2 1-2 0-0	2 0 3 5 3 1 0 0 0 0	0 2 2 2 4 0 4 2 1 1 2	TOT 2 2 5 7 5 5 0 7 2 1 1	2 1 2 3 0 2 1 3 2 3	2 1 1 4 2 2 3 2 1 0	2 11 15 14 6 6 0 5 1 0 2	0 1 1 2 8 0 0 1 0	1 1 2 2 2 1 0 2 1 1 0 0	0 2 0 5 2 0 1 2 0 1	0 0 1 0 1 0 1 1 0 0	0 0 0 1 0 0 0 0 1 0	21 16 17 18 0 -3 14 -1	1st FG% 3PT% FT% 2nd FG% 3PT% FT% 3rd FG% 3PT% FT% 4th FG% 3PT% FT% GM FG%	3-18 0-6 6-10 11-16 1-4 2-2 6-19 1-6 2-2 1-14 1-8 8-10 21-67	80% 60% 60% 68.8% 25.0% 100% 31.6% 100% 7.1% 12.5% 80% 31.3%
21 1 5 11 22 25 34 13 20 2 23 24	Nyah Loveretter Robyn Benton Blair Green Jada Walker Maddie Scherr Adebola Adeyeye Emma King Ajae Petly Amiya Jerkins Sariah Tyler Casaidy Rowe Zennia Thomas 1	G	13:40 26:38 26:59 27:44 30:52 16:30 13:34 18:36 12:42 04:15 04:15	M-A 0-2 5-13 6-15 4-12 2-7 2-4 0-1 2-7 0-3 0-1 0-1 0-1	M-A 0-0 1-7 2-7 0-4 0-3 0-0 0-1 0-0 0-1 0-0	M-A 2-2 0-2 1-2 6-6 2-2 2-2 0-0 1-2 1-2 0-0 2-2 1-2	2 0 3 5 3 1 0 0 0 0	DR D	TOT 2 2 5 7 5 5 0 7 2 1 1 2 4	2 1 2 3 0 2 1 3 2 3 0 1 1 3 1	2 1 1 4 2 2 3 2 1 0 1 1	2 11 15 14 6 6 0 5 1 0 2 1	0 1 1 2 8 0 0 1 0 0 0	1 1 2 2 2 1 0 2 1 1 0 0 0	0 2 0 5 2 0 1 2 0 1 0	0 0 1 0 1 0 1 1 0 0 0 0 0 0 0 0 0 0 0 0	0 0 0 1 0 0 0 1 0 0 0	21 16 17 18 0 -3 14 -1 1	1st FG% SPT% FT% 2nd FG% SPT% FT% 3rd FG% SPT% FT% 4th FG% SPT% FT% GM FG% SPT% SPT% GM FG% SPT%	3-18 0-6 6-10 11-16 1-4 2-2 6-19 1-6 2-2 1-14 1-8 8-10 21-67 3-24	eriod 16.7% 0.0% 60% 68.8% 25.0% 10.0% 31.6% 16.7% 10.0% 7.1% 12.5% 80% 31.3%
21 1 5 11 22 25 34 13 20 2 23 24	Nyah Loveretter Robyn Benton Blair Green Jada Walker Maddie Scherr Adebola Adeyeye Emma King Ajae Petly Amiya Jerkins Sariah Tyler Casaidy Rowe Zennia Thomas 1	G	13:40 26:38 26:59 27:44 30:52 16:30 13:34 18:36 12:42 04:15 04:15	M-A 0-2 5-13 6-15 4-12 2-7 2-4 0-1 2-7 0-3 0-1 0-1	M-A 0-0 1-7 2-7 0-4 0-3 0-0 0-1 0-0 0-1 0-0 0-1	M-A 2-2 0-2 1-2 6-6 2-2 2-2 0-0 1-2 1-2 0-0 2-2	2 0 3 5 3 1 0 0 0 0	DR D	TOT 2 2 5 7 5 5 0 7 2 1 1	2 1 2 3 0 2 1 3 2 3 0 1 1 3 1	2 1 4 2 2 3 2 1 0	2 11 15 14 6 6 0 5 1 0 2	0 1 1 2 8 0 0 1 0 0 0	1 1 2 2 2 1 0 2 1 1 0 0 0	0 2 0 5 2 0 1 2 0 1 0 0	0 0 1 0 1 0 1 1 0 0 0 0 0 0 0 0 0 0 0 0	0 0 0 0 1 0 0 0 0 1 0 0 0 0 1 0 0 0 0 0	21 16 17 18 0 -3 14 -1 1 1	1st FO% 3PT% FT% 2nd FO% 3PT% FT% 3rd FO% 3PT% FT% 4th FO% 3PT% FT% GM FO% 3PT% FT% FT% FT% FT% FT%	3-18 0-6 6-10 11-16 1-4 2-2 6-19 1-6 2-2 1-14 1-8 8-10 21-67 3-24 18-24	25.0% 60% 68.8% 25.0% 100% 31.6% 100% 7.1% 12.5% 80% 31.2% 75.0%
21 1 5 11 22 25 34 13 20 2 23	Nyah Loveretter Robyn Benton Blair Green Jada Walker Maddie Scherr Adebola Adeyeye Emma King Ajae Petly Amiya Jerkins Sariah Tyler Casaidy Rowe Zennia Thomas 1	G	13:40 26:38 26:59 27:44 30:52 16:30 13:34 18:36 12:42 04:15 04:15	M-A 0-2 5-13 6-15 4-12 2-7 2-4 0-1 2-7 0-3 0-1 0-1 0-1	M-A 0-0 1-7 2-7 0-4 0-3 0-0 0-1 0-0 0-1 0-0	M-A 2-2 0-2 1-2 6-6 2-2 2-2 0-0 1-2 1-2 0-0 2-2 1-2	2 0 3 5 3 1 0 0 0 0	DR D	TOT 2 2 5 7 5 5 0 7 2 1 1 2 4	2 1 2 3 0 2 1 3 2 3 0 1 1 3 1	2 1 1 4 2 2 3 2 1 0 1 1	2 11 15 14 6 6 0 5 1 0 2 1	0 1 1 2 8 0 0 1 0 0 0	1 1 2 2 2 1 0 2 1 1 0 0 0	0 2 0 5 2 0 1 2 0 1 0 0	0 0 1 0 1 0 1 1 0 0 0 0 0 0 0 0 0 0 0 0	0 0 0 0 1 0 0 0 0 1 0 0 0 0 1 0 0 0 0 0	21 16 17 18 0 -3 14 -1 1	1st FO% 3PT% FT% 2nd FO% 3PT% FT% 3rd FO% 3PT% FT% 4th FO% 3PT% FT% GM FO% 3PT% FT% FT% FT% FT% FT%	3-18 0-6 6-10 11-16 1-4 2-2 6-19 1-6 2-2 1-14 1-8 8-10 21-67 3-24 18-24	eriod 16.7% 0.0% 60% 68.8% 25.0% 10.0% 31.6% 16.7% 10.0% 7.1% 12.5% 80% 31.3%
21 1 5 11 22 25 34 13 20 2 23 24 Team	Nyah Loveretter Robyn Benton Blair Green Jada Walker Maddie Scherr Adebola Adeyeye Emma King Ajae Petly Amiya Jerkins Sariah Tyler Casaidy Rowe Zennia Thomas 1	G	13:40 26:38 26:59 27:44 30:52 16:30 13:34 18:36 12:42 04:15 04:15	M-A 0-2 5-13 6-15 4-12 2-7 2-4 0-1 2-7 0-3 0-1 0-1 0-1	M-A 0-0 1-7 2-7 0-4 0-3 0-0 0-1 0-0 0-1 0-0 0-1 0-0 0-1 0-0	M-A 2-2 0-2 1-2 6-6 2-2 2-2 0-0 1-2 1-2 0-0 2-2 1-2	0F 2 0 3 5 3 1 0 0 0 0 0 1 1 1 1 1 1 1 1 1 1 1 1 1	0 2 2 2 2 4 0 0 4 1 1 1 2 3 3 25	TOT 2 2 5 7 5 5 0 7 2 1 1 2 4 43	2 1 2 3 0 2 1 3 2 3 0 1 3 2 1 2 3 1 2 1 2 1 2 1 2 1 2 1 1 2 1 1 1 1	2 1 1 4 2 2 3 2 1 0 1 1	2 11 15 14 6 6 0 5 1 0 2 1	0 1 1 2 8 0 0 1 0 0 0 0	1 1 2 2 2 1 0 2 1 1 0 0 0 0	0 2 0 5 2 0 1 2 0 1 0 0 1 13 iical	0 0 1 0 1 0 1 1 0 0 0 0 4	0 0 0 0 1 0 0 0 1 0 0 0 1 0 0 0 0 0 0 0	21 16 17 18 0 -3 14 -1 1 1	1st FO% 3PT% FT% 2nd FO% 3PT% FT% 3rd FO% 3PT% FT% 4th FO% 3PT% FT% GM FO% 3PT% FT% FT% FT% FT% FT%	3-18 0-6 6-10 11-16 1-4 2-2 6-19 1-6 2-2 1-14 1-8 8-10 21-67 3-24 18-24	25.0% 60% 68.8% 25.0% 100% 31.6% 100% 7.1% 12.5% 80% 31.2% 75.0%
21 1 5 11 22 25 34 13 20 2 23 24 Team	Nyah Loveretter Robyn Benton Blair Green Jada Walker Maddie Scherr Adebola Adeyeye Emma King Ajae Petly Amiya Jenkins Sariah Tyler Cassidy Rowe Zennia Thomas a	G G G	13:40 26:38 26:59 27:44 30:52 16:30 13:34 18:36 12:42 04:15 04:15 04:15	M-A 0-2 5-13 6-15 4-12 2-7 2-4 0-1 2-7 0-3 0-1 0-1 0-1	M-A 0-0 1-7 2-7 0-4 0-3 0-0 0-1 0-0 0-1 0-0 0-1 0-0 0-1 0-0 0-1 0-0 0-1 0-0 0-1 0-0 0-1 0-0 0-1 0-0 0-1 0-0 0-1 0-0 0-1 0-1	M-A 2-2 0-2 1-2 6-6 2-2 2-2 0-0 1-2 1-2 0-0 2-2 1-2 18-24	0F 2 0 3 5 3 1 0 0 0 0 0 1 1 1 1 1 1 1 1 1 1 1 1 1	0 2 2 2 2 2 4 4 9 1 1 1 1 2 3 3 25	TOT 2 2 5 7 5 5 0 7 2 1 1 2 4 43	2 1 2 3 0 2 1 3 2 3 0 1 3 2 1 2 3 1 2 1 2 1 2 1 2 1 2 1 1 2 1 1 1 1	2 1 1 4 2 2 3 2 1 0 1 1	2 11 15 14 6 6 0 5 1 0 2 1 0	0 1 1 2 8 0 0 1 0 0 0 0 1 1 3 To	1 1 2 2 2 1 0 0 2 1 1 0 0 0 13 sechn	0 2 0 5 2 0 1 2 0 1 0 0 1 13 ical	0 0 1 0 1 0 1 1 0 0 0 0 1 1 0 0 0 0 0 1 0	0 0 0 0 1 0 0 0 1 0 0 0 1 0 0 0 1 0 0 0 0 0 1 0	21 16 17 18 0 -3 14 -1 1 1	1st FO% 3PT% FT% 2nd FO% 3PT% FT% 3rd FO% 3PT% FT% 4th FO% 3PT% FT% GM FO% 3PT% FT% FT% FT% FT% FT%	3-18 0-6 6-10 11-16 1-4 2-2 6-19 1-6 2-2 1-14 1-8 8-10 21-67 3-24 18-24	25.0% 60% 68.8% 25.0% 100% 31.6% 100% 7.1% 12.5% 80% 31.2% 75.0%
21 1 5 11 22 25 34 13 20 2 23 24 Team Total	Nyah Leveretter Robyn Benton Blac Green Jada Walker Madde Scherr Adobbol Adveye Emma King Ajap Petty Amiya Jenkins Sariah Tyler Cassidy Rowe Zennia Thomas Is BEL est lead 2 (1 ¹⁶ 3-46	G G G	13:40 26:38 26:59 27:44 30:52 16:30 13:34 18:36 12:42 04:15 04:15 04:15	M-A 0-2 5-13 6-15 4-12 2-7 2-4 0-1 2-7 0-3 0-1 0-1 0-1	M-A 0-0 1-7 2-7 0-4 0-3 0-0 0-1 0-0 0-1 0-0 0-1 0-0 0-1 0-0	M-A 2-2 0-2 1-2 6-6 2-2 2-2 0-0 1-2 1-2 0-0 2-2 1-2 18-24	0F 2 0 3 5 3 1 0 0 0 0 0 1 1 1 1 1 1 1 1 1 1 1 1 1	0 2 2 2 2 4 0 0 4 4 2 1 1 1 2 3 3 25	TOT 2 2 5 7 5 5 5 0 7 2 1 1 2 4 43	2 1 2 3 0 2 1 3 2 3 0 1 3 2 1 2 3 1 2 1 2 1 2 1 2 1 2 1 1 2 1 1 1 1	2 1 1 4 2 2 3 2 1 0 1 1	2 11 15 14 6 6 0 5 1 0 2 1	0 1 1 2 8 0 0 1 0 0 0 0	1 1 2 2 2 1 0 0 2 1 1 0 0 0 13 sechn	0 2 0 5 2 0 1 2 0 1 0 0 1 13 iical	0 0 1 0 1 0 1 1 0 0 0 0 1 1 0 0 0 0 0 1 0	0 0 0 0 1 0 0 0 1 0 0 0 1 0 0 0 1 0 0 0 0 0 1 0	21 16 17 18 0 -3 14 -1 1 1	1st FO% 3PT% FT% 2nd FO% 3PT% FT% 3rd FO% 3PT% FT% 4th FO% 3PT% FT% GM FO% 3PT% FT% FT% FT% FT% FT%	3-18 0-6 6-10 11-16 1-4 2-2 6-19 1-6 2-2 1-14 1-8 8-10 21-67 3-24 18-24	25.0% 60% 68.8% 25.0% 100% 31.6% 100% 7.1% 12.5% 80% 31.2% 75.0%
21 1 5 11 22 25 34 13 20 2 23 24 Team Total	Nyah Leverelter Robyn Berston Beiter Green Beiter Green Jack Wilse Beiter Green Jack Wilse Jack Wilse Beiter Addobola Adoryey Emma King Ajas Petry Addobola Adoryey Emma King Ajas Petry Sarain Tyler Cassidy Rose Serian Thomas s te BEL BEL BEL Sooring Rum Jack** 7-499 Beiter Betries	G G G G	13:40 26:38 26:59 27:44 30:52 16:30 13:34 18:36 12:42 04:15 04:15 04:15	M-A 0-2 5-13 6-15 4-12 2-7 2-4 0-1 2-7 0-3 0-1 0-1 21-67	M-A 0-0 1-7 2-7 0-4 0-3 0-0 0-1 0-0 0-1 0-0 0-1 0-0 0-1 0-0 0-1 0-0	8-A 2-2 0-2 1-2 6-6 2-2 2-2 0-0 1-2 1-2 0-0 2-2 1-2 1-2 1-2 0-0	0 0 3 5 3 1 0 0 0 0 0 1 1 1 E	0 2 2 2 2 4 0 0 4 4 2 1 1 1 2 3 3 25	7 5 5 0 7 2 1 1 2 4 43 UK' 24 22	2 1 2 3 0 2 1 3 2 3 0 1 1 2 3 0 0 1 1 2 1 2 1 3 1 2 1 1 1 1 1 1 1 1 1 1 1	2 1 1 4 2 2 3 2 1 0 1 1	2 11 15 14 6 6 0 5 1 0 2 1 0	0 1 1 2 8 0 0 1 0 0 0 0 1 1 3 To	1 1 2 2 2 1 0 0 2 1 1 0 0 0 13 sechn	0 2 0 5 2 0 1 2 0 1 0 0 1 13 ical	0 0 1 0 1 0 1 1 0 0 0 0 1 1 0 0 0 0 0 1 0	0 0 0 1 0 0 1 1 0 0 0 1 1 0 0 0 1 1 0 0 0 1 1 0 0 0 0 1 1 0	21 16 17 18 0 -3 14 -1 1 1	1st FO% 3PT% FT% 2nd FO% 3PT% FT% 3rd FO% 3PT% FT% 4th FO% 3PT% FT% GM FO% 3PT% FT% FT% FT% FT% FT%	3-18 0-6 6-10 11-16 1-4 2-2 6-19 1-6 2-2 1-14 1-8 8-10 21-67 3-24 18-24	25.0% 60% 68.8% 25.0% 100% 31.6% 100% 7.1% 12.5% 80% 31.2% 75.0%
21 1 5 11 22 25 34 13 20 2 23 24 Team Total	Nyah Leveretter Robyn Benton Blac Green Jada Walker Madde Scherr Adobbol Adveye Emma King Ajap Petty Amiya Jenkins Sariah Tyler Cassidy Rowe Zennia Thomas Is BEL est lead 2 (1 st 3-46 2	G G G	13:40 26:38 26:59 27:44 30:52 16:30 13:34 18:36 12:42 04:15 04:15 04:15	M-A 0-2 5-13 6-15 4-12 2-7 2-4 0-1 0-1 0-1 0-1 0-1 0-1 21-67	M-A 0-0 1-7 2-7 0-4 0-3 0-0 0-1 0-0 0-1 0-0 0-1 0-0 0-1 0-0 0-1 0-0	8-A 2-2 0-2 1-2 6-6 2-2 2-2 2-2 1-2 0-0 1-2 1-2 18-24	0 0 3 5 3 1 0 0 0 0 0 1 1 1 E	0 2 2 2 2 4 0 0 4 4 2 1 1 1 2 3 3 25	TOT 2 2 5 7 5 5 5 0 7 2 1 1 2 4 43	2 1 2 3 0 2 1 3 2 3 0 1 2 1 2 1 2 1 2 1 2 1 2 1 2 1 2 1 2 1	2 1 1 4 2 2 3 2 1 0 1 1 1	2 11 15 14 6 6 0 5 1 0 2 1 0 63	0 1 1 2 8 0 0 0 1 0 0 0 0 1 13 To	1 1 2 2 2 2 1 0 0 2 1 1 1 0 0 0 13 archin	0 2 0 5 2 0 1 2 0 1 0 0 1 13 ical	0 0 1 0 1 0 1 1 0 0 0 0 0 4 Four	0 0 0 1 0 0 1 1 0 0 0 1 1 0 0 0 1 1 0 0 0 1 1 0 0 0 0 1 1 0	21 16 17 18 0 -3 14 -1 1 1	1st FO% 3PT% FT% 2nd FO% 3PT% FT% 3rd FO% 3PT% FT% 4th FO% 3PT% FT% GM FO% 3PT% FT% FT% FT% FT% FT%	3-18 0-6 6-10 11-16 1-4 2-2 6-19 1-6 2-2 1-14 1-8 8-10 21-67 3-24 18-24	25.0% 60% 68.8% 25.0% 100% 31.6% 100% 7.1% 12.5% 80% 31.2% 75.0%

//
KENTUCKY 82, UNC-GREENSBORO 56 - FINAL

	c. 4, 2022	_	•	LC	^ 111	Ξ,	Mici	al Ba	sketbe	ii Bo	x Scc	re-F	inal		-11	-	וכ	10	ii CC	Game 1	Inne: 1:00 P
									nsb emorie					y							dance: 2,95
WC	44						120	2022	emorus 23 Wor	nen's	Bask	ethal	pon								
_																	omo	date: C	ric Kach, Time	thy Greene	Cara Segg
INC	Greensboro - 56		Re	cord: 4-																	
				FG	3P	FT		bou			uls	TP	AS	то	ST	Blo		+/-		ling By F	
	Name		Min	M-A	M-A	M-A	OR		TOT		FD		-	-			DA		1 st FG%	7-16	43.8%
14		F	22:19	2-11	0.3	0.0	2	0	2	2	0	4	1	2	1	0	0	-7	3PT%	1-4	25.0%
	Khalis Cain	F	20:44	4-4	0.0	0-2	3	2	5	5	5	8	0	1	0	1	0	-15	FT%	0-2	0%
3			27:21	4-9	0.0	0.0	2	4	6	4	1	8	4	5	0	0	0	-16	2 nd FG%	3-18	16.7%
			27:30	1:12	1-4	1.2	0	0	0	1	3	4	5	4	2	0	1	-18	3PT%	0-1	0.0%
44		G	19:09	3-6	0-1	0-3	3	1	4	4	3	6	2	0	1	0	1	-4	FT%	0-0	0%
21	Nitzan Amar		08:12	0.2	0.0	0.0	0	2	2	0	1	0	0	1	0	0	0	-18	3 rd FG%	7-16	43.8%
1	Faith Price		23:43	3-7	3-6	0.0	0	1	1	0	0	9	1	0	0	0	1	-22	3PT%	1-4	25.0%
4	Anna Terron		12:08	1-4	0.0	1-2	1	0	1	0	1	3	1	5	0	0	1	-10	FT%	3-6	50%
2	Antoniette Emma-Nnopu		11:41	3-4	0.0	0.0	4	1	5	1	3	6	0	2	1	0	0	-2	4th FG%	6-17	35.3%
	Jailah Clark-Jones		12:31	1-4	0.0	0.0	2	0	2	1	0	2	0	1	1	0	0	-8	3PT%	2-5	40.0%
45	Jay1in Hastings		07:35	0-1	0.0	2.2	1	1	2	3	1	2	1	1	0	0	0	-9	FT%	3-5	60%
5	Jordan Releford		03:58	0.2	0.0	2.2	0	0	0	0	1	2	0	0	0	0	0	-1	GM FG%	23-67	34.3%
20	Amber Redmond		02:47	1-1	0.0	0.0	0	0	0	2	0	2	0	1	0	0	0	0	3PT%	4-14	28.6%
11	Excellanxt Green		00:22	0	0.0	0.0	0	0	0	0	0	0	0	0	0	0	0	0	FT%	6-13	46.2%
								0	4												
							4					0		1					Dea	d Ball Reb	ounds: 3, 1
Tota	ls .		_	23-67	4-14	6-13	22		34	23	19	0 56	15 Te	24	6 ical	1 Foul	4 s::N	-26 ONE	Dea	d Ball Reb	ounds: 3, 1
ota			Re	23-67 cord: 6-		6-13 FT	22	12			19 ouls		Te	24 echn	ical	Foul				i Ball Reb	
Fota	ls .		Re	cord: 6-	1		22 R	12	34 unds	F				24		Foul	s::N				
Fota	ilis reky - 82 Name	F		cord: 6-	1 3P	FT	22 R	12 ebox	34 unds	F	ouls		Te	24 echn	ical	Foul	s::N		Shoo	ing By F	teriod .
ent.	lds Licky - 82 Name Adebola Adeyeye		Min	FG M-A	3P M-A	FT M-A	22 R	ebor	34 unds	F	ouls	56 TP	AS	TO 0	ical ST	Blo	s::N	one	Shoo 1st FG%	ing By F 12-17	reriod 70.6%
ents NO.	lis Name Adebola Adeyeye Robyn Benton		Min 14:18	FG M-A	3P M-A	FT M-A	22 R oi	ebox on	34 unds tot	F PF	ouls FD	56 TP	AS 1	24 echn	ST 4	Blo ns 0	s::N cks na 0	+/- 17	Shoo 1st FG% 3PT%	ing By F 12-17 2-4	reriod 70.6% 50.0%
NO.	ls Name Adebola Adeyeye Robyn Benton Blair Green	G	Min 14:18 20:50	FG M-A 4-4 6-12	3P M-A 0-0 2-3	FT M-A 0-0 0-0	22 R oi 2	ebon a pa	34 unds tot 5	F P1	ouls F FD	56 TP 8 14	AS	TO 0	ST 4 1	Blo Bs 0	s::N cks na 0	+/- 17 19	Shoo 1st FG% 3PT% FT%	ing By F 12-17 2-4 1-2	Period 70.6% 50.0% 50%
Tota Sentu NO. 25 1 5 11	los Name Adebola Adeyeye Robyn Berton Blair Green Jada Walker	G	Min 14:18 20:50 31:30	FG M-A 4-4 6-12 4-6	3P M-A 0-0 2-3 1-2	FT M-A 0-0 0-0 0-0	22 0 0	12 ebox 3 1 2 3	34 unds тот 5 1	F 50 0	ouls F FD	56 TP 8 14 9	AS 1 1 2	TO 0 0 2	ST 4 1	Blo BS 0 0	s::N cks na 0 1	+/- 17 19 30	Shoo 1st FG% 3PT% FT% 2nd FG%	ing By F 12-17 2-4 1-2 8-13	Period 70.6% 50.0% 50% 61.5%
Tota Sentu NO. 25 1 5 11	los Name Adebola Adeyeye Robyn Berton Blair Green Jada Walker	GGG	Min 14:18 20:50 31:30 26:51	FG M-A 4-4 6-12 4-6 7-9	3P M-A 0-0 2-3 1-2 1-2	FT M-A 0-0 0-0 0-0 5-6	22 0 0 0	12 ebox 3 1 2 3	34 unds tot 5 1 2	F P1 5 0 0 0 3	ouls F FD	56 TP 8 14 9 20	AS 1 1 2 4	24 echn 0 0 2 1	ST 4 1 1	Blo ns 0 0 1	s::N eks na 0 1 0	+/- 17 19 30 22	Shoo 1st FG% SPT% FT% 2nd FG% SPT% FT%	ing By F 12-17 2-4 1-2 8-13 0-2	70.6% 50.0% 50% 61.5% 0.0%
NO. 25 1 5 11 22	kseky - 82 Name Adebbla Adeyeye Robyn Berton Blair Green Jada Walker Maddle Scherr	GGG	Min 14:18 20:50 31:30 26:51 19:31	FG M-A 4-4 6-12 4-6 7-9 2-5	3P M-A 0-0 2-3 1-2 1-2 0-2	FT N-A 0-0 0-0 0-0 5-6 0-0 0-0	22 0 0 0 2	12 ebor 3 1 2 3 1	34 tot 5 1 2 3	5 0 0	0 0 0 0 1 1 1 1 1 1 1 1 1 1 1 1 1 1 1 1	TP 8 14 9 20 4	AS 1 1 2 4 5	70 0 0 2 1 2	ST 4 1 1 1	Blo ns 0 0 1 0	s::N eks ex 0 1 0 0	+/- 17 19 30 22 18	Shoo 1 ⁸¹ FG% 3PT% FT% 2 ⁸⁰ FG% 3PT%	ing By F 12-17 2-4 1-2 8-13 0-2 5-6	70.6% 50.0% 50% 61.5% 0.0% 83.3%
Tota Kents 25 1 5 11 22 20 21	ls Leky - 82 Adebola Adeyeye Robyn Benton Blair Green Jada Walker Maddle Scherr Amilya Jenkins	GGG	Min 14:18 20:50 31:30 26:51 19:31 15:52	FG B-A 4-4 6-12 4-6 7-9 2-5 3-7	3P M-A 0-0 2-3 1-2 1-2 0-2 0-3	FT M-A 0-0 0-0 0-0 5-6 0-0 2-4	22 0 0 0 2 1	12 ebor 3 1 2 3 1 1 0	34 unds TOT 5 1 2 3 3 2	F PF 55 00 00 33 22 11	0 0 8 1 3 1	56 TP 8 14 9 20 4 8	AS 1 1 2 4 5 1	TO 0 0 2 1 2 1	ST 4 1 1 1 1 1 1	Blo as 0 0 1 0 0	s::N eks na 0 1 0 0 0	+/* 17 19 30 22 18 7	Shoo 1st FG% SPT% FT% 2nd FG% SPT% FT% 3rd FG%	12-17 2-4 1-2 8-13 0-2 5-6 7-13	70.6% 50.0% 50% 61.5% 0.0% 83.3% 53.8%
Tota Kents 25 1 5 11 22 20 21	Is Name Adebola Adeyeye Robyn Benton Blair Green Jada Walker Maddie Scherr Amlya Jenkins Nyya Lenventer	GGG	Min 14:18 20:50 31:30 26:51 19:31 15:52 14:38	FG M-A 4-4 6-12 4-6 7-9 2-5 3-7 0-1	3P M-A 0-0 2-3 1-2 1-2 0-2 0-3 0-0	FT M-A 0-0 0-0 0-0 5-6 0-0 2-4 0-2	22 0 0 0 2 1	12 ebox 3 DR 3 1 1 2 3 1 1 0	34 unds TOT 5 1 2 3 3 2 1	F P 50 00 00 33 22 11 11	0 0 8 1 3 1	TP 8 14 9 20 4 8 0	AS 1 1 2 4 5 1 0	70 0 0 2 1 2 1 2	ST 4 1 1 1 1 1 1 1	Blo BS 0 0 1 0 0 0	s::N eks na 0 1 0 0 0 0	+/* 17 19 30 22 18 7	Shoo 1st FG% 3PT% FT% 2nd FG% 3PT% FT% 3PT% SPT% SPT%	ing By F 12-17 2-4 1-2 8-13 0-2 5-6 7-13 2-6 4-8	70.6% 50.0% 50% 61.5% 0.0% 83.3% 53.8% 33.3%
NO. 25 1 5 11 22 20 21 34	Is Name Adebola Adeyeye Robyn Berton Blair Green Jada Walker Amdyle Jerkins Nyah Lerventher Emma King	GGG	Min 14:18 20:50 31:30 26:51 19:31 15:52 14:38 13:37	FG M-A 4-4 6-12 4-6 7-9 2-5 3-7 0-1 0-1	3P M-A 0-0 2-3 1-2 1-2 0-2 0-3 0-0 0-1	FT M-A 0-0 0-0 0-0 5-6 0-0 2-4 0-2 0-0	22 0 0 0 2 1 1	12 ebo 3 DR 3 1 1 2 3 1 1 0 1 1	34 unds Tot 5 1 2 3 3 2 1	50 00 33 22 11 11	0 0 8 1 3 1 2 2	TP 8 14 9 20 4 8 0 0	AS 1 1 2 4 5 1 0 2	TO 0 0 2 1 2 1 2 3	ST 4 1 1 1 1 1 0	Blo ns 0 0 1 0 0 0	0 1 0 0 0 0 0 0 0	+/- 17 19 30 22 18 7 7	Shoo 1st FG% SPT% FT% 2nd FG% SPT% FT% 3nd FG% SPT%	ing By F 12-17 2-4 1-2 8-13 0-2 5-8 7-13 2-6 4-8 5-12	70.6% 50.0% 50% 61.5% 0.0% 83.3% 53.8% 50% 41.7%
NO. 25 1 5 11 22 20 21 34 3	ks voky - 82 Name Adebota Adeyeye Robyn Benton Blar Green Jada Walker Mackle Scherr Amiya Jenkins Nyah Lerwenter Emma King Kennedy Cambridge	GGGG	Min 14:18 20:50 31:30 26:51 19:31 15:52 14:38 13:37 15:18	FG B-A 4-4 6-12 4-6 7-9 2-5 3-7 0-1 0-1 3-4	3P M-A 0-0 2-3 1-2 1-2 0-2 0-3 0-0 0-1 0-1	FT M-A 0-0 0-0 0-0 5-6 0-0 2-4 0-2 0-0 3-4	22 0 0 0 2 1 1 1 0 3	12 eboo 3 pr 3 1 1 1 0 1 1 1 9	34 TOT 5 1 2 3 3 2 1 1 4	F P 5 0 0 0 0 3 2 2 1 1 1 2 1 1	ouls F FD 1 0 1 0 1 3 1 1 2 2 4	TP 8 14 9 20 4 8 0 0 9	AS 1 1 2 4 5 1 0 2 1	TO 0 0 2 1 2 1 2 3 0	ST 4 1 1 1 1 1 0 0	Blo ns 0 0 1 0 0 0 0	0 1 0 0 0 0 0 0 0 0 0 0 0 0 0 0 0 0 0 0	+/- 17 19 30 22 18 7 7 4	Shoo 1st FG% 3PT% FT% 2nd FG% 3PT% FT% 3nd FG% 3PT% FT% 4th FG%	fing By F 12-17 2-4 1-2 8-13 0-2 5-6 7-13 2-6 4-8 5-12 0-2	Period 70.6% 50.0% 50% 61.5% 0.0% 83.3% 53.8% 33.3% 50% 41.7%
Tota NO. 25 1 5 11 22 20 21 34 3 13	Is Name Adebola Adeyeye Robyn Benton Blair Green Jada Walker Amadie Scherr Amiya Jenkins Nyah Lenvereter Emma King Kennedy Cambridge Ajae Petty	GGGG	Min 14:18 20:50 31:30 26:51 19:31 15:52 14:38 13:37 15:18 15:35	FG B-A 4-4 6-12 4-6 7-9 2-5 3-7 0-1 0-1 3-4 3-5	3P M-A 0-0 2-3 1-2 1-2 0-2 0-3 0-0 0-1 0-1 0-0	FT M-A 0-0 0-0 0-0 5-6 0-0 2-4 0-2 0-0 3-4 4-6	22 0 0 0 2 1 1 0 3	12 ebor 3 pa 3 1 1 2 3 1 1 1 0 1 1 1 1 9 9 0	34 TOT 5 1 2 3 3 2 1 1 4 12	F P P 5 0 0 0 3 2 2 1 1 1 2 1 4 4	ouls F FD 0 0 8 8 1 1 2 2 4 4	56 TP 8 14 9 20 4 8 0 0 9	AS 1 1 2 4 5 1 0 2 1 1 1	TO 0 0 2 1 2 1 2 3 0 5	ST 4 1 1 1 1 1 1 0 0 2	Bic as 0 0 1 0 0 0 0 1 2	0 0 0 0 0 0 0 0 0 0 0 0 0 0 0 0 0 0 0	+/- 17 19 30 22 18 7 7 4 13 0	Shoo 1st FG% 3PT% 2nd FG% 3PT% FT% 3rd FG% 3PT% 4th FG% 3PT% FT%	12-17 12-17 12-4 1-2 8-13 0-2 5-6 7-13 2-6 4-8 5-12 0-2 4-8	Period 70.6% 50.0% 50% 61.5% 0.0% 83.3% 53.8% 50% 41.7% 0.0%
NO. 25 1 5 11 22 20 21 34 3 13 2	ks voky - 82 Name Adebois Adeyeye Robyn Benton Blair Green Jada Walber Ambya Jenkins Nyah Leventor Emma King Kennedy Cambridge Ajao Petty Sanish Tyler	GGGG	Min 14:18 20:50 31:30 26:51 19:31 15:52 14:38 13:37 15:18 15:35 01:45	FG M-A 4-4 6-12 4-6 7-9 2-5 3-7 0-1 0-1 3-4 3-5 0-0	3P M-A 0-0 2-3 1-2 1-2 0-2 0-3 0-0 0-1 0-1 0-0 0-0	FT M-A 0-0 0-0 0-0 5-6 0-0 2-4 0-2 0-0 3-4 4-6 0-0	22 0 0 0 2 1 1 0 3 3	12 ebox 3 DR 3 3 1 1 2 3 1 1 1 0 0 1 1 1 1 9 9 0 0 0	34 unds Tot 5 1 2 3 3 2 1 1 4 12 0	F PM 5 0 0 0 0 3 3 2 2 1 1 1 2 2 1 4 4 0 0 0	ouls F FD 0 0 8 8 1 3 1 2 2 4 4 0 0	TP 8 14 9 20 4 8 0 0 9 10 0	AS 1 1 2 4 5 1 0 2 1 1 0 0	TO 0 0 2 1 2 1 2 3 0 5 0	ST 4 1 1 1 1 1 1 0 0 2 0	Bic as 0 0 1 0 0 0 0 1 2 0 0	0 0 0 0 0 0 0 0 0 0 0 0 0 0 0 0 0 0 0	+/- 17 19 30 22 18 7 7 4 13 0	Shoo 1st FG% 3PT% FT% 2nd FG% 3PT% FG% 3PT% FG% 3PT% FG% 3PT% GM FG%	fing By F 12-17 2-4 1-2 8-13 0-2 5-6 7-13 2-6 4-8 5-12 0-2	70.6% 50.0% 50.0% 61.5% 0.0% 83.3% 53.8% 53.8% 50% 41.7% 0.0% 50% 58.2%
NO. 25 1 5 11 22 20 21 34 3 13 2 23 24	se Name Adeboia Adoyeye Adeboia Adoyeye Robyn Benton Blair Groen Jada Wallon Blair Groen Jada Wallon Andro Wallon Amiya Jenkins Nyah Laveneter Emma King Kennedy Cambridge Ajae Petty Sariah Tyler Cassidy Rowe Zeneia Thomas	GGGG	Min 14:18 20:50 31:30 26:51 19:31 15:52 14:38 13:37 15:18 15:35 01:45 06:16	FG M-A 4-4 6-12 4-6 7-9 2-5 3-7 0-1 0-1 3-4 3-5 0-0 0-1	3P M-A 0-0 2-3 1-2 1-2 0-2 0-3 0-0 0-1 0-1 0-0 0-0	FT M-A 0-0 0-0 0-0 5-6 0-0 2-4 0-2 0-0 3-4 4-6 0-0 0-0 0-0	22 0 0 0 0 2 1 1 1 0 0 0 0 0 0 0 0 0 0 0	12 eboo 3 DR 3 1 1 2 3 1 1 0 0 1 1 1 1 9 0 0 1 1	34 TOT 5 1 2 3 3 2 1 1 4 12 0 0	F P P S S S S S S S S S S S S S S S S S	ouls F FD 0 0 8 8 1 3 1 2 2 4 4 0 0	TP 8 14 9 20 4 8 0 0 9 10 0 0	AS 1 1 2 4 5 1 0 2 1 1 0 0	TO 0 0 2 1 2 1 2 3 0 5 0 1 1	ST 4 1 1 1 1 1 1 0 0 2 0 1 1	Blo 85 0 0 0 1 0 0 0 0 1 2 0 0 0 0 0 0 0 0 0 0	0 0 0 0 0 0 0 0 0 0 0 0 0 0 0 0 0 0 0	4/- 17 19 30 22 18 7 7 4 13 0 -1	Shoo 1st FG% 3PT% FT% 2nd FG% 3PT% FG% 3PT% 4th FG% 3PT% GM FG% 3PT%	12-17 2-4 1-2 8-13 0-2 5-6 7-13 2-6 4-8 5-12 4-8 32-55 4-14	Period 70.6% 50.0% 50% 61.5% 0.0% 83.3% 50% 41.7% 0.0% 50.5% 53.8% 50% 53.8% 50% 50.5% 53.8% 50% 50.5% 53.8%
Tota Sents. NO. 25 1 5 11 22 20 21 34 3 13 2 23 24 Tear	Name Adobola Adeyeye Adobola Adeyeye Adobola Adeyeye Robyn Barton Blair Green Jada Walker Maddie Scherr Amnya Jenkins Nyah Leveretre Emma King Kennedy Cambridge Ajao Petry Saniah Tyler Cassidy Rowe Zenriai Thomas	GGGG	Min 14:18 20:50 31:30 26:51 19:31 15:52 14:38 13:37 15:18 15:35 01:45 06:16	FG M-A 4-4 6-12 4-6 7-9 2-5 3-7 0-1 0-1 3-4 3-5 0-0 0-1 0-0	3P M-A 0-0 2-3 1-2 1-2 0-2 0-3 0-0 0-1 0-1 0-0 0-0	FT M-A 0-0 0-0 0-0 5-6 0-0 2-4 0-2 0-0 3-4 4-6 0-0 0-0 0-0	22 0 0 0 0 2 1 1 0 3 3 0 0 0	12 eboor 3 DR 3 3 1 1 0 1 1 9 0 1 1	34 unds TOT 5 1 2 3 3 2 1 1 4 12 0 0 1 3	F PM 55 0 0 0 0 0 1 1 1 1 1 1 1 1 1 1 1 1 1	ouls FD O O O O O O O O O	TP 8 14 9 20 4 8 0 0 9 10 0 0 0	AS 1 1 2 4 5 1 0 2 1 1 0 0	TO 0 0 2 1 2 1 2 3 0 5 0 1 0	ST 4 1 1 1 1 1 0 0 2 0 1 0	Blo 85 0 0 0 1 0 0 0 0 1 2 0 0 0 0 0	0 0 0 0 0 0 0 0 0 0 0 0 0 0 0 0 0 0 0	17 19 30 22 18 7 7 4 13 0 -1 -4 -2	Shoo yet FO% SPT% FT% 2nd FO% SPT% FT% 3nd FO% SPT% FT% OM FO% SPT% FT% FT%	12-17 2-4 1-2 8-13 0-2 5-6 7-13 2-6 4-8 5-12 0-2 4-8 32-55 4-14 14-24	Feriod 70.6% 50.0% 50% 61.5% 0.0% 83.3% 50% 41.7% 0.0% 59% 58.5% 58.5% 58.3%
Tota Sents. NO. 25 1 5 11 22 20 21 34 3 13 2 23 24 Tear	Name Adobola Adeyeye Adobola Adeyeye Adobola Adeyeye Robyn Barton Blair Green Jada Walker Maddie Scherr Amnya Jenkins Nyah Leveretre Emma King Kennedy Cambridge Ajao Petry Saniah Tyler Cassidy Rowe Zenriai Thomas	GGGG	Min 14:18 20:50 31:30 26:51 19:31 15:52 14:38 13:37 15:18 15:35 01:45 06:16	FG M-A 4-4 6-12 4-6 7-9 2-5 3-7 0-1 0-1 3-4 3-5 0-0 0-1	3P M-A 0-0 2-3 1-2 1-2 0-2 0-3 0-0 0-1 0-0 0-0 0-0 0-0 0-0 0-0 0-0 0-0	FT M-A 0-0 0-0 0-0 5-6 0-0 2-4 0-2 0-0 3-4 4-6 0-0 0-0 0-2	22 0 0 0 2 1 1 0 3 3 0 0 0 2 2 1 2 2 0 0 0 0 0 0 0 0 0 0 0 0	12 eboor 3 DR 3 3 1 1 0 1 1 9 0 1 1	34 unds TOT 5 1 2 3 3 2 1 1 4 12 0 0 1 3	F PM 55 0 0 0 0 0 1 1 1 1 1 1 1 1 1 1 1 1 1	ouls F FD 0 0 8 8 1 3 1 2 2 4 4 0 0	TP 8 14 9 20 4 8 0 0 9 10 0 0 0 0	AS 1 1 2 4 5 1 0 0 0 0 18	24 cchm 0 0 0 2 1 2 3 0 5 0 1 0 0 17	ST 4 1 1 1 1 1 1 1 0 0 2 0 1 1 0 0 1 3	Bio 8 0 0 0 1 0 0 0 0 1 2 0 0 0 0 0 0 0 0 0 0	5::N cks BA 0 1 0 0 0 0 0 0 0 0 1	0NE 17 19 30 22 18 7 7 4 13 0 -1 -4 -2	Shoo yet FO% SPT% FT% 2nd FO% SPT% FT% 3nd FO% SPT% FT% OM FO% SPT% FT% FT%	12-17 2-4 1-2 8-13 0-2 5-6 7-13 2-6 4-8 5-12 0-2 4-8 32-55 4-14 14-24	Period 70.6% 50.0% 50% 61.5% 0.0% 83.3% 50% 41.7% 0.0% 50.5% 53.8% 50% 53.8% 50% 50.5% 53.8% 50% 50.5% 53.8%
Tota Sents. NO. 25 1 5 11 22 20 21 34 3 13 2 23 24 Tear	Alexandria (Alexandria (Alexan	GGGG	Min 14:18 20:50 31:30 26:51 19:31 15:52 14:38 13:37 15:18 15:35 01:45 06:16 03:59	FG M-A 4-4 6-12 4-6 7-9 2-5 3-7 0-1 0-1 3-4 3-5 0-0 0-1 0-0	3P M-A 0-0 2-3 1-2 1-2 0-2 0-3 0-0 0-1 0-0 0-0 0-0 0-0 0-0 0-0 0-0 0-0	FT M-A 0-0 0-0 0-0 5-6 0-0 2-4 0-2 0-0 3-4 4-6 0-0 0-0 0-2	22 0 0 0 2 1 1 0 3 3 0 0 0 2 2 1 2 2 0 0 0 0 0 0 0 0 0 0 0 0	12 eboor 3 DR 3 3 1 1 0 1 1 9 0 1 1	34 unds TOT 5 1 2 3 3 2 1 1 4 12 0 0 1 3	F PM 55 0 0 0 0 0 1 1 1 1 1 1 1 1 1 1 1 1 1	ouls FD O O O O O O O O O	TP 8 14 9 20 4 8 0 0 9 10 0 0 0 0	AS 1 1 2 4 5 1 0 0 0 0 18	24 cchm 0 0 0 2 1 2 3 0 5 0 1 0 0 17	ST 4 1 1 1 1 1 1 1 0 0 2 0 1 1 0 0 1 3	Bic as 0 0 0 1 0 0 0 0 1 2 0 0 0 0 0 0 0 0 0 0	5::N cks BA 0 1 0 0 0 0 0 0 0 0 1	0NE 17 19 30 22 18 7 7 4 13 0 -1 -4 -2	Shoo yet FO% SPT% FT% 2nd FO% SPT% FT% 3nd FO% SPT% FT% OM FO% SPT% FT% FT%	12-17 2-4 1-2 8-13 0-2 5-6 7-13 2-6 4-8 5-12 0-2 4-8 32-55 4-14 14-24	Feriod 70.6% 50.0% 50% 61.5% 0.0% 83.3% 50% 41.7% 0.0% 59% 58.5% 58.3%
NO. 25 1 5 11 22 20 21 34 3 13 2 23 24 Tear	As Name Adebia Adey ye Roby Bear Control and Adep Adep Adebia Adep Adep Adebia Adep Adep Adep Adep Adep Adep Adep Adep	GGGG	Min 14:18 20:50 31:30 26:51 19:31 15:52 14:38 13:37 15:18 15:35 01:45 06:16	FG M-A 4-4 6-12 4-6 7-9 2-5 3-7 0-1 0-1 3-4 3-5 0-0 0-1 32-55	3P M-A 0-0 2-3 1-2 1-2 0-2 0-3 0-0 0-1 0-0 0-0 0-0 0-0 0-0 0-0 0-0 0-0	FT MA 0-0 0-0 0-0 0-0 0-0 0-0 0-0 0-0 0-0 0-	22 0 0 0 0 2 1 1 1 0 0 0 0 0 2 1 1 1 1 0 0 0 0	12 eboor 3 DR 3 3 1 1 0 1 1 9 0 1 1	34 TOT 5 1 2 3 3 2 1 4 12 0 0 1 3 3 3 3 3 4 12 0 13 14 15 16 16 16 17 18 18 18 18 18 18 18 18 18 18	F PH 00 00 33 22 11 11 44 00 00 00 11 11 11 11 11 11 11 11 11 11	0 0 1 0 0 1 1 1 1 1 1 1 1 1 1 1 1 1 1 1	TP 8 14 9 20 4 8 0 0 0 0 0 0 0 82	AS 1 1 2 4 5 1 0 0 0 0 18 Te	24 pechno 0 0 0 2 1 2 1 2 3 0 5 0 1 1 0 0 17 pechno 0 17	ST 4 1 1 1 1 1 1 0 0 2 0 1 1 0 1 3 ical	Bio	5::N cks BA 0 1 0 0 0 0 0 0 0 0 1	0NE 17 19 30 22 18 7 7 4 13 0 -1 -4 -2	Shoo yet FO% SPT% FT% 2nd FO% SPT% FT% 3nd FO% SPT% FT% OM FO% SPT% FT% FT%	12-17 2-4 1-2 8-13 0-2 5-6 7-13 2-6 4-8 5-12 0-2 4-8 32-55 4-14 14-24	Period 70.6% 50.0% 50.0% 61.5% 0.0% 83.3% 50% 41.7% 0.0% 50% 58.2% 58.3% 58.3%
NO. 25 1 5 11 22 20 21 34 3 13 2 23 24 Tear	Selvy - ES Name Adobbla Adoy eye Robyn Bentron Ellar Cheen Bard Selven Maddes Scherr Amnya Jenkins Nyah Liveretor Ermas King Kennedy Careldye Kennedy Careldye Kennedy Careldye Kennedy Careldye Kennedy Careldye Kenned Namase Tenas King Kenned Namase Tenas King Kennedy Careldye	G G G G	Min 14:18 20:50 31:30 26:51 19:31 15:52 14:38 13:37 15:18 15:35 01:45 06:16 03:59	6-12 4-6 7-9 2-5 3-7 0-1 0-1 3-4 3-5 0-0 0-1 0-0	1 3P MA 0-0 2-3 1-2 0-2 0-3 0-0 0-1 0-0 0-0 0-0 0-0 0-0 0-0	FT N-A 0-0 0-0 0-0 5-6 0-0 2-4 0-2 0-0 3-4 4-6 0-0 0-0 0-2 14-24	22 0 0 0 0 2 1 1 1 0 0 0 0 0 2 1 1 1 1 0 0 0 0	12 eboi 3 DR 3 1 1 2 3 1 1 0 0 0 1 1 1 1 2 3 1 1 1 1 1 1 1 1 1 1 1 1 1 1	34 TOT 5 1 2 3 3 2 1 1 4 12 0 0 1 3 3 8 White is a second of the sec	F PM 55 00 00 00 00 00 00 00 00 00 00 00 00	0 0 1 0 0 1 1 1 1 1 1 1 1 1 1 1 1 1 1 1	TP 8 14 9 20 4 8 0 0 0 0 0 0 0 82	AS 1 1 2 4 5 1 0 0 0 0 18 Te	24 TO 0 0 2 1 2 2 3 0 5 0 1 0 0 17 rechn	ST 4 1 1 1 1 1 1 1 1 1 1 1 1 1 1 1 1 1 1	Foul Bid as 0 0 0 1 0 0 0 0 1 2 0 0 0 0 1 4 Foul	5::N cks BA 0 1 0 0 0 0 0 0 0 0 1	0NE 17 19 30 22 18 7 7 4 13 0 -1 -4 -2	Shoo yet FO% SPT% FT% 2nd FO% SPT% FT% 3nd FO% SPT% FT% OM FO% SPT% FT% FT%	12-17 2-4 1-2 8-13 0-2 5-6 7-13 2-6 4-8 5-12 0-2 4-8 32-55 4-14 14-24	Period 70.6% 50.0% 50.0% 61.5% 0.0% 83.3% 50% 41.7% 0.0% 50% 58.2% 58.3% 58.3%
NO. 25 1 5 11 22 20 21 34 3 13 2 23 24 Tear	Active Ac	G G G G	Min 14:18 20:50 31:30 26:51 19:31 19:31 15:52 14:38 13:37 15:18 15:35 01:45 06:16 03:59	FG M-A 4-4 6-12 4-6 7-9 3-7 0-1 0-1 3-4 5-5 5-5 8-8 8 7 7 7 7 7 7 7 7 7 7 7 7 7 7 7 7 7	3P M-A 0-0 2-3 1-2 0-2 0-3 0-0 0-1 0-0 0-0 0-0 0-0 0-0 0-0	FT N-A 0-0 0-0 0-0 5-6 0-0 2-4 0-2 0-0 3-4 4-6 0-0 0-0 0-2 14-24	22 0 0 0 0 2 1 1 1 0 0 0 0 0 2 1 1 1 1 0 0 0 0	12 ebox 3 ps 1 1 2 3 1 1 0 0 1 1 1 1 1 24	34 unds TOT 5 1 2 3 3 2 1 1 4 4 12 0 0 1 3 38 UK	F PR 5 0 0 0 3 2 2 1 1 1 2 1 4 0 0 0 0 0 1 1 5 1	0 0 1 0 0 1 1 1 1 1 1 1 1 1 1 1 1 1 1 1	TP 8 14 9 20 4 8 0 0 0 0 0 0 0 82	AS 1 1 2 4 5 1 0 0 0 0 18 Te	24 TO 0 0 2 1 2 2 3 0 5 0 1 0 0 17 rechn	ST 4 1 1 1 1 1 1 1 1 1 1 1 1 1 1 1 1 1 1	Bio	5::N cks BA 0 1 0 0 0 0 0 0 0 0 1	0NE 17 19 30 22 18 7 7 4 13 0 -1 -4 -2	Shoo yet FO% SPT% FT% 2nd FO% SPT% FT% 3nd FO% SPT% FT% OM FO% SPT% FT% FT%	12-17 2-4 1-2 8-13 0-2 5-6 7-13 2-6 4-8 5-12 0-2 4-8 32-55 4-14 14-24	Feriod 70.6% 50.0% 50% 61.5% 0.0% 83.3% 50% 41.7% 0.0% 59% 58.5% 58.3%
Tota NO. 25 1 5 11 22 20 21 34 3 13 2 24 Tear Tota	As Selvy - E2 Name Adobbla Adoryope Robyn Bentron Ellar Cheen Bard Cheen Maddes Scherr Amhya Jenkins Nyah Liveretire Emma King Kennedy Careldye Kennedy Careldye Kennedy Careldye Kennedy Careldye Kennedy Careldye Kenned Y	G G G G	Min 14:18 20:50 31:30 26:51 19:31 15:52 14:38 15:35 01:45 06:16 03:59	Cord: 6-FG M-A 4-4 6-12 4-6 7-9 2-5 3-7 0-1 3-4 3-5 0-0 0-1 32-55	3P M-A 0-0 2-3 1-2 0-2 0-3 0-0 0-1 0-0 0-0 0-0 0-0 0-0 0-0	FT M-A 0-0 0-0 0-0 0-0 5-6 0-0 2-4 0-2 0-0 3-4 4-6 0-0 0-0 0-2 14-24	22 0 0 0 0 2 1 1 0 0 0 0 2 1 1 1 0 0 0 0	12 ebox 3 DR 3 1 1 2 3 1 1 0 0 0 1 1 1 24 UNC	34 unds TOT 5 1 2 3 3 2 1 1 4 12 0 0 1 1 3 38 UN 29 44	F PR 50 0 0 0 3 2 2 1 1 1 4 0 0 0 0 0 1 1 5	0 0 1 0 0 1 1 1 1 1 1 1 1 1 1 1 1 1 1 1	56 S S S S S S S S S S S S S S S S S S S	AS 1 1 2 4 5 1 0 0 0 0 18 Te	24 TO 0 0 2 1 2 2 3 0 5 0 1 0 0 17 rechn	ST 4 1 1 1 1 1 1 1 1 1 1 1 1 1 1 1 1 1 1	Foul Bid as 0 0 0 1 0 0 0 0 1 2 0 0 0 0 1 4 Foul	5::N cks BA 0 1 0 0 0 0 0 0 0 0 1	0NE 17 19 30 22 18 7 7 4 13 0 -1 -4 -2	Shoo yet FO% SPT% FT% 2nd FO% SPT% FT% 3nd FO% SPT% FT% OM FO% SPT% FT% FT%	12-17 2-4 1-2 8-13 0-2 5-6 7-13 2-6 4-8 5-12 0-2 4-8 32-55 4-14 14-24	Feriod 70.6% 50.0% 50% 61.5% 0.0% 83.3% 50% 41.7% 0.0% 59% 58.5% 58.3%
Tota Sent. NO. 25 1 5 11 22 20 21 34 3 13 2 23 24 Teaar Tota Begg	As Selv - E2 Name Adobbla Adolyeye Robyn Bentron Ellar Cirean Blard Cirean Maddis Scherr Amhya Jenkins Nyah Liveretire Erma King Erma King Zanria Thomas to UNC Jenria Thomas to Seoring Rhun (22) (1" 9.56); Seoring Rhun (25); Seoring Rhu	G G G G G	Min 14:18 20:50 31:30 26:51 19:31 19:31 15:52 14:38 13:37 15:18 15:35 01:45 06:16 03:59	Cord: 8- FG M-A 4-4 6-12 4-6 7-9 2-5 3-7 0-1 3-4 3-5 0-0 0-1 0-0 32-55	3P M-A 0-0 2-3 1-2 0-2 0-3 0-0 0-1 0-0 0-0 0-0 0-0 0-0 0-0	FT M-A 0-0 0-0 0-0 0-0 5-6 0-0 0-2-4 0-2 4-6 0-0 0-0 0-2 14-24 14-24 Ifrom	22 0 0 0 0 2 1 1 0 0 0 0 2 1 1 1 0 0 0 0	12 ebox 3 ps 1 1 2 3 1 1 0 0 1 1 1 1 1 24	34 unds TOT 5 1 2 3 3 2 1 1 4 4 12 0 0 1 3 38 UK	F PF 50 00 00 32 22 11 11 22 11 44 00 00 00 115	ouls 1 0 0 1 0 1 1 1 2 2 2 4 1 0 0 1 1 1 1 1 1 1 1 1 1 1 1 1 1 1 1	56 S S S S S S S S S S S S S S S S S S S	AS 1 1 2 4 5 1 0 0 0 18 Te	24 TO 0 0 2 1 1 2 2 3 0 5 0 1 1 0 0 17 echnological and a seriod of 1 3rd	ST 4 1 1 1 1 1 1 0 0 2 0 1 1 0 0 13 ical	Blo	5::N cks BA 0 1 0 0 0 0 0 0 0 0 1	0NE 17 19 30 22 18 7 7 4 13 0 -1 -4 -2	Shoo yet FO% SPT% FT% 2nd FO% SPT% FT% 3nd FO% SPT% FT% OM FO% SPT% FT% FT%	12-17 2-4 1-2 8-13 0-2 5-6 7-13 2-6 4-8 5-12 0-2 4-8 32-55 4-14 14-24	Period 70.6% 50.0% 50.0% 61.5% 0.0% 83.3% 50% 41.7% 0.0% 50% 58.2% 58.3% 58.3%

No. 14/14 Virginia Tech 82, Kentucky 74 - FINAL

	v. 21, 2																				
									kettel											Game Tin Game Da	
M	~AA						1/22	laha I	Aar Con	west	ion C	order,		NU.							
							- 2	1022-2	3 Wom	en's	Dasko	tosl							InConnell Mark		
Conti	acky - 74		Re	cord: 4	4											Omio	BIR: M	crass s	cuonnes, seare	Hesch, Ra	ineena i
	,			FG	3P	FT	Re	bou	nds	For	ıls					Blo	cks		Shooti	ina By P	eriod
NO.	. Name		Min	M-A	M-A	M-A	OR	DR	тот	PF	FD	TP	AS	то	ST	DS	DA	+/-	1 st FG%	4-15	26.
25	Adebola Adeys	eye F	24:18	1-6	0.0	0.0	4	1	5	3	1	2	2	1	1	0	1	-27	3PT%	0-0	0.
1	Robyn Benton	G	32:09	5-15	0.3	3-3	1	1	2	4	3	13	2	4	0	0	0	-5	FT%	0-1	
5	Blair Green	G		4-5	1-1	0-1	0	1	1	4	1	9	0	1	0	0	0	-2	2nd FG%	7-19	36.1
11	Jada Walker	G		6-13	1-3	4-5	1	0		4	5	17	4	4	5	1	1	0	3PT%	0.4	0.1
	Maddie Schen	r G	20:41	3-10	0.2	0.0	0	7	7	5	1	6	4	2	1	0	0	-17	FT%	1-1	100
13	Ajae Petty		17:50	6-8	0.0	0-1	1	3		2	1	12	0	1	0	1	0	-3	and FG%	11-17	64.3
34	Emma King		02:06	0.0	0.0	0.0	0	0	0	0	0	0	1	0	1	0	0	-3	3PT%	0.0	0.1
4	Eniya Russell		15:03	2-4	0.0	2-3	0	1	1	5	2	6	0	2	0	1	1	3	FT%	4.9	44.
21	Nyah Leverett		15:18	1-3	0.0	0.0	1	3	4	1	1	2	1	0	1	1	0	5	ath FG%	8-17	47.
20	Amiya Jenkins		13:31	2-4	0.0	3-5	1	3	4	1	4	7	0	3	2	0	0	9	3PT%	2-5	40.1
Tear	m						2	1	3			0		0					FT%	7-7	10
Tota	nis			30-68	50	12-18	11						14	18		4	3				
								21	32	29	19	74						-8	GM FG%	30-68	
					2.0	12-10	11	21	32	29	19	74			ical	-	-	-8 ONE	GM FG% 3PT%	30-68 2-9	
					1200	12-10	11	21	32	29	19	74			ical	-	-				22:
						12:10	11	21	32	29	19	74			ical	-	-		3PT% FT%	2.9	22. 66.
/irgir	nia Tech - 82		Re	cord: 4-	0				-			74			ical	Fou	is:N		3PT% FT% Dead	2-9 12-18 Ball Rebo	22.1 66.1 ounds:
				cord: 4	0 3P	FT	Re	ebou	inds	Fo	uls	TP			st	Fou	is: N		Shooti	2-9 12-18 Ball Rebr ing By Pr	66. ounds:
	. Name	F	Min	cord: 4-	0		Re	ebou	-	Fo		TP	Т	TO	_	Fou Blo	is:N	ONE	3PT% FT% Dead	2-9 12-18 Ball Rebo	22 68 ounds: ariod 61.
NO.	Name Taylor Soule		Min 26:29	FG M-A 7-12	3P M-A	FT M-A	Re on 5	pa pa 2	inds TOT 7	Fo pr	uls FD	TP 15	AS	TO 3	ST 1	Blo ns	is: N	+/- 13	3PT% FT% Dead Shooti	2-9 12-18 Ball Rebo ing By Pi 11-18 4-6	22 66 ounds: ariod 61. 66.
NO. 13 33	Name Taylor Soule Elizabeth Kitle	y C	Min 26:29 38:24	FG M-A 7-12 8-15	3P M-A 0-0	FT M-A 1-1 9-10	Ri on 5	ebou DR	inds	Fo pr 5	uls FD 5	TP	AS	TO 3 3	ST	Blo ns 0	is: N	+/- 13 7	3PT% FT% Dead Shooti 1st FG% 3PT% FT%	2-9 12-18 Ball Rebo ing By Pr 11-18 4-6 3-6	22 66 ounds: ariod 61. 66. 5
NO. 13 33 5	Name Taylor Soule Elizabeth Kitler Georgia Amoo	y C	Min 26:29 38:24 37:22	FG M-A 7-12 8-15 4-11	3P M-A 0-0 0-0 2-6	FT M-A	Re on 5 3	DR 2 10 1	rot 7 13 1	Fo pr 5 2 3	uls FD	TP 15 25 14	AS 1 1 4	TO 3 3 4	ST 1 1 1 1	Blo ns 0 3 0	is: N	+/- 13 7 2	3PT% FT% Dead Shooti 1st FG% 3PT% FT% 2nd FG%	2-9 12-18 Ball Rebo ing By Pr 11-18 4-6 3-6 6-17	22. 66. bunds: ariod 61. 66. 5
NO. 13 33	Name Taylor Soule Elizabeth Kitle	y C	Min 26:29 38:24 37:22 32:52	FG M-A 7-12 8-15	3P M-A 0-0	FT M-A 1-1 9-10 4-5	Ri on 5	pr 2 10	nds TOT 7	Fo pr 5	uls FD 5 6 7	TP 15 25	AS	TO 3 3	ST 1	Blo ns 0	is: N	+/- 13 7	3PT% FT% Dead Shooti 1st FG% 3PT% FT%	2-9 12-18 Ball Rebs ing By Pi 11-18 4-6 3-6 6-17 0-3	22. 66. bunds: ariod 61. 66. 5
NO. 13 33 5 15	Name Taylor Soule Elizabeth Kitle Georgia Amoo Ashley Owusi.	y Core G	Min 26:29 38:24 37:22 32:52	FG M-A 7-12 8-15 4-11 6-12	0 M-A 0-0 0-0 2-6 1-2	FT M-A 1-1 9-10 4-5 3-6	Bi 5 3 0 3	DR 2 10 1 3	101 7 13 1	Fo pr 5 2 3 2	uls FD 5 6 7 4	TP 15 25 14 16	AS 1 1 4 2	TO 3 3 4 3	ST 1 1 1 0	Blo BS 0 3 0	is: N	+/* 13 7 2 14	3PT% FT% Dead Shooti 1st F0% 3PT% FT% 2nd F0% 3PT% FT%	2-9 12-18 Ball Rebs ing By Pi 11-18 4-6 3-6 6-17 0-3 3-4	22. 66. bunds: ariod 61. 66. 5 35. 0. 7
NO. 13 33 5 15 22	Name Taylor Soule Elizabeth Kitle Georgia Amoo Ashley Owusu Cayla King Kayana Traylo	y Core G	Min 26:29 38:24 37:22 32:52 17:25	FG M-A 7-12 8-15 4-11 6-12 1-2	0 M-A 0-0 0-0 2-6 1-2 1-2	FT M-A 1-1 9-10 4-5 3-6 0-0	Re 08 5 3 0 3 0	DR 2 10 1 3 1	7 13 1 6	Fo pr 5 2 3 2 4	uls 5 6 7 4	TP 15 25 14 16 3	AS 1 1 4 2 1	TO 3 4 3 1	ST 1 1 1 0 0	Blo ns 0 3 0 0	is: N	+/- 13 7 2 14 -10	SPT% FT% Dead Shooti 1st FO% SPT% FT% 2nd FO% SPT% SPT% 3PT% SPT% SPT% SPT% SPT%	2.9 12.18 Ball Rebo ing By Pi 11.18 4.6 3.6 6-17 0.3 3.4 8-14	22. 66. bunds: ariod 61. 66. 5 35. 0. 7
NO. 13 33 5 15 22 23	. Name Taylor Soule Elizabeth Kitle Georgia Amoo Ashley Owusi. Cayla King	y Core Gu Gu G	Min 26:29 38:24 37:22 32:52 17:25 33:46	FG M-A 7-12 8-15 4-11 6-12 1-2 3-10	3P M-A 0-0 0-0 2-6 1-2 1-2 0-4	FT 8-A 1-1 9-10 4-5 3-6 0-0 3-4	84 08 5 3 0 3 0	2 10 1 3 1 7	13 1 6 1 7	Fo pr 5 2 3 2 4 3	uls 5 6 7 4 0 5	TP 15 25 14 16 3	AS 1 1 4 2 1 7	TO 3 3 4 3 1 2	ST 1 1 1 0 0 1 1	Bic BS 0 3 0 0	1 0 0 1 0 2	*/* 13 7 2 14 -10 12	3PT% FT% Dead Shooti 1st F0% 3PT% FT% 2nd F0% 3PT% FT%	2-9 12-18 Bell Rebs ing By Pi 11-18 4-6 3-6 6-17 0-3 3-4	22 66 bunds 81 66 5 35 0 7
NO. 13 33 5 15 22 23 11	Taylor Soule Elizabeth Kitle Georgia Amoo Ashley Owusu Cayla King Kayana Traylo D'asia Gregg Taylor Geimar	y Core Gu Gu G	Min 26:29 38:24 37:22 32:52 17:25 33:46 10:18	FG M-A 7-12 8-15 4-11 6-12 1-2 3-10 0-0	3P M-A 0-0 0-0 2-6 1-2 1-2 0-4 0-0	FT M-A 1-1 9-10 4-5 3-6 0-0 3-4 0-0	Record 5 3 0 3 0 0 1	2 10 1 3 1 7	13 1 6 1 7	Fo pr 5 2 3 2 4 3 0	uls 5 6 7 4 0 5	TP 15 25 14 16 3 9	AS 1 1 4 2 1 7 0	TO 3 3 4 3 1 2 4	ST 1 1 1 0 0 1 0 1 0	Blc as 0 0 0 0 0 0 0	1 0 0 1 0 2 0	+/* 13 7 2 14 -10 12 0	SPT% FT% Dead Shooti 1st FG% SPT% FT% 2nd FG% SPT% FT% STT% STT% FT% FT% FT% FT%	2.9 12.18 Ball Rebo ing By Pi 11.18 4.6 3.6 6-17 0.3 3.4 8-14 0.3 7.8	22 66 ounds: ariod 61 66 5 35 0 7 57 0. 87
NO. 13 33 5 15 22 23 11 35 Tear	Taylor Scule Elizabeth Kitle Georgia Amoo Ashley Owust. Cayla King Kayana Traylo D'asia Gregg Taylor Geiman	y Core Gu Gu G	Min 26:29 38:24 37:22 32:52 17:25 33:46 10:18	FG M-A 7-12 8-15 4-11 6-12 1-2 3-10 0-0 0-0	3P M-A 0-0 0-0 2-6 1-2 1-2 0-4 0-0	FT M-A 1-1 9-10 4-5 3-6 0-0 3-4 0-0 0-0	Ricon 5 3 0 0 1 1 0 1 1	DR 2 10 1 3 1 7 2 0 4	13 1 6 1 7 3 0	F0 pr 5 2 3 2 4 3 0 0	uls 5 6 7 4 0 5	TP 15 25 14 16 3 9 0 0	AS 1 1 4 2 1 7 0	TO 3 3 4 3 1 2 4 0	ST 1 1 1 0 0 1 0 1 0	Bic 85 0 3 0 0 0 0 0 0 0	1 0 0 1 0 2 0	+/* 13 7 2 14 -10 12 0 2	3PT% FT% Dead Shooti 1st FG% 3PT% FT% 2nd FG% 3PT% FT% 3rd FG% 3PT% FT% 4th FG%	2-9 12-18 Ball Rebs ing By Pr 11-18 4-6 3-6 6-17 0-3 3-4 8-14 0-3 7-8 4-13	22.: 66.: sunds: eriod 61.: 66.: 51.: 75.: 57.: 0.1 87.: 30.1
NO. 13 33 5 15 22 23 11 35	Taylor Scule Elizabeth Kitle Georgia Amoo Ashley Owust. Cayla King Kayana Traylo D'asia Gregg Taylor Geiman	y Core Gu Gu G	Min 26:29 38:24 37:22 32:52 17:25 33:46 10:18	FG M-A 7-12 8-15 4-11 6-12 1-2 3-10 0-0	3P M-A 0-0 0-0 2-6 1-2 1-2 0-4 0-0	FT M-A 1-1 9-10 4-5 3-6 0-0 3-4 0-0	Ricon 5 3 0 0 1 1 0 1 1	DR 2 10 1 3 1 7 2 0 4	13 1 6 1 7 3	Fo pr 5 2 3 2 4 3 0	uls 5 6 7 4 0 5	TP 15 25 14 16 3 9 0 0	AS 1 1 4 2 1 7 0 1 1 17	TO 3 3 4 3 1 2 4 0 0 0 20	ST 1 1 1 0 0 0 1 0 0 0 4	Bic 85 0 0 0 0 0 0 0 0 0 0 0	1 0 0 1 0 2 0 0 0 4	+/- 13 7 2 14 -10 12 0 2	3PT% FT% Dead Shooti 1st FG% 3PT% FT% 2sd FG% 3PT% FT% 3PT% 4sh FG% 3PT% 4sh FG% 3PT%	2.9 12.18 Ball Rebo ing By Pi 11.18 4.6 3.6 6-17 0.3 3.4 8-14 0.3 7.8	22. 66. 5 sunds: 61. 66. 5 35. 0. 7 57. 0. 87. 30.
NO. 13 33 5 15 22 23 11 35 Tear	Taylor Scule Elizabeth Kitle Georgia Amoo Ashley Owust. Cayla King Kayana Traylo D'asia Gregg Taylor Geiman	y Core Gu Gu G	Min 26:29 38:24 37:22 32:52 17:25 33:46 10:18	FG M-A 7-12 8-15 4-11 6-12 1-2 3-10 0-0 0-0	3P M-A 0-0 0-0 2-6 1-2 1-2 0-4 0-0	FT M-A 1-1 9-10 4-5 3-6 0-0 3-4 0-0 0-0	Ricon 5 3 0 0 1 1 0 1 1	DR 2 10 1 3 1 7 2 0 4	13 1 6 1 7 3 0	F0 pr 5 2 3 2 4 3 0 0	uls 5 6 7 4 0 5	TP 15 25 14 16 3 9 0 0	AS 1 1 4 2 1 7 0 1 1 17	TO 3 3 4 3 1 2 4 0 0 0 20	ST 1 1 1 0 0 0 1 0 0 0 4	Bic 85 0 0 0 0 0 0 0 0 0 0 0	1 0 0 1 0 2 0 0 0 4	+/* 13 7 2 14 -10 12 0 2	9PT% FT% Dead Shooti 1st FG% 3PT% FT% 2sd FG% 3PT% FT% 3sd FG% 3PT% FT% 4sd FG% 3PT% FT% 4sd FG% 3PT% FT%	2.9 12:18 Ball Rebr 11:18 4.6 3.6 6-17 0.3 3.4 8-14 0.3 7-8 4-13 0.2 7-8	22. 68. 5 punds: 61. 68. 5 35. 0. 7 57. 0. 87. 30. 0. 87.
NO. 13 33 5 15 22 23 11 35 Tear	Taylor Scule Elizabeth Kitle Georgia Amoo Ashley Owust. Cayla King Kayana Traylo D'asia Gregg Taylor Geiman	y Core Gu Gu G	Min 26:29 38:24 37:22 32:52 17:25 33:46 10:18	FG M-A 7-12 8-15 4-11 6-12 1-2 3-10 0-0 0-0	3P M-A 0-0 0-0 2-6 1-2 1-2 0-4 0-0	FT M-A 1-1 9-10 4-5 3-6 0-0 3-4 0-0 0-0	Ricon 5 3 0 0 1 1 0 1 1	DR 2 10 1 3 1 7 2 0 4	13 1 6 1 7 3 0	F0 pr 5 2 3 2 4 3 0 0	uls 5 6 7 4 0 5	TP 15 25 14 16 3 9 0 0	AS 1 1 4 2 1 7 0 1 1 17	TO 3 3 4 3 1 2 4 0 0 0 20	ST 1 1 1 0 0 0 1 0 0 0 4	Bic 85 0 0 0 0 0 0 0 0 0 0 0	1 0 0 1 0 2 0 0 0 4	+/- 13 7 2 14 -10 12 0 2	9PT% FT% Dead Shooti 1st FG% 3PT% FT% 2nd FG% 3PT% FT% 3PT% FT% 4th FG% 3PT% FT% 4th FG% 3PT% FT%	2-9 12-18 Ball Rebr ing By Pr 11-18 4-6 3-6 6-17 0-3 3-4 8-14 0-3 7-8 4-13 0-2	22. 68. 5 sunds: eriod 61. 66. 5 35. 0. 7 57. 0. 87. 30. 0. 87.
NO. 13 33 5 15 22 23 11 35 Tear	Taylor Scule Elizabeth Kitle Georgia Amoo Ashley Owust. Cayla King Kayana Traylo D'asia Gregg Taylor Geiman	y Core Gu Gu G	Min 26:29 38:24 37:22 32:52 17:25 33:46 10:18	FG M-A 7-12 8-15 4-11 6-12 1-2 3-10 0-0 0-0	3P M-A 0-0 0-0 2-6 1-2 1-2 0-4 0-0	FT M-A 1-1 9-10 4-5 3-6 0-0 3-4 0-0 0-0	Ricon 5 3 0 0 1 1 0 1 1	DR 2 10 1 3 1 7 2 0 4	13 1 6 1 7 3 0	F0 pr 5 2 3 2 4 3 0 0	uls 5 6 7 4 0 5	TP 15 25 14 16 3 9 0 0	AS 1 1 4 2 1 7 0 1 1 17	TO 3 3 4 3 1 2 4 0 0 0 20	ST 1 1 1 0 0 0 1 0 0 0 4	Bic 85 0 0 0 0 0 0 0 0 0 0 0	1 0 0 1 0 2 0 0 0 4	+/- 13 7 2 14 -10 12 0 2	9PT% FT% Dead Shooti 1st FG% 3PT% FT% 2sd FG% 3PT% FT% 3sd FG% 3PT% FT% 4sd FG% 3PT% FT% 4sd FG% 3PT% FT%	2.9 12:18 Ball Rebo ing By Pr 11:18 4.6 3.6 6-17 0.3 3.4 8.14 0.3 7.8 4-13 0.2 7.8 29:62	22. 68. 5 sunds: eriod 61. 66. 5 35. 0. 7 57. 0. 87. 30. 0. 87. 46.
NO. 13 33 5 15 22 23 11 35 Tear	Taylor Scule Elizabeth Kitle Georgia Amoo Ashley Owust. Cayla King Kayana Traylo D'asia Gregg Taylor Geiman	y Core Gu Gu G	Min 26:29 38:24 37:22 32:52 17:25 33:46 10:18	FG M-A 7-12 8-15 4-11 6-12 1-2 3-10 0-0 0-0	3P M-A 0-0 0-0 2-6 1-2 1-2 0-4 0-0	FT M-A 1-1 9-10 4-5 3-6 0-0 3-4 0-0 0-0	Ricon 5 3 0 0 1 1 0 1 1	DR 2 10 1 3 1 7 2 0 4	13 1 6 1 7 3 0	F0 pr 5 2 3 2 4 3 0 0	uls 5 6 7 4 0 5	TP 15 25 14 16 3 9 0 0	AS 1 1 4 2 1 7 0 1 1 17	TO 3 3 4 3 1 2 4 0 0 0 20	ST 1 1 1 0 0 0 1 0 0 0 4	Bic 85 0 0 0 0 0 0 0 0 0 0 0	1 0 0 1 0 2 0 0 0 4	+/- 13 7 2 14 -10 12 0 2	9PT% FU% Dead Shooti 1st FO% 3PT% FU% 2nd FO% 3PT% FU% 3PT% 5PT% 5PT% 5PT% 5PT% 5PT% 5PT% 5PT% 5	29 12:18 Ball Rebo ing By Pr 11:18 48 6-17 0.3 3.4 8-14 0.3 7-8 4-13 0.2 7-8 4-13 0.2 4-14	22: 66: 66: 66: 66: 77: 67: 77: 67: 78: 78: 78: 78: 78: 78: 78: 78: 78: 7
NO. 13 33 5 15 22 23 11 35 Tear	Taylor Scule Elizabeth Kitle Georgia Amoo Ashley Owust. Cayla King Kayana Traylo D'asia Gregg Taylor Geiman	y Core Gu Gu G	Min 26:29 38:24 37:22 32:52 17:25 33:46 10:18	eord: 4 FG MA 7-12 8-15 4-11 6-12 1-2 3-10 0-0 0-0	0 3P M-A 00 00 2-6 1-2 1-2 0-4 00 00 4-14	FT 8-A 1-1 9-10 4-5 3-6 0-0 3-4 0-0 0-0 20-26	Bit 088 5 3 0 0 1 0 1 1 13	2 10 1 3 1 7 2 0 4	13 1 6 1 7 3 0 5 43	Fo pr 5 2 3 2 4 3 0 0	uls 5 6 7 4 0 5 1 1	TP 15 25 14 16 3 9 0 0 0 82	AS 1 1 4 2 1 7 0 1 1 17 To	TO 3 3 4 3 1 2 4 0 0 20 sechr	ST 1 1 1 0 0 0 1 0 0 0 0 0 0 0 0 0 0 0 0	Bic as 0 3 0 0 0 0	1 0 0 1 0 0 0 0 0 0 0 0 0 0 0 0 0 0 0 0	+/- 13 7 2 14 -10 12 0 2	9PT% FU% Dead Shooti 1st FO% 3PT% FU% 2nd FO% 3PT% FU% 3PT% 5PT% 5PT% 5PT% 5PT% 5PT% 5PT% 5PT% 5	2.9 12.18 Ball Rebo ing By P 11.18 4.6 3.6 6.17 0.3 3.4 8.14 0.3 7.8 4.13 0.2 7.8 4.14 0.2 4.14 29.62 4.14 20.26	81.: 86.: 56.: 57.: 57.: 0.0 87.: 46.1 28.0 76.5
NO. 13 33 5 15 22 23 11 35 Tear	Name Taylor Soule Elizabeth Kitle Georgia Amoo Ashley Owuss Cayla King Kayana Traylo D'asia Gregg Taylor Geiman m	y Core G	Min 26:29 38:24 37:22 32:52 17:25 33:46 10:18 03:24	Coord: 4- FG MA 7-12 8-15 4-11 6-12 1-2 1-2 0-0 0-0	0 3P M-A 0-0 0-0 2-6 1-2 1-2 0-4 0-0 0-0	FT 8-A 1-1 9-10 4-5 3-6 0-0 3-4 0-0 0-0 20-26	Bit 088 5 3 0 0 1 0 1 1 13	2 10 1 3 1 7 2 0 4 30	13 1 6 1 7 3 0 5	Fo pr 5 2 3 2 4 3 0 0 119	uls 5 6 7 4 0 5 1 1	TP 15 25 14 16 3 9 0 0 0 82	AS 1 1 4 2 1 7 0 1 1 17 To	TO 3 3 4 3 1 2 4 0 0 20 echr	ST 1 1 1 0 0 1 0 0 0 0 0 0 0 0 0 0 0 0 0	Bic as 0 3 0 0 0 0 0 0 0 0 0 0 0 0 0 0 0 0 0	is: N icks iii iii iii iii iii iii iii i	+/- 13 7 2 14 -10 12 0 2	9PT% FU% Dead Shooti 1st FO% 3PT% FU% 2nd FO% 3PT% FU% 3PT% 5PT% 5PT% 5PT% 5PT% 5PT% 5PT% 5PT% 5	2.9 12.18 Ball Rebo ing By P 11.18 4.6 3.6 6.17 0.3 3.4 8.14 0.3 7.8 4.13 0.2 7.8 4.14 0.2 4.14 29.62 4.14 20.26	22: 66: 66: 66: 66: 77: 67: 77: 67: 78: 78: 78: 78: 78: 78: 78: 78: 78: 7
NO. 13 33 5 15 22 23 11 35 Tear Tota	Name Taylor Soule Elizabeth Kitle Georgia Amoo Ashley Owusi Cayla King Kayana Traylor D'asia Grogg Taylor Gelman m als	y C G G J G G G G G G G G G G G G G G G G	Min 26:29 38:24 37:22 32:52 17:25 33:46 10:18 03:24	FG MA 7-12 8-15 4-11 6-12 1-2 1-2 29-62 29-62	0 3P M-A 0-0 0-0 2-6 1-2 1-2 0-4 0-0 0-0 0-0	FT 8-A 1-1 9-10 4-5 3-6 0-0 0-0 20-26 s from	Bit 088 5 3 0 0 1 0 1 1 13	2 10 1 3 1 7 2 0 4 30	101 TOT 7 13 1 6 1 7 3 0 5 43	Fo pr 5 2 3 2 4 3 0 0	uls 5 6 7 4 0 5 1 1	TP 15 25 14 16 3 9 0 0 0 82	AS 1 1 4 2 1 7 0 1 1 17 To	TO 3 3 4 3 1 2 4 0 0 20 echr	ST 1 1 1 0 0 1 0 0 0 0 0 0 0 0 0 0 0 0 0	Bic as 0 3 0 0 0 0 0 0 0 0 0 0 0 0 0 0 0 0 0	is: N icks iii iii iii iii iii iii iii i	+/- 13 7 2 14 -10 12 0 2	9PT% FU% Dead Shooti 1st FO% 3PT% FU% 2nd FO% 3PT% FU% 3PT% 5PT% 5PT% 5PT% 5PT% 5PT% 5PT% 5PT% 5	2.9 12.18 Ball Rebo ing By P 11.18 4.6 3.6 6.17 0.3 3.4 8.14 0.3 7.8 4.13 0.2 7.8 4.14 0.2 4.14 29.62 4.14 20.26	22: 66: 66: 66: 66: 77: 67: 77: 67: 78: 78: 78: 78: 78: 78: 78: 78: 78: 7
NO. 13 33 5 15 22 23 11 35 Tear Tota	Name Taylor Soule Elizabeh Kille Georgia Amo Ashley Ownes Cayla King Kayana Traylor D'asia Gregg Taylor Geimarm als gest lead	y C C C C C C C C C C C C C C C C C C C	Min 26:29 38:24 37:22 32:52 17:25 33:46 10:18 03:24 VT 28 (2 nd : 9(1 st 1:	eord: 4- FG M-A 7-12 8-15 4-11 1-2 3-10 0-0 0-0 29-62	0 3P M-A 0-0 0-0 2-6 1-2 1-2 0-4 0-0 0-0 0-0 4-14	FT 84A 1-1 9-10 4-5 3-4 0-0 0-0 20-26 s from	Recommend	2 10 1 3 1 7 2 0 4 30	7 13 1 6 1 7 3 0 5 43	Fo pr 5 2 3 2 4 3 0 0	uls 5 6 7 4 0 5 1 1	TP 15 25 14 16 3 9 0 0 0 82 82	AS 1 1 4 2 1 7 0 1 1 17 To	TO 3 3 4 3 1 2 4 0 0 20 sochr	ST 1 1 1 0 0 0 1 0 0 0 0 0 0 0 0 0 0 0 0	Bic BS 0 3 0 0 0 0 0 0 0 TO	Is: N Cks BA 1 0 0 1 0 2 0 4 Is::N	+/- 13 7 2 14 -10 12 0 2	9PT% FU% Dead Shooti 1st FO% 3PT% FU% 2nd FO% 3PT% FU% 3PT% 5PT% 5PT% 5PT% 5PT% 5PT% 5PT% 5PT% 5	2.9 12.18 Ball Rebo ing By P 11.18 4.6 3.6 6.17 0.3 3.4 8.14 0.3 7.8 4.13 0.2 7.8 4.13 0.2 4.14 2.26	22: 66: 66: 66: 66: 77: 67: 77: 67: 78: 78: 78: 78: 78: 78: 78: 78: 78: 7
NO. 13 33 5 15 22 23 11 35 Tear Tota Bigg	Name Taylor Soule Elizabeth Killer Elizabeth Killer Georgia Amou Ashriey Owusu Cayla King Kayara Traylor D'asia Grogg Taylor Geiman m gest lead t Scoring Run d Changes	y C C C C C C C C C C C C C C C C C C C	Min 26:29 38:24 37:22 32:52 17:25 33:46 10:18 03:24	eord: 4- FG M-A 7-12 8-15 4-11 1-2 3-10 0-0 0-0 29-62	0 3P M-A 000 00 26 1-2 1-2 0-4 00 00 4-14	FT MA 1-1 9-10 4-5 3-6 0-0 3-4 0-0 0-0 20-26 s from	Recommon 5 3 0 0 0 1 0 1 1 1 1 3 1 1 3 1 1 3 1 1 1 3 1 1 1 1	DR 2 10 1 3 1 7 2 0 4 30 4 10 4 10 4 10 10 10 10 10 10 10 10 10 10 10 10 10	7 13 1 6 1 7 3 0 5 43	Fo PF 5 2 3 2 4 3 0 0 19 19	uls 5 6 7 4 0 5 1 1	TP 15 25 14 16 3 9 0 0 0 82 riod	AS 1 1 1 4 2 1 7 7 1 To	TO 3 3 4 3 1 2 4 0 0 20 sochr	ST 1 1 1 0 0 0 1 0 0 0 0 0 0 0 0 0 0 0 0	Bic BS 0 3 0 0 0 0 0 0 0 TO	Is: N Cks BA 1 0 0 1 0 2 0 4 Is::N	+/- 13 7 2 14 -10 12 0 2	9PT% FU% Dead Shooti 1st FO% 3PT% FU% 2nd FO% 3PT% FU% 3PT% 5PT% 5PT% 5PT% 5PT% 5PT% 5PT% 5PT% 5	2.9 12.18 Ball Rebo ing By P 11.18 4.6 3.6 6.17 0.3 3.4 8.14 0.3 7.8 4.13 0.2 7.8 4.13 0.2 4.14 2.26	22 66. sounds: eriod 61. 66. 57. 77. 57. 0. 87. 30. 687. 46. 28. 76.
NO. 13 33 5 15 22 23 11 35 Tear Tota Bigg Best	Name Taylor Soule Elizabeh Kille Georgia Amo Ashley Ownes Cayla King Kayana Traylor D'asia Gregg Taylor Geimarm als gest lead	y C C C C C C C C C C C C C C C C C C C	Min 26:29 38:24 37:22 32:52 17:25 33:46 10:18 03:24	ecord: 4 FG MA 7-12 8-15 6-12 1-2 3-10 0-0 0-0 29-62	0 3P M-A 000 00 26 1-2 1-2 0-4 00 00 4-14	FT 8-A 1-1 9-10 3-6 0-0 0-0 0-0 20-26 s from seriouvers	Recommon 5 3 0 0 0 1 0 1 1 1 1 3 1 1 3 1 1 3 1 1 1 3 1 1 1 1	2 10 1 3 1 7 2 0 4 30	7 13 1 6 1 7 3 0 5 43	Fo PF 5 2 3 2 4 3 0 0 19 19 19	uls 5 6 7 4 0 5 1 1	TP 15 25 14 16 3 9 0 0 0 82 11st 2 8	AS 1 1 1 4 2 1 7 0 1 1 17 To	TO 3 3 4 3 1 2 4 0 0 20 20 behr	ST 1 1 1 0 0 0 1 0 0 0 1 4 1 1 1 1 1 1 1 1	Blic BS 0 3 0 0 0 0 0 0 0 0 0 0 0 0 0 0 0 0 0	1s: N 10 0 1 0 0 1 0 0 1 0 0 1 0 0 1 0 0 0 1 0 0 0 1 1 0 0 1 1 1 1 1 1 1 1 1 1 1 1 1	+/- 13 7 2 14 -10 12 0 2	9PT% FU% Dead Shooti 1st FO% 3PT% FU% 2nd FO% 3PT% FU% 3PT% 5PT% 5PT% 5PT% 5PT% 5PT% 5PT% 5PT% 5	2.9 12.18 Ball Rebo ing By P 11.18 4.6 3.6 6.17 0.3 3.4 8.14 0.3 7.8 4.13 0.2 7.8 4.13 0.2 4.14 2.26	22 66. sounds: eriod 61. 66. 57. 77. 57. 0. 87. 30. 687. 46. 28. 76.

8 KENTUCKY 80, MINNESOTA 74 - FINAL

NC	7AA						Ke	ntuc	ketbal ky a lilams i Wom	t Mi	nne	sot	a						Cian Consu	Game	Time: 7:0 Duration: ndance: 3
Centi	ucky - 80		Re	cord: 7	a												-	rous.	CITES CITES	reaca ann	
	,		1	FG	3P	FT	B	ebou	nds	Fo	uls	TP	AS			Blo	ocks	٠.	Sho	oting By	Period
NO.	. Name		Min	M-A	M-A	M-A	or	DR	TOT	PF	FD	IP	AS	то	ST	DS	DA	+/-	1st FG	6 9-17	52.5
25	Adebola Adey	reye	F 04:06	0-0	0.0	0-0	0	0	0	3	0	0	0	1	0	0	0	ė	3P1	% 0-1	0.0
1	Robyn Bentor			7-14	2.4	2.2	2	2	4	1	1	18	3	1	2	0	0	-5	FT9	5-6	83.5
5	Blair Green			5-15	1-4	0.0	3	4	7	3	0	11	1	2	0	0	1	9	2 nd FG	6 8-21	38.
11	Jada Walker		33:40	6-16	0.2	7-8	0	5	5	2	7	19	3	6	3	0	1	11	3P1	% 0-3	0.0
22	Maddie Scher	rr (2-5	0.0	2-2	3	2	5	2	2	6	5	3	5	2	1	-2	FT9	5 2-2	100
13	Ajae Petty		30:02	8-14	0-0	0.3	5	7	12	2	3	16	1	3	1	0	2	19	3rd FG	s 9-16	56.3
20	Amiya Jenkin		08:02	1-2	0-0	2-2	0	0	0	1	1	4	3	1	1	1	0	14	3P1	% 4-6	66.7
4	Eniya Russell	1	03:11	0.0	0-0	1-2	0	0	0	0	1	1	0	0	0	1	0	1	FT9	6 1-2	50
34	Emma King		01:39	0-0	0.0	0-0	0	0	0	0	0	0	0	0	0	0	0	-7	4th FG	6 5-14	35.7
21	Nyah Leveret		11:45	0-0	0.0	0.0	0	- 1	1	3	0	0	0	3	0	1	0	-6	3P1		0.0
3	Kennedy Can	nbridge	12:06	2-2	1-1	0.0	0	3	3	2	0	5	1	2	1	0	0	5	FT	6-9	66.7
Tear	m						2	7	9			0		0					GM FG	6 31-68	45.6
Tota	ıls			31-68	4-11	14-19	15	31	46	19	15	80	17	22	13	5	5	9	3P1	% 4-11	36.4
						_													FTS	6 14-19	73.7
dinn	esota - 74		Re	cord: 5		er	п.		I	F			Те	echn	ical			ONE	De	ad Ball Re	bounds:
	esota - 74 Name		Re	FG M-A	-4 3P M-A	FT M-A		bout		Fou		TP			ST	Blo		#/=	She	ad Ball Re	bounds:
		SLIX	T	FG	3P					PF I	го	TP 17				Blo	cks		De	oting By	Period 66.
NO.	. Name		Min	FG M-A	3P M-A	M-A		DR	тот	2	3		AS	то		Blo	cks BA	+/-	She 1st FG	ned Ball Re noting By I 6 10-15 % 1-1	Period 66.7
NO.	Name Alanna Miche	r	Min F 29:41 F 36:55	FG M-A 7-13	3P M-A 0-0	M-A 3-6	on 1	DR 8	тот 9	2	3	17	AS 0	TO 4	ST 1	Blo ss	cks BA	+/-	Shi 1 st FG ¹ 3P1	nad Ball Re noting By 6 10-15 % 1-1 6 0-0	Period 68.7 100.6
NO. 4 24	Name Alanna Miche Mallory Heyer	r	Min F 29:41 F 36:55 3 34:21	FG M-A 7-13 7-9	3P M-A 0-0 3-3	M-A 3-6 0-0	0R 1 0	8 3	9 3	2 1 2	3 0 5	17 17	AS 0 1	TO 4 0	ST 1 0	Blo ss 3 0	cks BA 0	+/- 0 3	Shi 1 st FG' 3P1 FT'	ned Ball Re soting By 6 10-15 % 1-1 6 0-0 6 7-19	Period 66. 100.6
NO. 4 24 3	Name Alanna Miche Mallory Heyer Amaya Battle		Min F 29:41 F 36:55 3 34:21 3 35:36	FG M-A 7-13 7-9 4-10	3P M-A 0-0 3-3 0-0	M-A 3-6 0-0 0-1	0 0 0	8 3 2	9 3 2	2 1 2	3 0 5 2	17 17 8	AS 0 1 6	TO 4 0 4	ST 1 0 2	Blo 85 3 0	0 0 1	*/* 0 3 -2	Shirt FG' 3P1 FT' 2nd FG'	ned Ball Re soting By I 6 10-15 % 1-1 6 0-0 6 7-19 % 3-3	Period 66.1 100.0 36.1 100.0
NO. 4 24 3 10	Alanna Miche Mallory Heyer Amaya Battle Mara Braun	r 1 (Min F 29:41 F 36:55 3 34:21 3 35:36	FG M-A 7-13 7-9 4-10 5-13	3P M-A 0-0 3-3 0-0 2-3	M-A 3-6 0-0 0-1 2-2	0 0 0 1	8 3 2 3	9 3 2 4	2 1 2 1 4	3 0 5 2	17 17 8 14	0 1 6 8	TO 4 0 4 6	ST 1 0 2 1	Blo 85 3 0 0	0 0 1 2	+/- 0 3 ·2 ·5	She 1 st FG ^s 3P1 FT ^s 2 nd FG ^s 3P1	ned Ball Re soting By 6 10-15 % 1-1 6 0-0 6 7-19 % 3-3 6 1-2	Period 66: 100.1 () 36.1 () 56
NO. 4 24 3 10 23	Alanna Miche Mallory Heyer Amaya Battle Mara Braun Katle Borowio	r (cz (cz)	Min F 29:41 F 36:55 3 34:21 3 35:36 3 30:50	FG M-A 7-13 7-9 4-10 5-13 6-13	3P M-A 0-0 3-3 0-0 2-3 3-6	M-A 3-6 0-0 0-1 2-2 1-2	0 0 0 1 0	8 3 2 3 2	9 3 2 4 2	2 1 2 1 4 1	3 0 5 2 7	17 17 8 14	0 1 6 8 5	TO 4 0 4 6 4	ST 1 0 2 1 5	Blo 85 3 0 0 0	0 0 1 2 0	** 0 3 ·2 ·5 ·5	2nd FG: 3P1 2nd FG: 3P1 2nd FG: 3P1	ned Ball Re soting By I 6 10-15 % 1-1 6 0-0 6 7-19 % 3-3 6 1-2 6 7-16	Period 66: 100:1 36:1 100:1 5: 43:1
NO. 4 24 3 10 23 13	Name Alanna Miche Mallory Heyer Amaya Battle Mara Braun Katle Borowic Destinee Obe	r ((zz (erg	Min F 29:41 F 36:55 3 34:21 3 35:36 3 30:50 03:40	FG M-A 7-13 7-9 4-10 5-13 6-13 0-0	3P M-A 0-0 3-3 0-0 2-3 3-6 0-0	M-A 3-6 0-0 0-1 2-2 1-2 0-0	0 0 0 1 0 0 0	8 3 2 3 2 0	9 3 2 4 2	2 1 2 1 4 1	3 0 5 2 7	17 17 8 14 16 0	AS 0 1 6 8 5	TO 4 0 4 6 4	ST 1 0 2 1 5 0	Blo 85 3 0 0 0 0	0 0 1 2 0 0	** 0 3 ·2 ·5 ·5 ·8	She 1st FG' 3P1 FT' 2nd FG' 3P1 FT' 3rd FG'	ned Ball Re soting By I 6 10-15 % 1-1 6 0-0 6 7-19 % 3-3 6 1-2 6 7-16 % 1-4	Period 66: 100:1 36:1 100:5 43:1 25:1
NO. 4 24 3 10 23 13 21	Name Alanna Miche Mallory Heyer Amaya Battle Mara Braun Katle Borowic Destinee Obe Mi'Cole Cayto	zz (Min F 29:41 F 36:55 G 34:21 G 35:36 G 30:50 03:40 04:42	FG M-A 7-13 7-9 4-10 5-13 6-13 0-0 0-1	3P M-A 0-0 3-3 0-0 2-3 3-6 0-0 0-0	M-A 3-6 0-0 0-1 2-2 1-2 0-0 0-0	0 0 1 0 0 1 1 0 0	8 3 2 3 2 0 0	9 3 2 4 2 0 1 4	2 1 2 1 4 1 1 2	3 0 5 2 7 0	17 17 8 14 16 0 0 2	AS 0 1 6 8 5 0	TO 4 0 4 6 4 1 1 1	ST 1 0 2 1 5 0 0	Blo 85 3 0 0 0 0 0	0 0 1 2 0 0 1	# 0 3 2 5 5 8 10	Shirt FG' 3P1 FT' 2 nd FG' 3P1 FT' 3 rd FG' 3P1	not Bull Re noting By 1 6 10-15 % 1-1 6 0-0 6 7-19 % 3-3 6 1-2 6 7-16 % 1-4 6 5-8	Period 66: 100:0 1 100
NO. 4 24 3 10 23 13 21 14	Name Alanna Miche Mallory Heyer Amaya Battle Mara Braun Katle Borowic Destinee Obe MrCole Caylt Isabelle Grad Maggie Czina	zz (Min F 29:41 F 36:55 G 34:21 G 35:36 G 30:50 03:40 04:42 14:31	FG M-A 7-13 7-9 4-10 5-13 6-13 0-0 0-1 1-3	3P M-A 0-0 3-3 0-0 2-3 3-6 0-0 0-0	M-A 3-6 0-0 0-1 2-2 1-2 0-0 0-0	0 0 0 1 0 0 1 1	8 3 2 3 2 0 0	9 3 2 4 2 0 1	2 1 2 1 4 1 1 2	3 0 5 2 7 0 1	17 17 8 14 16 0 0	AS 0 1 6 8 5 0 0	TO 4 0 4 6 4 1 1 1 1	ST 1 0 2 1 5 0 0 0	Blo 85 3 0 0 0 0 0 0	0 0 1 2 0 0 1 0 0 1	*** 0 3 ·2 ·5 ·5 ·8 ·10 ·6	Shi 1st FG' 3P1 2nd FG' 3P1 FT' 3rd FG' 3P1 FT'	not Ball Re noting By 6 10-15 % 1-1 6 0-0 6 7-19 % 3-3 6 1-2 6 7-16 % 1-4 6 5-8 6 6-15	Period 66: 100: 6 36: 100: 6 43: 43: 40: 6 43: 40: 6 43: 6 4
NO. 4 24 3 10 23 13 21 14 5	. Name Alanna Miche Mallory Heyer Mallory Heyer Amaya Battle Mara Braun Katie Borowic Destinee Obe MirCole Cayte Isabelle Grad Maggie Czina	zz (Min F 29:41 F 36:55 G 34:21 G 35:36 G 30:50 03:40 04:42 14:31	FG M-A 7-13 7-9 4-10 5-13 6-13 0-0 0-1 1-3	3P M-A 0-0 3-3 0-0 2-3 3-6 0-0 0-0 0-0	M-A 3-6 0-0 0-1 2-2 1-2 0-0 0-0 0-0	0 0 1 0 0 1 1 0 0	8 3 2 3 2 0 0 0	9 3 2 4 2 0 1 4	2 1 2 1 4 1 1 2	3 0 5 2 7 0 1 1	17 17 8 14 16 0 0 2 0	AS 0 1 6 8 5 0 0 1 0	TO 4 0 4 6 4 1 1 1	ST 1 0 2 1 5 0 0 0	Blo 85 3 0 0 0 0 0 0	0 0 1 2 0 0 1 0 0 1	*** 0 3 ·2 ·5 ·5 ·8 ·10 ·6	Shirt FG' 3P1 2nd FG' 3P1 FT' 3rd FG' 3P1 FT' 4th FG'	ooting By 6 10-15 % 1-1 6 0-0 6 7-19 % 3-3 6 1-2 6 7-16 % 1-4 6 5-8 6 6-15 % 3-5	Period 66: 100: 6 100:
NO. 4 24 3 10 23 13 21 14 5 Tear	. Name Alanna Miche Mallory Heyer Mallory Heyer Amaya Battle Mara Braun Katie Borowic Destinee Obe MirCole Cayte Isabelle Grad Maggie Czina	zz (Min F 29:41 F 36:55 G 34:21 G 35:36 G 30:50 03:40 04:42 14:31	FG M-A 7-13 7-9 4-10 5-13 6-13 0-0 0-1 1-3 0-3	3P M-A 0-0 3-3 0-0 2-3 3-6 0-0 0-0 0-0	M-A 3-6 0-0 0-1 2-2 1-2 0-0 0-0 0-0	0 0 1 0 0 1 1 0 3	8 3 2 3 2 0 0 3 0	9 3 2 4 2 0 1 4 0 8	2 1 2 1 4 1 1 2	3 0 5 2 7 0 1 1	17 17 8 14 16 0 0 2 0	AS 0 1 6 8 5 0 0 1 0	TO 4 0 4 6 4 1 1 1 0 0 0 21	ST 1 0 2 1 5 0 0 0 0 0	Blo us 3 0 0 0 0 0 0 0 2 0 0 5	0 0 1 2 0 0 1 0 1 0 1	+/* 0 3 -2 -5 -5 -8 -10 -6 -7	She	ned Ball Re soting By 6 10-15 % 1-1 6 0-0 6 7-19 % 3-3 6 7-16 % 1-4 6 5-6 6 6-15 % 3-5 6 0-3	Period 66.1 100.1
NO. 4 24 3 10 23 13 21 14 5 Tear	. Name Alanna Miche Mallory Heyer Mallory Heyer Amaya Battle Mara Braun Katie Borowic Destinee Obe MirCole Cayte Isabelle Grad Maggie Czina	zz (Min F 29:41 F 36:55 G 34:21 G 35:36 G 30:50 03:40 04:42 14:31	FG M-A 7-13 7-9 4-10 5-13 6-13 0-0 0-1 1-3 0-3	3P M-A 0-0 3-3 0-0 2-3 3-6 0-0 0-0 0-0	M-A 3-6 0-0 0-1 2-2 1-2 0-0 0-0 0-0	0 0 1 0 0 1 1 0 3	8 3 2 3 2 0 0 3 0	9 3 2 4 2 0 1 4 0 8	2 1 2 1 4 1 1 2	3 0 5 2 7 0 1 1	17 17 8 14 16 0 0 2 0	AS 0 1 6 8 5 0 0 1 0	TO 4 0 4 6 4 1 1 1 0 0 21	ST 1 0 2 1 5 0 0 0 0 0	Blo us 3 0 0 0 0 0 0 0 2 0 0 5	0 0 1 2 0 0 1 0 1 5	+/* 0 3 -2 -5 -5 -8 -10 -6 -7	She	sed Ball Resoluting By 16 10-15 14 1-1 1-1 1-1 1-1 1-1 1-1 1-1 1-1 1-1	Period 66.1 100.1
NO. 4 24 3 10 23 13 21 14 5 Tear	. Name Alanna Miche Mallory Heyer Mallory Heyer Amaya Battle Mara Braun Katie Borowic Destinee Obe MirCole Cayte Isabelle Grad Maggie Czina	zz (Min F 29:41 F 36:55 G 34:21 G 35:36 G 30:50 03:40 04:42 14:31	FG M-A 7-13 7-9 4-10 5-13 6-13 0-0 0-1 1-3 0-3	3P M-A 0-0 3-3 0-0 2-3 3-6 0-0 0-0 0-0	M-A 3-6 0-0 0-1 2-2 1-2 0-0 0-0 0-0	0 0 1 0 0 1 1 0 3	8 3 2 3 2 0 0 3 0	9 3 2 4 2 0 1 4 0 8	2 1 2 1 4 1 1 2	3 0 5 2 7 0 1 1	17 17 8 14 16 0 0 2 0	AS 0 1 6 8 5 0 0 1 0	TO 4 0 4 6 4 1 1 1 0 0 21	ST 1 0 2 1 5 0 0 0 0 0	Blo us 3 0 0 0 0 0 0 0 2 0 0 5	0 0 1 2 0 0 1 0 1 5	+/* 0 3 -2 -5 -5 -8 -10 -6 -7	Shell	nad Ball Re soting By 6 10-15 % 1-1 6 0-0 6 3-3 6 7-16 % 1-4 6 5-8 6 6-15 % 3-5 6 0-3 6 30-85 % 8-13	Period 66: 100: 1 100:
NO. 4 24 3 10 23 13 21 14 5 Tear	. Name Alanna Miche Mallory Heyer Mallory Heyer Amaya Battle Mara Braun Katie Borowic Destinee Obe MirCole Cayte Isabelle Grad Maggie Czina	zz (Min F 29:41 F 36:55 G 34:21 G 35:36 G 30:50 03:40 04:42 14:31	FG M-A 7-13 7-9 4-10 5-13 6-13 0-0 0-1 1-3 0-3	3P M-A 0-0 3-3 0-0 2-3 3-6 0-0 0-0 0-0	M-A 3-6 0-0 0-1 2-2 1-2 0-0 0-0 0-0	0 0 1 0 0 1 1 0 3	8 3 2 3 2 0 0 3 0	9 3 2 4 2 0 1 4 0 8	2 1 2 1 4 1 1 2	3 0 5 2 7 0 1 1	17 17 8 14 16 0 0 2 0	AS 0 1 6 8 5 0 0 1 0	TO 4 0 4 6 4 1 1 1 0 0 21	ST 1 0 2 1 5 0 0 0 0 0	Blo us 3 0 0 0 0 0 0 0 2 0 0 5	0 0 1 2 0 0 1 0 1 5	+/* 0 3 -2 -5 -5 -8 -10 -6 -7	Shink FG SP1 FT9 FT9 SP1 FT9 SP1 FT9 SP1 FT9 SP1 FT9 FT9 FT9 FT9 FT9 SP1 FT9	nad Ball Re soting By 6 10-15 % 1-1 6 0-0 6 3-3 6 7-16 % 1-4 6 5-8 6 6-15 % 3-5 6 0-3 6 30-85 % 8-13	Period 66: 100: 1 100:
NO. 4 24 3 10 23 13 21 14 5 Tear	. Name Alanna Miche Mallory Heyer Mallory Heyer Amaya Battle Mara Braun Katie Borowic Destinee Obe MirCole Cayte Isabelle Grad Maggie Czina	zz (Min F 29:41 F 36:55 G 34:21 G 35:36 G 30:50 03:40 04:42 14:31	FG M-A 7-13 7-9 4-10 5-13 6-13 0-0 0-1 1-3 0-3 30-65	3P M-A 0-0 3-3 0-0 2-3 3-6 0-0 0-0 0-1 8-13	M-A 3-6 0-0 0-1 2-2 1-2 0-0 0-0 0-0 0-0	0R 1 0 0 1 0 0 1 1 0 3 7	B 8 3 2 3 2 0 0 3 0 5 26	9 3 2 4 2 0 1 4 0 8 33 3	2 1 2 1 4 1 1 2 1 1 15	3 0 5 2 7 0 1 1 0	17 17 8 14 16 0 0 2 0 0	AS 0 1 6 8 5 0 0 1 0 21 To	TO 4 0 4 6 4 1 1 1 0 0 21 sechn	ST 1 0 2 1 5 0 0 0 0 0 9 ical	8lo 85 3 0 0 0 0 0 0 0 0 5 Four	0 0 1 2 0 0 1 0 1 5	+/* 0 3 -2 -5 -5 -8 -10 -6 -7	Shink FG SP1 FT9 FT9 SP1 FT9 SP1 FT9 SP1 FT9 SP1 FT9 FT9 FT9 FT9 FT9 SP1 FT9	not Bail Re soting By 6 10-15 6 10-11 6 0-0 6 7-19 8 3-3 6 1-2 6 16-15 8 3-5 6 0-3 8 30-85 6 8-13 6 6-11	Period 66: 100: 1 100:
NO. 4 24 3 10 23 13 21 14 5 Tear	. Name Alanna Miche Mallory Heyer Mallory Heyer Amaya Battle Mara Braun Katie Borowic Destinee Obe MirCole Cayte Isabelle Grad Maggie Czina	er (Min F 29:41 F 36:55 G 34:21 G 35:36 G 30:50 03:40 04:42 14:31 09:44	FG M-A 7-13 7-9 4-10 5-13 6-13 0-0 0-1 1-3 0-3 30-65	3P M-A 0-0 3-3 0-0 2-3 3-6 0-0 0-0 0-0	M-A 3-6 0-0 0-1 2-2 1-2 0-0 0-0 0-0 6-11	0R 1 0 0 1 0 0 1 1 0 0 3 7	B 8 3 2 3 2 0 0 3 0 5 26	9 3 2 4 2 0 1 4 0 8 33	2 1 2 1 4 1 1 2 1 1 15	3 0 5 2 7 0 1 1 0	17 17 8 14 16 0 0 2 0 74	AS 0 1 6 8 5 0 0 1 1 0 21 To	TO 4 0 4 6 4 1 1 1 0 0 21 sechn	ST 1 0 2 1 5 0 0 0 0 9 sical	8lo 85 3 0 0 0 0 0 0 0 0 5 Four	0 0 1 2 0 0 1 1 5 Is::N	+/* 0 3 -2 -5 -5 -8 -10 -6 -7	Shink FG SP1 FT9 FT9 SP1 FT9 SP1 FT9 SP1 FT9 SP1 FT9 FT9 FT9 FT9 FT9 SP1 FT9	not Bail Re soting By 6 10-15 6 10-11 6 0-0 6 7-19 8 3-3 6 1-2 6 16-15 8 3-5 6 0-3 8 30-85 6 8-13 6 6-11	Period 66: 100: 1 100:
NO. 4 24 3 10 23 13 21 14 5 Tear	. Name Alarina Miche Mallory Heyer Amaya Battle Mara Braun Katie Borowic Destineo Obe MiCole Caylt Isabelle Grad Maggie Czina m	zz (grant) (gr	Min F 29:41 F 36:55 G 34:21 G 35:36 G 30:50 03:40 04:42 14:31 09:44	FG M-A 7-13 7-9 4-10 5-13 6-13 0-0 0-1 1-3 0-3 30-65	3P M-A 0-0 3-3 0-0 2-3 3-6 0-0 0-0 0-1 8-13	M-A 3-6 0-0 0-1 2-2 1-2 0-0 0-0 0-0 6-11	0R 1 0 0 1 0 0 1 1 0 0 3 7	BR 8 3 2 3 2 0 0 5 5 26 ent	9 3 2 4 2 0 1 4 0 8 33 3	2 1 2 1 4 1 1 1 2 1 1 1 5 1 1 5 1 1 5 1 1 1 1 1 1	7 0 1 1 0 19 19 19 19	17 17 8 14 16 0 0 2 0 0 74	AS 0 1 6 8 5 0 0 1 0 21 To 21 2nd	TO 4 0 4 6 4 1 1 1 0 0 21 sechnological 3rd	ST 1 0 2 1 5 0 0 0 0 9 sical Scool	8lo 85 3 0 0 0 0 0 0 0 2 0 Four	0 0 1 2 0 0 1 1 5 Is::N	+/* 0 3 -2 -5 -5 -8 -10 -6 -7	Shink FG SP1 FT9 FT9 SP1 FT9 SP1 FT9	not Bail Re soting By 6 10-15 6 10-11 6 0-0 6 7-19 8 3-3 6 1-2 6 16-15 8 3-5 6 0-3 8 30-85 6 8-13 6 6-11	Period 66: 100: 1 100:
NO. 4 24 3 10 23 13 21 14 5 Tear Tota	Name Alanna Miche Mallony Heyer Mallony Heyer Amaya Battle Mara Braun Katle Borowic Destinee Obe Micole Cayte Isabelle Grad Maggie Czham	zz (grant) (gr	Min F 29:41 F 36:55 G 34:21 G 35:36 G 30:50 03:40 04:42 14:31 09:44 Minn 7 (1 st 7:3	FG 8-A 7-13 7-9 4-10 5-13 6-13 0-0 0-1 1-3 0-3 30-65 Tu	3P M-A A O O O O O O O O O O O O O O O O O O	MAA 3-6 0-0 0-1 2-2 1-2 0-0 0-0 0-0 0-0 0-0 0-0 0-0 0-0 0-0 0	OR 1 0 0 1 1 0 0 3 7	B 8 3 2 3 2 0 0 5 5 26 ent 26	9 3 2 4 2 0 1 4 0 8 33 33	2 1 2 1 4 1 1 1 2 1 1 1 5 1 1 5 1 1 5 1 1 1 1 1 1	3 0 5 2 7 0 1 1 0	17 17 8 14 16 0 0 2 0 74	AS 0 1 6 8 5 0 0 1 1 0 21 To	TO 4 0 4 6 4 1 1 1 0 0 21 sechn	ST 1 0 2 1 5 0 0 0 0 9 sical	8lo 85 3 0 0 0 0 0 0 0 0 5 Four	0 0 1 2 0 0 1 1 5 Is::N	+/* 0 3 -2 -5 -5 -8 -10 -6 -7	Shink FG SP1 FT9 FT9 SP1 FT9 SP1 FT9	not Bail Re soting By 6 10-15 6 10-11 6 0-0 6 7-19 8 3-3 6 1-2 6 16-15 8 3-5 6 0-3 8 30-85 6 8-13 6 6-11	Period 66: 100: 1 100:
NO. 4 24 3 10 23 13 21 14 5 Tear Tota	Name Alanna Miche Alanna Miche Alanna Miche Alanna Miche Amaya Battile Mara Braun Katie Borowic Destineo Obe Mi'Cole Caylt: Isabele Grad Maggie Czina m als gest lead t Scoring Run	C C C C C C C C C C	Min F 29:41 F 36:55 G 34:21 G 35:36 G 30:50 03:40 04:42 14:31 09:44 Minn 7 (1 st 7:3	FG 8-A 7-13 7-9 4-10 5-13 6-13 0-0 0-1 1-3 0-3 30-65 TT	3P M-A 0-0 3-3 0-0 2-3 3-6 0-0 0-0 0-1 i 8-13	MA 3-6 0-0 0-1 2-2 1-2 0-0 0-0 0-0 0-0 0-0 0-0 0-0 0-0 0-0 0	0 0 1 0 0 1 1 0 3 7	B 3 2 3 2 0 0 5 26 ent 26 44	9 3 2 4 2 0 1 4 0 8 33 33 Minn 21 36	2 1 2 1 2 1 4 1 1 2 1 1 1 2 1 1 1 1 1 1	7 0 1 1 0 19 19 19 19	17 17 8 14 16 0 0 2 0 0 74	AS 0 1 6 8 5 0 0 1 0 21 To 21 2nd	TO 4 0 4 6 4 1 1 1 0 0 21 sechnological 3rd	ST 1 0 2 1 5 0 0 0 0 9 sical Scool	8lo 85 3 0 0 0 0 0 0 0 2 0 Four	0 0 1 2 0 0 1 1 5 Is::N	+/* 0 3 -2 -5 -5 -8 -10 -6 -7	Shink FG SP1 FT9 FT9 SP1 FT9 SP1 FT9	not Bail Re soting By 6 10-15 6 10-11 6 0-0 6 7-19 8 3-3 6 1-2 6 16-15 8 3-5 6 0-3 8 30-85 6 8-13 6 6-11	Period 68.7 100.0 () 38.8 100.0 50 43.8 25.0 83.3 40.0 60.0 () 46.2 61.5 54.5

RV/No. 24 Louisville 86, Kentucky 72 - FINAL

Dec. 11, 2022 • Lexington, Kv. (Rupp Arena)

	CAA					c	Lo 12	uisv	ketbal rille a Rupp - 3 Wom	at K	ent	uck	y		om	clais: I	Pusks	ni Spur	tock-W	Walt. Ang	Game Do Attend	me: 1:00 F ration: 2: lance: 7,9 in, Brian H
ouis	sville - 86		Re	cord: 7-						_									_			
				FG	3P	FT			ınds	Fo		TP	ΔS	то	ST		cks	+/-			ng By P	
NO.	. Name		Min	M-A	M-A	M-A	OR	DR	TOT	PF	FD		č	.0	5	BS	DA	ř	1 st	FG%	8-19	42.19
22	Liz Dixon	F	25:42	5-6	0.0	6-7	3	0	3	4	5	16	2	1	0	1	0	2		3PT%	0-6	0.09
44	Olivia Cochran	F	30:47	3-6	0.0	3-4	1	8	9	1	2	9	1	1	1	1	0	3		FT%	5-5	1009
3	Chrislyn Carr	G	29:12	3-13	0-5	0-0	0	2	2	3	0	6	4	4	0	0	0	13	2 nd	FG%	8-14	57.19
10	Hailey Van Lith	G	39:41	4-16	0-6	13-15	0	5	5	3	11	21	4	6	1	1	2	14		3PT%	1-5	20.09
24	Morgan Jones	G	23:59	5-7	0-0	2-2	7	1	8	2	1	12	1	3	1	4	0	9		FT%	4-5	809
40	Josie Williams		04:41	1-2	0-1	0.0	0	1	1	0	0	2	0	0	0	0	0	-1	ged	FG%	4-13	30.81
13	Merissah Russell		16:46	2.4	1-3	1-1	1	6	7	3	2	6	2	0	0	0	0	14	1	3PT%	0.2	0.09
2	Nyla Harris		10:35	3-3	0-0	0-0	1	0	1	2	1	6	0	1	0	0	0	17		FT%	11-14	78.69
5	Mykasa Robinson		18:37	0.2	0.0	8-10	0	0	0	3	5	8	0	0	1	1	1	-1	ath	FR%	6.13	46.29
ear	m						5	3	8			0		0					1.	3PT%	0-2	0.09
Tota	nis			26-59	1-15	33-39	18	26	44	21	27	86	14	16	4	8	3	14		FT%	13-15	86.79
						•	_			_		_	Te	ochn	ical	Foul	s-N	ONE	GM	FG%	26-59	44.19
																			11	3PT%	1-15	6.79
																				FT%	33-39	84.69
																			_	Dead	Ball Reb	unds: 3.
ent	ucky - 72		Re	cord: 7-	2																-	
				FG	3P	FT	Re	bou	nds	Fo		TP	ΔS	то	ет	Blo	cks	+/-			ng By P	
	. Name		Min	M-A	M-A	M-A	8	DR	TOT	PF	FD	:	ł	2	5	DS	BA	41-	1 st	FG%	5-14	35.79
NO.	Adebola Adeveve	F	13:59	1-4	0.0	1-2	0	1	1	1	2	3	0	0	0	0	1	-1	1	3PT%	2-6	33.39
25							2	3	5	4	3	20	5	2	1	1	3	-15	1	FT%	2.4	
	Robyn Benton	G	29:55	8-18	2-5	2-5																509
	Robyn Benton Blair Green	G	22:32	1-6	2-5 0-1	1-2	0	0	0	3	3	3	0	1	0	0	0	-15	2 nd	FG%	5-19	
25 1	Robyn Benton									3	3	3	0	1	0	0			2 nd			26.31
25 1 5 11	Robyn Benton Blair Green	G	22:32	1-6	0-1	1-2	0	0	0								0	-15	2 nd	FG%	5-19	26.39 0.09 509
25 1	Robyn Benton Blair Green Jada Walker	G	22:32 28:02	1-6	0-1 1-3	1-2	0	0	0	5	1	3	6	3	1	0	0	-15 -9	Ī	FG% 3PT%	5-19 0-2	26.39

	LOU	UK	Points from	LOU	HK	Peri		_			
Biggest lead	22 (3rd 6:19)	0 (1st 10:00)	Turnovers	14	14			2nd			
Best Scoring Run	8(2 nd 6:30)	8(3 rd 2:55)	Paint	38	38	_	-				
Lead Changes		0	Second Chance	19	22	LOU	21	21	19	25	86
Times Tied	-)	Fast Breaks	2	6	UK	.,		22	ne.	72
Time with Lead	39:43	00:00	Bench	22	25	OK	14		22	23	12

2022-23 GAME-BY-GAME BOX SCORES

10 MURRAY STATE 51, KENTUCKY 44 - FINAL

Dec. 16, 2022 • Lexington, Ky. (Memorial Coliseum) Dec. 18, 2022 • Lexington, Ky. (Memorial Coliseum)

NC	244						2162	ray :	St. a	at K	ent	uck	y								Atten	uration: 1.5 dance: 3,17
	ıv St 51		Po-	cord: 6-													ome	dalls: C	ina Cr	oss, Felici	is Grinter,	Talisa Gree
	iy 51 51		-	FG	3P	FT	Rel	bour	ıds	For	ıls					Blo	cks		г	Shootii	na By P	eriod
NO.	Name		Min	M-A	M-A	M-A	OR	DR '	тот	PF	FD	TP	AS	то	ST	85	DA	+/-	112	FG%	6-14	42.9%
13	Jaidah Black	F	16:23	1-5	0.0	1-2	1	6	7	1	2	3	0	1	2	0	1	4		3PT%	2-3	66.7%
31	Katelyn Young	F	26:42	5-11	1-1	3-4	2	5	7	4	5	14	0	3	0	1	1	1		FT%	0.0	0%
2	Jordyn Hughes	G	32:40	6-8	3-4	0.0	0	1	1	0	1	15	2	1	0	0	0	8	200	FG%	4-13	30.8%
14	Macey Turley	G	35:04	0-14	0-1	2.2	5	3	8	1	1	2	5	2	0	0	4	10	1	3PT%	0-2	0.0%
21	Bria Sanders-Wo	oods G	36:22	3-7	0-1	1-2	1	2	3	0	2	7	1	4	1	0	1	8		FT%	3-6	50%
22	Hannah McKay		28:44	3-9	1-3	1-2	1	3	4	5	3	8	1	2	1	0	0	4	3rd	FG%	4-16	25.0%
11	Cayson Conner		07:01	0-0	0-0	0.0	0	2	2	2	1	0	0	2	0	0	0	-5	П	3PT%	2-3	66.7%
15	Fruzsina Horvath	h	01:16	0-1	0-0	0-0	0	1	1	0	0	0	0	1	0	0	0	-1	1	FT%	0.0	0%
32	Alexis Burpo		15:48	0-0	0.0	2-4	1	3	4	0	2	2	1	1	1	0	0	6	ath	FG%	4-12	33.3%
Tear	n						3	2	5			0		0					1.	3PT%	1-2	50.0%
Tota	ls			18-55	5-10	10-16	14	28	42	13	17	51	10	17	5	1	7	7		FT%	7-10	70%
							•			•			Te	echn	ical	Foul	k-N	ONE	GN	FG%	18-55	32.7%
																			1	3PT%	5-10	50.0%
																				FT%	10-16	62.5%
Centu	icky - 44		Re	ord: 7-		ET	Dahr	und	- 11	Eoul	- 1		_	_	_	Dio	-be		_			
	ncky - 44 Name		Re	FG M-A	3P M-A		Rebo			Foul		TP .	AS	то	ST	Bloo	iks BA	+/-	ınt		ng By P 3-13	
NO.	Name Nyah Leveretter	F	Min 18:58	FG M-A 1-4	3P M-A 0-0	M-A 0-0	3 2	R TO	т :	PF F	o 1	2	0	0	1	2	0	-3	1st	Shootii FG% 3PT%	ng By P 3-13 0-4	eriod 23.1% 0.0%
NO. 21 1	Name Nyah Leveretter Robyn Benton	G	Min 18:58 35:16	FG M-A 1-4 7-15	3P M-A 0-0 1-6	M-A 0-0 0-0	3 2 0 2	R TC	T 1	PF F	0 1	2	0 2	0	1 1	2	0 0	-3	ľ	Shootii FG% 3PT% FT%	ng By P 3-13 0-4 1-2	eriod 23.1% 0.0% 50%
NO. 21 1 5	Name Nyah Leveretter Robyn Benton Blair Green	G	Min 18:58 35:16 13:52	FG M-A 1-4 7-15 1-3	3P M-A 0-0 1-6 0-1	M-A 0-0 0-0 0-0	3 2 0 2 0 1	R TC	T 1	1 0	0 1	2 15 2	0 2 0	0 3 1	1 1 1	2 0 0	0 0 0	·7 ·2	ľ	Shootii FG% 3PT% FT%	ng By P 3-13 0-4 1-2 5-15	23.1% 0.0% 50% 33.3%
NO. 21 1 5	Name Nyah Leveretter Robyn Benton Blair Green Jada Walker	G G	Min 18:58 35:16 13:52 35:00	FG M-A 1-4 7-15 1-3 2-10	3P M-A 0-0 1-6 0-1 0-3	M-A 0-0 0-0 0-0	3 2 0 2 0 1 0 4	8 TC	T 1	1 0	1 1	2 15 2 4	0 2 0 0	0 3 1 7	1 1 1 3	2 0 0	80000	-3 -7 -2 -11	ľ	Shootii FG% 3PT% FT% FG% 3PT%	ng By P 3-13 0-4 1-2 5-15 2-4	23.1% 0.0% 50% 33.3% 50.0%
NO. 21 1 5 11 22	Name Nyah Leveretter Robyn Benton Blair Green Jada Walker Maddie Scherr	G	Min 18:58 35:16 13:52 35:00 35:36	FG M-A 1-4 7-15 1-3 2-10 3-13	3P M-A 0-0 1-6 0-1 0-3 1-6	M-A 0-0 0-0 0-0 0-0	3 2 0 2 0 1 0 4 2 3	R TO	T 1	1 0 1 1 2 1 3 1 2 2	1 1	2 15 2 4 7	0 2 0 0 3	0 3 1 7	1 1 1 3 3	2 0 0 1 2	800000	3 -7 -2 -11 -6	200	Shootii FG% 3PT% FT% FG% 3PT% FT%	3-13 0-4 1-2 5-15 2-4 1-2	23.1% 0.0% 50% 33.3% 50.0%
NO. 21 1 5 11 22 13	Name Nyah Leveretter Robyn Benton Blair Green Jada Walker Maddie Scherr Ajae Petty	G G G	Min 18:58 35:16 13:52 35:00 35:36 20:41	FG M-A 1-4 7-15 1-3 2-10 3-13 5-9	3P M-A 0-0 1-6 0-1 0-3 1-6 0-0	M-A 0-0 0-0 0-0 0-0 1-2	3 2 0 2 0 1 0 4 2 3 4 5	R TO	r	PF F	0 1	2 15 2 4 7	0 2 0 0 3	0 3 1 7 2	1 1 3 3 1	2 0 0 1 2 2	0 0 0 0 0 1	3 7 2 11 6 4	200	Shootii FG% 3PT% FT% FG% 3PT% FT%	ng By P 3-13 0-4 1-2 5-15 2-4 1-2 4-14	eriod 23.1% 0.0% 50% 33.3% 50.0% 50% 28.6%
NO. 21 1 5 11 22 13 25	Name Nyah Leveretter Robyn Benton Blair Green Jada Walker Maddle Scherr Ajae Petty Adebola Adeyeye	G G G	Min 18:58 35:16 13:52 35:00 35:36 20:41 10:55	FG M-A 1-4 7-15 1-3 2-10 3-13 5-9 0-0	3P M-A 0-0 1-6 0-1 0-3 1-6 0-0 0-0	M-A 0 0-0 0-0 0-0 0-0 1-2 0-0	3 2 0 2 0 1 0 4 2 3 4 5	R TO	et 1	PF F 1 0 1 1 2 1 3 1 2 2 1 1 4 2	0 1	2 15 2 4 7 11	0 2 0 0 3 0	0 3 1 7 2 2	1 1 1 3 3 1	2 0 0 1 2 2	0 0 0 0 0 1 0	3 -7 -2 -11 -6 -4 0	200	Shooti FG% 3PT% FT% 3PT% FT% FG% 3PT%	ng By P 3-13 0-4 1-2 5-15 2-4 1-2 4-14 0-5	eriod 23.1% 0.0% 50% 33.3% 50.0% 50% 28.6% 0.0%
NO. 21 1 5 11 22 13 25 34	Name Nyah Leveretter Robyn Benton Blair Green Jada Walker Maddie Scherr Ajae Petty Adebola Adeyeye Emma King	G G G G	Min 18:58 35:16 13:52 35:00 35:36 20:41 10:55 08:14	FG M-A 1-4 7-15 1-3 2-10 3-13 5-9 0-0 0-2	3P M-A 0-0 1-6 0-1 0-3 1-6 0-0 0-0 0-1	M-A (0-0 0-0 0-0 0-0 1-2 0-0	3 2 0 2 0 1 0 4 2 3 4 5 1 1	R TC	et 1	1 0 1 2 2 3 2 2 1 4 2 1 0	b 1	2 15 2 4 7 11 0	0 2 0 0 3 0 0	0 3 1 7 2 2 0	1 1 1 3 3 1 0	2 0 0 1 2 2 0 0	0 0 0 0 0 1 0	3 7 2 11 6 4 0 0	2 nd	Shooti FG% 3PT% FG% 3PT% FT% FG% 3PT% FG% 3PT%	3-13 0-4 1-2 5-15 2-4 1-2 4-14 0-5 0-0	23.1% 0.0% 50% 33.3% 50.0% 50% 28.6% 0.0%
NO. 21 1 5 11 22 13 25 34 3	Name Nyah Leveretter Robyn Benton Blair Green Jada Walker Maddie Scherr Ajae Petty Adebola Adeyeye Emma King Kennedy Cambri	G G G G	Min 18:58 35:16 13:52 35:00 35:36 20:41 10:55 08:14 16:49	FG M-A 1-4 7-15 1-3 2-10 3-13 5-9 0-0 0-2 1-2	3P M-A 0-0 1-6 0-1 0-3 1-6 0-0 0-0 0-1 0-0	M-A (0-0 0-0 0-0 0-0 1-2 0-0 0-0	0 2 3 4 5 1 1 1 0 2 0 2 0 2	R TC		PF F 1 0 1 1 2 1 3 5 2 2 1 1 4 2 1 0	D 1	2 15 2 4 7 11 0	0 2 0 0 3 0 0 2 3	0 3 1 7 2 2 0 0	1 1 1 3 3 1 0 0	2 0 0 1 2 2 0 0	0 0 0 0 0 1 0 0 0	3 -7 -2 -11 -6 -4 0 0	2 nd	Shooti FO% SPT% FT% FO% SPT% FO% SPT% FO% FO%	ng By P 3-13 0-4 1-2 5-15 2-4 1-2 4-14 0-5 0-0 8-18	23.1% 0.0% 50% 33.3% 50.0% 50% 28.6% 0.0% 0%
NO. 21 1 5 11 22 13 25 34 3	Name Nyah Leveretter Robyn Benton Blair Green Jada Walker Maddie Scherr Ajae Petty Adebola Adeyeye Emma King Kennedy Cambri Eniya Russell	G G G G	Min 18:58 35:16 13:52 35:00 35:36 20:41 10:55 08:14 16:49 03:06	FG M-A 1-4 7-15 1-3 2-10 3-13 5-9 0-0 0-2 1-2 0-2	3P M-A 0-0 1-6 0-1 0-3 1-6 0-0 0-0 0-1 0-0 0-0	M-A (0-0 0-0 0-0 0-0 1-2 0-0 0-0 1-2	3 2 0 2 0 1 0 4 2 3 4 5 1 1 0 2 0 2	R TC		2 2 2 2 1 1 1 0 1 0 1 0 1 0 1 0 1 0 1 0	11 11 11 11 11 11 11 11 11 11 11 11 11	2 15 2 4 7 11 0 0 2	0 2 0 0 3 0 0 2 3 0	0 3 1 7 2 2 0 0	1 1 1 3 3 1 0 0	2 0 0 1 2 2 0 0 0	0 0 0 0 1 0 0 0	3 -7 -2 -11 -6 -4 0 0 1	2 nd	Shooti FG% 3PT% FT% FG% 3PT% FG% 3PT% FG% 3PT% FG% 3PT%	ng By P 3-13 0-4 1-2 5-15 2-4 1-2 4-14 0-5 0-0 8-18 0-4	23.1% 0.0% 50% 33.3% 50.0% 50% 28.6% 0.0% 0%
NO. 21 1 5 11 22 13 25 34 3 4 2	Name Nyah Leveretter Robyn Benton Blair Green Jada Walker Maddie Scherr Ajae Petty Adebola Adeyey Emma King Kennedy Cambri Eniya Russell Saniah Tyler	G G G G	Min 18:58 35:16 13:52 35:00 35:36 20:41 10:55 08:14 16:49	FG M-A 1-4 7-15 1-3 2-10 3-13 5-9 0-0 0-2 1-2	3P M-A 0-0 1-6 0-1 0-3 1-6 0-0 0-0 0-1 0-0	M-A (0.0) 0-0 (0.0) 0-0 (0.0) 1-2 (0.0) 1-2 (0.0)	3 2 0 2 0 1 0 4 2 3 4 5 1 1 0 2 0 0	R TO	1 1 1 1 1 1 1 1 1 1 1 1 1 1 1 1 1 1 1	PF F 1 0 1 1 2 1 3 5 2 2 1 1 4 2 1 0	11 11 11 11 11 11 11 11 11 11 11 11 11	2 15 2 4 7 11 0 0 2 1	0 2 0 0 3 0 0 2 3	0 3 1 7 2 2 0 0 1 0	1 1 1 3 3 1 0 0	2 0 0 1 2 2 0 0	0 0 0 0 0 1 0 0 0	3 -7 -2 -11 -6 -4 0 0	2 nd	Shooti FG% 3PT% FT% FG% 3PT% FG% 3PT% FG% 3PT% FG% 3PT% FG%	ng By P 3-13 0-4 1-2 5-15 2-4 1-2 4-14 0-5 0-0 8-18 0-4 0-0	23.1% 0.0% 50% 33.3% 50.0% 50.0% 0.0% 0.0% 0.0% 0.0%
NO. 21 1 5 11 22 13 25 34 3 4 2	Name Nyah Leveretter Robyn Benton Blair Green Jada Walker Maddle Scherr Ajae Petty Adebola Adeyey Emma King Kennedy Cambri Eniya Russell Saniah Tyler	G G G G	Min 18:58 35:16 13:52 35:00 35:36 20:41 10:55 08:14 16:49 03:06	FG M-A 1-4 7-15 1-3 2-10 3-13 5-9 0-0 0-2 1-2 0-2 0-0	3P 8-A 0-0 1-6 0-1 0-3 1-6 0-0 0-0 0-1 0-0 0-0	M-A 0 0-0 0-0 0-0 0-0 1-2 0-0 1-2 0-0	3 2 0 2 0 1 0 4 2 3 4 5 1 1 0 2 0 0 0 0	R TO	97 3 2 2 3 4 4 4 4 4 5 7 7 8 7 8 7 8 7 8 7 8 7 8 7 8 7 8 7 8	2 2 2 2 2 2 2 2 1 1 1 0 1 0 1 0 1 0 1 0	11 11 11 11 11 11 11 11 11 11 11 11 11	2 115 2 4 7 7 111 0 0 2 1 0	0 2 0 0 3 0 0 2 3 0 0	0 3 1 7 2 2 0 0 1 0	1 1 1 3 3 1 0 0 0	2 0 0 1 2 2 0 0 0 0 0	0 0 0 0 0 1 0 0 0 0	3 -7 -2 -11 -6 -4 0 0 1 -2 -1	2 nd	Shooti FG% 3PT% FG% 3PT% FG% 3PT% FG% 3PT% FG% 3PT% FG% 1FG%	ng By P 3-13 0-4 1-2 5-15 2-4 1-2 4-14 0-5 0-0 8-18 0-4 0-0 20-80	23.1% 0.0% 50% 33.3% 50.0% 50.0% 0.0% 0.0% 0.0% 0.0% 0.0% 0
NO. 21 1 5 11 22 13 25 34 3 4 2	Name Nyah Leveretter Robyn Benton Blair Green Jada Walker Maddle Scherr Ajae Petty Adebola Adeyey Emma King Kennedy Cambri Eniya Russell Saniah Tyler	G G G G	Min 18:58 35:16 13:52 35:00 35:36 20:41 10:55 08:14 16:49 03:06	FG M-A 1-4 7-15 1-3 2-10 3-13 5-9 0-0 0-2 1-2 0-2	3P 8-A 0-0 1-6 0-1 0-3 1-6 0-0 0-0 0-1 0-0 0-0	M-A 0 0-0 0-0 0-0 0-0 1-2 0-0 1-2 0-0	3 2 0 2 0 1 0 4 2 3 4 5 1 1 0 2 0 0	R TO	97 3 2 2 3 4 4 4 4 4 5 7 7 8 7 8 7 8 7 8 7 8 7 8 7 8 7 8 7 8	2 2 2 2 1 1 1 0 1 0 1 0 1 0 1 0 1 0 1 0	11 11 11 11 11 11 11 11 11 11 11 11 11	2 115 2 4 7 7 111 0 0 2 1 0	0 2 0 0 3 0 0 2 3 0 0	0 3 1 7 2 2 0 0 1 0 0	1 1 1 3 3 1 0 0 0 0	2 0 0 1 2 2 0 0 0 0 7	0 0 0 0 0 0 1 0 0 0 0	-3 -7 -2 -11 -6 -4 0 0 1 -2 -1	2 nd	Shooti FG% SPT% FG% SPT% FG% SPT% FG% SPT% FG% SPT% FG% SPT% FG% SPT%	3-13 0-4 1-2 5-15 2-4 1-2 4-14 0-5 0-0 8-18 0-4 0-0 20-80 2-17	23.1% 0.0% 50% 33.3% 50.0% 50% 28.6% 0.0% 0.0% 0.0% 0.0%
NO. 21 1 5 11 22 13 25 34 3 4 2	Name Nyah Leveretter Robyn Benton Blair Green Jada Walker Maddle Scherr Ajae Petty Adebola Adeyey Emma King Kennedy Cambri Eniya Russell Saniah Tyler	G G G G	Min 18:58 35:16 13:52 35:00 35:36 20:41 10:55 08:14 16:49 03:06	FG M-A 1-4 7-15 1-3 2-10 3-13 5-9 0-0 0-2 1-2 0-2 0-0	3P 8-A 0-0 1-6 0-1 0-3 1-6 0-0 0-0 0-1 0-0 0-0	M-A 0 0-0 0-0 0-0 0-0 1-2 0-0 1-2 0-0	3 2 0 2 0 1 0 4 2 3 4 5 1 1 0 2 0 0 0 0	R TO	97 3 2 2 3 4 4 4 4 4 5 7 7 8 7 8 7 8 7 8 7 8 7 8 7 8 7 8 7 8	2 2 2 2 2 2 2 2 1 1 1 0 1 0 1 0 1 0 1 0	11 11 11 11 11 11 11 11 11 11 11 11 11	2 115 2 4 7 7 111 0 0 2 1 0	0 2 0 0 3 0 0 2 3 0 0	0 3 1 7 2 2 0 0 1 0	1 1 1 3 3 1 0 0 0 0	2 0 0 1 2 2 0 0 0 0 7	0 0 0 0 0 0 1 0 0 0 0	-3 -7 -2 -11 -6 -4 0 0 1 -2 -1	2 nd	Shooti FG% 3PT% FT% 3PT% FG% 3PT% FG% 3PT% FG% 3PT% FG% 3PT% FT% FG% 3PT% FT%	ng By P 3-13 0-4 1-2 5-15 2-4 1-2 4-14 0-5 0-0 8-18 0-4 0-0 20-60 2-17 2-4	23.1% 0.0% 50% 33.3% 50.0% 50% 0.0% 0.0% 0.0% 0.0%
NO. 21 1 5 11 22 13 25 34 3 4 2 Tear	Name Nyah Leveretter Robyn Benton Blair Green Jaida Walker Maddie Scherr Ajaie Petry Adebola Adeyey Emma King Kennedy Cambr Enjay Russell Saniah Tyler	G G G G G M G M G M G M G M G M G M G M	Min 18:58 35:16 13:52 35:00 35:36 20:41 10:55 08:14 16:49 03:06 01:33	FG M-A 1-4 7-15 1-3 2-10 3-13 5-9 0-0 0-2 1-2 0-2 0-0	3P M-A 0-0 1-6 0-1 0-3 1-6 0-0 0-0 0-0 0-0 0-0 0-0 0-0 0-0 0-0 0	M-A 0 0-0 0-0 0-0 0-0 1-2 0-0 0-0 1-2 0-0 1-2 0-0	3 2 0 2 0 1 0 4 5 1 1 1 1 0 2 0 0 0 0 0 0 1 2 1 1 2 0	R TO	17 1 1 1 1 1 1 1 1 1 1 1 1 1 1 1 1 1 1	PF F F F F F F F F F F F F F F F F F F	3 4	2 115 2 4 7 111 0 0 2 1 0 0	0 2 0 0 3 0 0 2 3 0 0 0	0 3 1 7 2 2 0 0 1 0 0 0	1 1 1 3 3 1 0 0 0 0 0	2 0 0 1 2 2 0 0 0 0 0 7 Foul	0 0 0 0 0 0 1 0 0 0 0	-3 -7 -2 -11 -6 -4 0 0 1 -2 -1	2 nd	Shooti FG% 3PT% FT% 3PT% FG% 3PT% FG% 3PT% FG% 3PT% FG% 3PT% FT% FG% 3PT% FT%	ng By P 3-13 0-4 1-2 5-15 2-4 1-2 4-14 0-5 0-0 8-18 0-4 0-0 20-60 2-17 2-4	23.1% 0.0% 50% 50.0% 50.0% 50.0% 0.0% 0.0% 0
NO. 21 1 5 11 22 13 25 34 3 4 2 Tear	Name Nyah Leveretter Robyn Benton Blair Green Jaida Walker Maddie Scherr Ajaie Petry Adebola Adeyey Emma King Kennedy Cambr Enjay Russell Saniah Tyler	G G G G	Min 18:58 35:16 13:52 35:00 35:36 20:41 10:55 08:14 16:49 03:06 01:33	FG M-A 1-4 7-15 1-3 2-10 3-13 5-9 0-0 0-2 1-2 0-2 0-0 20-60	3P 8-A 0-0 1-6 0-1 0-3 1-6 0-0 0-0 0-1 0-0 0-0	MA 0-0 0-0 0-0 0-0 0-0 1-2 0-0 1-2 0-0 1-2 0-0 0-0 0-0 0-0 0-0 0-0 0-0 0-0 0-0 0	3 2 0 2 0 1 0 4 2 3 4 5 1 1 0 2 0 0 0 0	R TO	97 3 2 2 3 4 4 4 4 4 5 7 7 8 7 8 7 8 7 8 7 8 7 8 7 8 7 8 7 8	PF F F F F F F F F F F F F F F F F F F	0 1 1 1 1 1 1 1 1 1 1 1 1 1 1 1 1 1 1 1	2 115 2 4 7 111 0 0 2 1 0 0	0 2 0 0 3 0 0 2 3 0 0 0 7	0 3 1 7 2 2 0 0 1 0 0 0 1 1 6 1 6	1 1 1 1 3 3 3 1 0 0 0 0 0	2 0 0 1 2 2 0 0 0 0 0 7 Foul	0 0 0 0 0 0 1 0 0 0 0	-3 -7 -2 -11 -6 -4 0 0 1 -2 -1	2 nd	Shooti FG% 3PT% FT% 3PT% FG% 3PT% FG% 3PT% FG% 3PT% FG% 3PT% FT% FG% 3PT% FT%	ng By P 3-13 0-4 1-2 5-15 2-4 1-2 4-14 0-5 0-0 8-18 0-4 0-0 20-60 2-17 2-4	23.1% 0.0% 50% 50.0% 50.0% 50.0% 0.0% 0.0% 0
NO. 21 1 5 11 22 13 25 34 2 Tear	Name Nyah Laveretter Robyn Benton Bislar Green Jada Walker Maddie Scherr Agiae Petty Adebola Adergys Emma King Kennedy Cambri Eniya Russell Saniah Tyler In Issell	G G G G G G G G G G G G G G G G G G G	Min 18:58 35:16 13:52 35:00 35:36 20:41 10:55 08:14 16:49 03:06 01:33	FG M-A 1-4 7-15 1-3 2-10 3-13 5-9 0-0 0-2 1-2 0-2 0-0 20-60	3P 8-A 0-0 1-6 0-1 0-3 1-6 0-0 0-0 0-0 0-0 0-0 0-0 0-0 0	MA 0-0 0-0 0-0 0-0 0-0 1-2 0-0 1-2 0-0 1-2 0-0 0-0 0-0 0-0 0-0 0-0 0-0 0-0 0-0 0	3 2 0 2 0 1 0 4 5 1 1 1 1 0 2 0 0 0 0 0 1 1 2 1 1 2 0 0 1 1 2 1 1 2 0 0 0 0	R TO :	IT I	1 (1 1 1 2 1 2 2 2 2 2 2 2 2 2 2 2 2 2 2	0 1 1 1 1 1 1 1 1 1 1 1 1 1 1 1 1 1 1 1	2 15 2 4 7 7 11 0 0 2 1 0 0 4 4 4 7 7 11 0 0 0 4 4 4 4 7 7	0 2 0 0 3 0 0 2 3 0 0 0 To	0 3 1 7 2 2 0 0 0 1 0 0 0 16 echnological 4	1 1 1 3 3 3 1 0 0 0 0 0 10 ical	2 0 0 1 2 2 0 0 0 0 7 Foul	0 0 0 0 0 0 1 0 0 0 0	-3 -7 -2 -11 -6 -4 0 0 1 -2 -1	2 nd	Shooti FG% 3PT% FT% 3PT% FG% 3PT% FG% 3PT% FG% 3PT% FG% 3PT% FT% FG% 3PT% FT%	ng By P 3-13 0-4 1-2 5-15 2-4 1-2 4-14 0-5 0-0 8-18 0-4 0-0 20-60 2-17 2-4	23.1% 0.0% 50% 50.0% 50.0% 50.0% 0.0% 0.0% 0
NO. 21 1 5 11 22 13 25 34 3 4 2 Tear Tota	Name Nyah Laveretter Robyn Benton Bislar Green Jada Walker Maddie Scherr Agiae Petty Adebola Adergys Emma King Kennedy Cambri Eniya Russell Saniah Tyler In Issell	G G G G G G G G G G G G G G G G G G G	Min 18:58 35:16 13:52 35:00 35:36 20:41 10:55 08:14 16:49 03:06 01:33	FG M-A 1-4 7-15 1-3 2-10 3-13 5-9 0-0 0-2 1-2 0-2 0-0 0-0 2-1 2-2 0-60 PG Turn Pai	3P 8-A 0-0 1-6 0-1 0-3 1-6 0-0 0-0 0-0 0-0 0-0 0-0 0-0 0	MA 0-0 0-0 0-0 0-0 0-0 1-2 0-0 1-2 0-0 1-2 0-0 0-0 0-0 0-0 0-0 0-0 0-0 0-0 0-0 0	3 2 0 2 0 1 0 4 2 3 4 5 1 1 1 2 0 2 1 1 1 2 1 1 2 1 1 2 1 1 2 1 1 2 1 1 2 1 1 2 1 1 2 1 1 2 1 1 2 1 1 1 1 2 1 1 1 1 2 1 1 1 1 2 1 1 1 1 2 1 1 1 1 2 1	2	IK 9 9 30 8	PF F F F F F F F F F F F F F F F F F F	0 1 1 1 1 1 1 1 1 1 1 1 1 1 1 1 1 1 1 1	2 15 2 4 7 7 11 0 0 2 1 0 0 44 4 7	0 2 0 0 3 0 0 2 3 0 0 0 To	0 3 1 7 2 2 0 0 0 1 0 0 0 16 echnological 4	1 1 1 3 3 3 1 0 0 0 0 0 10 ical	2 0 0 1 2 2 0 0 0 0 0 7 Foul	0 0 0 0 0 0 1 0 0 0 0	-3 -7 -2 -11 -6 -4 0 0 1 -2 -1	2 nd	Shooti FG% 3PT% FT% 3PT% FG% 3PT% FG% 3PT% FG% 3PT% FG% 3PT% FT% FG% 3PT% FT%	ng By P 3-13 0-4 1-2 5-15 2-4 1-2 4-14 0-5 0-0 8-18 0-4 0-0 20-60 2-17 2-4	23.1% 0.0% 50% 50.0% 50.0% 50.0% 0.0% 0.0% 0
NO. 21 1 5 11 22 13 25 34 2 Tear Tota	Name Nyah Leveretter Robyn Benton Blair Green Jada Walker Maddle Scherr Ajae Petty Adebbia Adeyey Emma King Kennedy Cambri Eniya Russell Saniah Tyler n lest lead 9 (Scoring Run 9 9	G G G G G G G G G G G G G G G G G G G	Min 18:58 35:16 13:52 35:00 35:36 20:41 10:55 08:14 16:49 03:06 01:33	FG M-A 1-4 7-15 1-3 2-10 0-0 0-2 1-2 0-2 0-0 2 20-60 Point Full Fall Fall Fall Fall Fall Fall Fall	3P 8-A 0-0 1-6 0-1 0-3 1-6 0-0 0-0 0-0 0-0 0-0 0-0 0-0 0	MA 000 000 000 000 000 11-2 000 000 12-2 000 000 12-2 000 000 000 000 000 000 000 000 000	3 2 0 2 0 0 1 0 4 2 3 4 5 1 1 1 2 0 2 1 1 1 2 1 1 1 2 1 1 2 1 1 1 2 1 1 1 2 1 1 1 2 1 1 1 2 1 1 1 2 1 1 1 2	R TO 1 1 1 1 1 1 1 1 1 1 1 1 1 1 1 1 1 1	ит в в в в в в в в в в в в в в в в в в в	1 (1 1 1 2 1 2 2 2 2 2 2 2 2 2 2 2 2 2 2	0 1 1 1 1 1 1 1 1 1 1 1 1 1 1 1 1 1 1 1	2 15 2 4 7 7 111 0 0 2 1 0 0 44 4 4 4 4 1 1 1 1 1 1 1 1 1 1 1	0 2 0 0 3 0 0 2 3 0 0 To	0 3 1 7 2 2 0 0 0 1 1 0 0 0 16 schn	1 1 1 3 3 3 1 0 0 0 0 0 0 10 lical	2 0 0 1 2 2 0 0 0 0 7 Foul	0 0 0 0 0 0 1 0 0 0 0	-3 -7 -2 -11 -6 -4 0 0 1 -2 -1	2 nd	Shooti FG% 3PT% FT% 3PT% FG% 3PT% FG% 3PT% FG% 3PT% FG% 3PT% FT% FG% 3PT% FT%	ng By P 3-13 0-4 1-2 5-15 2-4 1-2 4-14 0-5 0-0 8-18 0-4 0-0 20-60 2-17 2-4	23.1% 0.0% 50% 50.0% 50.0% 50.0% 0.0% 0.0% 0

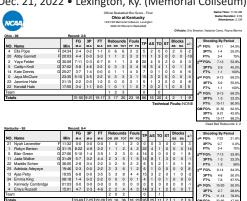


NR/RV FLORIDA GULF COAST 69, KENTUCKY 63 - FINAL

NC	ZAA,						F 2/10/	GC 22 Me	ketball U at I morial i I Wom	Kei	ntuc	ky									ration: fance: I
GCU	J - 69		Re	cord: 9-	2												Omcis	ac Keu	in Pethael, Krasa	in Bell, Tim	othy Gr
				FG	3P	FT	Re	bou	nds	Fo	uls	ΤP	AS	TO	ST	Bk	ocks		Shooti	ng By P	eriod
NO.	Name		Min	M-A	M-A	M-A	on		TOT	PF	FD	IP	AS	10	51	85	DA	+/-	1 st FG%	8-16	50.
1	Alyza Winstor			4-9	0.2	6-8	1	2	3	1	4	14	0	4	1	0	0	4	3PT%	2-9	22.
			21:17	2-5	0.2	1-2	1	4	5	3	1	5	2	3	0	0	1	8	FT%	0-0	
4	Tishara Morel		27:43	4-10	1-3	3-4	0	5	5	4	5	12	0	2	1	0	1	5	2 nd FG%	6-15	40.
	Sha Carter	G		6-12	2-4	2-2	2	1	3	2	6	16	6	2	1	0	1	3	3PT%	4-8	50.
	Emma List	G		0.0	0.0	0-0	0	1	1	5	1	0	1	2	0	0	0	3	FT%	3-4	7
	Kaela Webb		23:53	4-9	2-7	3-3	0	4	4	3	2	13	2	2	0	0	-1	4	3rd FG%	5-13	38.
	Maddie Anten	ucci	13:55	1-4	1-3	0-0	1	1	2	0	0	3	2	0	1	1	0	3	3PT%	2-6	33.
	Uju Ezeudu		04:49	0.2	0-1	0-0	0	0	0	0	0	0	0	0	0	0	1	-8	FT%	2-3	66.
	Brylee Bartrar		11:07	2-3	2.2	0-0	1	2	3	0	0	6	2	1	0	0	1	1	4th FG%	4-11	36.
	Kierra Adams		13:01	0-1	0-1	0-0	0	0	0	2	1	0	1	1	0	2	0	7	3PT%	0-2	0.
Tear							1	2	3			0		2					FT%	10-12	83.
Tota	ıls			23-55	8-25	15-19	7	22	29	20	20	69	16	19	4	3	6	6	GM FG%	23-55	41.
													Te	echn	ical	Fou	ls::N	ONE	3PT%	8-25	32
																			Dead	Ball Rebi	punds
Centu	acky - 63		Re	cord: 7-	4 3P	FT	Re	bou	nds	Fo	uls	wo.		**	ov	Bk	ocks			ng By P	
	ucky - 63 Name		Min			FT M-A		DR	тот	PF	FD	ΤP	AS	то	ST	8	BA	+/-		ng By P	eriod
NO.	Name Nyah Leverett		Min 33:27	FG M-A 3-3	3P M-A 0-0	M-A 0-0	on 4	DR 4	тот	2	FD 1	6	0	2	0	2	DA 0	-9	Shooti 1 st FG% 3PT%	ng By P 5-12 0-2	eriod 41.
NO. 21 1	Name Nyah Leverett Robyn Benton	1 G	Min 33:27 35:19	FG M-A 3-3 4-18	3P M-A 0-0 1-7	M-A 0-0 9-9	0R	DR 4 3	8 3	2 1	FD 1 7	6 18	0	2 2	0 2	2	0 1	.9 .6	Shooti 1 st FG% 3PT% FT%	ng By P 5-12 0-2 2-2	41. 0. 10
NO. 21 1 5	Name Nyah Leverett Robyn Benton Blair Green	ı G	Min 33:27 35:19 30:09	FG M-A 3-3 4-18 4-15	3P M-A 0-0 1-7 1-4	M-A 0-0 9-9 0-0	0 2	9 4 3 2	8 3 4	2 1 2	1 7 1	6 18 9	0 1 0	2 2 2	0 2 0	2 1 0	0 1 2	o é é	Shooti 1 st FG% 3PT% FT% 2 nd FG%	ng By P 5-12 0-2 2-2 5-11	41. 0. 10 45.
NO. 21 1 5	Name Nyah Leverett Robyn Benton Blair Green Jada Walker	i G	Min 33:27 35:19 30:09 33:57	FG M-A 3-3 4-18 4-15 3-7	3P M-A 0-0 1-7 1-4 0-0	M-A 0-0 9-9 0-0 8-10	0 2 0	9 4 3 2 5	8 3 4 5	2 1 2 5	1 7 1 6	6 18 9 14	0 1 0 2	2 2 6	0 2 0 0	2 1 0 0	0 1 2 0	9 6 6 7	Shooti 1 st FG% 3PT% FT% 2 nd FG% 3PT%	ng By P 5-12 0-2 2-2 5-11 0-4	41. 0. 10 45.
NO. 21 1 5 11 22	Name Nyah Leverett Robyn Bentor Blair Green Jada Walker Maddie Scher	i G	Min 33:27 35:19 30:09 33:57 36:33	FG M-A 3-3 4-18 4-15 3-7 1-10	3P M-A 0-0 1-7 1-4 0-0 0-3	M-A 0-0 9-9 0-0 8-10 4-4	0R 4 0 2 0 4	9 4 3 2 5 5 5	8 3 4 5 9	2 1 2 5	1 7 1 6 3	6 18 9 14 6	0 1 0 2 2	2 2 6 3	0 2 0 0 3	2 1 0 0 2	0 1 2 0	9 6 6 7 3	Shooti 1 st FG% 3PT% FT% 2nd FG% 3PT% FT%	ng By Po 5-12 0-2 2-2 5-11 0-4 9-11	41. 0. 10 45. 0. 81.
NO. 21 1 5 11 22 34	Name Nyah Leverett Robyn Bentor Blair Green Jada Walker Maddie Scher Emma King	G G T	Min 33:27 35:19 30:09 33:57 36:33 03:22	FG M-A 3-3 4-18 4-15 3-7 1-10 0-1	3P M-A 0-0 1-7 1-4 0-0 0-3 0-0	0-0 9-9 0-0 8-10 4-4 0-0	0 4 0 4 0	9 4 3 2 5 5 5 0	8 3 4 5 9	2 1 2 5 1 0	7 1 6 3 0	6 18 9 14 6 0	0 1 0 2 2	2 2 6 3 1	0 2 0 0 3 0	2 1 0 0 2	8A 0 1 2 0 0	966730	Shooti 1 st FG% 3PT% FT% 2 nd FG% 3PT% FT% 3 rd FG%	ng By Po 5-12 0-2 2-2 5-11 0-4 9-11 5-17	41. 0. 10 45. 0. 81.
NO. 21 1 5 11 22 34 3	Name Nyah Leverett Robyn Bentor Blair Green Jada Walker Maddie Scher Emma King Kennedy Cam	n G G T G	Min 33:27 35:19 30:09 33:57 36:33 03:22 13:30	FG M-A 3-3 4-18 4-15 3-7 1-10 0-1 3-3	3P 8-A 0-0 1-7 1-4 0-0 0-3 0-0 0-0	M-A 0-0 9-9 0-0 8-10 4-4 0-0 0-0	0R 4 0 2 0 4 0 0	DR 4 3 2 5 5 0 1	8 3 4 5 9 0	2 1 2 5 1 0 4	7 1 7 1 6 3 0	6 18 9 14 6 0 6	0 1 0 2 2 1 1	2 2 2 6 3 1	0 2 0 0 3 0 1	2 1 0 0 2 0 0	0 1 2 0 0 0 0 0 0	9667304	Shooti 1 st FG% 3PT% FT% 2nd FG% 3PT% FT% 3rd FG% 3PT%	ng By P 5-12 0-2 2-2 5-11 0-4 9-11 5-17 2-4	41. 0. 10 45. 0. 81. 29.
NO. 21 1 5 11 22 34 3 25	Name Nyah Leverett Robyn Bentor Blair Green Jada Walker Maddie Scher Emma King Kennedy Carr Adebola Adey	n G G T G	Min 33:27 35:19 30:09 33:57 36:33 03:22 13:30 11:16	FG M-A 3-3 4-18 4-15 3-7 1-10 0-1 3-3 1-1	3P M-A 0-0 1-7 1-4 0-0 0-3 0-0 0-0	M-A 0-0 9-9 0-0 8-10 4-4 0-0 0-0 2-2	0R 4 0 2 0 4 0 1	DR 4 3 2 5 5 0 1 3	8 3 4 5 9 0 1	2 1 2 5 1 0 4	7 1 6 3 0 1	6 18 9 14 6 0 6 4	0 1 0 2 2 1 1	2 2 2 6 3 1 0	0 2 0 0 3 0 1	2 1 0 0 2 0 1	0 1 2 0 0 0 0 0 0 0	96673043	Shooti 1st FG% 3PT% FT% 2nd FG% 3PT% FT% 3rd FG% 3PT% FT%	ng By Pi 5-12 0-2 2-2 5-11 0-4 9-11 5-17 2-4 6-6	41. 0. 10 45. 0. 81. 29. 50.
NO. 21 1 5 11 22 34 3 25 13	Name Nyah Leverett Robyn Benton Blair Green Jada Walker Maddie Scher Emma King Kennedy Cam Adebola Adey Ajae Petty	n G G T G	Min 33:27 35:19 30:09 33:57 36:33 03:22 13:30	FG M-A 3-3 4-18 4-15 3-7 1-10 0-1 3-3	3P 8-A 0-0 1-7 1-4 0-0 0-3 0-0 0-0	M-A 0-0 9-9 0-0 8-10 4-4 0-0 0-0	0R 4 0 2 0 4 0 0 1	DR 4 3 2 5 5 0 1 3 1	8 3 4 5 9 0 1 4	2 1 2 5 1 0 4	7 1 7 1 6 3 0	6 18 9 14 6 0 6 4 0	0 1 0 2 2 1 1	2 2 2 6 3 1 0 1 2	0 2 0 0 3 0 1	2 1 0 0 2 0 0	0 1 2 0 0 0 0 0 0	9667304	Shooti 1 st FG% 3PT% FT% 2nd FG% 3PT% FT% 3rd FG% 3PT%	ng By P 5-12 0-2 2-2 5-11 0-4 9-11 5-17 2-4	41. 0. 10 45. 0. 81. 29. 50.
NO. 21 1 5 11 22 34 3 25 13 Tear	Name Nyah Leverett Robyn Benton Blair Green Jada Walker Maddie Scher Emma King Kennedy Cam Adebola Adey Ajae Petry	n G G T G	Min 33:27 35:19 30:09 33:57 36:33 03:22 13:30 11:16	FG M-A 3-3 4-18 4-15 3-7 1-10 0-1 3-3 1-1 0-0	3P N-A 0-0 1-7 1-4 0-0 0-3 0-0 0-0 0-0 0-0	M-A 0-0 9-9 0-0 8-10 4-4 0-0 0-0 2-2 0-0	0R 4 0 2 0 4 0 1 0	9 4 3 2 5 5 0 1 3 1 1	TOT 8 3 4 5 9 0 1 4 1 3	PF 2 1 2 5 1 0 4 4 1	7 1 6 3 0 1 1 0	6 18 9 14 6 0 6 4 0	0 1 0 2 2 1 1 0 0	2 2 6 3 1 0 1 2	0 2 0 0 3 0 1 0 0	2 1 0 0 2 0 1 0	0 1 2 0 0 0 0 0	9 6 6 7 3 0 4 3 2	Shooti 1st FG% 3PT% FT% 2nd FG% 3PT% FT% 3rd FG% 3PT% FT%	ng By Pi 5-12 0-2 2-2 5-11 0-4 9-11 5-17 2-4 6-6	41. 0. 10 45. 0. 81. 29. 50. 10
NO. 21 1 5 11 22 34 3 25 13	Name Nyah Leverett Robyn Benton Blair Green Jada Walker Maddie Scher Emma King Kennedy Cam Adebola Adey Ajae Petry	n G G T G	Min 33:27 35:19 30:09 33:57 36:33 03:22 13:30 11:16	FG M-A 3-3 4-18 4-15 3-7 1-10 0-1 3-3 1-1	3P M-A 0-0 1-7 1-4 0-0 0-3 0-0 0-0	M-A 0-0 9-9 0-0 8-10 4-4 0-0 0-0 2-2	0R 4 0 2 0 4 0 1 0	DR 4 3 2 5 5 0 1 3 1	8 3 4 5 9 0 1 4	2 1 2 5 1 0 4	7 1 6 3 0 1 1 0	6 18 9 14 6 0 6 4 0	0 1 0 2 2 1 1	2 2 2 6 3 1 0 1 2	0 2 0 0 3 0 1	2 1 0 0 2 0 1	0 1 2 0 0 0 0 0 0 0	96673043	Shooti 1st FG% 3PT% 2nd FG% 3PT% FT% 3rd FG% 3PT% FT% 4th FG% 3PT% FT%	ng By Pr 5-12 0-2 2-2 5-11 0-4 9-11 5-17 2-4 6-6 4-18 0-4 6-6	41. 0. 10 45. 0. 81. 29. 50. 10 22. 0.
NO. 21 1 5 11 22 34 3 25 13 Tear	Name Nyah Leverett Robyn Benton Blair Green Jada Walker Maddie Scher Emma King Kennedy Cam Adebola Adey Ajae Petry	n G G T G	Min 33:27 35:19 30:09 33:57 36:33 03:22 13:30 11:16	FG M-A 3-3 4-18 4-15 3-7 1-10 0-1 3-3 1-1 0-0	3P N-A 0-0 1-7 1-4 0-0 0-3 0-0 0-0 0-0 0-0	M-A 0-0 9-9 0-0 8-10 4-4 0-0 0-0 2-2 0-0	0R 4 0 2 0 4 0 1 0	9 4 3 2 5 5 0 1 3 1 1	TOT 8 3 4 5 9 0 1 4 1 3	PF 2 1 2 5 1 0 4 4 1	7 1 6 3 0 1 1 0	6 18 9 14 6 0 6 4 0	0 1 0 2 2 1 1 0 0	2 2 2 6 3 1 0 1 2 1	0 2 0 0 3 0 1 0 0	2 1 0 0 2 0 0 1 0	0 1 2 0 0 0 0 0	9 6 6 7 3 0 4 3 2	Shooti 1st FG% 3PT% FG% 2nd FG% 3PT% FT% 3PT% FT% 4st FG% 3PT% FT% 4st FG% 3PT% FT% 4st FG% 3PT% FT%	ng By Pr 5-12 0-2 2-2 5-11 0-4 9-11 5-17 2-4 6-6 4-18 0-4 6-6 19-58	41. 0. 10 45. 0. 81. 29. 50. 10 22. 0.
NO. 21 1 5 11 22 34 3 25 13 Tear	Name Nyah Leverett Robyn Benton Blair Green Jada Walker Maddie Scher Emma King Kennedy Cam Adebola Adey Ajae Petry	n G G T G	Min 33:27 35:19 30:09 33:57 36:33 03:22 13:30 11:16	FG M-A 3-3 4-18 4-15 3-7 1-10 0-1 3-3 1-1 0-0	3P N-A 0-0 1-7 1-4 0-0 0-3 0-0 0-0 0-0 0-0	M-A 0-0 9-9 0-0 8-10 4-4 0-0 0-0 2-2 0-0	0R 4 0 2 0 4 0 1 0	9 4 3 2 5 5 0 1 3 1 1	TOT 8 3 4 5 9 0 1 4 1 3	PF 2 1 2 5 1 0 4 4 1	7 1 6 3 0 1 1 0	6 18 9 14 6 0 6 4 0	0 1 0 2 2 1 1 0 0	2 2 2 6 3 1 0 1 2 1	0 2 0 0 3 0 1 0 0	2 1 0 0 2 0 0 1 0	0 1 2 0 0 0 0 0 0	9 6 6 7 3 0 4 3 2	Shooti 1st FG% 3PT% 2nd FG% 3PT% FT% 3rd FG% 3PT% FT% 4th FG% 3PT% FG% 3PT% GM FG% 3PT%	ng By P 5-12 0-2 2-2 5-11 0-4 9-11 5-17 2-4 6-6 4-18 0-4 6-6 19-58 2-14	41. 0. 10 45. 0. 81. 29. 10 22. 0. 10 32. 14.
NO. 21 1 5 11 22 34 3 25 13 Tear	Name Nyah Leverett Robyn Benton Blair Green Jada Walker Maddie Scher Emma King Kennedy Cam Adebola Adey Ajae Petry	n G G T G	Min 33:27 35:19 30:09 33:57 36:33 03:22 13:30 11:16	FG M-A 3-3 4-18 4-15 3-7 1-10 0-1 3-3 1-1 0-0	3P N-A 0-0 1-7 1-4 0-0 0-3 0-0 0-0 0-0 0-0	M-A 0-0 9-9 0-0 8-10 4-4 0-0 0-0 2-2 0-0	0R 4 0 2 0 4 0 1 0	9 4 3 2 5 5 0 1 3 1 1	TOT 8 3 4 5 9 0 1 4 1 3	PF 2 1 2 5 1 0 4 4 1	7 1 6 3 0 1 1 0	6 18 9 14 6 0 6 4 0	0 1 0 2 2 1 1 0 0	2 2 2 6 3 1 0 1 2 1	0 2 0 0 3 0 1 0 0	2 1 0 0 2 0 0 1 0	0 1 2 0 0 0 0 0 0	9 6 6 7 3 0 4 3 2	Shooti 1st FG% 3PT% FT% 2nd FG% 3PT% FT% 3rd FG% 3PT% FT% 4st FG% 3PT% FT% GM FG% 3PT% 5PT% 5PT% 5PT% 5PT% 5PT% 5PT% 5PT% 5	ng By Pr 5-12 0-2 2-2 5-11 0-4 9-11 5-17 2-4 6-8 4-18 0-4 6-8 19-58 2-14 23-25	41. 0. 10 45. 0. 81. 29. 50. 10 22. 0. 10 32. 14. 92.
NO. 21 1 5 11 22 34 3 25 13 Tear	Name Nyah Leverett Robyn Benton Blair Green Jada Walker Maddie Scher Emma King Kennedy Cam Adebola Adey Ajae Petry	n G G G T G nbridge	Min 33:27 35:19 30:09 33:57 36:33 03:22 13:30 11:16 02:27	FG M-A 3-3 4-18 4-15 3-7 1-10 0-1 3-3 1-1 0-0	3P N-A 0-0 1-7 1-4 0-0 0-3 0-0 0-0 0-0 0-0	M-A 0-0 9-9 0-0 8-10 4-4 0-0 0-0 2-2 0-0	0R 4 0 2 0 4 0 1 0	9 4 3 2 5 5 0 1 3 1 1	TOT 8 3 4 5 9 0 1 4 1 3	PF 2 1 2 5 1 0 4 4 1	7 1 6 3 0 1 1 0	6 18 9 14 6 0 6 4 0	0 1 0 2 2 1 1 0 0	2 2 2 6 3 1 0 1 2 1	0 2 0 0 3 0 1 0 0	2 1 0 0 2 0 0 1 0	0 1 2 0 0 0 0 0 0	9 6 6 7 3 0 4 3 2	Shooti 1st FG% 3PT% FT% 2nd FG% 3PT% FT% 3rd FG% 3PT% FT% 4st FG% 3PT% FT% GM FG% 3PT% 5PT% 5PT% 5PT% 5PT% 5PT% 5PT% 5PT% 5	ng By P 5-12 0-2 2-2 5-11 0-4 9-11 5-17 2-4 6-6 4-18 0-4 6-6 19-58 2-14	41. 0. 10 45. 0. 81. 29. 50. 10 22. 0. 10 32. 14. 92.
NO. 21 1 5 11 22 34 3 25 13 Tear	Name Nyah Leverett Robyn Bentor Blair Green Jada Walker Maddle Scher Emma King Kennedy Cam Adebola Adey Ajae Petty n	n G G G T G abridge reyre	Min 33:27 35:19 30:09 33:57 36:33 03:22 13:30 11:16 02:27	FG M-A 3-3 4-18 4-15 3-7 1-10 0-1 3-3 1-1 0-0	3P N-A 0-0 1-7 1-4 0-0 0-3 0-0 0-0 0-0 0-0	MA 0-0 9-9 0-0 8-10 4-4 0-0 0-0 2-2 0-0	OR 4 0 2 0 4 0 0 1 0 2 13	9 4 3 2 5 5 0 1 3 1 1	8 3 4 5 9 0 1 4 1 3 38	2 1 2 5 1 0 4 4 1	1 7 1 6 3 0 1 1 0 20	6 18 9 14 6 0 6 4 0 63	0 1 0 2 2 1 1 0 0	2 2 2 6 3 1 0 1 2 2 2 0 chn	0 2 0 0 3 0 1 0 0	2 1 0 0 2 0 1 0 1 0	0 1 2 0 0 0 0 0 0 0 0 0	9 6 6 7 3 0 4 3 2	Shooti 1st FG% 3PT% FT% 2nd FG% 3PT% FT% 3rd FG% 3PT% FT% 4st FG% 3PT% FT% GM FG% 3PT% 5PT% 5PT% 5PT% 5PT% 5PT% 5PT% 5PT% 5	ng By Pr 5-12 0-2 2-2 5-11 0-4 9-11 5-17 2-4 6-8 4-18 0-4 6-8 19-58 2-14 23-25	41. 0. 10 45. 0. 81. 29. 50. 10 22. 0. 10 32. 14. 92.
NO. 21 1 5 11 22 34 3 25 13 Tear Tota	Name Nyah Leverett Robyn Bertor Blair Green Jada Walker Maddie Scher Emma King Kennedy Cam Adebola Adey Ajae Petty Tils Ils	FGCU	Min 33:27 35:19 30:09 33:57 36:33 03:22 13:30 11:16 02:27	FG M-A 3-3 4-18 4-15 3-7 1-10 0-1 3-3 1-1 0-0	3P M-A 0-0 1-7 1-4 0-0 0-3 0-0 0-0 0-0 0-0 0-0	M-A 0-0 9-9 0-0 8-10 4-4 0-0 0-0 2-2 0-0	OR 4 0 2 0 4 0 0 1 0 2 13	DR 4 3 2 5 5 0 1 3 1 1 25	8 3 4 5 9 0 1 1 4 1 3 38	2 1 2 5 1 0 4 4 1	1 7 1 6 3 0 1 1 0 20	6 18 9 14 6 0 6 4 0 63	0 1 0 2 2 1 1 0 0	2 2 2 6 3 1 0 1 2 2 2 0 chn	0 2 0 0 3 0 1 0 0 0 ical	2 1 0 0 2 0 0 1 0 6 Fou	0 1 2 0 0 0 0 0 0 0 0 0	9 6 6 7 3 0 4 3 2	Shooti 1st FG% 3PT% FT% 2nd FG% 3PT% FT% 3rd FG% 3PT% FT% 4st FG% 3PT% FT% GM FG% 3PT% 5PT% 5PT% 5PT% 5PT% 5PT% 5PT% 5PT% 5	ng By Pr 5-12 0-2 2-2 5-11 0-4 9-11 5-17 2-4 6-8 4-18 0-4 6-8 19-58 2-14 23-25	41. 0. 10 45. 0. 81. 29. 50. 10 22. 0. 10 32. 14. 92.
NO. 21 1 5 11 22 34 3 25 13 Tear Tota	Name Nyah Leverett Robyn Benton Blodyn Benton Blada Walke Maddle Scher Emma King Kennedy Carr Adebola Adey n iss	G G G G G G G G G G G G G G G G G G G	Min 33:27 35:19 30:09 33:57 36:33 03:22 13:30 11:16 02:27	FG M-A 3-3 4-18 4-15 3-7 1-10 0-1 3-3 1-1 0-0 19-58	3P M-A 0-0 1-7 1-4 0-0 0-3 0-0 0-0 0-0 0-0 0-0 0-0	M-A 0-0 9-9 0-0 8-10 4-4 0-0 0-0 2-2 0-0 23-25	OR 4 0 2 0 4 0 0 1 0 2 13	9 PGC 32 30	8 3 4 5 9 0 1 1 4 1 3 38	2 1 2 5 1 0 4 4 1 20	1 7 1 6 3 0 1 1 0 20 P	6 18 9 14 6 0 6 4 0 0 63	0 1 0 2 2 1 1 0 0 7 Te	2 2 2 6 3 1 0 1 2 2 2 2 0 6 3 7	0 2 0 0 3 0 1 0 0 0 6 ical	2 1 0 0 2 0 0 1 0 Fou	8A 0 1 2 0 0 0 0 0 0 0 0 1 s::Ni	9 6 6 7 3 0 4 3 2	Shooti 1st FG% 3PT% FT% 2nd FG% 3PT% FT% 3rd FG% 3PT% FT% 4st FG% 3PT% FT% GM FG% 3PT% 5PT% 5PT% 5PT% 5PT% 5PT% 5PT% 5PT% 5	ng By Pr 5-12 0-2 2-2 5-11 0-4 9-11 5-17 2-4 6-8 4-18 0-4 6-8 19-58 2-14 23-25	41. 0. 10 45. 0. 81. 29. 50. 10 32. 14. 92.
NO. 21 1 5 11 22 34 3 25 13 Tear Tota	Name Nyah Leverett Robyn Benton Bair Green Jada Walker Maddie Scher Emma King Kennedy Carr Adebbia Adey Ajao Petty n Is serial Scher Sche	FGCU 11 (2 nd 6:27) 8(1 nd 8:19) 2	Min 33:27 35:19 30:09 33:57 36:33 03:22 13:30 11:16 02:27	FG M-A 3-3 4-18 4-15 3-7 1-10 0-1 3-3 1-1 0-0 19-58	3P M-A 0-0 1-7 1-4 0-0 0-3 0-0 0-0 0-0 0-0 0-0 2-14	M-A 0-0 9-9 0-0 8-10 4-4 0-0 0-0 2-2 0-0 23-25	OR 4 0 2 0 4 0 0 1 0 2 13	98 4 3 2 5 5 5 0 1 3 1 1 25 FGC 32 30 6	8 3 4 4 5 9 0 1 1 4 1 3 3 38	2 1 2 5 1 0 4 4 1 1 20 K 4 8 8	1 7 1 6 3 0 1 1 0 20 P	6 18 9 14 6 0 6 4 0 63	0 1 0 2 2 1 1 0 0	2 2 2 6 3 1 0 1 2 1 20 echn	0 2 0 0 3 0 1 0 0 0 6 ical	2 1 0 0 2 0 0 1 0 6 Fou	0 1 2 0 0 0 0 0 0 0 0 0 3	9 6 6 7 3 0 4 3 2	Shooti 1st FG% 3PT% FT% 2nd FG% 3PT% FT% 3rd FG% 3PT% FT% 4st FG% 3PT% FT% GM FG% 3PT% 5PT% 5PT% 5PT% 5PT% 5PT% 5PT% 5PT% 5	ng By Pr 5-12 0-2 2-2 5-11 0-4 9-11 5-17 2-4 6-8 4-18 0-4 6-8 19-58 2-14 23-25	41. 0. 10 45. 0. 81. 29. 50. 10 32. 14. 92.
NO. 21 1 5 11 22 34 3 25 13 Tear Tota Begg	Name Nyah Leverett Robyn Benton Blodyn Benton Blada Walke Maddle Scher Emma King Kennedy Carr Adebola Adey n iss	G G G G G G G G G G G G G G G G G G G	Min 33:27 35:19 30:09 33:57 36:33 03:22 13:30 11:16 02:27	FG M-A 3-3 4-18 4-15 3-7 1-10 0-1 3-3 1-1 0-0 19-58	3P M-A 0-0 1-7 1-4 0-0 0-3 0-0 0-0 0-0 0-0 0-0 0-0	M-A 0-0 9-9 0-0 8-10 4-4 0-0 0-0 2-2 0-0 23-25	OR 4 0 2 0 4 0 0 1 0 2 13	9 PGC 32 30	8 3 4 5 9 0 1 1 4 1 3 38	2 1 2 5 1 0 4 4 1 1 20 K	7 1 6 3 0 1 1 0 20 FG	6 18 9 14 6 0 6 4 0 0 63	0 1 0 2 2 1 1 0 0 7 Te	2 2 2 6 3 1 0 1 2 2 2 2 0 6 3 7	0 2 0 0 3 0 1 0 0 0 6 ical od \$3rd	2 1 0 0 2 0 0 1 0 Fou	8A 0 1 2 0 0 0 0 0 0 0 0 1 s::Ni	9 6 6 7 3 0 4 3 2	Shooti 1st FG% 3PT% FT% 2nd FG% 3PT% FT% 3rd FG% 3PT% FT% 4st FG% 3PT% FT% GM FG% 3PT% 5PT% 5PT% 5PT% 5PT% 5PT% 5PT% 5PT% 5	ng By Pr 5-12 0-2 2-2 5-11 0-4 9-11 5-17 2-4 6-8 4-18 0-4 6-8 19-58 2-14 23-25	41. 0. 10 45. 0. 81. 29. 50. 10 32. 14. 92.

12 KENTUCKY 95, OHIO 86 - FINAL

Dec. 21, 2022 • Lexington, Ky. (Memorial Coliseum)

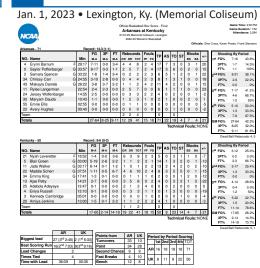


	OU	UK	Points from	OU	UK			bv P			- de
Biggest lead	6 (1 st 2:40)	12 (4 th 7:18)	Turnovers	9	25			2nd			
Best Scoring Run	6(1 st 8:27)	8(2 nd 3:34)	Paint	44	42	_	_		_	_	
Lead Changes		8	Second Chance	2	23	ΟU	16	17	24	29	86
Times Tied		3	Fast Breaks	4	5	UK	47		29	33	95
Time with Lead	09:43	26:22	Bench	27	39	UK	17	16	29	33	95

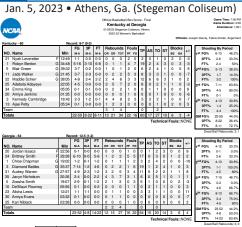
13 MISSOURI 74, KENTUCKY 71 - FINAL

	Dec. 29, 2) _	۷,			Ke	Basic ntuc 922 M 922-23	etball ky a	Box i	core	- Fin).	(IV			c Brian Hall T	Game Ti Game Di Atten	me: 0:00 PV iration: 2:00 fance: 3,256
entu	cky - 71		Res	cord: 8-	-5 (0-1)																
NO.	Name	1	Min	FG M-A	3P M-A	FT M-A		bour		Fot		TP.	AS.	го	ST	Blo	cks DA	+/-	Shoo	Fing By P 7-16	ariod 43.8%
21	Nyah Leveretter	F 1	18:08	1-4	0-0	0-0	6	1	7	0	3 :	2	0	1	1	1	0	-5	3PT%	2-6	33.3%
1	Robyn Benton	G 2	28:46	5-14	2-7	10-11	1	0	1	3	6 2	22	0	1	6	2	3	7	FT%	3-3	100%
5			32:46	5-10	3-6	0-0	2	1	3	2	0 1	13	2	0	1	0	0	12	2 nd FG%	3-14	21.4%
			34:51	5-13	3-5	2-2	0	3	3	3	4 1	15	6	5	0	0	2	3	3PT%	1-5	20.0%
22	Maddle Scherr	GЗ	39:07	4-8	2-5	1-2	1	4	5	3		11	3	2	2	0	0	-1	FT%	4.4	100%
25	Adebola Adeyeye	2	21:23	1-1	0-0	0-0	1	1	2	3	0 :	2	1	0	2	2	0	1	and FG%	9-19	47.4%
	Kennedy Cambridge		02:26	0-1	0-1	0-0	0	0	0	1		0		0	0	0	0	-1	3PT%	4-8	50.0%
	Ajae Petty		05:27	0-0	0.0	0-0	0	0	0	0			0	2	0	0	0	-7	FT%	0.0	0%
34	Emma King	1	13:23	3-6	0-1	0-0	0	2	2	1	1	6	0	2	0	0	0	-18	ath FG%	5.11	45 5%
4	Eniya Russell		02:48	0-2	0-1	0-0	0	0	0	2			0	0	0	0	0	-3	39T%		42.9%
20	Amiya Jenkins	0	00:55	0-1	0-0	0-0	0	0	0	0	0	0	0	0	0	0	0	-3	FT%	6-8	75%
ean	1		•				3	1	4		,	0		1					OM FOS	24.60	40.0%
			-	24-60	10-26	13-15	14	13	27	18	16 7	71	13	14	12	5	5				
otal																		-3	3PT%	10-26	38.5%
Total	s			24-00	10-20		1	-		10								-3 ¹ 7:04	FT%	13-15	86.7%
	uri - 74		,	cord: 1	2-2 (1-0)						Ter					ento	n 2 ^{rı}		FT% Dea	13-15 d Ball Reb	86.7% ounds: 1, 0
isso	uri - 74	T	Res	cord: 1	2-2 (1-0 3P	FT	Ret	boun	ıds	Fou	Ter	chn	ical	Fou			n 2 ⁿ		FT% Dea	13-15 I Ball Reb ling By P	86.7% ounds: 1, 0 arlied
isso	uri - 74 Name		Res	FG M-A	2-2 (1-0 3P M-A	FT M-A	Ret	boun	ids TOT	Fou	Ter	chn	ical	Fou	Is:B	Blo	n 2 ^m cks	¹ 7:04	PT% Dea Shoot	13-15 I Ball Reb Sing By P 4-14	86.7% ounds: 1, 0 ariod 28.6%
isso 10. 20	uri -74 Name Sarah Linthacum	FC	Min 07:10	FG M-A	2-2 (1-0 3P M-A 0-0	FT M-A	Ret on 0	boun on 1	nds ror	Fou	Ter	rp /	AS 1	ro 0	ST 0	Blo ss 0	cks BA	±/- -8	Shoo 1 st FG% 3PT%	13-15 1 Bull Reb sing By P 4-14 0-3	86.7% ounds: 1, 0 arlod 28.6% 0.0%
10. 20 43	uri - 74 Name Sarah Linthacum Hayloy Frank	F C	Min 07:10 38:05	FG M-A 1-2 6-16	2-2 (1-0) 3P M-A 0-0 2-7	FT M-A 0-0 6-6	Retion 0	boun on 1	nds nor 0 6	Four	Ter	rP 2	AS T	ro 0 2	ST 0	Blo ss 0	cks BA 0	+/* -8 -2	PT% Dea Shoo 1st FG% SPT% FT%	13-15 I Ball Reb sing By P 4-14 0-3 2-3	86.7% punds: 1, 0 ariod 28.6% 0.0% 66.7%
10. 20 43	Name Sarah Linthacum Hayloy Frank Lauren Hansen	F G	Min 07:10	FG M-A 1-2 6-16 6-13	2-2 (1-0 3P M-A 0-0 2-7 3-7	FT M-A	Ret on 0	boun on 1 0 4	nds ror	Four PF 1 1 3 5	Ter	2 20 18	AS 1	0 2 7	ST 0 1 2	Blo ss 0 1	cks BA 0 1	+/* -8 -2 7	Shoo 1st FG% 3PT% FT% 2nd FG%	13-15 d Ball Reb sing By P 4-14 0-3 2-3 7-14	86.7% ounds: 1, 0 ariod 28.6% 0.0% 66.7% 50.0%
10. 20 43 1	uri -74 Name Sarah Linthacum Hayley Frank Lauren Hansen Katlyn Gilbert	F S G S	Min 07:10 38:05 29:40 29:41	FG M-A 1-2 6-16	2-2 (1-0 3P M-A 0-0 2-7 3-7 1-1	FT M-A 0-0 6-6 3-4	Ret on 0 2 1	boun on 1 0 4	1ds 101 0 6 6	Four PF 1 3 5 1	Ter	2 20 18 7	AS 1	0 2 7 5	ST 0 1 2 4	Blo ss 0 1 0 2	cks BA 0	+/- -8 -2 7	FT% Dea Shoo 1st FG% 3PT% FT% 2nd FG% 3PT%	13-15 d Ball Reb sing By P 4-14 0-3 2-3 7-14 5-9	86.7% sunds: 1, 0 ariod 28.6% 0.0% 66.7% 50.0% 55.6%
10 10 13	Name Sarah Linthacum Hayley Frank Lauren Hansen Katlyn Gilbert Haley Troup	F 3 G 2 G 3	Min 07:10 38:05 29:40	FG B-A 1-2 6-16 6-13 3-5	2-2 (1-0 3P M-A 0-0 2-7 3-7	FT M-A 0-0 6-6 3-4 0-0	Ret on 0 2	0 4 5 2	0 6 6	Four pr 1 1 3 5 1 2	Ter	2 20 18 7	AS 1 1 1 4 6	0 2 7 5 3	ST 0 1 2 4 2	Blo BS 0 1 0 2	0 1 1 1 1	+/* -8 -2 7 -6 13	FT% Dea Shoo 1st FG% 3PT% FT% 2nd FG% 3PT% FT%	13-15 d Ball Reb sing By P 4-14 0-3 2-3 7-14 5-9 10-11	86.7% sunds: 1, 0 ariod 28.6% 0.0% 66.7% 50.0% 55.6% 90.9%
10 10 13 32	Name Sarah Linthacum Hayley Frank Luren Hansen Katlyn Gilbert Haley Troup Jayla Kelly	F 3 G 2 G 3	Min 07:10 38:05 29:40 29:41 31:49 10:20	FG M-A 1-2 6-16 6-13 3-5 2-3	2-2 (1-0 3P M-A 0-0 2-7 3-7 1-1 0-0 0-0	FT M-A 0-0 6-6 3-4 0-0 4-5	Ret on 0 2 1 2 2 1	5 2 3	0 6 6 4	Four 1 3 5 1 2 1	Tes	2 20 18 7 8	AS 1 1 4 6 1	0 2 7 5 3	ST 0 1 2 4 2 0	Blo us 0 1 0 2 0 2	cks BA 0 1	+/- -8 -2 7 -6 13	Shoot strain of the strain of	13-15 d Ball Reb sing By P 4-14 0-3 2-3 7-14 5-9 10-11 9-14	86.7% punds: 1, 0 ariod 28.6% 0.0% 66.7% 50.0% 55.6% 90.9% 64.3%
10 13 32 2	Name Sarah Linthacum Hayley Frank Lauren Hansen Katlyn Gilbert Haley Troup	F 3 G 2 G 2 G 3	Min 07:10 38:05 29:40 29:41 31:49	FG M-A 1-2 6-16 6-13 3-5 2-3 1-2	2-2 (1-0 3P M-A 0-0 2-7 3-7 1-1 0-0	FT M-A 0-0 6-6 3-4 0-0 4-5 0-0	Retion 0 2 1 2 2	0 4 5 2 3 2	0 6 6 4 5	Fou pr 1 3 5 1 2 1 1	Tes	2 20 18 7 8 2	AS 1 1 4 6 1 1	0 2 7 5 3 3 2	ST 0 1 2 4 2 0 0	Blo BS 0 1 0 2 0 2	0 1 1 1 0	+/- -8 -2 7 -6 13 0 -13	Shoot 1st FG% SPT% FT% SPT% SPT% SPT% SPT% SPT% SPT% SPT% SP	13-15 1 Ball Reb ling By P 4-14 0-3 2-3 7-14 5-9 10-11 9-14 1-3	86.7% bunds: 1, 0 ariod 28.6% 0.0% 66.7% 50.0% 55.6% 90.9% 64.3% 33.3%
10 13 13 22 24	uri - 74 Name Sarah Linthacum Hayley Frank Lauren Hansen Katlyn Gilbert Haley Troup Jayla Kelly Sara-Ross Smith	F 3 G 2 G 3 G 3	Min 07:10 38:05 29:40 29:41 31:49 10:20 19:07	FG M-A 1-2 6-16 6-13 3-5 2-3 1-2 2-5	2-2 (1-0 3P M-A 0-0 2-7 3-7 1-1 0-0 0-0 0-1	FT M-A 0-0 6-6 3-4 0-0 4-5 0-0 1-4	Ret on 0 2 1 2 2 1 5	0 4 5 2 3 2	0 6 6 4 5 3	Four PF 1 3 5 1 2 1 1 1 1	Ten	chn 22 20 18 7 8 2 2 5	AS 1 1 4 6 1 1 0	0 2 7 5 3	ST 0 1 2 4 2 0	Blo us 0 1 0 2 0 2	0 1 1 1 0 1	+/- -8 -2 7 -6 13	FT% Dea Shoo 1st FG% 3PT% FT% 2nd FG% 3PT% FT% 3rd FG% 3PT% FT% 5PT%	13-15 1 Ball Reb Sing By P 4-14 0-3 2-3 7-14 5-9 10-11 9-14 1-3 0-0	86.7% sunds: 1, 0 28.6% 0.0% 66.7% 50.0% 55.6% 90.9% 64.3% 33.3% 0%
10 13 32 2 24 21	uni - 74 Name Sarah Linthacum Hayley Frank Lauren Hansen Katlyn Gilbert Haley Troup Jayla Kelly Sara-Rose Smith Ashtron Judd Avent Kroenke	F 3 G 2 G 3 G 3	Min 07:10 38:05 29:40 29:41 31:49 10:20 19:07 23:27	FG M-A 1-2 6-16 6-13 3-5 2-3 1-2 2-5 3-6	2-2 (1-0 3P M-A 0-0 2-7 3-7 1-1 0-0 0-0 0-1 1-1	FT M-A 0-0 6-6 3-4 0-0 4-5 0-0 1-4 5-6	Ret on 0 2 1 2 2 1 5 2	0 4 5 2 3 2 1	nds TOT 0 6 6 4 5 3 7	Four PF 1 3 5 1 2 1 1 1 1	Ten To 2 2 2 2 2 2 2 2 2 2 2 2 2 2 2 2 2 2	chn 22 20 18 7 8 2 2 5	0 1 1 4 6 1 1 0 2	0 2 7 5 3 3 2 3	ST 0 1 2 4 2 0 0 0 0	Blo 85 0 1 0 2 0 0 0 0 0	0 1 1 1 0 1 0	+/- -8 -2 7 -6 13 0 -13 6	FT% Don Shoo 1st FG% 3PT% FT% 2nd FG% 3PT% FT% 3nd FG% 3PT% FT% 4st FG%	13-15 d Ball Reb sing By P 4-14 0-3 2-3 7-14 5-9 10-11 9-14 1-3 0-0 4-11	86.7% sunds: 1, 0 28.6% 0.0% 68.7% 55.6% 90.9% 64.3% 33.3% 0%
10 13 32 24 21	uri - 74 Name Sarah Linthacum Hayley Frank Lauren Harsen Katlyn Gibert Haley Troup Jaryla Kelly Sara-Rose Smith Ashton Judd Aveni Kroenke 1	F 3 G 2 G 3 G 3	Min 07:10 38:05 29:40 29:41 31:49 10:20 19:07 23:27	FG M-A 1-2 6-16 6-13 3-5 2-3 1-2 2-5 3-6	2-2 (1-0 3P M-A 0-0 2-7 3-7 1-1 0-0 0-0 0-1 1-1 0-0	FT M-A 0-0 6-6 3-4 0-0 4-5 0-0 1-4 5-6	Ret on 0 2 1 2 2 1 5 2 0 4	boun 0 4 5 2 3 2 2 1 2 1	0 6 6 4 5 3 7	Four PF 1 3 5 1 2 1 1 1 1	Tel	2 2 20 18 7 8 2 5 5 12 0	AS 1 1 1 4 6 1 1 0 2	0 2 7 5 3 3 2 3 0	ST 0 1 2 4 2 0 0 0 0	Blo 85 0 1 0 2 0 0 0 0 0	0 1 1 1 0 1 0	+/- -8 -2 7 -6 13 0 -13 6	FT% Dea Shoo 1st FG% 3PT% FT% 2nd FG% 3PT% FT% 3rd FG% 3PT% FT% 5PT%	13-15 1 Ball Reb Sing By P 4-14 0-3 2-3 7-14 5-9 10-11 9-14 1-3 0-0	88.7% sunds: 1, 0 aried 28.8% 0.0% 68.7% 50.0% 55.6% 90.9% 64.3% 0% 38.4% 50.0%
10 13 32 24 21	uri - 74 Name Sarah Linthacum Hayley Frank Lauren Harsen Katlyn Gibert Haley Troup Jaryla Kelly Sara-Rose Smith Ashton Judd Aveni Kroenke 1	F 3 G 2 G 3 G 3	Min 07:10 38:05 29:40 29:41 31:49 10:20 19:07 23:27	FG M-A 1-2 6-16 6-13 3-5 2-3 1-2 2-5 3-6 0-1	2-2 (1-0 3P M-A 0-0 2-7 3-7 1-1 0-0 0-0 0-1 1-1 0-0	FT M-A 0-0 6-6 3-4 0-0 4-5 0-0 1-4 5-6 0-0	Ret on 0 2 1 2 2 1 5 2 0 4	boun 0 4 5 2 3 2 2 1 2 1	nds rot 0 6 4 5 3 7 3 2	Four pr 1 3 5 1 2 1 1 1 1 1 1 1	Tel	2 2 20 18 7 8 2 5 5 12 0	0 1 1 4 6 1 1 0 2 1 1 6	Fou 0 2 7 5 3 3 2 3 0	ST 0 1 2 4 2 0 0 0 0 0 9	Blo 85 0 1 0 2 0 2 0 0 0 5	CKS BA 0 1 1 1 1 0 0 0 5	+/- -8 -2 7 -6 13 0 -13 6 18	FT% Dean Shoo 1st FG% 3PT% FT% 2sd FG% 3PT% FT% 3sd FG% 3PT% FT% 4sh FG% 3PT% FT%	13-15 d Bull Rub ling By P 4-14 0-3 2-3 7-14 5-9 10-11 9-14 1-3 0-0 4-11 1-2 7-11	88.7% punds: 1, 0 priod 28.6% 0.0% 68.7% 55.6% 90.9% 64.3% 33.3% 0% 68.6% 63.6% 63.6%
10 13 32 24 21	uri - 74 Name Sarah Linthacum Hayley Frank Lauren Harsen Katlyn Gibert Haley Troup Jaryla Kelly Sara-Rose Smith Ashton Judd Aveni Kroenke 1	F 3 G 2 G 3 G 3	Min 07:10 38:05 29:40 29:41 31:49 10:20 19:07 23:27	FG M-A 1-2 6-16 6-13 3-5 2-3 1-2 2-5 3-6 0-1	2-2 (1-0 3P M-A 0-0 2-7 3-7 1-1 0-0 0-0 0-1 1-1 0-0	FT M-A 0-0 6-6 3-4 0-0 4-5 0-0 1-4 5-6 0-0	Ret on 0 2 1 2 2 1 5 2 0 4	boun 0 4 5 2 3 2 2 1 2 1	nds rot 0 6 4 5 3 7 3 2	Four pr 1 3 5 1 2 1 1 1 1 1 1 1	Tel	2 2 20 18 7 8 2 5 5 12 0	0 1 1 4 6 1 1 0 2 1 1 6	Fou 0 2 7 5 3 3 2 3 0	ST 0 1 2 4 2 0 0 0 0 0 9	Blo 85 0 1 0 2 0 2 0 0 0 5	CKS BA 0 1 1 1 1 0 0 0 5	+/- -8 -2 7 -6 13 0 -13 6 18	F1% Den Shoo 1st F0% 3PT% F1% 2nd F0% 3PT% F1% 3rd F0% 3PT% F1% 4st F0% 3PT%	13-15 d Bull Rub ling By P 4-14 0-3 2-3 7-14 5-9 10-11 9-14 1-3 0-0 4-11 1-2 7-11 24-53	88.7% punds: 1, 0
10 13 32 24 21	uri - 74 Name Sarah Linthacum Hayley Frank Lauren Harsen Katlyn Gibert Haley Troup Jaryla Kelly Sara-Rose Smith Ashton Judd Aveni Kroenke 1	F 3 G 2 G 3 G 3	Min 07:10 38:05 29:40 29:41 31:49 10:20 19:07 23:27	FG M-A 1-2 6-16 6-13 3-5 2-3 1-2 2-5 3-6 0-1	2-2 (1-0 3P M-A 0-0 2-7 3-7 1-1 0-0 0-0 0-1 1-1 0-0	FT M-A 0-0 6-6 3-4 0-0 4-5 0-0 1-4 5-6 0-0	Ret on 0 2 1 2 2 1 5 2 0 4	boun 0 4 5 2 3 2 2 1 2 1	nds rot 0 6 4 5 3 7 3 2	Four pr 1 3 5 1 2 1 1 1 1 1 1 1	Tel	2 2 20 18 7 8 2 5 5 12 0	0 1 1 4 6 1 1 0 2 1 1 6	Fou 0 2 7 5 3 3 2 3 0	ST 0 1 2 4 2 0 0 0 0 0 9	Blo 85 0 1 0 2 0 2 0 0 0 5	CKS BA 0 1 1 1 1 0 0 0 5	+/- -8 -2 7 -6 13 0 -13 6 18	FT% Den Shoo 1** FG% 3PT% FT% 2** FG% 3PT% 5** SPT% 5** SPT% FT% 4** FG% 3PT% FT% GM FG%	13-15 d Bull Rub ling By P 4-14 0-3 2-3 7-14 5-9 10-11 9-14 1-3 0-0 4-11 1-2 7-11 24-53	88.7% punds: 1, 0 priod 28.6% 0.0% 68.7% 55.6% 90.9% 64.3% 33.3% 0% 68.6% 63.6% 63.6%
NO. 20 43 1 10 13 32 2 24 21	uri - 74 Name Sarah Linthacum Hayley Frank Lauren Harsen Katlyn Gibert Haley Troup Jaryla Kelly Sara-Rose Smith Ashton Judd Aveni Kroenke 1	F 3 G 2 G 3 G 3	Min 07:10 38:05 29:40 29:41 31:49 10:20 19:07 23:27	FG M-A 1-2 6-16 6-13 3-5 2-3 1-2 2-5 3-6 0-1	2-2 (1-0 3P M-A 0-0 2-7 3-7 1-1 0-0 0-0 0-1 1-1 0-0	FT M-A 0-0 6-6 3-4 0-0 4-5 0-0 1-4 5-6 0-0	Ret on 0 2 1 2 2 1 5 2 0 4	boun 0 4 5 2 3 2 2 1 2 1	nds rot 0 6 4 5 3 7 3 2	Four pr 1 3 5 1 2 1 1 1 1 1 1 1	Tel	2 2 20 18 7 8 2 5 5 12 0	0 1 1 4 6 1 1 0 2 1 1 6	Fou 0 2 7 5 3 3 2 3 0	ST 0 1 2 4 2 0 0 0 0 0 9	Blo 85 0 1 0 2 0 2 0 0 0 5	CKS BA 0 1 1 1 1 0 0 0 5	+/- -8 -2 7 -6 13 0 -13 6 18	FT% Den Shoo 1st FG% 3PT% FT% 2nd FG% 3PT% FT% 3nd FG% 3PT% FT% 4st FG% 3PT% FT% 4st FG% 3PT% FT% 5PT% FT% 5PT% FT% 5PT% FT% 5PT% 5PT% 5PT% 5PT% 5PT% 5PT% 5PT%	13-15 d Ball Reb ling By P 4-14 0-3 2-3 7-14 5-9 10-11 9-14 1-3 0-0 4-11 1-2 7-11 24-53 7-17 19-25	88.7% sunds: 1, 0 ariod 28.6% 0.0% 68.7% 50.0% 55.6% 90.9% 64.3% 0% 38.4% 50.0% 63.6% 45.5% 76.0% 76.0%
NO. 20 43 1 10 13 32 2 24 21	uri - 74 Name Sarah Linthacum Hayley Frank Lauren Harsen Katlyn Gibert Haley Troup Jaryla Kelly Sara-Rose Smith Ashton Judd Aveni Kroenke 1	F G 2 G 3 G 3 G 1 1 2 1	Min 07:10 38:05 29:40 29:41 31:49 10:20 19:07 23:27	FG B-A 1-2 6-16 6-13 3-5 2-3 1-2 2-5 3-6 0-1	2-2 (1-0 3P M-A 0-0 2-7 1-1 0-0 0-1 1-1 0-0 7-17	FT MA 0-0 6-6 3-4 0-0 1-4 5-6 0-0 19-25	Ref or 0 2 1 2 2 1 5 2 0 4	boun 0 4 5 2 3 2 2 1 2 1	o 6 6 4 5 3 7 3 2 5 41	Four PF 1 3 5 1 2 1 1 1 1 1 1 1 1 1 1 1 1 1 1 1 1 1	Tel	2 2 20 18 7 8 2 5 5 12 0	0 1 1 4 6 1 1 0 2 1 1 6	Fou 0 2 7 5 3 3 2 3 0	ST 0 1 2 4 2 0 0 0 0 0 9	Blo 85 0 1 0 2 0 2 0 0 0 5	CKS BA 0 1 1 1 1 0 0 0 5	+/- -8 -2 7 -6 13 0 -13 6 18	FT% Den Shoo 1st FG% 3PT% FT% 2nd FG% 3PT% FT% 3nd FG% 3PT% FT% 4st FG% 3PT% FT% 4st FG% 3PT% FT% 5PT% FT% 5PT% FT% 5PT% FT% 5PT% 5PT% 5PT% 5PT% 5PT% 5PT% 5PT%	13-15 d Ball Reb ling By P 4-14 0-3 2-3 7-14 5-9 10-11 9-14 1-3 0-0 4-11 1-2 7-11 24-53 7-17 19-25	88.7% punds: 1, 0 priod 28.6% 0.0% 68.7% 50.0% 55.6% 90.9% 64.3% 0% 38.4% 50.0% 63.6% 45.5% 41.2%
10 13 32 2 24 21 ean	Name Sarsh Linthacum Hajyley Farak Luzen Harsen Kaslyn Glibert Halyey Troup Jayla Kelly Sara-Roos Smith Asthon-Judd Avoi Knorske 1.	F G Z G Z G Z G Z G Z G Z G Z G Z G Z G	Min 07:10 38:05 29:40 29:41 31:49 10:20 19:07 23:27 10:41	FG M-A 1-2 6-16 6-13 3-5 2-3 1-2 2-5 3-6 0-1	2-2 (1-0 3P M-A 0-0 2-7 3-7 1-1 0-0 0-0 0-1 1-1 0-0	FT M-A 0-0 6-6 3-4 0-0 1-4 5-6 0-0 19-25	Ret on 0 2 1 2 2 1 5 2 0 4	boun 0 4 5 2 3 2 2 1 2 1	nds rot 0 6 4 5 3 7 3 2	Four pr 1 3 5 1 2 1 1 1 1 1 1 1 1 1 1 1 1 1 1 1 1 1	Tes 5 T 0 2 4 2 1 3 3 1 1 0 3 3 8 3 1 2 5 1 0 6 7 7 7	2 2 200 18 7 7 8 8 2 5 5 12 0	0 1 1 4 6 1 1 0 2 16 Tes	70 0 2 7 5 3 2 3 0 0 2 25	ST 0 1 2 4 2 0 0 0 0 0 0 0 0 0 0 0 0 0 0 0 0 0	Blo 85 0 1 0 2 0 0 0 0 5 Foul	cks BA 0 1 1 1 1 0 0 0 0 0 0 0 0 0 0 0 0 0 0	4/- -8 -2 7 -6 13 0 -13 6 18 3 ONE	FT% Den Shoo 1st FG% 3PT% FT% 2nd FG% 3PT% FT% 3nd FG% 3PT% FT% 4st FG% 3PT% FT% 4st FG% 3PT% FT% 5PT% FT% 5PT% FT% 5PT% FT% 5PT% 5PT% 5PT% 5PT% 5PT% 5PT% 5PT%	13-15 d Ball Reb ling By P 4-14 0-3 2-3 7-14 5-9 10-11 9-14 1-3 0-0 4-11 1-2 7-11 24-53 7-17 19-25	88.7% sunds: 1, 0 ariod 28.6% 0.0% 68.7% 50.0% 55.6% 90.9% 64.3% 0% 38.4% 50.0% 63.6% 45.5% 76.0% 76.0%
10 13 32 22 24 21 ean	win - 74 Name Starth Lithhoum Starth Lithhoum Starth Lithhoum Starth Flatte Lauren Harten Kallyn Gilbert Halley Troop Laylay Kallyn Kallyn Kallyn Kallyn Stars Rose Smith Action Hodge Action Hodge Ken 10 (1**2-13) 12 (1**2-13)	F 0 2 2 G 2 G 3 1 1 2 1 1 1 1 1 1 1 1 1 1 1 1 1 1 1 1	Min 07:10 38:05 29:40 29:41 31:49 10:20 19:07 23:27 10:41	FG MA 1-2 6-16 6-13 3-5 2-3 1-2 2-5 3-6 0-1 24-53	2-2 (1-0 3P M-A 0-0 2-7 1-1 0-0 0-0 0-1 1-1 0-0	FT M-A 0-0 6-6 3-4 0-0 1-4 5-6 0-0 19-25	Ret on 0 2 1 2 2 1 5 2 0 4	5 2 3 2 2 1 2 1 22 KEN	nds TOT 0 6 6 4 5 3 7 3 2 5 41	Four pr 1 3 5 1 2 1 1 1 1 1 1 1 1 1 1 1 1 1 1 1 1 1	Tes T	2 2 2 2 2 3 8 8 2 5 5 12 0 0 7 4	AS 1 0 1 1 4 6 1 1 1 0 2 1 1 6 Test	Four 0 2 7 5 3 3 2 3 0 0 25 chm	ST 0 1 2 4 2 0 0 0 0 0 0 0 0 0 0 0 0 0 0 0 0 0	810 0 1 0 2 0 2 0 0 0 5 Foul	cks BA 0 1 1 1 1 0 0 0 5 5 Sis::N	4/- -8 -2 -7 -6 13 0 -13 6 18 3 ONE	FT% Den Shoo 1st FG% 3PT% FT% 2nd FG% 3PT% FT% 3nd FG% 3PT% FT% 4st FG% 3PT% FT% 4st FG% 3PT% FT% 5PT% FT% 5PT% FT% 5PT% FT% 5PT% 5PT% 5PT% 5PT% 5PT% 5PT% 5PT%	13-15 d Ball Reb ling By P 4-14 0-3 2-3 7-14 5-9 10-11 9-14 1-3 0-0 4-11 1-2 7-11 24-53 7-17 19-25	88.7% sunds: 1, 0 ariod 28.6% 0.0% 68.7% 50.0% 55.6% 90.9% 64.3% 0% 38.4% 50.0% 63.6% 45.5% 76.0% 76.0%
NO. 20 43 1 10 13 32 2 24 21 Team Fotal	wi - 74 Name Sarah Lithacum Hajyle Frank Lauren Harzen Kollyn Cibert Algyle Koll Sara-Rose Smith Aktion Judd Aven Kroenke 1 15 KEN KEN KEN Sooring Run 122 (1*2-13)	F 0 2 2 G 3 1 1 1 2 2 1 1 1 0 8 (Min 07:10 38:05 29:40 29:41 31:49 10:20 19:07 23:27 10:41	FG M-A 1-2 6-16 6-13 3-5 2-3 1-2 2-5 3-6 0-1 24-53	2-2 (1-0 3P M-A 0-0 2-7 3-7 1-1 0-0 0-0 0-1 1-1 0-0 7-17	FT M-A 0-0 6-6 3-4 0-0 4-5 6 0-0 119-25	Ref on 0 2 1 2 2 1 5 2 0 4 19	5 2 3 2 2 1 2 1 22 1 36 18	ods tor 0 6 6 4 5 3 7 3 2 5 41	Four PF 1 3 5 1 2 1 1 1 1 1 1 1 1 1 1 1 1 1 1 1 1 1	Tes T	2 2 200 18 7 7 8 8 2 5 5 12 0	0 1 1 4 6 1 1 0 2 16 Tes	Four 0 2 7 5 3 3 2 3 0 0 25 chm	ST 0 1 2 4 2 0 0 0 0 0 0 0 0 0 0 0 0 0 0 0 0 0	810 0 1 0 2 0 2 0 0 0 5 Foul	cks BA 0 1 1 1 1 0 0 0 5 5 Sis::N	4/- -8 -2 -7 -6 13 0 -13 6 18 3 ONE	FT% Den Shoo 1st FG% 3PT% FT% 2nd FG% 3PT% FT% 3nd FG% 3PT% FT% 4st FG% 3PT% FT% 4st FG% 3PT% FT% 5PT% FT% 5PT% FT% 5PT% FT% 5PT% 5PT% 5PT% 5PT% 5PT% 5PT% 5PT%	13-15 d Bull Reb ling By P 4-14 0-3 2-3 7-14 5-9 10-11 9-14 1-3 0-0 4-11 1-2 7-11 24-53 7-17 19-25	88.7% sunds: 1, 0 ariod 28.6% 0.0% 68.7% 50.0% 55.6% 90.9% 64.3% 0% 38.4% 50.0% 63.6% 45.5% 76.0% 76.0%
NO. 20 43 1 10 13 32 2 24 21 Fean Fotal 3 3 6 9 8	wiri - 74 Name Start Littheoum Start Littheoum Start Littheoum Start Littheoum Hally France Kallyn Gilbert Hally Troup Julya Kally Sans Rose Smith Action Judd Aven (Younke 1 KEN 12 (***2-13) Sooring Rim 10(***2-13) Changes	F 0 2 2 G 2 G 3 1 1 2 1 1 1 1 1 1 1 1 1 1 1 1 1 1 1 1	Min 07:10 38:05 29:40 29:41 31:49 10:20 19:07 23:27 10:41	FG M-A 1-2 6-16 6-13 3-5 2-3 1-2 2-5 3-6 0-1 24-53	2-2 (1-0 3P M-A 0-0 2-7 3-7 1-1 0-0 0-0 0-1 1-1 0-0 7-17	FT MA 0-0 6-6 3-4 4-5 0-0 1-4 5-6 0-0 19-25	Ref on 0 2 1 2 2 1 5 2 0 4 19	5 2 3 2 2 1 2 1 22 1 36	nds 1007 0 6 6 4 5 3 7 3 2 5 41	Four PF 1 3 5 1 2 1 1 1 1 1 1 1 1 1 1 1 1 1 1 1 1 1	Tes	2 2 2 2 2 3 8 8 2 5 5 12 0 0 7 4	0 1 1 4 6 1 1 0 2 16 Tee	Four 0 2 7 5 3 3 2 3 0 0 0 25 chm	ST 0 1 2 4 2 0 0 0 0 0 0 0 0 0 0 0 0 0 0 0 0 0	Bio	0 1 1 1 0 0 0 5 is::N	17:04 +/- -8 -2 -7 -6 13 0 -13 6 18 3 ONE	FT% Den Shoo 1st FG% 3PT% FT% 2nd FG% 3PT% FT% 3nd FG% 3PT% FT% 4st FG% 3PT% FT% 4st FG% 3PT% FT% 5PT% FT% 5PT% FT% 5PT% FT% 5PT% 5PT% 5PT% 5PT% 5PT% 5PT% 5PT%	13-15 d Bull Reb ling By P 4-14 0-3 2-3 7-14 5-9 10-11 9-14 1-3 0-0 4-11 1-2 7-11 24-53 7-17 19-25	88.7% sunds: 1, 0 ariod 28.6% 0.0% 68.7% 50.0% 55.6% 90.9% 64.3% 0% 38.4% 50.0% 63.6% 45.5% 76.0% 76.0%

14 No. 24/23 ARKANSAS 71, KENTUCKY 50 - FINA
--



15 GEORGIA 64, KENTUCKY 60 - FINAL



16 No. 7/6 LSU 67, KENTUCKY 48 - FINAL

NC	ZAD.						01	al Baskett LSU al 106/23 Rup 2022-23 W	Kei p Aren	ntuci	ky ington				Officia	ala: De	se Kan	tner, Brian Garl	Game Di Atten	me: 2:00 l aration: 2 dance: 3,4 w Overstr
LSU -	67		Rei	ord: 16																
				FG	3P	FT		bounds		uls	TP	AS	то	ST	Blo		+/-		ing By P	
	Name		Min	M-A	M-A	M-A	OR			FD			Ľ.	Ĭ.	85	BA		1 st FG%	5-12	41.79
	LaDazhia Williams	F	27:18	2-5	0.0	0-2	1	2 3	3	1	4	0	0	2	0	0	9	3PT%	0-1 7-8	0.09
	Angel Reese	F	36:40	5-14 0-3	0.0	16-17	4	9 13		11	26	3	3	2	3	1	27			
	Jasmine Carson Flauliae Johnson	G	18:02 33:55	0-3 10-18	0-2 2-5	0-0	4	4 8	1 4	0	26	2	1 2	2	0	2	6	2nd FG%	7-16	43.89
		G		0-1					0	2	1	2	6				0	3PT%	0-2	0.0%
	Alexis Morris Kateri Poole	G	15:51	1-4	0-0	1-4	0	1 1	1	2	4	1	2	1	0	0	15	FT%	5.12	09
	Last-Tear Poa		25:08	1-4	0-0	2-2	0	3 3	1	3	4	1	7	0	0	0	22	3rd FG% 3PT%	5-12	41.79
	Sa'Myah Smith		16:02	1-4	0-0	0-0	1	1 2	2	0	2	0	3	0	3	1	5	3PT%	11.14	
Team			10.02	. **	0.0	0.0	5	5 10		J	0	,	1	3	J	ď	3	Ath FG%	3.10	78.69
Total				20-50	2-7	25-31	15	30 45		23	67	10	25	10	6	5	19			30.09
rotai	15			20.00	2.1	20/31	10	JU 40	14	23	0/		-			-		3PT% FT%	0-0 7-9	0.09
												Te	echr	ical	Foul	s::N	ONE	GM FG%	20.50	40.09
																				28.69
																		3PT% FT%	2-7 25-31	80.69
																		FT%		80.69
Kentus	cky - 48		Rei	ord: 8-	8 (0-4)												FT%	25-31	80.69
				FG	3P	FT		oounds	For		TD	24	TO	ęт	Blo	oks	*/*	FT% Dear	25-31 I Ball Reb ling By P	80.6% ounds: 4, eriod
NO.	Name		Min	FG M-A	3P	FT M-A	on I	DR TOT	PF	FD		-		ST	85	BA	+/-	FT% Dear Shoot 1st FG%	25-31 Ball Reb ling By P 5-16	80.69 ounds: 4, eriod 31.39
NO .	Name Nyah Leveretter	F	Min 26:50	FG M-A 1-3	3P M-A	FT M-A	on i	оя тот 4 5	pr 4	3	3	0	1	1	0	BA 1	-4	Shoot 1st FG% 3PT%	25-31 I Ball Reb Ing By P 5-16 2-6	80.69 bunds: 4, eriod 31.39 33.39
NO. 21 1	Name Nyah Leveretter Robyn Benton	G	Min 26:50 27:09	FG M-A 1-3 5-14	3P M-A 0-C 1-5	FT M-A 1-3 0-0	OR 1	DR TOT 4 5 1 1	PF 4 2	3 0	3 11	0	1 3	1 1	0	BA 1 2	-4 -29	Shoot 1st FG% 3PT% FT%	25:31 I Ball Reb ling By P 5:16 2:6 0:1	80.69 bunds: 4, eriod 31.39 33.39 09
NO. 21 1 5	Name Nyah Leveretter Robyn Benton Blair Green	G	Min 26:50 27:09 23:24	FG M-A 1-3 5-14 1-4	3P M-3 0-0 1-5 1-4	FT M-A 0 1-3 0 0-0 0 0-0	0 0 0	0R TOT 4 5 1 1 0 0	pr 4 2 2	3 0 4	3 11 3	0 1 0	1 3 1	1 1 0	0 0 2	1 2 0	-4 -29 -12	Shoot 1st FG% 3PT% FT% 2nd FG%	25:31 I Ball Reb ling By P 5:16 2:6 0:1 2:16	80.69 bunds: 4, eriod 31.39 33.39 09 12.59
NO. 21 1 5	Name Nyah Leveretter Robyn Benton Blair Green Jada Walker	G G	Min 26:50 27:09 23:24 28:59	FG M-A 1-3 5-14 1-4 2-10	3P 0-0 1-5 1-4 0-2	FT M-A 0 1-3 0-0 0-0 0-0	0 0 0 0	0R TOT 4 5 1 1 0 0 1 1	4 2 2 4	3 0 4 3	3 11 3 4	0 1 0	1 3 1 3	1 1 0 2	0 0 2 0	1 2 0 1	-4 -29 -12 -8	FT% Dear Shoot 1st FG% 3PT% FT% 2nd FG% 3PT%	25:31 I Ball Reb Ing By P 5:16 2:6 0:1 2:16 1:6	80.69 bunds: 4, eriod 31.39 33.39 09 12.59 16.79
NO. 21 1 5 11 22	Name Nyah Leveretter Robyn Benton Blair Green Jada Walker Maddie Scherr	G	Min 26:50 27:09 23:24 28:59 34:23	FG M-A 1-3 5-14 1-4 2-10 8-15	3P 8-3 0-0 1-5 1-4 0-2 4-6	FT M-A 0 1-3 6 0-0 1 0-0 2 0-0 2 2-2	0 0 0 0 2	08 TOT 4 5 1 1 0 0 1 1 2 4	PF 4 2 2 4 3	3 0 4 3 2	3 11 3 4 22	0 1 0 1 3	1 3 1 3 5	1 1 0 2 2	0 0 2 0 0	1 2 0 1 0	-4 -29 -12 -8 -8	FT% Dear Shoot 1st FG% 3PT% FT% 2nd FG% 3PT% FT%	25-31 Ball Reb ling By P 5-16 2-6 0-1 2-16 1-6 0-0	80.69 punds: 4, eriod 31.39 33.39 09 12.59 16.79 09
NO. 21 1 5 11 22 25	Name Nyah Leveretter Robyn Benton Blair Green Jada Walker Maddie Scherr Adebola Adeyeye	G G G	Min 26:50 27:09 23:24 28:59 34:23 12:54	FG M-A 1-3 5-14 1-4 2-10 8-15 0-0	3P 8-3 0-0 1-5 1-4 0-2 4-6 0-0	FT M-A 0-0 0-0 0-0 0-0 0-0 0-0 0-0 0-0 0-0 0	0 0 0 0 0 2 0 0	0R TOT 4 5 1 1 0 0 1 1 2 4 1 1	4 2 2 4 3 5	3 0 4 3 2	3 11 3 4 22 0	0 1 0 1 3	1 3 1 3 5 1	1 0 2 2 0	0 0 2 0 0 0	1 2 0 1 0 0 0	-4 -29 -12 -8 -8 -15	FT% Dear Shoot 1st FG% 3PT% FT% 2nd FG% 3PT% FT% 3PT% 3PT%	25-31 Ball Reb ing By P 5-16 2-6 0-1 2-16 1-6 0-0 4-11	80.69 punds: 4, eriod 31.39 33.39 09 12.59 16.79 09 36.49
NO. 21 1 5 11 22 25 3	Name Nyah Leveretter Robyn Benton Blair Green Jada Walker Maddie Scherr Adebola Adeyeye Kennedy Cambridge	G G G	Min 26:50 27:09 23:24 28:59 34:23 12:54 17:53	FG M-A 1-3 5-14 1-4 2-10 8-15 0-0 1-2	3P M-J 0-0 1-5 1-4 0-2 4-6 0-0	FT M-A 1-3 1-3 1-3 1-3 1-3 1-3 1-3 1-3 1-3 1-3	0R 1 0 0 0 0 2 0	0R TOT 4 5 1 1 0 0 1 1 2 4 1 1 2 3	4 2 2 4 3 5	3 0 4 3 2 1	3 11 3 4 22 0	0 1 0 1 3 1 2	1 3 1 3 5 1 2	1 1 0 2 2 0 1	0 0 2 0 0 0 0	1 2 0 1 0 0 0 0	-4 -29 -12 -8 -8 -15	FT% Dear Shoot 1st FG% 3PT% FT% 2nd FG% 3PT% FT% 3PT% 3PT% 3PT%	25:31 Ball Reb ing By P 5:16 2:6 0:1 2:16 1:6 0:0 4:11 0:1	80.69 punda: 4, eriod 31.39 33.39 09 12.59 16.79 09 36.49 0.09
NO. 21 1 5 11 22 25 3 13	Name Nyah Leveretter Robyn Benton Blair Green Jada Walker Maddie Scherr Adebola Adeyeye Kennedy Cambridge Ajae Petty	G G G	Min 26:50 27:09 23:24 28:59 34:23 12:54 17:53 16:52	FG M-A 1-3 5-14 1-4 2-10 8-15 0-0 1-2 1-4	3P 8-3 0-0 1-5 1-4 0-2 4-6 0-0 0-0	FT M-A 1-3 0-0 0-0 0-0 0-0 1-2	0 0 0 0 0 0 0 1 1 1 1	0R TOT 4 5 1 1 0 0 1 1 2 4 1 1 2 3 2 3	4 2 2 4 3 5 2	3 0 4 3 2 1 0	3 11 3 4 22 0 2	0 1 0 1 3 1 2	1 3 1 3 5 1 2 4	1 1 0 2 2 0 1	0 0 2 0 0 0 0 0 3	1 2 0 1 0 0 0 0 2	-4 -29 -12 -8 -8 -15 1	FT% Dear Shoot 1st FG% 3PT% FT% 2nd FG% 3PT% FT% 3rd FG% 3PT% FT% FT%	25:31 I Ball Reb ing By P 5:16 2:8 0:1 2:16 1:6 0:0 4:11 0:1 2:6	80.69 punds: 4, eriod 31.39 33.39 09 12.59 16.79 09 36.49 0.09 33.39
NO. 21 1 5 11 22 25 3 13 20	Name Nyah Leveretter Robyn Benton Blair Green Jada Walker Maddie Scherr Adebola Adeyeye Kennedy Cambridge Ajae Petty Amiya Jenkins	G G G	Min 26:50 27:09 23:24 28:59 34:23 12:54 17:53 16:52 03:32	FG M-A 1-3 5-14 1-4 2-10 8-15 0-0 1-2 1-4 0-1	3P 8-3 0-0 1-5 1-4 0-2 4-6 0-0 0-0 0-0	FT M-A 0 1-3 0-0 0-0 0-0 0-0 0-0 0-0 0-0 0-0 0-0 0	0 0 0 0 0 2 0 1 1 1 0 0	DR TOT 4 5 1 1 0 0 1 1 2 4 1 1 2 3 2 3 0 0	4 2 2 4 3 5 2 1	3 0 4 3 2 1 0 1	3 11 3 4 22 0 2 3 0	0 1 0 1 3 1 2 1	1 3 1 3 5 1 2 4	1 1 0 2 2 0 1 1	0 0 2 0 0 0 0 0 0	1 2 0 1 0 0 0 2 0	-4 -29 -12 -8 -8 -15 1 -7 -2	FT% Dose Shoot 1st FG% 3PT% FT% 2nd FG% 3PT% FT% 3rd FG% 3PT% FT% 4th FG%	25:31 I Ball Reb ing By P 5:16 2:6 0:1 2:16 1:6 0:0 4:11 0:1 2:6 8:12	80.69 bunds: 4, eriod 31.39 09 12.59 09 009 36.49 0.09 33.39 66.79
NO. 21 1 5 11 22 25 3 13 20 4	Name Nyah Leveretter Robyn Benton Blair Green Jada Walker Maddie Scherr Adebola Adeyeye Kennedy Cambridge Ajae Petty Amiya Jernkins Eniya Russell	G G G	Min 26:50 27:09 23:24 28:59 34:23 12:54 17:53 16:52	FG M-A 1-3 5-14 1-4 2-10 8-15 0-0 1-2 1-4	3P 8-3 0-0 1-5 1-4 0-2 4-6 0-0 0-0	FT M-A 0 1-3 0-0 0-0 0-0 0-0 0-0 0-0 0-0 0-0 0-0 0	OR 1 0 0 0 2 0 1 1 0	DR TOT 4 5 1 1 0 0 1 1 2 4 1 1 2 3 2 3 0 0 0 1	4 2 2 4 3 5 2	3 0 4 3 2 1 0	3 111 3 4 22 0 2 3 0 0	0 1 0 1 3 1 2	1 3 1 3 5 1 2 4 0 3	1 1 0 2 2 0 1	0 0 2 0 0 0 0 0 3	1 2 0 1 0 0 0 0 2	-4 -29 -12 -8 -8 -15 1	FT% Dear Shoot 1st FG% 3PT% FT% 2nd FG% 3PT% FT% 3rd FG% 3PT% 4st FG% 3PT% 4st FG% 3PT%	25:31 I Ball Reb ing By P 5:16 2:6 0:1 2:16 1:6 0:0 4:11 0:1 2:6 8:12 3:4	80.69 sunda: 4, eriod 31.39 33.39 09 12.59 16.79 09 36.49 0.09 33.39 66.79 75.09
NO. 21 1 5 11 22 25 3 13 20 4 Team	Name Nyah Leveretter Robyn Benton Blair Green Jada Walker Maddie Scherr Adebola Adeyeye Kennedy Cambridge Ajae Petty Amiya Jenkins Eniya Russell	G G G	Min 26:50 27:09 23:24 28:59 34:23 12:54 17:53 16:52 03:32	FG M-A 1-3 5-14 1-4 2-10 8-15 0-0 1-2 1-4 0-1 0-2	3P M-J 0-0 1-5 1-4 0-2 4-6 0-0 0-0 0-0	FT M-A 1-3 0-0 0-0 0-0 1-2 0-0 0-0 0-0 0-0 0-0 0-0 0-0 0-0 0-0 0	0R 1 0 0 0 0 2 0 1 1 0 1	DR TOT 4 5 1 1 0 0 1 1 2 4 1 1 2 3 2 3 0 0 0 1 2 4	4 2 2 4 3 5 2 1 0	3 0 4 3 2 1 0 1 0	3 11 3 4 22 0 2 3 0 0	0 1 0 1 3 1 2 1 0	1 3 1 3 5 1 2 4 0 3	1 1 0 2 2 0 1 1 0 0	0 0 2 0 0 0 0 0 0 0	BA 1 2 0 1 0 0 0 2 0 0 0	-4 -29 -12 -8 -8 -15 1 -7 -2 -11	FT% Dear Shoot 1st FG% 3PT% FT% 2nd FG% 3PT% FT% 3rd FG% 3PT% FT% 4th FG% 3PT% FT%	25:31 I Ball Reb Ing By P 5:16 2:6 0:1 2:16 1:6 0:0 4:11 0:1 2:6 8:12 3:4 2:2	80.69 sunds: 4, eriod 31.39 33.39 09 12.59 16.79 0.09 38.49 0.09 33.39 66.79 75.09
NO. 21 1 5 11 22 25 3 13 20 4	Name Nyah Leveretter Robyn Benton Blair Green Jada Walker Maddie Scherr Adebola Adeyeye Kennedy Cambridge Ajae Petty Amiya Jenkins Eniya Russell	G G G	Min 26:50 27:09 23:24 28:59 34:23 12:54 17:53 16:52 03:32	FG M-A 1-3 5-14 1-4 2-10 8-15 0-0 1-2 1-4 0-1	3P M-J 0-0 1-5 1-4 0-2 4-6 0-0 0-0 0-0	FT M-A 1-3 0-0 0-0 0-0 1-2 0-0 0-0 0-0 0-0 0-0 0-0 0-0 0-0 0-0 0	0R 1 0 0 0 0 2 0 1 1 0 1	DR TOT 4 5 1 1 0 0 1 1 2 4 1 1 2 3 2 3 0 0 0 1	4 2 2 4 3 5 2 1 0	3 0 4 3 2 1 0 1 0	3 11 3 4 22 0 2 3 0 0	0 1 0 1 3 1 2 1 0	1 3 1 3 5 1 2 4 0 3 2 2 2 25	1 1 0 2 2 0 1 1 0 0	0 0 2 0 0 0 0 0 3 0 0	BA 1 2 0 1 0 0 0 0 2 0 0	-4 -29 -12 -8 -8 -15 1 -7 -2 -11	FT% Deir Shoot 1st FG% 3PT% FT% 2nd FG% 3PT% FF% 3nd FG% 3PT% FF% 4st FG% 3PT% FF% GM FG%	25:31 Ball Reb ling By P 5:16 2:6 0:1 2:16 1:6 0:0 4:11 0:1 2:6 8:12 3:4 2:2 19:55	80.69 sunds: 4, eriod 31.39 09 12.59 16.79 09 36.49 0.33.39 66.79 75.09 34.59
NO. 21 1 5 11 22 25 3 13 20 4 Team	Name Nyah Leveretter Robyn Benton Blair Green Jada Walker Maddie Scherr Adebola Adeyeye Kennedy Cambridge Ajae Petty Amiya Jenkins Eniya Russell	G G G	Min 26:50 27:09 23:24 28:59 34:23 12:54 17:53 16:52 03:32	FG M-A 1-3 5-14 1-4 2-10 8-15 0-0 1-2 1-4 0-1 0-2	3P M-J 0-0 1-5 1-4 0-2 4-6 0-0 0-0 0-0	FT M-A 1-3 0-0 0-0 0-0 1-2 0-0 0-0 0-0 0-0 0-0 0-0 0-0 0-0 0-0 0	0R 1 0 0 0 0 2 0 1 1 0 1	DR TOT 4 5 1 1 0 0 1 1 2 4 1 1 2 3 2 3 0 0 0 1 2 4	4 2 2 4 3 5 2 1 0	3 0 4 3 2 1 0 1 0	3 11 3 4 22 0 2 3 0 0	0 1 0 1 3 1 2 1 0	1 3 1 3 5 1 2 4 0 3 2 2 2 25	1 1 0 2 2 0 1 1 0 0	0 0 2 0 0 0 0 0 3 0 0	BA 1 2 0 1 0 0 0 0 2 0 0	-4 -29 -12 -8 -8 -15 1 -7 -2 -11	FT% Dear Shoot 1st FG% 3PT% FT% 2nd FG% 3PT% FT% 3rd FG% 3PT% FF% GM FG% 3PT% GM FG% 3PT% FT% GM FG% 3PT%	25-31 is Ball Reb ing By P 5-16 2-6 0-1 2-16 1-6 0-0 4-11 0-1 2-6 8-12 3-4 2-2 19-55 6-17	80.69 sunds: 4, eriod 31.39 st. 33.39 st. 679
NO. 21 1 5 11 22 25 3 13 20 4 Team	Name Nyah Leveretter Robyn Benton Blair Green Jada Walker Maddie Scherr Adebola Adeyeye Kennedy Cambridge Ajae Petty Amiya Jenkins Eniya Russell	G G G	Min 26:50 27:09 23:24 28:59 34:23 12:54 17:53 16:52 03:32	FG M-A 1-3 5-14 1-4 2-10 8-15 0-0 1-2 1-4 0-1 0-2	3P M-J 0-0 1-5 1-4 0-2 4-6 0-0 0-0 0-0	FT M-A 1-3 0-0 0-0 0-0 1-2 0-0 0-0 0-0 0-0 0-0 0-0 0-0 0-0 0-0 0	0R 1 0 0 0 0 2 0 1 1 0 1	DR TOT 4 5 1 1 0 0 1 1 2 4 1 1 2 3 2 3 0 0 0 1 2 4	4 2 2 4 3 5 2 1 0	3 0 4 3 2 1 0 1 0	3 11 3 4 22 0 2 3 0 0	0 1 0 1 3 1 2 1 0	1 3 1 3 5 1 2 4 0 3 2 2 2 25	1 1 0 2 2 0 1 1 0 0	0 0 2 0 0 0 0 0 3 0 0	BA 1 2 0 1 0 0 0 0 2 0 0	-4 -29 -12 -8 -8 -15 1 -7 -2 -11	F7% Dee Shoot 1st FG% 3PT% FG% 3PT% F7% 2nd FG% 3PT% F7% 3PT% F7% 4st FG% 3PT% F7% GM FG% 3PT% F7% F7% F7% F7% F7% F7% F7% F7%	25:31 i Ball Reb ing By P 5:16 2:6 0:1 2:16 1:6 0:0 4:11 0:1 2:6 8:12 3:4 2:2 19:55 6:17 4:9	80.69 sunda: 4, seriod 31.39 33.39 09 12.59 09 36.49 0.09 33.39 66.79 75.09 1009 34.59 35.39 44.49
NO. 21 1 5 11 22 25 3 13 20 4 Team	Name Nyah Leveretter Robyn Berton Blair Green Jada Walker Maddie Scherr Adebola Adeyeye Kennedy Cambridg Ajae Petly Amjya Jenkins Eniya Russell n	G G G G	Min 26:50 27:09 23:24 28:59 34:23 12:54 17:53 16:52 03:32 08:04	FG M-A 1-3 5-14 1-4 2-10 8-15 0-0 1-2 1-4 0-1 0-2	3P M-J 0-0 1-5 1-4 0-2 4-6 0-0 0-0 0-0	FT M-A 1-3 0-0 0-0 0-0 1-2 0-0 0-0 0-0 0-0 0-0 0-0 0-0 0-0 0-0 0	0R 1 0 0 0 0 2 0 1 1 0 1	DR TOT 4 5 1 1 0 0 1 1 2 4 1 1 2 3 2 3 0 0 0 1 2 4	4 2 2 4 3 5 2 1 0	3 0 4 3 2 1 0 1 0	3 11 3 4 22 0 2 3 0 0	0 1 0 1 3 1 2 1 0	1 3 1 3 5 1 2 4 0 3 2 2 2 25	1 1 0 2 2 0 1 1 0 0	0 0 2 0 0 0 0 0 3 0 0	BA 1 2 0 1 0 0 0 0 2 0 0	-4 -29 -12 -8 -8 -15 1 -7 -2 -11	F7% Dee Shoot 1st FG% 3PT% FG% 3PT% F7% 2nd FG% 3PT% F7% 3PT% F7% 4st FG% 3PT% F7% GM FG% 3PT% F7% F7% F7% F7% F7% F7% F7% F7%	25-31 is Ball Reb ing By P 5-16 2-6 0-1 2-16 1-6 0-0 4-11 0-1 2-6 8-12 3-4 2-2 19-55 6-17	80.69 sunda: 4, seriod 31.39 33.39 09 12.59 09 36.49 0.09 33.39 66.79 75.09 1009 34.59 35.39 44.49
NO. 21 1 5 11 22 25 3 13 20 4 Team	Name Nyah Leveretter Robyn Benton Blair Green Jada Walker Maddie Scherr Adebola Adeyeye Kennedy Cambridg Ajae Petty Amiya Jenkins Eniya Russell	G G G G	Min 26:50 27:09 23:24 28:59 34:23 12:54 17:53 16:52 03:32 08:04	FG M-A 1-3 5-14 1-4 2-10 8-15 0-0 1-2 1-4 0-1 0-2	3P M-J 0-C 1-5 1-4 0-C 0-C 0-C 0-C 0-C 0-C	FT M-A 1-3 0-0 0-0 0-0 1-2 0-0 0-0 0-0 0-0 0-0 0-0 0-0 0-0 0-0 0	0R 1 0 0 0 0 2 0 1 1 0 1	DR TOT 4 5 1 1 0 0 1 1 2 4 1 1 2 3 2 3 0 0 0 1 2 4 15 23	4 2 2 4 3 5 2 1 0	3 0 4 3 2 1 0 1 0 0 0	3 111 3 4 222 0 0 2 3 0 0 0	0 1 0 1 3 1 2 1 0 0	1 3 1 3 5 1 2 4 0 3 2 25 echr	1 1 0 2 2 0 1 1 0 0	0 0 0 2 0 0 0 0 3 0 0 0 Foul	1 2 0 1 0 0 0 2 0 0 0 1 s::N	-4 -29 -12 -8 -8 -15 1 -7 -2 -11	F7% Dee Shoot 1st FG% 3PT% FG% 3PT% F7% 2nd FG% 3PT% F7% 3PT% F7% 4st FG% 3PT% F7% GM FG% 3PT% F7% F7% F7% F7% F7% F7% F7% F7%	25:31 i Ball Reb ing By P 5:16 2:6 0:1 2:16 1:6 0:0 4:11 0:1 2:6 8:12 3:4 2:2 19:55 6:17 4:9	80.69 sunda: 4, seriod 31.39 33.39 09 12.59 09 36.49 0.09 33.39 66.79 75.09 1009 34.59 35.39 44.49
NO. 21 1 5 11 22 25 3 13 20 4 Team	Name Nyah Leveretter Robyn Benton Blair Green Jada Walker Maddie Scherr Adebola Adeyeye Kennedy Cambridg- Ajac Pethy Amiya Jenkins Erilya Russell t est lead 29 (4)	G G G G	Min 26:50 27:09 23:24 28:59 34:23 12:54 17:53 16:52 03:32 08:04	FG MA 1:3 5:14 1:4 2:10 8:15 0:0 1:2 1:4 0:1 0:2 19:55	3P M-J 0-C 1-5 1-4 0-C 0-C 0-C 0-C 0-C 0-C	FT 1 8-A 1 1-3 1 1	0R 1 0 0 0 0 2 0 1 1 0 1	DR TOT 4 5 1 1 0 0 1 1 2 4 1 1 2 3 2 3 0 0 0 1 2 4 15 23	4 2 2 4 3 5 2 1 0 0	3 0 4 3 2 1 0 1 0 0 0	3 111 3 4 4 222 0 2 3 0 0 0	0 1 0 1 3 1 2 1 0 0	1 3 1 3 5 1 2 4 0 3 2 25 echr	1 1 0 2 2 0 1 1 0 0 0 8 nical	0 0 0 2 0 0 0 0 0 0 5 Foul	8A 1 2 0 1 0 0 0 2 0 0 0 0 15::N	-4 -29 -12 -8 -8 -15 1 -7 -2 -11	F7% Dee Shoot 1st FG% 3PT% FG% 3PT% F7% 2nd FG% 3PT% F7% 3PT% F7% 4st FG% 3PT% F7% GM FG% 3PT% F7% F7% F7% F7% F7% F7% F7% F7%	25:31 i Ball Reb ing By P 5:16 2:6 0:1 2:16 1:6 0:0 4:11 0:1 2:6 8:12 3:4 2:2 19:55 6:17 4:9	80.69 ounds: 4, eriod 31.39 33.39 09 12.59 16.79 0.09 38.49 0.09 33.39 66.79 1009 34.59 35.39 44.49
NO. 21 1 5 11 22 25 3 13 20 4 Team	Name Nyah Leveretter Robyn Benton Blair Green Jada Walker Maddie Scherr Adebola Adeyeye Kennedy Cambridg- Ajac Pethy Amiya Jenkins Erilya Russell Is est lead 29 (4)	G G G G	Min 26:50 27:09 23:24 28:59 34:23 12:54 17:53 16:52 03:32 08:04	FG MA 1:3 5:14 1:4 2:10 8:15 0:0 1:2 1:4 0:1 0:2 19:55	3P M-J 0-C 1-5 1-4 0-2 4-6 0-C 0-C 0-C 0-C	FT 1 8-A 1 1-3 1 1	0R 1 0 0 0 0 2 0 1 1 0 1	DR TOT 4 5 1 1 0 0 1 1 2 4 1 1 2 3 2 3 2 3 0 0 0 1 2 4 15 23	98 4 2 2 4 3 5 2 1 0 0 0 23	70 3 0 4 3 2 1 0 1 0 0	3 111 3 4 4 222 0 2 3 0 0 0 0 0	0 1 0 1 3 1 2 1 0 0	1 3 1 3 5 1 2 4 0 3 2 25 echr	1 1 0 2 2 0 1 1 0 0 0 8 sical	0 0 0 0 0 0 0 0 0 0 0 0 0 0 0 0 0 0 0	8A 1 2 0 1 0 0 0 2 0 0 0 0 15::N	-4 -29 -12 -8 -8 -15 1 -7 -2 -11	F7% Dee Shoot 1st FG% 3PT% FG% 3PT% F7% 2nd FG% 3PT% F7% 3PT% F7% 4st FG% 3PT% F7% GM FG% 3PT% F7% F7% F7% F7% F7% F7% F7% F7%	25:31 i Ball Reb ing By P 5:16 2:6 0:1 2:16 1:6 0:0 4:11 0:1 2:6 8:12 3:4 2:2 19:55 6:17 4:9	80.69 ounds: 4, eriod 31.39 33.39 09 12.59 16.79 0.09 38.49 0.09 33.39 66.79 1009 34.59 35.39 44.49
NO. 21 1 5 11 22 25 3 13 20 4 Team Total	Name Nyah Leveretter Robyn Benton Blair Green Jada Walker Maddie Scherr Adebola Adeyeye Kennedy Cambridg- Ajac Pethy Amiya Jenkins Erilya Russell Is est lead 29 (4)	G G G G	Min 26:50 27:09 23:24 28:59 34:23 12:54 17:53 16:52 03:32 08:04	FG MA 1:3 5:14 1:4 2:10 8:15 0:0 1:2 1:4 0:1 0:2 19:55	3P M-J 0-C 1-5 1-4-6 0-C 0-C 0-C 0-C 0-C 0-C 0-C 0-C 0-C 0-C	FT 1 8-A 1 1-3 1 1	OR 1 1 0 0 0 2 0 1 1 1 0 1 2 8	DR TOT 4 5 1 1 0 0 1 1 2 4 1 1 2 3 2 3 0 0 0 1 2 4 15 23 LSU 1 29 34	## 4 2 2 4 3 5 2 1 0 0 0 23	3 0 4 3 2 1 0 1 0 0 0	3 111 3 4 4 222 0 2 3 0 0 0 0 0	0 1 0 1 3 1 2 1 0 0	1 3 1 3 5 1 2 4 0 3 2 25 echr	1 1 0 2 2 0 1 1 0 0 0 8 sical	0 0 0 0 0 0 0 0 0 0 0 0 0 0 0 0 0 0 0	8A 1 2 0 1 0 0 0 2 0 0 0 0 15::N	-4 -29 -12 -8 -8 -15 1 -7 -2 -11	F7% Dee Shoot 1st FG% 3PT% FG% 3PT% F7% 2nd FG% 3PT% F7% 3PT% F7% 4st FG% 3PT% F7% GM FG% 3PT% F7% F7% F7% F7% F7% F7% F7% F7%	25:31 i Ball Reb ing By P 5:16 2:6 0:1 2:16 1:6 0:0 4:11 0:1 2:6 8:12 3:4 2:2 19:55 6:17 4:9	80.69 ounds: 4, eriod 31.39 33.39 09 12.59 16.79 0.09 38.49 0.09 33.39 66.79 1009 34.59 35.39 44.49
NO. 21 1 5 11 22 25 3 13 20 4 Team Total Biggst Lead	Name Nyah Leveretter Robyn Benton Bitar Green Jada Wafker Maddie Sher Adebola Adeyeye Kennedy Cambridga Ajae Pethy Amiya Jenkins Eniya Russell Is Lest lead 29 (4 Sooring Run 12)2**	G G G G	Min 26:50 27:09 23:24 28:59 34:23 12:54 17:53 16:52 03:32 08:04	FG M-A 1:3 5:14 1:4 2:10 8:15 0:0 1:2 1:4 0:1 0:2 19:55	3P M-J 0-C 1-5 1-4 0-C 0-C 0-C 0-C 0-C 0-C 0-C 0-C	FT 1-3 1-3 1-3 1-3 1-3 1-3 1-3 1-3 1-3 1-3	0R 1 1 0 0 0 2 0 1 1 1 0 1 1 2 8	DR TOT 4 5 1 1 0 0 1 1 2 4 1 1 2 3 2 3 0 0 0 1 2 4 15 23 LSU 1 29 34	## 4 2 2 4 3 5 2 1 0 0 0 23 23 UK	70 3 0 4 3 2 1 0 1 0 0	3 111 3 4 222 0 2 3 0 0 0 0 0 1 1s	0 1 0 1 3 1 2 1 0 0 0	1 3 1 3 5 1 2 4 0 3 2 25 echr	1 1 0 2 2 0 1 1 0 0 0	0 0 0 0 0 0 0 0 0 0 0 0 0 0 0 0 0 0 0	8A 1 2 0 1 0 0 0 0 0 0 0 0 0 0 0	-4 -29 -12 -8 -8 -15 1 -7 -2 -11	F7% Dee Shoot 1st FG% 3PT% FG% 3PT% F7% 2nd FG% 3PT% F7% 3PT% F7% 4st FG% 3PT% F7% GM FG% 3PT% F7% F7% F7% F7% F7% F7% F7% F7%	25:31 i Ball Reb ing By P 5:16 2:6 0:1 2:16 1:6 0:0 4:11 0:1 2:6 8:12 3:4 2:2 19:55 6:17 4:9	80.69 ounds: 4, eriod 31.39 33.39 09 12.59 16.79 0.09 38.49 0.09 33.39 66.79 1009 34.59 35.39 44.49

No. 1/1 South Carolina 95, Kentucky 66 - FINAL

2023 • Lexington, Ky. (Memorial Coliseum)

NC	an a					S	01/1:	th C	aroli temoris 23 Wor	na :	at K	Lexis	icky							Game Ti Game Du Attend	aratio dance
South	Carolina - 95		Re	cord: 17	7-0 (5-	0)											Ot	ficials:	Angelica Suffrer	, Brian Hall	Titts
NO.	Name		Min	FG M-A	3P M-A	FT M-A			inds TOT		uls ro	TP	AS	то	ST	Blo	cks BA	+/-	Shooti	ng By Po	eriod 64
4	Alivah Boston	F	29:44	9-11	0.0	3-4	1	10	11	2	3	21	3	3	1	4	0	23	3PT%	0-1	
5	Victaria Saxton	F	20:41	1-2	0-0	0-0	1	4	5	0	2	2	4	0	0	3	0	18	FT%	2-2	- 1
1	Zia Cooke	G	30:20	8-14	1-4	3-4	1	1	2	3	4	20	3	4	0	0	1	19	2 nd FG%	7-14	50
12	Brea Beal	G	20:31	1-2	0-0	6-7	0	2	2	2	4	8	1	0	0	0	0	28	3PT%	1-2	50
41	Kierra Fletcher	G	14:09	1-2	0-0	3-4	1	1	2	1	3	5	1	0	1	1	0	6	FT%	2-4	
10	Kamilla Cardoso		14:48	5-8	0-0	2-3	3	1	4	0	3	12	2	2	0	1	0	7	and FG%	6-10	60
15	Laeticia Amihere		23:00	3-7	0-0	5-5	2	1	3	3	4	11	1	3	1	2	0	13	3PT%	1.2	50
23	Bree Hall		16:58	2-4	0-0	0-0	0	1	1	1	0	4	0	0	0	0	0	12	FT%	9.10	-
25	Raven Johnson		19:18	4-4	1-1	0-0	0	0	0	1	0	9	7	1	3	0	0	19	ath FOS	13.17	76
2	Ashlyn Watkins		04:10	0-0	0-0	0-0	0	1	1	0	0	0	0	1	1	0	0	-12	3PT%	0.0	,
11	Talaysia Cooper		03:26	1-1	0-0	0-0	0	1	- 1	0	0	2	0	0	0	0	0	5	5P1%	10.13	76
21	Chloe Kitts		02:55	0.0	0-0	1-2	0	0	0	0	1	1	0	0	0	0	0	7	GM EGS.	35.55	63
Теал	n						1	2	3			0		0					3PT%	2.5	40
Total	ls			35-55	2.5	23-29	10	25	35	13	24	96	22	14	7	11	1	29	FT%	23-29	75
	cky - 66			FG	3P	FT			inds			ΤP	AS	_	_	Blo	is::N	e/e	Shooti	ng By Pe	eriod
	Name	_	Min		M-A							_				BS			1 st FG%	7-16	43
21	Nyah Leveretter		16:59	1-1	0-0	0-0	n	0	0	4	0	2	0	0	1	1	0	2	3PT%		33
	Robyn Benton	G	18-59	3-11	1.2		ı.		2	3	4	10	2	3	0	0	2	-19	FT%	2.4	-

	cky - 66			FG FG	3P	FT	De	hor	inds	Ec	ule					Blo	cks		Shoot	ing By Pe	erind
NO.	Name		Min	M-A	M-A		OR		TOT			TP	AS	то	ST	BS	BA	+/-	1 st FG%	7-16	43.8
21	Nyah Leveretter	F	16:59	1-1	0-0	0-0	0	0	0	4	0	2	0	0	1	1	0	2	3PT%	1-3	33.3
1	Robyn Benton	G	18:59	3-11	1-2	3-4	1	1	2	3	4	10	2	3	0	0	2	-19	FT%	2-4	50
5	Blair Green	G	16:51	1-4	0.3	0-0	1	1	2	3	0	2	0	1	0	0	0	-22	2 nd FG%	7-16	43.8
11	Jada Walker	G	35:34	8-18	0-1	1-2	2	1	3	0	3	17	1	1	2	0	5	-26	3PT%	2.5	40.0
22	Maddie Scherr	G	30:58	10-15	5-7	0-0	1	3	4	2	0	25	6	3	1	0	0	-19	FT%	0.0	- 1
3	Kennedy Cambridge		22:21	0-2	0-1	1-2	1	2	3	2	3	1	2	1	2	0	0	1	and FG%	8-21	38.
25	Adebola Adeyeye		26:01	2-5	0-0	0-2	2	2	4	4	1	4	1	0	1	0	1	-34	3PT%	1.3	33.
13	Ajae Petty		18:25	1-1	0.0	1-4	2	5	7	4	2	3	2	2	0	0	0	-3	FT%	1.4	2
20	Amiya Jenkins		08:02	0-4	0.0	0-0	0	0	0	1	0	0	0	0	0	0	3	-8	4th FG%	5.11	45.5
4	Eniya Russell		04:08	1-3	0-1	0-0	1	0	1	1	0	2	0	2	0	0	0	-13	3PT%	2.4	50.1
23	Cassidy Rowe		01:42	0-0	0-0	0-0	0	0	0	0	0	0	0	0	0	0	0	-4	FT%	3.6	50.1
еал	1		•				3	0	3			0		2					GM FG%	27.64	42:
otal	ls			27-64	6-15	6-14	14	15	29	24	13	66	14	15	7	1	11	-29	3PT%	6.15	40.1
										_			т	achr	ical	Eou	der-N	ONE	FT%	6-14	42.5
															···			OIL	Deer	Ball Rebo	nunds:
	SC	:	UK		Point:			s		JK						cori					





2022-23 GAME-BY-GAME BOX SCORES

KENTUCKY 81, FLORIDA 75 - FINAL

Jan. 15, 2023 • Gainesville, Fla. (Stephen C. O'Connell)

18



	KEN	FLA	Points from	KEN	ELA						orina
		16 (2 nd 8:09)	Turnovers	28	13						TOT
Best Scoring Run	8(4 th 8:52)	7(1st 1:19)	Paint	38	40	_	-				
Lead Changes		1	Second Chance	12	14	KEN	10	20	23	28	81
Times Tied		5	Fast Breaks	10	9	FLA	10	10	10	24	76
Time with Lead	10.22	27-20	Bench	10	12	FLA	10	10	10	24	75

19

MISSISSIPPI STATE 77, KENTUCKY 76 - FINAL Jan. 22, 2023 • Starkville, Miss. (Humphrey Coliseum)

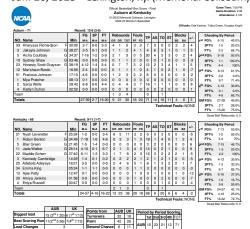
									kette v at												Game Tim Game Du	
									y at i												Attend	ance: 5,1
W	'44								3 Wom				CV MID									
_																	Officia	ala: An	gelca Si	uffren, Tin	mothy Dale	y, Dric Koo
Centu	ucky - 76		Re	cord: 9-		i)																
				FG	3P	FT	Re	bou	nds	Fo	uls	TP	AS	Τ0	ет	Blo	cks	‡			ng By Po	riod
	. Name		Min	M-A	M-A	M-A		DR		PF							BA			FG%	6-13	46.2%
21	Nyah Leveretter	F	27:14	0-2	0.0	0-0	1	1	2	4	1	0	0	2	0	0	1	-10		3PT%	3-7	42.9%
1	Robyn Benton	G		8-17	1-5	7-9	1	1	2	4	5	24	7	3	2	0	0	3		FT%	3-3	100%
5	Blair Green	G	29:27	3-6	1-4	0-0	0	1	1	3	0	7	0	0	0	0	1	10	2nd	FG%	4-11	38.4%
11	Jada Walker	G	36:21	7-13	3-5	5-6	1	3	4	3	4	22	1	0	3	0	0	-7		3PT%	2.5	40.0%
22	Maddie Scherr	G	33:19	4-12	1-3	7-7	2	4	6	5	6	16	3	4	5	1	0	0		FT%	5-5	100%
25	Adebola Adeyeye		08:56	0-0	0-0	0.0	0	0	0	1	1	0	0	0	0	1	0	-6	3rd	FG%	5-12	41.7%
3	Kennedy Cambridge		15:46	2-2	1-1	2-2	0	0	0	0	2	7	0	4	2	0	0	-7	Ш	3PT%	0-2	0.0%
13	Ajae Petty		10:42	0-1	0-0	0.0	0	4	4	2	1	0	0	2	0	0	1	11	Ш	FT%	5-7	71.4%
34	Emma King		00:26	0-0	0-0	0-0	0	0	0	0	0	0	0	0	0	0	0	1	4th	FG%	9-17	52.9%
Tear	m						1	2	3			0		1					l l'	3PT%	2.4	50.0%
Tota	als			24-53	7-18	21-24	6	16	22	22	20	76	11	16	12	2	3	-1		FT%	8-9	88.9%
						•	_			_			Te	echn	ical	Foul	ls::N	ONE	GM	FG%	24-53	45.3%
																				3PT%	7-18	38.9%
																				FT%	21-24	87.5%
																				Dead 8	Ball Rebo	unds: 2, 1
lissi	ssippi St 77		Re	cord: 15	5-5 (4-3	1)																
				FG	3P	FT						TP	AC	то	ет		ocks	+			ng By Po	
NO.	. Name		Min	M-A	M-A	M-A			TOT	PF			Č	.0	5	85			1 st	FG%	4-13	30.8%
4	Jessika Carter	F	34:09	9-13	0.0	3-4	5	3	8	4	5	21	4	3	1	2	0	-3		3PT%	0.3	0.0%
21	Debreasha Powe	F	34:18	2.9	1-6	1-2	3	4	7	2	3	6	2	2	1	1	0	2		FT%	0-1	0%
0	Anastasia Hayes	G	31:21	4-6	0-0	9-10	0	4	4	4	9	17	1	5	1	0	0	9	2 nd	FG%	8-15	53.3%
1	Ahlana Smith	G	24:38	4-12	1-3	0-0	2	3	5	2	0	9	4	3	0	0	- 1	2		3PT%	3-6	50.0%
2	Jerkaila Jordan	G	16:06	3-5	1-1	0-0	0	2	2	2	0	7	0	3	0	0	0	3		FT%	1-2	50%

	UK	MSU	Points from	UK	MSU	Pe	iod I	w Pe	riod	Sor	orina
Biggest lead	11 (2 nd 7:36)	6 (4 th 1:52)	Turnovers	21	18	-		2nd			
Best Scoring Run	7(1 st 0:41)	10(3 rd 7:06)	Paint	20	46	+					
Lead Changes	1	0	Second Chance	7	15	UH	18	15	15	28	76
Times Tied		0	Fast Breaks	16	8			20		42	22

20

AUBURN 71, KENTUCKY 68 - FINAL

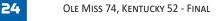
Jan. 26, 2023 • Lexington, Ky. (Memorial Coliseum)



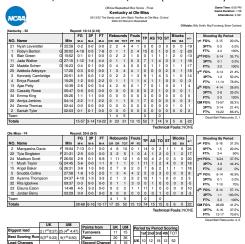
21 KENTUCKY 77, MISSOURI 54 - FINAL

Jan. 29, 2023 • Lexington, Ky. (Memorial Coliseum)





Feb. 13, 2023 • Oxford, Miss. (The Pavilion)



No. 1/1 South Carolina 87, Kentucky 69 - FINAL

Feb. 2, 20						Micial Ba											Game Ti	me: 7:00 PI
						entuck											Game Do	ration: 2:0
мсаа						2/02/23 0				nbia							Attendo	ince: 12,74
						2022	23 Wom	en's Das	ettal							McConnett Dee		
Centucky - 69		D.	cord: 10	0.42 /2									Onici	aug: si	ticruses	MCCONNER, Dee	Kanmer, A	snee Good
outilities y - US			FG	3P	FT	Rebo	unde	Fouls	_		_	_	Rlo	-ke		Shooti	na By P	priori
NO. Name		Min	M-A	M-A	M-A	OR DE		PF FC	TP	AS	то		DS.	DA	+/-	at FG%	5.12	41.7%
21 Nyah Leveretter	F	15:15	0-0	0-0	2-2	0 0	0	4 2	2	0	1	0	0	0	4	3PT%	2-5	40.0%
1 Robyn Benton	G	29:30	5-17	1-5	13-14	0 2	2	1 10	24	1	5	4	2	4	-15	FT%	6-6	100%
5 Blair Green	G	35:33	4-8	3-4	0-0	1 7	8	2 0	11	1	1	0	1	0	-21	2nd FG%	6-15	40.0%
11 Jada Walker	G	29:57	4-14	0-2	0.0	0 3	3	2 1	8	2	2	3	0	4	-17	3PT%	1-2	50.0%
22 Maddie Scherr	G	34:29	1-10	1-5	8-8	0 1	- 1	3 5	11	1	3	1	0	3	-16	FT%	4.4	100%
25 Adebola Adeyeye		10:53	3-5	0-0	0.0	2 0	2	4 1	6	0	2	0	0	1	1	3rd FG%	4-19	21.1%
3 Kennedy Cambridge		14:24	0-1	0-0	0-0	0 2	2	1 0	0	1	1	1	0	0	2	3PT%	2-5	40.0%
4 Eniya Russell		08:54	1-4	1-1	0-0	0 1	- 1	1 0	3	0	0	1	0	0	-11	FT%	5-6	83.3%
13 Ajae Petty		17:27	1-3	0-0	0-0	2 4	6	1 0	2	0	1	1	2	1	-25	4th FG%	4-17	23.5%
20 Amiya Jenkins		02:46	0-1	0-0	2-2	0 0	0	1 1	2	0	0	0	0	1	3	3PT%	1-5	20.0%
24 Zennia Thomas		00:52	0-0	0-0	0-0	0 0	0	0 0	0	0	0	0	0	0	5	FT%	10-10	100%
Team						7 0	7		0		1					GM FG%	19-63	30.2%
Totals			19-63	6-17	25-26	12 20	32	20 20	69	60	17	11	5	14	-18	3PT%	6-17	35.3%
										Te	chni	cal I				FT%	25,26	98.2%
louth Carolina - 87		Re	cord: 2			l n .		le .		_	_	-			ONE	Dead	Ball Rebo	ounds: 2, 1
			FG	3P	FT	Rebo		Foul	TP			ST	Blo	cks	+/•	Dead	Ball Rebo	eriod
NO. Name		Min	FG M-A	3P M-A	FT M-A	OR DI	тот	PF FI		AS	то	ST	Blo	cks	+/-	Shooti	ng By Pr 9-17	ariod 52.9%
NO. Name 4 Aliyah Boston	F		FG	3P	FT		14	PF FI	14	AS 1		ST 2	Blo ns	cks BA	+/-	Dead	Ball Rebo	eriod
NO. Name 4 Aliyah Boston		Min 22:52	FG M-A 6-11	3P M-A 0-0	FT M-A 2-2	OR DI	14	PF FI		AS	TO 2	ST	Blo	cks	+/-	Shooti 1st FG% 3PT%	ng By Pr 9-17 2-5	52.9% 40.0%
NO. Name 4 Aliyah Boston 5 Victaria Saxton	F	Min 22:52 11:09	FG M-A 6-11 2-5	3P M-A 0-0 0-0	FT M-A 2-2 0-0	7 7 4 0	14 4 0	2 4 3 1	14	AS 1 0	TO 2 1	ST 2 0	Blo ns 3	cks BA 1 0	+/- 12 -7	Shooti 1st FG% 3PT% FT%	ng By Pr 9-17 2-5 6-7 10-22	52.9% 40.0% 85.7% 45.5%
NO. Name 4 Aliyah Boston 5 Victaria Saxton 1 Zia Cooke	F	Min 22:52 11:09 23:09	FG M-A 6-11 2-5 2-9	3P M-A 0-0 0-0 0-3	FT M-A 2-2 0-0 5-5	7 7 4 0 0 0	14 4 0	2 4 3 1 2 3	14 4 9 10 2	AS 1 0 2	TO 2 1	ST 2 0 0	Blo BS 3 0	cks BA 1 0	+/- 12 -7 5	Shooti 1st FG% 3PT% FT% 2nd FG%	ng By Pr 9-17 2-5 6-7	52.9% 40.0% 85.7%
NO. Name 4 Aliyah Boston 5 Victaria Saxton 1 Zia Cooke 12 Brea Beal	G	Min 22:52 11:09 23:09 22:33	FG M-A 6-11 2-5 2-9 3-7	3P M-A 0-0 0-0 0-3 2-5	FT M-A 2:2 0:0 5:5 2:3	7 7 4 0 0 0 1 3	14 4 0 4 2	2 4 3 1 2 3 2 2	14 4 9 10	AS 1 0 2 1	2 1 1 0	ST 2 0 0 0	Blo ns 3 0 0	0 1 0	+/- 12 -7 5	Dead Shooti 1st FG% 3PT% FT% 2nd FG% 3PT%	9-17 2-5 6-7 10-22 0-3	52.9% 40.0% 85.7% 45.5% 0.0%
NO. Name 4 Aliyah Boston 5 Victaria Saxton 1 Zia Cooke 12 Brea Beal 41 Kierra Fletcher	G	Min 22:52 11:09 23:09 22:33 15:45	FG M-A 6-11 2-5 2-9 3-7 1-4	3P M-A 0-0 0-0 0-3 2-5 0-0	FT M-A 2-2 0-0 5-5 2-3 0-0	7 7 4 0 0 0 1 3 1 1	14 4 0 4 2	2 4 3 1 2 3 2 2 1 1	14 4 9 10 2 8 4	1 0 2 1 2	2 1 1 0 3 1	ST 2 0 0 0 2	Blo 85 0 0 1 0 1 2	0 1 0 1	+/- 12 -7 5 14 2 13 20	Dead Shooti 1st FG% 3PT% FT% 2nd FG% 3PT% FT%	9-17 2-5 6-7 10-22 0-3 4-4	52.9% 40.0% 85.7% 45.5% 0.0%
NO. Name 4 Aliyah Boston 5 Victaria Saxton 1 Zia Cooke 12 Brea Beal 41 Kierra Fletcher 2 Ashlyn Watkins 23 Bree Hall 25 Rawen Johnson	G	Min 22:52 11:09 23:09 22:33 15:45 18:00 17:46 18:24	FG M-A 6-11 2-5 2-9 3-7 1-4 3-6 2-2 3-5	3P M-A 0-0 0-0 0-3 2-5 0-0 0-0 0-0	FT M-A 2-2 0-0 5-5 2-3 0-0 2-2 0-0 0-0	7 7 4 0 0 0 1 3 1 1 1 0 3 0 0 0 1 2	14 4 0 4 2 3 0 3	2 4 3 1 2 3 2 2 1 1 2 3 0 0 1 0	14 4 9 10 2 8 4 6	1 0 2 1 2 1 1 4	TO 2 1 1 0 3 1 0 2	ST 2 0 0 0 2 1 1 1	Blo ns 3 0 0 1 0 1 2	0 1 0 1 1 0 0 0 0	+/- 12 -7 5 14 2 13 20 21	Dend Shooti 1st FG% 3PT% FT% 2nd FG% 3PT% FT% 3rd FG%	9-17 2-5 6-7 10-22 0-3 4-4 6-18	52.9% 40.0% 85.7% 45.5% 0.0% 100%
NO. Name 4 Allyah Boston 5 Victaria Saxton 1 Zia Cooke 12 Brea Beal 41 Kierra Fletcher 2 Ashlyn Walkins 23 Bree Hall 25 Raven Johnson 10 Kamila Cardoso	G	Min 22:52 11:09 23:09 22:33 15:45 18:00 17:46 18:24 11:00	FG M-A 6-11 2-5 2-9 3-7 1-4 3-6 2-2 3-5 4-6	3P M-A 0-0 0-0 0-3 2-5 0-0 0-0 0-1 0-0	FT M-A 2-2 0-0 5-5 2-3 0-0 2-2 0-0 0-0 6-7	7 7 4 0 0 0 0 1 3 1 1 1 0 3 0 0 0 1 2 0 3	14 4 0 4 2 3 0 3 3	2 4 3 1 2 3 2 2 1 1 2 3 0 0 1 0 3 5	14 4 9 10 2 8 4 6	1 0 2 1 2 1 1 4 0	2 1 1 0 3 1	2 0 0 0 2 1 1 1	Blo 85 3 0 0 1 0 1 2 0 5	0 1 0 0 0 0 0	+/- 12 -7 5 14 2 13 20 21 9	Dead Shooti 1st FG% 3PT% FT% 2nd FG% 3PT% FT% 3rd FG% 3PT% 3PT%	9-17 2-5 6-7 10-22 0-3 4-4 6-18 0-3	sriod 52.9% 40.0% 85.7% 45.5% 0.0% 100% 33.3% 0.0%
NO. Name 4 Allyah Boston 5 Victaria Saxton 1 Zia Cooke 12 Brea Beal 41 Kierra Fletcher 2 Ashlyn Watkins 23 Bree Hall 25 Raven Johnson 16 Kamilla Cardoso 15 Laeticia Amihere	G	Min 22:52 11:09 23:09 22:33 15:45 18:00 17:46 18:24 11:00 18:36	FG M-A 6-11 2-5 2-9 3-7 1-4 3-6 2-2 3-5 4-6 4-9	3P M-A 0-0 0-0 0-3 2-5 0-0 0-0 0-1 0-0 0-2	FT M-A 2-2 0-0 5-5 2-3 0-0 2-2 0-0 6-7 0-0	7 7 7 4 0 0 0 0 1 3 1 1 1 0 3 0 0 0 1 2 2 4	14 4 0 4 2 3 0 3 6	2 4 3 1 2 3 2 2 2 1 1 1 2 3 0 0 0 1 0 3 5 1 0	14 4 9 10 2 8 4 6 14 8	AS 1 0 2 1 2 1 1 4 0 1	TO 2 1 1 0 3 1 0 2 1 1	ST 2 0 0 0 2 1 1 1 0 1	Blo 85 3 0 1 0 1 2 0 5 1	0 1 0 0 0 0 1	+/- 12 -7 5 14 2 13 20 21 9 15	Dead Shooti 1st FG% 3PT% FT% 2nd FG% 3PT% FT% 3rd FG% 3PT% 4th FG% 3PT%	9-17 2-5 6-7 10-22 0-3 4-4 6-18 0-3 5-6 9-16 0-1	52.9% 40.0% 85.7% 45.5% 0.0% 100% 33.3% 0.0% 83.3% 0.0%
NO. Name 4 Allyah Boston 5 Victaria Saxton 1 Zia Cooke 12 Brea Beal 41 Klerra Fletcher 2 Ashlyn Watkins 23 Bree Hall 25 Rawen Johnson 10 Kamilia Cardoso 15 Laedicia Amihere 20 Saria Faegin	G	Min 22:52 11:09 23:09 22:33 15:45 18:00 17:46 18:24 11:00 18:36 08:18	FG M-A 6-11 2-5 2-9 3-7 1-4 3-6 2-2 3-5 4-6 4-9 3-4	3P M-A 0-0 0-0 0-3 2-5 0-0 0-0 0-1 0-0 0-2 0-0	FT M-A 2-2 0-0 5-5 2-3 0-0 2-2 0-0 6-7 0-0 0-0	08 DI 7 7 7 4 0 0 0 1 3 1 1 0 3 0 0 1 2 0 3 2 4 1 2	14 4 0 4 2 3 0 3 6 3	2 4 3 1 2 3 2 2 2 1 1 1 2 3 0 0 0 1 0 3 5 1 0 1 0 1	14 4 9 10 2 8 4 6 14 8 6	AS 1 0 2 1 2 1 1 4 0 1 1	TO 2 1 1 0 3 1 0 2 1 1 1 1	ST 2 0 0 0 2 1 1 1 0 1 0	Blo 85 3 0 0 1 0 1 2 0 5 1 1	0 1 0 0 0 1 0 0 0 0 1 0 0 0 0 0 0 0 0 0	+/- 12 -7 5 14 2 13 20 21 9 15 -3	Double Shooti 1st FG% SPT% FT% SPT% SPT% SPT% SPT% SPT% FS% SPT% FT% SPT% FF% SPT% FF% SPT% SPT% FF% SPT% SPT% FF% SPT% SPT% FF% SPT% SPT% FT% SPT% FT% SPT% FT% SPT% FT% SPT% FT% SPT% SPT% FT% SPT% SPT% SPT% SPT% SPT% SPT% SPT% SP	Ball Rebo ng By Pr 9-17 2-5 6-7 10-22 0-3 4-4 6-18 0-3 5-6 9-16 0-1 2-2	25.9% 40.0% 85.7% 45.5% 0.0% 33.3% 0.0% 83.3% 56.3% 0.0%
NO. Name 4 Allya'n Boston 5 Victaria Saxton 1 Zia Cooke 12 Brea Beal 14 Kierra Fleicher 2 Ashlyn Watkins 25 Braven Johnson 10 Kamilla Cardoso 15 Ladelia Almhere 20 Saria Feagin 21 Chloe Kitts	G	Min 22:52 11:09 23:09 22:33 15:45 18:00 17:46 18:24 11:00 18:36 08:18 05:15	FG M-A 6-11 2-5 2-9 3-7 1-4 3-6 2-2 3-5 4-6 4-9 3-4 1-2	3P M-A 0-0 0-0 0-3 2-5 0-0 0-0 0-1 0-0 0-2 0-0 0-0	FT M-A 2-2 0-0 5-5 2-3 0-0 2-2 0-0 0-0 6-7 0-0 0-0 0-0	OR DI 7 7 7 4 0 0 0 1 3 1 1 0 3 0 0 1 2 0 3 2 4 1 2 0 2	14 4 0 4 2 3 0 3 3 6 3 2	2 4 3 1 2 3 2 2 1 1 2 3 0 0 1 0 3 5 1 0 2 0	14 4 9 10 2 8 4 6 14 8 6	AS 1 0 2 1 2 1 1 4 0 1 1 1 1 1	TO 2 1 1 0 3 1 0 2 1 1 1 2	ST 2 0 0 0 2 1 1 1 0 1 0 0	Blo 85 3 0 1 0 1 2 0 5 1 1 0	0 1 0 0 0 0 0 0 0 0 0 0 0 0 0 0 0 0 0 0	+/- 12 -7 5 14 2 13 20 21 9 15 -3 -3	Danid Shoot Shoot 1st FG% 39T% FT% 2nd FG% 39T% FT% 3nd FG% 3nd FG% 3nd FG% 3pT% FT% GM FG% 30M FG%	Ball Rebo 9-17 2-5 6-7 10-22 0-3 4-4 6-18 0-3 5-6 9-16 0-1 2-2 34-73	25.9% 40.0% 85.7% 45.5% 0.0% 100% 33.3% 0.0% 83.3% 0.0% 46.6%
NO. Name 4 Allyah Boston 5 Victaria Saxton 1 Zia Cooke 12 Brea Beal 14 Korra Fletcher 2 Ashlyn Wafkins 28 Reven Johnson 10 Kamilla Cardoso 15 Laedicia Amihere 20 Saria Feagin 21 Chioe Kitts 11 Talaysia Cooper	G	Min 22:52 11:09 23:09 22:33 15:45 18:00 17:46 18:24 11:00 18:36 08:18 05:15 04:27	FG M-A 6-11 2-5 2-9 3-7 1-4 3-6 2-2 3-5 4-6 4-9 3-4 1-2 0-2	3P M-A 0-0 0-0 0-3 2-5 0-0 0-0 0-1 0-0 0-2 0-0 0-0 0-0	FT M-A 2-2 0-0 5-5 2-3 0-0 2-2 0-0 0-0 6-7 0-0 0-0 0-0 0-0	OR DI 7 7 7 4 0 0 0 1 3 1 1 0 3 0 0 1 2 0 3 2 4 1 2 0 2 0 1	14 4 0 4 2 3 0 3 3 6 3 2	2 4 3 1 2 3 2 2 2 1 1 1 2 3 0 0 0 1 0 3 5 1 0 0 1 0 1 0 0 1 0 0 1 0 0 1 0 0 1 0 0 0 1 0 0 0 0 1 0	14 4 9 10 2 8 4 6 14 8 6 2	AS 1 0 2 1 1 2 1 1 4 0 1 1 1 1 1 1	TO 2 1 1 0 3 1 0 2 1 1 1 2 3	ST 2 0 0 0 2 1 1 1 0 0 0 0 0	Blo 0 1 0 1 2 0 5 1 1 0 0	0 1 0 0 0 0 0 0 0 0 0 0 0 0 0 0 0 0 0 0	+/- 12 -7 5 14 2 13 20 21 9 15 -3 -3 -5	Dead Shooti 14 F6% 39T% FT% 2nd F6% 39T% 5T% 3rd F6% 3PT% 4th F6% 3PT% GM F6% 3PT% 6M F6% 3PT%	Ball Rebs ng By Pr 9-17 2-5 6-7 10-22 0-3 4-4 6-18 0-3 5-6 9-16 0-1 2-2 34-73 2-12	52.9% 40.0% 85.7% 45.5% 0.0% 100% 33.3% 0.0% 83.3% 0.0% 48.6% 16.7%
NO. Name 4 Allyah Boston 5 Victaria Saxton 1 Zia Cooke 12 Broa Beal 14 Kierra Fletcher 2 Asthyin Watkins 23 Broe Hall 25 Raven Johnson 10 Kamilla Cardoso 15 Ladicia Aminere 20 Saria Feagin 21 Chilos Kits 11 Tatsyrsia Cooper Olivia Thompson Olivia Thompson	G	Min 22:52 11:09 23:09 22:33 15:45 18:00 17:46 18:24 11:00 18:36 08:18 05:15	FG M-A 6-11 2-5 2-9 3-7 1-4 3-6 2-2 3-5 4-6 4-9 3-4 1-2	3P M-A 0-0 0-0 0-3 2-5 0-0 0-0 0-1 0-0 0-2 0-0 0-0	FT M-A 2-2 0-0 5-5 2-3 0-0 2-2 0-0 0-0 6-7 0-0 0-0 0-0	OR DI 7 7 7 4 00 0 0 1 3 1 1 1 0 3 0 0 1 2 4 1 2 0 2 0 1 0 0	14 4 0 4 2 3 0 3 3 6 3 2 1	2 4 3 1 2 3 2 2 1 1 2 3 0 0 1 0 3 5 1 0 2 0	14 4 9 10 2 8 4 6 14 8 6 2 0	AS 1 0 2 1 2 1 1 4 0 1 1 1 1 1	TO 2 1 1 0 3 1 0 2 1 1 1 2 3 0	ST 2 0 0 0 2 1 1 1 0 1 0 0	Blo 85 3 0 1 0 1 2 0 5 1 1 0	0 1 0 0 0 0 0 0 0 0 0 0 0 0 0 0 0 0 0 0	+/- 12 -7 5 14 2 13 20 21 9 15 -3 -3	Dead Shooti 1st FG% 3PT% FT% 2st FG% 3PT% FT% 3pT% FT% 3PT% FT% 4st FG% 3PT% FT% GM FG% 3PT% FT% FT% FT% FT% FT% FT% SM FG% 3PT% FT% SM FG% 3PT% FT% SM FG% 3PT% FT% FT% SM FG% 3PT% FT% SM FG% 3PT% FT% FT% FT% FT% FT% FT% FT% FT% FT% F	Ball Rebs 9-17 2-5 6-7 10-22 0-3 4-4 6-18 0-3 5-6 9-16 0-1 2-2 34-73 2-12 17-19	52.9% 40.0% 85.7% 45.5% 0.0% 100% 33.3% 0.0% 83.3% 0.0% 46.6% 16.7% 89.5%
NO. Name 4 Allyah Boston 5 Victaria Gauton 1 Zia Cooke 12 Brea Beal 14 Korra Pilicher 2 Asthyn Watkins 25 Brea Hall 25 Raven Johnson 10 Kamilla Cardoso 15 Laddisia Minibere 20 Saria Faegin 21 Chioe Kitts 11 Tallyaia Cooper 0 Olivia Thompson	G	Min 22:52 11:09 23:09 22:33 15:45 18:00 17:46 18:24 11:00 18:36 08:18 05:15 04:27	FG M-A 6-11 2-5 2-9 3-7 1-4 3-6 2-2 3-5 4-6 4-9 3-4 1-2 0-2 0-1	3P M-A 0-0 0-3 2-5 0-0 0-0 0-1 0-0 0-0 0-0 0-0 0-0	FT M-A 2-2 0-0 5-5 2-3 0-0 2-2 0-0 0-0 0-0 0-0 0-0 0-0 0-0 0-0	OR DI 7 7 4 0 0 0 1 3 1 1 0 3 0 0 1 2 0 3 2 4 1 2 0 2 0 1 0 0 2 3	14 4 0 4 2 3 0 3 3 6 3 2 1 0	PF FI 2 4 3 1 2 3 3 2 2 2 1 1 1 2 3 0 0 0 1 0 0 2 0 0 1 1 0 0 0 0 0 0 0 0 0	14 4 9 10 2 8 4 6 14 8 6 2 0 0	AS 1 0 2 1 1 2 1 1 4 0 0 1 1 1 1 0 0	TO 2 1 1 0 3 1 0 2 1 1 1 2 3 0 0 0	ST 2 0 0 0 2 1 1 1 0 0 0 0 0 0	Blo ss 3 0 0 1 2 0 5 1 1 0 0 0	0 1 0 0 0 0 0 0 0 0 0 0 0 0 0 0 0 0 0 0	+/- 12 -7 5 14 2 13 20 21 9 15 -3 -5 -3	Dead Shooti 1st FG% 3PT% FT% 2st FG% 3PT% FT% 3pT% FT% 3PT% FT% 4st FG% 3PT% FT% GM FG% 3PT% FT% FT% FT% FT% FT% FT% SM FG% 3PT% FT% SM FG% 3PT% FT% SM FG% 3PT% FT% FT% SM FG% 3PT% FT% SM FG% 3PT% FT% FT% FT% FT% FT% FT% FT% FT% FT% F	Ball Rebs 9-17 2-5 6-7 10-22 0-3 4-4 6-18 0-3 5-6 9-16 0-1 2-2 34-73 2-12 17-19	52.9% 40.0% 85.7% 45.5% 0.0% 100% 33.3% 0.0% 83.3% 0.0% 48.6% 16.7%
NO. Name 4 Allyah Boston 5 Victaria Saxton 1 Zia Cooke 12 Broa Beal 14 Kierra Fletcher 2 Asthyin Watkins 23 Broe Hall 25 Raven Johnson 10 Kamilla Cardoso 15 Ladicia Aminere 20 Saria Feagin 21 Chilos Kits 11 Tatsyrsia Cooper Olivia Thompson Olivia Thompson	G	Min 22:52 11:09 23:09 22:33 15:45 18:00 17:46 18:24 11:00 18:36 08:18 05:15 04:27	FG M-A 6-11 2-5 2-9 3-7 1-4 3-6 2-2 3-5 4-6 4-9 3-4 1-2 0-2	3P M-A 0-0 0-3 2-5 0-0 0-0 0-1 0-0 0-0 0-0 0-0 0-0	FT M-A 2-2 0-0 5-5 2-3 0-0 2-2 0-0 0-0 0-0 0-0 0-0 0-0 0-0 0-0	OR DI 7 7 7 4 00 0 0 1 3 1 1 1 0 3 0 0 1 2 4 1 2 0 2 0 1 0 0	14 4 0 4 2 3 0 3 3 6 3 2 1 0	2 4 3 1 2 3 2 2 1 1 2 3 0 0 1 0 3 5 1 0 2 0 1 1 0 0	14 4 9 10 2 8 4 6 14 8 6 2 0 0	AS 1 0 2 1 2 1 1 4 0 1 1 1 1 0 1 1 1 1 1 1 0	TO 2 1 1 0 3 1 0 2 1 1 1 2 3 0 0 0 18	ST 2 0 0 0 2 1 1 1 0 0 0 0 0 0	Blo BS 3 0 1 0 1 2 0 5 1 1 0 0 1	0 1 0 0 0 0 0 0 5	1/2 -7 5 14 2 13 20 21 9 15 -3 -3 -5 -3	Dead Shooti 1st FG% 3PT% FT% 2st FG% 3PT% FT% 3pT% FT% 3PT% FT% 4st FG% 3PT% FT% GM FG% 3PT% FT% FT% FT% FT% FT% FT% SM FG% 3PT% FT% SM FG% 3PT% FT% SM FG% 3PT% FT% FT% SM FG% 3PT% FT% SM FG% 3PT% FT% FT% FT% FT% FT% FT% FT% FT% FT% F	Ball Rebs 9-17 2-5 6-7 10-22 0-3 4-4 6-18 0-3 5-6 9-16 0-1 2-2 34-73 2-12 17-19	52.9% 40.0% 85.7% 45.5% 0.0% 100% 33.3% 0.0% 83.3% 0.0% 46.6% 16.7% 89.5%
NO. Name 4 Alyah Boston 5 Victaria Saxton 1 Zia Cooke 11 Zia Cooke 12 Brea Beach 14 Korrar Fielcher 2 Arthyn Watkins 25 Raven Johnson 16 Laedicia Amihere 20 Saria Feagin 21 Chloe Kitts 11 Tathyraia Cooper 0 Olivia Thompson Totats	G	Min 22:52 11:09 23:09 22:33 15:45 18:00 17:46 18:24 11:00 18:36 08:18 05:15 04:27 02:46	FG M-A 6-11 2-5 2-9 3-7 1-4 3-6 2-2 3-5 4-6 4-9 3-4 1-2 0-2 0-1	3P M-A 0-0 0-3 2-5 0-0 0-0 0-1 0-0 0-0 0-0 0-0 0-0	FT M-A 2-2 0-0 5-5 2-3 0-0 2-2 0-0 0-0 0-0 0-0 0-0 0-0 0-0 0-0	OR DI 7 7 4 0 0 0 1 3 1 1 0 3 0 0 1 2 0 3 2 4 1 2 0 2 0 1 0 0 2 3	14 4 0 4 2 3 0 3 3 6 3 2 1 0	2 4 3 1 2 3 2 2 1 1 2 3 0 0 1 0 3 5 1 0 2 0 1 1 0 0	14 4 9 10 2 8 4 6 14 8 6 2 0 0	AS 1 0 2 1 1 2 1 1 4 0 0 1 1 1 1 0 0	TO 2 1 1 0 3 1 0 2 1 1 1 2 3 0 0 0 18	ST 2 0 0 0 2 1 1 1 0 0 0 0 0 0	Blo BS 3 0 1 0 1 2 0 5 1 1 0 0 1	0 1 0 0 0 0 0 0 5	1/2 -7 5 14 2 13 20 21 9 15 -3 -3 -5 -3	Dead Shooti 1st FG% 3PT% FT% 2st FG% 3PT% FT% 3pT% FT% 3PT% FT% 4st FG% 3PT% FT% GM FG% 3PT% FT% FT% FT% FT% FT% FT% SM FG% 3PT% FT% SM FG% 3PT% FT% SM FG% 3PT% FT% FT% SM FG% 3PT% FT% SM FG% 3PT% FT% FT% FT% FT% FT% FT% FT% FT% FT% F	Ball Rebs 9-17 2-5 6-7 10-22 0-3 4-4 6-18 0-3 5-6 9-16 0-1 2-2 34-73 2-12 17-19	52.9% 40.0% 85.7% 45.5% 0.0% 100% 33.3% 0.0% 83.3% 0.0% 46.6% 16.7% 89.5%
NO. Name 4 Allyah Boston 5 Victaria Gauton 1 Zia Cooke 12 Brea Beal 14 Korra Pilicher 2 Asthyn Watkins 25 Brea Hall 25 Raven Johnson 10 Kamilla Cardoso 15 Laddisia Minibere 20 Saria Faegin 21 Chioe Kitts 11 Tallyaia Cooper 0 Olivia Thompson	F G G G	Min 22:52 11:09 23:09 22:33 15:45 18:00 17:46 18:24 11:00 18:36 08:18 05:15 04:27 02:46	FG M-A 6-11 2-5 2-9 3-7 1-4 3-6 2-2 3-5 4-6 4-9 3-4 1-2 0-1 34-73	3P M-A 0-0 0-0 0-3 2-5 0-0 0-0 0-1 0-0 0-0 0-0 0-0 0-0 0-0 0-0	FT M-A 2-2 0-0 5-5 2-3 0-0 0-0 6-7 0-0 0-0 0-0 0-0 17-19	OR DI 7 7 4 0 0 0 1 3 1 1 0 3 0 0 1 2 0 3 2 4 1 2 0 2 0 1 0 0 2 3	14 4 0 0 4 4 2 3 0 0 3 3 3 6 6 3 3 1 5 0 5 5 1 5 0	PF FF F	14 4 9 10 2 8 4 6 14 8 6 2 0 0 0	1 0 2 1 1 2 1 1 1 4 0 0 1 1 1 1 1 0 0 1 1 6 Inical I	TO 2 1 1 0 3 1 0 2 1 1 1 2 3 0 0 18 Foul	ST 2 0 0 0 2 1 1 1 0 0 0 0 0 8 s:W	Blo ss 3 0 1 0 1 2 0 5 1 1 0 0 1 1 2 0 5 1 1 0 1 1 1 1 1 1 1 1 1 1 1 1 1	0 1 0 0 0 0 0 0 5	1/2 -7 5 14 2 13 20 21 9 15 -3 -3 -5 -3	Dead Shooti 1st FG% 3PT% FT% 2st FG% 3PT% FT% 3pT% FT% 3PT% FT% 4st FG% 3PT% FT% GM FG% 3PT% FT% FT% FT% FT% FT% FT% SM FG% 3PT% FT% SM FG% 3PT% FT% SM FG% 3PT% FT% FT% SM FG% 3PT% FT% SM FG% 3PT% FT% FT% FT% FT% FT% FT% FT% FT% FT% F	Ball Rebs 9-17 2-5 6-7 10-22 0-3 4-4 6-18 0-3 5-6 9-16 0-1 2-2 34-73 2-12 17-19	52.9% 40.0% 85.7% 45.5% 0.0% 100% 33.3% 0.0% 83.3% 0.0% 46.6% 16.7% 89.5%
NO. Name 4 Alyal Boston 4 Alyal Boston 5 Vetaria Saston 1 Za Cooke 1 Za Cooke 12 Brea Beal 41 Kierra Fletcher 2 Ashlyn Wasinin 20 Bree Hall 20 Brea Hoston 10 Kamita Cardono 10 Cardon Grea 10 Citica Minere 20 Saran Feagn 10 Citica Minere 10 Citi	F G G G	Min 22:52 11:09 23:09 22:33 15:45 18:00 17:46 18:24 11:00 18:36 08:18 05:15 04:27 02:46	FG M-A 6-11 2-5 2-9 3-7 1-4 2-2 3-5 4-6 4-9 3-4 1-2 0-1 34-73	3P M-A 0-0 0-3 2-5 0-0 0-0 0-1 0-0 0-0 0-0 0-0 0-0	FT M-A 2-2 0-0 5-5 2-3 0-0 0-0 0-0 0-0 0-0 0-0 17-19	08 DI 7 7 7 4 0 0 0 1 3 1 1 1 0 3 0 0 1 2 0 3 2 4 1 2 0 2 0 1 0 0 2 3 1 1 2 0 2 1 2 1 2 0 1 0 1 0 1 0 1 0 1 0 1 0 1 0 1 0 1 0 1	1 TOT 14 4 4 0 0 4 4 2 2 3 0 3 3 3 6 6 3 3 1 5 0 5 5 1 5 0 0 5 5	PF FF F	14 4 9 10 2 8 4 6 14 8 6 2 0 0 0 87	AS 1 0 2 1 1 2 1 1 1 4 0 1 1 1 1 0 1 1 1 1 0 0 1 1 6 Inical I	TO 2 1 1 0 3 1 0 2 1 1 1 2 3 0 0 18 Foul	ST 2 0 0 0 2 1 1 1 0 0 0 0 0 8 s:W	Blo as 3 0 0 1 0 1 2 0 5 1 1 0 0 0 14 atkir	0 1 0 0 0 0 0 0 5	1/2 -7 5 14 2 13 20 21 9 15 -3 -3 -5 -3	Dead Shooti 1st FG% 3PT% FT% 2st FG% 3PT% FT% 3pT% FT% 3PT% FT% 4st FG% 3PT% FT% GM FG% 3PT% FT% FT% FT% FT% FT% FT% SM FG% 3PT% FT% SM FG% 3PT% FT% SM FG% 3PT% FT% FT% SM FG% 3PT% FT% SM FG% 3PT% FT% FT% FT% FT% FT% FT% FT% FT% FT% F	Ball Rebs 9-17 2-5 6-7 10-22 0-3 4-4 6-18 0-3 5-6 9-16 0-1 2-2 34-73 2-12 17-19	52.9% 40.0% 85.7% 45.5% 0.0% 100% 33.3% 0.0% 83.3% 0.0% 46.6% 16.7% 89.5%
NO. Name 4. Allyat Boston 4. Allyat Boston 5. Victaria Saston 1. Zia Cooke 12. Cooke 12. Brea Beal 41. Kerna Pietcher 42. Arbhyn Walder 25. Rayen Johnson 15. Laedicia Ambrea 15. Laedicia Ambrea 15. Laedicia Ambrea 15. Laedicia Ambrea 16. Cooke 17. Laedicia Ambrea 17. Laedicia Ambrea 18. Laedicia Ambrea 19. Collect Frompon Totale KEN KEN KEN KEN KEN KEN KEN KE	F G G G G G G G G G G G G G G G G G G G	Min 22:52 11:09 23:09 22:33 15:45 18:00 17:46 18:24 11:00 18:36 08:18 05:15 04:27 02:46	FG M-A 6-11 2-5 2-9 3-7 1-4 3-6 2-2 3-5 4-6 4-9 1-2 0-1 34-73	3P M-A 0-0 0-0 0-3 2-5 0-0 0-0 0-1 0-0 0-0 0-0 0-0 0-0 0-0 0-0	FT M-A 2-2 0-0 5-5 2-3 0-0 0-0 0-0 0-0 0-0 0-0 17-19	OR DI DI	14 4 0 0 4 4 2 3 0 0 3 3 3 6 6 3 3 1 5 0 5 5 1 5 0	2 4 3 1 2 3 1 2 3 0 0 0 0 1 1 0 0 0 1 1 1 0 0 0 0 0 0 0	14 4 9 10 2 8 4 6 14 8 6 2 0 0 0 87 Fechs iod I st	AS 1 0 2 1 1 2 1 1 1 1 1 1 0 1 16 nical	1 0 3 1 0 2 1 1 1 2 3 0 0 18 Foul	ST 2 0 0 0 2 1 1 1 0 0 0 0 0 8 s:W	810 85 3 0 0 1 1 2 0 5 1 1 0 0 0 1 1 0 0 1 1 1 0 0 1 1 0	0 1 0 0 0 0 0 0 5	1/2 -7 5 14 2 13 20 21 9 15 -3 -3 -5 -3	Dead Shooti 1st FG% 3PT% FT% 2st FG% 3PT% FT% 3pT% FT% 3PT% FT% 4st FG% 3PT% FT% GM FG% 3PT% FT% FT% FT% FT% FT% FT% SM FG% 3PT% FT% SM FG% 3PT% FT% SM FG% 3PT% FT% FT% SM FG% 3PT% FT% SM FG% 3PT% FT% FT% FT% FT% FT% FT% FT% FT% FT% F	Ball Rebs 9-17 2-5 6-7 10-22 0-3 4-4 6-18 0-3 5-6 9-16 0-1 2-2 34-73 2-12 17-19	52.9% 40.0% 85.7% 45.5% 0.0% 100% 33.3% 0.0% 83.3% 0.0% 46.6% 16.7% 89.5%
4 Alyah Boston 5 Victaria Saxton 1 Zia Cooke 1 Zia Cooke 1 Zia Cooke 12 Bras Beal 41 Kierra Fietcher 2 Astriyn Watkins 25 Raven Johnson 16 Laedicia Amihere 20 Savia Feagin 21 Chloe Kitts 11 Tathysia Cooper 10 Olivia Thompson Totats KEN Biggest lead 2 (148 32 2	F G G G G G G G G G G G G G G G G G G G	Min 22:52 11:09 23:09 22:33 15:45 18:00 17:46 18:24 11:00 18:36 05:15 04:27 02:46	FG M-A 6-11 2-5 2-9 3-7 1-4 3-6 2-2 3-5 4-6 4-9 0-1 34-73 34-73 PP 100 P	3P M-A 0-0 0-0 0-3 2-5 0-0 0-0 0-1 0-0 0-0 0-0 0-0 0-0	FT M-A 2-2 0-0 5-5 2-3 0-0 0-0 0-0 0-0 0-0 0-0 17-19	OR DI	1 101 14 4 0 0 4 4 2 3 0 3 3 3 3 6 6 3 3 2 1 0 50	PF FF F	14 4 9 10 2 8 4 6 14 8 6 2 0 0 0 87 Fechs iod I st	AS 1 0 2 1 1 2 1 1 1 4 0 1 1 1 1 0 1 1 1 1 0 0 1 1 6 Inical I	TO 2 1 1 0 3 1 0 2 1 1 1 2 3 0 0 18 Foul	ST 2 0 0 0 2 1 1 1 0 0 0 0 0 8 s:W	Blo as 3 0 0 1 0 1 2 0 5 1 1 0 0 0 14 atkir	0 1 0 0 0 0 0 0 5	1/2 -7 5 14 2 13 20 21 9 15 -3 -3 -5 -3	Dead Shooti 1st FG% 3PT% FT% 2st FG% 3PT% FT% 3pT% FT% 3PT% FT% 4st FG% 3PT% FT% GM FG% 3PT% FT% FT% FT% FT% FT% FT% SM FG% 3PT% FT% SM FG% 3PT% FT% SM FG% 3PT% FT% FT% SM FG% 3PT% FT% SM FG% 3PT% FT% FT% FT% FT% FT% FT% FT% FT% FT% F	Ball Rebs 9-17 2-5 6-7 10-22 0-3 4-4 6-18 0-3 5-6 9-16 0-1 2-2 34-73 2-12 17-19	52.9% 40.0% 85.7% 45.5% 0.0% 100% 33.3% 0.0% 83.3% 0.0% 46.6% 16.7% 89.5%

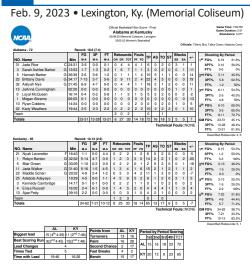
25	Georgia 50, Kentucky 40 - FINAL
	,

2023 • Lexington, Kv. (Memorial Coliseum)

NCAA						0210	ial Bar Seor	gia a	at K	ent	Lexis	,								Game De	me: 7:00 F aration: 2: fance: 3,3
Seorgia - 50			ecord: 18				2022-1	23 Wor	men's	t Danie	ettal				Officia	la: De	nise Dro	oks, Eric	: Brewto	in, Meado	w Overstre
seorgia - 50		-	FG.	3P	FT	n-	hour		For	te	_	_	_	_	DI-	cks	$\overline{}$		Phantis	na By P	neled
NO. Name		Min	M-A	M-A	M-A		DR '			FD	TP	AS	то	ST	DS.	DA	+/-	ant B		6-11	54.5%
20 Jordan Isaac	ns F			0.0	0.0	c	3	3	3	4	0	2	2	3	1	0	16		PT%	0.0	0.09
24 Brittney Smi	th F	31:2	3-13	0.0	1-2	2	3	5	3	4	7	1	2	2	1	0	-2	F	T%	1-3	33.31
1 Chloe Chaps	man G	24:4	3-5	0.0	0-1	1	3	4	3	2	6	2	1	1	0	0	4	and F	G%	4-17	23.51
3 Diamond Ba	ttles G	38:0	4-15	0.3	1-2	1	4	5	1	5	9	2	0	1	0	0	9	3	PT%	0-3	0.01
31 Audrey Wan	ren G	29:21	4-8	1-2	0-0	1	3	4	1	1	9	3	3	1	2	1	12	F	T%	0-0	01
35 Javyn Nicho	ilson	10:35	1-5	0-0	0.0	3	2	5	3	0	2	0	2	0	0	0	-11	and F	G%	6-16	37.51
22 Malury Bates	s	15:21	2-4	0-0	0.0	0	1	1	3	0	4	1	0	0	3	0	15		PT%	2.3	66.79
23 Alisha Lewis		27:4	3-6	1.2	6-7	0	1	1	3	6	13	2	1	2	0	0	7		T%	3-4	759
25 Kari Niblack		02:1	0-1	0.0	0-0	0	0	0	1	0	0	0	0	0	0	0	0	ath F	0%	4.14	28.61
Team		•		•		1	1	2			0		1						PT%	0.1	0.09
Totals			20-58	2.7	8-12	9	21	30	21	22	50	13	12	10	7	1	10		Т%	4-5	801
										_	_	т	echr	alcal	Fou	is: N	ONE	OME		20.58	34.51
																		3	PT%	2-7	28.61
entucky - 40		B	ecord: 10	15 (2 3P		Re	ehou	nds	Fo	uds	_				Ric	riks				8-12 Ball Reb	ounds: 5,
		Min			FT M-A			TOT	Fo	uls ro	TP	AS	то	ST	Blo	cks BA	+/-		Dead i	Ball Reb	eriod
NO. Name 21 Nyah Levere		Min 37:46	FG M-A	3P M-A 0-0	FT M-A 0-2	on 1	DR 6	тот 7	pr 2	3	2	3	0	0	0	DA 1	-5	S 1st F	Dead I Shootin G% PT%	ng By P 4-15 2-4	26.75 50.05
NO. Name 21 Nyah Levere 25 Adebola Ade	yeye F	Min 37:46 22:18	FG M-A 1-4 3-6	3P M-A 0-0 0-0	FT M-A 0-2 5-6	0R 1 5	6 5	7 10	2 4	3 5	2	3	0	0	0	1 0	·5 ·4	S pet F 3	Dead I	ng By P 4-15 2-4 1-4	26.71 50.01 251
NO. Name 21 Nyah Levere 25 Adebola Ade 3 Kennedy Ca	nyeye F mbridge G	Min 37:46 22:18 31:54	FG M-A 1-4 3-6 0-4	3P M-A 0-0 0-0 0-2	FT M-A 0-2 5-6 0-4	0R 1 5 4	6 5 4	7 10 8	2 4 4	3 5 5	2 11 0	3 2	0 1 4	0 1 0	0 0 1	1 0 0	·5 ·4 ·9	S 1st F 3s F 2nd F	Dead I Shootin G% PT% FT%	ng By P 4-15 2-4 1-4 2-8	26.79 50.09 25.09
NO. Name 21 Nyah Levere 25 Adebola Ade 3 Kennedy Ca 5 Blair Green	nyeye F mbridge G	Min 37:46 22:18 31:54 29:55	FG M-A 1-4 3-6 0-4 4-13	3P M-A 0-0 0-0 0-2 3-8	FT M-A 0-2 5-6 0-4 1-2	0R 1 5 4 0	6 5 4 1	7 10 8 1	2 4 4 4	3 5 5 2	2 11 0 12	3 2 1 3	0 1 4 2	0 1 0 0	0 0 1 0	1 0 0	·5 ·4 ·9 0	S 1st F 3s F 2nd F	Dead I	ng By P 4-15 2-4 1-4	26.79 50.09 25.09
NO. Name 21 Nyah Levere 25 Adebola Ade 3 Kennedy Ca 5 Blair Green 11 Jada Walker	mbridge G	Min 37:46 22:18 31:54 29:55 31:37	FG M-A 1-4 3-6 0-4 4-13 3-10	3P M-A 0-0 0-0 0-2 3-8 1-3	FT M-A 0-2 5-6 0-4 1-2 1-2	0R 1 5 4 0	5 4 1 3	7 10 8 1 3	2 4 4 4 5	5 5 5 2 5	2 11 0 12 8	3 2 1 3	0 1 4 2 6	0 1 0 0 1	0 0 1 0 0	0 0 0 1	-5 -4 -9 0 7	S 1st F 3s F 2nd F 3	Dead I Shootin G% PT% FT%	ng By P 4-15 2-4 1-4 2-8	26.75 50.05 25.05 25.05 0.09
NO. Name 21 Nyah Levere 25 Adebola Ade 3 Kennedy Ca 5 Blair Green 11 Jada Walker 4 Enlya Russe	eyaye F mbridge G G : G	Min 37:46 22:18 31:54 29:55 31:37 09:26	FG M-A 1-4 3-6 0-4 4-13 3-10 0-3	3P M-A 0-0 0-0 0-2 3-8 1-3 0-0	FT M-A 0-2 5-6 0-4 1-2 1-2 0-0	0R 1 5 4 0 0	6 5 4 1 3	7 10 8 1 3 0	2 4 4 4 5 0	5 5 2 5 0	2 11 0 12 8 0	3 2 1 3 1	0 1 4 2 6 3	0 1 0 0 1 1 1	0 0 1 0 0	0 0 0 0 1 1	-5 -4 -9 0 7	S 1st F 3s F 2nd F 3	Dead I Shootin G% PT% FT% FG%	Ball Reb 1g By P 4-15 2-4 1-4 2-8 0-1	26.79 50.09 251 25.09 0.09 509
NO. Name 21 Nyah Levere 25 Adebola Ade 3 Kennedy Ca 5 Blair Green 11 Jada Walker 4 Enlya Russe 20 Amiya Jenki	nyeye F mbridge G G H II Ins	Min 37:46 22:18 31:54 29:55 31:37 09:28 14:46	FG M-A 1-4 3-6 0-4 4-13 3-10 0-3 1-5	3P M-A 0-0 0-0 0-2 3-8 1-3 0-0	FT M-A 0-2 5-6 0-4 1-2 1-2 0-0 1-2	0R 1 5 4 0 0 0	6 5 4 1 3 0	7 10 8 1 3 0 4	2 4 4 4 5 0	5 5 2 5 0	2 11 0 12 8 0 3	3 2 1 3 1 1	0 1 4 2 6 3 2	0 1 0 0 1 1 1 1	0 0 1 0 0 0	0 0 0 1 1 1 3	-5 -4 -9 0 7 -5 -17	8 1st F 3 F 2nd F 3 F	Dead I Shootin G% PT% FT% FG%	9 By Pr 4-15 2-4 1-4 2-8 0-1 1-2	26.79 50.09 25.09 25.09 0.09 18.29
NO. Name 21 Nyah Levere 25 Adebola Ade 3 Kennedy Ca 5 Blair Green 11 Jada Walker 4 Eniya Russe 20 Amiya Jenki 23 Cassidy Ros	nyeye F mbridge G G H II Ins	Min 37:46 22:18 31:54 29:55 31:37 09:26 14:46 07:28	FG M-A 1-4 3-6 0-4 4-13 3-10 0-3 1-5 0-1	3P M-A 0-0 0-2 3-8 1-3 0-0 0-0	FT M-A 0-2 5-6 0-4 1-2 1-2 0-0 1-2 0-0	0R 1 5 4 0 0 0 2	6 5 4 1 3 0 2	7 10 8 1 3 0 4 0	2 4 4 4 5 0 1	5 5 2 5 0 1	2 11 0 12 8 0 3	3 2 1 3 1 1 0 0	0 1 4 2 6 3 2 0	0 1 0 0 1 1 1	0 0 1 0 0 0 0	0 0 0 1 1 1 3	-5 -4 -9 0 7 -5 -17	9 1st F 2nd F 2nd F 3rd F 3rd F	Dead I Shootin G% PT% T% G% IPT%	9 Page 1	26.79 50.09 25.09 25.09 0.09 509 18.29 50.09
NO. Name 21 Nyah Levere 25 Adebola Ade 3 Kennedy Ca 5 Blair Green 11 Jada Walker 4 Enlya Russe 23 Cassidy Ros 34 Emma King	nyeye F mbridge G G H II Ins	Min 37:46 22:18 31:54 29:55 31:37 09:26 14:46 07:28 05:40	FG M-A 1-4 3-6 0-4 4-13 3-10 0-3 1-5 0-1	3P M-A 0-0 0-2 3-8 1-3 0-0 0-1 0-0	FT M-A 0-2 5-6 0-4 1-2 1-2 0-0 1-2 0-0 0-0	0R 1 5 4 0 0 0 2 0	6 5 4 1 3 0 2 0	7 10 8 1 3 0 4 0	2 4 4 4 5 0 1	5 5 5 2 5 0 1 0	2 11 0 12 8 0 3 0	3 2 1 3 1 1 0 0	0 1 4 2 6 3 2 0 0	0 1 0 0 1 1 1 0 0	0 0 1 0 0 0 0 0	1 0 0 0 1 1 1 3 0	-5 -4 -9 0 7 -5 -17 -13 0	9 1st F 2nd F 2nd F 3rd F 3rd F	Dead is bhooting. The PT%	9 By P 4-15 2-4 1-4 2-8 0-1 1-2 2-11 1-2	26.79 50.09 25.09 25.09 50.09 50.09 50.09 50.09 50.09
NO. Name 21 Nyah Levere 25 Adebola Ade 3 Kennedy Ca 5 Blair Green 11 Jada Walker 4 Enlya Russe 20 Amiya Jenki 23 Cassidy Rou 34 Emma King 13 Ajae Petty	nyeye F mbridge G G H II Ins	Min 37:46 22:18 31:54 29:55 31:37 09:26 14:46 07:28	FG M-A 1-4 3-6 0-4 4-13 3-10 0-3 1-5 0-1	3P M-A 0-0 0-2 3-8 1-3 0-0 0-0	FT M-A 0-2 5-6 0-4 1-2 1-2 0-0 1-2 0-0	0R 1 5 4 0 0 0 2 0 0	5 4 1 3 0 2 0 0 3	7 10 8 1 3 0 4 0 0 4	2 4 4 4 5 0 1	5 5 2 5 0 1	2 11 0 12 8 0 3 0 4	3 2 1 3 1 1 0 0	0 1 4 2 6 3 2 0 0 3	0 1 0 0 1 1 1	0 0 1 0 0 0 0	0 0 0 1 1 1 3	-5 -4 -9 0 7 -5 -17	3rd F 2rd F 3rd F 3rd F 3rd F 3rd F	Dead I	Ball Reb 19 By P 4-15 2-4 1-4 2-8 0-1 1-2 2-11 1-2 2-6 6-16 1-7	26.79 50.09 25.09 25.09 50.09 50.09 50.09 33.39 37.59
NO. Name 21 Nyah Levers 25 Adebola Ade 3 Kennedy Ca 5 Blair Green 11 Jada Walker 4 Enlya Russe 20 Amiya Jenki 23 Cassidy Ros 34 Emma King 13 Ajae Petty Team	nyeye F mbridge G G H II Ins	Min 37:46 22:18 31:54 29:55 31:37 09:26 14:46 07:28 05:40	FG M-A 1-4 3-6 0-4 4-13 3-10 0-3 1-5 0-1 0-0 2-4	3P M-A 0-0 0-2 3-8 1-3 0-0 0-0 0-1 0-0	FT M-A 0-2 5-6 0-4 1-2 1-2 0-0 0-0 0-0	0R 1 5 4 0 0 0 2 0 1 3	5 4 1 3 0 2 0 0 3 3	7 10 8 1 3 0 4 0 0 4 6	PF 2 4 4 4 5 0 1 1 1 0	5 5 5 2 5 0 1 0 0	2 11 0 12 8 0 3 0 4	3 2 1 3 1 1 0 0	0 1 4 2 6 3 2 0 0 3 1	0 1 0 0 1 1 0 0 1	0 0 1 0 0 0 0 0	0 0 0 1 1 1 3 0 0	-5 -4 -9 0 7 -5 -17 -13 0 -4	2nd F 2nd F 2nd F 3rd F 3rd F 3rd F 3rd F	Dead I	Ball Reb 19 By P 4-15 2-4 1-4 2-8 0-1 1-2 2-11 1-2 2-6 6-16 1-7 4-6	26.79 50.09 25.09 25.09 50.09 50.09 50.09 50.09 33.39 37.59 14.39 66.79
NO. Name 21 Nyah Levere 25 Adebola Ade 3 Kennedy Ca 5 Blair Green 11 Jada Walker 4 Enlya Russe 20 Amiya Jenki 23 Cassidy Rou 34 Emma King 13 Ajae Petty	nyeye F mbridge G G - G all ins	Min 37:46 22:18 31:54 29:55 31:37 09:26 14:46 07:28 05:40	FG M-A 1-4 3-6 0-4 4-13 3-10 0-3 1-5 0-1	3P M-A 0-0 0-2 3-8 1-3 0-0 0-1 0-0	FT M-A 0-2 5-6 0-4 1-2 1-2 0-0 0-0 0-0	0R 1 5 4 0 0 0 2 0 1 3	5 4 1 3 0 2 0 0 3	7 10 8 1 3 0 4 0 0 4	PF 2 4 4 4 5 0 1 1 1 0	5 5 5 2 5 0 1 0	2 11 0 12 8 0 3 0 4	3 2 1 3 1 1 0 0 0	0 1 4 2 6 3 2 0 0 3 1	0 1 0 0 1 1 1 0 0 1 1	0 0 1 0 0 0 0 0 0	8A 1 0 0 1 1 3 0 0 1	-5 -4 -9 0 7 -5 -17 -13 0 -4	S per F S per S per F	Dead I	Ball Reb 4-15 2-4 1-4 2-8 0-1 1-2 2-11 1-2 2-6 6-16 1-7 4-6 14-50	26.71 50.01 25.01 25.01 0.01 50.01 50.01 33.31 37.51 14.31 66.71 28.01
NO. Name 21 Nyah Levers 25 Adebola Ade 3 Kennedy Ca 5 Blair Green 11 Jada Walker 4 Enlya Russe 20 Amiya Jenki 23 Cassidy Ros 34 Emma King 13 Ajae Petty Team	nyeye F mbridge G G - G all ins	Min 37:46 22:18 31:54 29:55 31:37 09:26 14:46 07:28 05:40	FG M-A 1-4 3-6 0-4 4-13 3-10 0-3 1-5 0-1 0-0 2-4	3P M-A 0-0 0-2 3-8 1-3 0-0 0-0 0-1 0-0	FT M-A 0-2 5-6 0-4 1-2 1-2 0-0 0-0 0-0	0R 1 5 4 0 0 0 2 0 1 3	5 4 1 3 0 2 0 0 3 3	7 10 8 1 3 0 4 0 0 4 6	PF 2 4 4 4 5 0 1 1 1 0	5 5 5 2 5 0 1 0 0	2 11 0 12 8 0 3 0 4	3 2 1 3 1 1 0 0 0	0 1 4 2 6 3 2 0 0 3 1	0 1 0 0 1 1 1 0 0 1 1	0 0 1 0 0 0 0 0 0	8A 1 0 0 1 1 3 0 0 1	-5 -4 -9 0 7 -5 -17 -13 0 -4	S 1st F 2srd F 2srd F 3rd F 3rd F 4th F 3rd F 3r	Dead I	Ball Reb 4-15 2-4 1-4 2-8 0-1 1-2 2-11 1-2 2-6 6-16 1-7 4-6 14-50 4-14	26.71 50.01 25.01 25.01 0.01 50.01 50.01 33.31 37.51 14.31 66.71 28.01 28.61
NO. Name 21 Nyah Levers 25 Adebola Ade 3 Kennedy Ca 5 Blair Green 11 Jada Walker 4 Enlya Russe 20 Amiya Jenki 23 Cassidy Ros 34 Emma King 13 Ajae Petty Team	nyeye F mbridge G G - G all ins	Min 37:46 22:18 31:54 29:55 31:37 09:26 14:46 07:28 05:40	FG M-A 1-4 3-6 0-4 4-13 3-10 0-3 1-5 0-1 0-0 2-4	3P M-A 0-0 0-2 3-8 1-3 0-0 0-0 0-1 0-0	FT M-A 0-2 5-6 0-4 1-2 1-2 0-0 0-0 0-0	0R 1 5 4 0 0 0 2 0 1 3	5 4 1 3 0 2 0 0 3 3	7 10 8 1 3 0 4 0 0 4 6	PF 2 4 4 4 5 0 1 1 1 0	5 5 5 2 5 0 1 0 0	2 11 0 12 8 0 3 0 4	3 2 1 3 1 1 0 0 0	0 1 4 2 6 3 2 0 0 3 1	0 1 0 0 1 1 1 0 0 1 1	0 0 1 0 0 0 0 0 0	8A 1 0 0 1 1 3 0 0 1	-5 -4 -9 0 7 -5 -17 -13 0 -4	S 1st F 2nd F 2nd F 3rd F 3rd F 4th F GM F	Dead I De	tall Reb 4-15 2-4 1-4 2-8 0-1 1-2 2-11 1-2 2-6 6-16 1-7 4-6 14-50 4-14 8-18	26.79 50.09 25.09 25.09 50.09 50.09 50.09 50.09 33.39 37.59 66.79 28.09 28.69
NO. Name 21 Nyah Levers 25 Adebola Ade 3 Kennedy Ca 5 Blair Green 11 Jada Walker 4 Enlya Russe 20 Amiya Jenki 23 Cassidy Ros 34 Emma King 13 Ajae Petty Team	syeye F mbridge G G - G still ins	Min 37:46 22:18 31:54 29:55 31:37 09:26 14:46 07:28 05:40 09:10	FG M-A 1-4 3-6 0-4 4-13 3-10 0-3 1-5 0-1 0-0 2-4	3P M-A 0-0 0-2 3-8 1-3 0-0 0-0 0-1 0-0	FT M-A 0-2 5-6 0-4 1-2 1-2 0-0 0-0 0-0	0R 1 5 4 0 0 0 2 0 1 3	5 4 1 3 0 2 0 0 3 3	7 10 8 1 3 0 4 0 0 4 6	PF 2 4 4 4 5 0 1 1 1 0	5 5 5 2 5 0 1 0 0	2 11 0 12 8 0 3 0 4	3 2 1 3 1 1 0 0 0	0 1 4 2 6 3 2 0 0 3 1	0 1 0 0 1 1 1 0 0 1 1	0 0 1 0 0 0 0 0 0	8A 1 0 0 1 1 3 0 0 1	-5 -4 -9 0 7 -5 -17 -13 0 -4	S 1st F 2nd F 2nd F 3rd F 3rd F 4th F GM F	Dead I De	tall Reb 4-15 2-4 1-4 2-8 0-1 1-2 2-11 1-2 2-6 6-16 1-7 4-6 14-50 4-14 8-18	26.79 50.09 25.09 25.09 50.09 50.09 50.09 50.09 33.39 37.59 66.79 28.09 28.69
NO. Name 21 Nyah Levere 25 Adebola Ade 3 Kennedy Ca 5 Blair Green 11 Jada Walker 12 Amiya Jenis 23 Cassidy Ros 34 Emma King 13 Ajae Petty Team	syeye F mbridge G G G S Stall Ins S We	Min 37:46 22:18 31:54 29:55 31:37 09:26 07:28 05:40 09:10	FG M-A 1-4 3-6 0-4 4-13 3-10 0-3 1-5 0-1 0-0 2-4	3P M-A 0-0 0-2 3-8 1-3 0-0 0-0 0-1 0-0	FT M-A 0-2 5-6 0-4 1-2 1-2 0-0 1-2 0-0 0-0 0-0 0-0	0R 1 5 4 0 0 0 2 0 1 3	5 4 1 3 0 2 0 0 3 3	7 10 8 1 3 0 4 0 0 4 6	2 4 4 4 5 0 1 1 1 0	5 5 5 2 5 0 1 0 0	2 11 0 12 8 0 3 0 0 4 0 40	3 2 1 3 1 1 0 0 0	0 1 4 2 6 3 2 0 0 3 1 22 echr	0 1 0 0 1 1 1 0 0 1 1 1 5	0 0 1 0 0 0 0 0 0 0 0	8A 1 0 0 0 1 1 1 3 0 0 1 1 7	-5 -4 -9 0 7 -5 -17 -13 0 -4	S 1st F 2nd F 2nd F 3rd F 3rd F 4th F GM F	Dead I De	tall Reb 4-15 2-4 1-4 2-8 0-1 1-2 2-11 1-2 2-6 6-16 1-7 4-6 14-50 4-14 8-18	26.79 50.09 25.09 25.09 50.09 50.09 50.09 50.09 33.39 37.59 66.79 28.09 28.69
NO. Name 21 Nyah Levere 25 Adebola Ade 3 Kennedy Ca 5 Blair Green 11 Jada Walker 4 Enlya Russe 20 Amiya Jenki 23 Cassidy Ros 34 Emma King 13 Ajae Petty Totals Biggest lead	syeye F mbridge G G S Sll Ins we	Min 37:44 22:18 31:5-5 29:50 31:37 09:28 07:28 07:28 09:10 UH	FG M-A 1-4 3-6 0-4 4-13 3-10 0-3 1-5 0-1 0-0 2-4 14-50	3P M-A 0-0 0-0 0-2 3-8 1-3 0-0 0-1 0-0 0-0 0-0 0-0 0-0 0-0 0-0 0-0	FT M-A 0-2 5-6 0-4 1-2 1-2 0-0 0-0 0-0 8-18	0R 1 5 4 0 0 0 2 0 1 3	6 5 4 1 3 0 2 0 0 3 3 3 27	707 710 8 1 3 0 4 0 0 4 6 43	2 4 4 4 5 0 1 1 1 1 0 22	5 5 5 2 5 0 1 0 0	2 11 0 12 8 0 3 0 0 4 0 40	3 2 1 3 1 1 0 0 0	0 1 4 2 6 3 2 0 0 3 1 22 echr	0 1 0 0 1 1 1 0 0 1 1 1 5	0 0 1 0 0 0 0 0 0 0 0 0 0 0 0 0 0 0 0 0	8A 1 0 0 0 1 1 1 3 0 0 1 1 7 7 1 1 5 :: N	-5 -4 -9 0 7 -5 -17 -13 0 -4	S 1st F 2nd F 2nd F 3rd F 3rd F 4th F GM F	Dead I De	tall Reb 4-15 2-4 1-4 2-8 0-1 1-2 2-11 1-2 2-6 6-16 1-7 4-6 14-50 4-14 8-18	26.79 50.09 25.09 25.09 0.09 18.29 50.09 33.39 37.59 14.39 68.79 28.09 28.69
NO. Name 21 Nyah Levere 25 Adebola Ade 3 Kennedy Ca 5 Blair Green 11 Jada Walker 4 Enlya Russe 23 Cassidy Ros 34 Emma King 13 Ajae Petry Team Totals Biggest lead Best Scoring Ru	eyeye F mbridge G G G S S S S S S S S S S S S S S S S S	Min 37:46 22:18 31:54 29:55 31:37 09:26 07:28 05:40 09:10	FG M-A 1-4 3-6 0-4 4-13 3-10 0-3 1-5 0-1 0-0 2-4 14-50	3P M-A 0-0 0-0 0-2 3-8 1-3 0-0 0-1 0-0 0-0 0-0 0-0 0-0 0-0 0-0 0-0	FT M-A 0.2 5-6 0-4 1-2 1-2 0-0 0-0 0-0 8-18	0R 1 5 4 0 0 0 2 0 0 1 1 3	DR 6 5 4 1 1 3 0 0 2 0 0 3 3 3 27 GA	701 710 8 1 3 0 4 0 0 4 4 6 43	2 4 4 4 5 0 1 1 1 1 0 22 KK 5 8	5 5 5 2 5 0 1 0 0	2 11 0 12 8 0 3 0 4 0 40	3 2 1 3 1 1 0 0 0 0 0 11 T	0 1 4 2 6 3 2 0 0 3 1 22 echr	0 1 0 0 1 1 1 1 0 0 1 1 1 5 mical	0 0 1 0 0 0 0 0 0 0 0 0 0 0 0 0 0 0 0 0	8A 1 0 0 0 1 1 1 3 0 0 1 1 7 7 is::N	-5 -4 -9 0 7 -5 -17 -13 0 -4	S 1st F 2nd F 2nd F 3rd F 3rd F 4th F GM F	Dead I De	tall Reb 4-15 2-4 1-4 2-8 0-1 1-2 2-11 1-2 2-6 6-16 1-7 4-6 14-50 4-14 8-18	26.79 50.09 25.09 25.09 0.09 50.09 50.09 33.39 37.59 14.39 68.79 28.09 28.69
25 Adebota Ade 3 Kennedy Ca 5 Blair Green 11 Jada Walker 4 Eniya Rusi 23 Cassidy Ros 34 Emma King 13 Ajae Petry Totals Biggest lead Best Scoring Rus Lead Changes	GA 15 (3 rd 0:49) n1 11(3 rd 1:54) 8	Min 37:44 22:18 31:5-5 29:50 31:37 09:28 07:28 07:28 09:10 UH	FG M-A 1-4 3-6 0-4 4-13 3-10 0-3 1-5 0-1 1-5 0-1 2-4 14-50	3P M-A 0-0 0-0 0-0 0-0 0-0 0-0 0-0 0-0 0-0 0	FT M-A 0.2 5-6 0-4 1-2 1-2 0-0 0-0 0-0 8-18 18	0R 1 5 4 0 0 0 2 0 0 1 1 3	DR 6 5 4 1 1 3 0 0 2 0 0 3 3 3 27 27	7 10 8 1 3 0 4 4 0 0 4 4 6 43 E E E E E E E E E E E E E E E E E E	PF 2 4 4 4 5 0 1 1 1 1 0 22 K K 5 8 8 3	5 5 2 5 0 1 0 0 0 Pe	2 11 0 12 8 0 3 0 4 0 40	3 2 1 3 1 1 0 0 0	0 1 4 2 6 3 2 0 0 3 1 22 echr	0 1 0 0 1 1 1 1 0 0 1 1 1 5 nical	0 0 0 0 0 0 0 0 0 TO	8A 1 0 0 0 1 1 1 3 0 0 1 1 7 7 is::N	-5 -4 -9 0 7 -5 -17 -13 0 -4	S 1st F 2nd F 2nd F 3rd F 3rd F 4th F GM F	Dead I De	tall Reb 4-15 2-4 1-4 2-8 0-1 1-2 2-11 1-2 2-6 6-16 1-7 4-6 14-50 4-14 8-18	26.79 50.09 25.09 25.09 0.09 50.09 50.09 50.09 33.39 37.59 14.39 66.79 28.09 28.69
NO. Name 21 Nyah Levere 25 Adebola Ade 3 Kennedy Ca 5 Blair Green 11 Jada Walker 4 Enlya Russe 23 Cassidy Ros 34 Emma King 13 Ajae Petry Team Totals Biggest lead Best Scoring Ru	eyeye F mbridge G G G S S S S S S S S S S S S S S S S S	Min 37:44 22:18 31:5-5 29:50 31:37 09:28 07:28 07:28 09:10 UH	FG MA 1-4 3-6 0-4 4-13 3-10 0-3 1-5 0-1 14-50 14-50 FF	3P M-A 0-0 0-0 0-0 0-0 0-0 0-0 0-0 0-0 0-0 0	FT M-A 0-2 5-6 0-4 1-2 1-2 0-0 1-2 0-0 0-0 0-0 8-18	0R 1 5 4 0 0 0 2 0 0 1 1 3	DR 6 5 4 1 1 3 0 0 2 0 0 3 3 3 27 GA	701 710 8 1 3 0 4 0 0 4 4 6 43	PF 2 4 4 4 5 0 1 1 1 1 0 22 K 5 8 3 0	5 5 2 5 0 1 0 0 0 Pe	2 11 0 12 8 0 3 0 0 4 0 40	3 2 1 3 1 1 0 0 0 0 0 11 T	0 1 4 2 6 3 2 0 0 3 1 22 echr	0 1 0 0 1 1 1 1 0 0 1 1 1 5 nical	0 0 0 0 0 0 0 0 0 TO	0 0 0 1 1 3 0 0 1 1 7 1 5 5 1 N	-5 -4 -9 0 7 -5 -17 -13 0 -4	S 1st F 2nd F 2nd F 3rd F 3rd F 4th F GM F	Dead I De	tall Reb 4-15 2-4 1-4 2-8 0-1 1-2 2-11 1-2 2-6 6-16 1-7 4-6 14-50 4-14 8-18	26.79 50.09 25.09 25.09 50.09 50.09 50.09 50.09 33.39 37.59 66.79 28.09 28.69

23

ALABAMA 72, KENTUCKY 65 - FINAL



26	VANDERBILT 79, KENTUCKY 57 - FINAL
Eab 10	2022 • Nachvilla Tonn /Momorial Cymnacium

NC	ZAA						Kent Kent 12/19/23 N 2023	ucky	at V	and	erbi	ilt		Oma	ale: An	gelica	Sufre	, Frank Sterato		uration: dance:
Kentu	icky - 57		Re	FG	0-16 (2 3P	-12) FT	Rebo		For		_	_			Bloc		_		ina By P	
NO	Name		Min	M-A	N-A	M-A	OR DE		PF		TP	AS	то	ST		DA	+/-	shoot	6-14	42.1
	Nyah Leveret	ter I		0.0	0.0	2.2	1 1	2	3	2	2	0	2	0	0	0	-12	3PT%	1-1	100
25	Adebola Adey	eve I	22:46	5-6	0.0	3-3	5 4	9	4	4	13	0	1	0	0	1	-10	FT%	2.2	10
1	Robyn Benton		23:55	0.7	0.0	2.2	2 1	3	4	2	2	2	9	0	2	0	-15	ond FG%	2-12	16.7
5	Blair Green		37:18	5.9	1-2	0.0	1 0	1	0	2	11	3	0	0	0	1	-21	3PT%	0-3	0.0
	Jada Walker	(3-14	0.2	2-2	0 2	2	4	1	8	1	3	4	0	0	-15	FT%	3-4	7
	Amiya Jenkin	s	19:54	3-6	0-1	1-2	2 6	8	2	4	7	0	5	0	0	1	-17	3 rd FG%	4-11	36.
	Emma King		15:23	0.2	0.0	0.0	0 1	- 1	0	0	0	0	0	0	1	1	2	3PT%	0-0	0.0
	Cassidy Row	0	04:26	1-2	0-1	0.0	0 0	0	0	0	2	0	0	0	0	0	-7	FT%	5-8	62.5
4	Eniya Russell		14:19	2-6	0.0	2-5	1 1	2	1	3	6	0	1	0	0	0	-9	4th FG%	10-19	52.6
	Zennia Thoma	25	08:45	3-4	0.0	0.2	0 2	2	0	0	6	0	0	0	0	0	-5	3PT%	0.2	0.0
2	Saniah Tyler		01:16	0.0	0.0	0.0	0 0	0	0	0	0	0	0	0	0	0	-1	FT%	2-4	5
Tear							2 4	6			0		1					GM FG%	22-56	39.3
Tota	is			22-56	1-6	12-18	14 22	36	19	18	57	6	22	4	3	4	-22	SPT%		16
/andi	erbilt - 79		Re	cord: 1				Techi	nical	Fou			n 4 th		6Coac	:h 4 ⁸		FT% Dead	12-18 Ball Reb	66.7 ounds:
				FG	3P	FT		ounds	Fo	Fou			n 4 th		Coac Blo	:h 4 ¹		FT% Dead	12-18 Ball Reb ing By P	66. cunds eriod
NO.	Name		Min	FG M-A	3P M-A	FT M-A	OR D	ounds	Fo	Fou	TP	AS	то	9:16 ST	Blo as	cks	h9:16	FT% Dead Shoot 1 st FG%	12-18 Ball Reb ing By P 5-14	66.7 cunds: eriod 35.7
NO.	Name Yaubryon Chi		Min 13:17	FG M-A	3P M-A	M-A 0-0	on D	ounds a rot	For per	Foundation of the control of the con	TP 2	AS 0	TO 4	9:16 ST	Blo as	cks	+/* 3	FT% Dead Shoot 1 st FG% 3PT%	12-18 Ball Reb ing By P 5-14 0-3	eriod 35.
NO. 5 35	Name Yaubryon Cha Sacha Washi	ngton I	Min 13:17 29:08	FG M-A 1-2 6-14	3P M-A 0-0	FT M-A 0-0 3-4	OR D	ounds R TOT 1 3 9 15	For pr	Foundation of the foundation o	TP 2 15	AS 0 2	TO 4 2	9:16 ST 1 0	Blo ss 0 2	cks	+/+ 3 19	FT% Dead Shoot 1 st FG% 3PT% FT%	12-18 Ball Reb ing By P 5-14 0-3 1-2	66.7 cunds: eriod 35.7 0.6
NO. 5 35 11	Name Yaubryon Cha Sacha Washi Ciaja Harbiso	ngton I	Min 13:17 29:08 3 39:11	FG M-A 1-2 6-14 8-17	3P M-A 0-0 0-0 1-3	FT M-A 0-0 3-4 7-8	0R 0	ounds R TOT 1 3 9 15 2 2	For PF 4 4 0	FOU FD 0 6 5	TP 2 15 24	AS 0 2 5	TO 4 2 2	ST 1 0 4	Blo ss 0 2	cks BA 0 0 2	+/+ 3 19 22	Shoot 1st FG% 3PT% FT% 2nd FG%	12-18 Ball Reb ing By P 5-14 0-3 1-2 5-13	66.7 cunds: eriod 35.7 0.6 56 38.5
NO. 5 35 11 12	Name Yaubryon Chi Sacha Washi Ciaja Harbiso Demi Washin	ngton I n C gton C	Min 13:17 29:08 3 39:11 6 20:06	FG M-A 1-2 6-14 8-17 3-3	3P M-A 0-0 0-0 1-3 1-1	FT M-A 0-0 3-4 7-8 0-0	0R 0	ounds R TOT 1 3 9 15 2 2 5 6	For pr 4 4 0 4	FOUR	TP 2 15 24 7	AS 0 2 5	TO 4 2 2 1	9:16 ST 1 0 4	Blo ss 0 2 0	cks	*/* 3 19 22 14	FT% Dead Shoot 1 st FG% 3PT% FT% 2 nd FG% 3PT%	12-18 Ball Reb ing By P 5-14 0-3 1-2 5-13 0-3	66.7 cunds: veriod 35.7 0.0 50 38.5 0.0
NO. 5 35 11 12 14	Name Yaubryon Cha Sacha Washi Ciaja Harbiso	ngton I n C gton C aud C	Min 13:17 29:08 3 39:11 6 20:06	FG M-A 1-2 6-14 8-17	3P M-A 0-0 0-0 1-3	FT M-A 0-0 3-4 7-8	0R 0	ounds R Tot 1 3 9 15 2 2 5 6 2 3	For PF 4 4 0	FOU FD 0 6 5	TP 2 15 24	AS 0 2 5	TO 4 2 2	ST 1 0 4	Blo ss 0 2	cks BA 0 0 2	+/+ 3 19 22	FT% Dead Shoot 1st FG% 3PT% FT% 2nd FG% 3PT% FT%	12-18 Ball Reb ing By P 5-14 0-3 1-2 5-13 0-3 3-3	66.7 cunds: eriod 35.7 0.6 50 38.5 0.6 100
NO. 5 35 11 12 14 21	Name Yaubryon Chi Sacha Washi Ciaja Harbiso Demi Washin Marnelle Garr Bella LaChani	ngton I n C gton C aud C	Min 13:17 29:08 39:11 6 20:06 40:00	FG 8-A 1-2 6-14 8-17 3-3 9-17	3P M-A 0-0 0-0 1-3 1-1 2-7	FT M-A 0-0 3-4 7-8 0-0 3-3	0R D	ounds 8 Tot 1 3 9 15 2 2 5 6 2 3 1 1	For pr 4 4 0 4 1	Foundation of the second secon	TP 2 15 24 7 23	AS 0 2 5 1	TO 4 2 2 1 2	9:16 ST 1 0 4 1 2	Blo BS 0 2 0 0 1	cks BA 0 0 2 0 1	+/+ 3 19 22 14 22	Shoot 1 ^{et} F0% 3PT% FT% 2 ^{ed} F0% 3PT% FT% 3PT% 3PT% 5T% 5T% 5T% 5T% 5T% 5T% 5T% 5T% 5T% 5	12-18 Ball Reb 5-14 0-3 1-2 5-13 0-3 3-3 11-21	66.7 cunds: eriod 35.7 0.6 56 38.5 0.6 100
NO. 5 35 11 12 14 21 24	Name Yaubryon Chi Sacha Washi Ciaja Harbiso Demi Washin Marnelle Garr Bella LaChani	ngton I n C gton C aud C	Min 13:17 29:08 39:11 3 20:06 40:00 26:23	FG M-A 1-2 6-14 8-17 3-3 9-17 0-5	3P M-A 0-0 0-0 1-3 1-1 2-7 0-2	FT M-A 0-0 3-4 7-8 0-0 3-3 2-2	0R 0	ounds 8 Tot 1 3 9 15 2 2 5 6 2 3 1 1 2 3	For PF 4 4 0 4 1 2	FD 0 6 5 0 3 2	TP 2 15 24 7 23 2	AS 0 2 5 1 5	TO 4 2 2 1 2 1	9:16 ST 1 0 4 1 2	Blo BS 0 2 0 0 1	cks 0 0 2 0 1	*/* 3 19 22 14 22 23	FT% Dead Shoot 1st FG% 3PT% FT% 2nd FG% 3PT% FT%	12-18 Ball Reb ing By P 5-14 0-3 1-2 5-13 0-3 3-3	66.7 cunds: eriod 35.7 0.6 56 38.5 0.6 100 52.4
NO. 5 35 11 12 14 21 24	Name Yaubryon Cha Sacha Washi Ciaja Harbiso Deni Washin Marnelle Garr Bella LaChan Byanne Allen Jada Brown	ngton I n C gton C aud C	Min 13:17 29:08 39:11 3 20:06 40:00 26:23 19:59	FG M-A 1-2 6-14 8-17 3-3 9-17 0-5 1-3	3P M-A 0-0 1-3 1-1 2-7 0-2 1-2	FT M-A 0-0 3-4 7-8 0-0 3-3 2-2 0-0	0R 0	ounds R Tot 1 3 9 15 2 2 5 6 2 3 1 1 2 3 1 1	For PF 4 4 0 4 1 2 3	FD 0 6 5 0 3 2 0	TP 2 15 24 7 23 2 3	AS 0 2 5 1 5	TO 4 2 1 2 1 2 1 2	ST 1 0 4 1 2 1 0	Blo as 0 2 0 0 1 0 1	0 0 2 0 1 0 0	#/* 3 19 22 14 22 23	FT% Dead Shoot 1st FG% 3PT% FT% 2std FG% 3PT% FT% 3std FG% 3PT% 3ptf%	12-18 Ball Reb ing By P 5-14 0-3 1-2 5-13 0-3 3-3 11-21 4-9	66.7 cunds: eriod 35.7 0.6 56 38.5 0.6 100
NO. 5 35 11 12 14 21 24 2	Name Yaubryon Chi Sacha Washi Claja Harbiso Demi Washin Marnelle Gam Bella LaChani Ryanne Allen Jada Brown	ngton I n C gton C aud C	Min 13:17 29:08 39:11 3 20:06 40:00 26:23 19:59	FG M-A 1-2 6-14 8-17 3-3 9-17 0-5 1-3	3P M-A 0-0 0-0 1-3 1-1 2-7 0-2 1-2	FT M-A 0-0 3-4 7-8 0-0 3-3 2-2 0-0 0-0	OR D	ounds 8 Tot 1 3 9 15 2 2 5 6 2 3 1 1 2 3 1 1	For pp 4 4 4 0 4 1 1 2 3 0 0	FD 0 6 5 0 3 2 0	TP 2 15 24 7 23 2 3 3	AS 0 2 5 1 5	TO 4 2 1 2 1 2 0	ST 1 0 4 1 2 1 0	Blo as 0 2 0 0 1 0 1	0 0 2 0 1 0 0	#/* 3 19 22 14 22 23	FT% Dead Shoot 1st FG% 3975% FT% 2nd FG% 3975% FT% 3 rd FG% 3775% FT% 4st FG%	12-18 Ball Reb ing By P 5-14 0-3 1-2 5-13 0-3 3-3 11-21 4-9 2-2 8-15	66.1 cumds: wriod 35.1 0.6 56 38.5 0.6 100 52.4 44.4 100 53.1
NO. 5 35 11 12 14 21 24 2 Tear	Name Yaubryon Chi Sacha Washi Claja Harbiso Demi Washin Marnelle Gam Bella LaChani Ryanne Allen Jada Brown	ngton I n C gton C aud C	Min 13:17 29:08 39:11 3 20:06 40:00 26:23 19:59	FG 8-A 1-2 6-14 8-17 3-3 9-17 0-5 1-3 1-2	3P M-A 0-0 0-0 1-3 1-1 2-7 0-2 1-2	FT M-A 0-0 3-4 7-8 0-0 3-3 2-2 0-0 0-0	OR D	ounds 8 Tot 1 3 9 15 2 2 5 6 2 3 1 1 2 3 1 1	For pp 4 4 4 0 4 1 1 2 3 0 0	0 6 5 0 3 2 0 1	TP 2 15 24 7 23 2 3 3	AS 0 2 5 1 5 1 1 1 1 1 16	TO 4 2 2 1 2 1 2 0 0 14	ST 1 0 4 1 2 1 0 1 1 1 1 0	Blo ss 0 2 0 0 1 0 1 0 4	cks BA 0 0 2 0 1 0 0 0 3	9:16 3 19 22 14 22 23 10 -3	FT% Dead Shoot 1st FO% 3PT% FT% 2std FO% 3PT% FT% 3PT% FT% 3PT% FT%	12-18 Ball Reb ing By P 5-14 0-3 1-2 5-13 0-3 3-3 11-21 4-9 2-2	66.1 cumds: eriod 35.1 0.6 56 38.5 100 52.4 44.4 100 53.3
NO. 5 35 11 12 14 21 24 2 Tear	Name Yaubryon Chi Sacha Washi Claja Harbiso Demi Washin Marnelle Gam Bella LaChani Ryanne Allen Jada Brown	ngton I n C gton C aud C	Min 13:17 29:08 39:11 3 20:06 40:00 26:23 19:59	FG 8-A 1-2 6-14 8-17 3-3 9-17 0-5 1-3 1-2	3P M-A 0-0 0-0 1-3 1-1 2-7 0-2 1-2	FT M-A 0-0 3-4 7-8 0-0 3-3 2-2 0-0 0-0	OR D	ounds 8 Tot 1 3 9 15 2 2 5 6 2 3 1 1 2 3 1 1	For pp 4 4 4 0 4 1 1 2 3 0 0	0 6 5 0 3 2 0 1	TP 2 15 24 7 23 2 3 3	AS 0 2 5 1 5 1 1 1 1 1 16	TO 4 2 2 1 2 1 2 0 0 14	ST 1 0 4 1 2 1 0 1 1 1 1 0	Blo 85 0 2 0 0 1 0 1 0 0	cks BA 0 0 2 0 1 0 0 0 3	9:16 3 19 22 14 22 23 10 -3	FT% Dead Shoot 1st FG% 3PT% FT% 2nd FG% 3PT% FT% 3st FG% 3PT% 5T% 4th FG% 3PT%	12-18 Ball Reb ing By P 5-14 0-3 1-2 5-13 0-3 3-3 11-21 4-9 2-2 8-15 2-2	66. curids: veriod 35. 0. 5 38. 0. 10 52. 44. 10 53. 100. 9
NO. 5 35 11 12 14 21 24 2 Tear	Name Yaubryon Chi Sacha Washi Claja Harbiso Demi Washin Marnelle Gam Bella LaChani Ryanne Allen Jada Brown	ngton I n C gton C aud C	Min 13:17 29:08 39:11 3 20:06 40:00 26:23 19:59	FG 8-A 1-2 6-14 8-17 3-3 9-17 0-5 1-3 1-2	3P M-A 0-0 0-0 1-3 1-1 2-7 0-2 1-2	FT M-A 0-0 3-4 7-8 0-0 3-3 2-2 0-0 0-0	OR D	ounds 8 Tot 1 3 9 15 2 2 5 6 2 3 1 1 2 3 1 1	For pp 4 4 4 0 4 1 1 2 3 0 0	0 6 5 0 3 2 0 1	TP 2 15 24 7 23 2 3 3	AS 0 2 5 1 5 1 1 1 1 1 16	TO 4 2 2 1 2 1 2 0 0 14	ST 1 0 4 1 2 1 0 1 1 1 1 0	Blo ss 0 2 0 0 1 0 1 0 4	cks BA 0 0 2 0 1 0 0 0 3	9:16 3 19 22 14 22 23 10 -3	FT% Dead Shoot 1 st FG% 3PT% FT% 2 nd FG% 3PT% FT% 3 nd FG% 3PT% FT% 4 th FG% 3PT% FT% 4 th FG% 3PT% FT%	12-18 Ball Reb ing By P 5-14 0-3 1-2 5-13 0-3 3-3 11-21 4-9 2-2 8-15 2-2 9-10	66.7 cunds: eriod 35.7 0.6 56 38.5 0.6 100 52.4 44.4
NO. 5 35 11 12 14 21 24 2 Tear	Name Yaubryon Chi Sacha Washi Claja Harbiso Demi Washin Marnelle Gam Bella LaChani Ryanne Allen Jada Brown	ngton I n C gton C aud C	Min 13:17 29:08 39:11 3 20:06 40:00 26:23 19:59	FG 8-A 1-2 6-14 8-17 3-3 9-17 0-5 1-3 1-2	3P M-A 0-0 0-0 1-3 1-1 2-7 0-2 1-2	FT M-A 0-0 3-4 7-8 0-0 3-3 2-2 0-0 0-0	OR D	ounds 8 Tot 1 3 9 15 2 2 5 6 2 3 1 1 2 3 1 1	For pp 4 4 4 0 4 1 1 2 3 0 0	0 6 5 0 3 2 0 1	TP 2 15 24 7 23 2 3 3	AS 0 2 5 1 5 1 1 1 1 1 16	TO 4 2 2 1 2 1 2 0 0 14	ST 1 0 4 1 2 1 0 1 1 1 1 0	Blo ss 0 2 0 0 1 0 1 0 4	cks BA 0 0 2 0 1 0 0 0 3	9:16 3 19 22 14 22 23 10 -3	FT% Dead Shoot 1st FG% 3PT% FT% 2sd FG% 3PT% FT% 3sd FG% 3PT% FT% 4sh FG% 3PT% FT% GM FG%	12-18 Ball Reb ling By P 5-14 0-3 1-2 5-13 0-3 3-3 11-21 4-9 2-2 8-15 2-2 9-10 29-63	98.1 98.1 98.1 98.1 98.1 98.1 98.1 98.1
NO. 5 35 11 12 14 21 24 2 Tear	Name Yaubryon Chi Sacha Washi Claja Harbiso Demi Washin Marnelle Gam Bella LaChani Ryanne Allen Jada Brown	ngton I n C ggton C aud C	Min 13:17 29:08 3 39:11 3 20:06 3 40:00 26:23 19:59 11:56	FG 8-A 1-2 6-14 8-17 3-3 9-17 0-5 1-3 1-2 29-63	3P M-A 0-0 0-0 1-3 1-1 2-7 0-2 1-2	FT M-A 0-0 3-4 7-8 0-0 3-3 2-2 0-0 0-0	OR D	ounds 8 Tot 1 3 9 15 2 2 5 6 2 3 1 1 2 3 1 1	For pp 4 4 4 0 4 1 1 2 3 0 0	0 6 5 0 3 2 0 1	TP 2 15 24 7 23 2 3 3	AS 0 2 5 1 5 1 1 1 1 1 16	TO 4 2 2 1 2 1 2 0 0 14	ST 1 0 4 1 2 1 0 1 1 1 1 0	Blo ss 0 2 0 0 1 0 1 0 4	cks BA 0 0 2 0 1 0 0 0 3	9:16 3 19 22 14 22 23 10 -3	FT% Dead Shoot 1 st FG% 3PT% FT% 2 nd FG% 3PT% FT% 3 st FG% 3PT% FT% 4 th FG% 3PT% FT% 4 th FG% 3PT% FT% 5T% FT%	12-18 Ball Reb ing By P 5-14 0-3 1-2 5-13 0-3 3-3 11-21 4-9 2-2 8-15 2-2 9-10 29-63 6-17	68. cunds: seriod 35. 0.) 5 38.3 0.) 100 52. 44. 100. 9 46. 35. 83.3
NO. 5 35 11 12 14 21 24 2 Tear	Name Yaubryon Chi Sacha Washi Claja Harbiso Demi Washin Marnelle Gam Bella LaChani Ryanne Allen Jada Brown	ngton I n C gton C aud C	Min 13:17 29:08 39:11 3 20:06 40:00 26:23 19:59	FG 8-A 1-2 6-14 8-17 3-3 9-17 0-5 1-3 1-2 29-63	3P M-A 0-0 0-0 1-3 1-1 2-7 0-2 1-2 1-2 1-2	FT MA 0-0 3-4 7-8 0-0 3-3 2-2 0-0 0-0	OR D	ounds 8 Tot 1 3 3 15 2 2 2 2 5 6 6 2 3 1 1 1 2 3 3 3 36	For pr 4 4 4 0 4 1 1 2 3 0 0	Four 5 0 6 5 0 3 2 0 1 1 17	TP 2 15 24 7 23 2 3 3 0 79	AS 0 2 5 1 1 1 1 1 16 Te	TO 4 2 2 1 2 1 2 0 0 14 ecchr	9:16 ST 1 0 4 1 2 1 0 1 1 10 10 10 10 10 10 10 10 10 10 1	Bloom 85 0 2 0 0 1 0 1 0 1 0 0 4 Foul	cks BA 0 0 2 0 1 0 0 0 3 s::N	9:16 3 19 22 14 22 23 10 -3	FT% Dead Shoot 1 st FG% 3PT% FT% 2 nd FG% 3PT% FT% 3 st FG% 3PT% FT% 4 th FG% 3PT% FT% 4 th FG% 3PT% FT% 5T% FT%	12-18 Ball Reb ing By P 5-14 0-3 1-2 5-13 0-3 3-3 11-21 4-9 2-2 8-15 2-2 9-10 29-63 6-17 15-17	68. cunds: seriod 35. 0.) 5 38.3 0.) 100 52. 44. 100. 9 46. 35. 83.3
NO. 5 35 11 12 14 21 24 2 Tear	Name Yaubryon Chi Sacha Washi Claja Harbiso Demi Washin Marnelle Gam Bella LaChani Ryanne Allen Jada Brown	ngton I n C glon C aud C ce	Min 13:17 29:08 3 39:11 3 20:06 3 40:00 26:23 19:59 11:56	FG 8-A 1-2 6-14 8-17 3-3 9-17 0-5 1-3 1-2 29-63	3P M-A 0-0 0-0 1-3 1-1 2-7 0-2 1-2 1-2 1-2	FT MA 0-0 3-4 7-8 0-0 3-3 2-2 0-0 0-0	OR D	ounds R T01 1 3 3 15 2 2 2 2 3 1 1 1 2 3 3 1 1 1 2 2 3 36	For pp 4 4 0 4 1 1 2 3 0 0 18	Four 5 0 6 5 0 3 2 0 1 1 17	TP 2 15 24 7 23 3 3 0 79	AS 0 2 5 1 1 1 1 16 Te	TO 4 2 2 1 2 1 2 0 0 14 echr	9:16 ST 1 0 4 1 2 1 0 1 1 10 10 10 10 10 10 10 10 10 10 1	Bio as 0 2 0 0 1 0 1 0 1 0 Fout	cks BA 0 0 2 0 1 0 0 0 3 s::N	9:16 3 19 22 14 22 23 10 -3	FT% Dead Shoot 1 st FG% 3PT% FT% 2 nd FG% 3PT% FT% 3 st FG% 3PT% FT% 4 th FG% 3PT% FT% GM FG% 3PT% FT%	12-18 Ball Reb ing By P 5-14 0-3 1-2 5-13 0-3 3-3 11-21 4-9 2-2 8-15 2-2 9-10 29-63 6-17 15-17	68. cunds: seriod 35. 0.) 5 38.3 0.) 100 52. 44. 100. 9 46. 35. 83.3
NO. 5 35 11 12 14 21 24 2 Tear Tota	Name Yaubyon Chi Sacha Washi Claja Harbiso Demi Washi Marnelle Garr Bella LaCham Byanne Allen Jada Brown III	ngton (gron (gron (aud (ce	Min 13:17 29:08 3 39:11 3 20:06 3 40:00 26:23 19:59 11:56 VAN 30 (4 th 5	FG 8-A 1-2 6-14 8-17 3-3 9-17 0-5 1-3 1-2 29-63	3P MA 0-0 0-0 1-3 1-1 2-7 0-2 1-2 1-2 1-2	FT MA 0-0 3-4 7-8 0-0 3-3 2-2 0-0 0-0	OR D 2 6 ! 0 : 1 ! 1 : 0 : 2 ! 7 13 2	ounds 8 To1 1 3 3 15 2 2 2 2 2 3 1 1 1 2 3 1 1 1 2 3 36	For pp 4 4 4 0 4 1 1 2 3 0 0 18	Four 5 0 6 5 0 3 2 0 1 1 17	TP 2 15 24 7 23 2 3 3 0 79	AS 0 2 5 1 1 1 1 16 Te	TO 4 2 2 1 2 1 2 0 0 14 ecchr	9:16 ST 1 0 4 1 2 1 0 1 1 10 10 10 10 10 10 10 10 10 10 1	Bio as 0 2 0 0 1 0 1 0 1 0 Fout	cks BA 0 0 2 0 1 0 0 0 3 s::N	9:16 3 19 22 14 22 23 10 -3	FT% Dead Shoot 1 st FG% 3PT% FT% 2 nd FG% 3PT% FT% 3 st FG% 3PT% FT% 4 th FG% 3PT% FT% GM FG% 3PT% FT%	12-18 Ball Reb ing By P 5-14 0-3 1-2 5-13 0-3 3-3 11-21 4-9 2-2 8-15 2-2 9-10 29-63 6-17 15-17	68. cunds: seriod 35. 0.) 5 38.3 0.) 100 52. 44. 100. 9 46. 35. 83.3
NO. 5 35 11 12 14 21 24 2 Tear Tota	Name Yaubryon Chi Sacha Washio Ciaja Harbio Demi Washin Mamole Garr Bella Lichana Ryanne Allen Jada Brown n lis	New New	Min 13:17 29:08 3 39:11 6 20:06 6 40:00 26:23 19:59 11:56	FG M-A 1-2 6-14 8-17 3-3 9-17 0-5 1-3 1-2 29-63	3P MA 0-0 0-0 1-3 1-1 2-7 0-2 1-2 1-2 1-2 1-2	FT MA 0-0 3-4 7-8 0-0 3-3 2-2 0-0 0-0 15-11	OR D 2 6 ! 0 : 1 ! 1 : 0 : 2 ! 7 13 2	Dounds R TOT 3 3 15 2 2 2 5 3 1 1 1 3 3 36	For	Four 5 0 6 5 0 3 2 0 1 1 17	TP 2 15 24 7 23 3 0 79	AS 0 2 5 1 1 1 1 16 To	TO 4 2 2 1 2 1 2 0 0 14 echr	9:16 ST 1 0 4 1 2 1 0 1 1 10 10 10 10 10 10 10 10 10 10 1	Bloos 0 2 0 1 0 1 0 4 Foul	cks BA 0 0 2 0 1 0 0 0 3 s::N	9:16 3 19 22 14 22 23 10 -3	FT% Dead Shoot 1 st FG% 3PT% FT% 2 nd FG% 3PT% FT% 3 st FG% 3PT% FT% 4 th FG% 3PT% FT% GM FG% 3PT% FT%	12-18 Ball Reb ing By P 5-14 0-3 1-2 5-13 0-3 3-3 11-21 4-9 2-2 8-15 2-2 9-10 29-63 6-17 15-17	98.7 98.7 0.0 0.0 0.0 0.0 0.0 0.0 0.0 0
NO. 5 35 11 12 14 21 24 2 Tear Tota Bigg Best	Name Yaubyon Chi Sacha Washi Caja Harbiso Demi Washin Mannele Garr Bela LaChan Ryarne Alen Jada Brown n Ists	ngton (gron (gron (aud (ce	Min 13:17 29:08 3 39:11 3 20:06 3 40:00 26:23 19:59 11:56 VAN 30 (4 th 5	FG 8-A 1-2 6-14 8-17 3-3 1-2 29-63 1-2 29-63	3P M-A 0-0 0-0 1-3 1-1 2-7 0-2 1-2 1-2 1-2 1-2 1-2 1-2 1-2 1-2 1-2 1	FT MA 0-0 3-4 7-8 0-0 3-3 2-2 0-0 0-0	OR D 2 6 ! 0 : 1 ! 1 : 0 : 2 ! 7 13 2	Dounds R T01 3 3 15 2 2 2 5 2 3 1 1 1 3 2 3 36	For	Four 17 Per	TP 2 15 24 7 23 2 3 3 0 79 10d 11s	AS 0 2 5 1 1 1 1 1 1 1 1 1 1 1 1 1 1 1 1 1 1	13 13 14 14 14 15 16 17 17 18 18 18 18 18 18 18 18 18 18 18 18 18	9:16 ST 1 0 4 1 2 1 0 1 1 10 1 10 1 10 1 10 1 1	Blo 85 0 2 0 0 1 1 0 1 0 1 0 1 0 1 0 1 0 0 1 1 0 0 1 1 0 0 1 1 0 0 1 1 0 0 1 1 0 1 0 1 1 0 1 1 0 1	cks BA 0 0 2 0 1 0 0 0 3 s::N	9:16 3 19 22 14 22 23 10 -3	FT% Dead Shoot 1 st FG% 3PT% FT% 2 nd FG% 3PT% FT% 3 st FG% 3PT% FT% 4 th FG% 3PT% FT% GM FG% 3PT% FT%	12-18 Ball Reb ing By P 5-14 0-3 1-2 5-13 0-3 3-3 11-21 4-9 2-2 8-15 2-2 9-10 29-63 6-17 15-17	68. cunds: seriod 35. 0.) 5 38.3 0.) 100 52. 44. 100. 9 46. 35. 83.3





27

TEXAS A&M 74, KENTUCKY 67 - FINAL

Feb. 23, 2023 • Bryan-College Station, Texas (Reed Arena)



													Te	chn	ical	Foul	s::N	INC
ota	ils			30-61	4-16	10-19	14	32	46	12	21	74		18		2	1	7
ear	n						0	2	2			0		2				
1	Mya Petticord		11:51	0-2	0.2	0-0	0	0	0	0	0	0	0	3	1	0	0	0
21	Eriny Kindred		03:25	0-0	0-0	0-0	0	0	0	1	0	0	0	0	0	0	0	-1
23	McKinzie Green		11:41	0-0	0-0	1-2	0	0	0	1	2	1	2	1	0	0	0	3
3	Tineya Hylton		11:02	0-4	0.2	0.0	2	3	5	0	0	0	2	1	0	0	0	7
2	Janiah Barker		22:27	7-13	1-1	1-2	0	2	2	3	3	16	0	1	1	1	0	7
24	Sahara Jones		32:48	7-11	1-4	3-3	3	8	11	1	4	18	1	2	0	0	0	8
4	Kay Kay Green	G	30:46	5-8	0-1	4-7	1	1	2	2	5	14	10	4	2	0	0	1
00	Sydney Bowles	G	21:52	2-7	1-4	0-0	0	5	5	0	0	5	0	2	0	0	0	2
32	Aaliyah Patty		29:31	5-9	1-2	1-4			15		3	12					0	3

	KENT	TAMU	Points from	KENT	TAMU	Perio	d b	, Das	hoi	Sno.	rina
			Turnovers	13	12						TOT
Best Scoring Run	5(1 st 8:31)	7(2 nd 1:32)	Paint	24	38	KENT					
Lead Changes		8	Second Chance	9	12	KENI	16	14	15	22	6/
Times Tied		4	Fast Breaks	5	11	TAMU	21	10	10	10	74
Time with Lead	02-27	22-57	Reach	26	17	IAMO	21	13	13	13	74

28

RV/NR TENNESSEE 83, KENTUCKY 63 - FINAL

Feb. 26, 2023 • Lexington, Ky. (Memorial Coliseum)

NC	AA)						Te	nne	sketba SSEE emorts	at I	Ker	tuci	ky							Game Do	ime: 2:00 uration: i dance: 6,
	19900 - 83			ord: 21-	40.40			2022-0	23 Wor	nen's	Bask	etball					Official	de: Orio	en Garland, Ka	en Presto, 1	Teresa S
STEEN.	13906 - 03		ne	FG.	3P	FT	Br	hou	ınds	Fo	uls				_	Rli	ocks		Shoo	ting By P	eriod
NO.	Name		Min	M-A	M-A	M-A				PF		TΡ	AS	то	ST	DS	DA	+/-	181 FG%	12-19	63.2
2	Rickea Jackson	F	26:03	10-16	0-0	1-1	1	6	7	0	2	21	2	1	0	0	0	18	3PT%	1-3	33.5
11	Karoline Striplin	F	19:09	5-7	1-3	1-2	1	5	6	0	2	12	1	1	0	1	0	15	FT%	0-0	
4	Jordan Walker	G	22:42	4-6	1-1	1-1	1	4	5	2	3	10	5	2	2	0	1	22	and FG%	8-15	53.3
21	Tess Darby	G	26:27	2-4	2-4	0-0	1	0	1	0	0	6	1	0	0	0	0	21	397%	2.5	40
25	Jordan Horston	G	21:54	2-8	0-1	1-2	1	3	4	2	1	5	6	3	4	1	2	17	FT%	2-3	66.
15	Jasmine Powell		18:27	3-3	0.0	0-0	1	2	3	4	1	6	8	2	1	0	0	3	ord FOS	10-16	62
53	Jilian Hollingshead		19:16	7-8	0-0	1-3	3	3	6	3	3	15	0	5	0	1	1	4	3PT%	0.1	0
1	Sara Puckett		15:31	1-3	0-0	0-0	1	3	4	3	1	2	2	2	1	0	1	4	FT%	3.6	
13	Justine Pissott		07:53	0.3	0-3	0-0	0	1	1	2	0	0	0	1	1	0	0	-7	dth FG%	6.12	50
5	Kaiya Wynn		06:55	0-1	0-0	1-4	0	0	0	0	2	1	0	0	0	0	0	5	3PT%		33.
14	Jasmine Franklin		05:28	2-3	0-0	1-1	1	0	1	1	2	5	1	2	0	1	0	5	5P1%	2.5	33.
0	Brooklynn Miles		10:00	0.0	0.0	0-0	0	1	1	0	1	0	0	2	0	0	0	-7	GM FG%	36.62	58
Tear	1					•	2	2	4			0		0	T	•			3PT%		33
Tota	ls			36-62	4-12	7-14	13	30	43	17	18	83	26	21	9	4	- 5	20	FT%	7-14	50.
Centu	cky - 63		Re	ord: 10	18 (2-	14)				_			Т	echi	nical	Fou	ls::N	ONE	Dea	d Ball Rebo	ounds
				FG	3P	FT	Ro	bou	nds	Fo	ğ	TP	40	TO	ет	Blo	cks	a/a	Shoo	ting By P	eriod
NO.	Name		Min	M-A	M-A	M-A	OR	DR	тот	PF	FD	10	M5	10	01	BS	DA	+/*	1×1 FG%	6-17	35.
25	Adebola Adeveve	F	22:03	2.6	0.0	1:1	3	5	8	5	2	5	0	2	1	3	0	-7	3PT%	1-4	25.

			FG	3P	FT											cks				ng By Po	
Name		Min	M-A	M-A	M-A	on	DR	тот	PF	го	IP	AS	10	51	BS	DA	+/-	1st	FG%	6-17	35.3%
Adebola Adeyeye	F	22:03	2-6	0.0	1-1	3	5	8	5	2	5	0	2	1	3	0	-7	Ш	3PT%	1-4	25.0%
Robyn Benton	G	36:18	5-11	1-3	6-8	0	2	2	5	5	17	1	3	0	1	0	-18	Ш	FT%	2-2	100%
Blair Green	G	34:05	0-6	0-3	0.0	0	1	1	1	2	0	1	2	0	0	0	-24	2nd	FG%	6-18	33.3%
Jada Walker				0-0		2	1	3	0	1	10	4	1	4	0	0	-6	-	3PT%	0-2	0.0%
Maddie Scherr	G	36:17	10-21	2-3	5-5	0	4	4	2	4	27	1	3	1	0	2	-17		FT%	1-2	50%
Ajae Petty		15:48	1-3	0-0		1	1	2	2	0	2	0	1	0	1	0	-9	grd .	FG%	4-15	26.79
Eniya Russell		03:51	0-3	0-0	0-0	0	1	1	0	0	0	0	0	0	0	1	-9	Ш	3PT%	0-0	0.0%
Amiya Jenkins			1-4	0-0	0-2	0	0	0	1	2	2	0	1	0	0	1	-6	Ш	FT%	5-7	71.49
Zennia Thomas			0-0	0-0	0-0	0	0	0	2	1	0	0	0	0	0	0	0	,th	FG%	8.15	53.3%
Emma King				0-0		0	0	0	0	0	0	0	0	0	0	0	0				66.79
Cassidy Rowe			0-0	0-0	0-0	0	0	0	0	0	0	0	0	0	0	0	-2				80%
Saniah Tyler		00:51	0-0	0-0	0.0	0	0	0	0	0	0	0	0	0	0	0	-2			24-65	36.9%
1			•	•		4	2	6			0		1							3-9	33.3%
s			24-65	3-9	12-16	10	17	27	18	17	63	7	14	6	5	4	-20	Ш	FT%	12-16	75.09
	Adebola Adeyeye Robyn Benton Blair Green Jada Walker Maddie Scherr Ajae Petty Eriya Russell Amiya Jerikins Zennia Thomas Emma King Cassidy Rowe Saniah Tyler	Adebola Adeyeye F Robyn Benton G Blair Green G Jada Walker G Ajac Petty Eriya Russell Amiya Jenkins Zennia Thomas Emma King Cassidy Rowe Samiah Tyler	Adebola Adayeye F 2203 Robyn Benton G 38:18 Bier Green G 34:05 Bier Green G 34:05 Jack Walker G 31:03 Maddie Scherr G 51:13 Ajae Patty 15:48 Eriya Russell 03:51 Amiya Jankina 09:30 Zennia Thomas 06:35 Emma King 02:39 Cassidy Rowe 01:00 Saniah Tyler 00:51	Name Min u.A. Adecida Adopsye F 2003 26 Robyn Benton G 8618 511 Bisur Green G 3103 511 Bisur Green G 3103 511 Audid Schern G 3617 102 Fiziry Russell 0 351 103 Amiya Jenkins 0 203 10. Zernia Thomas 0 625 0. Erman King 0 229 10. Cassish Powe 0 1000 0. Samish Tyler 0 0.51 0.0	Name	Name Min a.a. ps.a. ps.	Name Min a. a.	Name Min as as	Name	Name Min Ls Ls	Name Min As Los As as As as as per per per Bridgis Aderysis 2 2 2 6 8 0 2 5 5 Bright Bridgis 3 2 3 6 1 3 6 0 0 1 1 2 5 5 Bright Green 4 3 2 1 2 1 2 1 2 1 4 2 2 4 2 4 4 2 2 4 2 4 4 2 2 4 2 4 4 2 4 4 2 4 4 2 4 4 4 4 2 4	Mane Man Man	Name	Name Min a.e. a.e. pa. pa.<	Name	Name	Mane Mane Man Ma Ma Ma Ma Ma Ma M	Name Min Mar Mar	Mane Man Mar Mar	Mane Man Ma Ma Ma Ma Ma Ma M	Mane Man Mar Mar

	TN	UK	1								
			Points from	TN	UK	Do	hoi	hw D	arios	100	orino
Biggest lead	29 (3 rd 1:34)	0 (1 st 10:00)	Turnovers	15	23						TOT
Best Scoring Run	13(1 st 5:48)	10(1 st 0:27)	Paint	50	30	_					
Lead Changes			Second Chance	13	10	TN	25	20	23	15	83
Times Tied)	Fast Breaks	14	4			13		00	63
Time with Lead	20-44	00:00	Rench	20	4	UK	15	13	13	22	63

29

KENTUCKY 72, FLORIDA 57 - FINAL

March 1, 2023 • Greenville, S.C. (Bon Secours Wellness Arena)

Wintu	icky - 72		Re	cord: 11		ex								_		DI.	cks	_	01	na By Pi	and and
NΩ	Name		Min	FG M-A	3P M-A	FT M-A			Inds TOT			TP	AS	то	ST	BIO	DA	+/-	1 ⁸¹ FG%	7-17	41.2
	Adebola Adeyeye	F	24:37	5-5	0-0	1-1	4	13	17	4	3	11	0	0	0	1	0	19	3PT%	1-6	16.
1	Robyn Benton	G	37:35	7-17	2-4	4-4	1	4	5	2	5	20	2	3	2	2	3	19	FT%	3.4	7
5	Blair Green	G	34:29		1-4	0.0	2	3	5	2	0	9	3	3	0	0	1	8	2 nd FG%	2-11	18.2
11	Jada Walker	G	34:36		0-2	3-5	1	3	4	2	4	13	4	2	3	0	0	19	3PT%	0-3	0.0
22	Maddie Scherr	G	25:51	3-9	0-4	4-4	1	3	4	2	3	10	6	2	1	0	0	15	FT%	0-3	
13	Ajae Petty		18:16	2-3	0-0	0-3	0	2	2	2	2	4	0	1	0	3	0	3	ed FG%	7-20	35.0
	Amiya Jenkins		21:27	1-3	0-1	3-3	3	2	5	3	2	5	3	5	0	0	1	-4	3PT%	0-3	0.0
23	Cassidy Rowe		01:15	0-0	0-0	0-0	0	0	0	0	0	0	0	0	0	0	0	0	FT%	7-7	100
34	Emma King		01:54	0-1	0-0	0-0	0	0	0	0	0	0	0	1	0	0	0	-4	4th FG%	11-13	84.6
Tear	n						2	-1	3			0		-					3PT%	2-3	66.7
Tota	ıls			27-61	3-15	15-20	14	31	45	18	19	72	18	18	6	6	5	15	FT%	5-6	83.3
					-	lechnic	al F	out	s-Pet	v 2	ndg.	2KRe	nton	onde	126	lenci	h 2 th	15-26	GM FG%	27-61	44.3
										, -	-			-					3PT%	3-15	20.0
																			FT%	15-20	75.0

				FG	3P	FT	Re	bou	inds	Fo	uls					Blo	cks		Shoot	ing By P	eriod
NO.	Name		Min	M-A	M-A	M-A	on	DR	TOT	PF	FD	TP	AS	то	ST	DS	BA	+/-	1 st FG%	5-16	31.39
25	Faith Dut	F	06:27	1-3	0-1	0-0	1	1	2	0	0	2	1	0	0	0	0	-1	3PT%	0.5	0.09
24	Ra Shaya Kyle	C	07:29	0-2	0-0	0-0	0	2	2	2	1	0	1	1	0	1	1	-12	FT%	2.2	1009
3	Kirsten Deans	G	26:44	3-9	0-4	1-1	0	1	1	2	2	7	2	4	0	0	0	3	2nd FG%	4-16	25.09
5	Alberte Rimdal	G	34:31	5-8	1-3	4-4	2	4	6	4	3	15	1	2	2	1	0	-12	3PT%	1-4	25.09
23	Leilani Correa		26:24	3-8	1-3	0-0	1	0	1	1	1	7	0	2	0	0	0	-15	FT%	0-2	0
	Myka Perry		19:07	0-7	0.2	0-0	0	3	3	1	0	0	1	0	0	0	3	-19	grd FG%	7-17	41.2
12	Jordyn Merritt		30:48	2-15	0-4	1-1	3	5	8	4	3	5	6	3	3	3	1	-1	3PT%	2-5	40.0
15	Nina Rickards		29:17	7-15	2-2	3-5	4	1	5	3	5	19	1	2	3	0	0	-11	FT%	4.4	1009
2	Tatyana Wyche		04:38	1-1	0-0	0-0	2	0	2	2	0	2	0	1	0	0	0	2	4th FG%	6-21	28.6
20	Jeriah Warren		14:35	0-2	0-0	0-0	2	2	4	2	0	0	0	2	0	0	1	-9	3PT%	1.5	20.09
620	n						3	2	5			0		1					FT%	3-3	1009
lota	ls			22-70	4-19	9-11	18	21	39	22	15	57	13	18	8	5	6	-15	GM FG%	22-70	31.4
					Т	echni	nall	Foul	k:Wv	che	2nd	5:26	Pern	200	526	Ren	h 2 th	ds-26	3PT%	4-19	21.19
									,										FT%	9-11	81.89

UK	LIF									
		Points from	UK	UF	Per	iod	by P	erioc	d Sc	orina
15 (4 ^{rt} 0:39)	$2(1^{81}9:00)$	Turnovers	17	16		1st	2nd	3rd	4th	TOT
10(4 th 1:21)	7(2 nd 1:28)	Paint	38	32						
7		Second Chance	16	9	UK	18	4	21	29	72
4		Fast Breaks	17	6				-		67
35:19	02:53	Bench	9	26	UF	12	9	20	16	5/
	10(4 th 1:21) 7 4	15 (4 th 0:39) 2 (1 st 9:00) 10(4 th 1:21) 7(2 nd 1:28) 7 4	15 (4 th 0.39) 2 (1 ^{stl} 9.00) Turnovers 10(4 th 1.21) 7(2 ^{stl} 1.28) Paint 7 7 Second Chano 4 Fast Breaks	15 (4 th 0.39) 2 (1 st 9.00) Turnovers 17 10(4 th 1.21) 7(2 rd 1.28) Paint 38 7 4 Second Chance 16 Fast Breaks 17	15 (4 ^{f1} 0.39) 2 (1 st 9.00) Turnovers 17 16 10(4 ^{f1} 1.21) 7(2 ^{f2} 1.28) Paint 38 32 7 Second Chance 16 9 4 Fast Breaks 17 6	15 (4 th 0.39) 2 (1 st 9.00) Points from UK UF Per 10(4 th 1.21) 7(2 nd 1.28) Paint 38 32 7 Second Chance 16 9 Fast Breaks 17 6	15 (4 th 0.39) 2 (1 st 9.90) Points from UK UF Points 10(4 th 1.21) 7(2 th 1.28) Paint 38 32	Points from UK UF Period by P	Points from UK UF Period by Period Period by Period Period Period by Period Perio	15 (4 th 0.39) 2 (1 st 9.00) Points from UK UF Period by Period Sc 10(4 th 1.21) 7(2 th 1.28) Paint 38 32

30

KENTUCKY 71, ALABAMA 58 - FINAL

March 2, 2023 • Greenville, S.C. (Bon Secours Wellness Arena)


_	244					03/02/2	Ke 3 Bor	ntu n Sec	cky : curs Vi Wom	at A	lab	ama		rille		Offici	ala: J	loseph	Vasz	lly, Natsaha	Game Di Atten	me: 8:30 P aration: 1:4 dance: 7,66 ate LUkanic
	Name		Min	FG M-A	3P M-A	FT M-A			nds TOT				AS	то	ST		cks BA	+/-	I,	Shootii	ng By P 6-14	eriod 42.9%
25	Adebola Adeyeye	F	18:42	1-4	0-0	2-2	2	3	5	2	1	4	1	3	0	0	1	5	11	3PT%	0.5	0.0%
1	Robyn Benton	G	21:01	0-6	0-3	0-0	0	2	2	4	0	0	2	1	2	2	2	-5	ш	FT%	3-4	75%
5	Blair Green	G	40:00	3-8	0-2	0-0	0	4	4	0	0	6	2	1	0	0	0	13	2	nd FG%	5-14	35.7%
11	Jada Walker	G	37:57	11-16	2-2	0-0	0	3	3	2	3	24	7	0	6	0	2	15	ш	3PT%	1-3	33.3%
22	Maddie Scherr	G	40:00	5-9	1-3	8-9	0	3	3	1	5	19	4	2	2	6	1	13	Ш	FT%	0-0	0%
13	Ajae Petty		17:50	3-4	0-0	0-0	0	5	5	2	1	6	2	3	0	0	0	10	39	d FG%	8-14	57.1%
20	Amiya Jenkins		07:27	0-1	0-1	0-0	0	2	2	0	0	0	0	1	0	0	0	-6	ш	3PT%	2-2	100.0%
4	Eniya Russell		17:03	4-6	2-2	2-2	1	1	2	1	1	12	1	2	0	1	1	20	ш	FT%	0-0	0%
Tear	n						2	3	5	Г		0	П	1	Г				L	h FG%	8-12	66.7%
Tota	ls			27-54	5-13	12-13	5	26	31	12	11	71	19	14	10	9	7	13	Ή	3PT%	2-3	66.7%
													Te	echn	ical	Foul	s::N	ONE	П	FT%	9.9	100%
																			G	M FG%	27-54	50.0%
																				3PT%	5-13	38.5%
																				FT%	12-13	92.3%

				FG	3P	FT	Re	bou	inds	Fo	uls	TD	AS	TO	er	Blocks		+/-	Shootin	ng By P	eriod
NO.	Name		Min	M-A	M-A	M-A	on	DR	TOT	PF	FD	IP	AS	10	51	DS	BA	+/-	1st FG%	8-12	66.7%
31	Jada Rice	С	30:09	3-5	0-0	0.2	3	1	4	4	1	6	1	4	2	2	0	-13	3PT%	3-4	75.0%
3	Sarah Ashlee Barker	G	31:12	2-7	1-2	1-2	0	6	6	2	3	6	3	2	0	3	1	-8	FT%	1-4	25%
5	Hannah Barber	G	28:45	2-8	2-6	0-0	1	2	3	1	1	6	4	4	0	0	1	-2	2 nd FG%	5-18	27.8%
23	Brittany Davis	G	29:26	4-16	1-5	0.2	4	3	7	0	2	9	2	4	1	0	4	-12	3PT%	2-9	22.2%
32	Aaliyah Nye	G	32:04	6-12	3-9	0-1	1	1	2	1	2	15	1	1	3	1	0	-10	FT%	0.0	0%
1	Megan Abrams		15:31	1-4	0-1	0-0	0	1	1	0	0	2	2	1	1	0	1	-2	and FG%	6-13	46.2%
10	Ryan Cobbins		09:51	2-2	1-1	0-0	1	4	5	1	0	5	0	0	0	1	0	0	3PT%	1.1	100.0%
0	Loyal McQueen		12:37	2-4	0.0	0.3	0	1	1	2	2	4	3	3	1	0	1	-11	FT%	0.2	0%
22	Karly Weathers		09:38	2-4	1-1	0-0	2	0	2	0	1	5	0	0	1	0	1	-7	4th FG%	5-19	26.3%
13	JeAnna Cunningham		00:47	0-0	0-0	0-0	0	0	0	0	0	0	0	0	0	0	0	0	3PT%	3-11	27.3%
Tear	n						3	2	5			0		0					FT%	0.4	0%
Tota	ls			24-62	9-25	1-10	15	21	36	11	12	58	16	19	9	7	9	-13	GM FG%	24-62	38.7%
													Т	echi	nical	Fou	le: N	ONE	3PT%	9-25	36.0%
																			FT%	1-10	10.0%

	UK	ALA		Points from		ALA						
Biggest lead		40 1025 T 401	1	Turnovers			Perio					
				Turnovers	22	9		1st	2nd	3rd	4th	TOT
Best Scoring Run	9(4 th 6:06)	7(3 rd 7:12)	ı	Paint	34	28	UK				47	714
Lead Changes		2		Second Chance	4	8	UK	15	11	18	2/	71
Times Tied		3	1	Fast Breaks	18	4	ALA	8				50
Time with Lead	08:36	29:11	1	Bench	18	16	ALA	20	12	13	13	58







		YEAR-E	BY-YEAR A	S HE	AD COACH
Year	School	Position	Record	SEC	Postseason
2022-23	Kentucky	Head Coach	12-18	2-14	
2021-22	Kentucky	Head Coach	19-12	8-8	SEC Tournament Champions/NCAA 1st Rd.
2020-21	Kentucky	Head Coach	18-9	9-6	SEC Tournament QF/NCAA 2nd Round
Total	at UK	Head Coach	49-39 (.557)		
	vs. SEC	Head Coach	19-28 (.404)		
	Overall	Head Coach	49-39 (.557)		

		YEAR-BY-YEAR	AS AS	SIST	ANT COACH
Year	School	Position	Record	SEC/	Conf. Postseason
2019-20	Kentucky	Associate Head Coach	22-8	10-6	SEC Tournament SF/NCAA canceled
2018-19	Kentucky	Associate Head Coach	25-8	11-5	SEC Tournament QF/NCAA 2nd Rd.
2017-18	Kentucky	Associate Head Coach	15-17	6-10	SEC Tournament QF
2016-17	Kentucky	Associate Head Coach	22-11	11-5	SEC Tournament SF/NCAA 2nd Rd.
2015-16	Tennessee	Associate Head Coach	22-14	8-8	NCAA Elite Eight
2014-15	Tennessee	Assistant Coach	30-6	15-1	SEC Reg. Season Champ./NCAA Elite Eight
2013-14	Tennessee	Assistant Coach	29-6	13-3	SEC Tournament Champ./NCAA Sweet 16
2012-13	Tennessee	Assistant Coach	27-8	14-3	SEC Reg. Season Champ./NCAA Elite Eight
2011-12	Kentucky	Associate Head Coach	28-7	13-3	SEC Reg. Season Champ./NCAA Elite Eight
2010-11	Kentucky	Associate Head Coach	25-9	11-5	SEC Tournament Finals/NCAA 2nd Rd.
2009-10	Kentucky	Assistant Coach	28-8	11-5	SEC Tournament Finals/NCAA Elite Eight
2008-09	Kentucky	Assistant Coach	16-16	5-9	WNIT Second Round
2007-08	Kansas	Assistant Coach	17-16	4-12	WNIT Third Round
2006-07	Kansas	Assistant Coach	11-20	4-12	Big 12 Tournament 2nd Rd.
2005-06	Kansas	Assistant Coach	17-13	5-11	WNIT First Round
2004-05	Kansas	Assistant Coach	12-16	5-11	Big 12 Tournament 1st Rd.
2003-04	WKU	Assistant Coach	20-14	12-2	Sun Belt Tourn. Runner-up/WNIT Third Rd.
2002-03	WKU	Assistant Coach	22-9	12-2	Sun Belt Tourn. Champ./NCAA 1st Rd.
Total	at UK	Assistant Coach	181-94 (.	658)	·
	Overall	Assistant Coach	388-206 ((.653)	

DID YOU KNOW?

- Kyra Elzy is in the Kentucky High School
 Basketball Hall of Fame for her storied career
 at Oldham County High School. During her high
 school days, she was a two-time All-American
 selection by Parade Magazine and Street & Smith
 and considered by some to be the best high
 school basketball player in Kentucky history.
 She led her Oldham County team to two KHSAA
 regional titles and a semifinal appearance in the
 1993 KHSAA Sweet 16. Overall, she scored 3,000
 points with 1,700 rebounds, 449 assists and 516
 steals over a stellar career.
- An all-around athlete, Kyra also saw success in cross country and track and field where she was a state champion in the 400-meter dash as a junior in high school.
- Elzy holds a bachelor's degree in psychology from Tennessee in 1999 and a master's degree in cultural studies and education with an emphasis in sports psychology from UT in 2001.
- As a student-athlete at UT from 1996-2001, Elzy's game excelled under Hall of Famer Pat Summitt.
 A four-year letterwinner, Elzy was a member of two national championship teams (1997, 1998), a national runner-up squad (2000), four SEC regular-season championships (1998, 1999, 2000, 2001) and three SEC Tournament titles (1998, 1999, 2000).
- During her time in Knoxville, she played in 126 games and earned the Holly Warlick Defensive Player of the Year award in 1997 and the Unsung Hero Award in 1998. Elzy became just the fifth freshman in Tennessee history to start her first game as a Lady Vol when she started at guard in the 1996-97 season opener against Austin Peay. She also earned another distinction during her playing career, becoming the first UT player to earn her master's degree while still playing.

AWARDS & HONORS

- Kyra Elzy produced the program's first ever No. 1 WNBA Draft pick in Rhyne Howard, who was taken first
 overall by the Atlanta Dream on April 11, 2022.
 - In the process, Elzy helped UK become one of just 16 programs in the nation to produce a No. 1 WNBA Draft Pick.
- Kyra Elzy is the only coach in program history to lead her team to back-to-back NCAA Tournaments in her first two years at the helm of the program, doing so in 2020-21 and 2021-22.
- In 2022, Kyra Elzy led the Kentucky women's basketball program to its second SEC Tournament Title in program history, and its first since 1982, when it defeated No. 1 South Carolina, 64-62, at Bridgestone Arena in Nashville, Tenn., on March 6, 2022.
 - Elzy, who holds an impressive 5-1 record in her two-year tenure in the SEC Tournament, guided UK to the championship game for the first time since 2014.
 - Elzy became the fifth coach in league history to win the tournament title in the first two seasons on the job, joining Joe Ciampi (Auburn), Jim Foster (Vanderbilt), Melanie Balcomb (Vanderbilt) and Holly Warlick (Tennessee).
 - Kentucky, who was the seventh seed at the conference tournament, became the second-lowest seed to ever win the SEC Women's Basketball Tournament.
 - Elzy's Wildcats became the only No. 7 seed in any power five conference tournament ever to defeat the No. 1, 2, and 3 seeds to earn the conference tournament title.
 - Moreover, the Wildcats became the fourth team to ever defeat the No. 1 team in the Associated Press Poll in the SEC Tournament championship game.
 - In defeating the top-ranked Gamecocks, Elzy aided UK to just its second win ever against a No. 1 team in the AP Poll.
- In just her second season at the helm of the program (2021-22), Kyra Elzy helped Kentucky to a 10-game win streak, UK's longest win streak in conference action in a decade (2011-12).
- WBCA Rookie Coach of the Year in 2021 after becoming the first UK head coach to lead their team to the NCAA Tournament in their first season at the helm.
- Named espnW National Coach of the Week on January 4, 2021, after back-to-back top-12 wins to start
 conference action (then-No. 10 Arkansas and then-No. 12 Mississippi State). It marked the first time
 Kentucky has ever earned back-to-back wins against teams ranked in the top-12 of the AP poll.
- Became the eighth head coach in UK women's basketball history as UK AD Mitch Barnhart named her head coach on Dec. 14, 2020 following the retirement of Matthew Mitchell.
- Kyra Elzy married Dexter Lander in August 2012 and the couple have one son Jackson, who was born in 2016.



TIONNA HERRON

#O • CENTER • FR • 6-4
DESOTO, TEXAS / DESOTO HS

2022-23 (FRESHMAN)

Currently unavailable after undergoing successful open-heart surgery on Aug. 24.









EXTRA STATS...

22-23 Career

10+ Points

15+ Points

20+ Points

25+ Points

30+ Points

35+ Points

40+ Points

Made 3+ 3FG

10+ Rebs

Double-dbls

3+ Assists

2+ Steals

Led UK in Pts

Led UK in Rebs

Led UK in Asts

Led UK in Stls

Led UK in Blks

POINTS: FGM: FGA: FTM: FTA: 3FGM: 3FGA: O-REBOUNDS: D-REBOUNDS: TOTAL REBOUNDS: ASSISTS: BLOCKS: STEALS: MINUTES:

SEASON HIGHS
POINTS:
FGM:
FGA:
FTM:
FTA:
3FGM:
3FGA:
O-REBOUNDS:
D-REBOUNDS:
TOTAL REBOUNDS:
Assists:
BLOCKS:
STEALS:
MINUTES:



ROBYN BENTON

#1 • GUARD • GR • 5-9

CONYERS, GA. / GREATER ATLANTA CHRISTIAN / AUBURN

2022-23 (GRADUATE)







EYTDA STATS

EATRA:	JIAI	-
	22-23	Career
10+ Points	26	65
15+ Points	18	26
20+ Points	8	10
25+ Points	1	1
30+ Points		
35+ Points		
40+ Points		
Made 3+ 3FG	5	15
10+ Rebs		
Double-dbls		
3+ Assists	7	22

15

14

1

2

5

5

2+ Steals

Led UK in Pts

Led UK in Rebs

Led UK in Asts

Led UK in Stls Led UK in Blks 52

16

1

4 13

9

Led the Wildcats in scoring with 20 points against Florida in the 2023 SEC Tournament First Round, adding five rebounds, two assists and two steals ... Had 17 points against Tennessee, adding two rebounds, an assist and a block ... Led all scorers at Texas A&M with 21 points, adding four rebounds, four assists and two steals ... Returned to the court at Vanderbilt, leading the team with two blocks ... Unavailable against Georgia (ankle) ... Led Kentucky with 15 points at Ole Miss, including going 7-of-8 from the line, adding a rebound ... Had 24 points at then-No. 1/1 South Carolina, going 13-of-14 from the line, adding four steals, two blocks, two rebounds and an assist ... Scored 13 points against Missouri, adding four steals, three blocks, two assists and two rebounds ... Led Kentucky with 19 points against Auburn, adding three rebounds, an assist and a block ... Led Kentucky with 24 points at Mississippi State, adding seven assists, two steals and two rebounds ... Scored 29 points at Florida, including 17 points in the fourth quarter ... In that game, went 10-of-10 from the line, adding five rebounds, three steals and two assists ... Sat almost the entire first half against then-No. 1/1 South Carolina in foul trouble, but still added 10 points, two rebounds and two assists to the game ... Had 11 points against then-No. 7/6 LSU ... Returned to game action at Georgia, leading Kentucky with 19 points, which helped her eclipse 1,000 career points, adding two assists and a steal ... Unavailable against then-No. 24/23 Arkansas with a finger dislocation ... Led Kentucky in scoring with 22 points at Missouri, adding six steals, two blocks and a rebound ... Led Kentucky in scoring with 22 points against Ohio, including knocking down four 3-pointers, adding four assists and four rebounds ... Led Kentucky in scoring with 18 points against then-NR/RV FGCU, adding three rebounds, two steals, an assist and a steal ... Led Kentucky in scoring with 15 points against Murray State, adding two rebounds, two assists and a steal ... Led Kentucky in scoring with 20 points against then-RV/No. 24 Louisville, adding five rebounds, five assists, a steal and a block ... Scored 18 points in first true road game of the season at Minnesota, including 12 points in the third quarter, adding four rebounds, three assists and two steals ... Had 14 points against UNC-Greensboro, adding a rebound, an assist and a steal ... Led Kentucky in scoring with 15 points against Dayton in the Bahamas, adding two rebounds, two steals and an assist ... Had 13 points , two rebounds and two assists against then-No. 14/14 Virginia Tech in the Bahamas ... Scored 11 points against Bellarmine, adding two steals, two rebounds and an assist ... Produced 19 points on 6-of-10 shooting and 7-of-8 from the line against Coastal Carolina, adding five rebounds, four steals, two blocks and two assists ... Had 11 points against Morehead State, adding six steals, three rebounds and three assists ... Scored 17 points in season opener against Radford, adding three rebounds and four assists ... Recorded 14 points in Kentucky's exhibition game against Pikeville, adding three steals, two rebounds and two assists.

	CAREER HIGHS
POINTS:	29 AT FLORIDA, 01/15/23
FGM:	11 vs. DePaul, 12/09/21
FGA:	22 vs. Оню, 12/21/22
FTM:	13 AT SOUTH CAROLINA, 02/02/23
FTA:	14 AT SOUTH CAROLINA, 02/02/23
3FGM:	5 AT ELON, 12/22/18
3FGA:	10 AT GEORGIA, 01/05/23
O-REBOUNDS:	4 (5x) last vs. South Carolina, 02/13/20
D-REBOUNDS:	5 AT DEPAUL, 12/16/20
TOTAL REBOUNDS:	7 (3x) last vs. La Salle, 11/27/21
ASSISTS:	7 AT MISSISSIPPI STATE, 01/22/23
BLOCKS:	3 vs. Missouri, 01/29/23
STEALS:	6 (4x) last at Missouri, 12/29/22
MINUTES:	38 (3x) last vs. Florida, 03/01/23

	SEASON HIGHS
POINTS:	29 AT FLORIDA, 01/15/23
FGM:	9 at Florida, 01/15/23
FGA:	22 vs. Оню, 12/21/22
FTM:	13 AT SOUTH CAROLINA, 02/02/23
FTA:	14 AT SOUTH CAROLINA, 02/02/23
3FGM:	4 (3x) last at Texas A&M, 02/23/23
3FGA:	10 at Georgia, 01/05/23
O-REBOUNDS:	3 (2x) last at Florida, 01/15/23
D-REBOUNDS:	4 vs. Florida, 03/01/23
TOTAL REBOUNDS:	5 (4x) last vs. Florida, 03/01/23
ASSISTS:	7 at Mississippi State, 01/22/23
BLOCKS:	3 vs. Missouri, 01/29/23
STEALS:	6 (2x) last at Missouri, 12/29/22
MINUTES:	38 (2x) last vs. Florida, 03/01/23

				Field Go	als	3-Poir	nt	F-Thro	WS		Rebo	unds							Scoring	
SEASON	TEAM	GP-GS	MIN/AVG	FG-FGA	FG%	3FG-3FGA	3FG%	FT-FTA	FT%	OFF	DEF	TOT	AVG	PF-FO	Α	TO	BLK	STL	PTS	AVG
2018-19	AUB	32-0	454/14.2	64-167	.383	35-94	.372	24-34	.706	16	26	42	1.3	41-0	18	15	3	34	187	5.8
2019-20	AUB	20-14	532/26.6	66-200	.330	27-85	.318	43-51	.843	35	22	57	2.9	44-0	28	34	10	56	202	10.1
2020-21	UK	26-0	468/18.0	60-158	.380	23-76	.303	29-37	.784	22	42	64	2.5	39-0	27	32	6	23	172	6.6
2021-22	UK	25-9	611/24.4	87-200	.435	25-67	.373	22-30	.733	25	38	63	2.5	38-1	37	33	13	31	221	8.8
2022-23	UK	28-27	835/29.8	154-399	.386	42-139	.302	103-124	.831	23	50	73	2.6	65-1	60	70	19	52	453	16.2
TOTAL F	OR UK	79-36	1913/24.2	301-757	.398	90-282	.319	154-191	.806	70	130	200	2.5	142-2	124	135	38	106	846	10.7
тоти	AL	131-50	2899/22.1	431-1124	.383	152-461	.330	221-276	.801	121	178	299	2.3	227-2	170	184	51	196	1235	9.4



SANIAH TYLER

#2 • GUARD • FR • 5-6

FLORISSANT, MO. / INCARNATE WORD ACADEMY

BIO/GBG STATS





stthepg_



_saniah_tyler31

EXTRA STATS...

22-23 Career

10+ Points

15+ Points

20+ Points

25+ Points

30+ Points

35+ Points

40+ Points

Made 3+3FG

10+ Rebs

Double-dbls

3+ Assists

2+ Steals

Led UK in Pts

Led UK in Rebs

Led UK in Asts

Led UK in Stls

Led UK in Blks

	CAREER HIGHS
POINTS:	3 (2x) LAST VS. DAYTON, 11/23/22
FGM:	1 (2x) LAST VS. DAYTON, 11/23/22
FGA:	5 vs. Dayton, 11/23/22
FTM:	
FTA:	1 vs. Dayton, 11/23/22
3FGM:	1 (2x) LAST VS. DAYTON, 11/23/22
3FGA:	3 vs. Dayton, 11/23/22
O-REBOUNDS:	
D-REBOUNDS:	1 (2x) last vs. Bellarmine, 11/17/22
TOTAL REBOUNDS:	1 (2x) last vs. Bellarmine, 11/17/22
Assists:	
BLOCKS:	
STEALS:	1 (2x) LAST VS. DAYTON, 11/23/22
MINUTES:	6 vs. Morehead State, 11/11/22

	SEASON HIGHS
POINTS:	3 (2x) last vs. Dayton, 11/23/22
FGM:	1 (2x) LAST VS. DAYTON, 11/23/22
FGA:	5 vs. Dayton, 11/23/22
FTM:	
FTA:	1 vs. Dayton, 11/23/22
3FGM:	1 (2x) LAST VS. DAYTON, 11/23/22
3FGA:	3 vs. Dayton, 11/23/22
O-REBOUNDS:	
D-REBOUNDS:	1 (2x) last vs. Bellarmine, 11/17/22
TOTAL REBOUNDS:	1 (2x) last vs. Bellarmine, 11/17/22
ASSISTS:	
BLOCKS:	
STEALS:	1 (2x) LAST VS. DAYTON, 11/23/22
MINUTES:	6 vs. Morehead State, 11/11/22

			Field (Goals	3-Poi	nt	F-Thr	ows	R	ebou	ınds					Scori	ng
SEASON TE	AM GP-	GS MIN/AV	FG-FGA	FG%	3FG-3FGA	3FG%	FT-FTA	FT%	OFF D	EF T	OT AVG	PF-FO A	\ TO	BLK S	STL	PTS A	VG
2022-23 L	JK 9-(25/2.8	2-11	.182	2-7	.286	0-1	.000	0	2	2 0.2	7-0 C) 1	0	2	6 ().7
TOTAL	9-0	25/2.8	2-11	.182	2-7	.286	0-1	.000	0	2	2 0.2	7-0 0	1	0	2	6 0	.7



#3 • GUARD • FR • 5-8

NASHVILLE, TENN. / ENSWORTH HS

2022-23 (FRESHMAN)



@kencambridge_

EXTRA STATS ...

22-23 Career 10+ Points 15+ Points

20+ Points 25+ Points 30+ Points

35+ Points 40+ Points

Made 3+3FG

10+ Rebs Double-dbls

3+ Assists

6 2+ Steals Led UK in Pts Led UK in Rebs 1 1 Led UK in Asts 1 1 3

3

1

Led UK in Stls 3 Led UK in Blks 1

Unavailable at Vanderbilt (coaches decision), at Texas A&M (illness) and vs. Tennessee (illness) ... Made her first career start against Georgia, recording eight rebounds in 32 minutes ... Had nine points at Ole Miss, adding three steals, two rebounds, a block and an assist ... Recorded a couple of rebounds, an assist and a steal at then-No. 1/1 South Carolina ... Rallied a couple of rebounds and a couple of points against Auburn, adding an assist and a steal ... Had seven points at Mississippi State on 2-of-2 from the field, including 1-of-1 from the arc, while also going 2-of-2 from the line, adding two steals ... Recorded three steals, two points and a rebound at Florida ... Had three rebounds, two assists, two steals and a point against then-No. 1/1 South Carolina ... Had three rebounds and two assists against then-No. 7/6 LSU, adding two points and a steal ... Came off the bench at Georgia to record eight rebounds, five points, three assists and a steal ... Scored six points against then-NR/RV FGCU, adding a rebound, an assist and a steal ... Dished out three assists against Murray State, adding two points and two rebounds ... Dished out three assists against then-RV/No. 24 Louisville, adding three rebounds, two points and two steals ... Played 12 minutes in first true road game of the season at Minnesota, including the final three minutes of the game, recording five points, three rebounds, one steal and one assist ... Scored nine points on 3-of-4 from the field in her collegiate debut against UNC-Greensboro, adding four rebounds, an assist and a block ... Unavailable first two games of the season against Radford and Morehead State.

KENNEDY CAMBRIDGE

	CAREER HIGHS
POINTS:	9 (2x) last at Ole Miss, 02/13/23
FGM:	4 AT OLE MISS, 02/13/23
FGA:	5 AT OLE MISS, 02/13/23
FTM:	3 vs. UNC-GREENSBORO, 12/04/22
FTA:	4 (2x) last last vs. Georgia, 02/16/23
3FGM:	1 (3x) LAST AT MISSISSIPPI STATE, 01/22/23
3FGA:	2 (2x) last vs. Georgia, 02/16/23
O-REBOUNDS:	4 (2x) last vs. Georgia, 02/16/23
D-REBOUNDS:	4 (2x) last vs. Georgia, 02/16/23
TOTAL REBOUNDS:	8 (2x) last vs. Georgia, 02/16/23
ASSISTS:	3 (3x) last at Georgia, 01/05/23
BLOCKS:	1 (3x) last vs. Georgia, 02/16/23
STEALS:	3 (2x) LAST AT OLE MISS, 02/13/23
MINUTES:	32 vs. Georgia, 02/16/23

:	SEASON HIGHS
POINTS:	9 (2x) last at Ole Miss, 02/13/23
FGM:	4 AT OLE MISS, 02/13/23
FGA:	5 AT OLE MISS, 02/13/23
FTM:	3 vs. UNC-Greensboro, 12/04/22
FTA:	4 (2x) last vs. Georgia, 02/16/23
3FGM:	1 (3x) last at Mississippi State, 01/22/23
3FGA:	2 (2x) last vs. Georgia, 02/16/23
O-REBOUNDS:	4 (2x) last vs. Georgia, 02/16/23
D-REBOUNDS:	4 (2x) last vs. Georgia, 02/16/23
TOTAL REBOUNDS:	8 (2x) last vs. Georgia, 02/16/23
ASSISTS:	3 (3x) last at Georgia, 01/05/23
Вьоскя:	1 (3x) last vs. Georgia, 02/16/23
STEALS:	3 (2x) LAST AT OLE MISS, 02/13/23
MINUTES:	32 vs. Georgia, 02/16/23

					Field G	ioals	3-Poir	nt	F-Thr	ows	ı	Rebo	und	S						Sco	ring
SEA	SON	TEAM	GP-GS	MIN/AVG	FG-FGA	FG%	3FG-3FGA	3FG%	FT-FTA	FT%	OFF	DEF	TOT	AVG	PF-FO	Α	ΤŌ	BLK	STL	PTS	AVG
202	2-23	UK	19-1	273/14.4	21-43	.488	3-12	.250	7-20	.350	16	28	44	2.3	31-1	23	26	3	21	52	2.7
	TOT	AL.	19-1	273/14.4	21-43	.488	3-12	.250	7-20	.350	16	28	44	2.3	31-1	23	26	3	21	52	2.7



ENIYA RUSSELL

#4 • GUARD • JR •6-1

BALTIMORE, MD. / ST. VINCENT PALLOTTI HS / S. CAROLINA

2022-23 (JUNIOR)



BIO/GBG STATS



nixxel._



eniyar1

	-		
EXT	11/1		

LAIIIA	<i>-</i>	
	22-23	Career
10+ Points	2	4
15+ Points		
20+ Points		
25+ Points		
30+ Points		
35+ Points		
40+ Points		
Made 3+ 3FG	ì	
10+ Rebs		
Double-dbls		
3+ Assists	4	6
2+ Steals		2
Led UK in Pts		
Led UK in Rel	os	
Led UK in Ast	s 1	1
Led UK in Stl	5 1	1
Led UK in Blk	s 1	1

Had 12 points on 4-of-6 from the floor, including going 2-of-2 from the arc down the stretch to help Kentucky defeat Alabama in the 2023 SEC Tournament Second Round, adding two rebounds, a block and an assist ... Had four points, five rebounds, four assists, a steal and a block against Alabama ... Knocked down a make from long range at then-No. 1/1 South Carolina, adding a steal and a rebound ... Recorded three rebounds and an assists against then-No.24/23 Arkansas ... Had 14 points against Ohio, adding four rebounds, three assists and two steals ... Unavailable against UNC-Greensboro with an illness ... Scored five points against Dayton in the Bahamas, adding three rebounds and a steal ... Had six points and a block against then-No. 14/14 Virginia Tech in the Bahamas ... Unavailable against Bellarmine, healing from a wisdom tooth extraction ... Had five points against Coastal Carolina, adding four assists, a rebound, a block and a steal ... Scored seven points against Morehead State, adding three assists and two rebounds ... Had nine points in season opener against Radford, adding a pair of rebounds, three assists and a steal ... Scored nine points and had eight rebounds in Kentucky's exhibition game against Pikeville, adding three assists and a steal.

	CAREER HIGHS
POINTS:	14 (2x) last vs. Ohio, 12/21/22
FGM:	4 (3x) last vs. Alabama, 03/02/23
FGA:	9 vs. Coastal Carolina, 11/13/22
FTM:	5 vs. College of Charleston, 11/25/20
FTA:	8 vs. College of Charleston, 11/25/20
3FGM:	2 (2x) LAST VS. ALABAMA, 03/02/23
3FGA:	3 (4x) last vs. Ohio, 12/21/22
O-REBOUNDS:	2 (4x) last vs. Ohio, 12/21/22
D-REBOUNDS:	4 (5x) last vs. Alabama, 02/09/23
TOTAL REBOUNDS:	5 vs. Elon, 11/26/21
ASSISTS:	4 (3x) last vs. Alabama, 02/09/23
BLOCKS:	1 (10x) last vs. Alabama, 03/02/23
STEALS:	2 (4x) last vs. Ohio, 12/21/22
MINUTES:	21 vs. Coastal Carolina, 11/13/22

	SEASON HIGHS
POINTS:	14 vs. Оню, 12/21/22
FGM:	4 (2x) Last vs. Alabama, 03/02/23
FGA:	9 vs. Coastal Carolina, 11/13/22
FTM:	4 vs. Оню, 12/21/22
FTA:	6 vs. Оню, 12/21/22
3FGM:	2 (2x) Last vs. Alabama, 03/02/23
3FGA:	3 (3x) last vs. Ohio, 12/21/22
O-REBOUNDS:	2 (3x) last vs. Ohio, 12/21/22
D-REBOUNDS:	4 vs. Alabama, 02/09/23
TOTAL REBOUNDS:	4 vs. Оню, 12/21/22
ASSISTS:	4 (2x) last vs. Alabama, 02/09/23
BLOCKS:	1 (5x) last vs. Alabama, 03/02/23
STEALS:	2 vs. Оню, 12/21/22
MINUTES:	21 vs. Coastal Carolina, 11/13/22

				Field G	oals	3-Poir	nt	F-Thr	ows		Rebo	unds	š						Sco	ring
SEASON	TEAM	GP-GS	MIN/AVG	FG-FGA	FG%	3FG-3FGA	3FG%	FT-FTA	FT%	OFF	DEF	TOT	AVG	PF-FO	Α	ΤO	BLK	STL	PTS	AVG
2020-21	USC	26-0	168/6.5	22-66	.333	4-20	.200	21-35	.600	3	21	24	0.9	21-0	7	15	3	8	69	2.7
2021-22	USC	23-0	177/7.7	19-45	.422	5-12	.417	10-17	.588	5	25	30	1.3	18-0	19	16	2	4	53	2.3
2022-23	UK	22-0	240/10.9	29-81	.358	6-20	.300	19-32	.594	12	20	32	1.5	26-1	22	31	5	8	83	3.8
TOTAL F	OR UK	22-0	240/10.9	29-81	.358	6-20	.300	19-32	.594	12	20	32	1.5	26-1	22	31	5	8	83	3.8
TOTA	AL .	71-0	586/8.3	70-192	.365	15-52	.288	50-84	.595	20	66	86	1.2	65-1	48	62	10	20	205	2.9



BLAIR GREEN

#5 • GUARD • GR • 6-0

HARLAN COUNTY, KY. / HARLAN COUNTY HS

2022-23 (GRADUATE)







greenblair32

EXTRA	STATS
EAIRA	SIAIS.

LAINA		
	22-23	Career
10+ Points	11	28
15+ Points	1	4
20+ Points		1
25+ Points		
30+ Points		
35+ Points		
40+ Points		
Made 3+ 3FG	i 2	6
10+ Rebs		
Double-dbls		
3+ Assists	4	11
2+ Steals	2	12
Led UK in Pts	3	6
Led UK in Rek	os 2	3
Led UK in Ast	s 2	6
Led UK in Stls	6	4
Led UK in Blk	s 2	12

Played all 40 minutes of Kentucky's win against Alabama in the 2023 SEC Tournament Second Round, recording six points, four rebounds and two assists ... Had nine points, five rebounds and three assists against Florida in the 2023 SEC Tournament First Round ... Recorded five points, two assists and two steals at Texas A&M ... Had 11 points and three assists at Vanderbilt ... Knocked down three 3-pointers to lead Kentucky with 12 points against Georgia ... Big night at then-No. 1/1 South Carolina, scoring 11 points on 4-of-8 from the field, including 3-of-4 from the arc, adding eight rebounds, an assist and a block ... Scored 14 points against Missouri, adding five rebounds and one assist ... Had seven points at Mississippi State, adding a rebound ... Recorded two blocks against then-No.7/6 LSU, adding a 3-pointer ... Had six points, two assists, a steal and a rebound at Georgia ... Led Kentucky with 14 points against then-No. 24/23 Arkansas, adding two rebounds, two steals and an assist ... Had 13 points on 5-of-10 from the floor and 3-of-6 from the arc at Missouri, adding three rebounds, two assists and a steal ... Scored 14 points against Ohio. adding three rebounds ... Had nine points against then-NR/RV FGCU, adding four rebounds ... Scored 11 points and grabbed seven rebounds in first true road game of the season at Minnesota, adding an assist ... Scored nine points on 4-of-6 shooting against UNC-Greensboro, adding two rebounds, two assists, a steal and a block ... Scored seven points against Dayton in the Bahamas, adding an assist ... Had nine points on 4-of-5 shooting against then-No. 14/14 Virginia Tech in the Bahamas, adding a rebound ... Led Kentucky with 15 points against Bellarmine, adding five rebounds, an assist and a block ... Had 10 points on 5-of-9 from the field against Coastal Carolina, adding five rebounds ... Scored 12 points against Morehead State, adding four rebounds, an assist and a steal ... Returned to game action for the first time in more than a year after sitting out last season with a ruptured Achilles, recording nine points, four rebounds and three assists in season opener against Radford ... Scored eight points in exhibition game against Pikeville, adding

	CAREER HIGHS
POINTS:	22 vs. Vanderbilt, 01/17/21
FGM:	8 vs. Marshall, 12/09/20
FGA:	19 vs. Arkansas, 01/01/23
FTM:	5 vs. Morehead, 11/21/19
FTA:	8 vs. Morehead, 11/21/19
3FGM:	4 vs. Vanderbilt, 01/17/21
3FGA:	8 vs. Georgia, 02/16/23
O-REBOUNDS:	3 (6x) last at Minnesota, 12/07/22
D-REBOUNDS:	7 AT SOUTH CAROLINA, 02/02/23
TOTAL REBOUNDS:	8 AT SOUTH CAROLINA, 02/02/23
ASSISTS:	5 AT ALABAMA, 01/09/20
Вьоскя:	3 vs. Arkansas, 12/31/20
STEALS:	3 (2x) LAST AT MISSOURI, 01/30/20
MINUTES:	40 vs. Alabama, 03/02/23

	SEASON HIGHS
POINTS:	15 vs. Bellarmine, 11/17/22
FGM:	6 (3x) last vs. Missouri, 01/29/23
FGA:	19 vs. Arkansas, 01/01/23
FTM:	3 vs. Оню, 12/21/22
FTA:	5 vs. Оню, 12/21/22
3FGM:	3 (3x) last vs. Georgia, 02/16/23
3FGA:	8 vs. Georgia, 02/16/23
O-REBOUNDS:	3 (3x) last at Minnesota, 12/07/22
D-REBOUNDS:	7 at South Carolina, 02/02/23_
TOTAL REBOUNDS:	8 at South Carolina, 02/02/23_
ASSISTS:	3 (4x) last vs. Florida, 03/01/23
Вьоскя:	2 (2x) last at Ole Miss, 02/13/23
STEALS:	2 (2x) last at Texas A&M, 02/23/23
MINUTES:	40 vs. Alabama, 03/02/23_

				Field G	oals	3-Point F-Throws Rebounds						s 3-Point F-Throws Rebounds Sco			Throws Rebounds			Sco	ring	
SEASON	TEAM	GP-GS	MIN/AVG	FG-FGA	FG%	3FG-3FGA	3FG%	FT-FTA	FT%	OFF	DEF	TOT	AVG	PF-FO	Α	то	BLK	STL	PTS	AVG
2018-19	UK	33-0	581/17.6	72-169	.426	16-44	.364	15-17	.882	14	52	66	2.0	48-1	13	41	8	20	175	5.3
2019-20	UK	30-7	577/19.2	66-176	.375	22-70	.314	19-29	.655	24	41	65	2.2	44-0	30	23	6	17	173	5.8
2020-21	UK	27-18	553/20.5	63-143	.441	21-63	.333	15-18	.833	9	34	43	1.6	23-0	27	24	7	9	162	6.0
2022-23	UK	30-30	841/28.0	98-266	.368	28-106	.264	10-18	.556	26	51	77	2.6	55-0	33	44	7	10	234	7.8
тот	AL	120-55	2552/21.3	299-754	.397	87-283	.307	59-82	.720	73	178	251	2.1	170-1	103	132	28	56	744	6.2



JADA WALKER

#11 • GUARD • SO • 5-7
RICHMOND, VA. / HENRICO HIGH SCHOOL

- SEC All-Freshman Team
- SEC Freshman of the Week (2/22)

BIO/GBG STATS





EXTRA 9	STAT	'S
	22-23	Career
10+ Points	20	37
15+ Points	12	19
20+ Points	4	6
25+ Points		
30+ Points		
35+ Points		
40+ Points		
Made 3+ 3FG	3	5
10+ Rebs		
Double-dbls	1	1
3+ Assists	14	23
2+ Steals	21	36
Led UK in Pts	8	9
Led UK in Reb	s 1	2
Led UK in Asts	10	11
Led UK in Stls	15	21
Led UK in Blks	3	5

2022-23 (SOPHOMORE) Had 24 points on 11-of-16 from the floor to lead Kentucky past Alabama in the 2023 SEC Tournament Second Round, including going 2-of-2 from long range, while she added seven assists, six steals and three rebounds ... Recorded 13 points against Florida in the 2023 SEC Tournament First Round, adding four rebounds, four assists and three steals ... Had 10 points, four assists, four steals and three rebounds against Tennessee ... Recorded seven points, four rebounds and four assists at Texas A&M ... Had four steals at Vanderbilt, adding eight points, two rebounds and an assist ... Led Kentucky with 15 points against Alabama, adding four rebounds, two assists, two steals and a block ... Made three steals at then-No. 1/1 South Carolina, adding eight points, three rebounds and two assists ... Led Kentucky with 18 points against Missouri, adding five assists, three steals and two rebounds ... Had 14 points against Auburn, adding three rebounds and a steal ... Scored 22 points at Mississippi State, adding four rebounds, three steals and an assist ... Put up 19 points at Florida, adding seven rebounds, three steals and two assists ... Scored 17 points against then-No. 1/1 South Carolina, adding three rebounds, two steals and an assist ... Put up eight points at Georgia, adding three assists, two rebounds and a steal ... Recorded 13 points against then-No. 24/23 Arkansas, adding two assists, two steals and a rebound ... Had 15 points, including three makes from long range, against Missouri, adding six assists and three rebounds ... Scored 14 points against Ohio, adding eight assists, five rebounds and three steals ... Had 14 points against then-NR/RV FGCU, adding five rebound and two assists ... Dished out six assists against then-RV/No. 24 Louisville, adding three points, a rebound and a steal ... Led Kentucky with 19 points in first true road game of the season at Minnesota, adding five rebounds, three assists and three steals ... Led Kentucky with 20 points against UNC-Greensboro, adding three rebounds, four assists and a steal ... Scored 11 points against Dayton in the Bahamas, adding three steals, a rebound and an assist ... Led Kentucky with 17 points against then-No. 14/14 Virginia Tech in the Bahamas, adding five steals, four assists, a block and a rebound ... Scored 14 points against Bellarmine, adding seven rebounds, five steals and two steals ... Recorded her first career double-double on 21 points and 10 assists against Coastal Carolina, adding five steals, three rebounds and a block ... Played for just 12 minutes because of foul trouble against Morehead State, recording four assists and a steal ... Led Kentucky in scoring with 19 points on 8-of-11 shooting in the season opener against Radford, adding four rebounds, four steals, two assists and a block ... Scored 14 points on 7-of-12 from the field in Kentucky's exhibition game against Pikeville, adding three rebounds and a steal.

	CAREER HIGHS
POINTS:	24 vs. Alabama, 02/03/23
FGM:	11 vs. Alabama, 02/03/23
FGA:	19 AT FLORIDA, 01/15/23
FTM:	8 vs. FGCU, 12/18/22
FTA:	10 vs. FGCU, 12/18/22
3FGM:	4 AT LSU, 1/30/22
3FGA:	7 vs. Vanderbilt, 2/17/22
O-REBOUNDS:	5 vs. Bellarmine, 11/17/22
D-REBOUNDS:	8 vs. Auburn, 2/27/22
TOTAL REBOUNDS:	9 vs. Auburn, 2/27/22
ASSISTS:	10 vs. Coastal Carolina, 11/13/22
BLOCKS:	1 (10x) last vs. Alabama, 02/09/23
STEALS:	6 (2x) LAST VS. ALABAMA, 02/03/23
MINUTES:	38 vs. Alabama, 02/03/23

	SEASON HIGHS
POINTS:	24 vs. Alabama, 02/03/23
FGM:	11 vs. Alabama, 02/03/23
FGA:	19 AT FLORIDA, 01/15/23
FTM:	8 vs. FGCU, 12/18/22
FTA:	10 vs. FGCU, 12/18/22
3FGM:	3 (3x) last at Mississippi State, 01/22/23
3FGA:	5 (3x) last vs. Alabama, 02/09/23
O-REBOUNDS:	5 vs. Bellarmine, 11/17/22
D-REBOUNDS:	7 at Florida, 01/15/23
TOTAL REBOUNDS:	7 (2x) last at Florida, 01/15/23
ASSISTS:	10 vs. Coastal Carolina, 11/13/22
BLOCKS:	1 (5x) last vs. Alabama, 02/09/23
STEALS:	6 vs. Alabama, 02/03/23
MINUTES:	38 vs. Alabama, 02/03/23

				Field G	oals	3-Poi	nt	F-Thro	WS	Rebounds				Scoring						
SEASO	N TEAM	GP-GS	MIN/AVG	FG-FGA	FG%	3FG-3FGA	3FG%	FT-FTA	FT%	OFF	DEF	TOT	AVG	PF-FO	Α	то	BLK	STL	PTS	AVG
2021-2	2 UK	31-22	856/27.6	121-292	.414	33-93	.355	48-65	.738	23	69	92	3.0	72-1	64	71	5	47	323	10.4
2022-2	3 UK	30-30	919/30.6	144-344	.419	24-74	.324	76-93	.817	20	72	92	3.1	76-4	93	82	5	77	388	12.9
TO	ΓAL	61-52	1775/29.1	265-636	.417	57-167	.341	124-158	.785	43	141	184	3.0	148-5	157	153	10	124	711	11.7

-- - - --- -



AJAE PETTY

#13 • FORWARD • JR • 6-3

BALTIMORE, MD. / BALTIMORE POLYTECHNIC INST. / LSU

2022-23 (JUNIOR)







EXTRA 5	IAI	5
22	2-23	Career
10+ Points	8	9
15+ Points	2	2
20+ Points		
25+ Points		
30+ Points		
35+ Points		
40+ Points		
Made 3+ 3FG		
10+ Rebs	2	2
Double-dbls	2	2
3+ Assists	1	1
2+ Steals	5	5
Led UK in Pts		
Led UK in Rebs	11	11
Led UK in Asts		
Led UK in Stls	2	2
Led UK in Blks	9	9

Recorded six points, five rebounds and two assists against Alabama in the 2023 SEC Tournament Second Round ... Had 10 points, seven rebounds and four steals at Texas A&M ... Unavailable at Vanderbilt (ankle) ... Had seven points and six rebounds at Ole Miss ... Played 17 minutes at then-No. 1/1 South Carolina, recording six rebounds, two points, two blocks and one steal ... Grabbed four rebounds at Mississippi State ... Led Kentucky with seven rebounds against then-No. 1/1 South Carolina, adding three points and two assists ... Had three rebound, three blocks and three points against then-No. 7/6 LSU, adding a steal and an assist ... Recorded three rebounds and two blocks in less than six minutes at Georgia ... Grabbed eight rebounds against then-No. 24/23 Arkansas, adding four points, two steals and a block ... Scored 15 points on 6-of-8 shooting against Ohio, adding eight rebounds, three assists and a block ... Had 11 points and nine rebounds against Murray State, adding two blocks and a steal ... Had 11 points against then-RV/ No. 24 Louisville, adding six rebounds ... Recorded second straight double-double in first true road game of the season at Minnesota, recording 16 points, 12 rebounds, an assist and a steal ... Had her first career double-double against UNC-Greensboro, recording 10 points, 12 rebounds, two block, two steals and an assist ... Scored 12 points against Dayton in the Bahamas, adding six rebounds, two steals and an assist ... Scored 12 points on 6-of-8 shooting against then-No. 14/14 Virginia Tech in the Bahamas, adding four rebounds and a block ... Had five points and seven rebounds against Bellarmine, adding two steals, an assist and a block ... Recorded five rebounds against Coastal Carolina, adding two points and a block ... Had four points on 2-of-3 from the field against Morehead State, adding a rebound ... Scored six points in season opener against Radford, adding three rebounds and an assist ... Scored a teamhigh 15 points on 7-of-10 shooting in Kentucky's exhibition game against Pikeville, adding six rebounds, four steals, a block and an assist.

	CAREER HIGHS
POINTS:	16 AT MINNESOTA, 12/07/22
FGM:	8 at Minnesota, 12/07/22
FGA:	14 AT MINNESOTA, 12/07/22
FTM:	4 (2x) LAST VS. UNC-GREENSBORO, 12/04/22
FTA:	8 vs. Alcorn, 12/15/21
3FGM:	
3FGA:	
O-REBOUNDS:	5 (3x) last vs. Ohio, 12/21/22
D-REBOUNDS:	9 vs. UNC-GREENSBORO, 12/04/22
TOTAL REBOUNDS:	12 (2x) last at Minnesota, 12/07/22
ASSISTS:	3 vs. Ohio, 12/21/22
BLOCKS:	3 (2x) last vs. Florida, 03/01/23
STEALS:	4 AT TEXAS A&M, 02/23/23
MINUTES:	30 AT MINNESOTA, 12/07/22

	SEASON HIGHS
POINTS:	16 at Minnesota, 12/07/22
FGM:	8 AT MINNESOTA, 12/07/22
FGA:	14 AT MINNESOTA, 12/07/22
FTM:	4 vs. UNC-Greensboro, 12/04/22
FTA:	6 vs. UNC-Greensboro, 12/04/22
3FGM:	
3FGA:	
O-REBOUNDS:	5 (3x) last vs. Ohio, 12/21/22
D-REBOUNDS:	9 vs. UNC-Greensboro, 12/04/22
TOTAL REBOUNDS:	12 (2x) last at Minnesota, 12/07/22
ASSISTS:	3 vs. Оню, 12/21/22
BLOCKS:	3 (2x) last vs. Florida, 03/01/23
STEALS:	4 AT TEXAS A&M, 02/23/23
MINUTES:	30 AT MINNESOTA, 12/07/22

	Field Goals 3-Point F-Throws Rebounds							Scoring												
SEASON	TEAM	GP-GS	MIN/AVG	FG-FGA	FG%	3FG-3FGA	3FG%	FT-FTA	FT%	OFF	DEF	TOT	AVG	PF-FO	Α	ΤŌ	BLK	STL	PTS	AVG
2020-21	LSU	19-0	96/5.1	8-17	.471	0-0	.000	1-3	.333	8	10	18	0.9	11-0	1	7	2	0	17	0.9
2021-22	LSU	12-0	68/5.6	9-16	.563	0-0	.000	11-21	.524	8	21	29	2.4	6-0	1	4	4	2	29	2.4
2022-23	UK	28-0	416/14.9	68-126	.540	0-0	.000	19-49	.388	50	82	132	4.7	52-0	17	53	21	18	155	5.5
TOTAL F	OR UK	28-0	416/14.9	68-126	.540	0-0	.000	19-49	.388	50	82	132	4.7	52-0	17	53	21	18	155	5.5
тоти	AL	59-0	580/9.8	85-159	.535	0-0	.000	31-73	.425	66	113	179	3.0	69-0	19	64	27	20	201	3.4



AMIYA JENKINS

#20 • GUARD • FR • 5-10

LEXINGTON, KY. / ANDERSON COUNTY HS

2022-23 (FRESHMAN)







EXTRA STATS...

22-23 Career

10+ Points

10. 101110

15+ Points

20+ Points

25+ Points

30+ Points

35+ Points

40+ Points

Made 3+ 3FG

10+ Rebs

Double-dbls

3+ Assists 2

2

1

2+ Steals

Led UK in Pts

Led UK in Rebs

Led UK in Asts

Led UK in Stls 1

Led UK in Blks

Had five rebounds, five points and three assist against Florida in the 2023 SEC Tournament First Round,... Recorded eight rebounds at Vanderbilt, adding seven points ... Had two points on 2-of-2 from the line at then-No. 1/1 South Carolina ... Scored two points against Missouri ... Had four points, two rebounds and an assist against then-No. 24/23 Arkansas ... Unavailable against Murray State, then-NR/RV FGCU and Ohio (coaches decision) ... Had nine points against then-RV/No. 24 Louisville, adding a rebound ... Scored four points in first true road game of the season at Minnesota, adding three assists, a block and a steal ... Scored eight points against UNC-Greensboro, adding two rebounds, a steal and an assist ... Had two points, a rebound, an assist and a steal against Dayton in the Bahamas ... Came off the bench to play some big minutes in the second half against then-No. 14/14 Virginia Tech in the Bahamas, recording seven points, four rebounds and two steals ... Grabbed two rebounds against Bellarmine, adding a point ... Scored seven points against Coastal Carolina, adding two rebounds ... Scored eight points on 3-of-4 from the field against Morehead State, knocking down her first career 3-pointer ... Had four points in her collegiate debut in the season opener against Radford, adding two steals ... Scored two points in Kentucky's exhibition game against Pikeville, adding four rebounds and three assists.

	CAREER HIGHS
POINTS:	9 vs. Louisville, 12/11/22
FGM:	4 vs. Louisville, 12/11/22
FGA:	7 (2x) last vs. Louisville, 12/11/22
FTM:	3 vs. Virginia Tech, 11/21/22
FTA:	5 vs. Virginia Tech, 11/21/22
3FGM:	1 (2x) LAST AT OLE MISS, 02/13/23
3FGA:	3 vs. UNC-GREENSBORO, 12/04/22
O-REBOUNDS:	3 LAST VS. FLORIDA, 03/01/23
D-REBOUNDS:	6 AT VANDERBILT, 02/19/23
TOTAL REBOUNDS:	8 AT VANDERBILT, 02/19/23
ASSISTS:	3 (2x) LAST VS. FLORIDA, 03/01/23
BLOCKS:	1 (2x) AT VANDERBILT, 02/19/23
STEALS:	2 (2x) last vs. Virginia Tech, 11/21/22
MINUTES:	21 last vs. Florida, 03/01/23

	SEASON HIGHS
POINTS:	9 vs. Louisville, 12/11/22
FGM:	4 vs. Louisville, 12/11/22
FGA:	7 (2x) last vs. Louisville, 12/11/22
FTM:	3 (2x) LAST VS. FLORIDA, 03/01/23
FTA:	5 vs. Virginia Tech, 11/21/22
3FGM:	1 (2x) last at Ole Miss, 02/13/23
3FGA:	3 vs. UNC-Greensboro, 12/04/22
O-REBOUNDS:	3 last vs. Florida, 03/01/23
D-REBOUNDS:	6 AT VANDERBILT, 02/19/23
TOTAL REBOUNDS:	8 AT VANDERBILT, 02/19/23
ASSISTS:	3 (2x) LAST VS. FLORIDA, 03/01/23
BLOCKS:	1 (2x) AT VANDERBILT, 02/19/23
STEALS:	2 (2x) last vs. Virginia Tech, 11/21/22
MINUTES:	21 last vs. Florida, 03/01/23

	Field Goals			3-Point F-Throws				Rebo	und	5						Scoring			
SEASON TEA	M GP-GS	MIN/AVG	FG-FGA	FG%	3FG-3FGA	3FG%	FT-FTA	FT%	OFF	DEF	TOT	AVG	PF-FO	Α	то	BLK	STL	PTS	AVG
2022-23 UK	25-0	222/8.9	29-78	.372	3-17	.176	21-31	.677	12	22	34	1.4	22-0	9	29	1	8	82	3.3
TOTAL	25-0	222/8.9	29-78	.372	3-17	.176	21-31	.677	12	22	34	1.4	22-0	9	29	1	8	82	3.3



NYAH LEVERETTER

#21 • FORWARD • JR • 6-3
BLYTHEWOOD, S.C. / WESTWOOD HS

BIO/GBG STATS

2022-23 (JUNIOR)

Sustained a torn ACL at Vanderbilt, out for the season ... Recorded seven rebounds against Georgia, adding three assists and two points ... Had eight points and six rebounds against Missouri, adding a block ... Had 11 rebounds against Auburn, adding five points ... Grabbed four rebounds and made two steals at Florida ... Had a few momentum changing plays against then-No. 1/1 South Carolina, which included a block and a steal, adding two points in the game ... Grabbed five rebounds against then-No. 7/6 LSU, adding three points and a steal ... Recorded two points and two blocks in less than 13 minutes at Georgia ... Had nine rebounds against then-No. 24/23 Arkansas, adding five points, a steal and a block ... Grabbed seven rebounds at Missouri, adding two points, one steal and one block ... Recorded six points and eight rebounds against then-NR/RV FGCU, adding two blocks ... Returned to the starting lineup against Murray State, recording five rebounds, two blocks, two points and a steal ... Had six rebounds against then-RV/No. 24 Louisville, adding three points ... Recorded a rebound and a steal in first true road game of the season at Minnesota ... Had one rebound and one steal against UNC-Greensboro ... Grabbed three rebounds against Dayton in the Bahamas, adding two points and a block ... Came off the bench for the first time this season against then-No. 14/14 Virginia Tech in the Bahamas, recording two points, four rebounds, an assist, a steal and a block ... Recorded two points and two rebounds against Bellarmine ... Had four rebounds, two assists and two blocks against Coastal Carolina ... Had a couple points against Morehead State, adding a rebound and a steal ... Scored eight points in season opener against Radford, adding seven boards ... Had six points in exhibition game against Pikeville, adding three rebounds and an assist.

nyahh.levv



EXTRA STATS...

LAIRAJ		<i>-</i>							
22	-23	Career							
10+ Points									
15+ Points	15+ Points								
20+ Points									
25+ Points									
30+ Points									
35+ Points									
40+ Points									
Made 3+ 3FG									
10+ Rebs	1	1							
Double-dbls									
3+ Assists	1	1							
2+ Steals	1	2							
Led UK in Pts									
Led UK in Rebs	5	7							
Led UK in Asts									
Led UK in Stls									
Led UK in Blks	7	8							

	CAREER HIGHS
POINTS:	8 (3x) last vs. Missouri, 01/29/23
FGM:	3 (5x) last last vs. Missouri, 01/29/23
FGA:	8 vs. Wofford, 12/19/20
FTM:	4 (2x) last vs. Alabama, 02/09/23
FTA:	6 vs. Arkansas, 01/01/23
3FGM:	
3FGA:	
O-REBOUNDS:	7 vs. Wofford, 12/19/20
D-REBOUNDS:	6 (2x) last vs. Georgia, 02/16/23
TOTAL REBOUNDS:	11 vs. Auburn, 01/26/23
ASSISTS:	3 vs. Georgia, 02/16/23
BLOCKS:	6 AT VANDERBILT, 1/27/22
STEALS:	3 AT ALABAMA, 2/13/22
MINUTES:	38 vs. Georgia, 02/16/23

CADEED MICHE

	SEASON HIGHS
POINTS:	8 (2x) last vs. Missouri, 01/29/23
FGM:	3 (3x) LAST VS. MISSOURI, 01/29/23
FGA:	7 vs. Radford, 11/07/22
FTM:	4 vs. Alabama, 02/09/23_
FTA:	6 vs. Arkansas, 01/01/23_
3FGM:	
3FGA:	
O-REBOUNDS:	6 (3x) last vs. Auburn, 01/26/23
D-REBOUNDS:	6 vs. Georgia, 02/16/23_
TOTAL REBOUNDS:	11 vs. Auburn, 01/26/23_
Assists:	3 vs. Georgia, 02/16/23
Вьоскя:	2 (4x) last at Georgia, 01/05/23
STEALS:	2 AT FLORIDA, 01/15/23
MINUTES:	38 vs. Georgia, 02/16/23

				Field G	ioals	3-Poi	nt	F-Throws Rebounds					Scoring							
SEASON	TEAM	GP-GS	MIN/AVG	FG-FGA	FG%	3FG-3FGA	3FG%	FT-FTA	FT%	OFF	DEF	TOT	AVG	PF-FO	Α	ΤŌ	BLK	STL	PTS	AVG
2020-21	UK	14-0	94/6.7	5-14	.357	0-0	.000	4-9	.444	14	12	26	1.9	14-0	1	5	3	0	14	1.0
2021-22	UK	25-11	444/17.7	16-32	.500	0-0	.000	23-33	.697	23	42	65	2.6	51-0	10	25	17	8	55	2.2
2022-23	UK	26-21	517/19.9	20-57	.351	0-0	.000	26-37	.703	51	51	102	3.9	59-1	6	35	15	10	66	2.5
тот	AL	65-32	1055/16.2	41-103	.398	0-0	.000	53-79	.671	88	105	193	3.0	124-1	17	65	35	18	135	2.1



MADDIE SCHERR

#22 • GUARD • JR • 5-11

FLORENCE, KY. / RYLE HS / OREGON

2022-23 (JUNIOR)



BIO/GBG STATS





maddlescherr

EXTRA 9	TAT	'S					
	22-23	Career					
10+ Points	16	20					
15+ Points	9	10					
20+ Points	3	3					
25+ Points	2	2					
30+ Points							
35+ Points							
40+ Points							
Made 3+ 3FG	4	5					
10+ Rebs	1	1					
Double-dbls							
3+ Assists	21	45					
2+ Steals	15	40					
Led UK in Pts	4	4					
Led UK in Reb	s 5	5					
Led UK in Asts	18	18					
Led UK in Stls	10	10					
Led UK in Blks	11	11					

Set a new program record for most blocks in an SEC Tournament game when she recorded six in Kentucky's win against Alabama in the 2023 SEC Tournament Second Round, adding 19 points, four assists, three rebounds and two steals ... Had 10 points, six assists, four rebounds and an assist against Florida in the 2023 SEC Tournament First Round ... Reset her career high in scoring for the fourth time this season with 27 points against Tennessee, adding four rebounds, one assist and one steal ... Returned to game action at Texas A&M, recording 18 points, six rebounds, three steals, two assists and a block ... Unavailable against Georgia and at Vanderbilt (ankle) ... Didn't play in the second half at Ole Miss because of illness ... Had 11 points at then-No. 1/1 South Carolina, going 8-of-8 from the line, adding a steal and a rebound ... Had 13 points and eight assists against Missouri, adding three steals and one block ... Covered the board against Auburn, recording 16 points, eight rebounds, three assists, two steals and two blocks ... Scored 16 points at Mississippi State, adding six rebounds, five steals, three assists and a block ... Produced 18 points. also going 8-of-8 from the line, adding six rebounds, four steals, three blocks and three assists at Florida ... Reset her career high in points for the second straight game, leading Kentucky with 25 points against then-No. 1/1 South Carolina, making five 3-pointers, adding six assists, four rebounds and a steal ... Led Kentucky with 22 points against then-No. 7/6 LSU, knocking down four 3-pointers, adding four rebounds, three assists and two steals ... Scored 12 points at Georgia, adding six rebounds, six assists, three steals and a block ... Grabbed 10 rebounds against then-No. 24/23 Arkansas, adding eight points, five steals and three assists ... Scored 11 points against Missouri, adding five rebounds, three assists and two steals ... Had six points, five rebounds, five assists and a steal against Ohio ... Led Kentucky in rebounds (9), assists (2), steals (3) and blocks (2) against then-NR/RV FGCU, adding six points ... Had seven points and five rebounds against Murray State, adding three assists, three steals and two blocks ... Produced an all-around game against then-RV/No. 24 Louisville, recording 18 points on 6-of-10 shooting, six assists, five rebounds and two blocks ... Had five rebounds, five assists and five steals in first true road game of the season at Minnesota, adding six points and two blocks ... Dished out five assists against UNC-Greensboro, adding four points, three rebounds and an assist ... Had 11 assists and eight rebounds against Dayton in the Bahamas, adding five points and four steals ... Led Kentucky with seven rebounds against then-No. 14/14 Virginia Tech in the Bahamas, adding six points, four assists and a steal ... Had eight assists against Bellarmine, adding six points, five rebounds, two steals and a block ... Scored five points against Coastal Carolina, adding two rebounds, a steal, a block and an assist ... Had a full stat line against Morehead State, leading the team with 14 points on 5-of-7 from the field, including a perfect 4-of-4 from long range, adding nine assists, six rebounds, three blocks and a steal ... Had seven assists in season opener against Radford, adding four points, six rebounds and a steal ... Scored 13 points on 5-of-7 shooting and 2-of-2 from long range, adding three rebounds, three blocks, three assists and a steal.

	CAREER HIGHS
POINTS:	27 vs. Tennessee, 02/26/23
FGM:	10 (2x) LAST VS. TENNESSEE, 02/26/23
FGA:	21 vs. Tennessee, 02/26/23
FTM:	8 (3x) last vs. Alabama, 02/03/23
FTA:	9 vs. Alabama, 02/03/23
3FGM:	5 vs. South Carolina, 01/12/23
3FGA:	8 at Kansas St., 12/18/21
O-REBOUNDS:	4 (3x) last vs. Arkansas, 01/01/23
D-REBOUNDS:	7 (2x) last vs. Auburn, 01/26/23
TOTAL REBOUNDS:	10 vs. Arkansas, 01/01/23
ASSISTS:	11 vs. Dayton, 11/23/22
BLOCKS:	6 vs. Alabama, 02/03/23
STEALS:	6 vs. Carroll (MT), 1/02/22
MINUTES:	40 (2x) last vs. Alabama, 02/03/23

9	EASON HIGHS
POINTS:	27 vs. Tennessee, 02/26/23
FGM:	10 (2x) LAST VS. TENNESSEE, 02/26/23
FGA:	21 vs. Tennessee, 02/26/23
FTM:	8 (3x) last vs. Alabama, 02/03/23
FTA:	9 vs. Alabama, 02/03/23
3FGM:	5 vs. South Carolina, 01/12/23
3FGA:	7 (2x) last at Texas A&M, 02/23/23
O-REBOUNDS:	4 (2x) last vs. Arkansas, 01/01/23
D-REBOUNDS:	7 (2x) last vs. Auburn, 01/26/23
TOTAL REBOUNDS:	10 vs. Arkansas, 01/01/23
ASSISTS:	11 vs. Dayton, 11/23/22
BLOCKS:	6 vs. Alabama, 02/03/23
STEALS:	5 (3x) last at Mississippi State, 01/22/23
MINUTES:	40 vs. Alabama, 02/03/23

				Field G	oals	3-Poir	nt	F-Throws Rebounds									Sco	ring		
SEASON	TEAM	GP-GS	MIN/AVG	FG-FGA	FG%	3FG-3FGA	3FG%	FT-FTA	FT%	OFF	DEF	TOT	AVG	PF-FO	Α	TO	BLK	STL	PTS	AVG
2020-21	Oregon	22-4	336/15.3	17-59	.288	6-19	.316	11-14	.786	16	25	41	1.9	31-0	36	27	2	25	51	2.3
2021-22	Oregon	31-28	848/27.4	55-160	.344	22-67	.328	15-19	.789	33	82	115	3.7	68-3	102	54	10	46	147	4.7
2022-23	UK	28-28	886/31.7	105-275	.382	35-105	.333	79-86	.919	42	103	145	5.2	72-3	120	76	29	58	324	11.6
TOTAL F	FOR UK	28-28	886/31.7	105-275	.382	35-105	.333	79-86	.919	42	103	145	5.2	72-3	120	76	29	58	324	11.6
тот	ΓAL	81-60	2070/25.6	177-494	.358	63-191	.330	105-119	.882	91	210	301	3.7	171-6	258	157	41	129	522	6.4



CASSIDY ROWE

#23 • GUARD • FR • 5-6

VIRGIE, KY. / SHELBY VALLEY HS

2022-23 (FRESHMAN)







Had her first career field goal on a jumper at the logo at Vanderbilt ... Had two assists in just five minutes of action at Ole Miss ... Had her first career steal against UNC-Greensboro ... Went 2-of-2 from the line against Dayton in the Bahamas, adding a rebound and an assist ... Went 2-of-2 from the line against Bellarmine, adding a rebound ... Made one steal in collegiate debut against Morehead State, playing for more than 10 minutes ... Had three assists in Kentucky's exhibition game against Pikeville, adding two rebounds.

EXTRA STATS...

22-23 Career

1

10+ Points

15+ Points 20+ Points

25+ Points

30+ Points

35+ Points 40+ Points

Made 3+ 3FG

10+ Rebs

Double-dbls

3+ Assists

2+ Steals

Led UK in Pts

Led UK in Rebs

Led UK in Asts 1

Led UK in Stls

Led UK in Blks

	CAREER HIGHS
POINTS:	2 (3x) last at Vanderbilt, 02/19/23
FGM:	1 last at Vanderbilt, 02/19/23
FGA:	2 at Vanderbilt, 02/19/23
FTM:	2 (2x) LAST VS. DAYTON, 11/23/22
FTA:	2 (2x) LAST VS. DAYTON, 11/23/22
3FGM:	
3FGA:	1 (3x) last at Vanderbilt, 02/19/23
O-REBOUNDS:	
D-REBOUNDS:	1 (2x) LAST VS. DAYTON, 11/23/22
TOTAL REBOUNDS:	1 (2x) LAST VS. DAYTON, 11/23/22
ASSISTS:	2 AT OLE MISS, 02/13/23
BLOCKS:	
STEALS:	1 vs. UNC-GREENSBORO, 12/04/22
MINUTES:	11 vs. Morehead State, 11/11/22

	SEASON HIGHS
POINTS:	2 (3x) last at Vanderbilt, 02/19/23
FGM:	1 last at Vanderbilt, 02/19/23
FGA:	2 at Vanderbilt, 02/19/23
FTM:	2 (2x) LAST VS. DAYTON, 11/23/22
FTA:	2 (2x) LAST VS. DAYTON, 11/23/22
3FGM:	
3FGA:	1 (3x) last at Vanderbilt, 02/19/23
O-REBOUNDS:	
D-REBOUNDS:	1 (2x) LAST VS. DAYTON, 11/23/22
TOTAL REBOUNDS:	1 (2x) LAST VS. DAYTON, 11/23/22
ASSISTS:	2 AT OLE MISS, 02/13/23
BLOCKS:	
STEALS:	1 vs. UNC-Greensboro, 12/04/22
MINUTES:	11 vs. Morehead State, 11/11/22

	Field Go				ioals	3-Poir	F-Thi	Rebounds									Scoring				
SEA	SON	TEAM	GP-GS	MIN/AVG	FG-FGA	FG%	3FG-3FGA	3FG%	FT-FTA	FT%	OFF	DEF	тот	AVĠ	PF-FÓ	Α	ΤO	BLK	STL	PTS	AVĠ
202	2-23	UK	13-0	54/4.1	1-6	.167	0-3	.000	4-4	1.000	0	2	2	0.2	4-0	4	4	0	1	6	0.5
	TOTA	۱L	13-0	54/4.1	1-6	.167	0-3	.000	4-4	1.000	0	2	2	0.2	4-0	4	4	0	1	6	0.5



ZENNIA THOMAS

#24 • FORWARD • FR • 6-2

LYNDHURST, OHIO / WARRENSVILLE HEIGHTS HS

2022-23 (FRESHMAN)

BIO/GBG STATS



ThomasZennia

Had six points at Vanderbilt on 3-of-4 from the floor, adding two rebounds ... Had her first career block at Ole Miss ... Had a rebound against UNC-Greensboro ... Scored her first career field goal against Dayton in the Bahamas, adding a rebound ... Recorded a point and two rebounds against Bellarmine ... Had her first career rebound against Coastal Carolina ... Made her collegiate debut against Morehead State, playing for more than two minutes ... Came in for one play in Kentucky's exhibition game against Pikeville.

EXTRA STATS ...

22-23 Career

10+ Points

15+ Points

20+ Points

_

25+ Points 30+ Points

35+ Points

40+ Points

Made 3+ 3FG

10+ Rebs

Double-dbls

3+ Assists

2+ Steals

Led UK in Pts

Led UK in Rebs

Led UK in Asts

Led UK in Stls

Led UK in Blks

	CAREER HIGHS
POINTS:	6 at Vanderbilt, 02/19/23
FGM:	3 AT VANDERBILT, 02/19/23
FGA:	4 at Vanderbilt, 02/19/23
FTM:	1 vs. Bellarmine, 11/17/22
FTA:	2 (2x) last at Vanderbilt, 02/19/23
3FGM:	
3FGA:	
O-REBOUNDS:	1 vs. Coastal Carolina, 11/13/22
D-REBOUNDS:	2 (2x) last at Vanderbilt, 02/19/23
TOTAL REBOUNDS:	2 (2x) last at Vanderbilt, 02/19/23
ASSISTS:	1 AT TEXAS A&M, 02/23/23
BLOCKS:	1 AT OLE MISS, 02/13/23
STEALS:	
MINUTES:	9 AT VANDERBILT, 02/19/23

	SEASON HIGHS
POINTS:	6 at Vanderbilt, 02/19/23
FGM:	3 at Vanderbilt, 02/19/23
FGA:	4 at Vanderbilt, 02/19/23
FTM:	1 vs. Bellarmine, 11/17/22
FTA:	2 (2x) last at Vanderbilt, 02/19/23
3FGM:	
3FGA:	
O-REBOUNDS:	1 vs. Coastal Carolina, 11/13/22
D-REBOUNDS:	2 (2x) last at Vanderbilt, 02/19/23
TOTAL REBOUNDS:	2 (2x) last at Vanderbilt, 02/19/23
ASSISTS:	1 AT TEXAS A&M, 02/23/23
BLOCKS:	1 AT OLE MISS, 02/13/23
STEALS:	
MINUTES:	9 at Vanderbilt, 02/19/23

Field Goals					3-Poi	F-Thr	R	ebo					Scoring					
SEASON	TEAM	GP-GS	MIN/AVG	FG-FGA	FG%	3FG-3FGA	3FG%	FT-FTA	FT%	OFF I	DEF	TOT AVG	PF-FO	Α	то	BLK	STL	PTS AVG
2022-23	UK	10-0	44/4.4	4-8	.500	0-0	.000	1-6	.167	2	5	7 0.7	5-0	1	1	1	0	9 0.9
TOTA	AL.	10-0	44/4.4	4-8	.500	0-0	.000	1-6	.167	2	5	7 0.7	5-0	1	1	1	0	9 0.9



ADEBOLA ADEYEYE

#25 • FORWARD • GR • 6-2

BRAMPTON, ONTARIO / THE ROCK SCHOOL / BUFFALO



BIO/GBG STATS





EXTRA STATS...

	22-23	Career
10+ Points	3	25
15+ Points		7
20+ Points		
25+ Points		
30+ Points		
35+ Points		
40+ Points		
Made 3+ 3FG	ì	
10+ Rebs	2	14
Double-dbls	2	8
3+ Assists		
2+ Steals	3	17
Led UK in Pts	1	1
Led UK in Rel	os 9	9
Led UK in Ast	:S	
Led UK in Stl	3	3
Led UK in Blk	s 5	5

2022-23 (GRADUATE) Recorded her second double-double of the season on 11 points and 17 rebounds against Florida in the 2023 SEC Tournament First Round ... Had eight rebounds, five points and three blocks against Tennessee ... Led the Wildcats in both points (13) and rebounds (9) at Vanderbilt ... Picked up her first double-double of the season with 11 points and 10 rebounds against Georgia, adding two assists and a steal ... Had six points and two rebounds at then-No. 1/1 South Carolina ... Scored six points against Missouri, adding three rebounds and one block ... Had an all-around night off the bench against Auburn, recording six points, six rebounds, two steals, two blocks and an assist ... Led Kentucky with eight rebounds at Florida, adding six points and a steal ... Had a couple timely pull-up jumpers against then-No. 1/1 South Carolina, scoring four points, adding four rebounds, an assist and a steal ... Had eight points and seven rebounds at Georgia, adding an assist and a steal ... Recorded two points, two rebounds, two blocks, two steals and an assist at Missouri ... Had six points and six rebounds against Ohio, added an assist ... Recorded four points and four rebounds against then-NR/RV FGCU, adding a block ... Had four steals against UNC-Greensboro, adding eight points on 4-of-4 shooting, five rebounds and an assist ... Scored four points against Dayton in the Bahamas, adding three rebounds and a steal ... Earned her first Kentucky start against then-No. 14/14 Virginia Tech in the Bahamas, recording two points, five rebounds, two assists and a steal ... Recorded six points against Bellarmine, adding five rebounds ... Contributed six points against Coastal Carolina, adding two rebounds ... Scored four points and recorded seven rebounds against Morehead State, adding three steals and an assist ... Recorded nine rebounds in the season opener against Radford, adding six points ... Had 15 rebounds in Kentucky's exhibition game against Pikeville, adding eight points, three assists and a steal.

	CAREER HIGHS
POINTS:	17 AT AKRON, 3/02/22
FGM:	8 (4x)
FGA:	14 vs. Oklahoma, 11/21/21
FTM:	5 (3x) last vs. Georgia, 02/16/23
FTA:	8 AT WESTERN MICH., 2/12/20
3FGM:	
3FGA:	1 AT AKRON, 3/04/20
O-REBOUNDS:	9 vs. Oklahoma, 11/21/21
D-REBOUNDS:	13 vs. Florida, 03/01/23
TOTAL REBOUNDS:	17 vs. Florida, 03/01/23
ASSISTS:	2 (6x) last vs. Georgia, 02/16/23
BLOCKS:	4 vs. Toledo, 1/23/21
STEALS:	4 (2x) LAST VS. UNC-GREENSBORO, 12/04/22
MINUTES:	33 vs. Eastern Michigan, 1/18/20

Si	EASON HIGHS
POINTS:	13 AT VANDERBILT, 02/19/23
FGM:	5 (2x) LAST VS. FLORIDA, 03/01/23
FGA:	7 vs. Dayton, 11/23/22
FTM:	5 vs. Georgia, 02/16/23
FTA:	6 vs. Georgia, 02/16/23
3FGM:	
3FGA:	
O-REBOUNDS:	5 (2x) AT VANDERBILT, 02/19/23
D-REBOUNDS:	13 vs. Florida, 03/01/23
TOTAL REBOUNDS:	17 vs. Florida, 03/01/23
ASSISTS:	2 (2x) last vs. Georgia, 02/16/23
Вьоскя:	3 (2x) LAST VS. TENNESSEE, 02/26/23
STEALS:	4 vs. UNC-GREENSBORO, 12/04/22
MINUTES:	26 vs. South Carolina, 01/12/23

				Field G	oals	3-Poi	nt	F-Thro	ws		Rebounds							Scor	ring	
SEASON	TEAM	GP-GS	MIN/AVG	FG-FGA	FG%	3FG-3FGA	3FG%	FT-FTA	FT%	OFF	DEF	TOT	AVG	PF-FO	Α	то	BLK	STL	PTS	AVG
2018-19	UB	33-24	352/10.7	27-61	.443	0-0	.000	13-21	.619	42	58	100	3.0	70-0	3	26	12	11	67	2.0
2019-20	UB	31-23	612/19.7	77-140	.550	0-1	.000	28-49	.571	95	110	205	6.6	111-8	13	38	14	15	182	5.9
2020-21	UB	24-19	413/17.2	51-90	.567	0-0	.000	19-34	.559	49	61	110	4.6	80-2	4	16	15	11	121	5.0
2021-22	UB	28-17	566/20.2	82-146	.562	0-0	.000	17-30	.567	78	94	172	6.1	93-6	9	22	16	23	181	6.5
2022-23	UK	30-11	523/17.4	59-107	.551	0-0	.000	24-33	.727	56	95	151	5.0	96-6	13	27	16	20	142	4.7
TOTAL F	OR UK	30-11	523/17.4	59-107	.551	0-0	.000	24-33	.727	56	95	151	5.0	96-6	13	27	16	20	142	4.7
тот	AL	146-94	2466/16.9	296-544	.544	0-1	.000	101-167	.605	320	418	738	5.1	450-22	42	129	73	80	693	4.7



EMMA KING

#34 • GUARD • SR • 5-10
STANFORD, KY. / LINCOLN COUNTY HS

BIO/GBG STATS

2022-23 (SENIOR)

Scored three points against Missouri on a heads-up jumper and a free throw ... Knocked down a 3-pointer against Auburn ... Grabbed two rebounds and dished out an assist in five minutes at Georgia ... Made her first start this season against then-No. 24/23 Arkansas, recording two points, two blocks, a rebound and a steal ... Had six points and two rebounds at Missouri ... Scored four points against Ohio, adding an assist and a steal ... Had two assists and a rebound against UNC-Greensboro ... Huge defensively against Dayton in the Bahamas, adding two rebounds, two assists, a steal and a block ... Recorded one assist and one steal in two minutes of action against then-No. 14/14 Virginia Tech in the Bahamas ... Had a block and a steal against Bellarmine ... Scored four points against Coastal Carolina ... Had five points and two assists against Morehead State ... Scored four points in Kentucky's exhibition game against Pikeville, adding two assists and a rebound.

(i)

Emma_King34



Emma_King34

EXTRA STATS..

EXTRA STAT	5
22-23	Career
10+ Points	1
15+ Points	
20+ Points	
25+ Points	
30+ Points	
35+ Points	
40+ Points	
Made 3+ 3FG	
10+ Rebs	
Double-dbls	
3+ Assists	5
2+ Steals	1
Led UK in Pts	
Led UK in Rebs	
Led UK in Asts	1
Led UK in Stls	1
Led UK in Blks 2	4

	CAREER HIGHS
POINTS:	10 vs. Auburn, 1/25/22
FGM:	5 vs. Auburn, 1/25/22
FGA:	13 vs. Auburn, 1/25/22
FTM:	2 v(2x) last vs. Ohio, 12/21/22
FTA:	2 (6x) last vs. Ohio, 12/21/22
3FGM:	2 vs. Mount St. Mary's, 11/05/19
3FGA:	8 at Vanderbilt, 1/27/22
O-REBOUNDS:	2 AT VANDERBILT, 1/27/22
D-REBOUNDS:	3 (2x) last vs. Auburn, 1/25/22
TOTAL REBOUNDS:	4 vs. Auburn, 1/25/22
ASSISTS:	4 at Alabama, 2/13/22
BLOCKS:	2 (4x) last vs. Arkansas, 01/01/23
STEALS:	2 vs. Vanderbilt, 2/17/22
MINUTES:	33 AT LSU, 1/30/22

	SEASON HIGHS
POINTS:	6 AT MISSOURI, 12/29/22
FGM:	3 AT MISSOURI, 12/29/22
FGA:	8 vs. Coastal Carolina, 11/13/22
FTM:	2 vs. Оню, 12/21/22
FTA:	2 vs. Оню, 12/21/22
3FGM:	1 (3x) LAST AT OLE MISS, 02/13/23
3FGA:	4 vs. Morehead State, 11/11/22
O-REBOUNDS:	
D-REBOUNDS:	2 (3x) last at Georgia, 01/05/23
TOTAL REBOUNDS:	2 (3x) last at Georgia, 01/05/23
ASSISTS:	2 (5x) last at Texas A&M, 02/23/23
Вьоскя:	2 vs. Arkansas, 01/01/23
STEALS:	1 (5x) last vs. Arkansas, 01/01/23
MINUTES:	18 (2x) last vs. Coastal Carolina, 11/13/22

				Field Goals		3-Point		F-Throws		Rebounds									Scoring	
SEASON	TEAM	GP-GS	MIN/AVG	FG-FGA	FG%	3FG-3FGA	3FG%	FT-FTA	FT%	OFF	DEF	TOT	AVĞ	PF-FO	Α	ΤŌ	BLK	STL	PTS	AVG
2019-20	UK	15-0	105/7.0	7-31	.226	4-19	.211	3-5	.600	0	3	3	0.2	11-0	6	4	0	2	21	1.4
2020-21	UK	5-2	44/8.8	0-12	.000	0-4	.000	2-2	1.000	0	5	5	1.0	5-0	5	4	0	2	2	0.4
2021-22	UK	26-2	359/13.8	26-78	.333	3-32	.094	3-5	.600	6	26	32	1.2	23-0	31	29	8	9	58	2.2
2022-23	UK	24-2	204/8.5	12-43	.279	3-21	.143	3-4	.750	0	12	12	0.5	14-0	14	16	5	5	30	1.3
TOTAL		70-6	712/10.2	45-164	.274	10-76	.132	11-16	.688	6	46	52	0.7	53-0	56	53	13	18	111	1.6