# TENNESSEE



# WOMEN'S BASKETBALL

40 NCAA TOURNAMENTS | 18 NCAA FINAL FOURS | 8 NCAA CHAMPIONSHIPS | 35 COMBINED SEC CHAMPIONSHIPS | 22 ALL-AMERICANS | 51 WNBA PLAYERS | 14 OLYMPIANS | 12 WBHOF INDUCTEES GAME 32

# THE MATCH-UP: SEC OUARTERFINALS

# **RV/RV TENNESSEE LADY VOLS**

# 21-10 | 13-3 SEC

Head Coach: Kellie Harper

Record at Tennessee: 84-37 / 4th year Career Record: 369-245 / 19th year Last Game: W, 83-63, at Kentucky on 2/26



# **ALABAMA OR KENTUCKY**

# 20-9 | 9-7 SEC OR 11-18 | 2-14 SEC

Head Coach: Kristy Curry (Alabama) Record: 173-141/10th at UA & 482-290/24th overall Head Coach: Kyra Elzy (Kentucky) Record: 48-39/3rd at UK & 48-39/3rd overall

NO. 3 SEED TENNESSEE VS. NO. 6 SEED ALABAMA OF NO. 14 SEED KENTUCKY | MARCH 3. 2023 | APPROX. 8:15 P.M. ET | BON SECOURS WELLNESS ARENA | GREENVILLE. S.C.



# **GAME BROADCAST INFORMATION**

RADIO I LADY VOL NETWORK

SATELLITE RADIO | SIRIUS XM RADIO

SiriusXM: 138 or 190 / SXM App: 961

Brian Rice (PxP) Andy Brock (Studio Host)

TV/ONLINE | SEC NETWORK

Courtney Lyle (PxP) Carolyn Peck (Analyst) Brooke Weisbrod (Reporter

MOBILE/ONLINE

UTSports.com - Free audio stream

WatchESPN.com - Video for registered cable subscribers





# TENNESSEE'S PROBABLE STARTERS (BASED ON THE LAST GAME)

Pos	No	Name	Ht.	Yr.	Hometown	PPG	RPG	Other
F	11	Karoline Striplin	6-3	So.	Hartford, Ala.	5.0	3.1	53% FG/43% 3FG
F	2	Rickea Jackson	6-2	Sr.	Detroit, Mich.	18.9	6.0	56% FG/77% FT
G/F	21	Tess Darby	6-0	Jr.	Greenfield, Tenn.	7.5	3.0 60	0 3FGs/83% FT
G	25	Jordan Horston	6-2	Sr.	Columbus, Ohio	15.2	6.9	44% FG/3.3 APG
G	4	Jordan Walker	5-8	Gr.	Muskegon, Mich.	5.4	3.6	3.3 APG

# TENNESSEE'S RESERVES

Pos	No	Name	Ht.	Yr.	Hometown	PPG	RPG	Other
F	53	Jillian Hollingshead	6-5	So.	Gainesville, Ga.	6.0	4.5	51% FG
G/F	1	Sara Puckett	6-2	So.	Muscle Shoals, Ala.	4.9	2.7	90% FT
F	14	Jasmine Franklin	6-1	Gr.	Fayetteville, Ark.	4.9	3.9	49% FG
G	15	Jasmine Powell	5-6	Sr.	Detroit, Mich.	4.7	2.8	3.3 APG
G/F	13	Justine Pissott	6-4	Fr.	Toms River, N.J.	2.0	1.0	29% 3FG
G	5	Kaiya Wynn	6-0	So.	Richmond, Texas	1.3	1.0	N/A
G	0	Brooklynn Miles	5-6	So.	Frankfort, Ky.	0.8	1.1	0.8 APG
G	12	Edie Darby	5-7	Fr.	Greenfield, Tenn.	0.4	0.5	50% FT
C	20	Tamari Key *	6-6	Sr.	Cary, N.C.	8.4	4.2 67	% FG/2.0 BPG
G/F	33	Marta Suárez**	6-3	R-So.	Oviedo, Spain	4.9	3.0	77% FT
Ġ	10	Jessie Rennie ***	5-8	Sr.	Bendigo, Australia	DNP	DNP	DNP
* Will mi	ss rest of se	eason due to medical reasons (annound	ed Dec. 8) ** :	Stepped away from	n basketball temporarily for personal reas	ons (announced Jan.	4) *** DNP/rehabbi	ing from injury

# **STORYLINES**

# **CHASING MILESTONES...**

- UT NOTCHES 46TH 20-WIN SEASON: At 21-10, Tennessee has reached the 20-win plateau for an incredible 46th time in its history, dating back to 1973-74.
- ELITE COMPANY AT UT: With eight dimes vs Vandy on Jan 8 Jordan Horston (1,340/685/434) became the fourth Lady Vol to tally 1,000 points, 500 rebounds and 400 assists in a career. The elite club includes Kara Lawson (1,950/621/456 from 1999-2003). Dena Head (1.483/640/439 from 1988-92) and Alexis Hornbuckle (1,333/740/503 from 2004-08).
- DARBY EYES UT THREES LISTS: Tess Darby has 60 three-pointers this season, and 116 for her career, leaving her nine from entering the Lady Vol single-season top 10 and 17 from cracking the career top 10.
- HORSTON SEEKS FOUR IN A ROW: Jordan Horston is trying to become only the second Lady Vol to lead UT in assists averaged four years in a row. Dawn Marsh (1984-88) is the only UT player to do that.
- JORDY JOINS DIMES LIST: With 434 dimes, Jordan Horston has surpassed Kristen "Ace" Clement (429) and moved into 10th place on UT's career assists list.

# LOOKING AT SOME NUMBERS...

- NCAA'S TOUGHEST SCHEDULE: Tennessee is ranked No. 1 in the NCAA Toughest Schedule Report through the regular season (578-286, .669).
- UT AT NO. 15 IN WOMEN'S NET: Tennessee is at No. 15 in the NCAA Women's Basketball NET ratings through Feb. 27.
- SIXTEEN TOP-50 NET FOES: UT has played 16 games vs. NET top-50 teams, including No. 1 So. Carolina, No. 2 LSU, No. 3 Stanford, No. 4 Indiana, No. 5 UConn, No. 12 Va. Tech, No. 16 Ohio State, No. 21 Colorado, No. 24 Ole Miss. No. 25 UCLA, No. 28 Alabama. No. 33 Miss. State (twice), No. 34 Georgia, No. 44 Gonzaga and No. 50 Arkansas.
- MOST SEC WINS SINCE 2014-15: The Lady Vols' 13 SEC victories stand as their most since going 15-1 in 2014-15
- PILING UP POINTS: Tennessee has scored 83+ points in four of its past five contests.
- SHOOTING IT WELL: The Lady Vols are hitting 49.0 percent over the last five games. • DROPPING 20 IN A FRAME: In four of
- its last five games, UT's offense has produced three quarters of at least 20 points. SCORING 20 IN A GAME: UT has had a 20-point scorer seven games in a row.

# **INDIVIDUALLY SPEAKING...**

- JORDY & KEA CAN DROP 20: Jordan Horston and Rickea Jackson have recorded 15 and 14 20-point scoring performances during their time at Tennessee, respectively, ranking No. 8 and No. 9 in school history for a career. Jackson's 14 also rates as the ninth-best mark in a season.
- JACKSON'S STREAK OF 20s: Rickea Jackson is on a six-game streak of 20-point scoring performances, a feat that is topped at Tennessee by only legends Chamique Holdsclaw (9, 1997-98). Candace Parker (7. 2006-07) and Bridgette Gordon (7, 1987-88).
- MOST DUB-DUBS BY UT GUARD: Jordan Horston's 20 career double-doubles are the most ever by a true guard at UT.
- . JILL & KARO FLEXING: Jillian Hollingshead and Karoline Striplin combined for 27 points on 12 of 15 shooting vs. Kentucky, improving their scoring averages to 7.4 per game over the past five contests.
- DARBY FROM DEEP: Tess Darby is averaging 10.0 ppg. over the past five, connecting on 17 of 33 shots (51.5 pct.) from the field, including 12 of 23 (52.2 pct.) from beyond the three-point arc

# **2022-23 SCHEDULE**

RECORD	21-10
SEC	13-3
NON-CONFERENCE HOME	8-7 14-4
AWAY	6-4
NEUTRAL	1-2

DATE 030	Exh: Carson-Newman (SECN+)	ME/RESULT W, 108-63
N8	@ #14/15 Ohio State (Big Ten Network)	) L,75-87
N10	UMass (SECN+)	W, 74-65
N14	#12/11 Indiana (FSPN2)	67-79

BAD BOY I	MOWERS WOMEN'S BATTLE 4 ATLANTIS (P)	ARADISE ISLAND, BAHAMAS)
N19	Rutgers (FloHoops)	W, 94-54
N20	RV/RV UCLA (FloHoops)	L, 63-80
N21	RV/RV Gonzaga (ESPNU)	L, 72-73

N25	Colorado (SEC Network)	W, 69-51
N27	Eastern Kentucky (SECN+)	W, 105-71
D4	#9/9 Va. Tech (ESPN2/Jimmy V Women's Class	
D6	Chattanooga (SECN+)	W, 69-39
D11	Wright State (SECN+)	W, 96-57
D14	UCF (SECN+)	W, 99-64
D18	@ #2/2 Stanford (ABC)	L, 70-77
D27	Wofford (SECN+)	W, 92-53
D29	@ NR/RV Florida* (SECN+)	W, 77-67
J1	RV/NR Alabama* (SEC Network)	W, 89-76
J5	Mississippi State* (SECN+)	W, 80-69
J8	@Vanderbilt* (SEC Network)	W, 84-71
J12	@Texas A&M* (SEC Network)	W, 62-50
J15	NR/RV Georgia* (SEC Network)	W, 68-55
J19	Florida* (SECN+/We Back Pat)	W, 74-56
J22	@Missouri* (SECN+)	W, 68-65
J26	#5/4 UConn (ESPN)	L, 67-84
J30	@ #3/3 LSU* (ESPN2)	L, 68-76
F2	Ole Miss* (SECN+)	W, 65-51
F6		L, 90-91 (20T)
F12	Vanderbilt* (SECN+/Play4Kay)	W, 86-59
F16	@Arkansas* (SEC Network)	W, 87-67
F19	Auburn* (ESPN2/Senior Day)	W, 83-76
F23	#South Carolina* (ESPN)	L, 60-73
F26	@Kentucky* (SEC Network)	W, 83-63
SEC TO	URNAMENT (GREENVILLE, S.C.)	
M3	Alabama or Kentucky (SEC Netwo	ork) 8:15 p.m.
NCAA F	IRST FOUR (TBD)	
M15-16	TBD (TBD)	TBD
NCAA F	IRST & SECOND ROUNDS (TBD)	

- All times Eastern unless noted / \*-Denotes SEC game / All games on ESPN networks (ESPN, ESPN2, ESPN2, ESPN2 and SEC Network) are also available through the ESPN App, which is accessible on computers, smartphones, tablets and connected devices nationwide at no additional cost to fans who receive their high-speed Internet connection or video subscription from an affiliated service provider. iated service provider.

M17-20 TBD (TBD) NCAA REGIONALS (TBD)

M24-27 TRD (TRD)

NCAA FINAL FOUR (DALLAS, TEXAS)

TBD

TBD

TBD



# **QUICK FACTS**

### **THE BASICS**

Location: Knoxville, Tenn.
Founded: 1794
Conference: Southeastern
Enrollment: 33,805
Colors: Orange & White
Nickname: Lady Volunteers/Lady Vols
Mascot: Smokey
Band: Pride of the Southland
President: Randy Boyd
Chancellor: Dr. Donde Plowman
Faculty Representative: Dr. Matt Harris
Vice Chancellor/Dir. of Athletics: Dr. Daniel J. White
Senior Woman Administrator: Angie Boyd Keck
Athletic Department Phone: 865-974-1220
Ticket Office Phone: 1-800-332-VOLS (8657)

# **COURT FACTS**

# THOMPSON-BOLING ARENA / THE SUMMITT

Current Capacity: 21,678 Record in Arena: 506-56 (.900), 36th season Largest Crowd: 24,653 vs. Connecticut (1/7/06)

# **MEDIA INFORMATION**

# **CREDENTIALS**

Outlets interested in obtaining credentials to cover Tennessee basketball home games must apply for credentials via Sports Systems:

www.sportssystems.com/clients/seccredentials/

Applications for single-game credentials should be submitted at least one week in advance of the game(s) one plans to cover.

# **COVERING PRACTICE**

Only select Tennessee women's basketball practices are open to the media. Contact women's basketball SID Eric Trainer (etrainer@utk.edu) for dates and times. If you would like to cover an upcoming open practice session, please contact Trainer to learn the date of the next availability.

# **WEEKLY PRESS CONFERENCES**

During SEC play, Kellie Harper will host weekly media press conferences in either the Ray and Lucy Hand Digital Studio or at the practice venue. Call the Media Relations Office (865-974-8173) for information.

# **PHOTOGRAPHER CREDENTIALS**

Credentials will be issued only to accredited photographers or those individuals on special assignment. During regular season games, work area includes the floor area at both ends of the court and alongside the corners of the playing floor opposite the team benches. Special arrangements for strobes or catwalk access must be made through the UT Media Relations and Arena Management Offices no later than one week in advance of the game. UT's arena security policy requires that all photographers placing strobes will go through a screening process and must be accompanied by a UT police officer or representative when placing strobes.





Front Row (L-R): Brooklynn Miles, Jessie Rennie, Kaiya Wynn, Jordan Horston, Jordan Walker, Jasmine Powell, Edie Darby.

Back Row (L-R): Tess Darby, Jasmine Franklin, Marta Suárez, Justine Pissott, Tamari Key, Jillian Hollingshead, Karoline Striplin, Rickea Jackson, Sara Puckett

# 2022-23 Roster & Classroom Notes

No.	Name	Ht.	Pos.	Yr.	Hometown   Previous School(s)
0	Brooklynn Miles	5-4	G	SO	Frankfort, Ky.   Franklin County H.S.
Note:	Majoring in communicati	on studies <b>M</b>	ember o	f 2022 SE	EC Academic Honor Roll.
1	Sara Puckett	6-2	G/F	SO	Muscle Shoals, Ala.   Muscle Shoals H.S.
Note:	Majoring in kinesiology.	Member of 2	2022 SEC	C Academ	nic Honor Roll.
2	Rickea Jackson	6-2	F	SR	
Note:	Majoring in communica	tion studies.			
4	Jordan Walker	5-8	G	GR	Muskegon, Mich.   Mona Shores H.S.   Western Michigan
Note: 0	GRADUATED from WMU in 2	020 with bach	elor's in p	oli. sci. & r	minor in commsEarned MBA from UT with concentration in entrepreneur-
ship &	innovation in 2022Pursuin	g second maste	er's in agr	i. leadersh	ip, educ. and comms Member of 2021 & 2022 SEC Academic Honor Roll.
5	Kaiya Wynn	6-0	G	SO	Richmond, Texas   Foster H.S.
Note:	Majoring in kinesiology	Member of 2	2022 SE	C Academ	nic Honor Roll.
10	Jessie Rennie	5-8	G	SR	Bendigo, Australia   Bendigo Senior Secondary School
Note:	Majoring in therapeutic	recreation	Member	of 2020	), 2021 & 2022 SEC Academic Honor Rolls.
11	Karoline Striplin	6-3	F	SO	Hartford, Ala.   Geneva Co. H.S.
Note:	Majoring in journalism a	and electroni	c media.	Membe	r of 2022 SEC Academic Honor Roll.
12	Edie Darby	5-7	G	FR	Greenfield, Tenn.   Greenfield H.S.
Note:	Majoring in biological s	ciences.			
13	Justine Pissott	6-4	G/F	FR	Toms River, N.J.   Red Bank Catholic H.S.
Note:	Majoring in sport manag	nement.			
14	Jasmine Franklin	6-1	F	GR	Fayetteville, Ark.   Fayetteville H.S.   Missouri St.
Note:	<b>GRADUATED</b> from Misso	ouri State with	n a degre	e in psyc	chology in 2022Pursuing post-graduate leadership studies
15	Jasmine Powell	5-6	G	SR	Detroit, Mich.   Detroit Country Day School   Minnesota
Note:	Majoring in journalism a	and electronic	: media.		
20	Tamari Key	6-6	С	SR	Cary, N.C.   Cary H.S.
Note:	Majoring in communica	tion studies.			
21	Tess Darby	6-1	G/F	JR	Greenfield, Tenn.   Greenfield H.S.
Note:	Majoring in financeMe	mber of 202	1 & 202	2 SEC A	ademic Honor Roll.
25	Jordan Horston	6-2	G	SR	Columbus, OH  Africentric Early College
Note:	Majoring in communica	tion studies	Membe	er of 202	20 SEC First-Year Academic Honor Roll.
	Marta Suárez	6-3	G/F		
Note:	Majoring in journalism a	nd electronic			of 2021 & 2022 SEC Academic Honor Roll.

SO

# STAFF

Head Coach: Kellie Harper

Assistant Coach/Recruiting Coordinator: Samantha Williams Assistant Coach: Jon Harper

Assistant Coach: Joy McCorvey

Jillian Hollingshead

Note: Majoring in communication studies.

Exec. Dir. of BB Ops./Chief of Staff: Catherine Greene
Dir. of Student-Ath. Success & Ext. Rel.: Heather Ervin
Director of Video & Creative Content: Josh Theis
Director of Recruiting Operations: Liza Fruendt
Graduate Assistant: Zion Sanders

Graduate Assistant: Zion Sanders
Asst. for Creative Content & Operations: Zach Patton

Director of WBB Sports Performance: Bryan Tatum Associate Director of Sports Medicine: Casi Dailey Program Coordinator: Haley Hall

# PRONUNCIATION GUIDE

PRONUNCIATION GUIDE
2 - Rickea Jackson – rih-KEE-uh
5 - <b>Kaiya Wynn</b> - KY-ya WIN
10 - Jessie <b>Rennie</b> – REN-ee
12 - <b>Edie</b> Darby – E-dee
13 - Justine <b>Pissott</b> – pih-SOTT
20 - <b>Tamari</b> Key – tuh-MAR-ee
33 – Marta <b>Suárez</b> – SWAH-raze
53 - Jillian <b>Hollingshead</b> - HAW-ling-shed
Bendigo - BEN-dih-go
Cary - CARE-ee
Casi Dailey - CASS-ee
Joaquim Blume – wah-KEEM BLUE-may
McEachern – mick-E-churn
Mona Shores – MO-nuh
Muskegon - mus-KEE-gun
Oviedo - OH-vee-AY-doh

# TENNESSEE BASKETBALL MEDIA RELATIONS

Gainesville, Ga. | McEachern H.S. | Georgia

# **ERIC TRAINER (PRIMARY CONTACT)**

Associate Media Relations Director Cell: 865-603-2916 Email: etrainer@utk.edu Twitter: @UTSpaceWrangler

# KIMBERLY HOOD (SECONDARY CONTACT)

Assistant Media Relations Director Cell: 423-552-5617 Email: khood3@utk.edu Twitter: @allinhoodtime

# **MEDIA RELATIONS INFORMATION**

Location: Anderson Training Center, Ground Level Phone: (865) 974-1212 Fax: (865) 974-9496

Mailing Address: P.O. Box 15016 Knoxville, TN 37901 Shipping Address: 1551 Lake Loudoun Blvd., Anderson Training Center, Knoxville, TN 37996-3110

Thompson-Boling Arena Press Row: (865) 974-0110 Arena Ticket Office: (865) 656-HOOP

# BY THE NUMBERS

Tess Darby ranks third among SEC players in league games in three-pointers made (36), 3FGs made per game (2.25) and 3FG percentage (.400).



With four assists, Jordan Horston (96) can join Jasmine Powell (103) and Jordan Walker (102) in giving UT its first 100-assist trio since 2005-06.



Rickea Jackson's run of six straight 20-point games is bettered at UT by only Chamique Holdsclaw (9), Candace Parker (7) and Bridgette Gordon (7).

# **TEAM NOTES**

# **LADY VOLS OPEN SEC PLAY ON FRIDAY**

- Tennessee (21-10, 13-3 SEC) opens play in Game 10 of the 2023 Southeastern Conference Tournament on Friday at approximately 8:15 p.m. ET at Bon Secours Wellness Arena in Greenville, S.C. in the quarterfinal round after earning a double bye as a top-four seed.
- · The No. 3 seed Lady Vols, who enter in that position for the fourth straight season, will face the winner of Thursday night's contest between No. 6 seed Alabama (20-9, 9-7 SEC) and No. 14 Kentucky (11-18, 2-14 SEC).
- · UT is able to make its debut on day three of the tourney because it won its most league games (13) in a campaign since going 15-1 and claiming the SEC regular season crown in 2014-15.
- · The Big Orange comes to Greenville having won four of its past five games and 17 of its past 22, with the only losses during that span coming at No. 3 Stanford (77-70), vs. No. 4 UConn (84-67), at No. 5 LSU (76-68), at 19-8 Mississippi State (91-90 2OT) and vs. No. 1/1 South Carolina (73-60).
- The Lady Vols have victories over both the Crimson. Tide and Wildcats this season, winning one at home and one on the road.
- UT and UA met in the second game of league action on Jan. 1, with the Lady Vols securing an 89-76 decision at Thompson-Boling Arena in Knoxville.
- Tennessee's final game of the regular season was in Lexington on Sunday afternoon, and the Big Orange raced to an 83-63 victory on UK's Senior Day at Memorial Coliseum.

# **BROADCAST INFORMATION**

- · Friday night's game will be televised by SEC Network, with Courtney Lyle (PxP), Carolyn Peck (Analyst) and Brooke Weisbrod (Reporter) on the call.
- All of the games included in the ESPN package (ESPN, ESPN2, ESPNU) will be available through WatchESPN, accessible online at WatchESPN.com, on smartphones and tablets via the WatchESPN app, and streamed on televisions through Amazon Fire TV, Apple TV, Chromecast, Roku, Xbox 360 or Xbox One to fans who receive their video subscription from an affiliated provider.
- The contest also can be heard on Lady Vol Network stations and by audio stream, with Brian Rice on the call and Andy Brock serving as studio host.
- · A link to the live audio stream can be found on the Hoops Central page or the schedule on UTSports.com.
- For a list of Lady Vol Network affiliates, please click on the Fans tab at the top of UTSports.com, select Vol Network and then click on the Vol Network Affiliates tab.
- · Air-time for games on the Lady Vol Radio Network generally occurs 30 minutes prior to tip-off.
- The game also can be heard on SiriusXM channels 138 or 190 and via the SXM App at channel 961.

# **TENNESSEE IN THE SEC TOURNAMENT**

- Tennessee is seeking to capture its league-leading 18th SEC Tournament championship trophy. UT was victorious in 1980, 1985, 1988, 1989, 1992, 1994, 1996, 1998, 1999, 2000, 2005, 2006, 2008, 2010, 2011, 2012 and 2014.
- The Lady Vols have been runners-up on six occasions, including 1982, 1990, 1991, 1995, 2003 and 2015.
- UT last advanced to the title game in 2014 and 2015, winning in 2014 as a #2 seed, 71-70, over #4 Kentucky and falling as a #2 seed to #1 South Carolina, 62-46. in 2015.
- Tennessee enters Friday night's game with an 82-26 (.759) all-time mark in the 44th year of the tourney.

- · In all-time SEC Tournament play, the Big Orange women are 10-3 vs. Alabama and 7-3 vs. Kentucky.
- · UT opened SEC play last season in the quarterfinals vs. Alabama, defeating the Crimson Tide, 74-59, in Nashville.
- Tennessee last played Kentucky in the tournament in the semifinal round in Nashville a year ago, with the No. 7 Wildcats toppling the No. 3 Lady Vols, 83-74, en route to winning a championship.
- The Lady Vols are 38-5 all-time in their opening game of the SEC Tournament and are 26-12 in their second contest of the tourney.
- They have made 35 berths all-time in the semifinals.
- UT is 23-12 in SEC Semifinal games and 17-6 in SEC Championship games.
- The Big Orange women are 27-10 in SEC Tournament play since 2007-08.
- Tennessee has had 15 SEC Tournament MVPs through the vears.
- Isabelle Harrison (2014), Glory Johnson (2012), Shekinna Stricklen (2011) and Alyssia Brewer (2010) were the past four MVPs from Tennessee.
- · The Lady Vols won the very first SEC Tournament title in 1980, defeating Ole Miss, 85-71, at Stokely Athletics Center in Knoxville.

# HARPER IN THE LEAGUE TOURNEY

- Kellie Harper is 3-3 in SEC Tournament games as Tennessee's head coach, including 2-2 in Greenville and 1-1 in Nashville.
- The Lady Vols have been the No. 3 seed in each of her four seasons leading the program, earning a double bye and beginning play on Friday in the guarterfinal round on each occasion.
- Kellie (Jolly) Harper had an 11-1 record at the SEC Tournament during her time as a student-athlete at UT with postseason tournament titles in 1996, 1998 and 1999. The only loss was in the 1997 semifinals.

# SEC TOURNAMENT EXPERIENCE

- Tennessee has seven active players possessing experience in the SEC Tournament, including Tess Darby. Jordan Horston, Brooklynn Miles, Sara Puckett, Karoline Striplin, Jordan Walker and Kaiya Wynn.
- · Tamari Key and Jessie Rennie also have experience but are inactive
- · This marks the first SEC Tournament for four Lady Vols, including Edie Darby, Jasmine Franklin, Justine Pissott and Jasmine Powell, though Franklin and Powell have league tourney experience from their time at Missouri State and Minnesota, respectively.
- · Two Lady Vols have been to the SEC Tournament with other teams, including Jillian Hollingshead with Georgia and Rickea Jackson with Mississippi State.
- Jackson saw action in the SEC event in 2019-20 and 2020-21, while Hollingshead did not play in last year's tourney in Nashville due to injury.
- Jackson made the SEC All-Tournament Team as a freshman in 2019-20 at MSU.
- Jordan Horston didn't play in last year's event due to injury, but she tallied 24 as a freshman vs. Kentucky in the semifinals and put up 12 and 11 vs. Ole Miss and South Carolina, respectively, as a sophomore at UT.
- Lady Vol junior Tess Darby scored 12 points vs. Alabama in the 2022 quarterfinals, while Jordan Walker had 11 vs. South Carolina in the 2021 semifinals.

# **BACK IN GREENVILLE**

- This marks the sixth time Greenville has played host to the SEC Tournament
- UT stands at 6-4 in games played in the city after beat-

# LADY VOL POINTS OF PRIDE

- THE ONLY TEAM IN ALL 40: Tennessee is the only women's basketball program to compete in all 40 NCAA Tournaments. Kellie Harper guided the Lady Vols to the 2022 and 2021 tourneys and had the team in position in 2020 before the COVID-19 pandemic forced the cancellation of the event.
- WINNINGEST PROGRAM: The Lady Vols have the most all-time wins by a women's basketball program in NCAA Division I history, standing at 1,446-370 through the Kentucky game.
- WNBA FEEDER PROGRAM: Rae Burrell became the 44th Lady Vol to be drafted and the 19th first-rounder in the WNBA Draft, going ninth to Los Angeles in 2022.
- HALL OF FAMERS: Tennessee has 10 former players, two former coaches and three former administrators enshrined in the Women's Basketball Hall of Fame. Pat Summitt and Tamika Catchings also are members of the Naismith Memorial Basketball of Fame.
- 100 PERCENT GRAD. RATE: Every Lady Vol who has completed her eligibility at UT (146) has gotten a degree and earned the right to sign the "Graduation Pole" in the locker room.
- UT-BEST SEC HONOR ROLL TALLY: The Lady Vols put a program-best 12 (of 14) student-athletes on the 2021-22 SEC Academic Honor Roll last season. That came after they had eight in 2019-20 and nine in 2020-21.

# **LADY VOLS OFF THE COURT**

- · Lady Vols Tess Darby and Marta Suárez participated in the year-long VOLeaders program focused on leadership development and capped it off with a summer service trip to the East African nation of Rwanda.
- · Jordan Walker took part in the 2022 WBCA "So You Want To Be A Coach" program in Minneapolis along with former teammate Keyen Green.
- · Tamari Key traveled to Birmingham for the second year in a row to represent women's basketball at the SEC Student-Athlete Leadership Council, which gives a voice to representatives from every sport sponsored by the league.
- The team spent a week of service during the summer and also resumed its participation in the Knoxville Hoops For Hope event that brings awareness to those affected with Down

# **SEC PRESEASON POLLS**

1. South Carolina 2.Tennessee

2.Tennessee
3. LSU
4. Arkansas
5. Ole Miss
6. Florida
7. Kentucky
8. Mississippi State
9. Georgia
10. Alabama
11. Texas A&M
12. Missouri
13. Auburn
14. Vanderbilt

# SEC COACHES

1. South Carolina 2. Tennessee

4. Alabama T5. Arkansas T5. Mississippi State

7. Florida 8. Ole Miss 9. Georgia

10. Kentucky 11. Texas A&M 12. Missouri

13. Auburn 14. Vanderbilt

- ing Ole Miss (77-72) and falling to South Carolina (67-52) in the semifinals in 2021.
- Kellie Harper is 2-2 as a head coach in SEC Tourney games played at Bon Secours Wellness Arena.
- No. 2 seed Tennessee defeated #1 seed LSU in the tourney title game, 67-56, on March 6, 2005, the first time the event was held in Greenville.
- Shyra Ely was named the SEC Tournament MVP that year, while Shanna Zolman and Brittany Jackson joined her on the all-tournament team.
- UT beat Auburn in the second round (64-54) and Vanderbilt in the semifinals (76-73) that year.

# **SHEILA FROST IS UT'S '23 SEC LEGEND**

- The SEC announced its 2023 Class of Women's Legends, and UT is represented by former basketball standout Sheila Frost, who played for the Lady Vols from 1985-89.
- This year's class is being honored at the 2023 SEC Women's Tournament, March 1-5 in Greenville, S.C.
- Frost, a 6-foot-4 center from Pulaski, Tenn., averaged double figures in points all four years of her career and was a three-time All-SEC First Team selection in 1987, 1988 and 1989. She also was a member of the 1989 NCAA All-Final Four and SEC All-Tournament Teams and a three-time NCAA All-Regional choice in 1986 (Mideast), 1987 (Mideast) and 1989 (East).
- Frost remains No. 10 all-time in career points, with 1,790, and No. 5 in career rebounds with 1,043. She was the first of only six Lady Vols in history to hit 1,000 in each category.
- In other career categories, Frost remains No. 3 in blocks (249), No. 4 in field goal percentage (59.1), No. 5 in field goals (754), No. 5 in career blocks average (1.80) and No. 9 in double-doubles (30) while representing her home state in 138 contests.

# **TENNESSEE IN SEC PLAY**

- UT is 438-97 (.819) in SEC regular-season games through the 2022-23 campaign, winning league bests of 18 regular-season championships and 17 SEC tourney titles through the years.
- Tennessee Head Coach Kellie Harper is 43-18 in SEC games through the Kentucky contest, including 13-3 (3rd place) in 2022-23, and is 3-3 all-time in SEC

Tournament play

- UT tied for third in 2019-20 and finished third outright in 2020-21, 2021-22 and 2022-23, marking its best back-to-back-to-back-to-back outcomes in SEC play since taking second in 2011-12, first in 2012-13, second in 2013-14 and first in 2014-15.
- The Lady Vols were picked second in the 2022-23 SEC Preseason Media & Coaches Polls, marking their best positions since 2015-16 and 2016-17, respectively.

### **WINNING 20 FOR THE 46TH TIME**

- Tennessee has reached the 20-win plateau for the 46th time, dating back to 1974.
- This marks Tennessee's third 20-win season in Kellie Harper's four years as head coach (10th in her career), with the 2020-21 total of 17 wins impacted by several COVID-related game cancelations that no doubt would have pushed the Lady Vols to 20 victories.

# **UT IN ESPN WOMEN'S BRACKETOLOGY**

As of the Feb. 27 edition of Women's Bracketology, the Lady Vols are projected by Charlie Creme to receive a No. 5 seed and are slated to face No. 12 South Dakota State in the opening round of the Seattle 3 Regional at Chapel Hill, N.C. The winner would advance to face the winner of No. 4 North Carolina vs. No. 13 Green Bay in the second round.

# HIGH-SCORING DYNAMIC ALL-SEC DUO

- Rickea Jackson and Jordan Horston provide Tennessee with a pair of dynamic players who appear as top-10 picks in most mock WNBA Drafts.
- Both players were named to the 2023 Coaches All-SEC First Team, released on Tuesday.
- Jackson paces Tennessee with 18.9 ppg. and chips in 6.0 rpg. in all games, while tallying 21.4 ppg. and 6.4 in league play.
- Horston is second in scoring at 15.2 ppg. and leads UT in rebounding at 6.9 in all games while posting 13.9 ppg. and 7.5 rpg. vs. SEC foes.
- Jackson and Horston have combined for 30 or more points in 19 games, including all but three SEC contests, and have produced 40 points on six occasions.
- Jackson has 14 20-point scoring efforts to her credit this season, while Horston has six.

- Horston has carded seven double-doubles this season, while Jackson has produced three.
- Jackson has hit double-figure point totals in 27 of her 29 games, while Horston has fired in 10 or more points in 24 of 29 games completed.

# **ONLY ONE PAIR PRODUCING BETTER STATS**

- Rickea Jackson (18.9, 6.0) and Jordan Horston (15.2, 6.9) are one of only two duos producing at least 15.0 points and 6.0 rebounds per game.
- The other tandem is lowa's Caitlin Clark (27.2, 7.4) and Monika Czinano (17.2, 6.5) through games of Feb. 28.

# TWO OF UT'S BEST-EVER AT SCORING 20+

- Jordan Horston (15) and Rickea Jackson (14) are No. 8 and tied for ninth in career 20-point games at UT.
- The top seven are Chamique Holdsclaw (83), Bridgette Gordon (58), Candace Parker (48), Tamika Catchings (27), Rennia Davis (23), Diamond DeShields (21), Meighan Simmons (20). Jackson is tied with Shelia Collins and Tanya Haave at 14 each.
- Jackson's 14 this season are tied as the ninth best single-season total in school history.
- Only Chamique Holdsclaw (28, 24, 20), Candace Parker (21, 17), Bridgette Gordon (20, 18) and Tamika Catchings (18) have more in a single season. Jackson is knotted with Shelia Collins (14) and Tanya Haave (14).
- Jackson has the eighth-highest winning percentage all-time among Lady Vols in games in which she's scored 20, with Tennessee 12-2 (.857) in those contests.

### JORDAN IS A DOUBLY GOOD GUARD

- Jordan Horston has produced 20 career double-doubles, recording the most of any pure guard in Lady Vol history. She has seven of those in 2022-23.
- Only four other UT guards have had five or more double-doubles in a career, including Shelia Collins (15), Diamond DeShields (7), Semeka Randall (7) and Tasha Butts (6).

# **JACKSON IN CHERYL MILLER TOP FIVE**

- Rickea Jackson was named on March 1 as one of five finalists for the Cheryl Miller Award.
- On Feb. 7, Rickea Jackson and Jordan Horston were

# NATIONAL POLLS

# ASSOCIATED PRESS POLL Updated: Feb. 27, 2023

Rank	School	Record	Points
1	South Carolina (28)	29-0	700
2	Indiana	26-2	650
3	Utah	25-3	599
4	LSU	27-1	590
5	Maryland	24-5	588
6	Stanford	27-4	587
7	lowa	23-6	560_
8	Virginia Tech	24-4	497
9	UConn	25-5	484
10	Notre Dame	24-4	481
<u>11                                   </u>	Villanova	25-5	378
12	Texas	22-7	355_
13	Duke	24-5	347
14	Ohio State	23-6	331_
15	Gonzaga	27-3	282
16	Oklahoma	22-5	273
17	Michigan	21-8	202
18	North Carolina	20-9	183
19	UCLA	22-8	181
20	Colorado	22-7	174_
21	Arizona	21-8	144
22	UNLV	27-2	122
23	Iowa State	18-8	115
24	Middle Tennessee	23-4	58_
25	South Florida	25-5	42

Others receiving votes: Creighton 34, Tennessee 31, Florida State 24, Oklahoma State 18, Florida Gulf Coast 13, Ole Miss 13, South Dakota State 10, USC 10, Toledo 8, Louisville 8, Illinois 5, NC State 3

# **USA TODAY COACHES' POLL**

**Updated:** Feb. 28, 2023

Dank School

Rank	School	Record	Points
1	South Carolina (32)	29-0	800
2	Indiana	26-2	738
3	LSU	27-1	731
4	Utah	26-3	690
5	Stanford	27-4	671
6	Maryland	24-5	634
7	lowa	23-6	615
8	Virginia Tech	24-4	573
9	UConn	26-5	562
10	Notre Dame	24-4	533
11	Villanova	26-5	441
12	Duke	24-5	405
13	Oklahoma	22-5	403
14	Ohio State	23-6	391
<u>15</u>	Gonzaga	27-3	338
16	UCLA	22-8	269
<u>17</u>	Texas	22-8	225
18	Michigan	21-8	213
<u>19</u>	North Carolina	20-9	212
20	Arizona	21-8	207
21	Colorado	23-7	163
22	South Florida	25-5	151
23	Iowa State	18-8	142
24	Florida Gulf Coast	28-3	93
25	UNLV	27-2	88

Others receiving votes: Middle Tennessee 29, NC State 21, USC 21, Tennessee 10, Baylor 9, Ole Miss 9, South Dakota State 7, Florida State 3, Oregon 1, UMass 1, Louisville 1

# TRACKING TENNESSEE IN THE POLLS (2022-23)

Wk	AP/Coach	Games Record This W	eek
017/026	5/4 (Pre)	W-Carson-Newman (Exh.)	
N7/8	5/4 *	L-No. 14/15 Ohio St., W vs. UMass	1-1
N14/	11/4	L-#12/11 Indiana	0-1
N14/15	11/12	W-Rutgers, vs. L-RV/RV UCLA	1-1
N21/	23/12	L-RV/RV Gonzaga	0-1
N21/22	23/24	W-vs. Colorado, W-vs. Eastern Kentucky	2-0
N28/29	RV/RV	L-vs. #9/9 Va. Tech	0-1
D5/6	NR/RV	W-vs. Chattanooga, W-vs. Wright St.	2-0
D12/13	NR/NR	W-vs. UCF, L-@#2/2 Stanford	1-1
D19/20	NR/NR	N/A	
D26/27	NR/NR	W-vs. Wofford, W@NR/RV Fla., W-vs. RV/NR Ala.	3-0
J2/3	RV/NR	W-vs. Miss. St., W-@Vanderbilt	2-0
J9/10	NR/RV	W-@Texas A&M, vs. W-NR/RV Georgia	2-0
J16/17	RV/RV	W-vs. Florida, W-@Missouri	2-0
J23/24	RV/RV	L-vs. #5/4 UConn	0-1
J30/31	RV/RV	L-@#4/3 LSU, vs. W-Ole Miss	1-1
F6/7	RV/RV	L-@Miss. State, vs. W-Vanderbilt	1-1
F13/14	RV/NR	W-@Arkansas, vs. W-Auburn	2-0
F20/21	RV/NR	L-vs. #1/1 South Carolina, W-@Kentucky	1-1
F27/28	RV/RV	Alabama or Kentucky	
* No poll u	ndato		

\* No poll update

- named to the Jersey Mike's Naismith Trophy Women's Midseason Team.
- On Feb. 1, the Naismith Basketball Hall of Fame and the Women's Basketball Coaches Association (WBCA) announced the top 10 candidates for the 2023 Cheryl Miller Award, and Tennessee's Rickea Jackson is among those in consideration.
- On Jan. 4, the Los Angeles Athletic Club announced the John R. Wooden Award® presented by Wendy's® Midseason Top 25 Watch List, and Lady Vol Jordan Horston was among the players included.

# A UT-BEST FIVE 1,000-POINT SCORERS

- Tennessee has a Lady Vol record five 1,000-point scorers on this year's team.
- The quartet includes Rickea Jackson (1,634), Jordan Horston (1,340), Jordan Walker (1,317), Jasmine Franklin (1,265) and Jasmine Powell (1,018), who joined the club on Feb. 16 at Arkansas when she hit the first three of her 10 points on the evening.
- Tamari Key, who would have made it six, ended her year in December at 881 due to a medical condition.
- The most 1,000-point scorers UT ever had on a roster previously was four in 2014-15: Bashaara Graves (1,169), Ariel Massengale (1,161), Cierra Burdick (1,072) and Isabelle Harrison (1,071). That team finished 30-6 (15-1 SEC, 1st) and made it to the NCAA Elite 8.
- UT now has three or more 1,000-point scorers at season's end on 13 occasions
- This season marks the ninth time with two or more 1,000-point scorers on the roster entering the season, but it is the first time in program history Tennessee featured three 1K performers at the outset (Franklin, Jackson, Walker).

# DIME-DROPPIN' TRIO

- Tennessee has a trio of guards tallying 90+ assists and averaging 3.0 assists per game or better.
- Jordan Horston, Jordan Walker and Jasmine Powell all card a 3.3 average.
- In league games, Walker ranks No. 4 in the SEC at 3.94, while Horston is No. 7 at 3.73 apg. and Powell is No. 8 at 3.19.
- Powell (103), Walker (102), and Horston (96) are trying to give UT its first trio of players with 100+ assists since Shanna Zolman (114), Alexis Hornbuckle (113) and Candace Parker (103) did that in 2005-06.
- Powell carded her third eight-assist contest of the year, dishing that total to match her previous season-best efforts vs. Auburn on Feb. 19 and Rutgers on Nov. 19.
- Walker matched her season high with eight assists vs. Vanderbilt on Feb. 12. She previously had eight assists vs. Texas A&M and Georgia on Jan. 12 and 15.
- Horston has the top total by a Lady Vol this season with nine vs. Alabama on Jan. 1.

# **UT AMONG THE BEST ON THE BOARDS**

- Through three contests in 2022-23, UT was barely out-rebounding opponents (39.3-38.0). That margin now stands at +10.3 (43.2-32.9), out-boarding foes in 24 of 31 games, including 22 of the past 26.
- Tennessee is averaging 44.2 rebounds per game over the past five contests.
- UT now ranks No. 9 nationally and No. 3 in the SEC in rebound margin (10.3).
- UT is No. 12 nationally and No. 3 in the SEC in rebounds per game at 43.23.
- The Big Orange women are No. 15 in the NCAA and No. 3 in the SEC for offensive boards per game (15.1).
- UT's 59 rebounds vs. Arkansas on Feb. 16 marked the sixth time it corralled 50+ this season.
- The 59 vs. Arkansas were the most vs. an SEC foe since UT had 62 vs. the Razorbacks last season.
- The Lady Vols' season-high rebounding total of 62 came vs. Eastern Kentucky on Nov. 27.
- Tennessee allowed only 15 rebounds to Wright State on Dec. 11, which is second in UT history only to the 13 grabbed by Puerto Rico-Mayaguez on 11/29/02 and tied with the 15 by Ole Miss on 2/24/11.

# **DOING THE DIRTY WORK**

- UT has taken 32 charges through 31 games to easily surpass its Kellie Harper-era high from a year ago.
- The Lady Vols finished with 21 in 2021-22, eight in 2020-21 and 19 in 2019-20.

- Tennessee took two charges vs. South Carolina on Feb. 23, including from Rickea Jackson and Karoline Striplin.
- Tennessee had a season-high four vs. Georgia (Walker-2, Franklin-1, Horston-1).
- Jordan Walker (14) leads the way, followed by Jasmine Franklin (7), Jordan Horston (5), Rickea Jackson (3), Karoline Striplin (2), Kaiya Wynn (1) and Marta Suárez (1).

# **PUTTING UP 20+ POINTS IN A QUARTER**

- For three games in a row (Vandy, Arkansas and Auburn), Tennessee tallied at least 20 points in three of four quarters.
- UT opened with 20 vs. Auburn and notched 21 and 23 in the final two frames on Feb. 19.
- After missing doing so vs. South Carolina, the Lady Vols resumed the practice vs. Kentucky, scoring 25, 20 and 23 on the Wildcats in the first three stanzas.
- Tennessee has tallied 20 or more in 54 of 124 quarters.
- Included in that tally, the Lady Vols had four quarters where they racked up 30+, hanging 30 in the second and third frames vs. Rutgers, 33 in the first period vs. Eastern Kentucky and 34 in third vs. UCF.
- UT had four quarters of 20+ totals vs. Wright State (20/24/27/2) and UCF (20/21/34/24).
- Tennessee has posted three quarters of 20+ on nine occasions, including vs. SEC opponents Florida, Alabama, Vanderbilt (home), Arkansas, Auburn and Kentucky, as well as non-conference foes Rutgers, Eastern Kentucky and Wofford.

# **THIRD FRAME OFFENSIVE SURGES**

- With 28 points against Vanderbilt on Feb. 12, the third quarter was UT's highest scoring period of play vs. an opponent for the 16th time in 2022-23.
- UT shot 73.3 percent from the floor (11-15), 100 percent on threes (2-2) and 100 percent on free throws (4-4) vs. the Commodores.
- The Lady Vols have scored 20+ points in the third quarter on 19 occasions this season, including nine times in SEC play. On ten of those occasions (4 vs. SEC foes), UT tallied 25 points or more in the period, including two with 30 points or more.
- Tennessee is averaging 21.1 ppg. in the third quarter in SEC games and 21.3 in all contests.
- Tennessee's 34 points in the third period vs. UCF on Dec. 14 tied for seventh all-time for most points in a quarter in program history.
- The Lady Vols shot 57.9 percent from the floor, going 11 of 19 and hitting five of seven beyond the arc in that frame vs. the Knights.
- That effort followed up a third period the previous game vs. Wright State in which they shot 84.6 on 11 of 13 field goal marksmanship to tally 27 points.

# **UT KNOCKING DOWN SHOTS**

- Tennessee is shooting 45.0 percent in all games, which stands above last season's 41.4 accuracy despite playing arguably the nation's toughest schedule.
- UT is shooting 45.1 percent from the field in league games to rank second in 2022-23.
- Rickea Jackson (57.4) is Tennessee's top shooter in league play, ranking first in the SEC in percentage, while Horston is 12th (41.3).
- In all games, Jackson is fourth in the SEC at 55.6 pct., while Horston is 10th (43.5).
- A 59.4 percent shooting effort vs. Wright State was Tennessee's best since hitting at a 61.7 clip vs. Liberty on 3/16/18 in the NCAA First Round.
- UT recorded a school-record 84.6 shooting percentage for a quarter in the third frame vs. Wright State.

# **UT OFFENSE SHIFTING INTO A HIGHER GEAR**

- Over its past five games, Tennessee is averaging 79.8 points per game, 86 vs. Vanderbilt, 87 at Arkansas, 83 vs. Auburn, 60 vs. South Carolina and 83 at Kentucky.
- · UT tied a season high with 26 points vs. UK.
- UT is No. 3 in scoring in league games at 76.50 this season behind South Carolina (80.00) and LSU (77.25).
- Rickea Jackson is averaging 23.0 ppg. and 6.4 rpg. while shooting 62.2 percent from the field and 72.4 percent from the free throw line over the last five.
- Jordan Horston (14.2 ppg., 8.8 rpg.) and Tess Darby (10.0) are also in double figures for points during that span, with Jillian Hollingshead (7.4 ppg., 5.6 rpg.) and

# **ABOUT THE OPPONENT**

# SERIES VS. ALABAMA UT LEADS, 54-8

# **UT/UA NOTES**

- Against the Crimson Tide, UT is 25-1 in games played in Knoxville, 19-4 in Tuscaloosa and 10-3 at neutral sites for a 54-8 series record.
- Kellie Harper is 6-3 vs. Alabama as a head coach, forging a 1-1 mark vs. the Tide while at NC State, a 0-1 record as Missouri State's coach and a 5-1 advantage at Tennessee.
- Harper (then Kellie Jolly) was 7-0 vs. Bama as a player at UT.
- Alabama director of operations Brian Johnson is a 2016 UT graduate who served as a Lady Vol manager for four seasons.

# A LOOK AT THE CRIMSON TIDE

- Graduate guard Brittany Davis paces UA at 17.6 ppg. & 7.1 rpg.
- She has six teammates averaging between 9.2 and 6.8 ppg.
- Alabama ranks No. 28 in the NCAA NET ratings.
- UA is No. 7 in three-point field goal percentage at 38.1 and No. 11 in the NCAA in 3-pointers per game at 8.9 (258 total).
- Aaliyah Nye is sixth nationally in three-point field goal percentage at 45.4 percent.

# **LAST TIME WE MET**

- Tennessee never trailed in cruising to an 89-76 victory over #RV/NR Alabama in front of a crowd of 8,214 in Thompson-Boling Arena on Jan. 1, 2023, to record the women's basketball program's 500th win in the 36th year of the venue.
- The Lady Vols (10-6, 2-0 SEC) shot 54 percent on the day with four players landing in double figures and three setting new season highs.
- Senior Rickea Jackson was the top scorer for UT with 22 on the day, while junior Tess Darby, sophomore Jillian Hollingshead and graduate Jordan Walker all posted season bests with 16, 15 and 15, respectively.
- Senior Jordan Horston narrowly missed a double-double with nine points and a career-high-tying nine assists.
- Megan Abrams was the leading scorer for UA (12-3, 1-1 SEC) with a game-high 24 points, and Loyal McQueen was close behind with 21.

# SERIES VS. KENTUCKY UT LEADS, 58-16

# **UT/UK NOTES**

- Tennessee is 0-2 vs. Kentucky at neutral sites and 9-2 in postseason tournament games.
- After winning on Sunday, UT is now 22-10 vs. Kentucky in Lexington, including 21-8 all-time at Memorial Coliseum and 1-2 in Rupp Arena.
- UT picked up its first win in Lexington since 2017 and first victory at Memorial since 2015.
- The Lady Vols own a 26-4 mark against UK in Knoxville and are 58-16 in all games.
- UT is 3-1 in overtime games vs. Kentucky, including 3-0 in Lexington and 0-1 in Knoxville, with the last OT contest coming in 1994.
- UT has faced only one other team as many times as the Wildcats Vanderbilt in 88 meetings.
- Kellie Harper is 3-4 all-time vs. Kentucky, but she is 3-2 head-to-head vs. Kyra Elzy.

# A LOOK AT THE WILDCATS

- UK is led in scoring by Robyn Benton (16.8), Jada Walker (12.6) and Maddie Scherr (11.3).
- The Wildcats have three players with 22 three-pointers or more, including Benton's 42.
- Kentucky forces 20.43 turnovers per contest to rank No. 17 nationally.

(Continued on page 6)

# **LAST TIME WE MET**

- The Lady Vols cruised to an 83-63 victory over Kentucky to wrap up the regular season on Sunday in Memorial Coliseum.
- Tennessee (21-10, 13-3 SEC), which picked up its first win in Lexington since 2017 and first victory at Memorial since 2015, finished with its highest conference win total since going 15-1 in 2014-15. The Big Orange closed the regular season winning four of their last five.
- Senior Rickea Jackson was the top scorer for UT with 21 points and seven rebounds. Sophomore Jillian Hollingshead had a strong outing with 15 points on 88-percent shooting from the floor, and sophomore Karoline Striplin and graduate Jordan Walker were also in double figures, finishing with 12 and 10, respectively. Senior Jasmine Powell led the team in assists, dishing out a season-high-tying eight.
- Maddie Scherr turned in a game-high 27 points to lead UK (10-18, 2-14 SEC), while Robyn Benton managed 17 and Jada Walker posted 10 on the day

- Karoline Striplin (7.4 ppg., 4.2 rpg.) right behind them.
- Darby is hitting 52 percent (12-23) from beyond the arc and 100 percent (4-4) at the charity stripe.
- · Jordan Walker and Jasmine Powell are dishing out 4.8 and 4.6 assists per game during that stretch.
- UT is +13.0 in rebounding (44.2 to 31.2), including a 66-53 advantage on the offensive glass.
- · For the season, Tennessee is averaging 77.2 points per game to rank No. 22 nationally and No. 3 in the SEC after putting up 70.1 a year ago (72nd/8th).
- The Lady Vols are producing 78.0 ppg. over the past 22 contests, despite losing Tamari Key.

# KEEPING THE POINTS IN THE PAINT COMING

- Tennessee has won the points in the paint speciality stats category in 22 of 31 games.
- · It has managed to do so in 14 of the past 22 contests without the services of 6-foot-6 Tamari Key.
- For the season, UT is outscoring foes in the lane by a 39.4 to 27.6 average (+11.8).
- The Lady Vols have won this category by at least 20 points 10 times.

# **HOME SWEET HOME/500 WINS AT T-BA**

- This is the 36th season that the Tennessee women's and men's basketball teams have called Thompson-Boling Arena home, and the Lady Vols own a remarkable 506-56 record (.900) in the mammoth venue.
- The 500th win came on Jan. 1, 2023, via an 89-76 vic-

# tory over Alabama.

- The Lady Vols have built a combined 659-80 (.892) home mark in contests played at Thompson-Boling Arena, Stokely Athletics Center and Alumni Gym.
- Kellie Harper is 55-11 overall, 28-6 vs. non-conference foes and 26-5 in SEC play in games played on The Summitt through the South Carolina game.

# **ROCKY TOP LOVES SOME HOOPS**

- Through games of Feb. 28, Tennessee easily ranks No. 1 nationally in total combined men's and women's basketball attendance at 451,142.
- The Vols have welcomed 300,496 fans, while the Lady Vols have had 150,646 attending.
- The Lady Vols are averaging 8,369 fans per game to rank seventh in women's basketball in 2022-23.
- Crowds have increased from 2021-22, when the UT women finished No. 8 nationally at 7,477.

### **TENNESSEE RECEIVING VOTES IN AP POLL**

- UT is receiving votes in both polls but has not been ranked in either since the Nov. 21 and 22 editions.
- The Lady Vols began the year at No. 5 in the AP Poll and No. 4 in the USA TODAY Coaches Poll before a treacherous early-season slate resulted in losses that eventually dropped the Big Orange out of the top 25. See "Tracking Tennessee In The Polls" on page four.

# A RECORD SEVEN SENIORS HONORED

- Tennessee seniors Jasmine Franklin (Fayetteville, Ark.), Jordan Horston (Columbus, Ohio), Rickea Jackson (Detroit, Mich.), Tamari Key (Cary, N.C.), Jasmine Powell (Detroit, Mich.), Jessie Rennie (Bendigo, Australia) and Jordan Walker (Muskegon, Mich.) were recognized before the Auburn game.
- Five (in 2011-12, 2007-08, 1983-84 and 1974-75) was the previous high for seniors honored.
- · Due to an extra season of eligibility being made available to those losing a year during the COVID-19 pandemic, several members of the class have the option to return for the 2023-24 season.
- · Horston, Key and Rennie arrived for Kellie Harper's first season as head coach in 2019-20 and comprise her first four-year class at Tennessee. All three would have a "COVID year" remaining.
- · Walker is in her third season at UT after spending three (and playing two) at Western Michigan. Her eligibility will be exhausted.
- Franklin, Jackson and Powell are in their first season at UT after transferring from Missouri State, Mississippi State and Minnesota, respectively. Only Franklin will have completed her eligibility at season's end.
- Franklin, Horston, Jackson, Powell and Walker are 1,000-point scorers during their careers, giving Tennessee its first-ever roster with five 1K players. Key would have made it six if not for the medical condition which ended her season in December.
- · During her time at MSU and UT, Franklin also pulled down more than 1,000 rebounds.
- Horston is one of only four all-time players at Tennessee with 1,000 points, 500 rebounds and 400 assists and has more double-doubles (19) than any other true guard in program history.
- · She also ranks 31st on the school's all-time scoring list (1,321), stands seventh in career assists per game (4.03) and tallied a 9.4 rebound average as a junior that tied for the sixth-best in UT annals.
- · Key is the school's record-holder for most blocks in a career (295) and season (119) and most career triple-doubles (2). She also is fourth in career field goal percentage (.593).

# RICKEA AND JORDY DAZZLE ON SENIOR DAY

- Rickea Jackson and Jordan Horston were UT's top scorers, finishing with 27 and 19, respectively, to produce 46 of UT's 83 points vs. Auburn on Feb. 19.
- Twenty-two of those points came in the fourth quarter and were crucial to securing the victory.
- One of the two has now led Tennessee in scoring in 27 of 30 games this season through South Carolina.

# **KEEPING FOES UNDER 70 AND 40**

The Lady Vols have held 18 of 31 opponents this year to fewer than 70 points. UT is 16-1 when it does that.

# LADY VOL GAME-BY-GAME STARTERS IN 2022-23

OPPONENT	1	2	3	4	5
Ohio State	F-Jackson	C-Key	G-Horston	G-Walker	G-Powell
UMass	F-Jackson	C-Key	G-Horston	G-Walker	G-Powell
Indiana	F-Jackson	C-Key	G/F-Darby	G-Walker	G-Powell
Rutgers	F-Jackson	C-Key	G/F-Darby	G-Horston	G-Powell
UCLA	F-Jackson	C-Key	G/F-Darby	G-Horston	G-Powell
Gonzaga	F-Jackson	C-Key	G/F-Darby	G-Horston	G-Powell
Colorado	F-Jackson	C-Key	G/F-Darby	G-Horston	G-Powell
Eastern Kentucky	F-Jackson	C-Key	G/F-Darby	G-Horston	G-Powell
Virginia Tech	F-Puckett	_ C-Key	G/F-Darby	G-Horston	G-Powell
Chattanooga	F-Puckett	F-Striplin	G/F-Darby	G-Horston	G-Powell
Wright State	F-Puckett	F-Striplin	G/F-Darby	G-Horston	G-Walker
UCF	F-Puckett	F-Striplin	G/F-Darby	G-Horston	G-Walker
Stanford	F-Puckett	F-Striplin	G/F-Darby	G-Horston	G-Walker
Wofford	F-Puckett	F-Striplin	G/F-Darby	G-Horston	G-Walker
Florida	F-Puckett	F-Striplin	G/F-Darby	G-Horston	G-Walker
Alabama	F-Puckett	F-Striplin	G/F-Darby	G-Horston	G-Walker
Mississippi State	F-Puckett	F-Striplin	G/F-Darby	G-Horston	G-Walker
Vanderbilt	F-Puckett	F-Striplin	G/F-Darby	G-Horston	G-Walker
Texas A&M	F-Puckett F-Puckett	F-Striplin	G/F-Darby	G-Horston	G-Walker G-Walker
Georgia Florida	F-Puckett	F-Striplin	G/F-Darby	G-Horston G-Horston	G-Walker
Missouri	F-Puckett	F-Striplin F-Striplin	G/F-Darby F-Jackson	G/F-Darby	G-Walker
UConn	F-Puckett	F-Striplin	F-Jackson	G/F-Darby G/F-Darby	G-Walker
LSU	F-Striplin	F-Jackson	G/F-Darby	G-Horston	G-Walker
Ole Miss	F-Striplin	F-Jackson	G/F-Darby	G-Horston	G-Walker
Mississippi State	F-Striplin	F-Jackson	G/F-Darby	G-Horston	G-Walker
Vanderbilt	F-Striplin	F-Jackson	G/F-Darby	G-Horston	G-Walker
Arkansas	F-Striplin	F-Jackson	G/F-Darby	G-Horston	G-Walker
Auburn	F-Striplin	F-Jackson	G/F-Darby	G-Powell	G-Walker
South Carolina	F-Striplin	F-Jackson	G/F-Darby	G-Horston	G-Walker
Kentucky	F-Striplin	F-Jackson	G/F-Darby	G-Horston	G-Walker
recitacity	i Stripiili	1 Juckson	C/ L Durby	5 110131011	O Walker

# **BREAKING IT DOWN**

# 2022-23 TENNESSEE LINEUP COMBINATIONS

Gms.	Rec.	Lineup
1-2	1-1	Jackson-Key-Horston-Walker-Powell
3	0-1	Jackson-Key-Darby-Walker-Powell
4-8	3-2	Jackson-Key-Darby-Horston-Powell
9	0-1	Puckett-Key-Darby-Horston-Powell
10	1-0	Puckett-Striplin-Darby-Horston-Powell
11-21	10-1	Puckett-Striplin-Darby-Horston-Walker
22-23	1-1	Puckett-Striplin-Jackson-Darby-Walker
24-28, 30-31	4-4	Striplin-Jackson-Darby-Horston-Walker
29	1-0	Striplin-Jackson-Darby-Powell-Walker

# OFFENSIVE OPPORTUNITIES

Tennessee shooting from the field (all games): 20%FG: N/A
20%FG: N/A
30%FG: 394 (UCONN), 393 (IND), 387 (UF2, MSU2), 385 (UCLA), 367 (SC), 365 (STAN), 362 (OM), 333 (VT)
40%FG: 493 (VU2), 483 (OSU, UFI, MU), 481 (CU), 471 (VUI), 468 (UCF), 466 (UTC), 463 (ARK), 463 (WOF), 434 (MSUI), 429 (UGA), 419 (UMA), 417 (GU), 413 (A&M), 409 (LSU)
50%FG: 594 (WSU), 381 (UK), .560 (AU), .537 (ALA), .531 (RU), .524 (EKU)

**DEE -- FENSE**Opponents shooting from the field (all games):

Opponents shooting from the field (all games):
10%FG: N/A
20%FG: 279 (WOF)
30%FG: 329 (A&M & UGA), .304 (UTC), .308 (UMA), .315 (CU), .322 (VU2), .328 (UF2), .339 (RU), .343 (UCF), .351 (VT), .356 (ARK), .360 (EKU), (WSU), .365 (OM), .369 (UK), .393 (GU)
40%FG: .403 (LSU, SC), .407 (UF1), .422 (STAN), .435 (UCLA & MSU1), .441 (MU), .444 (IND, ALA, AU), .474 (VU1), .478 (MSU2)
50%FG: .508 (OSU), .550 (UCONN)

Leading at the Break (22): EKU (+26), UTC, ARK & UK (+22), RU (+24), WOF (+20), CU & ALA (+16), UGA (+15). WSU (+11), MSUI & VUI (+9), OSU (+8), OM (+7), GU, A&M, UF2 & MU (+6), UMA, UF1 & AU (+5), UCF (+3) Tied at the Break (3): STAN, MSU2, VU2 Trailing at the Break (6): IND (-11), UCLA (-10), LSU (-5), VT, UCONN & SC (-4)

# LADY VOLS BASKETBALL

- The Lady Vols have held 19 of their 31 opponents to 40-percent shooting or below, including nine of 16 SEC regular season foes.
- Five of UT's last 13 SEC foes have failed to reach 60 points, including Vanderbilt (59) on Feb. 12.

### **PLAYER OF THE WEEK AWARDS**

- Senior Jordan Horston was named the Tennessee Sports Writers Association (TSWA) Women's Basketball Player of the Week on Jan. 10.
- Rickea Jackson picked up her first-ever SEC Player of the Week nod and TSWA POTW honor on Jan. 3.

# **ADAPTING TO THE PERSONNEL ON HAND**

- With players missing a combined 48 games, Tennessee has featured nine different starting lineups in 31 contests.
- UT employed the same starting five for 11 games straight games until Missouri on Jan. 22, with Sara Puckett, Karoline Striplin, Tess Darby, Jordan Horston and Jordan Walker posting a team-best 10-1 mark together this season. Horston was out sick vs. Mizzou, ending that group's starting streak.
- The Lady Vols found out on Dec. 8 they'd be without senior center Tamari Key for the rest of the season, after it was announced that testing revealed blood clots in her lungs.
- Key's last game of 2022-23 came on Dec. 4 vs. No. 9/9 (now No. 8/8) Virginia Tech, when she scored 11 points and held the Hokies' 2022 ACC Player of the Year Elizabeth Kitley to six points on 3-of-13 shooting.
- While Key played vs. VT, Rickea Jackson (coach's decision), Jillian Hollingshead (concussion protocol) and Jasmine Franklin (concussion protocol) were unavailable for Kellie Harper when the Lady Vols fell narrowly by a 59-56 count in Knoxville.
- Kellie Harper shared that Marta Suárez would step away from basketball on Jan. 3 after missing the first two SEC games for personal reasons.
- Key (22), Suarez (17), Franklin (2), Jackson (2), Hollingshead (1), Jordan Horston (2), Justine Pissott (1) and Kaiya Wynn (1) all have been out of the lineup. This does not even include Jessie Rennie, who has missed the entire campaign while rehabbing from an offseason knee injury.

# WHAT DOESN'T KILL YOU MAKES YOU STRONGER

- Including South Carolina, Tennessee has played 10 opponents that have appeared in the top 25, including six teams that currently reside in the top 10 of the AP and/or USA TODAY Coaches Polls.
- The Lady Vols met No. 14/14 Ohio State in the opener, No. 2/2 Indiana in game three, No. 19/16 UCLA in game five, No. 15/15 Gonzaga in game six, No. 20/21 Colorado in game seven, No. 8/8 Virginia Tech in game nine, No. 6/5 Stanford in game 13, No. 9/9 UConn in game 23, No. 4/3 LSU in game 24 and No. 1/1 South Carolina in game 30.
- The Big Orange women have faced three teams from the 2022 NCAA Final Four (South Carolina, Stanford, UConn) and missed the opportunity to potentially meet a fourth (Louisville) in the Battle 4 Atlantis.

# SUÁREZ STEPS AWAY FROM BASKETBALL

- Kellie Harper announced on Jan. 3 that redshirt sophomore Marta Suárez will step away from basketball temporarily for personal reasons and return home
- The native of Oviedo, Spain, will remain enrolled at UT and continue her studies remotely.
- The 6-foot-3 guard/forward has averaged 4.9 points and 3.0 rebounds in 2022-23, appearing in 14 games after missing all of the 2021-22 campaign due to injury.
- Suárez had a season high of 10 points on Nov. 19
  vs. Rutgers in the Battle 4 Atlantis and pulled down
  a season best of nine rebounds in 32 minutes vs.
  ninth-ranked Virginia Tech on Dec. 4.

# LOOKING BACK AT THE KENTUCKY GAME

- The Lady Vols cruised to an 83-63 victory over Kentucky to wrap up the regular season on Sunday in Memorial Coliseum.
- Tennessee (21-10, 13-3 SEC), which picked up its first win in Lexington since 2017 and first victory at Memorial since 2015, finished with its highest conference

- win total since going 15-1 in 2014-15. The Big Orange closed the regular season winning four of their last five
- Senior Rickea Jackson was the top scorer for UT with 21 points and seven rebounds. Sophomore Jillian Hollingshead had a strong outing with 15 points on 88-percent shooting from the floor, and sophomore Karoline Striplin and graduate Jordan Walker were also in double figures, finishing with 12 and 10, respectively. Senior Jasmine Powell led the team in assists, dishing out a season-high-tying eight.
- Maddie Scherr turned in a game-high 27 points to lead UK (10-18, 2-14 SEC), while Robyn Benton managed 17, and Jada Walker posted 10 on the day.

# **COUNT ON 'KEA**

- With 21 points at Kentucky, Rickea Jackson logged her sixth straight game with 20+ points, 14th of the season and the 11th in SEC play.
- She also notched her 27th double-digit effort of 2022-23, the 15th time against an SEC opponent.
- She ties Sheila Collins and Tanya Haave at ninth alltime in career (14) and season (14) games of 20+ points.

# STRIPLIN FINDING HER STRIDE

- Karoline Striplin posted her second double-digit outing in as many contests, recording 12 points at Kentucky on Sunday and 11 points against South Carolina the previous Thursday.
- It marks her fourth 10+ performance of the season and third in SEC play.

# **EVERYBODY DISHING**

- Tennessee recorded a season-high-tying 26 assists against Kentucky with eight different Lady Vols contributing at least one.
- UT produced 26 assists on two other occasions this season, first against Eastern Kentucky on Nov. 26 and again against Alabama on Jan. 1.
- The Big Orange has now tallied 20 or more assists eight times this season.

# **HORSTON INTO CAREER ASSISTS TOP 10**

- With her first assist vs. Kentucky, Jordan Horston moved into the Lady Vol career assists top 10.
- She finished the day with six dimes, moving her fouryear tally to 434 and elevating her past Kristen "Ace" Clement (429) into the No. 10 spot on the list.
- Dena Head (439) and Michelle Marciniak (449) are next up the list at No. 9 and No. 8, respectively.

# **SCORING POINTS IN BUNCHES**

- With 83 points in the regular-season finale, the Lady Vols have scored at least 83 in five of their past six contests.
- $\bullet$  During that stretch, UT's average is 81.5 per contest.

# **DROPPING 20 IN MULTIPLE QUARTERS**

- Tennessee turned in three quarters vs. Kentucky on Sunday with 20+ points, marking the fourth time in the past five contests it has done so.
- UT had three periods each vs. Vanderbilt, Arkansas and Auburn where it scored at least 20, and accomplished that feat In the first, second and third vs. the Wildcats on Sunday.

# BIG ORANGE BENCH BUNCH PACKS PUNCH

- Tennessee's reserves are outcoring their opposition 29.4 to 14.5 per game in 2022-23.
- UT's bench has gotten the upper hand in point production in 24 of 31 contests.
- In four different games this season, the Lady Vol bench has produced 50+ points, including 58-17 vs. Eastern Kentucky, 52-15 vs. Wright State, 57-23 vs. UCF and 50-18 vs. Wofford.
- Versus, Florida and Mississippi State, UT won the battle 46-3 and 31-3, respectively, with three being the lowest total by an opponent this season.
- Even against No. 2 Stanford and No. 5 UConn, UT had decisive 27-6 and 38-0 edges in bench points.

# **UT DEFENSE SETS TONE EARLY**

Eight times this season Tennessee has held an opponent to a single-digit point total in the first quarter, in-

# **AN ELITE PROGRAM**

**100 Percent Graduation Rate** 

All-Time Winningest Women's Basketball Program In NCAA History

**Eight NCAA National Championships** 

**40 NCAA Tournament Appearances** 

18 NCAA Final Fours

34 NCAA Elite Eight Appearances

35 NCAA Sweet 16 Appearances

18 SEC Regular-Season Titles

**17 SEC Tournament Championships** 

21 WBCA/Kodak All-Americans

14 U.S. Olympians

12 WBB Hall Of Fame Inductees

51 WNBA Players

44 WNBA Draft Picks

19 WNBA First-Round Picks

3 WNBA No. 1 Picks



# COLLEGE HEAD COACHES With Lady Vol Ties

# FORMER PLAYERS (9)

Jody Adams-Birch, New Mexico State Lauren (Avant) Sumski, Lipscomb Kyra Elzy, Kentucky Alex (Fuller) Simmons, Gardner-Webb Tanya Haave, Metropolitan State Kellie (Jolly) Harper, Tennessee Kara Lawson, Duke Shalon Pillow, Florida A&M Semeka Randall Lay, Winthrop

# **FORMER STAFF MEMBERS (2)**

Angel Elderkin, Appalachian State Heidi VanDerveer, UC San Diego

# LADY VOLS BASKETBALL

# **LADY VOL OLYMPIANS**

# **COACHING STAFF**

Pat Summitt 1976 Montreal Player (Silver) (UT Martin graduate) 1980 Moscow Assistant Coach (Boycott) 1984 Los Angeles Head Coach (Gold)

Nancy Darsch 1984 Los Angeles Assistant Coach (Gold) 1996 Atlanta Assistant Coach (Gold)

Kara Lawson 2020 Tokyo Head Coach 3x3 (Gold) (Head coach at Duke)

### **ATHLETES**

Cindy Brogdon 1976 Montreal (Silver)

Tamika Catchings 2004 Athens (Gold) 2008 Beijing (Gold) 2012 London (Gold) 2016 Rio de Janeiro (Gold)

**Daedra Charles** 1992 Barcelona (Bronze)

Bridgette Gordon 1988 Seoul (Gold)

**Lea Henry** 1984 Los Angeles (Gold)

Chamique Holdsclaw 2000 Sydney (Gold)

**Kara Lawson** 2008 Beijing (Gold)

Nikki McCray 1996 Atlanta (Gold) 2000 Sydney (Gold)

Carla McGhee 1996 Atlanta (Gold)

**Cindy Noble** 1980 Moscow (Boycott) 1984 Los Angeles (Gold)

Candace Parker 2008 Beijing (Gold) 2012 London (Gold)

Jill Rankin 1980 Moscow (Boycott)

Patricia Roberts 1976 Montreal (Silver)

Holly Warlick 1980 Moscow (Boycott)



- cluding five times in SEC play. Most recently Arkansas had nine to UT's 25 in frame one.
- UT did so vs. Vanderbilt (9), Texas A&M (7), Georgia (8) in three straight games from Jan. 8-15 and followed suit vs. Ole Miss (8) on Feb. 2.
- The Lady Vol defense harassed the Rebels into 2-for-17 shooting (11.8 percent) in the period.
- In the Georgia game, the Big Orange didn't allow the Lady Bulldogs to score a field goal until the 2:59 mark.
- The other single digit quarters by opponents came from Colorado (9), Chattanooga (8) and Wofford (4).
- The opening-frame tally by Wofford on Dec. 27 tied the four third-quarter points by Rutgers on Nov. 19 for the lowest by any opponent this season.
- The four by Wofford also ties as the fewest UT has allowed in an opening frame (Georgia, 2/28/16) and ties for the fifth-fewest surrendered in any quarter.

# **COMPLEMENTARY TRIO INSIDE**

- Karoline Striplin, Jasmine Franklin and Jillian Hollingshead have emerged as inside presences as Tennessee attempts to offset the loss of center Tamari Key.
- Kellie Harper cites their respective attributes of strength, quickness and size to match up with foes.
- Hollingshead is producing 6.8 ppg. and 5.2 rpg. in SEC play, while Striplin is at 5.4 ppg. and 3.4 rpg. and Franklin is tallying 4.6 ppg. and 3.4 rpg.

# **SCORING DEPTH AND RANGE**

- Tess Darby, Jillian Hollingshead and Jordan Walker have upped their offense over the last 22 games, averaging 8.5 ppg., 6.8 ppg and 6.0 ppg., respectively, to rank third, fourth and fifth for UT during that span.
- Darby has scored in double figures in nine of her past 18 games and just missed in the first meeting with Vandy (nine).
- That spurt has bumped Darby's scoring average in SEC play to 9.2 ppg., ranking her third on the team.
- Darby leads UT from beyond the arc at 41.1 percent (60-145) in all games and at 40.0 (36-90) in the SEC for Lady Vols with 10 or more makes.
- Darby ranks No. 3 among league players in SEC games in three-point percentage (40.0), three-point field goals made per game (2.25) and threes made (36).
- Against Kentucky, Darby drained two threes to mark the 19th contest this season in which she's hit multiple treys. She has made three or more 10 times in 2022-23, including five vs. Auburn.
- Against Mizzou, Sara Puckett was a season-best 7-of-9 from the field, nailing all three treys she attempted, including a game-tying shot late in the contest.
- After a 1-for-3 day vs. Kentucky, Karoline Striplin is 9 of 21 for 42.9 percent in all games.

# TEAM FREE THROWS IN THE RECORD BOOKS

- Tennessee's 37 made free throws vs. Mississippi State tied as the third-most in school history along with the 37 netted vs. Vanderbilt on Jan. 19, 1997.
- The 44 attempts against the Bulldogs matched UT's effort vs. Alabama on March 6, 1994.
- The 84.1 percent accuracy vs. State was a season high for the Lady Vols.

# RICKEA TIES UT'S BEST FREE THROW MARK

- Rickea Jackson's 13-for-13, 100-percent effort at the charity stripe vs. Mississippi State tied a school free throw percentage record set by Gail Dobson on March 1, 1975, vs. Union (Tenn.).
- Jackson's 13 makes tied for the No. 8 school mark with seven other Lady Vols.

# **LADY VOLS IN OVERTIME**

- Against MSU, Tennessee played in its 56th overtime game and fourth that required multiple extra periods.
- The Lady Vols are now 34-22 all-time in additional frames, including 13-13 on the road, and are 1-3 in games requiring two or more extra periods.
- UT is now 2-2 in OT games during the Harper era.

# **DRAWING BIG CROWDS**

- The 13,804 on hand for the UConn game on Jan. 26, 2023, ranked as Tennessee's largest women's home crowd since Feb. 14, 2015, when the Lady Vols had 16,013 for a 72-58 win over Kentucky.
- The very next game, UT and LSU drew 15,157 on Jan.

- 30, 2023, to set the Pete Maravich Assembly Center all-time record for attendance.
- UT closed out the home slate with 10,297 on hand to see the Lady Vols battle No. 1/1 South Carolina.

# **TENNESSEE ALL-TIME VS. NUMBER ONES**

- Tennessee is now 14-37 all-time vs. No. 1 ranked teams (AP and USA TODAY Coaches Polls).
- The Lady Vols are 2-13 at home, 6-9 away and 6-15 at neutral sites.
- UT's last victory over a No. 1-ranked foe came on March 6, 2005, when a Pat Summitt-led squad claimed a No. 5/4 vs. No. 1/1 match-up vs. LSU in the SEC Championship game in Greenville, S.C., 67-65.
- The last time the Big Orange took down a No. 1-ranked team at home was on Jan. 1, 1996, when the No. 4/5 Lady Vols toppled No. 1/1 Louisiana Tech, 77-72. UT head coach Kellie Harper was then known as freshman point guard Kellie Jolly, contributing two assists and two steals in 14 minutes to the victorious cause.
- Harper has led Tennessee vs. a No. 1 squad as coach on four occasions, standing 0-4 thus far.
- UT fell vs. No. 1/1 South Carolina, 73-60, on Feb. 23, 2023, in the last such meeting.
- In case you were wondering, the highest ranked opponent a Kellie Harper team has defeated was No. 2/3 South Carolina in Knoxville, 75-67, on Feb. 18, 2021.

# **UNRANKED LADY VOLS VS. RANKED TEAMS**

- Tennessee is 15-19 all-time as an unranked team playing against a ranked squad, dating back to 1976-77 when polls began, including 7-10 vs. top-10 teams and 2-8 vs. top-five squads through the Feb. 23 contest vs. No. 1/1 South Carolina (L, 73-60).
- UT's highest ranked win as an unranked team came on Feb. 26, 2017, as a Big Orange squad receiving votes took down No. 3/2 Mississippi St. in Starkville, 82-64.
- Jaime Nared (30), Diamond DeShields (20) and Jordan Reynolds (17) combined for 67 points to send a sellout crowd of 10,500 at Humphrey Coliseum home unhappy on Senior Day and prevent the Bulldogs from earning a share of their first SEC women's hoops title.
- Kellie Harper is 3-7 as head coach of Tennessee playing while unranked and facing a ranked squad, including 0-5 vs. top-five teams. Her teams fell to No. 1/1 Notre Dame (1/24/19), No. 2/2 Stanford (12/18/22), No. 5/4 UConn (1/26/23), No. 3/3 LSU (1/30/23) and No. 1/1 South Carolina (2/23/23).
- She went 1-2 in 2019-20 and 2-0 in 2020-21, with No. 13/13 Arkansas (1/7/21, 88-73, Knoxville) the highest ranked outfit her Lady Vols have beaten while outside the poll. She is 0-5 in that role in 2022-23.

# **LADY VOLS VS. IN-STATE FOES**

- The Tennessee women are now 260-61-1 all-time vs. four-year college teams from the Volunteer State, and Kellie Harper is 16-0 in those matchups in her fourth season on Rocky Top.
- The Lady Vols are 3-0 in 2022-23 (wins vs. Chattanooga and Vanderbilt (away and home), were 6-0 in 2021-22 (wins vs. Tenn. Tech, ETSU, Chattanooga and Belmont at home and vs. Vanderbilt on the road and at home) and were 3-0 in 2020-21, with wins over ETSU, Lipscomb and Middle Tennessee, with two games on the schedule vs. Vandy (home and away) canceled.
- UT has won 16 in a row over schools from within the state border and 32 of the last 33, with the lone setback during that run being a 76-69 loss to Vanderbilt in Knoxville on Feb. 28, 2019.

# **BIG GAME JORDY**

- Jordan Horston tied her season high of 27 points against UConn to lead Tennessee in scoring.
- Through the game vs. #1/1 South Carolina, Horston has led UT in scoring in four of six contests against ranked opponents in which she's been active in 2022-23.
- She is averaging 19.5 ppg. and 9.2 rpg. vs. top 25 foes this year, accumulating four double-doubles and three 20+ scoring efforts.
- Over the past two seasons vs. ranked teams, Horston has totalled 262 points, 130 rebounds, 40 assists and 21 steals in 13 games for averages of 20.2 ppg., 10.0 rpg., 3.1 apg. and 1.6 spg.

# **ELITE COMPANY FOR HORSTON**

- With eight assists against Vandy, Jordan Horston added her name to the short list of Lady Vols who have recorded at least 1,000 points, 500 rebounds, and 400 assists.
- · Horston is just the fourth player in program history to do so. joining Kara Lawson (1.950/621/456 from 1999-2003), Dena Head (1,483/640/439 from 1988-92) and Alexis Hornbuckle (1,333/740/503 from 2004-2008).
- · Horston's dish to Rickea Jackson for a fastbreak bucket with 57 seconds remaining in the game was the 400th dime.
- · She currently sits at 1,340 points, 685 rebounds and 434 assists through 108 career games.

# **HORSTON CLIMBING SCORING LIST**

- With her 10th point against Eastern Kentucky on Nov. 27, Jordan Horston became the 48th player to score 1,000 points for the University of Tennessee. She did so in her 86th game as a Lady Vol.
- · She now is 30th with 1,340 and needs 83 points to eaual No. 29 Shelia Collins (1,423).
- Jordy passed Alexis Hornbuckle (30th, 1,333) during the South Carolina game.
- Horston entered the Eastern Kentucky game with 990 points after tallying 23 vs. Colorado on Nov. 25.

### **LADY VOL 1,000-POINT SCORERS**

	Name	Career	Years
1.	Chamigue Holdsclaw	3,025	1995-99
2.	Bridgette Gordon	2,462	1985-89
3.	Candace Parker	2,137	2005-08
4.	Tamika Catchings	2,113	1997-2001
5.	Meighan Simmons	2,064	2010-14
6.	Kara Lawson	1,950	1999-2003
7.	Semeka Randall	1,915	1997-2001
8.	Shekinna Stricklen	1,882	2008-12
9.	Rennia Davis	1,815	2017-21
	Sheila Frost	1,790	1985-89
11.	Tanya Haave	1,771	1980-84
12.	Mary Ostrowksi	1,729	1980-84
13.	Shanna Zolman	1,706	2002-06
14.	Shyra Ely	1,673	2001-05
15.	Glory Johnson	1,643	2008-12
16.	Dana Johnson	1,621	1991-95
17.	Mercedes Russell	1,597	2013-18
18.	Debbie Groover	1,580	1977-81
19.	Nikki McCray	1,572	1991-95
20.	Cindy Noble	1,561	1978-81
21.	Bashaara Graves	1,509	2012-16
22.	Gwen Jackson	1,508	1999-2003
23.	Michelle Snow	1,497	1998-2002
24.	Daedra Charles	1,495	1988-91
25.	Dena Head	1,483	1988-92
26.	Angie Bjorklund	1,469	2007-11
27.	Jaime Nared	1,460	2014-18
28.	Cindy Brogdon	1,458	1977-79
	Shelia Collins	1,423	1981-85
	Jordan Horston	1,340	2019-Present
	Alexis Hornbuckle	1,333	2004-08
	Tonya Edwards	1,309	1986-90
_	Latina Davis	1,260	1992-96
	Abby Conklin	1,226	1993-97
	Ariel Massengale	1,161	2011-15
	Lisa Harrison	1,135	1989-93
_	Rae Burrell	1,131	2018-22
	Lea Henry	1,128	1979-83
	Paula Towns	1,104	1980-84
	Nicky Anosike	1,099	2004-08
	Tiffany Woosley	1,096	1991-95
	Sidney Spencer	1,088	2003-04
	Peggy Evans	1,076	1990-93
	Cierra Burdick	1,072	2011-15
	Isabelle Harrison	1,071	2011-15
	Taber Spani	1,053	2009-13
	Diamond DeShields	1,018	2014-17
	Michelle Marciniak	1,004	1993-96
	Tamari Key	881	2019-Present

# **JAS HITS 1,000 REBOUNDS**

- Tennessee graduate power forward Jasmine Franklin reached 1,000 career rebounds with the third of her four rebounds with 2:17 remaining vs. Missouri on Jan. 22.
- The native of Fayetteville, Ark., now has 1,027 boards combined during her time at Missouri State and UT.

• She has averaged 7.8 rpg. during her career.

# A RECORD-SETTING TURNOVER TURNAROUND

- Tennessee committed just five turnovers against Stanford, marking the lowest turnover total of the season and of the Harper era.
- The Lady Vols finished three straight contests (9/6/5 vs. Wright State/UCF/Stanford) with single-digit turnovers, marking the first time in program history a Lady Vol squad has accomplished that feat.
- · Each of those game totals represented successive Harper-era lows for miscues.
- · The total of five vs. Stanford marked the fewest turnovers in a game by Tennessee since the 2017-18 season, when UT had a school-record low four miscues against Alabama State (12/3/17).
- Over the last 22 games, UT is committing an average of only 14.3 turnovers, forging a -0.7 margin.
- · During the first nine games of the campaign, the Lady Vols turned it over on average 17.9 times per contest for a -0.9 margin.
- That difference equals 3.6 fewer miscues per game.
- For the season, UT averages 15.4 miscues per outing and now has a -0.7 turnover margin.

# **RECORD-SETTING GAME-OPENING RUN**

- · Tennessee started the Wofford contest by rattling off a 22-0 run and carding a UT record for the most consecutive points to open a game.
- It was the second run of 20+ points UT has posted this season, tying its season-best spree of 22-0 recorded in the third quarter against Rutgers on Nov. 16.

# LADY VOLS' THIRD GAMEDAY APPEARANCE

- ESPN's College GameDay Covered by State Farm® was in Knoxville for the first of three women's college basketball shows this season. The one-hour program aired at 7 p.m. ET on ESPN, preceding the storied rivalry of No. 5 UConn vs. Tennessee.
- This marked the third consecutive time Tennessee had been involved in the four occasions where ES-PN's College GameDay was on site for a women's basketball game and the second time the show visited The Summitt for a Lady Vol contest. Both of those occurrences are the most of any school.
- On Feb. 20, 2022, College GameDay visited Columbia, S.C., as South Carolina hosted the Big Orange. The previous visit to a campus for women's hoops came on Jan. 15, 2011, when Rocky Top was the site for GameDay as Tennessee hosted Vanderbilt on a day in which the Vols and Lady Vols played at noon and 8 p.m., respectively. It marked the first men's and women's doubleheader show for the network. The year before, ESPN was on hand for the Notre Dame at UConn game in Storrs, Conn., for the inaugural women's GameDay on Jan. 16, 2010.

# MOCK DRAFT INCLUDES TWO LADY VOLS

- Two Lady Vols are projected to be taken in the first round of the 2023 WNBA Draft, according to ESPN's M.A. Voepel.
- Voepel has Rickea Jackson going with the No. 4 pick to the Washington Mystics. Jordan Horston is expected to be chosen by the Indiana Fever at No. 7.
- UT head coach Kellie Harper has produced top-10 picks in each of the past two drafts, including Rennia Davis at No. 9 in 2021 (Minnesota) and Rae Burrell at No. 9 in 2022 (Los Angeles).
- Tennessee has not produced top-10 WNBA Draft picks in three consecutive seasons since Tamika Catchings (2001), Michelle Snow (2002) and the duo of Kara Lawson and Gwen Jackson (2003). That was the only occasion it occurred back to back to back for UT.
- The last time when UT had more than one player chosen in the WNBA First Round the same year was 2012, when Shekinna Stricklen (2nd), Glory Johnson (4th) and Kelley Cain (7th) all were taken in the top 10.

# FIRST TIME AT B4A, THIRD TIME IN BAHAMAS

- The Lady Vols made their first-ever appearance at the Battle 4 Atlantis, but their third trip to The Bahamas.
- · They visited their third different island, having twice participated in the Junkanoo Jam Tournament on two other isles before going to Paradise Island in 2022.
- In 2013-14, the Tennessee women went 2-0 and won

# LADY VOLS IN THE WNBA

# DURING THE 2022 SEASON

**RAE BURRELL** 

2022 Los Angeles Sparks (Drafted)

**RENNIA DAVIS** 

2021-22 Minnesota Lynx (Drafted)

2022 Indiana Fever

# DIAMOND DESHIELDS

2018-21 Chicago Sky 2022-present Phoenix Mercury WNBA All-Rookie Team 2018 WNBA All-Star 2019 WNBA Champion

**ALEXUS DYE** 

Connecticut Sun (Training Camp) 2022

# ISABELLE HARRISON

Phoenix Mercury 2015-16 2017 San Antonio Stars Las Vegas Aces (Inj. Reserve) 2018 2019-present Dallas Wings

2019 AP Comeback Player of the Yr.

# CANDACE PARKER

Los Angeles Sparks 2008-20 2021-present Chicago Sky WNBA Champion 2016, 2021 2016 WNBA Finals MVP 2008 & 2013 WNBA MVP

WNBA All-Star Game MVP 2013 WNBA Def. Player of Yr. 2020 7-time WNBA All-Star 7-time All-WNBA First Team 3-time All-WNBA Second Team 2-time All-Defensive Second Team 2008 WNBA Rookie of the Yr./All-

Rookie Team WNBA Top 20 @ 20

# **MERCEDES RUSSELL**

2018 New York Liberty 2018-present Seattle Storm 2018 & 2020 WNBA Champions

# **WNBA BY THE NUMBERS**

All-time WNBA players who played collegiately at Tennessee

WNBA draft picks, including 19 first-round selections

No 1 overall picks:



the Lucaya Division at the Junkanoo Jam in Freeport on Grand Bahama Island.

- UT defeated Virginia, 76-67, and SMU, 87-47, in Freeport.
- In 2018-19, the Lady Vols traveled to Resorts World Bimini and won both games there to capture the Junkanoo Division crown at the Junkanoo Jam.
- In Bimini, the Big Orange turned back Clemson, 78-66, and UAB, 73-69 in overtime.
- In 2022, UT went 1-2 against a tough schedule, streaking past Rutgers, 94-54, on Nov. 19, falling, 80-63, to RV/RV UCLA in the semis on Nov. 20 and dropping a heartbreaker to RV/RV Gonzaga, 73-72, on Nov. 21.
- Paradise Island and the Atlantis Resort are just across Nassau Harbour from the Bahamian capital city of Nassau, which is located on Providence Island.

# **KEA'S HONOR HIGHLIGHTS B4A TOURNEY**

- Senior Rickea Jackson was named to the Bad Boy Mowers Women's Battle 4 Atlantis All-Tournament Team during the Lady Vols' appearance Nov. 19-21.
- The forward led UT in scoring with 56 points in three games to average 18.7 ppg. and 5.3 rpg. in the Bahamas.
- Tennessee went 1-2 on Paradise Island, opening with a 94-54 runaway over Rutgers before falling to RV/RV

UCLA, 80-63, and dropping a heartbreaker to RV/RV Gonzaga, 73-72.

# **INTERNATIONAL SUCCESS**

Davis, Rennia 11 Noble, Cindy 11

Johnson, Tiffani 9 Ostrowski, Mary 9

- Tennessee made its fourth in-season trip outside the U.S. and sixth international excursion during the past 10 years, leaving The Bahamas with a 14-2 mark on foreign soil soil during that stretch, including 8-2 in games that count toward season records.
- This year's trip was the program's 10th all-time international excursion, and the Big Orange women are 25-9 on foreign soil.
- This was the Lady Vols' first trip outside the country since going to The Netherlands, Belgium and France in August 2019 prior to Kellie Harper's first season at Rocky Top. Seniors Jordan Horston, Tamari Key and Jessie Rennie had just arrived at Tennessee.
- The B4A was UT's first in-season international trip since the 2018 Junkanoo Jam in Bimini, Bahamas.
- UT also has been to Freeport, Bahamas/2013 Junkanoo Jam (2-0); Cancun, Mexico/2017 Cancun Challenge (3-0); Bimini, Bahamas/2019 Junkanoo Jam (2-0); and now Paradise Island, Bahamas/2022 Battle 4 Atlantis for NCAA countable competition.

- Foreign Tours and records include Brazil in June 1987 (1-4), England in January 1992 (2-1), Belgium/ France/Switzerland in August 1999 (5-0), Italy/ Greece in August 2003 (3-2), Italy in 2015 (3-0) and The Netherlands/Belgium/France in 2019 (3-0).
- Not counting in these totals are trips to U.S. territory tournaments in San Juan, Puerto Rico/San Juan Shootout in November-December 2002 (3-0); and two appearances in St. Thomas, U.S.V.I./Paradise Jam in Nov. 2005 (3-0) and Nov. 2010 (2-1).

# **DEFICITS OVERCOME BY TENNESSEE**

- The largest deficit (23) as well as first-half (23), half-time (20) and second-half deficit (20/18:17/2H) ever overcome for a victory by UT were vs. Rutgers (55-51) on Jan. 3, 2009. UT trailed, 31-8, with 2:15 to go in the first half.
- That second-half deficit overcome was tied by UT coming from 20 down in the third quarter to beat Stetson on Dec. 5, 2018.
- In its biggest postseason rally in school history, UT rallied from 17-down for a 52-46 win over Virginia in the 1996 Elite Eight to reach the Final Four and win the Lady Vols' fourth NCAA title.

# LADY VOL DOUBLE-DOUBLES

▲ FRESHMEN (2 OR MORE) Holdsclaw, Chamique 16 Frost, Sheila 11

# Graves, Bashaara 10 Parker, Candace 10 Davis, Rennia 9 Catchings, Tamika 9 Horton, Karla 7 Johnson, Tiffani 6 Johnson Glory 5 Gordon, Bridgette 4 Morton, Karen 4 Anosike, Nicky 3 Snow Michelle 3 Cain, Kelley 2 Brewer, Alyssia 2 Stricklen, Shekinna 2 Evans, Peggy 2 Groover, Debbie Thompson, Pashen 2 ■ SOPHOMORES (2 OR MORE) Parker, Candace 21 Holdsclaw, Chamique 16 Russell, Mercedes Ostrowski, Mary 11 Groover, Debbie 10 Horton, Karla 10 Davis, Rennia 9 Gordon, Bridgette 9 Catchings, Tamika 8 Ward, Vonda 8 Harrison, Isabelle 6 Towns, Paula 6 Burdick, Cierra Johnson, Glory 5 Ely, Shyra 5 Evans, Peggy 5 Haave, Tanya 5 Jackson, Gwen 5 Cain, Kelley 4 Charles, Daedra 4 Ely, Cindy 4 Johnson, Dana 4 Shekinna, Stricklen 4 Key, Tamari 3 Baugh, Vicki 3 Freeman, Valerie 3 Frost, Sheila 3 Manning, Alicia 3 Noble, Cindy 3 Randall, Semeka 3 Snow, Michelle 3 Graves, Bashaara 3 DeShields, Diamond 2 ■ JUNIORS (2 OR MORE) Russell, Mercedes 19 Harrison, Isabelle 18 Holdsclaw, Chamique 16 Parker, Candace 14 Charles, Daedra

Horston, Jordan 12

Key, Tamari 11

Nateu, Jaitte o	
Graves, Bashaara 8	
Catchings, Tamika 8	
Catchings, familia o	
Ely, Shyra 8	
Frost, Sheila 8	
Haave, Tanya 8	
M-Cook Nilds 0	
McCray, Nikki 8	
Thompson, Pashen 8	
Purdick Ciorra 6	
buruick, cierra o	
Jackson, Gwen 6	
Burdick, Cierra 6 Jackson, Gwen 6 Johnson, Dana 6	
DeShields, Diamond 5	
Groover, Debbie 5	
Horton, Karla 5	
Snow, Michelle 5	
Ward, Vonda 5	
Brogdon, Cindy 5	
Fluker, Tye'sha 3	
Towns, Paula 3 Butts, Tasha 3	
Butts Tasha 3	
Croon Charidana 2	
Green, Cheridene 2	
Moore, Nia 2	
Massengale, Ariel 2	
Cardan Pridaatta 2	
Gordon, Bridgette 2	
Cain, Kelley 2	
4 CENTODE (2 OD MODE)	
▲ SENIORS (2 OR MORE)	
Russell, Mercedes 16 Collins, Shelia 14	
Collins Shelia 14	
U-mi Li 14	
Harrison, Lisa 14	
Johnson, Glory 14	
Charles, Daedra 13	
Ostroveki Mary 12	
Ostrowski, Mary 12	
Davis, Rennia 10	
Nared, Jaime 10	
Burdick, Cierra 9	
Holdsclaw, Chamique 9	
Holdsclaw, Chamique 9 Johnson, Dana 9	
Holdsclaw, Chamique 9 Johnson, Dana 9 Webb, Lisa 9	
Holdsclaw, Chamique 9 Johnson, Dana 9 Webb, Lisa 9	
Holdsclaw, Chamique 9 Johnson, Dana 9 Webb, Lisa 9 Frost, Sheila 8	
Holdsclaw, Chamique 9 Johnson, Dana 9 Webb, Lisa 9 Frost, Sheila 8 Graves. Bashaara 8	
Holdsclaw, Chamique 9 Johnson, Dana 9 Webb, Lisa 9 Frost, Sheila 8 Graves, Bashaara 8 Rankin, Jill 8	
Holdsclaw, Chamique 9 Johnson, Dana 9 Webb, Lisa 9 Frost, Sheila 8 Graves, Bashaara 8 Rankin, Jill 8	
Holdsclaw, Chamique 9 Johnson, Dana 9 Webb, Lisa 9 Frost, Sheila 8 Graves, Bashaara 8 Rankin, Jill 8 Horston, Jordan 7	
Holdsclaw, Chamique 9 Johnson, Dana 9 Webb, Lisa 9 Frost, Shella 8 Graves, Bashaara 8 Rankin, Jill 8 Horston, Jordan 7 Dye, Alexus 7	
Holdsclaw, Chamique 9 Johnson, Dana 9 Webb, Lisa 9 Frost, Shella 8 Graves, Bashaara 8 Rankin, Jill 8 Horston, Jordan 7 Dye, Alexus 7	
Holdsclaw, Chamique 9 Johnson, Dana 9 Webb, Lisa 9 Frost, Sheila 8 Graves, Bashaara 8 Rankin, Jill 8 Horston, Jordan 7 Dye, Alexus 7 Harrison, Isabelle 7 Catchings Tamika 7	
Holdsclaw, Chamique 9 Johnson, Dana 9 Webb, Lisa 9 Frost, Sheila 8 Graves, Bashaara 8 Rankin, Jill 8 Horston, Jordan 7 Dye, Alexus 7 Harrison, Isabelle 7 Catchings Tamika 7	
Holdsclaw, Chamique 9 Johnson, Dana 9 Webb, Lisa 9 Frost, Sheila 8 Graves, Bashaara 8 Rankin, Jill 8 Horston, Jordan 7 Dye, Alexus 7 Harrison, Isabelle 7 Catchings, Tamika 7 Ely, Shyra 7	
Holdsclaw, Chamique 9 Johnson, Dana 9 Webb, Lisa 9 Frost, Sheila 8 Graves, Bashaara 8 Rankin, Jill 8 Horston, Jordan 7 Dye, Alexus 7 Harrison, Isabelle 7 Catchings Tamika 7	
Holdsclaw, Chamique 9 Johnson, Dana 9 Webb, Lisa 9 Frost, Sheila 8 Graves, Bashaara 8 Rankin, Jill 8 Horston, Jordan 7 Dye, Alexus 7 Harrison, Isabelle 7 Catchings, Tamika 7 Ely, Shyra 7 Green, Cheridene 6	
Holdsclaw, Chamique 9 Johnson, Dana 9 Webb, Lisa 9 Frost, Sheila 8 Graves, Bashaara 8 Rankin, Jill 8 Horston, Jordan 7 Dye, Alexus 7 Harrison, Isabelle 7 Catchings, Tamika 7 Ely, Shyra 7 Green, Cheridene 6 Anosike, Nicky 6	
Holdsclaw, Chamique 9 Johnson, Dana 9 Webb, Lisa 9 Frost, Sheila 8 Graves, Bashaara 8 Rankin, Jill 8 Horston, Jordan 7 Dye, Alexus 7 Harrison, Isabelle 7 Catchings, Tamika 7 Ely, Shyra 7 Green, Cheridene 6 Anosike, Nicky 6 Gordon, Bridgette 6	
Holdsclaw, Chamique 9 Johnson, Dana 9 Webb, Lisa 9 Frost, Sheila 8 Graves, Bashaara 8 Rankin, Jill 8 Horston, Jordan 7 Dye, Alexus 7 Harrison, Isabelle 7 Catchings, Tamika 7 Ely, Shyra 7 Green, Cheridene 6 Anosike, Nicky 6 Gordon, Bridgette 6 Jackson, Gwen 6	
Holdsclaw, Chamique 9 Johnson, Dana 9 Webb, Lisa 9 Frost, Sheila 8 Graves, Bashaara 8 Rankin, Jill 8 Horston, Jordan 7 Dye, Alexus 7 Harrison, Isabelle 7 Catchings, Tamika 7 Ely, Shyra 7 Green, Cheridene 6 Anosike, Nicky 6 Gordon, Bridgette 6 Jackson, Gwen 6	
Holdsclaw, Chamique 9 Johnson, Dana 9 Webb, Lisa 9 Frost, Sheila 8 Graves, Bashaara 8 Rankin, Jill 8 Horston, Jordan 7 Dye, Alexus 7 Harrison, Isabelle 7 Catchings, Tamika 7 Ely, Shyra 7 Green, Cheridene 6 Anosike, Nicky 6 Gordon, Bridgette 6 Jackson, Gwen 6 Noble, Cindy 6	
Holdsclaw, Chamique 9 Johnson, Dana 9 Webb, Lisa 9 Frost, Sheila 8 Graves, Bashaara 8 Rankin, Jill 8 Horston, Jordan 7 Dye, Alexus 7 Harrison, Isabelle 7 Catchings, Tamika 7 Ely, Shyra 7 Green, Cheridene 6 Anosike, Nicky 6 Gordon, Bridgette 6 Jackson, Gwen 6 Noble, Cindy 6 Stricklen, Shekinna 5	
Holdsclaw, Chamique 9 Johnson, Dana 9 Webb, Lisa 9 Frost, Sheila 8 Graves, Bashaara 8 Rankin, Jill 8 Horston, Jordan 7 Dye, Alexus 7 Harrison, Isabelle 7 Catchings, Tamika 7 Ely, Shyra 7 Green, Cheridene 6 Anosike, Nicky 6 Gordon, Bridgette 6 Jackson, Gwen 6 Noble, Cindy 6 Stricklen, Shekinna 5 Baugh, Vicki 4	
Holdsclaw, Chamique 9 Johnson, Dana 9 Webb, Lisa 9 Frost, Sheila 8 Graves, Bashaara 8 Rankin, Jill 8 Horston, Jordan 7 Dye, Alexus 7 Harrison, Isabelle 7 Catchings, Tamika 7 Ely, Shyra 7 Green, Cheridene 6 Anosike, Nicky 6 Gordon, Bridgette 6 Jackson, Gwen 6 Noble, Cindy 6 Stricklen, Shekinna 5 Baugh, Vicki 4 Thompson, Pashen 4	
Holdsclaw, Chamique 9 Johnson, Dana 9 Webb, Lisa 9 Frost, Sheila 8 Graves, Bashaara 8 Rankin, Jill 8 Horston, Jordan 7 Dye, Alexus 7 Harrison, Isabelle 7 Catchings, Tamika 7 Ely, Shyra 7 Green, Cheridene 6 Anosike, Nicky 6 Gordon, Bridgette 6 Jackson, Gwen 6 Noble, Cindy 6 Stricklen, Shekinna 5 Baugh, Vicki 4 Thompson, Pashen 4	
Holdsclaw, Chamique 9 Johnson, Dana 9 Webb, Lisa 9 Frost, Sheila 8 Graves, Bashaara 8 Rankin, Jill 8 Horston, Jordan 7 Dye, Alexus 7 Harrison, Isabelle 7 Catchings, Tamika 7 Ely, Shyra 7 Green, Cheridene 6 Anosike, Nicky 6 Gordon, Bridgette 6 Jackson, Gwen 6 Noble, Cindy 6 Stricklen, Shekinna 5 Baugh, Vicki 4 Thompson, Pashen 4 Jackson, Rickea. 3	
Holdsclaw, Chamique 9 Johnson, Dana 9 Webb, Lisa 9 Frost, Sheila 8 Graves, Bashaara 8 Rankin, Jill 8 Horston, Jordan 7 Dye, Alexus 7 Harrison, Isabelle 7 Catchings, Tamika 7 Ely, Shyra 7 Green, Cheridene 6 Anosike, Nicky 6 Gordon, Bridgette 6 Jackson, Gwen 6 Noble, Cindy 6 Stricklen, Shekinna 5 Baugh, Vicki 4 Thompson, Pashen 4 Jackson, Rickea, 3 Butts, Tasha 3	
Holdsclaw, Chamique 9 Johnson, Dana 9 Webb, Lisa 9 Frost, Sheila 8 Graves, Bashaara 8 Rankin, Jill 8 Horston, Jordan 7 Dye, Alexus 7 Harrison, Isabelle 7 Catchings, Tamika 7 Ely, Shyra 7 Green, Cheridene 6 Anosike, Nicky 6 Gordon, Bridgette 6 Jackson, Gwen 6 Noble, Cindy 6 Stricklen, Shekinna 5 Baugh, Vicki 4 Thompson, Pashen 4 Jackson, Rickea, 3 Butts, Tasha 3	
Holdsclaw, Chamique 9 Johnson, Dana 9 Webb, Lisa 9 Frost, Sheila 8 Graves, Bashaara 8 Rankin, Jill 8 Horston, Jordan 7 Dye, Alexus 7 Harrison, Isabelle 7 Catchings, Tamika 7 Ely, Shyra 7 Green, Cheridene 6 Anosike, Nicky 6 Gordon, Bridgette 6 Jackson, Gwen 6 Noble, Cindy 6 Stricklen, Shekinna 5 Baugh, Vicki 4 Thompson, Pashen 4 Jackson, Rickea, 3 Butts, Tasha 3 Fuller, Alex 3	
Holdsclaw, Chamique 9 Johnson, Dana 9 Webb, Lisa 9 Frost, Sheila 8 Graves, Bashaara 8 Rankin, Jill 8 Horston, Jordan 7 Dye, Alexus 7 Harrison, Isabelle 7 Catchings, Tamika 7 Ely, Shyra 7 Green, Cheridene 6 Anosike, Nicky 6 Gordon, Bridgette 6 Jackson, Gwen 6 Noble, Cindy 6 Stricklen, Shekinna 5 Baugh, Vicki 4 Thompson, Pashen 4 Jackson, Rickea, 3 Butts, Tasha 3 Fuller, Alex 3 Groover, Debbie 3	
Holdsclaw, Chamique 9 Johnson, Dana 9 Webb, Lisa 9 Frost, Sheila 8 Graves, Bashaara 8 Rankin, Jill 8 Horston, Jordan 7 Dye, Alexus 7 Harrison, Isabelle 7 Catchings, Tamika 7 Ely, Shyra 7 Green, Cheridene 6 Anosike, Nicky 6 Gordon, Bridgette 6 Jackson, Gwen 6 Noble, Cindy 6 Stricklen, Shekinna 5 Baugh, Vicki 4 Thompson, Pashen 4 Jackson, Rickea, 3 Butts, Tasha 3 Fuller, Alex 3 Groover, Debbie 3	
Holdsclaw, Chamique 9 Johnson, Dana 9 Webb, Lisa 9 Frost, Sheila 8 Graves, Bashaara 8 Rankin, Jill 8 Horston, Jordan 7 Dye, Alexus 7 Harrison, Isabelle 7 Catchings, Tamika 7 Ely, Shyra 7 Green, Cheridene 6 Anosike, Nicky 6 Gordon, Bridgette 6 Jackson, Gwen 6 Noble, Cindy 6 Stricklen, Shekinna 5 Baugh, Vicki 4 Thompson, Pashen 4 Jackson, Rickea, 3 Butts, Tasha 3 Fuller, Alex 3 Groover, Debbie 3	
Holdsclaw, Chamique 9 Johnson, Dana 9 Webb, Lisa 9 Frost, Sheila 8 Graves, Bashaara 8 Rankin, Jill 8 Horston, Jordan 7 Dye, Alexus 7 Harrison, Isabelle 7 Catchings, Tamika 7 Ely, Shyra 7 Green, Cheridene 6 Anosike, Nicky 6 Gordon, Bridgette 6 Jackson, Gwen 6 Noble, Cindy 6 Stricklen, Shekinna 5 Baugh, Vicki 4 Thompson, Pashen 4 Jackson, Rickea, 3 Butts, Tasha 3 Fuller, Alex 3 Groover, Debbie 3	
Holdsclaw, Chamique 9 Johnson, Dana 9 Webb, Lisa 9 Frost, Sheila 8 Graves, Bashaara 8 Rankin, Jill 8 Horston, Jordan 7 Dye, Alexus 7 Harrison, Isabelle 7 Catchings, Tamika 7 Ely, Shyra 7 Green, Cheridene 6 Anosike, Nicky 6 Gordon, Bridgette 6 Jackson, Gwen 6 Noble, Cindy 6 Stricklen, Shekinna 5 Baugh, Vicki 4 Thompson, Pashen 4 Jackson, Rickea, 3 Butts, Tasha 3 Fuller, Alex 3 Groover, Debbie 3 Nunn, Schaquilla 2 Reynolds, Jordan 2 Reynolds, Jordan 2 Reynolds, Jordan 2 Robinson, Ashley 2	
Holdsclaw, Chamique 9 Johnson, Dana 9 Webb, Lisa 9 Frost, Sheila 8 Graves, Bashaara 8 Rankin, Jill 8 Horston, Jordan 7 Dye, Alexus 7 Harrison, Isabelle 7 Catchings, Tamika 7 Ely, Shyra 7 Green, Cheridene 6 Anosike, Nicky 6 Gordon, Bridgette 6 Jackson, Gwen 6 Noble, Cindy 6 Stricklen, Shekinna 5 Baugh, Vicki 4 Thompson, Pashen 4 Jackson, Rickea, 3 Butts, Tasha 3 Fuller, Alex 3 Groover, Debbie 3	
Holdsclaw, Chamique 9 Johnson, Dana 9 Webb, Lisa 9 Frost, Sheila 8 Graves, Bashaara 8 Rankin, Jill 8 Horston, Jordan 7 Dye, Alexus 7 Harrison, Isabelle 7 Catchings, Tamika 7 Ely, Shyra 7 Green, Cheridene 6 Anosike, Nicky 6 Gordon, Bridgette 6 Jackson, Gwen 6 Noble, Cindy 6 Stricklen, Shekinna 5 Baugh, Vicki 4 Thompson, Pashen 4 Jackson, Rickea, 3 Butts, Tasha 3 Fuller, Alex 3 Groover, Debbie 3 Nunn, Schaquilla 2 Reynolds, Jordan 2 Reynolds, Jordan 2 Rebinson, Ashley 2 Snow, Michelle 2	
Holdsclaw, Chamique 9 Johnson, Dana 9 Webb, Lisa 9 Frost, Sheila 8 Graves, Bashaara 8 Rankin, Jill 8 Horston, Jordan 7 Dye, Alexus 7 Harrison, Isabelle 7 Catchings, Tamika 7 Ely, Shyra 7 Green, Cheridene 6 Anosike, Nicky 6 Gordon, Bridgette 6 Jackson, Gwen 6 Noble, Cindy 6 Stricklen, Shekinna 5 Baugh, Vicki 4 Thompson, Pashen 4 Jackson, Rickea, 3 Butts, Tasha 3 Fuller, Alex 3 Groover, Debbie 3 Nunn, Schaquilla 2 Reynolds, Jordan 2 Reynolds, Jordan 2 Reynolds, Jordan 2 Robinson, Ashley 2	
Holdsclaw, Chamique 9 Johnson, Dana 9 Webb, Lisa 9 Frost, Sheila 8 Graves, Bashaara 8 Rankin, Jill 8 Horston, Jordan 7 Dye, Alexus 7 Harrison, Isabelle 7 Catchings, Tamika 7 Ely, Shyra 7 Green, Cheridene 6 Anosike, Nicky 6 Gordon, Bridgette 6 Jackson, Gwen 6 Noble, Cindy 6 Stricklen, Shekinna 5 Baugh, Vicki 4 Thompson, Pashen 4 Jackson, Rickea, 3 Butts, Tasha 3 Fuller, Alex 3 Groover, Debbie 3 Nunn, Schaquilla 2 Reynolds, Jordan 2 Reynolds, Jordan 2 Rebinson, Ashley 2 Snow, Michelle 2	
Holdsclaw, Chamique 9 Johnson, Dana 9 Webb, Lisa 9 Frost, Sheila 8 Graves, Bashaara 8 Rankin, Jill 8 Horston, Jordan 7 Dye, Alexus 7 Harrison, Isabelle 7 Catchings, Tamika 7 Ely, Shyra 7 Green, Cheridene 6 Anosike, Nicky 6 Gordon, Bridgette 6 Jackson, Gwen 6 Noble, Cindy 6 Stricklen, Shekinna 5 Baugh, Vicki 4 Thompson, Pashen 4 Jackson, Rickea, 3 Butts, Tasha 3 Fuller, Alex 3 Groover, Debbie 3 Nunn, Schaquilla 2 Reynolds, Jordan 2 Reynolds, Jordan 2 Rebinson, Ashley 2 Snow, Michelle 2	
Holdsclaw, Chamique 9 Johnson, Dana 9 Webb, Lisa 9 Frost, Sheila 8 Graves, Bashaara 8 Rankin, Jill 8 Horston, Jordan 7 Dye, Alexus 7 Harrison, Isabelle 7 Catchings, Tamika 7 Ely, Shyra 7 Green, Cheridene 6 Anosike, Nicky 6 Gordon, Bridgette 6 Jackson, Gwen 6 Noble, Cindy 6 Stricklen, Shekinna 5 Baugh, Vicki 4 Thompson, Pashen 4 Jackson, Rickea, 3 Butts, Tasha 3 Fuller, Alex 3 Groover, Debbie 3 Nunn, Schaquilla 2 Reynolds, Jordan 2 Reynolds, Jordan 2 Rebinson, Ashley 2 Snow, Michelle 2	
Holdsclaw, Chamique 9 Johnson, Dana 9 Webb, Lisa 9 Frost, Sheila 8 Graves, Bashaara 8 Rankin, Jill 8 Horston, Jordan 7 Dye, Alexus 7 Harrison, Isabelle 7 Catchings, Tamika 7 Ely, Shyra 7 Green, Cheridene 6 Anosike, Nicky 6 Gordon, Bridgette 6 Jackson, Gwen 6 Noble, Cindy 6 Stricklen, Shekinna 5 Baugh, Vicki 4 Thompson, Pashen 4 Jackson, Rickea, 3 Butts, Tasha 3 Fuller, Alex 3 Groover, Debbie 3 Nunn, Schaquilla 2 Reynolds, Jordan 2 Reynolds, Jordan 2 Rebinson, Ashley 2 Snow, Michelle 2	

▲ MOST IN CAREER AT UT (5 OR MORE)	
Holdsclaw, Chamique 57	
Russell, Mercedes 46	
Parker, Candace 45	
Davis, Rennia 39	
Johnson, Glory 36	
Ostrowski, Mary 35	
Catchings, Tamika 32	
Harrison, Isabelle 31	
Charles, Daedra 30	
Frost, Sheila 30	
Graves, Bashaara 29	
Ely, Shyra 22	
Horton, Karla 22	
Stricklen, Shekinna 22	
Burdick, Cierra 21	
Gordon, Bridgette 21	
Horston, Jordan 20	
Johnson, Dana 20	
Groover, Debbie 20	
Noble, Cindy 20	
Nared, Jaime 19	
Jackson, Gwen 18	
Harrison, Lisa 17	
Johnson, Tiffani 17	
Key, Tamari 15	
Collins, Shelia 15	
Thompson, Pashen 15	
Ward, Vonda 15	
Haave, Tanya 14	
Snow, Michelle 13	
Anosike, Nicky 11	
Webb, Lisa 11	
McCray, Nikki 10	
Towns, Paula 10	
Evans, Peggy 9	
Green, Cheridene 8	
Rankin, Jill 8	
Cain, Kelley 8	
Dye, Alexus 7	
DeShields, Diamond 7	
Randall, Semeka 7	
Butts, Tasha 6	
Brogdon, Cindy 5	
▲ POINTS AND ASSISTS DD	
Massengale, Ariel 3	
Reynolds, Jordan 2	
Clauser Cusan 1	

# LADY VOL TRIPLE-DOUBLES

Clower, Susan 1

Henry, Lea 1 Hornbuckle, Alexis

Marsh, Dawn 1 McGhee, Carla 1 Middleton, Alexa 1 Simmons, Meighan 1 Stricklen, Shekinna 1

Warlick, Holly 1 Westbrook, Evina 1

Zolman, Shanna 1

Key, Tamari (10 pts., 18 rebs., 10 blks. vs. Texas / 11-21-21)
Key, Tamari (23 pts., 10 rebs., 10 blks. vs. Florida / 1-31-21)
Reynolds, Jordan (11 pts., 14 rebs., 10 assts. vs UNCW / 12-29-16)
Stricklen, Shekinna (17 pts., 13 rebs., 12 assts. vs. Oklahoma / 1-3-10)
Collins, Shelia (18 pts., 10 rebs., 10 stls. vs. Florida State / 2-8-85)

- UT also had a 17-point postseason comeback vs. Gonzaga in Spokane, Wash., on March 28, 2015, with UT trailing by 17, 57-40, with 6:34 remaining in the NCAA Sweet 16 and going on to win, 73-69, in OT.
- UT's best-ever game-opening run (22-0) came on Dec. 27, 2022, vs. Wofford.
- An opponent's best game-opening run (19-0) came on Jan. 22, 2007, vs. Duke in Knoxville.
- UT's biggest lost lead during the Harper era is 17 (3Q, Georgia, 1/14/21). It was the biggest since UT saw a 23-point lead evaporate in an 84-70 loss at Notre Dame on Jan. 17, 2018.
- UT came from 16 down in the second quarter, 12 at the half and 15 in the third quarter to take down No. 2/3 South Carolina on Feb. 18, 2021, 75-67, for the largest comeback of the Kellie Harper era.
- That was the largest comeback since overturning a 20-point third quarter deficit vs. Stetson on Dec. 5, 2018.
- UT also has come from 13 down three times in three different seasons during Harper's tenure, doing so in the third quarter last season vs. Arkansas on Jan. 31, 2022. It also did so during the second quarter to defeat Ole Miss on Jan. 28, 2021, and had an identical second-quarter deficit vs. Missouri in the SEC Tournament on March 5, 2020.
- The Lady Vols have come from behind to win in 57 of 92 games in which they trailed during the Harper era, including 11 in 2022-23.
- They had a 21-of-29 mark in 2021-22, including seven fourth-quarter deficits overcome. They had only four games where they never trailed.
- Deficits Overcome In Wins (11): -7 (MU), -6 (UF1, VU2, AU), -5 (UF2), -4 (UMA), -3 (UCF & A&M), -2 (UTC & VU1), -1 (MSU1)
- Fourth Quarter Deficits Overcome For A Win (1): MU (-5, :56)
   Largest 2nd Half Deficits Overcome For A Win (1): MU
- Largest 2nd Half Deficits Overcome For A Win (1): MU (-7, 2:55, 3Q), AU (-1, 3:48, 3Q)
- Latest Deficits Overcome For A Win: MU (-3, :41, 4Q), AU (-1, 3:48, 3Q), UF2 (-1, 5:21, 2Q), UF1 (-1, 5:21, 2Q), VU2 (-1, 6:22, 2Q), UCF (-1, 9:13, 2Q), UMA (-2, 4:29, 1Q), VU1 (-1, 6:16, 1Q), UTC (-2, 8:15, 1Q), MSU1 (-1, 8:24, 1Q)
- Deficits Not Overcome (10): UCLA (-20, :41, 3Q), UConn (-19, -1:38, 4Q), SC (-18, -9:09, 4Q), OSU (-17, 2:19, 4Q), IND (-16, 8:15, 3Q), LSU (-14, 4:02, 3Q), Virginia Tech (-12, 6:18, 3Q), Stanford (-9, 3:33, 4Q), Gonzaga (-6, 8:53, 2Q), Mississippi State (-6, 1:25, 2OT)
- Wins Without Trailing (10): RU, ĆU, EKU, WSU, WOF, ALA, UGA, OM, ARK, UK

# THE REBOUNDING BATTLE

- Tennessee has won the rebounding battle in 24 of 31 games, including by double digits 19 times.
- The Lady Vols have won the battle of the boards in 20 out of the past 24 games.
  UT Rebounding Advantages (24): +34 (ARK), +31
- UT Rebounding Advantages (24): +34 (ARK), +31 (EKU), +30 (WSU), +29 (WOF), +26 (VU2), +24 (A&M), +23 (RU), +19 (MSUI), +18 (UFI), +16 (ALA, UK), +15 (VT), +14 (VUI), +13 (UCF), +11 (UTC, UCONN), +10 (OSU, MSU 2), +6 (UF2), +5 (CU), +4 (GU), +3 (AU), +2 (MU, OM)
- UT Rebounding Deficits (6): -15 (STAN), -14 (SC), -11 (UCLA), -7 (LSU), -4 (UMA), -2 (IND)
- Ties (1): UGA

# **DOUBLE-DOUBLES (12)**

- Jordan Horston (7): OSU (20/13), VT (26/11), STAN (19/10), MSU1 (27/14), UF2 (14/10), ARK (15/12), SC (14/11)
- Rickea Jackson (3): UMA (24/11), MSU2 (28/11), ARK (25/12)
- Jillian Hollingshead (1): MSU 2 (18/12)
- **Jasmine Powell (1):** IND (16/10)

# **DOUBLE-DIGIT REBOUNDS (14)**

- Jordan Horston (7): MSU (14), OSU (13), ARK (12), VT & SC (11), STAN & UF2 (10)
- Jasmine Franklin (2): UCF & WOF (10)
- Rickea Jackson (3): ARK (12), UMA & MSU2 (11)
- Jillian Hollingshead (1): MSU2 (12)
- Jasmine Powell (1): IND (10)

# **20-POINT GAMES (20)**

- Rickea Jackson (14): UF1 & MSU2 (28), AU (27), RU (26), ARK (25), UMA (24), VU1 & UGA (23), ALA & A&M (22), VU, SC & UK (21), CU (20)
- Jordan Horston (6): MSU & UCONN (27), VT (26), CU (23), OSU & OM (20)

# **30-POINT GAMES (0)**

• N/A

# **TRACKING RUNS**

- Tennessee has had 21 runs of 10 or more points.

   IT posted three such runs vs. Putgers in game four.
- UT posted three such runs vs. Rutgers in game four, marking the first double-digits runs of the season.
- There have been 10 runs of 10+ by UT opponents.
- UT +10 Runs (21): 22 (RU, 3Q/WOF, 1Q-game opening),
   14 (EKU, 1Q/UCF, 4Q), 13 (WSU, 3Q-4Q/VU2, 4Q/AU, 2Q/UK, 1Q),
   12 (UF, 2Q-3Q/ARK, 1Q-2Q),
   11 (RU, 2Q/UTC, 1Q-2Q/MU, 1Q),
   10 (RU, 2Q/UCLA, 2Q/STAN, 3Q/ALA, 2Q/VU1, 1Q/UGA, 2Q/UCONN, 2Q-3Q/VU2, 3Q)
- Opponent +10 Runs (10): 18 (OSU, 3Q-4Q), 17 (SC, 2Q), 12 (UMA, 4Q/STAN, 3Q-4Q), 11 (IND, 1Q/LSU, 4Q/AU, 1Q), 10 (UCLA, 2Q/VT, 3Q/UK, 1Q)

# **HORSTON A HIT IN HOMECOMING**

- Jordan Horston put on for her hometown of Columbus when the Lady Vols faced Ohio State on Nov. 8, leading UT with 20 points, 13 rebounds and four assists.
- It marked her 14th career double-double.
- Her effort on a big stage vs. the No. 14/15 Buckeyes came after she averaged 20.7 ppg., 10.7 rpg. and 4.0 apg. a year ago in games vs. ranked opponents.

# **MITTEN TRIO: MICHIGAN PIPELINE PART II**

- With Detroit natives Rickea Jackson (Detroit Edison Public School Academy) and Jasmine Powell (Detroit Country Day School) joining the Lady Vol program as transfers from Mississippi State and Minnesota, respectively, Tennessee now has three players from the state of Michigan.
- They join graduate guard Jordan Walker of Muskegon, who came to Rocky Top from Western Michigan prior to the 2019-20 season.
- It's the most players from "The Mitten" with the Lady Vols since UT had three in 1992 and four from 1989-91, with the collection of players arriving via the "Michigan Pipeline" and helping UT win NCAA titles in 1987, 1989 and 1991.
- Among that group were Tonya Edwards (Flint, 1986-90), Daedra Charles (Detroit, 1988-91), Dena Head (Canton, 1988-92), Regina Clark (Saginaw, 1988-92) and Peggy Evans (Detroit, 1990-93).

# SISTER ACT

- Tennessee features its second pair of sisters playing for the Lady Vols, but this marks the first time siblings have been part of the same UT women's hoops team.
- Junior Tess Darby and freshman Edie Darby hail from the West Tennessee town of Greenfield and prepped at Greenfield High School.
- Tess was the first high school commitment and signee by Kellie Harper as Tennessee's head coach. Edie becomes the first walk-on of the Harper era and gives the Lady Vols their largest roster in history.
- The other sister duo to compete for UT included Amanda Canon (1998-2002) and Abby Canon (2004-05) from Shelbyville, Tenn. (Shelbyville H.S.), but their stints were separated by two years.
- Amanda Canon played on the 1998-99 Tennessee team, which included senior Kellie (Jolly) Harper.

# HARPER ATTACKS YEAR FOUR AT UT

- In her 19th year as a Division I head coach, Harper has led her teams to a 369-245 record and 14 postseason appearances (7 NCAA/7 WNIT) through the Kentucky game. She has piloted her squads to 12 top-three league finishes and four conference tourney titles along the way, and in 2021-22 she guided Tennessee to the NCAA Sweet 16, equaling her run with Missouri State in 2018-19 before she was hired at her alma mater.
- During her four seasons on Rocky Top, Harper has set the program on a journey toward the top. Her teams charted records of 21-10 (10-6 SEC) and 17-8 (9-4 SEC) while navigating pandemic limitations and elevated to 25-9 (11-5 SEC) in 2021-22 despite being dealt a terrible hand with injuries to key personnel. The squad opened the season 18-1, rose to No. 4 in the AP Poll, won the South Point Thanksgiving Shootout, finished third in the SEC for the third consecutive season and kept the Big Orange perfect in NCAA berthas as the only school to appear in all 40 women's tournaments. Harper is 21-10 (13-3 SEC) in 2022-23. carding a fourth straight third-place league outcome.
- Harper is 84-37 overall and 43-18 vs. SEC competition through the Kentucky game, ranking third in win per-

- centage in league games behind only South Carolina's Dawn Staley and LSU's Kim Mulkey. Harper and Staley are the only SEC coaches to guide their teams to top-three SEC finishes in each of the past five seasons, and UT and USC were the only league squads to advance into the NCAA Round of 16 in 2022.
- Tennessee's 18-1 start in 2021-22 was its finest since 2007-08, its overall and SEC records the best since 2017-18 and its NCAA Sweet 16 berth its 35th all-time but first since 2015-16. UT also defeated five ranked teams for the most since 2017-18, topping its total of five from Harper's first two seasons in Knoxville combined. Harper matched personal bests for wins in a season (25) and deepest NCAA tourney run (Sweet 16), and she had her most victories ever over ranked teams (5) in becoming a late season candidate for the Werner Ladder Naismith Women's Basketball Coach of the Year. The Tennessee Sports Writers Association also named Harper the organization's state women's college basketball coach of the year for 2022.
- One of only two skippers to guide four different programs to the NCAA Tournament, the 1999 UT graduate and three-time national champion point guard joined Jim Foster in that company in 2020-21. She had done so while reshaping programs at Western Carolina, NC State, Missouri State and now Tennessee.

# HARPER UT RECORD BREAKDOWN

- Overall: 84-37 (.694)
  - Home: 54-11 (.831)
  - Away: 23-19 (.548)
     Neutral: 7-7 (.500)
- Non-Conference: 41-19 (.683)
  - Home: 28-6 (.834)
  - Away: 6-6 (.500)
  - Neutral: 7-7 (.500)
- Conference: 43-18 (.705)
  - Home: 26-5 (.839)
  - Away: 17-13 (.567)
- Neutral: 0-0 (.000)

# HARPER VS. RANKED FOES

- Tennessee had five victories over top-25 teams in 2021-22, four in 2020-21 and one in 2019-20 for 10 total during the first three seasons of the Kellie Harper era.
- With four wins over top-25 opponents in 2020-21, it marked the first time since 2017-18 the Lady Vols had more than one victory in a season vs. ranked opponents
- Last season, UT defeated No. 23/22 South Florida in Knoxville on Nov. 15, No. 12/21 Texas in Knoxville on Nov. 21, No. 25/23 Texas A&M in Knoxville on Jan. 6, No. 19/20 Kentucky in Knoxville on Jan. 16 and No. 13/13 Georgia in Athens on Jan. 23. It dropped a 74-63 decision to No. 3/3 Stanford on Dec. 18, a 75-56 result to No. 10/9 UConn on Feb. 6 in Hartford, a 67-53 outcome to No. 1/1 South Carolina on Feb. 20 in Columbia, a 57-54 decision to No. 8/8 LSU on Feb. 27 in Knoxville and a 76-64 count to No. 4/4 Louisville in the NCAA Sweet 16 at Wichita, Kansas.
- In 2020-21, UT defeated No. 15/15 Indiana in Bloomington on Dec. 17, 66-58; No. 13/13 Arkansas in Knoxville on Jan. 7, 88-73; No. 12/12 Kentucky in Knoxville on Jan. 24, 70-53; and No. 2/3 South Carolina in Knoxville on Feb. 18, 2021, 75-67.
- On Nov. 11, 2019, Tennessee's 74-63 road victory over No. 15/14 Notre Dame marked Kellie Harper's first win over a ranked foe with the Lady Vols.
- She has won 13 of her past 39 games vs. ranked foes, 10 of her past 26 and five of her last 16.
- While still head coach at Missouri State in 2018-19, Harper's team defeated No. 21 Drake in the Missouri Valley Conference Tournament, beat No. 24 DePaul and No. 13 Iowa State in the 2019 NCAA Tournament First and Second Rounds and fell to No. 6 Stanford by nine in the 2019 NCAA Sweet 16.
- Harper is 10-26 vs. ranked foes at UT with the aforementioned triumphs over Notre Dame, Indiana, Arkansas, Kentucky, South Carolina, South Florida, Texas, Texas A&M, Kentucky and Georgia.
- 2019-20 Losses: at #1/1 Stanford (78-51), at #13/13 Kentucky (80-76), at #3/5 UConn (60-45), at #1/2 South Carolina (69-48), vs. #8/8 Mississippi State (72-55), vs. #16/18 Texas A&M (73-71), at #22/25 Arkansas (83-75) and vs. #16/18 Kentucky (86-65).
- 2020-21 Losses: vs. No. 3/5 UConn (67-61), No. 20/18

- Kentucky (71-56), No. 6/5 Texas A&M (80-70), at No. 22/23 Georgia (57-55), vs. No. 7/7 South Carolina (67-52) and vs. No. 16/14 Michigan (70-55).
- 2021-22 Losses: vs. No. 3/3 Stanford (74-63), at No. 10/9 UConn (75-56), at #1/1 South Carolina (67-53), vs. #8/8 LSU (57-54) and vs. No. 4/4 Louisville (76-64) in the NCAA Sweet 16.
- 2022-23 Losses: at No. 14/15 Ohio State (87-75), vs. No. 12/11 Indiana (79-67), vs. No. 9/9 Virginia Tech (59-56), at No. 2/2 Stanford (77-70), vs. No. 5/4 UConn (84-67), at No. 3/3 LSU (76-68) and vs. No. 1/1 South Carolina (73-60).

# **HARPER AT UT VS. TOP 25 TEAMS**

- AP Overall: 10-26 (.278)
  - AP Ranked 1: 0-4 (.000)
  - AP Ranked 2: 1-1 (.500)
     AP Ranked 3: 0-4 (.000)
  - AP Ranked 3: 0-4 (.000
  - AP Ranked 1-5: 1-11 (.083)
  - AP Ranked 1-10 : 1-17 (.056)
- AP Ranked 11-25: 9-9 (.500)
- USA TODAY Overall: 10-26 (.278)
  - USA TODAY Ranked 1: 0-3 (.000)
  - USA TODAY Ranked 2: 0-2 (.000) ■ USA TODAY Ranked 3: 1-3 (.250)
  - USA TODAY Ranked 3. 1-3 (.230)
  - USA TODAY Ranked 1-10: 1-17 (.056)
  - USA TODAY Ranked 11-25: 9-9 (.500)

# **LADY VOLS ALL-TIME VS. TOP 25 TEAMS**

- Overall: 493-234 (.678)
  - AP Ranked 1: 13-35 (.271)
  - AP Ranked 1-10: 193-164 (.541)
  - AP Ranked 11-25: 271-67 (.802)
  - USA TODAY Ranked 1: 13-20 (.394)
  - USA TODAY Ranked 1-10: 149-123 (.548)
  - USA TODAY Ranked 11-25: 239-54 (.816)

# **HARPER VS. THOSE WITH UT TIES**

- In match-ups vs. teams with former Lady Vols as head coaches, Harper is 6-3. She is 2-1 vs. LSU (Nikki [Caldwell] Fargas), 1-0 vs. Lipscomb (Lauren [Avant] Sumski) and 3-2 vs. Kentucky (Kyra Elzy).
- The meetings with Elzy were the first times a UT coach faced a former teammate head to head.
- In contests vs. teams with former Lady Vols on the staff, Harper is 10-6. She is 2-0 vs. Vanderbilt (Kortney Dunbar), 1-1 vs. Indiana (Brian [Bass] Schomaeker), 1-0 vs. Lipscomb (Lauren [Avant] Sumski, Ariel Massengale), 2-1 vs. LSU (Nikki [Caldwell] Fargas), 3-4 vs. Kentucky (Kyra Elzy, Niya Butts), 1-0 vs. Southern Illinois (Jody Adams-Birch) and 1-0 vs. Rutgers (Nikki McCray-Penson).
- In contests vs. teams with former Lady Vol staff on the opposite bench, Harper is 17-11. She is 5-1 vs. Alabama (Brian Johnson), 3-0 vs. Arkansas (Lacey Goldwire), 3-4 vs. Kentucky (Matthew Mitchell, Kyra Elzy, Niya Butts, Amber Smith), 2-1 vs. LSU (Nikki [Caldwell] Fargas), 1-4 vs. South Carolina (Jolette Law), 0-1 vs. West Virginia (Bett Shelby), 1-0 vs. Texas (Calamity McEntire), 1-0 vs. Texas A&M (Greg Brown) and 1-0 vs. UCF (Greg Brown).

# **LADY VOLS PLAY IN USA 3X3 TOURNEY**

- Tennessee was represented by Tamari Key, Sara Puckett, Jordan Walker, Kaiya Wynn and coach Samantha Williams in the 2022 Red Bull USA Basketball 3X Nationals in Springfield, Mass., May 13-15.
- UT fell in the quarterfinals and ended up 3-2.

# **BIG EXPECTATIONS ON ROCKY TOP**

- Tennessee returns 10 players, including four full-time starters, from a squad that began last year 18-1 and finished 25-9 overall and 11-5 in the SEC (third).
- The Lady Vols did so while advancing to the NCAA Sweet 16 despite season-ending injuries to three key contributors (starters Keyen Green, Jordan Horston and Marta Suárez).
- UT also brought aboard six newcomers, including three heralded senior transfers, a sophomore transfer who was a five-star prep recruit, a five-star freshman signee and a walk-on.

# SIX RETURNEES WITH STARTING EXPERIENCE

• The Lady Vols feature four full-time starters returning

- from 2021-22, a fifth with two games in the jump circle as a freshman a year ago and a sixth who was in the "first five" 14 times as a rookie in 2020-21.
- Leading the returning starters are 6-foot-2 senior All-SEC/All-America Honorable Mention combo guard Jordan Horston (16.2 ppg., 9.4 rpg., 4.0 apg., 23 starts before injury) and 6-6 senior All-SEC/All-Defensive Team center Tamari Key (10.5 ppg., 8.1 rpg., 3.5 bpg., 34 starts, school blocks single-season and career record holder).
- Additional starters back include 5-8 graduate point guard Jordan Walker (7.6 ppg., 4.1 rpg., 3.5 apg., 34 starts) and 6-1 junior guard/forward Tess Darby (5.3 ppg., 2.4 rpg., 49 3FGs, 30 starts).
- Other returning contributors with starting experience include 6-2 sophomore guard/forward Sara Puckett (6.4 ppg., 3.5 rpg., two starts, 2022 SEC All-Freshman) and 6-3 redshirt sophomore guard/forward Marta Suárez (4.1 ppg., 3.6 rpg., 14 starts, 2021 SEC All-Freshman, missed 2021-22 due to injury).

# **EXPERIENCE OFF THE BENCH**

- UT also welcomed back a trio of sophomores with 88 combined games of experience and a senior who had seen the court in 65 career contests.
- Rising sophomores who logged substantial playing time a year ago include 5-4 point guard Brooklynn Miles (2.5 ppg., 2.8 rpg., 33 games), 6-0 guard Kaiya Wynn (2.3 ppg., 2.0 rpg., 30 games) and 6-3 forward Karoline Striplin (2.6 ppg., 21 rpg., 25 games).
- Miles built a reputation as a defensive menace, Wynn overcame an injury to flash her potential on both ends and Striplin had one of her finest efforts of the year vs. Louisville in the NCAA Sweet 16, carding seven points, six boards and a block in 13 minutes.
- Jessie Rennie (0.6 ppg., 0.5 apg., 0.4 rpg., 21 games) is the aforementioned senior, but the three-point specialist will be sidelined for an extended period of time following surgery in June to repair an offseason knee injury.

# **NEWCOMERS ADD TO DECORATED ROSTER**

- The Lady Vols welcomed three all-conference transfer additions, giving Tennessee a roster flush with eight players earning league recognition at the college level, including six all-conference performers.
- That trio of newcomers includes starters and all-league performers Rickea Jackson, a 6-2 forward from Mississippi State (20.3 ppg., 6.8 rpg., 2021 All-SEC, two-time WBCA All-America H.M., Cheryl Miller Award Finalist), Jasmine Franklin, a 6-1 lefty, graduate power forward from Missouri State who played for Jon and Kellie Harper there as a freshman (14.9 ppg., 12.1 rpg., 2.4 bpg., two-time All-MVC, 2022 MVC Def. Player of the Year), and Jasmine Powell, a 5-6 senior point guard from Minnesota (12.4 ppg., 5.7 apg., 4.4 rpg., 2021 All-Big Ten, 2020 All-Big 10 Honorable Mention and Big Ten All-Freshman).
- They joined returning All-SEC performers Jordan Horston (first team) and Tamari Key (second team), 2020 All-Mid-American Conference performer Jordan Walker, as well as 2022 SEC All-Freshman honoree Sara Puckett and 2021 SEC All-Freshman Team member Marta Suárez.

# **WAIT...THERE IS MORE!**

- In addition to Franklin, Jackson and Powell, Kellie Harper welcomed another player with college experience in Jillian Hollingshead, a mobile 6-5 sophomore forward transferring from Georgia (5.1 ppg., 2.5 rpg., two-time 2021-22 SEC Freshman of the Week).
- Hollingshead was a 2021 McDonald's H.S. All-American whose time on the court was limited a year ago with an illness and nagging injury. She is back to full strength and has unlimited potential.
- UT also welcomed two high school signees, including McDonald's and WBCA All-American Justine Pissott, a 6-foot-4 wing, and 5-7 lefty guard Edie Darby, the younger sister of Tess. Both newcomers provide longrange shooting prowess for the program.
- Pissott and Hollingshead join Jordan Horston and Rickea Jackson as McDonald's A-A honorees on the UT roster after the Lady Vols had only one (Horston) last season.

### **TENNESSEE BY THE NUMBERS**

- UT returned 58.1 points per game (of 70.1) and welcomed an additional 52.7 ppg. from four incoming transfers for a total of 110.8 ppg.
- Tennessee returned 38.4 rpg. (of 48.1/No. 2 in NCAA) and welcomed an additional 25.8 from four incoming transfers for a total of 64.2 rpg.
- The Lady Vols welcomed back 338 career starts and brought aboard 205 career starts from their newcomers for a total of 543.

# **OUR LARGEST ROSTER EVER**

- Tennessee features 16 players on its 2022-23 squad list, which marks the largest roster ever in the modern-day history of Lady Vol basketball.
- UT's previous high was 15 players on a season roster on four occasions, including 1973-74, 1983-84, 2000-01 and 2004-05.
- The Lady Vols featured 14 student-athletes a year ago.

# PERSONNEL LOSSES FROM A YEAR AGO

- Rae Burrell (12.3 ppg.) was the No. 9 pick in the 2022 WNBA Draft despite playing only 22 games and starting 13 after a game-one injury.
- UT also lost 34-game starter Alexus Dye (10.2 ppg., 7.7 rpg.) and reserve posts Keyen Green (7.0 ppg., 3.2 rpg.) and Emily Saunders (1.0 ppg.), all of whom graduated.

# **KEY PILED UP NUMBERS ON BOTH ENDS**

- Senior Tamari Key significantly impacted Tennessee on both ends of the floor with her 6-foot-6 frame prior to being ruled out for the remainder of the 2022-23 season on Dec. 8 due to the diagnosis of a medical condition involving blood clots in her lungs.
- Defensively, the Lady Vol center set school records in 2021-22 for most blocks in a season (119), highest block average in a season (3.500) and most blocks in a career (277), and she ranked No. 1 through three seasons with the highest career block average (3.08).
- She ended the 2022-23 campaign at 2.0 blocks per game on the season and 2.98 bpg. for her career.
- Offensively, she began her senior year as a career .588 shooter on field goals, ranking fifth at UT in that category, and climbing to fourth at .593.
- Key is the first Lady Vol to post more than one career triple-double, carding one in her sophomore season and adding another a year ago, tallying double-figures in points, rebounds and blocks in those efforts.

# CAREER BLOCKS PER GAME (MIN. 30 GAMES) BPG Player Seasons

BPG Player	Seasons
1. 2.98 Tamari Key	2019-Present
2. 2.50 Candace Parker	2005-08
3. 2.48 Kelley Cain	2008-11
4. 2.01 Teresa Geter	1997-99
5. 1.80 Sheila Frost	1985-89
6. 1.52 Ashley Robinson	2000-04
7. 1.43 Mercedes Russell	2013-18
8. 1.42 Michelle Snow	1998-02
9. 1.17 Isabelle Harrison	2011-15
10.1.10 Nicky Anosike	2004-08
11. 1.07 Tamika Catchings	1997-01

# **TOTAL BLOCKS (CAREER)**

	DIKS	.Piayei	Seasons
		Tamari Key	2019-Present
		Candace Parker	2005-08
3.	249	Sheila Frost	1985-89
		Kelley Cain	2008-11
		Ashley Robinson	2000-04
		Mercedes Russell	2013-18
		Michelle Snow	1999-02
8.	161	Nicky Anosike	2004-08
9.	136	Tamika Catchings	1997-01
10	.135	Teresa Geter	1997-99

Sassans

# **BLOCKS PER GAME (SEASON)**

DL	LUCKS P	ER GAME (SEASON)	
	BPG	Player	Season
1.	3.500	Tamari Key	2021-22
2.	3.424	Kelley Cain	2009-10
3	2.880	Tamari Key	2020-21
	2.774	Tamari Key	2019-20
5.	2.750	Candace Parker	2006-07
6.	2.389	Candace Parker	2005-06
7.	2.368	Candace Parker	2007-08
8.	2.333	Sheila Frost	1985-86
9.	2.308	Teresa Geter	1997-98
10	.2.080	Isabelle Harrison	2012-13

TOTAL BLOCKS (SEASON)			
Blks	s.Player	Season	
1. 119	Tamari Key	2021-22	
	Kelley Cain	2009-10	
3. 99	Candace Parker	2006-07	
4. 90	Candace Parker	2007-08	
90	Teresa Geter	1997-98	
6. 86	Tamari Key	2019-20	
86	Candace Parker	2005-06	
	Sheila Frost	1985-86	
9. 72	Tamari Key	2020-21	
10.70	Ashley Robinson	2003-04	

BLOCKS (	GAME)
----------	-------

	Blks	.Player	Date	Opponent
1.	12	Kelley Cain	2/22/10	LSU
	11	Tamari Key	1/6/22	Texas A&M
3.	10	Tamari Key	2/20/22	at South Carolina
	10	Tamari Key	11/21/21	Texas
	10	Tamari Key	1/31/21	Florida
6.	-	Tamari Key		at South Carolina
7.	8	Kelley Cain	2/4/10	Arkansas
	8	Ashley Robinson	12/11/03	Rutgers
9.	7	Tamari Key	2/10/22	Missouri
	7	Tamari Key	3/6/20	Kentucky
	7	Isabelle Harrison	1/3/13 a	t South Carolina
	7	Kelley Cain	2/25/10	Kentucky
	7	Kelley Cain	2/14/10	Florida
	7	Kelley Cain	3/5/09	Alabama
	7	Candace Parker	11/28/06	at La. Tech
	7	Candace Parker	11/24/05	Michigan State
	7	Michelle Snow	3/31/00	Rutgers
	7	Cindy Noble	3/21/81	Illinois State

# **CAREER FIELD GOAL PCT. (MIN. 200 ATTEMPTS)**

FG%	Player (FGM-FGA)	Years
1647	Patricia Roberts (428-662)	1976-77
2625	Cindy Noble (614-982)	1978-81
3606	Kelley Cain (343-566)	2008-11
	Tamari Key (343-578)	2019-Present
5591	Sheila Frost (754-1,276)	1985-89
6570	Mercedes Russell (647-1135)	
7561	Jerilynn Harper (152-271)	1978-79
8553	Michelle Snow (585-1,057)	1998-02
9552	Jill Rankin (296-536)	1979-80
10552	Daedra Charles (594-1,077)	1988-91
11549	Dana Johnson (622-1,132)	1991-95

# HORSTON'S SIZE IMPACTS SEVERAL AREAS

- At 6-foot-2, guard Jordan Horston led UT with a 9.4 rebound average a year ago, charting a tie for the sixth-best season all-time by a Lady Vol.
- Horston became only the second guard in UT women's history to lead the squad in rebounding average, joining Shelia Collins (9.4, 1984-85).
- With a 4.28 career assist average, Horston ranked No. 6 on Rocky Top entering 2022-23
- She is trying to join Dawn Marsh (1984-88) as the only Lady Vols to lead UT in assist average four years in a row.

# SEASON REBOUNDS PER GAME

-	JEASON REDOUNDS I ER GAME			
	RPG	Player	Season	
1.	14.2	Patricia Roberts	1976-77	
	9.9	Glory Johnson	2011-12	
3.	9.8	Candace Parker	2006-07	
4.	9.7	Mercedes Russell	2016-17	
	9.7	Glory Johnson	2010-11	
6.	9.4	Jordan Horston	2021-22	
	9.4	Chamique Holdsclaw	1996-97	
	9.4	Lisa Harrison	1992-93	
	9.4	Sheila Frost	1985-86	
	9.4	Shelia Collins	1984-85	

# **JUNIOR REBOUNDING AVERAGE (2021-22)**

Na	me	Games	Reboun	ds Avg.
1.	Glory Johnson	37	359	9.70
2.	Mercedes Russell	32	309	9.66
3.	Jordan Horston	23	216	9.39
4.	Isabelle Harrison	35	326	9.31
5.	Daedra Charles	33	287	8.7
6.	Candace Parker	38	322	8.5
7.	Chamique Holdsclaw	39	328	8.4
8.	Rennia Davis	30	245	8.17
9.	Tamari Key	34	277	8.15
10.	Shyra Ely	35	279	8.0
11.	Sheila Frost	34	269	7.91
12.	Tamika Catchings	37	292	7.89

# **ASSISTS**

As	sts.	Player	Years				
1.	755	Dawn Marsh	1984-88				
2.	673	Holly Warlick	1976-80				
3.	587	Lea Henry	1979-83				
4.	518	Ariel Massengale	2011-15				
5.	503	Alexis Hornbuckle	2004-08				
6.	456	Kara Lawson	1999-2003				
7.	452	Kellie Jolly	1995-99				
8.	449	Michelle Marciniak	1993-96				
9.	439	Dena Head	1988-92				
10	10. 434 Jordan Horston 2019-Present						

### **CAREER ASSISTS PER GAME**

Asst	Player	Seasons
1. 5.72	Dawn Marsh	1984-88
	Evina Westbrook	2017-19
3. 4.77	Holly Warlick	1976-80
4. 4.38	Lea Henry	1979-83
5. 4.32	Michelle Marciniak	1993-96
	Ariel Massengale	2011-15
	Jordan Horston	2019-Present
	Cindy Brogdon	1977-79
9. 3.64	Alexis Hornbuckle	2004-08
10. 3.58	Loree Moore	2001-05
11. 3.45	Anastasia Hayes	2017-18

# **JUNIOR ASSIST AVERAGE (2021-22)**

	Name	Games	Assists	Avg.	
1.	Dawn Marsh	32	193	6.0	
2.	Ariel Massengale	19	110	5.8	
3.	Michelle Marciniak	36	204	5.7	
4.	Lea Henry	32	152	4.9	
5.	Holly Warlick	39	181	4.6	
6.	Laurie Milligan	22	98	4.5	
7.	Alexis Hornbuckle	37	146	4.0	
8.	Jordan Horston	23	91	3.96	
9.	Suzanne Barbre	33	126	3.82	
10.	. Kellie Jolly	39	148	3.79	
	Diamond DeShields	29	110	3.79	

# DARBY ONE OF UT'S MOST ACCURATE EVER ON 3s

- Tess Darby is money from beyond the three-point arc, hitting at a 41-percent clip (60-145) this season, needing nine to break into the single-season top 10.
- She continues to elevate on UT's career list as well, standing 17 away from that top 10.

# **3-POINT FIELD GOAL PERCENTAGE**

3P%	Player	Seasons
1425	Shanna Zolman (266-626)	2002-06
2415	Kara Lawson (256-617)	1999-03
3413	Angie Bjorklund (305-738)	2007-11
4412	April McDivitt (101-245)	1999-02
5406	Shannon Bobbitt (147-362)	2006-08
6396	Sidney Spencer (133-336)	2003-07
0390	Sidiley Spelicel (133-330)	2003-07
<b>7395</b>	Tess Darby (116-294)	2019-Present
7395	Tess Darby (116-294)	2019-Present
<b>7395</b> .393	<b>Tess Darby (116-294)</b> Gwen Jackson (55-140)	<b>2019-Present</b> 1999-03
<b>7395</b> .393 9 .391	Tess Darby (116-294) Gwen Jackson (55-140) Tiffany Woosley (132-338)	<b>2019-Present</b> 1999-03 1991-95

# **SUMMITT BLUE UNIFORMS**

- Tennessee wore "Summitt Blue" uniforms for the first time in the modern era on Jan. 15, 2023m as the Lady Vols beat Georgia, 68-55, in Knoxville.
- UT is 1-1 in women's hoops while wearing those uniforms after dooning them in a road loss at Mississippi State on Feb. 6, 2023.
- In conjunction with the 50th anniversary of Title IX, Tennessee Athletics' updated brand standards renamed the blue accent color historically associated with the Lady Vols "Summitt Blue."
- Four teams are debuting the Summitt Blue uniforms during the 2022-23 academic year
   a collection dubbed the "Summitt Legacy" series
- During fall, the Tennessee soccer and volleyball teams were the first to compete in the new Summitt Blue jerseys.
- The Lady Vol basketball team followed suit with a full Summitt Blue uniform vs Georgia, and the softball squad's jersey rotation also will feature a Summitt Blue option this spring.
- Summitt Blue stands alongside "Smokey Grey" and "Dark Mode" (formerly Anthracite) as the three accent colors on Tennessee Athletics' official color palette.
- •"Tennessee's history as a worldwide leader in women's athletics, along with the Lady Vols' unique legacy of excellence are traditions we are proud to celebrate," Tennessee Vice Chancellor/Director of Athletics Danny White said. "As some of our teams recently saw their new Summitt Blue uniforms for the first time, they reacted with a joy and enthusiasm that I hope will extend to our fans and proud alumni."
- The first version of the Lady Vols' blue accent color appeared in 1968 when Joan Cronan set out to obtain jerseys for the women's basketball team. At the time, no company offered an orange uniform, so Cronan opted for Columbia blue uniforms with orange lettering when the Lady Vols played at home.
- Later, when orange uniforms became available, Tennessee switched to the traditional orange jerseys but a touch of Summitt Blue has remained.
- Blue also has appeared on Tennessee men's uniforms in the past, as the men's basketball program used a shade of blue as an accent color on its jerseys during the head coaching tenure of Ray Mears in the 1960s.
- The 2022 Tennessee football team wore accessories during the home game vs. UT Martin. In addition to commemorating the anniversary of Title IX, the Summitt Blue color honored longtime Lady Vols head coach and innovator in the sport of basketball, Pat Summitt. UT Martin served as the alma mater for the iconic Tennessee head coach.



# THE LAST TIME

LAST TIME A TENNESSEE PLAYER	
LAST THE A TENNESSEE FEATER	
	Mar. 3, 1985 vs. Ole Miss, Shelia Collins, 40, (UT 79, UM 71)
	Nov. 13, 1976 vs. Kentucky, Patricia Roberts, 51, (UT 107, UK 53)
Had 20 rebounds	n. 24, 2021 vs. #12/12 Kentucky, Rennia Davis, 20, (UT 70, UK 53) Never
Had 10 assists	March. 5, 2022 vs. Kentucky, Jordan Walker, 10, (UK 83, UT 74)
	20, 2022 vs. #1/1 South Carolina, Tamari Key, 10, (USC 67, UT 53)
	20, 2022 vs. #1/1 South Carolina, Tamari Key, 10, (USC 67, UT 53)
	Nov. 11, 2018 vs. Presbyterian, Evina Westbrook, 7, (UT 97, PC 49)
	Jan. 14, 1996 at Kentucky, Michelle Marciniak, 11, (UT 60, UK 45) Feb. 19, 2019 vs. Auburn, Tess Darby, 5, (UT 83 AU 76)
	Mar. 1, 2015 vs. Vanderbilt, Ariel Massengale, 8, (UT 79, VU 49)
	Never
No Lady Vol scored in double figures	Mar. 29, 2002 vs. Connecticut (UCONN 79, UT 56)
Eight Lady Vols in double-figure scorin	gNov. 29, 2002 vs. Puerto Rico-Mayaguez (UT 136, PRM 26)
	ngDec. 28, 2018 vs. Murray St. (UT 98, MSU 77)
	Dec. 20, 2021 vs. ETSU (UT 112, ETSU 58)
	undsFeb. 22, 2018 vs. Florida (UT 70, UF 42)
Three Lady Vols with double-digit rebo	oundsFeb. 22, 2018 vs. Florida, 4 (UT 70, UF 42)
Three Lady Vols with 20+ points	Dec. 29, 2016 vs. UNC Wilmington (UT 90, UNCW 54)
	Nov. 14, 2014 vs. Penn (UT 97, UP 52)
I hree Lady Vols with double-doubles	
Had a triple-doubleNov. 21, 2021 V	s. #12/21 Texas, Tamari Key, 10 pts., 18 rebs., 10 blks. (UT 74, TEX 70)
LAST TIME TENNESSEE	
Scored 100 points	
Scored 90 points	Feb. 6, 2023 at Mississippi State (MSU 91, UT 90 OT)
	Feb., 23, 2023 vs. #1/1 South Carolina (USC 73, UT 60)
	23, 2023 vs. #1/1 South Carolina, .367 (22-60), (USC 73, UT 60)
Shot 30 percent FG or lower	Feb. 6, 2022 at 10/9 UConn, .288 (17-59) (UC 75, UT 56)
	Dec. 14, 2010 at Baylor, .250 (18-72), (BU 65, UT 54)
	Jan. 10, 2019-Jan. 24, 2019, 6-game streak
	Feb. 2, 1991-Jan. 6, 1996, 69-game streak
	Feb. 2, 1991-Jan. 6, 1996, 69-game streak
	Feb. 2, 1991-Jan. 6, 1996, 69-game streak Feb. 22, 2009-Nov. 27, 2011, 38-game streak
	Jan. 10 2019-Jan. 24, 2019, 4-game streak
	Jan. 2, 2008-Dec. 14, 2008, 19-game streak
Wolf is road gaines in a row	Jan. 23, 2000-Jan. 27, 2002, 26-game streak
Won 20 road games in a row	Jan. 23, 2000-Jan. 27, 2002, 26-game streak Jan. 23, 2000-Jan. 27, 2002, 26-game streak
Won 20 road games in a row Won 25 road games in a row	Jan. 23, 2000-Jan. 27, 2002, 26-game streak Jan. 23, 2000-Jan. 27, 2002, 26-game streak Jan. 23, 2000-Jan. 27, 2002, 26-game streak
Won 20 road games in a row Won 25 road games in a row Lost 3 road games in a row	
Won 20 road games in a row	
Won 20 road games in a row	
Won 20 road games in a row	Jan. 23, 2000-Jan. 27, 2002, 26-game streak Jan. 23, 2000-Jan. 27, 2002, 26-game streak Jan. 23, 2000-Jan. 27, 2002, 26-game streak Jan. 27, 2022-Dec. 18, 2022, 5-game streak (7) Jan. 27, 2022-Dec. 18, 2022, 5-game streak (7) Mar. 6, 1987 vs. Auburn (AU 102, UT 96) Feb. 6, 2023 at Mississippi State (MSU 91, UT 90 OT) Feb. 12, 2023 vs. Vanderbilt (UT 86, VU 59)
Won 20 road games in a row	Jan. 23, 2000-Jan. 27, 2002, 26-game streak Jan. 23, 2000-Jan. 27, 2002, 26-game streak Jan. 23, 2000-Jan. 27, 2002, 26-game streak Jan. 27, 2022-Dec. 18, 2022, 5-game streak (7) Mar. 6, 1987 vs. Auburn (AU 102, UT 96) Feb. 6, 2023 at Mississippi State (MSU 91, UT 90 OT) Feb. 12, 2023 vs. Vanderbilt (UT 86, VU 59) Jan. 12, 2023 vs. Texas A&M (UT 62, A&M 50)
Won 20 road games in a row	Jan. 23, 2000-Jan. 27, 2002, 26-game streak Jan. 23, 2000-Jan. 27, 2002, 26-game streak Jan. 23, 2000-Jan. 27, 2002, 26-game streak Jan. 27, 2022-Dec. 18, 2022, 5-game streak (7) Jan. 27, 2022-Dec. 18, 2022, 5-game streak (7) Mar. 6, 1987 vs. Auburn (AU 102, UT 96) Feb. 6, 2023 at Mississispipi State (MSU 91, UT 90 OT) Feb. 12, 2023 vs. Vanderbilt (UT 86, VU 59) Jan. 12, 2023 vs. Texas A&M (UT 62, A&M 50) Dec. 6, 2022 vs. Chattanooga, (UT 69, UTC 39)
Won 20 road games in a row	Jan. 23, 2000-Jan. 27, 2002, 26-game streak Jan. 23, 2000-Jan. 27, 2002, 26-game streak Jan. 23, 2000-Jan. 27, 2002, 26-game streak Jan. 27, 2022-Dec. 18, 2022, 5-game streak (7) Jan. 27, 2022-Dec. 18, 2022, 5-game streak (7) Mar. 6, 1987 vs. Auburn (AU 102, UT 96) Feb. 6, 2023 at Mississippi State (MSU 91, UT 90 OT) Feb. 12, 2023 vs. Vanderbilt (UT 86, VU 59) Jan. 12, 2023 vs. Texas A&M (UT 62, A&M 50) Dec., 6, 2022 vs. Chattanooga, (UT 69, UTC 39) Feb. 18, 2021 vs. #2/3 South Carolina (UT 75, USC 67)
Won 20 road games in a row	Jan. 23, 2000-Jan. 27, 2002, 26-game streak Jan. 23, 2000-Jan. 27, 2002, 26-game streak Jan. 23, 2000-Jan. 27, 2002, 26-game streak Jan. 27, 2022-Dec. 18, 2022, 5-game streak (7) Jan. 27, 2022-Dec. 18, 2022, 5-game streak (7) Mar. 6, 1987 vs. Auburn (AU 102, UT 96) Feb. 6, 2023 at Mississispipi State (MSU 91, UT 90 OT) Feb. 12, 2023 vs. Vanderbilt (UT 86, VU 59) Jan. 12, 2023 vs. Texas A&M (UT 62, A&M 50) Dec. 6, 2022 vs. Chattanooga, (UT 69, UTC 39)
Won 20 road games in a row	Jan. 23, 2000-Jan. 27, 2002, 26-game streak Jan. 23, 2000-Jan. 27, 2002, 26-game streak Jan. 23, 2000-Jan. 27, 2002, 26-game streak Jan. 27, 2022-Dec. 18, 2022, 5-game streak (7) Jan. 27, 2022-Dec. 18, 2022, 5-game streak (7) Mar. 6, 1987 vs. Auburn (AU 102, UT 96) Feb. 6, 2023 at Mississippi State (MSU 91, UT 90 OT) Feb. 12, 2023 vs. Vanderbilt (UT 86, VU 59) Jan. 12, 2023 vs. Texas A&M (UT 62, A&M 50) Dec., 6, 2022 vs. Chattanooga, (UT 69, UTC 39) Feb. 18, 2021 vs. #2/3 South Carolina (UT 75, USC 67) Feb. 26, 2017, at #3/2 Mississippi State (UT 82, MSU 64)
Won 20 road games in a row	Jan. 23, 2000-Jan. 27, 2002, 26-game streak Jan. 23, 2000-Jan. 27, 2002, 26-game streak Jan. 23, 2000-Jan. 27, 2002, 26-game streak Jan. 27, 2022-Dec. 18, 2022, 5-game streak (7) Jan. 27, 2022-Dec. 18, 2022, 5-game streak (7) Mar. 6, 1987 vs. Auburn (AU 102, UT 96) Feb. 6, 2023 at Mississippi State (MSU 91, UT 90 OT) Feb. 12, 2023 vs. Vanderbilt (UT 86, VU 59) Jan. 12, 2023 vs. Texas A&M (UT 62, A&M 50) Dec., 6, 2022 vs. Chattanooga, (UT 69, UTC 39) Feb. 18, 2021 vs. #2/3 South Carolina (UT 75, USC 67) Feb. 26, 2017, at #3/2 Mississippi State (UT 82, MSU 64) Feb. 18, 2021 vs. #2/3 South Carolina (UT 75, USC 67)
Won 20 road games in a row	Jan. 23, 2000-Jan. 27, 2002, 26-game streak Jan. 23, 2000-Jan. 27, 2002, 26-game streak Jan. 23, 2000-Jan. 27, 2002, 26-game streak Jan. 27, 2022-Dec. 18, 2022, 5-game streak (7) Mar. 6, 1987 vs. Auburn (AU 102, UT 96) Feb. 6, 2023 at Mississispipi State (MSU 91, UT 90 OT) Feb. 12, 2023 vs. Vanderbilt (UT 86, VU 59) Jan. 12, 2023 vs. Texas A&M (UT 62, A&M 50) Dec., 6, 2022 vs. Chattanooga, (UT 69, UTC 39) Feb. 18, 2021 vs. #2/3 South Carolina (UT 75, USC 67) Feb. 26, 2017, at #3/2 Mississippi State (UT 82, MSU 64) Feb. 18, 2021 vs. #2/3 South Carolina (UT 75, USC 67) Jan. 14, 2018, at #9/8 South Carolina (UT 75, USC 67)
Won 20 road games in a row	Jan. 23, 2000-Jan. 27, 2002, 26-game streak Jan. 23, 2000-Jan. 27, 2002, 26-game streak Jan. 23, 2000-Jan. 27, 2002, 26-game streak Jan. 27, 2022-Dec. 18, 2022, 5-game streak (7) Jan. 27, 2022-Dec. 18, 2022, 5-game streak (7) Mar. 6, 1987 vs. Auburn (AU 102, UT 96) Feb. 6, 2023 at Mississippi State (MSU 91, UT 90 OT) Feb. 12, 2023 vs. Vanderbilt (UT 86, VU 59) Jan. 12, 2023 vs. Texas A&M (UT 62, A&M 50) Dec., 6, 2022 vs. Chattanooga, (UT 69, UTC 39) Feb. 18, 2021 vs. #2/3 South Carolina (UT 75, USC 67) Feb. 26, 2017, at #3/2 Mississippi State (UT 82, MSU 64) Feb. 18, 2021 vs. #2/3 South Carolina (UT 75, USC 67) Jan. 14, 2018, at #9/8 South Carolina (UT 76, USC 70) Feb. 6, 2023 at Mississippi State (MSU 91, UT 90 OT)
Won 20 road games in a row	Jan. 23, 2000-Jan. 27, 2002, 26-game streak Jan. 23, 2000-Jan. 27, 2002, 26-game streak Jan. 23, 2000-Jan. 27, 2002, 26-game streak Jan. 27, 2022-Dec. 18, 2022, 5-game streak (7) Mar. 6, 1987 vs. Auburn (AU 102, UT 96) Feb. 6, 2023 at Mississippi State (MSU 91, UT 90 OT) Feb. 12, 2023 vs. Vanderbilt (UT 86, VU 59) Jan. 12, 2023 vs. Texas A&M (UT 62, A&M 50) Dec., 6, 2022 vs. Chattanooga, (UT 69, UTC 39) Feb. 18, 2021 vs. #2/3 South Carolina (UT 75, USC 67) Feb. 26, 2017, at #3/2 Mississippi State (UT 86, WSU 64) Feb. 18, 2021 vs. #2/3 South Carolina (UT 75, USC 67) Jan. 14, 2018, at #9/8 South Carolina (UT 75, USC 67) Jan. 14, 2018, at #9/8 South Carolina (UT 75, USC 70) Feb. 6, 2023 at Mississippi State (MSU 91, UT 90 OT)
Won 20 road games in a row	Jan. 23, 2000-Jan. 27, 2002, 26-game streak Jan. 23, 2000-Jan. 27, 2002, 26-game streak Jan. 23, 2000-Jan. 27, 2002, 26-game streak Jan. 27, 2022-Dec. 18, 2022, 5-game streak (7) Jan. 27, 2022-Dec. 18, 2022, 5-game streak (7) Mar. 6, 1987 vs. Auburn (AU 102, UT 96) Feb. 6, 2023 at Mississispipi State (MSU 91, UT 90 OT) Feb. 12, 2023 vs. Vanderbilt (UT 86, VU 59) Jan. 12, 2023 vs. Texas A&M (UT 62, A&M 50) Dec., 6, 2022 vs. Chattanooga, (UT 69, UTC 39) Feb. 18, 2021 vs. #2/3 South Carolina (UT 75, USC 67) Feb. 18, 2021 vs. #2/3 South Carolina (UT 75, USC 67) Jan. 14, 2018, at #3/2 Mississippi State (UT 82, MSU 64) Feb. 18, 2021 vs. #2/3 South Carolina (UT 75, USC 67) Jan. 14, 2018, at #9/8 South Carolina (UT 76, USC 67) Feb. 6, 2023 at Mississippi State (MSU 91, UT 90 OT)  Jan. 30, 2023, Alexis Morris, #3/3 LSU, 31 (LSU 76, UT 68) Nov. 5, 2019, Erica Haynes-Overton, ETSU, 41 (UT 72, ETSU 68)
Won 20 road games in a row	Jan. 23, 2000-Jan. 27, 2002, 26-game streak Jan. 23, 2000-Jan. 27, 2002, 26-game streak Jan. 23, 2000-Jan. 27, 2002, 26-game streak Jan. 27, 2022-Dec. 18, 2022, 5-game streak (7) Jan. 27, 2022-Dec. 18, 2022, 5-game streak (7) Mar. 6, 1987 vs. Auburn (AU 102, UT 96) Feb. 6, 2023 at Mississispipi State (MSU 91, UT 90 OT) Feb. 12, 2023 vs. Vanderbilt (UT 86, VU 59) Jan. 12, 2023 vs. Texas A&M (UT 62, A&M 50) Dec., 6, 2022 vs. Chattanooga, (UT 69, UTC 39) Feb. 18, 2021 vs. #2/3 South Carolina (UT 75, USC 67) Feb. 18, 2021 vs. #2/3 South Carolina (UT 75, USC 67) Feb. 18, 2021 vs. #2/3 South Carolina (UT 75, USC 67) Jan. 14, 2018, at #9/8 South Carolina (UT 75, USC 67) Feb. 6, 2023 at Mississippi State (MSU 91, UT 90 OT)  Jan. 30, 2023, Alexis Morris, #3/3 LSU, 31 (LSU 76, UT 68) Nov. 5, 2019, Erica Haynes-Overton, ETSU, 41 (UT 72, ETSU 68) Never Dec. 21, 2013, Chiney Ogwumike, Stanford, 20 (SU 76, UT 70)
Won 20 road games in a row	Jan. 23, 2000-Jan. 27, 2002, 26-game streak Jan. 27, 2022-Dec. 18, 2022, 5-game streak (7) Jan. 27, 2022-Dec. 18, 2022, 5-game streak (7) Mar. 6, 1987 vs. Auburn (AU 102, UT 96) Feb. 6, 2023 at Mississippi State (MSU 91, UT 90 OT) Feb. 12, 2023 vs. Vanderbilt (UT 86, VU 59) Jan. 12, 2023 vs. Texas A&M (UT 62, A&M 50) Dec., 6, 2022 vs. Chattanooga, (UT 69, UTC 39) Feb. 18, 2021 vs. #2/3 South Carolina (UT 75, USC 67) Feb. 18, 2021 vs. #2/3 South Carolina (UT 75, USC 67) Jan. 14, 2018, at #9/8 South Carolina (UT 76, USC 67) Feb. 6, 2023 at Mississippi State (MSU 91, UT 90 OT)  Jan. 30, 2023, Alexis Morris, #3/3 LSU, 31 (LSU 76, UT 68) Nov. 5, 2019, Erica Haynes-Overton, ETSU, 41 (UT 72, ETSU 68) Nov. 5, 2019, Erica Haynes-Overton, ETSU, 41 (UT 72, ETSU 68) Never Dec. 21, 2013, Chiney Ogwumike, Stanford, 20 (SU 76, UT 70) Never
Won 20 road games in a row	Jan. 23, 2000-Jan. 27, 2002, 26-game streak Jan. 23, 2000-Jan. 27, 2002, 26-game streak Jan. 23, 2000-Jan. 27, 2002, 26-game streak Jan. 23, 2022-Dec. 18, 2022, 5-game streak (7) Jan. 27, 2022-Dec. 18, 2022, 5-game streak (7) Mar. 6, 1987 vs. Auburn (AU 102, UT 96) Feb. 6, 2023 at Mississispip State (MSU 91, UT 90 OT) Feb. 12, 2023 vs. Vanderbilt (UT 86, VU 59) Jan. 12, 2023 vs. Texas A&M (UT 62, A&M 50) Dec., 6, 2022 vs. Chattanooga, (UT 69, UTC 39) Feb. 18, 2021 vs. #2/3 South Carolina (UT 75, USC 67) Feb. 26, 2017, at #3/2 Mississippi State (UT 82, MSU 64) Feb. 18, 2021 vs. #2/3 South Carolina (UT 75, USC 67) Jan. 14, 2018, at #9/8 South Carolina (UT 75, USC 67) Jan. 14, 2018, at #9/8 South Carolina (UT 76, USC 67) Feb. 6, 2023 at Mississippi State (MSU 91, UT 90 OT)  Jan. 30, 2023, Alexis Morris, #3/3 LSU, 31 (LSU 76, UT 68) Nov. 5, 2019, Erica Haynes-Overton, ETSU, 41 (UT 72, ETSU 68) Never Dec. 21, 2013, Chiney Ogwumike, Stanford, 20 (SU 76, UT 70) Never Jan. 26, 2023, Nika Mühl, #5/4 UConn, 14 (UC 84, UT 67)
Won 20 road games in a row	Jan. 23, 2000-Jan. 27, 2002, 26-game streak Jan. 23, 2000-Jan. 27, 2002, 26-game streak Jan. 23, 2000-Jan. 27, 2002, 26-game streak Jan. 27, 2022-Dec. 18, 2022, 5-game streak (7) Jan. 27, 2022-Dec. 18, 2022, 5-game streak (7) Mar. 6, 1987 vs. Auburn (AU 102, UT 96) Feb. 6, 2023 at Mississippi State (MSU 91, UT 90 OT) Feb. 12, 2023 vs. Vanderbilt (UT 86, VU 59) Jan. 12, 2023 vs. Texas A&M (UT 62, A&M 50) Dec., 6, 2022 vs. Chattanooga, (UT 69, UTC 39) Feb. 18, 2021 vs. #2/3 South Carolina (UT 75, USC 67) Feb. 26, 2017, at #3/2 Mississippi State (UT 82, MSU 64) Feb. 18, 2021 vs. #2/3 South Carolina (UT 75, USC 67) Jan. 14, 2018, at #9/8 South Carolina (UT 75, USC 67) Jan. 14, 2018, at #9/8 South Carolina (UT 76, UT 90 OT)  Jan. 30, 2023, Alexis Morris, #3/3 LSU, 31 (LSU 76, UT 68) Nov. 5, 2019, Erica Haynes-Overton, ETSU, 41 (UT 72, ETSU 68) Never Dec. 21, 2013, Chiney Ogwumike, Stanford, 20 (SU 76, UT 70) Never
Won 20 road games in a row	Jan. 23, 2000-Jan. 27, 2002, 26-game streak Jan. 23, 2000-Jan. 27, 2002, 26-game streak Jan. 23, 2000-Jan. 27, 2002, 26-game streak Jan. 27, 2022-Dec. 18, 2022, 5-game streak (7) Jan. 27, 2022-Dec. 18, 2022, 5-game streak (7) Mar. 6, 1987 vs. Auburn (AU 102, UT 96) Feb. 6, 2023 at Mississispipi State (MSU 91, UT 90 OT) Feb. 12, 2023 vs. Vanderbilt (UT 86, VU 59) Jan. 12, 2023 vs. Texas A&M (UT 62, A&M 50) Dec., 6, 2022 vs. Chattanooga, (UT 69, UTC 39) Feb. 18, 2021 vs. #2/3 South Carolina (UT 75, USC 67) Feb. 26, 2017, at #3/2 Mississippi State (UT 82, MSU 64) Feb. 18, 2021 vs. #2/3 South Carolina (UT 75, USC 67) Jan. 14, 2018, at #9/8 South Carolina (UT 75, USC 67) Jan. 14, 2018, at #9/8 South Carolina (UT 75, USC 67) Jan. 30, 2023, Alexis Morris, #3/3 LSU, 31 (LSU 76, UT 68) Nov. 5, 2019, Erica Haynes-Overton, ETSU, 41 (UT 72, ETSU 68) Nov. 5, 2019, Erica Haynes-Overton, ETSU, 41 (UT 72, ETSU 68) Nov. 5, 2019, Erica Haynes-Overton, ETSU, 41 (UT 74, ETSU 68) Jan. 26, 2023, Nika Mühl, #5/4 UConn, 14 (UC 84, UT 67) Never Jan. 22, 2023, Hayley Frank, Missouri, 5 (UT 68, MU 651)
Won 20 road games in a row	Jan. 23, 2000-Jan. 27, 2002, 26-game streak Jan. 23, 2000-Jan. 27, 2002, 26-game streak Jan. 23, 2000-Jan. 27, 2002, 26-game streak Jan. 27, 2022-Dec. 18, 2022, 5-game streak (7) Mar. 6, 1987 vs. Auburn (AU 102, UT 96)  Feb. 6, 2023 at Mississippi State (MSU 91, UT 90 OT) Feb. 12, 2023 vs. Vanderbilt (UT 86, VU 59) Jan. 12, 2023 vs. Texas A&M (UT 62, A&M 50) Dec., 6, 2022 vs. Chattanooga, (UT 69, UTC 39) Feb. 18, 2021 vs. #2/3 South Carolina (UT 75, USC 67) Feb. 18, 2021 vs. #2/3 South Carolina (UT 75, USC 67) Feb. 18, 2021 vs. #2/3 South Carolina (UT 75, USC 67) Jan. 14, 2018, at #9/8 South Carolina (UT 75, USC 67) Jan. 14, 2018, at #9/8 South Carolina (UT 76, UTC 70) Feb. 6, 2023 at Mississippi State (MSU 91, UT 90 OT)  Jan. 30, 2023, Alexis Morris, #3/3 LSU, 31 (LSU 76, UT 68) Nov. 5, 2019, Erica Haynes-Overton, ETSU, 41 (UT 72, ETSU 68) Never Dec. 21, 2013, Chiney Ogwumike, Stanford, 20 (SU 76, UT 70) Never Jan. 26, 2023, Nika Mühl, #5/4 UConn, 14 (UC 84, UT 67) Never Jan. 22, 2023, Hayley Frank, Missouri, 5 (UT 68, MU 651) Dec. 21, 1992, Molly Goodenbour, Stanford, 9 (UT 84, SU 79) Never
Won 20 road games in a row	Jan. 23, 2000-Jan. 27, 2002, 26-game streak Jan. 23, 2000-Jan. 27, 2002, 26-game streak Jan. 23, 2000-Jan. 27, 2002, 26-game streak Jan. 27, 2022-Dec. 18, 2022, 5-game streak (7) Jan. 27, 2022-Dec. 18, 2022, 5-game streak (7) Mar. 6, 1987 vs. Auburn (AU 102, UT 96) Feb. 6, 2023 at Mississippi State (MSU 91, UT 90 OT) Feb. 12, 2023 vs. Vanderbilt (UT 86, VU 59) Jan. 12, 2023 vs. Texas A&M (UT 62, A&M 50) Dec., 6, 2022 vs. Chattanooga, (UT 69, UTC 39) Feb. 18, 2021 vs. #2/3 South Carolina (UT 75, USC 67) Feb. 26, 2017, at #3/2 Mississippi State (UT 82, MSU 64) Feb. 18, 2021 vs. #2/3 South Carolina (UT 75, USC 67) Jan. 14, 2018, at #9/8 South Carolina (UT 75, USC 67) Feb. 6, 2023 at Mississippi State (MSU 91, UT 90 OT)  Jan. 30, 2023, Alexis Morris, #3/3 LSU, 31 (LSU 76, UT 68) Nov. 5, 2019, Erica Haynes-Overton, ETSU, 41 (UT 72, ETSU 68) Never Dec. 21, 2013, Chiney Ogwumike, Stanford, 20 (SU 76, UT 70) Never Jan. 26, 2023, Nika Mühl, #5/4 UConn, 14 (UC 84, UT 67) Never Jan. 22, 2023, Hayley Frank, Missouri, 5 (UT 68, MU 651) Dec. 21, 1992, Molly Goodenbour, Stanford, 9 (UT 84, SU 79)
Won 20 road games in a row	Jan. 23, 2000-Jan. 27, 2002, 26-game streak Jan. 23, 2000-Jan. 27, 2002, 26-game streak Jan. 23, 2000-Jan. 27, 2002, 26-game streak Jan. 27, 2022-Dec. 18, 2022, 5-game streak (7) Mar. 6, 1987 vs. Auburn (AU 102, UT 96)  Feb. 6, 2023 at Mississippi State (MSU 91, UT 90 OT) Feb. 12, 2023 vs. Vanderbilt (UT 86, VU 59) Jan. 12, 2023 vs. Texas A&M (UT 62, A&M 50) Dec., 6, 2022 vs. Chattanooga, (UT 69, UTC 39) Feb. 18, 2021 vs. #2/3 South Carolina (UT 75, USC 67) Feb. 18, 2021 vs. #2/3 South Carolina (UT 75, USC 67) Feb. 18, 2021 vs. #2/3 South Carolina (UT 75, USC 67) Jan. 14, 2018, at #9/8 South Carolina (UT 75, USC 67) Jan. 14, 2018, at #9/8 South Carolina (UT 76, UTC 70) Feb. 6, 2023 at Mississippi State (MSU 91, UT 90 OT)  Jan. 30, 2023, Alexis Morris, #3/3 LSU, 31 (LSU 76, UT 68) Nov. 5, 2019, Erica Haynes-Overton, ETSU, 41 (UT 72, ETSU 68) Never Dec. 21, 2013, Chiney Ogwumike, Stanford, 20 (SU 76, UT 70) Never Jan. 26, 2023, Nika Mühl, #5/4 UConn, 14 (UC 84, UT 67) Never Jan. 22, 2023, Hayley Frank, Missouri, 5 (UT 68, MU 651) Dec. 21, 1992, Molly Goodenbour, Stanford, 9 (UT 84, SU 79) Never
Won 20 road games in a row	Jan. 23, 2000-Jan. 27, 2002, 26-game streak Jan. 23, 2000-Jan. 27, 2002, 26-game streak Jan. 23, 2000-Jan. 27, 2002, 26-game streak Jan. 27, 2022-Dec. 18, 2022, 5-game streak (7) Jan. 27, 2022-Dec. 18, 2022, 5-game streak (7) Mar. 6, 1987 vs. Auburn (AU 102, UT 96) Feb. 6, 2023 at Mississispipi State (MSU 91, UT 90 OT) Feb. 12, 2023 vs. Vanderbilt (UT 86, VU 59) Jan. 12, 2023 vs. Texas A&M (UT 62, A&M 50) Dec., 6, 2022 vs. Chattanooga, (UT 69, UTC 39) Feb. 18, 2021 vs. #2/3 South Carolina (UT 75, USC 67) Feb. 26, 2017, at #3/2 Mississispipi State (UT 82, MSU 64) Feb. 18, 2021 vs. #2/3 South Carolina (UT 75, USC 67) Jan. 14, 2018, at #9/8 South Carolina (UT 75, USC 67) Jan. 14, 2018, at #9/8 South Carolina (UT 76, UTC 80) Feb. 6, 2023 at Mississippi State (MSU 91, UT 90 OT)  Jan. 30, 2023, Alexis Morris, #3/3 LSU, 31 (LSU 76, UT 68) Nov. 5, 2019, Erica Haynes-Overton, ETSU, 41 (UT 72, ETSU 68) Never Dec. 21, 2013, Chiney Ogwumike, Stanford, 20 (SU 76, UT 70) Never Jan. 26, 2023, Nika Mühl, #5/4 UConn, 14 (UC 84, UT 67) Never Jan. 22, 2023, Hayley Frank, Missouri, 5 (UT 68, MU 651) Dec. 21, 1992, Molly Goodenbour, Stanford, 9 (UT 84, SU 79) Never Dec. 29, 2019 vs. Howard (UT 88, HU 38)
Won 20 road games in a row	Jan. 23, 2000-Jan. 27, 2002, 26-game streak Jan. 23, 2000-Jan. 27, 2002, 26-game streak Jan. 23, 2000-Jan. 27, 2002, 26-game streak Jan. 27, 2022-Dec. 18, 2022, 5-game streak (7) Jan. 27, 2022-Dec. 18, 2022, 5-game streak (7) Mar. 6, 1987 vs. Auburn (AU 102, UT 96) Feb. 6, 2023 at Mississippi State (MSU 91, UT 90 OT) Feb. 12, 2023 vs. Vanderbilt (UT 86, VU 59) Jan. 12, 2023 vs. Texas A&M (UT 62, A&M 50) Dec., 6, 2022 vs. Chattanooga, (UT 69, UTC 39) Feb. 18, 2021 vs. #2/3 South Carolina (UT 75, USC 67) Feb. 26, 2017, at #3/2 Mississippi State (UT 82, MSU 64) Feb. 18, 2021 vs. #2/3 South Carolina (UT 75, USC 67) Jan. 14, 2018, at #9/8 South Carolina (UT 75, USC 67) Feb. 6, 2023 at Mississippi State (MSU 91, UT 90 OT)  Jan. 30, 2023, Alexis Morris, #3/3 LSU, 31 (LSU 76, UT 68) Nov. 5, 2019, Erica Haynes-Overton, ETSU, 41 (UT 72, ETSU 68) Never Dec. 21, 2013, Chiney Ogwumike, Stanford, 20 (SU 76, UT 70) Never Jan. 26, 2023, Nika Mühl, #5/4 UConn, 14 (UC 84, UT 67) Never Jan. 22, 2023, Hayley Frank, Missouri, 5 (UT 68, MU 651) Dec. 21, 1992, Molly Goodenbour, Stanford, 9 (UT 84, SU 79) Never Dec. 21, 1992, Molly Goodenbour, Stanford, 9 (UT 84, SU 79) Never Dec. 21, 1992, Molly Goodenbour, Stanford, 9 (UT 88, HU 38)
Won 20 road games in a row	Jan. 23, 2000-Jan. 27, 2002, 26-game streak Jan. 23, 2000-Jan. 27, 2002, 26-game streak Jan. 23, 2000-Jan. 27, 2002, 26-game streak Jan. 27, 2022-Dec. 18, 2022, 5-game streak (7)  Jan. 27, 2022-Dec. 18, 2022, 5-game streak (7)  Mar. 6, 1987 vs. Auburn (AU 102, UT 96)  Feb. 6, 2023 at Mississippi State (MSU 91, UT 90 OT)  Feb. 12, 2023 vs. Vanderbilt (UT 86, VU 59)  Jan. 12, 2023 vs. Texas A&M (UT 62, A&M 50)  Dec., 6, 2022 vs. Chattanooga, (UT 69, UTC 39)  Feb. 18, 2021 vs. #2/3 South Carolina (UT 75, USC 67)  Feb. 26, 2017, at #3/2 Mississippi State (UT 82, MSU 64)  Feb. 18, 2021 vs. #2/3 South Carolina (UT 75, USC 67)  Jan. 14, 2018, at #9/8 South Carolina (UT 75, USC 67)  Jan. 14, 2018, at #9/8 South Carolina (UT 76, UT 68)  Nov. 5, 2019, Erica Haynes-Overton, ETSU, 41 (UT 72, ETSU 68)  Never  Dec. 21, 2013, Chiney Ogwumike, Stanford, 20 (SU 76, UT 70)  Mever  Jan. 26, 2023, Nika Mühl, #5/4 UConn, 14 (UC 84, UT 67)  Mever  Jan. 22, 2023, Hayley Frank, Missouri, 5 (UT 68, MU 651)  Mever  Dec. 21, 1992, Molly Goodenbour, Stanford, 9 (UT 84, SU 79)  Never  Dec. 29, 2019 vs. Howard (UT 88, HU 38)  Nov. 25, 2004 vs. Texas, 604 (29-48), (TX 74, UT 59)  Jan. 26, 2023 vs. #5/4 UConn, .550 (33-60), (UC 84, UT 67)  Jan. 26, 2023 vs. #5/4 UConn, .550 (33-60), (UC 84, UT 67)
Won 20 road games in a row	Jan. 23, 2000-Jan. 27, 2002, 26-game streak Jan. 23, 2000-Jan. 27, 2002, 26-game streak Jan. 23, 2000-Jan. 27, 2002, 26-game streak Jan. 27, 2022-Dec. 18, 2022, 5-game streak (7) Jan. 27, 2022-Dec. 18, 2022, 5-game streak (7) Mar. 6, 1987 vs. Auburn (AU 102, UT 96) Feb. 6, 2023 at Mississippi State (MSU 91, UT 90 OT) Feb. 12, 2023 vs. Vanderbilt (UT 86, VU 59) Jan. 12, 2023 vs. Texas A&M (UT 62, A&M 50) Dec., 6, 2022 vs. Chattanooga, (UT 69, UTC 39) Feb. 18, 2021 vs. #2/3 South Carolina (UT 75, USC 67) Feb. 26, 2017, at #3/2 Mississippi State (UT 82, MSU 64) Feb. 18, 2021 vs. #2/3 South Carolina (UT 75, USC 67) Jan. 14, 2018, at #9/8 South Carolina (UT 75, USC 67) Jan. 14, 2018, at #9/8 South Carolina (UT 86, USC 70) Feb. 6, 2023 at Mississippi State (MSU 91, UT 90 OT)  Jan. 30, 2023, Alexis Morris, #3/3 LSU, 31 (LSU 76, UT 68) Nov. 5, 2019, Erica Haynes-Overton, ETSU, 41 (UT 72, ETSU 68) Never Dec. 21, 2013, Chiney Ogwumike, Stanford, 20 (SU 76, UT 70) Never Jan. 26, 2023, Nika Mühl, #5/4 UConn, 14 (UC 84, UT 67) Mever Jan. 22, 2023, Hayley Frank, Missouri, 5 (UT 68, MU 651) Dec. 21, 1992, Molly Goodenbour, Stanford, 9 (UT 84, SU 79) Mever Dec. 29, 2019 vs. Howard (UT 88, HU 38)  Nov. 25, 2004 vs. Texas, 604 (29-48), (TX 74, UT 59) Jan. 26, 2023 vs. #5/4 UConn, .550 (33-60), (UC 84, UT 67) Jan. 26, 2023 vs. #5/4 UConn, .550 (33-60), (UC 84, UT 67) Jan. 26, 2023 vs. #5/4 UConn, .550 (33-60), (UC 84, UT 67) Jan. 26, 2023 vs. #5/4 UConn, .550 (33-60), (UC 84, UT 67) Feb. 26, 2023 at Kentucky, .36.9 (24-65) (UT 83, UK 63)
Won 20 road games in a row	Jan. 23, 2000-Jan. 27, 2002, 26-game streak Jan. 23, 2000-Jan. 27, 2002, 26-game streak Jan. 23, 2000-Jan. 27, 2002, 26-game streak Jan. 27, 2022-Dec. 18, 2022, 5-game streak (7)  Jan. 27, 2022-Dec. 18, 2022, 5-game streak (7)  Mar. 6, 1987 vs. Auburn (AU 102, UT 96)  Feb. 6, 2023 at Mississippi State (MSU 91, UT 90 OT)  Feb. 12, 2023 vs. Vanderbilt (UT 86, VU 59)  Jan. 12, 2023 vs. Texas A&M (UT 62, A&M 50)  Dec., 6, 2022 vs. Chattanooga, (UT 69, UTC 39)  Feb. 18, 2021 vs. #2/3 South Carolina (UT 75, USC 67)  Feb. 26, 2017, at #3/2 Mississippi State (UT 82, MSU 64)  Feb. 18, 2021 vs. #2/3 South Carolina (UT 75, USC 67)  Jan. 14, 2018, at #9/8 South Carolina (UT 75, USC 67)  Jan. 14, 2018, at #9/8 South Carolina (UT 76, UT 68)  Nov. 5, 2019, Erica Haynes-Overton, ETSU, 41 (UT 72, ETSU 68)  Never  Dec. 21, 2013, Chiney Ogwumike, Stanford, 20 (SU 76, UT 70)  Mever  Jan. 26, 2023, Nika Mühl, #5/4 UConn, 14 (UC 84, UT 67)  Mever  Jan. 22, 2023, Hayley Frank, Missouri, 5 (UT 68, MU 651)  Mever  Dec. 21, 1992, Molly Goodenbour, Stanford, 9 (UT 84, SU 79)  Never  Dec. 29, 2019 vs. Howard (UT 88, HU 38)  Nov. 25, 2004 vs. Texas, 604 (29-48), (TX 74, UT 59)  Jan. 26, 2023 vs. #5/4 UConn, .550 (33-60), (UC 84, UT 67)  Jan. 26, 2023 vs. #5/4 UConn, .550 (33-60), (UC 84, UT 67)

# **2022-23 ACCOLADES**

# **TESS DARBY**

• SEC Community Service Team

# **JASMINE FRANKLIN**

- ESPN's No. 16 Ranked Transfer
- Katrina McClain Award Preseason Watch List

# **KELLIE HARPER**

• USA TODAY Sports Network Preseason SEC Coach of the Yr.

# **JORDAN HORSTON**

- Coaches All-SEC First Team
- USA TODAY Sports Network All-SEC Second Team
- Jersey Mike's Naismith Trophy Midseason Team
- TSWA Player of the Week (1/10/23) Wooden Award Midseason Top 25
- Coaches Preseason All-SEC First Team
- Media Preseason All-SEC First Team
- USA TODAY Sports Network Preseason All-SEC First Team
- John R. Wooden Award Preseason Watch List
- Jersey Mike's Naismith Trophy Preseason Watch List
- Ann Meyers Drysdale Award Preseason Watch List

# **RICKEA JACKSON**

- Cheryl Miller Award Top 5 Finalist
- Coaches All-SEC First Team
- USA TODAY Sports Network All-SEC First Team
- Jersey Mike's Naismith Trophy Midseason Team
- Cheryl Miller Award Top 10
- SEC & TSWA Player of the Week (1/3/23)
- Battle 4 Atlantis All-Tournament Team
- ESPN's No. 4 Ranked Transfer
- Media Preseason All-SEC First Team
- Coaches Preseason All-SEC Second Team
- USA TODAY Sports Network Preseason All-SEC Second Team
- John R. Wooden Award Preseason Watch List
- Jersey Mike's Naismith Trophy Preseason Watch List
- Cheryl Miller Award Preseason Watch List

# **TAMARI KEY**

- Coaches Preseason All-SEC First Team
- Media Preseason All-SEC First Team
- USA TODAY Sports Network Preseason All-SEC First Team
- John R. Wooden Award Preseason Watch List
- Jersey Mike's Naismith Trophy Preseason Watch List
- Lisa Leslie Award Preseason Watch List

# **JASMINE POWELL**

- ESPN's No. 12 Ranked Transfer
- Nancy Lieberman Award Preseason Watch List

# **KAROLINE STRIPLIN**

• CSC Academic All-District Team

# **TENNESSEE**

• ESPN Team of the Week (Jan. 23)

# ATTENDANCE SUMMARY

	Games	Totals	Average
Home	18	150,646	8,369
Away	10	56,684	5,668
Neutral	3	577	192
Total	31	208,617	6,730

■ UT's RECORD WHEN
Leading after one quarter16-3Trailing after one quarter4-7Tied after one quarter1-0
Leading at halftime20-2Trailing at halftime0-6Tied at halftime1-2
Leading after three quarters.     21-2       Trailing after three quarters.     0-8       Tied after three quarters.     0-0
Leading with 5:00 remaining       20-1         Trailing with 5:00 remaining       1-9         Tied with 5:00 remaining       0-0         In Overtime       0-0
Tennessee out-rebounds opponent
Tennessee commits more turnovers
Tennessee shoots 50 percent or better6-0 Opponent shoots 50 percent or better0-2
Tennessee shoots 49 percent or less15-10 Opponent shoots 49 percent or less21-8
Tennessee shoots better than opponent 18-2 Opponent shoots better than Tennessee3-8 Same shooting percentage0-0
Tennessee has more free-throw attempts18-7 Opponent has more free-throw attempts2-3 Same amount of free-throw attempts1-0
Tennessee bench outscores opponent bench 18-6 Opponent bench outscores Tennessee bench .3-4 Benches score the same0-0
Tennessee scores less than 50         0-0           Tennessee scores between 50-59         0-1           Tennessee scores between 60-69         6-5           Tennessee scores between 70-79         3-3           Tennessee scores between 80-89         7-0           Tennessee scores between 90-99         4-1           Tennessee scores 100 or more         1-0
Opponent scores less than 50         1-0           Opponent scores between 50-59         9-1           Opponent scores between 60-69         7-0           Opponent scores between 70-79         4-5           Opponent scores between 80-89         0-3           Opponent scores between 90-99         0-1           Opponent scores 100 or more         0-0
In November       4-4         In December       5-2         In January       7-2         In February       5-2         In March       0-0         In April       0-0
On Monday         0-4           On Tuesday         2-1           On Wednesday         1-0           On Thursday         7-2           On Friday         1-0           On Saturday         1-0           On Sunday         9-3

On Sunday.....

Margin	of Vict	ory/F	)ofoat
Maruiii	OI VICI	LOT V/L	Jeleal

	1	2	3	4	5	6	7	8	9	10	11-15	16-19	20-24	25+
Wins	-	-	1	-	-	-	1	-	1	1	6	2	2	7
Losses	2	-	1	-	-	-	1	1	-	-	3	2	-	-

### **Most First Quarter Points**

vs. EKU (11/27/22) 33 Tennessee vs. UConn (1/26/23) 33 Opponents

# **Fewest First Quarter Points**

vs. A&M (1/12/23) Tennessee 8 4 vs. WC (12/27/22) Opponents

# **Largest First Quarter Lead**

vs. EKU (11/27/22) Tennessee 24 Opponents 16 vs. UConn (1/26/23)

# **Most Second Quarter Points**

Tennessee 30 vs. RU (11/19/22) vs. EKU (11/27/22) & USC (2/23/23) Opponents 23

# **Fewest Second Quarter Points**

vs. MU (1/22/23) & USC (2/23/23) 10 Tennessee Opponents 5 vs. CU (11/25/22)

11 9

15 10

6

21 11 7

19 10

21

13

6332

14 14 9

# **Most First Half Points**

vs. EKU (11/27/22) Tennessee 60 vs. UCLA (11/20/22) Opponents 46

### **Fewest First Half Points**

vs. A&M (1/12/23) Tennessee 23 vs. CU (11/25/22) Opponents

# **Largest Halftime Lead**

vs. WC (12/27/22) Tennessee 30 vs. IU (11/14/22) Opponents

### **Most Third Quarter Points**

vs. UCF (12/14/22) Tennessee 34 30 vs. OSU (11/8/22) Opponents

# **Fewest Third Quarter Points**

vs. UCLA (11/20/22) Tennessee 11 Opponents vs. RU (11/19/22)

# Largest Third Quarter Lead

38 vs. EKU (11/27/22) & WC (12/27/22) Tennessee Opponents 20 vs. UCLA (11/20/22)

# **Most Fourth Quarter Points**

Tennessee 25 Opponents 26 vs. WSU (12/11/22) vs. LSU (1/30/23)

# **Fewest Fourth Quarter Points**

vs. Rutgers/Colorado/Stanford/UConn Tennessee 12 Opponents 8 vs. VT (12/4/22)

# **Most Second Half Points**

59 (20T) vs. MSU (2/6/23) Tennessee Opponents 60 (20T) vs. MSU (2/6/23)

# **Fewest Second Half Points**

Tennessee vs. VT (12/4/22) 26 vs. VU (2/12/23) Opponents

1338554332221

15765551

14 6

Largest Margin of Victory

40 vs. RU (11/19/22) Opponents 17 vs. UCLA (11/20/22) & UConn (1/26/23)

# Jump Balls Controlled<sup>^</sup>

Tennessee	19
Opponents 14	(20T)

# **Scored UT's First Points** Jordan Horston Rickea Jackson Karoline Striplin Tess Darby Jasmine Powell Jordan Walker

**How Scored First Points** Layup

Jumper 3-Pointer Free Throw

# First Off UT Bench\* Jill Hollingshead Jasmine Powell Jasmine Franklin

Jasmine Franklin Rickea Jackson Marta Suárez Sara Puckett Jordan Horston Jordan Walker Tess Darby Jasmine Franklin Karoline Striplin

Points Leader\*

Rickea Jackson Jordan Horston Sara Puckett Jordan Walker

# 3-Points Leader<sup>4</sup>

3-Points Leader' Tess Darby Jordan Horston Jasmine Powell Justine Pissott Sara Puckett Karoline Striplin Jordan Walker Rickea Jackson Marta Suarez

# Reb. Leader\*

Reb. Leader\*
Jordan Horston
Rickea Jackson
Jillian Hollingshead
Jasmine Franklin
Jasmine Powell
Marta Suárez
Sara Puckett
Karoline Striplin
Jordan Walker

.....9-3

Assists Leader\* Jordan Horston Jasmine Powell Jordan Walker Rickea Jackson Karoline Striplin Sara Puckett

# Steals Leader\*

Steals Leader\*
Jordan Horston
Jordan Walker
Rickea Jackson
Tess Darby
Jasmine Powell
Sara Puckett
Jasmine Franklin
Karoline Striplin
Jillian Hollingshead
Tamari Key
Kaiya Wynn
Brooklynn Miles

# Blocks Leader<sup>\*</sup>

Jordan Horston Jasmine Franklin Jillian Hollingshead Rickea Jackson Tamari Key Karoline Striplin Jasmine Powell Justine Pissott Marta Suárez Jordan Walker

# 10+ Points

10+ Points Rickea Jackson Jordan Horston Tess Darby Jillian Hollingshead Tamari Key Jasmine Powell Karoline Striplin Jordan Walker Jasmine Franklin Sara Puckett Justine Pissott Marta Suarez

# 15+ Points

Rickea Jackson Jordan Horston Tess Darby Jillian Hollingshead Jasmine Powell Sara Puckett Jordan Walker

**20+ Points** Rickea Jackson Jordan Horston 30+ Points

10+ Rebounds

Jordan Horston Rickea Jackson Jasmine Franklin Jillian Hollingshead Jasmine Powell

# $\begin{array}{c} \textbf{15+ Rebound} \\ \text{N/A} \end{array}$

20+ Rebounds N/A

5+ Assists Jordan Horston Jasmine Powell Jordan Walker Rickea Jackson Karoline Striplin

1

# 5+ Steals N/A

**5+ Blocks** Tamari Key

# 3+ 3-Pointers

Tess Darby
Sara Puckett
Justine Pissott
Jasmine Powell
Karoline Striplin
Jordan Walker

# **Triple-Doubles**

# **Double-Doubles** Jordan Horston Rickea Jackson Jillian Hollingshead Jasmine Powell

Free Throws in Final Four Minutes<sup>\*</sup> Justine Pissott Jordan Horston Edie Darby Kaiya Wynn Rickea Jackson Jasmine Franklin 2-2 18-24 3-4 3-4 17-24 Jasmine Franklin Jillian Hollingshead Jordan Walker Jasmine Powell Brooklynn Miles Marta Suárez Tamari Key 7-12 2-4 1-2 1-3

Charges Drawn Jordan Walker Jasmine Franklin Jordan Horston Rickea Jackson Karoline Striplin Marta Suárez Kaiya Wynn 14 7

# **Technical Fouls** Kellie Harper (UCLA) Rickea Jackson (MSU)

10 Second Violations Caused 0 Wins Without Trailing

# Includes all ties/multiple subs

Also includes overtime periods

# **HEAD COACH KELLIE HARPER**



Classy. Personable. Trustworthy. Intentional. Proficient. Determined. Those are just a few of the adjectives that aptly describe fourth-year Tennessee head coach Kellie Harper. Her array of impressive traits has been on full display as she has directed the Lady Vols back into the spotlight and put them in the conversation as one of the nation's projected top teams in 2022-23.

One of only two skippers to guide four different programs to the NCAA Tournament, the 1999 UT graduate and three-time national champion point guard joined Jim Foster in that select company in 2020-21. She has done so while reshaping programs at Western Carolina, NC State, Missouri State and now Tennessee. Foster accomplished that feat during stops at St. Joseph's, Vanderbilt, Ohio State and Chattanooga during a career lasting from 1978 to 2018.

The respect for Harper's leadership capabilities and basketball acumen has been underscored by her selection to the USA Basketball Women's Junior National Team Committee, upon which she is serving from 2021-24. It was further underscored in 2022-23, when USA TODAY Sports Network voted her as its Preseason SEC Coach of the Year.

In 18 complete years as a Division I head coach, Harper has led her teams to a 348FOURTH SEASON AT TENNESSEE / 19TH SEASON AS A HEAD COACH

**BORN:** May 3, 1977

**EDUCATION:** 

White County High School (Sparta, Tenn.), '95

B.S. (Math), Tennessee, '99

**SPOUSE:** Jon Harper

CHILDREN: Jackson (son), Kiley (daughter)

**PLAYING CAREER:** 

University of Tennessee (1995-99): three-time NCAA champion point guard, 1999 All-SEC Coaches Second Team & H.M. All-American, three-time SEC Academic Honor Roll, 1999 WNBA Draft (Cleveland, 4th Round)

235 record and 14 postseason appearances (7 NCAA/7 WNIT) through the 2021-22 campaign. She has piloted her squads to 14 topthree league finishes and four conference tourney titles along the way, and in 2021-22 she guided Tennessee to the NCAA Sweet 16, equaling her run with Missouri State in 2018-19 before she was hired by her alma mater.

During her three seasons on Rocky Top, Harper has set the program on a journey toward the top. Her teams charted records of 21-10 (10-6 SEC) and 17-8 (9-4 SEC) while navigating pandemic limitations and elevated to 25-9 (11-5 SEC) in 2021-22 despite being dealt a terrible hand with injuries to key personnel. The squad opened the season 18-1, rose to No. 4 in the AP Poll, won the South Point Thanksgiving Shootout, finished third in the SEC for the third consecutive season and kept the Big Orange perfect in NCAA berths as the only school to appear in all 40 women's tournaments.

Harper was 63-27 overall and 30-15 vs. SEC competition in her first three years on Rocky Top, ranking third in winning percentage in league games behind only South Carolina's Dawn Staley and LSU's Kim Mulkey. Harper and Staley are the only SEC coaches to guide their teams to top-three SEC fin-

# ■ HARPER'S COACHING HIGHLIGHTS

# **OVERALL**

- In her 28th year as a Division I coach, assistant or player, Harper has made 22 postseason appearances (15 NCAA/7 WNIT) with a combined record of 617-298
- Career record in 19th season as a head coach is 369-245 She is one of only two coaches to guide four different Division I women's programs to the NCAA Tournament
- Has directed her teams to 14 postseason appearances (7 NCAA, 7 WNIT) as a head coach
- Member of USA Basketball Women's Junior National Team Committee (2021-24)

### **TENNESSEE**

- Head Coach (April 9, 2019, to Present)
- Record in her fourth season is 84-37 as of 3/1/23
- 2022-23 USA TODAY Sports Preseason SEC Coach of the Yr.
   Guided UT to three-straight third-place SEC finishes, defeating five ranked teams in 2021-22 after toppling five
- total in her first two seasons on Rocky Top
   In 2021-22, she matched UT's most wins since 2017-18
  (25) and led UT to its first NCAA Sweet 16 since 2016
- The 25 victories (25-9) in 2021-22 matched her high
   She led the 2021-22 Lady Vols to their highest rankings
  (No. 4/5) since the 2015-16 season
   Three of her players at Tennessee have gone on to play in
  the WNBA, including top-10 overall picks in 2021 and 2022.
- Her UT players have earned All-SEC five times, SEC All-Freshman three times and SEC All-Defensive twice
   A program-best 12 of 14 Lady Vols made the SEC Academic honor roll in 2021-22
- Seventeen of 23 Lady Vols playing for Harper have earned SEC Academic Honor Roll recognition a total of 29 times through 2021-22

# **MISSOURI STATE**

- Head Coach (2013-19) Six-vear record: 118-79
- · 2019 Kay Yow Coach of the Year & MVC Coach of the Year
- Won two MVC Tournament Championships (2016 & 2019)
  Two NCAA appearances (2016 & 2019) and three WNIT berths (2015, 2017, 2018), including NCAA Sweet 16 (2019)
- Led Lady Bears to first national ranking In 15 years (24th in final 2019 USA Today Sports Coaches Poll)

# **NORTH CAROLINA STATE**

- Head Coach (2009-13)
- Four-year record: 70-64
- · Guided Wolfpack to three postseason appearances, including the 2010 NCAA Tournament and 2012 and 2013 WNIT
- Earned six top-25 victories in four seasons

# **WESTERN CAROLINA**

- Head Coach (2004-09)Five-year record: 97-65
- · Directed Catamounts to four postseason berths in five seasons, including NCAA Tournaments in 2005 and 2009
  • Her teams won the school's first two Southern Confer-
- ence Tournament titles in school history
- Named 2007 SoCon Coach of the Year
  Three of her squads placed in the WBCA Academic Top 25

# **CHATTANOOGA**

- Assistant Coach (2001-04)
- Three-year record: 78-15
- Served on head coach Wes Moore's staff The Mocs won three straight Southern Conference titles
- Chattanooga went to three straight NCAA Tournaments
- Worked with four all-conference guards, including the 2004 SoCon Player of the Year

# **AUBURN**

- Assistant Coach (2000-01)
- Administrative Assistant (1999-2000)
   Worked with three-time NCAA Coach of the Year Joe Ciampi
- The Tigers advanced to the 2001 NCAA Second Round



Kellie Harper has led Tennessee to back-to-back NCAA appearances, including a Sweet 16 berth in 2022.

ishes in each of the past three seasons, and UT and USC were the only league squads to advance into the NCAA Round of 16 in 2022.

Tennessee's 18-1 start in 2021-22 was its best since 2007-08. its overall and SEC records the best since 2017-18 and its NCAA Sweet 16 berth its 35th all-time but first since 2015-16. UT also defeated five ranked teams for the most since 2017-18, topping its total of five from Harper's first two seasons in Knoxville combined. Harper matched personal bests for wins in a season (25), most wins over ranked teams (5) and deepest NCAA tourney run, and she was a late season candidate for Werner Ladder Naismith Women's Coach of the Year. The Tennessee Sports Writers Association named Harper the organization's state women's college basketball coach of the year for 2022.

A native of Sparta, Tenn., Harper was a floor general for the legendary Pat Summitt at UT from 1995-99, playing 132 games and piloting the Lady Vols to NCAA National Championships in 1996, 1997 and 1998. She was part of a senior class that helped the Big Orange forge a 131-17 overall record as well as win two SEC regular season titles (1998, 1999) and three SEC Tournament crowns (1996, 1998, 1999).

High school recruits and players in the transfer portal have been drawn to Harper's valuable experiences as a player who reached the pinnacle at the all-time winningest program in women's college basketball history. She was able to keep the previously-signed No. 9 class (Jordan Horston, Tamari Key) intact when she was hired in 2019, managed to ink five players (including future starters Tess Darby, Keyen Green, Marta Suárez, Jordan Walker) during the pandemic in 2020, followed with a foundational No. 15-ranked group in 2021 (Sara Puckett, Karoline Striplin, Brooklynn Miles, Kaiya Wynn)

and then added her first-ever McDonald's All-America high school recruit in Justine Pissott in the 2022 class to go along with four highly-touted transfers (Jasmine Franklin, Jillian Hollingshead, Rickea Jackson, Jasmine Powell) and a walk-on (Edie Darby).

UT signees also have embraced a coaching style from a mentor who builds foundational relationships and challenges young women daily to become the best players, teammates, students, leaders and people they can be. That formula has proven successful for everything from program chemistry to team success to individual accomplishments.

During Harper's brief time at Tennessee, she has coached two WNBA first-round picks in Rennia Davis (2021) and Rae Burrell (2022), with those players becoming the first Lady Vol first-round picks in back-to-back years since Loree Moore and Tye'sha Fluker in 2005 and 2006. In 2022, Alexus Dye also earned a shot at the WNBA, going to camp with the Connecticut Sun. Previously, Lou Brown and Kasiyahna Kushkituah earned opportunities to play professionally overseas following their Lady Vol careers.

Davis (2020 AP/USBWA/WBCA, 2021 AP/USBWA/WBCA) and Jordan Horston (2022 AP/WBCA) were All-America Honorable Mention selections under Harper's tutelage, and Davis claimed the Senior Class Award in 2021 as well.

At the league level, Harper has tutored All-SEC First-Teamers Rennia Davis (2020, 2021) and Jordan Horston (2022); All-SEC Second-Teamers Rae Burrell (2021) and Tamari Key (2022); SEC All-Defensive Team member Key (2021, 2022); SEC All-Freshman Team honorees Jordan Horston (2020), Marta Suárez (2021) and Sara Puckett (2022); and SEC All-Tournament Team member Alexus Dye.

renness:

Kellie Harper coached back-to-back top-10 WNBA Draft picks in 2021 and 2022, including No. 9 overall selections Rae Burrell (right) and Rennia Davis. That hadn't happened at UT since 2005 and 2006.

In the classroom, 17 of 23 Lady Vols playing for Harper have earned SEC Academic Honor Roll recognition a total of 29 times through 2021-22. A program-best 12 of 14 Lady Vols made the honor roll in 2021-22, nine of 13 made it in 2020-21, while eight of 12 did so in 2019-20, with that group carding a best-ever GPA of 3.48.

Only the third Lady Vol head coach in the NCAA era of women's basketball, Harper took the reins at Tennessee after six years of leading the Missouri State Lady Bears, capped by the 2018-19 season's impressive march to the Missouri Valley Conference Tournament title and magical run to the NCAA Sweet 16. The Lady Bears finished No. 24 in the final 2019 USA Today Sports Coaches Poll, and Harper was named the Missouri Valley Coach of the Year and the Kay Yow Coach of the Year.

Harper guided Missouri State to NCAA appearances in 2015-16 and 2018-19 with WNIT berths on three other occasions. At previous schools, she also led North Carolina State to the NCAA Tournament in 2009-10 (plus two WNIT appearances) and guided Western Carolina to NCAA berths in 2004-05 and 2008-09 (plus two trips to the WNIT).

In 27 full seasons as a Division I head coach, assistant coach or player, Harper has made 22 postseason appearances with a combined 596-288 record, 15 NCAA Tournament appearances and seven WNIT bids.

She recorded a 118-79 won-lost record at Missouri State, claiming Missouri Valley Conference Tournament crowns in 2016 and 2019 and notching regular-season runner-up finishes in 2015-16, 2017-18 and 2018-19. After her first team at MSU finished 14-17/6-12 MVC (t6th), she never placed lower than third in the league standings or missed the postseason. Three of her last four editions there surpassed the 20-win plateau, including the 2015-16 squad that forged MSU's first NCAA appearance in a decade.

Prior to her arrival at Missouri State, Harper became just the third women's basketball coach in North Carolina State history in 2009 and directed the Wolfpack to three postseason appearances and a 70-64 record during her four-year stint at the helm, including the 2010 NCAA Tournament. NC State joined Tobacco Road rivals Duke and North Carolina as the only Atlantic Coast Conference teams to score wins over the league's other 11 teams during that span and earned six top-25 victories in four seasons.

Before her tenure in Raleigh, Harper piloted Western Carolina to a 97-65 record and four postseason berths in five seasons, including a 70-31 mark her final three years in Cullowhee. The Catamounts captured the first two Southern Conference (SoCon) Tournament titles in school history while seven student-athletes captured all-conference honors during her tenure.

She earned 2007 SoCon Coach of the Year accolades and placed her squads in the WBCA Academic Top 25 on three occasions, including a fifth-place finish in 2007-08.

Prior to her first head coaching job, Harper spent three seasons as an assistant at Chattanooga, helping the Mocs to three consec-

# TENNESSEE LADY VOLS BASKETBALL

utive Southern Conference championships, three NCAA appearances and a combined 78-15 record under head coach Wes Moore. She tutored four all-conference guards while at Chattanooga, including the 2004 league player of the year.

In advance of her time in Chattanooga, Harper spent two seasons at Auburn, the first as an administrative assistant before being promoted to assistant coach under Joe Ciampi for the 2000-01 campaign.

As a college player, Harper was part of a women's basketball dynasty at Tennessee. As a junior, she guided the Lady Vols to a 39-0 record and their third-straight national championship, averaging 7.6 points and 3.8 assists for the season and scoring a career-high 20 points in the national title game against Louisiana Tech. She went 4-of-5 from beyond the arc in that contest and was named to the 1998 All-Final Four Team.

Harper set an NCAA championship game record with 11 assists and dished out 20 helpers in two games for All-Final Four honors in 1997 after returning from a knee injury midway through her sophomore season. That year, the National Strength and Conditioning Association named her its Strength and Conditioning Female Student-Athlete of the Year.

For her Tennessee career, Harper scored

894 points and had 452 assists, leaving UT on the school's career top 10 lists for assists, assist average, 3-point attempts and 3-point percentage. She still ranks seventh in career assists and is 10th in 3-point percentage (.364, 99-272).

Harper was drafted by the Cleveland Rockers in the fourth round of the 1999 WNBA draft and earned her degree in mathematics that same year. She was a three-time SEC Academic Honor Roll member and earned both All-SEC Coaches Second Team and honorable mention All-America honors as a senior. She also was named to the SEC Community Service Team as a senior.

She played for her father (the late Kenneth Jolly), an assistant coach at White County High School in Sparta, Tenn., and was a five-time All-American during her AAU playing career. She was inducted into the UT Athletics Hall of Fame in 2009 and White County High Hall of Fame in 2012. On Dec. 24, 2019, the basketball hardwood at the new Findlay Elementary School in Sparta was dedicated as "Kellie's Court."

Harper is married to Jon Harper, an assistant coach on her staffs at Western Carolina, NC State, Missouri State and Tennessee. The Harpers welcomed their first child, son Jackson, in November 2013, and had a daughter, Kiley, in June 2018.



The Harpers (L-R): Kellie, Jackson, Jon and Kiley.

		шл	RPER'S YE	AD-RV.	VEAD DE	COPDS		
W	Cabaal							D. dan and T
Year	School	Position	Overall	Pct.	Conf.	Pct.	Place	Postseason Tournaments
1995-96	Tennessee	Player	32-4	.889	9-2	.818	2nd	NCAA Champion/SEC Tourney Champs
1996-97	Tennessee	Player	29-10	.744	8-4	.667	5th	NCAA Champion
997-98	Tennessee	Player	39-0	1.000	14-0	1.000	1st	NCAA Champion/SEC Tourney Champs
998-99	Tennessee	Player	31-3	.912	13-1	.923	1st	NCAA Elite Eight/SEC Tourney Champs
999-00	Auburn	Admin. Asst.	22-9	.710	9-5	.643	4th	NCAA Second Round
2000-01	Auburn	Assistant Coach	17-12	.586	5-9	.357	t-8th	
2001-02	Chattanooga	Assistant Coach	23-7	.767	14-4	.778	t-1st	NCAA First Round/SC Tourney Champs
2002-03	Chattanooga	Assistant Coach	26-5	.839	16-2	.889	1st	NCAA First Round/ SC Tourney Champs
2003-04	Chattanooga	Assistant Coach	29-3	.906	20-0	1.000	1st	NCAA Second Round/ SC Tourney Champs
2004-05	Western Carolina	Head Coach	18-14	.563	10-10	.500	6th	NCAA First Round/SC Tourney Champs
2005-06	Western Carolina	Head Coach	9-20	.310	8-10	.444	5th	
2006-07	Western Carolina	Head Coach	24-10	.706	15-3	.833	t-1st	WNIT Second Round
2007-08	Western Carolina	Head Coach	25-9	.735	15-3	.833	2nd	WNIT First Round
2008-09	Western Carolina	Head Coach	21-12	.636	14-6	.700	t-3rd	NCAA First Round/SC Tourney Champs
2009-10	North Carolina State	Head Coach	20-14	.588	7-7	.500	t-5th	NCAA First Round
2010-11	North Carolina State	Head Coach	14-17	.452	4-10	.286	10th	
2011-12	North Carolina State	Head Coach	19-16	.543	5-11	.313	9th	WNIT Second Round
2012-13	North Carolina State	Head Coach	17-17	.500	7-11	.389	t-7th	WNIT Second Round
2013-14	Missouri State	Head Coach	14-17	.452	8-10	.444	t-6th	
2014-15	Missouri State	Head Coach	18-15	.545	13-5	.722	3rd	WNIT First Round
2015-16	Missouri State	Head Coach	24-10	.706	14-4	.778	t-2nd	NCAA First Round/MVC Tourney Champ
2016-17	Missouri State	Head Coach	16-15	.516	12-6	.667	3rd	WNIT First Round
2017-18	Missouri State	Head Coach	21-12	.636	15-3	.833	2nd	WNIT Second Round
2018-19	Missouri State	Head Coach	25-10	.714	16-2	.889	2nd	NCAA Sweet 16/ MVC Tourney Champs
2019-20	Tennessee	Head Coach	21-10	.677	10-6	.625	t-3rd	(NCAA Tournament Canceled)
2020-21	Tennessee	Head Coach	17-8	.680	9-4	.692	3rd	NCAA Second Round
2021-22	Tennessee	Head Coach	25-9	.735	11-5	.688	3rd	NCAA Sweet 16
2022-23	Tennessee	Head Coach	21-10	.677	13-3	.813	3rd	
	oined Totals (28th seaso		617-298	.674	312-146	.681		15 NCAAs, Seven WNITs
	omica rotalo (20th ocusor	.,	017 200	1071	<u> </u>			is iterated seven with
Career Head	Coaching Totals (19th se	eason)	369-245	.601	206-119	.634		Seven NCAAs, Seven WNITs
Western Car	olina Totals (5 seasons)		97-65	.599	62-32	.660		Two NCAAs, Two WNITs
North Carolii	na State Totals (4 seasons	5)	70-64	.522	23-39	.371		One NCAA, Two WNITs
	te Totals (6 seasons)		118-79	.574	62-28	.689		Two NCAAs, Three WNITs
	otals (4th season)		84-37	.694	43-18	.705		Two NCAAs

# **EXAMINING THE NUMBERS**

# HARPER OUICK STATS AT TENNESSEE

Record In All Games: 84-37 **Record In Home Games: 54-11 Record In True Road Games: 23-19** Record In Neutral-Site Games: 7-7 Record In Overtime Games: 2-1 **Record In Non-Conference Games: 41-19** 

Record In SEC Games: 43-18 **Record In SEC Home Games: 26-5 Record In SEC Road Games: 17-13 Record In SEC Tournament Games: 3-3 Record In NCAA Tournament Games: 3-2 Record Vs. Ranked Opponents: 10-26** 

**Record Vs. Unranked Opponents: 74-11** 

**Record In Games Decided By Five Points Or Fewer: 14-8** 

**Longest Win Streak:** Nine games (11/10/21--12/18/21, 12/20/21--1/23/22 & 12/27/22--1/22/23) **Longest Home Win Streak:** 10 games (1/24/21 to 12/18/21) **Longest True Road Win Streak:** Seven games (2/25/21 to 1/23/22)

**Longest SEC Win Streak:** Nine games (2/25/21 - 1/23/22) **Longest Losing Streak:** Five games (2/2/20 to 2/20/20)

**Longest Home Losing Streak:** Two games (2/6-16/20) & (1/14-21/21) **Longest True Road Losing Streak:** Seven games (1/27/22-12/18/22) **Longest SEC Losing Streak:** Five games (2/2/20 to 2/20/20)

Most Points in A Game: 112 vs. ETSU (12/20/21)

Most Points in An SEC Game: 90 at Mississippi State (2/6/23)

Fewest Points in A Game: 45 at UConn (1/20/20)

Fewest Points in An SEC Game: 48 at South Carolina (2/2/20) Most Points Allowed in A Game: 91 at Mississippi State (2/6/23) **Most Points Allowed in An SEC Game:** 91 at Mississippi State (2/6/23)

Fewest Points Allowed in A Game: 28 at Ole Miss (1/9/20) Fewest Points Allowed in An SEC Game: 28 at Ole Miss (1/9/20) **Largest Margin Of Victory:** 56 at Ole Miss (1/9/20)

**Largest Margin Of Victory In An SEC Game:** 56 at Ole Miss (1/9/20)

Largest Margin Of Defeat: 27 at Stanford (12/18/19)

Largest Margin Of Defeat In An SEC Game: 25 at Florida (2/3/22) Most Points Allowed In A Win: 83 vs. Arkansas (1/31/22) Most Points Scored In A Loss: 90 at Mississippi State (2/6/23)

Fewest Points Scored In A Win: 49 at UCF (11/12/21)

Fewest Points Allowed In A Loss: 57 at UGA (2/21/20) & LSU (2/27/22)

Largest Halftime Lead: 32 at Ole Miss (1/9/20) Largest Halftime Deficit: 17 vs. Stanford (12/18/21)

Largest Halftime Lead In An SEC Game: 32 at Ole Miss (1/9/20) **Largest Halftime Deficit In An SEC Game:** 15 at S. Carolina (2/2/20) Largest Deficit Overcome In A Win: -16 vs. #2/3 So. Carolina (2/18/21) Largest Deficit Overcome In An SEC Win: -16 vs. #2/3 So. Carolina (2/18/21)

Largest Deficit Overcome In A Win Over SEC Foe: -16 vs. #2/3 So. Carolina (2/18/21) Largest Lead Surrendered In A Loss: 17 vs. Georgia (1/14/21) Largest Lead Surrendered In An SEC Loss: 17 vs. Georgia (1/14/21)

Largest Deficit Faced: -29 at Stanford (12/18/19) **Highest Field Goal Percentage:** .594 vs. Wright State (12/11/22) Lowest Field Goal Percentage: .278 at Stanford (12/18/19)

**Most Rebounds:** 62 @ETSU (11/5/19) vs. Ga. St. (12/12/21) & vs. EKU (11/27/22)

Most Rebounds Allowed: 59 vs. #1/1 South Carolina (2/20/22)

Fewest Rebounds: 30 vs. UCLA (11/20/22)

Fewest Rebounds Allowed: 15 vs. Wright State (12/11/22)

Most Assists: 30 vs. Chattanooga (12/27/21)

Most Assists By An Opponent: 24 vs. UConn (1/26/23)

**Fewest Assists:** 3 at Georgia (2/21/21) Most Turnovers: 29 at Ohio State (11/8/22)

Most Turnovers By An Opponent: 25 vs. Colorado (11/25/22)

Fewest Turnovers: 5 vs. Stanford (12/18/22) Most Steals: 16 vs. ETSU (12/2/20)

Most Steals By An Opponent: 17 at UConn (1/20/20)

Fewest Steals: 1 vs. Two opponents **Most Blocks:** 15 vs. Texas (11/21/21)

Most Blocks By An Opponent: 12 at Georgia (2/21/21) Fewest Blocks: 0 vs. 4 opp. (Most recently Missouri, 1/22/23)

# HARPER RECORD VS. ALL OPPONENTS (HER UT OPP. IN BOLD)

OPP	ALL	UT	OPP	ALL	UT
Air Force	1-0	1-0	Marist	1-0	0-0
Alabama	6-3	5-1	Mars Hill	1-0	0-0
Alaska-Anchorage	1-0	0-0	Maryland	1-3 0-2	0-0
Alaska-Fairbanks Alcorn St.	1-0 1-0	0-0 0-0	Memphis Miami	1-6	0-0 0-0
Appalachian St.	9-3	0-0	Michigan	0-1	0-1
Arizona St.	1-0	0-0	Michigan St.	0-2	0-0
Arkansas	6-3	4-1	MidAmerica Nazarene		0-0
Arkansas St. Arkansas-Little Rock	0-2 1-1	0-0 0-0	Middle Tennessee Minnesota	<b>3-3</b> 0-2	<b>1-0</b> 0-0
Arkansas-Pine Bluff	1-0	1- <b>0</b>	Mississippi St.	<b>2-2</b>	<b>2-2</b>
Auburn	4-3	3-1	Missouri	7-4	5-0
Ball St.	1-1	0-0	Montana St.	0-1	0-0
Baylor <b>Belmont</b>	0-1 <b>1-0</b>	0-0 <b>1-0</b>	Nevada North Carolina	0-1 1-8	0-0 0-0
Boston College	6-3	0-0	North Carolina-Ashe.	2-3	0-0
Bradley	6-3 11-2	0-0	North Carolina-Green		Ĭ-Ŏ
Buffalo	1-0	1-0	North Carolina-Wilm.	2-0	0-0
Central Arkansas	<b>1-0</b> 1-0	<b>1-0</b> 0-0	North Carolina St.	0-1 7-8	0-0
Central Missouri Charleston Southern	1-0	0-0	Northern Iowa Northwestern	7-0 1-2	0-0 0-0
Charlotte	1-0	0-0	Northwestern St.	1-0	0-0
Chattanooga	5-10	2-0	North Texas	2-1	0-0
Clemson	7-4	0-0	Notre Dame	1-0	1-0
College of Charleston Colorado	10-2 <b>1-1</b>	0-0 <b>1-0</b>	<b>Oklahoma St.</b> Old Dominion	<b>1-2</b> 2-0	<b>1-0</b> 0-0
Colorado St.	2-0	1-0	Ole Miss	7-0	6-0
Columbia	1-0	0-0	Ohio State	0-1	0-1
Connecticut (UConn)	0-4	0-4	Oral Roberts	2-2	0-0
Creighton	1-1 7-5	0-0 0-0	Oregon St. Penn	1-0 0-1	0-0 0-0
Davidson DePaul	7-5 1-0	0-0	Portland State	1-0	1-0
Detroit Mercy	1-1	0-0	Presbyterian	2-0	0-0
Drake	5-9 1-6	0-0	Quinnipiac	0-1	0-0
Duke	1-6 <b>5-1</b>	0-0	Radford	0-2 1-2	0-0
East Tennessee St. Eastern Kentucky	3-1 3-2	3-0 1-0	Richmond Rutgers	1-2 1-0	0-0 <b>1-0</b>
Eastern Michigan	1-0	0-0	Samford	2-1	0-0
Elizabeth City St.	1-0	0-0	Santa Clara	0-1	0-0
Elon	10-3 12-3	0-0	Seton Hall	1-0	0-0
Evansville Fairfield	12-3 1-0	0-0 0-0	SIU-Edwardsville South Carolina	2-0 <b>2-7</b>	0-0 <b>1-4</b>
Florida	<b>4-2</b>	<b>4-1</b>	South Dakota	0-1	0-0
Florida A&M	1-0	0-0	South Florida	1-0	1-0
Florida Atlantic	1-0	0-0	Southeast Mo. St.	2-0	0-0
Florida Gulf Coast Florida International	1-0 1-0	0-0 0-0	<b>Southern Illinois</b> St. Bonaventure	<b>12-2</b> 1-0	<b>1-0</b> 0-0
Florida St.	2-5	0-0	St. Joseph's	1-0	0-0
Furman	11-2	Ĭ-Ŏ	Stanford	0-5	0-3
Georgetown	0-1	0-0	Stetson	1-0	1-0
Georgia Southern	6-5 <b>3-2</b>	0-0 <b>3-2</b>	TCU Tennessee	2-2 0-2	0-0 0-0
Georgia Georgia State	1-0	1-0	Tennessee St.	1-0	1-0
Georgia Tech	2-5	0-0	Tennessee Tech	2-0	1-Ŏ
Gonzaga	0-2	0-1	Texas	1-1	1-1
Hawaii High Point	2-0 2-0	0-0 0-0	Texas A&M	<b>2-3</b> 0-1	<b>2-2</b> 0-0
Howard	1-0	1-0	Toledo Tulsa	0-1	0-0
Illinois	1-0	0-0	ÜCF	ž-0	ž-ŏ
Illinois St.	9-2	0-0	UCLA	0-2	0-1
Indiana Indiana St	<b>1-2</b> 12-2	<b>1-1</b> 0-0	UMass	<b>1-0</b> 1-2	<b>1-0</b> 0-0
Indiana St. Iowa	0-1	0-0	USC Valparaiso	4-0	0-0
lowa St.	1-0	0-0	Vanderbilt	7-Ž	Ğ-Ö
IUPUI	1-1	0-0	Vermont	0-1	0-0
Jacksonville	1-1 1-0	0-0 0-0	Virginia Virginia Toch	2-4 <b>5-2</b>	0-0 <b>1-1</b>
Jacksonville St. James Madison	0-1	0-0	<b>Virginia Tech</b> Wake Forest	5-2 5-5	0-0
Kansas	2-0	Ĭ-Ŏ	Weber St.	1-0	Ŏ-Ŏ
Kentucky	3-4	3-4	West Virginia	0-1	0-1
Lafayette	1-0	0-0	Western Kentucky	<b>1-0</b> 4-8	1-0
Lamar Liberty	1-0 1-0	0-0 0-0	Wichita St. Winthrop	4-0 1-0	0-0 0-0
Lipscomb	1-Ŏ	1-0	Wisconsin	0-1	0-0
Little Rock	2-2	0-0	Wofford	13-1	1-0
Long Beach St.	1-0 2-1	0-0	Wright St.	<b>1-1</b>	<b>1-0</b>
Longwood Louisiana Tech	2-1 2-0	0-0 0-0	Xavier	0-1	0-0
Louisville	1-2	0-1			
Loyola	12-1	0-0			
<b>LSU</b> Maine	<b>2-4</b> 0-1	<b>2-3</b> 0-0			
riallie	0-1	0-0			

# 12 EDIE DARBY (Eee-dee)



**FR** Guard | 5-7 | Biological Sciences Greenfield, Tenn. | Greenfield H.S.



# **PLAYER HIGHS**

S	
$\blacksquare$	
8	
2	
壽	
姜	
S	

Points: 2 // Wright State, 12/11/22 3 // Wofford, 12/27/22 Rebounds: 1 // Wofford, 12/27/22\* Assists: Steals: 1 // Wofford 12/27/22 Blocks: Field Goals: 1 // Wright State, 12/11/22

3-Pointers: 1 // UCF, 12/14/22 Free Throws: 7 // Rutgers, 11/19/22 Minutes:

\*Indicates most recent high

57	
æ	
₩.	
G	
S	

2 // Wright State, 12/11/22 Points: Rebounds: 3 // Wofford, 12/27/22 Assists: 1 // Wofford, 12/27/22\* Steals: 1 // Wofford 12/27/22 Blocks: 1 // Wright State, 12/11/22 Field Goals: 3-Pointers: 1 // UCF, 12/14/22

7 // Rutgers, 11/19/22

Minutes:

Free Throws:

Points: 1 // Florida, 1/19/23 Rebounds: Assists: Steals: Blocks: Field Goals: 3-Pointers: Free Throws: Minutes: 2 // Vanderbilt, 2/12/23

Points: Rebounds: Assists: Steals: Blocks: Field Goals: 3-Pointers: Free Throws: Minutes:

	2022-23	Career
Had a Double-Double		
Scored 10+ Points		
Scored 20+ Points		
Led UT in Scoring		
Led UT in Rebounding		
Had 10+ Rebounds		
Led UT in 3-pts		
Led UT in Steals		
Had 3+ 3-pt		

# 2022-23 Highlights

- · Made her first SEC appearance against Florida, recording an offensive rebound.
- Played six minutes against Wofford, logging a career-best three rebounds, an assist and a steal.
- Scored her first points as a Lady Vol against Wright State.
- Logged her first collegiate assist against EKU.

· Played for the TN Flight Silver EYBL program.

- TN Report All-State (2020, 2021, 2022).
- TSWA All-State Team (2021).
- All-Region Tournament (2019, 2020, 2021, 2022).
- District MVP (2022).
- All-District (2019, 2020, 2021, 2022).
- All-District Defensive Team (2020, 2021, 2022).
- District Tournament MVP (2022).
- All-District Tournament (2019, 2020, 2021, 2022).
- Reached 1,000 career points by her junior season and finished with 1,603. Career highs include 41 points, 12 steals, nine assists and nine rebounds.
- Averaged 16.8 ppg., 4.8 rpg., 4.3 apg. and 3.3 spg. as a senior, firing in 45 percent on field goals, 32.7 on threes and 81.6 on free throws.
- Averaged 19 ppg., 3.9 apg., 3.5 rpg. and 3.3 spg. as a junior, shooting 52.2 percent from the field, 28.7 percent on threes and 83.5 percent at the free-throw line.
- Helped GHS to 2018 state title as an eighth grader, playing alongside her sister, Tess.
- The COVID-19 pandemic ended Greenfield's 34-0 season early in 2020.
- · 2022 valedictorian at GHS.

# **Notables**

- Born Jan. 31, 2004, in Jackson, Tenn.
- Parents are Tandy and Kasi Darby.
- Mom played basketball at Union University.
- Father played baseball at Lambuth and UT Martin.
- Older sister Tess is a junior for the Lady Vols, and they have a younger sister, Sloan.
- Tess and Edie played together at Greenfield High School.
- Edie joined the program as a walk-on.

# 2022-23 GAME-BY-GAME STATS

# #12 DARBY, Edie

				Tota	al	3-Pointe	ers	Free th	rows	F	Rebo	unds	5							
Opponent	Date	GS	MIN	FG-FGA	PCT	3FG-3FGA	PCT	FT-FTA	PCT	OFF	DEF	тот	AVG	PF	A	то	BLK	STL	PTS	AVG
vs Rutgers	11/19/2022		06:34	0-0	.000	0-0	.000	0-0	.000	0	0	0	0.0	1	0	0	0	0	0	0.0
Eastern Ky.	11/27/2022		05:53	0-2	.000	0-2	.000	0-0	.000	0	0	0	0.0	2	1	0	0	0	0	0.0
Chattanooga	12/06/2022		05:11	0-0	.000	0-0	.000	0-0	.000	0	0	0	0.0	0	0	0	0	0	0	0.0
Wright St.	12/11/2022		03:16	1-2	.500	0-0	.000	0-0	.000	0	0	0	0.0	1	0	0	0	0	2	0.5
UCF	12/14/2022		04:51	0-0	.000	0-0	.000	1-2	.500	0	0	0	0.0	3	0	0	0	0	1	0.6
Wofford	12/27/2022		05:33	0-4	.000	0-3	.000	0-0	.000	0	3	3	0.5	0	1	1	0	1	0	0.5
Florida	01/19/2023		00:51	0-0	.000	0-0	.000	0-0	.000	1	0	1	0.6	0	0	0	0	0	0	0.4
Vanderbilt	02/12/2023		01:44	0-0	.000	0-0	.000	0-0	.000	0	0	0	0.5	0	0	0	0	0	0	0.4
Totals		0	33:53	1-8	.125	0-5	.000	1-2	.500	1	3	4	0.5	7	2	1	0	1	3	0.4

**Player Averages** 

Games Played	Minutes/ game	Points/ game	FG Pct	3FG Pct	FT Pct	Rebounds/ game	Assists/ game	Turnovers/ game	Assist/Turnover ratio	Steals/ game	Blocks/ game
8	4.2	0.4	12.5	0.0	50.0	0.5	0.3	0.1	2.0	0.1	0.0

<b>SEASON TEAM</b>	GP-GS	MIN/AVG	FG-FGA	FG%	3FG-3FGA	3FG%	FT-FTA	FT%	OFF	DEF	TOT	AVG	PF-FO A	ТО	BLK	STL	PTS AVG
2022-23 UT	8-0	34/4.2	1-8	.125	0-5	.000	1-2	.500	1	3	4	0.5	7-0 2	1	0	1	3 0.4
TOTAL	8-0	34/4.2	1-8	.125	0-5	.000	1-2	.500	1	3	4	0.5	7-0 2	1	0	1	3 0.4

# **21 TESS DARBY**



**JR** Guard/Forward | 6-1 | Finance Greenfield, Tenn. | Greenfield H.S.



# **PLAYER HIGHS**

S	
雲 .	
5	
_	
=	
=	
<u> </u>	
あ	

Points:	17 // Auburn, 2/19/23
Rebounds:	8 // Texas A&M, 1/12/23
Assists:	3 // Wright State, 12/11/22
Steals:	4 // Texas A&M, 1/12/23*
Blocks:	

DIOCKS.	
Field Goals:	6 // Alabama, 1/1/23
3-Pointers:	5 // Auburn, 2/19/23
Free Throws:	4 // Miss. State, 2/6/23
Minutes:	34 // Auburn, 2/19/23

### \*Indicates most recent high

Points:	17 // Auburn, 2/19/23*
Rebounds:	8 // Texas A&M, 1/12/23
Assists:	6 // Chattanooga, 12/27/21
Steals:	4 // Texas A&M, 1/12/23*
Blocks:	2 // Tenn. Tech, 12/1/21
Field Goals:	6 // Georgia, 1/15/23*
3-Pointers:	5 // Auburn, 2/19/23*
Free Throws:	4 // Miss. State, 2/6/23*
Minutes:	34 //Auburn, 2/19/23

Points:	17 // Auburn, 2/19/23*
Rebounds:	8 // Texas A&M, 1/12/23
Assists:	4 // Vanderbilt, 2/13/22*
Steals:	4 // Texas A&M, 1/12/23*
Blocks:	
Field Goals:	6 // Georgia, 1/15/23*
3-Pointers:	5 // Auburn, 2/19/23*
Free Throws:	4 // Miss. State, 2/6/23*
Minutes:	34 // Auburn, 2/19/23

Points:	9 // Louisville, 3/26/22
Rebounds:	4 // Louisville, 3/26/22
Assists:	2 // Belmont, 3/21/22
Steals:	1 // Louisville, 3/26/22*
Blocks:	
Field Goals:	3 // Louisville, 3/26/22
3-Pointers:	3 // Louisville, 3/26/22
Free Throws:	
Minutes:	29 // Louisville, 3/26/22

	2022-23	Career
Had a Double-Double		
Scored 10+ Points	9	15
Scored 20+ Points		
Led UT in Scoring		
Led UT in Rebounding		
Had 10+ Rebounds		
Led UT in 3-pts	21	39
Led UT in Steals	5	11
Had 3+ 3-pt	10	21

# 2022-23 Highlights

- Hit a season-high five treys en route to a career-high-tying 17 points against Auburn.
- · Chipped in 14 points on 55.6 percent shooting in UT's second meeting with Vanderbilt.
- · Nailed four treys en route to a season-high-tying 16 points against Georgia.
- Finished with 10 points at TAMU while tying her career high of four steals and setting a new career high of eight rebounds.
- Sunk three treys for nine points while snagging a career-high four steals at Vanderbilt.
- Turned in 13 points against Miss. State on four made 3-pointers.
- Poured in a season-high 16 points and tied her season high of four rebounds against Alabama.
- · Recorded 11 points against Wofford, hitting 3-of-5 from behind the arc while grabbing four rebounds.
- Notched her third straight game with three 3-pointers vs. Indiana.

### Career Honors

• SEC Community Service Team (2022-23)

# 2021-22 Highlights

- Played in 33 games, starting 30 and averaging 5.3 points, 2.4 rebounds and 1.1 assists.
- Finished the season hitting 100 percent on free throws (10-10) and 38.3 percent on threes (49-128).
- Led the team in three-pointers with 49 on the season, the most at UT since Meme Jackson hit 54 in 2018-19.
- In SEC play, she improved her contributions to 6.3 ppg. and then scored 7.5 ppg. in the SEC Tournament.
  Her three-point marksmanship also increased to 48.1 percentage (26-54) over 15 league contests.
- Scored in double figures in six games, including four times during the SEC slate.
- Hit three or more treys 11 times and was UT's leading three-point shooter on 15 occasions.
- Scored a career-high 17 points vs. Mississippi State, enjoying a 5-of-6 night beyond the three-point arc.
- Hit double figures for the first time in college, going three of six on treys to score 11 points vs. Kansas in the South Point Thanksgiving Shootout in Las Vegas.

# 2020-21 Highlights

- Slowed by injury during the 2020-21 preseason and had to work her way back after being out of action for an extended period. Saw action in 10 games.
- Knocked down a pair of threes against UNCG to finish with a season-high six points along with two rebounds & a block in 20 minutes of duty.
- Appeared in both of UT's NCAA Tournament games, playing 13 minutes and carding a three-pointer and two rebounds
  vs. Middle Tennessee. She played five minutes vs. Michigan and contributed a rebound, assist and steal.

### Notable

- · Two-time member of SEC Academic Honor Roll.
- · Parents are Tandy and Kasi Darby. Father played baseball at UT Martin. Mother played basketball at Union University.
- · First high school signee by Kellie Harper at Tennessee.

# 2022-23 GAME-BY-GAME STATS

Opponent	Date	GS	MIN	FG-FGA	PCT	3FG-3FGA	PCT	FT-FTA	PCT	OFF I	DEF	тот	AVG	PF	Α	то	BLK	STL	PTS	AVG
at Ohio St.	11/08/2022		22:37	3-6	.500	3-5	.600	0-0	.000	0	2	2	2.0	3	0	1	0	0	9	9.0
Massachusetts	11/10/2022		18:19	3-7	.429	3-7	.429	0-0	.000	0	4	4	3.0	2	0	2	0	0	9	9.0
Indiana	11/14/2022	*	31:44	3-9	.333	3-7	.429	0-0	.000	0	1	1	2.3	2	0	0	0	0	9	9.0
vs Rutgers	11/19/2022	*	14:41	1-4	.250	1-4	.250	0-0	.000	0	4	4	2.8	0	0	1	0	1	3	7.5
vs UCLA	11/20/2022	*	17:05	1-3	.333	1-2	.500	0-0	.000	1	2	3	2.8	2	0	1	0	1	3	6.6
vs Gonzaga	11/21/2022	*	15:28	2-2	1.000	2-2	1.000	0-0	.000	0	3	3	2.8	3	1	0	0	1	6	6.5
Colorado	11/25/2022	*	17:49	0-2	.000	0-2	.000	0-0	.000	1	3	4	3.0	0	1	0	0	0	0	5.6
Eastern Ky.	11/27/2022	*	16:17	2-3	.667	0-1	.000	0-0	.000	2	0	2	2.9	1	1	0	0	1	4	5.4
Virginia Tech	12/04/2022	*	20:37	0-3	.000	0-3	.000	2-2	1.000	1	0	1	2.7	2	1	1	0	1	2	5.0
Chattanooga	12/06/2022	*	19:40	1-3	.333	1-2	.500	2-2	1.000	2	1	3	2.7	0	0	0	0	0	5	5.0
Wright St.	12/11/2022	*	13:33	2-4	.500	2-4	.500	0-0	.000	0	2	2	2.6	1	3	0	0	1	6	5.1
UCF	12/14/2022	*	13:59	3-6	.500	2-4	.500	0-0	.000	1	1	2	2.6	2	2	0	0	0	8	5.3
at Stanford	12/18/2022	*	26:21	2-4	.500	1-3	.333	0-0	.000	0	2	2	2.5	0	1	0	0	1	5	5.3
Wofford	12/27/2022	*	16:07	4-6	.667	3-5	.600	0-0	.000	1	3	4	2.6	0	2	0	0	0	11	5.7
at Florida	12/29/2022	*	26:46	2-5	.400	1-3	.333	0-0	.000	1	3	4	2.7	1	1	1	0	0	5	5.7
Alabama	01/01/2023	*	31:35	6-9	.667	4-7	.571	0-0	.000	1	2	3	2.8	0	2	1	0	1	16	6.3
Mississippi St.	01/05/2023	*	28:43	4-12	.333	4-11	.364	1-2	.500	0	2	2	2.7	1	0	0	0	0	13	6.7
at Vanderbilt	01/08/2023	*	27:59	3-8	.375	3-7	.429	0-0	.000	0	3	3	2.7	1	2	2	0	4	9	6.8
at Texas A&M	01/12/2023	*	31:40	4-8	.500	2-6	.333	0-0	.000	0	8	8	3.0	0	2	1	0	4	10	7.0
Georgia	01/15/2023	*	30:20	6-12	.500	4-10	.400	0-2	.000	0	5	5	3.1	2	1	2	0	1	16	7.5
Florida	01/19/2023	*	21:10	2-5	.400	1-4	.250	2-2	1.000	0	3	3	3.1	2	1	1	0	1	7	7.4
at Missouri	01/22/2023	*	30:47	2-8	.250	1-4	.250	0-0	.000	2	1	3	3.1	1	1	1	0	0	5	7.3
UConn	01/26/2023	*	21:15	2-4	.500	2-4	.500	0-0	.000	0	2	2	3.0	2	1	1	0	0	6	7.3
at LSU	01/30/2023	*	23:27	2-7	.286	2-5	.400	0-0	.000	1	2	3	3.0	2	0	0	0	1	6	7.2
Ole Miss	02/02/2023	*	16:17	0-3	.000	0-3	.000	0-0	.000	0	0	0	2.9	2	0	1	0	1	0	6.9
at Mississippi St.	02/06/2023	*	24:02	2-9	.222	2-7	.286	4-4	1.000	0	1	1	2.8	1	0	0	0	0	10	7.0
Vanderbilt	02/12/2023	*	29:41	5-9	.556	2-5	.400	2-2	1.000	1	5	6	3.0	3	0	1	0	0	14	7.3
at Arkansas	02/16/2023	*	34:03	3-7	.429	3-6	.500	2-2	1.000	0	6	6	3.1	1	2	1	0	1	11	7.4
Auburn	02/19/2023	*	34:07	6-8	.750	5-6	.833	0-0	.000	0	5	5	3.1	1	1	0	0	3	17	7.8
South Carolina	02/23/2023	*	27:43	1-5	.200	0-2	.000	0-0	.000	1	0	1	3.1	0	0	0	0	0	2	7.6
at Kentucky	02/26/2023	*	26:27	2-4	.500	2-4	.500	0-0	.000	1	0	1	3.0	0	1	0	0	0	6	7.5
Totals		29	730:19	79-185	.427	60-145	.414	15-18	.833	17	76	93	3.0	38	27	19	0	24	233	7.5

					Field G	oals	3-Point		F-Throws		Rebounds					Scoring					
SEA	SON	TEAM	GP-GS	MIN/AVG	FG-FGA	FG%	3FG-3FGA	3FG%	FT-FTA	FT%	OFF	DEF	TOT	AVG	PF-FO	Α	то	BLK	STL	PTS	AVG
202	0-21	UT	10-0	80/8.0	8-26	.308	7-21	.333	0-0	.000	4	2	6	0.6	4-0	2	5	1	2	23	2.3
202	1-22	UT	33-30	735/22.3	58-157	.369	49-128	.383	10-10	1.000	18	61	79	2.4	30-0	37	26	2	18	175	5.3
202	2-23	UT	31-29	730/23.6	79-185	.427	60-145	.414	15-18	.833	17	76	93	3.0	38-0	27	19	0	24	233	7.5
	TOT	٩L	74-59	1546/20.9	145-368	.394	116-294	.395	25-28	.893	39	139	178	2.4	72-0	66	50	3	44	431	5.8

# **14** JASMINE FRANKLIN



**GR** Forward | 6-1 | Pursuing Post-Graduate Leadership Studies Fayetteville, Ark. | Fayetteville H.S. | Missouri State



# **PLAYER HIGHS**

Points:	14 // Wright State, 12/11/22
Rebounds:	11 // UCF, 12/14/22
Assists:	3 // Wofford, 12/27/22
Steals:	2 // UConn, 1/26/23*
Blocks:	1 // Kentucky, 2/26/23*
Field Goals:	6 // Wright State, 12/11/22
3-Pointers:	
Free Throws:	8 // Florida, 1/19/23
Minutes:	28 // Miss. State, 2/6/23

\*Indicates most recent high

Rebounds:         19 // Oklahoma St., 11/17/21           Assists:         4 // South Dakota, 11/25/19*           Steals:         6 // Bradley, 2/19/21*           Blocks:         4 // South Dakota St., 12/6/21*           Field Goals:         11 // Loyola, 2/27/21*           3-Pointers:         1 // Oregon State, 11/17/19           Free Throws:         9 // VISIL 11/27/21	Points:	25 // Loyola, 2/27/21
Steals:         6 // Bradley, 2/19/21*           Blocks:         4 // South Dakota St, 12/6/21*           Field Goals:         11 // Loyola, 2/27/21*           3-Pointers:         1 // Oregon State, 11/17/19           Free Throws:         9 // Virginia Tech, 11/26/21	Rebounds:	19 // Oklahoma St., 11/17/21
Blocks:         4 // South Dakota St, 12/6/21*           Field Goals:         11 // Loyola, 2/27/21*           3-Pointers:         1 // Oregon State, 11/17/19           Free Throws:         9 // Virginia Tech, 11/26/21	Assists:	4 // South Dakota, 11/25/19*
Field Goals:       11 // Loyola, 2/27/21*         3-Pointers:       1 // Oregon State, 11/17/19         Free Throws:       9 // Virginia Tech, 11/26/21	Steals:	6 // Bradley, 2/19/21*
<b>3-Pointers:</b> 1 // Oregon State, 11/17/19 <b>Free Throws:</b> 9 // Virginia Tech, 11/26/21	Blocks:	4 // South Dakota St., 12/6/21*
Free Throws: 9 // Virginia Tech, 11/26/21	Field Goals:	11 // Loyola, 2/27/21*
	3-Pointers:	1 // Oregon State, 11/17/19
Minutes 70 // LCLL 11/27/21	Free Throws:	9 // Virginia Tech, 11/26/21
Minutes: 38 // LSU, II/2//21	Minutes:	38 // LSU, 11/27/21

Points:	8 // Ole Miss, 2/2/23*
Rebounds:	7 // Texas A&M, 1/12/23*
Assists:	2 // Arkansas, 2/16/23*
Steals:	2 // Florida, 1/19/23
Blocks:	1 // Kentucky, 2/26/23*
Field Goals:	4 // Ole Miss, 2/2/23
3-Pointers:	
Free Throws:	8 // Florida, 1/19/23
Minutes:	28 // Miss. State, 2/6/23

Points:	17 // UC Davis, 03/22/21
Rebounds:	18 // UC Davis, 03/22/21
Assists:	1 // Wright St., 03/24/21
Steals:	4 // UC Davis, 03/22/21
Blocks:	2 // Wright St., 03/24/21
Field Goals:	6 // UC Davis, 03/22/21
3-Pointers:	
Free Throws:	6 // Stanford, 03/28/21
Minutes:	32 // Wright St., 03/22/21

	2022-23	Career
Had a Double-Double		33
Scored 10+ Points	3	65
Scored 20+ Points		6
Led UT in Scoring		
Led UT in Rebounding	3	3
Had 10+ Rebounds	2	46
Led UT in 3-pts		
Led UT in Steals	3	3
Had 3+ 3-pt		

# 2022-23 Highlights

- Tallied nine points and six rebounds against Arkansas in her hometown of Fayetteville.
- Tied her SEC high of eight points against Ole Miss while grabbing five rebounds.
- Scored eight points and grabbed four rebounds against Missouri, moving her career rebounding total past 1,000.
- Was on the floor for 15 minutes against Florida, going a perfect 8-of-8 from the free-throw line and grabbing six boards.
- Grabbed a season-high 11 boards against UCF to lead the team in rebounding while adding eight points.
- Went a perfect 6-of-6 from the floor en route to a season-high 14 points against Wright State.
- Narrowly missed a double-double with 11 points and a team-high nine rebounds against Gonzaga.

# Career Honors (Missouri State 2019-22/Tennessee 2022-23)

- Katrina McClain Award Preseason Watch List -- 2022-23
- First-Team All-MVC 2019-20 & 2020-21
- MVC Defensive Player of the Year -- 2020-21
- MVC All-Defensive Team -- 2020-21
- Preseason WNIT All-Tournament Team -- 2020-21
- MVC Academic Honor Roll -- 2019-20
- All-MVC Honorable Mention -- 2018-19
- MVC All-Freshman Team -- 2018-19
- Seven-Time MVC Player of the Week -- 2019-20 (2), 2020-21 (2), 2021-22 (3)
- Four-Time MVC Newcomer of the Week -- 2018-19

# **Career Highlights (at Missouri State)**

- Averaged 11.0 points, 9.0 rebounds, 1.8 steals, 1.3 blocks and 1.1 assists while starting 99 of 102 games for Missouri State.
- Shot 53.1 percent from the field and 68.0 percent from the free-throw line during her time in Springfield.

  Averaged 9.2 points and 10.8 rebounds in six NCAA Tournament games, helping the Lady Bears advance to the Sweet 16 in 2019 and 2021. Played for Kellie and Jon Harper on that 2019 squad before they were hired at Tennessee.
- Produced 1,122 points and 913 rebounds while playing for the Lady Bears, ranking No. 24 and No. 3 all-time at the school, respectively.
- Ranked No. 1 in MSU's NCAA record book for career rebounds with 65 in six games and career rebound average at 10.8.

# 2021-22 Highlights (at Missouri State)

- · Led MSU with career highs of 14.9 points and 12.1 rebounds per game and also contributed 2.4 blocks, 1.8 steals and 1.0 assists in 11 contests before a knee injury ended her campaign.
- Carded eight double-doubles, nine double-digit rebound performances and four games with four or more blocks.
- Averaged 15.6 ppg., 14.0 rpg., 2.4 spg. and 1.6 bpg. vs. five Power 5 foes and shot 49.2 percent from the field and 80 percent from the free-throw line in those games.

- · Parents are Tim and Tiffani Franklin.
- Earned a degree in psychology from Missouri State and is pursuing post-baccalaureate leadership studies at UT.

# 2022-23 GAME-BY-GAME STATS

						3-Pointers		Free throws		Kebounds			•							
Opponent	Date	GS	MIN	FG-FGA	PCT	3FG-3FGA	PCT	FT-FTA	PCT	OFF	DEF	TOT	AVG	PF	Α	то	BLK	STL	PTS	AVG
at Ohio St.	11/08/2022		10:11	0-2	.000	0-0	.000	2-2	1.000	0	1	1	1.0	3	0	0	0	0	2	2.0
Massachusetts	11/10/2022		18:12	4-5	.800	0-0	.000	2-3	.667	0	3	3	2.0	2	1	2	0	2	10	6.0
Indiana	11/14/2022		14:06	2-3	.667	0-0	.000	1-1	1.000	0	1	1	1.7	3	0	1	1	0	5	5.7
vs Rutgers	11/19/2022		10:25	0-0	.000	0-0	.000	0-0	.000	0	1	1	1.5	1	0	0	0	0	0	4.3
vs UCLA	11/20/2022		15:16	2-3	.667	0-0	.000	0-0	.000	1	2	3	1.8	2	1	0	0	1	4	4.2
vs Gonzaga	11/21/2022		20:15	3-5	.600	0-0	.000	5-6	.833	6	3	9	3.0	4	2	0	0	1	11	5.3
Colorado	11/25/2022		06:59	0-1	.000	0-0	.000	0-2	.000	0	1	1	2.7	1	0	1	0	0	0	4.6
Eastern Ky.	11/27/2022		11:33	1-2	.500	0-0	.000	2-4	.500	2	4	6	3.1	2	1	1	1	0	4	4.5
Wright St.	12/11/2022		12:30	6-6	1.000	0-0	.000	2-3	.667	2	1	3	3.1	0	0	0	0	0	14	5.6
UCF	12/14/2022		19:37	3-9	.333	0-0	.000	2-2	1.000	4	7	11	3.9	2	1	0	0	0	8	5.8
at Stanford	12/18/2022		11:51	1-4	.250	0-0	.000	2-4	.500	5	1	6	4.1	5	0	0	0	0	4	5.6
Wofford	12/27/2022		14:12	3-6	.500	0-0	.000	2-3	.667	8	2	10	4.6	2	3	0	1	1	8	5.8
at Florida	12/29/2022		12:16	2-4	.500	0-0	.000	3-4	.750	2	5	7	4.8	4	0	2	0	0	7	5.9
Alabama	01/01/2023		02:19	0-1	.000	0-0	.000	0-0	.000	0	0	0	4.4	1	0	0	0	0	0	5.5
Mississippi St.	01/05/2023		15:25	2-3	.667	0-0	.000	0-0	.000	1	0	1	4.2	2	2	0	0	1	4	5.4
at Vanderbilt	01/08/2023		14:21	2-2	1.000	0-0	.000	1-2	.500	1	3	4	4.2	2	0	1	1	1	5	5.4
at Texas A&M	01/12/2023		13:39	1-2	.500	0-0	.000	1-2	.500	2	5	7	4.4	1	0	2	1	0	3	5.2
Georgia	01/15/2023		18:52	0-1	.000	0-0	.000	2-2	1.000	1	3	4	4.3	2	1	1	1	0	2	5.1
Florida	01/19/2023		14:44	0-2	.000	0-0	.000	8-8	1.000	3	3	6	4.4	0	0	0	1	2	8	5.2
at Missouri	01/22/2023		19:05	3-6	.500	0-0	.000	2-3	.667	2	2	4	4.4	4	1	3	0	0	8	5.4
UConn	01/26/2023		14:05	0-4	.000	0-0	.000	0-0	.000	3	1	4	4.4	1	0	1	0	2	0	5.1
at LSU	01/30/2023		18:42	1-5	.200	0-0	.000	0-0	.000	2	2	4	4.4	3	1	0	0	0	2	5.0
Ole Miss	02/02/2023		12:57	4-9	.444	0-0	.000	0-0	.000	3	2	5	4.4	2	2	0	0	1	8	5.1
at Mississippi St.	02/06/2023		26:38	1-3	.333	0-0	.000	4-6	.667	0	3	3	4.3	4	1	2	0	0	6	5.1
Vanderbilt	02/12/2023		04:36	0-0	.000	0-0	.000	3-6	.500	0	0	0	4.2	1	0	0	0	0	3	5.0
at Arkansas	02/16/2023		15:37	3-4	.750	0-1	.000	3-6	.500	2	4	6	4.2	2	2	0	0	0	9	5.2
Auburn	02/19/2023		15:52	0-0	.000	0-0	.000	1-2	.500	0	3	3	4.2	2	1	1	0	1	1	5.0
South Carolina	02/23/2023		02:59	1-1	1.000	0-0	.000	0-0	.000	0	0	0	4.0	2	0	1	0	0	2	4.9
at Kentucky	02/26/2023		05:28	2-3	.667	0-0	.000	1-1	1.000	1	0	1	3.9	1	1	2	1	0	5	4.9
Totals		0	392:43	47-96	.490	0-1	.000	49-72	.681	51	63	114	3.9	61	21	21	8	13	143	4.9

SEASON	TEAM	GP-GS	MIN/AVG	FG-FGA	FG%	3FG-3FGA	3FG%	FT-FTA	FT%	OFF	DEF	TOT	AVG	PF-FO	Α	то	BLK	STL	PTS	AVG
2018-19	MOST	35-33	729/20.8	126-228	.553	0-0	.000	71-121	.587	92	175	267	7.6	125-10	22	54	46	54	323	9.2
2019-20	MOST	30-30	740/24.7	126-224	.563	1-1	1.000	75-103	.728	74	186	260	8.7	88-4	44	55	34	48	328	10.9
2020-21	MOST	26-25	677/26.0	114-239	.477	0-0	.000	79-113	.699	79	174	253	9.7	80-2	32	45	24	58	307	11.8
2021-22	MOST	11-11	328/29.8	63-117	.538	0-1	.000	38-50	.760	36	97	133	12.1	32-0	11	25	26	20	164	14.9
2022-23	UT	29-0	393/13.5	47-96	.490	0-1	.000	49-72	.681	51	63	114	3.9	61-1	21	21	8	13	143	4.9
TOTAL F	OR UT	29-0	393/13.5	47-96	.490	0-1	.000	49-72	.681	51	63	114	3.9	61-1	21	21	8	13	143	4.9
TOT	AL	131-99	2866/21.9	476-904	.527	1-3	.333	312-459	.680	332	695	1027	7.8	386-17	130	200	138	193	1265	9.7

# 53 JILLIAN HOLLINGSHEAD (HAW-ling-shed)



**SO** Forward | 6-5 | Communication Studies Gainesville, Ga. | McEachern H.S. | Georgia



တ	Points:	18 // Miss. State, 2/6/23							
뜻	Rebounds:	12 // Miss. State, 2/6/23							
	Assists:	3 // Alabama, 1/1/23							
Ξ	Steals:	2 // Texas A&M, 1/12/23							
耍	Blocks:	2 // Chattanooga, 12/6/2							
<u>~</u>	Field Goals:	7 // Kentucky, 2/26/23*							
	3-Pointers:	1 // LSU, 1/30/23							
	Free Throws:	6 // Auburn, 2/19/23							
	Minutes:	36 // Miss. State, 2/6/23							
	*Indicates most re	ecent high							

2	Points:	18 // Miss. State, 2/6/23
Ē	Rebounds:	12 // Miss. State, 2/6/23
3	Assists:	3 // Alabama, 1/1/23*
	Steals:	2 // Texas A&M, 1/12/23*
3	Blocks:	3 // Alabama St., 11/21/21
-	Field Goals:	7 // Kentucky, 2/26/23*
	3-Pointers:	1 // LSU, 1/30/23*
	Free Throws:	6 // Auburn, 2/19/23
	Minutes:	36 // Miss. State, 2/6/23

Points:	18 // Miss. State, 2/6/23
Rebounds:	12 // Miss. State, 2/6/23
Assists:	3 // Alabama, 1/1/23
Steals:	2 // Texas A&M, 1/12/23
Blocks:	1 // Kentucky, 2/26/23*
Field Goals:	7 // Kentucky, 2/26/23*
3-Pointers:	1 // LSU, 1/30/23*
Free Throws:	6 // Auburn, 2/19/23
Minutes:	36 // Miss. State, 2/6/23

Points:	15 // Dayton, 03/18/22
Rebounds:	1 // Iowa St., 03/20/22
Assists:	
Steals:	
Blocks:	1 // Iowa St., 03/20/22
Field Goals:	7 // Dayton, 03/18/22
3-Pointers:	
Free Throws:	1 // Dayton, 03/18/22
Minutes:	15 // Dayton, 03/18/22

	2022-23	Career
Had a Double-Double	1	1
Scored 10+ Points	5	7
Scored 20+ Points		
Led UT in Scoring		
Led UT in Rebounding	6	6
Had 10+ Rebounds	1	1
Led UT in Blocks	5	5
Led UT in Steals	2	2
Had 3+ 3-pt		

# 2022-23 Highlights

- Poured in 15 points on 88-percent shooting from the floor at Kentucky.
- Went a perfect 6-of-6 from the free-throw line against Auburn to finish with eight points and seven rebounds.
- Co-led UT with nine rebounds against Vanderbilt, marking the sixth time this season she has topped UT on the boards.
- Logged the first double-double of her career against MSU with 18 points and 12 rebounds, setting career highs in both categories.
- Recorded nine points, five rebounds and a blocked shot in 22 productive minutes off the bench against Ole Miss.
- Turned in seven points and five rebounds off the bench in 17 minutes vs. LSU to lead all reserves in the contest.
- Led Tennessee in rebounds against UConn, tying her season high of nine while adding 11 points.
- Scored eight points and grabbed four rebounds in 12 minutes of action at Missouri.
- Tied her career highs of 15 points and three assists in 25 minutes of action against Alabama.
- Upped her season high for the second straight game, logging 13 points and a career-high eight rebounds against EKU.

# Career Honors (Georgia 2021-22/Tennessee 2022-23

Two-time SEC Freshman of the Week -- 2021-22

# 2021-22 Highlights (at Georgia)

- Played in 20 games, averaging 5.1 points and 2.5 rebounds while shooting 48.8 percent from the field and 69.2 percent from the charity stripe.
- Missed a good portion of the season due to an illness and then swelling in her knee, but notched two games scoring in double figures

# **High School**

- No. 16 overall player, four-star rating by ProspectsNation.com.
- No. 37 overall player, No. 5 forward, four-star rating in the espnW 100.
- McDonald's All-American (2021).
- Participated in Jordan Brand Classic (2021).
- Finished her prep career at McEachern High School in Powder Springs, Ga., after spending three seasons at Holy Innocents.
- Averaged 25 points and 12 rebounds per game as a senior.
- Guided McEachern High School to a 2021 region title and the semifinals of the state tournament.
- As a sophomore, led Holy Innocents to the state title, tallying 25 points and 10 rebounds in the championship game.

- Daughter of the late Jeannette Hollingshead.
- Legal guardian is her aunt, Jackie Page.

# 2022-23 GAME-BY-GAME STATS

				Tota	al	3-Point	ers	Free tl	nrows		Rebo	ounds	5							
Opponent	Date	GS	MIN	FG-FGA	PCT	3FG-3FGA	PCT	FT-FTA	PCT	OFF	DEF	TOT	AVG	PF	Α	то	BLK	STL	PTS	AVG
at Ohio St.	11/08/2022		14:22	1-1	1.000	0-0	.000	0-2	.000	1	3	4	4.0	4	0	2	1	1	2	2.0
Massachusetts	11/10/2022		08:53	0-1	.000	0-0	.000	0-0	.000	1	2	3	3.5	1	0	1	0	0	0	1.0
Indiana	11/14/2022		08:04	1-2	.500	0-1	.000	0-0	.000	1	0	1	2.7	3	1	2	0	0	2	1.3
vs Rutgers	11/19/2022		13:50	1-2	.500	0-0	.000	0-0	.000	0	0	0	2.0	2	0	2	0	1	2	1.5
vs UCLA	11/20/2022		09:53	2-2	1.000	0-0	.000	0-0	.000	0	0	0	1.6	0	0	0	0	0	4	2.0
vs Gonzaga	11/21/2022		03:25	0-0	.000	0-0	.000	0-0	.000	0	0	0	1.3	0	0	0	1	0	0	1.7
Colorado	11/25/2022		11:42	3-5	.600	0-0	.000	1-2	.500	3	1	4	1.7	1	0	4	0	1	7	2.4
Eastern Ky.	11/27/2022		15:55	6-7	.857	0-0	.000	1-3	.333	4	4	8	2.5	1	1	2	1	0	13	3.8
Chattanooga	12/06/2022		20:26	4-7	.571	0-0	.000	1-2	.500	2	3	5	2.8	1	0	0	2	0	9	4.3
Wright St.	12/11/2022		17:30	3-6	.500	0-1	.000	0-0	.000	1	5	6	3.1	3	1	2	1	0	6	4.5
UCF	12/14/2022		17:08	4-6	.667	0-0	.000	1-3	.333	3	1	4	3.2	1	0	0	2	1	9	4.9
at Stanford	12/18/2022		09:18	0-3	.000	0-0	.000	0-0	.000	0	4	4	3.3	3	0	0	0	1	0	4.5
Wofford	12/27/2022		19:35	2-5	.400	0-1	.000	2-2	1.000	0	4	4	3.3	1	1	3	0	0	6	4.6
at Florida	12/29/2022		14:25	0-2	.000	0-0	.000	1-2	.500	0	1	1	3.1	1	0	2	1	0	1	4.4
Alabama	01/01/2023		25:08	6-13	.462	0-0	.000	3-3	1.000	3	4	7	3.4	2	3	1	1	1	15	5.1
Mississippi St.	01/05/2023		17:01	2-4	.500	0-1	.000	0-0	.000	2	4	6	3.6	1	0	0	1	0	4	5.0
at Vanderbilt	01/08/2023		06:12	0-4	.000	0-0	.000	0-0	.000	2	1	3	3.5	1	0	0	0	0	0	4.7
at Texas A&M	01/12/2023		22:33	2-6	.333	0-0	.000	0-0	.000	5	4	9	3.8	1	0	2	0	2	4	4.7
Georgia	01/15/2023		16:31	0-3	.000	0-0	.000	1-4	.250	0	2	2	3.7	2	2	1	0	0	1	4.5
Florida	01/19/2023		17:05	2-7	.286	0-0	.000	0-2	.000	1	0	1	3.6	0	1	1	0	1	4	4.5
at Missouri	01/22/2023		12:14	4-6	.667	0-0	.000	0-0	.000	2	2	4	3.6	1	1	1	0	0	8	4.6
UConn	01/26/2023		23:53	4-6	.667	0-0	.000	3-4	.750	6	3	9	3.9	4	0	2	1	0	11	4.9
at LSU	01/30/2023		17:16	3-4	.750	1-1	1.000	0-2	.000	3	2	5	3.9	3	0	2	0	0	7	5.0
Ole Miss	02/02/2023		22:26	3-6	.500	0-0	.000	3-3	1.000	2	3	5	4.0	2	0	0	1	0	9	5.2
at Mississippi St.	02/06/2023		35:35	7-11	.636	0-0	.000	4-6	.667	3	9	12	4.3	2	1	3	0	1	18	5.7
Vanderbilt	02/12/2023		13:07	2-7	.286	0-0	.000	3-4	.750	4	5	9	4.5	4	1	2	1	0	7	5.7
at Arkansas	02/16/2023		11:11	1-2	.500	0-0	.000	1-2	.500	1	1	2	4.4	1	0	2	0	0	3	5.6
Auburn	02/19/2023		20:00	1-3	.333	0-0	.000	6-6	1.000	4	3	7	4.5	2	2	1	0	1	8	5.7
South Carolina	02/23/2023		27:44	2-4	.500	0-1	.000	0-0	.000	3	1	4	4.4	1	0	1	0	0	4	5.7
at Kentucky	02/26/2023		19:16	7-8	.875	0-0	.000	1-3	.333	3	3	6	4.5	3	0	5	1	0	15	6.0
Totals		0	491:37	73-143	.510	1-6	.167	32-55	.582	60	75	135	4.5	52	15	44	15	11	179	6.0

SEASON TEAM	GP-GS	MIN/AVG	FG-FGA	FG%	3FG-3FGA	3FG%	FT-FTA	FT%	OFF	DEF	тот	AVG	PF-FO	Α	то	BLK	STL	PTS	AVG
2021-22 UGa	20-0	251/12.6	41-84	.488	1-5	.200	18-26	.692	23	27	50	2.5	22-0	7	22	10	6	101	5.1
2022-23 UT	30-0	492/16.4	73-143	.510	1-6	.167	32-55	.582	60	75	135	4.5	52-0	15	44	15	11	179	6.0
TOTAL FOR UT	30-0	492/16.4	73-143	.510	1-6	.167	32-55	.582	60	75	135	4.5	52-0	15	44	15	11	179	6.0
TOTAL	50-0	743/14.9	114-227	.502	2-11	.182	50-81	.617	83	102	185	3.7	74-0	22	66	25	17	280	5.6

# **25** JORDAN HORSTON



**SR** Guard | 6-2 | Communication Studies Columbus, Ohio | Columbus Africentric Early College



# **PLAYER HIGHS**

Points:	27 // UConn, 1/26/23*				
Rebounds:	14 // Miss. State, 1/5/23				
Assists:	9 // Alabama, 1/1/23				
Steals:	4 // Kentucky, 2/26/23*				
Blocks:	3 // S. Carolina, 2/23/23*				
Field Goals:	11 // Miss. State, 1/5/23				
3-Pointers:	2 // UConn, 1/26/23*				
Free Throws:	8 // Ohio State, 11/8/22				
Minutes:	38 // Virginia Tech, 12/4/22				
*Indicates most recent high					

Points:	28 // Texas, 11/21/21
Rebounds:	15 // Texas, 11/21/21
Assists:	9 // Alabama, 1/1/23*
Steals:	5 // ETSU, 12/1/20
Blocks:	5 // Georgia, 1/23/22
Field Goals:	11 // Arkansas, 1/31/22*
3-Pointers:	4 // Kentucky, 3/6/20
Free Throws:	10 // UConn, 2/6/22
Minutes:	40 // Arkansas, 1/31/22

Points:	27 // Miss. State, 1/5/23
Rebounds:	14 // Miss. State, 1/5/23
Assists:	9 // Alabama, 1/1/23*
Steals:	4 // Kentucky, 2/26/23*
Blocks:	5 // Georgia, 1/23/22
Field Goals:	11 // Miss. State, 1/5/23*
3-Pointers:	4 // Kentucky, 3/6/20
Free Throws:	6 // Auburn, 1/27/22*
Minutes:	40 // Arkansas, 1/31/22

Points:	10 // Michigan, 3/23/21
Rebounds:	6 // Middle Tenn., 3/21/21
Assists:	6 // Middle Tenn., 3/21/21
Steals:	3 // Middle Tenn., 3/21/21
Blocks:	2 // Michigan, 3/23/21*
Field Goals:	4/ / Michigan, 3/23/21
3-Pointers:	
Free Throws:	2 // Michigan, 3/23/21*
Minutes:	27 // Middle Tenn., 3/21/21

무		2022-23	Career
PRODUCTION	Had a Double-Double	7	20
員	Scored 10+ Points	24	62
≝	Scored 20+ Points	6	15
呈	Led UT in Scoring	10	29
TRACKER	Led UT in Rebounding	12	27
8	Led UT in Assists	14	66
斋	Led UT in Steals	14	47
₹	Had 3+ Assists	16	78
	Had 3+ 3-pt		3

# 2022-23 Highlights

- Recorded her seventh double-double of the season against No. 1 South Carolina with 14 points, 11 rebounds and three blocks.
- Scored nine fourth-quarter points to finish with 19 points and eight rebounds against Auburn on Senior Day.
- · Carded her sixth double-double of the season with 15 points, 12 rebounds and six assists at Arkansas.
- Scored a game-high 27 points to tie her season high against UConn, adding seven rebounds and two blocked shots.
- With eight assists against Vandy, she became just the fourth Lady Vol to record 1,000 points, 500 rebounds, and 400 assists, joining Kara Lawson, Dena Head and Alexis Hornbuckle.
- Set new season highs of 27 points and 14 rebounds vs. Miss. State for her fourth double-double of the season.
- Led the team in all categories with 19 points, 10 rebounds, four steals and three assists at No. 2 Stanford.
- Turned in her second double-double of the year with a season-high 26 points and 11 rebounds vs. No. 9 Virginia Tech.
- · With 14 points against EKU, she moved her career total to 1,004, becoming just the 48th UT player to amass 1,000 in a career.

### areer Honors

- Coaches All-SEC First Team and USA TODAY Sports Network All-SEC Second Team
- Naismith Midseason Team -- 2022-23
- Tennessee Sports Writers Association Women's Basketball Player of the Week (1/10/23)
- Wooden Award Midseason Top 25 Watch List -- 2022-23
- Coaches & Media Preseason All-SEC First Team -- 2022-23
- Naismith Trophy & Wooden Award Preseason Watch Lists -- 2022-23 & 2021-22
- Ann Meyers Drysdale Award Preseason Watch List -- 2022-23 & 2021-22
- AP, WBCA, World Exposure Report All-America Honorable Mention -- 2021-22
- · Coaches & USA TODAY All-SEC First Team
- Ann Meyers-Drysdale Award Top 10 -- 2021-22
- Jersey Mike's Naismith Trophy Midseason Watch List -- 2021-22
- Wooden Award Late Season Watch List -- 2021-22
- South Point Shootout Most Outstanding Player (11/27/21) & SEC Player of the Week (11/30/21)
- ESPN Player of the Week (11/22/21)
- SEC All-Freshman Team & SEC Academic Honor Roll -- 2019-20

### 2021-22 Highlight

- · Played in 23 games, starting all 23 before her season ended with a fractured dislocation of her left elbow at Alabama on Feb. 17.
- · Led Tennessee in scoring (16.2), rebounding (9.4), assists (4.0) and steals (1.4) and was second in blocked shots (1.0).
- Reached another level vs. ranked opponents, averaging 20.7 ppg., 10.7 rpg., and 4.0 apg.

### Notables

- Parents are Leigh and Malika Horston. Sister is Jazmin Horston. Her dad played basketball at Capital University.
- Her cousin, Sylvia Crawley, played basketball at North Carolina, for USA Basketball and in the WNBA.

# 2022-23 GAME-BY-GAME STATS

				Total		3-Pointers		Free throws		Rebounds										
Opponent	Date	GS	MIN	FG-FGA	PCT	3FG-3FGA	PCT	FT-FTA	PCT	OFF	DEF	TOT	AVG	PF	Α	то	BLK	STL	PTS	AVG
at Ohio St.	11/08/2022	*	33:59	6-13	.462	0-1	.000	8-10	.800	3	10	13	13.0	2	4	7	0	1	20	20.0
Massachusetts	11/10/2022	*	08:12	1-5	.200	1-2	.500	2-2	1.000	1	2	3	8.0	0	1	2	0	0	5	12.5
vs Rutgers	11/19/2022	*	14:42	5-9	.556	2-4	.500	0-0	.000	1	1	2	6.0	2	4	1	0	1	12	12.3
vs UCLA	11/20/2022	*	29:22	5-17	.294	1-4	.250	0-2	.000	1	2	3	5.3	1	2	2	1	2	11	12.0
vs Gonzaga	11/21/2022	*	33:52	8-20	.400	1-2	.500	2-3	.667	2	3	5	5.2	3	1	3	3	2	19	13.4
Colorado	11/25/2022	*	26:41	10-14	.714	1-2	.500	2-2	1.000	3	5	8	5.7	1	4	1	0	4	23	15.0
Eastern Ky.	11/27/2022	*	19:57	6-10	.600	2-4	.500	0-0	.000	1	7	8	6.0	1	5	1	1	1	14	14.9
Virginia Tech	12/04/2022	*	38:03	9-24	.375	1-3	.333	7-8	.875	0	11	11	6.6	2	2	3	0	2	26	16.3
Chattanooga	12/06/2022	*	12:33	6-8	.750	2-2	1.000	0-0	.000	1	1	2	6.1	3	2	2	2	2	14	16.0
Wright St.	12/11/2022	*	23:21	6-12	.500	0-4	.000	2-3	.667	2	3	5	6.0	0	5	0	1	0	14	15.8
UCF	12/14/2022	*	20:52	6-13	.462	1-3	.333	2-2	1.000	3	4	7	6.1	0	5	1	1	0	15	15.7
at Stanford	12/18/2022	*	34:35	8-24	.333	0-2	.000	3-6	.500	3	7	10	6.4	2	3	1	0	4	19	16.0
Wofford	12/27/2022	*	13:55	5-8	.625	1-2	.500	2-2	1.000	0	4	4	6.2	1	0	1	1	1	13	15.8
at Florida	12/29/2022	*	24:17	6-11	.545	1-1	1.000	2-4	.500	3	4	7	6.3	3	2	4	0	3	15	15.7
Alabama	01/01/2023	*	27:20	4-10	.400	0-1	.000	1-2	.500	0	5	5	6.2	1	9	2	0	1	9	15.3
Mississippi St.	01/05/2023	*	31:58	11-21	.524	0-4	.000	5-5	1.000	8	6	14	6.7	1	5	2	2	1	27	16.0
at Vanderbilt	01/08/2023	*	30:24	6-15	.400	0-2	.000	1-2	.500	3	5	8	6.8	1	8	1	1	0	13	15.8
at Texas A&M	01/12/2023	*	29:29	5-15	.333	0-2	.000	2-2	1.000	1	4	5	6.7	3	1	5	0	1	12	15.6
Georgia	01/15/2023	*	30:10	3-13	.231	0-3	.000	2-2	1.000	1	6	7	6.7	4	4	7	0	2	8	15.2
Florida	01/19/2023	*	28:23	6-16	.375	0-1	.000	2-4	.500	3	7	10	6.9	1	4	2	1	2	14	15.2
UConn	01/26/2023		32:48	10-22	.455	2-3	.667	5-6	.833	4	3	7	6.9	1	2	6	2	1	27	15.7
at LSU	01/30/2023	*	31:00	5-16	.313	1-2	.500	0-0	.000	1	2	3	6.7	1	0	3	2	1	11	15.5
Ole Miss	02/02/2023	*	35:09	8-18	.444	0-4	.000	4-5	.800	2	5	7	6.7	2	5	4	2	3	20	15.7
at Mississippi St.	02/06/2023	*	18:59	1-2	.500	0-0	.000	6-8	.750	1	2	3	6.5	5	0	3	2	2	8	15.4
Vanderbilt	02/12/2023	*	24:33	8-13	.615	1-2	.500	1-1	1.000	1	8	9	6.6	2	4	2	1	1	18	15.5
at Arkansas	02/16/2023	*	28:28	7-15	.467	0-2	.000	1-2	.500	3	9	12	6.8	1	6	5	2	1	15	15.5
Auburn	02/19/2023		26:18	7-16	.438	0-0	.000	5-8	.625	2	6	8	6.9	4	1	3	1	1	19	15.6
South Carolina	02/23/2023	*	32:35	6-17	.353	0-0	.000	2-2	1.000	2	9	11	7.0	3	1	2	3	0	14	15.5
at Kentucky	02/26/2023	*	21:54	2-8	.250	0-1	.000	1-2	.500	1	3	4	6.9	2	6	3	1	4	5	15.2
Totals		27	763:50	176-405	.435	18-63	.286	70-95	.737	57	144	201	6.9	53	96	79	30	44	440	15.2

SEASON	TEAM	GP-GS	MIN/AVG	FG-FGA	FG%	3FG-3FGA	3FG%	FT-FTA	FT%	OFF	DEF	TOT	AVG	PF-FO	Α	то	BLK	STL	PTS	AVG
2019-20	UT	31-22	819/26.4	127-322	.394	27-90	.300	32-54	.593	33	137	170	5.5	76-2	143	134	25	39	313	10.1
2020-21	UT	25-13	673/26.9	83-237	.350	14-50	.280	35-48	.729	16	82	98	3.9	54-0	104	68	23	36	215	8.6
2021-22	UT	23-23	677/29.4	139-367	.379	16-58	.276	78-115	.678	41	175	216	9.4	54-0	91	103	23	33	372	16.2
2022-23	UT	29-27	764/26.3	176-405	.435	18-63	.286	70-95	.737	57	144	201	6.9	53-1	96	79	30	44	440	15.2
TOTA	<b>AL</b>	108-85	2933/27.2	525-1331	.394	75-261	.287	215-312	.689	147	538	685	6.3	237-3	434	384	101	152	1340	12.4

# 2 RICKEA JACKSON (rih-KEE-uh)

**SR** Forward | 6-2 | Communication Studies Detroit, Mich. | Detroit Edison Public School Academy | Mississippi State



# **PLAYER HIGHS**

Points:	28 // Miss. State, 2/6/23*					
Rebounds:	12 // Arkansas, 2/16/23					
Assists:	5 // LSU, 1/30/23*					
Steals:	4 // Colorado, 11/25/22					
Blocks:	2 // Vanderbilt, 2/12/23*					
<b>Field Goals:</b> 12 // Auburn, 2/19/23						
3-Pointers:	2 // Arkansas, 2/16/23*					
Free Throws:	13 // Miss. State, 2/6/23					
Minutes:	46 // Miss. State, 2/6/23					
*Indicates most i	recent high					

9	
_	
-	
_	
•	
-	
Ŧ.	
=	
92	
-	

Points:	40 // McNeese St., 12/1/21
Rebounds:	12 // Arkansas, 2/16/23*
Assists:	5 // LSU, 1/30/23*
Steals:	4 // Florida, 1/7/21*
Blocks:	4 // Alabama St., 11/9/21
Field Goals:	18 // McNeese St., 12/1/21
3-Pointers:	6 // Troy, 12/14/20
Free Throws:	10 // UCLA, 11/20/22
Minutes:	46 // Miss. State, 2/6/23

-
_
95
_
G
$\overline{\mathbf{c}}$

Points:	34 // Auburn, 2/20/20
Rebounds:	12 // Arkansas, 2/16/23
Assists:	5 // LSU, 1/30/23*
Steals:	4 // Florida, 01/7/21
Blocks:	3 // Georgia, 1/20/22*
Field Goals:	14 // Auburn, 2/20/20
3-Pointers:	3 // Ole Miss, 1/2/22
Free Throws:	13 // Miss. State, 2/6/23
Minutes:	46 // Miss. State, 2/6/23

_
<u></u>
_
5
_
☞ .
T.
<u></u>
٠.

Points:	
Rebounds:	
Assists:	
Steals:	
Blocks:	
Field Goals:	
3-Pointers:	
Free Throws:	
Minutes:	

-
_
_
=
_
_
_
=
_
2
77
ъ.
_
-
ᆽ
-

	2022-23	Career
Had a Double-Double	3	9
Scored 10+ Points	27	76
Scored 20+ Points	14	33
Led UT in Scoring	18	18
Led UT in Rebounding	7	7
Had 10+ Rebounds	3	10
Led UT in Assists	3	3
Led UT in Blocks	4	4
Had 3+ Blocks		4

- Posted 21 points at Kentucky to record her sixth straight game with 20+ points, 14th of the season and 11th in SEC play.
- Finished with 21 points and five rebounds against South Carolina.
- Led Tennessee in scoring against Auburn with 27 points.
- Netted 21 points against Vandy on Feb. 12, leading UT in scoring.
- Recorded a double-double at Mississippi State, tying her season highs of 28 points and 11 rebounds.
- Led UT in rebounds (8) and assists (5) at LSU while adding 17 points.
- Hit the game-winning shot with 1.1 seconds on the clock at Missouri, finishing with 15 points and four rebounds.
- Led UT against Georgia with 23 points and seven rebounds.
- Was the high scorer at Texas A&M with 22 points on the night.
- Named SEC Player of the Week after averaging 25 ppg. and shooting 74.1 percent from the floor over UT's first two SEC games. Scored a season-high 28 points at Florida in the SEC opener, hitting 10 of 13 field goals and eight of nine free throws.
- Named Bad Boy Mowers Women's Battle 4 Atlantis All-Tournament, averaging 18.7 ppg. and 5.3 rpg. over three contests.

# Career Honors (Mississippi State 2019-21/Tennessee 2022-23)

- Cheryl Miller Award Top Five Finalist 2022-23 Coaches & USA TODAY Sports Network All-SEC First Team-- 2022-23
- Naismith Midseason Team -- 2022-23
- Cheryl Miller Award Top 10 -- 2022-23
- SEC & TSWA Player of the Week 1/3/23
- Bad Boy Mowers Women's Battle 4 Atlantis All-Tournament Team
- Preseason Media All-SEC First Team and Coaches All-SEC Second Team -- 2022-23
- Cheryl Miller Award, Naismith Trophy & Wooden Award Preseason Watch Lists -- 2022-23
- Coaches Preseason All-SEC First Team -- 2021-22
- Named to Cheryl Miller Award, Wade Trophy, Wooden Award Top 25 and Jersey Mike's Naismith Trophy Watch Lists -- 2020-21 & '21-22
- Top-10 Finalist for Cheryl Miller Award -- 2020-21 WBCA All-America Team Honorable Mention -- 2020-21 & 2019-20 WBCA All-Region II Team -- -- 2020-21 & 2019-20
- Coaches All-SEC Second Team & Coaches SEC All-Freshman Team -- 2019-20
- SEC All-Tournament Team -- 2019-20

- · Parents are Caryn Jackson and Rickey Jackson Sr. Has three brothers: Rickey Jackson Jr., Ryon Jackson and Jordan Anderson.
- Mother played basketball at Kansas and brother, Rickey, played basketball at Adrian College.

# 2022-23 GAME-BY-GAME STATS

# #2 JACKSON, Rickea

				Tota	ı	3-Point	ers	Free th	rows		Rebo	unds								
Opponent	Date	GS	MIN	FG-FGA	PCT	3FG-3FGA	PCT	FT-FTA	PCT	OFF	DEF	TOT	AVG	PF	Α	то	BLK 9	STL	PTS	AVG
at Ohio St.	11/08/2022	*	25:08	4-9	.444	0-0	.000	1-4	.250	2	4	6	6.0	4	0	5	0	0	9	9.0
Massachusetts	11/10/2022	*	30:22	9-18	.500	0-2	.000	6-8	.750	2	9	11	8.5	3	2	3	0	2	24	16.5
Indiana	11/14/2022	*	31:13	6-14	.429	2-3	.667	3-3	1.000	2	4	6	7.7	4	4	6	1	1	17	16.7
vs Rutgers	11/19/2022	*	20:09	11-12	.917	1-1	1.000	3-4	.750	1	5	6	7.3	0	3	2	0	0	26	19.0
vs UCLA	11/20/2022	*	30:08	2-9	.222	0-0	.000	10-12	.833	1	2	3	6.4	0	1	3	0	0	14	18.0
vs Gonzaga	11/21/2022	*	35:08	6-12	.500	0-1	.000	4-4	1.000	1	6	7	6.5	0	0	1	1	1	16	17.7
Colorado	11/25/2022	*	27:01	8-11	.727	0-2	.000	4-4	1.000	5	1	6	6.4	3	0	3	0	4	20	18.0
Eastern Ky.	11/27/2022	*	18:58	7-13	.538	0-1	.000	1-1	1.000	3	5	8	6.6	2	5	2	0	1	15	17.6
Wright St.	12/11/2022		15:33	6-9	.667	0-1	.000	5-5	1.000	2	2	4	6.3	1	1	2	0	0	17	17.6
UCF	12/14/2022		09:59	2-5	.400	1-2	.500	0-0	.000	0	2	2	5.9	1	0	1	0	1	5	16.3
at Stanford	12/18/2022		19:27	6-13	.462	0-2	.000	2-2	1.000	0	0	0	5.4	3	0	1	0	0	14	16.1
Wofford	12/27/2022		17:53	5-9	.556	1-2	.500	5-6	.833	4	2	6	5.4	2	1	1	0	0	16	16.1
at Florida	12/29/2022		25:50	10-13	.769	0-0	.000	8-9	.889	3	6	9	5.7	1	0	3	0	0	28	17.0
Alabama	01/01/2023		27:51	10-14	.714	0-1	.000	2-2	1.000	5	2	7	5.8	2	3	2	0	0	22	17.4
Mississippi St.	01/05/2023		27:16	9-20	.450	0-1	.000	0-0	.000	6	0	6	5.8	1	1	1	0	0	18	17.4
at Vanderbilt	01/08/2023		27:42	8-17	.471	0-1	.000	7-9	.778	2	3	5	5.8	4	1	4	1	2	23	17.8
at Texas A&M	01/12/2023		27:28	9-16	.563	0-2	.000	4-6	.667	1	1	2	5.5	0	0	2	0	2	22	18.0
Georgia	01/15/2023		27:03	8-10	.800	1-1	1.000	6-7	.857	2	5	7	5.6	0	0	3	1	0	23	18.3
Florida	01/19/2023		24:13	8-15	.533	0-1	.000	0-1	.000	5	2	7	5.7	1	0	0	0	1	16	18.2
at Missouri	01/22/2023	*	27:08	6-11	.545	1-2	.500	2-4	.500	0	4	4	5.6	3	2	2	0	1	15	18.0
UConn	01/26/2023	*	28:11	6-14	.429	0-0	.000	1-4	.250	3	4	7	5.7	5	0	5	0	2	13	17.8
at LSU	01/30/2023	*	36:26	8-14	.571	0-2	.000	1-2	.500	3	5	8	5.8	3	5	5	1	0	17	17.7
Ole Miss	02/02/2023	*	31:44	6-13	.462	1-2	.500	3-6	.500	2	3	5	5.7	2	0	2	0	1	16	17.7
at Mississippi St.	02/06/2023	*	45:53	7-18	.389	1-4	.250	13-13	1.000	4	7	11	6.0	1	3	3	2	1	28	18.1
Vanderbilt	02/12/2023	*	31:08	9-14	.643	0-2	.000	3-4	.750	2	3	5	5.9	2	1	1	2	1	21	18.2
at Arkansas	02/16/2023	*	32:57	9-15	.600	2-4	.500	5-7	.714	5	7	12	6.2	2	1	2	1	1	25	18.5
Auburn	02/19/2023	*	30:54	12-15	.800	0-0	.000	3-6	.500	1	2	3	6.0	3	2	4	0	1	27	18.8
South Carolina	02/23/2023	*	32:53	6-14	.429	0-1	.000	9-11	.818	0	5	5	6.0	3	1	1	1	1	21	18.9
at Kentucky	02/26/2023	*	26:03	10-16	.625	0-0	.000	1-1	1.000	1	6	7	6.0	0	2	1	0	0	21	18.9
Totals		18	791:41	213-383	.556	11-41	.268	112-145	.772	68	107	175	6.0	56	39	71	11	24	549	18.9

SEASON	TEAM	GP-GS	MIN/AVG	FG-FGA	FG%	3FG-3FGA	3FG%	FT-FTA	FT%	OFF	DEF	TOT	AVG	PF-FO	Α	TO	BLK	STL	PTS	AVG
2019-20	MSU	33-27	994/30.1	204-422	.483	13-31	.419	76-105	.724	70	99	169	5.1	68-0	40	82	20	25	497	15.1
2020-21	MSU	19-16	600/31.6	118-281	.420	18-61	.295	29-53	.547	40	43	83	4.4	29-0	38	56	7	14	283	14.9
2021-22	MSU	15-15	525/35.0	121-295	.410	17-70	.243	46-63	.730	37	65	102	6.8	21-0	16	27	23	13	305	20.3
2022-23	UT	29-18	792/27.3	213-383	.556	11-41	.268	112-145	.772	68	107	175	6.0	56-1	39	71	11	24	549	18.9
TOTAL F	OR UT	29-18	792/27.3	213-383	.556	11-41	.268	112-145	.772	68	107	175	6.0	56-1	39	71	11	24	549	18.9
TOT	AL	96-76	2911/30.3	656-1381	.475	59-203	.291	263-366	.719	215	314	529	5.5	174-1	133	236	61	76	1634	17.0

# 20 TAMARIKEY (tuh-MAR-ee)



**SR** Center | 6-6 | Communication Studies Cary, N.C. | Cary H.S.



# **PLAYER HIGHS**

Points:	14 // Indiana, 11/14/22
Rebounds:	9 // UMass, 11/10/22
Assists:	2 // UMass, 11/10/22
Steals:	2 // UMass, 11/10/22
Blocks:	5 // Rutgers, 11/19/22
Field Goals:	6 // EKU, 11/27/22
3-Pointers:	
Free Throws:	6 // Indiana, 11/14/22
Minutes:	29 // Virginia Tech, 12/4/22*
*Indicates most	recent high

Points:	23 // Miss. State, 2/24/22*
Rebounds:	18 // Texas, 11/21/21
Assists:	5 // Vanderbilt, 2/13/22
Steals:	2 // Ole Miss, 1/9/22*
Blocks:	11 // Texas A&M, 1/6/22
Field Goals:	11 // Miss. State, 2/24/22
3-Pointers:	
Free Throws:	8 // Arkansas, 1/31/22
Minutes:	40 // Texas, 11/21/21

SEC	Points:	23 // Miss. State, 2/24/22*
	Rebounds:	15 // Miss. State, 2/24/22
SHOH	Assists:	5 // Vanderbilt, 2/13/22
ᇙᅵ	Steals:	2 // Ole Miss, 1/9/22*
	Blocks:	11 // Texas A&M, 1/6/22
	Field Goals:	11 // Miss. State, 2/24/22
	3-Pointers:	
	Free Throws:	8 // Arkansas, 1/31/22
	Minutes:	38 // Arkansas, 1/31/22

Points:	18 // Belmont, 3/21/22
Rebounds:	11 // Louisville, 3/26/22*
Assists:	1 // Louisville, 3/26/22*
Steals:	1 // Buffalo, 3/19/22
Blocks:	4 // Michigan, 3/23/21
Field Goals:	6 // Belmont, 3/21/22*
3-Pointers:	
Free Throws:	6 // Belmont, 3/21/22
Minutes:	32 // Buffalo, 3/19/22

	2022-23	Career
Had a Double-Double		15
Had a Triple-Double		2
Scored 10+ Points	4	37
Scored 20+ Points		3
Led UT in Scoring		6
Led UT in Rebounding		22
Had 10+ Rebounds		16
Led UT in Blocks	5	74
Had 3+ Blocks	4	48

# 2022-23 Highlights

- · Will miss the remainder of the season due to blood clots in her lungs as announced by Kellie Harper on Dec. 8.
- Scored 11 points and grabbed seven boards against Virginia Tech while limiting 2022 ACC Player of the Year Elizabeth Kitley to six points on 3-of-13 shooting.
- Hit 4-of-4 from the field and 6-of-8 from the free-throw line to tally 14 points against Indiana.

- Coaches & Media Preseason All-SEC First Team -- 2022-23
- Lisa Leslie Award, Naismith Trophy & Wooden Award Preseason Watch Lists -- 2022-23
- Coaches All-SEC Second Team, SEC All-Defensive Team, SEC Community Service Team -- 2021-22
- Lisa Leslie Award Top Five, Top 10, Watch List -- 2021-22
- Naismith Women's Defensive Player of the Year Semifinalist 2021-22
- Coaches Preseason All-SEC Second Team -- 2021-22
- SEC All-Defensive Team -- 2020-21

- Averaged career highs in points (10.5) and boards (8.1) while shooting 58.1 pct. from the field and starting all 34 contests.
- Blocked a UT-record 119 shots to surpass Kelley Cain's old mark of 113 and lead the NCAA with the No. 4 total in SEC history.
- Needed only 31 games to reset Cain's 33-game total from 2009-10, doing so with her first swat vs. Kentucky in the SEC Tournament semifinal round.
- Averaged a school-best 3.500 blocks per game to rank No. 3 in the nation and No. 1 in the SEC for the season.
- That mark moved her past Kelley Cain's 3.424 effort from 2009-10 and gives Key the No. 1, No. 3 (2.880, 2020-21) and No. 4 (2.774, 2019-20) efforts in program history.
- Raised her career blocks tally to a school-best 277, surpassing the 275 set by Candace Parker from 2005-08 and leaving her just 13 swats shy of entering the SEC career top 10 after only three seasons.
- Took 89 games to claim a mark that Parker set in 110, hitting No. 1 with three blocks vs. Belmont in the NCAA Second Round.
- Carded 11 double-doubles as a junior, turning in the eighth-most ever by a Lady Vol in her third season.
- Key now has seven block totals in UT's single-game top 10, including four of 10 or more and an 11-block outing vs. Texas A&M on Jan. 6, 2022, that ranks as the second-best at UT behind Kelley Cain's 12 vs. LSU on Feb. 22, 2010.
- Key's 11 blocks vs. A&M rank No. 3 all-time in SEC history while her three 10-block efforts tie for fourth most. Became the first Lady Vol to have more than one career triple-double, charting No. 2 in UT's win vs. No. 12/21 Texas on Nov. 21, 2021, and finishing with 10 points, a career-high 18 boards and 10 blocks.

- Mother is Tammy Brown and father is Marcus Key. Has one sister: Teonni Key, who signed to play at North Carolina.
- · Mom played volleyball and her dad played basketball at Coastal Carolina.

# 2022-23 GAME-BY-GAME STATS

# #20 KEY. Tamari

				Tot	al	3-Pointe	ers	Free ti	hrows		Rebo	ounds								
Opponent	Date	GS	MIN	FG-FGA	PCT	3FG-3FGA	PCT	FT-FTA	PCT	OFF	DEF	тот	AVG	PF	Α	то	BLK	STL	PTS	AVG
at Ohio St.	11/08/2022	*	12:27	4-7	.571	0-0	.000	0-1	.000	2	1	3	3.0	4	0	2	0	0	8	8.0
Massachusetts	11/10/2022	*	20:04	5-8	.625	0-0	.000	3-4	.750	3	6	9	6.0	0	2	0	3	2	13	10.5
Indiana	11/14/2022	*	28:08	4-4	1.000	0-0	.000	6-8	.750	1	2	3	5.0	2	1	0	0	1	14	11.7
vs Rutgers	11/19/2022	*	16:32	0-2	.000	0-0	.000	4-4	1.000	0	3	3	4.5	1	0	1	5	1	4	9.8
vs UCLA	11/20/2022	*	17:45	1-1	1.000	0-0	.000	2-4	.500	0	3	3	4.2	1	0	2	3	0	4	8.6
vs Gonzaga	11/21/2022	*	19:45	2-3	.667	0-0	.000	3-4	.750	1	0	1	3.7	4	0	2	1	0	7	8.3
Colorado	11/25/2022	*	17:16	1-1	1.000	0-0	.000	0-0	.000	1	2	3	3.6	5	0	3	1	0	2	7.4
Eastern Ky.	11/27/2022	*	09:23	6-9	.667	0-0	.000	1-2	.500	5	1	6	3.9	1	0	1	2	0	13	8.1
Virginia Tech	12/04/2022	*	29:00	5-7	.714	0-0	.000	1-4	.250	4	3	7	4.2	1	1	2	3	1	11	8.4
Totals		9	170:20	28-42	.667	0-0	.000	20-31	.645	17	21	38	4.2	19	4	13	18	5	76	8.4

# Player Averages

Games Played	Minutes/ game	Points/ game	FG Pct	3FG Pct	FT Pct	Rebounds/ game	Assists/ game	Turnovers/ game	Assist/Turnover ratio	Steals/ game	Blocks/ game
9	18.9	8.4	66.7	0.0	64.5	4.2	0.4	1.4	0.3	0.6	2.0

SEASON	TEAM	GP-GS	MIN/AVG	FG-FGA	FG%	3FG-3FGA	3FG%	FT-FTA	FT%	OFF	DEF	тот	AVG	PF-FO	Α	то	BLK	STL	PTS	AVG
2019-20	UT	31-29	569/18.4	92-164	.561	0-0	.000	42-78	.538	73	72	145	4.7	76-2	21	43	86	10	226	7.3
2020-21	UT	25-21	600/24.0	91-145	.628	0-0	.000	41-63	.651	68	73	141	5.6	76-4	12	39	72	12	223	8.9
2021-22	UT	34-34	882/25.9	132-227	.581	0-0	.000	92-147	.626	126	151	277	8.1	92-2	33	57	119	16	356	10.5
2022-23	UT	9-9	170/18.9	28-42	.667	0-0	.000	20-31	.645	17	21	38	4.2	19-1	4	13	18	5	76	8.4
TOTA	AL	99-93	2221/22.4	343-578	.593	0-0	.000	195-319	.611	284	317	601	6.1	263-9	70	152	295	43	881	8.9

# **O** BROOKLYNN MILES



**SO** Guard | 5-4 | Communication Studies Frankfort, Ky. | Franklin County H.S.



# **PLAYER HIGHS**

~
ö
co
<b>—</b>
2
☴
₩.
杏
٠,

Points:	4 // EKU, 11/27/22
Rebounds:	3 // Wofford, 12/27/22*
Assists:	3 // Wright State, 12/11/22*
Steals:	1 // Wight State, 12/11/22*
Blocks:	
Field Goals:	2 // EKU, 11/27/22
3-Pointers:	1 // Indiana, 11/14/22
Free Throws:	2 // Wright State, 12/11/22*
Minutes:	15 // EKU, 11/27/22
*Indicates most r	recent high

# CAREER HIGHS

Points:	11 // Ga. State, 12/12/21
Rebounds:	6 // Chattanooga, 12/27/21*
Assists:	6 // Virginia Tech, 12/5/21
Steals:	3 // Missouri, 2/10/22
Blocks:	1 // Alabama, 3/4/22
Field Goals:	3 // Ga. State, 12/12/21
3-Pointers:	2 // Chattanooga, 12/27/21*
Free Throws:	3 // Buffalo, 3/19/22*
Minutes:	34 // UCF, 11/12/21

# SEC HIGH

Points:	4 // LSU, 2/27/22*
Rebounds:	5 // Alabama, 2/17/22*
Assists:	4 // Missouri, 2/10/22*
Steals:	3 // Missouri, 2/10/22
Blocks:	
Field Goals:	2 // LSU, 2/27/22*
3-Pointers:	1 // Georgia, 1/23/22
Free Throws:	1 // Vanderbilt, 2/13/22
Minutes:	25 // Alabama, 12/30/21

# NCAA HIGHS

Points:	5 // Buffalo, 3/19/22
Rebounds:	3 // Buffalo, 3/19/22
Assists:	1 // Louisville, 3/26/22*
Steals:	1 // Belmont, 3/21/22*
Blocks:	
Field Goals:	1 // Belmont, 3/21/22*
3-Pointers:	
Free Throws:	3 // Buffalo, 3/19/22
Minutes:	22 // Buffalo, 3/19/22

# PRODUCTION TRAC

	2022-23	Career
Had a Double-Double		
Scored 10+ Points		1
Scored 20+ Points		
Led UT in Scoring		
Led UT in Rebounding		
Had 10+ Rebounds		
Led UT in Assists		3
Led UT in Steals	1	8
Had 3+ Assists	3	14
7.001010		

### 2022-23 Highlights

Has seen action in 20 contests this season, setting her season high of four points against Eastern Kentucky and logging
three assists on three occasions.

### Career Honors

- SEC Freshman of the Week (12/14/21)
- SEC Academic Honor Roll -- 2021-22

### 2021-22 Highlights

- Saw action in 33 games, averaging 19.5 minutes, 2.5 points, 2.8 rebounds, 2.0 assists and 0.9 steals per contest.
- Had a positive assist-to-turnover tally of 67 to 59, ranking third in dimes for the Lady Vols.
- Also finished third for Tennessee in steals, grabbing 29 to finish behind Jordan Walker and Jordan Horston in that category as well.
- · A lightning quick player, Miles picked up the tempo offensively and applied stifling pressure on the defensive end.
- Named SEC Freshman of the Week after posting a career-high 11 points, four rebounds, three assists and two steals against Georgia State.
- Played 22 minutes in her initial NCAA Tournament action, scoring five points and grabbing three rebounds against Buffalo in the first round.
- Led the team in assists against Virginia Tech, dishing out a career-high six dimes in 30 minutes of action.
- Finished with four points, two assists, two steals and a rebound in her collegiate debut against Southern Illinois and also forced the Salukis into a 10-second violation in the fourth quarter.

# **High School**

- Rated No. 62 by World Exposure Report, No. 75 by All Star Girls Report, and No. 89 overall and a four-star recruit by ProspectsNation.com.
- Kentucky Gatorade Player of the Year and Miss Basketball (2021).
- In her career, she totaled 2,278 points (14.0 ppg.), 624 assists (3.8 apg.), 477 rebounds (2.9 rpg.) and 451 steals (2.8 spg.) while shooting 44.9 percent from the field, 28.7 on three pointers and 64.8 percent from the free-throw line.

### Notable

- · Played for Kentucky Premier club team along with UT classmate Kaiya Wynn.
- Full name is Brooklynn Danielle Miles. Nickname is "BK."
- Parents are Gordon Miles and Rachel Holt. Father played football at Kentucky State and arena football with the Louisville Fire of AF2.
- · Recipient of the Elinor F. Reed Women's Basketball Scholarship Endowment.

# 2022-23 GAME-BY-GAME STATS

# #0 MILES, Brooklynn

				Tot	al	3-Point	ers	Free ti	irows		Rebo	unds	5							
Opponent	Date	GS	MIN	FG-FGA	PCT	3FG-3FGA	PCT	FT-FTA	PCT	OFF	DEF	тот	AVG	PF	Α	то	BLK	STL	PTS	AVG
at Ohio St.	11/08/2022		04:03	0-0	.000	0-0	.000	0-0	.000	0	0	0	0.0	1	0	1	0	0	0	0.0
Massachusetts	11/10/2022		11:35	0-0	.000	0-0	.000	0-0	.000	0	1	1	0.5	1	1	1	0	0	0	0.0
Indiana	11/14/2022		08:18	1-2	.500	1-2	.500	0-0	.000	1	1	2	1.0	0	1	2	0	1	3	1.0
vs Rutgers	11/19/2022		14:36	0-1	.000	0-0	.000	0-0	.000	0	3	3	1.5	0	2	2	0	0	0	0.8
vs UCLA	11/20/2022		07:41	0-0	.000	0-0	.000	2-2	1.000	0	1	1	1.4	1	0	0	0	1	2	1.0
vs Gonzaga	11/21/2022		01:45	0-0	.000	0-0	.000	0-0	.000	0	0	0	1.2	0	0	0	0	0	0	0.8
Colorado	11/25/2022		08:57	0-0	.000	0-0	.000	0-0	.000	0	0	0	1.0	0	0	1	0	1	0	0.7
Eastern Ky.	11/27/2022		15:13	2-5	.400	0-2	.000	0-1	.000	0	2	2	1.1	0	3	1	0	1	4	1.1
Virginia Tech	12/04/2022		02:18	0-0	.000	0-0	.000	0-0	.000	0	1	1	1.1	2	0	0	0	0	0	1.0
Chattanooga	12/06/2022		13:42	1-2	.500	0-1	.000	0-1	.000	0	3	3	1.3	0	3	1	0	1	2	1.1
Wright St.	12/11/2022		13:23	0-0	.000	0-0	.000	2-4	.500	0	3	3	1.5	0	3	1	0	1	2	1.2
UCF	12/14/2022		13:21	1-1	1.000	0-0	.000	0-0	.000	0	1	1	1.4	0	2	1	0	0	2	1.3
at Stanford	12/18/2022		00:45	0-0	.000	0-0	.000	0-0	.000	0	0	0	1.3	0	0	0	0	0	0	1.2
Wofford	12/27/2022		13:30	0-2	.000	0-1	.000	0-2	.000	0	3	3	1.4	1	1	0	0	0	0	1.1
at Florida	12/29/2022		01:33	0-0	.000	0-0	.000	0-0	.000	0	0	0	1.3	0	0	1	0	0	0	1.0
Florida	01/19/2023		01:46	0-0	.000	0-0	.000	0-0	.000	0	0	0	1.3	0	0	0	0	0	0	0.9
Ole Miss	02/02/2023		00:29	0-0	.000	0-0	.000	0-0	.000	0	0	0	1.2	1	0	0	0	0	0	0.9
Vanderbilt	02/12/2023		07:12	0-0	.000	0-0	.000	0-0	.000	0	0	0	1.1	1	0	1	0	0	0	0.8
at Arkansas	02/16/2023		01:23	0-0	.000	0-0	.000	0-0	.000	0	1	1	1.1	1	0	1	0	0	0	0.8
at Kentucky	02/26/2023		10:00	0-0	.000	0-0	.000	0-0	.000	0	1	1	1.1	0	0	2	0	0	0	0.8
Totals		0	151:28	5-13	.385	1-6	.167	4-10	.400	1	21	22	1.1	9	16	16	0	6	15	0.8

S	EASON	TEAM	GP-GS	MIN/AVG	FG-FGA	FG%	3FG-3FGA	3FG%	FT-FTA	FT%	OFF	DEF	TOT	AVG	PF-FO	Α	то	BLK	STL	PTS	AVG
2	021-22	UT	33-0	645/19.5	33-85	.388	7-31	.226	10-24	.417	17	76	93	2.8	41-0	67	59	1	29	83	2.5
2	022-23	UT	20-0	151/7.6	5-13	.385	1-6	.167	4-10	.400	1	21	22	1.1	9-0	16	16	0	6	15	0.8
	TOT	ΔL	53-0	796/15.0	38-98	.388	8-37	.216	14-34	.412	18	97	115	2.2	50-0	83	75	1	35	98	1.8

# 13 JUSTINE PISSOTT (pih-SOTT)



FR Guard/Forward | 6-4 | Sport Management Toms River, N.J. | Red Bank Catholic H.S.



# **PLAYER HIGHS**

	ı
S	
$\simeq$	
=	
=	
=	
<u></u>	
3	
$\sim$	

Points:	14 // UCF, 12/14/22
Rebounds:	4 // Wright State, 12/11/22
Assists:	4 // Wright State, 12/11/22
Steals:	1 // Kentucky, 2/26/23
Blocks:	1 // Arkansas, 2/16/23*
Field Goals:	5 // UCF, 12/14/22
3-Pointers:	3 // Wofford, 12/27/22
Free Throws:	2 // UCF, 12/14/22
Minutes:	20 // UCF, 12/14/22
*Indicates most r	recent high

Points:	14 // UCF, 12/14/22
Rebounds:	4 // Wright State, 12/11/22
Assists:	4 // Wright State, 12/11/22
Steals:	1 // Kentucky, 2/26/23
Blocks:	1 // Arkansas, 2/16/23*
Field Goals:	5 // UCF, 12/14/22
3-Pointers:	3 // Wofford, 12/27/22
Free Throws:	2 // UCF, 12/14/22
Minutes:	20 // UCF, 12/14/22

5 // Florida, 1/19/23
2 // Ole Miss, 2/2/23
1 // Vanderbilt, 2/12/23*
1 // Kentucky, 2/26/23
1 // Arkansas, 2/16/23
2 // Florida, 1/19/23*
1 // Vanderbilt, 2/12/23*
8 // Vanderbilt, 2/12/23

呈
_

Points:	
Rebounds:	
Assists:	
Steals:	
Blocks:	
Field Goals:	
3-Pointers:	
Free Throws:	
Minutes:	

	2022-23	Career
Had a Double-Double		
Scored 10+ Points	1	1
Scored 20+ Points		
Led UT in Scoring		
Led UT in Rebounding		
Had 10+ Rebounds		
Led UT in 3-pt	4	4
Led UT in Steals		
Had 3+ 3-pt	1	1

- Played eight minutes against Vanderbilt on Feb. 12, finishing with three points, an assist and a rebound.
- Went 2-of-4 from the floor to finish with an SEC-high five points in five minutes of action against Florida.
- Hit a career-high three treys in the span of a minute against Wofford to finish with nine points.
- Was UT's second-leading scorer against UCF, turning in a career-high 14 points on 63 percent shooting.
- Tied her career high of four rebounds and dished out a career-high four assists against Wright State.

- No. 11 overall player, No. 2 wing, five-star prospect in the 2022 espnW Top 100.
- Tennessee's highest ranked prep signee since 2019.
- No. 14 overall player, No. 2 wing, 4.5-star prospect by ProspectsNation.com.
- Ranked No. 27 overall by BlueStar Basketball and No. 32 by All Star Girls Report.
- McDonald's All-American (2022).
- WBCA All-American (2022).
- Jordan Brand Classic Participant (2022).
- Jersey Mike's Naismith Girls' High School Trophy Watch List (2021-22).
- Rose Classic Super Jam Tournament MVP (2022).
- A Central Division Player of the Year (2022).
- All-Shore Conference First Team (2021, 2022)
- Eclipsed 1,000 career points, finishing with 1,058 in 76 total contests at Red Bank Catholic High School.
- Hit a school-record 182 career threes for the Caseys.
- Put up 17.4 points, 7.2 rebounds, 3.5 assists, 1.5 steals and 1.4 blocks as a senior.
- Shot 41 percent from the field, 35 percent on threes and 85 percent on free throws.
- Averaged 17.0 ppg., 8.0 rpg., 3.0 apg., 1.3 spg. and 1.1 bpg. as a junior at RBCHS during the COVID-shortened 2020-21 season. Hit 49 percent on field goals, 44 percent on three-point field goals and 92 percent on free throws during her junior year.
- Pissott led Red Bank to a 23-4 overall record and a postseason run to the semifinals of the 2022 NJSIAA Girls Basketball State Championship.

- Parents are Jim and Josephine Pissott.
- Has a twin sister, Georgia (Gia), who plays basketball at the U.S. Naval Academy, and a younger brother, Robby
- List saxophone as an instrument she can play.
- Played soccer in high school.
- Recipient of the Emily Yoakum Winners' Circle Scholarship for Forwards.

# 2022-23 GAME-BY-GAME STATS

# #13 PISSOTT, Justine

				Total		3-Pointers		Free throws												
Opponent	Date	GS	MIN	FG-FGA	PCT	3FG-3FGA	PCT	FT-FTA	PCT	OFF	DEF	тот	AVG	PF	Α	то	BLK	STL	PTS	AVG
Massachusetts	11/10/2022		03:36	0-2	.000	0-2	.000	0-0	.000	0	0	0	0.0	0	0	0	0	0	0	0.0
vs Rutgers	11/19/2022		10:59	1-4	.250	1-4	.250	0-0	.000	1	2	3	1.5	2	1	1	0	0	3	1.5
vs UCLA	11/20/2022		02:46	0-0	.000	0-0	.000	0-0	.000	0	0	0	1.0	0	0	0	0	0	0	1.0
Colorado	11/25/2022		03:30	0-1	.000	0-1	.000	0-0	.000	0	0	0	0.8	3	0	2	1	0	0	0.8
Eastern Ky.	11/27/2022		12:56	2-3	.667	2-3	.667	0-0	.000	0	2	2	1.0	0	1	1	0	0	6	1.8
Virginia Tech	12/04/2022		02:29	0-0	.000	0-0	.000	0-0	.000	0	0	0	0.8	0	0	0	0	0	0	1.5
Chattanooga	12/06/2022		16:59	1-2	.500	1-2	.500	0-0	.000	0	4	4	1.3	1	0	1	1	0	3	1.7
Wright St.	12/11/2022		11:56	0-4	.000	0-3	.000	0-0	.000	0	1	1	1.3	1	4	1	1	0	0	1.5
UCF	12/14/2022		20:51	5-8	.625	2-5	.400	2-2	1.000	1	2	3	1.4	3	1	0	0	0	14	2.9
at Stanford	12/18/2022		04:40	0-1	.000	0-1	.000	0-0	.000	0	0	0	1.3	1	0	1	0	0	0	2.6
Wofford	12/27/2022		15:19	3-5	.600	3-5	.600	0-0	.000	0	1	1	1.3	2	0	1	0	0	9	3.2
at Florida	12/29/2022		04:21	2-4	.500	0-1	.000	0-0	.000	1	0	1	1.3	1	0	1	0	0	4	3.3
Alabama	01/01/2023		04:56	0-1	.000	0-1	.000	0-0	.000	0	0	0	1.2	0	0	0	0	0	0	3.0
at Vanderbilt	01/08/2023		05:02	1-1	1.000	1-1	1.000	0-0	.000	0	0	0	1.1	0	0	0	0	0	3	3.0
at Texas A&M	01/12/2023		06:47	0-1	.000	0-1	.000	0-0	.000	1	1	2	1.1	0	1	0	0	0	0	2.8
Georgia	01/15/2023		03:38	0-0	.000	0-0	.000	0-0	.000	0	0	0	1.1	1	0	1	0	0	0	2.6
Florida	01/19/2023		04:43	2-4	.500	1-2	.500	0-0	.000	0	0	0	1.0	0	0	1	0	0	5	2.8
at Missouri	01/22/2023		05:06	0-0	.000	0-0	.000	0-0	.000	0	1	1	1.0	0	0	0	0	0	0	2.6
UConn	01/26/2023		00:23	0-0	.000	0-0	.000	0-0	.000	0	0	0	0.9	0	0	0	0	0	0	2.5
at LSU	01/30/2023		04:42	0-2	.000	0-1	.000	0-0	.000	0	1	1	1.0	0	0	0	0	0	0	2.4
Ole Miss	02/02/2023		07:29	0-2	.000	0-2	.000	0-0	.000	1	1	2	1.0	0	0	0	0	0	0	2.2
Vanderbilt	02/12/2023		08:12	1-3	.333	1-3	.333	0-0	.000	0	1	1	1.0	1	1	0	0	0	3	2.3
at Arkansas	02/16/2023		02:36	0-0	.000	0-0	.000	0-0	.000	0	1	1	1.0	0	0	0	1	0	0	2.2
Auburn	02/19/2023		00:09	0-0	.000	0-0	.000	0-0	.000	0	0	0	1.0	0	0	0	0	0	0	2.1
at Kentucky	02/26/2023		07:53	0-3	.000	0-3	.000	0-0	.000	0	1	1	1.0	2	0	1	0	1	0	2.0
Totals		0	171:58	18-51	.353	12-41	.293	2-2	1.000	5	19	24	1.0	18	9	12	4	1	50	2.0

SEASON	TEAM	GP-GS	MIN/AVG	FG-FGA	FG%	3FG-3FGA	3FG%	FT-FTA	FT%	OFF D	EF TO	T AVG	PF-FO	A TC	BLK	STL	PTS AVG
2022-23	UT	25-0	172/6.9	18-51	.353	12-41	.293	2-2	1.000	5	19 24	1.0	18-0	9 12	4	1	50 2.0
TOT	AL	25-0	172/6.9	18-51	.353	12-41	.293	2-2	1.000	5	19 24	l 1.0	18-0	9 12	4	1	50 2.0

# **15** JASMINE POWELL



SR Guard | 5-6 | Journalism and Electronic Media Detroit, Mich. | Detroit Country Day School | University of Minnesota



# **PLAYER HIGHS**

S	
100	
-	
$\sim$	
2	
-	
•	
_	
<u>~</u>	

Points:         19 // Ohio State, 11/8/22           Rebounds:         10 // Indiana, 11/14/22           Assists:         8 // Kentucky, 2/26/23*           Steals:         2 // Missouri, 1/22/23           Blocks:         1 // Auburn, 2/19/23           Field Goals:         7 // Ohio State, 11/8/22           3-Pointers:         4 // Rutgers, 11/19/22           Free Throws:         5 // Auburn, 2/19/23           Minutes:         37 // Ohio State, 11/8/22           *Indicates most recent high		
Assists:       8 // Kentucky, 2/26/23*         Steals:       2 // Missouri, 1/22/23         Blocks:       1 // Auburn, 2/19/23         Field Goals:       7 // Ohio State, 11/8/22         3-Pointers:       4 // Rutgers, 11/19/22         Free Throws:       5 // Auburn, 2/19/23         Minutes:       37 // Ohio State, 11/8/22	Points:	19 // Ohio State, 11/8/22
Steals:       2 // Missouri, 1/22/23         Blocks:       1 // Auburn, 2/19/23         Field Goals:       7 // Ohio State, 11/8/22         3-Pointers:       4 // Rutgers, 11/19/22         Free Throws:       5 // Auburn, 2/19/23         Minutes:       37 // Ohio State, 11/8/22	Rebounds:	10 // Indiana, 11/14/22
Blocks:       1 // Auburn, 2/19/23         Field Goals:       7 // Ohio State, 11/8/22         3-Pointers:       4 // Rutgers, 11/19/22         Free Throws:       5 // Auburn, 2/19/23         Minutes:       37 // Ohio State, 11/8/22	Assists:	8 // Kentucky, 2/26/23*
Field Goals:       7 // Ohio State, 11/8/22         3-Pointers:       4 // Rutgers, 11/19/22         Free Throws:       5 // Auburn, 2/19/23         Minutes:       37 // Ohio State, 11/8/22	Steals:	2 // Missouri, 1/22/23
3-Pointers:       4 // Rutgers, 11/19/22         Free Throws:       5 // Auburn, 2/19/23         Minutes:       37 // Ohio State, 11/8/22	Blocks:	1 // Auburn, 2/19/23
Free Throws: 5 // Auburn, 2/19/23 Minutes: 37 // Ohio State, 11/8/22	Field Goals:	7 // Ohio State, 11/8/22
<b>Minutes:</b> 37 // Ohio State, 11/8/22	3-Pointers:	4 // Rutgers, 11/19/22
	Free Throws:	5 // Auburn, 2/19/23
*Indicates most recent high	Minutes:	37 // Ohio State, 11/8/22
	*Indicates most r	

Points:	24 // Wisconsin, 2/6/20
Rebounds:	11 // Ohio, 12/15/21
Assists:	10 // Syracuse, 11/21/21
Steals:	5 // Bryant, 11/26/19
Blocks:	2 // North Carolina, 12/1/21*
Field Goals:	9 // Arizona State, 11/12/21
3-Pointers:	4 // Rutgers, 11/19/22*
Free Throws:	14 // Ohio State, 2/13/20
Minutes:	47 // Rutgers, 2/2/20

Points:	10 // Arkansas, 2/16/23
Rebounds:	6 // Miss. State, 1/5/23
Assists:	8 // Kentucky, 2/26/23*
Steals:	2 // Missouri, 1/22/23*
Blocks:	1 // Auburn, 2/19/23
Field Goals:	4 // Florida, 1/19/23
3-Pointers:	2 // Arkansas, 2/16/23
Free Throws:	5 // Auburn, 2/19/23
Minutes:	32 // Auburn, 2/19/23

2	
•	
2	
=	
_	
•	
-	
S	

Points:	
Rebounds:	
Assists:	
Steals:	
Blocks:	
Field Goals:	
3-Pointers:	
Free Throws:	
Minutes:	

	2022-23	Career
Had a Double-Double	1	2
Scored 10+ Points	4	50
Scored 20+ Points		
Led UT in Scoring		
Led UT in Assists	14	14
Led UT in Steals	7	7
Led UT in 3-pointers	5	5
Had 3+ Assists	15	15
Had 3+ 3-pt	2	18

### 2022-23 Highlights

- Dished out a season-high-tying eight assists at Kentucky while adding six points.
- Tied her season high of eight assists against Auburn on Senior Day.
- Eclipsed 1,000 career points against Arkansas, recording an SEC-high 10 points.
- Led UT in assists (5) and steals (2) against Missouri.
- Tallied nine points and a team-leading four assists against Florida.
- Played 15 minutes against Miss. State tallying five points, six rebounds, four assists, and a season-high two steals.
- Drained a career-high-tying four threes against Rutgers while dishing out eight assists.
- Posted her second career double-double against Indiana, tallying 16 points and 10 rebounds.
- Recorded 19 points in her Lady Vol debut at Ohio State.
- Joined the Lady Vol program with the possibility of playing two seasons, including the exempt year provided because of the COVID-19 pandemic.

- Career Honors (Minnesota 2019-22/Tennessee 2022-23)

  Nancy Lieberman Award Preseason Watch List -- 2022-23
- Coaches All-Big Ten Second Team and Media Honorable Mention -- 2020-21
- Coaches & Media All-Big Ten Honorable Mention 2019-20
- Coaches & Media Big Ten All-Freshman Team -- 2019-20
- Big Ten Freshman of the Week (2/3 & 2/24) 2019-20

### **Career (at Minnesota)**

- Started 48 of 68 games, averaging 28.8 mpg.,12.8 ppg., 4.4 apg., 3.8 rpg. and 1.3 spg. over three seasons.
- Shot 35.0 percent on field goals, 32.3 percent on threes and 75.9 percent on free throws.
- Connected on 91 threes in 282 attempts.
- Had 302 assists compared to 230 turnovers during her time in Minneapolis.

# 2021-22 Highlights (at Minnesota)

- Started 18 of 19 games, averaging 30.2 mpg.,12.4 ppg., 5.7 apg., 4.4 rpg.
- Had an impressive 108 assists (vs. 59 turnovers) in only 19 games.
- Connected on 77.3 percent (75-97) of her free-throw attempts.

- · Mother is Rhonda Powell.
- Mom ran for U.S. House seat to represent Michigan's 10th Congressional District.

# 2022-23 GAME-BY-GAME STATS

				Total		3-Point	ers	Free throws		Rebounds										
Opponent	Date	GS	MIN	FG-FGA	PCT	3FG-3FGA	PCT	FT-FTA	PCT	OFF	DEF	тот	AVG	PF	Α	то	BLK S	5TL	PTS	AVG
at Ohio St.	11/08/2022	*	36:14	7-12	.583	1-3	.333	4-5	.800	0	1	1	1.0	2	4	5	0	1	19	19.0
Massachusetts	11/10/2022	*	33:47	1-5	.200	0-1	.000	2-2	1.000	2	2	4	2.5	1	7	2	0	1	4	11.5
Indiana	11/14/2022	*	33:26	5-15	.333	3-8	.375	3-4	.750	3	7	10	5.0	1	4	1	0	1	16	13.0
vs Rutgers	11/19/2022	*	16:47	4-5	.800	4-5	.800	0-0	.000	1	2	3	4.5	0	8	1	0	1	12	12.8
vs UCLA	11/20/2022	*	19:41	2-4	.500	1-1	1.000	0-0	.000	0	0	0	3.6	1	1	2	0	0	5	11.2
vs Gonzaga	11/21/2022	*	29:36	2-7	.286	0-1	.000	3-4	.750	1	1	2	3.3	2	4	2	0	1	7	10.5
Colorado	11/25/2022	*	24:51	1-2	.500	0-1	.000	0-2	.000	0	3	3	3.3	1	4	3	0	1	2	9.3
Eastern Ky.	11/27/2022	*	15:20	0-3	.000	0-2	.000	1-2	.500	0	2	2	3.1	0	1	0	0	0	1	8.3
Virginia Tech	12/04/2022	*	30:14	3-9	.333	1-5	.200	2-4	.500	0	5	5	3.3	1	6	4	0	1	9	8.3
Chattanooga	12/06/2022	*	20:30	2-7	.286	0-2	.000	0-0	.000	0	6	6	3.6	1	2	0	0	0	4	7.9
Wright St.	12/11/2022		14:47	0-2	.000	0-1	.000	1-2	.500	0	1	1	3.4	0	2	0	0	1	1	7.3
UCF	12/14/2022		14:18	2-5	.400	1-3	.333	2-2	1.000	0	3	3	3.3	2	5	0	0	1	7	7.3
at Stanford	12/18/2022		15:55	0-2	.000	0-0	.000	2-2	1.000	1	1	2	3.2	0	0	0	0	1	2	6.8
Wofford	12/27/2022		15:50	0-5	.000	0-3	.000	0-0	.000	1	4	5	3.4	1	2	0	0	0	0	6.4
at Florida	12/29/2022		27:53	2-8	.250	0-3	.000	2-4	.500	0	2	2	3.3	2	2	3	0	1	6	6.3
Alabama	01/01/2023		11:59	0-1	.000	0-0	.000	0-0	.000	0	0	0	3.1	2	2	2	0	1	0	5.9
Mississippi St.	01/05/2023		14:57	2-5	.400	0-3	.000	1-3	.333	1	5	6	3.2	2	4	2	0	2	5	5.9
at Vanderbilt	01/08/2023		18:54	3-3	1.000	1-1	1.000	0-1	.000	0	1	1	3.1	0	1	1	0	0	7	5.9
at Texas A&M	01/12/2023		13:58	0-1	.000	0-0	.000	0-0	.000	0	1	1	3.0	1	2	2	0	0	0	5.6
Georgia	01/15/2023		08:38	0-2	.000	0-2	.000	2-2	1.000	1	1	2	3.0	0	0	4	0	0	2	5.5
Florida	01/19/2023		18:07	4-6	.667	1-3	.333	0-0	.000	0	2	2	2.9	2	4	0	0	0	9	5.6
at Missouri	01/22/2023		26:48	1-5	.200	0-3	.000	2-2	1.000	0	5	5	3.0	0	5	1	0	2	4	5.5
UConn	01/26/2023		18:49	0-3	.000	0-1	.000	0-0	.000	1	0	1	2.9	0	2	1	0	1	0	5.3
at LSU	01/30/2023		12:16	0-3	.000	0-1	.000	0-0	.000	1	2	3	2.9	2	2	1	0	0	0	5.1
Ole Miss	02/02/2023		16:04	0-2	.000	0-1	.000	1-2	.500	1	1	2	2.9	0	2	0	0	1	1	4.9
at Mississippi St.	02/06/2023		18:53	0-4	.000	0-3	.000	2-2	1.000	1	3	4	2.9	4	4	2	0	0	2	4.8
Vanderbilt	02/12/2023		09:10	0-2	.000	0-2	.000	0-0	.000	0	1	1	2.9	3	2	1	0	0	0	4.6
at Arkansas	02/16/2023		21:34	3-6	.500	2-4	.500	2-2	1.000	1	3	4	2.9	4	3	1	0	0	10	4.8
Auburn	02/19/2023	*	31:58	0-2	.000	0-0	.000	5-6	.833	0	3	3	2.9	1	8	3	1	0	5	4.8
South Carolina	02/23/2023		14:11	0-3	.000	0-0	.000	0-0	.000	0	0	0	2.8	2	2	0	0	0	0	4.7
at Kentucky	02/26/2023		18:27	3-3	1.000	0-0	.000	0-0	.000	1	2	3	2.8	4	8	2	0	1	6	4.7
Totals		11	623:53	47-142	.331	15-63	.238	37-53	.698	17	70	87	2.8	42	103	46	1	19	146	4.7

SE	ASON	TEAM	GP-GS	MIN/AVG	FG-FGA	FG%	3FG-3FGA	3FG%	FT-FTA	FT%	OFF	DEF	TOT	AVG	PF-FO	Α	то	BLK	STL	PTS	AVG
20	019-20	MINN	31-12	810/26.1	123-346	.355	30-100	.300	99-131	.756	15	79	94	3.0	68-0	96	99	5	44	375	12.1
20	020-21	MINN	18-18	575/31.9	82-222	.369	38-108	.352	59-79	.747	5	77	82	4.6	43-1	98	72	4	25	261	14.5
20	021-22	MINN	19-18	573/30.2	69-214	.322	23-74	.311	75-97	.773	15	68	83	4.4	38-1	108	59	7	17	236	12.4
20	022-23	UT	31-11	624/20.1	47-142	.331	15-63	.238	37-53	.698	17	70	87	2.8	42-0	103	46	1	19	146	4.7
TO	OTAL F	OR UT	31-11	624/20.1	47-142	.331	15-63	.238	37-53	.698	17	70	87	2.8	42-0	103	46	1	19	146	4.7
	TOT	<b>AL</b>	99-59	2582/26.1	321-924	.347	106-345	.307	270-360	.750	52	294	346	3.5	191-2	405	276	17	105	1018	10.3

# **SARA PUCKETT**



SO Guard/Forward | 6-2 | Kinesiology Muscle Shoals, Ala. | Muscle Shoals H.S.



# **PLAYER HIGHS**

S	
_	
3	
2	
=	
<u>-</u>	
-	
$\overline{\mathbf{c}}$	

Points:	17 // Missouri, 1/22/23
Rebounds:	5 // Missouri, 1/22/23*
Assists:	4 // Chattanooga, 12/6/22
Steals:	2 // Florida, 1/19/23*
Blocks:	2 // Chattanooga, 12/6/22
Field Goals:	7 // Missouri, 1/22/23
3-Pointers:	3 // Missouri, 1/22/23*
Free Throws:	5 // Wright State, 12/11/22
Minutes:	29 // Chattanooga, 12/6/22
*Indicates most i	recent high

2	Points:	19 // ETSU, 12/20/21
끆	Rebounds:	10 // Arkansas, 1/31/22
끎	Assists:	5 // Chattanooga, 12/27/21
≣.	Steals:	3 // Georgia, 1/23/22
붉	Blocks:	2 // Chattanooga, 12/6/22*
~	Field Goals:	7 // Missouri, 1/22/23*
	3-Pointers:	3 // Missouri, 1/22/23*
	Free Throws:	5 // Wright State, 12/11/22
	Minutos:	75 // Toyas 11/21/21

Points:	17 // Missouri, 1/22/23
Rebounds:	10 // Arkansas, 1/31/22
Assists:	4 // Miss. St., 2/24/22
Steals:	3 // Georgia, 1/23/22
Blocks:	2 // Arkansas, 1/31/22
Field Goals:	7 // Missouri, 1/22/23
3-Pointers:	3 // Missouri, 1/22/23
Free Throws:	2 // Georgia, 1/15/23*
Minutes:	34 // Arkansas, 1/31/22

Points:	12 // Belmont, 3/21/22
Rebounds:	4 // Belmont, 3/21/22*
Assists:	1 // Louisville, 3/26/22*
Steals:	
Blocks:	
Field Goals:	5 // Belmont, 3/21/22
3-Pointers:	1 // Belmont, 3/21/22*
Free Throws:	2 // Louisville, 3/26/22
Minutes:	24 // Belmont, 3/21/22

	2022-23	Career
Had a Double-Double		1
Scored 10+ Points	3	10
Scored 20+ Points		
Led UT in Scoring	1	2
Led UT in Rebounding	1	1
Had 10+ Rebounds		1
Led UT in Blocks		1
Led UT in 3-pt	4	9
Had 3+ 3-pt	2	3

# 2022-23 Highlights

- · Logged seven points, four rebounds and two assists in the second meeting vs. Vanderbilt.
- Was 7-of-9 on the day and a perfect 3-for-3 from behind the arc at Missouri, hitting the game-tying trey with 40 seconds on the clock to finish with a season-high 17 points.
- Knocked down a career-high-tying three treys against Stanford en route to 11 points.
- Logged a season best for the second straight game, tallying 16 points on 5-of-5 shooting from the floor against Wright State.
- Upped her season highs to eight points, four assists and 29 minutes of play against Chattanooga.
- Made her first start of the season against No. 9 Virginia Tech, playing 13 minutes and logging two points and a rebound.

- SEC All-Freshman Team -- 2021-22
- SEC Academic Honor Roll -- 2021-22
- SEC Freshman of the Week (12/7/21)

### 2021-22 Highlights

- Averaged 21.4 minutes, 6.4 points, 3.5 rebounds and 1.1 assists per game for the season.
- Her 23 three-pointers ranked third on the team and her 39 assists were fourth.
- Averaged 7.0 ppg. in the NCAA Tournament, shooting 50 percent on field goals and threes and 75 percent at the line.
- With a trip to the NCAA Sweet 16 on the line, she drained a three with 18 seconds left to give UT the lead over Belmont, finishing with 12 points and four rebounds.
- Earned SEC Freshman of the Week honors after dropping a career-high 15 points on 7-of-11 shooting to fuel a comefrom-behind win at Virginia Tech.
- Logged her first collegiate double-double with 10 points and a career-high 10 rebounds against Arkansas.
- Knocked down a career-best three treys en route to a career-high and team-leading 19 points against ETSU.

### **High School**

- No. 28 overall player, No. 8 forward, 4.5-star rating by ProspectsNation.com.
  Alabama Gatorade Player of the Year and WBCA All-America Honorable Mention (2021).
- Jersey Mike's Naismith High School All-America Honorable Mention (2021).
- Scored 2,349 points and pulled down 1,215 rebounds during her career.

- Teammates with Karoline Striplin in the Alabama Southern Starz program.
- Parents are Joey and Christy Puckett.
- Mother played a season of basketball at the University of North Alabama.
- Recipient of the Pat Pierce & Jack Goss Women's Athletic Endowed Scholarship.

# 2022-23 GAME-BY-GAME STATS

				Tot	al	3-Point	ers	Free ti	nrows	ı	Rebo	unds	5							
Opponent	Date	GS	MIN	FG-FGA	PCT	3FG-3FGA	PCT	FT-FTA	PCT	OFF	DEF	тот	AVG	PF	Α	то	BLK	STL	PTS	AVG
at Ohio St.	11/08/2022		07:03	0-1	.000	0-1	.000	0-0	.000	1	2	3	3.0	0	0	0	0	0	0	0.0
Massachusetts	11/10/2022		09:40	1-3	.333	1-3	.333	0-0	.000	1	2	3	3.0	2	0	2	0	0	3	1.5
Indiana	11/14/2022		04:55	0-0	.000	0-0	.000	0-0	.000	0	2	2	2.7	2	1	0	0	0	0	1.0
vs Rutgers	11/19/2022		11:45	2-5	.400	1-4	.250	2-2	1.000	0	3	3	2.8	3	0	3	0	1	7	2.5
vs UCLA	11/20/2022		13:52	1-5	.200	0-2	.000	0-0	.000	2	1	3	2.8	2	0	1	1	0	2	2.4
vs Gonzaga	11/21/2022		07:37	0-2	.000	0-1	.000	0-0	.000	0	2	2	2.7	0	0	0	0	1	0	2.0
Colorado	11/25/2022		15:34	1-3	.333	0-2	.000	2-2	1.000	1	3	4	2.9	2	0	0	0	1	4	2.3
Eastern Ky.	11/27/2022		11:28	2-6	.333	2-5	.400	0-0	.000	2	2	4	3.0	1	2	0	1	0	6	2.8
Virginia Tech	12/04/2022	*	13:19	0-2	.000	0-0	.000	2-2	1.000	0	1	1	2.8	1	1	0	0	1	2	2.7
Chattanooga	12/06/2022	*	29:14	3-8	.375	1-3	.333	1-1	1.000	1	0	1	2.6	2	4	0	2	1	8	3.2
Wright St.	12/11/2022	*	19:21	5-5	1.000	1-1	1.000	5-6	.833	0	3	3	2.6	0	2	0	0	0	16	4.4
UCF	12/14/2022	*	17:14	3-7	.429	2-4	.500	0-0	.000	1	2	3	2.7	2	2	1	0	1	8	4.7
at Stanford	12/18/2022	*	20:58	4-10	.400	3-6	.500	0-0	.000	1	2	3	2.7	3	0	0	0	1	11	5.2
Wofford	12/27/2022	*	15:02	3-3	1.000	2-2	1.000	0-0	.000	0	2	2	2.6	1	1	1	0	2	8	5.4
at Florida	12/29/2022	*	13:29	2-4	.500	0-0	.000	0-0	.000	0	3	3	2.7	1	0	2	0	0	4	5.3
Alabama	01/01/2023	*	21:39	3-5	.600	0-1	.000	0-0	.000	0	4	4	2.8	2	0	2	0	1	6	5.3
Mississippi St.	01/05/2023	*	24:30	1-7	.143	1-4	.250	0-0	.000	2	3	5	2.9	0	0	0	0	0	3	5.2
at Vanderbilt	01/08/2023	*	12:35	0-2	.000	0-0	.000	2-2	1.000	2	2	4	2.9	2	1	1	0	0	2	5.0
at Texas A&M	01/12/2023	*	11:51	2-3	.667	1-1	1.000	0-0	.000	1	0	1	2.8	4	0	2	0	0	5	5.0
Georgia	01/15/2023	*	19:34	1-1	1.000	1-1	1.000	2-2	1.000	0	2	2	2.8	1	1	0	0	1	5	5.0
Florida	01/19/2023	*	25:16	2-10	.200	0-6	.000	0-0	.000	1	3	4	2.9	0	2	0	0	2	4	5.0
at Missouri	01/22/2023	*	24:01	7-9	.778	3-3	1.000	0-0	.000	1	4	5	3.0	2	1	1	0	0	17	5.5
UConn	01/26/2023	*	25:17	2-8	.250	1-6	.167	0-0	.000	2	2	4	3.0	2	1	0	0	0	5	5.5
at LSU	01/30/2023		18:39	2-5	.400	1-2	.500	1-2	.500	0	3	3	3.0	1	2	2	0	1	6	5.5
Ole Miss	02/02/2023		15:19	1-5	.200	0-3	.000	0-0	.000	1	1	2	3.0	1	1	0	0	0	2	5.4
at Mississippi St.	02/06/2023		19:12	3-6	.500	1-3	.333	1-1	1.000	0	0	0	2.8	3	1	3	0	0	8	5.5
Vanderbilt	02/12/2023		19:16	3-9	.333	1-4	.250	0-0	.000	3	1	4	2.9	0	2	0	0	0	7	5.5
at Arkansas	02/16/2023		10:13	0-3	.000	0-1	.000	0-0	.000	0	0	0	2.8	0	0	0	0	0	0	5.3
Auburn	02/19/2023		05:31	0-2	.000	0-2	.000	0-0	.000	0	0	0	2.7	1	0	2	0	0	0	5.1
South Carolina	02/23/2023		10:39	0-1	.000	0-0	.000	0-0	.000	0	2	2	2.7	1	1	0	0	0	0	5.0
at Kentucky	02/26/2023		15:31	1-3	.333	0-0	.000	0-0	.000	1	3	4	2.7	3	2	2	0	1	2	4.9
Totals		15	489:34	55-143	.385	23-71	.324	18-20	.900	24	60	84	2.7	45	28	25	4	15	151	4.9

SEASON	TEAM	GP-GS	MIN/AVG	FG-FGA	FG%	3FG-3FGA	3FG%	FT-FTA	FT%	OFF	DEF	TOT	AVG	PF-FO	Α	то	<b>BLK STL</b>	PTS	AVG
2021-22	UT	34-2	722/21.2	88-203	.433	23-77	.299	20-29	.690	39	79	118	3.5	51-0	39	50	6 16	219	6.4
2022-23	UT	31-15	490/15.8	55-143	.385	23-71	.324	18-20	.900	24	60	84	2.7	45-0	28	25	4 15	151	4.9
TOT	<b>AL</b>	65-17	1212/18.6	143-346	.413	46-148	.311	38-49	.776	63	139	202	3.1	96-0	67	75	10 31	370	5.7

# **10** JESSIE RENNIE (REN-ee)



**SR** Guard | 5-8 | Therapeutic Recreation Bendigo, Australia | Bendigo Senior Secondary College



# **PLAYER HIGHS**

2	Points:	
GEV GUN MIGHG	Rebounds:	
ã.	Assists:	
Ē	Steals:	
2	Blocks:	
2	Field Goals:	
	3-Pointers:	
	Free Throws:	
	14° - 1	

# \*Indicates most recent high

Points:	16 // Howard, 12/19/19
Rebounds:	3 // W. Kentucky, 11/28/20
Assists:	5 // ETSU, 12/20/21*
Steals:	3 // ETSU, 12/1/20
Blocks:	
Field Goals:	5 // Howard, 12/19/19
3-Pointers:	5 // Howard, 12/19/19
Free Throws:	2 // Lipscomb, 12/28/20*
Minutes:	24 // ETSU, 11/5/19

Points:	11 // Ole Miss, 1/9/20
Rebounds:	2 // Auburn, 3/1/20*
Assists:	2 // LSU, 1/26/20
Steals:	1 // Texas A&M, 1/6/22*
Blocks:	
Field Goals:	3 // Arkansas, 2/20/20*
3-Pointers:	3 // Arkansas, 2/20/20*
Free Throws:	2 // Ole Miss, 1/9/20
Minutes:	20 // Florida, 1/16/20

3	
5	l
2	
- 10 €	
早	
$\sim$	

Politis.	
Rebounds:	1 // Middle Tenn., 3/21/21
Assists:	
Steals:	
Blocks:	
Field Goals:	
3-Pointers:	
Free Throws:	
Minutes:	2 // Middle Tenn., 3/21/21

_
-
=
_
-
_
<u> </u>
_
=
물
_
_
77
~
_
$\overline{}$
_
_
춞
_

	2022-23	Career
Had a Double-Double		
Scored 10+ Points		2
Scored 20+ Points		
Led UT in Scoring		
Led UT in Assists		2
Led UT in Steals		2
Led UT in 3-pointers		7
Had 3+ Assists		5
Had 3+ 3-pt		3

### 2022-23 Highlights

\* Following off-season knee surgery and rehab, the Feb. 12 Vandy game marked her first game dressing out.

### 2021-22 Highlights

- Saw action in 21 games, averaging 4.9 minutes, 0.6 points, 0.5 assists and 0.4 rebounds per contest.
- Scored a season-high six points while tying her career high of five assists over 23 minutes vs. ETSU.
- Knocked down a pair of treys in that outing vs. the Bucs, connecting on two of five attempts.
- Tallied two points and logged an assist in four minutes against Mississippi State.
- Recorded a steal, an assist and a rebound in UT's win over #25/23 Texas A&M.
- Dished out three assists and snagged a steal in 17 minutes of action against Georgia State.
- Chipped in two points and an assist in 17 minutes vs. Chattanooga.
- Saw eight minutes of action against Oklahoma St., notching a point at the South Point Thanksgiving Shoot Out.
- Traveled to Belize with teammate Tamari Key as part of a VOLeaders Academy trip between her sophomore and iunior seasons.

# 2020-21 Highlights

- Scored a season-high four points and added three assists and a rebound vs. Furman.
- Had a career-high five assists against UNCG while adding three points and a rebound in a season-most 22 minutes.
- Recorded a career-high three steals in 10 minutes of action against ETSU.
- Pulled down a career-topping three boards in the opener vs. Western Kentucky.

# 2019-20 Highlights

- Came off the bench in 30 games as a freshman in 2019-20 to average 2.7 ppg. and shoot 43.9 percent from the field during her first season at Tennessee.
- Fired in 25 three-pointers in 54 attempts to rank third on the team in treys made and first in three-point FG% (.463) in 2019-20.
- Her .463 3FG% as a rookie was the second-highest for a season in UT history behind only Dena Head (25-51, .490).
- Had a breakout game against Howard, knocking down five of seven from the arc to score a career-high 16 points in 19 minutes
- · She went three of three on treys at Ole Miss and connected on both free throw tries to finish with 11 points.

- A member of the 2020-21 VOLeaders Academy and three-time member of SEC Academic Honor Roll.
- · Parents are Dave and Sharon Rennie. Is the third-ever international player for the Lady Vols and second Australian.

# 2022-23 GAME-BY-GAME STATS

OPPONENT	DATE	MIN	FG-FGA	PCT	3FG-FG/	PCT	FT-FTA	PCT	OR	DR	TR	PF-FO	Α	TO	BLK	STL	PTS
Ohio State	11/8	DNP															
UMass	11/10	DNP															
Indiana	11/14	DNP															
Rutgers	11/19	DNP															
UCLA	11/20	DNP															
Gonzaga	11/21	DNP															
Colorado	11/25	DNP															
Eastern Kentucky	11/27	DNP															
Virginia Tech	12/4	DNP															
Chattanooga	12/6	DNP															
Wright State	12/11	DNP															
UCF	12/14	DNP															
Stanford	12/18	DNP															
Wofford	12/27	DNP															
Florida	12/29	DNP															
Alabama	1/1	DNP															
Mississippi State	1/5	DNP															
Vanderbilt	1/8	DNP															
Texas A&M	1/12	DNP															
Georgia	1/15	DNP															
Florida	1/19	DNP															
Missouri	1/22	DNP															
UConn	1/26	DNP															
LSU	1/30	DNP															
Ole Miss	2/2	DNP															
Mississippi State	2/6	DNP															
Vanderbilt	2/12	DNP															
Arkansas	2/16	DNP															
Auburn	2/19	DNP															
South Carolina	2/23	DNP															
Kentucky	2/26	DNP															

<sup>\*</sup> indicates game started

SEASON	TEAM	GP-GS	MIN/AVG	FG-FGA	FG%	3FG-3FGA	3FG%	FT-FTA	FT%	OFF	DEF	тот	AVG	PF-FO	Α	то	BLK	STL	PTS	AVG
2019-20	UT	30-0	375/12.5	25-57	.439	25-54	.463	5-5	1.000	9	15	24	0.8	28-0	21	17	0	8	80	2.7
2020-21	UT	14-0	115/8.2	3-19	.158	1-14	.071	3-4	.750	5	5	10	0.7	6-0	10	7	0	5	10	0.7
2021-22	UT	21-0	103/4.9	4-21	.190	2-17	.118	2-4	.500	1	8	9	0.4	9-0	11	4	0	2	12	0.6
тот	AL	65-0	594/9.1	32-97	.330	28-85	.329	10-13	.769	15	28	43	0.7	43-0	42	28	0	15	102	1.6

# **11 KAROLINE STRIPLIN**



**SO** Center | 6-3 | Journalism and Electronic Media Hartford, Ala. | Geneva County H.S.



# **PLAYER HIGHS**

器	ŀ
NOS	1
曐	
S	i i

Points:	13 // Vanderbilt, 1/8/23
Rebounds:	8 // Alabama, 1/1/23
Assists:	6 // Wofford, 12/27/22
Steals:	2 // Wright State, 12/11/22
Blocks:	3 // Alabama, 1/1/23*
Field Goals:	6 // Vanderbilt, 1/8/23
3-Pointers:	3 // S. Carolina, 2/23/23
Free Throws:	2 // Wofford, 12/27/22*
Minutes:	23 // Vanderbilt, 1/8/23
*Indicates most r	ecent high

Points:	13 // Vanderbilt, 1/8/23
Rebounds:	9 // Chattanooga, 12/27/21
Assists:	6 // Wofford, 12/27/22
Steals:	2 // Wright State, 12/11/22
Blocks:	3 // Alabama, 1/1/23*
Field Goals:	6 // Vanderbilt, 1/8/23
3-Pointers:	3 // S. Carolina, 2/23/23
Free Throws:	8 // ETSU, 12/20/21
Minutes:	23 // Vanderbilt, 1/8/23

$\circ$
т 1
<b>~</b>
-
_
o l
Ŧ.
~

Points:	13 // Vanderbilt, 1/8/23
Rebounds:	8 // Alabama, 1/1/23
Assists:	2 // Ole Miss, 2/2/23*
Steals:	1 // Florida, 1/19/23*
Blocks:	3 // Alabama, 1/1/23
Field Goals:	6 // Vanderbilt, 1/8/23
3-Pointers:	3 // S. Carolina, 2/23/23
Free Throws:	1 // Vanderbilt, 1/8/23*
Minutes:	23 // Vanderbilt, 1/8/23

7 // Louisville, 3/26/22
6 // Louisville, 3/26/22
1 // Buffalo, 3/19/22
1 // Louisville, 3/26/22
2 // Louisville, 3/26/22
3 // Louisville, 3/26/22
13 // Louisville, 3/26/22

_
噐
ᇊ
=
=
ᇹ
ᄅ
ॖ
2
_
æi.
2
므
侖
Ŧ

	2022-23	Career
Had a Double-Double		
Scored 10+ Points	4	6
Scored 20+ Points		
Led UT in Scoring		
Led UT in Rebounding	1	2
Had 10+ Rebounds		
Led UT in Blocks	4	5
Led UT in Steals	3	4
Had 3+ Blocks	2	2

- Posted 12 points and grabbed six rebounds at Kentucky.
- Scored a career-best three treys on 50 percent shooting from beyond the arc en route to 11 points against #1 South Carolina.
- Finished with six points and seven rebounds in the second meeting vs. Vanderbilt.
- Chipped in eight points and three rebounds against Missouri.
- Tallied a career-high 13 points and six rebounds in 23 minutes of playing time against Vanderbilt.
- Pulled down eight rebounds and blocked three shots against Alabama to lead UT in both categories.
- Led UT with six assists against Wofford, setting a new career high.
- Made her first collegiate start against Chattanooga, finishing with seven points, three rebounds and an assist.
- Dropped a season-high 10 points in 14 minutes of action against EKU.
- Saw five minutes of action against Colorado, blocking a career-high three shots while adding an assist and a steal.
- Tallied a season-best six points and grabbed three boards vs. Rutgers.

• CSC Academic All-District (2022-23)

# 2021-22 Highlights

- Saw action in 25 games, averaging 6.9 minutes, 2.6 points, and 2.1 rebounds per outing.
- Hit 44.4 percent of her attempts from the field and 77.3 percent from the charity stripe.
- Hit double figures in back-to-back games during the non-conference schedule, going 10 of 10 from the free-throw line.

- No. 39 overall player by ProspectsNation.com and No. 45 in the espnW 100.
- Named 2021 Alabama Sports Writers Association Miss Basketball, becoming the fifth Lady Vol signee to earn that honor after Gwen Jackson (1998), Tasheika Morris (1999), Sidney Spencer (2003) and Jasmine Jones (2012) did so previously.
- Tallied 2,914 points and 2,043 career points, becoming the third player in Alabama girls' history to card 2,000 in each.
- Averaged 26.8 ppg., 16.8 rpg., 6.2 bpg., 5.6 apg. and 4.2 spg. while shooting 59 percent from the field as a senior.
- Recorded a double-double in all 25 games as a senior, including 10 triple-doubles and a quadruple-double.
- Set an Alabama H.S. single-season record with 44-consecutive free throws in 2020-21.

- Father (Jim Bob) played football and mother (Karie) played softball at Auburn.
- Mom is head basketball coach at Geneva County High School. Father is athletic director, football coach and assistant girls' basketball coach at GCHS.

# 2022-23 GAME-BY-GAME STATS

# #11 STRIPLIN, Karoline

				Tot	al	3-Point	ers	Free ti	hrows	1	Rebo	unds	5							
Opponent	Date	GS	MIN	FG-FGA	PCT	3FG-3FGA	PCT	FT-FTA	PCT	OFF	DEF	тот	AVG	PF	A	то	BLK S	5TL	PTS	AVG
vs Rutgers	11/19/2022		11:15	3-4	.750	0-0	.000	0-0	.000	2	1	3	3.0	4	1	0	1	0	6	6.0
vs UCLA	11/20/2022		01:55	0-0	.000	0-0	.000	0-0	.000	0	1	1	2.0	0	0	0	0	0	0	3.0
Colorado	11/25/2022		04:53	0-0	.000	0-0	.000	0-0	.000	0	1	1	1.7	0	1	0	3	1	0	2.0
Eastern Ky.	11/27/2022		13:51	5-6	.833	0-0	.000	0-0	.000	1	1	2	1.8	2	0	1	0	0	10	4.0
Virginia Tech	12/04/2022		10:51	0-2	.000	0-0	.000	0-0	.000	5	1	6	2.6	2	0	1	0	0	0	3.2
Chattanooga	12/06/2022	*	19:34	3-7	.429	1-2	.500	0-0	.000	1	2	3	2.7	4	1	3	1	1	7	3.8
Wright St.	12/11/2022	*	14:59	3-4	.750	0-1	.000	0-0	.000	2	3	5	3.0	2	1	1	1	2	6	4.1
UCF	12/14/2022	*	12:03	3-6	.500	0-0	.000	0-0	.000	0	2	2	2.9	0	1	0	1	1	6	4.4
at Stanford	12/18/2022	*	12:07	2-3	.667	0-0	.000	2-2	1.000	2	0	2	2.8	3	0	1	0	1	6	4.6
Wofford	12/27/2022	*	18:25	1-3	.333	1-1	1.000	2-2	1.000	0	4	4	2.9	2	6	2	1	0	5	4.6
at Florida	12/29/2022	*	20:16	1-4	.250	0-1	.000	1-2	.500	0	5	5	3.1	2	2	0	0	1	3	4.5
Alabama	01/01/2023	*	14:52	3-4	.750	0-0	.000	0-0	.000	4	4	8	3.5	4	1	1	3	1	6	4.6
Mississippi St.	01/05/2023	*	10:00	1-1	1.000	0-0	.000	0-0	.000	0	1	1	3.3	3	1	2	0	0	2	4.4
at Vanderbilt	01/08/2023	*	22:55	6-9	.667	0-0	.000	1-2	.500	5	1	6	3.5	2	0	1	0	0	13	5.0
at Texas A&M	01/12/2023	*	14:24	3-6	.500	0-0	.000	0-0	.000	2	3	5	3.6	3	1	1	0	0	6	5.1
Georgia	01/15/2023	*	12:26	1-1	1.000	1-1	1.000	0-0	.000	0	1	1	3.4	3	0	1	0	0	3	4.9
Florida	01/19/2023	*	13:35	1-4	.250	1-2	.500	0-0	.000	0	3	3	3.4	5	0	0	0	1	3	4.8
at Missouri	01/22/2023	*	18:56	4-10	.400	0-1	.000	0-0	.000	1	2	3	3.4	0	0	1	0	0	8	5.0
UConn	01/26/2023	*	05:27	1-1	1.000	0-0	.000	0-0	.000	0	0	0	3.2	1	1	0	0	0	2	4.8
at LSU	01/30/2023	*	07:03	0-0	.000	0-0	.000	0-0	.000	0	0	0	3.1	2	0	0	0	0	0	4.6
Ole Miss	02/02/2023	*	09:39	1-3	.333	1-1	1.000	0-0	.000	0	0	0	2.9	0	2	0	0	0	3	4.5
at Mississippi St.	02/06/2023	*	10:36	1-2	.500	0-0	.000	0-0	.000	1	1	2	2.9	0	1	1	0	0	2	4.4
Vanderbilt	02/12/2023	*	20:33	3-7	.429	0-1	.000	0-2	.000	2	5	7	3.0	2	0	1	0	0	6	4.5
at Arkansas	02/16/2023	*	13:12	2-5	.400	0-1	.000	0-0	.000	1	3	4	3.1	4	1	2	0	0	4	4.5
Auburn	02/19/2023	*	11:50	2-3	.667	0-0	.000	0-2	.000	0	1	1	3.0	4	0	2	0	0	4	4.4
South Carolina	02/23/2023	*	24:31	4-10	.400	3-6	.500	0-0	.000	1	2	3	3.0	1	0	2	0	0	11	4.7
at Kentucky	02/26/2023	*	19:09	5-7	.714	1-3	.333	1-2	.500	1	5	6	3.1	0	1	1	1	0	12	5.0
Totals		22	369:18	59-112	.527	9-21	.429	7-14	.500	31	53	84	3.1	55	22	25	12	9	134	5.0

SEASON	TEAM	GP-GS	MIN/AVG	FG-FGA	FG%	3FG-3FGA	3FG%	FT-FTA	FT%	OFF	DEF	тот	AVG	PF-FO	Α	то	BLK	STL	PTS	AVG
2021-22	UT	25-0	172/6.9	24-54	.444	1-7	.143	17-22	.773	27	25	52	2.1	22-0	4	14	6	3	66	2.6
2022-23	UT	27-22	369/13.7	59-112	.527	9-21	.429	7-14	.500	31	53	84	3.1	55-1	22	25	12	9	134	5.0
TOTA	<b>AL</b>	52-22	542/10.4	83-166	.500	10-28	.357	24-36	.667	58	78	136	2.6	77-1	26	39	18	12	200	3.8

# 33 MARTA SUÁREZ (SWAH-raze)



R-SO Guard/Forward | 6-2 | Journalism & Electronic Media Oviedo, Spain | Joaquim Blume Institute



# **PLAYER HIGHS**

$\boldsymbol{\circ}$
m.
<b>5</b>
Ŧ.
_
S

Points:	10 // Rutgers, 11/19/22
Rebounds:	9 // Virginia Tech, 12/4/22
Assists:	2 // Chattanooga, 12/6/22*
Steals:	1 // EKU, 11/27/22*
Blocks:	1 // Wright State, 12/11/22*
Field Goals:	3 // Stanford, 12/18/22*
3-Pointers:	1 // EKU, 11/27/22*
Free Throws:	5 // UCF, 12/14/22
Minutes:	33 // Virginia Tech, 12/4/22
*Indicates most i	recent high

Points:	11 // W. Kentucky, 11/28/20
Rebounds:	9 // Virginia Tech, 12/4/22
Assists:	4 // W. Kentucky, 11/28/20
Steals:	2 // Arkansas/1/7/21
Blocks:	1 // Wright State, 12/11/22*
Field Goals:	4 // UConn, 1/21/21*
3-Pointers:	2 // Texas A&M, 2/14/21*
Free Throws:	5 // UCF, 12/14/22
Minutes:	34 // Indiana, 12/17/20

Points:	8 // Georgia, 1/14/21
Rebounds:	7 // Arkansas, 1/7/21
Assists:	3 // Arkansas, 1/7/21
Steals:	2 // Arkansas, 1/7/21
Blocks:	
Field Goals:	3 // Kentucky, 1/24/21
3-Pointers:	2 // Texas A&M, 2/14/21
Free Throws:	1 // Georgia, 1/14/21
Minutes:	25 // Alabama, 1/17/21*

2
一
2
_
-
=
∽ .
포 .
$\sim$

Points:	
Rebounds:	
Assists:	
Steals:	
Blocks:	
Field Goals:	
3-Pointers:	
Free Throws:	
Minutes:	

	2022-23	Career
Had a Double-Double		
Scored 10+ Points	1	3
Scored 20+ Points		
Led UT in Scoring		
Led UT in Rebounding	2	5
Had 10+ Rebounds		
Led UT in Steals		3
Had 3+ Assists		3
Had 3+ 3-pt		

# 2022-23 Highlights

- Announced on Jan. 4 that she would be stepping away from hoops temporarily for personal reasons and returning home.
- She will remain enrolled at UT and take online courses.
- Pulled down a career-high nine rebounds while adding six points against #9 Virginia Tech.
- Turned in 10 points against Rutgers, marking her first double-digit performance since dropping 10 against UConn on Jan. 21, 2021

- Marta missed the season while recovering from a lower extremity injury.
- Made SEC Academic Honor Roll Academic Honor Roll for the second time.

- Earned SEC All-Freshman Team honors in 2020-21 after playing 22 games and starting the first 14 for the Lady Vols.
- Averaged 4.1 ppg. and 3.6 rpg., shooting 41 percent from the field and 75 percent from the free-throw line.
- Was averaging 6.4 ppg., 5.6 rpg. and 21.8 mpg. through 13 contests before a lower extremity injury limited her ability to practice and play, and ultimately ended her season early.
- Scored 11 points while adding six rebounds and four assists in her first game on Rocky Top, becoming one of just 23 Lady Vol freshmen to start in her debut.
- The 11 points in her first game at Tennessee made her one of just 45 Lady Vols all-time to score in double digits in their debut.
- Was named SEC Freshman of the Week after averaging 8.0 points and 5.0 rebounds while shooting 63.6 percent from the field through games against No. 3/5 UConn and No. 12 Kentucky.
- Turned in 10 points, six rebounds and a steal against the Huskies in a barn-burner in Knoxyille and followed that up with six points and four boards vs. the Wildcats in a UT victory.

### **Prior to Tennessee**

- Suárez represented Spain at the 2018 FIBA U16 Women's European Championship, helping her native country place third, seeing 16.9 minutes of action in seven tourney games.
- She averaged 7.0 points, 2.9 rebounds, 1.9 steals and 1.4 assists while shooting 51.1 percent from the field.
- Was a four-star Blue Star Europe prospect.
- Played 2019-20 season with Segle XXI Barcelona in Spain's LF2 League.
- Led that team by averaging 12.7 points and 5.6 rebounds per contest as a starter.
- She shot 46 percent from the field, 34.6 percent on three pointers and 73.3 percent from the free-throw line.

- Full name is Marta Suárez Rodríguez.
- Born in Oviedo, Asturias, Spain, on May 7, 2002.
- Parents are Maximino Suárez Diaz and Marisa Rodríguez Medina.
- Has one sibling, brother Alejandro Suárez Rodríguez.
- Majoring in journalism and electronic media.
- Made VOLeaders Service trip to Rwanda during the summer of 2022 along with teammate Tess Darby.

# 2022-23 GAME-BY-GAME STATS

# #33 SUÁREZ, Marta

				Total 3-Pointers			Free throws			Rebounds										
Opponent	Date	GS	MIN	FG-FGA	PCT	3FG-3FGA	PCT	FT-FTA	PCT	OFF	DEF	тот	AVG	PF	Α	то	BLK	STL	PTS	AVG
at Ohio St.	11/08/2022		07:36	0-0	.000	0-0	.000	0-0	.000	0	1	1	1.0	0	0	1	0	0	0	0.0
Massachusetts	11/10/2022		09:10	0-3	.000	0-1	.000	2-2	1.000	1	0	1	1.0	2	0	1	0	0	2	1.0
Indiana	11/14/2022		06:09	0-2	.000	0-2	.000	0-0	.000	0	1	1	1.0	1	0	0	0	0	0	0.7
vs Rutgers	11/19/2022		12:37	3-5	.600	1-1	1.000	3-4	.750	5	2	7	2.5	1	2	4	0	1	10	3.0
vs UCLA	11/20/2022		12:39	2-4	.500	0-1	.000	3-6	.500	1	3	4	2.8	3	1	1	0	0	7	3.8
vs Gonzaga	11/21/2022		07:40	1-3	.333	0-0	.000	0-0	.000	0	3	3	2.8	2	0	2	0	1	2	3.5
Colorado	11/25/2022		10:09	1-6	.167	1-4	.250	2-2	1.000	0	0	0	2.4	1	0	1	0	0	5	3.7
Eastern Ky.	11/27/2022		10:41	2-4	.500	1-2	.500	3-4	.750	1	2	3	2.5	2	0	1	0	1	8	4.3
Virginia Tech	12/04/2022		31:52	3-10	.300	0-2	.000	0-0	.000	5	4	9	3.2	2	0	4	0	0	6	4.4
Chattanooga	12/06/2022		13:48	2-4	.500	0-1	.000	3-4	.750	1	2	3	3.2	2	2	3	0	0	7	4.7
Wright St.	12/11/2022		14:38	3-4	.750	0-0	.000	0-0	.000	4	1	5	3.4	0	1	1	1	0	6	4.8
UCF	12/14/2022		09:16	1-3	.333	0-1	.000	5-6	.833	2	1	3	3.3	3	0	1	0	0	7	5.0
at Stanford	12/18/2022		18:13	3-7	.429	0-1	.000	1-1	1.000	0	0	0	3.1	1	0	0	0	0	7	5.2
Wofford	12/27/2022		10:31	0-1	.000	0-0	.000	2-2	1.000	1	1	2	3.0	0	0	2	0	0	2	4.9
Totals		0	174:59	21-56	.375	3-16	.188	24-31	.774	21	21	42	3.0	20	6	22	1	3	69	4.9

# Player Averages

Games Played	Minutes/ game	Points/ game	FG Pct	3FG Pct	FT Pct	Rebounds/ game	Assists/ game	Turnovers/ game	Assist/Turnover ratio	Steals/ game	Blocks/ game
14	12.5	4.9	37.5	18.8	77.4	3.0	0.4	1.6	0.3	0.2	0.1

SEASON 1	ГЕАМ	GP-GS	MIN/AVG	FG-FGA	FG%	3FG-3FGA	3FG%	FT-FTA	FT%	OFF	DEF	TOT	AVG	PF-FO	Α	то	BLK	STL	PTS	AVG
2020-21	UT	22-14	353/16.1	37-91	.407	8-27	.296	9-12	.750	26	54	80	3.6	30-0	18	39	1	8	91	4.1
2022-23	UT	14-0	175/12.5	21-56	.375	3-16	.188	24-31	.774	21	21	42	3.0	20-0	6	22	1	3	69	4.9
TOTA	L	36-14	528/14.7	58-147	.395	11-43	.256	33-43	.767	47	75	122	3.4	50-0	24	61	2	11	160	4.4

# 4 JORDAN WALKER



**GR** Guard | 5-8 | 2nd Master's in Agri. Leadership, Ed. and Comm. Muskegon, Mich. | Western Michigan



# **PLAYER HIGHS**

$\boldsymbol{\circ}$
_
_
$\sim$
_
_
_
$\boldsymbol{\circ}$

Points:	19 // LSU, 1/30/23
Rebounds:	8 // Ole Miss, 2/2/23
Assists:	8 // Vanderbilt, 2/12/23*
Steals:	4 // Ole Miss, 2/2/23
Blocks:	1 // Vanderbilt, 2/12/23
Field Goals:	6 // LSU, 1/30/23
3-Pointers:	3 // LSU, 1/30/23
Free Throws:	7 // Alabama, 1/1/23
Minutes:	48 // Miss. State, 2/6/23
*Indicates most i	recent high

Points:	33 // N. Illinois, 2/29/20#
Rebounds:	14 // Middle Tenn., 3/21/21
Assists:	10 // Kentucky, 3/5/22
Steals:	5 // E. Michigan, 3/4/20#
Blocks:	1 // Vanderbilt, 2/12/23*
Field Goals:	13 // N. Illinois, 2/29/20#
3-Pointers:	7 // N. Illinois, 2/29/20#
Free Throws:	7 // Alabama, 1/1/23*
Minutes:	48 // Miss. State, 2/6/23
# at Western Mic	higan

Points:	19 // LSU, 1/30/23
Rebounds:	10 // Missouri, 2/25/21
Assists:	10 // Kentucky, 3/5/22
Steals:	4 // Ole Miss, 2/2/23*
Blocks:	1 // Vanderbilt, 2/12/23*
Field Goals:	7 // Auburn, 1/27/22*
3-Pointers:	3 // LSU, 1/30/23
Free Throws:	7 // Alabama, 1/1/23
Minutes:	48 // Miss. State, 2/6/23

Points:	13 // Buffalo, 3/19/22
Rebounds:	14 // Middle Tenn., 3/21/21
Assists:	8 // Belmont, 3/21/22
Steals:	2 // Louisville, 3/26/22
Blocks:	1 // Belmont, 3/21/22
Field Goals:	5 // Louisville, 3/26/22
3-Pointers:	1 // Michigan, 3/23/21
Free Throws:	5 // Buffalo, 3/19/22
Minutes:	38 // Michigan, 3/23/21

_
코
_
_
2
쿧
_
_
<b>₩</b>
-
_

	2022-23	Career*
Had a Double-Double		3
Scored 10+ Points	5	57
Scored 20+ Points		12
Led UT in Scoring	1	5
Led UT in Rebounding	1	4
Led UT in Assists	6	25
Had 3+ Assists	17	76
Had 3+ Steals	4	21
Had 3+ 3-pt	1	17
*Includes Western Michiga	an	

- Found her way into double digits at Kentucky, recording 10 points and five assists.
- Tallied 10 points, six rebounds. four assists and a steal at Arkansas.
- Dished out a season-high-tying eight assists and logged an eye-popping +40 plus/minus effort against Vandy.
- Pulled down eight rebounds and snagged four steals to lead UT and set season highs in both categories against Ole Miss.
- Hit 60 percent from the floor en route to 19 points to set new SEC and season highs while snagging a team-high three steals at LSU.
- Against Georgia, she tied her season high of eight assists set in the previous game while also tying her season high of three steals.
- Led UT in assists at Texas A&M with a season high of eight and added six rebounds.
- Scored a season-high 15 points vs. Alabama, going a perfect 7-of-7 from the free-throw line while dishing out six assists.

- WBCA "So You Want To Be A Coach" Program -- 2021-22
- All-Mid-American Conference Third Team -- 2019-20

- One of three players to start all 34 games, Jordan averaged 7.6 points, 4.1 rebounds, 3.4 assists and 1.1 steals.
- Led Tennessee in assists (115) and steals (38), and was fourth in rebounds (141) and three-pointers (22).
- Elevated her scoring and rebounding numbers to 9.1 and 4.4 in SEC games and to 9.7 and 5.0 during the NCAA
- Tied Jordan Horston with 10 games of five or more assists, including a career-best 10 vs. Kentucky on March 5.
- Led the team with nine charges taken and paced the Lady Vols in steals 15 times.
- Scored in double figures on 11 occasions.
- Carded her Lady Vol best with 17 points on 4-of-4 shooting beyond the arc vs. Virginia Tech, adding seven rebounds and five assists in the win.
- Also tallied 17 at Auburn on 7-of-11 accuracy from the field, including a 2-for-3 night from long range.
- Recorded her 1,000th career point against #25/23 Texas A&M, finishing with nine points and five assists on the night.

- Graduate transfer from Western Michigan was Tennessee's fourth all-time graduate transfer.
- Parents are Jarvis and Danielle Walker. Siblings include sister Jasmyn and brother Jarvis.
- Parents starred at Ferris State, Jasmyn hooped at Western Michigan and Jarvis plays at Purdue Fort Wayne.
- Jordan graduated from WMU in 2020 with a bachelor's degree in political science and a minor in communications.
- Earned a master's in business admin. (MBA) at UT in 2022 with a concentration in entrepreneurship and innovation.
- Two-time member of the SEC Academic Honor Roll.
- Recipient of the Richard & Donna Fraser Winners' Circle Scholarship for Off-Guards.

# 2022-23 GAME-BY-GAME STATS

	_			Tot	al	3-Point	ers	Free ti	hrows		Rebo	ounds	5							
Opponent	Date	GS	MIN	FG-FGA	PCT	3FG-3FGA	PCT	FT-FTA	PCT	OFF	DEF	TOT	AVG	PF	Α	то	BLK	STL	PTS	AVG
at Ohio St.	11/08/2022	*	26:20	3-7	.429	0-1	.000	0-0	.000	0	2	2	2.0	5	2	3	0	1	6	6.0
Massachusetts	11/10/2022	*	24:36	2-4	.500	0-0	.000	0-2	.000	0	1	1	1.5	1	4	1	0	2	4	5.0
Indiana	11/14/2022	*	27:57	0-4	.000	0-1	.000	1-6	.167	3	2	5	2.7	1	4	2	1	0	1	3.7
vs Rutgers	11/19/2022		10:38	1-4	.250	1-2	.500	2-2	1.000	1	1	2	2.5	1	2	2	0	1	5	4.0
vs UCLA	11/20/2022		15:33	2-3	.667	0-0	.000	1-1	1.000	1	1	2	2.4	2	1	2	0	3	5	4.2
vs Gonzaga	11/21/2022		25:24	1-6	.167	0-0	.000	2-2	1.000	0	2	2	2.3	2	2	2	0	0	4	4.2
Colorado	11/25/2022		16:32	1-5	.200	0-2	.000	4-8	.500	0	3	3	2.4	2	2	2	0	1	6	4.4
Eastern Ky.	11/27/2022		13:36	2-4	.500	1-1	1.000	0-2	.000	0	2	2	2.4	1	5	1	0	2	5	4.5
Virginia Tech	12/04/2022		19:32	0-3	.000	0-1	.000	0-0	.000	1	1	2	2.3	4	0	1	1	1	0	4.0
Chattanooga	12/06/2022		15:53	2-4	.500	0-0	.000	1-1	1.000	1	3	4	2.5	3	1	2	0	2	5	4.1
Wright St.	12/11/2022	*	13:57	1-2	.500	0-1	.000	0-0	.000	0	3	3	2.5	2	2	0	0	0	2	3.9
UCF	12/14/2022	*	17:48	2-3	.667	0-1	.000	1-2	.500	1	3	4	2.7	2	4	0	0	0	5	4.0
at Stanford	12/18/2022	*	24:05	1-3	.333	0-1	.000	0-0	.000	0	2	2	2.6	3	1	1	0	0	2	3.8
Wofford	12/27/2022	*	13:03	2-4	.500	0-2	.000	1-1	1.000	1	2	3	2.6	1	4	0	0	2	5	3.9
at Florida	12/29/2022	*	28:23	1-3	.333	0-0	.000	2-2	1.000	1	1	2	2.6	2	1	2	0	0	4	3.9
Alabama	01/01/2023	*	29:42	4-9	.444	0-3	.000	7-7	1.000	1	6	7	2.9	1	6	1	0	1	15	4.6
Mississippi St.	01/05/2023	*	30:10	1-3	.333	1-3	.333	1-2	.500	1	4	5	3.0	2	2	1	0	1	4	4.6
at Vanderbilt	01/08/2023	*	26:57	2-6	.333	1-3	.333	0-0	.000	0	2	2	2.9	2	1	1	0	1	5	4.6
at Texas A&M	01/12/2023	*	28:11	0-5	.000	0-2	.000	0-0	.000	1	5	6	3.1	3	8	3	0	1	0	4.4
Georgia	01/15/2023	*	32:48	2-6	.333	1-3	.333	3-4	.750	0	4	4	3.2	2	8	3	0	3	8	4.6
Florida	01/19/2023	*	26:25	2-6	.333	0-2	.000	0-0	.000	2	3	5	3.2	0	3	1	0	1	4	4.5
at Missouri	01/22/2023	*	31:24	1-3	.333	0-1	.000	1-2	.500	1	1	2	3.2	1	1	2	0	2	3	4.5
UConn	01/26/2023	*	28:17	1-4	.250	0-0	.000	1-2	.500	2	1	3	3.2	2	5	5	0	2	3	4.4
at LSU	01/30/2023	*	30:23	6-10	.600	3-5	.600	4-6	.667	3	2	5	3.3	5	3	3	0	3	19	5.0
Ole Miss	02/02/2023	*	29:31	2-8	.250	1-3	.333	1-2	.500	4	4	8	3.4	4	4	1	0	4	6	5.0
at Mississippi St.	02/06/2023	*	47:32	2-7	.286	1-3	.333	3-4	.750	1	3	4	3.5	4	2	6	0	0	8	5.2
Vanderbilt	02/12/2023	*	25:57	2-2	1.000	0-0	.000	2-2	1.000	0	6	6	3.6	3	8	3	1	0	6	5.2
at Arkansas	02/16/2023	*	25:52	4-12	.333	2-6	.333	0-0	.000	3	3	6	3.6	1	4	0	0	1	10	5.4
Auburn	02/19/2023	*	23:08	0-1	.000	0-1	.000	2-2	1.000	0	2	2	3.6	2	4	5	0	1	2	5.2
South Carolina	02/23/2023	*	25:49	2-5	.400	1-2	.500	1-2	.500	0	2	2	3.5	3	3	1	0	0	6	5.3
at Kentucky	02/26/2023	*	22:42	4-6	.667	1-1	1.000	1-1	1.000	1	4	5	3.6	2	5	2	0	2	10	5.4
Totals		24	758:04	56-152	.368	14-51	.275	42-65	.646	30	81	111	3.6	69	102	59	3	38	168	5.4

SEASON	TEAM	GP-GS	MIN/AVG	FG-FGA	FG%	3FG-3FGA	3FG%	FT-FTA	FT%	OFF	DEF	тот	AVG	PF-FO	Α	то	BLK	STL	PTS	AVG
2017-18	WMU	33-23	786/23.8	95-249	.382	41-128	.320	29-41	.707	27	98	125	3.8	78-3	66	48	8	53	260	7.9
2019-20	WMU	31-31	1003/32.4	185-480	.385	66-208	.317	59-97	.608	56	135	191	6.2	106-4	76	82	3	65	495	16.0
2020-21	UT	25-13	554/22.1	48-142	.338	15-58	.259	23-39	.590	31	82	113	4.5	50-0	57	57	4	22	134	5.4
2021-22	UT	34-34	921/27.1	93-273	.341	22-87	.253	52-84	.619	32	109	141	4.1	79-0	115	83	7	38	260	7.6
2022-23	UT	31-24	758/24.5	56-152	.368	14-51	.275	42-65	.646	30	81	111	3.6	69-2	102	59	3	38	168	5.4
TOTAL F	OR UT	90-71	2233/24.8	197-567	.347	51-196	.260	117-188	.622	93	272	365	4.1	198-2	274	199	14	98	562	6.2
TOTA	ΔL	154-125	4022/26.1	477-1296	.368	158-532	.297	205-326	.629	176	505	681	4.4	382-9	416	329	25	216	1317	8.6

# **5** KAIYA WYNN (KY-ya)



# **PLAYER HIGHS**

CO
~
_
_
-
CO

Points:	9 // Wofford, 12/27/22
Rebounds:	4 // UCF, 12/14/22
Assists:	1 // Arkansas, 2/16/23
Steals:	2 // Rutgers, 11/19/22
Blocks:	
Field Goals:	3 // Wofford, 12/27/22
3-Pointers:	1 // Wofford, 12/27/22
Free Throws:	2 // Vanderbilt, 1/8/23*
Minutes:	14 // Rutgers, 11/21/22
*Indicates most r	recent high

PUIIILS.	12 // [130, 12/20/21
Rebounds:	10 // ETSU, 12/20/21
Assists:	5 // ETSU, 12/20/21
Steals:	2 // Rutgers, 11/19/22*
Blocks:	
Field Goals:	5 // ETSU, 12/20/21
3-Pointers:	1 // Wofford, 12/27/22*
Free Throws:	4 // Oklahoma St., 11/27/21
Minutes:	26 // ETSU, 12/20/21

12 // ETCLL 12/20/21

Points:	4 // Vanderbilt, 1/8/23*
Rebounds:	5 // Alabama, 12/30/21
Assists:	4 // Miss. State, 2/24/22
Steals:	1 // LSU, 2/27/22*
Blocks:	
Field Goals:	1 // Vanderbilt, 1/8/23*
3-Pointers:	
Free Throws:	2 // Vanderbilt, 1/8/23*
Minutes:	18 // MSU, 2/24/22

_
9
_
_
எ

Points:	3 // Belmont, 3/21/22
Rebounds:	5 // Belmont, 3/21/22
Assists:	2 // Buffalo, 3/19/22
Steals:	
Blocks:	
Field Goals:	1 // Louisville, 3/26/22*
3-Pointers:	
Free Throws:	1 // Belmont, 3/21/22
Minutes:	12 // Belmont, 3/21/22

ᇻ
岩
느
$\overline{}$
=
-
=
$\overline{}$
_
_
_
-
ᆂ
,,,,,,,,,,,,,,,,,,,,,,,,,,,,,,,,,,,,,,,
器员
-

2022-23	Career
	1
	1
	1
2	5
	3

### 2022-23 Highlights

- Has seen action in 27 contests, averaging 5.0 mpg.
- Was on the court for seven minutes at Vanderbilt, tying her SEC high of four points and grabbing three rebounds.
- Dropped a season-high nine points while grabbing two rebounds against Wofford.

### 2021-22 Highlights

- Played in 30 games, averaging 8.2 minutes, 2.3 points and 2.0 rebounds as a freshman.
- Shot 46.7 percent from the field and 72.7 from the free-throw line in SEC play
- Suffered a facial injury during the season that slowed her progress, but she saw more action as the year wore on and logged 12 or more minutes in four of Tennessee's last seven games.
- Recorded her first double-double as a Lady Vol, setting career highs in points (12), rebounds (10) and assists (5) vs. ETSU. Tallied eight points and two boards in 15 minutes against Oklahoma State at the South Point Thanksgiving Shootout.
- Contributed three points and five rebounds in UT's win over Belmont in the NCAA Second Round.
- Saw 17 minutes of action against Kentucky in the SEC Tournament, setting a new SEC high of six boards while scoring three points.
- Played 18 minutes against Mississippi State, scoring four points and dishing out four assists.
- Was on the court for nine minutes against No. 1/1 South Carolina, scoring four points and grabbing two rebounds.
- Saw 10 minutes of action in her SEC debut, logging three points, five rebounds and an assist vs. Alabama.
- Finished with four points and four boards in UT's win against No. 23/22 South Florida.

### **High School**

- Played first three prep seasons at Ensworth School in Nashville before her family moved to Texas. Played her senior season at Foster High School.
- No. 39 overall player by Blue Star; No. 46 overall player by World Exposure Report & All-Star Girls Report. Played in 2021 PassThaBall Who's NXT All-American Game.

  Texas 5A Player of the Year and All-State First Team (2021), becoming FHS's first hooper to win state POY honors.

- Averaged 29.0 ppg., 10.8 rpg., 5.4 spg., 3.6 apg. and 1.2 bpg. as a senior in 2020-21 while shooting 54 percent from the field and 73 percent from the charity stripe.
- Participated in track for three seasons; Two-time Tennessee DII-AA state pentathlon champion (2018, 2019).
- Also claimed state titles in the 4x400m relay (2018, 2019) as well as the 400 meters and 4x200m relay (2019).

- Father (Donald) played basketball at the University of Alabama Huntsville.
- Recipient of the Holly Warlick Basketball Scholarship Endowment.

# 2022-23 GAME-BY-GAME STATS

	-			Tot	al	3-Point	ers	Free t	hrows	ı	Rebo	unds	5							
Opponent	Date	GS	MIN	FG-FGA	PCT	3FG-3FGA	PCT	FT-FTA	PCT	OFF	DEF	тот	AVG	PF	Α	то	BLK	STL	PTS	AVG
Massachusetts	11/10/2022		03:35	0-1	.000	0-0	.000	0-0	.000	0	0	0	0.0	1	0	1	0	1	0	0.0
Indiana	11/14/2022		05:59	0-1	.000	0-0	.000	0-0	.000	0	1	1	0.5	0	0	1	0	0	0	0.0
vs Rutgers	11/19/2022		14:30	2-7	.286	0-0	.000	0-1	.000	0	1	1	0.7	0	1	1	0	2	4	1.3
vs UCLA	11/20/2022		06:24	0-1	.000	0-0	.000	2-4	.500	0	0	0	0.5	0	0	0	0	0	2	1.5
vs Gonzaga	11/21/2022		00:05	0-0	.000	0-0	.000	0-0	.000	0	0	0	0.4	0	0	0	0	0	0	1.2
Colorado	11/25/2022		08:06	0-3	.000	0-1	.000	0-0	.000	0	1	1	0.5	0	0	1	0	1	0	1.0
Eastern Ky.	11/27/2022		08:59	1-7	.143	0-1	.000	0-0	.000	2	1	3	0.9	1	0	0	0	1	2	1.1
Virginia Tech	12/04/2022		01:44	0-0	.000	0-0	.000	0-0	.000	0	0	0	0.8	1	0	0	0	1	0	1.0
Chattanooga	12/06/2022		12:30	2-6	.333	0-2	.000	1-2	.500	1	2	3	1.0	0	0	0	0	0	5	1.4
Wright St.	12/11/2022		11:16	2-4	.500	0-0	.000	0-0	.000	2	1	3	1.2	1	0	1	0	0	4	1.7
UCF	12/14/2022		08:43	1-6	.167	0-2	.000	2-2	1.000	3	1	4	1.5	0	1	1	0	1	4	1.9
at Stanford	12/18/2022		01:44	0-0	.000	0-0	.000	0-0	.000	0	0	0	1.3	1	0	0	0	0	0	1.8
Wofford	12/27/2022		11:05	3-6	.500	1-1	1.000	2-2	1.000	2	0	2	1.4	0	0	1	0	0	9	2.3
at Florida	12/29/2022		00:31	0-0	.000	0-0	.000	0-0	.000	0	0	0	1.3	0	0	0	0	0	0	2.1
Alabama	01/01/2023		02:39	0-0	.000	0-0	.000	0-2	.000	0	0	0	1.2	1	0	1	0	0	0	2.0
at Vanderbilt	01/08/2023		06:59	1-1	1.000	0-0	.000	2-4	.500	3	0	3	1.3	0	0	1	0	0	4	2.1
Florida	01/19/2023		03:42	0-0	.000	0-0	.000	0-0	.000	0	0	0	1.2	0	1	0	0	0	0	2.0
at Missouri	01/22/2023		04:31	0-0	.000	0-0	.000	0-0	.000	0	0	0	1.2	1	0	1	0	0	0	1.9
UConn	01/26/2023		01:35	0-0	.000	0-0	.000	0-0	.000	0	0	0	1.1	0	0	0	0	0	0	1.8
at LSU	01/30/2023		00:05	0-0	.000	0-0	.000	0-0	.000	0	0	0	1.1	0	0	0	0	0	0	1.7
Ole Miss	02/02/2023		02:56	0-0	.000	0-0	.000	0-0	.000	1	0	1	1.0	0	0	2	0	0	0	1.6
at Mississippi St.	02/06/2023		02:40	0-0	.000	0-0	.000	0-0	.000	1	0	1	1.0	0	0	0	0	0	0	1.5
Vanderbilt	02/12/2023		04:51	0-1	.000	0-0	.000	1-2	.500	1	1	2	1.1	0	0	0	0	0	1	1.5
at Arkansas	02/16/2023		02:54	0-0	.000	0-0	.000	0-0	.000	0	1	1	1.1	0	1	0	0	0	0	1.5
Auburn	02/19/2023		00:13	0-0	.000	0-0	.000	0-0	.000	0	0	0	1.0	0	0	0	0	0	0	1.4
South Carolina	02/23/2023		00:56	0-0	.000	0-0	.000	0-0	.000	0	0	0	1.0	0	0	0	0	0	0	1.3
at Kentucky	02/26/2023		06:55	0-1	.000	0-0	.000	1-4	.250	0	0	0	1.0	0	0	0	0	0	1	1.3
Totals		0	136:07	12-45	.267	1-7	.143	11-23	.478	16	10	26	1.0	7	4	12	0	7	36	1.3

SEASON	TEAM	GP-GS	MIN/AVG	FG-FGA	FG%	3FG-3FGA	3FG%	FT-FTA	FT%	OFF	DEF	тот	AVG	PF-FO	Α	то	BLK	STL	PTS	AVG
2021-22	UT	30-0	244/8.1	25-65	.385	1-8	.125	19-44	.432	28	31	59	2.0	22-0	19	27	0	11	70	2.3
2022-23	UT	27-0	136/5.0	12-45	.267	1-7	.143	11-23	.478	16	10	26	1.0	7-0	4	12	0	7	36	1.3
TOTA	۱L	57-0	381/6.7	37-110	.336	2-15	.133	30-67	.448	44	41	85	1.5	29-0	23	39	0	18	106	1.9

# LADY VOL CAREER GAME-BY-GAME STATS

EDIE DARBY 2022-23 Opp.	Dtc	Dob	Acto	DIL	C+I
Rutgers	0	0	Asts.	0	0
EKŰ	0	0	1	0	0
Chattanooga Wright State	0	0	0	0	0
UCF	1	Ö	Ö	0	Ö
Wofford	0	3	1	0	1
Florida Vanderbilt	0	1	0	0	0
		O	Ü	·	Ü
TESS DARBY 2020-21 Opp.		Dob	Asts	BIL	CHI
Furman	3	0	0	0	0
UNCG	6 2	2	0	1	0
Lipscomb Alabama	3	1	0	0	0
Kentucky	0	0	Ō	0	Ö
Kentucky	3	0	0	0	1
Auburn South Carolina	0	0	0	0	0
Middle Tennessee	3	2	Ō	0	Ō
Michigan	0	1	1	0	1
2021-22 Opp.	Pts.	Reb.	Asts	Blk	Stl.
*Southern Illinois	0	1	1	0	0
*UCF *South Florida	8	0	1	0	1
*Texas	0	0	0	0	0
*Kansas *Oklahoma St.	11 6	4	0	1	0
*Tennessee Tech	12	1	2	0	2
*Virginia Tech	0	1	0	0	0
*Georgia State *Stanford	6	3 4	0	0	0 1
*ETSU	2	4	Ó	0	0
*Chattanooga	9	5	6	0	1
*Alabama *Texas A&M	6	1 3	0	0	3 1
*Ole Miss	13	4	1	Ō	2
*Vanderbilt *Kentucky	3 9	3 1	1	0	0 1
Auburn	0	1	2	0	Ó
Arkansas	3	4	2	0	0
Florida *UConn	9	1 3	0	0	1
*Missouri	12	3	1	0	1
*Vanderbilt	0	1	4	0	0
*Alabama *S. Carolina	3 6	0 4	0	0	0
*Mississippi State	17	3	2	0	0
*LSU *Alabama	4 12	3 2	1 1	0	1
*Kentucky	3	3	2	0	i
*Buffalo	0		1	0	0
*Belmont *Louisville	5 9	5 4	4 1	0	1
	-				•
2022-23 Opp.		. Reb.	Acte	Blk	Stl.
Ohio State	9				
Ohio State UMass	9	2 4	0	0	0
UMass *Indiana	9	2 4 1	0	0	0 0 0
UMass *Indiana *Rutgers	9 9 3	2 4 1 4	0 0 0	0 0 0	0
UMass *Indiana *Rutgers *UCLA *Gonzaga	9 9 3 3 6	2 4 1 4 3 3	0 0 0 0 0	0 0 0 0 0	0 0 0 1 1
UMass *Indiana *Rutgers *UCLA *Gonzaga *Colorado	9 9 3 3 6 0	2 4 1 4 3 3	0 0 0 0 0 1 2	0 0 0 0 0	0 0 0 1 1 1
UMass *Indiana *Rutgers *UCLA *Gonzaga	9 9 3 3 6 0 4 2	2 4 1 4 3 4 2 1	0 0 0 0 0	0 0 0 0 0	0 0 0 1 1
UMass *Indiana *Rutgers *UCLA *Gonzaga *Colorado * EKU *Virginia Tech *Chattanooga	9 9 3 6 0 4 2 5	2 4 1 4 3 4 2 1	0 0 0 0 0 1 2 1 1	0 0 0 0 0 0 0	0 0 0 1 1 1 0 1
UMass *Indiana *Rutgers *UCLA *Gonzaga *Colorado * EKU *Virginia Tech *Chattanooga *Wright State	9 9 3 3 6 0 4 2 5 6	2 4 1 4 3 3 4 2 1 3 2	0 0 0 0 0 1 2 1 1 0 3	0 0 0 0 0 0 0 0 0	0 0 0 1 1 1 0 1 1
UMass *Indiana *Rutgers *UCLA *Gonzaga *Colorado * EKU *Virginia Tech *Chattanooga *Wright State *UCF *Stanford	9 9 3 3 6 0 4 2 5 6 8 5	2 4 1 4 3 4 2 1 3 2 2	0 0 0 0 0 1 2 1 1 0 3 2	0 0 0 0 0 0 0 0 0 0	0 0 0 1 1 1 0 1 1 0 1
UMass *Indiana *Rutgers *UCLA *Gonzaga *Colorado * EKU *Virginia Tech *Chattanooga *Wright State *UCF *Stanford *Wofford	9 9 3 6 0 4 2 5 6 8 5 11	2 4 1 4 3 4 2 1 3 2 2 0 4	0 0 0 0 0 1 2 1 1 0 3 2 1 2	000000000000000000000000000000000000000	0 0 0 1 1 1 0 1 1 0 1 0
UMass 'Indiana 'Rutgers 'UCLA 'Gonzaga 'Colorado ' EKU 'Virginia Tech 'Chattanooga 'Wright State 'UCF 'Stanford 'Wofford 'Florida	9 9 3 3 6 0 4 2 5 6 8 5 11 5	2 4 1 4 3 3 4 2 1 3 2 2 0 4 4	0 0 0 0 0 1 2 1 1 0 3 2 1 2	000000000000000	0 0 0 1 1 1 0 1 0 1 0 1
UMass *Indiana *Rutgers *UCLA *Gonzaga *Colorado * EKU *Virginia Tech *Chattanooga *Wright State *UCF *Stanford *Mofford *Florida *Alabama *Mississippi State	9 9 3 3 6 0 4 2 5 6 8 5 11 5 16 13	2 4 1 4 3 4 2 1 3 2 2 0 4 4 3 2	0 0 0 0 0 1 2 1 1 0 3 2 1 2 1 2	0 0 0 0 0 0 0 0 0 0 0 0 0 0	0 0 0 1 1 1 0 1 0 1 0 1
UMass *Indiana *Rutgers *UCLA *Gonzaga *Colorado * EKU *Virginia Tech *Chattanooga *Wright State *UCF *Stanford *Wofford *Florida *Alabama *Mississippi State *Vanderbilt	9 9 3 3 6 0 4 2 5 6 8 5 11 5 16 13 9	2 4 1 4 3 4 2 1 3 2 2 0 4 4 3 2 3 2 3 2 3	0 0 0 0 1 2 1 1 0 3 2 1 2 1 2 1 2 2 2	0 0 0 0 0 0 0 0 0 0 0 0 0 0 0 0 0 0 0 0	0 0 0 1 1 1 0 1 0 1 0 1 0 1
UMass *Indiana *Rutgers *UCLA *Gonzaga *Colorado * EKU *Virginia Tech *Chattanooga *Wright State *UCF *Stanford *Mofford *Florida *Alabama *Mississippi State	9 9 3 3 6 0 4 2 5 6 8 5 11 5 16 13	2 4 1 4 3 3 4 2 1 3 2 2 0 4 4 3 3 8 5 8 5 8 5 8 5 8 5 8 5 8 5 8 5 8 5	0 0 0 0 0 1 2 1 1 0 3 2 1 2 1 2	0 0 0 0 0 0 0 0 0 0 0 0 0 0	0 0 0 1 1 1 0 1 0 1 0 1
UMass *Indiana *Rutgers *UCLA *Gonzaga *Colorado * EKU *Viriginia Tech *Chattanooga *Wright State *UCF *Stanford *Wofford *Florida *Alabama *Mississippi State *Vanderbilt *Texas A&M *Georgia *Florida	9 9 3 3 6 0 4 2 5 6 8 5 11 5 16 13 9 10 16 7	2 4 1 4 3 3 4 2 1 3 2 2 0 4 4 3 3 8 5 3 5 3	0 0 0 0 0 1 2 1 1 0 3 2 1 2 1 2 1 2 1 2 1 2 1 2 1 1 2 1 1 2 1		0 0 0 1 1 1 0 1 1 0 1 0 1 1 0 1 1 0 0 1
UMass "Indiana "Rutgers "UCLA "Gonzaga "Colorado "EKU "Virginia Tech "Chattanooga "Wright State "UCF "Stanford "Horida "Alabama "Mississippi State "Vanderbilt "Texas A&M "Georgia "Florida "Florida "Alissouri	9 9 3 3 6 0 4 2 5 6 8 5 11 5 16 13 9 10 16 7 5	2 4 1 4 3 3 4 2 1 3 2 2 0 4 4 3 3 8 5 3 5 3	0 0 0 0 0 1 1 2 1 1 0 3 2 1 1 2 0 2 2 1 1 1 1 1 1 1 1 1 1 1 1 1		0 0 0 1 1 1 0 1 0 1 0 1 0 0 1 1 1 0 0 4 4 4 4
UMass *Indiana *Rutgers *UCLA *Gonzaga *Colorado * EKU *Viriginia Tech *Chattanooga *Wright State *UCF *Stanford *Wofford *Florida *Alabama *Mississippi State *Vanderbilt *Texas A&M *Georgia *Florida *Missouri *UCOnn *LSU	9 9 3 3 6 0 4 2 5 6 8 5 11 5 16 13 9 10 16 7 5 6 6	2 4 1 4 3 3 4 2 1 3 2 2 0 0 4 4 4 3 2 3 8 5 3 3 2 3	0 0 0 0 0 1 1 2 1 1 0 3 2 1 2 1 2 0 2 1 1 1 1 1 1 1 1 1 1 1 1 1	000000000000000000000000000000000000000	0 0 0 1 1 1 0 1 0 1 0 1 0 0 1 1 0 0 4 4 4 1 1 0 0 0 1
UMass "Indiana "Rutgers "UCLA "Gonzaga "Colorado "EKU "Virginia Tech "Chattanooga "Wright State "UCF "Stanford "Horida "Alabama "Mississippi State "Vanderbilt "Texas A&M "Georgia "Florida "Missouri "UConn "LSU "Ole Miss	9 9 3 3 6 0 4 2 5 6 8 5 11 5 16 13 9 10 16 7 5 6 6 0	2 4 1 4 3 3 4 2 1 3 2 2 0 4 4 4 3 2 3 8 5 3 3 2 2 3 0	0 0 0 0 0 1 2 1 1 0 3 2 1 2 1 2 0 2 2 1 1 1 1 1 0 0 0 0	000000000000000000000000000000000000000	0 0 0 1 1 1 0 1 1 0 1 1 0 0 1 1 1 0 0 4 4 4 1 1 0 0 0 1 1 1 1
UMass *Indiana *Rutgers *UCLA *Gonzaga *Colorado * EKU *Virginia Tech *Chattanooga *Wright State *UCF *Stanford *Wofford *Florida *Alabama *Mississippi State *Vanderbilt *Texas A&M *Georgia *Florida *Missouri *UConn *LSU *Ole Miss *Mississippi State	9 9 3 3 6 0 4 2 5 6 8 5 11 5 16 13 9 10 16 7 5 6 6 0	2 4 1 4 3 3 4 2 1 3 2 2 0 0 4 4 4 3 2 3 8 5 3 3 2 3	0 0 0 0 0 1 1 2 1 1 0 3 2 1 2 1 2 0 2 1 1 1 1 1 1 1 1 1 1 1 1 1	000000000000000000000000000000000000000	0 0 0 1 1 1 0 1 0 1 0 1 0 0 1 1 0 0 4 4 4 1 1 0 0 0 1
UMass *Indiana *Rutgers *UCLA *Gonzaga *Colorado * EKU *Viriginia Tech *Chattanooga *Wright State *UCF *Stanford *Wofford *Florida *Alabama *Mississippi State *Vanderbilt *Texas A&M *Georgia *Florida *Missouri *UConn *LSU *Ole Miss *Mississispi State *Vanderbilt *Texas A&M *Georgia *Horida *Missouri *UConn *LSU *Ole Miss *Mississispi State *Vanderbilt *Arkansas	9 9 3 3 6 0 4 2 5 6 8 5 11 5 16 13 9 10 16 7 5 6 6 0 10 14 11	2 4 1 4 3 3 4 2 1 3 2 2 2 0 4 4 3 2 3 8 5 3 3 2 3 0 1 6 6	0 0 0 0 0 1 2 1 1 1 0 3 2 1 1 2 1 2 1 1 1 1 0 0 0 0 0 0 0 0 0 0	000000000000000000000000000000000000000	0 0 0 1 1 1 0 1 0 1 0 1 0 0 1 1 0 0 1 1 0 0 0 1 0 0 1 0 0 1 0 0 0 1 0 0 1 0 0 0 1 0 0 0 1 0 0 0 1 0 0 0 1 0 0 0 1 0 0 0 1 0 0 0 0 1 0 0 0 1 0 0 1 0 0 0 1 0 0 1 0 0 1 0 0 1 0 0 1 0 0 0 1 0 0 0 0 1 0
UMass *Indiana *Rutgers *UCLA *Gonzaga *Colorado * EKU *Virginia Tech *Chattanooga *Wright State *UCF *Stanford *Wofford *Florida *Alabama *Mississippi State *Vanderbilt *Texas A&M *Georgia *Florida *Missouri *UConn *LSU *Mississippi State *Vanderbilt *Arkansas *Arkansas *Auburn	9 9 3 3 6 0 4 2 5 6 8 5 11 5 16 13 9 10 16 7 5 6 6 0 10 14 11 17	2 4 1 4 3 3 4 4 2 1 3 2 2 2 0 4 4 3 2 3 8 5 3 3 2 2 3 0 1 6 6 5	0 0 0 0 0 1 2 1 1 0 3 2 2 1 1 2 0 2 2 1 1 1 0 0 0 0 0 0 0 0 0	000000000000000000000000000000000000000	0 0 0 1 1 1 0 1 1 0 1 1 0 0 1 1 0 0 0 1 1 0
UMass *Indiana *Rutgers *UCLA *Gonzaga *Colorado * EKU *Viriginia Tech *Chattanooga *Wright State *UCF *Stanford *Wofford *Florida *Alabama *Mississippi State *Vanderbilt *Texas A&M *Georgia *Florida *Missouri *UConn *LSU *Ole Miss *Mississispi State *Vanderbilt *Texas A&M *Georgia *Horida *Missouri *UConn *LSU *Ole Miss *Mississispi State *Vanderbilt *Arkansas	9 9 3 3 6 0 4 2 5 6 8 5 11 5 16 13 9 10 16 7 5 6 6 0 10 14 11	2 4 1 4 3 3 4 2 1 3 2 2 2 0 4 4 3 2 3 8 5 3 3 2 3 0 1 6 6	0 0 0 0 0 1 2 1 1 1 0 3 2 1 1 2 1 2 1 1 1 1 0 0 0 0 0 0 0 0 0 0	000000000000000000000000000000000000000	0 0 0 1 1 1 0 1 0 1 0 1 0 0 1 1 0 0 1 1 0 0 0 1 0 0 1 0 0 1 0 0 0 1 0 0 1 0 0 0 1 0 0 0 1 0 0 0 1 0 0 0 1 0 0 0 1 0 0 0 1 0 0 0 0 1 0 0 0 1 0 0 1 0 0 0 1 0 0 1 0 0 1 0 0 1 0 0 1 0 0 0 1 0 0 0 0 1 0
UMass *Indiana *Rutgers *UCLA *Gonzaga *Colorado * EKU *Virginia Tech *Chattanooga *Wright State *UCF *Stanford *Wofford *Florida *Alabama *Mississippi State *Vanderbilt *Texas A&M *Georgia *Florida *Missouri *UConn *LSU *Ole Miss *Mississippi State *Vanderbilt *Arkansas *Auburn *South Carolina *Kentucky	9 9 3 3 6 0 4 2 5 6 8 5 11 5 16 13 9 10 16 7 5 6 6 0 10 14 11 17 2 6	2 4 1 4 3 3 4 2 1 3 2 2 0 4 4 4 3 2 3 8 5 3 3 2 2 3 0 1 6 6 5 1 1	0 0 0 0 0 1 2 1 1 0 3 2 2 1 1 2 0 2 2 2 1 1 1 0 0 0 0 0 0 0 0	000000000000000000000000000000000000000	0 0 1 1 1 0 1 1 0 1 1 0 0 1 1 0 0 1 1 0 0 1 0 0 1 0 0 0 1 0 0 0 1 0 0 0 1 0 0 0 0 1 0 0 0 0 0 1 0
UMass *Indiana *Rutgers *UCLA *Gonzaga *Colorado * EKU *Viriginia Tech *Chattanooga *Wright State *UCF *Stanford *Wofford *Florida *Alabama *Mississippi State *Vanderbilt *Texas A&M *Georgia *Florida *Missouri *UConn *LSU *Ole Miss *Visissippi State *Vanderbilt *Varkarsas *Vanderbilt *Arkansas *Vanderbilt *Arkansas *Auburn *South Carolina	9 9 3 3 6 0 4 2 5 6 8 5 11 5 16 13 9 10 16 7 5 6 6 0 10 14 11 17 2 6 <b>AN</b>	2 4 1 4 3 3 4 2 1 3 2 2 0 4 4 3 2 2 3 8 5 3 3 2 3 0 1 6 6 5 1 1 <b>KLIN</b>	0 0 0 0 0 0 1 2 1 1 1 0 0 0 0 2 1 1 1 1	000000000000000000000000000000000000000	0 0 0 1 1 1 0 1 1 0 1 0 1 0 1 0 0 1 1 0 0 0 0 0 0 0 0 0 0
UMass *Indiana *Rutgers *UCLA *Gonzaga *Colorado * EKU *Virginia Tech *Chattanooga *Wright State *UCF *Stanford *Wofford *Florida *Alabama *Mississippi State *Vanderbilt *Texas A&M *Georgia *Florida *Missouri *UConn *LSU *Ole Miss *Mississippi State *Vanderbilt *Arkansas *Missouri *Uconn *LSU *Ole Miss *Mississippi State *Vanderbilt *Arkansas *Auburn *South Carolina *Kentucky  JASMINE FR 2022-23 Opp. Ohio State	9 9 3 3 6 0 4 2 5 6 8 5 11 5 16 3 9 10 16 7 5 6 6 6 0 10 14 11 17 2 6 <b>A N</b>   <b>Pts</b> 2	2 4 1 4 3 3 4 2 1 3 2 2 2 0 4 4 4 3 2 3 8 5 3 3 2 2 3 0 1 6 6 6 5 1 1 <b>KLIN</b> . Reb. 1	0 0 0 0 0 1 1 1 1 0 3 3 2 1 1 2 2 2 2 1 1 1 0 0 0 0 0 0 0 0 0 0	0 0 0 0 0 0 0 0 0 0 0 0 0 0 0 0 0 0 0	0 0 0 1 1 1 0 1 1 0 1 0 1 0 1 0 1 0 0 1 0
UMass *Indiana *Rutgers *UCLA *Gonzaga *Colorado * EKU *Viriginia Tech *Chattanooga *Wright State *UCF *Stanford *Wofford *Florida *Alabama *Mississippi State *Vanderbilt *Texas A&M *Georgia *Florida *Missouri *UConn *LSU *Ole Miss *Mississippi State *Vanderbilt *Arkansas *Auburn *South Carolina *Kentucky  JASMINE FR. 2022-23 Opp. Ohio State UMass	9 9 3 3 6 0 4 2 5 6 8 5 11 5 16 13 9 10 16 7 5 6 6 6 0 10 14 11 17 2 6 <b>ANI</b> . <b>Pts</b> . 2 10	2 4 1 4 3 3 4 2 1 3 2 2 0 0 4 4 3 2 3 8 5 3 3 2 3 0 1 1 6 6 5 1 1 1 <b>KLIN Reb.</b>	0 0 0 0 0 1 2 1 1 0 3 2 2 1 2 0 2 2 1 1 1 0 0 0 0 0 0 1 1 1 1	00000000000000000000000000000000000000	0 0 0 1 1 1 0 1 1 0 1 1 0 0 1 1 1 0 0 1 1 1 0
UMass *Indiana *Rutgers *UCLA *Gonzaga *Colorado * EKU *Virginia Tech *Chattanooga *Wright State *UCF *Stanford *Wofford *Florida *Alabama *Mississippi State *Vanderbilt *Texas A&M *Georgia *Florida *Missouri *UConn *LSU *Ole Miss *Mississippi State *Vanderbilt *Arkansas *Missouri *Uconn *LSU *Ole Miss *Mississippi State *Vanderbilt *Arkansas *Auburn *South Carolina *Kentucky  JASMINE FR 2022-23 Opp. Ohio State	9 9 3 3 6 0 4 2 5 6 8 5 11 5 16 3 9 10 16 7 5 6 6 6 0 10 14 11 17 2 6 <b>A N</b>   <b>Pts</b> 2	2 4 4 3 3 4 4 2 1 3 2 2 0 4 4 4 3 2 3 8 5 3 3 2 2 3 0 1 6 6 5 5 1 1	0 0 0 0 0 1 1 1 1 0 3 3 2 1 1 2 2 2 2 1 1 1 0 0 0 0 0 0 0 0 0 0	00000000000000000000000000000000000000	0 0 0 1 1 1 0 1 1 0 1 1 0 1 0 1 0 1 0 1

-						
	UCLA Gonzaga	4 11	3 9	1 2	0	1 1
	Colorado EKU	0 4	1 6	0	0	0
	Wright State UCF	14 8	3 10	0	0	0
	Stanford Wofford	4	6	0	0	0
	Florida Mississippi State	7	7	0	0	0 1
	Vanderbilt	5	4	0	1	1
	Texas A&M Georgia	3	7 4	0	1	0
	Florida Missouri	8	6 4	0 1	1 0	2
	UConn LSU	0	4 4	0 1	0	2
	Ole Miss Mississippi State	8 6	5 3	2 1	0	1 0
	Vanderbilt Arkansas	3	0	0	0	0
	Auburn South Carolina	1 2	3	1	0	1
	Kentucky	5	1	1	1	Ö
	JILLIAN HOL 2022-23 Opp.		GSH Reb.			Stl.
	Ohio State UMass	2	4 3	0	1	1
	Indiana Rutgers	2	1	1	0	0
	UCLA	4	0	0	0	0
	Gonzaga Colorado	7	4	0	0	1
	EKU Chattanooga	13 9	8	1	1	0
	Wright State UCF	6 9	6 3	1 0	1 2	0 1
	Stanford Wofford	0 6	4 4	0 1	0	1 0
	Florida Alabama	1 15	1 7	0	1	0
	Mississippi State Vanderbilt	4	6 3	0	1	0
	Texas A&M Georgia	4	9	0	0	2
	Florida	4	1	1	0	1
	Missouri UConn	11	4 9	0	0	0
	LSU Ole Miss	7 9	5 5	0	0 1	0
	Mississippi State Vanderbilt	18 7	12 9	1 1	0 1	1 0
	Arkansas Auburn	3 8	2 7	0	0	0
	South Carolina Kentucky	4 15	4 6	0	0	0
	JORDAN HO					
	<b>2019-20 Opp.</b> ETSU	4	<b>Reb.</b> 4	6	1	0
	*Central Ark. *Notre Dame	17 12	5 7	3 5	2	0 4
	*Tenn. State *Stetson	9 14	6 5	5 3 7	1 0	3 2
	*UAPB *Air Force	6 2	6 2	5 4	0	2 4
	*Texas *CSU	3 10	7 14	5 7	1	0
	*Stanford *Portland State	9	5 4	0	1	1 2
	*Howard *Missouri	14 13	8	5 6 2	0 1	2
	*Ole Miss	11	9	7	0	3
	*Georgia *Florida	14 9	6 4	7 5	1	0
	*Alabama *UConn	19 4	8	4	0	1
	*LSU *Vanderbilt	5 11	4 6	9 5	1 2	1 0
	*South Carolina *Mississippi State	4 12	0 7	5 3 3	1	0
	LSU Texas A&M	4 7	7 4	2	1 0	1
	Arkansas Vanderbilt	9	6	4	0	1 2
	Ole Miss Auburn	6	4	5 7 1	0	1
	Missouri Kentucky	6 24	6 4	2	2	3
	2020-21 Opp.			Asts.		Stl.
	W. Kentucky ETSU	4 12	4 2	3 3	0	1 5
	West Virginia Furman	13	5	5 1	2	3
	*Indiana	13	6	6	1	3

*UNCG *Lipscomb *Arkansas *LSU *Georgia *Alabama *UConn *Kentucky *Ole Miss *Florida *Kentucky *Texas A&M South Carolina Georgia Missouri Auburn Ole Miss Miss duth Carolina Middle Tennessee Michigan  2021-22 Opp.	4 7 11 11 12 2 13 2 11 2 12 6 9 12 11 6 10 <b>Pts</b>	43823623347553207363 <b>Reb.</b>	5 4 5 1 4 7 3 7 3 4 3 7 5 0 6 9 5 1 6 1 6 1	0 3 2 0 0 1 1 0 0 0 1 1 0 0 0 1 0 0 1 0 0 0 1 0 0 0 1 0	1 1 1 1 1 4 0 0 0 1 1 1 1 0 0 1 1 1 2 3 0 1 1 1 2 3 1 1 1 2 3 1 1 1 1 2 3 1 1 1 1
"UCF "South Florida "Texas "Kansas "Oklahoma St. "Tennessee Tech "Virginia Tech "Georgia State "Stanford "ETSU "Arkansas "Texas A&M "Ole Miss "Vanderbilt "Kentucky "Georgia "Auburn "Arkansas "Florida "UConn "Missouri "Vanderbilt "Alabama	14 24 28 14 17 9 10 19 7 12 18 20 16 11 19 21 24 5 26 21 16 12	11 9 15 11 9 5 6 10 12 6 7 13 11 13 7 11 8 11 3 8 11 3 8	3 4 3 2 9 6 1 3 5 2 5 4 2 5 7 4 1 6 0 3 5 7 5 7 5 7 5	1 0 0 1 0 1 0 1 0 0 2 1 3 0 5 2 1 1 0 0 2 1	1 2 0 0 1 1 1 2 3 4 2 0 1 2 3 1 1 1 1 1 1 1 1 1 1 1 1 1 1 1 1 1
*Ohio State *UMass *Rutgers *UCLA *Gonzaga *Colorado *EKU *Virginia Tech *Chattanooga *Wright State *UCF *Stanford *Wofford *Florida *Alabama *Mississippi State *Vanderbilt *Texas A&M *Georgia *Florida UConn *LSU *Ole Miss *Mississippi State *Vanderbilt *Arkansas Auburn *South Carolina *Kentucky	20 5 12 11 19 23 14 16 15 19 13 15 19 27 13 12 8 14 27 11 20 8 18 15 19 19 19 19 19 19 19 19 19 19 19 19 19	Reb. 13	Asts. 4 1 4 2 1 4 5 2 2 5 5 3 0 2 9 5 8 1 4 4 2 0 5 0 4 6 1 1 6	Blk 0 0 0 0 1 3 0 1 1 0 0 2 1 1 0 0 0 1 2 2 2 2 1 2 1 3 1	\$\frac{1}{0}\$  1 0 1 2 2 4 1 2 2 0 0 0 4 1 1 3 1 1 0 0 1 2 2 1 1 1 3 2 2 1 1 1 1 0 0 4
RICKEA JACK 2022-23 Opp. "Ohio State "UMass "Indiana "Rutgers "UCLA "Gonzaga "Colorado "EKU Wright State UCF Stanford Wofford Florida Alabama Mississippi State Vanderbilt Texas A&M Georgia		6 11 6 6 3 7 6 8 4 2 0 6 9 7 6 5 2 7	Asts. 0 2 4 3 1 0 0 5 1 0 0 1 0 0 3 1 1 0 0 0	0 0 1 0 0 0 0 0 0 0 0 0 1 0 0 1 1 0 0 0 1 1 0 0 0 1 1 0 0 0 1 1 0 0 0 1 1 0 0 0 1 1 0 0 0 0 0 1 1 0	Stl. 0 2 1 0 0 0 4 1 0 0 0 0 0 0 0 0 2 2 0 0

*Missouri *UConn *LSU *Ole Miss *Mississippi State *Vanderbilt *Arkansas *Auburn *South Carolina *Kentucky	16 15 13 17 16 28 21 25 27 21 21	7 4 7 8 5 11 5 12 3 5 7	0 2 0 5 0 3 1 1 2 1 2	0 0 0 1 0 2 2 1 0 1	1 1 2 0 1 1 1 1 1 1
	Pts. 11 8 11 7 2 8 10 9 11 2 11 6 16 7 9 13 4 4 2 6 6 1 4 9 7 6 4 17 2 8 5	Reb. 12 5 5 2 1 7 6 7 3 2 7 2 3 4 10 1 9 10 3 1 4 3 0 3 6 3 7 7 3 3 6	Asts. 3 1 0 1 0 1 0 0 1 0 0 1 1 1 1 0 0 1 1 0 0 0 0 0 0 0 0 2 2	5 3 3 2 2 2 0 0 1 1 1 3 3 5 6 0 5 6 0 5 6 2 2 2 0 0 0 1 7 7 7 7 7 7 7 7 7 7 7 7 7 7 7 7	Stl. 0 0 0 0 0 0 1 1 0 0 0 0 0 0 0 1 2 0 0 0 0
W. Kentucky ETSU West Virginia Furman *Indiana *UNCG *Lipscomb *Arkansas *LSU *Georgia *Alabama *UConn *Kentucky *Ole Miss *Florida *Kentucky *Texas A&M *South Carolina *Georgia *Missouri *Auburn *Ole Miss *South Carolina *Georgia *Missouri *Auburn *Ole Miss *South Carolina *Middle Tennessee *Michigan	5 6 4 8 2 6 9 2 12 14 15 10 19 7 23 9 10 5 9 8 10 2 8	Reb. 2 5 8 4 3 1 4 4 2 6 5 7 9 4 5 10 6 10 4 8 8 10 3 6 2 9	Asts. 0 0 0 0 0 0 0 0 0 0 0 0 0 0 0 0 0 0 0	A 2 3 2 0 1 1 1 2 4 0 3 2 2 10 6 6 1 5 4 3 4 4 1 4 3 4	Stl. 0 0 0 1 1 0 2 1 0 0 0 0 1 1 0 0 0 0 1 1 0 0 0 0
*Southern Illinois *UCF *Southern Illinois *UCF *South Florida *Texas *Kansas *Oklahoma St. *Tennessee Tech *Virginia Tech *Georgia State *Stanford *ETSU *Chattanooga *Alabama *Arkansas *Texas A&M *Ole Miss *Vanderbilt *Kentucky *Georgia *Auburn *Arkansas *Florida	Pts. 5 4 10 10 8 12 11 11 16 1 16 18 13 17 9 6 10 6 8 7 14	Reb. 6 6 10 18 7 11 11 12 11 5 7 7 7 11 7 6 6 4 8	Asts. 0 0 1 1 2 0 3 1 2 0 1 0 3 1 0 0 2 0 0 0 0 0 0	.Blk 2 1 6 10 3 2 4 5 3 0 3 2 5 5 11 1 2 1 5 3 4	Stl. 0 1 0 2 1 0 1 1 2 1 1 2 1 1 0 0 0 0 0 0

# LADY VOL CAREER GAME-BY-GAME STATS

*Missouri *Vanderbilt													
*\/andorhilt	5 4 0	7 0	Missouri	0 0	0		0	*Vanderbilt	2	4	1	0	0
	8 9 5	0 0	UConn	0 0	0		0	*Texas A&M	5	1	0	0	0
*Alabama	20 13 2	1 1	LSU	0 1	0		0	*Georgia	5	2	1	0	1
*S. Carolina	10 7 1		Ole Miss	0 2	0		0	*Florida	4	4	2	0	2
*Mississippi State *LSU	23 15 1 12 9 1	6 0 3 0	Vanderbilt Arkansas	3 1 0 1	1 0		0	*Missouri *UConn	17 5	5 4	1 1	0	0
*Alabama	8 3 0		Auburn	0 0	Ö		0	LSU	6	3	2	Ö	1
*Kentucky	5 4 2	2 0	Kentucky	0 1	Ö		1	Ole Miss	2	2	1	Ö	Ö
*Buffalo	16 11 1	0 1						Mississippi State	8	Ō	1	Ō	Ō
*Belmont	18 4 0	3 0	JASMINE PO	WELL				Vanderbilt	7	4	2	0	0
*Louisville	3 11 1	1 0	2022-23 Opp.	Pts. Rel				Arkansas	0	0	0	0	0
			*Ohio State	19 1	4	-	1	Auburn	0	0	0	0	0
	Pts. Reb. Ast		*UMass	4 4	7		1	South Carolina	0	2	1	0	0
*Ohio State *UMass	8 3 0 13 9 2	0 0 3 2	*Indiana *Rutgers	16 10 12 3	4 8		1	Kentucky	2	4	2	0	1
*Indiana	14 3 1		*UCLA	5 0	1		0	JESSIE RENN	NIE.				
*Rutgers	4 3 0	5 1	*Gonzaga	7 2	4		1	2019-20 Opp.		Reb.	Asts.	Blk	Stl.
*UCLA	4 3 0		*Colorado	2 3	4		i	ETSU	0	1	0	0	2
*Gonzaga	7 1 0	1 0	*EKU	1 2	1	0	0	Central Ark.	3	1	1	0	2
*Colorado	2 3 0	1 0	*Virginia Tech	9 5	6		1	Notre Dame	0	0	0	0	0
*EKU	13 6 0	2 0	*Chattanooga	4 6	2		0	Tenn. State	0	2	2	0	0
*Virginia Tech	11 7 1	3 1	Wright State	1 1	2		1	Stetson	3	2	0	0	0
BROOKLYNN	MILES		UCF Stanford	7 4 2 2	5 0		1	UAPB Air Force	0	2	4 1	0	0
	Pts. Reb. Ast	c RIk Sti	Wofford	0 5	2		0	Texas	0	0	2	0	0
Southern Illinois	4 1 2		Florida	6 2	2		1	CSU	8	Ö	1	Ö	Ö
UCF	0 2 3	0 1	Alabama	0 0	2		i	Stanford	3	ĭ	ò	Ö	Ö
South Florida	2 2 1	0 0	Mississippi State	5 6	4	0	2	Portland State	3	2	1	0	1
Texas	0 3 1	0 0	Vanderbilt	7 1	1	0	0	Howard	16	2	1	0	0
Kansas	0 2 1	1 0	Texas A&M	0 1	2		0	Missouri	0	0	0	0	0
Oklahoma St.	0 1 0	0 0	Georgia	2 1	0		0	Kentucky	0	0	0	0	0
Tennessee Tech	2 5 4	0 0	Florida	9 2 4 5	4		0 2	Ole Miss	11	2	1	0	0
Virginia Tech Georgia State	2 3 6 11 4 3	0 0 0 2	Missouri UConn	4 5 0 1	5 2		1	Georgia Florida	0 6	0	0	0	0
Stanford	5 3 2		LSU	0 3	2		0	Alabama	0	0	0	0	0
ETSU	6 1 2	0 1	Ole Miss	1 2	2		1	UConn	0	0	0	0	0
Chattanooga	6 6 4		Mississippi State	2 4	4		0	LSU	Ö	1	2	Ö	1
Alabama	4 3 4	0 1	Vanderbilt	3 1	2		0	South Carolina	Ö	Ö	0	Ö	Ö
Arkansas	0 3 1	0 0	Arkansas	10 4	3		Ö	Mississippi State	Ō	Ō	Ō	Ō	Ō
Texas A&M	2 3 2	0 0	*Auburn	5 3	8	1	0	LSU	3	0	0	0	0
Ole Miss	2 4 1	0 1	South Carolina	0 0	2		0	Texas A&M	0	0	0	0	0
Vanderbilt	2 5 3		Kentucky	6 3	8	0	1	Arkansas	9	2	1	0	0
Kentucky	2 3 1	0 1	CADA DUCK					Vanderbilt	3	1	0	0	0
Georgia	3 3 0	0 2 0 1	SARA PUCK	EII Pts. Rel	. A ata	ם אום	241	Ole Miss Auburn	6 3	1 2	1	0	0
Auburn Arkansas	2 4 2		<b>2021-22 Opp.</b> Southern Illinois	5 0	0. ASIS.		0	Missouri	0	0	Ó	0	0
Florida	0 0 3		UCF	8 4	2		0	Kentucky	0	Ö	1	0	0
UConn	0 1 2		South Florida	2 2	2		1	reneatty	Ü	•		•	0
Missouri	2 1 4	0 3	Texas	6 1	1	0	0	2020-21 Opp.	Pts.	Reb.	Asts.	Blk	Stl.
Vanderbilt	3 1 1	0 0	Kansas	8 6	3	0	1	W. Kentucky	0	3	2	0	0
Alabama	0 5 2		Oklahoma St.	11 2	1		1	ETSU	1	2	0	0	3
S. Carolina	2 2 1		Tennessee Tech	5 2	1		0	West Virginia	0	0	0	0	0
LSU	4 3 0	0 2	Virginia Tech	15 3	0		0	Furman	4	1	3	0	1
Alabama	5 4 4 4 4 4	1 0 0 0	Georgia State	12 8 10 1	2		2	UNCG	3	1 0	5 0	0	0
Kentucky Buffalo	4 4 4 5 3 1	0 0	Stanford ETSU	10 1 19 3	3		0	Lipscomb Alabama	2	0	0	0	1
Belmont	3 2 1		*Chattanooga			U	0						0
Delitionic		()							0		Ω		
Louisville	0 1 1	0 1		7 7	5	1		Kentucky	0	1	0	0	
Louisville	0 1 1	0 0	*Alabama	7 7 3 3	5	1	0	Kentucky Florida	0 1		0	0	0
	0 1 1 <b>Pts. Reb. Ast</b>	0 0		7 7	5	1 0 0		Kentucky	0	1		0	0
<b>2022-23 Opp.</b> Ohio State	Pts. Reb. Ast	0 0 s. Blk Stl. 0 0	*Alabama Arkansas	7 7 3 3 2 3 7 1 5 2	5 0 2 0 1	1 0 0 0	0 0 1 0	Kentucky Florida Kentucky Missouri Auburn	0 1 0 0	1 0 0 0 0	0 0 0	0 0 0 0	0 0 0
2022-23 Opp. Ohio State UMass	Pts. Reb. Ast 0 0 0 0 1 1	0 0 <b>s. Blk Stl.</b> 0 0 0 0	*Alabama Arkansas Texas A&M Ole Miss Vanderbilt	7 7 3 3 2 3 7 1 5 2 4 0	5 0 2 0 1 2	1 0 0 0 0	0 0 1 0 0	Kentucky Florida Kentucky Missouri Auburn South Carolina	0 1 0 0 0	1 0 0 0 0	0 0 0 0 0	0 0 0 0 0	0 0 0 0 0
2022-23 Opp. Ohio State UMass Indiana	Pts. Reb. Ast 0 0 0 0 1 1 3 2 1	0 0 <b>s. Blk Stl.</b> 0 0 0 0 0 1	*Alabama Arkansas Texas A&M Ole Miss Vanderbilt Kentucky	7 7 3 3 2 3 7 1 5 2 4 0 7 5	5 0 2 0 1 2 1	1 0 0 0 0 1	0 0 1 0 0	Kentucky Florida Kentucky Missouri Auburn	0 1 0 0 0	1 0 0 0 0	0 0 0	0 0 0 0	0 0 0
2022-23 Opp. Ohio State UMass Indiana Rutgers	Pts. Reb. Ast 0 0 0 0 1 1 3 2 1 0 3 2	0 0 s. Blk Stl. 0 0 0 0 0 1 0 0	*Alabama Arkansas Texas A&M Ole Miss Vanderbilt Kentucky Georgia	7 7 3 3 2 3 7 1 5 2 4 0 7 5 4 2	5 0 2 0 1 2 1 0	1 0 0 0 0 1 0	0 0 1 0 0 0 0 3	Kentucky Florida Kentucky Missouri Auburn South Carolina Middle Tennessee	0 1 0 0 0 0	1 0 0 0 0 0	0 0 0 0 0	0 0 0 0 0	0 0 0 0 0 0
2022-23 Opp. Ohio State UMass Indiana Rutgers UCLA	Pts. Reb. Ast 0 0 0 0 1 1 3 2 1 0 3 2 2 1 0	0 0 s. Blk Stl. 0 0 0 0 0 1 0 0 0 1	*Alabama Arkansas Texas A&M Ole Miss Vanderbilt Kentucky Georgia Auburn	7 7 3 3 2 3 7 1 5 2 4 0 7 5 4 2 6 6 6	5 0 2 0 1 2 1 0	1 0 0 0 0 1 0 0	0 0 1 1 0 0 0 0 0 3 3	Kentucky Florida Kentucky Missouri Auburn South Carolina Middle Tennessee 2021-22 Opp.	0 1 0 0 0 0 0	1 0 0 0 0 0 1	0 0 0 0 0 0	0 0 0 0 0 0	0 0 0 0 0 0
2022-23 Opp. Ohio State UMass Indiana Rutgers UCLA Gonzaga	Pts. Reb. Ast 0 0 0 0 1 1 3 2 1 0 3 2 2 1 0 0 0 0	0 0 s. Blk Stl. 0 0 0 0 0 1 0 0 0 1 0 0	*Alabama Arkansas Texas A&M Ole Miss Vanderbilt Kentucky Georgia Auburn Arkansas	7 7 3 3 2 3 7 1 5 2 4 0 7 5 4 2 6 6 10 10	5 0 2 0 1 2 1 0	1 0 0 0 0 1 0 0 0	0 0 1 0 0 0 0 0 3 0	Kentucky Florida Kentucky Missouri Auburn South Carolina Middle Tennessee 2021-22 Opp. Southern Illinois	0 1 0 0 0 0 0 0	1 0 0 0 0 0 1	0 0 0 0 0	0 0 0 0 0 0	0 0 0 0 0 0 0
2022-23 Opp. Ohio State UMass Indiana Rutgers UCLA	Pts. Reb. Ast 0 0 0 0 1 1 3 2 1 0 3 2 2 1 0	0 0 s. Blk Stl. 0 0 0 0 0 1 0 0 0 1 0 0	*Alabama Arkansas Texas A&M Ole Miss Vanderbilt Kentucky Georgia Auburn	7 7 3 3 2 3 7 1 5 2 4 0 7 5 4 2 6 6 6	5 0 2 0 1 2 1 0 0 2	1 0 0 0 0 1 0 0 0 0 2	0 0 1 1 0 0 0 0 0 3 3	Kentucky Florida Kentucky Missouri Auburn South Carolina Middle Tennessee 2021-22 Opp.	0 1 0 0 0 0 0	1 0 0 0 0 0 1	0 0 0 0 0 0	0 0 0 0 0 0	0 0 0 0 0 0
2022-23 Opp. Ohio State UMass Indiana Rutgers UCLA Gonzaga Colorado EKU Chattanooga	Pts. Reb. Ast 0 0 0 0 0 1 1 3 2 1 0 3 2 2 1 0 0 0 0 0 0 0 4 2 3 2 3 3	0 0 0   s. Blk Stl.   0 0 0   0 0 1   0 0 0   1 0 0 0   0 1 0 0 1   0 0 1 0 1	*Alabama Arkansas Texas A&M Ole Miss Vanderbilt Kentucky Georgia Auburn Arkansas Florida UConn Missouri	7 7 3 3 2 3 7 1 5 2 4 0 7 5 4 2 6 6 6 6 10 10 8 5 6 4 3 6	5 0 2 0 1 2 1 0 0 2 1 0	1 0 0 0 0 1 0 0 0 0 2 0 0	0 0 1 1 0 0 0 0 0 3 3 0 0 1 1 1	Kentucky Florida Kentucky Missouri Auburn South Carolina Middle Tennessee 2021-22 Opp. Southern Illinois South Florida Kansas Oklahoma St.	0 1 0 0 0 0 0 0 <b>Pts.</b> 0	1 0 0 0 0 0 1 <b>Reb.</b>	0 0 0 0 0 0 0	0 0 0 0 0 0 0 0	0 0 0 0 0 0 0 0 0
2022-23 Opp. Ohio State UMass Indiana Rutgers UCLA Gonzaga Colorado EKU Chattanooga Wright State	Pts. Reb. Ast 0 0 0 0 0 1 1 3 2 1 0 3 2 2 1 0 0 0 0 0 0 4 2 3 3 2 3 3 2 3 3	0 0  s. Blk Stl. 0 0 0 0 0 1 0 0 0 1 0 0 0 1 0 0 1 0 1 0	*Alabama Arkansas Texas A&M Ole Miss Vanderbilt Kentucky Georgia Auburn Arkansas Florida UConn Missouri Vanderbilt	7 7 3 3 2 3 7 1 5 2 4 0 7 5 4 2 6 6 10 10 8 5 6 4 3 6 8 7	5 0 2 0 1 2 1 0 0 2 1 0 0	1 0 0 0 0 1 0 0 0 0 0 2 0 0 0	0 0 1 0 0 0 0 3 0 0 0 1 1 1	Kentucky Florida Kentucky Missouri Auburn South Carolina Middle Tennessee <b>2021-22 Opp.</b> Southern Illinois South Florida Kansas Oklahoma St. Tennessee Tech	0 1 0 0 0 0 0 0 <b>Pts.</b> 0	1 0 0 0 0 0 1 <b>Reb.</b>	0 0 0 0 0 0 0 0	0 0 0 0 0 0 0 0 0	0 0 0 0 0 0 0 0 0 0
Onio State UMass Indiana Rutgers UCLA Gonzaga Colorado EKU Chattanooga Wright State UCF	Pts. Reb. Ast 0 0 0 0 0 1 1 3 2 1 0 3 2 2 1 0 0 0 0 0 0 0 4 2 3 2 3 3 2 3 2 2 1 2	0 0  s. Blk Stl. 0 0 0 0 0 1 0 0 0 1 0 0 0 1 0 0 0 1 0 1	*Alabama Arkansas Texas A&M Ole Miss Vanderbilt Kentucky Georgia Auburn Arkansas Florida UConn Missouri Vanderbilt Alabama	7 7 3 3 3 2 3 3 7 1 5 2 4 0 5 7 4 2 6 6 6 6 10 10 8 5 6 4 4 3 6 8 7 2 3	5 0 2 0 1 2 1 0 0 2 1 0 0 1 0 0	1 0 0 0 0 1 0 0 0 0 2 0 0 0 0	0 0 1 0 0 0 0 3 0 0 0 1 1 1 0 0 0	Kentucky Florida Kentucky Missouri Auburn South Carolina Middle Tennessee 2021-22 Opp. Southern Illinois South Florida Kansas Oklahoma St. Tennessee Tech Georgia State	0 1 0 0 0 0 0 0 0 0 0	1 0 0 0 0 0 1 <b>Reb.</b>	0 0 0 0 0 0 0 <b>Asts.</b>	0 0 0 0 0 0 0 0 0 0	0 0 0 0 0 0 0 0 0 0 0 0
O222-23 Opp. Ohio State UMass Indiana Rutgers UCLA Gonzaga Colorado EKU Chattanooga Wright State UCF Stanford	Pts. Reb. Ast 0 0 0 0 0 1 1 3 2 1 0 3 2 2 1 0 0 0 0 0 4 2 3 2 3 3 2 1 3 2 1 1 0	0 0  s. Blk Stl. 0 0 0 0 0 0 0 1 0 0 0 0 1 0 0 0 1 0 1 0 1	*Alabama Arkansas Texas A&M Ole Miss Vanderbilt Kentucky Georgia Auburn Arkansas Florida UConn Missouri Vanderbilt Alabama S. Carolina	7 7 3 3 3 2 3 3 7 1 5 2 4 0 5 7 4 2 6 6 6 6 10 10 8 5 6 4 3 6 8 7 2 3 0 1	5 0 2 0 1 2 1 0 0 2 1 0 0 0 1 1 0 0	1 0 0 0 0 1 0 0 0 0 0 0 0 0 0 0 0 0 0 0	0 0 1 1 0 0 0 0 0 3 3 0 0 0 1 1 1 1 0 0 0 0	Kentucky Florida Kentucky Missouri Auburn South Carolina Middle Tennessee 2021-22 Opp. Southern Illinois South Florida Kansas Oklahoma St. Tennessee Tech Georgia State Stanford	0 1 0 0 0 0 0 0 0 0 0 0	1 0 0 0 0 0 1 1 <b>Reb.</b> 0 0 0	0 0 0 0 0 0 0 0 0 0 0 0 0 0 0 0 0 0 0	0 0 0 0 0 0 0 0 0 0 0 0 0 0 0 0 0 0 0	0 0 0 0 0 0 0 0 0 0 0 0 0
2022-23 Opp. Ohio State UMass Indiana Rutgers UCLA Gonzaga Colorado EKU Chattanooga Wright State UCF Stanford Wofford	Pts. Reb. Ast 0 0 0 0 0 1 1 3 2 1 0 3 2 2 1 0 0 0 0 0 0 0 4 2 3 3 2 3 3 2 1 2 0 0 0 0 0 0 3 1	0 0 0   s. Blk Stl. 0 0 0 0 0 0 1 0 0 0 0 1 0 0 1 0 1 0 0 1 0 0 1 0	*Alabama Arkansas Texas A&M Ole Miss Vanderbilt Kentucky Georgia Auburn Arkansas Florida UConn Missouri Vanderbilt Alabama S. Carolina Mississippi State	7 7 3 3 3 2 3 7 1 5 2 4 0 7 5 5 4 2 6 6 10 10 10 8 5 6 4 4 3 6 6 8 7 2 3 1 4 3 3	5 0 2 0 1 2 1 0 0 2 1 0 0 0 1 1 0	1 0 0 0 0 1 0 0 0 0 0 0 0 0 0 0 0 0 0 0	0 0 1 0 0 0 0 3 0 0 0 1 1 1 0 0 0 0 0 0	Kentucky Florida Kentucky Missouri Auburn South Carolina Middle Tennessee 2021-22 Opp. Southern Illinois South Florida Kansas Oklahoma St. Tennessee Tech Georgia State Stanford ETSU	0 1 0 0 0 0 0 0 0 0 0 0 0 0 0 0 0 0 0 0	1 0 0 0 0 0 1 1 <b>Reb.</b> 0 1 0 0 0	0 0 0 0 0 0 0 0 0 0 0 0 0 0 0 0 0 0 0	0 0 0 0 0 0 0 0 0 0 0 0 0 0 0 0 0 0 0	0 0 0 0 0 0 0 0 0 0 0 0 0
Obio State UMass Indiana Rutgers UCLA Gonzaga Colorado EKU Chattanooga Wright State UCF Stanford Wofford Florida	Pts. Reb. Ast 0 0 0 0 0 1 1 3 2 1 0 0 3 2 2 1 0 0 0 0 0 0 0 0 4 2 3 2 3 3 2 3 3 2 1 2 0	S. Blk Stl. 0 0 0 0 1 0 0 0 0 1 0 0 1 0 0 1 0 1 0 1	*Alabama Arkansas Texas A&M Ole Miss Vanderbilt Kentucky Georgia Auburn Arkansas Florida UConn Missouri Vanderbilt Alabama S. Carolina Mississippi State LSU	7 7 3 3 3 2 3 7 1 5 2 0 7 5 4 2 2 6 6 6 6 10 10 8 5 6 4 3 6 8 7 2 3 0 1 4 3 4 4 4	5 0 2 0 1 2 1 0 0 2 1 0 0 0 1 1 4 1	1 0 0 0 0 1 0 0 0 0 0 0 0 0 0 0 0 0 0 0	0 0 1 0 0 0 0 3 3 0 0 0 1 1 1 0 0 0 0	Kentucky Florida Kentucky Missouri Auburn South Carolina Middle Tennessee <b>2021-22 Opp.</b> Southern Illinois South Florida Kansas Oklahoma St. Tennessee Tech Georgia State Stanford ETSU Chattanooga	0 1 0 0 0 0 0 0 0 0 0 0 0 0 0 0 0 0 0 0	1 0 0 0 0 1 <b>Reb.</b> 0 1 0 0 0 1	0 0 0 0 0 0 0 0 0 0 0 0 0 0 0 0 0 0 0	0 0 0 0 0 0 0 0 0 0 0 0 0 0 0 0 0 0 0	0 0 0 0 0 0 0 0 0 0 0 0 0 0 0 0 0 0 0
Onio State UMass Indiana Rutgers UCLA Gonzaga Colorado EKU Chattanooga Wright State UCF Stanford Wofford Florida Florida	Pts. Reb. Ast 0 0 0 0 1 1 1 3 2 1 0 3 2 2 1 0 0 0 0 0 4 2 3 2 3 3 2 3 3 2 3 3 2 1 0	0 0  s. Blk Stl. 0 0 0 0 0 0 0 1 0 0 0 0 1 0 0 1 0 0 1 0 1	*Alabama Arkansas Texas A&M Ole Miss Vanderbilt Kentucky Georgia Auburn Arkansas Florida UConn Missouri Vanderbilt Alabama S. Carolina Mississippi State LSU Alabama	7 7 3 3 3 2 3 7 5 1 2 4 0 0 7 5 4 2 6 6 6 6 10 10 8 5 6 4 4 3 3 6 7 2 3 3 0 1 4 3 4 4 4 3 3 3	5 0 2 0 1 1 2 1 0 0 2 1 1 0 0 0 1 1 1 4 1 1 0	1 0 0 0 0 0 1 0 0 0 0 0 0 0 0 0 0 0 0 0	0 0 1 1 0 0 0 0 0 3 3 0 0 0 1 1 1 0 0 0 0	Kentucky Florida Kentucky Missouri Auburn South Carolina Middle Tennessee 2021-22 Opp. Southern Illinois South Florida Kansas Oklahoma St. Tennessee Tech Georgia State Stanford ETSU Chattanooga Alabama	0 1 0 0 0 0 0 0 0 0 0 1 0 0 0 0 0 0 0 0	1 0 0 0 0 0 1 1 0 0 0 1 0 0 0 1	0 0 0 0 0 0 0 0 0 0 0 0 0 0 5 1 0	0 0 0 0 0 0 0 0 0 0 0 0 0 0 0 0 0 0 0	0 0 0 0 0 0 0 0 0 0 0 0 0 0 0 0 0 0 0
2022-23 Opp. Ohio State UMass Indiana Rutgers UCLA Gonzaga Colorado EKU Chattanooga Wright State UCF Stanford Wofford Florida Florida Ole Miss	Pts. Reb. Ast 0 0 0 0 0 1 1 3 2 1 0 3 2 2 1 0 0 0 0 0 0 0 0 4 2 3 3 3 2 3 3 3 2 1 0 0 0 0 0 3 1 0	S. Blk Stl. O	*Alabama Arkansas Texas A&M Ole Miss Vanderbilt Kentucky Georgia Auburn Arkansas Florida UConn Missouri Vanderbilt Alabama S. Carolina Mississippi State LSU Alabama Kentucky	7 7 3 3 2 3 3 7 1 5 2 4 0 0 7 5 2 6 6 10 10 8 5 4 3 6 6 8 7 2 2 3 1 4 3 3 4 3 3 4 3 3	5 0 2 0 1 2 1 0 0 2 1 0 0 0 1 1 4 1	1 0 0 0 0 1 0 0 0 0 0 0 0 0 0 0 0 0 0 0	0 0 1 0 0 0 0 3 0 0 0 1 1 1 0 0 0 0 0 0	Kentucky Florida Kentucky Missouri Auburn South Carolina Middle Tennessee 2021-22 Opp. Southern Illinois South Florida Kansas Oklahoma St. Tennessee Tech Georgia State Stanford ETSU Chattanooga Alabama Texas A&M	0 1 0 0 0 0 0 0 0 0 0 0 0 0 0 0 0 0 0 0	1 0 0 0 0 0 1 1 0 0 0 1 0 0 1 0 0 1 0 0 0 1 0 0 0 0 1 0 0 0 0 0 0 0 0 0 1 0 0 0 0 1 0 0 0 1 0 0 1 0 0 1 0 1 0 0 1 0 1 0 1 0 1 1 0 1 1 0 1	0 0 0 0 0 0 0 0 0 0 0 0 0 0 0 0 0 0 0	0 0 0 0 0 0 0 0 0 0 0 0 0 0 0 0 0 0 0	0 0 0 0 0 0 0 0 0 0 0 0 0 0 0 0 0 0 0
Onio State UMass Indiana Rutgers UCLA Gonzaga Colorado EKU Chattanooga Wright State UCF Stanford Wofford Florida Florida	Pts. Reb. Ast 0 0 0 0 1 1 1 3 2 1 0 3 2 2 1 0 0 0 0 0 4 2 3 2 3 3 2 3 3 2 3 3 2 1 0	S. Blk Stl. O O O O 1 O O O O 1 O O 1 O O 1 O O 1 O O 1 O O 0 O O 0 O O O O O O O O	*Alabama Arkansas Texas A&M Ole Miss Vanderbilt Kentucky Georgia Auburn Arkansas Florida UConn Missouri Vanderbilt Alabama S. Carolina Mississippi State LSU Alabama	7 7 3 3 2 3 3 7 1 5 2 4 0 0 7 5 2 6 6 10 10 8 5 4 3 6 6 8 7 2 0 1 4 3 3 4 3 3 4 3 3 4 3 3	5 0 2 0 1 2 1 0 0 2 1 0 0 0 1 1 4 1 0 0	1 0 0 0 0 1 0 0 0 0 0 0 0 0 0 0 0 0 0 0	0 0 1 1 0 0 0 0 0 3 3 0 0 0 1 1 1 0 0 0 0	Kentucky Florida Kentucky Missouri Auburn South Carolina Middle Tennessee 2021-22 Opp. Southern Illinois South Florida Kansas Oklahoma St. Tennessee Tech Georgia State Stanford ETSU Chattanooga Alabama	0 1 0 0 0 0 0 0 0 0 0 1 0 0 0 0 0 0 0 0	1 0 0 0 0 0 1 1 0 0 0 1 0 0 0 1	0 0 0 0 0 0 0 0 0 0 0 0 0 0 5 1 0	0 0 0 0 0 0 0 0 0 0 0 0 0 0 0 0 0 0 0	0 0 0 0 0 0 0 0 0 0 0 0 0 0 0 0 0 0 0
Obio State UMass Indiana Rutgers UCLA Gonzaga Colorado EKU Chattanooga Wright State UCF Stanford Wofford Florida Florida Ole Miss Vanderbilt	Pts. Reb. Ast 0 0 0 0 0 1 1 3 2 1 0 0 0 0 0 0 0 0 0 0 0 0 0 4 2 3 2 3 3 2 3 2 2 1 2 0	S. Blk Stl. 0 0 0 0 1 0 0 0 0 1 0 0 1 0 0 1 0 1 0 1	*Alabama Arkansas Texas A&M Ole Miss Vanderbilt Kentucky Georgia Auburn Arkansas Florida UConn Missouri Vanderbilt Alabama S. Carolina Missispipi State LSU Alabama Kentucky Buffalo	7 7 3 3 3 2 3 1 7 1 5 2 4 0 0 7 5 4 4 2 3 6 6 6 10 10 8 5 6 4 4 3 3 3 4 4 4 4 3 3 3 7 4 4	5 0 2 0 1 2 1 0 0 2 1 1 0 0 0 1 1 4 1 0 0	1 0 0 0 0 1 0 0 0 0 0 0 0 0 0 0 0 0 0 0	0 0 1 0 0 0 0 3 0 0 0 1 1 1 0 0 0 0 1 1 0 0 0 0	Kentucky Florida Kentucky Missouri Auburn South Carolina Middle Tennessee 2021-22 Opp. Southern Illinois South Florida Kansas Oklahoma St. Tennessee Tech Georgia State Stanford ETSU Chattanooga Alabama Texas A&M Vanderbilt	0 1 0 0 0 0 0 0 0 0 0 0 0 0 0 0 0 0 0 0	1 0 0 0 0 0 1 1 0 0 0 1 0 0 0 1 0 0 0 1 0 0 0 0 0 1 0	0 0 0 0 0 0 0 0 0 0 0 0 0 0 0 0 0 0 0	0 0 0 0 0 0 0 0 0 0 0 0 0 0 0 0 0 0 0	0 0 0 0 0 0 0 0 0 0 0 0 0 0 0 0 0 0 0
Obio State UMass Indiana Rutgers UCLA Gonzaga Colorado EKU Chattanooga Wright State UCF Stanford Wofford Florida Florida Ole Miss Vanderbilt Arkansas Kentucky	Pts. Reb. Ast 0 0 0 0 0 1 1 3 2 1 0 0 0 0 0 0 0 0 0 0 0 4 2 3 2 3 3 2 1 2 0 1 0 0 0 1 0	S. Blk Stl. 0 0 0 0 1 0 0 0 0 1 0 0 1 0 0 1 0 1 0 1	*Alabama Arkansas Texas A&M Ole Miss Vanderbilt Kentucky Georgia Auburn Arkansas Florida UConn Missouri Vanderbilt Alabama S. Carolina Mississippi State LSU Alabama Kentucky Buffalo Belmont Louisville	7 7 3 3 2 3 2 7 1 5 2 4 0 0 7 5 4 2 6 6 10 10 10 8 5 6 4 4 3 3 3 4 4 4 4 4 3 3 3 7 4 4 12 4 2 0	5 0 2 0 1 1 0 0 0 2 1 1 0 0 0 1 1 1 0 0 0 1 1 1 1	1 0 0 0 0 0 1 0 0 0 0 0 0 0 0 0 0 0 0 0	0 0 0 1 0 0 0 3 0 0 0 1 1 1 0 0 0 0 0 1 1 1 0 0 0 0	Kentucky Florida Kentucky Missouri Auburn South Carolina Middle Tennessee  2021-22 Opp. Southern Illinois South Florida Kansas Oklahoma St. Tennessee Tech Georgia State Stanford ETSU Chattanooga Alabama Texas A&M Vanderbilt Kentucky Florida UConn	0 1 0 0 0 0 0 0 0 0 0 0 0 0 0 0 0 0 0 0	1 0 0 0 0 0 1 1 0 0 0 1 0 0 0 1 0 0 1 0	0 0 0 0 0 0 0 0 0 0 0 0 0 0 0 0 0 0 0	0 0 0 0 0 0 0 0 0 0 0 0 0 0 0 0 0 0 0	0 0 0 0 0 0 0 0 0 0 0 0 0 0 0 0 0 0 0
Obio State UMass Indiana Rutgers UCLA Gonzaga Colorado EKU Chattanooga Wright State UCF Stanford Wofford Florida Florida Ole Miss Vanderbilt Arkansas Kentucky	Pts. Reb. Ast 0 0 0 0 0 1 1 3 2 1 0 0 0 0 0 0 0 0 0 0 0 4 2 3 2 3 3 2 3 3 2 3 3 2 1 0	s. Blk Stl. 0 0 0 0 1 0 0 0 0 1 0 0 1 0 0 1 0 1 0 1	*Alabama Arkansas Texas A&M Ole Miss Vanderbilt Kentucky Georgia Auburn Arkansas Florida UConn Missouri Vanderbilt Alabama S. Carolina Mississippi State LSU Alabama Kentucky Buffalo Belmont Louisville	7 7 3 3 2 2 3 7 1 1 5 2 2 4 0 7 5 2 6 6 6 10 10 8 5 6 4 6 3 4 6 3 3 4 4 3 3 4 4 3 3 7 4 4 2 2 0 <b>Pts. Rel</b>	5 0 2 0 1 2 1 0 0 2 1 0 0 0 1 1 1 0 0 0 1 1 1 0 0 1 1 1 1	1 0 0 0 0 0 0 0 0 0 0 0 0 0 0 0 0 0 0 0	0 0 0 0 1 1 0 0 0 0 0 0 1 1 0 0 0 0 0 0	Kentucky Florida Kentucky Missouri Auburn South Carolina Middle Tennessee  2021-22 Opp. Southern Illinois South Florida Kansas Oklahoma St. Tennessee Tech Georgia State Stanford ETSU Chattanooga Alabama Texas A&M Vanderbilt Kentucky Florida UConn Missouri	0 1 0 0 0 0 0 0 0 0 0 0 0 0 0 0 0 0 0 0	1 0 0 0 0 0 1 0 1 0 0 1 0 0 1 0 0 1 0 0 1 0 0 0 1 0 0 0 0 1 0 0 0 1 0 0 0 1 0 0 0 0 0 0 1 0	0 0 0 0 0 0 0 0 0 0 0 0 0 0 0 0 0 0 0	0 0 0 0 0 0 0 0 0 0 0 0 0 0 0 0 0 0 0	0 0 0 0 0 0 0 0 0 0 0 0 0 0 0 0 0 0 0
2022-23 Opp. Ohio State UMass Indiana Rutgers UCLA Gonzaga Colorado EKU Chattanooga Wright State UCF Stanford Wofford Florida Florida Ole Miss Vanderbilt Arkansas Kentucky  JUSTINE PISS 2022-23 Opp.	Pts. Reb. Ast 0 0 0 0 0 1 1 3 2 1 0 3 2 2 1 0 0 0 0 0 4 2 3 2 3 3 2 3 3 2 1 0	S. Blk Stl.	*Alabama Arkansas Texas A&M Ole Miss Vanderbilt Kentucky Georgia Auburn Arkansas Florida UConn Missouri Vanderbilt Alabama S. Carolina Mississippi State LSU Alabama Kentucky Buffalo Belmont Louisville  2022-23 Opp. Ohio State	7 7 3 3 2 3 2 7 1 5 2 4 0 7 5 4 2 6 6 10 10 8 5 6 4 4 3 3 4 3 3 4 3 3 4 3 3 4 3 3 4 2 2 0   Pts. Rel  O 3 6 7 9 7 9 7 9 7 9 7 9 7 9 7 9 7 9 7 9 7	5 0 2 0 1 2 1 0 0 2 1 0 0 0 1 1 4 1 0 0 1 1 0 0 0 1 1 1 0 0 0 1 1 1 0 0 0 1 1 1 0	1 0 0 0 0 0 0 0 0 0 0 0 0 0 0 0 0 0 0 0	0 0 1 0 0 0 3 0 0 0 1 1 1 0 0 0 0 0 1 1 1 0 0 0 0	Kentucky Florida Kentucky Missouri Auburn South Carolina Middle Tennessee 2021-22 Opp. Southern Illinois South Florida Kansas Oklahoma St. Tennessee Tech Georgia State Stanford ETSU Chattanooga Alabama Texas A&M Vanderbilt Kentucky Florida UConn Missouri Vanderbilt	0 1 0 0 0 0 0 0 0 0 1 0 0 0 0 0 0 0 0 0	1 0 0 0 0 0 1 1 0 0 0 1 0 0 1 0 0 1 0	0 0 0 0 0 0 0 0 0 0 0 0 0 0 0 0 0 0 0	0 0 0 0 0 0 0 0 0 0 0 0 0 0 0 0 0 0 0	0 0 0 0 0 0 0 0 0 0 0 0 0 0 0 0 0 0 0
Obio State UMass Indiana Rutgers UCLA Gonzaga Colorado EKU Chattanooga Wright State UCF Stanford Wofford Florida Florida Florida Ole Miss Vanderbilt Arkansas Kentucky JUSTINE PIS: 2022-23 Opp.	Pts. Reb. Ast 0 0 0 0 0 1 1 3 2 1 0 0 0 0 0 0 0 0 0 0 0 0 0 4 2 3 2 3 3 2 1 2 0	s. Blk Stl. 0 0 0 0 1 0 0 0 0 1 0 0 0 0 1 0 0 1 0 0 1 0 0 1 0	*Alabama Arkansas Texas A&M Ole Miss Vanderbilt Kentucky Georgia Auburn Arkansas Florida UConn Missouri Vanderbilt Alabama S. Carolina Mississippi State LSU Alabama Kentucky Buffalo Belmont Louisville  2022-23 Opp. Ohio State UMass	7 7 3 3 2 3 2 3 7 1 5 2 4 0 0 7 5 6 6 4 4 3 3 6 7 4 4 4 4 3 3 7 4 4 12 4 4 2 0 0 0 3 3 3 3 3 3 3 3 4 5 6 7 6 7 6 7 6 7 6 7 6 7 6 7 6 7 6 7 6	5 0 2 0 1 1 2 1 1 0 0 0 2 1 1 0 0 0 0 1 1 1 1	1 0 0 0 0 0 0 1 0 0 0 0 0 0 0 0 0 0 0 0	0 0 0 0 0 0 0 0 0 0 0 0 0 0 0 0 0 0 0	Kentucky Florida Kentucky Missouri Auburn South Carolina Middle Tennessee  2021-22 Opp. Southern Illinois South Florida Kansas Oklahoma St. Tennessee Tech Georgia State Stanford ETSU Chattanooga Alabama Texas A&M Vanderbilt Kentucky Florida UConn Missouri Vanderbilt S. Carolina	0 1 0 0 0 0 0 0 0 0 0 0 0 0 0 0 0 0 0 0	1 0 0 0 0 0 1 1 0 0 0 1 0 0 1 0 0 0 0 0	0 0 0 0 0 0 0 0 0 0 0 0 0 0 0 0 0 0 0	0 0 0 0 0 0 0 0 0 0 0 0 0 0 0 0 0 0 0	0 0 0 0 0 0 0 0 0 0 0 0 0 0 0 0 0 0 0
Obio State UMass Indiana Rutgers UCLA Gonzaga Colorado EKU Chattanooga Wright State UCF Stanford Wofford Florida Florida Florida Florida Vanderbilt Arkansas Kentucky  JUSTINE PISS 2022-23 Opp. UMass Rutgers	Pts. Reb. Ast 0 0 0 0 0 1 1 3 2 1 0 0 0 0 0 0 0 0 0 0 4 2 3 2 3 3 2 3 3 2 3 3 2 3 3 2 3 3 2 1 0 0 0 0 0 0 0 0 0 0 1 0 0 0 0 0 0 1 0 0 0 0 0 1 0 0 0 0 0 1 0 0 0 0 0 1 0 0 0 0 0 1 0 0 0 0 0 0 0 0 0	s. Blk Stl. 0 0 0 0 1 0 0 0 0 1 0 0 1 0 0 1 0 0 1 0 0 1 0	*Alabama Arkansas Texas A&M Ole Miss Vanderbilt Kentucky Georgia Auburn Arkansas Florida UConn Missouri Vanderbilt Alabama S. Carolina Mississippi State LSU Alabama Kentucky Buffalo Belmont Louisville  2022-23 Opp. Ohio State UMass Indiana	7 7 3 3 3 2 2 3 3 7 1 1 5 2 2 4 0 0 7 5 6 6 6 6 10 10 8 5 6 4 4 3 3 4 4 3 3 4 4 3 7 4 4 2 2 0 0    Pts. Rel  O 3 3 3 2 0 2	5 0 2 0 1 1 0 0 0 2 1 1 0 0 0 0 1 1 1 0 0 0 1 1 1 0 0 0 0	1 0 0 0 0 0 0 0 0 0 0 0 0 0 0 0 0 0 0 0	0 0 0 1 0 0 0 3 3 0 0 0 1 1 1 0 0 0 0 1 1 0 0 0 0	Kentucky Florida Kentucky Missouri Auburn South Carolina Middle Tennessee  2021-22 Opp. Southern Illinois South Florida Kansas Oklahoma St. Tennessee Tech Georgia State Stanford ETSU Chattanooga Alabama Texas A&M Vanderbilt Kentucky Florida UConn Missouri Vanderbilt S. Carolina Mississippi State	0 1 0 0 0 0 0 0 0 0 0 0 0 0 0 0 0 0 0 0	1 0 0 0 0 0 1 1 0 0 0 1 0 0 0 0 0 0 0 0	0 0 0 0 0 0 0 0 0 0 0 0 0 0 0 0 0 0 0	0 0 0 0 0 0 0 0 0 0 0 0 0 0 0 0 0 0 0	0 0 0 0 0 0 0 0 0 0 0 0 0 0 0 0 0 0 0
2022-23 Opp. Ohio State UMass Indiana Rutgers UCLA Gonzaga Colorado EKU Chattanooga Wright State UCF Stanford Wofford Florida Ole Miss Vanderbilt Arkansas Kentucky  JUSTINE PIS: 2022-23 Opp. UMass Rutgers UCLA	Pts. Reb. Ast 0 0 0 0 0 1 1 3 2 1 0 0 0 0 0 0 0 0 0 0 0 0 0 4 2 3 2 3 3 2 1 2 0	s. Blk Stl. 0 0 0 0 1 0 0 0 0 1 0 0 0 0 1 0 0 1 0 0 1 0 0 1 0	*Alabama Arkansas Texas A&M Ole Miss Vanderbilt Kentucky Georgia Auburn Arkansas Florida UConn Missouri Vanderbilt Alabama S. Carolina Mississippi State LSU Alabama Kentucky Buffalo Belmont Louisville  2022-23 Opp. Ohio State UMass Indiana Rutgers	7 7 3 3 3 2 2 3 1 5 2 2 4 0 5 4 0 10 10 8 5 6 4 6 3 6 8 7 2 3 3 4 3 3 4 3 3 4 3 3 4 2 2 0   Pts. Rel  Pts. Rel  7 7 7 8 7 9 9 9 9 9 9 9 9 9 9 9 9 9 9 9	5 0 2 0 1 1 2 1 1 0 0 0 2 1 1 0 0 0 0 1 1 1 1	1 0 0 0 0 0 0 1 0 0 0 0 0 0 0 0 0 0 0 0	0 0 0 1 1 0 0 0 0 0 0 1 1 1 1 0 0 0 0 0	Kentucky Florida Kentucky Missouri Auburn South Carolina Middle Tennessee  2021-22 Opp. Southern Illinois South Florida Kansas Oklahoma St. Tennessee Tech Georgia State Stanford ETSU Chattanooga Alabama Texas A&M Vanderbilt Kentucky Florida UConn Missouri Vanderbilt S. Carolina Mississippi State Alabama	0 1 0 0 0 0 0 0 0 0 0 0 0 0 0 0 0 0 0 0	1 0 0 0 0 0 1 1 0 0 0 1 0 0 1 0 0 0 0 0	0 0 0 0 0 0 0 0 0 0 0 0 0 0 0 0 0 0 0	0 0 0 0 0 0 0 0 0 0 0 0 0 0 0 0 0 0 0	0 0 0 0 0 0 0 0 0 0 0 0 0 0 0 0 0 0 0
Obio State UMass Indiana Rutgers UCLA Gonzaga Colorado EKU Chattanooga Wright State UCF Stanford Wofford Florida Florida Florida Florida Vanderbilt Arkansas Kentucky  JUSTINE PISS 2022-23 Opp. UMass Rutgers	Pts. Reb. Ast 0 0 0 0 0 1 1 3 2 1 0 3 2 1 0 0 0 0 0 0 4 2 3 2 3 3 3 2 3 2 2 3 3 3 2 1 0	S. Blk Stl. 0 0 0 0 0 0 0 0 0 0 0 0 0 0 0 0 0 0 0	*Alabama Arkansas Texas A&M Ole Miss Vanderbilt Kentucky Georgia Auburn Arkansas Florida UConn Missouri Vanderbilt Alabama S. Carolina Mississippi State LSU Alabama Kentucky Buffalo Belmont Louisville  2022-23 Opp. Ohio State UMass Indiana	7 7 3 3 3 2 2 3 3 7 1 1 5 2 2 4 0 0 7 5 6 6 6 6 10 10 8 5 6 4 4 3 3 4 4 3 3 4 4 3 7 4 4 2 2 0 0    Pts. Rel  O 3 3 3 2 0 2	5 0 2 0 1 1 0 0 0 2 1 1 0 0 0 0 1 1 1 0 0 0 0	1 0 0 0 0 0 0 1 0 0 0 0 0 0 0 0 0 0 0 0	0 0 0 1 0 0 0 3 3 0 0 0 1 1 1 0 0 0 0 1 1 0 0 0 0	Kentucky Florida Kentucky Missouri Auburn South Carolina Middle Tennessee  2021-22 Opp. Southern Illinois South Florida Kansas Oklahoma St. Tennessee Tech Georgia State Stanford ETSU Chattanooga Alabama Texas A&M Vanderbilt Kentucky Florida UConn Missouri Vanderbilt S. Carolina Mississippi State Alabama Buffalo	0 1 0 0 0 0 0 0 0 0 0 0 0 0 0 0 0 0 0 0	1 0 0 0 0 0 1 0 0 0 1 0 0 0 0 0 0 0 0 0	0 0 0 0 0 0 0 0 0 0 0 0 0 0 0 0 0 0 0	0 0 0 0 0 0 0 0 0 0 0 0 0 0 0 0 0 0 0	0 0 0 0 0 0 0 0 0 0 0 0 0 0 0 0 0 0 0
2022-23 Opp. Ohio State UMass Indiana Rutgers UCLA Gonzaga Colorado EKU Chattanooga Wright State UCF Stanford Wofford Florida Florida Ole Miss Vanderbilt Arkansas Kentucky  JUSTINE PIS: 2022-23 Opp. UMass Rutgers UCLA Colorado EKU Vriginia Tech	Pts. Reb. Ast 0 0 0 0 0 1 1 3 2 1 0 0 0 0 0 0 0 0 0 0 0 4 2 3 2 3 3 2 3 3 2 3 3 2 1 0	S. Blk Stl. 0 0 0 0 0 0 0 0 0 0 0 0 0 0 0 0 0 0 0	*Alabama Arkansas Texas A&M Ole Miss Vanderbilt Kentucky Georgia Auburn Arkansas Florida UConn Missouri Vanderbilt Alabama S. Carolina Mississippi State LSU Alabama Kentucky Buffalo Belmont Louisville  2022-23 Opp. Ohio State UMass Indiana Rutgers UCLA Gonzaga Colorado	7 7 3 3 3 2 2 3 1 5 2 2 4 0 0 7 5 6 6 6 10 10 8 8 5 6 4 6 3 6 6 8 7 7 4 4 3 3 3 4 4 3 3 4 4 3 3 4 4 2 2 0 0    Pts. Rel  Pts. Rel  2 3 3 0 2 2 3 0 4 4 4 3 4 4 4 4 4 4 4 4 4 4 4 4 4 4	5 0 2 0 1 1 0 0 0 2 1 1 0 0 0 0 1 1 1 0 0 0 0	1 0 0 0 0 0 0 0 0 0 0 0 0 0 0 0 0 0 0 0	0 0 0 0 1 1 0 0 0 0 0 0 0 0 0 0 0 0 0 0	Kentucky Florida Kentucky Missouri Auburn South Carolina Middle Tennessee  2021-22 Opp. Southern Illinois South Florida Kansas Oklahoma St. Tennessee Tech Georgia State Stanford ETSU Chattanooga Alabama Texas A&M Vanderbilt Kentucky Florida UConn Missouri Vanderbilt S. Carolina Mississippi State Alabama Buffalo  KAROLINE S	0 1 0 0 0 0 0 0 0 0 0 0 0 0 0 0 0 0 0 0	1 0 0 0 0 0 0 1 1 0 0 0 0 0 0 0 0 0 0 0	0 0 0 0 0 0 0 0 0 0 0 0 0 0 0 0 0 0 0	0 0 0 0 0 0 0 0 0 0 0 0 0 0 0 0 0 0 0	0 0 0 0 0 0 0 0 0 0 0 0 0 0 0 0 0 0 0
Obio State UMass Indiana Rutgers UCLA Gonzaga Colorado EKU Chattanooga Wright State UCF Stanford Wofford Florida Florida Ole Miss Vanderbilt Arkansas Kentucky JUSTINE PIS: 2022-23 Opp. UMass Rutgers UCLA Colorado EKU Virginia Tech Chattanooga	Pts. Reb. Ast 0 0 0 0 0 1 1 3 2 1 0 0 0 0 0 0 0 0 0 0 0 4 2 3 2 3 3 2 1 2 0 0 0 0 0 4 2 3 3 2 1 0 0 0 0 0 0 1 0	S. Blk Stl.  0 0 0 0 1 0 0 0 0 1 0 0 0 0 1 0 0 1 0 0 0 0 1 0 0 0 0 0	*Alabama Arkansas Texas A&M Ole Miss Vanderbilt Kentucky Georgia Auburn Arkansas Florida UConn Missouri Vanderbilt Alabama S. Carolina Mississippi State LSU Alabama Kentucky Buffalo Belmont Louisville  2022-23 Opp. Ohio State UMass Indiana Rutgers UCLA Gonzaga Colorado EKU	7 7 3 3 3 2 2 3 1 5 2 4 0 5 4 6 6 4 6 4 3 3 3 3 7 7 4 4 12 2 0 9 Pts. Rel  Pts. Rel  Pts. Rel  Pts. 4 4 4 4 4 4 4 4 4 4 4 4 4 4 4 4 4 4 4	5 0 2 0 1 1 0 0 0 2 1 1 0 0 0 0 1 1 1 0 0 0 0	1 0 0 0 0 0 0 0 0 0 0 0 0 0 0 0 0 0 0 0	0 0 0 0 1 1 0 0 0 0 0 0 1 1 0 0 0 0 0 0	Kentucky Florida Kentucky Missouri Auburn South Carolina Middle Tennessee 2021-22 Opp. Southern Illinois South Florida Kansas Oklahoma St. Tennessee Tech Georgia State Stanford ETSU Chattanooga Alabama Texas A&M Vanderbilt Kentucky Florida UConn Missouri Vanderbilt S. Carolina Mississippi State Alabama Buffalo KAROLINE S 2021-22 Opp.	0 1 0 0 0 0 0 0 0 0 0 0 0 0 0 0 0 0 0 0	1 0 0 0 0 0 1 1 0 0 0 1 0 0 0 0 0 0 0 0	0 0 0 0 0 0 0 0 0 0 0 0 0 0 0 0 0 0 0	0 0 0 0 0 0 0 0 0 0 0 0 0 0 0 0 0 0 0	0 0 0 0 0 0 0 0 0 0 0 0 0 0 0 0 0 0 0
Obio State UMass Indiana Rutgers UCLA Gonzaga Colorado EKU Chattanooga Wright State UCF Stanford Wofford Florida Florida Florida Florida Vanderbilt Arkansas Kentucky  JUSTINE PISS 2022-23 Opp. UMass Rutgers UCLA Colorado EKU Virginia Tech Chattanooga Wright State	Pts. Reb. Ast 0 0 0 0 0 0 1 1 3 2 1 0 0 0 0 0 0 0 0 0 4 2 3 2 3 3 2 3 3 2 3 3 2 3 3 2 3 3 2 1 0 0 0 0 0 0 0 0 0 0 1 0 0 0 0 0 0 1 0 0 1 0 0 0 0 0 0 1 0 0 0 0 0 0 1 0 0 0 0 0 0 1 0 0 0 0 0 0 0 1 0 0 0 0 0 0 0 1 0 0 0 0 0 0 0 1 0 0 0 0 0 0 0 1 0 0 0 0 0 0 0 1 0 0 0 1 0 0 0 0 0 0	s. Blk Stl. 0 0 0 0 1 0 0 0 0 1 0 0 1 0 0 1 0 0 1 0 0 1 0	*Alabama Arkansas Texas A&M Ole Miss Vanderbilt Kentucky Georgia Auburn Arkansas Florida UConn Missouri Vanderbilt Alabama S. Carolina Mississippi State LSU Alabama Kentucky Buffalo Belmont Louisville  2022-23 Opp. Ohio State UMass Indiana Rutgers UCLA Gonzaga Colorado EKU *Virginia Tech	7 7 3 3 3 2 2 3 2 4 4 4 4 2 1 4 2 1 4 4 4 3 4 4 3 4 4 4 4 4 4 4 4 4 4 4 4	5 0 2 0 1 1 0 0 0 0 1 1 1 1 0 0 0 0 0 0 0	1 0 0 0 0 0 1 0 0 0 0 0 0 0 0 0 0 0 0 0	0 0 0 0 1 1 0 0 0 0 0 0 0 0 0 0 0 0 0 0	Kentucky Florida Kentucky Missouri Auburn South Carolina Middle Tennessee  2021-22 Opp. Southern Illinois South Florida Kansas Oklahoma St. Tennessee Tech Georgia State Stanford ETSU Chattanooga Alabama Texas A&M Vanderbilt Kentucky Florida UConn Missouri Vanderbilt S. Carolina Mississippi State Alabama Buffalo  KAROLINE S 2021-22 Opp. Southern Illinois Souri	0 1 0 0 0 0 0 0 0 0 0 0 0 0 0 0 0 0 0 0	1 0 0 0 0 0 1 1 0 0 0 0 1 0 0 0 0 0 0 0	0 0 0 0 0 0 0 0 0 0 0 0 0 0 0 0 0 0 0	0 0 0 0 0 0 0 0 0 0 0 0 0 0 0 0 0 0 0	0 0 0 0 0 0 0 0 0 0 0 0 0 0 0 0 0 0 0
Obio State UMass Indiana Rutgers UCLA Gonzaga Colorado EKU Chattanooga Wright State UCF Stanford Wofford Florida Florida Ole Miss Vanderbilt Arkansas Kentucky  JUSTINE PISE 2022-23 Opp. UMass Rutgers UCLA Colorado EKU Virginia Tech Chattanooga Wright State UCF	Pts. Reb. Ast 0 0 0 0 0 1 1 3 2 1 0 0 0 0 0 0 0 0 4 2 3 2 3 3 3 2 1 3 2 3 3 2 1 0 0 0 0 0 0 0 0 0 0 1 0 0 0 0 0 0 0 0 0 0 1 0 0 0 0 0 0 1 0 0 0 0 0 0 1 0 0 0 0 0 0 1 0 0 0 0 0 0 1 0 0 0 0 0 0 1 0 0 0 0 0 0 1 0	S. Blk Stl. 0 0 0 0 0 0 0 0 0 0 0 0 0 0 0 0 0 0 0	*Alabama Arkansas Texas A&M Ole Miss Vanderbilt Kentucky Georgia Auburn Arkansas Florida UConn Missouri Vanderbilt Alabama S. Carolina Mississippi State LSU Alabama Kentucky Buffalo Belmont Louisville  2022-23 Opp. Ohio State UMass Indiana Rutgers UCLA Gonzaga Colorado EKU *Virginia Tech *Chattanooga	7 7 3 3 3 2 7 1 1 5 2 2 4 0 7 5 2 4 0 6 6 6 10 10 8 8 5 6 4 6 3 6 8 8 7 7 4 4 3 3 3 4 4 3 3 4 4 3 3 4 4 2 2 0 0 9 4 4 6 4 4 2 2 0 0 4 6 6 4 4 2 8 1 1 8 1 1	5 0 2 0 1 1 0 0 0 0 1 1 1 1 1 0 0 0 0 1 1 0 0 0 0 0 0 2 1 1 4 4 4 1 0 0 0 1 1 1 1 1 0 0 0 1 1 1 1	1 0 0 0 0 0 0 0 0 0 0 0 0 0 0 0 0 0 0 0	0 0 0 0 1 1 0 0 0 0 0 0 0 1 1 1 1 0	Kentucky Florida Kentucky Missouri Auburn South Carolina Middle Tennessee  2021-22 Opp. Southern Illinois South Florida Kansas Oklahoma St. Tennessee Tech Georgia State Stanford ETSU Chattanooga Alabama Texas A&M Vanderbilt Kentucky Florida UConn Missouri Vanderbilt S. Carolina Mississippi State Alabama Buffalo  KAROLINE S 2021-22 Opp. Southern Illinois South Florida	0 1 0 0 0 0 0 0 0 0 0 0 0 0 0 0 0 0 0 0	1 0 0 0 0 0 1 1 0 0 0 0 1 0 0 0 0 0 0 0	0 0 0 0 0 0 0 0 0 0 0 0 0 0 0 0 0 0 0	0 0 0 0 0 0 0 0 0 0 0 0 0 0 0 0 0 0 0	0 0 0 0 0 0 0 0 0 0 0 0 0 0 0 0 0 0 0
Obio State UMass Indiana Rutgers UCLA Gonzaga Colorado EKU Chattanooga Wright State UCF Stanford Wofford Florida Florida Ole Miss Vanderbilt Arkansas Kentucky JUSTINE PIS: 2022-23 Opp. UMass Rutgers UCLA Colorado EKU Virginia Tech Chattanooga Wright State UCF Stanford	Pts. Reb. Ast 0 0 0 0 0 1 1 3 2 1 0 0 0 0 0 0 0 0 0 0 0 4 2 3 3 2 1 3 3 2 1 3 3 2 1 0 0 0 0 0 0 0 0 0 0 0 1 0	S. Blk Stl.  0 0 0 0 1 0 0 0 0 1 0 0 0 0 1 0 0 1 0	*Alabama Arkansas Texas A&M Ole Miss Vanderbilt Kentucky Georgia Auburn Arkansas Florida UConn Missouri Vanderbilt Alabama S. Carolina Mississippi State LSU Alabama Kentucky Buffalo Belmont Louisville  2022-23 Opp. Ohio State UMass Indiana Rutgers UCLA Gonzaga Colorado EKU *Virginia Tech *Chattanooga *Wiright State	7 7 3 3 2 2 3 1 2 4 0 5 4 0 6 10 10 8 5 6 4 6 3 6 6 4 3 3 3 3 7 4 4 12 2 0 9 Pts. Rel  Pts. Rel  Pts. Rel  2 3 3 0 2 2 7 3 3 0 2 2 7 3 3 0 2 2 0 4 4 4 2 1 1 8 1 1 16 1 3 16	5 0 2 0 1 1 0 0 0 0 1 1 1 1 1 0 0 0 0 1 1 1 1 0	1 0 0 0 0 0 0 0 0 0 0 0 0 0 0 0 0 0 0 0	0 0 0 0 0 0 0 0 0 0 0 0 0 0 0 0 0 0 0	Kentucky Florida Kentucky Missouri Auburn South Carolina Middle Tennessee  2021-22 Opp. Southern Illinois South Florida Kansas Oklahoma St. Tennessee Tech Georgia State Stanford ETSU Chattanooga Alabama Texas A&M Vanderbilt Kentucky Florida UConn Missouri Vanderbilt S. Carolina Mississippi State Alabama Buffalo  KAROLINE S 2021-22 Opp. Southern Illinois South Florida Kansas	0 1 0 0 0 0 0 0 0 0 0 0 0 0 0 0 0 0 0 0	1 0 0 0 0 0 1 1 0 0 0 0 0 1 0 0 0 0 0 0	0 0 0 0 0 0 0 0 0 0 0 0 0 0 0 0 0 0 0	0 0 0 0 0 0 0 0 0 0 0 0 0 0 0 0 0 0 0	0 0 0 0 0 0 0 0 0 0 0 0 0 0 0 0 0 0 0
Obio State UMass Indiana Rutgers UCLA Gonzaga Colorado EKU Chattanooga Wright State UCF Stanford Wofford Florida Florida Ole Miss Vanderbilt Arkansas Kentucky  JUSTINE PISS 2022-23 Opp. UMass Rutgers UCLA Colorado EKU Virginia Tech Chattanooga Wright State UCF Stanford Florida Stanford Florida Florida Stanford Florida Florida Stanford Florida	Pts. Reb. Ast 0 0 0 0 0 0 1 1 3 2 1 0 0 0 0 0 0 0 0 0 4 2 3 3 2 3 3 3 2 3 3 3 2 3 1 0 0 0 0 0 0 0 1 0 0 0 0 0 0 0 1 0 0 0 0 0 0 1 0 0 0 0 0 0 1 0 0 0 0 0 0 1 0 0 0 0 0 0 1 0 0 0 1 0 0 0 0 0 0 1 0 0 0 1 0 0 0 1 0 0 0 1 0 0 0 1 0 0 0 1 0 0 0 0 1 0 0 0 0 1 0 0 0 0	s. Blk Stl. 0 0 0 0 1 0 0 0 0 1 0 0 1 0 0 1 0 0 1 0 0 1 0	*Alabama Arkansas Texas A&M Ole Miss Vanderbilt Kentucky Georgia Auburn Arkansas Florida UConn Missouri Vanderbilt Alabama S. Carolina Mississippi State LSU Alabama Kentucky Buffalo Belmont Louisville  2022-23 Opp. Ohio State UMass Indiana Rutgers UCLA Gonzaga Colorado EKU *Virginia Tech *Chattanooga *Wright State	7 7 3 3 3 2 2 3 2 4 4 4 4 4 2 1 8 1 1 1 8 3 3	5 0 2 0 1 1 0 0 0 0 1 1 1 1 0 0 0 0 0 0 0	1 0 0 0 0 0 0 0 0 0 0 0 0 0 0 0 0 0 0 0	0 0 0 0 0 0 0 0 0 0 0 0 0 0 0 0 0 0 0	Kentucky Florida Kentucky Missouri Auburn South Carolina Middle Tennessee  2021-22 Opp. Southern Illinois South Florida Kansas Oklahoma St. Tennessee Tech Georgia State Stanford ETSU Chattanooga Alabama Texas A&M Vanderbilt Kentucky Florida UConn Missouri Vanderbilt S. Carolina Mississippi State Alabama Buffalo  KAROLINE S 2021-22 Opp. Southern Illinois South Florida Kansas Oklahoma St.	0 1 0 0 0 0 0 0 0 0 0 0 0 0 0 0 0 0 0 0	1 0 0 0 0 0 1 1 0 0 0 0 0 1 0 0 0 0 0 0	0 0 0 0 0 0 0 0 0 0 0 0 0 0 0 0 0 0 0	0 0 0 0 0 0 0 0 0 0 0 0 0 0 0 0 0 0 0	0 0 0 0 0 0 0 0 0 0 0 0 0 0 0 0 0 0 0
Obio State UMass Indiana Rutgers UCLA Gonzaga Colorado EKU Chattanooga Wright State UCF Stanford Wofford Florida Florida Ole Miss Vanderbilt Arkansas Kentucky  JUSTINE PISS 2022-23 Opp. UMass Rutgers UCLA Colorado EKU Virginia Tech Chattanooga Wright State UCF Stanford Alabama	Pts. Reb. Ast 0 0 0 0 0 1 1 3 2 1 0 0 0 0 0 0 0 0 4 2 3 2 3 3 3 2 3 3 2 3 3 2 1 0 1 0	S. Blk Stl. 0 0 0 0 0 0 0 0 0 0 0 0 0 0 0 0 0 0 0	*Alabama Arkansas Texas A&M Ole Miss Vanderbilt Kentucky Georgia Auburn Arkansas Florida UConn Missouri Vanderbilt Alabama S. Carolina Mississippi State LSU Alabama Kentucky Buffalo Belmont Louisville  2022-23 Opp. Ohio State UMass Indiana Rutgers UCLA Gonzaga Colorado EKU *Virginia Tech *Chattanooga *Wright State *UCF *Stanford	7 7 3 3 3 2 7 1 1 5 2 2 4 0 5 2 4 0 6 6 6 10 10 8 8 5 5 6 3 4 4 3 3 4 4 3 3 4 4 3 3 4 4 3 3 4 4 3 3 7 12 4 4 12 2 0 0 9 4 4 6 4 4 2 1 1 16 3 3 8 1 1 16 8 3 3 3 1 1 1 16 8 3 3 3 1 1 1 16 8 3 3 3 1 1 1 16 8 3 3 3 1 1 1 16 8 3 3 3 1 1 1 16 8 3 3 3 3 1 1 1 16 8 3 3 3 3 1 1 1 1 16 8 3 3 3 3 3 3 3 3 3 3 3 3 3 3 3 3 3 3	5 0 2 0 1 1 0 0 0 0 1 1 1 1 1 0 0 0 0 1 1 1 1 0	1 0 0 0 0 0 0 0 0 0 0 0 0 0 0 0 0 0 0 0	0 0 0 0 1 1 0 0 0 0 0 0 0 0 0 0 0 0 0 0	Kentucky Florida Kentucky Missouri Auburn South Carolina Middle Tennessee  2021-22 Opp. Southern Illinois South Florida Kansas Oklahoma St. Tennessee Tech Georgia State Stanford ETSU Chattanooga Alabama Texas A&M Vanderbilt Kentucky Florida UConn Missouri Vanderbilt S. Carolina Mississippi State Alabama Buffalo  KAROLINE S 2021-22 Opp. Southern Illinois South Florida Kansas Oklahoma St. Tennessee Tech	0 1 0 0 0 0 0 0 0 0 0 0 0 0 0 0 0 0 0 0	1 0 0 0 0 0 1 1 0 0 0 0 0 1 0 0 0 0 0 0	0 0 0 0 0 0 0 0 0 0 0 0 0 0 0 0 0 0 0	0 0 0 0 0 0 0 0 0 0 0 0 0 0 0 0 0 0 0	0 0 0 0 0 0 0 0 0 0 0 0 0 0 0 0 0 0 0
Obio State UMass Indiana Rutgers UCLA Gonzaga Colorado EKU Chattanooga Wright State UCF Stanford Wofford Florida Florida Ole Miss Vanderbilt Arkansas Kentucky  JUSTINE PISS 2022-23 Opp. UMass Rutgers UCLA Colorado EKU Virginia Tech Chattanooga Wright State UCF Stanford Florida Stanford Florida Florida Stanford Florida Florida Stanford Florida	Pts. Reb. Ast 0 0 0 0 0 1 1 3 2 1 0 0 0 0 0 0 0 0 4 2 3 2 3 3 3 2 3 3 2 3 3 2 1 0 1 0	s. Blk Stl. 0 0 0 0 1 0 0 0 0 1 0 0 1 0 0 1 0 0 1 0 0 1 0	*Alabama Arkansas Texas A&M Ole Miss Vanderbilt Kentucky Georgia Auburn Arkansas Florida UConn Missouri Vanderbilt Alabama S. Carolina Mississippi State LSU Alabama Kentucky Buffalo Belmont Louisville  2022-23 Opp. Ohio State UMass Indiana Rutgers UCLA Gonzaga Colorado EKU *Virginia Tech *Chattanooga *Wright State	7 7 3 3 3 2 2 3 2 4 4 4 4 4 2 1 8 1 1 1 8 3 3	5 0 2 0 1 1 0 0 0 2 1 1 0 0 0 0 0 0 0 2 1 1 4 2 2 2 0 0	1 0 0 0 0 0 0 0 0 0 0 0 0 0 0 0 0 0 0 0	0 0 0 0 0 0 0 0 0 0 0 0 0 0 0 0 0 0 0	Kentucky Florida Kentucky Missouri Auburn South Carolina Middle Tennessee  2021-22 Opp. Southern Illinois South Florida Kansas Oklahoma St. Tennessee Tech Georgia State Stanford ETSU Chattanooga Alabama Texas A&M Vanderbilt Kentucky Florida UConn Missouri Vanderbilt S. Carolina Mississippi State Alabama Buffalo  KAROLINE S 2021-22 Opp. Southern Illinois South Florida Kansas Oklahoma St.	0 1 0 0 0 0 0 0 0 0 0 0 0 0 0 0 0 0 0 0	1 0 0 0 0 0 1 1 0 0 0 0 0 0 0 PLIN Reb. 1 0 0 2 2 5	0 0 0 0 0 0 0 0 0 0 0 0 0 0 0 0 0 0 0	0 0 0 0 0 0 0 0 0 0 0 0 0 0 0 0 0 0 0	0 0 0 0 0 0 0 0 0 0 0 0 0 0 0 0 0 0 0
Obio State UMass Indiana Rutgers UCLA Gonzaga Colorado EKU Chattanooga Wright State UCF Stanford Wofford Florida Florida Florida Ole Miss Vanderbilt Arkansas Kentucky JUSTINE PIS: 2022-23 Opp. UMass Rutgers UCLA Colorado EKU Virginia Tech Chattanooga Wright State UCF Stanford Stanford Florida Alabama Vanderbilt	Pts. Reb. Ast 0 0 0 0 0 1 1 3 2 1 0 0 0 0 0 0 0 0 4 2 3 2 3 3 2 3 3 2 3 3 2 3 3 2 1 0 1 0 0 0 0 0 0 1 0 0 0 0 0 0 1 0 0 0 0 0 0 1 0 0 0 0 0 0 1 0 0 0 0 0 0 1 0 0 0 0 0 0 1 0 0 0 1 0 0 0 1 0 0 0 1 0 0 0 1 0 0 0 1 0 0 0 1 0 0 0 1 0 0 0 1 0 0 0 1 0 0 0 1 0 0 0 0 0 0	S. Blk Stl. 0 0 0 0 0 0 0 0 0 0 0 0 0 0 0 0 0 0 0	*Alabama Arkansas Texas A&M Ole Miss Vanderbilt Kentucky Georgia Auburn Arkansas Florida UConn Missouri Vanderbilt Alabama S. Carolina Mississippi State LSU Alabama Kentucky Buffalo Belmont Louisville  2022-23 Opp. Ohio State UMass Indiana Rutgers UCLA Gonzaga Colorado EKU *Virginia Tech *Chattanooga *Wright State *UCF *Stanford	7	5 0 2 0 1 1 0 0 0 0 1 1 1 1 1 1 0 0 0 0 0	1 0 0 0 0 0 0 0 0 0 0 0 0 0 0 0 0 0 0 0	0 0 0 0 1 1 0 0 0 0 0 0 0 0 0 0 0 0 0 0	Kentucky Florida Kentucky Missouri Auburn South Carolina Middle Tennessee  2021-22 Opp. Southern Illinois South Florida Kansas Oklahoma St. Tennessee Tech Georgia State Stanford ETSU Chattanooga Alabama Texas A&M Vanderbilt Kentucky Florida UConn Missouri Vanderbilt S. Carolina Mississippi State Alabama Buffalo  KAROLINE S 2021-22 Opp. Southern Illinois South Florida Kansas Oklahoma St. Tennessee Tech Georgia State	0 1 0 0 0 0 0 0 0 0 0 0 0 0 0 0 0 0 0 0	1 0 0 0 0 0 1 0 0 0 0 0 0 0 0 PLIN Reb. 1 0 0 2 5 7 5 9	0 0 0 0 0 0 0 0 0 0 0 0 0 0 0 0 0 0 0	0 0 0 0 0 0 0 0 0 0 0 0 0 0 0 0 0 0 0	0 0 0 0 0 0 0 0 0 0 0 0 0 0 0 0 0 0 0
Obio State UMass Indiana Rutgers UCLA Gonzaga Colorado EKU Chattanooga Wright State UCF Stanford Wofford Florida Florida Ole Miss Vanderbilt Arkansas Kentucky  JUSTINE PISS 2022-23 Opp. UMass Rutgers UCLA Colorado EKU Virginia Tech Chattanooga Wright State UCF Stanford Stanford Florida Alabama Vanderbilt Texas A&M	Pts. Reb. Ast 0 0 0 0 0 1 1 1 3 2 1 0 0 0 0 0 0 0 0 0 4 2 3 3 2 3 3 3 2 3 3 2 2 1 0 0 0 0 0 0 0 0 0 0 0 1 0 0 0 0 0 0 0	s. Blk Stl. 0 0 0 0 1 0 0 0 0 1 0 0 1 0 0 1 0 0 1 0	*Alabama Arkansas Texas A&M Ole Miss Vanderbilt Kentucky Georgia Auburn Arkansas Florida UConn Missouri Vanderbilt Alabama S. Carolina Mississippi State LSU Alabama Kentucky Buffalo Belmont Louisville  2022-23 Opp. Ohio State UMass Indiana Rutgers UCLA Gonzaga Colorado EKU *Virginia Tech "Chattanooga "Wright State "UCF "Stanford "Horida	7	5 0 2 0 1 1 0 0 0 0 1 1 1 1 0 0 0 0 0 0 0	1 0 0 0 0 0 0 0 0 0 0 0 0 0 0 0 0 0 0 0	0 0 0 0 1 1 0 0 0 0 0 1 1 1 0 0 0 0 0 0	Kentucky Florida Kentucky Missouri Auburn South Carolina Middle Tennessee  2021-22 Opp. Southern Illinois South Florida Kansas Oklahoma St. Tennessee Tech Georgia State Stanford ETSU Chattanooga Alabama Texas A&M Vanderbilt Kentucky Florida UConn Missouri Vanderbilt S. Carolina Mississippi State Alabama Buffalo  KAROLINE S 2021-22 Opp. Southern Illinois South Florida Kansas Oklahoma St. Tennessee Tech Georgia State ETSU	0 1 0 0 0 0 0 0 0 0 0 0 0 0 0 0 0 0 0 0	1 0 0 0 0 0 1 0 1 0 0 0 1 0 0 1 0 0 0 1 0 0 0 0 1 0	0 0 0 0 0 0 0 0 0 0 0 0 0 0 0 0 0 0 0	0 0 0 0 0 0 0 0 0 0 0 0 0 0 0 0 0 0 0	0 0 0 0 0 0 0 0 0 0 0 0 0 0 0 0 0 0 0

# LADY VOL CAREER GAME-BY-GAME STATS

Texas A&M Vanderbilt Kentucky Georgia Florida UConn Missouri Vanderbilt S. Carolina Mississippi State LSU Alabama Kentucky Buffalo Belmont Louisville	0 0 0 0 0 4 0 0 0 3 0 2 7 2 0 7	2 0 0 2 2 1 0 0 1 0 3 0 2 2 2 0 6	0 1 0 0 0 0 0 0 0 0 0	0 0 0 0 0 0 0 0 0 0 0 0 1 1	0 0 0 0 0 0 0 0 0 0 0 0 0 0
2022-23 Opp.	Pts.	Reb.	Asts.	Blk	Stl

2022-23 Opp.	Pts.	Reb.	Asts.	Blk	Stl.
Rutgers	6	3	0	1	0
UCLA	0	1	0	0	0
Colorado	0	1	0	3	1
EKU	10	2	0	0	0
Virginia Tech	0	6	0	0	0
*Chattanooga	7	3	1	1	1
*Chattanooga *Wright State	6	5	1	1	2
*UCF	6	2	1	1	1
*Stanford	6		0	0	0
*Wofford	5	4	6	1	0
*Florida	3 6	5	2	0	1
*Alabama	6	8	1	3	1
*Mississippi State	2	1	1	0	0
*Vanderbilt	13	6	0	0	0
*Texas A&M	6	5	1	0	0
*Georgia	3	1	0	0	0
*Florida	3	3 3	0	0	1
*Missouri	3 8	3	0	0	0
*UConn	2 0 3	0	1	0	0
*LSU *Ole Miss	0	0	0	0	0
*Ole Miss	3	0	2	0	0
*Vanderbilt	6	7	0	0	0
*Arkansas	4	4	1	0	0
*Auburn	4	1	0	0	0
*South Carolina	11	3	0	0	0
*Kentucky	12	6	1	1	0

MARTA SUÁ					
2020-21 Opp.	Pts.	Reb.	Asts.	Blk	Stl.
*W. Kentucky	11	6	4	0	1
*ETSU	2	8	1	0	1
*West Virginia	8	6	1	0	0
*Furman	7	8	3	0	0
*Indiana	5	7	0	0	0
*UNCG	9	7	1	1	0
*Lipscomb	8	6	0	0	0
*Arkansas	2	7	3	0	2
*LSU	2	1	1	0	1
*Georgia	8	6	1	0	1
*Alabama	5	1	2	0	0
*UConn	10	6	0	0	1
*Kentucky	6	4	0	0	0
*Ole Miss	0	0	0	0	0
Kentucky	0	0	0	0	0
Texas A&M	6	0	0	0	1
South Carolina	0	1	0	0	0
Georgia	0	0	0	0	0
Missouri	0	0	0	0	0
Auburn	0	1	0	0	0
Ole Miss	0	3	1	0	0
South Carolina	2	2	0	0	0

2022-23 Opp.	Pts.	Reb.	Asts.	Blk	Stl.
Ohio State	0	1	0	0	0
UMass	2	1	0	0	0
Indiana	0	1	0	0	0
Rutgers	10	7	2	0	1
UCLA	7	4	1	0	0
Gonzaga	2	3	0	0	1
Colorado	5	0	0	0	0
EKU	8	3	0	0	1
Virginia Tech	6	9	0	0	0
Chattanooga	7	3	2	0	0
Wright State	6	5	1	1	0
UCF	7	2	0	0	0
Stanford	7	0	0	0	0
Wofford	2	2	0	0	0

# JORDAN WALKER 2020-21 Onn. Pts. Reb. Asts. Blk Stl.

2020-21 Opp.	Pts.	кер.	ASTS.	RIK	Sti
*W. Kentucky	13	2	4	0	1
*ETSU	0	3	3	0	1
*West Virginia	4	4	2	0	2
*Furman	14	3	2	0	2
Indiana	5	2	0	0	1
UNCG	5	4	1	0	1
Lipscomb	6	6	4	0	2
Arkansas	7	5	3	0	0
LSU	5	2	2	0	0

Georgia	2	1	0	0	0
Alabama	3	3	4	0	0
UConn	4	4	5	0	3
Kentucky	2	4	3	0	2
Ole Miss	4	5	2	1	0
Florida	9	0	3	0	1
*Kentucky	2	9	0	1	2
Texas A&M	1	2	3	1	0
*South Carolina	6	4	3	0	0
*Georgia	4	7	0	0	1
*Missouri	5	10	1	0	0
*Auburn	3	5	4	0	0
*Ole Miss	5	2	1	0	0
*South Carolina	11	5	0	1	1
*Middle Tennessee	9	14	5	0	1
*Michigan	5	7	2	0	1

2021-22 Opp.	Pts.	Reb.	Asts.	Blk	Stl
*Southern Illinois	14	5	3	1	1
*UCF	3	0	0	0	1
*South Florida	0	4	0	1	1
*Texas	13	5	5	0	0
*South Florida *Texas *Kansas	10 4	5	3	0	0
*Oklahoma St.	4	3	2	0	1
*Tennessee Tech	0	5 3 7 2 5	5 3 2 5 5 2 3 3 8	0 0 0	1
*Virginia Tech	17	7	5	0	1
*Georgia State	4	2	2	0	1
*Stanford	8	5	3	0	0
*ETSU	2	4	3	1	2
*Chattanooga	3	0	8	0	3
*Alabama	16	6	6	1	1 0 2 3 0 1 2 1 0 0 2 1 1
*Arkansas	13	7	3	0	1
*Arkansas *Texas A&M	9	3	5	0	2
*Ole Miss	0	1	3 5 4 0	0 0 0 0	1
*Vanderbilt	8	4	0	0	0
*Kentucky	10	6	2	0	0
*Georgia	5 17	3	3	0	2
*Auburn	17	1	0	0	1
*Arkansas	8	8	6	0	1
*Florida	8	2	1	1	1
*UConn	0	2 5 5 4	1	0	2
*Missouri	9	5	3	0	2
*Vanderbilt	8	4	1	0 0 0 0	2 1 2 4 0 1
*Alabama	7	5 2 8	1	0	2
*S. Carolina	11	2	1	0	4
*S. Carolina *Mississippi State	9	8	7	0	0
*LSU	7	5 6	3 3	0	1
*Alabama	2	6	3	0	0
*Kentucky	6	2	10	0	1
*Buffalo	13	2 7 7	4 8	U	1 1 1
*Belmont	6		8	1	1
Louisville	10	1	4	0	2

2022-23 Opp.	Pts.	Reb.	Asts.	Blk	Stl.
*Ohio State	6	2	2	0	1
*UMass	4	1	4	0	2
*Indiana	1	5	4	1	
Rutgers	5	2	2	0	1
UCLA	5 4	2	1	0	3
Gonzaga	4	2	2	0	0
Colorado	6	2 2 2 3 2 2	1 2 2 5 0	0	1
EKU	5 0	2	5	0	2
Virginia Tech		2		1	1
Chattanooga	5	4	1	0	2
*Wright State	2 5 2 5	3	2	0	0
*UCF	5	4	4	0	0
*Stanford	2	2	1	0	0
*Wofford	5	3	4	0	2
*Florida	4	2 7	1	0	
*Alabama	15		6	0	1
*Mississippi State	4	5 2	2	0	1
*Vanderbilt	5		1	0	1
*Texas A&M	0	6	8	0	1
*Georgia	8	4	8	0	3
*Florida	4	5	3	0	1
*Missouri	3	2	1	0	2
*UConn	3	3	5	0	2 2 3
*LSU	19	5	3	0	3
*Ole Miss	6	8	4	0	4
*Mississippi State	8	4	2 8	0	0
*Vanderbilt	6	6		1	0
*Arkansas	10	6	4	0	1
*Auburn	2	2 2 5	4	0	1
*South Carolina	10	2	3 5	0	0
*Kentucky	10	5	5	0	2

# KAIYA WYNN 2021-22 Opp. Pts. Reb. Asts. Blk Stl.

ZOZI ZZ OPP.	r to.	ILCD.	AJUJ.	DIK	Ju.
Southern Illinois	s 1	1	0	0	0
UCF	0	1	0	0	1
South Florida	4	4	0	0	0
Kansas	0	0	0	0	0
Oklahoma St.	8	4	0	1	0
Tennessee Tech	6	1	0	0	1
Virginia Tech	0	0	0	0	0
Stanford	0	0	0	0	0
ETSU	12	10	5	0	2
Chattanooga	5	3	3	0	1

Alabama         3           Arkansas         0           Texas A&M         3           Ole Miss         0           Vanderbilt         0           Kentucky         2           Georgia         0           Florida         0           UConn         0           Missouri         2           Vanderbilt         0           Alabama         2           S. Carolina         4           Mississippi State         4           LSU         2           Alabama         4           Kentucky         3           Buffalo         0           Belmont         3           Louisville         2	1 3 0 0 1 0 0 0 1 0 0 2 1 0 2 4 0 2 6 6 3 5	1 0 1 0 0 0 0 0 0 0 0 0 0 0 0 0 0 0 0 0	000000000000000000000000000000000000000	0 0 0 0 0 0 0 0 0 0 0 0 0 0 0 0 0 0 0
---	---	--	---	---

2022-23 Opp.	Pts.	Reb.	Asts.	Blk	Stl.
UMass	0	0	0	0	1
Indiana	0	1	0	0	0
Rutgers	4	1	1	0	2
UCLA	2	0	0	0	0
Gonzaga	0	0	0	0	0
Colorado	0	1	0	0	1
EKU	2	3	0	0	1
Virginia Tech	0	0	0	0	1
Chattanooga	5	3	0	0	0
Wright State	4	3	0	0	0
UCF	4	4	1	0	1
Stanford	0	0	0	0	0
Wofford	9	2	0	0	0
Florida	0	0	0	0	0
Alabama	0	0	0	0	0
Vanderbilt	4	3	0	0	0
Florida	0	0	1	0	0
Missouri	0	0	0	0	0
UConn	0	0	0	0	0
LSU	0	0	0	0	0
Ole Miss	0	1	0	0	0
Mississippi State	0	1	0	0	0
Vanderbilt	1	2	0	0	0
Arkansas	0	1	1	0	0
Auburn	0	0	0	0	0
South Carolina	0	0	0	0	0
Kentucky	1	0	0	0	0

<sup>\*</sup> Denotes games started



# 2022-23 Tennessee Women's Basketball Combined Team Statistics All games

Page 1/1 as of Feb 26, 2023

 Game Records

 Record
 Overall
 Home
 Away
 Neutral

 ALL GAMES
 21-10
 14-4
 6-4
 1-2

 CONFERENCE
 13-3
 7-1
 6-2
 0-0

 NON-CONFERENCE
 8-7
 7-3
 0-2
 1-2

Score by Periods						
Team	1st	2nd	3rd	4th	ОТ	тот
Tennessee	585	570	661	554	22	2392
Opponents	485	434	554	562	23	2058

#### **Team Box Score**

·cu	III BUX SCUIE																					
NI-	Player				Tota	I	3-Poir	nt	F-Thr	ow		Reb	ounds									
NO.	Player	GP-GS	MIN	AVG	FG-FGA	FG%	3FG-3FGA	3FG%	FT-FTA	FT%	OFF	DEF	TOT	AVG	PF	DQ	Α	то	BLK	STL	PTS	AVG
2	JACKSON, Rickea	29-18	791:41	27.3	213-383	.556	11-41	.268	112-145	.772	68	107	175	6.0	56	1	39	71	11	24	549	18.9
25	HORSTON, Jordan	29-27	763:50	26.3	176-405	.435	18-63	.286	70-95	.737	57	144	201	6.9	53	1	96	79	30	44	440	15.2
20	KEY, Tamari	9-9	170:20	18.9	28-42	.667	0-0	.000	20-31	.645	17	21	38	4.2	19	1	4	13	18	5	76	8.4
21	DARBY, Tess	31-29	730:19	23.6	79-185	.427	60-145	.414	15-18	.833	17	76	93	3.0	38	0	27	19	0	24	233	7.5
53	HOLLINGSHEAD, Jillian	30-0	491:37	16.4	73-143	.510	1-6	.167	32-55	.582	60	75	135	4.5	52	0	15	44	15	11	179	6.0
4	WALKER, Jordan	31-24	758:04	24.5	56-152	.368	14-51	.275	42-65	.646	30	81	111	3.6	69	2	102	59	3	38	168	5.4
11	STRIPLIN, Karoline	27-22	369:18	13.7	59-112	.527	9-21	.429	7-14	.500	31	53	84	3.1	55	1	22	25	12	9	134	5.0
14	FRANKLIN, Jasmine	29-0	392:43	13.5	47-96	.490	0-1	.000	49-72	.681	51	63	114	3.9	61	1	21	21	8	13	143	4.9
33	SUÁREZ, Marta	14-0	174:59	12.5	21-56	.375	3-16	.188	24-31	.774	21	21	42	3.0	20	0	6	22	1	3	69	4.9
1	PUCKETT, Sara	31-15	489:34	15.8	55-143	.385	23-71	.324	18-20	.900	24	60	84	2.7	45	0	28	25	4	15	151	4.9
15	POWELL, Jasmine	31-11	623:53	20.1	47-142	.331	15-63	.238	37-53	.698	17	70	87	2.8	42	0	103	46	1	19	146	4.7
13	PISSOTT, Justine	25-0	171:58	6.9	18-51	.353	12-41	.293	2-2	1.000	5	19	24	1.0	18	0	9	12	4	1	50	2.0
5	WYNN, Kaiya	27-0	136:07	5.0	12-45	.267	1-7	.143	11-23	.478	16	10	26	1.0	7	0	4	12	0	7	36	1.3
0	MILES, Brooklynn	20-0	151:28	7.6	5-13	.385	1-6	.167	4-10	.400	1	21	22	1.1	9	0	16	16	0	6	15	0.8
12	DARBY, Edie	8-0	33:53	4.2	1-8	.125	0-5	.000	1-2	.500	1	3	4	0.5	7	0	2	1	0	1	3	0.4
Tea	ım										52	48	100					11				
Tot	tal	31	6250		890-1976	.450	168-537	.313	444-636	.698	468	872	1340	43.2	551	7	494	476	107	220	2392	77.2
Op	ponents	31	6250		746-1924	.388	188-597	.315	378-522	.724	336	684	1020	32.9	611	15	386	453	94	233	2058	66.4

#### **Team Statistics**

	UT	OPP
Scoring	2392	2058
Points per game	77.2	66.4
Scoring margin	+10.8	-
Field goals-att	890-1976	746-1924
Field goal pct	.450	.388
3 point fg-att	168-537	188-597
3-point FG pct	.313	.315
3-pt FG made per game	5.4	6.1
Free throws-att	444-636	378-522
Free throw pct	.698	.724
F-Throws made per game	14.3	12.2
Rebounds	1340	1020
Rebounds per game	43.2	32.9
Rebounding margin	+10.3	-
Assists	494	386
Assists per game	15.9	12.5
Turnovers	476	453
Turnovers per game	15.4	14.6
Turnover margin	-0.7	-
Assist/turnover ratio	1.0	0.9
Steals	220	233
Steals per game	7.1	7.5
Blocks	107	94
Blocks per game	3.5	3.0
Winning streak	1	
Home win streak	0	-
Attendance	150646	56684
Home games-Avg/Game	18-8369	10-5668
Neutral site-Avg/Game	-	3-192

#### **Team Results**

Date	Opponent		Score	Att.
11/08/2022	at Ohio St.	L	75-87	6402
11/10/2022	Massachusetts	W	74-65	7571
11/14/2022	Indiana	L	67-79	7768
11/19/2022	vs Rutgers	W	94-54	212
11/20/2022	vs UCLA	L	63-80	247
11/21/2022	vs Gonzaga	L	72-73	118
11/25/2022	Colorado	W	69-51	7509
11/27/2022	Eastern Ky.	W	105-71	7014
12/04/2022	Virginia Tech	L	56-59	8507
12/06/2022	Chattanooga	W	69-39	6871
12/11/2022	Wright St.	W	96-57	7261
12/14/2022	UCF	W	99-64	7188
12/18/2022	at Stanford	L	70-77	4480
12/27/2022	Wofford	W	92-53	7909
12/29/2022	at Florida	W	77-67	2656
01/01/2023	Alabama	W	89-76	8214
01/05/2023	Mississippi St.	W	80-69	7428
01/08/2023	at Vanderbilt	W	84-71	4830
01/12/2023	at Texas A&M	W	62-50	3222
01/15/2023	Georgia	W	68-55	9772
01/19/2023	Florida	W	74-56	7552
01/22/2023	at Missouri	W	68-65	5030
01/26/2023	UConn	L	67-84	13804
01/30/2023	at LSU	L	68-76	15157
02/02/2023	Ole Miss	W	65-51	7718
02/06/2023	at Mississippi St.	Lot2	90-91	5512
02/12/2023	Vanderbilt	W	86-59	9224
02/16/2023	at Arkansas	W	87-67	3243
02/19/2023	Auburn	W	83-76	9039
02/23/2023	South Carolina	L	60-73	10297
02/26/2023	at Kentucky	W	83-63	6152



# 2022-23 Tennessee Women's Basketball Combined Team Statistics In Conference games

Page 1/1 as of Feb 26, 2023

 Game Records

 Record
 Overall
 Home
 Away
 Neutral

 ALL GAMES
 13-3
 7-1
 6-2
 0-0

 CONFERENCE
 13-3
 7-1
 6-2
 0-0

 NON-CONFERENCE
 0-0
 0-0
 0-0
 0-0

Score by Periods						
Team	1st	2nd	3rd	4th	ОТ	тот
Tennessee	294	271	338	299	22	1224
Opponents	221	230	294	297	23	1065

Tea	m Box Score																					
N.a	Player				Tota	l	3-Poi	nt	F-Thre	ow		Rebo	ounds	i								
NO.	Player	GP-GS	MIN	AVG	FG-FGA	FG%	3FG-3FGA	3FG%	FT-FTA	FT%	OFF	DEF	TOT	AVG	PF	DQ	Α	то	BLK	STL	PTS	AVG
2	JACKSON, Rickea	16-9	482:31	30.2	135-235	.574	6-24	.250	67-88	.761	42	61	103	6.4	28	0	22	36	9	12	343	21.4
25	HORSTON, Jordan	15-14	420:58	28.1	85-206	.413	3-25	.120	35-49	.714	32	81	113	7.5	34	1	56	48	18	23	208	13.9
21	DARBY, Tess	16-16	444:47	27.8	50-119	.420	36-90	.400	11-14	.786	8	46	54	3.4	18	0	14	12	0	17	147	9.2
4	WALKER, Jordan	16-16	464:54	29.1	35-92	.380	12-38	.316	28-36	.778	19	52	71	4.4	37	1	63	35	1	21	110	6.9
53	HOLLINGSHEAD, Jillian	16-0	297:43	18.6	42-90	.467	1-3	.333	23-37	.622	38	45	83	5.2	27	0	11	24	6	6	108	6.8
11	STRIPLIN, Karoline	16-16	243:57	15.2	38-76	.500	7-17	.412	3-10	.300	18	37	55	3.4	35	1	10	16	4	3	86	5.4
14	FRANKLIN, Jasmine	16-0	213:31	13.3	22-46	.478	0-1	.000	29-42	.690	20	35	55	3.4	33	0	12	15	5	6	73	4.6
1	PUCKETT, Sara	16-8	267:15	16.7	28-75	.373	9-31	.290	6-7	.857	12	31	43	2.7	22	0	14	17	0	6	71	4.4
15	POWELL, Jasmine	16-1	283:47	17.7	18-56	.321	4-26	.154	17-24	.708	7	32	39	2.4	29	0	51	25	1	8	57	3.6
13	PISSOTT, Justine	13-0	65:33	5.0	6-21	.286	3-15	.200	0-0	.000	3	7	10	0.8	5	0	2	4	1	1	15	1.2
5	WYNN, Kaiya	13-0	39:51	3.1	1-3	.333	0-0	.000	4-12	.333	6	2	8	0.6	2	0	2	5	0	0	6	0.5
0	MILES, Brooklynn	6-0	22:22	3.7	0-0	.000	0-0	.000	0-0	.000	0	2	2	0.3	3	0	0	5	0	0	0	0.0
12	DARBY, Edie	2-0	02:35	1.3	0-0	.000	0-0	.000	0-0	.000	1	0	1	0.5	0	0	0	0	0	0	0	0.0
Tea	am										33	23	56					6				
Tot	tal	16	3250		460-1019	.451	81-270	.300	223-319	.699	239	454	693	43.3	273	3	257	248	45	103	1224	76.5
Op	ponents	16	3250		393-999	.393	81-264	.307	198-269	.736	169	355	524	32.8	317	7	185	211	53	123	1065	66.6

#### **Team Statistics**

	UT	OPI
Scoring	1224	1065
Points per game	76.5	66.6
Scoring margin	+9.9	-
Field goals-att	460-1019	393-999
Field goal pct	.451	.393
3 point fg-att	81-270	81-264
3-point FG pct	.300	.307
3-pt FG made per game	5.1	5.1
Free throws-att	223-319	198-269
Free throw pct	.699	.736
F-Throws made per game	13.9	12.4
Rebounds	693	524
Rebounds per game	43.3	32.8
Rebounding margin	+10.6	
Assists	257	185
Assists per game	16.1	11.6
Turnovers	248	211
Turnovers per game	15.5	13.2
Turnover margin	-2.3	
Assist/turnover ratio	1.0	0.9
Steals	103	123
Steals per game	6.4	7.7
Blocks	45	53
Blocks per game	2.8	3.3
Winning streak	1	
Home win streak	0	-
Attendance	69244	45802
Home games-Avg/Game	8-8656	8-5725
Neutral site-Avg/Game	-	0-0

### **Team Results**

Date	Opponent		Score	Att.
12/29/2022	at Florida	W	77-67	2656
01/01/2023	Alabama	w	89-76	8214
01/05/2023	Mississippi St.	w	80-69	7428
01/08/2023	at Vanderbilt	w	84-71	4830
01/12/2023	at Texas A&M	w	62-50	3222
01/15/2023	Georgia	w	68-55	9772
01/19/2023	Florida	w	74-56	7552
01/22/2023	at Missouri	w	68-65	5030
01/30/2023	at LSU	L	68-76	15157
02/02/2023	Ole Miss	w	65-51	7718
02/06/2023	at Mississippi St.	Lot2	90-91	5512
02/12/2023	Vanderbilt	w	86-59	9224
02/16/2023	at Arkansas	w	87-67	3243
02/19/2023	Auburn	w	83-76	9039
02/23/2023	South Carolina	L	60-73	10297
02/26/2023	at Kentucky	w	83-63	6152



# 2022-23 Tennessee Women's Basketball Season/Career Statistics All games

Page 1/1 as of Feb 26, 2023

Summary

				Seaso	n Stati	stics	;							Caree	r Statis	stics				
Player	GP-GS	MIN/G	FG%	3FG%	FT%	R/G	A/G	STL	BLK	PTS/G	GP-GS	MIN/G	FG%	3FG%	FT%	R/G	A/G	STL	BLK	PTS/G
DARBY, Edie	8-0	4.2	.125	.000	.500	0.5	0.3	1	0	0.4	8-0	4.2	.125	.000	.500	0.5	0.3	1	0	0.4
DARBY, Tess	31-29	23.6	.427	.414	.833	3.0	0.9	24	0	7.5	74-59	20.9	.394	.395	.893	2.4	0.9	44	3	5.8
FRANKLIN, Jasmine	29-0	13.5	.490	.000	.681	3.9	0.7	13	8	4.9	131-99	21.9	.527	.333	.680	7.8	1.0	193	138	9.7
HOLLINGSHEAD, Jillian	30-0	16.4	.510	.167	.582	4.5	0.5	11	15	6.0	50-0	14.9	.502	.182	.617	3.7	0.4	17	25	5.6
HORSTON, Jordan	29-27	26.3	.435	.286	.737	6.9	3.3	44	30	15.2	108-85	27.2	.394	.287	.689	6.3	4.0	152	101	12.4
JACKSON, Rickea	29-18	27.3	.556	.268	.772	6.0	1.3	24	11	18.9	96-76	30.3	.475	.291	.719	5.5	1.4	76	61	17.0
KEY, Tamari	9-9	18.9	.667	.000	.645	4.2	0.4	5	18	8.4	99-93	22.4	.593	.000	.611	6.1	0.7	43	295	8.9
MILES, Brooklynn	20-0	7.6	.385	.167	.400	1.1	0.8	6	0	0.8	53-0	15.0	.388	.216	.412	2.2	1.6	35	1	1.8
PISSOTT, Justine	25-0	6.9	.353	.293	1.000	1.0	0.4	1	4	2.0	25-0	6.9	.353	.293	1.000	1.0	0.4	1	4	2.0
POWELL, Jasmine	31-11	20.1	.331	.238	.698	2.8	3.3	19	1	4.7	99-59	26.1	.347	.307	.750	3.5	4.1	105	17	10.3
PUCKETT, Sara	31-15	15.8	.385	.324	.900	2.7	0.9	15	4	4.9	65-17	18.6	.413	.311	.776	3.1	1.0	31	10	5.7
STRIPLIN, Karoline	27-22	13.7	.527	.429	.500	3.1	0.8	9	12	5.0	52-22	10.4	.500	.357	.667	2.6	0.5	12	18	3.8
SUÁREZ, Marta	14-0	12.5	.375	.188	.774	3.0	0.4	3	1	4.9	36-14	14.7	.395	.256	.767	3.4	0.7	11	2	4.4
WALKER, Jordan	31-24	24.5	.368	.275	.646	3.6	3.3	38	3	5.4	154-125	26.1	.368	.297	.629	4.4	2.7	216	25	8.6
WYNN, Kaiya	27-0	5.0	.267	.143	.478	1.0	0.1	7	0	1.3	57-0	6.7	.336	.133	.448	1.5	0.4	18	0	1.9

Scoring

Scoring																
			Seas	on Sta	tistics						Care	eer Sta	tistics			
Player	FG-FGA	FG%	3FG-3FGA	3FG%	FT-FTA	FT%	PTS	PTS/G	FG-FGA	FG%	3FG-3FGA	3FG%	FT-FTA	FT%	PTS	PTS/G
DARBY, Edie	1-8	.125	0-5	.000	1-2	.500	3	0.4	1-8	.125	0-5	.000	1-2	.500	3	0.4
DARBY, Tess	79-185	.427	60-145	.414	15-18	.833	233	7.5	145-368	.394	116-294	.395	25-28	.893	431	5.8
FRANKLIN, Jasmine	47-96	.490	0-1	.000	49-72	.681	143	4.9	476-904	.527	1-3	.333	312-459	.680	1265	9.7
HOLLINGSHEAD, Jillian	73-143	.510	1-6	.167	32-55	.582	179	6.0	114-227	.502	2-11	.182	50-81	.617	280	5.6
HORSTON, Jordan	176-405	.435	18-63	.286	70-95	.737	440	15.2	525-1331	.394	75-261	.287	215-312	.689	1340	12.4
JACKSON, Rickea	213-383	.556	11-41	.268	112-145	.772	549	18.9	656-1381	.475	59-203	.291	263-366	.719	1634	17.0
KEY, Tamari	28-42	.667	0-0	.000	20-31	.645	76	8.4	343-578	.593	0-0	.000	195-319	.611	881	8.9
MILES, Brooklynn	5-13	.385	1-6	.167	4-10	.400	15	0.8	38-98	.388	8-37	.216	14-34	.412	98	1.8
PISSOTT, Justine	18-51	.353	12-41	.293	2-2	1.000	50	2.0	18-51	.353	12-41	.293	2-2	1.000	50	2.0
POWELL, Jasmine	47-142	.331	15-63	.238	37-53	.698	146	4.7	321-924	.347	106-345	.307	270-360	.750	1018	10.3
PUCKETT, Sara	55-143	.385	23-71	.324	18-20	.900	151	4.9	143-346	.413	46-148	.311	38-49	.776	370	5.7
STRIPLIN, Karoline	59-112	.527	9-21	.429	7-14	.500	134	5.0	83-166	.500	10-28	.357	24-36	.667	200	3.8
SUÁREZ, Marta	21-56	.375	3-16	.188	24-31	.774	69	4.9	58-147	.395	11-43	.256	33-43	.767	160	4.4
WALKER, Jordan	56-152	.368	14-51	.275	42-65	.646	168	5.4	477-1296	.368	158-532	.297	205-326	.629	1317	8.6
WYNN, Kaiya	12-45	.267	1-7	.143	11-23	.478	36	1.3	37-110	.336	2-15	.133	30-67	.448	106	1.9

Totals

			Se	eason S	tatistic	s					С	areer St	tatistic	s		
Player	O-REB	D-REB	TOTAL	PF	FO	Α	то	A/TO	O-REB	D-REB	TOTAL	PF	FO	Α	то	A/TO
DARBY, Edie	1	3	4	7	0	2	1	2.0	1	3	4	7	0	2	1	2.0
DARBY, Tess	17	76	93	38	0	27	19	1.4	39	139	178	72	0	66	50	1.3
FRANKLIN, Jasmine	51	63	114	61	1	21	21	1.0	332	695	1027	386	17	130	200	0.7
HOLLINGSHEAD, Jillian	60	75	135	52	0	15	44	0.3	83	102	185	74	0	22	66	0.3
HORSTON, Jordan	57	144	201	53	1	96	79	1.2	147	538	685	237	3	434	384	1.1
JACKSON, Rickea	68	107	175	56	1	39	71	0.5	215	314	529	174	1	133	236	0.6
KEY, Tamari	17	21	38	19	1	4	13	0.3	284	317	601	263	9	70	152	0.5
MILES, Brooklynn	1	21	22	9	0	16	16	1.0	18	97	115	50	0	83	75	1.1
PISSOTT, Justine	5	19	24	18	0	9	12	0.8	5	19	24	18	0	9	12	0.8
POWELL, Jasmine	17	70	87	42	0	103	46	2.2	52	294	346	191	2	405	276	1.5
PUCKETT, Sara	24	60	84	45	0	28	25	1.1	63	139	202	96	0	67	75	0.9
STRIPLIN, Karoline	31	53	84	55	1	22	25	0.9	58	78	136	77	1	26	39	0.7
SUÁREZ, Marta	21	21	42	20	0	6	22	0.3	47	75	122	50	0	24	61	0.4
WALKER, Jordan	30	81	111	69	2	102	59	1.7	176	505	681	382	9	416	329	1.3
WYNN, Kaiya	16	10	26	7	0	4	12	0.3	44	41	85	29	0	23	39	0.6



### 2022-23 Tennessee Women's Basketball Team Game-by-Game All games

Page 1/1 as of Feb 26, 2023

				Total		3-Pointe	ers	Free thr				ounds								
Opponent	Date	Score		FG-FGA	PCT	3FG-3FGA	PCT	FT-FTA	PCT	OFF	DEF	TOT	AVG	PF	Α	то	BLK	STL	PTS	AVG
at Ohio St.	11/08/2022	75-87	L	28-58	.483	4-11	.364	15-24	.625	12	28	40	40.0	28	10	29	1	4	75	75.0
Massachusetts	11/10/2022	74-65	W	26-62	.419	5-18	.278	17-23	.739	11	34	45	42.5	16	18	18	3	10	74	74.5
Indiana	11/14/2022	67-79	L	22-56	.393	9-24	.375	14-22	.636	11	22	33	39.3	19	16	15	3	4	67	72.0
vs Rutgers	11/19/2022	94-54	W	34-64	.531	12-25	.480	14-17	.824	13	34	47	41.3	18	24	21	6	10	94	77.5
vs UCLA	11/20/2022	63-80	L	20-52	.385	3-10	.300	20-31	.645	10	20	30	39.0	15	7	14	5	8	63	74.6
vs Gonzaga	11/21/2022	72-73	L	25-60	.417	3-7	.429	19-23	.826	14	25	39	39.0	20	10	14	6	8	72	74.2
Colorado	11/25/2022	69-51	W	26-54	.481	2-17	.118	15-24	.625	14	24	38	38.9	20	12	22	5	15	69	73.4
Eastern Ky.	11/27/2022	105-71	W	44-84	.524	8-24	.333	9-19	.474	25	37	62	41.8	17	26	12	6	8	105	77.4
Virginia Tech	12/04/2022	56-59	L	20-60	.333	2-14	.143	14-20	.700	18	28	46	42.2	18	11	16	4	8	56	75.0
Chattanooga	12/06/2022	69-39	W	27-58	.466	6-17	.353	9-13	.692	11	27	38	41.8	17	15	13	8	7	69	74.4
Wright St.	12/11/2022	96-57	W	38-64	.594	3-17	.176	17-23	.739	16	29	45	42.1	12	25	9	5	5	96	76.4
UCF	12/14/2022	99-64	W	36-78	.462	9-25	.360	18-23	.783	19	31	50	42.8	21	24	6	4	6	99	78.3
at Stanford	12/18/2022	70-77	L	27-74	.365	4-16	.250	12-17	.706	14	24	38	42.4	25	5	5	0	9	70	77.6
Wofford	12/27/2022	92-53	W	31-67	.463	12-28	.429	18-22	.818	18	37	55	43.3	14	22	13	3	7	92	78.6
at Florida	12/29/2022	77-67	W	28-58	.483	2-9	.222	19-27	.704	14	31	45	43.4	18	8	23	1	5	77	78.5
Alabama	01/01/2023	89-76	W	36-67	.537	4-14	.286	13-16	.813	15	28	43	43.4	16	26	14	4	7	89	79.2
Mississippi St.	01/05/2023	80-69	W	33-76	.434	6-27	.222	8-12	.667	25	25	50	43.8	13	15	8	3	5	80	79.2
at Vanderbilt	01/08/2023	84-71	W	32-68	.471	6-15	.400	14-22	.636	20	22	42	43.7	15	14	13	3	8	84	79.5
at Texas A&M	01/12/2023	62-50	W	26-63	.413	3-14	.214	7-10	.700	15	34	49	43.9	16	15	20	1	10	62	78.6
Georgia	01/15/2023	68-55	W	21-49	.429	8-21	.381	18-25	.720	7	30	37	43.6	17	17	23	2	7	68	78.1
Florida	01/19/2023	74-56	W	29-75	.387	4-21	.190	12-17	.706	18	28	46	43.7	11	16	6	2	11	74	77.9
at Missouri	01/22/2023	68-65	W	28-58	.483	5-14	.357	7-11	.636	10	24	34	43.3	13	12	13	0	5	68	77.4
UConn	01/26/2023	67-84	L	26-66	.394	5-14	.357	10-16	.625	23	18	41	43.2	18	12	21	3	8	67	77.0
at LSU	01/30/2023	68-76	L	27-66	.409	8-19	.421	6-12	.500	14	24	38	43.0	22	13	16	3	6	68	76.6
Ole Miss	02/02/2023	65-51	W	25-69	.362	3-19	.158	12-18	.667	19	23	42	42.9	16	16	10	3	11	65	76.1
at Mississippi St.	02/06/2023	90-91	Lot2	24-62	.387	5-20	.250	37-44	.841	16	30	46	43.0	24	13	23	4	4	90	76.7
Vanderbilt	02/12/2023	86-59	W	33-67	.493	5-19	.263	15-23	.652	15	36	51	43.3	22	19	13	5	2	86	77.0
at Arkansas	02/16/2023	87-67	W	32-69	.464	9-25	.360	14-21	.667	18	41	59	43.9	17	20	15	4	4	87	77.4
Auburn	02/19/2023	83-76	W	28-50	.560	5-9	.556	22-32	.688	9	25	34	43.6	20	19	21	2	8	83	77.6
South Carolina	02/23/2023	60-73	L	22-60	.367	4-12	.333	12-15	.800	11	23	34	43.2	16	8	9	4	1	60	77.0
at Kentucky	02/26/2023	83-63	W	36-62	.581	4-12	.333	7-14	.500	13	30	43	43.2	17	26	21	4	9	83	77.2
Total		2392		890-1976	.450	168-537	.313	444-636	.698	468	872	1340	43.2	551	494	476	107	220	2392	77.2
Opponents		2058		746-1924	.388	188-597	.315	378-522	.724	336	684	1020	32.9	611	386	453	94	233	2058	66.4

### **Tennessee Averages**

Games Played	Points/ game	FG Pct	3FG Pct	FT Pct	Rebounds/ game	Assists/ game	Turnovers/ game	Assist/Turnover ratio	Steals/ game	Blocks/ game
31	77.2	45.0	31.3	69.8	43.2	15.9	15.4	1.0	7.1	3.5

# 2022-23 OPPONENTS GAME-BY-GAME



# 2022-23 Tennessee Women's Basketball Opponents Game-by-Game All games

Page 1/1 as of Feb 26, 2023

				Total		3-Point	ers	Free thi	ows		Reb	ounds								
Opponent	Date	Score		FG-FGA	PCT	3FG-3FGA	PCT	FT-FTA	PCT	OFF	DEF	TOT	AVG	PF	Α	то	BLK	STL	PTS	AVG
at Ohio St.	11/08/2022	75-87	L	31-61	.508	7-23	.304	18-31	.581	7	23	30	30.0	24	19	15	3	16	87	87.0
Massachusetts	11/10/2022	74-65	W	24-78	.308	8-30	.267	9-14	.643	22	27	49	39.5	19	13	17	1	9	65	76.0
Indiana	11/14/2022	67-79	L	28-63	.444	8-29	.276	15-18	.833	10	25	35	38.0	21	21	10	6	9	79	77.0
vs Rutgers	11/19/2022	94-54	W	20-59	.339	2-10	.200	12-17	.706	6	18	24	34.5	19	9	21	4	9	54	71.3
vs UCLA	11/20/2022	63-80	L	27-62	.435	16-30	.533	10-12	.833	14	27	41	35.8	26	21	18	4	7	80	73.0
vs Gonzaga	11/21/2022	72-73	L	24-61	.393	8-22	.364	17-19	.895	13	22	35	35.7	18	12	16	2	8	73	73.0
Colorado	11/25/2022	69-51	W	17-54	.315	3-11	.273	14-21	.667	16	17	33	35.3	23	7	25	1	10	51	69.9
Eastern Ky.	11/27/2022	105-71	W	27-75	.360	8-29	.276	9-12	.750	11	20	31	34.8	20	12	15	1	5	71	70.0
Virginia Tech	12/04/2022	56-59	L	20-57	.351	9-32	.281	10-14	.714	9	22	31	34.3	17	14	16	3	6	59	68.8
Chattanooga	12/06/2022	69-39	W	14-46	.304	3-12	.250	8-11	.727	6	21	27	33.6	16	10	21	1	6	39	65.8
Wright St.	12/11/2022	96-57	W	21-55	.382	10-21	.476	5-10	.500	5	10	15	31.9	19	8	12	0	5	57	65.0
UCF	12/14/2022	99-64	W	23-69	.333	6-21	.286	12-15	.800	16	20	36	32.3	22	11	15	3	0	64	64.9
at Stanford	12/18/2022	70-77	L	27-64	.422	5-20	.250	18-30	.600	17	36	53	33.8	16	14	14	10	2	77	65.8
Wofford	12/27/2022	92-53	W	17-61	.279	6-29	.207	13-17	.765	6	20	26	33.3	17	6	11	1	6	53	64.9
at Florida	12/29/2022	77-67	W	24-59	.407	3-12	.250	16-25	.640	7	20	27	32.9	24	9	12	1	11	67	65.1
Alabama	01/01/2023	89-76	W	32-72	.444	6-21	.286	6-8	.750	11	16	27	32.5	17	11	10	4	5	76	65.8
Mississippi St.	01/05/2023	80-69	W	27-62	.435	8-16	.500	7-10	.700	10	21	31	32.4	17	19	10	3	4	69	65.9
at Vanderbilt	01/08/2023	84-71	W	27-57	.474	9-20	.450	8-11	.727	9	19	28	32.2	17	11	18	3	6	71	66.2
at Texas A&M	01/12/2023	62-50	W	16-53	.302	6-16	.375	12-14	.857	4	21	25	31.8	18	11	15	2	9	50	65.4
Georgia	01/15/2023	68-55	W	19-63	.302	0-14	.000	17-21	.810	14	23	37	32.1	24	8	17	2	16	55	64.9
Florida	01/19/2023	74-56	W	20-61	.328	3-13	.231	13-15	.867	13	27	40	32.4	16	8	16	3	3	56	64.4
at Missouri	01/22/2023	68-65	W	26-59	.441	7-20	.350	6-7	.857	10	22	32	32.4	21	16	11	0	6	65	64.5
UConn	01/26/2023	67-84	L	33-60	.550	8-14	.571	10-12	.833	9	21	30	32.3	17	24	16	1	12	84	65.3
at LSU	01/30/2023	68-76	L	25-62	.403	3-10	.300	23-31	.742	16	29	45	32.8	14	8	15	5	10	76	65.8
Ole Miss	02/02/2023	65-51	W	19-52	.365	1-9	.111	12-17	.706	12	28	40	33.1	17	3	16	5	4	51	65.2
at Mississippi St.	02/06/2023	90-91	Lot2	32-67	.478	8-20	.400	19-30	.633	10	26	36	33.2	29	13	15	5	14	91	66.2
Vanderbilt	02/12/2023	86-59	W	19-59	.322	7-19	.368	14-19	.737	4	21	25	32.9	23	13	11	0	6	59	65.9
at Arkansas	02/16/2023	87-67	W	26-73	.356	6-33	.182	9-12	.750	8	17	25	32.6	16	15	5	4	6	67	65.9
Auburn	02/19/2023	83-76	W	28-63	.444	6-18	.333	14-19	.737	11	20	31	32.6	29	20	19	4	12	76	66.3
South Carolina	02/23/2023	60-73	L	29-72	.403	5-14	.357	10-14	.714	20	28	48	33.1	17	13	7	7	5	73	66.5
at Kentucky	02/26/2023	83-63	W	24-65	.369	3-9	.333	12-16	.750	10	17	27	32.9	18	7	14	5	6	63	66.4
Total		2058		746-1924	.388	188-597	.315	378-522	.724	336	684	1020	32.9	611	386	453	94	233	2058	66.4
Tennessee		2392		890-1976	.450	168-537	.313	444-636	.698	468	872	1340	43.2	551	494	476	107	220	2392	77.2

# **Opponents Averages**

Games Played	Points/ game	FG Pct	3FG Pct	FT Pct	Rebounds/ game	Assists/ game	Turnovers/ game	Assist/Turnover ratio	Steals/ game	Blocks/ game
31	66.4	38.8	31.5	72.4	32.9	12.5	14.6	0.9	7.5	3.0



#### 2022-23 Tennessee Women's Basketball Points-rebounds-assists All games

Page 1/2 as of Feb 26, 2023

Opponent	Date	Score		0	1	2	4	5	11	12	13	14	15	20
				MILES,BROO		<u> </u>		WYNN,KAIYA	STRIPLIN,K	DARBY,EDIE	PISSOTT,JU	-	J POWELL,JAS	KEY,TAMARI
at Ohio St.	11/08/2022	75-87	L	0-0-0	0-3-0	9-6-0	6-2-2	DNP	DNP	DNP	DNP	2-1-0	19-1-4	8-3-0
Massachusetts	11/10/2022	74-65	W	0-1-1	3-3-0	24-11-2	4-1-4	0-0-0	DNP	DNP	0-0-0	10-3-1	4-4-7	13-9-2
Indiana	11/14/2022	67-79	L	3-2-1	0-2-1	17-6-4	1-5-4	0-1-0	DNP	DNP	DNP	5-1-0	16-10-4	14-3-1
vs Rutgers	11/19/2022	94-54	W	0-3-2	7-3-0	26-6-3	5-2-2	4-1-1	6-3-1	0-0-0	3-3-1	0-1-0	12-3-8	4-3-0
vs UCLA	11/20/2022	63-80	L	2-1-0	2-3-0	14-3-1	5-2-1	2-0-0	0-1-0	DNP	0-0-0	4-3-1	5-0-1	4-3-0
vs Gonzaga	11/21/2022	72-73	L	0-0-0	0-2-0	16-7-0	4-2-2	0-0-0	DNP	DNP	DNP	11-9-2	7-2-4	7-1-0
Colorado	11/25/2022	69-51	W	0-0-0	4-4-0	20-6-0	6-3-2	0-1-0	0-1-1	DNP	0-0-0	0-1-0	2-3-4	2-3-0
Eastern Ky.	11/27/2022	105-71	W	4-2-3	6-4-2	15-8-5	5-2-5	2-3-0	10-2-0	0-0-1	6-2-1	4-6-1	1-2-1	13-6-0
Virginia Tech	12/04/2022	56-59	L	0-1-0	2-1-1	DNP	0-2-0	0-0-0	0-6-0	DNP	0-0-0	DNP	9-5-6	11-7-1
Chattanooga	12/06/2022	69-39	W	2-3-3	8-1-4	DNP	5-4-1	5-3-0	7-3-1	0-0-0	3-4-0	DNP	4-6-2	DNP
Wright St.	12/11/2022	96-57	W	2-3-3	16-3-2	17-4-1	2-3-2	4-3-0	6-5-1	2-0-0	0-1-4	14-3-0	1-1-2	DNP
UCF	12/14/2022	99-64	W	2-1-2	8-3-2	5-2-0	5-4-4	4-4-1	6-2-1	1-0-0	14-3-1	8-11-1	7-3-5	DNP
at Stanford	12/18/2022	70-77	L	0-0-0	11-3-0	14-0-0	2-2-1	0-0-0	6-2-0	DNP	0-0-0	4-6-0	2-2-0	DNP
Wofford	12/27/2022	92-53	W	0-3-1	8-2-1	16-6-1	5-3-4	9-2-0	5-4-6	0-3-1	9-1-0	8-10-3	0-5-2	DNP
at Florida	12/29/2022	77-67	W	0-0-0	4-3-0	28-9-0	4-2-1	0-0-0	3-5-2	DNP	4-1-0	7-7-0	6-2-2	DNP
Alabama	01/01/2023	89-76	W	DNP	6-4-0	22-7-3	15-7-6	0-0-0	6-8-1	DNP	0-0-0	0-0-0	0-0-2	DNP
Mississippi St.	01/05/2023	80-69	W	DNP	3-5-0	18-6-1	4-5-2	DNP	2-1-1	DNP	DNP	4-1-2	5-6-4	DNP
at Vanderbilt	01/08/2023	84-71	W	DNP	2-4-1	23-5-1	5-2-1	4-3-0	13-6-0	DNP	3-0-0	5-4-0	7-1-1	DNP
at Texas A&M	01/12/2023	62-50	W	DNP	5-1-0	22-2-0	0-6-8	DNP	6-5-1	DNP	0-2-1	3-7-0	0-1-2	DNP
Georgia	01/15/2023	68-55	W	DNP	5-2-1	23-7-0	8-4-8	DNP	3-1-0	DNP	0-0-0	2-4-1	2-2-0	DNP
Florida	01/19/2023	74-56	W	0-0-0	4-4-2	16-7-0	4-5-3	0-0-1	3-3-0	0-1-0	5-0-0	8-6-0	9-2-4	DNP
at Missouri	01/22/2023	68-65	W	DNP	17-5-1	15-4-2	3-2-1	0-0-0	8-3-0	DNP	0-1-0	8-4-1	4-5-5	DNP
UConn	01/26/2023	67-84	L	DNP	5-4-1	13-7-0	3-3-5	0-0-0	2-0-1	DNP	0-0-0	0-4-0	0-1-2	DNP
at LSU	01/30/2023	68-76	L	DNP	6-3-2	17-8-5	19-5-3	0-0-0	0-0-0	DNP	0-1-0	2-4-1	0-3-2	DNP
Ole Miss	02/02/2023	65-51	W	0-0-0	2-2-1	16-5-0	6-8-4	0-1-0	3-0-2	DNP	0-2-0	8-5-2	1-2-2	DNP
at Mississippi St.	02/06/2023	90-91	Lot2	DNP	8-0-1	28-11-3	8-4-2	0-1-0	2-2-1	DNP	DNP	6-3-1	2-4-4	DNP
Vanderbilt	02/12/2023	86-59	W	0-0-0	7-4-2	21-5-1	6-6-8	1-2-0	6-7-0	0-0-0	3-1-1	3-0-0	0-1-2	DNP
at Arkansas	02/16/2023	87-67	W	0-1-0	0-0-0	25-12-1	10-6-4	0-1-1	4-4-1	DNP	0-1-0	9-6-2	10-4-3	DNP
Auburn	02/19/2023	83-76	W	DNP	0-0-0	27-3-2	2-2-4	0-0-0	4-1-0	DNP	0-0-0	1-3-1	5-3-8	DNP
South Carolina	02/23/2023	60-73	L	DNP	0-2-1	21-5-1	6-2-3	0-0-0	11-3-0	DNP	DNP	2-0-0	0-0-2	DNP
at Kentucky	02/26/2023	83-63	W	0-1-0	2-4-2	21-7-2	10-5-5	1-0-0	12-6-1	DNP	0-1-0	5-1-1	6-3-8	DNP



#### 2022-23 Tennessee Women's Basketball Points-rebounds-assists All games

Page 2/2 as of Feb 26, 2023

Opponent	Date	Score		21	25	33	53
						SUÁREZ,MAR	<del></del>
at Ohio St.	11/08/2022		L	9-2-0	20-13-4	0-1-0	2-4-0
Massachusetts	11/10/2022	74-65	W	9-4-0	5-3-1	2-1-0	0-3-0
Indiana	11/14/2022		L	9-1-0	DNP	0-1-0	2-1-1
vs Rutgers	11/19/2022		W	3-4-0	12-2-4	10-7-2	2-0-0
vs UCLA	11/20/2022		L	3-3-0	11-3-2	7-4-1	4-0-0
vs Gonzaga	11/21/2022	72-73	L	6-3-1	19-5-1	2-3-0	0-0-0
Colorado	11/25/2022	69-51	W	0-4-1	23-8-4	5-0-0	7-4-0
Eastern Ky.	11/27/2022	105-71	W	4-2-1	14-8-5	8-3-0	13-8-1
Virginia Tech	12/04/2022	56-59	L	2-1-1	26-11-2	6-9-0	DNP
Chattanooga	12/06/2022	69-39	W	5-3-0	14-2-2	7-3-2	9-5-0
Wright St.	12/11/2022	96-57	W	6-2-3	14-5-5	6-5-1	6-6-1
UCF	12/14/2022	99-64	W	8-2-2	15-7-5	7-3-0	9-4-0
at Stanford	12/18/2022	70-77	L	5-2-1	19-10-3	7-0-0	0-4-0
Wofford	12/27/2022	92-53	W	11-4-2	13-4-0	2-2-0	6-4-1
at Florida	12/29/2022	77-67	W	5-4-1	15-7-2	DNP	1-1-0
Alabama	01/01/2023	89-76	W	16-3-2	9-5-9	DNP	15-7-3
Mississippi St.	01/05/2023	80-69	W	13-2-0	27-14-5	DNP	4-6-0
at Vanderbilt	01/08/2023	84-71	W	9-3-2	13-8-8	DNP	0-3-0
at Texas A&M	01/12/2023	62-50	W	10-8-2	12-5-1	DNP	4-9-0
Georgia	01/15/2023	68-55	W	16-5-1	8-7-4	DNP	1-2-2
Florida	01/19/2023	74-56	W	7-3-1	14-10-4	DNP	4-1-1
at Missouri	01/22/2023	68-65	W	5-3-1	DNP	DNP	8-4-1
UConn	01/26/2023	67-84	L	6-2-1	27-7-2	DNP	11-9-0
at LSU	01/30/2023	68-76	L	6-3-0	11-3-0	DNP	7-5-0
Ole Miss	02/02/2023	65-51	W	0-0-0	20-7-5	DNP	9-5-0
at Mississippi St.	02/06/2023	90-91	Lot2	10-1-0	8-3-0	DNP	18-12-1
Vanderbilt	02/12/2023	86-59	W	14-6-0	18-9-4	DNP	7-9-1
at Arkansas	02/16/2023		W	11-6-2	15-12-6	DNP	3-2-0
Auburn	02/19/2023		W	17-5-1	19-8-1	DNP	8-7-2
South Carolina	02/23/2023		L	2-1-0	14-11-1	DNP	4-4-0
at Kentucky	02/26/2023		W	6-1-1	5-4-6	DNP	15-6-0



#### 2022-23 Tennessee Women's Basketball Category Leaders All games

Page 1/3 as of Feb 26, 2023

#### **Points**

##	Player	G	Pts	Pts/G
2	Jackson, Rickea	29	549	18.9
25	Horston, Jordan	29	440	15.2
21	Darby, Tess	31	233	7.5
53	Hollingshead, Jillian	30	179	6.0
4	Walker, Jordan	31	168	5.4
1	Puckett, Sara	31	151	4.9
15	Powell, Jasmine	31	146	4.7
14	Franklin, Jasmine	29	143	4.9
11	Striplin, Karoline	27	134	5.0
20	Key, Tamari	9	76	8.4
33	Suárez, Marta	14	69	4.9
13	Pissott, Justine	25	50	2.0
5	Wynn, Kaiya	27	36	1.3
0	Miles, Brooklynn	20	15	0.8
12	Darby, Edie	8	3	0.4

Field Goal Percentage

riei	d Goal Percentage			
##	Player	FG	Att	Pct
20	Key, Tamari	28	42	.667
2	Jackson, Rickea	213	383	.556
11	Striplin, Karoline	59	112	.527
53	Hollingshead, Jillian	73	143	.510
14	Franklin, Jasmine	47	96	.490
25	Horston, Jordan	176	405	.435
21	Darby, Tess	79	185	.427
1	Puckett, Sara	55	143	.385
0	Miles, Brooklynn	5	13	.385
33	Suárez, Marta	21	56	.375
4	Walker, Jordan	56	152	.368
13	Pissott, Justine	18	51	.353
15	Powell, Jasmine	47	142	.331
5	Wynn, Kaiya	12	45	.267
12	Darby, Edie	1	8	.125

## **Scoring Average**

##	Player	G	Pts	Pts/G
2	Jackson, Rickea	29	549	18.9
25	Horston, Jordan	29	440	15.2
20	Key, Tamari	9	76	8.4
21	Darby, Tess	31	233	7.5
53	Hollingshead, Jillian	30	179	6.0
4	Walker, Jordan	31	168	5.4
11	Striplin, Karoline	27	134	5.0
14	Franklin, Jasmine	29	143	4.9
33	Suárez, Marta	14	69	4.9
1	Puckett, Sara	31	151	4.9
15	Powell, Jasmine	31	146	4.7
13	Pissott, Justine	25	50	2.0
5	Wynn, Kaiya	27	36	1.3
0	Miles, Brooklynn	20	15	0.8
12	Darby, Edie	8	3	0.4

#### **Field Goal Attempts**

##	Player	G	Att	Att/G
25	Horston, Jordan	29	405	14.0
2	Jackson, Rickea	29	383	13.2
21	Darby, Tess	31	185	6.0
4	Walker, Jordan	31	152	4.9
53	Hollingshead, Jillian	30	143	4.8

#### Field Goals Made

##	Player	G	Made	Made/G
2	Jackson, Rickea	29	213	7.3
25	Horston, Jordan	29	176	6.1
21	Darby, Tess	31	79	2.5
53	Hollingshead, Jillian	30	73	2.4
11	Striplin, Karoline	27	59	2.2



# 2022-23 Tennessee Women's Basketball Category Leaders All games

Page 2/3 as of Feb 26, 2023

**3-Point FG Percentage** 

##	Player	3FG	Att	Pct
11	Striplin, Karoline	9	21	.429
21	Darby, Tess	60	145	.414
1	Puckett, Sara	23	71	.324
13	Pissott, Justine	12	41	.293
25	Horston, Jordan	18	63	.286
4	Walker, Jordan	14	51	.275
2	Jackson, Rickea	11	41	.268
15	Powell, Jasmine	15	63	.238
33	Suárez, Marta	3	16	.188
53	Hollingshead, Jillian	1	6	.167
0	Miles, Brooklynn	1	6	.167
5	Wynn, Kaiya	1	7	.143

**Free Throw Percentage** 

##	Player	Made	Att	Pct
13	Pissott, Justine	2	2	1.000
1	Puckett, Sara	18	20	.900
21	Darby, Tess	15	18	.833
33	Suárez, Marta	24	31	.774
2	Jackson, Rickea	112	145	.772
25	Horston, Jordan	70	95	.737
15	Powell, Jasmine	37	53	.698
14	Franklin, Jasmine	49	72	.681
4	Walker, Jordan	42	65	.646
20	Key, Tamari	20	31	.645
53	Hollingshead, Jillian	32	55	.582
11	Striplin, Karoline	7	14	.500
12	Darby, Edie	1	2	.500
5	Wynn, Kaiya	11	23	.478
0	Miles, Brooklynn	4	10	.400

#### Rebounds

##	Player	G	Reb	Reb/G
25	Horston, Jordan	29	201	6.9
2	Jackson, Rickea	29	175	6.0
53	Hollingshead, Jillian	30	135	4.5
14	Franklin, Jasmine	29	114	3.9
4	Walker, Jordan	31	111	3.6

**3-Point FG Attempts** 

##	Player	G	Att	Att/G
21	Darby, Tess	31	145	4.7
1	Puckett, Sara	31	71	2.3
25	Horston, Jordan	29	63	2.2
15	Powell, Jasmine	31	63	2.0
4	Walker, Jordan	31	51	1.6

#### 3-Point FG Made

##	Player	G	Made	Made/G
21	Darby, Tess	31	60	1.9
1	Puckett, Sara	31	23	0.7
25	Horston, Jordan	29	18	0.6
15	Powell, Jasmine	31	15	0.5
4	Walker, Jordan	31	14	0.5

**Free Throw Attempts** 

##	Player	G	Att	Att/G
2	Jackson, Rickea	29	145	5.0
25	Horston, Jordan	29	95	3.3
14	Franklin, Jasmine	29	72	2.5
4	Walker, Jordan	31	65	2.1
53	Hollingshead, Jillian	30	55	1.8

#### **Free Throws Made**

##	Player	G	Made	Made/G
2	Jackson, Rickea	29	112	3.9
25	Horston, Jordan	29	70	2.4
14	Franklin, Jasmine	29	49	1.7
4	Walker, Jordan	31	42	1.4
15	Powell, Jasmine	31	37	1.2

#### **Assists**

##	Player	G	Ast	Ast/G
15	Powell, Jasmine	31	103	3.3
4	Walker, Jordan	31	102	3.3
25	Horston, Jordan	29	96	3.3
2	Jackson, Rickea	29	39	1.3
1	Puckett, Sara	31	28	0.9

# 2022-23 CATEGORY LEADERS



# 2022-23 Tennessee Women's Basketball Category Leaders All games

Page 3/3 as of Feb 26, 2023

**Rebounds Average** 

	100000000000000000000000000000000000000				
##	Player	G	Reb	Reb/G	
25	Horston, Jordan	29	201	6.9	
2	Jackson, Rickea	29	175	6.0	
53	Hollingshead, Jillian	30	135	4.5	
20	Key, Tamari	9	38	4.2	
14	Franklin, Jasmine	29	114	3.9	

#### **Steals**

##	Player	G	Stl	StI/G
25	Horston, Jordan	29	44	1.5
4	Walker, Jordan	31	38	1.2
2	Jackson, Rickea	29	24	0.8
21	Darby, Tess	31	24	0.8
15	Powell, Jasmine	31	19	0.6

# **Offensive Rebounds**

##	Player	G	OReb	OReb/G
2	Jackson, Rickea	29	68	2.3
53	Hollingshead, Jillian	30	60	2.0
25	Horston, Jordan	29	57	2.0
14	Franklin, Jasmine	29	51	1.8
11	Striplin, Karoline	27	31	1.1

# **Blocked Shots**

##	Player	G	Blk	Blk/G
25	Horston, Jordan	29	30	1.0
20	Key, Tamari	9	18	2.0
53	Hollingshead, Jillian	30	15	0.5
11	Striplin, Karoline	27	12	0.4
2	Jackson, Rickea	29	11	0.4

### **Defensive Rebounds**

##	Player	G	DReb	DReb/G
25	Horston, Jordan	29	144	5.0
2	Jackson, Rickea	29	107	3.7
4	Walker, Jordan	31	81	2.6
21	Darby, Tess	31	76	2.5
53	Hollingshead, Jillian	30	75	2.5

### **Minutes**

##	Player	G	Min	Min/G
2	Jackson, Rickea	29	792	27:18
25	Horston, Jordan	29	764	26:20
4	Walker, Jordan	31	758	24:27
21	Darby, Tess	31	730	23:34
15	Powell, Jasmine	31	624	20:08

# Fouls

##	Player	G	PF	PF/G
4	Walker, Jordan	31	69	2.2
14	Franklin, Jasmine	29	61	2.1
2	Jackson, Rickea	29	56	1.9
11	Striplin, Karoline	27	55	2.0
25	Horston, Jordan	29	53	1.8

### **Turnovers**

##	Player	G	то	TO/G
25	Horston, Jordan	29	79	2.7
2	Jackson, Rickea	29	71	2.4
4	Walker, Jordan	31	59	1.9
15	Powell, Jasmine	31	46	1.5
53	Hollingshead, Jillian	30	44	1.5

## **Foul Outs**

##	Player	G	FO
4	Walker, Jordan	31	2
2	Jackson, Rickea	29	1
25	Horston, Jordan	29	1
20	Key, Tamari	9	1
11	Striplin, Karoline	27	1

# 2022-23 GAME-BY-GAME SPECIALTY STATS

OPPONENT	PTS. OFF TO	PTS./PAINT	2ND CHANCE	FAST BREAK	BENCH
	UT/Opp.	UT/Opp.	UT/Opp.	UT/Opp.	UT/Opp.
@#14/15 Ohio State	16/37*	*44/40	*13/12	7/13*	*13/11
UMASS	8/23*	*40/26	12/16*	15/18*	*24/5
#12/11 INDIANA	12/15*	20/30*	10/17*	2/21*	10/15*
vs. Rutgers	*27/19	*36/30	*13/9	*25/15	*37/28
vs. RV/RV UCLA	*13/11	*34/20	*8/5	9/12*	*26/23
vs. RV/RV Gonzaga	12/16*	*36/24	12/16*	3/5*	*17/12
COLORADO	<u>22/22</u>	*34/22	<u>13/13</u>	*24/8	22/32*
EASTERN KENTUCKY	*21/11	*70/32	*34/9	*25/2	*58/17
#9/9 VIRGINIA TECH	17/20*	*32/10	*11/7	*6/2	<mark>6</mark> /10*
CHATTANOOGA	*19/4	*36/14	*13/5	*18/0	*31/10
WRIGHT STATE	*12/3	*66/20	*21/7	*14/3	*52/15
UCF	*22/4	*44/24	15/ <mark>20</mark> *	*21/4	*57/23
@#2/2 Stanford	*21/3	34/ <mark>42</mark> *	14/15*	*12/6	*27/6
WOFFORD	*15/6	*38/12	*16/5	*18/2	*50/18
NR/RV @Florida	15/27*	*46/32	*16/8	7/11*	*46/3
RV/NR ALABAMA	14/17*	*52/ <mark>42</mark>	*21/9	*18/12	37/ <mark>47</mark> *
MISSISSIPPI STATE	*15/10	*44/32	*23/10	<u>14/14</u>	*31/3
@Vanderbilt	*27/8	*48/30	*28/7	*15/12	*42/7
@Texas A&M	14/16*	*44/12	*13/5	*10/2	*29/12
GEORGIA	*23/18	24/32*	9/14*	*16/11	*28/19
FLORIDA	*18/4	*44/26	*20/11	*11/6	*42/5
@Missouri	*13/12	20/36*	*12/10	*6/2	*20/10
#5/4 UCONN	8/20*	<u>38/38</u>	*20/10	6/17*	*38/0
@#3/3 LSU	*18/13	30/38*	*13/8	9/14*	*15/13
OLE MISS	*15/11	*38/26	*17/4	*15/12	20/23*
@Mississippi State	8/21*	26/40*	*17/11	*15/14	34/40*
VANDERBILT	17/21*	*48/14	*19/0	*17/10	*21/10
@Arkansas	<mark>7</mark> /15*	34/36*	*17/9	<u>10/10</u>	*22/7
AUBURN	15/20*	*36/26	8/11*	*15/12	*28/13
#1/1 SOUTH CAROLINA	9/10*	34/38*	<b>5/18</b> *	5/11*	6/11*
@Kentucky	15/23*	*50/30	*13/10	*14/4	*29/4
TOTALS	498/460	1,220/857	476/311	402/285	912/449
AVERAGE	16.1/14.8	39.4/27.6	15.4/10.0	13.0/9.2	29.4/14.5
W/L/T These Categories	15/15/1	22/8/1	22/8/1	20/9/2	24/7/0

Green = Best

Red = Worst

\_\_ = Tie

<sup>\* =</sup> Won Category



Official Basketball Box Score - Final Tennessee at Ohio St. 11/08/22 Value City Arena, Columbus 2022-23 Women's Basketball

Game Time: 8:30 PM Game Duration: 2:07 Attendance: 6,402

| Record: 0-1 | | Record: 0-1 FG% 3PT% FT% 8-16 1-2 5-7 50.0% 50.0% 71.4% NO. Name 2 Rickea Jackson 2 Rickea Jackson
20 Tamari Key
4 Jordan Wallker
15 Jasmine Powell
55 Jordan Horston
14 Jasmine Franklin
21 Tess Darby
1 Sara Puckett
53 Jillian Hollingshead
33 Marta Sudrez
0 Brocklynn Miles
Team 2<sup>nd</sup> FG% 3PT% FT% 3<sup>rd</sup> FG% 3PT% FT% 4<sup>th</sup> FG% 3PT% FT% GM FG% 7-17 2-7 3-4 5-8 0-0 3-5 8-17 1-2 4-8 28-58 41.2% 28.6% 75% 62.5% 0.0% 60% 47.1% 50.0% 48.3% 36.4% 62.5% nds: 4, 0 3 1 4 0 2 28-58 4-11 15-24 12 28 40 28 24 75 10 29

23	٢	-		-12	3P1%	4-11	36.4
chn	ical	Foul	s::N	ONE	FT%	15-24	62.5

				FG	3P	FT	Re	bou	nds	Fo	uls				~=	Blo	cks		Shootii	ng By P	eriod
NO.	Name		Min	M-A	M-A	M-A	OR	DR	тот	PF	FD	ıΡ	AS	10	ST	BS	ВА	+/-	1st FG%	6-16	37.5%
23	Rebeka Mikulasikova	F	37:09	6-14	2-8	3-6	1	8	9	2	7	17	3	2	1	0	0	15	3PT%	1-5	20.0%
32	Cotie McMahon	F	18:46	5-6	0-0	0-1	0	0	0	4	2	10	0	3	2	0	0	0	FT%	3-6	50%
2	Taylor Thierry	G	20:47	5-5	0-0	0-2	1	3	4	5	2	10	2	2	0	0	0	3	2 <sup>nd</sup> FG%	6-15	40.0%
4	Jacy Sheldon	G	39:09	4-12	1-4	5-6	0	4	4	4	5	14	7	3	8	0	1	10	3PT%	0-5	0.0%
24	Taylor Mikesell	G	32:22	9-18	4-10	3-4	0	1	1	1	2	25	0	0	2	0	0	14	FT%	5-10	50%
1	Rikki Harris		12:19	0-0	0-0	3-4	0	1	1	2	4	3	0	1	0	0	0	-8	3rd FG%	12-18	66.7%
0	Madison Greene		22:29	2-3	0-0	3-6	2	1	3	4	5	7	4	2	3	0	0	16	3PT%	4-9	44.4%
22	Eboni Walker		02:51	0-1	0-0	0-0	0	0	0	1	0	0	0	1	0	0	0	-3	FT%	2-3	66.7%
3	Hevynne Bristow		02:19	0-1	0-0	0-0	0	0	0	0	0	0	0	1	0	0	0	0	4th FG%	7-12	58.3%
5	Emma Shumate		11:49	0-1	0-1	1-2	1	1	2	1	1	1	3	0	0	3	0	13	3PT%	2-4	50.0%
Tear	n						2	4	6			0		0					FT%	8-12	66.7%
Tota	ls			31-61	7-23	18-31	7	23	30	24	28	87	19	15	16	3	1	12	GM FG%	31-61	50.8%
													Τe	chni	ical	Foul	s::N	ONE	3PT%	7-23	30.4%
																			FT%	18-31	58.1%

	TENN	OSU									
n:		-	Points from	TENN	osu	Perio	d b	v Per	riod	Sco	rina
	12 (2 <sup>nd</sup> 8:36)	17 (4 <sup>tri</sup> 3:25)	Turnovers	16	37		1st	2nd	3rd	4th	TOT
Best Scoring Run	8(1 <sup>st</sup> 2:43)	18(4 <sup>th</sup> 8:47)	Paint	44	40			40	40	-	75
Lead Changes	1		Second Chance	13	12	TENN	22	19	13	21	/5
Times Tied	2	2	Fast Breaks	7	13	osu	40	47	20	04	07
Time with Lead	26:29	11:46	Bench	13	11	USU	16	17	30	24	6/



# Official Basketball Box Score - Final Massachusetts at Tennessee

Officials: Angelia Suffren, Douglas Knight, Sarah Williams

				FG	3P	FT	Re	bou	nds	Fo	uls	Ŧ	•	Τ0	ОТ.	Blo	cks	,		Shootii	ng By Pe	riod
NO.	Name		Min	M-A	M-A	M-A	OR	DR	тот	PF	FD	IP	AS	10	51	BS	ВА	+/-	1 <sup>st</sup>	FG%	6-17	35.39
5	Makennah White	F	24:06	3-9	0-2	0-0	4	4	8	5	0	6	1	3	0	0	1	0		3PT%	1-3	33.39
34	Sam Breen	F	40:00	6-17	3-10	3-4	6	6	12	2	3	18	2	3	1	0	0	-9		FT%	2-2	1009
1	Sydney Taylor	G	38:29	4-19	1-7	2-4	0	7	7	4	3	11	3	3	3	0	0	-7	2 <sup>nc</sup>	FG%	5-17	29.49
3	Destiney Philoxy	G	33:46	3-15	3-8	1-2	3	4	7	4	5	10	2	7	2	1	1	-3		3PT%	2-9	22.29
23	Ber'Nyah Mayo	G	38:19	7-16	1-3	0-0	1	2	3	1	2	15	4	0	1	0	1	-3		FT%	2-4	509
2	Alexzeya Brooks		01:50	0-0	0-0	0-0	0	0	0	0	1	0	0	1	0	0	0	-4	3rd	FG%	5-23	21.79
30	Angelique Ngalakulondi		15:54	1-1	0-0	3-4	3	0	3	2	2	5	1	0	1	0	0	-9	ľ	3PT%	2-8	25.09
10	Kristin Williams		07:36	0-1	0-0	0-0	0	1	1	1	0	0	0	0	1	0	0	-10		FT%	3-6	509
Tean	1				•	•	5	3	8			0		0					⊿th	FG%	8-21	38.19
Tota	ls			24-78	8-30	9-14	22	27	49	19	16	65	13	17	9	1	3	-9	1	3PT%	3-10	30.09
							_			_			Т	echr	nical	Fou	ls::N	ONE		FT%	2-2	1009
																			GN	IFG%	24-78	30.89
																				3PT%	8-30	26.79
																				FT%	9-14	64.39

Tenne	essee - 74		Re	cord: 1-	1														Dead	ball Hebi	ounds: 3, (
				FG	3P	FT	Re	bou	nds	Fo	uls	TD	AS	то	ет	Blo	cks	+/-	Shooti	ng By P	eriod
NO.	Name		Min	M-A	M-A	M-A	OR	DR	TOT	PF	FD	11-	AS	10	31	BS	BA	+/-	1 <sup>st</sup> FG%	6-18	33.3%
2	Rickea Jackson	F	30:22	9-18	0-2	6-8	2	9	11	3	7	24	2	3	2	0	0	11	3PT%	1-4	25.0%
20	Tamari Key	C	20:04	5-8	0-0	3-4	3	6	9	0	3	13	2	0	2	3	1	7	FT%	4-4	100%
4	Jordan Walker	G	24:36	2-4	0-0	0-2	0	1	1	1	1	4	4	1	2	0	0	5	2 <sup>nd</sup> FG%	7-17	41.2%
15	Jasmine Powell	G	33:47	1-5	0-1	2-2	2	2	4	1	2	4	7	2	1	0	0	15	3PT%	3-8	37.5%
25	Jordan Horston	G	08:12	1-5	1-2	2-2	1	2	3	0	2	5	1	2	0	0	0	0	FT%	0-0	0%
14	Jasmine Franklin		18:12	4-5	0-0	2-3	0	3	3	2	2	10	1	2	2	0	0	4	3rd FG%	6-14	42.9%
21	Tess Darby		18:18	3-7	3-7	0-0	0	4	4	2	0	9	0	2	0	0	0	17	3PT%	1-4	25.0%
1	Sara Puckett		09:40	1-3	1-3	0-0	1	2	3	2	0	3	0	2	0	0	0	-4	FT%	7-8	87.5%
33	Marta Suárez		09:09	0-3	0-1	2-2	1	0	1	2	1	2	0	1	0	0	0	-2	4th FG%	7-13	53.8%
53	Jillian Hollingshead		08:53	0-1	0-0	0-0	1	2	3	1	1	0	0	1	0	0	0	0	3PT%	0-2	0.0%
5	Kaiya Wynn		03:35	0-1	0-0	0-0	0	0	0	1	0	0	0	1	1	0	0	-4	FT%	6-11	54.5%
13	Justine Pissott		03:36	0-2	0-2	0-0	0	0	0	0	0	0	0	0	0	0	0	-2	GM FG%	26-62	41.9%
0	Brooklynn Miles		11:36	0-0	0-0	0-0	0	1	1	1	0	0	1	1	0	0	0	-2	3PT%	5-18	27.8%
Tear	n						0	2	2			0		0					FT%	17-23	73.9%
Tota	ls			26-62	5-18	17-23	11	34	45	16	19	74	18	18	10	3	1	9	Dead	Ball Reb	ounds: 4, 0

						Te	ech	nical	Fou	ls::t	NONE
	UMASS	TENN	Points from	UMASS	TENN					_	
Biggest lead	4 (1 <sup>st</sup> 6:48)	19 (4 <sup>th</sup> 7:45)	Turnovers	23		Period					
	,	- ( -,	Turriovers		8		1st	2nd	3rd	4th	TOT
Best Scoring Run	12(4 <sup>th</sup> 3:59)	8(1 <sup>st</sup> 2:50)	Paint	26	40				15		65
Lead Changes		3	Second Chance	16	12	UMASS	15	14	15	21	65
Times Tied		2	Fast Breaks	18	15	TENN	17	17	20	20	74
Time with Lead	04:24	33:54	Bench	5	24	IEININ	17	17	20	20	/**



Official Basketball Box Score - Final Indiana at Tennessee

35.3% 50.0% 50% 53.89 37.5% 42.9% 40.0% 40.09 72.79 22-56 9-24 14-22

Officials: Roy Gulbeyan, Natasha Camy, Brian Garland

			FG	3P	FT	Re	bou	nds	Fo	uls	TD	AS	то	ет	Blo	cks	+/-		Shooti	ng By Pe	eriod
NO.	Name	Min	M-A	M-A	M-A	OR	DR	TOT	PF	FD	IP	AS	10	51	BS	BA	+/-	1	st FG%	8-19	42.1%
54	Mackenzie Holmes F	34:20	7-12	0-3	2-2	3	7	10	3	2	16	2	4	0	1	0	13		3PT%	2-7	28.6%
12	Yarden Garzon G	21:40	2-6	0-1	0-0	0	1	1	5	0	4	2	0	1	2	1	16		FT%	4-4	100%
14	Sara Scalia G	34:57	5-14	2-9	4-4	1	3	4	1	3	16	1	1	1	1	0	5	2	nd FG%	6-16	37.5%
22	Chloe Moore-McNeil G	35:51	4-10	3-8	4-4	0	2	2	1	3	15	5	0	3	1	1	10		3PT%	4-10	40.0%
34	Grace Berger G	37:22	6-11	1-1	0-0	1	9	10	3	3	13	6	3	2	0	1	11		FT%	2-4	50%
33	Sydney Parrish	27:31	3-9	2-7	5-8	3	1	4	4	7	13	5	2	2	0	0	6	3	rd FG%	6-15	40.0%
52	Lilly Meister	01:47	0-0	0-0	0-0	0	0	0	2	0	0	0	0	0	0	0	-2	Г	3PT%	2-8	25.0%
1	Lexus Bargesser	01:53	1-1	0-0	0-0	0	0	0	1	0	2	0	0	0	0	0	2		FT%	3-4	75%
32	Alyssa Geary	04:39	0-0	0-0	0-0	0	0	0	1	1	0	0	0	0	1	0	-1	4	th FG%	8-13	61.5%
Tear	n					2	2	4			0		0					Т	3PT%	0-4	0.0%
Tota	ls		28-63	8-29	15-18	10	25	35	21	19	79	21	10	9	6	3	12		FT%	6-6	100%
												Te	chn	ical	Foul	s::N	ONE	G	M FG%	28-63	44.4%
																			3PT%	8-29	27.6%
																		1	FT%	15-18	83.3%
																		-	Dead	Ball Rebo	unds: 5, 1

·	67		ъ.		•														Dead	Ball Reb
enn	essee - 67		не	cord: 1-	3P	FT	Re	hou	ınds	Fo	uls					Blo	cks		Shootii	ng By P
NO.	Name		Min	M-A	M-A	M-A			тот		FD	TP	AS	то	ST	BS	BA	+/-	1st FG%	5-16
2	Rickea Jackson	F	31:13	6-14	2-3	3-3	2	4	6	4	4	17	4	6	1	1	1	-7	3PT%	2-7
20	Tamari Key	C	28:08	4-4	0-0	6-8	1	2	3	2	5	14	1	0	1	0	0	-10	FT%	2-2
4	Jordan Walker	G	27:57	0-4	0-1	1-6	3	2	5	1	6	1	4	2	0	1	1	-5	2 <sup>nd</sup> FG%	6-17
15	Jasmine Powell	G	33:26	5-15	3-8	3-4	3	7	10	1	2	16	4	1	1	0	2	-6	3PT%	2-4
21	Tess Darby	G	31:43	3-9	3-7	0-0	0	1	1	2	0	9	0	0	0	0	0	-7	FT%	1-2
14	Jasmine Franklin		14:06	2-3	0-0	1-1	0	1	1	3	4	5	0	1	0	1	0	-2	3rd FG%	7-13
33	Marta Suárez		06:09	0-2	0-2	0-0	0	1	1	1	0	0	0	0	0	0	0	-10	3PT%	3-8
1	Sara Puckett		04:55	0-0	0-0	0-0	0	2	2	2	0	0	1	0	0	0	0	-11	FT%	3-7
53	Jillian Hollingshead		08:05	1-2	0-1	0-0	1	0	1	3	0	2	1	2	0	0	0	-7	4th FG%	4-10
5	Kaiya Wynn		06:00	0-1	0-0	0-0	0	1	1	0	0	0	0	1	0	0	1	3	3PT%	2-5
0	Brooklynn Miles		08:18	1-2	1-2	0-0	1	1	2	0	0	3	1	2	1	0	1	2	FT%	8-11
Tear	n						0	0	0			0		0					GM FG%	22-56
Tota	ls			22-56	9-24	14-22	11	22	33	19	21	67	16	15	4	3	6	-12	3PT%	9-24
_							_			_		_	_	٠.		_	I N I	0115	ET9/	14.22

Record: 3-0

	IND	TENN	Points from	IND	TENN	T		_		_	
Biggest lead	16 (3 <sup>rd</sup> 8:35)	2 (1st 7·24)	Turnovers	15	12	Perio					
Best Scoring Run				-			1st	2nd	3rd	4th	TOT
	11(1311:26)	6(2" 6:03)		30	20	IND	22	10	17	22	79
Lead Changes	6	i	Second Chance	17	10	1140	22	10	17	22	13
Times Tied	0	1	Fast Breaks	21	2	TENN	14	15	20	10	67
Time with Lead	37:27	01:37	Bench	15	10	IEIVIV	144	15	20	10	67



Official Basketball Box Score - Final **Rutgers at Tennessee**22 Atlantis Resort - Imperial Arena, Paradise Island
2022 Women's Battle 4 Atlantis

Rutge	ers - 54		Re	cord: 3-	2																	
				FG	3P	FT	Re	bou	nds	Fo	uls	T	•	то	ОТ.	Blo	cks	+/-		Shootii	ng By Pe	eriod
NO.	Name		Min	M-A	M-A	M-A	OR	DR	TOT	PF	FD	IP	AS	10	51	BS	BA	+/-	1 <sup>st</sup>	FG%	7-19	36.8%
20	Erica Lafayette	F	28:24	1-10	0-0	0-0	0	2	2	1	1	2	0	1	0	0	2	-40		3PT%	0-3	0.0%
54	Chyna Cornwell	F	21:12	3-3	0-0	3-5	3	3	6	3	5	9	1	0	3	0	0	-31		FT%	1-3	33.3%
11	Awa Sidibe	G	33:10	4-10	0-2	2-2	1	7	8	2	1	10	3	4	2	0	1	-37	2 <sup>nd</sup>	FG%	2-12	16.7%
24	Kai Carter	G	25:24	1-8	0-1	0-0	0	0	0	3	0	2	1	5	0	0	0	-38		3PT%	1-2	50.0%
31	Abby Streeter	G	20:49	1-4	1-3	0-0	0	1	1	1	1	3	1	3	1	0	0	-14		FT%	8-11	72.7%
22	Kassondra Brown		20:38	4-7	0-0	4-4	1	2	3	4	4	12	0	1	1	2	0	-13	3rd	FG%	2-11	18.2%
2	Kaylene Smikle		28:14	6-16	1-3	3-6	0	1	1	4	6	16	1	2	1	1	3	-9	ľ	3PT%	0-3	0.0%
4	Antonia Bates		22:09	0-1	0-1	0-0	0	1	1	1	0	0	2	2	1	1	0	-18		FT%	0-0	0%
Tear	n				•	-	1	1	2			0		3		•			4th	FG%	9-17	52.9%
Tota	ls			20-59	2-10	12-17	6	18	24	19	18	54	9	21	9	4	6	-40		3PT%	1-2	50.0%
					•								T	echn	ical	Fou	ls::N	ONE		FT%	3-3	100%
													-						GM	FG%	20-59	33.9%
																			1	3PT%	2-10	20.0%
																			1	FT%	12-17	70.6%

				FG	3P	FT	Re	bοι	ınds	Fo	uls					Blo	cks		Shootii	ng By Pe	eriod
NO.	Name		Min	M-A	M-A	M-A			тот	PF		TP	AS	то	ST	BS	ВА	+/-	1st FG%	8-16	50.0%
2	Rickea Jackson	F	20:09	11-12	1-1	3-4	1	5	6	0	3	26	3	2	0	0	0	35	3PT%	3-9	33.3%
20	Tamari Key	С	16:31	0-2	0-0	4-4	0	3	3	1	4	4	0	1	1	5	1	20	FT%	3-4	75%
15	Jasmine Powell	G	16:47	4-5	4-5	0-0	1	2	3	0	0	12	8	1	1	0	0	33	2 <sup>nd</sup> FG%	10-17	58.8%
21	Tess Darby	G	14:40	1-4	1-4	0-0	0	4	4	0	0	3	0	1	1	0	1	32	3PT%	5-9	55.6%
25	Jordan Horston	G	14:42	5-9	2-4	0-0	1	1	2	2	1	12	4	1	1	0	0	25	FT%	5-6	83.3%
1	Sara Puckett		11:45	2-5	1-4	2-2	0	3	3	3	1	7	0	3	1	0	0	18	ard FG%	10-18	55.6%
4	Jordan Walker		10:38	1-4	1-2	2-2	1	1	2	1	2	5	2	2	1	0	0	13	3PT%	4-6	66.7%
14	Jasmine Franklin		10:25	0-0	0-0	0-0	0	1	1	1	2	0	0	0	0	0	0	14	FT%	6-6	100%
33	Marta Suárez		12:37	3-5	1-1	3-4	5	2	7	1	4	10	2	4	1	0	1	7	4th FG%	6-13	46.2%
53	Jillian Hollingshead		13:50	1-2	0-0	0-0	0	0	0	2	1	2	0	2	1	0	0	6	3PT%	0-1	0.0%
0	Brooklynn Miles		14:36	0-1	0-0	0-0	0	3	3	0	0	0	2	2	0	0	0	2	FT%	0-1	0.076
5	Kaiya Wynn		14:31	2-7	0-0	0-1	0	1	1	0	1	4	1	1	2	0	1	5	GM FG%	34-64	53 1%
11	Karoline Striplin		11:16	3-4	0-0	0-0	2	1	3	4	0	6	1	0	0	1	0	2	3PT%	12-25	48.0%
13	Justine Pissott		10:59	1-4	1-4	0-0	1	2	3	2	0	3	1	1	0	0	0	0	FT%	14-17	82.4%
12	Edie Darby		06:34	0-0	0-0	0-0	0	0	0	1	0	0	0	0	0	0	0	-12	Dead	Ball Rebo	unds: 2
Tear	m						1	5	6			0		0					Doub		
Tota	als			34-64	12-25	14-17	13	34	47	18	19	94	24	21	10	6	4	40			

	RUT	TEN									
			Points from	RUT	TEN	Pori	nd h	v Pe	riod	Sco	orina
Biggest lead	0 (1 <sup>st</sup> 10:00)	54 (4 <sup>th</sup> 8:07)	Turnovers	19	27						TOT
Best Scoring Run	7(2 <sup>nd</sup> 9:32)	22(3 <sup>rd</sup> 0:27)	Paint	30	36	-					
Lead Changes		Ď	Second Chance	9	13	RUT	15	13	4	22	54
Times Tied		0	Fast Breaks	15	25	TEN	22	20	20	10	04
Time with Lead	00:00	39:55	Bench	28	37	IEN		30	30	12	94



11 Emily Bessoir 1 Kiki Rice 10 Gina Conti

20 Charisma Osborne

20 Charisma Osbori 35 Camryn Brown 21 Lina Sontag 3 Londynn Jones 23 Gabriela Jaquez 22 Christeen Iwuala 2 Dominique Onu

Totals

Official Basketball Box Score - Final UCLA at Tennessee

27-62 16-30 10-12 14 27 41 26 15 80 21 18 7 4 5 17

42.9% 0% 43.5% 53.3% 83.3%

Officials: Lisa Jones, Talisa Green, Teresa Stuci FG M-A AS TO ST 9-19 6-9 2-2 F 18:16 1-4
G 32:46 3-8
G 27:16 4-7
G 35:13 8-17
G 19:40 2-6
18:33 5-12
09:06 3-3
21:33 0-3
14:29 1-1
03:08 0-1 0 0 0 6 4 2 4 3 2 3 3 1 4 0 0 0 1 0 1 0 0 2 3 1 1 3 1 5 0 3 2 7 15 3 0 12 1 3 23 1 0 4 5 1 12 3 0 9 2 1 0 3 3 2 1 0 0 0-0 8-10 0-0 2-2 3PT% FT% 1-2 1-1 4-6 5-11 0-2 2-4 3-3 0-1 0-0 0-0 66.79 1009 3 6 4 6 2 7 0 5 3 0 1 0 0 0 1 0 0 50.0% 50.0% d FG% 8-16 4-8 0-0 4-15 3-6 8-10 6-12 5 0 1 1 -1 1 0 : 1 0 0 0 3PT% FT% 0-0 0-0 0-0 0-0 0-0 0-0 FT% FG% SPT% FT% 26.7% 50.0% 80% 50.0% 0 4 2

3PT% FT% M FG% 3PT% FT% 3-7 0-0 27-62 16-30 10-12

FG%

NC44

Gonzaga at Tennessee Atlantis Resort - Imperial Arena, Parac 2022 Women's Battle 4 Atlantis

52.99

FG%

st FG%

aga - 73		Re	cord: 5-	1												
			FG	3P	FT	Re	bou	nds	Fo	uls	f			~=	Blo	cks
Name		Min	M-A	M-A	M-A	OR	DR	тот	PF	FD	IP	AS	10	SI	BS	BA
Eliza Hollingsworth	F	28:21	1-4	0-1	2-2	3	2	5	2	2	4	0	3	0	0	0
Yvonne Ejim	F	28:57	7-17	1-1	7-8	4	5	9	4	4	22	1	4	1	0	3
Kaylynne Truong	G	33:32	4-17	1-9	5-6	0	0	0	2	6	14	6	4	3	0	0
Brynna Maxwell	G	30:01	3-5	2-4	1-1	0	0	0	2	2	9	2	2	1	0	0
McKayla Williams	G	34:53	5-10	2-4	0-0	2	6	8	1	3	12	0	0	1	1	1
Kayleigh Truong		05:58	2-2	2-2	0-0	1	0	1	1	1	6	1	1	1	0	0
Maud Huijbens		17:10	0-2	0-0	2-2	1	3	4	4	2	2	1	2	1	1	1
Calli Stokes		17:41	2-4	0-1	0-0	0	1	1	2	0	4	1	0	0	0	1
Payton Muma		03:27	0-0	0-0	0-0	0	1	1	0	0	0	0	0	0	0	0
n			•	•		2	4	6			0		0			
ls			24-61	8-22	17-19	13	22	35	18	20	73	12	16	8	2	6
	Brynna Maxwell McKayla Williams Kayleigh Truong Maud Huijbens Calli Stokes	Name Eliza Hollingsworth F Yvonne Ejim F Kaylynen Truong G Brynna Maxwell G McKayla Williams G Kayleigh Truong Maud Huijbens Calli Stokes Paylon Muma	Name         Min           Eliza Hollingsworth         F 28:21           Yvonne Ejim         F 28:57           Kaylyner Truong         G 33:32           Brynna Maxwell         G 30:01           McKayla Williams         G 34:53           Kayleigh Truong         05:58           Maud Hulibens         17:41           Calli Stokes         17:41           Paylon Muma         03:27	Name	Name	Name	Name	Name         Min         MA         MB         DR         DR <th< td=""><td>Name         Min         FG         3P         FT         Rebounds           Eliza Hollingsworth         F 28:21         1-4         0-1         2-2         3         2.5           Yvonne Ejim         F 28:57         7-17         1-1         7-8         4         5         9           Rylyme Trung         G 33:23         2-4         1-1         9         6         0         1         1         0         0         0         0         0         0         0         0         0         0         1         1         0         0</td><td>  Fig.   Fig.  </td><td>Name         Min         64         JAP         FT         Rebounds         Frounds         Frounds         Frounds         Rebounds         Frounds         Frounds</td><td>  Name   Min   Ma   Ma   Ma   Ma   Ma   Ma   Ma   M</td><td>Name         Min         FG Back         FD Back</td><td>  Fig.   Fig.  </td><td>  Name</td><td>Name         Min         FG         3P         FT         Rebounds         Find b         TF         Rebounds         Find b         TF         AS         TO         ST         BIO           Eliza Hollingsworth         F         28.21         1.4         0.1         2.2         3         2         5         2         2         4         0         3         0         3         0         3         0         3         0         3         0         3         0         0         2         2         2         1         4         0         2         2         2         0         0         0         2         2         1         1         1         0         0         0         2         6         1         3         0         0         0         2         6         1         3         0         0         0         2         6         1         4         1         0         0         0         2         2         9         2         2         1         1         0         0         0         2         2         9         2         2         1         1         0         0         <t< td=""></t<></td></th<>	Name         Min         FG         3P         FT         Rebounds           Eliza Hollingsworth         F 28:21         1-4         0-1         2-2         3         2.5           Yvonne Ejim         F 28:57         7-17         1-1         7-8         4         5         9           Rylyme Trung         G 33:23         2-4         1-1         9         6         0         1         1         0         0         0         0         0         0         0         0         0         0         1         1         0         0	Fig.   Fig.	Name         Min         64         JAP         FT         Rebounds         Frounds         Frounds         Frounds         Rebounds         Frounds         Frounds	Name   Min   Ma   Ma   Ma   Ma   Ma   Ma   Ma   M	Name         Min         FG Back         FD Back	Fig.   Fig.	Name	Name         Min         FG         3P         FT         Rebounds         Find b         TF         Rebounds         Find b         TF         AS         TO         ST         BIO           Eliza Hollingsworth         F         28.21         1.4         0.1         2.2         3         2         5         2         2         4         0         3         0         3         0         3         0         3         0         3         0         3         0         0         2         2         2         1         4         0         2         2         2         0         0         0         2         2         1         1         1         0         0         0         2         6         1         3         0         0         0         2         6         1         3         0         0         0         2         6         1         4         1         0         0         0         2         2         9         2         2         1         1         0         0         0         2         2         9         2         2         1         1         0         0 <t< td=""></t<>

3PT% FT% d FG% 6-9 0-0 2-13 66.7% 0% 15.4% 3PT% FT% 0-6 2-2 0.0% FT% 2-2
grd FG% 7-13
3PT% 1-5
FT% 7-9
qth FG% 6-18
3PT% 1-2
FT% 8-8
GM FG% 24-61
3PT% 8-22
FT% 17-19 53.89 20.0% 77.8% 33.3% 50.0% 100% 39.3% 36.4% 89.5%

Tenn	essee - 63		
NO.	Name		,
2	Rickea Jackson	F	3

			FG	3P	FT	Re	bou	ınds	Fo	uls	ΤP	ΛQ	то	ет	Blo	cks	+/-
NO.	Name	Min	M-A	M-A	M-A	OR	DR	TOT	PF	FD	11	АЗ	10	31	BS	ВА	+/-
2	Rickea Jackson F	30:08	2-9	0-0	10-12	1	2	3	0	6	14	1	3	0	0	2	-15
20	Tamari Key C	17:45	1-1	0-0	2-4	0	3	3	1	4	4	0	2	0	3	0	-5
15	Jasmine Powell G	19:41	2-4	1-1	0-0	0	0	0	1	3	5	1	2	0	0	0	-6
21	Tess Darby G	17:05	1-3	1-2	0-0	1	2	3	2	0	3	0	1	1	0	1	-5
25	Jordan Horston G	29:22	5-17	1-4	0-2	1	2	3	1	2	11	2	2	2	1	1	-14
1	Sara Puckett	13:52	1-5	0-2	0-0	2	1	3	2	0	2	0	1	0	1	0	-17
4	Jordan Walker	15:33	2-3	0-0	1-1	1	1	2	2	3	5	1	2	3	0	0	-4
14	Jasmine Franklin	15:16	2-3	0-0	0-0	1	2	3	2	1	4	1	0	1	0	0	-10
33	Marta Suárez	12:39	2-4	0-1	3-6	1	3	4	3	4	7	1	1	0	0	0	-1
53	Jillian Hollingshead	09:53	2-2	0-0	0-0	0	0	0	0	1	4	0	0	0	0	0	2
0	Brooklynn Miles	07:41	0-0	0-0	2-2	0	1	1	1	1	2	0	0	1	0	0	-5
5	Kaiya Wynn	06:24	0-1	0-0	2-4	0	0	0	0	1	2	0	0	0	0	0	-3
13	Justine Pissott	02:46	0-0	0-0	0-0	0	0	0	0	0	0	0	0	0	0	0	0
11	Karoline Striplin	01:55	0-0	0-0	0-0	0	1	1	0	0	0	0	0	0	0	0	-2
Tear	n					2	2	4			0		0				
Tota	ls		20-52	3-10	20-31	10	20	30	16	26	63	7	14	8	5	4	-17

Sh	ooting By P	eriod
1 <sup>st</sup> FG	% 8-15	53.3%
5 3P	Γ% 1-2	50.0%
FT <sup>c</sup>	% 1-1	100%
	% 5-12	41.7%
	T% 2-4	50.0%
4 FT	% 6-10	60%
	% 2-13	15.4%
3P	T% 0-3	0.0%
) FT	% 7-12	58.3%
4 <sup>th</sup> FG	% 5-12	41.7%
3P'	T% 0-1	0.0%
FT	% 6-8	75%
GM FG	% 20-52	38.5%
3P	T% 3-10	30.0%
FT	% 20-31	64.5%

		50	-		1	1 0 /0	0-13	30.37
3	0	0	2	-15		3PT%	1-2	50.0%
2	0	3	0	-5		FT%	1-1	100%
2	0	0	0	-6	2 <sup>nd</sup>	FG%	5-12	41.7%
	1	0	1	-5		3PT%	2-4	50.0%
		1	1	-14		FT%	6-10	60%
	0	1	0	-17	3 <sup>rd</sup>	FG%	2-13	15.4%
	3	0	0	-4		3PT%	0-3	0.0%
				-10		FT%	7-12	58.3%
				-1	4 <sup>th</sup>	FG%	5-12	41.7%
				2		3PT%	0-1	0.0%
		-				FT%	6-8	75%
					GM	FG%	20-52	38.5%
		-				3PT%	3-10	30.0%
	0	0	0	-2		FT%	20-31	64.5%
0						Dead	Ball Rebo	unds: 6,
14	8	5	4	-17				
al Fo	uls:	Coad	:h 3r	d5:00				
	2 2 1 2 1 2 0 1 0 0 0 0 0 0	2 0 2 0 1 1 2 2 1 0 2 3 0 1 1 0 0 0 0 1 0 0 0 0 0 0 0 0	3 0 0 2 0 3 2 0 0 1 1 0 2 2 1 1 0 0 2 3 0 0 1 0 1 0 0 0 0 0 0 0 0 0 0 0 0 0 0 0	3 0 0 2 2 0 3 0 1 1 0 1 2 2 1 1 1 0 0 0 2 3 0 0 2 3 0 0 0 1 0 0 0 0 0 0 0 0 0 0 0 0 0 0 0 0 0 0	3 0 0 2 -15 2 0 3 0 -5 1 1 1 0 1 -5 2 2 2 1 0 0 -6 1 1 1 0 1 -5 2 2 1 1 -14 1 0 1 0 -17 2 3 0 0 -4 0 1 0 0 -10 1 0 0 0 0 1 1 0 0 0 0 2 0 1 0 0 0 0 3 0 0 0 0 0 0 0 0 0 0 0 0 0	3 0 0 2 155 2 0 3 0 0 6 1 1 0 1 5 2 2 1 1 -144 1 0 0 1 0 -10 1 1 0 0 0 -10 1 0 0 0 0 0 1 0 0 0 0 0 0 0 0 0 0 0 0 0 0	3 0 0 2 15 3PT%, F1% 0 1 1 1 1 1 1 1 1 1 1 1 1 1 1 1 1 1 1	0 0 0 2 - 15   3PT% 1-2   2 0 3 0 .5   FT% 1-1   1-1   2 0 0 0 .6   2 de FO% 5-12   3PT% 2-4   1 0 0 1 0 .4   5 de FO% 5-12   3PT% 2-4   3 de FO% 5-12   3PT% 0-3   3 de FO% 5-12   3 de FO% 5-12

Totals			20-52	3-10	20-31	10	20	30	16	26	63	7	14	8	5 4	1	-1
										7	Tech	nical	Fou	ıls:C	Coach	3rc	<sup>1</sup> 5:
	UCL	TEN		Points	from		UCL	TEI	N	Per	ind h	nv Pe	rion	Sci	oring	1	
Biggest lead	20 (3 <sup>rd</sup> 0:41)	4 (1st 8:	44)	Turno	vers		11	13	1						TOT		
Best Scoring Run	10(1st 6:58)	10(2 <sup>nd</sup> 0	1:36)	Paint			20	34									
Lead Changes		1		Secon	d Char	nce	5	8	٦	UCI	26	20	19	15	80		
Times Tied		1	70	Fast E	reaks		12	9		TEN	1 18	18	11	16	63		
Time with Lead	37:29	01:10	)	Bench	1		23	26		LE	10	10	111	10	03		

FG 3P M-A M-A 6-12 0-1 2-3 0-0 2-7 0-1 2-2 2-2 TP AS TO ST NO. Name

2 Rickea Jackson
20 Tamari Key
15 Jasmine Powell
21 Tess Darby Min TOT PF FD
7 0 2
1 4 2
2 2 2
3 3 0
5 3 4
9 4 5
2 0 0
2 2 2
0 0 1
3 2 0
0 0 0
0 0 0 BS BA
1 0
1 0
0 0
0 0
3 1
0 0
0 0
0 1
1 0
0 0
0 0
0 1 M-A 4-4 3-4 3-4 0-0 F 35:08 C 19:45 G 29:36 G 15:27 0 0 4 1 1 2 0 2 0 0 0 2 2 0 3 0 0 2 0 2 0 2 0 0 1 1 2 1 1 0 0 1 15:27 2-2 33:52 8-20 20:15 3-5 07:37 0-2 25:25 1-6 03:25 0-0 07:40 1-3 00:05 0-0 01:45 0-0 G 15:27 G 33:52 20:15 07:37 25:25 03:25 07:40 00:05 25 Jordan Horston14 Jasmine Franklin 2-3 5-6 1-2 0-0 0-1 0-0 0-0 0-0 1 Sara Puckett 4 Jordan Walker 53 Jiilian Hollingshe 33 Marta Suárez 5 Kaiya Wynn 0 Brooklynn Miles 0-0 2-2 0-0 0-0 0-0 0 2 0 0 0 3 0 0

35.7% 100.0% 100% 47.1% 33.3% 5-14 1-1 7-7 3PT% FT% d FG% 8-17 3PT% FT% 2-6 0-0 0% 46.7% 0.0% 66.7% 35.7% 0.0% 80% 41.7% 42.9% FT% FG% 7-15 0-0 4-6 5-14 3PT% FT% iM FG% 0-0 8-10 25-60 3-7 3PT% FT%

	UCL	TEN	Peri	od b	y Pe	riod	Sco	oring
	11	13						TOT
	20	34	UCL			- 1		
nce	5	8	UCL	26	20	19	15	80
	12	9	TEN	10	10	11	16	62
	23	26	ILEIA	10	10		10	03

| GON | TEN | Find GON TEN 6 (1<sup>st</sup> 0:52) 9 (3<sup>rd</sup> 5:33)

Totals

ints from	GON	TEN	ĺ	Perio	d b	y Pei	riod	Sco	ring
irnovers	16	12			1st	2nd	3rd	4th	TOT
int	24	36		GON					73
cond Chance	16	12		GON	24	ь	22	21	/3
st Breaks	5	3		TEN	10	10	10	10	70
ench	12	17		IEN	10	10	10	10	12

25-60 3-7 19-23 14 25 39 20 18 72 10 14 8 6 2 -1



Official Basketball Box Score - Fina Colorado at Tennessee

Color	ado - 51		Re	cord: 4-	2																	
				FG	3P	FT	Re	bou	ınds	Fo	uls	TO	• 0	то	от.	Blo	cks	,	Г	Shootii	ng By Pe	eriod
NO.	Name		Min	M-A	M-A	M-A	OR	DR	TOT	PF	FD	IP	AS	10	51	BS	BA	+/-	13	t FG%	3-10	30.0%
11	Quay Miller	С	19:58	0-5	0-2	3-4	0	2	2	5	4	3	0	1	2	0	0	-6		3PT%	0-1	0.0%
45	Charlotte Whittaker	С	13:46	0-1	0-1	0-0	1	0	1	2	1	0	0	2	1	0	0	-9		FT%	3-3	100%
00	Jaylyn Sherrod	G	33:39	3-10	1-2	4-6	1	1	2	3	6	11	3	4	2	0	1	-12	21	nd FG%	2-13	15.4%
1	Tayanna Jones	G	22:24	0-8	0-1	1-2	3	2	5	2	1	1	0	1	0	1	2	-21		3PT%	0-3	0.0%
2	Tameiya Sadler	G	23:59	2-4	0-0	0-1	0	2	2	4	1	4	2	6	2	0	0	-5		FT%	1-2	50%
21	Aaronette Vonleh		25:54	3-7	0-0	4-6	3	0	3	3	3	10	0	1	1	0	0	-20	31	d FG%	7-13	53.8%
23	Jada Wynn		23:25	3-9	1-3	0-0	2	4	6	3	2	7	1	4	0	0	2	-4	Г	3PT%	2-3	66.7%
15	Kindyll Wetta		27:18	5-9	1-2	2-2	1	4	5	0	2	13	1	3	2	0	0	-11		FT%	5-7	71.4%
25	Brianna McLeod		09:37	1-1	0-0	0-0	2	1	3	1	0	2	0	2	0	0	0	-2	41	h FG%	5-18	27.8%
Tear	n						3	1	4			0		1					Г	3PT%	1-4	25.0%
Tota	ls			17-54	3-11	14-21	16	17	33	23	20	51	7	25	10	1	5	-18		FT%	5-9	55.6%
					•								T	echn	ical	Fou	ls::N	ONE	G	M FG%	17-54	31.5%

NCAA	

Official Basketball Box Score - Final Eastern Kentucky at Tennessee

		Min	M-A	M-A	M-A	OR	DR	TOT	PF	FD	IP	AS	10	51	BS	BA	+/-	1	1st FG%	3-10	30.0%		NO.
Miller	O	19:58	0-5	0-2	3-4	0	2	2	5	4	3	0	1	2	0	0	-6	Ш	3PT%	0-1	0.0%		20
tte Whittaker	С	13:46	0-1	0-1	0-0	1	0	1	2	1	0	0	2	1	0	0	-9	Ш	FT%	3-3	100%		53
Sherrod	G	33:39	3-10	1-2	4-6	1	1	2	3	6	11	3	4	2	0	1	-12	2	2nd FG%	2-13	15.4%		10
na Jones	G	22:24	0-8	0-1	1-2	3	2	5	2	1	1	0	1	0	1	2	-21	Ш	3PT%	0-3	0.0%		13
ya Sadler	G	23:59	2-4	0-0	0-1	0	2	2	4	1	4	2	6	2	0	0	-5	Ш	FT%	1-2	50%		30
ette Vonleh		25:54	3-7	0-0	4-6	3	0	3	3	3	10	0	1	1	0	0	-20	3	rd FG%	7-13	53.8%		11
Vynn		23:25	3-9	1-3	0-0	2	4	6	3	2	7	1	4	0	0	2	-4	Ш	3PT%	2-3	66.7%		22
Wetta		27:18	5-9	1-2	2-2	1	4	5	0	2	13	1	3	2	0	0	-11	Ш	FT%	5-7	71.4%		2
a McLeod		09:37	1-1	0-0	0-0	2	1	3	1	0	2	0	2	0	0	0	-2	4	th FG%	5-18	27.8%		5
						3	1	4			0		1					Ш	3PT%	1-4	25.0%		12
			17-54	3-11	14-21	16	17	33	23	20	51	7	25	10	1	5	-18	Ш	FT%	5-9	55.6%		Tear
												T	echn	ical	Fou	ls::N	ONE		GM FG%	17-54	31.5%		Tota
																		П	3PT%	3-11	27.3%		
																		ı	FT%	14-21	66.7%		

FG M-A Rebounds Fouls TP AS TO ST . OR TOT 5 1 6 1 2 3 0 3 3 1 3 4 C 1 5 8 1 1 1 1 3 3 2 0 0 1 3 4 2 0 0 0 1 1 4 1 3 0 0 0 0 1 4 1 3 0 0 0 0 1 0 0 0 1 0 0 0 1 0 0 0 0 0 1 0 0 0 0 0 1 0 NO. Name

2 Rickea Jackson Min F 27.01 8-11 0-2
17.16 1-1 0-2
17.16 1-1 0-1
17.16 1-1 0-1
17.16 1-2
17.19 0-2
17.10 1-1
17.10 1-1
17.10 1-1
17.10 1-1
17.10 1-1
17.10 1-1
17.10 1-1
17.10 1-1
17.10 1-1
17.10 1-1
17.10 1-1
17.10 1-1
17.10 1-1
17.10 1-1
17.10 1-1
17.10 1-1
17.10 1-1
17.10 1-1
17.10 1-1
17.10 1-1
17.10 1-1
17.10 1-1
17.10 1-1
17.10 1-1
17.10 1-1
17.10 1-1
17.10 1-1
17.10 1-1
17.10 1-1
17.10 1-1
17.10 1-1
17.10 1-1
17.10 1-1
17.10 1-1
17.10 1-1
17.10 1-1
17.10 1-1
17.10 1-1
17.10 1-1
17.10 1-1
17.10 1-1
17.10 1-1
17.10 1-1
17.10 1-1
17.10 1-1
17.10 1-1
17.10 1-1
17.10 1-1
17.10 1-1
17.10 1-1
17.10 1-1
17.10 1-1
17.10 1-1
17.10 1-1
17.10 1-1
17.10 1-1
17.10 1-1
17.10 1-1
17.10 1-1
17.10 1-1
17.10 1-1
17.10 1-1
17.10 1-1
17.10 1-1
17.10 1-1
17.10 1-1
17.10 1-1
17.10 1-1
17.10 1-1
17.10 1-1
17.10 1-1
17.10 1-1
17.10 1-1
17.10 1-1
17.10 1-1
17.10 1-1
17.10 1-1
17.10 1-1
17.10 1-1
17.10 1-1
17.10 1-1
17.10 1-1
17.10 1-1
17.10 1-1
17.10 1-1
17.10 1-1
17.10 1-1
17.10 1-1
17.10 1-1
17.10 1-1
17.10 1-1
17.10 1-1
17.10 1-1
17.10 1-1
17.10 1-1
17.10 1-1
17.10 1-1
17.10 1-1
17.10 1-1
17.10 1-1
17.10 1-1
17.10 1-1
17.10 1-1
17.10 1-1
17.10 1-1
17.10 1-1
17.10 1-1
17.10 1-1
17.10 1-1
17.10 1-1
17.10 1-1
17.10 1-1
17.10 1-1
17.10 1-1
17.10 1-1
17.10 1-1
17.10 1-1
17.10 1-1
17.10 1-1
17.10 1-1
17.10 1-1
17.10 1-1
17.10 1-1
17.10 1-1
17.10 1-1
17.10 1-1
17.10 1-1
17.10 1-1
17.10 1-1
17.10 1-1
17.10 1-1
17.10 1-1
17.10 1-1
17.10 1-1
17.10 1-1
17.10 1-1
17.10 1-1
17.10 1-1
17.10 1-1
17.10 1-1
17.10 1-1
17.10 1-1
17.10 1-1
17.10 1-1
17.10 1-1
17.10 1-1
17.10 1-1
17.10 1-1
17.10 1-1
17.10 1-1
17.10 1-1
17.10 1-1
17.10 1-1
17.10 1-1
17.10 1-1
17.10 1-1
17.10 1-1
17.10 1-1
17.10 1-1
17.10 1-1
17.10 1-1
17.10 1-1
17.10 1-1
17.10 1-1
17.10 1-1
17.10 1-1
17.10 1-1
17.10 1-1
17.10 1-1
17.10 1-1
17.10 1-1
17.10 1-1
17.10 1-1
17.10 1-1
17.10 1-1
17.10 1-1
17.10 1-1
17.10 1-1
17.10 1-1
17.10 1-1
17.10 1-1
17.10 1-1
17.10 1-1
17.10 1-1
17.10 1-1
17.10 1-1
17.10 1-1
17.10 1-1
17.10 1-1
17.10 1-1
17.10 1-1
17.10 1-1
17.10 1-1
17.10 1-1
17.10 1-1
17.10 1-1
17.10 1 20 Tamari Key 0-0 C 17:16 G 24:51 0 0 0 0 0 0 0 0 15 Jasmine Powell 21 Tess Darby 0-2 0-0 G 17:49 G 26:41 06:59 16:32 10:09 15:34 08:57 11:42 03:30 08:06 21 Tess Darby
25 Jordan Horston
14 Jasmine Franklin
4 Jordan Walker
31 Marta Suárez
1 Sara Puckett
0 Brooklynn Miles
3 Jillian Hollingshea
13 Justine Pissott
5 Kalya Wynn
11 Karoline Striplin
Team 2-2 0-2 4-8 2-2 2-2 0-0 1-2 0-0 0-0 0-0 

50.0 3PT% FT% 25.09 nd FG%
3PT%
FT%
rd FG%
3PT%
FT%
th FG%
3PT%
FT%
iM FG%
3PT%
FT% 14.3% 66.7% 71.4% 10-14 0-2 7-10 0.0% 70% 36.4% 0.0% 50% 48.1% 11.8% 4-11 0-4 4-8

				FG	3P	FT	Re	bou	ınds	Fo	uls					Blo	cks			Shooti	ng By Pe	eriod
NO.	Name		Min	M-A	M-A	M-A			тот		FD	TP	AS	то	ST	BS	ВА	+/-	1 <sup>st</sup>	FG%	5-14	35.7%
20	Emma Hacker	F	25:14	3-6	3-5	2-2	0	1	1	2	1	11	1	1	0	0	1	-24		3PT%	1-3	33.3%
53	Bridgid Fox	F	13:27	1-3	0-1	0-0	2	2	4	3	2	2	0	1	0	0	0	-14		FT%	0-0	09
10	Danielle Rainey	G	27:54	5-11	1-5	1-2	0	3	3	1	2	12	0	2	0	0	1	-23	2 <sup>n</sup>	d FG%	9-22	40.9%
13	Antwainette Walker	G	37:06	8-24	1-6	1-3	1	2	3	5	3	18	3	5	4	0	3	-31		3PT%	4-10	40.0%
30	Alice Recanati	G	31:23	5-11	1-2	0-0	2	2	4	2	2	11	5	3	1	1	1	-23		FT%	1-1	100%
11	Ariel Kirkwood		21:24	2-7	1-3	4-4	1	3	4	2	5	9	2	1	0	0	0	-12	3rd	FG%	6-22	27.3%
22	Kalissa Lacy		13:31	1-8	0-4	0-0	2	3	5	3	1	2	0	0	0	0	0	-9		3PT%	1-7	14.3%
2	Kayra Freeman		11:09	0-1	0-1	0-0	0	1	1	2	0	0	0	2	0	0	0	-17		FT%	4-6	66.7%
5	Ally Collett		17:56	2-4	1-2	1-1	0	2	2	0	1	6	1	0	0	0	0	-14	4 <sup>th</sup>	FG%	7-17	41.2%
12	Abbey Morton		00:56	0-0	0-0	0-0	0	0	0	0	0	0	0	0	0	0	0	-3	ľ	3PT%	2-9	22.2%
Tear	n						3	1	4			0		0						FT%	4-5	80%
Tota	ls			27-75	8-29	9-12	11	20	31	20	17	71	12	15	5	1	6	-34	GN	I FG%	27-75	36.0%
													T	echr	nical	Fou	ls::N	IONE		3PT%	8-29	27.6%
																				FT%	9-12	75.0%
																				Dead	Ball Rebo	ounds: 2,
Tenne	essee - 105		Re	ord: 4-	4														_			
				FG	3P	FT	Re	bou	nds	Fo	uls	ΤP	46	то	ет	Blo	ocks	+/-		Shooti	ng By Pe	riod
NO.	Name		Min	M-A	M-A	M-A	OR	DR	TOT	PF	FD	115	AS	10	31	BS	BA	+/-	1St	FG%	13-22	59.1%

			FG	3P	FT	Re	bou	ınds	Fo	uls	TP	40	то	ет	Blo	cks	+/-
NO.	Name	Min	M-A	M-A	M-A	OR	DR	TOT	PF	FD	112	MO	1.0	31	BS	BA	+/-
2	Rickea Jackson F	18:58	7-13	0-1	1-1	3	5	8	2	2	15	5	2	1	0	0	18
20	Tamari Key C	09:23	6-9	0-0	1-2	5	1	6	1	3	13	0	1	0	2	0	16
15	Jasmine Powell G	15:20	0-3	0-2	1-2	0	2	2	0	1	1	1	0	0	0	0	20
21	Tess Darby G	16:17	2-3	0-1	0-0	2	0	2	1	0	4	1	0	1	0	1	13
25	Jordan Horston G	19:57	6-10	2-4	0-0	1	7	8	1	1	14	5	1	1	1	0	18
14	Jasmine Franklin	11:33	1-2	0-0	2-4	2	4	6	2	3	4	1	1	0	1	0	15
4	Jordan Walker	13:36	2-4	1-1	0-2	0	2	2	1	3	5	5	1	2	0	0	16
33	Marta Suárez	10:41	2-4	1-2	3-4	1	2	3	2	2	8	0	1	1	0	0	13
1	Sara Puckett	11:28	2-6	2-5	0-0	2	2	4	1	0	6	2	0	0	1	0	17
53	Jillian Hollingshead	15:55	6-7	0-0	1-3	4	4	8	1	2	13	1	2	0	1	0	10
0	Brooklynn Miles	15:13	2-5	0-2	0-1	0	2	2	0	2	4	3	1	1	0	0	2
13	Justine Pissott	12:56	2-3	2-3	0-0	0	2	2	0	0	6	1	1	0	0	0	10
11	Karoline Striplin	13:51	5-6	0-0	0-0	1	1	2	2	0	10	0	1	0	0	0	-1
5	Kaiya Wynn	08:59	1-7	0-1	0-0	2	1	3	1	1	2	0	0	1	0	0	1
12	Edie Darby	05:53	0-2	0-2	0-0	0	0	0	2	0	0	1	0	0	0	0	2
Tear	n					2	2	4			0		0				
Tota	ls		44-84	8-24	9-19	25	37	62	17	20	105	26	12	8	6	1	34
					•	•			•			Te	echn	ical	Foul	s::N	ONE

3	PT%	6-10	60.0%
F	T%	1-5	20%
2 <sup>nd</sup> F	G%	13-21	61.9%
3	PT%	0-1	0.0%
F	T%	1-2	50%
3 <sup>rd</sup> F	G%	10-19	52.6%
3	PT%	1-6	16.7%
F	T%	6-10	60%
4 <sup>th</sup> F	G%	8-22	36.4%
3	PT%	1-7	14.3%
F	T%	1-2	50%
GM F	G%	44-84	52.4%
3	PT%	8-24	33.3%
F	T%	9-19	47.4%

	BUFFS	TENN
Biggest lead	0 (1 <sup>st</sup> 10:00)	24 (3 <sup>rd</sup> 3:23)
Best Scoring Run	9(4 <sup>th</sup> 4:03)	9(2 <sup>nd</sup> 6:56)
Lead Changes	- (	0
Times Tied	-	0
Time with Lead	00:00	39:13

				eci	IIIICa		uio.	1401
Points from	BUFFS	TENN	Period	d by	Peri	od S	Scor	ing
Turnovers	22	22		1st	2nd	3rd	4th	TOT
Paint	22	34		4	_	٠.		
Second Chance	13	13	BUFFS	9	5	21	16	51
Fast Breaks	8	24	TENN	Ţ	40	07	40	69
Bench	32	22	IENN	17	13	21	12	69

EKYU TENN Period by Period Scoring 0 (1st 10:00) 38 (3rd 1:21) | 1st 2nd 3rd 4th TOT | EKYU 11 23 17 20 71 | Best Scoring Run | 6(2<sup>nd</sup> 2:46) | 14(1<sup>st</sup> 0:19) | Lead Changes | 0 | Times Tied | 0 | Time with Lead | 00:00 | 39:38 |



# Official Basketball Box Score - Final Virginia Tech at Tennessee 12/04/22 Thompson-Boling Arena, Knoxville, Tenn 2022-23 Women's Basketbal

/irginia Tech - 59		Re	cord: 8-	0																	
			FG	3P	FT	Re	bou	nds	Fo	uls	7	AS	τ0	от.	Blo	cks	+/-		Shootin	ng By P	eriod
NO. Name		Min	M-A	M-A	M-A	OR	DR	TOT	PF	FD	IP	AS	10	51	BS	BA	+/-	151	FG%	8-18	44.4%
13 Taylor Soule	F	36:59	2-4	0-1	0-1	4	3	7	4	3	4	4	0	1	0	0	4		3PT%	3-9	33.3%
33 Elizabeth Kitley	С	39:28	3-13	0-1	0-0	4	5	9	3	0	6	1	1	0	3	3	5		FT%	4-4	100%
5 Georgia Amoore	G	35:18	2-14	2-12	4-5	0	4	4	3	7	10	7	6	1	0	1	7	2 <sup>n</sup>	FG%	4-11	36.4%
22 Cayla King	G	31:38	4-10	3-8	0-0	0	2	2	4	1	11	1	1	3	0	0	9		3PT%	3-7	42.9%
23 Kayana Traylor	G	35:13	7-11	2-5	2-2	0	3	3	0	2	18	0	4	0	0	0	-2		FT%	0-1	0%
11 D'asia Gregg		19:56	2-4	2-4	4-6	1	3	4	3	5	10	1	2	1	0	0	-5	3rd	FG%	5-14	35.7%
35 Taylor Geiman		00:23	0-0	0-0	0-0	0	0	0	0	0	0	0	0	0	0	0	0	1	3PT%	3-10	30.0%
10 Charlise Dunn		01:05	0-1	0-1	0-0	0	0	0	0	0	0	0	0	0	0	0	-3		FT%	4-5	80%
Team						0	2	2			0		2		•			4th	FG%	3-14	21.4%
Totals			20-57	9-32	10-14	9	22	31	17	18	59	14	16	6	3	4	3	1	3PT%	0-6	0.0%
												Τ.			F	N I	ONE		FT%	2-4	50%

	1 <sup>st</sup> FG9	6 8-18	44.4%	
	3PT	% 3-9	33.3%	
	FT%	4-4	100%	
	2 <sup>nd</sup> FG9	6 4-11	36.4%	
	3PT	% 3-7	42.9%	
	FT%	0-1	0%	
	3rd FG9	6 5-14	35.7%	
	3PT	% 3-10	30.0%	
	FT%	4-5	80%	
_	4th FG9	6 3-14	21.4%	
	3PT	% 0-6	0.0%	
E	FT%	2-4	50%	
	GM FG9	6 20-57	35.1%	
	3PT	% 9-32	28.1%	
	FT%	10-14	71 4%	

Dead Ball Rebounds: 4, 1

Tenn	essee - 56		Re	cord: 4-	5																
				FG	3P	FT	Re	bou	nds	Fo	uls	Ŧ	AS	τ0	СТ	Blo	cks	+/-	Shoot	ting By Pe	eriod
NO.	Name		Min	M-A	M-A	M-A	OR	DR	TOT	PF	FD	IP	AS	10	31	BS	BA	+/-	1st FG%	5-14	35.79
1	Sara Puckett	F	13:19	0-2	0-0	2-2	0	1	1	1	1	2	1	0	1	0	0	-12	3PT%	1-3	33.39
20	Tamari Key	С	29:00	5-7	0-0	1-4	4	3	7	1	3	11	1	2	1	3	2	1	FT%	2-4	509
15	Jasmine Powell	G	30:14	3-9	1-5	2-4	0	5	5	1	3	9	6	4	1	0	0	-2	2 <sup>nd</sup> FG%	6-15	40.09
21	Tess Darby	G	20:37	0-3	0-3	2-2	1	0	1	2	1	2	1	1	1	0	0	-6	3PT%	1-4	25.09
25	Jordan Horston	G	38:03	9-24	1-3	7-8	0	11	11	2	4	26	2	3	2	0	0	-3	FT%	4-4	1009
11	Karoline Striplin		10:52	0-2	0-0	0-0	5	1	6	2	1	0	0	1	0	0	1	-5	3rd FG%	4-14	28.69
4	Jordan Walker		19:32	0-3	0-1	0-0	1	1	2	4	1	0	0	1	1	1	0	2	3PT%	0-2	0.09
13	Justine Pissott		02:29	0-0	0-0	0-0	0	0	0	0	0	0	0	0	0	0	0	-1	FT%	5-8	62.59
33	Marta Suárez		31:52	3-10	0-2	0-0	5	4	9	2	3	6	0	4	0	0	0	8	4 <sup>th</sup> FG%	5-17	29.49
5	Kaiya Wynn		01:44	0-0	0-0	0-0	0	0	0	1	0	0	0	0	1	0	0	5	3PT%		0.09
0	Brooklynn Miles		02:18	0-0	0-0	0-0	0	1	1	2	0	0	0	0	0	0	0	-2	FT%	3-4	759
Tear	n						2	1	3			0		0					GM FG%	20-60	33.39
Tota	ıls			20-60	2-14	14-20	18	28	46	18	17	56	11	16	8	4	3	-3	3PT%	2-14	14.39
													To	echn	ical	Fou	ls::N	ONE	FT%	14-20	70.09
																			Dead	d Ball Rebo	ounds: 5.

	VTCH	TENN									
			Points from	VTCH	TENN	Perio	d b	v Per	iod	Sco	rina
			Turnovers	20	17		1st	2nd	3rd	4th	тот
Best Scoring Run	10(3rd 6:33)	7(2 <sup>nd</sup> 2:14)	Paint	10	32					Ė	
Lead Changes		Ď	Second Chance	7	11	VTCH	23	11	17	8	59
Times Tied		0	Fast Breaks	2	6	TENN	40	47	40	40	56
Time with Lead	38:38	00:00	Bench	10	6	IENN	13	17	13	13	26
								•	•		•



# Chattanooga at Tennessee

			_		_																.,
Chatt	anooga - 39		Re	ord: 6-			_					_	_	_	_	_					
				FG	3P	FT	Re	ebou	ınds	Fo	uls	тп	۸.	то	ст	Blo	cks	+/-	Shoot	ing By P	eriod
NO.	Name		Min	M-A	M-A	M-A	OR	DR	TOT	PF	FD	11-	AS	10	31	BS	BA	+/-	1st FG%	3-11	27.3%
25	Abbey Cornelius	F	32:57	4-13	0-2	1-2	1	2	3	2	6	9	1	3	0	0	0	-22	3PT%	0-1	0.0%
32	Raven Thompson	F	16:19	1-4	0-0	3-4	0	3	3	3	3	5	2	2	2	0	3	-13	FT%	2-2	100%
5	Sigrun Olafsdottir	G	22:37	1-2	1-2	0-0	0	0	0	1	0	3	0	1	1	0	1	-15	2 <sup>nd</sup> FG%	3-10	30.0%
13	Yazz Wazeerud-Din	G	33:29	4-11	0-2	4-4	0	1	-1	1	4	12	4	2	0	1	2	-23	3PT%	1-5	20.0%
21	Addie Porter	G	34:34	0-5	0-3	0-0	0	6	6	4	2	0	1	5	3	0	0	-23	FT%	0-0	0%
14	Amaria Pugh		10:51	0-1	0-0	0-0	1	1	2	1	0	0	0	1	0	0	1	-16	3rd FG%	4-11	36.4%
2	Brooklyn Crouch		19:51	0-1	0-0	0-0	0	1	1	0	0	0	2	1	0	0	1	-15	3PT%	1-4	25.0%
33	Karsen Murphy		09:08	2-5	2-3	0-0	0	1	1	1	1	6	0	2	0	0	0	-5	FT%	5-6	83.3%
3	Takia Davis		13:20	1-1	0-0	0-0	0	3	3	2	0	2	0	0	0	0	0	-9	4th FG%	4-14	28.6%
12	Destiny McClendon		00:58	0-1	0-0	0-0	0	0	0	1	0	0	0	0	0	0	0	-2	3PT%	1-2	50.0%
22	Brooke Hampel		04:28	1-2	0-0	0-1	0	0	0	0	1	2	0	1	0	0	0	-5	FT%	1-3	33.3%
-1	Audrey Canter		01:28	0-0	0-0	0-0	0	0	0	0	0	0	0	0	0	0	0	-2	GM FG%	14-46	30.4%
Tear	n				4	3	7			0		3					3PT%	3-12	25.0%		
Tota	ls			14-46	3-12	8-11	6	21	27	16	17	39	10	21	6	1	8	-30	FT%	8-11	72.7%
													Т	echr	nical	Fou	ls::N	ONE	Dead	Ball Reb	ounds: 2. 0

N	JNE		Dead	Ball Rebo	ounds: 2, 0
s	+/-		Shooti	ng By Pe	eriod
A	+/-	1 <sup>st</sup>	FG%	8-16	50.0%
)	21		3PT%	0-1	0.0%
)	11		FT%	3-3	100%
)	13	2 <sup>nd</sup>	FG%	7-15	46.7%
	14		зрт%	3-8	37.5%
)	7		FT%	1-3	33.3%
)	13	3 <sup>rd</sup>	FG%	5-13	38.5%
)	19	Ш	зрт%	1-4	25.0%
)	13		FT%	3-4	75%
)	12	4 <sup>th</sup>	FG%	7-14	50.0%
)	14	H	3PT%		50.0%
)	10	H	FT%		66.7%
)	3	GM	FG%	27-58	46.6%
		П		6-17	35.3%
	30		FT%	9.13	69.2%

	20000 - 00				Joiu.															
					FC	3	3P	FT	Re	ebou	nds	Fo	uls	TP	40	то	ст	Blo	cks	ſ
NO.	Name			Min	М-	A	M-A	M-A	OR	DR	TOT	PF	FD	11-	AS	10	31	BS	BA	ı
1	Sara Puckett		F	29:14	3-	8	1-3	1-1	1	0	1	2	3	8	4	0	1	2	0	I
11	Karoline Strip	lin	F	19:34	3-	7	1-2	0-0	1	2	3	4	0	7	1	3	1	1	0	I
15	Jasmine Pow	ell	G	20:30	2-	7	0-2	0-0	0	6	6	1	1	4	2	0	0	0	0	l
21	Tess Darby		G	19:40	1-3		1-2	2-2	2	1	3	0	1	5	0	0	0	0	1	I
25	Jordan Horste	on	G	12:33	6-	8	2-2	0-0	1	1	2	3	0	14	2	2	2	2	0	l
4	Jordan Walke	er		15:53	2	4	0-0	1-1	1	3	4	3	2	5	1	2	2	0	0	I
53	Jillian Hollings			20:26	4-		0-0	1-2	2	3	5	1	1	9	0	0	0	2	0	
33	Marta Suárez			13:48	2		0-1	3-4	1	2	3	2	3	7	2	3	0	0	0	I
5	Kaiya Wynn			12:30	2-	-	0-2	1-2	1	2	3	0	2	5	0	0	0	0	0	l
13	Justine Pisso			16:59	1-3		1-2	0-0	0	4	4	1	2	3	0	1	0	1	0	I
0	Brooklynn Mi	les		13:42	1-3	_	0-1	0-1	0	3	3	0	1	2	3	1	1	0	0	l
12	Edie Darby			05:11	0-	0	0-0	0-0	0	0	0	0	0	0	0	0	0	0	0	l
Tear									1	0	1			0		1				
Tota	ls				27-	58	6-17	9-13	11	27	38	17	16	69	15	13	7	8	1	
															Te	echn	ical	Foul	s::N	
		MOCS		TENN		Po	oints f	rom	-1	MOC	STE	NN	1 =	Perio	ad by	, Doi	iod	Page	ina	
Bigg	jest lead	2 (1st 8:42)	30	(4th 0:4	14)		ırnove		_	4	-	19	H	renc					TOT	
Best	Scoring Run	5(2 <sup>nd</sup> 3:54)	11	(2 <sup>nd</sup> 7:4	14)	Pa	int			14	-	36	lt.					Ė		
	l Changes		2			-	econd		се	5		13	N	locs	8	7	14	10	39	
	es Tied		3		_		st Bre	eaks		0		18	Т	ENN	1 19	18	14	18	69	
Time	with Lead	00:28		36:49		Вє	ench			10		31	I Ľ		1.0		L			



Official Basketball Box Score - Final Wright State at Tennessee

			FG	3P	FT	Re	bou	nds	Fo	uls	TP	40	то	ст	Blo	cks	+/-	Shoo	ting By P	eriod
NO.	Name	Min	M-A	M-A	M-A	OR	DR	TOT	PF	FD	11-	AS	10	31	BS	BA	+/-	1 <sup>st</sup> FG%	6-16	37.5%
2	Cara VanKempen F	25:29	2-4	1-2	0-0	1	0	1	4	0	5	1	0	1	0	0	-24	3PT%	6 4-8	50.0%
0	Emily Chapman G	34:38	7-10	4-5	0-0	0	3	3	2	0	18	2	2	0	0	1	-33	FT%	1-1	100%
1	Isabelle Bolender G	32:07	3-9	1-3	1-1	1	1	2	2	4	8	0	1	2	0	1	-29	2 <sup>nd</sup> FG%	6-13	46.2%
3	Makiya Miller G	25:41	2-9	0-0	1-1	1	1	2	0	2	5	0	1	1	0	1	-36	3PT9	6 3-6	50.0%
20	Bryce Nixon G	25:58	2-8	2-4	0-0	0	0	0	3	0	6	3	0	0	0	0	-31	FT%	1-2	50%
15	Taylor Johnson-Matthews	10:14	1-1	0-0	1-2	0	1	1	3	1	3	0	1	1	0	0	-9	3rd FG%	4-13	30.8%
24	Kacee Baumhower	19:24	1-5	0-3	2-4	0	1	1	2	2	4	1	1	0	0	1	-13	3PT9	6 0-2	0.0%
21	Lauren Scott	11:08	2-5	1-2	0-2	0	2	2	2	1	5	0	2	0	0	0	-6	FT%	1-3	33.3%
10	Channing Chappell	08:22	0-2	0-1	0-0	0	0	0	1	1	0	0	1	0	0	0	-6	₄th FG%	5-13	38.5%
11	Rachel Loobie	02:12	0-0	0-0	0-0	0	0	0	0	1	0	0	0	0	0	0	-3	3PT9	6 3-5	60.0%
30	Catalina Ion	02:05	1-2	1-1	0-0	0	0	0	0	0	3	0	0	0	0	1	-3	FT%	2-4	50%
13	Athena Hocevar	01:21	0-0	0-0	0-0	0	0	0	0	0	0	1	0	0	0	0	-1	GM FG%	21-55	38.2%
22	Isabella Cassoni	01:21	0-0	0-0	0-0	0	0	0	0	0	0	0	0	0	0	0	-1	3PT9		47.6%
Tean	Feam Feam					2	1	3			0		3					FT%	5-10	50.0%
Tota	Totals 21-55 10-21						10	15	19	12	57	8	12	5	0	5	-39	Dea	d Ball Reb	ounds: 4, 1

Technical Fouls::NONE

cks	+/-		Shooti	ng By P	eriod
ВА	+/-	1 <sup>st</sup>	FG%	6-16	37.5%
0	-24		3PT%	4-8	50.0%
1	-33		FT%	1-1	100%
1	-29	2 <sup>nd</sup>	FG%	6-13	46.2%
1	-36		3PT%	3-6	50.0%
0	-31		FT%	1-2	50%
0	-9	3 <sup>rd</sup>	FG%	4-13	30.8%
1	-13		3PT%	0-2	0.0%
0	-6		FT%	1-3	33.3%
0	-6	4 <sup>th</sup>	FG%	5-13	38.5%
0	-3		3PT%	3-5	60.0%
1	-3		FT%	2-4	50%
0	-1	GM	FG%	21-55	38.2%
0	-1		3PT%	10-21	47.6%
		П	FT%	5-10	50.0%
5	-39		Dead	Ball Reb	ounds: 4, 1

46.79 16.7% 75% 84.6% 33.3% 100%

55.0% 0.0% 60%

Tenne	essee - 96	Re	cord: 6-	5															
			FG	3P	FT	Re	bou	nds	Fo	uls	тп	40	то	ст	Blo	cks	+/-	Shooti	ng By Per
NO.	Name	Min	M-A	M-A	M-A	OR	DR	TOT	PF	FD	115	AS	10	31	BS	BA	+/-	1st FG%	9-16
1	Sara Puckett F	19:21	5-5	1-1	5-6	0	3	3	0	3	16	2	0	0	0	0	24	3PT%	1-3
11	Karoline Striplin F	14:59	3-4	0-1	0-0	2	3	5	2	0	6	1	1	2	1	0	20	FT%	1-2
4	Jordan Walker G	13:57	1-2	0-1	0-0	0	3	3	2	1	2	2	0	0	0	0	27	2 <sup>nd</sup> FG%	7-15
21	Tess Darby G	13:33	2-4	2-4	0-0	0	2	2	1	0	6	3	0	1	0	0	20	3PT%	1-6
25	Jordan Horston G	23:21	6-12	0-4	2-3	2	3	5	0	2	14	5	0	0	1	0	24	FT%	9-12
15	Jasmine Powell	14:47	0-2	0-1	1-2	0	1	1	0	2	1	2	0	1	0	0	16	3rd FG%	11-13
33	Marta Suárez	14:38	3-4	0-0	0-0	4	1	5	0	0	6	1	1	0	1	0	10	3PT%	1-3
53	Jillian Hollingshead	17:30	3-6	0-1	0-0	1	5	6	3	2	6	1	2	0	1	0	13	FT%	4-4
2	Rickea Jackson	15:33	6-9	0-1	5-5	2	2	4	1	3	17	1	2	0	0	0	11	4th FG%	11-20
5	Kaiya Wynn	11:16	2-4	0-0	0-0	2	1	3	1	1	4	0	1	0	0	0	2	3PT%	0-5
0	Brooklynn Miles	13:23	0-0	0-0	2-4	0	3	3	0	2	2	3	1	1	0	0	4	FT%	3-5
13	Justine Pissott	11:56	0-4	0-3	0-0	0	1	1	1	0	0	4	1	0	1	0	8	GM FG%	38-64
14	Jasmine Franklin	12:30	6-6	0-0	2-3	2	1	3	0	3	14	0	0	0	0	0	11	3PT%	3-17
12	Edie Darby	03:16	1-2	0-0	0-0	0	0	0	1	0	2	0	0	0	0	0	5	FT%	17-23
Tear	n					1	0	1			0		0					Dead	Ball Rebou
Tota	ls		38-64	3-17	17-23	16	29	45	12	19	96	25	9	5	5	0	39		
			•	_		_			_		_	_	_		_	_	_		

	WRST	TENN	Points from	WDCT	TENN					_	
Biggest lead	0 (48) 40 000	40 (4 <sup>th</sup> 0:48)		WHOI	IENN	Perio	d by	/Per	iod	Sco	ring
	,	,	Turnovers	3	12		1st	2nd	3rd	4th	TOT
Best Scoring Run	6(4 <sup>th</sup> 5:31)	13(4 <sup>th</sup> 8:33)	Paint	20	66						
Lead Changes		Ď	Second Chance	7	21	WRST	17	16	9	15	57
Times Tied		1	Fast Breaks	3	14	TENN	~	0.4	07	or	96
Time with Lead	00:00	39:28	Bench	15	52	IENN	20	24	21	25	96
			1				_		_	_	

Official Basketball Box Score - Final Central Florida at Tennessee

entr	al Florida - 64		Re	cord: 6-	3																	
				FG	3P	FT	Re	bou	ınds	Fo	uls	ΤD	AS	то	СТ	Blo	cks	+/-		Shooti	ng By Pe	eriod
NO.	Name		Min	M-A	M-A	M-A	OR	DR	TOT	PF	FD	11	AS	10	31	BS	BA	+/-	15	t FG%	8-20	40.0
15	Taylor Gibson	F	23:38	3-9	0-3	1-3	2	2	4	5	3	7	0	0	0	2	0	-25		3PT%	2-6	33.3
20	Bryana Hardy	F	34:17	2-7	0-0	1-1	1	3	4	2	2	5	0	2	0	0	2	-34		FT%	3-3	100
0	Laila Jewett	G	29:36	4-13	2-7	0-0	0	5	5	4	3	10	0	4	0	0	0	-19	2"	d FG%	6-20	30.0
10	Mya Burns	G	28:51	4-11	1-2	3-4	2	4	6	2	5	12	3	3	0	1	1	-26		3PT%	2-7	28.6
12	Rachel Ranke	G	28:11	2-10	1-5	2-2	2	2	4	3	3	7	2	1	0	0	1	-24		FT%	3-3	100
22	Sierra Godbolt		29:37	4-7	0-0	3-3	1	0	1	3	3	11	6	4	0	0	0	-20	30	d FG%	4-14	28.6
4	Kiera Brown		15:34	1-8	0-1	2-2	2	2	4	3	2	4	0	1	0	0	0	-18	Г	3PT%	0-4	0.0
5	Tiani Abrams		10:16	3-4	2-3	0-0	0	1	1	0	0	8	0	0	0	0	0	-9		FT%	2-5	40
Tear	n						6	1	7			0		0					ati	h FG%	5-15	33.3
Tota	ls			23-69	6-21	12-15	16	20	36	22	21	64	11	15	0	3	4	-35	-	3PT%	2-4	50.0
					•								Te	echn	ical	Fou	ls::N	ONE		FT%	4-4	100
																			GI	M FG%	23-69	33.3
																			1	3PT%	6-21	28.6

																			Dead	Ball F
nn	essee - 99		Re	cord: 7-	5															
				FG	3P	FT	Re	bou	ınds	Fo	uls	TP	AS	Τ0	СТ	Blo	cks	+/-	Shooti	ng B
0.	Name		Min	M-A	M-A	M-A	OR	DR	TOT	PF	FD	11-	AS	10	31	BS	BA	+/-	1 <sup>st</sup> FG%	8-2
1	Sara Puckett	F	17:14	3-7	2-4	0-0	1	2	3	2	0	8	2	1	1	0	0	15	3PT%	2-9
11	Karoline Striplin	F	12:03	3-6	0-0	0-0	0	2	2	0	1	6	1	0	1	1	1	15	FT%	2-3
4	Jordan Walker	G	17:48	2-3	0-1	1-2	1	3	4	2	2	5	4	0	0	0	0	20	2 <sup>nd</sup> FG%	9-1
21	Tess Darby	G	13:59	3-6	2-4	0-0	1	1	2	2	0	8	2	0	0	0	0	14	3PT%	2-
25	Jordan Horston	G	20:52	6-13	1-3	2-2	3	4	7	0	1	15	5	1	0	1	1	21	FT%	18
15	Jasmine Powell		14:18	2-5	1-3	2-2	0	3	3	2	4	7	5	0	1	0	1	9	3rd FG%	11-
33	Marta Suárez		09:16	1-3	0-1	5-6	2	1	3	3	3	7	0	1	0	0	0	12	3PT%	5-
53	Jillian Hollingshead		17:08	4-6	0-0	1-3	3	1	4	1	3	9	0	0	1	2	0	10	FT%	7-
14	Jasmine Franklin		19:37	3-9	0-0	2-2	4	7	11	2	2	8	1	0	0	0	0	13	4th FG%	8-1
0	Brooklynn Miles		13:21	1-1	0-0	0-0	0	1	1	0	0	2	2	1	0	0	0	10	3PT%	0-
13	Justine Pissott		20:51	5-8	2-5	2-2	1	2	3	3	2	14	1	0	0	0	0	18	FT%	8-1
5	Kaiya Wynn		08:43	1-6	0-2	2-2	3	1	4	0	1	4	1	1	1	0	0	1	GM FG%	36-
2	Rickea Jackson		09:59	2-5	1-2	0-0	0	2	2	1	2	5	0	1	1	0	0	17	3PT%	9-2
12	Edie Darby		04:51	0-0	0-0	1-2	0	0	0	3	1	1	0	0	0	0	0	0	FT%	18-
ear	n						0	1	1			0		0					Dead	Ball F
ota	ıls	18-23	19	31	50	21	22	99	24	6	6	4	3	35						
													Te	chn	ical	Foul	s::N	ONE		

								rect	nnic	al Fo	ouis::
	UCF	TENN	Points from	IICE	TENN	Perio	4 6.	. n		<b>^</b>	-!
Biggest lead	3 (1 <sup>st</sup> 5:47)	39 (4 <sup>th</sup> 6:10)	Turnovers	4	23						
Best Scoring Run			Turriovers				1st	2nd	3rd	4th	TOT
	6(4***4:26)	14(4" 6:10)	Paint	24	44	UCF	21	17	10	16	64
Lead Changes		7	Second Chance	20	15	001	21	.,	10	10	04
Times Tied		7	Fast Breaks	4	21	TENN	20	21	34	24	99
Time with Lead	05:07	31:12	Bench	23	57	IEININ	20	21	34	24	99

9 Period
8-23 34.8%
2-9 22.2%
2-3 66.7%
9-18 50.0%
2-7 28.6%
1-2 50%
5-7 71.4%
7-9 77.8%
8-18 44.4%
0-2 0.0%
8-9 88.9%
9-25 36.0%
8-23 78.3%



Official Basketball Box Score - Final **Tennessee at Stanford** 12/18/22 Maples Pavilion, Stanford, CA 2022-23 Women's Basketbal

19.0% 0.0% 66.7% 36.5% 25.0% 70.6%

42.2% 25.0%

Shooting By Period
at FG% 7-18 38.9%
3PT% 1-6 16.7%
FT% 5-10 50%
nd FG% 6-14 42.9%
3PT% 0-1 0.7%
FF% 3-6 50%
FF% 3-6 50%
FF% 3-6 50%
FF% 6-8 75%
\$PT% 2-8 2.50%
\$PT% 2-8 2.50%
\$PT% 4-6 6.56%
\$PF% 4-6 4.26%

Tenn	essee - 70		Re	cord: 7-	6																
				FG	3P	FT	Re	bou	nds	Fo	uls	Ŧ	40	то	СТ	Blo	cks	+/-	Shoot	ng By Pe	eriod
NO.	Name		Min	M-A	M-A	M-A	OR	DR	TOT	PF	FD	IP	AS	10	31	BS	BA	+/-	1st FG%	5-15	33.39
1	Sara Puckett	F	20:59	4-10	3-6	0-0	1	2	3	3	0	11	0	0	1	0	1	-5	3PT%	2-3	66.7%
11	Karoline Striplin	F	12:07	2-3	0-0	2-2	2	0	2	3	3	6	0	1	1	0	0	-5	FT%	5-8	62.5%
4	Jordan Walker	G	24:05	1-3	0-1	0-0	0	2	2	3	2	2	1	1	0	0	1	-18	2 <sup>nd</sup> FG%	8-21	38.1%
21	Tess Darby	G	26:22	2-4	1-3	0-0	0	2	2	0	0	5	1	0	1	0	0	-4	3PT%	1-7	14.3%
25	Jordan Horston	G	34:35	8-24	0-2	3-6	3	7	10	2	3	19	3	1	4	0	3	-13	FT%	1-1	100%
53	Jillian Hollingshead		09:17	0-3	0-0	0-0	0	4	4	3	0	0	0	0	1	0	1	-2	3rd FG%	10-17	58.8%
2	Rickea Jackson		19:28	6-13	0-2	2-2	0	0	0	3	2	14	0	1	0	0	1	-1	3PT%	1-2	50.0%
15	Jasmine Powell		15:55	0-2	0-0	2-2	1	1	2	0	1	2	0	0	1	0	1	11	FT%	2-2	100%
33	Marta Suárez		18:13	3-7	0-1	1-1	0	0	0	1	1	7	0	0	0	0	1	7	4 <sup>th</sup> FG%	4-21	19.0%
14	Jasmine Franklin		11:51	1-4	0-0	2-4	5	1	6	5	4	4	0	0	0	0	1	-4	3PT%	0-4	0.0%
13	Justine Pissott		04:40	0-1	0-1	0-0	0	0	0	1	0	0	0	1	0	0	0	2	FT%	4-6	66.7%
5	Kaiya Wynn		01:44	0-0	0-0	0-0	0	0	0	1	0	0	0	0	0	0	0	0	GM FG%	27-74	36.5%
0	Brooklynn Miles		00:44	0-0	0-0	0-0	0	0	0	0	0	0	0	0	0	0	0	-3	3PT%	4-16	25.0%
Tear	n						2	5	7			0		0					FT%	12-17	70.6%
Tota						12-17	14	24	38	26	16	70	5	5	9	0	10	-7	Dead	Ball Rebo	ounds: 2,

Technical Equipped 18 5:21

Stanf	ord - 77		Re	cord: 11															_		
				FG	3P	FT	Re	bou	nds	Fo	uls	TD	AS	Τ0		Blo	cks	+/-		Shooti	ng By Pe
NO.	Name		Min	M-A	M-A	M-A	OR	DR	TOT	PF	FD	IP	AS	10	31	BS	BA	+/-	1 <sup>st</sup>	FG%	7-18
22	Cameron Brink	F	25:38	6-12	1-3	8-12	4	13	17	4	13	21	2	3	0	6	0	18		3PT%	1-6
44	Kiki Iriafen	F	15:17	3-4	0-0	1-4	3	4	7	3	3	7	2	2	0	2	0	-5		FT%	5-10
10	Talana Lepolo	G	19:49	1-3	0-0	3-4	2	0	2	0	3	5	1	3	0	0	0	-2	2 <sup>nd</sup>	FG%	6-14
30	Haley Jones	G	37:25	8-16	0-2	3-4	2	10	12	2	2	19	3	1	0	0	0	7		3PT%	0-1
33	Hannah Jump	G	40:00	7-12	3-7	2-2	0	2	2	0	1	19	1	2	0	0	0	7		FT%	3-6
5	Francesca Belibi		08:42	1-4	0-0	0-2	3	2	5	0	1	2	1	2	0	0	0	4	3rd	FG%	5-15
11	Ashten Prechtel		10:20	1-2	1-2	0-0	1	0	1	0	0	3	0	0	0	1	0	-5		3PT%	2-5
21	Brooke Demetre		18:18	0-6	0-5	0-0	0	1	1	4	0	0	2	1	1	0	0	9		FT%	6-8
2	Agnes Emma-Nnopu		17:18	0-3	0-1	1-2	0	2	2	2	1	1	2	0	1	1	0	5	⊿th	FG%	9-17
12	Indya Nivar		03:50	0-1	0-0	0-0	0	0	0	1	0	0	0	0	0	0	0	3		3PT%	2-8
51	Lauren Betts		03:23	0-1	0-0	0-0	0	0	0	0	1	0	0	0	0	0	0	-6		FT%	4-6
Tear	n						2	2	4			0		0					GM	FG%	27-64
Tota	ls			27-64	5-20	18-30	17	36	53	16	25	77	14	14	2	10	0	7		3PT%	5-20
						•			•			Τe	echn	ical	Foul	s::N	ONE		FT%	18-30	
																Dead	Ball Rebo				

TEN STN

8 (3<sup>rd</sup> 3:37) 10 (4<sup>th</sup> 1:15)

11:07 23:25

Best Scoring Run 10(3<sup>rd</sup> 3:37) 12(4<sup>th</sup> 7:29)

Points from	TEN	STN		Perio	od b	y Pe	riod	Sco	oring
Turnovers	21	3			1st	2nd	3rd	4th	TOT
Paint	34	42			į			- 4	70
Second Chance	14	15		TEN	17	18	23	12	70
Fast Breaks	12	6		STN	20	15	10	24	77
Bench	27	6			20	15	10	24	//



# Official Basketball Box Score - Final **Wofford at Tennessee** 12/27/22 Thompson-Boling Arens, Knoxville, Ten 2022-23 Women's Basketball

Officials: Cameron Inouye, Chaney Muench, Demoya Pugh

				FG	3P	FT	Re	bou	ınds	Fo	uls					Blo	cks		Sho	oting By P	eriod
NO.	Name		Min	M-A	M-A	M-A	OR	DR	тот	PF	FD	TP	AS	то	ST	BS	ВА	+/-	1 <sup>st</sup> FG9	1-15	6.7%
14	Lilly Hatton	F	25:41	3-7	1-5	0-0	1	0	1	1	2	7	0	1	0	1	0	-26	3РТ	% 0-7	0.0%
1	Annabelle Schultz	G	23:01	0-4	0-4	0-0	0	4	4	3	0	0	1	0	0	0	1	-23	FT%	2-2	100%
5	Helen Matthews	G	25:18	1-11	1-4	0-0	2	3	5	1	1	3	2	2	3	0	0	-23	2 <sup>nd</sup> FG9	6-14	42.9%
12	Rachael Rose	G	21:55	4-10	0-2	0-0	0	1	-1	2	1	8	3	1	0	0	1	-27	3РТ	% 2-6	33.3%
30	Jackie Carman	G	29:05	5-13	3-7	4-5	0	2	2	2	3	17	0	2	0	0	0	-24	FT%	1-2	50%
3	Sydnee Richetto		14:42	1-4	0-2	0-0	1	3	4	1	0	2	0	2	0	0	0	-16	3rd FG9	7-19	36.8%
20	Indiya Clarke		11:30	0-2	0-1	1-2	0	0	0	1	1	1	0	0	1	0	0	-14	ЗРТ	% 4-9	44.4%
40	Abbey Crawford		11:20	0-2	0-1	2-2	0	0	0	2	1	2	0	0	0	0	1	-22	FT%		50%
0	Ja'Rae Smith		18:05	2-5	1-1	4-6	0	3	3	4	4	9	0	1	2	0	0	-12	4th FG9	6 3-13	23.1%
2	Jessie Parish		10:01	1-2	0-1	2-2	0	1	1	0	1	4	0	0	0	0	0	-2	3РТ		0.0%
22	Sophie Smith		09:22	0-1	0-1	0-0	0	0	0	0	0	0	0	0	0	0	0	-6	FT%		81.8%
Tear	n		-		•	-	2	3	5			0		2					GM FG9		27.9%
Tota	ls			17-61	6-29	13-17	6	20	26	17	14	53	6	11	6	1	3	-39	3РТ		20.7%
													Т/	ochn	ical	Fou	le…N	ONE	FT%	13-17	76.5%

Tenne	essee - 92		Re	cord: 8-	6													
				FG	3P	FT	Re	bou	nds	Fo	uls	ΤP	۸.	то	ет	Blo	cks	+/-
NO.	Name		Min	M-A	M-A	M-A	OR	DR	TOT	PF	FD	11-	AS	10	31	BS	ВА	+/
1	Sara Puckett	F	15:02	3-3	2-2	0-0	0	2	2	1	0	8	1	1	2	0	0	25
11	Karoline Striplin	F	18:25	1-3	1-1	2-2	0	4	4	2	1	5	6	2	0	1	0	21
4	Jordan Walker	G	13:03	2-4	0-2	1-1	1	2	3	1	2	5	4	0	2	0	0	22
21	Tess Darby	G	16:07	4-6	3-5	0-0	1	3	4	0	0	11	2	0	0	0	0	21
25	Jordan Horston	G	13:55	5-8	1-2	2-2	0	4	4	1	1	13	0	1	1	1	0	21
15	Jasmine Powell		15:50	0-5	0-3	0-0	1	4	5	1	0	0	2	0	0	0	0	11
53	Jillian Hollingshead		19:35	2-5	0-1	2-2	0	4	4	1	1	6	1	3	0	0	0	19
2	Rickea Jackson		17:53	5-9	1-2	5-6	4	2	6	2	4	16	1	1	0	0	0	13
33	Marta Suárez		10:31	0-1	0-0	2-2	1	1	2	0	2	2	0	2	0	0	1	14
14	Jasmine Franklin		14:12	3-6	0-0	2-3	8	2	10	2	3	8	3	0	1	1	0	9
13	Justine Pissott		15:19	3-5	3-5	0-0	0	1	1	2	1	9	0	1	0	0	0	9
0	Brooklynn Miles		13:30	0-2	0-1	0-2	0	3	3	1	1	0	1	0	0	0	0	4
5	Kaiya Wynn		11:05	3-6	1-1	2-2	2	0	2	0	1	9	0	1	0	0	0	4
12	Edie Darby		05:33	0-4	0-3	0-0	0	3	3	0	0	0	1	1	1	0	0	2
Tear	n						0	2	2			0		0				
Tota	ls			31-67	12-28	18-22	18	37	55	14	17	92	22	13	7	3	1	39
													Te	chni	cal	Foul	s::N	ONI

	WOFF	TENN			
			Points from	WOFF	TENN
Biggest lead	0 (1 <sup>st</sup> 10:00)	41 (4 <sup>th</sup> 0:53)	Turnovers	6	15
Best Scoring Run	5(3rd 6:37)	22(1st 2:07)	Paint	12	38
Lead Changes	-	Ď	Second Chance	5	16
Times Tied		0	Fast Breaks	2	18
Time with Lead	00:00	39:34	Bench	18	50

TENN 24 25 27 16 92



Biggest lead

Lead Changes Times Tied
Time with Lead

Official Basketball Box Score - Fin: Tennessee at Florida ch Arena at Stephen C. O'Connell Cent 2022-23 Women's Basketball

1st FG%
3PT%
FT%
2nd FG%
3PT%
F1%
3rd FG%
3PT%
4th FG%
3PT%
FT%
4th FG%
3PT%
FT%
4th FG%
3PT%
FT%
4th FG%
3PT%
FT%
4th FG%
3PT%
FT% 5-15 0-3 5-8 6-15 1-3 3-4 6-14 0-1 3-4 7-15 2-5 5-9 24-59 3-12 16-25 33.39

0.0% 62.5% 40.0% 33.3% 75% 42.9% 0.0% 75% 46.7% 40.0% 55.6% 40.7% 25.0%

enne	essee - //		Hed	cora: 9-	(1-0)																
				FG	3P	FT	Re	bou	nds	Fo	uls	ΤP	۸.	то	ет	Blo	cks	+/-	Shooti	ng By Pe	riod
NO.	Name		Min	M-A	M-A	M-A	OR	DR	тот	PF	FD	IP	AS	10	31	BS	BA	+/-	1st FG%	6-13	46.2%
1	Sara Puckett	F	13:29	2-4	0-0	0-0	0	3	3	1	0	4	0	2	0	0	0	6	3PT%	0-2	0.0%
11	Karoline Striplin	F	20:16	1-4	0-1	1-2	0	5	5	2	2	3	2	0	1	0	1	8	FT%	2-4	50%
4	Jordan Walker	G	28:23	1-3	0-0	2-2	1	1	2	2	4	4	1	2	0	0	0	15	2 <sup>nd</sup> FG%	8-17	47.1%
21	Tess Darby	G	26:46	2-5	1-3	0-0	1	3	4	1	1	5	1	1	0	0	0	12	3PT%	1-3	33.3%
25	Jordan Horston	G	24:17	6-11	1-1	2-4	3	4	7	3	4	15	2	4	3	0	0	3	FT%	5-6	83.3%
2	Rickea Jackson		25:50	10-13	0-0	8-9	3	6	9	1	7	28	0	3	0	0	0	3	3rd FG%	9-19	47.4%
53	Jillian Hollingshead		14:25	0-2	0-0	1-2	0	1	1	1	1	1	0	2	0	1	0	-5	3PT%	1-4	25.0%
15	Jasmine Powell		27:53	2-8	0-3	2-4	0	2	2	2	3	6	2	3	1	0	0	11	FT%	1-3	33.3%
14	Jasmine Franklin		12:16	2-4	0-0	3-4	2	5	7	4	2	7	0	2	0	0	0	5	4th FG%	5-9	55.6%
13	Justine Pissott		04:21	2-4	0-1	0-0	1	0	1	1	0	4	0	1	0	0	0	-2	3PT%	0-0	0.0%
0	Brooklynn Miles		01:33	0-0	0-0	0-0	0	0	0	0	0	0	0	1	0	0	0	-5	FT%	11-14	78.6%
5	Kaiya Wynn		00:31	0-0	0-0	0-0	0	0	0	0	0	0	0	0	0	0	0	-1	GM FG%	28-58	48.3%
Tear	n						3	1	4			0		2					3PT%	2-9	22.2%
Tota	ls			28-58	2-9	19-27	14	31	45	18	24	77	8	23	5	1	1	10	FT%	19-27	70.4%
													T	echn	ical	Fou	s::N	ONE	Dead	Ball Rebo	ounds: 4, 0

													Te	echn	ical	Fou	ls::N	ONE
Floric	ia - 67		Re	cord: 11	-3 (0-1	)												
				FG	3P	FT	Re	bou	ınds	Fo	uls	ΤP	40	то	ст	Blo	cks	+/-
NO.	Name		Min	M-A	M-A	M-A	OR	DR	TOT	PF	FD	11	AS	10	31	BS	BA	+/-
25	Faith Dut	F	19:53	2-9	1-3	0-0	0	2	2	3	2	5	0	1	0	0	0	-11
24	Ra Shaya Kyle	С	26:33	4-8	0-0	3-4	3	3	6	2	4	11	1	0	0	0	0	-7
3	Kirsten Deans	G	30:51	6-14	1-4	3-5	0	3	3	3	4	16	1	3	5	0	1	-8
5	Alberte Rimdal	G	37:16	8-11	1-3	4-6	0	3	3	4	3	21	5	4	0	0	0	-6
15	Nina Rickards	G	36:46	3-13	0-1	5-8	1	3	4	3	4	11	1	2	2	0	0	-7
00	Taliyah Wyche		18:05	0-1	0-0	0-0	0	2	2	2	0	0	0	1	0	0	0	-4
2	Tatyana Wyche		11:28	0-0	0-0	0-0	0	0	0	4	0	0	0	0	2	0	0	-3
1	Myka Perry		03:42	0-2	0-1	0-0	0	1	1	0	0	0	0	0	0	0	0	-3
20	Jeriah Warren		15:26	1-1	0-0	1-2	1	2	3	3	1	3	1	0	2	1	0	-1
Tear	n						2	1	3			0		1				
Tota	ls			24-59	3-12	16-25	7	20	27	24	18	67	9	12	11	1	1	-10

UTK FLA 14 (4<sup>th</sup> 1:21) 6 (1<sup>st</sup> 2:25)

Best Scoring Run | 12(3<sup>rd</sup> 7:54) | 8(1<sup>st</sup> 2:25)

Time with Lead 27:37 09:09 Bench

Lead Changes Times Tied

Technical Fouls::NONE

Points from	UTK	FLA	Perio	od b	y Pe	riod	Sco	oring
Turnovers	15	27		1st	2nd	3rd	4th	TOT
Paint	46	32	UTK				~	77
Second Chance	16	8	UIK	14	22	20	21	//
Fast Breaks	7	11	FLA	,	40	,	~	67
Bench	46	3	FLA	15	16	15	21	6/

NC44

Official Basketball Box Score - Final Alabama at Tennessee 11/23 Thompson-Boling Arena, Knoxville, Tenn.

				FG	3P	FT	Re	bou	nds	Fo	uls	ΤP				Blo	cks		5	Shooti	ng By Pe	riod
NO.	Name		Min	M-A	M-A	M-A	OR	DR	тот	PF	FD	IP	AS	то	51	BS	BA	+/-	1 <sup>st</sup> F	G%	9-18	50.0%
31	Jada Rice	С	22:44	3-5	0-0	0-0	4	3	7	5	3	6	0	3	0	1	1	-18	3	PT%	2-6	33.3%
3	Sarah Ashlee Barker	G	21:45	2-6	1-1	0-0	2	1	3	2	2	5	1	2	0	1	0	-19	F	T%	0-0	0%
5	Hannah Barber	G	19:57	1-5	0-3	0-0	0	2	2	2	2	2	3	0	0	0	0	-8	2nd F	G%	4-15	26.7%
23	Brittany Davis	G	27:56	6-18	0-5	0-0	1	2	3	1	0	12	1	1	2	0	3	-19	- 3	BPT%	2-5	40.0%
32	Aaliyah Nye	G	18:15	2-4	0-2	0-0	0	0	0	1	0	4	0	1	1	0	0	-10	F	-T%	1-2	50%
0	Loyal McQueen		24:17	9-16	1-2	2-2	0	1	1	2	4	21	3	1	0	0	0	-14	3rd F	G%	11-21	52.4%
1	Megan Abrams		22:20	8-13	4-5	4-6	0	1	1	1	3	24	2	0	1	0	0	3		RPT%	1-2	50.0%
10	Ryan Cobbins		09:59	0-1	0-1	0-0	0	3	3	2	1	0	0	0	0	0	0	11	l i	-T%	2-2	100%
13	JeAnna Cunningham		12:02	0-1	0-0	0-0	1	1	2	0	1	0	1	1	1	0	0	5	4th F	-G%	8-18	44.4%
22	Karly Weathers		17:47	1-2	0-1	0-0	0	2	2	1	0	2	0	0	0	2	0	7		RPT%	1-8	12.5%
33	Khyla Wade-Warren		02:58	0-1	0-1	0-0	0	0	0	0	0	0	0	0	0	0	0	-3		-T%	3-4	75%
Tear	n				•		3	0	3			0		1					GM F		32-72	44.4%
Tota	ls			32-72	6-21	6-8	11	16	27	17	16	76	11	10	5	4	4	-13		BPT%	6-21	28.6%
						_							т	echr	nical	Fou	le··N	ONE	l i	-T%	6-8	75.0%

				FG	3P	FT	Re	bou	nds	Fo	uls	_				Blo	cks			Shootir	ng By Pe	riod
NO.	Name		Min	M-A	M-A	M-A	OR	DR	тот	PF	FD	TP	AS	10	SI	BS	ВА	+/-	1 <sup>st</sup>	FG%	10-19	52.6%
1	Sara Puckett	F	21:39	3-5	0-1	0-0	0	4	4	2	0	6	0	2	1	0	0	15		3PT%	0-2	0.0%
11	Karoline Striplin	F	14:52	3-4	0-0	0-0	4	4	8	4	0	6	1	1	1	3	0	16		FT%	1-1	100%
4	Jordan Walker	G	29:42	4-9	0-3	7-7	1	6	7	1	5	15	6	1	1	0	2	13	2 <sup>nd</sup>	FG%	11-19	57.9%
21	Tess Darby	G	31:35	6-9	4-7	0-0	1	2	3	0	0	16	2	1	1	0	0	20		3PT%	3-7	42.9%
25	Jordan Horston	G	27:20	4-10	0-1	1-2	0	5	5	1	2	9	9	2	1	0	1	14		FT%	1-2	50%
2	Rickea Jackson		27:51	10-14	0-1	2-2	5	2	7	2	6	22	3	2	0	0	0	8	3rd	FG%	10-17	58.8%
53	Jillian Hollingshead		25:08	6-13	0-0	3-3	3	4	7	2	3	15	3	1	1	1	0	-3	ľ	3PT%	1-4	25.0%
15	Jasmine Powell		11:59	0-1	0-0	0-0	0	0	0	2	0	0	2	2	1	0	0	-6		FT%	7-7	100%
13	Justine Pissott		04:56	0-1	0-1	0-0	0	0	0	0	0	0	0	0	0	0	0	-5	4th	FG%	5-12	41.7%
14	Jasmine Franklin		02:19	0-1	0-0	0-0	0	0	0	1	0	0	0	0	0	0	1	-4	1	3PT%	0-1	0.0%
5	Kaiya Wynn		02:39	0-0	0-0	0-2	0	0	0	1	1	0	0	1	0	0	0	-3		FT%	4-6	66.7%
Tear	n						1	1	2			0		1					GM	FG%	36-67	53.7%
Tota	ils			36-67	4-14	13-16	15	28	43	16	17	89	26	14	7	4	4	13		3PT%	4-14	28.6%
					•								Te	chn	laal	Eard	a	SNIE		FT%	13-16	81.3%

	TIDE	TENN									
			Points from	TIDE	TENN	Perio	d h	/ Por	hoi	Sco	ring
Biggest lead	0 (1 <sup>st</sup> 10:00)	22 (3 <sup>rd</sup> 3:22)	Turnovers	19	14						TOT
Best Scoring Run	7(1st 1:38)	10(2 <sup>nd</sup> 5:33)	Paint	42	52						
Lead Changes		0	Second Chance	9	21	TIDE	20	11	25	20	76
Times Tied		1	Fast Breaks	12	18	TENN	21	26	28	1.1	89
Time with Lead	00:00	39:23	Bench	47	37	IEININ	21	20	20	1**	09

2022-23 LADY VOLS BASKETBALL / UTSPORTS.COM / @LADYVOL\_HOOPS



# Official Basketball Box Score - Final Mississippi State at Tennessee 01/05/23 Thompson-Boling Arena, Knoxville, Tenness 2022-23 Women's Basketball

FG%

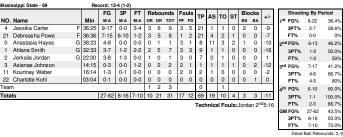
3PT% FT% 2-10 1-2 20.0% 50%

nd FG%
3PT%
FT%
rd FG%
3PT%
FT%
th FG%
3PT%
FT%
iM FG%
3PT%
FT% 7-21 1-8 1-1 8-16 2-4 2-4 7-19 1-5 4-5 33-76 6-27 8-12

55.09

33.3% 12.5% 100% 50.0% 50.0%

36.8% 20.0% 80% 43.4% 22.2% 66.7%



NCAA
· ·

# Official Basketball Box Score - Final Tennessee at Vanderbilt

| Name                 |  |   |  |   |  |  
   |  |   |  
   |   
  |  
  |  |  |  |   |   |  |  
  |   |   |
|----------------------|--|---|--|---|--
--
--|--|---
--
--
---|--|--
--|---|---|--|---|---|---|
| Vame                 |  |   | FG   | 3P  | FT   | Rel  
   | bou  | nds   | Fo   
   | uls   
  | TP   
  | 40   | то   | от.  | Blo   | cks   | +/-  | Shooti   
  | ng By P   | eriod   |
|                      |  | Min   | M-A  | M-A   | M-A  | OR   
   | DR   | тот   | PF   
   | FD  
  | IP   
  | AS   | 10   | 31   | BS  | BA  | +/-  | 1st FG%  
  | 7-18  | 38.9  |
| Sara Puckett         | F  | 12:35   | 0-2  | 0-0   | 2-2  | 2  
   | 2  | 4   | 2  
   | 2   
  | 2  
  | 1  | 1  | 0  | 0   | 0   | -10  | 3PT%   
  | 2-4   | 50.0  |
| Karoline Striplin    | F  | 22:55   | 6-9  | 0-0   | 1-2  | 5  
   | 1  | 6   | 2  
   | 1   
  | 13   
  | 0  | 1  | 0  | 0   | 0   | 14   | FT%  
  | 2-3   | 66.7  |
| Jordan Walker        | G  | 26:57   | 2-6  | 1-3   | 0-0  | 0  
   | 2  | 2   | 2  
   | 0   
  | 5  
  | 1  | 1  | 1  | 0   | 1   | 15   | 2 <sup>nd</sup> FG%  
  | 8-16  | 50.0  |
| Tess Darby           | G  | 27:59   | 3-8  | 3-7   | 0-0  | 0  
   | 3  | 3   | 1  
   | 0   
  | 9  
  | 2  | 2  | 4  | 0   | 0   | 21   | 3PT%   
  | 2-5   | 40.0  |
| Jordan Horston       | G  | 30:24   | 6-15   | 0-2   | 1-2  | 3  
   | 5  | 8   | 1  
   | 1   
  | 13   
  | 8  | 1  | 0  | 1   | 1   | 23   | FT%  
  | 2-4   | 50  |
| Rickea Jackson       |  | 27:42   | 8-17   | 0-1   | 7-9  | 2  
   | 3  | 5   | 4  
   | 8   
  | 23   
  | 1  | 4  | 2  | 1   | 1   | 16   | 3rd FG%  
  | 9-17  | 52.5  |
| Jillian Hollingshead |  | 06:12   | 0-4  | 0-0   | 0-0  | 2  
   | 1  | 3   | 1  
   | 0   
  | 0  
  | 0  | 0  | 0  | 0   | 0   | 6  | 3PT%   
  | 2-2   | 100.0   |
| Justine Pissott      |  | 05:02   | 1-1  | 1-1   | 0-0  | 0  
   | 0  | 0   | 0  
   | 0   
  | 3  
  | 0  | 0  | 0  | 0   | 0   | 0  | FT%  
  | 7-11  | 63.6  |
| Jasmine Powell       |  | 18:54   | 3-3  | 1-1   | 0-1  | 0  
   | 1  | 1   | 0  
   | 1   
  | 7  
  | 1  | 1  | 0  | 0   | 0   | -4   | 4th FG%  
  | 8-17  | 47.1  |
| Jasmine Franklin     |  | 14:21   | 2-2  | 0-0   | 1-2  | 1  
   | 3  | 4   | 2  
   | 2   
  | 5  
  | 0  | 1  | 1  | 1   | 0   | -8   |  
  |   | 0.0   |
| Kaiya Wynn           |  | 06:59   | 1-1  | 0-0   | 2-4  | 3  
   | 0  | 3   | 0  
   | 2   
  | 4  
  | 0  | 1  | 0  | 0   | 0   | -8   |  
  | 3-4   | 75  |
|                      | ,  |   |  |   |  | 2  
   | 1  | 3   |  
   |   
  | 0  
  |  | 0  |  |   |   |  | GM FG%   
  | 32-68   | 47.1  |
| 3                    |  |   | 32-68  | 6-15  | 14-22  | 20   
   | 22   | 42  | 15   
   | 17  
  | 84   
  | 14   | 13   | 8  | 3   | 3   | 13   | 3PT%   
  | 6-15  | 40.0  | | | | |
|                      |  |   |  |   |  |  
   |  |   |  
   |   
  |  
  | Te   | echn   | ical   | Fou   | s::N  | ONE  | FT%  
  | 14-22   | 63.6  |
|                      | Caroline Striplin ordan Walker cess Darby ordan Horston lickea Jackson illian Hollingshead ustine Pissott asmine Powell asmine Franklin caiya Wynn | Taroline Striplin Fordan Walker G Gess Darby G ordan Horston G Rickea Jackson Ililian Hollingshead ustine Pissott asmine Prowell asmine Franklin Caiya Wynn | Karoline Striplin         F         22:55           ordan Walker         C         26:57           ses Darby         G         27:59           ordan Horiston         G         30:24           likikea Jackson         27:44         30:24           illian Hollingshead         06:12         ushire Pissott           asamine Powell         18:54         asamine Franklin           asay Wynn         06:59 | faroline Striplin         F         22.55         6-9           ordan Walker         G         25.57         2.6           ees Darby         G         27.59         3.8           ordan Horston         G         30.24         6-15           lickea Jackson         27.42         8-17           lillian Hollingshead         08-12         0-4           ustine Pissott         05.02         1-1           asmine Powell         18-54         3.3           asmine Franklin         14-21         2.2           akja Wynn         06:59         1-1 | facoline Striplin         F         2255         6-9         0-0           ordan Waker         G         2657         2-6         1-3           ses Datby         G         27:59         3-8         3-7           ordan Horston         G         30:24         6-15         0-2           lickea Jackson         27:42         8-17         0-1         0-1           ustine Pssott         05:02         1-1         1-1         2-1           asmine Powell         18:54         3-3         1-1         3-3         1-1           asmine Franklin         14:21         2-2         0-0         0-0         2-1         1-1         0-0 | Karoline Striplin         F         22.55         6.9         0.0         1.2           ordan Walker         G         25.57         2.6         1.3         0.0           oes Datby         G         27.59         3.8         3.7         0.0           ordan Horston         G         30.24         6.15         0.2         1.0         1.7         9.9           lilican Hollingshead         06.12         0.4         0.0         0.0         1.0         1.0         3.3         1.1         1.0         0.0         1.2         3.3         1.1         1.0         0.0         1.2         3.3         1.1         1.0         0.0         1.2         0.0         1.2         3.0         1.1         1.0         0.0         1.0         1.2         0.0         1.2         3.0         1.1         1.0         0.0         1.2         1.2         0.0         1.2         1.2         0.0         1.2         1.2         0.0         1.2         2.4         1.2         0.0         1.2         2.4         1.2         1.2         0.0         1.2         3.2         1.2         1.2         0.0         1.2         3.2         1.2         1.2         0.0 <t< td=""><td>facroline Striplin         F         22.55         6.9         0.0         1.2         5           ordan Waker         G         26.57         2.6         1.3         0.0         1         1         1         2         1         2         1         2         1         2         1         1         0</td><td>Karoline Striplin         F         2255         6-9         0.0         1.2         5         1           ordan Walker         C         2657         2-6         1.3         0-0         0         3           ses Darby         G         2759         3-8         3-7         0-0         0         3           ordan Horiston         63         8-17         0-1         2-2         12         3         1         2         3         2         2         8         1-7         0-1         2         3         2         2         8         8-7         0-0         0         2         3         2         4         8         1-1         0         0         0         2         1         1         1         0         0         2         1         1         1         0         0         0         2         1         1         1         0         0         0         2         1         1         1         0         0         0         2         1         1         1         0         0         0         2         1         1         1         0         0         0         2         1</td><td>facionies Sriplin         F         2255         6-9         0-0         1.2         5         1         6           ordan Walker         G         2857         2-6         1.3         0.0         0         2         2         2         3-7         0.0         0         0         2         2         3         5         8         9         9         1         7         9         2         3         5         8         8         1         0         1         7         9         2         3         5         6         1         1         0         <t< td=""><td>facilities Striplin         F         22:55         6:9         0.0         1:2         5         1         6         2           cordan Walker         G         26:57         2:6         1:3         0         0         0         2         2:2         2:8         3:8         3.7         0.9         0         3         3         1         0:0         0.2         2:5         8         1         1         2:2         3         5         8         1         1         1:2         3         5         8         1         1         1:2         3         5         4         1         1:2         3         5         4         4         1:2         3         5         4         4         1:2         3         5         4         4         1:2         4         2         3         5         4         4         3         1:2         1:3         1         1         1         0<!--</td--><td>Karoline Stripin         F 2255         6-9         No.0         1.2         5 1         6         2         1         6         2         1         6         2         1         6         2         1         6         2         1         6         2         1         6         2         1         6         2         1         6         2         1         6         2         1         6         2         1         6         0         0         0         0         0         0         0         0         2         2         1         1         0         0         0         2         2         1         1         0         0         0         3         3         1         0         1         1         2         3         3         1         0         1         1         2         3         5         1         1         0         <th< td=""><td>Caroline Striplin         F         22:55         6-9         0-0         1:2         5         1         6         2         1         13           ordan Walker         G         26:57         2-6         1-3         0-0         0         3         3         1         0         9         2         2         2         0         1         0         9           sess Darby         G         27:99         3-8         3.7         0         0         0         3         3         1         0         9           ordan Horiston         63         024         6-15         0-2         1-2         2         3         8         1         1         3         1         1         9         9           silkea Jackston         27:44         8-17         0         0         0         2         1         3         1         0</td><td>Caroline Stiplin         F         22:55         8-9         0.0         1:2         5         1         6         2         1         13         0           ordan Walker         G         28:57         2-8         1.3         0-0         0         2         2         2         0         5         1         1         1         0         9         2         2         2         0         5 
       1         1         1         0         9         2         2         2         0         5         1         1         1         0         9         2         2         2         0         5         1         1         0         9         2         2         2         0         5         1         1         1         0         9         2         3         5         8         1         1         1         3         8         1         1         3         8         8         1         1         3         8         8         1         1         3         1         0         0         0         0         0         0         0         0         0         0         0</td><td>Caroline Striplin         F 22:55         6-9         0.0         1-2         5 1         6         2 1         13         0         1           ordan Waker         G 26:57         2-6         1-3         0-0         0         2         2         2         0         5         1         1         3         0         1         0         9         2         2         0         0         2         2         2         0         5         1         1         3         1         0         9         2         2         0         0         1         1         0         9         2         2         0         0         0         3         3         1         0         9         2         2         0         0         0         2         2         0         0         0         2         2         0         0         0         2         2         0</td><td>Caroline Striptin F 2255 6-9 No 1-02 5 1 6 2 1 13 0 1 0 0 1 0 0 ordan Walker G 26579 3-8 3-7 No 0 1 0 2 2 1 1 0 0 1 1 1 1 1 1 1 1 1 1 1</td><td>Caroline Striplin   F   22:55   6:9   0.0   1.2   5   1   6   2   1   13   0   1   0   0    Gradina Walker   G   26:57   2-6   0.3   0.0   0.2   2   2   2   0   3   0   1   0   1   0    Gess Darby   G   27:59   3-8   3-7   0.0   0   3   3   1   0   9   2   2   2   4   0    Gradina Walker   G   20:57   2-6   0.0   0.0   0.0   0.0   0   0   0   2   2   2   4   0    Gradina Walker   G   30:24   6-15   0.2   1-2   3   5   8   1   1   13   8   1   1    Gradina Walker   G   30:24   6-15   0.2   1-2   3   5   8   1   1   13   8   1   1    Gradina Walker   G   30:24   6-15   0.0   0.0   0.0   0.0   0   0   0   0</td><td>Caroline Stiplin         F         2255         69         0.0         1.2         5         1         6         2         1         3         0</td></th<><td>Caroline Striplin         F         22:55         6-9         0-0         1-2         5         1         6         2         1         13         0         1         0         0         1         4           ordan Walker         G         26:57         2-6         1-3         0-0         0         2         2         2         0         5         1         1         0         0         1         1         0         0         1         1         0         0         0         1         0         0         0         1         1         0         0         0         1         1         0         0         0         1         1         0         0         1         1         0         0         0         1         0         0         2         1         1         0         0         0         1         1         1         2         2         8         1         1         1         1         2         3         8         1         1         1         1         2         3         8         1         1         1         1         2         2         8         8         <td< td=""><td>Aradine Striplin F 22:55 6-9 0.0 1.2 5 1 6 2 1 13 0 1 0 0 0 14 2 2 4 1 13 0 0 1 1 0 0 0 1 14 2 4 1 13 0 0 1 0 1 15 2 4 1 13 0 1 1 0 1 0 1 1 15 2 4 1 13 0 1 1 1 1 1 1 1 1 1 1 1 1 1 1 1 1</td><td>Caroline Striplin   F   2255   6-9   0-0   1-2   5   1   6   2   1   13   0   1   0   0   0   14   2   2   2   2   2   0   3   0   0   0   1   0   0   0   14   2   2   2   2   2   2   2   2   2  </td></td<></td></td></td></t<></td></t<> | facroline Striplin         F         22.55         6.9         0.0         1.2         5           ordan Waker         G         26.57         2.6         1.3         0.0         1         1         1         2         1         2         1         2         1         2         1         1         0 | Karoline Striplin         F         2255         6-9         0.0         1.2         5         1           ordan Walker         C         2657         2-6         1.3         0-0         0         3           ses Darby         G         2759         3-8         3-7         0-0         0         3           ordan Horiston         63         8-17         0-1         2-2         12         3         1         2         3         2         2         8         1-7         0-1         2         3         2         2         8         8-7         0-0         0         2         3         2         4         8         1-1         0         0         0         2         1         1         1         0         0         2         1         1         1         0         0         0         2         1         1         1         0         0         0         2         1         1         1         0         0         0         2         1         1         1         0         0         0         2         1         1         1         0         0         0         2         1 | facionies Sriplin         F         2255         6-9         0-0         1.2         5         1         6           ordan Walker         G         2857         2-6         1.3         0.0         0         2         2         2         3-7         0.0         0         0         2         2         3         5         8         9         9         1         7         9         2         3         5         8         8         1         0         1         7         9         2         3         5         6         1         1         0 <t< td=""><td>facilities Striplin         F         22:55         6:9         0.0         1:2         5         1         6         2           cordan Walker         G         26:57         2:6         1:3         0         0         0         2         2:2         2:8         3:8         3.7         0.9         0         3         3         1         0:0         0.2         2:5         8         1         1         2:2         3         5         8         1         1         1:2         3         5         8         1         1         1:2         3         5         4         1         1:2         3         5         4         4         1:2         3         5         4         4         1:2         3         5         4         4         1:2         4         2         3         5         4         4         3         1:2         1:3         1         1         1         0<!--</td--><td>Karoline Stripin         F 2255         6-9         No.0         1.2         5 1         6         2         1         6         2         1         6         2         1         6         2         1         6         2         1         6         2         1         6         2         1         6         2         1         6         2         1         6         2         1         6         2         1         6         0         0         0         0         0         0         0
        0         2         2         1         1         0         0         0         2         2         1         1         0         0         0         3         3         1         0         1         1         2         3         3         1         0         1         1         2         3         5         1         1         0         <th< td=""><td>Caroline Striplin         F         22:55         6-9         0-0         1:2         5         1         6         2         1         13           ordan Walker         G         26:57         2-6         1-3         0-0         0         3         3         1         0         9         2         2         2         0         1         0         9           sess Darby         G         27:99         3-8         3.7         0         0         0         3         3         1         0         9           ordan Horiston         63         024         6-15         0-2         1-2         2         3         8         1         1         3         1         1         9         9           silkea Jackston         27:44         8-17         0         0         0         2         1         3         1         0</td><td>Caroline Stiplin         F         22:55         8-9         0.0         1:2         5         1         6         2         1         13         0           ordan Walker         G         28:57         2-8         1.3         0-0         0         2         2         2         0         5         1         1         1         0         9         2         2         2         0         5         1         1         1         0         9         2         2         2         0         5         1         1         1         0         9         2         2         2         0         5         1         1         0         9         2         2         2         0         5         1         1         1         0         9         2         3         5         8         1         1         1         3         8         1         1         3         8         8         1         1         3         8         8         1         1         3         1         0         0         0         0         0         0         0         0         0         0         0</td><td>Caroline Striplin         F 22:55         6-9         0.0         1-2         5 1         6         2 1         13         0         1           ordan Waker         G 26:57         2-6         1-3         0-0         0         2         2         2         0         5         1         1         3         0         1         0         9         2         2         0         0         2         2         2         0         5         1         1         3         1         0         9         2         2         0         0         1         1         0         9         2         2         0         0         0         3         3         1         0         9         2         2         0         0         0         2         2         0         0         0         2         2         0         0         0         2         2         0</td><td>Caroline Striptin F 2255 6-9 No 1-02 5 1 6 2 1 13 0 1 0 0 1 0 0 ordan Walker G 26579 3-8 3-7 No 0 1 0 2 2 1 1 0 0 1 1 1 1 1 1 1 1 1 1 1</td><td>Caroline Striplin   F   22:55   6:9   0.0   1.2   5   1   6   2   1   13   0   1   0   0    Gradina Walker   G   26:57   2-6   0.3   0.0   0.2   2   2   2   0   3   0   1   0   1   0    Gess Darby   G   27:59   3-8   3-7   0.0   0   3   3   1   0   9   2   2   2   4   0    Gradina Walker   G   20:57   2-6   0.0   0.0   0.0   0.0   0   0   0   2   2   2   4   0    Gradina Walker   G   30:24   6-15   0.2   1-2   3   5   8   1   1   13   8   1   1    Gradina Walker   G   30:24   6-15   0.2   1-2   3   5   8   1   1   13   8   1   1    Gradina Walker   G   30:24   6-15   0.0   0.0   0.0   0.0   0   0   0   0</td><td>Caroline Stiplin         F         2255         69         0.0         1.2         5         1         6         2         1         3         0</td></th<><td>Caroline Striplin         F         22:55         6-9         0-0         1-2         5         1         6         2         1         13         0         1         0         0         1         4           ordan Walker         G         26:57         2-6         1-3         0-0         0         2         2         2         0         5         1         1         0         0         1         1         0         0         1         1         0         0         0         1         0         0         0         1         1         0         0         0         1         1         0         0         0         1         1         0         0         1         1         0         0         0         1         0         0         2         1         1         0         0         0         1         1         1         2         2         8         1         1         1         1         2         3         8         1         1         1         1         2         3         8         1         1         1         1         2         2         8         8         <td< td=""><td>Aradine Striplin F 22:55 6-9 0.0 1.2 5 1 6 2 1 13 0 1 0 0 0 14 2 2 4 1 13 0 0 1 1 0 0 0 1 14 2 4 1 13 0 0 1 0 1 15 2 4 1 13 0 1 1 0 1 0 1 1 15 2 4 1 13 0 1 1 1 1 1 1 1 1 1 1 1 1 1 1 1 1</td><td>Caroline Striplin   F   2255   6-9   0-0   1-2   5   1   6   2   1   13   0   1   0   0   0   14   2   2   2   2   2   0   3   0   0   0   1   0   0   0   14   2   2   2   2   2   2   2   2   2  </td></td<></td></td></td></t<> | facilities Striplin         F         22:55         6:9         0.0         1:2         5         1         6         2           cordan Walker         G         26:57         2:6         1:3         0         0         0         2         2:2         2:8         3:8         3.7         0.9         0         3         3         1         0:0         0.2         2:5         8         1         1         2:2         3         5         8         1         1         1:2         3         5         8         1         1         1:2         3         5         4         1         1:2         3         5         4         4         1:2         3         5         4         4         1:2         3         5         4         4         1:2         4         2         3         5         4         4         3         1:2         1:3         1         1         1         0 </td <td>Karoline Stripin         F 2255         6-9         No.0         1.2         5 1         6         2         1         6         2         1         6         2         1         6         2         1         6         2         1         6         2         1         6         2         1         6         2         1         6         2         1         6         2         1         6         2         1         6         0         0         0         0         0         0         0         0         2         2         1         1         0         0         0         2         2         1         1         0         0         0         3         3         1         0         1         1         2         3         3         1         0         1         1         2         3         5         1         1         0         <th< td=""><td>Caroline Striplin         F         22:55         6-9         0-0         1:2         5         1         6         2         1         13           ordan Walker         G         26:57         2-6         1-3         0-0         0         3         3         1         0         9         2         2         2         0         1         0         9           sess Darby         G         27:99         3-8         3.7         0         0         0         3         3         1         0         9           ordan Horiston         63         024         6-15         0-2
        1-2         2         3         8         1         1         3         1         1         9         9           silkea Jackston         27:44         8-17         0         0         0         2         1         3         1         0</td><td>Caroline Stiplin         F         22:55         8-9         0.0         1:2         5         1         6         2         1         13         0           ordan Walker         G         28:57         2-8         1.3         0-0         0         2         2         2         0         5         1         1         1         0         9         2         2         2         0         5         1         1         1         0         9         2         2         2         0         5         1         1         1         0         9         2         2         2         0         5         1         1         0         9         2         2         2         0         5         1         1         1         0         9         2         3         5         8         1         1         1         3         8         1         1         3         8         8         1         1         3         8         8         1         1         3         1         0         0         0         0         0         0         0         0         0         0         0</td><td>Caroline Striplin         F 22:55         6-9         0.0         1-2         5 1         6         2 1         13         0         1           ordan Waker         G 26:57         2-6         1-3         0-0         0         2         2         2         0         5         1         1         3         0         1         0         9         2         2         0         0         2         2         2         0         5         1         1         3         1         0         9         2         2         0         0         1         1         0         9         2         2         0         0         0         3         3         1         0         9         2         2         0         0         0         2         2         0         0         0         2         2         0         0         0         2         2         0</td><td>Caroline Striptin F 2255 6-9 No 1-02 5 1 6 2 1 13 0 1 0 0 1 0 0 ordan Walker G 26579 3-8 3-7 No 0 1 0 2 2 1 1 0 0 1 1 1 1 1 1 1 1 1 1 1</td><td>Caroline Striplin   F   22:55   6:9   0.0   1.2   5   1   6   2   1   13   0   1   0   0    Gradina Walker   G   26:57   2-6   0.3   0.0   0.2   2   2   2   0   3   0   1   0   1   0    Gess Darby   G   27:59   3-8   3-7   0.0   0   3   3   1   0   9   2   2   2   4   0    Gradina Walker   G   20:57   2-6   0.0   0.0   0.0   0.0   0   0   0   2   2   2   4   0    Gradina Walker   G   30:24   6-15   0.2   1-2   3   5   8   1   1   13   8   1   1    Gradina Walker   G   30:24   6-15   0.2   1-2   3   5   8   1   1   13   8   1   1    Gradina Walker   G   30:24   6-15   0.0   0.0   0.0   0.0   0   0   0   0</td><td>Caroline Stiplin         F         2255         69         0.0         1.2         5         1         6         2         1         3         0</td></th<><td>Caroline Striplin         F         22:55         6-9         0-0         1-2         5         1         6         2         1         13         0         1         0         0         1         4           ordan Walker         G         26:57         2-6         1-3         0-0         0         2         2         2         0         5         1         1         0         0         1         1         0         0         1         1         0         0         0         1         0         0         0         1         1         0         0         0         1         1         0         0         0         1         1         0         0         1         1         0         0         0         1         0         0         2         1         1         0         0         0         1         1         1         2         2         8         1         1         1         1         2         3         8         1         1         1         1         2         3         8         1         1         1         1         2         2         8         8         <td< td=""><td>Aradine Striplin F 22:55 6-9 0.0 1.2 5 1 6 2 1 13 0 1 0 0 0 14 2 2 4 1 13 0 0 1 1 0 0 0 1 14 2 4 1 13 0 0 1 0 1 15 2 4 1 13 0 1 1 0 1 0 1 1 15 2 4 1 13 0 1 1 1 1 1 1 1 1 1 1 1 1 1 1 1 1</td><td>Caroline Striplin   F   2255   6-9   0-0   1-2   5   1   6   2   1   13   0   1   0   0   0   14   2   2   2   2   2   0   3   0   0   0   1   0   0   0   14   2   2   2   2   2   2   2   2   2  </td></td<></td></td> | Karoline Stripin         F 2255         6-9         No.0         1.2         5 1         6         2         1         6         2         1         6         2         1         6         2         1         6         2         1         6         2         1         6         2         1         6         2         1         6         2         1         6         2         1         6         2         1         6         0         0         0         0         0         0         0         0         2         2         1         1         0         0         0         2         2         1         1         0         0         0         3         3         1         0         1         1         2         3         3         1         0         1         1         2         3         5         1         1         0 <th< td=""><td>Caroline Striplin         F         22:55         6-9         0-0         1:2         5         1         6         2         1         13           ordan Walker         G         26:57         2-6         1-3         0-0         0         3         3         1         0         9         2         2         2         0         1         0         9           sess Darby         G         27:99         3-8         3.7         0         0         0         3         3         1         0         9           ordan Horiston         63         024         6-15         0-2         1-2         2         3         8         1         1         3         1         1         9         9           silkea Jackston         27:44         8-17         0         0         0         2         1         3         1         0</td><td>Caroline Stiplin         F         22:55         8-9         0.0         1:2         5         1         6         2         1         13         0           ordan Walker         G         28:57         2-8         1.3         0-0         0         2         2         2         0         5         1         1         1         0         9         2         2         2         0         5         1         1         1         0         9         2         2         2         0         5         1         1         1         0         9         2         2         2         0         5         1         1         0         9         2         2         2         0         5         1         1         1         0         9         2         3         5         8         1         1         1         3         8         1         1         3         8         8         1         1         3         8         8         1         1         3         1         0         0         0         0         0         0         0         0         0         0         0</td><td>Caroline Striplin         F 22:55         6-9         0.0         1-2         5 1         6         2 1         13         0         1           ordan Waker         G 26:57         2-6         1-3         0-0         0         2         2         2         0         5         1         1         3         0         1         0         9         2         2         0         0         2         2         2         0         5         1         1         3         1         0         9         2         2         0         0         1         1         0         9         2         2         0         0         0         3         3         1         0         9         2         2         0        
0         0         2         2         0         0         0         2         2         0         0         0         2         2         0</td><td>Caroline Striptin F 2255 6-9 No 1-02 5 1 6 2 1 13 0 1 0 0 1 0 0 ordan Walker G 26579 3-8 3-7 No 0 1 0 2 2 1 1 0 0 1 1 1 1 1 1 1 1 1 1 1</td><td>Caroline Striplin   F   22:55   6:9   0.0   1.2   5   1   6   2   1   13   0   1   0   0    Gradina Walker   G   26:57   2-6   0.3   0.0   0.2   2   2   2   0   3   0   1   0   1   0    Gess Darby   G   27:59   3-8   3-7   0.0   0   3   3   1   0   9   2   2   2   4   0    Gradina Walker   G   20:57   2-6   0.0   0.0   0.0   0.0   0   0   0   2   2   2   4   0    Gradina Walker   G   30:24   6-15   0.2   1-2   3   5   8   1   1   13   8   1   1    Gradina Walker   G   30:24   6-15   0.2   1-2   3   5   8   1   1   13   8   1   1    Gradina Walker   G   30:24   6-15   0.0   0.0   0.0   0.0   0   0   0   0</td><td>Caroline Stiplin         F         2255         69         0.0         1.2         5         1         6         2         1         3         0</td></th<> <td>Caroline Striplin         F         22:55         6-9         0-0         1-2         5         1         6         2         1         13         0         1         0         0         1         4           ordan Walker         G         26:57         2-6         1-3         0-0         0         2         2         2         0         5         1         1         0         0         1         1         0         0         1         1         0         0         0         1         0         0         0         1         1         0         0         0         1         1         0         0         0         1         1         0         0         1         1         0         0         0         1         0         0         2         1         1         0         0         0         1         1         1         2         2         8         1         1         1         1         2         3         8         1         1         1         1         2         3         8         1         1         1         1         2         2         8         8         <td< td=""><td>Aradine Striplin F 22:55 6-9 0.0 1.2 5 1 6 2 1 13 0 1 0 0 0 14 2 2 4 1 13 0 0 1 1 0 0 0 1 14 2 4 1 13 0 0 1 0 1 15 2 4 1 13 0 1 1 0 1 0 1 1 15 2 4 1 13 0 1 1 1 1 1 1 1 1 1 1 1 1 1 1 1 1</td><td>Caroline Striplin   F   2255   6-9   0-0   1-2   5   1   6   2   1   13   0   1   0   0   0   14   2   2   2   2   2   0   3   0   0   0   1   0   0   0   14   2   2   2   2   2   2   2   2   2  </td></td<></td> | Caroline Striplin         F         22:55         6-9         0-0         1:2         5         1         6         2         1         13           ordan Walker         G         26:57         2-6         1-3         0-0         0         3         3         1         0         9         2         2         2         0         1         0         9           sess Darby         G         27:99         3-8         3.7         0         0         0         3         3         1         0         9           ordan Horiston         63         024         6-15         0-2         1-2         2         3         8         1         1         3         1         1         9         9           silkea Jackston         27:44         8-17         0         0         0         2         1         3         1         0 | Caroline Stiplin         F         22:55         8-9         0.0         1:2         5         1         6         2         1         13         0           ordan Walker         G         28:57         2-8         1.3         0-0         0         2         2         2         0         5         1         1         1         0         9         2         2         2         0         5         1         1         1         0         9         2         2         2         0         5         1         1         1         0         9         2         2         2         0         5         1         1         0         9         2         2         2         0         5         1         1         1         0         9         2         3         5         8         1         1         1         3         8         1         1         3         8         8         1         1         3         8         8         1         1         3         1         0         0         0         0         0         0         0         0         0         0         0 | Caroline Striplin         F 22:55         6-9         0.0         1-2         5 1         6         2 1         13         0         1           ordan Waker         G 26:57         2-6         1-3         0-0         0         2         2         2         0         5         1         1         3         0         1         0         9         2         2         0         0         2         2         2         0         5         1         1         3         1         0         9         2         2         0         0         1         1         0         9         2         2         0         0         0         3         3         1         0         9         2         2         0         0         0         2         2         0         0         0         2         2         0         0         0         2         2         0 | Caroline Striptin F 2255 6-9 No 1-02 5 1 6 2 1 13 0 1 0 0 1 0 0 ordan Walker G 26579 3-8 3-7 No 0 1 0 2 2 1 1 0 0 1 1 1 1 1 1 1 1 1 1 1 | Caroline Striplin   F   22:55   6:9   0.0   1.2   5   1   6   2   1   13   0   1   0   0    Gradina Walker   G   26:57   2-6   0.3   0.0   0.2   2   2   2   0   3   0   1   0   1   0    Gess Darby   G   27:59   3-8   3-7   0.0   0   3   3   1   0   9   2   2   2   4   0    Gradina Walker   G   20:57   2-6   0.0   0.0   0.0   0.0   0   0   0   2   2   2   4   0    Gradina Walker   G   30:24   6-15   0.2   1-2   3   5   8   1   1   13   8   1   1    Gradina Walker   G   30:24   6-15   0.2   1-2   3   5   8   1   1   13   8   1   1    Gradina Walker   G   30:24   6-15   0.0   0.0   0.0   0.0   0   0   0   0 | Caroline Stiplin         F         2255         69         0.0         1.2         5         1         6         2         1         3         0 | Caroline Striplin         F         22:55         6-9         0-0         1-2         5         1         6         2         1         13         0         1         0         0         1         4           ordan Walker         G         26:57         2-6         1-3         0-0         0         2         2         2         0         5         1         1         0         0         1         1         0         0         1         1         0         0         0         1         0         0         0         1         1         0         0         0         1         1         0         0         0         1         1         0         0         1         1         0         0         0         1         0         0         2         1         1         0         0         0         1         1         1         2         2         8         1         1         1         1         2         3         8         1         1         1         1         2         3         8         1         1         1         1         2         2         8         8 <td< td=""><td>Aradine Striplin F 22:55 6-9 0.0 1.2 5 1 6 2 1 13 0 1 0 0 0 14 2 2 4 1 13 0 0 1 1 0 0 0 1 14 2 4 1 13 0 0 1 0 1
15 2 4 1 13 0 1 1 0 1 0 1 1 15 2 4 1 13 0 1 1 1 1 1 1 1 1 1 1 1 1 1 1 1 1</td><td>Caroline Striplin   F   2255   6-9   0-0   1-2   5   1   6   2   1   13   0   1   0   0   0   14   2   2   2   2   2   0   3   0   0   0   1   0   0   0   14   2   2   2   2   2   2   2   2   2  </td></td<> | Aradine Striplin F 22:55 6-9 0.0 1.2 5 1 6 2 1 13 0 1 0 0 0 14 2 2 4 1 13 0 0 1 1 0 0 0 1 14 2 4 1 13 0 0 1 0 1 15 2 4 1 13 0 1 1 0 1 0 1 1 15 2 4 1 13 0 1 1 1 1 1 1 1 1 1 1 1 1 1 1 1 1 | Caroline Striplin   F   2255   6-9   0-0   1-2   5   1   6   2   1   13   0   1   0   0   0   14   2   2   2   2   2   0   3   0   0   0   1   0   0   0   14   2   2   2   2   2   2   2   2   2 |

				FG	3P	FT	De	hou	ınds	Eο	ule					Blo	cks		Shooti	ng By P
NO	Name		Min	M-A	M-A	M-A			TOT		FD	TP	AS	то	ST	BS	BA	+/-	1st FG%	4-15
_		F					-				FD	_		_	0		DA			
5	Yaubryon Chambers		15:15	1-4	0-0	0-0	2	2	4	1	1	2	1	0	-	1	1	-14	3PT%	1-4
35	Sacha Washington	F	31:25	6-8	0-0	1-4	3	8	11	2	3	13	2	1	2	2	0	0	FT%	0-0
2	Jada Brown	G	18:49	1-4	1-3	0-0	0	0	0	0	0	3	0	4	0	0	1	-8	2 <sup>nd</sup> FG%	8-17
11	Ciaja Harbison	G	38:41	9-20	2-4	7-7	1	2	3	2	6	27	4	6	2	0	0	-16	3PT%	3-7
14	Marnelle Garraud	G	40:00	7-14	5-8	0-0	1	3	4	4	2	19	2	3	2	0	1	-13	FT%	1-1
24	Ryanne Allen		21:23	2-4	1-3	0-0	0	1	1	5	1	5	0	2	0	0	0	-5	3rd FG%	7-12
21	Bella LaChance		22:30	1-2	0-1	0-0	0	2	2	2	2	2	1	2	0	0	0	-2	3PT%	2-3
12	Demi Washington		11:57	0-1	0-1	0-0	0	1	1	1	0	0	1	0	0	0	0	-7	FT%	3-4
Tear	n						2	0	2			0		0					4 <sup>th</sup> FG%	8-13
Tota	ls			27-57	9-20	8-11	9	19	28	17	15	71	11	18	6	3	3	-13	3PT%	3-6
													Т	echr	nical	Fou	ls::N	ONE	FT%	4-6
																			GM FG%	27-57
																			3PT%	9-20
																			FT%	8-11

25.0% 0% 47.1% 42.9% 100% 58.3% 66.7% 61.5% 50.0% 66.7% 47.4% 45.0% 72.7%

			i								
	TEN	VAN	Points from	TFN	VAN	Danie		D-		٥	orina
Biggest lead	21 (4 <sup>th</sup> 8:43)	2 (1 <sup>st</sup> 8:51)	Turnovers	27	8	Perio					TOT
Best Scoring Run	10(1 <sup>st</sup> 2:59)	7(4 <sup>th</sup> 4:07)	Paint	48	30			_		Ė	
Lead Changes	1		Second Chance	28	7	TEN	18	20	27	19	84
Times Tied	2		Fast Breaks	15	12	VAN	9	20	19	00	71
Time with Lead	35:17	01:34	Bench	42	7	VAN	9	20	19	23	/1

Tenne	essee - 80		Rec	cord: 11	-6 (3-0)													
				FG	3P	FT	Re	bou	ınds	Fo	uls	TP	40	то	ет	Blo	cks	+/-
NO.	Name		Min	M-A	M-A	M-A	OR	DR	TOT	PF	FD	11-	АЗ	10	31	BS	BA	+/-
1	Sara Puckett	T	24:30	1-7	1-4	0-0	2	3	5	0	0	3	0	0	0	0	0	2
11	Karoline Striplin	F	10:00	1-1	0-0	0-0	0	1	1	3	0	2	1	2	0	0	0	0
4	Jordan Walker	G	30:10	1-3	1-3	1-2	1	4	5	2	4	4	2	1	1	0	0	2
21	Tess Darby	G	28:43	4-12	4-11	1-2	0	2	2	1	1	13	0	0	0	0	0	11
25	Jordan Horston	G	31:58	11-21	0-4	5-5	8	6	14	1	5	27	5	2	1	2	2	10
2	Rickea Jackson		27:16	9-20	0-1	0-0	6	0	6	1	3	18	1	1	0	0	1	7
53	Jillian Hollingshead		17:01	2-4	0-1	0-0	2	4	6	1	0	4	0	0	0	1	0	11
15	Jasmine Powell		14:57	2-5	0-3	1-3	1	5	6	2	2	5	4	2	2	0	0	10
14	Jasmine Franklin		15:25	2-3	0-0	0-0	1	0	1	2	1	4	2	0	1	0	0	2
Tean	n						4	0	4			0		0				
Tota	İs			33-76	6-27	8-12	25	25	50	13	16	80	15	8	5	3	3	11

						Techni	cal	Foul	s:Ja	ckso	on 2 <sup>nc</sup>	5:1
	MSST	TENN	Points from	MSST	TENN	Perio	d b	, Dos	ind	Con	rina	ì
Biggest lead	1 (1 <sup>st</sup> 8:42)	12 (2 <sup>nd</sup> 7:20)	Turnovers	10	15	Perio					TOT	ı
Best Scoring Run	6(2 <sup>nd</sup> 5:50)	7(1 <sup>st</sup> 6:46)	Paint	32	44		-	_		Ė	_	ı
Lead Changes		2	Second Chance	10	23	MSST	18	14	22	15	69	ı
Times Tied		0	Fast Breaks	14	14	TENN	٥r	16	20	19	80	ı
Time with Lead	00:19	39:23	Bench	3	31	IENN	25	16	20	19	80	ı



Official Basketball Box Score - Final **Tennessee at Texas A&M** 11/12/23 Reed Arena, Bryan-College Statio 2022-23 Women's Basketball

Officials:	Dee	Kantner,	Katie	Lukanich,	Eric	Brewton	

			FG	3P	FT	Re	bou	nds	Fo	uls	TP	40	то	ст	Blo	cks	+/-	Shoot	ing By P	eriod
NO.	Name	Min	M-A	M-A	M-A	OR	DR	TOT	PF	FD	11-	AS	10	31	BS	BA	+/-	1 <sup>st</sup> FG%	3-15	20.0%
1	Sara Puckett F	11:51	2-3	1-1	0-0	1	0	1	4	0	5	0	2	0	0	0	0	3PT%	1-6	16.7%
11	Karoline Striplin F	14:24	3-6	0-0	0-0	2	3	5	3	0	6	1	1	0	0	0	4	FT%	1-2	50%
4	Jordan Walker G	28:11	0-5	0-2	0-0	1	5	6	3	5	0	8	3	1	0	2	13	2 <sup>nd</sup> FG%	7-17	41.2%
21	Tess Darby G	31:40	4-8	2-6	0-0	0	8	8	0	2	10	2	1	4	0	0	7	3PT%	1-5	20.0%
25	Jordan Horston G	29:29	5-15	0-2	2-2	1	4	5	3	2	12	1	5	1	0	0	5	FT%	0-0	0%
2	Rickea Jackson	27:28	9-16	0-2	4-6	1	1	2	0	4	22	0	2	2	0	0	15	3rd FG%	8-15	53.3%
15	Jasmine Powell	13:58	0-1	0-0	0-0	0	1	1	1	0	0	2	2	0	0	0	2	3PT%	0-0	0.0%
53	Jillian Hollingshead	22:33	2-6	0-0	0-0	5	4	9	1	3	4	0	2	2	0	0	6	FT%	2-3	66.7%
14	Jasmine Franklin	13:39	1-2	0-0	1-2	2	5	7	1	2	3	0	2	0	1	0	5	4th FG%	8-16	50.0%
13	Justine Pissott	06:47	0-1	0-1	0-0	1	1	2	0	0	0	1	0	0	0	0	3	3PT%	1-3	33.3%
Tear	n					1	2	3			0		0					FT%	4-5	80%
Tota	ls		26-63	3-14	7-10	15	34	49	16	18	62	15	20	10	1	2	12	GM FG%	26-63	41.3%
						•						T	echn	ical	Foul	s::N	ONE	3PT%	3-14	21.4%
																		FT%	7-10	70.0%

exas	s A&M - 50	Re	cord: 5-	10 (0-5	)													
			FG	3P	FT	Re	bou	nds	Fo	uls	тп	AS	то	ст	Blo	cks	+/-	
NO.	Name	Min	M-A	M-A	M-A	OR	DR	TOT	PF	FD	11	AS	10	31	BS	BA	+/-	
13	Jada Malone F	20:13	0-1	0-0	0-0	1	3	4	4	0	0	1	4	1	0	0	-8	
32	Aaliyah Patty F	36:53	3-14	2-5	4-6	0	8	8	4	9	12	0	4	2	2	0	-16	
00	Sydney Bowles G	38:24	5-15	2-6	0-0	1	2	3	2	1	12	1	1	0	0	0	-12	
4	Kay Kay Green G	33:37	3-12	0-2	0-0	0	1	1	3	1	6	5	2	3	0	1	-9	
21	Eriny Kindred G	28:39	2-6	0-0	4-4	0	2	2	4	3	8	1	1	1	0	0	-3	
23	McKinzie Green	20:59	2-2	1-1	0-0	0	1	1	0	0	5	3	1	2	0	0	-7	
1	Mya Petticord	21:15	1-3	1-2	4-4	1	1	2	1	2	7	0	2	0	0	0	-5	

Record: 13-6 (5-0)

16-53 6-16 12-14 4 21 25 18 16 50 11 15 9 2 1 -12

Sho	oting By F	Period
st FG?	6 1-13	7.7%
3PT	% 1-3	33.3%
FT%	4-4	100%
and FG	6 3-14	21.4%
3PT	% 1-4	25.0%
FT9	6 3-4	75%
3rd FG	6-15	40.0%
3PT	% 3-5	60.0%
FT9	6 0-0	0%
4th FG	6-11	54.5%
3PT	% 1-4	25.0%
FT9	5-6	83.3%
GM FG	6 16-53	30.2%
	% 6-16	
FT9	6 12-14	85.7%

NC44	

Georgia at Tennessee 01/15/23 Thompson-Boling Arena, Knoxville, Tennessee 2022-23 Women's Basketball

Officials: Gina Cross, Joseph Vaszily, Meadow Overstree

Geor	gia - 55		He	cora: 13	5-1 (2-4	)																
				FG	3P	FT	Re	bou	ınds	Fo	uls	ΤP	۸.	то	ст	Blo	ocks	+/-		Shooti	ng By Pe	eriod
NO.	. Name		Min	M-A	M-A	M-A	OR	DR	TOT	PF	FD	IP	AS	10	31	BS	BA	+/-	1 <sup>st</sup>	FG%	2-14	14.3%
0	Zoesha Smith	F	22:06	2-5	0-0	2-2	3	5	8	3	1	6	0	4	2	0	0	2		3PT%	0-4	0.0%
22	Malury Bates	F	11:37	2-2	0-0	0-0	0	1	1	4	1	4	0	2	0	0	0	3		FT%	4-4	100%
24	Brittney Smith	F	25:46	4-9	0-0	6-6	2	1	3	2	5	14	1	2	2	0	0	-19	2 <sup>nd</sup>	FG%	2-15	13.3%
3	Diamond Battles	G	34:57	4-16	0-3	4-6	1	3	4	2	5	12	3	3	3	0	0	-15		зрт%	0-4	0.0%
23	Alisha Lewis	G	19:44	0-6	0-5	0-0	2	2	4	4	0	0	1	0	1	0	0	-18		FT%	6-6	100%
35	Javyn Nicholson		21:47	3-6	0-0	0-0	1	3	4	2	0	6	0	2	1	0	1	-10	3 <sup>rd</sup>	FG%	9-15	60.0%
31	Audrey Warren		23:08	2-10	0-3	2-2	0	0	0	3	2	6	1	0	2	0	0	-14		зрт%	0-1	0.0%
20	Jordan Isaacs		11:08	2-2	0-0	1-3	2	1	3	1	2	5	0	1	2	0	0	6		FT%	3-5	60%
1	Chloe Chapman		18:50	0-6	0-2	2-2	0	3	3	2	1	2	2	3	1	0	1	9	4th	FG%	6-19	31.6%
25	Kari Niblack		09:16	0-0	0-0	0-0	2	0	2	1	0	0	0	0	2	2	0	-6	-	3PT%	0-5	0.0%
10	De'Mauri Flournoy		01:41	0-1	0-1	0-0	0	0	0	0	0	0	0	0	0	0	0	-3		FT%	4-6	66.7%
Tea	m						1	4	5			0		0					GM	FG%	19-63	30.2%
Tota	als			19-63	0-14	17-21	14	23	37	25	17	55	8	17	16	2	2	-13		3PT%	0-14	0.0%
												Tec	hnic	al Fo	ouls	Coa	ich 4 <sup>t</sup>	h6:10		FT%	17-21	81.0%
																				Dead	Ball Rebo	ounds: 4, 1

						Techn	iical Fo	uls:	Coach 4"16:	10 L	F176	17-21	01.0%
										_	Dead	Ball Rebo	unds: 4,
Re	cord: 14	I-6 (6-0	)										
	FG	3P	FT	Rebounds	Fouls	TD A		СТ	Blocks	ЛГ	Shooti	ng By Pe	eriod

												AS					+/-	
NO.	Name	Min	M-A	M-A	M-A	OR	DR	TOT	PF	FD	IP	AS	10	31	BS	BA	+/-	1st FG%
1	Sara Puckett F	19:34	1-1	1-1	2-2	0	2	2	1	2	5	1	0	1	0	0	9	3PT%
11	Karoline Striplin F	12:26	1-1	1-1	0-0	0	1	1	3	0	3	0	1	0	0	0	9	FT%
4	Jordan Walker G	32:48	2-6	1-3	3-4	0	4	4	2	7	8	8	3	3	0	0	16	2 <sup>nd</sup> FG%
21	Tess Darby G	30:20	6-12	4-10	0-2	0	5	5	2	0	16	1	2	1	0	0	11	3PT%
25	Jordan Horston G	30:10	3-13	0-3	2-2	1	6	7	4	2	8	4	7	2	0	1	12	FT%
53	Jillian Hollingshead	16:31	0-3	0-0	1-4	0	2	2	2	3	1	2	1	0	0	0	1	3rd FG%
2	Rickea Jackson	27:03	8-10	1-1	6-7	2	5	7	0	6	23	0	3	0	1	1	12	3PT%
14	Jasmine Franklin	18:52	0-1	0-0	2-2	1	3	4	2	3	2	1	1	0	1	0	3	FT%
15	Jasmine Powell	08:38	0-2	0-2	2-2	1	1	2	0	1	2	0	4	0	0	0	-3	4th FG%
13	Justine Pissott	03:38	0-0	0-0	0-0	0	0	0	1	0	0	0	1	0	0	0	-5	3PT%
ean	n					2	1	3			0		0					FT%
ota	ls		21-49	8-21	18-25	7	30	37	17	24	68	17	23	7	2	2	13	GM FG%
						_						Te	chn	ical	Foul	s::N	ONE	3PT%

4-15 2-8 2-2 6-12 4-6 6-7 4-10 1-4 4-10 21-49 8-21 18-25 26.7% 25.0% 100% 50.0% 66.7% 85.7% 40.0% 25.0% 40% 42.9% 38.1% 72.0%

7-12 1-3 6-6 58.39 33.3% 100%

	UGA	TENN	Points from	110 4	TENN		_		_		
Biggest lead	0 (4St 40:00)	23 (3 <sup>rd</sup> 4:43)				Perio					
				18	23		1st	2nd	3rd	4th	TOT
Best Scoring Run	6(2 <sup>nd</sup> 7:50)	10(2 <sup>nd</sup> 1:40)	Paint	32	24				~		
Lead Changes		0	Second Chance	14	9	UGA	8	10	21	16	55
Times Tied	,	0	Fast Breaks	11	16	TENN	04	40	22	40	68
Time with Lead	00:00	39:20	Bench	19	28	IENN	21	12	22	13	08

UT	TAMU	
15 (4 <sup>th</sup> 6:13)	3 (1 <sup>st</sup> 7:04)	
7(4 <sup>th</sup> 0:48)	7(4 <sup>th</sup> 2:27)	
4		
4		
31:35	01:48	
	15 (4 <sup>th</sup> 6:13) 7(4 <sup>th</sup> 0:48) 4	15 (4 <sup>th</sup> 6:13) 3 (1 <sup>st</sup> 7:04) 7(4 <sup>th</sup> 0:48) 7(4 <sup>th</sup> 2:27) 4

UT	TAMU	Γ	Perio	d by	Per	iod :	Sco	ring
14	16	r		1st	2nd	3rd	4th	TOT
44	12	r		•	45			
13	5		UI	8	15	18	21	62
10	2	Ę		7	10	45	10	50
29	12	ľ	IANIU	/	10	15	10	50
	14 44 13 10	14 16 44 12 13 5 10 2	14 16 44 12 13 5 10 2	14 16 44 12 UT 10 10 2 TAMIL	14 16 1st UT 8 10 2 TAME 7	14 16 1st 2nd 44 12 UT 8 15 10 2 TAME 7 10	14 16 1st 2nd 3rd 44 12 13 5 UT 8 15 18 10 2 TAME 7 10 15	14 16 1st 2nd 3rd 4th 44 12 UT 8 15 18 21 10 2 TAMIL 7 10 15 18



Official Basketball Box Score - Final Florida at Tennessee 01/19/23 Thompson-Boling Arena, Knoxville, Tenn. 2022-23 Women's Basketball

Flori	da - 56		Re	cord: 12	2-7 (1-5	i)													
				FG	3P	FT	Re	bou	nds	Fo	uls	TP	40	то	ст	Blo	cks	+/-	
NO.	Name		Min	M-A	M-A	M-A	OR	DR	TOT	PF	FD	11-	AS	10	31	BS	BA	+/-	1 <sup>st</sup>
25	Faith Dut	F	29:06	2-4	0-1	2-2	1	2	3	2	1	6	0	1	1	2	0	-20	
24	Ra Shaya Kyle	С	26:38	5-10	0-0	3-3	3	7	10	1	4	13	0	2	1	1	0	-8	
3	Kirsten Deans	G	21:38	4-14	1-5	4-4	0	4	4	4	3	13	1	3	0	0	1	-3	2 <sup>nd</sup>
5	Alberte Rimdal	G	31:47	5-12	0-0	0-0	1	1	2	1	0	10	2	6	0	0	1	-7	
15	Nina Rickards	G	26:59	2-8	1-2	4-6	1	3	4	2	3	9	1	0	0	0	0	-20	
00	Taliyah Wyche		09:28	1-2	0-0	0-0	1	2	3	1	0	2	1	0	0	0	0	0	3rd
23	Leilani Correa		18:55	1-6	1-2	0-0	1	3	4	1	0	3	0	2	0	0	0	-19	Γ
20	Jeriah Warren		06:51	0-0	0-0	0-0	1	0	1	2	0	0	2	0	0	0	0	-6	
1	Myka Perry		13:17	0-4	0-3	0-0	0	1	1	0	0	0	1	1	0	0	0	0	4th
2	Tatyana Wyche		14:30	0-1	0-0	0-0	0	2	2	2	0	0	0	1	1	0	0	-7	-
22	Paige Clausen		00:51	0-0	0-0	0-0	0	0	0	0	0	0	0	0	0	0	0	0	
Tear	n					-	4	2	6			0		0					GM
Tota	ıls			20-61	3-13	13-15	13	27	40	16	11	56	8	16	3	3	2	-18	
												_	T	chn	leni	Fou	leN	ONE	

Shooting By Period FG% 7-16
3PT% 1-3
FT% 0-2
4 FG% 4-13
3PT% 1-3
FT% 1-1
FG% 4-17
3PT% 0-2
FT% 8-8
FG% 5-15
3PT% 1-5
FT% 4-4
# FG% 20-61
3PT% 3-13
FT% 13-15
Dead Ball Rebo 43.8% 33.3% 0% 30.8% 33.3% 100% 23.5% 0.0% 100% 33.3% 20.0% 100% 33.3% 20.0% 100% 40.0% 100%

Jame Gara Puckett Caroline Striplin ordan Walker Tess Darby	F F G	Min 25:16 13:35	FG M-A 2-10 1-4	3P M-A 0-6	FT M-A		DR	nds TOT	-	uls FD	TP	AS	то	ST	Blo	cks BA	+/-
Sara Puckett Caroline Striplin ordan Walker	F	25:16 13:35	2-10			OR		TOT	PF	FD	ı,P	MO	.0	31	BS	BA	1+1
aroline Striplin ordan Walker	F	13:35		0-6	0.0												
ordan Walker			1.4			1	3	4	0	2	4	2	0	2	0	0	1
	G		1-4	1-2	0-0	0	3	3	5	0	3	0	0	1	0	0	-
ess Darby		26:25	2-6	0-2	0-0	2	3	5	0	1	4	3	1	1	0	1	2
	G	21:10	2-5	1-4	2-2	0	3	3	2	1	7	1	1	1	0	0	1
ordan Horston	G	28:23	6-16	0-1	2-4	3	7	10	1	3	14	4	2	2	1	1	1:
Rickea Jackson		24:13	8-15	0-1	0-1	5	2	7	1	4	16	0	0	1	0	0	1
asmine Powell		18:07	4-6	1-3	0-0	0	2	2	2	0	9	4	0	0	0	0	8
illian Hollingshead		17:05	2-7	0-0	0-2	1	0	1	0	1	4	1	1	1	0	1	2
asmine Franklin		14:44	0-2	0-0	8-8	3	3	6	0	4	8	0	0	2	1	0	1
ustine Pissott		04:43	2-4	1-2	0-0	0	0	0	0	0	5	0	1	0	0	0	-
aiya Wynn		03:42	0-0	0-0	0-0	0	0	0	0	0	0	1	0	0	0	0	-<
Brooklynn Miles		01:46	0-0	0-0	0-0	0	0	0	0	0	0	0	0	0	0	0	-2
die Darby		00:51	0-0	0-0	0-0	1	0	1	0	0	0	0	0	0	0	0	C
				•		2	2	4			0		0				
			29-75	4-21	12-17	18	28	46	11	16	74	16	c	11	2	2	1
a Br	asmine Franklin astine Pissott aiya Wynn ooklynn Miles	smine Franklin Istine Pissott Isiya Wynn Ooklynn Miles	### 14:44 ##################################	Ismine Franklin         14:44         0-2           Isstine Pissott         04:43         2-4           Jaiya Wynn         03:42         0-0           ooklynn Miles         01:46         0-0           Jie Darby         00:51         0-0	Ismine Franklin         14:44         0.2         0.0           Istine Pissott         04:43         2-4         1-2           Iyaya Wynn         03:42         0.0         0.0           ooklynn Miles         01:48         0.0         0-0           die Darby         00:51         0-0         0-0	Ismine Franklin         14:44         0.2         0.0         8.8           Istine Pissott         04:43         2.4         1.2         0.0           Istine Pissott         04:43         2.0         0.0         0.0         0.0           Isting Wynn         03:42         0.0         0.0         0.0         0.0         0.0           ooklynn Miles         01:46         0.0         0.0         0.0         0.0           die Darby         00:51         0.0         0.0         0.0	ssmine Franklin         14:44         0.2         0.0         8.8         3           sitine Pissott         04:43         2.2         1:2         0.0 </td <td>smine Franklin 14:44 0-2 0-0 8-8 3 3 3 stine Pissott 04:43 2-4 1-2 0-0 0 0 0 0 0 0 0 0 0 0 0 0 0 0 0 0 0</td> <td>smine Franklin 14:44 0.2 0.0 8.8 3 3 6 6 stine Pissott 04:43 2.4 1.2 0.0 0 0 0 0 0 0 0 0 0 0 0 0 0 0 0 0 0</td> <td>smine Franklin 14:44 0.2 0.0 8-8 3 3 6 0 0 stine Pissott 04:43 2-4 1.2 0.0 0 0 0 0 0 0 0 0 0 0 0 0 0 0 0 0 0</td> <td>smine Franklin 14:44 0.2 0.0 8.8 3 3 6 0 4 4 stine Pissott 04:43 2-4 1.2 0.0 0.0 0.0 0.0 0.0 0.0 0.0 0.0 0.0 0</td> <td>smine Franklin 14:44 0-2 0-0 8-8 3 3 6 0 4 8 stine Pissott 04:43 2-4 1-2 0-0 0 0 0 0 0 0 0 0 0 0 0 0 0 0 0 0 0</td> <td>smine Franklin 14:44 0-2 0-0 8-8 3 3 6 0 4 8 8 0 0 0 0 0 0 0 0 0 0 0 0 0 0 0 0</td> <td>smine Franklin 14:44 0-2 0-0 8-8 3 3 6 0 4 8 0 0 0 stine Pissott 04:43 2-4 1-2 0-0 0 0 0 0 0 0 0 5 0 1 1 0 0 0 0 0 0 0 0</td> <td>smine Franklin 14:44 0.2 0.0 8.8 3 3 6 0 4 8 0 0 0 2 2 stine Pissott 04:43 2-4 1.2 0-0 0 0 0 0 0 0 0 0 0 0 0 0 1 0 0 0 1 0</td> <td>smine Franklin 14:44 0.2 0.0 0.8 0.3 3 0.6 0.4 8 0.0 0.2 1 stine Pssott 04:43 2.4 1.2 0.0 0.0 0.0 0.0 0.0 0.0 0.0 0.0 0.0 0</td> <td>smine Franklin 14:44 0.2 0.0 8.8 3 3 6 0 4 8 0 0 2 1 1 0 stine Pissott 04:3 24 1.2 0.0 0 0 0 0 0 0 0 0 0 0 0 0 0 0 0 0 0</td>	smine Franklin 14:44 0-2 0-0 8-8 3 3 3 stine Pissott 04:43 2-4 1-2 0-0 0 0 0 0 0 0 0 0 0 0 0 0 0 0 0 0 0	smine Franklin 14:44 0.2 0.0 8.8 3 3 6 6 stine Pissott 04:43 2.4 1.2 0.0 0 0 0 0 0 0 0 0 0 0 0 0 0 0 0 0 0	smine Franklin 14:44 0.2 0.0 8-8 3 3 6 0 0 stine Pissott 04:43 2-4 1.2 0.0 0 0 0 0 0 0 0 0 0 0 0 0 0 0 0 0 0	smine Franklin 14:44 0.2 0.0 8.8 3 3 6 0 4 4 stine Pissott 04:43 2-4 1.2 0.0 0.0 0.0 0.0 0.0 0.0 0.0 0.0 0.0 0	smine Franklin 14:44 0-2 0-0 8-8 3 3 6 0 4 8 stine Pissott 04:43 2-4 1-2 0-0 0 0 0 0 0 0 0 0 0 0 0 0 0 0 0 0 0	smine Franklin 14:44 0-2 0-0 8-8 3 3 6 0 4 8 8 0 0 0 0 0 0 0 0 0 0 0 0 0 0 0 0	smine Franklin 14:44 0-2 0-0 8-8 3 3 6 0 4 8 0 0 0 stine Pissott 04:43 2-4 1-2 0-0 0 0 0 0 0 0 0 5 0 1 1 0 0 0 0 0 0 0 0	smine Franklin 14:44 0.2 0.0 8.8 3 3 6 0 4 8 0 0 0 2 2 stine Pissott 04:43 2-4 1.2 0-0 0 0 0 0 0 0 0 0 0 0 0 0 1 0 0 0 1 0	smine Franklin 14:44 0.2 0.0 0.8 0.3 3 0.6 0.4 8 0.0 0.2 1 stine Pssott 04:43 2.4 1.2 0.0 0.0 0.0 0.0 0.0 0.0 0.0 0.0 0.0 0	smine Franklin 14:44 0.2 0.0 8.8 3 3 6 0 4 8 0 0 2 1 1 0 stine Pissott 04:3 24 1.2 0.0 0 0 0 0 0 0 0 0 0 0 0 0 0 0 0 0 0

17.4% 12.5% 75% st FG%
3PT%
FT%
and FG%
3PT%
FT%
d FG%
3PT%
FT%
FT%
And FG%
3PT%
FT% 56.3% 20.0% 0% 47.6% 33.3% 71.4% 40.0% 20.0% 100% 38.7% 19.0% 70.6%

FLA	TENN	ĺ
5 (1 <sup>st</sup> 2:44)	22 (4 <sup>th</sup> 6:07)	
4(1 <sup>st</sup> 8:23)	9(2 <sup>nd</sup> 2:32)	
	4	
	3	
10:08	27:21	
	5 (1 <sup>st</sup> 2:44) 4(1 <sup>st</sup> 8:23)	5 (1 <sup>st</sup> 2:44) 22 (4 <sup>th</sup> 6:07) 4(1 <sup>st</sup> 8:23) 9(2 <sup>nd</sup> 2:32) 4 3

Points from	FLA	TENN	Perio	d by	/ Per	iod	Sco	ring
Turnovers	4	18		1st	2nd	3rd	4th	TOT
Paint	26	44	FLA	45	10	40	45	F.C.
Second Chance	11	20	FLA	15	10	16	15	56
Fast Breaks	6	11	TENN	40	10	3	47	74
Bench	5	42	IEMM	12	19	20	17	/4



Official Basketball Box Score - Fina **Tennessee at Missouri** 01/22/23 Miz zou Arena, Columbia 2022-23 Women's Basketball

Game Time: 2:00 PM Game Duration: 2:02 Attendance: 5:030

				FG	3P	FT	Re	bou	nds	Fo	uls	1	AS		~=	Blo	cks		Shootii	ng By Pe	eriod
NO.	Name		Min	M-A	M-A	M-A	OR	DR	TOT	PF	FD	IP	AS	10	SI	BS	BA	+/-	1st FG%	10-15	66.79
1	Sara Puckett	F	24:01	7-9	3-3	0-0	1	4	5	2	0	17	1	1	0	0	0	1	3PT%	2-4	50.09
2	Rickea Jackson	F	27:08	6-11	1-2	2-4	0	4	4	3	5	15	2	2	1	0	0	-1	FT%	1-1	1009
11	Karoline Striplin	F	18:56	4-10	0-1	0-0	1	2	3	0	3	8	0	1	0	0	0	-2	2 <sup>nd</sup> FG%	5-13	38.59
4	Jordan Walker	G	31:24	1-3	0-1	1-2	1	1	2	1	2	3	1	2	2	0	0	4	3PT%	0-2	0.09
21	Tess Darby	G	30:47	2-8	1-4	0-0	2	1	3	1	1	5	1	1	0	0	0	7	FT%	0-0	09
15	Jasmine Powell		26:48	1-5	0-3	2-2	0	5	5	0	3	4	5	1	2	0	0	7	3rd FG%	6-17	35.39
53	Jillian Hollingshead		12:14	4-6	0-0	0-0	2	2	4	1	2	8	1	1	0	0	0	-2	3PT%	1-5	20.09
14	Jasmine Franklin		19:05	3-6	0-0	2-3	2	2	4	4	5	8	1	3	0	0	0	8	FT%	5-9	55.69
5	Kaiya Wynn		04:31	0-0	0-0	0-0	0	0	0	1	0	0	0	1	0	0	0	-2	4th FG%	7-13	53.89
13	Justine Pissott		05:06	0-0	0-0	0-0	0	1	1	0	0	0	0	0	0	0	0	-5	3PT%	2-3	66.79
Tean	n						1	2	3			0		0					FT%	1-1	1009
Tota	ls			28-58	5-14	7-11	10	24	34	13	21	68	12	13	5	0	0	3	GM FG%	28-58	48.39
													Te	chn	ical	Foul	s::N	ONE	3PT%	5-14	35.79
													•			. ou.		J. 12	FT%	7-11	63.6%

<b>Misso</b>	uri - 65		Rec	ord: 14-	6 (3-4)													
				FG	3P	FT	Re	bou	nds	Fo	uls	TD	AS	τ0	СТ	Blo	cks	
NO.	Name		Min	M-A	M-A	M-A	OR	DR	TOT	PF	FD	TP	AS	10	Si	BS	BA	+/-
43	Hayley Frank	F	38:50	9-16	5-9	3-3	2	1	3	3	6	26	3	1	0	0	0	-2
32	Jayla Kelly	С	26:21	7-9	0-0	0-1	5	4	9	4	2	14	4	1	0	0	0	4
1	Lauren Hansen	G	34:44	2-13	1-5	0-0	0	3	3	1	2	5	2	2	0	0	0	-12
10	Katlyn Gilbert	G	23:24	2-8	0-0	0-0	0	2	2	4	0	4	0	1	0	0	0	-7
13	Haley Troup	G	35:14	2-6	0-3	2-2	1	5	6	3	1	6	6	3	1	0	0	-3
24	Ashton Judd		07:03	1-3	1-3	0-0	0	1	1	4	0	3	0	0	0	0	0	-2
21	Averi Kroenke		32:37	3-4	0-0	1-1	1	3	4	2	1	7	1	1	5	0	0	5
20	Sarah Linthacum		01:47	0-0	0-0	0-0	0	0	0	0	1	0	0	0	0	0	0	2
Tean	1						1	3	4			0		2				
Total	is			26-59	7-20	6-7	10	22	32	21	13	65	16	11	6	0	0	-3
						-						Tec	hnic	al Fo	ouls	:Coa	ch 3 <sup>rt</sup>	d <sub>0:0</sub>

st FG%
3PT%
FT%
and FG%
3PT%
FT%
rd FG%
3PT%
std FG%
3PT%
fth FG%
3PT%
fth FG%
3PT%
FT%
stM FG%
3PT%
FT% 27.8% 14.3% 75% 33.3% 25.0% 100% 64.3% 50.0% 60.0% 100% 44.1% 35.0% 85.7% 5-18 1-7 3-4 5-15 1-4 2-2 9-14 2-4 0-0 7-12 3-5 1-1 26-59 7-20 6-7

	Tenn	Mizzou	Points from	Tonn	Mizzou			_		_	_
Biggest lead	11 (1 <sup>st</sup> 0:42)	7 (3 <sup>rd</sup> 3:11)	Turnovers	13	12	Peri		Peri			TOT
Best Scoring Run			1) Paint 2		36	<u> </u>	+		-	-	
Lead Changes	8	3	Paint 2 Second Chance 1:		10	Tenr	23	10	18	17	68
Times Tied	5	i	Fast Breaks	6	2	Mizzo		40	00	40	65
Time with Lead	26:33	10:22	Bench	20	10	WIZZO	u 14	13	20	10	60



Official Basketball Box Score - Final

Connecticut at Tennessee

01/28/23 Thompson-Boing Arena, Knoxvile, Tenn.

2022-23 Women's Basketball

			FG	3P	FT	Re	bou	ınds	Fo	uls	TP		то	СТ	Blo	cks	+/-		Shooti	ng By P	eriod
NO.	Name	Min	M-A	M-A	M-A	OR	DR	TOT	PF	FD	IP	AS	10	31	BS	BA	+/-	15	t FG%	15-21	71.4%
3	Aaliyah Edwards F	37:14	9-17	0-0	7-8	4	3	7	3	7	25	4	4	1	0	1	14		3PT%	3-5	60.0%
14	Dorka Juhasz F	38:10	4-11	2-5	3-4	1	5	6	3	3	13	5	2	3	0	1	21		FT%	0-0	0%
10	Nika Muhl G	40:00	3-8	1-2	0-0	1	3	4	1	3	7	14	4	4	0	0	17	21	d FG%	3-11	27.3%
11	Lou Lopez Senechal G	36:56	11-16	4-6	0-0	0	1	1	3	3	26	1	3	1	1	1	22		3PT%	0-3	0.0%
44	Aubrey Griffin G	36:16	6-8	1-1	0-0	1	5	6	4	2	13	0	2	2	0	0	13		FT%	1-2	50%
34	Ayanna Patterson	09:57	0-0	0-0	0-0	0	1	1	2	0	0	0	0	1	0	0	0	31	d FG%	8-14	57.1%
42	Amari DeBerry	01:27	0-0	0-0	0-0	0	0	0	1	0	0	0	0	0	0	0	-2	Г	3PT%	3-3	100.0%
Tear	n					2	3	5			0		1						FT%	9-10	90%
Tota	ls		33-60	8-14	10-12	9	21	30	17	18	84	24	16	12	1	3	17	4 <sup>t</sup>	h FG%	7-14	50.0%
												Te	echn	ical	Foul	s::N	ONE		3PT%	2-3	66.7%
																			FT%	0-0	0%
																		G	M FG%	33-60	55.0%
															3PT%	8-14	57.1%				

NC44

Official Basketball Box Score - Final
Tennessee at LSU
01/30/23 Maravich Assembly Center, Baton Rouge
2022-23 Women's Basketball

onnecticut - 84	Re	cord: 1	9-2														Ten	nnessee - 68		Record	1: 16-8	(8-1)												
		FG	3P	FT	Rebo	ounds	Fouls	- TD	40	το .	, BI	ocks	.,	Shooti	ing By P	eriod				F	G	3P	FT	Rebou	nds	Fouls	тв	AC T/	<b>ОТ</b>	Bloc	(S +/-	Shoo	ting By P	eriod
NO. Name	Min	M-A	M-A	M-A	OR D	R TOT	PF FE	112	AS	10	BS	ВА	+/-	1 <sup>st</sup> FG%	15-21	71.4%	N	O. Name	М	in M	I-A I	M-A	M-A	OR DR	тот	PF FD	IIF.	AS IV	31	BS E	iA +/-	1 <sup>st</sup> FG%	5-16	31.3%
3 Aaliyah Edwards	F 37:14	9-17	0-0	7-8	4 3	3 7	3 7	25	4	4	1 0	1	14	3PT%	3-5	60.0%	2	2 Rickea Jackson						3 5		3 3	17	5 5	0	1	1 2	3PT%	2-4	50.0%
14 Dorka Juhasz	F 38:10	4-11	2-5	3-4	1 5	6	3 3	13	5	2	3 0	- 1	21	FT%	0-0	0%	1	<ol> <li>Karoline Striplin</li> </ol>						0 0				0 0				FT%	0-2	0%
10 Nika Muhl	G 40:00	3-8	1-2	0-0	1 3	3 4	1 3	7	14	4	4 0	0	17	2 <sup>nd</sup> FG%	3-11	27.3%	4	4 Jordan Walker						3 2		5 6				0	-10	2 <sup>nd</sup> FG%	7-23	30.4%
11 Lou Lopez Senechal	G 36:56	11-16	4-6	0-0	0 1	1	3 3	26	1	3	1 1	- 1	22	3PT%	0-3	0.0%	2	1 Tess Darby	G 23	28 2	-7 2	2-5	0-0	1 2	3	2 0	6	0 0	1	0	2 -12	3PT%	2-8	25.0%
44 Aubrey Griffin	G 36:16	6-8	1-1	0-0	1 5	6	4 2	13	0	2	2 0	0	13	FT%	1-2	50%	2	5 Jordan Horston		00 5-					3	1 0	11	0 3	1	2	-11	FT%	1-2	50%
34 Ayanna Patterson	09:57	0-0	0-0	0-0	0 1	1	2 0	0	0	0	1 0	0	0	3rd FG%	8-14	57.1%		3 Jillian Hollingshead						3 2		3 3	7	0 2	0	0	0 -3	3rd FG%	7-14	50.0%
42 Amari DeBerry	01:27	0-0	0-0	0-0	0 0	0 (	1 0	0	0	0	0 0	0	-2	3PT%	3-3	100.0%	1:	5 Jasmine Powell						1 2		2 0	0	2 1	0	0	1 0	3PT%	2-4	50.0%
eam					2 3	5		0		1				FT%	9-10	90%	1	1 Sara Puckett						0 3	3	1 0	6	2 2	1	0	0 4	FT%	2-4	50%
otals		33-60	8-14	10-12	9 2	1 30	17 18	84	24	16	12 1	3	17	4th FG%	7-14	50.0%		3 Justine Pissott			-2 (			0 1	1	0 0	0	0 0	-	0	0 -3	4th FG%	8-13	61.5%
									Ter	chnic	al Fou	ıle::N	IONE	3PT%	2-3	66.7%		4 Jasmine Franklin						2 2	4	3 0	2	1 0	0	0	1 1	3PT%	2-3	66.7%
														FT%	0-0	0%	. 5	5 Kaiya Wynn	00	05 0	-0 (	0-0	0-0	0 0	0	0 0	0	0 0	0	0	) -2	FT%	3-4	75%
														GM FG%	33-60	55.0%	Te	am						0 3	3		0	0	1			GM FG%	27-66	40.9%
														3PT%	8-14	57.1%	To	otals		27	-66 8	-19	6-12	14 24	38	22 13	68	13 16	6 6	3	5 -8	3PT%	8-19	42.1%
														FT%	10-12	83.3%												Tec	hnical	Fouls	::NONE	FT%	6-12	50.0%
														-	D-II D-E																	Des	d Pall Pak	oundo: 2. 0

Tenn	essee - 67		Re	cord: 16	5-7																	
				FG	3P	FT	Re	bou	nds	Fo	uls	TP	AS	τ0	СТ	Blo	cks		Sh	ooti	ng By P	eriod
NO.	Name		Min	M-A	M-A	M-A	OR	DR	TOT	PF	FD	IP	AS	10	31	BS	BA	+/-	1 <sup>st</sup> FG	%	7-17	41.
1	Sara Puckett	F	25:17	2-8	1-6	0-0	2	2	4	2	0	5	1	0	0	0	0	-9	3P	Г%	1-3	33.
2	Rickea Jackson	F	28:11	6-14	0-0	1-4	3	4	7	5	3	13	0	5	2	0	0	-17	FT	%	2-2	10
11	Karoline Striplin	F	05:27	1-1	0-0	0-0	0	0	0	1	0	2	1	0	0	0	0	-7	2 <sup>nd</sup> FG	%	6-14	42.
4	Jordan Walker	G	28:17	1-4	0-0	1-2	2	1	3	2	4	3	5	5	2	0	0	-8	3P	T%	1-4	25.
21	Tess Darby	G	21:15	2-4	2-4	0-0	0	2	2	2	0	6	1	1	0	0	0	-21	FT	%	6-10	6
15	Jasmine Powell		18:49	0-3	0-1	0-0	1	0	1	0	1	0	2	1	1	0	1	-8	3rd FG	1%	7-20	35.
25	Jordan Horston		32:48	10-22	2-3	5-6	4	3	7	1	3	27	2	6	1	2	0	-9	3P	Т%	3-7	42.
53	Jillian Hollingshead		23:53	4-6	0-0	3-4	6	3	9	4	3	11	0	2	0	1	0	-4	FT		2-4	5
14	Jasmine Franklin		14:05	0-4	0-0	0-0	3	1	4	1	3	0	0	1	2	0	0	-2	4th FG	%	6-15	40.
13	Justine Pissott		00:23	0-0	0-0	0-0	0	0	0	0	0	0	0	0	0	0	0	0		T%	0-0	0.
5	Kaiya Wynn		01:35	0-0	0-0	0-0	0	0	0	0	0	0	0	0	0	0	0	0	FT		0-0	-
Tear	n						2	2	4			0		0					GM FG		26-66	39.
Tota	ls			26-66	5-14	10-16	23	18	41	18	17	67	12	21	8	3	1	-17		T%	5-14	35.
													T	echn	ical	Fou	ls::N	ONE			10-16	62.

-	+/-			0110011	o	
A	+/-	1	st	FG%	7-17	41.2%
)	-9	Ш		3PT%	1-3	33.3%
)	-17	Ш		FT%	2-2	100%
)	-7	2	nd	FG%	6-14	42.9%
)	-8	Ш		3PT%	1-4	25.0%
)	-21	Ш		FT%	6-10	60%
	-8	3	rd	FG%	7-20	35.0%
)	-9	Ш		3PT%	3-7	42.9%
)	-4	Ш		FT%	2-4	50%
)	-2	4	th	FG%	6-15	40.0%
)	0	Ш		3PT%	0-0	0.0%
)	0	Ш		FT%	0-0	0%
		l	M	FG%	26-66	39.4%
	-17	Ш		зрт%	5-14	35.7%
:N	ONE	П		FT%	10-16	62.5%
		_		Dead	Ball Rebo	unds: 2 0

			FG	3F	FI	ne	DUU	iiius	FU	uis	TD	AS	TO	СТ	DIU	CKS	ш
NO.	Name	Min	M-A	M-A	M-A	OR	DR	TOT	PF	FD	11-	AS	10	31	BS	BA	ľ
0	LaDazhia Williams F	38:02	3-7	0-0	0-0	4	4	8	2	2	6	1	1	0	0	1	Г
10	Angel Reese F	37:23	5-14	0-0	8-9	7	10	17	2	6	18	1	2	3	1	1	l
2	Jasmine Carson G	19:03	1-3	1-3	0-0	0	0	0	0	0	3	1	1	0	0	0	
4	Flau'jae Johnson G	34:01	2-9	0-2	1-4	3	5	8	2	3	5	1	3	1	2	0	ı
45	Alexis Morris G	39:23	11-23	1-3	8-9	1	5	6	3	5	31	3	3	5	1	0	
55	Kateri Poole	19:27	0-1	0-0	2-4	0	2	2	3	2	2	1	3	1	0	1	ı
5	Sa'Myah Smith	04:32	2-2	0-0	2-3	1	0	1	0	2	6	0	0	0	0	0	
13	Last-Tear Poa	07:57	1-3	1-2	2-2	0	2	2	2	2	5	0	1	0	1	0	l
11	Emily Ward	00:03	0-0	0-0	0-0	0	0	0	0	0	0	0	0	0	0	0	
14	Izzy Besselman	00:03	0-0	0-0	0-0	0	0	0	0	0	0	0	0	0	0	0	ı
15	Alisa Williams	00:03	0-0	0-0	0-0	0	0	0	0	0	0	0	0	0	0	0	
23	Amani Bartlett	00:03	0-0	0-0	0-0	0	0	0	0	0	0	0	0	0	0	0	l
Tear	n	•				0	1	1			0		1				Ī
Tota	ls		25-62	3-10	23-31	16	29	45	14	22	76	8	15	10	5	3	Г
											Te	echn	ical	Foul	s:Po	a 3 <sup>rd</sup>	(

+/-		Shooti	ng By Pe	riod
+/-	1 <sup>st</sup>	FG%	7-16	43.8%
3		3PT%	0-2	0.0%
4		FT%	1-2	50%
6	2 <sup>n</sup>	FG%	7-15	46.7%
0		3PT%	1-3	33.3%
8	П	FT%	4-4	100%
1	3 <sup>rd</sup>	FG%	4-17	23.5%
7		3PT%	2-4	50.0%
5		FT%	6-9	66.7%
2	4th	FG%	7-14	50.0%
0		3PT%	0-1	0.0%
2		FT%	12-16	75%
2	GM	IFG%	25-62	40.3%
		3PT%	3-10	30.0%
8		FT%	23-31	74.2%

							Te	chni	cal F	oul	s:Poa
	TEN	LSU	Points from	TFN	LSU	Perio		D-		٥	
Biggest lead	1 (2 <sup>nd</sup> 7:06)	14 (3 <sup>rd</sup> 5:45)	Turnovers	18	13						TOT
Best Scoring Run	7(3 <sup>rd</sup> 2:31)	11(4 <sup>th</sup> 5:20)	Paint	30	38	-				ì	
Lead Changes		4	Second Chance	13	8	TEN	12	17	18	21	68
Times Tied		3	Fast Breaks	9	14	LSU	15	19	16	26	76
Time with Lead	00:39	37:12	Bench	15	13	LOU	15	19	10	20	76

	UCONN	TENN
Biggest lead	19 (4 <sup>th</sup> 1:57)	0 (1 <sup>st</sup> 10:00)
Best Scoring Run	7(1st 2:03)	10(3 <sup>rd</sup> 9:10)
Lead Changes	(	Ď
Times Tied	(	0
Time with Lead	39:37	00:00

oints from	UCONN	TENN	Period	by	Peri	od S	cori	ing
urnovers	20	8		1st	2nd	3rd	4th	TOT
aint	38	38	UCONN		7	-	•	
econd Chance	10	20	UCONN	33	/	28	16	84
ast Breaks	17	6	TENN	17	10	19	40	67
ench	0	38	IENN	17	19	19	12	6/



Official Basketball Box Score - Final Ole Miss at Tennessee

0.0% 42.9% 25.0% 0%

40.0% 0.0% 50% 83.3% 0.0% 77.8% 36.5% 11.1% 70.6%

NC44

Official Basketball Box Score - Final Tennessee at Mississippi St.

Ole N	liss - 51		Re	cord: 18	-5 (7-	3)														
				FG	3P	FT	Re	ebou	nds	Fo	uls			то	~=	Blo	cks	,	Shootin	g By Peri
NO.	Name		Min	M-A	M-A	M-A	OR	DR	тот	PF	FD	IP	AS	10	SI	BS	ВА	+/-	1st FG%	2-17
2	Marquesha Davis	F	26:23	5-11	0-1	1-1	1	9	10	1	3	11	0	4	0	0	0	-8	3PT%	0-3
5	Snudda Collins	F	32:06	1-9	0-2	3-4	0	1	1	1	2	5	0	5	1	0	-1	-7	FT%	4-4
22	Tyia Singleton	F	19:22	0-1	0-1	0-0	1	3	4	2	0	0	0	3	0	2	0	-20	2 <sup>nd</sup> FG%	6-14
24	Madison Scott	F	33:54	2-4	0-0	4-6	1	3	4	2	4	8	0	0	1	2	0	-14	3PT%	1-4
1	Myah Taylor	G	31:07	2-6	0-2	0-0	1	1	2	1	1	4	3	1	0	0	0	-3	FT%	0-2
15	Angel Baker		20:25	6-13	0-2	2-2	1	2	3	4	1	14	0	3	1	0	0	-19	3rd FG%	6-15
20	Ayanna Thompson		10:18	1-1	1-1	0-0	0	0	0	2	0	3	0	0	0	0	0	-1	3PT%	0-2
10	Destiny Salary		09:59	1-3	0-0	2-2	0	0	0	2	1	4	0	0	0	0	0	-5	FT%	1-2
32	Rita Igbokwe		16:26	1-4	0-0	0-2	2	4	6	2	4	2	0	0	1	1	2	7	4th FG%	5-6
Tear	n						5	5	10			0		0					3PT%	0-0
Tota	ls			19-52	1-9	12-17	12	28	40	17	16	51	3	16	4	5	3	-14	FT%	7-9
													Т	echr	nical	Fou	ls::N	IONE	GM FG%	19-52
																			3PT%	1-9
																			FT%	12-17
																			Dead	Ball Rebou

		FG	3P	FT	Re	bou	nds	Fo	uls	тп	۸.	то	ст	Blo	cks	+
	Min	M-A	M-A	M-A	OR	DR	TOT	PF	FD	11-	AS	10	31	BS	ВА	1
a F	45:53	7-18	1-4	13-13	4	7	11	1	8	28	3	3	1	2	2	-
F	10:36	1-2	0-0	0-0	1	1	2	0	0	2	1	1	0	0	0	1
G	47:32	2-7	1-3	3-4	1	3	4	4	2	8	2	6	0	0	0	1
G	24:04	2-9	2-7	4-4	0	1	1	1	2	10	0	0	0	0	0	-
G	18:59	1-2	0-0	6-8	1	2	3	5	5	8	0	3	2	2	1	١.
I	18:52	0-4	0-3	2-2	1	3	4	4	2	2	4	2	0	0	1	-
ead	35:35	7-11	0-0	4-6	3	9	12	2	5	18	1	3	1	0	0	-
	19:13	3-6	1-3	1-1	0	0	0	3	2	8	1	3	0	0	0	ı
in	26:36	1-3	0-0	4-6	0	3	3	4	3	6	1	2	0	0	1	H
	02:40	0-0	0-0	0-0	1	0	1	0	0	0	0	0	0	0	0	1
					4	1	5			0		0		•		_
		24-62	5-20	37-44	16	30	46	24	29	90	13	23	4	4	5	-
1	ı F G G	n F 45:53 n F 10:36 G 47:32 G 24:04 n G 18:59 II 18:53 lead 35:35 19:13 lin 26:36	Min F 45:53 7-18 for F 10:36 1-2 graph	Min   Max   Va.	Min   MA   MA   MA   MA   MA   MA   MA   M	Min   Max   Max   OR	Min   Min	Min Mn	Min	Min   Max   Max   Max   OR   OR   TOT   PF   FD	Min Max	Min	Min   MA   MA   MA   MA   OR   DR   TOT   PF   FO   TO   PF   NO   TO   NO   NO   NO   NO   NO   NO	Min   M-A   M-A   M-A   M-A   M-A   OR   OR   TOT   P   P   P   P   AS   TO   ST	Min	Min

Shooting By Period

st F6% 4-11 36.4%

3PT% 1-5 20.0%

FF% 6-6 100%

3PT% 0-2 0.0%

FF% 4-4 100%

4PF% 4-4 100%

3PT% 1-7 47.1%

3PT% 1-7 14.3%

FF% 3-3 100 30.0%

BY 65% 8-13 30.0%

3PT%	1-3	33.3%
FT%	10-13	76.9%
:OT FG%	3-10	30.0%
3PT%	2-3	66.7%
FT%	14-18	77.8%
GM FG%	24-62	38.7%
3PT%	5-20	25.0%
FT%	37-44	84.1%
Dead	Ball Reb	ounds: 3. 2

Shooting By Period st FG% 5-12 3PT% 1-3 FT% 2-4

41.7% 33.3% 50%

				cord: 17	3P	FT	Do	hou	nds	Eο	uls					Blo	cks	
NO.	Name		Min	M-A	M-A	M-A	OR	DR	TOT	PF		TP	AS	то	ST	BS	BA	+/-
2	Rickea Jackson	F	31:44	6-13	1-2	3-6	2	3	5	2	5	16	0	2	1	0	0	11
11	Karoline Striplin	F	09:39	1-3	1-1	0-0	0	0	0	0	0	3	2	0	0	0	0	2
4	Jordan Walker	G	29:31	2-8	1-3	1-2	4	4	8	4	2	6	4	1	4	0	1	7
21	Tess Darby	G	16:17	0-3	0-3	0-0	0	0	0	2	0	0	0	1	1	0	0	-1
25	Jordan Horston	G	35:09	8-18	0-4	4-5	2	5	7	2	4	20	5	4	3	2	0	21
53	Jillian Hollingshead		22:26	3-6	0-0	3-3	2	3	5	2	3	9	0	0	0	1	1	13
1	Sara Puckett		15:19	1-5	0-3	0-0	1	1	2	1	0	2	1	0	0	0	0	10
13	Justine Pissott		07:29	0-2	0-2	0-0	1	1	2	0	0	0	0	0	0	0	0	-1
15	Jasmine Powell		16:04	0-2	0-1	1-2	1	1	2	0	1	1	2	0	1	0	1	11
5	Kaiya Wynn		02:56	0-0	0-0	0-0	1	0	1	0	0	0	0	2	0	0	0	-4
14	Jasmine Franklin		12:57	4-9	0-0	0-0	3	2	5	2	2	8	2	0	1	0	2	3
0	Brooklynn Miles		00:29	0-0	0-0	0-0	0	0	0	1	0	0	0	0	0	0	0	-2
Tear	n						2	3	5			0		0				
Tota	ls			25-69	3-19	12-18	19	23	42	16	17	65	16	10	11	3	5	14

	MISS	TENN	ıſ
Biggest lead	0 (1 <sup>st</sup> 10:00)	18 (4 <sup>th</sup> 2:00)	ŀ
Best Scoring Run	7(4 <sup>th</sup> 7:01)	6(1st 6:33)	ıİ
Lead Changes		0	ı
Times Tied		0	ıſ
Time with Lead	00:00	39:21	ı[

MISS	TENN		Perio	d b	/ Per	iod	Sco	ring
11	15			1st	2nd	3rd	4th	TOT
26	38			۰		- 1		i
4	17		MISS	8	13	13	17	51
12	15			,		,		65
23	20		IENN	15	13	15	22	65
	11 26 4 12	11 15 26 38 4 17 12 15	26 38 4 17 12 15	11 15 26 38 4 17 12 15 TENN	11 15 1st MISS 8 4 17 12 15 TENN 15	11 15 1st 2nd 26 38 4 17 12 15 TENN 15 13	11 15 1st 2nd 3rd 3rd 4 17 1st 15 15 15 15 15 15 15 15 15 15 15 15 15	11 15 1st 2nd 3rd 4th 26 38 4 17 1st 2nd 3rd 4th 17 12 15 TENN 15 13 15 22

	ng By Pe	
1 <sup>st</sup> FG%	7-17	41.2%
3PT%	1-5	20.0%
FT%	0-1	0%
2 <sup>nd</sup> FG%	4-19	21.1%
3PT%	1-6	16.7%
FT%	4-5	80%
3rd FG%	7-19	36.8%
3PT%	1-7	14.3%
FT%	0-1	0%
4th FG%	7-14	50.0%
3PT%	0-1	0.0%
FT%	8-11	72.7%
GM FG%	25-69	36.2%
3PT%	3-19	15.8%
FT%	12-18	66.7%
Dead	Ball Rebo	unds: 2 I

				FG	3P	FT	Re	bou	ınds	Fo	uls		AS		~=	Blo	cks	Π.
NO.	Name		Min	M-A	M-A	M-A	OR	DR	TOT	PF	FD	IP	AS	10	SI	BS	ВА	+/
21	Debreasha Powe	F	32:51	2-6	1-4	0-0	1	3	4	4	1	5	2	0	2	1	0	14
22	Charlotte Kohl	C	02:59	0-0	0-0	0-0	0	0	0	0	0	0	0	1	0	0	0	-1
0	Anastasia Hayes	G	39:47	4-10	1-4	5-7	2	6	8	3	5	14	3	4	4	0	1	-7
1	Ahlana Smith	G	37:20	3-14	2-5	0-0	0	2	2	5	0	8	4	4	2	1	2	5
2	Jerkaila Jordan	G	37:26	8-14	2-3	6-10	2	4	6	2	6	24	0	1	3	1	0	2
4	Jessika Carter		17:33	3-5	0-0	1-3	2	1	3	5	2	7	0	1	0	0	1	6
23	Ramani Parker		22:03	2-4	1-3	3-4	1	4	5	3	6	8	0	0	1	1	0	-6
3	Asianae Johnson		22:56	7-9	1-1	1-2	0	1	1	2	1	16	2	2	2	0	0	3
11	Kourtney Weber		21:33	2-3	0-0	0-0	0	3	3	1	0	4	1	0	0	0	0	-3
24	Nyayongah Gony		00:25	0-0	0-0	0-0	0	0	0	0	0	0	0	1	0	0	0	-1
25	Denae Carter		15:07	1-2	0-0	3-4	0	2	2	4	3	5	1	0	0	1	0	-7
Tear	n						2	0	2			0		1				
Tota	ls			32-67	8-20	19-30	10	26	36	29	24	91	13	15	14	5	4	1

2 <sup>nd</sup> FG%	7-12	58.3%
3PT%	3-4	75.0%
FT%	1-2	50%
3 <sup>rd</sup> FG%	6-20	30.0%
3PT%	2-5	40.0%
FT%	4-5	80%
4th FG%	8-12	66.7%
3PT%	1-3	33.3%
FT%	2-2	100%
:OT FG%	6-11	54.5%
3PT%	1-5	20.0%
FT%	10-17	58.8%
GM FG%	32-67	47.8%
3PT%	8-20	40.0%
FT%	19-30	63.3%

	UT	MSU												
E			Points from	UT MSU Period by Period Sco							orina			
	- ( - )	6 (2 <sup>nd OT</sup> 1:39)	Turnovers	8	21	۲	1st 2nd 3rd 4th OT1 OT2					TOT		
Best Scoring Run	8(2 <sup>nd</sup> 9:21)	9(2 <sup>nd OT</sup> 1:39)	Paint	26	40	۲				-				
Lead Changes		17	Second Chance	17	11		UT	15	16	20	17	10	12	90
Times Tied		14	Fast Breaks	15	14	Ī.	ISU	40	40	40	10	10	13	91
Time with Lead	17:25	20:56	Bench	34	40	'n	1150	13	18	10	19	10	13	91
						_	_		_					

NC44

Official Basketball Box Score - Final Vanderbilt at Tennessee

Game Time: 2:02 PM Game Duration: 1:49 Attendance: 9,224

Tennessee at Arkansas

Game Time: 6:00 PM Game Duration: 1:42 Attendance: 3,243

10-21 5-9 0-0 7-13

| Record: 11-15 (2-16) | Record: 11-15 (2-16) | Record: 12-16 | Record: 12-16 | Record: 12-16 | Record: 12-16 | Record: 12-16 | Record: 12-16 | Record: 12-16 | Record: 12-16 | Record: 12-16 | Record: 12-16 | Record: 12-16 | Record: 12-16 | Record: 12-16 | Record: 12-16 | Record: 12-16 | Record: 12-16 | Record: 12-16 | Record: 12-16 | Record: 12-16 | Record: 12-16 | Record: 12-16 | Record: 12-16 | Record: 12-16 | Record: 12-16 | Record: 12-16 | Record: 12-16 | Record: 12-16 | Record: 12-16 | Record: 12-16 | Record: 12-16 | Record: 12-16 | Record: 12-16 | Record: 12-16 | Record: 12-16 | Record: 12-16 | Record: 12-16 | Record: 12-16 | Record: 12-16 | Record: 12-16 | Record: 12-16 | Record: 12-16 | Record: 12-16 | Record: 12-16 | Record: 12-16 | Record: 12-16 | Record: 12-16 | Record: 12-16 | Record: 12-16 | Record: 12-16 | Record: 12-16 | Record: 12-16 | Record: 12-16 | Record: 12-16 | Record: 12-16 | Record: 12-16 | Record: 12-16 | Record: 12-16 | Record: 12-16 | Record: 12-16 | Record: 12-16 | Record: 12-16 | Record: 12-16 | Record: 12-16 | Record: 12-16 | Record: 12-16 | Record: 12-16 | Record: 12-16 | Record: 12-16 | Record: 12-16 | Record: 12-16 | Record: 12-16 | Record: 12-16 | Record: 12-16 | Record: 12-16 | Record: 12-16 | Record: 12-16 | Record: 12-16 | Record: 12-16 | Record: 12-16 | Record: 12-16 | Record: 12-16 | Record: 12-16 | Record: 12-16 | Record: 12-16 | Record: 12-16 | Record: 12-16 | Record: 12-16 | Record: 12-16 | Record: 12-16 | Record: 12-16 | Record: 12-16 | Record: 12-16 | Record: 12-16 | Record: 12-16 | Record: 12-16 | Record: 12-16 | Record: 12-16 | Record: 12-16 | Record: 12-16 | Record: 12-16 | Record: 12-16 | Record: 12-16 | Record: 12-16 | Record: 12-16 | Record: 12-16 | Record: 12-16 | Record: 12-16 | Record: 12-16 | Record: 12-16 | Record: 12-16 | Record: 12-16 | Record: 12-16 | Record: 12-16 | Record: 12-16 | Record: 12-16 | Record: 12-16 | Record: 12-16 | Record: 12-16 | Record: 12-16 | Record: 12-16 | Record: 12-16 | Record: 12-16 | Record: 12-16 | Record: 12-16 | Record: 12-16 NO. Name

35 Sacha Washington
11 Ciaja Harbison
14 Marnelle Garraud
15 Bella LaChance
16 Yaubryon Chambers
17 Demi Washington
18 Jada Brown | 19-59 | 7-19 | 14-19 | 4 | 21 | 25 | 23 | 22 | 59 | 13 | 11 | 6 | 0

Technical Fouls::NO	

<b>-/-</b>		Shooti	ng By Pe	eriod
	1 <sup>st</sup>	FG%	6-13	46.2%
3		3PT%	2-4	50.0%
7		FT%	7-8	87.5%
1	2 <sup>nd</sup>	FG%	5-16	31.3%
21		3PT%	2-7	28.6%
0		FT%	5-7	71.4%
0	3 <sup>rd</sup>	FG%	3-15	20.0%
1		3PT%	0-3	0.0%
2		FT%	2-4	50%
_	4 <sup>th</sup>	FG%	5-15	33.3%
7		зрт%	3-5	60.0%
٧E		FT%	0-0	0%
	GM	FG%	19-59	32.2%
		3PT%	7-19	36.8%

3PT%	3-5	60.0%
FT%	0-0	0%
GM FG%	19-59	32.2%
3PT%	7-19	36.8%
FT%	14-19	73.7%

NCAA	
Tennessee	•

NO. Name
2 Rickea Jackson
11 Karoline Striplin

4 Jordan Walker 21 Tess Darby

21 Tess Darby
25 Jordan Horston
15 Jasmine Powell
33 Jillian Hollingshead
1 Sara Puckett
14 Jasmine Franklin
13 Justine Pissott
5 Kaiya Wynn
0 Brooklynn Miles

F 32:57 F 13:12

G 25:52 G 34:03

G 34:03 G 28:28 21:34 11:11 10:13 15:37 02:36 02:54 01:23

39:46 00:00

Rebounds	Fouls on Re Tot	Fer Tot		
57	12	25		
1	3	4	4	
2	0	6	6	
2	3	9	12	
1	3	4		
2	1	3	4	
1	2	1	3	4
1	2	1	3	4
1	2	1	3	4
1	2	1	0	0
3	6	2	4	6
0	0	0	0	
0	0	1		
0	0	1		
0	1	1		
1	1	FG 3P M-A M-A 9-15 2-4 2-5 0-1 4-12 2-6 3-7 3-6 7-15 0-2 3-6 2-4 1-2 0-0 0-3 0-1 3-4 0-1 0-0 0-0 0-0 0-0 FT M-A 5-7 0-0 0-0 2-2 1-2 2-2 1-2 0-0 3-6 0-0 0-0 0-0 0-0 25 1 2 4 1 2 10 4 0 11 2 1 15 6 5 10 3 1 3 0 2 0 0 0 0 9 2 0 0 0 0 0 1 0 0 0 1 2 5 4 1 1 1 1 2 1 1 4 1 1 2 0 0 2 3 0 0 0 0 1 0 3PT% FT% 0 20 1 3 2 17 0 11 1 17 0 5 0 3 0 9 0 14 0 -1 0 0 3PT% FT% d FG% 3PT% FT%		

55.6% 0% 53.8% 25.0% 66.7% 28.6% 66.7% 52.9% 20.0% 66.7% 46.4% 36.0% 66.7% 1-4 4-6 6-18 2-7 8-12 9-17 1-5 2-3 32-69 9-25 14-21 4<sup>th</sup> FG% 3PT% FT% GM FG% 3PT% FT% 32-69 9-25 14-21 18 41 59 17 16 87 20 15 4 4

				FG	3P	FT	Re	bou	nds	Fο	uls					Blo	cks	
NO.	Name		Min	M-A	M-A	M-A			тот		FD	TP	AS	то	ST	BS	ВА	+/-
2	Rickea Jackson	F	31:08	9-14	0-2	3-4	2	3	5	2	3	21	1	1	1	2	0	15
11	Karoline Striplin	F	20:33	3-7	0-1	0-2	2	5	7	2	3	6	0	1	0	0	0	9
4	Jordan Walker	G	25:57	2-2	0-0	2-2	0	6	6	3	1	6	8	3	0	1	0	40
21	Tess Darby	G	29:41	5-9	2-5	2-2	1	5	6	3	1	14	0	1	0	0	0	20
25	Jordan Horston	G	24:33	8-13	1-2	1-1	1	8	9	2	3	18	4	2	1	1	0	24
1	Sara Puckett		19:16	3-9	1-4	0-0	3	1	4	0	2	7	2	0	0	0	0	19
15	Jasmine Powell		09:10	0-2	0-2	0-0	0	1	1	3	0	0	2	1	0	0	0	-1
53	Jillian Hollingshead		13:07	2-7	0-0	3-4	4	5	9	4	6	7	1	2	0	1	0	25
5	Kaiya Wynn		04:51	0-1	0-0	1-2	1	1	2	0	1	1	0	0	0	0	0	-6
14	Jasmine Franklin		04:36	0-0	0-0	3-6	0	0	0	1	3	3	0	0	0	0	0	-5
0	Brooklynn Miles		07:12	0-0	0-0	0-0	0	0	0	1	0	0	0	1	0	0	0	-6
13	Justine Pissott		08:12	1-3	1-3	0-0	0	1	1	1	0	3	1	0	0	0	0	3
12	Edie Darby		01:44	0-0	0-0	0-0	0	0	0	0	0	0	0	0	0	0	0	-2
Tean	n						1	0	1			0		1				
Γota	ls			33-67	5-19	15-23	15	36	51	22	23	86	19	13	2	5	0	27

	VANDY	TENN	Г				
Biggest lead	6 (2 <sup>nd</sup> 8:40)	29 (4 <sup>th</sup> 3:52)	T				
Best Scoring Run	7(1st 1:00)	13(4 <sup>th</sup> 3:52)	P				
Lead Changes	6						
Times Tied	7						
Time with Lead	03:51	31:51	В				

nts from	VANDY	TENN	Period by Period Scoring											
novers	21	17			1st	2nd	3rd	4th	TOT					
nt	14	48			- 2		8	13	59					
ond Chance	0	19	VANDY	21	17	8	13	59						
t Breaks	10	17		TENN	01	47	00	2	86					
nch	10	21		IENN	21	17	28	20	86					

	Shooti	ng By Pe	eriod
1 <sup>st</sup>	FG%	9-19	47.4%
	3PT%	0-6	0.0%
	FT%	3-7	42.9%
2 <sup>nd</sup>	FG%	6-14	42.9%
	3PT%	2-7	28.6%
	FT%	3-6	50%
3 <sup>rd</sup>	FG%	11-15	73.3%
	3PT%	2-2	100.0%
	FT%	4-4	100%
4 <sup>th</sup>	FG%	7-19	36.8%
	3PT%	1-4	25.0%
	FT%	5-6	83.3%
GM	FG%	33-67	49.3%
	3PT%	5-19	26.3%
	FT%	15-23	65.2%

Il Rebounds: 5, 1			
		UT	ARK
	Biggest lead	29 (4 <sup>th</sup> 7:41)	0 (1 <sup>st</sup> 10:00
	Best Scoring Run	12(2 <sup>nd</sup> 9:18)	6(4th 5:31)

Lead Changes Times Tied Time with Lead

Arkan	sas - 67		Por	ord: 19	0 (6.7)								-					IONE
				FG	3P	FT			ınds	-	uls	TP	AS	то	ST		cks	+/-
NO.	Name		Min	M-A	M-A	M-A	OR	DR	TOT	PF	FD				_	BS	BA	
4	Erynn Barnum	F	23:07	10-17	1-3	4-6	0	1	1	3	6	25	0	0	0	1	2	-19
0	Saylor Poffenbarger	G	31:25	3-9	0-3	0-0	1	3	4	0	0	6	1	0	0	3	0	-17
2	Samara Spencer	G	33:49	4-13	1-6	1-2	0	1	1	2	1	10	9	2	1	0	0	-27
34	Chrissy Carr	G	29:29	5-15	3-9	1-1	2	1	3	2	2	14	0	1	0	0	0	-10
43	Makayla Daniels	G	29:22	1-6	0-5	3-3	1	4	5	3	4	5	5	2	5	0	0	-16
11	Rylee Langerman		14:59	0-3	0-3	0-0	0	2	2	3	1	0	0	0	0	0	0	-5
24	Jersey Wolfenbarger		20:35	2-5	0-2	0-0	2	3	5	1	0	4	0	0	0	0	0	-6
55	Emrie Ellis		15:13	1-4	1-2	0-0	0	1	1	1	3	3	0	0	0	0	1	1
30	Maryam Dauda		01:40	0-1	0-0	0-0	1	1	2	1	0	0	0	0	0	0	1	-2
22	Avery Hughes		00:21	0-0	0-0	0-0	0	0	0	0	0	0	0	0	0	0	0	1
Tean	n						1	0	1			0		0				
Tota	ls			26-73	6-33	9-12	8	17	25	16	17	67	15	5	6	4	4	-20

ARK									
	Points from	υT	ARK	Perio	od b	y Pe	riod	Sco	ring
) (1 <sup>st</sup> 10:00)	Turnovers	7	15		1st	2nd	3rd	4th	TOT
6(4 <sup>th</sup> 5:31)	Paint	34	36		٠.	40			87
	Second Chance	17	9	UT	25	19	22	21	87
	Fast Breaks	10	10	ARK	9	13	οr	00	67
00:00	Bench	22	7	AHK	9	13	25	20	67
						•	•		

+/-	Sh	ooting By P	eriod
	1 <sup>st</sup> FG	i% 4-17	23.5%
19	3P	T% 0-5	0.0%
-17	FT	% 1-1	100%
-27	2 <sup>nd</sup> FG	i% 5-17	29.4%
-10	3P	T% 2-10	20.0%
16	FT	% 1-2	50%
-5	3 <sup>rd</sup> FG	% 9-22	40.9%
-6	3P	T% 1-10	10.0%
1	FT	% 6-6	100%
-2	4 <sup>th</sup> FG	% 8-17	47.1%
1	3P	T% 3-8	37.5%
	FT	% 1-3	33.3%
-20	GM FG	1% 26-73	35.6%
DNE	3P	T% 6-33	18.2%
	FT	% 9-12	75.0%



Official Basketball Box Score - Final **Auburn at Tennessee**23 Thompson-Boling Arena, Knoxville, Ten
2022-23 Women's Basketball

Official Basketball Box Score - Final South Carolina at Tennessee 02/23/23 Thompson-Boing Arens, Knoxvile, Tenn. 2022-23 Women's Basketball NC44

				FG	3P	FT	Re	bou	nds	Fo	uls					Blo	cks		Shooti	ng By Pe	eriod
NO.	Name		Min	M-A	M-A	M-A		DR			FD	TP	AS	то	ST	BS	ВА	+/-	1st FG%	9-14	64.39
11	Romi Levy	F	28:27	3-8	0-1	4-4	3	2	5	2	4	10	2	1	2	1	0	-1	3PT%	2-4	50.0%
33	Kharyssa Richardson	F	27:52	2-6	0-1	1-1	3	2	5	3	2	5	1	3	1	0	0	-4	FT%	4-4	100%
2	Sania Wells	G	21:32	3-6	2-4	2-4	0	1	1	4	1	10	6	1	1	0	0	3	2 <sup>nd</sup> FG%	3-9	33.3%
5	Aicha Coulibaly	G	25:59	7-14	1-2	0-1	2	2	4	5	2	15	3	2	0	0	0	-8	3PT%	0-2	0.0%
23	Honesty Scott-Grayson	G	33:45	9-19	2-6	3-3	1	4	5	4	5	23	2	1	3	1	1	-5	FT%	4-7	57.1%
4	Kaitlyn Duhon		16:02	1-2	0-0	2-2	0	2	2	2	1	4	1	1	1	0	0	-2	3 <sup>rd</sup> FG%	9-22	40.9%
10	Sydney Shaw		12:40	1-3	1-3	0-0	0	3	3	1	0	3	2	3	0	2	0	-5	3PT%	1-4	25.0%
12	Mar'shaun Bostic		16:53	2-4	0-0	2-4	1	0	1	2	3	6	1	3	2	0	0	-10	FT%	3-5	60%
20	Oyindamola Akinbolawa		10:37	0-0	0-0	0-0	0	0	0	3	1	0	0	2	1	0	0	-3	₄th FG%	7-18	38.9%
51	Precious Johnson		01:31	0-0	0-0	0-0	0	1	1	2	0	0	0	2	0	0	0	0	3PT%	3-8	37.5%
3	Jakayla Johnson		04:42	0-1	0-1	0-0	0	0	0	1	1	0	2	0	1	0	1	0	FT%	3-3	100%
Tear	n						1	3	4			0		0					GM FG%	28-63	44.4%
Tota	ls			28-63	6-18	14-19	11	20	31	29	20	76	20	19	12	4	2	-7	3PT%	6-18	33.3%
							_			_	_		т.	oohn	iool	Earr	lav:NI	ONE	FT%	14-19	73.7%

Officials: Michael McConnell, Felicia Grinter, Chaney Muench

enn	essee - 83		Red	cord: 20	-9 (12	!-2)													_			
				FG	3P	FT	Re	bou	nds	Fo	uls	TP	40	то	ОТ.	Blo	cks			Shootii	ng By P	eriod
NO.	Name		Min	M-A	M-A	M-A	OR	DR	TOT	PF	FD	IP	AS	10	31	BS	BA	+/-	15	FG%	6-14	42.9%
2	Rickea Jackson	Ŧ	30:54	12-15	0-0	3-6	1	2	3	3	6	27	2	4	1	0	1	19		3PT%	2-6	33.3%
11	Karoline Striplin	F	11:50	2-3	0-0	0-2	0	1	1	4	2	4	0	2	0	0	-1	-3		FT%	6-6	100%
4	Jordan Walker	G	23:08	0-1	0-1	2-2	0	2	2	2	4	2	4	5	1	0	0	7	2 <sup>n</sup>	FG%	6-12	50.0%
15	Jasmine Powell	G	31:58	0-2	0-0	5-6	0	3	3	1	3	5	8	3	0	1	0	12		3PT%	2-2	100.0%
21	Tess Darby	G	34:08	6-8	5-6	0-0	0	5	5	1	1	17	1	0	3	0	1	8		FT%	5-8	62.5%
25	Jordan Horston		26:18	7-16	0-0	5-8	2	6	8	4	5	19	1	3	1	1	1	-4	3rd	FG%	8-11	72.7%
53	Jillian Hollingshead		20:00	1-3	0-0	6-6	4	3	7	2	3	8	2	1	1	0	0	-1	ľ	3PT%	1-1	100.0%
1	Sara Puckett		05:31	0-2	0-2	0-0	0	0	0	1	0	0	0	2	0	0	0	-11		FT%	4-6	66.7%
14	Jasmine Franklin		15:51	0-0	0-0	1-2	0	3	3	2	5	1	1	1	1	0	0	6	4th	FG%	8-13	61.5%
13	Justine Pissott		00:09	0-0	0-0	0-0	0	0	0	0	0	0	0	0	0	0	0	0	_	3PT%	0-0	0.0%
5	Kaiya Wynn		00:13	0-0	0-0	0-0	0	0	0	0	0	0	0	0	0	0	0	2		FT%	7-12	58.3%
Геа	n						2	0	2			0		0					GI	IFG%	28-50	56.0%
ota	ls			28-50	5-9	22-32	9	25	34	20	29	83	19	21	8	2	4	7		3PT%	5-9	55.6%
													т	echr	ical	Fou	le:·N	ONE		FT%	22-32	68.8%

•	1 /0	22-32	00.076	
	Dead	Ball Rebo	unds: 3, 0	

	AUB	TENN			_						
Biggest lead	ot.	nd	Points from	AUB	TENN	Perio	d b	y Per	iod	Sco	ring
	- \	9 (2 <sup>nd</sup> 4:21)	Turnovers	20	15		1st	2nd	3rd	4th	TO
Best Scoring Run	11(1st 2:33)	13(2 <sup>nd</sup> 6:35)	Paint	26	36						
Lead Changes		6	Second Chance	11	8	AUB	24	10	22	20	76
Times Tied		4	Fast Breaks	12	15	TENN	00	40	21	00	83
Time with Lead	05:51	31:59	Bench	13	28	IENN	20	19	21	23	63

South	Carolina - 73		Re	cord: 28	3-0 (15-	0)																
				FG	3P	FT	Re	bou	nds	Fo	uls		AS		~-	Blo	cks	,		Shooti	ng By Pe	eriod
NO.	Name		Min	M-A	M-A	M-A	OR	DR	TOT	PF	FD	IP	AS	10	31	BS	BA	+/-	1 <sup>st</sup>	FG%	5-20	25.0%
4	Aliyah Boston	F	33:19	5-11	0-0	1-2	1	4	5	0	2	11	2	0	1	4	0	21		3PT%	0-4	0.0%
5	Victaria Saxton	F	18:13	2-3	0-0	2-2	2	2	4	4	3	6	0	1	0	0	0	-15		FT%	0-0	0%
1	Zia Cooke	G	35:30	8-18	3-6	0-0	0	2	2	1	0	19	2	2	1	0	3	16	2 <sup>nd</sup>	FG%	9-24	37.5%
12	Brea Beal	G	24:55	4-11	0-4	3-6	6	5	11	4	3	11	5	1	0	0	1	13		3PT%	3-8	37.5%
41	Kierra Fletcher	G	25:54	5-8	2-2	3-3	1	1	2	1	3	15	3	1	1	0	0	16		FT%	2-5	40%
10	Kamilla Cardoso		26:34	3-9	0-0	0-0	5	10	15	3	2	6	1	1	1	3	0	20	3rd	FG%	9-14	64.3%
15	Laeticia Amihere		04:17	0-1	0-0	0-0	1	0	1	1	0	0	0	0	0	0	0	-7	Γ	зрт%	2-2	100.0%
25	Raven Johnson		13:32	2-5	0-1	1-1	0	0	0	1	2	5	0	0	1	0	0	-3		FT%	6-7	85.7%
20	Sania Feagin		03:40	0-2	0-0	0-0	0	0	0	0	1	0	0	0	0	0	0	0	⊿th	FG%	6-14	42.9%
23	Bree Hall		14:06	0-4	0-1	0-0	2	0	2	2	0	0	0	0	0	0	0	4	-	3PT%	0-0	0.0%
Tear	n						2	4	6			0		1						FT%	2-2	100%
Tota	ls			29-72	5-14	10-14	20	28	48	17	16	73	13	7	5	7	4	13	GM	FG%	29-72	40.3%
					•								T	echn	ical	Fou	ls::N	ONE		зрт%	5-14	35.7%
																				FT%	10-14	71.4%
																				Dead	Ball Rebo	ounds: 4, 0

Tenn	essee - 60		Re	cord: 20	)-10 (12	2-3)															
				FG	3P	FT	Re	bou	nds	Fo	uls	TD	AS	то	ст	Blo	cks	+/-	Shootii	ng By Pe	ri
NO.	Name		Min	M-A	M-A	M-A	OR	DR	TOT	PF	FD	11-	AS	10	31	BS	BA	+/-	1 <sup>st</sup> FG%	8-15	
2	Rickea Jackson	F	32:53	6-14	0-1	9-11	0	5	5	3	8	21	1	1	1	1	0	-8	3PT%	0-2	
11	Karoline Striplin	F	24:31	4-10	3-6	0-0	1	2	3	1	2	11	0	2	0	0	2	-8	FT%	3-4	
4	Jordan Walker	G	25:49	2-5	1-2	1-2	0	2	2	3	3	6	3	1	0	0	1	-7	2 <sup>nd</sup> FG%	3-16	
21	Tess Darby	G	27:43	1-5	0-2	0-0	1	0	1	0	1	2	0	0	0	0	0	-1	3PT%	2-3	
25	Jordan Horston	G	32:35	6-17	0-0	2-2	2	9	11	3	1	14	1	2	0	3	2	-22	FT%	2-2	
53	Jillian Hollingshead		27:44	2-4	0-1	0-0	3	1	4	1	2	4	0	1	0	0	0	-6	3rd FG%	3-14	
5	Kaiya Wynn		00:56	0-0	0-0	0-0	0	0	0	0	0	0	0	0	0	0	0	2	3PT%	0-2	
15	Jasmine Powell		14:11	0-3	0-0	0-0	0	0	0	2	0	0	2	0	0	0	1	-6	FT%	6-6	
1	Sara Puckett		10:39	0-1	0-0	0-0	0	2	2	1	0	0	1	0	0	0	1	-5	4th FG%	8-15	
14	Jasmine Franklin		02:59	1-1	0-0	0-0	0	0	0	2	0	2	0	1	0	0	0	-4	3PT%	2-5	
Tear	n						4	2	6			0		1					FT%	1-3	
Tota	ls			22-60	4-12	12-15	11	23	34	16	17	60	8	9	1	4	7	-13	GM FG%	22-60	
										_			Т	echn	ical	Fou	ls::N	ONE	3PT%	4-12	
																			FT%	12-15	
																					_

53.3% 0.0% 75% 18.8% 66.7% 100% 21.4% 0.0% 100% 53.3% 40.0% 33.3% 80.0%

	SCAR	TENN	Points from	SCAR	TENN	<b>.</b>		_		_	. 1
Biggest lead	18 (3rd n-27)	10 (2 <sup>nd</sup> 6:37)				Perio					
	. ( ,	,	Turnovers	10	9		1st	2nd	3rd	4th	TOT
Best Scoring Run	17(2 <sup>nd</sup> 0:33)	9(1st 1:02)	Paint	38	34						70
Lead Changes		3	Second Chance	18	5	SCAR	10	23	26	14	/3
Times Tied		6	Fast Breaks	11	5	TENN	10	10	12	10	60
Time with Lead	22:58	13:20	Bench	11	6	IZNN	19	2	12	5	00



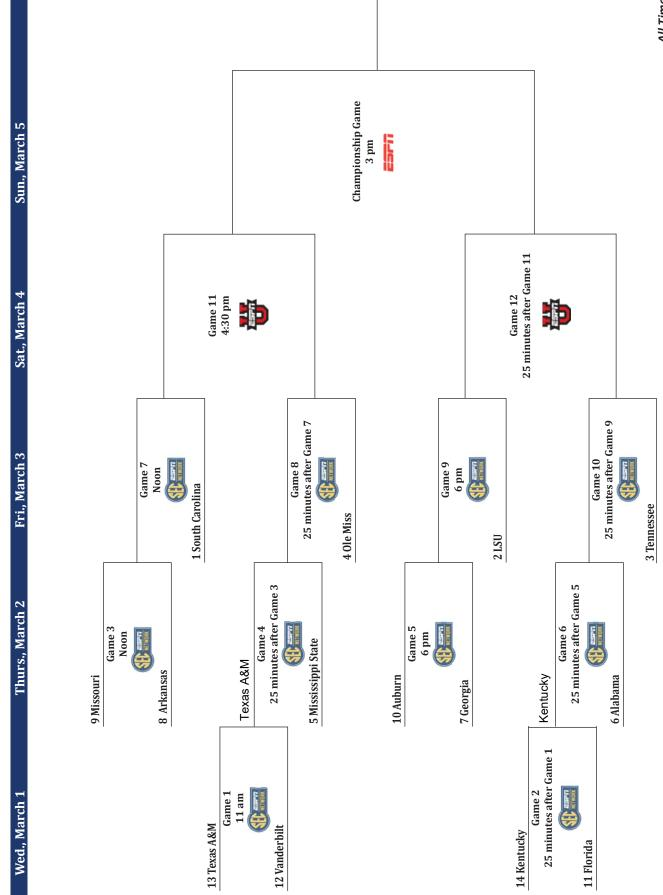
Official Basketball Box Score - Final **Tennessee at Kentucky** 02/26/23 Memorial Coliseum, Lexington 2022-23 Women's Basketball

enne	essee - 83		Rei	cord: 21	-10 (13	-3)															
NO.				FG	3P	FT	Re	bou	nds	Fo	uls	TP	40	то	ст	Blo	cks	+/-	Shooti	ng By Pe	eriod
	Name	Min		M-A	M-A	M-A	OR	DR	TOT	PF	FD	11-	MO	10	31	BS	BA	+/-	1 <sup>st</sup> FG%	12-19	63.29
2	Rickea Jackson	т	26:03	10-16	0-0	1-1	1	6	7	0	2	21	2	1	0	0	0	18	3PT%	1-3	33.39
11	Karoline Striplin	F	19:09	5-7	1-3	1-2	1	5	6	0	2	12	1	1	0	1	0	15	FT%	0-0	09
4	Jordan Walker	G	22:42	4-6	1-1	1-1	1	4	5	2	3	10	5	2	2	0	1	22	2 <sup>nd</sup> FG%	8-15	53.39
21	Tess Darby	G	26:27	2-4	2-4	0-0	1	0	1	0	0	6	1	0	0	0	0	21	3PT%	2-5	40.09
25	Jordan Horston	G	21:54	2-8	0-1	1-2	1	3	4	2	1	5	6	3	4	1	2	17	FT%	2-3	66.79
15	Jasmine Powell		18:27	3-3	0-0	0-0	1	2	3	4	1	6	8	2	1	0	0	3	3rd FG%	10-16	62.59
53	Jillian Hollingshead		19:16	7-8	0-0	1-3	3	3	6	3	3	15	0	5	0	1	1	4	3PT%	0-1	0.09
1	Sara Puckett		15:31	1-3	0-0	0-0	1	3	4	3	1	2	2	2	1	0	1	4	FT%	3-6	509
13	Justine Pissott		07:53	0-3	0-3	0-0	0	1	1	2	0	0	0	1	1	0	0	-7	4th FG%	6-12	50.09
5	Kaiya Wynn		06:55	0-1	0-0	1-4	0	0	0	0	2	1	0	0	0	0	0	5	3PT%	1-3	33.39
14	Jasmine Franklin		05:28	2-3	0-0	1-1	1	0	1	1	2	5	1	2	0	1	0	5	FT%	2-5	409
0	Brooklynn Miles		10:00	0-0	0-0	0-0	0	1	1	0	1	0	0	2	0	0	0	-7	GM FG%	36-62	58.19
Tean	n						2	2	4			0		0					3PT%	4-12	33.39
Tota	ls			36-62	4-12	7-14	13	30	43	17	18	83	26	21	9	4	5	20	FT%	7-14	50.09
													Te	echn	ical	Foul	s::N	ONE	Dead	Ball Rebo	unds: 3

Kentu	icky - 63		Re	cord: 10	-18 (2	2-14)															
				FG	3P	FT	Re	bοι	ınds	Fo	uls	TP	40	то	СТ	Blo	cks	+/-	Shooti	ng By P	eriod
NO.	Name		Min	M-A	M-A	M-A	OR	DR	TOT	PF	FD	IP	AS	10	31	BS	BA	+/-	1st FG%	6-17	35.3%
25	Adebola Adeyeye	F	22:03	2-6	0-0	1-1	3	5	8	5	2	5	0	2	1	3	0	-7	3PT%	1-4	25.0%
1	Robyn Benton	G	36:18	5-11	1-3	6-8	0	2	2	5	5	17	1	3	0	1	0	-18	FT%	2-2	100%
5	Blair Green	G	34:05	0-6	0-3	0-0	0	1	1	1	2	0	1	2	0	0	0	-24	2 <sup>nd</sup> FG%	6-18	33.3%
11	Jada Walker	G	31:03	5-11	0-0	0-0	2	1	3	0	1	10	4	1	4	0	0	-6	3PT%	0-2	0.0%
22	Maddie Scherr	G	36:17	10-21	2-3	5-5	0	4	4	2	4	27	1	3	1	0	2	-17	FT%	1-2	50%
13	Ajae Petty		15:48	1-3	0-0	0-0	1	1	2	2	0	2	0	1	0	1	0	-9	3rd FG%	4-15	26.7%
4	Eniya Russell		03:51	0-3	0-0	0-0	0	1	1	0	0	0	0	0	0	0	1	-9	3PT%	0-0	0.0%
20	Amiya Jenkins		09:30	1-4	0-0	0-2	0	0	0	1	2	2	0	1	0	0	1	-6	FT%	5-7	71.4%
24	Zennia Thomas		06:35	0-0	0-0	0-0	0	0	0	2	1	0	0	0	0	0	0	0	₄th FG%	8-15	53.3%
34	Emma King		02:39	0-0	0-0	0-0	0	0	0	0	0	0	0	0	0	0	0	0	3PT%	2-3	66.7%
23	Cassidy Rowe		01:00	0-0	0-0	0-0	0	0	0	0	0	0	0	0	0	0	0	-2	FT%	4-5	80%
2	Saniah Tyler		00:51	0-0	0-0	0-0	0	0	0	0	0	0	0	0	0	0	0	-2	GM FG%	24-65	36.9%
Team						4	2	6			0		1					3PT%	3-9	33.3%	
Tota	ls			24-65	3-9	12-16	10	17	27	18	17	63	7	14	6	5	4	-20	FT%	12-16	75.0%

								16	CIIII	icai	rouis
	TN	UK	Points from	TN	UK	D		L D	1		orina
Biggest lead	29 (3 <sup>rd</sup> 1:34)	0 (1 <sup>st</sup> 10:00)	Turnovers	15	23						TOT
Best Scoring Run	13(1st 5:48)	10(1st 0:27)	Paint	50	30						
Lead Changes	(	)	Second Chance	13	10	IN	25	20	23	15	83
Times Tied	(	)	Fast Breaks	14	4	uĸ	15	13	13	22	63
Time with Lead	39:44	00:00	Bench	29	4	UK	13	13	13		03

# March 1 - 5 • Greenville, S.C. • Bon Secours Wellness Arena 2023 SEC Women's Basketball Tournament



# BROADCAST MEDIA SHEET (PREVIOUS GAME STARTER NUMBERS IN ORANGE)



BROOKLYNN O MILES

> 5-4 · So. · G Frankfort, Kv. Franklin County H.S.

**GP/GS** 20/0 **PPG RPG** 0.8 1.1 FG% 3FG% Career Highs Pts: 11 Reb: 6 Asst: 6 Stl: 3 Blk: 1

- Has seen action in 20 contests this season logging a season high of four points and dishing out three assists on three occasions.

  • Saw action in 33 games as a freshman and had
- a positive assist-to-turnover tally of 67 to 59, ranking third in dimes for the Lady Vols.
- Also finished third for Tennessee in steals, grabbing
   29 to finish behind Jordan Walker and Jordan
- Horston in that category as well.

  Named Miss Basketball and Kentucky Gatorade Player of the Year in 2021.



SARA **PUCKET** 

> 6-2 · So. · G/F Muscle Shoals, Ala. Muscle Shoals H.S.

FG% 3FG% FT% **GP/GS PPG RPG** 31/15 4.9 2.7 Career Highs Pts: 19 Reb: 10 Asst: 5 Stl: 3 Blk: 2

- Was 7-of-9 on the day and a perfect 3-for-3 from behind the arc at Missouri, hitting the game-tying
- trey and finishing with a season-high 17 points. Knocked down a career-high-tying three trevs
- against Stanford en route to 11 points.

  Named to the 2022 SEC All-Freshman Team.
- · Her 23 three-pointers ranked third on the team and her 39 assists were fourth a year ago. Averaged 7.0 ppg. in the 2022 NCAA Tournament
- shooting 50 percent on field goals and threes and 75 percent at the line.



**RICKEA** (rih-KEE-uh) JACKSON

6-2 · Sr. · F Detroit, Mich. Detroit Edison P.S. Acad./Miss. St.

Year GP/GS 22-23 29/17 Career Highs Pts: 40 Reb: 12 Asst: 5 Stl: 4 Blk: 4

- All-SEC First Team selection for the first time
- Chervl Miller Award Top Five Finalist
- averaging 23.8 ppg. over the last six games.
- With 21 points at Kentucky, Rickea Jackson logged her sixth straight game with 20+ points, 14th of the season and the 11 in SEC play.

  • Tied with Shelia Collins and Tanya Haave at ninth all-
- time in career (14) and season (14) games of 20+ points.
   Poured in 25 points and a career-high-tying 12
- rebounds vs. Arkansas for her third double-double of the season.



JORDAN WALKER

5-8 • Grad. • G Muskegon, Mich. Mona Shores H.S./Western Mich.

 
 Year
 GP/GS
 PPG
 RPG
 APG
 FG%
 3FG%

 22-23
 31/24
 5.4
 3.6
 3.2
 .368
 .275
 Career Highs Pts: 33 Reb: 14 Asst: 10 Stl: 5 Blk: 1

- · Found her way into double digits at Kentucky, recording 10 points and five assists.
- Dished out a season-high-tying eight assists and logged an eye-popping +40 plus/minus effort against Vanderbilt.
- Hit 60 percent from the floor en route to 19 points to set new SEC and season highs while snagging a team-high three steals at LSU. Scored 15 points vs. Alabama, going a perfect
- 7-of-7 from the free-throw line while dishing out six assists.



5 (KY-va)

KAIYA WYNN

6-0 · So. • G Richmond, Texas Foster H.S.

**GP/GS** 27/0 1.3 1.0 **APG** 0.1 .267 .143

Career Highs Pts: 12 Reb: 10 Asst: 5 Stl: 2 Blk: --

- Has seen action in 27 contests, averaging 5.0 mpg. Was on the court for seven minutes at Vandy, tying
- her SEC high of four points and grabbing three rebs. Shot 46.7 percent from the field and 72.7 from the
- free-throw line in SEC play a year ago.
   Suffered a facial injury in 2021-22 that slowed her progress, but logged 12 or more minutes in four of Tennessee's last seven games.
- · Recorded her first double-double as a Lady Vol setting career highs in points (12), rebounds (10) and assists (5) vs. ETSU.



10 (REN-ee)

**JESSIE** RENNIE

5-8 · Sr. · G Bendigo, Australia Bendigo Sr. Secondary College

Year GP/GS PPG RPG APG FG% 3FG% FT% 22-23 --/-- -- --

Career Highs Pts: 16 Reb: 3 Asst: 5 Stl: 3 Blk: -

- Sidelined while recovering from knee surgery following an injury during offseason workouts,
- but dressed out first time vs. Vandy on Feb. 12. Saw action in 21 games last season, averaging 4.9 minutes, 0.6 points, 0.5 assists and 0.4 rebounds per contest.
- Scored a season-high six points while tying her career high of five assists vs. ETSU in 2021-22.
- Her .463 three-point shooting percentage as a freshman was the second-highest for a season in UT history behind only Dena Head (25-51, .490).



KAROLINE STRIPLIN

> 6-3 · So. · F Hartford, Ala Geneva County H.S.

FG% 3FG% **GP/GS PPG RPG** 27/22 5.0 3.1 **APG** 0.8 Career Highs Pts: 13 Reb: 9 Asst: 6 Stl: 2 Blk: 3

- Posted her second double-digit outing in as many con-tests, recording 12 points at Kentucky on Sunday and 11 points against South Carolina the previous Thursday.
- Has four double figure scoring performances on the season with three coming in SEC games.
- Finished with six points and seven rebounds vs
- Vanderbilt in Knoxville.

   Tallied a career-high 13 points and six rebounds in 23 minutes of playing time at Vanderbilt
- Was on the court for 11 minutes against #9 Virginia Tech, grabbing six boards in that time.



12 (Eee-dee)

**EDIE** DARBY

5-7 • Fr. • G Greenfield. Tenn. Greenfield H.S.

Year GP/GS PPG RPG APG 22-23 8/0 0.4 0.5 0.3 Career Highs Pts: 2 Reb: 3 Asst: 1 Stl: 1 Blk:

- · Saw her first SEC action against Florida, logging a rebound.
- Scored her first collegiate bucket against Wright
- State and grabbed three boards vs. Wofford. Younger sister of Tess Darby and part of the first
- sister due to play on the same team at UT
- Three-time TN Report All-State honoree
- Averaged 16.8 ppg., 4.8 rpg., 4.3 apg. and 3.3 spg. as a senior.
- Prep career highs include 41 points, 12 steals, nine assists and nine rebounds



13 (pih-SOTT) JUSTINE **PISSOTT** 

6-4 · Fr. · G/F Toms River, N.J. Red Bank Catholic H.S.

**GP/GS PPG RPG** 25/0 2.0 1.0 FG% 3FG% .353 .293

- · Hit a career-high three treys in the span of a minute against Wofford.
- No. 11 overall player, No. 2 wing Tennessee's highest ranked prep signee since 2019.
- All-American.
- Career Highs Pts: 14 Reb: 4 Asst: 4 Stl: -- Blk: 1 • Played eight minutes vs. Vanderbilt on Feb. 12, notching three points, an assist and rebound.
- 2022 McDonald's, WBCA and Jordan Brand
- Won a gold medal with the 2022 USA U18 National Team at the FIBA U18 Women's Americas Championship in Buenos Aires, Argentina.



JASMINE FRANKLIN

6-1 • Grad. • F Fayetteville, Ark. Fayetteville H.S./Missouri State

**GP/GS PPG** 29/0 4.9 **RPG** 3.9 Career Highs Pts: 25 Reb: 19 Asst: 4 Stl: 6 Blk: 4

- · Turned in an SEC-high nine points and six rebounds against Arkansas.
- Scored eight points and grabbed four rebounds at
- MU, moving her career rebounding total past 1K.

  Went a perfect 6-of-6 from the floor en route to a season-high 14 points against Wright State.
- Katrina McClain Award Preseason Watch List.
   Led Missouri State with career highs of 14.9 points and 12.1 rebounds per game and also contributed 2.4 blocks, 1.8 steals and 1.0 assists in 11 contests before

a knee injury ended her 2021-22 campaign.



**JASMINE POWELL** 

5-6 · Sr. · G Detroit, Mich **Detroit Country Day School/Minnesota** 

Year GP/GS PPG RPG APG FG% 3FG% 22-23 31/11 4.7 2.8 3.3 .331 .238 Career Highs Pts: 24 Reb: 11 Asst: 10 Stl: 5 Blk: 2

- · Is averaging 6.0 apg. over the last three contests.
- · Has led UT in assists on 14 occasions, most recently
- with a season-high-tying eight against Kentucky. Scored an SEC-high 10 points at Arkansas, surpassing 1,000 points for her career.

  • Posted her second career double-double vs. Indiana.
- notching 16 points and 10 rebounds.

  Nancy Lieberman Award Preseason Watch List.
- Started 48 of 68 games, averaging 12.8 ppg., 4.4 apg. 3.8 rpg. and 1.3 spg. over three seasons at Minnesota.

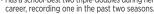


20 (tuh-MAR-ee) TAMARI KEY

6-6 · Sr. · C Cary, N.C. Cary H.S.

Year GP/GS 22-23 9/9 **PPG RPG APG** 8.4 4.2 0.4 Career Highs Pts: 23 Reb: 18 Asst: 5 Stl: 2 Blk: 11

- Will miss the remainder of the season due to blood clots in her lungs as announced by Kellie Harper on Dec. 8.
- Preseason All-SEC First Team by media & coaches.
   Lisa Leslie Award, Naismith Trophy and Wooden
- Award Preseason Watch Lists. 2022 All-SEC 2nd Tm & 2021 & 2022 SEC All-Def. Tm.
- UT record-holder in career (295) and season blocks (119, 2021-22, led NCAA), surpassing Candace Parker and Kelley Cain for those marks in three years. Has a school-best two triple-doubles during her





TESS DARBY

6-1 · Jr. · G/F Greenfield, Tenn. Greenfield H.S.

**GP/GS** 31/29 PPG RPG APG FG% 3FG% 427 414 Career Highs Pts: 17 Reb: 8 Asst: 6 Stl: 4 Blk: 2

- Is averaging 7.6 ppg. on the season but 9.2 ppg. in conference games and 10.0 ppg. over the last six contests.
- Tied her career high of 17 points against Auburn to land in double figures for the fourth straight game. It was her ninth double-digit performance of the season, with eight of those coming in
- With 116 made threes in her career, she is within 17 treys of catching Sidney Spencer to land among the top 10 career totals in program history.



JORDAN HORSTON

6-2 · Sr. · G Columbus, Ohio Columbus Africentric Early College

Year GP/GS PPG RPG APG FG% 3FG% 27-23 29/27 15.2 6.9 3.6 435 286

- Career Highs Pts: 28 Reb: 15 Asst: 9 Stl: 5 Blk: 5
- All-SEC First Team for the second year in a row. Finished with six dimes at UK, moving her four-year tally to 434 and elevating her past Kristen "Ace" Clement (429) into the No. 10 spot on the list. Dena Head (439) and Michelle Marciniak (449) are next
- up the list at No. 9 and No. 8, respectively.
  Currently sits at fourth in the SEC in active careel rebounds with 685, which is the highest total of any guard in the league. Recorded her seventh double-double of the season

with 14 points and 11 rebounds.

and 20th of her career against No. 1 South Carolina



**33** (SWAH-raze)

> 6-3 · R-So. · G/F Oviedo, Spain Joaquim Blume Institute

MARTA

**SUAREZ** 

Year GP/GS PPG RPG 22-23 14/0 4.9 .2.9 Career Highs Pts: 11 Reb: 9 Asst: 4 Stl: 2 Blk: 1

- · Announced on Jan. 4 that she would be stepping away from hoops temporarily and returning home Pulled down a career-high nine rebounds while
- adding six points against #9 Virginia Tech. With 10 points against Rutgers, she logged her first double-digit effort since returning from injury Earned SEC All-Freshman Team honors in
- 2020-21 after playing 22 games and starting 14. Averaged 6.4 ppg. and 5.6 rpg. through 13 contests before a lower leg injury limited her ability and ultimately ended her rookie season early



JILLIAN 53 (HAW-ling-shed) HOLLINGSHEAD

> 6-5 · So. • F Gainesville. Ga. McEachern H.S./Georgia

 
 Year
 GP/GS
 PPG
 RPG

 22-23
 30/0
 6.0
 4.5
 APG FG% 3FG% FT% Career Highs Pts: 18 Reb: 12 Asst: 3 Stl: 2 Blk: 3

- · Poured in 15 points on 88-percent shooting from
- the floor at Kentucky.
  Co-led UT with nine rebounds against Vandy while adding seven points, marking the sixth time this season she has topped UT on the boards.
- Entering SEC play, her rebounding season high was eight set against EKU, and she had exceeded four rebounds on just four occasions. Over the last five contests she is averaging 8.0 rpg. Logged the first double-double of her career against Miss. St. with 18 points and 12 rebounds.

