

KENTUCKY

2022-23 MEN'S BASKETBALL



NR/RV PROVIDENCE (21-11, 11-7) vs. RV/RV KENTUCKY (21-11, 12-6)

Friday, March 17 • 7:10 p.m. ET • Greensboro, Coliseum (21,021) • Greensboro, N.C. #GoBigBlue • #LaFamilia • @KentuckyMBB 🖸 🚯 📵

THE MATCHUP





John Calipari	Ed Cooley
Overall Record: 831-252*	Overall Record: 334-221
Record at UK: 386-112	Record at PC: 242-152
Overall Seasons: 31st	Overall Seasons: 17th
at Kentucky: 14th	at Providence: 12th
*on-court record	

BY THE NUMBERS

in program history	49	SEC regular-season titles in program history
--------------------	----	--

SEC Tournament 31 championships

> NCAA Tournament wins under John Calipari

Tshiebwe's NCAA-best rebounds per game

TALE OF THE TAPE

21

UK	STATISTIC	PC
75.1	Points Per Game	78.1
39.0	Rebounds PG	38.3
15.3	Assists PG	14.7
3.8	Blocks PG	4.6
6.5	Steals PG	4.9
11.7	Turnovers PG	11.8
.459	FG Pct.	.459
.354	3-Pt FG Pct.	.351
.703	FT Pct.	.745
1.3	Assist-to-TO Ratio	1.2

A UK WIN WOULD ...

- Improve Calipari to 169-57 as a collegiate coach in games played in March or April
- · Advance UK to the second round of the NCAA Tournament for the 32nd time in program history and the 10th time under Calipari
- Improve UK to 130-53 all-time in NCAA Tournament contests, one victory shy of tying North Carolina for most NCAA Tournament wins all-time

LAST GAME'S STARTERS



CASON WALLACE

6-4 • 193 • GUARD • FRESHMAN DALLAS I RICHARDSON HIGH SCHOOL

Averaging 11.6 points, 3.5 rebounds, 4.2 assists and 2.0 steals per game | Tied UK single-game record with eight steals vs. Michigan State | Has 16 double-figure scoring efforts | All-SEC Freshman Team selection



ANTONIO REEVES

6-5 • 205 • GUARD • SENIOR CHICAGO | ILLINOIS STATE UNIVERSITY

Averaging 14.4 points per game | Has a team-high 74 made 3-pointers (tied for 16th in single-season in UK history) | Scored in double-figures in 25 games | Scored 20 or more points in nine games | SEC co-Sixth Man of the Year



CHRIS LIVINGSTON 6-6 • 220 • FORWARD • SOPHOMORE

AKRON, OHIO | OAK HILL ACADEMY

Averaging 6.2 points and 4.0 rebounds per game | Six double-digit scoring efforts | Double-double (10 pts, 15 rebs.) at Florida | Named to the All-SEC Freshman Team | Appeared in all 32 games and made 24 starts





JACOB TOPPIN

6-9 • 205 • FORWARD • SENIOR BROOKLYN, N.Y. | UNIVERSITY OF RHODE ISLAND

Averaging 12.5 points and 6.9 rebounds per game | Scored a career-high 24 points and added seven boards in the win over Louisville | Recorded eight double-doubles and 22 double-figure scoring contests



OSCAR TSHIEBWE

6-9 • 260 • FORWARD • SENIOR LUBUMBASHI, D.R. OF THE CONGO | WEST VIRGINIA UNIV.

Averaging 16.5 points and a nation-best 13.1 rebounds per game | Consensus second-team All-American | Two-time All-SEC First Team honoree | Has a league best 19 double-doubles | Scored 20 or more points in four of the last eight games

STATS LEADERS

	POINTS PER GA	ME
UK	Oscar Tshiebwe	16.5
PC	Bryce Hopkins	16.1
	REBOUNDS PER O	SAME
UK	Oscar Tshiebwe	13.1
PC	Bryce Hopkins	8.5
	ASSISTS PER GA	ME
UK	Sahvir Wheeler	5.6
PC	Jared Bynum	4.3
	STEALS PER GA	ME
UK	Cason Wallace	2.0
PC	Devin Carter	1.8
	BLOCKS PER GA	ME
UK	Oscar Tshiebwe	1.0
PC	Clifton Moore	1.2
	3-POINTERS	
UK	Antonio Reeves	74
PC	Noah Locke	70
FIE	LD-GOAL PERCENTA	GE (min. 100 att.)
UK	Oscar Tshiebwe	.563
PC	Ed Croswell	.605
FRE	E-THROW PERCENT	AGE (min. 50 att.)
UK	Antonio Reeves	.784
PC	Jared Bynum	.829

NEED TO KNOW

Antonio Reeves was named the SEC Co-Sixth Man of the Year by the coaches. Oscar Tshiebwe was a firstteam pick by both the coaches and media. Chris Livingston and Cason Wallace were both tabbed to the All-

Tshiebwe ranks eighth all-time in program history with 909 total rebounds. Tshiebwe is 49th all-time in program history with 1.084 points. He is third with 47 double-doubles.

Tshiebwe became the first UK player to be tabbed an All-American in backto-back years since Tayshaun Prince in 2001 and 2002. He is one of just nine UK players ever to be a consensus All-American at least twice.

Reeves scored a career-high 37 points in a win at Arkansas. He became just the eighth player in school history to score at least 37 points in a true road game

60th NCAA Tournament appearance,

SEC Freshman Team.

Kentucky is making its nation-leading totaling a 129-53 all-time record.



SCHEDULE

NOVEMBER

11

15

21

24 RV/RV

28

RV/RV 9/9

MARCH

NR/RV RV/RV TEXAS A&M*

at Vanderbilt*

KANSAS6

HOWARD

DUQUESNE1

RV/RV vs. Michigan State²

NORTH FLORIDA W. 96-56 23 SFCN+ 29 BELLARMINE SECN+ W. 60-41 DECEMBER 19/18 RV/RV vs. Michigan³ ARC W. 73-69 4 10 YALE SECN W. 69-59 13/13 16/14 vs. UCLA4 CBS L. 63-53 17 21 FLORIDA A&M5 SECN W 88-68 19/17 RV/RV at Missouri* 28 SECN L, 89-75 19/17 -/- LOUISVILLE CBS W, 86-63 JANUARY RV/25 RV/RV ISIJ* **ESPN** W, 74-71 3 RV/25 7/7 at Alabama* L, 78-52 SOUTH CAROLINA^{*} ESPN2 L, 71-68 ESPN at Tennessee³ W, 63-56 17 **GEORGIA* ESPN** W, 85-71

SECN

SECN

ESPN

SECN

FSPN

ESPN

SECN

FSPN

W, 76-67

W. 69-53

I 77-68

W. 95-63

W. 77-52

L. 86-77²⁰¹

W. 106-63

L. 88-72

					_,
31	-/-	-/-	at Ole Miss*	ESPN	W, 75-66
FE	BRU	ARY			
4	-/-	-/-	FLORIDA*	ESPN	W, 72-67
7	RV/RV	RV/NR	ARKANSAS*	ESPN	L, 86-73
11	RV/RV	-/-	at Georgia*	ESPN	L, 75-68
15	-/-	-/-	at Mississippi State*	SECN	W, 71-68
18	-/-	10/11	TENNESSEE*	CBS	W, 66-54
22	RV/RV	-/-	at Florida*	ESPN	W, 82-74
25	RV/RV	NR/RV	AUBURN*	CBS	W. 86-54

1	23/RV -/-	VANDERBILT*	SECN	L, 68-66
4	23/RV RV/NR	at Arkansas*	CBS	W, 88-79
10	23/24 RV/RV	Vanderbilt ⁷	SECN	9 p.m.
17	PV/PV/ NP/PV/	Providence8	CBS	7:10 n m

All times Eastern | *SEC conference game | HOME GAMES IN CAPS ¹ Tribute Classic presented by Kentucky Tourism

(Rupp Arena | Lexington, Ky.)

Champions Classic (Gainbridge Fieldhouse | Indianapolis)

³ Hall of Fame Game (O2 Arena | London, England)

⁴ CBS Sports Classic (Madison Square Garden | New York)

⁵ Unity Series (Rupp Arena | Lexington, Ky.)

SEC/Big 12 Challenge (Rupp Arena | Lexington, Kv.) SEC Tournament (Bridgestone Arena | Nashville, Tenn.) 8 NCAA Tournament First Round (Greensboro Coliseum

BROADCAST INFO

Greensboro, N.C.)

TELEVISION

Play-by play: Ian Eagle Analyst: Jim Spanarkel Sideline: Evan Washburn

HOME RADIO

Play-by play: Tom Leach Analyst: Jack Givens



Sirius: 134 or 202 SXM App: 965



CBS SPORTS





TV CHART



JACOB TOPPIN



CJ FREDRICK

RS Senior
Guard
6-3 | 185
Cincinnati
University of Iowa
@cj_fredrick
@ @cj_fredrick5



SAHVIR WHEELER

Senior
Guard
5-9 | 180
Houston
University of Georgia

@ @sahvir_
(sah-VEER)



ADOU THIERO

Freshman
Guard
6-6 | 200
Leetsdale, Pa.
Quaker Valley HS
@ @Adou_Thiero
@ @Adou_Thiero
(ah-DO THEE-air-oh)



DAIMION COLLINS

Sophomore
Forward
6-9 | 210
Atlanta, Texas
Atlanta High School

■ @CollinsDaimion

© @daimionfrmetx



ANTONIO REEVES

Senior
Guard
6-5 | 205
Chicago
Illinois State Univ.

@ @ToniooReeves
@ @tonioreeves



GRANT DARBYSHIRE

Freshman
Guard
6-2 | 190
Cincinnati
Sycamore HS
@GrantDarbyshire
@grant_d_13



4 BRENNAN CANADA

Senior Forward 6-5 | 205 Mount Sterling, Ky. George Rogers Clark HS ♥ @brennanc14 ② @brennanc14



WALKER HORN

Freshman
Guard
6-3 | 200
Austin, Texas
Westlake HS
@walkerhorn_
@walkerhorn_



CASON WALLACE

Freshman Guard 6-4 | 193 Dallas Richardson HS @wallace_cason @cason.wallace



CHRIS LIVINGSTON

Freshman
Forward
6-6 | 220
Akron, Ohio
Oak Hill Academy
@_chrisliv24
@_@chris_livingston



KAREEM WATKINS

Junior Guard 5-8 | 175 Camden, N.J. Kingsway Regional HS © @reemwat



UGONNA ONYENSO

Freshman
Forward
6-11 | 225
Owerri, Imo State, Nigeria
Putnam Science Acad.

@ Onyensokingsle3

@ Okinesugo

(ooo-GAH-na ON-ven-so)



Oscar Tshiebwe

Senior
Forward
6-9 | 260

Lubumbashi, D.R. of the Congo
West Virginia Univ.
© Oscartshiebwe34
© @oscar_tshiebwe



Lance Ware

Junior
Forward
6-9 | 235
Camden, N.J.
Camden HS
© @lanceware55
© @lance.ware



JOHN CALIPARI

(cal-uh-PEAR-ee)



BRUISER FLINT

Assoc. to the HC
Third season at UK
Second season as
associate to the head coach
@ @bruflint14



ORLANDO ANTIGUA

Associate Coach
Seventh season at UK
Second season as associate

@ @CoachAntigua
@ @coachantigua



CHIN COLEMAN

Assistant Coach
Second season at UK
Second season as assistant



Assistant Coach

First season at UK First season as assistant

@CoachKTTurner@coach_kt_turner

Alphabetical Roster

HT. WT. CL. **HOMETOWN (PREVIOUS SCHOOL)** No. Name Pos. Mount Sterling, Ky. (George Rogers Clark High School) Brennan Canada 14 6-5 205 Sr. 4 **Daimion Collins** 6-9 210 So. Atlanta, Texas (Atlanta High School) 13 **Grant Darbyshire** G 6-2 190 Fr. Cincinnati (Sycamore High School) 6-3 185 RS-Sr. Cincinnati (University of Iowa) CJ Fredrick 1 G 21 Walker Horn G 6-3 200 Fr. Austin, Texas (Westlake High School) 24 Chris Livingston 6-6 220 Fr. Akron, Ohio (Oak Hill Academy) 33 Ugonna Onvenso F 6-11 225 Fr. Owerri, Imo State, Nigeria (Putnam Science Academy) Chicago (Illinois State University) 12 Antonio Reeves G 6-5 205 Sr. 200 Fr. 3 Adou Thiero G 6-6 Leetsdale, Pa. (Quaker Valley High School) 0 Jacob Toppin F 6-9 205 Sr. Brooklyn, N.Y. (University of Rhode Island) Oscar Tshiebwe 6-9 260 Lubumbashi, Democratic Republic of the Congo (West Virginia Univ.) 34 F Sr. 22 Cason Wallace G 6-4 193 Fr. Dallas (Richardson High School) 55 Lance Ware 6-9 235 Jr. Camden, N.J. (Camden High School) 25 Kareem Watkins G 5-8 175 Jr. Camden, N.J. (Kingsway Regional High School) Sahvir Wheeler 2 G 5-9 180 Sr. Houston (University of Georgia)

On the Bench

Head Coach: John Calipari (Clarion, 1982)

Associate to the Head Coach: James "Bruiser" Flint (St. Joseph's, 1987)

Associate Coach: Orlando Antigua (Pittsburgh, 1995)

Assistant Coaches: Ronald "Chin" Coleman (Lamar, 1997), K.T. Turner

(Oklahoma City, 2003) **Assoc. AD/Basketball Operations:** Chris Woolard (UCLA, 1997)

Director of Player Development: TJ Beisner (Kentucky, 2008)
Director of Basketball Admin.: Will Barton (Kentucky, 2013)
Strength and Conditioning Coach: Brady Welsh (Eastern Illinois, 2015)

Head Athletic Trainer: Geoffrey Staton (North Carolina, 2007) Equipment Manager: Mark Evans (Kentucky, 2013) Graduate Assistant Coach: Riley Welch (Kentucky, 2021)

Student Assistant Coach: Tyler Ulis



POLLS, STATS, MEDIA INFO

Weekly Media Schedule

all times ET unless indicated otherwise

Media | 1:20 p.m. Open Practice: 2 p.m.

vs. Providence | 7:10 p.m.

Media | 3:10 p.m.

vs. Kansas State/Montana State | TBA | TBD

March 13

UK Healthcare John Calipari

22 Wed.

Communications & PR Staff



Deb Moore

Senior Associate Director Cell - 859.559.5781 Email - deb.moore@uky.edu



Brett Rybak

Associate Director Cell - 440.840.4962

Email - brett.rybak@uky.edu

Media Information

CREDENTIAL REQUESTS

Requests for single-game credentials will open 14 days prior to the deadline date and close five days prior to game day online at sportssystems.com/Kentucky.

CREDENTIAL CRITERIA

The University of Kentucky's decision to issue credentials to a media outlet for the purposes of covering a UK basketball home or away event is determined by a variety of factors. They include the following:

- Priority is given to outlets based on circulation size/ household reach/unique site visitors Additional consideration is based on amount of
- original content generated, number of full-time employees of the outlet, length of existence of the outlet and the journalist experience of the reporter(s) Attendance at Kentucky media sessions, including
- Olympic sport opportunities and the intention/ability to cover all 22 sports at Kentucky both at home and on the road, also is considered Professionalism, which includes is not limited to
- conduct at games, press conferences, practices, on social media, etc.

Being granted credentials at another institution/event does not equate to meeting the criteria for the University of Kentucky. Being granted credentials for one UK event does not guarantee approval for other UK events. The University of Kentucky has the right to deny or revoke credentials under its own discretion. Credentialing also is dependent on space availability.

INTERVIEW POLICIES-GENERAL

All interviews with University of Kentucky basketball players or staff members must be arranged through the Communications and Public Relations office. Media should never contact a player

The Wildcat Coal Lodge, dormitories, team locker rooms and other team quarters are private team areas. Media members are not permitted in these areas unless accompanied by appropriate university personnel.

PRACTICE/PRESS CONFERENCES

Other than announced exceptions, UK basketball practices are closed to the media.

Player interviews are conducted pregame weekly and will be available to all UK media. UK will accept requests for player interviews, but they must be submitted 24 hours prior to the scheduled availability.

Coach John Calinari will meet with members of the media at least once a week in the Memorial Coliseum Media Room

Game-day shoot-arounds are closed to the media.

TELEPHONE PLAYER INTERVIEWS

Telephone interviews are available to the media on a call-back basis. Individual player and coach telephone numbers will not be given to members of the media.

Players are instructed not to conduct interviews when contacted directly by telephone. The Communications and Public Relations office will arrange for telephone interviews at a time most convenient for the student-athlete.

Other special requests are handled on a case-by-case basis.

POSTGAME INTERVIEWS

Following each game, there is a cooling-off period, during which time the players shower and dress. Approximately 10 minutes after the game ends, Coach Calipari conducts his postgame press conference while a player speaks to the UK Sports Network

Following Coach Calipari's press conference in the Rupp Arena interview room and the cooling-off period, selected UK players are available in the interview room.

The Polls

Associated Press Top 25 March 13

- 1. Alabama (48)
- 2. Houston (9)
- 3. Purdue (3)
- 4. Kansas
- Texas
- 6. Marquette
- 7. UCLA (1)
- Arizona
- 9. Gonzaga
- 10. UConn
- 11. Baylor
- 12. Duke
- 13. Xavier
- 14. Virginia
- 15. Kansas State
- 16. Miami
- 17. Texas A&M
- 18. San Diego State
- 19. Saint Mary's
- 20. Tennessee
- 21. Indiana
- 22. TCU
- 23. Missouri
- 24. Memphis
- 25. Florida Atlantic

Receiving Votes: Creighton, Oral Roberts, *Kentucky*, Iowa State, VCU, Utah State, Penn State, Charleston, Kent State, Drake, West

USA Today Coaches Poll

- Houston (21)
- Alabama (8)
- 3 Purdue (2)
- 4 Marquette
- Kansas (1)
- 6 UCLA
- 7 Texas
- 8 Arizona q
- Gonzaga 10 Virginia
- 11 Baylor
- 12 UConn
- 13 Kansas State
- 14 Xavier
- 15 Miami
- 16 Duke
- 17 Texas A&M
- 18 San Diego State
- 19 Saint Mary's Indiana
- 21 Tennessee
- 22 Creighton
- 23 TCU
- 24 Missouri
- 25 Florida Atlantic

Receiving Votes: Iowa State, Kentucky, Penn State, Northwestern, Providence, Oral Rob-erts, Utah State, VCU, Kent State, Maryland, NC State, Memphis, Charleston, Pittsburgh, Michigan State

UK in the Rankings

Team Rankings

Category	Stat	SEC [NCAA]
Scoring	75.1	3rd [95th]
Scoring Defense	68.0	6th [116th]
Scoring Margin	+7.0	3rd [66th]
Free-Throw %	.703	9th [229th]
Field-Goal %	.459	3rd [97th]
Field-Goal % Def.	.429	8th [129th]
3-Point FG %	.354	2nd [10th]
3-Point FG % Def.	.331	10th [133rd]
Rebounds Per Game	38.97	2nd [16th]
Opponent Rebs. Per Game	30.19	1st
Rebounding Margin	+8.8	1st [3rd]
Blocks Per Game	3.8	6th [102nd]
Assists Per Game	15.3	3rd [42nd]
Steals Per Game	6.5	10th [168th]
Turnover Margin	-0.4	9th [219th]
Assist-to-TO Ratio	+1.31	3rd [51st]
Off. Rebs. Per Game	13.59	1st [4th]
Def. Rebs. Per Game	25.38	4th [132nd]
Def. Rebound %	.745	1st
Off. Rebound %	.387	1st
3-Point FG Per Game	6.4	10th [278th]

Individual Rankings

Category/Player Assist-to-TO Ratio/Wallace **Stat** 2.08 Assists Per Game/Wallace Blocks Per Game/Tshiebwe Double-Doubles/Tshiebwe 1.00 19 Double-Doubles/Toppin
Double-Doubles/Livingston .563 Field-Goal %/Tshiebwe Minutes Per Game/Tshiebwe Points Per Game/Tshiebwe Points Per Game/Reeves Def. Rebs. Per Game/Tshiebwe Def. Rebs. Per Game/Toppin Off. Rebs. Per Game/Tshiebwe
Off. Rebs. Per Game/Toppin
Rebounds Per Game/Tshiebwe 5 47 13.1 Rebounds Per Game/Toppin Steals Per Game/Wallace 6.9 1.97 Steals Per Game/Tshiebwe

SEC [NCAA] 4th [81st] 2nd [110th] 11th [200th] 1st [4th] 6th [82nd] 2nd [39th] 4th [216th] 4th [141st] 13th [303rd] 1st [7th] 7th [167th] 1st [1st] 15th [300th] 1st [1st] 8th [177th] 4th [42nd] 11th [146th] 5th [150th]

through March 12

SEC Standings

Team	SEC Record	Overall Record
Alabama	16-2 (.889)	29-5 (.853)
Texas A&M	15-3 (.833)	25-9 (.735)
Kentucky	12-6 (.667)	21-11 (.656)
Missouri	11-7 (.611)	24-9 (.727)
Tennessee	11-7 (.611)	23-10 (.697)
Vanderbilt	11-7 (.611)	20-14 (.588)
Auburn	10-8 (.556)	20-12 (.625)
Florida	9-9 (.500)	16-16 (.500)
Mississippi State	8-10 (.444)	21-12 (.636)
Arkansas	8-10 (.444)	20-13 (.606)
Georgia	6-12 (.333)	16-16 (.500)
South Carolina	4-14 (.222)	11-21 (.344)
Ole Miss	3-15 (.167)	12-21 (.364)
LSU	2-16 (.111)	14-19 (.424)

as of March 4

Upcoming in the SEC

March 14-17

NCAA TOURNAMENT		
Contest	Time	TV Network
Tuesday, March 14		
Mississippi State vs. Pittsburgh	9:10 p.m.	truTV
Thursday, March 16		
Missouri vs. Utah State	1:40 p.m.	TNT
Alabama vs. Texas A&M-CC/SEMO	2:45 p.m.	CBS
Arkansas vs. Illinois	4:30 p.m.	TBS
Auburn vs. Iowa	6:50 p.m.	TNT
Tennessee vs. Louisiana	9:40 p.m.	CBS
Texas A&M vs. Penn State	9:55 p.m.	TBS
Friday, March 17		
Kentucky vs. Providence	7:10 p.m.	CBS
NATIONAL INVITATION TOURNAME	NT	
Contest	Time	TV Network
Tuesday, March 14		
Yale at Vanderbilt	9 p.m.	ESPNU
Wednesday, March 15		
UCF at Florida	7 p.m.	ESPN2





Honoring the Cats

Oscar Tshiebwe

- USBWA All-America Second Team
- NABC All-America Second Team
- Associated Press All-America Second Team
- The Sporting News All-America Third Team
- All-SEC First Team (Coaches/Media)
- USBWA All-District IV
- Oscar Robertson National Player of the Week (2/28)
- SEC Player of the Week (2/27)
- SEC Player of the Week (1/23)
- Kareem Abdul-Jabbar Award late season watch list
- Wooden Award late season watch list
- Oscar Robertson Trophy late season watch
- Oscar Robertson Trophy midseason watch list
- Kareem Abdul-Jabbar Center of the Year **Top 10**
- · Naismith Player of the Year Midseason Team
- Associated Press Preseason First Team All-America
- CBS Sports Preseason First Team All-Amer-
- The Athletic Preseason First Team All-America

CJ Fredrick

• SEC Community Service Team

Chris Livingston

- All-SEC Freshman Team (Coaches)
- SEC Freshman of the Week (2/20)

Antonio Reeves

· SEC Co-Sixth Man of the Year (Coaches)

Jacob Toppin

Bluegrass Sports Commission Kentucky-Louisville Game MVP

Cason Wallace

- All-SEC Freshman Team (Coaches)
- SEC Freshman of the Week (2/6)
- SEC Freshman of the Week (1/30)
- SEC Freshman of the Week (12/27)
- London Showcase Most Valuable Player

Clutch Free Throws

Free throws during a two-possession game (six points or less) at any point with 3:00 or less to play or overtime:

Player	FTs	Pct.
CJ Fredrick	2-2	1.000
Chris Livingston	5-6	.833
Antonio Reeves	3-4	.750
Oscar Tshiebwe	7-10	.700
Cason Wallace	9-13	.692
Jacob Toppin	13-19	.684
Daimion Collins	3-5	.600
Sahvir Wheeler	1-4	.250
Kentucky	43-63	.683

NCAA Tournament Success under Calipari

UK ranks second in the nation in all-time NCAA Tournament victories with 129, but no team has more wins in the tournament than the Wildcats since 2010, when John Calipari first led the Wildcats into the Big Dance, entering the 2023 tournament:

- 31 Kentucky, Kansas
- 30 Duke
- 29 North Carolina
- 27 Gonzaga
- 24 Michigan
- 23 Villanova 22 - Michigan State
- 20 Syracuse, Wisconsin
- 19 Florida
- 18 Baylor
- 16 Butler, Louisville
- 15 Ohio State
- 14 Oregon
- 13 Connecticut, Virginia

Since Calipari took over the reins at UK, no team has more:

- NCAA Tournament wins (31)
- Final Four appearances (four)
- Elite Eight appearances (seven)
- Sweet 16 appearances (eight)

Kentucky is 31-9 (77.5%) in NCAA Tournament games under the direction of Calipari, surpassing Adolph Rupp (30-18) for most wins by a Kentucky coach. Overall, Calipari is 56-20 (73.7%) as a head coach in NCAA Tournament games.

Calipari, with 56 career NCAA Tournament wins, leads all active head coaches. Bill Self (55) and Tom Izzo (53) are the only other two coaches with at least 50 wins in NCAA Tournament action.

<u> Shiebwe Named Consensus Second-Team</u> **All-American**

Kentucky senior forward Oscar Tshiebwe continues to rewrite Kentucky's history books. The Lubumbashi, Democratic Republic of the Congo native became just the ninth consensus two-time All-American in program history.

He is a consensus second-team selection after earning second-team honors by the Associated Press, the United States Basketball Writers Association and the National Basketball Coaches Association. He was a third-team pick by The Sporting News. Tshiebwe is the first two-time consensus All-American at Kentucky since Kenny Walker.

Tshiebwe joins Forest Sale (1932, 33), Ralph Beard (1947, 48, 49), Alex Groza (1947, 48, 49), Cliff Hagan (1952, 54), Cotton Nash (1962, 63, 64), Louie Dampier (1966, 67), Dani Issel (1969, 70) and Walker (1985, 86) as the only Wildcats to earn the distinguished honor in at least two seasons.

A total of 24 Wildcats have been a two-time All-American in program history, but only nine were consensus selections in at least two seasons.

Tshiebwe leads the Wildcats in scoring (16.5) and rebounds (13.1) for the second-consecutive season. He is the only player in the country averaging at least 15.0 points, 10.0 rebound, 1.5 steals and 1.0 blocks per game in another banner season for the Wildcats.

Reeves Leads Wildcat SEC Honorees

Headlined by senior guard Antonio Reeves being tabbed the Southeastern Conference Co-Sixth Man of the Year, four members of the Kentucky men's basketball team were honored with postseason honors by the conference's coaches and media. In addition to Reeves' honor, Oscar Tshiebwe was a first-team selection by both the coaches and media, while newcomers Chris Livingston and Cason Wallace were named to the All-Freshman Team by the coaches

- · With Tshiebwe's most-recent honor, head coach John Calipari has now coached 32 players (34 total honors) who have earned All-SEC first- or second-team accolades
- At least one player has been named to the All-SEC Freshman Team in each of Calipari's 14 seasons, including 31 total honors
- Tshiebwe becomes the first Wildcat to earn All-SEC First Team honors in consecutive seasons since Patrick Patterson in 2009 and 2010

What's Trending over the Last Five Games

A snapshot of what has been trending with the Cats over their

last five games played:

- UK is 3-2 with wins on the road at Florida and at Arkansas, as well as a dominating win at home against Auburn. Both losses are to Vanderbilt who had won 10 of its last 11 games
- Four Wildcats are averaging double-figure points: Antonio Reeves (22.0), Oscar Tshiebwe (19.8), Jacob Toppin (16.2) and Cason Wallace (10.0)
- Kentucky is plus-14.6 on the boards
- Tshiebwe is averaging 13.8 rebounds per game, while Toppin is hauling in 9.6 and Chris Livingston is accounting for 8.0 per
- Kentucky is shooting 47.3% from the field and averaging 79.0 points per game
- UK's opponents are shooting 35.7% from 3-point range, while Kentucky has connected on 29.8% from 3

Cats Won 11 of Last 14 in SEC Play

Since the losses at No. 7 Alabama and against South Carolina, Kentucky won 11 of its last 14 conference games:

- UK played shorthanded in the last eight games, with Sahvir Wheeler missing all eight and CJ Fredrick being out for four
- UK achieved a plus-10.8 rebounding margin, including a total of 184-109 on the offensive boards
- Antonio Reeves led the Cats with 17.1 points per game, while Oscar Tshiebwe had 13.3 rebounds and 21 steals
- Jacob Toppin averaged 13.6 points and 7.6 rebounds per game, shot 50.7% (72-142) from the field and 47.8% (11-23) from deep
- Cason Wallace averaged 11.7 points and 4.8 assists per game and shot 90.6% (29-32) from the free-throw line
- · As a team, the Cats have shot 75.9% (224-295) from the charity stripe, more than five percent better than their season av-

Battle-Tested Cats Approach Postseason

Kentucky once again has taken on a schedule that will prepare it well for postseason competition. The Wildcats have played a total of 13 games against 10 teams either ranked or receiving votes in the March 5 Associated Press Top 25 poll.

- In conference play, the Cats squared off with No. 4 Alabama, No. 17 Tennessee (2x), No. 18 Texas A&M and No. 25 Missouri, while facing Vanderbiltand Arkansas, two teams receiving votes, twice apiece. In nonconference action, Kentucky played No. 2 UCLA, No. 3 Kansas, No. 9 Gonzaga and Michigan State. which has received votes in the March 5 poll
- In addition, Kentucky has played 11 games against nine opponents currently ranked in the top 30 of the KenPom rankings
- Of the top 25 of the most recent NET rankings, UK has faced seven opponents a total of nine times
- Kentucky has played the most top 10 teams nationally
- Kentucky is one of two teams nationally to play five games against the top eight teams in the NET

#OscarWorthy Part II

After sweeping every major National Player of the Year honor a season ago, senior Oscar Tshiebwe has continued to add to his collection of hardware in 2022-23. Tshiebwe was named to the All-SEC First Team by both the league's coaches and media before garnering All-America distinction by all four NCAA "recognized"

Tshiebwe currently leads the Cats in points per game (16.5), rebounds per game (13.1), field-goal percentage (.563) and blocks per game (1.0). He's second in steals per game (1.6).

Additional info about Tshiebwe:

- For the second straight year, he's the nation's leading rebounder
- He is the only player in the country averaging at least 15 points, at least 10 rebounds, at least 1.5 steals per game and at least 1.0 blocks per game
- With 1,517 points and 1,274 boards, Tshiebwe is one of two players nationally to total at least 1,500 points and 1,200 rebounds over the last four seasons, joining North Carolina's Armando Bacot. Tshiebwe has played 26 fewer games than Bacot
- In just 64 games for Kentucky, Tshiebwe ranks eighth all-time in program history with 909 rebounds. He is the fastest player in program history to reach that plateau
- Tshiebwe passed Dan Issel (369) for the most rebounds in a single season by a UK senior in program history. He's pulled down 394 this season
- He has registered a double-double in 47 of 64 career games for the Wildcats, ranking third all-time in program history. Dan



		5055-53 I	.ead-De1	ficit Co	mpa	rison		
Opponent	Biggest Lead	Biggest Deficit	Biggest Run	Changes	Ties	Led	Trailed	Result
HOWARD	38 (2nd)	1 (1st)	12-0	2	1	38:54	0:24	W, 95-63
DUQUESNE	25 (2nd)	3 (1st)	7-0	3	1	37:13	1:51	W, 77-52
vs. Michigan St.	7 (1st)	9 (2nd OT)	7-0	10	14	33:29	7:18	L, 86-77 ²
S.C. STATE	47 (2nd)		13-0	0	1	38:09	0:00	W, 106-63
at Gonzaga	- (Ziiu)	19 (2nd)	7-0	0	0	0:00	39:21	L, 88-72
NORTH FLORIDA	47 (2nd)	- 15 (2110)	12-0	0	2	37:45	0:00	W, 96-56
BELLARMINE		6 (1st)	12-0	7	7			W, 60-41
vs. Michigan	20 (2nd) 8 (2nd)	6 (1st)	7-0	5	6	16:35 23:51	12:52 12:51	W, 73-69
			9-0		5			
YALE	15 (2nd)	2 (2nd)		2		36:10	0:13	W, 69-59
VS. UCLA	3 (1st)	13 (2nd)	7-0	2	4	1:13	35:53	L, 63-53
FLORIDA A&M	21 (2nd)	2 (1st)	18-0	1	1	38:41	0:30	W, 88-68
at Missouri	1 (1st)	21 (2nd)	7-0	2	0	0:23	38:51	L, 89-75
LOUISVILLE	27 (2nd)	-	9-0	0	0	39:23	0:00	W, 86-63
LSU	10 (2nd)	2 (1st)	7-0	6	3	34:59	2:44	W, 74-71
at Alabama	-	31 (2nd)	5-0	0	0	0:00	39:43	L, 78-52
SOUTH CAROLINA	-	15 (1st)	10-0	0	0	0:00	39:35	L, 71-68
at Tennessee	9 (2nd)	8 (1st)	10-0	13	8	25:37	11:38	W, 63-56
GEORGIA	14 (2nd)	11 (1st)	8-0	5	3	15:50	21:09	W, 85-71
TEXAS A&M	9 (2nd)	6 (1st)	7-0	11	10	19:53	12:03	W, 76-67
at Vanderbilt	20 (2nd)	4 (1st)	10-0	6	5	34:59	2:23	W, 69-53
KANSAS	5 (1st)	9 (1st)	5-0	5	3	8:24	30:11	L, 77-68
at Ole Miss	14 (2nd)	7 (1st)	10-0	4	7	29:14	5:44	W, 75-66
FLORIDA	14 (2nd)	-	7-0	0	0	39:14	0:00	W, 72-67
ARKANSAS	2 (1st)	16 (2nd)	5-0	11	6	3:59	32:39	L, 88-73
at Georgia	4 (2nd)	10 (1st)	8-0	4	4	3:44	34:19	L, 75-68
at Mississippi St.	13 (2nd)	3 (1st)	11-0	6	0	35:13	4:17	W, 71-68
TENNESSEE	20 (1st)	-	8-0	0	0	38:28	0:00	W, 66-54
at Florida	15 (1st)	1 (1st)	8-0	6	3	37:12	1:32	W, 82-74
AUBURN	40 (2nd)	3 (1st)	11-0	7	0	36:43	2:49	W, 86-54
VANDERBILT	5 (1st)	11 (2nd)	9-0	7	6	15:57	19:44	L, 68-66
at Arkansas	14 (2nd)	3 (1st)	6-0	3	2	35:37	1:15	W, 88-79
vs. Vanderbilt	10 (1st)	12 (2nd)	12-0	3	2	16:22	21:03	L, 80-73
vs. Providence								
BIGGEST/MOST	47	31	18-0	13	14	39:14	39:43	
TOTALS						773:11	416:11	

Issel owns the record with 64 over three seasons. Cotton Nash is second (48)

- Tshiebwe has 909 career rebounds as a Wildcat, ranking eighth on the all-time list. Had he played the entirety of his career with the Wildcats, his 1,274 career rebounds would be the most all-time. Issel (1,078) is the UK record holder
- Since the 1985-86 season in NCAA history, Tshiebwe's 1,274 rebounds rank as the 24th-most ever. Kenneth Faried (1,673) has the most all-time
- Since the 1996-97 season, Tshiebwe joins Paul Millsap and Kenneth Faried as the only players to average at least 12 rebounds per contest for their career. Millsap averaged 12.7 per game from 2004-06 at Louisiana Tech, Faried averaged 12.3 from 2008-11 at Morehead State and Tshiebwe has averaged 12.1 from 2020-23 at West Virginia and Kentucky
- Tshiebwe made his season debut at the Champions Classic and played 34 minutes in his first action of the season. Tshiebwe had a team-high 22 points and a game-high 18 rebounds
- In two games in the event (including last year vs. Duke), Tshiebwe averaged 19.5 points and 19.0 rebounds per game
- At Florida, Tshiebwe connected on 12 of 13 (92.3%) of his shots from the floor. That's the best single-game field-goal percentage with at least eight attempts in the last 25 years for the Cats. It's also the best field-goal clip with the most attempts in program history
- Tshiebwe's 37-point, 24-rebound game against Georgia was the fifth such contest of his UK career (at least 22 points and at least 18 rebounds). He now has five of the eight games of 22 or more points and at least 18 rebounds by an SEC player in the last 10 seasons. No other player has more than one and the feat had not been accomplished since South Carolina's Sindarius Thornwell did so against Alabama on Feb. 7, 2017
- Tshiebwe also has tallied six 20-point, 15-rebound games so far this season after seven a season ago. He has 13 of the 55 20-point, 15-rebound contests by SEC players in the last 10 seasons
- Tshiebwe has amassed seven games of at least 20 rebounds in two seasons with the Cats. All UK players combined have totaled seven other 20-rebound games since the 1970-71 season
- He has two 20-20 games this season and three as a Wildcat
- With 10 offensive boards and 10 defensive boards, along with 21 points against Vanderbilt, he registered an "Oscar triple-double" with double-figure points, offensive rebounds and defensive rebounds. He also accomplished the feat Jan. 23 of this season with 37 points, 11 offensive rebounds and 13 defensive boards against Georgia and Dec. 12, 2021 against Robert Morris, when he went for 14 points, 10 offensive boards and 10 defensive rebounds. Tshiebwe has three of the 25 such games in college basketball since the 1996-97 season. Utah Valley's Fardaws Aimaq is the only other Division | player with more than one
- With 1,084 points scored as a UK player, he ranks 49th all-time in the program's record books

Tshiebwe put together a performance for the ages in a come-frombehind win over Georgia on Jan. 17. He poured in a career-high 37 points and added 24 rebounds. More about that historic performance:

- The last Wildcat with a 35-point, 20-rebound game was Mike Phillips, who had 35-20 vs. LSU on Feb. 2, 1976
- It was the the fifth 35-20 game in UK history, also Phillips (listed above), Dan Issel (36-29 vs. LSU on Feb. 22, 1969), Cotton Nash (34-20 vs. Tulane on Jan. 11, 1964) and Bill Spivey (40-34 vs. Xavier on Feb. 13, 1951)
- Per ESPN, Tshiebwe's 24 rebounds were the most for a Division I player with a 35-point game in the last 25 seasons
- Per ESPN, Tshiebwe's 24 rebounds were the most in a 35-point performance in the last 25 seasons. UNC's Brice Johnson had 23 in 2016, Oklahoma's Blake Griffin had 23 in 2009 and Texas' Kevin Durant had 23 in 2007
- Tshiebwe (24) and teammate Jacob Toppin (11) combined for more rebounds (35) than Georgia's entire team (31)
- He became just the third player in program history to have multiple games of at least 24 rebounds, joining Dan Issel and Cotton Nash as the only others to do so
- It was the fourth 30-point game of his career
- The 37-point game tied Malik Monk vs. Georgia (1/31/17) for most points in an SEC game and the third-most point in any contest in the Calipari era

Wallace Another UK Freshman Sensation

With a maturity well beyond his years and a calm and cool approach to the game, Cason Wallace has solidified himself as one of the best first-year players in the country.



- Wallace ranks fourth in the SEC and 42nd nationally with 1.97 steals per game
- Wallace ranks fourth (2.03) in assist-to-turnover ratio in the league and second (4.2) in assists per game
- He's induced at least one steal in all but three games (one being against South Carolina where he exited with a back injury eight minutes into the game and a second against Vanderbilt when he was limited to just one minute in the second half), and has multiple steals in 16 games thus far
- Wallace tied the UK single-game record with eight steals against Michigan State. Ashton Hagans (vs. North Carolina on Dec. 22, 2018), Rajon Rondo (vs. Mississippi State on Feb. 19, 2005) and Wayne Turner (vs. George Washington on Nov. 24, 1997) are the others to turn the trick
- Wallace recorded the second-most assists (9) in a UK freshman debut against Howard, while becoming the first UK freshman in school history to have at least 15 points, eight rebounds, and nine assists in a collegiate debut
- Wallace was one of only two freshmen to accomplish the season-opening feat since the 2010-11 season, joining Lonzo Ball, who went for 19 points, 11 assists, eight rebounds and two steals in a 119-80 win over Pacific on Nov. 11, 2016
- With 11 assists at Mississippi State, he recorded the second most by a UK freshman in a true road game. Dirk Minniefield (13) at Mississippi State on Jan. 23, 1980 owns the record
- He ranks ninth all-time in UK single-season history for a freshman with 127 assists.
- With 59 steals on the season, only Ashton Hagans (61), Shai Gilgeous-Alexander (61), John Wall (66) and Rajon Rondo (87) have generated more steals as a freshman in UK history
- He's a three-time SEC Freshman of the Week honoree

Wallace is Evolving into Mr. Clutch

Cason Wallace has proved to be a player the Wildcats can rely on in the clutch. In games within five or fewer points with less than five minutes to play, Wallace has been a go-to type for the Cats. Consider:

- vs. Michigan State: 5 points (2-2 FG, 1-1 3PT, 2-4 FT); 2 rebounds, 1 steal
- vs. Michigan: 3 points (1-1 FG, 1-1 3PT, 0-2 FT)
- vs. LSU: 2 points (1-1 FG); 1 assist
- vs. Tennessee: 1 rebound, 2 assists
- vs. Texas A&M: 2 points (1-1 FG)
- vs. Florida: 7 points (2-2 FG, 1-1 3PT, 2-2 FT); 1 rebound, 1 assist

Super Sixth Man: Antonio Threeves

Senior Antonio Reeves came to Kentucky after ranking among the nation's top 20 in points per game (20.1) a season ago. He showed flashes of his ability to put the ball in the basket after leading the team in scoring during its foreign tour this summer and knocking down six 3-pointers in his debut against Howard. However, Reeves has become a clutch player for the Cats and made an immediate impact off the bench.

- Reeves has reached double-figure scoring in 16 of the last 18 games. Over the final 17-games of the regular season, he led the team with 16.6 points per game. He drained 40 3-pointers and is shot 45.2% from the floor, 41.7% from behind the arc and 83.3% from the foul line
- He poured in a career-high 37 points, connecting on 11 of 11 free throws, also marking career bests in a win at Arkansas. The 37-point game tied for the third-most points scored by a Wildcat in the Calipari era and the most in a true road game under Calipari
- He scored 27 points and made a season-high-tying six 3-pointers at Ole Miss. He was 8 of 12 from the field, 5 of 6 from 3-point range and a perfect 5 for 5 at the line

- His clutch play down the stretch has paid dividends for the Cats. Reeves scored 10 points over the final eight minutes against Tennessee and seven against Texas A&M. At Ole Miss with UK clinging to a 35-34 lead and 16:58 to play, Reeves scored 11 of UK's next 13 points over a 3:34 span to give the Wildcats a cushion they would not surrender at seven points with 13:24 to go. He scored the team's first 11 points of the second half to help pull away from the Razorbacks
- Reeves' 12.9 points per game in 20 contests off the bench rank second nationally among players who have made at least 20 appearances as a reserve
- He has four 20-plus-point performances off the bench. That's the most for any player in John Calipari's tenure
- With 74 made 3s on the year, Reeves is tied for 16th in single-season program history

JT Having the Top(pin) Season of His Career

Jacob Toppin has steadily improved in each of his four seasons as a collegiate basketball player, but in his third year under John Calipari he has taken a major leap.

- Through just 19 games, he had already set career highs in points scored, rebounds, assists, minutes played, field-goals and free-throws made for a season
- Toppin had never recorded a double-double during his first three seasons in college he has eight this season thus far. UK is 7-1 when he registers a double-double
- The senior has set single-game highs in points (24 vs. Louisville) and rebounds (12 vs. Auburn)
- Toppin has scored in double-figures in 16 of the last 19 games played. He's also registered 13 games of at least five rebounds over his last 19 played
- Over a 12-game stretch where he reached double-figure scoring in every game Jan. 17-Feb. 25, Toppin averaged 14.3 points, 7.4 rebounds and 2.8 assists per game. He shot 53.0% from the floor and 50.% from distance
- Toppin shot 50.0% (13-26) from 3-point range in SEC action

Floor General Wheeler

Sahvir Wheeler has paced the Southeastern Conference in assists per game in each of his last two seasons. Prior to a right ankle injury suffered prior to UK's first meeting with Arkansas and a medical procedure that is expected to keep him out at least an additional 1-2 weeks, Wheeler was leading the league with 5.6 dimes per game this season. A Bob Cousy Award finalist a season ago, Wheeler was serving the Wildcats as one of the best floor generals in the country.

- \bullet Wheeler generated two games with 10 or more, seven with eight or more and 13 with five or more thus far
- With 656 total assists in his career at Georgia and Kentucky, Wheeler is fifth all-time in SEC history in the category. He trails only Terry Coner (664), Johnny Darden (715), Kareem Reid (749) and Sean Tuohy (830)
- A season after becoming just the fourth player in program history to amass at least 200 assists in a season, Wheeler is moving up the career charts as well. In just 51 games with the Wildcats, Wheeler ranks 14th in program history with 324 dimes

Injury Bug a Story with the Cats

A season after playing just 17 games at full strength, the Wildcats are once again dealing with a multitude of injuries. Kentucky has played 13 of 32 games at full strength.

Daimion Collins: Missed the Tennessee game with a left foot injury

CJ Fredrick: Exited the Missouri game with a right-hand injury after playing four minutes.

Location: Lexington, Ky. **Enrollment**: 31,800

Founded: 1865 Colors: Blue and White Nickname: Wildcats

GENERAL INFORMATION

Measurables Daimion Collins

Wing Span Max Vertical Hand Width 3/4-Court Sprint Shuttle Run

 T1. Ugonna Onyenso - 7'4"
 1. Daimion Collins - 46.5"
 1. Oscar Tshiebwe - 10.75"
 1. Jacob Toppin - 3.09
 1. Cason Wallace - 10.03

 T1. Oscar Tshiebwe - 7'4"
 2. Jacob Toppin - 45.0"
 T2. Daimion Collins - 9.75"
 2. Sahvir Wheeler - 3.18
 2. Antonio Reeves - 10.45

 3. Daimion Collins - 7'3"
 3. Kareem Watkins - 43.0"
 T2. Jacob Toppin - 9.75"
 3. Oscar Tshiebwe - 3.20
 3. Sahvir Wheeler - 10.49

 4. Lance Ware - 7'1"
 4. Cason Wallace - 42.0"
 T2. Lance Ware - 9.75"
 T4. Daimion Collins - 3.22
 4. Brennan Canada - 10.83

 5. Adou Thiero - 41.0"
 T5. Adou Thiero - 9.5"
 T4. Adou Thiero - 3.22
 5. Lance Ware - 10.86

Conference: Southeastern Conference All-Time Record: 2,374-747-1 (76.1%) Arena: Rupp Arena (20,500) Rupp Arena Record: 647-81 (88.9%) - 47th season NCAA Championships: 8 (1948, '49, '51, '58, '78, '96, '98, 2012) NCAA Runners-Up: 4 (1966, '75, '97, 2014) NCAA Tournament Record: 129-53 (70.9%) Last NCAAT Appearance: 2022, First Round President: Dr. Eli Capilouto (Alabama, 1971) Athletics Director: Mitch Barnhart (Ottawa, 1981) MBB Administrator: Kevin Sergent (UNC, 2004) Head Coach: John Calipari (Clarion, 1982) **Calipari On-Court Record: 831-252 (76.7%) Calipari UK Record:** 386-112 (77.5%) Athletics Phone Number: 859.257.8000 Starters Returning/Lost: 2/3 Players Returning/Lost: 7/8

Quick Facts

Missed the Louisville, LSU and Alabama games with the hand injury. Missed the Georgia (away), Mississippi State, Tennessee (home) and Florida (away) games with a rib injury

Jacob Toppin: Exited the Alabama game with a right-shoulder injury and did not return. Missed the South Carolina game

Oscar Tshiebwe: Had a minor knee procedure and missed the duration of the preseason as well as the team's games against Howard and Duquesne

Cason Wallace: Exited the South Carolina game with a lower-back injury and did not return after playing eight minutes. Missed the Ole Miss game due to precautionary reasons as he dealt with a lower-extremity issue

Lance Ware: Missed the North Florida game due to an illness and the LSU game with a left-shoulder injury

Sahvir Wheeler: Missed both exhibition games and the team's opener vs. Howard with a right-leg injury and the team's trip to Tennessee with a left-shoulder injury. He then missed the games vs. Arkansas, at Georgia, at Mississippi State, vs. Tennessee, at Florida and vs. Auburn with a right ankle injury. He underwent a medical procedure unrelated to his ankle injury on March 1 and is expected to miss 2-3 additional weeks

The Winner is ... Kentucky!

After helping Kentucky to wins at Florida and at home against Auburn, senior forward Oscar Tshiebwe took home Southeastern Conference Player of the Week laurels, the conference office announced Feb. 27. In addition, Tshiebwe garnered Oscar Robertson National Player of the Week honors Feb. 28, marking his second time earning the award in his career. Tshiebwe averaged 23.5 points per game and shot 87% (20-23) from the field in the two victories.

Tshiebwe went for a game-high 25 points, four boards and three assists against Florida. He then totaled 22 points and 17 rebounds to go along with a pair of steals in the dominating win over Auburn. Tshiebwe's 92.3% field-goal percentage against Florida was the best field-goal clip with at least 13 attempts in program history, and the fourth-best with a minimum of eight attempts. The 25-point performance at Florida was his third game this season with at least 25 points in a game and the 10th of his career. Tshiebwe also became the 61st player in program history to amass 1,000 points in a career as a Wildcat. He then generated his 16th double-double of the season with 22 points and 17 rebounds against Auburn.

The award is the sixth weekly SEC honor for a Wildcat this season. Tshiebwe previously earned SEC Player of the Week honors on Jan. 23, while Cason Wallace has garnered SEC Freshman of the Week honors three times this season and Chris Livingston was the Freshman of the Week just a week ago.

Kentucky has dominated the weekly SEC awards with John Calipari at the helm. UK has won more weekly SEC honors (125) than any other school during the Calipari era, including 94 SEC Freshman of the Week awards and 31 SEC Player of the Week honors.

Always Efficient

According to Ken Pomeroy's calculations on kenpom.com, Kentucky teams under John Calipari have consistently ranked among the most efficient teams in the country per possession. Pomeroy's rankings through games entering the NCAA Tournament:

Season	Offense (Rank)	Defense (Rank)	Overall
2022-23	117.4 (14)	99.6 (71)	28th
2021-22	120.0 (5)	94.3 (36)	6th
2020-21	108.0 (84)	93.1 (35)	49th
2019-20	112.7 (24)	95.1 (52)	29th
2018-19	117.6 (14)	90.1 (8)	8th
2017-18	115.8 (24)	95.4 (22)	17th
2016-17	119.1 (12)	91.4 (7)	4th
2015-16	120.4 (5)	98.0 (53)	6th
2014-15	119.3 (5)	86.5 (2)	1st
2013-14	117.6 (10)	96.9 (41)	11th
2012-13	108.8 (42)	99.1 (129)	42nd
2011-12	122.9 (2)	88.2 (9)	1st
2010-11	118.1 (7)	90.4 (15)	6th
2009-10	116.1 (15)	86.2 (6)	3rd

CJ Fredrick Named to SEC Community Service Team

Kentucky men's basketball senior CJ Fredrick was named to the Southeastern Conference's Men's Basketball Community Service team. Fredrick is UK's representative on the 14-man team that honors players' exemplary service to their communities.

This marks the 25th year for the SEC Community Service Team for men's basketball. All 21 league-sponsored sports have had a Community Service Team since 2004. The team honors student-athletes beyond the court for their on-going efforts in the community.

- Fredrick was instrumental in the development of the telethon and open practice that raised more than \$3 million in funding for those affected by devastating flooding in eastern Kentucky this summer. Furthermore, he was a participant in the telethon in 2021 that raised money for victims of tornadoes that hit the western part of the state
- In addition to those major projects, Fredrick has worked with God's Pantry in packing food and delivering lunches to local schools, visited Kentucky Children's hospitals and Fayette County schools alongside his teammates. Fredrick has twice served meals at Thanksgiving at the Salvation Army and participated with the team in serving dinner and singing Christmas carols for families
- Fredrick and the Wildcats have twice worked with Samaritan's Feet which entails washing the feet of our youth and then distributing new shoes. He has also visited a Fort Knox school and St. Elizabeth Healthcare in northern Kentucky

S-E-C! S-E-C! S-E-C!

Kentucky is the Southeastern Conference's gold standard. Since the SEC's inception in 1932-33, the Wildcats are the most dominant team in the league, recording a 1,046-303 mark (77.5%) in regular-season conference play. Only Alabama has won more than 800 regular-season SEC games and no other team owns a better winning percentage.

- UK has averaged 11.6 wins and only 3.3 losses per season in 90 seasons in the SEC
- Kentucky has won 49 SEC regular-season titles and 31 SEC Tournament championships
- Kentucky is 11-3 in the opening game of the SEC season under John Calipari and 13-1 in the first home league opener. UK is 69-20 all-time in SEC openers
- The Wildcats have won 16 of the last 29 SEC Tournaments (the 2020 one was not played because of the COVID-19 pandemic)
- UK has captured at least a share of six of the last 14 SEC regular-season championships under John Calipari
- Kentucky has played in the championship game of the SEC Tournament in eight of Calipari's 12 tourneys, winning six times (2020 tour-

Points Per Possession

Game	Ott. PPP	Det. PPP
HOWARD	1.25	0.83
DUQUESNE	1.08	0.73
vs. Michigan State	0.92	1.02
SOUTH CAROLINA STATE	1.38	0.82
at Gonzaga	0.95	1.16
NORTH FLORIDA	1.33	0.78
BELLARMINE	1.02	0.69
vs. Michigan	1.03	0.97
YALE	1.15	0.98
vs. UCLA	0.79	0.94
FLORIDA A&M	1.49	1.15
at Missouri	1.10	1.31
LOUISVILLE	1.34	0.98
LSU	1.25	1.20
at Alabama	0.76	1.15
SOUTH CAROLINA	1.19	1.25
at Tennessee	0.91	0.81
GEORGIA	1.20	1.00
TEXAS A&M	1.10	0.97
at Vanderbilt	1.19	0.91
KANSAS	0.99	1.12
at Ole Miss	1.19	1.05
FLORIDA	1.12	1.05
ARKANSAS	1.06	1.28
at Georgia	1.03	1.14
at Mississippi State	1.20	1.15
TENNESSEE	1.05	0.86
at Florida	1.17	1.06
AUBURN	1.32	0.83
VANDERBILT	0.97	1.00
at Arkansas	1.17	1.05
vs. Vanderbilt	1.07	1.18
vs. Providence		

Overall

UK offensive high - 1.49, FLORIDA A&M
UK offensive SEC high - 1.32, AUBURN
UK offensive postseason high - 1.07, vs. Vanderbilt
UK offensive low - 0.76, at Alabama
UK offensive SEC low - 0.76, at Alabama
UK offensive postseason low - 1.07, vs. Vanderbilt

Opponent offensive high - 1.31, at Missouri
Opponent SEC high - 1.31, at Missouri
Opponent postseason high - 1.18, vs. Vanderbilt
Opponent offensive low - 0.69, BELLARMINE
Opponent SEC low - 0.81, at Tennessee
Opponent postseason low - 1.18, vs. Vanderbilt

	Wins vs. Losses in 2022-23												
Result	FG%	Opp. FG%	3-Pt. FG%	Opp 3-Pt. FG%	FT%	RPG	APG	TOPG	BPG	SPG	PPG	Opp PPG	
Wins	.491	.403	.405	.306	.733	40.0	17.0	11.4	3.8	6.4	78.9	62.6	
Losses	.400	.479	.266	.383	.644	37.1	12.2	12.2	3.7	6.6	67.7	78.5	



nament not played because of COVID)

- UK won its 1,000th game in SEC regular-season action vs. Alabama on Jan. 11, 2020. Kansas has won 1,000 conference games when combining its records in the Big 6, Big 7, Big 8 and Big 12, but no other team in the country had won 1,000 or more regular-season league games in one conference alone
- Six teams made the 2022 NCAA Tournament field with Arkansas reaching the Elite Eight
 The SEC has had 27 NCAA Tournament selections over the last four tournaments, the third
- The SEC has had 27 NCAA Tournament selections over the last four tournaments, the third most. Only the Big 10 (30) and Atlantic Coast Conference (28) have had more
- The SEC went 5-6 in NCAA Tournament games in 2022. SEC teams are 78-49 (61.4%) in the NCAA tourney since 2012
- The league has advanced at least one team to the Elite Eight in 10 of the last 12 tournaments and nine different SEC teams have advanced to the Sweet Sixteen in the last five NCAA Tournaments
- Four SEC teams (No. 1 Alabama, No. 17 Texas A&M, No. 20 Tennessee and No. 23 Missouri) are ranked in the Mach 13 Associated Press Top 25, with Kentucky receiving votes

Calipari Leading the Way in SEC Play

John Calipari leads the way among all current SEC head coaches in 2022-23 in career wins, league victories and titles. He is also ascending the all-time charts in league history:

- Calipari owns 386 victories as UK's head coach, ranking as the fourth-most wins by a coach leading an SEC program in the conference's history. Adolph Rupp (875), Billy Donovan (467) and Dale Brown (448) are the only others who have more
- Calipari is fifth all-time in SEC regular-season wins with 185. Rupp (397) has the most. C.M. Newton is fourth with 195. Donovan (200) and Brown (238) are the others head of Calipari
- Calipari is 24-7 in the SEC Tournament. His 24 victories are tied with Tubby Smith for the third-most in tournament history. Only Donovan (27) and Wimp Sanderson (25) have more
- Calipari has won six SEC Tournament titles. Only Alabama (8) has more in program history than Calipari has won in total
- From his time at UMass, Calipari ranks ninth in total wins (193) and eighth in wins in Atlantic 10 regular-season play (91). In his time at Memphis, Calipari accumulated the second-most total victories (252) and the most regular-season wins (133) in Conference USA history

Cats Don't Count on the 3

Kentucky has never been reliant on the 3 under John Calipari. Kentucky is averaging 25.5% of its points from distance while 30.1% of its field-goal attempts are from 3-point range.

The highest percentage of 3-point shots taken under Calipari was the 2010-11 Final Four team that lofted 32.4% of its shots from beyond the arc. That team is also Calipari's top 3-point shooting team at Kentucky. The most attempts per game in the Calipari era was the 2016-17 squad that took 19.89 3-point shots per game. This team is averaging 18.03 attempts per game thus far.

Not relying on the 3 certainly hasn't hurt the Wildcats. UK is 10-3 all-time under Calipari when making one or fewer from long range.

Year	% of Attempts from 3	3-Point FG%
2009-10:	.304	.363
2010-11:	.324 (highest)	.397 (highest)
2011-12:	.265	.378
2012-13:	.293	.346
2013-14:	.276	.332 (lowest)
2014-15:	.271 (lowest)	.349
2015-16:	.310	.366
2016-17:	.316	.353
2017-18:	.258	.357
2018-19:	.296	.354
2019-20	.266	.343
2020-21	.322	.336
2021-22	.279	.347
2022-23	.301	.354

Five Wildcats on Pace to Graduate in Spring

John Calipari has graduated 100% of the players (25 of 25) who have been eligible to receive their diploma by the end of their senior years and exhausted their athletic eligibility.

That number will add by four with five graduating in the spring of 2023. CJ Fredrick (community and leadership development), Jacob Toppin (communication), Oscar Tshiebwe (communication) and Sahvir Wheeler (communication) are all on pace to earn their undergraduate degrees in May of 2023. Brennan Canada, who graduated in three years, is slated to earn a graduate certificate this spring.

Similar Stories ...

In 14 years as head coach of the Wildcats, John Calipari has won a national title, claimed six Southeastern Conference regular-season crowns, six league tournament titles and won more NCAA tournament games than any other coach during this span. He's also led teams plagued by slow starts to memorable late-season runs:

- The 2020 squad suffered a home loss to Evansville in November, lost back-to-back games in Las Vegas prior to Christmas and fell to 16-5 on Feb. 1 with a loss at Auburn. The Wildcats would then rattle off eight straight wins and nine of their last 10 to win the SEC regular-season by a comfortable margin of three games. COVID-19's rise in the United States canceled the SEC and NCAA Tournaments
- In 2018, the Wildcats lost four in a row from Feb. 3-14, marking the first four-game losing streak during Calipari's UK tenure. That team went on to win nine of its next 10 games and captured the SEC Tournament title
- The 2017 squad lost three of four games from Jan. 24-Feb. 4 before rattling off 14 straight victories. Within that run, the Wildcats won the SEC Tournament title and marched all the way to the Elite Eight before a buzzer-beater by eventual champion North Carolina ended

		UK	's R	eco	ord	VS. /	API	Ran	ked	l Op	por	nen'	ts a	ınd	as (an <i>F</i>	AP R	tanl	ked	Op	oon	ent	Un	der	Cal			
	Т													Ор	pone	nt Ra	nk										Т	
Kentucky (RK)	1	2	3	4	5	6	7	8	9	10	11	12	13	14	15	16	17	18	19	20	21	22	23	24	25	RV	NR	TOTAL
1	-	0-1	0-1	1-0	2-0	2-0	-	2-0	1-0	-	0-1	-	-	-	-	2-0	1-0	1-0	-	1-0	3-0	1-0	-	-	-	6-2	46-3	69-8
2	1-0	-	-	0-1	1-0	0-1	-	-	-	-	-	1-0	1-0	-	1-0	-	1-0	-	0-1	-	-	-	-	-	-	4-0		34-3
3	-	-	-	1-0	-	-	-	-	0-1	-	-	1-0	-	-	-	-	-	-	-	0-1	-	-	-	-	-	1-0		20-2
4	-	0-2	-	-	-	-	0-1	0-1	-	-	-	-	-	1-0	-	0-1	-	-	-	-	-	-	-	-	2-0	2-0	12-2	17-7
5	1-0	-	-	-	-	0-1	-	-	0-1	1-0	-	-	-	-	-	-	-	-	0-1	-	-	-	-	1-0	-	2-0	13-0	18-3
6	-	-	-	-	0-1	-	1-0	1-0	-	0-1	-	-	-	-	-	-	-	0-1	1-0	-	-	-	-	-	-	2-0	9-2	14-5
7	-	-	-	0-1	-	-	-	-	-	-	1-0	-	-	0-1	-	-	-	-	1-0	-	-	-	-	-	-	-	7-2	9-4
8	-	-	-	-	-	-	-	-	1-0	-	-	-	1-0	-	1-0	-	-	-	-	-	-	1-0	-	0-1	-	2-3		19-4
9	-	-	-	-	-	-	-	-	-	-	-	-	-	-	-	-	-	-	-	-	-	-	-	-	-	-	9-2	9-2
10	-	-	-	-	-	-	-	-	0-1	-	-	-	-	0-1	-	-	-	-	-	-	-	-	-	-	-	3-4	15-3	18-9
11	1-0	-	-	-	-	-	1-0	-	0-1	-	-	-	1-0	-	-	-	-	0-1	-	-	-	2-0	-	-	-	-	6-1	11-3
12	-	0-1	-	-	1-0	-	-	-	-	-	-	-	-	1-0	-	1-0	-	-	-	-	-	-	-	-	-	2-0	5-1	10-2
13	-	-	-	-	-	-	-	-	-	-	-	-	-	-	-	0-1	0-1	-	-	-	-	-	-	-	-	1-0	8-2	9-4
14	-	-	0-1	-	-	-	-	-	-	-	-	-	-	-	-	-	-	-	-	-	-	-	-	-	-	1-1		10-3
15	-	-	-	-	-	-	-	-	-	-	-	1-0	-	-	-	-	-	1-0	-	-	-	-	-	-	-	1-0	7-0	10-0
16	-	-	-	-	-	-	-	-	-	-	-	-	-	-	-	-	1-0	-	-	-	0-1	-	-	-	-	2-0	6-1	9-2
17	-	-	-	-	-	-	-	-	-	-	-	-	-	-	-	-	-	-	-	-	-	-	1-1	-	-	-	4-2	5-3
18	-	-	-	-	-	-	-	-	-	-	-	-	-	-	-	-	-	-	-	-	-	1-0	0-1	-	-	3-2		13-4
19	-	-	1-0	1-0	-	-	-	-	1-0	-	-	-	-	-	-	-	-	-	-	-	-	-	-	-	-	1-1	5-0	9-1
20	-	-	-	0-1	-	-	0-1	-	-	-	-	-	-	-	-	-	-	-	-	-	1-0	-	-	-	-	-	4-2	5-4
21	-	-	-	-	-	-	-	-	-	-	-	-	-	-	-	-	-	-	-	-	-	-	-	-	-	2-0	2-1	4-1
22	-	-	-	-	-	-	-	-	-	-	-	-	1-0	-	-	-	-	-	-	-	-	-	-	-	-	1-0	5-1	7-1
23	-	-	-	-	-	-	-	-	-	-	-	-	-	-	-	-	-	-	-	-	-	-	-	-	-	0-2		3-3
24	-	-	-	-	-	-	-	-	-	-	-	-	-	-	0-1	-	-	-	-	-	-	-	-	-	-	-	0-1	0-2
25	0-1	-	-	-	-	-	0-1	-	-	-	-	-	-	-	-	-	-	-	-	-	-	-	-	-	-	-	1-1	1-3
RV	0-1	1-0	-	-	1-0	-	2-1	-	0-1	0-1	-	1-0	1-0	-	-	-	-	0-1	-	-	-	-	-	-	-			
NR	-	-	-	0-1	1-0	-	-	-	0-1	1-0	1-1	-	-	-	-	1-0	-	0-1	1-0	-	-	0-1	-	-	-			
																											Total	333-83
TOTAL	3-2	1-4	1-2	3-4	6-1	2-2	4-4	3-1	3-6	2-2	2-2	4-0	5-0	2-2	2-1	4-2	3-1	2-4	3-2	1-1	4-1	5-1	1-2	1-1	1-0		Total	69-48



their tournament run

6. Temple

7. Syracuse

9. St. John's

10. Indiana

8. Notre Dame

• In 2014, the freshman class was heralded as the best ever and preseason expectations had fans dreaming of a 40-0 season. However, that team dropped nine regular-season games before putting together one of the most magical NCAA Tournament runs in program history. The Cats overcame double-digit deficits in all but one game and were led by late-game heroics from Aaron Harrison all the way to the NCAA Championship game

Cats Deliver the Knockout Punch

Kentucky is 328-14 (95.6%) in the John Calipari era when leading by at least 10 points at any time in the contest. Eleven of the 14 losses in the Calipari era are to conference opponents, including a loss to Vanderbilt in the SEC Tournament.

Perhaps most impressive of all is that 68.7% of games Calipari has coached in at Kentucky have produced 10-point leads at some point during the game for UK. The Wildcats have led by 10 points or more in a whopping 85.0% of Calipari's 386 career wins at Kentucky.

Hold Them to 55 Points, 40%

Defense has always been a recipe for success for the Wildcats under John Calipari. The special ingredient: 55 points. Kentucky is a perfect 88-0 under Calipari when holding the opponent to 55 points or fewer, including 5-0 this season after limiting Duquesne to 52 points, Bellarmine to 41, Vanderbilt on the road to 53 points, Tennessee at home to 54 points and Auburn to 54 points.

All-Time Winningest Schools

SCHOOL WINS

1. Kansas 2,384

2. Kentucky 2,374

3. North Carolina 2,343

4. Duke 2,272

5. UCLA 1,984

*through games on March 12

1,978

1,973

1,950

1,922

1,912

The Wildcats are 213-10 (95.5%) under Calipari when limiting the opponent to 63 points or less, including 11-1 this season. Kentucky also fares well when it keeps the competition to 40% or less from the floor. UK is 232-24 (90.6%) vs. opponents under Calipari when their field-goal percentage is 40% or less.

Cleaning the Glass

Kentucky was one of the top teams in the country on the boards a season ago. With the nation's best rebounder in Oscar Tshiebwe back again, UK is again one of the nation's best on the boards. Tshiebwe leads in the country in rebounds per game (13.1) in 2022-23. Entering the NCAA Tournament, UK was logging 38.97 boards per game which ranked as the 16th-best mark in the nation. UK was plus-8.8 in rebound margin to rank third nationally and tops in the SEC

- UK is averaging 13.59 offensive boards per outing, ranking fourth in the country
- Tshiebwe is first in the nation with 5.47 offensive rebounds per game and ranks seventh with 7.67 defensive boards per contest
- Over UK's last 14 regular-season SEC games (since South Carolina), UK is outrebounding opponents by a plus-10.8 margin

Ulis Returns to Kentucky

Tyler Ulis was one of the most accomplished players in UK program history from 2015-16. He was an All-American and Bob Cousy Award winner in 2016. He was also a part of a team

UK Leaders in Career Rebounds Player (Years played) Rebounds 1. Dan Issel (1968-70) 1,078 2. Frank Ramsey (1951-54) 1,038 3. Cliff Hagan (1951-54) 1,035 4. Johnny Cox (1957-59) 1,004 5. Cotton Nash (1962-64) 962 6. Kenny Walker (1983-86) 942 7. Chuck Hayes (2002-05) 910 8. Oscar Tshiebwe (2022-23) 909 9. Sam Bowie (1980-84) 843 10. Rick Robey (1975-78) 838 11. Bob Burrow (1955-56) 823

UK Leaders in Career	Assists
Player (Years played)	Assists
1. Dirk Minniefield (1980-83)	646
2. Anthony Epps (1994-97)	544
7. Cliff Hawkins (2001-04)	467
8. Ed Davender (1985-88)	436
9. Travis Ford (1991-94)	428
10. Tyler Ulis (2015-16)	381
11. Saul Smith (1998-2001)	364
12. Ashton Hagans (2019-20)	351
13. John Pelphrey (1988-92)	327
14. Sahvir Wheeler (2022-23)	324

Lineup Comparison												
Most Frequent Lineups	Total Minutes	Points For	Points Against	+/-	+/- Per 40 Min.							
Toppin, Wallace, Livingston, Reeves, Tshiebwe	173:07	320	281	+39	+9.01							
Toppin, Wallace, Reeves, Wheeler, Tshiebwe	123:03	235	216	+19	+6.18							
Toppin, Fredrick, Wallace, Reeves, Tshiebwe	97:29	240	142	+98	+40.21							
Toppin, Fredrick, Wallace, Livingston, Tshiebwe	72:35	106	135	-29	-15.98							
Toppin, Wallace, Livingston, Wheeler, Tshiebwe	53:42	83	86	-3	-2.23							
Toppin, Fredrick, Wallace, Wheeler, Tshiebwe	40:09	68	67	+1	+1.00							
Toppin, Fredrick, Livingston, Reeves, Tshiebwe	39:18	82	68	+14	+14.25							
Toppin, Fredrick, Wallace, Livingston, Ware	38:03	65	44	+21	+22.08							
Toppin, Livingston, Reeves, Wheeler, Tshiebwe	31:46	62	43	+19	+23.92							
Toppin, Fredrick, Reeves, Wheeler, Tshiebwe	28:44	55	48	+7	+9.74							

Efficiency Stats

##	Player	Min	AST%	EFG%	TS%	Usg%	DRB%	ORB%	TRB%
14	Brennan Canada	9	0.0	.500	.500	16.8	13.1	0.0	6.5
04	Daimion Collins	186	3.6	.425	.477	17.9	18.5	9.9	14.1
01	CJ Fredrick	574	11.8	.466	.505	15.2	2.9	1.2	2.0
21	Walker Horn	8	18.3	.000	.000	31.4	14.8	0.0	7.3
24	Chris Livingston	689	5.5	.488	.533	15.6	16.7	5.3	10.9
33	Ugonna Onyenso	112	3.4	.529	.539	18.4	25.4	18.5	21.9
12	Antonio Reeves	881	7.9	.528	.563	26.0	7.3	1.6	4.4
03	Adou Thiero	187	6.8	.397	.528	15.2	13.3	9.8	11.5
00	Jacob Toppin	973	13.5	.500	.530	21.3	18.6	7.2	12.8
34	Oscar Tshiebwe	1006	9.3	.563	.613	23.0	27.1	18.7	22.8
22	Cason Wallace	956	24.2	.516	.546	19.9	9.8	3.2	6.5
55	Lance Ware	260	11.1	.649	.595	12.0	15.5	9.3	12.3
25	Kareem Watkins	8	18.3	.000	.000	12.6	0.0	0.0	0.0
02	Sahvir Wheeler	601	33.9	.465	.476	17.4	8.5	1.0	4.7

that won its first 38 games and went to the Final Four in 2015. He has returned to the Wildcats for the spring semester to serve as a student assistant coach as he works towards completing his undergraduate degree.

- 2016 Consensus First-Team All-American
- 2016 Bob Cousy Award winner
- Was the SEC Player of the Year, Defensive Player of the Year and SEC Tournament MVP in 2016
- Set the UK single-season record with 246 assists in 2016
- Drafted 34th overall by the Suns in 2016
- Western Conference Rookie of the Month in April of 2017 when he averaged 20.7 points and 6.8 assists per game during the month. It was the most points and assists in a single month since Damian Lillard in March of 2013

Wildcats Ink Five for 2023

Kentucky men's basketball head coach John Calipari announced the signing of five standout student-athletes to the program's 2023 signing class on Nov. 14. Aaron Bradshaw, Robert Dillingham, Justin Edwards, Reed Sheppard and D.J. Wagner each inked national letters of intent with UK during the fall signing period.

Bradshaw, Edwards, Sheppard and Wagner were all tabbed to the 2023 McDonald's All American Game on Jan. 24. UK has now had 44 "burger boys" sign out of high school with John Calipari. Alltime UK has amassed 76 McDonald's All Americans.

In every season but two of the Calipari era, the Wildcats have signed a top-three recruiting class according to the Recruiting Services Consensus Index, which tallies major recruiting rankings and plugs them into a formula to calculate a consensus ranking. With the additions, Kentucky has signed 71 top-50 recruits, 56 top-25 players and 31 top-10 players (according to Rivals) in what will now be Calipari's 15 recruiting classes at Kentucky.

- Aaron Bradshaw (Roselle, N.J.): Forward | 7-0, 210 pounts | No. 4 overall by 247Sports, No. 4 by ESPN and No. 5 by Rivals | Averaged 8.9 points, 7.4 rebounds and 3.2 blocks per game as a junior while helping Camden to the NJSIAA Group 2 state championship | Played for NJ Scholars on the EYBL circuit last summer, averaging 12.7 points, 7.3 rebounds and 2.0 blocks | Tallied three double-doubles during Peach Jam in July | McDonald's All-American | Naismith High School Player of the Year semifinalist | Jordan Brand Classic selection | Third-team Naismith HS All-American
- Robert Dillingham (Hickory, N.C.): Guard | 6-2, 160 pounds | No. 7 overall by Rivals, No. 11 by ESPN and No. 9 by 247Sports | Averaged 21.2 points, 4.9 rebounds and 2.1 steals per game as a sophomore at Combine Academy, leading the team to a 29-3 record and a non-association state title | Joined Overtime Elite in November | Charlotte Observer High School Basketball Player of the Year in 2020-21 | 2021 FIBA Americas U16 Championship MVP, averaging 15.7 points and 6.2 assists in more than 20 minutes per game | Jordan Brand Classic selection
- Justin Edwards (Philadelphia): Guard | 6-8, 190 pounds | No. 1 by ESPN, No. 2 by 247Sports and No. 4 by Rivals | Led Imhotep Charter to the Class 5A state title as a junior last season, averaging 18.3 points and 8.3 rebounds per game | Helped Team Final advance to Peach Jam quarterfinals after shooting 39.5% from deep while averaging 15.3 points and 7.0 rebounds per game McDonald's All-American | Naismith High School Player of the Year finalist | Named to Team USA at the 2023 Nike Hoop Summit | Jordan Brand Classic selection | First-team Naismith HS All-American
- Reed Sheppard (London, Ky.): Guard | 6-3, 180 pounds | No. 22 overall by Rivals, No. 21 by ESPN and No. 30 by 247Sports | Led North Laurel to the state Sweet 16, averaging 25.2 points, 7.6 assists, 6.8 rebounds and 4.4 steals per game as a junior | 2022 Kentucky Gatorade Player of the Year | Both parents, Jeff and Stacey, played basketball at Kentucky | Jeff was a member of 1996 and 1998 national championship teams, earning Final Four MVP in 1998, while Stacey still sits as the Wildcats' No. 14 all-time scorer | McDonald's All-American
- D.J. Wagner (Camden, N.J.): Guard | 6-3, 175 pounds | No. 2 overall by ESPN and No. 3 by 2475ports and Rivals | Averaged 19.6 points, 4.3 rebounds, 3.3 assists and 3.1 steals per contest as a junior, helping Camden to the NJSIAA Group 2 state championship | Named 2021 and 2022 New Jersey Gatorade Player of the Year | Son of former Memphis and NBA guard Dajuan Wagner and grandson of former Louisville and professional guard Milt Wagner McDonald's All-American | Naismith High School Player of the Year finalist | Named to Team USA at the 2023 Nike Hoop Summit | Jordan Brand Classic selection | First-team Naismith HS All-American

Cats Give Back

As part of the University of Kentucky's commitment to the people of the Commonwealth and Big Blue Nation around the globe, the Wildcats continue to give back to those in need.

- Dating back to his time at Memphis, John Calipari has worked with local businesses to partner and help families (usually around 10-12 families) in need for the holidays. Families are identified by local leaders and are uplifted with gifts, gift cards, food for the holidays and even rent checks. UK players helped host a reception with a holiday meal and Christmas carols sung on Dec. 18 to continue Calipari's tradition
- Kentucky spent Thanksgiving serving lunch to people in need alongside the Salvation Army
- All ticket revenue from the Cats' annual Blue-White Game, more than \$160,000, went to Team Eastern Kentucky Flood Relief for those impacted by the devastating floods this summer. The team also participated in multiple community service activities in the area prior to the exhibition held in Pikeville, Kentucky
- Kentucky's men's and women's basketball team partnered with the Mamba and Mambacita Foundation to host a youth skills academy for underprivileged local boys and girls
- In partnership with Samaritan's Feet, coach John Calipari and several other Kentucky coaches handed out 10,000 pairs of shoes in eastern Kentucky in August. The Cats also spent a morning with the organization on their trip to the Bahamas, washing feet and delivering shoes to those in need
- In August, Kentucky's open practice in conjunction with a telethon hosted by Joe and Kelly Craft, LEX 18, the American Red Cross and Rupp Arena for Kentucky Flood Relief, raised more than \$2 million for flood relief
- Calipari and the Wildcats traveled to five cities throughout the state this summer in conjunction with Kroger to raise funds for Kentuckians affected by the tornadoes that ravaged the state in December of 2021

Big-Game Cal, Cats

Some notes about Cal's teams against the best of the best:

- Not only does Kentucky own a 69-48 record (58.9%) vs. Associated Press Top 25 teams under John Calipari, UK is 7-5 when both teams are ranked in the AP top five
- All-time, Calipari is 13-9 when both teams are ranked in the AP top five
- When both teams are ranked in the AP Top 25, Calipari's all-time record is 89-66, including a 58-38 mark at Kentucky
- \bullet When both are ranked in the top 10 he has a 27-22 record, including 16-15 at UK
- By defeating top-ranked Michigan State to start the 2019-20 season, UK knocked off the No. 1 team in consecutive seasons for the first time in school history. Kentucky downed Tennessee on Feb. 19, 2019
- With the win over MSU to begin 2019-20, the Wildcats have nine victories over the No. 1 team in 25 tries in program history
- Calipari improved to 6-4 vs. the No. 1 team in his career with the win vs. Michigan State, including 3-2 at Kentucky. According to ESPN, Calipari is the only coach with a winning (.600) percentage against No. 1 ranked teams with a minimum of 10 games faced against the No. 1

Taking Care of Business

Kentucky's 69-48 record vs. opponents ranked in the Associated Press Top 25 in John Calipari's tenure is impressive, but the Wildcats' ability to beat all-comers can't be overlooked. Under Calipari, UK is 317-64 vs. unranked competition, 83.2%.

Big Blue Wins on the Road

Kentucky's 63-56 win on the road at No. 5 Tennessee on Jan. 14 was not only much needed for this team, but historic as well.

- Was the first in program history over an Associated Press Top 5 team on the road, while a UK team was unranked
- Kentucky outrebounded the Volunteers by 20 and limited the Vols to just four offensive rebounds. Tennessee entered the matchup as the nation's best offensive rebounding team
- UK's 88.1% free-throw percentage (22-25) was the third-best in a true road game under Calipari with a minimum of 25 attempts
- Kentucky moved to 5-1 against Tennessee on the road when the Wildcats are unranked and the Volunteers are ranked
- The 56 points scored by UT marked the second-fewest ever allowed by an unranked Kentucky team against a top-five team in the AP poll (UK allowed 45 points to No. 2 Michigan State on Dec. 16, 2000)

Kentucky then earned a 69-53 win at Vanderbilt on Jan. 24 in its next game away from home.

• It was Kentucky's 78th game played at Memorial Gymnasium (69

Tshiebwe UK Double-Doubles

Game	Points	Rebounds
vs. Vanderbilt (3/10/23)	19	15
at Arkansas (3/4/23)	12	13
VANDERBILT (3/1/23)	21	20
AUBURN (2/25/23)	22	17
at Mississippi State (2/15/23)	18	11
at Georgia (2/11/23)	20	14
at Ole Miss (1/31/23)	14	11
at Vanderbilt (1/24/23)	15	13
GEORGIA (1/17/23)	37	24
at Tennessee (1/14/23)	15	13
SOUTH CAROLINA (1/10/23)	19	12
LSU (1/3/23)	19	16
LOUISVILLE (12/31/22)	24	14
at Missouri (12/28/22)	23	19
YALE (12/10/22)	28	12
vs. Michigan (12/4/22)	13	14
NORTH FLORIDA (11/23/22)	16	15
at Gonzaga (11/20/22)	20	15
vs. Michigan State (11/15/22)	22	18
vs. Saint Peter's (3/17/22)	30	16
vs. Tennessee (3/12/22)	13	11
vs. Vanderbilt (3/11/22)	12	14
at Florida (3/5/22)	27	14
OLE MISS (3/1/22)	18	15
at Arkansas (2/26/22)	30	18
LSU (2/23/22)	17	16
ALABAMA (2/19/22)	21	14
at Tennessee (2/15/22)	13	15
FLORIDA (2/12/22)	27	19
at South Carolina (2/8/22)	18	14
at Alabama (2/5/22)	10	15
VANDERBILT (2/2/22)	11	17
at Kansas (1/29/22)	17	14
MISSISSIPPI STATE (1/25/22)	21	22
at Auburn (1/22/22)	16	14
at Vanderbilt (1/11/22)	30	13
GEORGIA (1/8/22)	29	17
MISSOURI (12/29/21)	13	20
WKU (12/22/21)	14	28
vs. North Carolina (12/18/21)	16	12
SOUTHERN (12/7/21)	23	11
CENTRAL MICHIGAN (11/29/21)	20	16
NORTH FLORIDA (11/26/21)	12	16
ALBANY (11/22/21)	12	14
MOUNT ST. MARY'S (11/16/21)	24	16
ROBERT MORRIS (11/12/21)	14	20
vs. Duke (11/9/21)	17	20
		-



vs. Vanderbilt, 5 NCAA Tournament, 3 SEC Tournament, 1 SEC Playoff), tying Freedom Hall for the most games played by UK in a single arena all-time (excluding home arenas)

- Kentucky has now won 14 straight in the series
- UK limited the Commodores to just 53 points, 20 points below its season scoring average
- When Vanderbilt missed a free throw with 3:10 remaining, it marked the first time in two games that an opponent missed a foul shot after Texas A&M and VU had combined to make 25 in a row
- Kentucky made only one trip to the foul line, making 1 of 2 attempts, both of which are the lowest numbers of the Calipari era actually by significant margins, as the previous lows were three made on two occasions and six attempts on two occasions

Historic Opener

With a 95-63 win over Howard to open the 2022-23 campaign, a few Wildcats set records along the way.

- Cason Wallace recorded the second-most assists in a UK freshman debut, while becoming the first UK freshman in school history to have at least 15 points, eight rebounds, and nine assists in a collegiate debut
- Wallace was one of only two freshmen to accomplish the season-opening feat since the 2010-11 season, joining Lonzo Ball, who went for 19 points, 11 assists, eight rebounds and two steals in a 119-80 win over Pacific on Nov. 11, 2016
- Antonio Reeves sunk a game-high six 3-pointers, which is a record for any UK player in his debut with the Cats
- Lance Ware totaled four steals, the most in a Kentucky season-opener since Kevin Knox and Shai Gilgeous-Alexander each had four in a 73-63 win over Utah Valley Nov. 10, 2017

Road Warriors

Kentucky has once again played one of the toughest schedules in the country on the court, but it has also been perhaps the most grueling travel schedule in John Calipari's tenure. Kentucky played four nonconference games away from home in the first five weeks of the season totaling more than 14.138 miles traveled.

- Kentucky took on Michigan State in Indianapolis, traveling 376 miles round trip
- The Cats then played a road contest at Gonzaga. That trip consisted of a five-hour flight each direction and 4,328 total miles traveled
- UK played in the inaugural Hall of Fame Classic in London, England to end November. That round trip consisted of 8,016 miles
- Kentucky finished its nonconference travel with a date in Madison Square Garden for the CBS Sports Classic and a game vs. UCLA. The roundtrip mileage was 1,418 for that contest
- Things didn't get easier for the Cats, as UK opened its SEC slate on the road at Missouri, spanning 921 miles
- This particular group of Cats also spent time at Baha Mar Resort in The Bahamas this summer (1,976 miles) and played its Blue-White Game in Pikeville, Kentucky (287 miles) before the season ever began

#OscarWorthy: National Player of the Year Returns for Encore

Oscar Tshiebwe achieved something no player in Kentucky basketball history had ever done before. He was voted as the unanimous National Player of the Year in 2021-22, winning all six major honors: The Sporting News, The Associated Press, USBWA Oscar Robertson Award, NABC, Wooden Award and the Naismith Award. More on Tshiebwe's record-setting 2021-22 campaign:

- Unanimous First-Team All-America selection
- Southeastern Conference Player of the Year
- First-team All-SEC (coaches and media)
- SEC All-Defensive Team (coaches)
- UK single-season record 28 double-doubles
- Team-high 17.4 points and nation-leading 15.1 rebounds per game
- Five games with 20 or more rebounds
- Had 515 boards, the third-most in UK single-season history
- Became the first major-conference player since Bill Walton in 1973 to average at least 15 points and at least 15 rebounds
- Set a Rupp Arena record with 28 rebounds against Western Kentucky
- Became a 1,000-point collegiate scorer

Four Wildcats Participate in NBA All-Star Game

Four Kentucky men's basketball alumni in Bam Adebayo, De'Aaron Fox, Shai Gilgeous-Alexander and Julius Randle were named to the 2023 NBA All-Star Game on Feb. 19 in Salt Lake City. Adebayo and Randle made their second-career appearances, while Fox and Gilgeous-Alexander were selected for the first time.

Adebayo and Gilgeous-Alexander were a part Team Giannis which defeated Team Lebron with Randle and Fox by a 184-175 score. Gilgeous-Alexander had nine points and seven assists. Adebayo logged four points in the win. Randle scored 11, while Fox added a pair of assists.

- Among all active collegiate coaches, John Calipari has more total players (10) and more total All-Star selections (32) than any other coach
- Adebayo made his second-career appearance in the NBA All-Star Game in 2023. In one season with the Wildcats, Adebayo was the only player to start all 38 games for a squad that won the SEC Tournament and advanced to the Elite Eight. He was an All-SEC Second Team and All-SEC Freshman Team honoree. Adebayo averaged 13.0 points, 8.0 rebounds and 1.5 blocks per game before being selected 14th overall by the Heat in 2017
- Fox made his first All-Star Game appearance. Part of the Wildcats' march to the Elite Eight and a 2017 Southeastern Conference Tournament title, Fox was an All-SEC First Team selection and was the SEC Tournament MVP. He also is one of just three players in program

history to record a triple-double. Fox averaged 16.7 points and 4.6 assists per game for the Wildcats before being selected fifth overall by the Kings in 2017.

- Gilgeous-Alexander made his first-career appearance in the annual game featuring the league's best players. He averaged 14.4 points per game and 5.1 assists for the Wildcats during the 2017-18 season. Gilgeous-Alexander helped the Wildcats to an SEC Tournament crown and was MVP. Additionally, he was an All-SEC Second Team and All-SEC Freshman Team honoree. He was then drafted 11th overall by the Hornets before his draft rights were traded to the Clippers
- Randle made his second appearance in the NBA All-Star Game. One of just three players under Calipari to average a double-double, Randle was the leader of the UK squad that made its memorable NCAA Tournament run to the championship game in 2014. He averaged 15.0 points and 10.4 rebounds per game. He was a Final Four All-Tournament Team honoree, a Midwest Region All-Tournament Team selection, a third-team All-American, an All-SEC First Team pick and the SEC Freshman of the Year. Randle was drafted seventh overall by the Lakers following his one season in Kentucky in 2014

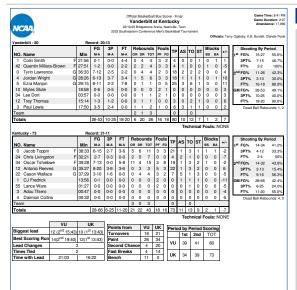
UK Leads with 27 on NBA Opening-Day Rosters

Kentucky men's basketball's ability to develop and prepare players for the next step continues to manifest itself as 27 former Wildcat student-athletes appeared on NBA opening-day rosters. Kentucky led the nation for the 11th consecutive season with the most alumni on opening-day rosters.

- The total of 27 players on NBA opening-day rosters (including two-way and inactive players) that played and finished their college basketball careers at Kentucky is more than any other college program in the country. Duke, with 24, is the only other school with more than 20 players in the NBA.
- Of the 17 NBA franchises featuring a Wildcat, eight have multiple Kentucky players. Detroit and Sacramento each have a trio of Wildcats on their roster while the Clippers, Lakers, Heat, Knicks, Hornets and Trail Blazers each have two.
- In 13 seasons under head coach John Calipari, 45 players have been selected in the NBA Draft, including 34 first-round selections and three No. 1 overall picks (Anthony Davis, Karl-Anthony Towns and John Wall)
- Calipari has a streak of 15 consecutive drafts with a first-round pick dating back to his time at Memphis
- Calipari is one of only two coaches in the history of the sport to have four players drafted No. 1 overall (Derrick Rose 2008, Wall 2010, Davis 2012, Towns 2015)
- Using figures compiled by basketball-reference.com and spotrac.com, Calipari-coached players have amassed more than \$3.5 billion in career NBA contracts
- In the 13 seasons Calipari has been the head coach at Kentucky, his players have totaled nearly \$3 billion in NBA contracts. In the 2022-23 season alone, former UK players are slated to make nearly \$330 million



LAST TIME OUT



Jacob Toppin after the loss ...

"Obviously, we wanted to win. But, yeah, you can look at the bright side and say we have more time for guys to get healthy, work on their bodies. We can watch film, understand what we gotta get better at so we can be ready for the tournament."

Vanderbilt 80, Kentucky 73

When asked earlier this season if he saw a correlation between his best games and his Kentucky team playing well, Jacob Toppin deflected the question and said it was a team game. However, the numbers tell a bit of a different story.

Seven times during the regular season, Toppin recorded a double-double in points and rebounds. And UK won all seven of those games.

On Friday night, in the quarterfinals of the Southeastern Conference Tournament, Toppin did it again. However, the Cats were not able to win on this occasion, falling to Vanderbilt 80-73 at Bridgestone Arena in Nashville.

Toppin had 21 points and 11 rebounds and he had plenty of support. Antonio Reeves had 22 points before fouling out and Oscar Tshiebwe had 19 points and 15

Vanderbilt's shooting, both from long-range and from the free throw line, was the difference in this game. The 'Dores made 10 of 25 from three-point land, and made 8 of 20 at the free throw line. Kentucky made 6 of 25 from deep and just 11 of 20 at the charity stripe.

Kentucky appeared ready to pull away in this game early. After trailing 4-2, the Cats went on a 12-0 run, capped by a pair of threes from Reeves, to lead 14-4. But, in what would be a half of runs by each team, Vandy responded by scoring eight straight. UK then scored five in a row before the 'Dores answered with an 8-2 stretch.

Later in the first, Kentucky scored six in a row to lead 34-27 with 3:04 to play in the half. But the Cats would fail to score for the rest of the half, while Vandy scored 12 straight to take a 39-34 advantage into the half.

That run continued into the second half, with Vanderbilt eventually taking an 11-point lead, 49-38. That was the end of a 22-4 run.

Later in the second half, Vandy would hold a 63-52 lead with 9:09 to play. With the game in the balance, the Cats answered with an 8-0 run to get within three, 63-60. Kentucky would never get back within three again.

Game Notes

- Kentucky is now 135-29 all-time in the SEC Tournament.
- UK won the rebounding 43-26, leading to a 20-4 advantage in second-chance points.
- UK is 21-6 this season when winning the rebounding.
- Kentucky led by as many as 10 points. UK is 328-14 (95.9%) under John Calipari when leading by at least 10 points at some time during the game.
- UK had two 20-point scorers for the seventh time this season. UK is 5-2 in those games.
- UK had two players with double-doubles. It is the fifth time this season, UK is 4-1 in those games.
- Antonio Reeves had 22 points, his ninth 20-point game of the season.
- Jacob Toppin had 21 points and 11 rebounds, his eighth double-double of the season. This was UK's first loss of the season when he had a double-double.
- He has scored double figures in 14 of the last 15 games.
- Oscar Tshiebwe collected 19 points and 15 rebounds.
- This is his 19th double-double of the season and 47th in 64 games at Kentucky.
- Cason Wallace returned from injury and played 37 minutes, totaling seven points, four rebounds and five assists.

Category (Individuals) Kentucky Opponents Points 37 (2x), last by Antonio Reeves at Arkansas (3/4/23) 30 by Kobe Brown at Missouri (12/28/22) 24 by Oscar Tshiebwe vs. GEORGIA (1/17/23) 14 by Julian Strawther at Gonzaga (11/20/22) Rebounds Assists 11 (2x), last by Cason Wallace at Mississippi State (2/15/23) 9 by A.J. Hoggard vs. Michigan State (11/15/22) Steals 8 by Cason Wallace vs. Michigan State (11/15/22) 6 by Mark Sears at Alabama (1/7/23) 4 (4x), last by Oscar Tshiebwe at Georgia (2/11/23) 5 by Makhel Mitchell vs. ARKANSAS (2/7/23) Blocks FG Made 13 by Oscar Tshiebwe vs. YALE (12/10/22) 10 (3x), last by Nick Smith Jr. at Arkansas (3/4/23) FG Attempts 21 by Antonio Reeves at Georgia (2/11/23) 23 by Nick Smith Jr. at Arkansas (3/4/23) 3-FG Made 6 (2x), last by Antonio Reeves at Ole Miss (1/31/23) 6 by Meechie Johnson vs. SOUTH CAROLINA (1/10/23) 3-FG Attempted 13 by Cason Wallace at Missouri (12/28/22) 13 by Adam Miller vs. LSU (1/3/23) FT Made 13 by Oscar Tshiebwe vs. GEORGIA (1/17/23) 10 (2x), last by Ricky Council IV at Arkansas (3/4/23) FT Attempted 18 by Oscar Tshiebwe vs. GEORGIA (1/17/23) 12 (2x), last by Ricky Council IV at Arkansas (3/4/23)

2022-23 Top Performances

Category (Team)	Kentucky	<u>Opponents</u>
Points	106, vs. SOUTH CAROLINA STATE (11/17/22)	89, at Missouri (12/28/22)
Rebounds	50, vs. NORTH FLORIDA (11/23/22)	45, vs. Michigan State (11/15/22)
Assists	25, vs. SOUTH CAROLINA STATE (11/17/22)	19 (2x), last vs. ARKANSAS (2/7/23)
Steals	12, vs. Michigan State (11/15/22)	11, vs. UCLA (12/17/22)
Blocks	11, vs. DUQUESNE (11/11/22)	7, vs. ARKANSAS (2/7/23)
FG Made	39, vs. SOUTH CAROLINA STATE (11/17/22)	32, vs. ARKANSAS (2/7/23)
FG Attempts	73, (2x) last at Alabama (1/7/23)	70, at Arkansas (3/4/23)
3-FG Made	13, vs. FLORIDA A&M (12/21/22)	11 (2x), last vs. South Carolina (1/10/23)
3-FG Attempted	32, TEXAS A&M (1/21/23)	28, vs. BELLARMINE (11/29/22)
FT Made	26, at Arkansas (3/4/23)	25, at Georgia (2/11/23)
FT Attempted	35, (2x) last VANDERBILT (3/1/23)	34, at Arkansas (3/4/23)



KENTUCKY BY THE NUMBERS

Date	Opponent	Result	Points	Rebounds	Assists	Steals	Blocks
N. 7	HOWARD	W, 95-63	Reeves - 22 [^]	Toppin - 11 [^]	Wallace - 9 [^]	Ware - 4 [^]	Onyenso - 4 [^]
N. 7	DUQUESNE ¹	w, 95-65 W, 77-52	Reeves - 18 [^]	Onyenso - 10 [^]	Wheeler - 11 [^]	Three players - 2	Ware - 4 [^]
N. 15	vs. Michigan State ²	L, 86-77 ^{20T}	Tshiebwe - 22	Tshiebwe - 18 [^]	Wheeler - 8	Wallace - 8 [^]	Tshiebwe - 4 [^]
N. 17	S. CAROLINA STATE ¹	W, 106-63	Fredrick - 17 [^]	Toppin - 9 [^]	Wheeler - 10 [^]	Fredrick - 4 [^]	Onyenso - 3 [^]
N. 20	at Gonzaga	L, 88-72	Tshiebwe - 20	Tshiebwe - 15 [^]	Wheeler - 4 [^]	Wallace - 4 [^]	n/a
N. 23	NORTH FLORIDA ¹	W, 96-56	Two players - 20 [^]	Tshiebwe - 15 [^]	Wallace - 6 [^]	Tshiebwe - 3 [^]	Onyenso - 3 [^]
N. 29	BELLARMINE	W, 60-41	Reeves - 18 [^]	Tshiebwe - 12 [^]	Wheeler - 6 [^]	Two players - 2 [^]	Tshiebwe - 3 [^]
D. 4	vs. Michigan ³	W, 73-69	Two players - 14	Tshiebwe - 14 [^]	Wheeler - 7 [^]	Three players - 1	Onyenso - 2
D. 10	YALE	W, 69-59	Tshiebwe - 28 [^]	Tshiebwe - 12 [^]	Toppin - 4 [^]	Two players - 2 [^]	Tshiebwe - 2 [^]
D. 17	vs. UCLA⁴	L, 63-53	Livingston - 14	Tshiebwe - 16 [^]	Wheeler - 6 [^]	Two players - 2	Tshiebwe - 3 [^]
D. 21	FLORIDA A&M ⁵	W, 88-68	Wallace - 27 [^]	Tshiebwe - 8 [^]	Wallace - 9 [^]	Wallace - 4 [^]	Toppin - 1 [^]
D. 28	at Missouri*	L, 89-75	Tshiebwe - 23	Tshiebwe - 19 [^]	Wheeler - 8 [^]	Two players - 2 [^]	Wallace - 1
D. 31	LOUISVILLE	W, 86-63	Two players - 24 [^]	Tshiebwe - 14 [^]	Wheeler - 9 [^]	Three players - 2	Reeves - 1 [^]
J. 3	LSU*	W, 74-71	Toppin - 21	Tshiebwe - 16 [^]	Wheeler - 9 [^]	Two players - 1 [^]	Three players - 1
J. 7	at Alabama*	L, 78-52	Reeves - 20 [^]	Two players - 6	Two players - 3	Four players - 1	Toppin - 2 [^]
J. 10	SOUTH CAROLINA*	L, 71-68	Tshiebwe - 19	Tshiebwe - 12 [^]	Wheeler - 3	Tshiebwe - 3 [^]	Collins - 3 [^]
J. 14	at Tennessee*	W, 63-56	Reeves - 18	Tshiebwe - 13 [^]	Wallace - 6	Two players - 2	Livingston - 1 [^]
J. 17	GEORGIA*	W, 85-71	Tshiebwe - 37 [^]	Tshiebwe - 24 [^]	Toppin - 4 [^]	Tshiebwe - 3 [^]	Toppin - 2 [^]
J. 21	TEXAS A&M*	W, 76-67	Reeves - 23 [^]	Tshiebwe - 17 [^]	Wallace - 4	Two players - 2	Wallace - 2 [^]
J. 24	at Vanderbilt*	W, 69-53	Reeves - 16 [^]	Tshiebwe - 13 [^]	Two players - 5 [^]	Four players - 1	Toppin - 2 [^]
J. 28	KANSAS ⁶	L, 77-68	Tshiebwe - 18	Tshiebwe - 9	Wallace - 5	Wallace - 5 [^]	Three players - 1
J. 31	at Ole Miss*	Ŵ, 75-66	Reeves - 27 [^]	Tshiebwe - 11 [^]	Wheeler - 9 [^]	Tshiebwe - 3 [^]	Thiero - 1 [^]
F. 4	FLORIDA*	W, 72-67	Wallace - 20	Tshiebwe - 15 [^]	Two players - 3	Wheeler - 2 [^]	Wallace - 3 [^]
F. 7	ARKANSAS*	L, 88-73	Wallace - 24 [^]	Toppin - 8	Wallace - 5	Two players - 3	Wallace - 2 [^]
F. 11	at Georgia*	L, 75-68	Two players - 20	Tshiebwe - 14 [^]	Wallace - 6 [^]	Thiero - 1	Tshiebwe - 4 [^]
F. 15	at Mississippi State*	W, 71-68	Tshiebwe - 18	Tshiebwe - 11 [^]	Wallace - 11 [^]	Three players - 2	Two players - 1
F. 18	TENNESSEE*	W, 66-54	Two players - 16	Livingston - 10 [^]	Wallace - 6 [^]	Tshiebwe - 3 [^]	Two players - 1
F. 22	at Florida*	W, 82-74	Tshiebwe - 25^	Livingston - 15 [^]	Wallace - 6 [^]	Wallace - 2	Four players - 1
F. 25	AUBURN*	W, 86-54	Tshiebwe - 22^	Tshiebwe - 17^	Wallace - 9^	Wallace - 4 [^]	Tshiebwe - 1^
M. 1	VANDERBILT*	L, 68-66	Tshiebwe - 21	Tshiebwe - 20^	Two players - 2	Livingston - 2 [^]	Tshiebwe - 3^
M. 4	at Arkansas*	W, 88-79	Reeves - 37 [^]	Tshiebwe - 13^	Fredrick - 4	Five players - 1	Four players - 1
M. 10	vs. Vanderbilt ⁷	L, 80-73	Reeves - 22	Tshiebwe - 15^	Wallace - 5^	Wallace - 3 [^]	Two players - 1
M. 17	vs. Providence ⁸						
*SEC game, / 1 - Tribute Cl 2 - Champior 3 - Basketbal 4 - CBS Sport 5 - Unity Seri 6 - SEC/Big 1 7 - SEC Tourn	nes in BOLD CAPS Pgame high assic (Rupp Arena Lexingtor Is Classic (Gainbridge Fieldhor I Hall of Fame Showcase (02 A s Classic (Madison Square Ga es (Rupp Arena Lexington, B 2 Challenge (Rupp Arena Le lament (Bridgestone Arena I rnament (Greensboro Coliseum	use Indianapoli Arena London) rden New York Ky.) xington, Ky.) Nashville, Tenn.)	Wallace - 5 Toppin - 4 Fredrick - 1 Livingston - 1	Times Led Tshiebwe - 26 Toppin - 4 Livingston - 2 Onyenso - 1	Wheeler - 15 Wallace - 14 Toppin - 3 Fredrick - 2 Tshiebwe - 2	Wallace - 18 Tshiebwe - 15 Wheeler - 7 Toppin - 5 Fredrick - 4 Thiero - 4 Livingston - 3 Collins - 1 Ware - 1	Times Led Tshiebwe - 11 Wallace - 7 Livingston - 6 Toppin - 6 Onyenso - 4 Collins - 3 Thiero - 3 Reeves - 2 Ware - 2

	Comparing the Calipari Era												
A look at t	ne statistic	s throughout t	he John Calip	ari era thro	ough 32 gan	nes	_						
Year	FG%	Opp. FG%	3-Pt. FG%	FT%	RPG	Assists	TOs.	Blocks	Steals	Points	PPG	Record	
2022-23	.459	.429	.354	.703	39.0	490	373	120	198	2,402	75.1	21-11	
2021-22	.489	.410	.358	.730	40.2	524	372	133	220	2,560	80.0	26-6	
2020-21	.417	.413	.335	.729	38.0	314	349	148	157	1,761	70.4	9-16^	
2019-20	.461	.394	.343	.797	36.6	415	387	153	162	2,307	74.4	25-6~	
2018-19	.477	.401	.362	.741	38.6	440	406	165	194	2454	76.7	27-5	
2017-18	.465	.408	.347	.692	39.2	427	423	155	181	2446	76.4	22-10	
2016-17	.476	.423	.351	.696	40.6	508	381	174	193	2761	86.3	27-5	
2015-16	.478	.397	.367	.676	39.1	467	358	181	176	2534	79.2	24-8	
2014-15	.465	.352	.340	.714	38.3	467	338	221	215	2378	74.3	32-0	
2013-14	.452	.402	.319	.682	41.5	370	393	202	156	2451	76.6	23-9	
2012-13	.474	.391	.349	.640	38.2	434	416	214	184	2339	73.1	21-11	
2011-12	.488	.362	.383	.722	39.2	424	372	287	204	2469	77.2	31-1	
2010-11	.462	.391	.396	.713	38.3	408	346	201	175	2452	76.6	24-8	
2009-10	.478	.382	.343	.686	41.4	470	467	235	228	2545	79.5	30-2	
^season conclud	led at 25 games	; ~ season concluded	at 31 games	·	·								

MISCELLANEOUS STATS

		Game L	.eaders				Games With								
No.	Name	Points	Rebounds	Blocks	Assists	Steals	10+ Pts	20+ Pts	10+ Rebs	3+ Assts	3+ Blks	3+ Stls	3+ 3s	Double-Double	
0	Jacob Toppin*	4 (4)	4 (6)	6 (15)	3 (6)	5 (8)	22 (38)	5 (5)	8 (8)	10 (15)	0 (2)	0 (1)	0 (1)	8 (8)	
1	CJ Fredrick*	1 (5)	0 (0)	0 (3)	2 (7)	4 (11)	10 (29)	1 (6)	0 (0)	6 (27)	0 (0)	1 (1)	6 (18)	0 (0)	
2	Sahvir Wheeler	0 (10)	0 (2)	0 (2)	15 (88)	7 (29)	9 (58)	0 (6)	0 (1)	18 (95)	0 (0)	0 (12)	1 (3)	1 (11)	
3	Adou Thiero	0 (0)	0 (0)	3 (3)	0 (0)	4 (4)	0 (0)	0 (0)	0 (0)	0 (0)	0 (0)	0 (0)	0 (0)	0 (0)	
4	Daimion Collins	0 (0)	0 (1)	3 (10)	0 (0)	1(1)	0 (3)	0 (0)	0 (0)	0 (1)	1(4)	0 (0)	0 (0)	0 (0)	
12	Antonio Reeves*	12 (46)	0 (6)	2 (7)	0 (8)	0 (22)	25 (85)	8 (29)	0 (1)	4 (18)	0 (1)	0 (5)	14 (35)	0 (1)	
13	Grant Darbyshire	0 (0)	0 (0)	0 (0)	0 (0)	0 (0)	0 (0)	0 (0)	0 (0)	0 (0)	0 (0)	0 (0)	0 (0)	0 (0)	
14	Brennan Canada	0 (0)	0 (0)	0 (1)	0 (0)	0 (0)	0 (0)	0 (0)	0 (0)	0 (0)	0 (0)	0 (0)	0 (0)	0 (0)	
21	Walker Horn	0 (0)	0 (0)	0 (0)	0 (0)	0 (0)	0 (0)	0 (0)	0 (0)	0 (0)	0 (0)	0 (0)	0 (0)	0 (0)	
22	Cason Wallace	5 (5)	0 (0)	6 (6)	14 (14)	18 (18)	17 (17)	3 (3)	0 (0)	20 (20)	1 (1)	7 (7)	3 (3)	0 (0)	
24	Chris Livingston	1 (1)	2 (2)	6 (6)	0 (0)	3 (3)	6 (6)	0 (0)	2 (2)	1 (1)	0 (0)	0 (0)	0 (0)	2 (2)	
25	Kareem Watkins	0 (0)	0 (0)	0 (0)	0 (0)	0 (0)	0 (0)	0 (0)	0 (0)	0 (0)	0 (0)	0 (0)	0 (0)	0 (0)	
33	Ugonna Onyenso	0 (0)	1 (1)	4 (4)	0 (0)	0 (0)	0 (0)	0 (0)	1 (1)	0 (0)	4 (4)	0 (0)	0 (0)	0 (0)	
34	Oscar Tshiebwe*	14 (40)	26 (79)	11 (43)	2 (3)	15 (52)	23 (77)	11 (25)	23 (70)	5 (9)	5 (17)	6 (19)	0 (0)	19 (59)	
55	Lance Ware	0 (0)	0 (2)	2 (8)	0 (0)	1 (3)	1 (1)	0 (0)	0 (2)	2 (3)	1 (2)	1 (1)	0 (0)	0 (0)	

Career total in (parentheses); *includes pre-UK career

	Starting Lineups						
Guard Wallace Wheeler Wallace Wheeler Wheeler Wheeler Wheeler Wheeler Wheeler Wheeler Wheeler Wheeler	Guard Fredrick Reeves Wallace Fredrick Wallace Wallace Wallace Wallace Wallace Fredrick Fredrick Reeves	G/F Livingston Livingston Reeves Livingston Livingston Livingston Livingston Fredrick Fredrick Livingston Livingston Canada Livingston	Forward Toppin	Forward Tshiebwe Tshiebwe Ware Tshiebwe Ware Tshiebwe Ware Tshiebwe Tshiebwe Tshiebwe Tshiebwe Tshiebwe Tshiebwe Tshiebwe	Games 7 6 5 3 2 1 1 1 1	W-L 5-2 4-2 4-1 2-1 1-1 1-0 0-1 1-0 0-1 1-0	
Starter Cason Walla Jacob Toppi Oscar Tshiel	n	Games Start 30 29 28	ed	Wins 20 20 19	Losses 10 9 9		

			_	
Starter	Games Started	Wins	Losses	
Cason Wallace	30	20	10	
Jacob Toppin	29	20	9	
Oscar Tshiebwe	28	19	9	
Chris Livingston	24	17	7	
CJ Fredrick	15	10	5	
Sahvir Wheeler	14	9	5	
Antonio Reeves	12	9	3	
Lance Ware	6	4	2	
Brennan Canada	1	0	1	
Daimion Collins	1	0	1	

Overall	Lost 1
Unranked AP teams anywhere	Lost 1
Ranked AP teams anywhere	Won 1
Home	Lost 1
Home AP ranked teams	Won 1
Home AP unranked teams	Lost 1
Home SEC	Lost 1
Home nonconference	Lost 1
Home AP ranked SEC	Won 3
Home AP unranked SEC	Lost 1
Home AP ranked nonconference	Lost 1
Home AP unranked nonconference	Won 17
Road	Won 3
Road AP ranked teams	Won 1
Road AP unranked teams	Won 3
Road SEC	Won 3
Road nonconference	Lost 1
Road AP ranked SEC	Won 1
Road AP unranked SEC	Won 3
Road AP ranked nonconference	Lost 1
Road AP unranked nonconference	Lost 2
Neutral	Lost 2
Neutral AP ranked teams	Lost 6
Neutral AP unranked teams	Lost 1
Neutral SEC Tournament	Lost 2
Neutral nonconference	Lost 1
Neutral AP ranked SEC Tournament	Lost 3
Neutral AP unranked SEC Tournament	Lost 1
Neutral AP ranked nonconference	Lost 5
Neutral AP unranked nonconference	Won 1

Cason Wallace	30			
Oscar Tshiebwe	28			
Jacob Toppin	19			
Chris Livingston	2			
Antonio Reeves	2			
Active Consecutive Made Kentucky Free Throws				
CJ Fredrick	10			
Cason Wallace	7			
Ugonna Onyenso	3			
Antonio Reeves	3			
Daimion Collins	2			
Adou Thiero	1			
Occar Tchiohwo	1			

Active Consecutive Games with a 3-Pointer at Kentucky				
Antonio Reeves	9			
Jacob Toppin	2			
Cason Wallace	1			

scel		

Charges Drawn
Jacob Toppin - 10
CJ Fredrick - 2
Oscar Tshiebwe - 2
Adou Thiero - 2
Cason Wallace - 1
Sahvir Wheeler - 1

First Sub Antonio Reeves - 15 Daimion Collins - 7 CJ Fredrick - 7 Adou Thiero - 5 Lance Ware - 5 Chris Livingston - 4 Sahvir Wheeler - 3 Jacob Toppin - 2 Ugonna Onyenso - 1 Oscar Tshiebwe - 1

5-Second Violations Forced by Kentucky - 2 Forced by Opponent - 1

10-Second Violations Forced by Kentucky - 1 Forced by Opponent - 0

Shot-Clock Violations Forced by Kentucky - 23 Forced by Opponent - 27

Tipoffs (including OT) Won by Kentucky - 21 Won by Opponent - 13

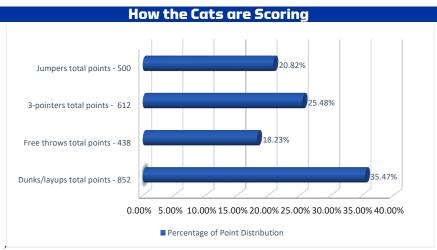
3-Point Plays
Oscar Tshiebwe - 10
Antonio Reeves - 7
Cason Wallace - 7
CJ Fredrick - 3 Jacob Toppin - 3 Daimion Collins - 1 Chris Livingston Adou Thiero - 1 Lance Ware - 1

KENTUCKY RECORD	ALL	SEC
Leading at halftime:	16-0	8-0
Tied at the half:	2-0	1-0
Trailing at halftime:	3-11	3-6
Shoot 50% or better:	10-1	5-1
Shoot less than 50%:	11-10	7-5
Shoot higher % than opp.:	17-1	8-1
Shoot lower % than opp.:	4-10	4-5
Opp. shoot worse than 40%:	10-0	4-0
Opp. shoot 40% or higher:	11-11	8-6
Score less than 60 points:	0-2	0-1
Score 60-69 points:	5-4	3-3
Score 70-79 points:	7-5	5-2
Score 80-89 points:	6-0	4-0
Score 90-99 points:	2-0	0-0
Score 100+ points:	1-0	0-0
Opp. score less than 60 pts.:	8-0	4-0
Opp. score 60-69 pts.:	9-2	4-1
Opp. score 70-79 pts.:	4-4	4-3
Opp. score 80-89 points:	0-5	0-2
Opp. score 90-99 points:	0-0	0-0
Opp. score 100+ points:	0-0	0-0
Outrebounded opponent:	21-6	12-5
Outrebounded by opponent:	0-5	0-1
Equal number of rebounds:	0-0	0-0
Fewer turnovers than opp.:	9-3	4-1
Same turnovers as opp.:	1-0	1-0
More turnovers than opp.:	11-8	7-5
Make 8 or more 3-pointers:	8-1	2-1
Make 7 or fewer 3-pointers:	13-10	10-5

Games decided by 5 or fewer:

Overtime games:

Kentu	cky's R	ecord When		
ALL	SEC	KENTUCKY RECORD	ALL	SEC
16-0	8-0	On CBS:	4-1	3-0
2-0	1-0	On ABC:	1-0	0-0
3-11	3-6	On ESPN/ESPN2/ESPNU:	7-7	7-4
10-1	5-1	On SEC Network:	7-3	2-2
11-10	7-5	On ESPN+/SEC Network+:	2-0	0-0
17-1	8-1	vs. SEC at home:	6-3	6-3
4-10	4-5	vs. SEC on road:	6-3	6-3
10-0	4-0	Games vs. AP ranked opp.:	2-3	2-0
11-11	8-6	Games following a loss:	8-2	4-2
0-2	0-1	Games following a win:	12-9	8-4
5-4	3-3	More points in the paint:	15-3	7-1
7-5	5-2	Fewer or same points in the paint:	6-8	5-5
6-0	4-0	More bench points than opp.:	11-7	5-3
2-0	0-0	Fewer or same bench pts.:	10-4	7-3
1-0	0-0	More second-chance points:	19-9	11-6
8-0	4-0	Fewer or same second-chance pts.:	2-2	1-0
9-2	4-1	More points off TOs:	11-3	4-1
4-4	4-3	Fewer or same points off TOs:	10-8	8-5
0-5	0-2	On Monday:	1-0	0-0
0-0	0-0	On Tuesday:	5-3	4-2
0-0	0-0	On Wednesday	4-2	2-2
21-6	12-5	On Thursday:	1-0	0-0
0-5	0-1	On Friday:	1-1	0-0
0-0	0-0	On Saturday:	8-4	6-2
9-3	4-1	On Sunday:	1-1	0-0
1-0	1-0	In November	5-2	0-0
11-8	7-5	In December	4-2	0-1
8-1	2-1	In January	6-3	6-2
13-10	10-5	In February	5-2	5-2
4-2	3-2	In March	1-2	1-1
0-1	0-0	In April	0-0	0-0



Dunk Tracker				
Player	Dunks in 2022-23	Dunks in Career		
Oscar Tshiebwe	37	118		
Jacob Toppin	26	80		
Daimion Collins	9	31		
Lance Ware	13	26		
Antonio Reeves	3	18		
Cason Wallace	10	10		
Chris Livingston	9	9		
Ugonna Onyenso	4	4		
Adou Thiero	2	2		

Fast Fa	cts
Shooting Percentage	.459
Avg. Assists Per Game	15.3
Points Off Turnovers	13.5
Second-Chance Points	14.3
Points in the Paint	31.7
Fast Break Points	10.8
Bench Points	18.2
Points Per Possession	1.118
Avg. Time of Possession	17.6

First	Points of	f the Go	ıme	
Player	Dunk/Layup	Jumper	3PT	FT
CJ Fredrick	,,		3	1
Antonio Reeves	1	1	1	
Chris Livingston		1	2	1
Jacob Toppin	3	3		2
Oscar Tshiebwe	4	3		1
Cason Wallace	1	3	1	



THE LAST TIME UK ...

INDIVIDUALS

SCORING

Scored 25 points: Antonio Reeves (37) at Arkansas, 3/4/23 Scored 30 points: Antonio Reeves (37) at Arkansas, 3/4/23 Scored 35 Points: Antonio Reeves (37) at Arkansas, 3/4/23 Scored 40 points: Malik Monk (47) vs. North Carolina, 12/17/16

Scored 45 points: Malik Monk (47) vs. North Carolina, 12/17/16

Scored 50 points: Jodie Meeks (54) at Tennessee, 1/13/09 Scored 55 points: Never

Two players had 20 points: Antonio Reeves (22) and Jacob Toppin (21) vs. Vanderbilt. 3/10/23

Three players had 20 points: DeMarcus Cousins (27), John Wall (21), Patrick Patterson (20) vs. SAM HOUSTON STATE, 11/19/09

Two players had 30 points: Patrick Patterson (33) and Jodie Meeks (32) vs. TENNESSEE STATE, 12/22/08

Scored 20 points in two straight games: Antonio Reeves (2), Jacob Toppin (2) 3/4/23 - 3/10/23

Scored 20 points in three straight games: Oscar Tshiebwe (3), 2/22/23 - 3/1/23
Scored 20 points in four straight games: PJ Washington (4),

2/5/19 - 2/16/19
Scored 20 points in five straight games: lamal Murray (12)

Scored 20 points in five straight games: Jamal Murray (12), 2/2/16 - 3/12/16

Scored 20 points in six straight games: Jamal Murray (12), 2/2/16 - 3/12/16

Scored 20 points in seven straight games: Jamal Murray (12), 2/2/16 - 3/12/16

Scored 20 points in eight straight games: Jamal Murray (12), 2/2/16 - 3/12/16

Scored 20 points in nine straight games: Jamal Murray (12), 2/2/16 - 3/12/16

Scored 20 points in 10 straight games: Jamal Murray (12), 2/2/16 - 3/12/16

2/2/16 - 3/12/16 Scored 20 points in 11 straight games: Jamal Murray (12), 2/2/16 - 3/12/16

2/2/16 - 3/12/16 Scored 20 points in 12 straight games: Jamal Murray (12), 2/2/16 - 3/12/16

Scored 20 points in 15 straight games: Dan Issel (18), 12/1/69

- 2/7/70 Scored 25 points in two straight games: Oscar Tshiebwe (2),

1/8/22 - 1/11/22

Scored 25 points in three straight games: Tayshaun Prince (3), 3/11/01-3/17/01

Scored 30 points in two straight games: Jodie Meeks vs.
Appalachian State (46), 12/20/08; vs. TENNESSEE STATE
(32), 12/22/08

Scored 30 points in three straight games: Dan Issel (6) 2/14/70 - 3/2/70

Scored in double figures in 10 straight games: Jacob Toppin (12), 1/17/23-2/25/23

Scored in double figures in 15 straight games: Oscar Tshiebwe (17), 1/19/22-11/15/22

Scored in double figures in 20 straight games: Immanuel Quickley (20), 12/28/19-3/7/20

Scored in double figures in 25 straight games: Malik Monk (30), 11/11/16-2/28/17

Scored in double figures in 30 straight games: Malik Monk (30), 11/11/16-2/28/17

Scored in double figures in 33 straight games: Jamal Murray (34), 11/17/15 - 3/19/16
Scored in double figures in 34 straight games: Jamal Murray

(34), 11/17/15 - 3/19/16

Scored in double figures in 35 straight games: Kenny Walker (36), 11/14/85 - 3/22/86

Five players scored in double figures: Antonio Reeves (16), Oscar Tshiebwe (15), Jacob Toppin (12), CJ Fredrick (10), Cason Wallace (10) at Vanderbilt, 1/24/23

Six players scored in double figures: Kellan Grady (19), Daimion Collins (14), Oscar Tshiebwe (14), Keion Brooks Jr. (13), Davion Mintz (13), TyTy Washington Jr. (10) vs. ROBERT MORRIS, 11/12/21

Seven players scored in double figures: Randolph Morris (17), Kelenna Azubuike (15), Patrick Sparks (14), Chuck Hayes (12), Rajon Rondo (11), Ravi Moss (10) and Ramel Bradley (10) vs. MISSISSIPPI STATE 2/19/05

Four players with 15 or more points: Antonio Reeves (22), CJ Fredrick (20), Jacob Toppin (15) and Cason Wallace (15) vs. HOWARD, 11/7/22

DOUBLE-DOUBLES

Double-double: Oscar Tshiebwe (19 points, 15 rebounds), Jacob Toppin (21 points, 11 rebounds) vs. Vanderbilt, 3/10/23

Triple-double: Isaiah Briscoe (19 points, 11 rebounds, 10 assists) at Ole Miss, 12/29/16

20-10 (rebs) game: Jacob Toppin (21 points, 11 rebounds) vs. Vanderbilt, 3/10/23

20-10 (assts) game: De'Aaron Fox (24 points, 10 assists) vs.

North Carolina, 12/17/16

20-15 game: Oscar Tshiebwe (21 points, 20 rebounds), vs. VANDERBILT, 3/1/23

20-20 game: Oscar Tshiebwe (21 points, 20 rebounds), vs. VANDERBILT, 3/1/23

30-10 game: Oscar Tshiebwe (37 points, 24 rebounds) vs. GEORGIA, 1/17/23

30-15 game: Oscar Tshiebwe (37 points, 24 rebounds) vs. GEORGIA, 1/17/23
30-20 game: Oscar Tshiebwe (37 points, 24 rebounds) vs.

GEÖRGIA, 1/17/23 40-30 game: Bill Spivey (40 points, 34 rebounds) vs. XAVIER,

Back-to-back 20-10 games: Oscar Tshiebwe (22 p, 17 r) vs. AUBURN, 2/25/23; (21 p, 20 r) vs. VANDERBILT, 1/3/23 Three straight 20-10 games: Julius Randle (23 p, 16 r) vs. UNC

Three straight 20-10 games: Julius Randle (23 p, 16 r) vs. UNC ASHEVILLE, 11/8/13; (22 p, 14 r) vs. NORTHERN KENTUCKY, 11/10/13; (27 p, 13 r) vs. Michigan State, 11/12/13

Double-double in points and rebs.: Oscar Tshiebwe (19 points, 15 rebounds), Jacob Toppin (21 points, 11 rebounds) vs. Vanderbilt, 3/10/23

Double-double in points and assists: Sahvir Wheeler (11 points, 11 assists) vs. DUQUESNE, 11/11/22

Double-double in points and blocks: Never

Double-double in points and steals: Never **Double-double in two consecutive games:** Oscar Tshiebwe (4) 2/25/23-3/10/23

Double-double in three consecutive games: Oscar Tshiebwe (4) 2/25/23-3/10/23

Double-double in four consecutive games: Oscar Tshiebwe (4) 2/25/23-3/10/23

Double-double in five consecutive games: Oscar Tshiebwe (17) 1/19/22-11/15/22

Double-double in 10 consecutive games: Oscar Tshiebwe (17) 1/19/22-11/15/22

Double-double in 15 consecutive games: Oscar Tshiebwe (17) 1/19/22-11/15/22

Two players record double-doubles: Oscar Tshiebwe (19 points, 15 rebounds), Jacob Toppin (21 points, 11 rebounds) vs. Vanderbilt, 3/10/23

Three players record double-doubles: PJ Washington (20

Three players record double-doubles: PJ Washington (20 points, 13 rebounds), Reid Travis (18 points, 12 rebounds), Keldon Johnson (15 points, 10 rebounds) vs. KANSAS, 1/26/19

Four players record double-doubles: Jack Givens (30 pts, 13 rebs), Kyle Macy (16 pts, 10 assts), Mike Phillips (22 pts, 18 rebs), Rick Robey (23 pts, 13 rebs) vs. SMU 11/26/77

Five players record double-doubles: Never

FIELD GOALS

Made 12 FG in a game: Antonio Reeves (12) at Arkansas, 3/4/23

Made 15 FG in a game: Malik Monk (18) vs. North Carolina, 12/17/16

Made 16 FG in a game: Malik Monk (18) vs. North Carolina, 12/17/16

Made 17 FG in a game: Malik Monk (18) vs. North Carolina,

12/17/16

Made 18 FG in a game: Malik Monk (18) vs. North Carolina,

12/17/16

Made 19 FG in a game: Dan Issel (19) at Alabama. 2/23/70

Made 19 FG in a game: Dan Issel (19) at Alabama, 2/23/70
Made 20 FG in a game: Dan Issel (23) at Ole Miss, 2/7/70
Made 21 FG in a game: Dan Issel (23) at Ole Miss, 2/7/70

Made 22 FG in a game: Dan Issel (23) at Ole Miss, 2/7/70 Made 23 FG in a game: Dan Issel (23) at Ole Miss, 2/7/70

Made 24 FG in a game: Never Attempted 17 FG in a game: Antonio Reeves (20) vs. Vander-

bilt, 3/10/23

Attempted 18 FG in a game: Antonio Reeves (20) vs. Vander-

bilt, 3/10/23

Attempted 19 FG in a game: Antonio Reeves (20) vs. Vanderbilt. 3/10/23

Attempted 20 FG in a game: Antonio Reeves (20) vs. Vanderbilt. 3/10/23

Attempted 25 FG in a game: Malik Monk (28) vs. North Carolina, 12/17/16

3-POINTERS

Made 5 3-pointers in a game: Antonio Reeves (6) at Ole Miss, 1/31/23

Made 6 3-pointers in a game: Antonio Reeves (6) at Ole Miss, 1/31/23

Made 7 3-pointers in a game: Kellan Grady (7) vs. ALABAMA, 2/19/22

Made 8 3-pointers in a game: Immanuel Quickley (8) at Texas A&M, 2/25/20

Made 9 3-pointers in a game: Jodie Meeks (10) at Tennessee, 1/13/09

Made 10 3-pointers in a game: Jodie Meeks (10) at Tennessee, 1/13/09

Made 11 3-pointers in a game: Never

Two players made at least 5 3-pointers in a game: Davion Mintz (6), Brandon Boston Jr. (6) vs. SOUTH CAROLINA,

3/6/21

Two players made at least 6 3-pointers in a game: Davion Mintz (6), Brandon Boston Jr. (6) vs. SOUTH CAROLINA, 3/6/21

Two players made at least 7 3-pointers in a game: Never Attempted 10 3-pointers in a game: Antonio Reeves (11) and CJ Fredrick (10) vs. TEXAS A&M, 1/21/23

Attempted 15 3-pointers in a game: Jodie Meeks (15) at Tennessee, 1/13/09

Attempted 16 3-pointers in a game: Derrick Miller (16) vs. LSU 2/15/90
Attempted 17 3-pointers in a game: Derrick Miller (19) at

Kansas 12/9/89 Attempted 18 3-pointers in a game: Derrick Miller (19) at

Kansas 12/9/89

Attempted 19 3-pointers in a game: Derrick Miller (19) at

Kansas 12/9/89

Attempted 20 3-pointers in a game: Never

Made a 3-pointer in 10 straight games: Antonio Reeves (11), 11/7/22-12/21/22

Made a 3-pointer in 15 straight games: Kellan Grady (21), 11/29/21-2/19/22

Made a 3-pointer in 20 straight games: Kellan Grady (21), 11/29/21-2/19/22

Made a 3-pointer in 30 straight games: Jamal Murray (36), 11/13/15-3/19/16

11/13/15-3/19/16

Made two 3-pointers in 10 straight games: Kevin Knox (11),

2/10/16-3/11/18

Made three 3-pointers in 10 straight games: Gerald Fitch

(20), 1/14/03-3/23/03

Made three 3-pointers in 15 straight games: Gerald Fitch

(20), 1/14/03-3/23/03 Made three 3-pointers in 20 straight games: Gerald Fitch (20), 1/14/03-3/23/03

Made three 3-pointers in 25 straight games: Keith Bogans (29), 3/14/02-2/26/03

FREE THROWS

Made 8 FT in a game: Antonio Reeves (11) at Arkansas, 3/4/23 Made 9 FT in a game: Antonio Reeves (11) at Arkansas, 3/4/23 Made 10 FT in a game: Antonio Reeves (11) at Arkansas, 2/4/23

Made 11 FT in a game: Antonio Reeves (11) at Arkansas, 3/4/23

Made 12 FT in a game: Oscar Tshiebwe (13) vs. GEORGIA, 1/17/23

Made 13 FT in a game: Oscar Tshiebwe (13) vs. GEORGIA, 1/17/23

Made 14 FT in a game: Olivier Sarr (14) vs. VANDERBILT, 1/5/21

Made 15 FT in a game: Rodrick Rhodes (16) vs. Ole Miss, 1/18/95

Made 16 FT in a game: Rodrick Rhodes (16) vs. Ole Miss, 1/18/95 Made 17 FT in a game: Dwight Anderson (18) vs. MISSISSIPPI

STATE, 2/12/79

Made 18 FT in a game: Dwight Anderson (18) vs. MISSISSIPPI STATE, 2/12/79

Made 18 FT in a game: Never

Attempted 10 FT in a game: Antonio Reeves (11) at Arkansas, 3/4/23

Attempted 15 FT in a game: Oscar Tshiebwe (15) vs. VANDER-BILT, 3/1/3

Attempted 20 FT in a game: PJ Washington (20) vs. Kansas State, 3/22/18

Attempted 25 FT in a game: Never Made 20 Straight FT: Antonio Reeves (23), 1/14/23-2/7/23

Made 20 Straight FT: Antonio Reeves (23), 1/14/23-2/7/2 Made 30 Straight FT: Tyler Herro (38), 2/16/19-3/29/19

REBOUNDS

15 Rebs: Oscar Tshiebwe (15) vs. Vanderbilt, 3/10/23 20 Rebs: Oscar Tshiebwe (20) vs. VANDERBILT, 3/1/23

25 Rebs: Oscar Tshiebwe (28) vs. WESTERN KENTUCKY, 12/22/21

26 Rebs: Oscar Tshiebwe (28) vs. WESTERN KENTUCKY, 12/22/21

27 Rebs: Oscar Tshiebwe (28) vs. WESTERN KENTUCKY, 12/22/21

28 Rebs: Oscar Tshiebwe (28) vs. WESTERN KENTUCKY, 12/22/21

30 Rebs: Cotton Nash (30) vs. OLE MISS. 2/8/64

34 Rebs: Bob Burrow (34) vs. TEMPLE, 12/10/55

35 Rebs: Never

20+ Rebs in two consecutive games: Oscar Tshiebwe (2), 12/22/21-12/29/21

10+ Rebs in three consecutive games: Oscar Tshiebwe (4), 2/25/23-3/10/23

10+ Rebs in four consecutive games: Oscar Tshiebwe (4), 2/25/23-3/10/23

10+ Rebs in five consecutive games: Oscar Tshiebwe (5), 1/10/23-1/24/23

10+ rebs in 10 consecutive games: Oscar Tshiebwe (22), 1/4/22-11/15/22



THE LAST TIME UK ...

- 10+ rebs in 15 consecutive games: Oscar Tshiebwe (22) 1/4/22-11/15/22
- 10+ rebs in 20 consecutive games: Oscar Tshiebwe (22), 1/4/22-11/15/22

10+ rebs in 25 consecutive games: Never

Two players had 10 rebounds: Oscar Tshiebwe (15), Jacob Toppin (11) vs. Vanderbilt, 3/10/23

Three players had 10 rebounds: Oscar Tshiebwe (15), Jacob Toppin (10), Ugonna Onyenso (10) vs. NORTH FLORIDA, 11/23/22

ASSISTS

6 assists: Cason Wallace (9) vs. AUBURN, 2/25/23 7 assists: Cason Wallace (9) vs. AUBURN, 2/25/23 8 assists: Cason Wallace (9) vs. AUBURN, 2/25/23 9 assists: Cason Wallace (9) vs. AUBURN, 2/25/23 10 assists: Cason Wallace (11) at Mississippi State, 2/15/23 11 assists: Cason Wallace (11) at Mississippi State, 2/15/23 12 assists: TyTy Washington Jr. (17) vs. GEORGIA, 1/8/22 13 assists: TyTy Washington Jr. (17) vs. GEORGIA, 1/8/22 14 assists: TyTy Washington Jr. (17) vs. GEORGIA, 1/8/22 15 assists: TyTy Washington Jr. (17) vs. GEORGIA, 1/8/22 16 assists: TyTy Washington Jr. (17) vs. GEORGIA, 1/8/22 17 assists: TyTy Washington Jr. (17) vs. GEORGIA, 1/8/22 18 assists: Never

5+ assists in four consecutive games: Cason Wallace (6), 2/7/23-2/25/23

8+ assists in two consecutive games: Sahvir Wheeler (3), 12/28/22-1/3/23

BLOCKS

4 blocks: Oscar Tshiebwe (4) at Georgia, 2/11/23 5 blocks: Oscar Tshiebwe (5) vs. Vanderbilt, 3/11/22 6 blocks: Isaiah Jackson (7) vs. ALABAMA, 1/12/21 7 blocks: Isaiah Jackson (7) vs. ALABAMA, 1/12/21 8 blocks: Isaiah Jackson (8) vs. Kansas, 12/1/20 9 blocks: Willie Cauley-Stein (9) vs. BOISE STATE, 12/10/13 10 blocks: Nerlens Noel (12) at Ole Miss, 1/29/13 11 blocks: Nerlens Noel (12) at Ole Miss, 1/29/13 12 blocks: Nerlens Noel (12) at Ole Miss, 1/29/13 13 blocks: Never

STEALS

4 steals: Cason Wallace (4) vs. AUBURN, 2/25/23 5 steals: Cason Wallace (5) vs. KANSAS, 1/28/23 6 steals: Cason Wallace (8) vs. Michigan State, 11/15/22 7 steals: Cason Wallace (8) vs. Michigan State, 11/15/22 8 steals: Cason Wallace (8) vs. Michigan State, 11/15/22 9 steals: Never 3+ steals in five consecutive games: Ashton Hagans (7),

12/22/18 - 1/19/19 **3+ steals in 10 consecutive games:** Never

MINUTES

Played every minute: Antonio Reeves (40) at Arkansas, 3/4/23 Played 40+ minutes: Antonio Reeves (40) at Arkansas, 3/4/23 Played more than 50 minutes: Patrick Patterson (50) vs. VAN-DERBILT, 1/12/08

FOULS

Fouled out: Antonio Reeves vs. Vanderbilt, 3/10/23 Two players fouled out: Oscar Tshiebwe and Daimion Collins at Arkansas, 3/4/23

Three players fouled out: Terrence Clarke, Isaiah Jackson, Olivier Sarr, Lance Ware vs. North Carolina, 12/19/20

Four players fouled out: Terrence Clarke, Isaiah Jackson, Olivier Sarr, Lance Ware vs. North Carolina, 12/19/20 Technical foul: Lance Ware at Arkansas, 3/4/23

TEAM

State, 3/22/18

WINS/LOSSES

Won 10 straight games: 10, 1/8/19-2/9/19 Won 20 straight games: 38, 11/14/14-3/28/15 Won 30 straight games: 38, 11/14/14-3/28/15 Won 40 straight games: Never Lost consecutive games: 2, 2/7/23-2/11/23 Lost three straight games: 4, 1/26/21-2/9/21 Lost four straight games: 4, 1/26/21-2/9/21 Lost five straight games: 6, 11/29/20-12/26/20 Lost six straight games: 6, 11/29/20-12/26/20 Lost 10 straight games: Never

STARTS

Started four freshmen: Devin Askew, Brandon Boston Jr., Terrence Clarke, Isaiah Jackson vs. Georgia Tech, 12/6/20 Started five freshmen: Hamidou Diallo, Shai Gilgeous-Alexander, Kevin Knox, Nick Richards, PJ Washington vs. Kansas

Scored 90 or more points: 96 vs. NORTH FLORIDA, 11/23/22 (W, 96-56)

Scored 90 or more points (SEC game): 90 vs. ALABAMA, 2/19/22 (W, 90-81)

Scored 100 or more points: 106 vs. SOUTH CAROLINA STATE, 11/15/22 (W, 106-63)

Scored 100 or more points (SEC game): 107 vs. TENNESSEE, 1/15/22 (W, 107-79)

Scored 110 or more points: 115 vs. Arizona State, 11/28/16 (W. 115-69) Scored 110 or more points (SEC game): 110 vs. AUBURN,

2/21/15 (W, 110-75) Scored 120 or more points: 120 at Vanderbilt, 2/7/96 (W,

120-81) Scored 120 or more points (SEC game): 120 at Vanderbilt,

2/7/96 (W. 120-81) Scored 130 or more points: 143 vs. Georgia, 2/27/56 (W,

143-66) Scored 140 or more points: 143 vs. Georgia, 2/27/56 (W,

143-66)

Scored 150 or more points: Never

Scored less than 50 points: 48 vs. Vanderbilt, 3/15/13 (L,

Scored 100 points in two consecutive games: vs. CLEVELAND STATE (11/23/16), vs. UT MARTIN (11/25/16), vs. Arizona State (11/28/16)

Scored 100 Points in three consecutive games: vs. CLEVE-LAND STATE (11/23/16), vs. UT MARTIN (11/25/16), vs. Arizona State (11/28/16)

Scored 100 points in consecutive SEC games: 2/27/56 -

SHOOTING PERCENTAGES

Shot 70% from the field: .722 (39-54) vs. MISSISSIPPI STATE, 2/15/86 Shot 65% from the field: .679 (38-56) vs. TENNESSEE. 1/15/22

Shot 30% or less from the field: .288 (21-73) at Alabama (1/7/23)

Allowed 50% shooting: .500 (26-52) at Florida, 2/22/23 Allowed 60% shooting: .627 (32-51) ARKANSAS, 2/7/23 Allowed 30% or less shooting: .281 (18-64) at Alabama, 2/5/22

Allowed 20% or less shooting: .197 (12-61) vs. MONTANA STATE, 11/23/14

FREE THROWS

Shot 90% or better from FT line: .933 (14-15) vs. AUBURN, 2/25/22

Shot 100% from FT Line: 10-10 vs. FLORIDA, 2/22/20 Shot 50% or less from FT line: .500 (7-14) vs. SOUTH CARO-LINA 1/10/23

Attempted 40 FT: 41 (27-41) vs. TENNESSEE STATE, 11/23/18 Attempted five or less FT: 2 (1-2) at Vanderbilt, 1/24/23 Made 30 FT: 31 (31-36) vs. MISSISSIPPI STATE, 2/4/20

3-POINTERS

Hit 0 3-pointers: 0 (0-10) vs. RICHMOND, 11/29/20 Hit 10 3-pointers: 11 (11-32) vs. TEXAS A&M, 1/21/23 Hit 11 3-pointers: 11 (11-32) vs. TEXAS A&M, 1/21/23 Hit 12 3-pointers: 13 (13-23) vs. FLORIDA A&M, 12/21/22 Hit 13 3-pointers: 13 (13-23) vs. FLORIDA A&M, 12/21/22 Hit 14 3-pointers: 14 (14-26) vs. ARKANSAS, 2/9/21 Hit 15 3-pointers: 15 (15-27) vs. GEORGIA, 3/1/12 Hit 16 3-pointers: 16 (16-33) vs. UNC ASHEVILLE, 12/23/96 Hit 17 3-pointers: 20 (20-35) vs. LSU, 3/4/95 Hit 18 3-pointers: 20 (20-35) vs. LSU, 3/4/95 Hit 19 3-pointers: 20 (20-35) vs. LSU, 3/4/95 Hit 20 3-pointers: 20 (20-35) vs. LSU, 3/4/95 Hit 21 3-pointers: 21 (21-48) vs. North Carolina, 12/27/89 Hit 22 3-pointers: Never

SCORING MARGINS

Won game by 50 points or more: 58 vs. MONTANA STATE (W, 86-28), 11/23/14

Won game by 60 points or more: 62 vs. VANDERBILT (W, 106-44), 3/5/03

Won game by 70 points or more: 74 vs. UT MARTIN (W, 124-50), 11/26/94

Lost game by 20 points or more: 26 at ALABAMA (L, 78-52), 1/7/23

Lost game by 30 points or more: 34 vs. Duke (L, 118-84), 11/6/18 Lost game by 40 points or more: 41 at Vanderbilt (L. 93-52).

2/12/08 Lost game by 50 points or more: 55 at Kansas (L, 150-95),

12/9/89 Lost game by 60 points or more: 70 at Central (L, 87-17),

1/28/1910 Lost game by 70 points or more: 70 at Central (L, 87-17),

1/28/1910

Game decided by one point: vs. Mississippi State, 3/11/21

(1 74-73)

Game decided by two or fewer points: vs. VANDERBILT, 3/1/23 (L, 68-66)

Game decided by three or fewer points: at Mississippi State, 2/15/23 (W, 71-68)

Two consecutive games decided by one point: vs. NORTH CAROLINA (W, 73-72), 12/3/11; at Indiana (L, 73-72),

Three consecutive games decided by one point: Never Two consecutive games decided by two or fewer points: Arkansas (L, 81-80), 2/9/21; Auburn (W, 82-80), 2/13/21
Three consecutive games decided by three or fewer points:

at Auburn (L, 99-97 OT), 2/11/74, vs. TENNESSEE (W, 61-58), 2/16/74 and at Ole Miss (L, 61-60), 2/18/74

COMEBACKS

Came back from 10-point deficit for win: 85-71 vs. GEORGIA (1/17/23); Trailed by 11 at 36-25 (3:39 in 1st)

Came back from 11-point deficit for win: 85-71 vs. GEORGIA (1/17/23); Trailed by 11 at 36-25 (3:39 in 1st)

Came back from 12-point deficit for win: 90-81 vs. ALABAMA (2/19/22); Trailed by 13 at 41-28 (5:35 in 1st)

Came back from 13-point deficit for win: 90-81 vs. ALABAMA

(2/19/22); Trailed by 13 at 41-28 (5:35 in 1st)

Came back from 14-point deficit for win: 71-70 at Florida (3/7/20); Trailed by 18 at 59-41 (11:48 in 2nd)

Came back from 15-point deficit for win: 71-70 at Florida

(3/7/20); Trailed by 18 at 59-41 (11:48 in 2nd) Came back from 16-point deficit for win: 71-70 at Florida

(3/7/20); Trailed by 18 at 59-41 (11:48 in 2nd)

Came back from 17-point deficit for win: 71-70 at Florida (3/7/20); Trailed by 18 at 59-41 (11:48 in 2nd)

Came back from 18-point deficit for win: 71-70 at Florida

(3/7/20); Trailed by 18 at 59-41 (11:48 in 2nd) Came back from 19-point deficit for win: 73-67 vs. Vanderbilt

(2/28/17); Trailed by 19 at 25-6 (8:03 in 1st)

Came back from 20-point deficit for win: 82-79 at Vanderbilt (2/22/97); Trailed by 22 at 40-18 (3:51 in 1st)

Came back from 30-point deficit for win: 99-95 at LSU (2/15/94); Trailed by 31 at 68-37 (15:34 in 2nd)

Came back from 31-point deficit for win: 99-95 at LSU (2/15/94); Trailed by 31 at 68-37 (15:34 in 2nd)

REBOUNDS

Pulled down 50 rebounds: 50 (18-32) vs. NORTH FLORIDA, 11/23/22

Pulled down 55 rebounds: 59 (20-39) vs. Arizona State. 11/28/16

Pulled down 60 rebounds: 62 (19-43) vs. Morehead State, 12/16/95

OVERTIME GAMES

Played an overtime game: vs. Michigan State, 11/15/22 (L, 86-77 2OT)

Won an overtime game: MISSISSIPPI STATE, 1/25/22 (W, 82-74 OT)

Lost an overtime game: vs. Michigan State, 11/15/22 (L, 86-77 2OT) Played an SEC overtime game: MISSISSIPPI STATE, 1/25/22

(W, 82-74 OT) Won an SEC overtime game: MISSISSIPPI STATE, 1/25/22 (W, 82-74 OT

Lost an SEC overtime game: at Texas A&M, 2/20/16 (L, 79-77

Played an overtime game in SEC Tournament: vs. Texas A&M, 3/13/16 (W, 82-77 OT)

Won an overtime game in SEC Tournament: vs. Texas A&M, 3/13/16 (W, 82-77 OT)

Played an overtime game in NCAA Tournament: vs. Saint Peter's, 3/17/22 (L, 85-79 OT)

Won an overtime game in NCAA Tournament: vs. St. Bonaventure, 3/16/00 (W, 85-80 2OT) Lost an overtime game in NCAA Tournament: vs. Saint Pe-

ter's, 3/17/22 (L, 85-79 OT)

Played two overtimes: vs. Michigan State, 11/15/22 (L, 86-77 20T)

Played three overtimes: vs. TEMPLE 12/7/57 (W, 85-83) Played four or more overtimes: Never

Played two consecutive overtime games: 1/6/15 vs. OLE MISS (W, 89-86) and 1/10/15 at Texas A&M (70-64)

Played three consecutive overtime games: Never



THE LAST TIME A UK OPPONENT ...

INDIVIDUALS

SCORING

Scored 25 points: Ezra Manjon (25), vs. Vanderbilt, 3/10/23 Scored 30 points: Kobe Brown (30), at Missouri, 12/28/22 Scored 35 Points: Bubba Parham (35), VMI, 11/21/18
Scored 40 points: Elston Turner (40), TEXAS A&M, 1/12/13 Scored 45 points: David Robinson (45), Navy, 1/25/87 Scored 50 points: Austin Carr (50), Notre Dame, 12/29/79 Scored 60 points: Pete Maravich (64), LSU, 2/21/70 Scored 65 points: Never

Two players had 20 points: Jordan Wright (23), Tyrin Lawrence (21), VANDERBILT, 3/1/23

Three players had 20 points: Rasir Bolton (24), Drew Timme (22) and Julian Strawther (20), at Gonzaga, 11/20/22

Two players had 30 points: Ronnie Henderson (36) and Claren Ceasar (32), LSU, 2/15/94

Five players scored in double figures: ARKANSAS, 2/7/23

FIELD GOALS

Made 15 FG in a game: David Robinson (17), NAVY, 1/25/87 Made 16 FG in a game: David Robinson (17), NAVY, 1/25/87 Made 17 FG in a game: David Robinson (17), NAVY, 1/25/87 Made 18 FG in a game: Steve Downing (19), Indiana, 12/11/71 Made 19 FG in a game: Steve Downing (19), Indiana, 12/11/71 Made 20 FG in a game: Johnny Neumann (20), Ole Miss,

Made 21 FG in a game: Austin Carr (21), Notre Dame, 12/29/70

Made 22 FG in a game: Austin Carr (22), Notre Dame, 3/12/70 Made 23 FG in a game: Pete Maravich (23), LSU, 2/21/70 Made 24 FG in a game: Never

Attempted 17 FG in a game: Nick Smith Jr. (23), at Arkansas, 3/4/23

Attempted 18 FG in a game: Nick Smith Jr. (23), at Arkansas, 3/4/23

Attempted 19 FG in a game: Nick Smith Jr. (23), at Arkansas, 3/4/23

Attempted 20 FG in a game: Nick Smith Jr. (23), at Arkansas, 3/4/23

Attempted 25 FG in a game: JD Notae (26), Arkansas, 2/26/22 Attempted 30 FG in a game: Freeman Williams (40), Portland State, 12/16/17

Attempted 35 FG in a game: Freeman Williams (40), PORT-LAND STATE, 12/16/77

Attempted 40 FG in a game: Freeman Williams (40), PORT-LAND STATE, 12/16/77

Attempted 45 FG in a game: Johnny Neumann (50), Ole Miss, 1/2/71

Attempted 50 FG in a game: Johnny Neumann (50), Ole Miss, 1/2/71

Attempted 53 FG in a game: Pete Maravich (53), LSU, 2/22/69 Attempted 54 FG in a game: Never

3-POINTERS

Made 5 3-pointers in a game: Meechie Johnson (6), SOUTH CAROLINA, 1/10/23

Made 6 3-pointers in a game: Meechie Johnson (6), SOUTH CAROLINA, 1/10/23

Made 7 3-pointers in a game: Keon Ellis (7), ALABAMA, 2/19/22

Made 8 3-pointers in a game: Bubba Parham (10), VMI, 11/18/18

Made 9 3-pointers in a game: Bubba Parham (10), VMI, 11/18/18 Made 10 3-pointers in a game: Bubba Parham (10), VMI,

11/18/18

Made 11 3-pointers in a game: Corey Allmond (11), Sam Houston State, 11/19/2009

Made 12 3-pointers in a game: Never

Attempted 10 3-pointers in a game: Meechie Johnson (10), SOUTH CAROLINA, 1/10/23

Attempted 15 3-pointers in a game: Bubba Parham (16), VMI,

Attempted 16 3-pointers in a game: Bubba Parham (16), VMI, 11/18/18

Attempted 17 3-pointers in a game: Chris Jackson (17), LSU, 2/15/90

Attempted 18 3-pointers in a game: Jeff Boschee (18), Kansas, 3/14/99

Attempted 19 3-pointers in a game: Never

FREE THROWS

Made 10 FT in a game: Ricky Council IV (10), at Arkansas, 3/4/23 Made 11 FT in a game: Xavier Pinson (12), LSU, 2/23/22

Made 12 FT in a game: Xavier Pinson (12), LSU, 2/23/22 Made 13 FT in a game: Samir Doughty (14), Auburn, 2/1/20 Made 14 FT in a game: Samir Doughty (14), Auburn, 2/1/20 Made 15 FT in a game: Brenton Williams (15), South Carolina, 3/1/14

Made 16 FT in a game: Dan Cross (16), FLORIDA, 2/18/95 Made 17 FT in a game: John Mengelt (17), AUBURN, 3/2/70 Made 18 FT in a game: Pete Maravich (18), LSU, 2/21/70

Made 19 FT in a game: Never Attempted 15 FT in a game: Samir Doughty (15), Auburn, 2/1/20

Attempted 20 FT in a game: Harding McCaleb (25), Louisville, 2/22/1916

Attempted 25 FT in a game: Harding McCaleb (25), Louisville, 2/22/1916

Attempted 26 FT in a game: Never

REBOUNDS

15 Rebs: Dedric Lawson (15), KANSAS, 1/26/19 16 Rebs: Kennedy Meeks (17), North Carolina, 3/26/17 17 Rebs: Kennedy Meeks (17), North Carolina, 3/26/17 18 Rebs: Sean May (19), North Carolina, 12/4/04 19 Rebs: Sean May (19), North Carolina, 12/4/04 20 Rebs: Andrew DeClercq (20), Florida, 1/18/94 25 Rebs: Leon Douglas (25), ALABAMA, 1/20/75 30 Rebs: Kenneth Stanley (30), SOUTHERN CAL, 12/4/61 31 Rebs: Never

Two players had 10 rebounds: Julian Strawther (14) and Anton Watson (10), at Gonzaga, 11/20/22

Three players had 10 rebounds: Craig Victor II (12), Tim Quarterman (10), Ben Simmons (10), LSU, 1/5/16

ASSISTS

10 assists: Tonny Trocha-Morelos (10), Texas A&M, 3/4/17 11 assists: Dwyane Wade (11), Marquette, 3/29/03 12 assists: Edgar Padilla (12), UMass, 3/30/96 13 assists: Billy McCaffrey (14), Vanderbilt, 1/13/93 14 assists: Billy McCaffrey (14), Vanderbilt, 1/13/93 15 assists: Eric Richardson (15), Alabama, 2/4/84 16 assists: Never

BLOCKS

5 blocks: Makhel Mitchell (5), ARKANSAS, 2/7/23 6 blocks: Jamarion Sharp (7), WESTERN KENTUCKY, 12/22/21 7 blocks: Jamarion Sharp (7), WESTERN KENTUCKY, 12/22/21 8 blocks: Jarvis Varnado (10), Mississippi State, 1/15/08 9 blocks: Jarvis Varnado (10), Mississippi State, 1/15/08 10 blocks: Jarvis Varnado (10), Mississippi State, 1/15/08

11 blocks: Samaki Walker (11), Louisville, 1/1/95 12 blocks: Never

STEALS

5 steals: Anthony Black (5), ARKANSAS, 2/7/23 6 steals: Mark Sears (6), at Alabama, 1/7/23 7 steals: Ben Simmons (7), LSU, 3/5/16 8 steals: Never

TEAM

SCORING

Scored 90 or more points: 118, Duke, 11/6/18 (L, 118-84) Scored 90 or more points (SEC game): 90, Georgia, 3/4/09

Scored 100 or more points: 118, Duke, 11/6/18 (L, 118-84) Scored 100 or more points (SEC game): 101, Arakansas, 2/10/93 (L, 101-94)

Scored 110 or more points: 118, Duke, 11/6/18 (L, 118-84) Scored 110 or more points (SEC game): 110, Vanderbilt, 3/4/67 (L, 110-94)

Scored 120 or more points: 121, North Carolina, 12/27/89 (L, 121-110)

Scored 120 or more points (SEC game): Never

Scored 130 or more points: 150, Kansas, 12/9/89 (L, 150-95) Scored 140 or more points: 150, Kansas, 12/9/89 (L, 150-95) Scored 150 or more points: 150, Kansas, 12/9/89 (L, 150-95)

Scored 160 or more points: Never Scored less than 50 points: 41, BELLARMINE, 11/29/22 (W,

60-41) Scored less than 50 points (SEC game): 48, SOUTH CARO-

LINA, 2/5/19 (W, 76-48) Scored less than 40 points: 39, West Virginia, 3/26/15 (W, 78-39)

Scored less than 40 points (SEC game): 37, MISSOURI, 1/13/15 (W, 86-37)

Scored less than 30 points: 28, MONTANA STATE, 11/23/14 (W, 86-28)

Scored less than 30 points (SEC game): 26, GEORGIA TECH, 1/28/46 (W. 86-37)

Scored less than 20 points: 18, WESTERN ONTARIO,

Scored less than 20 points (SEC game): 18, ALABAMA, 2/10/40 (W, 46-18)

Scored less than 10 points: 9, Tulane, 12/21/34 (W, 39-9) Scored less than 10 points (SEC game): Never

SHOOTING PERCENTAGES

Shot 70% from the field: Never

Shot 60% from the field: .627 (32-51), ARKANSAS, 2/7/23 Shot 50% from the field: .500 (26-52), at Florida, 2/22/23 Shot 30% or less from the field: .281 (18-64) at Alabama, 2/5/22

Shot 20% or less from the field: .197 (12-61), MONTANA STATE, 11/23/14

Shot 10% or less from the field: Never (shooting percentages not recorded prior to 1947)

3-Pointers

Made 10 or more 3-pointers: 10 (10-25), vs. Vanderbilt, 3/10/23

Made 15 or more 3-pointers: 19 (19-38), VMI, 11/18/18 Made 20 or more 3-pointers: Never

Made zero 3-pointers: 0 (0-15), Auburn, 1/19/13 Attempted 30 or more 3-pointers: 40 (14-40), ALABAMA, 2/19/22

FREE THROWS

Shot 90% or better from FT line: 90.0 (18-20), vs. Vanderbilt, 3/10/23

Shot 100% from FT Line: 16-16, TEXAS A&M, 1/21/23 Shot 50% or less from FT line: .286 (4-14), TENNESSEE,

Attempted 40 FT: 44 (33-44), Auburn, 2/1/20 Attempted five or less FT: 4 (2-4), HIGH POINT, 12/31/21 Made 30 FT: 33 (33-44), Auburn, 2/1/20

REBOUNDS

Pulled down 50 rebounds: 54 (17-37), Florida, 2/4/17 Pulled down 20 offensive rebounds: 23, LSU, 2/18/20



RUPP ARENA AT CENTRAL BANK CENTER

Year-l	by-Year F	Records
Season	W-L	Percentage
2022-23	14-4	.778
2021-22	18-0	1.000
2020-21	5-6	.455
2019-20	16-2	.889
2018-19	17-1	.944
2017-18	16-2	.889
2016-17	15-2	.882
2015-16	17-0	1.000
2014-15	19-0	1.000
2013-14	16-2	.889
2012-13	16-2	.889
2011-12	18-0	1.000
2010-11	15-0	1.000
2009-10	18-0	1.000
2008-09	12-6	.667
2007-08	14-4	.778
2006-07	14-2	.875
2005-06	10-5	.667
2004-05	14-1	.933
2003-04	11-2	.846
2002-03	12-1	.923
2001-02	12-3	.800
2000-01	11-1	.917
1999-2000	14-0	1.000
1998-99	12-1	.923
1997-98	9-3	.750
1996-97	12-1	.923
1995-96	13-0	1.000
1994-95	12-1	.923
1993-94	13-1	.929
1992-93	16-0	1.000
1991-92	15-2	.882
1990-91	13-0	1.000
1989-90	13-2	.867
1988-89	8-6	.571
1987-88	14-2	.875
1986-87	13-2	.867
1985-86	18-0	1.000
1984-85	11-3	.786
1983-84	16-0	1.000
1982-83	14-1	.933
1981-82	15-1	.938
1980-81	15-0	1.000
1979-80	12-3	.800
1978-79	11-4	.733
1977-78	16-0	1.000
1976-77	12-2	.857
Total	647-81	.889

Year Opened: First Game: All-Time Record: Record Under Calipari: Capacity: Record Crowd: Longest Win Streak: **Current Win Streak:**

1976 Nov. 27, 1976 647-81 (88.9%) 220-21 (91.3%) 20,500 24,479 (1/20/10) 54 (11/9/10-12/1/12)

Cats Rock at Rupp

The Wildcats are 647-81 (88.9%) in Rupp Arena. Among the most notable marks of dominance as the nation's toughest venue to play include:

- School record 54-game winning streak to begin the John Calipari era
- Kentucky is 351-49 (87.8%) in regular-season SEC games in Rupp
- The Wildcats set a program home record of 19 wins in 2014-15
- UK has gone undefeated at home in six of Calipari's 14 seasons
- Kentucky has a perfect mark in 14 of Rupp Arena's 46 seasons

600 Wins at Rupp in Record Time

With a victory over Fairleigh Dickinson on Dec. 7, 2019, Kentucky reached the 600-win mark at Rupp Arena faster than any other program in NCAA Division I level history. UK needed just 670 games to reach win No. 600 in Rupp Arena.

It took UCLA, which previously owned the fastest pace to 600 wins, 689 games in Pauley Pavilion. Only one other team, Kansas, achieved win No. 600 in fewer than 700 games at its home venue. The Jayhawks reached the significant win in their 699th game.

Cal Owns Longest Win Streaks in Rupp

With UK's 2011-12 season-opening victory over Marist, UK head coach John Calipari recorded his 34th consecutive win in Rupp Arena as UK's head coach. It broke former UK head coach Rick Pitino's longest streak of 33 games in the venue.

The winning streak reached as long as 54 games. Calipari didn't suffer his first loss in Rupp Arena until losing to Baylor in his fourth season, in 2012-13. The 54-game run, however, was his longest career home winning streak. He also had the second-longest streak in the arena as the Cats won 42 straight from March 4, 2014 to Nov. 25, 2016.

New Chairbacks, Fewer Seats

After receiving a \$16 million upgrade over the 2014-15 and 2015-16 seasons that enhanced the fan experience with the likes of a new Daktronics center-hung scoreboard, ribbons boards, new corner video boards and a new audio system, Rupp Arena is undergoing an additional transformation as a part of UK's new leasing agreement with the Lexington Center.

Chair-back seating in the upper-level sideline was installed in sections 211-217 and 228-234 for the 2019-20 season. Club areas are available to season ticket holders.

The new seating reduced Rupp Arena's capacity to 20,500.

Until reducing capacity for the 2019-20 season, Kentucky had led the nation in average home attendance in 20 of 24 seasons. That number included a Rupp Arena record of 24,110 in John Calipari's first season (2009-10) as head coach and averaging more than 23,000 in seven of Calipari's first 10

Kentucky averaged 19,873 in 18 home games in 2022-23.

The Top-Ranked Team at Home

Kentucky has lost just four times at home as the Associated Press topranked team in the history of the program and just three times in Rupp Arena. Prior to the losses to Evansville (Nov. 12, 2019) and UCLA (Dec. 3, 2016), the other two losses came by just one point.

The Wildcats are 54-3 all-time as the AP No. 1 team in Rupp Arena since its opening in 1976. The first loss was to Auburn, 53-52, on Jan. 9, 1988.

Coach Cal in Rupp Arena

It's been downright difficult to beat Kentucky in Rupp Arena during the John Calipari era. UK is 220-21 (91.3%) in Rupp Arena under Calipari.

- Kentucky is 25-7 (78.1%) vs. Associated Press Top 25 opponents in Rupp in the Calipari era
- UK is 195-14 (93.3%) vs. AP unranked teams in Rupp under Calipari
- The Wildcats are 111-7 (94.1%) at home vs. nonconference foes
- Calipari notched his 100th career win in Rupp Arena as Kentucky's coach with the Wildcats' 110-75 rout of Auburn on Feb. 21, 2014. It took Calipari 104 games to reach the century mark, the fastest of

Cal Passes Hall for Rupp Record

With a 101-70 victory over Cleveland State on Nov. 23, 2016, John Calipari passed former UK head coach Joe B. Hall for most wins in Rupp Arena. Calipari currently has 220 wins inside the historic venue. Hall won 122.

2022-23 Opponent Breakdown

Howard (Nov. 7)

All-time games in Rupp Arena: 1 UK record in Rupp vs. HU: 1-0 Last time in Rupp Arena: UK, 95-63 (11/7/22)

Duquesne (Nov. 11)

All-time games in Rupp Arena: 3 UK record in Rupp vs. DU: 3-0 Last time in Rupp Arena: UK, 77-52 (11/11/22)

South Carolina State (Nov. 17)

All-time games in Rupp Arena: 1 UK record in Rupp vs. SCSU: 1-0 Last time in Rupp Arena: UK, 106-63 (11/17/22)

North Florida (Nov. 23)

All-time games in Rupp Arena: 2 UK record in Rupp vs. UNF: 2-0 Last time in Rupp Arena: UK, 96-56 (11/23/22)

Bellarmine (Nov. 29)

All-time games in Rupp Arena: 1 UK record in Rupp vs. BU: 1-0 Last time in Rupp Arena: UK, 60-41 (11/29/22)

All-time games in Rupp Arena: 1 UK record in Rupp vs. YU: 1-0 Last time in Rupp Arena: UK, 69-59 (12/10/22)

Florida A&M (Dec. 21)

All-time games in Rupp Arena: 1 UK record in Rupp vs. FAMU: 1-0 Last time in Rupp Arena: UK, 88-68 (12/21/22)

Louisville (Dec. 31)

All-time games in Rupp Arena: 21 UK record in Rupp vs. UL: 17-4 Last time in Rupp Arena: UK, 86-63 (12/31/22)

LSU (Jan. 3)

All-time games in Rupp Arena: 35 UK record in Rupp vs. LSU: 29-6 Last time in Rupp Arena: UK, 74-71 (1/3/23)

South Carolina (Jan. 10)

All-time games in Rupp Arena: 29 UK record in Rupp vs. USC: 26-3 Last time in Rupp Arena: USC, 71-68 (1/10/23)

Georgia (Jan. 17)

All-time games in Rupp Arena: 43 UK record in Rupp vs. UGA: 39-4 Last time in Rupp Arena: UK, 85-71 (1/17/23)

Texas A&M (Jan. 21)

All-time games in Rupp Arena: 7 UK record in Rupp vs. TAMU: 5-2 Last time in Rupp Arena: UK, 76-67 (1/21/23)

Kansas (Jan. 28)

All-time games in Rupp Arena: 8 UK record in Rupp vs. KU: 5-3 Last time in Rupp Arena: KU, 77-68 (1/28/23)

Florida (Feb. 4)

All-time games in Rupp Arena: 47 UK record in Rupp vs. UF: 38-9 Last time in Rupp Arena: UK, 72-67 (2/4/23)

Arkansas (Feb. 7)

All-time games in Rupp Arena: 18 UK record in Rupp vs. UA: 13-5 Last time in Rupp Arena: UA, 88-73 (2/7/23)

Tennessee (Feb. 18)

All-time games in Rupp Arena: 47 UK record in Rupp vs. UT: 40-7 Last time in Rupp Arena: UK, 66-54 (2/18/23)

All-time games in Rupp Arena: 33 UK record in Rupp vs. AU: 31-2 Last time in Rupp Arena: UK, 86-54 (2/25/23)

Vanderbilt (March 1)

All-time games in Rupp Arena: 45 UK record in Rupp vs. VU: 42-3 Last time in Rupp Arena: VU, 68-66 (3/1/23)



Calipari Reaches 800 Career Victories in 2021-22

With Kentucky's overtime win over Mississippi State on Jan. 25, 2022, John Calipari reached 800 on-court wins. At the time he was one of just 22 coaches, regardless of NCAA level of classification, to reach that barrier. Only 14 coaches have done it with at least 10 seasons at the Division Llevel.

Calipari became the fourth-fastest coach to 800 on-court wins ever at 1,037 games. Only Adolph Rupp (972 games), Roy Williams (1,012 games) and Dean Smith (1,029 games) did it faster. At Kentucky, Calipari owns the second-most wins in program history, trailing only the legendary Adolph Rupp, who led the Wildcats for 41 seasons and spanned 1,066 games.

Although Calipari is still climbing the charts, he is doing it nearly as fast as anyone else in NCAA history. When he and Kentucky defeated Ole Miss on March 5, 2019, Calipari became the fourth-fastest coach to 300 wins (369 games) at one program in NCAA history. Only Bill Self (358 games at Kansas), Claire Bee (359 games at Long Island) and Rupp (366 at UK) got there faster.

Coaching On-Court Win Totals at the Division I Level through March 12:

- 1. Mike Krzyzewski 1.202
- 2. Jim Boeheim 1,116 (active)
- 7. Adolph Rupp 876
- 8. Bob Huggins 862 (active)
- 9. Rick Pitino 834 (active)
- 10. John Calipari 831 (active)

Calipari Ahead of the Pack at Kentucky

Through 13 seasons at Kentucky, John Calipari's time in Lexington has been every bit as successful — and more — as fans hoped it would when he agreed to become the head coach at Kentucky in the spring of 2009.

By just about every measure, he is the most successful coach in college basketball during the last decade-plus. Among schools who have been to at least two Elite Eights and a Final Four since 2009-10, Calipari ranks:

- First in NCAA Tournament wins (31)
- First in Final Four appearances (four)
- First in Elite Eight appearances (seven)
- · First in Sweet Sixteen appearances (eight)
- Second in league tournament titles (six)
- Third in regular-season conference titles (six)
- Third in NCAA titles (one)

First-Ballot Hall of Famer

Kentucky men's basketball coach John Calipari joined basketball's fraternity of legends in September 2015 after being elected to the Naismith Memorial Basketball Hall of Fame on the first ballot.

Calipari joined an elite group of basketball players and coaches in the Naismith Hall of Fame, considered to be one of the ultimate honors in the sport. The Class of 2015 included Calipari, Dick Bevetta, Wildcat Louie Dampier, Lindsay Gaze, Tom Heinsohn, John Isaacs, Spencer Haywood, Lisa Leslie, Dikembe Mutombo, George Raveling and JoJo White.

Calipari was inducted in Springfield, Massachusetts. Nearly 70 former players joined him on stage during his acceptance speech.

Calipari Receives Jefferson Award

Kentucky men's basketball head coach John Calipari received the Jefferson Award for Outstanding Public Service in Sports by Multiplying Good on Nov. 2. For more than 50 years, Multiplying Good has honored those who put others first. Those receiving the Jefferson Award are empowered to do more, while their stories of extraordinary public service inspire others to action. It is an award that underscores impact.

- Founded over 50 years ago by Jackie Kennedy Onassis, Sen. Bob Taft Jr., and Sam Beard, Multiplying Good is the world's most foremost and highly celebrated organization focused on and honoring public service
- Other recipients of the Jefferson Award include Arthur Ashe, Tom Brokaw, Larry Fitzgerald, Betty Ford, John Glenn, Bob Hope, Steve Jobs, Shaquille O'Neal, General Colin Powell, John D. Rockefeller and Oprah Winfrey
- Calipari is the first men's college basketball coach to receive the honor

Coach Cal Immortalized at UMass, Clarion, Conference USA

John Calipari's Hall of Fame rise began at UMass, and the school honored his program's breakthrough in the 1990s by unveiling a statue of Calipari on the Amherst campus in September 2021. Calipari was one of four icons synonymous with UMass basketball to earn the honor. Calipari's statue was unveiled next to Marcus Camby, Julius Erving and the late Jack Leaman outside the Mullius Center.

At UMass, Calipari led the Minutemen to a 193-71 on-court record in his eight seasons as head coach from 1989-96. His .731 career winning percentage remains the best in school history, and he ranks second all-time at UMass in victories with 193. Calipari led UMass to five straight NCAA Tournament appearances from 1992 to1996 after UMass had gone to the NCAAs only once in the first 81 years of the program. His Minutemen made the Atlantic 10's first and only Final Four appearance during the 1996 season, during which they went 35-2

overall and spent 10 weeks ranked No. 1 in the nation. Following the 1996 season, Calipari was named National Coach of the Year by the National Association of Basketball Coaches, The Sporting News and Naismith.

Not only did John Calipari have a statue erected in his honor, the court at Clarion -- Calipari's alma mater -- is now named after the Hall of Famer. The court in Tippin Gymnasium was officially renamed the John V. Calipari Court in September 2021 and will be known as Coach Cal Court.

Like many coaches, Calipari began his career in basketball on the court as a player. He he was a star high school basketball player at Moon High School in Western Pennsylvania under another Clarion graduate Joe Sacco. Calipari started his college playing career at UNC Wilmington before transferring to Clarion in 1981, helping the Golden Eagles reach their first NCAA Division II Tournament in program history that year.

In the summer of 2022, Calipari was enshrined into the Conference USA Hall of Fame. Calipari is being honored by the league for his impressive tenure as head men's basketball coach at the University of Memphis, where he coached from the 2000-01 season through 2008-09. Calipari led the Tigers to the 2008 NCAA title game, including 38 wins that season, making him the winningest coach for a single season in NCAA history. As a result, he earned his second Naismith National Coach of the Year honor, becoming only the second coach to earn the honor multiple times since its inception in 1987. He was also C-USA Coach of the Year that season.

Calipari, the 2009 Sports Illustrated National Coach of the Year, led the Tigers to nine straight 20-win campaigns and nine consecutive postseason appearances, the only Memphis coach to do that. He posted 252 on-court wins — 28.0 wins per season — as the Tigers' head coach, making him the winningest coach in school history. From 2006-08, the Tigers won 104 games, making Calipari the winningest head coach in NCAA Division I history in a three-year span.

Calipari Named Coach of the Decade

Underscored by more victories than any other coach or program in his first 10 seasons at the helm at Kentucky, more Final Four appearances, a record number of NBA Draft picks, and the 2012 national championship, John Calipari was named the College Basketball Coach of the Decade by Sporting News in January 2020.

In a piece penned by national writer Mike DeCourcy, Sporting News credited Calipari for changing the college basketball landscape. Detailing Calipari's success – what DeCourcy described as a "college basketball revolution" – DeCourcy wrote that "no one defined the 2010s in the same way as Calipari ... nor achieved the same degree of consistent success."

In an era where kids can enter the NBA Draft at 19 years old, Calipari masterfully balances the priority of players' long-term professional dreams with individual and team development, leading to on-court success that no other team has matched.

Calipari Unrivaled in Conference

John Calipari has won 16 league regular-season championships (including six Southeastern Conference titles) seven more than the next-closest coach in the SEC (Bruce Pearl has nine). Calipari has won six SEC Tournament championships at Kentucky and owns 15 conference tournament titles in his career, 10 more than his closest competitor (Nate Oats).

Calipari has tallied a 393-126 (75.7%) all-time record within conference play as a head coach and owns a 185-60 (75.4%) record since joining the SEC.

Although he's been publicly outspoken against conference tournaments -- only because he doesn't favor playing three or more games on consecutive days to win the tournament -- his teams have gotten up for them. Calipari's teams at UMass, Memphis and Kentucky have been to 19 conference championship games in his career, winning a remarkable 15 of them. Calipari is 58-15 (79.5%) all-time in conference tournaments, including 24-7 (77.4%) at UK. Calipari ranks third in SEC Tournament wins.

There's No Place Like Home

John Calipari-coached teams have posted an all-time record of 459-53 (89.6%) record at home in his stops at UMass, Memphis and Kentucky. At UK, Coach Cal is 220-21 (91.3%) in Rupp Arena.

In six of Calipari's seasons at Kentucky, the Wildcats have posted an undefeated record at home, including a school-record 19-0 mark during the 2014-15 season.

Calipari owns both of UK's longest winning streaks in the arena. He began his career at UK with a 54-game winning streak at Rupp Arena. It was the longest winning streak since the arena opened in 1976. With a win over Georgia on Feb. 9, 2016, he secured the second-longest streak in the storied building at 34 games (which ended at 42).

	Coach	Streak (Yrs)
1.	John Calipari	54 (2010-13)
2.	John Calipari	42 (2014-17)
3.	Rick Pitino	33 (1992-94)
4.	Joe B. Hall	30 (1981-82)
5.	John Calipari	28 (2021-23)

Life Away From Home Isn't So Bad Either

As good as John Calipari's team's have been at home, they're pretty good in hostile environments on the road. Dating back to the 2005-06 season, Calipari has recorded a 124-62 (66.7%) record on the road. At neutral-site venues, Kentucky is 82-32 (71.9%) under Calipari.



Record as AP Top-Ranked Coach Since 2009-10

Coach	Schools	Records
1. John Calipari	Kentucky	69-8
2. Mark Few	Gonzaga	68-8
3. Mike Krzyzewski	Duke	53-12
4. Bill Self	Kansas	46-9
5. Jay Wright	Villanova	28-6
6. Scott Drew	Baylor	16-4
7. Jim Boeheim	Syracuse	15-4
8. Tom Crean	Indiana	14-3
9. Thad Matta	Ohio State	13-2
10. Sean Miller	Arizona	12-1

Record as AP Top-Ranked Coach Active

Coach	Schools	Records
1. John Calipari	UK, Memphis, UMass	110-13
2. Mark Few	Gonzaga	68-8
3. Bill Self	Kansas	48-10
4. Bruce Weber	Illinois	30-2
5. Jim Boeheim	Syracuse	24-5
6. Thad Matta	Ohio State	22-3
7. Bob Huggins	Cincinnati	20-4
8. Scott Drew	Baylor	16-4
9. Tom Izzo	Michigan State	15-5
10. Sean Miller	Arizona	12-1

All-Time Calip	ari Dra	ft Picks
Player (School)	Round	Year (Overall)
Bam Adebayo (UK)	First	2017 (14)
Eric Bledsoe (UK)	First	2010 (18)
Devin Booker (UK)	First	2015 (13)
Brandon Boston Jr. (UK)	Second	2021 (51)
Antonio Burks (MEM)	Second	2004 (36)
Marcus Camby (UMASS)	First	1996 (2)
Rodney Carney (MEM)	First	2006 (16)
DeMarcus Cousins (UK)	First	2010 (5)
Willie Cauley-Stein (UK)	First	2015 (6)
Anthony Davis (UK)	First	2012 (1)
Hamidou Diallo (UK)	Second	2018 (45)
Joey Dorsey (MEM)	Second	2008 (33)
C. Douglas-Roberts (MEM)	Second	2008 (40)
Robert Dozier (MEM)	Second	2009 (60)
Tyreke Evans (MEM)	First	2009 (4)
De'Aaron Fox (UK)	First	2017 (5)
	First	2018 (11)
Archie Goodwin (UK)	First	2013 (29)
Josh Harrellson (UK)	Second	2011 (45)
Andrew Harrison (UK)	Second	2015 (44)
Tyler Herro (UK)	First	2019 (13)
Isaiah Jackson (UK)	First	2021 (22)
Dakari Johnson (UK)	Second	2015 (48)
Keldon Johnson (UK)	First	2019 (29)
Terrence Jones (UK)	First	2012 (18)
Enes Kanter (UK)	First	2011 (3)
Michael Kidd-Gilchrist (UK)	First	2012 (2)
Brandon Knight (UK)	First	2011 (8)
Kevin Knox (UK)	First	2018 (9)
Skal Labissière (UK)	First	2016 (28)
Doron Lamb (UK)	Second	2012 (42)
DeAndre Liggins (UK)	Second	2011 (53)
Trey Lyles (UK)	First	2015 (12)
Tyrese Maxey (UK)	First	2020 (21)
	Second	2012 (46)
Malik Monk (UK)	First	2017 (11)
Jamal Murray (UK)	First	2016 (7)
Nerlens Noel (UK)	First	2013 (6)
Daniel Orton (UK)	First	2010 (29)
Patrick Patterson (UK)	First	2010 (14)
Immanuel Quickley (UK)		2020 (25)
Julius Randle (UK)	First	2014 (7)
Nick Richards (UK)	Second	2020 (42)
Lou Roe (UMass)	Second	1995 (30)
Derrick Rose (MEM)	First	2008 (1)
Shaedon Sharpe (UK)	First	2022 (7)
Marquis Teague (UK)	First	2012 (29)
Karl-Anthony Towns (UK)	First	2015 (1)
Tyler Ulis (UK)	Second	2016 (34)
Jarred Vanderbilt (UK)	Second	2018 (41)
Dajuan Wagner (MEM)	First	2002 (6)
John Wall (UK)	First	2010 (1)
PJ Washington (UK)	First	2019 (12)
TyTy Washington Jr. (UK)	First	2022 (29)
Shawne Williams (MEM)	First	2006 (17)
James Voung (LIK)	Eirct	2014 (17)

UK vs. AP Ranked Foes Under Cal Calipari in Elite Company with Conference Championships

When Kentucky clinched a share of the 2017 Southeastern Conference championship, John Calipari became the first NCAA Division I coach to lead three different programs (UMass, Memphis, Kentucky) to five on-court regular-season league titles five different times. He won the Atlantic 10 at the helm of UMass in 1992, '93, '94, '95 and '96, Memphis claimed the Conference USA crown in 2004, '06, '07, '08 and '09, and Kentucky has captured the SEC six times in 2010, '12, '15, '16, '17 and '20.

Perhaps more impressive is that Calipari has 31 combined regular-season and tournament championships after clinching the SEC regular-season crown in 2020. That trails only Mark Few of Gonzaga (41 titles), among all active coaches. All-time, Calipari trails only the great Adolph Rupp (41) and Few. Bill Self (Kansas) also has 31 combined titles.

Calipari at No. 1

John Calipari is one of just two coaches (Frank McGuire) to lead three programs to a No. 1 ranking in the Associated Press Top

Calipari has led seven of his 14 UK teams to the No. 1 ranking and eight of his last 16 teams to the top (he's done it 10 times overall). When Coach Cal's teams are at the top, they're difficult to knock off:

- Calipari is 110-13 (89.4%) as the top-ranked Associated Press Top 25 coach in the country
- He's 69-8 (89.6%) when his team is atop the AP Top 25 as UK's head coach
- Calipari tallied a 32-4 mark at UMass at No. 1 and he was 9-1 at Memphis
- His (110) victories are the most among active coaches with victories at No. 1
- Calipari has coached 123 career games as a No. 1 team, fourth most in NCAA history, trailing Krzyzewski (255), John Wooden (228) and Adolph Rupp (127)
- Among coaches who have owned a No. 1 ranking in at least 119 games, Calipari's winning percentage of 89.4% trails only

UK Collegiate Awards Under Calipari

o. Jiiii boeneiiii .	Jyracuse	24-3						
6. Thad Matta	Ohio State	22-3	National Player of the Y	'ear	Julius Randle	2014 (Coaches/AP)	Willie Cauley-Stein	2013
			John Wall (2010)		Karl-Anthony Towns	2015 (Coaches/AP)	Archie Goodwin	2013
7. Bob Huggins (Cincinnati	20-4	Adolph Rupp, Yahoo!, Ri	ivals	Malik Monk	2017 (Coaches/AP)	Nerlens Noel	2013
8. Scott Drew	Baylor	16-4	Айбіріі Карр, Тапові, Кі	vuis	Kevin Knox	2018 (Coaches)	Alex Poythress	2013
		15-5	Anthony Davis (2012)			2019 (AP)	Julius Randle	2013
	Michigan State		Anthony Davis (2012)	and the all Times	Tyler Herro			
10. Sean Miller	Arizona	12-1	Adolph Rupp, AP, CBS, B	asketball Times,	Keldon Johnson	2019 (Coaches)	James Young	2014
			Naismith, Sporting News	s, USBWA, Wooden			Devin Booker	2015
	through	games on March 12			SEC Sixth Man of the Ye		Trey Lyles	2015
			Oscar Tshiebwe (2022)		Darius Miller	2012 (Coaches)	Karl-Anthony Towns	2015
All-Time Ca	libari Draf	t Picks 📗	AP, CBS, College Hoops		Kyle Wiltjer	2013 (Coaches)	Tyler Ulis	2015
			ismith, Sporting News, T	he Athletic, The Field	Devin Booker	2015 (Coaches)	Jamal Murray	2016
Player (School)	Round	Year (Overall)	of 68, USBWA, USA Todo	ay, Wooden	Antonio Reeves	2023 (Coaches)	Bam Adebayo	2017
Bam Adebayo (UK)	First	2017 (14)				· · ·	De'Aaron Fox	2017
			All-America Honors (NC	(AA Recognized)	CoSIDA Academic All-A	merica	Malik Monk	2017
Eric Bledsoe (UK)	First	2010 (18)	DeMarcus Cousins (2010		Alex Poythress (2nd)	2016	Shai Gilgeous-Alexander	2018
Devin Booker (UK)	First	2015 (13)	AP (1), NABC (2), USBWA				Kevin Knox	2018
Brandon Boston Jr. (UK)	Second	2021 (51)	/ ii (1)/ / ii ibe (2)/ 655 / ii ·	(2), 5 (2)	All-SEC		Tyler Herro	2019
Antonio Burks (MEM)	Second	2004 (36)	John Wall (2010)		DeMarcus Cousins (201	0) 1st (Coachos (AR)	Keldon Johnson	2019
Marcus Camby (UMASS)	First	1996 (2)	AP (1), NABC (1), USBWA	(1) CN (1)	Patrick Patterson (2010)		Tyrese Maxey	2020
			AF (1), NABC (1), USBVVA	(1), 314 (1)				2021
Rodney Carney (MEM)	First	2006 (16)			John Wall (2010)	1st (Coaches/AP)	Isaiah Jackson	
DeMarcus Cousins (UK)	First	2010 (5)	Anthony Davis (2012)	(4) (4)	Terrence Jones (2011)	1st (Coaches/AP)	TyTy Washington Jr.	2022
Willie Cauley-Stein (UK)	First	2015 (6)	AP (1), NABC (1), USBWA	(1), SN (1)	Brandon Knight (2011)	1st (Coaches)/2nd (AP)	Chris Livingston	2023
Anthony Davis (UK)	First	2012 (1)			Anthony Davis (2012)	1st (Coaches/AP)	Cason Wallace	2023
			Michael Kidd-Gilchrist (20		Mike Kidd-Gilchrist (2012			
Hamidou Diallo (UK)	Second	2018 (45)	USBWA (2), SN (2), AP (3),	, NABC (3)	Terrence Jones (2012)	2nd (Coaches/AP)	NCAA Final Four Team	
Joey Dorsey (MEM)	Second	2008 (33)			Doron Lamb (2012)	2nd (Coaches)	Anthony Davis (MVP)	2012
C. Douglas-Roberts (MEN	M) Second	2008 (40)	Julius Randle (2014)		Nerlens Noel (2013)	1st (Coaches/AP)	Michael Kidd-Gilchrist	2012
Robert Dozier (MEM)	Second	2009 (60)	AP (3), NABC (3)		Julius Randle (2014)	1st (Coaches/AP)	Doron Lamb	2012
Tyreke Evans (MEM)	First	2009 (4)			James Young (2014)	2nd (Coaches)	Julius Randle	2014
De'Aaron Fox (UK)	First	2017 (5)	Willie Cauley-Stein (2015)		Devin Booker (2015)	2nd (Coaches)	James Young	2014
			AP (1), NABC (1), USBWA		Willie Cauley-Stein (2015)			
S. Gilgeous-Alexander (U		2018 (11)	7.11 (1)) 7.11 15.0 (1)) 0.55 777 1	(1), 5 (1)	Aaron Harrison (2015)	2nd (Coaches/AP)	NCAA All-Regional	
Archie Goodwin (UK)	First	2013 (29)	Karl-Anthony Towns (201	5)	Karl-Anthony Towns (20	15) 1st (Coaches (AD)	DeMarcus Cousins	2010
Josh Harrellson (UK)	Second	2011 (45)	AP (2), NABC (2), SN (3)	3)	Jamal Murray (2016)	1st (Coaches/AP)	John Wall	2010
Andrew Harrison (UK)	Second	2015 (44)	AF (2), NADC (2), 3N (3)		Tyler Ulis (2016)	1st (Coaches/AP)	Josh Harrellson	2010
Tyler Herro (UK)	First	2019 (13)	Inmal Museus (2016)		Bam Adebayo (2017)	2nd (Coaches/AP)		
I yiel Hello (OK)			Jamal Murray (2016)		Bam Adebayo (2017)		Brandon Knight (MVP)	2011
Isaiah Jackson (UK)	First	2021 (22)	AP (3)		De'Aaron Fox (2017)	1st (Coaches/AP)	DeAndre Liggins	2011
Dakari Johnson (UK)	Second	2015 (48)			Malik Monk (2017)	1st (Coaches/AP)	M. Kidd-Gilchrist (MVP)	2012
Keldon Johnson (UK)	First	2019 (29)	Tyler Ulis (2016)		Shai GAlexander (2018)		Anthony Davis	2012
Terrence Jones (UK)	First	2012 (18)	AP (1), SN (1), USBWA (2),	, NABC (2)	Kevin Knox (2018)	1st (Coaches)	Doron Lamb	2012
Enes Kanter (UK)	First	2011 (3)			Tyler Herro (2019)	2nd (Coaches)	Aaron Harrison	2014
			Malik Monk (2017)		Keldon Johnson (2019)	2nd (Coaches	Marcus Lee	2014
Michael Kidd-Gilchrist (U		2012 (2)	SN (2), USBWA (2), NABC	(2), AP (2)	PJ Washington (2019)	1st (Coaches/AP)	Julius Randle (MVP)	2014
Brandon Knight (UK)	First	2011 (8)			Tyrese Maxey (2020)	2nd (Coaches)	Willie Cauley-Stein	2015
Kevin Knox (UK)	First	2018 (9)	PJ Washington (2019)		Nick Richards (2020)	1st (Coaches/AP)	Andrew Harrison	2015
Skal Labissière (UK)	First	2016 (28)	SN (3), USBWA (3), NABC	(3), AP (3)	Immanuel Quickley (202	20) 1st (Coaches/AP)	Karl-Anthony Towns (MVP)	2015
Doron Lamb (UK)	Second	2012 (42)	1-1/1	1-7/	Oscar Tshiebwe (2022)	1st (Coaches/AP)	De'Aaron Fox	2017
			Oscar Tshiebwe (2022)		TyTy Washington Jr. (20		Isaac Humphries	2017
DeAndre Liggins (UK)	Second	2011 (53)	SN (1) , USBWA (1), NABC	(1) AP (1)	Sahvir Wheeler (2022)	2nd (Coaches)	Tyler Herro	2019
Trey Lyles (UK)	First	2015 (12)	511 (1), 0551111(1), 10150	(-/// (-/	Oscar Tshiebwe (2023)	1st (Coaches/AP)	PJ Washington	2019
Tyrese Maxey (UK)	First	2020 (21)	Oscar Tshiebwe (2023)		Oscar Tsmebwe (2023)	13t (Coaches/Ar)	r a washington	2013
Darius Miller (UK)	Second	2012 (46)	SN (3), USBWA (2), NABC	(2) 40 (2)	Coaches' SEC All-Defens	ii.a Taam	SEC All-Tournament Team	
Malik Monk (UK)	First	2017 (11)	3N (3), USBNA (2), NABC	(2), AF (2)		2010		2010
		2016 (7)	CCC Diamen of the Year		Patrick Patterson	2010	John Wall (MVP)	2010
Jamal Murray (UK)	First		SEC Player of the Year	2010 (Casabas (AD)	DeAndre Liggins		Eric Bledsoe	
Nerlens Noel (UK)	First	2013 (6)	John Wall	2010 (Coaches/AP)	Anthony Davis	2012	DeMarcus Cousins	2010
Daniel Orton (UK)	First	2010 (29)	Anthony Davis	2012 (Coaches/AP)	Michael Kidd-Gilchrist	2012	Darius Miller (MVP)	2011
Patrick Patterson (UK)	First	2010 (14)	Tyler Ulis	2016 (Coaches/AP)	Nerlens Noel	2013	Brandon Knight	2011
Immanuel Quickley (UK)	First	2020 (25)	Malik Monk	2017 (AP)	Willie Cauley-Stein	2014	Josh Harrellson	2011
Julius Randle (UK)	First	2014 (7)	Immanuel Quickley	2020 (Coaches)	Willie Cauley-Stein	2015	Anthony Davis	2012
			Oscar Tshiebwe	2022 (Coaches/AP)	Tyler Ulis	2016	Terrence Jones	2012
Nick Richards (UK)	Second	2020 (42)			Ashton Hagans	2019	Aaron Harrison	2014
Lou Roe (UMass)	Second	1995 (30)	SEC Defensive Player of	the Year	Ashton Hagans	2020	Julius Randle	2014
Derrick Rose (MEM)	First	2008 (1)	Anthony Davis	2012 (Coaches)	Nick Richards	2020	Willie Cauley-Stein (MVP)	2015
Shaedon Sharpe (UK)	First	2022 (7)	Nerlens Noel	2013 (Coaches)	Isaiah Jackson	2021	Aaron Harrison	2015
Marguis Teague (UK)	First	2012 (29)	Willie Cauley-Stein	2015 (Coaches)	Oscar Tshiebwe	2022	Andrew Harrison	2015
			Tyler Ulis	2016 (Coaches)			Jamal Murray	2016
Karl-Anthony Towns (UK		2015 (1)	Ashton Hagans (shared)	2019 (Coaches)	Coaches' SEC All-Freshr	nan Team	Tyler Ulis (MVP)	2016
Tyler Ulis (UK)	Second	2016 (34)		(codecs)	Eric Bledsoe	2010	Bam Adebayo	2017
Jarred Vanderbilt (UK)	Second	2018 (41)	SEC Freshman(Coaches)	/Newcomer (AP) of	DeMarcus Cousins	2010	De'Aaron Fox (MVP)	2017
Dajuan Wagner (MEM)	First	2002 (6)	the Year	micromer (Ar) or	John Wall	2010	Dominique Hawkins	2017
John Wall (UK)	First	2010 (1)	DeMarcus Cousins	2010 (Coaches)		2010		2017
					Brandon Knight		Wenyen Gabriel	
PJ Washington (UK)	First	2019 (12)	John Wall	2010 (AP)	Terrence Jones	2011	Shai GAlexander (MVP)	2018
TyTy Washington Jr. (UK)		2022 (29)	Terrence Jones	2011 (Coaches/AP)	Doron Lamb	2011	Kevin Knox	2018
Shawne Williams (MEM)	First	2006 (17)	Anthony Davis	2012 (Coaches/AP)	Anthony Davis	2012		
James Young (UK)	First	2014 (17)	Nerlens Noel	2013 (Coaches/AP)	Michael Kidd-Gilchrist	2012		



Wooden (95.2%) and is ahead of Krzyzewski (85.8%)

- Calipari is 6-4 vs. the AP top-ranked team in the land, including 3-2 at UK after defeating Michigan State in 2019-20
- · According to ESPN, his 60.0% winning percentage against AP top-ranked teams is the best for any head coach

Dream Maker

As someone who prides himself on helping young men reach their dreams, John Calipari has helped 56 players earn selection in the NBA Draft during his college coaching career, including 45 in his first 13 seasons at UK, more than any other coach.

- Four No. 1 overall selections (Derrick Rose, John Wall, Anthony Davis and Karl-Anthony Towns) during the nine drafts from 2008 to 2016. No other coach has more than three No. 1 picks
- In 2010, five of his UK players were selected in the first round for the first time in NBA history
- · His six players in the 2012 and 2015 NBA drafts are the most in the two-round era
- Churned out 45 NBA Draft picks, 34 first-rounders (more than the entire Big Ten during the same time span), three No. 1 selections, seven top-five picks and 22 lottery picks at Kentucky
- · Of the 66 full-time scholarship players who have finished their college careers at Kentucky under Calipari (did not transfer or leave the program early), 45 have been selected in the NBA Draft, a 68.2% success rate. Another eight of those made the NBA. This does not include the late Terrence Clarke
- Of the 32 players at UK who have declared for the NBA Draft at the conclusion of their freshman seasons, 29 have been first-round picks. All previous players have played game in the NBA. He is 33 for 36 when including his players from Memphis. This does not include the late Terrence Clarke
- · Only coach to produce the top two picks in the same draft (2012, Davis and Michael Kidd-Gilchrist)
- Produced a top-10 pick in 12 straight drafts from 2008-19, the only school to do so during that time period
- Ten of his former players have been named NBA All-Stars (32 total and all since 2010), seven have been tabbed All-NBA (13 times), three were named NBA Rookie of the Year, and 15 players from Calipari's first 12 teams at UK have made the NBA All-Rookie teams. Rose was named NBA MVP in 2011 and Davis won NBA All-Star MVP honors in 2017
- He is the only coach in history to have a former player win each of the following awards: NBA Rookie of the Year, NBA Sixth Man of the Year, NBA Most Improved Player of the Year and MVP

The Success Rate

John Calipari has graduated 100% of the players (25 of 25) who have been eligible to receive their diploma by the end of their senior years and exhausted their athletic eligibility. Of that group, Brad Calipari, current Wildcat Brennan Canada, Zan Payne, Patrick Patterson, Jarrod Polson and Alex Poythress completed their degrees in three years.

In the NCAA's Academic Progress Rate, which measures eligibility, retention and graduation, Kentucky has posted a single-year Academic Progress Rate of 977 or higher in every season under Calipari, including a perfect 1,000 in six of the last seven single-year reports (numbers were not released last year due to the COVID-19 pandemic).

UK's four-year composite score in the most recent report, which was released in May 2020, was a 994 out of 1,000, earning the team an NCAA academic award for the sixth year in a row for finishing in the top 10% of Division I men's basketball programs.

Developing Talent

John Calipari hasn't just signed the best talent in the country while he's been at Kentucky; he's been the best at developing that talent and getting it ready for the next level.

Of the 43 top-25 Rivals.com players Kentucky has signed who did not transfer or leave the program early (and aren't still actively playing at UK), 37 were drafted and 29 were selected in the first round. This note does not include the late Terrence Clarke. But that's only half the story. Calipari's players don't just make it to the pros, they're better prepared than anyone else. The proof is in the numbers.

Entering the 2022-23 NBA season, Calipari's NBA pros had amassed more than \$3.5 billion in career NBA contracts, which doesn't include endorsement deals and overseas contracts. Of his UK players in the NBA, they have more than \$3 billion in career contracts.

There's more: Of UK's 22 lottery picks in the Calipari era, 20 have earned second contracts in the NBA with 12 of them cashing in on max contracts. The two who haven't earned second contracts, have been drafted in the last four years and are still on their rookie deal. Since Calipari's first draft class, 33 lottery selections have earned max contracts in the NBA. Twelve of those players are Kentucky alums. Duke (four), UConn (two), Georgetown (two) and Kansas (two) are the only other programs to have multiple lottery selections earn a max contract.

Double-Digit Win Streaks

John Calipari's teams have posted 19 streaks of 10 or more wins at Kentucky, Memphis and UMass, including six at UK. They have won 15 or more straight games nine times, 20 or more six times, 25 or more five times, and 30 or more once. Of course, the most famous streak was the 38-0 start during the 2014-15 season.

1. 38 Kentucky, 2014-15	6. 24 Kentucky, 2011-12	T10. 14 UMass, 1991-92	T16. 10 Kentucky, 2018-19
2. 27 Memphis, 2008-09	7. 19 Kentucky, 2009-10	T12. 12 Memphis, 2007-08	T16. 10 Kentucky, 2010-11
T3. 26 Memphis, 2007-08	8. 16 UMass, 1994-95	T12. 12 Memphis, 2002-03	T16. 10 Memphis, 2001-02
T3. 26 UMass, 1995-96	9. 15 Memphis, 2005-06	T12. 12 UMass, 1992-93T	16. 10 UMass, 1993-94
5. 25 Memphis, 2006-07	T10. 14 Kentucky, 2016-17	15. 11 Memphis, 2003-04	

Calipari Nearly Perfect vs. Former Assistants

John Calipari has made it known that he doesn't enjoy coaching against friends. That hasn't stopped him from winning anyway. Calipari is 19-1 all-time when coaching against former assistants with a win over Kenny Payne and Louisville on Dec. 31, 2022 in his most recent matchup. He suffered his first and only loss to a former assistant against former Memphis assistant Josh Pastner, now the head coach of Georgia Tech, on Dec. 6, 2020.

•	Orlando Antigua - 1-0	Tony Barbee - 9-0	Bruiser Flint - 2-0
•	Derek Kellogg - 1-0	Chuck Martin - 2-0	Josh Pastner - 1-1
•	Steve Roccaforte - 2-0	Kenny Payne - 1-0	

Recruiting Trail

The Wildcats have signed more top-25 players under John Calipari's than any other school. Nearly a quarter of all Rivals' top-10 prospects over the past 15 classes have signed with Coach Cal and the Cats. The following list is freshman signees only.

the Cats. The following list is freshr					
PLAYER (YEAR) Aaron Bradshaw ('23)	ESPN 4	RIVALS 5	4 4	MCE	JB Y
Robert Dillingham('23)	11	7	9		Ý
Justin Edwards ('23)	1	4	2	Υ	Υ
Reed Sheppard ('23)	21 2	22 3	30 3	Y	Υ
D.J. Wagner ('23) Chris Livingston ('22)	12	11	12	Ý	Ý
Ugonna Onyenso ('22)	35~	35	39		
Adou Thiero ('22)	NR	NR	165	.,	.,
Cason Wallace ('22)	20 19	8 18	8 13	Y	Y
Daimion Collins ('21) Bryce Hopkins ('21)	33	38	43	1	Y
Shaedon Sharpe ('21)	1~	1~	1~		
TyTy Washington Jr. ('21)	14	14	19		Υ
Devin Askew ('20) Brandon Boston Jr. ('20)	26 7	33 5	37 6	Υ	Y
Terrence Clarke ('20)	10	8	10	Ý	Ϋ́
Cam'Ron Fletcher ('20)	61	49	80	-	-
Isaiah Jackson ('20)	34	28	34		Υ
Lance Ware ('20) Kareem Watkins ('20)	46 NR@	36 NR@	43 NR@		
Dontaie Allen ('19)	NR	68	98		
	36	29	14		Υ
Keion Brooks Jr. ('19) Brennan Canada ('19)	NR@	NR@	NR@		
Johnny Juzang ('19)	30 13	34	31	Υ	V
Tyrese Maxey ('19) Kahlil Whitney ('19)	12	10 14	10 11	Ϋ́	Y
Ashton Hagans ('18)	20	13	12	•	•
Tyler Herro ('18)	30	36	38		Υ
Keldon Johnson ('18)	7	15	18	Y	Υ
EJ Montgomery ('18) Zan Payne ('18)	14 NR	11 NR	6 NR	Υ	
Immanuel Quickley ('18)	25	22	19	Υ	
Jemarl Baker Jr. ('17)	66	82	90		
Hamidou Diallo ('17)	11~	10~	11		
Shai Gilgeous-Alexander ('17) Quade Green ('17)	35 24	34 22	20 33	Υ	Υ
Kevin Knox (17)	10	10	18	Ϋ́	Ϋ́
Nick Richards ('17)	17	17	15	Ý	Ý
Jarred Vanderbilt ('17)	19	14	12	Υ	Υ
PJ Washington ('17)	12	15	9	Y	Y
Bam Adebayo ('16) Brad Calipari ('16)	5 NR	7 NR	12 NR	Υ	Υ
De'Aaron Fox ('16)	6	6	6	Υ	Υ
Wenyen Gabriel ('16)	14	13	14		Υ
Sacha Killeya-Jones ('16)	24	24	25	Υ	.,
Malik Monk ('16) Tai Wynyard ('16)	9 NR	9 NR	10 NR	Υ	Υ
Isaiah Briscoe ('15)	13	10	16	Υ	Υ
Jonny David ('15)	NR@	NR@	NR@		
Isaac Humphries ('15)	49	NR^	62		.,
Skal Labissière ('15) Charles Matthews ('15)	2 42	1 48	2 74		Y
Jamal Murray ('15)	NA^	9	10		'
Devin Booker ('14)	18	29	22	Υ	Υ
Trey Lyles ('14)	6	13	17	Υ	Υ
Karl-Anthony Towns ('14)	9 25	5 21	2 20	Y	Y
Tyler Ulis ('14) EJ Floreal ('13)	NR@	NR@	NR@	1	1
Aaron Harrison ('13)	9	7	5	Υ	Υ
Andrew Harrison ('13)	5	5	3	Υ	Υ
Dominique Hawkins ('13)	NR	NR	151	.,	.,
Dakari Johnson ('13) Marcus Lee ('13)	7 25	9 19	8 14	Y	Y
Julius Randle (*13)	3	2	2	Ý	Ý
Derek Willis ('13)	NR	115	58		
James Young ('13)	8	11	10	Υ	Υ
Archie Goodwin ('12)	15 40	14 40	18 47	Υ	Υ
Willie Cauley-Stein ('12) Nerlens Noel ('12)	40 1	2	1		Υ
	13	8	7	Υ	Ÿ
Alex Poythress ('12) Anthony Davis ('11)	1	2	1	Υ	Υ
Michael Kidd-Gilchrist ('11)	4	3	2	Υ	Υ
Sam Malone ('11) Brian Long ('11)	NR@ NR@	NR@ NR@	NR@ NR@		
Marquis Teague ('11)	8	5	6	Υ	Υ
Kyle Wiltjer ('11)	19	22	21	Υ	Υ
Terrence Jones ('10)	9	13	8* 3*	Υ	Υ
Enes Kanter ('10) Brandon Knight ('10)	25 4	3 6	6*	Υ	Υ
Doron Lamb ('10)	29	21	28*	Y	Y
Jarrod Polson ('10)	NR@	NR@	NR*@		
Stacey Poole, Jr. ('10)	51	33	67*		
Eric Bledsoe ('09)	NR 4	23 2	37* 3*	Υ	Υ
DeMarcus Cousins ('09) Jon Hood ('09)	92	2 40	46*	T	T
Daniel Orton ('09)	13	22	17*		Υ
John Wall ('09)	5	1	2*		Υ
Top-10 Players	27	31	31		
Top-25 Players	54	56	55		
Top-50 Players	67	71	68		
McDonald's All-Americans				44	E2
Jordan Brand Classic All-Americans					53

Scout.com ranking | $^{\sim}$ final ranking in the 2023, 2022, 2017 classes before early enrollment | ^ reclassified after final rankings were released @ originally joined team as walk-on



UK vs. AP Ranked Foes Under Cal

Record: 69-48 (.590)

Record: 69-48 (.5	נטפו	
vs. No. 10 TENNESSEE	Feb. 18, 2023	W, 66-54
vs. No. 9 KANSAS	Jan. 28, 2023	L, 77-68
at No. 5 Tennessee	Jan. 14, 2023	W, 63-56
at No. 7 Alabama vs. No. 16 UCLA (New York)	Jan. 7, 2023 Dec. 17, 2022	L, 78-52 L, 63-53
at No. 2 Gonzaga	Nov. 20, 2022	L, 88-72
vs. No. 9 Tennessee (SECT)	March 12, 2022	L, 69-62
at No. 18 Arkansas	Feb. 26, 2022	L, 75-73
vs. No. 25 ALABAMA	Feb. 19, 2022	W, 90-81
at No. 16 Tennessee at No. 5 Kansas	Feb. 15, 2022 Jan. 29, 2022	L, 76-63 W, 80-62
at No. 2 Auburn	Jan. 22, 2022	L, 80-71
vs. No. 22 TENNESSEE	Jan. 15, 2022	W, 107-79
at No. 21 LSU	Jan. 4, 2022	L, 65-60
vs. No. 9 Duke	Nov. 9, 2021	L, 79-71
at No. 19 Tennessee vs. No. 11 TENNESSEE	Feb. 20, 2021 Feb. 6, 2021	W, 70-55 L, 82-71
at No. 18 Missouri	Feb. 3, 2021	L, 75-70
at No. 9 Alabama	Jan. 26, 2021	L, 70-59
vs. No. 22 N. Carolina (Cleveland)		L, 75-63
vs. No. 7 Kansas (Indianapolis)		L, 65-62
vs. No. 15 AUBURN	Feb. 29, 2020	W, 73-66
at No. 17 Auburn at No. 18 Texas Tech	Feb. 1, 2020 Jan. 25, 2020	L, 75-66 W, 78-76 ^{0†}
vs. No. 3 LOUISVILLE	Dec. 28, 2019	W, 78-70 ^{ot}
vs. No. 5 Ohio State (Las Vegas)		L, 71-65
vs. No. 1 Mich. State (New York)		W, 69-62
vs. No. 14 Auburn (NCAAT) vs. No. 11 Houston (NCAAT)	March 31, 2019	L,77-71 ^{0T}
vs. No. 11 Houston (NCAAT)	March 29, 2019 March 23, 2019	W, 62-58 W, 62-56
vs. No. 8 Tennessee (SECT)	March 16, 2019	L, 82-78
at No. 7 Tennessee	March 2, 2019	L, 71-52
vs. No. 1 TENNESSEE	Feb. 16, 2019	W, 86-69
vs. No. 19 LSU	Feb. 13, 2019	L, 73-71
vs. No. 9 KANSAS vs. No. 22 MISSISSIPPI STATE	Jan. 26, 2019 Jan. 22, 2019	W, 71-63 W, 76-55
at No. 14 Auburn	Jan. 19, 2019	W, 82-80
vs. No. 9 N. Carolina (Chicago)	Dec. 22, 2018	W, 80-72
vs. No. 4 Duke (Indianapolis)	Nov. 6, 2018	L, 118-84
vs. No. 13 Tennessee (SECT)	March 11, 2018	W, 77-72
at No. 10 Auburn vs. No. 15 TENNESSEE	Feb. 14, 2018 Feb. 6, 2018	L, 76-66 L, 61-59
at No. 7 West Virginia	Jan. 27, 2018	W, 83-76
at No. 23 Tennessee	Jan. 6, 2018	L, 76-65
vs. No. 4 Kansas (Chicago)	Nov. 14, 2017	L, 65-61
vs. No. 6 N. Carolina (NCAAT)	March 26, 2017	L, 75-73
vs. No. 8 UCLA (NCAAT) vs. No. 19 Wichita State (NCAAT)	March 19, 2017	W, 86-75 W, 65-62
vs. No. 13 FLORIDA	Feb. 25, 2017	W, 76-66
at No. 24 Florida	Feb. 4, 2017	L, 88-66
vs. No. 2 KANSAS	Jan. 28, 2017	L, 79-73
vs. No. 24 SOUTH CAROLINA	Jan. 21, 2017	W, 85-69
at No. 10 Louisville vs. No. 7 N. Carolina (Las Vegas	Dec. 21, 2016	L, 73-70 W, 103-100
vs. No. 11 UCLA	Dec. 3, 2016	L, 97-92
vs. No. 13 Mich. State (New York)	Nov. 15, 2016	W, 69-48
vs. No. 14 Indiana (NCAAT)	March 19, 2016	L, 73-67
vs. No. 17 Texas A&M (SECT)	March 13, 2016 Jan. 30, 2016	W, 82-77
at No. 4 Kansas vs. No. 16 LOUISVILLE	Dec. 27, 2015	L, 90-84 W, 75-73
vs. No. 5 Duke (Chicago)	Nov. 17, 2015	W, 74-63
vs. No. 3 Wisconsin (NCAAT)	April 4, 2015	L, 71-64
vs. No. 8 Notre Dame (NCAAT)	March 28, 2015	W, 68-66
vs. No. 20 W. Virginia (NCAAT)	March 26, 2015 March 15, 2015	W, 78-39 W, 78-63
vs. No. 21 Arkansas (SECT) vs. No. 18 ARKANSAS	Feb. 28, 2015	w, 78-63 W, 84-67
at No. 4 Louisville	Dec. 27, 2014	W, 58-50
vs. No. 21 NORTH CAROLINA	Dec. 13, 2014	W, 84-70
vs. No. 6 TEXAS	Dec. 5, 2014	W, 63-51
vs. No. 5 Kansas (Indianapolis)	Nov. 18, 2014	W, 72-40
vs. No. 18 UConn (NCAAT) vs. No. 12 Wisconsin (NCAAT)	April 7, 2014 April 5, 2014	L, 60-54 W, 74-73
vs. No. 7 Michigan (NCAAT)	March 30, 3014	W, 75-72
vs. No. 5 Louisville (NCAAT)	March 28, 2014	W, 74-69
vs. No. 2 Wichita State (NCAAT)		W, 78-76
vs. No. 1 Florida (SECT)	March 16, 2014	L, 61-60
at No. 1 Florida vs. No. 3 FLORIDA	March 8, 2014 Feb. 15, 2014	L, 84-65 L, 69-59
vs. No. 4 LOUISVILLE	Dec. 28, 2013	W, 73-66
at No. 18 North Carolina	Dec. 14, 2013	L, 82-77
vs. No. 20 Baylor (Dallas)	Dec. 6, 2013	L, 67-62
vs. No. 2 Mich. State (Chicago)	Nov. 12, 2013	L, 78-74
vs. No. 11 FLORIDA	March 9, 2013	W, 61-57

at No. 7 Florida	Feb. 12, 2013	L, 69-52
at No. 16 Ole Miss	Jan. 29, 2013	W, 87-74
at No. 4 Louisville	Dec. 29, 2012	L, 80-77
vs. No. 9 Duke (Atlanta)	Nov. 13, 2012	L, 75-68
vs. No. 6 Kansas (NCAAT)	April 2, 2012	W, 67-59
vs. No. 17 Louisville (NCAAT)	March 31, 2012	W, 69-61
vs. No. 9 Baylor (NCAAT)	March 25, 2012	W, 82-70
vs. No. 16 Indiana (NCAAT)	March 23, 2012	W, 87-71
vs. No. 22 Florida (SECT)	March 10, 2012	W, 74-71
at No. 16 Florida	March 4, 2012	W, 74-59
vs. No. 8 FLORIDA	Feb. 7, 2012	W, 78-58
vs. No. 4 LOUISVILLE	Dec. 31, 2011	W, 69-62
vs. No. 5 NORTH CAROLINA	Dec. 3, 2011	W, 73-72
vs. No. 12 Kansas (New York)	Nov. 15, 2011	W, 75-65
vs. No. 9 UConn (NCAAT)	April 2, 2011	L, 56-55
vs. No. 7 N. Carolina (NCAAT)	March 27, 2011	W, 76-69
vs. No. 1 Ohio State (NCAAT)	March 25, 2011	W, 62-60
vs. No. 22 W. Virginia (NCAAT)	March 19, 2011	W, 71-63
vs. No. 12 Florida (SECT)	March 13, 2011	W, 70-54
vs. No. 21 VANDERBILT	March 1, 2011	W, 68-66
vs. No. 13 FLORIDA	Feb. 26, 2011	W, 76-68
at No. 21 Vanderbilt	Feb. 12, 2011	L, 81-77
at No. 22 Louisville	Dec. 31, 2010	W, 78-63
vs. No. 23 Notre Dame (Louisville)	Dec. 8, 2010	W, 72-58
vs. No. 13 Washington (Maui)	Nov. 23, 2010	W, 74-67
vs. No. 6 West Virginia (NCAAT)	March 27, 2010	L, 73-66
vs. No. 15 Tennessee (SECT)	March 13, 2010	W, 74-45
at No. 19 Tennessee	Feb. 27, 2010	L, 74-65
at No. 17 Vanderbilt	Feb. 20, 2010	W, 58-56
vs. No. 12 TENNESSEE	Feb. 13, 2010	W, 73-62
vs. No. 25 OLE MISS	Feb. 2, 2010	W, 85-75
vs. No. 21 VANDERBILT	Jan. 30, 2010	W, 85-72
vs. No. 14 UConn (New York)	Dec. 9, 2009	W, 64-61
vs. No. 10 NORTH CAROLINA	Dec. 5, 2009	W, 68-66

#LaFamilia NBA Awards

Derrick Rose	2011
NBA Rookie of the Year	
Karl-Anthony Towns	2016
Tyreke Evans	2010
Derrick Rose	2009

NBA Player of the Year

NBA Defensive Player of the Year Marcus Camby 2007

NBA Most Improved Player of the Year Julius Randle 2021

NBA Sixth Man of the Year Tyler Herro 2022

NBA Cares Community Assist Award

Devin Booker 2021
D. Cousins (offseason) 2017
John Wall 2016

All-NBA Team

Devin Booker (1st) 2022 Karl-Anthony Towns (3rd) 2022 Julius Randle (2nd) 2021 Anthony Davis (1st) 2020 Anthony Davis (1st) 2018 Karl-Anthony Towns (3rd) 2018 Anthony Davis (1st) 2017 John Wall (3rd) 2017 DeMarcus Cousins (2nd) 2016 Anthony Davis (1st) 2015 DeMarcus Cousins (2nd) 2015 Derrick Rose (1st) 2012 Derrick Rose (1st) 2011

All-NBA Rookie Team

Immanuel Quickley (2nd) 2021 Tyler Herro (2nd) 2020 PJ Washington (2nd) 2020 S. Gilgeous-Alexander (2nd) 2019 Jamal Murray (2nd) 2017 Karl-Anthony Towns (1st) 2016 Devin Booker (1st) 2016 Willie Cauley-Stein (2nd) 2016 Nerlens Noel (1st) 2015 Anthony Davis (1st) 2013 M. Kidd-Gilchrist (2nd) 2013 Brandon Knight (1st) 2012 DeMarcus Cousins (1st) 2011 John Wall (1st) 2011 Eric Bledsoe (2nd) 2011 Tyreke Evans (1st) 2010 Derrick Rose (1st) 2010 Marcus Camby (1st) 1997

All-NBA Defensive Team

Bam Adebayo (2nd) 2022 Bam Adebayo (2nd) 2021 Bam Adebayo (2nd) 2020 Anthony Davis (1st) 2020 Eric Bledsoe (2nd) 2020 Eric Bledsoe (1st) 2019 Anthony Davis (1st) 2018 Anthony Davis (2nd) 2017 Anthony Davis (2nd) 2015 John Wall (2nd) 2015 Marcus Camby (1st) 2008 Marcus Camby (1st) 2007 Marcus Camby (2nd) 2006 Marcus Camby (2nd) 2005

NBA All-Star Team	
Bam Adebayo	2023
De'Aaron Fox	2023
Shai Gilgeous-Alexander	2023
Julius Randle	2023
Devin Booker	2022
Karl-Anthony Towns	2022
Devin Booker	2021
Anthony Davis	2021
Julius Randle	2021
Bam Adebayo	2020
Devin Booker	2020
Anthony Davis	2020
Anthony Davis	2019
Karl-Anthony Towns	2019
DeMarcus Cousins	2018
Anthony Davis	2018
Karl-Anthony Towns	2018
John Wall	2018
DeMarcus Cousins	2017
Anthony Davis	2017
John Wall	2017
DeMarcus Cousins	2016
Anthony Davis	2016
John Wall	2016
DeMarcus Cousins	2015
Anthony Davis	2015
John Wall	2015
Anthony Davis	2014
John Wall	2014
Derrick Rose	2012
Derrick Rose	2011
Derrick Rose	2010

All-Star Game MVP Anthony Davis

Rising Stars Challenge MVP
Jamal Murray 2017
John Wall 2011
Tyreke Evans 2010

2017

Slam Dunk Contest Winner

Hamidou Diallo 2019 John Wall 2014

3-Point Contest Winner

Karl-Anthony Towns 2022 Devin Booker 2018

Skills Challenge Winner

Bam Adebayo2020Karl-Antony Towns2016Derrick Rose2009

Calipari's Record at Kentucky ...

vs. No. 1	3-2	vs. Top 25	69-48
vs. Top 3	5-8	Home	25-7
vs. Top 5	14-13	Away	11-21
vs. Top 10	28-28	Neutral	33-20
vs. Top 15	43-33	SEC Tourney	6-3
vs. Top 20	56-43	NCAA Tourney	17-7



CATS IN THE NBA



BAM ADEBAYO (Miami Heat)

- 2020 and 2023 NBA All-Star is a three-time selection to the All-NBA Defensive Second Team
- In his sixth season with the Miami Heat, is averaging a career-best 21.3 points per game



DEVIN BOOKER (Phoenix Suns)

- First-team selection to the All-NBA Team in 2022 and a three-time NBA All-Star
- In his eighth season with the Phoenix Suns, is the franchise's all-time 3-point leader



JULIUS RANDLE (New York Knicks)

- The 2021 NBA Most Improved Player is a 2021 and 2023 NBA All-Star
- Averaging a career-high 25.4 points to go along with 10.4 rebounds and 4.2 assists per game



BRANDON BOSTON JR. (LA Clippers)

- Second-round pick in the 2021 draft and traded to the Clippers
- Averaging 6.8 points and 1.4 rebounds per game in 11.8 minutes per contest



NICK RICHARDS (Charlotte Hornets)

- In his third NBA seasons with the Charlotte Hornets
- Averaging 7.7 points and 5.7 rebounds per game while shooting 60.6% from the field

IMMANUEL QUICKLEY (New York Knicks) • In his third NBA season with the Knicks after being selected 25th in 2020

• Averaging 13.4 points, 4.1 rebounds and 3.1 assists in 28.0 minutes per game



ANTHONY DAVIS (LA Lakers)

- NBA Champion in 2020, four-time All-NBA selection, eight-time NBA All-Star and All-Star MVP in 2017
- Dec. 5 Western Conference Player of the Week is averaging 26.4 points and 12.3 boards per game



OLIVIER SARR (Oklahoma City Thunder)

- · Signed with the Blazers in the offseason as a free agent, was released and signed with OKC
- Appeared in 22 games during his rookie season with OKC and averaged 7.0 points per game



HAMIDOU DIALLO (Detroit Pistons)

- Seen action in more than 200 games as a pro, and averaged a career-best 11.9 ppg in 2021
- In his sixth NBA season, is going for 9.3 points per game while shooting 57.8% from the field



SHAEDON SHARPE (Portland Trail Blazers)

- Drafted seventh overall by the Blazers in the 2022 NBA Draft
- Averaging 7.9 points and 2.6 rebounds in 20.4 minutes per contest



DE'AARON FOX (Sacramento Kings)

- Averaged a career-best 25.2 points per game in 2020-21
- 2023 NBA All-Star and a Nov. 21 Western Conference Player of the Week



KARL-ANTHONY TOWNS (Minnesota Timberwolves)

• NBA Rookie of the Year in 2016, three-time NBA All-Star and two-time All-NBA Third Team selection • Has battled a calf injury for most of the season, averaging 20.8 points, 8.2 boards and 5.3 assists



WENYEN GABRIEL (LA Lakers)

- Undrafted player who has seen action in five NBA seasons, averaging 6.7 ppg in 2021-22
- In his second season with the Lakers, is averaging 5.9 points and 4.0 rebounds per game



JARRED VANDERBILT (LA Lakers)

• Selected 41st overall in 2018, in his sixth NBA season

JOHN WALL (Free Agent)

• Averaging a career-best 8.3 points to go along with 7.9 rebounds and 2.6 assists per game



SHAI GILGEOUS-ALEXANDER (OKC Thunder)

- Named a 2023 All-Star in his fifth NBA season and fourth with the Thunder
- Averaging a career-high 31.1 points to go along with 5.7 assists and 4.8 boards per game



Kentucky's first No. 1 overall selection was an All-NBA Third Team selection in 2017

- Five-time NBA All-Star is averaging 11.4 points and 5.2 assists per game



TYLER HERRO (Miami Heat)

- Claimed NBA Sixth Man of the Year honors in 2022, signed a four-year \$130 extension in October
- In his fourth season with the Miami Heat, is going for 20.4 points and 5.6 boards per game



PJ WASHINGTON JR. (Charlotte Hornets)

- In his fourth season with Charlotte after being nicked 12th overall in 2019
- Averaging 15.2 points, 4.8 rebounds and 2.4 assists per game



ISAIAH JACKSON (Indianapolis Pacers)

- Drafted 22nd overall by Indianapolis in 2021, averaged 8.3 points and 1.4 blocks as a rookie
- Averaging 6.7 points, 4.0 rebounds and 1.5 blocks per game in 2022-23



TYTY WASHINGTON JR. (Houston Rockets)

- Taken 29th overall by the Grizzlies and traded to Houston during the 2022 NBA Draft
- Averaging 4.9 points, 1.4 rebounds and 1.7 assists in 14.2 minutes per game in his rookie season



KELDON JOHNSON (San Antonio Spurs)

- Signed a four-year. \$80 million extension with San Antonio in August
- Averaging a career-high 21.6 points to go along with 4.8 rebounds per game



- KEVIN KNOX II (Portland Trail Blazers)
- Ninth overall pick in the 2018 NBA Draft and is in his fifth season • Averaging 5.1 points and 2.3 rebounds per game

• Averaging 7.6 points and 3.8 rebounds per contest



Player Spotlight



Julius Randle has 16 30-point games on the road this season, tied for the most in a season in Knicks history.

Bernard King had 16 in 1983-84 and 1984-85. Randle is averaging a career-high 25.3 points per game and a career-best 10.3 boards per outing. He's the leading scorer for a team that ranks sixth in the Eastern Conference standings and in the pursuit of another playoff appear-

Randle was the SEC Freshman of the Year in 2014 and helped guide the Cats to a memorable run to the NCAA championship game. He averaged 15.0 points and 10.4 rebounds per game, while leading the country with 24 double-doubles.



• In his eighth season and second with the Kings after being selected 12th overall in 2015

- TYRESE MAXEY (Philadelphia 76ers) Named the November Cares Community Assist Award winner in 2022
- Averaging 20.0 points, 3.5 assists and 2.8 boards per game

TREY LYLES (Sacramento Kings)



MALIK MONK (Sacramento Kings)

- Signed with the Kings in the offseason, and is playing in his sixth NBA season
- Going for 13.6 points, 3.9 assists and 2.6 rebounds per game



JAMAL MURRAY (Denver Nuggets)

- Returned to action for the Nuggets after missing the entire 2021-22 season following an ACL injury
- Averaging 20.2 points, 6.0 assists and 4.1 rebounds per contest



NERLENS NOEL (Brooklyn Nets)

- Signed with Brooklyn in March after spending the first half of the season in Detroit
- Averaging 2.3 points and 2.6 boards in his ninth NBA season



Scan for updated stats, news and more on each player ...

A "players-first" coach with a penchant for helping people reach their dreams, John Calipari, a Naismith Memorial Basketball Hall of Famer, has guided six teams to the Final Four, led one to a national championship and helped 54 players earn selection in the NBA Draft during his 30-year college coaching career.

Calipari guided Kentucky to its eighth national championship and his first national title in 2012. In becoming only the second coach in NCAA history to lead three different schools to the Final Four, he has racked up more than 800 on-court victories, 21 NCAA Tournament on-court appearances, six Final Fours and numerous national coach of the year honors.

From UMass to Memphis and now Kentucky, Calipari's career has been successful throughout, but his most recent run in Lexington has been the best stretch of his career. During Calipari's first 13 seasons at UK, he has led all coaches in NCAA Tournament wins (31), Final Fours (four), Elite Eights (seven) and Sweet 16s (eight).

In 2015, Coach Cal led college basketball's first ever 38-0 team, and became one of just three coaches to make four Final Fours in a five-year span. At the end of the season, Calipari became the 96th coach to join the Naismith Memorial Basketball Hall of Fame.

While building a program out of obscurity at UMass, laying the foundation at Memphis and restoring luster at the sport's greatest program at Kentucky, he totaled the second-most wins in NCAA history in the first 20 years of a college coaching career.

Quite honestly, though, Calipari's on-court success overshadows a much more significant picture.

In his goal to lead a players-first program, he has helped more than 50 young men realize their dreams and reach the NBA level with 56 players earning NBA Draft selections, including a record five first-round draft picks in 2010. Two years later, six Wildcats heard their names called at the 2012 draft, the most in the two-round draft era. UK, with Calipari's help, would tie those six picks again in 2015, including a record-tying four lottery selections. His four No. 1 overall picks are more than any other coach, and he has had 45 players drafted during his first 13 years at Kentucky, including 34 first-round

Calipari's players have entered the league NBA-ready. His players have garnered 32 All-Star selections -- all since 2010 -- with Anthony Davis winning the game's MVP honor in 2017. Derrick Rose was named NBA MVP in 2011. Six of his players have been tabbed All-NBA (11 times), three have been named NBA Rookie of the Year and 15 players from Calipari's first 12 teams at Kentucky have made the NBA All-Rookie teams. He is the only coach in history to have a player win each of the NBA's major honors: MVP, Rookie of the Year, Most Improved Player and Sixth Man of the Year.

Much like he did at UMass, where his players graduated at nearly 80%, Calipari has stressed academics. Seventeen of his last 20 seniors at Memphis earned their bachelor's degrees, and all 23 players at UK who were eligible to graduate by the end of their senior years walked away with a diploma in hand, including five players who earned their degree in just three years. Calipari's teams routinely have posted a combined team grade-point average of 3.0 or better.

Calipari has raised millions of dollars to help the lives of those in need in the Commonwealth and beyond. He has had a particular passion to assist those impacted by natural disasters. For instance, in 2010, he used a telethon to raise more than \$1 million for victims of the devastating earthquake in Haiti. He followed that up with telethons in 2012, raising \$1 million for victims of Superstorm Sandy, in 2017 for victims of Hurricane Harvey, played a leading role in the "Kentucky United" efforts that generated more than \$5 million for victims of devastating tornadoes in Western Kentucky in 2021, and raised nearly \$4 million with the Kentucky Flood Relief Telethon and open practice at Rupp Arena in 2022.

Calipari launched his foundation in 2012, and since then the foundation has worked with several key partners and donated more than \$1.5 million, a figure that does not include matching funds that have been contributed from individuals and corporations. In 2013, Calipari initiated hosting an annual alumni weekend around his basketball fantasy experience with the intent to raise money for charity. After generating \$350,000 for selected organizations and charities during the inaugural game, the weekend has generated millions of dollars for charity since its inception.

In 2019, when federal workers were without pay due to a government shutdown, he, his wife and his foundation assisted workers with financial help and grocery gift cards. He and his wife, Ellen, teamed up with Fayette County Public Schools to help families in need during the COVID-19 pandemic.

His latest efforts include spearheading the creation of the John McLendon Minority Leadership Initiative, a nationwide coach-driven initiative to provide minorities a jump-start to their careers through practical experiences, opportunities to build their network and instilling the values of John McLendon: integrity, education, leadership and mentorship. Participants in the initiative will be known as MLI Future Leaders.

in 2017, Coach Cal was named the head coach of the 2017 USA Basketball Men's U19 World Cup Team, which finished third at the 2017 FIBA U19 World Cup in Cairo.

Author of five books, including the New York Times Best Seller "Players First: Coaching from the Inside Out," Calipari is a master of communication and maximizing talent. He lives by the motto that "it's never a matter of how far you have fallen, but instead it's about how high you bounce back.'



BIOGRAPHICAL INFORMATION

Date of Birth: Feb. 10, 1959 | Wife: Ellen

Children: Erin, Megan, Brad

Education

Clarion State (1982)

Head Coaching Experience

University of Massachusetts (1989-96) New Jersey Nets (NBA) (1997-99) University of Memphis (2001-09) University of Kentucky (2010-present)

COACHING AWARDS

- 2022 Jefferson Award
- 2022 Conference USA Hall of Fame
- 2021 NABC Guardians of the Game Pillar Award Inclusion
- NABC District 20 Coach of the Year
- USBWA District IV Coach of the Year
- 2020 SEC Coach of the Year (Coaches)
- 2019 The Sporting News Coach of the Decade
- 2018 Naismith Hall of Fame 'Service Above Self' Honoree
- 2018 NABC Metropolitan Award
- 2015 Naismith Memorial Basketball Hall of Fame Inductee
- 2015 AP National Coach of the Year
- 2015 Naismith National Coach of the Year
- 2015 NABC National Coach of the Year
- 2015 The Sporting News National Coach of the Year
- 2015 Adolph Rupp National Coach of the Year
- 2015 SEC Coach of the Year (AP/Coaches)
- 2015 USBWA District IV Coach of the Year
- 2012 Nell & John Wooden Coach of the Year Leadership Award
- 2012 Naismith National Coach of the Year Finalist
- 2012 SEC Coach of the Year (AP/Coaches)
- 2010 Adolph Rupp National Coach of the Year
- 2010 Naismith National Coach of the Year Finalist
- 2010 SEC Coach of the Year (AP)
- 2010 Sporting News SEC Coach of the Year
- 2010 Yahoo! Sports SEC Coach of the Year
- 2010 USBWA District IV Coach of the Year
- 2009 NABC National Co-Coach of the Year
- 2009 Sports Illustrated National Coach of the Year
- 2009 Phelan National Coach of the Year
- 2009 Iba National Coach of the Year Finalist
- 2009 C-USA Coach of the Year
- 2008 Naismith National Coach of the Year
- 2008 C-USA Coach of the Year
- 2008 Iba National Coach of the Year Finalist
- 2008 Phelan National Coach of the Year Finalist
- 2007 Phelan National Coach of the Year Finalist
- 2007 USBWA District IV Coach of the Year
- 2007 Basketball Times South Region Coach of the Year
- 2006 C-USA Coach of the Year

- 2004 NABC District 7 Coach of the Year
- 1996 Naismith National Coach of the Year
- 1996 NABC National Coach of the Year
- 1996 The Sporting News National Coach of the Year
- 1996 Atlantic 10 Coach of the Year
- 1995 Naismith National Coach of the Year Finalist
- 1994 Naismith National Coach of the Year Finalist
- 1994 Atlantic 10 Coach of the Year
- 1993 USBWA District I Coach of the Year
- 1993 Atlantic 10 Coach of the Year



NCAA DIVISION I ACTIVE WINNINGEST COACHES

(On-court by percentage - min. 10 yrs. at Division I level entering the 2022-23 season)

NO.	COACH/TEAM	YRS.	PCT.
1.	Mark Few	23	.836
2.	John Calipari	30	.771
3.	Bill Self	29	.769
4.	Thad Matta	17	.740
5.	Rick Pitino	34	.739

SINCE 2005-06...

Since the 2005-06 season, John Calipari's on-court record ranks him as one of the winnngest coaches. Totals through March 12.

	СОАСН	RECORD
1.	Bill Self	536-115
2.	Mark Few	527-97
3.	John Calipari	523-126
4.	Mike Krzyzewski	481-122
5.	Tom Izzo	452-182

MISCELLANEOUS ON-COURT RECORDS

Overall On-Court Record:	831-252 (.767)
March/April Record:	168-57 (.747)
NCAAT Record:	56-20 (.737)
Record in Conference Games:	393-126 (.757)
Record in Conference Tournament:	58-15 (.795)

- Calipari owns the NCAA's most single-season wins with 38, tying his own record (Memphis in '08 and UK in '12) in 2015 with 38 wins. He owns the most single-season wins at UMass. Memphis and UK
- Calipari is the winningest coach in NCAA Division I history for a five-year span with 173 victories (2008-12)
- Calipari is the first coach in NCAA Division I history to record five straight on-court 30-win seasons. Memphis hit the 30-win plateau from 2006-09
- Calipari is one of only two coaches (Rick Pitino) to lead three different schools to a Final Four
- Calipari is one of only three coaches (John Wooden, Mike Kzryzewski) to go to four Final Fours in five seasons
- Calipari has advanced to the Sweet Sixteen in 12 of the last 16 NCAA Tournaments and the Elite Eight in 10 of the last 16
- Calipari started with a 54-0 record in Rupp Arena as head coach of the Wildcats
- Calipari has helped 45 players earn selection in the NBA Draft (34 first-round picks) over the last 13 seasons
- Calipari has more wins (327) in a 10-year period (2006-15) than any other coach in college basketball history
- Calipari is the fourth-fastest NCAA Division I men's basketball coach to reach 300 victories at a single school
- Calipari's 31 combined regular season and tournament league titles trail only Mark Few (41) of Gonzaga for the most among active coaches
- Calipari is the fourth-fastest coach to 800 on-court wins, behind Adolph Rupp, Roy Williams and Dean Smith
- Calipari has the second-most wins in school history, behind only Adolph Rupp
- Calipari's 31 NCAA Tournament wins are the most in school history. Rupp had 30

CAL IN CONFERENCE

	CONFERENCE	Tournament	NCAA Tournament
SEC COACHES	CHAMPIONSHIPS	Championships	Appearances
Nate Oats, Alabama	5	5	6
Eric Musselman, Arkansas	3	1	6
Bruce Pearl, Auburn	8	3	21
Todd Golden, Florida	0	0	1
Mike White, Georgia	3	0	4
John Calipari, Kentucky	16	15	22
Matt McMahon, LSU	4	3	3
Dennis Gates, Missouri	2	2	2
Kermit Davis, Ole Miss	5	4	6
Chris Jans, Mississippi State	4	3	4
Lamont Paris, South Carolina	1	1	1
Rick Barnes, Tennessee	4	2	27
Buzz Williams, Texas A&M	1	0	9
Jerry Stackhouse, Vanderbilt	0	0	0
TOTALS	56	39	112

CALIPARI VS. ALL OPPONENTS

Abilene Christian1-0
Alabama19-7
Albany2-0
Arizona1-1
Arizona State2-1
Arkansas14-9
Arkansas-Little Rock3-0
Arkansas-Pine Bluff1-0
Arkansas State4-0
Auburn14-6
Austin Peay6-1
Baylor1-2
Bellarmine1-0
Belmont2-0
Boise State1-0
Boston7-1
Boston College2-0
Bradley1-0
Bucknell1-0
Buffalo3-0
BYU1-0
Cal State Northridge 1-0
Canisius1-0
Central Conn. St2-0
Central Michigan1-0
Charlotte2-3
Chattanooga2-0
Christian Brothers2-0
Cincinnati6-7
Cleveland State4-0
Coastal Carolina1-0
Colorado1-1
Colorado State0-1
Columbia1-0
Connecticut 2-5
Coppin State 1-0
Cornell1-0
Dartmouth1-0
Davidson1-0
Dayton1-0
DePaul4-2
Detroit1-0
Drexel2-0
Duke1-4
Duquesne13-4
East Carolina7-0
East Tennessee State4-0
Eastern Kentucky4-0
Eastern Michigan2-0
Evansville0-1
Fairfield1-0
Fairleigh Dickinson1-0
Florida24-9
Florida A&M1-0
Florida State1-1
Florida Tech0-1
Fordham 5-0

Fort Wayne1-0
Furman1-0
George Mason1-0
George Washington8-9
Georgetown2-1
Georgia21-4
Georgia Tech2-2
Gonzaga4-1
Grand Canyon 1-0
Hampton1-0
Hartford2-0
Harvard2-0
High Point1-0
Hofstra1-0
Holy Cross4-1
Houston17-3
Howard2-0
Illinois1-1
Illinois State1-0
Indiana3-2
lowa0-1
Iowa State2-0
Jackson State2-0
Kansas5-8
Kansas State2-1
Keene State1-0
Kentucky2-4
La Salle3-0
Lafayette (Pa.)1-0
Lamar5-0
LIU-Brooklyn1-0
Lipscomb1-0
Lang Danah Ctata 1.0
Long Beach State1-0
Louisiana Tech1-1
Louisville18-8
Loyola1-0
Lowell2-1
LSU15-4
Manhattan2-0
Marist2-0
Marquette3-1
Marshall6-0
Maryland5-3
Massachusetts1-0
Memphis1-0
Miami (Fla.)0-1
Miami (Ohio)2-0
Miami (Ohio)2-0 Michigan2-0
Miami (Ohio) 2-0 Michigan 2-0 Michigan State 3-2
Miami (Ohio) 2-0 Michigan 2-0 Michigan State 3-2 Middle Tennessee 3-0
Miami (Ohio) 2-0 Michigan 2-0 Michigan State 3-2 Middle Tennessee 3-0 Milwaukee 1-0
Miami (Ohio) 2-0 Michigan 2-0 Michigan State 3-2 Middle Tennessee 3-0 Milwaukee 1-0
Miami (Ohio) 2-0 Michigan 2-0 Michigan State 3-2 Middle Tennessee 3-0 Milwaukee 1-0 Mississippi State 18-1
Miami (Ohio) 2-0 Michigan 2-0 Michigan State 3-2 Middle Tennessee 3-0 Milwaukee 1-0 Mississippi State 18-1 Mississippi Valley St 1-0
Miami (Ohio) 2-0 Michigan 2-0 Michigan State 3-2 Middle Tennessee 3-0 Milwaukee 1-0 Mississippi State 18-1 Mississippi Valley St 1-0 Missouri 11-5
Miami (Ohio) 2-0 Michigan 2-0 Michigan State 3-2 Middle Tennessee 3-0 Milwaukee 1-0 Mississippi State 18-1 Mississippi Valley St 1-0 Missouri 11-5 Monmouth 2-0
Miami (Ohio) 2-0 Michigan 2-0 Michigan State 3-2 Middle Tennessee 3-0 Milwaukee 1-0 Mississippi State 18-1 Mississippi Valley St 1-0 Missouri 11-5

Mount St. Mary's2-0
Murray State1-0
Nevada1-0
New Hampshire5-0
New Mexico1-0
New Orleans1-0
NJIT1-0
North Carolina8-4
North Carolina State1-0
North Dakota1-0
North Florida2-0
North Texas1-0
Northeastern3-1
Northern Kentucky2-0
Northwestern State1-0
Notre Dame2-3
Oakland1-0
Ohio1-0
Ohio State1-3
Oklahoma5-1
Oklahoma State0-2
Old Dominion2-0
Ole Miss18-5
Oral Roberts1-0
Oregon State1-0
Pennsylvania3-0
Penn State4-4
Pepperdine1-0
Pittsburgh2-1
Portland3-0
Princeton2-0
Providence3-1
Purdue2-1
Radford1-0
Rhode Island16-2
Rice4-0
Richmond1-1
Rider1-0
Robert Morris2-1
Rutgers11-4
Saint Louis4-3
Saint Peter's0-1
Sam Houston State1-0
Samford3-0
Santa Clara1-0
Savannah State1-0
Seton Hall1-1 Siena4-0
SMU7-0
South Carolina16-5
South Carolina State1-0
Southern1-0
Southern Cal2-0
South Connecticut1-0
Southeastern Louisiana 3-0
Southern Illinois1-0

Southern Miss15-4

Southwest Texas St 1-0
St. Bonaventure17-1
St. John's1-0
St. Joseph's15-5
St. Mary's1-0
St. Peter's1-0
Stanford3-2
Stephen F. Austin1-0
Stony Brook1-0
Syracuse3-2
TCU7-1
Temple13-11
Tennessee21-15
Tennessee State1-0
Tennessee Tech1-0
Texas2-2
Texas A&M12-3
Texas Tech1-0
Towson State1-0
Troy1-0
Tulane 16-0
Tulsa11-1
UAB15-3
UCF5-0
UCLA4-5
UIC1-0
UNC Asheville2-0
UNC Greensboro2-0
UNC Wilmington1-0
USF10-1
Utah2-2
Utah Valley2-0
UTEP5-0
UT Arlington3-0
UT Martin5-0
Valparaiso1-0
Vanderbilt25-6
Vermont3-0
Villanova2-0
Virginia0-1
Virginia Tech3-0
VMI1-0
Wake Forest2-1
Washington 1-0
West Virginia13-7
Western Kentucky3-0
Wichita State2-0
Winthrop3-0
Wisconsin1-1
Wofford2-0
Wright State1-0
Xavier2-2
Yale2-0
Tate 2-0



NDIVIDUAL GAME RECORDS CAL ERA

MOST POINTS**			
Pts.	Player vs. Opponent	Date	
47	Malik Monk vs. North Carolina	12/17/16	
39	De'Aaron Fox vs. UCLA	3/24/17	
37	Antonio Reeves at Arkansas	3/4/23	
37	Oscar Tshiebwe vs. GEORGIA	1/17/23	
37	Malik Monk vs. GEORGIA	1/31/17	
35	Jamal Murray vs. FLORIDA	2/6/16	
35	Terrence Jones vs. AUBURN	1/11/11	
34	Kevin Knox at West Virginia	1/27/17	
34	Malik Monk at Ole Miss	12/29/16	
33	Malik Monk vs. FLORIDA	2/25/17	
33	Jamal Murray at Vanderbilt	2/27/16	
33	Jamal Murray vs. Ohio State	12/19/15	
32	Doron Lamb vs. WINTHROP	12/22/10	
30	Oscar Tshiebwe vs. Saint Peter's	3/17/22	
30	Oscar Tshiebwe at Arkansas	2/26/22	
30	Oscar Tshiebwe at Vanderbilt	1/11/22	
30	Immanuel Quickley at Texas A&M	2/25/20	
30	Shai Gilgeous-Alexander vs. VANDERBILT	1/30/18	
30	Tyler Ulis vs. Texas A&M	3/13/16	
30	Brandon Knight vs. West Virginia	3/19/11	

SEC: 37. Antonio Reeves at Arkansas. 3/4/23 Sec. 37, Antionin Revers at Likanisas, 37423 Postseason: 39, De/Aaron Fox vs. UCLA, 3/24/17 SEC Tourney: 30, Tyler Ulis vs. Texas A&M, 3/13/16 NCAA Tourney: 39, De/Aaron Fox vs. UCLA, 3/24/17 Rupp Arena: 37, Oscar Tshiebwe vs. GEORGIA, 1/17/23 Rupp Arena: 37, Oscar Tshiebwe vs. GEORGIA, 1/17/23 Road: 37, Antonio Reeves at Arkansas, 3/4/23 Neutral: 47, Malik Monk vs. North Carolina, 12/17/16 Ranked Opp.: 47, Malik Monk vs. North Carolina, 12/17/16 Freshman: 47, Malik Monk vs. North Carolina, 12/17/16 Sophomore: 30, Immanuel Quickley at Texas A&M, 2/25/20 Junior: 30, Oscar Tshiebwe vs. Saint Peter's, 3/17/22 Senior: 37, Antonio Reeves at Arkansas, 3/4/23 Graduate: 25, Kellan Grady vs. ALABAMA, 2/19/22 Opener: 26, Tyrese Maxey vs. Michigan State, 11/5/19 SEC Opener: 34, Malik Monk at Ole Miss, 12/29/16

MOST POINTS IN AN SEC GAME

MOST POINTS IN A HALF

Pts.	Player vs. Opponent	Date
37	Antonio Reeves at Arkansas	3/4/23
37	Oscar Tshiebwe vs. GEORGIA	1/17/23
37	Malik Monk vs. GEORGIA	1/31/17
35	Jamal Murray vs. FLORIDA	2/6/16
35	Terrence Jones vs. AUBURN	1/11/11
34	Malik Monk at Ole Miss	12/29/16
33	Malik Monk vs. FLORIDA	2/25/17
33	Jamal Murray at Vanderbilt	2/27/16
30	Oscar Tshiebwe at Arkansas	2/26/22
30	Oscar Tshiebwe at Vanderbilt	1/11/22
30	Immanuel Quickley at Texas A&M	2/25/20
30	Shai Gilgeous-Alexander vs. VANDERBILT	1/30/18
29	Oscar Tshiebwe vs. GEORGIA	1/8/22
29	Tyler Herro vs. ARKANSAS	2/26/19

POINTS IN A HALF Player vs. Opponent Malik Monk'vs. FLORIDA Malik Monk'vs. North Carolina Jamal Murray' vs. Ohio State Nick Richards' vs. MISSISSIPPI STATE De'Aaron Fox' vs. UCLA Malik Monklet Old Miss

2/4/20 3/24/17 De'Aaron Fox² vs. UCLA
Malik Monk¹ at Ole Miss
Oscar Tshiebwe² vs. GEORGIA
Malik Monk² vs. GEORGIA
Julius Randle² vs. Michigan State
Antonio Reeves² at Arkansas
Oscar Tshiebwe² vs. YALE
Immanuel Quickley² vs. FLORIDA
Terrence Jones² vs. AUBURN
Eric Bledsoe² vs. MOREHEAD STATE
1 - First Half; 2 - Second Half 12/29/16 1/17/23 1/31/17 11/12/13 3/4/23 12/10/22 22 2/22/20 11/13/09

MOST POINTS OFF THE BENCH

Pts.	Player vs. Opponent	Date
35	Terrence Jones vs. AUBURN	1/11/11
32	Doron Lamb vs. WINTHROP	12/22/10
28	PJ Washington vs. Auburn	3/31/19
27	Antonio Reeves at Ole Miss	1/31/23
27	Malik Monk vs. VANDERBILT	2/28/17
26	Tyrese Maxey vs. Michigan State	11/5/19
26	Kyle Wiltjer at Ole Miss	1/29/13
24	Shai Gilgeous-Alexander vs. LOUISVILLE	12/29/17
24	Kyle Wiltjer vs. LOYOLA	12/22/11
24	Doron Lamb at North Carolina	12/4/10

MOST 3-POINTERS MADE			
3s	Player vs. Opponent	Date	
8	Immanuel Quickley at Texas A&M	2/25/20	
8	Malik Monk vs. North Carolina	12/17/16	
8	Jamal Murray vs. FLORIDA	2/6/16	
8	Eric Bledsoe vs. ETSU	3/18/10	
7	Kellan Grady vs. ALABAMA	2/19/22	
7	Kellan Grady vs. HIGH POINT	12/31/21	
7	Dontaie Allen at Mississippi State	1/2/21	
7	Wenyen Gabriel vs. Alabama	3/10/18	
7	Malik Monk vs. GEORGIA	1/31/17	
7	Malik Monk vs. Michigan State	11/15/16	
7	Derek Willis vs. TENNESSEE	2/18/16	
7	Jamal Murray vs. Ohio State	12/19/15	
7	Kyle Wiltjer vs. LIPSCOMB	12/15/12	
7	Kýle Wiltjer vs. LAFAYETTE	11/16/12	
7	Doron Lamb vs. WINTHROP	12/22/10	

MOST FREE THROWS			
FTs	Player vs. Opponent	Date	
14	Olivier Sarr vs. VANDERBILT	1/5/21	
14	Immanuel Quickley vs. MISSISSIPPI STATE	2/4/20	
14	Tyler Ulis at Arkansas	1/21/16	
13	Oscar Tshiebwe vs. GEORGIA	1/17/23	
13	Nick Richards vs. MISSISSIPPI STATE	2/4/20	
13	Keldon Johnson vs. TENNESSEE STATE	11/23/18	
13	De'Aaron Fox vs. UCLA	3/24/17	
13	Julius Randle at Ole Miss	2/18/14	
13	Julius Randle vs. BELMONT	12/21/13	

MOST REBOUNDS**

IVIUS	I KEROUNDS**	
Rebs	Player vs. Opponent	Date
28	Oscar Tshiebwe vs. WESTERN KENTUCKY	12/22/21
24	Oscar Tshiebwe vs. GEORGIA	1/17/23
22	Oscar Tshiebwe vs. MISSISSIPPI STATE	1/25/22
20	Oscar Tshiebwe vs. VANDERBILT	3/1/23
20	Oscar Tshiebwe vs. MISSOURI	12/29/21
20	Oscar Tshiebwe vs. ROBERT MORRIS	11/12/21
20	Oscar Tshiebwe vs. Duke	11/9/21
19	Oscar Tshiebwe at Missouri	12/28/22
19	Oscar Tshiebwe vs. FLORIDA	2/12/22
19	Nick Richards vs. SOUTHERN ILLINOIS	11/9/18
19	Michael Kidd-Gilchrist vs. LOUISVILLE	12/31/11
18	Oscar Tshiebwe vs. Michigan State	11/15/22
18	Oscar Tshiebwe at Arkansas	2/26/22
18	PJ Washington vs. VMI	11/18/18
18	Bam Adebayo vs. Northern Kentucky	3/17/17
18	Anthony Davis vs. CHATTANOOGA	12/17/11
18	DeMarcus Cousins vs. LOUISVILLE	1/2/10
18	Patrick Patterson vs. RIDER	11/21/09
18	DeMarcus Cousins vs. SAM HOUSTON ST.	11/19/09

SEC: 24, Oscar Tshiebwe, vs. GEORGIA, 1/17/23
Postseason: 18, Bam Adebayo, vs. Northern Kentucky, 3/17/17
SEC Tourney: 16, Julius Randle vs. LSU, 3/14/14
NCAA Tourney: 18, Bam Adebayo, vs. Northern Kentucky, 3/17/17
Rupp Arena: 28, Oscar Tshiebwe, vs. WESTERN KENTUCKY, 12/22/21
Road: 19, Oscar Tshiebwe, at Missouri, 12/28/22
Neutral: 20, Oscar Tshiebwe vs. Duke, 11/9/21
Ranked Opp.: 20, Oscar Tshiebwe vs. Duke, 11/9/21
Freshman: 19, M. Kidd-Gilchrist vs. LOUISVILLE, 12/31/11
Sophomore: 19, Nick Richards vs. SOUTHERN ILLINOIS, 11/9/18
Junior: 28, Oscar Tshiebwe, vs. GEORGIA, 1/17/23
Graduate: 12, Nate Sestina vs. UTAH VALLEY, 11/18/19
Opener: 20, Oscar Tshiebwe, vs. Duke, 11/9/21 Opener: 20, Oscar Tshiebwe vs. Duke, 11/9/21 SEC Opener: 20, Oscar Tshiebwe, vs. MISSOURI, 12/29/21 **In some cases, the most recent occurrence is listed

MOST OFFENSIVE REBOUNDS

Rebs	Player vs. Opponent	Date
12	Oscar Tshiebwe vs. Duke	11/9/21
11	Oscar Tshiebwe vs. Vanderbilt	3/10/23
11	Oscar Tshiebwe vs. GEORGIA	1/17/23
10	Oscar Tshiebwe vs. VANDERBILT	3/1/23
10	Oscar Tshiebwe vs. FLORIDA	2/12/22
10	Oscar Tshiebwe vs. ROBERT MORRIS	11/12/21
9	Oscar Tshiebwe at Missouri	12/28/22
9	Nick Richards vs. SOUTHERN ILLINOIS	11/9/18
9	Willie Cauley-Stein vs. ARKANSAS	2/27/14
9	DeMarcus Cousins vs. OLE MISS	2/2/10
9	Patrick Patterson vs. RIDER	11/21/09

MOST DEFENSIVE REBOUNDS

Rebs	Player vs. Opponent	Date
23	Oscar Tshiebwe vs. WESTERN KENTUCKY	
15	Oscar Tshiebwe vs. MISSISSIPPI STATE	1/25/22
15	Terrence Jones vs. Notre Dame	12/8/10
14	Keldon Johnson vs. AUBURN	2/23/19
14	DeMarcus Cousins vs. LOUISVILLE	1/2/10
13	Oscar Tshiebwe vs. GEORGIA	1/17/23
13	Oscar Tshiebwe vs. VANDERBILT	2/2/22
13	Oscar Tshiebwe vs. MISSOURI	12/29/21
13	Anthony Davis vs. LSU	3/9/12
13	Michael Kidd-Gilchrist vs. LOUISVILLE	12/31/11
13	Anthony Davis vs. CHATTANOOGA	12/17/11
13	Terrence Jones vs. Washington	11/23/10

MOST ASSISTS**

Assts.	Player vs. Opponent	Date
17	TyTy Washington Jr. vs. GEORGIA	1/8/22
16	John Wall vs. HARTFORD	12/29/09
14	Sahvir Wheeler vs. NORTH FLORIDA	11/26/21
14	Tyler Ulis vs. LSU	3/5/16
14	Jóhn Wall vs. UNC Asheville	11/30/09
12	Sahvir Wheeler vs. ROBERT MORRIS	11/21/21
12	Ashton Hagans vs. UAB	11/29/19
12	Ashton Hagans vs. Tennessee	3/16/19
12	De'Aaron Fox vs. STEPHEN F. AUSTIN	11/11/16
12	Tyler Ulis at South Carolina	2/13/16

SEC: 17, TyTy Washington Jr. vs. GEORGIA, 1/8/22
Postseason: 12, Ashton Hagans vs. Tennessee, 3/16/19
SEC Tourney: 12, Ashton Hagans vs. Tennessee, 3/16/19
NCAA Tourney: 11, John Wall vs. ETSU, 3/18/10
Rupp Arena: 17, TyTy Washington Jr. vs. GEORGIA, 1/8/22
Road: 12, Tyler Ulis, at South Carolina, 2/13/16
Reutral: 12, Ashton Hagans vs. Tennessee, 3/16/19
Ranked Opp.: 12, Ashton Hagans vs. Tennessee, 3/16/19
Ranked Opp.: 12, Ashton Hagans vs. Tennessee, 3/16/19
Freshman: 17, TyTy Washington Jr. vs. GEORGIA, 1/8/22
Sophomore: 14, Tyler Ulis vs. LSU, 3/5/16
Junior: 14, Sahvir Wheeler vs. NORTH FLORIDA, 11/26/21
Senior: 11, Sahvir Wheeler vs. DUQUESNE, 11/11/22
Graduate: 10, Julius Mays vs. LAFAYETTE, 11/16/12
Opener: 12, De'Aaron Fox vs. STEPHEN F. AUSTIN, 11/11/16
SEC Opener: 11, Isaiah Briscoe at Ole Miss, 12/29/16

SEC Opener: 11, Isaiah Briscoe at Ole Miss, 12/29/16

10	ST	POINTS-REBOUNDS-ASSISTS
-		

P-K-A	Player vs. Opponent	Date
62 (37-24-1)	Oscar Tshiebwe vs. GEORGIA	1/17/23
50 (30-18-2)	Oscar Tshiebwe at Arkansas	2/26/22
49 (47-0-2)	Malik Monk vs. North Carolina	12/17/16
48 (30-16-2)	Oscar Tshiebwe vs. Saint Peter's	3/17/22
48 (27-19-2)	Oscar Tshiebwe vs. FLORIDA	2/12/22
47 (29-17-1)	Oscar Tshiebwe vs. GEORGIA	1/8/22
47 (27-17-3)	Terrence Jones vs. Notre Dame	12/8/10
46 (29-13-4)	PJ Washington vs. Seton Hall	12/8/18
46 (39-3-4)	De'Aaron Fox vs. UCLA	3/24/17
45 (29-13-3)	Terrence Jones vs. Oklahoma	11/22/10
44 (30-13-1)	Oscar Tshiebwe at Vanderbilt	1/11/22
45 (27-18-0)	DeMarcus Cousins vs. S. HOUSTON	N 11/19/09
44 (21-22-1)	Oscar Tshiebwe vs. MISS. STATE	1/25/22
11_10_1\ A	M Kidd-Gilchrist vs TOHISVILLE	12/31/11

MOST MINUTES WITHOUT A TURNOVER

Mins. Player vs. Opponent Date			
44	Reid Travis vs. Auburn	3/31/19	_
44	Darius Miller at Arkansas	2/23/11	
41	Aaron Harrison vs. LSU	2/22/14	
40	Kellan Grady vs. Saint Peter's	3/17/22	
40	Jacob Toppin vs. ALABAMA	2/19/22	
40	Tyler Ulis vs. Duke	11/17/15	
40	Aaron Harrison vs. OLE MISS	1/6/15	
40	Alex Poythress vs. MISSOURI	2/23/13	

MOST BLOCKED SHOTS**

	Player vs. Opponent	Date	
12	Nerlens Noel at Ole Miss	1/29/13	
9	Willie Cauley-Stein vs. BOISE STATE	12/10/13	
9	Willie Cauley-Stein vs. Providence	12/1/13	
8	Isaiah Jackson vs. Kansas	12/1/20	
8	Nerlens Noel at Alabama	1/22/13	
8	Anthony Davis at South Carolina	2/4/12	
8	Anthony Davis vs. ST. JOHN'S	12/1/11	

SEC: 12, Nerlens Noel at Ole Miss, 1/29/13
Postseason: 7, Anthony Davis vs. Western Kentucky, 3/15/12
SEC Tourney: 6, Anthony Davis vs. LSU, 3/11/12
NCAA Tourney: 7, Anthony Davis vs. Western Kentucky, 3/15/12
Rupp Arena: 9, Willie Cauley-Stein vs. BOISE STATE, 12/10/13
Road: 12, Nerlens Noel at Ole Miss, 1/29/13
Neutral: 8, Isaiah Jackson vs. Kansas, 12/1/20
Ranked Opp.: 12, Nerlens Noel at Ole Miss, 1/29/13
Freshman: 12, Nerlens Noel at Ole Miss, 1/29/13
Sophomore: 9, Willie Cauley-Stein vs. BOISE STATE, 12/10/13
Junior: 7, Nick Richards vs. LAMAR, 11/24/19
Senior: 6, Josh Harrellson vs. PENN, 1/3/11
Graduate: 3. Nate Sestina at Vanderbilt. 2/11/20 SEC: 12, Nerlens Noel at Ole Miss, 1/29/13 Graduate: 3, Nate Sestina at Vanderbilt, 2/11/20 Opener: 5, Anthony Davis vs. MARIST, 11/11/11 SEC Opener: 7, Anthony Davis vs. SOUTH CAROLINA, 1/7/12

MOST STEALS**

Stls.	Player vs. Opponent	Date
8	Cason Wallace vs. Michigan State	11/15/22
8	Ashton Hagans vs. North Carolina	12/22/18
6	Tyler Ulis vs. OLE MISS	1/2/16
6	Willie Cauley-Stein vs. GEORGIA	1/25/14
6	Nerlens Noel vs. BAYLOR	12/1/12
6	John Wall vs. UConn	12/9/09
6	John Wall vs. UNC Asheville	11/30/09
5	Cason Wallace vs. KANSAS	1/28/23
5 5	Ashton Hagans vs. TEXAS A&M	1/8/19
5	Tyler Herro vs. MONMOUTH	11/28/18
5	Tyler Herro vs. NORTH DAKOTA	11/14/18
5	Shai Gilgeous-Alexander vs. Davidson	3/15/18
5	Malik Monk vs. UCLA	12/3/16
5	Aaron Harrison vs. ARKANSAS	2/28/15
5	Willie Cauley-Stein vs. Texas	12/5/14
5	DeAndre Liggins vs. TENNESSEE	2/8/11
5	Darius Miller at Portland	11/19/10

SEC: 6, Tyler Ulis vs. OLE MISS, 1/2/16
Postseason: 5, Shai Gilgeous-Alexander vs. Davidson, 3/14/10 Postseason: 5, 3nd Gilgeous-Alexander vs. Davidson; 3/14/10 SEC Tourney: 5, John Wall vs. Mississippi State, 3/14/10 NCAA Tourney: 5, Shai Gilgeous-Alexander vs. Davidson, 3/14/10 Rupp Arena: 6, Tyler Ulis vs. OLE MISS, 1/2/16 Road: 5, Darius Miller at Portland, 11/19/10 Neutral: 8, Cason Wallace vs. Michigan State, 11/15/22 Ranked Opp.: 8, Ashton Hagans vs. North Carolina, 12/22/18 Trankars 9, Cason Wallace vs. Mishigan State, 11/15/22 Freshman: 8, Cason Wallace vs. Michigan State, 11/15/22 Sophomore: 6, Tyler Ulis vs. OLE MISS, 1/2/16 Junior: 5, Willie Cauley-Stein vs. TEXAS, 12/5/14 Senior: 4, CJ Fredrick vs. SOUTH CAROLUNA ST., 11/17/22 Graduate: 3, Davion Mintz vs. ALABAMA, 2/19/22 Opener: 4, Lance Ware vs. HOWARD, 11/7/22 SEC Opener: 6, Tyler Ulis vs. OLE MISS, 1/2/16

**In some cases, the most recent occurrence is listed



Date 2/25/17 12/17/16 12/19/15

TEAM GAME RECORDS CAL ERA

MOST	FIELD	GOALS
------	-------	-------

FGs.	Орр.	Date
46	MARIST	11/11/11
44	vs. Arizona State	11/28/16
44	AUBURN	2/21/15
42	UIC	11/26/17
42	LIU BROOKLYN	11/23/12
41	UT MARTIN	11/25/16
41	HARTFORD	12/29/09
40	GEORGIA	1/8/22
40	ROBERT MORRIS	11/12/21
40	vs. North Carolina	12/17/16
40	LAFAYETTE	11/16/12

FEWEST FIELD GOALS

FGs.	Орр.	Date
14	at Tennessee	3/2/19
14	at South Carolina	3/1/14
16	vs. Kansas State	3/22/18
16	ALABAMA	3/4/14
17	GEORGIA	12/31/17
17	LOUISVILLE	12/31/11
17	at Auburn	2/12/14
18	vs. LSU	3/9/12
18	vs. Vanderbilt	3/15/13
18	vs. Florida	3/16/14
18	vs. UConn	4/7/14
18	at Texas A&M	1/10/15
18	at South Carolina	1/24/15

MOST FIELD-GOAL ATTEMPTS

FGs.	Орр.	Date
84	vs. Arizona State	11/28/16
80	UCLA	12/3/16
78	NORTH FLORIDA	11/26/21
77	vs. Duke	11/9/21
77	at Mississippi State	1/2/21
77	ARKANSAS	1/23/10
76	ARKANSAS	2/27/14
75	MARIST	11/11/11
74	at Ole Miss	12/29/16
74	vs. North Carolina	12/17/16
74	UT MARTIN	11/25/16

FEWEST FIELD-GOAL ATTEMPTS

FGs.	Орр.	Date
39	at South Carolina	1/24/15
40	at Robert Morris	3/19/13
41	ALABAMA	1/31/15
41	TENNESSEE	1/31/12
42	ARKANSAS	2/26/19
42	at Missouri	2/19/19
42	vs. Kansas State	3/22/18
42	vs. Alabama	3/10/18
42	FLORIDA	2/15/14
42	vs. Providence	12/1/13
42	vs. LSU	3/9/12
42	vs. Cleveland State	11/24/09

HIGHEST FIELD-GOAL PCT.

Pct.	Орр.	Date
.679	TENNESSEE	1/15/22
.677	LIU BROOKLYN	11/23/12
.667	UIC	11/26/17
.647	AUBURN	2/21/15
.645	LAFAYETTE	11/16/12
.643	vs. Alabama	3/10/18
.643	vs. Providence	12/1/13
.614	SOUTH CAROLINA	2/5/13
.613	MARIST	11/11/11

LOWEST FIELD-GOAL PCT.

Pct.	Орр.	Date
.269	at South Carolina	3/1/14
.281	at Texas A&M	1/10/15
.288	at Alabama	1/7/23
.296	BAYLOR	12/1/12
.298	LOUISVILLE	12/31/11
.309	at Auburn	2/12/14
.313	at Missouri	2/3/18
.315	GEORGIA	12/31/17
.318	at Tennessee	3/2/19
.322	VANDERBILT	3/1/23

MOST FREE THROWS

FTs.	Орр.	Date
35	vs. Indiana	3/23/12
33	at South Carolina	3/1/14
32	LOUISVILLE	12/31/11
31	MISSISSIPPI STATE	2/4/20
31	UTAH VALLEY	11/18/19
31	MOREHEAD STATE	11/21/12
31	INDIANA	12/11/10

FEWEST FREE THROWS

FTs.	Opp.	Date
1	at Vanderbilt	1/24/23
3	at Mississippi State	1/2/21
3	ETSU	11/17/17
4	HIGH POINT	12/31/21
4	NOTRE DAME	12/12/20
4	vs. UConn	4/2/11
4	VANDERBILT	1/23/16
5	at Alabama	1/7/23
5	vs. UCLA	12/17/22
5	vs. Georgia	3/9/18

MOST FREE-THROW ATTEMPTS

FTs.	Орр.	Date	
48	UNC ASHEVILLE	11/8/13	
46	ILLINOIS STATE	11/30/15	
44	vs. Baylor	3/25/12	
44	INDIANA	12/11/10	
43	at North Carolina	12/14/13	
43	LOUISVILLE	12/31/11	
42	at South Carolina	3/1/14	

FEWEST FREE-THROW ATTEMPT

LLVVL	FLWL31 FKLL-THKOW ATTLIVIF 13		
FTs.	Орр.	Date	
2	at Vanderbilt	1/24/23	
6	NOTRE DAME	12/12/20	
6	VANDERBILT	1/23/16	
7	GEORGIA	1/8/22	
7	vs. Duke	11/9/21	
8	at Alabama	17/23	
8	HIGH POINT	12/31/21	
8	vs. MT. ST. MARY'S	11/16/21	
8	at Mississippi State	1/2/21	

HIGHEST FREE-THROW PCT.

Pct.	Орр.	Date
1.000	FLORIDA	2/22/20
1.000	FLORIDA	2/7/12
1.000	AUSTIN PEAY	12/19/09
.960	at Vanderbilt	2/17/20
.958	TENNESSEE	1/18/14
.955	at Florida	2/7/15
.952	TENNESSEE	1/15/22
.946	vs. Indiana	3/23/12
.941	OHIO	11/19/21
.933	AUBURN	2/25/23
.923	at Florida	1/9/21
.923	at Mississippi State	2/25/15
min. 1	0 attempts	

LOWEST FREE-THROW PCT.

Pct.	Орр.	Date
.200	ETSU	11/17/17
.333	vs. UConn	4/2/11
.385	vs. UCLA	12/17/22
.391	ETSU	11/12/10
.412	vs. Wake Forest	3/20/10
.435	at Vanderbilt	2/27/16
.471	at Texas A&M	2/10/18
.471	PROVIDENCE	11/30/14
.478	at Louisville	12/29/12
min. 1	0 attempts	

MOST 3-POINTERS

3s.	Орр.	Date	
15	GEORGIA	3/1/12	
15	vs. ETSU	3/18/10	
14	ARKANSAS	2/9/21	
14	HARTFORD	12/29/09	
13	FLORIDA A&M	12/21/22	
13	SOUTH CAROLINA	3/6/21	
13	TEXAS A&M	1/3/17	
13	vs. Alabama	3/11/16	
13	ETSU	11/12/10	

FEWEST 3-POINTERS

FEWEST 3-POINTERS			
3s.	Орр.	Date	
0	RICHMOND	11/29/20	
0	vs. Davidson	3/15/18	
1	at Georgia	1/20/21	
1	MISSISSIPPI STATE	2/4/20	
1	GEORGIA	1/21/20	
1	UTAH VALLEY	11/18/19	
1	at South Carolina	1/16/18	
1	at Vanderbilt	1/10/17	
1	TEXAS	12/5/14	
1	LSU	2/22/14	
1	vs. LSU	3/9/12	
1	TENNESSEE	1/31/12	
1	vs. Alabama	3/12/10	

MOST 3-POINT ATTEMPTS

3s.	Орр.	Date
33	CHATTANOOGA	12/17/11
33	vs. ETSU	3/18/10
33	ARKANSAS	1/23/10
32	TEXAS A&M	1/21/23
32	vs. West Virginia	3/27/10
28	vs. Mississippi State	3/11/21
28	vs. Arizona State	11/28/16
28	at Texas A&M	1/10/15
28	ALABAMA	3/4/14
28	vs. Vanderbilt	3/11/12
28	HARTFORD	12/29/09

FEWEST 3-POINT ATTEMPTS

3s.	Орр.	Date
5	vs. Wisconsin	4/4/15
5	vs. Wisconsin	4/5/14
5	at Tennessee	1/14/12
6	vs. Davidson	3/15/18
6	FLORIDA	3/7/15
6	VANDERBILT	1/20/15
7	FLORIDA	3/10/19
7	at Missouri	1/29/15
7	PROVIDENCE	11/30/14
7	vs. Louisville	3/31/12
7	at Indiana	12/10/11

HIGHEST 3-POINT PERCENTAGE

Pct.	Орр.	Date
.700	at Florida	3/1/16
.692	DREXEL	12/21/09
.667	vs. Alabama	3/10/18
.667	AUSTIN PEAY	12/19/09
.643	ALABAMA	2/19/22
.636	vs. Michigan	3/30/14
.625	MISSOURI	2/24/18
.625	BOSTON	11/30/10
.615	AUBURN	2/25/23
.615	at Florida	3/7/20
.611	TENNESSEE	1/15/22
min. 1	10 attempts	

LOWEST 3-POINT PERCENTAGE

Pct.	Орр.	Date
.000	RICHMOND	11/29/20
.000	vs. Davidson	3/15/18
.077	at Georgia	1/20/21
.077	vs. Alabama	3/12/10
.083	UTAH VALLEY	11/18/19
.083	TEXAS	12/5/14
.091	OLE MISS	2/15/20
.091	at South Carolina	1/16/18
.091	at Tennessee	2/27/10
.100	vs. Tennessee	3/12/22
.100	MISSISSIPPI STATE	2/4/20
.100	at Missouri	2/3/18
.100	TENNESSEE	1/31/12
min. 1	0 attempts	

MOST REBOUNDS

Rebs.	Орр.	Date
59	vs. Arizona State	11/28/16
59	ARKANSAS	1/23/10
57	LOUISVILLE	12/31/11
56	ROBERT MORRIS	11/17/13
54	RICHMOND	11/29/20
54	EASTERN KENTUCKY	11/8/19
54	NJIT	11/14/15

FEWEST REBOUNDS

Rebs.	Орр.	Date
21	ALABAMA	1/31/15
21	at Tennessee	2/16/13
22	vs. Wisconsin	4/4/15
23	UTAH	12/15/18
24	GEORGIA	2/3/15
24	NORTH CAROLINA	12/13/14
24	TENNESSEE	1/18/14
25	TENNESSEE	1/15/22
25	FLORIDA	2/27/21
25	vs. Ohio State	12/21/19
25	vs. Baylor	12/6/13
25	at Robert Morris	3/19/13

MOST OFFENSIVE REBOUNDS

Rebs.	Орр.	Date
26	ARKANSAS	2/27/14
24	GRAND CANYON	11/14/14
24	vs. West Virginia	3/27/10
22	NJIT	11/14/15
22	at Auburn	2/2/14
22	ARKANSAS	1/23/10
21	vs. Vanderbilt	3/10/23
21	vs. UCLA	12/17/22
21	RICHMOND	11/29/20
21	SOUTH CAROLINA	2/5/19
21	at West Virginia	1/27/18
21	VALPARAISO	12/7/16
21	COLUMBIA	12/10/14
21	at South Carolina	3/1/14
21	BAYLOR	12/1/12
21	at Indiana	12/12/09



TEAM GAME RECORDS CAL ERA

FEWEST OFFENSIVE REBOUNDS			
Rebs.	Орр.	Date	
1	vs. Alabama	3/10/18	
3	at South Carolina	1/24/14	
4	KANSAS	1/28/23	
4	at Ole Miss	3/5/19	
5	TENNESSEE	1/15/22	
5	at Notre Dame	12/11/21	
5	VANDERBILT	1/5/21	
5	vs. Michigan State	11/5/19	
5	GEORGIA	2/3/15	
5	ALABAMA	1/31/15	
5	MISSISSIPPI STATE	2/15/11	
5	GEORGIA	1/29/11	

MOST DEFENSIVE REBOUNDS

neus.	Opp.	Date	
42	EASTERN KENTUCKY	11/8/19	
39	vs. Arizona State	11/28/16	
39	ROBERT MORRIS	11/17/13	
39	EASTERN MICHIGAN	N 1/2/13	
38	TROY	11/20/17	
38	vs. Hampton	3/19/15	
38	EASTERN KENTUCKY	12/7/14	
38	vs. Cleveland State	11/24/09	

FEWEST DEFENSIVE REBOUNDS

Rebs.	Орр.	Date
9	at Tennessee	2/16/13
13	NORTH CAROLINA	12/13/14
14	SOUTH CAROLINA	1/10/23
15	vs. Baylor	12/6/13
15	at Alabama	1/18/11
16	at Auburn	1/22/22
16	FLORIDA	2/27/21
16	at Florida	3/7/20
16	TENNESSEE	3/3/20
16	vs. Ohio State	12/21/19
16	UTAH	12/15/18
16	vs. Wisconsin	4/4/15
16	ALABAMA	1/31/15
16	TEXAS A&M	1/12/13
16	at Auburn	1/11/12
16	vs. UConn	11/24/10

HIGHEST REBOUND MARGIN

Mg.	Орр.	Date
+36	OHIO	11/19/21
+31	NJIT	11/14/15
+30	NORTH DAKOTA	11/14/18
+30	GRAND CANYON	11/14/14
+29	EASTERN KENTUCKY	11/8/19
+29	SOUTHERN ILLINOIS	11/9/18
+28	NKU	11/10/13
+27	vs. Abilene Christian	3/21/19
+27	vs. Little Rock	1/3/12
+26	vs. Arizona State	11/28/16
+26	LOUISVILLE	12/31/11

LOWEST REBOUND MARGIN

Mg.	Орр.	Date
-25	at Florida	2/4/17
-18	at Tennessee	2/16/13
-16	vs. Mississippi State	3/11/21
-16	vs. Baylor	12/6/13
-16	vs. Maryland	11/9/12
-15	TENNESSEE	1/18/14
-14	at Ole Miss	3/2/21
-14	at Auburn	2/1/20
-14	at LSU	1/5/16
-13	VANDERBILT	1/5/21

MOST ASSISTS

Assts.	Opp.	Date
33	vs. Arizona State	11/28/16
30	HARTFORD	12/29/09
28	LIU BROOKLYN	11/23/12
28	vs. UNC Asheville	11/30/09
27	WESTERN KENTUCKY	12/22/21
25	S. CAROLINA STATE	11/1722
25	at South Carolina	2/8/22
25	CLEVELAND STATE	11/23/16
25	AUBURN	2/21/15
25	vs. UCLA	12/20/14

FEWEST ASSISTS

1 2 4 2 2 1 4 2 2 1 2 1 2			
Assts.	Орр.	Date	
3	LSU	2/23/22	
5	RICHMOND	11/29/20	
5	LSU	2/22/14	
5	at Arkansas	3/2/13	
6	VANDERBILT	3/1/23	
6	at Louisville	12/26/20	
6	EVANSVILLE	11/12/19	
6	vs. Kansas State	3/22/18	
6	at Florida	3/3/18	
6	vs. Vanderbilt	3/15/13	
6	VANDERBILT	3/1/11	

MOST TURNOVERS

TOs.	Орр.	Date
24	MOREHEAD STATE	11/13/09
23	SAM HOUSTON ST.	11/19/09
22	ETSU	11/17/17
21	vs. Georgia Tech	12/6/20
21	RICHMOND	11/29/20
21	LOUISVILLE	12/31/11
21	vs. Old Dominion	11/20/11
21	NORTH CAROLINA	12/5/09

FEWEST TURNOVERS

PEWESI IUNNUVERS			
TOs.	Орр.	Date	
2	VANDERBILT	1/5/21	
3	at Georgia	3/3/15	
3	at South Carolina	2/4/12	
4	ALABAMA	2/23/16	
4	COLUMBIA	12/10/14	
4	vs. Wisconsin	4/5/14	
4	PORTLAND	11/26/11	
5	FLORIDA	2/12/22	
5	at Notre Dame	12/11/21	
5	vs. Mississippi State	3/11/21	
5	vs. Georgia	3/9/18	
5	vs. Georgia	3/12/16	
5	at Vanderbilt	2/27/16	
5	ALABAMA	1/31/15	

MOST BLOCKS

BIKS.	Орр.	Date
18	ST. JOHN'S	12/1/11
15	vs. Stony Brook	3/17/16
14	at Georgia	3/3/10
13	LAMAR	11/24/19
13	vs. UCLA	12/20/14
13	at Ole Miss	1/29/13
13	ARKANSAS	1/17/12
13	vs. Kansas	11/15/11
13	MARIST	11/11/11

FEWEST BLOCKS Blks. Opp.

0	at Gonzaga	11/20/22	
0	FLORIDA	2/12/22	
0	at Kansas	1/29/22	
0	at Florida	3/7/20	
MOST	STEALS		
Stls.	Орр.	Date	
15	LAFAYETTE	11/16/12	
13	NORTH FLORIDA	11/26/21	
13	OLE MISS	1/2/16	
13	vs. UConn	12/9/09	
12	vs. Michigan State	11/15/22	
12	at Alabama	2/5/22	
12	vs. North Carolina	12/22/18	
12	NORTH DAKOTA	11/14/18	
12	STEPHEN F. AUSTIN	11/11/16	

NORTH CAROLINA 12/13/14

vs. UNC Asheville 11/30/09

Date

11/24/15

11/30/14

12/15/12

11/26/11

3/25/10

1/9/10

FEWEST STEALS

BOSTON

LIPSCOMB

PORTLAND

vs. Cornell

GEORGIA

PROVIDENCE

12

12

12

12

12

12

Stls.	Орр.	Date
0	at Auburn	2/1/20
0	vs. Baylor	12/6/13
1	at Georgia	2/11/23
1	ARKANSAS	2/9/21
1	vs. Duke	11/6/18
1	at West Virginia	1/27/18
1	vs. Michigan State	11/12/13
1	at Robert Morris	3/19/13
1	vs. West Virginia	3/19/11
1	FLORIDA	2/26/11

MOST PERSONAL FOULS

141031	MOSTILINSONALIOULS		
Fls.	Орр.	Date	
33	at Kansas	1/30/16	
32	at South Carolina	1/16/18	
31	at Arkansas	1/14/14	
31	at North Carolina	12/14/13	
30	vs. North Carolina	12/19/20	
29	at Auburn	2/1/20	
29	at Missouri	2/3/18	
29	at South Carolina	3/1/14	

FEWEST PERSONAL FOULS

Fls.	Орр.	Date
5	HIGH POINT	12/31/21
7	DUQUESNE	11/11/22
7	ALABAMA	2/19/22
7	NORTH FLORIDA	11/22/21
7	HARTFORD	12/29/09
8	ROBERT MORRIS	11/12/21
8	MONTANA STATE	11/23/14
8	LAFAYETTE	11/16/12
8	vs. Florida	3/10/12
8	vs. Princeton	3/17/11
8	WINTHROP	12/22/10
8	DREXEL	12/21/09
8	vs. UNC Asheville	11/30/09

KENTUCKY'S 100-POINT GAMES

Points (Score)	Opponent	Date
115 (115-69)	Arizona State	11/28/16
111 (111-76)	UT MARTIN	11/25/16
110 (110-75)	AUBURN	2/21/15
108 (108-58)	MARIST	11/11/11
107 (107-79)	TENNESSEE	1/15/22
107 (107-73)	UIC	11/26/17
106 (106-63)	S. CAROLINA STATE	11/17/22
105 (105-76)	UT ARLINGTON	11/19/13
104 (104-75)	LIU BROOKLYN	11/23/12
104 (104-61)	HARTFORD	12/29/09
103 (103-100)	vs. North Carolina	12/17/16
102 (102-90)	vs. Indiana	3/23/12
102 (102-92)	RIDER	11/21/09
101 (101-70)	CLEVELAND STATE	11/23/16
101 (101-49)	LAFAYETTE	11/16/12
101 (101-70)	ARKANSAS	1/23/10
100 (100-60)	ROBERT MORRIS	11/12/21
100 (100-58)	TEXAS A&M	1/3/17
100 (100-71)	ETSU	3/18/10



GAME MARGINS IN CAL ERA

/ICTORY MARG				IN ON THE ROAD IN THE		LOSS MARGINS		_
argin (Score)	Opponent	Date	Margin (Score)	Opponent	Date	Margin (Score)	Opponent	Date
8 (86-28)	MONTANA STATE	11/13/14	+35 (87-52)	at Vanderbilt	1/29/19	-30 (85-55)	at Tennessee	2/16/13
2 (101-49)	LAFAYETTE	11/16/12	+34 (86-52)	at South Carolina	2/4/12	-26 (78-52)	at Alabama	1/7/23
(108-58)	MARIST	11/11/11	+27 (89-62)	at South Carolina	2/13/16	-22 (88-66)	at Florida	2/4/17
(86-37)	MISSOUI	1/13/15	+26 (81-55)	at LSU	2/6/10	-19 (71-52)	at Tennessee	3/2/19
(92-44)	UT ARLINGTON	11/25/14	+24 (74-50)	at LSU	1/28/12	-19 (84-65)	at Florida	3/18/14
(88-40)	RADFORD	11/23/11	+23)99-76)	at Ole Miss	12/29/16	-18 (85-67)	at LSU	1/5/16
(90-44)	MONMOUTH	11/28/18	+22 (70-48)	at Alabama	1/17/15	-17 (69-52)	at Florida	2/12/13
(115-69)	vs. Arizona State	11/28/16	+22 (75-53)	at Auburn	1/19/13	-16 (88-72)	at Gonzaga	11/0/22
(92-48)	HIGH POINT	12/31/21	+20 (69-49)	at Georgia	1/15/19	-14 (89-75)	at Missouri	12/28/22
4 (88-44)	DREXEL	12/21/09	+18 (76-58)	at Florida	1/9/21	-14 (64-50)	at Notre Dame	11/29/12
. ()		,,,	+18 (74-56)	at Mississippi State	2/25/15	-13 (76-63)	at Tennessee	2/15/22
TOPV MAPG	IN IN RUPP ARENA		+18 (66-48)	at Tennessee	2/17/15	-13 (80-67)	at Florida	3/3/18
		Date	+10 (00-40)	at leffilessee	2/1//13	-13 (80-07)	at Arkansas	3/2/13
orgin (Score) 8 (86-28)	Opponent MONTANA STATE	11/13/14	- VICTORY MARG	IN IN THE SEC TOURNAM	ENT	-13 (73-00)	at Alkalisas	3/2/13
	LAFAYETTE	11/16/12			Date	LOCC MARCING	AT NEUTRAL SITES	
2 (101-49)			Margin (Score)	Opponent				D-4-
(108-58)	MARIST	11/11/11	+29 (74-45)	vs. Tennessee	3/13/10	Margin (Score)	Opponent	Date
(86-37)	MISSOURI	1/13/15	+26 (85-59)	vs. Alabama	3/11/16	-34 (118-84)	vs. Duke	11/6/18
3 (92-44)	UT ARLINGTON	11/25/14	+24 (91-67)	vs. Auburn	3/14/15	-17 (79-62)	vs. Georgia Tech	12/6/20
(88-40)	RADFORD	11/23/11	+23 (86-63)	vs. Alabama	3/10/18	-17 (84-67)	vs. UConn	11/24/17
(90-44)	MONMOUTH	11/28/18	+18 (73-55)	vs. Alabama	3/15/19	-16 (64-48)	vs. Vanderbilt	3/15/13
(92-48)	HIGH POINT	12/31/21	+18 (85-67)	vs. LSU	3/14/14	-12 (75-63)	vs. North Carolina	12/19/20
(88-44)	DREXEL	12/21/09	+17 (82-65)	vs. Arkansas	3/12/17	-10 (63-53)	vs. UCLA	12/17/22
(106-63)	SOUTH CAROLINA STATE	11/17/22	+16 (70-54)	vs. Florida	3/13/11	-9 (86-77 2OT)	vs. Michigan State	11/15/22
` '	HARTFORD	12/29/09	+15 (78-63)		3/15/15	-8 (79-71)	vs. Duke	11/13/22
3 (104-61)	HANTFUKU	12/29/09		vs. Arkansas				
			+15 (64-49)	vs. Florida	3/13/15	-8 (83-75)	vs. UCLA	12/23/17
	GIN IN SEC PLAY	D-4-	VICTORYMARC	IN IN THE NCA A TOURN	BAENT	LOCCAMARCING	ON THE DOAD IN THE CE	•
rgin (Score)	Opponent	Date		IN IN THE NCAA TOURNA			ON THE ROAD IN THE SE	
9 (86-37)	MISSOURI	1/13/15	Margin (Score)	Opponent	Date 2/26/45	Margin (Score)	Opponent	Date
2 (100-58)	TEXAS A&M	1/3/17	+39 (78-39)	vs. West Virginia	3/26/15	-30 (85-55)	at Tennessee	2/16/13
3 (82-44)	LSU	1/15/11	+35 (79-44)	vs. Abilene Christian	3/21/19	-26 (78-52)	at Alabama	1/7/23
(87-52)	at Vanderbilt	1/29/19	+30 (90-60)	vs. Wake Forest	3/20/10	-22 (88-66)	at Florida	2/4/17
(110-75)	AUBURN	2/21/15	+29 (100-71)	vs. ETSU	3/18/10	-19 (71-52)	at Tennessee	3/2/19
(82-48)	GEORGIA	2/9/16	+28 (85-57)	vs. Stony Brook	3/17/16	-19 (84-65)	at Florida	3/18/14
(88-54)	MISSOURI	1/27/16	+23 (79-56)	vs. Hampton	3/19/15	-18 (85-67)	at LSU	1/5/16
1 (77-43)	SOUTH CAROLINA	2/14/15	+20 (95-75)	vs. Buffalo	3/17/18	-17 (69-52)	at Florida	2/12/13
1 (86-52)	at South Carolina	2/4/12	+17 (62-45)	vs. Cornell	3/25/10	-14 (89-75)	at Missouri	12/28/22
2 (86-54)	AUBURN	2/25/23	+16 (87-71)	vs. Iowa State	3/17/12	-13 (76-63)	at Tennessee	2/15/22
						, ,		
1 (90-59)	SOUTH CAROLINA	2/19/11	+15 (81-66)	vs. Western Kentucky	3/15/12	-13 (80-67)	at Florida	3/3/18
1 (101-70)	ARKANSAS	1/23/10	+13 (64-51)	vs. Cincinnati	3/21/15	-13 (73-60)	at Arkansas	3/2/13
						-12 (74-62)	at Vanderbilt	2/27/16
	SIN ON THE ROAD		LOSS MARGINS	_				
argin (Score)	Opponent	Date	Margin (Score)	Opponent	Date		IN RUPP ARENA IN THE S	
5 (87-52)	at Vanderbilt	1/29/19	-34 (118-84)	vs. Duke	11/6/18	Margin (Score)	Opponent	Date
4 (86-52)	at South Carolina	2/4/12	-30 (85-55)	at Tennessee	2/16/13	-20 (85-65)	ALABAMA	1/26/21
1 (79-48)	at Portland	11/19/10	-26 (78-52)	at Alabama	1/7/23	-15 (88-73)	ARKANSAS	2/7/23
(89-62)	at South Carolina	2/13/16	-22 (88-66)	at Florida	2/4/17	-12 (83-71)	TEXAS A&M	1/12/13
(81-55)	at LSU	2/6/10	-20 (85-65)	ALABAMA	1/26/21	-11 (82-71)	TENNESSEE	2/6/21
(74-50)	at LSU	1/28/12	-19 (71-52)	at Tennessee	3/2/19	-10 (69-59)	FLORIDA	2/15/14
(74-30) 5 (99-76)	at Ole Miss	12/29/16	-19 (71-32)	at Florida	3/18/14	-8 (81-73)	TENNESSEE	3/7/20
2 (70-48)	at Alabama	1/17/15	-18 (85-67)	at LSU	1/5/16	-4 (71-67)	FLORIDA	2/27/21
2 (75-53)	at Auburn	1/19/13	-17 (79-62)	vs. Georgia Tech	12/6/20	-4 (71-67)	ARKANSAS	2/27/14
) (69-49)	at Georgia	1/15/19	-17 (84-67)	vs. UConn	11/24/17	-3 (71-68)	SOUTH CAROLINA	1/10/23
			-17 (69-52)	at Florida	2/12/13	-2 (68-66)	VANDERBILT	3/1/23
TORY MARG	SIN AT A NEUTRAL SITE					-2 (73-71)	LSU	2/12/19
rgin (Score)	Opponent	Date	LOSS MARGINS	IN RUPP ARENA		-2 (61-59)	TENNESSEE	2/6/18
5 (115-69)	vs. Arizona State	11/28/16	Margin (Score)	Opponent	Date	-2 (66-64)	FLORIDA	1/20/18
(78-39)	vs. West Virginia	3/26/15	-20 (85-65)	ALABAMA	1/26/21	, /		,,
) (83-44)	vs. UCLA	12/20/14	-15 (88-73)	ARKANSAS	2/7/23	LOSS MARGINS	IN THE SEC TOURNAME!	VТ
(85-44) 3 (85-47)	vs. Penn State	11/19/11	-12 (76-64)	RICHMOND	11/29/20	Margin (Score)	Opponent	Date
			, ,					
5 (79-44)	vs. Abilene Christian	3/21/19	-12 (83-71)	TEXAS A&M	1/12/13	-16 (64-48)	vs. Vanderbilt	3/15/13
2 (72-40)	vs. Kansas	11/18/14	-11 (82-71)	TENNESSEE	2/6/21	-7 (80-73)	vs. Vanderbilt	3/10/23
0 (90-60)	vs. Wake Forest	3/20/10	-10 (69-59)	FLORIDA	2/15/14	-7 (69-62)	vs. Tennessee	3/12/22
(98-69)	vs. North Carolina	12/18/21	-9 (77-68)	KANSAS	1/28/23	-7 (71-64)	vs. Vanderbilt	3/11/12
(100-71)	vs. ETSU	3/18/10	-9 (64-55)	BAYLOR	12/1/13	-4 (82-78)	vs. Tennessee	3/16/19
9 (74-45)	vs. Tennessee	3/13/10	-8 (81-73)	TENNESSEE	3/7/20	-1 (74-73)	vs. Mississippi State	3/11/21
(85-57)	vs. Stony Brook	3/17/16	-6 (79-73)	KANSAS	1/28/17	-1 (61-60)	vs. Florida	3/16/14
-			-5 (97-92)	UCLA	12/3/16			
TORY MARG	IN IN RUPP ARENA IN THE	SEC	•			LOSS MARGINS	IN THE NCAA TOURNAM	ENT
rgin (Score)	Opponent	Date	LOSS MARGINS	IN SEC PLAY		Margin (Score)	Opponent	Date
	MISSOURI	1/13/15	Margin (Score)	Opponent	Date	-7 (71-64)	vs. Wisconsin	4/4/15
(8b-37)	TEXAS A&M	1/3/17	-30 (85-55)	at Tennessee	2/16/13	-7 (73-66)	vs. West Virginia	3/27/10
	I LAAJ AKIVI	1/15/11				, ,	-	
(100-58)	1011		-26 (78-52)	at Alabama	1/7/23	-6 (85-79)	vs. Saint Peter's	3/17/22
2 (100-58) 3 (82-44)	LSU							
2 (100-58) 3 (82-44) 5 (110-75)	AUBURN	2/21/15	-22 (88-66)	at Florida	2/4/17	-6 (77-71)	vs. Auburn	3/31/19
(100-58) (82-44) (110-75) (82-48)	AUBURN GEORGIA	2/21/15 2/9/16	-22 (88-66) -20 (85-65)	ALABAMA	1/26/21	-6 (73-67)	vs. Indiana	3/19/16
(100-58) (82-44) (110-75) (82-48)	AUBURN	2/21/15	-22 (88-66)			, ,		3/19/16
2 (100-58) 3 (82-44) 5 (110-75) 4 (82-48) 4 (88-54)	AUBURN GEORGIA	2/21/15 2/9/16	-22 (88-66) -20 (85-65)	ALABAMA	1/26/21	-6 (73-67)	vs. Indiana	3/19/16 3/7/2014
2 (100-58) 3 (82-44) 5 (110-75) 4 (82-48) 4 (88-54) 4 (77-43)	AUBURN GEORGIA MISSOURI	2/21/15 2/9/16 1/27/16 2/14/15	-22 (88-66) -20 (85-65) -19 (71-52) -19 (84-65)	ALABAMA at Tennessee at Florida	1/26/21 3/2/19 3/18/14	-6 (73-67) -6 (60-54)	vs. Indiana vs. UConn	3/31/19 3/19/16 3/7/2014 3/22/18 3/26/17
9 (86-37) 2 (100-58) 8 (82-44) 5 (110-75) 4 (82-48) 4 (88-54) 4 (77-43) 2 (86-54) 1 (90-59)	AUBURN GEORGIA MISSOURI SOUTH CAROLINA	2/21/15 2/9/16 1/27/16	-22 (88-66) -20 (85-65) -19 (71-52)	ALABAMA at Tennessee	1/26/21 3/2/19	-6 (73-67) -6 (60-54) -3 (61-58)	vs. Indiana vs. UConn vs. Kansas State	3/19/16 3/7/2014 3/22/18



ARKANSAS

-15 (88-73)

1/23/10

+31 (101-70)

ARKANSAS

2/7/23

KENTUCKY BASKETBALL

KENTUCKY'S NCAA TOURNAMENT HISTORY

Dartmouth (RF)	1942	New Orleans	Illinois (RS)	46-44	W
Tufts (Cons.) 66-56 W			Dartmouth (RF)	28-47	L
1948 New York	1945	New York	Ohio State (RS)	37-45	L
Holy Cross (RF) 60-52 W			Tufts (Cons.)	66-56	W
Baylor (NF) 58-42 W 1949 New York Villanova (RS) 85-72 W Willanova (RF) 76-47 W Seattle Oklahoma State (NF) 46-36 W W Work St. John's (RS) 59-43 W Willinois (RF) 76-74 W Willinois (RF) 76-764 L Willinois (RF) 57-64 L 1955 Evanston Marquette (RS) 71-79 L Penn State (Cons.) 84-59 W Wayne State (RS) 84-64 W Iowa (RF) 77-89 L Wayne State (RS) 84-64 W Iowa (RF) 77-89 L Willinois (RF) 98-92 W Willinois (RF) 94-70 W Willinois (RF) 94-70 W Willinois (RF) 94-70 W Willinois (RF) 84-72 W Willinois (RF) 84-73 L Willinois (RF) 84-74 L Willinois (RF) 84-74 L Willinois (RF) 84-74 L Willinois (RF) 84-74 W Willinois (RF) 84-74 L Willinois (RF) 84-74 L Willinois (RF) 84-74 L Willinois (RF) 84-77 W Willinois (RF) Willinois	1948	New York	Columbia (RS)	76-53	W
1949 New York			Holy Cross (RF)	60-52	W
Illinois (RF)			Baylor (NF)	58-42	W
Seattle	1949	New York	Villanova (RS)	85-72	W
1951 Raleigh			Illinois (RF)	76-47	W
New York		Seattle	Oklahoma State (NF)	46-36	W
Illinois (RF) 76-74 W Minneapolis Kansas State (NF) 68-58 W 1952 Raleigh Penn State (RS) 82-54 W St. John's (RF) 57-64 L 1955 Evanston Marquette (RS) 71-79 L Penn State (Cons.) 84-59 W 1956 Iowa City Wayne State (RS) 84-64 W Iowa (RF) 77-89 L 1957 Lexington Pittsburgh (RS) 98-92 W Michigan State (RF) 68-80 L 1958 Lexington Miami, Ohio (RS) 94-70 W Notre Dame (RF) 89-56 W Louisville Tempe (NS) 61-60 W Seattle (NF) 84-72 W 1959 Evanston Louisville (RS) 61-76 L Marquette (Cons.) 98-69 W 1961 Louisville Morehead State (RS) 71-64 W Ohio State (RF) 74-87 L 1964 Minneapolis Ohio (RS) 69-85 L Loyola, Chi. (Cons.) 91-100 L 1966 Iowa City Dayton (RS) 86-79 W Michigan (RF) 84-77 W 1968 Lexington Marquette (RS) 107-89 W Michigan (RF) 84-77 W 1969 Madison Marquette (RS) 107-89 W 1969 Madison Marquette (RS) 107-89 W 1970 Columbus Notre Dame (RS) 109-99 W Jacksonville (RF) 54-73 L 1971 Athens Western Kentucky (RS) 83-107 L 1972 Dayton Marquette (RS) 100-106 L 1971 Athens Western Kentucky (RS) 83-107 L 1972 Dayton Marquette (RS) 107-89 W Indiana (RF) 65-72 L 1973 Nashville Austin Peay (RS) [OT] 106-100 W Indiana (RF) 65-72 L 1975 Tuscaloosa Marquette (RS) 90-73 W Indiana (RF) 65-72 L 1975 Tuscaloosa Marquette (Ist) 76-54 W 107-89 W 107-89 Marquette (Ist) 76-54 W 107-89 W	1951	Raleigh		79-68	W
Minneapolis Kansas State (NF) 68-58 W 1952 Raleigh Penn State (RS) 82-54 W St. John's (RF) 57-64 L 1955 Evanston Marquette (RS) 71-79 L Penn State (Cons.) 84-59 W Wayne State (RS) 84-64 W Iowa (RF) 77-89 L 1957 Lexington Pittsburgh (RS) 98-92 W Michigan State (RF) 68-80 L 1958 Lexington Miami, Ohio (RS) 94-70 W Wayne Seattle (NF) 84-72 W More Dame (RF) 89-56 W Louisville Tempe (NS) 61-60 W Seattle (NF) 84-72 W 1959 Evanston Louisville (RS) 61-76 L Marquette (Cons.) 98-69 W 1961 Louisville Morehead State (RS) 71-64 W Ohio State (RF) 74-87 L 1962 Iowa City Butler (RS) 81-60 W Ohio State (RF) 64-74 L 1964 Minneapolis Ohio (RS) 69-85 L Loyola, Chi. (Cons.) 91-100 L 1966 Iowa City Dayton (RS) 86-79 W Michigan (RF) 84-77 W College Park Duke (NS) 83-79 W UTEP (NF) 65-72 L 1968 Lexington Marquette (RS) 107-89 W UTEP (NF) 65-72 L 1969 Madison Marquette (RS) 74-81 L Miami, Ohio (Cons.) 72-71 W Michigan (RF) 81-82 L 1970 Columbus Notre Dame (RS) 109-99 W Jacksonville (RF) 100-106 L 1971 Athens Western Kentucky (RS) 83-107 L 1972 Dayton Marquette (RS) 54-73 L 1973 Nashville Austin Peay (RS) [OT] 106-100 W Indiana (RF) 65-72 L 1975 Tuscaloosa Marquette (1st) 76-54 W Dayton Central Michigan (RS) 90-73 W Indiana (RF) 92-90 W San Diego Syracuse (NS) 95-79 W		New York	St. John's (RS)	59-43	W
1952 Raleigh Penn State (RS) 82-54 W St. John's (RF) 57-64 L 1955 Evanston Marquette (RS) 71-79 L Penn State (Cons.) 84-59 W Wayne State (RS) 84-64 W Iowa (RF) 77-89 L 1956 Iowa City Wayne State (RS) 84-64 W Iowa (RF) 77-89 L 1957 Lexington Pittsburgh (RS) 98-92 W Michigan State (RF) 68-80 L 1958 Lexington Miami, Ohio (RS) 94-70 W Worte Dame (RF) 89-56 W Louisville Tempe (NS) 61-60 W Seattle (NF) 84-72 W 1959 Evanston Louisville (RS) 61-76 L Marquette (Cons.) 98-69 W 1961 Louisville Morehead State (RF) 74-87 L 1962 Iowa City Butler (RS) 81-60 W Ohio State (RF) 74-87 L 1964 Minneapolis Ohio (RS) 69-85 L Loyola, Chi. (Cons.) 91-100 L 1966 Iowa City Dayton (RS) 86-79 W Michigan (RF) 84-77 W College Park Duke (NS) 83-79 W UTEP (NF) 65-72 L 1968 Lexington Marquette (RS) 107-89 W UTEP (NF) 65-72 L 1969 Madison Marquette (RS) 109-99 W Jacksonville (RF) 100-106 L 1971 Athens Western Kentucky (RS) 83-107 L 1972 Dayton Marquette (RS) 54-73 L 1973 Nashville Austin Peay (RS) (OT) 106-100 W Indiana (RF) 54-73 L 1975 Tuscaloosa Marquette (1st) 76-54 W Dayton Central Michigan (RS) 90-73 W Indiana (RF) 92-90 W San Diego Syracuse (NS) 95-79 W			Illinois (RF)	76-74	W
St. John's (RF) 57-64 L 1955 Evanston Marquette (RS) 71-79 L Penn State (Cons.) 84-59 W 1956 Iowa City Wayne State (RS) 84-64 W Iowa (RF) 77-89 L 1957 Lexington Pittsburgh (RS) 98-92 W Michigan State (RF) 68-80 L 1958 Lexington Miami, Ohio (RS) 94-70 W W Morre Dame (RF) 89-56 W Louisville Tempe (NS) 61-60 W Seattle (NF) 84-72 W 1959 Evanston Louisville (RS) 61-76 L Marquette (Cons.) 98-69 W 1961 Louisville Morehead State (RS) 71-64 W Ohio State (RF) 74-87 L 1962 Iowa City Butler (RS) 81-60 W Minneapolis Ohio (RS) 69-85 L Loyola, Chi. (Cons.) 91-100 L 1966 Iowa City Dayton (RS) 86-79 W Michigan (RF) 84-77 W College Park Duke (NS) 83-79 W UTEP (NF) 65-72 L 1968 Lexington Marquette (RS) 107-89 W UTEP (NF) 65-72 L 1969 Madison Marquette (RS) 74-81 L 1970 Columbus Notre Dame (RS) 109-99 W Jacksonville (RF) 100-106 L 1971 Athens Western Kentucky (RS) 83-107 L Marquette (Cons.) 74-91 L 1972 Dayton Marquette (RS) 74-81 L Marquette (RS) 74-91 L 1971 Nashville Austin Peay (RS) [OT] 106-100 W Indiana (RF) 54-73 L 1975 Tuscaloosa Marquette (1st) 76-54 W Dayton Central Michigan (RS) 90-73 W Indiana (RF) 92-90 W San Diego Syracuse (NS) 95-79 W		Minneapolis	Kansas State (NF)	68-58	W
1955 Evanston Marquette (RS) 71-79 L	1952	Raleigh	Penn State (RS)	82-54	W
Penn State (Cons.)			St. John's (RF)	57-64	L
1956 lowa City	1955	Evanston	Marquette (RS)	71-79	L
Iowa (RF)			Penn State (Cons.)	84-59	W
1957 Lexington Pittsburgh (RS) 98-92 W Michigan State (RF) 68-80 L	1956	Iowa City	Wayne State (RS)	84-64	W
Michigan State (RF) 68-80 L			Iowa (RF)	77-89	L
1958 Lexington Miami, Ohio (RS) 94-70 W Notre Dame (RF) 89-56 W Louisville Tempe (NS) 61-60 W Seattle (NF) 84-72 W 1959 Evanston Louisville (RS) 61-76 L Marquette (Cons.) 98-69 W 1961 Louisville Morehead State (RS) 71-64 W Ohio State (RF) 74-87 L 1962 Iowa City Butler (RS) 81-60 W Ohio State (RF) 64-74 L L 1964 Minneapolis Ohio (RS) 69-85 L Loyola, Chi. (Cons.) 91-100 L 1966 Iowa City Dayton (RS) 86-79 W Michigan (RF) 84-77 W W W W W W W W W	1957	Lexington	Pittsburgh (RS)	98-92	W
Notre Dame (RF)			Michigan State (RF)	68-80	L
Louisville Tempe (NS) 61-60 W Seattle (NF) 84-72 W 1959 Evanston Louisville (RS) 61-76 L Marquette (Cons.) 98-69 W 1961 Louisville Morehead State (RS) 71-64 W Ohio State (RF) 74-87 L 1962 Iowa City Butler (RS) 81-60 W Ohio State (RF) 64-74 L L 1964 Minneapolis Ohio (RS) 69-85 L Loyola, Chi. (Cons.) 91-100 L 1966 Iowa City Dayton (RS) 86-79 W Michigan (RF) 84-77 W College Park Duke (NS) 83-79 W UTEP (NF) 65-72 L 1968 Lexington Marquette (RS) 107-89 W Ohio State (RF) 81-82 L 1969 Madison Marquette (RS) 74-81 L Miami, Ohio (Cons.) 72-71 W 1970 Columbus Notre Dame (RS) 109-99 W Jacksonville (RF) 100-106 L 1971 Athens Western Kentucky (RS) 83-107 L Marquette (Cons.) 74-91 L 1972 Dayton Marquette (RS) 85-69 W Florida State (RF) 54-73 L 1973 Nashville Austin Peay (RS) [OT] 106-100 W Indiana (RF) 65-72 L 1975 Tuscaloosa Marquette (1st) 76-54 W Dayton Central Michigan (RS) 90-73 W Indiana (RF) 92-90 W San Diego Syracuse (NS) 95-79 W	1958	Lexington	Miami, Ohio (RS)	94-70	W
Seattle (NF)			Notre Dame (RF)	89-56	W
1959 Evanston Louisville (RS) 61-76 L		Louisville	Tempe (NS)	61-60	W
Marquette (Cons.) 98-69 W 1961 Louisville Morehead State (RS) 71-64 W Ohio State (RF) 74-87 L 1962 lowa City Butler (RS) 81-60 W Ohio State (RF) 64-74 L L L L L L L L L			Seattle (NF)	84-72	W
1961 Louisville	1959	Evanston	Louisville (RS)	61-76	L
Ohio State (RF) 74-87 L			Marquette (Cons.)	98-69	W
1962 Iowa City Butler (RS) 81-60 W	1961	Louisville			W
Ohio State (RF) 64-74 L				74-87	L
1964 Minneapolis Chio (RS) 69-85 L	1962	Iowa City			W
Loyola, Chi. (Cons.) 91-100 L				64-74	L
Michigan (RF) 84-77 W	1964	Minneapolis			L
Michigan (RF) 84-77 W					
College Park Duke (NS) 83-79 W 1968 Lexington Marquette (RS) 107-89 W Ohio State (RF) 81-82 L 1969 Madison Marquette (RS) 74-81 L Miami, Ohio (Cons.) 72-71 W 1970 Columbus Notre Dame (RS) 109-99 W Jacksonville (RF) 100-106 L 1971 Athens Western Kentucky (RS) 83-107 L Marquette (Cons.) 74-91 L 1972 Dayton Marquette (RS) 85-69 W Florida State (RF) 54-73 L 1973 Nashville Austin Peay (RS) [OT] 106-100 W Indiana (RF) 65-72 L 1975 Tuscaloosa Marquette (1st) 76-54 W Dayton Central Michigan (RS) 90-73 W Indiana (RF) 92-90 W San Diego Syracuse (NS) 95-79 W	1966	Iowa City			
UTEP (NF) 65-72 L					
1968 Lexington Marquette (RS) 107-89 W 1969 Madison Marquette (RS) 74-81 L 1970 Miami, Ohio (Cons.) 72-71 W 1970 Columbus Notre Dame (RS) 109-99 W Jacksonville (RF) 100-106 L 1971 Athens Western Kentucky (RS) 83-107 L Marquette (Cons.) 74-91 L 1972 Dayton Marquette (RS) 85-69 W Florida State (RF) 54-73 L 1973 Nashville Austin Peay (RS) [OT] 106-100 W Indiana (RF) 65-72 L 1975 Tuscaloosa Marquette (1st) 76-54 W Dayton Central Michigan (RS) 90-73 W Indiana (RF) 92-90 W San Diego Syracuse (NS) 95-79 W		College Park			W
Ohio State (RF) 81-82 L					
1969 Madison Marquette (RS) 74-81 L Miami, Ohio (Cons.) 72-71 W 1970 Columbus Notre Dame (RS) 109-99 W Jacksonville (RF) 100-106 L 1971 Athens Western Kentucky (RS) 83-107 L Marquette (Cons.) 74-91 L 1972 Dayton Marquette (RS) 85-69 W Florida State (RF) 54-73 L 1973 Nashville Austin Peay (RS) [OT] 106-100 W Indiana (RF) 65-72 L 1975 Tuscaloosa Marquette (1st) 76-54 W Dayton Central Michigan (RS) 90-73 W Indiana (RF) 92-90 W San Diego Syracuse (NS) 95-79 W	1968	Lexington			
Miami, Ohio (Cons.) 72-71 W 1970 Columbus Notre Dame (RS) 109-99 W Jacksonville (RF) 100-106 L 1971 Athens Western Kentucky (RS) 83-107 L Marquette (Cons.) 74-91 L 1972 Dayton Marquette (RS) 85-69 W Florida State (RF) 54-73 L 1973 Nashville Austin Peay (RS) [OT] 106-100 W Indiana (RF) 65-72 L 1975 Tuscaloosa Marquette (1st) 76-54 W Dayton Central Michigan (RS) 90-73 W Indiana (RF) 92-90 W San Diego Syracuse (NS) 95-79 W		"			
1970 Columbus Notre Dame (RS) 109-99 W Jacksonville (RF) 100-106 L 1971 Athens Western Kentucky (RS) 83-107 L Marquette (Cons.) 74-91 L 1972 Dayton Marquette (RS) 85-69 W Florida State (RF) 54-73 L 1973 Nashville Austin Peay (RS) [OT] 106-100 W Indiana (RF) 65-72 L 1975 Tuscaloosa Marquette (1st) 76-54 W Dayton Central Michigan (RS) 90-73 W Indiana (RF) 92-90 W San Diego Syracuse (NS) 95-79 W	1969	Madison			
Jacksonville (RF) 100-106 L	4070				
1971 Athens Western Kentucky (RS) 83-107 L Marquette (Cons.) 74-91 L 1972 Dayton Marquette (RS) 85-69 W Florida State (RF) 54-73 L 1973 Nashville Austin Peay (RS) [OT] 106-100 W Indiana (RF) 65-72 L 1975 Tuscaloosa Marquette (1st) 76-54 W Dayton Central Michigan (RS) 90-73 W Indiana (RF) 92-90 W San Diego Syracuse (NS) 95-79 W	1970	Columbus			
Marquette (Cons.) 74-91 L 1972 Dayton Marquette (RS) 85-69 W Florida State (RF) 54-73 L 1973 Nashville Austin Peay (RS) [OT] 106-100 W Indiana (RF) 65-72 L 1975 Tuscaloosa Marquette (1st) 76-54 W Dayton Central Michigan (RS) 90-73 W Indiana (RF) 92-90 W San Diego Syracuse (NS) 95-79 W	4074	Adlance			
1972 Dayton Marquette (RS) 85-69 W 1973 Nashville Austin Peay (RS) [OT] 106-100 W Indiana (RF) 65-72 L 1975 Tuscaloosa Marquette (1st) 76-54 W Dayton Central Michigan (RS) 90-73 W Indiana (RF) 92-90 W San Diego Syracuse (NS) 95-79 W	19/1	Atnens			
Florida State (RF) 54-73 L	4072	D			
1973 Nashville Austin Peay (RS) [OT] 106-100 W Indiana (RF) 65-72 L 1975 Tuscaloosa Marquette (1st) 76-54 W Dayton Central Michigan (RS) 90-73 W Indiana (RF) 92-90 W San Diego Syracuse (NS) 95-79 W	19/2	Dayton			
Indiana (RF) 65-72 L	1072	Nachvilla			
1975 Tuscaloosa Marquette (1st) 76-54 W Dayton Central Michigan (RS) 90-73 W Indiana (RF) 92-90 W San Diego Syracuse (NS) 95-79 W	19/3	ivastiville			
Dayton Central Michigan (RS) 90-73 W Indiana (RF) 92-90 W San Diego Syracuse (NS) 95-79 W	1075	Tussaleasa			
Indiana (RF) 92-90 W San Diego Syracuse (NS) 95-79 W	13/2				
San Diego Syracuse (NS) 95-79 W		Dayton			
		San Diago			
OCLA (INF) 83-92 L		San Diego			
			OCLA (INF)	03-32	L

1977	Philadelphia	Princeton (1st)	72-58	W
	College Park	VMI (RS)	93-78	W
		North Carolina (RF)	72-79	L
1978	Knoxville	Florida State (1st)	85-76	W
	Dayton	Miami, Ohio (RS)	91-69	W
		Michigan State (RF)	52-49	W
	St. Louis	Arkansas (NS)	64-59	W
		Duke (NF)	94-88	W
1980¹	Bowling Green	Florida State ⁸ (2nd)	97-78	W
	Lexington	Duke⁴ (RS)	54-55	L
1981 ²	Tuscaloosa	UAB ⁷ (2nd)	62-69	L
1982 ⁶	Nashville	Middle Tennessee ¹¹ (1st)	44-50	L
1983 ³	Tampa	Ohio ¹¹ (2nd)	57-40	W
	Knoxville	Indiana² (RS)	64-59	W
		Louisville ¹ (RF) [OT]	68-80	L
1984 ¹	Birmingham	BYU ⁸ (2nd)	93-68	W
	Lexington	Louisville⁵ (RS)	72-67	W
		Illinois² (RF)	54-51	W
	Seattle	Georgetown ¹ (NS)	40-53	L
198512	Salt Lake City	Washington⁵ (1st)	66-58	W
		UNLV⁴ (2nd)	64-61	W
	Denver	St. John's¹ (RS)	70-86	L
1986 ¹	Charlotte	Davidson¹6 (1st)	75-55	W
		Western Ky.8 (2nd)	71-64	W
	Atlanta	Alabama⁵ (RS)	68-63	W
		LSU ¹¹ (RF)	57-59	L
1987 ⁸	Atlanta	Ohio State ⁹ (1st)	77-91	L
*1988	² Cincinnati	Southern¹5 (1st)	99-84	W
		Maryland ⁷ (2nd)	90-81	W
	Birmingham	Villanova ⁶ (RS)	74-80	L
1992 ²	Worcester	Old Dominion ¹⁵ (1st)	88-69	W
		Iowa State¹º (2nd)	106-98	W
	Philadelphia	Massachusetts ³ (RS)	87-77	W
		Duke¹ (RF) [OT]	103-104	L
1993¹	Nashville	Rider¹6 (1st)	96-52	W
		Utah [®] (2nd)	83-62	W
	Charlotte	Wake Forest⁵ (RS)	103-69	W
		Florida State ³ (RF)	106-81	W
	New Orleans	Michigan¹ (NS) [OT]	78-81	L
1994³	St. Petersburg	Tennessee State ¹⁴ (1st)	83-70	W
		Marquette ⁶ (2nd)	63-75	L
1995 ¹	Memphis	Mt. St. Mary's ¹⁶ (1st)	113-67	W
		Tulane ^o (2nd)	82-60	W
	Birmingham	Arizona State⁵ (RS)	97-73	W
1.5.		North Carolina ² (RF)	61-74	L
1996¹	Dallas	San Jose State ¹⁶ (1st)	110-72	W
		Virginia Tech ⁹ (2nd)	84-60	W
	Minneapolis	Utah⁴ (RS)	101-70	W
		Wake Forest ² (RF)	83-63	W
	E. Rutherford	Massachusetts¹ (NS)	81-74	W
		Syracuse⁴ (NF)	76-67	W

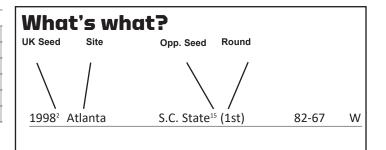
KENTUCKY BASKETBALL

KENTUCKY'S NCAA TOURNAMENT HISTORY

1997¹	Salt Lake City	Montana ¹⁶ (1st)	92-54	W
	•	Iowa ⁸ (2nd)	75-69	W
	San Jose	St. Joseph's⁴ (RS)	83-68	W
		Utah² (RF)	72-59	W
	Indianapolis	Minnesota¹ (NS)	78-69	W
		Arizona⁴ (NF) [OT]	79-84	L
1998²	Atlanta	S.C. State ¹⁵ (1st)	82-67	W
		Saint Louis ¹⁰ (2nd)	88-61	W
	St. Petersburg	UCLA ⁶ (RS)	94-68	W
		Duke¹ (RF)	86-84	W
	San Antonio	Stanford ³ (NS) [OT]	86-85	W
		Utah³ (NF)	78-69	W
1999³	New Orleans	New Mexico State ¹⁴ (1st)		W
		Kansas ⁶ (2nd) [OT]	92-88	W
	St. Louis	Miami, Ohio¹º (RS)	58-43	W
		Michigan State ¹ (RF)	66-73	L
2000 ⁵	Cleveland	St. Bonaventure ¹² (1st) [2OT]	85-80	W
		Syracuse ⁴ (2nd)	50-52	L
2001 ²	Long Island	Holy Cross ¹⁵ (1st)	72-68	W
		Iowa ⁷ (2nd)	92-79	W
	Philadelphia	Southern Cal ⁶ (RS)	76-80	L
20024	St. Louis	Valparaiso ¹³ (1st)	83-68	W
		Tulsa ¹² (2nd)	87-82	W
	Syracuse	Maryland¹ (RS)	68-78	L
2003¹	Nashville	IUPUI ¹⁶ (1st)	95-64	W
		Utah ⁹ (2nd)	74-54	W
	Minneapolis	Wisconsin⁵ (RS)	63-57	W
		Marquette ³ (RF)	69-83	L
2004 ¹	Columbus	Florida A&M¹6 (1st)	96-76	W
		UAB ⁹ (2nd)	75-76	L
2005 ²	Indianapolis	Eastern Kentucky ¹⁵ (1st)	72-64	W
	•	Cincinnati ⁷ (2nd)	69-60	W
	Austin	Utah ⁶ (RS)	62-52	W
		Michigan State ⁵ (RF) [20	t]88-94	L
2006 ⁸	Philadelphia	UAB ⁹ (1st)	69-64	W
	-	UConn¹ (2nd)	83-87	L
2007 ⁸	Chicago	Villanova ⁹ (1st)	67-58	W
		Kansas¹ (2nd)	76-88	L
200811	Anaheim	Marquette ⁶ (1st)	66-74	L
2010 ¹	New Orleans	East Tennessee St.16 (1st)100-71	W
		Wake Forest ⁹ (2nd)	90-60	W
	Syracuse	Cornell ¹² (RS)	62-45	W
		West Virginia ² (RF)	66-73	L
20114	Tampa	Princeton 13 (1st)	59-57	W
		Wake Forest⁵ (2nd)	71-63	W
	Newark	Ohio State¹ (RS)	62-60	W
		North Carolina ² (RF)	76-69	W
	Houston	Connecticut 3 (NS)	56-55	L
2012 ¹	Louisville	Western Kentucky ¹⁶ (1st)		W
		Iowa State ⁹ (2nd)	87-71	W
	Atlanta	<u>`</u>	L02-90	W
		Baylor³ (RF)	82-70	W
	New Orleans	Louisville⁴ (NS)	69-61	W
		Kansas² (NF)	67-59	W

2014 ⁸	St. Louis	Kansas State ⁹ (1st)	56-49	W
		Wichita State ¹ (2nd)	78-76	W
	Indianapolis	Louisville⁴ (RS)	74-69	W
		Michigan ² (RF)	75-72	W
	Dallas	Wisconsin ² (NS)	74-73	W
		UConn ⁷ (NF)	60-54	L
2015 ¹	Louisville	Hampton ¹⁶ (1st)	79-56	W
		Cincinnati ⁸ (2nd)	64-51	W
	Cleveland	West Virginia⁵ (RS)	78-39	W
		Notre Dame ³ (RF)	68-66	W
	Indianapolis	Wisconsin¹ (NS)	71-64	L
2016 ⁴	Des Moines	Stony Brook ¹³ (1st)	85-57	W
		Indiana⁵ (2nd)	73-67	L
2017 ²	Indianapolis	N. Kentucky ¹⁵ (1st)	79-70	W
		Wichita State ¹⁰ (2nd)	65-62	W
	Memphis	UCLA ³ (RS)	86-75	W
		North Carolina ¹ (RF)	75-73	L
2018 ⁵	Boise	Davidson ¹² (1st)	78-73	W
		Buffalo ¹³ (2nd)	95-75	W
	Atlanta	Kansas State ⁹ (RS)	61-58	L
2019 ²	Jacksonville	Abilene Christian ¹⁵ (1st)	79-44	W
		Wofford ⁷ (2nd)	62-56	W
	Kansas City	Houston ³ (RS)	62-58	W
		Auburn⁵ (RF) [OT]	77-71	L
2022 ²	Indianapolis	Saint Peter's ¹⁵ (1st) [OT]	85-79	L
2023 ⁶	Greensboro	Providence ¹¹ (1st)		

^{*1988} NCAA Tournament games were vacated by NCAA



KENTUCKY BASKETBALL

KENTUCKY'S NCAA TOURNAMENT HISTORY

UK VS	. THE 2023 N	CAA TOURNAN	MENT FIELD
Opponent	UK in Series:	NCAA Tourname	nt Last Meeting
EAST REGION			
Purdue	6-2	0-0	12-3-97 (UK 89, PU 75)
Marquette	7-7	0-1	3-20-08 (MU 74, UK 66)
Kansas State	9-1	2-1	3-22-18 (KSU 61, UK 58)
Tennessee	160-77	0-0	2-18-23 (UK 66, UT 54)
Duke	12-11	3-2	11-9-21 (DU 79, UK 71)
Michigan State	14-12		-15-22 (MSU 86, UK 77 2OT)
Memphis Florida Atlantic	0-1	0-0	11-22-06 (MU 80, UK 63)
Southern Cal	1-0 0-3	0-0 0-1	12-27-08 (UK 76, FAU 69) 3-22-01 (USC 80, UK 76)
Providence	3-0	0-1	11-30-14 (UK 58, PC 38)
Oral Roberts	0-0	0-0	Never met
Louisiana	0-1		-23-90 (LLA 116, UK 113 OT)
Montana State	1-0	0-0	11-23-14 (UK 86, MSU 28)
Vermont	1-0	0-0	11-12-17 (UK 73, UV 69)
Texas Southern	1-0	0-0	11-24-07 (UK 83, TSU 35)
Fairleigh Dickinson	1-0	0-0	12-7-19 (UK 83, FDU 52)
MIDWEST REGIO	· -		
Houston	4-1	1-0	3-29-19 (UK 62, UH 58)
Texas Xavier	2-0 37-2	0-0 0-0	12-5-14 (UK 63, UT 51) 11-30-68 (UK 115, XU 77)
Indiana	37-2	3-2	3-19-16 (IU 73, UK 67)
Miami	3-2-23	0-0	12-6-08 (UM 73, UK 67)
lowa State	3-0	2-0	3-17-12 (UK 87, ISU 71)
Texas A&M	13-4	0-0	1-21-23 (UK 76, TAMU 67)
lowa	5-3	2-1	11-21-05 (UI 67, UK 63)
Auburn	97-23	0-1	2-25-23 (UK 86, AU 54)
Penn State	3-1	2-0	11-19-11 (UK 85, PSU 47)
Mississippi State	101-21	0-0	2-15-23 (UK 71, MSU 68)
Pittsburgh	4-2	1-0	11-27-98 (PITT 68, UK 56)
Drake	0-0	0-0	Never met
Kent State	1-0	0-0	11-28-01 (UK 82, KSU 68)
Kennesaw State	0-0	0-0	Never met
Colgate	0-0	0-0	Never met
Northern Kentucky	2-0	1-0	3-17-17 (UK 79, NKU 70)
SOUTH REGION			
Alabama	116-41	1-0	1-7-23 (UA 78, UK 52)
Arizona	2-3	0-1	11-26-99 (UA 63, UK 1)
Baylor	7-2	2-0	12-6-13 (BU 67, UK 62)
Virginia	6-3	0-0	11-26-02 (UVA 75, UK 61)
San Diego State	0-0 8-4	0-0 0-0	Never met 3-23-09 (UK 65, CU 63)
Creighton Missouri	14-3	0-0	12-28-22 (MU 89, UK 75)
Maryland	8-5	0-0	11-9-12 (UK 72, UMD 69)
West Virginia	16-5	2-1	1-27-18 (UK 83, WVU 76)
Utah State	1-0	0-0	12-23-57 (UK 92, USU 64)
NC State	3-1	0-0	2-2-86 (NCS 54, UK 51)
Charleston	2-0	0-0	11-28-06 (UK 77, CC 61)
Furman	1-0	0-0	12-19-89 (UK 104, FU 73)
UC Santa Barbara	0-0	0-0	Never met
Princeton	3-1	2-0	3-17-11 (UK 59, PU 57)
Texas A&M CC	0-0	0-0	Never met
SE Missouri State	0-0	0-0	Never met
WEST REGION	24.44	2.4	1 20 22 /811 77 19 66
Kansas	24-11	2-1	1-28-23 (KU 77, UK 68)
UCLA	8-8 1-1	2-1	12-17-22 (UCLA 63, UK 53)
Gonzaga Connecticut	1-1	0-0 0-3	11-20-22 (GU 88, UK 72) 4-7-14 (UC 60, UK 54)
Saint Mary's	0-0	0-0	Never met
TCU	2-0	0-0	1-20-96 (UK 124, TCU 80)
Northwestern	7-1	0-0	12-1-75 (NU 89, UK 77)
Arkansas	34-14	1-0	3-4-23 (UK 88, UA 79)
Illinois	11-4	4-0	3-24-84 (UK 54, UI 51)
Boise State	1-0	0-0	12-10-13 (UK 70, BSU 55)
Arizona State	5-0	1-0	11-28-16 (UK 115, ASU 69)
Nevada	0-0	0-0	Never met
VCU	0-0	0-0	Never met
lona	6-0	0-0	12-23-05 (UK 73, IU 67)
Grand Canyon	1-0	0-0	11-14-14 (UK 84, GU 45)
UNC Asheville	4-0	0-0	11-8-13 (UK 89, UNCA 57)
Howard	1-0	0-0	11-7-22 (UK 95, HU 63)

UK SEEDING HISTORY IN NCAA TOURNAMENT																	
UK NCAA TOURNAMENT SEED GRID																	
UK	I-						Ор	pone	nt Se	ed—							I
Seed	1	2	3	4	5	6	7	8	9	10	11	12	13	14	15	16	Total
1(12)	2-3	4-2	3-1	5-2	6-0	_	_	6-0	5-1	_	0-1	1-0	_	_	_	10-0	42-10
2(8)	1-2	_	5-0	_	0-3	3-2	5-1	_	_	3-0	_	_	_	_	8-1	_	25-9
3(3)	0-2	1-0	_	_	_	1-1	_	_	_	1-0	1-0	_	_	2-0	_	_	6-3
4(3)	1-1	1-0	0-1	_	1-1	_	_	_	_	_	_	1-0	3-0	_	_	_	7-2
5(1)	_	_	_	0-1	_	_	_	_	0-1	_	_	2-0	1-0	_	_	_	3-2
6(1)	_	_	_	_	_	_	_	_	_	_	0-1	_	_	_	_	_	0-1
7(0)	_	_	_	_	_	_	_	_	_	_	_	_	_	_	_	_	0-0
8(4)	1-2	2-0	_	1-0	_	_	0-1	_	3-1	_	_	_	_	_	_	_	7-4
9(0)	_	_	_	_	_	_	_	_	_	_	_	_	_	_	_	_	0-0
10(0)	_	_	_	_	_	_	_	_	_	_	_	_	_	_	_	_	0-0
11(1)	_	_	_	_	_	0-1	_	_	_	_	_	_	_	_	_	_	0-1
12(1)	0-1	_	_	1-0	1-0	_	_	_	_	_	_	_	_	_	_	_	2-1
Total	5-11	8-2	8-2	7-3	8-4	4-4	5-2	6-0	8-3	4-0	1-2	4-0	4-0	2-0	8-1	10-0	
*The NCAA began seeding at the 1979 NCAA Tournament																	

March Madness Numbers

Entering the 2023 NCAA Tournament, Kentucky holds many distinctions in March Madness play, including:

60
52
51
51
45

2. North Carolina	52	2. KENTUCKY	8
3. Kansas	51	3. North Carolina	7
UCLA	51	4. Duke	5
5. Duke	45	Indiana	5
ournament Games		NCAA Final Four Appear	rances

Tournament Games					
1. KENTUCKY	182				
2. North Carolina	180				
3. Kansas	164				
4. Duke	157				
5. UCLA	156				

1. North Carolina	21
2. UCLA	19
3. KENTUCKY	17
Duke	17
5. Kansas	16

NCAA Championships

1. UCLA

Tournament Wins											
1.	North Carolina	131									
2.	KENTUCKY	129									
3.	Duke	118									
4.	Kansas	115									
5.	UCLA	112									

NCAA Elite Eight Appeal	rances
1. KENTUCKY	34
2. North Carolina	29
3. UCLA	23
Duke	23
Kansas	23

UK NCAA TEAM SINGLE-GAME RECORDS

MOST POINTS

- 113, Mount Saint Mary's (1995, 1st Round)
- 110, San Jose State (1996, 1st Round)
- 109, Notre Dame (1970, Sweet 16)
- 106, Florida State (1993, Elite 8)
- 106, Iowa State (1992, 2nd Round)
- 106, Austin Peay (1973, Sweet 16) [OT]

by Opponent

- 107 by Western Kentucky (1971, Sweet 16)
- 106 by Jacksonville (1970, Elite 8)
- 104 by Duke (1992, Elite 8) [OT]

FEWEST POINTS

- 28, Dartmouth (1942, Elite 8)
- 37, Ohio State (1945, Sweet 16)
- 40, Georgetown (1984, Final Four)
- 44, Middle Tennessee (1982, 1st Round)

by Opponent

- 36, Oklahoma State (1949, Championship)
- 39, West Virginia (2015, Sweet 16)
- 40, Miami, Ohio (1999, Sweet 16)
- 42, Baylor (1948, Championship)

FIELD GOALS

- 50, Austin Peay (1973, Sweet 16)
- 43, Notre Dame (1970, Sweet 16)
- 43, Marquette (1968, Sweet 16)
- 43, Marquette (1959, Regional Cons.)
- 42, San Jose State (1996, 1st Round)

by Opponent

- 46 by Austin Peay (1973, Sweet 16)
- 42 by Western Kentucky (1971, Sweet 16)

FIELD GOALS ATTEMPTED

- 99, Miami, Ohio (1958, Sweet 16)
- 97, Austin Peay (1973, Sweet 16)
- 89, Jacksonville (1970, Elite 8)
- 86, UCLA (1975, Championship)
- 84, Loyola (1964, Regional Cons.)

by Opponent

- 99 by Austin Peay (1973, Sweet 16)
- 87 by Michigan State (1957, Elite 8)
- 85 by Michigan (1966, Elite 8)

HIGHEST FIELD-GOAL PERCENTAGE

- .667, Southern (1988, 1st Round) [38-of-57]
- .621, Miami, Ohio (1978, Sweet 16) [41-of-66]
- .619, Wake Forest (1993, Sweet 16) [39-of-63]
- .615, Utah (2005, Sweet 16) [24-of-39]
- .615, IUPUI (2003, 1st Round) [40-of-65]

by Opponent

- .660 by Ohio State (1987, 1st Round) [33-of-50]
- .654 by Duke (1992, Elite 8) [34-of-52]
- .605 by North Carolina (1977, Elite 8) [23-of-38]

LOWEST FIELD-GOAL PERCENTAGE

- .245, Georgetown (1984, Final Four) [13-of-53]
- .280, North Carolina (1995, Elite 8) [21-of-75] .302, Temple (1958, Final Four) [19-of-63]
- .311, UAB (2006, 1st Round) [19-of-61]
- .316, Marquette (1994, 2nd Round) [24-of-76]

by Opponent

- .241 by West Virginia (2015, Sweet 16) [13-of54] .263 by Stony Brook (2016, First Round) [20-76]
- .282 by Notre Dame (1958, Elite 8) [22-of-78]
- .288 by Hampton (2015, 2nd Round) [17of-59]

3-POINT FIELD GOALS

- 16, Wake Forest (1993, Sweet 16)
- 15, East Tennessee State (2010, 1st Round)
- 13, Iowa (2001, 2nd Round)
- 13, Mount Saint Mary's (1995, 1st Round)
- 12, North Carolina (2011, Elite 8)
- 12, Syracuse (1996, Championship)

by Opponent

- 13 by Arizona State (1995, Sweet 16)
- 12 by Kansas (1999, 2nd Round)

3-POINT FIELD GOALS ATTEMPTED

- 38, Marquette (1994, 2nd Round)
- 36, North Carolina (1995, Elite 8)
- 33, East Tennessee State (2010, 1st Round)
- 32, West Virginia (2010, Elite 8)
- 30, Arizona (1997, Championship)

by Opponent

- 33 by Davidson (2018, 1st Round)
- 32 by Northern Kentucky (2017, 1st Round)
- 32 by St. Bonaventure (2000, 1st Round)

3-POINT FIELD-GOAL PERCENTAGE (MIN. 10 ATTEMPTS)

- .667, Wake Forest (1993, Sweet 16) [16-of-24]
- .636, Wake Forest (1996, Elite 8) [7-of-11]
- .583, Cincinnati (2005, 2nd Round) [7-of-12]
- .571, New Mexico State (1999, 1st Round) [8-of-14]
- .545, North Carolina (2011, Elite 8) [12-of-22]
- .545, Duke (1992, Elite 8) [12-of-22]

by Opponent

- .625 by Kansas (2007, 2nd Round) [10-of-16]
- .571 by USC (2001, Sweet 16) [8-of-14]
- .556 by Holy Cross (2001, Sweet 16) [10-of-18]

FREE THROWS

- 35, Indiana (2012, Sweet 16)
- 33, Tennessee State (1994, 1st Round)
- 30, Washington (1985, 1st Round)
- 30, Ohio State (1961, Elite 8)
- 30, Pittsburgh (1957, Sweet 16)

by Opponent

- 38 by Loyola (1964, Regional Cons.)
- 34 by Arizona (1997, Championship)
- 34 by Iowa State (1992, 2nd Round)

FREE THROWS ATTEMPTED

- 48, Tennessee State (1994, 1st Round)
- 41, Pittsburgh (1957, Sweet 16)
- 40, Washington (1985, 1st Round)
- 39, Ohio State (1961, Elite 8)
- 38, Syracuse (1975, Final Four)

by Opponent

- 44 by Loyola (1964, Regional Cons.)
- 41 by Arizona (1997, Championship)
- 40 by UAB (1981, 2nd Round)

FREE-THROW PERCENTAGE (MIN. 10 ATTEMPTS)

- 1.000, Utah (2003, Sweet 16) [18-of-18]
- .946, Indiana (2012, Sweet 16) [35-of-37]
- .944, Connecticut (2006, 2nd Round) [17-of-18]
- .900, Dayton (1966, Sweet 16) [18-of-20]
- .900, Wisconsin (2015, Final Four) [9-of-10]

by Opponent

- 1.000 by Villanova (1988, Sweet 16) [17-of-17] .950 by Wisconsin (2014, Final Four) [19-of-20]
- .917 by Utah (1997, Elite 8) [11-of-12]
- .917 by North Carolina (1977, Elite 8) [33-of-36]
- +27, Abilene Christina (2019, 1st Round)

REBOUND MARGIN

- +26, Florida State (1993, Sweet 16) +23, Florida State (1980, 2nd Round)
- +20, Hampton (2105, 2nd Round)
- +20, Davidson (1986, 1st Round)

by Opponent

- +25 by Marquette (1971, Regional Cons.)
- +24 by Ohio State (1961, Elite 8)
- +15 by Utah (1998, Championship)

ASSISTS

- 35, San Jose State (1996, 1st Round)
- 33, Mount St. Mary's (1995, 1st Round)
- 27, East Tennessee State (2010, 1st Round)
- 27, Arizona State (1995, Sweet 16)
- 26, Iowa State (1992, 2nd Round)

by Opponent

- 23 by Duke (1992, Elite 8)
- 23 by UCLA (1975, Championship)
- 21 by Marquette (2003, Elite 8)

Most Turnovers

- 25, Southern (1988, 1st Round)
- 23, Florida State (1978, 1st Round)
- 21, Syracuse (2000, 2nd Round)
- 20, Florida State (1993, Elite 8)
- 20, Louisville (1984, Sweet 16)

by Opponent

- 30 by Old Dominion (1992, 1st Round)
- 28 by Tennessee State (1994, 1st Round)
- 26 by Minnesota (1997, Final Four)
- 26 by San Jose State (1996, 1st Round)

FEWEST TURNOVERS

- 4, Wisconsin (2014, Final Four)
- 6, UCLA (2017, Sweet 16)
- 6, Wisconsin (2015, Final Four)
- 6, Indiana (2012, Sweet 16)
- 6, Stanford (1998, Final Four) 6, Utah (1996, Sweet 16)

6, Otan (1996,

- **by Opponent**4 by Florida State (1978, 1st Round)
- 5 by St. John's (1995, Sweet 16)
- 6 by Duke (1998, Elite 8)

D. 0 0.40

- **BLOCKS**15, Stony Brook (2016, 1st Round)
- 14, UCLA (1998, Sweet 16)
- 11, Kansas (2012, National Championship) 11, Ohio State (2011, Sweet 16)
- 11, East Tennessee State (2010, 1st Round)
- 11, South Carolina State (1998, 1st Round)

11, Montana (1997, 1st Round)

- by Opponent
- 9 by North Carolina (2017, Elite Eight) 9 by Florida State (1978, 1st Round)
- 8 by Massachusetts (1996, Final Four) 8 by Middle Tennessee (1982, 1st Round)

- STEALS
- 17, San Jose State (1996, 1st Round)
- 17, Tennessee State (1994, 1st Round) 16, Marquette (1994, 2nd Round)
- 16, Old Dominion (1992, 1st Round) 14, Minnesota (1997, Final Four)

14, Montana (1997, 1st Round)

- by Opponent
- 13 by Florida A&M (2004, 1st Round)
- 11 by Kansas State (2018, Sweet 16) 11 by East Tennessee State (2010, 1st Round)
- 11 by USC (2001, Sweet 16) 11 by Louisville (1983, Elite 8)

WINNING MARGIN

- +46, Mount St. Mary's, (1995 1st Round) [113-67]
- +44, Rider, (1993, 1st Round) [96-52] +39, West Virginia, (2015, Sweet 16) [78-39]
- +38, Montana, (1997, 1st Round) [92-54] +38, San Jose State, (1996, 1st Round) [110-72]

UK NCAA INDIVIDUAL SINGLE-GAME RECORDS

POINTS

- 44, Dan Issel vs. Notre Dame (1970, Sweet 16)
- 41, Tayshaun Prince vs. Tulsa (2002, 2nd Round)
- 41, Jack Givens vs. Duke (1978, Championship)
- 39, De'Aaron Fox vs. UCLA (2017, Sweet 16)
- 36, Dan Issel vs. Miami, Ohio (1969, Regional Cons.)
- 36, Dan Issel vs. Marquette (1968, Sweet 16)

Opponent

- 52 Austin Carr, Notre Dame (1970, Sweet 16)
- 36 Henry Finkel, Dayton (1966, Sweet 16)
- 35 Jim McDaniels, Western Kentucky (1971, Sweet 16)
- 34 Carl Cain, Iowa (1956, Elite 8)
- 33 Kent Benson, Indiana (1975, Elite 8)
- 33 Jerry Lucas, Ohio State (1962, Elite 8)
- 33 Jerry Lucas, Ohio State (1961, Elite 8)

FIELD GOALS

- 18, Jack Givens vs. Duke (1978, Championship) [27 att.]
- 17, Dan Issel vs. Notre Dame (1970, Sweet 16) [28 att.]
- 15, Jim Andrews vs. Austin Peay (1973, Sweet 16) [19 att.]
- 14, Tayshaun Prince vs. Tulsa (2002, 2nd Round) [21 att.]
- 14, Dan Issel vs. Marquette (1968, Sweet 16) [18 att.]
- 14, Louie Dampier vs. Dayton (1966, Sweet 16) [23 att.]
- 14, Bob Burrow vs. Wayne State (1956, Sweet 16)
 Opponent
- 22 Austin Carr, Notre Dame (1970, 1st Round) [35 att.]
- 15 Henry Finkel, Dayton (1966, Sweet 16) [26 att.]

FIELD GOALS ATTEMPTED

- 30, Kevin Grevey vs. UCLA (1975, Championship)
- 29, Bill Spivey vs. Kansas State (1951, Championship)
- 28, Dan Issel vs. Notre Dame (1970, Sweet 16)
- 27, Jack Givens vs. Duke (1978, Championship)
- 27, Pat Riley vs. Michigan (1966, Elite 8)
- 27, Cotton Nash vs. Loyola (1964, Regional Cons.) **Opponent**

35 Austin Carr, Notre Dame (1970, 1st Round)

- 32 Elgin Baylor, Seattle (1958, Championship)
- 31 James Williams, Austin Peay (1973, Sweet 16)
- 29 Don Hennon, Pittsburgh (1957, Sweet 16)
- 26 Ron Carter, VMI (1977, Sweet 16)
- 26 Henry Finkel, Dayton (1966, Sweet 16)
- 26 Bob Brown, Louisville (1951, 1st Round)

FIELD-GOAL PERCENTAGE (MIN. 8 ATTEMPTS)

- 1.000, Kenny Walker vs. Western Kentucky (1986, 2nd Round) [11-11]
- .909, Travis Ford vs. Wake Forest (1993, Sweet 16) [10-11]
- .900, DeMarcus Cousins vs. Wake Forest (2010, 2nd Round) [9-10]
- .900, Patrick Patterson vs. East Tennessee State (2010, 1st Round) [9-10]
- .875, Three times last by Anthony Davis [7-8] vs. Louisville (2012, Final Four)

Opponent

1.000 Christian Laettner, Duke (1992, Elite 8) [10-10] .900 Ben Caton, Utah (1996, Sweet 16) [9-10] .875 Ric Cobb, Marqutte (1969, Sweet 16) [7-8] .818 Randy Ayers, Miami, Ohio (1978, Sweet 16) [9-11]

3-POINT FIELD GOALS

- 8, Eric Bledsoe vs. East Tennessee St. (2010, 1st Round)
- 7, Tony Delk vs. Syracuse (1996, Championship)
- 6, Tayshaun Prince vs. Tulsa (2002, 2nd Round) 6, Tayshaun Prince vs. Iowa (2001, 2nd Round)
- 5, 15 times, last Doron Lamb vs. Iowa State (2012, 2nd Round)

Opponent

6 Eight times, last by Armoni Brooks, Houston, (2019, Sweet 16)

3-POINT FIELD GOALS ATTEMPTED

- 14, Tony Delk vs. North Carolina (1995, Elite 8)
- 12, Scott Padgett vs. Arizona (1997, Championship)
- 12, Tony Delk vs. Syracuse (1996, Championship)
- 12, Tony Delk vs. Marquette (1994, 2nd Round)
- 11, Brandon Knight vs. UConn (2011, Final Four)
- 11, Brandon Knight vs. North Carolina (2011, Elite 8)
 Opponent
- 18, Jeff Boschee, Kansas (1999, 2nd Round)
- 14, Terrence Woods, Florida A&M (2004, 1st Round)
- 12, Armoni Brooks, Houston (2019, Sweet 16)
- 12, Fletcher Magee, Wofford, (2019, 2nd Round)

3-POINT FIELD-GOAL PERCENTAGE (MIN. 5 ATTEMPTS)

- 1.000, Jamal Mashburn vs. Wake Forest (1993, Sweet 16) [5-5]
- .889, Eric Bledsoe vs. East Tennessee State (2010, 1st Round) [8-9]
- .833, Cameron Mills vs. St. Joseph's (1997, Sweet 16) [5-6]
- .833, Travis Ford vs. Wake Forest (1993, Sweet 16) [5-6]
- .800, John Pelphrey vs. Iowa State (1992, 2nd Round) [4-5]

Opponent

- .857 Brandon Rush, Kansas (2007, 2nd Round) [6-7] .833 Shannon Brown, Michigan State (2005, Elite Eight) [5-6]
- .800 Nathan Hoover, Wofford (2019, 2nd Round)
- .800 Isaac Hamilton, UCLA (2017, Sweet 16) [4-5]

FREE THROWS

17, Roger Newman vs. Ohio State (1961, Elite 8) 14, Randolph Morris vs. Kansas (2007, 2nd Round) 13, Five times, last by De'Aaron Fox vs. UCLA (2017, Sweet 16)

Opponent

- 16 John Riser, Pittsburgh (1957, Sweet 16)
- 15 Ron Bayless, Iowa State (1992, 2nd Round)
- 14 Miles Simon, Arizona (1997, Championship)
- 14 Dean Meminger, Marquette (1971, Regional Cons.)
- 14 Jim Coleman, Loyola (1964, Elite 8)

FREE THROWS ATTEMPTED

- 22, Roger Newman vs. Ohio State (1961, Elite 8) 20, PJ Washington vs. Kansas St. (2018, Sweet 16)
- 19, Rodrick Rhodes vs. Tennessee St. (1994, 1st Round)
- 17, Scott Padgett vs. Kansas (1999, 2nd Round)
 Opponent
- 18 Robert Kendrick, Wayne State (1956, Sweet 16) 17 Miles Simon, Arizona (1997, Championship) 17 Dean Meminger, Marquette (1971, Regional Cons.)
- 17 Jim Coleman, Loyola (1964, Elite 8)
- 17 John Riser, Pittsburgh (1957, Sweet 16)

FREE-THROW PERCENTAGE (MIN. 10 ATTEMPTS)

1.000, 11 times, last by Michael Kidd-Gilchrist vs. Indiana (2012, Sweet 16) [10-10]

Opponent

1.000, 14 times last by Jared Harper, Auburn (2019, Elite 8) [11-11]

REBOUNDS

- 24, Jerry Bird vs. Iowa (1956, Elite Eight)
- 21, Bill Spivey vs. Kansas State (1951, Championship)
- 18, Bam Adebayo vs. NKU (2017, 1st Round)
- 16, Seven times, last Oscar Tshiebwe vs. Saint Peter's (2022, First Round)

Opponent

- 30, Jerry Lucas, Ohio State (1961, Elite 8)
- 23, Kent Benson, Indiana (1975, Elite 8)
- 20, Artis Gilmore, Jacksonville (1970, Elite 8)
- 19, Elgin Baylor, Seattle (1958, Championship)

Δςςιςτς

- 14, Dicky Beal vs. BYU (1984, 2nd Round)
- 11, John Wall vs. E. Tennessee State (2010, 1st Round)
- 9, Seven times, last by Ramel Bradley vs. Kansas (2007, 2nd Round)

Opponent

- 14 Andre McCarter, UCLA (1975, Championship) 12 by Edgar Padilla, Massachusetts (1996, Final
- Four) 11 by Dwayne Wade, Marquette (2003, Elite 8)
- 11 by Mateen Cleaves, Michigan State (1999, Elite 8)
- 11 by Bruce Douglass, Illinois (1984, Elite 8)

Вьоскя

- 7, Anthony Davis vs. WKU (2012, 2nd Round)
- 6, Skal Labissiere vs. Stony Brook (2016, 1st Round)
- 6, Anthony Davis vs. Kansas (2012, Championship)
- 6, Anthony Davis vs. Ransas (2012, Champ
- 6, Jamaal Magloire vs. UCLA (1998, Sweet 16)
- 6, Nazr Mohammed vs. UCLA (1998, Sweet 16)

Opponent

- 6, Marcus Camby, Massachusetts (1996, Final Four)
- 5, Buck Hailey, Middle Tennessee (1982, 1st Round)
- 5, Bo Ellis, Marquette (1975, 1st Round)
- 4, Eight times, last by Kennedy Meeks, North Carolina (2017, Elite 8)

STEALS

- 6, Anthony Epps vs. San Jose State (1996, 1st Round)
- 6, Antoine Walker vs. San Jose State (1996, 1st
- Round)
- 6, Dicky Beal vs. Louisville (1984, Sweet 16) 5, Nine times, last Shai Gilgeous-Alexander vs.

Davidson (2018, 1st Round)

- Opponent
- 5, Terrence Woods, Florida A&M (2004, 1st Round) 5, Tim Horton, Tennessee State (1994, 1st Round)
- 4, 16 times, last by Reginald Johnson, Hampton (2015. 1st Round)



Senior | Forward | 6-9 | 205 | Brooklyn, N.Y. | Univ. of Rhode Island

JACOB **TOPPIN**

- Has tallied double-digit points in 16 of his last 19 games played
- Shot 13 of 26 (50.0%) from 3-point range in SEC play
- Had 21 points and 11 boards in the SEC Tournament vs. Vanderbilt
- Went for 21 points, four rebounds and three assists in win at Arkansas
- Totaled 13 points, a career-best 12 boards and season-high-tying five assists in win over Auburn
- Scored 19 points and added 11 boards in win at Florida
- Recorded fifth double-double of the season with 17 points and 10 boards in win over Florida
- Scored 18 points and dished out four assists in 36 minutes at Ole Miss
- Totaled 14 points and four boards against No. 9 Kansas
- Produced a double-double with 12 points and 10 rebounds at Vanderbilt
- Scored 17 points in win over Texas A&M
- Logged a double-double with 11 points and 11 rebounds, while also leading the team with four assists in the win over Georgia
- Went for five points, eight boards and a season-high five assists in win at No. 5 Tennessee
- Produced 21 points, three rebounds, a block and a steal in the win over LSU. Sank two clutch free-throws to seal the game for the Cats

Game-By-Game Statistics

- Poured in a career-high 24 points while grabbing seven boards in win over Louisville
 - · Tabbed the Bluegrass Sports Commission MVP of the annual UK-Louisville game
- Tallied double-digit points in four straight games from Nov. 20-Dec. 4
- Scored a 20 points and added 10 rebounds in the win over North Florida
- Had 16 points at Gonzaga
- Notched first-career double-double with 15 points and a career-best 11 boards against Howard
- Averaged a team-high 15.5 points per game in its two fall exhibitions
- Averaged 16.8 points per game during the foreign tour in The Bahamas
 - Connected on 56.5% of field-goal attempts and 53.3% from long range
 - · Made eight 3-pointers
 - Led the team with 27 points and five 3s against Carleton University

2022-23 Season/Career Highs'

Points

24. LOUISVILLE (12/31/22) Season Career 24, LOUISVILLE (12/31/22)

Rebounds

12. AUBURN (2/25/23) Season Career 12, AUBURN (2/25/23)

Field Goals Season

10, LOUISVILLE (12/31/22) 10, LOUISVILLE (12/31/22) Career Field Goals Attempted

Season 18, at Gonzaga (11/20/22)

Career 18, at Gonzaga (11/20/22) 3-Point Field Goals

2. 4x. last vs. Vanderbilt (3/10/23) Season

Career 3, ALABAMA (11/15/19) 3-Point Field Goals Attempted

Season

7 vs Vanderhilt (3/10/23) 7, vs. Vanderbilt (3/10/23) Career

Free Throws

Season 7, at Arkansas (3/4/23) 7, at Arkansas (3/4/23) Career

Free Throws Attempted

Season 8, 3x, last at Arkansas (3/4/23) Career 8, 4x, last at Arkansas (3/4/23)

Assists

Season 5, 3x, last AUBURN (2/25/23) 6, WESTERN KENTUCKY (12/22/21) Career

Steals

2, 4x, last at Mississippi St. (2/15/23) Season 3, at Ole Miss (3/2/21) Career

Blocked Shots

Season 2, 3x, last at Vanderbilt (1/24/23) Career 4, SOUTHERN (12/7/21)

Minutes Played

39, 2x, last vs. Vanderbilt (3/10/23) Season Career 40, ALABAMA (2/19/22)

MISCELLANEOUS	5055-53	CAREER*
Dunks	28	82
Double-Figure		
Scoring Games	22	38
Double-Figure		
Rebounding Games	9	9
Games With		
Double-Double	8	8
Games Led Team		
in Scoring	4	4
Games Led Team		
in Rebounding	4	6
Games Led Team		
in Assists	3	6
Games Led Team		
in Steals	5	8
Games Led Team		
in Blocks	6	15
Games With		
3+ Assists	10	15
Games With		
3+ Blocks	0	2
Games With		
3+ Steals	0	1
Games With		
3+ Three-Pointers	0	1
*includes Rhode Island	statistics	

Opponent	Date	GS	Min	FG-A	Pct.	3FG-A	Pct.	FT-A	Pct.	Off-Def-Tot	PF	Ast	то	Blk	Stl	Pts
HOWARD	11/7	*	32	5-12	.417	1-2	.500	4-7	.571	3-8-11	2	2	0	0	2	15
DUQUESNE	11/11	*	28	4-12	.333	0-1	.000	0-0	.000	1-7-8	2	3	2	1	2	8
vs. Michigan State	11/15	*	31	3-8	.375	1-3	.333	3-4	.750	1-3-4	4	0	1	1	0	10
S. CAROLINA STATE	11/17	*	20	4-8	.500	0-2	.000	0-1	.000	3-6-9	2	2	0	1	1	8
at Gonzaga	11/20	*	36	7-18	.389	0-4	.000	2-4	.500	1-2-3	2	1	2	0	0	16
NORTH FLORIDA	11/23	*	21	7-15	.467	1-2	.500	5-8	.625	4-6-10	2	1	1	0	0	20
BELLARMINE	11/29	*	31	4-9	.444	0-2	.000	4-4	1.000	2-3-5	0	2	0	0	0	12
vs. Michigan	12/4	*	25	6-12	.500	0-1	.000	2-3	.667	2-3-5	3	1	2	0	0	14
YALE	12/10	*	31	2-6	.333	0-1	.000	0-0	.000	2-3-5	1	4	1	0	0	4
vs. UCLA	12/17	*	24	2-10	.200	0-2	.000	1-2	.500	4-3-7	2	2	3	0	1	5
FLORIDA A&M	12/21		19	1-2	.500	0-0	.000	2-3	.667	2-3-5	0	1	0	1	0	4
at Missouri	12/28		13	0-2	.000	0-1	.000	0-0	.000	0-4-4	0	1	3	0	0	0
LOUISVILLE	12/31	*	35	10-15	.667	0-1	.000	4-6	.667	3-4-7	4	2	2	0	0	24
LSU	1/3	*	32	9-13	.692	1-1	1.000	2-2	1.000	1-2-3	1	3	1	1	1	21
at Alabama	1/7	*	25	1-10	.100	1-1	1.000	0-0	.000	3-3-6	3	0	0	2	0	3
SOUTH CAROLINA	1/10			DNP - I	Right sh	oulder inj	ury									
at Tennessee	1/14	*	33	1-5	.200	0-0	.000	3-5	.600	2-6-8	1	5	3	0	0	5
GEORGIA	1/17	*	39	3-10	.300	0-0	.000	5-6	.833	2-9-11	2	4	0	2	1	11
TEXAS A&M	1/21	*	34	7-12	.583	1-2	.500	2-4	.500	3-1-4	2	3	1	1	2	17
at Vanderbilt	1/24	*	34	6-7	.857	0-0	.000	0-0	.000	1-9-10	1	2	1	2	0	12
KANSAS	1/28	*	32	6-11	.545	0-1	.000	2-4	.500	0-4-4	4	2	1	0	0	14
at Ole Miss	1/31	*	36	7-14	.500	0-2	.000	4-4	1.000	1-2-3	2	4	2	0	0	18
FLORIDA	2/4	*	35	8-16	.500	1-2	.500	0-1	.000	2-8-10	3	1	1	1	0	17
ARKANSAS	2/7	*	37	4-9	.444	0-1	.000	3-8	.375	2-6-8	3	2	2	0	0	11
at Georgia	2/11	*	37	5-15	.333	2-4	.500	0-0	.000	1-7-8	3	5	1	0	0	12
at Mississippi State	2/15	*	37	7-9	.778	1-1	1.000	1-2	.500	1-2-3	4	2	2	0	2	16
TENNESSEE	2/18	*	35	4-8	.500	1-1	1.000	2-4	.500	1-4-5	2	2	2	0	0	11
at Florida	2/22	*	35	7-10	.700	2-3	.667	3-4	.750	3-8-11	1	1	2	0	0	19
AUBURN	2/25	*	33	6-11	.545	1-1	1.000	0-0	.000	4-8-12	5	5	1	0	1	13
VANDERBILT	3/1	*	37	1-7	.143	0-3	.000	5-7	.714	1-9-10	2	2	2	0	1	7
at Arkansas	3/4	*	38	6-9	.333	2-3	.667	7-8	.875	0-4-4	3	3	4	1	1	21
vs. Vanderbilt	3/10	*	39	8-15	.533	2-7	.286	3-6	.500	5-6-11	3	1	3	1	1	21

	Career Statistics															
Year	GP-GS	Min-Avg	FG-FGA	Pct	3FG-FGA	Pct	FT-FTA	Pct	Off-Def-Tot-Avg	PF-FO	Ast	то	Blk	Stl	Pts	Avg
2019-20	30-3	560-18.7	55-129	.426	13-53	.245	29-45	.644	42-75-117-3.9	63-0	15	17	12	11	152	5.1
2020-21	24-2	412-17.2	44-99	.444	4-13	.308	32-41	.780	22-63-8-5-3.5	26-0	16	20	6	11	124	5.2
2021-22	29-4	516-17.8	70-126	.556	4-10	.400	35-47	.745	29-64-93-3.2	35-1	32	17	16	10	179	6.2
2022-23	31-29	971-31.3	151-320	.472	18-55	.327	69-107	.645	61-153-214-6.9	69-1	69	46	15	16	389	12.5
TOTAL	114-38	2458-21.6	320-674	.475	39-131	.298	165-240	.688	154-355-509-4.5	193-2	132	100	49	48	844	7.4



SEC Community Service Team honoree

- Dished out a team-high four assists in 15 minutes in win at Arkansas
- Had six points in 28 minutes against Vanderbilt at home marking the most points scored and minutes played since Feb. 4 Played seven minutes in win over Auburn after missing previous four games with rib injury

CJ FREDRICK

Senior | Guard | 6-3 | 185 | Cincinnati | Univ. of Iowa

- Scored 12 points while connecting on three 3-pointers in win over Florida
- Reached double-figure scoring for the fourth time in five games with 10 points at Vanderbilt. He also added a season-high five assists
- Scored 12 points in win over Texas A&M
- Poured in 13 points in a season-high 37 minutes in win at No. 5 Tennessee
- · After missing the previous three games with a right hand injury, returned against South Carolina and scored 14 points, including sinking two 3s
- Sunk four 3-pointers and added a pair of assists in the win over Florida A&M
- Had a career-high four steals to go with a team-best 17 points against South Carolina State
- Went for 20 points, three rebounds and three assists against Howard
- Averaged 14.5 points on 63.6% shooting from long range in UK's two fall exhibitions
 - · Made at least three 3s in both games
- · Missed the 2021-22 season due to a hamstring injury
- · Prior to the injury, was entering the season as the nation's leading returning in career 3-point field-goal percentage (46.6%) with a minimum of 150 attempts

Game-By-Game Statistics

- Logged 37 minutes in three games during the foreign tour in The Bahamas
 - Averaged 4.0 points per game on 50% shooting and also contributed 2.0 assists per game

2022-23 SEASON/CAREER HIGHS* Points

Season

20, HOWARD (11/7/22) 23, at Minnesota (12/25/20) Career

Rebounds

4, TEXAS A&M (1/21/23) Season 5, ORAL ROBERTS (11/15/19) Career

Field Goals

6, 2x, last S. CAROLINA (1/10/23) Season 8, NORTH CAROLINA (12/8/20) Career

Field Goals Attempted

12, TEXAS A&M (1/21/23) Season 12, 3x, last TEXAS A&M (1/21/23) Career

3-Point Field Goals

4, 2x, last FLORIDA A&M (12/21/22) Season 5, 3x, last at Minnesota (12/25/20) Career

3-Point Field Goals Attempted

10, TEXAS A&M (1/21/23) Season Career 10, TEXAS A&M (1/21/23)

Free Throws

6. HOWARD (11/7/22) Season Caree 6, 3x, last HOWARD (11/7/22)

Free Throws Attempted

Season 7, HOWARD (11/7/22) 8, vs. Cincinnati (12/21/19) Career

Assists Season

5, at Vanderbilt (1/24/23) 6, SOUTHERN (11/27/20)

Career Steals

4, SOUTH CAROLINA ST. (11/17/22) Season 4, SOUTH CAROLINA ST. (11/17/22) Career

Blocked Shots

Season

1, 9x, last vs. Grand Canyon (3/20/21) Career

Minutes Played

Season 37, at Tennessee (1/14/23) Career 39, at Minnesota (12/25/20)

MISCELLANEOUS	5055-53	CAREER*
Dunks	0	0
Double-Figure		
Scoring Games	10	29
Double-Figure		
Rebounding Games	0	0
Games With		
Double-Double	0	0
Games Led Team		
in Scoring	1	5
Games Led Team		
in Rebounding	0	0
Games Led Team		
in Assists	2	7
Games Led Team		
in Steals	4	11
Games Led Team		
in Blocks	0	3
Games With		
3+ Assists	6	27
Games With		
3+ Blocks	0	0
Games With		
3+ Steals	1	1
Games With		
3+ Three-Pointers	6	18
*includes Iowa statistic	s	

dunie-by-dunie Statistics																
Opponent	Date	GS	Min	FG-A	Pct.	3FG-A	Pct.	FT-A	Pct.	Off-Def-Tot	PF	Ast	то	Blk	Stl	Pts
HOWARD	11/7	*	30	6-9	.667	2-5	.400	6-7	.857	0-3-3	0	3	0	0	1	20
DUQUESNE	11/11	*	30	5-9	.556	4-7	.571	0-0	.000	0-2-2	0	3	1	0	0	14
vs. Michigan State	11/15	*	32	2-7	.286	1-6	.167	0-0	.000	0-0-0	4	0	0	0	0	5
S. CAROLINA STATE	11/17	*	20	5-11	.455	3-7	.429	4-4	1.000	1-1-2	1	3	1	0	4	17
at Gonzaga	11/20	*	36	1-9	.111	1-6	.167	0-0	.000	2-0-2	1	3	2	0	1	3
NORTH FLORIDA	11/23		11	1-2	.500	0-1	.000	0-0	.000	0-0-0	1	2	0	0	0	2
BELLARMINE	11/29		19	3-7	.429	3-7	.429	2-2	1.000	0-0-0	0	0	0	0	0	11
vs. Michigan	12/4		16	1-3	.333	1-3	.333	0-1	.000	0-0-0	1	1	0	0	0	3
YALE	12/10		9	0-2	.000	0-0	.000	0-0	.000	0-0-0	3	1	0	0	1	0
vs. UCLA	12/17		6	0-0	.000	0-0	.000	0-0	.000	0-0-0	0	0	0	0	0	0
FLORIDA A&M	12/21		25	4-7	.571	4-6	.667	0-0	.000	0-0-0	1	2	0	0	0	12
at Missouri	12/28		4	0-1	.000	0-1	.000	0-0	.000	0-0-0	1	0	0	0	0	0
LOUISVILLE	12/31			DNP -	Right ha	nd injury										
LSU	1/3			DNP -	Right ha	nd injury										
at Alabama	1/7			DNP -	Right ha	nd injury										
SOUTH CAROLINA	1/10		30	6-9	.667	2-4	.500	0-0	.000	0-0-0	0	1	0	0	0	14
at Tennessee	1/14	*	37	4-11	.364	3-9	.333	2-2	1.000	0-2-2	1	1	2	0	0	13
GEORGIA	1/17	*	36	1-8	.125	1-5	.200	0-0	.000	0-1-1	3	2	0	0	0	3
TEXAS A&M	1/21	*	35	3-12	.250	2-10	.200	4-4	1.000	2-2-4	0	2	1	0	2	12
at Vanderbilt	1/24	*	28	4-8	.500	2-5	.400	0-0	.000	1-1-2	1	5	1	0	1	10
KANSAS	1/28	*	29	1-8	.125	0-5	.000	0-0	.000	0-0-0	0	2	2	0	1	2
at Ole Miss	1/31	*	20	0-2	.000	0-1	.000	0-0	.000	0-0-0	3	1	0	0	0	0
FLORIDA	2/4	*	35	4-10	.400	3-6	.500	1-1	1.000	0-1-1	1	1	2	0	0	12
ARKANSAS	2/7	*	21	0-4	.000	0-2	.000	0-0	.000	0-0-0	1	1	0	0	0	0
at Georgia	2/11			DNP -	Rib injur	У										
at Mississippi State	2/15			DNP -	Rib injur	У										
TENNESSEE	2/18			DNP -	Rib injur	У										
at Florida	2/22			DNP -	Rib injur	У										
AUBURN	2/25		7	0-0	.000	0-0	.000	0-0	.000	0-0-0	1	1	0	0	0	0
VANDERBILT	3/1	*	28	2-7	.286	1-4	.250	1-1	1.000	0-1-1	0	0	1	0	1	6
at Arkansas	3/4	*	15	0-2	.000	0-2	.000	2-2	1.000	0-0-0	0	4	0	0	1	2
vs. Vanderbilt	3/10		14	0-1	.000	0-0	.000	0-0	.000	0-0-0	2	1	1	0	1	0

	Career Statistics															
Year	GP-GS	Min-Avg	FG-FGA	Pct	3FG-FGA	Pct	FT-FTA	Pct	Off-Def-Tot-Avg	PF-FO	Ast	то	Blk	Stl	Pts	Avg
2019-20	25-25	715-29.8	87-180	.483	47-102	.461	35-44	.795	16-32-48-1.9	43-0	69	32	5	17	256	10.2
2020-21	27-27	666-24.7	72-152	.474	36-76	.474	23-34	.676	5-24-29-1.1	25-0	52	10	4	10	203	7.5
2022-23	25-15	574-23.0	53-149	.356	33-102	.324	22-24	.917	6-14-20-0.8	26-0	40	14	0	14	161	6.4
TOTAL	77-67	1956-25.4	212-481	.441	116-280	.414	80-102	.784	27-70-97-1.3	94-0	161	56	9	41	620	8.1



Points

Season 16. vs. Michigan State (11/15/22)

Career 27, at Florida (2/20/21)

Rebounds

Season 6, 2x, last LSU (1/3/23)

11, LSU (2/23/21) Career

Field Goals

Season 7, at Alabama (1/7/23) Career 12, vs. North Carolina (12/18/21)

Field Goals Attempted

16, 2x, last at Alabama (1/7/23) Season Career 18, 2x, last AUBURN (1/13/21)

3-Point Field Goals

3, LSU (1/3/23) Season

3, 3x, last LSU (1/3/23) Career

3-Point Field Goals Attempted

Season 6, vs. Michigan State (11/15/22)

8, at LSU (1/6/21) Career

Free Throws

4, SOUTH CAROLINA ST. (11/17/22) Season

Career 8, at Florida (2/20/21)

Free Throws Attempted

Season 6, vs. Michigan (12/4/22)

Career 11, OLE MISS (1/30/21)

Assists

Season

11. DUQUESNE (11/11/22) Career 14, NORTH FLORIDA (11/26/21)

Steals Season 2. 6x. last FLORIDA (2/4/23)

Career 5, at Florida (2/20/21)

Blocked Shots

1, 2x, last vs. Mich. St. (11/15/22) Season

Career 1, 5x, last vs. Mich. St. (11/15/22)

Minutes Played

40, 2x, last S. CAROLINA (1/10/23) Season

Career 42, ALABAMA (2/8/20)

MISCELLANEOUS	2022-23	CAREER*
Dunks	0	0
Double-Figure		
Scoring Games	9	58
Double-Figure		
Rebounding Games	0	1
Games With		
Double-Double	1	11
Games Led Team		
in Scoring	0	10
Games Led Team		
in Rebounding	0	2
Games Led Team		
in Assists	15	88
Games Led Team		
in Steals	7	29
Games Led Team		
in Blocks	0	2
Games With		
3+ Assists	18	95
Games With		
3+ Blocks	0	0
Games With		
3+ Steals	0	12
Games With		
3+ Three-Pointers	1	3
*includes Georgia stat	istics	

SAHVIR WHEELER

Senior | Guard | 5-9 | 180 | Houston | Univ. of Georgia

- Missed the last nine games because of a right ankle injury and a medical procedure unrelated to the ankle injury. At the time of the procedure he was expected to be out 2-3 weeks
- Prior to his injury, he led the SEC and was 20th nationally with 5.6 assists per game
- With 656 career assists playing in the SEC, he ranks fifth all-time in the history books of the league. He needs nine more to move into fourth place
- Started and fought off an ankle injury to dish out nine assists and contribute four boards in the win at Ole Miss
- · Was a spark for the Cats off the bench at Vanderbilt. Dished out a game-high-tying five assists, scored four points and added a steal
- Scored in double-digits nine games
- Posted 12 points, a game-high eight assists and made two 3s in the loss at Missouri
- Topped 1,000 career points with 11 in the win over Michigan in London
- Posted 16 points, eight assists and two steals against Michigan State
- · After missing the Howard game with a right-leg injury, came off the bench to register a double-double with 11 points and a game-high 11 assists
- 2022 Bob Cousy Award finalist
 - All-SEC Second Team selection (coaches) in 2022
- Led the SEC in assists per game with 6.9 per game, also ranked in the top 10 nationally
 - Has led the league in assists per game in each of the last two seasons
- Averaged 14.5 points and 6.0 assists per game in four outings in The Bahamas

Game-By-Game Statistics																
Opponent	Date	GS	Min	FG-A	Pct.	3FG-A	Pct.	FT-A	Pct.	Off-Def-Tot	PF	Ast	то	Blk	Stl	Pts
HOWARD	11/7				Right leg					0 2000		7.00				
DUQUESNE	11/11		28	4-7	.571	1-2	.500	2-2	1.000	1-5-6	1	11	2	1	2	11
vs. Michigan State	11/15		40	6-16	.375	2-6	.333	2-4	.500	0-0-0	1	8	3	1	2	16
S. CAROLINA STATE	11/17	*	26	1-3	.333	0-1	.000	4-4	1.000	0-3-3	1	10	0	0	1	6
at Gonzaga	11/20	*	17	2-6	.333	1-4	.250	2-3	.667	0-1-1	4	4	1	0	0	7
NORTH FLORIDA	11/23	*	23	2-5	.400	1-1	1.000	0-0	.000	0-1-1	3	5	1	0	0	5
BELLARMINE	11/29	*	35	2-6	.333	1-4	.250	1-2	.500	0-4-4	0	6	4	0	1	6
vs. Michigan	12/4	*	37	4-10	.400	1-2	.500	2-6	.333	0-3-3	0	7	3	0	1	11
YALE	12/10	*	34	5-14	.357	0-2	.000	0-1	.000	0-4-4	1	1	1	0	2	10
vs. UCLA	12/17	*	36	5-7	.714	1-1	1.000	0-0	.000	1-2-3	3	6	6	0	1	11
FLORIDA A&M	12/21	*	20	2-6	.333	1-2	.500	0-0	.000	0-2-2	1	5	1	0	0	5
at Missouri	12/28	*	38	5-12	.417	2-3	.667	0-0	.000	0-0-0	5	8	2	0	0	12
LOUISVILLE	12/31	*	39	2-6	.333	1-3	.333	2-2	1.000	1-0-1	3	9	4	0	2	7
LSU	1/3	*	37	4-10	.400	3-5	.600	0-1	.000	0-6-6	2	9	2	0	0	11
at Alabama	1/7	*	35	7-16	.438	0-2	.000	1-2	.500	1-1-2	4	3	1	0	1	15
SOUTH CAROLINA	1/10	*	40	5-11	.455	0-1	.000	0-3	.000	0-3-3	2	3	2	0	2	10
at Tennessee	-			DNP -	Left sho	ulder inju	ry									
GEORGIA	1/17		11	0-1	.000	0-0	.000	0-0	.000	0-1-1	1	3	2	0	1	0
TEXAS A&M	1/21		8	0-0	.000	0-0	.000	0-0	.000	0-0-0	1	2	1	0	0	0
at Vanderbilt	1/24		23	2-5	.400	0-1	.000	0-0	.000	0-1-1	3	5	2	0	1	4
KANSAS	1/28		15	1-2	.500	0-0	.000	0-0	.000	0-1-1	1	0	0	0	0	2
at Ole Miss	1/31	*	34	2-8	.250	0-0	.000	0-0	.000	0-4-4	1	9	1	0	0	4
FLORIDA	2/4		25	4-5	.800	0-1	.000	0-0	.000	1-1-2	1	3	0	0	2	8
ARKANSAS	2/7			DNP -	Right an	kle injury										
at Georgia	2/11			DNP -	Right an	kle injury										
at Mississippi State	2/15			DNP -	Right an	kle injury										
TENNESSEE	2/18			DNP -	Right an	kle injury										
at Florida	2/22			DNP -	Right an	kle injury										
AUBURN	2/25 DNP - Right ankle injury															
VANDERBILT	3/1 DNP - Medical procedure/right ankle injury															
at Arkansas	3/4			DNP -	Medical	procedur	e/right a	nkle inj	ury							
vs. Vanderbilt	3/10			DNP -	Medical	procedur	e/right a	nkle inj	ıry							

	Career Statistics															
Year	GP-GS	Min-Avg	FG-FGA	Pct	3FG-FGA	Pct	FT-FTA	Pct	Off-Def-Tot-Avg	PF-FO	Ast	то	Blk	Stl	Pts	Avg
2019-20	31-17	848-27.4	103-218	.472	16-50	.320	58-83	.699	17-59-76-2.5	85-1	139	91	0	26	280	9.0
2020-21	26-26	903-34.7	135-338	.399	18-80	.225	76-103	.738	18-82-100-3.8	70-3	193	115	1	44	364	14.0
2021-22	30-29	934-31.1	120-272	.441	16-52	.308	46-59	.780	18-59-77-2.6	71-0	207	91	2	33	302	10.1
2022-23	21-14	600-28.6	65-156	.417	15-41	.366	16-30	.533	5-43-48-2.3	39-1	117	39	2	19	161	7.7
TOTAL	108-86	3286-30.4	423-984	.430	65-223	.291	196-275	.713	58-243-301-2.8	265-5	656	336	5	122	1107	10.3



2022-23 Season/Career Highs*

Points

Season 7, at Arkansas (3/4/23)

Career 7, at Arkansas (3/4/23)

Rebounds

Season 5, 3x, last at Arkansas (3/4/23)

Career 5, 3x, last at Arkansas (3/4/23)

Field Goals

Season 2, 2x, last at Arkansas (3/4/23)

Career 2, 2x, last at Arkansas (3/4/23)

Field Goals Attempted

Season 6, at Arkansas (3/4/23) Career 6, at Arkansas (3/4/23)

3-Point Field Goals

Season 1, 3x, last AUBURN (2/25/23)

Career 1, 3x, last AUBURN (2/25/23)

3-Point Field Goals Attempted

Season 2, 2x, last at Arkansas (3/4/23) Career 2, 2x, last at Arkansas (3/4/23)

Career 2, 2x, last at Ark Free Throws

Season 4, 2x, last at Tennessee (13/14/23) Career 4, 2x, last at Tennessee (13/14/23)

Free Throws Attempted

Season 6, 2x, last at Arkansas (3/4/23)

Career 6, 2x, last at Arkansas (3/4/23)

Assists

Season 2, at Arkansas (3/4/23)

Career 2, at Arkansas (3/4/23) Steals

Season 2, at Tennessee (1/14/23)

Career 2, at Tennessee (1/14/23)

Blocked Shots

Season 2, NORTH FLORIDA (11/23/22)

Career 2, NORTH FLORIDA (11/23/22)
Minutes Played

Season 24, at Arkansas (3/4/23)

Career 24, at Arkansas (3/4/23)

MISCELLANEOUS	2022-23	CAREER*
Dunks	2	2
Double-Figure		
Scoring Games	0	0
Double-Figure		
Rebounding Games	0	0
Games With		
Double-Double	0	0
Games Led UK		
in Scoring	0	0
Games Led UK		
in Rebounding	0	0
Games Led UK		
in Assists	0	0
Games Led UK		
in Steals	4	4
Games Led UK		
in Blocks	3	3
Games With		
3+ Assists	0	0
Games With		
3+ Blocks	0	0
Games With		
3+ Steals	0	0
Games With		
3+ Three-Pointers	0	0

ADOU THIERO 3

Freshman | Guard | 6-6 | 200 | Leetsdale, Pa. | Quaker Valley HS

- Totaled a career-high seven points and two steals while tying his career-best with five boards in a career-high 24 minutes in win at Arkansas
- Had four points, four rebounds and a blocked shot in the win at Mississippi State
- Tallied two points and had a block in six important minutes at Ole Miss
- Scored four points and had a pair of steals in 13 minutes in the win at No. 5 Tennessee
- Went for five boards, an assist, a block and a steal in a career-high 18 minutes at Alabama
- Chipped in with five points and three boards at Missouri
- Had five points and a pair of blocks against North Florida
- Logged six points, four boards and an assist in win over South Carolina State
- Totaled four points and five rebounds against Howard in collegiate debut
- Notched 21 points, 12 rebounds, six assists and three steals in the Blue-White Game
- Scored 6.3 points and added 3.0 rebounds in 14.3 minutes per game in four appearances in The Bahamas
- Averaged 23.3 points, 10.3 rebounds, 5.9 assists, 3.9 steals and 2.3 blocks per game and directed Quaker Valley to a 27-1 record and a 14-0 mark in league play as a senior in high school
- Finished his career with 1,624 career points which ranked as the third most in team history
- Had a 44-point performance against Hopewell which snapped the school's single-game scoring record

Game-By-Game Statistics																
Opponent	Date	GS	Min	FG-A	Pct.	3FG-A	Pct.	FT-A	Pct.	Off-Def-Tot	PF	Ast	то	Blk	Stl	Pts
HOWARD	11/7		14	0-1	.000	0-0	.000	4-6	.667	1-4-5	0	1	1	0	0	4
DUQUESNE	11/11			DNP -	Coach's	decision										
vs. Michigan State	11/15			DNP -	Coach's	decision										
S. CAROLINA STATE	11/17		9	2-3	.667	0-0	.000	2-3	.667	1-3-4	3	1	2	0	0	6
at Gonzaga	11/20			DNP -	Coach's	decision										
NORTH FLORIDA	11/23		12	1-2	.500	1-2	.500	2-2	1.000	0-1-1	2	0	0	2	0	5
BELLARMINE	11/29			DNP -	Coach's	decision										
vs. Michigan	12/4			DNP -	Coach's	decision										
YALE	12/10			DNP -	Coach's	decision										
vs. UCLA	12/17			DNP -	Coach's	decision										
FLORIDA A&M	12/21		3	0-1	.000	0-1	.000	0-0	.000	1-0-1	0	0	0	0	1	0
at Missouri	12/28		17	1-1	1.000	1-1	1.000	2-3	.667	2-1-3	2	1	0	0	1	5
LOUISVILLE	12/31		7	0-0	.000	0-0	.000	0-0	.000	0-0-0	0	0	0	0	0	0
LSU	1/3			DNP -	Coach's	decision										
at Alabama	1/7		18	0-2	.000	0-1	.000	0-0	.000	1-4-5	2	1	1	1	1	0
SOUTH CAROLINA	1/10			DNP -	Coach's	decision										
at Tennessee	1/14		13	0-3	.000	0-0	.000	4-4	1.000	0-0-0	3	0	2	0	2	4
GEORGIA	1/17		3	0-0	.000	0-0	.000	0-0	.000	0-0-0	2	0	0	0	1	0
TEXAS A&M	1/21			DNP -	Coach's	decision										
at Vanderbilt	1/24			DNP -	Coach's	decision										
KANSAS	1/28			DNP -	Coach's	decision										
at Ole Miss	1/31		6	0-0	.000	0-0	.000	2-4	.500	0-1-1	0	1	0	1	0	2
FLORIDA	2/4			DNP -	Coach's	decision										
ARKANSAS	2/7			DNP -	Coach's	decision										
at Georgia	2/11		16	0-2	.000	0-1	.000	2-3	.667	2-1-3	2	1	2	0	1	2
at Mississippi State	2/15		8	1-1	1.000	0-0	.000	2-2	1.000	2-2-4	2	0	0	1	0	4
TENNESSEE	2/18		14	0-1	.000	0-0	.000	0-0	.000	0-1-1	3	0	0	1	0	0
at Florida	2/22		5	1-1	1.000	0-0	.000	0-0	.000	1-0-1	0	0	0	0	0	2
AUBURN	2/25		11	1-3	.333	1-1	1.000	0-0	.000	1-1-2	1	0	2	0	1	3
VANDERBILT	3/1		7	1-2	.500	0-0	.000	0-0	.000	1-0-1	1	0	1	0	0	2
at Arkansas	3/4		24	2-6	.333	0-2	.000	3-6	.500	3-2-5	2	2	2	0	1	7
vs. Vanderbilt	3/10		1	0-0	.000	0-0	.000	0-0	.000	0-0-0	0	0	0	0	0	0

	Career Statistics															
Year	GP-GS	Min-Avg	FG-FGA	Pct	3FG-FGA	Pct	FT-FTA	Pct	Off-Def-Tot-Avg	PF-FO	Ast	то	Blk	Stl	Pts	Avg
2022-23	18-0	187-10.4	10-29	.345	3-9	.333	23-33	.697	16-21-37-2.1	25-0	8	13	6	9	46	2.6
TOTAL	18-0	187-10.4	10-29	.345	3-9	.333	23-33	.697	16-21-37-2.1	25-0	8	13	6	9	46	2.6



Points

7, ARKANSAS (2/7/23) Season

Career 14. ROBERT MORRIS (11/12/21)

Rebounds

7, S. CAROLINA ST. (11/17/22) Season

Career 8, HIGH POINT (12/31/21)

Field Goals

3. ARKANSAS (2/7/23) Season

7, ROBERT MORRIS (11/12/21) Career

Field Goals Attempted

Season 7, NORTH FLORIDA (11/23/22) 10, NORTH FLORIDA (11/26/21) Career

3-Point Field Goals

Season

Career

3-Point Field Goals Attempted

1, 2x, last vs. Michigan (12/4/22) Season 2, NORTH FLORIDA (11/26/21) Career

Free Throws

3, FLORIDA (2/4/23) Season

6, at Alabama (2/5/22) Career

Free Throws Attempted

Season 4, 2x, last FLORIDA (2/4/23)

Career 6, at Alabama (2/5/22)

Assists

Season 1, 4x, last at Arkansas (3/4/23) 3, ROBERT MORRIS (11/12/21) Career

Steals

1, 5x, last FLORIDA (2/4/23) Season

1, 10x, last FLORIDA (2/4/23) Career

Blocked Shots

3, SOUTH CAROLINA (1/10/23) Season

Career 4, ROBERT MORRIS (11/12/21)

Minutes Played

22. SOUTH CAROLINA (1/10/23) Season Career 25, NORTH FLORIDA (11/26/21)

MISCELLANEOUS	5055-53	CAREER
Dunks	9	31
Double-Figure		
Scoring Games	0	3
Double-Figure		
Rebounding Games	0	0
Games With		
Double-Double	0	0
Games Led UK		
in Scoring	0	0
Games Led UK		
in Rebounding	0	1
Games Led UK		
in Assists	0	0
Games Led UK		
in Steals	1	1
Games Led UK		
in Blocks	3	10
Games With		
3+ Assists	0	1
Games With		
3+ Blocks	1	4
Games With		
3+ Steals	0	0
Games With		
3+ Three-Pointers	0	0

DAIMION COLLINS

Sophomore | Forward | 6-9 | 210 | Atlanta, Texas | Atlanta HS

- Logged four points, two boards and a block in the win at Arkansas
- · Had a season-high seven points against Arkansas at home
- Hit a pair of clutch free throws late to seal the victory over Florida
- Tallied four points in two minutes to help provide a spark in the first half at Ole Miss
- Missed the game at Tennessee with a left foot injury
- Scored two points, added four rebounds and a game-high three blocks in a season-high 22 minutes vs. South Carolina
- Had four points, two boards, a block and a steal in 14 minutes at Alabama
- Scored six points and added seven rebounds in the win over South Carolina State
- Made his first appearance of the season against Michigan State after missing the Howard and Duquesne games due to personal reasons
- Had 10 points, eight boards and a pair of blocks in the Blue-White Game
- Averaged 10.0 points per game on 60.7% shooting and added 5.3 rebounds in four games in The Baha-
- Owns a 46.5-inch vertical set at the 2022 Pro Day
- Had three double-figure scoring efforts as a freshman, including a career-high 14 against Robert Mor-

Game-By-Game Statistics																
Opponent	Date	GS	Min	FG-A	Pct.	3FG-A	Pct.	FT-A	Pct.	Off-Def-Tot	PF	Ast	то	Blk	Stl	Pts
HOWARD	11/7			DNP -	Personal	reasons										
DUQUESNE	11/11			DNP -	Personal	reasons										
vs. Michigan State	11/15		18	0-1	.000	0-0	.000	2-4	.500	0-1-1	2	0	1	0	1	2
S. CAROLINA STATE	11/17		18	2-4	.500	0-0	.000	2-2	1.000	1-6-7	1	0	3	2	0	6
at Gonzaga	11/20		4	0-0	.000	0-0	.000	0-0	.000	0-0-0	1	0	1	0	1	0
NORTH FLORIDA	11/23		17	2-7	.286	0-1	.000	0-0	.000	1-4-5	4	1	1	2	0	4
BELLARMINE	11/29		9	0-1	.000	0-0	.000	0-0	.000	2-1-3	2	0	3	0	0	0
vs. Michigan	12/4		13	0-2	.000	0-1	.000	1-2	.500	0-5-5	0	0	1	0	0	1
YALE	12/10		6	0-1	.000	0-1	.000	0-0	.000	1-1-2	2	0	2	0	0	0
vs. UCLA	12/17			DNP -	Coach's	decision										
FLORIDA A&M	12/21		5	0-0	.000	0-0	.000	0-0	.000	0-1-1	1	0	0	0	0	0
at Missouri	12/28			DNP -	Coach's	decision										
LOUISVILLE	12/31		3	1-2	.500	0-0	.000	0-0	.000	0-0-0	0	0	0	0	0	2
LSU	1/3		8	1-3	.333	0-0	.000	0-0	.000	1-0-1	2	0	0	1	0	2
at Alabama	1/7		14	2-3	.667	0-0	.000	0-0	.000	1-1-2	1	0	1	1	1	4
SOUTH CAROLINA	1/10	*	22	1-4	.250	0-0	.000	0-1	.000	2-2-4	1	1	1	3	1	2
at Tennessee	1/14			DNP -	Left foot	injury										
GEORGIA	1/17			DNP -	Coach's	decision										
TEXAS A&M	1/21			DNP -	Coach's	decision										
at Vanderbilt	1/24			DNP -	Coach's	decision										
KANSAS	1/28			DNP -	Coach's	decision										
at Ole Miss	1/31		2	1-1	1.000	0-0	.000	2-3	.667	1-0-1	0	0	0	0	0	4
FLORIDA	2/4		5	0-0	.000	0-0	.000	3-4	.750	0-1-1	0	0	0	0	1	3
ARKANSAS	2/7		8	3-4	.750	0-0	.000	1-2	.500	2-0-2	2	0	1	0	0	7
at Georgia	2/11		8	0-0	.000	0-0	.000	0-0	.000	0-0-0	4	0	1	0	0	0
at Mississippi State	2/15		6	1-1	1.000	0-0	.000	0-1	.000	0-2-2	2	0	0	0	0	2
TENNESSEE	2/18		3	0-0	.000	0-0	.000	2-2	1.000	0-2-2	1	1	0	0	0	2
at Florida	2/22		2	0-2	.000	0-0	.000	0-0	.000	1-0-1	0	0	0	0	0	0
AUBURN	2/25		3	0-0	.000	0-0	.000	0-0	.000	0-1-1	0	0	0	0	0	0
VANDERBILT	3/1		6	1-2	.500	0-0	.000	0-0	.000	2-0-2	1	0	1	0	0	2
at Arkansas	3/4		5	2-2	1.000	0-0	.000	0-0	.000	1-1-2	5	1	0	1	0	4
vs. Vanderbilt	3/10		1	0-0	.000	0-0	.000	0-0	.000	0-0-0	0	0	0	0	0	0

Career Statistics																
Year	GP-GS	Min-Avg	FG-FGA	Pct	3FG-FGA	Pct	FT-FTA	Pct	Off-Def-Tot-Avg	PF-FO	Ast	то	Blk	Stl	Pts	Avg
2021-22	27-1	198-7.3	30-52	.577	0-3	.000	18-21	.857	18-37-55-2.0	33-0	4	16	20	6	78	2.9
2022-23	23-1	188-8.2	17-40	.425	0-3	.000	13-21	.619	16-29-45-2.0	32-1	4	17	10	5	47	2.0
TOTAL	50-2	386-7.7	47-92	.511	0-6	.000	31-42	.738	34-66-100-2.0	65-1	8	33	30	11	125	2.5



37, at Arkansas (3/4/23)

Senior | Guard | 6-5 | 205 | Chicago | Illinois State Univ.

ANTONIO REEVES

- SEC Sixth Man of the Year
- Tallied double-digit points in 25 games, including 16 of the last 18
- Scored a career-high 37 points on 12 of 17 from the field and a perfect 11 for 11 from the free-throw line in win at Arkansas
- Posted a team-high 22 points and added a pair of steals in the SEC Tournament vs. Vanderbilt
- Has four 20-plus-point performances off of the bench, the most in John Calipari's tenure
- Poured in 21 points, connecting on 4 of 7 from deep, in win over Auburn
- Scored 16 points and added a season-high four assists in the win at Florida
- Went for 20 points and a season-high-tying six boards while playing all 40 minutes at Georgia
- Put together his best performance of the season with 27 points, six 3-pointers and a season-high two steals in the win at Ole
- Scored 10 points and dished out a season-high-tying three assists against No. 9 Kansas
- Poured in a game-high 23 points, including five 3-pointers, in win against Texas A&M
- Scored a team-high 18 points, connecting on all eight free throws in win at No. 5 Tennessee
- Scored a game-high 20 points while pulling down four boards at Alabama
- Had 11 points, including three first-half 3-pointers in the win over Michigan
- Led the team with 18 points in the win against Bellarmine
- Scored a team-high-tying 20 points and added a season-best six boards in the win over North Florida
- Led the team in scoring in each of the first two games. Had 22 against Howard, including going 6 of 12 from deep. He charted 18 points with four 3s against Duquesne

Game-By-Game Statistics

- The six made 3s in the opener were the most ever for a UK player in a debut
- Was the MVP of the Big Blue Bahamas foreign tour this summer
 - Averaged a team-best 17.0 points per game on 52.4% shooting from the field
 - Sunk 14 3-pointers (3.5 per game) and connected at a 51.9% rate
- Scored more than 1,000 career points at Illinois State
- Ranked in the top 20 nationally in scoring (20.1 ppg) as a junior at Illinois State
- Earned All-MVC honors and All-District 16 Team accolades

Career 37, at Arkansas (3/4/23) Rebounds 6, 2x, last at Georgia (2/11/23) Season

Career 10, UTSA (12/21/21) Field Goals 12. at Arkansas (3/4/23) Season

13, VALPARAISO (2/9/22) Career **Field Goals Attempted**

Points

Season

Season 21, at Georgia (2/11/23) 24, at Valparaiso (1/2/22) Career

3-Point Field Goals

6, 2x, last at Ole Miss (1/31/23) 6, 3x, last at Ole Miss (1/31/23) Career

3-Point Field Goals Attempted 12, HOWARD (11/7/22) Season 12, HOWARD (11/7/22)

Career Free Throws

11, at Arkansas (3/4/23) Season 11, at Arkansas (3/4/23)

Free Throws Attempted

Season 11, at Arkansas (3/4/23) Career 11, at Arkansas (3/4/23)

Assists

Season 4, at Florida (2/22/23)

5, 2x, last vs. SOUTHERN ILLINOIS (2/5/22) Career Steals

2, 2x, last vs. Vanderbilt (3/10/23) Season

3, 5x, last vs. LOYOLA CHICAGO (2/21/22) Career **Blocked Shots**

1, 6x, last at Florida (2/22/23) Season Career 3, 2x, last vs. UNI (3/4/22)

Minutes Played

40. 2x. last at Arkansas (3/4/23) Season 46, at Eastern Michigan (11/12/21)

MISCELLANEOUS 2022 22 CAR

MISCELLANEOUS	5055-53	CAREER
Dunks	3	18
Double-Figure		
Scoring Games	25	85
Double-Figure		
Rebounding Games	0	1
Games With		
Double-Double	0	1
Games Led Team		
in Scoring	12	46
Games Led Team		
in Rebounding	0	6
Games Led Team		
in Assists	0	8
Games Led Team		
in Steals	0	22
Games Led Team		
in Blocks	1	6
Games With		
3+ Assists	3	17
Games With		
3+ Blocks	0	1
Games With		
3+ Steals	0	5
Games With		
3+ Three-Pointers	14	35
*includes Illinois State st	atistics	

Opponent	Date	GS	Min	FG-A	Pct.	3FG-A	Pct.	FT-A	Pct.	Off-Def-Tot	PF	Ast	то	Blk	Stl	Pts
HOWARD	11/7		25	8-16	.500	6-12	.500	0-1	.000	0-1-1	1	2	3	0	0	22
DUQUESNE	11/11		28	5-9	.556	4-6	.667	4-5	.800	0-3-3	0	0	2	1	1	18
vs. Michigan State	11/15		23	1-7	.143	1-3	.333	2-2	1.000	0-1-1	1	1	1	0	0	5
S. CAROLINA STATE	11/17		20	3-9	.333	3-7	.429	2-2	1.000	0-1-1	2	3	0	0	0	11
at Gonzaga	11/20		24	4-13	.308	2-7	.286	0-1	.000	2-0-2	1	1	0	0	1	10
NORTH FLORIDA	11/23	*	29	7-12	.583	4-8	.500	2-2	1.000	2-4-6	1	1	2	0	0	20
BELLARMINE	11/29	*	24	7-15	.467	3-6	.500	1-1	1.000	2-3-5	2	2	0	1	0	18
vs. Michigan	12/4	*	26	4-9	.444	3-4	.750	0-0	.000	1-3-4	2	2	3	0	0	11
YALE	12/10	*	31	3-7	.429	1-3	.333	3-4	.750	0-2-2	2	3	1	0	1	10
vs. UCLA	12/17	*	22	2-13	.154	2-8	.250	0-1	.000	0-0-0	1	1	2	0	1	6
FLORIDA A&M	12/21		25	4-11	.364	2-7	.286	0-0	.000	0-2-2	1	1	0	0	0	10
at Missouri	12/28		15	3-6	.500	0-3	.000	2-3	.667	0-0-0	2	1	2	0	0	8
LOUISVILLE	12/31		16	1-4	.250	0-2	.000	3-4	.750	0-1-1	1	0	0	1	0	5
LSU	1/3		14	0-1	.000	0-1	.000	2-2	1.000	0-0-0	1	0	1	0	0	2
at Alabama	1/7		21	7-13	.538	4-7	.571	2-4	.500	2-2-4	1	0	1	0	0	20
SOUTH CAROLINA	1/10		28	6-13	.462	1-5	.200	0-0	.000	1-1-2	3	0	0	1	0	13
at Tennessee	1/14		30	4-10	.400	2-6	.333	8-8	1.000	0-4-4	3	1	4	0	0	18
GEORGIA	1/17		26	4-11	.364	1-5	.200	2-2	1.000	0-1-1	4	2	1	0	1	11
TEXAS A&M	1/21		29	8-17	.471	5-11	.455	2-2	1.000	0-1-1	0	1	1	0	1	23
at Vanderbilt	1/24		28	7-14	.500	2-5	.400	0-0	.000	0-2-3	2	1	2	0	0	16
KANSAS	1/28		30	3-9	.333	0-3	.00	4-4	1.000	0-2-2	2	3	1	0	0	10
at Ole Miss	1/31		31	8-12	.667	6-7	.857	5-5	1.000	0-3-3	1	1	4	0	2	27
FLORIDA	2/4		19	2-5	.400	0-0	.000	0-0	.000	0-1-1	1	0	0	1	0	4
ARKANSAS	2/7		30	4-12	.333	1-4	.250	2-2	1.000	0-0-0	3	1	2	0	0	11
at Georgia	2/11	*	40	8-21	.381	4-8	.500	0-0	.000	1-5-6	2	0	1	0	0	20
at Mississippi State	2/15	*	39	5-12	.417	4-7	.571	0-1	.000	0-1-1	4	0	1	0	0	14
TENNESSEE	2/18	*	29	3-8	.375	1-3	.333	1-4	.250	0-2-2	3	0	2	0	1	8
at Florida	2/22	*	39	6-15	.400	2-6	.333	2-2	1.000	0-1-1	3	4	2	1	1	16
AUBURN	2/25	*	36	8-13	.615	4-7	.571	1-1	1.000	0-1-1	3	0	0	0	1	21
VANDERBILT	3/1		29	4-17	.235	1-8	.125	5-8	.625	0-2-2	3	0	3	0	0	14
at Arkansas	3/4	*	40	12-17	.706	2-4	.500	11-11	1.000	0-1-1	4	2	1	0	0	37
vs. Vanderbilt	3/10	*	35	8-20	.400	3-9	.333	3-6	.500	0-3-3	5	1	3	0	2	22

	Career Statistics															
Year	GP-GS	Min-Avg	FG-FGA	Pct	3FG-FGA	Pct	FT-FTA	Pct	Off-Def-Tot-Avg	PF-FO	Ast	то	Blk	Stl	Pts	Avg
2019-20	31-3	693-22.4	81-211	.384	33-105	.314	27-41	.659	15-61-76-2.5	38-0	22	30	2	20	222	7.2
2020-21	25-24	751-30.0	110-259	.425	33-108	.306	58-76	.763	19-63-82-3.3	36-0	36	45	6	9	311	12.4
2021-22	33-33	1151-34.9	237-505	.469	76-195	.390	112-137	.818	19-98-117-3.5	59-2	60	77	15	36	662	20.1
2022-23	32-12	879-27.5	159-371	.429	74-182	.407	69-88	.784	12-54-66-2.1	65-1	35	46	6	13	461	14.4
TOTAL	121-72	3474-28.7	587-1346	.436	216-590	.366	266-342	.778	65-276-341-2.8	198-3	153	198	29	78	1656	13.7



Points Season Career Rebounds Season Career Field Goals Season Career

Field Goals Attempted Season Career

3-Point Field Goals Season

Career

3-Point Field Goals Attempted

Season Career Free Throws Season Career

Free Throws Attempted

Season Career Assists Season Career Steals Season Career **Blocked Shots** Season Career Minutes Played Season Career

MISCELLANEOUS	5055-53	CAREER*
Dunks	0	0
Double-Figure		
Scoring Games	0	0
Double-Figure		
Rebounding Games	0	0
Games With		
Double-Double	0	0
Games Led UK		
in Scoring	0	0
Games Led UK		
in Rebounding	0	0
Games Led UK		
in Assists	0	0
Games Led UK		
in Steals	0	0
Games Led UK		
in Blocks	0	0
Games With		
3+ Assists	0	0
Games With		
3+ Blocks	0	0
Games With		
3+ Steals	0	0
Games With		
3+ Three-Pointers	0	0

GRANT DARBYSHIRE

Freshman | Guard | 6-2 | 190 | Cincinnati | Sycamore HS

- · Served as a captain for Sycamore as a senior and helped lead the team to the Greater Miami Conference championship
- Team amassed a 20-3 record, which was the best in school history
- Was a summa cum laude graduate and was also a National Merit Scholar Commended, a four-time All Conference Academic Team member and was a member of the National Honor Society, the Spanish **National Honor Society**

Game-By-Game Statistics																
Opponent	Date	GS	Min	FG-A	Pct.	3FG-A	Pct.	FT-A	Pct.	Off-Def-T	ot PF	Ast	то	Blk	Stl	Pts
HOWARD	11/7			DNP -	Right le	g injury										
DUQUESNE	11/11			DNP -	Right le	g injury										
vs. Michigan State	11/15			DNP -	Right le	g injury										
S. CAROLINA STATE	11/17			DNP -	Right le	g injury										
at Gonzaga	11/20			DNP -	Right le	g injury										
NORTH FLORIDA	11/23			DNP -	Right le	g injury										
BELLARMINE	11/29			DNP -	Right le	g injury										
vs. Michigan	12/4			DNP -	Right le	g injury										
YALE	12/10			DNP -	Right le	g injury										
vs. UCLA	12/17			DNP -	Right le	g injury										
FLORIDA A&M	12/21			DNP -	Right le	g injury										
at Missouri	12/28			DNP -	Right le	g injury										
LOUISVILLE	12/31			DNP -	Right le	g injury										
LSU	1/3			DNP -	Right le	g injury										
at Alabama	1/7			DNP -	Right le	g injury										
SOUTH CAROLINA	1/10			DNP -	Right le	g injury										
at Tennessee	1/14			DNP -	Right le	g injury										
GEORGIA	1/17			DNP -	Right le	g injury										
TEXAS A&M	1/21			DNP -	Right le	g injury										
at Vanderbilt	1/24			DNP -	Right le	g injury										
KANSAS	1/28			DNP -	Right le	g injury										
at Ole Miss	1/31			DNP -	Right le	g injury										
FLORIDA	2/4			DNP -	Right le	g injury										
ARKANSAS	2/7			DNP -	Right le	g injury										
at Georgia	2/11			DNP -	Right le	g injury										
at Mississippi State	2/15			DNP -	Coach's	decision										
TENNESSEE	2/18					decision										
at Florida	2/22					decision										
AUBURN	2/25					decision										
VANDERBILT	3/1			DNP -	Coach's	decision										
at Arkansas	3/4					decision										
vs. Vanderbilt	3/10			DNP -	Coach's	decision										

							Caree	r Sta	tistics							
Year	GP-GS	Min-Avg	FG-FGA	Pct	3FG-FGA	Pct	FT-FTA	Pct	Off-Def-Tot-Avg	PF-FO	Ast	то	Blk	Stl	Pts	Avg
2022-23																
TOTAL																



Points

Season 3, S. CAROLINA ST. (11/17/22) Career 3, S. CAROLINA ST. (11/17/22)

Rebounds

Season 1, HOWARD (11/7/22)

Career 1, 2x, last HOWARD (11/7/22)

Field Goals

Season 1, S. CAROLINA ST. (11/17/22) Career 1, 4x, last S. CAROLINA ST. (11/17/22)

Field Goals Attempted

Season 1, 3x, last NORTH FLORIDA (11/23/22) Career 2, WESTERN KENTUCKY (12/22/21)

3-Point Field Goals

Season 1, S. CAROLINA ST. (11/17/22) Career 1, S. CAROLINA ST. (11/17/22)

3-Point Field Goals AttemptedSeason 1, 3x, last N. FLORII

Season 1, 3x, last N. FLORIDA (11/23/22) Career 1, 3x, last N. FLORIDA (11/23/22)

Free Throws
Season Career -

Free Throws Attempted

Season -Career -Assists

Season

Career 1, UALBANY (11/22/21)

Steals Season

Career 1, SOUTH CAROLINA (3/6/21)

Blocked Shots

Season -

Career 1, TENNESSEE (1/15/22)

Minutes Played

 Season
 2, 4x, last AUBURN (11/23/22)

 Career
 3, HIGH POINT (12/31/21)

MISCELLANEOUS	5055-53	CAREER
Dunks	0	0
Double-Figure		
Scoring Games	0	0
Double-Figure		
Rebounding Games	0	0
Games With		
Double-Double	0	0
Games Led UK		
in Scoring	0	0
Games Led UK		
in Rebounding	0	0
Games Led UK		
in Assists	0	0
Games Led UK		
in Steals	0	0
Games Led UK		
in Blocks	0	1
Games With		
3+ Assists	0	0
Games With		
3+ Blocks	0	0
Games With		
3+ Steals	0	0
Games With		
3+ Three-Pointers	0	0

BRENNAN CANADA

Senior | Forward | 6-6 | 205 | Mount Sterling, Ky. | George Rogers Clark HS

- Made his first career start on Senior Day against Vanderbilt
- Drained first-career 3-pointer in win over South Carolina State
- Hauled in a rebound in two minutes of action against Howard
- Scored five points in seven minutes against Kentucky State
- Put on scholarship in January
- Graduated with a degree in communication and is now pursuing a graduate certificate in sport, fitness and recreation management
- Inducted into UK's Frank G. Ham Society of Character which honors student-athletes who have shown an extraordinary commitment to academic excellence, athletic participation, personal development, career preparation and serving as a role model
- Played in a career-high nine games and scored in three contests as a junior
- Student Athletic Advisory Committee member

					Jame	≘-By-G	ame	Stat	istic	5						
Opponent	Date	GS	Min	FG-A	Pct.	3FG-A	Pct.	FT-A	Pct.	Off-Def-Tot	PF	Ast	то	Blk	Stl	Pts
HOWARD	11/7		2	0-1	.000	0-1	.000	0-0	.000	0-1-1	0	0	0	0	0	0
DUQUESNE	11/11			DNP -	Illness											
vs. Michigan State	11/15			DNP -	Coach's	decision										
S. CAROLINA STATE	11/17		2	1-1	1.000	1-1	1.000	0-0	.000	0-0-0	0	0	0	0	0	3
at Gonzaga	11/20			DNP -	Coach's	decision										
NORTH FLORIDA	11/23		2	0-1	.000	0-1	.000	0-0	.000	0-0-0	1	0	1	0	0	0
BELLARMINE	11/29			DNP -	Coach's	decision										
vs. Michigan	12/4			DNP -	Coach's	decision										
YALE	12/10					decision										
vs. UCLA	12/17					decision										
FLORIDA A&M	12/21					decision										
at Missouri	12/28					decision										
LOUISVILLE	12/31	DNP - Coach's decision														
LSU	1/3				NP - Coach's decision											
at Alabama	1/7			DNP -	Coach's	decision										
SOUTH CAROLINA	1/10					decision										
at Tennnessee	1/14					decision										
GEORGIA	1/17					decision										
TEXAS A&M	1/21					decision										
at Vanderbilt	1/24			DNP -	Coach's	decision										
KANSAS	1/28					decision										
at Ole Miss	1/31					decision										
FLORIDA	2/4					decision										
ARKANSAS	2/7					decision										
at Georgia	2/11					decision										
at Mississippi State	2/15					decision										
TENNESSEE	2/18					decision										
at Florida	2/22					decision										
AUBURN	2/25		2	0-0	.000	0-0	.000	0-0	.000	0-0-0	0	0	0	0	0	0
VANDERBILT	3/1	*	1	0-0	.000	0-0	.000	0-0	.000	0-0-0	0	0	0	0	0	0
at Arkansas	3/4					decision										
vs. Vanderbilt	3/10			DNP -	Coach's	decision										

							Caree	r Stat	istics							
Year	GP-GS	Min-Avg	FG-FGA	Pct	3FG-FGA	Pct	FT-FTA	Pct	Off-Def-Tot-Avg	PF-FO	Ast	то	Blk	Stl	Pts	Avg
2019-20	4-0	3-0.8	0-0	.000	0-0	.000	0-0	.000	0-0-0-0.0	0-0	0	1	0	0	0	0.0
2020-21	2-0	3-1.5	0-0	.000	0-0	.000	0-0	.000	0-0-0-0.0	0-0	0	2	0	1	0	0.0
2021-22	9-0	13-1.4	3-4	.750	0-1	.000	0-0	.000	1-0-1-0.1	0-0	1	0	1	0	6	0.7
2022-23	5-1	9-1.8	1-3	.333	1-3	.333	0-0	.000	0-1-1-0.2	0-0	0	0	0	0	3	0.6
TOTAL	20-1	27-1.3	4-7	.571	1-4	.250	0-0	.000	1-1-2-0.1	0-0	1	3	1	1	9	0.5



2022-23 Season/Career Highs*

Points Season -Career -

Rebounds

Season 1, S. CAROLINA ST. (11/17/22)

Career 1, S. CAROLINA ST. (11/17/22)

Field Goals
Season Career Field Goals Attempted

Season 1, NORTH FLORIDA (11/23/22) Career 1, NORTH FLORIDA (11/23/22)

3-Point Field Goals

Season -Career -

3-Point Field Goals Attempted

Season 1, NORTH FLORIDA (11/23/22) Career 1, NORTH FLORIDA (11/23/22)

Free Throws
Season Career -

Free Throws Attempted

Season -Career -Assists

Season 1, S. CAROLINA ST. (11/17/22) Career 1, S. CAROLINA ST. (11/17/22)

Steals
Season Career Blocked Shots
Season Career -

Minutes Played

Season 2, 4x, last AUBURN (2/25/23) Career 2, 4x, last AUBURN (2/25/23)

MISCELLANEOUS	5055-53	CAREER*
Dunks	0	0
Double-Figure		
Scoring Games	0	0
Double-Figure		
Rebounding Games	0	0
Games With		
Double-Double	0	0
Games Led UK		
in Scoring	0	0
Games Led UK		
in Rebounding	0	0
Games Led UK		
in Assists	0	0
Games Led UK		
in Steals	0	0
Games Led UK		
in Blocks	0	0
Games With		
3+ Assists	0	0
Games With		
3+ Blocks	0	0
Games With		
3+ Steals	0	0
Games With		
3+ Three-Pointers	0	0

WALKER HORN

Freshman | Guard | 6-4 | 200 | Austin, Texas | Westlake HS

- Snatched a rebound and had an assist in the win over South Carolina State
- Played two minutes against Howard in first collegiate appearance
- Son of Darrin Horn, the current head men's basketball coach at Northern Kentucky University
- State semifinalist at Westlake as a senior and the team had a 38-2 record
- Averaged 9.3 points, 5.2 assists and 2.4 rebounds as a senior
- Graduated cum laude and was a recipient of a Kentucky Provost Academic Scholarship

					iame	e-By-C	iame	Stat	istic:	5						
Opponent	Date	GS	Min	FG-A	Pct.	3FG-A	Pct.	FT-A	Pct.	Off-Def-Tot	PF	Ast	то	Blk	Stl	Pts
HOWARD	11/7		2	0-0	.000	0-0	.000	0-0	.000	0-0-0	0	0	1	0	0	0
DUQUESNE	11/11			DNP -	Coach's	decision										
vs. Michigan State	11/15			DNP -	Coach's	decision										
S. CAROLINA STATE	11/17		2	0-0	.000	0-0	.000	0-0	.000	0-1-1	0	1	1	0	0	0
at Gonzaga	11/20			DNP -	Coach's	decision										
NORTH FLORIDA	11/23		2	0-1	.000	0-1	.000	0-0	.000	0-0-0	1	0	1	0	0	0
BELLARMINE	11/29			DNP -	Coach's	decision										
vs. Michigan	12/4			DNP -	Coach's	decision										
YALE	12/10			DNP -	Coach's	decision										
vs. UCLA	12/17			DNP -	Coach's	decision										
FLORIDA A&M	12/21					decision										
at Missouri	12/28		DNP - Coach's decision													
LOUISVILLE	12/31			DNP - Coach's decision												
LSU	1/3				NP - Coach's decision											
at Alabama	1/7					decision										
SOUTH CAROLINA	1/10					decision										
at Tennnessee	1/14					decision										
GEORGIA	1/17					decision										
TEXAS A&M	1/21					decision										
at Vanderbilt	1/24					decision										
KANSAS	1/28					decision										
at Ole Miss	1/31					decision										
FLORIDA	2/4					decision										
ARKANSAS	2/7					decision										
at Georgia	2/11					decision										
at Mississippi State						decision										
TENNESSEE	2/18					decision										
at Florida	2/22					decision										
AUBURN	2/25		2	0-0	.000	0-0	.000	0-0	.000	0-0-0	0	0	1	0	0	0
VANDERBILT	3/1					decision										
at Arkansas	3/4					decision										
vs. Vanderbilt	3/10			DNP -	Coach's	decision										

							Caree	r Stat	istics							
Year	GP-GS	Min-Avg	FG-FGA	Pct	3FG-FGA	Pct	FT-FTA	Pct	Off-Def-Tot-Avg	PF-FO	Ast	то	Blk	Stl	Pts	Avg
2022-23	4-0	8-2.0	0-1	.000	0-1	.000	0-0	.000	0-1-1-0.3	1-0	1	4	0	0	0	0.0
TOTAL	4-0	8-2.0	0-1	.000	0-1	.000	0-0	.000	0-1-1-0.3	1-0	1	4	0	0	0	0.0



Points

27, FLORIDA A&M (12/21/22) Seasor Career 27. FLORIDA A&M (12/21/22)

Rebounds

8, 2x, last vs. Michigan (12/4/22) Season Career 8, 2x, last vs. Michigan (12/4/22)

Field Goals

10. 2x. last ARKANSAS (2/7/23) Season 10, 2x, last ARKANSAS (2/7/23) Career

Field Goals Attempted

Season 17, ARKANSAS (2/7/23) 17, ARKANSAS (2/7/23) Career

3-Point Field Goals

Season 5, 2x, last at Missouri (12/28/22) 5, 2x, last at Missouri (12/28/22) Career

3-Point Field Goals Attempted

13, at Missouri (12/28/22) Season Career 13, at Missouri (12/28/22)

Free Throws

5, 2x, last AUBURN (2/25/23) Season 5, 2x, last AUBURN (2/25/23) Career

Free Throws Attempted

Season 6, AUBURN (2/25/23) 6, AUBURN (2/25/23) Career

Assists

11, at Mississippi State (2/15/23) Season 11, at Mississippi State (2/15/23) Career

Steals Season

8, vs. Michigan State (11/15/22) 8, vs. Michigan State (11/15/22) Career

Blocked Shots

3, FLORIDA (2/4/23) Season Career 3, FLORIDA (2/4/23)

Minutes Played

44, vs. Michigan State (11/15/22) Season Caree 44, vs. Michigan State (11/15/22)

MISCELLANEOUS	5055-53	CAREER*
Dunks	11	11
Double-Figure		
Scoring Games	17	17
Double-Figure		
Rebounding Games	0	0
Games With		
Double-Double	0	0
Games Led UK		
in Scoring	5	5
Games Led UK		
in Rebounding	0	0
Games Led UK		
in Assists	14	14
Games Led UK		
in Steals	18	18
Games Led UK		
in Blocks	6	6
Games With		
3+ Assists	20	20
Games With		
3+ Blocks	1	1
Games With		
3+ Steals	7	7
Games With		
3+ Three-Pointers	3	3

CASON WALLACE

Freshman | Guard | 6-4 | 193 | Dallas | Richardson HS

- SEC All-Freshman Team honoree
- Ranks among the league leaders in assist-to-turnover ratio (4th), assists per game (2nd) and steals per game (4th)
- Missed the Arkansas game with a lower leg injury, but returned for the SEC Tournament and started against Vanderbilt
- Totaled 19 points to go along with a game-high nine assists and four steals in win over Auburn
- Went for 16 points, six boards and a game-high six assists in win over No. 10 Tennessee
- Dished out a career-high 11 assists at Mississippi State. The 11 assists were the second-most in program history for a freshman in a true road game
- Had 24 points, five assists, three steals and two blocks against Arkansas
- Totaled a team-high 20 points to go along with three boards and a career-high three blocks in win over Florida on his way to his third SEC Freshman of the Week honor
- Named SEC Freshman of the Week on Jan. 30 after averaging 12.0 points, 5.5 boards, 3.0 assists and 2.5 steals for the week as the Wildcats split games at Vanderbilt and at home against No. 9 Kansas
- Went for 14 points, six rebounds, five assists and five steals against No. 9 Kansas
- Posted 17 points, an assist, a block and a steal in the win over Georgia
- Went for 17 points and five boards in win against Louisville
- Garnered SEC Freshman of the Week honors Dec. 27 after posting a career-high 27 points to go along with a career-high-tying nine assists, four steals and two boards against Florida A&M
- Had 19 points with five 3-pointers and a pair of steals at Missouri
- Named MVP of the London Showcase after charting a team-high 14 points, eight rebounds, five assists, a block and a steal. He also was a perfect 4 of 4 from behind the arc, including draining the game-clinching 3-pointer with 70 seconds to play
- Went for 14 points and four steals at Gonzaga
- Tied a UK single-game record with eight steals against Michigan State. Also added 14 points, five boards and five assists, while playing a team-high 44 minutes

Game-By-Game Statistics

- Flirted with a triple-double against Howard, going for 15 points, eight boards and a game-high nine assists
 - Only freshman in school history to have 15-9-8 in collegiate debut
- Five-star prospect who was ranked as high as No. 7 overall by Rivals
- Averaged 19.9 points, 7.4 boards and 6.1 assists per game as a senior at Richardson
 - Named the 2022 Texas Gatorade Player of the Year

Opponent	Date	GS	Min	FG-A	Pct.	3FG-A	Pct.	FT-A	Pct.	Off-Def-Tot	PF	Ast	то	Blk	Stl	Pts
HOWARD	11/7	*	35	7-11	.636	1-2	.500	0-0	.000	2-6-8	4	9	2	0	2	15
DUQUESNE	11/11	*	27	3-6	.500	1-1	1.000	1-2	.500	2-1-3	1	4	4	1	2	8
vs. Michigan State	11/15	*	44	5-10	.500	2-5	.400	2-4	.500	2-3-5	3	5	3	1	8	14
S. CAROLINA STATE	11/17	*	24	5-7	.714	2-4	.500	0-0	.000	1-1-2	0	3	2	0	1	12
at Gonzaga	11/20	*	35	5-9	.556	2-3	.667	2-2	1.000	0-2-2	4	2	3	0	4	14
NORTH FLORIDA	11/23	*	25	3-8	.375	2-6	.333	0-0	.000	0-1-1	1	6	0	0	1	8
BELLARMINE	11/29	*	30	1-5	.200	0-3	.000	1-2	.500	1-3-4	2	3	1	0	2	3
vs. Michigan	12/4	*	36	5-8	.625	4-4	1.000	0-2	.000	4-4-8	2	5	2	1	1	14
YALE	12/10	*	35	2-4	.500	2-3	.667	2-2	1.000	3-2-5	2	2	1	0	1	8
vs. UCLA	12/17	*	33	2-13	.154	1-7	.143	2-3	.667	1-2-3	3	0	2	0	2	7
FLORIDA A&M	12/21	*	32	10-15	.667	5-6	.833	2-5	.400	1-1-2	3	9	2	0	4	27
at Missouri	12/28	*	32	7-16	.438	5-13	.385	0-0	.000	0-0-0	4	1	1	1	2	19
LOUISVILLE	12/31	*	37	6-8	.750	2-4	.500	3-4	.750	0-5-5	3	2	0	0	2	17
LSU	1/3	*	40	6-13	.462	2-7	.286	0-0	.000	0-3-3	1	4	1	0	0	14
at Alabama	1/7	*	23	1-13	.077	0-6	.000	0-0	.000	1-4-5	3	3	1	0	1	2
SOUTH CAROLINA	1/10	*	8	2-3	.667	0-0	.000	0-0	.000	0-0-0	1	1	0	0	0	4
at Tennessee	1/14	*	22	0-3	.000	0-1	.000	0-0	.000	0-3-3	4	6	5	0	2	0
GEORGIA	1/17	*	28	7-11	.636	2-4	.500	1-2	.500	0-2-2	4	1	1	1	1	17
TEXAS A&M	1/21	*	36	4-13	.308	1-7	.143	2-2	1.000	4-0-4	3	4	5	2	1	11
at Vanderbilt	1/24	*	32	4-8	.500	2-5	.400	0-0	.000	0-5-5	3	1	0	0	1	10
KANSAS	1/28	*	37	4-7	.571	2-3	.667	4-5	.800	0-6-6	3	5	2	1	5	14
at Ole Miss	1/31			DNP - I	ower ex	ktremity p	recautio	nary re	asons							
FLORIDA	2/4	*	28	7-10	.700	1-1	1.000	5-5	1.000	0-3-3	1	2	3	3	1	20
ARKANSAS	2/7	*	39	10-17	.588	1-3	.333	3-3	1.000	1-2-3	3	5	5	2	3	24
at Georgia	2/11	*	28	2-8	.250	0-4	.000	1-1	1.000	2-1-3	4	6	1	1	0	5
at Mississippi State	2/15	*	38	1-13	.077	0-8	.000	2-2	1.000	2-2-4	1	11	1	0	2	4
TENNESSEE	2/18	*	39	6-14	.429	0-3	.000	4-5	.800	0-6-6	2	6	3	0	1	16
at Florida	2/22	*	38	2-8	.250	0-1	.000	4-4	1.000	0-2-2	2	6	6	1	2	8
AUBURN	2/25	*	37	6-12	.500	2-2	1.000	5-6	.833	0-3-3	2	9	3	0	4	19
VANDERBILT	3/1	*	20	2-7	.286	0-2	.000	2-2	1.000	0-2-2	1	1	0	0	0	6
at Arkansas	3/4			DNP - I	ower le	g injury										
vs. Vanderbilt	3/10	*	38	3-10	.300	1-6	.167	0-0	.000	0-4-4	3	5	1	0	3	7

	Career Statistics															
Year	GP-GS	Min-Avg	FG-FGA	Pct	3FG-FGA	Pct	FT-FTA	Pct	Off-Def-Tot-Avg	PF-FO	Ast	то	Blk	Stl	Pts	Avg
2022-23	30-30	957-31.9	128-290	.441	43-124	.347	48-63	.762	27-79-106-3.5	73-0	127	61	15	59	347	11.6
TOTAL	30-30	957-31.9	128-290	.441	43-124	.347	48-63	.762	27-79-106-3.5	73-0	127	61	15	59	347	11.6



Points

Season 14, vs. UCLA (12/17/22) Career 14, vs. UCLA (12/17/22)

Rebounds

Season 15, at Florida (2/22/23) Career 15, at Florida (2/22/23)

Field Goals

 Season
 5, 2x, last ARKANSAS (2/7/23)

 Career
 5, 2x, last ARKANSAS (2/7/23)

Field Goals Attempted

Season 11, at Florida (2/22/23) Career 11, at Florida (2/22/23)

3-Point Field Goals

Season 2, 3x, last ARKANSAS (2/7/23) Career 2, 3x, last ARKANSAS (2/7/23)

3-Point Field Goals AttemptedSeason 4, LSU (1/3/23)
Career 4, LSU (1/3/23)

Free Throws

Season 7, NORTH FLORIDA (11/23/22) Career 7, NORTH FLORIDA (11/23/22)

Free Throws Attempted

Season 7, 2x, last TENNESSEE (2/18/23) Career 7, 2x, last TENNESSEE (2/18/23)

Assists

Season 3, at Mississippi State (2/15/23) Career 3, at Mississippi State (2/15/23)

Steals

Season 2, 3x, last VANDERBILT (3/1/23) Career 2, 3x, last VANDERBILT (3/1/23)

Blocked Shots

Season 1, 10x, last at Arkansas (3/4/23) Career 1, 10x, last last at Arkansas (3/4/23)

Minutes Played

Season 39, at Florida (2/22/23) Career 39, at Florida (2/22/23)

MISCELLANEOUS	2022-23	CAREER*
Dunks	9	9
Double-Figure		
Scoring Games	6	6
Double-Figure		
Rebounding Games	2	2
Games With		
Double-Double	2	2
Games Led UK		
in Scoring	1	1
Games Led UK		
in Rebounding	2	2
Games Led UK		
in Assists	0	0
Games Led UK		
in Steals	2	2
Games Led UK		
in Blocks	5	5
Games With		
3+ Assists	1	1
Games With		
3+ Blocks	0	0
Games With		
3+ Steals	0	0
Games With		
3+ Three-Pointers	0	0

CHRIS LIVINGSTON

Freshman | Forward | 6-6 | 220 | Akron, Ohio | Oak Hill Acad.

- SEC All-Freshman Team honoree
- · Grabbed nine boards in win at Arkansas
- Produced his second-career double-double with 10 points and a career-high 15 boards in a win at Florida
- Named SEC Freshman of the Week Feb. 20 after averaging 12.5 points, 7.5 rebounds and two assists per game in wins at Mississippi State and against No. 10 Tennessee
- Notched first career double-double with 12 points and a career-best 10 boards in a season-high 37 minutes in win over No. 10
 Tennessee
- Had 13 points, five rebounds, three assists and two steals in a winning effort at Mississippi State. He scored all 13 points in the second half of the Wildcats' win at Mississippi State
- Poured in nine points at Georgia
- Logged 13 points and added five boards against Arkansas
- Tallied six points, while hauling in a season-high-tying seven rebounds and playing in 31 minutes at Ole Miss
- Scored eight points on 4-of-5 shooting against No. 9 Kansas
- Had six points, four boards, a block and a steal in 18 minutes in win over No. 5 Tennessee
- Led the Cats with a career-best 14 points, including a pair of 3-pointers, against UCLA
- · Had 13 points and four boards in the win over South Carolina State
- Went for nine points and five rebounds against Howard in collegiate debut
- Logged averages of 9.8 points, 5.8 rebounds and 2.0 assists per game during UK's foreign tour this summer
 - With 23 total rebounds, he trailed only Oscar Tshiebwe for the week
- Five-star prospect who was ranked as high as No. 10 overall by Rivals
- Averaged 18.2 points, 9.1 rebounds, 3.9 assists and 1.9 steals per game during his senior season at Oak Hill
 - Named the 2022 Virgina Gatorade Player of the Year and 2021 Ohio Gatorade Player of the Year
- Tabbed a McDonald's All-American and also participated in the Jordan Brand Classic
- Named MVP of the 2019 FIBA Americans U16 Championship after leading Team USA to a gold medal while averaging 14.8 points and 8.0 rebounds

Game-By-Game Statistics																
Opponent	Date	GS	Min	FG-A	Pct.	3FG-A	Pct.	FT-A	Pct.	Off-Def-Tot	PF	Ast	то	Blk	Stl	Pts
HOWARD	11/7	*	19	4-6	.667	1-2	.500	0-0	.000	1-3-4	3	0	1	0	1	9
DUQUESNE	11/11	*	19	2-7	.286	1-2	.500	0-0	.000	1-6-7	0	0	1	0	1	5
vs. Michigan State	11/15	*	12	0-3	.000	0-2	.000	1-2	.500	0-3-3	0	0	1	0	0	1
S. CAROLINA STATE	11/17		17	4-6	.667	1-2	.500	4-4	1.000	1-3-4	1	0	0	1	0	13
at Gonzaga	11/20		8	0-1	.000	0-1	.000	0-0	.000	0-2-2	1	0	0	0	0	0
NORTH FLORIDA	11/23		16	1-2	.500	0-1	.000	7-7	1.000	0-0-0	1	1	0	0	2	9
BELLARMINE	11/29		12	0-0	.000	0-0	.000	0-0	.000	1-4-5	1	1	1	0	1	0
vs. Michigan	12/4		7	1-3	.333	0-0	.000	0-0	.000	0-1-1	1	0	1	0	0	2
YALE	12/10		14	3-5	.600	1-1	1.000	0-0	.000	0-0-0	0	2	1	0	0	7
vs. UCLA	12/17		25	5-8	.625	2-3	.667	2-3	.667	2-2-4	4	0	3	1	0	14
FLORIDA A&M	12/21	*	15	3-4	.750	1-1	1.000	1-2	.500	0-2-2	1	0	0	0	0	8
at Missouri	12/28	*	11	1-5	.200	0-1	.000	0-0	.000	0-4-4	1	0	2	0	0	2
LOUISVILLE	12/31	*	21	2-6	.333	1-3	.333	0-0	.000	1-2-3	1	2	0	0	1	5
LSU	1/3	*	29	1-5	.200	1-4	.250	2-2	1.000	0-1-1	1	1	0	0	0	5
at Alabama	1/7	*	23	2-6	.333	0-3	.000	0-0	.000	2-1-3	1	0	1	0	0	4
SOUTH CAROLINA	1/10	*	14	1-3	.333	0-0	.000	0-0	.000	1-2-3	2	0	1	1	0	2
at Tennessee	1/14	*	18	2-5	.400	0-0	.000	2-2	1.000	1-3-4	2	0	1	1	1	6
GEORGIA	1/17	*	16	1-4	.250	0-1	.000	2-2	1.000	0-1-1	0	2	1	1	1	4
TEXAS A&M	1/21	*	13	2-6	.333	2-2	1.000	0-0	.000	1-1-2	2	0	1	0	0	6
at Vanderbilt	1/24	*	15	1-3	.333	0-0	.000	0-0	.000	2-0-2	1	1	1	0	0	2
KANSAS	1/28	*	17	4-5	.800	0-1	.000	0-0	.000	0-2-2	1	0	1	1	0	8
at Ole Miss	1/31	*	31	3-5	.600	0-1	.000	0-0	.000	3-4-7	5	1	0	0	0	6
FLORIDA	2/4	*	19	1-2	.500	0-1	.000	2-2	1.000	1-1-2	2	0	0	0	1	4
ARKANSAS	2/7	*	33	5-10	.500	2-3	.667	1-2	.500	1-4-5	2	0	2	0	0	13
at Georgia	2/11	*	36	4-8	.500	1-3	.333	0-0	.000	1-2-3	4	1	0	0	0	9
at Mississippi State	2/15	*	32	3-6	.500	1-3	.333	6-6	1.000	1-4-5	2	3	1	1	2	13
TENNESSEE	2/18	*	37	4-5	.800	1-1	1.000	3-7	.429	3-7-10	3	1	0	1	0	12
at Florida	2/22	*	39	4-11	.364	0-3	.000	2-3	.667	4-11-15	3	2	0	1	0	10
AUBURN	2/25	*	23	2-4	.500	0-1	.000	2-2	1.000	1-1-2	3	1	2	0	0	6
VANDERBILT	3/1		32	3-7	.429	1-2	.500	1-2	.500	1-6-7	3	0	0	0	2	8
at Arkansas	3/4	*	34	0-5	.000	0-3	.000	1-4	.250	0-9-9	4	1	4	1	1	1
vs. Vanderbilt	3/10	*	32	2-7	.286	0-3	.000	0-0	.000	2-5-7	0	2	1	0	0	4

							Caree	r Stat	istics							
Year	GP-GS	Min-Avg	FG-FGA	Pct	3FG-FGA	Pct	FT-FTA	Pct	Off-Def-Tot-Avg	PF-FO	Ast	то	Blk	Stl	Pts	Avg
2022-23	32-24	690-21.6	71-163	.436	17-54	.315	39-52	.750	32-97-129-4.0	56-1	22	28	10	14	198	6.2
TOTAL	32-24	690-21.6	71-163	.436	17-54	.315	39-52	.750	32-97-129-4.0	56-1	22	28	10	14	198	6.2



Points Season -Career -

Rebounds

Season -

Career 1, 3x, last CENTRAL MICH. (11/29/21)

Field Goals
Season Career -

Field Goals Attempted

Season 1, AUBURN (2/25/23)
Career 1, 2x, last AUBURN (2/25/23)

3-Point Field GoalsSeason Career -

3-Point Field Goals Attempted
Season 1, AUBURN (2/25/23)
Career 1, AUBURN (2/25/23)

Free Throws
Season Career -

Free Throws Attempted

Season -Career -Assists

Season 1, NORTH FLORIDA (11/23/22) Career 1, 3x, last N. FLORIDA (11/23/22)

Steals Season

Career 1, 2x, last HIGH POINT (12/31/21)

Blocked Shots

Season -Career -Minutes Played

Season 2, 4x, last AUBURN (2/25/23) Career 3, HIGH POINT (12/31/21)

MISCELLANEOUS	2022-23	CAREER
Dunks	0	0
Double-Figure		
Scoring Games	0	0
Double-Figure		
Rebounding Games	0	0
Games With		
Double-Double	0	0
Games Led UK		
in Scoring	0	0
Games Led UK		
in Rebounding	0	0
Games Led UK		
in Assists	0	0
Games Led UK		
in Steals	0	0
Games Led UK		
in Blocks	0	0
Games With		
3+ Assists	0	0
Games With		
3+ Blocks	0	0
Games With		
3+ Steals	0	0
Games With		
3+ Three-Pointers	0	0

KAREEM WATKINS 25

Junior | Guard | 5-8 | 175 | Camden, N.J. | Kingsway Regional HS

- · Had an assist in the win over North Florida
- Logged two minutes of action in the Howard and South Carolina State wins
- Saw action in a career-high nine games in 2021-22
- Has appeared in 10 career games in a two-year career with the Wildcats
- Charted a pair of assists during UK's foreign tour in The Bahamas

					K. IIII	e-By-G										
Opponent	Date	GS	Min	FG-A	Pct.	3FG-A	Pct.	FT-A	Pct.	Off-Def-Tot	PF	Ast	то	Blk	Stl	Pts
HOWARD	11/7		2	0-0	.000	0-0	.000	0-0	.000	0-0-0	0	0	0	0	0	0
DUQUESNE	11/11			DNP -	Coach's	decision										
vs. Michigan State	11/15			DNP -	Coach's	decision										
S. CAROLINA STATE	11/17		2	0-0	.000	0-0	.000	0-0	.000	0-0-0	0	0	1	0	0	0
at Gonzaga	11/20			DNP -	Coach's	decision										
NORTH FLORIDA	11/23		2	0-0	.000	0-0	.000	0-0	.000	0-0-0	0	1	0	0	0	0
BELLARMINE	11/29			DNP -	Coach's	decision										
vs. Michigan 12/4 DNP - Coach's decision																
YALE 12/10 DNP - Coach's decision																
vs. UCLA 12/17 DNP - Coach's decision																
LORIDA A&M 12/21 DNP - Coach's decision																
at Missouri	12/28 DNP - Coach's decision															
LOUISVILLE	12/31															
LSU	1/3			DNP -	Coach's	decision										
at Alabama	1/7			DNP -	Coach's	decision										
SOUTH CAROLINA	1/10			DNP -	Coach's	decision										
at Tennnessee	1/14			DNP -	Coach's	decision										
GEORGIA	1/17			DNP -	Coach's	decision										
TEXAS A&M	1/21			DNP -	Coach's	decision										
at Vanderbilt	1/24			DNP -	Coach's	decision										
KANSAS	1/28			DNP -	Coach's	decision										
at Ole Miss	1/31			DNP -	Coach's	decision										
FLORIDA	2/4			DNP -	Coach's	decision										
ARKANSAS	2/7			DNP -	Coach's	decision										
at Georgia	2/11			DNP -	Coach's	decision										
at Mississippi State	2/15			DNP -	Coach's	decision										
TENNESSEE	2/18			DNP -	Coach's	decision										
at Florida	2/22		DNP - Coach's decision													
AUBURN	2/25		2	0-1	.000	0-1	.000	0-0	.000	0-0-0	0	0	0	0	0	0
VANDERBILT	3/1			DNP -	Coach's	decision										
at Arkansas	3/4 DNP - Coach's decision															
at Ai Kaiisas																

	Career Statistics															
Year	GP-GS	Min-Avg	FG-FGA	Pct	3FG-FGA	Pct	FT-FTA	Pct	Off-Def-Tot-Avg	PF-FO	Ast	то	Blk	Stl	Pts	Avg
2020-21	1-0	2-2.0	0-0	.000	0-0	.000	0-0	.000	0-0-0-0.0	0-0	0	0	0	0	0	0.0
2021-22	9-0	13-1.4	0-1	.000	0-0	.000	0-0	.000	1-2-3-0.3	2-0	2	3	0	2	0	0.0
2022-23	4-0	8-2.0	0-1	.000	0-1	.000	0-0	.000	0-0-0-0.0	0-0	1	1	0	0	0	0.0
TOTAL	14-0	22-1.6	0-2	.000	0-1	.000	0-0	.000	1-2-3-0.2	2-0	3	4	0	2	0	0.0



Points

9, DUQUESNE (11/11/22) Season 9, DUQUESNE (11/11/22) Career

Rebounds

10, 2x, last N. FLORIDA (11/23/22) Season Career 10, 2x, last N. FLORIDA (11/23/22)

Field Goals

4, DUQUESNE (11/11/22) Season 4, DUQUESNE (11/11/22) Career

Field Goals Attempted

Season 7, 2x, last N. FLORIDA (11/23/22) 7, 2x, last N. FLORIDA (11/23/22) Career

3-Point Field Goals

Season Career

3-Point Field Goals Attempted

Season Career Free Throws

2, vs. Michigan (12/4/22) Season 2, vs. Michigan (12/4/22) Career

Free Throws Attempted

Season 2, 3x, last vs. Michigan (12/4/22) Career 2, 3x, last vs. Michigan (12/4/22)

Assists

Season 1, 2x, last DUQUESNE (11/11/22) 1, 2x, last DUQUESNE (11/11/22) Career

Steals

1, 3x, last AUBURN (2/25/23) Season 1, 3x, last AUBURN (2/25/23) Career

Blocked Shots

Season

4, HOWARD (11/7/22) Career 4, HOWARD (11/7/22)

Minutes Played

20, HOWARD (11/7/22) Season Career 20, HOWARD (11/7/22)

MISCELLANEOUS	2022-23	CAREER*
Dunks	4	4
Double-Figure		
Scoring Games	0	0
Double-Figure		
Rebounding Games	2	2
Games With		
Double-Double	0	0
Games Led UK		
in Scoring	0	0
Games Led UK		
in Rebounding	1	1
Games Led UK		
in Assists	0	0
Games Led UK		
in Steals	0	0
Games Led UK		
in Blocks	4	4
Games With		
3+ Assists	0	0
Games With		
3+ Blocks	4	4
Games With		
3+ Steals	0	0
Games With		
3+ Three-Pointers	0	0

UGONNA ONYENSO

Freshman | Forward | 6-11 | 225 | Owerri, Imo State, Nigeria | Putnam Science Acad.

- Chipped in with seven points, 10 boards and a team-high three rejections in a win over North Florida
- Posted six points and three blocks in the win over South Carolina State
- Had a game-high 10 rebounds and added nine points and three blocks in win over Duquesne
- Blocked a game-high four shots to go along with six points and four rebounds in 20 minutes off the bench against Howard
- Had nine total blocks in UK's two fall exhibitions
- Reclassified to the 2022 class and ranked as a top-25 prospect in the 2023 class by all of the major scouting services
- Joined Putnam in January and the squad was a perfect 20-0 with Onyenso on the roster, including winning a national championship
- Averaged 11.4 points, 9.0 rebounds and 5.7 blocks per game as a junior and also shot 64.4% from the floor and had five games with at least 10 blocked shots
- In February of 2020, he became one of the youngest players ever to make the senior men's Nigerian **National Team**
 - Scored 10 points on 5-of-8 shooting and had four rebounds and two blocks in 16 minutes in a 96-69 win over Uganda

Game-By-Game Statistics																
Opponent	Date	GS	Min	FG-A	Pct.	3FG-A	Pct.	FT-A	Pct.	Off-Def-Tot	PF	Ast	то	Blk	Stl	Pts
HOWARD	11/7		20	3-4	.750	0-0	.000	0-1	.000	1-3-4	0	1	0	4	0	6
DUQUESNE	11/11		19	4-7	.571	0-0	.000	1-2	.500	4-6-10	1	1	0	3	0	9
vs. Michigan State 11/15 1 0-0 .000 0-0							.000	0-0	.000	0-0-0	1	0	0	0	0	0
S. CAROLINA STATE	11/17		13	3-4	.750	0-0	.000	0-0	.000	1-3-4	1	0	1	3	1	6
at Gonzaga	11/20		1	0-0	.000	0-0	.000	0-0	.000	0-0-0	0	0	0	0	0	0
NORTH FLORIDA	11/23		18	3-7	.429	0-0	.000	1-2	.500	3-7-10	3	0	0	3	1	7
BELLARMINE	11/29			DNP -	Coach's	decision										
vs. Michigan	12/4		8	1-1	1.000	0-0	.000	2-2	1.000	1-1-2	1	0	0	2	0	4
YALE	12/10		2	1-1	1.000	0-0	.000	0-0	.000	1-0-1	0	0	0	0	0	2
vs. UCLA	12/17		1	0-0	.000	0-0	.000	0-0	.000	0-0-0	0	0	0	0	0	0
FLORIDA A&M	12/21		9	2-3	.667	0-0	.000	0-0	.000	4-1-5	0	0	2	0	0	4
at Missouri	12/28			DNP -	DNP - Coach's decision											
LOUISVILLE	12/31		2	0-0	.000	0-0	.000	0-0	.000	0-0-0	0	0	0	0	0	0
LSU	1/3			DNP -	Coach's	decision										
at Alabama	1/7		12	0-2	.000	0-0	.000	0-0	.000	1-3-4	1	0	1	1	0	0
SOUTH CAROLINA	1/10			DNP -	Coach's	decision										
at Tennessee	1/14		1	0-1	.000	0-0	.000	0-0	.000	2-0-2	0	0	0	0	0	0
GEORGIA	1/17		1	1-1	1.000	0-0	.000	0-0	.000	0-0-0	0	0	0	0	0	2
TEXAS A&M	1/21		1	0-1	.000	0-0	.000	0-0	.000	0-0-0	0	0	0	0	0	0
at Vanderbilt	1/24			DNP -	Coach's	decision										
KANSAS	1/28				Coach's											
at Ole Miss	1/31				Coach's											
FLORIDA	2/4				Coach's											
ARKANSAS	2/7				Coach's											
at Georgia	2/11				Coach's											
at Mississippi State	2/15				Coach's											
TENNESSEE	2/18				Coach's											
at Florida	2/22			DNP -	Coach's	decision										
AUBURN	2/25		3	0-2	.000	0-0	.000	0-0	.000	0-0-0	0	0	0	0	1	0
VANDERBILT	3/1				Coach's											
at Arkansas	3/4				Coach's											
vs. Vanderbilt	3/10			DNP -	Coach's	decision										

	Career Statistics															
Year	GP-GS	Min-Avg	FG-FGA	Pct	3FG-FGA	Pct	FT-FTA	Pct	Off-Def-Tot-Avg	PF-FO	Ast	то	Blk	Stl	Pts	Avg
2022-23	16-0	111-6.9	18-34	.529	0-0	.000	4-7	.571	18-24-42-2.6	8-0	2	4	16	3	40	2.5
TOTAL	16-0	111-6.9	18-34	.529	0-0	.000	4-7	.571	18-24-42-2.6	8-0	2	4	16	3	40	2.5



2021-22 Season/Career Highs*

Points

37, GEORGIA (1/17/23) Season 37, GEORGIA (1/17/23) Career

Rebounds

24, GEORGIA (1/17/23) Season

Career 28, WESTERN KENTUCKY (12/22/21)

Field Goals

13. YALE (12/10/22) Season 13, 3x, last YALE (12/10/22) Career

Field Goals Attempted

Season 20, GEORGIA (1/17/23) 21, at Arkansas (2/26/22) Career

3-Point Field Goals

Season Career

3-Point Field Goals Attempted

1, 2x, last at Mississippi St. (2/15/23) Season Career 1, 2x, last at Mississippi St. (2/15/23)

Free Throws

Season

13, GEORGIA (1/17/23) 13, GEORGIA (1/17/23) Career

Free Throws Attempted

Season 18, GEORGIA (1/17/23) Career 18, GEORGIA (1/17/23)

Assists

5, NORTH FLORIDA (11/23/22) Season 5, NORTH FLORIDA (11/23/22) Career

Steals

3, 6x, last TENNESSEE (2/18/23) Season 4, 3x, last at Alabama (2/5/22) Career

Blocked Shots

4, 2x, last at Georgia (2/11/23) Season Career 5, vs. Vanderbilt (3/11/22)

Minutes Played

40, 3x, last S. CAROLINA (1/10/23) Season Career 43, vs. Saint Peter's (3/17/22)

5055-53	CAREER
39	120
22	77
23	70
19	59
14	40
26	79
1	2
15	52
11	43
4	8
5	17
6	19
0	0
	39 22 23 19 14 26 1 15 11 4 5

*includes West Virginia statistics

OSCAR TSHIEBWE

Senior | Forward | 6-9 | 260 | Lubumbashi, D.R. of the Congo | West Virginia Univ.

Consensus second-team All-American. Is first two-time All-American at UK since Tayshaun Prince in 2001 and '02 and one of nine consensus All-Americans in school history and first since Kenny Walker in 1985 and '86

All-SEC First Team (coaches and media)

- First in the country with 13.1 rebounds per game Scored in double-figures in eight straight and 22 times this season
- Tallied double-double with 12 points and 13 boards in win at Arkansas
- Named SEC Player of the Week and the Oscar Robertson National Player of the Week on Feb. 27 after averaging 23.5 points and 20.5 boards per game while shooting 87% (20-23) from the field in wins at Florida and over Auburn.
- Tallied 21 points and 20 rebounds, while also adding three blocks, two assists and a steal against Vanderbilt

- Went for 22 points and 17 boards in win over Auburn
 Had 25 points on 12-of-13 shooting (92.3%) which ranks as the fourth-best in UK history with a minimum of eight attempts
 - During the UF game, he became the 61st player in UK history to score 1,000 career points as a Wildcat

With 1,084 points, he now ranks 49th all-time in UK history
 Produced a historic performance against Georgia with 37 points and 24 rebounds, en route to SEC Player of the Week honors:

First UK player with a 35-point, 20-rebound game since Mike Phillips (Feb. 2, 1976)

- Per ESPN, the 24 rebounds are the most in a 35-point scoring game for any collegiate player in the last 25 years It tied Malik Monk (Jan. 31, 2017) for the most points in an SEC game by a UK player under John Calipari and were the most points for any player since De'Aaron Fox (March 24, 2017) had 39 points vs. UCLA in the NCAA Tournament
- It marked the sixth 20-or-more rebound game of his career at Kentucky. All UK players combined have totaled five 20-rebound games since the 1973-74 season
- Went for 16 points, seven boards and a team-high three steals in win over No. 10 Tennessee
- Became the fourth player nationally this season to go for at least 20 points, 14 rebounds, four assists and four blocks when he went for the stat line at Georgia
- With 909 rebounds in 64 games played, he ranks eighth in program history. He is the fastest to that total in UK allure
- Went for a team-high 18 points and nine boards to go along with four assists against No. 9 Kansas Totaled 15 points and 13 rebounds in win at No. 5 Tennessee
- Had 23 points and 19 rebounds at Missouri
- With the 19 boards at Mizzou, he became a 1,000-point and 1,000-rebound collegiate performer
- Went for 28 points while pulling down 12 boards against Yale
- Had 16 points, 15 boards, five assists, three steals and two blocks in win over North Florida
- Logged a team-high 20 points and game-high 15 rebounds in first start of the year at Gonzaga Played 34 minutes in his debut against Michigan State and led the team with 22 points, 18 rebounds and four blocked shots
- Missed both exhibition games and UK's first two regular-season games while recovering from a minor knee procedure in mid-October Reigning consensus National Player of the Year who led the Wildcats with 17.4 points per game and a nation-leading 15.1 rebounds per outing as
- Set a UK single-season record with 28 double-doubles in 2021-22

Game-By-Game Statistics

Opponent	Date	GS	Min	FG-A	Pct.	3FG-A	Pct.	FT-A	Pct.	Off-Def-Tot	PF	Ast	то	Blk	Stl	Pts
HOWARD	11/7			DNP - I	Right leg	injury										
DUQUESNE	11/11			DNP - I	Right leg	injury										
vs. Michigan State	11/15		34	9-17	.529	0-0	.000	4-4	1.000	6-12-18	5	2	5	4	0	22
S. CAROLINA STATE	11/17		14	3-6	.500	0-0	.000	0-2	.000	4-3-7	1	1	1	0	1	6
at Gonzaga	11/20	*	29	7-12	.583	0-0	.000	6-6	1.000	6-9-15	4	0	2	0	2	20
NORTH FLORIDA	11/23	*	22	8-11	.727	0-0	.000	0-0	.000	7-8-15	0	5	1	2	3	16
BELLARMINE	11.29	*	32	4-9	.444	0-0	.000	0-0	.000	4-8-12	2	1	1	3	2	8
vs. Michigan	12/4	*	31	5-10	.500	0-0	.000	3-4	.750	2-12-14	4	1	2	0	1	13
YALE	12/10	*	38	13-18	.722	0-0	.000	2-3	.667	5-7-12	3	2	0	2	2	28
vs. UCLA	12/17	*	39	4-12	.333	0-0	.000	0-4	.000	8-8-16	3	2	2	3	2	8
FLORIDA A&M	12/21	*	28	4-6	.667	0-0	.000	6-6	1.000	3-5-8	2	1	2	0	2	14
at Missouri	12/28	*	40	6-8	.750	0-0	.000	11-17	.647	9-10-19	3	0	3	0	2	23
LOUISVILLE	12/31	*	37	10-13	.769	0-0	.000	4-9	.444	8-6-14	3	2	5	0	2	24
LSU	1/3	*	40	7-9	.778	0-0	.000	5-7	.714	7-9-16	3	1	0	1	1	19
at Alabama	17	*	23	1-7	.143	0-0	.000	2-2	1.000	4-2-6	4	0	4	1	0	4
SOUTH CAROLINA	1/10	*	40	6-11	.545	0-0	.000	7-10	.700	7-5-12	1	1	1	1	3	19
at Tennessee	1/14	*	39	6-12	.500	0-0	.000	3-4	.750	4-9-13	3	1	0	0	1	15
GEORGIA	1/17	*	39	12-20	.600	0-0	.000	13-18	.722	11-13-24	3	1	0	1	3	37
TEXAS A&M	1/21	*	29	3-5	.600	0-0	.000	1-3	.333	5-12-17	4	1	1	0	0	7
at Vanderbilt	1/24	*	35	7-10	.700	0-0	.000	1-2	.500	2-11-13	3	2	1	0	1	15
KANSAS	1/28	*	34	6-9	.667	0-0	.000	6-8	.750	2-7-9	3	4	3	1	1	18
at Ole Miss	1/31	*	38	4-10	.400	0-1	.000	6-7	.857	2-9-11	2	0	1	0	3	14
FLORIDA	2/4	*	34	2-14	.143	0-0	.000	0-0	.000	7-8-15	5	3	3	0	1	4
ARKANSAS	2/7	*	32	3-6	.500	0-0	.000	1-1	1.000	3-4-7	3	2	1	1	3	7
at Georgia	2/11	*	35	6-11	.545	0-0	.000	8-9	.889	6-8-14	4	4	0	4	0	20
at Mississippi State	2/15	*	32	7-13	.538	0-1	.000	4-6	.667	7-4-11	4	2	4	0	1	18
TENNESSEE	2/18	*	34	3-9	.333	0-0	.000	10-11	.909	2-5-7	4	1	3	0	3	16
at Florida	2/22	*	38	12-13	.923	0-0	.000	1-3	.333	2-2-4	2	3	3	1	1	25
AUBURN	2/25	*	36	8-10	.800	0-0	.000	6-6	1.000	6-11-17	1	0	1	1	2	22
VANDERBILT	3/1	*	38	5-10	.500	0-0	.000	11-15	.733	10-10-20	1	2	3	3	1	21
at Arkansas								2.2	4 000	4.0.42	-	-	_	_		4.0
at / tiltarisas	3/4	*	27	5-11	.455	0-0	.000	2-2	1.000	4-9-13	5	1	1	0	1	12

	Career Statistics															
Year	GP-GS	Min-Avg	FG-FGA	Pct	3FG-FGA	Pct	FT-FTA	Pct	Off-Def-Tot-Avg	PF-FO	Ast	то	Blk	Stl	Pts	Avg
2019-20	31-31	717-23.1	123-223	.552	0-0	.000	102-144	.708	128-159-287-9.3	85-1	11	53	32	23	348	11.2
2020-21	10-10	199-19.9	34-65	.523	0-0	.000	17-28	.607	38-40-78-7.8	25-1	7	12	4	4	85	8.5
2021-22	34-34	1087-32.0	238-393	.606	0-0	.000	114-165	.691	179-336-515-15.1	88-1	36	66	55	60	590	17.4
2022-23	30-28	1006-33.5	183-325	.563	0-2	.000	128-177	.723	164-230-394-13.1	88-3	47	57	30	47	494	16.5
TOTAL	105-103	3 3012-28.7	578-1006	.575	0-2	.000	361-514	.702	509-765-1274-12.1	286-6	101	188	121	134	1517	14.4



Points Season

on 12, S. CAROLINA ST. (11/17/22)

Career 12, S. CAROLINA ST. (11/17/22)

Rebounds

Season 6, at Missouri (12/28/22)
Career 13, at Mississippi State (1/2/21)

Field Goals

Season 6, S. CAROLINA ST. (11/17/22) Career 6, S. CAROLINA ST. (11/17/22)

Field Goals Attempted

Season 6, S. CAROLINA ST. (11/17/22) Career 6, S. CAROLINA ST. (11/17/22)

3-Point Field Goals

Season

Career

3-Point Field Goals Attempted

Season
Career
Free Throws

Season 2, 3x, last FLORIDA A&M (12/21/22)

Career 5, MISSOURI (12/29/21)

Free Throws Attempted
Season 6, HOWARD (11/7/22)

eer 6, 2x, last vs. HOWARD (11/7/22)

Career Assists

Season 3, 2x, last at Missouri (12/28/22)

Career 4, at Mississippi State (1/2/21)

Steals

Season 4, HOWARD (11/7/22)

Career 4, HOWARD (11/7/22)

Blocked Shots

Season 4, DUQUESNE (11/11/22) Career 4, DUQUESNE (11/11/22)

Minutes Played

Season 30, at Missouri (12/28/22) Career 35, at Mississippi State (1/2/21)

MISCELLANEOUS	2022-23	CAREER
Dunks	13	27
Double-Figure		
Scoring Games	1	1
Double-Figure		
Rebounding Games	0	2
Games With		
Double-Double	0	0
Games Led UK		
in Scoring	0	0
Games Led UK		
in Rebounding	0	2
Games Led UK		
in Assists	0	0
Games Led UK		
in Steals	1	3
Games Led UK		
in Blocks	2	8
Games With		
3+ Assists	2	3
Games With		
3+ Blocks	1	2
Games With		
3+ Steals	1	1
Games With		
3+ Three-Pointers	0	0

LANCE WARE 55

Junior | Forward | 6-9 | 235 | Camden, N.J. | Camden HS

- Went for four points and five rebounds in win at Arkansas
- Totaled a season-high 30 minutes with six boards, six points and three assists at Missouri
- In his six starts this season, he is averaging 5.3 points, 3.8 rebounds. 1.3 blocks, 1.0 steals and shooting 59.1% from the field
- Played 14 important minutes for the Cats against UCLA, scoring two points and having season highs in rebounds (5) and assists (3)
- Had a career-high 12 points and added a pair of blocks in the win over South Carolina State
- Posted a game- and career-best four steals to go along with four points and three rebounds against Howard
- · Nearly had a double-double with 10 points and nine rebounds in the win over Kentucky State
- Averaged 4.3 points and 1.3 boards per game in three appearances in The Bahamas
 - Missed one game due to shoulder soreness
- Traveled to Brazil in May with Sports Reach
 - Averaged 30 points and 8.3 rebounds in three games

Game-By-Game Statistics																
Opponent	Date	GS	Min	FG-A	Pct.	3FG-A	Pct.	FT-A	Pct.	Off-Def-Tot	PF	Ast	то	Blk	Stl	Pts
HOWARD	11/7	*	20	1-2	.500	0-0	.000	2-6	.333	0-3-3	2	2	2	1	4	4
DUQUESNE	11/11	*	21	1-4	.250	0-0	.000	2-4	.500	2-1-3	2	0	2	4	1	4
vs. Michigan State	11/15	*	15	1-1	1.000	0-0	.000	0-0	.000	1-2-3	4	1	0	1	1	2
S. CAROLINA STATE	11/17	*	13	6-6	1.000	0-0	.000	0-1	.000	1-2-3	0	1	1	2	0	12
at Gonzaga	11/20		10	1-1	1.000	0-0	.000	0-0	.000	0-1-1	4	0	0	0	1	2
NORTH FLORIDA	11/23			DNP - I	Illness											
BELLARMINE	11/29		8	1-1	1.000	0-0	.000	0-0	.000	0-1-1	0	1	2	0	0	2
vs. Michigan	12/4		1	0-0	.000	0-0	.000	0-0	.000	0-0-0	0	0	0	0	0	0
YALE	12/10			DNP -	Coach's o	decision										
vs. UCLA	12/17		14	1-1	1.000	0-0	.000	0-0	.000	3-2-5	1	3	0	0	1	2
FLORIDA A&M	12/21	*	19	1-4	.250	0-0	.000	2-3	.667	4-1-5	2	0	1	0	0	4
at Missouri	12/28	*	30	3-5	.600	0-0	.000	0-1	.000	2-4-6	3	3	1	0	0	6
LOUISVILLE	12/31		3	1-1	1.000	0-0	.000	0-0	.000	0-0-0	3	1	1	0	0	0
LSU	1/3			DNP -	Left shou	ılder inju	ry									
at Alabama	1/7		6	0-1	.000	0-0	.000	0-0	.000	0-0-0	0	0	0	0	0	0
SOUTH CAROLINA	1/10		18	2-3	.667	0-0	.000	0-0	.000	2-1-3	1	2	1	0	0	4
at Tennessee	1/14		7	1-1	1.000	0-0	.000	0-0	.000	1-2-3	1	0	1	0	0	2
GEORGIA	1/17		1	0-0	.000	0-0	.000	0-0	.000	0-0-0	0	0	0	0	0	0
TEXAS A&M	1/21		15	0-1	.000	0-0	.000	0-2	.000	1-3-4	1	1	0	1	0	0
at Vanderbilt	1/24		5	0-0	.000	0-0	.000	0-0	.000	0-1-1	1	0	1	0	0	0
KANSAS	1/28		6	0-0	.000	0-0	.000	0-2	.000	0-2-2	0	0	0	0	0	0
at Ole Miss	1/31		2	0-0	.000	0-0	.000	0-0	.000	0-0-0	0	0	0	0	0	0
FLORIDA	2/4			DNP -	Coach's (decision										
ARKANSAS	2/7			DNP -	Coach's (decision										
at Georgia	2/11			DNP -	Coach's (decision										
at Mississippi State	2/15		8	0-0	.000	0-0	.000	0-0	.000	1-2-3	0	1	0	0	0	0
TENNESSEE	2/18		9	0-0	.000	0-0	.000	1-2	.500	1-1-2	1	0	0	0	0	1
at Florida	2/22		4	1-2	.500	0-0	.000	0-0	.000	1-1-2	2	0	0	0	0	2
AUBURN	2/25		5	1-1	1.000	0-0	.000	0-0	.000	0-0-0	1	0	0	0	0	2
VANDERBILT	3/1		2	0-0	.000	0-0	.000	0-0	.000	0-0-0	0	1	0	0	0	0
at Arkansas	3/4		17	2-2	1.000	0-0	.000	0-0	.000	1-4-5	3	0	2	1	0	4

Career Statistics																
Year	GP-GS	Min-Avg	FG-FGA	Pct	3FG-FGA	Pct	FT-FTA	Pct	Off-Def-Tot-Avg	PF-FO	Ast	то	Blk	Stl	Pts	Avg
2020-21	21-3	254-12.1	13-32	.406	0-0	.000	15-27	.556	24-39-63-3.0	41-1	8	19	11	6	41	2.0
2021-22	28-0	175-6.2	16-24	.667	0-1	.000	10-23	.435	16-37-53-1.9	33-0	3	14	11	5	42	1.5
2022-23	26-6	262-10.1	24-37	.649	0-0	.000	7-21	.333	21-34-55-2.1	34-0	17	16	10	8	55	2.1
TOTAL	75-9	690-9.2	53-93	.570	0-1	.000	32-71	.451	61-110-171-2.3	108-1	28	49	32	19	138	1.8

GAME ONE #4/4 KENTUCKY 95, HOWARD 63

Official Basketball Box Score - Fin Howard at Kentucky 11/07/22 Rupp Arena, Lexington 2022-23 Men's Basketbal

lowa	rd - 63		Re	cord: 0-	1													
				FG	3P	FT	Re	bou	nds	Fo	uls	TP	40	то	ет	Blo	cks	+/-
NO.	Name		Min	M-A	M-A	M-A	OR	DR	TOT	PF	FD	11	АЗ	10	31	BS	BA	+/-
2	Steve Settle	Т	26:41	2-5	1-2	3-3	1	5	6	2	2	8	1	2	1	0	1	-32
12	Kobe Dickson	F	23:19	8-9	0-0	1-1	4	1	5	3	1	17	1	1	0	0	0	-15
24	Jordan Wood	F	15:27	1-12	1-8	0-0	1	2	3	3	0	3	0	1	0	0	0	-11
3	Elijah Hawkins	G	27:52	4-10	3-5	3-4	0	3	3	2	2	14	2	4	1	0	1	-29
5	Jelani Williams	G	28:40	3-9	0-3	0-1	2	1	3	0	2	6	2	3	0	0	0	-26
22	Shy Odom		18:07	2-9	1-1	1-2	0	5	5	3	3	6	0	2	0	0	2	-17
34	Bryce Harris		13:25	1-4	0-2	0-0	0	2	2	0	1	2	0	0	0	0	0	-6
11	Ose Okojie		12:13	0-3	0-0	0-0	2	0	2	2	0	0	2	2	0	0	1	0
15	Reece Brown		07:39	1-1	0-0	0-0	1	0	1	2	0	2	1	1	1	0	0	-3
13	Thomas Weaver		07:07	0-0	0-0	0-0	0	0	0	0	0	0	1	0	1	0	0	-9
4	Miles Stewart		10:57	0-3	0-3	0-0	0	2	2	2	0	0	0	0	0	1	0	-12
10	Talin Lewis		04:25	0-1	0-0	0-0	0	1	1	0	0	0	0	0	0	0	0	0
55	Freedom Rhames		04:08	1-1	1-1	2-2	0	0	0	0	1	5	0	0	0	0	0	0
Tear	n						2	2	4			0		0				
Tota	ls			23-67	7-25	10-13	13	24	37	19	12	63	10	16	4	1	5	-32
							•			•			To	echn	ical	Foul	ls::N	ONI

	Shooti	ng By Pe	eriod
1 st	FG%	10-36	27.8%
	зрт%	2-13	15.4%
	FT%	4-5	80%
2 nd	FG%	13-31	41.9%
	3PT%	5-12	41.7%
	FT%	6-8	75%
GM	FG%	23-67	34.3%
	зрт%	7-25	28.0%
	FT%	10-13	76.9%
	Dead	Ball Rebo	unds: 1,

entucky - 95	Record: 1-0	

			FG	3P	FT	Re	bou	ınds	Fo	uls	ΤP	۸.	то	ст	Blo	cks	+/-
NO.	Name	Min	M-A	M-A	M-A	OR	DR	TOT	PF	FD	11	AS	10	31	BS	BA	+/-
0	Jacob Toppin F	31:53	5-12	1-2	4-7	3	8	11	2	4	15	2	0	2	0	0	29
24	Chris Livingston F	19:08	4-6	1-2	0-0	1	3	4	3	0	9	0	1	1	0	0	29
55	Lance Ware F	19:54	1-2	0-0	2-6	0	3	3	2	3	4	2	2	4	1	0	30
1	CJ Fredrick G	30:25	6-9	2-5	6-7	0	3	3	0	3	20	3	0	1	0	0	36
22	Cason Wallace G	34:38	7-11	1-2	0-0	2	6	8	4	1	15	9	2	2	0	0	32
12	Antonio Reeves	24:54	8-16	6-12	0-1	0	1	1	1	2	22	2	3	0	0	0	14
33	Ugonna Onyenso	20:06	3-4	0-0	0-1	1	3	4	0	2	6	1	0	0	4	0	2
3	Adou Thiero	13:47	0-1	0-0	4-6	1	4	5	0	4	4	1	1	0	0	1	3
14	Brennan Canada	01:47	0-1	0-1	0-0	0	1	1	0	0	0	0	0	0	0	0	-5
21	Walker Horn	01:44	0-0	0-0	0-0	0	0	0	0	0	0	0	1	0	0	0	-5
25	Kareem Watkins	01:44	0-0	0-0	0-0	0	0	0	0	0	0	0	0	0	0	0	-5
Tear	n					2	0	2			0		0				
Tota	ils		34-62	11-24	16-28	10	32	42	12	19	95	20	10	10	5	1	32
												Te	chni	ical I	Foul	s::N	ONE

Shootii	ng By Pe	riod
1 st FG%	16-31	51.6%
3PT%	5-12	41.7%
FT%	12-20	60%
2 nd FG%	18-31	58.1%
3PT%	6-12	50.0%
FT%	4-8	50%
GM FG%	34-62	54.8%
3PT%	11-24	45.8%
FT%	16-28	57.1%

	HOW	UKY
Biggest lead	1 (1 st 18:17)	38 (2 nd 2:11)
Best Scoring Run	6(2 nd 12:45)	12(2 nd 15:48)
Lead Changes		2
Times Tied		1
Time with Lead	00:24	38:54

oints from	HOW	UKY	Period by Period Scorin						
urnovers	18	20		1st	2nd	TOT			
aint	28	36		-00	07	-00			
econd Chance	12	16	HOW	26	37	63			
ast Breaks	7	23	UKY	49	46	95			
Bench	15	32	UKT	49	40	90			



Official Basketball Box Score - Final Kentucky at Michigan St. 11/15/22 Gainbridge Fieldhouse, Indianapols, IN 2022 State Farm Champions Classic

GAME THREE

RV/RV MICHIGAN STATE 86, #4/4 KENTUCKY 77 20T

Shooting By Period st FG% 14-29 3PT% 5-13 FT% 3-3 nd FG% 9-27

2^{no} FG% 9-27 3PT% 1-5 FT% 7-10 :OT FG% 5-13 3PT% 1-1 FT% 13-14 GM FG% 28-69 3PT% 7-19 FT% 23-27

33.3%

20.0% 70% 38.5% 100.0% 92.9%

Officials: Terry Oglesby, Courtney Green, Brian Dorsey

	icky - 77		ne	cord: 2-	_		_			-		_	_								
				FG	3P	FT Rebounds		Fouis		46	то	ςт	Blo	cks	+/-	Shooti	ng By Pe	riod			
NO.	Name		Min	M-A	M-A	M-A	OR	DR	TOT	PF	FD		~~		٠.	BS	BA	• • •	1st FG%	14-33	42.4%
0	Jacob Toppin	F	30:56	3-8	1-3	3-4	1	3	4	4	2	10	0	1	0	1	0	1	3PT%	2-10	20.0%
24	Chris Livingston	F	11:51	0-3	0-2	1-2	0	3	3	0	1	1	0	1	0	0	0	-1	FT%	4-5	80%
55	Lance Ware	F	14:47	1-1	0-0	0-0	1	2	3	4	0	2	1	0	1	1	0	-12	2 nd FG%	9-25	36.0%
1	CJ Fredrick	G	32:21	2-7	1-6	0-0	0	0	0	4	1	5	0	0	0	0	0	-13	3PT%	3-10	30.0%
22	Cason Wallace	G	44:05	5-10	2-5	2-4	2	3	5	3	2	14	5	3	8	1	0	-4	FT%	7-11	63.6%
2	Sahvir Wheeler		40:23	6-16	2-6	2-4	0	0	0	1	4	16	8	3	2	1	1	-14	:OTFG%	4-12	33.3%
4	Daimion Collins		18:23	0-1	0-0	2-4	0	1	1	2	2	2	0	1	1	0	0	-13	3PT%	2-5	40.0%
12	Antonio Reeves		22:19	1-7	1-3	2-2	0	1	1	1	3	5	1	1	0	0	1	5	FT%	5-8	62.5%
34	Oscar Tshiebwe		33:47	9-17	0-0	4-4	6	12	18	5	4	22	2	5	0	4	1	10	GM FG%	27-70	38.6%
33	Ugonna Onyenso		01:08	0-0	0-0	0-0	0	0	0	1	0	0	0	0	0	0	0	-4	3PT%	7-25	28.0%
Tea	n				•		2	1	3			0		0					FT%	16-24	66.7%
Tota	ls			27-70	7-25	16-24	12	26	38	25	19	77	17	15	12	8	3	-9	Dead E	Ball Rebou	nds: 10,
						•						•	T	echn	ical	Foul	ls::N	ONE			

Totals	27-70 7-25	16-24 1	2 26	38	25 .	19 7	7 17	15	12	8	3
							7	echr	nical	Fou	ls::N
Michigan St 86	Record: 2-1										

			FG	3P	FI	ne	DOU	mas	FO	uis	TD	AS	TO	СТ	DIC	CKS	+/-
NO.	Name	Min	M-A	M-A	M-A	OR	DR	TOT	PF	FD	IP	AS	10	31	BS	ВА	+/-
10	Joey Hauser F	45:40	8-16	4-7	3-4	2	6	8	4	3	23	1	1	1	0	1	11
25	Malik Hall F	42:25	7-11	1-3	5-5	2	3	5	2	4	20	0	4	0	0	2	8
22	Mady Sissoko C	33:20	5-10	0-0	6-8	4	4	8	4	5	16	2	3	3	0	0	7
2	Tyson Walker G	45:54	4-13	2-5	4-4	0	3	3	3	5	14	6	3	1	2	1	13
11	A.J. Hoggard G	35:13	1-7	0-1	2-2	0	5	5	2	3	4	9	5	0	0	2	1
0	Jaxon Kohler	08:33	0-1	0-0	0-0	1	2	3	1	1	0	0	0	0	1	1	1
1	Pierre Brooks	06:09	1-2	0-1	0-0	0	1	1	1	0	2	0	0	0	0	0	-2
3	Jaden Akins	27:20	2-8	0-2	3-4	3	4	7	0	4	7	1	1	0	0	0	11
15	Carson Cooper	04:13	0-1	0-0	0-0	0	0	0	2	0	0	0	1	1	0	1	-8
5	Tre Holloman	01:13	0-0	0-0	0-0	0	0	0	0	0	0	0	0	0	0	0	3
Tear	n					4	1	5			0		0				
Tota	ls		28-69	7-19	23-27	16	29	45	19	25	86	19	18	6	3	8	9
												т.		1	F	N1	ONIE

	UK	MSU
Biggest lead	7 (1st 8:41)	9 (2 ^{nd OT} 0:02)
Best Scoring Run	7(2 nd 13:27)	11(2 ^{nd OT} 0:13)
Lead Changes		10
Times Tied		14
Time with Lead	33:29	07:18

Points from	UK	MSU	Peri	od l	by Pe	eriod	Scor	ing
Turnovers	18	17		1st	2nd	OT1	OT2	TOT
Paint	36	30						
Second Chance	17	16	UK	34	28	9	6	77
Fast Breaks	5	9	MSU	200	00	9	15	86
Bench	45	9	WISU	30	20	9	15	00

GAME TWO #4/4 KENTUCKY 77, DUQUESNE 52



Official Basketball Box Score - Final **Duquesne at Kentucky** 11/11/22 Rupp Arena, Lexington 2022-23 Men's Basketball

Officials: Keith Patterson, Matt Jarmin, Anthony Jordan

Dugu	esne - 52		Red	ord: 1-1												-		
Ť				FG	3P	FT	Re	bou	nds	Fo	uls	TP		то		Blo	cks	,
NO.	Name		Min	M-A	M-A	M-A	OR	DR	тот	PF	FD	IP	AS	10	51	BS	BA	+/-
4	Tre Williams	F	21:32	2-6	0-1	0-0	0	2	2	1	0	4	0	1	0	0	1	-5
20	Joe Reece	F	20:34	1-5	1-3	0-0	2	3	5	1	0	3	1	1	0	1	3	-12
1	Jimmy Clark III	G	27:39	4-13	1-2	2-2	0	3	3	3	1	11	2	2	4	0	1	-19
3	Dae Dae Grant	G	28:43	1-8	0-3	1-2	0	3	3	2	3	3	2	0	0	0	1	-11
55	Quincy McGriff	G	23:33	1-9	1-7	1-2	0	3	3	0	1	4	4	1	0	0	0	-19
0	Tevin Brewer		14:52	1-5	0-1	0-0	0	2	2	1	1	2	2	2	1	0	2	-5
21	R.J. Gunn		14:14	2-6	2-6	1-2	0	2	2	1	1	7	0	0	0	0	1	-8
34	Austin Rotroff		14:45	4-6	0-0	0-0	4	2	6	2	0	8	0	2	1	0	2	-6
14	Matus Hronsky		15:53	1-3	1-2	0-0	0	1	1	1	0	3	0	1	1	0	0	-12
32	Kareem Rozier		07:54	1-1	1-1	0-0	0	0	0	1	0	3	1	0	0	0	0	-6
35	Kevin Easley		04:14	1-3	0-0	0-0	0	0	0	1	0	2	0	0	0	0	0	-12
2	David Dixon		04:41	1-1	0-0	0-0	0	0	0	2	0	2	1	1	1	0	0	-7
22	Andy Barba		01:26	0-0	0-0	0-0	0	1	1	0	0	0	0	0	0	0	0	-3
Tear	n					•	5	2	7			0		0				
Tota	ls			20-66	7-26	5-8	11	24	35	16	7	52	13	11	8	1	11	-25

Shooti	ng By Pe	eriod
1st FG%	8-34	23.5%
3PT%	3-14	21.4%
FT%	3-4	75%
2 nd FG%	12-32	37.5%
3PT%	4-12	33.3%
FT%	2-4	50%
GM FG%	20-66	30.3%
3PT%	7-26	26.9%
FT%	5-8	62.5%
Dead	Ball Rebo	unds:3 (

Technical Fouls:Dixon 2nd3:26

Kentu	icky - 77		Re	cord: 2-	0													
				FG	3P	FT	Re	bou	nds	Fo	uls	TD	AS	Τ0	CT	Blo	cks	+/
NO.	Name		Min	M-A	M-A	M-A	OR	DR	тот	PF	FD	IP	AS	10	SI	BS	BA	+/
0	Jacob Toppin	F	27:42	4-12	0-1	0-0	1	7	8	2	0	8	3	2	2	1	0	18
24	Chris Livingston	F	19:15	2-7	1-2	0-0	1	6	7	0	2	5	0	1	1	0	1	4
55	Lance Ware	F	21:03	1-4	0-0	2-4	2	1	3	2	3	4	0	2	1	4	0	6
1	CJ Fredrick	G	30:42	5-9	4-7	0-0	0	2	2	0	2	14	3	1	0	0	0	14
22	Cason Wallace	G	27:25	3-6	1-1	1-2	2	1	3	1	1	8	4	4	2	1	0	12
12	Antonio Reeves		27:33	5-9	4-6	4-5	0	3	3	0	4	18	0	2	1	1	0	20
2	Sahvir Wheeler		27:23	4-7	1-2	2-2	1	5	6	1	1	11	11	2	2	1	0	32
33	Ugonna Onyenso		18:57	4-7	0-0	1-2	4	6	10	1	2	9	1	0	0	3	0	19
Tear	n						0	4	4			0		1				_
Tota	ls			28-61	11-19	10-15	11	35	46	7	15	77	22	15	9	11	1	2
													Te	chni	cal l	Foul	s::N	NC

+/-		3110011	ing by re	iiiou
+/-	1 st	FG%	15-30	50.0%
18		3PT%	5-8	62.5%
4		FT%	3-4	75%
6	2 nd	FG%	13-31	41.9%
14		3PT%	6-11	54.5%
12		FT%	7-11	63.6%
20	GM	FG%	28-61	45.9%
32		3PT%	11-19	57.9%
19		FT%	10-15	66.7%
		Dead	Ball Rebo	unds: 3, 0

	DUQ	KEN
Biggest lead	3 (1 st 18:36)	25 (2 nd 2:37)
Best Scoring Run	7(2 nd 18:08)	7(1 st 16:41)
Lead Changes		3
Times Tied		1
Time with Lead	01:51	37:13

oints from	DUQ	KEN	Period	by Pe	riod S	coring
urnovers	8	11		1st	2nd	TOT
Paint	24	26	DUQ	22	30	
Second Chance	5	11	DUQ	22	30	52
ast Breaks	4	18	KEN	38	39	77
Bench	27	38	KEN	38	39	//

GAME FOUR #4/4 KENTUCKY 106, SOUTH CAROLINA STATE 63



Official Basketball Box Score - Final South Carolina St. at Kentucky

														,	Utticia	MS: DO	oug Sno
South	Carolina St 63	Re	cord: 0-	4													
			FG	3P	FT	Re	bou	nds	Fo	uls	TD	۸.	то	ет	Blo	cks	+/-
NO.	Name	Min	M-A	M-A	M-A	OR	DR	тот	PF	FD	IP	AS	10	31	BS	ВА	+/-
55	Davion Everett F	21:03	1-4	0-1	1-2	2	4	6	3	2	3	0	0	0	0	1	-31
42	Dallas James C	21:18	3-5	0-0	1-2	3	1	4	4	1	7	0	2	0	1	1	-10
2	Jordan Simpson G	18:41	1-7	0-2	0-0	0	0	0	2	0	2	2	2	3	0	1	-18
3	Lesown Hallums G	18:33	2-8	0-1	0-0	1	1	2	1	0	4	1	2	0	0	1	-19
11	Rakeim Gary G	24:29	4-10	3-6	2-2	1	1	2	1	1	13	0	0	0	0	1	-31
14	Isaiah Turner	14:21	2-7	1-4	3-4	0	0	0	2	3	8	1	2	0	1	2	-24
5	Raquan Brown	11:39	0-2	0-1	0-0	1	3	4	0	0	0	1	1	1	0	1	-7
10	Rahsaan Edwards	19:59	3-7	1-4	0-0	0	1	1	1	1	7	2	0	0	0	0	-24
24	Shaman Alston	18:11	4-8	0-0	2-4	1	1	2	0	3	10	0	2	1	0	0	-18
34	Justin Wilson	08:49	0-1	0-0	0-0	0	0	0	0	0	0	1	0	0	0	1	-6
12	DaJuan Bates	13:17	4-8	0-1	1-2	1	1	2	0	1	9	0	1	0	0	0	-17
20	Mark Wardlaw	09:40	0-1	0-1	0-0	0	0	0	2	0	0	0	0	0	0	0	-10
Tear	n					1	4	5			0		0				
Tota	ls		24-68	5-21	10-16	11	17	28	16	12	63	8	12	5	2	9	-43
									_						E		

	Shooti	ng By Pe	eriod
1 st	FG%	12-32	37.5%
	3PT%	5-14	35.7%
	FT%	1-2	50%
2 nd	FG%	12-36	33.3%
	3PT%	0-7	0.0%
	FT%	9-14	64.3%
GM	FG%	24-68	35.3%
	3PT%	5-21	23.8%
	FT%	10-16	62.5%

Technical Fouls::NONE

Kentu	ıcky - 106	F	Record: 3	l-1													
			FG	3P	FT	Re	ebou	ınds	Fo	uls	TP	40	то	СТ	Blo	cks	+/-
NO.	Name	Min	M-A	M-A	M-A	OR	DR	TOT	PF	FD	IP	AS	10	31	BS	ВА	+/-
0	Jacob Toppin	F 19:3	7 4-8	0-2	0-1	3	6	9	2	1	8	2	0	1	1	0	26
55	Lance Ware	F 13:4	7 6-6	0-0	0-1	1	2	3	0	1	12	1	1	0	2	0	14
1	CJ Fredrick	G 20:4	2 5-11	3-7	4-4	1	1	2	1	2	17	3	1	4	0	0	29
2	Sahvir Wheeler	G 25:2	5 1-3	0-1	4-4	0	3	3	1	2	6	10	0	1	0	0	32
22	Cason Wallace	G 24:0	5-7	2-4	0-0	1	1	2	0	1	12	3	2	1	0	0	21
4	Daimion Collins	18:2	2-4	0-0	2-2	1	6	7	1	1	6	0	3	0	2	0	18
34	Oscar Tshiebwe	13:4	3-6	0-0	0-2	4	3	7	1	2	6	1	1	1	0	0	17
12	Antonio Reeves	19:4	7 3-9	3-7	2-2	0	1	1	2	2	11	3	0	0	0	0	20
24	Chris Livingston	17:1	9 4-6	1-2	4-4	1	3	4	1	2	13	0	0	0	1	1	16
3	Adou Thiero	08:3	5 2-3	0-0	2-3	1	3	4	3	2	6	1	2	0	0	1	11
33	Ugonna Onyenso	12:2	7 3-4	0-0	0-0	1	3	4	1	0	6	0	1	1	3	0	12
14	Brennan Canada	02:0	3 1-1	1-1	0-0	0	0	0	0	0	3	0	0	0	0	0	-1
21	Walker Horn	02:0	3 0-0	0-0	0-0	0	1	1	0	0	0	1	1	0	0	0	0
25	Kareem Watkins	02:0	3 0-0	0-0	0-0	0	0	0	0	0	0	0	1	0	0	0	0
Tear	n					0	1	1			0		0				
Tota	ils		39-68	10-24	18-23	14	34	48	13	16	106	25	13	9	9	2	43

Shooti	ng By Pe	eriod
1 st FG%	19-33	57.6%
3PT%	2-11	18.2%
FT%	9-11	81.8%
2 nd FG%	20-35	57.1%
3PT%	8-13	61.5%
FT%	9-12	75%
GM FG%	39-68	57.4%
3PT%	10-24	41.7%
FT%	18-23	78.3%

Technical Fouls:Toppin 2nd6:10

Scoring
TOT
63
106
100



GAME FIVE #2/2 GONZAGA 88, #4/4 KENTUCKY 72



Kentucky at Gonzaga 11/20/22 Spokane Veterans Memorial Arena, Spokane Kentucky vs Gonzaga

Game Time: 4:30 PM Game Duration: 2:06 Attendance: 12,333

Kentu	ıcky - 72		Re	cord: 3-	2													
				FG	3P	FT	Re	bou	ınds	Fo	uls	TP	40	то	ст	Blo	cks	+/-
NO.	Name		Min	M-A	M-A	M-A	OR	DR	TOT	PF	FD	IP	AS	10	51	BS	ВА	+/-
0	Jacob Toppin	F	35:58	7-18	0-4	2-4	1	2	3	2	3	16	1	2	0	0	1	-7
34	Oscar Tshiebwe	F	28:34	7-12	0-0	6-6	6	9	15	4	3	20	0	2	2	0	0	-9
1	CJ Fredrick	G	35:42	1-9	1-6	0-0	2	0	2	1	0	3	3	2	1	0	1	-14
2	Sahvir Wheeler	G	17:14	2-6	1-4	2-3	0	1	1	4	3	7	4	1	0	0	0	-3
22	Cason Wallace	G	34:53	5-9	2-3	2-2	0	2	2	4	2	14	2	3	4	0	0	-15
55	Lance Ware		10:03	1-1	0-0	0-0	0	1	1	4	0	2	0	0	1	0	0	-7
12	Antonio Reeves		23:58	4-13	2-7	0-1	2	0	2	1	1	10	1	0	1	0	0	-11
4	Daimion Collins		04:02	0-0	0-0	0-0	0	0	0	1	0	0	0	1	1	0	0	-9
24	Chris Livingston		08:13	0-1	0-1	0-0	0	2	2	1	0	0	0	0	0	0	0	-5
33	Ugonna Onyenso		01:23	0-0	0-0	0-0	0	0	0	0	0	0	0	0	0	0	0	0
Tear	n						0	1	1			0		0				
Tota	ls			27-69	6-25	12-16	11	18	29	22	12	72	11	11	10	0	2	-16

Shooti	ng By Pe	eriod
1st FG%	8-32	25.0%
3PT%	0-10	0.0%
FT%	9-11	81.8%
2 nd FG%	19-37	51.4%
3PT%	6-15	40.0%
FT%	3-5	60%
GM FG%	27-69	39.1%
3PT%	6-25	24.0%
FT%	12-16	75.0%

Technical Fouls::NONE

Sonzaga - 88	Re	cord: 3-	
10112aya = 00	ne	coru. 3	

			FG	3P	FT	Re	bou	nds	Fo	Fouls		Fouls		Fouls		TP AS		ст	Blo	cks	+/-
NO.	Name	Min	M-A	M-A	M-A	OR	DR	TOT	PF	FD	117	AS	10	31	BS	ВА	+/-				
2	Drew Timme F	35:55	9-13	0-1	4-6	1	6	7	2	10	22	3	4	1	0	0	12				
22	Anton Watson F	37:35	5-8	0-2	0-0	2	8	10	2	0	10	2	1	2	1	0	15				
0	Julian Strawther G	39:51	5-10	3-4	7-7	1	13	14	0	4	20	0	5	2	1	0	16				
11	Nolan Hickman G	28:27	1-3	0-2	2-2	0	0	0	4	2	4	2	2	1	0	0	25				
45	Rasir Bolton G	30:55	8-14	4-8	4-4	1	0	1	1	3	24	0	2	0	0	0	12				
13	Malachi Smith	11:00	1-2	0-0	0-0	1	0	1	0	0	2	1	0	0	0	0	-5				
5	Hunter Sallis	09:47	2-3	0-0	0-0	1	2	3	2	1	4	0	1	0	0	0	0				
15	Efton Reid	02:25	0-1	0-1	0-0	0	1	1	0	1	0	0	2	0	0	0	1				
33	Ben Gregg	04:05	0-1	0-1	2-2	0	1	1	1	1	2	0	0	1	0	0	4				
Tear	n					0	1	1			0		1								
Tota	ıls		31-55	7-19	19-21	7	32	39	12	22	88	8	18	7	2	0	16				
												Τ.	1		F1	. 11	ONE				

	Shooti	ng By Pe	riod
1 st	FG%	16-29	55.2%
	3PT%	3-11	27.3%
	FT%	6-6	100%
2 nd	FG%	15-26	57.7%
	3PT%	4-8	50.0%
	FT%	13-15	86.7%
GM	FG%	31-55	56.4%
	3PT%	7-19	36.8%
	FT%	19-21	90.5%

Technical Fouls::NONE

	UKY	GON
Biggest lead	0 (1st 20:00)	19 (2 nd 0:15)
Best Scoring Run	7(2 nd 13:30)	10(2 nd 0:15)
Lead Changes		0
Times Tied		0
Time with Lead	00:00	39:21

UKY	GON	Pe
13	18	
24	44	١.
12	11	l
5	6	G
12	8	6
	13 24 12 5	24 44 12 11 5 6

Period	Period by Period Scoring											
	1st	2nd	TOT									
UKY	25	47	72									
GON	41	47	88									

GAME SEVEN #19/18 KENTUCKY 60, BELLARMINE 41



Bellarmine at Kentucky

Bellar	rmine - 41	Rei	cord: 2-6	5														
			FG	3P	FT	Re	ebou	ınds	Fo	uls	ΤP	AS	Τ0	СТ	Blo	cks	+/-	
NO.	Name	Min	M-A	M-A	M-A	OR	DR	TOT	PF	FD	11-	AS	10	31	BS	BA	+/-	1 st
42	Curt Hopf F	23:09	5-13	5-10	0-0	0	0	0	4	0	15	0	0	1	0	2	2	
1	Juston Betz G	33:27	4-6	1-2	0-0	0	2	2	2	1	9	2	1	1	0	0	-9	! !
5	Peter Suder G	17:36	0-2	0-0	0-0	0	2	2	0	0	0	0	2	1	0	1	-8	2 nd
10	Garrett Tipton G	26:02	0-6	0-5	2-2	1	2	3	2	1	2	4	2	2	0	0	-9	
22	Bash Wieland G	29:11	4-8	1-4	1-2	1	7	8	1	2	10	2	1	0	0	0	-14	
2	Alec Pfriem	28:03	1-3	1-3	2-2	0	3	3	1	4	5	1	1	1	0	0	-14	GM
12	Langdon Hatton	07:59	0-0	0-0	0-0	0	1	1	3	0	0	0	0	0	0	0	0	! !
33	Ben Johnson	19:08	0-2	0-1	0-0	0	1	- 1	0	1	0	0	1	1	0	0	-13	! !
14	Sam DeVault	07:06	0-3	0-2	0-0	0	0	0	0	0	0	0	0	0	0	1	-13	_
0	Jaylen Fairman	08:19	0-3	0-1	0-0	0	0	0	0	0	0	0	1	0	0	0	-17	
Tear	n					1	0	1			0		3					
Tota	ls		14-46	8-28	5-6	3	18	21	13	9	41	9	12	7	0	4	-19	

	Shooti	ing By Pe	eriod
1 st	FG%	7-24	29.2%
	3PT%	3-14	21.4%
	FT%	4-4	100%
2 nd	FG%	7-22	31.8%
	зрт%	5-14	35.7%
	FT%	1-2	50%
GM	FG%	14-46	30.4%
	зрт%	8-28	28.6%
	FT%	5-6	83.3%
	Dead	Ball Rebo	unds: 1, 0

Technical Fouls::NONE

centu	іску - 60		He	cora: 5-	2														
				FG	3P	FT	Re	bou	ınds	Fo	uls	ΤP	AS	то	ст	Blo	cks	+/-	l
NO.	Name		Min	M-A	M-A	M-A	OR	DR	TOT	PF	FD	11	AS	10	31	BS	BA	+/-	l
0	Jacob Toppin	F	30:39	4-9	0-2	4-4	2	3	5	0	2	12	2	0	0	0	0	12	ı
34	Oscar Tshiebwe	F	32:18	4-9	0-0	0-0	4	8	12	2	2	8	1	1	2	3	0	21	ı
2	Sahvir Wheeler	G	35:07	2-6	1-4	1-2	0	4	4	0	2	6	6	4	1	0	0	9	ı
12	Antonio Reeves	G	23:54	7-15	3-6	1-1	2	3	5	2	2	18	2	0	0	1	0	14	ı
22	Cason Wallace	G	30:17	1-5	0-3	1-2	1	3	4	2	1	3	3	1	2	0	0	13	ı
1	CJ Fredrick		18:41	3-7	3-7	2-2	0	0	0	0	3	11	0	0	0	0	0	13	ı
4	Daimion Collins		09:31	0-1	0-0	0-0	2	1	3	2	0	0	0	3	0	0	0	7	ı
24	Chris Livingston		12:01	0-0	0-0	0-0	1	4	5	1	0	0	1	1	1	0	0	8	ı
55	Lance Ware		07:32	1-1	0-0	0-0	0	1	1	0	1	2	1	2	0	0	0	-2	ı
Tear	n						1	2	3			0		2					ı
Tota	ls			22-53	7-22	9-11	13	29	42	9	13	60	16	14	6	4	0	19	ı
						•	_			_			-		.:1	F	L N I	ONIE	:

Sno	ooting By P	eriou
1 st FG	% 9-30	30.0%
3P1	Γ% 2-11	18.2%
FT9	6 1-2	50%
2 nd FG	% 13-23	56.5%
3P1	Г % 5-11	45.5%
FT9	% 8-9	88.9%
GM FG	% 22-53	41.5%
3P1	Г % 7-22	31.8%
FT9	% 9-11	81.8%

Technical Fouls::NONE

	BEL	UKY	Points
Biggest lead	6 (1st 15:56)	20 (2 nd 1:48)	Turno
Best Scoring Run	7(1 st 1:23)	12(2 nd 6:07)	
Lead Changes		7	Secor
Times Tied		7	Fast E
Time with Lead	12:52	16:35	Bench

ts from	BEL	UKY	Period	by Pe	eriod S	corin
overs	2	11		1st	2nd	TOT
t	8	28				
nd Chance	2	13	BEL	21	20	41
Breaks	0	13	UKY	21	39	60
-h	5	13	UKI	21	33	00

GAME SIX #15/13 KENTUCKY 96, NORTH FLORIDA 56



Official Basketball Box Score - Final North Florida at Kentucky 11/23/22 Rupp Arena, Lexingtor 2022-23 Men's Basketball

Officials: Chuck Jones, Wil Howard, R.B. Clyburn

North	Florida - 56		Re	cord: 1-	4																
				FG	3P	FT	Re	bou	nds	Fo	uls	TD	40	то	СТ	Blo	cks	+/-	Shoo	ting By P	eriod
NO.	Name		Min	M-A	M-A	M-A	OR	DR	TOT	PF	FD	IP	AS	10	31	BS	BA	+/-	1st FG%	9-26	34.6%
3	Carter Hendricksen	F	22:47	2-8	1-3	2-3	0	2	2	3	2	7	0	1	0	0	2	-28	3PT%	1-5	20.0%
24	Jadyn Parker	F	19:20	1-3	0-0	0-2	2	0	2	1	3	2	2	1	1	1	0	-22	FT%	4-8	50%
2	Chaz Lanier	G	18:28	1-3	0-1	0-0	0	2	2	1	0	2	0	1	1	0	0	-22	2 nd FG%	11-32	34.4%
10	Jarius Hicklen	G	28:31	6-12	4-8	1-3	0	1	1	0	4	17	1	4	0	0	2	-38	3PT9	5-16	31.3%
15	Jose Placer	G	25:25	1-8	0-3	1-2	0	2	2	2	2	3	0	3	0	0	0	-37	FT%	6-13	46.2%
5	Dorian James		15:46	1-3	0-1	2-2	0	3	3	1	2	4	0	0	0	0	0	-20	GM FG%	20-58	34.5%
21	Jonathan Aybar		16:45	4-5	0-0	0-1	1	0	1	3	1	8	1	1	1	0	1	-23	3PT9	6-21	28.6%
33	Oscar Berry		19:03	1-2	0-1	0-0	0	3	3	0	0	2	0	1	0	0	0	-24	FT%	10-21	47.6%
13	Max Hrdlicka		11:36	1-6	0-1	0-1	1	2	3	1	1	2	1	2	1	0	1	0	Dea	d Ball Reb	ounds: 5, 0
23	Jah Nze		10:08	0-4	0-2	0-1	0	2	2	1	1	0	1	0	1	0	1	0			
4	Trent Coleman		06:16	1-2	0-0	4-6	3	2	5	0	3	6	0	0	0	0	1	4			
1	Mark Flakus		04:10	1-1	1-1	0-0	1	0	1	1	0	3	0	0	0	0	0	4			
11	Brandon Rasmussen		01:45	0-1	0-0	0-0	1	0	1	0	0	0	0	0	0	0	1	6			
Tear	n						3	4	7			0		2							
Tota	ls			20-58	6-21	10-21	12	23	35	14	19	56	6	16	5	1	9	-40			

-/-				
-/-	Н	1st FG%	9-26	34.6%
28	Ш	3PT%	1-5	20.0%
22	Ш	FT%	4-8	50%
22	Н	2 nd FG%	11-32	34.4%
38	Ш	3PT%	5-16	31.3%
37	Ш	FT%	6-13	46.2%
20	Н	GM FG%	20-58	34.5%
23	Ш	3PT%	6-21	28.6%
24	Ш	FT%	10-21	47.6%
0		Dead	Ball Rebo	unds: 5, 0
0				

Shooting By Period FG% 22-41 53. 3PT% 7-15 46. FT% 3-3 10

Technical Fouls::NONE

Kentu	icky - 96		Re	cord: 4-	2													
				FG	3P	FT	Re	bou	nds	Fo	uls	TD	AS	то	СТ	Blo	cks	+/-
NO.	Name		Min	M-A	M-A	M-A	OR	DR	TOT	PF	FD	11	AS	10	31	BS	BA	+/-
0	Jacob Toppin	F	21:17	7-15	1-2	5-8	4	6	10	2	7	20	1	1	0	0	0	32
34	Oscar Tshiebwe	F	22:17	8-11	0-0	0-0	7	8	15	0	0	16	5	1	3	2	0	40
2	Sahvir Wheeler	G	22:56	2-5	1-1	0-0	0	1	1	3	0	5	5	1	0	0	1	32
12	Antonio Reeves	G	28:40	7-12	4-8	2-2	2	4	6	1	1	20	1	2	0	0	0	38
22	Cason Wallace	G	24:54	3-8	2-6	0-0	0	1	1	1	0	8	6	0	1	0	0	30
1	CJ Fredrick		10:38	1-2	0-1	0-0	0	0	0	1	0	2	2	0	0	0	0	18
4	Daimion Collins		16:29	2-7	0-1	0-0	1	4	5	4	0	4	1	1	0	2	0	12
24	Chris Livingston		16:05	1-2	0-1	7-7	0	0	0	1	4	9	1	0	2	0	0	10
33	Ugonna Onyenso		17:43	3-7	0-0	1-2	3	7	10	3	1	7	0	0	1	3	0	0
3	Adou Thiero		12:19	1-2	1-2	2-2	0	1	1	2	1	5	0	0	0	2	0	0
14	Brennan Canada		02:14	0-1	0-1	0-0	0	0	0	0	0	0	0	0	0	0	0	-4
21	Walker Horn		02:14	0-1	0-1	0-0	0	0	0	1	0	0	0	1	0	0	0	-4
25	Kareem Watkins		02:14	0-0	0-0	0-0	0	0	0	0	0	0	1	0	0	0	0	-4
Tear	n		•	•			1	0	1			0		0				•
Tota	ls			35-73	9-24	17-21	18	32	50	19	14	96	23	7	7	9	1	40

3	2	0	40			FT%	3-3	100%
0	0	1	32	ĺ	2 nd	FG%	13-32	40.6%
0	0	0	38	ĺ		3PT%	2-9	22.2%
1	0	0	30			FT%	14-18	77.8%
0	0	0	18		GM	FG%	35-73	47.9%
0	2	0	12			3PT%	9-24	37.5%
2	0	0	10			FT%	17-21	81.0%
1	3	0	0			Dead	Ball Rebo	unds: 1, 0
0	2	0	0					
0	0	0	-4					
0	0	0	-4					
0	0	0	-4					
7	9	1	40					
al	Foul	s::N	ONE					
ı S	corir	na						

							160	IIIIICai	rouis
	UNF	UKY	Points from	UNF	IIKV	Desired.	L D		
Biggest lead	0 (1 st 20:00) 47 (2 nd 5:14)		Turnovers	12	17	Period	1st	2nd	TOT
Best Scoring Run			Paint	18	42	l			
Lead Changes		0	Second Chance	8	22	UNF	23	33	56
Times Tied	2		Fast Breaks	4	20	UKY	54	42	96
Time with Lead	00:00	37:45	Bench	25	27	UKT	54	42	90

GAME EIGHT #19/18 KENTUCKY 73, RV/RV MICHIGAN 69



Michigan at Kentucky 12/04/22 The O2, London, England 2022-23 Men's Basketball

Mich	igan - 69		Re	cord: 5-3	3													
NΟ	Name		Min	FG M-A	3P M-A	FT M-A	Re		nds TOT		uls FD	TP	AS	то	ST	Blo	cks BA	+/-
5	Terrance Williams II	F		1-3	1-3	0-2	1	3	4	2	1	3	1	0	1	0	0	3
1	Hunter Dickinson	C	-	10-22	1-3	2-3	2	7	9	2	4	23	1	2	0	3	1	4
2	Kobe Bufkin	G	33:02	3-10	1-2	4-4	0	2	2	1	5	11	3	2	2	1	1	-1
3	Jaelin Llewellyn	G	27:21	2-8	0-2	0-0	0	4	4	2	1	4	4	0	1	0	0	-2
13	Jett Howard	G	26:03	5-12	2-6	4-6	1	3	4	4	3	16	1	0	1	0	0	6
0	Dug McDaniel		15:28	2-5	1-1	0-0	0	1	1	5	0	5	1	0	0	0	0	-2
42	Will Tschetter		05:30	0-1	0-0	0-0	0	0	0	2	0	0	0	1	0	0	1	-5
15	Joey Baker		08:35	0-1	0-1	0-0	0	1	1	0	0	0	1	0	0	0	0	-6
32	Tarris Reed Jr.		05:28	0-0	0-0	1-2	1	2	3	1	0	1	0	1	0	0	0	-8
25	Jace Howard		04:48	0-0	0-0	0-0	0	0	0	0	0	0	0	0	0	0	0	-6
11	Isaiah Barnes		07:01	2-2	2-2	0-0	0	1	1	0	0	6	0	1	0	0	0	-3
Tea	n						2	2	4			0		0				
Tota	ıls			25-64	8-20	11-17	7	26	33	19	14	69	12	7	5	4	3	-4

Shootii	ng By Pe	eriod
1st FG%	13-32	40.6%
3PT%	5-10	50.0%
FT%	5-7	71.4%
2 nd FG%	12-32	37.5%
3PT%	3-10	30.0%
FT%	6-10	60%
GM FG%	25-64	39.1%
3PT%	8-20	40.0%
FT%	11-17	64.7%
Dead	Roll Rohn	unde: 4 ft

				Te	chnical	Fouls::N	101
ucky - 73	Record: 6-2	2					

Kentu	ıcky - 73	- 1	Record: 6	-2														
			FG	3P	FT	Re	bou	ınds	Fo	uls	ΤP	40	то	СТ	Blo	cks	+/-	
NO.	Name	Mir	M-A	M-A	M-A	OR	DR	тот	PF	FD	IP	AS	10	31	BS	BA	+/-	1 st
0	Jacob Toppin	F 25:2	2 6-12	0-1	2-3	2	3	5	3	3	14	1	2	0	0	1	-10	il
34	Oscar Tshiebwe	F 31:0	5 5-10	0-0	3-4	2	12	14	4	3	13	1	2	1	0	1	5	ıl
2	Sahvir Wheeler	G 37:0	2 4-10	1-2	2-6	0	3	3	0	8	11	7	3	1	0	0	5	2 ^{no}
12	Antonio Reeves	G 26:2	2 4-9	3-4	0-0	1	3	4	2	0	11	2	3	0	0	0	1	
22	Cason Wallace	G 35:5	8 5-8	4-4	0-2	4	4	8	2	1	14	5	2	1	1	0	-6	
1	CJ Fredrick	15:1	3 1-3	1-3	0-1	0	0	0	1	1	3	1	0	0	0	0	8	GN
4	Daimion Collins	13:0	1 0-2	0-1	1-2	0	5	5	0	2	1	0	1	0	0	1	12	ıl
24	Chris Livingston	07:0	2 1-3	0-0	0-0	0	1	1	1	1	2	0	1	0	0	1	6	ıl
33	Ugonna Onyenso	07:2	5 1-1	0-0	2-2	1	1	2	1	0	4	0	0	0	2	0	5	
55	Lance Ware	01:3	0-0	0-0	0-0	0	0	0	0	0	0	0	0	0	0	0	-6	ì
Tear	n					2	2	4			0		0					İ
Tota	ils		27-58	9-15	10-20	12	34	46	14	19	73	17	14	3	3	4	4	i

		3110011	ing by re	iiiou
+/-	1 st	FG%	13-30	43.3%
-10		3PT%	5-8	62.5%
5		FT%	6-11	54.5%
5	2 ^{ne}	FG%	14-28	50.0%
1		3PT%	4-7	57.1%
-6		FT%	4-9	44.4%
8	GN	IFG%	27-58	46.6%
12		3PT%	9-15	60.0%
6		FT%	10-20	50.0%
5		Dead	Ball Rebo	unds: 3, 0
-6				

Technical Fouls: NONE

	MICH	KENT	Points from	MICH	KENT				
Biggest lead	6 (1st 13·19)	8 (2 nd 17:44)		-		Period b			
	- (/	- (/	Turriovers	13	10		1st	2nd	TOT
Best Scoring Run	9(1st 13:19)	7(1st 1:32)	Paint	32	28			00	-00
Lead Changes		5	Second Chance	6	12	MICH	36	33	69
Times Tied		6	Fast Breaks	8	11	KENT	37	36	73
Time with Lead	12:51	23:51	Bench	12	10	KENI	3/	36	/3



GAME NINE #16/16 KENTUCKY 69, YALE 59



Yale at Kentucky 12/10/22 Rupp Arena, Lexington 2022-23 Men's Basketball

Officials: Todd Austin, Owen Shortt, Lucas Santos

/ale ·	- 59		Re	cord: 8-	3													
				FG	3P	FT	Re	bοι	ınds	Fo	uls	ΤP	40	то	СТ	Blo	cks	+/-
NO.	Name		Min	M-A	M-A	M-A	OR	DR	TOT	PF	FD	117	AS	10	31	BS	BA	+/-
15	EJ Jarvis	F	23:19	6-12	0-0	0-0	4	3	7	2	1	12	1	1	0	0	1	-7
35	Isaiah Kelly	F	17:51	0-0	0-0	2-2	1	3	4	3	2	2	1	4	0	0	0	3
2	Bez Mbeng	G	31:32	2-8	1-4	2-2	1	7	8	1	3	7	1	2	1	0	1	-12
3	August Mahoney	G	30:55	4-5	2-2	0-0	0	2	2	0	1	10	3	1	0	0	0	-12
4	John Poulakidas	G	35:20	4-10	1-3	0-0	0	0	0	3	1	9	0	2	0	1	0	-14
23	Yussif Basa-Ama		05:43	0-0	0-0	0-0	0	1	1	2	0	0	0	1	0	0	0	-3
33	Jack Molloy		26:49	5-9	2-5	2-2	0	1	1	1	1	14	1	0	0	0	0	-9
13	Michael Feinberg		09:05	1-2	1-1	1-4	1	0	1	0	3	4	0	0	0	0	0	2
24	Yassine Gharram		08:28	0-2	0-0	1-2	1	0	1	1	1	1	1	0	1	0	0	2
1	Danny Wolf		10:58	0-3	0-2	0-0	1	0	1	0	1	0	1	0	0	1	0	0
Tear	n			•			2	2	4			0		4				
Tota	ls			22-51	7-17	8-12	11	19	30	13	14	59	9	15	2	2	2	-10
													Т	echi	nical	Fou	ls::N	IONE

/-	Shooti	ng By Pe	riod
-	1st FG%	12-30	40.0%
7	3PT%	2-11	18.2%
3	FT%	1-2	50%
2	2 nd FG%	10-21	47.6%
2	3PT%	5-6	83.3%
4	FT%	7-10	70%
3	GM FG%	22-51	43.1%
9	3PT%	7-17	41.2%
2	FT%	8-12	66.7%
2	Dead	Ball Rebo	unds: 3. 1

			FG	3P	FT	Re	eboι	ınds	Fo	uls	TD	AS	Τ0	ОТ	Blo	cks	+/-	ı
NO.	Name	Mir	M-A	M-A	M-A	OR	DR	TOT	PF	FD	11	AS	10	31	BS	BA	+/-	ı
0	Jacob Toppin	F 31:3	1 2-6	0-1	0-0	2	3	5	1	0	4	4	1	0	0	0	14	ı
34	Oscar Tshiebwe	F 37:5	9 13-18	0-0	2-3	5	7	12	3	4	28	2	0	2	2	0	8	ı
2	Sahvir Wheeler	34:0	2 5-14	0-2	0-1	0	4	4	1	3	10	1	1	2	0	1	10	ı
12	Antonio Reeves	30:5	3-7	1-3	3-4	0	2	2	2	5	10	3	1	1	0	0	7	ı
22	Cason Wallace	34:4	9 2-4	2-3	2-2	3	2	5	2	1	8	2	1	1	0	0	9	ı
1	CJ Fredrick	09:0	2 0-2	0-0	0-0	0	0	0	3	0	0	1	0	1	0	0	3	ı
4	Daimion Collins	05:5	1 0-1	0-1	0-0	1	1	2	2	0	0	0	2	0	0	0	-1	ı
24	Chris Livingston	13:4	7 3-5	1-1	0-0	0	0	0	0	0	7	2	1	0	0	1	-2	ı
33	Ugonna Onyenso	02:0	1 1-1	0-0	0-0	1	0	1	0	0	2	0	0	0	0	0	2	ı
Tear	n		•			0	0	0			0		2					l
Tota	ls		29-58	4-11	7-10	12	19	31	14	13	69	15	9	7	2	2	10	
												_			F		ONIE	:

3	+/-	S	hooti	ng By Pe	eriod
ı	+/-	1 st F	G%	13-32	40.6%
	14	3	PT%	4-8	50.0%
	8	F	T%	3-5	60%
	10	2 nd F	G%	16-26	61.5%
	7	3	PT%	0-3	0.0%
	9	F	T%	4-5	80%
	3	GM F	G%	29-58	50.0%
	-1	3	PT%	4-11	36.4%
	-2	F	T%	7-10	70.0%
	2		Dead	Ball Rebo	ounds: 0, 0

Technical Fouls::NONE

i	YAL	UKY							
Biggest lead	2 (2 nd 17:37)	45 (and 4 as)		YAL	UKY	Period	by Pe	eriod S	coring
	,	- ()	Turnovers	13	19		1st	2nd	TOT
Best Scoring Run	10(2 nd 17:37)	9(1st 14:51)	Paint	18	40		07		
Lead Changes	2		Second Chance	6	12	YAL	27	32	59
Times Tied	5		Fast Breaks	7	8	UKY	33	36	69
Time with Lead	00:13	36:10	Bench	19	9	UKT	33	30	09

GAME 10 #16/14 UCLA 63, #13/13 KENTUCKY 53



Official Basketball Box Score - Final UCLA at Kentucky 12/17/22 Madison Square Garden, New York 2022-23 Men's Basketball

	e e							202	2-23 M	en's E	Baske	tball					~**	icial
JCLA	- 63		Rec	ord: 10-	-2												Om	cia
				FG	3P	FT	Re	bou	nds	Fo	uls	TP	40	то	СТ	Blo	cks	+
NO.	Name		Min	M-A	M-A	M-A	OR	DR	TOT	PF	FD	IP	AS	10	31	BS	BA	*
3	Adem Bona	F	12:15	0-0	0-0	0-0	1	3	4	4	0	0	1	2	0	2	0	;
0	Jaylen Clark	G	35:32	6-11	0-2	3-6	2	6	8	2	5	15	2	1	4	0	1	
5	Amari Bailey	G	23:14	1-6	0-0	1-2	0	2	2	0	1	3	0	2	0	0	1	١.
10	Tyger Campbell	G	35:07	7-17	0-2	1-1	0	3	3	1	2	15	2	2	1	0	0	ı
24	Jaime Jaquez Jr.	G	36:48	9-19	0-2	1-2	4	8	12	3	5	19	4	4	4	1	1	ŀ
34	David Singleton		25:03	3-5	2-2	0-0	1	0	1	0	2	8	1	0	2	0	1	1
14	Kenneth Nwuba		13:08	1-1	0-0	0-0	3	0	3	5	0	2	0	1	0	0	0	I
2	Dylan Andrews		02:16	0-0	0-0	0-0	0	0	0	1	0	0	0	0	0	0	0	ı
4	Will McClendon		03:28	0-0	0-0	0-0	0	0	0	0	0	0	0	0	0	0	0	١.
12	Mac Etienne		13:09	0-0	0-0	1-4	1	4	5	1	2	1	1	0	0	1	0	
Tear	n						1	4	5			0		1				_
Tota	ls			27-59	2-8	7-15	13	30	43	17	17	63	11	13	11	4	4	1

1st FG% 17-34 50.09 3PT% 1-5 20.09 FT% 0-1 09 2nd FG% 10-25 40.09 3PT% 1-3 33.39 FT% 7-14 509 GM FG% 27-59 45.89 3PT% 2-8 25.09
PT% 0-1 09 2nd FG% 10-25 40.09 3PT% 1-3 33.39 FT% 7-14 509 GM FG% 27-59 45.89
2 nd FG% 10-25 40.09 3PT% 1-3 33.39 FT% 7-14 509 GM FG% 27-59 45.89
3PT% 1-3 33.39 FT% 7-14 509 GM FG% 27-59 45.89
FT% 7-14 509 GM FG% 27-59 45.89
GM FG% 27-59 45.89
3PT% 2-8 25.09
FT% 7-15 46.79
Dead Ball Rebounds: 6

Shooting By Period

Kentu	ıcky - 53	Re	cord: 7-3	3													
			FG	3P	FT	Re	bοι	ınds	Fo	uls	TP	۸.	то	ет	Blo	cks	+/-
NO.	Name	Min	M-A	M-A	M-A	OR	DR	TOT	PF	FD	IP	AS	10	31	BS	BA	+/-
0	Jacob Toppin F	24:14	2-10	0-2	1-2	4	3	7	2	3	5	2	3	1	0	2	-16
34	Oscar Tshiebwe F	39:27	4-12	0-0	0-4	8	8	16	3	7	8	2	2	2	3	2	-8
2	Sahvir Wheeler G	36:18	5-7	1-1	0-0	1	2	3	3	2	11	6	6	1	0	0	-5
12	Antonio Reeves G	21:20	2-13	2-8	0-1	0	0	0	1	1	6	1	2	1	0	0	-9
22	Cason Wallace G	33:26	2-13	1-7	2-3	1	2	3	3	2	7	0	2	2	0	0	-7
1	CJ Fredrick	06:27	0-0	0-0	0-0	0	0	0	0	0	0	0	0	0	0	0	-10
24	Chris Livingston	24:27	5-8	2-3	2-3	2	2	4	4	2	14	0	3	0	1	0	-1
33	Ugonna Onyenso	00:33	0-0	0-0	0-0	0	0	0	0	0	0	0	0	0	0	0	-2
55	Lance Ware	13:48	1-1	0-0	0-0	3	2	5	1	0	2	3	0	1	0	0	8
Tear	n	•	•	•	•	2	2	4			0		0				
Tota	otals			6-21	5-13	21	21	42	17	17	53	14	18	8	4	4	-10

Shootii	ng By Pe	riod
1 st FG%	11-31	35.5%
3PT%	3-9	33.3%
FT%	2-6	33.3%
2 nd FG%	10-33	30.3%
3PT%	3-12	25.0%
FT%	3-7	42.9%
GM FG%	21-64	32.8%
3PT%	6-21	28.6%
FT%	5-13	38.5%
Dead	Ball Rebo	unds: 0, 0

ec	hni	cal	Fou	ls:W	/hee	ler 2	2 ^{na} 1	3:57

	UCLA	KEN							
				UCLA	KEN	Period b	v Pe	riod S	corina
est lead	13 (1 st 6:28)	3 (1 st 18:33)	Turnovers	17	14		1st	2nd	TOT
Scoring Run	8(2 nd 0:18)	7(1st 1:04)	Paint	32	20				
Changes		2	Second Chance	14	9	UCLA	35	28	63
s Tied		4	Fast Breaks	7	0	KEN	27	26	53
with Lead	35:53	01:13	Bench	11	16	KEN	21	∠6	53

GAME 11 #19/16 KENTUCKY 88, FLORIDA A&M 68



Official Basketball Box Score - Final Florida A&M at Kentucky

Ia Acivi - co			2010: 2-c															
			FG	3P	FT	Re	bou	nds	Fo	uls	TD	40	то	ст	Blo	cks	.,	П
Name		Min	M-A	M-A	M-A	OR	DR	TOT	PF	FD	11-	AS	10	31	BS	BA	+/-	П
Jaylen Bates	П	31:14	7-10	2-3	5-6	2	3	5	3	3	21	2	3	0	0	0	-18	
Chase Barrs	F	21:12	1-2	0-0	0-0	1	1	2	1	0	2	0	1	0	1	1	-18	П
Byron Smith	G	23:27	3-6	1-2	0-0	0	2	2	0	2	7	1	1	1	0	0	-15	
Jordan Chatman	G	14:26	1-2	0-0	0-0	1	0	1	3	0	2	0	0	0	0	0	-5	П
Jordan Tillmon	G	35:51	4-10	2-5	0-0	0	0	0	3	3	10	2	5	0	0	0	-26	
Dimingus Stevens		10:19	5-8	2-3	1-1	0	0	0	2	1	13	1	1	0	0	0	-5	П
Hantz Louis-Jeune		34:12	2-4	0-0	1-1	0	2	2	3	2	5	3	0	0	0	0	-7	
Peyton Williams		26:59	3-7	2-3	0-0	1	3	4	2	1	8	3	0	0	0	0	-4	П
Tarig Eisa		00:35	0-1	0-0	0-0	0	1	1	0	0	0	0	0	0	0	0	0	Ι'
Richard Mathews		01:45	0-0	0-0	0-0	0	0	0	0	0	0	0	0	0	0	0	-2	ı
n						1	0	1			0		1					l
ls			26-50	9-16	7-8	6	12	18	17	12	68	12	12	1	1	1	-20	
	Chase Barrs Byron Smith Jordan Chatman Jordan Tillmon Dimingus Stevens Hantz Louis-Jeune Peyton Williams Tarig Eisa	Jaylen Bates F Chase Barrs F Byron Smith G Jordan Chatman G Jordan Tillmon G Dimingus Stevens Hantz Louis-Jeune Peyton Williams Tarig Eisa Richard Mathews	Jaylen Bates F 31:14 Chase Barrs F 21:12 Byron Smith G 23:27 Jordan Chattman G 14:26 Jordan Tillmon G 35:51 Dimingus Stevens 10:19 10:19 Hantz Louis - Jeune 29:59 26:59 Tary Gisa 00:35 78:04 Richard Mathews 01:45 11:45	Name Min Max Jaylen Bates F 31:14 7-10 Chase Barrs F 21:12 1-2 Byron Smith G 22:27 3-6 Jordan Chathan G 35:51 4-10 Jordan Tillmon G 35:55 4-10 Dimlingius Stevens 10:19 5-8 Hantz Louis-Jeune 28:59 3-7 Peyton Williams 26:59 3-7 Tarig Eisa 00:35 0-1 Richard Mathews 01:45 0-0	Name Min 4s.0 LA Jayien Bates F 31:14 7:10 2:3 Chase Barrs F 21:12 1:2 0:2 Byron Smith G 2327 8:4 1:2 0:0 Jordan Chartman G 15:55 4:10 2:5 Dimingus Stevens 1:19 5:8 2:3 Hart Louis-Jeune 26:59 3:7 2:3 3:7 1:3 Tarig Elsa 0:03:5 0:1 0:0	Name Min Ms Vas. Vas. Jaylen Bates F 31:14 7-10 2-3 5-6 Chase Barrs F 21:12 1:2 0-0	Name Min M- M M- M- M M- M- M M- M- M M- M- M M-	Name Min LA MA MA LA LO LO	Name MI us us us vs vs	Name	Name	Name						

		ing by re	iiiou
1 st	FG%	12-23	52.2%
	3РТ%	4-8	50.0%
	FT%	4-5	80%
2 nd	FG%	14-27	51.9%
	3РТ%	5-8	62.5%
	FT%	3-3	100%
GM	FG%	26-50	52.0%
	3PT%	9-16	56.3%
	FT%	7-8	87.5%

Technical Fouls::NONE																		
Kentu	ıcky - 88		Re	cord: 8-	3													
				FG	3P	FT	Rebounds F		Fouls		TP	AS	то	ст	Blo	cks	+/-	
NO.	Name		Min	M-A	M-A	M-A	OR	DR	TOT	PF	FD	11-	AS	10	31	BS	BA	+/-
24	Chris Livingston	F	15:05	3-4	1-1	1-2	0	2	2	1	1	8	0	0	0	0	0	9
34	Oscar Tshiebwe	F	27:05	4-6	0-0	6-6	3	5	8	2	3	14	1	2	2	0	0	26
55	Lance Ware	F	19:35	1-4	0-0	2-3	4	1	5	2	4	4	0	1	0	0	1	19
2	Sahvir Wheeler	G	20:10	2-6	1-2	0-0	0	2	2	1	0	5	5	1	0	0	0	14
22	Cason Wallace	G	31:26	10-15	5-6	2-5	1	1	2	3	6	27	9	2	4	0	0	24
0	Jacob Toppin		18:55	1-2	0-0	2-3	2	3	5	0	2	4	1	0	0	1	0	6
1	CJ Fredrick		24:55	4-7	4-6	0-0	0	0	0	1	0	12	2	0	0	0	0	11
12	Antonio Reeves		25:03	4-11	2-7	0-0	0	2	2	1	0	10	1	0	0	0	0	4
33	Ugonna Onyenso		08:59	2-3	0-0	0-0	4	1	5	0	1	4	0	2	0	0	0	-7
3	Adou Thiero		03:21	0-1	0-1	0-0	1	0	1	0	0	0	0	0	1	0	0	-2
4	Daimion Collins		05:26	0-0	0-0	0-0	0	1	1	1	0	0	0	0	0	0	0	-4
Tear	n						4	0	4			0		1				
Tota	ıls			31-59	13-23	13-19	19	18	37	12	17	88	19	9	7	1	1	20
	Technical Fouls::NONE																	

	Shooti	ng By Pe	eriod
1 st	FG%	15-31	48.4%
	3РТ%	6-11	54.5%
	FT%	6-9	66.7%
2 nd	FG%	16-28	57.1%
	3РТ%	7-12	58.3%
	FT%	7-10	70%
GM	FG%	31-59	52.5%
	3PT%	13-23	56.5%
	FT%	13-19	68.4%

	FAM	UKY	Points from	FAM	HIV				
Biggest lead	2 (1St 10-20)	21 (2 nd 11:13)			-	Period	by Pe	eriod S	
			1411101010	10	22		1st	2nd	TOT
Best Scoring Run	14(2 nd 6:10)	18(1st 15:08)	Paint	22	30			-00	-00
Lead Changes		1	Second Chance	4	22	FAM	32	36	68
Times Tied		1	Fast Breaks	3	12	UKY	42	46	88
Time with Lead	00:30	38:41	Bench	26	30	UKT	42	46	00

GAME 12 RV/RV MISSOURI 89, #19/17 KENTUCKY 75



fficial Basketball Box Score - Fina **Kentucky at Missouri** 12/28/22 Mizzou Arena, Columbia 2022-23 Men's Basketball

Officials: Tony Greene. Rob Rorke. Keith Kimble

Name		FG	3P															
Name			3	FT	Re	bou	nds	Fo	Fouls		Fouls		40	то	CT	Blo	cks	+/-
	Min	M-A	M-A	M-A	OR	DR	тот	PF	FD	IP	AS	10	31	BS	BA	+/-		
Chris Livingston F	11:46	1-5	0-1	0-0	0	4	4	1	0	2	0	2	0	0	1	-18		
Oscar Tshiebwe F	40:00	6-8	0-0	11-17	9	10	19	3	10	23	0	3	2	0	1	-14		
ance Ware	29:36	3-5	0-0	0-1	2	4	6	3	2	6	3	1	0	0	0	-7		
Sahvir Wheeler C	38:01	5-12	2-3	0-0	0	0	0	5	1	12	8	2	0	0	1	-10		
Cason Wallace C	32:15	7-16	5-13	0-0	0	0	0	4	1	19	1	1	2	1	1	-8		
Jacob Toppin	12:34	0-2	0-1	0-0	0	4	4	0	0	0	1	3	0	0	0	-10		
Antonio Reeves	15:25	3-6	0-3	2-3	0	0	0	2	2	8	1	2	0	0	0	-2		
CJ Fredrick	03:30	0-1	0-1	0-0	0	0	0	1	0	0	0	0	0	0	0	-4		
Adou Thiero	16:53	1-1	1-1	2-3	2	1	3	2	2	5	1	0	1	0	0	3		
Team 1 0 1 0 0																		
3		26-56	8-23	15-24	14	23	37	21	18	75	15	14	5	1	4	-14		
	Oscar Tshiebwe F ance Ware F Sathvir Wheeler G Sason Wallace G acob Toppin Intonio Reeves CJ Fredrick	Joscar Tshiebwe F 40:00 ance Ware F 29:36 Ashwir Wheeler G 38:01 2ason Wallace G 32:15 acob Toppin 12:34 115:25 xl Fredrick 03:30 16:53 ddou Thiero 16:53 16:53	Joscar Tshiebwe F 40.00 6.8 ance Ware F 29:36 3.5 shariv Wheeler G 38:01 5-12 zason Wallace G 32:15 7-16 acob Toppin 12:34 0-2 untonio Reeves 15:25 3-6 J Fredrick 03:30 0-1 idou Thiero 16:53 1-1	Joscar Tshiebwe F 40,00 6-8 0-0 ance Ware F 29:36 3-5 0-0 sahwir Wheeler G 38:01 5-12 2-3 zason Wallace G 32:15 7-16 5-13 acob Toppin 12:34 0-2 0-1 o-1 ntonio Reeves 15:25 3-6 0-3 o-2 o-1 Abdou Thiero 16:53 1-1 1-1 1-1	Scar Tshiebwe F 40:00 68 0-0 11-17 ance Ware F 29:36 3-5 0-0 0-1 Ashivir Wheeler G 38:01 5-12 2-3 0-0 asson Wallace G 32:15 7-16 5-13 0-0 acob Toppin 12:34 0-2 0-1 0-0 ntonio Reeves 15:25 3-6 0-3 2-3 J Fredrick 03:30 0-1 0-1 0-0 dou Thiero 16:53 1-1 1-1 2-3	Joscar Tshiebwe F 40.00 6-8 0-0 11-17 9 ance Ware F 29:36 3-5 0-0 0-1 2 sahvir Wheeler G 38:01 5-12 2-3 0-0 0 asson Wallace G 32:15 7-16 5-13 0-0 0 acob Toppin 12:34 0-2 0-1 0-0 0 0 ntonio Reeves 15:25 3-6 0-3 2-3 0 JF Fedrick 03:30 0-1 0-1 0-0 0 dou Thiero 16:53 1-1 1-1 1-2 3-2 2	Joscar Tshiebwe F 4,000 6-8 0-0 1,1-1 9 10 ance Ware F 29,36 35 0-0 0-1 2 4 Ashivi Wheeler G 3801 5-12 2-3 0-0 0 <td< td=""><td>Joscar Tshiebwe F 4000 6-8 0-0 11-17 9 10 19 ance Ware F 2936 35 0-0 0-1 2 4 6 Ashivi Wheeler G 3801 5-12 2-3 0-0 0</td><td>Socar Tshiebwe F 40:00 6-8 0.0 11-17 9 10 19 3 ance Ware F 29:36 3-5 0-0 0-1 2 4 6 3 sakivir Wheeler G 38:01 5-12 2-3 0-0 0 0 0 0 0 0 0 0 0 0 0 0 0 0 0 0 4 acob Toppin 12:34 0-2 0-1 0-0 1 0 0 0 0</td><td>Sear Tshiebwe F 40:00 6-8 0-0 11-17 9 10 9 3 10 ance Ware F 29:36 3-5 0-0 0-1 0-1 0</td><td>Joscar Tshiebwe F 40.00 6-8 0-0 11-17 9 10 19 3 10 23 ance Ware F 29:36 3-5 0-0 0-1 2 4 6 3 2 6 sheriv Wheeler G 38:01 5-12 2-3 0-0 0 0 0 5 1 12 zason Wallace G 32:15 7-16 5-13 0-0 0 0 0 0 1 1 1 1 1 1 1 1 1 1 1 1 1 1 1 1 1 1 1 0</td><td>Joscar Tshiebwe F 4000 6.8 0.0 11-17 9 10 19 3 10 23 0 ancoc Ware F 29.36 3-5 0.0 1 2 4 3 2 6 3 2 6 3 2 6 3 2 6 3 2 6 3 2 6 3 2 6 3 2 6 3 2 6 3 2 6 3 2 6 3 2 6 3 2 6 3 2 6 3 2 6 3 2 4 1 9 8 1 19 1 2 4 1 0</td><td>Joscar Tshiabwe F 4000 6-8 0-0 11-17 9 0 9 3 10 23 0 3 anco Ware F 2936 3-5 0-0 1-2 4-6 3 2 6 3 2 6 3 2 6 3 2 6 3 2 6 3 2 6 3 2 6 3 2 6 3 2 6 3 2 6 1 <</td><td>Joscar Tshiebwe F 40.00 6-8 0-0 11-17 9 10 19 3 10 23 0 3 1 0 ance Ware F 2936 35 0-0 0-1 2 4 6 3 2 6 3 2 6 3 2 6 3 2 6 3 2 6 3 2 6 3 2 6 3 2 6 3 2 6 3 2 6 3 2 6 3 2 6 3 2 6 3 2 6 3 2 6 3 2 6 3 2 6 0 <</td><td>Joscar Tshiebwe F 40:00 6-8 0-0 11-17 9 10 19 3 10 20 0 3 2 0 3 2 0 3 2 0 3 2 0 3 10 20 0 2 2 0 3 2 0 3 1 0 0 0 0 2 2 0 0 0 0 0 1 1 2 0 0 0 0 0 1 1 2 1 3 2 0 0 2 2</td><td> SecarTshiebwe F 40:00 6-8 0-0 11-17 9 10 19 3 10 28 0 3 2 0 1 </td></td<>	Joscar Tshiebwe F 4000 6-8 0-0 11-17 9 10 19 ance Ware F 2936 35 0-0 0-1 2 4 6 Ashivi Wheeler G 3801 5-12 2-3 0-0 0	Socar Tshiebwe F 40:00 6-8 0.0 11-17 9 10 19 3 ance Ware F 29:36 3-5 0-0 0-1 2 4 6 3 sakivir Wheeler G 38:01 5-12 2-3 0-0 0 0 0 0 0 0 0 0 0 0 0 0 0 0 0 0 4 acob Toppin 12:34 0-2 0-1 0-0 1 0 0 0 0	Sear Tshiebwe F 40:00 6-8 0-0 11-17 9 10 9 3 10 ance Ware F 29:36 3-5 0-0 0-1 0-1 0	Joscar Tshiebwe F 40.00 6-8 0-0 11-17 9 10 19 3 10 23 ance Ware F 29:36 3-5 0-0 0-1 2 4 6 3 2 6 sheriv Wheeler G 38:01 5-12 2-3 0-0 0 0 0 5 1 12 zason Wallace G 32:15 7-16 5-13 0-0 0 0 0 0 1 1 1 1 1 1 1 1 1 1 1 1 1 1 1 1 1 1 1 0	Joscar Tshiebwe F 4000 6.8 0.0 11-17 9 10 19 3 10 23 0 ancoc Ware F 29.36 3-5 0.0 1 2 4 3 2 6 3 2 6 3 2 6 3 2 6 3 2 6 3 2 6 3 2 6 3 2 6 3 2 6 3 2 6 3 2 6 3 2 6 3 2 6 3 2 6 3 2 6 3 2 4 1 9 8 1 19 1 2 4 1 0	Joscar Tshiabwe F 4000 6-8 0-0 11-17 9 0 9 3 10 23 0 3 anco Ware F 2936 3-5 0-0 1-2 4-6 3 2 6 3 2 6 3 2 6 3 2 6 3 2 6 3 2 6 3 2 6 3 2 6 3 2 6 3 2 6 1 <	Joscar Tshiebwe F 40.00 6-8 0-0 11-17 9 10 19 3 10 23 0 3 1 0 ance Ware F 2936 35 0-0 0-1 2 4 6 3 2 6 3 2 6 3 2 6 3 2 6 3 2 6 3 2 6 3 2 6 3 2 6 3 2 6 3 2 6 3 2 6 3 2 6 3 2 6 3 2 6 3 2 6 3 2 6 3 2 6 0 <	Joscar Tshiebwe F 40:00 6-8 0-0 11-17 9 10 19 3 10 20 0 3 2 0 3 2 0 3 2 0 3 2 0 3 10 20 0 2 2 0 3 2 0 3 1 0 0 0 0 2 2 0 0 0 0 0 1 1 2 0 0 0 0 0 1 1 2 1 3 2 0 0 2 2	SecarTshiebwe F 40:00 6-8 0-0 11-17 9 10 19 3 10 28 0 3 2 0 1		

+/-	Shooti	ng By Pe	riod
-/-	1st FG%	12-30	40.0%
18	3PT%	2-12	16.7%
14	FT%	4-6	66.7%
-7	2 nd FG%	14-26	53.8%
10	3PT%	6-11	54.5%
-8	FT%	11-18	61.1%
10	GM FG%	26-56	46.4%
-2 -4	3PT%	8-23	34.8%
-4	FT%	15-24	62.5%
3	Dead	Ball Rebo	unds: 6, 0
	1		

•	2	14	ი	-	4	Ť
	Te	echn	ical	Fou	ls::N	NO

	Technical TotalsNONE																
liss	ouri - 89	Re	cord: 12	-1 (1-0)													
			FG	3P	FT	Re	bou	nds	Fo	uls	TP	AS	то	ет	Blo	cks	+/-
NO.	Name	Min	M-A	M-A	M-A	OR	DR	TOT	PF	FD	11	АЗ	10	31	BS	ВА	+/-
13	Ronnie DeGray III F	16:31	0-1	0-1	0-0	1	0	1	4	0	0	2	1	1	2	0	-6
24	Kobe Brown F	34:31	10-18	4-8	6-8	0	6	6	3	6	30	2	2	2	0	0	18
2	Tre Gomillion G	19:47	3-4	1-1	0-0	1	3	4	2	0	7	2	0	1	0	1	15
5	D'Moi Hodge G	31:29	6-12	2-6	1-1	0	2	2	2	1	15	2	0	2	1	0	19
10	Nick Honor G	35:09	0-3	0-2	4-4	1	1	2	2	3	4	6	0	2	0	0	24
35	Noah Carter	14:56	3-7	1-4	1-2	1	4	5	2	1	8	2	1	0	1	0	8
4	DeAndre Gholston	19:19	2-5	1-1	7-8	0	0	0	0	5	12	1	1	0	0	0	1
55	Sean East II	19:30	4-4	1-1	3-3	1	0	1	1	3	12	1	2	1	0	0	-5
23	Aidan Shaw	08:28	0-3	0-1	0-0	1	0	1	2	1	0	0	0	0	0	0	0
12	Jackson Francois	00:10	0-0	0-0	0-0	0	0	0	0	0	0	0	0	0	0	0	-2
31	Ben Sternberg	00:10	0-0	0-0	1-2	0	0	0	0	1	1	0	0	0	0	0	-2
Tea	n					3	3	6			0		1				
Tota	otals 28-57 10-25 23-28 9 19 28 18 21 89 18 8 9 4 1 14																
												-	. Land				2115

+/-	Shooti	ing By Pe	riod
+/-	1 st FG%	16-33	48.5%
-6	3PT%	6-14	42.9%
18	FT%	4-6	66.7%
15	2 nd FG%	12-24	50.0%
19	3PT%	4-11	36.4%
24	FT%	19-22	86.4%
8	GM FG%	28-57	49.1%
1	3PT%	10-25	40.0%
-5	FT%	23-28	82.1%
0	Dead	Ball Rebo	unds: 2, 0
-2			

Technical Fouls::NONE

	UKY	MIZ							
			Points from	UKY	MIZ	Period	hy D	ariod S	coring
Biggest lead	1 (1st 18:38)	21 (2 nd 4:07)	Turnovers	8	14	renou	1st	2nd	TOT
Best Scoring Run	7/2 nd 13:55)	8/2 nd 11·10\	Paint	34	34	_	151	ZIIU	101
	/(E 10.00)	0(2 11.13)				UKY	30	45	75
_ead Changes		2	Second Chance	17	11			-	
Times Tied		0	Fast Breaks	8	17	MIZ	42	47	89
Time with Lead	00:23	38:51	Bench	13	33	MIZ	42	4/	69



GAME 13 #19/17 KENTUCKY 86, LOUISVILLE 63



Louisville at Kentucky 12/31/22 Rupp Arena, Lexington 2022-23 Men's Basketball

Louis	ville - 63		Re	cord: 2-	12													
				FG	3P	FT	Re	ebou	ınds	Fo	uls	TD	۸.	то	ет	Blo	cks	+/-
NO.	Name		Min	M-A	M-A	M-A	OR	DR	TOT	PF	FD	11-	AS	10	31	BS	BA	+/-
1	Mike James	F	30:21	3-9	1-3	1-1	1	1	2	2	3	8	1	3	1	0	1	-19
5	Brandon Huntley-Hatfield	F	30:41	5-7	0-0	0-0	0	4	4	3	2	10	1	4	0	1	0	-28
21	Sydney Curry	F	15:24	1-1	0-0	1-2	1	1	2	4	1	3	1	1	1	1	0	-4
24	Jae'Lyn Withers	F	17:26	0-1	0-0	2-2	0	1	1	2	2	2	0	1	0	0	0	-10
3	El Ellis	G	36:27	7-16	1-6	8-10	0	1	1	1	6	23	2	2	4	0	0	-25
12	JJ Traynor		25:05	2-4	0-2	1-2	1	2	3	0	1	5	0	0	1	0	0	-17
22	Kamari Lands		25:57	3-6	0-1	3-4	3	0	3	3	2	9	0	0	0	0	0	-15
4	Roosevelt Wheeler		06:05	1-2	0-0	1-2	2	1	3	2	1	3	0	0	0	0	0	0
15	Hercy Miller		06:04	0-0	0-0	0-0	0	0	0	0	0	0	0	1	0	0	0	3
11	Fabio Basili		02:54	0-1	0-1	0-0	0	0	0	1	0	0	0	1	0	0	0	-5
0	Devin Ree		01:48	0-0	0-0	0-0	0	1	1	0	0	0	0	0	0	0	0	3
23	Alexander Payne		01:48	0-0	0-0	0-0	0	0	0	0	0	0	0	0	0	0	0	2
Tear	n				0	0	0			0		2		•				
Tota	le		22-47	2-13	17-23	8	12	20	18	18	63	5	15	7	2	1	-23	

./-	Shooti	ng By Pe	eriod
-/-	1st FG%	13-29	44.8%
19	3PT%	1-8	12.5%
28	FT%	3-5	60%
4	2 nd FG%	9-18	50.0%
10	3PT%	1-5	20.0%
25	FT%	14-18	77.8%
17	GM FG%	22-47	46.8%
15	3PT%	2-13	15.4%
0	FT%	17-23	73.9%
3	Dead	Ball Rebo	unds: 5, 0
_			

Officials: Joe Lindsey, Pat Adams, Ron Groove

Centu	icky - 86		Re	cord: 9-	4													
				FG	3P	FT	Re	bou	ınds	Fo	uls	ΤP	40	то	СТ	Blo	cks	+/-
NO.	Name		Min	M-A	M-A	M-A	OR	DR	TOT	PF	FD	IP	AS	10	31	BS	BA	+/-
0	Jacob Toppin	F	34:58	10-15	0-1	4-6	3	4	7	4	5	24	2	2	0	0	0	23
24	Chris Livingston	F	20:25	2-6	1-3	0-0	1	2	3	1	0	5	2	0	1	0	1	17
34	Oscar Tshiebwe	F	36:42	10-13	0-0	4-9	8	6	14	3	6	24	2	5	2	0	1	24
2	Sahvir Wheeler	G	38:52	2-6	1-3	2-2	1	0	1	3	2	7	9	4	2	0	0	23
22	Cason Wallace	G	37:15	6-8	2-4	3-4	0	5	5	3	3	17	2	0	2	0	0	26
12	Antonio Reeves		16:30	1-4	0-2	3-4	0	1	1	1	2	5	0	0	0	1	0	6
3	Adou Thiero		06:58	0-0	0-0	0-0	0	0	0	0	0	0	0	0	0	0	0	-3
33	Ugonna Onyenso		02:15	0-0	0-0	0-0	0	0	0	0	0	0	0	0	0	0	0	0
4	Daimion Collins		02:58	1-2	0-0	0-0	0	0	0	0	0	2	0	0	0	0	0	3
55	Lance Ware		03:07	1-1	0-0	0-0	0	0	0	3	0	2	1	1	0	0	0	-4
Tear	n				•		2	0	2			0		0				
Tota	ls			33-55	4-13	16-25	15	18	33	18	18	86	18	12	7	1	2	23
	Technical Fouls::NONE																	

Shooti	ing By Pe	eriod
1st FG%	19-30	63.3%
3PT%	3-8	37.5%
FT%	4-9	44.4%
2 nd FG%	14-25	56.0%
3PT%	1-5	20.0%
FT%	12-16	75%
GM FG%	33-55	60.0%
3PT%	4-13	30.8%
FT%	16-25	64.0%
Dead	Ball Rebo	unds: 4, 0

	LOU	UKY	Po
Biggest lead	0 (1 st 20:00)	27 (2 nd 3:17)	Tu
Best Scoring Run	7(2 nd 18:32)	9(1st 17:04)	Pa
Lead Changes		0	Se
Times Tied		0	Fa
Time with Lead	00:00	39:23	В

Points from	LOU	UKY	Period by Period Scoring											
Turnovers	10	19			1st	2nd	TOT							
Paint	34	46												
Second Chance	12	20		LOU	30	33	63							
Fast Breaks	8	2		UKY	45	41	86							
Bench	17	9		UKT	45	41	00							

GAME 14 RV/25 KENTUCKY 74, RV/RV LSU 71



Team Totals

LSU at Kentucky

LSU - 71 Record: 12-2 (1-1)																					
			FG	3P	FT	Re	bou	nds	Fo	uls	ΤP	46	то	СТ	Blo	cks	. /		Shootir	ng By Pe	riod
NO.	Name	Min	M-A	M-A	M-A	OR	DR	TOT	PF	FD	IP	AS	10	31	BS	BA	+/-	1 st	FG%	14-27	51.9%
12	KJ Williams F	35:39	8-13	4-6	3-3	0	3	3	3	2	23	2	1	0	1	0	-1		3PT%	6-13	46.2%
20	Derek Fountain F	25:14	3-4	0-0	0-0	3	5	8	2	2	6	2	1	1	0	0	6		FT%	4-4	100%
1	Cam Hayes G	31:43	3-5	2-4	3-3	0	0	0	2	1	11	2	1	0	0	0	4	2 nd	FG%	12-26	46.2%
3	Justice Hill G	12:43	0-3	0-1	0-0	0	1	1	0	0	0	0	1	0	0	2	-13		3PT%	5-12	41.7%
44	Adam Miller G	33:29	5-15	5-13	0-0	0	1	1	0	1	15	2	0	0	0	0	0		FT%	4-6	66.7%
0	Trae Hannibal	29:03	5-6	0-0	2-4	1	2	3	2	4	12	4	4	1	0	0	5	GM	FG%	26-53	49.1%
11	Justice Williams	11:12	1-4	0-1	0-0	1	1	2	1	0	2	1	0	0	0	1	-4		3PT%	11-25	44.0%
13	Jalen Reed	13:40	1-3	0-0	0-0	0	2	2	3	1	2	1	0	0	0	0	-6		FT%	8-10	80.0%
4	Kendal Coleman	02:27	0-0	0-0	0-0	0	0	0	1	0	0	0	0	0	0	0	-3		Dead I	Ball Rebo	unds: 2, 1
34	Shawn Phillips Jr.	03:00	0-0	0-0	0-0	0	0	0	1	0	0	0	0	0	0	0	-2				
-	Mwoni Wilkingon	01-50	0.0	0.0	0.0	0	0	0	0	0	0	4	0	4	0	0	4				

26-53 11-25 8-10 5 17 22 15 11 71 15 9 3 1 3 -3

Kenti	ıcky - 74		Re	cord: 10	-4 (1-1)																	
				FG	3P	FT	Re	bou	nds	Fo	uls	TD	AS	то	СТ	Blo	cks		Г	Shootii	ng By Pe	riod	
NO.	Name		Min	M-A	M-A	M-A	OR	DR	тот	PF	FD	IP	AS	10	31	BS	ВА	+/-	1	st FG%	16-28	57.1%	
0	Jacob Toppin	F	31:04	9-13	1-1	2-2	1	2	3	1	3	21	3	1	1	1	0	4	ı	3PT%	4-8	50.0%	
24	Chris Livingston	F	28:40	1-5	1-4	2-2	0	1	1	1	1	5	1	0	0	0	0	0	ı	FT%	6-8	75%	
34	Oscar Tshiebwe	F	40:00	7-9	0-0	5-7	7	9	16	3	7	19	1	0	1	1	1	3	2	nd FG%	12-26	46.2%	
2	Sahvir Wheeler	G	37:21	4-10	3-5	0-1	0	6	6	2	3	11	9	2	0	0	0	2		3PT%	3-10	30.0%	
22	Cason Wallace	G	40:00	6-13	2-7	0-0	0	3	3	1	0	14	4	1	0	0	0	3		FT%	5-6	83.3%	
12	Antonio Reeves		13:59	0-1	0-1	2-2	0	0	0	1	1	2	0	1	0	0	0	4	c	SM FG%	28-54	51.9%	
4	Daimion Collins		08:56	1-3	0-0	0-0	1	0	1	2	0	2	0	0	0	1	0	-1	ı	3PT%	7-18	38.9%	
Tea	n						1	0	1			0		1					ı	FT%	11-14	78.6%	
Tota	ıls			28-54	7-18	11-14	10	21	31	11	15	74	18	6	2	3	1	3	Dead Ball Rebounds: 1, 1				
	Technical Fouls::NONE																						

	J=- 1 G /6	10-20	37.176
4	3PT%	4-8	50.0%
0	FT%	6-8	75%
3	2 nd FG%	12-26	46.2%
2	3PT%	3-10	30.0%
3	FT%	5-6	83.3%
4	GM FG%	28-54	51.9%
-1	3PT%	7-18	38.9%
	FT%	11-14	78.6%
3	Dead	Ball Rebo	unds: 1, 1

LSU UKY Biggest lead 2 (1st 11:36) 10 (2nd 12:30) Best Scoring Run 8(2nd 6:29) 7(2nd 17:54) Lead Changes

Points from LSU UKY Period by Period Scoring 4 7 26 34 6 12 Turnovers Paint LSU 38 33 Second Chance 42 UKY 32 74

GAME 15 #7/7 ALABAMA 78, RV/25 KENTUCKY 52



Officials: Don Dally, K.B. Burdett Jr., Byron Jarrett

entucky - 52 Hecord: 10-5 (1-2)																		
			FG	3P	FT	Re	bou	nds	Fo	uls	TP	40	то.	СТ	Blo	cks		
Name		Min	M-A	M-A	M-A	OR	DR	TOT	PF	FD	IP	AS	10	31	BS	BA	+/-	
Jacob Toppin	F	25:16	1-10	1-1	0-0	3	3	6	3	0	3	0	0	0	2	1	-15	H
Chris Livingston	F	22:46	2-6	0-3	0-0	2	1	3	1	0	4	0	1	0	0	0	-19	Н
Oscar Tshiebwe	F	22:50	1-7	0-0	2-2	4	2	6	4	3	4	0	4	0	1	2	-25	
Sahvir Wheeler	G	35:02	7-16	0-2	1-2	1	1	2	4	3	15	3	1	1	0	0	-23	Н
Cason Wallace	G	22:44	1-13	0-6	0-0	1	4	5	3	0	2	3	1	1	0	0	-23	Н
Daimion Collins		14:39	2-3	0-0	0-0	1	1	2	1	2	4	0	1	1	1	0	-12	
Ugonna Onyenso		11:16	0-2	0-0	0-0	1	3	4	1	0	0	0	1	0	1	0	-3	Н
Antonio Reeves		21:06	7-13	4-7	2-4	2	2	4	1	3	20	0	1	0	0	1	-12	Н
Adou Thiero		18:22	0-2	0-1	0-0	1	4	5	2	1	0	1	1	1	1	1	-1	Ι.
Lance Ware		05:59	0-1	0-0	0-0	0	0	0	0	0	0	0	0	0	0	1	3	
Team 4 4 8 0 0																		
ls			21-73	5-20	5-8	20	25	45	20	12	52	7	11	4	6	6	-26	
	Ugonna Onyenso Antonio Reeves Adou Thiero Lance Ware	Jacob Toppin F Chris Livingston F Oscar Tshiebwe F Sahvir Wheeler G Cason Wallace G Daimion Collins Ugonna Onyenso Antonio Reeves Adou Thiero Lance Ware	Jacob Toppin F 25:16 Chris Livingston F 22:46 Oscar Tshiebwe F 22:46 Oscar Tshiebwe F 22:50 Saltvir Wheeler G 35:02 Cason Wallace G 22:44 Daimion Collins 14:39 Ugonna Onyenso 11:16 Antonio Reeves 21:06 Adou Thiero 18:22 Lance Ware 05:59 1 1	Jacob Toppin F 25:16 1-10 Chris Livingston F 22:46 2-6 Oscar Tshiebwe F 22:50 1-7 Sahvir Wheeler G 35:02 7-16 Cason Wallace G 22:44 1-13 Daimion Collins 14:39 2-3 Ugonna Onyerso 11:16 0-2 Adou Thiero 18:22 0-2 Lance Ware 05:59 0-1	Jacob Toppin F 25:16 1:10 1:1 Chris Livingston F 22:46 2:46 0:3 Oscar Tshiebwe F 22:50 1:7 0:0 Sahvir Wheeler G 35:02 7:16 0:2 Cason Wallace G 22:44 1:13 0:6 Digorna Onyenso 11:16 0:2 0:0 Antonio Reeves 21:36 7:13 4:7 Adou Thiero 18:22 0:2 0:1 Lance Ware 0:5:59 0:1 0:0	Jacob Toppin F 25:16 1:0 1:1 0.0 Chris Livingston F 22:46 2:6 0:3 0:0 Oscar Tshiebwe F 22:50 1:7 0:0 2:2 Sahvir Wheeler G 35:02 7:16 0:2 1:2 Cason Wallace G 22:44 1:13 0:0 0:0 Diaminor Collins 14:39 2:3 0:0 0:0 Ugonna Onyenso 11:16 0:2 0:0 0:0 Adou Thiero 18:22 0:2 0:1 0:0 Lance Ware 0:5:59 0:1 0:0 0:0	Jacob Toppin	Jacob Toppin F 25:16 1-10 1-1 0-0 3 3 Chris Livingston F 22:46 2-6 0-3 0-0 2 1 Oscar Tshiebwe F 22:50 1-7 0-0 2:2 4 2 2 1 1 0 0 2:4 1 1 0 0 1 1 1 1 0 0 0 1 1 1 0 0 0 1 1 1 0 0 0 0 1 1 1 0 0 0 0 1 1 1 0 0 0 0 1 1 1 0 0 0 0 1 1 3 3 3 0	Jacob Toppin F 25:16 1-10 1-1 0-0 3 3 6 Chris Livingston F 22:46 2-6 0-3 0-0 2 1 3 3 6 Oscar Tshiebwe F 22:50 1-7 0-0 2:2 4 2 6 Sahvir Wheeler G 35:02 7-16 0-2 1-2 1 1 2 Cason Wallace G 22:44 1-13 0-0 0-0 0-1 1 1 2 Ugonna Onyenso 111:16 0-2 0-0 0-0 1 3 3 4 Adou Thiero 18:22 0-2 0-1 0-0 10 1 4 5 Lance Ware 0:559 0-1 0-0 0-0 0 0 0 0 0 0 0	Jacob Toppin F 25:16 1-10 1-1 0-1 3 3 6 3 Chris Livingston F 22:46 0-3 0-0 2-2 4 2 6 4 Oscar Tshiebwe F 22:50 1-7 0-0 2-2 4 2 6 4 Sahvir Wheeler G 35:02 7-16 0-2 1-2 1 2 4 2 4 2 3 Daimion Collins 14:39 2-3 0-0 0-0 1 1 2 1 1 2 1 4 3 4 1 3 6 3 4 1 3 6 0 1 1 2 1 2 1 1 2 1 1 2 1 1 2 1 1 2 1 1 2 1 1 2 1 1 2 1 4 3 2 <td>Jacob Toppin F 25:16 1:0 1:1 0:0 3 3 6 3 0 Chris Livingston F 22:46 2:6 0:3 0:0 2:1 3 1 4 3 0 0:2 1 3 1 4 3 0 0:2 1 3 1 4 3 0 0:2 1 3 1 0 0 1 1 2 4 3 3 0 0 1 1 2 6 4 3 3 0 0 1 1 2 6 4 3 3 0 0 1 1 2 6 4 3 0 0 0 1 1 2 4 3 0 0 0 0 1 1 2 4 3 0 0 0 0 0 0 0 0 0 0 0</td> <td> Mane</td> <td> Mane</td> <td> Mane Min MA MA MA MA MA MA MA M</td> <td> Mane</td> <td> Mane</td> <td> Mane</td> <td> Mane</td>	Jacob Toppin F 25:16 1:0 1:1 0:0 3 3 6 3 0 Chris Livingston F 22:46 2:6 0:3 0:0 2:1 3 1 4 3 0 0:2 1 3 1 4 3 0 0:2 1 3 1 4 3 0 0:2 1 3 1 0 0 1 1 2 4 3 3 0 0 1 1 2 6 4 3 3 0 0 1 1 2 6 4 3 3 0 0 1 1 2 6 4 3 0 0 0 1 1 2 4 3 0 0 0 0 1 1 2 4 3 0 0 0 0 0 0 0 0 0 0 0	Mane	Mane	Mane Min MA MA MA MA MA MA MA M	Mane	Mane	Mane	Mane

Shooti	ng By Pe	riod
1st FG%	10-34	29.4%
3PT%	2-7	28.6%
FT%	2-4	50%
2 nd FG%	11-39	28.2%
3PT%	3-13	23.1%
FT%	3-4	75%
GM FG%	21-73	28.8%
3PT%	5-20	25.0%
FT%	5-8	62.5%
Dead	Ball Rebo	unds: 2, 0

Technical Fouls:Wheeler 2nd10:30

Alaba	ma - 78		Re	cord: 13	-2 (3-0)												
				FG	3P	FT	Re	bou	nds	Fo	uls	ΤP	40	то	ет	Blo	cks	+/-
NO.	Name		Min	M-A	M-A	M-A	OR	DR	TOT	PF	FD	ır	АЗ	10	31	BS	BA	+/
15	Noah Clowney	F	25:55	2-5	1-2	3-5	0	6	6	0	3	8	1	0	0	0	2	23
24	Brandon Miller	F	33:34	7-15	2-6	3-3	2	5	7	0	2	19	0	1	1	1	0	32
14	Charles Bediako	С	29:12	4-6	0-0	1-4	2	4	6	4	3	9	2	2	0	2	1	33
0	Jaden Bradley	G	22:15	2-4	0-0	2-2	0	4	4	3	1	6	3	3	1	0	1	21
1	Mark Sears	G	30:58	4-10	2-6	6-8	0	6	6	0	7	16	4	2	6	0	0	22
3	Rylan Griffen		12:07	2-4	2-3	0-0	0	3	3	1	0	6	1	0	0	0	1	1
4	Noah Gurley		17:02	1-2	0-1	0-0	1	1	2	2	0	2	0	0	0	1	0	3
5	Jahvon Quinerly		18:00	4-7	1-3	3-3	0	1	1	3	2	12	2	0	1	0	0	5
10	Dom Welch		06:26	0-1	0-1	0-0	1	0	1	0	0	0	0	1	0	0	1	-5
23	Nick Pringle		04:31	0-0	0-0	0-1	0	1	1	0	1	0	0	0	0	2	0	-5
Tear	n						2	2	4			0		0				
Tota	ls			26-54	8-22	18-26	8	33	41	13	19	78	13	9	9	6	6	26
											.				<u> </u>		ond.	~ .

Shooti	ng By Pe	riod
1 st FG%	10-23	43.5%
3PT%	2-10	20.0%
FT%	13-17	76.5%
2 nd FG%	16-31	51.6%
3PT%	6-12	50.0%
FT%	5-9	55.6%
GM FG%	26-54	48.1%
3PT%	8-22	36.4%
FT%	18-26	69.2%
Dead	Rall Rahr	unde:3 f

									,
	UK	BAMA	Points from	UK	BAMA				
liggest lead	o (48t oo oo)	31 (2 nd 4:49)		UK	DAWA	Period b	y Per	iod S	coring
nggest lead	0 (15-20:00)	31 (2" 4:49)	Turnovers	2	8		1st	2nd	TOT
est Scoring Run	5(1st 12:08)	11(2 nd 14:07)	Paint	20	36	1117	-		
ead Changes		0	Second Chance	15	10	UK	24	28	52
imes Tied		0	Fast Breaks	4	21	BAMA	35	43	78
ime with Lead	00:00	39:43	Bench	24	20	DAINA	35	43	/6

GAME 16 SOUTH CAROLINA 71, NR/RV KENTUCKY 68



Official Basketball Box Score - Final South Carolina at Kentucky

																OIIICIE		iony our our	11001101	to, brain borse
South	Carolina - 71	Re	cord: 8-	3 (1-2)																
			FG	3P	FT	Re	bou	nds	Fo	uls	TD	40	то	СТ	Blo	cks		Sho	oting B	Period
NO.	Name	Min	M-A	M-A	M-A	OR	DR	тот	PF	FD	IP	AS	10	51	BS	BA	+/-	1 st FG?	17-0	0 56.7%
10	Hayden Brown I	26:36	5-14	1-5	0-0	3	2	5	5	3	11	1	2	1	0	1	-4	3PT	% 6-9	66.7%
23	Gregory "GG" Jackson II I	34:54	6-10	2-2	2-3	1	2	3	0	5	16	1	1	0	0	1	-3	FT9	2-2	100%
33	Josh Gray (24:14	2-6	0-0	0-0	1	2	3	2	0	4	1	3	0	1	3	1	2 nd FG ⁹	10-2	6 38.5%
2	Chico Carter, Jr.	31:48	1-4	1-2	0-0	0	1	1	1	0	3	0	1	0	0	0	2	3РТ	% 5-1	1 45.5%
5	Meechie Johnson C	35:07	9-16	6-10	2-2	2	4	6	1	2	26	6	5	0	0	0	10	FT9	4-5	80%
12	Zachary Davis	07:00	1-1	0-0	0-0	1	3	4	0	0	2	0	0	0	0	0	5	GM FG9	27-	6 48.2%
31	Benjamin Bosmans- Verdonk	12:04	0-0	0-0	0-0	0	0	0	3	0	0	2	0	0	0	0	5	3PT FT9		
1	Jacobi Wright	17:00	1-3	0-0	2-2	3	0	3	1	1	4	0	0	1	0	1	-3			
30	Daniel Hankins-Sanford	11:17	2-2	1-1	0-0	0	0	0	2	0	5	0	0	0	0	0	2	De	u Dâll h	ebounds: 1, 1
Tear	n		•			4	3	7			0		3							
Tota	ls		27-56	11-20	6-7	15	17	32	15	11	71	11	15	2	1	6	3			

101	lia .			21-30	111-21	0.7	13		υŁ	10	- 11	/ :		13	~		0	5				
													Т	echr	ical	Fou	ls::N	ONE				
Kentı	ucky - 68		Red	cord: 10	-6 (1-3)																
				FG	3P	FT	Re	bou	nds	Fo	uls	TP	۸.	то	ст	Blo	cks	+/-		Shootin	ng By Pe	riod
NO.	. Name		Min	M-A	M-A	M-A	OR	DR	TOT	PF	FD	11-	АЗ	10	31	BS	BA	+/-	1 st	FG%	15-30	50.0%
4	Daimion Collins	F	21:13	1-4	0-0	0-1	2	2	4	1	1	2	1	1	1	3	1	9		3PT%	0-3	0.0%
24	Chris Livingston	F	13:59	1-3	0-0	0-0	1	2	3	2	0	2	0	1	0	1	0	-8		FT%	2-4	50%
34	Oscar Tshiebwe	F	40:00	6-11	0-0	7-10	7	5	12	1	8	19	1	1	3	1	0	-3	2 nd	FG%	14-27	51.9%
2	Sahvir Wheeler	G	40:00	5-11	0-1	0-3	0	3	3	2	3	10	3	2	2	0	0	-3		3PT%	3-7	42.9%
22	Cason Wallace	G	08:26	2-3	0-0	0-0	0	0	0	1	0	4	1	0	0	0	0	-13		FT%	5-10	50%
55	Lance Ware		18:47	2-3	0-0	0-0	2	1	3	1	0	4	2	1	0	0	0	-12	GM	FG%	29-57	50.9%
12	Antonio Reeves		27:52	6-13	1-5	0-0	1	1	2	3	1	13	0	0	0	1	0	7		3PT%	3-10	30.0%
1	CJ Fredrick		29:43	6-9	2-4	0-0	0	0	0	0	2	14	1	0	0	0	0	8		FT%	7-14	50.0%
Tea	m						1	0	1			0		0					_	Dead	Ball Rebo	unds: 3, 0
Tota	als			29-57	3-10	7-14	14	14	28	11	15	68	9	6	6	6	1	-3				
						•	•						т	achr	ical	Fou	le··N	ONE				

							160	illilicai	rouis
	USC	UKY							
Biggest lead	ot	et	Points from	USC	UKY	Period	by P	eriod S	coring
biggest lead	15 (1 st 13:10)	0 (15, 50:00)	Turnovers	9	20		1st	2nd	TOT
Best Scoring Run	8(1st 15:38)	10(2 nd 0:51)	Paint	26	32				
Lead Changes	C	i	Second Chance	21	12	USC	42	29	71
Times Tied	C)	Fast Breaks	6	12	UKY	32	36	68
Time with Lead	39:35	00:00	Bench	11	31	UKT	32	36	00



2022-23 Kentucky Men's Basketball

GAME 17 NR/RV KENTUCKY 63, #5/5 TENNESSEE 56



Kentucky at Tennessee 01/14/23 Thompson-Boling Arena, Knoxville, Te 2022-23 Tennessee Men's Basketball

Officials: Terry Oglesby, Pat Adams, Chuck Jones

Kentu	cky - 63		Re	cord: 11	-6 (2-3)												
				FG	3P	FT	Re	bou	ınds	Fo	uls	TP	۸.	то	ет	Blo	cks	+/-
NO.	Name		Min	M-A	M-A	M-A	OR	DR	TOT	PF	FD	11-	AS	10	31	BS	BA	+/-
0	Jacob Toppin	F	32:45	1-5	0-0	3-5	2	6	8	1	5	5	5	3	0	0	0	10
24	Chris Livingston	F	17:53	2-5	0-0	2-2	1	3	4	2	1	6	0	1	1	1	1	-5
34	Oscar Tshiebwe	F	39:05	6-12	0-0	3-4	4	9	13	3	4	15	1	0	1	0	1	7
1	CJ Fredrick	G	36:51	4-11	3-9	2-2	0	2	2	1	3	13	1	2	0	0	0	8
22	Cason Wallace	G	22:27	0-3	0-1	0-0	0	3	3	4	1	0	6	5	2	0	0	6
12	Antonio Reeves		30:12	4-10	2-6	8-8	0	4	4	3	7	18	1	4	0	0	0	13
3	Adou Thiero		12:37	0-3	0-0	4-4	0	0	0	3	3	4	0	2	2	0	1	-1
55	Lance Ware		07:15	1-1	0-0	0-0	1	2	3	1	0	2	0	1	0	0	0	-3
33	Ugonna Onyenso		00:55	0-1	0-0	0-0	2	0	2	0	0	0	0	0	0	0	0	0
Tean	n						3	1	4			0		1				
Tota	ls			18-51	5-16	22-25	13	30	43	18	24	63	14	19	6	1	3	7

Shootii	ng By Pe	riod
1		36.7%
3PT%	3-10	30.0%
FT%	8-9	88.9%
2 nd FG%	7-21	33.3%
3PT%	2-6	33.3%
FT%	14-16	87.5%
GM FG%	18-51	35.3%
3PT%	5-16	31.3%
FT%	22-25	88.0%
Dead	Ball Rebo	unds: 0, 2

			FG	3P	FT	Re	bou	ınds	Fo	uls	TP	40	то	ет	Blo	cks	+/-
NO.	Name	Min	M-A	M-A	M-A	OR	DR	тот	PF	FD	1	ş	2	31	BS	ВА	+/-
2	Julian Phillips F	17:58	1-2	0-0	0-0	1	2	3	4	1	2	0	2	0	1	0	8
13	Olivier Nkamhoua F	13:31	1-3	0-1	0-1	0	2	2	3	1	2	1	2	1	0	0	-9
33	Uros Plavsic F	25:23	9-11	0-0	1-2	2	1	3	5	2	19	1	1	0	1	0	13
4	Tyreke Key G	31:27	2-6	1-4	2-2	0	1	1	2	4	7	2	0	1	0	0	-10
25	Santiago Vescovi G	32:19	4-13	1-6	4-5	0	1	1	3	7	13	1	1	4	0	1	-1
0	Jonas Aidoo	13:58	0-1	0-1	0-0	0	4	4	0	0	0	1	1	0	1	0	-15
5	Zakai Zeigler	27:07	3-12	0-3	0-0	0	0	0	4	1	6	7	2	1	0	0	-8
30	Josiah-Jordan James	27:33	2-8	1-6	0-0	0	5	5	2	2	5	4	1	0	0	0	-5
15	Jahmai Mashack	04:45	0-0	0-0	0-0	0	1	1	1	0	0	0	0	0	0	0	-8
11	Tobe Awaka	05:59	1-1	0-0	0-0	0	1	1	0	0	2	0	0	0	0	0	0
Tear	n		•			1	1	2			0		1				
Tota	ils		23-57	3-21	7-10	4	19	23	24	18	56	17	11	7	3	1	-7

Shootii	ng By Pe	eriod
1 st FG%	11-25	44.0%
3PT%	2-9	22.2%
FT%	2-3	66.7%
2 nd FG%	12-32	37.5%
3PT%	1-12	8.3%
FT%	5-7	71.4%
GM FG%	23-57	40.4%
3PT%	3-21	14.3%
FT%	7-10	70.0%
, .		70.076

	CATS	TENN
Biggest lead	9 (2 nd 18:04)	8 (1 st 17:25)
Best Scoring Run	10(1st 12:23)	8(1 st 17:25)
Lead Changes	10	3
Times Tied	8	}
Time with Lead	25:37	11:38

CATS	TENN	
11	18	
18	36	
12	4	
7	2	
24	13	
	11 18 12 7	18 36 12 4 7 2

_			-	
1	Period b			coring
4		1st	2nd	TOT
	CATS	33	30	63
1	TENN	26	30	56

Technical Fouls::NONE

GAME 19 NR/RV KENTUCKY 76, RV/RV TEXAS A&M 67



Officials: Doug Shows, K.B. Burdett, Jr., Courtney Green

Texas	s A&M - 67	Re	cord: 13	l-6 (5-1)													
			FG	3P	FT	Re	bou	nds	Fo	uls	TP	40	то	СТ	Blo	cks	+/-	
NO.	Name	Min	M-A	M-A	M-A	OR	DR	тот	PF	FD	IP	AS	10	31	BS	BA	+/-	1 ^s
15	Henry Coleman III F	36:33	5-7	0-0	0-0	1	5	6	4	0	10	0	5	0	0	0	-11	
34	Julius Marble F	27:31	4-7	0-0	4-4	0	1	1	5	4	12	1	1	0	0	0	-3	
0	Dexter Dennis G	37:53	2-9	0-6	6-6	1	5	6	2	4	10	0	1	2	0	2	-4	2 ⁿ
4	Wade Taylor IV G	33:04	4-11	0-5	0-0	0	6	6	2	1	8	7	4	3	0	0	-10	
23	Tyrece Radford G	24:09	7-11	2-4	6-6	1	3	4	2	4	22	1	2	0	0	1	-6	
20	Andre Gordon	19:25	1-1	1-1	0-0	0	2	2	0	0	3	1	0	1	0	0	-2	GI
11	Andersson Garcia	13:12	1-3	0-0	0-0	1	2	3	3	0	2	0	1	0	0	1	3	
2	Hayden Hefner	08:13	0-0	0-0	0-0	0	1	1	0	0	0	0	1	0	0	0	-12	
Tear	n					0	2	2			0		1					
Tota	ıls		24-49	3-16	16-16	4	27	31	18	13	67	10	16	6	0	4	-9	

	Shooti	ng By P	eriod
1 st	FG%	13-23	56.5%
	3PT%	1-6	16.7%
	FT%	4-4	100%
2 nd	FG%	11-26	42.3%
	3PT%	2-10	20.0%
	FT%	12-12	100%
GM	FG%	24-49	49.0%
	3PT%	3-16	18.8%
	FT%	16-16	100.0%

Technical Fouls:Marble 2nd17:00

Kentu	ıcky - 76		Re	cord: 13	3-6 (4-3)													
				FG	3P	FT	Re	bοι	ınds	Fo	uls		AS		0 T	Blo	cks	,
NO.	Name		Min	M-A	M-A	M-A	OR	DR	тот	PF	FD	TP	AS	10	51	BS	ВА	+/-
0	Jacob Toppin	T	34:02	7-12	1-2	2-4	3	1	4	2	5	17	3	1	2	1	0	4
24	Chris Livingston	F	13:11	2-6	2-2	0-0	1	1	2	2	0	6	0	1	0	0	0	0
34	Oscar Tshiebwe	F	29:12	3-5	0-0	1-3	5	12	17	4	3	7	1	1	0	0	0	22
1	CJ Fredrick	G	35:22	3-12	2-10	4-4	2	2	4	0	2	12	2	1	2	0	0	4
22	Cason Wallace	G	36:16	4-13	1-7	2-2	4	0	4	3	4	11	4	5	1	2	0	8
12	Antonio Reeves		28:26	8-17	5-11	2-2	0	1	1	0	1	23	1	1	1	0	0	19
55	Lance Ware		14:30	0-1	0-0	0-2	1	3	4	1	2	0	1	0	0	1	0	1
2	Sahvir Wheeler		07:49	0-0	0-0	0-0	0	0	0	1	0	0	2	1	0	0	0	-7
33	Ugonna Onyenso		01:12	0-1	0-0	0-0	0	0	0	0	0	0	0	0	0	0	0	-6
Tear	n						1	1	2			0		1				
Tota	ils			27-67	11-32	11-17	17	21	38	13	17	76	14	12	6	4	0	9

S	hooti	ng By Pe	eriod
1 st F	G%	11-36	30.6%
3	PT%	7-21	33.3%
F	T%	0-2	0%
2 nd F	G%	16-31	51.6%
3	PT%	4-11	36.4%
F	T%	11-15	73.3%
GM F	G%	27-67	40.3%
3	PT%	11-32	34.4%
F	T%	11-17	64.7%
	Dead	Ball Rebo	unds: 2, 0

Technical Fouls::NONE

	TAM	UKY	Points fro
Biggest lead	6 (1st 4:12)	9 (2 nd 0:11)	Turnovers
Best Scoring Run			Paint
Lead Changes	1	1	Second C
Times Tied	1	10	Fast Break
Time with Lead	12:03	19:53	Bench

Points from	TAM	UKY	Period	by Pe	eriod S	coring
Turnovers	19	16		1st	2nd	TOT
Paint	28	20	TAM	31	36	67
Second Chance	2	16	IAM	31	36	6/
Fast Breaks	15	8	UKY	29	47	76
Bench	5	23	UKT	29	4/	76

NR/RV KENTUCKY 85, GEORGIA 71



Georgia at Kentucky 01/17/23 Rupp Arena, Lexington 2022-23 Men's Basketball

55.69 36.4% 88.9% 36.0% 9-25 36.0% 3-9 33.3% 8-15 53.3% 24-52 46.2% 7-20 35.0% 16-24 66.7%

Record: 13-5 (3-2)

			FG	3P	FT	Re	ebου	ınds	Fo	uls	TD	TP AS		СТ	Blo	cks	+/-	Shoot	ing By Pe	riod
NO.	Name	Min	M-A	M-A	M-A	OR	DR	TOT	PF	FD	IP	AS	10	31	BS	BA	+/-	1st FG%	15-27	55.69
12	Matthew-Alexander Moncrieffe F	25:23	3-5	0-0	0-0	1	4	5	4	1	6	0	2	0	1	1	-20	3PT% FT%	4-11 8-9	36.49 88.99
23	Braelen Bridges C	21:28	1-2	0-0	7-8	0	1	1	4	4	9	2	0	0	0	0	2	2 nd FG%	9-25	36.09
0	Terry Roberts G	34:01	7-17	3-8	4-6	0	5	5	4	5	21	3	5	1	0	2	-7	3PT%	3-9	33.39
3	Kario Oquendo G	30:51	7-13	1-4	3-6	0	3	3	0	4	18	0	0	0	0	1	-14	FT%	8-15	53.3
13	Mardrez McBride G	07:36	0-0	0-0	0-2	0	1	1	1	2	0	0	0	0	0	0	-6	GM FG%		46.29
5	Frank Anselem	15:52	0-0	0-0	0-0	1	2	3	2	2	0	0	0	2	0	0	-9	3PT%	24-52 7-20	35.09
11	Justin Hill	17:11	2-6	1-2	0-0	0	4	4	0	0	5	2	3	0	0	1	-7	3P1% FT%	16-24	66.79
1	Jabri Abdur-Rahim	23:59	3-6	1-4	2-2	0	2	2	3	1	9	0	0	0	0	0	-10			
4	Jusaun Holt	20:40	0-2	0-1	0-0	0	3	3	2	0	0	0	0	0	0	0	-1	Dead	Ball Rebo	.unas: 3
15	Jailyn Ingram	02:59	1-1	1-1	0-0	0	0	0	3	0	3	0	0	0	0	0	2			
Tea	n					2	2	4			0		1				•			
Tota	ils		24-52	7-20	16-24	4	27	31	23	19	71	7	11	3	1	5	-14			

Technical Fouls::NONE

Kentu	icky - 85	Re	cord: 12	-6 (3-3)													
			FG	3P	FT	Re	bοι	ınds	Fo	uls	TP	40	то	CT	Blo	cks	+/-	i
NO.	Name	Min	M-A	M-A	M-A	OR	DR	TOT	PF	FD	IP	AS	10	31	BS	ВА	+/-	Ĺ
0	Jacob Toppin	38:33	3-10	0-0	5-6	2	9	11	2	6	11	4	0	1	2	0	14	Ĺ
24	Chris Livingston	15:50	1-4	0-1	2-2	0	1	1	0	1	4	2	1	1	1	0	9	i
34	Oscar Tshiebwe	38:39	12-20	0-0	13-18	11	13	24	3	12	37	1	0	3	1	1	15	Ĺ
1	CJ Fredrick (36:27	1-8	1-5	0-0	0	1	1	3	1	3	2	0	0	0	0	18	i
22	Cason Wallace 0	28:00	7-11	2-4	1-2	0	2	2	4	1	17	1	1	1	1	0	22	Ĺ
12	Antonio Reeves	26:12	4-11	1-5	2-2	0	1	1	4	1	11	2	1	1	0	0	3	i
2	Sahvir Wheeler	10:45	0-1	0-0	0-0	0	1	1	1	1	0	3	2	1	0	0	-9	Ĺ
55	Lance Ware	01:27	0-0	0-0	0-0	0	0	0	0	0	0	0	0	0	0	0	0	i
3	Adou Thiero	02:46	0-0	0-0	0-0	0	0	0	2	0	0	0	0	1	0	0	-1	Ĺ
33	Ugonna Onyenso	01:21	1-1	0-0	0-0	0	0	0	0	0	2	0	0	0	0	0	-1	Ĺ
Tear	n					3	0	3			0		2					ĺ
Tota	ls		29-66	4-15	23-30	16	28	44	19	23	85	15	7	9	5	1	14	ĺ

+/-		Snooti	ng By Pe	erioa
+/-	1 st	FG%	11-33	33.3%
14		зрт%	2-7	28.6%
9		FT%	10-11	90.9%
15	2 nd	FG%	18-33	54.5%
18		3PT%	2-8	25.0%
22		FT%	13-19	68.4%
3	GM	FG%	29-66	43.9%
-9		3PT%	4-15	26.7%
0	П	FT%	23-30	76.7%
-1		Dead	Ball Rebo	unds: 1, 1

Technical Fouls: Coach 2nd 6:30

	UGA	UKY	Points from	IIG A	UKY				
Biggest lead	44 (4810.00)	14 (2 nd 0:27)			_	Period	by Pe	eriod S	coring
	(,	,	Turnovers	12	12		1st	2nd	TOT
Best Scoring Run	5(1st 16:55)	8(2 nd 19:15)	Paint	30	38			-00	74
Lead Changes		5	Second Chance	2	18	UGA	42	29	71
Times Tied		3	Fast Breaks	13	11	UKY	34	51	85
Time with Lead	21:09	15:50	Bench	17	13	UKT	34	51	85

GAME 20 RV/RV KENTUCKY 69, VANDERBILT 53



Official Basketball Box Score - Fina Kentucky at Vanderbilt 01/24/23 Memorial Gymnasium, Na 2022-23 Men's Basketball

55.2%

37.5% 50%

Officials: Don Daily, Patrick Evans, Michael Roberts

			FG	3P	FT	Re	bou	nds	Fo	uls	тв	AS	то	ет	Blo	cks	+/-	Shooti
NO.	Name	Min	M-A	M-A	M-A	OR	DR	TOT	PF	FD	11-	AS	10	31	BS	BA	+/-	1st FG%
0	Jacob Toppin F	34:30	6-7	0-0	0-0	1	9	10	1	1	12	2	1	0	2	0	18	3PT%
24	Chris Livingston F	15:26	1-3	0-0	0-0	2	0	2	1	0	2	1	1	0	0	0	1	FT%
34	Oscar Tshiebwe F	35:04	7-10	0-0	1-2	2	11	13	3	2	15	2	1	1	0	0	18	2 nd FG%
1	CJ Fredrick G	28:18	4-8	2-5	0-0	1	1	2	1	0	10	5	1	1	0	0	15	3PT%
22	Cason Wallace G	32:01	4-8	2-5	0-0	0	5	5	3	1	10	1	0	1	0	0	8	FT%
2	Sahvir Wheeler	22:32	2-5	0-1	0-0	0	1	1	3	0	4	5	2	1	0	0	11	GM FG%
10	Antonio Booyee	27:12	7 14	2 5	0.0	4	2	0	2	- 1	16	4	2	0	0		11	ODTo/

3PT% 3-8 FT% 1-2 nd FG% 15-26 57.7% 37.5% 0% 3PT% 3-8 FT% 0-0 GM FG% 31-55 3PT% 6-16 FT% 1-2 55 Lance Ware

Vand	erbilt - 53		Re	cord: 10	-10 (3-	4)																
				FG	3P	FT	Re	bou	nds	Fo	uls	TP	۸.	то	ет	Blo	cks	+/-		Shootin	ng By Pe	riod
NO.	Name		Min	M-A	M-A	M-A	OR	DR	TOT	PF	FD	11-	AS	10	31	BS	BA	+/-	15	t FG%	11-31	35.5%
10	Myles Stute	F	20:27	1-5	1-3	0-0	1	3	4	0	1	3	0	1	0	0	0	-14		3PT%	3-9	33.3%
42	Quentin Millora-Brown	F	22:36	0-2	0-0	0-0	1	0	1	0	1	0	0	1	2	0	1	-18		FT%	2-2	100%
0	Tyrin Lawrence	G	25:30	4-10	0-2	4-4	1	3	4	0	3	12	0	0	0	0	1	-21	2 ⁿ	d FG%	7-24	29.2%
3	Paul Lewis	G	22:18	3-4	1-2	0-1	0	2	2	0	2	7	1	2	1	0	0	-14		3PT%	3-8	37.5%
4	Jordan Wright	G	17:30	0-7	0-1	2-2	2	2	4	0	1	2	0	0	0	0	0	-17		FT%	9-10	90%
5	Ezra Manjon		17:42	3-8	0-0	1-1	0	1	1	1	3	7	3	0	1	0	0	-2	GI	M FG%	18-55	32.7%
12	Trey Thomas		18:57	0-2	0-2	0-0	0	2	2	1	0	0	0	0	0	0	0	-2		3PT%	6-17	35.3%
23	Malik Dia		20:39	5-11	4-5	0-0	0	1	1	0	2	14	0	0	1	0	0	0		FT%	11-12	91.7%
1	Colin Smith		08:46	0-0	0-0	2-2	0	0	0	2	1	2	1	0	0	0	0	4	_	Dead I	Ball Rebo	unds: 0, 0
20	Emmanuel Ansong		15:27	2-5	0-1	0-0	1	1	2	1	0	4	0	0	0	0	0	-2				
2	Noah Shelby		06:07	0-0	0-0	0-0	0	1	1	0	0	0	0	0	0	0	0	2				
25	Miles Keeffe		03:10	0-1	0-1	2-2	0	0	0	0	1	2	0	0	0	0	0	2				
22	Graham Calton		00:51	0-0	0-0	0-0	0	0	0	0	0	0	0	0	0	0	0	2				
Tear	n		•		•		2	0	2			0		0		•						
Tota	ls			18-55	6-17	11-12	8	16	24	5	15	53	5	4	5	0	2	-16				

	UK	Vandy	Points from	UK	Vano
Biggest lead	20 (2 nd 5:51)	4 (1 St 15:13)			
			Turnovers	2	10
Best Scoring Run	10(2 nd 19:32)	6(1st 15:13)	Paint	36	22
Lead Changes	6		Second Chance	8	6
Times Tied	5		Fast Breaks	9	0
Time with Lead	34:59	02:23	Bench	20	29

ıdy	Period b	y Pei	riod S	coring
0		1st	2nd	TOT
2	UK	36	33	69
9	Vandy	27	26	53



GAME 21 #9/9 KANSAS 77, RV/RV KENTUCKY 68

Kansas at Kentucky 01/28/23 Rupp Arena, Lexington 2022-23 Men's Basketball

Officials: Terry Oglesby, Pat Adams, Steven Anderson

Kansa	ıs - 77	Red	cord: 17	-4													
			FG	3P	FT	Re	bou	ınds	Fo	uls	ΤP	AS	то	ет	Blo	cks	+/-
NO.	Name	Min	M-A	M-A	M-A	OR	DR	TOT	PF	FD	11-	AS	10	31	BS	BA	+/-
10	Jalen Wilson F	38:43	9-18	2-3	2-2	1	7	8	1	4	22	2	1	2	0	1	5
24	KJ Adams, Jr. F	24:36	8-10	0-0	1-1	1	1	2	4	2	17	3	1	2	0	0	6
3	Dajuan Harris G	37:24	3-8	2-4	0-0	0	1	1	2	0	8	8	2	0	0	0	8
4	Gradey Dick G	33:10	4-11	1-5	4-4	0	5	5	2	4	13	2	3	2	0	1	10
15	Kevin McCullar G	33:56	4-10	1-2	2-3	3	9	12	3	4	11	2	2	2	1	1	10
1	Joseph Yesufu	02:52	0-1	0-1	0-0	0	0	0	0	0	0	0	0	0	0	0	-2
35	Zuby Ejiofor	03:38	1-1	0-0	0-0	1	0	1	2	0	2	0	0	0	0	0	-3
0	Bobby Pettiford	08:56	0-0	0-0	0-0	0	0	0	1	0	0	1	1	0	0	0	1
23	Ernest Udeh Jr.	11:46	2-2	0-0	0-0	0	2	2	2	0	4	0	0	1	0	0	6
11	MJ Rice	04:59	0-2	0-1	0-0	0	0	0	1	0	0	0	0	0	1	0	4
Tean	1					2	1	3			0		0				
Tota	ls		31-63	6-16	9-10	8	26	34	18	14	77	18	10	9	2	3	9

	Shooti	ng By Pe	riod
1	1 st FG%	17-35	48.6%
1	3PT%	2-7	28.6%
	FT%	5-5	100%
ı	2 nd FG%	14-28	50.0%
)	3PT%	4-9	44.4%
)	FT%	4-5	80%
!	GM FG%	31-63	49.2%
	3PT%	6-16	37.5%
	FT%	9-10	90.0%
1	Dead	Ball Rebo	unds: 0, 0

													Te	chn	ical	Foul	s::N	ONE	
ota	ls			31-63	6-16	9-10	8	26	34	18	14	77	18	10	9	2	3	9	
ear							2	1	3			0		0					
11	MJ Rice		04:59	0-2	0-1	0-0	0	0	0	1	0	0	0	0	0	1	0	4	
23	Ernest Udeh Jr.		11:46	2-2	0-0	0-0	0	2	2	2	0	4	0	0	1	0	0	6	Dea
0	Bobby Pettiford		08:56	0-0	0-0	0-0	0	0	0	1	0	0	1	1	0	0	0	1	FT%
35	Zuby Ejiofor		03:38	1-1	0-0	0-0	1	0	1	2	0	2	0	0	0	0	0	-3	3PT9
1	Joseph Yesufu		02:52	0-1	0-1	0-0	0	0	0	0	0	0	0	0	0	0	0	-2	GM FG%
15	Kevin McCullar	G	33:56	4-10	1-2	2-3	3	9	12	3	4	11	2	2	2	1	1	10	FT%
4	Gradey Dick	G	33:10	4-11	1-5	4-4	0	5	5	2	4	13	2	3	2	0	1	10	3PT9
3	Dajuan Harris	G	37:24	3-8	2-4	0-0	0	1	1	2	0	8	8	2	0	0	0	8	2 nd FG%
24	KJ Adams, Jr.	F	24:36	8-10	0-0	1-1	-1	- 1	2	4	2	17	3	-1	2	0	U	ь	F1%

												Te	chni	cal	Foul	s::N	ONE			
ntucky - 68		Red	ord: 14	-7																
	Т		FG	3P	FT	Re	bou	nds	Fo	uls	ΤD	AS	то.	СТ	Blo	cks	+/-		Shootir	ng By Pe
O. Name		Min	M-A	M-A	M-A	OR	DR	TOT	PF	FD	IP	AS	10	31	BS	ВА	+/-	1 st I	FG%	15-27
0 Jacob Toppin	F 3	31:45	6-11	0-1	2-4	0	4	4	4	2	14	2	1	0	0	0	-7		3PT%	0-6
24 Chris Livingston	F 1	17:20	4-5	0-1	0-0	0	2	2	1	0	8	0	1	0	1	0	-7		FT%	4-11
34 Oscar Tshiebwe	F 3	34:05	6-9	0-0	6-8	2	7	9	3	6	18	4	3	1	1	0	-6	2 nd l	FG%	10-24
1 CJ Fredrick	G 2	29:09	1-8	0-5	0-0	0	0	0	0	1	2	2	2	1	0	1	-1	:	3PT%	2-7
22 Cason Wallace	G 3	37:15	4-7	2-3	4-5	0	6	6	3	5	14	5	2	5	1	0	-8	1	FT%	12-12
2 Antonio Reeves	3	30:02	3-9	0-3	4-4	0	2	2	2	2	10	3	1	0	0	1	-6	GM I	FG%	25-51
2 Sahvir Wheeler	1	14:29	1-2	0-0	0-0	0	1	1	1	1	2	0	0	0	0	0	-7		3PT%	2-13
55 Lance Ware	C	05:55	0-0	0-0	0-2	0	2	2	0	1	0	0	0	0	0	0	-3	1	FT%	16-23
eam						2	1	3			0		1						Dead I	Ball Rebo
otals			25-51	2-13	16-23	4	25	29	14	18	68	16	11	7	3	2	-9			
												Τe	chni	cal	Foul	s::N	ONE			

Totalo			-00		.0 20				9	.0		,	
										Т	echni	cal Fou	Is
	KAN	UKY	Po	ints 1	rom	ΚΔΝ	UKY	ln.		D.		Scorina	1
Biggest lead	9 (1st 2:31)	5 (1St 16:0	0)			_	-	Peri	טם ט	y Pe	riou		1
	,	,		rnov	ers	10	9		- 1	1st	2nd	TOT	ı
Best Scoring Run	6(1st 3:42)	5(1 st 16:0	3) Pa	int		40	38						t
Lead Changes		5	Se	cond	Chance	11	0	KA	N	41	36	77	ı
Times Tied		3	Fa	st Br	eaks	4	10	UK		34	34	68	t
Time with Lead	30:11	08:24	Be	nch		6	12	UK	٠.	34	34	00	ı
												•	•

KENTUCKY 75, OLE MISS 66

NC44

Official Basketball Box Score - Final
Kentucky at Ole Miss
01/31/23 The Sandy and John Black Pavlion at Ole Miss, Oxford, Miss.
2022-23 Men's Basketball

Officials: Doug Shows, K.B. Burdett Jr., Byron Jarrett

Centu	icky - 75		Re	cord: 15	5-7 (6-3)												
				FG	3P	FT	Re	bοι	ınds	Fo	uls	ΤP	46	то	СТ	Blo	cks	+/-
NO.	Name		Min	M-A	M-A	M-A	OR	DR	TOT	PF	FD	IP	AS	10	31	BS	BA	+/-
0	Jacob Toppin	F	35:57	7-14	0-2	4-4	1	2	3	2	3	18	4	2	0	0	0	8
24	Chris Livingston	F	30:43	3-5	0-1	0-0	3	4	7	5	0	6	1	0	0	0	0	16
34	Oscar Tshiebwe	F	38:02	4-10	0-1	6-7	2	9	11	2	6	14	0	1	3	0	1	9
1	CJ Fredrick	G	19:50	0-2	0-1	0-0	0	0	0	3	0	0	1	0	0	0	0	-10
2	Sahvir Wheeler	G	33:34	2-8	0-0	0-0	0	4	4	1	0	4	9	1	0	0	0	12
12	Antonio Reeves		31:29	8-12	6-7	5-5	0	3	3	1	5	27	1	4	2	0	0	12
3	Adou Thiero		06:26	0-0	0-0	2-4	0	1	1	0	2	2	1	0	0	1	0	-3
55	Lance Ware		02:01	0-0	0-0	0-0	0	0	0	0	0	0	0	0	0	0	0	1
4	Daimion Collins		01:58	1-1	0-0	2-3	1	0	1	0	2	4	0	0	0	0	0	0
Tean	n						2	1	3			0		1				
Tota	ls			25-52	6-12	19-23	9	24	33	14	18	75	17	9	5	1	1	9
										-			Te	echn	ical	Fou	ls::N	ON

ı		Shooti	ng By Pe	riod
	1 st	FG%	11-25	44.0%
1		3PT%	3-6	50.0%
ı		FT%	7-11	63.6%
ı	2 nd	FG%	14-27	51.9%
		3PT%	3-6	50.0%
L		FT%	12-12	100%
	GM	FG%	25-52	48.1%
ı		3PT%	6-12	50.0%
		FT%	19-23	82.6%
		Dead	Ball Rebo	unds: 3, 1
1				

Ole M	iss - 66		Rec	ord: 9-1	3 (1-8)	1												
				FG	3P	FT	Re	bou	nds	Fo	uls	TP	40	то	СТ	Blo	cks	. /
NO.	Name		Min	M-A	M-A	M-A	OR	DR	TOT	PF	FD	IP	AS	10	31	BS	BA	+/-
3	Myles Burns	Т	34:02	3-6	0-2	1-1	3	5	8	2	3	7	3	0	2	0	0	2
4	Jaemyn Brakefield	F	30:01	3-7	0-3	2-2	1	6	7	4	5	8	4	2	0	0	0	-7
21	Robert Allen	F	22:47	3-7	0-1	2-2	2	1	3	3	1	8	4	1	1	1	0	-1
1	Amaree Abram	G	36:06	7-15	3-6	0-0	1	1	2	2	0	17	3	1	0	0	1	-5
2	TJ Caldwell	G	32:40	4-13	1-6	3-4	0	3	3	1	3	12	2	2	0	0	0	-7
00	Jayveous McKinnis		18:34	5-6	0-0	0-1	1	2	3	3	1	10	0	0	0	0	0	-12
5	James White		14:41	1-4	0-1	0-0	0	1	1	1	1	2	1	0	1	0	0	-15
14	Tye Fagan		03:36	0-1	0-0	0-0	0	0	0	0	0	0	1	1	0	0	0	-4
10	Theo Akwuba		07:33	1-2	0-0	0-0	0	0	0	2	0	2	0	0	0	0	0	4
Tear	n			-			2	0	2			0		1				•
Tota	ls			27-61	4-19	8-10	10	19	29	18	14	66	18	8	4	1	1	-9
													т	ochr	ical	Fou	lo ··N	ONE

-		Shooti	ng By Pe	riod
	1 st	FG%	14-32	43.8%
1		3PT%	2-8	25.0%
		FT%	2-2	100%
	2 nd	FG%	13-29	44.8%
,		3PT%	2-11	18.2%
		FT%	6-8	75%
2	GM	FG%	27-61	44.3%
5		3PT%	4-19	21.1%
		FT%	8-10	80.0%
ı		Dead	Ball Rebo	unds: 1, (

	UK	OM	Points from	UK
Biggest lead	14 (2 nd 4:32)	7 (1 st 14:50)	Turnovers	10
Best Scoring Run	10(1 st 11:56)	7(1 st 14:50)	Paint	30
Lead Changes	. 4		Second Chance	9
Times Tied	7	•	Fast Breaks	8
Time with Lead	29:14	05:44	Bench	33

oints from	UK	OM	Perio	d by F	eriod S	Scoring
urnovers	10	11		1st	2nd	TOT
aint	30	32				
econd Chance	9	15	UK	32	43	75
ast Breaks	8	5	ОМ	32	34	66
ench	33	14	ОМ	32	34	ьь

GAME 23 KENTUCKY 72, FLORIDA 67



Florida at Kentucky 02/04/23 Rupp Arena, Lexington 2022-23 Men's Basketball

Florid	da - 67	Re	cord: 13	-10 (6-	4)													
			FG	3P	FT	Re	bou	ınds	Fo	uls	TP	AS	Τ0	CT	Blo	cks		
NO.	Name	Min	M-A	M-A	M-A	OR	DR	TOT	PF	FD	IP	AS	10	31	BS	BA	+/-	15
12	Colin Castleton F	36:41	9-16	0-1	7-7	2	6	8	3	4	25	5	3	1	3	0	-5	
0	Myreon Jones G	27:31	2-8	1-4	0-0	0	3	3	2	0	5	2	0	0	0	1	0	
5	Will Richard G	31:49	4-8	2-5	3-4	3	3	6	3	4	13	1	2	1	0	0	-2	21
11	Kyle Lofton G	38:25	5-7	3-3	0-1	1	2	3	1	2	13	0	2	1	0	2	1	
24	Riley Kugel G	30:08	2-7	0-2	2-2	0	2	2	2	1	6	2	0	2	0	2	1	
3	Alex Fudge	12:44	0-1	0-0	0-0	2	2	4	2	0	0	0	1	0	1	0	-11	G
14	Kowacie Reeves	15:57	1-7	0-3	3-3	0	1	1	1	3	5	0	0	0	1	0	-9	
2	Trey Bonham	03:26	0-1	0-1	0-0	0	0	0	0	0	0	0	1	0	0	0	0	
33	Jason Jitoboh	03:19	0-0	0-0	0-0	0	0	0	0	0	0	1	0	0	0	0	0	-
Tear	n					0	3	3			0		0					
Tota	ıls		23-55	6-19	15-17	8	22	30	14	14	67	11	9	5	5	5	-5	

	Shooti	ng By Pe	riod
1 st	FG%	7-26	26.9%
	3PT%	1-6	16.7%
	FT%	7-8	87.5%
2 nd	FG%	16-29	55.2%
	зрт%	5-13	38.5%
	FT%	8-9	88.9%
GM	FG%	23-55	41.8%
	3РТ%	6-19	31.6%
	FT%	15-17	88.2%
	Dead	Ball Rebo	unds: 1, 0

Tachminal FaulauNONE

													Te	echn	ical	Foul	s::N	ONE	
Kentı	icky - 72		Re	cord: 16	-7 (7-3	1)													
				FG	3P	FT	Re	bοι	ınds	Fo	uls	ΤD	AS	Τ0	СТ	Blo	cks	. /	łſ
NO.	Name		Min	M-A	M-A	M-A	OR	DR	TOT	PF	FD	IP	AS	10	31	BS	BA	+/-	H
0	Jacob Toppin	F	35:01	8-16	1-2	0-1	2	8	10	3	3	17	1	1	0	1	1	2	Н
24	Chris Livingston	F	18:56	1-2	0-1	2-2	1	1	2	2	1	4	0	0	1	0	0	8	Н
34	Oscar Tshiebwe	F	34:07	2-14	0-0	0-0	7	8	15	5	1	4	3	3	1	0	3	-5	1
1	CJ Fredrick	G	35:32	4-10	3-6	1-1	0	1	1	1	2	12	1	2	0	0	0	3	Н
22	Cason Wallace	G	27:15	7-10	1-1	5-5	0	3	3	1	4	20	2	3	1	3	1	1	Н
2	Sahvir Wheeler		25:34	4-5	0-1	0-0	1	1	2	1	1	8	3	0	2	0	0	1	П
12	Antonio Reeves		18:31	2-5	0-0	0-0	0	1	1	1	0	4	0	0	0	1	0	4	Н
4	Daimion Collins		05:04	0-0	0-0	3-4	0	1	1	0	2	3	0	0	1	0	0	11	Н
Tea	n						2	1	3			0		0					•
Tota	ıle			28-62	5-11	11-13	13	25	38	14	14	72	10	q	6	5	5	5	

Sh	ooti	ng By Pe	eriod
1 st FG	%	13-34	38.2%
3P	Т%	3-5	60.0%
FT	%	4-5	80%
2 nd FG	%	15-28	53.6%
3P	Т%	2-6	33.3%
FT	%	7-8	87.5%
GM FG	%	28-62	45.2%
3P	Т%	5-11	45.5%
FT	%	11-13	84.6%

	٥				
10	9	6	5	5	5
Te	chni	ical	Foul	s::N0	ONE

	FLA	UKY	ī
Biggest lead	0 (1st 20:00)	14 (2 nd 8:19)	ŀ
Best Scoring Run	7(2 nd 5:24)	7(1st 7:48)	ĺ
Lead Changes		0	1
Times Tied		0	
Time with Lead	00:00	39:14	Ī

				le	chnica	I Fouls:
oints from	FLA	UKY	Period	by Pe	eriod S	coring
ırnovers	7	14		1st	2nd	TOT
aint	32	36	FLA	22	45	67
econd Chance	8	15	FLA	22	45	6/
ast Breaks	0	14	UKY	-00	39	70
ench	5	15	UKY	33	39	72

GAME 24 RV/NR ARKANSAS 88, RV/RV KENTUCKY 73



official Basketball Box Score - Final **Arkansas at Kentucky** 02/07/23 Rupp Arena, Lexington 2022-23 Men's Basketball

Officials: Terry Oglesby, Steven Anderson, Courtney Green

lrkan	sas - 88		Re	cord: 17	-7 (6-	5)													
				FG	3P	FT	Re	bou	nds	Fo	uls	TP	AS		0 T	Blo	cks	,	Shoo
NO.	Name		Min	M-A	M-A	M-A	OR	DR	тот	PF	FD	IP	AS	10	51	BS	BA	+/-	1st FG%
15	Makhi Mitchell	F	25:51	1-1	0-0	2-2	3	6	9	2	1	4	2	0	1	0	0	6	3PT%
22	Makhel Mitchell	F	29:08	7-9	0-0	1-1	0	4	4	4	1	15	0	0	0	5	1	20	FT%
0	Anthony Black	G	38:25	8-15	0-3	3-4	0	4	4	3	2	19	5	6	5	1	0	15	2 nd FG%
1	Ricky Council IV	G	34:48	5-9	2-3	8-10	0	3	3	2	7	20	4	1	0	0	1	13	3PT%
4	Davonte Davis	G	39:18	6-11	1-2	2-3	0	3	3	2	3	15	7	3	2	0	1	15	FT%
13	Jordan Walsh		21:40	4-4	1-1	4-4	1	0	1	4	2	13	0	0	0	1	0	10	GM FG%
11	Jalen Graham		06:40	1-2	0-0	0-0	0	0	0	1	1	2	1	1	2	0	0	-2	3PT%
5	Joseph Pinion		03:48	0-0	0-0	0-0	0	0	0	0	0	0	0	0	0	0	0	0	FT%
23	Derrian Ford		00:22	0-0	0-0	0-0	0	0	0	0	0	0	0	0	0	0	0	-2	Dea
Tean	n			•			2	0	2			0		0					
Tota	ls			32-51	4-9	20-24	6	20	26	18	17	88	19	11	10	7	3	15	
													To	echn	ical	Foul	s::N	ONE	

3	3PT%	3-6	50.0%
0	FT%	10-10	100%
5	2 nd FG%	18-25	72.0%
3	3PT%	1-3	33.3%
	FT%	10-14	71.4%
0	GM FG%	32-51	62.7%
2	3PT%	4-9	44.4%
0	FT%	20-24	83.3%
2	Dead	Ball Rebo	ounds: 0, 0

Kentu	icky - 73		Re	cord: 16	-8 (7-4)																
				FG	3P	FT	Re	bou	nds	Fo	uls	TD	AS	Τ0	CT	Blo	cks	+/-	S	Shootir	ng By Pe	riod
NO.	Name		Min	M-A	M-A	M-A	OR	DR	тот	PF	FD	IP	AS	10	31	BS	BA	+/-	1 st F	FG%	17-32	53.1%
0	Jacob Toppin	H	36:43	4-9	0-1	3-8	2	6	8	3	8	11	2	2	0	0	1	-14	3	BPT%	1-6	16.7%
24	Chris Livingston	F	33:08	5-10	2-3	1-2	1	4	5	2	1	13	0	2	0	0	1	-15	F	FT%	5-7	71.4%
34	Oscar Tshiebwe	F	31:52	3-6	0-0	1-1	3	4	7	3	2	7	2	1	3	1	2	-13	2 nd F	FG%	12-30	40.0%
1	CJ Fredrick	G	20:41	0-4	0-2	0-0	0	0	0	1	0	0	1	0	0	0	1	-15	3	BPT%	3-7	42.9%
22	Cason Wallace	G	39:18	10-17	1-3	3-3	1	2	3	3	4	24	5	5	3	2	0	-13	F	-T%	6-11	54.5%
12	Antonio Reeves		30:10	4-12	1-4	2-2	0	0	0	3	2	11	1	2	0	0	2	-3	GM F	FG%	29-62	46.8%
4	Daimion Collins		08:08	3-4	0-0	1-2	2	0	2	2	1	7	0	1	0	0	0	-2	3	BPT%	4-13	30.8%
Tean	n						5	1	6			0		2					F	T%	11-18	61.1%
Tota	ls			29-62	4-13	11-18	14	17	31	18	18	73	11	15	6	3	7	-15		Dead I	Ball Rebo	unds: 6, (

. ,	Shooti	ng By Pe	riod
-/-	1st FG%	17-32	53.1%
14	3PT%	1-6	16.7%
15	FT%	5-7	71.4%
13	2 nd FG%	12-30	40.0%
15	3PT%	3-7	42.9%
13	FT%	6-11	54.5%
-3	GM FG%	29-62	46.8%
-2	3PT%	4-13	30.8%
	FT%	11-18	61.1%
15	Dead	Ball Rebo	unds: 6, 0

10		10	0	0	,	-13	
Tec	hnic	al Fo	ule	Ren	ch 1 ^s	กรราก	

						rec	nnica	rouis	s:Dencn
	ARK	UKY	Points from	ADV	UKY				
gest lead	16 (2 nd 4:02)	2 (1St 16:0E)			-	Period	by Pe	eriod S	coring
		. ,	Turnovers	23	10		1st	2nd	TOT
st Scoring Run	8(2 nd 6:40)	5(1st 4:13)	Paint	46	28				
ad Changes	1	1	Second Chance	11	13	ARK	41	47	88
nes Tied	6		Fast Breaks	20	10	UKY	40	33	73
ne with Lead	32:39	03:59	Bench	15	18	UKT	40	33	73



GAME 25 GEORGIA 75, RV/RV KENTUCKY 68

Official Basketball Box Score - Fina **Kentucky at Georgia** 02/11/23 Stegeman Coliseum, Alhens 2022-23 Men's Basketball

Game Time: 12:00 PM Game Duration: 2:20 Attendance: 10,376

40.09

38.5% 35.0%

Officials: Tony Greene, Wil Howard, Mike Nance

Kentu	ıcky - 68		Re	cord: 16	6-9 (7-5	5)															
				FG	3P	FT	Re	bou	nds	Fo	uls	TP	40	то	СТ	Blo	cks	+/-		Shooti	ng By Pe
NO.	Name		Min	M-A	M-A	M-A	OR	DR	тот	PF	FD	IP	AS	10	31	BS	BA	+/-	1 st	FG%	11-31
0	Jacob Toppin	F	37:03	5-15	2-4	0-0	1	7	8	3	5	12	5	1	0	0	1	-7		3PT%	4-10
24	Chris Livingston	F	35:59	4-8	1-3	0-0	1	2	3	4	1	9	1	0	0	0	1	-8		FT%	6-8
34	Oscar Tshiebwe	F	35:12	6-11	0-0	8-9	6	8	14	4	6	20	4	0	0	4	0	-12	2 nd	FG%	14-34
12	Antonio Reeves	G	40:00	8-21	4-8	0-0	1	5	6	2	0	20	0	1	0	0	0	-7		3PT%	3-10
22	Cason Wallace	G	28:06	2-8	0-4	1-1	2	1	3	4	1	5	6	1	0	1	0	3		FT%	5-5
3	Adou Thiero		15:55	0-2	0-1	2-3	2	1	3	2	3	2	1	2	1	0	0	-9	GM	FG%	25-65
4	Daimion Collins		07:45	0-0	0-0	0-0	0	0	0	4	0	0	0	1	0	0	0	5		3PT%	7-20
Tear	n		•	•	•	•	1	0	1			0		3						FT%	11-13
Tota	ls			25-65	7-20	11-13	14	24	38	23	16	68	17	9	1	5	2	-7		Dead	Ball Rebo

17	,		١	-	-1	ı
T	achr	ical	Fou	le::N	ONE	

Georg	jia - 75		Re	cord: 15	i-10 (5-	7)												
				FG	3P	FT	Re	bou	nds	Fo	uls	ΤP	40	то	СТ	Blo	cks	+/-
NO.	Name		Min	M-A	M-A	M-A	OR	DR	TOT	PF	FD	IP	AS	10	31	BS	ВА	+/-
12	Matthew-Alexander Moncrieffe	F	22:21	0-4	0-0	2-2	1	8	9	4	2	2	1	3	0	0	0	6
23	Braelen Bridges	С	27:54	5-6	0-0	2-3	0	5	5	1	3	12	3	0	0	0	0	22
3	Kario Oquendo	G	31:32	5-15	1-8	10-12	1	0	1	2	9	21	1	0	0	0	1	8
4	Jusaun Holt	G	21:33	1-5	0-2	2-2	2	1	3	1	2	4	0	0	0	0	0	4
11	Justin Hill	G	24:11	4-8	1-1	6-6	0	3	3	1	3	15	6	1	2	0	3	15
0	Terry Roberts		22:45	3-6	0-0	3-4	0	3	3	2	3	9	2	1	1	0	1	2
5	Frank Anselem		11:57	0-1	0-0	0-0	1	3	4	1	0	0	0	1	0	0	0	-14
13	Mardrez McBride		13:27	0-1	0-1	0-0	0	0	0	1	0	0	0	0	0	0	0	-9
15	Jailyn Ingram		04:29	1-3	1-3	0-0	0	3	3	0	0	3	0	0	0	1	0	0
1	Jabri Abdur-Rahim		19:51	3-5	3-4	0-0	0	1	1	3	1	9	0	0	0	1	0	1
Tean	n						4	1	5			0		1				
Tota	ls			22-54	6-19	25-29	9	28	37	16	23	75	13	7	3	2	5	7
				•						•			To	echn	ical	Fou	ls::N	ONE

	Shooti	ng By Pe	eriod
1 st	FG%	13-31	41.9%
	3PT%	4-13	30.8%
- 1	FT%	12-12	100%
2 nd	FG%	9-23	39.1%
	3PT%	2-6	33.3%
	FT%	13-17	76.5%
GM	FG%	22-54	40.7%
:	зрт%	6-19	31.6%
- 1	FT%	25-29	86.2%
	Dead	Ball Rebo	unds: 3, 0

Technical	Foul	s::N	ONE

	UK	UGA	
			Points from
Biggest lead	4 (2 nd 11:53)	10 (1st 0:07)	Turnovers
Best Scoring Run	8(1st 10:37)	7(2 nd 8:36)	Paint
Lead Changes	4		Second Cha
Times Tied	4		Fast Breaks
Time with Lead	03:44	34:19	Bench

Points from	UK	UGA	Period	by Pe	riod S	coring
Turnovers	12	17		1st	2nd	TOT
Paint	26	32			-00	-00
Second Chance	18	5	UK	32	36	68
Fast Breaks	3	10	UGA	42	33	75
Bench	2	21	UGA	42	33	/5

GAME 26 KENTUCKY 71, MISSISSIPPI STATE 68



Official Basketball Box Score - Final **Kentucky at Mississippi St.** 02/15/23 Humphrey Colseum, Starkvile 2022-23 Men's Basketball

Officials: Pat Adams, Jason Baker, Ron Groover

ntı	ucky - 71		Red	cord: 17	-9 (8-5)																
				FG	3P	FT			TP	46	то	СТ	Blo	cks	+/-		Shootin	ng By Pe	riod			
Ю.	Name		Min	M-A	M-A	M-A	OR	DR	TOT	PF	FD	IP	AS	10	31	BS	BA	+/-	18	FG%	15-29	51.7%
0	Jacob Toppin F	FS	36:43	7-9	1-1	1-2	1	2	3	4	2	16	2	2	2	0	0	2		3PT%	4-9	44.4%
24	Chris Livingston F	F S	32:20	3-6	1-3	6-6	1	4	5	2	6	13	3	1	2	1	1	1		FT%	2-2	100%
34	Oscar Tshiebwe F	F	31:36	7-13	0-1	4-6	7	4	11	4	4	18	2	4	1	0	3	7	2 ⁿ	d FG%	10-26	38.5%
12	Antonio Reeves	3	38:22	5-12	4-7	0-1	0	1	1	4	1	14	0	1	0	0	0	1		3PT%	2-11	18.2%
22	Cason Wallace C	3 3	38:21	1-13	0-8	2-2	2	2	4	1	2	4	11	1	2	0	1	8		FT%	13-18	72.2%
55	Lance Ware	0	08:00	0-0	0-0	0-0	1	2	3	0	1	0	1	0	0	0	0	1	GI	ΛFG%	25-55	45.5%
3	Adou Thiero	0	08:21	1-1	0-0	2-2	2	2	4	2	1	4	0	0	0	1	0	-3		3PT%	6-20	30.0%
4	Daimion Collins	(06:17	1-1	0-0	0-1	0	2	2	2	1	2	0	0	0	0	0	-2		FT%	15-20	75.0%
eam						4	1	5			0		3					_	Dead I	Sall Rebo	unds: 1, 2	
ota	als			25-55	6-20	15-20	18	20	38	19	18	71	19	12	7	2	5	3				

	Technical Fouls::NONE

MISSI	ssippi St 68		He	cord: 17	'-9 (5-8)															
				FG	3P	FT	Re	bou	nds	Fo	uls	TD	40	то	СТ	Blo	cks	+/-	Shooti	ng By Pe	eriod
NO.	Name		Min	M-A	M-A	M-A	OR	DR	тот	PF	FD	IP	AS	10	31	BS	BA	+/-	1 st FG%	13-26	50.0%
0	D.J. Jeffries	F	34:23	1-7	1-5	0-1	0	5	5	0	1	3	4	0	0	0	0	7	3PT%	5-12	41.7%
1	Tolu Smith	F	32:55	8-9	0-0	6-7	1	4	5	1	7	22	1	3	0	3	0	7	FT%	4-5	80%
4	Cameron Matthews	F	36:23	4-5	1-2	2-2	4	3	7	5	2	11	6	1	2	1	0	6	2 nd FG%	11-22	50.0%
3	Shakeel Moore	G	32:30	6-14	1-7	1-2	0	2	2	1	2	14	2	2	1	1	1	-4	3PT%	1-8	12.5%
10	Dashawn Davis	G	30:56	4-8	2-3	3-5	0	0	0	5	4	13	2	2	3	0	1	4	FT%	10-14	71.4%
11	Eric Reed, Jr.		16:34	1-3	1-3	2-2	1	0	1	1	2	5	0	0	0	0	0	-6	GM FG%	24-48	50.0%
13	Will McNair Jr.		07:04	0-0	0-0	0-0	0	0	0	1	0	0	0	1	0	0	0	-10	3PT%	6-20	30.0%
14	Tyler Stevenson		03:34	0-2	0-0	0-0	0	1	1	2	0	0	0	0	0	0	0	-7	FT%	14-19	73.7%
30	Shawn Jones, Jr.		05:41	0-0	0-0	0-0	1	0	1	2	1	0	0	1	0	0	0	-12	Dead	Ball Rebo	unds: 0, 1
Team 0												0		0							
Tota	ls		24-48	6-20	14-19	7	15	22	18	19	68	15	10	6	5	2	-3				

Technical Fouls::NONE

	UKY	MSU	Points from	HIV	MSU				
Biggest lead	13 (2 nd 8:33)	3 /15 17-31)				Period	-		,
			Turriovers	16	18		1st	2nd	TOT
Best Scoring Run	11(2 nd 8:33)	9(2 nd 4:54)	Paint	22	34				
Lead Changes	6	ć	Second Chance	18	8	UKY	36	35	71
Times Tied	()	Fast Breaks	3	19	MSU	35	33	68
Time with Lead	35:13	04:17	Bench	6	5	MSU	35	33	00

GAME 27 KENTUCKY 66, #10/11 TENNESSEE 54



Umiciai Basketbali Box Score - Fina **Tennessee at Kentucky** 02/18/23 Rupp Arena, Lexington 2022-23 Men's Basketball

Tenn	essee - 54		Re	cord: 20	-7 (9-5)															
				FG	3P	FT	Re	eboυ	ınds	Fo	uls		AS		~ =	Blo	cks		Sh	ootir	ng By I
NO.	. Name		Min	M-A	M-A	M-A	OR	DR	тот	PF	FD	TP	AS	10	51	BS	BA	+/-	1 st FG	i%	7-27
0	Jonas Aidoo	F	21:09	2-4	0-0	0-0	1	6	7	4	1	4	0	1	1	1	0	-6	3P	T%	1-13
13	Olivier Nkamhoua	F	23:30	3-9	0-3	0-0	2	2	4	2	3	6	0	0	0	0	0	-1	FT	%	4-8
5	Zakai Zeigler	G	23:39	2-10	2-9	2-3	0	1	1	4	2	8	3	3	1	0	0	-10	2 nd FC	%	15-32
15	Jahmai Mashack	G	34:03	7-12	1-3	1-5	2	6	8	5	3	16	2	1	2	0	1	-5	3P	T%	5-14
25	Santiago Vescovi	G	38:05	7-13	3-8	0-0	0	2	2	3	3	17	3	2	0	0	1	-11	FT	%	0-6
4	Tyreke Key		23:22	0-5	0-4	1-2	0	0	0	1	3	1	2	0	0	0	0	-11	GM FC	%	22-59
11	Tobe Awaka		15:51	0-4	0-0	0-1	4	2	6	2	1	0	0	1	0	1	0	-9	3P	T%	6-27
33	Uros Plavsic		18:26	1-2	0-0	0-3	1	2	3	3	3	2	0	0	0	0	0	-6	FT	%	4-14
1	B.J. Edwards		01:55	0-0	0-0	0-0	0	0	0	1	0	0	0	0	0	0	0	-1		ead 8	Ball Reb
Tea	m		•	•		•	1	0	1			0		0		•					
Tota	als			22-59	6-27	4-14	11	21	32	25	19	54	10	8	4	2	2	-12			
													-					ONE			

Shooti	ng By Pe	riod
1st FG%	7-27	25.9%
3PT%	1-13	7.7%
FT%	4-8	50%
2 nd FG%	15-32	46.9%
3PT%	5-14	35.7%
FT%	0-6	0%
GM FG%	22-59	37.3%
3PT%	6-27	22.2%
FT%	4-14	28.6%
Dead	Ball Rebo	unds: 5, 1

Officials: Don Daily, Joe Lindsay, K.B. Burdett Jr.

LL 00	0 2.	4-14	 	U.E.	120	.0	U-T		Fou	

Kentu	cky - 66	Re	cord: 18	-9 (9-	5)													
			FG	3P	FT	Re	bou	nds	Fo	uls	Ŧ	40	то	СТ	Blo	cks	+/-	П
NO.	Name	Min	M-A	M-A	M-A	OR	DR	TOT	PF	FD	IP	AS	10	31	BS	BA	+/-	15
0	Jacob Toppin F	34:23	4-8	1-1	2-4	1	4	5	2	3	11	2	2	0	0	0	7	ıl
24	Chris Livingston F	36:45	4-5	1-1	3-7	3	7	10	3	4	12	1	0	0	1	0	16	ıl
34	Oscar Tshiebwe F	34:44	3-9	0-0	10-11	2	5	7	4	8	16	1	3	3	0	1	11	2r
12	Antonio Reeves G	29:13	3-8	1-3	1-4	0	2	2	3	3	8	0	2	1	0	0	-2	ı
22	Cason Wallace G	39:31	6-14	0-3	4-5	0	6	6	2	5	16	6	3	1	0	1	10	ı
3	Adou Thiero	13:23	0-1	0-0	0-0	0	1	1	3	0	0	0	0	0	1	0	8	GI
55	Lance Ware	08:31	0-0	0-0	1-2	1	1	2	1	1	1	0	0	0	0	0	11	ıllı
4	Daimion Collins	03:30	0-0	0-0	2-2	0	2	2	1	1	2	1	0	0	0	0	-1	ıl
Tear	n					3	2	5			0		2					_
Tota	ls		20-45	3-8	23-35	10	30	40	19	25	66	11	12	5	2	2	12	ı

	Shooti	ng By Pe	riod
1 st	FG%	12-28	42.9%
	3PT%	3-7	42.9%
	FT%	12-13	92.3%
2 nd	FG%	8-17	47.1%
	3PT%	0-1	0.0%
	FT%	11-22	50%
GM	FG%	20-45	44.4%
	3PT%	3-8	37.5%
	FT%	23-35	65.7%

•	•	į)	1		į
	To	echn	ical	Foul	s::N	NC

	TEN	UKY	Points from	TEN	UKY				
Biggest lead	0 (4St 00-00)	20 (1 st 0:04)		IEN	-	Period	by Pe	eriod S	coring
	- ()	. (,	Turnovers	11	8		1st	2nd	TOT
Best Scoring Run	7(2 nd 18:41)	8(1st 0:04)	Paint	32	26				
Lead Changes	(Ö	Second Chance	9	14	TEN	19	35	54
Times Tied	(Fast Breaks	2	12	UKY	39	27	66
Time with Lead	00:00	38:28	Bench	3	3	UKT	39	21	00

GAME 28 RV/RV KENTUCKY 82, FLORIDA 74

NC44

Official Basketball Box Score - Final **Kentucky at Florida**02/22/23 Exactech Arena at Stephen C. O'Connell Center, Gainesville

Officials: Terry Oglesby, Chuck Jones, Rob Rorke

Centu	cky - 82	Re	cord: 19	-9 (10-	5)															
			FG	3P	FT	Rebounds		Fouls		TP	AS	Τ0	СТ	Blo	cks		Sh	ootii	ng By Pe	
NO.	Name	Min	M-A	M-A	M-A	OR	DR	TOT	PF	FD	IP	AS	10	31	BS	ВА	+/-	1 st FC	i%	15-31
0	Jacob Toppin F	34:34	7-10	2-3	3-4	3	8	11	1	2	19	1	2	0	0	0	5	3P	T%	2-6
24	Chris Livingston F	39:09	4-11	0-3	2-3	4	11	15	3	3	10	2	0	0	1	0	6	FT	%	4-6
34	Oscar Tshiebwe F	38:18	12-13	0-0	1-3	2	2	4	2	6	25	3	3	1	1	0	5	2 nd FC	1%	18-31
12	Antonio Reeves G	38:42	6-15	2-6	2-2	0	1	1	3	1	16	4	2	1	1	0	10	3P	T%	2-7
22	Cason Wallace G	38:10	2-8	0-1	4-4	0	2	2	2	3	8	6	6	2	1	1	6	FT	%	8-10
3	Adou Thiero	04:54	1-1	0-0	0-0	1	0	1	0	0	2	0	0	0	0	0	-1	GM FC	%	33-62
4	Daimion Collins	01:42	0-2	0-0	0-0	1	0	1	0	0	0	0	0	0	0	0	3	3P	T%	4-13
55	Lance Ware	04:31	1-2	0-0	0-0	1	1	2	2	0	2	0	0	0	0	0	6	FT	%	12-16
Team						1	2	3			0		0						ead	Ball Rebo
Tota	ls		33-62	4-13	12-16	13	27	40	13	15	82	16	13	4	4	1	8			
Technical Fouls::NONE																				

		Technical Fouls::NO												ONE							
lorid	la - 74	Re	cord: 14	I-14 (7-	8)																
			FG	3P	FT	FT Rebounds Fouls TP AS				۸.	то	ет	Blo	cks	+/-		Shootii	ng By Pe	riod		
NO.	Name	Min	M-A	M-A	M-A	OR	DR	TOT	PF	FD	11-	AS	10	31	BS	BA	+/-	1 st	FG%	15-28	53.6%
33	Jason Jitoboh C	25:03	4-7	0-0	0-1	0	2	2	2	1	8	1	0	1	1	0	-2		3PT%	5-12	41.7%
0	Myreon Jones G	22:27	1-3	1-2	0-0	0	1	1	1	0	3	3	0	3	0	0	-4		FT%	2-6	33.3%
5	Will Richard G	18:35	2-4	1-2	0-0	0	3	3	5	0	5	0	0	1	0	1	-6	2 nd	FG%	11-24	45.8%
11	Kyle Lofton G	33:13	3-7	0-2	3-4	1	1	2	0	2	9	5	3	2	0	0	-4		3PT%	3-8	37.5%
24	Riley Kugel G	30:13	7-12	4-6	6-7	0	2	2	2	4	24	2	1	1	0	2	-3		FT%	12-14	85.7%
13	Aleks Szymczyk	14:57	0-2	0-1	0-0	0	2	2	1	0	0	2	1	0	0	1	-6	GM	IFG%	26-52	50.0%
4	Niels Lane	23:23	3-6	0-0	2-2	0	2	2	1	2	8	0	0	1	0	0	1		3PT%	8-20	40.0%
14	Kowacie Reeves	24:05	6-9	2-5	2-2	0	3	3	2	1	16	1	3	0	0	0	-13		FT%	14-20	70.0%
3	Alex Fudge	04:45	0-1	0-1	0-2	1	2	3	0	2	0	0	0	0	0	0	2	_	Dead	Ball Rebo	unds: 3, 0
10	Denzel Aberdeen	03:19	0-1	0-1	1-2	0	0	0	1	1	1	0	0	0	0	0	-5				
Team						0	1	1			0		2								
Totals			26-52	8-20	14-20	2	19	21	15	13	74	14	10	9	1	4	-8				

	1st FG%	15-28	53.6%
	3PT%	5-12	41.7%
ŀ	FT%	2-6	33.3%
,	2 nd FG%	11-24	45.8%
	3PT%	3-8	37.5%
	FT%	12-14	85.7%
,	GM FG%	26-52	50.0%
	3PT%	8-20	40.0%
3	FT%	14-20	70.0%
	Dead	Ball Rebi	ounds: 3, 0

	1117								
L	UK	UF	Points from	UK	UF	Perio	d by F	Period :	Scoring
	15 (1 st 8:17)	,	Tuttiovers	21	16		1st	2nd	TOT
Best Scoring Run	8(2 nd 5:58)	13(1st 4:48)	Paint	46	32				
Lead Changes	6	3	Second Chance	15	0	UK	36	46	82
Times Tied	3	3	Fast Breaks	14	12	UF	37	37	74
Time with Lead	37:12	01:32	Bench	4	25	UF	3/	3/	/4



GAME 29 RV/RV KENTUCKY 86, NR/RV AUBURN 54



Centucky - 86

lubu	rn - 54		ne	cord: 19		_	_					_	_	_	_	_		_
				FG	3P	FT	Re	bou	nds	Fo	uls	ТР	۸.	то	ет	Blo	cks	+/-
NO.	Name		Min	M-A	M-A	M-A	OR	DR	TOT	PF	FD	11-	AS	10	31	BS	BA	+/-
2	Jaylin Williams	Т	29:14	5-14	3-7	0-0	2	2	4	0	3	13	0	1	1	1	0	-33
4	Johni Broome	F	26:04	4-10	1-3	3-5	1	0	1	4	3	12	1	2	0	0	0	-36
1	Wendell Green Jr.	G	27:24	3-12	1-4	2-2	0	2	2	3	3	9	2	2	1	0	1	-19
12	Zep Jasper	G	20:30	0-2	0-1	0-0	0	0	0	0	1	0	0	0	0	0	0	-23
22	Allen Flanigan	G	26:31	2-6	0-1	3-4	1	0	1	4	2	7	0	1	1	0	0	-30
0	K.D. Johnson		21:22	3-5	1-1	0-1	0	1	1	2	2	7	1	4	1	0	0	-16
44	Dylan Cardwell		14:13	1-1	0-0	0-0	2	3	5	3	0	2	0	0	0	0	0	3
3	Tre Donaldson		10:44	1-3	1-2	0-0	0	2	2	0	0	3	0	1	0	0	0	-6
5	Chris Moore		10:29	0-0	0-0	1-2	1	1	2	0	1	1	0	1	0	0	0	2
24	Lior Berman		13:29	0-3	0-2	0-0	0	0	0	1	2	0	0	0	1	0	0	-2
Tear	n						3	2	5			0		1				
Tota	ls			19-56	7-21	9-14	10	13	23	17	17	54	4	13	5	1	1	-32

	Shooti	ng By Pe	riod
1	1st FG%	11-32	34.4%
3	3PT%	3-11	27.3%
3	FT%	4-5	80%
9	2 nd FG%	8-24	33.3%
3	3PT%	4-10	40.0%
)	FT%	5-9	55.6%
5	GM FG%	19-56	33.9%
Т	3PT%	7-21	33.3%
ı	FT%	9-14	64.3%
1	Dead	Ball Rebo	unds: 3, 0

Officials: Pat Adams, Mike Nance, Brian Dorsey

													T	echr	ical	Fou	ls::N	ONE
Tota	ls			19-56	7-21	9-14	10	13	23	17	17	54	4	13	5	1	1	-32
Tear	n						3	2	5			0		1				
24	Lior Berman		13:29	0-3	0-2	0-0	0	0	0	1	2	0	0	0	1	0	0	-2
5	Chris Moore		10:29	0-0	0-0	1-2	1	1	2	0	1	1	0	1	0	0	0	2
3	Tre Donaldson		10:44	1-3	1-2	0-0	0	2	2	0	0	3	0	1	0	0	0	-6
44	Dylan Cardwell		14:13	1-1	0-0	0-0	2	3	5	3	0	2	0	0	0	0	0	3
0	K.D. Johnson		21:22	3-5	1-1	0-1	0	1	1	2	2	7	1	4	1	0	0	-16
22	Allen Flanigan	G	26:31	2-6	0-1	3-4	1	0	1	4	2	7	0	1	1	0	0	-30
12	Zep Jasper	G	20:30	0-2	0-1	0-0	0	0	0	0	1	0	0	0	0	0	0	-23
1	Wendell Green Jr.	G	27:24	3-12	1-4	2-2	0	2	2	3	3	9	2	2	1	0	1	-19
-	OUTIN DIOUTIO		20.04	7-10	1-0	0.0		•		7	0	12		~	0	0	0	-00

Record: 20-9 (11-5)

-32				
ONE				
		Shootii	na By P	eriod
+/-	1st			
37		3PT%	5-6	83.3%
28		FT%	5-6	83.3%
36	2 nd	FG%	17-30	56.7%
40		3PT%	3-7	42.9%
42		FT%	9-9	100%
9	GM	FG%	32-57	56.1%
1		3PT%	8-13	61.5%
3		FT%	14-15	93.3%
	+/- 37 28 36 40 42 9	+/- 37 28 36 40 42 9 GM	-/- 37 28 36 40 42 9 GM FG% 3PT% 181 869 1	NE Shooting By Pi 1st FG% 15-27 37 3PT% 5-6 FT% 5-6 28 27 4FG% 17-30 40 3PT% 3-7 42 FT% 9-9 9 GM FG% 32-57 1 3PT% 8-13

			FG	3P	FT	Re	bou	nds	Fo	uls	TP	۸۵	то	ет	Blo	cks	+/-
NO.	Name	Min	M-A	M-A	M-A	OR	DR	TOT	PF	FD	11	AS	10	31	BS	ВА	+/-
0	Jacob Toppin F	33:00	6-11	1-1	0-0	4	8	12	5	1	13	5	1	1	0	0	37
24	Chris Livingston F	23:26	2-4	0-1	2-2	1	1	2	3	1	6	1	2	0	0	1	28
34	Oscar Tshiebwe F	35:40	8-10	0-0	6-6	6	11	17	1	7	22	0	1	2	1	0	36
12	Antonio Reeves G	36:16	8-13	4-7	1-1	0	1	1	3	3	21	0	0	1	0	0	40
22	Cason Wallace G	37:07	6-12	2-2	5-6	0	3	3	2	5	19	9	3	4	0	0	42
1	CJ Fredrick	06:56	0-0	0-0	0-0	0	0	0	1	0	0	1	0	0	0	0	9
3	Adou Thiero	10:09	1-3	1-1	0-0	1	1	2	1	0	3	0	2	1	0	0	1
55	Lance Ware	04:58	1-1	0-0	0-0	0	0	0	1	0	2	0	0	0	0	0	3
4	Daimion Collins	03:10	0-0	0-0	0-0	0	1	1	0	0	0	0	0	0	0	0	-8
33	Ugonna Onyenso	03:12	0-2	0-0	0-0	0	0	0	0	0	0	0	0	1	0	0	-4
14	Brennan Canada	02:02	0-0	0-0	0-0	0	0	0	0	0	0	0	0	0	0	0	-8
21	Walker Horn	02:02	0-0	0-0	0-0	0	0	0	0	0	0	0	1	0	0	0	-8
25	Kareem Watkins	02:02	0-1	0-1	0-0	0	0	0	0	0	0	0	0	0	0	0	-8
Tear	n					0	3	3			0		2				
Tota	ıls		32-57	8-13	14-15	12	29	41	17	17	86	16	12	10	1	1	32

Tec	hnic	al Fo	uls::l	NONE

	AUB	UKY	. lī
Biggest lead	3 (1 st 19:32)	40 (2 nd 2:30)	ŀ
Best Scoring Run	8(2 nd 0:37)	11(2 nd 6:12)	Ī
Lead Changes		7	;
Times Tied		0	Ī
Time with Lead	02:49	36:43	Ī

Points from	AUB	UKY	Period by Period Sco								
Turnovers	16	23		1st	2nd	T					
Paint	22	36	AUB	29	25						
Second Chance	7	14	AUB	29	25	;					
ast Breaks	17	27	UKY	40	46	8					
Bench	13	5	UKT	40	40	•					
		•									

GAME 31

#23/RV KENTUCKY 88, RV/NR ARKANSAS 79

Dead Ball Rebounds: 1, 0

GAME 32



١	NC	AA
į	Kentu	cky - 88
	NO.	Name
	0	Jacob Topp

																	٠.	neiuis.	Doil Daily, R.D.	. Dorden or	, 1100 110110
Kentu	ıcky - 88		Re	cord: 21	-10 (12	2-6)															
				FG	3P	FT	Re	bou	ınds	Fo	uls	TD	AS	то	ст	Blo	cks	+/-	Shoot	ing By Pe	eriod
NO.	Name		Min	M-A	M-A	M-A	OR	DR	TOT	PF	FD	IP	AS	10	31	BS	BA	+/-	1 st FG%	15-29	51.7%
0	Jacob Toppin	T	37:57	6-9	2-3	7-8	0	4	4	3	5	21	3	4	1	1	0	7	3PT%	1-6	16.7%
24	Chris Livingston	F	34:10	0-5	0-3	1-4	0	9	9	4	3	1	1	4	1	1	1	10	FT%	9-9	100%
34	Oscar Tshiebwe	F	26:20	5-11	0-0	2-2	4	9	13	5	6	12	1	1	1	0	0	10	2 nd FG%	14-25	56.0%
1	CJ Fredrick	G	15:09	0-2	0-2	2-2	0	0	0	0	1	2	4	0	1	0	0	16	3PT%	3-8	37.5%
12	Antonio Reeves	G	40:00	12-17	2-4	11-11	0	1	1	4	6	37	2	1	0	0	1	9	FT%	17-24	70.8%
3	Adou Thiero		24:09	2-6	0-2	3-6	3	2	5	2	3	7	2	2	1	0	1	-4	GM FG%	29-54	53.7%
4	Daimion Collins		05:12	2-2	0-0	0-0	1	1	2	5	0	4	1	0	0	1	0	4	3PT%	4-14	28.6%
55	Lance Ware		17:03	2-2	0-0	0-0	1	4	5	3	0	4	0	2	0	1	0	-7	FT%	26-33	78.8%
Tear	n						1	1	2			0		1					Dead	Ball Rebo	unds: 4, 0
Tota	ils			29-54	4-14	26-33	10	31	41	26	24	88	14	15	5	4	3	9			

											Tech	nnica	ıl Fo	uls:\	Ware	2 nd	16:20	,
Arkar	nsas - 79	Re	cord: 19	9-12 (8	-10)													
			FG	3P	FT	Re	bou	ınds	Fo	uls					Blo	cks	Π.	H
NO.	Name	Min	M-A	M-A	M-A	OR	DR	тот	PF	FD	TP	AS	то	ST	BS	ВА	+/-	Н
15	Makhi Mitchell	18:20	1-2	0-0	0-0	1	0	1	2	0	2	1	0	0	0	0	-7	H
22	Makhel Mitchell	14:57	0-5	0-0	0-0	4	1	5	3	1	0	0	1	0	0	0	2	H
0	Anthony Black C	33:43	3-10	1-3	7-12	2	6	8	3	6	14	4	1	1	1	2	-12	П
3	Nick Smith Jr. 0	34:57	10-23	3-8	2-4	1	2	3	3	1	25	6	3	4	1	0	-2	H
4	Davonte Davis 0	19:51	3-5	2-3	0-0	0	2	2	5	1	8	0	0	0	0	0	-10	H
1	Ricky Council IV	34:06	3-11	0-2	10-12	1	3	4	4	7	16	1	1	0	0	0	-5	П
11	Jalen Graham	01:32	1-2	0-0	0-0	0	0	0	0	0	2	0	0	0	0	0	-2	H
13	Jordan Walsh	30:55	4-12	1-6	1-3	3	4	7	3	5	10	2	0	2	1	2	-7	H
20	Kamani Johnson	08:05	0-0	0-0	2-3	3	0	3	2	3	2	0	0	1	0	0	-2	ľ
5	Joseph Pinion	03:13	0-0	0-0	0-0	0	0	0	1	1	0	0	0	1	0	0	1	l
23	Derrian Ford	00:21	0-0	0-0	0-0	0	0	0	0	0	0	0	0	0	0	0	-1	l
T	_				•	^	^	^			^		^		_	_		1

/-	Shooti	ng By Pe	eriod
-	1st FG%	14-34	41.2%
7	3PT%	2-8	25.0%
2	FT%	6-9	66.7%
2	2 nd FG%	11-36	30.6%
2	3PT%	5-14	35.7%
0	FT%	16-25	64%
5	GM FG%	25-70	35.7%
2	3PT%	7-22	31.8%
7	FT%	22-34	64.7%

			2	0	2			0		0					
25-70	7-22	22-34	17	18	35	26	25	79	14	6	9	3	4	-9	
				Tec	hnic	al F	ouls	:Da	vis 2	nd 18	:150	avis	2 nd	18:15	

				16011	ilicai i	ouis.Da	113 2	10.10	Javis 2
	UK	ARK	Points from	UK	ARK				
Biggest lead	14 (2 nd 1:41)	2 (4St 40-44)		UK		Period	by Pe	eriod S	coring
			Turriovers	7	15		1st	2nd	TOT
Best Scoring Run	6(1st 14:48)	7(2 nd 10:38)	Paint	36	26				
Lead Changes	3	3	Second Chance	17	9	UK	40	48	88
Times Tied	2	2	Fast Breaks	6	13	ARK	36	43	79
Time with Lead	35:37	01:15	Bench	15	30	AUV	30	43	19

GAME 30 Vanderbilt 68, #23/RV Kentucky 66



Vanderbilt at Kentucky 03/01/23 Rupp Arena, Lexington 2022-23 Men's Basketball

/and	erbilt - 68		Re	cord: 17	-13 (10)-7)																
				FG	3P	FT	Re	bou	ınds	Fo	uls	TР	AS	то	ст	Blo	cks	+/-		Shootii	ng By Pe	riod
NO.	Name		Min	M-A	M-A	M-A	OR	DR	TOT	PF	FD	115	AS	10	31	BS	BA	+/-	15	FG%	12-33	36.4%
1	Colin Smith	F	18:48	1-4	1-3	0-0	1	2	3	2	0	3	0	0	0	0	0	4		3PT%	4-13	30.8%
21	Liam Robbins	С	04:09	1-2	0-0	0-0	0	0	0	1	0	2	0	0	0	0	0	-3		FT%	6-6	100%
0	Tyrin Lawrence	G	32:38	9-14	2-3	1-2	1	6	7	1	3	21	2	3	1	0	1	9	2 ⁿ	d FG%	13-29	44.8%
5	Ezra Manjon	G	22:26	2-7	0-0	2-2	0	2	2	4	2	6	3	1	1	0	0	-5		3PT%	4-11	36.4%
12	Trey Thomas	G	29:02	0-7	0-6	0-0	0	1	1	1	0	0	1	0	1	0	0	1		FT%	4-7	57.1%
42	Quentin Millora-Brown		19:30	3-3	1-1	3-3	2	4	6	4	3	10	0	0	0	1	0	11	GI	M FG%	25-62	40.3%
3	Paul Lewis		12:23	1-4	0-3	0-0	0	1	1	1	0	2	1	0	0	0	0	4		3PT%	8-24	33.3%
4	Jordan Wright		27:44	8-12	4-4	3-4	1	3	4	4	2	23	2	3	1	0	1	-2		FT%	10-13	76.9%
10	Myles Stute		20:40	0-5	0-3	1-2	1	3	4	3	2	1	0	0	1	0	1	-5	_	Dead	Ball Rebo	unds: 1, 0
23	Malik Dia		12:40	0-4	0-1	0-0	1	1	2	1	0	0	0	1	1	0	0	-4				
Tear	n						2	3	5			٥		1								

25-62 8-24 10-13 9 26 35 22 12 68 9 9 6 1 3 2

Centu	icky - 66		Re	cord: 20	-10 (11	l-6)												
				FG	3P	FT	Re	bou	ınds	Fo	uls	TР	40	то	от.	Blo	cks	
NO.	Name		Min	M-A	M-A	M-A	OR	DR	TOT	PF	FD	IP	AS	10	31	BS	BA	+/-
0	Jacob Toppin	F	37:27	1-7	0-3	5-7	1	9	10	2	5	7	2	2	1	0	0	0
14	Brennan Canada	F	00:46	0-0	0-0	0-0	0	0	0	0	0	0	0	0	0	0	0	1
34	Oscar Tshiebwe	F	38:19	5-10	0-0	11-15	10	10	20	1	9	21	2	3	1	3	1	-3
1	CJ Fredrick	G	28:02	2-7	1-4	1-1	0	1	1	0	1	6	0	1	1	0	0	-5
22	Cason Wallace	G	19:31	2-7	0-2	2-2	0	2	2	1	2	6	1	0	0	0	0	-9
12	Antonio Reeves		28:59	4-17	1-8	5-8	0	2	2	3	4	14	0	3	0	0	0	0
24	Chris Livingston		32:03	3-7	1-2	1-2	1	6	7	3	1	8	0	0	2	0	0	2
3	Adou Thiero		07:37	1-2	0-0	0-0	1	0	1	1	0	2	0	1	0	0	0	9
4	Daimion Collins		05:35	1-2	0-0	0-0	2	0	2	1	0	2	0	1	0	0	0	-6
55	Lance Ware		01:41	0-0	0-0	0-0	0	0	0	0	0	0	1	0	0	0	0	1
Tear	n						3	0	3			0		0				
Tota	ls			19-59	3-19	25-35	18	30	48	12	22	66	6	11	5	3	1	-2
													-					0.11

-/-	Shooti	ng By Pe	eriod
-/-	1st FG%	11-34	32.4%
0	3PT%	1-11	9.1%
1	FT%	7-10	70%
3	2 nd FG%	8-25	32.0%
5	3PT%	2-8	25.0%
9	FT%	18-25	72%
0	GM FG%	19-59	32.2%
2	3PT%	3-19	15.8%
9	FT%	25-35	71.4%
6	Dead	Ball Rebo	unds: 6, 0
ш			

	VAN	UKY	Points from	VAN	UKY				
iggest lead	11 (2 nd 15:12)	5 (48t 5 04)		AWIA	-	Period	by Po	eriod S	coring
iggest lead	11 (2 15:12)	5 (1**5:21)	Turnovers	11	8		1st	2nd	TOT
est Scoring Run	10(2 nd 19:38)	9(2 nd 13:27)	Paint	32	18				
ead Changes	7		Second Chance	10	22	VAN	34	34	68
imes Tied	6		Fast Breaks	5	10	UKY	30	36	66
ime with Lead	19:44	15:57		36	26	UKI	30	30	00

RV/RV VANDERBILT 80, #23/24 KENTUCKY 73



Official Basketball Box Score - Final

Vanderbilt at Kentucky
03/10/28 Bridgestone Arena, Nashville, Tenn.
2023 Southeastern Conference Men's Basketball Tournament

Vand	erbilt - 80		Re	cord: 20)-13															
				FG	3P	FT	Re	bοι	ınds	Fo	uls	f	AS		^	Blo	cks	,	Shootii	ng By Pe
NO.	Name		Min	M-A	M-A	M-A	OR	DR	TOT	PF	FD	IP	AS	10	51	BS	ВА	+/-	1 st FG%	15-27
1	Colin Smith	F	21:56	0-1	0-0	4-4	0	4	4	3	2	4	0	0	1	0	1	1	3PT%	7-15
42	Quentin Millora-Brown	F	27:51	1-2	0-0	2-2	2	2	4	3	3	4	1	0	0	1	0	-5	FT%	2-2
0	Tyrin Lawrence	G	36:33	7-12	2-5	2-2	0	4	4	2	3	18	2	2	2	0	0	4	2 nd FG%	11-26
4	Jordan Wright	G	28:26	6-13	3-7	3-4	1	5	6	3	3	18	1	1	1	0	1	10	3PT%	3-10
5	Ezra Manjon	G	29:15	8-11	2-2	7-8	0	1	1	0	5	25	3	6	1	0	0	11	FT%	16-18
10	Myles Stute		18:58	0-6	0-5	0-0	0	0	0	2	1	0	0	0	0	0	0	3	GM FG%	26-53
34	Lee Dort		03:57	0-0	0-0	0-0	0	1	1	2	1	0	0	0	0	0	0	3	3PT%	10-25
12	Trey Thomas		15:14	1-3	1-2	0-0	0	1	1	0	0	3	0	2	1	0	0	6	FT%	18-20
3	Paul Lewis		17:50	3-5	2-4	0-0	1	1	2	1	0	8	3	1	1	0	0	2	Dead	Ball Rebo
Tea	n			•			2	1	3			0		0						
Tota	ils			26-53	10-25	18-20	6	20	26	16	18	80	10	12	7	1	2	7		

-5				10070
4	2 nd F	G%	11-26	42.3%
10	3	BPT%	3-10	30.0%
11	F	-T%	16-18	88.9%
	GM F	G%	26-53	49.1%
3	3	BPT%	10-25	40.0%
6	F	-T%	18-20	90.0%
2		Dead	Ball Reb	ounds: 1, 2
7				
ONE				
	10 11 3 3 6 2	10 3 11 F 3 GM F 3	10 3PT% FT% GM FG% 3PT% FT% Dead	10 3PT% 3-10 FT% 16-18 GM FG% 26-53 3PT% 10-25 FT% 18-20 Dead Ball Rebi

Centu	icky - 73		Re	cord: 21	-11														
				FG	3P	FT	Re	bou	nds	Fo	uls	ΤP	AS	то	ст	Blo	cks	+/-	ı
NO.	Name		Min	M-A	M-A	M-A	OR	DR	TOT	PF	FD	11-	AS	10	31	BS	BA	+/-	ı
0	Jacob Toppin	F	38:33	8-15	2-7	3-6	5	6	11	3	3	21	1	3	1	1	1	-2	ı
24	Chris Livingston	F	32:21	2-7	0-3	0-0	2	5	7	0	0	4	2	1	0	0	0	-7	ı
34	Oscar Tshiebwe	F	39:28	7-13	0-0	5-8	11	4	15	3	8	19	1	3	2	1	0	-2	ı
12	Antonio Reeves	G	35:27	8-20	3-9	3-6	0	3	3	5	3	22	1	3	2	0	0	6	ı
22	Cason Wallace	G	37:29	3-10	1-6	0-0	0	4	4	3	2	7	5	1	3	0	0	-5	ı
1	CJ Fredrick		13:56	0-1	0-0	0-0	0	0	0	2	0	0	1	1	1	0	0	-11	ı
55	Lance Ware		01:27	0-0	0-0	0-0	0	0	0	2	0	0	0	1	0	0	0	-5	ı
3	Adou Thiero		00:47	0-0	0-0	0-0	0	0	0	0	0	0	0	0	0	0	0	-4	ı
4	Daimion Collins		00:32	0-0	0-0	0-0	0	0	0	0	0	0	0	0	0	0	0	-5	ı
Tear	n						3	0	3			0		0					ı
Tota	ıls			28-66	6-25	11-20	21	22	43	18	16	73	11	13	9	2	1	-7	ı

Snooti	ng By Pe	rioa
1 st FG%	14-34	41.2%
3PT%	4-12	33.3%
FT%	2-4	50%
2 nd FG%	14-32	43.8%
3PT%	2-13	15.4%
FT%	9-16	56.3%
GM FG%	28-66	42.4%
3PT%	6-25	24.0%
FT%	11-20	55.0%
Dead	Ball Rebo	unds: 4, 0

Technical Fouls::NONE

	VU	UK							
D:		-	Points from	٧U	UK	Perio	d by F	Period S	Scoring
	12 (2 nd 15:43)	- ()	Turnovers	16	21		1st	2nd	TOT
Best Scoring Run	14(2 nd 19:40)	12(1st 13:43)	Paint	26	34		00		- 00
Lead Changes	3	3	Second Chance	4	20	VU	39	41	80
Times Tied	2	2	Fast Breaks	4	14	111/	0.4	20	70
Time with Lead	21:03	16:22	Bench	11	0	UK	34	39	/3
Lead Changes Times Tied	3	3	Fast Breaks	4	_	UK	39	39	73



2022-23 Kentucky Men's Basketball

THE STAT CREW SYSTEM Kentucky Combined Team Statistics (as of Mar 11, 2023) All games

	RECORD ALL GAN					VERAL 21-11	L		HOME 14-4		А	WAY 6-4			NEU	TRA	L	_				
	CONFER					12-6			6-3			6-3				-3 1-0						
	NON-CO		NICE			9-5			6-3 8-1			0-3 0-1				-3						
	11011-00	INI LIXL	INCL			7-3			0-1			0-1			'	-3						
					Total		3-Poi	nt	F-Thro	W		Rebou	unds									
##	Player	gp-gs	min	avg	fg-fga	fg%	3fg-fga	3fg%	ft-fta	ft%	off	def	tot	avg	pf	dq	a	to	blk	stl	pts	avg
34	Oscar Tshiebwe	30-28	1006	33.5	183-325	.563	0-2	.000	128-177	.723	164	230	394	13.1	88	3	47	57	30	47	494	16.5
12	Antonio Reeves	32-12	881	27.5	159-371	.429	74-182	.407	69-88	.784	12	54	66	2.1	65	1	35	46	6	13	461	14.4
00	Jacob Toppin	31-29	973	31.4	151-320	.472	18-55	.327	69-107	.645	61	153	214	6.9	69	1	69	46	15	16	389	12.5
22	Cason Wallace	30-30	956	31.9	128-290	.441	43-124	.347	48-63	.762	27	79	106	3.5	73	0	127	61	15	59	347	11.6
02	Sahvir Wheeler	21-14	601	28.6	65-156	.417	15-41	.366	16-30	.533	5	43	48	2.3	39	1	117	39	2	19	161	7.7
01	CJ Fredrick	25-15	574	23.0	53-149	.356	33-102	.324	22-24	.917	6	14	20	0.8	26	0	40	14	0	14	161	6.4
24	Chris Livingston	32-24			71-163	.436	17-54	.315	39-52	.750	32	97	129	4.0	56	1	22	28		14	198	6.2
03	Adou Thiero	18-0			10-29	.345	3-9	.333		.697	16	21	37	2.1	25	0	8	13	6	9	46	2.6
33	Ugonna Onyenso	16-0	112	7.0		.529	0-0	.000	4-7	.571	18	24	42	2.6	8	0	2	4	16	3	40	2.5
55	Lance Ware	26-6		10.0		.649	0-0	.000	7-21	.333	21	34	55	2.1	34	0	17	16	10	8	55	2.1
04	Daimion Collins	23-1	186	8.1	17-40	.425	0-3	.000	13-21	.619	16	29	45	2.0	32	1	4	17	10	5	47	2.0
14	Brennan Canada	5-1	9	1.8	1-3	.333	1-3	.333	0-0	.000	0	1	1	0.2	0	0	0	0	0	0	3	0.6
			8		0-1										1		1	4	0	0	0	
21	Walker Horn	4-0		2.0		.000	0-1	.000	0-0	.000	0	1	1	0.3	-	0						0.0
25	Kareem Watkins	4-0	8	2.0	0-1	.000	0-1	.000	0-0	.000	0	0	0	0.0	0	0	1	1	0	0	0	0.0
	Team								100 /00		57	32	89			_		27				
	Total	32	6450		880-1919		204-577		438-623	.703	435			39.0		8	490	373				75.1
	Opponents	32	6450		780-1817	.429	212-640	.331	405-544	.744	278	688	966	30.2	547	11	373	361	70	189	2177	68.0
	AM STATISTICS			UK	OF			_	Date	0	ppone	nt							Scor	e		Att.
	ORING			402	217				11/07/22		OWAF						W		95-6			750
	oints per game			75.1	68	.0			11/11/22		UQUE						W		77-5			014
	coring margin ELD GOALS-ATT		+ 880-1	-7.0	780-18	-			11/15/22		Mich						Lo		77-8			828
	ield goal pct			459	.42			1	11/17/22		OUTH			151.			W		106-6			885
	POINT FG-ATT		204-		212-64			1	11/20/22 11/23/22		t #2/2 (ORTH						L W		72-8 96-5			333 763
	point FG pct			354	.33			ı	11/29/22		ELLAF						W		60-4			092
	pt FG made per game			6.4		.6		3	12/04/22		s RV/R						W		73-6			242
	EE THROWS-ATT		438-	623	405-54	14		-	12/10/22		ALE						W		69-5			264
	ree throw pct			703	.74			4	12/17/22	VS	s #16/1	14 UC	LA				L		53-6			261
	Throws made per game			3.7	12			5	12/21/22	F	LORID)A A&	M				W		88-6		20	226
	BOUNDS			247	96			*	12/28/22		RV/R		souri				L		75-8			061
	ebounds per game			39.0	30	.2			12/31/22		OUISV						W		86-6			934
۸C	ebounding margin SISTS			-8.8 490	37	- 12			01/03/23		V/RV I						W		74-7			610
	ssists per game			5.3	11				01/07/23 01/10/23		t #7/7 <i>i</i> OUTH			١			L		52-7 68-7			474 393
	RNOVERS			373	36				01/10/23		t #5/5			١			L W		63-5			573 678
	urnovers per game			1.7	11				01/17/23		EORG		,3300				W		85-7			171
	urnover margin			-0.4		-			01/21/23		V/RV		S A&N	Л			W		76-6			017
Α	ssist/turnover ratio			1.3	1	.0			01/24/23		Vand						W		69-5			238
	EALS			207	18				01/28/23		9/9 KA		5				L		68-7			418
	teals per game			6.5		.9		*	01/31/23	at	Ole N	⁄liss					W		75-6	6		0
	OCKS			120		70			02/04/23		LORID						W		72-6			315
	locks per game		257	3.8		.2			02/07/23		RKAN						L		73-8			855
	TENDANCE		357		1835				02/11/23		Georg		CI				L		68-7			376
	ome games-Avg/Game eutral site-Avg/Game		18-19	0/3	10-1212 4-1558				02/15/23		Missi			_			W		71-6			297
IV	cutal site-Avy/Gaille			-	4-1000	,,			02/18/23 02/22/23		10/11 t Florid		E33E	E.			W		66-5 82-7			323 540
Scr	nre hy Periods 1	st 2n	d О⁻	г от	2 Total				02/22/23		LIDLID						W		0Z-1			24U 252

AUBURN

VANDERBILT

at Arkansas

vs Vanderbilt

86-54

66-68

88-79

73-80

W

L

W

20353

20337

19200

17989

02/25/23

03/01/23

03/04/23

7 03/10/23

Score by Periods

Kentucky

Opponents

1st 2nd

1140 1247

1049 1104

OT OT2

6

15

9

Totals

2402

2177

^{1 =} Tribute Classic (Rupp Arena | Lexington, Ky.) 2 = Champions Classic (Gainbridge Fieldhouse | Indianapolis) 3 = London Showcase (02 Arena | London, England)

^{4 =} CBS Sports Classic (Madison Square Garden | New York)

^{5 =} Unity Series (Rupp Arena | Lexington, Ky.)

^{6 =} SEC/Big 12 Challenge (Rupp Arena | Lexington, Ky.)

^{7 =} SEC Tournament (Bridgestone Arena | Nashville, Tenn.)

^{* =} Conference game

THE STAT CREW SYSTEM Kentucky Combined Team Statistics (as of Mar 04, 2023) Conference games only

RECORD:	OVERALL	HOME	AWAY	NEUTRAL
ALL GAMES	12-6	6-3	6-3	0-0
CONFERENCE	12-6	6-3	6-3	0-0
NON-CONFERENCE	0-0	0-0	0-0	0-0

					Total		3-Poir	nt	F-Thro	W		Rebou	ınds									
##	Player	gp-gs	min	avg	fg-fga	fg%	3fg-fga	3fg%	ft-fta	ft%	off	def	tot	avg	pf	dq	a	to	blk	stl	pts	avg
34	Oscar Tshiebwe	18-18	629	34.9	103-189	.545	0-2	.000	92-123	.748	98	141	239	13.3	55	2	25	30	14	27	298	16.6
12	Antonio Reeves	18-6	523	29.1	99-217	.456	40-97	.412	45-55	.818	5	28	33	1.8	43	0	14	28	3	7	283	15.7
00	Jacob Toppin	17-16	570	33.5	82-167	.491	13-26	.500	37-55	.673	28	92	120	7.1	38	1	45	28	10	9	214	12.6
22	Cason Wallace	16-16	488	30.5	67-169	.396	16-67	.239	29-32	.906	10	38	48	3.0	39	0	67	36	11	21	179	11.2
02	Sahvir Wheeler	9-5	251	27.9	29-68	.426	5-13	.385	1-6	.167	2	17	19	2.1	20	1	45	13	0	7	64	7.1
24	Chris Livingston	18-17	455	25.3	40-100	.400	9-32	.281	24-34	.706	23	62	85	4.7	41	1	14	17	7	8	113	6.3
01	CJ Fredrick	12-9	296	24.7	24-74	.324	14-49	.286	10-10	1.000	3	8	11	0.9	12	0	19	7	0	5	72	6.0
03	Adou Thiero	12-0	142	11.8	7-22	.318	2-6	.333	15-22	.682	13	13	26	2.2	20	0	6	10	4	8	31	2.6
04	Daimion Collins	13-1	92	7.1	12-22	.545	0-0	.000	8-13	.615	11	10	21	1.6	19	1	3	5	6	3	32	2.5
55	Lance Ware	14-1	129	9.2	10-16	.625	0-0	.000	1-5	.200	10	19	29	2.1	14	0	8	6	2	0	21	1.5
33	Ugonna Onyenso	5-0	18	3.6	1-7	.143	0-0	.000	0-0	.000	3	3	6	1.2	1	0	0	1	1	1	2	0.4
21	Walker Horn	1-0	2	2.0	0-0	.000	0-0	.000	0-0	.000	0	0	0	0.0	0	0	0	1	0	0	0	0.0
14	Brennan Canada	2-1	3	1.5	0-0	.000	0-0	.000	0-0	.000	0	0	0	0.0	0	0	0	0	0	0	0	0.0
25	Kareem Watkins	1-0	2	2.0	0-1	.000	0-1	.000	0-0	.000	0	0	0	0.0	0	0	0	0	0	0	0	0.0
	Team										36	18	54					20				
	Total	18	3600		474-1052	.451	99-293	.338	262-355	.738	242	449	691	38.4	302	6	246	202	58	96	1309	72.7
	Opponents	18	3600		441-1001	.441	121-366	.331	246-327	.752	146	376	522	29.0	320	9	223	174	44	105	1249	69.4

TEAM STATISTICS	UK	OPP
SCORING	1309	1249
Points per game	72.7	69.4
Scoring margin	+3.3	
FIELD GOALS-ATT	474-1052	441-1001
Field goal pct	.451	.441
3 POINT FG-ATT	99-293	121-366
3-point FG pct	.338	.331
3-pt FG made per game	5.5	6.7
FREE THROWS-ATT	262-355	246-327
Free throw pct	.738	.752
F-Throws made per game	14.6	13.7
REBOUNDS	691	522
Rebounds per game	38.4	29.0
Rebounding margin	+9.4	-
ASSISTS	246	223
Assists per game	13.7	12.4
TURNOVERŠ	202	174
Turnovers per game	11.2	9.7
Turnover margin	-1.6	-
Assist/turnover ratio	1.2	1.3
STEALS	96	105
Steals per game	5.3	5.8
BLOCKS	58	44
Blocks per game	3.2	2.4
ATTENDANCE	179374	108864
Home games-Avg/Game	9-19930	9-12096
Neutral site-Avg/Game	-	0-0

Score by Periods	1st	2nd	Totals
Kentucky	618	691	1309
Opponents	610	639	1249

	Date	Opponent		Score	Att.
*	12/28/22	at RV/RV Missouri	L	75-89	15061
*	01/03/23	RV/RV LSU	W	74-71	19610
*	01/07/23	at #7/7 Alabama	L	52-78	13474
*	01/10/23	SOUTH CAROLINA	L	68-71	19393
*	01/14/23	at #5/5 Tennessee	W	63-56	21678
*	01/17/23	GEORGIA	W	85-71	19171
*	01/21/23	RV/RV TEXAS A&M	W	76-67	20017
*	01/24/23	at Vanderbilt	W	69-53	10238
*	01/31/23	at Ole Miss	W	75-66	0
*	02/04/23	FLORIDA	W	72-67	20315
*	02/07/23	ARKANSAS	L	73-88	19855
*	02/11/23	at Georgia	L	68-75	10376
*	02/15/23	at Mississippi St.	W	71-68	9297
*	02/18/23	#10/11 TENNESSEE	W	66-54	20323
*	02/22/23	at Florida	W	82-74	9540
*	02/25/23	AUBURN	W	86-54	20353
*	03/01/23	VANDERBILT	L	66-68	20337
*	03/04/23	at Arkansas	W	88-79	19200

^{1 =} Tribute Classic (Rupp Arena | Lexington, Ky.)
2 = Champions Classic (Gainbridge Fieldhouse | Indianapolis)
3 = London Showcase (02 Arena | London, England)
4 = CBS Sports Classic (Madison Square Garden | New York)
5 = Unity Series (Rupp Arena | Lexington, Ky.)
6 = SEC/Big 12 Challenge (Rupp Arena | Lexington, Ky.)
* = Conference game

THE STAT CREW SYSTEM Kentucky Combined Team Statistics (as of Mar 11, 2023) Last Five

RECORD:	OVERALL	HOME	AWAY	NEUTRAL
ALL GAMES	3-2	1-1	2-0	0-1
CONFERENCE	3-1	1-1	2-0	0-0
NON-CONFERENCE	0-1	0-0	0-0	0-1

					Total		3-Poir	nt	F-Thro	W		Rebou	ınds									
##	Player	gp-gs	min	avg	fg-fga	fg%	3fg-fga	3fg%	ft-fta	ft%	off	def	tot	avg	pf	dq	а	to	blk	stl	pts	avg
12	Antonio Reeves	5-4	179	35.8	38-82	.463	12-34	.353	22-28	.786	0	8	8	1.6	18	1	7	9	1	4	110	22.0
34	Oscar Tshiebwe	5-5	178	35.6	37-57	.649	0-0	.000	25-34	.735	33	36	69	13.8	12	1	7	11	6	7	99	19.8
00	Jacob Toppin	5-5	182	36.4	28-52	.538	7-17	.412	18-25	.720	13	35	48	9.6	14	1	12	12	2	4	81	16.2
22	Cason Wallace	4-4	133	33.2	13-37	.351	3-11	.273	11-12	.917	0	11	11	2.8	8	0	21	10	1	9	40	10.0
24	Chris Livingston	5-4	160	32.0	11-34	.324	1-12	.083	6-11	.545	8	32	40	8.0	13	0	6	7	2	3	29	5.8
03	Adou Thiero	5-0	48	9.6	5-12	.417	1-3	.333	3-6	.500	6	3	9	1.8	4	0	2	5	0	2	14	2.8
01	CJ Fredrick	4-2	64	16.0	2-10	.200	1-6	.167	3-3	1.000	0	1	1	0.3	3	0	6	2	0	3	8	2.0
55	Lance Ware	5-0	29	5.8	4-5	.800	0-0	.000	0-0	.000	2	5	7	1.4	8	0	1	3	1	0	8	1.6
04	Daimion Collins	5-0	17	3.4	3-6	.500	0-0	.000	0-0	.000	4	2	6	1.2	6	1	1	1	1	0	6	1.2
14	Brennan Canada	2-1	3	1.5	0-0	.000	0-0	.000	0-0	.000	0	0	0	0.0	0	0	0	0	0	0	0	0.0
21	Walker Horn	1-0	2	2.0	0-0	.000	0-0	.000	0-0	.000	0	0	0	0.0	0	0	0	1	0	0	0	0.0
25	Kareem Watkins	1-0	2	2.0	0-1	.000	0-1	.000	0-0	.000	0	0	0	0.0	0	0	0	0	0	0	0	0.0
33	Ugonna Onyenso	1-0	3	3.0	0-2	.000	0-0	.000	0-0	.000	0	0	0	0.0	0	0	0	0	0	1	0	0.0
	Team										8	6	14					3				
	Total	5	1000		141-298	.473	25-84	.298	88-119	.739	74	139	213	42.6	86	4	63	64	14	33	395	79.0
	Opponents	5	1000		121-293	.413	40-112	.357	73-101	.723	44	96	140	28.0	96	3	51	50	7	36	355	71.0

TEAM STATISTICS	UK	OPP
SCORING	395	355
Points per game	79.0	71.0
Scoring margin	+8.0	-
FIELD ĞOALŠ-ATT	141-298	121-293
Field goal pct	.473	.413
3 POINT FĠ-ATT	25-84	40-112
3-point FG pct	.298	.357
3-pt FG made per game	5.0	8.0
FREE THROWS-ATT	88-119	73-101
Free throw pct	.739	.723
F-Throws made per game	17.6	14.6
REBOUNDS	213	140
Rebounds per game	42.6	28.0
Rebounding margin	+14.6	-
ASSISTS	63	51
Assists per game	12.6	10.2
TURNOVERŠ	64	50
Turnovers per game	12.8	10.0
Turnover margin	-2.8	-
Assist/turnover ratio	1.0	1.0
STEALS	33	36
Steals per game	6.6	7.2
BLOCKS	14	7
Blocks per game	2.8	1.4
ATTENDANČE	40690	46729
Home games-Avg/Game	2-20345	2-14370
Neutral site-Avg/Game	-	1-17989
•		

Score by Periods	1st	2nd	Totals
Kentucky	180	215	395
Opponents	175	180	355

_	Date	Opponent		Score	Att.
*	02/22/23	at Florida	W	82-74	9540
*	02/25/23	AUBURN	W	86-54	20353
*	03/01/23	VANDERBILT	L	66-68	20337
*	03/04/23	at Arkansas	W	88-79	19200
7	03/10/23	vs Vanderbilt	L	73-80	17989

^{1 =} Tribute Classic (Rupp Arena | Lexington, Ky.)
2 = Champions Classic (Gainbridge Fieldhouse | Indianapolis)
3 = London Showcase (02 Arena | London, England)
4 = CBS Sports Classic (Madison Square Garden | New York)
5 = Unity Series (Rupp Arena | Lexington, Ky.)
6 = SEC/Big 12 Challenge (Rupp Arena | Lexington, Ky.)
7 = SEC Tournament (Bridgestone Arena | Nashville, Tenn.)
* - Conference game

^{* =} Conference game

THE STAT CREW SYSTEM Kentucky Team Game-by-Game Comparison (as of Mar 11, 2023) All games

Opponent	1st	2nd	Score	Mar	Total FG	FG Pct	3-Pointers	3FG Pct	Free Throws	FT Pct	Rebo	unds	Assist	T/Over	Block	Steal	Fouls
HOWARD	49/26	46/37	95-63	+32	34-62/23-67	.548/.343	11-24/7-25	.458/.280	16-28/10-13	.571/.769	42/37	+5	20/10	10/16	5/1	10/4	12/19
DUQUESNE	38/22	39/30	77-52	+25	28-61/20-66	.459/.303	11-19/7-26	.579/.269	10-15/5-8	.667/.625	46/35	+11	22/13	15/11	11/1	9/8	7/16
Michigan St.	34/36	28/26	77-86	(9)	27-70/28-69	.386/.406	7-25/7-19	.280/.368	16-24/23-27	.667/.852	38/45	(7)	17/19	15/18	8/3	12/6	25/19
SOUTH CAROLINA ST.	49/30	57/33	106-63	+43	39-68/24-68	.574/.353	10-24/5-21	.417/.238	18-23/10-16	.783/.625	48/28	+20	25/8	13/12	9/2	9/5	13/16
#2/2 Gonzaga	25/41	47/47	72-88	(16)	27-69/31-55	.391/.564	6-25/7-19	.240/.368	12-16/19-21	.750/.905	29/39	(10)	11/8	11/18	0/2	10/7	22/12
NORTH FLORIDA	54/23	42/33	96-56	+40	35-73/20-58	.479/.345	9-24/6-21	.375/.286	17-21/10-21	.810/.476	50/35	+15	23/6	7/16	9/1	7/5	19/14
BELLARMINE	21/21	39/20	60-41	+19	22-53/14-46	.415/.304	7-22/8-28	.318/.286	9-11/5-6	.818/.833	42/21	+21	16/9	14/12	4/0	6/7	9/13
RV/RV Michigan	37/36	36/33	73-69	+4	27-58/25-64	.466/.391	9-15/8-20	.600/.400	10-20/11-17	.500/.647	46/33	+13	17/12	14/7	3/4	3/5	14/19
YALE	33/27	36/32	69-59	+10	29-58/22-51	.500/.431	4-11/7-17	.364/.412	7-10/8-12	.700/.667	31/30	+1	15/9	9/15	2/2	7/2	14/13
#16/14 UCLA	27/35	26/28	53-63	(10)	21-64/27-59	.328/.458	6-21/2-8	.286/.250	5-13/7-15	.385/.467	42/43	(1)	14/11	18/13	4/4	8/11	17/17
FLORIDA A&M	42/32	46/36	88-68	+20	31-59/26-50	.525/.520	13-23/9-16	.565/.563	13-19/7-8	.684/.875	37/18	+19	19/12	9/12	1/1	7/1	12/17
RV/RV Missouri	30/42	45/47	75-89	(14)	26-56/28-57	.464/.491	8-23/10-25	.348/.400	15-24/23-28	.625/.821	37/28	+9	15/18	14/8	1/4	5/9	21/18
LOUISVILLE	45/30	41/33	86-63	+23	33-55/22-47	.600/.468	4-13/2-13	.308/.154	16-25/17-23	.640/.739	33/20	+13	18/5	12/15	1/2	7/7	18/18
RV/RV LSU	42/38	32/33	74-71	+3	28-54/26-53	.519/.491	7-18/11-25	.389/.440	11-14/8-10	.786/.800	31/22	+9	18/15	6/9	3/1	2/3	11/15
#7/7 Alabama	24/35	28/43	52-78	(26)	21-73/26-54	.288/.481	5-20/8-22	.250/.364	5-8/18-26	.625/.692	45/41	+4	7/13	11/9	6/6	4/9	20/13
SOUTH CAROLINA	32/42	36/29	68-71	(3)	29-57/27-56	.509/.482	3-10/11-20	.300/.550	7-14/6-7	.500/.857	28/32	(4)	9/11	6/15	6/1	6/2	11/15
#5/5 Tennessee	33/26	30/30	63-56	+7	18-51/23-57	.353/.404	5-16/3-21	.313/.143	22-25/7-10	.880/.700	43/23	+20	14/17	19/11	1/3	6/7	18/24
GEORGIA	34/42	51/29	85-71	+14	29-66/24-52	.439/.462	4-15/7-20	.267/.350	23-30/16-24	.767/.667	44/31	+13	15/7	7/11	5/1	9/3	19/23
RV/RV TEXAS A&M	29/31	47/36	76-67	+9	27-67/24-49	.403/.490	11-32/3-16	.344/.188	11-17/16-16	.647/1000	38/31	+7	14/10	12/16	4/0	6/6	13/18
Vanderbilt	36/27	33/26	69-53	+16	31-55/18-55	.564/.327	6-16/6-17	.375/.353	1-2/11-12	.500/.917	37/24	+13	17/5	10/4	2/0	4/5	15/5
#9/9 KANSAS	34/41	34/36	68-77	(9)	25-51/31-63	.490/.492	2-13/6-16	.154/.375	16-23/9-10	.696/.900	29/34	(5)	16/18	11/10	3/2	7/9	14/18
Ole Miss	32/32	43/34	75-66	+9	25-52/27-61	.481/.443	6-12/4-19	.500/.211	19-23/8-10	.826/.800	33/29	+4	17/18	9/8	1/1	5/4	14/18
FLORIDA	33/22	39/45	72-67	+5	28-62/23-55	.452/.418	5-11/6-19	.455/.316	11-13/15-17	.846/.882	38/30	+8	10/11	9/9	5/5	6/5	14/14
ARKANSAS	40/41	33/47	73-88	(15)	29-62/32-51	.468/.627	4-13/4-9	.308/.444	11-18/20-24	.611/.833	31/26	+5	11/19	15/11	3/7	6/10	17/18
Georgia	32/42	36/33	68-75	(7)	25-65/22-54	.385/.407	7-20/6-19	.350/.316	11-13/25-29	.846/.862	38/37	+1	17/13	9/7	5/2	1/3	23/16
Mississippi St.	36/35	35/33	71-68	+3	25-55/24-48	.455/.500	6-20/6-20	.300/.300	15-20/14-19	.750/.737	38/22	+16	19/15	12/10	2/5	7/6	19/18
#10/11 TENNESSEE	39/19	27/35	66-54	+12	20-45/22-59	.444/.373	3-8/6-27	.375/.222	23-35/4-14	.657/.286	40/32	+8	11/10	12/8	2/2	5/4	19/25
Florida	36/37	46/37	82-74	+8	33-62/26-52	.532/.500	4-13/8-20	.308/.400	12-16/14-20	.750/.700	40/21	+19	16/14	13/10	4/1	4/9	13/15
AUBURN	40/29	46/25	86-54	+32	32-57/19-56	.561/.339	8-13/7-21	.615/.333	14-15/9-14	.933/.643	41/23	+18	16/4	12/13	1/1	10/5	17/17
VANDERBILT	30/34	36/34	66-68	(2)	19-59/25-62	.322/.403	3-19/8-24	.158/.333	25-35/10-13	.714/.769	48/35	+13	6/9	11/9	3/1	5/6	12/22
Arkansas	40/36	48/43	88-79	+9	29-54/25-70	.537/.357	4-14/7-22	.286/.318	26-33/22-34	.788/.647	41/35	+6	14/14	15/6	4/3	5/9	26/26
Vanderbilt	34/39	39/41	73-80	(7)	28-66/26-53	.424/.491	6-25/10-25	.240/.400	11-20/18-20	.550/.900	43/26	+17	11/10	13/12	2/1	9/7	18/16

Note: Game totals are displayed in the format TEAM/OPPONENT for each category