

### SCHEDULE/RESULTS

FE	BRUARY	
17	AT ELON	L, 0-2
18	AT ELON	W, 5-1
19	AT ELON	W, 4-0
21	EVANSVILLE	W, 6-3
24	WRIGHT STATE	W, 8-3
25	WRIGHT STATE	L, 12-9
26	WRIGHT STATE	W, 15-0
28	MOREHEAD STATE	W, 15-1

#### MARCH

17	RV^ MISSISSIPPI STATE*	6:30 р.м.
14	INDIANA	
12	AT SOUTHERN ILLINOIS	W, 21-3 (7) W, 12-2 (7)
11	AT SOUTHERN ILLINOIS	W, 7-2
10	AT SOUTHERN ILLINOIS	W, 5-4 (10)
8	OHIO	W, 9-2
7	MURRAY STATE	W, 6-2
5	INDIANA STATE `	W, 7-6
4	INDIANA STATE (DH-2)	W, 5-4
4	INDIANA STATE (DH-1)	VV, 4-2

18 19	RV^ MISSISSIPPI STATE* RV^ MISSISSIPPI STATE*	2 p.m. Noon
21	EASTERN KENTUCKY	6:30 р.м.
24	AT <b>A</b> LABAMA*	7 P.M.
25	AT <b>A</b> LABAMA*	3 р.м.
26	AT <b>A</b> LABAMA*	3 р.м.
28	AT WESTERN KENTUCKY	6 р.м.
31	MISSOURI*	6:30 р.м.

### APRIL

1	MISSOURI*	2 р.м.
2	MISSOURI*	Noon
4	DAYTON	6:30 р.м.
7	AT GEORGIA*	6 р.м.
8	AT GEORGIA*	2 P.M.
9	AT GEORGIA* (EASTER)	Noon
11	AT LOUISVILLE	6 р.м.
13	AT LSU*	7 p.m.
14	AT LSU*	7:30 р.м.
15	AT LSU*	2 р.м.
18	XAVIER	6:30 р.м.
21	TEXAS A&M*	6:30 р.м.
22	TEXAS A&M*	2 р.м.
23	TEXAS A&M*	1 р.м.
25	LOUISVILLE	7 p.m.
28	AT VANDERBILT*	7 р.м.
29	AT VANDERBILT*	3 р.м.
30	AT VANDERBILT*	3 р.м.

### **MAY**

5 6 7 9	SOUTH CAROLINA*	6:30 р.м.
6	SOUTH CAROLINA*	2 P.M.
7	SOUTH CAROLINA*	2 P.M.
9	TENNESSEE TECH	6:30 р.м.
12	AT TENNESSEE*	6:30 р.м.
13	AT TENNESSEE*	Noon
14	AT TENNESSEE*	1 p.m.
18	FLORIDA*	6:30 р.м.
19	FLORIDA*	6:30 р.м.
20	FLORIDA*	2 P.M.
23-28	SEC TOURNAMENT	TRΔ

ALL TIMES EST; \*SEC GAME; +BASEBALL AMERICA; ~D1BASEBALL; %COACHES POLL; !PERFECT GAME; ^NCBWA; ~COLLEGIATE BASEBALL

# KENTUCKY 23

### AT THE BALLPARK

### KENTUCKY V5 MISSISSIPPI STATE MARCH 17-19 • 6:30 PM ET / 2 / NOON KENTUCKY PROUD PARK • LEXINGTON, KY.



### **KENTUCKY WILDCATS**

2023 RECORD:	15-2
Coach:	NICK MINGIONE
Overall Record: 1	91-131 (.593) - 7TH YEAR
AT UK:	SAME

#### MISS. STATE BULLDOGS

2023 Record: 13-5
Coach: Chris Lemonis
Overall Record: 294-163-2 (.643) - 9th year
at MSU: 153-72 (.680) - 5th year

DATE/TIME: MARCH 17-19, 2023 | 6:30 p.m. et / 2 / NOON LOCATION (FACILITY): LEXINGTON, KY. (KENTUCKY PROUD PARK)

ALL-TIME SERIES: MISS. STATE LEADS 63-40

LAST MEETING: 2021 - MISS. STATE SWEPT UK, 3-0, IN STARKVILLE

RADIO: UK SPORTS NETWORK; UKATHLETICS.COM
TV/ONLINE: SECN+ (FRIDAY AND SATURDAY) / SECN (SUNDAY)

LIVE STATS: KENTUCKYSTATS.COM

### **SEC PLAY BEGINS AS MISS. STATE INVADES LEXINGTON**

- UK SENIOR 1B HUNTER GILLIAM IS THE CO-SEC AND COLLEGIATE BASEBALL'S CO-NATIONAL PLAYER OF THE WEEK AFTER BATTING .619 WITH 13 HITS, SIX EXTRA-BASE HITS AND 11 RBI. HE ALSO WAS NAMED THE NCBWA/DICK HOWSER TROPHY NATIONAL HITTER OF THE WEEK.
- IN HIS LAST SIXGAMES HE IS 16-OF-26 WITH 6 DOUBLES, ONE TRIPLE, ONE HOME RUN AND 16 RBI.
- GILLIAM RANKS 12TH NATIONALLY IN RBI WITH 27.
- THE CATS BROUGHT IN 12 TRANSFERS IN THE OFFSEASON, TAKING ADVANTAGE OF NEW NCAA RULES TO LAND THE No. 6 TRANSFER CLASS IN THE COUNTRY ACCORDING TO BASEBALL AMERICA. IT IS THE SECOND TOP 10 CLASS IN AS MANY YEARS OF TRANSFER RANKINGS.
- THE UK PITCHERS STRUCK OUT A SCHOOL-RECORD 593 BATTERS IN 2022. THEY HAVE 168 IN 2023.
- UK HAS SCORED IN 317 OF 322 GAMES IN MINGIONE'S TENURE.
- Mingione now has 191 career wins, third on UK's all-time list. He has the second-highest winning percentage if any coach who has skippered at least 100 games for the Wildcats.
- In six+ years under coach Nick Mingione the Wildcats have swiped 412 bases in 540 attempts, a success rate of 76.3 percent. In 2022, UK stole more than 80 bases for the second time in Mingione's tenure.
- UK PITCHERS RANK 5TH NATIONALLY IN HITS ALLOWED PER NINE INNINGS, 5TH IN WHIP AND 8TH IN STRIKEOUT-TO-WALK RATIO
- UK has held its opponents to three runs or fewer in 14 of 17 games and .are 13-1 in those games.
- UK RANKS 4TH IN THE NATION IN SACRIFICE BUNTS.
- DARREN WILLIAMS RANKS 4TH NATIONALLY IN WHIP, 11TH IN STRIKEOUT-TO-WALK RATIO AND 22ND IN ERA.
- Devin Burkes is 5th in Division I with nine doubles.
- MASON MOORE IS 21ST NATIONALLY IN SAVES WITH THREE.
- GILLIAM HAS STARTED 130 CONSECUTIVE GAMES AT THE COLLEGIATE LEVEL.
- He has reached safely in all 17 games this season and owns an 11-game hit streak.
- INFIELDER GRANT SMITH HAS STARTED ALL 133 GAMES OF HIS COLLEGIATE CAREER.
- Infielder Emilien Pitre is batting .450 with more walks than strikeouts.

### **WEEKEND PROBABLES**

GAME 1 - RHP DARREN WILLIAMS (1-0, 1.06) VS BHP JURRANGELO CIJNTJE (3-0, 0.60 ERA)

GAME 2 - LHP TYLER BOSMA (3-1, 4.34) VS RHP LANDON GARTMAN (1-0, 4.95 ERA)

GAME 3 - RHP ZACK LEE (3-0, 2.14) VS LHP GRAHAM YNTEMA (1-1, 5.87 ERA)





# **2023 QUICK FACTS**

### **University of Kentucky**

Location:	Lexington, Ky.
Founded:	
Enrollment:	
Nickname:	
Colors:	Blue (PMS 286) and White
Conference:	Southeastern (Eastern Division)
President:	Dr. Eli Capilouto (Alabama, 1971)
Faculty Representative:	Joseph L. Fink
(Philadelphi	a College of Pharmacy and Science, 1970)

### **Coaching Staff**

lead Coach: Nick Mingione (Embry-Riddle, 2000)
<b>Career Record:</b>
Record at UK:
Best Time to Call:
Assistant Coach: Dan Roszel, 4th season (North Florida, 2000)
Assistant Coach: Will Coggin, 4th season (Mississippi State, 2010)
olunteer Assistant Coach: Nick Ammirati, 2nd season (Miss. State, 2013)
Director of Operations:
Director of Communications/PR:
matt.may@uky.edu; (859) 806-7463 (cell); (859) 257-8504 (office)

### 2022 Review

verall Record:	33-26
Home:	23-11
Away:	. 7-13
Neutral:	3-2
onference Record:	.12-18
Home:	8-7
Away:	. 4-11
Conference Finish:	h-East

### History

All-Time Record:	2,015-1,905-25 (.514)
All-Time Conference Record:	753-1,009-8 (.427)
All-Time Conference Tournament Record:	
Conference Tournament Titles:	none
Conference Titles:	one (2006)
NCAA Tournament Appearances:	nine
NCAA Tournament Record:	
Super Regional Appearances:	one (2017)
College World Series Appearances:	none

### **Facility**

Stadium:	Kentucky Proud Park
First Year:	2019
Capacity:	5,000
Dimensions:	335-375-400-365-320
Record	82-43 (.656)

### **2023 PLAYER HONORS**

#### **DEVIN BURKES**

- Co-National Player of the Week, 2/27/23 (Collegiate Baseball)
- BUSTER POSEY COLLEGIATE CATCHER OF THE YEAR WATCH LIST
- TOP 150 THIRD-YEAR PLAYERS (PERFECT GAME)

#### MAGDIEL COTTO

- SEC PITCHER OF THE YEAR WATCH LIST (D1BASEBALL)
- Top 100 2023 MLB Draft prospects (D1 Baseball)
- No. 102 2023 MLB Draft Prospect (Baseball America)
- TOP 150 JUNIORS (PERFECT GAME)

### KENDAL EWELL

- USA BASEBALL GOLDEN SPIKES AWARD PRESEASON WATCH LIST
- TOP 100 IMPACT TRANSFERS (D1 BASEBALL)
- Top 50 Fourth-Year players (Perfect Game)

#### HUNTER GILLIAM

- NATIONAL HITTER OF THE WEEK, 3/14/23 (NCBWA/DICK HOWSER TROPHY)
- Co-National Player of the Week, 3/13/23 (Collegiate Baseball)
- Co-SEC Player of the Week, 3/13/23

#### DREW LAFFERTY

• TOP 100 FRESHMEN (PERFECT GAME)

#### LOGAN MARTIN

• SEC PITCHER OF THE YEAR WATCH LIST (D1BASEBALL)

### JAMES McCOY

- SEC PLAYER OF THE YEAR WATCH LIST (D1BASEBALL)
- TOP 100 2023 MLB DRAFT PROSPECTS (D1 BASEBALL)
- TOP 100 SECOND-YEAR PLAYERS (PERFECT GAME)

#### GRANT SMITH

• TOP 100 IMPACT TRANSFERS (D1 BASEBALL)

#### TRAVIS SMITH

• TOP 100 SECOND-YEAR PLAYERS (PERFECT GAME)

#### RYAN WALDSCHMIDT

- SEC PLAYER OF THE YEAR WATCH LIST (D1BASEBALL)
- TOP 100 IMPACT TRANSFERS (D1 BASEBALL)
- Top 100 2024 MLB Draft prospects (D1 Baseball)
- TOP 100 SECOND-YEAR PLAYERS (PERFECT GAME)







# **2023 ROSTER**

				NUMI	ERIC	AL RO	DSTER		ALPHABET	ICAL
No.	Name	Pos.	B/T	Ht.	Wt.	CI.	Hometown/Previous School			
0	Kendal Ewell	OF	R/R	6-3	205	JR	Calumet City, III./Eastern Kentucky	30	Aaron Blum	LHP
1	Ryder Giles	IF/RHP	R/R	6-0	180	SR	Pinehurst, N.C./East Carolina	35	Tyler Bosma	LHP
2	Jase Felker	IF/OF	S/R	6-2	180	SR	Princeton, Ky./Rend Lake College	7	Devin Burkes	С
4	Émilien Pitre	IF	L/R	5-11	185	SO	Repentigny, Quebec/Felix-Leclerc HS	8	Isaiah Byars	IF
5	Darren Williams	RHP	R/R	6-6	230	GR	Maysville, Ky./Eastern Kentucky	41	Evan Byers	LHP
6	Reuben Church	IF	R/R	6-2	235	JR	Maryville, Tenn./Maryville HS	10	Seth Chavez	RHP
7	Devin Burkes	С	R/R	6-3	205	SO	Bradenton, Fla./Villages Charter HS	6	Reuben Church	IF
8	Isaiah Byars	IF	R/R	6-1	190	SR	Stone Mountain, Ga./North Florida	23	Magdiel Cotto	LHP
9	Chase Stanke	С	L/R	6-2	210	SR	Sugar Grove, III./Minnesota	- 0	Kendal Ewell	OF
10	Seth Chavez	RHP	R/R	6-2	200	R-JR	Pinetop, Ariz./East Tennessee State	52	Austin Fawley	C/IF
11	Colby Frieda	RHP	R/R	6-3	215	SO	St. Johns, Fla./Creekside HS	2	Jase Felker	IF/OF
12	Grant Smith	IF	R/R	6-0	190	SR	Albuquerque, N.M./Univ. of Incarnate Word	<sup>-</sup>   11	Colby Frieda	RHP
13	James McCoy	IF/OF	S/R	6-4	210	R-FR	Dunwoody, Ga./Wesleyan HS	44	Reed Gannon	LHP
14	Hunter Gilliam	IF	R/R	6-2	220	R-SR	Farmville, Va./Longwood University	<sup>-</sup>   1	Ryder Giles	IF/RHP
16	Austin Strickland	RHP	R/R	6-2	205	JR	Winchester, Ohio/Archbishop Moeller HS	14	Hunter Gilliam	IF
19	Nolan McCarthy	OF	R/R	6-0	200	SO	Kalamazoo, Mich./Portage Northern HS	51	Jackson Gray	OF
20	Mason Moore	RHP	R/R	6-4	215	SO	Morehead, Ky./Rowan County Senior HS	24	Ryan Hagenow	RHP
21	Ryan Waldschmidt	OF	R/R	6-2	205	SO	Bradenton, Fla./Charleston Southern	22	Patrick Herrera	IF
22	Patrick Herrera	IF	R/R	6-2	180	SO	Mesa, Ariz./Northwestern University	40	Zach Hise	RHP
23	Magdiel Cotto	LHP	L/L	6-4	250	JR	Fort Mill, S.C./South Carolina	46	Christian Howe	RHP
24	Ryan Hagenow	RHP	R/R	6-5	210	JR	Knoxville, Tenn./Farragut HS	26	Drew Lafferty	RHP
25	Seth Logue	RHP	R/R	6-1	175	JR	Mason, Ohio/Archbishop Moeller HS	48	Zack Lee	RHP
26	Drew Lafferty	RHP	R/R	6-1	205	FR	South Park, Pa./South Park HS	25	Seth Logue	RHP
28	Hayden Smith	LHP	L/L	6-2	200	FR	Nicholasville, Ky./West Jessamine HS	36	Logan Martin	RHP
30	Aaron Blum	LHP	L/L	6-3	175	FR	Cincinnati, Ohio/St. Xavier HS	19	Nolan McCarthy	OF
33	Travis Smith	RHP	R/R	6-4	220	R-FR	Walton, Ky./Walton-Verona HS	13	James McCoy	IF/OF
34	Lukas Schramm	OF	R/R	6-3	215	FR	Apex, N.C./Pro5 Baseball Academy	20	Mason Moore	RHP
35	Tyler Bosma	LHP	L/L	6-6	240	GR	Holland, Mich./Miami (Ohio)	43	Jackson Nove	LHP
36	Logan Martin	RHP	R/R	6-1	205	SR	Cartersville, Ga.; Mayfield, Ky./Sewanee	4	Émilien Pitre	IF
40	Zach Hise	RHP	R/R	6-5	210	SO	Joliet, III./Missouri	34	Lukas Schramm	OF
41	Evan Byers	LHP	L/L	5-11	180	SO	Nicholasville, Ky./Lexington Christian Academy	12	Grant Smith	IF
43	Jackson Nove	LHP	L/L	6-5	215	SO	Fairfax, Iowa/Prairie HS	28	Hayden Smith	LHP
44	Reed Gannon	LHP	R/L	6-3	205	R-FR	Minooka, III./Minnoka Community HS	33	Travis Smith	RHP
46	Christian Howe	RHP	R/R	6-4	195	R-FR	. ,	9	Chase Stanke	С
48	Zack Lee	RHP	R/R	6-4	195	SR	Effingham, III./Effingham HS	_   16	Austin Strickland	RHP
51	Jackson Gray	OF	L/R	6-2	215	SR	Wheaton, III./Western Kentucky	21	Ryan Waldschmidt	OF
52	Austin Fawley	C/IF	R/R	6-2	190	FR	Lantana, Fla./Park Vista Community School	5	Darren Williams	RHP
								-		

### **COACHING STAFF**

Assistant Coach/Pitching: Dan Roszel, #15 (North Florida, 2000)

Assistant Coach/Recruiting Coordinator: Will Coggin, #17 (Mississippi State, 2010)

Volunteer Assistant Coach: Nick Ammirati, #45 (Mississippi State, 2013)

**Director of Operations:** Brock Doud **Director of Player Development:** Jake Scott

### **PRONUNCIATION GUIDE**

Ammirati	
Blum	. Bloom
Bosma	. Boz-muh
Émilien Pitre	Fh-milly-en Pee-tray
Ewell	
Colby Frieda	. Cole-bee Free-duh
Gilliam	
Hagenow	. Hey-guh-now
Hise	
Logue	. Low-guh
Magdiel Cotto	. Mag-Ď-el CO-toe
Mingione	
Nove	. No-V
Roszel	. Rose-L
Stanke	. Stank-E





# **2023 SOCIAL MEDIA ROSTER**

Name	Twitter	Name	Instagram
AARON BLUM	@AaronBlum12	AARON BLUM	@AARONBLUM_
Tyler Bosma	@T_Boz4	Tyler Bosma	@TBOZ4
DEVIN BURKES	@Devin_burkes	DEVIN BURKES	@DB_GO_HARD24
Isaiah Byars	@Byars_isaiah	Isaiah Byars	@ISAIAHBYARSS
EVAN BYERS	@evan byers21	EVAN BYERS	@evan_byers21
SETH CHAVEZ	N/A	SETH CHAVEZ	@Seth7chavez
REUBEN CHURCH	@Reuben_church12	REUBEN CHURCH	@Reu6en
Magdiel Cotto	@COTTO_MAGDIEL	MAGDIEL COTTO	@MAGDIEL.COTTO
Kendal Ewell	@EWELLKENDAL	Kendal Ewell	@KendalEwell
AUSTIN FAWLEY	@Fawley_Austin	Austin Fawley	@Austin.Fawley
Jase Felker	@4_JASE	Jase Felker	@JASEFELKER2
COLBY FRIEDA	@FRIEDACOLBY	COLBY FRIEDA	@Colby_frieda
REED GANNON	@Reedgannon	REED GANNON	@Reedgannon
RYDER GILES	@RyderGiles	RYDER GILES	@RYDERGILES3
HUNTER GILLIAM	@CaptGILLIAM	HUNTER GILLIAM	@HUNTERGILLIAM4
JACKSON GRAY	@Jacksongray23	JACKSON GRAY	@Jacksonisgray
RYAN HAGENOW	@HagenowRyan	RYAN HAGENOW	@Ryanhagenow
PATRICK HERRERA	@PatrickcHerrera	PATRICK HERRERA	@PATRICKHERRERA2
ZACH HISE	@Zachhise24	ZACH HISE	@ZACHHISE
CHRISTIAN HOWE	@Chowe03	CHRISTIAN HOWE	@Chowe_02
Drew Lafferty	N/A	DREW LAFFERTY	@Drew.Lafferty
ZACK LEE	@Zack_lee21	ZACK LEE	@ZLEE48
SETH LOGUE	@SLOGUE13	SETH LOGUE	@SETH.LOGUE
Logan Martin	@LTMARTIN17	Logan Martin	@LOGANTMARTIN_
NOLAN McCarthy	@Nolanmccarthy9	NOLAN McCarthy	@Nolan_mccarthy
JAMES McCoy	@J_Mccoy <b>2021</b>	JAMES McCoy	@J.Mccoy13
Mason Moore	@Masonmoore_20	Mason Moore	@Masonmoore20
JACKSON NOVE	@JACKSON_NOVE	JACKSON NOVE	@JACKSON.NOVE
ÉMILIEN PITRE	@EMILIEN_PITRE	ÉMILIEN PITRE	@EMILIEN_PITRE
Lukas Schramm	@BATTERINSCHRAMM	Lukas Schramm	@LUKASSCHRAMM_
GRANT SMITH	@GRANTSMITHNM	GRANT SMITH	@_GRANT.SMITH_
HAYDEN SMITH	@HAYDENSMITH013	HAYDEN SMITH	@HAYDENBSMITH
Travis Smith	@Travis1109	TRAVIS SMITH	@тsмітн. <b>9</b>
CHASE STANKE	@CHASESTANKE	CHASE STANKE	@CHASE.STANKE
AUSTIN STRICKLAND	@STRICKY_A	AUSTIN STRICKLAND	@STRICKY_A
RYAN WALDSCHMIDT	@Ryanwaldy21	RYAN WALDSCHMIDT	@RYANWALDSCHMIDT
DARREN WILLIAMS	@Dub_williams24	Darren Williams	@Darren_williams24





KENTUCKY 23




COTTO

### DARREN WILLIAMS

















D1 BASEBALL

**LOGAN MARTIN** 

MARTIN



### **WEEK 5 SCHEDULE FOR KENTUCKY BASEBALL**

MONDAY - 13	TUESDAY - 14	WEDNESDAY - 15	THURSDAY - 16	FRIDAY - 17	SATURDAY - 18	SUNDAY - 19	
Practice	UK 12, Indiana 2 (7 inn.)	Off	Practice	UK vs. Miss. State 6:30 p.m.	UK vs. Miss. State 2 p.m.	UK vs. Miss. State Noon	

### **CATS CONTINUE TO BUILD UPON MOMENTUM FROM 2022**

The Kentucky baseball program is building upon the momentum of its spirited Southeastern Conference Tournament run to end 2022, which capped a 9-6 finish over its final 15 SEC games. Only five teams were .500 or better in their final 15 games against SEC opponents. While UK fell just shy of a NCAA Regional berth, the eventual national champion (OleMiss) was 10-5 over the same period and the last team into the tournament. All of which is to say UK is on the doorstep and will seek to knock the door known in 2023.

The Wildcats enter Southeastern Conference play on an 11-game win streak and are 15-1 after an opening day defeat. The team continues to play with with grit and confidence.

### TRANSFER OF ENERGY

UK hit the NCAA transfer portal hard in the offseason, signing eight players from the D-I ranks to provide immediate help. The group was rated as the No. 6 transfer class in the country according to *Baseball America*, while D1Baseball had three players ranked in the top 100 of all transfers, including IF/OF Ryan Waldschmidt (No. 16).

Needing to replace starters at eight of nine positions and designated hitter, the Wildcats enticed an experienced group of transfers who are regarded as tremendous locker room fits, have their own impressive credentials and are thirsty for postseason success. Included are a Golden Spikes Award semifinalist, a conference pitcher of the year, five all-conference performers, two players who have been second-team all-conference and a freshman all-conference performer.

- Isaiah Byars (IF, North Florida) 89 games, .301, 14 2B, 8 HR, 75 R, 43 RBI, 23 SB
- Kendal Ewell (OF, EKU) 111 games, .333, 21 2B, 21 HR, 85 RBI, 13 SB

### **DEREK BRYANT: HALL OF FAMER**

Last November, Kentucky inducted **Derek Bryant** into the UK Athletics Hall of Fame for his standout career in the Blue and White. Bryant, a Henry Clay (Lexington) High School product, played at UK from 1970-73.

Two-time All-SEC First Team honoree during his days at UK ... Exceptional hitter with career batting average of .369 (stats available for his last three seasons), with a career-high mark of .408 in 1971 ... First African-American baseball player at UK ... Drafted by the San Francisco Giants out of Henry Clay High School before deciding to enroll at Kentucky ... Drafted by the Oakland A's out of UK in 1973 and spent his entire professional career with the A's (1973-1981) ... Played in 39 MLB games for the Athletics during the 1979 season ... Had a successful playing and managerial career in the Mexican Professional League after his playing days, including two league titles (1995 and '96) as manager of Monterrey ... Member of the Mexican Baseball League Hall of Fame .. Continues to be an executive with Hermosillo of the Mexican Pacific League (winter league).

The UK Athletics Hall of Fame will recognize and honor persons whose participation and contributions enriched and strengthened the University's athletic program. Criteria that will be considered includes athletic and academic accomplishments of the individual while at UK, as well as post-UK accomplishments and character.

Others inducted with baseball connections include: Sawyer Carroll and AJ Reed (2020), Collin Cowgill (2017), Andy Green (2015), Terry Shumpert (2014), Jeff Keener (2012), Jeff Abbott (2011), Jim Host (2009), Brandon Webb (2009), Dom Fucci (2007), Ellis Johnson (2006) and Keith Madison (2005).

(*4 or more runs scored)         INNING         RUN           OPPONENT         INNING         RUN           Wright State         7th         5           Wright State         8th         6           Morehead State         4th         8           Morehead State         7th         6           Indiana State         2nd         4           Indiana State         5th         4           Indiana State         2nd         4           Ohio         2nd         4           Southern Illinois         4th         4           Southern Illinois         1st         4	THE BIG	INNING (	13)
Wright State         7th         5           Wright State         2nd         4           Wright State         8th         6           Morehead State         4th         8           Morehead State         7th         6           Indiana State         2nd         4           Indiana State         5th         4           Indiana State         2nd         4           Ohio         2nd         4           Southern Illinois         4th         4	,		
Wright State 2nd 4 Wright State 8th 6 Morehead State 4th 8 Morehead State 7th 6 Indiana State 2nd 4 Indiana State 5th 4 Indiana State 2nd 4 Ohio 2nd 4 Southern Illinois 4th 4	<u>OPPONENT</u>	INNING	<u>RUNS</u>
Wright State 8th 6 Morehead State 4th 8 Morehead State 7th 6 Indiana State 2nd 4 Indiana State 5th 4 Indiana State 2nd 4 Ohio 2nd 4 Southern Illinois 4th 4	Wright State	7th	5
Morehead State 4th 8 Morehead State 7th 6 Indiana State 2nd 4 Indiana State 5th 4 Indiana State 2nd 4 Ohio 2nd 4 Southern Illinois 4th 4	Wright State	2nd	4
Morehead State 7th 6 Indiana State 2nd 4 Indiana State 5th 4 Indiana State 2nd 4 Ohio 2nd 4 Southern Illinois 4th 4	Wright State	8th	6
Indiana State         2nd         4           Indiana State         5th         4           Indiana State         2nd         4           Ohio         2nd         4           Southern Illinois         4th         4	Morehead State	4th	8
Indiana State 5th 4 Indiana State 2nd 4 Ohio 2nd 4 Southern Illinois 4th 4	Morehead State	7th	6
Indiana State 2nd 4 Ohio 2nd 4 Southern Illinois 4th 4	Indiana State	2nd	4
Ohio 2nd 4 Southern Illinois 4th 4	Indiana State	5th	4
Southern Illinois 4th 4	Indiana State	2nd	4
	Ohio	2nd	4
Southern Illinois 1st 4	Southern Illinois	4th	4
	Southern Illinois	1st	4
Southern Illinois 5th 14	Southern Illinois	5th	14
Indiana 6th 6	Indiana	6th	6

QUALITY STARTS (5)						
	OR FEWER EARNED PITCHER (#)	runs) IP (H, R-ER, BB, K)				
2/18 2/24 2/26 3/5 3/10	Bosma (1) Martin (1) Lee (1) Lee (2) Williams (1)	6.0 (2, 0-0, 0, 4) 6.0 (4, 3-3, 2, 8) 6.0 (3, 0-0. 1, 6) 6.0 (6, 3-2, 0, 9) 6.0 (7, 2-2, 0, 3)				

SAVES (5)								
DATE 2/18 2/21 2/24 3/4 3/7	PITCHER (#) Strickland (1) Moore (1) Williams (1) Moore (2) Moore (3)	OPPONENT Elon Evansville Wright State Indiana State Murray State						





### WILDCATS RECORD WHEN...

WII	LDCATS	REC	DRD	WH	EN
		20	23		MINGIONE
Record		15	5-2		
Home		10	)-1		131-58
Away   Neutral			)-1 )-0		50-67 8-7
SEC		(	)-0		63-87
Road		(	) <u>-</u> ()		28-47
Non-Conferen	ice	15 10	5-2 1-1		124-38
Road			,- , 5-1		22-19
Neutral. Non-Po	wer Five	14	)-0  -2		6-1 109-16
Postseason		(	)-0		8-9
Day games		15	5-2		129-73
One-run game	es	3	3-0		33-22
Iwo-run game   Five+-run gam	)s 1es		1-1 7-0		23-25 93-55
Extra-inning g	james		ļ-0		7-6
Scoring first		11	-0		131-47
Opponent sco	res first more runs	4	l-2 l-0		21-86 75-2
Allowing 10 o	more runs r more runs sins or more runs or less runs or less runs or less run(s) e run(s) opponent conents hits		)-1		2-42
Scoring six ru Scoring four r	ins or more runs or less		)-1 2-1		141-28 26-95
Allowing four	runs or less	13	3-1		141-24
Allowing home	e run(s) e run(s)		)-1 5-2		131-75 77-99
Out-hitting an	opponent	13	}-1		160-29
Matching opp	onents hits		)-0		8-2
ve I HD		6	5-2		66-33
vs. RHP			)-0		125-98
Leading after	seventh inning seventh inning	] 14 1	I-U I-2		158-10 18-109
l lied after the	seventh inning e last at bat		)-0		12-10
Not committing	ng an error No or more erro		)-0		86-33
vs. Top 25			)-0		49-78
On Monday		(	)-0 )-0		25 <del>-</del> 47 1-0
On Tuesday	ıy	4	l-0 I-0		46-13 15-5
On Thursday .	ly		)-0		5-11
On Friday On Saturday			/-1  -1		44-38 43-40
On Sunday		4	l-0		40-24
in March			)-2 )-0		77-33
In April In May		(	)-0 )-0		42-44 34-36
In June	ugout	<u>)</u>	)-0		4-3
In 1st Base Di In 3rd Base Di	ugout ugout		5-0 2-2		84-51 107-79
UNI WATCH	•				
HOME					
White top/Whi   Blue top/White	ite pants/Blue o e pants/Blue ca	cap 3	3-0 I-0		36-13 27-7
Blue top/Pinst	tripe pants/Blu	e cap (	)-0		13-5
Blue top/White	e pants/Black o e pants/Camo o	cap (	)-0 )-0		1-0 0-1
Black top/Whi	ite pants/Black ite pants/Blue o	cap 1	l-1		12-10
l Black top/Whi	ite pants/Blue o	cap (	)-0		1-1
Black top/White Black top/Pins	e pants/Camo c stripe pants/Bla	ap( ack can?	)-U 2-O		2-0 2-1
l Creams/Blue (	cap ie cap		2-0		18-4
	ıe cap	1	ı-V		10-12
ROAD Gray ton/Gray	pants/Blue ca	n 1	1-0		14-17
l Grav top/Grav	/ pants/Black c	ap(	)-0		5 <b>-</b> 8
Gray top/Gray   Blue top/Grav	pants/Gray ca	ip 1 p (	ı-U )-O		6-8 19-24
Blue top/Gray	pants/Blue cap pants/Gray ca	p	2-0		2-0
Black top/Gra	y pants/Black o y pants/Blue ca	ар (	)-0		1-0
1					

- Hunter Gilliam (1B, Longwood) 162 games, .271, 28 2B, 20 HR, 104 RBI, 11 SB
- Jackson Gray (OF, WKU) 100 games, .292, 19 2B, 14 HR, 55 RBI, 18 SB
- Patrick Herrera (IF, Northwestern) 42 games, 8 2B, 2 HR, 14 RBI, 3 SB
- Grant Smith (IF, Incarnate Word) 116 games, .297, 21 2B, 16 HR, 87 RBI, 13 SB
- Chase Stanke (C, Minnesota) 128 games, 22 2B, 15 HR, 72 RBI, 6 SB
- Ryan Waldschmidt (OF, CSU) 52 games, 5 2B, 2 3B, 9 HR, 43 RBI, 18 SB

With a strong staff returning in 2023 and the progress of Darren Williams in his return from Tommy John surgery, UK did not go as hard at pitching in the portal but did land a weekend starter from a NCAA bid tea, a D-III Conference Pitcher of the Year with big strikeout numbers and a pair of experienced, high-voltage arms returning from redshirt seasons.

- Seth Chavez (RHP, ETSU) 22.0 IP, 4.91 ERA, 4 SV (career)
- Ryder Giles (UT, ECU) 84.2 IP, 3.96 ERA, 6 SV / 185 G, 61 RBI (career)
- Zach Hise (RHP, Missouri ) 58.0 IP, 6.98 ERA, 2 SV (career)
- Logan Martin (RHP, Sewanee) 108.2 IP, 3.56 ERA, 7 SV (career)

### **BIGGIE BOX**

One of the pillars of UK's offense is working its game goals in search of the big inning - "Biggie Box" - which is defined as any inning where the Cats put four or more runs on the scoreboard. The approach has been so effective the lineup has opened its "Biggie Box" 158 times since Mingione took over (37 in 2017, 31 in 2018, 20 in 2019, 19 in 2021, 28 in 2022, 12 in 2023) and recorded 11 such innings in just 17 games during the pandemic-shortened 2020 season. The Cats also are 141-28 under Mingione when scoring six or more runs, including 9-1 this season. (See box on page eight for Biggie Box innings)

### YOU GET A ROS(ZEL)



Kentucky's pitching staff has benefitted greatly from the work of Dan Roszel, who has spent the majority of his coacing career at East Carolina and Kentucky. He also helped develop Boston star lefty Chris Sale. Since arriving at UK prior to the 2020 season his pitching staff has had a struck out 10 batters per nine innings. In 2022, the unit set the school record for strikeouts in a season with 593 and already has 168 in 17 games this season.

Roszel has a lengthy track record of producing big leaguers and saw three of his former players at Florida Gulf Coast, including Sale and MLBers Richard Bleier and Casey Coleman, inducted into the school's athletics Hall of Fame in the past two years.

### **CATS IN SEC WEEKLY HONORS**

Although the strength of our TEAM is our TEAM, the Cats have had standout individual performances that have caught the attention of observers across the country and in the SEC offices. Since the beginning of the 2017 season, UK players have been named SEC Player, Pitcher or Newcomer of the Week **21** times, tied for the most for any school in the conference.

<u>TEAM</u>	<b>HONORS</b>
KENTUCKY	21
Vanderbilt	21
Arkansas	19
LSU/Ole Miss	18
Miss. State/Georgia	16
Florida	15
Tenn/SCar	14
Auburn	13
Texas A&M	12
Missouri	7
Alabama	4



### **2023 SPLITS**

	G	AVG.	R	Н	2B	3B	HR	RBI	BB	K	SB
OVERALL	17	.323	138	181	40	7	10	127	96	155	22
SEC	0	-	-	-	-	-	•	-	-	-	-
NON-SEC	17	.323	138	181	40	7	10	127	96	155	22
HOME	10	.342	96	122	28	6	7	90	62	101	16
AWAY	6	.291	42	59	12	1	3	37	34	54	6
NEUTRAL	0	-	-	•	-	-	-	-	-	•	-
DAY	17	.323	138	181	40	7	10	127	96	155	22
NIGHT	0	•	•	-	•	-	-	-	-	•	-
WINS	15	.341	129	171	36	7	8	118	89	143	21
LOSSES	2	.172	9	10	4	0	2	9	7	12	1
<b>FEBRUARY</b>	8	.325	63	87	21	2	5	59	43	71	13
MARCH	9	.322	76	94	19	5	5	68	53	84	9
APRIL	0	-	-	-	-	-	-	-	-	-	-
MAY	0	-	•	•	•	-	•	-	-	•	•

MULTI-HI	Г GAM	ES AT UK
PLAYER REUBEN CHURCH DEVIN BURKES HUNTER GILLIAM EMILIEN PITRE JASE FELKER JACKSON GRAY GRANT SMITH JAMES MCCOY RYAN WALDSCHMIDT KENDAL EWELL NOLAN MCCARTHY ISAIAH BYARS	2023 1 8 8 6 5 5 5 3 3 2 2 2 1	CAREER 14 9 8 6 8 5 3 3 2 3 1

### **ON THE HUNT**

Grad transfer Hunter Gilliam has been just what Kentucky needed both on and off the diamond. He's claimed national and conference honors for his play while blistering the baseball and delivering defense that has invoked memories of Gold Glover Evan White. Gilliam has earned the nickname "Captain" and immediately became a locker room leader with his affable personality and unselfish nature.

### **EWELL LOVE TO SEE IT**

Outfielder Kendal Ewell is poised for a big season after performing as one of the nation's top players last season while at Eastern Kentucky, where he was a Golden Spikes Award semifinalist after batting .361 with 14 home runs, 51 RBI and 11 steals. He also was oustanding in the field, registering seven outfield assists and then was one of the best players in the MLB Draft League last summer. He should provide a little bit of everything for the Cats.

#### #EVERYTHINGSCHOOL

Under the direction of athletics director Mitch Barnhart, UK has greatly enhanced its athletic profile across the entire department since his arrival. In recent years, volleyball and rifle each have won a national championship, football has had a pair of 10-win seasons ans Citrus Bowl championships, men's tennis finished national runner-up, men's soccer completed an undefeated regular season and No. 1 overall seed in NCAA Tournament, baseball reached first-ever Super Regional, softball advanced to the WCWS, women's swimming won the Southeastern Conference title, track and field and gymnastics each cemeted their status as elite programs on the national scene, and women's basketball won the SEC Tournament for the first time. That's not to mention the continued excellence of men's basketball and cheerleading, all of which culminated in a school-record ninth place finish in the Director's Cup standings for 2021-22.

### **OPPORTUNITY KNOCKS**

Playing in the Southeastern Conference is not for the feint of heart, as seemingly each weekend brings a challenge only the nation's top baseball league can present. 2023 should be no different as the Wildcats will face opponents ranked in the preseason top 12 in at least five of its 10 league weekend series: LSU (1), Tennessee (2), Florida (3), Vanderbilt (6) and Texas A&M (7). Three of those five series will be on the road. Also, UK will have a home-and-home with Louisville (5), who also is in the top 10. According to D1Baseball.com, the Cats face the most difficult non-conference schedule amongst SEC teams by average RPI from 2022.

MULTI-RBI GAMES AT U						
PLAYER	2023	CAREER				
HUNTER GILLIAM	9	9				
Devin Burkes	6	7				
REUBEN CHURCH	1	7				
EMILIEN PITRE	5	5				
JACKSON GRAY	4	4				
Jase Felker	3	3				
Nolan McCarthy	1	3				
JAMES McCoy	2	2				
RYAN WALDSCHMIDT	2	2				
GRANT SMITH	1	1				

### **CURRENT HIT/REACH BASE STREAKS**

(listed alphabetically; *career)							
PLAYER	LONGEST*	CURRENT	REACH SAFE				
Burkes	7	6	6				
Byars	1	-	-				
CHURCH	10	-	1				
EWELL	1	-	2				
FELKER	9	-	-				
GILLIAM	11	11	17				
GRAY	7	-	8				
HERRERA	1	-	-				
McCarthy	3	-	-				
McCoy	7	-	2				
PITRE	10	4	15				
G. Smith	5	5	5				
STANKE	1	1	1				
WALDSCHMID	т6	-	11				







### THIEVES OF THE INDUSTRY

- In seven years under coach Nick Mingione the Wildcats have swiped 412 bases in 540 attempts, a success rate of 76.3 percent.
- In 2022, UK stole more than 80 bases for the second time in Mingione's tenure.
- In 2021, the Cats stole 78 bases in 86 attempts. It was the highest success rate (90.7) of any Division I-A team with 50+ stolen bases.
- The Cats were successful on their first 33 stolen base attempts last season, the most consecutive steals to open a season in school history and longest streak in D-I in 2021.
- Transfer Ryan Waldschmidt (left) stole 18 bases in 2022 as a freshman. In total, incoming transfers stole 76 bases in 97 attempts last season (.789)
- In their careers, UK's eight incoming transfers are 90-of-116 (.784) on stolen bases.

Kentucky has stolen at least 53 bases in each of the six full seasons Mingione has been head coach and twice had more than 80.

YEAR	SB/ATT
2017	63-95
2018	58-84
2019	85-116
2020	25-34
2021	78-86
2022	81-92
2023	22-33
Total	412-540





	TRACKIN	G KENTUCKY'S	<b>EXTRA-BASE H</b>	IITS
Player	Doubles 2023 (career)	Triples 2023 (career)	Home Runs 2023 (career)	Totals 2023 (career)
Devin Burkes	9 (13)	1 (1)	3 (6)	14 (21)
Isaiah Byars	1 (15)	0 (4)	0 (8)	0 (26)
REUBEN CHURCH	0 (14)	0 (2)	0 (2)	0 (18)
Kendal Ewell	0 (21)	0 (3)	0 (21)	0 (45)
Jase Felker	0 (5)	1 (1)	0 (0)	1 (6)
RYDER GILES	0 (12)	0 (0)	0 (3)	0 (15)
HUNTER GILLIAM	7 (35)	1 (10)	3 (23)	10` (67)
JACKSON GRAY	5 (24)	2 (6)	1 (15)	8 (45) <sup>′</sup>
PATRICK HERRERA	0 (8) ′	0 (1)	0 (2)	0 (11)
NOLAN McCarthy	2 (3)	0 (0)	1 (2)	3 (5)
JAMES McCoy	4 (4)	1 (1)	0 (0)	5 (5)
EMILIEN PITRE	6 (6)	1 (1)	1 (1)	8 (8)
GRANT SMITH	0 (21)	0 (4)	0 (16)	0 (41)
CHASE STANKE	0 (22)	0 (1)	0 (15)	0 (38)
RYAN WALDSCHMIDT	6 (12)	0 (2)	1 (10)	6 (22)
TOTALS	40 (213)	7 (37)	10 (124)	57 (372)
(*Note: Stats are for entire	RE CAREER AT D-1 LEVEL: 2023 IS FIRS	T SEASON AT <b>K</b> ENTUCKY)		

#### **DARK MODE**

Kentucky remained on the cutting edge of fashion this season, unveiling a new black uniform to replace the previous, aging version. The new look has a script "Kentucky" in blue across the chest and was designed by equipment coordinator Jeff Poole.

Kentucky also upgraded the existing protective padding throught the playing field from blue to black, a striking new look for Kentucky Proud Park.



### **C'EST MAGNIFIQUE**

Kentucky has gotten a huge boost from sophomore infielder Émilien Pitre, who leads the tea, in batting average and has 27 hits in 2023. From the Montreal area, Pitre committed to the Wildcats as a 135 pounder who barely spoke English outside of his native French. He has quickly assimilated to the culture and language of college baseball.

### STATISTICALLY SPEAKING

A number of Kentucky players logged interesting individual statistics in 2022 or throughout their career:

• Devin Burkes - Had 16.85 runs created per 9 innings in 2022

During the summer of 2022, fans were tasked with creating All-Kentucky Baseball dream team from the Nick Mingione era, which spannned 2017 through the 2021 campaign. Their votes on social media created a squad with eight all-americans, six major leaguers and a Southeastern Conference Pitcher of the Year, as well as a pair of Rawlings Gold Glove winners.

The team includes:

- C Kole Cottam
- 1B Evan White\*
- 2B Riley Mahan SS - Ryan Ritter
- 3B Chase Estep
- OF Tristan Pompey
- OF John Rhodes
- DH T.J. Collett
- SP Sean Hjelle\*
- SP Zach Logue\*
- SP Zack Thompson\*
- P Sean Harney
- RP Tyler Guilfoil
- RP Zach Pop\* P
- RP Logan Salow
- \*Have reached MLB
- Seth Chavez Owns a career 17.1 K/9 rate
- Reuben Church Hit safely in first 10 collegiate games
- Hunter Gilliam Has started 130 consecutive games
- Kendal Ewell Career .997 OPS
- Ryder Giles Has walked less than two batters per 9 innings in career
- Jackson Nove Has struck out 14.0 batters per 9 innings in career
- Grant Smith Has started all 133 games of his collegiate career
- Ryan Waldschmidt Has more walks than strikeouts in career

### SMARTY CATS 💯



Kentucky has consistently been excellent in the classroom with a grade point average over 3.0 every single semester Coach Mingione has been in Lexington but it also extends to rocking a cap and gown, as eight student-athletes





have already earned college diplomas:

Tyler Bosma Seth Chavez Alex Degen Hunter Gilliam Jackson Gray Zack Lee Chase Stanke

### STRICK-LY BUSINESS

Junior Austin Strickland has emerged near the top of one of Kentucky's career charts:

### Strikeouts/9 innings (Min. 50 Innings)

1.	Carson Coleman	2018-20	13.58	
2.	Austin Strickland	2021-23	12.74	
3.	Zack Thompson	2017-19	12.26	
4.	Trevor Gott	2011-13	11.70	
5.	Braden Kapteyn	2009-11	11.43	
6.	Brian Reed	1991-94	11.09	
7.	James Paxton	2007-09	10.88	
8.	Alex Meyer	2009-11	10.76	
9.	Logan Salow	2014-17	10.41	

KENTUCKY HEAD COACH NICK MINGIONE HAS WON 191 CAREER GAMES AT THE SCHOOL. HE CURRENTLY RANKS THIRD ON THE ALL-TIME WINS LIST AND HAS THE SECOND-HIGHEST WINNING PERCENTAGE OF ANY COACH WHO SPENT AT LEAST 100 GAMES AT THE SCHOOL.

COACH	VICTORIES	PCT.	SEASONS
Keith Madison (1979-2003)	735	.535	25
GARY HENDERSON (2009-16)	258	.564	8
NICK MINGIONE (2017-)	191	.593	7
JOHN COHEN (2004-08)	175	.610	5
HARRY LANCASTER (1947, 1951-65)	163	.500	16

### **100 CAREER COLLEGIATE HITS**

Kentucky entered the 2023 season with four players - all transfers - having already accomplished the impressive feat of 100 or more hits in their career. Jackson Gray joined them on Feb. 25, Chase Stanke on Mar. 14 and one other on the verge of reaching that mark.

HUNTER GILLIAM - 182 GRANT SMITH - 149 KENDAL EWELL - 137 JACKSON GRAY - 114 ISAIAH BYARS - 105 CHASE STANKE - 100 RYDER GILES - 98

### **ON THE CAREER CHARTS**

Several players are among active SEC leaders: (as of Mar. 12)

#### **Games Played**

Player Leader	SEC Rank	Total 208
Ryder Giles	5th	191
Hunter Gilliam	9th	178

### Stolen Bases

Player Leader	Rank	Total 101
Isaiah Byars	8th	24
Jackson Gray	10th	23

# Triples Player

Player	Rank	Total
Leader		16
Hunter Gilliam	2nd	10

### PITCHING

Player Leader	Rank	Total 241
Darren Williams	2nd	232
Tyler Bosma	4th	197

#### Innings Pitched

Player Leader	Rank	Total 209.0
Darren Williams	1st	209.0
Tyler Bosma	3rd	174.2

### **ON NCAA CAREER ACTIVE CHARTS (top 20)**

Player	Stat	Rank	Total
Ryder Giles	SAC bunts	1st	34
Ryder Giles	Fewest BB/9	14th	1.62
Darren Williams	Strikeouts	6th	232
Darren Williams	Appearances	14th	75





Home Run Breakdown	
BY LOCATION AT HOME ON ROAD NEUTRAL	7 3 0
BY PITCHER VS. RIGHT VS. LEFT	6 4
VS. SEC VS. NON-SEC	0 10
WITH NO OUT WITH ONE OUT WITH TWO OUT	2 6 2
BY RUNNERS O SOLO TWO-RUN THREE-RUN GRAND SLAM	2 5 3 0
BY COUNT AHEAD IN COUNT EVEN IN COUNT BEHIND IN COUNT FULL COUNT FIRST PITCH TWO STRIKES	5 1 4 2 0 5
BY TIME OF DAY (FIRST PITCH BEFORE/AFTER 6 P.M.	-

### HR BY POSITION

DAY GAMES NIGHT GAMES

C - 3	LF - 1
1B - 3	CF - 1
2B - 1	RF - 0
SS - 0	DH - 0
3B - 0	PH - 1

10

### **HR BY INNING**

1st - 2	6тн - 1
2ND - 0	7тн - 1
3RD - 0	8тн - 3
4тн - 0	9тн - 0
5тн - 3	10+ - 0

### **2023 HOME RUN TRACKER**

NO	PLAYER (#)	OPPONENT	ON	INN.	OUT	COUNT	RHP/LHP
1	BURKES (1)	ELON	1	5	1	1-0	RHP
2	GRAY (1)	WRIGHT STATE	2	7	2	1-1	RHP
3	MCCARTHY (1)	WRIGHT STATE	0	8	0	3-2	RHP
4	BURKES (2)	WRIGHT STATE	1	1	1	3-0	LHP
5	GILLIAM (1)	WRIGHT STATE	1	8	0	3-2	LHP
6	GILLIAM (2)	INDIANA STATE	0	8	1	0-1	LHP
7	PITRE (1)	MURRAY STATE	1	1	2	0-2	LHP
8	BURKES (3)	SO. ILLINOIS	2	5	1	1-2	RHP
9	WALDSCHMIDT (1)	SO. ILLINOIS	1	5	1	3-1	RHP
10	GILLIAM (3)	INDIANA	2	6	1	1-2	RHP



### **DID YOU KNOW? WILDCATS TRIVIA ...**

Aaron Blum - Dog dad to two Golden Doodles

Tyler Bosma - Father, Duane, played professional basketball in Europe

Evan Byers - Considers himself a farmer, having purchased and raised cattle

Seth Chavez - Sat out the 2022 season due to Tommy John surgery

Kendal Ewell - Was a Golden Spikes Award semifinalist in 2022

Ryder Giles - Was recruited to East Carolina by current Kentucky assistant Dan Roszel

Hunter Gilliam - Was accidentally shot in the leg during hunting accident

Ryan Hagenow - Second-highest ranked player to arrive at UK behind former RHP Alex Meyer

Patrick Herrera - Has a photography hobby and has been nicknamed "Patty Pics"

Christian Howe - MaxPreps 2021 Small School National Player of the Year at Danville (Ky.) HS

Seth Logue - Brother, Zach, starred on UK's 2017 Super Regional team and now is in the big leagues

Nolan McCarthy - Can squat more than 500 pounds

Mason Moore - Has a twin sister

**Jackson Nove -** If you like butterburgers his grandparents own several Culver's restaurants

Émilien Pitre - French is his first language; Member of Canadian Junior National Team in 2020

Lukas Schramm - Is diabetic and active in raising awareness for the chronic illness

Darren Williams - Pitched 2.0 innings against Kentucky in 2019 while at Eastern Kentucky


	TRACKING KENTUCKY CAREER HIGHS								
PLAYER DEVIN BURKES ISAIAH BYARS REUBEN CHURCH KENDAL EWELL JASE FELKER HUNTER GILLIAM JACKSON GRAY PATRICK HERRERA	HITS (most recent) 4 (vs. LSU; 5/26/22) 3 (vs. Evansville; 2/21/23) 4 (vs. Morehead; 2/28/23) 2 (vs. Murray St.; 3/7/23) 5 (vs. Georgia; 3/27/22) 3 (vs Indiana; 3/14/23) 4 (at SIU; 3/11/23) 1 (vs. Wright State; 2/26/23)	RBI (most recent) 7 (vs. Wright State; 2/26/23) 1 (AT ELON; 2/18/23) 5 (AT AUBURN; 3/26/21) - 3 (AT SIU; 3/12/23) 5 (vs. Indiana; 3/14/23) 3 (vs. Wright State; 2/25/23)	RUNS (most recent) 3 (vs Indiana; 3/14/23) 1 (vs. Wright State; 2/24/23) 3 (vs. Morehead; 2/28/23) 2 (at SIU; 3/12/23) 2 (vs Indiana; 3/14/23) 2 (vs Indiana; 3/14/23)						
JAMES McCoy NOLAN McCarthy ÉMILIEN PITRE GRANT SMITH CHASE STANKE RYAN WALDSCHMIDT	2 (at SIU; 3/12/23) 3 (vs. TCU; 3/4/22) 3 (vs. Murray St.; 3/7/23) 2 (vs. Indiana; 3/14/23) 1 (vs. Indiana State; 3/5/23)  INNINGS (most recent)	3 (vs. Wright State; 2/26/23) 5 (at J'ville St; 2/20/22) 3 (vs. Wright State; 2/24/23) 2 (vs Indiana; 3/14/23) 1 (vs. Evansville; 2/21/23) 2 (at SIU; 3/12/23)  STRIKEOUTS (most recent							
Tyler Bosma Evan Byers Seth Chavez Magdiel Cotto Colby Frieda Ryder Giles Ryan Hagenow Zach Hise Christian Howe Zack Lee Seth Logue Logan Martin Mason Moore Jackson Nove Travis Smith Austin Strickland Darren Williams	6.0 (AT ELON; 2/18/23) 1.0 (VS INDIANA; 3/14/23) 1.2 (AT SIU; 3/10/23) 4.0 (AT J'VILLE ST; 2/19/22) 1.1 (VS. WRIGHT STATE; 2/25/23) 1.0 (VS. OHIO; 3/8/23) 4.0 (AT MISSOURI; 4/14/22) 2.0 (VS. EVANSVILLE; 2/21/23) 0.1 (VS. MOREHEAD; 2/28/23) 7.0 (VS. ALABAMA; 4/25/21) 7.0 (VS. MURRAY STATE; 3/8/22) 6.0 (VS. WRIGHT STATE; 2/24/23) 3.0 (VS. EVANSVILLE; 2/21/23) 3.0 (VS. EVANSVILLE; 2/21/23) 4.0 (VS. MURRAY ST.; 3/7/23) 4.0 (VS. EVANSVILLE; 2/18/18) 6.1 (VS. OLE MISS; 4/2/22)	8 (vs. W. Michigan; 2/27/22) 1 (vs Indiana; 3/14/23) 1 (at SIU; 3/10/23) 6 (at J'ville St; 2/19/22) 3 (vs. Wright State; 2/25/23) 1 (vs. Indiana State; 3/5/23) 6 (vs. High Point; 3/13/22) 1 at SIU; 3/12/23 1 (vs. Morehead; 2/28/23) 9 (vs. Indiana State; 3/5/23) 9 (vs. Indiana State; 3/5/23) 9 (w. Kentucky; 3/1/22) 8 (vs. Wright State; 2/24/23) 4 (vs. Evansville; 2/21/23) 3 (vs Indiana; 3/14/23) 6 (vs. Murray St.; 3/7/23) 7 (vs. Wright State; 2/25/23) 7 (at Elon; 2/17/23)	93 (vs. TCU; 3/4/22) 29 (vs. Fayton; 4/26/22) 26 (at SIU; 3/10/23) 87 (vs. High Point; 3/11/22) 22 (vs. TCU; 3/5/22) 18 (vs. Evansville; 2/21/23) 80 (vs. Western Ky.; 3/9/21) 17 (vs. Evansville; 2/21/23) 17 (vs. Morehead; 2/28/23) 90 (at Vanderbilt; 5/22/21) 93 (vs. Murray State; 3/8/22) 93 (vs. Wright State; 2/24/23) 43 (vs. Evansville; 2/21/23) 33 (at SIU; 3/11/23) 73 (vs. Murray St.; 3/7/23) 68 (vs. Evansville; 2/18/18) 93 (vs. Ole Miss; 4/2/22)						

### **GAMES STARTED AT KENTUCKY**

LF
R. WALDSCHMIDT - 15
NOLAN McCARTHY - 5
JASE FELKER - 4

JACKSON GRAY - 16 NOLAN McCARTHY - 5

JAMES McCOY - 14 NOLAN McCARTHY - 3



	CAREER	2023	2022	2021	2020	2019
RYDER GILES	185-158	0-0	47-29%	61-61%	15-15%	62-53%
HUNTER GILLIAM	179-170	17-17	51-51#	46-46#	14-14#	51-42#
CHASE STANKE	136-119	8-6	51-50+	36-35+	18-15+	23-13+
GRANT SMITH	133-133	17-17	51-51~	49-49~	16-16~	-
Kendal Ewell	116-109	5-5	58-58^	47-46^	6-0^	-
Jackson Gray	116-109	16-16	48-41=	52-52=	-	-
Isaiah Byars	99-87	10-6	50-50>	32-31>	-	7-0<
RYAN WALDSCHMIDT	68-62	16-15	52-48*	-	-	-
REUBEN CHURCH	64-44	6-4	27-14	31-26	-	-
Patrick Herrera	45-33	3-0	42-33@	-	-	-
Jase Felker	38-23	11-10	27-13	-	-	-
Devin Burkes	37-29	17-17	20-12	-	-	-
Nolan McCarthy	32-16	11-8	21-8	-	-	-
ÉMILIEN PITRE	28-17	17-17	11-0	-	-	-
JAMES McCoy	15-15	15-15	-	-	-	-



### **CATS IN THE PROS**

### **MAJOR LEAGUE BASEBALL**

COLLIN COWGILL - CINCINNATI REDS (COACH)

TREVOR GOTT - SEATTLE MARINERS

ANDY GREEN - CHICAGO CUBS (COACH)

SEAN HJELLE - SAN FRANCISCO GIANTS

Zach Logue - Detroit Tigers

LUKE MAILE - CINCINNATI REDS

JAMES PAXTON - BOSTON RED SOX

ZACH POP - TORONTO BLUE JAYS

TAYLOR ROGERS - SAN FRANCISCO GIANTS

ZACK THOMPSON - ST. LOUIS CARDINALS

EVAN WHITE - SEATTLE MARINERS

#### MINOR LEAGUE BASEBALL

(^40-man MLB roster)

ZACK BROWN (BREWERS-AAA)

CARSON COLEMAN (YANKEES-AA)

KYLE CODY (RANGERS-AAA)

Kole Cottam (Red Sox-AÁA)

Chase Estep (Mets-A)

Tyler Guilfoil (Astros-A)

ZACH HAAKE (ROYALS-AA)

SEAN HARNEY (RAYS-A)

DANIEL HARPER (PHILLIES)

VINCE HARRISON - LOUISVILLE BATS (REDS-AAA, COACH)

HOLT JONES (MARLINS-A)

JUSTIN LEWIS (GUARDIANS-AAA)

RILEY MAHAN (GIANTS-AA)

JOHN RHODES (ORIOLES-AA)

RYAN RITTER (ROCKIES)

ALONZO RUBALCABA (TIGERS-A)

Logan Salow (Dodgers-AAA)

AUSTIN SCHULTZ (TIGERS-A-ADV.)

COLE STUPP (TIGERS)

### **WALK IT OFF**

#### The Cats' 10 most recent traditional walk-off victories

DATE	OPPONENT	SCORE	FINAL PLAY
3/5/18	Indiana State	7-6	RBI Single
5/5/22	No. 1 Tennessee	3-2 (13)	RBI Single
3/13/22	High Point	4-3	Error
2/26/22	Western Michigan	13-12 (1	2) Error
2/23/22	Bellarmine	3-2	RBI Double
3/23/21	Butler	6-5	Two-Run Double
3/20/21	Missouri	5-4	Passed Ball
3/4/20	Murray State	9-8	Solo Home Run
2/23/20	Appalachian State	8-7 (15)	RBI Walk
3/10/19	Middle Tennessee	5-4	Two-Run HR
2/27/19	Northern Kentucky	5-4	RBI Single

The Cats have walked it off 14 times since Nick Mingione took over as head coach before the 2017 season, including two run rule games.



### **MLB TRAINING GROUND**

Kentucky has made its presence felt in the Major League Baseball Draft in recent years with 33 players selected during the Nick Mingione era, including 21 in 2017 and 2018, which was the most of any college program in the country over that span. In Evan White (2017) and Zack Thompson (2019) the Cats have had two first-round selections under Mingione. In the last six drafts:

- 19 Wildcats were selected in the first 10 rounds.
- Eight were selected in the first five rounds, including first-rounders Evan White (2017) and Zack Thompson (2019).
- The 13 picks in 2018 are the second-most for any school in a single draft since 2006 and tied for an SEC record with Texas A&M (2016) and national champion Vanderbilt (2019).
- The 20 underclassmen drafted during that span earned \$12.663 million in signing bonus money, an average of \$633,125 per player.
  - All but one draftee was selected higher than previously selected.
  - 23 of the draftees had not previously been drafted.
- White was named a 2020 AL Gold Glove winner, the first rookie first baseman in either league to win the award since is inception in 1957.
- Along with White having already made his MLB debut, Zach Pop made the Miami Marlins 2021 opening day roster, while three more Zachs Logue, Reks and Thompson each have reached The Show. Pitcher Sean Hjelle (SF Giants) was called up and debuted in May 2022.





### **2022 MLB DRAFT**

Kentucky saw six players selected in the 2022 Major League Baseball Draft and one other player sign a free agent contract with a professional organization. It was the most Wildcats drafted since 2018 when a record 13 were selected.

Round	Player	Organization
4	Ryan Ritter (SS)	Colorado
8	Tyler Guilfoil (RHP)	Houston
8	Sean Harney (RHP)	Tampa Bay
9	Chase Estep (IF)	NY Mets
12	Cole Stupp (RHP)	Detroit
17	Daniel Harper (RHP)	Philadelphia

Alonzo Rubalcaba signed a deal with Detroit and two high school signees also were drafted and signed.



### "THE HOOK"

One of the personal touches to the Wildcats' home, Kentucky Proud Park, is "The Hook," which is the name of the visting bullpen just beyond the right field wall. The name is a tribute to former UK pitcher Jonathan Hooker, who pitched for the Cats from 1998-2001, and died in the plane crash of Comair Flight 5191 on Aug. 27, 2006 in Lexington.

Hooker and his wife, Scarlett Parsley, were married the night before and were on the early-morning flight headed to their honeymoon when the pilots attempted to take off from the wrong runway and crashed into a neighboring field. Forty-nine of the 50 people on board were killed, including both Hooker and Parsley.

The London, Ky. native was a beloved teammate and member of UK Baseball and his family were honored on Mar. 29, 2019 during an in-game ceremony to officially unveil "The Hook," which features a sign and memorial to the former Wildcat.



### RANKINGS

OPPONENTS IN THE POLLS								
TEAM	ВА	D1	USA	PG	BWA			
ALABAMA	-	24	22	-	22			
EVANSVILLE	-	-	-	-	RV			
FLORIDA	2	5	4	2	3			
Georgia	-	-	RV	-	RV			
Missouri	-	-	-	-	RV			
Louisville	3	8	7	6	7			
LSU	1	1	1	1	1			
South Carolina	19	16	14	-	14			
Missouri	-	-	-	-	RV			
TENNESSEE	4	2	2	4	4			
TEXAS A&M	11	15	15	19	19			
VANDERBILT	8	6	8	9	8			
MISS. STATE	-	-	-	-	RV			

# KENTUCKY WEEK-BY-WEEK IN THE NATIONAL POLLS

<u>PG</u> - -	BWA RV -
-	RV -
-	-
-	RV
-	RV
-	RV
	-

(BA - Baseball America; D1 - D1Baseball; USA - Coaches Poll; PG - Perfect Game; BWA - Baseball Writers)

#### 2023 VS. RANKED OPPONENTS

TEAM	RANK	RECORD
	TOTAL	12-12
	VS. TOP 10	8-9

(\*NCBWA; \*Baseball America; +USA Coaches; %D1 Baseball; !Perfect Game; ~Collegiate Baseball)





Won a series vs. a No. 1 ranked foe:	WHEN WAS THE LAST TIME vs. No. 1 Tennessee (2022)
WON A SERIES VS. A TOP 5 FOE:	vs. No. 1 Tennessee, 2-1 (May 5-7, 2022)
Won a Series vs. Team ranked no. 6-10:	vs. No. 7 Georgia, 2-1 (March 25-27, 2022)
Won a Road Series vs. Ranked Opponent:	at No. 10 Ole Miss, 2-1 (April 12-14, 2019)
SWEPT A HOME SERIES (THREE OR MORE GAMES):	vs. Indiana State (March 4-5, 2023)
SWEPT A ROAD SERIES (THREE OR MORE GAMES):	AT SOUTHERN ILLINOIS (MARCH 10-12, 2023)
DEFEATED A TOP 10 OPPONENT:	vs. No. 1 Tennessee, 5-2, May 6, 2022
RECORDED A TRIPLE PLAY:	vs. Louisville (April 18, 2017; 7-2-6)
PLAYED AN EXTRA-INNING GAME:	10 innings, at Southern Illinois; W, 5-4 (March 10, 2023)
Scored 20 or more runs in a game:	21, at Southern Illinois (March 12, 2023)
HIT SIX HOME RUNS IN A GAME (SEE BELOW FOR 7 HR)	at Western Kentucky (April 23, 2019; Bowling Green Ballpark)
HIT SEVEN HOME RUNS IN A GAME:	vs. Alabama (April 25, 2020)
HIT FOUR HOME RUNS IN AN INNING:	8th, vs. Dayton (Feb. 21, 2016)
Drew 10 or more walks in a game:	10, at Southern Illinois (March 10, 2023)
GOT HIT BY 10 OR MORE PITCHES IN A GAME:	10, vs. Monmouth (March 6, 2010) * TIED NCAA RECORD
HIT BY THREE OR MORE PITCHES IN A GAME (PLAYER):	Matt Golda (3, vs. Appalachian State, Feb. 22, 2020)
STOLE EIGHT BASES IN A GAME:	at Auburn (April 25, 2010)
STOLE 30 OR MORE CONSECUTIVE BASES AS TEAM:	33, 2021 (opened the season 33-for-33)
TIED A GAME:	vs. LSU (March 25, 2007)
LED OFF A GAME WITH A HOME RUN:	Ryan Ritter (at Indiana, March 15, 2022)
LED OFF A GAME WITH A TRIPLE:	Austin Schultz (vs. Eastern Kentucky, March 2, 2021)
HIT A GRAND SLAM:	ALONZO RUBALCABA (VS. GEORGIA, MARCH 27, 2022)
HIT A WALK-OFF HOME RUN:	JOHN RHODES (VS. MURRAY STATE, SOLO HR, 9TH INNING, 2 OUTS, MARCH 4, 2020)
HIT AN EXTRA-INNING, GAME-WINNING HOME RUN:	Dorian Hairston (vs. South Carolina, May 8, 2016)
HIT TWO HOME RUNS IN A GAME:	CHASE ESTEP (AT MISSOURI, APRIL 14, 2022)
HIT TWO HOME RUNS IN AN INNING: HIT FIVE HOMERS IN A THREE-GAME SPAN:	AJ REED (vs. St. Joseph's, Feb. 21, 2014)  AJ REED (Feb. 21-23, 2014)
HIT THREE HOME RUNS IN A GAME:	T.J. Collett (vs. Alabama, April 23, 2021)
HIT A NINTH-INNING, PINCH-HIT HOMER:	RILEY MAHAN (AT LSU, MARCH 29, 2015)
HIT A HOME RUN ON HIS BIRTHDAY:	Luke Becker (vs. South Carolina, April 8, 2018)
HAD A TRADITIONAL WALK-OFF WIN:	vs. No. 1 Tennessee, 3-2, 13 inn. (May 5, 2022)
HAD A WALK-OFF HIT OR WALK (NON-HR):	Jase Felker, single, vs. Indiana State, 7-6 (March 5, 2023)
HAD A WALK-OFF GRAND SLAM:	RILEY MAHAN (VS. ALABAMA, APRIL 9, 2016)
HIT AN INSIDE THE PARK HOMER:	RILEY MAHAN (AT LSU, vs. April 4, 2015)
HOMERED IN CONSECUTIVE GAMES:	Chase Estep (vs High Point, March 11, 2022)
HOMERED IN THREE CONSECUTIVE GAMES:	Chase Estep (vs High Point, March 11, 2022)
HOMERED IN THREE CONSECUTIVE SEC GAMES:	T.J. Collett (vs. Alabama, Apr. 25 (doubleheader), at Tennessee, Apr. 29, 2021)
HOMERED IN FOUR CONSECUTIVE GAMES:	T.J. Collett (vs. Georgia State, Mar. 12-14; vs. Murray State, Mar. 16, 2021)
HOMERED IN FOUR CONSECUTIVE SEC GAMES:	RILEY MAHAN (VS. GEORGIA, MAY 6-7, VS. TENNESSEE, MAY 12-13, 2017)
HOMERED IN FIVE CONSECUTIVE SEC GAMES:	AJ Reed (vs. Florida, April 4-6, vs. Missouri, April 11-12, 2014)
HOMERED IN CONSECUTIVE AT BATS:	Jacob Plastiak (vs. Ole Miss, April 2, 2022)
HOMERED IN THREE CONSECUTIVE AT BATS:	T.J. Collett (vs. Alabama, April 25, 2021)
HOMERED IN FIRST AT-BAT OF THE SEASON:	Oraj Anu (at Jacksonville State, Feb. 18, 2022)
HOMERED FOR FIRST CAREER HIT:	Nolan McCarthy (at Jacksonville State, Feb. 18, 2022)
HOMERED IN FIRST AT-BAT OF THEIR CAREER:	Dalton Reed (at Austin Peay, Feb. 15, 2019)
HOMERED IN FIRST HOME AT BAT OF THEIR CAREER (GS):	AJ Reed (vs. Buffalo, Feb. 24, 2012)
HOMERED IN FINAL HOME AT BAT OF THEIR CAREER (GS):	Marcus Nidiffer (vs. LSU, May 16, 2010)
HIT BACK-TO-BACK HOME RUNS (TEAM):	Oraj Anu and Adam Fogel (vs. Auburn, May 25, 2022)
HIT THREE CONSECUTIVE HOME RUNS (TEAM):	Lance Ray, Braden Kapteyn and Marcus Nidiffer (at Indiana, May 11, 2010)
SCORED FIVE OR MORE RUNS IN A GAME:	Chase Estep (5, vs. Georgia, March 27, 2022)
SCORED SIX OR MORE RUNS IN A GAME:	ANDY BURNS (6, VS. MISSISSIPPI STATE, APRIL 19, 2009)
REACHED BASE SAFELY IN 8+ STRAIGHT PLATE APPEARANCES:	T.J. Collett, 3 hits, 4 walks, 1 hbp (at Miss. State and Louisville, April 3 and 6, 2021)
HAD A HIT IN SEVEN CONSECUTIVE OFFICIAL AT BATS:	RYAN SHINN (AT AUSTIN PEAY AND AT TEXAS TECH, FEB. 17-23, 2019)
HAD FIVE HITS IN A GAME:	Jase Felker (vs. Georgia, March 27, 2022)
HAD SIX OR MORE HITS IN A GAME:	JT RIDDLE, 6 (vs. Niagara, Feb. 17, 2013)
HAD FIVE RBI IN A GAME:	Hunter Gilliam (vs Indian; March 14, 2023)
HAD SIX RBI IN A GAME:	Ryan Ritter (at Louisville, April 6, 2021)
HAD SEVEN RBI IN A GAME:	Devin Burkes (vs. Wright State, Feb. 26, 2023)
HAD EIGHT RBI IN A GAME:	Luke Becker (vs. Miami, OH, March 12, 2017)
HIT HOME RUNS FROM BOTH SIDES OF THE PLATE:	Oraj Anu (vs. Cincinnati, March 3, 2020)
STOLE THREE OR MORE BASES IN A GAME:	Cam Hill (3, vs. Florida, May 7, 2021)
STOLE FIVE OR MORE BASES IN A GAME:	JAREN SHELBY (5, VS. EASTERN KENTUCKY, FEB. 26, 2019)
WALKED FOUR OR MORE TIMES IN A GAME:	Ryan Johnson (vs. Indiana, May 7, 2019)
STRUCK OUT 10 OR MORE IN A GAME:	Tyler Bosma (10, vs. LSU, May 28, 2022)
PITCHED A NINE-INNING COMPLETE GAME:	Zack Thompson (at Florida, April 27, 2019)  Zack Thompson (vs. Georgia, March 29, 2019)
PITCHED A NINE-INNING SHUTOUT: PITCHED A NO-HITTER:	Tom Bannon (vs. Georgia State, March 16, 1971; W, 3-1 in 7 innings; season opener)
GOT NO-HIT!	TOM BANNON (VS. GEORGIA STATE, IVIARCH TO, 1971; W, 3-1 IN 7 INNINGS; SEASON OPENER)  VS. VANDERRII T (April 22, 2022)

**G**от NO-HIT:

VS. VANDERBILT (APRIL 22, 2022)



### **KENTUCKY BATTING ORDER**

GAME	1	2	3	4	5	6	7	8	9
ELON	WALDSCHMIDT	McCoy	Burkes	PITRE	GILLIAM	EWELL	Byars	McCarthy	G. Smith
ELON	WALDSCHMIDT	McCoy	Burkes	PITRE	GILLIAM	GRAY	STANKE	Byars	G. Smith
ELON	WALDSCHMIDT	McCoy	Burkes	PITRE	GILLIAM	GRAY	<b>McC</b> arthy	Byars	G. Smith
EVANSVILLE	WALDSCHMIDT	GRAY	Burkes	PITRE	GILLIAM	McCoy	STANKE	Byars	G. Smith
WRIGHT STATE	WALDSCHMIDT	GRAY	Burkes	PITRE	GILLIAM	McCoy	EWELL	G. Smith	Byars
WRIGHT STATE	WALDSCHMIDT	McCoy	Burkes	PITRE	GILLIAM	GRAY	G. Smith	STANKE	Byars
WRIGHT STATE	GRAY	McCoy	Burkes	PITRE	GILLIAM	<b>McC</b> arthy	FELKER	G. Smith	Church
MOREHEAD STATE	GRAY	McCoy	Burkes	PITRE	GILLIAM	<b>McC</b> arthy	STANKE	Church	G. Smith
INDIANA STATE (DH-1)	GRAY	McCoy	Burkes	PITRE	GILLIAM	FELKER	WALDSCHMID	TCHURCH	G. Smith
INDIANA STATE (DH-2)	GRAY	McCoy	Burkes	PITRE	GILLIAM	FELKER	WALDSCHMID	TSTANKE	G. Smith
INDIANA STATE	GRAY	Felker	Burkes	PITRE	GILLIAM	McCoy	EWELL	WALDSCHMIDT	G. Smith
MURRAY STATE	GRAY	Felker	Burkes	PITRE	GILLIAM	WALDSCHMIDT	EWELL	McCarthy	G. Smith
OHIO	GRAY	Felker	Burkes	PITRE	GILLIAM	WALDSCHMIDT	EWELL	McCarthy 1	G. Smith
SOUTHERN ILLINOIS	GRAY	Felker	Burkes	PITRE	GILLIAM	WALDSCHMIDT	McCoy	McCarthy	G. Smith
SOUTHERN ILLINOIS	GRAY	Felker	Burkes	PITRE	GILLIAM	WALDSCHMIDT	McCoy	McCarthy	G. Smith
SOUTHERN ILLINOIS	GRAY	Felker	Burkes	PITRE	GILLIAM	WALDSCHMIDT	McCoy	Church	G. Smith
INDIANA	GRAY	FELKER	Burkes	PITRE	GILLIAM	WALDSCHMIDT	McCoy	STANKE	G. Smith



# **KENTUCKY STARTING LINEUP**

GAME	C	1B	2B	SS	<b>3B</b>	LF	CF	RF	DH
ELON	Burkes	GILLIAM	PITRE	G. Smith	Byars	WALDSCHMIDT	McCarthy	McCoy	EWELL
ELON	STANKE	GILLIAM	PITRE	G. Smith	Byars	WALDSCHMIDT	GRAY	McCoy	Burkes
ELON	Burkes	GILLIAM	PITRE	G. Smith	Byars	WALDSCHMIDT	GRAY	McCarthy	McCoy
EVANSVILLE	STANKE	GILLIAM	PITRE	G. Smith	Byars	WALDSCHMIDT	GRAY	McCoy	Burkes
WRIGHT STATE	Burkes	GILLIAM	PITRE	G. Smith	Byars	WALDSCHMIDT	GRAY	McCoy	EWELL
WRIGHT STATE	STANKE	GILLIAM	PITRE	G. Smith	Byars	WALDSCHMIDT	GRAY	McCoy	Burkes
WRIGHT STATE	Burkes	GILLIAM	PITRE	G. Smith	Church	<b>McC</b> arthy	GRAY	McCoy	Felker
MOREHEAD STATE	STANKE	GILLIAM	PITRE	G. Smith	Church	McCarthy	GRAY	McCoy	Burkes
INDIANA STATE (DH-1)	Burkes	GILLIAM	PITRE	G. Smith	Church	WALDSCHMIDT	GRAY	McCoy	Felker
INDIANA STATE (DH-2)	STANKE	GILLIAM	PITRE	G. Smith	Felker	WALDSCHMIDT	GRAY	McCoy	Burkes
INDIANA STATE	Burkes	GILLIAM	PITRE	G. Smith	Felker	WALDSCHMIDT	GRAY	McCoy	EWELL
MURRAY STATE	Burkes	GILLIAM	PITRE	G. Smith	Felker	WALDSCHMIDT	GRAY	McCarthy	EWELL
OHIO	Burkes	GILLIAM	PITRE	G. Smith	Felker	WALDSCHMIDT	GRAY	McCarthy 1	EWELL
SOUTHERN ILLINOIS	Burkes	GILLIAM	PITRE	G. Smith	Felker	WALDSCHMIDT	GRAY	McCarthy	McCoy
SOUTHERN ILLINOIS	Burkes	GILLIAM	PITRE	G. Smith	Felker	WALDSCHMIDT	GRAY	<b>McC</b> arthy	McCoy
SOUTHERN ILLINOIS	Burkes	GILLIAM	PITRE	G. Smith	FELKER	WALDSCHMIDT	GRAY	McCoy	Church
INDIANA	Burkes	GILLIAM	PITRE	G. Smith	FELKER	WALDSCHMIDT	GRAY	McCoy	STANKE





# **HEAD COACH NICK MINGIONE**

Kentucky fans have quickly created a bond with **Nick Mingione**, whose infectious and unrelenting enthusiasm and down-to-earth personality has earned legions of new fans. Although it is certainly an ingredient in Mingione's on-field success, getting the best out of his players has been the biggest factor in the success he's achieved everywhere he's been...In 19 full seasons of coaching the teams he's been involved with have averaged 38 victories a year and advanced to the postseason 10 times with two national runner-up finishes. He already is the third-winningest coach in Kentucky history.

Mingione had a brilliant playing career at Embry-Riddle - he ranks 10th on its career hits list - where he helped lead the program to 154 victories and three NAIA World Series appearances in three seasons as an assistant. When he arrived at Kentucky in 2006 he was immediately part of what is still the Cats' only SEC championship club, then smelled success at Mississippi State before returning to the one place he had always wanted to be a head coach - UK. First season, first Super Regional appearance for the Cats.

He made it a point to have his team involved in the community, part of his "Student. Person. Player." guiding principle of the program, participating in numerous philanthropic events in Lexington while also taking time for more than 100 local speaking engagements. In his first season his ethos for the program was on full display as UK players earned SEC Pitcher of the Year, SEC Scholar Athlete of the Year and SEC Community Service Team honors. He recently was named the winner of 2022 Fellowship of Christian Athletes Jerry Kindall Character in Coaching Award.

Mingione became the winngest UK coach during the first three seasons of his tenure with 103 total wins and 39 in SEC play. The success has carried over to the Major League Baseball Draft, where Mingione and his staff's ability to groom players for a professional career has led to 33 players being selected in the past six MLB Drafts. The 21 players selected in the 2017 and 2018 drafts were the most of any program in the country and Mignione has helped mentor two top 20 overall picks in first baseman Evan White (17th, 2017) and left-handed pitcher Zack Thompson (19th, 2019).

Mingione has a sterling reputation as a recruiter. Over the 15 seasons at Kentucky and Mississippi State for which recruiting rankings are final, he has helped land classes with an average ranking of 15th, including top-three classes in 2013-15. He also has an unmatched track record of player development, coaching 86 players selected in the MLB Draft, as well as 46 All-Americans and six conference players of the year. His first recruiting class at Kentucky was ranked in the Top 10 of all the major industry outlets.



MINGIONE VS. ALL OPPONEN	T5
OPPONENT RECO	RD
AlabamaAppalachian State	<b>3-3</b>
Arkansas	
Auburn	8-3
Austin Peay	3-0
Ball State	
Bellarmine	
Butler	
Canisius	
Cincinnati	
Dayton	
Eastern Kentucky	
Elon	2-1
Evansville	4-0
Florida5 Georgia5	·11
Georgia State	7 <b>-0</b> 3-0
High Point	
Houston	
Indiana	
Indiana State	
Liberty	0-1
Lipscomb	1-0
Louisiana	
Louisville	
Miami (Ohio)	
Michigan	
Middle Tennessee	3-0
Milwaukee	
Mississippi State	
Morehead State	
Murray State	5-1
Norfolk State	
North Carolina	
Northern Kentucky	2-1 2-1
Oakland	5-0
Ohio	2-1
Old Dominion	
Ole Miss Sam Houston State	
South Carolina	
Southeast Missouri	
Southern Illinois	
Southern Illinois-Edwardsville	
St. Joseph's	
Tennessee	7-8
Tennessee-Martin	
Tennessee Tech	
Texas A&M	
UC-Santa Barbara.	
UNC Wilmington	0-3
USC Upstate	2-0
Vanderbilt	
Western Carolina Western Michigan	1-0 3-0
Western Kentucky	7-1
Wofford	1-0
Wright State	3-1
Xavier	5-7
TOTALS:191-1	31
(*2023 opponents in bold)	



# NICK MINGIONE - 2017 NATIONAL AND SEC COACH OF THE YEAR

### MINGIONE BY THE NUMBERS

**386** - SEC Academic Honor Roll selections

**86** - Players coached who have been selected in the Major League Baseball Draft

48 - All-Conference honors coached

46 - All-American honors coached

**26** - Players who have reached MLB

19 - Seasons as a college baseball coach

14 - Nationally-ranked recruiting classes (2006-07, 2009-20)

**10** - NCAA Regionals (2003-06, 2011-14, 2016, 2017)

**5** - Conference championships (2003-06, 2012, 2016)

**5** - Conference Players of the Year coached (2004-06, 2012, 2016, 2017)


**5** - College World Series (1999, 2003-05, 2013)

4 - SEC Scholar Athlete of the Year (2013, 2014, 2015, 2017)

2 - National Championship finalists (2005, 2013)

2 - Senior CLASS Award winners (2018, 2021)

1 - National and SEC Coach of the Year (2017)



# Student. Person. Player.

COACH MINGIONE IS PASSIONATE ABOUT DEVELOPING STUDENT-ATHLETES IN THREE AREAS: STUDENT. PERSON. PLAYER.





## **KENTUCKY PROUD PARK**

Kentucky baseball moved into a new home for the 2019 season, opening the \$49 million Kentucky Proud Park, a state-of-the-art facility immediately considered one of the top facilities in all of college baseball. The Wildcats won their first game in their new home, defeating Eastern Kentucky, 7-3, on Feb. 26, 2019.

The stadium features permanent seating for nearly 2,500 fans with additional space on grass berms to accommodate 5,000 fans for regular season games. Beyond the outfield wall, temporary bleachers can be installed for NCAA Tournament games to bring the seating capacity to more than 7,000. Fan amenities also include suites and a new club area.

The team areas were a priority and give our players and coaches everything they need to compete at a high level in a single location. The facility features a team lounge, locker room, training area, indoor hitting and pitching areas, and coaching offices, as well as a recruiting room. All spaces are either new to UK baseball or significantly larger than previous ones.

The playing surface is the AstroTurf® Rootzone Diamond Blend, which will allow the team to maximize usage in all weather conditions. The pitcher's mound will remain dirt.

The video board that looms large beyond the right-centerfield wall measures 48 feet wide by 30 feet tall. The ballpark playing dimensions are 335-375-400-365-320.

The name is a tribute to farmers and businesses of the Commonwealth of Kentucky and the Big Blue Nation. Kentucky Farm Bureau secured the rights to name the stadium from JMI Sports, UK Athletics' multimedia rights partner. In turn, Kentucky Farm Bureau elected to name the stadium for Kentucky Proud, the state's official agricultural marketing program housed at the Kentucky Department of Agriculture. No state tax-payer dollars were used in funding the agreement. The Kentucky Proud program is funded through the generosity of the Kentucky Agricultural Development Fund. The fund is directed by the Kentucky Agricultural Development Board and administered by the Governor's Office of Agricultural Policy.

New black padding will replace the existing blue look for the 2023 season, including on the outfield fence, dugout railings and behind home plate.



UK'S RECORD AT KPP						
Year	Overall	SEC				
2019	16-15	2-13				
2020^	11-3	0-0				
2021	22-13	6-9				
2022	23-11	8-7				
2023	10-1	0-0				
^Covid-shortened season						
Total	82-43 (.659)	16-29				
Attendance Record	4,919 - vs. Louisville (April 16	5, 2019)				








RYDER GILES




JASE FELKER



ÉMILIEN PITRE



DARREN WILLIAMS





**DEVIN BURKES** 





**CHASE STANKE** 



SETH CHAVEZ



COLBY FRIEDA



**GRANT SMITH** 



**JAMES McCoy** 



**HUNTER GILLIAM** 



AUSTIN STRICKLAND



NOLAN **McCarthy** 



MASON MOORE



RYAN WALDSCHMIDT



**PATRICK** HERRERA





RYAN HAGENOW












TRAVIS SMITH



LUKAS SCHRAMM



TYLER BOSMA



LOGAN MARTIN



ZACH HISE









REED GANNON CHRISTIAN HOWE



ZACK LEE



JACKSON GRAY



**AUSTIN FAWLEY** 



NICK MINGIONE HEAD COACH





NICK AMMIRATI

# WILDCATS BY STATE

#### ARIZONA (2)

SETH CHAVEZ (PINETOP)
PATRICK HERRERA (MESA)

### FLORIDA (4)

DEVIN BURKES (BRADENTON)
AUSTIN FAWLEY (LANTANA)
COLBY FRIEDA (ST. JOHNS)
RYAN WALDSCHMIDT (BRADENTON)

### GEORGIA (3)

Isaiah Byars (Stone Mountain) Logan Martin (Cartersville) James McCoy (Dunwoody)

### ILLINOIS (5)

KENDAL EWELL (CALUMET CITY)
REED GANNON (MINOOKA)
JACKSON GRAY (WHEATON)
ZACK LEE (EFFINGHAM)
CHASE STANKE (SUGAR GROVE)

#### **IOWA (1)**

JACKSON NOVE (FAIRFAX)

### **KENTUCKY (8)**

EVAN BYERS (NICHOLASVILLE)
JASE FELKER (PRINCETON)
MASON HAZELWOOD (SALVISA)
CHRISTIAN HOWE (DANVILLE)
MASON MOORE (MOREHEAD)
HAYDEN SMITH (NICHOLASVILLE)
TRAVIS SMITH (WALTON)
DARREN WILLIAMS (MAYSVILLE)

### MICHIGAN (2)

Tyler Bosma (Holland) Nolan McCarthy (Kalamazoo)

### **NORTH CAROLINA (2)**

RYDER GILES (PINEHURST) LUKAS SCHRAMM (APEX)

### OHIO (3)

AARON BLUM (CINCINNATI)
SETH LOGUE (MASON)
AUSTIN STRICKLAND (WINCHESTER)

### **PENNSYLVANIA (1)**

DREW LAFFERTY (SOUTH PARK)

### QUEBEC (1)

EMILIEN PITRE (REPENTIGNY)

### **SOUTH CAROLINA (1)**

MAGDIEL COTTO (FORT MILL)

### TENNESSEE (3)

REUBEN CHURCH (MARYVILLE) RYAN HAGENOW (KNOXVILLE) TANNER KIM (KNOXVILLE)

### VIRGINIA (1)

HUNTER GILLIAM (FARMVILLE)

# WILDCATS BY POSITION

### **INFIELDERS**

ISAIAN BYARS (SENIOR)
JASE FELKER (SENIOR)
RYDER GILES (SENIOR)

HUNTER GILLIAM (SENIOR)

GRANT SMITH (SENIOR)

REUBEN CHURCH (JUNIOR)

PATRICK HERRERA (SOPHOMORE)

ÉMILIEN PITRE (SOPHOMORE)

JAMES McCoy (R-FRESHMAN)

AUSTIN FAWLEY (FRESHMAN)

### **OUTFIELDERS**

JASE FELKER (SENIOR)

JACKSON GRAY (SENIOR)

KENDAL EWELL (JUNIOR)

NOLAN McCarthy (SOPHOMORE)

RYAN WALDSCHMIDT (SOPHOMORE)

JAMES McCoy (R-FRESHMAN)

LUKAS SCHRAMM (FRESHMAN)

### **CATCHERS**

CHASE STANKE (SENIOR)
DEVIN BURKES (SOPHOMORE)
AUSTIN FAWLEY (FRESHMAN)

### **RIGHT-HANDED PITCHERS**

RYDER GILES (SENIOR)

ZACK LEE (SENIOR)

LOGAN MARTIN (SENIOR)

DARREN WILLIAMS (SENIOR)

SETH CHAVEZ (R-JUNIOR)

SETH LOGUE (JUNIOR)

RYAN HAGENOW (JUNIOR)

Austin Strickland (Junior)

COLBY FRIEDA (SOPHOMORE)

ZACH HISE (SOPHOMORE)

MASON MOORE (SOPHOMORE)

CHRISTIAN HOWE (R-FRESHMAN)
JAMES McCoy (R-FRESHMAN)

Travis Smith (R-FRESHMAN)

DREW LAFFERTY (FRESHMAN)

### **LEFT-HANDED PITCHERS**

TYLER BOSMA (SENIOR)

MAGDIEL COTTO (JUNIOR)

EVAN BYERS (SOPHOMORE)

JACKSON NOVE (SOPHOMORE)

REED GANNON (R-FRESHMAN)

AARON BLUM (FRESHMAN)

HAYDEN SMITH (FRESHMAN)







### 2023 Kentucky Baseball Overall Statistics for Kentucky (as of Mar 15, 2023) (All games Sorted by Batting avg)



Record: 15-2 Home: 10-1 Away: 5-1 Conference: 0-0

Player	avg	gp-gs	ab	r	h	2b	3b	hr	rbi	tb	slg%	bb	hp	so	gdp	ob%	sf	sh	sb-att	ро	а	е	fld%
4 Emilien Pitre	.450	17-17	60	19	27	6	1	1	15	38	.633	12	2	9	0	.547	1	2	4-5	26	49	2	.974
2 Jase Felker	.441	11-10	34	10	15	0	1	0	11	17	.500	11	2	12	0	.571	2	4	4-6	3	12	2	.882
14 Hunter Gilliam	.431	17-17	65	14	28	7	1	3	27	46	.708	7	5	10	0	.506	2	2	0-2	145	8	1	.994
51 Jackson Gray	.351	16-16	57	17	20	5	2	1	13	32	.561	12	10	16	2	.532	0	2	6-9	34	0	0	1.000
7 Devin Burkes	.324	17-17	68	18	22	9	1	3	23	42	.618	10	5	15	0	.440	1	0	2-2	109	12	0	1.000
12 Grant Smith	.298	17-17	57	11	17	0	0	0	8	17	.298	4	5	20	1	.388	1	4	0-1	26	42	0	1.000
21 Ryan Waldschmidt	.288	16-15	52	15	15	6	0	1	8	24	.462	10	7	11	1	.464	0	1	3-3	24	2	0	1.000
19 Nolan McCarthy	.250	11-8	32	6	8	2	0	1	5	13	.406	2	1	9	2	.314	0	2	0-1	14	0	0	1.000
13 James McCoy	.228	15-15	57	12	13	4	1	0	9	19	.333	14	2	27	0	.397	0	0	1-1	10	0	0	1.000
8 Isaiah Byars	.111	10-6	27	2	3	1	0	0	2	4	.148	1	0	8	0	.138	1	0	1-1	2	12	3	.824
6 Reuben Church	.357	6-4	14	7	5	0	0	0	5	5	.357	4	2	4	0	.524	1	0	0-0	2	3	0	1.000
22 Patrick Herrera	.333	3-0	3	1	1	0	0	0	0	1	.333	0	0	0	0	.333	0	0	0-0	1	1	0	1.000
0 Kendal Ewell	.267	5-5	15	2	4	0	0	0	0	4	.267	3	1	8	0	.421	0	0	1-2	0	0	0	.000
9 Chase Stanke	.158	8-6	19	4	3	0	0	0	1	3	.158	6	2	6	0	.407	0	1	0-0	42	12	0	1.000
Totals	.323	17	560	138	181	40	7	10	127	265	.473	96	44	155	6	.453	9	18	22-33	447	166	12	.981
Opponents	.195	17	533	49	104	18	2	11	49	159	.298	46	15	168	11	.276	4	2	8-12	423	146	28	.953

LOB - Team (166), Opp (104). DPs turned - Team (13), Opp (10). IBB - Team (2), Waldschmidt 1, E. Pitre 1. Picked off - G. Smith 1, J. Gray 1, N. McCarthy 1, H. Gilliam 1.

### (All games Sorted by Earned run avg)

Player	era	w-l	арр с	js	cg	sho	sv	ip	h	r	er	bb	so	2b	3b	hr	b/avg	wp	hp	bk :	sfa	sha
5 Darren Williams	1.06	1-0	4	1	0	0/0	1	17.0	8	2	2	1	17	0	0	1	.138	0	2	0	0	0
48 Zack Lee	2.14	3-0	4	4	0	0/2	0	21.0	15	6	5	3	23	2	0	1	.200	0	1	0	1	0
35 Tyler Bosma	4.34	3-1	4	4	0	0/0	0	18.2	16	9	9	6	16	4	0	1	.229	1	2	0	0	1
24 Ryan Hagenow	0.00	1-0	6	0	0	0/2	0	8.0	3	0	0	3	13	1	0	0	.111	0	1	0	0	0
10 Seth Chavez	0.00	1-0	4	0	0	0/1	0	4.2	2	0	0	1	7	1	0	0	.125	0	0	0	0	0
41 Evan Byers	0.00	0-0	4	0	0	0/0	0	3.2	0	0	0	1	4	0	0	0	.000	0	0	0	0	0
46 Christian Howe	0.00	0-0	2	0	0	0/0	0	0.1	2	0	0	2	1	1	0	0	.667	0	0	0	0	0
20 Mason Moore	0.87	0-0	5	0	0	0/0	3	10.1	5	2	1	4	10	1	0	0	.139	0	2	0	0	0
43 Jackson Nove	1.12	2-0	4	0	0	0/0	0	8.0	5	1	1	2	9	2	0	0	.179	0	0	0	0	0
40 Zach Hise	3.00	0-0	2	0	0	0/0	0	3.0	2	1	1	1	1	0	1	0	.222	0	0	0	0	0
33 Travis Smith	3.29	2-0	4	4	0	0/0	0	13.2	9	5	5	11	15	1	1	0	.191	1	1	0	1	0
1 Ryder Giles	4.15	0-0	6	0	0	0/1	0	4.1	7	2	2	0	3	1	0	1	.389	0	0	0	1	0
36 Logan Martin	4.20	1-1	3	3	0	0/0	0	15.0	14	7	7	6	18	1	0	4	.246	0	1	0	0	0
16 Austin Strickland	5.11	1-0	6	0	0	0/0	1	12.1	7	7	7	3	18	2	0	2	.163	1	2	0	1	0
23 Magdiel Cotto	5.79	0-0	4	0	0	0/2	0	4.2	2	3	3	0	5	0	0	0	.133	1	3	0	0	1
11 Colby Frieda	6.75	0-0	2	0	0	0/0	0	1.1	3	1	1	0	3	1	0	0	.429	0	0	0	0	0
25 Seth Logue	9.00	0-0	3	1	0	0/0	0	3.0	4	3	3	2	5	0	0	1	.308	0	0	0	0	0
Totals	2.84	15-2	17	17	0	2/2	5	149.0	104	49	47	46	168	18	2	11	.195	4	15	0	4	2
Opponents	7.91	2-15	17	17	0	1/1	2	141.0	181	138	124	96	155	40	7	10	.323	16	44	2	9	18

PB - Team (2), D. Burkes 2, Opp (3). Pickoffs - Team (0), Opp (4). SBA/ATT - D. Burkes (5-8), C. Stanke (3-4), Z. Lee (1-3), L. Martin (1-2), A Strickland (2-2), T. Bosma (2-2), D. Williams (1-1), T. Smith (1-1), M. Moore (0-1).



### **NCAA Statistics**

### Kentucky - 2022-23 Baseball Ranking Summary thru games 03/14/2023

Statistic	National Rank	Conference Rank	Value	National Leader	Value	Conference Leader	Value
Base on Balls (295 ranked)	28	8	96	Wake Forest	133	Mississippi St.	123
Batting Average (295 ranked)	18	6	0.323	New Mexico	0.362	Alabama	0.349
Double Plays (294 ranked)	41	2	13	Texas Tech	27	Vanderbilt	15
Double Plays Per Game (295 ranked)	86	3	0.76	Texas Tech	1.50	Vanderbilt	0.83
Doubles (295 ranked)	19	4	40	NC State Western Ky.	50 50	Auburn	43
Doubles Per Game (295 ranked)	38	3	2.35	Harvard	3.17	Auburn	2.53
Earned Run Average (295 ranked)	13	4	2.84	Tennessee	2.05	Tennessee	2.05
Fielding Percentage (295 ranked)	26	5	0.981	Abilene Christian	0.991	LSU	0.990
Hit Batters (295 ranked)	210	9	15	Lafayette	45	Florida Georgia	25 25
Hit by Pitch (295 ranked)	6	2	44	Southeastern La.	65	South Carolina	51
Hits (295 ranked)	28	9	181	Florida	228	Florida	228
Hits Allowed Per Nine Innings (295 ranked)	5	3	6.28	LSU	5.12	LSU	5.12
Home Runs (293 ranked)	210	14	10	South Carolina	48	South Carolina	48
Home Runs Per Game (293 ranked)	234	14	0.59	South Carolina	2.67	South Carolina	2.67
On Base Percentage (295 ranked)	6	3	0.453	Campbell	0.475	LSU	0.472
Runs (295 ranked)	42	11	138	Florida	209	Florida	209
Sacrifice Bunts (258 ranked)	4	1	18	Wofford	25	Kentucky	18
Sacrifice Flies (291 ranked)	51	10	9	Texas Tech	22	Mississippi St.	16
Scoring (295 ranked)	61	11	8.1	LSU	11.5	LSU	11.5
Shutouts (58 ranked)	19	7	2	LSU	6	LSU	6
Slugging Percentage (295 ranked)	68	12	0.473	Florida	0.651	Florida	0.651
Stolen Bases (294 ranked)	82	7	22	Mississippi Val.	75	Mississippi St.	33
Stolen Bases Per Game (295 ranked)	107	7	1.29	Mississippi Val.	4.69	Mississippi St.	1.94
Strikeout-to-Walk Ratio (295 ranked)	8	4	3.65	Wofford	6.76	Tennessee	5.62
Strikeouts Per Nine Innings (295 ranked)	60	12	10.1	Wake Forest	13.7	Tennessee	12.5
Triple Plays (1 ranked)				Florida St. Iona Wagner	1 1 1		
Triples (231 ranked)	20	3	7	A&M-Corpus Christi	16	Florida	11
Triples Per Game (284 ranked)	29	3	0.41	A&M-Corpus Christi	0.94	Florida	0.58
WHIP (295 ranked)	5	3	1.01	Tennessee	0.89	Tennessee	0.89
WL Pct (293 ranked)	6	4	0.882	South Carolina	0.944	South Carolina	0.944
Walks Allowed Per Nine Innings (295 ranked)	7	3	2.78	Wofford	1.57	Tennessee	2.22



# **SINGLE-GAME RECORDS (2007-)**

- 6	м	-	_	-	т	VI	<b>.</b>

### **PITCHING**

4/22/2016

Arkansas

#### TEAM

2/10/2007

6/1/2012

3/10/2007

Hits
------

6	JT Riddle	2/23/2013	Niagara
5	Jase Felker	3/27/2022	Georgia
5	Riley Mahan	4/21/2017	LSU
5	Zac Zellers	6/1/2012	Kent State
5	Mike Brown	3/4/2007	Milwaukee

### Runs Scored

5	Chase Estep	3/27/2022	Georgia
5	Ryan Johnson	4/23/2019	at WKU
5	Evan White	3/20/2016	at Georgia
5	Mike Brown	3/4/2007	Milwaukee

#### **RBI**

8	Luke Becker	3/12/2017	Miami (OH)
7	Devin Burkes	2/26/23	Wright State
7	JaVon Shelby	3/20/2016	at Georgia
6	Ryan Ritter	4/6/2021	at Louisville
6	Breydon Daniel	3/10/2020	WKU
6	Micheal Thomas	3/8/2014	Ball State
6	AJ Reed	2/21/2014	St. Joe's
6	AJ Reed	2/24/2012	Buffalo

### Doubles

3 Many times

2 Jackson Gray

### **Triples**

	Matt McKilliey	3/24/2007	L00
Ho	me Runs		
3	T.J. Collett	4/25/2021	Alabama
3	Ryan Johnson	4/23/2019	at WKU

3/4/2023 Indiana State

#### **Stolen Bases**

	5 Jaren Shell	by 2/26/2019	EKU*
(*)	Kentucky Proud	Park opening game)	
_	4 Storm Wils	on 2/14/2015	Richmond

#### **Total Bases**

13	Ryan Johnson	4/23/2019	at WKU
13	Tristan Pompey	2/21/2016	Dayton
13	Lance Ray	5/11/2010	at Indiana
12	T.J. Collett	4/25/2021	Alabama

### **Hit By Pitch**

3 Five times

Inn	ings	
9.2	Zack	Brown

Str	Strikeouts				
13	Zack Thompson (L)	3/29/2019	Georgia		
13	Sean Hjelle (R)	2/23/2018	Oakland		
13	Alex Meyer (R)	3/12/2011	Niagara		
13	Alex Meyer (R)	2/20/2011	Miami (OH)		
12	Mason Hazelwood (L)	3/13/2021	Georgia St.		
12	Dustin Beggs (R)	5/2/2015	Vanderbilt		
12	Corey Littrell (L)	3/31/2013	Georgia		
12	Jerad Grundy (L)	3/2/2013	Akron		

### Walks Issued

9 Zach Haake	3/31/2018	at Alabama

### **Hits Allowed**

15	Jerad Grundy	3/31/2013	Georgia
15	Aaron Tennyson	4/28/2006	Vanderbilt
14	Dustin Beggs	5/13/2016	Ole Miss

### Runs Allowed

11	Grant Macciocchi	3/16/2019	at LSU
11	Justin Lewis	3/17/2018	at Arkansas

### **Most Hit Batters**

4 Six times

#### **Most Errors**

3 Six times

Rur	15 S	5cc	ored	
27		LIT	Madia	

٠.	<b>-</b> .	
21	Five times	
22	at Mississippi State	4/19/2009
24	vs. Ball State	3/7/2014
26	vs. Ball State	3/8/2014
21	VS. UT-IVIAITIII	3/10/2007

# At-Bats 77 vs. Kent State (NCAA)

Hits		
24	vs. Dayton	4/4/2012
22	at Missouri	4/14/2022

#### **Doubles**

	8	vs. Tennessee-Martin	3/10/2007
	8	vs. Georgia	5/25/2006

### **Triples**

3	at Furman	2/17/2007

### **Home Runs**

7 Three times

# **Walks**15 vs. Tennessee-Martin

Hit	By Pitch	
10	vs. Monmouth	3/6/2010

### Stolen Bases

8	at Auburn	4/2/2010

### **Runs Allowed**

20	at Indiana	3/15/2022
19	at Florida	5/21/2011
19	at Texas Tech	4/16/2019

#### **Strikeouts**

26 vs	s. Kent State	(NCAA)	6/1/2012
-------	---------------	--------	----------

### Strikeouts (9 inning game)

19	vs. Georgia State	3/13/2021

### **Walks Allowed**

13 Three times

#### **Home Runs Allowed**

7	vs. Tennessee Tech	4/22/2014

# **Errors** 6 vs. 1

vs. Murray State	3/15/2010
------------------	-----------





# **SINGLE-GAME RECORDS, PLAYER (MINGIONE ERA)**

	SINGL	E-GAME KE	LUKDS,	PLF	IYEK (MI	NGIUNE EI	
		RUNS SCORED			:	STOLEN BASES	
5 4	Chase Estep Ryan Johnson Eight times	vs. Georgia at Western Kentucky	3/27/22 4/23/19	5 3	Jaren Shelby Six times	vs. Eastern Kentucky	
		HITS			١	HITS ALLOWED	
5 4	Jase Felker Riley Mahan Many times	vs. Georgia vs. LSU	3/27/22 4/21/17	13 12 11	Justin Lewis Cole Stupp Jimmy Ramsey Sean Hjelle Sean Hjelle	at Arkansas vs. LSU at Florida vs. LSU at North Carolina	
		RBI			R	UNS ALLOWED	
8 <b>7</b> 6	Luke Becker Devin Burkes Ryan Ritter Breydon Daniel	vs. Miami (Ohio) vs. Wright State at Louisville vs. Western Kentucky DOUBLES	3/12/17 <b>2/26/23</b> 4/6/21 3/10/20	11 10 9	Grant Macciocchi Justin Lewis Zach Haake Sean Hjelle Sean Hjelle	at LSU at Arkansas vs. South Carolina vs. LSU vs. St. Joseph's	
						STRIKEOUTS	
3	Devin Burkes Alex Rodriguez Troy Squires Tristan Pompey	vs. <b>W</b> RIGHT <b>S</b> TATE at Western Carolina vs. Eastern Kentucky vs. Evansville	<b>2/26/23</b> 4/11/18 3/6/18 2/18/18	13 12	Zack Thompson Sean Hjelle Mason Hazelwood	vs. Georgia vs. Oakland d vs. Georgia State	
		HOME RUNS		11	Seven times		
					HOM	IE RUNS ALLOWED	
3	T.J. Collett Ryan Johnson	vs. Alabama at Western Kentucky	4/25/21 4/23/19	4 3	Justin Lewis Zach Logue Seven times	at Arkansas at Missouri	
		TOTAL BASES					
13 12 10	Ryan Johnson T.J. Collett Riley Mahan	at Western Kentucky vs. Alabama vs. Vanderbilt	4/23/19 4/25/21 4/2/17	Overall	Runs in an Inning: 14, at S Winning Streak:12 (202	20-21)	
		НІТ ВҮ РІТСН		1	-Season Winning Streat finning Streak: 4 (twice)	• • •	
				Overall	Losing Streak: Five in 2 psing Streak: 11 from 20	2021	
3	Matt Golda Ryan Shinn	vs. Appalachian St. at Texas Tech	2/22/20 2/24/19	Home \	Winning Streak: 10 in 20 Losing Streak: 6 in 2019	)17	



2/26/19

3/17/18 4/9/21 4/26/19 5/25/17 2/17/17

3/16/18 3/17/18 4/7/18

5/25/17 2/24/17

3/29/19 2/23/18 3/13/21

3/17/18 4/15/17

Road Winning Streak: 5 in 2023

Road Losing Streak: 7 in 2019



# **SINGLE-SEASON RECORDS, PLAYER (MINGIONE ERA)**

\*Note: 2020 Covid-shortened season not included; Min. 1 AB/Game; 25 innings pitched

	BATTING AVERAGE	
.373	Evan White	2017
.361	Tristan Pompey	2017
.352	Kole Cottam	2018
	Zach Reks	2017
.349	Ryan Johnson	2019

SLUGGING PERCENTAGE			
.691 .667 .637 .618	Luke Heyer Kole Cottam Evan White Riley Mahan T.J. Collett	2018 2018 2017 2017 2021	

	ON-BASE PERCENTA	AGE
.464	Tristan Pompey	2017
.461	Zach Reks	2017
.453	Evan White	2017
.448	Tristan Pompey	2018
.440	Luke Heyer	2018

	RUNS SCORED	
70	Tristan Pompey	2017
58	Riley Mahan	2017
57	Chase Estep	2022
54	Kole Cottam	2018
50	Marcus Carson	2017

	HITS	
96	Tristan Pompey	2017
88	Riley Mahan	2017
86	Zach Reks	2017
79	Evan White	2017
77	Kole Cottam	2018

	DOUBLES	
24	Evan White	2017
23	Riley Mahan	2017
20	Tristan Pompey	2018
18	Tristan Pompey	2017
17	Chase Estep	2022
	Ryan Shinn	2019
	Luke Heyer	2018

	TRIPLES	
3	Marcus Carson Riley Mahan	2017 2017
2	Nine times	
	HOME RUNS	
19	Kole Cottam	2018

HOWE KONS		
19	Kole Cottam	2018
18	Luke Heyer	2018
16	T.J. Collett	2021
15	Riley Mahan	2017
13	Three times	

	RBI	
67	Riley Mahan	2017
57	Luke Heyer	2018
51	Kole Cottam	2018
	Troy Squires	2018
49	Chase Estep	2022

	WALKS	
46	Tristan Pompey	2017
42	Zach Reks	2017
40	Chase Estep	2022
39	Trey Dawson	2018
37	Luke Becker	2018
	Luke Becker	2017

STOLEN BASES		
22	Austin Schultz	2021
17	Breydon Daniel	2019
16	Chase Estep	2022
	Daniel Harris IV	2022
	John Thrasher	2022

	LOWESTERA	
0.93	Darren Williams (29.0 IP)	2022
1.59	Tyler Guilfoil (51.0 IP)	2022
1.95	Logan Salow (55.1 IP)	2017
2.13	Mason Hazelwood (25.1 IP)	2021
2.40	Zack Thompson (90.0 IP)	2019

	LOWEST OPPONENT AVER	AGE
.156	Tyler Guilfoil (51.0 IP)	2022
.164	Chris Machamer (34.0 IP)	2017
.184	Zack Thompson (90.0 IP)	2019
.187	Zack Thompson (75.2 IP)	2017

	VICTORIES	
11 8 7	Sean Hjelle Zack Thompson Sean Hjelle Justin Lewis Zach Logue	2017 2017 2018 2018 2017

	SAVES	
12	Logan Salow	2017
10	Chris Machamer	2018
6	Tyler Guilfoil	2022
	Sean Harney	2021
5	Carson Coleman	2019

APPEARANCES			
31	Logan Salow	2017	
28	Daniel Harper	2019	
	Cole Daniels	2019	
26	Daniel Harper	2022	
	Cole Ayers	2019	
	Jimmy Ramsey	2018	

	INNINGS PITCHEL	)
108.2 99.1 91.0 90.0 87.0	Sean Hjelle Sean Hjelle Justin Lewis Zack Thompson Zach Logue	2017 2018 2017 2019 2017

	STRIKEOUTS	
130	Zack Thompson	2019
102	Sean Hjelle	2017
96	Zack Thompson	2017
92	Justin Lewis	2018
91	Sean Hjelle	018
96 92	Zack Thompson Justin Lewis	2017 2018

### 2023 Kentucky Baseball Both Teams Game-by-Game for Kentucky (as of Mar 15, 2023) Batting (All games)

Date	Opponent	ab	r	h	rbi	2b	3b	hr	tb	bb	ibb	sb	CS	hbp	sac	sf	gdp	k	ро	а	е	lob	avg
Feb 17	at Elon	57	2	10	2	0	0	1	13	4	0	2	0	2	1	0	0	19	51	20	2	11	.175
Feb 18	at Elon	60	6	10	6	3	0	0	13	4	0	1	1	3	3	1	0	19	54	28	2	11	.171
Feb 19	at Elon	67	4	16	4	2	0	1	21	5	0	2	2	2	1	0	0	21	54	23	3	17	.196
Feb 21	EVANSVILLE	65	9	21	8	6	2	0	31	6	0	3	2	5	2	1	2	19	51	20	6	19	.229
Feb 24	WRIGHT STATE	68	11	18	10	6	0	2	30	8	0	4	2	1	0	0	0	24	51	15	2	15	.237
Feb 25	WRIGHT STATE	69	21	19	21	8	0	6	45	7	0	4	1	5	1	1	1	20	54	18	6	8	.244
Feb 26	WRIGHT STATE	67	15	20	15	4	1	2	32	11	0	1	1	5	0	1	1	18	51	10	0	18	.252
Feb 28	MOREHEAD STATE	64	16	21	15	2	0	0	23	20	0	1	1	4	1	4	2	18	51	18	2	26	.261
Mar 04	INDIANA STATE	59	6	12	5	2	0	1	17	7	0	0	1	2	1	0	1	14	51	23	1	12	.255
Mar 04	INDIANA STATE	59	9	14	9	0	3	1	23	12	0	3	0	4	3	0	0	23	51	24	1	18	.254
Mar 05	INDIANA STATE	68	13	19	13	5	0	1	27	2	0	0	1	5	2	0	1	19	53	15	1	11	.256
Mar 07	MURRAY STATE	66	8	14	7	0	2	1	21	5	0	1	0	0	0	0	0	27	51	10	3	12	.252
Mar 08	OHIO	62	11	15	11	5	0	0	20	11	0	2	0	3	1	1	1	21	51	16	1	16	.252
Mar 10	at Southern Illinois	79	9	22	8	4	0	1	29	11	1	1	1	4	2	0	3	18	60	24	2	27	.254
Mar 11	at Southern Illinois	73	9	21	7	4	1	0	27	10	1	2	0	4	1	0	1	15	54	23	2	25	.256
Mar 12	at Southern Illinois	59	24	20	22	4	0	3	33	10	0	1	2	4	1	3	2	10	42	18	5	11	.261
Mar 14	INDIANA	51	14	13	13	3	0	1	19	9	0	2	0	6	0	1	2	18	40	7	1	13	.261
Totals		1093	187	285	176	58	9	21	424	142	2	30	15	59	20	13	17	323	870	312	40	270	.261

### 2023 Kentucky Baseball Both Teams Game-by-Game for Kentucky (as of Mar 15, 2023) Pitching (All games)

Date	Opponent	ip	h	r	er	bb	S0	2b	3b	hr	wp	bk	hbp	dp	ibb	score	w-l	SV	era
Feb 17	at Elon	17.0	10	2	2	4	19	0	0	1	0	0	2	3	0	0-2	0-1	0	1.06
Feb 18	at Elon	18.0	10	6	5	4	19	3	0	0	1	0	3	0	0	5-1	1-1	1	1.80
Feb 19	at Elon	18.0	16	4	3	5	21	2	0	1	0	1	2	1	0	4-0	2-1	1	1.70
Feb 21	EVANSVILLE	17.0	21	9	8	6	19	6	2	0	0	0	5	2	0	6-3	3-1	2	2.31
Feb 24	WRIGHT STATE	17.0	18	11	10	8	24	6	0	2	2	0	1	0	0	8-3	4-1	3	2.90
Feb 25	WRIGHT STATE	18.0	19	21	21	7	20	8	0	6	2	0	5	1	0	9-12	4-2	3	4.20
Feb 26	WRIGHT STATE	17.0	20	15	15	11	18	4	1	2	0	0	5	1	0	15-0	5-2	3	4.72
Feb 28	MOREHEAD STATE	17.0	21	16	16	20	18	2	0	0	4	0	4	2	0	15-1	6-2	3	5.18
Mar 04	INDIANA STATE	17.0	12	6	6	7	14	2	0	1	1	0	2	1	0	4-2	7-2	3	4.96
Mar 04	INDIANA STATE	17.0	14	9	9	12	23	0	3	1	0	0	4	1	0	5-4	8-2	4	4.94
Mar 05	INDIANA STATE	17.2	19	13	12	2	19	5	0	1	1	0	5	1	0	7-6	9-2	4	5.05
Mar 07	MURRAY STATE	17.0	14	8	7	5	27	0	2	1	1	0	0	0	0	6-2	10-2	5	4.94
Mar 08	OHIO	17.0	15	11	11	11	21	5	0	0	2	0	3	1	0	9-2	11-2	5	5.01
Mar 10	at Southern Illinois	20.0	22	9	8	11	18	4	0	1	1	0	4	4	0	5-4	12-2	5	4.89
Mar 11	at Southern Illinois	18.0	21	9	7	10	15	4	1	0	3	0	4	1	0	7-2	13-2	5	4.80
Mar 12	at Southern Illinois	14.0	20	24	18	10	10	4	0	3	2	0	4	2	0	21-3	14-2	5	5.14
Mar 14	INDIANA	13.1	13	14	13	9	18	3	0	1	0	1	6	2	0	12-2	15-2	5	5.31
Totals		290.0	285	187	171	142	323	58	9	21	20	2	59	23	2	138-49	15-2	5	5.31

<sup>\* =</sup> Conference game

### #16 Austin Strickland - 2 games (All games)

Date	Opponent	Pos	AB	R	Н	RBI	2B	3B	HR	BB	SB	CS	HBP S	SAC	SF	GDP	Κ	PO	Α	Ε	Avg
Feb 25	WRIGHT STATE	р	0	0	0	0	0	0	0	0	0	0	0	0	0	0	0	0	0	1	.00Ŏ
Mar 12	at Southern Illinois	þ	0	0	0	0	0	0	0	0	0	0	0	0	0	0	0	0	1	0	.000
Totals	<u> </u>	0gs	0	0	0	0	0	0	0	0	0	0	0	0	0	0	0	0	1	1	.000

On base pct. .000 • Slugging pct. .000

### #16 Austin Strickland - 6 appearances (All games)

Date	Opponent	GS	IP	Н	R	ER	BB	SO	2B	3B	HR	WP	ВК	HBP	IBB	Score	W-L	Sv	ERA	NP
Feb 18	aṫ Elon		3.0	1	1	1	1	3	1	0	0	0	0	0	0	5-1	0-0	1	3.00	38
Feb 25	WRIGHT STATE		3.1	2	3	3	1	7	1	0	1	0	0	1	0	9-12	0-0	1	5.68	58
Mar 04	INDIANA STATE-2		2.0	2	3	3	1	4	0	0	1	0	0	1	0	5-4	0-0	1	7.56	37
Mar 08	OHIO		2.0	1	0	0	0	3	0	0	0	0	0	0	0	9-2	1-0	1	6.10	24
Mar 12	at Southern Illinois		1.0	1	0	0	0	0	0	0	0	1	0	0	0	21-3	1-0	1	5.56	13
Mar 14	INDIANA		1.0	0	0	0	0	1	0	0	0	0	0	0	0	12-2	1-0	1	5.11	9
Totals		0	12.1	7	7	7	3	18	2	0	2	1	0	2	0	61-24	1-0	1	5.11	-

#11 Colby Frieda - 2 appearances (All games)

Date	Opponent	GS	ΙP	Н	R	ER	BB	SO	2B	3B	HR	WP	BK	HBP	IBB	Score	W-L	Sv	ERA	NP
Feb 25	WRIGHT STATE		1.1	1	1	1	0	3	1	0	0	0	0	0	0	9-12	0-0	0	6.75	20
Mar 05	INDIANA STATE		0.0	2	0	0	0	0	0	0	0	0	0	0	0	7-6	0-0	0	6.75	9
Totals		0	1.1	3	1	1	0	3	1	0	0	0	0	0	0	16-18	0-0	0	6.75	_

### #46 Christian Howe - 2 appearances (All games)

Date Feb 28	Opponent MOREHEAD STATE	GS	IP 0 1	H 2	R O	ER 0	BB 1	S0 1	2B 1	3B 0	HR N	WP 0	BK O	HBP 0	IBB O	Score 15-1	W-L 0-0	Sv O	ERA 0.00	NP 17
Mar 08	OHIO		0.0	0	0	0	1	Ó	Ó	0	0	0	0	0	0	9-2	0-0	0	0.00	4
Totals		0	0.1	2	0	0	2	1	1	0	0	0	0	0	0	24-3	0-0	0	0.00	

### #9 Chase Stanke - 8 games (All games)

Date Opponent Feb 18 at Elon Feb 21 EVANSVILLE Feb 24 WRIGHT STATE Feb 25 WRIGHT STATE Feb 28 MOREHEAD STAT Mar 04 INDIANA STATE-2 Mar 12 at Southern Illinois Mar 14 INDIANA	Pos *C *C ph *C E *C C c	AB 3 5 1 3 2 3 1	R 0 1 0 0 2 0 0	H 0 1 0 0 1 0 0	RBI 0 1 0 0 0 0 0 0 0 0 0	2B 0 0 0 0 0 0	3B 0 0 0 0 0 0	HR 0 0 0 0 0 0 0 0 0 0 0	BB 0 0 0 0 3 1 0	SB 0 0 0 0 0 0	CS 0 0 0 0 0 0	HBP 0 0 0 0 1 0 0	SAC 1 0 0 0 0 0 0	SF 0 0 0 0 0 0	GDP 0 0 0 0 0 0	K 1 2 1 1 0 1 0	PO 6 6 0 11 10 8 1 0	A 1 2 0 3 1 4 1	E 0 0 0 0 0 0	Avg .000 .125 .111 .083 .143 .118 .111
<u>Mar 14 INDIANA</u> Totals	<u> </u>	19	4	3	<u>0</u> 1	0	0	0	6	0	0	2	<u> </u>	0	0	<u>0</u>	42	<u> </u>	0	.158

On base pct. .407 • Slugging pct. .158

#7 Devin Burkes - 17 games (All games)

Date	Opponent et Elon	Pos	AB	R	Н	RBI	2B	3B	HR	BB	SB	CS	HBP :	SAC	SF (	GDP	K	PO	A	E	Avg
Feb 17 Feb 18	at Elon at Elon	*dh	3 <b>∆</b>	0	1	2	0	0	0	1	0	0	0	0	0	0	1	11	0	0	.000 .143
Feb 19	at Elon	*C	5	1	i	2	ñ	Õ	1	Ó	ñ	ñ	Õ	ñ	Õ	ñ	i	11	1	Õ	.167
Feb 21	EVANSVILLE	*ďh	3	Ó	i	1	Ŏ	Ŏ	Ó	Ĭ	Ŏ	Ŏ	ĭ	Õ	Õ	Ŏ	2		Ó	Ŏ	.200
Feb 24	WRIGHT STATE	*C	4	3	3	1	3	Ō	Õ	Ó	Õ	Õ	1	Ō	Ō	Õ	Ō	14	ĺ	Ō	.316
Feb 25	WRIGHT STATE	*dh/c	3	1	2	2	2	0	0	1	1	0	1	0	0	0	0	0	1	0	.364
Feb 26	WRIGHT STATE	*C	6	1	3	7	2	0	1	0	1	0	0	0	0	0	0	10	0	0	.393
Feb 28	MOREHEAD STATE	*dh	4	0	1	1	0	0	0	0	0	0	0	0	1	0	1	0	0	0	.375
Mar 04	INDIANA STATE-1	*C	4	0	0	0	0	0	0	0	0	0	0	0	0	0	1	4	2	0	.333
Mar 04	INDIANA STATE-2	*dh	3	1	0	0	0	0	0	1	0	0	1	0	0	0	1	0	0	0	.308
Mar 05	INDIANA STATE	*C	4	0	0	0	0	0	0	0	0	0	0	0	0	0	1	12	0	0	.279
Mar 07	MURRAY STATE	*C	4	1	1	0	0	0	0	0	0	0	0	0	0	0	1	12	0	0	.277
Mar 08	OHIO	*C	5	1	2	2	2	0	0	0	0	0	0	0	0	0	0	12	1	0	.288
Mar 10	at Southern Illinois	*C	5	2	2	0	0	0	0	1	0	0	0	0	0	0	2	6	1	0	.298
Mar 11	at Southern Illinois	*C	4	2	1	0	0	1	0	2	0	0	0	0	0	0	1	6	0	0	.295
Mar 12	at Southern Illinois	*C	4	2	2	4	0	0	1	1	0	0	0	0	0	0	1	1	2	0	.308
<u>Mar 14</u>	INDIANA	*C	3	3	2	1_	0	0	0	1_	0	0	<u>1</u>	0	0	0	1_	10	1	<u>0</u>	.324
Totals		17gs	68	18	22	23	9	1	3	10	2	0	5	0	1	0	15	109	12	0	.324

On base pct. .440 • Slugging pct. .618

#### #5 Darren Williams - 3 games (All games)

Date	Opponent	Pos	AB	R	Н	RBI	2B	3B	HR	BB	SB	CS	HBP	SAC	SF	GDP	Κ	PO	Α	Ε	Avg
Feb 24	WRIGHT STATE	р	0	0	0	0	0	0	0	0	0	0	0	0	0	0	0	1	0	0	.00ŏ
Mar 04	INDIANA STATE-1	þ	0	0	0	0	0	0	0	0	0	0	0	0	0	0	0	1	0	0	.000
Mar 10	at Southern Illinois	*p	0	0	0	0	0	0	0	0	0	0	0	0	0	0	0	2	1	0	.000
Totals		1gs	0	0	0	0	0	0	0	0	0	0	0	0	0	0	0	4	1	0	.000

On base pct. .000 • Slugging pct. .000

#### #5 Darren Williams - 4 appearances (All games)

Date	Opponent	GS	ΙP	Н	R	ER	BB	SO	2B	3B	HR	WP	BK	HBP	IBB	Score	W-L	Sv	ERA	NP
Feb 17	at Elon		3.0	0	0	0	1	7	0	0	0	0	0	0	0	0-2	0-0	0	0.00	53
Feb 24	WRIGHT STATE		3.0	0	0	0	0	5	0	0	0	0	0	0	0	8-3	0-0	1	0.00	36
Mar 04	INDIANA STATE-1		5.0	1	0	0	0	2	0	0	0	0	0	1	0	4-2	1-0	1	0.00	61
Mar 10	at Southern Illinois	*	6.0	7	2	2	0	3	0	0	1	0	0	1	0	5-4	1-0	1	1.06	84
Totals		1	17.0	8	2	2	1	17	0	0	1	0	0	2	0	17-11	1-0	1	1.06	_

# #41 Evan Byers - 4 appearances (All games)

Date	Opponent	GS	ΙP	Н	R	ER	BB	SO	2B	3B	HR	WP	BK	HBP	IBB	Score	W-L	Sv	ERA	NP
Feb 28	MÓREHEAD STATE		0.2	0	0	0	0	1	0	0	0	0	0	0	0	15-1	0-0	0	0.00	7
Mar 08	OHIO		1.0	0	0	0	0	1	0	0	0	0	0	0	0	9-2	0-0	0	0.00	5
	at Southern Illinois		1.0	0	0	0	0	1	0	0	0	0	0	0	0	21-3	0-0	0	0.00	16
Mar 14	INDIANA		1.0	0	0	0	1	1	0	0	0	0	0	0	0	12-2	0-0	0	0.00	<u> 18</u>
Totals		0	3.2	0	0	0	1	4	0	0	0	0	0	0	0	57-8	0-0	0	0.00	-

#4 Emilien Pitre - 17 games (All games)

Date Feb 17 Feb 18 Feb 19 Feb 21 Feb 24 Feb 25 Feb 26 Feb 28 Mar 04 Mar 04	Opponent at Elon at Elon EVANSVILLE WRIGHT STATE WRIGHT STATE WRIGHT STATE WRIGHT STATE MOREHEAD STATE INDIANA STATE-2	Pos *2b *2b *2b *2b *2b *2b *2b *2b *2b *2b	AB 3 4 5 5 4 4 3 1 3 3 4	R 0 0 0 0 2 1 2 0 1 2	H 0 0 4 3 1 1 1 1 2	RBI 0 1 1 0 3 1 0 0 0 0 0 0 0 0 0 0 0 0 0 0	2B 0 0 0 0 2 1 0 0 0	3B 0 0 0 0 0 0 0 0	HR 0 0 0 0 0 0 0 0 0 0 0 0 0 0 0 0 0 0 0	BB 0 0 0 0 1 0 2 0 1 1 1 0 0	SB 0 0 1 0 2 0 0 0 0 0 0 0 0 0 0 0 0 0 0 0	CS 0 0 1 0 0 0 0 0 0 0 0 0 0 0 0 0 0 0 0	HBP 3	SAC 1 1 0 0 0 0 0 0	SF 0 0 0 0 0 1 0 0	GDP 0 0 0 0 0 0 0	K 1 2 0 0 1 1 0 0 1 0	PO 0 0 1 3 1 2 2 1 2 3 3 0	A 1 5 5 6 2 2 3 1 4 3 4	E 0 0 0 0 0 0 0	Avg .000 .000 .333 .412 .476 .440 .429 .448 .438
			4	ı	1	I	I	0	0	0	0	0	Ü	0	I	0	I	2	2	0	
			3	2	1	Ŭ	Ŭ	Ŭ	Ŭ	2	Ŏ	Ü	Ũ	Ü	Ŭ	Ŭ	Ü	2	3	Ŭ	
			1	Ü	1	Ü	Ü	Ü	Ü	Ų	Ü	Ü	Ü	Ü	Ü	Ü	Ü	1	Ţ	Ü	
			3	1	1	0	0	0	0	1	0	0	0	0	0	0	1	2	4	0	
			3	2	2	0	0	1	0	1	0	0	0	0	0	0	0	3	3	1	
Mar 05	INDIANA STATE	*2b	4	1	1	0	0	0	0	0	0	0	0	0	0	0	1	0	4	1	.436
Mar 07	MURRAY STATE	*2b	4	3	3	2	0	0	1	0	1	0	0	0	0	0	1	1	3	0	.465
Mar 08	OHIO	*2b	2	0	0	0	0	0	0	2	0	0	1	0	0	0	0	1	3	0	.444
Mar 10	at Southern Illinois	*2b	4	0	1	1	0	0	0	2	0	0	0	0	0	0	0	7	2	0	.429
Mar 11	at Southern Illinois	*2b	5	2	2	2	1	0	0	1	0	0	0	0	0	0	0	0	3	0	.426
Mar 12	at Southern Illinois	*2b	3	4	3	2	2	0	0	1	0	0	1	0	0	0	0	1	1	0	.456
Mar 14	INDIANA	*2b	3	1	1	2	0	0	0	1	0	0	0	0	0	0	1	1	1	0	.450
Totals		17gs	60	19	27	15	6	1	1	12	4	1	2	2	1	0	9	26	49	2	.450

On base pct. .547 • Slugging pct. .633

#12 Grant Smith - 17 games (All games)

Date Feb 17 Feb 18 Feb 19 Feb 21 Feb 24 Feb 25 Feb 26 Feb 28 Mar 04 Mar 04 Mar 07	Opponent at Elon at Elon at Elon EVANSVILLE WRIGHT STATE WRIGHT STATE WRIGHT STATE WRIGHT STATE INDIANA STATE-1 INDIANA STATE-2 INDIANA STATE MURRAY STATE	Pos *ss *ss *ss *ss *ss *ss *ss *ss *ss *	AB 2 4 2 2 4 3 4 3 3 4 3 4 4 3 4 4 6	R 0 0 0 0 0 0 0 2 1 0 0	H 1 2 1 0 2 0 0 1 1 0 2 0	RBI 0 1 0 1 0 0 0 0 0 0 0 0 0 0 0 0 0 0 0	2B 0 0 0 0 0 0 0 0 0 0	3B 0 0 0 0 0 0 0 0	HR 0 0 0 0 0 0 0 0 0 0 0 0 0 0 0 0 0 0 0	BB 0 0 0 0 1 0 1 0 0 0	SB 0 0 0 0 0 0 0 0 0 0 0 0 0 0 0 0 0 0 0	CS 0 0 1 0 0 0 0 0	HBP 1 0 2 1 0 0 0 0 0 0 0 0 0 0 0 0 0 0 0 0	SAC 0 0 0 1 0 1 0 1 0	SF 0 0 0 0 0 0 0 0 0	GDP 0 0 0 0 0 0 0 0 0 0 0 0 0 0 0 0 0 0 0	К 0 2 0 2 1 1 1 0 1 3 0 3	PO 4 0 2 3 1 1 2 2 1 1 1 1 1	A 1 1 3 3 1 1 3 3 3 3 1 3 3	E 0 0 0 0 0 0 0 0	Avg .500 .500 .500 .400 .429 .353 .286 .292 .296 .258 .294 .263
Mar 05	INDIANA STATE	*SS	3	1	2	Ö	Ŏ	Ŏ	Ŏ	Ŏ	Ŏ	Ŏ	Ŏ	1	Ŏ	Ŏ	0	1	1	Ŏ	.294
Mar 08	OHIO	*SS	3	1	2	1	0	0	0	0	0	0	0	0	1	0	1	1	2	0	.293
Mar 10 Mar 11	at Southern Illinois at Southern Illinois	*SS *SS	4	1	1	0	0	0	0	1	0	0	0	0	0	0	3 1	1	6	0	.289 .286
Mar 12 Mar 14	at Southern Illinois INDIANA	*SS *SS	4	3 1	1	0 2	0	0	0	1 0	0	0	0	0	0	1 0	1 0	1 3	2 1	0	.283 .298
Totals		17gs	57	11	17	8	0	0	0	4	0	1	5	4	1	1	20	26	42	0	.298

On base pct. .388 • Slugging pct. .298

#14 Hunter Gilliam - 17 games (All games)

Date Feb 17 Feb 18 Feb 19 Feb 21 Feb 24 Feb 25 Feb 26 Feb 28 Mar 04	Opponent at Elon at Elon at Elon EVANSVILLE WRIGHT STATE WRIGHT STATE WRIGHT STATE WOREHEAD STATE INDIANA STATE-1 INDIANA STATE-2	Pos *1b	AB 3 3 4 5 3 5 4 4 3	R 0 1 1 0 1 1 1 0	H 1 1 1 2 0 1 1 1 2	RBI 0 0 0 0 2 1 1 2 2 0 3	2B 0 0 0 1 0 0 0 0	3B 0 0 0 0 0 0	HR 0 0 0 0 0 0 1 0 0 0 0 0	BB 0 0 2 0 0 1 1 1 0	SB 0 0 0 0 0 0	CS 0 1 0 1 0 0 0 0	HBP 0 1 0 1 0 1 0 0 0	SAC 0 0 0 0 0 0 0	SF 0 0 0 0 0 0 0 0	GDP 0 0 0 0 0 0 0 0 0 0 0 0 0 0 0 0 0 0 0	K 1 0 0 1 0 2 0 2	PO 5 15 8 11 7 7 5 8 12 12	A 0 2 0 0 1 0 0 0	E 0 0 0 0 0 1 0 0	Avg .333 .333 .338 .308 .333 .286 .269 .267 .265
Mar 05	INDIANA STATE	*1b	3	1	1	1	0	0	1	0	0	0	1	0	0	0	0	9	Ó	0	.300
Mar 07 Mar 08	MURRAY STATE OHIO	*1b *1b	3	1	2	0	1	0	0	1	0	0	1	0	0	0	0	5	0	0	.341
Mar 10 Mar 11	at Southern Illinois at Southern Illinois	*1b *1b	5 4	0	3	2	1	0	0	1	0	0	0	0	0	0	0	13	1	0	.365
Mar 12 <u>Mar 14</u>	at Southern Illinois INDIANA	*1b *1b	5 4	2	3	5 5	1	0	1	0	0	0	0	0	0	0	0	9 3	1	0	.410 .431
Totals		17gs	65	14	28	27	1	ı	3	/	0	2	5	2	2	0	10	145	8	ı	.431

On base pct. .506 • Slugging pct. .708

# #8 Isaiah Byars - 10 games (All games)

Date	Opponent	Pos	AB	R	Н	RBI	2B	3B	HR	BB	SB	CS	HBP	SAC	SF	GDP	Κ	РО	Α	F	Avg
Feb 17	at Elon	*3b	3	Ö	0	0	0	Õ	0	0	Õ	Ő	0	0	0	0	Ô	Ť	î	Ī	.000
Feb 18	at Elon	*3b	4	0	0	1	0	0	0	0	0	0	0	0	0	0	2	0	5	0	.000
Feb 19	at Elon	*3b	4	0	0	0	0	0	0	0	0	0	0	0	0	0	2	1	0	1	.000
Feb 21	EVANSVILLE	*3b	5	1	3	0	1	0	0	0	1	0	0	0	0	0	2	0	0	0	.188
Feb 24	WRIGHT STATE	*3b	5	1	0	0	0	0	0	0	0	0	0	0	0	0	2	0	1	0	.143
Feb 25	WRIGHT STATE	*3b	4	0	0	0	0	0	0	0	0	0	0	0	0	0	0	0	2	0	.120
Feb 28	MOREHEAD STATE	ph/ss	1	0	0	1	0	0	0	0	0	0	0	0	1	0	0	0	1	0	.115
Mar 07	MURRAY STATE	pr	0	0	0	0	0	0	0	0	0	0	0	0	0	0	0	0	0	0	.115
Mar 08	OHIO	dh	0	0	0	0	0	0	0	1	0	0	0	0	0	0	0	0	0	0	.115
<u>Mar 12</u>	at Southern Illinois	<u>3b</u>	1	0	0	0	0	0	0	0	0	0	0	0	0	0	0	0	2	1	<u>.111</u>
Totals		6gs	27	2	3	2	1	0	0	1	1	0	0	0	1	0	8	2	12	3	.111

On base pct. .138 • Slugging pct. .148

#2 Jase Felker - 11 games (All games)

Date	Opponent	Pos *db	AB	R	Н	RBI	2B	3B	HR	BB	SB	CS	HBP	SAC	SF (	GDP	K	PO	A	E	Avg
Feb 26	WRIGHT STATE	*dh	4	2	3	I	Ü	I	Ü	١	Ü	Ü	Ü	Ü	Ü	Ü	Ü	0	Ü	Ü	.750
Feb 28	MOREHEAD STATE	2b	2	2		Ū	Ū	Ū	Ū	3	Ū	Ų	Ū	Ų	Ū	Ū	Ų	Ţ	2	Ū	.833
Mar 04	INDIANA STATE-1	*dh	2	0	1	0	0	0	0	1	0	1	0	1	0	0	1	0	0	0	.750
Mar 04	INDIANA STATE-2	*3b	0	0	0	1	0	0	0	2	1	0	0	2	0	0	0	0	3	0	.750
Mar 05	INDIANA STATE	*3b	3	0	2	2	0	0	0	1	0	1	1	0	0	0	0	0	3	0	.727
Mar 07	MURRAY STATE	*3b	4	1	1	0	0	0	0	0	0	0	0	0	0	0	3	0	1	0	.600
Mar 08	OHIO	*3b	5	1	2	3	0	0	0	0	1	0	0	0	0	0	2	0	1	0	.550
Mar 10	at Southern Illinois	*3b	3	1	1	0	0	0	0	2	1	0	0	0	0	0	1	1	0	1	.522
Mar 11	at Southern Illinois	*3b/of	5	1	2	0	0	0	0	0	1	0	1	0	0	0	2	0	2	0	.500
Mar 12	at Southern Illinois	*3b	2	2	1	3	0	0	0	1	0	0	0	1	1	0	0	0	0	1	.500
Mar 14	INDIANA	*3b	4	0	0	1	0	0	0	0	0	0	0	0	1	0	3	1	0	0	.441
Totals		10gs	34	10	15	11	0	1	0	11	4	2	2	4	2	0	12	3	12	2	.441

On base pct. .571 • Slugging pct. .500

#51 Jackson Gray - 16 games (All games)

Date	Opponent	Pos	AB	R	H	RBI	2B	3B	HR	BB	SB	CS	HBP	SAC	SF (	GDP	K	PO	A	E	Avg
Feb 18 Feb 19	at Elon at Elon	*of *of	3	ı	1	1	ı	0	0	0	0	0	ı	0	0	0	2	3	0	0	.333 .429
Feb 19 Feb 21	EVANSVILLE		4	0	1	1	Ü	0	0	Ŭ	1	0	1	1	Ü	0	1	2	0	0	
		*of	3	Ŭ	1	ı	0	Ŭ	Ŭ	0	1	Ú	ı	ı	Ü	Ü	ı	ı	Ü	Ŭ	.400
Feb 24	WRIGHT STATE	*of	4	2	ļ	Ü	_ [	Ū	Ų	ļ	Ţ	Ų	Ų	Ū	Ü	Ü	2	2	0	Ū	.357
Feb 25	WRIGHT STATE	*of	3	2	1	3	0	0	1	1	0	1	1	0	0	0	0	2	0	0	.353
Feb 26	WRIGHT STATE	*of	4	2	2	1	0	0	0	1	0	0	1	0	0	0	2	5	0	0	.381
Feb 28	MOREHEAD STATE	*of	3	1	2	2	0	0	0	1	1	1	1	0	0	0	0	1	0	0	.417
Mar 04	INDIANA STATE-1	*of	4	0	0	0	0	0	0	0	0	0	0	0	0	1	1	2	0	0	.357
Mar 04	INDIANA STATE-2	*of	2	1	2	0	0	2	0	3	1	0	0	0	0	0	0	2	0	0	.400
Mar 05	INDIANA STATE	*of	5	0	1	2	1	0	0	0	0	0	0	0	0	0	1	2	0	0	.371
Mar 07	MURRAY STATE	*of	4	0	0	0	0	0	0	1	0	0	0	0	0	0	2	2	0	0	.333
Mar 08	OHIO	*of	4	1	1	0	1	0	0	1	0	0	0	0	0	0	2	3	0	0	.326
Mar 10	at Southern Illinois	*of	4	0	1	0	1	0	0	0	0	1	1	1	0	0	1	3	0	0	.319
Mar 11	at Southern Illinois	*of	5	1	4	1	0	0	0	0	1	0	1	0	0	0	1	1	0	0	.365
Mar 12	at Southern Illinois	*of	3	4	1	2	0	0	0	1	0	0	2	0	0	0	0	1	0	0	.364
Mar 14	INDIANA	*of	2	2	0	0	0	0	0	2	1	0	1	0	0	1	0	2	0	0	.351
Totals		16gs	57	17	20	13	5	2	1	12	6	3	10	2	0	2	16	34	0	0	.351

On base pct. .532 • Slugging pct. .561

#13 James McCoy - 15 games (All games)

Date	Opponent	Pos	AB	R	Н	RBI	2B	3B	HR	BB	SB	CS	HBP :	SAC	SF (	GDP	Κ	PO	Α	F	Avg
Feb 17	at Elon	*of	4	Ö	ï	0	0	Õ	0	0	0	0	0	0	0	0	î	Ö	Ô	Ō	.250
Feb 18	at Elon	*of	4	1	1	0	0	0	0	1	1	0	0	0	0	0	2	1	0	0	.250
Feb 19	at Elon	*dh	5	0	0	0	0	0	0	0	0	0	0	0	0	0	3	0	0	0	.154
Feb 21	EVANSVILLE	*of	4	2	2	1	1	1	0	1	0	0	0	0	0	0	2	1	0	0	.235
Feb 24	WRIGHT STATE	*of	4	0	1	1	0	0	0	1	0	0	0	0	0	0	1	0	0	0	.238
Feb 25	WRIGHT STATE	*of	3	2	1	0	1	0	0	2	0	0	0	0	0	0	1	2	0	0	.250
Feb 26	WRIGHT STATE	*of	3	3	2	3	1	0	0	2	0	0	1	0	0	0	0	0	0	0	.296
Feb 28	MOREHEAD STATE	*of	5	0	1	2	1	0	0	1	0	0	0	0	0	0	4	1	0	0	.281
Mar 04	INDIANA STATE-1	*of	3	0	1	0	0	0	0	1	0	0	0	0	0	0	0	1	0	0	.286
Mar 04	INDIANA STATE-2	*of	5	1	1	1	0	0	0	0	0	0	0	0	0	0	4	1	0	0	.275
Mar 05	INDIANA STATE	*of	4	0	0	0	0	0	0	0	0	0	0	0	0	0	2	1	0	0	.250
Mar 10	at Southern Illinois	*dh	2	Ü	0	0	Ũ	Ü	0	3	0	0	0	0	0	Ü	1	0	Ú.	0	.239
Mar 11	at Southern Illinois	*dh	5	0	Ŏ.	0	Ũ	Ũ	Ŭ	Ŭ.	Ŭ.	Ŭ	0	0	0	Ŭ.	3	0	Ŏ	Ŏ.	.216
Mar 12	at Southern Illinois	*of	3	2	2	Ţ	0	0	0	2	0	0	0	0	0	0	1	2	Ŭ.	0	.241
<u>Mar 14</u>	INDIANA	*of	3	10	0	0	<u> </u>	<u> 0</u>	<u>0</u>	0	0	<u>0</u>		<u>0</u>	<u> 0</u>	<u> 0</u>	2	0	<u>0</u>	<u>0</u>	.228
Totals		15gs	57	12	13	9	4	1	U	14	- 1	0	2	U	0	U	21	10	0	Ü	.228

On base pct. .397 • Slugging pct. .333

#43 Jackson Nove - 1 game (All games)

Date	Opponent	Pos	AB	R	Н	RBI	2B	3B	HR	BB	SB	CS	HBP	SAC	SF	GDP	Κ	PO	Α	Ε	Avg
Mar 11	at Southern Illinois	р	0	0	0	0	0	0	0	0	0	0	0	0	0	0	0	0	1	0	.00ŏ
Totals		0gs	0	0	0	0	0	0	0	0	0	0	0	0	0	0	0	0	1	0	.000

On base pct. .000 • Slugging pct. .000

#43 Jackson Nove - 4 appearances (All games)

Date	Opponent	GS	ΙP	Н	R	ER	BB	SO	2B	3B	HR	WP	BK	HBP	IBB	Score	W-L	Sv	ERA	NP
Feb 28	MÖREHEAD STATE		1.0	0	0	0	1	2	0	0	0	0	0	0	0	15-1	0-0	0	0.00	13
Mar 07	MURRAY STATE		3.0	0	0	0	1	3	0	0	0	0	0	0	0	6-2	1-0	0	0.00	30
Mar 11	at Southern Illinois		2.2	3	0	0	0	1	0	0	0	0	0	0	0	7-2	1-0	0	0.00	33
Mar 14	INDIANA		1.1	2	1	1	0	3	2	0	0	0	0	0	0	12-2	2-0	0	1.12	29
Totals		0	8.0	5	1	1	2	9	2	0	0	0	0	0	0	40-7	2-0	0	1.12	-

# #0 Kendal Ewell - 5 games (All games)

Date	Opponent	Pos	AB	R	Н	RBI	2B	3B	HR	BB	SB	CS	HBP	SAC	SF (	GDP	Κ	PO	Α	Ε	Avg
Feb 17	at Elon	*dh	3	0	0	0	0	0	0	0	0	0	0	0	0	0	2	0	0	0	.00Ŏ
Feb 24	WRIGHT STATE	*dh	2	0	2	0	0	0	0	2	1	1	0	0	0	0	0	0	0	0	.400
Mar 05	INDIANA STATE	*dh	4	1	0	0	0	0	0	0	0	0	0	0	0	0	2	0	0	0	.222
Mar 07	MURRAY STATE	*dh	4	0	2	0	0	0	0	0	0	0	0	0	0	0	2	0	0	0	.308
Mar 08	OHIO	*dh	2	1	0	0	0	0	0	1	0	0	1	0	0	0	2	0	0	0	.267
Totals		5gs	15	2	4	0	0	0	0	3	1	1	1	0	0	0	8	0	0	0	.267

On base pct. .421 • Slugging pct. .267

#### #36 Logan Martin - 3 games (All games)

Date	Opponent	Pos	AB	R	Н	RBI	2B	3B	HR	BB	SB	CS	HBP	SAC	SF	GDP	Κ	PO	Α	Ε	Avg
Feb 17	aṫ Elon	*p	0	0	0	0	0	0	0	0	0	0	0	0	0	0	0	0	1	0	.00ŏ
Feb 24	WRIGHT STATE	*ˈp	0	0	0	0	0	0	0	0	0	0	0	0	0	0	0	0	1	0	.000
Mar 04	INDIANA STATE-1	*p	0	0	0	0	0	0	0	0	0	0	0	0	0	0	0	1	0	0	.000
Totals		3gs	0	0	0	0	0	0	0	0	0	0	0	0	0	0	0	1	2	0	.000

On base pct. .000 • Slugging pct. .000

#### #36 Logan Martin - 3 appearances (All games)

Date	Opponent	GS	ΙP	Н	R	ER	BB	SO	2B	3B	HR	WP	BK	HBP	IBB	Score	W-L	Sv	ERA	NP
Feb 17	at Elon	*	5.0	6	2	2	1	6	0	0	1	0	0	1	0	0-2	0-1	0	3.60	77
Feb 24	WRIGHT STATE	*	6.0	4	3	3	2	8	0	0	2	0	0	0	0	8-3	1-1	0	4.09	93
Mar 04	INDIANA STATE-1	*	4.0	4	2	2	3	4	1	0	1	0	0	0	0	4-2	1-1	0	4.20	78
Totals		3	15.0	14	7	7	6	18	1	0	4	0	0	1	0	12-7	1-1	0	4.20	-

#23 Magdiel Cotto - 1 game (All games)

Date	Opponent	Pos	AB	R	Н	RBI	2B	3B	HR	BB	SB	CS	HBP S	SAC	SF	GDP	Κ	PO	Α	Ε	Avg
Mar 05	INDIANA STATE	р	0	0	0	0	0	0	0	0	0	0	0	0	0	0	0	0	1	0	.00Ŏ
Totals		0gs	0	0	0	0	0	0	0	0	0	0	0	0	0	0	0	0	1	0	.000

On base pct. .000 • Slugging pct. .000

#### #23 Magdiel Cotto - 4 appearances (All games)

Date	Opponent	GS	ΙP	Н	R	ER	BB	SO	2B	3B	HR	WP	BK	HBP	IBB	Score	W-L	Sv	ERA	NP
Feb 19	at Elon		1.0	0	0	0	0	1	0	0	0	0	0	0	0	4-0	0-0	0	0.00	15
Feb 26	WRIGHT STATE		2.0	0	0	0	0	2	0	0	0	0	0	1	0	15-0	0-0	0	0.00	31
Mar 05	INDIANA STATE		0.2	1	3	3	0	0	0	0	0	0	0	2	0	7-6	0-0	0	7.36	12
Mar 08	OHIO		1.0	1	0	0	0	2	0	0	0	1	0	0	0	9-2	0-0	0	5.79	18
Totals		0	4.2	2	3	3	0	5	0	0	0	1	0	3	0	35-8	0-0	0	5.79	-

# #20 Mason Moore - 5 appearances (All games)

Date	Opponent	GS	ΙP	Н	R	ER	BB	SO	2B	3B	HR	WP	BK	HBP	IBB	Score	W-L	Sv	ERA	NP
Feb 21	EVANSVILLE		3.0	1	0	0	0	4	0	0	0	0	0	0	0	6-3	0-0	1	0.00	43
Feb 28	MOREHEAD STATE		1.0	0	0	0	3	0	0	0	0	0	0	0	0	15-1	0-0	1	0.00	28
Mar 04	INDIANA STATE-2		2.0	0	0	0	1	1	0	0	0	0	0	1	0	5-4	0-0	2	0.00	25
Mar 07	MURRAY STATE		2.0	0	0	0	0	2	0	0	0	0	0	0	0	6-2	0-0	3	0.00	18
Mar 10	at Southern Illinois		2.1	4	2	1	0	3	1	0	0	0	0	1	0	5-4	0-0	3	0.87	42
Totals		0	10.1	5	2	1	4	10	1	0	0	0	0	2	0	37-14	0-0	3	0.87	-

# #19 Nolan McCarthy - 11 games (All games)

Date Feb 17 Feb 18 Feb 19 Feb 21 Feb 25 Feb 26 Feb 28 Mar 07 Mar 08	Opponent at Elon at Elon at Elon EVANSVILLE WRIGHT STATE WRIGHT STATE MOREHEAD STATE MURRAY STATE OHIO	Pos *of of *of of ph *of *of/of *of	AB 3 0 3 0 1 4 4 4	R 0 0 0 0 1 1 3 0	H 1 0 0 1 2 1 0	RBI 0 0 0 0 1 0 1 0 2	2B 0 0 0 0 0 0	3B 0 0 0 0 0 0	HR 0 0 0 0 1 0 0 0 0 0 0	BB 0 0 0 0 0 1 1	SB 0 0 0 0 0	CS 0 0 0 0 0 1 0	HBP 0 0 0 0 0 0	SAC 0 0 1 0 0 0 0 1	SF 0 0 0 0 0 0 0	GDP 0 0 0 0 0 0	K 0 0 1 0 0 2 2 2	PO 2 0 1 0 0 3 3 0 4	A 0 0 0 0 0 0 0	E 0 0 0 0 0 0	Avg .333 .333 .167 .167 .286 .364 .333 .263
Mar 08	OHIO	*of	4	1	1	2	1	0	0	0	0	0	0	1	0	0	1	4	0	0	.261
Mar 10 Mar 11	at Southern Illinois at Southern Illinois	*of *of	5 4	0	2	1	1 0	0	0	0	0	0	0	0	0	2 0	0 1	0 1	0	0	.286 .250
Totals		8gs	32	6	8	5	2	0	1	2	0	1	1	2	0	2	9	14	0	0	.250

On base pct. .314 • Slugging pct. .406

# #22 Patrick Herrera - 3 games (All games)

Date	Opponent	Pos	AB	R	Н	RBI	2B	3B	HR	BB	SB	CS	HBP	SAC	SF	GDP	K	PO	A	E	Avg
Feb 26	WRIGHT STATE	ph/2b	I	U	- 1	U	U	U	U	U	U	U	U	U	U	U	U	U	U	U	1.00Ŏ
Feb 28	MOREHEAD STATE	pr/dh	1	1	0	0	0	0	0	0	0	0	0	0	0	0	0	0	0	0	.500
Mar 12	at Southern Illinois	2b	1	0	0	0	0	0	0	0	0	0	0	0	0	0	0	1	1	0	.333
Totals		0gs	3	1	1	0	0	0	0	0	0	0	0	0	0	0	0	1	1	0	.333

On base pct. .333 • Slugging pct. .333

#### #6 Reuben Church - 6 games (All games)

Date Feb 26	Opponent WRIGHT STATE	Pos *3b	AB 3	R 1	H 1	RBI 1	2B 0	3B 0	HR 0	BB 0	SB 0	cs 0	HBP 1	SAC 0	SF 1	GDP 0	K 1	PO 0	A 1	E 0	Avg .333
Feb 28	MOREHEAD STATE	*3b	4	3	4	4	Ō	Ō	Ō	1	Ō	Ō	1	Ō	0	Ō	0	Ō	Ó	Ō	.714
Mar 04	INDIANA STATE-1	*3b	2	1	0	0	0	0	0	1	0	0	0	0	0	0	1	1	0	0	.556
Mar 10	at Southern Illinois	3b	1	0	0	0	0	0	0	0	0	0	0	0	0	0	0	1	1	0	.500
Mar 11	at Southern Illinois	3b	1	0	0	0	0	0	0	0	0	0	0	0	0	0	0	0	1	0	.455
Mar 12	at Southern Illinois	*dh	3	2	0	0	0	0	0	2	0	0	0	0	0	0	2	0	0	0	.357
Totals		4gs	14	7	5	5	0	0	0	4	0	0	2	0	1	0	4	2	3	0	.357

On base pct. .524 • Slugging pct. .357

# #1 Ryder Giles - 6 appearances (All games)

Date	Opponent	GS	IP	H	R	ER	BB	SQ	2B	3B	HR	WP	BK	HBP	IBB	Score	W-L	Sv	ERA	NP
Feb 19	at Llon		1.0	1	0	0	0	1	0	0	0	0	0	0	0	4-0	0-0	0	0.00	12
Feb 21	EVANSVILLE		1.0	2	1	1	0	1	1	0	0	0	0	0	0	6-3	0-0	0	4.50	18
Feb 25	WRIGHT STATE		0.2	2	1	1	0	0	0	0	1	0	0	0	0	9-12	0-0	0	6.75	9
Mar 05	INDIANA STATE		0.1	0	0	0	0	1	0	0	0	0	0	0	0	7-6	0-0	0	6.00	5
Mar 08	OHIO		1.0	1	0	0	0	0	0	0	0	0	0	0	0	9-2	0-0	0	4.50	16
Mar 11	at Southern Illinois		0.1	1	0	0	0	0	0	0	0	0	0	0	0	7-2	0-0	0	4.15	6
Totals		0	4.1	7	2	2	0	3	1	0	1	0	0	0	0	42-25	0-0	0	4.15	

# #24 Ryan Hagenow - 6 appearances (All games)

Date	Opponent	GS	ΙP	Н	R	ER	BB	SO	2B	3B	HR	WP	ВК	HBP	IBB	Score	W-L	Sv	ERA	NP
Feb 19	at Elon		1.0	1	0	0	0	1	0	0	0	0	0	0	0	4-0	0-0	0	0.00	12
Feb 26	WRIGHT STATE		1.0	1	0	0	1	2	1	0	0	0	0	1	0	15-0	0-0	0	0.00	20
Mar 05	INDIANA STATE		2.0	0	0	0	1	2	0	0	0	0	0	0	0	7-6	1-0	0	0.00	36
Mar 08	OHIO		2.0	0	0	0	1	3	0	0	0	0	0	0	0	9-2	1-0	0	0.00	33
Mar 11	at Southern Illinois		1.0	1	0	0	0	2	0	0	0	0	0	0	0	7-2	1-0	0	0.00	14
Mar 14	INDIANA		1.0	0	0	0	0	3	0	0	0	0	0	0	0	12-2	1-0	0	0.00	13
Totals		0	8.0	3	0	0	3	13	1	0	0	0	0	1	0	54-12	1-0	0	0.00	-

# #10 Seth Chavez - 4 appearances (All games)

Date	Opponent	GS	IP	Н	R	ER	BB	SO	2B	3B	HR	WP	ВК	HBP	IBB	Score	W-L	Sv	ERA	NP
Feb 19	at Elon		1.0	1	0	0	0	2	1	0	0	0	0	0	0	4-0	0-0	0	0.00	13
Feb 28	MOREHEAD STATE		1.0	0	0	0	0	1	0	0	0	0	0	0	0	15-1	0-0	0	0.00	16
Mar 08	OHIO		1.0	0	0	0	0	3	0	0	0	0	0	0	0	9-2	0-0	0	0.00	14
Mar 10	at Southern Illinois		1.2	1	0	0	1	1	0	0	0	0	0	0	0	5-4	1-0	0	0.00	26
Totals		0	4.2	2	0	0	1	7	1	0	0	0	0	0	0	33-7	1-0	0	0.00	_

# #25 Seth Logue - 3 appearances (All games)

Date	Opponent	GS	IΡ	Н	R	ER	BB	SO	2B	3B	HR	WP	BK	HBP	IBB	Score	W-L	Sv	ERA	NP
Feb 25	WRIGHT STATE		1.0	1	1	1	0	2	0	0	1	0	0	0	0	9-12	0-0	0	9.00	16
Feb 28	MOREHEAD STATE		1.0	2	0	0	0	2	0	0	0	0	0	0	0	15-1	0-0	0	4.50	23
Mar 08	OHIO	*	1.0	1	2	2	2	1	0	0	0	0	0	0	0	9-2	0-0	0	9.00	25
Totals		1	3.0	4	3	3	2	5	0	0	1	0	0	0	0	33-15	0-0	0	9.00	-

#### #35 Tyler Bosma - 4 games (All games)

Date	Opponent	Pos	AB	R	Н	RBI	2B	3B	HR	BB	SB	CS	HBP	SAC	SF	GDP	Κ	PO	Α	Ε	Avg
Feb 18	at Elon	*p	0	0	0	0	0	0	0	0	0	0	0	0	0	0	0	2	3	1	.00Ŏ
Feb 25	WRIGHT STATE	*ˈp	0	0	0	0	0	0	0	0	0	0	0	0	0	0	0	0	0	2	.000
Mar 04	INDIANA STATE-2	*ˈp	0	0	0	0	0	0	0	0	0	0	0	0	0	0	0	0	1	0	.000
Mar 11	at Southern Illinois	*p	0	0	0	0	0	0	0	0	0	0	0	0	0	0	0	1	1	0	.000
Totals		4gs	0	0	0	0	0	0	0	0	0	0	0	0	0	0	0	3	5	3	.000

On base pct. .000 • Slugging pct. .000

#### #35 Tyler Bosma - 4 appearances (All games)

Date	Opponent	GS	ΙP	Н	R	ER	BB	SO	2B	3B	HR	WP	ВК	HBP	IBB	Score	W-L	Sv	ERA	NP
Feb 18	at Elon	*	6.0	2	0	0	0	4	0	0	0	0	0	0	0	5-1	1-0	0	0.00	67
Feb 25	WRIGHT STATE	*	2.2	7	6	6	1	2	2	0	1	1	0	0	0	9-12	1-1	0	6.23	61
Mar 04	INDIANA STATE-2	*	5.0	4	1	1	2	7	0	0	0	0	0	0	0	5-4	2-1	0	4.61	80
Mar 11	at Southern Illinois	*	5.0	3	2	2	3	3	2	0	0	0	0	2	0	7-2	3-1	0	4.34	79
Totals		4	18.2	16	9	9	6	16	4	0	1	1	0	2	0	26-19	3-1	0	4.34	_

#### #33 Travis Smith - 1 game (All games)

Date	Opponent	Pos	AB	R	Н	RBI	2B	3B	HR	BB	SB	CS	HBP S	SAC	SF	GDP	Κ	PO	Α	Ε	Avg
Mar 14	INDIANA	*p	0	0	0	0	0	0	0	0	0	0	0	0	0	0	0	1	1	0	.00ŏ
Totals		1gs	0	0	0	0	0	0	0	0	0	0	0	0	0	0	0	1	1	0	.000

On base pct. .000 • Slugging pct. .000

#### #33 Travis Smith - 4 appearances (All games)

Date	Opponent	GS	IP	Н	R	ER	BB	SO	2B	3B	HR	WP	BK	HBP	IBB	Score	W-L	Sv	ERA	NP
Feb 21	EVANSVILLE	*	3.0	3	1	1	2	2	1	0	0	0	0	1	0	6-3	1-0	0	3.00	61
Feb 28	MOREHEAD STATE	*	4.0	1	1	1	4	4	0	0	0	1	0	0	0	15-1	2-0	0	2.57	68
Mar 07	MURRAY STATE	*	4.0	3	2	2	3	6	0	1	0	0	0	0	0	6-2	2-0	0	3.27	73
Mar 14	INDIANA	*	2.2	2	1	1	2	3	0	0	0	0	0	0	0	12-2	2-0	0	3.29	55
Totals		4	13.2	9	5	5	11	15	1	1	0	1	0	1	0	39-8	2-0	0	3.29	-

# #21 Ryan Waldschmidt - 16 games (All games)

Date Feb 17 Feb 18 Feb 19 Feb 21 Feb 24 Feb 25 Feb 28 Mar 04 Mar 05 Mar 07 Mar 08 Mar 10 Mar 11 Mar 12	Opponent at Elon at Elon at Elon EVANSVILLE WRIGHT STATE WRIGHT STATE MOREHEAD STATE INDIANA STATE-1 INDIANA STATE-2 INDIANA STATE MURRAY STATE OHIO at Southern Illinois at Southern Illinois	Pos * of	AB 3 2 4 3 5 4 1 3 3 4 4 4 4 3 3 3 4	R 0 2 1 0 1 1 1 0 3 0 2 0 0	H 0 1 2 1 0 0 1 4 1 1 0 0 1	RBI 0 0 0 0 0 0 1 1 0 0 2 1 1 0 0 2	2B 0 1 1 1 0 0 0 0 1 0 2 0 0 0 0	3B 0 0 0 0 0 0 0 0 0 0	HR 0 0 0 0 0 0 0 0 0 0 0 1	BB 1 1 1 2 0 0 0 0 0 0 0 1 2 2	SB 0 0 1 1 0 0 0 0 0 0 0 0 0 0 0 0 0	CS   0	HBP 0 1 0 0 0 1 1 0 0 0 0 0 1	SAC 0 1 0 0 0 0 0 0 0 0 0 0 0 0 0 0 0 0 0	SF 0 0 0 0 0 0 0 0 0 0 0 0	GDP 0 0 0 0 0 0 0 0 0	K 0 0 1 1 2 2 0 0 1 0 2 0 1	PO 1 0 1 2 1 2 0 2 0 2 2 1 2 4 4	A 0 0 0 0 0 1 0 1 0 0 0 0	E 0 0 0 0 0 0 0 0 0 0	Avg .000 .200 .333 .333 .235 .190 .227 .280 .286 .375 .361 .350 .326 .304
Mar 11 Mar 12 Mar 14	at Southern Illinois at Southern Illinois INDIANA	^of/of *of *of	3 4 2	0 1 1	0 1 0	0 2 0	0	0	0 1 0	0	0	0	1 2	0	0	0	0 1 0	4 4 0	0	0	.304 .300 <u>.288</u>
Totals		15gs	52	15	15	8	6	0	1	10	3	0	7	1	0	1	11	24	2	0	.288

On base pct. .464 • Slugging pct. .462

# #40 Zach Hise - 2 appearances (All games)

Date Feb 21	Opponent EVANSVILLE	GS	IP 2.0	H 2	R 1	ER 1	BB 0	SO 0	2B 0	3B 1	HR 0	WP 0	BK O	HBP 0	IBB 0	Score 6-3	W-L 0-0	Sv 0	ERA 4.50	NP 17
Mar 12	at Southern Illinois		1.0	Ō	Ó	Ó	<u>1</u>	<u>1</u>	Ŏ	Ö	Ŏ	Ŏ	Ŏ	Ŏ	Ŏ	21-3	0-0	Ŏ	3.00	11
Totals		0	3.0	2	1	1	1	1	0	1	0	0	0	0	0	27-6	0-0	0	3.00	-

#48 Zack Lee - 1 game (All games)

Date	Opponent	Pos	AB	R	Н	RBI	2B	3B	HR	BB	SB	CS	HBP S	AC	SF	GDP	Κ	PO	Α	Ε	Avg
Feb 19	at Elon	*p	0	0	0	0	0	0	0	0	0	0	0	0	0	0	0	0	1	0	.00ŏ
Totals		1gs	0	0	0	0	0	0	0	0	0	0	0	0	0	0	0	0	1	0	.000

On base pct. .000 • Slugging pct. .000

#### #48 Zack Lee - 4 appearances (All games)

Date	Opponent	GS	IΡ	Н	R	ER	BB	SO	2B	3B	HR	WP	BK	HBP	IBB	Score	W-L	Sv	ERA	NP
Feb 19	at Elon	*	5.0	2	0	0	2	7	0	0	0	0	0	0	0	4-0	1-0	0	0.00	70
Feb 26	WRIGHT STATE	*	6.0	3	0	0	1	6	0	0	0	0	0	0	0	15-0	2-0	0	0.00	83
Mar 05	INDIANA STATE	*	6.0	5	3	2	0	9	2	0	0	0	0	1	0	7-6	2-0	0	1.06	88
Mar 12	at Southern Illinois	*	4.0	5	3	3	0	1	0	0	1	0	0	0	0	21-3	3-0	0	2.14	70
Totals		4	21.0	15	6	5	3	23	2	0	1	0	0	1	0	47-9	3-0	0	2.14	-