

#21 KENTUCKY WILDCATS

OVERALL RECORD: 206-142 (.592) - 7TH YEAR

30-13 (11-10 SEC)

FEBRUARY AT ELON L, 2-0 AT ELON 18 W 5-1 19 AT ELON W. 4-0 21 **EVANSVILLE** W, 6-3 WRIGHT STATE W, 8-3 WRIGHT STATE WRIGHT STATE L, 12-9 W, 15-0

MOREHEAD STATE

MAI	MARCH								
4	INDIANA STATE (DH-1)	W, 4-2							
4	INDIANA STATE (DH-2)	W, 5-4							
5	INDIANA STATE ` ´	W, 7-6							
7	MURRAY STATE	W, 6-2							
8	OHIO	W, 9-2							
10	AT SOUTHERN ILLINOIS	W, 5-4 (10)							
11	AT SOUTHERN ILLINOIS	W, 7-2 ` ´							
12	AT SOUTHERN ILLINOIS	W, 21-3 (7)							
14	INDIANA	W, 12-2 (7)							
17	RV^ MISSISSIPPI STATE*	W, 5-4 (10)							
18	RV^ MISSISSIPPI STATE*	W, 12-3 ´							
19	RV^ MISSISSIPPI STATE*	W, 17-2 (7)							
21	EASTERN KENTUCKY	W, 9-3 `´							
24	ат #25% ^ А LАВАМА*	W, 4-3 (12)							
25	ат #25% ^ А LАВАМА*	W, 9-5 ` ´							
26	ат #25% ^ А LАВАМА*	L, 4-3							
28	AT WESTERN KENTUCKY	Ŵ, 10-8							
31	#25+ MISSOURI*	W, 12-2 (7)							

ADDII

APP	NIL .	
1 2 4 7 9	#25+ MISSOURI*	W, 10-0 (8)
2	#25+ MISSOURI*	W, 3-1
4	DAYTON	W, 13-6
7	AT GEORGIA*	W, 7-4
9	AT GEORGIA* (DH-1)	L, 3-0 (7)
9	at Georgia* (DH-2)	L, 6-2 (7)
11	AT #9% LOUISVILLE	PPD `´
13	ат #1 LSU*	L, 16-6 (8)
14	ат #1 LSU*	W, 13-10
15	ат #1 LSU*	L, 7-6
18	XAVIER	W, 13-2 (8)
21	TEXAS A&M* (DH-1)	L, 6-3
22	TEXAS A&M* (DH-2)	L, 8-7
23	TEXAS A&M* `	W, 8-1
25	#21~ LOUISVILLE	L, 7-0
28	#5~ AT VANDERBILT*	L, 6-4
29	#5~ AT VANDERBILT*	L, 9-3
30	#5~ AT VANDERBILT*	1 3-2

MAY

5 6 7 9	#3~ SOUTH CAROLINA* #3~ SOUTH CAROLINA* #3~ SOUTH CAROLINA*	6:30 P.M. 2 P.M. 2 P.M.
9	TENNESSEE TECH	6:30 р.м.
12	AT TENNESSEE*	6:30 р.м.
13	AT TENNESSEE*	Noon
14	AT TENNESSEE*	1 p.m.
18	FLORIDA*	6:30 р.м.
19	FLORIDA*	6:30 р.м.
	FLORIDA*	2 P.M.
23-2	8 SEC Tournament	TBA

ALL TIMES EST; *SEC GAME; +BASEBALL AMERICA; ~D1BASEBALL; %Coaches Poll; !Perfect Game; ^NCBWA; ~Collegiate Baseball

AT THE BALLPARK



2023 RECORD:

COACH:

DATE/TIME:

W, 15-1

#21 KENTUCKY AT #3 SOUTH CAROLINA MAY 5-7 • 6:30 PM ET | 2 | 2

KENTUCKY PROUD PARK • LEXINGTON. KY.

#3 CAROLINA GAMECOCKS

2023 RECORD: 36-8 (14-6 SEC) COACH: MARK KINGSTON OVERALL RECORD: 447-297-1 (.600) - 14TH YEAR AT SO. CAROLINA: 174-117 (.598) - 5TH YEAR

30-13 (11-10 SEC)

NICK MINGIONE

MAY 5-7, 2023 | 6:30 P.M. ET; 2 P.M.; 2 P.M. LOCATION (FACILITY): LEXINGTON, KY. (KENTUCKY PROUD PARK)

ALL-TIME SERIES: SOUTH CAROLINA LEADS 58-42 (UK LEADS 26-20 IN LEXINGTON)

LAST MEETING: 2022 - South Carolina won series, 2-1, in Columbia

UK Sports Network: UKathletics.com / 630 am WLAP (Locally) RADIO:

TV/ONLINE: FRI. & SAT. - SECN+: SUN. - SEC NETWORK

LIVE STATS: KENTUCKYSTATS.COM

CALL TO THE POST: KENTUCKY HOSTS SOUTH CAROLINA

- UK IS #4 IN THE RPI. #21 IN COACHES POLL. #21 IN PERFECT GAME AND #23 IN NCBWA.
- UK HAS 21 TOP 100 WINS 15 TOP 50 WINS.
- UK has the No. 2 strength of schedule overall and No. 8 non-conference strength of schedule.
- IN SEC PLAY, UK IS 39-47 ON STOLEN BASE ATTEMPTS. OPPONENTS HAVE ONLY ATTEMPTED 17.
- For the first time since 2017 UK won its first three SEC series.
- UK IS 6-7 VS. RANKED OPPONENTS.
- SENIOR 1B HUNTER GILLIAM RANKS 34TH NATIONALLY IN RBI WITH 55.
- UK has scored in 341 of 348 games in Mingione's Tenure.
- Mingione now has 206 career wins, third on UK's all-time list. He has the second-highest winning percent-AGE IF ANY COACH WHO HAS SKIPPERED AT LEAST 100 GAMES FOR THE WILDCATS.
- UK has dominated the "middle third" of games this season, outscoring opponents 151-55 in the 5th through 7th inning.
- UK PITCHERS RANK 7TH NATIONALLY IN HITS ALLOWED PER NINE INNINGS AND 17TH IN ERA.
- UK RANKS 15th in the nation in on-base percentage, 3rd in sacrifice bunts and 9th in HBP.
- OUTFIELDER JACKSON GRAY RANKS 10th NATIONALLY IN HBP WITH 19 AND HAS 17 STEALS.
- THE 19 HBP ARE THE 7TH-MOST IN A SEASON IN UK HISTORY. THE 17 STEALES ARE TIED FOR THE SECOND-MOST IN A SEASON DURING COACH MINGIONE'S TENURE.
- Gray's 17 stolen bases are tied for the second most in a season in the Mingione era and his four triples THIS SEASON ARE THE MOST OVER THE SAME SPAN.
- FIRST BASEMAN HUNTER GILLIAM RECENTLY HAD A 22-GAME HIT STREAK. IT IS THE SECOND-LONGEST AT UK SINCE 2005.
- INFIELDER GRANT SMITH HAS STARTED ALL 159 GAMES OF HIS COLLEGIATE CAREER.
- GRAY AND EMILIEN PITRE EACH BOTH HAVE TWO FOUR-HIT GAMES THIS SEASON.
- In the month of April, Gray ranked 5th in the SEC in Average (.400), 6th in runs (21) & 2nd in OBP (.566).
- Gray has reached base safely in 27 of his past 37 plate appearances. He recently reached in 11 straight.
- Infielders Jase Felker and Grant Smith are tied for ninth nationally in SAC bunts with nine each. That TOTAL LEADS THE SEC.

WEEKEND PROBABLES

GAME 1 - RHP TRAVIS SMITH (3-1, 4.02) VS RHP WILL SANDERS (4-2, 5.61)

GAME 2 - LHP TYLER BOSMA (4-3, 4.82) VS RHP JACK MAHONEY (4-2, 3.91)

GAME 3 - RHP ZACK LEE (3-2, 3.66) VS LHP MATTHEW BECKER (4-0, 4.19)





2023 QUICK FACTS

University of Kentucky

Location: Lexington, Ky.
Founded:
Enrollment:
Nickname:Wildcats
Colors:
Conference: Southeastern (Eastern Division)
President:
Faculty Representative:Joseph L. Fink
(Philadelphia College of Pharmacy and Science, 1970)

Coaching Staff

Head Coach: Nick Mingione (Embry-Riddle, 2000)
Career Record:
Record at UK:
Best Time to Call:
Assistant Coach: Dan Roszel, 4th season (North Florida, 2000)
Assistant Coach: Will Coggin, 4th season (Mississippi State, 2010)
Volunteer Assistant Coach: Nick Ammirati, 2nd season (Miss. State, 2013)
Director of Operations:
Director of Communications/PR:
matt.may@uky.edu; (859) 806-7463 (cell); (859) 257-8504 (office)

2022 Review

Overall Record:	 	 	33-26
Home:	 	 	23-11
Away:	 	 	7-13
Neutral:	 	 	3-2
Conference Record:	 	 	12-18
Home:	 	 	8-7
Away:	 	 	4-11
Conference Finish:	 	 	6th-East

History

All-Time Record (through 2022):	2,015-1,905-25 (.514)
All-Time Conference Record:	753-1,009-8 (.427)
All-Time Conference Tournament Record:	
Conference Tournament Titles:	none
Conference Titles:	one (2006)
NCAA Tournament Appearances:	nine
NCAA Tournament Record:	
Super Regional Appearances:	one (2017)
College World Series Appearances:	none

Facility

Stadium:	Kentucky Proud Park
First Year:	2019
Capacity:	5,000
Dimensions:	335-375-400-365-320
Record	92-46 (.667)

2023 PLAYER HONORS

DEVIN BURKES

- Co-National Player of the Week, 2/27/23 (Collegiate Baseball)
- BUSTER POSEY COLLEGIATE CATCHER OF THE YEAR WATCH LIST
- TOP 150 THIRD-YEAR PLAYERS (PERFECT GAME)

MAGDIEL COTTO

- SEC PITCHER OF THE YEAR WATCH LIST (D1BASEBALL)
- TOP 100 2023 MLB DRAFT PROSPECTS (D1 BASEBALL)
- No. 102 2023 MLB Draft Prospect (Baseball America)
- TOP 150 JUNIORS (PERFECT GAME)

ALEX DEGEN

- SEC Brad Davis Community Service Award
- SULLIVAN HUMANITARIAN AWARD, UNIVERSITY OF KENTUCKY

KENDAL EWELL

- USA Baseball Golden Spikes Award Preseason Watch List
- TOP 100 IMPACT TRANSFERS (D1 BASEBALL)
- Top 50 Fourth-Year players (Perfect Game)

HUNTER GILLIAM

- NATIONAL HITTER OF THE WEEK, 3/14/23 (NCBWA/DICK HOWSER TROPHY)
- Co-National Player of the Week, 3/13/23 (Collegiate Baseball)
- Co-SEC Player of the Week, 3/13/23

RYAN HAGENOW

- MIDSEASON ALL-AMERICAN, THIRD TEAM (PERFECT GAME)
- NCBWA STOPPER OF THE YEAR, MIDSEASON WATCH LIST

DREW LAFFERTY

• Top 100 Freshmen (Perfect Game)

LOGAN MARTIN

• SEC PITCHER OF THE YEAR WATCH LIST (D1BASEBALL)

JAMES McCOY

- SEC PLAYER OF THE YEAR WATCH LIST (D1BASEBALL)
- Top 100 2023 MLB Draft prospects (D1 Baseball)
- TOP 100 SECOND-YEAR PLAYERS (PERFECT GAME)

GRANT SMITH

- BROOKS WALLACE SHORTSTOP OF YEAR WATCH LIST
- TOP 100 IMPACT TRANSFERS (D1 BASEBALL)

TRAVIS SMITH

• TOP 100 SECOND-YEAR PLAYERS (PERFECT GAME)

RYAN WALDSCHMIDT

- SEC PLAYER OF THE YEAR WATCH LIST (D1BASEBALL)
- TOP 100 IMPACT TRANSFERS (D1 BASEBALL)
- Top 100 2024 MLB Draft prospects (D1 Baseball)
- TOP 100 SECOND-YEAR PLAYERS (PERFECT GAME)









/UKBasebal



2023 ROSTER

	NUMERICAL ROSTER					ALPHABETICAL				
No.	Name	Pos.	B/T	Ht.	Wt.	CI.	Hometown/Previous School			
)	Kendal Ewell	OF	R/R	6-3	205	JR	Calumet City, III./Eastern Kentucky	30	Aaron Blum	LHP
	Ryder Giles	IF/RHP	R/R	6-0	180	SR	Pinehurst, N.C./East Carolina	35	Tyler Bosma	LHP
	Jase Felker	IF/OF	S/R	6-2	180	SR	Princeton, Ky./Rend Lake College	7	Devin Burkes	С
	Émilien Pitre	IF	L/R	5-11	185	SO	Repentigny, Quebec/Felix-Leclerc HS	8	Isaiah Byars	IF
	Darren Williams	RHP	R/R	6-6	230	GR	Maysville, Ky./Eastern Kentucky	41	Evan Byers	LHP
	Reuben Church	IF	R/R	6-2	235	JR	Maryville, Tenn./Maryville HS	_ 10	Seth Chavez	RHP
	Devin Burkes	С	R/R	6-3	205	SO	Bradenton, Fla./Villages Charter HS	6	Reuben Church	IF
	Isaiah Byars	IF	R/R	6-1	190	SR	Stone Mountain, Ga./North Florida	_ 23	Magdiel Cotto	LHP
	Chase Stanke	С	L/R	6-2	210	SR	Sugar Grove, III./Minnesota	0	Kendal Ewell	OF
0	Seth Chavez	RHP	R/R	6-2	200	R-JR	Pinetop, Ariz./East Tennessee State	52	Austin Fawley	C/IF
1	Colby Frieda	RHP	R/R	6-3	215	SO	St. Johns, Fla./Creekside HS	_ 2	Jase Felker	IF/OF
2	Grant Smith	IF	R/R	6-0	190	SR	Albuquerque, N.M./Univ. of Incarnate Word	_ _ 11	Colby Frieda	RHP
3	James McCoy	IF/OF	S/R	6-4	210	R-FR		44	Reed Gannon	LHP
4	Hunter Gilliam	IF	R/R	6-2	220		Farmville, Va./Longwood University	- i · ·	Ryder Giles	IF/RHP
6	Austin Strickland	RHP	R/R	6-2	205	JR	Winchester, Ohio/Archbishop Moeller HS	_ . 14	Hunter Gilliam	IF
9	Nolan McCarthy	OF	R/R	6-0	200	SO	Kalamazoo, Mich./Portage Northern HS	_ · · · · · · · · · · · · · · · · · ·	Jackson Gray	OF
0	Mason Moore	RHP	R/R	6-4	215	SO	Morehead, Ky./Rowan County Senior HS	_ 24	Ryan Hagenow	RHP
1	Ryan Waldschmidt	OF	R/R	6-2	205	SO	Bradenton, Fla./Charleston Southern	22	Patrick Herrera	IF
2	Patrick Herrera	IF	R/R	6-2	180	SO	Mesa, Ariz./Northwestern University	40	Zach Hise	 RHP
3	Magdiel Cotto	LHP	L/L	6-4	250	JR	Fort Mill, S.C./South Carolina	46	Christian Howe	RHP
4	Ryan Hagenow	RHP	R/R	6-5	210	JR	Knoxville, Tenn./Farragut HS	26	Drew Lafferty	RHP
5	Seth Logue	RHP	R/R	6-1	175	JR	Mason, Ohio/Archbishop Moeller HS	48	Zack Lee	RHP
6	Drew Lafferty	RHP	R/R	6-1	205	FR	South Park, Pa./South Park HS	25	Seth Logue	RHP
8	Hayden Smith	LHP	L/L	6-2	200	FR	Nicholasville, Ky./West Jessamine HS	- 36	Logan Martin	RHP
0	Aaron Blum	LHP	L/L	6-3	175	FR	Cincinnati, Ohio/St. Xavier HS	_ 19	Nolan McCarthy	OF
3	Travis Smith	RHP	R/R	6-4	220	R-FR	Walton, Ky./Walton-Verona HS	13	James McCoy	IF/OF
4	Lukas Schramm	OF	R/R	6-3	215	FR	Apex, N.C./Pro5 Baseball Academy	- 20	Mason Moore	RHP
5	Tyler Bosma	LHP	L/L	6-6	240	GR	Holland, Mich./Miami (Ohio)	43	Jackson Nove	LHP
6	Logan Martin	RHP	R/R	6-1	205	SR	Cartersville, Ga.; Mayfield, Ky./Sewanee	- 4	Émilien Pitre	IF.
10	Zach Hise	RHP	R/R	6-5	210	SO	Joliet, III./Missouri	_ . 34	Lukas Schramm	OF
1	Evan Byers	LHP	L/L	5-11	180	SO	Nicholasville, Ky./Lexington Christian Academy	12	Grant Smith	IF
3	Jackson Nove	LHP	L/L	6-5	215	SO	Fairfax, Iowa/Prairie HS	- 12 28	Hayden Smith	 LHP
4	Reed Gannon	LHP	R/L	6-3	205	R-FR	Minooka, III./Minnoka Community HS	- 33	Travis Smith	RHP
6	Christian Howe	RHP	R/R	6-4	195	R-FR		- 9	Chase Stanke	C
8	Zack Lee	RHP	R/R	6-4	195	SR	Effingham, III./Effingham HS	- 3 16	Austin Strickland	RHP
1	Jackson Gray	OF	L/R	6-2	215	SR	Wheaton, III./Western Kentucky	- 10 21	Ryan Waldschmidt	OF
2	Austin Fawley	C/IF	R/R	6-2	190	FR	Lantana, Fla./Park Vista Community School	- 5	Darren Williams	RHP
	,			- -				_ `	Danon Williams	1 XI II

COACHING STAFF

Head Coach: Nick Mingione #27 (Embry-Riddle, 2000)

Assistant Coach/Pitching: Dan Roszel, #15 (North Florida, 2000)

Assistant Coach/Recruiting Coordinator: Will Coggin, #17 (Mississippi State, 2010)

Volunteer Assistant Coach: Nick Ammirati, #45 (Mississippi State, 2013)

Student Assistant: Alex Degen #31 **Director of Operations:** Brock Doud

Director of Player Development: Jake Scott

PRONUNCIATION GUIDE

Ammirati	Am-uh-rah-tee
Blum.	
Bosma	
Degen	Deeg-in
Emilien Pitre	Eh-milly-en Pee-tray
Ewell	You'll *
Colby Frieda	
Gilliam	Gill-um
	lies-guil-now
Hise	
Logue	Low-guh
Magdiel Cotto	Mag-D-el CO-toe
Mingione	Min-G-own
Nove	
	Rose-I
Stanke	Staffk-E





2023 SOCIAL MEDIA ROSTER

Name	Twitter	Name	INSTAGRAM
AARON BLUM	@AaronBlum12	AARON BLUM	@AARONBLUM_
Tyler Bosma	@T_Boz4	Tyler Bosma	@твоz 4
DEVIN BURKES	@Devin_burkes	DEVIN BURKES	@DB_GO_HARD24
Isaiah Byars	@Byars_isaiah	Isaiah Byars	@ISAIAHBYARSS
EVAN BYERS	@evan byers21	EVAN BYERS	@evan_byers21
SETH CHAVEZ	N/A	SETH CHAVEZ	@SETH7CHAVEZ
Reuben Church	@Reuben_church12	REUBEN CHURCH	@Reu6en
MAGDIEL COTTO	@COTTO_MAGDIEL	MAGDIEL COTTO	@MAGDIEL.COTTO
Kendal Ewell	@EWELLKENDAL	Kendal Ewell	@KendalEwell
AUSTIN FAWLEY	@Fawley_Austin	Austin Fawley	@Austin.Fawley
JASE FELKER	@4_JASE	JASE FELKER	@JASEFELKER2
COLBY FRIEDA	@FRIEDACOLBY	COLBY FRIEDA	@Colby_frieda
REED GANNON	@REEDGANNON	REED GANNON	@REEDGANNON
RYDER GILES	@RyderGiles	RYDER GILES	@RYDERGILES3
HUNTER GILLIAM	@CaptGILLIAM	HUNTER GILLIAM	@HUNTERGILLIAM4
Jackson Gray	@Jacksongray23	JACKSON GRAY	@Jacksonisgray
RYAN HAGENOW	@HagenowRyan	RYAN HAGENOW	@Ryanhagenow
PATRICK HERRERA	@PatrickcHerrera	PATRICK HERRERA	@PATRICKHERRERA2
ZACH HISE	@Zachhise24	ZACH HISE	@ZACHHISE
CHRISTIAN HOWE	@Chowe03	CHRISTIAN HOWE	@Chowe_02
DREW LAFFERTY	N/A	DREW LAFFERTY	@Drew.Lafferty
ZACK LEE	@Zack_lee21	ZACK LEE	@ZLEE48
SETH LOGUE	@SLOGUE13	SETH LOGUE	@SETH.LOGUE
Logan Martin	@LTMARTIN17	Logan Martin	@LOGANTMARTIN_
Nolan McCarthy	@Nolanmccarthy9	Nolan McCarthy	@Nolan_mccarthy
JAMES McCoy	@J_Mccoy 2021	JAMES McCoy	@J.MCCOY13
Mason Moore	@Masonmoore_20	Mason Moore	@Masonmoore20
JACKSON NOVE	@JACKSON_NOVE	JACKSON NOVE	@JACKSON.NOVE
ÉMILIEN PITRE	@EMILIEN_PITRE	ÉMILIEN PITRE	@EMILIEN_PITRE
Lukas Schramm	@BATTERINSCHRAMM	Lukas Schramm	@LUKASSCHRAMM_
GRANT SMITH	@GRANTSMITHNM	GRANT SMITH	@_GRANT.SMITH_
HAYDEN SMITH	@HAYDENSMITH013	HAYDEN SMITH	@HAYDENBSMITH
TRAVIS SMITH	@Travis1109	TRAVIS SMITH	@тsмітн. 9
CHASE STANKE	@CHASESTANKE	CHASE STANKE	@CHASE.STANKE
AUSTIN STRICKLAND	@STRICKY_A	Austin Strickland	@STRICKY_A
RYAN WALDSCHMIDT	@Ryanwaldy21	RYAN WALDSCHMIDT	@RYANWALDSCHMIDT
Darren Williams	@Dub_williams24	Darren Williams	@Darren_williams24

















WEEK 12 SCHEDULE FOR KENTUCKY BASEBALL

MONDAY - 1	TUESDAY - 2	WEDNESDAY - 3	THURSDAY - 4	FRIDAY - 5	SATURDAY - 6	SUNDAY - 7	
Off	Practice	Practice	Practice	#3 Carolina at #21 UK 6:30 p.m. SECN+	#3 Carolina at #21 UK 2 p.m. SECN+	#3 Carolina at #21 UK 2 p.m. SECN	

CATS CONTINUE TO BUILD UPON MOMENTUM FROM 2022

The Kentucky baseball program is building upon the momentum of its spirited Southeastern Conference Tournament run to end 2022, which capped a 9-6 finish over its final 15 SEC games. Only five teams were .500 or better in their final 15 games against SEC opponents. While UK fell just shy of a NCAA Regional berth, the eventual national champion (OleMiss) was 10-5 over the same period and the last team into the tournament. All of which is to say UK is on the doorstep and will seek to knock the door known in 2023.

TRANSFER OF ENERGY

UK hit the NCAA transfer portal hard in the offseason, signing eight players from the D-I ranks to provide immediate help. The group was rated as the No. 6 transfer class in the country according to *Baseball America*, while D1Baseball had three players ranked in the top 100 of all transfers, including IF/OF Ryan Waldschmidt (No. 16).

Needing to replace starters at eight of nine positions and designated hitter, the Wildcats enticed an experienced group of transfers who are regarded as tremendous locker room fits, have their own impressive credentials and are thirsty for postseason success. Included are a Golden Spikes Award semifinalist, a conference pitcher of the year, five all-conference performers, two players who have been second-team all-conference and a freshman all-conference performer.

- Isaiah Byars (IF, North Florida) 89 games, .301, 14 2B, 8 HR, 75 R, 43 RBI, 23 SB
- Kendal Ewell (OF, EKU) 111 games, .333, 21 2B, 21 HR, 85 RBI, 13 SB
- Hunter Gilliam (1B, Longwood) 162 games, .271, 28 2B, 20 HR, 104 RBI, 11 SB
- Jackson Gray (OF, WKU) 100 games, .292, 19 2B, 14 HR, 55 RBI, 18 SB
- Patrick Herrera (IF, Northwestern) 42 games, 8 2B, 2 HR, 14 RBI, 3 SB

DEREK BRYANT: HALL OF FAMER

Last November, Kentucky inducted **Derek Bryant** into the UK Athletics Hall of Fame for his standout career in the Blue and White. Bryant, a Henry Clay (Lexington) High School product, played at UK from 1970-73.

Two-time All-SEC First Team honoree during his days at UK ... Exceptional hitter with career batting average of .369 (stats available for his last three seasons), with a career-high mark of .408 in 1971 ... First African-American baseball player at UK ... Drafted by the San Francisco Giants out of Henry Clay High School before deciding to enroll at Kentucky ... Drafted by the Oakland A's out of UK in 1973 and spent his entire professional career with the A's (1973-1981) ... Played in 39 MLB games for the Athletics during the 1979 season ... Had a successful playing and managerial career in the Mexican Professional League after his playing days, including two league titles (1995 and '96) as manager of Monterrey ... Member of the Mexican Baseball League Hall of Fame .. Continues to be an executive with Hermosillo of the Mexican Pacific League (winter league).

The UK Athletics Hall of Fame will recognize and honor persons whose participation and contributions enriched and strengthened the University's athletic program. Criteria that will be considered includes athletic and academic accomplishments of the individual while at UK, as well as post-UK accomplishments and character.

Others inducted with baseball connections include: Sawyer Carroll and AJ Reed (2020), Collin Cowgill (2017), Andy Green (2015), Terry Shumpert (2014), Jeff Keener (2012), Jeff Abbott (2011), Jim Host (2009), Brandon Webb (2009), Dom Fucci (2007), Ellis Johnson (2006) and Keith Madison (2005).

THE BIG INNING (29)

(*4 or more runs scored) OPPONENT Wright State Wright State Wright State Morehead State	INNING	RUNS
Wright State Wright State	7th 2nd	RUNS 5468644444444 1645448464544555544
Wright State Morehead State	8th 4th	6 8
Morehead State Indiana State	7th 2nd	6
Indiana State	5th	4
Indiana State Ohio	2nd 2nd	4
Southern Illinois Southern Illinois	4th 1st	4 4
Southern Illinois Indiana	5th 6th	14 6
Mississippi State	1st	4
Mississippi State Mississippi State Mississippi State	5th 1st 5th	5 4
Mississippi State	5th 6th	4 8
Mississippi State Eastern Kentucky Western Kentucky	8th 7th	4
Western Kentucky Western Kentucky	8th	4
Missouri Missouri	1st 1st	5 4
Dayton	6th 7th	4
Dayton LSU	5th	5
Xavier	7th 1st	4
Texas A&M	7th	4

QUALITY STARTS (6)

(*6 IP, 3	(*6 IP, 3 OR FEWER EARNED RUNS)						
DATE	PITCHER (#)	IP (H, R-ER, BB, K)					
2/18	Bosma (1)	6.0 (2, 0-0, 0, 4)					
2/24	Martin (1)	6.0 (4, 3-3, 2, 8)					
2/26	Lee (1)	6.0 (3, 0-0. 1, 6)					
3/5	Lee (2)	6.0 (6, 3-2, 0, 9)					
3/10	Williams (1)	6.0 (7, 2-2, 0, 3)					
4/2	Bosma (2)	6.0 (4, 0-0, 1, 6)					

SAVES (8)

DATE	PITCHER (#)	OPPONENT
2/18	Strickland (1)	Elon
2/21	Moore (1) `	Evansville
2/24	Williams (1)	Wright State
3/4	Moore (2)	Indiana State
3/7	Moore (3)	Murray State
3/24	Hagenow (1)	Alabama
3/28	Hise (1)	WKU
4/2	Chavez (1)	Missouri
4/14	Giles (1)	LSU





EC | 48 MLB PLAYERS | 171 MLB DRAFT PICKS | 8 GOLD GLOVE WINNERS

WILDCATS	RECOF	RD WH	EN
	<u>2023</u>		MINGIONE
Record	30-13.		.206-142
Home	20-4 10-9		.141-61 54-74
l Neufral	0-0		.8-7
SEC	11-10. 7-2		.73-95 .42-42
Road	4-8		. 31-55
Non-Conference Home	19-3. 13-2.		.128-39 .99-19
Home	`6-1.		.23-19
Neutral Non-Power Five	0-0. 18-2.		. 6-1 . 113-16
Postseason	Õ-Ō.		.8-9
Day games Night games	23-10.		.137-781
Night games	7-3.		. 66-60
One-run games	5-4.		.36-26
One-run games Two-run games Five+-run games	3-2		.25-26
Extra-inning games	3-0.		.9-6
In shutouts	3-2.		.4-7
Opponent scores first	9-9.		.26-93
Scoring 10 or more runs	10-0		.82 - 2 3_43
Five+-run games Extra-inning games In shutouts Scoring first Opponent scores first Scoring 10 or more runs Allowing 10 or more runs Scoring six runs or more Scoring four runs or less	22-5.		.154-32
Scoring six runs or more Scoring four runs or less Allowing four runs or less Hitting home run(s) Allowing home run(s) Out-hitting an opponent Out-hit by opponent Matching opponents hits	4-8. 23-4		.28-102 151-27
Hitting home run(s)	15-4.		.139-78
Allowing home run(s)	11-10 23-4		.83-107 170-32
Out-hit by opponent	5-10.		.26-109
Matching opponents hits	1-0		.9-2
vs. LHP	11-10.		.71-41
vs. RHP	18-3 1 27-23		.134-101 171-13
Leading after seventh inning Trailing after seventh inning Tied after the seventh inning	3-9.		.20-116
Decided in the last at bat	g 0-1. 8-4.		. 12-11 . 33-18
Decided in the last at bat Not committing an error Committing two or more err	17-8.		.94-41
vs. Top 25 vs. Top 10 On Monday On Tuesday	6-7.		.55-85
On Monday	0-0		. 20-32 . 1-0
On Tuesday	8-1.		.50-14
On Thursday	0-1.		.5-12
On Friday	7-2 7-5		.49-39 .46-44
On Wednesday On Thursday On Friday On Saturday On Sunday	7-4.		.43-28
In February In March In April	6-2 17 - 1		.38-16 85-34
In April	7-10.		.49-54
l In May	0-0 0-0		.34-36 4-3
In 1st Base Dugout In 3rd Base Dugout	6-4.		.87-55
In 3rd Base Dugout	24-9.		.119-86
UNI WATCH HOME			
White top/White pants/Blue	сар 6-1.		.39-14
Blue top/White pants/Blue c	ар 2-0		.28-7
Blue top/Pinstripe pants/Blu Blue top/White pants/Black	сар 0-0.		. 14-5 . 1-0
Blue top/White pants/Camo Black top/White pants/Black	cap 1-1.		.1-2
I Black top/White pants/Blue	cap 0-0		.1-1
Black top/White pants/Blue Black top/White pants/Camo	cap 0-0		.1-1 2-0
Black top/Pinstripe pants/Bl Creams/Blue cap	ack cap 3-0.		.3-1
Creams/Blue cap Pinstripes/Blue cap	4-1 1-0		.20-5 .16-12
ROAD Gray top/Gray pants/Blue ca	np 2-1		.15-18
Gray top/Gray pants/Black o	ap 0-1		.5-9
Gray top/Gray pants/Gray ca Blue top/Gray pants/Blue ca	ap 2-1 Ip 3-1		. /-9 .22-25
Blue top/Gray pants/Blue ca Blue top/Gray pants/Gray ca	ip 2-0.		.2-0
Black top/Gray pants/Black Black top/Gray pants/Blue c	сар 1-5. ар 0-0.		. 11-20 . 1-0
, , ,	,		

- Grant Smith (IF, Incarnate Word) 116 games, .297, 21 2B, 16 HR, 87 RBI, 13 SB
- Chase Stanke (C, Minnesota) 128 games, 22 2B, 15 HR, 72 RBI, 6 SB
- Ryan Waldschmidt (OF, CSU) 52 games, 5 2B, 2 3B, 9 HR, 43 RBI, 18 SB

With a strong staff returning in 2023 and the progress of Darren Williams in his return from Tommy John surgery, UK did not go as hard at pitching in the portal but did land a weekend starter from a NCAA bid tea, a D-III Conference Pitcher of the Year with big strikeout numbers and a pair of experienced, high-voltage arms returning from redshirt seasons.

- Seth Chavez (RHP, ETSU) 22.0 IP, 4.91 ERA, 4 SV (career)
- Ryder Giles (UT, ECU) 84.2 IP, 3.96 ERA, 6 SV / 185 G, 61 RBI (career)
- Zach Hise (RHP, Missouri) 58.0 IP, 6.98 ERA, 2 SV (career)
- Logan Martin (RHP, Sewanee) 108.2 IP, 3.56 ERA, 7 SV (career)

BIGGIE BOX

One of the pillars of UK's offense is working its game goals in search of the big inning - "Biggie Box" - which is defined as any inning where the Cats put four or more runs on the scoreboard. The approach has been so effective the lineup has opened its "Biggie Box" 174 times since Mingione took over (37 in 2017, 31 in 2018, 20 in 2019, 19 in 2021, 28 in 2022, 29 in 2023) and recorded 11 such innings in just 17 games during the pandemic-shortened 2020 season. The Cats also are 154-31 under Mingione when scoring six or more runs, including 22-4 this season. (See box on page eight for Biggie Box innings)

YOU GET A ROS(ZEL) 👎



Kentucky's pitching staff has benefitted greatly from the work of Dan Roszel, who has spent the majority of his coacing career at East Carolina and Kentucky. He also helped develop Boston star lefty Chris Sale. Since arriving at UK prior to the 2020 season his pitching staff has had a struck out 10 batters per nine innings. In 2022, the unit set the school record for strikeouts in a season with 593.

Roszel has a lengthy track record of producing big leaguers and saw three of his former players at Florida Gulf Coast, including Sale and MLBers Richard Bleier and Casey Coleman, inducted into the school's athletics Hall of Fame in the past two years.

CATS IN SEC WEEKLY HONORS

Although the strength of our TEAM is our TEAM, the Cats have had standout individual performances that have caught the attention of observers across the country and in the SEC offices. Since the beginning of the 2017 season, UK players have been named SEC Player, Pitcher or Newcomer of the Week **21** times, third most for any school in the conference.

<u>TEAM</u>	HONORS
Vanderbilt	24
LSU	23
KENTUCKY	21
Arkansas/Florida	20
Ole Miss	19
Georgia	18
Miss. State/So. Car./Tenn.	16
Auburn	14
Texas A&M	12
Missouri	7
Alabama	4

ON THE HUNT

Grad transfer Hunter Gilliam has been just what Kentucky needed both on and off the diamond. He's claimed national and conference honors for his play while blistering the baseball and deliv-





	G	AVG.	R	Н	2B	3B	HR	RBI	BB	K	SB
OVERALL	43	.292	320	403	77	12	28	286	236	370	70
SEC	21	.266	137	178	31	5	13	120	107	177	39
NON-SEC	22	.315	183	225	46	7	15	166	129	193	31
HOME	24	.320	209	243	52	10	20	189	144	198	46
AWAY	19	.257	111	160	25	2	8	97	92	172	24
NEUTRAL	0	-	-	-	•	-	-	-	•	•	-
DAY	33	.295	240	312	63	10	22	213	180	268	51
NIGHT	10	.282	80	91	14	2	6	73	56	102	19
WINS	30	.322	275	318	61	12	23	244	184	257	59
LOSSES	13	.216	45	85	16	0	5	42	52	113	11
FEBRUARY	8	.325	63	87	21	2	5	59	43	71	13
MARCH	17	.294	146	165	31	7	14	126	99	162	33
APRIL	17	.267	100	140	23	2	7	89	86	130	21
MAY	0	-	-	-	•	-	-	-	-	-	•

ering defense that has invoked memories of Gold Glover Evan White.
Gilliam has earned the nickname "Captain" and immediately became a
locker room leader with his affable personality and unselfish nature. He
also has etched his name in the school record books with a 22-game
hit streak that ranks as the second-longest since 2005 behind Gunnar
McNeill's 23-game streak in 2016.

OUI. OUI

Sophomore infielder Emilien Pitre has been a revelation for the Cats, batting .360 with nearly double the amount of walks to strikeouts and double-digit stolen bases. Credit the coaching staff for discovering the Canadien and earning his commitment to UK as a 130-pound high schooler who barely spoke English outside of his native French. He has quickly assimilated to the culture and language of college baseball.

SKENED

Although the Wildcats were unable to outscore No. 1 LSU in their series opener, UK did the most effective job against projected top three MLB Draft prospect Paul Skenes as any offense has this season. The top pitcher in college baseball has been a dominating force but the Cats scored the most runs and generated the most hits any team has against him.

#EVERYTHINGSCHOOL

Under the direction of athletics director Mitch Barnhart, UK has greatly enhanced its athletic profile across the entire department since his arrival. In recent years, volleyball and rifle each have won a national championship, football has had a pair of 10-win seasons ans Citrus Bowl championships, men's tennis finished national runner-up (tennis won the 2023 SEC Tournament as well), men's soccer completed an undefeated regular season and No. 1 overall seed in NCAA Tournament, baseball reached first-ever Super Regional, softball advanced to the WCWS, women's swimming won the Southeastern Conference title, track and field and gymnastics (2023 NCAA Final Four) each cemeted their status as elite programs on the national scene, and women's basketball won the SEC Tournament for the first time. That's not to mention the continued excellence of men's basketball and cheerleading, all of which culminated in a school-record ninth place finish in the Director's Cup standings for 2021-22.

MULTI-HI1	r GAM	ES AT UK
PLAYER	2023	CAREER
Isaiah Byars	1	1
Devin Burkes	11	12
REUBEN CHURCH	3	16
Kendal Ewell	2	2
Jase Felker	13	16
HUNTER GILLIAM	14	14
JACKSON GRAY	14	14
NOLAN McCARTHY	6	7
JAMES McCoy	3	3
EMILIEN PITRE	14	14
GRANT SMITH	11	11
CHASE STANKE	1	1
RYAN WALDSCHMIDT	8	8

MULTI-RB	I GAM	ES AT UK
PLAYER DEVIN BURKES REUBEN CHURCH JASE FELKER HUNTER GILLIAM JACKSON GRAY NOLAN MCCARTHY JAMES MCCOY EMILIEN PITRE GRANT SMITH CHASE STANKE RYAN WALDSCHMIDT	2023 8 4 5 16 7 4 4 13 4 2 8	CAREER 9 10 5 16 7 6 4 13 4 2 8

CURRENT HIT/REACH BASE STREAKS

(llisted alphabetically; *career)					
PLAYER	Longest*	CURRENT	REACH SAFE		
Burkes	8	-	-		
Byars	1	-	-		
Church	10	-	-		
EWELL	1	-	-		
FELKER	9	1	10		
GILLIAM	22	3	3		
GRAY	11	-	12		
HERRERA	1	1	1		
McCarthy	10	-	-		
McCoy	7	-	2		
PITRE	10	3	3		
G. Ѕмітн	9	1	9		
STANKE	3	1	2		
WALDSCHMID [*]	т 6	-	3		





53 All-Americans | 109 All-SEC | 48 MLB Players | 171 MLB Draft Picks | 8 Gold Glove Winners



THIEVES OF THE INDUSTRY

- In seven years under coach Nick Mingione the Wildcats have swiped 459 bases in 601 attempts, a success rate of 76.4 percent.
- In 2022, UK stole more than 80 bases for the second time in Mingione's tenure.
- In 2021, the Cats stole 78 bases in 86 attempts. It was the highest success rate (90.7) of any Division I-A team with 50+ stolen bases.
- The Cats were successful on their first 33 stolen base attempts last season, the most consecutive steals to open a season in school history and longest streak in D-I in 2021.
- Transfer Ryan Waldschmidt (left) stole 18 bases in 2022 as a freshman. In total, incoming transfers stole 76 bases in 97 attempts last season (.789)
- In their careers, UK's eight incoming transfers are 90-of-116 (.784) on stolen bases.

Kentucky has stolen at least 53 bases in each of the six full seasons Mingione has been head coach and twice had more than 80.

YEAR	SB/ATT
2017	63-95
2018	58-84
2019	85-116
2020	25-34
2021	78-86
2022	81-92
2023	70-92
Total	459-601





TRACKING KENTUCKY'S EXTRA-BASE HITS					
Player	Doubles 2023 (career)	Triples 2023 (career)	Home Runs 2023 (career)	Totals 2023 (career)	
Devin Burkes	10 (14)	1 (1)	4 (7)	15 (22)	
Isaiah Byars	1 (15)	0 (4)	0 (8)	0 (26)	
Reuben Church	2 (16)	0 (2)	2 (4)	4 (22)	
Kendal Ewell	0 (21)	0 (3)	0 (21)	0 (45)	
Jase Felker	3 (8)	2 (2)	0 (0)	5 (10)	
Ryder Giles	0 (12)	0 (0)	0 (3)	0 (15)	
HUNTER GILLIAM	9 (37)	1 (10)	8 (28)	15 (72)	
JACKSON GRAY	11`(30)	4 (8)	4 (18)	18 (55)	
Patrick Herrera	0 (8)	0 (1)	0 (2)	0 (11)	
Nolan McCarthy	7 (8)	1 (1)	1 (2)	9 (11)	
JAMES McCoy	5 (5)	1 (1)	1 (1)	7 (7)	
EMILIEN PITRE	13 (13)	1 (1)	1 (1)	15 (15)	
GRANT SMITH	4 (25) ´	0 (4)	3 (19)	5 (46) [′]	
CHASE STANKE	1 (23)	0 (1)	1 (16)	2 (40)	
RYAN WALDSCHMIDT	11`(17)	1 (3)	3 (12)	15 (32)	
TOTALS	77 (252)	12 (42)	28 (142)	117` (436)	

DARK MODE

Kentucky remained on the cutting edge of fashion this season, unveiling a new black uniform to replace the previous, aging version. The new look has a script "Kentucky" in blue across the chest and was designed by equipment coordinator Jeff Poole.

(*Note: Stats are for entire career at D-I level; 2023 is first season at Kentucky)

Kentucky also upgraded the existing protective padding throught the playing field from blue to black, a striking new look for Kentucky Proud Park.



THIS IS HOW HAGS DO IT

Junior right-hander Ryan Hagenow has been nearly unflappable this season, earning him midseason all-america honors and a spot on the NCBWA's Midseason Stopper of the Year watch list. He did not allow a run through his first 12 appearances this season and has only been scored upon in two outings (at top-ranked LSU and at No. 5 Vanderbilt).

STATISTICALLY SPEAKING

A number of Kentucky players logged interesting individual statistics in 2022 or throughout their career:

During the summer of 2022, fans were tasked with creating All-Kentucky Baseball dream team from the Nick Mingione era, which spannned 2017 through the 2021 campaign. Their votes on social media created a squad with eight all-americans, six major leaguers and a Southeastern Conference Pitcher of the Year, as well as a pair of Rawlings Gold Glove winners.

The team includes:

- C Kole Cottam
- 1B Evan White*
- 2B Riley Mahan SS - Ryan Ritter
- 3B Chase Estep
- OF Tristan Pompey
- OF John Rhodes
- DH T.J. Collett
- SP Sean Hjelle*
- SP Zach Logue*
- SP Zack Thompson*
- P Sean Harney
- RP Tyler Guilfoil
- RP Zach Pop* P
- RP Logan Salow
- *Have reached MLB
- Devin Burkes Had 16.85 runs created per 9 innings in 2022
- Seth Chavez Owns a career 17.1 K/9 rate
- Reuben Church Hit safely in first 10 collegiate games
- Kendal Ewell Career .997 OPS
- Ryder Giles Has walked less than two batters per 9 innings in career
- Jackson Nove Has struck out 14.5 batters per 9 innings in career
- Grant Smith Has started all 159 games of his collegiate career
- Ryan Waldschmidt Has more walks than strikeouts in career

SMARTY CATS 💯



Kentucky has consistently been excellent in the classroom with a grade point average over 3.0 every single semester Coach Mingione has been in





Lexington but it also extends to rocking a cap and gown, as eight student-athletes have already earned college diplomas:

Tyler Bosma Seth Chavez Alex Degen Hunter Gilliam Jackson Gray Zack Lee

Chase Stanke Darren Williams

BLANTON NAMED SEC LEGEND

Joe Blanton, who is one of the most accomplished pitchers in Kentucky baseball history, has been named to the 2023 class on the Southeastern Conference Baseball Legends presented by T-Mobile.

Blanton pitched in 55 games during his Kentucky career from 2000-02. During his junior season, Blanton tallied five wins with 133 strikeouts in 100 innings. After his 2002 season, Blanton became the second Wildcat player all-time to be selected in the first round of the MLB Draft, as the Oakland Athletics nabbed him with the 24th overall pick.

Kentucky head Coach Nick Mingione has won 206 career games at the school. He currently ranks third on the all-time wins list and has the second-highest winning percentage of any coach who spent at least 100 games at the school.

COACH	VICTORIES	PCT.	SEASONS
Keith Madison (1979-2003)	735	.535	25
GARY HENDERSON (2009-16)	258	.564	8
NICK MINGIONE (2017-)	206	.592	7
Јони Сонеи (2004-08)	175	.610	5
HARRY LANCASTER (1947, 1951-65)	163	.500	16

100 CAREER COLLEGIATE HITS

Kentucky entered the 2023 season with four players - all transfers - having already accomplished the impressive feat of 100 or more hits in their career. Jackson Gray joined them on Feb. 25, Chase Stanke on Mar. 14 and one other on the verge of reaching that mark.

HUNTER GILLIAM - 209 GRANT SMITH - 168 JACKSON GRAY - 147 KENDAL EWELL - 138 ISAIAH BYARS - 105 CHASE STANKE - 106 RYDER GILES - 98

ON THE CAREER CHARTS

Several players are	among active SE	C leaders:
(as of May 2)		
Games Played		
Player	SEC Rank	Total
Leader		234
Hunter Gilliam	7th	204
Hits Player Leader	Rank	Total 248
Hunter Gilliam	8th	209
Stolen Bases		
Player	Rank	Total
Leader		123
Jackson Gray	5th	35
Ryan Waldschmidt	8th	29

Triples Player Leader	Rank	Total 18
Hunter Gilliam	2nd	10
Jackson Gray	7th	7

RBI		
Player	Rank	Total
Leader		177
Hunter Gilliam	4th	159

PITCHING Strikeouts

Player	Rank	Total
Leader		264
Darren Williams	2nd	258
Innings Pitched Player	Rank	Total
Leader		239.1
Darren Williams	1st	239.1
Tyler Bosma	3rd	202.2

ON NCAA CAREER ACTIVE CHARTS (top 20)					
<i>Player</i> Ryder Giles	Stat	Rank	Total		
Ryder Giles	SAC bunts	1st	35		
Darren Williams	Strikeouts	10th	258		
Hunter Gilliam	RBI	19th	159		





53 ALL-AMERICANS | 109 ALL-SEC | 48 MLB PLAYERS | 171 MLB DRAFT PICKS | 8 GOLD GLOVE WINNERS 2023 HOME RUN TRACKER

HOME RUN BR	EAKDOWN
BY LOCATION AT HOME ON ROAD NEUTRAL	20 8 0
BY PITCHER VS. RIGHT VS. LEFT	20 8
VS. SEC VS. NON-SEC	13 15
WITH NO OUT WITH ONE OUT WITH TWO OUT	8 15 5
BY RUNNERS (SOLO TWO-RUN THREE-RUN GRAND SLAM	7 13 7 1
AHEAD IN COUNT EVEN IN COUNT BEHIND IN COUNT FULL COUNT FIRST PITCH TWO STRIKES	13 8 7 3 2 13
BY TIME OF DA (First pitch Before/After 6 p.1 DAY GAMES NIGHT GAMES	

HR BY POSITION

C - 4	LF - 2
1B - 8	CF - 4
2B - 1	RF - 0
SS - 2	DH - 3
3B - 0	PH - 1

HR BY INNING

1sт - 3	6тн - 4
2ND - 2	7тн - 6
3RD - 0	8тн - 5
4тн - 2	9тн - 0
5тн - 3	10+ - 0

NO	PLAYER (#)	OPPONENT	ON	INN.	OUT	COUNT	RHP/LHP
1	BURKES (1)	ELON	1	5	1	1-0	RHP
2	GRAY (1)	WRIGHT STATE	2	7	2	1-1	RHP
3	MCCARTHY (1)	WRIGHT STATE	0	8	0	3-2	RHP
4	BURKES (2)	WRIGHT STATE	1	1	1	3-0	LHP
5	GILLIAM (1)	WRIGHT STATE	1	8	0	3-2	LHP
6	GILLIAM (2)	INDIANA STATE	0	8	1	0-1	LHP
7	PITRE (1)	MURRAY STATE	1	1	2	0-2	LHP
8	BURKES (3)	SO. ILLINOIS	2	5	1	1-2	RHP
9	WALDSCHMIDT (1)	SO. ILLINOIS	1	5	1	3-1	RHP
10	GILLIAM (3)	INDIANA	2	6	1	1-2	RHP
11	GILLIAM (4)	MISS. STATE	2	4	1	2-1	RHP
12	MCCOY (1)	MISS. STATE	1	7	0	2-1	RHP
13	CHURCH (1)	MISS. STATE	0	4	0	0-0	RHP
14	WALDSCHMIDT (2)	MISS. STATE	1	6	0	1-2	LHP
15	GILLIAM (5)	MISS. STATE	1	6	2	2-2	RHP
16	BURKES (4)	EKU	1	7	0	3-1	RHP
17	G. SMITH (1)	ALABAMA	0	7	1	2-2	RHP
18	GRAY (2)	WKU	3	7	1	3-2	RHP
19	G. SMITH (2)	WKU	2	8	2	2-2	RHP
20	WALDSCHMIDT (3)	MISSOURI	2	1	1	3-1	RHP
21	GILLIAM (6)	MISSOURI	1	5	1	0-0	RHP
22	G. SMITH (3)	MISSOURI	0	3	1	2-1	LHP
23	STANKE (1)	LSU	1	2	1	2-0	RHP
24	GILLIAM (7)	XAVIER	2	1	0	2-2	RHP
25	GILLIAM (8)	XAVIER	1	8	0	1-0	RHP
26	CHURCH (2)	TEXAS A&M	1	6	2	1-2	LHP
27	GRAY (3)	TEXAS A&M	0	2	1	1-2	LHP
28	GRAY (4)	VANDERBILT	0	7	1	0-0	RHP
	• •						



DID YOU KNOW? WILDCATS TRIVIA ...

Aaron Blum - Dog dad to two Golden Doodles

Tyler Bosma - Father, Duane, played professional basketball in Europe

Evan Byers - Considers himself a farmer, having purchased and raised cattle

Seth Chavez - Sat out the 2022 season due to Tommy John surgery

Alex Degen - one of two University of Kentucky students to have received UK's highest honor for humanitarian efforts — the Algernon Sydney Sullivan Award.

Kendal Ewell - Was a Golden Spikes Award semifinalist in 2022

Ryder Giles - Was recruited to East Carolina by current Kentucky assistant Dan Roszel

Hunter Gilliam - Was accidentally shot in the leg during hunting accident at age 13

Ryan Hagenow - Second-highest ranked player to arrive at UK behind former RHP Alex Meyer

Patrick Herrera - Has a photography hobby and has been nicknamed "Patty Pics"

Christian Howe - MaxPreps 2021 Small School National Player of the Year at Danville (Ky.) HS

Seth Logue - Brother, Zach, starred on UK's 2017 Super Regional team and now is in the big leagues

Nolan McCarthy - Can squat more than 500 pounds

Mason Moore - Has a twin sister

Jackson Nove - If you like butterburgers his grandparents own several Culver's restaurants

Émilien Pitre - French is his first language; Member of Canadian Junior National Team in 2020

Lukas Schramm - Is diabetic and active in raising awareness for the chronic illness

Darren Williams - Pitched 2.0 innings against Kentucky in 2019 while at Eastern Kentucky; In 7th season of college baseball

TRACKING KENTUCKY CAREER HIGHS

PITCHERS	INNINGS (most recent)	SIRIKEUUIS (most recent	<u>) PIICHES (most recent)</u>
TYLER BOSMA	6.0 (vs Missouri 4/1/23)	8 (vs. W. Michigan: 2/27/22)	98 (vs Missouri: 4/1/23)

PIICHERS	INNINGS (IIIOSt recent)	SIRINEUUIS (IIIOSLITECEIIL	<u>) PITCHES (IIIOSt recenti)</u>
TYLER BOSMA	6.0 (vs Missouri; 4/1/23)	8 (vs. W. Michigan, 2/27/22)	98 (vs Missouri; 4/1/23)
EVAN BYERS	2.0 (vs Missouri; 4/1/23)	3 (vs Missouri; 4/1/23)	29 (vs. Dayton; 4/26/22)
SETH CHAVEZ	1.2 (AT SIU; 3/10/23)	3 (vs. Miss. State; 3/17/23)	26 (AT SIU; 3/10/23)
Magdiel Cotto	4.0 (AT J'VILLE ST; 2/19/22)	6 (AT J'VILLE ST; 2/19/22)	87 (vs. High Point; 3/11/22)
COLBY FRIEDA	1.1 (vs. Wright State; 2/25/23)	3 (vs. Wright State; 2/25/23)	22 (vs. TCU; 3/5/22)
Ryder Giles	2.0 (AT LSU; 4/14/23)	2 (AT LSU; 4/14/23)	36 (AT LSU; 4/14/23)
RYAN HAGENOW	4.1 (vs. Miss. State; 3/18/23)	6 (vs. High Point; 3/13/22)	80 (vs. Western Ky.; 3/9/21)
ZACH HISE	2.0 (AT ALABAMA; 3/24/23)	2 (vs. EKU; 3/21/23)	52 (AT LSU; 4/13/23)
Christian Howe	1.0 (vs. Dayton; 4/4/23)	1 (vs. Dayton; 4/4/23)	17 (vs. Morehead; 2/28/23)
ZACK LEE	7.0 (vs. Alabama; 4/25/21)	9 (vs. Indiana State; 3/5/23)	90 (at Vanderbilt; 5/22/21)
SETH LOGUE	7.0 (vs. Murray State; 3/8/22)	9 (W. Kentucky; 3/1/22)	93 (vs. Murray State; 3/8/22)
Logan Martin	6.0 (vs. Wright State; 2/24/23)	8 (vs. Wright State; 2/24/23)	93 (vs. Wright State; 2/24/23)
Mason Moore	4.1 (vs. Miss. State; 3/17/23)	7 (vs. Miss. State; 3/17/23)	67 (vs. Miss. State; 3/17/23)
Jackson Nove	3.0 (vs. Murray St.; 3/7/23 ´	3 (vs Indiana; 3/14/23)	33 (AT SIU; 3/11/23)
Travis Smith	5.0 (vs. Louisville; 4/25/23)	8 (vs. Louisville; 4/25/23)	76 (vs. Louisville; 4/25/23)
Austin Strickland	4.0 (vs. Evansville; 2/18/18)	7 (vs. Wright State; 2/25/23)	68 (vs. Evansville; 2/18/18)
DARREN WILLIAMS	6.1 (vs. Ole Miss; 4/2/22)	7 (AT ELON; 2/17/23)	102 (vs. Miss. State; 3/17/23)




GAMES STARTED AT KENTUCKY

LF
R. WALDSCHMIDT - 40
NOLAN McCARTHY - 5
JASE FELKER - 4
JAMES McCOY - 1

JACKSON GRAY - 42 NOLAN McCARTHY - 5

RF NOLAN McCARTHY - 23 JAMES McCOY - 19 KENDAL EWELL - 1



	CAREER	2023	2022	2021	2020	2019
HUNTER GILLIAM	204-195	42-42	51-51#	46-46#	14-14#	51-42#
RYDER GILES	186-158	1-0	47-29%	61-61%	15-15%	62-53%
GRANT SMITH	159-159	43-43	51-51~	49-49~	16-16~	-
CHASE STANKE	149-127	21-14	51-50+	36-35+	18-15+	23-13+
Jackson Gray	142-135	42-42	48-41=	52-52=	-	-
KENDAL EWELL	124-116	13-12	58-58^	47-46^	6-0^	-
SAIAH BYARS	99-87	10-6	50-50>	32-31>	-	7-0<
RYAN WALDSCHMIDT	93-87	41-40	52-48*	-	-	-
REUBEN CHURCH	78-55	20-15	27-14	31-26	-	-
Jase Felker	64-49	37-36	27-13	-	-	-
DEVIN BURKES	63-55	43-43	20-12	-	-	-
NOLAN McCarthy	56-36	35-28	21-8	-	-	-
PATRICK HERRERA	51-34	9-1	42-33@	-	-	-
EMILIEN PITRE	54-43	43-43	11-0	-	-	-
AMES McCoy	23-22	23-22	-	-	-	-



CATS IN THE PROS

MAJOR LEAGUE BASEBALL

COLLIN COWGILL - CINCINNATI REDS (COACH)

TREVOR GOTT - SEATTLE MARINERS

ANDY GREEN - CHICAGO CUBS (COACH)

SEAN HJELLE - SAN FRANCISCO GIANTS

LUKE MAILE - CINCINNATI REDS

JAMES PAXTON - BOSTON RED SOX

ZACH POP - TORONTO BLUE JAYS

Taylor Rogers - San Francisco Giants

ZACK THOMPSON - ST. LOUIS CARDINALS

MINOR LEAGUE BASEBALL

ZACK BROWN (REDS-AAA)

CARSON COLEMAN (YANKEES-AA)

KYLE CODY (RANGERS-AAA)

CHASE ESTEP (METS-A)

Tyler Guilfoil (Astros-A)

ZACH HAAKE (PHILLIES)

SEAN HARNEY (RAYS-Á)

DANIEL HARPER (PHILLIÉS-A)

DANIEL HARRIS IV (ROCKIES-A)

VINCE HARRISON - LOUISVILLE BATS (REDS-AAA, COACH)

HOLT JONES (MARLINS-A)

JUSTIN LEWIS (GUARDIANS-AA)

ZACH LOGUE - (TIGERS-AAA)

RILEY MAHAN (GIANTS-AA)

JOHN RHODES (ORIOLES-AA)

RYAN RITTER (ROCKIES-A)

ALONZO RUBALCABA (TIGERS-A)

AUSTIN SCHULTZ (TIGERS-A)

COLE STUPP (TIGERS)

EVAN WHITE - (MARINERS-AAA)

WALK IT OFF

The Cats' 10 most recent traditional walk-off victories

DATE	O PPONENT	Score	FINAL PLAY
3/17/23	Mississippi State	5-4 (10)	Wild pitch
3/5/23	Indiana State	7-6	RBI Single
5/5/22	No. 1 Tennessee	3-2 (13)	RBI Single
3/13/22	High Point	4-3	Error
2/26/22	Western Michigan	13-12 (1	2) Error
2/23/22	Bellarmine	3-2	RBI Double
3/23/21	Butler	6-5	Two-Run Double
3/20/21	Missouri	5-4	Passed Ball
3/4/20	Murray State	9-8	Solo Home Run
2/23/20	Appalachian State	8-7 (15)	RBI Walk
3/10/19	Middle Tennessee	5-4	Two-Run HR

The Cats have walked it off 18 times since Nick Mingione took over as head coach before the 2017 season, including five run rule games.



MLB TRAINING GROUND

Kentucky has made its presence felt in the Major League Baseball Draft in recent years with 33 players selected during the Nick Mingione era, including 21 in 2017 and 2018, which was the most of any college program in the country over that span. In Evan White (2017) and Zack Thompson (2019) the Cats have had two first-round selections under Mingione. In the last six drafts:

- 19 Wildcats were selected in the first 10 rounds.
- Eight were selected in the first five rounds, including first-rounders Evan White (2017) and Zack Thompson (2019).
- The 13 picks in 2018 are the second-most for any school in a single draft since 2006 and tied for an SEC record with Texas A&M (2016) and national champion Vanderbilt (2019).
- The 20 underclassmen drafted during that span earned \$12.663 million in signing bonus money, an average of \$633,125 per player.
 - All but one draftee was selected higher than previously selected.
 - 23 of the draftees had not previously been drafted.
- White was named a 2020 AL Gold Glove winner, the first rookie first baseman in either league to win the award since is inception in 1957.
- Along with White having already made his MLB debut, Zach Pop made the Miami Marlins 2021 opening day roster, while three more Zachs Logue, Reks and Thompson each have reached The Show. Pitcher Sean Hjelle (SF Giants) was called up and debuted in May 2022.
- Only Florida (10) has had more alumni reach the big leagues since beginning of 2020 season than UK (8).







Kentucky saw six players selected in the 2022 Major League Baseball Draft and one other player sign a free agent contract with a professional organization. It was the most Wildcats drafted since 2018 when a record 13 were selected.

Round	Player	Organization
4	Ryan Ritter (SS)	Colorado
8	Tyler Guilfoil (RHP)	Houston
8	Sean Harney (RHP)	Tampa Bay
9	Chase Estep (IF)	NY Mets
12	Cole Stupp (RHP)	Detroit
17	Daniel Harper (RHP)	Philadelphia

Alonzo Rubalcaba signed a deal with Detroit, Danny Harris IV recently signed with Colorado and two high school signees also were drafted and signed.



"THE HOOK"

One of the personal touches to the Wildcats' home, Kentucky Proud Park, is "The Hook," which is the name of the visting bullpen just beyond the right field wall. The name is a tribute to former UK pitcher Jonathan Hooker, who pitched for the Cats from 1998-2001, and died in the plane crash of Comair Flight 5191 on Aug. 27, 2006 in Lexington.

Hooker and his wife, Scarlett Parsley, were married the night before and were on the early-morning flight headed to their honeymoon when the pilots attempted to take off from the wrong runway and crashed into a neighboring field. Forty-nine of the 50 people on board were killed, including both Hooker and Parsley.

The London, Ky. native was a beloved teammate and member of UK Baseball and his family were honored on Mar. 29, 2019 during an in-game ceremony to officially unveil "The Hook," which features a sign and memorial to the former Wildcat.



RANKINGS

OPPONENTS IN THE POLLS							
TEAM	ВА	D1	USA	PG	BWA		
ALABAMA	-	-	RV	-	RV		
FLORIDA	5	4	3	4	3		
Indiana	25	-	RV	15	RV		
Indiana State	-	-	RV	20	RV		
Louisville	-	21	25	-	22		
LSU	1	1	1	1	1		
SOUTH CAROLINA	4	3	4	3	4		
TENNESSEE	21	18	16	6	16		
TEXAS A&M	-	-	_	-	RV		
VANDERBILT	3	5	5	10	5		
Xavier	-	-	-	-	RV		

KENTUCKY WEEK-BY-WEEK

IN THE NATIONAL POLLS **TEAM** USA **BWA** RV Preseason Week 1 RV Week 2 Week 3 RV WEEK 4 RV RV 25 23 WEEK 5 22 24 18 16 Week 6 18 17 20 10 10 10 11 9 WEEK 7 12 11 Week 8 12 11 13 Week 9 13 12

15

11

21

14

21

13 23

15

WEEK 11 **WEEK 12 WEEK 13** Week 14 Week 15

WEEK 10

(BA - Baseball America; D1 - D1Baseball; USA - Coaches Poll; PG - Perfect Game; BWA - Baseball Writers)

2023 VS. RANKED OPPONENTS

TEAM	RANK	RECORD
AT A LABAMA	25+^	2-1
vs Missouri	25*	3-0
AT LSU	1 (UNANIMOUS)	1-2
vs Louisville	21~	0-1
AT VANDERBILT	5~	0-3
VS SOUTH CAROLINA	3%	
	TOTAL	6-7
	vs. Top 10	1-5

(^NCBWA; *Baseball America; +USA Coaches; %D1 Baseball; !Perfect Game, ~Collegiate Baseball)



WHEN	WAST	HF I A	ST TI	MF
				'

	WHEN WAS THE LAST TIME
Won a series vs. a No. 1 ranked foe:	vs. No. 1 Tennessee (2022)
Won a Series vs. a Top 5 Foe:	vs. No. 1 Tennessee, 2-1 (May 5-7, 2022)
Won a Series vs. Team ranked no. 6-10:	vs. No. 7 Georgia, 2-1 (March 25-27, 2022)
WON A ROAD SERIES VS. RANKED OPPONENT:	AT No. 25 ALABAMA, 2-1 (MARCH 24-26, 2023)
SWEPT A HOME SERIES (THREE OR MORE GAMES): SWEPT A ROAD SERIES (THREE OR MORE GAMES):	vs. Missouri (March 31-April 2, 2023) at Southern Illinois (March 10-12, 2023)
DEFEATED A TOP 10 OPPONENT:	AT No. 1 LSU, 13-10, April 14, 2023
RECORDED A TRIPLE PLAY:	vs. Louisville (April 18, 2017; 7-2-6)
PLAYED AN EXTRA-INNING GAME:	12 INNINGS, AT ALABAMA; W, 4-3 (MARCH 26, 2023)
SCORED 20 OR MORE RUNS IN A GAME:	21, AT SOUTHERN ILLINOIS (MARCH 12, 2023)
HIT SIX HOME RUNS IN A GAME (SEE BELOW FOR 7 HR)	at Western Kentucky (April 23, 2019; Bowling Green Ballpark)
HIT SEVEN HOME RUNS IN A GAME:	vs. Alabama (April 25, 2020)
HIT FOUR HOME RUNS IN AN INNING:	8th, vs. Dayton (Feb. 21, 2016)
Drew 10 or more walks in a game:	10, AT SOUTHERN ILLINOIS (MARCH 10, 2023)
GOT HIT BY 10 OR MORE PITCHES IN A GAME: HIT BY THREE OR MORE PITCHES IN A GAME (PLAYER):	10, vs. Monmouth (March 6, 2010) * TIED NCAA RECORD Matt Golda (3, vs. Appalachian State, Feb. 22, 2020)
STOLE EIGHT BASES IN A GAME:	AT AUBURN (April 25, 2010)
STOLE 20 OR MORE CONSECUTIVE BASES AS TEAM:	33, 2021 (OPENED THE SEASON 33-FOR-33)
TIED A GAME:	vs. LSU (March 25, 2007)
LED OFF A GAME WITH A HOME RUN:	Ryan Ritter (at Indiana, March 15, 2022)
LED OFF A GAME WITH A TRIPLE:	Austin Schultz (vs. Eastern Kentucky, March 2, 2021)
Hit a grand slam:	Jackson Gray (at Western Kentucky, March 28, 2023)
HIT A WALK-OFF HOME RUN:	Hunter Gilliam (vs. Xavier, 2-run HR, 8th inning, 0 outs, April 18, 2023)
HIT AN EXTRA-INNING, GAME-WINNING HOME RUN:	Dorian Hairston (vs. South Carolina, May 8, 2016)
HIT TWO HOME RUNS IN A GAME:	Hunter Gilliam (vs. Xavier, April 18, 2023)
HIT TWO HOME RUNS IN AN INNING: HIT FIVE HOMERS IN A THREE-GAME SPAN:	AJ REED (vs. St. Joseph's, Feb. 21, 2014) AJ REED (Feb. 21-23, 2014)
HIT THREE HOME RUNS IN A GAME:	T.J. Collett (vs. Alabama, April 23, 2021)
HIT A NINTH-INNING, PINCH-HIT HOMER:	RILEY MAHAN (AT LSU, MARCH 29, 2015)
HIT A HOME RUN ON HIS BIRTHDAY:	Chase Stanke (at LSU, April 14, 2023)
HAD A TRADITIONAL WALK-OFF WIN:	vs. Mississippi Štate, 5-4, 10 inn. (March 17, 2023)
HAD A WALK-OFF HIT OR WALK (NON-HR):	Hunter Gilliam, home run, vs. Xavier, 13-2, 8 innings (April 18, 2023)
HAD A WALK-OFF GRAND SLAM:	Riley Mahan (vs. Alabama, April 9, 2016)
HIT AN INSIDE THE PARK HOMER:	Riley Mahan (at LSU, vs. April 4, 2015)
HOMERED IN CONSECUTIVE GAMES: HOMERED IN THREE CONSECUTIVE GAMES:	Grant Smith (at Alabama, March 26, and at Western Kentucky, March 28,2023) Chase Estep (vs High Point, March 11, 2022)
HOMERED IN THREE CONSECUTIVE GAMES:	T.J. Collett (vs. Alabama, Apr. 25 (doubleheader), at Tennessee, Apr. 29, 2021)
Homered in three consecutive SEC games. Homered in four consecutive games:	T.J. Collett (vs. Alabama, Apr. 25 (000bleneader), at tennessee, Apr. 29, 2021) T.J. Collett (vs. Georgia State, Mar. 12-14; vs. Murray State, Mar. 16, 2021)
HOMERED IN FOUR CONSECUTIVE SEC GAMES:	RILEY MAHAN (vs. Georgia, May 6-7, vs. Tennessee, May 12-13, 2017)
HOMERED IN FIVE CONSECUTIVE SEC GAMES:	AJ REED (vs. Florida, April 4-6, vs. Missouri, April 11-12, 2014)
HOMERED IN CONSECUTIVE AT BATS:	JACOB PLASTIAK (VS. OLE MISS, APRIL 2, 2022)
HOMERED IN THREE CONSECUTIVE AT BATS:	T.J. Collett (vs. Alabama, April 25, 2021)
HOMERED IN FIRST AT-BAT OF THE SEASON:	Oraj Anu (at Jacksonville State, Feb. 18, 2022)
Homered for first career hit:	Nolan McCarthy (at Jacksonville State, Feb. 18, 2022)
HOMERED IN FIRST AT-BAT OF THEIR CAREER:	DALTON REED (AT AUSTIN PEAY, FEB. 15, 2019)
HOMERED IN FIRST HOME AT BAT OF THEIR CAREER (GS): HOMERED IN FINAL HOME AT BAT OF THEIR CAREER (GS):	AJ REED (VS. BUFFALO, FEB. 24, 2012) MARCUS NIDIFFER (VS. LSU, MAY 16, 2010)
HIT BACK-TO-BACK HOME RUNS (TEAM):	Oraj Anu and Adam Fogel (vs. Auburn, May 25, 2022)
HIT THREE CONSECUTIVE HOME RUNS (TEAM):	LANCE RAY, BRADEN KAPTEYN AND MARCUS NIDIFFER (AT INDIANA, MAY 11, 2010)
Scored five or more runs in a game:	Chase Estep (5, vs. Georgia, March 27, 2022)
SCORED SIX OR MORE RUNS IN A GAME:	ANDY BURNS (6, vs. Mississippi State, April 19, 2009)
REACHED BASE SAFELY IN 8+ STRAIGHT PLATE APPEARANCES:	JACKSON GRAY (11), 5 HITS, 5 WALKS, HBP (VS. TEXAS A&M, VS. LOUISVILLE, AT VANDERBILT, APRIL 23, 25 AND 28, 2023)
HAD A HIT IN SEVEN CONSECUTIVE OFFICIAL AT BATS:	Ryan Shinn (at Austin Peay and at Texas Tech, Feb. 17-23, 2019)
HAD FIVE HITS IN A GAME:	Jase Felker (vs. Georgia, March 27, 2022)
HAD SIX OR MORE HITS IN A GAME: HAD FIVE RBI IN A GAME:	JT RIDDLE, 6 (vs. Niagara, Feb. 17, 2013)
HAD SIX RBI IN A GAME:	Hunter Gilliam (vs. Indiana; March 14, 2023) Hunter Gilliam (vs. Xavier, April 18, 2023)
HAD SEVEN RBI IN A GAME:	Devin Burkes (vs. Wright State, Feb. 26, 2023)
HAD EIGHT RBI IN A GAME:	Luke Becker (vs. Miami, OH, March 12, 2017)
HIT HOME RUNS FROM BOTH SIDES OF THE PLATE:	Oraj Anu (vs. Cincinnati, March 3, 2020)
STOLE THREE OR MORE BASES IN A GAME:	Cam Hill (3, vs. Florida, May 7, 2021)
STOLE FIVE OR MORE BASES IN A GAME:	JAREN SHELBY (5, VS. EASTERN KENTUCKY, FEB. 26, 2019)
WALKED FOUR OR MORE TIMES IN A GAME:	Ryan Johnson (vs. Indiana, May 7, 2019)
STRUCK OUT 10 OR MORE IN A GAME:	Tyler Bosma (10, vs. LSU, May 28, 2022)
PITCHED A NINE-INNING COMPLETE GAME:	Zack Thompson (at Florida, April 27, 2019)
PITCHED A NINE-INNING SHUTOUT: PITCHED A NO-HITTER:	Zack Thompson (vs. Georgia, March 29, 2019) Tom Bannon (vs. Georgia State, March 16, 1971; W, 3-1 in 7 innings; season opener)
GOT NO-HIT:	VS. VANDERBILT (APRIL 22, 2022)
COLINO IIII.	TO THE DELIVER OF THE DELIVERY





53 ALL-AMERICANS | 109 ALL-SEC | 48 MLB PLAYERS | 171 MLB DRAFT PICKS | 8 GOLD GLOVE WINNERS KENTUCKY BATTING ORDER

GAME	1	2	3	4	5	6	7	8	9
ELON	WALDSCHMIDT	McCoy	Burkes	PITRE	GILLIAM	EWELL	Byars	McCarthy	G. Smith
ELON	WALDSCHMIDT	McCoy	Burkes	PITRE	GILLIAM	GRAY	STANKE	Byars	G. Smith
ELON	WALDSCHMIDT	McCoy	Burkes	PITRE	GILLIAM	GRAY	McC arthy		G. Smith
EVANSVILLE	WALDSCHMIDT	GRAY	Burkes	PITRE	GILLIAM	McCoy	STANKE	Byars	G. Smith
WRIGHT STATE	WALDSCHMIDT		Burkes	PITRE	GILLIAM	McCoy	EWELL	G. SMITH	Byars
WRIGHT STATE	WALDSCHMIDT		Burkes	PITRE	GILLIAM	GRAY	G. Smith	STANKE	Byars
WRIGHT STATE	GRAY	McCoy	Burkes	PITRE	GILLIAM	McC arthy	FELKER	G. Smith	Church
MOREHEAD STATE	GRAY	McCoy	Burkes	PITRE	GILLIAM	McC arthy	STANKE	Church	G. Smith
INDIANA STATE (DH-1)	GRAY		Burkes	PITRE	GILLIAM	FELKER	WALDSCHMID	TCHURCH	G. Smith
INDIANA STATE (DH-2)	GRAY	McCoy	Burkes	PITRE	GILLIAM	FELKER	WALDSCHMID	T S TANKE	G. Smith
INDIANA STATE ` ´	GRAY	Felker	Burkes	PITRE	GILLIAM	McCoy	EWELL	WALDSCHMIDT	G. Smith
MURRAY STATE	GRAY		Burkes	PITRE	GILLIAM	WALDSCHMIDT	EWELL	McC arthy	G. Smith
OHIO	GRAY	Felker	Burkes	PITRE	GILLIAM	WALDSCHMIDT	EWELL	McCarthy	G. Smith
SOUTHERN ILLINOIS	GRAY	Felker	Burkes	PITRE	GILLIAM	WALDSCHMIDT	McCoy	McC arthy	G. Smith
SOUTHERN ILLINOIS	GRAY		Burkes	PITRE	GILLIAM	WALDSCHMIDT		McCarthy	G. Smith
SOUTHERN ILLINOIS	GRAY	Felker	Burkes	PITRE	GILLIAM	WALDSCHMIDT	McCoy	Church	G. Smith
INDIANA	GRAY	Felker	Burkes	PITRE	GILLIAM	WALDSCHMIDT		STANKE	G. Smith
MISSISSIPPI STATE	GRAY	Felker	Burkes	PITRE	GILLIAM	WALDSCHMIDT		EWELL	G. Smith
MISSISSIPPI STATE	GRAY	Felker	Burkes	PITRE	GILLIAM	WALDSCHMIDT		STANKE	G. Smith
MISSISSIPPI STATE	GRAY	Felker	Burkes	PITRE	GILLIAM	WALDSCHMIDT	McCoy	Church	G. Smith
EASTERN KENTUCKY	GRAY	FELKER	Burkes	PITRE	WALDSCHMIDT	Church	McCoy	EWELL	G. SMITH
ALABAMA	GRAY	Felker	Burkes	PITRE	GILLIAM	WALDSCHMIDT	McCoy	EWELL	G. SMITH
ALABAMA	GRAY	FELKER	Burkes	PITRE	GILLIAM	WALDSCHMIDT	STANKE	McCarthy	G. Smith
ALABAMA	GRAY	Felker	Burkes	PITRE	GILLIAM	WALDSCHMIDT	McC arthy	HERRERA	G. Smith
WESTERN KENTUCKY	GRAY	FELKER	Burkes	PITRE	GILLIAM	WALDSCHMIDT	STANKE	McCarthy	G. Smith
MISSOURI	GRAY	FELKER	Burkes	PITRE	GILLIAM	WALDSCHMIDT	McC arthy	EWELL	G. Smith
MISSOURI	GRAY	FELKER	Burkes	PITRE	GILLIAM	\mathbf{W} ALDSCHMIDT		McCarthy	G. Smith
MISSOURI	GRAY	FELKER	Burkes	PITRE	GILLIAM	\mathbf{W} ALDSCHMIDT	McC arthy	EWELL	G. Smith
DAYTON	GRAY	FELKER	Burkes	PITRE	GILLIAM	\mathbf{W} ALDSCHMIDT	McC arthy	STANKE	G. Smith
GEORGIA	GRAY	FELKER	Burkes	PITRE	GILLIAM	\mathbf{W} ALDSCHMIDT	McC arthy	Church	G. Smith
GEORGIA (DH-1)	GRAY	Felker	Burkes	PITRE	GILLIAM	\mathbf{W} ALDSCHMIDT			G. Smith
GEORGIA (DH-2)	GRAY	Felker	Burkes	PITRE	GILLIAM	\mathbf{W} ALDSCHMIDT			G. Smith
LSU	GRAY	Felker	Burkes	PITRE	GILLIAM	\mathbf{W} ALDSCHMIDT			G. Smith
LSU	GRAY	WALDSCHMIDT		GILLIAM	Burkes	FELKER	McC arthy		G. Smith
LSU	GRAY	WALDSCHMIDT	PITRE	GILLIAM	Burkes	FELKER	STANKE	McCarthy 1	G. Smith
XAVIER	GRAY		PITRE	GILLIAM	Felker	McCarthy 1	STANKE	McCoy	G. Smith
TEXAS A&M (DH-1)	GRAY	WALDSCHMIDT		GILLIAM	FELKER	Burkes	STANKE	McCoy	G. Smith
TEXAS A&M (DH-2)	WALDSCHMIDT	Burkes	PITRE	GILLIAM		FELKER	GRAY	Church	G. Smith
TEXAS A&M	WALDSCHMIDT		PITRE	Burkes	CHURCH	McCarthy	FELKER	GRAY	G. SMITH
LOUISVILLE	GRAY	WALDSCHMIDT		GILLIAM	CHURCH	FELKER	Burkes	McCarthy	G. SMITH
VANDERBILT	GRAY		WALDSCHMIDT	PITRE	Burkes	FELKER	CHURCH	McCarthy	G. SMITH
VANDERBILT	GRAY		PITRE	GILLIAM	WALDSCHMIDT		CHURCH	McCarthy	G. SMITH
VANDERBILT	GRAY	WALDSCHMIDT	PITRE	GILLIAM	Burkes	FELKER	Church	McCarthy	G. Smith



KENTUCKY STARTING LINEUP

GAME	C	1B	2B	SS	3B	LF	CF	RF	DH
ELON	Burkes	GILLIAM	PITRE	G. Smith	Byars	WALDSCHMIDT			EWELL
ELON	STANKE	GILLIAM	PITRE	G. Smith	Byars	WALDSCHMIDT	GRAY	McCoy	Burkes
ELON	Burkes	GILLIAM	PITRE	G. Smith	Byars	WALDSCHMIDT	GRAY	McCarthy 1	McCoy
EVANSVILLE	STANKE	GILLIAM	PITRE	G. Smith	Byars	WALDSCHMIDT	GRAY	McCoy	Burkes
WRIGHT STATE	Burkes	GILLIAM	PITRE	G. Smith	Byars	WALDSCHMIDT	GRAY	McCoy	EWELL
WRIGHT STATE	STANKE	GILLIAM	PITRE	G. Smith	Byars	WALDSCHMIDT	GRAY	McCoy	Burkes
WRIGHT STATE	Burkes	GILLIAM	PITRE	G. Smith	Church	McCarthy	GRAY	McCoy	FELKER
MOREHEAD STATE	STANKE	GILLIAM	PITRE	G. Smith	Church	McC arthy	GRAY	McCoy	Burkes
INDIANA STATE (DH-1)	Burkes	GILLIAM	PITRE	G. Smith	Church	WALDSCHMIDT	GRAY	McCoy	FELKER
INDIANA STATE (DH-2)	STANKE	GILLIAM	PITRE	G. Smith	FELKER	WALDSCHMIDT	GRAY	McCoy	Burkes
INDIANA STATE	Burkes	GILLIAM	PITRE	G. Smith	FELKER	WALDSCHMIDT	GRAY	McCoy	EWELL
MURRAY STATE	Burkes	GILLIAM	PITRE	G. Smith	FELKER	WALDSCHMIDT	GRAY	McC arthy	EWELL
OHIO	Burkes	GILLIAM	PITRE	G. Smith	FELKER	WALDSCHMIDT	GRAY	McC arthy	EWELL
SOUTHERN ILLINOIS	Burkes	GILLIAM	PITRE	G. Smith	FELKER	WALDSCHMIDT	GRAY	McCarthy	McCoy
SOUTHERN ILLINOIS	Burkes	GILLIAM	PITRE	G. Smith	FELKER	WALDSCHMIDT	GRAY	McC arthy	McCoy
SOUTHERN ILLINOIS	Burkes	GILLIAM	PITRE	G. Smith	Felker	WALDSCHMIDT	GRAY	McCoy	Church
INDIANA	Burkes	GILLIAM	PITRE	G. Smith	FELKER	WALDSCHMIDT	GRAY	McCoy	STANKE
MISSISSIPPI STATE	Burkes	GILLIAM	PITRE	G. Smith	FELKER	WALDSCHMIDT	GRAY	McCoy	EWELL
MISSISSIPPI STATE	Burkes	GILLIAM	PITRE	G. Smith	Felker	WALDSCHMIDT	GRAY	McCoy	STANKE
MISSISSIPPI STATE	Burkes	GILLIAM	PITRE	G. Smith	Felker	WALDSCHMIDT	GRAY	McCoy	Church
EASTERN KENTUCKY	Burkes	McCoy	PITRE	G. Smith	Felker	WALDSCHMIDT	GRAY	EWELL	Church
ALABAMA	Burkes	GILLIAM	PITRE	G. Smith	Felker	WALDSCHMIDT	GRAY	McCoy	EWELL
ALABAMA	Burkes	GILLIAM	PITRE	G. Smith	FELKER	WALDSCHMIDT	_	McC arthy	STANKE
ALABAMA	Burkes	GILLIAM	PITRE	G. Smith	Felker	WALDSCHMIDT	GRAY	McC arthy	HERRERA
WESTERN KENTUCKY	Burkes	GILLIAM	PITRE	G. Smith	Felker	WALDSCHMIDT	_	McC arthy	STANKE
MISSOURI	Burkes	GILLIAM	PITRE	G. Smith	FELKER	WALDSCHMIDT		McCarthy	EWELL
MISSOURI	Burkes	GILLIAM	PITRE	G. Smith	FELKER	WALDSCHMIDT	GRAY	McCarthy	EWELL
MISSOURI	Burkes	GILLIAM	PITRE	G. Smith	FELKER	WALDSCHMIDT	_	McCarthy	EWELL
DAYTON	STANKE	GILLIAM	PITRE	G. Smith	FELKER	WALDSCHMIDT	_	McCarthy	Burkes
GEORGIA	Burkes	GILLIAM	PITRE	G. Smith	FELKER	WALDSCHMIDT		McCarthy	CHURCH
GEORGIA (DH-1)	Burkes	GILLIAM	PITRE	G. Smith	FELKER	WALDSCHMIDT	_	McCarthy	Church
GEORGIA (DH-2)	Burkes	GILLIAM	PITRE	G. Smith	FELKER	WALDSCHMIDT	_	McCarthy	Church
LSU	Burkes	GILLIAM	PITRE	G. Smith	FELKER	WALDSCHMIDT	_	McCarthy	EWELL
LSU	Burkes	GILLIAM	PITRE	G. Smith	FELKER	WALDSCHMIDT		McCarthy	STANKE
LSU	Burkes	GILLIAM	PITRE	G. Smith	FELKER	WALDSCHMIDT		McCarthy	STANKE
XAVIER	Burkes	GILLIAM	PITRE	G. Smith	FELKER	McCoy	GRAY	McCarthy	STANKE
TEXAS A&M (DH-1)	Burkes	GILLIAM	PITRE	G. Smith	FELKER	WALDSCHMIDT		McCoy	STANKE
TEXAS A&M (DH-2)	BURKES	GILLIAM	PITRE	G. SMITH	Felker -	WALDSCHMIDT		McCarthy	Church
TEXAS A&M	BURKES	GILLIAM	PITRE	G. SMITH	FELKER	WALDSCHMIDT		McCarthy	Church
LOUISVILLE	Burkes	GILLIAM	PITRE	G. SMITH	FELKER	WALDSCHMIDT	_	McCarthy	Church
VANDERBILT	Burkes	GILLIAM	PITRE	G. SMITH	FELKER	WALDSCHMIDT		McCarthy	CHURCH
VANDERBILT	Burkes	GILLIAM	PITRE	G. SMITH	FELKER	WALDSCHMIDT	_	McCarthy	Church
VANDERBILT	Burkes	GILLIAM	PITRE	G. Smith	FELKER	WALDSCHMIDT	GRAY	McCarthy	Church





HEAD COACH NICK MINGIONE

Kentucky fans have quickly created a bond with **Nick Mingione**, whose infectious and unrelenting enthusiasm and down-to-earth personality has earned legions of new fans. Although it is certainly an ingredient in Mingione's on-field success, getting the best out of his players has been the biggest factor in the success he's achieved everywhere he's been...In 19 full seasons of coaching the teams he's been involved with have averaged 38 victories a year and advanced to the postseason 10 times with two national runner-up finishes. He already is the third-winningest coach in Kentucky history.

Mingione had a brilliant playing career at Embry-Riddle - he ranks 10th on its career hits list - where he helped lead the program to 154 victories and three NAIA World Series appearances in three seasons as an assistant. When he arrived at Kentucky in 2006 he was immediately part of what is still the Cats' only SEC championship club, then smelled success at Mississippi State before returning to the one place he had always wanted to be a head coach - UK. First season, first Super Regional appearance for the Cats.

He made it a point to have his team involved in the community, part of his "Student. Person. Player." guiding principle of the program, participating in numerous philanthropic events in Lexington while also taking time for more than 100 local speaking engagements. In his first season his ethos for the program was on full display as UK players earned SEC Pitcher of the Year, SEC Scholar Athlete of the Year and SEC Community Service Team honors. He recently was named the winner of 2022 Fellowship of Christian Athletes Jerry Kindall Character in Coaching Award.

Mingione became the winngest UK coach during the first three seasons of his tenure with 103 total wins and 39 in SEC play. The success has carried over to the Major League Baseball Draft, where Mingione and his staff's ability to groom players for a professional career has led to 33 players being selected in the past six MLB Drafts. The 21 players selected in the 2017 and 2018 drafts were the most of any program in the country and Mignione has helped mentor two top 20 overall picks in first baseman Evan White (17th, 2017) and left-handed pitcher Zack Thompson (19th, 2019).

Mingione has a sterling reputation as a recruiter. Over the 15 seasons at Kentucky and Mississippi State for which recruiting rankings are final, he has helped land classes with an average ranking of 15th, including top-three classes in 2013-15. He also has an unmatched track record of player development, coaching 86 players selected in the MLB Draft, as well as 46 All-Americans and six conference players of the year. His first recruiting class at Kentucky was ranked in the Top 10 of all the major industry outlets.



MINIGIONE VS. ALL OF F	ORERTS
OPPONENT	RECORD
OPPONENT Alabama	5-4
Appalachian State	3-0
Arkansas	1-8
Auburn	8-3
Austin Peay	
Ball State	
Bellarmine	
Boston College	
Butler	
Cincinnati	
Dayton	
Delaware	
Eastern Kentucky	6-1
Elon	2-1
Evansville	
Florida	5-11
Georgia	8-10
Georgia State	
High Point	
Houston	
Indiana	
Indiana State	
Jacksonville State	
Liberty	
Lipscomb	
Louisiana Louisville	
LSU	
Miami (Ohio)	
Michigan	
Middle Tennessee	
Milwaukee	3-0
Mississippi State	6-6
Missouri	11-7
Morehead State	4-0
Murray State	
Norfolk State	1-0
North Carolina	
North Carolina State	
Northern Kentucky	
Oakland	
Ohio	
Ole Miss	
Sam Houston State	
South Carolina	
Southeast Missouri	
Southern Illinois	
Southern Illinois-Edwardsville	1-0
St. Joseph's	
TCU	
Tennessee	
Tennessee-Martin	
Tennessee Tech	
Texas A&M	
Texas Tech	
UC-Santa Barbara	
UNC Wilmington	
USC Upstate	
Vanderbilt Western Carolina	
Western Michigan	1-U
Western Kentucky	
Wofford	1-0
Wright State	
Xavier	
TOTALS:	
(*2023 opponents in bold)	

MINGIONE VS ALL OPPONENTS



NICK MINGIONE - 2017 NATIONAL AND SEC COACH OF THE YEAR

MINGIONE BY THE NUMBERS

386 - SEC Academic Honor Roll selections

86 - Players coached who have been selected in the Major League Baseball Draft

48 - All-Conference honors coached

46 - All-American honors coached

26 - Players who have reached MLB

19 - Seasons as a college baseball coach

14 - Nationally-ranked recruiting classes (2006-07, 2009-20)

10 - NCAA Regionals (2003-06, 2011-14, 2016, 2017)

5 - Conference championships (2003-06, 2012, 2016)

5 - Conference Players of the Year coached (2004-06, 2012, 2016, 2017)


5 - College World Series (1999, 2003-05, 2013)

4 - SEC Scholar Athlete of the Year (2013, 2014, 2015, 2017)

2 - National Championship finalists (2005, 2013)

2 - Senior CLASS Award winners (2018, 2021)

- National and SEC Coach of the Year (2017)



Student. Person. Player.

COACH MINGIONE IS PASSIONATE ABOUT DEVELOPING STUDENT-ATHLETES IN THREE AREAS: STUDENT. PERSON. PLAYER.



KENTUCKY PROUD PARK

Kentucky baseball moved into a new home for the 2019 season, opening the \$49 million Kentucky Proud Park, a state-of-the-art facility immediately considered one of the top facilities in all of college baseball. The Wildcats won their first game in their new home, defeating Eastern Kentucky, 7-3, on Feb. 26, 2019.

The stadium features permanent seating for nearly 2,500 fans with additional space on grass berms to accommodate 5,000 fans for regular season games. Beyond the out-field wall, temporary bleachers can be installed for NCAA Tournament games to bring the seating capacity to more than 7,000.


The team areas were a priority and give our players and coaches everything they need to compete at a high level in a single location. The facility features a team lounge, locker room, training area, indoor hitting and pitching areas, and coaching offices, as well as a recruiting room. All spaces are either new to UK baseball or significantly larger than previous ones.

The name is a tribute to farmers and businesses of the Commonwealth of Kentucky and the Big Blue Nation. Kentucky Farm Bureau secured the rights to name the stadium from JMI Sports, UK Athletics' multimedia rights partner. In turn, Kentucky Farm Bureau elected to name the stadium for Kentucky Proud, the state's official agricultural marketing program housed at the Kentucky Department of Agriculture. No state tax-payer dollars were used in funding the agreement. The Kentucky Proud program is funded through the generosity of the Kentucky Agricultural Development Fund. The fund is directed by the Kentucky Agricultural Development Board and administered by the Governor's Office of Agricultural Policy.

New black padding will replace the existing blue look for the 2023 season, including on the outfield fence, dugout railings and behind home plate.

UK'S RECORD AT KPP						
Year	Overall	SEC				
2019	16-15	2-13				
2020^	11-3	0-0				
2021	22-13	6-9				
2022	23-11	8-7				
2023	20-4	7-2				
^Covid-shortened season						
Total	92-46 (.667)	26-31				
Attendance Record	5,292 - vs. Louisville (April 25	2023)				







ID/TV SPØT CHART






RYDER GILES



JASE FELKER



ÉMILIEN PITRE



DARREN WILLIAMS





DEVIN BURKES





CHASE STANKE



SETH CHAVEZ



COLBY FRIEDA



GRANT SMITH




JAMES McCoy



HUNTER GILLIAM



AUSTIN STRICKLAND



NOLAN **McCarthy**



MASON MOORE



RYAN WALDSCHMIDT



PATRICK HERRERA





RYAN HAGENOW











TRAVIS SMITH




LUKAS SCHRAMM



TYLER BOSMA



LOGAN MARTIN



ZACH HISE









REED GANNON CHRISTIAN HOWE



ZACK LEE



JACKSON GRAY



AUSTIN FAWLEY



15 **DAN ROSZEL** ASSISTANT COACH







WILDCATS BY STATE

ARIZONA (2)

SETH CHAVEZ (PINETOP)
PATRICK HERRERA (MESA)

FLORIDA (4)

DEVIN BURKES (BRADENTON)
AUSTIN FAWLEY (LANTANA)
COLBY FRIEDA (ST. JOHNS)
RYAN WALDSCHMIDT (BRADENTON)

GEORGIA (3)

Isaiah Byars (Stone Mountain) Logan Martin (Cartersville) James McCoy (Dunwoody)

ILLINOIS (5)

KENDAL EWELL (CALUMET CITY)
REED GANNON (MINOOKA)
JACKSON GRAY (WHEATON)
ZACK LEE (EFFINGHAM)
CHASE STANKE (SUGAR GROVE)

IOWA (1)

JACKSON NOVE (FAIRFAX)

KENTUCKY (8)

EVAN BYERS (NICHOLASVILLE)
JASE FELKER (PRINCETON)
MASON HAZELWOOD (SALVISA)
CHRISTIAN HOWE (DANVILLE)
MASON MOORE (MOREHEAD)
HAYDEN SMITH (NICHOLASVILLE)
TRAVIS SMITH (WALTON)
DARREN WILLIAMS (MAYSVILLE)

MICHIGAN (2)

Tyler Bosma (Holland) Nolan McCarthy (Kalamazoo)

NORTH CAROLINA (2)

RYDER GILES (PINEHURST) LUKAS SCHRAMM (APEX)

OHIO (3)

AARON BLUM (CINCINNATI)
SETH LOGUE (MASON)
AUSTIN STRICKLAND (WINCHESTER)

PENNSYLVANIA (1)

DREW LAFFERTY (SOUTH PARK)

QUEBEC (1)

EMILIEN PITRE (REPENTIGNY)

SOUTH CAROLINA (1)

MAGDIEL COTTO (FORT MILL)

TENNESSEE (3)

REUBEN CHURCH (MARYVILLE) RYAN HAGENOW (KNOXVILLE) TANNER KIM (KNOXVILLE)

VIRGINIA (1)

HUNTER GILLIAM (FARMVILLE)

WILDCATS BY POSITION

INFIELDERS

ISAIAN BYARS (SENIOR)

JASE FELKER (SENIOR)

 $\mathsf{RYDER}\;\mathsf{Giles}\;\mathsf{(SENIOR)}$

HUNTER GILLIAM (SENIOR)
GRANT SMITH (SENIOR)

REUBEN CHURCH (JUNIOR)

PATRICK HERRERA (SOPHOMORE)

ÉMILIEN PITRE (SOPHOMORE)

James McCoy (R-FRESHMAN)

AUSTIN FAWLEY (FRESHMAN)

OUTFIELDERS

JASE FELKER (SENIOR)

JACKSON GRAY (SENIOR)

KENDAL EWELL (JUNIOR)

NOLAN McCarthy (SOPHOMORE)

RYAN WALDSCHMIDT (SOPHOMORE)

JAMES McCoy (R-FRESHMAN)

LUKAS SCHRAMM (FRESHMAN)

CATCHERS

CHASE STANKE (SENIOR)
DEVIN BURKES (SOPHOMORE)
AUSTIN FAWLEY (FRESHMAN)

RIGHT-HANDED PITCHERS

RYDER GILES (SENIOR)

ZACK LEE (SENIOR)

LOGAN MARTIN (SENIOR)

DARREN WILLIAMS (SENIOR)

SETH CHAVEZ (R-JUNIOR)

SETH LOGUE (JUNIOR)

RYAN HAGENOW (JUNIOR)

Austin Strickland (Junior)

COLBY FRIEDA (SOPHOMORE)

ZACH HISE (SOPHOMORE)

MASON MOORE (SOPHOMORE)

CHRISTIAN HOWE (R-FRESHMAN)
JAMES McCoy (R-FRESHMAN)

Travis Smith (R-FRESHMAN)

DREW LAFFERTY (FRESHMAN)

LEFT-HANDED PITCHERS

TYLER BOSMA (SENIOR)

MAGDIEL COTTO (JUNIOR)

EVAN BYERS (SOPHOMORE)

JACKSON NOVE (SOPHOMORE)

REED GANNON (R-FRESHMAN)

AARON BLUM (FRESHMAN)

HAYDEN SMITH (FRESHMAN)





2023 Kentucky Baseball Overall Statistics for Kentucky (as of Apr 30, 2023) (All games Sorted by Batting avg)



Record: 30-13 Home: 20-4 Away: 10-9 Conference: 11-10

Player	avg	gp-gs	ab	r	h	2b	3b	hr	rbi	tb	slg%	bb	hp	so	gdp	ob%	sf	sh	sb-att	ро	а	е	fld%
51 Jackson Gray	.362	42-42	149	52	54	11	4	4	26	85	.570	32	19	45	2	.525	0	4	17-23	90	1	0	1.000
4 Emilien Pitre	.360	43-43	150	44	54	13	1	1	39	72	.480	37	7	21	2	.500	2	3	14-16	66	115	5	.973
14 Hunter Gilliam	.348	42-42	158	32	55	9	1	8	55	90	.570	19	6	31	0	.423	6	3	0-2	341	23	3	.992
2 Jase Felker	.310	37-36	126	35	39	3	2	0	21	46	.365	24	11	36	0	.451	3	9	15-19	17	60	8	.906
19 Nolan McCarthy	.286	35-28	112	18	32	7	1	1	21	44	.393	11	2	35	3	.360	0	2	1-4	44	1	0	1.000
12 Grant Smith	.279	43-43	136	24	38	4	0	3	22	51	.375	13	9	43	2	.373	3	9	2-3	54	120	2	.989
21 Ryan Waldschmidt	.273	41-40	139	31	38	11	1	3	27	60	.432	27	9	24	1	.416	3	6	11-11	77	5	0	1.000
7 Devin Burkes	.255	43-43	161	40	41	10	1	4	35	65	.404	29	12	40	1	.402	2	3	7-9	301	25	0	1.000
13 James McCoy	.202	23-22	84	15	17	5	1	1	14	27	.321	17	2	41	0	.350	0	1	1-2	29	2	0	1.000
			_																				
22 Patrick Herrera	.333	9-1	6	4	2	0	0	0	0	2	.333	0	0	2	0	.333	0	0	0-0	1	1	0	1.000
6 Reuben Church	.269	20-15	52	12	14	2	0	2	14	22	.423	7	6	14	1	.409	1	0	0-0	2	3	0	1.000
9 Chase Stanke	.222	21-14	45	8	10	1	0	1	9	14	.311	12	6	13	0	.444	0	2	0-0	53	12	1	.985
0 Kendal Ewell	.167	13-12	36	3	6	0	0	0	1	6	.167	7	1	17	0	.318	0	1	1-2	1	0	0	1.000
8 Isaiah Byars	.111	10-6	27	2	3	1	0	0	2	4	.148	1	0	8	0	.138	1	0	1-1	2	12	3	.824
1 Ryder Giles	.000	1-0	1	0	0	0	0	0	0	0	.000	0	0	0	0	.000	0	1	0-0	2	2	0	1.000
Totals	.292	43	1382	320	403	77	12	28	286	588	.425	236	90	370	12	.422	21	44	70-92	1105	411	27	.983
Opponents	.227	43	1354	180	308	56	5	35	169	479	.354	182	50	366	30	.338	11	16	22-30	1077	348	54	.963

LOB - Team (376), Opp (328). DPs turned - Team (35), Opp (17). IBB - Team (4), H. Gilliam 2, Waldschmidt 1, E. Pitre 1, Opp (12). Picked off - J. Gray 2, N. McCarthy 1, H. Gilliam 1, G. Smith 1, Waldschmidt 1.

(All games Sorted by Earned run avg)

Player	era	w-l	арр	gs	cg	sho	sv	ip	h	r	er	bb	so	2b	3b	hr	b/avg	wp	hp	bk :	sfa	sha
48 Zack Lee	3.66	3-2	11 1	10	0	0/2	0	46.2	42	21	19	24	43	7	1	4	.246	2	5	0	3	2
5 Darren Williams	4.37	3-1	11	4	0	0/0	1	47.1	37	24	23	16	43	4	0	5	.216	2	12	1	2	1
35 Tyler Bosma	4.82	4-3	11 1	11	0	0/1	0	46.2	47	26	25	17	31	6	1	7	.260	1	3	0	1	3
	ı																					
46 Christian Howe	0.00	0-0	3	0	0	0/0	0	1.1	2	0	0	2	2	1	0	0	.400	0	0	0	1	0
41 Evan Byers	0.77	1-0	16	0	0	0/1	0	11.2	6	1	1	7	12	1	0	0	.146	0	3	1	0	1
11 Colby Frieda	1.50	0-0	8	0	0	0/0	0	6.0	4	1	1	4	7	1	0	0	.211	0	0	0	0	0
24 Ryan Hagenow	1.96	2-1	15	0	0	0/2	1	18.1	11	4	4	6	26	3	0	0	.164	0	3	0	0	0
20 Mason Moore	2.79	2-1	13	0	0	0/0	3	29.0	17	10	9	22	28	4	0	0	.170	3	4	0	0	2
43 Jackson Nove	3.86	3-0	15	0	0	0/0	0	21.0	17	9	9	12	24	3	1	2	.227	1	1	0	0	0
1 Ryder Giles	3.86	1-1	18	0	0	0/1	1	14.0	16	6	6	3	12	4	0	2	.291	0	0	0	1	0
10 Seth Chavez	4.00	2-1	10	0	0	0/1	1	9.0	8	4	4	5	13	2	0	2	.229	2	0	0	0	0
33 Travis Smith	4.02	3-1	9	9	0	0/0	0	31.1	24	15	14	17	29	6	1	1	.214	1	4	0	2	2
36 Logan Martin	4.43	1-1	7	7	0	0/0	0	22.1	17	11	11	16	26	2	0	4	.213	0	2	0	0	1
16 Austin Strickland	4.65	2-0	15	0	0	0/0	1	31.0	26	16	16	12	35	4	0	3	.228	5	5	0	1	1
25 Seth Logue	6.30	1-0	10	1	0	0/0	0	10.0	13	7	7	4	11	2	0	1	.302	0	0	0	0	1
23 Magdiel Cotto	6.55	1-0	10	0	0	0/2	0	11.0	10	9	8	6	14	3	0	1	.250	2	3	0	0	2
40 Zach Hise	7.71	1-1	9	1	0	0/0	1	11.2	11	15	10	7	10	3	1	3	.244	0	4	0	0	0
44 Reed Gannon	99.00	0-0	1	0	0	0/0	0	0.0	0	1	1	2	0	0	0	0		0	1	0	0	0
Totals	4.10	30-13	43	43	0	3/3	9	368.1	308	180	168	182	366	56	5	35	.227	19	50	2	11	16
Opponents	7.02	13-30	43	43	1	3/2	6	359.0	403	320	280	236	370	77	12	28	.292	47	90	6	21	44

PB - Team (10), D. Burkes 10, Opp (8). Pickoffs - Team (0), Opp (6). SBA/ATT - D. Burkes (19-26), Z. Lee (2-6), D. Williams (4-5), L. Martin (3-4), C. Stanke (3-4), A Strickland (3-4), T. Bosma (3-3), R. Giles (2-2), J. Nove (1-1), M. Moore (0-1), S. Chavez (1-1), T. Smith (1-1), M. Cotto (1-1), E. Byers (1-1).





2023 Kentucky Baseball Conference statistics for Kentucky (as of Apr 30, 2023) (Conference games only Sorted by Batting avg)



Record: 11-10 Home: 7-2 Away: 4-8 Conference: 11-10

Player	avg	gp-gs	ab	r	h	2b	3b	hr	rbi	tb	slg%	bb	hp	so	gdp	ob%	sf	sh	sb-att	ро	а	е	fld%
51 Jackson Gray	.360	21-21	75	28	27	5	2	2	9	42	.560	13	8	24	0	.500	0	2	9-12	49	1	0	1.000
4 Emilien Pitre	.329	21-21	73	18	24	7	0	0	19	31	.425	19	5	8	2	.495	0	1	9-10	32	56	2	.978
14 Hunter Gilliam	.295	21-21	78	12	23	2	0	3	22	34	.436	10	1	17	0	.370	3	1	0-0	159	12	1	.994
2 Jase Felker	.267	21-21	75	20	20	2	1	0	9	24	.320	11	5	22	0	.391	1	4	8-10	12	39	6	.895
21 Ryan Waldschmidt	.267	21-21	75	13	20	5	1	2	17	33	.440	13	1	12	0	.374	2	5	7-7	46	3	0	1.000
19 Nolan McCarthy	.258	19-16	66	8	17	3	1	0	10	22	.333	7	1	23	0	.338	0	0	1-2	23	1	0	1.000
12 Grant Smith	.226	21-21	62	9	14	3	0	2	9	23	.371	8	3	18	1	.333	2	4	1-1	23	56	2	.975
7 Devin Burkes	.213	21-21	75	18	16	1	0	0	7	17	.227	15	5	18	0	.379	0	3	4-5	156	12	0	1.000
22 Patrick Herrera	.333	4-1	3	1	1	0	0	0	0	1	.333	0	0	2	0	.333	0	0	0-0	0	0	0	.000
9 Chase Stanke	.263	9-5	19	3	5	0	0	1	5	8	.421	3	1	7	0	.391	0	0	0-0	1	0	1	.500
6 Reuben Church	.258	11-9	31	4	8	2	0	2	9	16	.516	2	4	7	1	.378	0	0	0-0	0	0	0	.000
13 James McCoy	.111	6-5	18	3	2	1	0	1	3	6	.333	3	0	10	0	.238	0	1	0-0	10	2	0	1.000
0 Kendal Ewell	.059	7-6	17	0	1	0	0	0	1	1	.059	3	0	9	0	.200	0	1	0-0	0	0	0	.000
1 Ryder Giles	.000	1-0	1	0	0	0	0	0	0	0	.000	0	0	0	0	.000	0	1	0-0	2	1	0	1.000
Totals	.266	21	668	137	178	31	5	13	120	258	.386	107	34	177	4	.390	8	23	39-47	526	198	13	.982
Opponents	.246	21	654	105	161	29	2	20	97	254	.388	113	30	151	15	.379	5	11	13-17	531	165	16	.978

LOB - Team (172), Opp (182). DPs turned - Team (17), Opp (5). IBB - Team (0), Opp (11). Picked off - Waldschmidt 1, J. Gray 1.

(Conference games only Sorted by Earned run avg)

Player	era	w-l	арр	gs	cg	sho	sv	ip	h	r	er	bb	so	2b	3b	hr	b/avg	wp	hp	bk s	sfa	sha_
48 Zack Lee	4.91	0-2	7	6	0	0/0	0	25.2	27	15	14	21	20	5	1	3	.281	2	4	0	2	2
35 Tyler Bosma	5.14	1-2	7	7	0	0/1	0	28.0	31	17	16	11	15	2	1	6	.279	0	1	0	1	2
5 Darren Williams	6.23	2-1	7	3	0	0/0	0	30.1	29	22	21	15	26	4	0	4	.257	2	10	1	2	1
41 Evan Byers	0.00	1-0	9	0	0	0/1	0	5.1	3	0	0	5	4	1	0	0	.158	0	2	0	0	0
11 Colby Frieda	0.00	0-0	3	0	0	0/0	0	1.2	0	0	0	1	2	0	0	0	.000	0	0	0	0	0
25 Seth Logue	2.25	0-0	3	0	0	0/0	0	4.0	3	1	1	1	3	2	0	0	.200	0	0	0	0	1
43 Jackson Nove	3.12	0-0	7	0	0	0/0	0	8.2	6	3	3	5	9	1	0	1	.207	1	1	0	0	0
20 Mason Moore	3.86	2-1	8	0	0	0/0	0	18.2	12	8	8	18	18	3	0	0	.188	3	2	0	0	2
24 Ryan Hagenow	3.86	1-1	8	0	0	0/0	1	9.1	8	4	4	3	13	2	0	0	.216	0	2	0	0	0
1 Ryder Giles	4.50	1-1	7	0	0	0/0	1	6.0	7	3	3	3	6	2	0	1	.292	0	0	0	0	0
16 Austin Strickland	4.76	1-0	7	0	0	0/0	0	17.0	18	9	9	8	12	2	0	1	.277	4	3	0	0	1
36 Logan Martin	4.91	0-0	4	4	0	0/0	0	7.1	3	4	4	10	8	1	0	0	.130	0	1	0	0	1
23 Magdiel Cotto	8.10	0-0	3	0	0	0/0	0	3.1	3	4	3	4	5	1	0	0	.250	1	0	0	0	1
40 Zach Hise	9.00	1-1	4	1	0	0/0	0	6.0	5	11	6	5	4	2	0	2	.208	0	4	0	0	0
10 Seth Chavez	9.00	1-1	5	0	0	0/0	1	4.0	6	4	4	3	6	1	0	2	.333	1	0	0	0	0
Totals	4.93	11-10	21	21	0	1/1	3	175.1	161	105	96	113	151	29	2	20	.246	14	30	1	5	11
Opponents	6.10	10-11	21	21	1	1/0	4	177.0	178	137	120	107	177	31	5	13	.266	23	34	2	8	23



NCAA Statistics

Kentucky - 2022-23 Baseball Ranking Summary thru games 05/03/2023

Statistic	National Rank	Conference Rank	vanne	National Leader	Value	Conference Leader	Value
Base on Balls (295 ranked)	41	8	236	Maryland	304	Texas A&M	291
Batting Average (295 ranked)	84	5	0.292	New Mexico	0.342	LSU	0.318
Double Plays (295 ranked)	56	3	35	Southern III.	51	Arkansas	43
Double Plays Per Game (295 ranked)	60	3	0.81	Southern III.	1.13	Arkansas	0.96
Doubles (295 ranked)	158	9	77	Virginia	135	Auburn	90
Doubles Per Game (295 ranked)	166	9	1.79	Virginia	2.81	Auburn	2.05
Earned Run Average (295 ranked)	17	4	4.10	Wake Forest	2.40	Tennessee	3.38
Fielding Percentage (295 ranked)	4	1	0.983	Indiana St.	0.984	Kentucky	0.983
Hit Batters (295 ranked)	161	4	50	lona	100	Georgia	61
Hit by Pitch (295 ranked)	9	2	90	Campbell	117	LSU	98
Hits (295 ranked)	158	13	403	Virginia	575	Florida	476
Hits Allowed Per Nine Innings (295 ranked)	7	4	7.53	Wake Forest	6.46	Vanderbilt	6.88
Home Runs (295 ranked)	249	14	28	FGCU	106	South Carolina	98
Home Runs Per Game (295 ranked)	255	14	0.65	FGCU	2.41	South Carolina	2.23
On Base Percentage (295 ranked)	15	3	0.422	LSU	0.447	LSU	0.447
Runs (295 ranked)	83	12	320	FGCU	448	LSU	440
Sacrifice Bunts (295 ranked)	3	1	44	Wofford	62	Kentucky	44
Sacrifice Flies (293 ranked)	80	11	21	Marist	36	Arkansas LSU	27 27
Scoring (295 ranked)	77	10	7.4	FGCU	10.2	LSU	10.0
Shutouts (140 ranked)	35	7	3	LSU	8	LSU	8
Slugging Percentage (295 ranked)	186	14	0.425	FGCU	0.600	LSU	0.573
Stolen Bases (295 ranked)	51	1	70	VMI	175	Kentucky	70
Stolen Bases Per Game (295 ranked)	51	1	1.63	VMI	3.89	Kentucky	1.63
Strikeout-to-Walk Ratio (295 ranked)	100	9	2.01	Wake Forest	4.79	Tennessee	4.31
Strikeouts Per Nine Innings (295 ranked)	101	14	8.9	Wake Forest	12.1	Tennessee	11.9
Triple Plays (2 ranked)				Lafayette	2		
Triples (292 ranked)	58	3	12	Michigan St. Southern California	26 26	Florida	18
Triples Per Game (295 ranked)	64	3	0.28	Michigan St.	0.63	Florida	0.39
WHIP (295 ranked)	27	6	1.33	Wake Forest	1.00	Tennessee	1.09
WL Pct (295 ranked)	22	6	0.698	Wake Forest	0.860	LSU South Carolina	0.818 0.818
Walks Allowed Per Nine Innings (295 ranked)	113	6	4.45	Wofford	2.30	Tennessee	2.77



TRACKING KENTUCKY'S RECORD BOOKS

	RECO	RD CHAS	SING / CAREE	R
Sev	veral pitchers are making th	neir way onto an	d up the career charts:	
Hi	ts /9 innings (Min. 79	5 Innings)		
1.	Jeff Keener	1980-81	5.11	
2.	Zack Thompson	2017-19	6.09	
3.	Mason Hazelwood	2018-2022	6.91	
4.	DARREN WILLIAMS	2022-23	7.31	
5.	Tim Brandenburg	1979-80	7.42	
6.	Chris Carroll	1982-85	7.43	
7.	Dustin Beggs	2015-16	7.48	
8.	David Voit	1986-88	7.57	
9.	Justin Lewis	2016-18	7.65	
10.	Logan Salow	2014-17	7.75	
	RYAN HAGENOW (72.0 IP)	2021-23	6.13	
	, ,			
	rikeouts/9 inning			
1.	Carson Coleman	2018-20	13.58	
2.	Zack Thompson	2017-19	12.26	
3.		2021-23	11.75	
4.	Austin Strickland	2021-23	11.65	
5.	Trevor Gott	2011-13	11.70	
6.	Braden Kapteyn	2009-11	11.43	
7.	Brian Reed	1991-94	11.09	
8.	James Paxton	2007-09	10.88	
9.	Alex Meyer	2009-11	10.76	
10.	Logan Salow	2014-17	10.41	
_				
	rned Run Average	,	0.04	
1.	Jeff Keener Trevor Gott	1980-81 2011-13	2.01 2.30	
2. 3.	AJ Reed	2011-13	2.30	
3. 4.	Joe Georger	1979	2.86	
4. 5.	Sean Harney	2021-22	3.06	
6.	DARREN WILLIAMS	2022-23	3.07	
7.	Alex Phillips	2011-12	3.08	
8.	Zack Thompson	2017-12	3.20	
9.	David Voit	1986-88	3.23	
10.	Dustin Beggs	2015-16	3.32	
11.	Aaron Lovett	2007-08	3.38	
12.	Matt Fisher	1990-92	3.39	
	Ryan Hagenow (72.0 IP)	2021-23	3.88	

	REC	ORD CH	IASING / STREAKS
	secutive Galle 2005) Gunnar McN		u Hit
22	HUNTER GILLIA	,	
21 20 20 17 17 16 16 16 15	Evan White (Evan White (Caleb Stewa Chase Estep Austin Cousi Kole Cottam Kyle Barrett AJ Reed (20 Thomas Bern Chris Bisson	2016) 2016-17) rt (2004) (2022) no (2014) (2018) (2014) 14) nal (2014)	
Longe	est Winning	Streaks	
Rk	Games	Year	
1.	22	2012	
2.	19	2008	
	19	2007	
4. 5.	17 15	2023 2000	
6.	13	1992	
7.	11	1959-60	
8.	10	Six times	

RECORD CHASING / SINGLE SEASON

ay	er, Season	HBP	
1.	Tyler Howe, 2008	27	
2.	Zac Zellers, 2012	21	
	Austin Cousino, 2013	21	
4.	Marcus Carson, 2017	20	
	Antone DeJesus, 2007	20	
		20	
	Taylor Black, 2010	20	
ā	Jackson Gray, 2023 crifice Flies (Since 1987)	19	
5a Play	JACKSON GRAY, 2023 crifice Flies (Since 1987) ver, Season	19 SF	
	JACKSON GRAY, 2023 crifice Flies (Since 1987) ver, Season	19	
5a Play	JACKSON GRAY, 2023 crifice Flies (Since 1987) ver, Season	19 SF 7 7	
5a Play	JACKSON GRAY, 2023 crifice Flies (Since 1987) ver, Season Jesse Barber, 2004	19 SF 7	
5a Play	JACKSON GRAY, 2023 crifice Flies (Since 1987) ver, Season Jesse Barber, 2004 Eddie Brooks, 1993	19 SF 7 7	
5a Play	JACKSON GRAY, 2023 crifice Flies (Since 1987) yer, Season Jesse Barber, 2004 Eddie Brooks, 1993 Mark Blythe, 1988	19 SF 7 7	
5a Play	Jackson Gray, 2023 crifice Flies (Since 1987) yer, Season Jesse Barber, 2004 Eddie Brooks, 1993 Mark Blythe, 1988 Hunter Jump, 2022 Zac Zellers, 2013	19 SF 7 7 7	

SINGLE-GAME RECORDS (2007-)

BATTING	PITCHING

Hit	S		
6	JT Riddle	2/23/2013	Niagara
5	Jase Felker	3/27/2022	Georgia
5	Riley Mahan	4/21/2017	LSU
5	Zac Zellers	6/1/2012	Kent State
5	Mike Brown	3/4/2007	Milwaukee

Ru	ns Scored		
5	Chase Estep	3/27/2022	Georgia
5	Ryan Johnson	4/23/2019	at WKU
5	Evan White	3/20/2016	at Georgia
5	Mike Brown	3/4/2007	Milwaukee

RE	81		
8	Luke Becker	3/12/2017	Miami (OH)
7	Devin Burkes	2/26/23	Wright State
7	JaVon Shelby	3/20/2016	at Georgia
6	Hunter Gilliam	4/18/2023	Xavier
6	Ryan Ritter	4/6/2021	at Louisville
6	Breydon Daniel	3/10/2020	WKU
6	Micheal Thomas	3/8/2014	Ball State
6	AJ Reed	2/21/2014	St. Joe's
6	AJ Reed	2/24/2012	Buffalo

Dou	ubles		
3	Many times		

Trij	ples		
2	Jackson Gray	3/4/2023	Indiana
2	Matt McKinney	3/24/2007	

Home Runs							
Γ.J. Collett	4/25/2021	Alabama					
Ryan Johnson	4/23/2019	at WKU					
		Γ.J. Collett 4/25/2021					

Stolen Bases					
5	Jaren Shelby	2/26/2019	EKU*		
(*Kentucky Proud Park opening game)					
4	Storm Wilson	2/14/2015	Richmond		

Total Bases						
13	Ryan Johnson	4/23/2019	at WKU			
13	Tristan Pompey	2/21/2016	Dayton			
13	Lance Ray	5/11/2010	at Indiana			
12	T.J. Collett	4/25/2021	Alabama			

HIT BY PITCE	ch	tch	t By Pitch	lit By Pit	y Pitch	Hit By F	t By	Hit B	Hit
3 Five times	es	mes	Five times	3 Five time	ive times	3 Five	Five	3 F	3

Inn	ings		
9.2	Zack Brown	4/22/2016	Arkansas
Str	ikeouts		
13	Zack Thompson (L)	3/29/2019	Georgia
13	Sean Hjelle (R)	2/23/2018	Oakland
13	Alex Meyer (R)	3/12/2011	Niagara
13	Alex Meyer (R)	2/20/2011	Miami (OH)
12	Mason Hazelwood (L)	3/13/2021	Georgia St.
12	Dustin Beggs (R)	5/2/2015	Vanderbilt
12	Corey Littrell (L)	3/31/2013	Georgia
12	Jerad Grundy (L)	3/2/2013	Akron

Walks Issued						
9	Zach Haake	3/31/2018	at Alabama			
Hit	s Allowed					
15	Jerad Grundy	3/31/2013	Georgia			
15	Aaron Tennyson	4/28/2006	Vanderbilt			
14	Dustin Beggs	5/13/2016	Ole Miss			
	ns Allowed					
11	Grant Macciocchi	3/16/2010	24 I CI I			

Rui	iis Alloweu		
11	Grant Macciocchi	3/16/2019	at LSU
11	Justin Lewis	3/17/2018	at Arkansas

ı	Most Hit Batters						
	4	Six times					

Mo	st Errors	
3	Six times	

Ru	ns Scored	
27	vs. UT-Martin	3/10/2007
26	vs. Ball State	3/8/2014
24	vs. Ball State	3/7/2014
22	at Mississippi State	4/19/2009
21	Five times	
	Bats	
77	vs. Kent State (NCAA)	6/1/2012
Hit	5	
	vs. Dayton	4/4/2012
22	at Missouri	4/14/2022
	at Missouri	7/17/2022
Do	ubles	
8	vs. Tennessee-Martin	3/10/2007
8	vs. Georgia	5/25/2006
	_	
	ples	0/4=/000=
3	at Furman	2/17/2007
Ho	me Runs	
7	Three times	
Wa	ilks	
15	vs. Tennessee-Martin	3/10/2007
11114	D. Diad	
	By Pitch vs. Monmouth	2/6/2010
10	vs. Moninoun	3/6/2010
Sto	olen Bases	
8	at Auburn	4/2/2010
7	vs. Mississippi State	3/18/2023
	ns Allowed	
20	or maiono	3/15/2022
19	** * **	5/21/2011
19	at Texas Tech	4/16/2019
Str	ikeouts	
26	vs. Kent State (NCAA)	6/1/2012
20	vo. None otato (None)	0/1/2012
Str	ikeouts (9 inning game)	
19	vs. Georgia State	3/13/2021
Wa	ilks Allowed	

13 Three times

Errors

Home Runs Allowed 7 vs. Tennessee Tech

6 vs. Murray State



4/22/2014

3/15/2010



53 ALL-AMERICANS | 109 ALL-SEC | 48 MLB PLAYERS | 171 MLB DRAFT PICKS | 8 GOLD GLOVE WINNERS SINGLE-GAME RECORDS, PLAYER (MINGIONE ERA)

	SINGL	E-GAME RE	CORDS,
		RUNS SCORED	
5 4	Chase Estep Ryan Johnson Eight times	vs. Georgia at Western Kentucky	3/27/22 4/23/19
		HITS	
5 4	Jase Felker Riley Mahan Many times	vs. Georgia vs. LSU	3/27/22 4/21/17
		RBI	
8 7 6	Luke Becker Devin Burkes Hunter Gilliam Ryan Ritter Breydon Daniel	vs. Miami (Ohio) vs. Wright State vs. Xavier at Louisville vs. Western Kentucky	3/12/17 2/26/23 4/18/23 4/6/21 3/10/20
		DOUBLES	
3	DEVIN BURKES Alex Rodriguez Troy Squires Tristan Pompey	vs. WRIGHT STATE at Western Carolina vs. Eastern Kentucky vs. Evansville	2/26/23 4/11/18 3/6/18 2/18/18
		HOME RUNS	
3	T.J. Collett Ryan Johnson	vs. Alabama at Western Kentucky	4/25/21 4/23/19
		TOTAL BASES	
13 12 10	Ryan Johnson T.J. Collett Riley Mahan	at Western Kentucky vs. Alabama vs. Vanderbilt	4/23/19 4/25/21 4/2/17
		НІТ ВҮ РІТСН	
3	Matt Golda Ryan Shinn	vs. Appalachian St. at Texas Tech	2/22/20 2/24/19

	S	TOLEN BASES			
5 3	Jaren Shelby Six times	vs. Eastern Kentucky	2/26/19		
	Н	ITS ALLOWED			
13 12 11	Justin Lewis Cole Stupp Jimmy Ramsey Sean Hjelle Sean Hjelle	at Arkansas vs. LSU at Florida vs. LSU at North Carolina	3/17/18 4/9/21 4/26/19 5/25/17 2/17/17		
	RI	JNS ALLOWED			
11 10 9	Grant Macciocchi Justin Lewis Zach Haake Sean Hjelle Sean Hjelle	at LSU at Arkansas vs. South Carolina vs. LSU vs. St. Joseph's	3/16/18 3/17/18 4/7/18 5/25/17 2/24/17		
STRIKEOUTS					
13 12 11	Zack Thompson Sean Hjelle Mason Hazelwood Seven times	vs. Georgia vs. Oakland vs. Georgia State	3/29/19 2/23/18 3/13/21		
HOME RUNS ALLOWED					
3	Justin Lewis Zach Logue Seven times	at Arkansas at Missouri	3/17/18 4/15/17		
MISC. RECORD/STREAKS					

MOST RUNS IN AN INNING: 14, AT SOUTHERN ILLINOIS, 2023

Overall Winning Streak: 17 (2023)

SINGLE-SEASON WINNING STREAK: 17 (2023)

SEC WINNING STREAK: 5 (2023)

Overall Losing Streak: Five (2021)

SEC Losing Streak: 11 from 2018-19

HOME WINNING STREAK: 16 IN 2023

Home Losing Streak: 6 in 2019

ROAD WINNING STREAK: 7 IN 2023

Road Losing Streak: 7 in 2019



SINGLE-SEASON RECORDS, PLAYER (MINGIONE ERA)

*Note: 2020 Covid-shortened season not included; Min. 1 AB/Game; 25 innings pitched

	BATTING AVERAG	Е
.373	Evan White	2017
.361	Tristan Pompey	2017
.352	Kole Cottam	2018
	Zach Reks	2017
.349	Ryan Johnson	2019

SLUGGING PERCENTAGE				
Luke Heyer Kole Cottam	2018 2018			
Evan White	2017			
Riley Mahan T.J. Collett	2017 2021			
	Luke Heyer Kole Cottam Evan White Riley Mahan			

	ON-BASE PERCENTA	AGE
.464	Tristan Pompey	2017
.461	Zach Reks	2017
.453	Evan White	2017
.448	Tristan Pompey	2018
.440	Luke Heyer	2018

RUNS SCORED				
Tristan Pompey	2017			
Riley Mahan	2017			
Chase Estep	2022			
Kole Cottam	2018			
Marcus Carson	2017			
	Tristan Pompey Riley Mahan Chase Estep Kole Cottam			

	HITS				
96	Tristan Pompey	2017			
88	Riley Mahan	2017			
86	Zach Reks	2017			
79	Evan White	2017			
77	Kole Cottam	2018			

	DOUBLES	
24	Evan White	2017
23	Riley Mahan	2017
20	Tristan Pompey	2018
18	Tristan Pompey	2017
17	Chase Estep	2022
	Ryan Shinn	2019
	Luke Heyer	2018

TRIPLES				
4 3	JACKSON GRAY Marcus Carson Riley Mahan	2023 2017 2017		
	HOME RUNS			
19 18 16 15 13	Kole Cottam Luke Heyer T.J. Collett Riley Mahan Three times	2018 2018 2021 2017		
	RBI			
67 57 51 49	Riley Mahan Luke Heyer Kole Cottam Troy Squires Chase Estep	2017 2018 2018 2018 2022		
	WALKS			
46 42 40 39 37	Tristan Pompey Zach Reks Chase Estep Trey Dawson EMILIEN PITRE Luke Becker Luke Becker	2017 2017 2022 2018 2023 2018 2017		
	STOLEN BASES			
22 17	Austin Schultz JACKSON GRAY Breydon Daniel	2021 2023 2019		
16	Chase Estep Daniel Harris IV	2022 2022		

49	Chase Estep	2022
	WALKS	
46	Tristan Pompey	2017
42	Zach Reks	2017
40	Chase Estep	2022
39	Trey Dawson	2018
37	EMILIEN PITRE	2023
	Luke Becker	2018
	Luke Becker	2017
	STOLEN BASES	
22	Austin Schultz	2021
17	JACKSON GRAY	2023
	Breydon Daniel	2019
16	Chase Estep	2022
	Daniel Harris IV	2022
	John Thrasher	2022
15	JASE FELKER	2023
	LOWEST ERA	
0.93	Darren Williams (29.0 IP)	2022

	LOWESTERA	
0.93	Darren Williams (29.0 IP)	2022
1.59	Tyler Guilfoil (51.0 IP)	2022
1.95	Logan Salow (55.1 IP)	2017
2.13	Mason Hazelwood (25.1 IP)	2021
2.40	Zack Thompson (90.0 IP)	2019

	LOW	/EST	OPP	ONEN.	T AVERAGE
--	-----	------	-----	-------	-----------

.156	Tyler Guilfoil (51.0 IP)	2022
.164	Chris Machamer (34.0 IP)	2017
.184	Zack Thompson (90.0 IP)	2019
.187	Zack Thompson (75.2 IP)	2017

VICTORIES				
11 8 7	Sean Hjelle Zack Thompson Sean Hjelle Justin Lewis Zach Logue	2017 2017 2018 2018 2017		
	SAVES			
12 10 6	Logan Salow Chris Machamer Tyler Guilfoil	2017 2018 2022		

	APPEARANCES	
31	Logan Salow	2017
28	Daniel Harper	2019
	Cole Daniels	2019
26	Daniel Harper	2022
	Cole Ayers	2019
	Jimmy Ramsey	2018

2021

2019

Sean Harney

Carson Coleman

INNINGS PITCHED				
108.2 99.1	Sean Hjelle Sean Hjelle	2017 2018		
91.0 90.0	Justin Lewis Zack Thompson	2017 2019		
87.0	Zach Logue	2017		

STRIKEOUTS				
130	Zack Thompson	2019		
102	Sean Hjelle	2017		
96	Zack Thompson	2017		
92	Justin Lewis	2018		
91	Sean Hjelle	2018		

