# TENNESSEE

127 SEASONS / 6 NATIONAL CHAMPIONSHIPS / 13 SEC TITLES / 94 FIRST-TEAM ALL-AMERICA HONORS / 47 NFL FIRST ROUNDERS / 26 CFB HALL OF FAMERS

# GAME 8 | OCT. 28, 2023 | 7 P.M. ET | LEXINGTON, KY. | KROGER FIELD (61,000)

AT

TENNESSEE VOLUNTEERS

5-2 (2-2 SEC)

Head Coach: Josh Heupel Record at UT: 23-10 (.697) // third season Career Record: 51-18 (.739) // sixth season Rankings: AP - 21 // AFCA Coaches - 20

## **STORYLINES**



## 5-2 (2-2 SEC)

Head Coach: Mark Stoops Record at UK: 71-61 (.538) // 11th season Career Record: same Rankings: AP - RV // AFCA Coaches - RV

- ON THE ROAD AGAIN: Tennessee plays its second consecutive road game as it travels to Lexington to face Kentucky in a matchup of teams with identical records at 7 p.m. ET Saturday at Kroger Field. The Vols have dropped both of their road contests this season and four out of their last five SEC road games dating back to last season. It's the 119th meeting between the two teams and the sixth straight time this game has been played at night when in Lexington. That streak dates back to 2013 in Butch Jones' first season. The Wildcats are receiving votes in both polls and are coming off a bye week. Tennessee remains in the top 20 of the Coaches poll. Both teams are in a tie for fourth place in the SEC East standings at the midway point of the conference slate. The Vols are seeking bowl eligibility for a third straight season for the first time since 2014-16. Head coach Josh Heupel owns a 2-0 record vs. UK while at UT, putting up at least 40 points in both.
- ALABAMA RECAP: Tennessee built a 20-7 halftime lead, giving Alabama its largest home halftime deficit in Bryant-Denny Stadium since 2019, but the ninth-ranked Tide outscored the Vols, 27-0, in the second half in a 34-20 road loss. QB **Joe Milton III** finished the game 28-of-41 through the air with 271 yards passing, a pair of first-half touchdowns and no interceptions. He added 59 yards on the ground and fired TD passes to WR **Squirrel White** (39 yards) and TE **McCallan Castles** (6 yards). White went over 100 yards for the second time in three games, finishing with a career-best 10 catches for 111 yards. PK **Charles Campbell** drilled a pair of first-half field goals (24, 26), and P **Jackson Ross** set the UT single-game record for punting average (min. 5 punts), booting the ball five times for 266 yards for an average of 53.2. S **Tamarion McDonald** was the Vols' leading tackler with 10. CB **Gabe Jeudy-Lally**, DE **Joshua Josephs** and DE **James Pearce Jr.** each registered sacks. Pearce's was also a forced fumble, marking his third straight game with a sack. The Vols outgained the Tide 404-358 offensively but were 0-of-3 on fourth down on the Third Saturday in October.
- **BOUNCING BACK:** Josh Heupel has lost back-to-back games only twice as a head coach in his six seasons. He owns an 11-2 record following a loss in the same season, including a 6-1 mark at Tennessee and 5-1 record at UCF. The only time it occurred at UT was in his first year of 2021 as the Vols dropped back-to-back games to No. 13 Ole Miss and No. 4 Alabama. UT has responded with wins the following week after a loss five straight times under Heupel with three of those victories coming on the road, including a 45-42 win at No. 18 Kentucky in 2021. The Vols beat UTSA, 45-14, at home following their Florida loss earlier this year.
- **HEUPEL ERA:** Josh Heupel, the 2022 AP SEC Coach of the Year, is in his third season at the helm. Since taking over a program that was 3-7 prior to his arrival, Heupel owns a 23-10 record and has won 18 of his last 23 games. He owned a 28-8 overall record at UCF prior to UT, and since 2018, he ranks ninth nationally among active FBS head coaches in victories with 51. Heupel's UT teams (2021-pres.) have averaged 40.3 points per game and 487.1 yards of total offense per game. Heupel's 16 victories since the start of the 2022 season are tied for eighth most among active Power Five coaches and tied for third most in the SEC.
- **DEFENSE DOES IT:** DC **Tim Banks'** defense allows 310.9 yards per game, which is 17th in the FBS and third in the SEC. The Vols are allowing 4.6 yards per play, which is 14th nationally and third in the SEC. UT's defense allows 19.4 points per game, which is third in the SEC and 28th in the FBS. The Vols have surrendered 15 total touchdowns on the year, which is the third-fewest in the SEC. They have forced a combined eight turnovers in the last four games, including two in back-to-back contests.

## **BY THE NUMBERS**



sacks per game by UT, which is second in the SEC and fourth in the FBS (at least one sack in 11 straight games dating back to 2022)



straight games with a TD pass by Joe Milton III, tied with Erik Ainge and Peyton Manning for fifthlongest streak in UT history



# ON THE AIR

## TV: ESPN

FOOTBALL

Play-by-Play: Mike Monaco Analyst: Jesse Palmer Sideline Reporter: Katie George

## RADIO: Vol Network

Local: WIVK-FM 107.7 | WNML-FM 99.1 SiriusXM: Ch. 134 or 191 SiriusXM App: Ch. 962 Web: UTsports.com App: Tennessee Athletics Play-by-Play: Bob Kesling Analysts: Pat Ryan & Brent Hubbs Sideline: Jayson Swain

## SOCIAL MEDIA

X/Instagram: @Vol\_Football Facebook: Tennessee Football

# THE SCHEDULE

Overall: 5-2 | Home: 4-0 | Away: 0-2

## SEPTEMBER (4-1)

2	Virginia <sup>^</sup>	ABC	W, 49-13
9	Austin Peay	SECN+	W, 30-13
16	at Florida*	ESPN	L, 16-29
23	UTSA	SECN	W, 45-14
30	South Carolina*	SECN	W, 41-20
00	TOBER (1-1)		
14	Texas A&M*	CBS	W, 20-13
21	at #11/8 Alabama*	CBS	L, 20-34
28	at Kentucky*	ESPN	7 p.m.
NC	VEMBER		
4	UConn (HC)	SECN	12 p.m.
11	at 16/16 Missouri*	TBD	TBD
18	#1/1 Georgia*	TBD	TBD
25	Vanderbilt	TBD	TBD

\* - denotes SEC game

^ - denotes in Nashville (Nissan Stadium)

# THE COACHING STAFF

Josh Heupel, Head Coach (3rd) Alec Abeln<sup>^</sup>, Tight Ends (1st, QC last year) Tim Banks<sup>^</sup>, DC (3rd) Mike Ekeler, OLB/ST (3rd) Glen Elarbee, OL (3rd) Rodney Garner, DL (5th, 3rd on this staff) Joey Halzle<sup>^</sup>, OC/QB (3rd, 1st as OC) Brian Jean-Mary, LB (3rd) Jerry Mack, RB (3rd) Willie Martinez, DB (7th, 3rd on this staff) Kelsey Pope, WR (2nd)

() - denotes year at Tennessee ^ - denotes in press box

217.3

yards per game rushing by Tennessee in 2023, which is first in the SEC and seventh in the FBS

## MEDIA INFORMATION

## **COACH HEUPEL MEDIA INTERVIEWS**

- MONDAY: Coach Heupel's weekly press conference will be held in person every Monday of game week at 12:15 p.m. ET in the north studio of the Neyland-Thompson Sports Center. It will also be streamed live on UTsports.com and the UT Athletics YouTube page. There will be no Zoom option.
- WEDNESDAY: Coach Heupel takes part in the weekly SEC Teleconference each Wednesday at 11:50 a.m. ET. A confidential phone number to ask questions will be distributed.
- THURSDAY: Coach Heupel will hold a final game week media availability in person following Thursday's practice at approximately 11:05 a.m. ET in the north studio.
- POSTGAME: For home games, Coach Heupel's postgame press conference will take place in person in the Stokely Family Media Center of Neyland Stadium, For road games, Coach Heupel's postgame press conference will be held in person in the visiting team's postgame room. On-demand video after the press conference will be distributed via Tennessee's media share folder.

#### **ASSISTANT COACH MEDIA INTERVIEWS**

- TUESDAY: One to two assistant coaches will be made available following practice on Tuesdays at approximately 11:20 a.m in the north studio of the Neyland-Thompson Sports Center. There will be no Zoom option available.
- WEDNESDAY: An assistant coach will appear on "Vol Calls" at 8 p.m. ET on Wednesdays during the season at Calhoun's On the River.

## STUDENT-ATHLETE MEDIA INTERVIEWS

- MONDAY/TUESDAY: Select student-athletes will be available following Coach Heupel's weekly press conference on Mondays in the north studio of the Neyland-Thompson Sports Center at approximately 12:30 p.m. Players will also be available following the assistant coach availabilities on Tuesday beginning at approximately 11:45 a.m. or depending on the schedule.
- POSTGAME: For home games, select studentathletes will be available in person on the stage in Stokely Family Media Center following Coach Heupel's postgame press conference. For road games, select players will be available in the visiting team's postgame room following Coach Heupel's press conference.
- · Student-athletes' contact information will not be distributed

#### "VOL CALLS" WEDNESDAYS

• "Vol Calls," the official statewide radio show of the Tennessee Volunteers, airs from 8-9 p.m. ET on Wednesdays from Calhoun's On the River in downtown Knoxville. The show features head coach Josh Heupel and assistant coaches. It also airs live on UTsports.com/watch and the Tennessee Athletics app

# **TENNESSEE STRATEGIC COMMUNICATIONS**

**KIM HOOD** 

(Credentials)

Jason Baum

Alex Schwartz

37901

Assistant Director of Strategic Communications

Advancement/Chief Communications Officer:

Assistant Directors: Josh Lively, Shane Switzer

Student Assistants: LIz Kilpatrick, Winston

Anderson Training Center - Ground Floor

Phone: 865-974-1212 • Fax: 865-974-9496

Shipping Address: 1551 Lake Loudoun Blvd.

Mailing Address: P.O. Box 15016 Knoxville, TN

Associate AD of Strategic Communications:

Office: 865-974-1211 | Cell: 423-552-5617

E-mail: khood3@tennessee.edu

**Executive Associate AD of Brand** 

Associate Director: Eric Trainer

Roberts, Maddie Russo

Knoxville, TN 37996

Graduate Assistant: Preston Jones

Photographer: Andrew Ferguson

**DEPARTMENT ADDRESSES** 

Twitter: @AllinHoodTime

**ADDITIONAL STAFF** 

#### **BILL MARTIN**

Associate AD of Strategic Communications (Primary Contact/Coach Interviews) Office: 865-974-4167 Cell: 662-418-3821 Email: billmartin@tennessee.edu Twitter: @Bill\_Martin

#### **SEAN BAROWS**

Associate Director of Strategic Communications (Player Interviews) Office: 865-974-7478 | Cell: 561-312-9432 E-mail: sbarows@tennessee.edu Twitter: @SeanBarows

#### FOREST JERSEY

Assistant Director of Strategic Communications Office: 865-974-7489 | Cell: 865-230-2600 E-mail: fjersey@tennessee.edu Twitter: @fjersey23

#### **QUINN MADDEN**

Graduate Assistant Office: 865-974-8876 | Cell: 240-727-6320 E-mail: gmadden@vols.utk.edu Twitter: @\_quinnmadden

#### **NEYLAND GAME DAY INFORMATION**

- MEDIA WILL CALL: For those media members picking up their credentials, pickup is located at the Tennessee Strategic Communications Office on the ground floor of the Anderson Training Center on Fridays from 10 a.m.-4 p.m. On gameday, credential pickup is located inside Gate 15A on the west side of Neyland Stadium. Gameday pickup opens four hours prior to kickoff.
- MEDIA PARKING: For those media members approved for media parking, parking passes are digital and accessed via mobile devices through email via Ticketmaster.
- MEDIA ENTRANCE: Media will enter the press box through Gate 15A on the west side of Neyland Stadium.
- PRESS BOX: The Tom Elam Press Box opens 3.5 hours prior to kickoff. A pregame meal will be served beginning two hours prior to kickoff. After entering Gate 15A, take the elevator to Level 5.
- STOKELY FAMILY MEDIA CENTER: Stokely Family Media Center on the field level of Neyland Stadium opens 3.5 hours prior to kickoff and is available for credentialed photographers/videographers. A pregame meal for photographers/videographers

will be served beginning two hours prior to kickoff. To access Stokely Family Media Center, take the elevator to Level 1, enter the stadium concourse, and walk north (left). Just inside Gate 21, take the stairs down to the Gate 21A ramp. Enter the field area and walk along the back of the north end

northeast corner of Neyland Stadium. **PRINTABLES:** With the exception of flip cards and final game books, media materials will be available digitally in accordance with FWAA recommendations. This includes in-game stats and game notes. Digital links will be distributed prior to game day for game notes.

zone to the media center, which is located in the

**POSTGAME PRESS CONFERENCES:** Tennessee's home postgame press conference will be held in the Stokely Family Media Center. There will be no Zoom option. The visiting team postgame press conference will be held adjacent to the visitor's locker room in the south end zone of Neyland Stadium. Media can access this area via the south end zone tunnel. On-demand video of Tennessee's press conference will be distributed via Tennessee's media share folder.

**COLLEGEPRESSBOX.COM** is the official media website for FBS football. Access and download weekly game notes, quotes, statistics, media guides, headshots, logos and more for each confer-



## MEDIA SCHEDULE GAME 8: KENTUCKY (subject to change)

MONDAY [23]

## SUNDAY [22]

off day no media availability 12:15 p.m. ET -Coach Heupel Press Conference in north studio followed by select players

#### approx, 11:20 a.m. ET - post practice assistant coach media availability (Mack, Martinez) followed by select players in north studio

**TUESDAY** [24]

#### WEDNESDAY [25] THURSDAY [26] approx. 11:30 a.m. 11:50 a.m. ET - Coach Heupel on SEC ET - Coach Heupel

Teleconference post practice media availability in north studio 8 p.m. ET - "Vol Calls" on Vol Network live

#### **FRIDAY** [27]

to Lexington

no media availability afternoon depart via charter bus

## SATURDAY [28]

Game 8: at Kentucky 7 p.m. ET Kroger Field ESPN • Vol Network

#### Postgame Coach Heupel and

select players available in visiting media room

from Calhoun's on The

River (Heupel, Abeln)



# **TENNESSEE | DEPTH CHART**

# **OFFENSE**

		•			
TE	87	Jacob Warren 🥮 🖉	6-6	253	R-Sr.*
	34	McCallan Castles 🥮	6-5	252	R-Sr.*
LT	74	John Campbell Jr. 🥮	6-5	320	R-Sr.*
	54	Gerald Mincey	6-6	337	R-Jr.
LG	70	Andrej Karic	6-6	310	Jr.
-or	- 78	Ollie Lane 🥮	6-4	320	R-Sr.*
-or	- 75	Jackson Lampley	6-4	315	R-Sr.
С	63	Cooper Mays	6-3	305	Sr.
	78	Ollie Lane 🕮	6-4	320	R-Sr.*
-or	- 66	Dayne Davis 🕮	6-7	325	R-Sr.
RG	76	Javontez Spraggins	6-3	325	Sr.
	72	Addison Nichols	6-5	327	R-Fr.
RT	53	Jeremiah Crawford	6-5	315	Sr.*
	54	Gerald Mincey	6-6	337	R-Jr.
-or	- 66	Dayne Davis 🕮	6-7	325	R-Sr.
WR	84	Kaleb Webb	6-3	198	R-Fr.
10-	<u>- 81</u>	Chas Nimrod	6-3	196	R-Fr.
WR	10	Squirrel White	5-10	165	So.
	1	Dont'e Thornton Jr.	6-5	214	Jr.
WR	9	Ramel Keyton	6-3	197	Sr.*
	84	Kaleb Webb	6-3	198	R-Fr.
QB	7	Joe Milton III	6-5	235	R-Sr.*
	8	Nico lamaleava	6-6	206	Fr.
	13	Gaston Moore	6-2	206	R-Jr.
	21	Navy Shuler	6-0	201	R-Jr.
RB	0	Jaylen Wright	5-11	210	Jr.
	2	Jabari Small	5-11	213	Sr.
	6	Dylan Sampson	5-11	190	So.
	23	Cameron Seldon	6-2	222	Fr.
~					
- 🗶 -	- deno	tes graduated			

\*- denotes "super" senior who elected to return in 2023

**BOLD** - denotes starter

# **PRONUNCIATION GUIDE**

7	Arion Carter	air-EE-on
99	Kurott Garland	KER-ott
5	Kamal Hadden	KUH-mall
53	Daevin Hobbs	DAY-vin
8	Nico lamaleava	ee-ah-MAH-LAY-ah-va
1	Gabe Jeudy-Lally	LAA-lee
70	Andrej Karic	awn-DRAY CARE-ick
9	Ramel Keyton	RUH-mel
12	Tamarion McDonald	tuh-MARE-ee-uhn
<u>11</u>	Keenan Pili	KEE-nan PEE-lee
47	Matthew Salansky	SUH-lan-skee
76	Javontez Spraggins	juh-VAWN-tez SPRA-gins
22	Jeremiah Telander	TEE-lan-dur
17	Andre Turrentine	TUR-en-tine
42	Tyre West	tie-REE

# DEFENSE

	NUL				
LEO	30	Roman Harrison	6-2	235	Sr.*
	27	James Pearce Jr.	6-5	242	So.
	19	Joshua Josephs	6-3	242	So.
	31	Caleb Herring	6-5	226	Fr.
DT	21	Omari Thomas	6-4	320	Sr.
	10	Elijah Simmons	6-2	340	R-Sr.
-or-	99	Kurott Garland	6-3	310	R-Sr.
DT	55	Omarr Norman-Lott	6-3	301	Jr.
-or-	20	Bryson Eason	6-3	310	R-Jr.
	53	Daevin Hobbs	6-4	290	Fr.
DE	9	Tyler Baron	6-5	260	Sr.
	90	Dominic Bailey	6-3	280	R-Jr.
	42	Tyre West	6-3	290	So.
WLB	6	Aaron Beasley 继	6-1	225	Sr.*
	40	Kalib Perry	6-3	226	So.
-or-	- 7	Arion Carter	6-1	227	Fr.
MLB	44	Elijah Herring	6-3	238	So.
	22	Jeremiah Telander	6-2	228	Fr.
СВ	5	Kamal Hadden 🕮	6-1	197	R-Sr.
-01	- 4	Warren Burrell 🕮	6-0	190	R-Sr.
СВ	0	Doneiko Slaughter	6-0	190	Sr.
-or	- 1	Gabe Jeudy-Lally 🕮	6-2	190	R-Sr.
STAR	12	Tamarion McDonald	6-2	208	Sr.
	8	Brandon Turnage 🥮	6-1	186	R-Sr.
S	2	Jaylen McCollough 🛞	6-0	206	Sr.*
	25	Jourdan Thomas	6-2	200	So.
	35	Will Brooks	6-1	200	R-Jr.
S	13	Wesley Walker	6-1	200	R-Sr.
	17	Andre Turrentine	5-11	195	R-So.
	17		5 11	155	IX 50.

# **SPECIALISTS**

PK	19	Charles Campbell 🕮	5-9	181	R-Sr.*
	94	Josh Turbyville	6-1	192	R-Fr.
Ρ	98	Jackson Ross	6-3	195	R-Fr.
	94	Josh Turbyville	6-1	192	R-Fr.
KO	94	Josh Turbyville	6-1	192	R-Fr.
	90	Max Gilbert	6-0	194	Fr.
LS	47	Matthew Salansky	5-11	245	R-Sr.
H	98	Jackson Ross	6-3	195	R-Fr.
KR	3	Dee Williams	5-11	194	Sr.
-or-	· 23	Cameron Seldon	6-2	222	Fr.
PR	3	Dee Williams	5-11	194	Sr.
	10	Squirrel White	5-10	165	So.

🐠 - denotes graduated

\* - denotes "super" senior who elected to return in 2023 BOLD - denotes starter L

#### SERIES HISTORY vs. KENTUCKY 119TH MEETING (UT hords 82, 26, 0% NCAA

1957

Lexington

	MEETING			195
(UT le	ads, 82-26-9	* NC/	<b>۹</b> Α,	196
83-26	-9 on field)		-	196
	<b>ville:</b> 44-11-6			196
	ngton: 38*-15-3		A (30-	
	on field)	JINCA	A (33-	196
	t Win: 52 poin	tc (52	0	196
	in Knoxville)	15 (32	-0,	<u>196</u>
	t Loss: 56 poir	te (EG	0	<u>196</u>
		115 (50	-0,	196
	in Knoxville)		<b>c</b>	196
	t Winning Str		0	196
	es (1985-2010			197
	t Losing Strea	<b>K:</b> 4 g	ames	197
	9-12)			197
	t Streak: Tenne	essee 2	games	197
AS KEN	ITUCKY A&M			197
1893	Knoxville	L	0-56	197
1899	Knoxville	W	12-0	197
1901	Knoxville	W	5-0	
1906	Lexington	L	0-21	197
1907	Knoxville	Т	0-0	197
AS KEN	ΙΤUCKY STATE			<u>197</u>
1908	Knoxville	W	7-0	<u>198</u>
1909	Lexington	L	0-17	198
1910	Knoxville	 L	0-10	198
1911	Lexington	L	0-12	198
1912	Knoxville	L		198
		W	6-13	198
1913	Lexington		13-7	198
1914	Knoxville	W	23-6	198
1915	Lexington		0-6	198
1916	Knoxville	T	0-0	198
	ΙΤυςκγ			199
1919	Lexington	L	0-13	199
1920	Knoxville	W	14-7	199
1921	Lexington	Т	0-0	199
1922	Knoxville	W	14-7	199
1923	Lexington	W	18-0	
1924	Knoxville	L	6-27	199
1925	Lexington	L	20-23	199
1926	Knoxville	W	6-0	199
1927	Lexington	W	20-0	199
1928	Knoxville	Т	0-0	199
1929	Lexington	Т	6-6	20
1930	Knoxville	W	8-0	20
1931	Lexington	Т	6-6	20
1932	Knoxville	W	26-0	20
1933	Lexington	W	27-0	20
1934	Knoxville	W	19-0	20
1935	Lexington	L	0-27	20
1936	Knoxville	W	7-6	20
				20
1937	Lexington	W	13-0	200
1938	Knoxville	W	46-0	20
1939	Lexington	W	19-0	20
1940	Knoxville	W	33-0	20
1941	Lexington	W	20-7	20
1942	Knoxville	W	26-0	20
1944	Knoxville	W	26-13	
1944	Lexington	W	21-7	$\frac{20}{20}$
1945	Lexington	W	14-0	20
1946	Knoxville	W	7-0	20
1947	Lexington	W	13-6	20
1948	Knoxville	T	0-0	20
1949	Lexington	Ŵ	6-0	20
1950	Knoxville	W	7-0	20
1951	Lexington	W	28-0	20
1952	Knoxville	T	14-14	
1953	Lexington	L	21-27	* -
1955	Knoxville	 L	13-14	Co
1954	Lexington	 	0-23	Jul
1955	Knovville	 W/	20-7	

1956

Knoxville

W

20-7

1958	Knoxville	L	2-6	Ň
1958	Lexington	L	0-20	•
1959	Knoxville	T	10-10	1
		W		1
1961	Lexington		26-16	
1962	Knoxville		10-12	•
1963	Lexington	W	19-0	
1964	Knoxville	L	7-12	
1965	Lexington	W	19-3	
1966	Knoxville	W	28-19	
1967	Lexington	W	17-7	
1968	Knoxville	W	24-7	
1969	Lexington	W	31-26	
1970	Knoxville	W	45-0	
1971	Lexington	W	21-7	
1972	Knoxville	W	17-7	
1973	Lexington	W	16-14	
			24-7	•
1974	Knoxville	W		
1975	Lexington	W	17-13	1
1976	Knoxville	L	0-7	•
1977	Lexington	L	17-21	
1978	Knoxville	W	29-14	•.
1979	Lexington	W	20-17	-
1980	Knoxville	W	45-14	0
1981	Lexington	L	10-21	1
1982	Knoxville	W	28-7	1
1983	Lexington	W	10-0	•
1984	Knoxville	L	12-17	t
1985	Lexington	W	42-0	_
1986	Knoxville	W	28-9	
1987	Lexington	W	24-22	
1988	Knoxville	W	28-24	
1989	Lexington	W	31-10	C
1990	Knoxville	W	42-28	3
1991	Lexington	W	16-7	3
1992	Knoxville	W	34-13	4
1993	Lexington	W	48-0	Z
1994	Knoxville	W	52-0	E
1995	Lexington	W	34-31	C
1996	Knoxville	W	56-10	F
1997	Lexington	W	59-31	Ē
1998	Knoxville	W	59-21	F
1999	Lexington	W	56-21	F
		W	59-20	F
2000	Knoxville			F
2001	Lexington	W	38-35	l i
2002	Knoxville	W	24-0	k
2003	Lexington	W	20-7	L I
2004	Knoxville	W	37-31	Ē
2005	Lexington	W	27-8	Ē
2006	Knoxville	W	17-12	F
2007	Lexington (40T)	W	52-50	F
2008	Knoxville	W	28-10	F
2009	Lexington (OT)	W	30-24	F
2010	Knoxville	W	24-14	F
2011	Lexington	L	7-10	F
2012	Knoxville	W	37-17	-
2013	Lexington	W	27-14	F
2014	Knoxville	W	50-16	F
2015	Lexington	W	52-21	
2016	Knoxville	W	49-36	
2017	Lexington	L	26-29	
2018	Knoxville	W	24-7	
2019	Lexington	W*	17-13	1
2020	Knoxville	L	7-34	1
2021	Lexington	W	45-42	1
2022	Knoxville	W	44-6	T
				1
* - don	otes win vacated	dhu	NCAA	T
	ttee on Infractic			T
		1151	unng III	T
July 20	23			T
				Т

# 6-20 NOTING THE TENNESSEE-KENTUCKY SERIES

Tennessee leads the all-time series on the field, 83-26-9, and the two teams will be meeting for the 80th consecutive season dating back to 1944. The Vols have played (118 times) and beaten Kentucky (83 times on field) more than any other opponent. *Note: The 2019 win in Lexington In Jeremy Pruitt's tenure was vacated by the NCAA COI.* 

The Vols' 83 (on-field victories)/ 82 (NCAA wins) over the Wildcats rank as the fifthmost victories for one side in a head-to-head matchup in the FBS, behind Nebraska-Kansas (Neb.-91), Oklahoma-Oklahoma State (OU-91), Nebraska-Iowa State (Neb.-86), Alabama-Mississippi State (UA-86).

Since 1996, the Vols have scored 45 points or more 11 times against Kentucky.

Tennessee has won 18 of its last 20 games in Lexington, including two straight on the field. The last three meetings in Lexington have been decided by four points or less.

The last time the two teams met in Lexington in 2021, the Vols pulled out a 45-42 win in a game that featured five lead changes, 11 combined touchdowns and 1,073 yards of total offense. CB Alontae Taylor (now with the New Orleans Saints) intercepted UK QB Will Levis and returned it 56 yards for a touchdown in the third quarter.

Tennessee head coach **Josh Heupel** and Kentucky head coach **Mark Stoops** were on staff together at Arizona in 2005. Heupel was the tight ends coach, while Stoops was the defensive coordinator and defensive backs coach. Mike Stoops was the head coach. Heupel's connection to the stoops family runs deep as he was recruited and played for Mark's brother, Bob, at Oklahoma as well as coached on Bob's staff.

**Josh Heupel** and Stoops have faced each other five times. OC Heupel and the Missouri Tigers played UK in 2016 and 2017 (Stoops won both) and prior to that Heupel was the co-offensive coordinator and quarterbacks coach at Oklahoma in 2011, while Stoops was the defensive coordinator and defensive backs coach at Florida State. The then-No. 1 Sooners beat the then-No. 5 Seminoles, 23-13. Heupel is 2-0 vs. UK as head coach. This is the 31st and final meeting between the two teams as SEC East foes. However, the two are still scheduled to meet (date TBD) next season in Knoxville.

# **STAT COMPARISON**

28-24		TENNE	SSEE	KENTU	СКҮ
31-10	CATEGORY		SEC (FBS) RANK		SEC (FBS) RANK
42-28	3rd D Conv. Pct.	0.431	5 (44)	0.386	8 (80)
16-7	3rd D Conv. Pct. Defense	0.330	4 (28)	0.439	13 (105)
34-13	4th D Conv. Pct.	0.231	14 (126)	0.250	13 (124)
48-0	4th D Conv. Pct Defense	0.294	2 (9)	0.556	9 (89)
52-0	Blocked Kicks	3	1(3)	2	2 (7)
34-31	Completion Pct.	0.623	10 (55)	0.541	14 (115)
56-10	Fewest Penalties P/G	8.00	14 (121)	7.71	13 (119)
59-31	Fewest Penalty Yds P/G	67.14	13 (114)	68.43	14 (116)
59-21	First Downs Defense	117	4 (17)	139	8 (57)
56-21	First Downs Offense	150	6 (63)	127	12 (109)
59-20	Fumbles Lost	4	10 (65)	3	5 (32)
38-35	Fumbles Recovered	3	6 (77)	4	1(46)
24-0	Kickoff Return Defense	21.25	10 (88)	22.29	11 (99)
20-7	Kickoff Returns	18.62	11 (87)	23.64	5 (29)
37-31	Net Punting	41.79	6 (18)	36.52	13 (107)
27-8	Passes Had Intercepted	4	3(22)	7	12 (78)
17-12	Passes Intercepted	7	6(39)	7	6 (39)
52-50	Passing Offense	220.9	9 (75)	195.7	13 (103)
28-10	Passing Yds Allowed	201.0	5 (36)	250.9	12 (105)
30-24	Passing Yds per Comp.	10.89	12 (104)	12.99	6 (40)
	Punt Return Defense	-0.67	1(2)	4.00	4 (33)
24-14	Punt Returns	17.73	1(8)	11.83	7 (31)
7-10	Red Zone Defense	0.800	3 (50)	0.885	10 (98)
37-17	Red Zone Offense	0.848	10 (67)	0.739	14 (113)
27-14	Rushing Defense	109.9	5 (24)	95.7	2 (12)
50-16	Rushing Offense	217.3	1(7)	155.4	6 (66)
52-21	Sacks Allowed	1.71	4 (42)	1.57	2 (36)
49-36	Scoring Defense	19.4	3 (28)	23.6	9 (55)
26-29	Scoring Offense	31.6	6 (43)	31.3	7 (44)
24-7	Tackles for Loss Allowed	4.43	3 (24)	4.57	4 (4.57)
17-13	Team Passing Efficiency	131.10	12 (72)	129.52	13 (81)
7-34	Team Passing Effic. Defense	121.26	3 (34)	136.99	8 (84)
45-42	Team Sacks	4.00	2 (3)	2.29	8 (59)
44-6	Team Tackles for Loss	8.1	2 (6)	6.3	6 (43)
	Time of Possession	25:01	14 (129)	27:14	11 (119)
NCAA	Total Defense	310.9	4 (17)	346.6	8 (50)
uling in	Total Offense	438.1	5 (34)	352.1	10 (91)
	Turnover Margin	0.29	5 (44)	.14	9 (53)
	Turnovers Gained	10	7 (62)	11	4 (49)
	Turnovers Lost	8	6 (31)	10	11 (61)

Dane

DeMarcus

Christopher

l a'Vell

Totals

# THE LAST MEETING

<b>#19/17 KENTUCKY</b>	6	0	0	0	6
<b>#3/3 TENNESSEE</b>	7	20	10	7	44
Oct. 29, 2022   Neyland Stadium   Kno	oxville, Te	enn.   7:11 p.	m.   Attenda	ance: 101,	915

## #3 Tennessee Rolls Over #19 Kentucky, 44-6

**KNOXVILLE, Tenn.** – In a nationally-televised Saturday night showdown in which No. 3/3 Tennessee debuted its highly-anticipated "Dark Mode" uniforms, junior wide receiver Jalin Hyatt turned out the lights on the school single-season record for receiving touchdowns and the Volunteers remained unbeaten, rolling over No. 19/17 Kentucky, 44-6.

The 38-point margin of victory was the largest against a ranked Southeastern Conference team since 1990, as UT scored 40-plus points for the fourth-straight game to improve to 8-0 on the season. Hyatt's magnificent campaign continued with a pair of receiving touchdown scores on five catches for 138 yards, marking his third consecutive 100-yard game and fourth consecutive game with multiple receiving touchdowns. His FBS-leading 14 receiving TDs broke a 25-year-old school record of 13 set by Marcus Nash in 1997. Hyatt's 55-yard TD catch culminated a 5-play, 75-yard drive to start the game.

Hyatt's quarterback, redshirt senior Hendon Hooker, put together a 19of-25 night for 245 yards and three touchdown tosses while rushing for another.

UK managed only 205 yards of total offense, including 98 passing, against a stout Big Orange defense and committed three turnovers as Juwan Mitchell, Brandon Turnage and Doneiko Slaughter each nabbed their first career interceptions in the victory. Mitchell also led the team with eight stops in the ballgame, while the Vols added four sacks for 23 yards in losses in the win.

## STAT LEADERS

KENTUCK	Y				
Rushing	Att	Yds	TD	Long	Avg.
Rodriguez Jr.	15	64	1	16	4.3
Wright	8	33	0	15	4.1
McClain	4	20	0	16	5.0
Beckwith	3	13	0	7	4.3
TEAM	1	-1	0	0	-1.0
Levis	5	-22	0	1	-4.4
Totals	36	107	1	16	3.0
Passing	C	C-A-I	Yd	s TD	Long
Levis	16-	-27-3	98	3 0	24
Totals	16-	27-3	98	3 0	24
Receiving		No.	Y	ds Ti	D Long
Jordan		4	4	14	0 24
JuTahn		3		15	0 16
Barion		2		12	0 <u>8</u> 07
Tayvion		4		11	0 7

0

16

0

0

0

0 0 0

98 0 24

TENNESSEE							
Rushing	Att	Yds	TD L	ong	Avg.		
Small	21	78	0	10	3.7		
Wright	7	73	1	35	10.4		
Hooker	10	23	1	10	2.3		
Fant	1	2	1	2	2.0		
Sampson	1	1	0	1	1.0		
Totals	40	177	3	35	4.4		
Passing	C	C-A-I	Yds	TD	Long		
Hooker	19-	25-0	245	3	55		
Totals	19-3	25-0	245	3	55		
Receiving		No.	Yds	TD	Long		
Hyatt		5	138	2	55		
McCoy		6	54	0	16		
Tillman		4	22	0	8		
Small		2	17	1	13		
Fant		1	11	0	11		
Warren		1	3	0	3		
Totals		19	245	3			

## **SCORING SUMMARY**

Qtr	Time	Team	Scoring Play	P-Yds.	TOP	Score
1st	13:33	UT	Jalin Hyatt 55 yd pass from Hendon Hooker (Chase McGrath kid	k) <b>5-75</b>	01:27	0-7
1st	04:44	UK	Christopher Rodriguez Jr. 3 yd run	9-71	04:45	6-7
2nd	14:56	UT	Princeton Fant 2 yd run	15-75	04:48	6-13
2nd	11:12	UT	Jaylen Wright 1 yd run (Chase McGrath kick)	8-77	02:42	6-20
2nd	00:22	UT	Jalin Hyatt 31 yd pass from Hendon Hooker (Chase McGrath kie	ck) 2-35	00:15	6-27
3rd	08:57	UT	Chase McGrath 29 yd field goal	10-29	03:38	6-30
3rd	03:58	UT	Hendon Hooker 8 yd run (Chase McGrath kick	() 5-58	01:31	6-37
4th	07:47	UT	Jabari Small 13 yd pass from Hendon Hooker (Chase McGrath ki	ck)1-13	00:06	6-44

# NATIONAL POLLS

## ASSOCIATED PRESS

Rank	School	Record	Points
1	Georgia (38)	7-0	1,536
2	Michigan (19)	8-0	1,504
3	Ohio State (3)	7-0	1,454
4	Florida State (3)	7-0	1,408
5	Washington	7-0	1,325
6	Oklahoma	7-0	1,267
7	Texas	6-1	1,150
8	Oregon	6-1	1,133
9	Alabama	7-1	1,071
10	Penn State	7-1	999
11	Oregon State	6-1	922
12	Ole Miss	6-1	889
13	Utah	6-1	868
14	Notre Dame	6-2	718
15	LSU	6-2	687
16	Missouri	7-1	594
17	North Carolina	6-1	506
18	Louisville	6-1	420
19	Air Force	7-0	395
20	Duke	5-2	371
21	Tennessee	5-2	306
22	Tulane	6-1	248
23	UCLA	5-2	243
24	USC	6-2	193
25	James Madison	7-0	167

RV: Florida 34, Liberty 17, Kansas State 16, Miami 12, Fresno State 8, Oklahoma State 5, Toledo 3, Rutgers 2, Kentucky 2, UNLV 1, Wisconsin 1

## AFCA COACHES

Rank	School	Record	Points
1	Georgia (58)	7-0	1,590
2	Michigan (4)	8-0	1,516
3 4 5 6 7	Ohio State (2)	7-0	1,429
4	Florida State	7-0	1,390
5	Washington	7-0	1,325
6	Oklahoma	7-0	1,302
	Texas	6-1	1,260
8	Alabama	7-1	1,078
8	Oregon	6-1	1,078
10	Penn State	6-1	1,038
11	Ole Miss	6-1	989
12	Oregon State	6-1	849
13	Utah	6-1	809
14	Notre Dame	6-2	704
15	LSU	6-2	663
16	Missouri	7-1	606
17	North Carolina	6-1	590
18	Louisville	6-1	572
19	Air Force	7-0	482
20	Tennessee	5-2	368
21	Duke	5-2	309
22	USC	6-2	196
23	Tulane	6-1	192
24	UCLA	5-2	112
25	James Madison	7-0	70

RV: Florida 52, Miami 27, Kansas State 25, Iowa 24, Fresno State 23, Oklahoma State 13, Kentucky 10, Wyoming 9, SMU 8, Liberty 8, Arizona 7, UNLV 6, Kansas 4, Maryland 4, Toledo 2, Wisconsin 2, Clemson 1

## **VOLS IN THE POLLS WEEK-BY-WEEK**

Preseason 12 10	es
Preseason 12 10	
Week 2 (9/5) 9 9	
Week 3 (9/10) 11 9	
Week 4 (9/17) 23 20	
Week 5 (9/24) 21 19	
Week 6 (10/1) 22 18	
Week 7 (10/8) 19 17	
Week 8 (10/15) 17 15	
Week 9 (10/21) 21 20	

The first College Football Playoff Rankings will be announced on Oct. 31 at 7 p.m. ET.

# **2023 HONORS**

#### **Offensive Line**

Joe Moore Award Midseason Honor Roll

#### Sr. DE Tyler Baron

- Reese's Senior Bowl Midseason All-American
- SEC Defensive Lineman of the Week (vs. Virginia, 9/2)
- Reese's Senior Bowl Watch List
- All-SEC Fourth Team (Athlon)

#### Sr. LB Aaron Beasley

Chuck Bednarik Award Watch List

- Reese's Senior Bowl Watch List
- All-SEC Second Team (Lindy's)
- All-SEC Third Team (Athlon)

#### **R-Sr. DB Warren Burrell**

• Reese's Senior Bowl Watch List

#### R-Sr. OL John Campbell Jr.

Reese's Senior Bowl Watch List

#### Fr. LB Arion Carter

Shaun Alexander Freshman of the Year Watch List

#### **R-Sr. TE McCallan Castles** Reese's Senior Bowl Watch List

## **R-Sr. DB Kamal Hadden**

• Reese's Senior Bowl Watch List

#### Sr. DL Roman Harrison

Reese's Senior Bowl Watch List

#### **R-Sr. DB Gabe Jeudy-Lally**

Reese's Senior Bowl Watch List

#### Sr. WR Ramel Keyton

• Reese's Senior Bowl Watch List

#### Sr. OL Cooper Mays

- Rimington Trophy Watch List
- Reese's Senior Bowl Watch List
- All-SEC Second Team (Lindy's)
- All-SEC Third Team (Coaches, Media)
- All-SEC Fourth Team (Athlon, Phil Steele

#### Sr. DB Jaylen McCollough

• Reese's Senior Bowl Watch List

#### Sr. WR Bru McCoy

• Reese's Senior Bowl Watch List

 All-SEC Second Team (Athlon, Coaches, Media, Phil Steele)

## Sr. DB Tamarion McDonald

• Reese's Senior Bowl Watch List

#### Sr. QB Joe Milton III

• SEC Co-Offensive Player of the Week (vs. Virginia, 9/2)

#### Witten Award Semifinalist

- Davey O'Brien Award Midseason Watch List
- Walter Camp Player of the Year Watch List
- Maxwell Award Watch List
- Johnny Unitas Golden Arm Award Candidate
- Reese's Senior Bowl Watch List
- All-SEC Third Team (Media, Phil Steele)

#### **R-Jr. OL Gerald Mincey**

Reese's Senior Bowl Watch List

# NOTEBOOK

## **MILTON TIME**

- For the second straight season. Tennessee has a sixth-year senior starting guarterback as **Joe Milton** Ill once again takes the reins. It's also the third straight season that a graduate transfer starts under center for the Vols.
- The Michigan graduate transfer served as the starter for the Vols' first two games of the 2021 season before an injury sidelined him in Game 2 vs. Pitt. His then-roommate Hendon Hooker took over and put up two of the most prolific seasons in UT history and finished fifth in voting for the 2022 Heisman Trophy.
- Milton was named MVP of the 2022 Orange Bowl in his home state, firing 19-of-28 passes for 251 yards and a career-high-tying three touchdown passes to defeat ACC champion Clemson.
- Milton owns a 10-6 record as a college starter, including an 8-3 mark at Tennessee.
- Milton's saw a streak of 248 consecutive pass attempts without an interception end in the second quarter at Florida on Sept. 16. It was his 10th pass attempt of the game and his first interception since Nov. 14, 2020, in the first quarter vs. Wisconsin when he was starting for Michigan.
- That pick was also Milton's first in a Tennessee uniform, snapping a streak of 216 consecutive attempts at UT without a pick. It finished as the second-longest streak in program history behind Hendon Hooker's 261 from 2021-22. Milton's streak was also the ninth-longest streak in SEC history. The two longest interception-less streaks in UT history have occurred in the Josh Heupel era.
- Milton brings a streak of 11 consecutive games with at least one touchdown pass thrown into the Kentucky game, which is tied for fifth in UT annals with Erik Ainge (2004-05) and Peyton Manning (1996). A touchdown pass vs. the Wildcats would lift Milton into a tie for fourth place with Casey Clausen, who did it in 12 straight games from 2001-02.
- Milton has thrown multiple touchdown passes in five of seven games this season, including two at Alabama last time out with both coming in the first half.
- On Sept. 23 vs. UTSA, Milton raced 81 yards on the first play of scrimmage for the longest rush by a UT QB in history. It tied for the 10th longest rush by any Vol. (of note: halfback Hank Lauricella also had an 81-yarder vs. Tennessee Tech on Nov. 11, 1950. Lauricella threw 65 passes that same season).
- Milton has fired seven passes of 40 or more yards this season, which is sixth in the SEC and tied for 26th nationally. He's thrown 18 40 or more yards passes in his three seasons combined as a Vol.
- In his last game at Alabama, Milton rushed for a career-high 15 times, logging 59 yards. He put up a season-high 330 yards of total offense vs. the Tide - 271 passing, 59 rushing. It was his second game with 50 or more rushing yards this season.

## SPECIAL TEAMS SUCCESS: WILLIAMS DAZZLES, ROSS BREAKS SINGLE-GAME RECORD

- Tennessee has thrived on special teams in its three seasons under coordinator Mike Ekeler.
- RS Dee Williams ranks second in the SEC and third nationally in punt return average this season at 17.7. Williams notched his second career punt return touchdown with a 39-yarder in the third quarter vs. Texas A&M on Oct. 14 that changed the game. He was named SEC Special Teams Player of the Week in the win.
- Williams is the fourth Vol with multiple career punt return touchdowns in the 21st century. His first punt return TD came on a career-long 73-yarder at Vanderbilt on Nov. 26, 2022. Marguez Callaway (3), Cameron Sutton (3) and Antonio Wardlow (2) are the other Tennessee players to accomplish the feat since 2000.
- Williams averages 18.3 yards per punt return for his career, which would be first in UT history but the minimum for the mark is 30 career returns. He's returned 26 punts in his two-year Vol career.
- The Vols have returned at least one punt OR one kickoff for a touchdown in all three seasons under Ekeler and Josh Heupel: Williams (2023 - PR vs. Texas A&M), Williams (2022 - PR at Vanderbilt) and Velus Jones Jr. (2021 - KR vs. South Alabama).
- This season, the Vols are tied with Buffalo, Wyoming adn West Virginia for third in the nation in blocked kicks with three. Illinois and Oklahoma State are tied for first with four. In its SEC opener at Florida on Sept. 16, Sr. DT Omari Thomas blocked a PAT in the first quarter, while Jr. DT Bryson Eason blocked a 46-yard field goal attempt in the first quarter. Then on Sept. 23 vs. UTSA, Jr. DB Jourdan Thomas blocked a punt in the first quarter.
- Dating back to the start of the 2021 season (the start of the Josh Heupel era), Tennessee ranks second in the SEC in blocked kicks/punts with seven. South Carolina is first with 10.
- Australian native R-Fr. P Jackson Ross is sixth in the SEC in punting average at 43.8 ypp with seven 50+ varders.
- Ross shattered the Tennessee single-game record for punting average in his last game at Alabama, booting the ball five times for 266 yards for an average of 53.2. The previous record of 53.0 was established twice by Jimmy Colquitt (vs. Auburn, 1983; at LSU, 1982).
- Ross' average was boosted by a career-long 71-yard punt in the fourth quarter, which was the longest punt by a Vol since Joe Doyle also had a 71-yarder against Georgia on Sept. 29, 2018.
- While the Vols lead the SEC in punt return average, they also lead the league in punt return defense, issuing -0.67 yards per return. That figure ranks tied for second in the FBS with Akron. Louisiana is first (-1.75).

#### Blocked Kicks/Punts In Josh Heupel Era (2021-pres.) (7 - 4 blocked punts, 2 blocked PAT, 1 blocked FG) Dlav Quarter Opponent Date

Dute	opponent	Fidy	Guarter
9/11/21	Pittsburgh	Christian Charles blocked punt	1Q
10/23/21	at Alabama	De'Shawn Rucker blocked punt	3Q
10/29/22	Kentucky	Da'Jon Terry blocked PAT	1Q
10/29/22	Kentucky	Kalib Perry blocked punt	2Q
9/16/23	at Florida	Omari Thomas blocked PAT	1Q
9/16/23	at Florida	Bryson Eason blocked 46-yd field goal attempt	1Q
9/23/23	UTSA	Jourdan Thomas blocked punt	1Q

# 2023 HONORS (CONT.)

#### So. DE James Pearce Jr.

- ESPN Midseason All-America Team (HM)
- Bednarik Award Midseason Watch List
- SEC Defensive Lineman of the Week (vs. South Carolina, 9/30; vs. Texas A&M, 10/14)

## R-Sr. LB Keenan Pili

- Polynesian College Football Player of the Year Watch List
- Reese's Senior Bowl Watch List

## R-Fr. P Jackson Ross

• Ray Guy Award Ray's 8 List (at Alabama, 10/21/23)

## Sr. RB Jabari Small

Doak Walker Award Preseason Candidate List
Reese's Senior Bowl Watch List

## Sr. OL Javontez Spraggins

- All-SEC Second Team (Lindy's)
- All-SEC Third Team (Coaches, Media)

## Sr. DL Omari Thomas

- Reese's Senior Bowl Watch List
- All-SEC First Team (Lindy's)

## R-Sr. TE Jacob Warren

- Mackey Award Watch List
- Wuerffel Trophy Watch List
- Reese's Senior Bowl Watch List
- Allstate AFCA Good Works Team Nominee
- NFF Campbell Trophy Nominee

## So. WR Squirrel White

• All-SEC Fourth Team (Athlon)

## Sr. RS Dee Williams

- All-American Fourth Team (Phil Steele)
- All-SEC Third Team (Athlon, Phil Steele) • SEC Special Teams Player of the Week
- SEC Special leams Player of the Week (vs. Texas A&M, 9/14)

## Jr. RB Jaylen Wright

- ESPN Midseason All-America Team (HM)
- Doak Walker Award Preseason Candidate List
- All-SEC Third Team (Lindy's)
- All-SEC Fourth Team (Athlon)

# NOTEBOOK

## EPIC STARTS

- Tennessee outscores opponents 396-149 in the first quarter under **Josh Heupel**, including 190-51 in 2021, 141-72 in 2022 and 65-26 this season. The Vols have scored at least one touchdown in the first quarter in 29 of 33 games under Heupel with the 2022 season games against Florida and Georgia and this season's Austin Peay game being the only exceptions.
- Josh Heupel teams are known for quick starts. In 69 games as a head coach, Heupel's squads have outscored opponents 842-363 in the first quarter (396-149 at UT, 447-214 at UCF). No active FBS head coach scores more points per first quarter in a career than Heupel since 2018 (12.22). Oklahoma's Brent Venables is second (11.85). *via SportSource (min. at least one season coached)*
- In the last three seasons combined under Heupel, the Vols are first in the nation in first-quarter scoring at 12.00 points per game. Oklahoma is second at 10.30.
- In the last three seasons combined under Heupel, Tennessee is first in the FBS in first-quarter scoring differential (+7.48). Georgia is second at +6.86.
- Since the start of the 2018 season, **Josh Heupel** ranks first among all FBS coaches in first-quarter scoring differential (+6.96). Alabama's Nick Saban is second (+6.83). *via SportSource (min. at least one season coached)*
- Heupel's teams have scored at least one touchdown in the first quarter in 62 of the 69 games he has coached.
- In 2023, Tennessee has scored on its first offensive drive in five out of the seven games it has played with all five of those resulting in touchdowns. The Austin Peay and Texas A&M games were the only ones it did not score on the first drive.
- The Vols got off to a hot start in their last game at Alabama, jumping out to a 13-0 advantage at the end of the first quarter in Tuscaloosa.

## FAST, FUN, REAL

- In the last three seasons combined (since 2021) under **Josh Heupe**l, Tennessee is first in the nation at 2.89 plays per minute. During that same span, the Vols are averaging 1.55 offensive points per minute, which is first in the FBS.
- Of Tennessee's 94 scoring drives in 2022, 52 came in two minutes or less (55.3 percent). This season, of the Vols' 36 scoring drives, only 14 have come in two minutes or less (38.9 percent).
- This season, Tennessee is fourth in the nation in offensive plays per minute at 2.79. Jacksonville State is first at 2.86, USF is second at 2.82 and TCU is third at 2.81.
- From 2018-20, Heupel's UCF teams averaged a nation-high 3.04 plays per minute.
- Since the start of the 2018 season, Heupel-coached teams lead the nation in offensive plays per minute (2.96) and they are first offensive points per minute (1.58). *(min. at least one season coached)*

## RACKING UP NEGATIVE PLAYS; PEARCE A MIDSEASON ALL-AMERICAN

- In now three seasons under defensive coordinator **Tim Banks**, the Vols lead the SEC in tackles for loss per game with 7.67 since the start of the 2021 season. They have amassed 253 TFLs and 48 takeaways during that span.
- In its last 36 quarters of football entering the Kentucky game, Banks' unit has racked up 77 tackles for loss and 35 sacks.
- Tennessee is second in the SEC and sixth nationally in tackles for loss per game with 8.1. They are also second in the SEC and tied for 11th in the FBS in total tackles for loss with 57.0.
- The Vols are second in the SEC and fourth in the FBS in sacks per game with 4.0. The Vols have recorded 28 total sacks, which is third in the SEC and fifth nationally.
- Tennessee has registered at least one sack in 11 consecutive games dating back to last season's Missouri game on Nov. 12.
- 16 times in the **Tim Banks/Josh Heupel** era have the Vols registered at least three sacks in a game, and they are 15-1 in those contests when doing so with the only loss coming at Alabama on Oct. 21. They have tallied at least four sacks in all but two games this season (Florida, Texas A&M). However, the Vols racked up a season-high 11 quarterback hurries vs. the Aggies on Oct. 14.
- This season, 16 different players have at least one tackle for loss and 13 players have multiple tackles for loss led by DE **James Pearce Jr.'s** 10.0 and LB **Aaron Beasley's** 8.5. Pearce and Beasley rank fourth and sixth, respectively in the SEC in tackles for loss.
- **Pearce Jr.** has been one of the most dominant pass rushers in the nation in the first half of the season. He is averaging 1.0 sack per game - tied for second in the SEC and sixth in the FBS - and he has 7.0 total sacks - third in the SEC and tied for eighth in the FBS. Pearce was named SEC Defensive Lineman of the Week following the South Carolina victory on Sept. 30 after registering two sacks in the contest and two QB hurries, including one that led to a pick six in the second quarter.
- **Pearce Jr.** followed that up with an epic outing vs. Texas A&M on Oct. 14. He collected two tackles for loss, one sack but it was the five QB hurries that caused havoc all day. He owns eight QB hurries in his last three games combined. He was named SEC Defensive Lineman of the Week again for his efforts vs. A&M.
- **Pearce** was named an honorable mention Midseason All-American by ESPN.com, and he was added to the Bednarik Award watch list midseason. He has collected at least one sack in three straight contests entering the Kentucky game.
- According to Pro Football Focus, Tennessee has the two highest graded edge rushers in the SEC this season with Pearce first (91.2) and **Joshua Josephs** second (84.2). **Tyler Baron** is sixth (79.9). Pearce is the third-highest graded edge rusher in the entire country according to PFF.
- The Vols boast multiple players who rank in the top six of the SEC in sacks per game. Baron ranks sixth in the SEC with 0.71 per game, and he owns 5.0 total sacks, which is sixth in the SEC. Baron was named SEC Defensive Lineman of the Week for his efforts vs. Virginia in the season opener when he collected

# **VOL TRENDS**

		HEUP	
	2023	AT UT	STK
September	4-1	10-3	W2
October	1-1	7-3	L1
November	0-0	5-3	W1
December	0-0	1-1	W1
vs. above .500 (time of game)	1-1	10-9	L1
vs. below .500 (time of game)	2-0	6-0	W7
vs. at .500 (time of game)	2-1	6-1	W1
SEC at home	2-0	8-2	W7
SEC on road	0-2	4-6	L2
in Orange J/White P	2-0	10-0	W10
in Orange J/Orange P	1-0	5-1	W4
in White J/White P	0-2	3-5	L2
in White J/Orange P	0-0	1-2	L1
in Dark Mode	1-0	3-1	W2
in Smokey Grey	1-0	2-0	W2

#### UT vs. Non-Conference Opponents

overall	3-0	11-2	W8
at home	2-0	8-1	W7
on the road	0-0	1-1	W1
neutral	1-0	2-1	W2

#### UT Record In Games ...

decided by 7 pts or less	1-0	5-3	W4
decided by 3 pts or less	0-0	2-1	W1
Home during the day	2-0	9-1	W9
Home at night	2-0	7-2	W6
Road during the day	0-1	3-2	L2
Road at night	0-1	2-4	L1

#### UT Record When ...

scoring first	3-2	20-6	L1
opponent scores first	2-0	3-4	W2
leading after the 1st quarter	3-2	19-6	L1
trailing after the 1st quarter	0-0	1-4	L2
tied after the 1st quarter	2-0	3-0	W3
leading at halftime	4-1	22-1	L1
trailing at halftime	1-1	1-9	W1
tied at halftime	0-0	0-0	L6
halftime lead/deficit 4 pts	1-0	2-1	W1
leading after the 3rd quarter	5-0	22-1	W15
trailing after the 3rd quarter	0-2	1-9	L4
tied after the 3rd quarter	0-0	0-0	L2
3rd qtr lead/deficit 4 pts	1-1	2-2	L1
tied after 4th quarter/OT	0-0	1-1	W1
turnover margin even	0-0	5-3	L1
turnover margin +1 or better	3-1	14-3	L1
turnover margin +2 or better	1-0	8-1	W5
turnover margin +3 or better	0-0	2-0	W6
turnover margin -1 or worse	2-1	4-4	W1
turnover margin -2 or worse	0-0	1-2	L2
turnover margin -3 or worse	0-0	0-1	L1
scoring less than 20 pts	0-0	0-4	L10
scoring 20 or more pts	5-1	23-5	L1
scoring 25 or more pts	4-0	22-4	W6
allowing 14 or fewer pts	4-0	13-0	W31
allowing 25 or fewer pts	5-0	19-0	W20
allowing 30 or more pts	0-2	3-9	L3

#### UT Record With ...

less than 300 yds total offense	0-0	0-1	L5
300+ yds total offense	5-2	23-9	L1
400+ yds total offense	4-1	21-5	L1
500+ yds total offense	1-0	11-2	W2
600+ yds total offense	0-0	4-1	W3
less than 100 yds rushing	0-0	1-3	L1
100+ yds rushing	5-2	22-7	L1
150+ yds rushing	5-0	20-3	W6
200+ yds rushing	5-0	18-2	W12
250+ yds rushing	2-0	9-1	W5
less than 200 yds passing	1-0	4-1	W2
less than 300 yds passing	5-2	14-7	L1
300+ yds passing	0-0	9-3	L1
350+ yds passing	0-0	5-2	L1
400+ yds passing	0-0	3-0	W4

# **NOTEBOOK**

2.5 tackles for loss.

- In the South Carolina game, Tennessee finished with six sacks for a loss of 27 yards. It was the Vols' most sacks in an SEC game since seven vs. Mississippi State on Oct. 12, 2019. They followed that up with 11 QB hurries in the victory over Texas A&M.
- Tennessee has produced three SEC Defensive Lineman of the Week awards this season, representing the most of any team in the conference Pearce Jr. (vs. South Carolina, Texas A&M) and Baron (vs. Virginia).

## AARON BEASLEY OFF TO MONSTER START, GOES OVER 200 CAREER TACKLES

- Sr. LB **Aaron Beasley** was the leader of the defense entering the season, and he has lived up to the billing through the first seven games. Beasley, who concluded the 2022 campaign with 12 total tackles and four tackles for loss in the Orange Bowl win over Clemson, ranks 16th in the SEC in tackles per game with 6.5. His 45 total tackles leads the team and is 17th in the SEC. A total of 25 of those 45 are of the solo variety.
- Beasley, a team captain, has been the Vols' leading tackler in five out of his last eight contests dating back to last season.
- **Beasley** hit the 200-tackle mark for his career in the victory over South Carolina. He's logged 29.5 tackles for loss during his UT career. He heads into the Kentucky game with 207 career tackles.

## **HEUPEL TOP 10 NATIONALLY IN WINS SINCE 2018**

- Since the start of the 2018 season, **Josh Heupel** has won 51 of the 69 games he has coached. That ranks ninth among all FBS head coaches during that span.
- **Heupel** has won 23 of his first 33 games as head coach of the Vols. He was the quickest UT coach to 20 victories (28 games) since Phillip Fulmer did it in 27 games (1992-94). Heupel was the sixth-quickest to reach the mark in UT history. Of those six, only Heupel and Bowden Wyatt had to take over a program that had a losing record prior to their arrivals.
- Of Heupel's 23 victories, seven have come vs. ranked opponents at the time of the meeting. The Vols
  had only seven ranked wins in the six seasons combined prior to Heupel (2015-20). The seven ranked
  wins in the past three seasons combined is tied for fourth in the FBS during that span. Kirby Smart (12)
  and Nick Saban (12) are tied for first and Mike Gundy is third (8). Kalen DeBoer also owns seven.

## Wins Since Start of 2018 Season

- 1. Nick Saban, Alabama 69
- 2. Kirby Smart, Georgia 67
- Dabo Swinney, Clemson 64
   Lincoln Riley, Oklahoma and USC 61
- 5. Brian Kelly, Notre Dame and LSU 60
- 6. Luke Fickell, Cincinnati and Wisconsin 58
- 7. Jim Harbaugh, Michigan 54
- 8. Billy Napier, Louisiana and Florida 52
- 9. Josh Heupel, UCF and Tennessee 51
- 10. Kirk Ferentz, Iowa 49
- Quickest To 20 Wins in UT History
- 1. Gen. Robert Neyland 22 games (1926-28)
- 2. Bill Battle 23 games (1970-71)
- 3. John Barnhill 24 games (1941-44)
- 4. Bowden Wyatt 26 games (1955-57)
- 5. Phillip Fulmer 27 games (1992-94)
- 6. Josh Heupel 28 games (2021-22)

## ELITE RUNNING BACK TRIO, RUSHING ATTACK

- The Vols boast one of the best running back rooms in the nation led by the trio of Sr. Jabari Small, Jr. Jaylen Wright and So. Dylan Sampson.
- As a team, Tennessee is tops in the SEC in rushing yards per game with 217.3, a mark that is also seventh in the FBS. The Vols average 5.9 yards per carry, which is first in the SEC and fifth nationally.
- Tennessee is the only program in the SEC boasting three or more players who rank in the SEC's top 15 in average yards per attempt. **Wright** is second (6.52), **Sampson** is fourth (6.14) and **Small** is 13th (5.25).
- Tennessee is also the only team in the SEC with three players averaging 50.0 or more rushing yards per game. **Wright** leads the squad and ranks fourth in the SEC in average rush yards per game at 84.7, while **Small** is 13th (54.7) and **Sampson** is 15th (50.2).
- Wright has produced 100-yard rushing games in four of out of the first seven games this season, including a season-high 136 yards on 19 carries vs. the SEC's top rushing defense vs. Texas A&M on Oct. 14.
- Wright is up to 593 rushing yards on the season and 346 of those yards have come after contact according to Pro Football Focus.
- **Sampson** accounted for a career-high four total touchdowns (three rushing, one receiving) in the win over Virginia on Sept. 2. He became the first Tennessee running back with four touchdowns scored in a game since John Kelly Jr. had four rushing scores against Georgia Tech on Sept. 4, 2017.
- **Sampson** is tied for fourth in the SEC in rushing touchdowns with six this season, while **Joe Milton III** is fifth among SEC quarterbacks in rushing scores with four.
- Sampson rushed for a career-best 139 yards on 11 carries with two touchdowns vs. UTSA on Sept. 23. He added a 20-yard catch and finished with a game-high 159 all-purpose yards. Sampson averaged a career-best 12.64 yards per carry. The 12.64 yards per carry was the best by a UT player in a game since QB Joshua Dobbs averaged 19.0 vs. Missouri on Nov. 19, 2016. It was the best by a UT running back since Alvin Kamara averaged 12.8 vs. Kentucky on Nov. 12, 2016.

# **ON THIS DAY...**



THE RECORD: 13-5 THE STREAK: L1 LAST TIME: 2017, Tennessee lost to Kentucky in Lexington, 29-26

## **DID YOU KNOW:**

This is just the fourth time that the Vols have played on Oct. 28 since 2000. The two opponents have been South Carolina (twice) and Kentucky (twice). Tennessee has won four of the last five on Oct. 28.

# **VOLS IN THE NFL (29)**

NAME	TEAM	POS.	YR.
Micah Abernathy*	Falcons	S	2
Derek Barnett	Eagles	DE	7
Matthew Butler*	Raiders	DT	2
Morgan Cox	Titans	LS	14
Joshua Dobbs	Cardinals	QB	7
Princeton Fant*	Cowboys	TE	1
Hendon Hooker <sup>^</sup>	Lions	QB	1
Jalin Hyatt	Giants	WR	1
Theo Jackson	Vikings	S	2
Jauan Jennings	49ers	WR	3
Alexander Johnson*	Dolphins	LB	5
Jakob Johnson	Raiders	FB	5
Velus Jones Jr.	Bears	WR	2
Alvin Kamara	Saints	RB	7
Cade Mays	Panthers	OL	2
Emmanuel Moseley	Lions	СВ	6
Josh Palmer	Chargers	WR	3
Cordarrelle Patterson	Falcons	RB	11
Kyle Phillips*	Saints	DE	4
Jalen Reeves-Maybin	Lions	LB	7
Trey Smith	Chiefs	OL	3
Cameron Sutton	Lions	СВ	7
Alontae Taylor	Saints	DB	2
Darrell Taylor	Seahawks	DE	3
Cedric Tillman	Browns	WR	1
Shy Tuttle	Panthers	DL	5
Kendal Vickers*	Bills	DE	4
Darnell Wright	Bears	OL	1
Byron Young	Rams	DE	1

^ - denotes on IR or Reserve/NFI

\* - denotes on practice squad

## NOTEBOOK

- **Small** eclipsed the 2,000-yard career rushing mark in the win over Texas A&M. He sits at 2,030 entering the Kentucky game. He is 61 yards away from entering the top 15 in UT annals.
- The Vols have churned out six individual 100-yard rushing performances this season with **Wright** owning four and **Sampson** owning two. Wright's four is tied with Missouri's Cody Schrader for the SEC lead.
- In his five previous seasons as a head coach, **Heupel's** teams have finished in the top 26 in rushing every season. The Vols were 26th last season (199.5), 11th in 2021 (217.8), and they are seventh nationally this season (217.3).
- Tennessee averaged 9.18 yards per carry as a team against UTSA on Sept. 23. The two best rushing yards per carry marks by the Vols in the last decade have occurred under **Heupel's** watch. UT rushed for a school-record 11.68 yards per carry vs. Vanderbilt last season in addition to the performance vs. UTSA.
- Tennessee has piled up at least 200 yards in rushing five out of its first seven games this season. The highlight came vs. Texas A&M on Oct. 15. The Aggies entered the contest with the SEC's best rushing defense, allowing only 84.0 yards per game, but the Vols managed 232 on the ground, which was +148.0 more than A&M's average.

Opponent	Rushing Yards Allowed P/G Entering	UT Rush Yards	Diff.
UTSA	128.7	303	+174.3
South Carolina	115.0	238	+123.0
Texas A&M	84.0	232	+148.0
Alabama	104.4	133	+28.6

## TIGHT END TOUCHDOWNS SECOND IN SEC

- Tennessee's tight ends have been productive under first-year coach Alec Abeln.
- Vol tight ends have accounted for 20 receptions for 211 yards and five touchdowns this season.
- They have scored at least one receiving touchdown in three straight games entering the Kentucky contest Sr. **Jacob Warren** started the streak with touchdown catches in back-to-back games vs. South Carolina and Texas A&M. Sr. **McCallan Castles** then caught a 6-yard TD pass with 0:12 left in the second quarter at Alabama last week.
- Tennessee's five receiving touchdowns by tight ends ranks tied for second in the SEC behind only Georgia (6). Arkansas also has five followed by Florida (4) and Alabama (3). South Carolina, Texas A&M, Kentucky and Vanderbilt have two apiece.
- Tennessee's five receiving touchdowns by the tight ends are the most by a Vol TE unit since catching six in 2012. That year, Mychal Rivera led the way with five.
- In the **Josh Heupel** era (since 2021), tight ends have accounted for 17 touchdowns 12 receiving and five rushing. They have caught at least three TD passes in three straight seasons.

#### SCORING ON THE FIRST OFFENSIVE PLAY FROM SCRIMMAGE

• Four times during the **Josh Heupel** era, Tennessee has scored on its first offensive play from scrimmage to start a game.

• QB Joe Milton III became the latest to join the party when he raced 81 yards on the first play from scrimmage vs. UTSA on Sept. 23.

Scoring	on UT's First Offe	nsive Play From	Scrimmage In Josh Heupel Era (2021-pre	s.)
Date	Opponent	Play		Result

Dute	opponent	i lay	Result
9/11/21	Pittsburgh	Jabari Small 2-yd TD run following blocked punt	L, 41-34
11/6/21	at Kentucky	JaVonta Payton 75-yd TD reception from Hendon Hooker	W, 45-42
9/1/22	Ball State	Jalin Hyatt 23-yd TD reception from Hendon Hooker	W, 59-10
9/23/23	UTSA	Joe Milton III 81-yd TD run	W, 45-14

#### IN JOSH HEUPEL'S 69 GAMES AS A HEAD COACH ...

- His teams have scored 30 points 58 times (25 times at Tennessee) and own a 50-8 record when doing so. The only times his teams did not hit 30 points was at Cincinnati (2019), Tulsa (2020), BYU (2020), Florida (2021 and 2023), Ole Miss (2021), Alabama (2021 and 2023), Georgia (2021 and 2022), Texas A&M (2023).
- His teams have scored 40 points 38 times (18 times at Tennessee).
- His teams have scored 50 points 19 times (nine times at Tennessee).
- His teams have scored 60 points six times (five times at Tennessee).
- His teams have put up 400 yards of total offense in a game 60 times (26 times at Tennessee).
- His teams have put up 500 yards of total offense in a game 34 times (13 times at Tennessee).
- His teams have put up 600 yards of total offense in a game 17 times (five times at Tennessee).
- \* His teams have put up 700 yards of total offense in a game twice (once at Tennessee).

#### Games Scoring 30+ Points Since 2018 By Head Coach

1. Nick Saban - Alabama - 63

- 2. Lincoln Riley Oklahoma, USC 62
- 3. Josh Heupel UCF, Tennessee 58

## Games Scoring 40+ Points Since 2018 By Head Coach

1. Nick Saban - Alabama - 49

2. Lincoln Riley - Oklahoma, USC - 46

3. Josh Heupel - UCF, Tennessee - 38

## NOTEBOOK

## EIGHT FIRST-TIME STARTERS

- Eight players have made their first career Tennessee starts this season, including four on offense and four on defense.
- Five players did so in the season-opener vs. Virginia on Sept. 2 Sr. LB Keenan Pili and Jr. DE Dominic Bailey. Pili had previously started games during his time at BYU. Three offensive players made their first career UT starts vs. the Cavaliers, including Jr. RB Jaylen Wright, LT John Campbell Jr. and LG Andrej Karic. Campbell (Miami) and Karic (Texas) started at their previous institutions.
- So. LB **Elijah Herring** got the starting nod week 2 vs. Austin Peay on Sept. 9, in place of the injured Pili.
- Sr. CB **Gabe Jeudy-Lally** made his first UT start in the SEC opener vs. Florida on Sept. 16. He had previously started 23 career games prior to arriving in Knoxville 13 at Vanderbilt and 10 at BYU.
- With **Bru McCoy** out for the season due to injury, So. WR **Chas Nimrod** got his first start in the victory over Texas A&M on Oct. 14. Nimrod was the Vols' leading receiver with four catches for 31 yards in his first start.

## **BLUEGRASS STATE VOLS**

- Two Vols hail from the state of Kentucky LB Kalib Perry and DB Cristian Conyer.
- Perry was considered the No. 4 prospect in the state of Kentucky for the Class of 2022 by way of Great Crossing High School in Georgetown, Ky. The sophomore was the first player from his high school to sign with a Division I football program. Perry's hometown is 30 minutes north of Lexington.

## **30 MAKE TENNESSEE DEBUT, 18 TRUE FRESHMEN**

- A total of 30 players have made their Tennessee debut this season, including 18 true freshmen, three redshirt freshmen and nine FBS transfers.
- A total of 22 of those did so in the season-opener vs. Virginia.
- The 15 true freshmen who debuted in the season opener: LB Arion Carter, TE Ethan Davis, DB Rickey Gibson III, DL Caleb Herring, DL Daevin Hobbs, QB Nico Iamaleava, RB Khalifa Keith (also on special teams), OL Vysen Lang, DL Nathan Robinson, RB Cameron Seldon (also on special teams), DB John Slaughter, WR Dayton Sneed LB Jeremiah Telander. Two other true freshman debuted vs. Austin Peay on Sept. 9 - OL Shamurad Umarov and DB Jack Luttrell.
- The two redshirt freshmen who played vs. UVA included: DL **Joshua Helsdon** and P/HOLD **Jackson Ross**.
- The nine transfers who saw action vs. UVA included: PK **Charles Campbell** (Indiana), LT **John Campbell Jr.** (Miami), TE **McCallan Castles** (UC Davis/ Cal), LG **Andrej Karic** (Texas), OL **Larry Johnson III** (JUCO), CB **Gabe Jeudy-Lally** (BYU/Vanderbilt), DT **Omarr Norman-Lott** (Arizona State), LB **Keenan Pili** (BYU) and WR **Dont'e Thornton Jr.** (Oregon).
- Four Vols made their debut vs. UTSA on Sept. 23 RS Fr. long snapper Bennett Brady, Fr. DB Cristian Conyer, Fr. LB Jalen Smith and Fr. DB Jordan Matthews.

#### SEEKING SIX WINS PRIOR TO NOVEMBER AGAIN

- Prior to last season, Tennessee had not reached the six-win mark in October since 2006.
- A win on Saturday at Kentucky would give the Vols bowl eligibility and at least six wins through the month of October in back-to-back seasons for the first time since 1998-99. The Vols won six through October in 1999 and seven through October in 1998.
- Last season, the Vols were 8-0 after the completion of October.

## **GREAT EXPECTATIONS, POLLING**

- Tennessee began this season ranked in the top 10 for the first time since 2016 as the Vols were No. 10 in the Coaches poll.
- UT is currently No. 21 in the Associated Press Top 25 and No. 20 in the AFCA USA Today Coaches poll. The Vols have appeared in the AP poll for now 24 straight weeks dating back to Sept. 6 last season, which is their longest streak since 42 consecutive weeks from August 2003 to October 2005.
- UT has been ranked in the top 20 of the Coaches poll for 23 straight weeks.
- It finished the 2022 campaign ranked No. 6 in both polls.

### SECONDARY RISING TO THE OCCASION

- Tennessee's secondary has performed well this season, allowing just 201.8 yards per game through the air, which is fifth in the SEC and 36th nationally.
- The Vols have held three of their four SEC opponents well below their season

passing average as Florida managed only 166 yards (-117.0), South Carolina had 201 (-139.0) and Texas A&M had 223 (-52.7). Alabama was only one yard over its season average of 219.4, throwing for 220 vs. the Vols on Oct. 21.

- Sr. CB **Kamal Hadden** is second in the SEC and tied for third in the FBS in passes defended with 11. He is second in the SEC and tied for ninth nationally in pass breakups with eight. He's tied for fifth in the SEC in interceptions with three, a mark that is also tied for 14th nationally.
- **Hadden** and Tennessee's defense shut down South Carolina's aerial attack, limiting the Gamecocks to a season-low 201 yards passing and zero touchdowns on Sept. 30. Hadden logged three tackles, a pass breakup, and he made the big play of the game in the second quarter. The Vols seized the momentum when Hadden intercepted Spencer Rattler's errant pass and raced 28 yards for a touchdown with 0:47 remaining to give the Vols a double-digit advantage they would not relinquish. It was the first pick-six by a UT player since Theo Jackson had a 55-yarder vs. Vanderbilt on Nov. 27, 2021.
- **Hadden** followed that up with another interception in the final seconds of the Texas A&M game on Oct. 16. Hadden was the first Vol with a pick in back-to-back games since **Jaylen McCollough** had one vs. Missouri on Oct. 2, 2021 and one vs. South Carolina on Oct. 9, 2021.
- According to Pro Football Focus, **Hadden's** coverage grade of 90.5 this season is the best by any defensive back in the SEC.
- The Vols have registered at least one interception in four straight games and have combined for six picks during the streak. The four straight games with an interception is Tennessee's longest streak since doing it in five straight games from Oct. 13, 2018-Nov. 10, 2018. That 2018 streak included games vs. Auburn, Alabama, South Carolina, Charlotte and Kentucky.

#### **RUSHING DEFENSE GETTING IT DONE**

- Tennessee's rushing defense is allowing just 109.9 yards per game on the ground, which is fifth in the SEC and 24th in the nation.
- The Vols have limited four of their first seven opponents to under 100 yards rushing.
- UT limited Texas A&M to just 54 rushing yards on Oct. 14. It marked the seventh time in the last four years they held a foe to 55 rushing yards or less (twice each in 2022, 2021 and 2020). Five of the seven occurrences have come under **Josh Heupel**. The 54 marked the lowest total against an SEC opponent of the Heupel era and the lowest for the program in league play since Dec. 12, 2020, at Vanderbilt (31). The 54 yards also matched the lowest total by Texas A&M in any game over the last four seasons. The Aggies also had 54 yards on the ground on Nov. 27, 2021, at LSU.
- The Vols are fourth in the SEC and 17th in the FBS in first down defense, surrendering 117.

#### GAMES WITH A 100-YARD RECEIVER AND 100-YARD RUSHER

- In a game South Carolina on Sept. 30, Tennessee produced a 100-yard receiver (Squirrel White) and a 100-yard rusher (Jaylen Wright). Wright finished with 123 yards on 16 carries, while White caught nine passes for 104 yards for his third career 100-yard receiving game and first since the Orange Bowl.
- White's outing was the first individual 100-yard receiving game by a Vol this season, and he has produced two this season. White added 111 yards on a career-best 10 catches and one highlight reel touchdown on a 39-yard catch to put the Vols on the board in the first quarter.
- Tennessee has produced 20 individual 100-yard receiving games in the **Josh Heupel** era.
- Six times in the Heupel era (since 2021) have the Vols produced a 100-yard receiver and 100-yard rusher in the same game:

Date	Opponent	Rusher/Receiver	Result
10/9/21	So. Carolina	Evans (119)/Jones Jr. (103)	W, 45-20
11/27/21	Vanderbilt	Wright (112), Small (103)/Tillman (106)	W, 45-21
12/30/21	vs. Purdue	Small (180)/Tillman (150)	L, 48-45
9/24/22	#20 Florida	Hooker (112)/McCoy (102)	W, 38-33
10/8/22	at #25 LSU	Small (127)/McCoy (140)	W, 40-13
9/30/23	So. Carolina	Wright (123)/White (104)	W, 41-20

## COOPER MAYS RETURNS FROM INJURY

- Sr. C Cooper Mays saw his first action of the season in a start against South Carolina on Oct. 7, solidifying the Vols' offense line. Mays, Tennessee's most experienced offensive lineman, underwent a medical procedure on Aug. 9 and missed the first four games of the season.
- Sr. Ollie Lane had started the first four games of the season at center in

## NOTEBOOK

place of Mays, but Lane returned to his natural guard position against the Gamecocks and started again vs. Texas A&M on Oct. 14.

• The Vols have won 13 out of their last 16 games that Mays starts at center, as he started all 13 games at the position a season ago. They are 2-1 this season when he starts at center with wins over South Carolina and Texas A&M.

#### **IMPACT TRANSFERS**

- Tennessee has found success in the transfer portal under head coach Josh **Heupel** as nearly all transfers have played a significant impact.
- In the Vols' win over South Carolina, seven starters three on defense and four on offense -- were FBS transfers in addition to UT's starting placekicker.

Player	Position	Previous School	Notable
Charles Campbell*	PK	Indiana	starting placekicker
John Campbell Jr.*	OT	Miami	started all 5 games at LT
McCallan Castles*	TE	UC-Davis/Cal	backup TE
Kamal Hadden	CB	Auburn	starting CB, pick six SC
Gabe Jeudy-Lally*	CB	BYU/Vanderbilt	starting CB
Andrej Karic*	OG	Texas	started first 4 games at LG
Bru McCoy	WR	USC	starting WR, captain
Joe Milton III	QB	Michigan	starting QB, captain
Gerald Mincey	OT	Florida	started SC game at RT
Gaston Moore	QB	UCF	third team QB
Omarr Norman-Lott*	DT	Arizona State	starting DT
Keenan Pili*	LB	BYU	was starting LB, injured
Dont'e Thornton*	WR	Oregon	major contributor at WR
Brandon Turnage	DB	Alabama	plays CB and STAR
Andre Turrentine	S	Ohio State	backup safety
Wesley Walker	S	Georgia Tech	started all 5 games at S
* - denotes first seas	on with the	e program	

denotes first season with the program

## FOURTH QUARTER, 57-26

- Tennessee has finished games strong this season, outscoring opponents 57-26 in the final frame.
- The Vols have allowed only two fourth-quarter touchdowns all season, doing so vs. Austin Peay in the second game of the season and last week vs. Alabama. Three out of Tennessee's four SEC opponents have not scored a touchdown on the Vols in the fourth guarter. Florida and South Carolina each managed field goals, while Texas A&M was held scoreless in the fourth.

## WARREN NAMED SEMIFINALIST FOR CAMPBELL TROPHY

- Tennessee redshirt senior tight end Jacob Warren is one of 201 semifinalists for the 2023 William V. Campbell Trophy, college football's premier scholarathlete award. The Campbell Trophy recognizes an individual as the absolute best in the country for his combined academic success, football performance and exemplary leadership, and the candidates also comprise the pool of nominees for the 2023 NFF National Scholar-Athlete Awards.
- A member of the 2023 NFF Hampshire Honor Society in his sixth season on Rocky Top, Warren holds two degrees from Tennessee. He earned his undergraduate degree in kinesiology in August 2021 before completing his Master of Science degree in agricultural leadership, education and communication in 2023. The Knoxville native has been named to the SEC Academic Honor Roll a program record five times.

## SOLD OUT: 70,500 SEASON TICKETS PURCHASED

- On May 25, 100 days until kickoff, Tennessee exhausted its football season ticket inventory with 70,500 purchased. The sellout figure emphatically eclipsed the department's strategic plan goal of 61,000 by 9,500. Tennessee sold over 9,000 new season tickets for 2023.
- It marked the second time in the past 22 seasons that UT has sold out of its football season ticket inventory, last doing so in August 2016.
- Neyland Stadium's homefield advantage was on full display last season as the Vols went 7-0 in its confines, outscoring opponents 387-152. They drew a total of 703,727 fans for an average of 100,532-both of which ranked in the top five nationally.
- The Vols have sold out Neyland Stadium for 10 consecutive games.

## Tennessee Athletics Strategic Plan Football Season Ticket Goals

Goal	Actual Sold
56,000	61,490
61,000	70,500 (sold out)
68,000	TBD
69,000	TBD
70,000	TBD
	56,000 61,000 68,000 69,000

## ERIC BERRY SELECTED TO COLLEGE FOOTBALL HALL OF FAME

- Two-time unanimous first-team All-America defensive back Eric Berry will officially be inducted into the College Football Hall of Fame as a member of the Class of 2023 during the 65th NFF Annual Awards Dinner on Dec. 5, 2023, at the ARIA Resort & Casino Las Vegas.
- Berry earned unanimous first team All-America honors in 2008, and he repeated the accolade in 2009. He is the only player in school history to achieve that feat twice. In 2009, he became the first player in school history to claim the Jim Thorpe Award as the nation's top defensive back after being a finalist in 2008.
- Berry is the 26th Vol to be enshrined in the College Football Hall of Fame and the second in the last three years. Al Wilson was selected in 2021. Of the 26 inductees, 22 were enshrined as players and four as coaches. The 22 players represent the most of any program in the SEC and the eighth-most nationally.
- Berry was honored with his NFF College Football Hall of Fame On-Campus Salute when the Vols hosted Texas A&M on Oct. 14.

## **25 YEARS SINCE FEELS LIKE '98**

• Tennessee celebrated the 25-year anniversary of its last football national championship as the 1998 squad was honored as part of "Champions Weekend" when the Vols hosted South Carolina in Neyland Stadium. Coached by Phillip Fulmer, that team posted a perfect 13-0 record, including an 8-0 SEC mark en route to a conference championship. The Vols topped Florida State, 23-16, in the 1999 Fiesta Bowl as wide receiver Peerless Price and defensive back Dwayne Goodrich were named offensive and defensive MVPs, respectively.

## **#EVERYTHINGSCHOOL**

- Since his hiring on Jan. 21, 2021, Vice Chancellor/Director of Athletics Danny White has led an unprecedented period of success on Rocky Top. White was selected as a national finalist for the 2023 Sports Business Journal Athletic Director of the Year Award.
- Tennessee in 2022-23 repeated as SEC All-Sports champion while becoming only the second school ever to sweep both the men's and women's allsports standings.
- Tennessee finished at an all-time best No. 6 in the final 2022-23 LEARFIELD Directors' Cup standings—second among SEC schools. The 1,078.75 points scored were the most in school history, with 19 different sports contributing at least 25 points. It was Tennessee's first top-10 Directors' Cup finish since 2006-07, when UT landed at its previous-best No. 7.
- UT also reigned supreme in the annual CBS Sports "Best of College Sports" rankings, becoming only the second SEC school ever to earn that honor. Tennessee outscored an impressive top five that was rounded out by UCLA, Alabama, Texas and TCU.
- UT also became the only school to win a New Year's Six bowl game, advance both its men's and women's basketball teams to the Sweet Sixteen and send both its softball and baseball teams to the College World Series-in the same academic year.
- Academically, the Spring 2023 semester saw Tennessee's more than 550 student-athletes achieve a cumulative grade-point average of 3.38-its highest ever recorded. For the first time ever, all 16 sport programs earned a team GPA of at least a 3.0.
- A total of 23 Tennessee games during the 2022-23 athletic year drew more than 1 million viewers. ESPN College GameDay originated from campus four times during the athletic year, and Tennessee became the only school to have hosted ESPN College GameDay for football, men's basketball AND women's basketball all-time. It is also the only school to do it in the same athletic year.

# QUICK FACTS

Location (Founded): Knoxville, Tenn. (1794) **Conference:** Southeastern (Eastern Div.) Enrollment: 36,304 Colors: Orange & White Nickname: Volunteers Mascot: Smokey XI Band: Pride of the Southland Chancellor: Donde Plowman Director of Athletics: Danny White Facility (Opened): Neyland Stadium (1921) Capacity: 101,915 (Sixth-largest in CFB) **On-Field Record at Neyland:** 489-141-17 (.767) NCAA Record at Neyland: 483^-141-17 (.765) First Year of Football: 1891 (127th season) All-Time NCAA Record: 861^-412-53 (.670) All-Time On-Field Record: 872-412-53 (.672) All-Time SEC NCAA Record: 348^-231-19 (.598) All-Time SEC On-Field Record: 356-231-19 (.604) SEC Championships: 13

(1998, 1997, 1990, 1989, 1985, 1969, 1967, 1956, 1951, 1946, 1940, 1939, 1938)

**SEC Eastern Division Championships:** 5 (2007, 2004, 2001, 1998, 1997)

SEC Championship Games: 5

National Championships: 6

(1998, 1967, 1951, 1950, 1940, 1938) **BCS Titles:** 1 (1998)

^ - denotes 11 wins from 2019-20 were vacated by NCAA Committee on Infractions penalty ruling in July 2023

# **ALL-TIME NCAA WINS (FBS)**

Rank	Team	Wins
1.	Michigan	997
2.	Alabama*	960
	Ohio State*	960
4.	Notre Dame*	944
5.	Texas	943
6.	Oklahoma	941
7.	Penn State	926
8.	Nebraska	916
9	Georgia	875
10.	USC*	873
11.	Tennessee*	861
12.	LSU*	802

\* Teams who have vacated wins

# ACADEMIC SUCCESS

3.17	spring term team GPA, a program record for the second straight semester
70	Fall SEC Academic Honor Roll accolades in the <b>Josh</b> <b>Heupel</b> era (since fall 2021)
76	student-athletes with a 3.0 or better during spring 2023 semester
3	CSC Academic All-Americans in the <b>Josh Heupel</b> era (since fall 2021; Paxton Brooks twice, Matthew Butler)

## 300-YARD PASSERS, 100-YARD RUSHERS, 100-YARD RECEIVERS 300-YARD PASSING PERFORMANCES | 100-YARD R

Joe Milton III (2\* career, 0 at UT, 0 in 2023) Yds Opponent Date Score

\* - denotes produced two at Michigan (2020)

# 100-YARD RECEIVING PERFORMANCES

Bru M	Bru McCoy (3 career, 3 at UT, 0 in 2023)			
Yds	Opponent	Date	Score	
140	at LSU	10/8/22	W, 40-13	
111	Missouri	11/12/22	W, 66-24	
102	Florida	9/24/22	W, 38-33	

#### Squirrel White (4 career, 2 in 2023)

Yds	Opponent	Date	Score
122	UT Martin	10/22/22	W, 65-24
111	at Alabama	10/21/23	L, 20-34
108	vs. Clemson	12/30/22	W, 31-14
104	South Carolina	9/30/23	W, 41-20

#### 100-YARD RUSHING PERFORMANCES

Dylaı	Dylan Sampson (3 career, 2 in 2023)				
Yds	Opponent	Date	Score		
139	UTSA	9/23/23	W, 45-14		
131	at Vanderbilt	11/26/22	W, 56-0		
115	vs. Virginia	9/2/23	W, 49-13		

#### Jabari Small (4 career, 0 in 2023)

Yds	Opponent	Date	Score
180	vs. Purdue	12/30/21	L, 45-48 (OT)
127	at LSU	10/8/22	W, 40-13
117	Bowling Green	9/2/21	W, 38-6
103	Vanderbilt	11/27/21	W, 45-21

#### Jaylen Wright (6 career, 4 in 2023)

Yds	Opponent	Date	Score	
TUS	opponent		30016	
160	at Vanderbilt	11/26/22	W, 56-0	
136	Texas A&M	10/14/23	W, 20-13	
123	South Carolina	9/30/23	W, 41-20	
118	Austin Peay	9/9/23	W, 30-13	
115	Virginia	9/2/23	W, 49-13	
112	Vanderbilt	11/27/21	W, 45-21	

## GRADUATES

• A total of 17 Volunteers on the 2023 team are college graduates and are wearing the grad patch this season.

season.		
Name	Degree	School Earned
Aaron Beasley	Communication Studies	Tennessee (May 2023)
Michael Bittner	Finance	Tennessee (Dec. 2022)
Warren Burrell	Communication Studies	Tennessee (Dec. 2022)
Charles Campbell	Finance	Indiana (Dec. 2022)
John Campbell Jr.	Criminology	Miami (Dec. 2021)
McCallan Castles	Psychology	UC Davis (Dec. 2022)
Dayne Davis	Supply Chain Management	Tennessee (May 2023)
Kamal Hadden	Communication Studies	Tennessee (Aug. 2023)
Gabe Jeudy-Lally	Human & Organizational Development	Vanderbilt (May 2023)
Ollie Lane	Kinesiology	Tennessee (May 2021)
Austin Lewis	Interdisciplinary Studies	ETSU (May 2022)
Jaylen McCollough	Communication Studies	Tennessee (Dec. 2022)
Joe Milton III	American Culture	Michigan (May 2022)
Keenan Pili	Exercise Science	BYU (Dec. 2022)
Hunter Salmon	Nuclear Engineering	Tennessee (May 2023)
Brandon Turnage	Communication Studies	Tennessee (Aug. 2023)
Jacob Warren	Kinesiology	Tennessee (May 2021)
	Agricultural Leadership (Master's)	Tennessee (May 2023)

# HEAD COACH JOSH HEUPEL Third Season · @CoachJoshHeupel



- 2022 Associated Press SEC Coach of the Year
- 2022, 2018 National Coach of the Year Finalist
- 51-18 Overall Record In His Sixth Season
- 23-10 Record at Tennessee, 28-8 Record at UCF
- Coached in three national title games and 18 bowl games
- Won eight conference championships
- One of only four active FBS HC to lead multiple programs to New Year's Six bowl appearances in the CFP era
- Ranks top eight among HC in NFL Draft picks developed in the last two drafts combined (10 total) 2000 National Champion QB and Heisman finalist

Former national champion quarterback **Josh Heupel** took the reins of Tennessee football in 2021 and has guided the proud program to a national resurgence. The 2022 SEC Coach of the Year and two-time National Coach of the Year finalist was officially announced as the Volunteers' 27th head football coach on Jan. 27, 2021, by Vice Chancellor/Director of Athletics Danny White, who he worked alongside at UCF. On Jan. 24, 2023, White announced a contract extension for Heupel through January 2029.

Taking over a program coming off a 3-7 season and the departure of several players prior to his arrival, Heupel instilled a strong culture built on trust, accountability and relationships. He combined those pillars with the nation's top offense and an attacking defense. In two seasons, Heupel's remarkable revival of the Volunteers has seen him produce a 23-10 overall record, seven victories over Top 25 teams at the time of meeting, the program's first New Year's Six berth in the College Football Playoff era and a No. 6 final ranking. Tennessee has surpassed its SEC preseason projected order of finish in both seasons.

The rapid 2022 start ascended the Vols to No. 1 in the initial College Football Playoff rankings released on Nov. 1, giving UT its first top poll position since the 1998 national championship season. Heupel joined College Football Hall of Famers Phillip Fulmer, Bowden Wyatt and General Robert Neyland to lead the Vols to a No. 1 national ranking all-time. Tennessee secured its first 10-win regular season since 2003 with Heupel becoming just the third Vol coach in the last 60 years to achieve that feat in his first or second season (Bill Battle, Fulmer). Heupel led Tennessee to its first Orange Bowl appearance in 25 years as the Vols beat ACC champion Clemson, 31-14, to claim its first Orange Bowl trophy since 1939. The triumph gave Tennessee its first 11-win season in over two decades as Heupel became just the fifth coach in school history to reach that mark.

# **HEUPEL YEAR-BY-YEAR HEAD COACHING RECORD**

Year	Team	Overall	Conf.	Notable
2018	UCF	12-1	9-0^	AAC Champs, Fiesta Bowl, #11 AP, #12 Coaches
2019	UCF	10-3	6-2	Gasparilla Bowl, #24 AP, #24 Coaches
2020	UCF	6-4	5-3	Boca Raton Bowl (COVID-19 shortened season)
2021	Tennessee	7-6	4-4	Music City Bowl, winningest 1st-year coach in P5
2022	Tennessee	11-2	6-2	Orange Bowl champs, #6 AP, #6 Coaches
2023	Tennessee	5-2	2-2	
Overall	6 seasons	51-17 (.739)	32-13	5 Bowl Games, 1 AAC Championship
UCF	3 seasons	28-8	20-5	

Tennessee 3 seasons 23-9 (.697) 12-8

\* - denotes COVID-19 shortened season

^ - denotes includes The American Championship Game

# PROLIFIC OFFENSES UNDER HEUPEL

TOTA	L OFFENSE		
Year	YPG	FBS	Conf.
2022 (Tennessee)	525.5	1	1
2021 (Tennessee)	474.9	9	3
2020 (UCF)	568.1	2	1
2019 (UCF)	540.5	2	1
2018 (UCF)	522.7	5	2
2017 (Mizzou)	502.2	8	1
2016 (Mizzou)	500.5	13	1
B			

R	USHING		
Year	YPG	FBS	Conf.
2022 (Tennessee)	199.5	26	6
2021 (Tennessee)	217.8	11	2
2020 (UCF)	210.7	25	3
2019 (UCF)	223.8	19	3
2018 (UCF)	265.2	8	3
2017 (Mizzou)	193.5	36	6
2016 (Mizzou)	205.1	38	8

## **SCORING OFFENSE**

Year	PPG	FBS	Conf.	
2022 (Tennessee)	46.1	1	1	
2021 (Tennessee)	39.3	7	2	
2020 (UCF)	42.2	8	1	
2019 (UCF)	43.4	5	1	
2018 (UCF)	43.2	6	2	
2017 (Mizzou)	37.5	14	1	
2016 (Mizzou)	31.4	48	5	

P	ASSING		
Year	YPG	FBS	Conf.
2022 (Tennessee)	326.1	5	1
2021 (Tennessee)	257.1	40	4
2020 (UCF)	357.4	4	1
2019 (UCF)	316.7	8	1
2018 (UCF)	257.5	37	4
2017 (Mizzou)	308.6	14	2
2016 (Mizzou)	295.4	20	2

## THE HEUPEL FILE

## PERSONAL INFORMATION

Full Name: Joshua Kenneth Heupel Born: March 22, 1978 (age 45) Hometown: Aberdeen, South Dakota Education: Oklahoma, 2001 (bachelor's in business marketing) Wife: Dawn Children: Hannah, Jace

#### **PLAYING HISTORY**

1997: Weber State, quarterback 1998: Snow College, quarterback 1999-2000: Oklahoma, quarterback

#### **COACHING HISTORY**

2003-04: Oklahoma, Graduate Assistant 2005: Arizona, Tight Ends 2006-10: Oklahoma, Quarterbacks 2011-14: Oklahoma, Co-Offensive Coordinator/ Quarterbacks 2015: Utah State, Assistant Head Coach/ Offensive Coordinator/Quarterbacks 2016-17: Missouri, Offensive Coordinator/QBs

2018-20: UCF, Head Coach 2021-present: Tennessee, Head Coach

NATIONAL CHAMPIONSHIPS (1)

2000 – Oklahoma (player)

## **CONFERENCE CHAMPIONSHIPS (8)**

2018 AAC – UCF (head coach) 2012 Big 12 – Oklahoma (co-offensive coordinator/QBs) 2010 Big 12 – Oklahoma (quarterbacks) 2008 Big 12 – Oklahoma (quarterbacks) 2007 Big 12 – Oklahoma (quarterbacks) 2006 Big 12 – Oklahoma (quarterbacks) 2004 Big 12 – Oklahoma (graduate assistant) 2000 Big 12 – Oklahoma (player)

## **BOWL GAME APPEARANCES AS A COACH (18)**

2022 Orange Bowl - Tennessee 2021 Music City Bowl - Tennessee 2020 Boca Raton Bowl - UCF 2019 Gasparilla Bowl - UCF 2019 Fiesta Bowl - UCF 2017 Texas Bowl - Missouri 2015 Famous Idaho Potato Bowl - Utah State 2014 Russell Athletic Bowl - Oklahoma 2014 Sugar Bowl - Oklahoma 2013 Cotton Bowl - Oklahoma 2011 Insight Bowl – Oklahoma 2011 Fiesta Bowl – Oklahoma 2009 Sun Bowl – Oklahoma 2009 BCS National Championship Game -Oklahoma 2008 Fiesta Bowl - Oklahoma 2007 Fiesta Bowl - Oklahoma 2005 BCS National Championship Game Orange Bowl – Oklahoma 2004 BCS National Championship Game Sugar Bowl – Oklahoma

#### **BOWL GAME APPEARANCES AS A PLAYER (2)**

2001 BCS National Championship Game Orange Bowl – Oklahoma 1999 Independence Bowl – Oklahoma

# **HEUPEL ERA HIGHS**

## **TEAM - OFFENSIVE**

Rushing Yards - 458 at Missouri, 10/2/21
Rushing Yards per Attempt - 11.7 at Vanderbilt, 11/26/22
Rushing Touchdowns - 6 at Vanderbilt, 11/26/22
Passing Yards - 495 vs. UT Martin, 10/22/22
Passing Yards per Attempt - 17.5 vs. Akron, 9/17/22
Passing Touchdowns - 5 (3x), last vs. UT Martin, 10/22/22
First Downs - 35 at Missouri, 10/2/21
Total Plays - 105 vs. Purdue, 12/30/21
Total Offense - 724 vs. Missouri, 11/12/22
Yards Per Play - 9.8 at Kentucky, 11/6/21
Points Scored - 66 vs. Missouri, 11/12/22

## **TEAM - DEFENSIVE**

## **INDIVIDUAL - OFFENSIVE**

Rushing Yards - 180, Jabari Small vs. Purdue, 12/30/21
Rushing Touchdowns - 3 (2x), last Dylan Sampson vs. Virginia, 9/2/23
Longest Rush - 92, Tiyon Evans at Missouri, 10/2/21
Pass Completions - 28, Joe Milton III at Alabama, 10/21/23
Passing Yards - 385, Hendon Hooker vs. Alabama, 10/15/21
Passing Touchdowns - 5 (2x), last Hendon Hooker vs. Alabama, 10/15/22
Longest Pass - 78, Hendon Hooker to Jalin Hyatt vs. Alabama, 10/15/22
Receptions - 11, Jalin Hyatt at Pitt, 9/10/22
Receiving Yards - 207, Jalin Hyatt vs. Alabama, 10/15/22
Receiving Touchdowns - 5, Jalin Hyatt vs. Alabama, 10/15/22

## **INDIVIDUAL - DEFENSIVE**

Total Tackles - 20, Jeremy Banks vs. Purdue, 12/30/21Sacks - 2.5, Byron Young at LSU, 10/8/22Tackles for Loss - 5.0, Aaron Beasley vs. Austin Peay, 9/9/23

## **INDIVIDUAL - SPECIAL TEAMS**

Longest Kick Return - 96, Velus Jones Jr. vs. S. Alabama, 11/20/21 Longest Punt Return - 73, Dee Williams at Vanderbilt, 11/26/22 Punt Return Touchdowns - 1 (2x), last Dee Williams vs. Texas A&M, 10/14/23 Blocked Kicks - 2 (2x), last at Florida (1 FG, 1 PAT), 9/16/23 Punts Blocked - 1 (4x), last Jourdan Thomas vs. UTSA, 9/23/23 Longest Punt - 71, Jackson Ross at Alabama, 10/21/23

# FAST. FUN. REAL.

Missouri (683) - 10/2/21 Purdue (666) - 12/30/21 Akron (676) - 9/17/22 UT Martin (696) - 10/22/22 Missouri (724) - 11/12/22 **275** yards rushing Bowling Gr. (331) - 9/2/21 Missouri (458) - 10/2/21 Vanderbilt (285) - 11/27/21

## **5/5** yards passing Purdue (378) - 12/30/21

Akron (438) - 9/17/22 #3 Alabama (385) - 10/15/22 UT Martin (495) - 10/22/22 Missouri (460) - 11/12/22

 games

 Missouri (62) - 10/2/21

 South Ala. (60) - 11/20/21

 Akron (63) - 9/17/22

 UT Martin (65) - 10/22/22

 Missouri (66) - 11/12/22

60

point



at #18 Kentucky - 11/6/21 at #17 Pitt - 9/10/22 #20 Florida - 9/24/22 at #25 LSU - 10/8/22 #3 Alabama - 10/15/22 #19 Kentucky - 10/30/22 vs. #7 Clemson - 12/30/22

## **TEAM SINGLE-SEASON SCHOOL RECORDS UNDER HEUPEL (17)**

Purdue (288) - 12/30/21

at Vanderbilt (362) - 11/26/22

vs. Virginia (287) - 9/2/23

UTSA (303) - 9/23/23

<b>Points</b> - 599 in 2022
Points Per Game - 46.1 in 2022
Total Offense - 6,832 in 2022
Total Offense Per Game - 525.5 in 2022
Yards Per Play - 7.2 in 2022
Total Touchdowns - 79 in 2022
Offensive Touchdowns - 78 in 2022
Passing Touchdowns - 38 in 2022
Rushing Touchdowns - 40 in 2022

## INDIVIDUAL SINGLE-SEASON SCHOOL RECORDS UNDER HEUPEL (13)

<b>Total Offense Per Ga</b>	<b>me</b> - Hendon Hooker: 324.1 in 2022
Yards Per Play (min.	<b>400 plays)</b> - Hendon Hooker: 8.24 in 2022
<b>Completion Pct. (mi</b>	<b>n. 300 attempts)</b> - Hendon Hooker: 69.6 in 2022
Passing Efficiency -	Hendon Hooker: 181.4 in 2021
<b>Consecutive Games</b>	Throwing TD Pass - Hendon Hooker: 12 in 2021
Lowest INT Pct. (min	. 300 attempts) - Hendon Hooker: 0.61% in 2022
<b>Receiving Yards Per</b>	Game - Jalin Hyatt: 105.6 in 2022
	-

## **UT SINGLE-GAME RECORDS UNDER HEUPEL (6)**

Total Yards - 724 vs. Missouri in 2022

Rushing Yards per Attempt - 11.7 at Vanderbilt in 2022 Total Offense Per Play (min. 20 plays) - Hendon Hooker: 16.1 vs. Akron in 2022 Receiving Touchdowns - Jalin Hyatt: 5 vs. #3 Alabama in 2022 Modern Era Scoring - Jalin Hyatt: 30 points vs. #3 Alabama in 2022 Punting Average - Jackson Ross: 53.2 (5 for 266) at #11/8 Alabama in 2023

Completion Percentage - 68.7 in 2022
Passing Efficiency - 181.4 in 2022
Passing Yards - 4,239 in 2022
Passing Yards Per Game - 326.1 in 2022
Point After Touchdowns Made - 75 in 2022
Total First Downs - 330 in 2022
Rushing First Downs - 164 in 2021
Fewest Interceptions Thrown - 3 (2x), 2021 & 2022

Receiving Touchdowns - Jalin Hyatt: 15 in 2022
Consecutive Games with a TD Catch - Cedric Tillman: 7 in 2021
Points By Kicking - Chase McGrath: 118 in 2022
Point After Touchdowns Made - Chase McGrath: 70 in 2022
Point After Touchdowns Attempted - Chase McGrath: 72 in 2022
Percentage PATs Made - Chase McGrath: 100.0 (66 of 66) in 2021

## **INDIVIDUAL CAREER RECORDS UNDER HEUPEL (6)**

Total Offense Per Play (min. 900 plays) - Hendon Hooker: 7.90, 2021-22Completion Pct. (min. 500 attempts) - Hendon Hooker: 68.8, 2021-22Consecutive Games with a TD Pass - Hendon Hooker: 20, 2021-22Consecutive Passes without an INT - Hendon Hooker: 261, 2021-22Lowest Interception Pct. (min. 500 att.) - Hendon Hooker: 0.79, 2021-22Consecutive Games with a TD Reception - Cedric Tillman: 7 in 2021

# ASSISTANT COACHING STAFF (PB = PRESS BOX | S = SIDELINE)



TIGHT ENDS ALEC ABELN (PB) • 1st season

Served as analyst on UT staff from 2021-22 before being promoted to TE coach in 2023

Served on coaching staffs at three different SEC programs - Missouri, Ole Miss and Tennessee

2023 247Sports 30 Under 30 recipient, recognizing top young coaches

Played at Missouri from 2013-17, including the final two seasons under Josh Heupel



## DEFENSIVE LINE RODNEY GARNER (S) • 5th season

Now in his 35th season in the SEC and arguably the top defensive line coach in the nation with seven NFL first round draft picks

Returned to UT after serving as defensive line coach at Georgia from (1998-2012) and at Auburn from 2013-20

Owns six SEC Championships Coached tight ends (1996-97) and offensive tackles at Tennessee (1997)



## RUNNING BACKS JERRY MACK (S) • 3rd season

Memphis native who is in his 20th season at the collegiate level

Three-time HBCU Coach of the Year as the head coach at North Carolina Central (2014-17)

Came to UT after four seasons as the offensive coordinator at Rice (2017-20) Named to the Coalition of Minority Football Coaches Coalition Academy in April 2021



## DEFENSIVE COORDINATOR TIM BANKS (PB) • 3rd season

His unit leads the SEC in tackles for loss per game with 7.53 from 2021-22 (8th in FBS in 2021 with 102, 14th in FBS in 2022 with 93)

In his 17th year of defensive coordinator experience and served as co-DC and safeties coach for five seasons at Penn State (2016-20) prior to Tennessee

2021 Broyles Award nominee and 2022-23 NCMFC Coalition Academy member (1 of 2 from SEC)



## OFFENSIVE COORDINATOR/QUARTERBACKS JOEY HALZLE (PB) • 3rd season (1st OC)

Officially promoted to OC in January 2023 and served in the role during the 2022 Orange Bowl

Served as QB coach for the two most prolific offensive seasons in UT history

Developed 2022 SEC Offensive Player of the Year Hendon Hooker

Worked with Heupel for 12 seasons, including at Oklahoma (2009-11), Utah State (2015), Missouri (2016)



## SECONDARY WILLIE MARTINEZ (S) • 6th season

Over 30 years of experience and in his second stint at Tennessee after coaching the secondary for four seasons from 2013-16

Has produced five NFL Draft picks at DB in the last three drafts combined, including school-record three at UCF in 2021 and two at UT In 2022

Part of six conference championships as a coach and 23 bowl games



## OUTSIDE LBS/SPECIAL TEAMS COORDINATOR MIKE EKELER (S) • 3rd season

In his 18th season in the Power Five and owns three national championship game appearances

UT has ranked either first or second in the SEC in punt return average and led the league in punt return defense in both of Ekeler's seasons (2021-22)

Coached with Heupel at Oklahoma from 2003-04 when both were graduate assistants



## LINEBACKERS BRIAN JEAN-MARY (S) • 3rd season

In his 24rd season at the collegiate level Owns three seasons of defensive coordinator experience at USF (2017-19) where they forced 69 turnovers

Also coached linebackers at Michigan (2020), Texas (2014-16), Louisville (2010-13), Georgia Tech (2004-09) Won four conference championships as a coach and been a part of 19 bowl games



## WIDE RECEIVERS KELSEY POPE (S) • 2nd season

2023 *On3* Rising Assistant Coach and 2022 *Football Scoop* WR Coach of Year Developed the first Biletnikoff Award winner in UT history as Jalin Hyatt won the honor in 2022

In his two seasons at UT, Vols have produced at least one wide receiver selected in back-to-back NFL Drafts, multiple first-team All-SEC recipients, and they have generated an SEC-best 18 100-yard receiving games



## OFFENSIVE LINE GLEN ELARBEE (S) • 3rd season

Returned to the SEC after stops at LSU (2007) and Missouri (2016-17, OL)

In his eighth year alongside Heupel as he was the offensive line coach at UCF from 2018-20

Produced an NFL Draft pick in each of his two seasons at UT, including No. 10 overall pick and top SEC OL drafted in 2023 (Darnell Wright)

2018 Broyles Award semifinalist and 2022 Joe Moore Award semifinalist

# UT COACHING STAFF BY THE NUMBERS:

- 4 National Championships
- **10** National Title Game Appearances
- 45 Conference Championships
- 242 Seasons Coaching at Collegiate Level

## **QUICK NOTES:**

 Seven of the 10 assistant coaches on the staff have coordinator experience, including four as defensive coordinators (Tim Banks, Mike Ekeler, Brian Jean-Mary, Willie Martinez) and three as offensive coordinators (Glen Elarbee, Joey Halzle, Jerry Mack). Running Backs Coach Jerry Mack also owns head coaching experience as he served as head coach of North Carolina Central for four seasons.

• Two assistants on the staff are serving in their second stint at Tennessee, including **Rodney Garner** and **Willie Martinez**.

 Ten coaches on the staff played in college and two of them won national titles as players, including Josh Heupel (Oklahoma) and Willie Martinez (Miami).

• UT retained nine of its 10 on-field assistant coaches for the 2023 season and the entire defensive staff for the second straight season. OC Alex Golesh was the 2022 staff departure, and was named head coach at USF.

# 

<b>THE LAST TIME</b>	TENNESSEE
NDIVIDUAL	
	- 136, Jaylen Wright vs. Texas A&M, 10/14/23
	- 246, Eric Gray vs. Vanderbilt, 11/30/19
	- 294, Chuck Webb vs. Mississippi, 11/18/89
	rds - 112, Hendon Hooker vs. Florida, 9/24/22
	- 355, Hendon Hooker vs. Honda, 9/24/22
	- 355, Hendon Hooker VS. Missouri, 17/2/22 - 415, Jarrett Guarantano at Missouri, 11/23/19
assed for 500 yards	- 530, Tyler Bray vs. Troy, 11/3/12
	ng - 111, Squirrel White at Alabama, 10/21/23 1g - 207, Jalin Hyatt vs. Alabama, 10/15/22
	ng - 207, Jalin Hyatt vs. Alabama, 10/15/22 for TD - 44, Bret Smith at S. Carolina, 10/30/04
	koff for TD - 91, Ty Chandler vs. Indiana State, 9/9/17
	I kickoff for TD - 96, Velus Jones Jr. vs. South Alabama, 11/20/21
	yards - Evan Berry at South Carolina, 10/29/16
	- 39, Dee Williams vs. Texas A&M, 10/14/23
	Int for TD - 29, Daniel Bituli vs. South Carolina, 10/26/19
	t 75 yards - 82, Marquez Callaway vs. Charlotte, 11/4/18 (TD)
	eturn TD in same game - Alvin Kamara vs. WCU, 9/19/15 (2, 50)
	28 yards, Kamal Hadden vs. South Carolina, 9/30/23
	TD - 0 yards, Kivon Bennett at Georgia, 10/10/20
	pre - 97, Floyd Miley vs. Mississippi, 11/17/90 (blocked kick return)
	- 3, Dylan Sampson vs. Virginia, 9/2/23
	4, John Kelly vs. Georgia Tech, 9/4/17
	- 5, Hendon Hooker vs. Alabama, 10/15/22
	es - 5, Jalin Hyatt vs. Alabama, 10/15/22
Caught four TD passes	s - 5, Jalin Hyatt vs. Alabama, 10/15/22
Caught five TD passes	- 5, Jalin Hyatt vs. Alabama, 10/15/22
	hdowns - 4 (3 rush, 1 rec.), Dylan Sampson vs. Virginia, 9/2/23
	ig TD - Dylan Sampson vs. Virginia, 9/2/23
	31, Joe Milton III vs. UTSA, 9/23/23
lad a 90-yard run - 92	2, Tiyon Evans at Missouri, 10/2/21
	letion - 81, Tyler Bray to Justin Hunter vs. Montana, 9/4/11
	Jeremy Banks vs. Purdue, 12/30/21
Recorded three sacks	- 4.0, Darrell Taylor vs. Kentucky, 11/10/18
	for loss - 5.0, Aaron Beasley vs. Austin Peay, 9/9/23
-orced two fumbles - 1	2, Darrell Taylor at Georgia, 9/29/18
	s - 3, Bryce Thompson vs. UAB, 11/2/19
	ses - 3, Bryce Thompson vs. UAB, 11/2/19
<b>Made interception on</b>	first play of the game - Tamarion McDonald vs. Ball State, 9/1/22
Made four FGs - 4. Cha	ise McGrath at LSU, 10/8/22
	1, Chase McGrath at Pitt, 9/10/22
	.,
ГЕАМ	
	- 56-0 at Vanderbilt, 11/26/22
	pponents - at Vanderbilt and vs. Kentucky, 11/23/02 & 11/30/02 (24-0
	<b>300 yards</b> - 303 vs. UTSA, 9/23/23 (33 att.)

IEAM
Shut out an opponent - 56-0 at Vanderbilt, 11/26/22
Shut out consecutive opponents - at Vanderbilt and vs. Kentucky, 11/23/02 & 11/30/02 (24-0)
<b>Rushed for more than 300 yards</b> - 303 vs. UTSA, 9/23/23 (33 att.)
Rushed for more than 400 yards - 458 at Missouri, 10/2/21 (59 att.)
Passed for more than 300 yards - 355 at South Carolina, 11/19/22 (50 att.)
<b>Passed for more than 400 yards</b> - 460 vs. Missouri, 11/12/22 (38 att.)
Had more than 500 yards total off 512 vs. UTSA, 9/23/23 (209 pass, 303 rush)
Had more than 600 yards total off 724 vs. Missouri, 11/12/22 (460 pass, 264 rush)
Had more than 500 yards total oil 724 vs. Missouri, 11/12/22 (460 pass, 264 rush)
Had more than 700 yards total off 724 vs. Missouri, 11/12/22 (460 pass, 264 rush)
Scored 50 points - 56 at Vanderbilt, 11/26/22 (Score: 56-0)
Scored 60 points - 66 vs. Missouri, 11/12/22 (Score: 66-24)
Scored 70 points - 70 vs. Louisiana-Monroe, 9/23/00 (Score: 70-3)
Scored 30+ points in a quarter - vs. UT Martin, 10/22/22 (2nd quarter, 31 points)
Scored 35+ points in a guarter - Arkansas, 11/22/00 (1st guarter, 35 points)
Failed to rush for 100 yards - 95 at Georgia, 11/5/22 (42 att.)
Failed to pass for 100 yards - 44 at Alabama 10/21/17 (9-of-16, 1 int.)
Held opponent to fewer than 100 yards rushing - 54 vs. Texas A&M, 10/14/23 (28 att.)
Held opponent to fewer than 100 yards passing - 98 vs. Kentucky, 10/29/22 (16-of-27, 3 int)
Held opponent to fewer than 100 yards total off 83 vs. WKU, 9/5/09 (34 rush, 49 pass)
Held opponent without a TD - at Vanderbilt, 11/26/22 (Score: Tennessee 56-0)
Failed to get a first down - vs. Auburn, 9/27/58 (Score: Auburn 13-0)
Parent of get a lifst down - vs. Auburn, 9/27/36 (scole: Auburn 15-0)
Scored a safety - 2 vs. South Alabama, 11/20/21 (Kurott Garland sack, snap out of endzone)
Scored two safeties - 2 vs. South Alabama, 11/20/21 (Kurott Garland sack, snap out of endzone)
Committed no turnovers - vs. Clemson, 12/30/22
Forced opponent into five turnovers - vs. Chattanooga, 9/14/19
Intercepted four passes - vs. Tennessee Tech, 9/18/21
Intercepted five passes - vs. Western Kentucky, 9/7/13
Forced four fumbles - at Kentucky, 10/28/17
Recovered four fumbles - at Kentucky, 10/28/17
Committed no penalties - vs. Austin Peay, 8/31/13
Never had to punt - vs. Florida, 9/24/22 (9 off. possessions in 38-33 win)
Blocked a punt - vs. UTSA, 9/23/23 (Jourdan Thomas)
Returned blocked punt for TD - 29 vs. South Carolina, 10/26/19 (Daniel Bituli)
Blocked a field goal - at Florida, 9/16/23 (Bryson Eason)
Returned blocked FG for TD - 90 vs. South Carolina, 10/28/95 (Tyrone Hines)
Returned punt and kickoff for TD in same game - at Kentucky, 10/31/15 (Evan Berry 100-
yard KR; Cameron Sutton 84-yard PR)
Blocked a PAT - at Florida, 9/16/23 (Omari Thomas)
<b>Faked a punt</b> - at Vanderbilt, 12/12/20 (Paxton Brooks completed pass for 31 yards)
Faked punt for 1st down - at Vanderbilt, 12/12/20 (Paxton Brooks completed pass for 31 yards)
Faked a FG - vs. Missouri, 11/22/14 (P. Ashford pass to A. Ellis for touchdown)
Attempted 2-pt conversion - at Florida, 9/16/23 (Joe Milton III rush unsuccessful)
Scored 2-pt conversion - vs. Alabama, 10/15/22 (H. Hooker pass to P. Fant successful)
Attempted onside kick - at Georgia, 11/5/22 (Georgia recovered)
Accempted onside kick - dt Georgid, 11/3/22 (Georgid (ECOVERED)
Recovered onside kick - vs. Indiana, 1/2/20 (Eric Gray recovered)
Two players with 100 yards rushing - J. Wright (160) & D. Sampson (131) at Vanderbilt, 11/26/22
Three players with 100 yards rushing - James Stewart (145), Aaron Hayden (115) & Mose
Phillips (107) vs. Vanderbilt, 11/30/91
Two players w/ 100 yards passing - H. Hooker (247) & J. Milton III (108) at S. Carolina, 11/19/22
Two players w/ 100 yards receiving - J. Hyatt (146) & B. McCoy (111) vs. Missouri, 11/12/22
Three players w/ 100 yards receiving - J. Palmer (124), J. Jennings (115), M. Callaway (110)
at Missouri 11/23/19
Won OT game - at Pitt, 9/10/22 (Score: UT 34-27, OT)
Lost OT Game - vs. Purdue, 12/30/21 (Score: Purdue 48-45 OT)
Won game on last play - vs. Alabama, 10/15/22 (UT 52-49, McGrath 40-yard FG Good)
Lost game on last play - vs. Alabama, 10/15/22 (01/52-49, McGrath 40-yard FG G000)
Loss game on rase play - vs. rundue, $12/30/21$ (Scolle, rundue 40-45, 35-yu rG III OT)
Rallied from down 14 to win - vs. Georgia Tech, 9/4/17 (trailed 28-14 in 4Q & won, 42-41)
Beat ranked opponent - vs. #7/10/11 Clemson, 12/30/22 (Score: Tennessee 31-14)
Beat team ranked in top 15 - vs. #7/10/11 Clemson, 12/30/22 (Score: Tennessee 31-14) Beat team ranked in top 10 - vs. #7/10/11 Clemson, 12/30/22 (Score: Tennessee 31-14)
Beat team ranked in top 10 - vs. #7/10/11 Clemson, 12/30/22 (Score: Tennessee 31-14)
<b>Beat team ranked in top 10</b> - vs. #7/10/11 Clemson, 12/30/22 (Score: Tennessee 31-14) <b>Beat team ranked in top 5</b> - vs. #3/1 Alabama, 10/15/22 (Score: Tennessee 52-49)

# THE LAST TIME AN OPPONENT

INE LAST III	ME AN UPPUNEN I
INDIVIDUAL	
Rushed for 100 ya	rds - 115, Jase McClellan at Alabama, 10/21/23 (27 attempts)
Rushed for 200 ya	ards - 216, Ish Witter at Missouri, 11/11/17 (24 attempts)
Rushed for 250 ya	rds - 282, Dexter McCluster at Mississippi, 11/14/09 (25 attempts)
QB Rushed for 100	<b>) yards -</b> 106, Brady Cook vs. Missouri, 11/12/22 (16 attempts)
Passed for 300 ya	rds - 320, Cade Klubnik vs. Clemson, 12/30/22
Passed for 400 ya	rds - 438, Spencer Rattler at South Carolina, 11/19/22
Passed for 500 va	rds - 534. Aidan O'Connell vs. Purdue, 12/30/21
lad 100 yards rec	eiving - 177, Antwane Wells Jr. at South Carolina, 11/19/22
lad 150 yards rec	eiving - 177, Antwane Wells Jr. at South Carolina, 11/19/22 eiving - 217, Broc Thompson vs. Purdue, 12/30/21
had 200 yards red	Celving - 217, Broc Thompson Vs. Purdue, 12/30/21
Returned a kickof	f for TD - 100, Kris Abrams-Draine at Missouri, 10/2/21
Returned a Rickon	f 100 yards - 100, Kris Abrams-Draine at Missouri, 10/2/21
Returned a punt n	or TD - 79, Eddie Jackson vs. Alabama, 10/15/16 d punt for TD - 17, Sean Westgate at UCLA, 9/1/08 or TD - 100, Smoke Monday at Auburn, 11/21/20
Returned an INT fo	or TD - 100 Smoke Monday at Auburn 11/21/20
Returned a fumble	e for TD - 24, Jihaad Campbell at Alabama, 10/21/23
Returned an extra	point for score - Quinton Reese, Auburn (SEC Championship), 12/6/93
yardage not recor	
<b>Returned</b> a punt a	t least 75 yards - 79, Eddie Jackson vs. Alabama, 10/15/16 (TD)
Rushed for three 7	rDs - 3, Jahmyr Gibbs vs. Alabama, 10/15/22 Ds - 4, Dexter McCluster at Mississippi, 11/14/09
Rushed for four TI	Ds - 4, Dexter McCluster at Mississippi, 11/14/09
Rushed for five TD	<b>)s</b> - 5. TaQuon Marshall vs. Georgia Tech. 9/4/17
Threw four TD pas	ses - 6, Spencer Rattler at South Carolina, 11/19/22
Threw five TD pase	ses - 6, Spencer Rattler at South Carolina, 11/19/22
hrew six TD pass	es - 6, Spencer Rattler at South Carolina, II/19/22
Caught three TD p	basses - 3, Josh Reed at LSU, 9/30/00 (overtime)
lad an 80-yard ru	n - 85, Bo Scarbrough vs. Alabama, 10/15/16
	<b>Simpletion</b> - 85, Dylan Thompson to Pharoh Cooper at South Carolina
TD), 11/1/14	
Recorded three sa	icks - 5, Alex Brown at Florida, 9/18/99
Ando four ECo	asses - 2, DeMarkus Acy vs. Missouri, 11/17/18
hade four FGS - 4,	Mitchell Fineran vs. Purdue, 12/30/21
<b>FEAM</b> Shut out Tennesse	<ul> <li>G - 50, Will Reichard at Alabama, 10/21/23</li> <li>e - 41-0 vs. Georgia, 9/30/17</li> <li>e in consecutive games - at Kentucky and vs. Vanderbilt, 11/19/59 &amp;</li> </ul>
FEAM Shut out Tennesse Shut out Tennesse 1/26/59 (Scores: 2	ee - 41-0 vs. Georgia, 9/30/17 ee in consecutive games - at Kentucky and vs. Vanderbilt, 11/19/59 & 20-0, 14-0)
FEAM Shut out Tennesse Shut out Tennesse 1/26/59 (Scores: 2 Rushed for more t	ee - 41-0 vs. Georgia, 9/30/17 ee in consecutive games - at Kentucky and vs. Vanderbilt, 11/19/59 & (0-0, 14-0) han 300 vards - 433 at Missouri, 11/11/17
FEAM Shut out Tennesse Shut out Tennesse 1/26/59 (Scores: 2 Rushed for more t	ee - 41-0 vs. Georgia, 9/30/17 ee in consecutive games - at Kentucky and vs. Vanderbilt, 11/19/59 & 20-0, 14-0) han 300 yards - 433 at Missouri, 11/11/17 ban 400 yards - 433 at Missouri 11/11/17
FEAM Shut out Tennesse Shut out Tennesse 1/26/59 (Scores: 2 Rushed for more t	ee - 41-0 vs. Georgia, 9/30/17 ee in consecutive games - at Kentucky and vs. Vanderbilt, 11/19/59 & 20-0, 14-0) han 300 yards - 433 at Missouri, 11/11/17 ban 400 yards - 433 at Missouri 11/11/17
FEAM shut out Tennesse hut out Tennesse 1/26/59 (Scores: 2 Rushed for more t Rushed for more t Rushed for more t	ee - 41-0 vs. Georgia, 9/30/17 ee in consecutive games - at Kentucky and vs. Vanderbilt, 11/19/59 & 0-0, 14-0) han 300 yards - 433 at Missouri, 11/11/17 han 500 yards - 433 at Missouri, 11/11/17 han 500 yards - 535 vs. Georgia Tech, 9/4/17 han 500 yards - 535 vs. Georgia Tech, 9/4/17
FEAM shut out Tennesse hut out Tennesse 1/26/59 (Scores: 2 tushed for more t tushed for more t bushed for more t	ee - 41-0 vs. Georgia, 9/30/17 ee in consecutive games - at Kentucky and vs. Vanderbilt, 11/19/59 & 0-0, 14-0) han 300 yards - 433 at Missouri, 11/11/17 han 500 yards - 433 at Missouri, 11/11/17 han 500 yards - 535 vs. Georgia Tech, 9/4/17 han 500 yards - 535 vs. Georgia Tech, 9/4/17
FEAM shut out Tennesse hut out Tennesse 1/26/59 (Scores: 2 Rushed for more t Rushed for more t Rushed for more t	ee - 41-0 vs. Georgia, 9/30/17 ee in consecutive games - at Kentucky and vs. Vanderbilt, 11/19/59 & 0-0, 14-0) han 300 yards - 433 at Missouri, 11/11/17 han 500 yards - 433 at Missouri, 11/11/17 han 500 yards - 535 vs. Georgia Tech, 9/4/17 han 500 yards - 535 vs. Georgia Tech, 9/4/17
FEAM shut out Tennesse hut out Tennesse 1/26/59 (Scores: 2 Rushed for more t Rushed for more t Rushed for more t	ee - 41-0 vs. Georgia, 9/30/17 ee in consecutive games - at Kentucky and vs. Vanderbilt, 11/19/59 & 0-0, 14-0) han 300 yards - 433 at Missouri, 11/11/17 han 500 yards - 433 at Missouri, 11/11/17 han 500 yards - 535 vs. Georgia Tech, 9/4/17 han 500 yards - 535 vs. Georgia Tech, 9/4/17
FEAM shut out Tennesse hut out Tennesse 1/26/59 (Scores: 2 tushed for more t tushed for more t bushed for more t	ee - 41-0 vs. Georgia, 9/30/17 ee in consecutive games - at Kentucky and vs. Vanderbilt, 11/19/59 & 0-0, 14-0) han 300 yards - 433 at Missouri, 11/11/17 han 500 yards - 433 at Missouri, 11/11/17 han 500 yards - 535 vs. Georgia Tech, 9/4/17 han 500 yards - 535 vs. Georgia Tech, 9/4/17
FEAM shut out Tennesse hut out Tennesse 1/26/59 (Scores: 2 tushed for more t tushed for more t bushed for more t	ee - 41-0 vs. Georgia, 9/30/17 ee in consecutive games - at Kentucky and vs. Vanderbilt, 11/19/59 & 0-0, 14-0) han 300 yards - 433 at Missouri, 11/11/17 han 500 yards - 433 at Missouri, 11/11/17 han 500 yards - 535 vs. Georgia Tech, 9/4/17 han 500 yards - 535 vs. Georgia Tech, 9/4/17
FEAM shut out Tennesse shut out Tennesse 1/26/59 (Scores: 2 ushed for more t tushed for more t lad more than 600 icored 50 points icored 60 points icored 70 points icored 70 points ailed to rush for ailed to pass for	ee - 41-0 vs. Georgia, 9/30/17 re in consecutive games - at Kentucky and vs. Vanderbilt, 11/19/59 & 10-0, 14-0) han 300 yards - 433 at Missouri, 11/11/17 han 400 yards - 433 at Missouri, 11/11/17 han 300 yards - 335 vs. Georgia Tech, 9/4/17 han 300 yards - 320 vs. Clemson, 12/30/22 D yards total offense - 606 at South Carolina, 11/19/22 (453 pass, 153 rush 63 at South Carolina, 11/19/22 (Score: South Carolina 63-38) - 63 at South Carolina, 11/19/22 (Score: South Carolina 63-38) - 70 at Trinity (present-day Duke), 11/4/1893 (Score: Trinity 70-0) 100 yards - 54 vs. Texas A&M, 10/14/23 (28 att.) 100 yards - 58 vs. Kentucky, 10/29/22 (16-of-27, 3 int)
FEAM ihut out Tennesse ihut out Tennesse i/26/59 (Scores: 2 ushed for more t tushed for more t tushed for more t lad more than 600 icored 50 points icored 60 points icored 70 points iailed to rush for iailed to pass for	ee - 41-0 vs. Georgia, 9/30/17 re in consecutive games - at Kentucky and vs. Vanderbilt, 11/19/59 & 10-0, 14-0) han 300 yards - 433 at Missouri, 11/11/17 han 400 yards - 433 at Missouri, 11/11/17 han 300 yards - 335 vs. Georgia Tech, 9/4/17 han 300 yards - 320 vs. Clemson, 12/30/22 D yards total offense - 606 at South Carolina, 11/19/22 (453 pass, 153 rush 63 at South Carolina, 11/19/22 (Score: South Carolina 63-38) - 63 at South Carolina, 11/19/22 (Score: South Carolina 63-38) - 70 at Trinity (present-day Duke), 11/4/1893 (Score: Trinity 70-0) 100 yards - 54 vs. Texas A&M, 10/14/23 (28 att.) 100 yards - 58 vs. Kentucky, 10/29/22 (16-of-27, 3 int)
FEAM shut out Tennesse shut out Tennesse 1/26/59 (Scores: 2 Wushed for more t Vushed for more t Vassed	be - 41-0 vs. Georgia, 9/30/17         be in consecutive games - at Kentucky and vs. Vanderbilt, 11/19/59 & 20-0, 14-0)         han 300 yards - 433 at Missouri, 11/11/17         han 400 yards - 433 at Missouri, 11/11/17         han 500 yards - 535 vs. Georgia Tech, 9/4/17         han 300 yards - 320 vs. Clemson, 12/30/22         Dyards total offense - 606 at South Carolina, 11/19/22 (453 pass, 153 rush         - 63 at South Carolina, 11/19/22 (Score: South Carolina 63-38)         - 63 at South Carolina, 11/19/22 (Score: South Carolina 63-38)         - 70 at Trinity (present-day Duke), 11/4/1893 (Score: Trinity 70-0)         100 yards - 54 vs. Texas A&M, 10/14/23 (28 att.)         100 yards - 98 vs. Kentucky, 10/29/22 (16-of-27, 3 int)         rewer than 100 yards passing - 44 at Georgia, 11/5/22 (42 att.)         rewer than 100 yards passing - 44 at Georgia, 11/2/17 (9-of-16, 1 in
FEAM ihut out Tennesse ihut out Tennesse i/26/59 (Scores: 2 ushed for more t tushed for more t tushed for more t lad more than 600 icored 50 points icored 60 points icored 70 points ailed to rush for ailed to rush for ield Tennessee to leid Tennessee to	ee - 41-0 vs. Georgia, 9/30/17 ee in consecutive games - at Kentucky and vs. Vanderbilt, 11/19/59 & 10-0, 14-0) han 300 yards - 433 at Missouri, 11/11/17 han 500 yards - 433 at Missouri, 11/11/17 han 300 yards - 535 vs. Georgia Tech, 9/4/17 han 300 yards - 320 vs. Clemson, 12/30/22 Dyards total offense - 606 at South Carolina, 11/19/22 (453 pass, 153 rush - 63 at South Carolina, 11/19/22 (Score: South Carolina 63-38) - 63 at South Carolina, 11/19/22 (Score: South Carolina 63-38) - 63 at South Carolina, 11/19/22 (Score: South Carolina 63-38) - 70 at Trinity (present-day Duke), 11/4/1893 (Score: Trinity 70-0) 100 yards - 98 vs. Kentucky, 10/29/22 (16-of-27, 3 int) 100 yards - 98 vs. Kentucky, 10/29/22 (16-of-27, 3 int) 100 yards - 98 vs. Kentucky, 10/29/22 (16-of-27, 3 int) 100 yards - 98 vs. Kentucky, 10/29/22 (16-of-27, 3 int) 100 yards - 98 vs. Kentucky, 10/29/22 (16-of-27, 3 int) 100 yards - 98 vs. Kentucky, 10/29/22 (16-of-27, 3 int) 100 yards - 98 vs. Kentucky, 10/29/22 (16-of-27, 3 int) 100 yards - 98 vs. Kentucky, 10/29/22 (16-of-27, 3 int) 100 yards - 98 vs. Kentucky, 10/29/22 (16-of-27, 3 int) 100 yards - 98 vs. Kentucky, 10/29/22 (16-of-27, 3 int) 100 yards - 98 vs. Kentucky, 10/29/22 (16-of-27, 3 int) 100 yards - 98 vs. Kentucky, 10/29/22 (16-of-27, 3 int) 100 yards - 98 vs. Kentucky, 10/29/22 (16-of-27, 3 int) 100 yards - 98 vs. Kentucky, 10/29/22 (16-of-27, 3 int) 100 yards - 98 vs. Kentucky, 10/29/22 (16-of-27, 3 int) 100 yards - 98 vs. Kentucky, 10/29/22 (16-of-27, 3 int) 100 yards - 98 vs. Kentucky, 10/29/22 (16-of-27, 3 int) 100 yards - 98 vs. Kentucky, 10/29/22 (16-of-27, 3 int) 100 yards - 98 vs. Kentucky, 10/29/28 vs. Alabama, 10/18/80
FEAM shut out Tennesse shut out Tennesse shut out Tennesse shut out Tennesse shut out Tennesse tushed for more t lassed for more t lassed for more t lad more than 600 scored 50 points scored 50 points scored 50 points scored 50 points scored 50 points failed to rush for failed to pass for leid Tennessee to feid Tennessee to feid Tennessee to	ae - 41-0 vs. Georgia, 9/30/17         be in consecutive games - at Kentucky and vs. Vanderbilt, 11/19/59 & 0.0, 14-0)         han 300 yards - 433 at Missouri, 11/11/17         han 400 yards - 433 at Missouri, 11/11/17         han 500 yards - 535 vs. Georgia Tech, 9/4/17         han 300 yards - 532 vs. Clemson, 12/30/22         Dyards total offense - 606 at South Carolina, 11/19/22 (453 pass, 153 rush - 63 at South Carolina, 11/19/22 (Score: South Carolina 63-38)         - 63 at South Carolina, 11/19/22 (Score: South Carolina 63-38)         - 70 at Trinity (present-day Duke), 11/4/1893 (Score: Trinity 70-0)         100 yards - 54 vs. Texas A&M, 10/14/23 (28 att.)         100 yards - 58 vs. Kentucky, 10/29/22 (16-67-27, 3 int)         > fewer than 100 yards passing - 44 at Alabama 10/21/17 (9-of-16, 1 in)         fewer than 100 yards total offense - 59 vs. Alabama, 10/18/80         ithout TD - at Florida, 9/21/19 (Score: Florida, 34-3)
FEAM whit out Tennesse whit out Tennesse 1/26/59 (Scores: 2) ushed for more t tushed for more t tushed for more t assed for more t	be - 41-0 vs. Georgia, 9/30/17         be in consecutive games - at Kentucky and vs. Vanderbilt, 11/19/59 & 20-0, 14-0)         han 300 yards - 433 at Missouri, 11/11/17         han 400 yards - 433 at Missouri, 11/11/17         han 500 yards - 535 vs. Georgia Tech, 9/4/17         han 300 yards - 532 vs. Georgia Tech, 9/4/17         han 300 yards - 532 vs. Georgia Tech, 9/4/17         han 300 yards - 520 vs. Clemson, 12/30/22         Dyards total offense - 606 at South Carolina, 11/19/22 (453 pass, 153 rush - 63 at South Carolina, 11/19/22 (Score: South Carolina 63-38)         - 63 at South Carolina, 11/19/22 (Score: South Carolina 63-38)         - 70 at Trinity (present-day Duke), 11/4/1893 (Score: Trinity 70-0)         100 yards - 54 vs. Texas A&M, 10/14/23 (28 at 1)         100 yards - 98 vs. Kentucky, 10/29/22 (16-of-27, 3 int)         > fewer than 100 yards passing - 44 at Alabama 10/21/17 (9-of-16.1 in         > fewer than 100 yards total offense - 59 vs. Alabama, 10/18/80         ithout TD - at Florida, 9/21/19 (Score: Florida, 34-3)         > Florida, 9/22/18 (Tim Jordan tackled in end zone)
FEAM shut out Tennesse shut out Tennesse 1/26/59 (scores: 2 ushed for more t tushed for more t tushed for more t lad more than 600 icored 50 points icored 60 points icored 60 points icored 70 points iailed to rush for lailed to pass for leid Tennessee to leid Tennessee to to punt	be - 41-0 vs. Georgia, 9/30/17         be in consecutive games - at Kentucky and vs. Vanderbilt, 11/19/59 & 20-0, 14-0)         han 300 yards - 433 at Missouri, 11/11/17         han 400 yards - 433 at Missouri, 11/11/17         han 500 yards - 335 vs. Georgia Tech, 9/4/17         han 300 yards - 300 vs. Clemson, 12/30/22         Dyards total offense - 606 at South Carolina, 11/19/22 (453 pass, 153 rush - 63 at South Carolina, 11/19/22 (Score: South Carolina 63-38)         - 63 at South Carolina, 11/19/22 (Score: South Carolina 63-38)         - 70 at Trinity (present-day Duke), 11/4/1893 (Score: Trinity 70-0)         100 yards - 38 vs. Kentucky, 10/29/22 (16-67-27, 3 int)         of ewer than 100 yards rushing - 94 at Georgia, 11/5/22 (42 att.)         of ewer than 100 yards total offense - 59 vs. Alabama, 10/18/80         ithout TD - at Florida, 9/21/19 (Score: Florida, 34-3)         vs. Florida, 9/22/18 (Tim Jordan tackled in end zone)         - at Kentucky, 10/21/10 (10 fb. possessions in 42-45 loss)
FEAM shut out Tennesse shut out Tennesse 1/26/59 (scores: 2 ushed for more t tushed for more t tushed for more t lad more than 600 icored 50 points icored 60 points icored 60 points icored 70 points iailed to rush for lailed to pass for leid Tennessee to leid Tennessee to to punt	be - 41-0 vs. Georgia, 9/30/17         be in consecutive games - at Kentucky and vs. Vanderbilt, 11/19/59 & 20-0, 14-0)         han 300 yards - 433 at Missouri, 11/11/17         han 400 yards - 433 at Missouri, 11/11/17         han 500 yards - 335 vs. Georgia Tech, 9/4/17         han 300 yards - 300 vs. Clemson, 12/30/22         Dyards total offense - 606 at South Carolina, 11/19/22 (453 pass, 153 rush - 63 at South Carolina, 11/19/22 (Score: South Carolina 63-38)         - 63 at South Carolina, 11/19/22 (Score: South Carolina 63-38)         - 70 at Trinity (present-day Duke), 11/4/1893 (Score: Trinity 70-0)         100 yards - 38 vs. Kentucky, 10/29/22 (16-67-27, 3 int)         of ewer than 100 yards rushing - 94 at Georgia, 11/5/22 (42 att.)         of ewer than 100 yards total offense - 59 vs. Alabama, 10/18/80         ithout TD - at Florida, 9/21/19 (Score: Florida, 34-3)         vs. Florida, 9/22/18 (Tim Jordan tackled in end zone)         - at Kentucky, 10/21/10 (10 fb. possessions in 42-45 loss)
FEAM shut out Tennesse shut out Tennesse 1/26/59 (Scores: 2 Uushed for more t Uushed for more t assed for more t	<b>2e</b> - 41-0 vs. Georgia, 9/30/17 <b>3e in consecutive games</b> - at Kentucky and vs. Vanderbilt, 11/19/59 & 20-0, 14-0) <b>4an</b> 300 <b>yards</b> - 433 at Missouri, 11/11/17 <b>4bn 400 yards</b> - 433 at Missouri, 11/11/17 <b>4bn 500 yards</b> - 535 vs. Georgia Tech, 9/4/17 <b>4bn 300 yards</b> - 520 vs. Clemson, 12/30/22 <b>Dyards total offense</b> - 606 at South Carolina, 11/19/22 (453 pass, 153 rush - 63 at South Carolina, 11/19/22 (Score: South Carolina 63-38) - 70 at Trinity (present-day Duke), 11/4/1893 (Score: Trinity 70-0) <b>100 yards</b> - 54 vs. Texas A&M, 10/14/23 (28 at 1.) <b>100 yards</b> - 98 vs. Kentucky, 10/29/22 (16-of-27, 3 int) <b>100 yards</b> - 98 vs. Kentucky, 10/29/22 (16-of-27, 3 int) <b>100 wards</b> - 98 vs. Kentucky, 10/29/22 (16-of-27, 3 int) <b>100 wards</b> - 54 vs. Texas A&M, 10/14/23 (26 at 1.) <b>100 wards</b> - 54 vs. Texas A&M, 10/14/23 (36 at 1.) <b>100 wards</b> - 54 vs. Texas A&M, 10/14/23 (37 at 1.) <b>100 wards</b> - 54 vs. Texas A&M, 10/14/23 (36 at 1.) <b>100 wards</b> - 54 vs. Texas A&M, 10/14/23 (10 - 10/14) <b>100 wards</b> - 54 vs. Texas A&M, 10/14/23 (10 - 10/14) <b>100 wards</b> - 54 vs. Texas A&M, 10/14/23 (10 - 10/14) <b>100 wards</b> - 54 vs. Texas A&M, 10/14/23 (10 - 10/14) <b>100 wards</b> - 10 vards <b>10</b>
FEAM ihut out Tennesse ihut out Tennesse i/26/59 (Scores: 2 ushed for more t tushed for more t tushed for more t assed for more t lad more than 600 icored 50 points icored 60 points icored 70 points	ee - 41-0 vs. Georgia, 9/30/17 ee in consecutive games - at Kentucky and vs. Vanderbilt, 11/19/59 & 10-0, 14-0) han 300 yards - 433 at Missouri, 11/11/17 han 500 yards - 433 at Missouri, 11/11/17 han 300 yards - 535 vs. Georgia Tech, 9/4/17 han 300 yards - 520 vs. Clemson, 12/30/22 Dyards total offense - 606 at South Carolina, 11/19/22 (453 pass, 153 rush - 63 at South Carolina, 11/19/22 (Score: South Carolina 63-38) - 63 at South Carolina, 11/19/22 (Score: South Carolina 63-38) - 63 at South Carolina, 11/19/22 (Score: South Carolina 63-38) - 63 at South Carolina, 11/19/22 (Score: South Carolina 63-38) - 70 at Trinity (present-day Duke), 11/4/1893 (Score: Trinity 70-0) 100 yards - 54 vs. Texas A&M, 10/14/23 (28 att.) 100 yards - 98 vs. Kentucky, 10/29/22 (16-of-27, 3 int) 1 fewer than 100 yards passing - 44 at Ceorgia, 11/5/22 (42 att.) 1 fewer than 100 yards total offense - 59 vs. Alabama, 10/18/80 ithout TD - at Florida, 9/21/19 (Score: Florida, 34-3) <i>vs</i> . Florida, 9/22/18 (Tim Jordan tackled in end zone) - at Kentucky, 11/6/21 (11 off. possessions in 42-45 loss) t Pitt, 9/10/22 (P.J. O'Brien) - dipunt for TD - 17 at UCLA, 9/1/08 (Sean Westgate) 4 issouri, 11/23/19 (blocked by Jordan Talliot)
FEAM ihut out Tennesse ihut out Tennesse 1/26/59 (Scores: 2 ushed for more t ushed for more t ushed for more t assed for more t assed assed for more t assed for mor	be - 41-0 vs. Georgia, 9/30/17         be in consecutive games - at Kentucky and vs. Vanderbilt, 11/19/59 & 20-0, 14-0)         han 300 yards - 433 at Missouri, 11/11/17         han 400 yards - 433 at Missouri, 11/11/17         han 500 yards - 320 vs. Clergia Tech, 9/4/17         han 300 yards - 320 vs. Clemson, 12/30/22         Dyards total offense - 606 at South Carolina, 11/19/22 (453 pass, 153 rush         63 at South Carolina, 11/19/22 (Score: South Carolina 63-38)         - 63 at South Carolina, 11/19/22 (Score: South Carolina 63-38)         - 70 at Trinity (present-day Duke), 11/4/1893 (Csore: Trinity 70-0)         100 yards - 54 vs. Texas A&M, 10/14/23 (28 att.)         100 yards - 98 vs. Kentucky, 10/29/22 (16-of-27, 3 int)         9 fewer than 100 yards passing - 44 at Alabama 10/21/17 (9-of-16, 1 in 5         17 ewer than 100 yards total offense - 59 vs. Alabama, 10/18/80         11thout TD - at Florida, 9/21/19 (Score: Fourida, 34-3)         7s. Florida, 9/22/18 (Tim Jordan tackled in end zone)         at Kentucky, 11/6/21 (11 off. possessions in 42-45 loss)         t pitt, 9/10/22 (P.J.) O'Brien)         dissouri, 11/23/19 (blocked by Jordan Elliot)         at Alabama, 10/24/09 (Terrence Cody blocked both)
FEAM shut out Tennesse shut out Tennesse shut out Tennesse l/26/59 (Scores: 2 uushed for more t tushed for more t assed for more t assed for more t lad more than 600 cored 50 points cored 60 points cored 60 points cored 70 points ailed to pass for ailed to pass for ailed to pass for ailed tennessee to feld Tennessee	be - 41-0 vs. Georgia, 9/30/17         be in consecutive games - at Kentucky and vs. Vanderbilt, 11/19/59 & 20-0, 14-0)         han 300 yards - 433 at Missouri, 11/11/17         han 400 yards - 433 at Missouri, 11/11/17         han 500 yards - 535 vs. Georgia Tech, 9/4/17         han 300 yards - 532 vs. Georgia Tech, 9/4/17         han 300 yards - 520 vs. Clemson, 12/30/22         Dyards total offense - 606 at South Carolina, 11/19/22 (453 pass, 153 rush - 63 at South Carolina, 11/19/22 (Score: South Carolina 63-38)         - 63 at South Carolina, 11/19/22 (Score: South Carolina 63-38)         - 70 at Trinity (present-day Duke), 11/4/1893 (Score: Trinity 70-0)         100 yards - 54 vs. Texas A&M, 10/14/23 (28 at 1)         100 yards - 98 vs. Kentucky, 10/29/22 (16-of-27, 3 int)         > fewer than 100 yards passing - 44 at Alabama 10/21/17 (9-of-16.1 in         > fewer than 100 yards total offense - 59 vs. Alabama, 10/18/80         Ithout TD - at Florida, 9/21/19 (Score: Florida, 34-3)         :- at Kentucky, 11/6/21 (11 off. possessions in 42-45 loss)         t Pitt, 9/10/22 (P.J. O'Brien)         di gumt for TD - 17 at UCLA, 9/1/08 (Sean Westgate)         4issouri, 11/23/19 (blocked by Jordan Elliot)         at Alabama, 10/24/09 (Terrence Cody blocked both)         kickoff for TD in same game - Auburn, 11/9/3 (Chris Davis 85-yard punt
FEAM shut out Tennesse shut out Tennesse 1/26/59 (Scores: 2 Uushed for more t Rushed for more t Rushed for more t assed for more t lad more than 600 icored 50 points icored 60 points icored 70 points	ee - 41-0 vs. Georgia, 9/30/17 ee in consecutive games - at Kentucky and vs. Vanderbilt, 11/19/59 & 10-0, 14-0) han 300 yards - 433 at Missouri, 11/11/17 han 500 yards - 433 at Missouri, 11/11/17 han 300 yards - 535 vs. Georgia Tech, 9/4/17 han 300 yards - 520 vs. Clemson, 12/30/22 Dyards total offense - 606 at South Carolina, 11/19/22 (453 pass, 153 rush - 63 at South Carolina, 11/19/22 (Score: South Carolina 63-38) - 63 at South Carolina, 11/19/22 (Score: South Carolina 63-38) - 63 at South Carolina, 11/19/22 (Score: South Carolina 63-38) - 70 at Trinity (present-day Duke), 11/4/1893 (Score: Trinity 70-0) 100 yards - 54 vs. Texas A&M, 10/14/23 (28 att.) 100 yards - 98 vs. Kentucky, 10/29/22 (16-of-27, 3 int) of ewer than 100 yards passing - 44 at Alabama 10/21/17 (9-of-16, 1 in of ewer than 100 yards total offense - 59 vs. Alabama, 10/18/80 ithout TD - at Florida, 9/21/19 (Score: Florida, 34-3) vs. Florida, 9/22/18 (Tim Jordan tackled in end zone) - at Kentucky, 11/6/21 (11 off. possessions in 42-45 loss) t Pitt, 9/10/22 (P.J. O'Brien) d punt for TD - 17 at UCLA, 9/1/08 (Sean Westgate) 41 ssouri, 11/23/19 (blocked by Jordan Elliot) at Alabama, 10/24/09 (Terrence Cody blocked both) kickoff for TD in same game - Auburn, 11/9/13 (Chris Davis 85-yard punt 90-yard kickoff return)
FEAM ihut out Tennesse ihut out Tennesse i/26/59 (Scores: 2 ushed for more t ushed for more t tushed for more t rassed f	ae - 41-0 vs. Georgia, 9/30/17         se in consecutive games - at Kentucky and vs. Vanderbilt, 11/19/59 & 20-0, 14-0)         han 300 yards - 433 at Missouri, 11/11/17         han 400 yards - 433 at Missouri, 11/11/17         han 500 yards - 532 vs. Georgia Tech, 9/4/17         han 300 yards - 320 vs. Clemson, 12/30/22         Dyards total offense - 606 at South Carolina, 11/19/22 (453 pass, 153 rush         - 63 at South Carolina, 11/19/22 (Score: South Carolina 63-38)         - 63 at South Carolina, 11/19/22 (Score: South Carolina 63-38)         - 63 at South Carolina, 11/19/22 (Score: South Carolina 63-38)         - 63 at South Carolina, 11/19/22 (Score: South Carolina 63-38)         - 70 at Trinity (present-day Duke), 11/4/1893 (Score: Trinity 70-0)         100 yards - 54 vs. Texas A&M, 10/14/23 (28 att.)         100 yards - 98 vs. Kentucky, 10/29/22 (16-of-27, 3 int)         • fewer than 100 yards passing - 44 at Alabama 10/21/17 (9-of-16, 1 in 5         • fewer than 100 yards total offense - 59 vs. Alabama, 10/18/80         Ithout TD - at Florida, 9/21/19 (Score: Florida, 34-3)         • 7. Florida, 9/22/18 (Tim Jordan tackled in end zone)         • at Kentucky, 11/6/21 (11 off. possessions in 42-45 loss)         t Pitt, 9/10/22 (P.J. O'Brien)         • tent oft TD - 17 at UCLA, 9/1/08 (Sean Westgate)         41 Alabama, 10/24/09 (Terrence Cody blocked both)         ktckoff for TD in same game - Auburn, 11/9/13
FEAM shut out Tennesse shut out Tennesse shut out Tennesse 1/26/59 (Scores: 2 Uushed for more t Uushed for more t Passed for more t Passed for more t lad more than 600 cored 50 points cored 60 points cored 70 points cored 70 points cored 70 points cored 70 points cored 70 points cored 60 points cored 70 points cored 60 points	be - 41-0 vs. Georgia, 9/30/17           be in consecutive games - at Kentucky and vs. Vanderbilt, 11/19/59 & 20-0, 14-0)           han 300 yards - 433 at Missouri, 11/11/17           han 400 yards - 433 at Missouri, 11/11/17           han 500 yards - 532 vs. Georgia Tech, 9/4/17           han 300 yards - 320 vs. Clemson, 12/30/22           Dyards total offense - 606 at South Carolina, 11/19/22 (453 pass, 153 rush           - 63 at South Carolina, 11/19/22 (Score: South Carolina 63-38)           - 63 at South Carolina, 11/19/22 (Score: South Carolina 63-38)           - 63 at South Carolina, 11/19/22 (Score: South Carolina 63-38)           - 63 at South Carolina, 11/19/22 (Score: South Carolina 63-38)           - 70 at Trinity (present-day Duke), 11/4/1893 (Score: Trinity 70-0)           100 yards - 54 vs. Texas A&M, 10/14/23 (28 att.)           100 yards - 98 vs. Kentucky, 10/29/22 (16-of-27, 3 int)           • fewer than 100 yards passing - 44 at Alabama 10/21/17 (9-of-16, 1 in 5           • fewer than 100 yards total offense - 59 vs. Alabama, 10/18/80           Ithout TD - at Florida, 9/21/19 (Score: Florida, 34-3)           • 7.6, Florida, 9/22/18 (Tim Jordan tackled in end zone)           - • at Kentucky, 11/6/21 (11 off. possessions in 42-45 loss)           t Pitt, 9/10/22 (P.J. O'Brien)           • thit for TD - 17 at UCLA, 9/1/08 (Sean Westgate)           41 Alabama, 10/24/09 (Terrence Cody blocked both)           ktckof
FEAM shut out Tennesse shut out Tennesse shut out Tennesse 1/26/59 (Scores: 2 Uushed for more t Uushed for more t Passed for more t Passed for more t lad more than 600 cored 50 points cored 60 points cored 70 points cored 70 points cored 70 points cored 70 points cored 70 points cored 60 points cored 70 points cored 60 points	be - 41-0 vs. Georgia, 9/30/17           be in consecutive games - at Kentucky and vs. Vanderbilt, 11/19/59 & 20-0, 14-0)           han 300 yards - 433 at Missouri, 11/11/17           han 400 yards - 433 at Missouri, 11/11/17           han 500 yards - 532 vs. Georgia Tech, 9/4/17           han 300 yards - 320 vs. Clemson, 12/30/22           Dyards total offense - 606 at South Carolina, 11/19/22 (453 pass, 153 rush           - 63 at South Carolina, 11/19/22 (Score: South Carolina 63-38)           - 63 at South Carolina, 11/19/22 (Score: South Carolina 63-38)           - 63 at South Carolina, 11/19/22 (Score: South Carolina 63-38)           - 63 at South Carolina, 11/19/22 (Score: South Carolina 63-38)           - 70 at Trinity (present-day Duke), 11/4/1893 (Score: Trinity 70-0)           100 yards - 54 vs. Texas A&M, 10/14/23 (28 att.)           100 yards - 98 vs. Kentucky, 10/29/22 (16-of-27, 3 int)           • fewer than 100 yards passing - 44 at Alabama 10/21/17 (9-of-16, 1 in 5           • fewer than 100 yards total offense - 59 vs. Alabama, 10/18/80           Ithout TD - at Florida, 9/21/19 (Score: Florida, 34-3)           • 7.6, Florida, 9/22/18 (Tim Jordan tackled in end zone)           - • at Kentucky, 11/6/21 (11 off. possessions in 42-45 loss)           t Pitt, 9/10/22 (P.J. O'Brien)           • thit for TD - 17 at UCLA, 9/1/08 (Sean Westgate)           41 Alabama, 10/24/09 (Terrence Cody blocked both)           ktckof
TEAM Shut out Tennesse Shut out Tennesse Shut out Tennesse J/26/59 (Scores: 2 Rushed for more t Rushed for more t Passed	be - 41-0 vs. Georgia, 9/30/17           be in consecutive games - at Kentucky and vs. Vanderbilt, 11/19/59 & 20-0, 14-0)           han 300 yards - 433 at Missouri, 11/11/17           han 400 yards - 433 at Missouri, 11/11/17           han 500 yards - 532 vs. Georgia Tech, 9/4/17           han 300 yards - 320 vs. Clemson, 12/30/22           Dyards total offense - 606 at South Carolina, 11/19/22 (453 pass, 153 rush           - 63 at South Carolina, 11/19/22 (Score: South Carolina 63-38)           - 63 at South Carolina, 11/19/22 (Score: South Carolina 63-38)           - 63 at South Carolina, 11/19/22 (Score: South Carolina 63-38)           - 63 at South Carolina, 11/19/22 (Score: South Carolina 63-38)           - 70 at Trinity (present-day Duke), 11/4/1893 (Score: Trinity 70-0)           100 yards - 54 vs. Texas A&M, 10/14/23 (28 att.)           100 yards - 98 vs. Kentucky, 10/29/22 (16-of-27, 3 int)           • fewer than 100 yards passing - 44 at Alabama 10/21/17 (9-of-16, 1 in 5           • fewer than 100 yards total offense - 59 vs. Alabama, 10/18/80           Ithout TD - at Florida, 9/21/19 (Score: Florida, 34-3)           • 7.6, Florida, 9/22/18 (Tim Jordan tackled in end zone)           - • at Kentucky, 11/6/21 (11 off. possessions in 42-45 loss)           t Pitt, 9/10/22 (P.J. O'Brien)           • thit for TD - 17 at UCLA, 9/1/08 (Sean Westgate)           41 Alabama, 10/24/09 (Terrence Cody blocked both)           ktckof
TEAM Shut out Tennesse Shut out Tennesse Shut out Tennesse II/26/59 (Scores: 2 Rushed for more t Rushed for more t Passed for more t Passe	be - 41-0 vs. Georgia, 9/30/17           be in consecutive games - at Kentucky and vs. Vanderbilt, 11/19/59 & 20-0, 14-0)           han 300 yards - 433 at Missouri, 11/11/17           han 400 yards - 433 at Missouri, 11/11/17           han 500 yards - 532 vs. Georgia Tech, 9/4/17           han 300 yards - 320 vs. Clemson, 12/30/22           Dyards total offense - 606 at South Carolina, 11/19/22 (453 pass, 153 rush           - 63 at South Carolina, 11/19/22 (Score: South Carolina 63-38)           - 63 at South Carolina, 11/19/22 (Score: South Carolina 63-38)           - 63 at South Carolina, 11/19/22 (Score: South Carolina 63-38)           - 63 at South Carolina, 11/19/22 (Score: South Carolina 63-38)           - 70 at Trinity (present-day Duke), 11/4/1893 (Score: Trinity 70-0)           100 yards - 54 vs. Texas A&M, 10/14/23 (28 att.)           100 yards - 98 vs. Kentucky, 10/29/22 (16-of-27, 3 int)           • fewer than 100 yards passing - 44 at Alabama 10/21/17 (9-of-16, 1 in 5           • fewer than 100 yards total offense - 59 vs. Alabama, 10/18/80           Ithout TD - at Florida, 9/21/19 (Score: Florida, 34-3)           • 7.6, Florida, 9/22/18 (Tim Jordan tackled in end zone)           - • at Kentucky, 11/6/21 (11 off. possessions in 42-45 loss)           t Pitt, 9/10/22 (P.J. O'Brien)           • thit for TD - 17 at UCLA, 9/1/08 (Sean Westgate)           41 Alabama, 10/24/09 (Terrence Cody blocked both)           ktckof
TEAM Shut out Tennesse Shut out Tennesse Shut out Tennesse II/26/59 (Scores: 2 Rushed for more t Rushed for more t Passed for more t Passe	be - 41-0 vs. Georgia, 9/30/17           be in consecutive games - at Kentucky and vs. Vanderbilt, 11/19/59 & 20-0, 14-0)           han 300 yards - 433 at Missouri, 11/11/17           han 400 yards - 433 at Missouri, 11/11/17           han 500 yards - 532 vs. Georgia Tech, 9/4/17           han 300 yards - 320 vs. Clemson, 12/30/22           Dyards total offense - 606 at South Carolina, 11/19/22 (453 pass, 153 rush           - 63 at South Carolina, 11/19/22 (Score: South Carolina 63-38)           - 63 at South Carolina, 11/19/22 (Score: South Carolina 63-38)           - 63 at South Carolina, 11/19/22 (Score: South Carolina 63-38)           - 63 at South Carolina, 11/19/22 (Score: South Carolina 63-38)           - 70 at Trinity (present-day Duke), 11/4/1893 (Score: Trinity 70-0)           100 yards - 54 vs. Texas A&M, 10/14/23 (28 att.)           100 yards - 98 vs. Kentucky, 10/29/22 (16-of-27, 3 int)           • fewer than 100 yards passing - 44 at Alabama 10/21/17 (9-of-16, 1 in 5           • fewer than 100 yards total offense - 59 vs. Alabama, 10/18/80           Ithout TD - at Florida, 9/21/19 (Score: Florida, 34-3)           • 7.6, Florida, 9/22/18 (Tim Jordan tackled in end zone)           - • at Kentucky, 11/6/21 (11 off. possessions in 42-45 loss)           t Pitt, 9/10/22 (P.J. O'Brien)           • thit for TD - 17 at UCLA, 9/1/08 (Sean Westgate)           41 Alabama, 10/24/09 (Terrence Cody blocked both)           ktckof
TEAM Shut out Tennesse Shut out Tennesse Shut out Tennesse J/26/59 (Scores: 2 Rushed for more t Rushed for more t Passed	be - 41-0 vs. Georgia, 9/30/17           be in consecutive games - at Kentucky and vs. Vanderbilt, 11/19/59 & 20-0, 14-0)           han 300 yards - 433 at Missouri, 11/11/17           han 400 yards - 433 at Missouri, 11/11/17           han 500 yards - 532 vs. Georgia Tech, 9/4/17           han 300 yards - 320 vs. Clemson, 12/30/22           Dyards total offense - 606 at South Carolina, 11/19/22 (453 pass, 153 rush           - 63 at South Carolina, 11/19/22 (Score: South Carolina 63-38)           - 63 at South Carolina, 11/19/22 (Score: South Carolina 63-38)           - 63 at South Carolina, 11/19/22 (Score: South Carolina 63-38)           - 63 at South Carolina, 11/19/22 (Score: South Carolina 63-38)           - 70 at Trinity (present-day Duke), 11/4/1893 (Score: Trinity 70-0)           100 yards - 54 vs. Texas A&M, 10/14/23 (28 att.)           100 yards - 98 vs. Kentucky, 10/29/22 (16-of-27, 3 int)           • fewer than 100 yards passing - 44 at Alabama 10/21/17 (9-of-16, 1 in 5           • fewer than 100 yards total offense - 59 vs. Alabama, 10/18/80           Ithout TD - at Florida, 9/21/19 (Score: Florida, 34-3)           • 7.6, Florida, 9/22/18 (Tim Jordan tackled in end zone)           - • at Kentucky, 11/6/21 (11 off. possessions in 42-45 loss)           t Pitt, 9/10/22 (P.J. O'Brien)           • thit for TD - 17 at UCLA, 9/1/08 (Sean Westgate)           41 Alabama, 10/24/09 (Terrence Cody blocked both)           ktckof
FEAM Shut out Tennesse Shut out Tennesse 1/26/59 (Scores: 2 Rushed for more t Rushed for more t Rushed for more t assed a punt - assed assed a punt for f ards, successful) assed a punt for f ards, successful) assed a succe Two players with 1 Three players with Three players with 1 Sone for the successful) assed a succe Two players with 1 Three players w	ee - 41-0 vs. Georgia, 9/30/17 ee in consecutive games - at Kentucky and vs. Vanderbilt, 11/19/59 & 20-0, 14-0) han 300 yards - 433 at Missouri, 11/11/17 han 400 yards - 433 at Missouri, 11/11/17 han 500 yards - 535 vs. Georgia Tech, 9/4/17 han 300 yards - 520 vs. Clemson, 12/30/22 Dyards total offense - 606 at South Carolina, 11/19/22 (453 pass, 153 rush - 63 at South Carolina, 11/19/22 (Score: South Carolina 63-38) - 63 at South Carolina, 11/19/22 (Score: South Carolina 63-38) - 63 at South Carolina, 11/19/22 (Score: South Carolina 63-38) - 70 at Trinity (present-day Duke), 11/4/1893 (Score: Trinity 70-0) 100 yards - 54 vs. Texas A&M, 10/14/23 (28 at 1.) 100 yards - 98 vs. Kentucky, 10/29/22 (16-of-27, 3 int) 100 yards - 54 vs. Texas A&M, 10/14/23 (28 at 1.) 100 yards - 98 vs. Kentucky, 10/29/22 (16-of-27, 3 int) 100 wards - 54 vs. Texas A&M, 10/14/23 (28 at 1.) 100 wards - 54 vs. Texas A&M, 10/14/23 (24 gat 1.) 100 wards - 54 vs. Texas A&M, 10/14/23 (24 gat 1.) 100 wards - 54 vs. Texas A&M, 10/14/23 (20 (10) for 50 vs. Alabama, 10/18/80 1100 transpace of the texas at the texas
TEAM Shut out Tennesse Shut out Tennesse Shut out Tennesse I/26/59 (Scores: 2 Rushed for more t Rushed for more t Passed for more t Aased 70 points Scored 50 points Scored 60 points Scored 70 points Failed to rush for Tailed to pass for Held Tennessee to Held Tennessee t	be - 41-0 vs. Georgia, 9/30/17           be in consecutive games - at Kentucky and vs. Vanderbilt, 11/19/59 & 20-0, 14-0)           han 300 yards - 433 at Missouri, 11/11/17           han 400 yards - 433 at Missouri, 11/11/17           han 500 yards - 532 vs. Georgia Tech, 9/4/17           han 300 yards - 320 vs. Clemson, 12/30/22           Dyards total offense - 606 at South Carolina, 11/19/22 (453 pass, 153 rush           - 63 at South Carolina, 11/19/22 (Score: South Carolina 63-38)           - 63 at South Carolina, 11/19/22 (Score: South Carolina 63-38)           - 63 at South Carolina, 11/19/22 (Score: South Carolina 63-38)           - 63 at South Carolina, 11/19/22 (Score: South Carolina 63-38)           - 70 at Trinity (present-day Duke), 11/4/1893 (Score: Trinity 70-0)           100 yards - 54 vs. Texas A&M, 10/14/23 (28 att.)           100 yards - 98 vs. Kentucky, 10/29/22 (16-of-27, 3 int)           • fewer than 100 yards passing - 44 at Alabama 10/21/17 (9-of-16, 1 in 5           • fewer than 100 yards total offense - 59 vs. Alabama, 10/18/80           Ithout TD - at Florida, 9/21/19 (Score: Florida, 34-3)           • 7.6, Florida, 9/22/18 (Tim Jordan tackled in end zone)           - • at Kentucky, 11/6/21 (11 off. possessions in 42-45 loss)           t Pitt, 9/10/22 (P.J. O'Brien)           • thit for TD - 17 at UCLA, 9/1/08 (Sean Westgate)           41 Alabama, 10/24/09 (Terrence Cody blocked both)           ktckof
FEAM shut out Tennesse shut out Tennesse shut out Tennesse 1/26/59 (Scores: 2 Uushed for more t Uushed for more t Passed for more t Passed for more t Passed for more t lad more than 600 cored 50 points cored 60 points cored 60 points cored 70 points cored 70 points cored 60 points cored 70 points cored 10 points cored 2-pt conver cored 2-pt conver cored 2-pt conver cored 3 ucces wo players with 1 1030, 11/15/75 wo players with 1 340, 10/21/17	ee - 41-0 vs. Georgia, 9/30/17 ee in consecutive games - at Kentucky and vs. Vanderbilt, 11/19/59 & 20-0, 14-0) han 300 yards - 433 at Missouri, 11/11/17 han 400 yards - 433 at Missouri, 11/11/17 han 500 yards - 535 vs. Georgia Tech, 9/4/17 han 300 yards - 520 vs. Clemson, 12/30/22 Dyards total offense - 606 at South Carolina, 11/19/22 (453 pass, 153 rush - 63 at South Carolina, 11/19/22 (Score: South Carolina 63-38) - 63 at South Carolina, 11/19/22 (Score: South Carolina 63-38) - 63 at South Carolina, 11/19/22 (Score: South Carolina 63-38) - 70 at Trinity (present-day Duke), 11/4/1893 (Score: Trinity 70-0) 100 yards - 54 vs. Texas A&M, 10/14/23 (28 at 1.) 100 yards - 98 vs. Kentucky, 10/29/22 (16-of-27, 3 int) 100 yards - 54 vs. Texas A&M, 10/14/23 (28 at 1.) 100 yards - 98 vs. Kentucky, 10/29/22 (16-of-27, 3 int) 100 wards - 54 vs. Texas A&M, 10/14/23 (28 at 1.) 100 wards - 54 vs. Texas A&M, 10/14/23 (24 gat 1.) 100 wards - 54 vs. Texas A&M, 10/14/23 (20 (24 1.) 100 wards - 54 vs. Texas A&M, 10/14/23 (20 (24 1.) 100 wards - 54 vs. Texas A&M, 10/14/23 (20 (21)) 100 wards - 54 vs. Texas A&M, 10/14/23 (20 (21)) 100 wards - 54 vs. Texas A&M, 10/14/23 (20 (21)) 100 wards - 54 vs. Texas A&M, 10/14/23 (20 (21)) 100 wards - 54 vs. Texas A&M, 10/14/23 (20 (21)) 100 wards - 54 vs. Texas A&M, 10/14/23 (20 (21)) 100 wards - 74 (21) (21) (21) (20 (21)) 100 yards (21) (21) (21) (21) (20 (21)) 100 yards (21) (21) (21) (21) (21) (21) (21) (21)

(134), 10/21/17 **Two players with 100 yards receiving -** 155, J. Shorter; 103, R. Pearsall vs. Florida, 9/24/22 **Won OT Game** - vs. Purdue, 12/30/21 (Score: Purdue 48-45 OT) **Lost OT game** - at Pitt, 9/10/22 (Score: UT 34-27, OT) **Beat a ranked Tennessee team** - at Alabama, 10/21/23 (Score: #11/8 ALA 34, #17/15 UT 20) **Beat a Tennessee team ranked in the top 15** - at Alabama, 10/21/23 (Score: #11/8 ALA 34, #17/15 UT 20) **Beat a Tennessee team ranked in the top 5** - at South Carolina, 11/19/22 (Score: SC 63, #15 (Score: Score: SC 63, #15 (Score: Score: Score:

#5/5/5 UT 38)

Shaded - Occurred in 2023

# **GAME1** Virginia #12/10 Tennessee

#### Sept. 2, 2023 Nissan Stadium 13 Nashville, Tenn. 49 Attendance: 69,507 Time: 11:09 a.m. CT • Duration: 3:32

<b>Tennessee</b> RUSHING	Att.	Gain	Loss	Net	TD	Long	Avg.	
Wright, Jaylen	12	115	0	115	0	21	9.6	
Small, Jabari	13	67	0	67	0	13	5.2	
Sampson, Dylan	13	52	0	52	3	11	4.0	
Milton III, Joe	9	40	7	33	2	17	3.7	
amaleava, Nico	1	8	0	8	0	8	8.0	
Keith, Khalifa	2	8	0	8	0	6	4.0	
Seldon, Cameron	2	4	0	4	0	2	2.0	
<b>PASSING</b> Milton III, Joe	<b>Cmp.</b> 21	<b>Att.</b> 30	<b>Yds.</b> 201	<b>TD</b> 2	Int. O	Long 41	Sacks	
lamaleava, Nico	2	3	11	0	0	6	0	
DECENTING	Na	Vela	TD	Lana				
	No.	Yds.	TD	Long				
Keyton, Ramel	3	66	0	41				
White, Squirrel	6	45	0	16				
McCoy, Bru	2	21	0	14				
Castles, McCallan	1	16	0	16				
Small, Jabari	3	13	0	6				
Thornton Jr., Dont'e	2	12	0	7				
Webb, Kaleb	2	11	0	6				
Warren, Jacob	1	11	1	11				
Sampson, Dylan	1	9	1	9				
Wright, Jaylen	2	8	0	6				
PUNTING	No.	Yds.	Avg.	Long	120	ТВ	50+	
Ross, Jackson	5	179	35.8	50	0	1	1	
	Durate		14:-1			1		
			KICI	offs		Intercept	ions	
ALL RETURNS	Punts No	Yds Ia			١a	No Yd	s la	
Williams, Dee	No.	<b>Yds. Lg</b> 105 55	. No.	<b>Yds.</b> 34	<b>Lg.</b> 34	<b>No. Yd</b> 0 0	s. Lg. 0	
Williams, Dee Virginia	No.	-	. No.	Yds.	-			
Williams, Dee Virginia RUSHING	<b>No.</b> 3	105 55	. <b>No.</b> 1	<b>Yds.</b> 34	34	0 0	0	
Williams, Dee Virginia RUSHING Jones, Perris	No. 3 Att.	105 55 Gain	. No. 1 Loss	Yds. 34 Net	34 TD	0 0	0 Avg.	
Williams, Dee Virginia RUSHING Jones, Perris Pace, Kobe	<b>No.</b> 3 <b>Att.</b> 7 7	105 55 Gain 39 39	. No. 1 Loss 0 0	Yds. 34 Net 39 39	34 TD 1 0	0 0 Long 17 22	0 Avg. 5.6 5.6	
Williams, Dee Virginia RUSHING Jones, Perris Pace, Kobe Foston, Amaad	<b>No.</b> 3 <b>Att.</b> 7 7 3	105 55 Gain 39 39 18	. No. 1 Loss 0 0	Yds. 34 Net 39 39 18	34 TD 1 0 0	0 0 Long 17 22 8	0 <b>Avg.</b> 5.6 5.6 6.0	
Williams, Dee Virginia RUSHING Jones, Perris Pace, Kobe Foston, Amaad Colandrea, Anthony	<b>No.</b> 3 <b>Att.</b> 7 7 3 2	105 55 Gain 39 39 18 17	Loss 0 0 0 0 0 0	Yds. 34 Net 39 39 18 17	34 TD 1 0 0 0	0 0 Long 17 22 8 10	0 <b>Avg.</b> 5.6 5.6 6.0 8.5	
Williams, Dee Virginia RUSHING Jones, Perris Pace, Kobe Foston, Amaad Colandrea, Anthony Griese, Jack	No. 3 Att. 7 7 3 2 6	105 55 Gain 39 18 17 15	Loss 0 0 0 0 0 0 0 0 0 0 0 0 0 0 0 0 0 0	Yds. 34 Net 39 39 18 17 15	34 TD 1 0 0 0 0	0 0 Long 17 22 8 10 3	0 Avg. 5.6 5.6 6.0 8.5 2.5	
Williams, Dee Virginia RUSHING Jones, Perris Pace, Kobe Foston, Amaad Colandrea, Anthony Griese, Jack	No. 3 Att. 7 7 3 2 6 2	IO5         55           Gain         39           39         18           17         15           0         0	Loss 0 0 0 0 0 0 3	Yds. 34 Net 39 39 18 17 15 -3	34 TD 1 0 0 0 0 0 0	0 0 Long 17 22 8 10 3 0	0 Avg. 5.6 5.6 6.0 8.5 2.5 -1.5	
Williams, Dee Virginia RUSHING Jones, Perris Pace, Kobe Foston, Amaad Colandrea, Anthony Griese, Jack TEAM Hollins, Mike	No. 3 Att. 7 7 3 2 6 2 3	IO5         55           Gain         39           39         18           17         15           0         1	. No. 1 Loss 0 0 0 0 0 3 8	Yds. 34 Net 39 39 18 17 15 -3 -7	34       TD       1       0       0       0       0       0       0       0       0       0       0       0       0       0       0       0       0       0       0       0       0	0 0 Long 17 22 8 10 3 0 1	0 <b>Avg.</b> 5.6 5.6 6.0 8.5 2.5 -1.5 -2.3	
Williams, Dee Virginia RUSHING Jones, Perris Pace, Kobe Foston, Amaad Colandrea, Anthony Griese, Jack TEAM Hollins, Mike	No. 3 Att. 7 7 3 2 6 2	IO5         55           Gain         39           39         18           17         15           0         0	Loss 0 0 0 0 0 0 3	Yds. 34 Net 39 39 18 17 15 -3	34 TD 1 0 0 0 0 0 0	0 0 Long 17 22 8 10 3 0	0 Avg. 5.6 5.6 6.0 8.5 2.5 -1.5	
Williams, Dee Virginia RUSHING Jones, Perris Pace, Kobe Toston, Amaad Colandrea, Anthony Griese, Jack TEAM Hollins, Mike Muskett, Tony PASSING	No. 3 Att. 7 7 2 6 2 3 10 Cmp.	Gain         39           39         39           18         17           15         0           1         11           Att.         11	. No. 1 Loss 0 0 0 0 0 0 3 8 34 Yds.	Yds. 34 Net 39 39 18 17 15 -3 -7 -23 TD	34       TD       1       0       0       0       0       0       0       0       0       0       0       0       0       0       0       0       0       0       0       0       0       0       0       0       0       0       0       0       0	0 0 Long 17 22 8 10 3 0 1 1 8 <b>Long</b>	Avg. 5.6 5.6 6.0 8.5 2.5 -1.5 -2.3 -2.3 Sack:	
Williams, Dee Virginia RUSHING Jones, Perris Pace, Kobe Foston, Amaad Colandrea, Anthony Griese, Jack FEAM Hollins, Mike Muskett, Tony PASSING Muskett, Tony	No. 3 Att. 7 7 3 2 6 2 3 10 Cmp. 9	Gain         39         39         18         17         15         0         1         11         11         Att.         17         15         1         11         11         11         11         17         15         16         1         11         11         17         17         17         17         17         17         17         17         17         17         17         17         17         17         17         17         17         17         17         17         17         17         17         17         17         17         17         17         17         17         17         17         17         17         17         17         17         17         17         17         17         17         17         17         17         17         17         17         17         17         17         17         17         17         17         17         17         17         17         17         17         17         17         17         17         17         17         17         17         17         17         17         17         17 <th17< th="">         17         17         17<!--</td--><td>. No. 1 Loss 0 0 0 0 0 0 0 3 8 34 Yds. 94</td><td>Yds. 34 Net 39 39 18 17 15 -3 -7 -23 TD 0</td><td>34       TD       1       0       0       0       0       0       0       0       0       0       0       0       0       0       0       0       0       Int.       0</td><td>0 0 Long 17 22 8 10 3 0 1 1 8 <b>Long</b> 30</td><td>Avg. 5.6 5.6 6.0 8.5 2.5 -1.5 -2.3 -2.3 Sack: 4</td></th17<>	. No. 1 Loss 0 0 0 0 0 0 0 3 8 34 Yds. 94	Yds. 34 Net 39 39 18 17 15 -3 -7 -23 TD 0	34       TD       1       0       0       0       0       0       0       0       0       0       0       0       0       0       0       0       0       Int.       0	0 0 Long 17 22 8 10 3 0 1 1 8 <b>Long</b> 30	Avg. 5.6 5.6 6.0 8.5 2.5 -1.5 -2.3 -2.3 Sack: 4	
Williams, Dee Virginia RUSHING Jones, Perris Pace, Kobe Foston, Amaad Colandrea, Anthony Griese, Jack Hollins, Mike Muskett, Tony PASSING Muskett, Tony	No. 3 Att. 7 7 2 6 2 3 10 Cmp.	Gain         39           39         39           18         17           15         0           1         11           Att.         11	. No. 1 Loss 0 0 0 0 0 0 3 8 34 Yds.	Yds. 34 Net 39 39 18 17 15 -3 -7 -23 TD	34       TD       1       0       0       0       0       0       0       0       0       0       0       0       0       0       0       0       0       0       0       0       0       0       0       0       0       0       0       0       0	0 0 Long 17 22 8 10 3 0 1 1 8 <b>Long</b>	Avg. 5.6 5.6 6.0 8.5 2.5 -1.5 -2.3 -2.3 Sack:	
ALL RETURNS Williams, Dee Virginia RUSHING Jones, Perris Pace, Kobe Foston, Amaad Colandrea, Anthony Griese, Jack TEAM Hollins, Mike Muskett, Tony PASSING Muskett, Tony Colandrea, Anthony RECEIVING	No. 3 Att. 7 7 3 2 6 2 3 10 Cmp. 9 2 No.	Gain         39         39         39         18         17         15         0         1         11         11         11         Att.         17         7         7         Yds.         Yds. <th td="" thr<="" yds.<=""><td>. No. 1 Loss 0 0 0 0 0 0 0 0 0 0 0 0 0 0 0 0 0 3 8 34 <b>Yds.</b> 94 12 <b>TD</b></td><td>Yds. 34 Net 39 39 18 17 15 -3 -7 -23 TD 0 0 0 U</td><td>34       TD       1       0       0       0       0       0       0       0       0       0       0       0       0       0       0       0       0       Int.       0</td><td>0 0 Long 17 22 8 10 3 0 1 1 8 <b>Long</b> 30</td><td>Avg. 5.6 5.6 6.0 8.5 2.5 -1.5 -2.3 -2.3 Sack 4</td></th>	<td>. No. 1 Loss 0 0 0 0 0 0 0 0 0 0 0 0 0 0 0 0 0 3 8 34 <b>Yds.</b> 94 12 <b>TD</b></td> <td>Yds. 34 Net 39 39 18 17 15 -3 -7 -23 TD 0 0 0 U</td> <td>34       TD       1       0       0       0       0       0       0       0       0       0       0       0       0       0       0       0       0       Int.       0</td> <td>0 0 Long 17 22 8 10 3 0 1 1 8 <b>Long</b> 30</td> <td>Avg. 5.6 5.6 6.0 8.5 2.5 -1.5 -2.3 -2.3 Sack 4</td>	. No. 1 Loss 0 0 0 0 0 0 0 0 0 0 0 0 0 0 0 0 0 3 8 34 <b>Yds.</b> 94 12 <b>TD</b>	Yds. 34 Net 39 39 18 17 15 -3 -7 -23 TD 0 0 0 U	34       TD       1       0       0       0       0       0       0       0       0       0       0       0       0       0       0       0       0       Int.       0	0 0 Long 17 22 8 10 3 0 1 1 8 <b>Long</b> 30	Avg. 5.6 5.6 6.0 8.5 2.5 -1.5 -2.3 -2.3 Sack 4
Williams, Dee Virginia RUSHING Jones, Perris Pace, Kobe Foston, Amaad Colandrea, Anthony Griese, Jack TEAM Hollins, Mike Muskett, Tony PASSING Muskett, Tony Colandrea, Anthony RECEIVING Fields, Malachi	No. 3 Att. 7 7 3 2 6 2 3 10 Cmp. 9 2 No. 4	Gain         39         39         39         18         17         15         0         1         11         11         Att.         17         7         Yds.         63         63         100         100         100         100         100         100         100         100         100         100         100         100         100         100         100         100         100         100         100         100         100         100         100         100         100         100         100         100         100         100         100         100         100         100         100         100         100         100         100         100         100         100         100         100         100         100         100         100         100         100         100         100         100         100         100         100         100         100         100         100         100         100         100         100         100         100         100         100         100         100         100         100         100         100         100         100         100         100         100         100 <th1< td=""><td>. No. 1 Loss 0 0 0 0 0 0 0 0 0 0 0 0 0 0 0 0 0 3 8 34 <b>Yds.</b> 94 12</td><td>Yds. 34 39 39 18 17 15 -3 -7 -23 <b>TD</b> 0 0</td><td>34       TD       1       0       0       0       0       0       0       0       0       0       0       0       0       0       0       0       0       Int.       0</td><td>0 0 Long 17 22 8 10 3 0 1 1 8 <b>Long</b> 30</td><td>Avg. 5.6 5.6 6.0 8.5 2.5 -1.5 -2.3 -2.3 Sack: 4</td></th1<>	. No. 1 Loss 0 0 0 0 0 0 0 0 0 0 0 0 0 0 0 0 0 3 8 34 <b>Yds.</b> 94 12	Yds. 34 39 39 18 17 15 -3 -7 -23 <b>TD</b> 0 0	34       TD       1       0       0       0       0       0       0       0       0       0       0       0       0       0       0       0       0       Int.       0	0 0 Long 17 22 8 10 3 0 1 1 8 <b>Long</b> 30	Avg. 5.6 5.6 6.0 8.5 2.5 -1.5 -2.3 -2.3 Sack: 4	
Williams, Dee Virginia RUSHING Jones, Perris Pace, Kobe Foston, Amaad Colandrea, Anthony Griese, Jack TEAM Hollins, Mike Muskett, Tony PASSING Muskett, Tony Colandrea, Anthony RECEIVING Fields, Malachi	No. 3 Att. 7 7 3 2 6 2 3 10 Cmp. 9 2 No.	Gain         39         39         39         18         17         15         0         1         11         11         11         Att.         17         7         7         Yds.         Yds. <th td="" thr<="" yds.<=""><td>. No. 1 Loss 0 0 0 0 0 0 0 0 0 0 0 0 0 0 0 0 0 3 8 34 <b>Yds.</b> 94 12 <b>TD</b></td><td>Yds. 34 Net 39 39 18 17 15 -3 -7 -23 TD 0 0 0 U</td><td>34       TD       1       0       0       0       0       0       0       0       0       0       0       0       0       0       0       0       0       Int.       0</td><td>0 0 Long 17 22 8 10 3 0 1 1 8 <b>Long</b> 30</td><td>Avg. 5.6 5.6 6.0 8.5 2.5 -1.5 -2.3 -2.3 Sack: 4</td></th>	<td>. No. 1 Loss 0 0 0 0 0 0 0 0 0 0 0 0 0 0 0 0 0 3 8 34 <b>Yds.</b> 94 12 <b>TD</b></td> <td>Yds. 34 Net 39 39 18 17 15 -3 -7 -23 TD 0 0 0 U</td> <td>34       TD       1       0       0       0       0       0       0       0       0       0       0       0       0       0       0       0       0       Int.       0</td> <td>0 0 Long 17 22 8 10 3 0 1 1 8 <b>Long</b> 30</td> <td>Avg. 5.6 5.6 6.0 8.5 2.5 -1.5 -2.3 -2.3 Sack: 4</td>	. No. 1 Loss 0 0 0 0 0 0 0 0 0 0 0 0 0 0 0 0 0 3 8 34 <b>Yds.</b> 94 12 <b>TD</b>	Yds. 34 Net 39 39 18 17 15 -3 -7 -23 TD 0 0 0 U	34       TD       1       0       0       0       0       0       0       0       0       0       0       0       0       0       0       0       0       Int.       0	0 0 Long 17 22 8 10 3 0 1 1 8 <b>Long</b> 30	Avg. 5.6 5.6 6.0 8.5 2.5 -1.5 -2.3 -2.3 Sack: 4
Williams, Dee Virginia RUSHING Jones, Perris Pace, Kobe Paston, Amaad Colandrea, Anthony Griese, Jack TEAM Hollins, Mike Muskett, Tony PASSING Muskett, Tony Colandrea, Anthony RECEIVING Fields, Malachi Washington, Malik	No. 3 Att. 7 7 3 2 6 2 3 10 Cmp. 9 2 No. 4	Gain         39         39         39         18         17         15         0         1         11         11         Att.         17         7         Yds.         63         63         100         100         100         100         100         100         100         100         100         100         100         100         100         100         100         100         100         100         100         100         100         100         100         100         100         100         100         100         100         100         100         100         100         100         100         100         100         100         100         100         100         100         100         100         100         100         100         100         100         100         100         100         100         100         100         100         100         100         100         100         100         100         100         100         100         100         100         100         100         100         100         100         100         100         100         100         100         100         100         100 <th1< td=""><td>. No. 1 Loss 0 0 0 0 0 0 0 0 0 0 0 0 0 0 0 0 3 8 3 4 <b>Yds.</b> 94 12 <b>TD</b> 0</td><td>Yds. 34 Net 39 39 18 17 15 -3 -7 -23 TD 0 0 0 U Long 30</td><td>34       TD       1       0       0       0       0       0       0       0       0       0       0       0       0       0       0       0       0       Int.       0</td><td>0 0 Long 17 22 8 10 3 0 1 1 8 <b>Long</b> 30</td><td>Avg. 5.6 5.6 6.0 8.5 2.5 -1.5 -2.3 -2.3 Sack: 4</td></th1<>	. No. 1 Loss 0 0 0 0 0 0 0 0 0 0 0 0 0 0 0 0 3 8 3 4 <b>Yds.</b> 94 12 <b>TD</b> 0	Yds. 34 Net 39 39 18 17 15 -3 -7 -23 TD 0 0 0 U Long 30	34       TD       1       0       0       0       0       0       0       0       0       0       0       0       0       0       0       0       0       Int.       0	0 0 Long 17 22 8 10 3 0 1 1 8 <b>Long</b> 30	Avg. 5.6 5.6 6.0 8.5 2.5 -1.5 -2.3 -2.3 Sack: 4	
Williams, Dee Virginia RUSHING Jones, Perris Pace, Kobe Foston, Amaad Colandrea, Anthony Griese, Jack FEAM Hollins, Mike Muskett, Tony PASSING Muskett, Tony Colandrea, Anthony RECEIVING Fields, Malachi Washington, Malik Harrison, Suderian	No. 3 Att. 7 7 3 2 6 2 3 10 Cmp. 9 2 No. 4 4	Gain         39         39         39         39         39         18         17         15         0         1         11         11         Att.         17         7         Yds.         63         29         9         10         10         10         10         10         10         10         10         10         11         11         17         7         Yds.         63         29         10         10         10         10         10         10         10         10         10         10         10         10         10         10         10         10         10         10         10         10         10         10         10         10         10         10         10         10         10         10         10         10         10         10         10         10         10         10         10         10         10         10         10         10         10         10         10         10         10         10         10         10         10         10         10         10         10         10         10         10         10         10         10         10         10 <th1< td=""><td>. No. 1 Loss 0 0 0 0 0 0 0 0 0 0 0 0 0 3 8 34 <b>Yds.</b> 94 12 <b>TD</b> 0 0 0</td><td>Yds. 34 Net 39 39 18 17 15 3 7 23 TD 0 0 0 Uong 30 17</td><td>34       TD       1       0       0       0       0       0       0       0       0       0       0       0       0       0       0       0       0       Int.       0</td><td>0 0 Long 17 22 8 10 3 0 1 1 8 <b>Long</b> 30</td><td>Avg. 5.6 5.6 6.0 8.5 2.5 -1.5 -2.3 -2.3 Sack: 4</td></th1<>	. No. 1 Loss 0 0 0 0 0 0 0 0 0 0 0 0 0 3 8 34 <b>Yds.</b> 94 12 <b>TD</b> 0 0 0	Yds. 34 Net 39 39 18 17 15 3 7 23 TD 0 0 0 Uong 30 17	34       TD       1       0       0       0       0       0       0       0       0       0       0       0       0       0       0       0       0       Int.       0	0 0 Long 17 22 8 10 3 0 1 1 8 <b>Long</b> 30	Avg. 5.6 5.6 6.0 8.5 2.5 -1.5 -2.3 -2.3 Sack: 4	
Williams, Dee Virginia RUSHING Jones, Perris Pace, Kobe Foston, Amaad Colandrea, Anthony Griese, Jack TEAM Hollins, Mike Muskett, Tony PASSING Muskett, Tony Colandrea, Anthony RECEIVING Fields, Malachi Washington, Malik Harrison, Suderian Hollins, Mike	No. 3 Att. 7 7 2 6 2 3 10 Cmp. 9 2 No. 4 4 1	Gain         39         39         39         18         17         15         0         1         11         11         17         7         Yds.         63         29         11	. No. 1 Loss 0 0 0 0 0 0 0 0 0 0 0 0 3 8 34 Yds. 94 12 TD 0 0 0 0 0 0 0 0 0 0 0 0 0	Yds. 34 Net 39 39 18 17 15 -3 -7 -23 TD 0 0 0 <b>Long</b> 30 17 11	34       TD       1       0       0       0       0       0       0       0       0       0       0       0       0       0       0       0       0       Int.       0	0 0 Long 17 22 8 10 3 0 1 1 8 <b>Long</b> 30	Avg. 5.6 5.6 6.0 8.5 2.5 -1.5 -2.3 -2.3 Sack: 4	
Williams, Dee Virginia RUSHING Jones, Perris Pace, Kobe Toston, Amaad Colandrea, Anthony Griese, Jack TEAM Hollins, Mike Muskett, Tony Colandrea, Anthony RECEIVING Fields, Malachi Washington, Malik Harrison, Suderian Hollins, Mike Toston, Amaad	No. 3 Att. 7 7 3 2 6 2 3 10 Cmp. 9 2 No. 4 4 1 1 1	Gain         39           39         39           18         17           15         0           1         11           Att.         17           17         7           Yds.         63           29         11           2         11           2         1           1         2           1         1	. No. 1 Loss 0 0 0 0 0 0 0 0 0 3 8 34 Yds. 94 12 TD 0 0 0 0 0 0 0 0 0 0 0 0 0	Yds. 34 Net 39 39 18 17 15 -3 -7 -23 TD 0 0 0 <b>Long</b> 30 17 11 2 1	34         TD         1         0         0         0         0         0         0         0         0         0         0         0         0         0         0         0         0	0 0 Long 17 22 8 10 3 0 1 8 Long 30 11	Avg. 5.6 5.6 6.0 8.5 2.5 -1.5 -2.3 -2.3 Sack: 4 0	
Williams, Dee Virginia RUSHING Jones, Perris Pace, Kobe Foston, Amaad Colandrea, Anthony Griese, Jack Hollins, Mike Hollins, Mike Muskett, Tony Colandrea, Anthony RECEIVING Fields, Malachi Washington, Malik Harrison, Suderian Hollins, Mike Foston, Amaad	No. 3 Att. 7 7 2 6 2 3 10 Cmp. 9 2 No. 4 4 1 1	Gain         39           39         39           18         17           15         0           1         11           Att.         17           7         Yds.           63         29           11         2	. No. 1 Loss 0 0 0 0 0 0 0 0 0 0 0 3 8 34 Yds. 94 12 TD 0 0 0 0 0 0 0 0 0 0 0 0 0	Yds. 34 Net 39 39 18 17 15 -3 -7 -23 <b>TD</b> 0 0 <b>Long</b> 30 17 11 2	34       TD       1       0       0       0       0       0       0       0       0       0       0       0       0       0       0       0       0       Int.       0	0 0 Long 17 22 8 10 3 0 1 1 8 <b>Long</b> 30	Avg. 5.6 5.6 6.0 8.5 2.5 -1.5 -2.3 -2.3 Sack: 4	
Williams, Dee Virginia RUSHING Jones, Perris Pace, Kobe Foston, Amaad Colandrea, Anthony Griese, Jack TEAM Hollins, Mike Muskett, Tony PASSING Muskett, Tony PASSING Muskett, Tony PASSING Fields, Malachi Washington, Malik Harrison, Suderian Hollins, Mike Foston, Amaad PUNTING Sparks, Daniel	No. 3 Att. 7 7 3 2 6 2 3 10 Cmp. 9 2 No. 4 4 1 1 1 No. 9	Gain         39         39         39         39         39         39         39         39         18         7         15         0         1         11         17         15         0         1         11         7         Yds.         63         29         11         2         1         2         1         2         1         2         1         2         1         2         398         398         398         398         398         398         398         398         300         300         300         300         300         300         300         300         300         300         300         300         300         300         300         300         300         300         300         300         300         300         300         300         300         300         300         300         300         300         300         300         300         300         300         300         300         300         300         300         300         300         300         300         300         300         300         300         300         300         300         300         300         300         300	. No. 1 Loss 0 0 0 0 0 0 0 0 0 3 8 34 Yds. 94 12 TD 0 0 0 0 0 0 0 0 0 0 0 0 0	Yds. 34 Net 39 39 17 15 -3 -7 -23 TD 0 0 0 <b>Long</b> 30 17 11 2 1 Long 62	34 TD 1 0 0 0 0 0 0 0 0 0 0 0 0 0 0 1 nt. 0 0	0 0 Long 17 22 8 10 3 0 1 8 Long 30 11 TB	Avg. 5.6 5.6 6.0 8.5 2.5 -1.5 -2.3 -2.3 Sack: 4 0	
Williams, Dee Virginia RUSHING Jones, Perris Pace, Kobe Foston, Amaad Colandrea, Anthony Griese, Jack FEAM Hollins, Mike Muskett, Tony Colandrea, Anthony RECEIVING Fields, Malachi Washington, Malik Harrison, Suderian Hollins, Mike Foston, Amaad	No. 3 Att. 7 7 3 2 6 2 3 10 Cmp. 9 2 No. 4 4 4 1 1 1 No.	105         55           Gain         39           39         39           18         17           17         15           0         1           11         Att.           17         7           Yds.         63           29         1           2         1           Yds.         1	. No. 1 Loss 0 0 0 0 0 0 0 0 0 3 8 34 Yds. 94 12 TD 0 0 0 0 0 0 0 0 0 0 0 0 0	Yds. 34 Net 39 39 18 17 15 -3 -7 -23 TD 0 0 0 V 0 0 U 0 0 17 11 2 1 1 2 1 1 2 1 1 2 1 1 2 1 1 2 1 1 5 5 5 7 7 7 -23 7 1 2 3 9 1 8 17 17 15 -3 2 9 18 17 17 15 -3 2 9 18 17 17 15 -3 2 9 18 17 17 15 -3 2 9 18 17 17 15 -3 2 9 18 17 17 15 -3 2 9 18 17 17 15 -3 2 9 18 17 17 15 -3 2 9 18 17 17 15 -3 2 9 18 17 17 -7 2 3 9 18 17 17 -7 -7 2 3 9 18 17 -7 -7 2 3 9 18 17 -7 -7 2 3 9 17 -7 -7 -7 2 3 9 18 17 -7 -7 -7 -2 3 17 17 -7 -7 -7 -7 -7 -7 -7 -7 -7 -7 -7 -7 -7	34 TD 1 0 0 0 0 0 0 0 0 0 0 0 0 0 0 1 nt. 0 0	0 0 Long 17 22 8 10 3 0 1 8 Long 30 11 8 TB 0	Avg. 5.6 5.6 6.0 8.5 2.5 -1.5 -2.3 -2.3 Sack: 4 0	

	Punts			Kickoffs			Interceptions		
ALL RETURNS	No.	Yds.	Lg.	No.	Yds.	Lg.	No.	Yds.	Lg.
Starling, Demick	0	0	0	1	21	21	0	0	0

**Vols Roll Past Virginia in Opener, 49-13** No. 12/10 Tennessee cranked up its high-octane offense and used a stingy defensive effort to roll through Virginia 49-13 at Nissan Stadium in Nashville. A frenzied crowd of 69,507 - the largest to witness a sporting event in Nissan Stadium history - saw UT pick up where it left off in last December's Orange Bowl victory. Quarterback Joe Milton III finished the day 21-of-30 through the air with 201 passing yards and a pair of passing and rushing touchdowns. Junior running back Jaylen Wright led the team with 115 yards rushing. Tennessee's defense put the clamps on the Hoos, holding them to just 95 yards rushing and 106 through the air. Edge rushers Tyler Baron and James Pearce Jr. notched a pair of sacks, while linebacker Elijah Herring led UT with five total tackles. The Vols marched down the field on its opening drive of the season, going 62 yards on eight plays in 2:47. The drive culminated with a Milton nine-yard touchdown pass to running back Dylan Sampson on fourth down. The score was the first of four for Sampson, who racked up 52 yards on the ground and nine through the air. Sampson's four total touchdowns against UVA were the most by a Tennessee running back since John Kelly Jr. found the endzone four times versus Georgia Tech in the 2017 season opener. The Vols improved to 6-2 all-time in Nissan Stadium games.

Virgi Tenn	nia essee		<b>1st</b> 0 7	<b>2nd</b> 3 14	<b>3rd</b> 7 14	<b>4th</b> 3 14	- -	<b>Final</b> 13 49	
1st	12:05	UT	Samp	son, Dy	/lan 9 y	/d pass	from I	1ilton III	, Joe (Campbell, Charles kick
2nd	04:41	UT	Samp	oson, D	ylan 3	yd run	(Cam	obell, C	harles kick)
	01:42	UVA	Bettr	idge, V	/ill 30	yd field	goal		
	00:06	UT	Milto	n III, Jo	e 1 yd	run (Ca	mpbe	II, Char	les kick)
3rd	10:52	UT	Milto	n III, Jo	e 1 yd	run (Ca	mpbe	II, Char	les kick)
	07:23	UT	Samp	oson, D	ylan 2	yd run	(Cam	obell, C	harles kick)
	03:05	UVA	Jone	s, Perri	s 17 yd	run (Be	ettridg	ge, Will	kick)
4th	13:36	UT	Warr	en, Jaco	ob 11 yc	d pass fi	rom M	ilton III,	Joe (Campbell, Charles kick
	11:06	UT	Samp	oson, D	ylan 3	yd run	(Cam	obell, C	harles kick)
	00:39	UVA	Bettr	idge, V	/ill 40	vd field	goal		

111/4

υт

	UVA	UT
FIRST DOWNS	12	29
Rushing	6	18
Passing	5	11
Penalty	1	0
NET YARDS RUSHING	95	287
Rushing Attempts	40	52
Average Per Rush	2.4	5.5
Rushing Touchdowns	1	5
Rushing Yards Gained	140	294
Rushing Yards Lost	45	7
NET YARDS PASSING	106	212
Completions-Attempts-Interceptions	11-24-0	23-33-0
Average Per Attempt	4.4	6.4
Average Per Completion	9.6	9.2
Passing Touchdowns	0	2
TOTAL OFFENSE YARDS	201	499
Total Offensive Plays	64	85
Average Gain Per Play	3.1	5.9
Fumbles: Number-Lost	0-0	1-1
Penalties: Number-Yards	2-10	4-35
PUNTS-YARDS	9-398	5-179
Average Yards Per Punt	44.2	35.8
Net Yards Per Punt	32.6	31.8
Inside 20	3	0
50+ Yards	4	1
Touchbacks	0	1
Fair Catch	4	2
KICKOFFS-YARDS	4-256	8-489
Average Yards Per Kickoff	64.0	61.1
Net Yards Per Kickoff Touchbacks	36.8	38.0 4
Fair Catch Yards	3 0	4
Punt returns: Number-Yards-TD	0-0-0	z 3-105-0
Average Per Return	0.0	35.0
Kickoff returns: Number-Yards-TD	1-21-0	1-34-0
Average Per Return	21.0	34.0
Interceptions: Number-Yards-TD	0-0-0	0-0-0
Fumble Returns: Number-Yards-TD	0-0-0	0-0-0
Miscellaneous Yards	0-0-0	0-0-0
Possession Time	32:54	27:06
Third-Down Conversions	5 of 18	5 of 13
Fourth-Down Conversions	0 of 1	2 of 3
Red-Zone Scores-Chances	2-3	6-6
Touchdowns	1-3	6-6
Field goals	1-3	0-6
Sacks By: Number-Yards	1-7	4-22
PAT Kicks	1-1	7-7
2Pts Conversions	0-0	0-0
Field Goals	2-3	0-0
Points off turnovers	0	0

# **GAME 2** Austin Peay #9/9 Tennessee

Tennessee							
RUSHING	Att.	Gain	Loss	Net	TD	Long	Avg.
Wright, Jaylen	13	124	6	118	0	31	9.1
Small, Jabari	13	97	2	95	0	38	7.3
Sampson, Dylan	3	8	0	8	0	3	2.7
Milton III, Joe	3	14	7	7	1	8	2.3
PASSING	Cmp.	Att.	Yds.	TD	Int.	Long	Sack
Milton III, Joe	21	33	228	2	0	43	1
RECEIVING	No.	Yds.	TD	Long			
Keyton, Ramel	5	52	1	17			
McCoy, Bru	5	51	0	20			
Castles, McCallan	1	43	1	43			
White, Squirrel	4	30	0	20			
Wright, Jaylen	3	18	0	11			
Small, Jabari	1	14	0	14			
Warren, Jacob	1	11	0	11			
Sampson, Dylan	1	9	0	9			
PUNTING	No.	Yds.	Avg.	Long	120	ТВ	50+
Ross, Jackson	4	172	43.0	49	2	0	0
FIELD GOALS	Att.	Made	Long	Kicks			
Campbell, Charles	3	3	37	28G, 3	7G, 22G		

	Punts			Kickoffs			Interceptions		
ALL RETURNS	No.	Yds.	Lg.	No.	Yds.	Lg.	No.	Yds.	Lg.
Williams, Dee	2	18	13	2	41	33	0	0	0
Hadden, Kamal	0	0	0	0	0	0	1	0	0

#### **Austin Peay**

RUSHING	Att.	Gain	Loss	Net	TD	Long	Avg.
DiLiello, Mike	21	94	58	36	0	45	1.7
Evans Jr., CJ	7	22	1	21	0	7	3.0
Jackson, Jevon	5	18	0	18	0	7	3.6
Thomas, Kam	1	4	0	4	0	4	4.0
PASSING	Cmp.	Att.	Yds.	TD	Int.	Long	Sacks

			TD					
Goodman, Trey	0	2	0	0	0	0	0	
DiLiello, Mike	29	39	260	1	1	52	7	

RECEIVING	No.	Yds.	TD	Long	
Goodman, Trey	3	70	1	52	
Shackelford, Tre	7	58	0	26	
Evans Jr., CJ	3	31	0	22	
Thomas, Kam	3	31	0	18	
Singleton, MJ	5	30	0	15	
Barnes, Jaden	3	28	0	16	
Hawkins, Brenen	2	14	0	9	
Goco, Jordan	1	1	0	1	
Odom, Kenny	2	-3	0	0	

PUNTING	No.	Yds.	Avg.	Long	120	TB	50+
Stephens, Riley	4	161	40.2	47	0	0	0

FIELD GOALS	Att.	Made	Long	Kicks
Trujillo, Maddux	2	2	45	45G, 34G

Key: G=Good, WL=Wide Left, WR=Wide Right, S=Short, B=Blocked

	Punts	;		Kicko	ffs		Inter	ception	S
ALL RETURNS	No.	Yds.	Lg.	No.	Yds.	Lg.	No.	Yds.	Lg.
Thomas, Kam	1	-1	0	0	0	0	0	0	0

## Vols Take Home Opener, 30-13 Defensive dominance was key in Tennessee's 2023 home opener as the Vols piled

Defensive dominance was key in Tennessee's 2023 home opener as the Vols piled up a **Josh Heupel**-era high seven sacks and 14 tackles for loss on the way to a 30-13 victory over a scrappy Austin Peay squad. Linebacker **Aaron Beasley** was all over the field, tallying nine tackles, two sacks and a career-high five TFLs, which were the most by a Vol in a single game since 2004. **Kamal Hadden** and **Warren Burrell** recorded takeaways with an interception and fumble recovery, respectively. After trailing early, the Vols scored 20 unanswered points en route to Heupel's 20th victory at the helm of the program. Quarterback **Joe Milton III** had 11 consecutive completions in the second quarter and ultimately found **Ramel Keyton** (five yards) and **McCallan Castles** (43 yards) for a pair of TD tosses in the second half to go along with his 7-yard rushing score just before halftime. The contest, which featured UT's seventh straight packed house at Neyland Stadium, was delayed 28 minutes due to lightning in the area. The Vols donned "Artful Dodger" Smokey Grey uniforms as a tribute to Condredge Holloway, who 51 years to the day, became the first Black quarterback to start in the SEC.

	in Peay		<b>1st</b> 3	<b>2nd</b> 3	<b>3rd</b> 0	<b>4th</b> 7 7	-	<b>Final</b> 13	
Tenn	essee		3	10	10	/	-	30	
1st	11:06	AP	Trujil	lo, Mad	dux 45	5 yd fiel	d goa	I	
	05:51	UT	Cam	obell, C	harles	28 yd f	ield g	oal	
2nd	08:15	AP	Trujil	lo, Mad	dux 34	l yd fiel	d goa		
	04:55	UT	Cam	obell, C	harles	37 yd f	ield g	oal	
	00:15	UT	Milto	n III, Jo	e 6 yd	run (Ca	ampbe	ell, Char	les kick)
3rd	13:30	UT	Keyto	on, Ram	iel 5 yd	l pass fi	rom M	ilton III,	Joe (Campbell, Charles kick)
	06:33	UT	Cam	obell, C	harles	22 yd f	ield g	oal	
4th	09:01	AP	Good	lman, T	rey 52	yd pass	s from	DiLiello	, Mike (Trujillo, Maddux kick)
	08:03	UT	Castle	es, McCa	allan 43	yd pas	s from	Milton II	I, Joe (Campbell, Charles kick)

	AP	UT
FIRST DOWNS	19	17
Rushing	7	9
Passing	8	7
Penalty	4	1
NET YARDS RUSHING	79	228
Rushing Attempts	34	32
Average Per Rush	2.3	7.1
Rushing Touchdowns	0	1
Rushing Yards Gained	138	243
Rushing Yards Lost	59	15
NET YARDS PASSING	260	228
Completions-Attempts-Interceptions	29-41-1	21-33-0
Average Per Attempt	6.3	6.9
Average Per Completion	9.0	10.9
Passing Touchdowns	1	2
TOTAL OFFENSE YARDS	339	456
Total Offensive Plays	75	65
Average Gain Per Play	4.5	7.0
Fumbles: Number-Lost	1-1	1-1
Penalties: Number-Yards	9-75	10-88
PUNTS-YARDS Average Yards Per Punt	4-161 40.2	4-172 43.0
Net Yards Per Punt	40.2 35.8	43.0 43.2
Inside 20	35.8 0	43.2 2
50+ Yards	0	0
Touchbacks	0	0
Fair Catch	0	2
KICKOFFS-YARDS	4-251	6-387
Average Yards Per Kickoff	62.8	64.5
Net Yards Per Kickoff	40.0	38.3
Touchbacks	2	5
Fair Catch Yards	0	0
Punt returns: Number-Yards-TD	1-(-1)-0	2-18-0
Average Per Return	-1.0	9.0
Kickoff returns: Number-Yards-TD	0-0-0	2-41-0
Average Per Return	0.0	20.5
Interceptions: Number-Yards-TD	0-0-0	1-0-0
Fumble Returns: Number-Yards-TD	0-0-0	0-0-0
Miscellaneous Yards	0	0
Possession Time	39:16	20:44
Third-Down Conversions	5 of 18	3 of 12
Fourth-Down Conversions	2 of 5	0 of 1
Red-Zone Scores-Chances	2-3	4-5
Touchdowns	0-3	1-5
Field goals	2-3	3-5
Sacks By: Number-Yards	1-7	7-48
PAT Kicks	1-1 0-0	3-3 0-0
2Pts Conversions Field Goals	0-0 2-2	0-0 3-3
Points off turnovers	2-2 0	3-3 3
FORIES OF LUTIOVELS	0	J

# **GAME 3** #11/9 Tennessee Florida

Sept. 16, 2023
Ben Hill Griffin Stadium Gainesville, Fla.
Attendance: 90,751 Time: 7:08 p.m. ET • Duration: 3:28

				nc. 7.00	p.m. L1	Durati	011. 5.20
Tennessee RUSHING	Att.	Gain	Loss	Net	TD	Long	Ave
Wright, Jaylen	<b>АЦ.</b> 16	66	3	63	0	12	<b>Avg.</b> 3.9
Small, Jabari	7	35	0	35	0	12	5.0
Milton III, Joe	5	18	12	6	0	12	1.2
McCoy, Bru	1	2	0	2	0	2	2.0
TEAM	1	0	6	-6	0	0	-6.0
12,01		0	0	Ū	Ũ	0	0.0
PASSING	Cmp.	Att.	Yds.	TD	Int.	Long	Sack
Milton III, Joe	20	34	287	2	1	55	1
RECEIVING	No.	Yds.	TD	Long			
	5	94	1	Long 55			
McCoy, Bru White, Squirrel	3	 68	0	41			
Thornton Jr., Dont'e	3	53	0	43			
Keyton, Ramel	3	39	1	14			
Wright, Jaylen	4	21	0	14			
Castles, McCallan	1	11	0	11			
Small, Jabari	1	1	0	1			
PUNTING	No.	Yds.	Avg.	Long	120	TB	50+
Ross, Jackson	3	120	40.0	41	2	0	0
FIELD GOALS	Att.	Made	Long	Kicks			
Campbell, Charles	1	1	42	42G			
Key: G=Good, WL=W	/ide Left,	WR=Wic	le Right,	S=Short,	B=Block	ked	
Florida							
RUSHING	Att.	Gain	Loss	Net	TD	Long	Avg.
Etionno Trovor	27	101	0	172	1	62	75

RUSHING	Att.	Gain	Loss	Net	TD	Long	Avg.
Etienne, Trevor	23	181	9	172	1	62	7.5
Johnson Jr., Montrell	12	26	3	23	1	5	1.9
Webb, Treyaun	2	1	1	0	0	1	0.0
Mertz, Graham	4	7	10	-3	1	6	-0.8
TEAM	2	0	9	-9	0	0	-4.5
PASSING	Cmp.	Att.	Yds.	TD	Int.	Long	Sack
Mertz, Graham	19	24	166	1	0	18	1
RECEIVING	No.	Yds.	TD	Long			
Wilson III, Eugene	6	44	0	12			
Pearsall, Ricky	6	43	0	9			
Douglas, Caleb	2	20	0	12			
Johnson Jr., Montrell	1	18	1	18			
Jackson, Kahleil	1	18	0	18			
Odom, Jonathan	2	18	0	12			
Boardingham, Arlis	1	5	0	5			
PUNTING	No.	Yds.	Avg.	Long	120	тв	50+
Crawshaw, Jeremy	3	107	35.7	46	0	0	0
FIELD GOALS	Att.	Made	Long	Kicks			
Mihalek, Adam	1	0	n/a	46B			
	1		27	27G			

	Punt	s		Kicko	offs		Inter	ception	s
ALL RETURNS	No.	Yds.	Lg.	No.	Yds.	Lg.	No.	Yds.	Lg.
Pearsall, Ricky	1	6	6	0	0	0	0	0	0
Moore, Devin	0	0	0	0	0	0	1	39	39

## Vols Fall In SEC Opener At Florida, 29-16 A grinding Florida offense controlled the ball and wore down the clock as the No. 11/9

A grinding Florida offense controlled the ball and wore down the clock as the No. 11/9 Volunteers fell to the Gators, 29-16, at Ben Hill Griffin Stadium for UT's first loss of the season. Florida held a 37:34 to 22:17 edge in time of possession as it shortened the game and kept Tennessee's offense from finding its rhythm. Quarterback **Joe Milton III** had his most passing yards (287) in a Tennessee uniform and threw a pair of touchdown passes in the defeat, but had his streak of pass attempts without an interception snapped at 248 (32 at Michigan, 216 at Tennessee). His 216 passes at UT without a pick ranked as the ninth-longest streak in SEC history. The Vols' offense came out firing on all cylinders with a first-quarter scoring drive, going 71 yards on six plays in 2:01 that was capped by **Ramel Keyton's** 11-yard touchdown grab, but Florida closed the half scoring 26 unanswered to put the game out of reach. UT trimmed the Gator lead to 13 points after **Bru McCog** hauled in a 55-yard touchdown in the fourth quarter, but was unable to narrow the margin any further. Linebacker **Aaron Beasley** was Tennessee's leading tackler with eight total stops, while edge rusher **James Pearce Jr.** tallied a pair of tackles for loss. The contest was the final one as SEC East division rivals.

Tenn Florid	essee da		<b>1st</b> 7 6	<b>2nd</b> 0 20	<b>3rd</b> 3 0	<b>4th</b> 6 3	-	<b>Final</b> 16 29	
1st	05:33	UT	Keyto	on, Ram	el 11 yc	d pass f	rom №	lilton III,	Joe (Campbell, Charles kick)
	04:10	UF	Etien	ne, Tre	/or 62	yd run			
2nd	09:28	UF	John	son Jr.,	Montr	ell 4 yd	run		
	07:20	UF	Mertz	z, Graha	am 1 yo	d run (S	mack	, Trey ki	ck)
	02:22	UF	Johns	son Jr., I	Montre	ll 18 yd i	bass fi	rom Mer	tz, Graham (Smack, Trey kick)
3rd	09:31	UT	Cam	obell, C	harles	42 yd f	ield g	oal	
4th	09:55	UF	Smac	k, Trey	27 yd	field go	bal		
	08:41	UT	McCo	oy, Bru	55 yd p	bass fro	m Mil	ton III, J	oe

ledin Stats		
	UT	UF
FIRST DOWNS	17 6	22 8
Rushing	6 11	8 11
Passing		3
Penalty NET YARDS RUSHING	0 100	3 183
		43
Rushing Attempts	30 3.3	45 4.3
Average Per Rush		
Rushing Touchdowns	0 121	3
Rushing Yards Gained	21	215 32
Rushing Yards Lost NET YARDS PASSING	21 287	32 166
Completions-Attempts-Interceptions	287 20-34-1	19-24-0
	20-34-1 8.4	
Average Per Attempt Average Per Completion	8.4 14.4	6.9 8.7
Passing Touchdowns	2	8.7 1
TOTAL OFFENSE YARDS	z 387	1 349
	587 64	549 67
Total Offensive Plays	6.0	5.2
Average Gain Per Play Fumbles: Number-Lost	6.0 2-0	5.2 1-0
Penalties: Number-Yards	10-79	5-30
PUNTS-YARDS	3-120	3-30 3-107
Average Yards Per Punt	3-120 40.0	35.7
Net Yards Per Punt	40.0 38.0	35.7 35.7
Inside 20	2	0
50+ Yards	2	0
Touchbacks	0	0
Fair Catch	2	0
KICKOFFS-YARDS	2 4-260	6-390
Average Yards Per Kickoff	4-200 65.0	65.0
Net Yards Per Kickoff	40.0	40.0
Touchbacks	40.0	40.0 6
Fair Catch Yards	0	0
Punt returns: Number-Yards-TD	0-0-0	1-6-0
Average Per Return	0.0	6.0
Kickoff returns: Number-Yards-TD	0-0-0	0-0-0
Average Per Return	0.0	0.0
Interceptions: Number-Yards-TD	0-0-0	1-39-0
Fumble Returns: Number-Yards-TD	0-0-0	0-0-0
Miscellaneous Yards	0 0 0	0
Possession Time	22:32	37:28
Third-Down Conversions	8 of 15	7 of 14
Fourth-Down Conversions	0 of 3	0 of 1
Red-Zone Scores-Chances	1-2	4-4
Touchdowns	1-2	3-4
Field goals	0-2	1-4
Sacks By: Number-Yards	1-7	1-8
PAT Kicks	1-1	2-3
2Pts Conversions	0-1	0-1
Field Goals	1-1	1-2
Points off turnovers	0	7
	-	

# **GAME 4** UTSA 14 #23/20 Tennessee 45

#### Sept. 23, 2023 Neyland Stadium Knoxville, Tenn. Attendance: 101,915 Time: 4:01 p.m. ET • Duration: 3:22

Tennessee									
RUSHING	Att.	Gair	n	Loss	Net	TD	Lo	-	Avg.
Sampson, Dylan	11	139		0	139	2	44		12.6
Milton III, Joe	5	94		5	89	1	81		17.8
Small, Jabari	9	61		0	61	1	40	)	6.8
Wright, Jaylen	4	16		0	16	0	4		4.0
Keith, Khalifa	2	2		1	1	0	2		0.5
Seldon, Cameron	1	1		0	1	0	1		1.0
lamaleava, Nico	1	0		4	-4	0	0		-4.0
PASSING	Cmp.	Att.		Yds.	TD	Int.		ng	Sacks
Milton III, Joe	18	31 2		209	2	0	48		1
lamaleava, Nico	0	Ζ		0	0	0	0		1
RECEIVING	No.	Yds.		TD	Long				
Keyton, Ramel	1	48		1	48				
McCoy, Bru	3	30		0	13				
White, Squirrel	4	29		0	11				
Thornton Jr., Dont'e	2	24		0	15				
Webb, Kaleb	2	22		1	18				
Sampson, Dylan	1	20		0	20				
Castles, McCallan	2	19		0	14				
Wright, Jaylen	1	11		0	11				
Warren, Jacob	2	6		0	7				
PUNTING	No.	Yds.		Avg.	Long	120	ТВ		50+
Ross, Jackson	6	266		44.3	52	3	1		2
FIELD GOALS	Att.	Mad	le	Long	Kicks				
Campbell, Charles	2	1		29	52WL,	29G			
Key: G=Good, WL=Wi	de Left	; WR=1	Nide	Right	S=Short	D-DIO	rkad		
					5-511011,	D-DIU	LNEU		
	Punts					D-DIU0		centi	ons
ALL RETURNS	Punts No.		La.	Kick	offs		Inter	-	
ALL RETURNS Williams, Dee	No.	Yds.	<b>Lg</b> . 4	Kick No.	offs Yds.	Lg.	Inter No.	Yd	s. Lg.
Williams, Dee	<b>No.</b> 1	<b>Yds.</b> 4	4	Kick No. 2	offs Yds. 34	<b>Lg.</b> 19	Inter No. 0	Yd: 0	s. Lg. 0
Williams, Dee Seldon, Cameron	<b>No.</b> 1 1	<b>Yds.</b> 4 -3	4 0	<b>Kick</b> <b>No.</b> 2	<b>Yds.</b> 34 0	<b>Lg.</b> 19 0	Inter No. 0	<b>Yd</b> : 0	s. Lg. 0 0
Williams, Dee Seldon, Cameron Burrell, Warren	<b>No.</b> 1 1 0	<b>Yds.</b> 4 -3 0	4 0 0	<b>Kick</b> <b>No.</b> 2 0	<b>Yds.</b> 34 0	<b>Lg.</b> 19 0	<b>Inter</b> <b>No.</b> 0 1	Yd: 0 0 13	s. Lg. 0 0 13
Williams, Dee Seldon, Cameron	<b>No.</b> 1 1	<b>Yds.</b> 4 -3	4 0	<b>Kick</b> <b>No.</b> 2	<b>Yds.</b> 34 0	<b>Lg.</b> 19 0	Inter No. 0	<b>Yd</b> : 0	s. Lg. 0 0
Williams, Dee Seldon, Cameron Burrell, Warren McDonald, Tamarion UTSA	<b>No.</b> 1 1 0 0	Yds. 4 -3 0 0	4 0 0	Kick No. 2 0 0	<b>xoffs</b> <b>Yds.</b> 34 0 0 0	Lg. 19 0 0	<b>Inter</b> <b>No.</b> 0 1 1	Yd: 0 0 13 0	s. Lg. 0 13 0
Williams, Dee Seldon, Cameron Burrell, Warren McDonald, Tamarion UTSA RUSHING	No. 1 1 0 0 Att.	Yds. 4 -3 0 0 0	4 0 0	Kick No. 2 0 0 0 0	<b>xoffs</b> <b>Yds.</b> 34 0 0 0 0 <b>Net</b>	Lg. 19 0 0 0 TD	Inter No. 0 1 1 Lo	Yd: 0 0 13 0	s. Lg. 0 13 0 Avg.
Williams, Dee Seldon, Cameron Burrell, Warren McDonald, Tamarion UTSA RUSHING Barnes, Kevorian	No. 1 1 0 0 Att. 13	Yds. 4 -3 0 0 Gair 42	4 0 0	Kick No. 2 0 0 0 0 0	<b>xoffs</b> <b>Yds.</b> 34 0 0 0 0 <b>Net</b> 40	Lg. 19 0 0 0 7 D	Inter No. 0 1 1 1 Lo 10	Yd: 0 0 13 0	s. Lg. 0 13 0 <b>Avg.</b> 3.1
Williams, Dee Seldon, Cameron Burrell, Warren McDonald, Tamarion UTSA RUSHING Barnes, Kevorian Henry, Robert	No. 1 1 0 0 Att. 13 9	Yds. 4 -3 0 0 Gain 42 39	4 0 0	Kick No. 2 0 0 0 0 0 0 2 0	<b>xoffs</b> <b>Yds.</b> 34 0 0 0 <b>Net</b> 40 39	Lg. 19 0 0 0 0 TD 0 0	Inter No. 0 1 1 1 Lo 10 14	Yd: 0 0 13 0	<ul> <li>Lg.</li> <li>0</li> <li>13</li> <li>0</li> </ul> Avg. <ul> <li>3.1</li> <li>4.3</li> </ul>
Williams, Dee Seldon, Cameron Burrell, Warren McDonald, Tamarion UTSA RUSHING Barnes, Kevorian Henry, Robert Griffin, Rocko	No. 1 1 0 0 Att. 13 9 6	Yds. 4 -3 0 0 Gain 42 39 14	4 0 0	Kick No. 2 0 0 0 0 0 0 2 0 0 0	<b>xoffs</b> <b>Yds.</b> 34 0 0 0 <b>Net</b> 40 39 14	Lg. 19 0 0 0 0 <b>TD</b> 0 0 0	Inter No. 0 1 1 1 Lo 10 14 4	Yd: 0 0 13 0	s. Lg. 0 13 0 <b>Avg.</b> 3.1 4.3 2.3
Williams, Dee Seldon, Cameron Burrell, Warren McDonald, Tamarion UTSA RUSHING Barnes, Kevorian Henry, Robert Griffin, Rocko McCoy, Willie	No. 1 1 0 0 0 Att. 13 9 6 1	Yds. 4 -3 0 0 0 <b>Gair</b> 42 39 14 8	4 0 0	Kick No. 2 0 0 0 0 <b>Loss</b> 2 0 0 0	xoffs Yds. 34 0 0 0 0 0 <b>Net</b> 40 39 14 8	Lg. 19 0 0 0 0 7 D 0 0 0 0 0	Interv No. 0 1 1 1 Lo 10 14 4 8	Yd: 0 0 13 0	s. Lg. 0 13 0 <b>Avg.</b> 3.1 4.3 2.3 8.0
Williams, Dee Seldon, Cameron Burrell, Warren McDonald, Tamarion UTSA RUSHING Barnes, Kevorian Henry, Robert Griffin, Rocko McCoy, Willie Cardenas, Oscar	No. 1 1 0 0 Att. 13 9 6 1 1 1	Yds. 4 -3 0 0 0 <b>Gair</b> 42 39 14 8 3	4 0 0	Kick No. 2 0 0 0 0 0 0 0 0 0	<b>xoffs</b> <b>Yds.</b> 34 0 0 0 <b>Net</b> 40 39 14 8 3	Lg. 19 0 0 0 0 7 D 0 0 0 0 0 0 0	Interv No. 0 1 1 1 Lo 10 14 4 8 3	Yd: 0 0 13 0	s. Lg. 0 13 0 <b>Avg.</b> 3.1 4.3 2.3 8.0 3.0
Williams, Dee Seldon, Cameron Burrell, Warren McDonald, Tamarion UTSA RUSHING Barnes, Kevorian Henry, Robert Griffin, Rocko McCoy, Willie Cardenas, Oscar McCown, Owen	No. 1 1 0 0 <b>Att.</b> 13 9 6 1 1 6	Yds. 4 -3 0 0 0 <b>Gair</b> 42 39 14 8 3 16	4 0 0	Kick No. 2 0 0 0 0 0 0 0 0 0 0 0 14	<b>Net</b> 40 39 14 8 3 2	Lg. 19 0 0 0 0 7 D 0 0 0 0 0 0 0 0 0 0	Inter No. 0 1 1 1 Lo 10 14 4 8 3 7	Yd: 0 0 13 0	s. Lg. 0 13 0 <b>Avg.</b> 3.1 4.3 2.3 8.0 3.0 0.3
Williams, Dee Seldon, Cameron Burrell, Warren McDonald, Tamarion UTSA RUSHING Barnes, Kevorian Henry, Robert Griffin, Rocko McCoy, Willie Cardenas, Oscar McCown, Owen TEAM	No. 1 1 0 0 Att. 13 9 6 1 1 6 1	Yds. 4 -3 0 0 0 <b>Gair</b> 42 39 14 8 3	4 0 0	Kick No. 2 0 0 0 0 0 0 0 0 0	<b>xoffs</b> <b>Yds.</b> 34 0 0 0 <b>Net</b> 40 39 14 8 3	Lg. 19 0 0 0 0 7 D 0 0 0 0 0 0 0	Interv No. 0 1 1 1 Lo 10 14 4 8 3	Yd: 0 0 13 0	s. Lg. 0 13 0 <b>Avg.</b> 3.1 4.3 2.3 8.0 3.0
Williams, Dee Seldon, Cameron Burrell, Warren McDonald, Tamarion UTSA RUSHING Barnes, Kevorian Henry, Robert Griffin, Rocko McCoy, Willie Cardenas, Oscar McCown, Owen TEAM Marburger, Eddie Lee	No. 1 1 0 0 Att. 13 9 6 1 1 6 1 2	Yds. 4 -3 0 0 <b>Gair</b> 42 39 14 8 3 16 0 0	4 0 0	Kick No. 2 0 0 0 0 0 0 0 0 0 14 2 7	<b>Net</b> 40 39 14 8 3 2 -2 -7	Lg. 19 0 0 0 7 D 0 0 0 0 0 0 0 0 0 0 0 0 0 0 0	Intero No. 0 1 1 1 Lo 10 14 4 8 3 7 0 0 0	Yd: 0 0 13 0	s. Lg. 0 13 0 Avg. 3.1 4.3 2.3 8.0 3.0 0.3 -2.0 -3.5
Williams, Dee Seldon, Cameron Burrell, Warren McDonald, Tamarion UTSA RUSHING Barnes, Kevorian Henry, Robert Griffin, Rocko McCoy, Willie Cardenas, Oscar McCown, Owen TEAM	No. 1 1 0 0 Att. 13 9 6 1 1 6 1	Yds. 4 -3 0 0 <b>Gair</b> 42 39 14 8 3 16 0	4 0 0	Kick No. 2 0 0 0 0 0 0 0 0 0 0 14 2	<b>Net</b> 40 39 14 8 3 2 -2	Lg. 19 0 0 0 0 7 D 0 0 0 0 0 0 0 0 0 0 0 0 0	Inter No. 0 1 1 1 Lo 10 14 4 8 3 7 0	Yd: 0 0 13 0	<ul> <li>Lg. 0</li> <li>0</li> <li>13</li> <li>0</li> </ul> Avg. 3.1 <ul> <li>4.3</li> <li>2.3</li> <li>8.0</li> <li>3.0</li> <li>0.3</li> <li>-2.0</li> </ul>
Williams, Dee Seldon, Cameron Burrell, Warren McDonald, Tamarion UTSA RUSHING Barnes, Kevorian Henry, Robert Griffin, Rocko McCoy, Willie Cardenas, Oscar McCown, Owen TEAM Marburger, Eddie Lee Cephus, Joshua PASSING	No. 1 1 0 0 Att. 13 9 6 1 1 6 1 2 1 Cmp.	Yds. 4 -3 0 0 Gain 42 39 14 8 3 16 0 0 0 0 Att.	4 0 0 0	Kick No. 2 0 0 0 0 0 0 0 0 0 0 0 0 0 0 14 2 7 9 Yds.	xoffs Yds. 34 0 0 0 0 Net 40 39 14 8 3 2 -2 -7 -9 TD	Lg. 19 0 0 0 7 D 0 0 0 0 0 0 0 0 0 0 0 0 0 0 0	Inter No. 0 1 1 1 1 1 1 1 10 10 14 4 8 3 7 0 0 0 0 0 Lo	Yd: 0 0 13 0 ng	s. Lg. 0 13 0 <b>Avg.</b> 3.1 4.3 2.3 8.0 3.0 0.3 .0 0.3 5 -9.0 <b>Sacks</b>
Williams, Dee Seldon, Cameron Burrell, Warren McDonald, Tamarion UTSA RUSHING Barnes, Kevorian Henry, Robert Griffin, Rocko McCoy, Willie Cardenas, Oscar McCown, Owen TEAM Marburger, Eddie Lee Cephus, Joshua PASSING McCown, Owen	No. 1 1 0 0 Att. 13 9 6 1 1 6 1 2 1 Cmp. 18	Yds. 4 -3 0 0 Gain 42 39 14 8 3 16 0 0 0 0 Att. 20	4 0 0 0	Kick No. 2 0 0 0 0 0 0 0 0 0 0 0 0 0 0 14 2 7 9 <b>Yds.</b> 170	xoffs Yds. 34 0 0 0 0 Net 40 39 14 8 3 2 -2 -7 -9 TD 2	Lg. 19 0 0 0 0 0 0 0 0 0 0 0 0 0	Interv No. 0 1 1 1 1 1 1 1 1 1 1 1 0 0 0 14 4 8 3 7 0 0 0 0 0 0 0 0 0 0 0 0 14 43	Yd: 0 0 13 0 ng	s. Lg. 0 0 13 0 Avg. 3.1 4.3 2.3 8.0 3.0 0.3 -2.0 -3.5 -9.0 Sacks 2
Williams, Dee Seldon, Cameron Burrell, Warren McDonald, Tamarion UTSA RUSHING Barnes, Kevorian Henry, Robert Griffin, Rocko McCoy, Willie Cardenas, Oscar McCown, Owen TEAM Marburger, Eddie Lee Cephus, Joshua PASSING	No. 1 1 0 0 Att. 13 9 6 1 1 6 1 2 1 Cmp. 18	Yds. 4 -3 0 0 Gain 42 39 14 8 3 16 0 0 0 0 Att.	4 0 0 0	Kick No. 2 0 0 0 0 0 0 0 0 0 0 0 0 0 0 0 14 2 7 9 9 Yds. 170 61	xoffs Yds. 34 0 0 0 Net 40 39 14 8 3 2 -2 -7 -9 TD 2 0	Lg. 19 0 0 0 0 0 0 0 0 0 0 0 0 0	Inter No. 0 1 1 1 1 1 1 1 10 10 14 4 8 3 7 0 0 0 0 0 Lo	Yd: 0 0 13 0 ng	s. Lg. 0 0 13 0 <b>Avg.</b> 3.1 4.3 2.3 8.0 3.0 0.3 -2.0 -3.5 -9.0 <b>Sacks</b> 2 1
Williams, Dee Seldon, Cameron Burrell, Warren McDonald, Tamarion UTSA RUSHING Barnes, Kevorian Henry, Robert Griffin, Rocko McCoy, Willie Cardenas, Oscar McCown, Owen TEAM Marburger, Eddie Lee Cephus, Joshua PASSING McCown, Owen	No. 1 1 0 0 Att. 13 9 6 1 1 6 1 2 1 Cmp. 18	Yds. 4 -3 0 0 Gain 42 39 14 8 3 16 0 0 0 0 Att. 20	4 0 0 0	Kick No. 2 0 0 0 0 0 0 0 0 0 0 0 0 0 0 14 2 7 9 <b>Yds.</b> 170	xoffs Yds. 34 0 0 0 0 Net 40 39 14 8 3 2 -2 -7 -9 TD 2	Lg. 19 0 0 0 0 0 0 0 0 0 0 0 0 0	Interv No. 0 1 1 1 1 1 1 1 1 1 1 1 0 0 0 14 4 8 3 7 0 0 0 0 0 0 0 0 0 0 0 0 14 43	Yd: 0 0 13 0 ng	s. Lg. 0 0 13 0 Avg. 3.1 4.3 2.3 8.0 3.0 0.3 -2.0 -3.5 -9.0 Sacks 2
Williams, Dee Seldon, Cameron Burrell, Warren McDonald, Tamarion UTSA RUSHING Barnes, Kevorian Henry, Robert Griffin, Rocko McCoy, Willie Cardenas, Oscar McCown, Owen TEAM Marburger, Eddie Lee Cephus, Joshua PASSING McCown, Owen Marburger, Eddie Lee	No. 1 1 0 0 Att. 13 9 6 1 1 6 1 2 1 Cmp. 18 12	Yds. 4 -3 0 0 Gain 42 39 14 8 3 16 0 0 0 0 Att. 20 21 0 Yds.	4 0 0 0	Kick No. 2 0 0 0 0 0 0 0 0 0 0 0 0 0 0 0 14 2 7 9 9 Yds. 170 61	xoffs Yds. 34 0 0 0 Net 40 39 14 8 3 2 -2 -7 -9 TD 2 0	Lg. 19 0 0 0 0 0 0 0 0 0 0 0 0 0	Interv No. 0 1 1 1 1 1 1 1 1 1 1 1 1 1 1 1 1 1 1	Yd: 0 0 13 0 ng	s. Lg. 0 0 13 0 <b>Avg.</b> 3.1 4.3 2.3 8.0 3.0 0.3 -2.0 -3.5 -9.0 <b>Sacks</b> 2 1
Williams, Dee Seldon, Cameron Burrell, Warren McDonald, Tamarion UTSA RUSHING Barnes, Kevorian Henry, Robert Griffin, Rocko McCoy, Willie Cardenas, Oscar McCown, Owen TEAM Marburger, Eddie Lee Cephus, Joshua Marburger, Eddie Lee Cephus, Joshua	No. 1 1 0 0 Att. 13 9 6 1 1 6 1 2 1 2 1 8 12 0	Yds. 4 -3 0 0 Gain 42 39 14 8 3 16 0 0 0 0 Att. 20 21 0 Yds. 58	4 0 0 0	Kick No. 2 0 0 0 0 2 0 0 0 0 0 0 0 0 0 0 0 14 2 7 9 Yds. 170 61 0 0 TD 1	<b>Net</b> 40 0 0 0 <b>Net</b> 40 39 14 8 3 2 -2 -7 -7 -9 <b>TD</b> 2 0 0 0 <b>Long</b> 21	Lg. 19 0 0 0 0 0 0 0 0 0 0 0 0 0	Interv No. 0 1 1 1 1 1 1 1 1 1 1 1 1 1 1 1 1 1 1	Yd: 0 0 13 0 ng	s. Lg. 0 0 13 0 <b>Avg.</b> 3.1 4.3 2.3 8.0 3.0 0.3 -2.0 -3.5 -9.0 <b>Sacks</b> 2 1
Williams, Dee Seldon, Cameron Burrell, Warren McDonald, Tamarion UTSA RUSHING Barnes, Kevorian Henry, Robert Griffin, Rocko McCoy, Willie Cardenas, Oscar McCown, Owen TEAM Marburger, Eddie Lee Cephus, Joshua PASSING Marburger, Eddie Lee Cephus, Joshua RECEIVING	No. 1 1 0 0 Att. 13 9 6 1 1 6 1 2 1 2 1 <b>Cmp.</b> 18 12 0 No.	Yds. 4 -3 0 0 Gain 42 39 14 8 3 16 0 0 0 0 Att. 20 21 0 Yds.	4 0 0 0	Kick No. 2 0 0 0 0 2 0 0 0 0 0 0 0 0 0 0 0 0 14 2 7 9 <b>Yds.</b> 170 61 0 7	xoffs Yds. 34 0 0 0 0 0 0 Xet 40 39 14 8 3 2 -2 -7 -9 TD 2 0 0 Long	Lg. 19 0 0 0 0 0 0 0 0 0 0 0 0 0	Interv No. 0 1 1 1 1 1 1 1 1 1 1 1 1 1 1 1 1 1 1	Yd: 0 0 13 0 ng	s. Lg. 0 0 13 0 <b>Avg.</b> 3.1 4.3 2.3 8.0 3.0 0.3 -2.0 -3.5 -9.0 <b>Sacks</b> 2 1

cephas, sosnaa	,	50	· ·	~ 1			
Ogle-Kellogg, Tykee	2	46	1	43			
McCuin, Devin	4	35	0	19			
Cardenas, Oscar	4	31	0	13			
Henry, Robert	3	20	0	14			
McCoy, Willie	2	18	0	10			
Barnes, Kevorian	4	13	0	9			
Griffin, Rocko	3	10	0	7			
Amador II, David	1	0	0	0			
PUNTING	No.	Yds.	Avg.	Long	120	ΤВ	50+
Dean, Lucas	6	232	38.7	45	0	0	0
TEAM	1	18	18	18	0	0	0

# Vols Strike Early, Race Past Roadrunners 45-14

No. 23/20 Tennessee rolled up a season-high 512 total yards, outgaining UTSA 359-98 in the first half, to race past the Roadrunners, 45-14, in front of a sellout crowd of 101,915 at Neyland Stadium. The Vols hit pay-dirt on four of their first five possessions during the first 30 minutes to take a 31-0 lead at intermission over UTSA. As the second half wore on, UT's reserves saw significant playing time and closed out the win. Running back Dylan Sampson paced Tennessee's rushing attack, racking up a career-high 139 yards and scoring a pair of touchdowns on 11 carries. The sophomore helped the Vols rush for a season-best 303 yards on the day, including 89 from Joe Milton III who opened the game with an 81-yard rushing score — the longest run by a quarterback in program history. Milton logged 298 yards of total offense in the win and fired multiple touchdown passes for the fifth-consecutive outing. Tennessee averaged 9.18 yards per carry, representing the second-highest clip in the Heupel era. Linebacker  ${\bf Aaron \, Beasley}$ led all Vols for the game with nine tackles, and linebacker Elijah Herring recorded a career-high eight stops, a tackle for a loss and a hurry, while defensive back Tamarion McDonald was in on seven tackles and finished with two tackles for loss, a sack and an interception. Cornerback Warren Burrell added a pick, and defensive end Tyler Baron had three hurries and a sack to aid the cause. Defensive back Jourdan Thomas blocked a punt in the first quarter.

UTSA			<b>1st</b>	<b>2nd</b>	<b>3rd</b> 14	<b>4th</b>		Final	
0.07			•	Ũ		•	-		
Tenn	essee		14	17	0	14	-	45	
1st	14:40	UT	Milto	n III, Jo	e 81 yc	l run (C	ampb	ell, Cha	rles kick)
	10:03	UT	Samp	oson, D	ylan 10	) yd rur	ı (Cam	npbell, C	Charles kick)
2nd	14:23	UT	Webl	o, Kalek	o 18 yd	pass fr	om Mi	lton III,	Joe (Campbell, Charles kick)
	11:10	UT	Keyto	on, Ram	el 48 y	d pass f	<sup>f</sup> rom №	1ilton III,	Joe (Campbell, Charles kick)
	03:21	UT	Cam	obell, C	harles	29 yd f	ield g	oal	
3rd	07:32	UTSA	Ceph	us, Jos	hua 3 y	yd pass	from	McCow	n, Owen (Allen, Chase kick)
	05:16	UTSA	Ogle-	Kellogg	, Tykee	43 yd p	bass fro	om McCo	own, Owen (Allen, Chase kick)
4th	12:42	UT	Smal	l, Jabar	i1yd r	un (Cai	mpbel	l, Charle	es kick)
	10:17	UT	Samp	oson, D	ylan 41	l yd run	(Carr	npbell, C	harles kick)

icum stats	UTSA	UT
FIRST DOWNS	16	21
Rushing	5	8
Passing	11	12
Penalty	0	1
NET YARDS RUSHING	88	303
Rushing Attempts	40	33
Average Per Rush	2.2	9.2
Rushing Touchdowns	0	4
Rushing Yards Gained	122	313
Rushing Yards Lost	34	10
NET YARDS PASSING	231	209
Completions-Attempts-Interceptions	30-41-2	18-33-0
Average Per Attempt	5.6	6.3
Average Per Completion	7.7	11.6
Passing Touchdowns	2	2
TOTAL OFFENSE YARDS	319	512
Total Offensive Plays	81	66
Average Gain Per Play	3.9	7.8
Fumbles: Number-Lost	1-1	2-1
Penalties: Number-Yards	5-40	5-40
PUNTS-YARDS	7-250	6-266
Average Yards Per Punt	35.7	44.3
Net Yards Per Punt	35.6	41.0
Inside 20	0	3
50+ Yards	0	2
Touchbacks	0	1
Fair Catch	2	3
KICKOFFS-YARDS	3-190	8-520
Average Yards Per Kickoff	63.3	65.0
Net Yards Per Kickoff	43.7	40.0
Touchbacks	1	8
Fair Catch Yards	0	0
Punt returns: Number-Yards-TD	0-0-0	2-1-0
Average Per Return	0.0	0.5
Kickoff returns: Number-Yards-TD	0-0-0	2-34-0
Average Per Return	0.0	17.0
Interceptions: Number-Yards-TD Fumble Returns: Number-Yards-TD	0-0-0 0-0-0	2-13-0 0-0-0
Miscellaneous Yards	0-0-0	0-0-0
Possession Time	37:12	22:48
Third-Down Conversions	8 of 19	6 of 15
Fourth-Down Conversions	1 of 3	0 of 0
Red-Zone Scores-Chances	1-2	4-4
Touchdowns	1-2	3-4
Field goals	0-2	1-4
Sacks By: Number-Yards	2-9	4-26
PAT Kicks	2-2	6-6
2Pts Conversions	0-0	0-0
Field Goals	0-0	1-2
Points off turnovers	0	3
		-

# **GAME 5** South Carolina #21/19 Tennessee

## Sept. 30, 2023 Neyland Stadium Knoxville, Tenn. Attendance: 101,915 Time: 7:39 p.m. ET • Duration: 3:27

Tennessee									
RUSHING	Att.	Gai	n	Loss	Net	TD	Lon	a	Avg.
Wright, Jaylen	16	123		0	123	1	42	9	7.7
Small, Jabari	11	59		0	59	1	21		5.4
Sampson, Dylan	9	49		0	49	1	12		5.4
White, Squirrel	1	5		0	5	0	5		5.0
Milton III, Joe	2	10		6	4	0	10		2.0
TEAM	1	0		2	-2	0	0		-2.0
	1	0		2	2	0	0		2.0
PASSING	Cmp.	Att		Yds.	TD	Int.	Lon	g	Sacks
Milton III, Joe	21	32		239	1	2	50		1
RECEIVING	No.	Yds	-	TD	Long				
White, Squirrel	9	104		0	50				
Sampson, Dylan	2	42		0	37				
Warren, Jacob	3	26		1	10				
Keyton, Ramel	2	25		0	19				
McCoy, Bru	2	21		0	17				
Castles, McCallan	2	11		0	17				
	1	10		0	10				
Nimrod, Chas	I	10		0	10				
PUNTING	No.	Yds	-	Avg.	Long	120	тв		50+
Ross, Jackson	3	147	•	49	54	1	1		2
FIELD GOALS	Att.	Mag	de	Long	Kicks				
Campbell, Charles	2	2		33	24G, 3				
Key: G=Good, WL=W	ide Left	t, WR=	Wide	e Right, S	S=Short,	B=Blog	cked		
	<b>-</b> .								
	Punts			Kick	otte		Intorco	ontic	ns
ALL DETUDNIC	Ma	Vala	1			1	Interce		
ALL RETURNS	No.	Yds.	Lg.	No.	Yds.	Lg.	No.	Yds.	. Lg.
Williams, Dee	3	24	16	<b>No.</b> 0	<b>Yds.</b> 0	0	<b>No.</b> 0	Yds. 0	. <b>Lg.</b> 0
Williams, Dee Seldon, Cameron	3 0	24 0	16 0	. <b>No.</b> 0 1	<b>Yds.</b> 0 21	0 21	<b>No.</b> 0 0	<b>Yds</b> . 0 0	. <b>Lg.</b> 0 0
Williams, Dee	3	24	16	<b>No.</b> 0	<b>Yds.</b> 0	0	<b>No.</b> 0	Yds. 0	. <b>Lg.</b> 0
Williams, Dee Seldon, Cameron Hadden, Kamal	3 0	24 0	16 0	. <b>No.</b> 0 1	<b>Yds.</b> 0 21	0 21	<b>No.</b> 0 0	<b>Yds</b> . 0 0	. <b>Lg.</b> 0 0
Williams, Dee Seldon, Cameron Hadden, Kamal	3 0 0	24 0 0	16 0 0	. <b>No.</b> 0 1 0	Yds. 0 21 0	0 21 0	<b>No.</b> 0 1	<b>Yds</b> . 0 28	. <b>Lg</b> . 0 28
Williams, Dee Seldon, Cameron Hadden, Kamal South Carolina RUSHING	3 0 0 Att.	24 0 0 Gai	16 0 0	No. 0 1 0	Yds. 0 21 0 Net	0 21 0 TD	No. 0 1 Lon	<b>Yds</b> . 0 28	Lg. 0 28
Williams, Dee Seldon, Cameron Hadden, Kamal South Carolina RUSHING Anderson, Mario	3 0 0 <b>Att.</b> 10	24 0 0 <b>Gai</b> 101	16 0 0	No. 0 1 0 Loss 0	Yds. 0 21 0 <b>Net</b> 101	0 21 0 <b>TD</b> 1	No. 0 1 Lon 75	<b>Yds</b> . 0 28	<ul> <li>Lg.</li> <li>0</li> <li>28</li> </ul> Avg. 10.1
Williams, Dee Seldon, Cameron Hadden, Kamal South Carolina RUSHING Anderson, Mario Rattler, Spencer	3 0 0 <b>Att.</b> 10 11	24 0 0 <b>Gai</b> 101 46	16 0 0	. No. 0 1 0 Loss 0 27	Yds. 0 21 0 <b>Net</b> 101 19	0 21 0 <b>TD</b> 1 1	No. 0 1 Lon 75 17	<b>Yds</b> . 0 28	Lg. 0 28 Avg. 10.1 1.7
Williams, Dee Seldon, Cameron Hadden, Kamal South Carolina RUSHING Anderson, Mario Rattler, Spencer Legette, Xavier	3 0 0 <b>Att.</b> 10 11 1	24 0 0 <b>Gai</b> 101 46 7	16 0 0	. No. 0 1 0 Loss 0 27 0	Yds. 0 21 0 <b>Net</b> 101 19 7	0 21 0 <b>TD</b> 1 1 0	No. 0 1 Lon 75 17 7	<b>Yds</b> . 0 28	<b>Lg.</b> 0 28 <b>Avg.</b> 10.1 1.7 7.0
Williams, Dee Seldon, Cameron Hadden, Kamal South Carolina RUSHING Anderson, Mario Rattler, Spencer Legette, Xavier McDowell, Juju	3 0 0 <b>Att.</b> 10 11 1 3	24 0 0 <b>Gai</b> 101 46 7 5	16 0 0	No. 0 1 0 Loss 0 27 0 1	Yds. 0 21 0 <b>Net</b> 101 19 7 4	0 21 0 <b>TD</b> 1 1 0 0	No. 0 1 1 Lon 75 17 7 3	<b>Yds</b> . 0 28	Avg. 10.1 1.7 7.0 1.3
Williams, Dee Seldon, Cameron Hadden, Kamal South Carolina RUSHING Anderson, Mario Rattler, Spencer Legette, Xavier	3 0 0 <b>Att.</b> 10 11 1	24 0 0 <b>Gai</b> 101 46 7	16 0 0	. No. 0 1 0 Loss 0 27 0	Yds. 0 21 0 <b>Net</b> 101 19 7	0 21 0 <b>TD</b> 1 1 0	No. 0 1 Lon 75 17 7	<b>Yds</b> . 0 28	<b>Lg.</b> 0 28 <b>Avg.</b> 10.1 1.7 7.0
Williams, Dee Seldon, Cameron Hadden, Kamal South Carolina RUSHING Anderson, Mario Rattler, Spencer Legette, Xavier McDowell, Juju	3 0 0 <b>Att.</b> 10 11 1 3	24 0 0 <b>Gai</b> 101 46 7 5	16 0 0	No. 0 1 0 Loss 0 27 0 1	Yds. 0 21 0 <b>Net</b> 101 19 7 4	0 21 0 <b>TD</b> 1 1 0 0	No. 0 1 1 Lon 75 17 7 3	Yds. 0 28 g	Avg. 10.1 1.7 7.0 1.3
Williams, Dee Seldon, Cameron Hadden, Kamal South Carolina RUSHING Anderson, Mario Rattler, Spencer Legette, Xavier McDowell, Juju Joyner, Dakereon PASSING	3 0 0 <b>Att.</b> 10 11 1 3 2 <b>Cmp.</b>	24 0 0 <b>Gai</b> 101 46 7 5 1 <b>Att</b>	16 0 0	No. 0 1 0 Loss 0 27 0 1 0 Yds.	Yds. 0 21 0 <b>Net</b> 101 19 7 4 1 <b>TD</b>	0 21 0 <b>TD</b> 1 1 0 0 0 0 <b>Int.</b>	No. 0 1 Lon 75 17 7 3 1 Lon	Yds. 0 28 g	Lg. 0 28 Avg. 10.1 1.7 7.0 1.3 0.5 Sacks
Williams, Dee Seldon, Cameron Hadden, Kamal South Carolina RUSHING Anderson, Mario Rattler, Spencer Legette, Xavier McDowell, Juju Joyner, Dakereon PASSING Rattler, Spencer	3 0 0 <b>Att.</b> 10 11 1 3 2	24 0 0 <b>Gai</b> 101 46 7 5 1 <b>Att</b> 35	16 0 0	. No. 0 1 0 27 0 27 0 1 0 7 4 8. 169	Yds. 0 21 0 <b>Net</b> 101 19 7 4 1 1 <b>TD</b> 0	0 21 0 1 1 0 0 0 0 1 <b>Int.</b> 1	No. 0 1 Lon 75 17 7 3 1 Lon 44	Yds. 0 28 g	Lg. 0 28 Avg. 10.1 1.7 7.0 1.3 0.5 Sacks 6
Williams, Dee Seldon, Cameron Hadden, Kamal South Carolina RUSHING Anderson, Mario Rattler, Spencer Legette, Xavier McDowell, Juju Joyner, Dakereon PASSING	3 0 0 <b>Att.</b> 10 11 1 3 2 <b>Cmp.</b> 24	24 0 0 <b>Gai</b> 101 46 7 5 1 <b>Att</b>	16 0 0	No. 0 1 0 Loss 0 27 0 1 0 Yds.	Yds. 0 21 0 <b>Net</b> 101 19 7 4 1 <b>TD</b>	0 21 0 <b>TD</b> 1 1 0 0 0 0 <b>Int.</b>	No. 0 1 Lon 75 17 7 3 1 Lon	Yds. 0 28 g	Lg. 0 28 Avg. 10.1 1.7 7.0 1.3 0.5 Sacks
Williams, Dee Seldon, Cameron Hadden, Kamal South Carolina RUSHING Anderson, Mario Rattler, Spencer Legette, Xavier McDowell, Juju Joyner, Dakereon PASSING Rattler, Spencer	3 0 0 <b>Att.</b> 10 11 1 3 2 <b>Cmp.</b> 24	24 0 0 <b>Gai</b> 101 46 7 5 1 <b>Att</b> 35	16 0 0	. No. 0 1 0 27 0 27 0 1 0 7 4 8. 169	Yds. 0 21 0 <b>Net</b> 101 19 7 4 1 1 <b>TD</b> 0	0 21 0 1 1 0 0 0 0 1 <b>Int.</b> 1	No. 0 1 Lon 75 17 7 3 1 Lon 44	Yds. 0 28 g	Lg. 0 28 Avg. 10.1 1.7 7.0 1.3 0.5 Sacks 6
Williams, Dee Seldon, Cameron Hadden, Kamal South Carolina RUSHING Anderson, Mario Rattler, Spencer Legette, Xavier McDowell, Juju Joyner, Dakereon PASSING Rattler, Spencer Kroeger, Kai RECEIVING	3 0 0 <b>Att.</b> 10 11 1 3 2 <b>Cmp.</b> 24 1	24 0 0 <b>Gai</b> 101 46 7 5 1 <b>Att</b> 35 1 <b>Yds</b>	16 0 0	. No. 0 1 0 27 0 27 0 1 0 7 4 5. 169 32	Yds. 0 21 0 Net 101 19 7 4 1 TD 0 0 Long	0 21 0 1 1 0 0 0 0 1 <b>Int.</b> 1	No. 0 1 Lon 75 17 7 3 1 Lon 44	Yds. 0 28 g	Lg. 0 28 Avg. 10.1 1.7 7.0 1.3 0.5 Sacks 6
Williams, Dee Seldon, Cameron Hadden, Kamal South Carolina RUSHING Anderson, Mario Rattler, Spencer Legette, Xavier McDowell, Juju Joyner, Dakereon PASSING Rattler, Spencer Kroeger, Kai RECEIVING Knox, Trey	3 0 0 <b>Att.</b> 10 11 1 3 2 <b>Cmp.</b> 24 1 <b>No.</b> 7	24 0 0 <b>Gai</b> 101 46 7 5 1 <b>Att</b> 35 1 <b>Yds</b> 51	16 0 0	. No. 0 1 0 27 0 1 0 Yds. 169 32 TD 0	Yds. 0 21 0 Net 101 19 7 4 1 TD 0 0 Long 20	0 21 0 1 1 0 0 0 0 1 <b>Int.</b> 1	No. 0 1 Lon 75 17 7 3 1 Lon 44	Yds. 0 28 g	Lg. 0 28 Avg. 10.1 1.7 7.0 1.3 0.5 Sacks 6
Williams, Dee Seldon, Cameron Hadden, Kamal South Carolina RUSHING Anderson, Mario Rattler, Spencer Legette, Xavier McDowell, Juju Joyner, Dakereon PASSING Rattler, Spencer Kroeger, Kai RECEIVING Knox, Trey Legette, Xavier	3 0 0 <b>Att.</b> 10 11 1 3 2 <b>Cmp.</b> 24 1 <b>No.</b> 7 5	24 0 0 <b>Gai</b> 101 46 7 5 1 <b>Att</b> 35 1 <b>Yds</b> 51 50	16 0 0	. No. 0 1 0 27 0 1 0 1 0 Yds. 169 32 TD 0 0	Yds. 0 21 0 Net 101 19 7 4 1 TD 0 0 Long 20 32	0 21 0 1 1 0 0 0 0 1 <b>Int.</b> 1	No. 0 1 Lon 75 17 7 3 1 Lon 44	Yds. 0 28 g	Lg. 0 28 Avg. 10.1 1.7 7.0 1.3 0.5 Sacks 6
Williams, Dee Seldon, Cameron Hadden, Kamal South Carolina RUSHING Anderson, Mario Rattler, Spencer Legette, Xavier McDowell, Juju Joyner, Dakereon PASSING Rattler, Spencer Kroeger, Kai RECEIVING Knox, Trey Legette, Xavier Brown, Ahmarean	3 0 0 <b>Att.</b> 10 11 1 3 2 <b>Cmp.</b> 24 1 <b>No.</b> 7 5 2	24 0 0 <b>Gai</b> 101 46 7 5 1 <b>Att</b> 35 1 <b>Yds</b> 51 50 47	16 0 0	. No. 0 1 0 27 0 1 0 7 4 0 1 0 9 27 0 1 0 7 4 8. 169 32 7 0 0 0 0 0 0 0	Yds. 0 21 0 Net 101 19 7 4 1 TD 0 0 Long 20 32 44	0 21 0 1 1 0 0 0 0 1 <b>Int.</b> 1	No. 0 1 Lon 75 17 7 3 1 Lon 44	Yds. 0 28 g	Lg. 0 28 Avg. 10.1 1.7 7.0 1.3 0.5 Sacks 6
Williams, Dee Seldon, Cameron Hadden, Kamal South Carolina RUSHING Anderson, Mario Rattler, Spencer Legette, Xavier McDowell, Juju Joyner, Dakereon PASSING Rattler, Spencer Kroeger, Kai RECEIVING Knox, Trey Legette, Xavier Brown, Ahmarean Blake, O'Mega	3 0 0 <b>Att.</b> 10 11 1 3 2 <b>Cmp.</b> 24 1 <b>No.</b> 7 5 2 2 2	24 0 0 <b>Gai</b> 101 46 7 5 1 <b>Att.</b> 35 1 <b>Yds</b> 51 50 47 20	16 0 0	No. 0 1 0 27 0 1 0 27 0 1 0 <b>Yds.</b> 169 32 <b>TD</b> 0 0 0 0 0 0	Yds. 0 21 0 Net 101 19 7 4 1 TD 0 0 Long 20 32 44 13	0 21 0 1 1 0 0 0 0 1 <b>Int.</b> 1	No. 0 1 Lon 75 17 7 3 1 Lon 44	Yds. 0 28 g	Lg. 0 28 Avg. 10.1 1.7 7.0 1.3 0.5 Sacks 6
Williams, Dee Seldon, Cameron Hadden, Kamal South Carolina RUSHING Anderson, Mario Rattler, Spencer Legette, Xavier McDowell, Juju Joyner, Dakereon PASSING Rattler, Spencer Kroeger, Kai RECEIVING Knox, Trey Legette, Xavier Brown, Ahmarean Blake, O'Mega Simon, Joshua	3 0 0 <b>Att.</b> 10 11 1 3 2 <b>Cmp.</b> 24 1 <b>No.</b> 7 5 2 2 2 2	24 0 0 <b>Gai</b> 101 46 7 5 1 <b>Att</b> 35 1 <b>Yds</b> 50 47 20 11	16 0 0	<ul> <li>No. 0</li> <li>1</li> <li>0</li> </ul> Loss 0 27 0 27 0 1 0 0 Yds. 169 32 TD 0 0 0 0 0 0 0 0 0 0 0 0 0 0 0 0 0 0 0 0 0 0 0 0 0 0 0 0 0 0 0 0 0 0 0 0 0 0 0 0 0 0 0 0 0 0 0 0 0 0 0 0 0 0 0 0 0 0 0 0 0 0 0 0 0 0 0 0 0 0 0 0 0 0 0 0 0 0 0 0 0 0 0 0 0 0 0 0 0 0 0 0 0 0 0 0 0 0 0 0 0 0 0 0 0 0 0 0 0 0 0 0 0 0 0 0 0 0 0 0 0 0 0 0 0 0 0 0 0 0 0 0 0 0 0 0 0 0 0 0 0 0 0 0 0 0 0 0 0 0 0 0 0 0 0 0 0 0 0 0 0 0 0 0 0 0 0 0 0 0 0 0 0 0 0 0 0 0 0 0 0 0 0 0 0 0 0 0 0 0 0 0 0 0 0 0 0 0 0 0 0 0 0 0 0 0 0 <	Yds. 0 21 0 Net 101 19 7 4 1 TD 0 0 Long 20 32 44 13 6	0 21 0 1 1 0 0 0 0 1 <b>Int.</b> 1	No. 0 1 Lon 75 17 7 3 1 Lon 44	Yds. 0 28 g	Lg. 0 28 Avg. 10.1 1.7 7.0 1.3 0.5 Sacks 6
Williams, Dee Seldon, Cameron Hadden, Kamal South Carolina RUSHING Anderson, Mario Rattler, Spencer Legette, Xavier McDowell, Juju Joyner, Dakereon PASSING Rattler, Spencer Kroeger, Kai RECEIVING Knox, Trey Legette, Xavier Brown, Ahmarean Blake, O'Mega Simon, Joshua Anderson, Mario	3 0 0 <b>Att.</b> 10 11 1 3 2 <b>Cmp.</b> 24 1 <b>No.</b> 7 5 2 2 2 2 2 2 2	24 0 0 <b>Gai</b> 101 46 7 5 1 <b>Att</b> 35 1 <b>Yds</b> 50 47 20 11 8	16 0 0	No. 0 1 0 27 0 27 0 1 0 7 4 5 8 6 9 32 7 0 0 7 0 0 0 0 0 0 0 0 0 0 0 0 0 0	Yds. 0 21 0 Net 101 19 7 4 1 TD 0 0 Long 20 32 44 13 6 6	0 21 0 1 1 0 0 0 0 1 <b>Int.</b> 1	No. 0 1 Lon 75 17 7 3 1 Lon 44	Yds. 0 28 g	Lg. 0 28 Avg. 10.1 1.7 7.0 1.3 0.5 Sacks 6
Williams, Dee Seldon, Cameron Hadden, Kamal South Carolina RUSHING Anderson, Mario Rattler, Spencer Legette, Xavier McDowell, Juju Joyner, Dakereon PASSING Rattler, Spencer Kroeger, Kai RECEIVING Knox, Trey Legette, Xavier Brown, Ahmarean Blake, O'Mega Simon, Joshua Anderson, Mario Russell, Tyshawn	3 0 0 <b>Att.</b> 10 11 1 3 2 2 <b>Cmp.</b> 24 1 <b>No.</b> 7 5 2 2 2 2 2 2 2 2 2 1	24 0 0 <b>Gai</b> 101 46 7 5 1 <b>Att</b> 35 1 <b>Yds</b> 51 50 47 20 11 8 7	16 0 0	No. 0 1 0 27 0 27 0 1 0 1 0 7 4 5 2 7 0 0 1 0 0 0 0 0 0 0 0 0 0 0 0 0 0 0	Yds. 0 21 0 Net 101 19 7 4 1 TD 0 0 20 32 44 13 6 6 7	0 21 0 1 1 0 0 0 0 1 <b>Int.</b> 1	No. 0 1 Lon 75 17 7 3 1 Lon 44	Yds. 0 28 g	Lg. 0 28 Avg. 10.1 1.7 7.0 1.3 0.5 Sacks 6
Williams, Dee Seldon, Cameron Hadden, Kamal South Carolina RUSHING Anderson, Mario Rattler, Spencer Legette, Xavier McDowell, Juju Joyner, Dakereon PASSING Rattler, Spencer Kroeger, Kai RECEIVING Knox, Trey Legette, Xavier Brown, Ahmarean Blake, O'Mega Simon, Joshua Anderson, Mario Russell, Tyshawn Joyner, Dakereon	3 0 0 <b>Att.</b> 10 11 1 3 2 <b>Cmp.</b> 24 1 <b>No.</b> 7 5 2 2 2 2 2 2 2 1 2 2 2 1 2	24 0 0 <b>Gai</b> 101 46 7 5 1 <b>Attt</b> 35 1 <b>Xdst</b> 51 50 47 20 47 20 11 8 7 4	16 0 0	No.         0           0         1           0         2           0         27           0         0           1         0           Yds.         169           32         7           0         0           0         0           0         0           0         0           0         0           0         0           0         0           0         0           0         0           0         0           0         0           0         0	Yds. 0 21 0 Net 101 19 7 4 1 TD 0 0 20 32 44 13 6 6 7 8	0 21 0 1 1 0 0 0 0 1 <b>Int.</b> 1	No. 0 1 Lon 75 17 7 3 1 Lon 44	Yds. 0 28 g	Lg. 0 28 Avg. 10.1 1.7 7.0 1.3 0.5 Sacks 6
Williams, Dee Seldon, Cameron Hadden, Kamal South Carolina RUSHING Anderson, Mario Rattler, Spencer Legette, Xavier McDowell, Juju Joyner, Dakereon PASSING Rattler, Spencer Kroeger, Kai RECEIVING Knox, Trey Legette, Xavier Brown, Ahmarean Blake, O'Mega Simon, Joshua Anderson, Mario Russell, Tyshawn	3 0 0 <b>Att.</b> 10 11 1 3 2 2 <b>Cmp.</b> 24 1 <b>No.</b> 7 5 2 2 2 2 2 2 2 2 2 1	24 0 0 <b>Gai</b> 101 46 7 5 1 <b>Att</b> 35 1 <b>Yds</b> 51 50 47 20 11 8 7	16 0 0	No. 0 1 0 27 0 1 0 27 0 1 0 1 0 7 4 5 2 7 0 0 1 0 0 0 0 0 0 0 0 0 0 0 0 0 0	Yds. 0 21 0 Net 101 19 7 4 1 TD 0 0 20 32 44 13 6 6 7	0 21 0 1 1 0 0 0 0 1 <b>Int.</b> 1	No. 0 1 Lon 75 17 7 3 1 Lon 44	Yds. 0 28 g	Lg. 0 28 Avg. 10.1 1.7 7.0 1.3 0.5 Sacks 6
Williams, Dee Seldon, Cameron Hadden, Kamal South Carolina RUSHING Anderson, Mario Rattler, Spencer Legette, Xavier McDowell, Juju Joyner, Dakereon PASSING Rattler, Spencer Kroeger, Kai RECEIVING Knox, Trey Legette, Xavier Brown, Ahmarean Blake, O'Mega Simon, Joshua Anderson, Mario Russell, Tyshawn Joyner, Dakereon Doty, Luke	3 0 0 <b>Att.</b> 10 11 1 3 2 <b>Cmp.</b> 24 1 <b>No.</b> 7 5 2 2 2 2 2 2 1 2 2 2 1 2 2 2	24 0 0 <b>Gai</b> 101 46 7 5 1 <b>Att</b> 35 1 <b>Yds</b> 51 50 47 20 11 8 7 4 3	16 0 0	No. 0 1 0 27 0 1 0 7 4 5 169 32 7 0 1 0 7 4 5 169 32 7 0 0 0 0 0 0 0 0 0 0 0 0 0 0 0 0 0 0	Yds. 0 21 0 Net 101 19 7 4 1 TD 0 0 20 32 44 13 6 7 8 3	0 21 0 1 1 0 0 0 0 <b>Int.</b> 1 0	No. 0 1 1 75 17 7 3 17 7 3 1 1 <b>Lon</b> 44 32	Yds. 0 28 g	Lg. 0 28 Avg. 10.1 1.7 7.0 1.3 0.5 Sacks 6 0
Williams, Dee Seldon, Cameron Hadden, Kamal <b>South Carolina</b> <b>RUSHING</b> Anderson, Mario Rattler, Spencer Legette, Xavier McDowell, Juju Joyner, Dakereon <b>PASSING</b> Rattler, Spencer Kroeger, Kai <b>RECEIVING</b> Knox, Trey Legette, Xavier Brown, Ahmarean Blake, O'Mega Simon, Joshua Anderson, Mario Russell, Tyshawn Joyner, Dakereon	3 0 0 <b>Att.</b> 10 11 1 3 2 <b>Cmp.</b> 24 1 <b>No.</b> 7 5 2 2 2 2 2 2 2 1 2 2 2 1 2	24 0 0 <b>Gai</b> 101 46 7 5 1 <b>Attt</b> 35 1 <b>Xdst</b> 51 50 47 20 47 20 11 8 7 4	16 0 0	No.         0           0         1           0         2           0         27           0         0           1         0           Yds.         169           32         7           0         0           0         0           0         0           0         0           0         0           0         0           0         0           0         0           0         0           0         0           0         0           0         0	Yds. 0 21 0 Net 101 19 7 4 1 TD 0 0 20 32 44 13 6 6 7 8	0 21 0 1 1 0 0 0 0 1 <b>Int.</b> 1	No. 0 1 Lon 75 17 7 3 1 Lon 44	Yds. 0 28 g	Lg. 0 28 Avg. 10.1 1.7 7.0 1.3 0.5 Sacks 6

FIELD GOALSAtt.MadeLongKicksJeter, Mitch224736G, 47G

Key: G=Good, WL=Wide Left, WR=Wide Right, S=Short, B=Blocked

	Punt	s		Kicko	offs		Interceptions			
ALL RETURNS	No.	Yds.	Lg.	No.	Yds.	Lg.	No.	Yds.	Lg.	
Legette, Xavier	0	0	0	1	20	20	0	0	0	
Smith, DQ	0	0	0	0	0	0	1	16	16	
Kilgore, Jalon	0	0	0	0	0	0	1	0	0	

# **Run Game, Defense Lead UT Past Gamecocks**

The Tennessee defense kept South Carolina in check, and junior Jaylen Wright rushed for 123 yards and was one of three backs with touchdown runs as the No. 21/19 Volunteers earned a 41-20 league victory over the Gamecocks in the SEC home opener. UT donned its Nike "Dark Mode" uniforms with black helmets, black jerseys and black pants in front of a capacity crowd on Champions Weekend, when the 1998 SEC and BCS National Championship team was honored. Wright paced the SEC's leading rushing attack, grinding out 123 yards on 16 carries, including a 42-yard run for the game's first score that capped a nine-play, 94-yard drive. Joining him with scoring runs were Jabari Small and Dylan Sampson, as they enabled the Big Orange to surpass 200 yards rushing for the fourth time in five games with 238 total on a six-yards-per-carry average. The Tennessee defense kept Gamecock quarterback Spencer Rattler in check for most of the evening and tallied six sacks - led by two from sophomore edge rusher James Pearce Jr. Rattler did not throw a touchdown pass, and the Gamecocks were 2-of-14 on third down. Momentum swung in Tennessee's favor late in the first half when Kamal Hadden picked off Rattler and returned it 28 yards to the end zone, giving the Vols a two-score lead they would not relinquish for the rest of the night. Pearce Jr. set up the pick six on a QB hurry that forced Rattler into an errant throw. WR Bru McCoy suffered a season-ending fracture-disclocation of his right ankle midway through the second quarter. LB Elijah Herring was the Vols' leading tackler with six.

			1st	2nd	3rd	4th		Final	
Sout	h Carolir	าล	10	0	7	3	-	20	
Tenn	essee		14	10	7	10	-	41	
1st	09:28	UT	Wrig	ht, Jayl	en 42	yd run	(Camp	bell, Ch	arles kick)
	05:47	SC	Jeter	, Mitch	36 yd	field go	al		
	02:03	SC	Rattl	er, Spe	ncer 6	yd run	(Jeter	, Mitch 🖌	(ick)
	00:42	UT	Smal	l, Jabaı	i 2 yd	run (Ca	mpbe	ll, Charl	es kick)
2nd	08:50	UT	Cam	obell, C	harles	24 yd f	ield g	oal	
	00:47	UT	Hado	len, Ka	mal 28	yd inte	ercepti	on (Can	npbell, Charles kick)
3rd	10:41	UT	Warr	en, Jaco	ob 6 yc	l pass fi	rom M	ilton III,	Joe (Campbell, Charles kick)
	10:28	SC	Ande	erson, N	1ario 7	5 yd ru	n (Jete	er, Mitch	kick)
4th	12:42	UT	Cam	obell, C	harles	33 yd f	ield g	oal	
	08:35	SC	Jeter	, Mitch	47 yd	field go	al		
	04:09	UT	Sam	oson, D	ylan 6	vd run	(Cam	pbell, Cł	narles kick)

.....

	SC	UT
FIRST DOWNS	11	24
Rushing	5	13
Passing	5	11
Penalty	1	0
NET YARDS RUSHING	132	238
Rushing Attempts	27	40
Average Per Rush	4.9	6.0
Rushing Touchdowns	2	3
Rushing Yards Gained	160	246
Rushing Yards Lost	28	8
NET YARDS PASSING	201	239
Completions-Attempts-Interceptions	25-36-1	21-32-2
Average Per Attempt	5.6	7.5
Average Per Completion	8.0	11.4
Passing Touchdowns	0	1
TOTAL OFFENSE YARDS Total Offensive Plays	333 63	477 72
Average Gain Per Play	5.3	72 6.6
Fumbles: Number-Lost	0-0	2-0
Penalties: Number-Yards	5-35	7-58
PUNTS-YARDS	5-229	3-147
Average Yards Per Punt	45.8	49.0
Net Yards Per Punt	41.0	42.3
Inside 20	2	1
50+ Yards	ō	2
Touchbacks	0	1
Fair Catch	0	1
KICKOFFS-YARDS	5-322	8-531
Average Yards Per Kickoff	64.4	66.4
Net Yards Per Kickoff	40.2	39.2
Touchbacks	3	6
Fair Catch Yards	25	0
Punt returns: Number-Yards-TD	0-0-0	3-24-0
Average Per Return	0.0	8.0
Kickoff returns: Number-Yards-TD	1-20-0	1-21-0
Average Per Return	20.0	21.0
Interceptions: Number-Yards-TD	2-16-0	1-28-1
Fumble Returns: Number-Yards-TD	0-0-0	0-0-0
Miscellaneous Yards	0	0
Possession Time	30:15	29:45
Third-Down Conversions	2 of 15	7 of 15
Fourth-Down Conversions	2 of 5	1 of 1
Red-Zone Scores-Chances	2-2	5-5
Touchdowns	1-2 1-2	3-5 2-5
Field goals	1-2	2-5 6-27
Sacks By: Number-Yards PAT Kicks	2-2	6-27 5-5
2Pts Conversions	0-0	0-0
Field Goals	2-2	2-2
Points off turnovers	7	7
	,	,

# **GAME 6** Texas A&M #19/17 Tennessee

## Oct. 14, 2023 Neyland Stadium Knoxville, Tenn. Attendance: 101,915 Time: 3:45 p.m. ET • Duration: 3:18

Tennessee RUSHING	Att.	Gain	Loss	Net	TD	Long	Avg.
Wright, Jaylen	19	139	3	136	0	23	7.2
Small, Jabari	12	42	0	42	0	11	3.5
Milton III, Joe	8	50	16	34	0	19	4.3
Sampson, Dylan	9	30	5	25	0	12	2.8
TEAM	1	0	5	-5	0	0	-5.0
<b>PASSING</b> Milton III, Joe	<b>Cmp.</b> 11	<b>Att.</b> 22	<b>Yds.</b> 100	<b>TD</b> 1	<b>Int.</b> 1	Long 17	Sacks 3
RECEIVING Nimrod, Chas	<b>No.</b> 4	<b>Yds.</b> 31	<b>TD</b> 0	Long 11			
White, Squirrel	3	29	0	17			
Castles, McCallan	2	24	0	13			
Sampson, Dylan	1	9	0	9			
Warren, Jacob	1	7	1	7			
<b>PUNTING</b> Ross, Jackson	<b>No.</b> 3	<b>Yds.</b> 120	<b>Avg.</b> 40	Long 49	<b>120</b> 2	<b>TB</b> 0	<b>50+</b> 0
FIELD GOALS Campbell, Charles	Att. 3	Made 2	Long 31	<b>Kicks</b> 51WR,	31G, 240	G	

Key: G=Good, WL=Wide Left, WR=Wide Right, S=Short, B=Blocked

	Punt	s		Kicko	offs		Interceptions			
ALL RETURNS	No.	Yds.	Lg.	No.	Yds.	Lg.	No.	Yds.	Lg.	
Williams, Dee	1	39	39	1	19	19	0	0	0	
Jeudy-Lally, Gabe	0	0	0	0	0	0	1	36	36	
Hadden, Kamal	0	0	0	0	0	0	1	5	5	

## **Texas A&M**

ICAUS AGIT							
RUSHING	Att.	Gain	Loss	Net	TD	Long	Avg.
Moss, Le'Veon	15	63	1	62	0	19	4.1
Owens, Rueben	5	16	0	16	0	9	3.2
TEAM	1	0	2	-2	0	0	-2.0
Johnson, Max	7	8	30	-22	1	6	-3.1
PASSING	Cmp.	Att.	Yds.	TD	Int.	Long	Sacks
Johnson, Max	16	34	223	0	2	29	2
RECEIVING	No.	Yds.	TD	Long			
Thomas, Noah	3	75	0	29			
Stewart, Evan	4	48	0	21			
Wright, Max	3	26	0	20			
Smith, Ainias	1	20	0	20			
Moss, Le'Veon	1	19	0	19			
Owens, Rueben	1	13	0	13			
Muhammad III, Moose	2	11	0	8			
Johnson, Jake	1	11	0	11			
PUNTING	No.	Yds.	Avg.	Long	120	тв	50+

Constantinou, Nik	4	128	32	38	0	0	0
FIELD GOALS	Att.	Made	Long	Kicks			

 Bond, Randy
 3
 2
 41
 41G, 24G, 50WL

 Key: G=Good, WL=Wide Left, WR=Wide Right, S=Short, B=Blocked

	Punt	s		Kicko	offs		Interceptions			
ALL RETURNS	No.	Yds.	Lg.	No.	Yds.	Lg.	No.	Yds.	Lg.	
Smith, Ainias	0	0	0	1	23	23	0	0	0	
DeBerry, Josh	0	0	0	0	0	0	1	16	16	

# Williams' Special Teams Plays Propel Vols Past Aggies

Tennessee's Dee Williams downed a punt on the 1-yard-line and returned the ensuing Texas A&M punt 39 yards for a touchdown to help lift the No. 19/17 Volunteers past the Aggies, 20-13, in front of a sellout Checker Neyland crowd of 101,915. Williams' special teams jewels enabled the Big Orange to grab its first lead of the game with 6:47 to go in the third quarter, 14-10, and a pair of fourth-quarter Charles Campbell field goals gave the home team enough points to hold off an A&M offense that was limited to three points over the final 30 minutes by the Vol defense. Defensive backs Gabe Jeudy-Lally and Kamal Hadden came up with key interceptions to thwart Texas A&M drives in the fourth quarter and keep the Aggies off the board in the final period. UT rushed for 232 yards against an A&M defensive unit that was allowing only 84.0 per game. Running back Jaylen Wright led all ball carriers with a season-high 136 yards on 19 carries, averaging 7.2 per attempt and marking his fourth 100-yard effort this season. The Tennessee defense limited the Aggies to only 54 yards rushing on the evening and only one touchdown, matching the lowest total by Texas A&M in any game over the last four seasons. Linebackers Aaron Beasley and Elijah Herring paced the UT defense with five tackles apiece. Edge rusher James Pearce Jr. racked up a sack and five of the Vols' 11 quarterback hurries. Defensive end Tyler Baron contributed Tennessee's other sack in the game and added a hurry as well. On hand to witness the victory was 2023 NFF College Football Hall of Fame electee Eric Berry, who UT honored at halftime with an on-campus salute.

Texas / Tennes			<b>1st</b> 7 7	<b>2nd</b> 3 0	<b>3rd</b> 3 7	<b>4th</b> 0 6	-	<b>Final</b> 13 20	
1st (	08:29	A&M	John	son, Ma	ax 2 yd	run (B	ond, F	Randy k	ick)
(	01:44	UT	Warr	en, Jaco	ob 7 yd	l pass fr	rom M	ilton III,	Joe (Campbell, Charles kick)
2nd 1	10:48	A&M	Bond	, Randy	y 41 yd	field g	oal		
3rd (	06:47	UT	Willia	ims, De	e 39 y	d punt	returr	n (Camp	bell, Charles kick)
(	03:15	A&M	Bond	, Randy	y 24 yc	d field g	joal		
4th (	03:48	UT	Cam	bell, C	harles	31 yd fi	eld go	bal	
(	02:31	UT	Cam	obell, C	harles	24 yd f	ield g	oal	

icum stats	A&M	UT
FIRST DOWNS	17	20
Rushing	4	10
Passing	9	7
Penalty	4	3
NET YARDS RUSHING	54	232
Rushing Attempts	28	49
Average Per Rush	1.9	4.7
Rushing Touchdowns	1	0
Rushing Yards Gained	87	261
Rushing Yards Lost	33	29
NET YARDS PASSING	223	100
Completions-Attempts-Interceptions	16-34-2	11-22-1
Average Per Attempt	6.6	4.5
Average Per Completion	13.9	9.1
Passing Touchdowns	0	1
TOTAL OFFENSE YARDS	277	332
Total Offensive Plays	62	71
Average Gain Per Play	4.5	4.7
Fumbles: Number-Lost	1-0	1-0
Penalties: Number-Yards	11-90	12-115
PUNTS-YARDS	4-128	3-120
Average Yards Per Punt Net Yards Per Punt	32.0 22.2	40.0 40.0
Inside 20	22.Z 0	40.0 2
50+ Yards	0	2
Touchbacks	0	0
Fair Catch	2	1
KICKOFFS-YARDS	4-260	5-325
Average Yards Per Kickoff	65.0	65.0
Net Yards Per Kickoff	41.5	40.4
Touchbacks	3	4
Fair Catch Yards	Õ	0
Punt returns: Number-Yards-TD	0-0-0	1-39-1
Average Per Return	0.0	39.0
Kickoff returns: Number-Yards-TD	1-23-0	1-19-0
Average Per Return	23.0	19.0
Interceptions: Number-Yards-TD	1-16-0	2-41-0
Fumble Returns: Number-Yards-TD	0-0-0	0-0-0
Miscellaneous Yards	0	0
Possession Time	30:48	29:12
Third-Down Conversions	5 of 15	7 of 15
Fourth-Down Conversions	0 of 2	0 of 2
Red-Zone Scores-Chances	3-3	3-5
Touchdowns	1-3	1-5
Field goals	2-3	2-5
Sacks By: Number-Yards	3-16	2-16
PAT Kicks	1-1	2-2
2Pts Conversions Field Goals	0-0 2-3	0-0 2-3
Points off turnovers	2-3 0	2-5 3
	0	5

# **GAME7** #17/15 Tennessee #11/8 Alabama

Oct. 21, 2023 Bryant-Denny Stadium 20 Tuscaloosa, Ala. 34 Attendance: 100,077 Time: 2:40 p.m. CT • Duration: 3:25

Tennessee							
RUSHING	Att.	Gain	Loss	Net	TD	Long	Avg.
Milton III, Joe	15	93	34	59	0	18	3.9
Sampson, Dylan	4	28	0	28	0	12	7.0
Small, Jabari	8	24	0	24	0	6	3.0
Wright, Jaylen	11	27	5	22	0	5	2.0
PASSING	Cmp.	Att.	Yds.	TD	Int.	Long	Sacks

Milton III, Joe	28	41	271	2	0	39	3
RECEIVING	No.	Yds.	TD	Long			
White, Squirrel	10	111	1	39			
Keyton, Ramel	5	71	0	30			
Wright, Jaylen	7	44	0	20			
Warren, Jacob	1	14	0	14			
Castles, McCallan	2	12	1	6			
Webb, Kaleb	1	10	0	10			
Sampson, Dylan	2	9	0	8			

PUNTING	No.	Yds.	Avg.	Long	120	TB	50+
Ross, Jackson	5	266	53.2	71	2	0	2

FIELD GOALS	Att.	Made	Long	Kicks
Campbell, Charles	2	2	26	24G, 26G

Key: G=Good, WL=Wide Left, WR=Wide Right, S=Short, B=Blocked

	Punt	5		Kicko	offs		Interceptions			
ALL RETURNS	No.	Yds.	Lg.	No.	Yds.	Lg.	No.	Yds.	Lg.	
Williams, Dee	1	5	5	0	0	0	0	0	0	
Seldon, Cameron	0	0	0	1	0	0	0	0	0	
McCollough, Jaylen	0	0	0	0	0	0	1	0	0	

#### Alabama

RUSHING	Att.	Gain	Loss	Net	TD	Long	Avg.
McClellan, Jase	27	117	2	115	1	29	4.3
Williams, Roydell	6	20	0	20	0	5	3.3
Milroe, Jalen	9	39	36	3	0	15	0.3
PASSING	Cmp.	Att.	Yds.	TD	Int.	Long	Sacks
Milroe, Jalen	14	21	220	2	1	46	4
RECEIVING	No.	Yds.	TD	Long			
Bond, Isaiah	3	77	1	46			
Burton, Jermaine	4	62	1	22			
Law, Kendrick	2	38	0	34			
Benson, Malik	1	17	0	17			
Dippre, CJ	1	15	0	15			
McClellan, Jase	1	6	0	6			
Niblack, Amari	1	5	0	5			
Williams, Roydell	1	0	0	0			
PUNTING	No.	Yds.	Avg.	Long	120	тв	50+
Burnip, James	5	218	43.6	52	2	1	1
FIELD GOALS Reichard, Will	Att. 2	Made 2	Long 50	<b>Kicks</b> 42G, 5	0G		

Key: G=Good, WL=Wide Left, WR=Wide Right, S=Short, B=Blocked

	Punts	Punts			offs		Interceptions		
ALL RETURNS	No.	Yds.	Lg.	No.	Yds.	Lg.	No.	Yds.	Lg.
McKinstry, Kool-Aid	1	-7	0	0	0	0	0	0	0
Law, Kendrick	0	0	0	1	21	21	0	0	0

## Tennessee Falls to Alabama In Tuscaloosa, 34-20

Despite a strong first half from No. 17/15 Tennessee, it could not hold off No. 11/8 Alabama's second-half surge as the Vols suffered just their second loss of the season, 34-20, at Bryant-Denny Stadium. Alabama outscored Tennessee 27-0 in the second half as it erased a 20-7 halftime deficit. Quarterback Joe Milton III finished the game 28-of-41 through the air with 271 yards passing and a pair of first-half touchdowns. His 28 completions were the most by a guarterback in the Josh Heupel era, and he extended his streak of games with a touchdown pass to 11, tying the fifth-longest streak in program history. Milton added 59 yards on the ground - leading UT in rushing on the day. Sophomore wide receiver Squirrel White, an Alabama native, was Milton's favorite target as the duo connected 10 times for 111 yards and a score. Tight end McCallan Castles hauled in Milton's second touchdown pass - finishing the game with two receptions for 12 yards. Defensive back Tamarion McDonald led the Vols with 10 tackles, while Gabe Jeudy-Lally added five tackles - one for a loss - and one sack. Senior defensive back Jaylen McCollough finished the game with seven tackles and an interception. Punter Jackson Ross had a career day with five punts for 266 yards, setting the program record for punting average at 53.2, which included the two longest punts of his career at 71 and 58 yards.

			1st	2nd	3rd	4th		Final	
Tenne	essee		13	7	0	0	-	20	
Alaba	ama		0	7	17	10	-	34	
1st	12:39	UT	White	e, Squir	rel 39 y	/d pass	from N	1ilton III	, Joe (Campbell, Charles kick)
	02:00	UT	Cam	obell, C	harles	24 yd f	ield g	oal	
	00:11	UT	Cam	obell, C	harles	26 yd f	ield g	oal	
2nd	07:05	ALA	Burto	n, Jern	naine 1	0 yd pa	ass fro	m Milro	e, Jalen (Reichard, Will kick)
	00:12	UT	Castle	es, McC	allan 6	yd pass	from I	Milton II	I, Joe (Campbell, Charles kick)
3rd	14:19	ALA	Bond	, Isaiah	46 yc	l pass fi	rom M	ilroe, Ja	alen (Reichard, Will kick)
	08:33	ALA	Reich	ard, W	ill 42 y	/d field	goal		
	03:42	ALA	McCl	ellan, J	ase 5 y	/d run (	Reicha	ard, Wil	ll kick)
4th	08:17	ALA	Reich	ard, W	ill 50 v	/d field	goal		
	07:26	ALA	Cam	obell, J	haad	24 yd fu	imble	recove	ry (Reichard, Will kick)

#### **Team Stats**

	UT	ALA
FIRST DOWNS	22	20
Rushing	10	7
Passing	12	10
Penalty	0	3
NET YARDS RUSHING	133	138
Rushing Attempts	38	42
Average Per Rush	3.5	3.3
Rushing Touchdowns	0	1
Rushing Yards Gained	172	176
Rushing Yards Lost	39	38
NET YARDS PASSING	271	220
Completions-Attempts-Interceptions	28-41-0	14-21-1
Average Per Attempt	6.6	10.5
Average Per Completion	9.7	15.7
Passing Touchdowns	2	2
TOTAL OFFENSE YARDS	404	358
Total Offensive Plays	79	63
Average Gain Per Play	5.1	5.7
Fumbles: Number-Lost	1-1	1-1
Penalties: Number-Yards	8-55	1-5
PUNTS-YARDS	5-266 53.2	5-218 43.6
Average Yards Per Punt Net Yards Per Punt	53.2 54.6	43.6 38.6
Inside 20	2	2
50+ Yards	2	1
Touchbacks	0	1
Fair Catch	ŏ	1
KICKOFFS-YARDS	5-260	7-451
Average Yards Per Kickoff	52.0	64.4
Net Yards Per Kickoff	38.8	43.0
Touchbacks	3	5
Fair Catch Yards	0	25
Punt returns: Number-Yards-TD	1-5-0	1-(-7)-0
Average Per Return	5.0	-7.0
Kickoff returns: Number-Yards-TD	1-0-0	1-21-0
Average Per Return	0.0	21.0
Interceptions: Number-Yards-TD	1-0-0	0-0-0
Fumble Returns: Number-Yards-TD	0-0-0	1-24-1
Miscellaneous Yards	0	0
Possession Time	27:41	32:19
Third-Down Conversions	8 of 18	5 of 13
Fourth-Down Conversions	0 of 3	0 of 0
Red-Zone Scores-Chances Touchdowns	3-4 1-4	2-3 2-3
Field goals	2-4	2-3 0-3
Sacks By: Number-Yards	2-4 4-36	0-3 3-33
PAT Kicks	2-2	3-33 4-4
2Pts Conversions	0-0	0-0
Field Goals	2-2	2-2
Points off turnovers	7	0
		~

## **TENNESSEE FOOTBALL**

	ERA	LL: 5-2	2	<b>SE</b>	<b>C: 2-2</b>		HOME: 4-0	AWAY: 0-2	NEUTRAL:	1-0 ]
SCHED	ULE & RES	ULTS								
Date	UT (rank)	Opponent	тν	Site	Time/Result	Att.	Top Rusher (A-Y-TD)	Top Passer (C-A-Y-TD)	Top Receiver (R-Y-TD)	Top Tackler
Sept. 2	12/10	vs. Virginia	ABC	Nashville	W, 49-13	69,507	J. Wright (12-115-0)	J. Milton (21-30-201-2)	R. Keyton (3-66-0)	E. Herring (5)
Sept. 9	9/9	Austin Peay	SECN+	Knoxville	W, 30-13	101,915	J. Wright (13-118-0)	J. Milton (21-33-228-2)	R. Keyton (5-52-1)	A. Beasley (9)
Sept. 16	11/9	at Florida*	ESPN	Gainesville	L, 29-16	90,751	J. Wright (16-63-0)	J. Milton (20-34-287-2)	B. McCoy (5-94-1)	A. Beasley (8)
Sept. 23	23/20	UTSA	SECN	Knoxville	W, 45-14	101,915	D. Sampson (11-139-2)	J. Milton (18-31-209-2)	R. Keyton (1-48-1)	A. Beasley (9)
Sept. 30	21/19	South Carolina*	SECN	Knoxville	W, 41-20	101,915	J. Wright (16-123-1)	J. Milton (21-32-239-1)	S. White (9-104-0)	E. Herring (6)
Oct. 14	19/17	RV/RV Texas A&M*	CBS	Knoxville	W, 20-13	101,915	J. Wright (19-136-0)	J. Milton (11-22-100-1)	C. Nimrod (4-31-0)	Beasley/Herring (5
Oct. 21	17/15	at #11/8 Alabama*	CBS	Tuscaloosa	L, 34-20	100,077	J. Milton (15-59-0)	J. Milton (28-41-271-2)	S. White (10-111-1)	T. McDonald (10)
Oct. 28	21/20	at RV/RV Kentucky*	ESPN	Lexington	7 ET					
Nov. 4	-/-	UConn (HC)	SECN	Knoxville	12 ET					
Nov. 11	-/-	at Missouri*	TBD	Columbia	TBD					
Nov. 18	-/-	Georgia*	TBD	Knoxville	TBD					
Nov. 25	-/-	Vanderbilt*	TBD	Knoxville	TBD					

# **TEAM STATS**

	UT	OPP
Scoring	221	136
Points per game	31.6	19.4
Points Off Turnovers	23	14
First Downs	150	117
Rushing	74	42
Passing	71	59
Penalty	5	16
Rushing Yardage	1521	769
Yards gained rushing	1650	1038
Yards lost rushing	129	269
Rushing attempts	274	254
Average per rush	5.6	3.0
Average per game	217.3	109.9
TDs Rushing	13	8
Passing Yardage	1546	1407
Comp-Att-Int	142-228-4	144-221-7
Average per pass	6.8	6.4
Average per catch	10.9	9.8
Average per game	220.9	201.0
TDs Passing	12	6
Total offense	3067	2176
Total plays	502	475
Average per play	6.1	4.6
Average per game	438.1	310.9
Kick returns: #-Yards	8-149	4-85
Punt returns: #-Yards	11-195	32
Int returns: #-Yards	7-82	4-71
Kick return average	18.6	21.3
Punt return average	17.7	-0.7
Int return average	11.7	17.8
Fumbles-Lost	10-4	6-3
Penalties-Yards	56-470	38-285
Average per game	67.1	40.7
Punts-Yards	29-1270	37-1491
Average per punt	43.8	40.3
Net punt average	41.8	34.0
Kickoffs-Yards	45-2822	33-2120
Average per kick	62.7	64.2
Net kick average	38.9	40.8
Time of possession / game	25:01	34:19
3rd-down conversion	44/102	37/112
3rd-down pct	43%	33%
4rd-down conversion	3/13	5/17
4rd-down pct	23%	29%
Sacks by-Yards	2378	12-86
Misc Yards	0	0
Touchdowns scored	27	15
Field goals - attempts	11-13	11-14
On-Side kicks	0-0	0-0
Red-zone scores	(28-33) 85%	(16-20) 80%
Red-zone touchdowns	(18-33) 55%	(9-20) 45%
PAT-attempts	(26-26) 100%	(13-14) 93%
2-point conversion-attempts	(0-1) 0%	(0-1) 0%
Attendance	407660	190828
Games / Avg per game	4/101915	2/95414
Neutral site games	_	1/69507

# **INDIVIDUAL OFFENSIVE STATS**

|--|

Player	gp	att	gain	loss	net	avg	td	lg	avg/g
Jaylen Wright	7	91	610	17	593	6.5	1	42	84.7
Jabari Small	7	73	385	2	383	5.2	2	40	54.7
Dylan Sampson	6	49	306	5	301	6.1	6	44	50.2
Joe Milton III	7	47	319	87	232	4.9	4	81	33.1
Khalifa Keith	6	4	10	1	9	2.3	0	6	1.5
Squirrel White	7	1	5	0	5	5.0	0	5	0.7
Cameron Seldon	7	3	5	0	5	1.7	0	2	0.7
Nico Iamaleava	2	2	8	4	4	2.0	0	8	2.0
Bru McCoy	5	1	2	0	2	2.0	0	2	0.4
Team	7	3	0	13	-13	-4.3	0	0	-1.9
Total	7	274	1650	129	1521	5.6	13	81	217.3
Opponents	7	254	1038	269	769	3.0	8	75	109.9

## Passing

Player	gp	effic	comp-att-int	pct	yds	td	lg	avg/g
Joe Milton III	7	134.8	140-223-4	62.8	1535	12	55	219.3
Nico lamaleava	2	58.5	2-5-0	40.0	11	0	6	5.5
Total	7	133.1	142-228-4	62.3	1546	12	55	220.9
Opponents	7	121.3	144-221-7	65.2	1407	6	52	201.0

## Receiving

Player	gp	no.	yds	avg	td	lg	avg/g
Squirrel White	7	39	416	10.7	1	50	59.4
Ramel Keyton	7	19	301	15.8	3	48	43.0
Bru McCoy	5	17	217	12.8	1	55	43.4
Jaylen Wright	7	17	102	6.0	0	20	14.6
McCallan Castles	7	11	136	12.4	2	43	19.4
Jacob Warren	7	9	75	8.3	3	14	10.7
Dylan Sampson	6	8	98	12.3	1	37	16.3
Dont'e Thornton Jr.	6	7	89	12.7	0	43	14.8
Jabari Small	7	5	28	5.6	0	14	4.0
Chas Nimrod	7	5	41	8.2	0	11	5.9
Kaleb Webb	7	5	43	8.6	1	18	6.1
Total	7	142	1546	10.9	12	55	220.9
Opponents	7	144	1407	9.8	6	52	201.0

Score by Perio	ds					
Team	1st	2nd	3rd	4th	ОТ	тот
Tennessee	65	58	41	57	0	221
Opponents	26	36	48	26	0	136

# 2023 STATISTICS INDIVIDUAL OFFENSIVE/SPECIAL TEAMS STATISTICS

Field Goals									
Player	fg	pct.	01-19	20-29	30-39	40-49	50-99	lg	blk
Charles Campbell	11-13	84.6	0-0	7-7	3-3	1-1	0-2	42	0
Opponents	11-14	78.6	0-0	2-3	3-3	5-6	1-2	50	1

Scoring									
			PAT						
Player	td	fg	kick	rush	rcv	pass	dxp	saf	pts
Charles Campbell	-	11-13	26-26	-	-	-	-	-	59
Dylan Sampson	7	-	-	-	-	-	-	-	42
Joe Milton III	4	-	-	-	-	-	-	-	24
Ramel Keyton	3	-	-	-	-	-	-	-	18
Jacob Warren	3	-	-	-	-	-	-	-	18
McCallan Castles	2	-	-	-	-	-	-	-	12
Jabari Small	2	-	-	-	-	-	-	-	12
Bru McCoy	1	-	-	-	-	-	-	-	6
Kamal Hadden	1	-	-	-	-	-	-	-	6
Jaylen Wright	1	-	-	-	-	-	-	-	6
Dee Williams	1	-	-	-	-	-	-	-	6
Squirrel White	1	-	-	-	-	-	-	-	6
Kaleb Webb	1	-	-	-	-	-	-	-	6
Total	27	11-13	26-26	0	0	0	0	0	221
Opponents	15	11-14	13-14	0	0	0	0	0	136

## Score by Periods

Team	1st	2nd	3rd	4th	ОТ	тот
Tennessee	65	58	41	57	0	221
Opponents	26	36	48	26	0	136

## Punt Returns

Player	no.	yds	avg	td	lg
Dee Williams	11	195	17.7	1	55
Total	11	195	17.7	1	55
Opponents	3	-2	-0.7	0	6

## Interceptions

Player	no.	yds	avg	td	lg
Kamal Hadden	3	33	11.0	1	28
Warren Burrell	1	13	13.0	0	13
Jaylen McCollough	1	0	0.0	0	0
Tamarion McDonald	1	0	0.0	0	0
Gabe Jeudy-Lally	1	36	36.0	0	36
Total	7	82	11.7	1	36
Opponents	4	71	17.8	0	39

## **Kick Returns**

Player	no.	yds	avg	td	lg
Dee Williams	6	128	21.3	0	34
Cameron Seldon	2	21	10.5	0	21
Total	8	149	18.6	0	34
Opponents	4	85	21.3	0	23

## **Fumble Returns**

Player	no.	yds	avg	td	lg
Warren Burrell	1	0	0.0	0	0
Austin Lewis	1	0	0.0	0	0
Omarr Norman-Lott	1	0	0.0	0	0
Total	3	0	0.0	0	0
Opponents	4	24	6.0	1	24

Punting									
Player	no.	yds	avg	lg	tb	fc	i20	50+	blk
Jackson Ross	29	1270	43.8	71	3	11	12	7	0
Total	29	1270	43.8	71	3	11	12	7	0
Opponents	37	1491	40.3	62	1	9	7	5	1

## **Punt Returns**

Player	no.	yds	avg	td	lg
Dee Williams	11	195	17.7	1	55
Total	11	195	17.7	1	55
Opponents	3	-2	-0.7	0	6

#### **Kick Returns**

Ĺ	Player	no.	yds	avg	td	lg
l	Dee Williams	6	128	21.3	0	34
Ĺ	Cameron Seldon	2	21	10.5	0	21
Ì.	Total	8	149	18.6	0	34
l	Opponents	4	85	21.3	0	23

## All Purpose

All Turpose								
Player	g	rush	rcv	pr	kr	ir	total	avg/g
Jaylen Wright	7	593	102	0	0	0	695	99.3
Squirrel White	7	5	416	0	0	0	421	60.1
Jabari Small	7	383	28	0	0	0	411	58.7
Dylan Sampson	6	301	98	0	0	0	399	66.5
Dee Williams	7	0	0	195	128	0	323	46.1
Ramel Keyton	7	0	301	0	0	0	301	43.0
Joe Milton III	7	232	0	0	0	0	232	33.1
Bru McCoy	5	2	217	0	0	0	219	43.8
McCallan Castles	7	0	136	0	0	0	136	19.4
Dont'e Thornton Jr.	6	0	89	0	0	0	89	14.8
Jacob Warren	7	0	75	0	0	0	75	10.7
Kaleb Webb	7	0	43	0	0	0	43	6.1
Chas Nimrod	7	0	41	0	0	0	41	5.9
Gabe Jeudy-Lally	7	0	0	0	0	36	36	5.1
Kamal Hadden	7	0	0	0	0	33	33	4.7
Cameron Seldon	7	5	0	0	21	0	26	3.7
Warren Burrell	5	0	0	0	0	13	13	2.6
Khalifa Keith	6	9	0	0	0	0	9	1.5
Nico lamaleava	2	4	0	0	0	0	4	2.0
Total	7	1521	1546	195	149	82	3493	499.0
Opponents	7	769	1407	-2	85	71	2330	332.9

#### **Total Offense**

Player	g	plays	rush	pass	total	avg/g
Joe Milton III	7	270	232	1535	1767	252.4
Jaylen Wright	7	91	593	0	593	84.7
Jabari Small	7	73	383	0	383	54.7
Dylan Sampson	6	49	301	0	301	50.2
Nico lamaleava	2	7	4	11	15	7.5
Khalifa Keith	6	4	9	0	9	1.5
Squirrel White	7	1	5	0	5	0.7
Cameron Seldon	7	3	5	0	5	0.7
Bru McCoy	5	1	2	0	2	0.4
Total	7	502	1521	1546	3067	438.1
Opponents	7	475	769	1407	2176	310.9

# 2023 STATISTICS INDIVIDUAL DEFENSIVE STATISTICS

				Та	ckles		Sacks	Pass	defens	se	Fumbl	es	blk	d
##	Player	gp	ua	а	tot	tfl/yds	no-yds	int-yds	brup	qbh	fr-yds	ff	kick	saf
6	Aaron Beasley	7	25	20	45	8.5-31	2-19		3	1				
44	Elijah Herring	7	16	27	43	2-5				1				
12	Tamarion McDonald	7	18	15	33	3.5-12	1-9	1-0	3	1				•
13	Wesley Walker	7	20	12	32	2.5-13	1-8		2	1		1		
2	Jaylen McCollough	7	18	10	28	2.5-7		1-0	3				•	•
1	Gabe Jeudy-Lally	7	12	7	19	3-17	1-14	1-36	3					
5	Kamal Hadden	7	13	6	19			3-33	8	1				•
20	Bryson Eason	7	7	11	18	3.5-13	1-7			4			1	
21	Omari Thomas	7	9	8	17	4.5-15	1-3			1			1	
9	Tyler Baron	7	10	6	16	5.5-26	5-26			4				
55	Omarr Norman-Lott	6	10	6	16	2.5-12	2.5-12				1-0			
27	James Pearce Jr.	7	11	4	15	10-56	7-48			11		1		
7	Arion Carter	7	8	7	15	1-4			1					
99	Kurott Garland	7	10	4	14	2-7	2-7							
30	Roman Harrison	7	8	5	13					3				
22	Jeremiah Telander	7	4	8	12									
42	Tyre West	7	3	6	9	0.5-1								
90	Dominic Bailey	7	3	5	8	0.5-4	0.5-4							
19	Joshua Josephs	6	6	2	8	3-18	3-18		1	1				
53	Daevin Hobbs	4	5	3	8									
8	Brandon Turnage	7	5	2	7				1					
40	Kalib Perry	7	2	5	7									
0	Doneiko Slaughter	5	6		6									
10	Elijah Simmons	3	2	3	5									
17	Andre Turrentine	5	4	1	5					1				
11	Keenan Pili	1	2	2	4									
25	Jourdan Thomas	7	2	2	4								1	
4	Warren Burrell	5	1	2	3			1-13			1-0			
57	Ben Bolton	7	1	2	3									
97	Jayson Jenkins	3	2	1	3	1-1								
35	Will Brooks	4	2		2									
96	Austin Lewis	3	1	1	2						1-0			
31	Caleb Herring	6	1	1	2	1-7	1-7					1		
66	Dayne Davis	7	1		1									
47	Matthew Salansky	7		1	1									
76	Javontez Spraggins	7	1		1									
	William Wright	5	1		1									
70	Andrej Karic	4	1		1									
28	De'Shawn Rucker	4	1	•	1									
24	Jordan Matthews	2	1	•	1		•			•		•	•	
33	John Slaughter	7	1	•	1									
39	Jalen Smith	1	-	. 1	1		•		•			•	•	
	Totals	7	254			57-249	28-182	7-82	25	30	3-0	3	3	0
	Opponents	7	270			31-121	12-86	4-71	27	19	4-24		0	

## **2023 STATISTICS TEAM GAME-BY-GAME COMPARISON**

			First Do	wns		F	Rushing			Passing		Tota	l Offense	Return	Turn-
Opponent	Score	Total	Rush	Pass	Pen	Nun	nber-Yar	ds	Comp-A	ttInt	Yards	Pla	/s-Yards	Yards	Overs
Virginia	49-13	29/12	18/6	11/5	0/1	52-	287 / 40-9	95	23-33-0/	11-24-0	212 / 106	85-49	9 / 64-201	139/21	1/0
Austin Peay	30-13	17 / 19	9/7	7/8	1/4	32-3	228 / 34-	79	21-33-0/	29-41-1	228 / 260	65-45	6 / 75-339	59/-1	1/2
Florida	16-29	17 / 22	6/8	11/11	0/3	30-1	00 / 43-1	.83	20-34-1/	19-24-0	287 / 166	64-38	87 / 67-349	0 / 45	1/0
UTSA	45-14	21/16	8/5	12/11	1/0	33-	303 / 40-8	88	18-33-0/	30-41-2	209 / 231	66-51	.2 / 81-319	51/0	1/3
South Carolina	41-20	24/11	13/5	11/5	0/1	40-2	238 / 27-1	.32	21-32-2 /	25-36-1	239 / 201	72-47	7 / 63-333	73/36	2/1
Texas A&M	20-13	20/17	10/4	7/9	3/4	49-3	232 / 28-	54	11-22-1/	16-34-2	100 / 223	71-33	2 / 62-277	99 / 39	1/2
Alabama	20-34	22 / 20	10/7	12/10	0/3	38-1	33 / 42-1	.38	28-41-0/	14-21-1	271/220	79-40	4 / 63-358	5 / 38	1/2
Totals	221-136	150 / 117	74 / 42	71 / 59	5/16	274-15	521 / 254	1-769 14	2-228-4 /	144-221-7	1546 / 1407	502-306	7 / 475-2176	426 / 178	3 8/10
	3rd	Down	4th Dov	vn	Time of	of	TOP	Avg	Avg	Avg	Punt	ing	Penal	ies	
Opponents	Conv	ersion	Convers	ion	Possess	sion	Margin	Yds/Rus	h Yds/Pa	ss Yds/Pla	y Numbe	r-Avg	Number-	Yards	Sacks
Virginia	5-13	/ 5-18	2-3/0-	1 2	2:25 / 3	2:54	-10:29	5.5/2.4	4 6.4/4	4 5.9/3.	1 5-35.8 /	9-44.2	4-35.0/2	2-10.0	4/1
Austin Peay	3-12	/ 5-18	0-1/2-	5 2	20:44 / 3	9:16	-18:32	7.1/2.3	3 6.9/6	3 7.0/4.	5 4-43.0 /	4-40.3	10-88.0 /	9-75.0	7/1
Florida	8-15	/ 7-14	0-3/0-	1 2	2:32 / 3	7:28	-14:56	3.3/4.3	3 8.4/6	9 6.0/5.	2 3-40.0/	3-35.7	10-79.0 /	5-30.0	1/1
UTSA	6-14	/ 8-19	0-0/1-	3 2	2:48 / 3	7:12	-14:24	9.2 / 2.2	2 6.3/5	6 7.8/3.	9 6-44.3/	7-35.7	5-40.0/5	5-40.0	4/2
South Carolina	7-15	/ 2-15	1-1/2-	5 2	29:45 / 3	0:15	-00:30	6.0/4.9	7.5/5	6 6.6/5.	3 3-49.0/	5-45.8	7-58.0/5	5-35.0	6/1
Texas A&M	7-15	/ 5-15	0-2/0-	2 2	29:12 / 3	0:48	-01:36	4.7/1.9	4.5/6	6 4.7/4.	5 3-40.0/	4-32.0	12-115.0 /	11-90.0	2/3
Texas AQM															
Alabama	8-18	/ 5-13	0-3/0-	0 2	27:41/3	2:19	-04:38	3.5 / 3.3	3 6.6 / 10	.5 5.1/5.	7 5-53.2 /	5-43.6	8-55.0 /	1-5.0	4/3

# **TURNOVERS**

**TENNESSEE GIVEAWAY/TAKEAWAY** 

				,						
	Giveaway			Т	Takeaway					
Game	Fum	Int	Tot	Fum	Int	Tot	Dif.			
vs. Virginia	1	0	1	0	0	0	-1			
Austin Peay	1	0	1	1	1	2	+1			
at Florida	0	1	1	0	0	0	-1			
UTSA	1	0	1	1	2	3	+2			
South Carolina	0	2	2	0	1	1	-1			
Texas A&M	0	1	1	0	2	2	+1			
at Alabama	1	0	1	1	1	2	+1			
TOTAL	4	4	8	3	7	10	+2			

## **INTERCEPTIONS**

Name	No.	Yds	Avg	TD	Long
vs. Virginia	0	0	0.0	0	-
Austin Peay	1	0	0.0	0	0
at Florida	0	0	0.0	0	-
UTSA	2	13	6.5	0	13
South Carolina	1	28	28.0	1	28
Texas A&M	2	41	20.5	0	36
at Alabama	1	0	0.0	0	-
TOTAL	7	82	11.7	1	36

## FUMBLES

TOFIDEES		
Name	NoLost	
Joe Milton	3-1	
Ramel Keyton	1-1	
Dylan Sampson	1-0	
Cameron Seldon	1-1	
Jabari Small	1-0	
Dee Williams	2-1	
TOTAL	9-4	

# **OPENING DRIVES**

**OPENING OFFENSIVE SERIES** 

Game	1st Half	2nd Half
vs. Virginia	TOUCHDOWN	TOUCHDOWN
Austin Peay	Punt	TOUCHDOWN
at Florida	TOUCHDOWN	FIELD GOAL
UTSA	TOUCHDOWN	Punt
South Carolina	TOUCHDOWN	TOUCHDOWN
Texas A&M	Punt	Downs
at Alabama	TOUCHDOWN	Punt

## **OPENING DEFENSIVE SERIES**

Game	1st Half	2nd Half
vs. Virginia	Punt	Punt
Austin Peay	FIELD GOAL	Punt
at Florida	Blocked FG	Punt
UTSA	Punt	TOUCHDOWN
South Carolina	Punt	TOUCHDOWN
Texas A&M	TOUCHDOWN	Punt
at Alabama	Punt	TOUCHDOWN

# **UNIFORMS**

## **TENNESSEE UNIFORM COMBOS**

Game	Helmet	Jersey	Pants
vs. Virginia	White	Orange	White
Austin Peay	Smokey Grey	Smokey Grey	Smokey Grey
at Florida	White	White	White
UTSA	White	Orange	Orange
South Carolina	Black	Black	Black
at Alabama	White	White	White

# PREGAME

**COIN FLIPS** 

Flip Outcome
UVA Won & Deferred to 2nd Half
UT Won & Deferred to 2nd Half
UT Won & Deferred to 2nd Half
UTSA Won & Deferred to 2nd Half
SC Won & Elected to Receive
A&M Won & Deferred to 2nd Half
Alabama Won & Deferred to 2nd Half

## **TENNESSEE CAPTAINS**

Game	Name(s)
vs. Virginia	Aaron Beasley, Jabari Small,
	Omari Thomas, Jacob Warren
Austin Peay	Jaylen McCollough, Bru McCoy,
	Keenan Pili, Matthew Salansky
at Florida	Aaron Beasley, John Campbell Jr.,
	Matthew Salansky, Omari Thomas
UTSA	Aaron Beasley, Bru McCoy
	Matthew Salansky, Omari Thomas
South Carolina	Jaylen McCollough, Bru McCoy,
	Matthew Salansky, Jacob Warren
Texas A&M	Aaron Beasley, Charles Campbell,
	Cooper Mays, Matthew Salansky
at Alabama	Aaron Beasley, Dylan Sampson,
	Omari Thomas. Dee Williams

South Carolina R. Harrison

R. Harrison

R. Harrison

Texas A&M

at Alabama

# **STARTING LINEUPS**

Offense	TE	LT	LG	С	RG	RT		WR	WR	QB	TB	<b>RB/FB/TE</b>	WR
vs. Virginia	J. Warren	J. Campbell	A. Karic	O. Lane	J. Spraggir	ns J. (	Crawford	B. McCoy	S. Whit	e J. Miltor	n J. Wrigh	t	R. Keyton
Austin Peay	J. Warren	J. Campbell	A. Karic	O. Lane	J. Spraggir	ns J.(	Crawford	B. McCoy	S. Whit	e J. Miltor	n J. Wrigh	t	R. Keyton
at Florida	J. Warren	J. Campbell	A. Karic	O. Lane	J. Spraggir	ns J.(	Crawford	B. McCoy	S. Whit	e J. Miltor	n J. Wrigh	t	R. Keyton
UTSA	J. Warren	J. Campbell	A. Karic	O. Lane	J. Spraggir	ns J.(	Crawford	B. McCoy	S. Whit	e J. Miltor	n J. Wrigh	t	R. Keyton
South Carolina	J. Warren	J. Campbell	O. Lane	C. Mays	J. Spraggir	ns G.	Mincey	B. McCoy	S. Whit	e J. Miltor	n J. Wrigh	t	R. Keyton
Texas A&M	J. Warren	J. Campbell	O. Lane	C. Mays	J. Spraggir	ns G.	Mincey	C. Nimrod	S. Whit	e J. Miltor	n J. Wrigh	t	R. Keyton
at Alabama	J. Warren	J. Campbell	O. Lane	C. Mays	J. Spraggir	ns G.	Mincey	C. Nimrod	S. Whit	e J. Miltor	n J. Wrigh	t	R. Keyton
Defense	LEO	DT	DT	DE	ML	в	WLB	STAR		СВ	S	S	СВ
vs. Virginia	R. Harrison	O. Thomas	Ku. Garland	D. B	ailey K. F	Pili	A. Beas	ley T. McI	Donald	K. Hadden	W. Walker	J. McCollough	D. Slaughter
Austin Peay	R. Harrison	O. Thomas	O. Norman-L	ott T. B	aron E. H	lerring	A. Beas	ley T. McI	Donald	K. Hadden	W. Walker	J. McCollough	D. Slaughter
at Florida	R. Harrison	O. Thomas	O. Norman-L	ott T. B	aron E. H	lerring	A. Beas	ley T. McI	Donald	K. Hadden	W. Walker	J. McCollough	G. Jeudy-Lally
UTSA	R. Harrison	O. Thomas	B. Eason	T. B	aron E. H	lerring	A. Beas	ley T. McI	Donald	K. Hadden	W. Walker	J. McCollough	G. Jeudy-Lally

E. Herring

E. Herring

E. Herring

A. Beasley

A. Beasley

A. Beasley

T. McDonald

T. McDonald

T. McDonald

K. Hadden

K. Hadden

K. Hadden

W. Walker

W. Walker

W. Walker

J. McCollough

J. McCollough

J. McCollough

G. Jeudy-Lally

G. Jeudy-Lally

G. Jeudy-Lally

T. Baron

T. Baron

T. Baron

## **STARTING EXPERIENCE**

O. Thomas

O. Thomas

O. Thomas

B. Eason

B. Eason

B. Eason

OFFENSE	<b>'19</b>	<b>'20</b>	<b>'21</b>	<b>'22</b>	<b>'23</b>	Tot	Strk
John Campbell Jr., OL	2*	4*		12*	7	25	<u>19</u>
McCallan Castles, TE	1*	5*	12*	11*		29	<u> </u>
Jeremiah Crawford, OL				6	4	10	A
Dayne Davis, OL			3			3	<u>v</u>
Andrej Karic, OL		1*	1*	3*	4	9	<u>c</u>
Ramel Keyton, WR		3	1	7	7	18	<u> </u>
Ollie Lane, OL			5		7	12	<u> </u>
Cooper Mays, OL		2	8	13	3	26	<u> </u>
Bru McCoy, WR		3*		12	5	20	R
Joe Milton III, QB		5*	2	2	7	16	<u> </u>
Gerald Mincey, OL				7	3	10	3 0
Chas Nimrod, WR					2	2	<u> </u>
Jabari Small, RB			11	13		24	<u> </u>
Javontez Spraggins, OL		1	12	13	7	33	<u>21</u>
Dont'e Thornton Jr., WR			2*	3*		5	K
Jacob Warren, TE		5	6	9	7	27	<u> </u>
Squirrel White, WR				2	7	9	<u> </u>
Jaylen Wright, RB					7	7	<u> </u>

\* Starts were recorded while playing for another school

DEFENSE	<b>'19</b>	<b>'20</b>	<b>'21</b>	<b>'22</b>	<b>'23</b>	Tot	Strk		
Dominic Bailey, DL					1	1	<u> </u>		
Tyler Baron, DL			5	3	6	14	6		
Aaron Beasley, LB			11	10	7	28	10		
Warren Burrell, DB	4	4	12	2		22	<u> </u>		
Christian Charles, DB			1	6		7	<u> </u>		
Bryson Eason, DL				1	4	5	4		
Kurott Garland, DL	4	2	2	5	1	14	<u> </u>		
Kamal Hadden, DB			2	6	7	15	9		
Roman Harrison, DL			1		7	8	7		
Elijah Herring, LB					6	6	6		
Gabe Jeudy-Lally, DB		3*	10*	10*	5	28	5		
Jaylen McCollough, DB	6	8	13	11	7	45	13		
Tamarion McDonald, DB		1		13	7	21	20		
Omarr Norman-Lott, DL			1*	2*	2	5	<u> </u>		
Keenan Pili, LB	1*	8*	3*	12*	1	25	<u> </u>		
De'Shawn Rucker, DB				2		2	<u> </u>		
Elijah Simmons, DL		2	4			6			
Doneiko Slaughter, DB		1		7	2	10	<u> </u>		
Omari Thomas, DL			6	13	7	26	20		
Brandon Turnage, DB			1	5		6			
Wesley Walker, DB		5*	8*	2	7	22	9		
* Starts ware recorded wh	* Starts ware recorded while playing for another school								

\* Starts were recorded while playing for another school

# **EXPLOSIVE PLAYS (20+ YARDS)**

#### **20-YARD PLUS PLAYS** BY TENNESSEE (34)

## 

	OFFENSE (26)						
Yards	Туре	Player(s)	Opp.				
*81	Rush	Joe Milton III	UTSA				
*55	Pass	Milton to McCoy	UF				
50	Pass	Milton to White	SC				
*48	Pass	Milton to Keyton	UTSA				
44	Rush	Dylan Sampson	UTSA				
43	Pass	Milton to Thornton	UF				
*43	Pass	Milton to Castles	APSU				
*42	Rush	Jaylen Wright	SC				
*41	Rush	Dylan Sampson	UTSA				
41	Pass	Milton to White	UF				
41	Pass	Milton to Keyton	UVA				
40	Rush	Jabari Small	UTSA				
*39	Pass	Milton to White	UA				
38	Rush	Jabari Small	APSU				
37	Pass	Milton to Sampson	SC				
31	Rush	Jaylen Wright	APSU				
30	Pass	Milton to Keyton	UA				
29	Rush	Dylan Sampson	UTSA				
26	Rush	Jaylen Wright	APSU				
23	Rush	Jaylen Wright	TAMU				
21 21	Rush	Jabari Small	SC				
	Rush	Jaylen Wright	UVA				
20	Pass	Milton to Wright	UA				
20	Pass	Milton to Sampson	UTSA				
20	Pass	Milton to White	APSU				
20	Pass	Milton to McCoy	APSU				
* touchdown scored on play							

#### DEFENSE (2)

Yard	s Type	Player(s)	Opp.
36	INT	Gabe Jeudy-Lally	TAMU
*28	INT	Kamal Hadden	SC
* tou	chdown s	cored on play	

#### SPECIAL TEAMS (6)

Yards	s Type	Player(s)	Opp.					
55	PR	Dee Williams	UVA					
*39	PR	Dee Williams	TAMU					
34	KR	Dee Williams	UVA					
33	KR	Dee Williams	APSU					
31	PR	Dee Williams	UVA					
21	KR	Cameron Seldon	SC					
* touchdown scored on play								

# **20-YARD PLUS PLAYS** BY OPPONENT (29)

OFFENSE (24)					
			_		
	Туре		Team		
*75	Rush	Mario Anderson	SC		
*62	Rush	Trevor Etienne	UF		
*52	Pass	DiLiello to Goodman	APSU		
*46	Pass	Milroe to Bond	UA		
45	Rush	Mike DiLiello	APSU		
44	Pass	Rattler to Brown	SC		
*43	Pass	McCown to Olge-Kellogg	UTSA		
34	Pass	Milroe to Law	UA		
32	Pass	Kroeger to Legette	SC		
30	Pass	Muskett to Fields	UVA		
29	Rush	Jase McClellan	UA		
29	Pass	Johnson to Thomas	TAMU		
28	Pass	Johnson to Thomas	TAMU		
26	Pass	DiLiello to Shackelford	APSU		
22	Pass	Milroe to Burton	UA		
22	Pass	Milroe to Burton	UA		
22	Pass	DiLiello to Evans Jr.	APSU		
22 21 21	Rush	Kobe Pace	UVA		
21	Pass	Johnson to Stewart	TAMU		
21	Pass	McCown to Cephus	UTSA		
20	Pass	Milroe to Bond	UA		
20	Pass	Johnson to Wright	TAMU		
20	Pass	Johnson to Smith	TAMU		
20	Pass	Rattler to Knox	SC		
* touchdown scored on play					
DEFENSE (1)					
Yards	Туре	Player(s)	Team		

## D

Yards	i ype	Player(s)	Ieam
*24	FR	Jihaad Campbell	UA
* touch	ndown s	cored on play	

Yard	s Type	Player(s)	Team
23	KR	Ainias Smith	TAMU
21	KR	Kendrick Law	UA
21	KR	Demick Starling	UVA
20	KR	Xavier Legette	SC

## **UT LONG PLAYS BY THE NUMBERS**

Long Plays By Yards	No.	TD	Long Plays By Type	No.	TD
100+	0	0	Rushing	12	3
90-99	0	0	Passing	14	4
80-89	1	1	Punt returns	3	1
70-79	0	0	Kick returns	3	0
60-69	0	0	Interceptions	2	1
50-59	3	1	Fumble returns	0	0
40-49	9	4	Other	0	0
30-39	10	2	TOTAL	34	9
20-29	11	1			

TD

#### **20-YARDS-PLUS BY PLAYER**

Player	No.	TD	Rush	Rec	KR	PR	IR	FR				
Jaylen Wright	6	1	5	1	0	0	0	0				
Dylan Sampson	5	1	3	2	0	0	0	0				
Dee Williams	5	1	0	0	2	3	0	0				
Squirrel White	4	1	0	4	0	0	0	0				
Ramel Keyton	3	1	0	3	0	0	0	0				
Jabari Small	3	0	3	0	0	0	0	0				
Bru McCoy	2	1	0	2	0	0	0	0				
McCallan Castles	1	1	0	1	0	0	0	0				
Kamal Hadden	1	1	0	0	0	0	1	0				
Gabe Jeudy-Lally	1	0	0	0	0	0	1	0				
Joe Milton III	1	1	1	0	0	0	0	0				
Cameron Seldon	1	0	0	0	1	0	0	0				
Dont'e Thornton	1	0	0	1	0	0	0	0				
TOTAL	34	9	12	14	3	3	2	0				

## **20-YARDS-PLUS BY GAME**

Player	No.	TD	R	Р	KR	PR	IR	FR
vs. Virginia	5	0	1	1	1	2	0	0
Austin Peay	7	1	3	3	1	0	0	0
at Florida	3	1	0	3	0	0	0	0
UTSA	7	3	5	2	0	0	0	0
South Carolina	6	2	2	2	1	0	1	0
Texas A&M	3	1	1	0	0	1	1	0
at Alabama	3	1	0	3	0	0	0	0
TOTAL	34	9	12	14	3	3	2	0

#### **20-YARDS-PLUS OPPONENT BY GAME**

Player	No.	TD	R	Р	KR	PR	IR	FR
vs. Virginia	3	0	1	1	1	0	0	0
Austin Peay	4	1	1	3	0	0	0	0
at Florida	1	1	1	0	0	0	0	0
UTSA	2	1	0	2	0	0	0	0
South Carolina	5	1	1	3	1	0	0	0
Texas A&M	6	0	0	5	1	0	0	0
at Alabama	8	2	1	5	1	0	0	1
TOTAL	29	6	5	19	4	0	0	1

## **TENNESSEE'S LONGEST PLAYS OF THE YEAR**

Rushing	81	Joe Milton III vs. UTSA (9/23)
Rushing TD	81	Joe Milton III vs. UTSA (9/23)
Passing	55	B. McCoy from J. Milton at Florida (9/16)
Passing TD	55	B. McCoy from J. Milton at Florida (9/16)
Punt Return	55	Dee Williams vs. Virginia (9/2)
Kick Return	34	Dee Williams vs. Virginia (9/2)
INT Return	36	Gabe Jeudy-Lally vs. Texas A&M (10/14)
Fumble Return		
Field Goal	42	Charles Campbell at Florida (9/16)
Punt	71	Jackson Ross at Alabama (10/21)

## **TENNESSEE MISCELLANEOUS INDIVIDUAL STATS GAMES WITH A TACKLE**

**GAMES WITH A RECEPTION (FBS LEVEL ONLY)** 

<b>'18</b>	'19	<b>'20</b>	<b>'21</b>	'22	'23	Streak	Career
1*					7	7	8
				3			3
	3	6	3	10	6	1	28
		6*		12	5		23
					2		2
			1	2			3
				3	6	4	9
		2	6	8	3		19
			4*	8*	3		15
	1	4	8	9	6	4	28
					3	1	3
				8	7	11	15
			2	2	5	1	9
	1*     	1* 3       	1*            3       6           6*	$\begin{array}{cccccccccccccccccccccccccccccccccccc$	$\begin{array}{cccccccccccccccccccccccccccccccccccc$	$\begin{array}{cccccccccccccccccccccccccccccccccccc$	$\begin{array}{cccccccccccccccccccccccccccccccccccc$

#### FIRST DOWN RECEPTIONS (FBS LEVEL ONLY)

Player	<b>'18</b>	<b>'19</b>	'20	<b>'21</b>	'22	'23	Career					
McCallan Castles	1*					7	8					
Jack Jancek					2		2					
Ramel Keyton		3	6	4	22	12	47					
Bru McCoy			11*		28	9	48					
Chas Nimrod						4	4					
Dylan Sampson					1	4	5					
Jabari Small			1	2	4	1	8					
Dont'e Thornton Jr.				4*	12*	3	19					
Jacob Warren			3	8	7	4	22					
Kaleb Webb						1	1					
Squirrel White					17	21	38					
Jaylen Wright				1		5	6					

#### 25+ YARD RECEPTIONS (FBS LEVEL ONLY)

Player	<b>'19</b>	'20	<b>'21</b>	'22	'23	Career
McCallan Castles					1	1
Ramel Keyton	2	0	0	7	3	12
Bru McCoy		2*		7	1	10
Dylan Sampson					1	1
Dont'e Thornton Jr.			2*	6*	1	9
Jacob Warren		1	1	1		3
Squirrel White				6	3	9

## GAMES WITH A RECEIVING TOUCHDOWN (FBS LEVEL ONLY)

Player	<b>'19</b>	'20	<b>'21</b>	'22	'23	Streak	Career	
McCallan Castles					2	1	2	
Ramel Keyton				4	3		7	
Bru McCoy		2*		4	1		7	
Dylan Sampson					1		1	
Jabari Small				2			2	
Dont'e Thornton Jr.			2*	1*			3	
Jacob Warren		1	3		3		7	
Kaleb Webb					1		1	
Squirrel White				2	1	1	3	

GAMES WITH A RUSHING TOUCHDOWN											
'19	'20	'21	'22	'23	Streak	Career					
1*	2*	1		3		7					
			5	3		8					
		7	10	2		19					
		4	7	1		12					
	<b>'19</b> 1* 	'19         '20           1*         2*	'19         '20         '21           1*         2*         1	'19         '20         '21         '22           1*         2*         1               5             7         10           4         7         7	'19         '20         '21         '22         '23           1*         2*         1          3              5         3             7         10         2           4         7         1         1         1	'19         '20         '21         '22         '23         Streak           1*         2*         1          3              5         3              7         10         2              7         1					

#### **10+ YARD RUSHES**

Player	'18	<b>'19</b>	'20	<b>'21</b>	'22	'23	Career	
Joe Milton III	2*		4*	6	3	12	27	
Dylan Sampson					10	10	20	
Jabari Small			4	24	13	10	51	
Patrick Wilk					1		1	
Jaylen Wright				16	20	26	62	

#### **20+ YARD RUSHES**

Player	'18	<b>'19</b>	'20	<b>'21</b>	'22	'23	Career	
Joe Milton III	1*		1*	2	1	1	6	
Dylan Sampson					5	3	8	
Jabari Small				6	6	3	15	
Javlen Wright				1	6	5	12	

#### GAMES WITH A PASSING TOUCHDOWN Player '19 '20 '21 '22 '23 Streak

Joe Milton III	1*	2*	2	7	7	11	19	
GAMES WITH MU	LTIPLE	PASS	ING T	OUCH	IDOV	VNS		

OANLS WITTIN		I FAJJ						
Player	<b>'19</b>	'20	'21	'22	'23	Streak	Career	
Joe Milton III		1*		2	5	1	8	

Plaver	'18	ʻ19	<b>'20</b>	<b>'21</b>	<b>'22</b>	<b>'23</b>	Streak	Career
Will Albright					1			1
Hunter Barnes					1			1
Tyler Baron			9	12	9	7	8	37
Dominic Bailey				1	7	5		13
Aaron Beasley		2	3	13	12	7	17	37
Ben Bolton					1	1	17	2
Will Brooks					4	2	1	6
Warren Burrell		7	6	12	2	3	1	30
Arion Carter						6		6
Christian Charles				3	9			12
Dayne Davis						1		1
Bryson Eason			2	2	12	6	5	22
Kurott Garland			9	8	7	6	6	41
Kwauze Garland			<u> </u>	2	1	0	0	3
				1	1			2
Isaac Green				6	9		 6	2
Kamal Hadden					5	6	6	
Christian Harrison		 Г	 Г		<u> </u>		 ว	5
Roman Harrison		5	5	12	IZ	6	2	40
Caleb Herring						1		1
Elijah Herring					7		7	14
Daevin Hobbs						3		3
Jayson Jenkins					1	3		4
Gabe Jeudy-Lally			4*	12*	13*	6	1	35
Joshua Josephs					5	6	4	11
Andrej Karic						1		1
Austin Lewis	9*	9*	4*	1*	1	1		25
Jordan Matthews						1		1
Jaylen McCollough		9	9	13	11	7	13	49
Tamarion McDonald			7	4	12	7	19	30
Omarr Norman-Lott			1*	10*	7*	6	1	24
James Pearce Jr.					4	6	3	10
Kalib Perry					6	4	1	10
Keenan Pili		9*	10*	3*	12*	1		35
De'Shawn Rucker				5	4	1		10
Matthew Salansky			2	1		1	1	4
Elijah Simmons			6	4	5	3	3	18
Doneiko Slaughter			3	8	10	2	1	23
John Slaughter						1		1
Jalen Smith						1		1
Javontez Spraggins						1		1
Jeremiah Telander						4		4
Jourdan Thomas					6	4		10
Omari Thomas			7	11	11	6	4	35
Brandon Turnage				4	7	4	2	15
Andre Turrentine					5	2		7
Wesley Walker		2*	10*	10*	10	7	11	39
Tyre West					6	3		9
Dee Williams					2	5		2
William Wright				1	6	1		8
windin wright				1	0			U

#### GAMES AS LEADING TACKLER (UT ONLY) Player '19 '20 '21 '22 '23 Streak Career Aaron Beasley 2 4 4 10

warren Burrell	 1		1			2	
Christian Charles	 		1			1	
Kamal Hadden	 		2			2	
Elijah Herring	 			3		3	
Tamarion McDonald	 		2	1	1	3	
Kalib Perry	 		1			1	
Brandon Turnage	 	1				1	
Andre Turrentine	 		1			1	
Wesley Walker	 		1			1	

## DOUBLE-DIGIT TACKLE GAMES

DOODEL-DIGIT I	ACALL	OAHL						
Player	'19	'20	<b>'21</b>	'22	'23	Streak	Career	
Aaron Beasley			3	2			5	
Gabe Jeudy-Lally			1*				1	
Jaylen McCollough		1					1	
Tamarion McDonald					1	1	1	
Keenan Pili			1*				1	
Brandon Turnage			1				1	
Wesley Walker			1*				1	

\*Stats were recorded while playing for another school



Career

# TENNESSEE MISCELLANEOUS TEAM STATS

Sig-Dowie	conversions														
Date	Opponent		Score	Over	all	1st (	Qtr	2nd	Qtr	3rd	Qtr	4th	Qtr	Over	time
09/02/2023	vs Virginia	W	49-13	5-13	38.5	0-4	0.0	1-3	33.3	1-2	50.0	3-4	75.0	0-0	0.0
09/09/2023	Austin Peay	W	30-13	3-12	25.0	1-5	20.0	1-2	50.0	1-4	25.0	0-1	0.0	0-0	0.0
09/16/2023	at Florida	L	16-29	8-15	53.3	1-2	50.0	1-3	33.3	5-8	62.5	1-2	50.0	0-0	0.0
09/23/2023	UTSA	W	45-14	6-14	42.9	1-2	50.0	1-4	25.0	3-5	60.0	1-3	33.3	0-0	0.0
09/30/2023	South Carolina	W	41-20	7-15	46.7	2-3	66.7	0-3	0.0	5-7	71.4	0-2	0.0	0-0	0.0
10/14/2023	Texas A&M	W	20-13	7-15	46.7	3-5	60.0	1-3	33.3	2-4	50.0	1-3	33.3	0-0	0.0
10/21/2023	at Alabama	L	20-34	8-18	44.4	4-7	57.1	2-4	50.0	0-3	0.0	2-4	50.0	0-0	0.0
	Tennessee			44-102	43.1	12-28	42.9	7-22	31.8	17-33	51.5	8-19	42.1	0-0	0.0
	Opponents			37-112	33.0	8-29	27.6	9-27	33.3	10-26	38.5	10-30	33.3	0-0	0.0

#### 4th-Down Conversions

Date	Opponent		Score	Ονε	erall	1st	Qtr	2nd	d Qtr	3rd	Qtr	4tł	ı Qtr	Over	time
09/02/2023	vs Virginia	W	49-13	2-3	66.7	1-2	50.0	1-1	100.0	0-0	0.0	0-0	0.0	0-0	0.0
09/09/2023	Austin Peay	W	30-13	0-1	0.0	0-0	0.0	0-1	0.0	0-0	0.0	0-0	0.0	0-0	0.0
09/16/2023	at Florida	L	16-29	0-3	0.0	0-0	0.0	0-0	0.0	0-2	0.0	0-1	0.0	0-0	0.0
09/23/2023	UTSA	W	45-14	0-0	0.0	0-0	0.0	0-0	0.0	0-0	0.0	0-0	0.0	0-0	0.0
09/30/2023	South Carolina	W	41-20	1-1	100.0	0-0	0.0	0-0	0.0	0-0	0.0	1-1	100.0	0-0	0.0
10/14/2023	Texas A&M	W	20-13	0-2	0.0	0-1	0.0	0-0	0.0	0-1	0.0	0-0	0.0	0-0	0.0
10/21/2023	at Alabama	L	20-34	0-3	0.0	0-0	0.0	0-1	0.0	0-1	0.0	0-1	0.0	0-0	0.0
	Tennessee			3-13	23.1	1-3	33.3	1-3	33.3	0-4	0.0	1-3	33.3	0-0	0.0
	Opponents			5-17	29.4	2-3	66.7	2-5	40.0	0-4	0.0	1-5	20.0	0-0	0.0

#### **Time of Possession**

Date	Opponent		Score	Overall	1st Qtr	2nd Qtr	3rd Qtr	4th Qtr	Overtime
09/02/2023	vs Virginia	W	49-13	22:25	07:12	07:23	06:26	01:24	00:00
09/09/2023	Austin Peay	W	30-13	20:44	03:02	07:53	06:25	03:24	00:00
09/16/2023	at Florida	L	16-29	22:32	04:15	04:03	11:38	02:36	00:00
09/23/2023	UTSA	W	45-14	22:48	06:10	05:49	02:40	08:09	00:00
09/30/2023	South Carolina	W	41-20	29:45	05:15	04:55	08:29	11:06	00:00
10/14/2023	Texas A&M	W	20-13	29:12	08:04	07:24	03:38	10:06	00:00
10/21/2023	at Alabama	L	20-34	27:41	10:31	05:42	06:31	04:57	00:00
	Tennessee		Total	175:07	44:29	43:09	45:47	41:42	00:00
			Avg.	25:01	06:21	06:10	06:32	05:57	00:00
	Opponents		Total	240:12	52:40	69:42	49:43	68:07	00:00
			Avg.	34:19	07:31	09:57	07:06	09:44	00:00

## **RED ZONE STATS**

## Tennessee Inside Opponent Red-Zone

					Times	Total		Rush	Pass	FGs	Fa	iled t	0 S	core in	side	RZ
Date	Opponent		Score	In RZ	Scored	Pts	TDs	TDs	TDs	Made	FGA	Down	Int	Fumb	Half	Game
09/02/2023	vs Virginia	W	49-13	7	7	49	7	5	2	0	0	0	0	0	0	0
09/09/2023	Austin Peay	W	30-13	6	5	23	2	1	1	3	3	1	0	0	0	0
09/16/2023	at Florida	L	16-29	2	1	7	1	0	1	0	0	1	0	0	0	0
09/23/2023	UTSA	W	45-14	4	4	24	3	2	1	1	1	0	0	0	0	0
09/30/2023	South Carolina	W	41-20	5	5	27	3	2	1	2	2	0	0	0	0	0
10/14/2023	Texas A&M	W	20-13	5	3	13	1	0	1	2	2	1	1	0	0	0
10/21/2023	at Alabama	L	20-34	4	3	13	1	0	1	2	2	1	0	0	0	0
	Totals 28 of 3	3 (8	4.8%)	33	28	156	18	10	8	10	10	4	1	0	0	0

## **Opponents Inside Tennessee Red-Zone**

				Times	Times	Total		Rush	Pass	FGs	F	ailed t	o s	core in	side	RZ
Date	Opponent		Score	In RZ	Scored	Pts	TDs	TDs	TDs	Made	FGA	Down	Int	Fumb	Half	Game
09/02/2023	Virginia	W	49-13	3	2	10	1	1	0	1	2	0	0	0	0	0
09/09/2023	Austin Peay	W	30-13	3	2	6	0	0	0	2	2	1	0	0	0	0
09/16/2023	Florida	L	16-29	4	4	23	3	2	1	1	1	0	0	0	0	0
09/23/2023	UTSA	W	45-14	2	1	7	1	0	1	0	0	1	0	0	0	0
09/30/2023	South Carolina	W	41-20	2	2	10	1	1	0	1	1	0	0	0	0	0
10/14/2023	Texas A&M	W	20-13	3	3	13	1	1	0	2	2	0	0	0	0	0
10/21/2023	Alabama	L	20-34	3	2	14	2	1	1	0	0	0	1	0	0	0
	Totals 16 of 20	) (8	80.0%)	20	16	83	9	6	3	7	8	2	1	0	0	0

# **OFFENSIVE GAME-BY-GAME**

# Passing

#7 Joe Milton III	Comp	Att	Int	Pct	Yards	TD	Long	Sacked	Effic.
Virginia	21	30	0	70.0	201	2	41	1-7	148.3
Austin Peay	21	33	0	63.6	228	2	43	1-7	141.7
Florida	20	34	1	58.8	287	2	55	1-8	143.3
UTSA	18	31	0	58.1	209	2	48	1-5	136.0
South Carolina	21	32	2	65.6	239	1	50	1-6	126.2
Texas A&M	11	22	1	50.0	100	1	17	3-16	94.1
Alabama	28	41	0	68.3	271	2	39	3-33	139.9
Totals	140	223	4	62.8	1535	12	55	11-82	134.8
#8 Nico lamaleava	Con	np At	t Int	Pct	Yards	TD	Long	Sacked	Effic.
Virginia		-		66.7	11	0	6	0-0	97.5

	•								
Virginia	2	3	0	66.7	11	0	6	0-0	97.5
UTSA	0	2	0	0.0	0	0	0	1-4	0.0
Totals	2	5	0	40.0	11	0	6	1-4	58.5

## Rushing

Player	No-Yds/TD	UVa	APSU	UF	UTSA	USC	TA&M	Bama
Jaylen Wright	91-593/1	12-115/0	13-118/0	16-63/0	4-16/0	16-123/1	19-136/0	11-22/0
Jabari Small	73-383/2	13-67/0	13-95/0	7-35/0	9-61/1	11-59/1	12-42/0	8-24/0
Dylan Sampson	49-301/6	13-52/3	3-8/0	DNP	11-139/2	9-49/1	9-25/0	4-28/0
Joe Milton III	47-232/4	9-33/2	3-7/1	5-6/0	5-89/1	2-4/0	8-34/0	15-59/0
Khalifa Keith	4-9/0	2-8/0	-	DNP	2-1/0	-	-	-
Cameron Seldon	3-5/0	2-4/0	-	-	1-1/0	-	-	-
Nico lamaleava	2-4/0	1-8/0	DNP	DNP	14/0	DNP	DNP	DNP
Squirrel White	1-5/0	-	-	-	-	1-5/0	-	-
Bru McCoy	1-2/0	-	-	1-2/0	-	-	DNP	DNP

## Receiving

Player	No-Yds/TD	UVa	APSU	UF	UTSA	USC	TA&M	Bama
Squirrel White	39-416/1	6-45/0	4-30/0	3-68/0	4-29/0	9-104/0	3-29/0	10-111/1
Ramel Keyton	19-301/3	3-66/0	5-52/1	3-39/1	1-48/1	2-25/0	-	5-71/0
Bru McCoy	17-217/1	2-21/0	5-51/0	5-94/1	3-30/0	2-21/0	DNP	DNP
Jaylen Wright	17-102/0	2-8/0	3-18/0	4-21/0	1-11/0	-	-	7-44/0
McCallan Castles	11-136/2	1-16/0	1-43/1	1-11/0	2-19/0	2-11/0	2-24/0	2-12/1
Jacob Warren	9-75/3	1-11/1	1-11/0	-	2-6/0	3-26/1	1-7/1	1-14/0
Dylan Sampson	8-98/1	1-9/1	1-9/0	DNP	1-20/0	2-42/0	1-9/0	2-9/0
Dont'e Thornton Jr.	7-89/0	2-12/0	-	3-53/0	2-24/0	DNP	-	-
Kaleb Webb	5-43/1	2-11/0	-	-	2-22/1	-	-	1-10/0
Chas Nimrod	5-41/0	-	-	-	-	1-10/0	4-31/0	-
Jabari Small	5-28/0	3-13/0	1-14/0	1-1/0	-	-	-	-

Elijah Herring

Arion Carter

Caleb Herring

Jayson Jenkins

Dominic Bailey

Tyre West

## **2023 STATISTICS**

## **DEFENSIVE GAME-BY-GAME** Total Tackles

Total Tackles									_
Player	S-A	Total		APSU				TA&M	
Aaron Beasley	25-20	45	1-2	8-1	4-4	2-7	4-0	3-2	3-4
Elijah Herring	16-27	43	2-3	0-4	4-3	3-5	1-5	3-2	3-5
Tamarion McDonald	18-15	33	1-2	3-2	1-2	5-2	3-0	2-0	3-7
Wesley Walker	20-12	32	2-2	3-3	3-0	4-1	5-0	1-2	2-4
Jaylen McCollough	18-10	28	2-2	3-0	3-1	1-1	3-2	2-1	4-3
Kamal Hadden	13-6	19	-	2-1	5-2	1-1	2-1	1-1	2-0
Gabe Jeudy-Lally	12-7	19	0-1	2-3	3-1	1-0	2-1	-	4-1
Bryson Eason	7-11	18	0-2	-	3-1	0-3	2-2	1-1	1-2
Omari Thomas	9-8	17	2-1	1-1	-	3-2	1-2	1-1	1-1
Tyler Baron	10-6	16	2-1	3-0	1-2	1-1	0-1	2-0	1-1
Omarr Norman-Lott	10-6	16	2-2	1-2	3-0	1-0	2-2	DNP	1-0
James Pearce Jr.	11-4	15	2-1	1-0	3-0	-	1-2	3-0	1-1
Arion Carter	8-7	15	2-2	1-0	2-1	1-1	1-2	1-1	-
Kurott Garland	10-4	14	-	2-1	2-1	1-0	1-0	3-0	1-2
Roman Harrison	8-5	13	1-1	2-1	1-0	3-2	-	1-0	0-1
Jeremiah Telander	4-8	12	-	2-4	-	1-2	1-1	0-1	-
Tyre West	3-6	9	0-1	2-0	-	1-5	-	-	-
Joshua Josephs	6-2	8	1-1	1-0	DNP	0-1	1-0	1-0	2-0
Daevin Hobbs	5-3	8	3-0	2-1	DNP	0-2	DNP	DNP	-
Dominic Bailey	3-5	8	-	1-0	0-2	0-2	1-1	1-0	-
Brandon Turnage	5-2	7	1-1	-	2-0	-	-	1-0	1-1
Kalib Perry	2-5	7	2-0	0-2	-	0-2	-	-	0-1
Doneiko Slaughter	6-0	6	-	2-0	DNP	DNP	-	-	4-0
Andre Turrentine	4-1	5	1-0	-	DNP	3-1	-	DNP	-
Elijah Simmons	2-3	5	DNP	DNP	DNP	DNP	0-1	2-0	0-2
Keenan Pili	2-2	4	2-2	DNP	DNP	DNP	DNP	DNP	DNP
Jourdan Thomas	2-2	4	1-0	-	1-0	0-1	0-1	-	-
Jayson Jenkins	2-1	3	0-1	1-0	DNP	1-0	DNP	DNP	DNP
Warren Burrell	1-2	3	1-0	0-1	-	-	DNP	DNP	0-1
Ben Bolton	1-2	3	-	-	-	1-2	-	-	-
Will Brooks	2-0	2	1-0	DNP	DNP	DNP	-	-	1-0
Caleb Herring	1-1	2	-	-	-	1-1	-	-	DNP
Austin Lewis	1-1	2	-	1-1	DNP	-	DNP	DNP	DNP
Jordan Matthews	1-0	1	DNP	DNP	DNP	1-0	DNP	-	DNP
De'Shawn Rucker	1-0	1	-	DNP	DNP	DNP	1-0	-	-
John Slaughter	1-0	1	-	-	-	-	-	1-0	-
William Wright	1-0	1	DNP	-	-	1-0	-	DNP	-
Dayne Davis	1-0	1	-	-	-	-	-	1-0	-
Andrej Karic	1-0	1	-	-	1-0	-	DNP	DNP	DNP
Javontez Spraggins	1-0	1	-	-	-	-	1-0	-	-
Jalen Smith	0-1	1	DNP	DNP	DNP	0-1	DNP	DNP	DNP
Matthew Salansky	0-1	1	-	-	-	-	-	-	0-1

Tackles For Los	Tackles For Loss											
Player	UA-A	Total	UVa	APSU	UF	UTSA	USC	TA&M	Bama			
James Pearce Jr.	9-2	10.0	2.0-13	1.0-7	2.0-7	-	2.0-14	2.0-9	1.0-6			
Aaron Beasley	8-1	8.5	1.0-1	5.0-24	1.0-5	0.5-0	1.0-1	-	-			
Tyler Baron	5-1	5.5	2.5-9	1.0-2	-	1.0-7	-	1.0-8	-			
Omari Thomas	4-1	4.5	1.5-7	1.0-3	-	-	1.0-3	-	1.0-2			
Tamarion McDonald	3-1	3.5	0.5-1	1.0-1	-	2.0-10	-	-	-			
Bryson Eason	2-3	3.5	0.5-3	-	1.5-8	0.5-1	-	1.0-1	-			
Gabe Jeudy-Lally	3-0	3.0	-	1.0-2	1.0-1	-	-	-	1.0-14			
Joshua Josephs	3-0	3.0	-	1.0-6	DNP	-	1.0-3	-	1.0-9			
Jaylen McCollough	2-1	2.5	0.5-2	-	1.0-1	-	-	1.0-4	-			
Wesley Walker	2-1	2.5	1.5-5	1.0-8	-	-	-	-	-			
Omarr Norman-Lott	2-1	2.5	-	-	-	1.0-3	0.5-2	DNP	1.0-7			
Kurott Garland	2-0	2.0	-	1.0-6	-	-	1.0-1	-	-			

0.5-2

-

-

0.5-1

-

-

-

-

-

1.0-1

-

-

0.5-2 1.0-1

- |

-

DNP

-

-

-

1.0-7

-

-

-

-

1.0-4

-

DNP

-

0.5-4

-

-

-

DNP

-

-

1-2

1-0

1-0

1-0

0-1

0-1

2.0

1.0

1.0

1.0

0.5

0.5

## Sacks

Player	UA-A	Total	UVa	APSU	UF	UTSA	USC	TA&M	Bama
James Pearce Jr.	6-2	7	2-13	1-7	-	-	2-14	1-8	1-6
Tyler Baron	5-0	5	2-9	1-2	-	1-7	-	1-8	-
Joshua Josephs	3-0	3	-	1-6	DNP	-	1-3	-	1-9
Omarr Norman-Lott	2-1	2.5	-	-	-	1-3	0.5-2	DNP	1-7
Aaron Beasley	2-0	2	-	2-19	-	-	-	-	-
Kurott Garland	2-0	2	-	1-6	-	-	1-1	-	-
Gabe Jeudy-Lally	1-0	1	-	-	-	-	-	-	1-14
Tamarion McDonald	1-0	1	-	-	-	1-9	-	-	-
Wesley Walker	1-0	1	-	1-8	-	-	-	-	-
Bryson Eason	1-0	1	-	-	1-7	-	-	-	-
Omari Thomas	1-0	1	-	-	-	-	1-3	-	-
Caleb Herring	1-0	1	-	-	-	1-7	-	-	DNP
Dominic Bailey	0-1	0.5	-	-	-	-	0.5-4	-	-

-

-

DNP

DNP

-

-

# **RETURNS GAME-BY-GAME**

## **Punt Returns**

Player	No-Yds	UVa	APSU	UF	UTSA	USC	TA&M	Bama
Dee Williams	11-195	3-105	2-18	-	1-4	3-24	1-39	1-5

## **Kick Returns**

Player	No-Yds	UVa	APSU	UF	UTSA	USC	TA&M	Bama
Dee Williams	6-128	1-34	2-41	-	2-34	-	1-19	-
Cameron Seldon	2-21	-	-	-	-	1-21	-	1-0

## **Interceptions Returns**

Player	No-Yds	UVa	APSU	UF	UTSA	USC	TA&M	Bama
Kamal Hadden	3-33	-	1-0	-	-	1-28	1-5	-
Gabe Jeudy-Lally	1-36	-	-	-	-	-	1-36	-
Warren Burrell	1-13	-	-	-	1-13	DNP	DNP	-
Jaylen McCollough	1-0	-	-	-	-	-	-	1-0
Tamarion McDonald	1-0	-	-	-	1-0	-	-	-

## **Fumble Returns**

Player	No-Yds	UVa	APSU	UF	UTSA	USC	TA&M	Bama
Warren Burrell	1-0	-	1-0	-	-	DNP	DNP	-
Omarr Norman-Lott	1-0	-	-	-	-	-	DNP	1-0
Austin Lewis	1-0	-	-	DNP	1-0	DNP	DNP	DNP

# **TENNESSEE SCORING DRIVES**

Opponent	Plays	Yards	ТОР	Result	Qtr.	Time	How Scored
<u>vs. Virginia</u>	8	62	2:47	TD	1	12:05	Sampson 9-yd rec.
<u>vs. Virginia</u>	13	90	4:52	TD	2	4:52	Sampson 3-yd rush
<u>vs. Virginia</u>	9	75	1:36	TD	2	0:06	Milton 1-yd rush
<u>vs. Virginia</u>	10	77	3:10	TD	3	10:52	Milton 1-yd rush
<u>vs. Virginia</u>	6	30	2:28	TD	3	7:23	Sampson 2-yd rush
<u>vs. Virginia</u>	6	27	2:03	TD	4	13:36	Warren 11-yd rec.
<u>vs. Virginia</u>	7	40	1:40	TD	4	11:06	Sampson 3-yd rush
Austin Peay	4	2	1:01	FG	1	5:51	Campbell 28-yd FG
Austin Peay	8	65	3:11	FG	2	4:55	Campbell 37-yd FG
Austin Peay	11	67	2:04	TD	2	0:15	Milton 6-yd rush
Austin Peay	5	66	1:21	TD	3	13:30	Keyton 5-yd rec.
Austin Peay	8	44	2:30	FG	3	6:33	Campbell 22-yd FG
Austin Peay	4	75	0:58	TD	4	8:03	Castles 43-yd rec.
<u>at Florida</u>	6	71	2:01	TD	1	5:33	Keyton 11-yd rec.
<u>at Florida</u>	14	46	5:29	FG	3	9:31	Campbell 42-yd FG
<u>at Florida</u>	5	75	1:14	TD	4	8:41	McCoy 55-yd rec.
UTSA	1	81	0:14	TD	1	14:40	Milton 81-yd rush
UTSA	9	62	2:56	TD	1	10:03	Sampson 10-yd rush
UTSA	2	43	0:26	TD	2	14:23	Webb 18-yd rec.
UTSA	4	60	1:17	TD	2	11:10	Keyton 48-yd rec.
UTSA	5	39	1:43	FG	2	3:21	Campbell 29-yd FG
UTSA	12	66	4:40	TD	4	12:42	Small 1-yd rush
UTSA	2	70	0:33	TD	4	10:17	Sampson 41-yd rush
South Carolina	9	94	3:02	TD	1	9:28	Wright 42-yd rush
South Carolina	4	75	1:21	TD	1	0:42	Small 2-yd rush
South Carolina	8	63	2:14	FG	2	8:50	Campbell 24-yd FG
South Carolina	-	-	-	TD	2	0:47	Hadden 28-yd INT
South Carolina	12	75	4:19	TD	3	10:41	Warren 6-yd rec.
South Carolina	7	23	4:03	FG	4	12:42	Campbell 33-yd FG
South Carolina	9	75	4:26	TD	4	4:09	Sampson 6-yd rush
Texas A&M	6	51	2:10	TD	1	1:44	Warren 7-yd rec.
Texas A&M	-	-	-	TD	3	6:47	Williams 39-yd PR
Texas A&M	10	53	4:46	FG	4	3:48	Campbell 31-yd FG
Texas A&M	4	0	0:54	FG	4	2:31	Campbell 24-yd FG
at Alabama	8	75	2:21	TD	1	12:39	White 39-yd rec.
at Alabama	15	79	5:30	FG	1	2:00	Campbell 24-yd FG
at Alabama	5	15	1:05	FG	1	0:11	Campbell 26-yd FG
at Alabama	10	80	2:58	TD	2	0:12	Castles 6-yd rec.

## TOTAL - 38 Scores (27 TDs | 11 FGs)

# PARTICIPATION

##	Player	GP-GS	UVa	APSU	UF	UTSA	USC	TA&M	Bama
0	Doneiko Slaughter	5/2	START	START			ХХХ	ХХХ	XXX
0	Jaylen Wright	7/7		START		START	START	START	START
1	Gabe Jeudy-Lally	7/5	XXX	XXX	START	START	START	START	START
1	Dont'e Thornton Jr.	6/0	XXX	ххх	ХХХ	XXX	-	ХХХ	XXX
2	Jaylen McCollough	7/7	START						
2	Jabari Small	7/0	XXX						
3	Dee Williams	7/0	XXX						
4	Warren Burrell	5/0	XXX	XXX	XXX	XXX			XXX
5	Kamal Hadden	7/7	START						
6	Aaron Beasley	7/7	START						
6	Dylan Sampson	6/0	XXX	XXX	517411	XXX	XXX	XXX	XXX
7	Joe Milton III	7/7	START						
7	Arion Carter	7/0	XXX						
8	Brandon Turnage	7/0	XXX						
8	Nico lamaleava	2/0	XXX		7000	XXX		7000	7000
9	Ramel Keyton	7/7	START						
9	Tyler Baron	7/6	XXX	START	START	START	START	START	START
10	Elijah Simmons	3/0		-	JIAN	-	XXX	XXX	XXX
10	Squirrel White	3/0 7/7	 START	 START	START	 START	START	START	START
11	Keenan Pili	1/1	START	-	Shratt	-	-	-	-
11				 START	 START	 START	 СТАРТ	 START	 START
	Tamarion McDonald	7/7	START		-	-	START		
13	Wesley Walker	7/7	START	START	START	•	START	START	START
13	Gaston Moore	1/0	XXX						
14	Christian Charles	2/0	XXX	XXX					
15	Bru McCoy	5/5	START	START	START	START	START		
15	Cristian Conyer	4/0				XXX	XXX	XXX	XXX
17	Michael Bittner	1/0	XXX						
17	Andre Turrentine	5/0	XXX	XXX		XXX	XXX		XXX
18	Ryan Damron	0/0							
18	Rickey Gibson III	7/0	XXX						
19	Charles Campbell	7/0	XXX						
19	Joshua Josephs	6/0	XXX	XXX		XXX	XXX	XXX	XXX
20	Bryson Eason	7/4	XXX	XXX	XXX	START	START	START	START
20	Khalifa Keith	6/0	XXX	XXX		XXX	XXX	XXX	XXX
21	Omari Thomas	7/7	START						
21	Navy Shuler	0/0							
22	Jack Jancek	1/0	XXX						
22	Jeremiah Telander	7/0	XXX	XXX	ХХХ	XXX	XXX	ХХХ	XXX
23	Cameron Seldon	7/0	XXX						
24	Jordan Matthews	2/0				XXX		XXX	
25	Jourdan Thomas	7/0	XXX	ХХХ	ХХХ	ХХХ	ХХХ	ХХХ	XXX
25	DeSean Bishop	0/0							
26	Will Albright	0/0							
26	Carson Whitehead	0/0							
27	James Pearce Jr.	7/0	XXX	ХХХ	ХХХ	ХХХ	ХХХ	ХХХ	XXX
27	Emmanuel Okoye	0/0							
28	De'Shawn Rucker	4/0	ХХХ				ххх	ххх	XXX
28	Patrick Wilk	0/0							
29	Christian Harrison	4/0	XXX	ххх	ххх	ххх			
30	Roman Harrison	7/7	START						
31	Jackson Locke	0/0							
31	Caleb Herring	6/0	XXX	ХХХ	ХХХ	XXX	ХХХ	ХХХ	
33	John Slaughter	7/0	XXX						
34	McCallan Castles	7/0	XXX						
34	Jack Luttrell	3/0		XXX	XXX	XXX			
35	Will Brooks	4/0	XXX				XXX	XXX	XXX
35	Garrett Young	0/0							
36	William Wright	5/0		XXX	XXX	XXX	XXX		XXX
36	Nathan Roberts	0/0							
37	Montrell Bandy	0/0							
57	monucir banuy	0/0							

### **2023 STATISTICS**

## **PARTICIPATION CONT.**

##	Player	GP-GS	UVa	APSU	UF	UTSA	USC	TA&M	Bama
38	Chandavian Bradley	0/0							
39	Jalen Smith	1/0				ХХХ			
40	Kalib Perry	7/0	ххх	ххх	ххх	ххх	ххх	ХХХ	ххх
41	JT Carver	0/0							
41	Tyree Weathersby	0/0							
42	Hunter Barnes	0/0							
42	Tyre West	7/0	ххх	ххх	ххх	ххх	ххх	ххх	ххх
43	Titus Rohrer	0/0							
44	Luke Shouse	0/0							
44	Elijah Herring	7/6	ххх	START	START		START	START	START
46	Cody Duncan	0/0							
46	Malik Ganaway	0/0							
47	Matthew Salansky	7/0	XXX	XXX	XXX	XXX	XXX	XXX	XXX
48	Bennett Brady	1/0				XXX			
51	Vysen Lang	2/0	XXX	XXX					
53	Jeremiah Crawford	4/4	START	START	START	START			
53	Daevin Hobbs	4/0	XXX	XXX	51AI(1	XXX			 XXX
54	Gerald Mincey	7/3	XXX	XXX	XXX	XXX	START	START	START
55	Omarr Norman-Lott	6/2	XXX	START	START	XXX	XXX		XXX
55	Braeden Krivosh	0/2		JIAN	JIAN				
56	Mekhi Bigelow	0/0					··· 		
56	Mo Clipper Jr.	1/0	XXX						
50 57	Ben Bolton	7/0	XXX	 XXX	 XXX	 XXX	 XXX	 XXX	 XXX
57	Connor Meadows	0/0							
57 58	Isaac Green	1/0				 XXX			
58 59	Caleb Williams	:							•••
59 60	Alton Stephens	0/0 0/0							
	•	3/3		•••			 старт	 START	 старт
63	Cooper Mays	1					517411	START	START
64 65	Ayden Bussell	0/0						 VVV	
65 65	Parker Ball	7/0	XXX	XXX	XXX	XXX	XXX	XXX	XXX
65 62	Camron Douglas	0/0							
66	Dayne Davis	7/0	XXX	XXX	XXX	XXX	XXX	XXX	XXX
68	Masai Reddick	5/0			XXX	XXX	XXX	XXX	XXX
69	Gus Hill	0/0							
70	Andrej Karic	4/4	START	START	START	START			
72	Addison Nichols	7/0	XXX	XXX	XXX	XXX	XXX	XXX	XXX
73	Brian Grant	7/0	XXX	XXX	XXX	XXX	XXX	XXX	XXX
74	John Campbell Jr.	7/7	START	START	START	START	START	START	START
75	Jackson Lampley	7/0	XXX	XXX	XXX	XXX	XXX	XXX	XXX
76	Javontez Spraggins	7/7	START	START	START	START	:	START	START
77	Larry Johnson III	2/0	XXX				XXX		
78	Ollie Lane	7/7	START	START	START	START	START	START	START
79	Shamurad Umarov	2/0		XXX		XXX			
80	Nate Spillman	0/0							
81	Chas Nimrod	7/2	XXX	XXX	XXX	XXX	XXX	START	START
82	Dayton Sneed	1/0	XXX						
83	Trey Weary	0/0							
84	Kaleb Webb	7/0	XXX	XXX	XXX	XXX	XXX	XXX	XXX
85	Nathan Leacock	0/0							
86	Ethan Davis	1/0	XXX						
87	Jacob Warren	7/7	START	START	START	START	START	START	START
87	Joshua Helsdon	1/0	XXX						
88	Charlie Browder	0/0							
89	Hunter Salmon	4/0				ХХХ	ххх	ХХХ	ХХХ
90	Dominic Bailey	7/1	START	ххх	ххх	ххх	ххх	ххх	ххх
90	Max Gilbert	0/0							
94	Josh Turbyville	7/0	XXX	ххх	ххх	ххх	ххх	ххх	ххх
94	Nathan Robinson	1/0	XXX						
95	Trevor Duncan	0/0							
	Austin Lewis	3/0	ХХХ	ХХХ		XXX			

а	## Player	GP-GS	UVa	APSU	UF	UTSA	USC	TA&M	Bama
	97 Jayson Jenkins	3/0	XXX	XXX		XXX			
	98 Jackson Ross	7/0	XXX	XXX	XXX	XXX	XXX	XXX	XXX
	99 Kurott Garland	7/1	START	XXX	XXX	XXX	XXX	XXX	XXX

**START** indictaes started

**XXX** indicates played

... indicates did not play

## 2023 STATISTICS

# **TENNESSEE SUPERLATIVES**

### **Tennessee Game Highs**

RUSHES	52	vs Virginia (N) (09/02/2023)
YARDS RUSHING	303	UTSA (09/23/2023)
YARDS PER RUSH	9.2	UTSA (09/23/2023)
TD RUSHES	5	vs Virginia (N) (09/02/2023)
PASS ATTEMPTS	41	at Alabama (10/21/2023)
PASS COMPLETIONS	28	at Alabama (10/21/2023)
YARDS PASSING	287	at Florida (09/16/2023)
YARDS PER PASS	8.4	at Florida (09/16/2023)
TD PASSES	2	at Alabama (10/21/2023)
	2	UTSA (09/23/2023)
	2	at Florida (09/16/2023)
	2	Austin Peay (09/09/2023)
	2	vs Virginia (N) (09/02/2023)
TOTAL PLAYS	85	vs Virginia (N) (09/02/2023)
TOTAL OFFENSE	512	UTSA (09/23/2023)
YARDS PER PLAY	7.8	UTSA (09/23/2023)
POINTS	49	vs Virginia (N) (09/02/2023)
SACKS BY	7	Austin Peay (09/09/2023)
FIRST DOWNS	29	vs Virginia (N) (09/02/2023)
PENALTIES	12	Texas A&M (10/14/2023)
PENALTY YARDS	115	Texas A&M (10/14/2023)
TURNOVERS	2	South Carolina (09/30/2023)
PUNTS	6	UTSA (09/23/2023)
PUNTING AVG	53.2	at Alabama (10/21/2023)
LONG PUNT	71	at Alabama (10/21/2023)
PUNTS INSIDE 20	3	UTSA (09/23/2023)
LONG PUNT RETURN	55	vs Virginia (N) (09/02/2023)

### **Tennessee Individual Game Highs**

	10	Levier Metalet va Tava ACM (10/14/2022)
RUSHES		Jaylen Wright vs Texas A&M (10/14/2023)
YARDS RUSHING		Dylan Sampson vs UTSA (09/23/2023)
TD RUSHES	3	Dylan Sampson vs Virginia (N) (09/02/2023)
LONG RUSH	81	Joe Milton III vs UTSA (09/23/2023)
PASS ATTEMPTS	41	Joe Milton III at Alabama (10/21/2023)
PASS COMPLETIONS	28	Joe Milton III at Alabama (10/21/2023)
YARDS PASSING	287	Joe Milton III at Florida (09/16/2023)
TD PASSES	2	Joe Milton III at Alabama (10/21/2023)
	2	Joe Milton III vs UTSA (09/23/2023)
	2	Joe Milton III at Florida (09/16/2023)
	2	Joe Milton III vs Austin Peay (09/09/2023)
	2	Joe Milton III vs Virginia (N) (09/02/2023)
LONG PASS	55	Joe Milton III at Florida (09/16/2023)
RECEPTIONS	10	Squirrel White at Alabama (10/21/2023)
YARDS RECEIVING	111	Squirrel White at Alabama (10/21/2023)
TD RECEPTIONS	1	McCallan Castles at Alabama (10/21/2023)
	1	Squirrel White at Alabama (10/21/2023)
	1	Jacob Warren vs Texas A&M (10/14/2023)
	1	Jacob Warren vs South Carolina (09/30/2023)
	1	Ramel Keyton vs UTSA (09/23/2023)
	1	Kaleb Webb vs UTSA (09/23/2023)
	1	Bru McCoy at Florida (09/16/2023)
	1	Ramel Keyton at Florida (09/16/2023)
	1	McCallan Castles vs Austin Peay (09/09/2023)
	1	Ramel Keyton vs Austin Peay (09/09/2023)
	1	Dylan Sampson vs Virginia (N) (09/02/2023)
	1	Jacob Warren vs Virginia (N) (09/02/2023)
LONG RECEPTION	55	Bru McCoy at Florida (09/16/2023)
PUNTS	6	Jackson Ross vs UTSA (09/23/2023)
PUNTING AVG	53.2	Jackson Ross at Alabama (10/21/2023)
LONG PUNT	71	Jackson Ross at Alabama (10/21/2023)
PUNTS INSIDE 20	3	Jackson Ross vs UTSA (09/23/2023)
LONG PUNT RETURN	55	Dee Williams vs Virginia (N) (09/02/2023)
LONG KICKOFF RETURN	34	Dee Williams vs Virginia (N) (09/02/2023)
TACKLES	10	Tamarion McDonald at Alabama (10/21/2023)
SACKS	2	James Pearce Jr. vs South Carolina (09/30/2023)
	2	Aaron Beasley vs Austin Peay (09/09/2023)
	2	Tyler Baron vs Virginia (N) (09/02/2023)
		James Pearce Jr. vs Virginia (N) (09/02/2023)
TACKLES FOR LOSS		Aaron Beasley vs Austin Peay (09/09/2023)
		-

### 2023 STATISTICS OPPONENT SUPERLATIVES

### **Opponent Game Highs**

RUSHES	43	at Florida (09/16/2023)
YARDS RUSHING	183	at Florida (09/16/2023)
YARDS PER RUSH	4.9	South Carolina (09/30/2023)
TD RUSHES	3	at Florida (09/16/2023)
PASS ATTEMPTS	41	UTSA (09/23/2023)
	41	Austin Peay (09/09/2023)
PASS COMPLETIONS	30	UTSA (09/23/2023)
YARDS PASSING	260	Austin Peay (09/09/2023)
YARDS PER PASS	10.5	at Alabama (10/21/2023)
TD PASSES	2	at Alabama (10/21/2023)
	2	UTSA (09/23/2023)
TOTAL PLAYS	81	UTSA (09/23/2023)
TOTAL OFFENSE	358	at Alabama (10/21/2023)
YARDS PER PLAY	5.7	at Alabama (10/21/2023)
POINTS	34	at Alabama (10/21/2023)
SACKS BY	3	at Alabama (10/21/2023)
	3	Texas A&M (10/14/2023)
FIRST DOWNS	22	at Florida (09/16/2023)
PENALTIES	11	Texas A&M (10/14/2023)
PENALTY YARDS	90	Texas A&M (10/14/2023)
TURNOVERS	3	UTSA (09/23/2023)
PUNTS	9	vs Virginia (N) (09/02/2023)
PUNTING AVG	45.8	South Carolina (09/30/2023)
LONG PUNT	62	vs Virginia (N) (09/02/2023)
PUNTS INSIDE 20	3	vs Virginia (N) (09/02/2023)
LONG PUNT RETURN	6	at Florida (09/16/2023)

### **Opponent Individual Game Highs**

RUSHES	27	Jase McClellan at Alabama (10/21/2023)
YARDS RUSHING		Trevor Etienne at Florida (09/16/2023)
TD RUSHES	1	Jase McClellan at Alabama (10/21/2023)
	1	Max Johnson vs Texas A&M (10/14/2023)
	1	Mario Anderson vs South Carolina (09/30/2023)
	1	Spencer Rattler vs South Carolina (09/30/2023)
	1	Montrell Johnson Jr. at Florida (09/16/2023)
	1	Graham Mertz at Florida (09/16/2023)
	1	Trevor Etienne at Florida (09/16/2023)
	1	Perris Jones vs Virginia (N) (09/02/2023)
LONG RUSH	75	Mario Anderson vs South Carolina (09/30/2023)
PASS ATTEMPTS	39	Mike DiLiello vs Austin Peay (09/09/2023)
PASS COMPLETIONS	29	Mike DiLiello vs Austin Peay (09/09/2023)
YARDS PASSING	260	Mike DiLiello vs Austin Peay (09/09/2023)
TD PASSES	2	Jalen Milroe at Alabama (10/21/2023)
	2	Owen McCown vs UTSA (09/23/2023)
LONG PASS	52	Mike DiLiello vs Austin Peay (09/09/2023)
RECEPTIONS	7	Trey Knox vs South Carolina (09/30/2023)
	7	Joshua Cephus vs UTSA (09/23/2023)
	7	Tre Shackelford vs Austin Peay (09/09/2023)
YARDS RECEIVING	77	Isaiah Bond at Alabama (10/21/2023)
TD RECEPTIONS	1	Isaiah Bond at Alabama (10/21/2023)
	1	Jermaine Burton at Alabama (10/21/2023)
	1	Joshua Cephus vs UTSA (09/23/2023)
	1	Tykee Ogle-Kellogg vs UTSA (09/23/2023)
		Montrell Johnson Jr. at Florida (09/16/2023)
		Trey Goodman vs Austin Peay (09/09/2023)
LONG RECEPTION		Trey Goodman vs Austin Peay (09/09/2023)
FIELD GOALS	2	Will Reichard at Alabama (10/21/2023)
	2	
	2	Mitch Jeter vs South Carolina (09/30/2023)
	2	Maddux Trujillo vs Austin Peay (09/09/2023)
	2	
LONG FIELD GOALS		Will Reichard at Alabama (10/21/2023)
PUNTS		Daniel Sparks vs Virginia (N) (09/02/2023)
PUNTING AVG		Kai Kroeger vs South Carolina (09/30/2023)
LONG PUNT		Daniel Sparks vs Virginia (N) (09/02/2023)
PUNTS INSIDE 20		Daniel Sparks vs Virginia (N) (09/02/2023)
LONG PUNT RETURN		Ricky Pearsall at Florida (09/16/2023)
LONG KICKOFF RETURN		Ainias Smith vs Texas A&M (10/14/2023)
TACKLES		Jalon Kilgore vs South Carolina (09/30/2023)
SACKS TACKLES FOR LOSS		Chris Braswell at Alabama (10/21/2023) Taurean York vs Texas A&M (10/14/2023)

### **TENNESSEE OVERTIME RECORDS**

### TENNESSEE OVERTIME GAMES & RESULTS (14-9)

Date	Opponent	OTs	1st Poss.	Game-Winning Score	Final Score
Sept. 19, 1998	Florida	1	Offense	Jeff Hall 41 field goal	W, 20-17
Sept. 30, 2000	at LSU	1	Defense*	Robert Royal 25 pass from Rohan Davey (John Corbello kick)	L, 31-38
Oct. 5, 2002	Arkansas	6	Offense	Jason Witten 25 pass from Casey Clausen+	W, 41-38
Sept. 27, 2003	South Carolina	1	Defense*	James Banks 4 pass from Casey Clausen+	W, 23-20
Oct. 25, 2003	at Alabama	5	Offense	Casey Clausen 1 run (James Banks pass from Casey Clausen)	W, 51-43
Sept. 26, 2005	at LSU	1	Defense*	Gerald Riggs, Jr. 1 run+	W, 30-27
Oct. 27, 2007	South Carolina	1	Offense	Daniel Lincoln 27 field goal	W, 27-24
Nov. 24, 2007	at Kentucky	4	Defense*	Quintin Hancock 40 pass from Erik Ainge (Austin Rogers pass from Ainge)	W, 52-50
Sept. 1, 2008	at UCLA	1	Defense*	Kai Forbath 42 field goal	L, 24-27
Nov. 28, 2009	at Kentucky	1	Defense*	Montario Hardesty 20 run+	W, 30-24
Sept. 25, 2010	UAB	2	Offense	Denarius Moore 25 pass from Matt Simms+	W, 32-29
Dec. 30, 2010	vs. North Carolina#	2	Defense*	Casey Barth 23 field goal+	L, 27-30
Nov. 19, 2011	Vanderbilt	1	Defense*	Eric Gordon 90 INT return+	W, 27-21
Nov. 10, 2012	Missouri	4	Defense*	Andrew Baggett 35 field goal+	L, 48-51
Oct. 5, 2013	Georgia	1	Offense	Marshall Morgan 42 field goal+	L, 31-34
Nov. 1, 2014	at South Carolina	1	Offense	Aaron Medley 32 field goal	W, 45-42
Sept. 12, 2015	Oklahoma	2	Offense	Sterling Shepard 18 pass from Baker Mayfield (Austin Seibert kick)	L, 24-31
Sept. 1, 2016	Appalachian State	1	Offense	Joshua Dobbs rush for 1 yard to the APP1, fumble forced by Kennan Gilchrist,	W, 20-13
				fumble by Dobbs recovered by UT's Jalen Hurd in the end zone (Aaron Medley kick)	
Oct. 8, 2016	at Texas A&M	2	Offense	Trevor Knight 1 run (Daniel LaCamera kick)	L, 38-45
Sept. 4, 2017	vs. Georgia Tech^	2	Defense*	John Kelly 2 run (Aaron Medley kick)	W, 42-41
Sept. 7, 2019	BYU	2	Defense*	Ty'Son Williams 5 run+	L, 29-26
Dec. 30, 2021	vs. Purdue#	1	Offense	Mitchell Fineran 39 field goal+	L, 45-48
Sept. 10, 2022	at Pittsburgh	1	Offense	Cedric Tillman 28 pass from Hendon Hooker	W, 34-27

\*Won coin toss +Game-ending play #Bowl game ^Neutral site regular season game

### **OVERTIME TEAM RECORDS**

Record in OT: 14-9 (Most OT team wins all-time in NCAA history)
Most OT Periods: 6 vs. Arkansas, Oct. 5, 2002
Longest Game (Elapsed Time): 4:43 at Kentucky, Nov. 24, 2007; at Texas A&M, Oct. 8, 2016
Points: 31 at Alabama, Oct. 25, 2003
Opponent Points: 23 at Alabama, Oct. 25, 2003; Missouri, Nov. 10, 2012
Points, Both Teams: 54 (UT 31, Alabama 23), Oct. 25, 2003
Fewest Points: 0 at LSU, Sept. 30, 2000; at UCLA, Sept. 1, 2008
Fewest Points, Both Teams: 3 (Five Times) Most Recent: (Purdue 3, UT 0), Dec. 30, 2021
Touchdowns: 4 at Alabama, Oct. 25, 2003
Total Offense Plays: 21 at Alabama, Oct. 25, 2003 (105 yards)
Total Offense Yards: 105 at Alabama, Oct. 25, 2003 (21 plays)
Rushing Attempts: 13 at Alabama, Oct. 25, 2003 (40 yards)
Rushing Yards: 40 at Alabama, Oct. 25, 2003 (13 attempts)
Pass Attempts: 16 vs. Missouri, Nov. 10, 2012 (9 completions, 72 yards, 2 touchdowns)
Pass Completions: 9 vs. Missouri, Nov. 10, 2012 (for 72 yards)
Passing Yards: 77 at Kentucky, Nov. 24, 2007 (6-of-9)
Field Goals Attempted: 2 vs. Arkansas, Oct. 5, 2002 (2 made)
Field Goals Made: 2 vs. Arkansas, Oct. 5, 2002 (2 attempts)
Longest Drive, Plays: 9 vs. Purdue, Dec. 30, 2021 (24 yards, TO on Downs)
Shortest Drive, Plays: 1 vs. Arkansas, Oct. 5, 2002 (25 yards, Jason Witten 25 pass from
Casey Clausen); vs. Arkansas, Oct. 5, 2002 (25 yards, Tony Brown 25 pass from Casey
Clausen); at Alabama, Oct. 25, 2003 (25 yards, James Banks 25 pass from Casey
Clausen); vs. UAB, Sept. 25, 2010 (25 yards, Denarius Moore 25 pass from Matt Simms)
Shortest Drive, Yards: minus-7 vs. Arkansas, Oct. 5, 2002 (1 play, Derrick Tinsley rush
and fumble lost)
Opponent Longest Drive, Plays: 8, Pitt, Sept. 10, 2022 (5 yards, Turnover on Downs)
Oppopent Shortest Drive Plays: 1   SI   Sept 30, 2000 (25 yards Pobert Poyal 25 pass

Opponent Shortest Drive, Plays: 1, LSU, Sept. 30, 2000 (25 yards, Robert Royal 25 pass from Rohan Davey)

**Opponent Shortest Drive, Yards:** minus-15, at South Carolina, Nov. 1, 2014 (4 plays, Elliott Fry missed 58-yard field goal attempt)

### **OVERTIME INDIVIDUAL RECORDS**

Points: 14, James Banks at Alabama, Oct. 25, 2003 (2 TDs, 1 PAT) Touchdowns: 2, James Banks at Alabama, Oct. 25, 2003; John Kelly vs. Georgia Te	ech,
Sept. 4, 2017	
Rushing Attempts: 6, Jaylen Wright vs. Purdue, Dec. 30, 2021 (23 yards)	
Rushing Yards: 23, Jaylen Wright vs. Purdue, Dec. 30, 2021 (6 attempts); Jabari Davis	VS.
Arkansas, Oct. 5, 2002 (5 attempts)	
Longest Rushing Play: 20, Montario Hardesty at Kentucky, Nov. 28, 2009	
Longest Rushing Touchdown: 20 yards, Montario Hardesty at Kentucky, Nov. 28, 20	09
Passing Attempts: 15, Tyler Bray vs. Missouri, Nov. 10, 2012 (8 completions)	
Passing Completions: 8, Tyler Bray vs. Missouri, Nov. 10, 2012 (15 attempts)	
Passing Yards: 77, Erik Ainge at Kentucky, Nov. 24, 2007 (6-of-9); Tyler Bray vs. Misso	uri,
Nov. 10, 2012 (8-of-15)	
Longest Pass Completion: 40, Erik Ainge to Quintin Hancock (TD) at Kentucky, Nov.	24,
2007 (1st-and-10 from the 40-yard line)	
Longest Passing Touchdown: 40, Erik Ainge to Quintin Hancock at Kentucky, Nov.	24,
2007 (1st-and-10 from the 40-yard line)	
Receptions: 2, Cedrick Wilson at LSU, Sept. 30, 2000 (16 yards); James Banks at A	۱a-
bama, Oct. 25, 2003 (30 yards); Gerald Jones at Kentucky, Nov. 24, 2007 (20 yard	ds);
Denarius Moore vs. UAB, Sept. 25, 2010 (31 yards); Cordarrelle Patterson vs. Misso	uri,
Nov, 10, 2012 (31 yards); Rajion Neal vs. Missouri, Nov. 10, 2012 (12 yards); Zach Rog	ers
vs. Missouri, Nov. 10, 2012 (10 yards); Marlin Lane vs. Missouri, Nov. 10, 2012 (6 yar	ds)
Receiving Yards: 40, Quintin Hancock at Kentucky, Nov. 24, 2007 (1 reception)	
Field Goals Attempted: 2, Philip Newman vs. Arkansas, Oct. 5, 2002 (2 made)	
Field Goals Made: 2, Philip Newman vs. Arkansas, Oct. 5, 2002 (2 attempts)	
Longest Field Goal Made: 41, Jeff Hall vs. Florida, Sept. 19, 1998	

### **OVERTIME WINS IN FBS HISTORY**

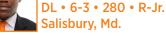
Team	Total	Wins	Losses	Pct.
Tennessee	23	14	9	.609
Arkansas	21	14	7	.667
Missouri	20	12	8	.600
Oregon	19	10	9	.526
TCU	22	10	12	.455
Utah	17	9	8	.529
Fresno State	19	8	11	.421

## **PLAYER NOTES | LISTED ALPHABETICALLY**



### DOMINIC BAILEY

90



CAREERExperienced pass rusher who is in his fourth year with the program

- Looking to build off 2022 season in which he appeared in all 13 games and became a regular in the d-line rotation
- Recognized as one of the team's most improved players last offseason and during 2022 preseason camp by DL coach Rodney Garner
- Played in 23 career games with one start and has three years of eligibility remaining, which includes his COVID-19 exempt season

### 2023

- Played a season-high 35 snaps and made one tackle in win vs. Texas A&M (10/14)
- Made two tackles and half a sack in win over South Carolina (9/30)
- Had two tackles in 14 defensive snaps in win over UTSA (9/23)
- Played 16 defensive snaps and recorded a pair of assisted tackles in SEC opener at Florida (9/16)
- Earned his first-career start in season-opening win vs. Virginia (9/2), getting the nod at defensive end and playing 16 snaps against the Cavaliers

### NOTABLE

- Majoring in communication studies
- Goes by "Dom"
- Favorite musical artist is NBA YoungBoy
- Favorite food is chicken alfredo
- Favorite sport other than football is basketball
- Twitter: @DominicBailey56 | IG: dominic.bailey.\_\_\_\_\_\_
- >> Full profile on Record Book Page 56

### **CAREER HIGHS**

Tackles	3 (2x), last at Georgia, 11/5/22
Tackles for Loss	0.5 (3x), last vs. South Carolina, 9/30/23
Sacks	0.5 vs. South Carolina, 9/30/23
QB Hurries	1 at Pitt, 9/10/22
Passes Defended	1 vs. Tennessee Tech, 9/18/21

### **CAREER STATS**

Defense	GP/GS	UT	AT	ΤT	Sack	TFL	FF	FR	QBH	PD	High Tk
2020	1/0	0	0	0	0-0	0-0	0	0	0	0	
2021	2/0	0	1	1	0-0	0-0	0	0	0	1	1-TTU
2022	13/0	3	8	11	0-0	1-3	0	0	1	0	3(2x)
2023	7/1	3	5	8	0.5-4	0.5-4	0	0	0	0	2(3x)
Career	23/1	6	14	20	0.5-4	1.5-7	0	0	1	1	3(2x)

### **GAME-BY-GAME**

2023 Орр.	U-A-T, Other
*vs. Virginia	0-0-0
Austin Peay	1-0-1
at Florida	0-2-2
UTSA	0-2-2
South Carolina	1-1-2, 0.5 s, 0.5 tfl
Texas A&M	1-0-1
at Alabama	0-0-0

0-0-0
0-0-0, 1 qbh
0-1-1
1-0-1
0-3-3
0-1-1, 0.5 tfl
0-0-0
0-0-0
2-1-3
0-1-1
0-0-0
0-1-1, 0.5 tfl
0-0-0

2021 Орр.	U-A-T, Other
Bowling Green	DNP
Pitt	DNP
Tennessee Tech	0-1-1, 1 pd
at Florida	DNP
at Missouri	DNP
South Carolina	DNP
Ole Miss	DNP
at Alabama	DNP
at Kentucky	DNP
Georgia	0-0-0
South Alabama	DNP
Vanderbilt	DNP
vs. Purdue	DNP

U-A-T, Other

g

0-0-0

Florida
\* - denotes started

2020 Орр.



### **CAREER HONORS**

- 2023 Reese's Senior Bowl Midseason All-American
  SEC Defensive Lineman of the Week
- (vs. Virginia, 9/2)
- 2024 Reese's Senior Bowl Watch List
- 2023 Preseason All-SEC Third Team (Athlon)

### CAREER

- Talented edge rusher who is having a career year
- Including this year, has two seasons of remaining eligibility, which includes his COVID-19 year
- Totaled 89 tackles, 22.0 TFLs, 12.5 sacks, two passes defended and one forced fumble in his career
- Played in 43 games and made 14 starts in career

### 2023

- His five sacks through seven games have already set a single-season career high and are tied for seventh in the SEC
- Posted another solid performance in win vs. Texas A&M (10/14) with two tackles, including his fifth sack of the season, and a QB hurry
- Made two tackles, including his fourth sack of the year, and added a career-high three QB hurries in win over UTSA (9/23)
- Had three total tackles in SEC opener at Florida (9/16)
- $\bullet$  Made three solo tackles and a sack vs. Austin Peay (9/9)
- Posted an impressive performance in season-opening victory vs. Virginia (9/2), setting a new career-high with two sacks while also recording 2.5 TFLs and three total tackles to earn SEC Defensive Lineman of the Week honors

### NOTABLE

- Majoring in communication studies
- Comes from a family with a college football history and was a four-star local prospect
- Brother, Woody, played college football at Virginia Tech and currently plays in the Canadian Football League for the BC Lions
- Older brother, Jordan, recently finished serving in the National Guard in 2019
- Models his game after VFL and Philadelphia Eagle Derek Barnett, who he talks to regularly
- Twitter: @tylerbaron23 | IG: \_tylerbaron
- >> Full profile on Record Book Page 57

### **CAREER HIGHS**

Tackles	5 at Georgia, 10/10/20
Tackles for Loss	4.0 vs. Missouri, 11/12/22
Sacks	2.0 vs. Virginia, 9/2/23
Quarterback Hurries	3 vs. UTSA, 9/23/23
Passes Defended	1 (2x), last at Florida, 9/25/21
Forced Fumbles	1 at Pitt, 9/10/22

### **CAREER STATS**

Defense	GP/GS	UT	AT	ΤT	Sack	TFL	FF	FR	QBH	Int	High Tk
2020	10/0	13	8	21	1-6	3-11	0	0	0	0	5-UGA
2021	13/5	8	22	30	4-23	7-30	0	0	2	0	4(3x)
2022	13/3	13	9	22	2.5-19	6.5-27	1	0	5	0	4(3x)
2023	7/6	10	6	16	5-26	5.5-27	0	0	4	0	3(3x)
Career	43/14	44	45	89	12.5-74	22-95	1	0	11	0	5-UGA

### **GAME-BY-GAME**

2023 Орр.	U-A-T, Other
vs. Virginia	2-1-3, 2.5 tfl, 2 s
*Austin Peay	3-0-3, 1 tfl, 1 s
*at Florida	1-2-3
*UTSA	1-1-2, 1 tfl, 1 s, 3 qbh
*South Carolina	0-1-1
*Texas A&M	2-0-2, 1 tfl, 1s, 1 qbh
*at Alabama	1-1-2

2022 Орр.	U-A-T, Other
*Ball State	0-0-0
*at Pitt	2-2-4, 1 s, 2 tfl, 1 ff, 1 qbh
*Akron	1-1-2, 1 qbh
Florida	1-0-1, 1 qbh
at LSU	0-2-2
Alabama	1-1-2
UT Martin	0-0-0, 1 qbh
Kentucky	0-2-2, 0.5 tfl, 0.5 s
at Georgia	0-0-0
Missouri	4-0-4, 4 tfl, 1 s
at South Carolina	1-0-1
at Vanderbilt	0-0-0, 1 qbh
vs. Clemson	3-1-4

2021 Орр.	U-A-T, Other
*Bowling Green	1-1-2, 1 s, 1 tfl, 1 qbh, 1 pd
*Pitt	2-2-4, 2.5 tfl
*Tennessee Tech	0-3-3, 0.5 s, 0.5 tfl
*at Florida	2-1-3, 1 pd
at Missouri	0-0-0
South Carolina	1-0-1, 1 s, 1 tfl
Ole Miss	0-2-2
at Alabama	0-3-3
at Kentucky	1-3-4, 1 s, 1 tfl
Georgia	0-1-1
South Alabama	0-2-2, 0.5 s, 0.5 tfl
Vanderbilt	0-1-1, 1 qbh
*vs. Purdue	1-3-4, 0.5 tfl

2020 Орр.	U-A-T, Other
at South Carolina	2-0-2, 2 tfl
Missouri	0-0-0
at Georgia	3-2-5
Kentucky	1-1-2
Alabama	2-1-3
at Arkansas	0-2-2
at Auburn	2-0-2
Florida	1-2-3, 1 tfl, 1 s
at Vanderbilt	1-0-1
Texas A&M	1-0-1

\* - denotes started



### **CAREER HONORS**

- 2024 Reese's Senior Bowl Watch List
- 2023 Chuck Bednarik Award Watch List
- 2023 Preseason All-SEC Third Team (Athlon)
- 2022 Associated Press All-Bowl Team

### CAREER

- Veteran and dependable starting linebacker who elected to return for his final year of eligibility in 2023 after a career year in 2022
- Is the Vols' leading returning tackler after recording 76 a year ago
- Finished the 2022 campaign on a high note in the Orange Bowl and was the game's defensive MVP

- Made 214 career tackles with 29.5 TFLs and 6.5 sacks. Has forced one fumble and has three fumble recoveries as well as 16 QB hurries and six PBUs
- Dating back to last season, Beasley has 12.5 TFLs in his last eight games and 15.5 in his last 10 games • Played in 50 games and made 28 starts in career

### 2023

- Tallied seven tackles in his 50th career game played in loss at No. 11/8 Alabama (10/21)
- Tied for the team lead with five tackles and added a QB hurry in win over Texas A&M (10/14)
- Made four solo tackles, including a TFL, to surpass the 200-career tackle mark in victory vs. South Carolina (9/30). Also added a pass breakup in the win over the Gamecocks
- Was UT's leading tackler for the third straight game in win over UTSA (9/23), finishing with a game-high nine stops to go along with half a TFL
- Led the team with eight tackles to go along with a TFL in SEC opener at Florida (9/16)
- Was a force in win over Austin Peay (9/9), leading the team with nine tackles (8 solo) while setting a career high with five TFLs and tying a career high with two sacks
- His five TFLs against the Governors were the most by a Vol in a single game since Jesse Mahelona also had five against Notre Dame on Nov. 6, 2004
- Was solid in season-opening win over Virginia (9/2), posting three tackles, a TFL and a career-high two PBUs while playing 43 snaps at linebacker

### NOTABLE

- · Member of the team's leadership council
- Wears the SEC graduate patch in 2023 after earning his bachelor's degree in communication studies from UT in May 2023
- Is in the agricultural leadership, education & communication graduate program
- Twitter: @deuceofficial2 | IG: @abeas248
- >> Full profile on Record Book Page 58

### **CAREER HIGHS**

Tackles	14 (2x), last at Pitt, 9/10/22
Tackles for Loss	5.0 vs. Austin Peay, 9/9/23
Sacks	2.0 (2x), last vs. Austin Peay, 9/9/23
<b>Quarterback Hurries</b>	3 (3x), last vs. Alabama, 10/15/22
Passes Defended	2 vs. Virginia, 9/2/23
Forced Fumbles	1 at Georgia, 10/10/20
Fumble Recoveries	1 (3x), last vs. UT Martin, 10/22/22

### **CAREER STATS**

Defense	GP/GS	UT	AT	ΤT	Sack	TFL	FF	FR	QBH	PD	High Tk
2019	9/0	1	1	2	0-0	0-0	0	0	0	0	1(2x)
2020	8/0	4	3	7	0-0	0.5-1	1	0	0	0	3-UK
2021	13/11	34	50	84	1.5-7	7.5-23	0	2	6	0	14-UK
2022	13/10	39	37	76	3-25	13-50	0	1	9	3	14-PITT
2023	6/6	22	16	38	2-19	8.5-31	0	0	1	3	9(2x)
Career	49/27	100	107	207	6.5-51	29.5-105	51	3	16	6	14(2x)

### **GAME-BY-GAME**

2023 Орр.	U-A-T, Other
*vs. Virginia	1-2-3, 1 tfl, 2 pd
*Austin Peay	8-1-9, 5 tfl, 2 s
*at Florida	4-4-8, 1 tfl
*UTSA	2-7-9, 0.5 tfl
*South Carolina	4-0-4, 1 tfl, 1 pd
*Texas A&M	3-2-5, 1 qbh
*at Alabama	3-4-7

2022 Орр.	U-A-T, Other
*Ball State	2-6-8, 1 qbh
*at Pitt	7-7-14, 1 tfl, 3 qbh, 1 pd
*Akron	0-0-0
*Florida	3-1-4, 1 qbh
at LSU	3-6-9, 1.5 tfl
Alabama	1-1-2, 1 tfl, 3 qbh
*UT Martin	1-1-2, 0.5 tfl, 1 fr
*Kentucky	2-3-5, 1 tfl
*at Georgia	4-0-4, 1 tfl
Missouri	2-3-5
*at South Carolina	3-2-5, 3 tfl, 1 s
*at Vanderbilt	1-5-6, 1 qbh, 1 pd
vs. Clemson	10-2-12, 4 tfl, 2 s, 1 pd

2021 Орр.	U-A-T, Other
Bowling Green	1-2-3, 0.5 tfl
*Pitt	1-2-3
*Tennessee Tech	0-2-2, 0.5 s, 0.5 tfl
*at Florida	1-5-6, 1 fr
at Missouri	6-2-8, 1.5 tfl
*South Carolina	4-5-9, 0.5 tfl, 1 fr
*Ole Miss	5-5-10, 1 tfl, 1 s, 1 qbh
*at Alabama	4-3-7, 0.5 tfl
*at Kentucky	6-8-14
*Georgia	0-3-3, 3 qbh
*South Alabama	0-4-4
*Vanderbilt	4-6-10, 1.5 tfl, 1 qbh
*vs. Purdue	2-3-5, 1.5 tfl, 1 qbh

**TENNESSEE FOOTBALL** 

2020 Орр.	U-A-T, Other	
at South Carolina	0-0-0	
Missouri	0-0-0	_
at Georgia	1-1-2, 1 ff	_
Kentucky	2-1-3	_
Alabama	1-1-2, 0.5 tfl	_
at Arkansas	0-0-0	_
at Auburn	0-0-0	_
Florida	0-0-0	_
at Vanderbilt	DNP	_
Texas A&M	DNP	

2019 Орр.	U-A-T, Other
Georgia State	DNP
BYU	DNP
Chattanooga	DNP
at Florida	DNP
Georgia	0-0-0
Mississippi State	0-0-0
at Alabama	0-1-1
South Carolina	0-0-0
UAB	0-0-0
at Kentucky	0-0-0
at Missouri	0-0-0
Vanderbilt	0-0-0
vs. Indiana	1-0-1

\* - denotes started



### **CAREER HONORS** • 2024 Reese's Senior Bowl Watch List

### CAREER

- Experienced corner who had a career year in 2021 as one of the Vols' starters before missing the majority of the 2022 season with an upper body injury
- · Accumulated 86 total tackles, has nine PBUs, one interception and a fumble recovery to his credit
- Played in 36 games with 22 starts and has two years of eligibility remaining, including this season

### 2023

- Had one special teams tackle at No. 11/8 Alabama (10/21)
- · Recorded his first-career interception to stop a fourth quarter drive in win over UTSA (9/23)
- Did not allow a reception in 40 defensive snaps at corner in win over Austin Peay (9/9), finishing with one tackle and a fumble recovery on a muffed punt in the first quarter that set up UT's first points
- Played 26 snaps at corner in season-opening win over Virginia (9/2), recording one tackle

### NOTABLE

- Is an SEC graduate after earning his bachelor's degree in communication studies in Dec. 2022
- Is working towards obtaining his master's degree in the agricultural leadership, education & communication
- Twitter: @\_WB04 | IG: @warrenb\_4
- >> Full profile on Record Book Page 61

### **CAREER HIGHS**

Tackles	8 (3x), last vs. Ball State, 9/1/22
Tackles for Loss	1.0 (2x), last vs. South Carolina, 10/9/21
Interceptions	1 vs. UTSA, 9/23/23
Passes Defended	3 vs. Vanderbilt, 11/27/21
Fumble Recoveries	1 vs. Austin Peay, 9/9/23

### **CAREER STATS**

Defense	GP/GS	UT	AT	TT	Sack	TFL	FF	FR	PD	Int	High Tk
2019	9/4	6	7	13	0-0	0-0	0	0	0	0	4-BYU
2020	8/4	15	2	17	0-0	0-0	0	0	1	0	8-UF
2021	12/12	32	9	41	0-0	2-7	0	0	7	0	8-VU
2022	2/2	8	4	12	0-0	0-0	0	0	1	0	8-BSU
2023	5/0	1	2	3	0-0	0-0	0	1	1	1	1(3x)
Career	36/22	62	24	86	0-0	2-7	0	1	10	1	8(3x)

### **GAME-BY-GAME**

2023 Орр.	U-A-T, Other
vs. Virginia	1-0-1
Austin Peay	0-1-1, 1 fr
at Florida	0-0-0
UTSA	0-0-0, 1 int, 1 pd
South Carolina	DNP
Texas A&M	DNP
at Alabama	0-1-1
2022 Орр.	U-A-T, Other

*Ball State	5-3-8, 1 pd
*at Pitt	3-1-4

2021 Орр.	U-A-T, Other
*Bowling Green	2-0-2, 1 tfl
*Pitt	1-1-2, 2 pd
*Tennessee Tech	1-0-1
*at Florida	0-1-1, 1 pd
*at Missouri	3-0-3
*South Carolina	4-0-4, 1 tfl
*Ole Miss	1-1-2
at Alabama	DNP
*at Kentucky	4-1-5, 1 pd
*Georgia	3-0-3
*South Alabama	4-0-4
*Vanderbilt	6-2-8, 3 pd
*vs. Purdue	3-3-6

2020 Орр.	U-A-T, Other
at South Carolina	0-0-0
Missouri	DNP
at Georgia	DNP
Kentucky	0-1-1
Alabama	0-0-0
at Arkansas	1-0-1
*at Auburn	4-0-4
*Florida	7-1-8
*at Vanderbilt	1-0-1, 1 pd
*Texas A&M	2-0-2

2019 Орр.	U-A-T, Other
*Georgia State	2-1-3
*BYU	2-2-4
*Chattanooga	0-1-1
*at Florida	0-2-2
Georgia	DNP
Mississippi State	DNP
at Alabama	0-1-1
South Carolina	0-0-0
UAB	1-0-1
at Kentucky	DNP
at Missouri	1-0-1
Vanderbilt	0-0-0
vs. Indiana	DNP

\* - denotes started



### **CAREER HONORS**

• 2022 All-Big Ten Honorable Mention (Coaches, Media) • Big Ten Special Teams Player of the Week (vs. Western Kentucky, 9/19/22; at Rutgers, 10/31/20)



4

- · Lou Groza Award "Star of the Week" (vs. Illinois, 9/6/22; vs. Western Kentucky, 9/19/22; at Western Kentucky, 9/27/21; at Rutgers, 10/31/20) • 2020 First Team All-Big Ten (Phil Steele)
- 2020 Second Team All-Big Ten (Coaches, Media)
- 2020 Academic All-Big Ten

### CAREER

- Veteran graduate transfer placekicker at the Power Five level who served as Indiana's starter for each of the past three seasons
- Transferred back to his home state and participated in Orange Bowl practices in December 2022 before going through spring ball
- Boasts a powerful leg and a wealth of experience
- · Using his sixth and final season of collegiate eligibility in 2023
- Connected on 50-of-64 field goals (78.1 percent) for his career and has yet to miss a PAT in college, hitting 99-of-99 attempts
- Ranks No. 8 in Indiana history in career field goals made (39), No. 13 in career points (190) and No. 9 in career extra points (73)
- · Has made five career 50-yard field goals, the second-most in Hoosier history
- · Posted the longest field goal in the Big Ten in 2020 (53 yards vs. Ole Miss) and 2021 (55 yards at Maryland)
- Twice tied Indiana's single-game record for field goals (4 vs. Western Kentucky, 2021 and 2022)
- Played in 41 career games (34 at IU & 7 at UT)

### 2023

- Converted both of his field goal attempts at No. 11/8 Alabama (10/21), hitting from 24 and 26 yards in the first quarter, the latter marking his 50th career made field goal
- Made two fourth-quarter field goals to extend UT's lead after missing a 51-yarder in the second quarter in win over Texas A&M (10/14)
- Connected on both FG attempts (24 & 33 yards) and made five PATs in win vs. South Carolina (9/30)
- Made all six of his PATs and went 1-of-2 on field goal attempts in win vs. UTSA (9/23)
- Drilled a 42-yard field goal on UT's opening drive of the second half in SEC opener at Florida (9/16)
- Totaled 12 points in win over Austin Peay (9/9), connecting on all three of his FG attempts and all three PATs
- Did not attempt a FG but posted seven points in his Tennessee debut, connecting on all seven of his PATs in Vols' win over Virginia (9/2)

### NOTABLE

- · Working towards obtaining his MBA through UT's Haslam College of Business
- Earned his undergraduate degree in finance from Indiana's Kelley School of Business in Dec. 2022
- · One of three Campbells who is enrolled at the University of Tennessee in the 2023-24 academic year, joining his brother Jon Alex, who is a sophomore, and his sister Mimi, who is a freshman
- · Comes from a long family line of UT graduates including his grandparents, uncle and mother
- A single-digit handicap golfer
- · Loves cowboy boots and currently owns 15 pairs • Twitter: @chuck\_campbell3 | IG: @charles\_campbell03
- >> Full profile on Record Book Page 63

### **CAREER HIGHS**

Field Goals Made	4 (2x), last vs. WKU, 9/17/22
<b>Field Goals Attempted</b>	4 (3x), last vs. WKU, 9/17/22
Longest Field Goal	55 at Maryland, 10/30/21
Longest Attempt	55 (2x), last at Maryland, 10/30/21
PATs	7 vs. Virginia, 9/2/23
Points	15 at WKU, 9/25/21

11 13 84.6 26-26 59 7-7 1-1 0-1 3-3 42-UF 34 39 51 76.5 73-73 190 9-10 11-16 14-18 5-7 55-MD at IU 7 11 13 84.6 26-26 59 7-7 3-3 1-1 0-1 42-UF Career 41 50 64 78.1 99-99 249 16-17 14-19 15-19 5-8 55-MD at Indiana

### **GAME-BY-GAME**

#### 2023 Opp. FGs, PATs, Pts

vs. Virginia	0-0, 7-7, 7 pts
Austin Peay	3-3 (28G, 37G, 22G), 3-3, 12 pts
at Florida	1-1 (42G), 1-1, 4 pts
UTSA	1-2 (52M, 29G), 6-6, 9 pts
South Carolina	2-2 (24G, 33G), 5-5, 11 pts
Texas A&M	2-3 (51M, 31G, 24G), 2-2, 8 pts
at Alabama	2-2 (24G, 26G), 2-2, 8 pts

2022 Орр.	FGs, PATs, Pts
Illinois	3-3 (39G, 43G, 43G), 2-2, 11 pts
Idaho	0-1 (32M), 3-3, 3 pts
W. Kentucky	4-4 (34G, 32G, 32G, 51G), 1-1, 13 pts
at Cincinnati	1-1 (27G), 3-3, 6 pts
at Nebraska	0-0, 3-3 PAT, 3 pts
Michigan	1-2 (41G, 27B), 1-1, 4 pts
Maryland	2-2 (38G, 26G), 3-3, 9 pts
at Rutgers	1-2 (52M, 39G), 2-2, 5 pts
Penn State	0-0, 2-2, 2 pts
at Ohio State	0-0, 2-2, 2 pts
at Michigan State	1-2 (40G, 37B), 4-4, 7 pts
Purdue	1-3 (44M, 36B, 28G), 1-1, 4 pts

#### 2021 Opp. FGs, PATs, Pts 2-2 (36G, 41G), 0-0, 6 pts 0-0, 6-6, 6 pts at Iowa Idaho 1-1 (49G), 3-3, 6 pts Cincinnati

Ciriciniati	r r (450), 5 5, 6 pts
at W. Kentucky	4-4 (46G, 37G, 25G, 48G), 3-3, 15 pts
at Penn State	0-1 (30B), 0-0, 0 pts
Michigan State	3-4 (24G, 44G, 25G, 55M), 0-0, 9 pts
Ohio State	0-0, 1-1, 1 pt
at Maryland	2-3 (42M, 55G, 29G), 3-3, 9 pts
at Michigan	0-0, 1-1, 1 pt
Rutgers	1-2 (35M, 47G), 0-0, 3 pts
Minnesota	0-0, 2-2, 2 pts
at Purdue	0-1 (40M), 1-1, 1 pt

2020 Орр.	FGs, PATs, Pts
Penn State	2-2 (34G, 8G), 2-2 PAT, 8 pts
at Rutgers	3-3 (42G, 28G, 31G), 4-4, 13 pts
Michigan	1-1 (52G), 5-5, 8 pts
at Michigan State	1-2 (21G, 41M), 3-3, 6 pts
at Ohio State	0-0, 5-5, 5 pts
Maryland	1-1 (33G), 2-2, 5 pts
at Wisconsin	0-0, 2-2, 2 pts
vs. Ole Miss	2-2 (50G, 53G), 2-2, 8 pts

2019 Opp.	FGs, PATs, Pts
E. Illinois	1-1 (48G), 1-1, 4 pts
at Purdue	1-1 (41G), 0-0, 3 pts



### CAREER HONORS

### • 2024 Reese's Senior Bowl Watch List

### CAREER

- Skilled, veteran offensive lineman transfer who spent five years at Miami before transferring to Tennessee for the start of the 2023 spring semester
- · Has one year of eligibility as a sixth-year redshirt senior in 2023
- Was a starter at left tackle for Miami has started the first three games this season at LT after a strong preseason camp

- Appeared in 41 career games with 25 starts (34 and
- 18 at Miami) playing 1,808 collegiate offensive snaps • For his career, has made 23 starts at left tackle, one at right tackle and one at left guard

### 2023

Lg

- Played all 79 offensive snaps at left tackle against No. 11/8 Alabama (10/21)
- Led a dominant effort by the offensive line in win over Texas A&M (10/14), playing all 71 offensive snaps without allowing a sack or penalty while helping the Vols rack up 232 rushing yards against the SEC's then top-rated rush defense
- · Played all 74 offensive snaps vs. South Carolina (9/30) without allowing a hit or a sack as UT rushed for 238 yards and totaled 477 yards of offense in the win over the Gamecocks
- · Started at LT in his Tennessee debut vs. Virginia (9/2), playing 59 snaps without allowing a sack, a hit or a hurry, and had a highlight-reel block that spearheaded Dylan Sampson's third-quarter touchdown run
- · Campbell helped pave the way for a Vol rushing attack that amassed 287 yards on the ground and 499 total offensive yards against the Cavaliers

### NOTABLE

- · Earned his undergraduate degree from the University of Miami in fall of 2021
- One of his favorite places to eat is Waffle House
- Twitter: @\_jcamp74 | IG: @jcamp.74
- >> Full profile on Record Book Page 64

### **CAREER STATS**

Games Played/Started: 2023: 7/7; 2022: 12/12; 2021: DNP; 2020: 7/4; 2019: 11/2; 2018: 4/0 Career: 41/25; Miami: 34/18; Tennessee: 7/7



First name pronounced air-EE-on

### **CAREER HONORS**

• 2023 Shaun Alexander Freshman of the Year Award Watch List

7

### CAREER

- Dynamic, elite in-state linebacker with the physicality to play between the tackles and the range to patrol sideline-to-sideline
- Arrived on Rocky Top in Dec. 2022 and participated in Orange Bowl practices before beginning classes in January 2023
- A consensus four-star prospect rated as high as No. 2 in the state of Tennessee by On3.com and Rivals.com
- Participated in the 2023 All-American Bowl at the Alamodome in San Antonio in January 2023
- Starred for Smyrna High School on both sides of the ball and was named Class 6A Mr. Football after a phenomenal 2022 campaign
- Played in seven career games

### 2023

74

- · Recorded three tackles and his first-career TFL in win over South Carolina (9/30)
- · Played 26 defensive stats and finished with two tackles and a pass breakup in win over UTSA (9/23)
- Finished with three tackles while playing 19 defensive snaps in SEC debut at Florida (9/16)
- Saw more extensive action in home opener vs. Austin Peay (9/9), playing 30 defensive snaps and recording one tackle in the win
- Played 18 snaps and amassed four tackles in his collegiate debut during Vols' season-opening win over Virginia (9/2)

### NOTABLE

Majoring in pre-professional programs

**TENNESSEE FOOTBALL** 

### **CAREER STATS**

- Also lettered in basketball and track & field, qualifying for the state meet in the 300-meter hurdles
- Twitter: @ArionCarter | IG: @arioncarter.\_
- >> Full profile on Record Book Page 65

### **CAREER HIGHS**

Tackles	4 vs. Virginia, 9/2/23
Tackles for Loss	1.0 vs. South Carolina, 9/30/23
Passes Defended	1 vs. UTSA, 9/23/23

### **CAREER STATS**

Defense	GP/GS	UT	AT	TT	Sack	TFL	FF	FR	PD	Int	High Tk
2023	7/0	8	7	15	0-0	1-4	0	0	1	0	4-UVA
Career	7/0	8	7	15	0-0	1-4	0	0	1	0	4-UVA

### GAME-BY-GAME

2023 Орр.	U-A-T, Other	
vs. Virginia	2-2-4	
Austin Peay	1-0-1	
at Florida	2-1-3	
UTSA	1-1-2, 1 pd	
South Carolina	1-2-3, 1 tfl	
Texas A&M	1-1-2	
at Alabama	0-0-0	



## McCALLAN CASTLES TE • 6-5 • 252 • R-Sr.

South Lake Tahoe, Calif.

### **CAREER HONORS**

- 2024 Reese's Senior Bowl Watch List
- 2022 All-Big Sky Second Team
- 2021 HERO Sports FCS Sophomore All-American (Spring & Fall Season)
- 2021 All-Big Sky Second Team (Fall Season)
- 2021 All-Big Sky First Team (Spring Season)

### CAREER

- One of the most coveted tight end graduate transfers who made his way to Tennessee in Dec. 2022
- Participated in Orange Bowl practices and attended that game before enrolling in post-graduate classes at UT in January 2023
- A physical blocker who also has the ability to stretch the field
- Considered a prospect for the 2024 NFL Draft with his overall athleticism
- The 2023 season is his sixth and final year of collegiate eligibility after spending three seasons at UC Davis (2021-22) and two seasons at Cal (2018-19)
- Signed with Cal as one of the top tight end recruits in the country as a member of the Class of 2018
- Played and started in 28 games at UC Davis, recording 68 catches for 928 yards and nine touchdowns, averaging 13.4 yards per catch
- Appeared in five games at Cal, recording one catch
  Appeared in 40 games (seven at UT) and made 29
- starts throughout his collegiate career

### 2023

- Had two receptions for 12 yards, including a 6-yard TD catch right before halftime at No. 11/8 Alabama (10/21)
- Posted his third straight game with two catches, totaling 24 receiving yards in win vs. Texas A&M (10/14)
- Had a pair of receptions for 11 yards in win over South Carolina (9/30)
- Made two catches for 19 yards in win vs. UTSA (9/23)
  Hauled in one catch for 11 yards while playing 37 snaps in SEC debut at Florida (9/16)
- Played 38 snaps in vin over Austin Peay (9/9), taking his lone reception 43 yards to the checkerboards in the fourth quarter for his first TD at the FBS level
- Saw action on 45 snaps and made one catch for 16 yards in his Tennessee debut during Vols' seasonopening victory over Virginia (9/2)

### NOTABLE

• Working toward a master's degree at UT in agricultural leadership, education and communication

• Earned his undergraduate degree in psychology from UC Davis' College of Letters and Science in Dec. 2022

**TENNESSEE FOOTBALL** 

- Father, Thomas, ran track & field at UC Riverside while his mother, Alison, played basketball at Idaho State
- Twitter: @McCallanCastles | IG: @m\_castles
- >> Full profile on Record Book Page 66

### CAREER HIGHS (FBS ONLY)

Receptions	2 (4x), last at Alabama, 10/21/23
Receiving Yards	43 vs. Austin Peay, 9/9/23
Receiving Touchdowns	1 (2x), last at Alabama, 10/21/23
Long Reception	43 vs. Austin Peay, 9/9/23

### CAREER STATS (FBS ONLY)

Receiving	GP/GS	No	Yds	Avg	Per/G	TD	Long	High Yd
*2018	3/0	1	15	15.0	5.0	0	15-TCU	15-TCU
*2019	2/1	0	0	0.0	0.0	0		
2020			FC	S (UC	Davis)			
2021			FC	S (UC	Davis)			
2022			FC	S (UC	Davis)			
2023	7/0	11	136	12.4	19.4	2	43-APSU	43-APSU
at Cal	5/1	1	15	15.0	3.0	0	15-TCU	15-TCU
at UT	7/0	11	136	12.4	19.4	2	43-APSU	43-APSU
Career	12/1	12	151	12.6	12.6	2	43-APSU	43-APSU
*at Cal								

### GAME-BY-GAME (FBS ONLY)

2023 Орр.	Rec-Yds-TD, Lg
vs. Virginia	1-16-0, 16
Austin Peay	1-43-1, 43
at Florida	1-11-0, 11
UTSA	2-19-0, 14
South Carolina	2-11-0, 11
Texas A&M	2-24-0, 13
at Alabama	2-12-1, 6

2019 Орр.	Rec-Yds-TD, Lg
*UC Davis	0-0-0
Washington	0-0-0

2018 Орр.	Rec-Yds-TD, Lg
at Oregon State	0-0-0
Colorado	0-0-0
vs. TCU	1-15-0, 15

CHRISTIAN

\* - denotes started



CHARLES DB • 6-1 • 195 • Jr. Gainesville, Ga.

### CAREER

- Versatile and instinctive junior defensive back who was a regular starter in the Vols' secondary during the 2022 season
- Saw time at cornerback last fall and also has the ability to play safety
- Has been a standout performer on special teams
- Played in 20 games with seven starts in career
   Including this way has two seasons of aligibility
- Including this year, has two seasons of eligibility

### 2023

- Has not played in last five games after getting injured in home opener vs. Austin Peay (9/9)
- Saw action as a reserve defensive back late in UT's season-opening win vs. Virginia (9/2)

### NOTABLE

- Majoring in sport management
- Was an All-Region QB at Chestatee High School
- First football player from Chestatee High School to sign with an SEC program since 2009
- Twitter: @CD\_\_\_Charles3 | IG: @cdcharles3
- >> Full profile on Record Book Page 67

### **CAREER HIGHS**

Tackles	8 (2x), last vs. Alabama, 10/15/22
Tackles for Loss	1.0 vs. Tennessee Tech, 9/18/21
Passes Defended	1 at Missouri, 10/2/21
Fumbles Recovered	1 vs. Alabama, 10/15/22
Blocked Kicks	1 (Blocked Punt) vs. Pitt, 9/11/21

### **CAREER STATS**

			-								
Defense	GP/GS	UT	AT	TT	Sack	TFL	FF	FR	PD	Int	High Tk
2021	8/1	6	2	8	0-0	1-2	0	0	1	0	4-TTU
2022	10/6	19	16	35	0-0	0-0	0	1	0	0	8(2x)
2023	2/0	0	0	0	0-0	0-0	0	0	0	0	
Career	20/7	25	18	43	0-0	1-2	0	1	1	0	8(2x)

### GAME-BY-GAME

GAME-BY-GAME	
2023 Орр.	U-A-T, Other
vs. Virginia	0-0-0
Austin Peay	0-0-0
at Florida	DNP - Injury
UTSA	DNP - Injury
South Carolina	DNP - Injury
Texas A&M	DNP - Injury
at Alabama	DNP - Injury
2022 Орр.	U-A-T, Other
*Ball State	3-5-8
at Pitt	0-0-0
*Akron	1-0-1
*Florida	3-1-4
*at LSU	6-1-7
*Alabama	3-5-8, 1 fr
UT Martin	DNP
Kentucky	DNP
at Georgia	DNP
Missouri	1-1-2
at South Carolina	1-1-2
*at Vanderbilt	0-1-1
vs. Clemson	1-1-2
2021 Орр.	U-A-T, Other
Bowling Green	2-0-2
Pitt	0-0-0, 1 blocked punt
Tennessee Tech	3-1-4, 1 tfl
at Florida	1-1-2
*at Missouri	0-0-0, 1 pd
South Carolina	DNP
Ole Miss	DNP
at Alabama	DNP
at Kentucky	DNP
Georgia	DNP

vs. Purdue
\* - denotes started

South Alabama

Vanderbilt

14



0-0-0

0-0-0

0-0-0

### CAREER

- Dependable offensive tackle in his third and final season with the program after arriving at Tennessee as one of the top junior college prospects
- Is once again be in the rotation for a starting tackle spot after splitting time at LT in 2022
- Saw action on 424 offensive snaps last season and did not allow a sack in nine of his 10 games played
- Played in 24 career games and has made 10 starts, six left tackle and four at right tackle

### 2023

- Started at RT in the first four games this season but has missed the last three games due to injury
- Did not allow a sack or a hit in 46 snaps while helping UT rack up a season-high 512 yards of offense in win vs. UTSA (9/23)
- Started at RT in UT's season opener vs. Virginia (9/2), playing 57 snaps while helping lead the Vols to 287 rushing yards and 499 yards of total offense
- Did not allow a sack, hit or a hurry in win over the Cavaliers

### NOTABLE

- Majoring in communications studies
- Nickname is "JJ"
- Twitter: @54jeremiah54 | IG: @Jeremiahcrawford >> Full profile on Record Book Page 69

# Т

### **CAREER STATS**

*Games Played/Started:* 2023: 4/4; 2022: 10/6; 2021: 10/0 Career: 24/10





#### CAREER HONORS

- 2022 Fall SEC Academic Honor Roll
- 2021 Fall SEC Academic Honor Roll
- 2020 Fall SEC Academic Honor Roll

#### CAREER

- Former preferred walk-on offensive lineman who has made significant strides and has the ability to play multiple positions along the o-line
- Expected to be a key contributor in the offensive line rotation this season
- Earned a scholarship in December 2020 and then made an immediate impact on the staff with his outstanding play and work ethic
- Played in 33 career games and made three starts with all three coming at right tackle
- Including this season, has two years of eligibility

### 2023

- Did not allow any hurries or pressures in 28 snaps at RT at No 11/8 Alabama (10/21)
- Saw action on a season-high 32 offensive snaps at right tackle after starter Gerald Mincey left the game with an injury vs. Texas A&M (10/14). Did not allow any sacks, hits or pressures in the win.
- Played both center and tackle in win over UTSA (9/23), totaling 15 offense snaps
- Played nine clean offensive snaps at center without allowing any pressures or hurries in SEC opener at Florida (9/16)
- Split time at center with Ollie Lane in seasonopening win over Virginia (9/2), seeing action on 27 snaps without allowing a sack, a hit or a hurry as UT racked up 287 rushing yards and 499 yards of total offense

### NOTABLE

- Earned his bachelor's degree in supply chain management from the Haslam College of Business in May 2023 and is now working towards a master's degree in management and human resources
- Is an avid golfer
- Twitter: @BigDayne\_Davis | IG: @\_daynedavis
- >> Full profile on Record Book Page 70

#### **CAREER STATS**

Games Played/Started: 2023: 7/0; 2022: 13/0; 2021: 13/3; 2020: 0/0; 2019: 0/0 Career: 33/3



### CAREER

- A tall and athletic tight end who could see significant action as a true freshman this season
- Enrolled at UT in Jan. 2023 and showed his bigplay potential and physicality during spring and fall practices
- Was one of the top tight end prospects in the nation coming out of Collins Hill HS in Georgia
- Considered the No. 5 player at his position by Rivals. com, No. 6 by On3.com and No. 7 by 247Sports.com while earning four-star status from all of those sites
- Played in one career game

### 2023

66

• Saw action on five snaps in collegiate debut during Tennessee's season-opening win over Virginia (9/2)

### NOTABLE

- Majoring in sociology
- Was a two-sport star in high school who was also a coveted recruit on the basketball court, garnering offers from numerous major D-I programs
- Holds the school record for points in a game with 43 against Mill Creek on Feb. 9, 2022 and is a two-time Georgia All-State selection in hoops
- Twitter: @davis1ethan | IG: @iamethandavis
- >> Full profile on Record Book Page 71

#### **CAREER STATS**

Receiving	GP/GS	No	Yds	Avg	Per/G	TD	Long	High Yd
2023	1/0	0	0	0.0	0.0	0		
Career	1/0	0	0	0.0	0.0	0		

### **GAME-BY-GAME**

2023 Орр.	Rec-Yds-TD, Lg
vs. Virginia	0-0-0
Austin Peay	DNP
at Florida	DNP
UTSA	DNP
South Carolina	DNP
Texas A&M	DNP
at Alabama	DNP



### DL • 6-3 • 310 • R-Jr. Memphis, Tenn.

20

### CAREER

- Talented interior defensive lineman who is having the best season of his collegiate career
- Including this season, has three years of eligibility remaining
- Has totaled 41 tackles, nine TFLs, 2.5 sacks and seven QB hurries in his career
- Played in 29 career games with five starts

#### 2023

- Posted three tackles and set a career high with two QB hurries at No. 11/8 Alabama (10/21)
- $\bullet$  Continued his string of solid performances in win vs. Texas A&M (10/14), posting two tackles, a TFL and a QB hurry
- Started at DT and tied a career high in tackles for the second straight SEC game, finishing with four in win over South Carolina (9/30)
- Made his first start of the year in win over UTSA (9/23), recording three tackles and half a TFL
- Was one of team's top defensive performers in SEC opener at Florida (9/16), tallying a career-high four tackles, 1.5 TFLs, a sack and a QB hurry
- Also blocked a field goal on Gators' opening drive
- Had two tackles and half a TFL in just 12 snaps during season-opening win vs. Virginia (9/2)

### NOTABLE

- Majoring in communication studies
- Came to Tennessee has a linebacker before bulking up and transitioning to defensive line
- Was high school teammate of current Vol DB Tamarion McDonald at Whitehaven High School
- Made his first-career start in the 2022 Capital One Orange Bowl victory over No. 7 Clemson
- Twitter: @EasonBryson | IG: @bezywrld
- >> Full profile on Record Book Page 72

### **CAREER HIGHS**

Tackles	4 (2x), last vs. South Carolina, 9/30/23
Tackles for Loss	2.0 vs. Bowling Green, 9/2/21
Sacks	1.0 (2x), last at Florida, 9/16/23
<b>Quarterback Hurrie</b>	s 2 at Alabama, 10/21/23
<b>Fumble Recoveries</b>	1 at Georgia, 11/5/22
Blocked Kicks	1 (FG) at Florida, 9/16/23

### CAREER STATS

Defense	GP/GS	UT	AT	ΤT	Sack	TFL	FF	FR	QBH	PD	High Tk
2020	6/0	0	2	2	0-0	0-0	0	0	0	0	1(2x)
2021	3/0	2	1	3	0-0	2-7	0	0	1	0	2-BG
2022	13/1	10	8	18	1.5-3	3.5-8	0	1	2	0	3-VU
2023	7/4	7	11	18	1-7	3.5-13	0	0	4	0	4(2x)
Career	29/5	19	22	41	2.5-10	9-28	0	1	7	0	4(2x)

### GAME-BY-GAME

2023 Орр.	U-A-T, Other
vs. Virginia	0-2-2, 0.5 tfl
Austin Peay	0-0-0
at Florida	3-1-4, 1.5 tfl, 1 s,
	1 qbh, 1 blk (FG)
*UTSA	0-3-3, 0.5 tfl
*South Carolina	2-2-4
*Texas A&M	1-1-2, 1 tfl, 1 qbh
*at Alabama	1-2-3, 2 qbh

U-A-T, Other
0-2-2
0-1-1
1-1-2, 1 s, 1 tfl
1-0-1
0-1-1, 0.5 tfl, 0.5 s
1-0-1
2-0-2, 1 qbh
1-0-1
1-0-1, 1 tfl, 1 fr
0-0-0
0-1-1
2-1-3, 1 tfl
1-1-2, 1 qbh

2021 Орр.	U-A-T, Other
Bowling Green	2-0-2, 2 tfl
Pitt	0-0-0, 1 qbh
Tennessee Tech	DNP
at Florida	DNP
at Missouri	DNP
South Carolina	DNP
Ole Miss	DNP
at Alabama	DNP
at Kentucky	DNP
Georgia	DNP
South Alabama	DNP
Vanderbilt	0-1-1
vs. Purdue	DNP

2020 Орр.	U-A-T, Other
at South Carolina	DNP
Missouri	DNP
at Georgia	DNP
Kentucky	0-1-1
Alabama	0-0-0
at Arkansas	DNP
at Auburn	0-0-0
Florida	0-0-0
at Vanderbilt	0-1-1
Texas A&M	0-0-0

- denotes started



First name pronounced KERR-ott

### **CAREER HONORS**

2021 Fall SEC Academic Honor Roll

### CAREER

- Experienced defensive tackle who returned for sixth and final season with the Vols
- Made 81 tackles, including seven for a loss of 21 yards and three sacks
- Played in 59 career games and made 14 starts

#### 2023

• Made three tackles in 18 defensive snaps at No. 11/8 Alabama (10/21)

- Played 26 snaps at DT and tied a season high with three tackles (all solo) in win vs. Texas A&M (10/14) · Saw action on 18 defensive snaps and notched his
- third-career sack in win vs. South Carolina (9/30) • Played 31 snaps and finished with three tackles in
- SEC opener at Florida (9/16) • Had an impressive showing in win over Austin Peay
- (9/9), totaling three tackles, including his secondcareer sack for a loss of six yards
- Started at DT and played 19 snaps in season-opening victory over Virginia (9/2)

### NOTABLE

- Majoring in communication studies
- Goes by the nickname "Prime"
- Younger brother, Kwauze, plays linebacker for UT • Twitter: @1Prime99 | IG: @1prime99
- >> Full profile on Record Book Page 73

### **CAREER HIGHS**

Tackles	5 (2x), last at Arkansas, 11/7/20
Sacks	1.0 (3x), last vs. South Carolina, 9/30/23
Tackles for Loss	2.0 vs. South Alabama, 11/20/21
Passes Defended	1 at Pitt, 9/10/22

### **CAREER STATS**

Defense	GP/GS	UT	AT	ΤT	Sack	TFL	FF	FR	QBH	PD	High Tk
2018	4/0	0	0	0	0-0	0-0	0	0	0	0	
2019	13/4	8	11	19	0-0	2-6	0	0	0	0	5-IU
2020	10/2	11	11	22	0-0	1-1	0	0	0	0	5-AR
2021	13/2	10	6	16	1-7	2-7	0	0	0	0	4-UA
2022	12/5	2	8	10	0-0	0-0	0	0	0	1	3-UK
2023	7/1	10	4	14	2-7	2-7	0	0	0	0	3(4x)
Career	59/14	41	40	81	3-14	7-21	0	0	0	1	5(2x)

### **GAME-BY-GAME**

2023 Орр.	U-A-T, Other	
*vs. Virginia	0-0-0	_
Austin Peay	2-1-3, 1 tfl, 1 s	_
at Florida	2-1-3	_
UTSA	1-0-1	_
South Carolina	1-0-1, 1 s, 1 tfl	_
Texas A&M	3-0-3	_
at Alabama	1-2-3	_

2022 Орр.	U-A-T, Other
*Ball State	0-1-1
*at Pitt	0-0-0, 1 pd
*Akron	0-0-0
*Florida	1-0-1
at LSU	0-1-1
Alabama	0-1-1
UT Martin	DNP
Kentucky	1-2-3
at Georgia	0-2-2
Missouri	0-0-0
at South Carolina	0-1-1
*at Vanderbilt	0-0-0
vs. Clemson	0-0-0

2021 Орр.	U-A-T, Other
Bowling Green	1-0-1
Pitt	1-0-1
Tennessee Tech	2-1-3
at Florida	0-0-0
at Missouri	0-0-0
*South Carolina	0-0-0
Ole Miss	0-0-0
at Alabama	2-2-4
at Kentucky	0-0-0
Georgia	1-0-1
South Alabama	1-2-3, 2 tfl, 1 s
Vanderbilt	1-1-2
*vs. Purdue	1-0-1

2020 Орр.	U-A-T, Other	
at South Carolina	0-0-0	
Missouri	1-1-2	
at Georgia	1-1-2	
Kentucky	0-2-2	
Alabama	1-1-2	
at Arkansas	1-4-5	
at Auburn	2-2-4	
Florida	1-0-1	

*at Vanderbilt	1-0-1
*Texas A&M	3-0-3, 1 tfl
2019 Орр.	U-A-T, Other
Georgia State	0-0-0
BYU	0-1-1
Chattanooga	1-0-1
at Florida	0-3-3
Georgia	0-1-1
Mississippi State	1-0-1
at Alabama	0-1-1
South Carolina	0-1-1
*UAB	0-0-0
at Kentucky	1-0-1
*at Missouri	1-0-1, 1 tfl
*Vanderbilt	2-1-3, 1 tfl
*vs. Indiana	2-3-5

**TENNESSEE FOOTBALL** 

2018 Орр.	U-A-T, Other
vs. West Virginia	DNP
ETSU	0-0-0
UTEP	DNP
Florida	DNP
at Georgia	0-0-0
at Auburn	DNP
Alabama	DNP
at South Carolina	DNP
Charlotte	0-0-0
Kentucky	DNP
Missouri	0-0-0
at Vanderbilt	DNP

\* - denotes started



### **CAREER HONORS**

2024 Reese's Senior Bowl Watch List

### CAREER

- A physical, lengthy corner for the Vols who was thrust into a starting role in 2022 and is once again in a starting role in 2023, his final year of eligibility
- Became a consistent contributor for the Vols in the defensive backfield during SEC play in 2021
- Transferred to UT after a brief spring at Auburn and Independence Community College in Kansas
- Made 87 career tackles, including 5.5 for loss, six
- Played in 23 games with 15 career starts

### 2023

- Tied for third in the FBS in passes defended with 11, while his three interceptions are tied for 14th nationally
- His 90.5 coverage grade from PFF.com ranks first among SEC defensive backs and fourth in the FBS
- Made two tackles at No. 11/8 Alabama (10/21) before missing time in the second half with an injury
- Was fantastic again in win vs. Texas A&M (10/14), finishing with two tackles, a QB hurry and three passes defended, including a game-sealing INT on the Aggies final drive of the game
- · Picked off South Carolina QB Spencer Rattler and returned it 28 yards for a touchdown late in the first half of UT's victory over the Gamecocks (9/30)
- Finished with three tackles and two passes defended against South Carolina, as well
- · Finished with a season-high seven tackles in SEC opener at Florida (9/16)
- Tallied three tackles and set a career high with four passes defended, including his fourth-career INT in win over Austin Peay (9/9)
- Got the start at corner and played 29 snaps in season-opening win vs. Virginia (9/2), posting a career-high two PBUs while not allowing a single reception on five targets

### NOTABLE

- Earned his bachelor's degree in communication studies with a minor in business administration in Aug. 2023 and is now in the agricultural leadership, education and communication graduate program
- Says his mom is his biggest inspiration because she's always been his biggest fan
- Models his game after Jalen Ramsey
- · Favorite movie is "Bad Boys"
- Favorite food is shrimp
- · Favorite TV show "Snowfall"
- Twitter: @KamalHadden9 | IG: @mal900 >> Full profile on Record Book Page 76

### CAREER HIGHS

Tackles	9 (2x), last vs. Clemson, 12/30/22
Tackles for Loss	1.0 (5x), last at Vanderbilt, 11/26/22
Forced Fumbles	1 (2x), last at Pitt, 9/10/22
Interceptions	1 (6x), last vs. Texas A&M, 10/14/23
Passes Defended	4 vs. Austin Peay, 9/9/23
QB Hurries	1 (2x), last vs. Texas A&M, 10/14/23

### **CAREER STATS**

Defense	GP/GS	UT	AT	ΤT	Sack	TFL	FF	FR	PD	Int	High Tk
2021	7/2	13	4	17	0-0	2-7	1	0	2	1	8-ALA
2022	9/6	30	21	51	0-0	3.5-5	1	0	5	2	9(2x)
2023	7/7	13	6	19	0-0	0-0	0	0	11	3	7-UF
Career	23/15	56	31	87	0-0	5.5-12	2	0	18	6	9(2x)

### **GAME-BY-GAME**

5

2023 Орр.	U-A-T, Other
*vs. Virginia	0-0-0, 2 pd
*Austin Peay	2-1-3, 4 pd, 1 int
*at Florida	5-2-7
*UTSA	1-1-2
*South Carolina	2-1-3, 2 pd, 1 int (td)
*Texas A&M	1-1-2, 3 pd, 1 int, 1 qbh
*at Alabama	2-0-2

2022 Орр.	U-A-T, Other
Ball State	1-2-3, 1 int, 1 pd
*at Pitt	4-3-7, 1 ff, 1 pd, 1 qbh
*Akron	2-0-2, 1 tfl, 1 pd
*Florida	5-2-7, 1 tfl, 1 int, 1 pd
*at LSU	3-5-8
Alabama	DNP
UT Martin	DNP
Kentucky	DNP
at Georgia	0-1-1
Missouri	DNP
at South Carolina	4-5-9, 0.5 tfl
*at Vanderbilt	4-1-5, 1 tfl
*vs. Clemson	7-2-9, 1 pd

2021 Орр.	U-A-T, Other
Bowling Green	DNP
Pitt	DNP
Tennessee Tech	0-0-0
at Florida	DNP
at Missouri	DNP
South Carolina	DNP
Ole Miss	1-1-2
*at Alabama	6-2-8, 1 tfl, 1 ff
at Kentucky	2-0-2, 1 pd
Georgia	0-1-1
South Alabama	2-0-2, 1 tfl
Vanderbilt	DNP
*vs. Purdue	2-0-2, 1 int, 1 pd

### \* - denotes started

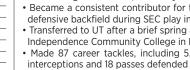


### **CAREER HONORS**

2022 SEC First-Year Academic Honor Roll

### CAREER

· A quick athlete with a natural ability at defensive back out of Georgia



Florida

- **TENNESSEE FOOTBALL**
- Saw action in eight games as a reserve defensive back and special teams contributor in 2022, finishing with nine tackles and half a TFL on the year • Played in 12 career games

### 2023

- Played 12 snaps on special teams in SEC opener at Florida (9/16)
- · Saw action on 10 snaps at corner late in UT's seasonopening victory over Virginia (9/2)

### NOTABLE

- Majoring in sport management
- Father, Rodney Harrison, was a 15-year NFL veteran, two-time Super Bowl champion and a two-time Pro Bowler who played for the San Diego Chargers from 1994-2002 and the New England Patriots from 2003-08 before serving as a broadcaster for NBC
- His father also owns the most sacks of any defensive back in NFL history (30.5) and is the league's alltime career leader in Super Bowl tackles (33)
- Says his father is his biggest influence and inspiration because "he was always and still is the hardest working person in the room, and he motivates me to be great everyday"
- · Aspires to be a business owner or get into real estate following his playing career
- Twitter: @ChrisHarrisonI | IG: @christiannharrison >> Full profile on Record Book Page 77

### **CAREER HIGHS**

Tackles	3 vs. Ball State, 9/1/22
Tackles for Loss	0.5 vs. Ball State, 9/1/22

### CAREER STATS

O' I'LL											
Defense	GP/GS	UT	AT	ΤT	Sack	TFL	FF	FR	PD	Int	High Tk
2022	8/0	5	4	9	0-0	0.5-1	0	0	0	0	3-BSU
2023	4/0	0	0	0	0-0	0-0	0	0	0	0	
Career	12/0	5	4	9	0-0	0.5-1	0	0	0	0	3-BSU

### GAME-BY-GAME

2023 Орр.	U-A-T, Other
vs. Virginia	0-0-0
Austin Peay	0-0-0
at Florida	0-0-0
UTSA	0-0-0
South Carolina	DNP
Texas A&M	DNP
at Alabama	DNP

2022 Орр.	U-A-T, Other
Ball State	1-2-3, 0.5 tfl
*at Pitt	DNP
*Akron	2-0-2
*Florida	DNP
*at LSU	DNP
Alabama	DNP
UT Martin	0-2-2
Kentucky	1-0-1
at Georgia	DNP
Missouri	0-0-0
at South Carolina	0-0-0
at Vanderbilt	1-0-1
vs. Clemson	0-0-0



### ROMAN HARRISON DL • 6-2 • 235 • Sr. Bainbridge, Ga.

30

### CAREER HONORS

- 2024 Reese's Senior Bowl Watch List
- SEC Defensive Lineman of the Week (at Vanderbilt, 11/26/22)

#### CAREER

- Physical edge rusher coming off the best season of his career in 2022
- In his fifth year with the program and final year of eliaibility
- A key contributor and starter at UT's LEO position · Collected 101 career tackles, 15.5 tackles for loss, eight sacks and 13 QB hurries

• Played in 54 career games and made eight starts

### 2023

- Started all seven games at the LEO position this year • Made one tackle and tied a career high with two QB
- hurries in win over Texas A&M (10/14)
- · Finished with a season-high five tackles and had a QB hurry in win over UTSA (9/23)
- · Started and made three tackles in win over Austin Peay (9/9)
- Made his second-career start, getting the nod at LEO in season-opening win over Virginia (9/2), finishing with two tackles in 32 snaps

### NOTABLE

- Majoring in communication studies and is expected to graduate this fall
- After a 2-4 start to the season, helped Bainbridge HS win its last seven games en route to a Georgia Class 5A State Championship in 2018
- Twitter: @\_rh30\_ | IG: @\_rh30\_
- >> Full profile on Record Book Page 78

### **CAREER HIGHS**

Tackles	7 at LSU, 10/8/22
Tackles for Loss	2.5 at Vanderbilt, 11/26/22
Sacks	2.0 at Vanderbilt, 11/26/22
Quarterback Hurries	2 (3x), last vs. Texas A&M, 10/14/23

### CAREER STATS

Defense	GP/GS	UT	AT	ΤT	Sack	TFL	FF	FR	QBH	PD	High Tk
2019	11/0	3	5	8	2-12	2-12	0	0	1	0	4-UTC
2020	10/0	5	2	7	2-15	3-18	0	0	0	0	2-UGA
2021	13/1	19	15	34	1-11	3.5-14	0	0	4	0	6-USA
2022	13/0	17	22	39	3-17	7-21	0	0	5	0	7-LSU
2023	7/7	8	5	13	0-0	0-0	0	0	3	0	5-UTSA
Career	54/8	52	49	101	8-55	15.5-65	0	0	13	0	7-LSU

### **GAME-BY-GAME**

2023 Орр.	U-A-T, Other
*vs. Virginia	1-1-2
*Austin Peay	2-1-3
*at Florida	1-0-1
*UTSA	3-2-5, 1 qbh
*South Carolina	0-0-0
*Texas A&M	1-0-1, 2 qbh
*at Alabama	0-1-1

2022 Орр.	U-A-T, Other
Ball State	0-1-1
at Pitt	2-3-5, 1 tfl, 2 qbh
Akron	0-0-0
Florida	1-1-2, 0.5 tfl
at LSU	1-6-7, 1.5 tfl, 1 s, 1 qbh
Alabama	2-1-3
UT Martin	0-1-1, 0.5 tfl
Kentucky	0-5-5
at Georgia	1-2-3
Missouri	1-0-1, 1 qbh
at South Carolina	5-0-5
at Vanderbilt	3-1-4, 2.5 tfl, 2 s, 1 qbh
vs. Clemson	1-2-3, 1 tfl

U-A-T, Other
0-4-4
1-0-1, 1 qbh
0-1-1
3-1-4
2-0-2
1-2-3
2-0-2, 1 qbh
1-2-3, 1 tfl, 1 s
0-0-0
3-2-5
4-2-6, 1.5 tfl, 2 qbh
2-0-2, 1 tfl
0-1-1

2020 Орр.	U-A-T, Other
at South Carolina	1-0-1
Missouri	0-0-0
at Georgia	2-0-2, 2 tfl, 1 s
Kentucky	0-0-0
Alabama	1-0-1, 1 s, 1 tfl

at Arkansas	0-0-0	
at Auburn	0-0-0	
Florida	0-1-1	
at Vanderbilt	0-1-1	
Texas A&M	1-0-1	

2019 Орр.	U-A-T, Other
Georgia State	DNP
BYU	0-0-0, 1 qbh
Chattanooga	1-3-4
at Florida	0-0-0
Mississippi State	0-0-0
at Alabama	0-0-0
South Carolina	0-1-1
UAB	0-1-1
at Kentucky	0-0-0
at Missouri	0-0-0
Vanderbilt	1-0-1, 1 tfl, 1 s
vs. Indiana	1-0-1, 1 tfl, 1 s

\* - denotes started



### CAREER

• Athletic edge rusher with a quick first step and remarkable burst who starred for Riverdale High School in Murfreesboro

31

- The consensus No. 1 overall player in the state of Tennessee for the Class of 2023 and a consensus four-star prospect
- Arrived on Rocky Top in Dec. 2022 and participated in Orange Bowl practices and spring practice 2023
- A top-15 edge rusher in the country by all major recruiting outlets, rated as high as No. 4 by Rivals and No. 8 by ESPN
- The No. 85 overall player in the country by On3.com and No. 9 at his position
- Participated in the 2023 All-American Bowl
- Over his final three high school seasons, accumulated 200 total tackles, 56 tackles for loss, 11 sacks, four pass breakups and three interceptions
- Played in six career games

### 2023

- Flashed late in win over UTSA (9/23), recording a strip sack in the fourth quarter while finishing with two tackles, all career firsts
- · Saw action on special teams in his SEC debut at Florida (9/16)
- Played 13 snaps in his collegiate debut during Tennessee's season-opening win vs. Virginia (9/2)

### NOTABLE

- · Majoring in food and agricultural business
- · Younger brother of Elijah Herring, who is a sophomore linebacker for the Vols
- Twitter: @CalebHerring19 | IG: @calebherrring >> Full profile on Record Book Page 80

### **CAREER HIGHS**

Tackles	2 vs. UTSA, 9/23/23
Tackles for Loss	1.0 vs. UTSA, 9/23/23
Sacks	1.0 vs. UTSA, 9/23/23

### **CAREER STATS**

Defense	GP/GS	UT	AT	ΤΤ	Sack	TFL	FF	FR	QBH	PD	High Tk
2023	6/0	1	1	2	1-7	1-7	1	0	0	0	2-UTSA
Career	6/0	1	1	2	1-7	1-7	1	0	0	0	2-UTSA

### **GAME-BY-GAME**

2023 Орр.	U-A-T, Other				
vs. Virginia	0-0-0				
Austin Peay	0-0-0				
at Florida	0-0-0				
UTSA	1-1-2, 1 tfl, 1 s, 1 ff				
South Carolina	0-0-0				
Texas A&M	0-0-0				
at Alabama	DNP				





DAEVIN

HOBBS



## HERRING LB • 6-3 • 238 • So.

### CAREER

- Physical and athletic in-state linebacker who has
- assumed a staring role with injury to Keenan Pili • Enrolled at UT in Jan. 2022 and served as a backup at SAM linebacker and was also a key contributor on
- special teams as a true freshman • Has totaled 54 tackles, 4.5 TFLs, two sacks, two QB
- hurries and a pass defended in his career
- Played in 20 career games and made six starts

### 2023

- Tied a career high with eight tackles at No. 11/8 Alabama (10/21)
- · Tied for the team lead with five tackles in win vs. Texas A&M (10/14)
- Led the team with six total tackles in win over South Carolina (9/30)
- Topped his career high in tackles from the previous week with eight in win over UTSA (9/23). Also added a TFL and a QB hurry
- Tallied seven tackles to go along with half a TFL in SEC opener at Florida (9/16)
- · Made his first-career start and finished with four tackles in win over Austin Peay (9/9)
- · Finished with a team-high five tackles and had half a TFL in just 24 snaps during season-opening win over Virginia (9/2)

### NOTABLE

- Majoring in management
- Reunited with his brother, Caleb, who is a true freshman edge rusher on the team
- Twitter: @ElijahHerring12 | IG: @elijaherring.
- >> Full profile on Record Book Page 80

### **CAREER HIGHS**

Tackles	8 (2x), last at Alabama, 10/21/23
Tackles for Loss	2.0 vs. Akron, 9/17/22
Sacks	2.0 vs. Akron, 9/17/22
QB Hurries	1 (2x), last vs. UTSA, 9/23/23
Passes Defended	1 vs. Clemson, 12/30/22

### **CAREER STATS**

Defense	GP/GS	UT	AT	ΤT	Sack	TFL	FF	FR	QBH	PD	High Tk
2022	13/0	4	7	11	2-15	2.5-16	0	0	1	1	3(2x)
2023	7/6	16	27	43	0-0	2-5	0	0	1	0	8(2x)
Career	20/6	20	34	54	2-15	4.5-21	0	0	2	1	8(2x)

### **GAME-BY-GAME**

2023 Орр.	U-A-T, Other
vs. Virginia	2-3-5, 0.5 tfl
*Austin Peay	0-4-4
*at Florida	4-3-7, 0.5 tfl
*UTSA	3-5-8, 1 tfl, 1 qbh
*South Carolina	1-5-6
*Texas A&M	3-2-5
*at Alabama	3-5-8

2022 Орр.	U-A-T, Other	
Ball State	0-1-1, 1 qbh	
at Pitt	0-0-0	
Akron	2-1-3, 2 s, 2 tfl	
Florida	0-0-0	
at LSU	0-0-0	_
Alabama	0-1-1	
UT Martin	1-2-3, 0.5 tfl	
Kentucky	0-0-0	_
at Georgia	0-0-0	
Missouri	0-1-1	
at South Carolina	0-0-0	
at Vanderbilt	0-1-1	
vs. Clemson	0-0-0, 1 pd	
* demeters stands d		_

\* - denotes started



44

DL • 6-4 • 290 • Fr. Concord, N.C.

### First name pronounced DAY-vin

### CAREER

- Highly-touted defensive lineman out of Jay M. Robinson High School in Concord, North Carolina
- Enrolled at Tennessee in Jan. 2023 and was limited
- in spring practice after recovering from an upper body injury
- Rated a five-star prospect and the No. 29 player in the country by On3 and 247Sports
- The No. 1 prospect from the state of North Carolina according to 247Sports and Rivals
- Tabbed the No. 4 defensive lineman in the country by On3 and 247Sports
- Selected to the 2023 All-American Bowl
- Plaved in four career games

#### 2023

- Saw action on four defensive snaps at No. 11/8 Alabama (10/21)
- Played a career-high 31 defensive snaps and finished with two tackles in win vs. UTSA (9/23)
- Had three tackles in 23 defensive snaps during win over Austin Peay (9/9)
- Tallied three solo tackles in 24 snaps during collegiate debut in UT's season-opening victory over Virginia (9/2)

### NOTABLE

- Majoring in sport management
- Also starred on the basketball court for Robinson High, leading the Bulldogs to a 2021 Class 2A state championship while averaging 14.7 points per game
- Twitter: @DaevinH | IG: @daevinhobbs >> Full profile on Record Book Page 81

### **CAREER HIGHS**

Tackles 3 (2x), last vs. Austin Peay, 9/9/23

### **CAREER STATS**

Defense	GP/GS	UT	AT	ΤT	Sack	TFL	FF	FR	QBH	PD	High Tk
2023	4/0	5	3	8	0-0	0-0	0	0	0	0	3(2x)
Career	4/0	5	3	8	0-0	0-0	0	0	0	0	3(2x)

### **GAME-BY-GAME**

U-A-T, Other
3-0-3
2-1-3
DNP
0-2-2
DNP
DNP
0-0-0



Last name pronounced ee-ah-MAH-LAY-ah-va

### CAREER

- An elite guarterback ranked the No. 1 overall player in the Class of 2023 by On3.com
- A consensus five-star prospect and early enrollee who participated in Orange Bowl practice, attended the game and then shined in spring practice
- Tabbed the No. 2 overall prospect in the country and No. 2 guarterback by Rivals.com and 247Sports.com
- Named the 2022 Polynesian High School Player of the Year and was selected as the Offensive MVP of the Polynesian Bowl
- Played in two career games

### 2023

53

- Saw action on the final two drives of UT's win over UTSA (9/23), but did not complete a pass
- Completed 2-of-3 pass attempts for 11 yards and added one rush for eight yards while leading one scoring drive in his collegiate debut during seasonopening win vs. Virginia (9/2)

### NOTABLE

- Majoring in public relations
- Is of Samoan descent
- Comes from an athletic family and has seven siblings, Nicaylah, Matt, Madden, McKennah, Ninalei, Mallory and Nori
- His older brother, Matt, was one of the top high school volleyball players in the country before playing at Long Beach State
- His sister, Nicaylah, played volleyball at Cypress College
- Was widely considered one of the top high school volleyball players in the country
- Twitter: @nico\_iamaleava8 | IG: @nico\_iamaleava8
- >> Full profile on Record Book Page 82

### **CAREER HIGHS**

Completions	2 vs. Virginia, 9/2/23
Attempts	3 vs. Virginia, 9/2/23
Passing Yards	11 vs. Virginia, 9/2/23
Long Pass	6 vs. Virginia, 9/2/23
Rushing Attempts	1 (2x), last vs. UTSA, 9/23/23
Rushing Yards	8 vs. Virginia, 9/2/23
Long Rush	8 vs. Virginia, 9/2/23

### **CAREER STATS**

Passing	GP/GS	Стр	Att	Pct	ΤD	Int	Yds	Per/G	Long	High Yd
2023	2/0	2	5	40.0	0	0	11	5.5	6-UVA	11-UVA
Career	2/0	2	5	40.0	0	0	11	5.5	6-UVA	11-UVA

Rushing	GP/GS	No	Yds	Avg	Per/G	TD	Long	High Yd
2023	2/0	2	4	2.0	2.0	0	8-UVA	8-UVA
Career	2/0	2	4	2.0	2.0	0	8-UVA	8-UVA

### **GAME-BY-GAME**

2023 Opp.	Comp	Att	TD	INT	Pct.	Yards	Lg	Run	Yds	TD	Lg
vs. Virginia	2	3	0	0	66.7	11	6	1	8	0	8
Austin Peay					DNP						
at Florida					DNP						
UTSA	0	2	0	0	0.0	0	-	1	-4	0	-4
So. Carolina					DNP						
Texas A&M					DNP						
at Alabama					DNP						



### CAREER

8

- ·Walk-on receiver in his fourth season with the program this fall
- Owns three career catches for 44 yards
- Also contributes on special teams
- Turned heads at the 2021 Orange & White Game after hauling in two catches for 137 yards and a touchdown
- Including the 2023 season, owns three more years of eligibility
- Played in 14 career games

### 2023

· Saw action on five snaps late in UT's season-opening victory vs. Virginia (9/2)

### NOTABLE

- Majoring in communication studies
- His father Jack Jancek served as Tennessee's defensive coordinator from 2013-15 and is currently the interim defensive line coach at LSU
- The youngest of three brothers to suit up for a Tennessee varsity athletic program
- Brother Brock Jancek played forward for Tennessee men's basketball from 2018-22, while Zac Jancek was a walk-on guarterback for the Vols from 2015-18

• Twitter: @JackJancek | Instagram: @jack.jancek

### **CAREER HIGHS**

Receptions	9 vs. Missouri, 11/12/22
Receiving Yards	140 at LSU, 10/8/22
Receiving TDs	1 (5x), last at South Carolina, 11/19/22
Long Reception	70 vs. Florida, 9/24/22

### **CAREER STATS**

Receiving	GP/GS	No	Yds	Avg	Per/G	TD	Long	High Yd
2020			DN	IP - Re	edshirte	d		
2021	8/0	0	0	0.0	0.0	0		
2022	5/0	3	44	14.7	8.8	0	22-AKR	22-AKR
2023	1/0	0	0	0.0	0.0	0		
Career	14/0	3	44	14.7	3.4	0	22-AKR	22-AKR

### GAME-BY-GAME

2023 Орр.	Rec-Yds-TD, Lg
vs. Virginia	0-0-0
Austin Peay	DNP
at Florida	DNP
UTSA	DNP
South Carolina	DNP
Texas A&M	DNP
at Alabama	DNP

2022 Орр.	Rec-Yds-TD, Lg
Ball State	1-17-0, 17
at Pitt	0-0-0
Akron	1-22-0, 22
Florida	DNP
at LSU	DNP
Alabama	DNP
UT Martin	1-5-0, 5
Kentucky	DNP
at Georgia	DNP
Missouri	DNP
at South Carolina	DNP
at Vanderbilt	0-0-0
vs. Clemson	DNP

2021 Орр.	Rec-Yds-TD, Lg
Bowling Green	0-0-0
Pitt	DNP
Tennessee Tech	0-0-0
at Florida	DNP
at Missouri	DNP
South Carolina	0-0-0
Ole Miss	0-0-0
at Alabama	0-0-0
at Kentucky	0-0-0
Georgia	0-0-0
South Alabama	0-0-0
Vanderbilt	DNP
vs. Purdue	DNP



Last name pronounced La-lee

### CAREER HONORS

• 2024 Reese's Senior Bowl Watch List

### CAREER

- Veteran graduate transfer CB who returns to the SEC
- Played one season at BYU (2022) and spent three seasons at Vanderbilt (2019-21) before transferring to Rocky Top in the spring of 2023
- Owns two seasons of remaining eligibility, including his COVID exempt year
- Brings experience and leadership to the defensive backs and played three games against Tennessee as a member of the Commodores
- Has recorded 129 tackles, 5.5 TFLs, one sack, 15 passes defended and three interceptions in his career
- For his entire collegiate career, has played in 43 games (seven at UT) and made 28 starts (five at UT)

### 2023

- Has started each of the last five games at corner
- Tied a season high with five tackles and recorded his first-career sack on the final play of the first half at No. 11/8 Alabama (10/21)
- Had two pass breakups and intercepted his first pass as a Vol in win over Texas A&M (10/14), picking off Aggies' QB Max Johnson late in the fourth quarter and returning it 36 yards to the 6-yard line to set up a UT field goal
- Played 50 defensive snaps at corner and finished with three tackles in win vs. South Carolina (9/30)
- Started at corner for the second straight game in win vs. UTSA (9/23), playing 51 snaps, making one tackle and recording a pass breakup
- Made his first start at UT in SEC opener at Florida (9/16) and finished with four tackles and a TFL
- Recorded five tackles, including a TFL, in 39 snaps at corner during win over Austin Peay (9/9)
- Played 26 snaps at corner and finished with one tackle in Tennessee debut during season-opening win vs. Virginia (9/2)

### NOTABLE

- Working toward his master's in recreation and sport management at UT
- Earned his undergraduate degree in three years from Vanderbilt in human and organizational development with a minor in business
- Has four sisters, Elina, Amanda, Dede and Tara, and two brothers, J.J. and Gianny
- His grandfather played on the Ukranian national soccer team
- Favorite movie is "Friday Night Lights"
- Favorite musical artist is J. Col
- Favorite food is sushi
- Can speak fluent Russian
- Twitter: @GabeJeudy | IG: @gabe\_jeudy
- >> Full profile on Record Book Page 83

### **CAREER HIGHS**

Tackles	10 vs. Mississippi State, 10/23/21
Sacks	1.0 at Alabama, 10/21/23
Tackles for Loss	1.0 (5x), last at Alabama, 10/21/23
Passes Defended	3 (2x), last vs. Texas A&M, 10/14/23
Interceptions	1 (3x), last vs. Texas A&M, 10/14/23

### CAREER STATS

			-								
Defense	GP/GS	UT	AT	ΤT	Sack	TFL	FF	FR	PD	Int	High Tk
2019*	4/0	0	0	0	0-0	0-0	0	0	0	0	
2020*	7/3	10	3	13	0-0	1-1	0	0	2	1	4(2x)
2021*	12/10	35	15	50	0-0	1-4	0	0	2	1	10-MSU
2022^	13/10	31	16	47	0-0	0.5-2	0	0	7	0	7-ARK
2023	7/5	13	6	19	1-14	3-17	0	0	4	1	5(2x)
at VU	23/13	45	18	63	0-0	2-5	0	0	4	2	10-MSU
at BYU	13/10	31	16	47	0-0	0.5-2	0	0	7	0	7-ARK
at UT	7/5	13	6	19	1-14	3-17	0	0	4	1	5(2x)
Career	43/28	89	40	129	1-14	5.5-24	0	0	15	3	10-MSU
* at Vand	y										
^ at BYU											

### **GAME-BY-GAME**

2023 Орр.	U-A-T, Other
vs. Virgina	0-1-1
Austin Peay	2-3-5, 1 tfl
*at Florida	3-1-4, 1 tfl
*UTSA	1-0-1, 1 pd
*South Carolina	3-0-3
*Texas A&M	0-0-0, 3 pd, 1 int
*at Alabama	4-1-5, 1 tfl, 1 s

2022 Орр.	U-A-T, Other
at USF	4-0-4
Baylor	2-0-2
at Oregon	1-2-3
*Wyoming	1-1-2, 1 pd
*Utah State	2-2-4
*vs. Notre Dame	2-1-3
*Arkansas	3-4-7
*at Liberty	3-1-4
*East Carolina	2-2-4, 1 pd
*at Boise State	3-0-3
*Utah Tech	1-0-1, 3 pd
*at Stanford	2-3-5, 0.5 s, 0.5 tfl, 2 pd
*vs. SMU	4-0-4

2021 Opp.	U-A-T, Other
*ETSU	1-0-1
*at Colorado St.	4-0-4
*Stanford	2-1-3
*Georgia	2-1-3
*UConn	2-0-2, 1 int, 1 pd
at Florida	2-0-2, 1 pd
at South Carolina	1-0-1
*Mississippi State	7-3-10
*Missouri	7-1-8, 1 tfl
*Kentucky	6-2-8
*at Ole Miss	5-1-6
*at Tennessee	1-1-2
2020.0	11 A T Office

2020 Орр.	U-A-T, Other
at Texas A&M	2-0-2
LSU	3-1-4
*Ole Miss	3-1-4
*at Mississippi State	0-0-0
at Kentucky	0-0-0
Florida	0-0-0
*Tennessee	2-1-3, 1 tfl, 1 int, 2 pd

2019 Орр.	U-A-T, Other
at Ole Miss	0-0-0
at Florida	0-0-0
Kentucky	0-0-0
at Tennessee	0-0-0
* deve a base a base de	

- denotes started



19

### CAREER

- Young defensive pass rusher who illustrated great length and quickness as a true freshman
- Poised to take the next step in a promising career as one of the Vols' most prominent LEO edge rushers
- Recorded 20 total tackles, 5.5 tackles for loss and four sacks, six QB hurries and three pass breakups in his career
- Played in 18 games

### 2023

- Was productive at No. 11/8 Alabama (10/21), recording two tackles, a sack and a pass breakup
- Notched his second sack of the year and also added a QB hurry in win over South Carolina (9/30)
- Made one tackle while playing 13 defensive snaps in win over UTSA (9/23)
- Saw action on 17 defensive snaps and recorded his second-career sack in win vs. Austin Peay (9/9)
- Played 12 snaps and recorded two tackles in seasonopening victory vs. Virginia (9/2)

### NOTABLE

- Majoring in communication studies
- Enjoys learning about financial instruments in his free time
- Models his game after T.J. Watt
- Favorite movie is Kung Fu PandaFavorite musical artist is YoungBoy Never Broke
- Again • Would most like to visit Greece
- Would most like to visit Greece
   Twitten @iachuaiacanha2 | last
- Twitter: @joshuajosephs2 | Instagram: @jjo5hua >> Full profile on Record Book Page 84

### **CAREER HIGHS**

Tackles	3 (2x), last vs. Clemson, 12/30/22
Sacks	1.0 (4x), last at Alabama, 10/21/23
Tackles for Loss	1.0 (5x), last at Alabama, 10/21/23
Passes Defended	1 (3x), last at Alabama, 10/21/23
QB Hurries	2 vs. Florida, 9/24/22

### **CAREER STATS**

4

Defense	GP/GS	UT	AT	ΤT	Sack	TFL	FF	FR	QBH	PD	High Tk
2022	12/0	6	6	12	1-7	2.5-9	0	0	5	2	3(2x)
2023	6/0	6	2	8	3-18	3-18	0	0	1	1	2(2x)
Career	18/0	12	8	20	4-25	5.5-27	0	0	6	3	3(2x)



### **TENNESSEE FOOTBALL**

### **GAME-BY-GAME**

2023 Орр.	U-A-T, Other
vs. Virginia	1-1-2
Austin Peay,	1-0-1, 1 tfl, 1 s
at Florida	DNP
UTSA	0-1-1
South Carolina	1-0-1, 1 s, 1 tfl, 1 qbh
Texas A&M	1-0-1
at Alabama	2-0-2, 1 tfl, 1 s, 1 pd

2022 Орр.	U-A-T, Other
Ball State	0-2-2, 0.5 tfl, 1 pd
at Pitt	DNP
Akron	3-0-3, 1 tfl
Florida	0-1-1, 2 qbh
at LSU	1-1-2, 1 s, 1 tfl
Alabama	0-0-0
UT Martin	0-1-1, 1 qbh, 1 pd
Kentucky	0-0-0
at Georgia	0-0-0
Missouri	0-0-0, 1 qbh
at South Carolina	0-0-0
at Vanderbilt	0-0-0, 1 qbh
vs. Clemson	2-1-3



### ANDREJ **KARIC** OL • 6-6 • 310 • Jr.

Southlake, Texas

First name pronounced awn-DRAY CARE-ick

### CAREER

- · Athletic, nimble offensive lineman who arrived at Tennessee with three years of experience at the Power Five level at Texas
- Enrolled at UT in January 2023 and went through spring practice and has developed into a starter at left quard
- Saw action on 540 offensive snaps at Texas
- Originally signed with the Longhorns for the Class of 2020 as a four-star prospect
- Has two years of eligibility remaining
- Played in 30 career games with nine starts four at left guard, three at jumbo tight end, one at left tackle and one at right tackle (includes time at Texas)

#### 2023

- Has missed last three games due to injury
- Played 60 snaps at LG as UT racked up a seasonhigh 512 yards of offense in win vs. UTSA (9/23)
- Started and played all 66 offensive snaps at LG in his SEC debut at Florida (9/16)
- Took a major jump from game one to game two, playing 56 snaps at left guard without allowing any sacks, hits or pressures while helping UT rack up 456 total yards and 228 rushing yards
- Started at LG and played 60 snaps in Tennessee debut during season-opening win vs. Virginia (9/2). helping lead the Vols' offense to 499 total yards and 287 yards on the ground

### NOTABLE

- Majoring in communication studies
- Twitter: @KaricAndrej | Instagram: @\_andrejkaric >> Full profile on Record Book Page 85

### **CAREER STATS**

Games Played/Started: 2023: 4/4; 2022: 12/3; 2021: 11/1; 2020: 3/1

Career: 30/9; Texas: 26/5; Tennessee: 4/4



**CAREER HONORS** • 2024 Reese's Senior Bowl Watch List

### CAREER

- Veteran, dependable wideout who has developed into one of the best playmakers in the country
- · Has a knack for making big catches in critical moments and has become a go-to wide receiver
- Caught 70 passes for 1,115 yards and eight touchdowns, averaging 15.9 yards per catch
- Played in 49 games with 18 starts in his career with the 2023 season being his final one with the Vols

### 2023

- · Tied a career with five receptions for 71 yards, including a long catch of 30 yards at No. 11/8 Alabama (10/21)
- · Caught a touchdown pass for the third straight game with a highlight-reel 48-yard reception in the second quarter of win vs. UTSA (9/23)
- Hauled in three catches for 39 yards, including an 11yard touchdown grab on UT's opening drive in SEC opener at Florida (9/16)
- Was UT's leading receiver, tying a career-high with five catches for 52 yards and a touchdown in win vs. Austin Peay (9/9)
- Started and led all players with 66 receiving yards on just three catches in season-opening victory vs. Virginia (9/2), including a 41-yard snag in the second guarter that led to a UT touchdown

### NOTABLE

70

- Majoring in communication studies
- Favorite pregame meal is spaghetti and meatballs
- Favorite movies are "Avatar" and "Friday"
- · Favorite jersey in pro sports is a Michael Jordan Bulls iersev
- Twitter: @WImel10 | IG: @dba.mel
- >> Full profile on Record Book Pages 87-88

### **CAREER HIGHS**

Receptions	5 (5x), last at Alabama, 10/21/23
Receiving Yards	78 vs. Alabama, 10/15/22
Long Reception	57 vs. Akron, 9/17/22
Receiving Touchdowns	2 vs. UT Martin, 10/22/22
Rushes	1 vs. Georgia State, 8/31/19
Rushing Yards	10 vs. Georgia State, 8/31/19
Long Rush	10 vs. Georgia State, 8/31/19

### **CAREER STATS**

Receiving	GP/GS	No	Yds	Avg	Per/G	TD	Long	High Yd
2019	12/0	4	104	26.0	8.7	0	46-IU	60-IU
2020	7/3	9	76	8.4	10.9	0	16-UGA	29-UGA
2021	10/1	7	72	10.3	7.2	0	15-UGA	48-UGA
2022	13/7	31	562	18.1	43.2	5	57-AKR	78-ALA
2023	7/7	19	301	15.8	43.0	3	48-UTSA	71-ALA
Career	49/18	70	1115	15.9	22.8	8	57-AKR	78-ALA

### **GAME-BY-GAME**

9

2023 Орр.	Rec-Yds-TD, Lg	Rush-Yds-TD, Lg
*vs. Virginia	3-66-0, 41	0-0-0
*Austin Peay	5-52-1, 17	0-0-0
*at Florida	3-39-1, 14	0-0-0
*UTSA	1-48-1, 48	0-0-0
*South Carolina	2-25-0, 19	0-0-0
*Texas A&M	0-0-0	0-0-0
*at Alabama	5-71-0	0-0-0

4-57-0, 32 D-0-0	0-0-0
	0-0-0
-5/-1, 5/	0-0-0
3-69-0, 43	0-0-0
2-19-0, 11	0-0-0
5-78-0, 31	0-0-0
5-77-2, 38	0-0-0
0-0-0	0-0-0
0-0-0	0-0-0
2-60-1, 46	0-0-0
2-33-0, 17	0-0-0
3-36-0, 23	0-0-0
4-76-1, 46	0-0-0
	2-19-0, 11 5-78-0, 31 5-77-2, 38 0-0-0 0-0-0 2-60-1, 46 2-33-0, 17 3-36-0, 23

#### 2021 Opp. Rec-Yds-TD, Lg Rush-Yds-TD, Lg Bowling Green DNP 0-0-0 0-0-0 Pitt 1-10-0, 10 0-0-0 Tennessee Tech

at Florida	0-0-0	0-0-0	
at Missouri	0-0-0	0-0-0	
South Carolina	0-0-0	0-0-0	
Ole Miss	0-0-0	0-0-0	
at Alabama	DNP		
at Kentucky	0-0-0	0-0-0	
Georgia	5-48-0, 15	0-0-0	
*South Alabama	1-14-0, 14	0-0-0	
Vanderbilt	DNP		
vs. Purdue	0-0-0	0-0-0	

Rec-Yds-TD, Lg	Rush-Yds-TD, Lg
2-20-0, 13	0-0-0
0-0-0	0-0-0
2-29-0, 16	0-0-0
2-6-0, 9	0-0-0
1-4-0, 4	0-0-0
1-7-0, 7	0-0-0
1-10-0, 10	0-0-0
DNP	
DNP	
DNP	
	2-20-0, 13 0-0-0 2-29-0, 16 2-6-0, 9 1-4-0, 4 1-7-0, 7 1-10-0, 10 DNP DNP

2019 Opp.	Rec-Yds-TD, Lg	Rush-Yds-TD, Lg
Georgia State	0-0-0	1-10-0, 10
BYU	0-0-0	0-0-0
Chattanooga	0-0-0	0-0-0
at Florida	DNP	
Georgia	0-0-0	0-0-0
Mississippi State	1-41-0, 41	0-0-0
at Alabama	0-0-0	0-0-0
South Carolina	0-0-0	0-0-0
UAB	0-0-0	0-0-0
at Kentucky	1-3-0, 3	0-0-0
at Missouri	0-0-0	0-0-0
Vanderbilt	0-0-0	0-0-0
vs. Indiana	2-60-0, 46	0-0-0

\* - denotes started



# 75

OL • 6-4 • 315 • R-Sr.

### CAREER HONORS

- 2021 SEC Fall Academic Honor Roll
- 2020 SEC Fall Academic Honor Roll
- 2019-20 First-Year SEC Academic Honor Roll

### CAREER

- Promising interior offensive lineman who continued a family legacy of Tennessee Vols
- In his fifth year with the program and has two seasons of eligibility remaining
- Three-time member of the SEC Academic Honor Roll • Sees time at guard and on field goal and PAT units
- According to PFF College, has not allowed a sack in his career on 233 offensive snaps
- Played in 33 career games, including 31 of the last 32

### 2023

- Played in all seven games this season and has seen action on 38 offensive snaps
- Blocked on PAT and field goal units in back-to-back SEC wins over South Carolina (9/30) and Texas A&M (10/14)
- Made his 30th career appearance, played six clean offensive snaps at right guard and saw action on special teams in win vs. UTSA (9/23)
- Played 10 snaps at left guard vs. Austin Peay (9/9) and did not allow a pressure
- ·Saw action on 22 offensive snaps at guard and did not allow a pressure in season-opening win vs. Virginia (9/2)

### NOTABLE

- Father, Brad, played offensive line for the Vols during the Peyton Manning era and was a three-time member of the SEC Academic Honor Roll
- His grandfather, Dennis, is a member of the Kentucky Sports Hall of Fame

- Dennis coached for 47 years at Trinity High School in Louisville and still holds the Kentucky state record for consecutive wins with 50
- Majoring in management
- Twitter: @JMLampley50 | IG: @JMLampley50 >> Full profile on Record Book Page 89

OLLIE

### **CAREER STATS**

Games Played/Started: 2023: 7/0; 2022: 12/0; 2021: 12/0; 2020: 0/0; 2019: 2/0 Career: 33/0





OL • 6-4 • 320 • R-Sr. Corryton, Tenn.

### **CAREER HONORS**

- 2022 Fall SEC Academic Honor Roll
- 2021 Fall SEC Academic Honor Roll
- 2020 Fall SEC Academic Honor Roll
- 2019 Fall SEC Academic Honor Roll

### CAREER

- ·In-state product who has been a dependable and versatile offensive lineman that is in his sixth and final season
- Has seen significant time at left guard and was thrust into a starting role at center due to injury to Cooper Mays earlier in the season
- Amassed 1,027 offensive snaps in his career
- Four-time member of the SEC Academic Honor Roll • Wearing SEC graduate patch after earning bachelor's degree from Tennessee in May 2021 and a master's degree in December 2022
- Played in 35 games with 12 starts in his career, eight at left guard and four at center

### 2023

- · Has started all seven games this season, four at center and three at left guard
- Started at left guard and played all 79 snaps at No. 11/8 Alabama (10/21) without allowing a sack or hit
- Played all 71 offensive snaps at left guard vs. Texas A&M (10/14) as the Vols rushed for 232 yards
- Started at LG vs. South Carolina (9/30) and played all 74 snaps, paving the way for 238 rushing yards
- Played 53 offensive snaps at center vs. UTSA (9/23) and helped UT rack up a season-high 303 rushing yards and 512 yards of total offense
- Started at center in SEC opener at Florida (9/16) and played 57 snaps without allowing a sack or hit
- Got the start at center for the second-straight week vs. Austin Peay (9/9) and did not allow a pressure in 47 snaps as UT rushed for 228 yards and compiled 456 yards of total offense
- Started at center for the first time in his career in the season opener vs. Virginia (9/2), playing 48 snaps without allowing a pressure or committing a penalty

### NOTABLE

- Earned his undergraduate degree from UT in kinesiology in May 2021
- Received a Master of Science degree with a focus in management and human resources in Dec. 2022
- ·Is a distant relative of William Wallace, a Scottish knight immortalized in the movie "Braveheart'
- Currently pursuing a Master of Science degree with a focus in management and human resources
- Twitter: @ollie\_lane78 | IG: @ollie\_lane78
- >> Full profile on Record Book Page 90

### **CAREER STATS**

Games Played/Started: 2023: 7/7; 2022: 13/0; 2021: 12/5; 2020: 0/0; 2019: 3/0 Career: 35/12

VYSEN LANG OL • 6-4 • 337 • Fr. Pike Road, Ala.

First name pronounced VIE-sun

### CAREER

• Wide-framed offensive lineman with promising size, ability and athleticism

**TENNESSEE FOOTBALL** 

- Arrived at Rocky Top in December 2022 and participated in Orange Bowl practices before enrolling in January 2023 and then going through spring practice
- Played in two career games

### 2023

• Made his collegiate debut in the season opener vs. Virginia (9/2), blocking for UT's PAT kick unit

### NOTABLE

• Majoring in construction science and management • Twitter: @VysenL | Instagram: @vysenlangofficial >> Full profile on Record Book Page 91

### CAREER STATS

Games Played/Started: 2023: 2/0 Career: 2/0



### CAREER HONORS

- 2024 Reese's Senior Bowl Watch List
- 2023 Preseason All-SEC Second Team (Lindy's)
- 2023 Preseason All-SEC Third Team (Coaches, Media)
- 2023 Preseason All-SEC Fourth Team (Athlon, Phil Steele)
- 2022 Fall SEC Academic Honor Roll
- SEC Offensive Lineman of the Week
- (vs. Missouri, 11/12/22)
- 2022 Preseason All-SEC Third Team (Media)
- 2021 Fall SEC Academic Honor Roll

### CAREER

- Local preseason All-SEC standout who serves as UT's starting center and continues a family legacy of Vols
- · Owns two seasons of remaining eligibility and is UT's starting center for the third straight season · Lined up alongside his brother, Cade, on the
- offensive line for two seasons, while his father. Kevin, was an All-SEC guard in the 90s
- A two-time SEC Academic Honor Roll recipient and a leader on the team on and off the field
- Seen action on 1,772 career offensive snaps, allowing only four sacks
- Played in 34 games with 26 starts, all at center

### 2023

- Started at center at No. 11/8 Alabama (10/21) and saw action on all 79 offensive snaps without allowing a sack or hit
- In his 25th career start, played all 71 offensive snaps vs. Texas A&M (10/14) without allowing a pressure and paved the way for 232 rushing yards
- Made season debut and first start of 2023 in win vs. South Carolina (9/30), playing 70 offensive snaps at center as the Vols piled up 238 rushing yards
- Did not play vs. Virginia (9/2), Austin Peay (9/9), Florida (9/16) or UTSA (9/23) while recovering from injury
- Had medical procedure on Aug. 9

### NOTABLE

- Majoring in sport management
- · Played alongside his brother, Cade, for two seasons from 2020-21, before Cade was drafted by the Carolina Panthers in the sixth round (pick 199) of the 2022 NFL Draft

2023 TENNESSEE FOOTBALL / UTSPORTS.COM / @VOL\_FOOTBALL

- Father, Kevin, lettered for the Vols from 1991-94 and
- was a team captain and All-SEC guard in 1994
- Started playing football in third grade • An avid outdoorsman
- Dream vacation says is to Santorini, Greece
- Twitter: @CooperMays | IG: coop.mays
- >> Full profile on Record Book Page 93

### **CAREER STATS**

51

Games Played/Started: 2023: 3/3; 2022: 13/13; 2021: 8/8: 2020: 10/2 Career: 34/26





### Austell, Ga.

CAREER HONORS

- 2024 Reese's Senior Bowl Watch List • PFF College Nat'l Def. Team of the Week (12/12/20)
- 2019 PFF College All-Freshman Team (HM)
- PFF College SEC Def. Team of the Week (11/4/19)

### CAREER

63

- · Veteran starting safety who is one of Tennessee's defensive leaders
- Elected to return for his super senior season, his fifth and final season in a Vol uniform
- Wears the SEC graduate patch after graduating from UT in December 2022
- Owns 211 total tackles 144 solo to go along with 15.5 tackles for loss, two sacks, four interceptions, 18 passes defended and one forced fumble
- Played in 54 career games and made 45 starts
- Started 32 consecutive games played for the Vols at safety

### 2023

(10/21)

TFI

NOTABLE

Texas A&M (10/14)

Carolina (9/30)

breakup in the win

Nickname is "Tank"

**CAREER HIGHS** 

**Tackles for Loss** 

Forced Fumbles

Passes Defended

Interceptions

**QB** Hurries

Tackles

Sacks

and one pass breakup

• Started all seven games at safety this season and ranks fifth on the team with 28 total tackles • Posted a season-high seven tackles and nabbed his

first interception of the season at No. 11/8 Alabama

· Made three total tackles with one TFL in win over

· Started at safety and finished with a season-high

five tackles and one pass breakup in win vs. South

Logged his 200th career tackle with a solo stop in

• Played the 50th game of his career at Florida (9/16),

• Made his 40th career start at safety vs. Austin Peay

(9/9) and posted three solo tackles as well as a pass

Started at safety in the season-opening win vs.

Virginia (9/2) and logged four tackles, half a TFL

· Earned his undergraduate degree from UT in

· Working toward a master's degree in agricultural

• Father, Eriles, played football at Jacksonville State

• Twitter: @Jay Mccollough2 | IG: @Jay Mccollough2

11 vs. Texas A&M, 12/19/20

1 at Alabama, 10/23/21

1.0 (14x), last vs. Texas A&M, 10/14/23

1 (2x), last vs. Vanderbilt, 11/27/21

1 (4x), last at Alabama, 10/21/23

1 (4x), last vs. Missouri, 11/12/22

3 vs. Tennessee Tech, 9/18/21

communication studies in December 2022

leadership, education and communication

>> Full profile on Record Book Pages 94-95

starting at safety and logging four tackles with one

the fourth quarter against the Gamecocks

### **CAREER STATS**

Defense	GP/GS	UT	AT	ΤT	Sack	TFL	FF	FR	PD	Int	High Tk
2019	13/6	24	9	33	1-10	3-16	0	0	2	0	7-IU
2020	10/8	29	14	43	0-0	2.5-3	0	0	2	0	11-TAMU
2021	13/13	35	14	50	1-10	3.5-16	1	0	8	3	6(2x)
2022	11/11	38	20	58	0-0	4-8	0	0	2	0	7(4x)
2023	7/7	18	10	28	0-0	2.5-7	0	0	4	1	7-ALA
Career	54/45	144	67	211	2-20	15 5-50	) 1	0	18	4	11-TAMU

### **GAME-BY-GAME**

2023 Орр.	U-A-T, Other
*vs. Virginia	2-2-4, 0.5 tfl, 1 pd
*Austin Peay	3-0-3, 1 pd
*at Florida	3-1-4, 1 tfl
*UTSA	1-1-2
*South Carolina	3-2-5, 1 pd
*Texas A&M	2-1-3, 1 tfl
*at Alabama	4-3-7, 1 pd, 1 int

2022 Орр.	U-A-T, Other
*Ball State	1-3-4
*at Pitt	3-1-4, 1 qbh
*Akron	3-1-4, 1 tfl, 1 qbh
*Florida	3-1-4
*at LSU	5-2-7
Alabama	DNP
UT Martin	DNP
*Kentucky	2-2-4, 1 pd
*at Georgia	3-3-6
*Missouri	4-0-4, 1 tfl, 1 qbh
*at S. Carolina	4-3-7, 1 tfl
*at Vanderbilt	4-3-7, 1 tfl, 1 pd
*vs. Clemson	6-1-7

2021.0~~	II A T Other
2021 Opp.	U-A-T, Other
*Bowling Green	<u>3-1-4, 1 tfl</u>
*Pitt	2-3-5, 1 tfl
*Tenn. Tech	2-0-2, 1 int, 3 pd
*at Florida	5-1-6, 0.5 tfl, 1 pd, 1 qbh
*at Missouri	3-1-4, 1 int
*S. Carolina	2-1-3, 1 int
*Ole Miss	3-0-3
*at Alabama	3-0-3, 1 ff
*at Kentucky	6-0-6, 1 pd
*Georgia	1-1-2
*S. Alabama	3-1-4
*Vanderbilt	1-2-3, 1 s, 1 tfl
*vs. Purdue	1-3-4, 1 pd
2020 Орр.	U-A-T, Other
at S. Carolina	4-0-4
*Missouri	4-1-5
*at Georgia	2-2-4, 1 pd
*Kentucky	0-3-3
*Alabama	4-2-6, 1 tfl
*at Arkansas	2-1-3, 1 tfl
*at Auburn	0-0-0
*Florida	2-0-2, 1 pd
at Vanderbilt	4-1-5, 0.5 tfl
*Texas A&M	7-4-11

2019 Орр.	U-A-T, Other
Georgia State	0-0-0
BYU	0-0-0
Chattanooga	3-1-4, 1 tfl, 1 pd
at Florida	0-1-1
Georgia	0-0-0
Miss. State	0-0-0
at Alabama	2-2-4, 1 s, 1 tfl
*S. Carolina	4-1-5
*UAB	2-0-2
*at Kentucky	0-1-1
*at Missouri	5-0-5
*Vanderbilt	3-1-4
*Indiana	5-2-7, 1 tfl, 1 pd

\* - denotes started



McCOY WR • 6-3 • 220 • R-Sr.

### Palos Verdes Estates, Calif.

### **CAREER HONORS**

- 2024 Reese's Senior Bowl Watch List
- 2023 Preseason All-SEC Second Team (Athlon, Coaches, Media, Phil Steele)

BRU

### CAREER

- A physical, big-target wide receiver who transferred from Southern Cal to Tennessee and made an immediate impact in the Vols' record-setting offense
- In his second season as a Vol and fifth at the FBS level
- Has successfully continued the pipeline of transfer wide receivers and USC players into Tennessee which includes his former teammates Velus Jones Jr. and Chase McGrath
- Originally enrolled at Southern Cal before spending the spring of 2018 at Texas and then returning to USC for three seasons
- Enrolled at Tennessee in January 2022
- Entered the collegiate ranks after a five-star, All-American prep career at powerhouse Mater Dei in California
- For his career, logged 90 catches for 1,120 yards and seven touchdowns
- Caught 21 passes for 236 yards and two touchdowns in six games played at USC
- In his two years at UT, hauled in 69 catches for 884 yards and five touchdowns
- Owns three 100-yard receiving games, all as a Vol
   Including his time at Southern Call has played in
- Including his time at Southern Cal, has played in 23 games with 20 starts (17 starts as a Vol)

### 2023

- Played and started in five games before suffering a season-ending fracture-dislocation of his right ankle in the second quarter vs. South Carolina on Sept. 30
- Tallied 17 receptions for 217 yards and one touchdown on the year
- Caught two passes for 21 yards, including a long of 17 in the first half vs. the Gamecocks (9/30)
- Right ankle injury occurred when he was tackled following a 17-yard reception with 6:16 left in the second quarter
- Had three catches for 30 yards in win vs. UTSA (9/23)
  Had a game-high 94 receiving yards on five catches in SEC opener at Florida (9/16), including a 55-yard
- touchdown in the fourth quarter for UT's longest play of the night • Pulled in five catches for 51 yards in home opener vs.
- Austin Peay (9/9)
- Was targeted five times and made two catches for 21 yards in season-opening win vs. Virginia (9/2)

### NOTABLE

- Majoring in communication studies
- His father, Horace McCoy II, was a tight end at Northern Illinois (1994) and his mother, Shelby, was a record-setting four-time (1991-94) All-Conference setter for Northern Illinois volleyball
- Is helping to make sudden cardiac arrest prevention, awareness and treatment a priority this season as he co-created Huddle for Hearts. Through Huddle For Hearts, his work provides AEDs (Automated External Defibrillators) to youth sports organizations - focusing primarily on underserved communities
- Held a CPR training and demo seminar in the Knoxville community in July and also donated two AED machines to inner-city youth
- Has an NIL deal in place this season where for every touchdown he catches, an AED will be donated to the community
- Was USC teammates with VFL and Chicago Bears WR Velus Jones Jr. and former UT placekicker Chase McGrath
- Is this season's "cookie monster," continuing an NIL tradition established by VFL and current New Orleans Saint Alontae Taylor that grants fans in Knoxville free cookies from Moonshine Mountain Cookies if he catches two TD passes in a game

• Twitter: BruMcCoy15 | IG: @brumccoy >> Full profile on Record Book Pages 96-97

### **CAREER HIGHS**

15

Receptions	9 vs. Missouri, 11/12/22
Receiving Yards	140 at LSU, 10/8/22
Receiving TDs	1 (7x), last at Florida, 9/16/23
Long Reception	70 vs. Florida, 9/24/22
Rushing Attempts	1 (2x), last at Florida, 9/16/23
Rushing Yards	3 at LSU, 10/8/22
Long Rush	3 at LSU, 10/8/22

### **CAREER STATS**

Receiving	GP/GS	No	Yds	Avg	Per/G	TD	Long	High Yd
*2019			DN	IP - Re	edshirte	d		
*2020	6/3	21	236	11.2	39.3	2	28-ORE	76-ORE
*2021				DNP				
2022	12/12	52	667	12.8	55.6	4	70-UF	140-LSU
2023	5/5	17	217	12.8	43.4	1	55-UF	94-UF
at USC	6/3	21	236	11.2	39.3	2	28-ORE	76-ORE
at UT	17/17	69	884	12.8	52.0	5	70-UF	140-LSU
Career	23/20	90	1120	12.4	48.7	7	70-UF	140-LSU
* - at South	nern Cal							

### GAME-BY-GAME

2023 Opp.	Rec-Yds-TD, Lg	Rush-Yds-TD, Lg
*vs. Virginia	2-21-0, 14	0-0-0
*Austin Peay	5-51-0, 20	0-0-0
*at Florida	5-94-1, 55	1-2-0, 2
*UTSA	3-30-0, 13	0-0-0
*South Carolina	2-21-0, 17	0-0-0
Texas A&M	DNP - Injury	
at Alabama	DNP - Injury	
*South Carolina Texas A&M	2-21-0, 17 DNP - Injury	

2022 Орр.	Rec-Yds-TD, Lg	Rush-Yds-TD, Lg
*Ball State	3-42-0, 20	0-0-0
*at Pitt	4-58-1, 32	0-0-0
*Akron	1-9-0, 9	0-0-0
*Florida	5-102-1, 70	0-0-0
*at LSU	7-140-0, 48	1-3-0, 3
*Alabama	2-38-0, 27	0-0-0
*UT Martin	2-8-0, 5	0-0-0
*Kentucky	6-54-0, 16	0-0-0
*at Georgia	6-38-0, 11	0-0-0
*Missouri	9-111-0, 38	0-0-0
*at South Carolina	3-19-1, 8	0-0-0
at Vanderbilt	DNP	
*vs. Clemson	4-48-1, 16	0-0-0

2020 Орр.	Rec-Yds-TD, Lg	Rush-Yds-TD, Lg
Arizona State	5-51-1, 26	0-0-0
at Arizona	3-25-0, 11	0-0-0
*at Utah	5-66-0, 23	0-0-0
*Washington State	1-8-0, 8	0-0-0
at UCLA	1-10-0, 10	0-0-0
*Oregon	6-76-1, 28	0-0-0
* demotes started		

\* - denotes started



### CAREER HONORS

2024 Reese's Senior Bowl Watch List

### CAREER

- Instinctive and hard-hitting safety who has manned the Vols' STAR position
- Illustrated his versatility throughout his career whether it's at safety or on special teams coverage
- Including this season, owns two years of eligibility remaining and expected to be a major contributor again in 2023
- Came to Knoxville after a stellar high school career in Memphis
- Tallied 109 tackles 70 solo with 8.5 TFLs, four INTs, 15 passes defended and one fumble recovery
- Played in 39 games with 21 starts
- Has started every game since the beginning of the 2022 season



### **TENNESSEE FOOTBALL**

### 2023

- Started all seven games at STAR this season and ranks third on the team with 33 total tackles
- Ranks tied for second on the team with four passes defended (three PBU, one INT) this season
- · Led the Vols with a career-best 10 total tackles at No. 11/8 Alabama (10/21)
- Earned his 20th career start vs. Texas A&M (10/14), posting two solo tackles and logging a pass breakup on the game's final drive
- Posted three solo tackles and a pass breakup against South Carolina (9/30)
- Made a season-high seven tackles, nabbed his first interception of the year, logged his first-career sack and had a career-high two TFLs vs. UTSA (9/23)
- Started (STAR) at Florida (9/16), played 50 defensive snaps and finished the game with three total tackles
- Filled the defensive box score with five tackles, one TFL, one quarterback hurry and one pass breakup in home opener vs. Austin Peay (9/9)
- Started the season opener vs. Virginia (9/2) at STAR and logged three tackles with half a TFL

### NOTABLE

- Majoring in communications studies
- · Favorite musical artists are NBA Youngboy and Moneybagg Yo
- Favorite actor is Eddie Murphy
- Dream car is a Mercedes-Benz S550 • High school teammate with fellow class of 2020
- signee Bryson Eason at Whitehaven High School Twitter: @tjdadonn | IG: @slatttmac
- >> Full profile on Record Book Pages 97-98

### **CAREER HIGHS**

Tackles	10 at Alabama, 10/21/23
Tackles for Loss	2.0 vs. UTSA, 9/23/23
Sacks	1.0 vs. UTSA, 9/23/23
Interceptions	1 (4x), last vs. UTSA, 9/23/23
Fumble Recoveries	1 at Georgia, 11/5/22
Passes Defended	2 at Vanderbilt, 11/26/22
QB Hurries	1 (3x), last vs. Austin Peay, 9/9/23

### **CAREER STATS**

Defense	GP/GS	UT	AT	ΤT	Sack	TFL	FF	FR	PD	Int	High Tk
2020	7/1	5	6	11	0-0	0-0	0	0	1	0	2(4x)
2021	12/0	8	1	9	0-0	1-1	0	0	2	1	5-MIZ
2022	13/13	39	17	56	0-0	4-16	0	1	8	2	9-ALA
2023	7/7	18	15	33	1-9	3.5-12	0	0	4	1	10-ALA
Career	39/21	70	39	109	1-9	8.5-29	0	1	15	4	10-ALA

### **GAME-BY-GAME**

U-A-T, Other
1-2-3, 0.5 tfl
3-2-5, 1.0 tfl, 1 qbh, 1 pd
1-2-3
5-2-7, 2 tfl, 1 s, 1 int, 1 pd
3-0-3, 1 pd
2-0-2, 1 pd
3-7-10

2022 Opp.	U-A-T, Other
*Ball State	0-0-0, 1 int, 1 pd
*at Pitt	2-1-3, 1 tfl
*Akron	2-1-3, 1 tfl, 1 pd
*Florida	1-0-1, 1 qbh
*at LSU	3-2-5, 1 pd
*Alabama	6-3-9, 1 tfl
*UT Martin	4-0-4
*Kentucky	1-1-2, 1 pd, 1 qbh
*at Georgia	3-3-6, 1 fr
*Missouri	4-0-4, 1 pd
*at South Carolina	5-1-6
*at Vanderbilt	4-4-8, 1 tfl, 2 pd
*vs. Clemson	4-1-5, 1 int, 1 pd

2021 Opp.	U-A-T, Other
Bowling Green	1-0-1
Pitt	1-1-2
Tennessee Tech	1-0-1, 1 int, 1 tfl
at Florida	0-0-0
at Missouri	5-0-5
South Carolina	DNP
Ole Miss	0-0-0

at Alabama	0-0-0
at Kentucky	0-0-0
Georgia	0-0-0
South Alabama	0-0-0
Vanderbilt	0-0-0
vs. Purdue	0-0-0

2020 Орр.	U-A-T, Other
Kentucky	0-1-1
Alabama	1-1-2
at Arkansas	1-1-2
at Auburn	1-1-2
Florida	0-1-1
*at Vanderbilt	2-0-2, 1 pd
Texas A&M	0-1-1
* - donotos start	od

- denotes started



Pahokee, Fla.

### CAREER HONORS

- SEC Co-Offensive Player of the Week (vs. Virginia, 9/2)
- 2023 Jason Witten Award Semifinalist
- 2023 Davey O'Brien Midseason Watch List
- 2024 Reese's Senior Bowl Watch List
- 2023 Johnny Unitas Golden Arm Award Candidate
- 2023 Walter Camp Player of the Year Watch List
- 2023 Maxwell Award Watch List
- 2023 Preseason All-SEC Third Team
- (Media, Phil Steele)
- 2022 Capital One Orange Bowl MVP

### CARFER

- · Strong-armed, veteran quarterback and leader of the Vols in his third season with the program
- Played in 38 games with 16 starts in his collegiate career, including 24 appearances at Tennessee with 11 starts
- 2023 season is his sixth and final at the college level · Possesses all of the tools to be a future NFL
- quarterback · Served as the starter for the first two games of the
- 2021 season for UT before being injured
- Stayed the course, developed and spelled an injured Hendon Hooker to start the final two games of the 2022 campaign, capping it with an MVP performance in the Capital One Orange Bowl
- · Enrolled at Tennessee in June 2021 after playing three seasons at Michigan, including the 2020 campaign in which he was the starter in five games · Wears the SEC graduate patch after earning his
- bachelor's degree from Michigan in May 2021 • In 14 career games at Michigan, accounted for
- 1,350 total yards of offense 1,194 passing and 156 rushing — and eight TDs – five passing and three rushina
- Wore No. 5 at Michigan but wears No. 7 at Tennessee, the number he wore in high school
- Owns a 10-6 record as a starter in college, including 8-3 at Tennessee
- · In three seasons with the Vols, completed 225-of-367 (.613) passes for 2,881 yards and 24 touchdowns with four interceptions
- Accounted for 3,319 yards of total offense at UT, adding six scores and 438 yards on the ground
- Threw 216 passes at UT before his first INT as a Vol, which was the second-longest streak of attempts without a pick in program history (Hendon Hooker, 261) and the ninth-longest streak in SEC history
- Has at least one touchdown pass in 11 consecutive appearances, dating to Nov. 12, 2022 vs. Missouri, which is tied for the fifth-longest streak in UT history Ranked among college football's top 100 players for
- the 2023 season by On3.com

### 2023

 Started all seven games at quarterback this season, completing 140-of-223 (.628) passes for 1,535 yards with 12 touchdowns and four interceptions

- Posted 330 yards of total offense (271 pass, 59 rush) at No. 11/8 Alabama (10/21) and completed a UT career high 28 passes on 41 attempts, which included a pair of touchdown passes in the first half
- Completed 11-of-22 throws for 100 yards and rushed for 34 more in second straight SEC win vs. Texas A&M (10/14), and found tight end Jacob Warren for a touchdown for the second consecutive game
- Completed 21-of-32 passes for 239 yards vs. South Carolina, including one touchdown pass to Jacob Warren in the victory
- Amassed 298 yards of total offense (209 passing, 89 rushing) with two passing touchdowns and a rushing score in win vs. UTSA (9/23)
- His rushing touchdown against the Roadrunners was an 81-yard dash on a read option on UT's first play from scrimmage, the longest run by a quarterback in Tennessee history and tied for the 10th-longest rush by a Vol in program annals
- Completed 18-of-31 passes for 209 yards in win over UTSA (9/23), including a 48-yard touchdown pass to Ramel Keyton for his sixth completion of 40-plus yards this season
- Completed 20-of-34 passes and tallied a UT careerhigh 287 passing yards at Florida (9/16) with two passing touchdowns and one interception
- His intercepted pass in Gainesville snapped a streak of 248 consecutive attempts without a pick (32 at Michigan, 216 at Tennessee) that dated to Nov. 14, 2020 vs. Wisconsin
- Found Bru McCoy for a 55-yard touchdown in the fourth quarter at UF (9/16), UT's longest pass play of the season
- Completed 21-of-33 passes for 228 yards and tallied three total touchdowns (two passing, one rushing) in the 2023 home opener vs. Austin Peay (9/9)
- Fired 11 consecutive completions over the course of two scoring drives in the second guarter against the Governors, the ninth-longest completion streak in UT history
- Accounted for four total touchdowns (two passing, two rushing) and 234 yards of total offense in the season opener vs. Virginia (9/2) to earn SEC Co-Offensive Player of the Week honors
- Completed 21-of-30 passes for 201 yards to nine different receivers in the season opener while adding 33 rushing yards on nine carries
- In the win vs. UVA, became the first Vol with two passing TDs and two rushing TDs in the same game against a Power 5 opponent since Joshua Dobbs accomplished the feat vs. Missouri on Nov. 19, 2016

### NOTABLE

7

- Graduated with a bachelor's degree in American Culture from the University of Michigan in May 2021
- Currently pursuing another bachelor's degree at Tennessee in hospitality and tourism management
- Is the oldest of seven children Is cousins with former NFL Pro Bowl wide receiver
- and Super Bowl Champion Anguan Boldin • Was roommates with former Tennessee QB Hendon
- Hooker for two years
- · Moved to Orlando from Pahokee for his freshman year of high school
- Twitter: @Qbjayy7 | IG: @joemilton5
- >> Full profile on Record Book Pages 99-100

### **CAREER HIGHS**

Completions	32 vs. Michigan State, 10/31/20*
Attempts	51 vs. Michigan State, 10/31/20*
Comp. Pct (Min. 10	Att.) 70.0 vs. Virginia, 9/2/23
Passing Yards	344 at Indiana, 11/7/20*
Passing Touchdown	s 3 (2x), last vs. Clemson, 12/30/22
Long Pass	64 (2x), last at South Carolina, 11/19/22
Interceptions	2 (3x), last vs. South Carolina, 9/30/23
Rushing Attempts	15 at Alabama, 10/21/23
Rushing Yards	89 vs. UTSA, 9/23/23
Rushing Touchdowr	15 2 (2x), last vs. Virginia, 9/2/23
Long Rush	81 vs. UTSA, 9/23/23

### **TENNESSEE FOOTBALL**

### **CAREER STATS**

	_		-							
Passing	GP/GS	Стр	Att	Pct	TD	Int	Yds	Per/G	Long	High Yd
2018*	4/0	3	4	75.0	0	1	58	14.5	43-0SU	45-OSU
2019*	4/0	3	7	42.9	1	1	59	14.8	29-RU	59-RU
2020*	6/5	80	141	56.7	4	4	1077	179.5	52-IU	344-IU
2021	8/2	32	62	51.6	2	0	375	46.9	53-UGA	139-BU
2022	9/2	53	82	64.6	10	0	971	107.9	64(2x)	251-CU
2023	7/7	140	223	62.8	12	4	1535	219.3	55-UF	287-UF
at UM	14/5	86	152	56.6	5	6	1194	85.3	52-IU	344-IU
at UT	24/11	225	367	61.3	24	4	2881	120.0	64(2x)	287-UF
Career	38/16	311	519	59.9	29	10	4,075	107.2	64(2x)	344-IU

Rushing	GP/GS	No	Yds	Avg	Per/G	TD	Long	High Yd
2018*	4/0	7	31	4.4	7.8	1	23-WIS	22-WIS
2019*	4/0	5	16	3.2	4.0	1	9-MT	9-MT
2020*	6/5	38	109	2.9	18.2	1	23-MIN	59-MSU
2021	8/2	28	129	4.6	16.1	2	54-PITT	54-PITT
2022	9/2	18	77	4.3	8.6	0	21-BSU	23-UTM
2023	7/7	47	232	4.9	33.1	4	81-UTSA	89-UTSA
at UM	14/5	50	156	3.1	11.1	3	23(2x)	59-MSU
at UT	24/11	93	438	4.7	18.3	6	81-UTSA	89-UTSA
Career	38/16	143	594	4.2	15.6	9	81-UTSA	89-UTSA
* at Mich	nigan							

#### **GAME-BY-GAME**

2023 Opp.	Сотр	Att	TD	INT	Pct.	Yards	Lg	Run	Yds	TD	Lg
*vs. Virginia	21	30	2	0	70.0	201	41	9	33	2	17
*Austin Peay	21	33	2	0	63.6	228	43	3	7	1	8
*at Florida	20	34	2	1	58.8	287	55	5	6	0	12
*UTSA	18	31	2	0	58.1	209	48	5	89	1	81
*S. Carolina	21	32	1	2	65.6	239	50	2	4	0	10
*Texas A&M	11	22	1	1	50.0	100	17	8	34	0	19
*at Alabama	28	41	2	0	68.3	271	39	15	59	0	18

2022 Opp.	Сотр	Att	TD	INT	Pct.	Yards	Lg	Run	Yds	TD	Lg
Ball State	8	9	1	0	88.9	113	53	1	21	0	21
at Pitt					DNP						
Akron	4	5	2	0	80.0	112	57	0	0	0	0
Florida					DNP						
at LSU					DNP						
Alabama	0	1	0	0	0.0	0	0	0	0	0	0
UT Martin	4	7	1	0	57.1	135	64	3	23	0	9
Kentucky	0	0	0	0	-	0	0	0	0	0	0
at Georgia					DNP						
Missouri	3	3	1	0	100	105	58	1	11	0	11
at S. Carolin	a 4	8	1	0	50.0	108	64	2	17	0	9
*at Vanderb	ilt 11	21	1	0	52.4	147	61	0	0	0	0
*vs. Clemsor	า 19	28	3	0	67.9	251	50	11	5	0	10

2021 Opp.	Сотр	Att	TD	INT	Pct.	Yards	Lg	Run	Yds	TD	Lg
*Bowling Gre	*Bowling Green 11		1	0	47.8	139	40	14	44	2	13
*Pitt	7	12	0	0	58.3	50	10	5	54	0	54
Tenn. Tech					DNP						
at Florida	2	8	0	0	25.0	54	37	1	6	0	6
at Missouri	0	0	0	0	0	0	0	2	39	0	32
S. Carolina					DNP						
Ole Miss	1	2	0	0	50.0	12	12	1	13	0	13
at Alabama	a				DNP						
at Kentuck	у				DNP						
Georgia	6	10	1	0	60.0	88	53	2	-15	0	0
S. Alabama	a 5	7	0	0	71.4	32	11	2	-7	0	2
Vanderbilt	0	0	0	0		0	-	1	-5	0	-5
vs. Purdue					DNP						

2020 Opp.	Сотр	Att	TD	INT	Pct.	Yards	Lg	Run	Yds	TD	Lg
*at Minnesot	a 15	22	1	0	68.2	225	35	8	52	1	23
*Michigan St	. 32	51	0	0	62.7	300	26	12	59	0	17
*at Indiana	18	34	3	2	52.9	344	52	5	-9	0	10
*Wisconsin	9	19	0	2	47.4	98	36	7	15	0	9
*at Rutgers	5	12	0	0	41.7	89	31	4	-16	0	2
Penn State	1	3	0	0	33.3	21	21	2	8	0	8

2019 Opp.	Сотр	Att	TD	INT	Pct.	Yards	Lg	Run	Yds	TD	Lg
Middle Tenn	i. O	1	0	0	0.0	0	0	1	9	0	9
Army					DNP						
at Wisconsi	n 0	2	0	1	0.0	0	0	2	6	0	6
Rutgers	3	4	1	0	75.0	59	29	2	1	1	1
lowa					DNP						
at Illinois					DNP						
at Penn Sta	te				DNP						
Notre Dame	e 0	0	0	0	0.0	0	0	0	0	0	0
at Maryland					DNP						
Michigan St	ate				DNP						
at Indiana					DNP						
Ohio State					DNP						
vs. Alabama	1				DNP						

2018 Opp.	Comp	Att	TD	INT	Pct.	Yards	Lg	Run	Yds	TD	Lg
at Notre Da	me				DNP						
W. Michigan	l				DNP						
SMU					DNP						
Nebraska					DNP						

at Northweste	ern				DNP						
Maryland					DNP						
Wisconsin	0	0	0	0	0.0	0	0	2	22	0	23
at Michigan St	tate				DNP						
Penn State					DNP						
at Rutgers	0	0	0	0	0.0	0	0	3	-6	0	2
Indiana					DNP						
at Ohio State	2	3	0	1	66.7	45	43	1	4	1	4
vs. Florida	1	1	0	0	100.0	13	13	1	11	0	11
* - denotes	start	ed									



### **CAREER HONORS**

- 2024 Reese's Senior Bowl Watch List
- 2022 SEC Fall Academic Honor Roll

#### CAREER

- Strong offensive lineman transfer with SEC experience in his second year with the program
- Part of the starting rotation at left tackle in 2022 and in the mix again in 2023
- Played in 11 games at Florida in two seasons before transferring to Tennessee in January 2022
- · Has two seasons of eligibility remaining, including the 2023 season
- Played in 27 career games (16 at UT) and made 10 starts, all at UT

### 2023

- Made third consecutive start at RT at No. 11/8 Alabama (10/21) and played 53 snaps without allowing a sack or hit
- Started at RT vs. Texas A&M (10/14) and played 45 offensive snaps without allowing a sack or hit
- Made his first start of the season vs. South Carolina (9/30) at RT, playing all 74 snaps as the Vols piled up 238 rushing yards in the victory
- Saw action on 38 snaps at left and right tackle vs. UTSA (9/23) without allowing a sack or hit
- Played 36 clean, penalty-free offensive snaps at tackle in home opener vs. Austin Peay (9/9)
- Saw action on 39 offensive snaps (22 at left tackle, 17 at right tackle) in UT's season-opening victory vs. Virginia (9/2), helping the Vols' pile up 499 yards of total offense, including 287 yards rushing

#### NOTABLE

- Majoring in recreation and sport management
- Twitter: @GeraldMincey | IG: @geraldm1ncey >> Full profile on Record Book Page 102

### CAREER STATS

Games Played/Started: 2023: 7/3; 2022: 9/7; 2021: 10/0; 2020: 1/0

Career: 27/10; Florida: 11/0; Tennessee: 16/10

## GASTON MOORE

### QB • 6-2 • 206 • R-Jr.

Hilton Head, S.C.

CAREER HONORS

• 2022 Fall SEC Academic Honor Roll

#### CAREER

- Transfer quarterback from UCF that brings experience and knowledge of the Heupel system
- Played five games over the past three years as a Vol after redshirting his freshman season in Orlando

### 2023

· Saw action on the final drive of UT's season-opening win vs. Virginia (9/2)

### NOTABLE

• Majoring in supply chain management

 One of several avid golfers on the team Twitter: @gaston\_moore | IG: @gaston\_moore3

#### **CAREER HIGHS**

Completions	2 (2x), last vs. UT Martin, 10/22/22
Attempts	3 vs. UT Martin, 10/22/22
Passing Yards	17 vs. Ball State, 9/1/22
Long Pass	17 vs. Ball State, 9/1/22
Interceptions	1 vs. UT Martin, 10/22/22

### **CAREER STATS**

Passing	GP/GS	Com	Att	Pct	TD	Int	Yds	Per/G	Long	High Yd
2020*										
2021	1/0	2	2	100	0	0	6	6.0	3-USA	6-USA
2022	3/0	4	5	80.0	0	1	30	10.0	17-BSU	17-BSU
2023	1/0	0	0	0.0	0	0	0	0.0		
Career	5/0	6	7	85.7	0	1	36	7.2	17-BSU	17-BSU
* at UC	F									

### **GAME-BY-GAME**

2023 Opp.	Сотр	Att	TD	INT	Pct.	Yards	Lg	Run	Yds	TD	Lg
vs. Virginia	0	0	0	0	0.0	0	0	0	0	0	0
Austin Peay					DNP						
at Florida					DNP						
UTSA					DNP						
S. Carolina					DNP						
Texas A&M					DNP						
at Alabama					DNP						

2022 Opp.	Сотр	Att	TD	INT	Pct.	Yards	Lg	Run	Yds	TD	Lg
Ball State	1	1	0	0	100	17	17	0	0	0	0
UT Martin	2	3	0	1	66.7	9	5	0	0	0	0
at Vanderbilt	: 1	1	0	0	100	4	4	0	0	0	0

2021 Opp. Comp Att TD INT Pct. Yards Lg Run Yds TD Lg 2 0 0 100 6 3 0 0 0 So. Alabama 2



#### **CAREER HONORS**

2022 SEC First-Year Academic Honor Roll

#### CAREER

- Highly-touted interior offensive lineman in his second year with the Vols
- Is a special teams contributor and competes for playing time at guard
- · Redshirted in 2022 and has four years of eligibility remaining, including the 2023 campaign
- Played in nine career games

### 2023

13

- Played in all seven games this season and has seen action on 18 offensive snaps
- Blocked on PAT and field goal units in back-to-back SEC wins over South Carolina (9/30) and Texas A&M (10/14)
- · Played six offensive snaps at LG in win vs. UTSA (9/23) and did not allow a pressure
- Saw action on PAT/field goal unit in his SEC debut at Florida (9/16)
- Appeared on special teams in home opener vs. Austin Peav (9/9)
- Played 12 offensive snaps at right guard in the season opener vs. Virginia (9/2) and did not allow a pressure

### NOTABLE

- Majoring in finance
- His mother, Missy, is a UT alum, and his grandparents reside in Knoxville
- An Eagle Scout and second degree black belt in Tae Kwon Do
- Participated in the All-American Bowl after a standout prep career at Greater Atlanta Christian School
- Twitter: @ahnichols22 | Instagram: @addison\_nichols\_ >> Full profile on Record Book Page 103

### CAREER STATS

Games Played/Started: 2022: 7/0; 2022: 2/0 Career: 9/0





81

### WR • 6-3 • 196 • R-Fr. Bentonville, Ark.

CAREER HONORS

2022 SEC First-Year Academic Honor Roll

### CAREER

- · Speedy receiver entering his second year with the program in 2023
- · Contributor on multiple special teams units kick coverage, kick return, punt coverage and punt return • Appeared in two games as a freshman but did not
- record any stats
- Redshirted in 2022 and has four years of eligibility remaining, including the 2023 campaign
- Played in nine career games with two starts

### 2023

- Made second straight start at WR at No. 11/8 Alabama (10/21)
- · Earned his first career start in win vs. Texas A&M (10/14) and had a career-best and team-high four catches for 31 yards
- Made his first career catch with a 10-yard grab in the fourth quarter in win vs. South Carolina (9/30)
- Played career-high 31 offensive snaps at wide receiver in win over UTSA (9/23)
- · Saw extensive action on multiple special teams units vs. Austin Peay (9/9) and at Florida (9/16)
- Played 22 offensive snaps at wide receiver in the season opener vs. Virginia (9/2) and also saw extensive action on special teams

### NOTABLE

- Majoring in hospitality and tourism management
- A consensus top-10 player in the state of Arkansas by all major recruiting services out of high school
- Also ran track in high school and helped set a school record in the 4x100-meter relay
- Twitter: @NimrodChas | Instagram: @chasnimrod >> Full profile on Record Book Page 103

### **CAREER HIGHS**

Receptions	4 vs. Texas A&M, 10/14/23
Receiving Yards	31 vs. Texas A&M, 10/14/23
Long Reception	11 vs. Texas A&M, 10/14/23

### **CAREER STATS**

Receiving	GP/GS	No	Yds	Avg	Per/G	ΤD	Long	High Yd
2022	2/0	0	0	0.0	0.0	0		
2023	7/2	5	41	8.2	5.9	0	11-TAMU	31-TAMU
Career	9/2	4	41	8.2	4.6	0	11-TAMU	31-TAMU

### **GAME-BY-GAME**

2023 Opp.	Rec-Yds-TD, I	Lg Rush-Yds-TD, Lg
vs. Virginia	0-0-0	0-0-0
Austin Peay	0-0-0	0-0-0
at Florida	0-0-0	0-0-0
UTSA	0-0-0	0-0-0
South Carolina	1-10-0, 10	0-0-0
*Texas A&M	4-31-0, 11	0-0-0
*at Alabama	0-0-0	0-0-0

2022 Орр.	Rec-Yds-TD, Lg	Rush-Yds-TD, Lg
Ball State	DNP	
at Pitt	DNP	
Akron	DNP	
Florida	DNP	
at LSU	DNP	
Alabama	DNP	
UT Martin	0-0-0	0-0-0
Kentucky	DNP	
at Georgia	DNP	
Missouri	DNP	
at South Carolina	DNP	
at Vanderbilt	0-0-0	0-0-0
vs. Clemson	DNP	
* - denotes started		

· denotes started



### OMARR **NORMAN-LOTT** DL • 6-3 • 301 • Jr. North Highlands, Calif.

### CAREER

- Athletic defensive lineman who transferred to Tennessee from Arizona State in spring of 2023
- · Worked at defensive tackle during 2023 spring practice and established himself as a significant
- contributor in his first season as a Vol Including 2023, has two years of remaining eligibility
- Played in 27 career games (6 at UT) with five starts (2 at UT)

### 2023

- Returned to action at No. 11/8 Alabama (10/21) and had a 7-yard sack to go along with his first-career fumble recovery
- Did not play vs. Texas A&M (10/14) due to injury Posted four total tackles and a half-sack for a two-
- yard loss in win vs. South Carolina (9/30)
- Tallied his first sack as a Vol for a 3-yard loss in win over UTSA (9/23)
- Made second-straight start (DT) in his SEC debut at Florida (9/16) and posted three solo tackles
- · Earned his first start as a Vol (DT) in home opener vs. Austin Peay (9/9) and finished with three tackles
- Made his Tennessee debut in the season opener vs. Virginia (9/2) and logged four total tackles

### NOTABLE

- Majoring in communication studies
- Twitter: @LottOmar | Instagram: @BagWavMarr
- >> Full profile on Record Book Page 104

### **CAREER HIGHS**

8 vs. Wisconsin, 12/30/21
1.5 vs. Stanford, 10/8/21
1.0 (6x), last at Alabama, 10/21/23
1 (2x), last vs. Oregon State, 11/19/22
2 at Oklahoma State, 9/10/22
1 at Alabama, 10/21/23

### **CAREER STATS**

Defense	GP/GS	UT	ΑΤ	ΤT	Sack	TFL	FF	FR	QBH	PD	High Tk
2020*	1/0	0	1	1	0-0	0-0	0	0	0	0	1-USC
2021*	11/1	16	14	30	2-12	4-21	0	0	0	0	8-WIS
2022*	9/2	8	6	14	2-12	3-13	0	0	2	2	4-OSU
2023	6/2	10	6	16	2.5-12	2.5-12	0	1	0	0	4(2x)
at ASU	21/3	24	21	45	4-24	7-34	0	0	2	2	8-WIS
at UT	6/2	10	6	16	2.5-12	2.5-12	0	1	0	0	4(2x)
Career	27/5	34	27	61	6.5-36	9.5-46	0	1	2	2	8-WIS
* at Arizo											

### **GAME-BY-GAME**

2023 Орр.	U-A-T, Other
vs. Virginia	2-2-4
*Austin Peay	1-2-3
*at Florida	3-0-3
UTSA	1-0-1, 1 tfl, 1 s
South Carolina	2-2-4, 0.5 s, 0.5 tfl
Texas A&M	DNP - Injury
at Alabama	1-0-1, 1 tfl, 1 s, 1 fr

2022 Орр.	U-A-T, Other
*Northern Arizona	0-1-1, 1 pd
*at Oklahoma State	2-2-4, 2 qbh
Eastern Michigan	0-0-0
at Stanford	1-0-1
at Colorado	3-0-3, 1.0 tfl
UCLA	0-1-1
at Washington State	0-2-2, 1.0 tfl, 1.0 s
Oregon State	2-0-2, 1.0 tfl, 1.0 s, 1 pd
at Arizona	0-0-0
2021 Орр.	U-A-T, Other
Southern Utah	2-0-2
at BYU	3-1-4, 1.0 tfl, 1.0 s
Colorado	1-1-2,
at UCLA	2-3-5, 0.5 tfl
Stanford	2-1-3, 1.5 tfl, 1.0 s
at Utah	1-1-2

Washington State	0-0-0	
Southern Cal	1-0-1	
*at Washington	1-1-2	
at Oregon State	0-1-1	
vs. Wisconsin	3-5-8, 1.0 tfl	
2020 Орр.	U-A-T, Other	
at Southern Cal	0-1-1	

27

55



### **CAREER HONORS**

- 2023 ESPN Midseason All-America Team (HM)
- 2023 Bednarik Award Midseason Watch List SEC Defensive Lineman of the Week
- (vs. Texas A&M, 10/14/23; vs. South Carolina, 9/30/23)

### CAREER

- · Long, athletic pass rusher with explosive playmaking ability
- Gained valuable experience as a true freshman and has earned a larger role on the defensive front in 2023
- Has been one of the nation's top pass rushers and most disruptive defenders this season
- Has 12 tackles for loss with nine sacks, 12 QB hurries and a forced fumble in his carer
- Played in 20 career games

### 2023

- · According to PFF College, is the SEC's highest graded defensive end this season at 91.2
- Ranks third in the SEC and tied for eighth in the FBS in sacks (7.0) and fourth in the SEC in TFLs (10.0)
- Has posted multiple TFLs in four games this season, including three SEC contests
- Logged his first career forced fumble with a strip sack at No. 11/8 Alabama (10/21) and finished the game with two tackles
- Extremely disruptive in Tennessee's win over Texas A&M (10/14), finishing the game with three tackles, two TFLs, one sack and a career-best five QB hurries
- · Earned SEC Defensive Lineman of the Week honors after a dominant performance vs. South Carolina (9/30), registering three tackles, two tackles for loss, two sacks and two QB hurries
- · Posted one quarterback hurry in victory over UTSA (9/23)
- Played 37 defensive snaps at Florida (9/16) and led the Vols with 2.0 tackles for loss
- · Logged a 7-yard sack and a quarterback hurry in home opener vs. Austin Peay (9/9)
- Made his presence felt in the season opener vs. Virginia (9/2) with a pair of sacks in the first half. both coming on third down and forcing UVA punts
- Also added a pair of QB hurries and finished with three total tackles in win over the Cavaliers

### NOTABLE

- Majoring in sociology
- · Arrived on Rocky Top as a five-star recruit out of Charlotte in June 2022
- Helped lead his high school to four-straight state championship games, including back-to-back titles in 2019 and 2020
- Twitter: @JamesPearceJr10 | Instagram: @tenn.jamess >> Full profile on Record Book Pages 105-106

### **CAREER HIGHS**

•/	
Tackles	3 (4x), last vs. Texas A&M, 10/14/23
Tackles for Loss	2.0 (4x), last vs. Texas A&M, 10/14/23
Sacks	2.0 (2x), last vs. South Carolina, 9/30/23
QB Hurries	5 vs. Texas A&M, 10/14/23
Forced Fumbles	1 at Alabama, 10/21/23



### **TENNESSEE FOOTBALL**

### **CAREER STATS**

Defense	GP/GS	UT	AT	ΤT	Sack	TFL	FF	FR	QBH	PD	High Tk
2022	13/0	3	2	5	2-16	2-16	0	0	1	0	2-AKR
2023	7/0	11	4	15	7-48	10-56	1	0	11	0	3(4x)
Career	20/0	14	6	20	9-64	12-72	1	0	12	0	3(4x)

### **GAME-BY-GAME**

2023 Орр.	U-A-T, Other
vs. Virginia	2-1-3, 2 tfl, 2 s, 2 qbh
Austin Peay	1-0-1, 1 tfl, 1 s, 1 qbh
at Florida	3-0-3, 2 tfl
UTSA	0-0-0, 1 qbh
South Carolina	1-2-3, 2 tfl, 2 s, 2 gbh
Texas A&M	3-0-3, 2 tfl, 1 s, 5 qbh
at Alabama	1-1-2, 1 tfl, 1 s, 1 ff

2022 Орр.	U-A-T, Other
Ball State	0-0-0
at Pitt	1-0-1
Akron	1-1-2, 1 tfl, 1 s
Florida	0-0-0
at LSU	0-0-0
Alabama	0-0-0
UT Martin	0-1-1, 1 qbh
Kentucky	0-0-0
at Georgia	0-0-0
Missouri	1-0-1, 1 tfl, 1 s
at South Carolina	0-0-0
at Vanderbilt	0-0-0
vs. Clemson	0-0-0



### KALIB PERRY LB • 6-3 • 226 • So. Georgetown, Ky.

### CAREER

- Young, bright linebacker who has seen increased playing time in 2023
- Contributed as a reserve and on special teams as a true freshman
- Has 21 career tackles and a blocked punt to his credit
  Played in 19 career games

### 2023

- Played six defensive snaps at No. 11/8 Alabama (10/21) and logged one assisted tackle
- Saw action on 25 defensive snaps and posted a pair of assisted tackles in win over UTSA (9/23)
- Played three defensive snaps and saw action on special teams in SEC opener at Florida (9/16)
  Saw action on 16 defensive snaps and tallied two
- Saw action on 16 defensive snaps and tailled two assisted tackles in home opener vs. Austin Peay (9/9)
- Logged a pair of solo tackles in UT's season-opening victory over Virginia (9/2), seeing action on five defensive snaps and 16 special teams plays

### NOTABLE

- Majoring in information sciences
- Favorite hobbies include building PCs, Lego, bible study, ultimate frisbee and Spikeball
- His father, LaBreece Perry, played in the Canadian Football League
- Two-time All-Pro, five-time Pro Bowler and 2019 NFL Defensive Player of the Year Stephon Gilmore is his second cousin
- Models his game after his father
- Favorite movies are Real Steel, Unbroken and Race
- Favorite TV show is Adventure Time
- Favorite musical artist is Kodak Black
- Favorite place to take a vacation is the Outer Banks in North Carolina
- Aspires to become a mechanical engineer
- Twitter: @kalib\_perry | Instagram: @kalib\_perry04
- >> Full profile on Record Book Page 106

### **CAREER HIGHS**

Tackles	4 (2x), last vs. Kentucky, 10/29/22
QB Hurries	2 vs. Ball State, 9/1/22
Blocked Kicks	1 (blocked punt) vs. Kentucky, 10/29/22

CARE	ER ST	AT	S								
Defense	GP/GS	UT	AT	ΤT	Sack	TFL	FF	FR	QBH	PD	High Tk
2022	12/0	7	7	14	0-0	0-0	0	0	2	0	4(2x)
2023	7/0	2	5	7	0-0	0-0	0	0	0	0	2(2x)
Career	19/0	9	12	21	0-0	0-0	0	0	2	0	4(2x)

### **GAME-BY-GAME**

2023 Opp.	U-A-T, Other
vs. Virginia	2-0-2
Austin Peay	0-2-2
at Florida	0-0-0
UTSA	0-2-2
South Carolina	0-0-0
Texas A&M	0-0-0
at Alabama	0-1-1

2022 Орр.	U-A-T, Other
Ball State	0-0-0, 2 qbh
at Pitt	0-0-0
Akron	2-0-2
Florida	0-0-0
at LSU	0-0-0
Alabama	0-1-1
UT Martin	2-2-4
Kentucky	1-3-4, 1 blk
at Georgia	0-0-0
Missouri	0-0-0
at South Carolina	2-0-2
at Vanderbilt	0-1-1
vs. Clemson	DNP



Name pronounced KEE-nan PEE-lee

### **CAREER HONORS**

- 2024 Reese's Senior Bowl Watch List
- 2023 Polynesian College Player of the Year Watch List
- 2020 Phil Steele All-Independent Team (2nd Team)

### CAREER

40

- Outstanding graduate transfer linebacker who is poised to make a major impact for the Vols in 2023
- Showed his leadership and instincts during spring practice after enrolling in January 2023 and was elected to the team's 2023 leadership council
- Played at BYU from 2019-22 where he was a defensive leader and a team captain
- Originally signed with the Cougars as a member of the Class of 2016 as one of the top prep players in Utah
- Graduated from BYU in December 2022 and elected to take advantage of his COVID exempt season
- 6 Gathered 194 total tackles 97 solo with 11 tackles for loss, three sacks, one forced fumble, two fumble recoveries and four pass breakups
- Played in 37 career games with 26 starts

### 2023

- Expected to miss multiple weeks after sustaining an injury in the 2023 season opener vs. Virginia
- Missed Week 2 due to injury but served as one of four team captains vs. Austin Peay (9/9)
- Started at linebacker in his UT debut vs. Virginia (9/2), playing 29 snaps and recording four total tackles

### NOTABLE

- Earned his degree in exercise science from BYU in December 2022
- Served a full-time mission for The Church of Jesus Christ of Latter-day Saints in Orlando, Florida from 2017-19 and returned to the field in the fall of 2019
- Brother, Trajan, played defensive line at BYU (2013, 2016-19)
- Father's cousin, Ifo Pili, played defensive line at BYU (1997-98, 2001-03)
- Twitter: @KeenanPili7 | Instagram: @keenanpili7
- >> Full profile on Record Book Page 107

### **CAREER HIGHS**

Tackles	17 vs. Arizona, 9/4/21
Tackles for Loss	2.0 at Arizona State, 9/18/21
Sacks	1.0 (3x), last at Boise State, 11/5/22
Forced Fumbles	1 at Boise State, 11/5/22
Fumble Recoveries	1 (2x), last vs. Arkansas, 10/15/22
Passes Defended	1 (4x), last vs. Utah Tech, 11/19/22
QB Hurries	1 (2x), last at Utah, 9/11/21

### **CAREER STATS**

Defense	GP/GS	UT	AT	ΤT	Sack	TFL	FF	FR	QBH	PD	High Tk
2016*				DN	VP - Red	dshirte	d				
2019*	11/2	17	8	25	1-8	1.5-9	0	0	0	2	5- MASS
2020*	10/8	35	37	72	0-0	2-6	0	1	1	1	9-5x
2021*	3/3	14	17	31	1-12	3.5-16	0	0	1	0	17-ARIZ
2022*	12/12	29	33	62	1-10	4-15	1	1	0	1	8-LIB
2023	1/1	2	2	4	0-0	0-0	0	0	0	0	4-UVA
at BYU	36/25	95	95	190	3-30	11-46	1	2	2	4	17-ARIZ
at UT	1/1	2	2	4	0-0	0-0	0	0	0	0	4-UVA
Career	36/26	97	97	194	3-30	11-46	1	2	2	4	17-ARIZ
* at BYU											

### **GAME-BY-GAME**

11

2023 Орр.	U-A-T, Other	
*vs. Virginia	2-2-4	
Austin Peay	DNP - Injury	
at Florida	DNP - Injury	
UTSA	DNP - Injury	
South Carolina	DNP - Injury	
Texas A&M	DNP - Injury	
at Alabama	DNP - Injury	

2022 Орр.	U-A-T, Other
*at USF	0-3-3, 0.5 tfl
*Baylor	3-3-6, 1.5 tfl
*at Oregon	0-1-1
*Wyoming	2-3-5
*Utah State	1-5-6
*vs. Notre Dame	4-3-7
*Arkansas	3-2-5, 1 fr
*at Liberty	5-3-8
*East Carolina	1-3-4
*at Boise State	3-3-6, 1 tfl, 1 s, 1 ff
*Utah Tech	5-2-7, 1 tfl, 1 pd
*at Stanford	2-2-4

2021 Орр.	U-A-T, Other
*vs. Arizona	10-7-17, 1 tfl, 1 s
*Utah	3-4-7, 0.5 tfl, 0.5 s
*Arizona State	1-6-7, 2 tfl

2020 Орр.	U-A-T, Other	
*at Navy	2-2-4	
*Troy	6-3-9	
*Louisiana Tech	5-1-6, 1 tfl	
*UTSA	2-3-5	
*at Houston	5-3-8, 1 tfl	
at Boise State	4-5-9	
*North Alabama	0-4-4	
at Coastal Carolina	6-3-9	
*San Diego State	5-4-9, 0.5 tfl	
*vs. UCF	2-7-9	
13.001	275	

2019 Орр.	U-A-T, Other
*Utah	4-0-4
at Tennessee	0-2-2
*Southern Cal	0-0-0
at Toledo	0-2-2, 0.5 tfl
at USF	1-1-2
Boise State	3-0-3
Liberty	4-0-4, 1 tfl, 1 s
Idaho State	1-0-1
at Massachusetts	3-2-5
at San Diego State	1-1-2
at Hawaii	0-0-0

\* - denotes started



# JACKSON

**98** 

P • 6-3 • 195 • R-Fr. Melbourne, Australia

### **CAREER HONORS**

• Ray Guy Award Ray's 8 List (at Alabama, 10/21/23) 2022-23 SEC First-Year Academic Honor Roll

### CAREER

- Talented ambidextrous punter out of Australia in his second year with the program and first as the starting punter and holder
- Redshirted as a true freshman after enrolling for the fall semester last season
- Came to Tennessee after participating in the Prokick Australia program
- Attended Haileybury College in Melbourne, Australia and played Australian Rules Football in the AFL for Hawthorn Football Club prior to coming to the states
- Played in seven career games

### 2023

- Through seven games, has punted 29 times for 1,270 yards (43.8 avg) with a long punt of 71 yards, seven punts of 50+ yards and 12 downed inside the 20
- · Set the Tennessee single-game program record for punting average (53.2) at No. 11/8 Alabama (10/21), booting five punts for 266 yards, which included the two longest punts of his career (71 and 58 yards)
- His 71-yard punt against the Crimson Tide was the longest by a Vol since Joe Doyle also had a 71-yarder vs. Georgia on Sept. 29, 2018
- Punted three times for 120 yards (40.0 avg) vs. Texas A&M (10/14), including a pivotal 49-yard boot downed at the A&M 1-yard line in the third quarter
- Boomed three punts for 147 yards (49.0 avg) with two punts of 50-plus yards, one downed inside the 20 and a 54-yard boot vs. South Carolina (9/30)
- Had a career-high six punts for 266 yards (44.3 avg) with a 52-yard boot, three punts downed inside the 20 and two punts of 50-plus yards in win over UTSA (9/23)
- Played his first SEC road game at Florida (9/16) and punted three times for 120 yards (40.0 avg) with two punts downed inside the 20
- In his Neyland Stadium debut vs. Austin Peay (9/9), punted four times for 172 yards (43.0 avg) with a long of 49 yards and two punts downed inside the 20
- · Made his American college football debut in the season opener vs. Virginia (9/2), punting five times for 179 yards (35.8 avg) with a long punt of 50 yards

### NOTABLE

- Majoring in advertising
- Has the ability to kick with both feet
- Played tennis from the age of 4 to 17
- · Avid coffee enthusiast
- Adopted a golden retriever named Maverick
- · Loves watching any type of sports
- Twitter: @ JacksonRoss | IG: @ jacksonross
- >> Full profile on Record Book Page 109

**CAREER HIGHS** 

••••••••	
Punts	6 vs. UTSA, 9/23/23
Punting Yards	266 (2x), last at Alabama, 10/21/23
Punting Average (min.	2) 53.2 at Alabama, 10/21/23
Longest Punt	71 at Alabama, 10/21/23
Punts Inside 20	3 vs. UTSA, 9/23/23
Punts 50+ Yards	2 (3x), last at Alabama, 10/21/23

### **CAREER STATS**

Punting	GP	No	Yds A	vg TB	FC	120	50+	Blk	Long
2023	7	29	1270 43	3.8 3	11	12	7	0	71-ALA
Career	7	29	1270 43	6.8 3	11	12	7	0	71-ALA

### **GAME-BY-GAME**

2023 Орр.	Punting
vs. Virginia	5-179-35.8, Lg 50, 1 50+
Austin Peay	4-172-43.0, Lg 49, 2 120
at Florida	3-120-40.0, Lg 41, 2 I20
UTSA	6-266-44.3, Lg 52, 3 I20, 2 50+

South Carolina 3-147-49.0, Lg 54, 1 I20, 2 50+ 3-120-40.0, Lg 49, 2 I20 Texas A&M 5-266-53.2, Lg 71, 2 I20, 2 50+ at Alabama

**DE'SHAWN** 

**TENNESSEE FOOTBALL** 



RUCKER DB • 6-0 • 190 • Jr. Tallahassee, Fla.

### CAREER

- Speedy defensive back who was a three-sport star at Godby High School in Tallahassee, Florida
- · Has been a solid reserve in the defensive secondary
- and made his first career start in 2022
- Including this year, has two seasons of eligibility • Has played in 24 career games with two starts

### 2023

- Played on multiple special teams units in win over Texas A&M (10/14)
- · Missed three weeks due to injury and returned to action vs. South Carolina (9/30), making one solo tackle in the win
- · Saw action on special teams in the season opener vs. Virginia (9/2) on kick coverage, punt coverage and punt return

### NOTABLE

- Majoring in communication studies
- A speedster on the track who clocked a 10.76 100m as junior and qualified for the state long jump as a sophomore in high school
- Was also a standout on Godby's basketball team
- Twitter: @d\_rucker22 | IG: @d.rucker22
- >> Full profile on Record Book Page 109

### **CAREER HIGHS**

Tackles	3 vs. UT Martin, 10/22/22
Passes Defended	1 vs. Alabama, 10/15/22
Punt Returns	1 at Alabama, 10/23/21
Punt Return Yards	12 at Alabama, 10/23/21
Long Punt Return	12 at Alabama, 10/23/21
Blocked Kicks	1 (Punt) at Alabama, 10/23/21

### **CAREER STATS**

Defense	GP/GS	UT	AT	ΤT	Sack	TFL	FF	FR	PD	Int	High Tk
2021	12/0	5	0	5	0-0	0-0	0	0	0	0	1(5x)
2022	8/2	8	0	8	0-0	0-0	0	0	1	0	2(2x)
2023	4/0	1	0	1	0-0	0-0	0	0	0	0	1-SC
Career	24/2	14	0	14	0-0	0-0	0	0	1	0	2(2x)

### **GAME-BY-GAME**

2023 Орр.	U-A-T, Other
vs. Virginia	0-0-0
Austin Peay	DNP - Injury
at Florida	DNP - Injury
UTSA	DNP - Injury
South Carolina	1-0-1
Texas A&M	0-0-0
at Alabama	0-0-0

2022 Орр.	U-A-T, Other
Ball State	DNP
at Pitt	DNP
Akron	2-0-2
Florida	1-0-1
at LSU	0-0-0
*Alabama	2-0-2, 1 pd
*UT Martin	3-0-3
Kentucky	0-0-0
at Georgia	DNP
Missouri	0-0-0
at South Carolina	DNP
at Vanderbilt	DNP
vs. Clemson	0-0-0
2021 Орр.	U-A-T, Other
Bowling Green	0-0-0
Pitt	1-0-1
Tennessee Tech	1-0-1
at Florida	0-0-0
at Missouri	1-0-1

South Carolina	0-0-0
Ole Miss	1-0-1
at Alabama	0-0-0, 1 blk punt
at Kentucky	DNP
Georgia	0-0-0
South Alabama	0-0-0
Vanderbilt	0-0-0
vs. Purdue	1-0-1

47

\* - denotes started

28



Last name pronounced SUH-lan-skee

### **CAREER HONORS**

- 2022 Burlsworth Trophy Nominee
- 2022 Fall SEC Academic Honor Roll
- 2021 Fall SEC Academic Honor Roll

### CAREER

- Tennessee's starting long snapper who continues to be a model of consistency on the field, in the locker room and academically
- . In his fourth straight season as the starting long snapper
- A walk-on who comes from a family history of Vols
- ·Has successfully executed 418 snaps in his career with 58 on field goal, 195 on PAT and 165 on punt
- Also has five career tackles to his credit
- Including the 2023 season, has two years of eligibility remaining
- Has played in every game since his redshirt freshman season in 2020, making 43 career appearances

### 2023

- Totaled nine snaps (5 punt, 2 FG, 2 PAT) and logged his fifth career tackle on punt coverage at No. 11/8 Alabama (10/21)
- Snapped the ball eight times (3 punt, 3 FG, 2 PAT) in second straight SEC win vs. Texas A&M (10/14)
- · Logged his 400th career snap vs. South Carolina (9/30) and finished the game with 10 snaps overall (5 PAT, 3 punt, 2 FG)
- Played in his 40th career game and snapped the ball 12 times (5 punt, 5 PAT, 2 FG) against UTSA (9/23)
- Snapped the ball five times (3 punt, 1 PAT, 1 FG) in SEC opener at Florida (9/16)
- · Served as a team captain in home opener vs. Austin Peay (9/9) and snapped the ball 10 times (four punts, three FGs, three PATs) in the victory
- Snapped the ball 12 times (five punt, seven PATs) in the season-opening win vs. Virginia (9/2)

### NOTABLE

- Majoring in kinesiology
- · Is a member of the team's leadership council • Uncle, Casey Woods, lettered at wide receiver and
- was a specialist holder for the Vols from 2005-07 • Grew up 45 min. away wanting to play for the Vols
- Both his brother and mother graduated from UT
- Twitter: @mattesalansky | IG: @matte\_sal\_28
- >> Full profile on Record Book Page 110

### **CAREER STATS**

Games Played: 2023: 7; 2022: 13; 2021: 13; 2020: 10; 2019: 0 Career: 43



### **CAREER HONORS**

 2022-23 SEC First-Year Academic Honor Roll • SEC Freshman of the Week (vs. Vanderbilt, 11/26/22)

6



### CAREER

- Explosive, speedy young running back with great playmaking ability who has a bright future
- · One of the fastest players on the team, clocked at 23.0 mph on Catapult system
- Rushed for 397 yards on 58 carries as a freshman in 2022, averaging a team-high 6.84 yards per carry
- · Ranked second among SEC freshmen in rushing scores with six touchdowns in 2022
- · For his career, rushed for 698 yards on 107 carries with 12 touchdowns
- · Hauled in 11 career catches for 122 yards and one receiving TD
- Played in 16 career games

### 2023

- Averaging 6.14 yards per carry in 2023, which ranks fourth in the SEC
- · Has already surpassed his 2022 tally with seven total TDs (six rushing, one receiving) this season, which ranks seventh in the SEC
- Toted four carries for 28 yards and had a pair of receptions for nine yards at No. 11/8 Alabama (10/21)
- Ran the ball nine times for 25 yards and added a 9-yard catch vs. Texas A&M (10/14)
- Totaled 91 all-purpose yards (49 rush, 42 rec.) in win over South Carolina (9/30), including a 6-yard TD run late in the fourth quarter. His 42 receiving yards were a career high
- Rushed for a career-high 139 yards on 11 carries with two touchdowns in win over UTSA (9/23), and added a 20-yard catch to finish with a game-high 159 all-purpose yards
- His 12.64 yards per carry against the Roadrunners was the best by a UT player in a game since QB Joshua Dobbs averaged 19.0 vs. Missouri on Nov. 19, 2016 and the best by a UT running back in a game since Alvin Kamara averaged 12.8 vs. Kentucky on Nov. 12, 2016
- Had three carries for eight yards and one 9-yard catch vs. Austin Peay (9/9)
- · Burst on the scene with a career-best four total touchdowns (three rushing, one receiving) in season-opening win over Virginia (9/2)
- Finished the opener with 13 carries for 52 yards and one catch for nine yards, which went down as UT's first touchdown of the 2023 campaign
- His four total touchdowns vs. UVA were the most by a Tennessee running back since John Kelly Jr. had four rushing TDs in the 2017 season opener vs. Georgia Tech

### NOTABLE

- Majoring in information sciences
- · His biggest influence on his playing career is Reggie Bush-grew up a New Orleans Saints fan and appreciated his elusiveness
- Shattered NFL and Dutchtown High School alum Eddie Lacy's program record for all-time rushing yards, racking up 4,927 yards on 521 carries
- · Said the passing of his grandfather from cancer during the Louisiana floods of 2016 motivated him to stay focused
- Is an avid outdoorsman
- Favorite movie is Juice (1992)
- Favorite musical artist is Rod Wave
- Favorite food is blackened chicken with Cajun fries
- Twitter: @dylans21527 | IG: lahsamp\_.1
- >> Full profile on Record Book Page 112

### **CAREER HIGHS**

Rushes	13 (2x), last vs. Virginia, 9/2/23
Rushing Yards	139 vs. UTSA, 9/23/23
Rushing Touchdowns	3 vs. Virginia, 9/2/23
Long Rush	80 at Vanderbilt, 11/26/22
Receptions	2 (2x), last at Alabama, 10/21/23
Receiving Yards	42 vs. South Carolina, 9/30/23
Receiving Touchdowns	1 vs. Virginia, 9/2/23
Long Reception	37 vs. South Carolina, 9/30/23
Kick Returns	1 vs. Clemson 12/30/22
Kick Return Yards	24 vs. Clemson 12/30/22
Long Kick Return	24 vs. Clemson 12/30/22

GP/GS	No	Yds	Avg	Per/G	TD	Long	High Yd
10/0	58	397	6.8	39.7	6	80-VU	131-VU
6/0	49	301	6.1	50.2	6	44-UTSA	139-UTSA
16/0	107	698	6.5	43.6	12	80-VU	139-UTSA
	10/0 6/0	10/0 58 6/0 49	10/0 58 397 6/0 49 301	10/0         58         397         6.8           6/0         49         301         6.1	10/0         58         397         6.8         39.7           6/0         49         301         6.1         50.2	10/0         58         397         6.8         39.7         6           6/0         49         301         6.1         50.2         6	10/0 58 397 6.8 39.7 6 80-VU 6/0 49 301 6.1 50.2 6 44-UTSA

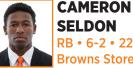
Receiving	GP/GS	No	Yds	Avg	Per/G	TD	Long	High Yd
2022	10/0	3	24	8.0	2.4	0	19-BSU	19-BSU
2023	6/0	8	98	12.3	16.3	1	37-SC	42-SC
Career	16/0	11	122	11.1	7.6	1	37-SC	42-SC

### **GAME-BY-GAME**

CADEED STATS

2023 Орр.	Rush-Yds-TD, Lg	Rec-Yds-TD, Lg
vs. Virginia	13-52-3, 11	1-9-1, 9
Austin Peay	3-8-0, 3	1-9-0, 9
at Florida	DNP	
UTSA	11-139-2, 44	1-20-0, 20
South Carolina	9-49-1, 12	2-42-0, 37
Texas A&M	9-25-0, 12	1-9-0, 9
at Alabama	4-28-0, 12	2-9-0, 8

Rush-Yds-TD. La	Rec-Yds-TD, Lg
10-32-1, 10	1-19-0, 19
DNP	· ·
8-57-2, 27	0-0-0
DNP	
2-14-0, 9	0-0-0
DNP	
13-62-1, 45	0-0-0
1-1-0, 1	0-0-0
0-0-0	0-0-0
8-98-1, 42	1-7-0, 7
4-2-0, 4	1-(-2)-0, 0
12-131-1, 80	0-0-0
0-0-0	0-0-0
	DNP 8-57-2, 27 DNP 2-14-0, 9 DNP 13-62-1, 45 1-1-0, 1 0-0-0 8-98-1, 42 4-2-0, 4 12-131-1, 80



# RB • 6-2 • 222 • Fr.

### Browns Store, Va.

### CAREER

- · High-level athlete with excellent speed and build that can play all over the field
- · Has the potential to make an immediate impact at running back and as a kick returner
- Arrived on Rocky Top in Jan. 2023 and went through spring practice
- Three-time captain for Northumberland High School who helped lead his team to a 14-5 record in his final two years
- Rated a consensus four-star prospect by all major recruiting services
- Rated as the No. 3 athlete in the class and the No. 76 overall player in the country according to 247Sports
- Played in seven career games

### 2023

- Played in all seven games this season
- Saw action on special teams and took his first career kick return 21 yards in win over South Carolina (9/30) · Played three snaps at running back, rushed for one
- yard in win vs. UTSA (9/23) • Made his SEC debut at Florida (9/16), playing on
- special teams
- Saw action on kickoff team in Neyland Stadium debut vs. Austin Peay (9/9), did not record any stats
- · Made his collegiate debut in the season opener vs. Virginia (9/2), seeing action on special teams and getting two carries for four yards

### NOTABLE

- Majoring in management
- · Goes by "Cam"
- Was a track star in high school, winning state championships in the 100-meter dash, 200-meter dash (twice) and 4x100 meter relay
- Holds the Northumberland school record in both the 100- and 200-meter dash, clocking times of 10.74 (100m) and 21.7 (200m)
- Also played basketball in high school
- Twitter: @CameronSeldonT | IG: .idominate.u
- >> Full profile on Record Book Page 113

### **CAREER HIGHS**

Rushes	2 vs. Virginia, 9/2/23
Rushing Yards	4 vs. Virginia, 9/2/23
Long Rush	2 vs. Virginia, 9/2/23
Kick Returns	1 vs. South Carolina, 9/30/23
Kick Return Yards	21 vs. South Carolina, 9/30/23
Long Kick Return	21 vs. South Carolina, 9/30/23

### **CAREER STATS**

Rushing	GP/GS	No	Yds	Avg	Per/G	TD	Long	High Yd
2023	6/0	3	5	1.7	0.8	0	2-UVA	4-UVA
Career	6/0	3	5	1.7	0.8	0	2-UVA	4-UVA

### **GAME-BY-GAME**

2023 Opp.	Rush-Yds-TD, Lg	KR-Yds-TD, Lg
vs. Virginia	2-4-0, 2	0-0-0
Austin Peay	0-0-0	0-0-0
at Florida	0-0-0	0-0-0
UTSA	1-1-0, 1	0-0-0
South Carolina	0-0-0	1-21-0, 21
Texas A&M	0-0-0	0-0-0
at Alabama	0-0-0	0-0-0



### ELIJAH 10 SIMMONS DL • 6-2 • 340 • R-Sr.

CAREER

- · Strong, imposing interior defensive lineman with incredible athleticism for his size who has had a strong offseason
- · Originally from Memphis but moved to Nashville where he enjoyed a stellar high school career
- Totaled 34 career tackles, 2.5 tackles for loss and two pass breakups
- Including this year, two seasons of eligibility remaining
- Has seen action in 36 games and made six starts during his career

### 2023

23

- Had two assisted tackles at No. 11/8 Alabama (10/21)
- Played 18 defensive snaps and posted a pair of solo tackles in win over Texas A&M (10/14)
- Made season debut vs. South Carolina (9/30) and saw action on 13 defensive snaps, recording one assisted tackle
- Missed the first four games of 2023 due to a lower body injury sustained in fall camp

### NOTABLE

- Majoring in communication studies
- · Born in Memphis but moved to Nashville as an eight-year-old
- Video of him dunking a basketball and then making a full court basket went viral in the spring of 2019
- Appeared on stage at the 2019 NFL Draft in Nashville as one of the city's top high school players
- Grew up singing in choir and was a member of high school a cappella group called the Fab Five
- Won state titles in the shot put (49-10.5) and discus (146-8) at TSSAA Small Class Track & Field Championships as a junior
- Repeated as state champion in the shot put (53-0) as a senior and finished second in the discus (144-11)
- Models his game and watches NFL standouts Aaron Donald and Geno Atkins
- Twitter: @901 hollywood e | IG: 901 hollywood e
- >> Full profile on Record Book Page 114

### **CAREER HIGHS**

Tackles	5 at Kentucky, 11/6/21
Tackles For Loss	1.0 (2x), last vs. Ball State, 9/1/22
QB Hurries	1 at Florida, 9/25/21
Passes Defended	1 (2x), last vs. Bowling Green, 9/2/21

0

### CAREER STATS

Defense	GP/GS	UT	AT	ΤT	Sack	TFL	FF	FR	PD	QBH	High Tk
2019	3/0	0	0	0	0-0	0-0	0	0	0	0	
2020	10/2	2	8	10	0-0	0-0	0	0	1	0	4-UGA
2021	7/4	4	7	11	0-0	1.5-2	0	0	1	1	5-UK
2022	13/0	5	3	8	0-0	1.0-1	0	0	0	0	2(2x)
2023	3/0	2	3	5	0-0	0-0	0	0	0	0	2(2x)
Career	36/6	13	21	34	0-0	2.5-3	0	0	2	1	5-UK

### **GAME-BY-GAME**

2023 Орр.	U-A-T, Other	
vs. Virginia	DNP - Injury	
Austin Peay	DNP - Injury	
at Florida	DNP - Injury	
UTSA	DNP - Injury	
South Carolina	0-1-1	
Texas A&M	2-0-2	
at Alabama	0-2-2	

2022 Орр.	U-A-T, Other
Ball State	2-0-2, 1 tfl
at Pitt	0-1-1
Akron	0-0-0
Florida	2-0-2
at LSU	0-0-0
Alabama	0-0-0
UT Martin	0-0-0
Kentucky	0-1-1
at Georgia	0-0-0
Missouri	0-1-1
at South Carolina	0-0-0
at Vanderbilt	1-0-1
vs. Clemson	0-0-0

2021 Орр.	U-A-T, Other
*Bowling Green	0-0-0, 1 pd
*Pitt	1-2-3
*Tennessee Tech	0-0-0
*at Florida	0-2-2, 0.5 tfl, 1 qbh
at Missouri	1-0-1, 1 tfl
South Carolina	DNP
Ole Miss	DNP
at Alabama	DNP
at Kentucky	2-3-5
Georgia	0-0-0
South Alabama	DNP
Vanderbilt	DNP
vs. Purdue	DNP

2020 Opp.	U-A-T, Other
*at S. Carolina	1-0-1
*Missouri	0-1-1
at Georgia	0-4-4
Kentucky	0-1-1
Alabama	0-0-0, 1 pd
at Arkansas	1-1-2
at Auburn	0-1-1
Florida	0-0-0
at Vanderbilt	0-0-0
Texas A&M	0-0-0

2019 Opp.	U-A-T, Other	
Georgia State	DNP	
BYU	DNP	
Chattanooga	0-0-0	
at Florida	DNP	
Georgia	DNP	
Mississippi State	DNP	
at Alabama	DNP	
South Carolina	DNP	
UAB	DNP	
at Kentucky	0-0-0	
at Missouri	0-0-0	
Vanderbilt	DNP	
vs. Indiana	DNP	
* * * * * *		

\* - denotes started



SLAUGHTER DB • 6-0 • 190 • Sr. Roswell, Ga.

DONEIKO

### **CAREER HONORS**

- 2021-22 VOLeaders Academy
- 2021 Fall SEC Academic Honor Roll
- 2020-21 First-Year SEC Academic Honor Roll

### CAREER

- Physical and versatile defensive back who can play cornerback, nickel or safety
- Came on strong during the 2022 season where he settled into cornerback role beginning with the Kentucky contest
- Tallied 61 tackles, 4.5 tackles for loss, two sacks, one interception, seven pass breakups and one fumble recovery during his career
- Including this year, has two seasons of eligibility left
  An honor student in economics who is a two-time
- member of the SEC Academic Honor Roll
- Played in 38 career games and made 10 starts

### 2023

- Posted a season-high four tackles at No. 11/8 Alabama (10/21)
- Saw action on 14 defensive snaps vs. South Carolina (9/30), did not record any stats
- Missed Florida and UTSA games due to injury
- Played 41 snaps at corner and had a pair of tackles in win over Austin Peay (9/9)
   Started at corner vs. Virginia (9/2) and played 29
- Started at corner vs. Virginia (9/2) and played 29 defensive snaps

### NOTABLE

- Majoring in management
- Nickname is "Neiko"
- Has six brothers
- Favorite movie is "The Avengers"
- Favorite musical artist is Lil BabyFavorite food is shrimp pasta
- Place would most like to visit is Hawaii
- Twitter: @Neikoslaughter | IG: neiko\_slaughter
- >> Full profile on Record Book Page 115

### **CAREER HIGHS**

Tackles	8 vs. Alabama, 10/15/22
Tackles For Loss	1.0 (4x), last at Alabama, 10/23/21
Sacks	1.0 (2x), last vs. Tennessee Tech, 9/18/21
Interceptions	1 vs. Kentucky, 10/29/22
Passes Defended	3 vs. Clemson, 12/30/22
<b>Fumble Recoveries</b>	1 vs. Missouri, 11/12/22
<b>Quarterback Hurrie</b>	1 at Missouri, 10/2/21
Kickoff Returns	1 vs. UT Martin, 10/22/22
Kickoff Return Yard	ls 16 vs. UT Martin, 10/22/22
Long Kickoff Return	n 16 vs. UT Martin, 10/22/22

### **CAREER STATS**

Defense	GP/GS	UT	ΑΤ	ΤT	Sack	TFL	FF	FR	PD	Int	High Tk
2020	10/1	4	4	8	1-8	1-8	0	0	0	0	3(2x)
2021	11/0	12	4	16	1-8	3-20	0	0	0	0	3(3x)
2022	12/7	24	7	31	0-0	0.5-1	0	1	7	1	8-ALA
2023	5/2	6	0	6	0-0	0-0	0	0	0	0	4-ALA
Career	38/10	46	15	61	2-16	4.5-29	90	1	7	1	8-ALA

### GAME-BY-GAME

2023 Орр.	U-A-T, Other
*vs. Virginia	0-0-0
*Austin Peay	2-0-2
at Florida	DNP - Injury
UTSA	DNP - Injury
South Carolina	0-0-0
Texas A&M	0-0-0
at Alabama	4-0-4

U-A-T, Other
1-0-1, 1 pd
0-0-0
1-0-1
0-0-0
0-2-2, 0.5 tfl
5-3-8

<u>*UT Martin</u>	1-0-1, 1 pd, 1 KOR (16yds)
*Kentucky	1-0-1, 1 int, 1 pd
*at Georgia	5-1-6, 1 pd
*Missouri	1-1-2, 1 fr
*at South Carolina	4-0-4
at Vanderbilt	DNP
*vs. Clemson	5-0-5, 3 pd

U-A-T, Other
0-0-0
1-2-3
2-0-2, 1 s. 1 tfl
0-0-0
2-1-3, 1 tfl, 1 qbh
DNP
DNP
3-0-3, 1 tfl
2-0-2
1-0-1
0-1-1
0-0-0
1-0-1

2020 Opp.	U-A-T, Other
*at South Carolina	2-1-3, 1 tfl, 1 s
Missouri	0-0-0
at Georgia	0-0-0
Kentucky	1-2-3
Alabama	1-1-2
at Arkansas	0-0-0
at Auburn	0-0-0
Florida	0-0-0
at Vanderbilt	0-0-0
Texas A&M	0-0-0
* - denotes started	

denotes started



2

### **CAREER HONORS**

- 2024 Reese's Senior Bowl Watch List
- 2023 Doak Walker Award Preseason Candidate
- 2022 Doak Walker Award Preseason Watch List
- 2021-22 VOLeaders Academy
- 2021 Fall SEC Academic Honor Roll
- 2020-21 First-Year SEC Academic Honor Roll

### CAREER

- Versatile, shifty running back who returned for his senior season after starting 24 games in 2021-22
- Outstanding vision, work ethic and leadership
   Compared from a family padigroup of SEC play
- Comes from a family pedigree of SEC players, including his father and All-SEC uncles
   Arrived to UT affect a barrance concerning Memory in
- Arrived at UT after a heralded prep career in Memphis and is coached by Memphis native Jerry Mack
- An honor student in the classroom who is a twotime member of the SEC Academic Honor Roll
- Selected to the 2021-22 VOLeaders Academy and traveled to Rwanda in the summer of 2022
- Racked up 2,030 career rushing yards on 397
   attempts with 24 touchdowns
- Also caught 30 passes for 235 yards, giving him 2,265 career all-purpose yards
- Dating to the 2021 season, has 20 rushing scores in his last 23 games
- $\bullet$  Ranked second in the SEC with 13 rushing TDs in 2022
- Produced four career 100-yard rushing contests
- Played in 41 games and made 24 starts in career

### 2023

- Logged eight carries for 24 yards at No. 11/8 Alabama (10/21)
- Made his 40th appearance for the Vols and eclipsed 2,000 career rushing yards vs. Texas A&M (10/14), finishing the game with 12 carries for 42 yards
- Logged 11 carries for 59 yards in win over South Carolina (9/30), including a go-ahead two-yard TD late in the first quarter

- Carried the ball nine times for 61 yards in win over UTSA (9/23), including a 1-yard touchdown and a season-long 40-yard run
- Toted seven carries for 35 yards at Florida (9/16)
  Rushed for 95 yards on 13 carries (7.3 avg), including
- a long run of 38 yards in win over Austin Peay (9/9)
  Had 80 all-purpose yards (67 rushing, 13 receiving) in the season-opening win vs. Virginia (9/2)

### NOTABLE

### • Majoring in sport management

- Father, Eddie, played WR at Ole Miss from 1990-93
- Uncle, Tony Small, was an All-SEC wide receiver who played at Georgia from 1996-98
- His other uncle, O.J. Small, was an All-SEC wide receiver who played at Florida from 2000-04 and then played in the NFL
- Close friends with VFL and Memphis Grizzlies guard Kennedy Chandler. The two grew up together and played on the same youth basketball teams.
- Favorite movie is "Friday Night Lights"
- Favorite musical artists are Future and Young Thug
  Goal after football is to either become a physical
- therapist or get into real estate with his uncle
- Roommates with fellow Memphis native Omari Thomas
  Favorite musical artists are Future and Young Thug
- Favorite musical artists are Future and
   Favorite food is hot wings
- Twitter: @JMS4\_ | IG: jsmall47
- >> Full profile on Record Book Page 117

### **CAREER HIGHS**

Rushes	26 vs. Purdue, 12/30/21
Rushing Yards	180 vs. Purdue, 12/30/21
Rushing Touchdowns	2 (5x), last at Vanderbilt, 11/26/22
Long Rush	60 vs. Purdue, 12/30/21
Receptions	4 at Alabama, 10/23/21
Receiving Yards	39 at Alabama, 10/23/21
Receiving Touchdowns	1 (2x), last vs. Kentucky, 10/29/22
Long Reception	22 at Florida, 9/25/21

### **CAREER STATS**

Rushing	GP/GS	No	Yds	Avg	Per/G	TD	Long	High Yd
2020	10/0	26	117	4.5	11.7	0	17-VU	48-VU
2021	11/11	141	796	5.6	72.4	9	60-PUR	180-PUR
2022	13/13	157	734	4.7	56.5	13	52-VU	127-LSU
2023	7/0	73	383	5.2	54.7	2	40-UTSA	95-APSU
Career	41/24	397	2030	5.1	49.5	24	60-PUR	180-PUR

Receiving	GP/GS	No	Yds	Avg	Per/G	TD	Long	High Yo
2020	10/0	4	24	6.0	2.4	0	9(2x)	14-AR
2021	11/11	9	77	8.6	7.0	0	22-UF	39-ALA
2022	13/13	12	106	8.8	8.8	2	16-UF	32-UF
2023	7/0	5	28	5.6	4.0	0	14-APSU	14-APSU
Career	41/24	30	235	7.8	5.7	2	22-UF	39-ALA

### **GAME-BY-GAME**

2023 Орр.	Rush-Yds-TD, Lg	Rec-Yds-TD, Lg
vs. Virginia	13-67-0, 13	3-13-0, 6
Austin Peay	13-95-0, 38	1-14-0, 14
at Florida	7-35-0, 12	1-1-0, 1
UTSA	9-61-1, 40	0-0-0
South Carolina	11-59-1, 21	0-0-0
Texas A&M	12-42-0, 11	0-0-0
at Alabama	8-24-0, 6	0-0-0

2022 Орр.	Rush-Yds-TD, Lg	Rec-Yds-TD, Lg
*Ball State	13-63-1, 14	1-12-0, 12
*at Pitt	10-17-2, 5	1-0-0, 0
*Akron	2-14-0, 11	0-0-0
*Florida	19-90-1, 39	3-32-1, 16
*at LSU	22-127-2, 49	1-3-0, 3
*Alabama	12-53-1, 9	2-20-0, 11
*UT Martin	11-33-1, 11	1-9-0, 9
*Kentucky	21-78-0, 10	2-17-1, 13
*at Georgia	3-8-0, 3	0-0-0
*Missouri	9-54-1, 26	1-13-0, 13
*at South Carolina	11-80-1, 31	0-0-0
*at Vanderbilt	11-79-2, 52	0-0-0
* vs. Clemson	13-38-1,9	0-0-0

2021 Орр.	Rush-Yds-TD, Lg	Rec-Yds-TD, Lg
*Bowling Green	22-117-1, 17	1-5-0, 5
*Pitt	8-10-1, 4	1-6-0, 6
Tennessee Tech	DNP	
*at Florida	11-59-0, 16	1-22-0, 22

*at Missouri	4-42-0, 21	0-0-0
South Carolina	DNP	
*Ole Miss	21-92-1, 26	1-3-0, 3
*at Alabama	7-8-0, 6	4-39-0, 16
*at Kentucky	4-55-1, 37	0-0-0
*Georgia	12-49-0, 10	0-0-0
*South Alabama	11-73-2, 28	0-0-0
*Vanderbilt	15-103-2, 15	0-0-0
*vs. Purdue	26-180-1, 60	1-2-0, 2

**TENNESSEE FOOTBALL** 

2020 Орр.	Rush-Yds-TD, Lg	Rec-Yds-TD, Lg
at South Carolina	0-0-0	0-0-0
Missouri	4-27-0, 15	0-0-0
at Georgia	0-0-0	0-0-0
Kentucky	2-12-0, 10	0-0-0
Alabama	5-8-0, 5	1-1-0, 1
at Arkansas	8-18-0, 7	2-14-0, 9
at Auburn	0-0-0	0-0-0
Florida	0-0-0	0-0-0
Vanderbilt	6-48-0, 17	1-9-0, 9
Texas A&M	1-4-0, 4	0-0-0

\* - denotes started



Name is pronounced juh-VAWN-tez SPRA-gens

### **CAREER HONORS**

- 2023 Preseason All-SEC Second Team (Lindy's)
- 2023 Preseason All-SEC Third Team (Coaches, Media)
- 2022 Fall SEC Academic Honor Roll
- SEC Offensive Lineman of the Week (vs. #20 Florida, 9/24/22)
- 2021 Fall SEC Academic Honor Roll
- 2020-21 First-Year SEC Academic Honor Roll

### CAREER

- Powerful returning starting offensive guard in his fourth year with the program
- One of the leaders on an offensive line that was a semifinalist for the Joe Moore Award last season for the first time in school history
- Including this year, has two seasons of eligibility left
- Three-time member of SEC Academic Honor Roll
- Seen action on 2,341 career snaps
- Played in 40 games with 33 career starts, including 32 at right guard
- Started 21 consecutive games for the Vols

### 2023

- Started all seven games at right guard this season and has allowed only one sack in 498 offensive snaps
  Played all 79 snaps at No. 11/8 Alabama (10/21) and did not allow a pressure or commit a penalty
- Did not allow a sack and helped Tennessee rush for 232 yards vs. Texas A&M (10/14), playing all 71 snaps at right guard in the victory
- Played all 74 snaps vs. South Carolina (9/30), paving the way for 238 rushing yards without allowing a sack or guarterback hit
- Made his 30th career start in win over UTSA (9/23), played 60 snaps without allowing a pressure and helped the Vols rack up a season-high 303 rushing yards and 512 yards of total offense
- In SEC opener at Florida (9/16), played 66 snaps at right guard and did not allow a sack
- Played all 66 offensive snaps at RG in home opener vs. Austin Peay (9/9) and did not allow a pressure also Vols rushed for 228 yards in the win
- Started at RG and played 74 snaps in season-opening win vs. Virginia (9/2), helping lead the Vols' offense to 499 total yards and 287 yards on the ground

### NOTABLE

- Majoring in sociology
- Nickname is "The Zookeeper" after hoisting up opponent stuffed-toy mascots that fans give him following victories
- Twitter: @j\_spraggins76 | IG: javontez\_spraggins >> Full profile on Record Book Page 121

### CAREER STATS

Games Played/Started: 2023: 7/7; 2022: 13/13; 2021: 12/12; 2020: 8/1 Career: 40/33



Last name pronounced TEE-lan-dur

### CAREER

- An athletic linebacker with a nose for the ball and an innate playmaking ability
- Arrived on Rocky Top in Dec. 2022 and participated in Orange Bowl practices and then spring practice
- As a senior, helped lead Gainesville High School to a 14-1 record and an appearance in the Georgia Class 6A State Championship game, its first appearance since 2012
- Racked up 13 tackles, four tackles for loss, two sacks and blocked two PATs in the state title game
- Tabbed a four-star recruit by ESPN and a high-end threestar prospect by the other major recruiting services
- Rated as the No. 11 linebacker in the country and the No. 27 player in the state of Georgia by ESPN
- Earned back-to-back Region 7-3A Defensive Player of the Year honors in 2020 and 2021 while playing for North Hall High School
- Named to the 2021 Georgia High School Association Class 3A First Team All-State team as a junior after garnering all-state honorable mention honors as a sophomore in 2020
- Played in seven career games and owns 12 tackles

### 2023

- Made one tackle in victory over Texas A&M (10/14)
- Saw significant action in SEC home opener vs. South Carolina (9/30), playing 12 snaps at linebacker and making two total tackles
- Played 10 defensive snaps in win over UTSA (9/23) and finished the game with three total tackles
- Made his SEC debut at Florida (9/16), seeing action on special teams
- Saw more extensive action in home opener vs. Austin Peay (9/9), playing 20 defensive snaps and recording six tackles in the win
- Played seven defensive snaps in his collegiate debut during Vols' season-opening win over Virginia (9/2)

### NOTABLE

- Majoring in business administration exploratory
- His father, Steve, played college football at UMass before getting into coaching and spending time as an assistant coach at Missouri, Bowling Green, UTEP and UMass
- Was also a standout track and field athlete and played basketball in high school
- Won a sectional title and placed fourth at the Georgia Class 3A state championship meet in the high jump as a sophomore in 2020
- Twitter: @ jeremiahteland1 | IG: @jeremiahtelander
   >> Full profile on Record Book Page 122

### **CAREER HIGHS**

Tackles

6 vs. Austin Peay, 9/9/23

### **CAREER STATS**

Defense	GP/GS	UT	AT	ΤT	Sack	TFL	FF	FR	PD	Int	High Tk
2023	7/0	4	8	12	0-0	0-0	0	0	0	0	6-AP
Career	7/0	4	8	12	0-0	0-0	0	0	0	0	6-AP

### GAME-BY-GAME

2023 Орр.	U-A-T, Other	
vs. Virginia	0-0-0	
Austin Peay	2-4-6	
at Florida	0-0-0	
UTSA	1-2-3	
South Carolina	1-1-2	
Texas A&M	0-1-1	
at Alabama	0-0-0	

- A highly-touted, strong defensive tackle out of Memphis who is in his fourth season at UT and has developed into one of the top interior defensive lineman in the SEC
- Member of the team's leadership council and has served as the Vols' representative on the SEC Football Leadership Council for two straight seasons
- Including this season, has two years of remaining
- eligibility • Has developed into an every-down physical player
- having started 19 straight games at defensive tackle • Totaled 74 tackles, 11.0 TFLs, four sacks, eight QB
- hurries, one fumble recovery, one forced fumble and one blocked kick in his career
- Also skilled at batting balls down at the line with eight pass breakups in his career
- Played in 43 career games with 26 starts

### 2023

CAREER

25

- Finished with two tackles, a TFL and a QB hurry at No. 11/8 Alabama (10/21)
- Had three tackles, including his first sack of the season, in win over South Carolina (9/30)
- Recorded a season-high and tied a career high with five tackles in win over UTSA (9/23)
- Blocked an extra-point attempt in the first quarter
- of UT's SEC opener at Florida (9/16) • Had a pair of tackles, including a TFL, in 35 defensive
- snaps during win over Austin Peay (9/9) • Started at DT and played 25 defensive snaps in
- Started at D1 and played 25 defensive snaps in season-opening win vs. Virginia (9/2), finishing with three total tackles and a career-high 1.5 TFLs

### NOTABLE

- Majoring in journalism and electronic media
- Has an internship with Tennessee's video department "VFL Films"
- Nickname is "Big O"
- Father, Romarcus Thomas, played football at Arkansas State
- High school teammates with running back Jabari Small and VFL/Memphis Grizzlies guard Kennedy Chandler
- Was a member of the 2020-21 VOLeaders Academy and visited Botswana in Southern Africa in the summer of 2022
- Raised money for the Down Syndrome Association of Mid-South, Autism Speaks and the Mowet-Wilson Foundation as a senior in high school
- Also played basketball, tennis and threw shot put for the track & field team in high school
- Roommates with fellow Memphis native Jabari Small
- Enjoys playing video games and outdoor activities
- Favorite movie is "Rush Hour"Favorite TV show is "All American"
- One of his superstitions is to drink a Minute Maid on the day of the game
- Enjoys listening to people play musical instruments
  Goal beyond football is to either become a sports
- broadcaster, an investor or a coach
- Twitter: @901\_sxvxge | IG: \_.bigO
- >> Full profile on Record Book Page 124

### **CAREER HIGHS**

Tackles	5 (2x), last vs. UTSA, 9/23/23
Tackles for Loss	1.5 vs. Virginia, 9/2/23
Sacks	1.0 (4x), last vs. South Carolina, 9/30/23
Forced Fumbles	1 vs. Florida, 9/24/22
<b>Fumble Recoveries</b>	1 at Pitt, 9/10/22
Passes Defended	1 (8x), last at South Carolina, 11/19/22
QB Hurries	2 vs. Florida, 9/24/22
Blocked Kicks	1 (PAT) at Florida, 9/16/23

### **CAREER STATS**

21

OUT -		~ •	-								
Defense	GP/GS	UT	AT	ΤT	Sack	TFL	FF	FR	QBH	PD	High Tk
2020	10/0	7	3	10	0-0	1-2	0	0	0	0	2(3x)
2021	13/6	11	10	21	1-5	3-14	0	0	3	4	4(2x)
2022	13/13	11	15	22	2-15	2.5-16	1	1	4	4	5-UF
2023	7/7	9	8	17	1-3	4.5-15	0	0	1	0	5-UTSA
Career	43/26	38	36	74	4-23	11-47	1	1	8	8	5(2x)

#### **GAME-BY-GAME** U-A-T, Other 2023 Opp. \*vs. Virginia 2-1-3, 1.5 tfl \*Austin Peay 1-1-2, 1 tfl \*at Florida 0-0-0, 1 blk (PAT) \*UTSA 3-2-5 1-2-3, 1 s, 1 tfl \*South Carolina Texas A&M <u>1-1-2</u> \*at Alabama 1-1-2, 1 tfl, 1 gbh

2022 Орр.	U-A-T, Other
*Ball State	0-4-4, 1 pd
<u>*at Pitt</u>	3-1-4, 1 fr, 1 pd
*Akron	0-0-0
*Florida	3-2-5, 1 ff, 2 qbh, 1 pd
<u>*at LSU</u>	0-2-2, 0.5 tfl
*Alabama	1-1-2, 1 tfl, 1 s, 1 qbh
*UT Martin	0-0-0
*Kentucky	1-0-1, 1 tfl, 1 s, 1 qbh
*at Georgia	1-0-1
*Missouri	0-1-1
*at South Carolina	0-2-2, 1 pd
*at Vanderbilt	1-1-2
*vs. Clemson	1-1-2

2021 Орр.	U-A-T, Other
Bowling Green	0-0-0, 1 pd, 1 qbh
Pitt	0-1-1
Tennessee Tech	2-0-2
at Florida	0-1-1
*at Missouri	1-0-1
*South Carolina	1-0-1
Ole Miss	3-1-4, 1 s, 1 tfl, 1 pd, 1 saf
at Alabama	0-0-0
*at Kentucky	1-0-1
*Georgia	1-3-4, 1 tfl
*South Alabama	1-2-3, 1 tfl, 1 qbh, 1 pd
*Vanderbilt	1-0-1, 1 qbh, 1 pd
vs. Purdue	0-2-2
2020.000	II A T Other

2020 Орр.	U-A-T, Other	
at South Carolina	1-0-1	
Missouri	1-1-2, 1 tfl	
at Georgia	0-1-1	
Kentucky	1-0-1	
Alabama	0-0-0	
at Arkansas	2-0-2	
at Auburn	1-0-1	
Florida	0-0-0	
at Vanderbilt	1-1-2	
Texas A&M	0-0-0	

- denotes started



### CAREER

- A speedy transfer wide receiver with incredible athletic ability and big potential
- Originally signed with Oregon as a member of the Class of 2021, playing two seasons with the Ducks before enrolling at Tennessee in Jan. 2023
- Made his presence known during 2023 spring practice with the Vols and owns two seasons of remaining eligibility
- Can play on the outside or in the slot
- A consensus four-star recruit and top-100 player nationally by 247Sports Composite
- Prepped at Mount St. Joseph in Baltimore
- Totaled 26 catches for 541 yards and three TDs in two seasons with the Ducks
- Played in 31 career games (six at UT) and made five starts

### 2023

- Returned from injury and played 18 offensive snaps in win vs. Texas A&M (10/14)
- Did not play vs South Carolina (9/30) due to injury
  Made two catches for 24 yards in win over UTSA (9/23)



### CAREER

- Athletic player who has transitioned nicely into a playmaker at safety
- A significant contributor on special teams coverage during his debut season with an expected greater role in 2023
- Played in 20 career games

### 2023

- Appeared in his 20th career game at No. 11/8
   Alabama (10/21)
- Made one assisted tackle in SEC home opener vs. South Carolina (9/30)
- Played season-high 29 defensive snaps in win over UTSA (9/23), logged one assisted tackle and recorded a blocked punt in the first quarter
- Saw action on special teams and made a solo tackle in SEC opener at Florida (9/16)
- Played 10 defensive snaps and logged one solo stop in the season opener vs. Virginia (9/2)

### NOTABLE

- Majoring in sport management
- Says his mother has been his biggest inspiration
- Favorite movie is "Creed"
- Favorite musical artist is Drake
- Place would most like to visit is Toronto
- Twitter: @jthomas1 | IG: @jthomas4\_\_\_\_\_
- >> Full profile on Record Book Page 123

### **CAREER HIGHS**

Tackles	4 vs. Kentucky, 10/29/22
Blocked Kicks	1 (punt) vs. UTSA, 9/23/23

### **CAREER STATS**

2023 7/0 2 2 4 0-0 0-0 0 0 0 1(4x	2022	13/ 0			10	0-0	00	<u> </u>	<u> </u>	<u> </u>	<u> </u>	4-UK
	2023	7/0	2	2	1	0-0	0-0	0	0	0	0	$1(1_{V})$
	2025	1/0	2	2	4	0-0	0-0	0	0	0	0	1(47)
	Career	20/0	9		14	0-0	0-0	•			0	4-UK

### **GAME-BY-GAME**

2023 Орр.	U-A-T Other
vs. Virginia	1-0-1
Austin Peay	0-0-0
at Florida	1-0-1
UTSA	0-1-1, 1 blk punt
South Carolina	0-1-1
Texas A&M	0-0-0
at Alabama	0-0-0

2022 Орр.	U-A-T Other
Ball State	1-0-1
at Pitt	1-0-1
Akron	0-0-0
Florida	1-0-1
at LSU	0-0-0
Alabama	0-0-0
UT Martin	1-0-1
Kentucky	2-2-4
at Georgia	0-0-0
Missouri	1-1-2
at South Carolina	0-0-0
at Vanderbilt	0-0-0
vs. Clemson	0-0-0

OMARI

THOMAS

DL • 6-4 • 320 • Sr.

Memphis, Tenn.

1

- **TENNESSEE FOOTBALL**
- Had his most productive game as a Vol with three catches for 53 yards, including a 43-yard reception in the third quarter of his SEC debut at Florida (9/16)
- Made two catches for 12 yards in his Tennessee debut during season-opening win vs. Virginia (9/2)

### NOTABLE

- Majoring in communication studies
- Selected to play in the 2021 All-American Bowl and the 2021 Polynesian Bowl
- Twitter: @lamDTJ11 | IG: @mac11\_\_\_\_\_
- >> Full profile on Record Book Page 126

### **CAREER HIGHS**

Receptions	4 (3x) vs. Utah, 11/19/22
Receiving Yards	151 vs. Utah, 11/19/22
Receiving TDs	1 (3x), last vs. Washington, 11/12/22
Long Reception	66 vs. Oklahoma, 12/29/21

### **CAREER STATS**

Receiving	GP/GS	No	Yds	Avg	Per/G	TD	Long	High Yd
*2021	14/2	9	175	19.4	12.5	2	66-OU	90-OU
*2022	11/3	17	366	21.5	33.3	1	58-UTAH	151-UTAH
2023	6/0	7	89	12.7	14.8	0	43-UF	53-UF
at ORE	25/5	26	541	20.8	21.6	3	66-OU	151-UTAH
at UT	6/0	7	89	12.7	14.8	0	43-UF	53-UF
Career	31/5	33	630	19.1	20.3	3	66-OU	151-UTAH
*at Oregor	,							

\*at Oregon

### GAME-BY-GAME

2023 Орр.	Rec-Yds-TD, Lg
vs. Virginia	2-12-0, 7
Austin Peay	0-0-0
at Florida	3-53-0, 43
UTSA	2-24-0, 15
South Carolina	DNP - Injury
Texas A&M	0-0-0
at Alabama	0-0-0

2022 Орр.	Rec-Yds-TD, Lg (Other)
at Georgia	2-20-0. 10
Eastern Washington	4-60-0. 22
BYU	0-0-0
at Washington State	1-42-0, 42
Stanford	0-0-0 (1 rush, 9 yds)
at Arizona	DNP
UCLA	0-0-0
at Cal	1-7-0, 7
*at Colorado	2-17-0, 25
Washington	1-46-1, 46
*Utah	4-151-0, 58 (1 rush, -3 yds)
*at Oregon State	2-23-0, 16
vs. North Carolina	DNP

2021 Орр.	Rec-Yds-TD, Lg
Fresno State	0-0-0
at Ohio State	0-0-0
Stony Brook	2-60-1, 54
Arizona	0-0-0
at Stanford	0-0-0
Cal	0-0-0
at UCLA	0-0-0
Colorado	0-0-0
at Washington	0-0-0
Washington State	0-0-0
*at Utah	2-16-0, 8
Oregon State	1-9-0, 9
vs. Utah	0-0-0
*vs. Oklahoma	4-90-1, 66

\* - denotes started



#### **CAREER HONORS**

• SEC Defensive Player of the Week (vs. South Carolina, 10/11/21)

### CAREER

• Versatile SEC transfer defensive back who is in his third season with the program

- Can play multiple positions, including STAR and cornerback, and sees time on special teams coverage
   Transferred to Tennessee in July 2021 after spending
- Including this season, has two years of eligibility
- Played in 29 career games (26 at UT) with six starts (all at UT)

#### 2023

- Saw action on 19 defensive snaps at No. 11/8 Alabama (10/21), finishing with two tackles
- Played nine snaps at corner and made one tackle in win vs. Texas A&M (10/14)
- Had one pass breakup in 28 defensive snaps during win over UTSA (9/23)
- Played 18 defensive snaps at STAR, making a pair of tackles in SEC opener at Florida (9/16)
- Played 27 defensive snaps and made a pair of tackles in season-opening win vs. Virginia (9/2)

### NOTABLE

- Earned his bachelor's degree in communication studies in Aug. 2023 and is now working towards a master's in agricultural leadership, education and communication
- Member of the team's leadership council
- Has a young daughter, Aspen, who is his biggest inspiration
- Favorite movie is "Major Payne"
- Favorite TV show is "Fresh Prince of Bel-Air" or "Spongebob"
- Favorite musical artists are Lil Baby and NBA Youngboy
  Lists his parents as his biggest role models
- Models his game after NFL veterans Jalen Ramsey and Pat Surtain
- Twitter: @bturnage1k | IG: bturnage1
- >> Full profile on Record Book Page 127

### **CAREER HIGHS**

Tackles	14 vs. South Carolina, 10/9/21
Tackles For Loss	2.0 vs. South Carolina, 10/9/21
Interceptions	1 vs. Kentucky, 10/29/22
Passes Defended	2 (2x), last at South Carolina, 11/19/22
<b>Quarterback Hurries</b>	1 at South Carolina, 11/19/22

### **CAREER STATS**

Defense	GP/GS	UT	AT	ΤT	Sack	TFL	FF	FR	PD	Int	High Tk
2019*	1/0	0	0	0	0-0	0-0	0	0	0	0	
2020*	2/0	0	0	0	0-0	0-0	0	0	1	0	
2021	9/1	12	10	22	0-0	2.0-2	0	0	0	0	14-SC
2022	10/5	13	4	17	0-0	1.0-4	0	0	5	1	5-SC
2023	7/0	5	2	7	0-0	0-0	0	0	1	0	2(3x)
at ALA	3/0	0	0	0	0-0	0-0	0	0	1	0	
at UT	26/6	30	16	46	0-0	3.0-6	0	0	6	1	14-SC
Career	29/6	30	16	46	0-0	3.0-6	0	0	7	1	14-SC
* - at Al	abama										

### **GAME-BY-GAME**

2023 Орр.	U-A-T, Other
vs. Virginia	1-1-2
Austin Peay	0-0-0
at Florida	2-0-2
UTSA	0-0-0, 1 pd
South Carolina	0-0-0
Texas A&M	1-0-1
at Alabama	1-1-2

2022 Орр.	U-A-T, Other
Ball State	1-1-2
at Pitt	DNP
Akron	3-0-3
Florida	0-0-0
at LSU	0-0-0
Alabama	1-1-2
*UT Martin	1-0-1
*Kentucky	0-2-2, 1 int, 1 pd
*at Georgia	0-0-0
*Missouri	2-0-2, 1 tfl, 2 pd
*at South Carolina	5-0-5, 2 pd, 1 qbh
at Vanderbilt	DNP
vs. Clemson	DNP

2021 Орр.	U-A-T, Other
Bowling Green	0-0-0
Pitt	DNP
Tennessee Tech	2-0-2

at Florida	DNP
at Missouri	0-0-0
*South Carolina	7-7-14, 2.0 tfl
Ole Miss	0-0-0
at Alabama	3-2-5
at Kentucky	0-0-0
Georgia	0-0-0
South Alabama	0-1-1
Vanderbilt	DNP
vs. Purdue	DNP
2020 Орр.	U-A-T, Other
Mississippi State	0-0-0, 1 pd
at Arkansas	0-0-0

2019 Орр.	U-A-T, Other	
Western Carolina	0-0-0	

\* - denotes started



Last name pronounced TUR-en-tine

### CAREER

- Highly-touted Nashville native defensive back who returned to his home state after spending his true freshman campaign at Ohio State in 2021
- Enrolled at Tennessee in June 2022 after a solid spring at Ohio State
- Saw time as a reserve defensive back and was a contributor on multiple special teams units during his first season with the Vols
- Including this year, has three seasons of eligibility
- Signed with Ohio State after a standout prep career at Ensworth School
- Played in 22 career games, 18 with the Vols

### 2023

- Tied a career high with four tackles and recorded his first-career QB hurry that resulted in an interception by Warren Burrell in the fourth quarter in win vs. UTSA (9/23)
- Played 20 defensive snaps at safety and tallied a solo tackle in season-opening win vs. Virginia (9/2)

### NOTABLE

(

- Majoring in communication studies
- Has three brothers, Antonio Jr., James and Alijah, and one sister, Katche
- Twitter: @KingATIII | IG: returnofdos
- >> Full profile on Record Book Page 128

### **CAREER HIGHS**

Tackles	4 (3x), last vs. UTSA, 9/23/23
QB Hurries	1 vs. UTSA, 9/23/23

#### **CAREER STATS**

Defense	GP/GS	UT	AT	ΤT	Sack	TFL	FF	FR	PD	Int	High Tk
2021*	4/0	0	0	0	0-0	0-0	0	0	0	0	
2022	13/0	7	4	11	0-0	0-0	0	0	0	0	4(2x)
2023	5/0	4	1	5	0-0	0-0	0	0	0	0	4-UTSA
at OSU	4/0	0	0	0	0-0	0-0	0	0	0	0	
at UT	18/0	11	5	16	0-0	0-0	0	0	0	0	4(3x)
Career	22/0	11	5	16	0-0	0-0	0	0	0	0	4(3x)
* - at Oh	nio State	è									

#### GAME-BY-GAME

2023 Орр.	U-A-T, Other
vs. Virginia	1-0-1
Austin Peay	0-0-0
at Florida	DNP
UTSA	3-1-4, 1 qbh
South Carolina	0-0-0
Texas A&M	DNP
at Alabama	0-0-0
2022 Орр.	U-A-T, Other
Ball State	2-2-4
at Pitt	0-0-0
Akron	1-0-1

Florida	0-0-0
at LSU	0-0-0
Alabama	0-0-0
UT Martin	3-1-4
Kentucky	0-1-1
at Georgia	0-0-0
Missouri	1-0-1
at South Carolina	0-0-0
at Vanderbilt	0-0-0
vs. Clemson	0-0-0

2021 Opp.	U-A-T, Other	
at Minnesota	DNP	
Oregon	DNP	
Tulsa	DNP	
Akron	0-0-0	
at Rutgers	DNP	
Maryland	0-0-0	
at Indiana	DNP	
Penn State	DNP	
at Nebraska	DNP	
Purdue	DNP	
Michigan State	0-0-0	
at Michigan	DNP	
vs. Utah	0-0-0	



## WESLEY WALKER

13

DB • 6-1 • 200 • R-Sr. Lewisburg, Tenn.

### CAREER

- Experienced Nashville-area transfer defensive back who returned to his home state in 2022 and is in his second year with the program
- Enrolled at Tennessee in June 2022 after spending three seasons at Georgia Tech
- Accumulated 164 tackles 99 solo with 10.0 tackles for loss, two sacks, an interception, 12 pass breakups and three forced fumbles in his career
- According to PFF, is the highest graded returning safety in the SEC in 2023 at 77.5
- Including this year, has two seasons of eligibility
- Appeared in 43 career games with 22 starts (23/13 at Georgia Tech, 20/9 at UT)

### 2023

- Tied a season high with six tackles at No. 11/8 Alabama (10/21)
- Posted three tackles in win vs. Texas A&M (10/14)
- Had another extremely productive game in win over South Carolina (9/30), finishing with five tackles (all solo), a pass breakup and a QB hurry
- Finished with five tackles (four solo) in win over UTSA (9/23)
- Made three solo tackles and forced a fumble in SEC opener at Florida (9/16)
- Had an excellent all-around performance in win over Austin Peay (9/9), totaling six tackles, a TFL, a sack and a pass breakup while playing a team-high 81 snaps
- $\bullet$  Started at safety in season opener vs. Virginia (9/2), finishing with four tackles and 1.5 TFLs

### NOTABLE

- Majoring in hospitality and tourism management
- Former Ensworth School teammate of Andre
- Turrentine, who also transferred to the Vols in 2022 • Twitter: @weswalkerr\_ | IG: weswalkerr\_
- >> Full profile on Record Book Page 130

### **CAREER HIGHS**

10 at Duke, 10/9/21
3.0 vs. Kentucky, 10/29/22
1.0 (2x), last vs. Austin Peay, 9/9/23
1 (3x), last vs. South Carolina, 9/30/23
2 (2x), last vs. Clemson, 12/30/22
1 vs. Clemson 12/30/22
1 (3x), last at Florida, 9/16/23
1 vs. Northern Illinois, 9/4/21

CARE	ER ST	AT	S								
Defense	GP/GS	UT	AT	TT	Sack	TFL	FF	FR	PD	Int	High Tk
*2019	3/0	2	1	3	0-0	0-0	0	0	0	0	2-UVA
*2020	10/5	30	18	48	0-0	2-6	0	0	4	0	7(2x)
*2021	10/8	24	21	45	0-0	0-0	2	1	2	0	10-DUKE
2022	13/2	23	13	36	1-7	5.5-22	0	0	5	1	8-VU
2023	7/7	20	12	32	1-8	2.5-13	1	0	2	0	6(2x)
at GT	23/13	56	40	96	0-0	2-6	2	1	6	0	10-DUKE
at UT	20/9	45	25	68	2-15	8-35	1	0	7	1	8-VU
Career	43/22	99	65	164	2-15	10-41	3	1	13	1	10-DUKE
* - at Ge	orgia T	ech									

### **GAME-BY-GAME**

......

2023 Орр.	U-A-T, Other
*vs. Virginia	2-2-4, 1.5 tfl
*Austin Peay	3-3-6, 1 tfl, 1 s, 1 pd
*at Florida	3-0-3, 1 ff
*UTSA	4-1-5
*South Carolina	5-0-5, 1 pd, 1 qbh
*Texas A&M	1-2-3
*at Alabama	2-4-6

2022 Орр.	U-A-T, Other
Ball State	1-3-4
at Pitt	3-0-3, 1 tfl, 1 s
Akron	0-0-0
Florida	0-0-0
at LSU	3-0-3
Alabama	2-1-3, 1 pd
UT Martin	3-0-3, 1 pd
Kentucky	3-1-4, 3 tfl
at Georgia	0-0-0, 1 pd
Missouri	2-0-2
at South Carolina	1-2-3
*at Vanderbilt	4-4-8, 1.5 tfl
* vs. Clemson	1-2-3, 2 pd. 1 int. 1 abh

#### U-A-T. Other 2021 Opp. \*Northern Illinois 3-2-5, 1 ff, 1 fr Kennesaw State 0-1-1 \*at Clemson 3-2-5 1-0-1 \*North Carolina \*Pitt 1 - 4 - 53-7-10 \*at Duke 6-1-7 \*at Virginia Virginia Tech 2-3-5 \*at Miami 3-1-4, 1 ff, 2 pd \*Boston College 2-0-2 at Notre Dame DNP DNP Georgia

2020 Орр.	U-A-T, Other
at Florida State	1-1-2, 1
*UCF	3-2-5, 2 pd
at Syracuse	3-0-3
Louisville	5-2-7
*Clemson	3-1-4, 1 pd
*at Boston College	3-2-5
Notre Dame	0-3-3
Duke	3-3-6, 1 tfl
*at NC State	5-2-7, 1 tfl, 1 pd, 1 qbh
*Pitt	4-2-6

2019 Орр.	U-A-T, Other
at Clemson	DNP
South Florida	DNP
The Citadel	0-0-0
at Temple	DNP
North Carolina	DNP
at Duke	DNP
at Miami	DNP
Pitt	DNP
at Virginia	1-1-2
Virginia Tech	DNP
NC State	DNP
Georgia	1-0-1

\* - denotes started

# JACOB WARREN Image: Warren bit warren

### **CAREER HONORS**

- 2024 Reese's Senior Bowl Watch List
- 2023 Mackey Award Watch List
- 2023 Wuerffel Trophy Watch List
- 2023 Campbell Trophy Nominee
- 2023 Allstate AFCA Good Works Team Nominee
- 2023 NFF Hampshire Honor Society
- 2022 CSC Academic All-District Team
- 2022 SEC Community Service Team 2021 Fall SEC Academic Honor Roll
- 2021 Fall SEC Academic Honor Roll
   2020 Fall SEC Academic Honor Roll
- 2019 Fall SEC Academic Honor Roll
- 2018-19 First-Year SEC Academic Honor Roll

### CAREER

- All-around tight end who hails from Knoxville and elected to return for his sixth and final season with the Vols
- In his third straight year as a starter at tight end and is a candidate for the Mackey Award
- Tremendous leader on and off the field who serves as UT's Wuerffel Trophy, Campbell Trophy and AFCA Good Works Team nominee while also being named to the SEC Academic Honor Roll a record five times
- Represented Tennessee at SEC Media Days in 2023
  Followed in his father's footsteps as his dad, James,
- played for the Vols in the early 1990s • An honor student in the classroom who earned his bachelor's degree in May 2021 and his master's in 2023
- Caught 48 passes for 491 yards and seven TDs
- Appeared in 48 career games and made 27 starts

### 2023

- Has started all seven games at tight end this season
  Made one catch for 14 yards at No. 11/8 Alabama (10/21)
- Caught a 7-yard touchdown pass from Joe Milton in the first quarter for UT's first points of the game in win over Texas A&M (10/14)
- Made a season-high three catches for 26 yards, including a six-yard touchdown in win over South Carolina (9/30)
- Had two catches for six yards in win vs. UTSA (9/23)
- Started at tight end in season-opening win over Virginia (9/2) and scored a touchdown on an 11-yard reception in the fourth quarter

### NOTABLE

- Earned his undergraduate degree from UT in kinesiology in May 2021 and completed his master's degree in agricultural leadership, education and communication in 2023
- Member of the team's leadership council
- Father earned letters as an offensive tackle for the Vols in 1992 and 1993
- Moved to Knoxville in 2001 and attended Tennessee games as a kid
- Favorite movie is "Guardians of the Galaxy"
- Favorite food is hibachi
- Enjoys fishing
- Started playing football at the age of seven
- Twitter: @jwarren808 | IG: \_jwar
- >> Full profile on Record Book Page 132

### **CAREER HIGHS**

Receptions	5 vs. Pitt, 9/11/21
Receiving Yards	55 vs. Pitt, 9/11/21
Receiving TDs	1 (7x), last vs. Texas A&M, 10/14/23
Long Reception	45 vs. Florida, 9/24/22

### **CAREER STATS**

Career

Receiving	GP/GS	No	Yds	Avg	Per/G	TD	Long	High Yd	
2018	2018 DNP - Redshirt								
2019	5/0	1	1	1.0	0.2	0	1-UAB	1-UAB	
2020	10/5	6	73	12.2	7.3	1	33-A&M	33-A&M	
2021	13/6	18	179	9.9	13.8	3	34-PITT	55-PITT	
2022	13/9	12	163	13.6	12.5	0	45-UF	45-UF	
2023	7/7	9	75	83	10.7	3	14-AI A	26-50	

48/27 46 491 10.7 10.2 7 45-UF 55-PITT



### GAME-BY-GAME

2023 Орр.	Rec-Yds-TD, Lg
*vs. Virginia	1-11-1, 11
*Austin Peay	1-11-0, 11
*at Florida	0-0-0
*UTSA	2-6-0, 7
*South Carolina	3-26-1, 10
*Texas A&M	1-7-1, 7
*at Alabama	1-14-0, 14

2022 Орр.	Rec-Yds-TD, Lg
Ball State	0-0-0
<u>*at Pitt</u>	1-24-0, 24
*Akron	1-17-0, 17
Florida	1-45-0, 45
*at LSU	0-0-0
*Alabama	2-13-0, 12
UT Martin	0-0-0
*Kentucky	1-3-0, 3
at Georgia	3-21-0, 9
*Missouri	2-34-0, 22
*at South Carolina	1-6-0, 6
*at Vanderbilt	0-0-0
*vs. Clemson	0-0-0

2021 Opp.	Rec-Yds-TD, Lg
*Bowling Green	1-4-0, 4
*Pitt	5-55-1, 34
*Tennessee Tech	3-10-1, 5
*at Florida	2-23-0, 15
at Missouri	1-13-0, 13
*South Carolina	0-0-0
*Ole Miss	1-23-0, 23
at Alabama	0-0-0
at Kentucky	1-18-1, 18
Georgia	0-0-0
South Alabama	4-33-0, 14
Vanderbilt	0-0-0
vs. Purdue	0-0-0

2020 Орр.	Rec-Yds-TD, Lg
at S. Carolina	0-0-0
*Missouri	0-0-0
*at Georgia	1-5-0, 5
Kentucky	1-7-0, 7
*Alabama	0-0-0
*at Arkansas	0-0-0
*at Auburn	3-28-0, 18
Florida	0-0-0
at Vanderbilt	0-0-0
Texas A&M	1-33-1, 33

2019 Opp.	Rec-Yds-TD, Lg
Georgia State	DNP
BYU	0-0-0
Chattanooga	0-0-0
at Florida	DNP
Georgia	DNP
Mississippi State	DNP
at Alabama	0-0-0
South Carolina	0-0-0
UAB	1-1-0, 1
at Kentucky	DNP
at Missouri	DNP
Vanderbilt	DNP
vs. Indiana	DNP

- denotes started



### KALEB 84 WEBB WR • 6-3 • 198 • R-Fr. Powder Springs, Ga.

CAREER HONORS

2022 SEC First-Year Academic Honor Roll

### CAREER

 Long and athletic wide receiver who had a productive preseason camp and is in line to have a larger role the remainder of the year after season-ending injury to Bru McCoy

- **TENNESSEE FOOTBALL**
- Made collegiate debut in 2022 season opener vs. Ball State (9/1)
  Enrolled at Tennessee in Jan. 2022 and went through
- spring practice that year
- Was rated a four-star prospect according to the 247Sports Composite, 247Sports.com, On3.com and Rivals.com
- Has played in 10 career games

### 2023

- Saw action on 32 offensive snaps and hauled in one reception for 10 yards at No. 11/8 Alabama (10/21)
- Played 30 snaps at wide receiver in win vs. South Carolina (9/30)
- Hauled in two catches for 22 yards in win vs. UTSA (9/23), including an 18-yard touchdown grab early in the second quarter, the first of his career
- Saw action on special teams in SEC opener at Florida (9/16)
- Played 10 offensive snaps and recorded the first two catches of his career for 11 yards in season-opening win vs. Virginia (9/2)

### NOTABLE

- Majoring in journalism and electronic media
- Twitter: @kalebwebb3 | IG: @kalebwebb >> Full profile on Record Book Page 134

CAREER HIGHS	
Receptions	2 (2x), last vs. UTSA, 9/23/23
Receiving Yards	22 vs. UTSA, 9/23/23
Receiving Touchdowns	1 vs. UTSA, 9/23/23
Long Reception	18 vs. UTSA, 9/23/23

### **CAREER STATS**

Receiving	GP/GS	No	Yds	Avg	Per/G	TD	Long	High Yd
2022	3/0	0	0	0.0	0.0	0		
2023	6/0	4	33	8.3	5.5	1	18-UTSA	22-UTSA
Career	9/0	4	33	8.3	3.7	1	18-UTSA	22-UTSA

### GAME-BY-GAME

2023 Орр.	Rec-Yds-TD, Lg
vs. Virginia	2-11-0, 6
Austin Peay	0-0-0
at Florida	0-0-0
UTSA	2-22-1, 18
South Carolina	0-0-0
Texas A&M	0-0-0
at Alabama	1-10-0.10

2022 Орр.	Rec-Yds-TD, Lg
Ball State	0-0-0
at Pitt	DNP
Akron	DNP
Florida	DNP
at LSU	DNP
Alabama	DNP
UT Martin	0-0-0
Kentucky	DNP
at Georgia	DNP
Missouri	DNP
at South Carolina	DNP
at Vanderbilt	0-0-0
vs. Clemson	DNP

### TYRE WEST DL • 6-3 • 290 • So. Tifton, Ga.

First name pronounced tie-REE

### CAREER

- Quick, young defensive lineman with a notable pass-rushing ability
- Arrived at Tennessee in Dec. 2021 after an elite prep career in Georgia
- Went through spring practice in 2022 prior to his freshman season
- Played in 11 games as a true freshman in 2022, registering nine tackles, five tackles for loss and two sacks on the year

#### • Has played in 18 career games

### 2023

- Recorded a career-high six tackles in win vs. UTSA (9/23)
- Tallied two tackles in 18 defensive snaps during win over Austin Peay (9/9)
- Saw action on 15 defensive snaps and finished with one tackle and half a TFL in season-opening win vs. Virginia (9/2)

### NOTABLE

- Majoring in communication studies
- Related to former NFL and current CFL player Larry Dean
- Favorite movie is "Rush Hour"
- Favorite musical artist is Lil' Baby
- Twitter: @Tyre\_west95 | IG: uno.ree
- >> Full profile on Record Book Page 135

### **CAREER HIGHS**

6 vs. UTSA, 9/23/23
2.0 (2x), last at Vanderbilt, 11/26/22
1.0 (2x), last at Vanderbilt, 11/26/22
1 (4x), last vs. Kentucky, 10/29/22

### **CAREER STATS**

Defense	GP/GS	UT	AT	ττ	Sack	TFL	FF	FR	QBH	I PD	Hiqh Tk
2022											2(3x)
2023	7/0	3	6	9	0-0	0.5-1	0	0	0	0	6-UTSA
Career	18/0	10	8	18	2-13	5.5-21	0	0	4	0	6-UTSA

### **GAME-BY-GAME**

2023 Орр.	U-A-T, Other	
vs. Virginia	0-1-1, 0.5 tfl	
Austin Peay	2-0-2	
at Florida	0-0-0	
UTSA	1-5-6	
South Carolina	0-0-0	
Texas A&M	0-0-0	
at Alabama	0-0-0	

U-A-T, Other
1-0-1, 1 qbh
DNP
2-0-2, 2 tfl, 1 qbh
0-1-1
1-0-1
DNP
1-1-2, 1 tfl, 1 s, 1 qbh
0-0-0, 1 qbh
0-0-0
0-0-0
0-0-0
2-0-2, 2 tfl, 1 s
0-0-0



### **SQUIRREL WHITE** WR • 5-10 • 165 • So.

10

Birmingham, Ala.

### CAREER HONORS

All-SEC Fourth Team (Athlon)

### CAREER

42

- Explosive playmaker who is one of the fastest wide receivers and return men in college football
- Burst onto the scene as a true freshman and got stronger as the season went on, culminating with an elite performance in the 2022 Orange Bowl
- Served as the backup to Biletnikoff Award winner Jalin Hyatt in the slot last season
- Clocked at 23.4 miles per hour on the Catapult system
- Owns nine catches of 30+ yards, eight catches of 40+ yards, five catches of 50+ yards and two receptions of 60+ yards
- Produced four 100-yard receiving games
- Has played in 19 career games with nine starts

### 2023

- Was fantastic at No. 11/8 Alabama (10/21), leading all players with a career-high 10 catches for 111 yards and a touchdown, an incredible 39-yard toe-dragging grab down the sideline to open the scoring on UT's opening drive
- · Made three catches for 29 yards in win vs. Texas A&M (10/14)
- · Tied a career-high with nine receptions for a gamehigh 104 receiving yards, including a highlight-reel 50-yard catch in the first guarter to set up a TD in win over South Carolina (9/30)
- · Led the team with four catches for 29 yards in win over UTSA (9/23)
- Hauled in three receptions for 68 yards, including a 41-yard catch to help set up a TD on UT's opening drive of the game at Florida (9/16)
- Made four catches for 30 yards, including a 20-yard reception, in win over Austin Peay (9/9)
- Started at slot receiver and had a game-high six receptions for 45 yards in season-opening win vs. Virginia (9/2)

### NOTABLE

- Majoring in communication studies
- Full name is Marquarius Malik "Squirrel" White
- Goes by his nickname "Squirrel"
- · Nickname originated from his great grandmother who called him "Squirrel" when he was an infant
- A sprinter on his high school track and field team ,finishing second in the 100m and 200m at the AHSAA State Championship with times of 10.68 and 21.58, respectively
- · Selected to Bruce Feldman's "Freaks List" by The Athletic in summer 2023
- Twitter: @squirrelwhite3 | IG: squirrelwhite
- >> Full profile on Record Book Page 136

### **CAREER HIGHS**

Receptions	10 at Alabama, 10/21/23
Receiving Yards	122 vs. UT Martin, 10/22/22
<b>Receiving Touchdo</b>	wns 1 (3x), last at Alabama, 10/21/23
Long Reception	64 (2x), last at South Carolina, 11/19/22
Rushing Attempts	1 (2x), last vs. South Carolina, 9/30/23
Rushing Yards	5 (2x), last vs. South Carolina, 9/30/23
Long Rush	5 (2x), last vs. South Carolina, 9/30/23
Punt Returns	1 (2x), last at Vanderbilt, 11/26/22
Punt Return Yards	23 vs. Akron, 9/17/22
Long Punt Return	23 vs. Akron, 9/17/22

### **CAREER STATS**

Receiving	GP/GS	No	Yds	Avg	Per/G	TD	Long	High Yd
2022	12/2	30	481	16.0	40.1	2	64(2x)	122-UTM
2023	7/7	39	416	10.7	59.4	1	50-SC	111-ALA
Career	19/9	69	897	13.0	47.2	3	64(2x)	122-UTM
Rushing	GP/GS	No	Yds	Avg	Per/G	TD	Long	High Yd
<b>Rushing</b> 2022	<b>GP/GS</b> 12/2	<b>No</b>	<b>Yds</b> 5	<i>Avg</i> 5.0	<i>Per/G</i> 0.4	<b>TD</b>	<i>Long</i> 5-LSU	High Yd 5-LSU
		<b>No</b>						

### **GAME-BY-GAME**

2023 Орр.	Rec-Yds-TD, Lg	PR-Yds-TD, Lg
*vs. Virginia	6-45-0, 16	0-0-0
*Austin Peay	4-30-0, 20	0-0-0
*at Florida	3-68-0, 41	0-0-0
*UTSA	4-29-0, 11	0-0-0
*South Carolina	9-104-0, 50	1-5-0, 5
*Texas A&M	3-29-0, 17	0-0-0
*at Alabama	10-111-1, 39	0-0-0

Rec-Yds-TD, Lg	PR-Yds-TD, Lg
3-25-0, 14	0-0-0
0-0-0	0-0-0
1-47-0, 47	1-23-0, 23
0-0-0	0-0-0
1-1-0, 1	0-0-0
	DNP
5-122-1, 64	0-0-0
0-0-0	0-0-0
0-0-0	0-0-0
2-64-0, 58	0-0-0
5-96-0, 64	0-0-0
4-18-0, 9	1-20-0, 20
	3-25-0, 14 0-0-0 1-47-0, 47 0-0-0 1-1-0, 1 5-122-1, 64 0-0-0 0-0-0 2-64-0, 58 5-96-0, 64

0-0-0 \* vs. Clemson 9-108-1, 50 \* - denotes started DEE 3

**TENNESSEE FOOTBALL** 



### **CAREER HONORS**

- SEC Special Teams Player of the Week
- (vs. Texas A&M, 10/14/23)
- 2023 Preseason All-American Fourth Team (Phil Steele)
- 2023 Preseason All-SEC Third Team (Athlon, Phil Steele)

### CAREER

- An elusive, speedy return specialist and reserve cornerback for the Vols
- Selected as a preseason All-American and All-SEC candidate as a return specialist
- In his second season with the program after joining UT from East Central Mississippi Community College • Averages a stellar 18.3 yards per punt return and
- 20.7 yards per kickoff return
- Played in 16 career games at the FBS level

### 2023

- Ranks third in the FBS in punt return average (17.7)
- · Was a difference maker on special teams in win vs. Texas A&M (10/14), downing a UT punt on the 1-yard line before returning the ensuing Aggies' punt 39 yards for a touchdown to give the Vols a 14-10 lead in the third guarter
- · Returned three punts for 24 yards and had a 44yard punt return for a touchdown wiped away by a penalty in win over South Carolina (9/30)
- Totaled 59 return yards (41 KR, 18 PR) in win over Austin Peay (9/9)
- · Was electric in the return game in season-opening win vs. Virginia (9/2), averaging 35.0 yards on three punt returns with a long of 55 yards. Also had one kickoff return for 34 yards in the victory

### NOTABLE

- Majoring in communication studies
- Is the first person in his family to go to college
- Favorite musical artist is Lil' Baby
- · Favorite TV show is "Martin"
- Twitter: @Des\_williams4 | IG: desmondw4
- >> Full profile on Record Book Page 137

### **CAREER HIGHS**

2 (2x) last vs. Clemson, 12/30/22
1 at Vanderbilt, 11/26/22
4 vs. UT Martin, 10/22/22
105 vs. Virginia, 9/2/23
1 (2x), last vs. Texas A&M, 10/14/23
73 at Vanderbilt, 11/26/22
2 (2x), last vs. UTSA, 9/23/23
41 vs. Austin Peay, 9/9/23
34 vs. Virginia, 9/2/23

### **CAREER STATS**

Defense	GP/GS	UT	ΑΤ	ΤT	Sack	TFL	FF	FR	PD	INT	High Tk
2022	9/0	4	1	5	0-0	0-0	1	0	0	0	2(2x)
2023	7/0	0	0	0	0-0	0-0	0	0	0	0	
Career	16/0	4	1	5	0-0	0-0	1	0	0	0	2(2x)

Punt Return	s No	Yds	Avg	Per/G	TD	Long	High Yd
2022	15	281	18.7	31.2	1	73-VU	96-VU
2023	11	195	17.7	27.9	1	55-UVA	105-UVA
Career	26	476	18.3	29.8	2	73-VU	105-UVA

Kick Returns	No	Yds	Avg	Per/G	TD	Long	High Yd
2022	1	17	17.0	1.9	1	17-CU	17-CU
2023	6	128	21.3	18.3	0	34-UVA	41-APSU
Career	7	145	20.7	9.1	1	34-UVA	41-APSU

0-0-0

#### **GAME-BY-GAME** U-A-T, Other 2023 Opp.

vs. Virginia

					vards on just
20.7	9.1	1	34-UVA	41-APSU	vs. Virginia (
21.3	18.3	0	34-UVA	41-APSU	Made his fit
17.0	1.9	1	17-CU	17-CU	IUI IO yarus,

3-105-0, 55 (1 kr, 34 yds)

### PR-Yds-TD, Lg (Other)

- Majoring in sport management
- · Says his father is his biggest inspiration because he has pushed him to be great since he was 4-years old

UTSA	0-0-0	1-4-0, 4 (2 kr, 34 yds)
South Carolina	0-0-0	3-24-0, 16
Texas A&M	0-0-0	1-39-1, 39 (1 kr, 19 yds)
at Alabama	0-0-0	1-5-0, 5
2022 Орр.	U-A-T, Other	PR-Yds-TD, Lg (Other)
2022 Opp. Ball State	<i>U-A-T, Other</i> DNP	PR-Yds-TD, Lg (Other)
		PR-Yds-TD, Lg (Other)
Ball State	DNP	PR-Yds-TD, Lg (Other)

2022 Орр.	U-A-T, Other	PR-Yds-TD, Lg (Other)
Ball State	DNP	
at Pitt	DNP	
Akron	DNP	
Florida	DNP	
at LSU	0-0-0	1-58-0, 58
Alabama	0-0-0	1-12-0, 12
UT Martin	2-0-2	4-49-0, 33
Kentucky	0-0-0	2-44-0, 34
at Georgia	0-0-0	0-0-0
Missouri	0-0-0	2-4-0, 4
at S. Carolina	0-0-0	1-9-0, 9
at Vanderbilt	1-0-1, 1 ff	3-96-1, 73
vs. Clemson	1-1-2	1-9-0, 9 (1 kr, 17 yds)



### CAREER HONORS

- 2023 Doak Walker Award Preseason Candidate
- 2023 Preseason All-SEC Third Team (Lindy's)
- 2023 Preseason All-SEC Fourth Team (Athlon)
- 2023 Fall SEC Academic Honor Roll
- SEC Freshman of the Week (vs. Vanderbilt, 11/29/21)

### CAREER

- Explosive running back who got stronger as the 2022 season went on and is off to a strong start to the year after his best offseason since joining the program
- Coming off a season in which he led the Vols in rushing with 875 yards and 10 touchdowns
- Produced six 100-yard rushing games
- Has accumulated 1,877 rushing yards on 322 carries, averaging 5.8 yards per attempt
- Totaled 15 rushing touchdowns and 1,121 of his rush yards have come after contact
- Including this season, has two years of eligibility remaining
- · Played in 29 career games with seven starts

### 2023

- Averages 6.5 yards per carry, which ranks second in the SEC
- Ranks fourth in the SEC in rushing vards per game with 84.7
- Produced four 100-yard rushing games this season, which is tied for first in the SEC
- Was held to just 22 rushing yards in 11 carries but set career highs in receptions (7) and receiving yards (44) at No. 11/8 Alabama (10/21)
- Had over 100 yards rushing for the fourth time this season after churning out a season-high 136 yards on 19 carries (7.2 avg) in win vs. Texas A&M (10/14)
- Posted his third 100-yard rushing game of the year in win vs. South Carolina (9/30), finishing with 123 yards on 16 carries (7.7 avg), including a 42-yard touchdown run to open the scoring on UT's first drive of the game
- · Led the team in rushing for the third straight game with 63 yards on 16 carries in SEC opener at Florida (9/16). Also added 21 receiving yards on four receptions against the Gators
- · Posted his second straight 100-plus yard rushing game in win over Austin Peay (9/9), totaling 118 yards in 13 carries (9.1 avg). Also had three receptions for 18 yards, giving him 136 all-purpose yards
- irst-career start in season-opening win (9/2), leading all players with 115 rushing yards on just 11 carries (9.6 avg)

### NOTABLE

Nickname is "J Wright"



- After football would like to get into broadcasting
- Models his game after VFL Alvin Kamara
  Selected to Bruce Feldman's "Freaks List" by The Athletic in summer 2022
- Clocked at 23.6 mph speed in practice via Catapult and combines that with a 44-inch vertical and a 10-8 broad jump
- Was a star on the Southern Durham track & field team, winning an indoor state title in the 55m dash as a sophomore
- Clocked a personal best time of 6.29 in the 55m dash in 2019, which was the fastest mark in the country at the time
- Favorite musical artists are NBA YoungBoy & Lil Baby
- After football would like to get into broadcasting
- Twitter: @\_\_jw12 | IG: jaylenwriight
- >> Full profile on Record Book Page 138

### **CAREER HIGHS**

23 vs. Akron, 9/17/22
160 at Vanderbilt, 11/26/22
2 (3x), last at Vanderbilt, 11/26/22
83 at Vanderbilt, 11/26/22
7 at Alabama, 10/21/23
44 at Alabama, 10/21/23
20 at Alabama, 10/21/23

### **CAREER STATS**

Rushing	GP/GS	No	Yds	Avg	Per/G	TD	Long	High Yd
2021	9/0	85	409	4.8	45.4	4	21-UK	112-VU
2022	13/0	146	875	6.0	67.3	10	83-VU	160-VU
2023	7/7	91	593	6.5	84.7	1	42-SC	136-TAMU
Career	29/7	322	1877	5.8	64.7	15	83-VU	160-VU

Receiving	GP/GS	No	Yds	Avg	Per/G	TD	Long	High Yd
2021	9/0	6	22	3.7	2.4	0	11-PITT	20-PITT
2022	13/0	2	8	4.0	0.6	0	5-ALA	5-ALA
2023	7/7	17	102	6.0	14.6	0	20-ALA	44-ALA
Career	29/7	25	132	5.3	4.6	0	20-ALA	44-ALA

### **GAME-BY-GAME**

ush-Yds-TD, Lg	Rec-Yds-TD, Lg
2-115-0, 21	2-8-0, 6
3-118-0, 31	3-18-0, 11
63-0, 12	4-21-0, 11
-16-0, 4	1-11-0, 11
5-123-1, 42	0-0-0
9-136-0, 23	0-0-0
-22-0, 5	7-44-0, 20
	<b>ush-Yds-TD, Lg</b> 2-115-0, 21 3-118-0, 31 5-63-0, 12 -16-0, 4 5-123-1, 42 9-136-0, 23 -22-0, 5

2022 Орр.	Rush-Yds-TD, Lg	Rec-Yds-TD, Lg
Ball State	13-88-1, 33	0-0-0
at Pitt	9-47-0, 14	0-0-0
Akron	23-96-2, 17	0-0-0
Florida	10-25-1, 11	0-0-0
at LSU	12-59-0, 12	0-0-0
Alabama	12-71-0, 12	1-5-0, 5
UT Martin	6-19-0, 9	0-0-0
Kentucky	7-73-1, 35	0-0-0
at Georgia	21-69-1, 11	0-0-0
Missouri	11-51-2, 19	1-3-0, 3
at South Carolina	6-28-0, 9	0-0-0
at Vanderbilt	5-160-2, 83	0-0-0
vs. Clemson	11-89-0,42	0-0-0

2021 Opp.	Rush-Yds-TD, Lg	Rec-Yds-TD, Lg
Bowling Green	4-14-0, 8	0-0-0
Pitt	11-15-1, 14	5-20-0, 11
Tennessee Tech	9-43-1, 15	1-2-0, 2
at Florida	DNP	
at Missouri	4-24-0, 9	0-0-0
South Carolina	DNP	

# **2023 ROSTER**

<b>ZU</b>	Z3 KUSIEK							ALP	HABETICAL
No.	Name	Pos.	CI.	Exp.	Ht.	Wt.	Hometown/High School/Previous School	No.	Name
0	Doneiko Slaughter	DB	SR	3L	6-0	190	Roswell, Ga./Roswell		Will Albright
0	Jaylen Wright	RB	JR	2L	5-11	210	Durham, N.C./Southern		
1	Gabe Jeudy-Lally	DB	R-SR	TR	6-2	190	Austin, Texas/Ardrey Kell/Vanderbilt/BYU		Dominic Bailey
1	Dont'e Thornton Jr.	WR	JR	TR	6-5	214	Baltimore, Md./Mount Saint Joseph/Oregon		Parker Ball
2	Jaylen McCollough	DB	SR*	4L	6-0	206	Austell, Ga./Hillgrove	37	Montrell Bandy
2	Jabari Small	RB	SR	3L	5-11	213	Memphis, Tenn./Briarcrest Christian	42	Hunter Barnes
3	Dee Williams	DB	SR	1L	5-11	194	Forsyth, Ga./Mary Persons/East Central (Miss.) CC	9	Tyler Baron
4	Warren Burrell	DB	R-SR	4L	6-0	190	Suwanee, Ga./North Gwinnett	6	Aaron Beasley
5 6	Kamal Hadden Aaron Beaslev	DB	R-SR SR*	2L 4L	6-1 6-1	197	River Rouge, Mich./River Rouge/Independence (Kan.) CC Franklin, Ga./Heard County		Mekhi Bigelow
6	Dylan Sampson	LB RB	SO	4L 1L	5-11	225 190	Baton Rouge, La./Dutchtown		DeSean Bishop
7	Arion Carter	LB	FR	HS	6-1	227	Smyrna, Tenn./Smyrna		
7	Joe Milton III	QB	R-SR*	2L	6-5	235	Pahokee, Fla./Olympia/Michigan	17	Michael Bittner
8	Nico lamaleava	QB	FR	HS	6-6	206	Long Beach, Calif./Warren	57	Ben Bolton
8	Brandon Turnage	DB	R-SR	2L	6-1	186	Oxford, Miss./Lafayette/Alabama	38	Chandavian Brac
9	Tyler Baron	DL	SR	3L	6-5	260	Knoxville, Tenn./Knoxville Catholic	48	Bennett Brady
9	Ramel Keyton	WR	SR*	3L	6-3	197	Marietta, Ga/Marietta	35	Will Brooks
10	Elijah Simmons	DL	R-SR	3L	6-2	340	Memphis, Tenn./Pearl-Cohn (Nashville, Tenn.)	88	Charlie Browder
10	Squirrel White	WR	SO	1L	5-10	165	Birmingham, Ala./Clay-Chalkville	4	Warren Burrell
11	Keenan Pili	LB	R-SR*	TR	6-3	240	Las Vegas, Nev./Timpview/BYU		
12	Tamarion McDonald	DB	SR	3L	6-2	208	Memphis, Tenn./Whitehaven		Ayden Bussell
13	Gaston Moore	QB	R-JR	2L	6-2	206	Hilton Head, S.C./Hilton Head/UCF	19	Charles Campbe
13	Wesley Walker	DB	R-SR	1L	6-1	200	Lewisburg, Tenn./Ensworth/Georgia Tech	74	John Campbell J
14	Christian Charles	DB	JR	2L	6-1	195	Gainesville, Ga./Chestatee	7	Arion Carter
15	Kwauze Garland	LB	R-SR	3L	6-2	226	Conyers, Ga./Heritage	41	JT Carver
15	Cristian Conyer	DB	FR	HS	6-1	181	Bowling Green, Ky./South Warren	34	McCallan Castles
15	Bru McCoy	WR	R-SR	1L	6-3	220	Palos Verdes Estates, Calif./Mater Dei/Southern Cal	14	Christian Charles
17	Michael Bittner	WR	R-SR	2L	6-2	225	Cincinnati, Ohio/Elder		
17	Andre Turrentine	DB	R-SO	1L	5-11	195	Murfreesboro, Tenn./Ensworth/Ohio State		Mo Clipper Jr.
18	Ryan Damron	QB	FR	HS	6-0	207	Paris, Tenn./Henry County	15	Cristian Conyer
18	Rickey Gibson III	DB	FR	HS	6-0	185	Trussville, Ala./Hewitt-Trussville	53	Jeremiah Crawfo
19	Charles Campbell	PK	R-SR*	TR	5-9	181	Jackson, Tenn./Univ. School of Jackson/Indiana	18	Ryan Damron
19	Joshua Josephs	DL	SO	1L	6-3	242	Kennesaw, Ga./North Cobb	66	Dayne Davis
20	Bryson Eason	DL	R-JR	3L	6-3	310	Memphis, Tenn./Whitehaven	86	Ethan Davis
20	Khalifa Keith	RB	FR	HS	6-1	230	Birmingham, Ala./Parker		Camron Douglas
21	Navy Shuler		R-JR SR	1L 3L	6-0 6-4	201 320	Fletcher, N.C./Christ School/Appalachian State	46	Cody Duncan
21 22	Omari Thomas Jack Jancek	DL WR	R-JR	2L	6-5	210	Memphis, Tenn./Briarcrest Christian Knoxville, Tenn./Knoxville Catholic		
22	Jeremiah Telander	LB	FR	HS	6-2	228	Gainesville, Ga./Gainesville		Trevor Duncan
23	Cameron Seldon	RB	FR	HS	6-2	220	Browns Store, Va./Northumberland	20	Bryson Eason
24	Jordan Matthews	DB	FR	HS	6-2	182	Baton Rouge, La./Woodlawn	46	Malik Ganaway
25	DeSean Bishop	RB	FR	HS	5-10	200	Knoxville, Tenn./Karns	99	Kurott Garland
25	Jourdan Thomas	DB	SO	1L	6-2	200	Montgomery, Ala./Montgomery Catholic Prep	15	Kwauze Garland
26	Will Albright	LB	R-JR	1L	6-1	230	Greeneville, Tenn./Greeneville	18	Rickey Gibson III
26	Carson Whitehead	DB	R-FR	RS	5-10	175	Powell, Tenn./Powell		Max Gilbert
27	Emmanuel Okoye	TE	FR	HS	6-5	230	Anambra, Nigeria/NFL (UK) Academy		Brian Grant
27	James Pearce Jr.	DL	SO	1L	6-5	242	Charlotte, N.C./Chambers		
28	De'Shawn Rucker	DB	JR	2L	6-0	190	Tallahassee, Fla./Godby	58	Isaac Green
28	Patrick Wilk	RB	R-SO	2L	5-11	200	Nashville, Tenn./Montgomery Bell Academy	5	Kamal Hadden
29	Christian Harrison	DB	SO	1L	6-1	190	Atlanta, Ga./Woodward Academy	29	Christian Harriso
30	Roman Harrison	DL	SR*	4L	6-2	235	Bainbridge, Ga./Bainbridge	30	<b>Roman Harrison</b>
31	Caleb Herring	DL	FR	HS	6-5	226	Newnan, Ga./Riverdale (Tenn.)	87	Joshua Helsdon
31	Jackson Locke	WR	R-SO	TR	6-0	175	Granville, Ohio/Newark/Findlay	31	Caleb Herring
33	John Slaughter	DB	FR	HS	6-2	195	Clarksdale, Miss./Southaven	44	Elijah Herring
34	McCallan Castles	TE	R-SR*	TR	6-5	252	South Lake Tahoe, Calif./So. Lake Tahoe/UC Davis		Gus Hill
34	Jack Luttrell	DB	FR	HS	6-0	180	Gainesville, Ga./Colquitt County		
<u>35</u> 35	Will Brooks Garrett Young	DB WR	R-JR FR	2L HS	6-1 6-2	200 185	Birmingham, Ala./Vestavia Hills Alpharetta, Ga./Alpharetta	53	Daevin Hobbs
35 36	Nathan Roberts	WR	FR	HS	6-4	201	Morristown, Tenn./Morristown-Hamblen East	8	Nico lamaleava
36	William Wright	DB	R-JR	1L	6-0	193	Nashville, Tenn./Ensworth	22	Jack Jancek
30	Montrell Bandy	DB	R-SO	SQ	6-3	189	Mount Juliet, Tenn./Mount Juliet	97	Jayson Jenkins
38	Chandavian Bradley	DL	FR	HS	6-5	221	Platte City, Mo./Platte County		Gabe Jeudy-Lall
39	Jalen Smith	LB	FR	HS	6-1	226	Grayson, Ga./Grayson	77	Larry Johnson III
40	Kalib Perry	LB	SO	1L	6-3	226	Georgetown, Ky./Great Crossing	19	Joshua Josephs
41	JT Carver	PK	R-SO	1L	5-11	210	Martin, Tenn./Westview		
41	Tyree Weathersby	DL	FR	HS	6-5	260	Douglasville, Ga./New Manchester	70	Andrej Karic
42	Hunter Barnes	RB	R-FR	RS	6-0	195	Memphis, Tenn./Memphis School		Khalifa Keith
42	Tyre West	DL	SO	1L	6-3	290	Tifton, Ga./Tifton County	9	Ramel Keyton
43	Titus Rohrer	TE	R-FR	RS	6-7	249	Bryan, Ohio/Bryan	55	Braeden Krivosh
44	Elijah Herring	LB	SO	1L	6-3	238	Newnan, Ga./Riverdale (Tenn.)	75	Jackson Lampley
44	Luke Shouse	TE	R-JR	TR	6-6	250	Nolensville, Tenn./Ravenwood/Ole Miss		Ollie Lane
46	Cody Duncan	TE	R-SO	TR	6-1	239	Knoxville, Tenn./Knoxville Catholic/Virginia Tech	<u>, o</u> 51	Vysen Lang
46	Malik Ganaway	DB	R-FR	RS	6-2	190	Trenton, Tenn./Peabody		
47	Matthew Salansky	LS	R-SR	3L	5-11	245	Morristown, Tenn./Morristown West	85	Nathan Leacock

### ALPHABETICAL

Pos.

DL

vian Bradley Brady Browder Burrell Bussell Campbell mpbell Jr. arter ΡK n Castles n Charles oer Jr. Conyer h Crawford OL QB avis Douglas uncan DL DL anaway arland Garland Gibson III DB ΡK ert een Harrison Helsdon DL OL naleava lenkins DL udy-Lally OL hnson III losephs OL Karic Keith RΒ leyton WR OL OL ang

### **TENNESSEE FOOTBALL**

# **2023 ROSTER**

	Name	Pos.	CI.	Exp.	Ht.	Wt.	Hometown/High School/Previous School	No.	Name
48	Bennett Brady	LS	R-FR	RS	6-1	205	Memphis, Tenn./Evangelical Christian	96	Austin Lew
51	Vysen Lang	OL	FR	HS	6-4	337	Pike Road, Ala./Pike Road	31	Jackson Lo
53	Jeremiah Crawford	OL	SR*	2L	6-5	315	Goddard, Kansas/Goddard/Butler (Kan.) CC	34	Jack Luttre
53	Daevin Hobbs	DL	FR	HS	6-4	290	Concord, N.C./Jay M. Robinson		
54	Gerald Mincey	OL	R-JR	1L	6-6	337	Fort Lauderdale, Fla./Cardinal Gibbons/Florida	24	Jordan Ma
55 55	Braeden Krivosh		R-JR	1L	6-2	<u> </u>	Baltimore, Md./Calvert Hall	63	Cooper Ma
55 56	Omarr Norman-Lott Mekhi Bigelow	DL LB	JR R-FR	TR RS	6-3 6-0	209	North Highlands, Calif./Grant Union/Arizona State Charlotte, N.C./Chambers	2	Jaylen Mc
50 56	Mo Clipper Jr.	OL	R-FR	RS	6-5	308	Alpharetta, Ga./Milton	15	Bru McCoy
57	Ben Bolton	LB	R-FR	1L	6-3	222	Memphis, Tenn./Lausanne Collegiate School	12	Tamarion N
57	Connor Meadows	OL	R-FR	RS	6-4	297	Trenton, Tenn./Peabody	57	Connor Me
58	Isaac Green	DL	R-SR	1L	6-0	308	Memphis, Tenn./Memphis Central	7	
59	Caleb Williams	LB	R-FR	TR	6-1	226	Franklin, Tenn./Christ Presbyterian Academy/Liberty		Joe Milton
60	Alton Stephens	LB	R-SR	1L	5-11	220	Cordele, Ga./Crisp County/Georgia Military Coll./Texas St.	54	Gerald Min
63	Cooper Mays	OL	SR	3L	6-3	305	Knoxville, Tenn./Knoxville Catholic	13	Gaston Mo
64	Ayden Bussell	OL	FR	HS	6-5	295	Mount Juliet, Tenn./Mount Juliet	72	Addison Ni
65	Parker Ball	OL	R-SR	2L	6-4	290	Douglasville, Ga./Douglas County	81	Chas Nimro
65	Camron Douglas	DL	R-FR	RS	6-3	300	Brownsville, Tenn./Haywood	55	Omarr Nor
66	Dayne Davis	OL	R-SR	2L	6-7	325	Bluff City, Tenn./Sullivan East	27	Emmanuel
68	Masai Reddick	OL	R-FR	1L	6-5	340	Detroit, Mich./Cass Technical		
69	Gus Hill	OL	R-FR	RS	6-4	290	Fayetteville, Tenn./Fayetteville	27	James Pea
70	Andrej Karic	OL	JR	TR	6-6	310	Southlake, Texas/Southlake Carroll/Texas	40	Kalib Perry
72	Addison Nichols	OL	R-FR	RS	6-5	327	Atlanta, Ga./Greater Atlanta Christian School	11	Keenan Pili
73	Brian Grant	OL	R-FR	RS	6-7	329	Fort Walton Beach, Fla./Chochtawhatchee	68	Masai Redo
74	John Campbell Jr.	OL	R-SR*	TR	6-5	320	Orlando, Fla./Dr. Phillips/Miami	36	Nathan Ro
75	Jackson Lampley	OL	R-SR	2L	6-4	315	Nashville, Tenn./Montgomery Bell Academy	94	Nathan Ro
76	Javontez Spraggins	OL	SR	3L	6-3	325	East St. Louis, III./East St. Louis	_	Titus Rohre
77	Larry Johnson III	OL	SO	JC	6-7	348	Savannah, Ga./Alfred Ely Beach/Hutchinson (Kan.) CC		
78	Ollie Lane	OL	R-SR*	2L	6-4	320	Corryton, Tenn./Gibbs	98	Jackson Ro
79	Shamurad Umarov	OL	FR	HS	6-7	320	Alpharetta, Ga./Denmark	28	De'Shawn
80	Nate Spillman	WR	FR	HS	6-2	195	Nashville, Tenn./Lipscomb Academy	47	Matthew S
81	Chas Nimrod	WR	R-FR	1L	6-3	196	Bentonville, Ark./Bentonville	89	Hunter Salı
82	Dayton Sneed	WR	FR	HS	6-0	190	Hermitage, Tenn./Donelson Christian Academy	6	Dylan Sam
83	Trey Weary	WR	R-FR	RS	6-2	180	Houston, Texas/Manvel	23	Cameron S
84	Kaleb Webb	WR	R-FR	1L	6-3	198	Powder Springs, Ga./McEachern		
85	Nathan Leacock	WR	FR	HS	6-3	209	Raleigh, N.C./Milbrook	44	Luke Shou
86	Ethan Davis	TE	FR	HS	6-5	232	Atlanta, Ga./Collins	21	Navy Shule
87	Joshua Helsdon	DL	R-FR	RS	6-4	270	Cleveland, Tenn./Bradley Central	10	Elijah Simn
87	Jacob Warren	TE	R-SR*	4L	6-6	253	Knoxville, Tenn./Farragut	0	Doneiko Sl
88	Charlie Browder	TE	R-SO	1L	6-7	250	Kingsport, Tenn./Christ School/UCF	33	John Slaug
89	Hunter Salmon	TE	R-SR	2L	6-5	249	Birmingham, Ala./Vestavia	2	Jabari Sma
90	Dominic Bailey	DL	R-JR	1L	6-3	280	Salisbury, Md./St. Frances Academy	-	
90	Max Gilbert	PK	FR	HS	6-0	194	Memphis, Tenn./Lausanne Collegiate School	39	Jalen Smitl
94	Nathan Robinson	DL	FR	HS	6-6	285	Greenbrier, Tenn./Greenbrier	82	Dayton Sne
94	Josh Turbyville	P/PK	R-FR	RS	6-1	192	Knoxville, Tenn./Knoxville Catholic	80	Nate Spilln
95	Trevor Duncan	DL	FR	HS	6-6	270	Knoxville, Tenn./Knoxville Catholic	76	Javontez S
96	Austin Lewis	DL	R-SR*	SQ	6-6	261	Jonesborough, Tenn./Crockett/Liberty/ETSU	60	Alton Step
97	Jayson Jenkins	DL P	R-FR	RS	6-6	280	Bordentown, N.J./Notre Dame (N.J.)		Jeremiah T
<u>98</u> 99	Jackson Ross		R-FR R-SR*	RS	6-3	195 310	Melbourne, Australia/Haileybury College		
99	Kurott Garland	DL	K-2K	5L	6-3	510	Conyers, Ga./Heritage		Jourdan Th
								-21	Omari Iho

\* - denotes "super" senior

### **PRONUNCIATION GUIDE**

1	Gabe Jeudy-Lally	LAA-lee
5	Kamal Hadden	KUH-mall
7	Arion Carter	air-EE-on
8	Nico lamaleava	ee-ah-MAH-LAY-ah-va
9	Ramel Keyton	RUH-mel
11	Keenan Pili	KEE-nan PEE-lee
12	Tamarion McDonald	tuh-MARE-ee-uhn
15	Cristian Conyer	CON-yur
15	Kwauze Garland	kwah-ZEE
17	Andre Turrentine	TUR-en-tine
20	Khalifa Keith	kah-LEE-fah
22	Jeremiah Telander	TEE-lan-dur
27	Emmanuel Okoye	oh-KOY-ay
34	Jack Luttrell	LUH-trull

38	Chandavian Bradley	shawn-DAY-vee-uhn
42	Tyre West	tie-REE
43	Titus Rohrer	ROAR-ur
46	Malik Ganaway	MUH-leek GAN-uh-way
47	Matthew Salansky	SUH-lan-skee
51	Vysen Lang	VIE-sun
53	Daevin Hobbs	DAY-vin
55	Braeden Krivosh	KRUH-vosh
56	Mekhi Bigelow	MUH-kye BIG-uh-low
68	Masai Reddick	MUH-sye
70	Andrej Karic	awn-DRAY CARE-ick
76	Javontez Spraggins	juh-VAWN-tez SPRA-gins
79	Shamurad Umarov	oo-MAH-rawf (goes by Sham)
99	Kurott Garland	KER-ott

96	Austin Lewis	DL
31	Jackson Locke	WR
34	Jack Luttrell	DB
24	Jordan Matthews	DB
63	Cooper Mays	OL
2	Jaylen McCollough	DB
15	Bru McCoy	WR
12	Tamarion McDonald	DB
57	Connor Meadows	OL
7	Joe Milton III	QB
54	Gerald Mincey	OL
13	Gaston Moore	QB
72	Addison Nichols	OL
81	Chas Nimrod	WR
55	Omarr Norman-Lott	DL
27	Emmanuel Okoye	TE
27	James Pearce Jr.	DL
40	Kalib Perry	LB
11	Keenan Pili	LB
68	Masai Reddick	OL
36	Nathan Roberts	WR
94	Nathan Robinson	DL
43	Titus Rohrer	TE
98	Jackson Ross	P
28	De'Shawn Rucker	DB
47	Matthew Salansky	LS
89	Hunter Salmon	TE
6	Dylan Sampson	RB
23	Cameron Seldon	RB
44	Luke Shouse	TE
21	Navy Shuler	QB
10	Elijah Simmons	DL
0	Doneiko Slaughter	DB
33	John Slaughter	DB
2	Jabari Small	RB
39	Jalen Smith	LB
82	Dayton Sneed	WR
80	Nate Spillman	WR
76	Javontez Spraggins	OL
60	Alton Stephens	LS
22	Jeremiah Telander	LB
25	Jourdan Thomas	DB
21	Omari Thomas	DL
	Dont'e Thornton Jr.	WR
94	Josh Turbyville	P/PK
8	Brandon Turnage	DB
17	Andre Turrentine	DB
79	Shamurad Umarov	OL
13	Wesley Walker	DB
87	Jacob Warren	TE
83	Trey Weary	WR
41	Tyree Weathersby	DL
84	Kaleb Webb	WR
42	Tyre West	DL
10	Squirrel White	WR
26	Carson Whitehead	DB
28	Patrick Wilk	RB
59	Caleb Williams	LB
3	Dee Williams	DB
0	Jaylen Wright	RB
<u>0</u> 36		
	William Wright	DB
35	Garrett Young	WR

ALPHABETICAL

Pos.