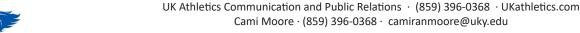


#### Kentucky Wildcats vs. Boston College Eagles

Thursday, Nov. 30

Clive M. Beck Center (1,200) in Lexington, Ky.



TV - SEC Network PBP: Mark Neely Analyst: Holly Warlick

November

Radio - UK Sports Network 630 AM WLAP (Lexington) PBP: Darren Headrick

**Live Stats** kentucky.statbroadcast.com

Tickets (home games) UKathletics.com/tickets

**Follow the Wildcats** X: @KentuckyWBB Instagram: @KentuckyWBB Facebook: /KentuckyWBB

#### 2023-24 KENTUCKY SCHEDULE

Novembe	er		
1	KENTUCKY STATE [EXH]		W, 88-71
7	ETSU	SECN+	W, 74-66
11	USC UPSTATE	SECN+	W, 82-54
14	AUSTIN PEAY	SECN+	L, 68-63
19	at Florida Gulf Coast	ESPN+	L, 59-48
23	vs. 10/16 NC State <sup>^</sup>	ESPN+	L, 84-55
24	vs. 3/4 Colorado^	ESPN+	L, 96-53
25	vs. Cincinnati^	ESPN+	L, 65-41
30	BOSTON COLLEGE%	SECN	7 P.M.
Decembe	er		
3	TENNESSEE TECH	SECN+	1 P.M. ET
6	MINNESOTA	SECN+	7 P.M. ET
10	at Louisville	ACCN	2 p.m.
17	FURMAN	SECN+	1 P.M. ET
21	LIPSCOMB	SECN+	11 A.M. ET
31	SAMFORD	SECN+	1 P.M. ET
January			
4	ARKANSAS*	SECN+	7 P.M.
7	at Tennessee*	SECN	Noon
11	VANDERBILT*	SECN+	7 P.M.
15	at South Carolina*	SECN	7 p.m.
21	MISSOURI*	SECN+	2 P.M.
25	at Arkansas*	SECN+	8 p.m.
28	at Alabama*	SECN	5 p.m.
February			
1	MISSISSIPPI STATE*	SECN+	7 P.M.
4	at Georgia*	SECN	Noon
11	TEXAS A&M*	ESPN2/SECN	4 P.M.
15	at Auburn*	SECN	7 p.m.
18	FLORIDA*	SECN	NOON
22	at Mississippi State*	SECN+	7:30 p.m.
25	SOUTH CAROLINA*	SECN	3 P.M.
29	OLE MISS*	SECN+	7 P.M.
March			
3	at LSU*	SECN	2 p.m.
6-10	SEC Tournament	SECN	ТВА

#### All time in ET

#### **BOLD / ALL CAPS** – Home game

^ – Paradise Jam (U.S. Virgin Islands / University of Virgin Islands Sports and Fitness Cente)

% - ACC / SEC Challenge

\* – SEC game



Record: 2-5, 0-0 SEC

Home: 2-1 | Away: 0-1 | Neutral: 0-3 Rupp: 1-0 | Transylvania: 1-0 | Georgetown: 0-1

Ranking: NR (AP) / NR (Coaches) Last Game: def. by Cincinnati (N), 65-41 Head Coach: Kyra Elzy (Tennessee, '99/'01) Overall: 51-45 (.531) (Fourth Season)

at UK: 51-45 (.531) (Fourth Season)



Record: 3-4, 0-0 ACC

Home: 2-1 | Away: 1-1 | Neutral: 0-2 Ranking: NR (AP) / NR (Coaches) Last Game: def. by Wisconsin (N), 82-72 Head Coach: Joanna Bernabei-McNamee (West Liberty, '97, EKU, '99)

Overall: 207-139 (.598) (12th Season)

at Boston College: 81-73 (.526) (Sixth Season)

#### **QUICK FACTS**

#### Promotional(s) / Game Themes:

- Pom giveaway
- Wildcat Games: Big Blue Nation will need to put on its "game face" for head-to-head fan competitions in honor of the ACC / SEC Challenge.
- This marks the inaugural ACC / SEC Women's Basketball Challenge, while it also is the first all-time meeting between Kentucky and Boston College.
- The Wildcats have three new home courts in 2023-24, because of the \$82 million renovations happening at Memorial Coliseum.
  - The Cats have a 1-0 all-time record at the Clive M. Beck Center.
- Maddie Scherr, a senior guard, is coming off a season-high 25 points against Cincinnati on Nov. 25 at the Paradise Jam.
- She sinked a career-high tying five 3-pointers in the game. The Wildcat leads the team in scoring (14.2), putting up at least 10+ points in four of the five games she has played in 2023-24.
  - She missed two games (Austin Peay, at FGCU) because of an ankle injury.
- Ajae Petty, a senior forward, is pacing the team and ranked second in the Southeastern Conference in rebounds (65 / 9.3).
  - She has three double-doubles through seven games, while she has reset her career high in both scoring and rebounds multiple times this season (19 points, 14 rebounds).
- The Wildcats are four wins away from 900 program wins.
  - The program is in its 50th season in 2023-24, holding an 896-593 (.602) overall record.
- UK is one of two programs in the Southeastern Conference that will have played at least six Power 5 teams in the nonconference (South Carolina leads with seven such opponents).
- Kentucky's roster is 12 deep, including nine returners and three newcomers.
  - The newcomers include two freshmen Jordy Griggs, Janae Walker - and a Tennessee transfer and Kentucky native junior
- The Wildcats' roster includes five Kentucky natives, three of which were named Miss Kentucky Basketball selections in high school (2020 - Scherr, 2021 - Miles, 2022 - Amiya Jenkins).
  - At times, four of the five players on the court could be Kentucky natives.





## **2023-24 KENTUCKY ROSTER**

	NUMERICAL						
No.	Name	Hometown / HS / Previous School	Pos.	Ht.	Yr.		
0	Brooklynn Miles	Frankfort, Ky. / Franklin County HS / Tennessee	G	5-5	Jr.		
2	Saniah Tyler	Florissant, Mo. / Incarnate Word Academy	G	5-6	So.		
3	Jordy Griggs	Moreno Valley, Calif. / Montverde Academy	G	6-2	Fr.		
4	Eniya Russell	Baltimore, Md. / Saint Vincent Pallotti HS / S. Carolina	G	6-0	Sr.		
5	Cassidy Rowe	Virgie, Ky. / Shelby Valley HS	G	5-5	So.		
13	Ajae Petty	Baltimore, Md. / Baltimore Polytechnic Inst. / LSU	F	6-3	Sr.		
20	Amiya Jenkins	Lexington, Ky. / Anderson County HS	G	5-10	So.		
21	Nyah Leveretter	Blythewood, S.C. / Westwood H	F	6-2	Sr.		
22	Maddie Scherr	Florence, Ky. / Ryle HS / Oregon	G	5-10	Sr.		
24	Zennia Thomas	Lyndhurst, Ohio / Warrensville Heights HS	F	6-2	So.		
34	Emma King	Stanford, Ky. / Lincoln County HS	G	5-10	Gr.		
44	Janae Walker	Tyrone, Ga. / Sandy Creek HS	F	6-3	Fr.		

		ALPHABETICAL			
No.	Name	Hometown / HS / Previous School	Pos.	Ht.	Yr.
3	Jordy Griggs	Moreno Valley, Calif. / Montverde Academy	G	6-2	Fr.
20	Amiya Jenkins	Lexington, Ky. / Anderson County HS	G	5-10	So.
34	Emma King	Stanford, Ky. / Lincoln County HS	G	5-10	Gr.
21	Nyah Leveretter	Blythewood, S.C. / Westwood HS	F	6-2	Sr.
0	Brooklynn Miles	Frankfort, Ky. / Franklin County HS / Tennessee	G	5-5	Jr.
13	Ajae Petty	Baltimore, Md. / Baltimore Polytechnic Inst. / LSU	F	6-3	Sr.
5	Cassidy Rowe	Virgie, Ky. / Shelby Valley HS	G	5-5	So.
4	Eniya Russell	Baltimore, Md. / Saint Vincent Pallotti HS / S. Carolina	G	6-0	Sr.
22	Maddie Scherr	Florence, Ky. / Ryle HS / Oregon	G	5-10	Sr.
24	Zennia Thomas	Lyndhurst, Ohio / Warrensville Heights HS	F	6-2	So.
2	Saniah Tyler	Florissant, Mo. / Incarnate Word Academy	G	5-6	So.
44	Janae Walker	Tyrone, Ga. / Sandy Creek HS	F	6-3	Fr.

#### **Coaching Staff**

Head Coach: Kyra Elzy (Tennessee, 1999, 2001) – 4th season, 12th at Kentucky

Assoc. Head Coach: Niya Butts (Tennessee, 2000; Tennessee Tech, 2002) – 3rd season, 13th at UK

**Assistant Coach:** Jen Hoover (Wake Forest, 1991) – 2nd season **Assistant Coach:** Crystal Kelly (Western Kentucky, 2008) – 1st season

Associate Coach of Player Development: Jenny Huth (Colorado, 2002) – 1st season Associate Coach of Player Relations: Jaamal Rhodes (Augusta State, 2005) – 1st season

### **PRONUNCIATION**

AMIYA JENKINS UH-ME-UH
NYAH LEVERETTER NIGH-UH LEV-ER-ETT-ER
ENIYA RUSSELL EH-NIGH-UH

MADDIE SCHERR SHEER
ZENNIA THOMAS ZE-NIGH-UH
SANIAH TYLER SUH-NIGH-UH

### BY CLASS

#### Graduate Students (1)

Emma King

#### Seniors (4)

Nyah Leveretter Ajae Petty Eniya Russell Maddie Scherr

#### Juniors (1)

Brooklynn Miles

### Sophomores (4)

Amiya Jenkins Cassidy Rowe Zennia Thomas Saniah Tyler

#### Freshmen (2)

Jordy Griggs Janae Walker

### **BY HEIGHT**

5-5	Brooklynn Miles
	Cassidy Rowe
5-6	Saniah Tyler
5-10	Amiya Jenkins
	Emma King
	Maddie Scherr
6-0	Eniya Russell
6-2	Jordy Griggs
	Nyah Leveretter
	Zennia Thomas
6-3	Ajae Petty
	Janae Walker





## 2023-24 KENTUCKY TV / RADIO CHART



G - 5-5 - Jr. Frankfort, Ky. (Franklin County HS/Tennessee)



G - 5-6 - So. Florissant, Mo. (Incarnate Word Academy)



G - 6-2 - Fr. Moreno Valley, Calif. (Montverde Academy)



G - 6-0 - Sr. Baltimore, Md. (Saint Vincent Pallotti HS/ South Carolina)



G - 5-5 - So. Virgie, Ky. (Shelby Valley HS)



F - 6-3 - Sr. Baltimore, Md. (Baltimore Polytechnic Inst./LSU



G - 5-10 - So. Lexington, Ky. (Anderson County HS)



F - 6-2 - Sr. Blythewood, S.C. (Westwood HS)



G - 5-10 - Sr. Florence, Ky.

(Ryle HS/Oregon)



F - 6-2 - So. Lyndhurst, Ohio (Warrensville Heights HS)



G - 5-10 - Gr. Stanford, Ky. (Lincoln County HS)



F - 6-3 - Fr. Tyrone, Ga. (Sandy Creek HS)



Head Coach Fourth Season (12th Overall at Kentucky)



Associate Head Coach Third Season (13th Overall at Kentucky)



Assistant Coach Second Season



Assistant Coach First Season



Associate Coach of Player Development First Season



Associate Coach of Player Relations First Season



Assistant AD / WBB Director of Operations





#### **NATIONAL POLLS (WEEK 4)**

	THE ASSOCIATED PRESS TOP 25	
1	South Carolina (36)	5-0
2	UCLA	6-0
3	Stanford	7-0
4	lowa	7-1
5	NC State	7-0
6	USC	5-0
7	LSU	7-1
	Colorado	6-1
9	Virginia Tech	5-1
10	Texas	7-0
11	UConn	4-2
12	Utah	5-1
13	Baylor	5-0
14	Kansas State	6-1
15	Florida State	5-1
16	Ohio State	5-1
17	Indiana	5-1
18	Notre Dame	5-1
19	Ole Miss	6-1
20	Tennessee	4-2
21	Mississippi State	8-0
22	Louisville	6-1
23	Marquette	6-0
24	North Carolina	5-2
25	Princeton	4-2

Others receiving votes: Florida Gulf Coast 10, Alabama 6

	USA TODAY/COACHES TOP 25	
1	South Carolina (32)	5-0
2	UCLA	6-0
3	Stanford	7-0
4	Iowa	7-1
5	LSU	7-1
6	Utah	5-1
7	Colorado	6-1
8	USC	5-0
9	Virginia Tech	5-1
10	NC State	7-0
<b>1</b> 1	Texas	7-0
12	UConn	4-2
13	Ohio State	5-1
14	Notre Dame	5-1
15	Florida State	5-1
16	Baylor	5-0
17	Indiana	5-1
18	Kansas State	6-1
19	Louisville	6-1
20	Ole Miss	6-1
21	Mississippi State	8-0
22	Tennessee	4-2
23	Marquette	6-0
24	North Carolina	5-2
25	Creighton	5-1

Other UK opps receiving votes: Florida Gulf Coast 8, Alabama 1

## BY THE BIG BLUE NUMBERS

Kentucky natives on the team

wins in Kentucky Women's Basketball history

number of wins for Kentucky inside Rupp Arena

former Miss Kentucky Basketballs on the team

percent graduation rate for four-year players under Coach Elzy at Kentucky

seasons of varsity status

wins by Kyra Elzy as head coach of the Kentucky Wildcats

straight semesters with a overall team GPA above a 3.0

number of returners on the team

combined years of coaching experience among the four coaches

NCAA Tournament appearances since 2009-10

Kyra Elzy is the eighth head coach in program history





#### **GAME NOTES**

#### **INSIDE THE SERIES: KENTUCKY-BOSTON COLLEGE**

- This will mark the first all-time meeting between the two teams.
- Kentucky has a 55-47 all-time record against teams in the current alignment of the Atlantic Coast Conference.
  - UK is 0-1 against team in the ACC in 2023-24.

#### **OVERCOMING OBSTACLES**

- UK head coach Kyra Elzy is not interested in making excuses or allowing excuses for the current losing slump, however we have taken note of several obstacles that the Cats have had to - or are working to - overcome.
  - UK has three new home courts this season because of the \$82 million renovation happening at Memorial Coliseum.
    - In fact, UK's first five games of the season were in five different locations, including its first three home games:
      - Clive M. Beck Center (Transylvania University)
      - Rupp Arena at Central Bank Center
      - Davis-Reid Alumni Gym (Georgetown College)
  - Injuries are inevitable -
    - Maddie Scherr missed two games with an ankle injury.
    - Nyah Leveretter, who started 21 games last season, continues her recovery from an ACL tear at the end of 2022-23.
  - One tough schedule -
    - Kentucky is one of two programs in the Southeastern Conference that will have played at least six Power 5 teams in the nonconference season (South Carolina leads with seven such opponents).
    - The Wildcats are also meeting tough mid-majors in the nonconference season, including ETSU and at FGCU, both of whom were picked to win their leagues in 2023-24.

#### AJAE PETTY IS SETTING THE TONE

#### THE INVESTMENT

- Ajae Petty, a senior post player, had a huge off-season that has made an impact on both her and her team.
  - She did every workout recommended to her during both summer breaks, which paid dividends when she came back for summer practice.
    - She actually PR'd in every strength and conditioning category from a season ago.
  - She attributes her "new self" to several things:
    - Coach Elzy challenged her before the first summer break.
    - Petty realized she has a lot of support and a lot of resources and she wanted to start taking advantage of all that was given to her.
    - Her renewed mindset... she now embraces every challenge she is met with.
- As you would expect, Ajae's 180, mentally and physically, has completely influenced the team... they have had a total mindset shift since 2022-23.
  - More than ever before, they are embracing hard work and are receptive to what it takes to win.
  - More than ever before, they have developed a strong player-led culture.
  - They have put the past behind them and have a common goal of being the best versions of themselves.

#### PROBABLE STARTERS



#U   BK	OOKLYN	IIN INITE2	G   JK   5	ט-ט	
	PPG	RPG	APG	SPR	MPG
23-24	6.0	3.7	3.1	0.7	30.1

Vocal court leader ... Leading Kentucky in assists (22) ... Had a career-high seven assists against Austin Peay on Nov. 14 ... Began the season scoring 10 points in each of the first two games ... Transfer from Tennessee ... Frankfort, Kentucky, native ... Named 2021 Miss Kentucky Basketball.



1.1

Has made at least one 3-pointer in every game this season ... Leading Kentucky with 12 3-pointers in 2023-24 ... Played in nine games as a freshman in 2022-23, including three Southeastern Conference games, combining for six points, two 3-pointers, two rebounds and two steals.



Previously led Kentucky in both scoring and rebounding up until last game against Cincinnati on Nov. 25 .. Had third double-double of the season on 15 points and 13 rebounds at FGCU on Nov. 19 ... Had a huge offseason, improving her mind and body, which has had a big affect on the team and its mindset in 2023-24 ... PR'd in all of her strength and conditioning tests prior to fall practice.



A sophomore that has started every game this season ... Led UK in scoring in two of seven games this season ... Had a career-high 18 points at FGCU on Nov. 19, adding six rebounds, an assist and a steal ... Led Kentucky with a then career-high 16 points in season-opening win against ETSU on Nov. 7 ... Played in 26 games in 2022-23, averaging 3.2 points per game and 1.3 rebounds per game in 8.9 minutes per game.



Coming off a season-high 25 points against Cincinnati on Nov. 25, which she knocked down a career-high tying five 3-pointers in ... Missed two games this season because of ankle injury ... Returns as Kentucky's leader in rebounds, assists and blocks in 2022-23. Broke school record in free-throw percentage in 2022-23 (80-87, 92.0%) ... Led the SEC in FT% in 2022-23, too.





KENTUCKY'S RECORD	NHEN	
	ALL	SEC
Leading or tied at halftime	1-0 1-5	0-0 0-0
Trailing at halftime Shoot 50 percent or higher	0-0	0-0
Shoot loss than 50 percent	0-0 2-5	0-0 0-0
Shoot less than 50 percent Shoot higher percentage than opp.	2-3	0-0
Shoot lower percentage than opp	0-5	0-0
Opp. shoot 50 percent or higher Opp. shoot 60 percent or higher	0-3 0-0	0-0 0-0
Opp. shoot worse than 50 percent	2-2	0-0
Score less than 60 points Score 60 or more points	0-4 2-1	0-0 0-0
Score 70 or more points	2-0	0-0
Score 80 or more points Score 90 or more points	1-0 0-0	0-0 0-0
Score 100 or more points	0-0	0-0
Opp. score less than 50 points Opp. score 50 or more points	0-0 2-5	0-0 0-0
Opp. score 60 or more points	1-4	0-0
Opp. score 70 or more points Opp. score 80 or more points	0-2 0-2	0-0 0-0
Opp. score 90 or more points	0-1	0-0
Opp. score 100 or more points Outrebound or same as opponent	0-0 2-2	0-0 0-0
Outrebounded by opponent	0-3	0-0
Commit fewer turnovers than opp.	2-1	0-0
Commit same turnovers as opp. Commit more turnovers than opp.	0-1 0-3	0-0 0-0
Commit single digit turnovers	1-0	0-0
Force 20 or more turnovers Force 25 or more turnovers	1-0 0-0	0-0 0-0
Force 30 or more turnovers	0-0	0-0
Make 6 or more 3-pointers Make 5 or fewer 3-pointers	0-2 2-3	0-0 0-0
Opp. make 6 or more 3-pointers	1-2	0-0
Opp. make 5 or fewer 3-pointers Game decided by 10 pts or less:	1-3 1-1	0-0 0-0
Game decided by 1-5 pts:	0-1	0-0
Game decided by 6-10 pts:	1-0 0-1	0-0 0-0
Game decided by 11-15 pts: Game decided by 16+ pts:	1-3	0-0
Overtime games:	0-0 2-5	0-0
Televised games: SEC Network+	2-3	0-0 0-0
ACC Network ESPN+	0-0 0-4	0-0 0-0
ESPNU ESPNU	0-4	0-0
ESPN2	0-0	0-0
ESPN SEC Network	0-0 0-0	0-0 0-0
Games vs. AP ranked opponents:	0-2	0-0
Games vs. AP Top 10 Games following a loss:	0-2 0-4	0-0 0-0
Games following a win:	1-1	0-0
More points in the paint than opp.: Fewer points in the paint than opp.:	2-1 0-4	0-0 0-0
Same points in the paint than opp.:	0-0	0-0
More points off turnovers: Fewer points off turnovers:	2-2 0-3	0-0 0-0
Same points off turnovers:	0-0	0-0
More bench points than opp.: Fewer bench points than opp.:	1-1 0-4	0-0 0-0
Same bench points as opp.:	1-0	0-0
More 2nd-chance points than opp.: Fewer 2nd-chance points than opp.:	2-3 0-2	0-0 0-0
Same 2nd-chance points as opp.:	0-0	0-0
At least one UK player scores 10+:	2-4 2-3	0-0 0-0
At least two UK players score 10+: At least three UK players score 10+	2-3	0-0
At least four UK players score 10+:	2-0	0-0
At least five UK players score 10+: At least six UK players score 10+:	2-0 0-0	0-0 0-0
At least seven UK players score 10+:	0-0	0-0
At least eight UK players score 10+: On Monday:	0-0 0-0	0-0 0-0
On Tuesday:	1-1	0-0
On Wednesday: On Thursday:	0-0 0-1	0-0 0-0
On Friday:	0-1	0-0
On Saturday: On Sunday:	1-1 0-1	0-0 0-0
In November:	2-5	0-0
In December:	0-0	0-0
In January: In February:	0-0 0-0	0-0 0-0
In March:	0-0	0-0
In April:	0-0	0-0

#### THE RETURN

- Ajae Petty reset her career high in scoring already this season, twice putting up 19 points, while she has also reset her career high in rebounding two times in 2023-24, which is currently sitting at 14.
- The Wildcat is currently leading her team in rebounding (9.3), while she also led the team in scoring through six games.
  - She also ranks high in the Southeastern Conference, including second in rebounds (65) and fourth in rebounds per game (9.3).
- She has put up a double-double in three of seven games this season, already one more than the amount she earned in 2022-23.
  - She is one of nine players in the league to have at least three double-doubles thus far this season.

#### **50TH ANNIVERSARY**

- The Wildcats are celebrating their 50th anniversary of varsity status in 2023-24.
  - Sue Feamster became the first UK women's basketball head coach of the modern era, after the program regained its varsity status in 1974.
- In celebration of the 50th jubilee, Big Blue Nation can expect in-game elements such as:
  - Guest appearances and on-court recognitions
  - Recap videos and feature story videos
  - Trivia games
  - Decade-themed giveaways
- Throughout the season, fans can also enjoy:
  - "Where are they now" updates
  - Interviews and Q&As
  - A printable and digital timeline experience and more
- Kentucky tipped off its jubilee at Big Blue Madness, introducing almost every head coach on stage at the annual event, passing a torch from coach to coach.
  - Sue Feamster (1971-76)
  - Debbie Yow (1976-80) Was unable to attend
  - **Terry Hall (1980-87)** She lost her long, agonizing fight with ovarian cancer on July 14, 1997. Her youngest sister, Mardee (Hall) McNay, stood in her place
  - Sharon Fanning (1987-95)
  - Bernadette Mattox (1995-2003)
  - Mickie DeMoss (2003-07)
  - Matthew Mitchell (2007-20)
  - Kyra Elzy (2020-Pres.)

#### **OFFSEASON AWARDS**

- Following summer practices, the team issued three awards:
  - The Wildcat Award Cassidy Rowe
    - Someone who exudes "the culture player."
    - Most Improved Award Emma King
      - Someone who has shown great improvement from the season before.
  - MVP Award Ajae Petty
    - Someone who both exudes "the culture player" and has shown a great deal of improvement. Someone who has taken on a clear and obvious leadership role and who has set the standard on and off the court.

#### PLAY TOGETHER, STAY TOGETHER

- Brooklynn Miles and Maddie Scherr played together in sixth and seventh grade for the Kentucky Royals and 11th and 12th grade for Kentucky Premier.
- Cassidy Rowe and Maddie Scherr played together in Summer 2016 for Kentucky Premier.
- Emma King and Maddie Scherr played together in Summer 2018 for Kentucky Premier.
- Amiya Jenkins and Cassidy Rowe played together in Summer 2019 for Kentucky Premier.
- Amiya Jenkins, Brooklynn Miles and Maddie Scherr played together in Summer 2019 for Kentucky Premier.
- Amiya Jenkins and Brooklynn Miles played together in Summer 2020 for Kentucky Premier.





#### "THE CLOSEST TEAM I HAVE EVER BEEN A PART OF"

- The Wildcats speak fondly of their team chemistry ahead of the upcoming season, so much so, many of them describe it as the closest team they have ever been a part of.
- That is evident by their random, fun, team initiatives, including coming to practice one time over the summer all wearing colorful wigs to prank the coaches and them begging head coach Kyra Elzy to have a sleepover (coaches and players) during fall practice.

### ...AND I ROCK KENTUCKY BLUE!

- Drake gifted the University of Kentucky men's and women's basketball teams his brand new NOCTA Glides, embellished with a "UK" logo on them.
- John Calipari surprised the women's team with them a week before the season began.

#### A REMINDER OF HOW KENTUCKY ENDED LAST SEASON

- 14th-seed Kentucky became the lowest seeded team to ever reach the Southeastern Conference Tournament Quarterfinals last March.
  - 14th-seed Kentucky defeated both 11th-seed Florida (first round) and sixth-seed
    Alabama (second round) to meet third-seed Tennessee in the quarterfinals. It
    marked UK's 14th straight appearance in the quarterfinals, which is the longest
    active streak in the SEC (South Carolina is second with 12).
  - In Kentucky's win over Alabama in the second round, then-junior guard Maddie Scherr scored 19 points with three rebounds, four assists, six blocks and two steals in nearly 40 minutes. Her six blocks set a new program record for most blocks in an SEC Tournament game.
  - Also after Kentucky defeated Alabama in the second round, Kyra Elzy owned a 7-1
    record in the SEC Tournament, which tied with Melanie Balcomb of Vanderbilt for
    the best eight-game start for a head coach in tournament history.

#### **TOP-10 PERFORMANCES & RECORDS IN 2022-23**

Team	Blocks <i>(Sir</i>	igle Season)			
Rank	Value	Year			
8.	135	2005-06			
9.	132	2022-23			
10.	131	2015-16			

#### Player Free Throw Percentage (Single Season)

Rank	Player	Year	FTM	FTA	Pct.	
1.	Maddie Scherr	2022-23	80	87	.920	
2.	Bria Goss	2013-14	127	141	.901	
3.	Jenny Pfeiffer	2005-06	94	106	.887	

#### Team Free Throw Percentage (Single Game)

Rank	Pct.	Opponent	Value	Date	
1.	100.0	vs. Missouri	12-of-12	01/13/13	
	100.0	vs. Furman	11-of-11	12/06/08	
	100.0	vs. Chattanooga	11-of-11	03/20/04	
	100.0	vs. Morehead		1977	
5.	96.2	vs. South Carolina	25-of-26	02/02/23	
6.	95.8	vs. Wake Forest	23-of-24	12/30/04	

#### **Player Consecutive Free Throws Made**

Rank	Player	Span	Year	Value
1.	Maddie Scherr	Over nine games	2022-23	39
2.	Bria Goss	Over nine games	2014-15	31
3.	Alexis Jennings	Over 11 games	2015-16	27

#### **KENTUCKY UNDER COACH ELZY**

(2021-Present) Total Home Games	
Home Games	.31-18
Memorial Coliseum	
Rupp Arena	3-4
Transylvania	
Georgetown	
Road Games	
Neutral Sites	
SEC Games	
Home	
Road	9-15
Regular season, nonconference	. 24-13
Home Road	
Neutral	
vs. ranked teams in nonconference	2 6
SEC Tournament	7-2
NCAA Tournament	1_2
eading or tied at halftime	42-10
Frailing at halftime	8-35
Frailing at halftime	17-1
Shoot less than 50 percent	.34-44
Shoot higher percentage than opp	
Shoot lower percentage than opp	. 16-40
Shooting same percentage as opp	0-0
Opp. shoots worse than 50 percent	.47-35
Opp. shoots 50 percent or higher	3-10
Opp. shoots 50 percent or higher Score fewer than 60 points	0-19
Score 60 or more points	.50-24
Score 70 or more points	43-9
Score 80 or more points	24-2
Score 90 or more points	7-0
Score 100 or more points	0-0
Opp. scores 30 or fewer points	0-0
Opp. scores 40 or fewer points	1-0
Opp. scores 50 or fewer points Opp. scores 60 or fewer points	8-1
Opp. scores 60 or never points	25-5
Opp. scores 60 or more points Opp. scores 70 or more points	11 22
Opp. scores 80 or more points	2.12
Opp. scores 90 or more points	0-3
Outrebounds or same as opponent	34-16
Outrebounded by opponent	. 17-29
Commits fewer turnovers than opp	.38-21
Commits same turnovers as opp	2-2
Commits more turnovers than opp	. 11-22
Force 30 or more turnovers	4-0
Makes 6 or more 3-pointers	. 33-19
Makes 5 or fewer 3-pointers	. 19-26
same decided by 10 pts or fewer	. 19-23
Jame decided by 1-5 pts	8-8
Same decided by 6-10 pts	. 11-15
Game decided by 6-10 pts Game decided by 11-15 pts Game decided by 16+ pts	22_17
Overtime games	1-0
Overtime games Felevised games (including + games)	.50-44
Games vs. ranked opponents	9-21
Games vs. top 10 ranked opponents	2-13
Games following a loss	. 16-25
Games following a win	.31-20
More points in the paint than opp	29-5
Fewer points in the paint than opp	. 19-37
Same points in the paint than opp	
More bench points than opp	. 36-19
ewer bench points than opp	. 12-23
Same bench points as opp	3-2
More 2nd-chance points than opp	.31-19
Fewer 2nd-chance points than opp Same 2nd-chance points as opp	. 10-24
On Monday	3-2
On Tuesday	3-2
On Wednesday	7-1
On Thursday	. 14-15
On Friday	2-4
On Saturday	4-2
On Sunday	. 17-19
n November	14-7
n December	
n January	
n February	
n March	
n April	(1./)





COACHING POSITIONS		
POST PLAYERS	JEN HOOVER	
	CRYSTAL KELLY	
-		
WINGS	NIYA BUTTS	
	JAAMAL RHODES	
GUARDS	JENNY HUTH	

SEC STAND	INGS (/	AS OF NOV	'. 27)
Team	SEC	Pct.	All
Mississippi State		1.000	8-0
Vanderbilt		1.000	7-0
South Carolina		1.000	5-0
Alabama		.875	7-1
LSU		.875	7-1
Arkansas		.857	6-1
Ole Miss		.857	6-1
Florida		.833	5-1
Georgia		.833	5-1
Texas A&M		.833	5-1
Missouri		.714	5-2
Auburn		.667	4-2
Tennessee		.667	4-2
Kentucky		.286	2-5

CAREER	DOUBLE-DO	DUBLES
AJAE PETTY (5 CAI	REER)	
2023-24 (3)		
ETSU	11/07/23	12 pts, 13 rbs
Austin Peay	11/14/23	19 pts, 14 rbs
at FGCU	11/19/23	15 pts, 13 rbs
2022-23 (2)		
UNC-Greensboro	12/04/22	10 pts, 12 rbs
at Minnesota	12/07/22	16 pts, 12 rbs

#### **SCHERR EFFORT**

- Just in case you forgot how good Maddie Scherr is...
  - In 2022-23, she played and started in 29 games, averaging 11.6 points per game and 5.1 rebounds in 31.7 minutes per game on the season ... She added 125 assists (4.3 apg), 62 steals (2.1 spg) and 32 blocks (1.1 bpg)
  - Concluded the regular season ranked fourth in the SEC in apg (4.2), fourth in the SEC in steals (55), fifth in the SEC in assists (110) and sixth in the SEC in spg (2.1)
  - She also concluded the regular season as the SEC leader and school-record holder in FT% (80-87, 91.8%)
  - She shot 38.5 percent from the field (110-286) and 33.6 percent from the arc (37-110)
  - She doubled her offensive production from the nonconference schedule to the conference schedule, from 7.3 ppg in the nonconference to 14.9 points per game in the conference
  - Reset her career high in scoring four times this season, all against top-25 teams, including 18 vs. UofL, 22 vs. LSU, 25 vs. USC and 27 vs. Tennessee
  - In late January 2023, she was the only player in the SEC averaging at least 5.0 in three statistical categories on the season (10.2 ppg, 5.6 rpg, 5.0 apg)
  - Scored in double digits 17 times, at least 15 points nine times, at least 20 points three times and at least 25 points two times
  - Led Kentucky in assists in 19 games, in blocks in 12 games and in steals in 11 games
  - Set a new program record for most blocks in an SEC Tournament game when she recorded six in Kentucky's win against Alabama in the 2023 SEC Tournament Second Round, adding 19 points, four assists, three rebounds and two steals

#### MEMORIAL COLISEUM UNDERGOING RENOVATIONS

- UK's home court, Memorial Coliseum, is undergoing an \$82 million dollar renovation this season.
  - Kentucky women's basketball, gymnastics and volleyball are "taking over" Rupp
    Area in 2023-24, as it was named the official home floor for those sports for the
    upcoming season.
- Kentucky women's basketball is also getting a renovated locker room and team lounge.

#### NYAH LEVERETTER IS HEALING FROM ACL TEAR

- Nyah Leveretter, a senior forward, sustained a torn anterior cruciate ligament in her right knee during the Kentucky-Vanderbilt game in Memorial Gymnasium in Nashville, Tennessee, on Feb. 19, 2023.
  - She missed the remainder of last season.
- The Wildcat played in all 26 games and made 21 starts until her accident, including the prior 16 straight.
  - She was averaging 2.5 points per game and 3.9 rebounds per game, while adding
     2.8 points and 4.2 rebounds per game in conference action.

#### **OUT BUT NOT DOWN**

- The Wildcat had her first surgery in February and second surgery in September.
   However, she is taking full advantage of her recovery time:
  - NCAA DI Women's Basketball Student-Athlete Engagement Group appointee (2023-24)
  - UK SAAC Vice President (2023-24)
  - Nike, Inc. intern in New York City (Summer 2023)
  - CSC Academic All-District Team (2022-23)
  - SEC Academic Honor Roll (2021, 2022, 2023)
  - SEC Men's and Women's Basketball Leadership Council (2022-23, 2023-24)
  - Frank G. Ham Society of Character (2022-23)
  - National Association of Black Journalists club member
  - She is also interning with Susan Lax (Slax), UK football's sports information director, this fall.





#### WHAT YOU DON'T KNOW ABOUT NYAH LEVERETTER

- Nyah Leveretter is never late and lives a very structured life. Coming from a military family, the lessons she has learned about organization and discipline directly translate to her life as a student athlete.
  - The Wildcat was born at Fort Campbell, Kentucky, an Army base that sits right on the border of Tennessee and the Bluegrass State. She lived there for a few years and moved to Japan once she turned five.
- Being in a military family, there are some ideals and practices that become so normal you don't realize it.
  - "I'm a very structured person. Like very. And I didn't realize it until I was around
    other people who weren't as structured," Leveretter said. "I felt like I was a structure maniac, and they weren't and it drives me insane. When people are late to
    things, it makes me tick so bad. And I didn't realize it was because I was raised
    this way."
- This shows up for her as a student as well.
  - "Even when I'm turning in assignments, I don't like turning things in late,"
    Leveretter said. "I don't ever do that. If I don't have an A, or at least a B, I'm mad at myself, like really mad."

#### **OFFSEASON HIRES**

- UK head coach Kyra Elzy hired several new, good coaching and staff hires in the offseason:
  - Assistant coach Crystal Kelly
  - Associate coach of player development Jenny Huth (will also serve as the program's additional on-court coach granted to them by the NCAA)
  - Associate coach of player relations Jaamal Rhodes (will also serve as the program's additional on-court coach granted to them by the NCAA)
  - NIL director Liz Brown
  - Coaching video coordinator Jerod McCullan
  - Recruiting assistant Jodi Ansert

#### **ELZY & KELLY GO WAY BACK**

- When Kyra Elzy was an assistant coach at Western Kentucky (2002-04), she recruited Crystal Kelly, who was a Miss Kentucky Basketball and 2x Gatorade Player of the Year out of Sacred Heart in Louisville.
  - Elzy pulled out all the stops to recruit her, including carving dozens and dozens
    of pumpkins for her and also driving more than an hour to get her food from her
    favorite restaurant.
- Crystal Kelly ended up signing to WKU, and still to this day holds more than a dozen records there.

#### **BALTIMORE BABIES**

- Ajae Petty, a senior who transfered from LSU before last season, and Eniya Russell, also a senior who transfered from South Carolina prior to last season, were reunited at last in 2022-23.
- The pair of Baltimore natives first met while playing on their middle school basketball team. They played several seasons together until they were separated by high school transfers and college commitments, only to be finally reunited as teammates last season.
  - "Living with Eniya has made this transfer a lot smoother for me, especially with having someone to relate to," Petty said.
  - This duo joined the team with a secret weapon knowing what to expect from one another at all times.
  - "I know when she wants the ball and where she wants it," Russell said. "I know what she's capable of. We've been playing together for so long, I just know her game."
- Fun Fact: If you ask them both the biggest difference between their prior programs and Kentucky, they will simultaneously say, "conditioning!"

#### **CAREER 20-POINT SCORING GAMES**

MADDIE SCHERR (4 CAREER) 4		
<b>2023-24 (1)</b> 25	vs. Cincinnati	11/25/23
<b>2022-23 (3)</b> 22 25 27	LSU South Carolina Tennessee	01/08/22 01/12/23 02/26/23





#### **UK IN NCAA/SEC STATS**

UK IN NCAA/SECSTATS			
TEAM (AS OF NOV. 27)			
Category	NCAA Rank	SEC Rank	Stat
Ast/TO Ratio	290	14	0.56
Asts/game	323	14	9.3
Bench/game	288	13	13.6
Blks/game	207	13	2.7
FG%	275	14	36.7
FG% defense	334	14	46.4
Fouls/game	142	10	17
FT Attempts	39	5	22.43
FT%	229	9	66.9
FT Made/game	55	6	15
Reb. margin	215	14	-0.6
Def. Rebs/game	303	14	22.1
Off. Rebs/game	167	12	12.3
Rebs/game	269	14	34.43
Scoring Def.	275	13	70
Scoring Margin	294	14	-10.6
Scoring Off.	268	14	59.4
Steals/game	328	14	5
3FG Atm./game	232	10	17.7
3FG%	339	14	20.2
3FG% defense	174	8	30
3FG/game	320	12	3.6
TO margin	255	13	-2.14
TOs Forced	288	13	14.57
TOs/game	184	13	16.7
W-L%	278	14	28.6

#### INDIVIDUAL

NCAA	SEC	NAT'L	VALUE
Assist/TO Ratio			
Brooklynn Miles	14	187	1.47
Free Throw Attempts			
Ajae Petty	2	16	44
Free Throws			
Ajae Petty	7	88	25
Maddie Scherr	12	138	22
Rebounds			
Ajae Petty	2	19	65
Rebounds Per Game			
Ajae Petty	4	47	9.3

#### **LEADERSHIP COMMITTEE**

- The coaching staff formed a "leadership committee" in Summer 2022. Emma King,
   Nyah Leveretter and Maddie Scherr were on the leadership committee last season and returned to it in 2023-24.
  - The team also voted in Ajae Petty and Cassidy Row to join the leadership committee in Summer 2023.

#### **MAMBA & MAMBACITA SKILLS ACADEMY**

- The Mamba & Mambacita Sports Foundation partnered with the University of Kentucky men's and women's basketball programs to put on the second annual Mamba & Mambacita Sports Foundation Skills Academy on Oct. 26, 2023.
  - Once again, it was held at the Joe Craft Center, and the event hosted 175 underserved kids – 100 girls and 75 boys – from the Lexington area.
- Mamba & Mambacita Sports Foundation Ambassador Natalia Bryant attended UK's first skills academy in 2022, while Mamba & Mambacita Sports Foundation Executive Director Kat Conlon represented the foundation on site in both 2022 and 2023.
- Each year, the event has begun with a spirited introduction of the Mamba & Mambacita Sports Foundation by Kentucky women's basketball head coach Kyra Elzy. That was followed by a moving speech about the Mamba Mentality Five Pillars by Kentucky men's basketball head coach John Calipari.
- The campers were then divided into teams, led by the Wildcats' men's and women's
  basketball coaches, staff and players. The teams rotated through almost a dozen stations during the two hours, where the campers learned a Kobe Bryant-inspired principle, and then took part in a practice drill related to that principle, at each stop.
- Printed materials with Kobe Bryant quotes and action photos have complemented each station to serve as a visual representation of the basketball legend.

#### **KOBE & GIGI SHOES**

 Kentucky was one of six schools selected to wear Kobe and Gigi NIKE shoes in 2023-24, thanks to its commitment to hosting Mamba & Mambacita Sports Foundation Skills Academies for undeserved children.

#### **606 STRONG**

- Cassidy Rowe's family and community were directly affected by the Eastern Kentucky floods last summer.
  - The Virgie, Kentucky, native and sophomore guard tells a great story about how her parents had to trudge through knee-deep water to evacuate to their neighbor's house on higher ground.
  - Meanwhile, Rowe texted her father to see if her childhood basketball goal was ok.
     He told her it wasn't, it had been washed away. He ended up finding it floating down the flood stream.
  - Her home ended up being ok, just some property damage. However, many, many folks around neighborhood were not so fortunate.
  - Rowe and her family were and continue to be very active in their community in the aftermath of the flooding, handing out meals and cleaning.
- Rowe, Emma King and alumnae Blair Green and Maci Morris all natives of Eastern Kentucky or otherwise known as the 606 - hosted a "606 Camp" for 606 residents at North Laurel High School last August.
  - The cost to attend was \$40 per player or \$60 for two in a family, while all proceeds from the camp went directly to the Foundation for Appalachian Kentucky Crisis Fund.

#### THE MAGIC "80"

- UK holds a remarkable 380-26 (.936) record since 1974 when scoring 80 points or more.
  - Kentucky is 1-0 when scoring at least 80 points in 2023-24.
- The last loss came vs. DePaul on Dec. 9, 2021 when the Cats fell 94-85. UK is 10-1 this
  year.





#### **UK IN OVERTIME**

• UK is 31-28 all-time in overtime games, including 1-1 under Kyra Elzy.

#### **KENTUCKY ALL-TIME**

• Kentucky is 896-593 (.602) in its 50th season of varsity competition.

#### **KENTUCKY ALL-TIME AT HOME**

- Kentucky is 520-193 all-time at home (.729), including:
  - 488-172 (.739) all-time in Memorial Coliseum
  - 31-22 (.589) all-time in Rupp Arena
  - 1-0 (1.000) at the Clive M. Beck Center
  - 0-1 (0.000) at the Davis-Reid Alumni Gym
- If you do the math, you will notice UK's losses in Memorial Coliseum, Rupp Arena, Clive
  M. Beck Center (Transylvania) and the Davis-Reid Alumni Gym are two more than UK
  has home losses.
  - That reason is UK's NCAA Tournament Sweet 16 game vs. Washington at Rupp Arena on March 25, 2016 and its NCAA Tournament game vs. Indiana on March 18, 1983 at Memorial Coliseum cannot count towards UK's home record.

#### **81 YEARS OF COLLEGIATE COACHING EXPERIENCE**

- Of the four Kentucky coaches, three have seen time at head coach at major Power Five programs.
  - Kyra Elzy is in her fourth season as the head coach at Kentucky, then associate
    head coach Niya Butts was the head coach at Arizona from 2008-16, and finally,
    Jen Hoover was the head coach at High Point in 2011-12, then Wake Forest from
    2012-22
- Between the four of them, including assistant coach Crystal Kelly, they have a combined 81 years of collegiate coaching experience as a full-time assistant coach or head coach
- Fun Fact: Between Elzy and Butts, the two coaches have a combined 23 years of experience as members of the coaching staff at Kentucky, a testament to the culture of the program and the athletic department.

#### WILDCATS SHINE IN THE CLASSROOM

- The Wildcats have had a 3.0 team GPA or better each of the last 20 semesters, including six semesters under Kyra Elzy.
- She has put an emphasis on academics since arriving on campus as an assistant coach several years ago. In more than a decade of seasons with her on staff (2008-12, (2016pres.), UK has a 100 percent graduation rate among four-year players.

#### Team GPA Under Head Coach Kyra Elzy

Semester	GPA	
Fall 2020	3.253	
Spring 2021	3.390	
Fall 2021	3.179	
Spring 2022	3.000	
Fall 2022	3.144	
Spring 2023	3.315	

#### STAT SUPERLATIVES

UK career statistical superlatives among current players:

Most Games Played for UK:

Emma King, 77

**Most Games Started for UK:** 

Maddie Scherr, 34

**Consecutive Games Started for UK:** 

Maddie Scherr, 34

Games with Double-Figure Scoring:

	<u> 2023-24</u>	<u>Career</u>
Maddie Scherr	4	25
Ajae Petty	5	15
Eniya Russell	3	7
Brooklynn Miles	2	3
Saniah Tyler	2	2
Amiya Jenkins	2	2
Zennia Thomas	1	1
Eniya Russell Brooklynn Miles Saniah Tyler Amiya Jenkins	3 2 2	

Current Streak of Consecutive Games Played with Double-Figure Scoring:

Maddie Scherr, 2

Current Streak of Consecutive Games with Double-Figure Rebounding:

--

Games with a Double-Double:

	<u>2023-24</u>	Career
Ajae Petty	3	5

Current Streak of Consecutive Games with Double-Double:

-

40-point games:	<u> 2023-24</u>	Career
30-point games:	<u>2023-24</u> 	Career 
20-point games: Maddie Scherr	2023-24 1	Career 4

Current Streak of Consecutive 20-point games:

Current Streak of Consecutive Games with a 3-pointer:

Saniah Tyler, 7 Maddie Scherr, 1

Current Streak of Consecutive Games with at least one steal:

Emma King, 2 Zennia Thomas, 1





- Kentucky averaged 4,500 or more fans every year from 2003-04 to 2019-20, ranking among the nation's top 25 in attendance for those 18 seasons (excluding the pandemic season in 2020-21).
  - The Wildcats took a hit during the pandemic and after the pandemic, but are gradually seeing a rise in attendance since.
- Kentucky was involved in two of the top-25 most attended games in the nation in 2019-20, including 11,256 fans against Louisville at Rupp Arena, which ranked 23rd.

#### **MISS KENTUCKY**

The program currently has three Miss Kentucky Basketball honorees reppin' Blue and White, including Maddie Scherr, Brooklynn Miles and Amiya Jenkins. Something to note about Miss Kentucky Basketball is there is only one! The commonwealth does not name a Miss Kentucky Basketball per class.

All-Time Miss Kentucky Basketballs Who Played at Kentucky

, ·c	The time times iteritating businessams time i layea at iteritating			
Year	Name	High School		
1977	Geri Grigsby	McDowell HS		
1980	Lisa Collins	Lauren County HS		
1986	Kris Miller	Owensboro Catholic		
1992	Becky McKinley	Bullitt East HS		
2005	Carly Ormerod	Sacred Heart HS		
2006	Arnika Brown	Christian County HS		
2007	Rebecca Gray	Scott County HS		
2009	A'dia Mathies	Louisville Iroquois		
2010	Sarah Beth Barnette	Lexington Christian Academy		
2013	Makayla Epps	Marion County HS		
2015	Maci Morris	Bell County HS		
2020	Maddie Scherr	Ryle HS		
2021	Brooklynn Miles	Franklin County HS		
2022	Amiya Jenkins	Anderson County HS		







		STARTING	LINEUP RECO	RDS		
Team	G	G	G	G	F	Result
KENTUCKY STATE [EXH] ETSU USC UPSTATE AUSTIN PEAY at FGCU vs. 10/16 NC State vs. 3/4 Colorado vs. Cincinnati BOSTON COLLEGE TENNESSEE TECH MINNESOTA at Louisville FURMAN LIPSCOMB SAMFORD ARKANSAS at Tennessee VANDERBILT at South Carolina MISSOURI at Arkansas at Alabama MISSISSIPPI STATE at Georgia TEXAS A&M at Auburn FLORIDA at Mississippi State SOUTH CAROLINA	MILES MILES MILES MILES MILES MILES MILES MILES				PETTY PETTY PETTY PETTY PETTY PETTY PETTY PETTY PETTY	Result  W, 88-71  W, 74-66  W, 82-54  L, 68-63  L, 59-48  L, 96-53  L, 65-41
OLE MISS at LSU Record by Lineups:						
<b>2-2</b> 0-1 0-1	MILES MILES MILES	SCHERR SCHERR TYLER	TYLER JENKINS JENKINS	JENKINS THOMAS KING	PETTY PETTY PETTY	
0-1	MILES	RUSSELL	TYLER	JENKINS	PETTY	

**Bold** indicates last starting lineup used

#### **COMEBACK CATS** (LARGEST COMEBACKS)

- 1. -19 Miami (Ohio), 53-34, 16:27 in second half, (won, 77-71) 11/21/00
- 2. -18 Miami (Ohio), 14:35 in second half, (won, 108-102, OT) 12/21/02
  - -18 Middle Tenn., 31-13, 3:54 in first half, (won, 68-66) 1/8/89
- 4. -17 Oregon State, 38-21, 2:29 in first half (won 73-70) 11/25/04
  - -17 WKU, 30-47, 17:09 in second half, (won 76-63) 12/22/03
  - -17 Villanova, 19-2, 11:52 in first half (won 63-54) 12/29/96
- 7. -16 Florida, 30-14, 8:09 in second quarter (won 81-75) 01/15/23
  - -16 Louisville, 32-16, 6:44 in first half (won 77-68) 12/7/14
  - -16 South Carolina, 30-46 in second half, (won, 78-74) 2/14/13
  - -16 Vanderbilt, 53-37, 11:19 in second half (won, 74-68) 1/6/89
  - -16 Ole Miss, 24-8, 6:51 in first half (won, 69-61) 2/8/07
- 11. -15 South Carolina, 45-30, 4:45 in third quarter (won, 64-62) 03/06/22
  - -15 Mississippi State, 72-57, 7:10 in fourth quarter (won, 81-74) 2/15/22
  - -15 Mississippi State, 54-39, 15:18 in second half (won, 76-67) 3/6/15
- 12. -14 Baylor, 40-26, 18:31 in the second half (won, 74-64) 11/17/14
  - -14 Louisville, 21-7, 11:16 in first half (won 69-64) 12/1/13
  - -14 Louisville, 35-21, 15:08 in second half (won, 48-47) 2/2/12
  - -14 Florida, 20-6, 12:46 in first half (won, 71-67) 3/2/12
  - -14 Mississippi St., 40-26, 18:52 in second half (won, 76-65) 3/6/10
  - -14 Xavier, 40-26, 18:49 in second half (won, 67-62) 3/24/05
  - -14 Toledo, 32-18, 5:43 in second half (won, 85-76) 3/24/90
  - -14 Auburn, 22-8, 8:36 in first half (won 91-90 2OT) 2/2/86
  - -14 Indiana, 28-14, 6:44 in second quarter (won 72-68) 12/6/2020





## **RUPP ARENA RECORDS**

### SINGLE-GAME ATTEN-DANCE RECORDS -RUPP ARENA

Since 1978 -		
1. 23,706 #2	/2 Duke	12/22/13
2. 22,075 #8	/9 Baylor	11/17/14
3. 18,488 De	Paul	12/7/12
4. 17,150 #1	3 Duke	12/20/15
5. 14,508 #6	/5 Duke	12/8/11
6. 14,425 Lo	uisville	12/10/15
7. 13,689 #1	Tennessee	1/26/06
8. 13,225 Ar	izona State	12/11/16
9. 11,256 #7	Louisville	12/15/19
10 10,390 #7	Rutgers	1/12/80
11. 10,192 Lo	uisville	12/28/05
12. 10,031 Flo	orida	02/03/19
13. 9,120 Ala	abama	2/26/06
14. 8,921 #7	Tennessee	12/31/17
15. 8,335 #9	LSU	1/27/08
16. 7,297 RV	//#24 Louisville	12/11/22
17. 7,128 Ar	kansas	2/18/07
18. 7,126 #1	1 Georgia	2/15/07
19. 6,629 Au	ıburn	1/19/06
20. 6,521 #1	0 South Carolina	1/21/18

- Rupp Arena is entering its 48th season in 2023-24.
- Because of the \$82 million renovation going on at Memorial Coliseum throughout the season, the women's basketball program (alongside gymnastics and volleyball) will play majority of its games inside Rupp Arena in 2023-24. That includes 12 games - four nonconference games and all eight Southeastern Conference games.
- The Wildcats usually play at least one game inside Rupp Arena each season, giving Big Blue Nation a unique opportunity to see and experience a game inside the stunning arena but at a more affordable cost.
- A center-hung scoreboard, ribbon boards, a new sound system and lighting were installed over 2014-15 and 2015-16. Chair-back seating was installed in the uppersideline area prior to 2019-20. Two club areas for season ticket holders opened in 2021-22, with a third opening during 2022-23.
- Following renovations in 2019, capacity was lowered to 20,500.
- In 2013-14, UK women's basketball set the new single-game attendance record when 23,706 fans saw Kentucky face No. 2 Duke in Rupp Arena on Dec. 22, 2013. The attendance marked the largest crowd ever to see a college women's basketball game in the Commonwealth — the previous mark was 22,152 for the first Kentucky-Louisville game played in the KFC Yum! Center on Dec. 5, 2010.

### **RUPP ARENA ALL-TIME HOME RECORD - 31-22 (.585)**

2005-06 (2-2)

1977 (0-1	L)		
Feb. 14	Northern	83-89	Lost
1979 (1-0	11		
		00.61	14/
Feb. 10	Detroit-Mercy	80-61	Won
	(3-0)		
Dec. 8	Carson-Newman	96-58	Won
Dec. 15	Indiana Rutgers	102-52	Won
Jan. 12	Rutgers	97-78	Won
1980 (1-0	))		
Dec. 13	Carson-Newman	93-54	Won
1981 (1-0	11		
		83-68	Won
Dec. o	IIIuIaIIa	03-00	WOII
1984 (1-0			
Nov. 27	Ohio State	74-61	Won
1986 (0-1	1		
	Ole Miss	69-72	Lost
Jan. 8	Ole Miss	69-72	LOST
1989-90	(1-1)		
Dec. 4		76-48	Won
Jan. 27	Ole Miss	64-71	Lost
1990 (1-0	))		
	Dayton	95-68	Won
	,		
1995 (1-0			
Jan. 4	Florida	63-55	Won
2002-03	(1-0)		
	Marshall	75-42	Won
2003-04	(1-1)		
	North Carolina		
Dec. 3	Louisville	84-80 (OT	) Won
2004-05	(3-0)		
	Nicholls State	106-51	Won
Dec. 30		66-61	Won
	Georgia	71-63	Won
Julii. 13	CCOIBIG	, 1 03	****

Dec. 28	Louisville	55-64	Lost	
Jan. 19	Auburn	57-71	Lost	
Jan. 26	Tennessee	66-63	Won	
Feb. 26	Alabama	80-60	Won	
2006-07				
Dec. 17		83-46	Won	
Jan. 25				
Feb. 15		72-82 (O		
Feb. 18	Arkansas	87-60	Won	
2007-08	1-4)			
Nov. 30		74-78 (O	Γ) Lost	
	Louisville	65-80	Lost	
Jan. 27	LSU	46-72	Lost	
Feb. 7	Ole Miss	69-54	Won	
	South Carolina	57-65	Lost	
2011-12	1-0)			
Dec. 8	Duke	72-65	Won	
2012-13	1-0)			
Dec. 7	DePaul	96-64	Won	
2013-14				
Dec. 22	Duke	61-69	Lost	
2014-15 (	1-0)			
Nov. 17	Baylor	74-64	Won	
2015-16				
Dec. 10		72-54	Won	
Dec. 20	Duke	71-61	Won	
Mar. 25	Washington	72-85	Lost*	
		72 03	2000	
2016-17	· ·	72 03	2000	
<b>2016-17</b> Dec. 11	0-1)			
	· ·	73-71ot	Lost	
Dec. 11 2017-18	O-1) Arizona State	73-71ot		
Dec. 11  2017-18  Dec. 31	O-1) Arizona State O-3) Tennessee			
Dec. 11  2017-18  Dec. 31	O-1) Arizona State	73-71ot	Lost	
Dec. 11  2017-18  Dec. 31	O-1) Arizona State O-3) Tennessee	73-71ot 63-49	Lost	

2018-19	(2-0)			
Nov. 15	Virginia	63-51	Won	
Feb. 3	Florida	62-51	Won	
2019-20	(1-1)			
Dec. 11	Winthrop	91-36	Won	
Dec. 15	Louisville	67-66	Loss	
2020-21	(2-0)			
Jan. 28	Alabama	81-68	Won	
Feb. 11	Tennessee	71-56	Won	
2021-22	(0-2)			
Dec. 9	DePaul	94-85	Loss	
Jan. 23	Ole Miss	63-54	Loss	
2022-23	(0-2)			
Dec. 11	Louisville	86-72	Loss	
Jan. 8	LSU	67-48	Loss	
2023-24	(1-0)			
Nov. 11	USC Upstate	82-54	Won	

\*Note: The Washington game in 2015-16 is not allowed to count towards **UK's home record** since it was an NCAA Regional.





#### **WHEN WAS THE LAST TIME...**

#### **SCORING**

A player scored 40+ points: 43, Rhyne Howard, at Alabama, 1-9-20 A player scored 30+ points: 32, Rhyne Howard vs. LSU, 3-4-22 A player scored 25+ points: 25, Maddie Scherr vs. Cincinnati, 11/25/23 A player scored 20+ points: 25, Maddie Scherr vs. Cincinnati, 11/25/23

Player came off the bench to score 20 or more points: 21, Robyn Benton at Texas A&M, 2-23-23

Two players score 20 or more points in a game: 24, Robyn Benton; 22, Jada Walker at Mississippi State, 1-22-23

Three players had 20 or more points in a game: vs. Morehead St., 11-18-15 (28, Alexis Jennings; 22, Janee Thompson; 21 Makayla Epps)

Two players score 30 points or more in a game: n/a

A player record five or more consecutive 20-plus point games: 8 by Rhyne Howard (20 at Arkansas, 2-9-20; 26 vs. MSU, 2-16-20; 21 at Ole Miss, 2-20-20; 24 vs. SC, 2-23-20; 25 vs. UGA, 2-27-20; 26 at VU, 3-1-20; 24 vs. Tennessee, 3-6-20; 26 vs. Miss. St., 3-7-20)

A player record four or more consecutive 20-plus point games: 4 by Rhyne Howard (24 vs. Ole Miss, 1-23-22; 29 at Auburn, 1-25-22; 25 at Vanderbilt, 1-27-22; 23 at LSU, 1-30-22)

A player record three or more consecutive 20-plus point games: 3 by Dre'una Edwards (24 at Alabama, 2-13-22; 23 vs. Miss. State, 2-15-22; 20 vs. Vanderbilt, 2-17-22)

A player record back-to-back 20-plus point games: Robyn Benton (29, at Florida, 1-15-23; 24, at Mississippi State, 1-22-23)

A player record four or more consecutive 25-plus point games: 5 by Rhyne Howard (26 vs. UofL, 12-15-19; 29 at Cal, 12-21-19; 28 at South Carolina, 1-2-20; 37 vs. Tennessee, 1-5-20; 43 at Alabama, 1-9-20)

A player record back-to-back 30-plus point games: Rhyne Howard 37 vs. Tennessee, 1-5-20; 43 at Alabama, 1-9-20

A player score 20+ points in the 1st half: 24, Rhyne Howard vs. Auburn, 2-27-22

A player score 20+ points in the 2nd half and OT: 20, Dre'una Edwards at Mizzou, 2-24-22

A player hit a last-second shot to win the game: Dre'una Edwards vs. S. Carolina, 3-6-22 (hit the game-winning 3 with 4.4 remaining in the contest to put Kentucky up 64-62)

A freshman score 25 points or more: 25, Rhyne Howard vs. Missouri, 3-8-19

All five starters in double figures: vs. ETSU, 11-7-23 No player scored in double figures: vs. NC State, 11-23-25

#### **DOUBLE-DOUBLES**

A player record a double-double: Ajae Petty (15pts/13rbs) at FGCU, 11-19-23

10-20 Game: Evelyn Akhator (14pts/23rebs) vs. Ohio State, 3-19-17
20-20 Game: Valerie Still (42 pts/20 rbs) vs. Charleston, 12-19-82
20-10 Game: Jada Walker (21pts/10asts) vs. Coastal Carolina, 11-13-22
30-10 Game: Dre'una Edwards (30pts/10rebs) at Mizzou, 2-24-22
More than one player with a double-double in the same game:
Rhyne Howard (19pts/12rebs) and Dre'una Edwards

Rhyne Howard (19pts/12rebs) and Dre'una Edwards (30pts/10rebs) at Mizzou, 2-24-22

Three players with a double-double in the same game: Alexis
Jennings (28pts/13rebs), Evelyn Akhator (12pts, 16rebs),
Makayla Epps (21pts, 11rebs,12asts) vs. Morehead State, 11-18-15

A player record back-to-back double-doubles: Ajae Petty (19pts/14rebs) vs. Austin Peay, 11-14-23; (15pts/13rebs) at FGCU, 11-19-23

More than one player record back-to-back double-doubles:

Rhyne Howard (29pts/10rebs) and Dre'una Edwards (17pts/13rebs)at Arkansas, 2-20-22; Rhyne Howard (19pts/12rebs) and Dre'una Edwards (30pts/10rebs) at Mizzou, 2-24-22

Double-Double in Points and Rebs: Ajae Petty (15pts/13rbs) at FGCU,

#### 11-19-23

**Double-Double in Points and Assists:** Jada Walker (21pts/10asts) vs. Coastal Carolina, 11-13-22

Double-Double in Points and Blocks: n/a

**Double-Double in Points and Steals:** Chasity Patterson (17pts/10stls) vs. Wofford, 12-19-30

A player record four or more consecutive double-doubles: 5 by Dre'una Edwards (11pts/12rebs) vs. SC Upstate, 12-19-21; (14pts/14rebs) vs. UofL, 12-12-21, (17pts/11rebs) vs. Merrimack, 12-5-21, (19pts/10rebs) vs. WVU, 12-1-21, (122pts/11rebs) vs. La Salle, 11-27-21

A player record five or more consecutive double-doubles: 5 by Dre'una Edwards (11pts/12rebs) vs. SC Upstate, 12-19-21; (14pts/14rebs) vs. UofL, 12-12-21, (17pts/11rebs) vs. Merrimack, 12-5-21, (19pts/10rebs) vs. WVU, 12-1-21, (122pts/11rebs) vs. La Salle, 11-27-21

A player record a triple-double in a game: (3rd in school history) Rhyne Howard, vs. Winthrop, (22pts, 10ast, 10 rebs) 11-21-21

#### **FIELD GOALS**

Made 12 FG in a game: 14, Dre'una Edwards at Mizzou, 2-24-22
Made 13 FG in a game: 14, Dre'una Edwards at Mizzou, 2-24-22
Made 14 FG in a game: 14, Dre'una Edwards at Mizzou, 2-24-22
Made 15 FG in a game: 18, Makayla Epps vs. Mississippi State, 1-12-15
Made 16 FG in a game: 18, Makayla Epps vs. Mississippi State, 1-12-15
Made 17 FG in a game: 18, Makayla Epps vs. Mississippi State, 1-12-15
Made 18 FG in a game: 18, Makayla Epps vs. Mississippi State, 1-12-15
A player record a perfect game (at least five FGs made): Makayla
Epps vs. Middle Tennessee, 12-12-14 (6-of-6 FGs)

5 or more players score in double figures: 5 vs. USC Upstate (11-11-23)
- Ajae Petty (19), Eniya Russell (14), Maddie Scherr (12), Brooklynn
Miles (10), Zennia Thomas (10)

6 or more players score in double figures: 6 vs. WCU (12-18-18) - Wyatt (16), Morris (13), Howard (18), Murray (11), Paschal (11), Roper (12)

7 or more players score in double figures: 8 vs. Lipscomb (11-21-13) - Stallworth (14), Walker (10), Thompson (16), Goss (18), Evans (12), O'Neill (11), Pinkett (15), Harper (12)

#### FIELD GOALS ATTEMPTED

Attempted 29 FG in a game: 30, Makayla Epps vs. Miss. State, 1-12-15 Attempted 28 FG in a game: 30, Makayla Epps vs. Miss. State, 1-12-15 Attempted 27 FG in a game: 27, Rhyne Howard vs. Tennessee, 1-5-20 Attempted 26 FG in a game: 26, Rhyne Howard at Ole Miss, 2-4-21 Attempted 25 FG in a game: 25, Rhyne Howard vs. Ole Miss, 2-28-21 Attempted 24 FG in a game: 24, Rhyne Howard vs. Georgia, 3-5-21 Attempted 23 FG in a game: 23, Rhyne Howard vs. Ole Miss, 1-23-22 Attempted 22 FG in a game: 22, Robyn Benton vs. Ohio, 12-21-22 Attempted 21 FG in a game: 21, Maddie Scherr vs. Tennessee, 2-26-23 Attempted 20 FG in a game: 21, Maddie Scherr vs. Tennessee, 2-26-23

#### THREE-POINTERS

A player with 5 in a game: 5, Maddie Scherr vs. NC State, 11-25-23
A player with 6 in a game: 6, Rhyne Howard vs. LSU, 3-4-22
A player with 7 in a game: \*8, Rhyne Howard vs. Auburn, 2-27-22
A player with 8 in a game: \*8, Rhyne Howard vs. Auburn, 2-27-22
Attempted 10 or more in a game: 13, Rhyne Howard vs. Auburn, 2-27-22
Made 7+ in back-to-back games: \*7, Rhyne Howard vs. Tennessee, 1-5-20; 7, Rhyne Howard at Alabama, 1-9-20

#### FREE THROWS

Made 10 FT in a game: 13, Robyn Benton at South Carolina, 2-2-23 Made 11 FT in a game: 13, Robyn Benton at South Carolina, 2-2-23 Made 12 FT in a game: 13, Robyn Benton at South Carolina, 2-2-23





#### WHEN WAS THE LAST TIME ...

Made 13+ FT in a game: 13, Robyn Benton at South Carolina, 2-2-23 Attempted 10 FT in a game: 14, Robyn Benton at South Carolina, 2-2-23 Attempted 11 FT in a game: 14, Robyn Benton at South Carolina, 2-2-23 Attempted 12 FT in a game: 14, Robyn Benton at South Carolina, 2-2-23 Attempted 15+ FTs in a game: 15, Makayla Epps vs. Miami,11-11-16 Hit 100% (10+ attempts): 10-of-10, Robyn Benton at Florida, 1-15-23

#### **REBOUNDS**

A player with 10+ rebounds: 13, Ajae Petty at FGCU, 11-19-23 A player with 11+ rebounds: 13, Ajae Petty at FGCU, 11-19-23 A player with 12+ rebounds: 13, Ajae Petty at FGCU, 11-19-23 A player with 13+ rebounds: 13, Ajae Petty at FGCU, 11-19-23 A player with 14+ rebounds: 14, Ajae Petty vs. Austin Peay, 11-14-23 A player with 15+ rebounds: 17, Adebola Adeveye vs. Florida, 3-1-23 A player with 16+ rebounds: 17, Adebola Adeyeye vs. Florida, 3-1-23 A player with 17+ rebounds: 17, Adebola Adeveye vs. Florida, 3-1-23 A player with 18+ rebounds: 23, Evelyn Akhator vs. Ohio St., 3-19-17 A player with 19+ rebounds: 23, Evelyn Akhator vs. Ohio St., 3-19-17 A player with 20+ rebounds: 23, Evelyn Akhator vs. Ohio St., 3-19-17 A player with 21+ rebounds: 23, Evelyn Akhator vs. Ohio St., 3-19-17 A player with 25+ rebounds: \*27, Valerie Still vs. National College, 2-9-82 A player with back-to-back games with 15+ rebounds: Evelyn Akhator 15 rebs at Alabama (1-12-17); 16 rebs vs. Georgia (1-15-17) 10+ Rebs in 3 consecutive games: 3, Rhyne Howard (Jan. 27-Feb. 6, 2022) 10+ Rebs in four consecutive games: 5, Dre'una Edwards (Nov. 27-Dec. 19, 2022)

**10+ Rebs in five consecutive games:** 5, Dre'una Edwards (Nov. 27-Dec. 19, 2022)

**10+ Rebs in six consecutive games:** 7, Eleia Roddy (2008)

Two players grab 10+ rebounds in a game: 12, Rhyne Howard and 10, Dre'una Edwards at Mizzou, 2-24-22

Three players grab 10+ rebounds in a game: 16, Akhator; 13, Jennings; 11, Epps vs. Morehead State, 11-18-15

#### **ASSISTS**

A player with 8+ assists in a game: 8, Maddie Scherr, 1-29-23
A player with 9+ assists in a game: 11, Maddie Scherr, 11-23-22
A player with 10+ assists in a game: 11, Maddie Scherr, 11-23-22
A player with 11+ assists in a game: 11, Maddie Scherr, 11-23-22
A player with 12+ assists in a game: 12, Makayla Epps vs. Morehead State, 11-18-15

#### **BLOCKS**

A player with 5 or more blocks in a game: 6, Maddie Scherr vs. Alabama, 3-2-23

A player with 6 or more blocks in a game: 6, Maddie Scherr vs. Alabama, 3-2-23

A player with 7 or more blocks in a game: \*7, DeNesha Stallworth vs. Texas A&M, 2-18-13

#### **STEALS**

A player with 5 steals in a game: 6, Jada Walker vs. Alabama, 3-2-23
A player with 6 steals in a game: 6, Jada Walker vs. Alabama, 3-2-23
A player with 7 steals in a game: 7, Rhyne Howard vs. Tennessee, 2-11-21
A player with 8 steals in a game: 10, Chasity Patterson vs. Wofford, 12-19-20
A player with 9 steals in a game: 10, Chasity Patterson vs. Wofford, 12-19-20
A player with 10 steals in a game: 10, Chasity Patterson vs. Wofford, 12-19-20
A player with 11 or more steals in a game: \*11, Leslie Nichols vs.
Louisville, 2-14-86

#### **MINUTES**

**Played every minute of a game:** 40, Blair Green vs. Alabama, 3-2-23; 40, Maddie Scherr vs. Alabama, 3-2-23

Played over 40 minutes: 44, Rhyne Howard vs. TAMU, 2-6-22 Played over 45 minutes: 45, Makayla Epps & Makenzie Cann at Louisville, 12-4-16

Played over 50 minutes: 51, Kastine Evans vs. Baylor - 4OT, 12-6-13

#### **FOULS**

Four or more UK players foul out in a game: Jennifer Humphrey, Sarah Elliott, Chanté Bowman, Brittany Edelen vs. Louisville, 12-3-06

#### THE LAST TIME KENTUCKY...

Won a game by 20 or more pts: +28 (82-54) vs. USC Upstate, 11-11-23 Won an SEC game by 20 or more pts: +23 (77-54) vs. Missouri, 1-29-23 Won a game by 30 or more pts: +34 (90-56) vs. Merrimack, 12-5-21 Won an SEC game by 30 or more pts: +42 (94-52) at Ole Miss, 2-20-20 Won a game by 40 or more pts: +45 (92-47) vs. Winthrop, 11-21-21 Won an SEC game by 40 or more points: +42 (94-52) at Ole Miss, 2-20-20 Won a game by 50 or more pts: +61 (98-37) vs. Wofford, 12/19/20 Won an SEC game by 50 or more pts: \*+53 (100-47) vs. Miss. St., 1-17-13 Won a game by 60 or more pts: +61 (98-37) vs. Wofford, 12/19/20 Won a game by 70 or more pts: +75 (100-25) vs. Jacksonville St.,11-15-11 Scored 100 pts or more in a game: 100 vs. Evansville, 12-5-17 Scored 100 pts or more in an SEC game: 108 vs. Ole Miss, 2-13-14 Scored 90 points or more in a game: 95 vs. Ohio, 12-21-22 Scored 90 points or more in three straight games: 96 vs. Wagner, 11-10-13; 103 vs. Georgia Southern, 11-13-13; 96 vs. Central Michigan, 11-17-13

Scored 90 points or more in four straight games: 4 - 96 vs. Wagner, 11-10-13; 103 vs. Georgia Southern, 11-13-13; 96 vs. Central Michigan, 11-17-13, 116 vs. Lipscomb 11-12-13

Scored 80 points or more in a game: 82 vs. USC Upstate, 11-11-23
Scored 50 points or more in the first half: 50 vs. Winthrop, 11-21-21
Scored 50 points or more in the second half: 50 vs. Florida, 3-1-23
Scored 60 points or more in first half: 60 vs. Grambling, 12-29-13
Scored 60 points or more in second half: 62 vs. Ohio, 12-21-22
Lost a game by 20 or more points: -24 (64-41) vs. Cincinnati, 11-25-23
Lost a game by 30 or more points: -43 (96-53) vs. Colorado, 11-24-23
Lost a game by 40 or more points: -43 (96-53) vs. Colorado, 11-24-23
Lost an SEC game by 40 or more pts: -44 (39-83) vs. Tennessee, 1-27-01
Lost a game by 50 or more points: -72 (38-110) vs. Tennessee, 1-21-01
Lost a game by 70 or more points: -72 (38-110) vs. Tennessee, 1-21-01
Lost a game by 70 or more points: -72 (38-110) vs. Tennessee, 1-21-01
Allowed 100 points: 103 by Arkansas, 2-3-20

Allowed 90 or more points: 96 by Colorado, 11-24-23 Scored fewer than 50 points: 48 at FGCU, 11-19-23 Scored fewer than 40 points: 36 vs. LSU, 12-18-2005 Scored fewer than 25 points in a half: 20 (1st) vs. Cincinnati, 11-25-23

Scored fewer than 20 points in a half: 19 (2nd) vs. Colorado, 11-24-23 Held opponent to 50 points or fewer: 50 vs. Georgia, 02-16-23 Held opponent to 40 points or fewer: 44 vs. USC Upstate, 12-19-21 Held opponent to 30 points or fewer: 24 by Jackson St., 11-29-15

Held opponent to 20 pts or fewer in the 1st half: 19 vs. USC Upstate, 11-11-23

Held opponent to 20 pts or fewer in the 2nd half: 16 vs. Presby., 11-9-21
Held SEC opp. to 20 pts or fewer in the 1st half: 18 vs. Missouri, 1-31-21
Held an opponent to 10 points or fewer in the first half: \*9 by
Charleston Southern, 12-10-04

Held an opponent to 10 points or fewer in the second half: \*7 by Jackson St., 11-29-15

Won a game after trailing at the half: ETSU, 11-7-23 (30-28)
Won a game after trailing 10+ at the half: Indiana, 12-6-20 (36-23)
Won an SEC game after trailing at the half: vs. Alabama, 3-2-23 (32-26)
Won after trailing at the half at home: ETSU, 11-7-23 (30-28)
Won after trailing at the half on the road: at Florida, 1-15-23 (36-30)





#### WHEN WAS THE LAST TIME ...

Scored 100 or more points and lost: n/a
Scored 80 points or more and lost: vs. DePaul, 12-9-21 (94-85)
Scored 50 points or fewer and won: 50 at Virginia, 11-16-19
Game decided by one point: at Mississippi State, 1/22/23 (77-76)
Game decided by two points: vs. S. Carolina, 3-6-22 (64-62)
Game decided by three points: vs. Auburn, 1-22-223 (L, 71-68)
Shot 50 percent or better vs. nonconference opponent: 58.2% (32-of-55) vs. UNC-Greensboro, 12-4-22

Shot 50 percent or better vs. SEC opponent: 50.0% (27-of-54) vs. Alabama, 3-2-23

**Shot 50 percent or better in consecutive games:** 50.9% (29-57), vs. WVU, 12-1-21; 53.7% (36-67), vs. Merrimack, 12-5-21

**Shot 55 percent or better:** 58.2% (32-of-55) vs. UNC-Greensboro, 12-4-22

Shot 60 percent or better: 64.7 vs. Alabama, 1-25-18

Shot 70 percent or higher in a half: 71.4 (1st half) vs. Middle Tenn., 12-15-18

Shot 60 percent or higher from 3: 60.0 vs. Middle Tenn., 12-15-18

Shot 30 percent or lower: 26.1 vs. Cincinnati, 11-25-23

Shot 20 percent or lower: 20.0 vs. Georgia, (12-of-60), 3-02-07
Shot 15 percent or lower in a half: 13.6 (1st half) vs. LISC (3. of 3.

**Shot 15 percent or lower in a half:** 13.6 (1st half) vs. USC (3-of-22), 3-2-08

Held an opponent to lower than 30 percent: 26.4% (14-of-53) by Dayton, 11-23-22

Held an opponent to lower than 20 percent: 15.6% (7-of-45) by Jackson State, 11-29-15

Held an opponent to lower than 15 percent in a half: 8.5% (1st half) vs. Wofford, 12-19-20

Opponent shot 50 percent or better: 59.7% vs. Colorado, 11-24-23
Opponent shot 60 percent or better: 63.6% by South Carolina, 1-12-23
Opponent shot 50 percent or better in consecutive games: Two straight - NC State, 54.8% (34-of-62), 11-23-23; Colorado, 59.7% (37-of-62), 11-24-23

Did not hit a 3-pointer: vs. DePaul, 12-9-21 (0-of-14)

Held opponent without a 3-pointer: South Carolina, 12-23-20 (0-of-5)

Held consecutive opponents without a 3-pointer: Delaware State, 11-10-12 (0-of-0) and Baylor, 11-13-12 (0-3)

Opponent hit 10 or more 3-pointers: 13 by Alabama, 2-9-23

Hit 10 or more 3-pointers: 10 at Missouri, 12-29-22 Hit 11 or more 3-pointers: 12 vs. Tennessee, 3-5-21 Hit 12 or more 3-pointers: 12 vs. Tennessee, 3-5-21 Hit 13 or more 3-pointers: 14 at Miss. State, 1-3-21 Hit 16 or more 3-pointers: \*16 at Alabama, 1-9-20

Hit 10+ 3s in three straight games: \*Four straight - Charlotte 10 (12/04), Samford 11 (12/08), Winthrop 13 (12/11), UofL (12/15)

Pulled down 60 or more rebounds: \*67 vs. Morehead State, 11-18-15 Pulled down 65 or more rebounds: \*67 vs. Morehead State, 11-18-15

Had 20 or more Reb. than Opp: 23 vs. UNA, 11-11-21 (50-27)

Had 30 or more assists in a game: 30 vs. Merrimack, 12-5-21

Had 20 or more assists in a game: 25 vs. Ohio, 12-21-22

**Had 20** or more assists in three straight games: 3 - 23 vs. Auburn, 2-27-2022; 20 vs. Miss. State, 3-3-22; 20 vs. LSU, 3-4-22

Had 20 or more assists in four straight games: 32 vs. Morehead St., 11-18-15; 24 vs. Colorado 11-22-15; 26 vs. Eastern Michigan 11-25-15; 22 vs. Jackson State 11-29-15

Had 20 or more assists in five straight games: 26 vs. Louisville (2/23/82); 25 vs. Alabama (2/26/82); 29 vs. LSU (2/27/82), 27 vs. Tennessee (2/28/82) and 24 vs. Illinois (3/14/82)

Had 19 or more blocks in a game: \*19 vs. North Carolina A&T, 12-6-05

Had 10 or more blocks in a game: 10 vs. WVU, 12-1-21

Opponent had 10 or more blocks in a game: 14 at S. Carolina, 2-2-23

Had 15 or more steals in a game: 17 at Florida, 1-15-23

Had 20 or more steals in a game: 23 vs. Alabama State, 11-7-18

Had 25 or more steals in a game: \*28 vs. West Virginia, 12-12-93
Opponent had 15 or more steals in a game: 16 by Colorado, 11-24-23
Forced 30 or more turnovers in a game: 32 vs. Coastal Carolina, 11-11-22
Forced 30 or more turnovers in an SEC game: 31 vs. Tennessee, 3-3-13
Forced 40 or more turnovers in a game: 43 vs. Alabama State, 11-7-18
Committed 30 or more turnovers in a game: 30 at Florida, 1-31-16
Committed 30 or more turnovers and won: 34 vs. Green Bay, 3-19-12
Committed five turnovers or fewer: 5 vs. NC State, 3-25-19
Committed 10 turnovers or fewer in a noncon game: 7 vs. ETSU,

11/7/23 Committed 10 turnovers or fewer in an SEC game: 7 vs. Tennessee, 3-5-21 Opponent committed fewer than 10 turnovers: 9 by Cincinnati, 11-25-23

Attempted 40 FT: 42 vs. Tennessee St., 3-20-15

Attempted fewer than five FT: 4 vs. Murray State, 12-16-22

Made 30 FT: 31 vs. Tennessee St., 3-20-15

Made 40 FT: 49\* vs. Baylor, 12-6-13

Hit 100 percent from the free-throw line (min. 10 made): \*12-of-12 vs. Missouri, 1-13-13

Won an overtime game: at Miss. State, 1-3-21, (92-86) (A) 1OT Lost an overtime game: vs. Missouri, 3-8-19 (70-68) (N) 1OT Played a double-overtime game: vs. Miss. State, 2-12-15 (92-90) (H) Played a triple-overtime game: vs. Baylor, 12-6-13 (133-130) (N) 4OT Played a quadruple-overtime game: vs. Baylor, 12-6-13 (133-130) (N) 4OT Started three freshmen in a game: (Evans, Conwright, Drake) vs. UTC, 12-11-10

Started four freshmen in a game: (Mendeng, Helm, Hawthorne, Stoglin) vs. Tennessee, 1-27-2001

**Defeated a Top-5 opponent:** 3-6-22 - NR UK 64 - #1/1 vs. S. Carolina 62 (N) - SEC Tournament Championship

**Defeated a Top-10 opponent:** 3-6-22 - NR UK 64 - #1/1 vs. S. Carolina 62 (N) - SEC Tournament Championship

**Defeated a Top-25 opponent:** 3-6-22 - NR UK 64 - #1/1 vs. S. Carolina 62 (N) - SEC Tournament Championship

Defeated a Top-25 non-conference opponent at home: 1-6-22 - #21/20 UK 84 - vs. #15/14 Georgia 76 (H)

Defeated a Top-25 non-conference opponent on the road: 11-15-15 - #17/18 UK 68 - #15/15 Arizona State 64 (A)

Defeated a Top-25 opponent at a neutral site: 3-6-22 - NR UK 64 - #1/1 vs. S. Carolina 62 (N) - SEC Tournament Championship

**Defeated a Top-10 SEC opponent at home:** 2-11-21 - #20/18 UK 71 - vs. #16/19 Tennessee 64 (H)

**Defeated a Top-25 SEC opponent at home:** 1-6-22- #21/20 UK 84 - vs. #15/14 Georgia 76 (H)

**Defeated a Top-25 opponent on the road:** 2-25-21- #19/17 UK 62 - vs. #17/18 Georgia 58 (A)

Defeated a Top-25 SEC opponent on the road: 1-3-21- #13/11 UK 92 - vs. #12/13 Mississippi State 86 (A)

Defeated a Top-10 opponent on the road: 12-7-14 - UK 77 - #7/7 Louisville 68 (A)

Defeated a Top-10 SEC opponent on the road: 2-16-14 - UK 75 - #8/8 Tennessee 71 (A)

Was defeated by an unranked opp. (while ranked) at home: vs. Ole Miss (63-54), 1-23-22 (#23/22)

Was defeated by an unranked opp. (while ranked) on the road: at Ole Miss (60-72), 2-4-21 (#15/14)

Was defeated by an unranked opp. (while ranked) at a neutral site: vs. Iowa (86-72), 3-23-21 (#18/19)

<sup>\*</sup> Denotes a school record





### MISCELLANEOUS AND

	MISCELLANEOUS A
LEADING SCORER	RUNS OF 10 OR BETTER
Ajae Petty 3	Kentucky 2
Amiya Jenkins 2	Opponent 9
Eniya Russell 2	
Maddie Scherr 1	LARGEST HALFTIME LEAD
aniah Tyler 1	USC Upstate +26
EADING REBOUNDER	LARGEST HALFTIME LEAD (SEC)
ajae Petty 6	
niya Russell 1	
miya Jenkins 1	LARGEST HALFTIME DEFICIT
mma King 1	vs. NC State -31
FARER IN ACCICTO	LABORET HALFTING DEFICIT (CEO)
rooklynn Miles 4	LARGEST HALFTIME DEFICIT (SEC)
Naddie Scherr 2	
assidy Rowe 1	LARGEST UK LEAD
,	USC Upstate +30
HARGES DRAWN	
entucky 13	LARGEST UK WIN
Saniah Tyler 3	USC Upstate +28
Cassidy Rowe 4 Emma King 3	LADGEST HE WIN (SEC)
Emma King 3 Eniya Russell 1	LARGEST UK WIN (SEC)
Zennia Thomas 1	
Janae Walker 1	LARGEST UK DEFICIT
pponent 7	vs. Colorado -43
• •	
D-SEC. BACKCOURT VIOLATION FORCED	LARGEST UK DEFICIT (SEC)
entucky	
pponent	
CEC OUT OF BOUNDS CALLS FORCES	LARGEST UK LOSS
entucky	vs. Colorado -43
entucky Opponent	LARGEST UK LOSS (SEC)
ppoene	
HOT CLOCK VIOLATIONS FORCED	
entucky 5	MOST CONSECUTIVE POINTS
opponent 6	USC Upstate 19
POINT SCORING GAMES	MOST CONSECUTIVE POINTS (SEC)
addie Scherr 1	
POINT SCORING GAMES	MOST CONSECUTIVE OPP. POINTS
	vs. NC State 15
-POINT SCORING GAMES	MOST CONSECUTIVE OPP. PTS (SEC)
<del></del>	<del></del>
OUBLE-FIGURE SCORING GAMES	LARGEST LEAD IN 1ST HALF
jae Petty 5	USC Upstate +26
Maddie Scherr 4	
iniya Russell 3	LARGEST DEFICIT IN 1ST HALF
Brooklynn Miles 2 Saniah Tyler 2	vs. NC State -31
Saniah Tyler 2 Amiya Jenkins 2	LARGEST LEAD IN 2ND HALE
ennia Thomas 2	USC Upstate +30
enna momas I	03c Opsiate +30
OUBLE-FIGURE REBOUND GAMES	LARGEST DEFICIT IN 2ND HALF
ae Petty 3	vs. Colorado -43
O DILLIC DEDOLINDING CARAGO	LARCECT LEAD IN LOCA
0-PLUS REBOUNDING GAMES	vs. Colorado +7
<del></del>	vs. Colorado +7
EASON DOUBLE-DOUBLES	LARGEST 1ST HALF DEFICIT IN WIN
jae Petty 3	ETSU -7
•	
ECHNICAL FOULS	LARGEST 2ND HALF DEFICIT IN WIN
entucky 2	ETSU -9
Zennia Thomas 2	LABORET 1CT HALE DEFICIT IN CEC.
Opponent 2	LARGEST 1ST HALF DEFICIT IN SEC WIN
IK'S EIRST SHRSTITHTION	<del></del>
IK'S FIRST SUBSTITUTION and a substitution of the substitution and substitution and substitution and substitution are substitution and substitution and substitution are substitution and substitution and substitution are substitution and substitution are substitution and substitution are substitution and substitution and substitution are substitution and substitution are substitution and substitution and substitution are substitution and substitution and substitution are substitution and substitution are substitution and substitution are substitution and substitution and substitution are substitution are substitution and substitution are substitution are substitution are substitution and substitution are substit	LARGEST 2ND HALF DEFICIT IN SEC WIN
iniya Russell 2	
Emma King 2	
	LONGEST WINNING STREAK
IRST TO SCORE	Nov. 7-Nov. 11 2
ijae Petty 3	_
miya Jenkins 2	LONGEST SEC WINNING STREAK
niya Russell 1	
Saniah Tyler 11	
	LONGEST LOSING STREAK
ONTROLLED	Nov. 14-Pres. 5
Kentucky 5 Opponent 2	
JUDUNENIL Z	

MISCELLANEOUS AN
RUNS OF 10 OR BETTER Kentucky 2 Opponent 9
LARGEST HALFTIME LEAD USC Upstate +26
LARGEST HALFTIME LEAD (SEC)
LARGEST HALFTIME DEFICIT vs. NC State -31
LARGEST HALFTIME DEFICIT (SEC)
LARGEST UK LEAD USC Upstate +30
LARGEST UK WIN USC Upstate +28
LARGEST UK WIN (SEC)
LARGEST UK DEFICIT vs. Colorado -43
LARGEST UK DEFICIT (SEC)
LARGEST UK LOSS vs. Colorado -43
LARGEST UK LOSS (SEC)
USC Upstate 19
MOST CONSECUTIVE POINTS (SEC)
ws. NC State 15
MOST CONSECUTIVE OPP. PTS (SEC) LARGEST LEAD IN 1ST HALF
USC Upstate +26  LARGEST DEFICIT IN 1ST HALF
vs. NC State -31  LARGEST LEAD IN 2ND HALF
USC Upstate +30  LARGEST DEFICIT IN 2ND HALF
vs. Colorado -43  LARGEST LEAD IN LOSS
vs. Colorado +7  LARGEST 1ST HALF DEFICIT IN WIN
ETSU -7  LARGEST 2ND HALF DEFICIT IN WIN ETSU -9

					■ *
SPECIALTY ST	ATS				
	SP	ECIALTY S	TATS		
PP - Points in the pair				Second-ch	nance points:
FB - Fast break points			0 (0.0)	0000	idilec politis,
. B . ase s. can points	, 2. 20	poto			
	KENT	UCKY/OPP	ONENT		
Opponent	PP	POT	2nd	FB	BP
ETSU	36/32	16/11	15/14	11/2	8/8
USC Upstate	58/28	21/4	15/2	11/13	28/11
Austin Peay	34/32	13/10	12/2	5/12	6/13
at FGCU	28/32	14/28	16/7	2-9	8-0
vs. 10/11 NC State	10/42	15/14	10/6	4/14	26/28
vs. 3/4 Colorado	28/56	9/42	5/11	10/23	15/34
vs. Cincinnati	4/28	0/14	5/23	9/0	4/21
TOTAL	198/250	88/123	77/65	50/54	87/115
CLUTCH F	REE THROW	/S - INDIVI	DUAL/SEA	SON TOTA	LS
(final	three minut		ation and ov	/ertime)	
Player		FT-FTA		Pct.	
Eniya Russell		3-4		.750	
Amiya Jenkins		5-7		.714	
Brooklynn Miles		3-5		.600	
Zennia Thomas		2-4		.500	
Ajae Petty		1-4		.250	
TOTAL		14-24		.583	
1					

LARGEST ROAD CROWD at FGCU

1,863





### 2023-24 COMBINED STATS



### 2023-24 Kentucky Women's Basketball Combined Team Statistics All games

Page 1/1 as of Nov 25, 2023

**Game Records** 

Record	Overall	Home	Away	Neutral
ALL GAMES	2-5	2-1	0-1	0-3
CONFERENCE	0-0	0-0	0-0	0-0
NON-CONFERENCE	2-5	2-1	0-1	0-3

Score by Periods						
Team	1st	2nd	3rd	4th	ОТ	тот
Kentucky	102	96	103	115	0	416
Opponents	132	108	157	95	0	492

**Team Box Score** 

	II DOX SCOLE																										
Na	Player				Tota	Total 3-Point		3-Point		F-Throw R		F-Throw Rebounds		Rebounds		Rebounds		Rebounds									
NO.	riayei	GP-GS	MIN	AVG	FG-FGA	FG%	3FG-3FGA	3FG%	FT-FTA	FT%	OFF	DEF	TOT	AVG	PF	DQ	Α	то	BLK	STL	PTS	AVG					
22	SCHERR, Maddie	5-5	146:58	29.4	21-63	.333	7-28	.250	22-24	.917	6	10	16	3.2	13	1	14	10	4	6	71	14.2					
13	PETTY, Ajae	7-7	189:16	27.0	32-55	.582	0-0	.000	25-44	.568	24	41	65	9.3	20	0	5	24	4	6	89	12.7					
20	JENKINS, Amiya	7-7	185:52	26.6	22-53	.415	2-10	.200	14-23	.609	11	19	30	4.3	14	1	5	11	0	5	60	8.6					
4	RUSSELL, Eniya	7-1	142:58	20.4	22-56	.393	1-7	.143	13-19	.684	8	16	24	3.4	17	0	6	13	3	4	58	8.3					
2	TYLER, Saniah	7-6	192:30	27.5	20-78	.256	12-47	.255	3-4	.750	3	5	8	1.1	17	1	1	10	0	4	55	7.9					
0	MILES, Brooklynn	7-7	211:03	30.1	13-31	.419	0-6	.000	16-25	.640	1	25	26	3.7	14	0	22	15	0	5	42	6.0					
34	KING, Emma	7-1	139:49	20.0	7-29	.241	3-18	.167	2-2	1.000	9	13	22	3.1	7	0	5	6	0	2	19	2.7					
24	THOMAS, Zennia	7-1	79:07	11.3	4-14	.286	0-2	.000	6-10	.600	5	7	12	1.7	9	0	1	11	4	1	14	2.0					
5	ROWE, Cassidy	7-0	72:20	10.3	1-8	.125	0-6	.000	4-6	.667	0	6	6	0.9	2	0	6	4	1	2	6	0.9					
44	WALKER, Janae	4-0	38:17	9.6	1-3	.333	0-0	.000	0-0	.000	3	5	8	2.0	5	0	0	2	3	0	2	0.5					
3	GRIGGS, Jordy	1-0	01:51	1.9	0-0	.000	0-0	.000	0-0	.000	0	0	0	0.0	1	0	0	2	0	0	0	0.0					
Tea	m										16	8	24					9									
Tot	al	7	1400		143-390	.367	25-124	.202	105-157	.669	86	155	241	34.4	119	3	65	117	19	35	416	59.4					
Op	oonents	7	1400		188-405	.464	39-130	.300	75-105	.714	66	179	245	35.0	146	4	106	102	19	56	492	70.3					

#### **Team Statistics**

	UK	OPP
Scoring	416	492
Points per game	59.4	70.3
Scoring margin	-10.9	-
Field goals-att	143-390	188-405
Field goal pct	.367	.464
3 point fg-att	25-124	39-130
3-point FG pct	.202	.300
3-pt FG made per game	3.6	5.6
Free throws-att	105-157	75-105
Free throw pct	.669	.714
F-Throws made per game	15.0	10.7
Rebounds	241	245
Rebounds per game	34.4	35.0
Rebounding margin	-0.6	-
Assists	65	106
Assists per game	9.3	15.1
Turnovers	117	102
Turnovers per game	16.7	14.6
Turnover margin	-2.1	-
Assist/turnover ratio	0.6	1.0
Steals	35	56
Steals per game	5.0	8.0
Blocks	19	19
Blocks per game	2.7	2.7
Winning streak	0	-
Home win streak	0	-
Attendance	3539	1863
Home games-Avg/Game	3-1180	1-1863
Neutral site-Avg/Game	-	3-691

#### **Team Results**

cam itcsaits				
Date	Opponent		Score	Att.
11/07/2023	ETSU	W	74-66	1139
11/11/2023	USC Upstate	W	82-54	1465
11/14/2023	Austin Peay	L	63-68	935
11/19/2023	at FGCU	L	48-59	1863
11/23/2023	vs NC State	L	55-84	624
11/24/2023	vs Colorado	L	53-96	524
11/25/2023	vs Cincinnati	L	41-65	924





#### 2023-24 GAME-BY-GAME BOX SCORES

**EXH** 

KENTUCKY 88, KENTUCKY STATE 71 - FINAL

Nov. 1, 2023 • Lexington, Ky. (Rupp Arena)

	244						Ke	1/01/	cky S 23 Rup -24 Wo	St. 8	t Ke	entu	cky			Offic	ists: T	roy Wino	Sers, Charles W	Game D Atten	me: 11:00 A uration: 1:1 dance: 5,45 uren Niemie
	oky St 71 Name		Min	FG M-A	3P	FT M-A			nds TOT		uls	ΤP	AS	то	ST	Blo	cks BA	+/-	Shooti	ing By P 6-19	eriod 31.6%
34	Erica Jones	F	12:34	2-6	1-1	0-0	1	2	3	5	0	5	0	2	0	0	2	-15	3PT%	1-6	16.7%
3	Taleah Dilworth	G	35:36	9-20	0-2	3-3	4	4	8	2	4	21	5	4	2	0	2	-9	FT%	0-0	0%
5	Naja Fenelon	G	31:38	3-6	2-3	0-0	0	3	3	4	0	8	4	4	0	0	0	-13	2nd FG%	7-16	43.8%
11	Gracen Kerr	G	36:03	8-21	3-9	4-4	1	1	2	2	2	23	7	3	0	0	3	-14	3PT%	1-1	100.0%
22	Sydney Thomas	G	33:53	1-4	0-0	0-0	1	3	4	5	0	2	0	3	1	0	1	-8	FT%	3-3	100%
21	Mondrea Williams		27:59	4-8	0-0	0.2	5	5	10	2	1	8	1	2	2	1	0	0	ard FG%	7-15	46.7%
10	Jorien Issom		11:27	2-2	0-0	0-0		0	0	2	0	4	1	2	0	0	0	-10	3PT%	2-4	50.0%
31	Kayla Thompson		08:25	0-0	0-0	0-0	0	1	1	2	0	0	0	1	0	0	0	-7	FT%	2-4	50%
13	Nya Caruthers		02:25	0-0	0-0	0-0	0	0	0	0	0	0	0	0	0	0	0	-9	4th FG%	9.17	52.9%
Tear	n						2	0	2			0		3					3PT%	2.4	50.0%
Tota	ls			29-67	6-15	7-9	14	19	33	24	7	71	18	24	5	1	8	-17	FT%	2-2	100%
				•								T	chni	l leai	ioul	e-Te	ım 1	3.33	GM FG%	29-67	43.3%
																		2.00	3PT%	6-15	40.0%
																			FT%	7.9	77.8%

				FG	3P	FT	Re	bou	ınds	Fo	uls	3	•	то		Blo	cks	+/-	Shooti	ng By P	eriod
NO.	Name		Min	M-A	M-A	M-A	OR	DR	TOT	PF	FD	IP	AS	10	51	BS	BA	+/-	1st FG%	9-17	52.9%
13	Ajae Petty	т	28:15	8-10	0-0	3-8	5	8	13	0	5	19	2	2	2	1	1	15	3PT%	1-6	16.7%
24	Zennia Thomas	F	16:18	4-7	0-1	1-2	1	3	4	3	1	9	0	1	1	2	0	6	FT%	5-6	83.3%
0	Brooklynn Miles	G	28:11	2-4	0-0	5-6	1	2	3	1	3	9	5	3	1	0	0	15	2 <sup>nd</sup> FG%	6-11	54.5%
2	Saniah Tyler	G	24:58	4-9	2-4	2-2	1	1	2	3	1	12	2	0	0	1	0	1	3PT%	1-2	50.0%
22	Maddie Scherr	G	27:43	1-6	1-2	4-4	0	1	1	0	2	7	5	1	2	1	0	20	FT%	8-10	80%
20	Amiya Jenkins		12:20	3-4	0-0	1-2	2	2	4	0	7	7	2	3	1	0	0	15	ard FG%	11-18	61.1%
34	Emma King		21:40	4-7	0-2	4-4	1	2	3	1	1	12	2	1	1	2	0	10	3PT%	1.3	33.3%
5	Cassidy Rowe		17:01	0-4	0-3	0-0	0	2	2	0	1	0	4	1	0	0	0	5	FT%	2-4	50%
4	Eniya Russell		12:35	6-8	0-0	0-0	0	1	1	0	1	12	2	3	1	1	0	1	ath FG%	6-13	46.2%
44	Janae Walker		09:02	0-0	0-0	1-4	0	2	2	0	2	1	0	0	0	0	0	-2	3PT%	0.1	0.0%
3	Jordy Griggs		01:57	0-0	0-0	0-0	0	0	0	0	0	0	0	0	0	0	0	-1	FT%	6-12	50%
Tear	n						1	0	1			0		0					GM FG%	32-59	54.2%
Tota	ıls			32-59	3-12	21-32	12	24	36	8	24	88	24	15	9	8	1	17	3PT%	3-12	25.0%
										_	т.		laal	East	a.T		s 3 <sup>50</sup>	5.55	FT%	21-32	65.6%
														. Ju		rostie	3	0.00	Door	Dot Dob	nundo: 7

	KS	UKY	Points from	KS	UKY	Devis		ar Da	dad	040	orina
Biggest lead	0 (1st 10:00)	24 (3rd 1:23)	Turnovers	8	30						TOT
Best Scoring Run	F/49 F 400	except a non					151	2na	3FQ	4tn	101
	5(1"5:13)	11(2~9:22)		36	56	KS	12	10	10	22	71
Lead Changes		0	Second Chance	14	11	l Ko	13	10	10		71
Times Tied		2	Fast Breaks	2	16	UKY	24	21	ne.	10	AA.
Time with Lead	00:00	38:35	Bench	12	32	UKT	24	-1	25	18	80

AUSTIN PEAY 68, KENTUCKY 63 - FINAL

Nov. 14, 2023 • Georgetown, Kv. (Davis-Reid Alumni Gym)

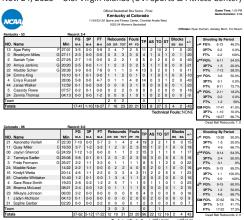
	744 1 Peay - 68		Rei	ord: 1-	2		Aus	stin 14/23	Peay Davis- Mon	y at Reid	Ker	ntuc	ky			Offi	cists:	Des K	untner	Frank Ste	Atte	me: 6:00 P ination: 2:1 ndance: 90 ori Chambe
	Name		Min	FG	3P	FT				Fo		ΤP	AS	то	ST		cks	+/-	Г		ng By P	
				M-A	M-A	M-A				PF	FD		L.			BS	BA		18	FG%	6-14	42.9%
15	Cur'Tiera Haywood		25:07	6-10	3-5	0-0	0	9	9	1	2	15	4	3	0	1	0	2		3PT%	1-4	25.0%
32	Gabby Smalls		05:25	1-2	0-0	0-0	0	0	0	4	0	2	1	0	0	0	0	-8	ш	FT%	1-2	50%
1	Sandra Lin	G		4-5	1-2	0-2	0	1	1	0	3	9	6	5	3	0	0	4	2 <sup>n</sup>	FG%	7-14	50.0%
3	Anala Nelson	G		7-14	0-2	7-9	0	8	8	3	8	21	4	4	2	0	0	1		3PT%	2.5	40.0%
25	Tiya Douglas	G	35:22	3-9	0-5	0-0	0	1	1	2	1	6	2	1	0	2	0	1		FT%	0.0	0%
21	Shamarre Hale		18:24	1-4	0-0	0-0	3	2	5	4	0	2	0	1	1	1	3	6	an an	FG%	9.13	69.2%
4	Alvssa Hargrove		14:59	2-3	2-3	0-0	0	1	1	5	2	6	0	2	0	1	0	8	ľ	3PT%	1.3	33 390
5	Abby Cater		13:41	0-0	0-0	1-2	0	3	3	4	1	1	0	2	1	2	0	11		FT%	2.3	66.7%
10	La'Nya Foster		14:40	2-3	0-0	0-0	0	2	2	3	0	4	1	1	0	0	0	0		FG%	5.10	50.0%
Tear	n						0	2	2			2		0					-	3PT%	2-5	40.0%
Tota	ls			27-51	6-17	8-13	3	29	32	26	17	68	18	19	7	7	3	5		FT%	5-8	62.5%
													Te	echn	ical	Foul	s::N	ONE	GI	IFG%	27-51	52.9%
																				3PT%	6-17	35.3%
																				FT%	8.13	61.5%

				FG	3P	FT	Re	bou	ınds	Fo	uls			то		Blo	icks		Г	Shooti	ng By Po	eriod
NO.	Name		Min	M-A	M-A	M-A	on	DR	TOT	PF	FD	ΤP	AS	10	ST	85	BA	+/-	18	FG%	5-15	33.39
13	Ajae Petty	F	34:53	7-15	0-0	5-9	8	6	14	2	8	19	0	2	3	0	2	-5	ı	зрт%	0-4	0.09
0	Brooklynn Miles	G	31:58	2-6	0-0	4-5	0	4	4	4	4	8	7	2	0	0	0	-3	ı	FT%	0-0	0%
2	Saniah Tyler	G	27:14	4-18	3-13	0-0	0	0	0	2	4	11	0	1	3	0	3	-19	2 <sup>n</sup>	d FG%	6-16	37.5%
4	Eniya Russell	G	27:50	3-14	0-1	5-6	4	3	7	2	5	11	1	3	0	1	2	4	Г	3PT%	3-7	42.9%
20	Amiya Jenkins	G	25:26	4-10	0-2	0-0	2	3	5	5	0	8	1	2	1	0	0	3		FT%	3-6	50%
34	Emma King		26:11	1-5	1-3	0-0	2	1	3	1	2	3	1	1	0	0	0	-1	311	FG%	4-13	30.8%
24	Zennia Thomas		16:53	1-1	0-0	0-0	0	3	3	1	2	2	0	1	0	2	0	-5	Г	3PT%	0-3	0.0%
5	Cassidy Rowe		09:36	0-1	0-1	1-2	0	0	0	0	1	1	2	0	1	0	0	1	ı	FT%	5-7	71.4%
Tean	n						2	1	3			0		0					att	FG%	7-26	26.9%
Tota	ls			22-70	4-20	15-22	18	21	39	17	26	63	12	12	8	3	7	-5	Г	3PT%	1-6	16.7%
						•							T	echn	ical	Fou	ls::N	ONE		FT%	7-9	77.8%
																			GI	M FG%	22-70	31.4%
																			ı	зрт%	4-20	20.0%
																				FT%	15-22	68.2%

	APU	UKY	Points from	ADII	UKY	_		_		_	_
Biggest lead	13 (3rd 1:01)	2 (1st 9:39)	Turnovers	10	13						TOT
Best Scoring Run	9(2 <sup>rtd</sup> 8-42)	8/2 <sup>nd</sup> 4·42)		32	34						101
Lead Changes	1		Second Chance		12	APU	14	16	21	17	68
Times Tied	5		Fast Breaks	12	5	UKY			40	00	
Time with Lead	33:04	00:35	Bench	13	6	UKT	10	18	13	22	63

No. 3/4 COLORADO 96, KENTUCKY 53 - FINAL

Nov. 24, 2023 • U.S. Virgin Islands (UVI Sports & Fitness Center)



KENTUCKY 74, ETSU 66 - FINAL

Nov. 7, 2023 • Lexington, Ky. (Clive M. Beck Center)

									Kerbei				mai							Game Di	metion.
									U at												instion: . fance: 1.
M	ДД								Rupp												
							2	123-2	4 Wom	en's l	Baako	rbal							in Pathoel, Felicia	Coince 1	
TSU	- 66		Re	cord: 0-	4												21102	. 1090	11 7 201000, 1 010,00	rossios, n	July Calc
				FG	3P	FT	Re	bou	ınds	Fo	uls	TO	AC	то	от	Blo	cks	+/-	Shooti	ng By P	eriod
NO.	Name		Min	M-A	M-A	M-A	on	DR	TOT	PF	FD	IP	AS	10	51	BS	BA	+/-	1st FG%	6-18	33.3
24	Jakhyia Davis	С	24:28	2-6	0-0	1-2	2	6	8	4	4	5	0	0	0	1	1	-9	3PT%	2-5	40.0
0	Nevaeh Brown	G	37:20	4-16	1-2	1-4	1	5	6	4	5	10	1	1	0	0	1	-4	FT%	2-2	100
10	Courtney Moore	G	35:21	7-12	2-6	1-2	0	2	2	3	3	17	2	2	0	0	1	-9	2nd FG%	4-13	30.8
11	Breanne Beatty	G	27:36	1-6	0-4	2-2	3	0	3	5	1	4	1	2	0	0	0	-7	3PT%	2-5	40.0
12	Kendall Folley	G	31:41	9-14	0-2	4-4	1	4	5	1	3	22	5	5	2	0	0	-13	FT%	4-6	66.7
20	Meghan Downing		12:07	0-0	0-0	1-2	0	3	3	3	2	1	0	0	0	0	0	5	and FOW	9.14	64.3
2	Journee McDaniel		13:59	0-2	0-2	0-0	2	2	4	5	0	0	0	1	1	0	0	-4	3PT%	1.6	16.7
3	Brecken Snotherly		03:20	0-0	0-0	0-0	0	0	0	1	0	0	0	0	0	0	0	0	FT%	1.2	50.7
5	Jaileyah Cotton		07:52	2-4	2-3	1-2	0	0	0	1	2	7	0	0	1	0	0	3	4th FG%	6.16	37.5
4	Meleah Kirtner		00:55	0-0	0-0	0-0	0	0	0	0	0	0	0	0	0	0	0	0	3PT%	0.3	0.0
23	Sarah Thompson		01:59	0-1	0-0	0-0	0	0	0	0	0	0	0	0	0	0	0	2	FT%	4.8	50
15	Samiah Puckett		03:23	0-0	0-0	0-0	0	0	0	1	0	0	0	0	0	0	0	-4	GM FG%	25.61	41.0
Tear	n						4	2	6			0		0					3PT%	5-19	26.3
Tota	le			25-61	5-19	11-18	13	24	37	28	20	66	9	11	4	1	3	-8	FT%	11.18	61.1
	-				-			_	-			-			ical	Fou	le:·N			Ball Beh	
	icky - 74			cord: 1-											-cui			OIL	Dead	Laur Freich	runue. •
OPT 194	ICKY - 74		ne	FG.	3P	FT	D.		ınds	E	uls					DI.	ocks		Shooti	ng By P	holod
NO.	Name		Min	M-A	M.A	M.A			TOT		FD	TP	AS	то	ST	BS	BA	<b>4</b> /-	est FG%	7.17	41.2
13	Aise Petty	F	27:25	4-7	0-0	4.9	4	9	13	4	9	12	1	1	0	1	0	13	3PT%	1.4	25.0
0	Brooklynn Miles	G	30:52	3-6	0-1	4-6	0	3	3	1	3	10	4	1	1	0	1	2	FT%	6-7	85.7
2	Saniah Tyler		24-53	5-12	2-6	2.3	0	0	0	3	4	14	0	0	1	0	0	14	and FG%	3.14	21.4
20	Amiya Jenkins	G	34-29	5-7	0.2	6-10	1	3	4	4	7	16	0	1	1	0	0	5	3PT%	0.4	0.0
22	Maddie Scherr	G	32:33	5-14	0-4	4-4	3	2	5	5	2	14	3	i	i	0	0	8	FT%	1.4	25
24	Zennia Thomas	-	12:30	0-2	0-1	0-0	2	0	2	1	0	0	0	2	0	2	0	0	and FG%	8.15	53.3
34	Emma King		09:25	1.3	0-0	0-0	1	1	2	0	0	2	0	0	0	0	0	-4	3PT%	1.4	25.0
5	Cassidy Rowe		08:27	0-0	0-0	1-2	0	3	3	0	1	1	0	0	0	0	0	0	5F1%	5-7	71.4
4	Eniva Russell		19:27	2-7	0-1	1-2	0	2	2	2	2	5	1	0	0	0	0	2	ath FB%	7-12	58.3
Tear				<u> </u>			3	1	4	Ť	÷	0	Ė	1	Ť		-		4*** FG%	0.9	58.3

	ETSU	UK	Points from	ETSU	ш	-		_		_	
Biggest lead	9 (3 <sup>rd</sup> 4:10)	th		EIOU		Perio	d b	y Per	iod	Sco	ring
30				11	16		1st	2nd	3rd	4th	TOT
Best Scoring Run	14(2 <sup>nd</sup> 3:37)	7(3 <sup>rd</sup> 2:33)	Paint	32	36						88
Lead Changes	3		Second Chance	14	15	ETSU	16	14	20	16	66
Times Tied			Fast Breaks	2	11	UK	21	7	22	24	74
Time with Lead	17:45	10-12	Banch			UK	121	- /	122	24	74

FGCU 59, KENTUCKY 48 - FINAL

NC	aa.						H	Cent	ketbal tuck to Are intucky	y at	FGC at My	U									Game Du	me: 2:00 F inition: 1: lance: 1,8
Centu	:ky - 48		Res	nord- 2.	,																	Official
	-, -			FG	3P	FT	Rel	bour	nds	Fou	ıls .	_			ST	Blo	cks		8	hooti	ng By Pe	riod
NO.	Name		Min	M-A	M-A	M-A	OR	DR	тот	PF I	FO	ſΡ	AS	то	ST	85	DA	+/-	1# F	G%	3-8	37.5%
13	Alae Petty	F	34:40	7-8	0.0	1-5	4	9	13	3	4	15	1	2	1	2	0	-17	3	ет%	1-3	33.3%
0	Brooklynn Miles	G	33:60	1-5	0.2	0.4	0	5	5	1	3	2	3	2	0	0	1	-10	F	T%	0.2	0%
2	Saniah Tyler	G	18:56	1-5	1.2	0-0	1	1	2	5	1	3	0	3	0	0	1	-17	ond p	0%	6.15	40.0%
20	Amiya Jenkins	G	35:58	7-17	1-4	3-4	1	5	6	0	2	18	1	3	1	0	0	-10	3	PT%	0-4	0.0%
34	Emma King	G	31:30	0-5	0-4	2.2	1	3	4	2	1	2	0	1	0	0	0	-11		T%	0-2	0%
4	Eniya Russell		20:59	2-8	0-1	0.0	1	2	3	2	1	4	1	2	2	0	0	9	and F	G%	3-9	33.3%
24	Zennia Thomas		08:40	0-1	0.0	0.0	0	2	2		0	0	0	1	0	0	0	5	1 2	PT%	0.2	0.0%
5	Cassidy Rowe		15:19	1-1	0.0	2.2	0	0	0	2	2	4	0	1	1	0	0	-4		T%.	6.0	66.7%
Геап	1						3	0	3		_	0		3				_	ath F	000	7.18	38.9%
Total	s			19-50	2-13	8-17	11	27	38	16	14	48	6	18	5	2	2	-11	3	PT%	1.4	25.0%
-101													Te	cho	ical	Four	le:-N	ONE	l F	T%	2-4	50%
													Te	chn	ical	Fou	ls::N	ONE	GME		19.50	38.0%
													Te	chn	ical	Fou	ls::N	ONE	GM F			
													Te	chn	ical	Fou	ls::N	ONE	GM F	G%	19-50	38.0%
													Te	chn	ical	Fou	ls::N	IONE	GM F 3I	G% PT% T%	19-50 2-13 8-17	38.0%
	- 59		Re	cord: 3-									Те	echn	ical			IONE	GM F 31 F	G% PT% T% Dead	19-50 2-13 8-17 Ball Rebo	38.0% 15.4% 47.1% sunds: 3,
GCU				FG	3P	FT		ebou		Fo		TP	Τα	TO	ST	Blo	ocks	T 1	GM F 31 F	G% PT% T% Dead	19-50 2-13 8-17 Ball Rebo	38.0% 15.4% 47.1% sunds: 3,
GCU NO.	Name		Min	FG M-A	3P M-A	M-A	OR	DR	тот	Fo	FD	**	AS	то	ST	Blo	ocks DA	+/-	GM F	G% PT% T% Dead hooti	19-50 2-13 8-17 Ball Rebo	38.0% 15.4% 47.1% sunds: 3, priod 44.4%
GCU NO.	Name Ajulu Thatha	F	Min 28:46	FG M-A 2-5	3P M-A 0-3	M-A 4-4	OR O		тот	pr 1	FD 4	8	AS	TO 0	ST 2	Blo ss	ocks BA 0	+/-	GM F	G% PT% T% Dead hooti	19-50 2-13 8-17 Ball Rebo ng By Pu 8-18 1-8	38.0% 15.4% 47.1% sunds: 3, wiod 44.4% 12.5%
GCU NO. 5	Name Ajulu Thatha Uju Ezeudu	F	Min 28:46 28:58	FG M-A 2-5 5-13	3P M-A 0-3 0-6	M-A 4-4 0-0	0R 0	DR 4 4	тот 4 5	PF 1 2	FD 4 2	8	AS 1 2	TO 0	ST 2 2	Blo as 0	ocks BA 0 0	+/- 11 9	GM F	G% PT% T% Dead hooti G% PT%	19-50 2-13 8-17 Ball Rebo ng By Pe 8-18 1-8 1-1	38.0% 15.4% 47.1% sunds: 3, riod 44.4% 12.5% 100%
9CU NO. 5 24 2	Name Ajulu Thatha Uju Ezeudu Sofia Persson	F	Min 28:46 28:58 24:47	FG M-A 2-5 5-13 5-6	3P M-A 0-3 0-6 2-3	M-A 4-4 0-0 0-0	0 1 1	4 4 2	4 5 3	PF 1 2 1	FD 4 2 1	8 10 12	AS 1 2 1	TO 0 0	ST 2 2 0	Blo ns 0 1	ocks BA 0 0	+/- 11 9 18	GM F	G% PT% T% Dead hooti G% PT%	19-50 2-13 8-17 Ball Rebo ng By Pu 8-18 1-8	38.0% 15.4% 47.1% sunds: 3, wiod 44.4% 12.5%
9CU 5 24 2	Name Ajulu Thatha Uju Ezeudu Sofia Persson Dolly Cairns	F G	Min 28:46 28:58 24:47 39:01	FG M-A 2-5 5-13 5-6 5-10	3P M-A 0-3 0-6 2-3 1-5	M-A 4-4 0-0 0-0 5-5	0 1 1 0	4 4 2 2	4 5 3 2	1 2 1 2	4 2 1 3	8 10 12 16	AS 1 2 1 6	TO 0 0 1 4	ST 2 2 0 2	Blo 85 0 1 0 0	0 0 0 0	+/- 11 9 18 15	GM F 31 F 1 <sup>st</sup> Fr 31 F 2 <sup>nd</sup> F	G% PT% T% Dead hooti G% PT%	19-50 2-13 8-17 Ball Reb: ng By Pe 8-18 1-8 1-1 5-14 1-10	38.09 15.49 47.19 sunds: 3, priod 44.49 12.59 1009 35.79 10.09
SCU 5 24 2 4	Name Ajulu Thatha Uju Ezeudu Sofia Persson Dolly Cairns Maddie Antenucci	F	Min 28:46 28:58 24:47 39:01 29:38	FG MA 2-5 5-13 5-6 5-10 4-11	3P M-A 0-3 0-6 2-3 1-5 2-8	M-A 4-4 0-0 0-0 5-5 3-4	0 1 1 0 0	4 4 2 2 5	5 3 2 5	PF 1 2 1 2 4	4 2 1 3 4	8 10 12 16 13	AS 1 2 1 6 1	0 0 1 4	ST 2 2 0 2 2 2	Blo ns 0 1 0 0	0 0 0 0	+/- 11 9 18 15	GM F 31 F 1 <sup>st</sup> F 31 F 2 <sup>nd</sup> F 3	G% PT% T% Dead hooti G% PT% G% PT%	19-50 2-13 8-17 Ball Rebo ng By Pe 8-18 1-8 1-1 5-14	38.0% 15.4% 47.1% sunds: 3, wied 44.4% 12.5% 100% 35.7% 10.0% 50%
0CU NO. 5 24 2 4 11 22	Name Ajulu Thatha Uju Ezeudu Sofia Persson Dolly Cairns Maddie Antenuoci Brylee Bartram	F G	Min 28:46 28:58 24:47 39:01 29:38 10:08	FG M-A 2-5 5-13 5-6 5-10 4-11 0-4	3P M-A 0-3 0-6 2-3 1-5 2-8 0-4	M-A 4-4 0-0 0-0 5-5 3-4 0-0	0R 0 1 1 0 0	DR 4 4 2 2 5 4	TOT 4 5 3 2 5 4	1 2 1 2 4 0	4 2 1 3 4 0	8 10 12 16 13 0	AS 1 2 1 6 1 2	TO 0 1 4 0 1	ST 2 2 0 2 2 0	Blc 85 0 1 0 0 0 0 0 0	0 0 0 0 0	+/- 11 9 18 15 14	S 1st F 31 F 2nd F 3	G% PT% T% Dead hooti G% PT% G% PT%	19-50 2-13 8-17 Ball Reb: ng By Pe 8-18 1-8 1-1 5-14 1-10	38.0% 15.4% 47.1% sunds: 3, priod 44.4% 12.5% 100% 35.7% 10.0%
9CU 5 24 2 4 11 22 21	Name Ajulu Thatha Uju Ezeudu Sofia Persson Dolly Cairns Maddie Antenuoci Brylee Bartram Kierra Adams	F G	Min 28:46 28:58 24:47 39:01 29:38 10:08 16:29	FG M-A 2-5 5-13 5-6 5-10 4-11 0-4 0-2	3P M-A 0-3 0-6 2-3 1-5 2-8 0-4 0-1	M-A 4-4 0-0 0-0 5-5 3-4 0-0 0-0	0R 0 1 1 0 0 0	DR 4 4 2 2 5 4 2	TOT 4 5 3 2 5 4 2	1 2 1 2 4 0 3	4 2 1 3 4 0 0	8 10 12 16 13 0	AS 1 2 1 6 1 2 0	TO 0 0 1 4 0 1 3	ST 2 2 0 2 2 0 1	Bic 0 1 0 0 0 0 0 0	0 0 0 0 0 0 1	+/- 11 9 18 15 14 -6 3	GM F 31 F S 1 <sup>st</sup> Fi 31 F 2 <sup>nd</sup> Fi 3 <sup>nd</sup> F	G% PT% T% Dead hooti G% PT% G% PT%	19-50 2-13 8-17 Ball Reb: 8-18 1-8 1-1 5-14 1-10 1-2	38.0% 15.4% 47.1% sunds: 3, wied 44.4% 12.5% 100% 35.7% 10.0% 50%
0CU NO. 5 24 2 4 11 22 21 3	Name Ajulu Thatha Uju Ezoudu Sofia Persson Dolly Cairns Maddie Antenucci Brylee Bartram Kierra Adams Cerina Rolle	F G	Min 28:46 28:58 24:47 39:01 29:38 10:08 16:29 10:01	FG M-A 2-5 5-13 5-6 5-10 4-11 0-4 0-2 0-0	3P MA 0-3 0-6 2-3 1-5 2-8 0-4 0-1 0-0	M-A 4-4 0-0 0-0 5-5 3-4 0-0 0-0 0-2	OR 0 1 1 0 0 0 0 0 0	DR 4 4 2 2 5 4 2 0	TOT 4 5 3 2 5 4 2 0	1 2 1 2 4 0 3 1	FD 4 2 1 3 4 0 0 1	8 10 12 16 13 0 0	AS 1 2 1 6 1 2 0 0	TO 0 0 1 4 0 1 3 0	ST 2 2 0 2 2 0 1 1	Bio	0 0 0 0 0 1 0 0	+/- 11 9 18 15 14 -6 3 -1	GM F 31 F 31 1 <sup>st</sup> Fr 31 F 2 <sup>nd</sup> Fr 31 F	G% PT% T% Dead hooti G% PT% G% PT% T%	19-50 2-13 8-17 Ball Reb: ng By Pe 8-18 1-8 1-1 5-14 1-10 1-2 6-11	38.0% 15.4% 47.1% sunds: 3, eriod 44.4% 12.5% 10.0% 35.7% 10.0% 50% 54.5%
0CU NO. 5 24 2 4 11 22 21 3 12	Ajulu Thatha Uju Ezeudu Sofia Persson Dolly Cairns Maddie Antenuoci Brylee Bartram Kierra Adams Cerina Rolle Alyssa Jimenez	F G	Min 28:46 28:58 24:47 39:01 29:38 10:08 16:29 10:01 09:15	FG M-A 2-5 5-13 5-6 5-10 4-11 0-4 0-2 0-0 0-1	3P MA 0-3 0-6 2-3 1-5 2-8 0-4 0-1 0-0 0-0	M-A 4-4 0-0 0-0 5-5 3-4 0-0 0-2 0-0	OR 0 1 1 0 0 0 0 0 1 1	4 4 2 2 5 4 2 0 3	TOT 4 5 3 2 5 4 2 0 4	1 2 1 2 4 0 3 1 0	4 2 1 3 4 0 0 1 0	8 10 12 16 13 0 0	1 2 1 6 1 2 0 0 0	TO 0 0 1 4 0 1 3 0 0 0	ST 2 2 0 2 2 0 1 1 0	Bic ss 0 1 0 0 0 0 0 0 0 0 0 0	0 0 0 0 0 0 0 1	+/- 11 9 18 15 14 -6 3 -1	GM F 31 F 31 1 <sup>st</sup> Fr 31 F 2 <sup>nd</sup> Fr 31 F	G% PT% T% Dead hoodi G% PT% G% PT% G% PT%	19-50 2-13 8-17 Ball Reb: ng By Pe 8-18 1-8 1-1 5-14 1-10 1-2 6-11 3-6	38.0% 15.4% 47.1% sunds: 3, wiled 44.4% 10.0% 35.7% 10.0% 50.0% 50.0%
0CU 5 24 2 4 11 22 21 3 12 10	Name Ajulu Thatha Uju Ezeudu Sofia Persson Dolly Cairns Maddle Antenucci Brylee Bartram Kierra Adams Cerina Rolle Alyssa Jimenez Jordan Campbell	F G	Min 28:46 28:58 24:47 39:01 29:38 10:08 16:29 10:01 09:15 00:59	FG M-A 2-5 5-13 5-6 5-10 4-11 0-4 0-2 0-0 0-1 0-0	3P MA 0-3 0-6 2-3 1-5 2-8 0-4 0-1 0-0 0-0	M-A 4-4 0-0 0-0 5-5 3-4 0-0 0-2 0-0 0-2	OR 0 1 1 0 0 0 0 1 0 0 0 1	4 4 2 2 5 4 2 0 3	5 3 2 5 4 2 0 4	1 2 1 2 4 0 3 1 0 0	4 2 1 3 4 0 0 1 0 1	8 10 12 16 13 0 0 0	1 2 1 6 1 2 0 0 0 0 0	TO 0 0 1 4 0 1 3 0 0 0 0	ST 2 2 0 2 2 0 1 1 0 0	Blc ns 0 1 0 0 0 0 0 0 0 0 0 0 0 0 0 0 0 0 0	0 0 0 0 0 1 0 1 0 0	+/- 11 9 18 15 14 -6 3 -1 4	9 1st Fr 31 Fr 32 Fr 32 Fr 32 Fr 32 Fr 34 Fr 45 Fr	G% PT% T% Dead hoodi G% PT% G% PT% G% PT%	19-50 2-13 8-17 Ball Rebs 8-18 1-8 1-1 5-14 1-10 1-2 6-11 3-6 10-10	38.0% 15.4% 47.1% sunds: 3, wiod 44.4% 10.0% 35.7% 10.0% 50.0% 50.0% 10.0%
0CU 5 24 2 4 11 22 21 3 12 10 14	Name Ajulu Thatha Uju Ezeudu Sofia Persson Dolly Caliris Maddie Antenucci Brylee Bartram Kierra Adams Cerina Rolle Alyssa Jimenez Jordan Campbell Shekinah Guthrie	F G	Min 28:46 28:58 24:47 39:01 29:38 10:08 16:29 10:01 09:15 00:59	FG M-A 2-5 5-13 5-6 5-10 4-11 0-4 0-2 0-0 0-1 0-0 0-0	3P M-A 0-3 0-6 2-3 1-5 2-8 0-4 0-1 0-0 0-0 0-0	M-A 4-4 0-0 0-0 5-5 3-4 0-0 0-2 0-0 0-2 0-0	OR 0 1 1 0 0 0 1 0 0 0 0	4 4 2 2 5 4 2 0 3 0	TOT 4 5 3 2 5 4 2 0 4 0 0	1 2 1 2 4 0 3 1 0 0 0	4 2 1 3 4 0 0 1 0 1 0	8 10 12 16 13 0 0 0 0	1 2 1 6 1 2 0 0 0 0 0 0	TO 0 0 1 4 0 0 0 0 0 0 0	ST 2 2 0 2 2 0 1 1 0 0 0	Blo ns 0 1 0 0 0 0 0 0 0 0 1 1	0 0 0 0 0 1 0 0 0 0 0 0 0 0 0 0 0 0 0 0	+/- 11 9 18 15 14 -6 3 -1 4 -4	9 1st Fi 31 2nd Fi 32nd Fi 32n	G% PT% T% Dead hooti G% PT% G% PT% G% PT% G%	19-50 2-13 8-17 Ball Rebs 8-18 1-8 1-1 5-14 1-10 1-2 6-11 3-6 10-10 2-9	38.0% 15.4% 47.1% sunds: 3, wied 44.4% 12.5% 100% 35.7% 10.0% 50% 54.5% 50.0% 100% 22.2%
SCU 5 24 2 4 11 22 21 3 12 10 14 20	Name Ajulu Thatha Uju Ezeudu Sofia Persson Dolly Cairns Maddie Antenuci Brylee Bartram Kierra Adams Cerina Rolle Ayssa Jimenez Jordan Campbell Shekinah Guthrie Maca Rotamales	F G	Min 28:46 28:58 24:47 39:01 29:38 10:08 16:29 10:01 09:15 00:59	FG M-A 2-5 5-13 5-6 5-10 4-11 0-4 0-2 0-0 0-1 0-0	3P MA 0-3 0-6 2-3 1-5 2-8 0-4 0-1 0-0 0-0	M-A 4-4 0-0 0-0 5-5 3-4 0-0 0-2 0-0 0-2	0R 0 1 1 0 0 0 0 0 1 0 0	4 4 2 2 5 4 2 0 3 0 0	5 3 2 5 4 2 0 4 0 0	1 2 1 2 4 0 3 1 0 0	4 2 1 3 4 0 0 1 0 1	8 10 12 16 13 0 0 0 0 0	1 2 1 6 1 2 0 0 0 0 0	TO 0 0 1 4 0 0 0 0 0 1	ST 2 2 0 2 2 0 1 1 0 0	Blc ns 0 1 0 0 0 0 0 0 0 0 0 0 0 0 0 0 0 0 0	0 0 0 0 0 1 0 1 0 0	+/- 11 9 18 15 14 -6 3 -1 4	9 1st Fi 31 2nd Fi 32nd Fi 32n	G% PT% Dead hooti G% PT% G% PT% G% PT% G% PT%	19-50 2-13 8-17 Ball Reb: ng By Pv 8-18 1-8 1-1 5-14 1-10 1-2 6-11 3-6 10-10 2-9 0-6	38.0% 15.4% 47.1% unds: 3, wiled 44.4% 12.5% 10.0% 50.0% 50.0% 50.0% 10.0% 50.0% 10.0%
0CU 5 24 2 4 11 22 21 3 12 10 14	Name Ajulu Thatha Uju Ezoudu Sofia Persson Dolly Caliris Maddie Antenuoci Brylee Bartram Kierra Adams Cerina Rolle Alyssa Jimenez Jordan Campbell Shekinah Guthrie Maca Refarmales	F G	Min 28:46 28:58 24:47 39:01 29:38 10:08 16:29 10:01 09:15 00:59	FG M-A 2-5 5-13 5-6 5-10 4-11 0-4 0-2 0-0 0-1 0-0 0-0	3P M-A 0-3 0-6 2-3 1-5 2-8 0-4 0-1 0-0 0-0 0-0	M-A 4-4 0-0 0-0 5-5 3-4 0-0 0-2 0-0 0-2 0-0	OR 0 1 1 0 0 0 1 0 0 0 0	4 4 2 2 5 4 2 0 3 0	TOT 4 5 3 2 5 4 2 0 4 0 0	1 2 1 2 4 0 3 1 0 0 0 0	4 2 1 3 4 0 0 1 0 0 0 0	8 10 12 16 13 0 0 0 0	1 2 1 6 1 2 0 0 0 0 0 0	TO 0 0 1 4 0 0 0 0 0 0 0	ST 2 2 0 2 2 0 1 1 0 0 0	Blo ns 0 1 0 0 0 0 0 0 0 0 1 1	0 0 0 0 0 1 0 0 0 0 0 0 0 0 0 0 0 0 0 0	+/- 11 9 18 15 14 -6 3 -1 4 -4	GM F SI 1 <sup>st</sup> Fi 3 <sup>st</sup> Fi 3 <sup>st</sup> Fi 3 <sup>st</sup> Fi 4 <sup>st</sup> Fi GM F	G% PT% Dead hooti G% PT% G% PT% G% PT% G% PT%	19-50 2-13 8-17 Ball Reb: ng By Pe 8-18 1-8 1-1 5-14 1-10 1-2 6-11 3-6 10-10 2-9 0-6 0-4	38.0% 15.4% 47.1% sunds: 3, iriod 44.4% 10.0% 35.7% 10.0% 50.0% 54.5% 10.0% 0.0% 0.0%

CINCINNATI 65, KENTUCKY 41 - FINAL

Nov. 25, 2023 • U.S. Virgin Islands (UVI Sports & Fitness Center)

	<b>'44</b>																	e Rafalski, Kara		
inci	innati - 65		Be	cord: 3	3															- Quan
				FG	3P	FT	Re	bound	Fo	uls	TP	ΔS	TO	ST	Blo	cks	+/-	Shooti	ng By P	eriod
NO.	. Name		Min	M-A	M-A	M-A	OR	DR TO	PF	FD		~~		٠.	85	BA	***	1st FG%	6-16	37
20	Jillian Hayes	F	26:03	4-9	0-0	5-5	5	5 10	1	Ø,	13	3	1	2	0	1	18	3PT%	1-2	5
22	Malea Williams	F	25:13	3-7	0-1	1-2	2	2 4	1	2	7	2	0	1	1	0	20	FT%	3-4	
32	Destiny Thomas	С	18:57	6-8	0-0	1-2	4	1 5	0	1	13	0	0	0	0	0	8	2nd FG%	6-17	38
5	Braylyn Milton		22:55	1-4	0-1	2-2	0	1 1	4	3	4	1	1	0	0	0	15	3PT%	2-4	5
34	A'riel Jackson	G	24:59	2-7	1-2	2-2	0	2 2	3	3	7	0	2	0	0	0	8	FT%	1-2	
10	Brianna Byars		18:50	0-2	0-0	0-0	1	2 3	3	0	0	0	0	1	0	0	15	3rd FG%	7-15	4
3	Reagan Jackson		20:30	4-10	3-3	2-2	0	2 2	1	1	13	0	2	0	0	0	21	3PT%	0-1	
1	Nia Clark		10:57	1-4	0-0	0-0	1	0 1	0	1	2	0	1	1	0	0	-5	FT%	7-7	- 1
11	Ta'Ziah Jenks		13:01	2-4	0-1	2-2	1	3 4	2	2	6	1	0	1	1	0	9	4th FG%	4-12	3
6	Alcha Dia		12:00	0-2	0-0	0-0	1	2 3	1	1	0	2	1	0	0	1	17	3PT%	1-3	3
7	Abby Holtman		06:35	0-3	0-2	0-0	1	0 1	0	0	0	1	0	0	0	0	-6	FT%	4.4	- 1
ear						_	0	2 2			0		1					GM FG%	23-60	
ota			Ber	23-60		15-17	16		Ė	20	65	10 Te	9	6 ical	2 Foul	2 ls::N	24	GM FG% 3PT% FT%		3 4 8
ota	als		Res	ord: 2	5		16	22 38	16		65	Te	9 echn	ical	Foul	ls::N	24 ONE	GM FG% 3PT% FT% Dead	23-60 4-10 15-17 Ball Reb	3 4 8 ound
otz	als		Rei			15-17 FT M-A	16	22 3	16 Fo			Te	9 echn			ls::N	24	GM FG% 3PT% FT% Dead	23-60 4-10 15-17	3 4 8 ound
otz otz	ucky - 41 . Name	F		ord: 2	5 3P	FT	16	22 3	16 Fo	uls FD	65	Te	9 echn	ST	Foul	ls::N	24 ONE	GM FG% 3PT% FT% Dead	23-60 4-10 15-17 Ball Reb	3i 4i 8i ound rerior
otz otz	ucky - 41	FG	Min	FG M-A	SP M-A	FT M-A	16 Rei on	22 38	16	uls	65 TP	AS	9 schn	ical	Blo BS	cks	24 ONE	GM FG% 3PT% FT% Dead Shooti 1st FG%	23-60 4-10 15-17 Bell Reb ng By P 3-10	31 41 8 ound verior 31 2
otz enti	ucky - 41  Name Ajae Petty	G	Min 25:41	FG M-A 0-4	3P M-A 0-0	FT M-A 4-4	Rei on 3	bounds	Fo pr 3	uls ro	65 TP	AS 0	9 chn TO	ST 0	Blo ss 0	cks BA	24 ONE +/-	GM FG% 3PT% FT% Dead Shooti 1st FG% 3PT%	23-60 4-10 15-17 Bell Reb ng By P 3-10 1-5	3 44 8 ound ound ound 2 6
otz otz enti	ucky - 41  Name Ajac Petty Brooklynn Miles	G	Min 25:41 30:31	FG M-A 0-4 1-4	3P M-A 0-0 0-1	FT M-A 4-4 1-1	Rei on 3	22 38 bounds pr to 4 7 3 4	16 PF 3 2	uls ro 2	65 TP 4 3	AS 0 2	9 rchn TO 4 2	ST 0 0	Blo ss 0 0	cks BA 1	24 ONE +/- -24 -22	GM FG% 3PT% FT% Deed Shooti 1st FG% 3PT% FT%	23-60 4-10 15-17 Ball Reb ng By P 3-10 1-5 2-3	38 48 ound 'erior 39 29 60
enti 13 0 2 20	als  Name  Ajae Petty Brooklynn Miles Saniah Tyler	G	Min 25:41 30:31 34:15	FG M-A 0-4 1-4 2-11	3P M-A 0-0 0-1 1-8	FT M-A 4-4 1-1 0-0	16 OR 3 1 2	22 38 bounds pn to 4 7 3 4 1 3	16 Fo PF 3 2	uls ro 2 1	65 TP 4 3 5	AS 0 2	TO 4 2 2	ST 0 0	Blo ss 0 0	cks BA 1 0	24 ONE -24 -22 -20	GM FG% 3PT% FT% Dead Shooti 1st FG% 3PT% FT% 2nd FG%	23-60 4-10 15-17 Bell Reb ng By P 3-10 1-5 2-3 2-11	34 88 ound ound 32 66 11
13 0 2 20 22	ucky - 41  . Name  Ajae Petty Brooklynn Miles Saniah Tyler Amiya Jerkins	G G	Min 25:41 30:31 34:15 22:07	FG M-A 0-4 1-4 2-11 0-1	3P M-A 0-0 0-1 1-8 0-1	FT M-A 4-4 1-1 0-0 0-0	16 OR 3 1 2 0	22 38 bounds pr to 4 7 3 4 1 3 2 2	16 Fo pr 3 2 2	uls 70 2 1 0	65 TP 4 3 5 0	AS 0 2 0 1	9 chn 4 2 2	ST 0 0 0	Blo BS 0 0 0	cks BA 1 0 1	24 ONE -24 -22 -20 -9	GM FG% 3PT% FT% Dead Shooti 1st FG% 3PT% FT% 2nd FG% 3PT%	23-60 4-10 15-17 Bell Reb 3-10 1-5 2-3 2-11 1-6	34 88 ound ound 39 29 60 11 11
rotz enti	ucky - 41  Name Ajae Petty Brooklynn Miles Saniah Tyler Amiya Jerkins Madde Scherr	G G	Min 25:41 30:31 34:15 22:07 36:14 16:51 05:47	FG M-A 0-4 1-4 2-11 0-1 8-19 0-1 0-0	5 3P M-A 0-0 0-1 1-8 0-1 5-12 0-0 0-0	FT M-A 4-4 1-1 0-0 0-0 4-5 1-2 1-2	16 Re on 3 1 2 0 1 1 0	22 38 bounds pr to 4 7 3 4 1 3 2 2 2 3 2 3 1 1	16 Fo pr 3 2 2 1 1 2 4 3	uls FD 2 1 0 1 8 3	65 TP 4 3 5 0 25 1	AS 0 2 0 1 1	9 echn 4 2 2 1 5 3	ST 0 0 0 0 0 1 0	Blo 85 0 0 0 0 2 0	cks BA 1 0 1 0 0 0	24 ONE -24 -22 -20 -9 -16	GM FG% 3PT% FT% Dead Shooti 1st FG% 3PT% FT% 2nd FG% 3PT% FT%	23-60 4-10 15-17 Bell Reb 3-10 1-5 2-3 2-11 1-6 6-6	3 4 8 ound
Tota NO. 13 0 2 20 22 24	ucky - 41  Name Ajae Petty Brooklynn Miles Saniah Tyler Amiya Jerkins Maddle Scherr Zennia Thomas Eniya Russell	G G	Min 25:41 30:31 34:15 22:07 36:14 16:51	FG M-A 0-4 1-4 2-11 0-1 8-19 0-1	3P MA 0-0 0-1 1-8 0-1 5-12 0-0	FT M-A 4-4 1-1 0-0 0-0 4-5 1-2	16 OR 3 1 2 0 1	22 38 bounds pn to 4 7 3 4 1 3 2 2 2 3 2 3	16 PF 3 2 2 1 2 4	uls 2 1 0 1 8 3	65 TP 4 3 5 0 25 1	AS 0 2 0 1 1 0	9 rchn 4 2 2 1 5	ST 0 0 0 0 0 1	Blo BS 0 0 0 0 2	cks BA 1 0 1 0 0	24 ONE -24 -22 -20 -9 -16 -9	GM FG% 3PT% FT% Dead Shooti 1st FG% 3PT% FT% 2nd FG% 3PT% FT% 3rd FG%	23-60 4-10 15-17 Bell Reb 3-10 1-5 2-3 2-11 1-6 6-6 4-12	34 88 89 99 99 99 99 99 99 99 99 99 99 99
Tota NO. 13 0 2 20 22 24 4 34 44	ucky - 41  Name Ajae Petty Brooklynn Miles Saniah Tyler Amiya Jerkins Maddle Scherr Zennia Thomas Eniya Russell	G G	Min 25:41 30:31 34:15 22:07 36:14 16:51 05:47 18:29 02:41	PG M-A 0-4 1-4 2-11 0-1 8-19 0-1 0-0 1-5 0-0	5 MA 0-0 0-1 1-8 0-1 5-12 0-0 0-0 0-3 0-0	FT M-A 4-4 1-1 0-0 0-0 4-5 1-2 1-2 0-0 0-0	16 Rei 0R 3 1 2 0 1 1 1 0 2 0 2	22 38 bounds bon to 4 7 3 4 1 3 2 2 2 3 2 3 1 1 2 4 1 1	16 Fo pr 3 2 2 1 2 4 3 3 0	uls ro 2 1 0 1 8 3 1 0 0	65 TP 4 3 5 0 25 1 1 2 0	AS 0 2 0 1 1 0 1 1 0 0	9 echn 4 2 2 1 5 3 1 2 0	ST 0 0 0 0 0 1 0 1 0 1 0 1	Blo 85 0 0 0 0 2 0 0 0 0 0 0 0 0 0 0 0 0 0 0	Cks BA 1 0 1 0 0 0 0 0	24 ONE -24 -22 -20 -9 -16 -9 2	GM FG% 3PT% FT% Dead Shooti 1st FG% 3PT% FT% 2nd FG% 3PT% FT% 3PT% 3PT% 3PT% 3PT% 3PT% 3PT%	23-60 4-10 15-17 Ball Reb ng By P 3-10 1-5 2-3 2-11 1-6 6-6 4-12 3-8	34 88 89 99 99 99 99 99 99 99 99 99 99 99
Tota NO. 13 0 2 20 22 24 4 34	ucky - 41  Name Ajae Petty Brooklynn Miles Saniah Tyler Amiya Jerkins Maddle Scherr Zennia Thomas Eniya Russell Emma King	G G	Min 25:41 30:31 34:15 22:07 36:14 16:51 05:47 18:29	FG M-A 0-4 1-4 2-11 0-1 8-19 0-1 0-0 1-5	5 3P MA 0-0 0-1 1-8 0-1 5-12 0-0 0-0 0-3	FT M-A 4-4 1-1 0-0 0-0 4-5 1-2 1-2 0-0	16 Rei on 3 1 2 0 1 1 0 2 0 0 0	22 38 bounds box to 4 7 3 4 1 3 2 2 2 3 2 3 1 1 2 4 1 1 0 0	16 PF 3 2 2 1 2 4 3 3	uls ro 2 1 0 1 8 3 1 0	65 TP 4 3 5 0 25 1 1 2 0 0	AS 0 2 0 1 1 0 1 1	9 echn 4 2 2 1 5 3 1 2	ST 0 0 0 0 0 1 1 0 1	Blo 85 0 0 0 0 2 0 0 0 0 0	cks BA 1 0 1 0 0 0 0	24 ONE -24 -22 -20 -9 -16 -9 2 -16	GM FG%, 3PT%, FT%, Dead Shooti 1 <sup>81</sup> FG%, 3PT%, 2 <sup>84</sup> FG%, 3PT%, FT%, 3 <sup>84</sup> FG%, 3PT%, FT%, 3 <sup>85</sup> FG%, 3PT%, FT%,	23-60 4-10 15-17 Ball Reb ng By P 3-10 1-5 2-3 2-11 1-6 6-6 4-12 3-8 0-0	34 48 80 ound 94 94 94 94 94 94 94 94 94 94 94 94 94
13 0 2 20 22 24 4 34 44	ucky - 41  Name Ajao Petty Brooklynn Miles Sanish Tyler Amiya Jerkins Maddle Scherr Zennia Thomas Eriya Russell Emma King Janae Walker	G G	Min 25:41 30:31 34:15 22:07 36:14 16:51 05:47 18:29 02:41	PG M-A 0-4 1-4 2-11 0-1 8-19 0-1 0-0 1-5 0-0	5 MA 0-0 0-1 1-8 0-1 5-12 0-0 0-0 0-3 0-0	FT M-A 4-4 1-1 0-0 0-0 4-5 1-2 1-2 0-0 0-0	16 Rei 0R 3 1 2 0 1 1 1 0 2 0 2	22 38 bounds bon to 4 7 3 4 1 3 2 2 2 3 2 3 1 1 2 4 1 1	16 Fo pr 3 2 2 1 2 4 3 3 0	uls ro 2 1 0 1 8 3 1 0 0	65 TP 4 3 5 0 25 1 1 2 0	AS 0 2 0 1 1 0 1 1 0 0	9 echn 4 2 2 1 5 3 1 2 0	ST 0 0 0 0 0 1 0 1 0 1 0 1	Blo 85 0 0 0 0 2 0 0 0 0 0 0 0 0 0 0 0 0 0 0	Cks BA 1 0 1 0 0 0 0 0	24 ONE -24 -22 -20 -9 -16 -9 2 -16 -2	GM FG%, 3PT%, FT%, Dead  Shooti 1*1 FG%, 3PT%, FT%, 2*1 FG%, 3PT%, FT%, 3*1 FG%, 3*1	23-60 4-10 15-17 Ball Reb ng By P 3-10 1-5 2-3 2-11 1-6 6-6 4-12 3-8 0-0 3-13	33 44 88 80 00 00 00 00 00 00 00 00 00 00 00
13 0 2 20 22 24 4 34 44 5	ucky - 41  Name Ajao Petty Brooklyn Miles Sanish Tyekr Amilya Jerkins Madde Scherr Zennia Thomas Eriya Russell Erima King Janae Walker Cassidy Rowe	G G	Min 25:41 30:31 34:15 22:07 36:14 16:51 05:47 18:29 02:41 07:24	PG M-A 0-4 1-4 2-11 0-1 8-19 0-1 0-0 1-5 0-0	5 MA 0-0 0-1 1-8 0-1 5-12 0-0 0-0 0-3 0-0	FT M-A 4-4 1-1 0-0 0-0 4-5 1-2 1-2 0-0 0-0	16 Rei on 3 1 2 0 1 1 0 2 0 0 0	22 38 bounds bounds box to 4 7 3 4 1 3 2 2 2 3 2 3 1 1 2 4 1 1 0 0 2 5	16 Fo pr 3 2 2 1 2 4 3 3 0	uls ro 2 1 0 1 8 3 1 0 0 0	65 TP 4 3 5 0 25 1 1 2 0 0	AS 0 2 0 1 1 0 1 1 0 0	9 echn 4 2 2 1 5 3 1 2 0	ST 0 0 0 0 0 1 0 1 0 1 0 1	Blo 85 0 0 0 0 2 0 0 0 0 0 0 0 0 0 0 0 0 0 0	Cks BA 1 0 1 0 0 0 0 0	24 ONE -24 -22 -20 -9 -16 -9 2 -16 -2	GM FG%. 3PT%. FT%. Dead Shooti 1*1 FG%. 3PT%. FT%. 2nd FG%. 3PT%. FT%. 3pd FG%. 3PT%. 4th FG%. 3PT%. 4th FG%.	23-60 4-10 15-17 Ball Reb ng By P 3-10 1-5 2-3 2-11 1-6 6-6 4-12 3-8 0-0 3-13 1-7	34 44 88 00 and
0012 0013 002 202 244 4434 502	ucky - 41  Name Ajao Petty Brooklyn Miles Sanish Tyekr Amilya Jerkins Madde Scherr Zennia Thomas Eriya Russell Erima King Janae Walker Cassidy Rowe	G G	Min 25:41 30:31 34:15 22:07 36:14 16:51 05:47 18:29 02:41 07:24	PFG M-A 0-4 1-4 2-11 0-1 8-19 0-1 0-0 1-5 0-0 0-1	5 MA 0-0 0-1 1-8 0-1 5-12 0-0 0-0 0-3 0-0 0-1	FT M-A 4-4 1-1 0-0 0-0 4-5 1-2 1-2 0-0 0-0	16 Rei on 3 1 2 0 1 1 0 2 0 0 3 3	22 38 bounds bounds box to 4 7 3 4 1 3 2 2 2 3 2 3 1 1 2 4 1 1 0 0 2 5	16 Fo pr 3 2 2 1 2 4 3 3 0 0	uls ro 2 1 0 1 8 3 1 0 0 0	65 TP 4 3 5 0 25 1 1 2 0 0	AS 0 2 0 1 1 0 0 1 1 0 0 6	9 echn 4 2 2 1 5 3 1 2 0 0	ST 0 0 0 0 0 1 0 0 0 0 0 0 0 0 0 0 0 0 0	Blo 85 0 0 0 0 0 0 0 0 0 0 0 0 0 0 0 0 0 0	cks BA 1 0 1 0 0 0 0 0 0	24 ONE -24 -22 -20 -9 -16 -9 2 -16 -2 -4	GM FG%, 3PT%, FT%  Dead  Shooti 1 <sup>at</sup> FG% 3PT%, FT% 2 <sup>ad</sup> FG%, 3PT%, FT%, 3PT%, FT%, 3PT%, FT%, 4 <sup>th</sup> FG% 3PT%, FT%, SPT%, FT%, FT%, SPT%, FT%, FT%, FT%, FT%, FT%, FT%, FT%, F	23-60 4-10 15-17 Ball Reb ng By P 3-10 1-5 2-3 2-11 1-6 6-6 4-12 3-8 0-0 3-13 1-7 3-5	34 48 88 99 99 99 99 99 99 99 99 99 99 99 99
0012 0013 002 202 244 4434 502	ucky - 41  Name Ajao Petty Brooklyn Miles Sanish Tyekr Amilya Jerkins Madde Scherr Zennia Thomas Eriya Russell Erima King Janae Walker Cassidy Rowe	G G	Min 25:41 30:31 34:15 22:07 36:14 16:51 05:47 18:29 02:41 07:24	PFG M-A 0-4 1-4 2-11 0-1 8-19 0-1 0-0 1-5 0-0 0-1	5 MA 0-0 0-1 1-8 0-1 5-12 0-0 0-0 0-3 0-0 0-1	FT M-A 4-4 1-1 0-0 0-0 4-5 1-2 1-2 0-0 0-0	16 Rei on 3 1 2 0 1 1 0 2 0 0 3 3	22 38 bounds bounds box to 4 7 3 4 1 3 2 2 2 3 2 3 1 1 2 4 1 1 0 0 2 5	16 Fo pr 3 2 2 1 2 4 3 3 0 0	uls ro 2 1 0 1 8 3 1 0 0 0	65 TP 4 3 5 0 25 1 1 2 0 0	AS 0 2 0 1 1 0 0 1 1 0 0 6	9 echn 4 2 2 1 5 3 1 2 0 0	ST 0 0 0 0 0 1 0 0 0 0 0 0 0 0 0 0 0 0 0	Blo 85 0 0 0 0 0 0 0 0 0 0 0 0 0 0 0 0 0 0	cks BA 1 0 0 0 0 0 0 0	24 ONE -24 -22 -20 -9 -16 -9 2 -16 -2 -4	GM FG%, 3PT%, FT%, Dead  1nl FG%, 5PT%, FT%, 2nd FG%, 3PT%, FT%, 3PT%, FT%, 3PT%, 4th FG%, 3PT%, 3PT%, GM FG%, 3PT%, GM FG%, 3PT%, GM FG%, 3PT%, GM FG%,	23-60 4-10 15-17 Ball Reb ng By P 3-10 1-5 2-3 2-11 1-6 6-6 4-12 3-8 0-0 3-13 1-7 3-5 12-46	34 48 80 0 und 80 0 und 80 10 11 11 11 11 11 11 11 11 11 11 11 11

KENTUCKY 82, USC UPSTATE 54 - FINAL

NC	<b>'AA</b>							1/11/	psta 23 Rup -24 Wo	p Are	na, Le	ningt	on .							Atten	dance: 1,
USC I	Jpstate - 54		Re	cord: 0-0	3										Off	cials:	Marga	ret Tier	man, Michael Mc	Connell, Kr	nya Kirki
				FG	3P	FT			nds		uls	ΤP	AS	то	ST		ocks	+/-		ng By P	
	Name		Min	M-A		M-A	OR				FD		_			85	BA		1st FG%	5-16	31.3
21	Rebekah Gordon	F	24:17	8-13	0-2	1-1	1	3	4	4	2	17	1	1	0	1	0	-10	3PT%	2-8	25.0
33	AC Markham	F			0-0	0-0	0	5	5	2	0	0	0	3	1	0	0	-2	FT%	0.0	01
1	Jeni Levine	G	28:30	2-6	0-2	0-2	1	2	3	3	1	4	2	5	2	1	0	-23	2nd FG%	3-13	23.19
3	Dakota Reeves	G	30:35	6-11	6-11	0-0	0	2	2	1	1	18	0	1	0	0	1	-15	3PT%	1-5	20.0
14	Trinity Johnson	G	27:39	1-8	0-1	2-2	1	1	2	5	2	4	9	8	1	0	1	-25	FT%	0.0	01
11	Isabell West		15:33	1-2	1-1	0-0	1	2	3	0	1	3	1	1	1	1	0	-16	3rd FG%	9-15	60.09
22	Gracie Barnes		11:59	2-4	0-2	0-0	0	0	0	1	0	4	0	0	0	0	0	-13	3PT%	2-4	50.0
0	Zora Fray-Chinn		14:35	1-2	0-0	0-0	0	1	1	3	1	2	1	1	0	0	0	-8	FT%	1.1	100
45	Mae Afoa		14:43	1-6	0-2	0-0	0	4	4	0	1	2	0	1	0	0	- 1	-15	4th FG%	5.14	35.7
23	Maggie Brown		06:00	0-1	0-0	0-0	1	0	1	0	0	0	0	0	0	0	0	-9	3PT%	2-6	33.3
12	Cali Levine		05:21	0-1	0-1	0-0	0	1	1	0	1	0	1	0	0	0	0	-2	5P1%	2-4	501
2	Macy Wike		03:34	0-1	0-1	0-0	0	0	0	0	0	0	0	0	0	0	0	-2	GM FG%	22-58	37.99
Tear	n			•			3	2	5			0		1					3PT%	7-23	30.49
Tota	ls			22-58	7-23	3-5	8	23	31	19	10	54	15	22	5	3	3	-28	FT%	3-5	60.01
Kentu	cky - 82		Re	cord: 24	,		•			•			1	Tech	nica	Fou	ıls::N	IONE	Dead	Ball Reb	ounds: 1

Nov. 11, 2023 • Lexington, Ky. (Rupp Arena)

												AS					+/-		
0.	Name	Min	M-A	M-A	M-A	OR	DR	TOT	PF	FD	IP	AS	10	51	88	BA	+/-	1st FG%	11-21
13	Ajae Petty F	18:10	9-11	0-0	1-2	2	7	9	3	1	19	0	2	0	0	0	17	3PT%	0-3
0	Brooklynn Miles G	26:55	4-6	0-1	2-3	0	3	3	0	2	10	4	1	1	0	1	11	FT%	3-6
2	Saniah Tyler G	31:06	3-11	1-6	1-1	0	0	0	1	2	8	0	1	0	0	0	35	2 <sup>nd</sup> FG%	6-14
20		18:50	2-5	0-0	1-3	2		4	1	3	5	0	2	2	0	1	12	3PT%	2.7
22	Maddie Scherr G	28:15	3-11	1-5	5-5	1	5	6	1	3	12	6	0	3	1	1	20	FT%	6-8
24	Zennia Thomas	13:20	3-5	0-0	4-6	2	0	2	1	4	10	1	2	0	0	0	3	3rd FG%	9-19
34	Emma King	16:50	1-5	0-3	0-0	0	1	1	0	1	2	1	0	0	0	0	5	3PT%	0-6
4	Eniya Russell	23:54	6-10	0-2	2-2	2	7	9	2	1	14	2	3	1	0	0	28	FT%	3-3
5	Cassidy Rowe	15:28	0-1	0-1	0-0	0	1	1	0	2	0	2	1	0	1	0	7	4th FG%	6-12
14	Janae Walker	05:21	1-1	0-0	0-0	1	2	3	0	0	2	0	1	0	1	0	2	3PT%	0.2
3	Jordy Griggs	01:51	0-0	0-0	0-0	0	0	0	1	0	0	0	2	0	0	0	0	FT%	4-5
23	n					3	1	4			0		0					GM FG%	32-66
ota	ls		32-66	2-18	16-22	13	29	42	10	19	82	16	15	7	3	3	28	3PT%	2-18
												Te	chn	ical	Foul	s::N	ONE	FT%	16-22
																		D	Dall Dak

	USC	UKY									
Manager 1				USC	UKY	Peri	od b	y Pe	riod	Sco	oring
				4	21	-	1st	2nd	3rd	4th	TOT
Best Scoring Run	7(3 <sup>rd</sup> 7:45)	19(3 <sup>rd</sup> 9:43)	Paint	28	58	-		_			
Lead Changes	-	)	Second Chance	2	15	USC	12	7	21	14	54
Times Tied	-	)	Fast Breaks	13	11	UKY	or	20	21	40	82
Time with Lead	00:00	39:46	Bench	11	28	UKT	25	20	21	16	82

No. 10/16 NC STATE 84, KENTUCKY 55 - FINAL

NC	CAA				11/2	23/23 UVI	Ke	entu	icky : Fines 4 Wom	at f	NC S	State	•	tale V	Vest		Omci	lafa: Jo	hn Capolino, Kia		uration ndano
lent.	ucky - 55		Rec	FG	3 3P	FT		•bou									ncks		01	na By P	
NO.	. Name		Min	FG M-A	M-A	FT M-A		DR		Fo	ro ro	TP	AS	то	ST	Blo	DA	+/-	shooti	5-15	enod 33
	Ajae Petty	F	21:25	2-5	0.0	5-6	0	2	2	3	3	9	1	3	0	0	0	-25	3PT%	3-5	60
	Zennia Thomas	F	06:41	0-4	0-1	0-0	0	0	0	0	1	0	0	0	0	0	1	-12	FT%	3-4	-
0	Brooklynn Miles	G	29:36	0-1	0-1	5-6	0	4	4	3	5	5	1	3	2	0	0	-37	ond FG%	1-15	6
20	Amiya Jenkins	G	28:42	2-8	1-1	3-5	4	2	6	0	3	8	1	1	0	0	0	-16	3PT%	0.4	ì
22		G	21:18	2-10	1-4	2-2	1	0	1	2	4	7	1	2	2	0	0	-28	FT%	6-6	1
4	Eniya Russell		16:56	4-9	1-2	0-0	1	0	1	2	2	9	0	1	0	0	0	-21	and EGG.	3.10	30
2	Saniah Tyler		28:42	3-14	3-7	0-0	0	1	1	3	0	9	1	1	0	0	1	-12	3PT%	0-1	~
34	Emma King		21:14	3-5	2-4	0-0	2	4	6	1	0	8	1	2	0	0	0	-2	FT%	4-6	66
44	Janae Walker		17:16	0-1	0-0	0-0	2	2	4	2	1	0	0	1	0	2	0	-2	4th FG%	7-19	3
5	Cassidy Rowe		08:10	0.2	0.2	0-0	0	0	0	0	2	0	2	0	0	0	0	10	3PT%	5.12	4
Tear	м	=	=	=	$\equiv$		0	3	3	⊏	Ξ	0		3	⊏	Ξ	Ξ		FT%	2-3	68
Tota	als			16-59	8-22	15.10	10	18	28	16	21	55	8	17	4	2	2	-29	OM FOS	16-59	2
					_	13-13			_					schn	iical	Fou	ls::N	ONE	3PT%	8-22	
						10-10					2.1			echn	nical	Fou	is::N	ONE			3
			_			15-15				1000		1		echn	nical	Fou	is::N	ONE	3PT% FT%	8-22	38 71
4CS	itate - 84		Rec	cord: 5-0			70-	_	-				Te		_				3PT% FT% Dead	8-22 15-19 Ball Rebo	3i 7i ound
				cord: 5-0	3P	FT	Re	bour		For	uls	TP	Te	TO	_	Fou Blo		+/•	3PT% FT% Dead	8-22 15-19 Ball Rebo	3i 7i ound erioc
NO.	. Name	-	Min	FG M-A	3P M-A	FT M-A	on	DR	тот	For	uls FD	ΤP	AS	то	ST	Blo	cks BA	+/-	3PT% FT% Dead Shooti 1st FG%	8-22 15-19 Ball Rebo ng By Pr 13-21	7 ound erior 6
NO.	. Name Mimi Collins		Min 20:41	FG M-A	3P M-A 1-2	FT M-A	on 0	on 4	тот	For pr	uls FD		AS 1	<b>TO</b>	ST 0	Blo	cks BA 0	+/• 37	3PT% FT% Dead	8-22 15-19 Ball Rebo	3 7 ound erior 6 4
NO.	. Name	С	Min	FG M-A	3P M-A	FT M-A	on	DR	тот	For	uls FD	ΤP	AS	то	ST	Blo	cks BA	+/-	3PT% FT% Dead Shooti 1st FG% 3PT% FT%	8-22 15-19 Ball Rebo ng By Pi 13-21 2-5	3 7 ound erior 6 4
NO. 2 1	. Name Mimi Collins River Baldwin Aziaha James	C	Min 20:41 20:17 19:42	FG M-A 4-8 5-7	3P M-A 1-2 0-0	FT M-A 1-2 1-2 0-0	0 2 1	DR 4 4	тот 4 6	For pr 1 2 4	uls FD 3	TP 10 11	AS	TO 1 0 4	ST 0 0 1	Blo ns 0	cks BA 0	+/- 37 34 25	3PT% FT% Dead Shooti 1 <sup>st</sup> FG% 3PT% FT% 2nd FG%	8-22 15-19 Ball Rebo ng By Po 13-21 2-5 3-3 9-17	ound erior 6 4
NO. 2 1 10	. Name Mimi Collins River Baldwin Aziaha James Madison Hayes	G G	Min 20:41 20:17	FG M-A 4-8 5-7 3-6	3P M-A 1-2 0-0 1-2	FT M-A 1-2 1-2	0 2	DR 4 4 7	4 6 8	For 1 2	uls FD 3 2	TP 10 11 7	AS 1 2 5	TO 1 0	ST 0 0	Blo ns 0 1	O 1	+/- 37 34	3PT% FT% Dead Shooti 1st FG% 3PT% FT%	8-22 15-19 Ball Rebo ng By Po 13-21 2-5 3-3	7 ound erior
NO. 2 1 10 21 22	. Name Mimi Collins River Baldwin Aziaha James Madison Hayes Saniya Rivers	G G	Min 20:41 20:17 19:42 21:34	FG M-A 4-8 5-7 3-6 5-6	3P M-A 1-2 0-0 1-2 3-4	FT M-A 1-2 1-2 0-0 2-2	0 2 1	4 4 7 3	4 6 8 3	For pr 1 2 4	3 2 2	TP 10 11 7 15	AS 1 2 5 1	TO 1 0 4 2	0 0 1	Blo BS 0 1 0	0 1 0 0	+/- 37 34 25 36	3PT% FT% Dead Shooti 1 <sup>st</sup> FG% 3PT% FT% 2nd FG% 3PT%	8-22 15-19 Ball Rebo 13-21 2-5 3-3 9-17 2-6	ound erior 6 4 5 3
NO. 2 1 10 21 22 35	. Name Mimi Collins River Baldwin Aziaha James Madison Hayes Saniya Rivers Zoe Brooks	G G	Min 20:41 20:17 19:42 21:34 20:42	FG B-A 4-8 5-7 3-6 5-6 6-9	3P M-A 1-2 0-0 1-2 3-4 0-2	FT M-A 1-2 1-2 0-0 2-2 1-1	0 2 1 0	DR 4 4 7 3 3 3	4 6 8 3	For pr 1 2 4 2 1	uls FD 3 2 2 1	TP 10 11 7 15 13	AS 1 2 5 1 2	1 0 4 2	ST 0 0 1 1 3	Blo 85 0 1 0 0	0 1 0 0 0	+/- 37 34 25 36 24	3PT% FT% Dead Shooti 1 <sup>st</sup> FG% 3PT% FT% 2nd FG% 3PT% FT%	8-22 15-19 Ball Rebo ng By Pr 13-21 2-5 3-3 9-17 2-6 4-8	ound erior 6 4
NO. 2 1 10 21 22 35	. Name Mimi Collins River Baldwin Aziaha James Madison Hayes Saniya Rivers Zoe Brooks	G G	Min 20:41 20:17 19:42 21:34 20:42 20:59	FG B-A 4-8 5-7 3-6 5-6 6-9 2-5	3P M-A 1-2 0-0 1-2 3-4 0-2 0-2	FT M-A 1-2 1-2 0-0 2-2 1-1 2-2	0 2 1 0 0 0	DR 4 4 7 3 3 4	TOT 4 6 8 3 3 4	For pr 1 2 4 2 1 3	3 2 2 1 1	10 11 7 15 13 6	AS 1 2 5 1 2 5	1 0 4 2 0 2	O 0 1 1 3 0	Blo 0 1 0 0 0	0 1 0 0 0 0 0	4/- 37 34 25 36 24 16	3PT% FT% Dead Shooti 1st FG% 3PT% FT% 2nd FG% 3PT% FT% 3rd FG%	8-22 15-19 Ball Rebo ng By Po 13-21 2-5 3-3 9-17 2-6 4-8 9-11	3 7 7 7 7 7 7 7 7 7 7 7 7 7 7 7 7 7 7 7
NO. 2 1 10 21 22 35 42 11	. Name Mimi Collins River Baldwin Aziaha James Madison Hayes Saniya Rivers Zoe Brooks Mallory Collier	G G	Min 20:41 20:17 19:42 21:34 20:42 20:59 10:15	FG BI-A 4-8 5-7 3-6 5-6 6-9 2-5 2-2	3P M-A 1-2 0-0 1-2 3-4 0-2 0-2 0-0	FT M-A 1-2 1-2 0-0 2-2 1-1 2-2 2-4	0 2 1 0 0 0 0	DR 4 4 7 3 3 4 3	TOT 4 6 8 3 3 4 3	For 1 2 4 2 1 3 3	3 2 2 1 1 2 3	TP 10 11 7 15 13 6 6	AS 1 2 5 1 2 5 0	1 0 4 2 0 2 1	0 0 1 1 3 0 2	Blo 0 1 0 0 0	0 1 0 0 0 0 0	+/- 37 34 25 36 24 16 5	3PT% FT% Dead Shooti 1st FG% 3PT% FT% 2nd FG% 3PT% FT% 3PT% 3PT% 3PT% 3PT% 3PT%	8-22 15-19 Ball Rebo ng By Pr 13-21 2-5 3-3 9-17 2-6 4-8 9-11 3-4	3 7 7 8 3 8 7 7
NO. 2 1 10 21 22 35 42 11 24	. Name Mimi Collins River Baldwin Aziaha James Madison Hayers Saniya Rivers Zoe Brooks Mallory Collier Maddie Cox Laci Siseele Lizzy Williamson	G G	Min 20:41 20:17 19:42 21:34 20:42 20:59 10:15 19:42	FG B-A 4-8 5-7 3-6 5-6 6-9 2-5 2-2 3-4	3P M-A 1-2 0-0 1-2 3-4 0-2 0-0 0-1 2-4 0-0	FT M-A 1-2 1-2 0-0 2-2 1-1 2-2 2-4 0-0	0 2 1 0 0 0 2	4 4 7 3 3 4 3 1 2	4 6 8 3 3 4 3 5	For pr 1 2 4 2 1 3 3 1 1 2	3 2 2 1 1 2 3 1	TP 10 11 7 15 13 6 6 6	AS 1 2 5 1 2 5 0 1	1 0 4 2 0 2 1	ST 0 0 1 1 3 0 2	0 1 0 0 0 0	0 1 0 0 0 0 0 0 0 0	+/- 37 34 25 36 24 16 5	3PT% FT% Dead Shooti 1st FG% 3PT% FT% 2nd FG% 3PT% FT% 3rd FG% 3PT% FT%	8-22 15-19 Ball Rebr ng By Pr 13-21 2-5 3-3 9-17 2-6 4-8 9-11 3-4 0-0	3 7 ound erio 6 4 5 3
NO. 2 1 10 21 22 35 42 11 24 15 20	. Name Mimi Collins River Baldwin Aziaha James Madson Hayes Saniya Rivers Zoe Brooks Mallory Collier Maddie Cox Laci Stoele Lizzy Williamson Katle Peneueta	G G	Min 20:41 20:17 19:42 21:34 20:42 20:59 10:15 19:42 21:27 09:28 10:00	FG M-A 4-8 5-7 3-6 5-6 6-9 2-5 2-2 3-4 2-7 2-5 0-3	3P M-A 1-2 0-0 1-2 3-4 0-2 0-2 0-0 0-1 2-4 0-0 0-2	FT MA 1-2 1-2 0-0 2-2 1-1 2-2 2-4 0-0 0-0 0-0	0 2 1 0 0 0 2 0	DR 4 4 7 3 3 4 3 1 2 2	TOT 4 6 8 3 3 4 3 5 1 2 3	For 1 2 4 2 1 3 3 1 1	3 2 2 1 1 2 3 1 0 1 0	TP 10 11 7 15 13 6 6 6 6 6 4 0	AS 1 2 5 1 2 5 0 1 1 1 1 0	TO 1 0 4 2 0 2 1 1	0 0 1 1 3 0 2 1 0 0	Bio 85 0 1 0 0 0 0 0 1 0 0 0 0 0 0 0 0 0 0 0	0 1 0 0 0 0 0 0 0 0	+/- 37 34 25 36 24 16 5 -7 7 -10 -13	3PT% FT% Dead Shooti 1st FG% 3PT% FT% 3PT% FT% 3PT% FT% 3PT% FT% 4th FG% 4th FG%	8-22 15-19 Ball Rebs ng By Pr 13-21 2-5 3-3 9-17 2-6 4-8 9-11 3-4 0-0 3-13	3 7 0 uno 6 4 4 5 3 8 7 7 2 2
NO. 2 1 10 21 22 35 42 11 24 15 20	. Name Mimi Collins River Baldwin Aziaha James Madison Hayes Saniya Rivers Zoe Brooks Mallory Collier Maddle Cox Laci Steele Lizzy Williamson Katle Peneueta	G G	Min 20:41 20:17 19:42 21:34 20:42 20:59 10:15 19:42 21:27 09:28	FG B-A 4-8 5-7 3-6 5-6 6-9 2-5 2-2 3-4 2-7 2-5	3P M-A 1-2 0-0 1-2 3-4 0-2 0-0 0-1 2-4 0-0	FT M-A 1-2 1-2 0-0 2-2 1-1 2-2 2-4 0-0 0-0	0 2 1 0 0 0 2 0 0	4 4 7 3 3 4 3 1 2	4 6 8 3 3 4 3 5	For pr 1 2 4 2 1 3 3 1 1 2	3 2 2 1 1 2 3 1 0 1	TP 10 11 7 15 13 6 6 6 6 6 4	AS 1 2 5 1 2 5 0 1 1 1 1 1	TO 1 0 4 2 0 2 1 1 1 4	0 0 1 1 3 0 2 1 0 0	Bio 85 0 1 0 0 0 0 0 1 0 0 0 0	0 1 0 0 0 0 0 0 0 0	4/- 37 34 25 36 24 16 5 -7 7	3PT% FT% Dead Shooti 1*1 FG% 3PT% FT% 2*** 3PT% 3*** 3PT% 3*** 3PT% 4*** FG% 3PT% 4*** FG% 3PT% 4*** FG%	8-22 15-19 Ball Rebs ng By Pr 13-21 2-5 3-3 9-17 2-6 4-8 9-11 3-4 0-0 3-13 0-4	3 7 ound 6 4 5 3 8 7

								reci	nnica	ai Fo	ouis::
	UK	NCST	Points from	IIIK	NCST			v Per			
Biggest lead	2 (1 <sup>st</sup> 9:40)	42 (3 <sup>rd</sup> 0:03)	Turnovers	15	14	Per		2nd			
Best Scoring Run	9(4 <sup>th</sup> 3:10)	15(1 <sup>st</sup> 5:07)	Paint	10	42		16		-	-	55
Lead Changes		1	Second Chance	10	6	UK	16	8	10	21	55
Times Tied		1	Fast Breaks	4	14	NCS	T 21	24	21	0	84

8

## **Head Coach** KYRA ELZY





	YEAR-BY-YEAR AS HEAD COACH								
Year	School	Position	Record	SEC	Postseason				
2023-24	Kentucky	Head Coach	2-5	0-0					
2022-23	Kentucky	Head Coach	12-19	2-14	SEC Tournament Quarterfinals				
2021-22	Kentucky	Head Coach	19-12	8-8	SEC Tournament Champions/NCAA 1st Rd.				
2020-21	Kentucky	Head Coach	18-9	9-6	SEC Tournament QF/NCAA 2nd Round				
Total	at UK	<b>Head Coach</b>	51-45 (.531)						
	vs. SEC	<b>Head Coach</b>	19-28 (.404)						
	Overall	<b>Head Coach</b>	51-45 (.531)						

		YEAR-BY-YEAR	AS AS	SIST	ANT COACH
Year	School	Position	Record	SEC/	Conf. Postseason
2019-20	Kentucky	Associate Head Coach	22-8	10-6	SEC Tournament SF/NCAA canceled
2018-19	Kentucky	Associate Head Coach	25-8	11-5	SEC Tournament QF/NCAA 2nd Rd.
2017-18	Kentucky	Associate Head Coach	15-17	6-10	SEC Tournament QF
2016-17	Kentucky	Associate Head Coach	22-11	11-5	SEC Tournament SF/NCAA 2nd Rd.
2015-16	Tennessee	Associate Head Coach	22-14	8-8	NCAA Elite Eight
2014-15	Tennessee	Assistant Coach	30-6	15-1	SEC Reg. Season Champ./NCAA Elite Eight
2013-14	Tennessee	Assistant Coach	29-6	13-3	SEC Tournament Champ./NCAA Sweet 16
2012-13	Tennessee	Assistant Coach	27-8	14-3	SEC Reg. Season Champ./NCAA Elite Eight
2011-12	Kentucky	Associate Head Coach	28-7	13-3	SEC Reg. Season Champ./NCAA Elite Eight
2010-11	Kentucky	Associate Head Coach	25-9	11-5	SEC Tournament Finals/NCAA 2nd Rd.
2009-10	Kentucky	Assistant Coach	28-8	11-5	SEC Tournament Finals/NCAA Elite Eight
2008-09	Kentucky	Assistant Coach	16-16	5-9	WNIT Second Round
2007-08	Kansas	Assistant Coach	17-16	4-12	WNIT Third Round
2006-07	Kansas	Assistant Coach	11-20	4-12	Big 12 Tournament 2nd Rd.
2005-06	Kansas	Assistant Coach	17-13	5-11	WNIT First Round
2004-05	Kansas	Assistant Coach	12-16	5-11	Big 12 Tournament 1st Rd.
2003-04	WKU	Assistant Coach	20-14	12-2	Sun Belt Tourn. Runner-up/WNIT Third Rd.
2002-03	WKU	Assistant Coach	22-9	12-2	Sun Belt Tourn. Champ./NCAA 1st Rd.
Total	at UK	Assistant Coach	181-94 (.	658)	·
	Overall	Assistant Coach	388-206	(.653)	

#### **DID YOU KNOW?**

- Kyra Elzy is in the Kentucky High School Basketball Hall of Fame for her storied career at Oldham County High School. During her high school days, she was a two-time All-American selection by Parade Magazine and Street & Smith and considered by some to be the best high school basketball player in Kentucky history She led her Oldham County team to two KHSAA regional titles and a semifinal appearance in the 1993 KHSAA Sweet 16. Overall, she scored 3,000 points with 1,700 rebounds, 449 assists and 516 steals over a stellar career.
- An all-around athlete, Kyra also saw success in cross country and track and field where she was a state champion in the 400-meter dash as a iunior in high school.
- Elzy holds a bachelor's degree in psychology from Tennessee in 1999 and a master's degree in cultural studies and education with an emphasis in
- sports psychology from UT in 2001.
   As a student-athlete at UT from 1996-2001, Elzy's game excelled under Hall of Famer Pat Summitt. A four-year letterwinner, Elzy was a member of two national championship teams (1997, 1998), a national runner-up squad (2000), four SEC regular-season championships (1998, 1999, 2000, 2001) and three SEC Tournament titles (1998, 1999, 2000).
- During her time in Knoxville, she played in 126 games and earned the Holly Warlick Defensive Player of the Year award in 1997 and the Unsung Hero Award in 1998. Elzy became just the fifth freshman in Tennessee history to start her first game as a Lady Vol when she started at guard in the 1996-97 season opener against Austin Peay. She also earned another distinction during her playing career, becoming the first UT player to earn her master's degree while still playing.

#### **AWARDS & HONORS**

- In 2022-23, under head coach Kyra Elzy, 14-seeded Kentucky became the lowest seeded team to ever reach the Southeastern Conference Tournament Quarterfinals after it defeated 11th-seeded Florida in the first round and sixth-seeded Alabama in the second round.
  - It marked UK's 14th straight appearance in the quarterfinals, which was the longest active streak in the SEC at the time (South Carolina is second with 12).
  - After Kentucky defeated Alabama in the second round, Coach Elzy owned a 7-1 record in the SEC Tournament, which tied with Melanie Balcomb of Vanderbilt for the best eight-game start for a head coach in tournament history.
- Kyra Elzy produced the program's first ever No. 1 WNBA Draft pick in Rhyne Howard, who was taken first
  overall by the Atlanta Dream on April 11, 2022.
  - In the process, Elzy helped UK become one of just 16 programs in the nation to produce a No. 1 WNBA
- · Kyra Elzy is the only coach in program history to lead her team to back-to-back NCAA Tournaments in her
- In 2022, Kyra Elzy led the Kentucky women's basketball program to its second SEC Tournament Title in program history, and its first since 1982, when it defeated No. 1 South Carolina, 64-62, at Bridgestone Arena in Nashville, Tenn., on March 6, 2022.
  - Elzy, who holds an impressive 5-1 record in her two-year tenure in the SEC Tournament, guided UK to the championship game for the first time since 2014. Elzy became the fifth coach in league history to win the tournament title in the first two seasons on
  - the job, joining Joe Ciampi (Auburn), Jim Foster (Vanderbilt), Melanie Balcomb (Vanderbilt) and Holly Warlick (Tennessee).
    Kentucky, who was the seventh seed at the conference tournament, became the second-lowest seed
  - to ever win the SEC Women's Basketball Tournament.
  - Elzy's Wildcats became the only No. 7 seed in any power five conference tournament ever to defeat the No. 1, 2, and 3 seeds to earn the conference tournament title.
  - Moreover, the Wildcats became the fourth team to ever defeat the No. 1 team in the Associated Press Poll in the SEC Tournament championship game. In defeating the top-ranked Gamecocks, Elzy aided UK to just its second win ever against a No. 1 team
- in the AP Poll.
- In just her second season at the helm of the program (2021-22), Kyra Elzy helped Kentucky to a 10-game win streak, UK's longest win streak in conference action in a decade (2011-12)
- WBCA Rookie Coach of the Year in 2021 after becoming the first UK head coach to lead their team to the NCAA Tournament in their first season at the helm.
- Named espnW National Coach of the Week on January 4, 2021, after back-to-back top-12 wins to start conference action (then-No. 10 Arkansas and then-No. 12 Mississippi State). It marked the first time Kentucky has ever earned back-to-back wins against teams ranked in the top-12 of the AP poll.
- Became the eighth head coach in UK women's basketball history as UK AD Mitch Barnhart named her head coach on Dec. 14, 2020 following the retirement of Matthew Mitchell. Kyra Elzy married Dexter Lander in August 2012 and the couple have one son Jackson, who was born in



## **BROOKLYN MILES**

#0 • GUARD • JR • 5-5

2023-24 (JUNIOR)

Opponents

### FRANKFORT, KY. / FRANKLIN COUNTY HS

## **o** bkk.\_13



miles\_brooklyn

### **EXTRA STATS.**

	444	
	23-24	Career
10+ Points	2	3
15+ Points		
20+ Points		
25+ Points		
30+ Points		
35+ Points		
40+ Points		
Made 3+ 3FG		
10+ Rebs		
Double-dbls		
3+ Assists	4	18
2+ Steals	1	9
Led UK in Pts		
Led UK in Rek	os	

2

2

Led UK in Asts Led UK in Stls

Led UK in Blks

Орронена	IAIIII		Jr_		O-D-1	F1	r to		10	J.I.	DIK
Kentucky State [EXH]	28:11	2-4	0-0	5-6	1-2-3	1	9	5	3	1	0
ETSU	30:52	3-6	0-1	4-6	0-3-3	1	10	4	1	1	0
USC Upstate	26:55	4-6	0-1	2-3	0-3-3	0	10	4	1	1	0
Austin Peay	31:58	2-6	0-0	4-5	0-4-4	4	8	7	2	0	0
at FGCU	33:60	1-5	0-2	0-4	0-5-5	1	2	3	2	0	0
vs. 10/16 NC State	29:36	0-1	0-1	5-6	0-4-4	3	5	1	3	2	0
vs. 3/4 Colorado	27:11	2-3	0-0	0-0	0-3-3	3	4	1	4	1	0
vs. Cincinnati	30:31	1-4	0-1	1-1	1-3-4	2	3	2	2	0	0
Boston College											
Tennessee Tech											
Minnesota											
at Louisville											
Furman											
Lipscomb											
Samford											
Arkansas											
at Tennessee											
Vanderbilt											
at South Carolina											
Missouri											
at Arkansas											
at Alabama											
Mississippi State											
at Georgia											
Texas A&M											
at Auburn											
Florida											
at Mississippi State											
South Carolina											
Ole Miss											
at LSU											

Pts

Blk

	CAREER HIGHS
POINTS:	11 vs. Georgia State, 12/12/21
FGM:	4 vs. USC Upstate, 11/11/23
FGA:	6 (4x) last vs. Austin Peay, 11/14/23
FTM:	5 vs. NC State, 11/23/23
FTA:	6 (3x) last vs. NC State, 11/23/23
3FGM:	2 (2x) last vs. Chattanooga, 12/27/21
3FGA:	3 (2x) LAST VS. USC UPSTATE, 11/11/23
O-REBOUNDS:	2 (4x) LAST VS. BUFFALO, 03/19/22
D-REBOUNDS:	6 vs. Chattanooga, 12/27/21
TOTAL REBOUNDS:	6 vs. Chattanooga, 12/27/21
ASSISTS:	7 vs. Austin Peay, 11/14/23
Вьоскя:	1 vs. Alabama, 3/4/22
STEALS:	3 vs. Missouri, 2/10/22
MINUTES:	34 (2x) LAST AT FGCU, 11/19/23

	SEASON HIGHS
POINTS:	10 (2x) LAST VS. USC UPSTATE, 11/11/23
FGM:	4 vs. USC Upstate, 11/11/23
FGA:	6 (3x) last vs. Austin Peay, 11/14/23
FTM:	5 vs. NC State, 11/23/23
FTA:	6 (2x) LAST VS. NC STATE, 11/23/23
3FGM:	
3FGA:	2 AT FGCU, 11/19/23
O-REBOUNDS:	1 vs. Cincinnati, 11/25/23
D-REBOUNDS:	5 AT FGCU, 11/19/23
TOTAL REBOUNDS:	5 AT FGCU, 11/19/23
Assists:	7 vs. Austin Peay, 11/14/23
Вьоскя:	
STEALS:	2 vs. NC State, 11/23/23
MINUTES:	34 AT FGCU, 11/19/23_

				Field G	ioals	3-Poir	nt	F-Thr	ows		Rebo	unds							Sco	ring
SEASON	TEAM	GP-GS	MIN/AVG	FG-FGA	FG%	3FG-3FGA	3FG%	FT-FTA	FT%	OFF	DEF	TOT	AVG	PF-FO	Α	то	BLK	STL	PTS	AVG
2021-22	UT	33-0	645/19.5	33-85	.388	7-31	.226	10-24	.417	17	76	93	2.8	41-0	67	59	1	29	83	2.5
2022-23	UT	23-0	165/7.2	7-15	.467	1-6	.167	4-10	.400	1	22	23	1.0	10-0	16	18	0	8	19	0.8
2023-24	UK	7-7	211/30.1	13-31	.419	0-6	.000	16-25	.640	1	25	26	3.7	14-0	22	15	0	5	42	6.0
TOTAL F	OR UK	7-7	211/30.1	13-31	.419	0-6	.000	16-25	.640	1	25	26	3.7	14-0	22	15	0	5	42	6.0
ТОТ	AL	63-7	1020/16.2	53-131	.405	8-43	.186	30-59	.508	19	123	142	2.3	65-0	105	92	1	42	144	2.3



## **SANIAH TYLER**

#2 • GUARD • 50 • 5-6

2023-24 (SOPHOMORE)

### FLORISSANT, MO. / INCARNATE WORD ACADEMY

## Stthepg\_

X

\_saniah\_tyler31

### EXTRA STATS ...

	23-24	Career
10+ Points	2	2
15+ Points		
20+ Points		
25+ Points		
30+ Points		
35+ Points		
40+ Points		
Made 3+ 3FG	2	2
10+ Rebs		
Double-dbls		
3+ Assists		
2+ Steals	1	1
Led UK in Pts	1	1
Led UK in Reb	os	
Led UK in Ast	S	

2

Led UK in Stls Led UK in Blks

١.	Орропсии	1411111						1 63			<u> </u>	DIK
١	Kentucky State [EXH]	24:58	4-9	2-4	2-2	1-1-2	3	12	2	0	0	1
	ETSU	24:53	5-12	2-6	2-3	0-0-0	3	14	0	0	1	0
l	USC Upstate	31:06	3-11	1-6	1-1	0-0-0	1	8	0	1	0	0
	Austin Peay	27:14	4-18	3-13	0-0	0-0-0	2	11	0	1	3	0
	at FGCU	18:56	1-5	1-2	0-0	1-1-2	5	3	0	3	0	0
	vs. 10/16 NC State	28:42	3-14	3-7	0-0	0-1-1	3	9	1	1	0	0
	vs. 3/4 Colorado	27:25	2-7	1-5	0-0	0-2-2	1	5	0	2	0	0
	vs. Cincinnati	34:15	2-11	1-8	0-0	2-1-3	2	5	0	2	0	0
	Boston College											
	Tennessee Tech											
	Minnesota											
	at Louisville											
	Furman											
	Lipscomb											
	Samford											
	Arkansas											
	at Tennessee											
	Vanderbilt											
	at South Carolina											
	Missouri											
	at Arkansas at Alabama											
1	Mississippi State at Georgia											
	Texas A&M											
	at Auburn											
	Florida											
	at Mississippi State											
	South Carolina											
	Ole Miss											
1												

O-D-T

	CAREER HIGHS
POINTS:	14 vs. East Tennessee State, 11/7/23
FGM:	5 vs. East Tennessee State, 11/7/23
FGA:	18 vs. Austin Peay, 11/14/23
FTM:	2 vs. East Tennessee State, 11/7/23
FTA:	3 vs. East Tennessee State, 11/7/23
3FGM:	3 (2x) last vs. NC State, 11/23/23
3FGA:	13 vs. Austin Peay, 11/14/23
O-REBOUNDS:	2 vs. Cincinnati, 11/25/23
D-REBOUNDS:	2 vs. Colorado, 11/24/23
TOTAL REBOUNDS:	3 vs. Cincinnati, 11/25/23
Assists:	1 vs. NC State, 11/23/23
BLOCKS:	<u></u> _
STEALS:	3 vs. Austin Peay, 11/14/23
MINUTES:	34 vs. Cincinnati, 11/25/23

at LSU

2

	SEASON HIGHS
POINTS:	14 vs. East Tennessee State, 11/7/23
FGM:	5 vs. East Tennessee State, 11/7/23
FGA:	18 vs. Austin Peay, 11/14/23
FTM:	2 vs. East Tennessee State, 11/7/23
FTA:	3 vs. East Tennessee State, 11/7/23
3FGM:	3 (2x) LAST VS. NC STATE, 11/23/23
3FGA:	13 vs. Austin Peay, 11/14/23
O-REBOUNDS:	2 vs. Cincinnati, 11/25/23
D-REBOUNDS:	2 vs. Colorado, 11/24/23
TOTAL REBOUNDS:	3 vs. Cincinnati, 11/25/23
ASSISTS:	1 vs. NC State, 11/23/23
BLOCKS:	
STEALS:	3 vs. Austin Peay, 11/14/23
MINUTES:	34 vs. Cincinnati, 11/25/23

Blk

	Field Goals				3-Poii	nt	F-Throws			Rebounds							Scoring			
SEASON	TEAM	GP-GS	MIN/AVG	FG-FGA	FG%	3FG-3FGA	3FG%	FT-FTA	FT%	OFF	DEF	тот	AVG	PF-FO	Α	то	BLK	STL	PTS	AVG
2022-23	UK	9-0	25/2.8	2-11	.182	2-7	.286	0-1	.000	0	2	2	0.2	7-0	0	1	0	2	6	0.7
2023-24	UK	7-6	192/27.5	20-78	.256	12-47	.255	3-4	.750	3	5	8	1.1	17-1	1	10	0	4	55	7.9
TOTA	AL.	16-6	218/13.6	22-89	.247	14-54	.259	3-5	.600	3	7	10	0.6	24-1	1	11	0	6	61	3.8



## **JORDY GRIGGS**

#3 • GUARD • FR • 6-2

### **MORENO VALLEY, CALIF. / MONTVERDE ACADEMY HS**

## jordybeballin



### EXTRA STATS ...

23-24 Career

10+ Points 15+ Points 20+ Points 25+ Points

30+ Points 35+ Points 40+ Points

Made 3+ 3FG

10+ Rebs Double-dbls

3+ Assists 2+ Steals

Led UK in Pts Led UK in Rebs

Led UK in Asts

Led UK in Stls Led UK in Blks

2023-24 (FRES	HMAN)										
Opponents	Min.	FG	3P	FT	O-D-T	PF	Pts	Α	TO	Stl	Blk
Kentucky State [EXH]	01:57	0-0	0-0	0-0	0-0-0	0	0	0	0	0	0
ETSU					DNP						
USC Upstate	01:51	0-0	0-0	0-0	0-0-0	1	0	0	2	0	0
Austin Peay					DNP						
at FGCU					DNP						
vs. 10/16 NC State					DNP						
vs. 3/4 Colorado					DNP						
vs. Cincinnati					DNP						
Boston College											
Tennessee Tech											
Minnesota											
at Louisville											
<u>Furman</u>											
<u>Lipscomb</u>											
Samford											
<u>Arkansas</u>											
at Tennessee											
<u>Vanderbilt</u>											
at South Carolina											
Missouri											
at Arkansas											
at Alabama											
Mississippi State											
at Georgia											
Texas A&M											
at Auburn											
<u>Florida</u>											
at Mississippi State											
South Carolina											
Ole Miss											
at LSU											

CAREER	HIGHS
POINTS:	
FGM:	
FGA:	
FTM:	
FTA:	<del></del>
3FGM:	
3FGA:	
O-REBOUNDS:	
D-REBOUNDS:	
TOTAL REBOUNDS:	
ASSISTS:	<u></u>
BLOCKS:	
STEALS:	<u></u>
MINUTES:	2 vs. USC UPSTATE, 11/11/23

SEASON	HIGHS
POINTS:	<u></u> _
FGM:	<u></u>
FGA:	<u></u>
FTM:	<u></u>
FTA:	<u></u>
3FGM:	<u></u>
3FGA:	<u></u>
O-REBOUNDS:	<u></u>
D-REBOUNDS:	
TOTAL REBOUNDS:	<u></u>
ASSISTS:	
BLOCKS:	
STEALS:	
MINUTES:	2 vs. USC Upstate, 11/11/23

					Field C	oals	3-Poii	3-Point		F-Throws		Rebounds						
	SEASON	TEAM	GP-GS	MIN/AVG	FG-FGA	FG%	3FG-3FGA	3FG%	FT-FTA	FT%	OFF D	EF T	OT AVG	PF-FO A	то	BLK	STL	PTS AVG
	2023-24	UK	1-0	2/1.9	0-0	.000	0-0	.000	0-0	.000	0	0	0.0	1-0 0	2	0	0	0.0
	TOTA	AL	1-0	2/1.9	0-0	.000	0-0	.000	0-0	.000	0	0	0.0	1-0 0	2	0	0	0.0



nixxel.\_

eniyarl

## **ENIYA RUSSELL**

#4 • GUARD • SR • 6-0

### BALTIMORE, MD. / ST. VINCENT PALLOTTI HS / S. CAROLINA

## 2023-24 (SENIOR)

ı	Opponents	Min.	FG	3P	FT	O-D-T	PF	Pts	Α	TO	Stl	Blk
l	Kentucky State [EXH]	12:35	6-8	0-0	0-0	0-1-1	0	12	2	3	1	1
ì	ETSU	19:27	2-7	0-1	1-2	0-2-2	2	5	1	0	0	0
ı	USC Upstate	23:54	6-10	0-2	2-2	2-7-9	2	14	2	3	1	0
	Austin Peay	27:50	3-14	0-1	5-6	4-3-7	2	11	1	3	0	1
	at FGCU	20:59	2-8	0-1	0-0	1-2-3	2	4	1	2	2	0
	vs. 10/16 NC State	16:56	4-9	1-2	0-0	1-0-1	2	9	0	1	0	0
	vs. 3/4 Colorado	28:06	5-8	0-0	4-7	0-1-1	4	14	0	3	1	2
	vs. Cincinnati	05:47	0-0	0-0	1-2	0-1-1	3	1	1	1	0	0
	Dantan Callana											

## **EXTRA STATS...**

23-24 Career 10+ Points 3 15+ Points 20+ Points 25+ Points 30+ Points 35+ Points

40+ Points Made 3+ 3FG 10+ Rebs Double-dbls 3+ Assists 2+ Steals

2 Led UK in Pts Led UK in Rebs 1 Led UK in Asts Led UK in Stls 1

Led UK in Blks 1

1

<u>at</u> Va <u>at</u> <u>at</u> M

<u>at</u> Te 6 3 <u>at</u> 2 Ole Miss 1 at LSU

2

2

Boston College
Tennessee Tech
Minnesota
at Louisville
Furman
Lipscomb
Samford
Arkansas
at Tennessee
Vanderbilt Vanderbilt
at South Carolina
Missouri
at Arkansas
at Alabama
Mississippi State
at Georgia
Texas A&M
at Auburn
Florida
at Mississippi State
South Carolina

	CAREER HIGHS
POINTS:	14 (4x) last vs. Colorado, 11/24/23
FGM:	6 vs. USC Upstate, 11/11/23
FGA:	14 vs. Austin Peay, 11/14/23
FTM:	5 (2x) last vs. Austin Peay, 11/14/23
FTA:	8 vs. College of Charleston, 11/25/20
3FGM:	2 (2x) Last vs. Alabama, 03/02/23
3FGA:	3 (4x) LAST VS. OHIO, 12/21/22
O-REBOUNDS:	4 vs. Austin Peay, 11/14/23
D-REBOUNDS:	7 vs. USC Upstate, 11/11/23
TOTAL REBOUNDS:	9 vs. USC Upstate, 11/11/23
ASSISTS:	4 (3x) last vs. Alabama, 02/09/23
BLOCKS:	2 vs. Colorado, 11/24/23
STEALS:	2 (5x) last at FGCU, 11/19/23
MINUTES:	28 (2x) last vs. Colorado, 11/24/23

	SEASON HIGHS
POINTS:	14 (2x) last vs. Colorado, 11/24/23
FGM:	6 vs. USC Upstate, 11/11/23
FGA:	14 vs. Austin Peay, 11/14/23
FTM:	5 vs. Austin Peay, 11/14/23
FTA:	7 vs. Colorado, 11/24/23
3FGM:	1 vs. NC State, 11/23/23
3FGA:	2 (2x) LAST VS. NC STATE, 11/23/23
O-REBOUNDS:	4 vs. Austin Peay, 11/14/23
D-REBOUNDS:	7 vs. USC Upstate, 11/11/23
TOTAL REBOUNDS:	9 vs. USC Upstate, 11/11/23
ASSISTS:	2 vs. USC Upstate, 11/11/23
BLOCKS:	2 vs. Colorado, 11/24/23
STEALS:	2 AT FGCU, 11/19/23
MINUTES:	28 (2x) last vs. Colorado, 11/24/23

	: ;				Field Goals		3-Point		F-Throws		Rebounds								Scoring	
SEASON	TEAM	GP-GS	MIN/AVG	FG-FGA	FG%	3FG-3FGA	3FG%	FT-FTA	FT%	OFF	DEF	TOT	AVG	PF-FO	Α	то	BLK	STL	PTS	AVG
2020-21	USC	26-0	168/6.5	22-66	.333	4-20	.200	21-35	.600	3	21	24	0.9	21-0	7	15	3	8	69	2.7
2021-22	USC	23-0	177/7.7	19-45	.422	5-12	.417	10-17	.588	5	25	30	1.3	18-0	19	16	2	4	53	2.3
2022-23	UK	23-0	256/11.1	30-87	.345	6-22	.273	20-35	.571	12	23	35	1.5	28-1	23	34	6	9	86	3.7
2023-24	UK	7-1	143/20.4	22-56	.393	1-7	.143	13-19	.684	8	16	24	3.4	17-0	6	13	3	4	58	8.3
TOTAL F	OR UK	30-1	399/13.3	52-143	.364	7-29	.241	33-54	.611	20	39	59	2.0	45-1	29	47	9	13	144	4.8
TOT	AL	79-1	745/9.4	93-254	.366	16-61	.262	64-106	.604	28	85	113	1.4	84-1	55	78	14	25	266	3.4



# **CASSIDY ROWE**

#5 • GUARD • 50 • 5-5

**VIRGIE, KY. / SHELBY VALLEY HS** 

### 2023-24 (SOPHOMORE)

Opponents	Min.	FG	3P	FT	O-D-T	PF	Pts	Α	то	Stl	Blk
Kentucky State [EXH]	17:01	0-4	0-3	0-0	0-2-2	0	0	4	1	0	0
ETSU	08:27	0-0	0-0	1-2	0-3-3	0	1	0	0	0	0
USC Upstate	15:28	0-1	0-1	0-0	0-1-1	0	0	2	1	0	1
Austin Peay	09:36	0-1	0-1	1-2	0-0-0	0	1	2	0	1	0
at FGCU	15:19	1-1	0-0	2-2	0-0-0	2	4	0	1	1	0
vs. 10/16 NC State	08:10	0-2	0-2	0-0	0-0-0	0	0	2	0	0	0
vs. 3/4 Colorado	07:57	0-2	0-1	0-0	0-2-2	0	0	0	2	0	0
vs. Cincinnati	07:24	0-1	0-1	0-0	0-0-0	0	0	0	0	0	0
Poston Collogo											

**EXTRA STATS...** 

23-24 Career

10+ Points

15+ Points 20+ Points 25+ Points

crowe\_5

X crowe\_523

30+ Points

35+ Points 40+ Points

Made 3+ 3FG 10+ Rebs

Double-dbls

3+ Assists

Led UK in Pts

Led UK in Blks

2+ Steals Led UK in Rebs Led UK in Asts 1 2 Led UK in Stls

1

1

<u>USC Opsiale</u>	15.20	0-1	0-1	0-0	0-1-1						
Austin Peay	09:36	0-1	0-1	1-2	0-0-0	0	1	2	0	1	0
at FGCU	15:19	1-1	0-0	2-2	0-0-0	2	4	0	1	1	0
vs. 10/16 NC State	08:10	0-2	0-2	0-0	0-0-0	0	0	2	0	0	0
vs. 3/4 Colorado	07:57	0-2	0-1	0-0	0-2-2	0	0	0	2	0	0
vs. Cincinnati	07:24	0-1	0-1	0-0	0-0-0	0	0	0	0	0	0
Boston College											
Tennessee Tech											
Minnesota											
at Louisville											
<u>Furman</u>											
<u>Lipscomb</u>											
Samford											
Arkansas											
at Tennessee											
<u>Vanderbilt</u>											
at South Carolina											
Missouri											
at Arkansas											
at Alabama											
Mississippi State											
at Georgia											
Texas A&M											
at Auburn											
<u>Florida</u>											
at Mississippi State											
South Carolina											
Ole Miss											
at LSU											

	CAREER HIGHS
POINTS:	4 AT FGCU, 11/19/23
FGM:	1 (2x) LAST AT FGCU, 11/19/23
FGA:	2 (3x) last vs. Colorado, 11/24/23
FTM:	2 (3x) last at FGCU, 11/19/23
FTA:	2 (6x) last at FGCU, 11/19/23
3FGM:	
3FGA:	2 vs. NC State, 11/23/23
O-REBOUNDS:	
D-REBOUNDS:	3 vs. East Tennessee State, 11/7/23
TOTAL REBOUNDS:	3 vs. East Tennessee State, 11/7/23
ASSISTS:	2 (4x) last vs. NC State, 11/23/23
BLOCKS:	1 vs. USC Upstate, 11/11/23
STEALS:	1 (3x) last at FGCU, 11/19/23
MINUTES:	15 (2x) LAST AT FGCU, 11/19/23

	SEASON HIGHS
POINTS:	4 AT FGCU, 11/19/23
FGM:	1 AT FGCU, 11/19/23
FGA:	2 (2x) last vs. Colorado, 11/24/23
FTM:	2 AT FGCU, 11/19/23
FTA:	2 (3x) last at FGCU, 11/19/23
3FGM:	<u></u>
3FGA:	2 vs. NC State, 11/23/23
O-REBOUNDS:	<u></u>
D-REBOUNDS:	3 vs. East Tennessee State, 11/7/23
TOTAL REBOUNDS:	3 vs. East Tennessee State, 11/7/23
ASSISTS:	2 (3x) last vs. NC State, 11/23/23
BLOCKS:	1 vs. USC Upstate, 11/11/23
STEALS:	1 (2x) AT FGCU, 11/19/23
MINUTES:	15 (2x) LAST AT FGCU, 11/19/23

					Field G	oals	3-Point		F-Throws		Rebounds								Scoring		
SEA	SON	TEAM	GP-GS	MIN/AVG	FG-FGA	FG%	3FG-3FGA	3FG%	FT-FTA	FT%	OFF	DEF	тот	AVG	PF-FO	Α	то	BLK	STL	PTS A	4VG
202	2-23	UK	13-0	54/4.1	1-6	.167	0-3	.000	4-4	1.000	0	2	2	0.2	4-0	4	4	0	1	6	0.5
202	3-24	UK	7-0	72/10.3	1-8	.125	0-6	.000	4-6	.667	0	6	6	0.9	2-0	6	4	1	2	6	0.9
	TOTA	AL.	20-0	126/6.3	2-14	.143	0-9	.000	8-10	.800	0	8	8	0.4	6-0	10	8	1	3	12	0.6



## **AJAE PETTY**

2023-24 (SENIOR)

Opponents Min.

## #13 • FORWARD • SR • 6-3

### **BALTIMORE, MD. / BALTIMORE POLYTECHNIC INST. / LSU**

## (i) ajaepetty



## EXTRA STATS ...

	23-24	Career
10+ Points	5	14
15+ Points	3	5
20+ Points		
25+ Points		
30+ Points		
35+ Points		
40+ Points		
Made 3+ 3FG	ì	
10+ Rebs	3	5
Double-dbls	3	5
3+ Assists		1
2+ Steals	2	7
Led UK in Pts	3	3
Led UK in Rel	bs 6	17
Led UK in Ast	:S	
Led UK in Stl	s 2	4
Led UK in Blk	s 1	10

Kentucky State [EXH]	28:15	8-10	0-0	3-8	5-8-13	0	19	2	2	2	1
ETSU	27:25	4-7	0-0	4-9	4-9-13	4	12	1	1	0	1_
USC Upstate	18:10	9-11	0-0	1-2	2-7-9	3	19	0	2	0	0_
Austin Peay	34:53	7-15	0-0	5-9	8-6-14	2	19	0	2	3	0_
at FGCU	34:40	7-8	0-0	1-5	4-9-13	3	15	1	2	1	2
vs. 10/16 NC State	21:25	2-5	0-0	5-6	0-2-2	3	9	1	3	0	0
vs. 3/4 Colorado	27:01	3-5	0-0	5-9	3-4-7	2	11	2	10	2	1_
vs. Cincinnati	25:41	0-4	0-0	4-4	3-4-7	3	4	0	4	0	0_
Boston College											
Tennessee Tech											
Minnesota											
at Louisville											
<u>Furman</u>											
Lipscomb											
Samford											
Arkansas											
at Tennessee											
<u>Vanderbilt</u>											
at South Carolina											
Missouri											
at Arkansas											
at Alabama											
Mississippi State											
at Georgia											
Texas A&M											
at Auburn											
<u>Florida</u>											
at Mississippi State											
South Carolina											
Ole Miss											
at LSU											

O-D-T

PF

	CAREER HIGHS
POINTS:	19 (2x) last vs. Austin Peay, 11/14/23
FGM:	9 vs. USC UPSTATE, 11/11/23
FGA:	15 vs. Austin Peay, 11/14/23
FTM:	5 (3x) last vs. Colorado, 11/24/23
FTA:	9 (3x) last vs. Colorado, 11/24/23
3FGM:	<del></del>
3FGA:	<del></del>
O-REBOUNDS:	8 vs. Austin Peay, 11/14/23
D-REBOUNDS:	9 (3x) last at last at FGCU, 11/19/23
TOTAL REBOUNDS:	14 vs. Austin Peay, 11/14/23
ASSISTS:	3 vs. Ohio, 12/21/22
BLOCKS:	3 (2x) last vs. Florida, 03/01/23
STEALS:	4 AT TEXAS A&M, 02/23/23
MINUTES:	35 (2x) last at FGCU, 11/19/23

	SEASON HIGHS
POINTS:	19 (2x) LAST VS. AUSTIN PEAY, 11/14/23
FGM:	9 vs. USC Upstate, 11/11/23
FGA:	15 vs. Austin Peay, 11/14/23
FTM:	5 (3x) last vs. Colorado, 11/24/23
FTA:	9 (3x) last vs. Colorado, 11/24/23
3FGM:	
3FGA:	<u></u>
O-REBOUNDS:	8 vs. Austin Peay, 11/14/23
D-REBOUNDS:	9 (2x) last at FGCU, 11/19/23
TOTAL REBOUNDS:	14 vs. Austin Peay, 11/14/23
ASSISTS:	2 vs. Colorado, 11/24/23
Вьоскя:	2 AT FGCU, 11/19/23
STEALS:	3 vs. Austin Peay, 11/14/23
MINUTES:	35 (2x) last at FGCU, 11/19/23

				Field Goals		3-Point		F-Throws		Rebounds									Scoring	
SEASON	TEAM	GP-GS	MIN/AVG	FG-FGA	FG%	3FG-3FGA	3FG%	FT-FTA	FT%	OFF	DEF	TOT	AVG	PF-FO	Α	то	BLK	STL	PTS	AVG
2020-21	LSU	19-0	96/5.1	8-17	.471	0-0	.000	1-3	.333	8	10	18	0.9	11-0	1	7	2	0	17	0.9
2021-22	LSU	12-0	68/5.6	9-16	.563	0-0	.000	11-21	.524	8	21	29	2.4	6-0	1	4	4	2	29	2.4
2022-23	UK	29-0	439/15.1	71-130	.546	0-0	.000	24-54	.444	50	87	137	4.7	56-0	18	54	21	20	166	5.7
2023-24	UK	7-7	189/27.0	32-55	.582	0-0	.000	25-44	.568	24	41	65	9.3	20-0	5	24	4	6	89	12.7
TOTAL F	OR UK	36-7	628/17.4	103-185	.557	0-0	.000	49-98	.500	74	128	202	5.6	76-0	23	78	25	26	255	7.1
TOT	AL	67-7	792/11.8	120-218	.550	0-0	.000	61-122	.500	90	159	249	3.7	93-0	25	89	31	28	301	4.5



# **AMIYA JENKINS**

#20 • GUARD • 50 • 5-10

2023-24 (SOPHOMORE)

**LEXINGTON, KY. / ANDERSON COUNTY HS** 

Opponents	Min.	FG	3P	FT	O-D-T	PF	Pts	Α	то	Stl	Blk
Kentucky State [EXH]	12:20	3-4	0-0	1-2	2-2-4	0	7	2	3	1	0
ETSU	34:29	5-7	0-2	6-10	1-3-4	4	16	0	1	1	0
USC Upstate	18:50	2-5	0-0	1-3	2-2-4	1	5	0	2	2	0
Austin Peay	25:26	4-10	0-2	0-0	2-3-5	5	8	1	2	1	0
at FGCU	35:58	7-17	1-4	3-4	1-5-6	0	18	1	3	1	0
vs. 10/16 NC State	28:42	2-8	1-1	3-5	4-2-6	0	8	1	1	0	0
vs. 3/4 Colorado	20:20	2-5	0-0	1-1	1-2-3	3	5	1	1	0	0
vs. Cincinnati	22:07	0-1	0-1	0-0	0-2-2	1	0	1	1	0	0

Amiy\_aaa

## EXTRA STATS ...

itsamiy.aaa

	23-24	Career
10+ Points	3	3
15+ Points	2	2
20+ Points		
25+ Points		
30+ Points		
35+ Points		
40+ Points		
Made 3+ 3FG	ì	
10+ Rebs		
Double-dbls		
3+ Assists		2
2+ Steals	1	3
Led UK in Pts	1	1
Led UK in Rel	bs 1	1
Led UK in Ast	:S	
Led UK in Stl	5 1	2

Led UK in Blks

	vs. Cincinnati	22:07	0-1	0-1	0-0	0-2-2	1	0	1	1	0	0
	Boston College											
	Tennessee Tech											
	Minnesota											
	at Louisville											
r	<u>Furman</u>											
3	Lipscomb											
,	Samford											
	Arkansas											
	at Tennessee											
	<u>Vanderbilt</u>											
	at South Carolina											
	Missouri											
	at Arkansas											
	at Alabama											
	Mississippi State											
	at Georgia											
	Texas A&M											
,	at Auburn											
-	<u>Florida</u>											
3	at Mississippi State											
L	South Carolina											
	Ole Miss											
	at LSU											
- 1	1											

	CAREER HIGHS
POINTS:	18 AT FGCU, 11/19/23
FGM:	7 AT FGCU, 11/19/23
FGA:	17 AT FGCU, 11/19/23
FTM:	6 vs. East Tennessee State, 11/7/23
FTA:	10 vs. East Tennessee State, 11/7/23
3FGM:	1 (4x) last vs. NC State, 11/23/23
3FGA:	4 AT FGCU, 11/19/23
O-REBOUNDS:	4 vs. NC State, 11/23/23
D-REBOUNDS:	6 AT VANDERBILT, 02/19/23
TOTAL REBOUNDS:	8 AT VANDERBILT, 02/19/23
ASSISTS:	3 (2x) LAST VS. FLORIDA, 03/01/23
BLOCKS:	1 (2x) AT VANDERBILT, 02/19/23
STEALS:	2 (3x) LAST VS. USC UPSTATE, 11/11/23
MINUTES:	36 AT FGCU, 11/19/23

	SEASON HIGHS
POINTS:	18 AT FGCU, 11/19/23
FGM:	7 AT FGCU, 11/19/23
FGA:	17 AT FGCU, 11/19/23
FTM:	6 vs. East Tennessee State, 11/7/23
FTA:	10 vs. East Tennessee State, 11/7/23
3FGM:	1 (2x) last vs. NC State, 11/23/23
3FGA:	4 AT FGCU, 11/19/23
O-REBOUNDS:	4 vs. NC State, 11/23/23
D-REBOUNDS:	5 AT FGCU, 11/19/23
TOTAL REBOUNDS:	6 (2x) last vs. NC State, 11/23/23
ASSISTS:	1 (5x) last vs. Cincinnati, 11/25/23
BLOCKS:	
STEALS:	2 vs. USC Upstate, 11/11/23
MINUTES:	36 AT FGCU, 11/19/23

					Field G	oals	3-Poir	nt	F-Thr	ows		Rebo	unds						Sco	Scoring	
SE	ASON	TEAM	GP-GS	MIN/AVG	FG-FGA	FG%	3FG-3FGA	3FG%	FT-FTA	FT%	OFF	DEF	TOT	AVG	PF-FO	Α	то	BLK	STL	PTS	AVG
20	22-23	UK	26-0	231/8.9	30-81	.370	3-18	.167	21-31	.677	12	22	34	1.3	24-0	9	31	1	8	84	3.2
20	23-24	UK	7-7	186/26.6	22-53	.415	2-10	.200	14-23	.609	11	19	30	4.3	14-1	5	11	0	5	60	8.6
	TOTA	AL .	33-7	417/12.6	52-134	.388	5-28	.179	35-54	.648	23	41	64	1.9	38-1	14	42	1	13	144	4.4



# **NYAH LEVERETTER**

#21 • FORWARD • SR • 6-2

**BLYTHEWOOD, S.C. / WESTWOOD HS** 

## 2023-24 (SENIOR)

0	nyahh.levv
V	nuahlau03

## nyahlev02

## **EXTRA STATS...**

23-24 Career

10+ Points 15+ Points 20+ Points 25+ Points 30+ Points 35+ Points 40+ Points Made 3+ 3FG 10+ Rebs 1 Double-dbls 3+ Assists 1 2+ Steals 2 Led UK in Pts 7 Led UK in Rebs Led UK in Asts

Led UK in Stls Led UK in Blks

Opponents	Min.	FG	3P	FT	O-D-T	PF	Pts	Α	то	Stl	Blk
Kentucky State [EXH]					DNP						
ETSU					DNP						
USC Upstate					DNP						
Austin Peay					DNP						
at FGCU					DNP						
vs. 10/16 NC State					DNP						
vs. 3/4 Colorado					DNP						
vs. Cincinnati					DNP						
Boston College											
Tennessee Tech											
Minnesota											
at Louisville											
Furman											
Lipscomb											
Samford											
Arkansas											
at Tennessee											
<u>Vanderbilt</u>											
at South Carolina											
Missouri											
at Arkansas											
at Alabama											
Mississippi State											
at Georgia											
Texas A&M											
at Auburn											
Florida											
at Mississippi State											
South Carolina											
Ole Miss											
at LSU											

	CAREER HIGHS
POINTS:	8 (3x) LAST VS. MISSOURI, 01/29/23
FGM:	3 (5x) last last vs. Missouri, 01/29/23
FGA:	8 vs. Wofford, 12/19/20
FTM:	4 (2x) last vs. Alabama, 02/09/23
FTA:	6 vs. Arkansas, 01/01/23
3FGM:	
3FGA:	<u></u> _
O-REBOUNDS:	7 vs. Wofford, 12/19/20
D-REBOUNDS:	6 (2x) last vs. Georgia, 02/16/23
TOTAL REBOUNDS:	11 vs. Auburn, 01/26/23
ASSISTS:	3 vs. Georgia, 02/16/23
Вьоскя:	6 AT VANDERBILT, 1/27/22
STEALS:	3 AT ALABAMA, 2/13/22
MINUTES:	38 vs. Georgia, 02/16/23

8

SEASON HIGHS	
POINTS:	
FGM:	
FGA:	
FTM:	
FTA:	
3FGM:	
3FGA:	
O-REBOUNDS:	
D-REBOUNDS:	
TOTAL REBOUNDS:	
Assists:	
BLOCKS:	
STEALS:	
MINUTES:	

				Field G	ioals	3-Poir	nt	F-Thr	ows		Rebo	unds							Sco	ring
SEASON	I TEAM	GP-GS	MIN/AVG	FG-FGA	FG%	3FG-3FGA	3FG%	FT-FTA	FT%	OFF	DEF	TOT	AVG	PF-FO	Α	то	BLK	STL	PTS	AVG
2020-21	. UK	14-0	94/6.7	5-14	.357	0-0	.000	4-9	.444	14	12	26	1.9	14-0	1	5	3	0	14	1.0
2021-22	UK	25-11	444/17.7	16-32	.500	0-0	.000	23-33	.697	23	42	65	2.6	51-0	10	25	17	8	55	2.2
2022-23	UK	26-21	517/19.9	20-57	.351	0-0	.000	26-37	.703	51	51	102	3.9	59-1	6	35	15	10	66	2.5
TOTAL		65-32	1055/16.2	41-103	.398	0-0	.000	53-79	.671	88	105	193	3.0	124-1	17	65	35	18	135	2.1



# **MADDIE SCHERR**

#22 • GUARD • SR • 5-10

2023-24 (SENIOR)

FLORENCE, KY. / RYLE HS / OREGON

## maddiescherr



## EYTDA STATS

EXTRAS	TAT	5
2	23-24	Career
10+ Points	4	25
15+ Points	1	11
20+ Points	1	4
25+ Points	1	3
30+ Points		
35+ Points		
40+ Points		
Made 3+ 3FG	1	6
10+ Rebs		1
Double-dbls		
3+ Assists	3	48
2+ Steals	2	42
Led UK in Pts	1	5
Led UK in Rebs	6	5
Led UK in Asts	2	20
Led UK in Stls	3	13
Led UK in Blks	2	13

Kentucky State [EXH	] 27:43	1-6	1-2	4-4	0-1-1	0	7	5	1	2	1
ETSU	32:33	5-14	0-4	4-4	3-2-5	5	14	3	1	1	0
USC Upstate	28:15	3-11	1-5	5-5	1-5-6	1	12	6	0	3	1
Austin Peay					DNP						
at FGCU					DNP						
vs. 10/16 NC State	21:18	2-10	1-4	2-2	1-0-1	2	7	1	2	2	0
vs. 3/4 Colorado	28:38	3-9	0-3	7-8	0-1-1	3	13	3	2	0	11
vs. Cincinnati	36:14	8-19	5-12	4-5	1-2-3	2	25	1	5	0	2
Boston College											
Tennessee Tech											
Minnesota											
at Louisville											
<u>Furman</u>											
Lipscomb											
Samford											
Arkansas											
at Tennessee											
<u>Vanderbilt</u>											
at South Carolina											
Missouri											
at Arkansas											
at Alabama											
Mississippi State											
at Georgia											
Texas A&M											
at Auburn											
<u>Florida</u>											
at Mississippi State											
South Carolina											
Ole Miss											
at I SI I											

O-D-T

Blk

	CAREER HIGHS
POINTS:	27 vs. Tennessee, 02/26/23
FGM:	10 (2x) LAST VS. TENNESSEE, 02/26/23
FGA:	21 vs. Tennessee, 02/26/23
FTM:	8 (3x) last vs. Alabama, 02/03/23
FTA:	9 vs. Alabama, 02/03/23
3FGM:	5 (2x) last vs. Cincinnati, 11/25/23
3FGA:	12 vs. Cincinnati, 11/25/23
O-REBOUNDS:	4 (3x) LAST VS. ARKANSAS, 01/01/23
D-REBOUNDS:	7 (2x) last vs. Auburn, 01/26/23
TOTAL REBOUNDS:	10 vs. Arkansas, 01/01/23
Assists:	11 vs. Dayton, 11/23/22
BLOCKS:	6 vs. Alabama, 02/03/23
STEALS:	6 vs. Carroll (MT), 1/02/22
MINUTES:	40 (2x) last vs. Alabama, 02/03/23

	SEASON HIGHS
POINTS:	25 vs. Cincinnati, 11/25/23
FGM:	8 vs. Cincinnati, 11/25/23
FGA:	19 vs. Cincinnati, 11/25/23
FTM:	7 vs. Colorado, 11/24/23
FTA:	8 vs. Colorado, 11/24/23
3FGM:	5 vs. Cincinnati, 11/25/23
3FGA:	12 vs. Cincinnati, 11/25/23
O-REBOUNDS:	3 vs. East Tennessee State, 11/7/23
D-REBOUNDS:	5 vs. USC Upstate, 11/11/23
TOTAL REBOUNDS:	6 vs. USC Upstate, 11/11/23
ASSISTS:	6 vs. USC Upstate, 11/11/23
Вьоскя:	2 vs. Cincinnati, 11/25/23
STEALS:	3 vs. USC Upstate, 11/11/23
MINUTES:	36 vs. Cincinnati, 11/25/23

	Field Goals				oals	3-Point F-Throws			Rebounds									Scoring		
SEASON	TEAM	GP-GS	MIN/AVG	FG-FGA	FG%	3FG-3FGA	3FG%	FT-FTA	FT%	OFF	DEF	TOT	AVG	PF-FO	Α	то	BLK	STL	PTS	AVG
2020-21	Oregon	22-4	336/15.3	17-59	.288	6-19	.316	11-14	.786	16	25	41	1.9	31-0	36	27	2	25	51	2.3
2021-22	Oregon	31-28	848/27.4	55-160	.344	22-67	.328	15-19	.789	33	82	115	3.7	68-3	102	54	10	46	147	4.7
2022-23	UK	29-29	920/31.7	110-286	.385	37-110	.336	80-87	.920	42	105	147	5.1	77-4	125	77	32	62	337	11.6
2023-24	UK	5-5	147/29.4	21-63	.333	7-28	.250	22-24	.917	6	10	16	3.2	13-1	14	10	4	6	71	14.2
TOTAL F	OR UK	34-34	1067/31.4	131-349	.375	44-138	.319	102-111	.919	48	115	163	4.8	90-5	139	87	36	68	408	12.0
тот	AL	87-66	2251/25.9	203-568	.357	72-224	.321	128-144	.889	97	222	319	3.7	189-8	277	168	48	139	606	7.0



## **ZENNIA THOMAS**

#24 • FORWARD • 50 • 6-2

2023-24 (SOPHOMORE)

#### LYNDHURST, OHIO / WARRENSVILLE HEIGHTS HS

# 24.slinky



EXIRA	21	Al	J
	22	24	Caraar

:	23-24	Care
10+ Points	1	
15+ Points		
20+ Points		
25+ Points		
30+ Points		
35+ Points		
40+ Points		
Made 3+ 3FG		
10+ Rebs		
Double-dbls		
3+ Assists		
2+ Steals		
Led UK in Pts		
Led UK in Reb	S	
Led UK in Asts		

1

2

1 2

Led UK in Stls

Led UK in Blks

Opponents	Min.	FG	3P	FT	O-D-T	PF	Pts	Α	то	Stl	Blk
Kentucky State [EXH]	16:18	4-7	0-1	1-2	1-3-4	3	9	0	1	1	2
ETSU	12:30	0-2	0-1	0-0	2-0-2	1	0	0	2	0	2
USC Upstate	13:20	3-5	0-0	4-6	2-0-2	1	10	1	2	0	0
Austin Peay	16:53	1-1	0-0	0-0	0-3-3	1	2	0	1	0	2
at FGCU	08:40	0-1	0-0	0-0	0-2-2	1	0	0	1	0	0
vs. 10/16 NC State	06:41	0-4	0-1	0-0	0-0-0	0	0	0	0	0	0
vs. 3/4 Colorado	04:13	0-0	0-0	1-2	0-0-0	1	1	0	2	0	0
vs. Cincinnati	16:51	0-1	0-0	1-2	1-2-3	4	1	0	3	1	0
Boston College											
Tennessee Tech											
Minnesota											
at Louisville											
<u>Furman</u>											
Lipscomb											
Samford											
Arkansas											
at Tennessee											
Vanderbilt											
at South Carolina											
Missouri											
at Arkansas											
at Alabama											
Mississippi State											
at Georgia											
Texas A&M											
at Auburn											
Florida											
at Mississippi State											
South Carolina											
Ole Miss											
at LSU											
									-		

FGM:         3 (2x) LAST VS. USC UPSTATE, 11/11/23           FGA:         5 VS. USC UPSTATE, 11/11/23           FTM:         4 VS. USC UPSTATE, 11/11/23		CAREER HIGHS
FGA:         5 vs. USC UPSTATE, 11/11/23           FTM:         4 vs. USC UPSTATE, 11/11/23	POINTS:	10 vs. USC Upstate, 11/11/23
FTM: 4 vs. USC UPSTATE, 11/11/23	FGM:	3 (2x) LAST VS. USC UPSTATE, 11/11/23
	FGA:	5 vs. USC Upstate, 11/11/23
ETA: 6 VG LISC LIBSTATE 11/11/22	FTM:	4 vs. USC Upstate, 11/11/23
FIA. 6 VS. USC UPSTATE, 11/11/25	FTA:	6 vs. USC Upstate, 11/11/23
<u>3FGM:</u>	3FGM:	
3FGA: 1 (2x) LAST VS. NC STATE, 11/23/23	3FGA:	1 (2x) last vs. NC State, 11/23/23
O-REBOUNDS: 2 (2x) LAST VS. USC UPSTATE, 11/11/23	O-REBOUNDS:	2 (2x) LAST VS. USC UPSTATE, 11/11/23
D-REBOUNDS: 3 VS. AUSTIN PEAY, 11/14/23	D-REBOUNDS:	3 vs. Austin Peay, 11/14/23
TOTAL REBOUNDS: 3 (2x) LAST VS. CINCINNATI, 11/25/23	TOTAL REBOUNDS:	3 (2x) LAST VS. CINCINNATI, 11/25/23
ASSISTS: 1 (2x) LAST VS. USC UPSTATE, 11/11/23	Assists:	1 (2x) LAST VS. USC UPSTATE, 11/11/23
BLOCKS: 2 (2X) LAST VS. AUSTIN PEAY, 11/14/23	Вьоскя:	2 (2x) LAST VS. AUSTIN PEAY, 11/14/23
STEALS: 1 VS. CINCINNATI, 11/25/23	STEALS:	1 vs. Cincinnati, 11/25/23
MINUTES: 17 (2x) LAST VS. CINCINNATI, 11/25/23	MINUTES:	17 (2x) last vs. Cincinnati, 11/25/23

	SEASON HIGHS
POINTS:	10 vs. USC UPSTATE, 11/11/23
FGM:	3 vs. USC UPSTATE, 11/11/23
FGA:	5 vs. USC Upstate, 11/11/23
FTM:	4 vs. USC Upstate, 11/11/23
FTA:	6 vs. USC Upstate, 11/11/23
3FGM:	
3FGA:	1 (2x) LAST VS. NC STATE, 11/23/23
O-REBOUNDS:	2 (2x) LAST VS. USC UPSTATE, 11/11/23
D-REBOUNDS:	3 vs. Austin Peay, 11/14/23
TOTAL REBOUNDS:	3 (2x) LAST VS. CINCINNATI, 11/25/23
ASSISTS:	1 vs. USC Upstate, 11/11/23
BLOCKS:	2 (2x) last vs. Austin Peay, 11/14/23
STEALS:	1 vs. Cincinnati, 11/25/23
MINUTES:	17 (2x) last vs. Cincinnati, 11/25/23

			Field Goals 3-Point F-Throws						Rebounds									Scorin		
	SEASON	TEAM	GP-GS	MIN/AVG	FG-FGA	FG%	3FG-3FGA	3FG%	FT-FTA	FT%	OFF	DEF	тот	AVG	PF-FO	Α	то	BLK	STL	PTS AV
ſ	2022-23	UK	10-0	44/4.4	4-8	.500	0-0	.000	1-6	.167	2	5	7	0.7	5-0	1	1	1	0	9 0.
	2023-24	UK	7-1	79/11.3	4-14	.286	0-2	.000	6-10	.600	5	7	12	1.7	9-0	1	11	4	1	14 2.
ľ	TOTA	AL.	17-1	123/7.3	8-22	.364	0-2	.000	7-16	.438	7	12	19	1.1	14-0	2	12	5	1	23 1.



## **EMMA KING**

Min.

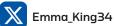
2023-24 (GRADUATE)

Opponents

## #34 • GUARD • GR • 5-10

### STANFORD, KY. / LINCOLN COUNTY HS

## © Emma\_King34



## EYTDA STATS

EXTRASTATS	
23-24 Caree	r
10+ Points	1
15+ Points	
20+ Points	
25+ Points	
30+ Points	
35+ Points	
40+ Points	
Made 3+ 3FG	
10+ Rebs	
Double-dbls	
3+ Assists	5
2+ Steals	1
Led UK in Pts	
Led UK in Rebs 1	1
Led UK in Asts	1
Led UK in Stls 1	2
Led UK in Blks	4

Орронсии	1411111				<u> </u>		1 63			<u> </u>	DIK
Kentucky State [EXH]	21:40	4-7	0-2	4-4	1-2-3	1	12	2	1	1	2
<u>ETSU</u>	09:25	1-3	0-0	0-0	1-1-2	0	2	0	0	0	0_
USC Upstate	16:50	1-5	0-3	0-0	0-1-1	0	2	1	0	0	0_
Austin Peay	26:11	1-5	1-3	0-0	2-1-3	1	3	1	1	0	0
at FGCU	31:30	0-5	0-4	2-2	1-3-4	2	2	0	1	0	0_
vs. 10/16 NC State	21:14	3-5	2-4	0-0	2-4-6	1	8	1	2	0	0_
vs. 3/4 Colorado	16:10	0-1	0-1	0-0	1-1-2	0	0	1	0	1	0_
vs. Cincinnati	18:29	1-5	0-3	0-0	2-2-4	3	2	1	2	1	0_
Boston College											
Tennessee Tech											
Minnesota											
at Louisville											
<u>Furman</u>											
<u>Lipscomb</u>											
Samford											
<u>Arkansas</u>											
at Tennessee											
<u>Vanderbilt</u>											
at South Carolina											
Missouri											
at Arkansas											
at Alabama											
Mississippi State											
at Georgia											
Texas A&M											
at Auburn											
<u>Florida</u>											
at Mississippi State											

O-D-T

Pts

Blk

	CAREER HIGHS
POINTS:	10 vs. Auburn, 1/25/22
FGM:	5 vs. Auburn, 1/25/22
FGA:	13 vs. Auburn, 1/25/22
FTM:	2 (3x) LAST AT FGCU, 11/19/23
FTA:	2 (7x) LAST AT FGCU, 11/19/23
3FGM:	2 (2x) last vs. NC State, 11/23/23
3FGA:	8 at Vanderbilt, 1/27/22
O-REBOUNDS:	2 (4x) last vs. Cincinnati, 11/25/23
D-REBOUNDS:	4 vs. NC State, 11/23/23
TOTAL REBOUNDS:	6 vs. NC State, 11/23/23
ASSISTS:	4 at Alabama, 2/13/22
BLOCKS:	2 (4x) last vs. Arkansas, 01/01/23
STEALS:	2 vs. Vanderbilt, 2/17/22
MINUTES:	33 AT LSU, 1/30/22

South Carolina Ole Miss at LSU

	SEASON HIGHS
POINTS:	3 vs. Austin Peay, 11/14/23
FGM:	3 vs. NC State, 11/23/23
FGA:	5 (5x) last vs. Cincinnati, 11/25/23
FTM:	2 AT FGCU, 11/19/23
FTA:	2 AT FGCU, 11/19/23
3FGM:	2 vs. NC State, 11/23/23
3FGA:	4 (2x) last vs. NC State, 11/23/23
O-REBOUNDS:	2 (3x) last vs. Cincinnati, 11/25/23
D-REBOUNDS:	4 vs. NC State, 11/23/23
TOTAL REBOUNDS:	6 vs. NC State, 11/23/23
ASSISTS:	1 (5x) last vs. Cincinnati, 11/25/23
BLOCKS:	<u></u>
STEALS:	1 (2x) LAST VS. CINCINNATI, 11/25/23
MINUTES:	31 AT FGCU, 11/19/23

			Field G	oals	3-Poi	F-Thr	Rebounds									Scoring				
SEASON	TEAM	GP-GS	MIN/AVG	FG-FGA	FG%	3FG-3FGA	3FG%	FT-FTA	FT%	OFF	DEF	TOT	AVG	PF-FO	Α	то	BLK	STL	PTS	AVG
2019-20	UK	15-0	105/7.0	7-31	.226	4-19	.211	3-5	.600	0	3	3	0.2	11-0	6	4	0	2	21	1.4
2020-21	UK	5-2	44/8.8	0-12	.000	0-4	.000	2-2	1.000	0	5	5	1.0	5-0	5	4	0	2	2	0.4
2021-22	UK	26-2	359/13.8	26-78	.333	3-32	.094	3-5	.600	6	26	32	1.2	23-0	31	29	8	9	58	2.2
2022-23	UK	24-2	204/8.5	12-43	.279	3-21	.143	3-4	.750	0	12	12	0.5	14-0	14	16	5	5	30	1.3
2023-24	UK	7-1	140/20.0	7-29	.241	3-18	.167	2-2	1.000	9	13	22	3.1	7-0	5	6	0	2	19	2.7
TOT	AL	77-7	852/11.1	52-193	.269	13-94	.138	13-18	.722	15	59	74	1.0	60-0	61	59	13	20	130	1.7



## **JANAE WALKER**

## #44 • FORWARD • FR • 6-3

### **TYRONE, GA. / SANDY CREEK HS**



## janaewalkerr\_

### **EXTRA STATS ...**

23-24 Career

10+ Points 15+ Points 20+ Points 25+ Points 30+ Points 35+ Points 40+ Points Made 3+ 3FG 10+ Rebs Double-dbls 3+ Assists 2+ Steals Led UK in Pts Led UK in Rebs Led UK in Asts Led UK in Stls

Led UK in Blks

2

2

2023-24 (FRESI	(NAMH										
Opponents	Min.	FG	3P	FT	O-D-T	PF	Pts	Α	TO	Stl	Blk
Kentucky State [EXH]	09:02	0-0	0-0	1-4	0-2-2	0	1	0	0	0	0
ETSU					DNP						
USC Upstate	05:21	1-1	0-0	0-0	1-2-3	0	2	0	1	0	1
Austin Peay					DNP						
at FGCU					DNP						
vs. 10/16 NC State	17:16	0-1	0-0	0-0	2-2-4	2	0	0	1	0	2
vs. 3/4 Colorado	12:59	0-1	0-0	0-0	0-0-0	3	0	0	0	0	0
vs. Cincinnati	02:41	0-0	0-0	0-0	0-1-1	0	0	0	0	0	0
Boston College											
Tennessee Tech											
Minnesota											
at Louisville											
<u>Furman</u>											
Lipscomb											
Samford											
Arkansas											
at Tennessee											
Vanderbilt											
at South Carolina											
Missouri											
at Arkansas											
at Alabama											
Mississippi State											
at Georgia											
Texas A&M											
at Auburn											
Florida											
at Mississippi State											
South Carolina											
Ole Miss											
at LSU											

	CAREER HIGHS
POINTS:	2 vs. USC Upstate, 11/11/23
FGM:	1 VS. USC UPSTATE, 11/11/23
FGA:	1 (3x) last vs. Colorado, 11/24/23
FTM:	<u></u>
FTA:	
3FGM:	
3FGA:	
O-REBOUNDS:	2 vs. NC State, 11/23/23
D-REBOUNDS:	2 (2x) LAST VS. NC STATE, 11/23/23
TOTAL REBOUNDS:	4 vs. NC State, 11/23/23
ASSISTS:	
BLOCKS:	2 vs. NC State, 11/23/23
STEALS:	<u></u>
MINUTES:	17 vs. NC State, 11/23/23

5	EASON HIGHS
POINTS:	2 vs. USC UPSTATE, 11/11/23
FGM:	1 vs. USC UPSTATE, 11/11/23
FGA:	1 (3x) last vs. Colorado, 11/24/23
FTM:	<del></del>
FTA:	<del></del>
3FGM:	
3FGA:	
O-REBOUNDS:	2 vs. NC State, 11/23/23
D-REBOUNDS:	2 (2x) LAST VS. NC STATE, 11/23/23
TOTAL REBOUNDS:	4 vs. NC State, 11/23/23
ASSISTS:	
BLOCKS:	2 vs. NC State, 11/23/23
STEALS:	
MINUTES:	17 vs. NC State, 11/23/23

				Field G	Field Goals 3-Point			F-Thr	Re	bou	nds					Scoring		
	SEASON	TEAM	GP-GS	MIN/AVG	FG-FGA	FG%	3FG-3FGA	3FG%	FT-FTA	FT%	OFF D	EF T	OT AVG	PF-FO	A TC	BLK	STL	PTS AVG
	2023-24	UK	4-0	38/9.6	1-3	.333	0-0	.000	0-0	.000	3	5	8 2.0	5-0	0 2	3	0	2 0.5
	TOTA	AL .	4-0	38/9.6	1-3	.333	0-0	.000	0-0	.000	3	5	8 2.0	5-0	0 2	3	0	2 0.5