

THE SCHEDULE

O: 10	-1 Home: 6-0 Av	vay: 2-1 N	leut: 2-0		
Sept. 1	vs. Georgia Tech*	ESPN	W, 39-34		
Sept. 7	Murray State	ACCN	W, 56-0		
Sept. 16	vs. Indiana	Big Ten	W, 21-14		
Sept. 23	Boston College*	ACCN	W, 56-28		
Sept. 29	at NC State*	ESPN	W, 13-10		
Oct. 7	#10 Notre Dame	ABC	W, 33-20		
Oct. 14	at Pitt*	CW	L, 21-38		
Oct. 28	#20 Duke*	ESPN	W, 23-0		
Nov. 4	Virginia Tech*	ACCN	W, 34-3		
Nov. 9	Virginia*	ESPN	W, 31-24		
Nov. 18	at Miami*	ABC	W, 38-31		
Nov. 25	Kentucky	ABC	Noon		
* Deviates ACO Cares All Timeses are Frantaire					

* Denotes ACC Game | All Times are Eastern

COACH LOCATIONS

On the Field

Jeff Brohm, Head Coach (1st)
Chris Barclay, RB (1st)
Steve Ellis, CB (1st)
Mark Hagen, DL (1st)
Mark Ivey, LB (5th)
Garrick McGee, WR (3rd)
Karl Maslowski, ST./Asst. LB (4th)
Richard Owens, OL (2nd)
Ryan Wallace, TE (1st)

In the Press Box

Brian Brohm, OC/QB (1st) Ron English, DC/Secondary (2nd)

ON THE AIR

Play-by-Play: Joe Tessitore Analyst: Jesse Palmer Sideline Reporter: Katie George

RADIO: Louisville Sports Properties

Play-by-Play: Paul Rogers Analyst: Craig Swabek Sideline Reporter: Jody Demling

Local: 93.9 FM | 970 AM Sirius XM: Sirius XM App:

BY THE NUMBERS

The Cards have won 10 games for the 7th time in school history. They also won 10 or more in 1991, 2001, 2004, 2006, 2012, 2013.

12QuarterbackJack Plummerhas thrownthree of moretouchdownpasses in 12career games.

ck Despite recording one sack against Miami, re the Cards have recorded 13 2 sacks in the last four games.

Louisville Media Center

Media can access the current media guide, updated statistics and game notes in one location at https://gocards.com/sports/2023/8/30/2023-fbmedia-center

GAME 12



November 25, 2023 L&N Stadium (59,823) | Louisville, Ky. Noon | ABC



LOUISVILLE CARDINALS

Record: 10-1, 7-1 ACC Ranking: No. 9 AP/No. 9 Coaches Last Game: Def. Miami, 38-31

Head Coach: Jeff Brohm Career Record: 76-45 (10th season) Louisville Record: 10-1 (1st season) KENTUCKY WILDCATS Record: 6-5, 3-5 SEC Ranking: Not Ranked Last Game: Lost to South Carolina, 17-14

Head Coach: Mark Stoops Career Record: 72-64 (11th season) Kentucky Record: 72-64 (11th season)

Cards Close Regular Season at Home Against Intra-State Rival Kentucky

- The University of Louisville will looks for its 11th win for the first time since the 2012 season when they host intra-state rival Kentucky on Saturday at L&N Stadium. Kickoff is slated for 12 p.m. on ABC.
- Louisville picked up its 10th win for only the seventh time in school history and the first time since 2013 with a 38-31 win over Miami to clinch a spot in the Atlantic Coast Conference title game on Dec. 2 at Bank of America Stadium in Charlotte, N.C. It's the first appearance ever for the Cards in any conference championship.
- Louisville equaled its best ever ACC record at 7-1 with the first win over the Hurricanes in Miami.
- Quarterback Jack Plummer completed 24-of-37 passes for 308 yards and three scores in the win over Miami – the third time this season of tossing three or more touchdowns passes in a game and the 12th time in his career.
- Plummer threw the game winner with 4:17 left in the fourth quarter when he connected with Kevin Coleman on a 58-yard pass to put the Cards up 38-31.
- Despite giving up a season high 486 yards of total offense, the Cardinals kept the Hurricanes out of the end zone on four tries inside the Louisville five-yard line. Quincy Riley broke up a pass in the end zone on fourth down.
- Trailing 28-23 in the third quarter, the Cardinals secured their fourth come-from-behind win by outscoring the Hurricanes 15-3 in the final quarter. The four comeback wins are the most since the 2012 season.
- Louisville received touchdowns from three unexpected players as Nate Kurisky, Trevonte Sylvester and Evan Conley each scored touchdowns. Sylvester and Conley scored for the first time this season, while Kurisky reached paydirt for the second time in his career.
- Kurisky had a big game, catching five passes for 50 yards and that touchdown. Joey Gatewood also caught a career best three passes for 51 yards.
- Defensive end Mason Reiger recorded the only sack of the game to raise his season total to 5.0, which ranks 2nd on the team.
- Facing one of the nation's top pass rushing defense, the UofL offensive line didn't allow a sack against the Hurricanes, who entered the game averaging 3.0 per contest.
 - Safety Devin Neal led the Cardinals in tackles for the second time this year with eight stops.

QUICK NOTES

- The Cards averaged 6.6 yards per play and recorded six plays of over 20 yards in the win over Miami. Louisville registered 470 yards of total offense, the most yards since totaling 582 in a win over Boston College on Sept. 23.
- Running back Isaac Guerendo scored for the fifth time in the last three games when he reached the end zone from 12 yards out in the first quarter. He's rushed for 333 yards and five scores, while averaging 10.4 yards per carry.
- The Cardinals got much-needed production from the tight end position as that unit combined to catch nine passes for 112 yards and one touchdown.
- Louisville is 6-0 at home this season and is looking to go 7-0 for the first time in school history. The Cards are also going for its 12th-straight home win, which would be the second longest streak in school history.
- Quarterback Jack Plummer tossed three touchdown passes for the third time this season to up his season total to 19.
- By clinching a spot in the ACC title game, head coach Jeff Brohm becomes the first

coach to guide two different team to conference title games in back-to-back seasons. He guided Purdue to its first Big Ten West title a year ago.

- Louisville completed passes to 12 different receivers for the second time this season, matching the total from the Murray State game.
- By forcing a punt on the game's first possession, Louisville extends its streak of holding opponents scoreless on their first possession to 15 games.
- Running back Jawhar Jordan became the first Louisville running back to rush for 1,000 yards in a season since Javian Hawkins in 2019. He rushed for 33 yards on nine carries to push his season total to 1,009 yards.
- Placekicker Nick Lopez made the first field goal of his Louisville career when he blasted a 40-yard field goal in the third quarter.
- The Cardinals are averaging 38.8 points per game after scoring 30 or more points five times this season.
- With two more rushing touchdowns, the Cardinals have 25 on the year and have at least one rushing score in 10 of 11 games.

Media Information

Head Coach Jeff Brohm

• Monday: Head Coach Jeff Brohm will conduct a weekly press conference on most Mondays during the season. The news conferences will be conducted in the Team Defensive Meeting Room, located in the Howard Schnellenberger Football Complex at L&N Stadium.

• The weekly news conferences will begin on Monday, Aug. 28 and continue on Mondays thereafter. News conferences conclude on Nov. 20. News conferences aren't scheduled during Louisville's bye weeks.

• News conferences are live streamed on the Internet. A link is available each week on GoCards. com/watch.

• Quotes from the news conference will be posted on GoCards.com on Monday afternoon.

POSTGAME: For home games, Coach Brohm's postgame press conference will take place in person in the Defensive Team Meeting Room in the Howard Schnelleberger Football Complex. For road games, Coach Brohm's press conference will take place in the team's visiting postgame room.

Assistant Coach Interviews

Monday: A selected assistant coach will be available following Head Coach Jeff Brohm's weekly press conference in the Team Defensive Meeting Room.

Student-Athlete Interviews

Monday: Two selected student-athletes will be available following Head Coach Jeff Brohm's weekly press conference in the Team Defensive Meeting Room.

theACC.Com/Media

The Atlantic Coast Conference's official website, theACC.com, is the most complete source for ACC football information. theACC.com/media is also the site for transcripts of the league's football coaches teleconference every Wednesday afternoon during the season. The media section is dedicated to the specific needs of media members.

LOUISVILLE MEDIA RELATIONS

ROCCO GASPARRO

Director of Media Relations Primary Contact Office: 502-852-0102 Cell: 502-262-2258 Email: Rocco@gocards.com

STEPHEN WILLIAMS

Associate Director of Media Relations Secondary Contact Office: 502-852-0102 Cell: 502-262-2258 Email: Stephen@gocards.com

ZACH GREENWELL

Assistant Athletic Director of Media Relations Primary Contact Office: 502-852-0112 Email: Zachg@gocards.com

LORI HARMON

Associate Director Office: 502-852-3086 Email: Lori@gocards.com

• Media Credentials: To obtain credentials for a U of L home contest, please make the request to Rocco Gasparro (rocco.gasparro@louisville.edu) or Stephen Williams (s.williams@louisville.edu). Credentials are held at Media Will Call, located near Gate 7 on the press box side of the stadium. Credentials will not be mailed. The press box is accessible through Gate 8, accessing the elevator to the Fifth Floor. Work space is available for media and photographers.Professional scouts will also be accommodated in the press box while space is available.

• Internet/Phone Service: Wireless internet access is available in the press box. The network appears as CardsWiFI. There is no password required.

• **Photographers:** Photographers may work in designated areas behind the dotted lines on the sidelines at L&N Stadium. All photographers must obtain an vest at the game in the press box or from a sideline representative. Work space with wireless internet access is available in the field level photo room.

• **Parking:** Limited media parking is available in the Yellow Lot south of the stadium. Requests should be made well in advance to (rocco.gasparro@ louisville.edu). Approved parking passes will be e-mailed during game week.

• **Notes/Stats:** Updated notes and statistics are maintained on the football page of the Cardinals' web site at www.GoCards.com, or specifically at the media center at http://www.gocards.com/ sports/footbl/media_center.html. Please contact us if you would like any materials emailed to your attention. Follow Cardinal Football on Twitter at @ UofLFootball and Cardinal Athletics at @GoCards.

NANCY WORLEY

Associate Director Office: 502-852-0113 Email: Nancy@gocards.com

MATT PARAS

Assistant Director Office: 502-852-4857 Email: Paras@gocards.com

KATHY TRONZO

Administrative Assistant Office: 502-852-6581 Email: Kathy@gocards.com

DANA BROWN

Assistant Director Office: 502-852-6581 Email: Dana@gocards.com

DEPARTMENT ADDRESS

Phone: 502-852-6581 2100 S. Floyd St. Louisville, Ky. 40208

• **Postgame:** Coach Brohm will be available in the UofL defensive team meeting room in the football complex following the game. Please enter through the door to the right when facing the football complex from the field. Players will be brought to the defensive team meeting room following Brohm's remarks. A media interview area is available for the visiting coach across from the visiting locker room beneath the East stands (opposite the press box side).

• Media Relations/ Football Offices Location: The UofLMedia Relations office is located in the Swain Student Activities Center on the UofL campus near the corner of Floyd and Brandeis Streets (2100 South Floyd Street). Visitor's parking is available in the Floyd Street garage adjacent to the Student Activities Center. The football offices are located in the Schnellenberger Football Complex on campus in the north end zone of L&N Stadium.

• **Directions:** (Arriving on Interstate 65 South) Take the Arthur Street exit (Exit 134) off I-65 south. At the end of the ramp, turn right at the stop sign (Brandeis Street). At the first traffic light, turn left onto Floyd Street.

• (Arriving on Interstate 65 North for the Swain Student Activites Center) Off I-65 north, take the Warnock Street exit (Exit 134) and turn left at the end of the ramp. Turn right at the second traffic light onto Floyd Street. After passing through the next traffic light at the parking garage, the Swain Student Activities Center is the first building on the left after the parking garage.

• (Arriving on Interstate 65 North for L&N Stadium) OffI-65N, take the Warnock Street exit (134) and turn left at the end of the ramp. At the second traffic light, turn left onto Floyd Street. Continue on Floyd Street about a 1/4 mile to reach L&N Stadium on the right.



LOUSYILLE CARDINALS


DEPTH CHART

OFFENSE



OFFENS	E				
QB	13	Jack Plummer (6-5, 215, Sr.)		19	Brock Domann (6-2, 225, Sr.)
	15	Harrison Bailey (6-5, 225, R-So.)	OR	6	Evan Conley (6-2, 210, Sr.)
RB	25	Jawhar Jordan (5-10, 185, R-Jr.)		4	Maurice Turner (5-10, 190, So.)
				23	Isaac Guerendo (6-1, 225, Sr.)
WR	1	Jamari Thrash (6-1, 180, R-Jr.)		2	Jadon Thompson (6-2, 190, Jr.)
WR	3	Kevin Coleman (5-11, 180, So.)	OR	9	Ahmari Huggins-Bruce (5-11, 170, Jr.)
WR	1	Jimmy Calloway (6-0, 190, R-So.)	OR	0	Chris Bell (6-2, 225, So.)
TE	42	Josh Lifson (6-3, 250, Sr.)	OR	85	Nate Kurisky (6-3, 230, R-Fr.)
	84	Joey Gatewood (6-3, 230, R-Sr.)	OR	11	Jamari Johnson (6-5, 260, Fr.)
LT	55	Willie Tyler (6-6, 320, R-Sr.)		70	Trevonte Sylvester (6-6, 285, R-So.)
LG	68	Michael Gonzalez (6-4, 305, Jr.)		67	John Paul Flores (6-4, 305, R-Sr.)
С	61	Bryan Hudson (6-5, 305, R-Sr.)		51	Austin Collins (6-3, 290, R-So.)
RG	51	Austin Collins (6-3, 290, R-So.)		71	Josh Black (6-2, 280, R-Jr.)
RT	74	Eric Miller (6-7, 3-5, R-Sr.)		77	Vincent Lumia (6-3, 290, R-Sr.)
DEFENS	E				
DE	9	Ashton Gillotte (6-3, 270, Jr.)		15	Kam Wilson (6-2, 230, R-So.)
				32	Ryheem Craig (6-3, 235, R-So.)
DT	99	Dez Tell (6-1, 290, Jr.)	OR	91	Tawfiq Thomas (6-4, 300, So.)
				44	Selah Brown (6-2, 285, R-Fr.)
DT	41	Ramon Puryear (6-3, 270, R-Jr.)		58	Jeff Clark (6-0, 290, R-Jr.)
	90	Jermayne Lole (6-3, 320, R-Sr.)	OR	93	Jared Dawson (6-2, 305, R-So.)
DE	14	Stephen Herron (6-4, 240, R-Sr.)		95	Mason Reiger (6-4, 250, Jr.)
	15	Kam Wilson (6-2, 230, R-So.)		12	Popeye Williams (6-3, 250, So.)
			OR	98	Adonijah Green (6-6, 225, Fr.)
LB	10	Ben Perry (6-3, 205, R-So.)		35	Antonio Watts (6-2, 225, R-Fr.)
LB	24	Jaylin Alderman (6-1, 230, R-So.)		22	Keith Brown (6-2, 235, Jr.)
				6	Stanquan Clark (6-2, 225, Fr.)
LB	34	T.J. Quinn (6-1, 230, R-So.)		13	Gilbert Frierson (6-1, 220, R-Sr.)
				17	Jackson Hamilton (6-0, 220, R-So.)
СВ	29	Storm Duck (6-1, 200, R-Sr.)		30	Derrick Edwards (5-11, 180, R-So.)
СВ	3	Quincy Riley (6-0, 185, R-Jr.)		28	Trey Franklin (5-10, 185, R-Jr.)
				30	Derrick Edwards (5-11, 180, R-So.)
FS	5	Josh Minkins (6-2, 200, Jr.)	OR	11	Cam'Ron Kelly (6-2, 210, R-Sr.)
FS	27	Devin Neal (6-0, 210, Jr.)		11	Cam'Ron Kelly (6-2, 210, R-Sr.)
SPECIA	L TEAMS				
Ρ	93	Brady Hodges (6-1, 200, Jr.)		40	Brock Travelstead (6-1, 205, Jr.)
			OR	39	Carter Schwartz (6-4, 215, Fr.)
K	40	Brock Travelstead (6-1, 205, Jr.)		92	Nick Lopez (6-1, 190, R-Sr.)
Н	93	Brady Hodges (6-1, 200, Jr.)		39	Carter Schwartz (6-4, 215, Fr.)
LS	48	Shai Kochav (6-3, 240, R-So.)		32	Hayden Travelstead (6-0, 200, Fr.)
KR	25	Jawhar Jordan (5-10, 185, R-Jr.)		23	Isaac Guerendo (6-1, 225, Sr.)
PR	3	Kevin Coleman (5-11, 180, So.)		11	Cam'Ron Kelly (6-2, 210, R-Sr.)
				9	Ahmari Huggins-Bruce (5-11, 170, Jr.)

OFFENSIVE COACHING STAFF





DEFENSIVE COACHING STAFF



Off. Coord./QB

Ron English Def. Coord./Sec.





Steve Ellis Defensive Backs




Garrett McGee Wide Receivers

Mark Hagen

Defensive Line PAGE 3



Richard Owens Offensive Line



Ryan Wallace Tight Ends



Mark Ivey Linebackers



Karl Maslowski Special Teams



2023 University of Louisville Football Rosters

INTERTICE REPORTS

<u></u>	<u>ISVILLE OTTOTTES</u>		<u> 202</u>	<u>23 Ur</u>	<u>nivers</u>	sity of Louisville Football Roster	S		- Lie
#	Player	Pos	Ht	Wt	CI	Hometown/H.S./Previous School	No.	Name	Pos.
33	Agyen, Mario	RB	5-7	190	R-Jr.	Bronx N.Y. / Northern Highlands	0	Chris Bell	WR
24	Alderman, Jaylin	LB	6-1	230	R-So.	Valdosta, Ga. / Valdosta	1	Jamari Thrash	WR
12	Allen, Brady	QB	6-5	215	R-Fr.	Fort Branch, Ind./ Gibson Southern/Purdue	2	Jadon Thompson	WR
15	Bailey, Harrison	QB	6-5	225	R-So.	Marietta, Ga. /Marietta / UNLV	2	Jarvis Brownlee	DB
0	Bell, Chris	WR	6-2	225	So.	Yazoo City, Miss. / Greenville Christian	3	Quincy Riley	DB
46	Bell, Darrian	LB	6-0	235	Jr.	Danville, Ky. / Danville	3	Kevin Coleman	WR
71	Black, Joshua	OL	6-2	280	R-Jr.	Stone Mountain, Ga. / Stephenson	4	Maurice Turner	RB
22	Brown, Keith	LB	6-1	235	Jr.	Lebanon, Ore. / Lebanon	4	Aaron Williams	DB
22	Brown, Keyjuan	RB	5-9	205	Fr.	Atlanta, Ga. / South Atlanta	5	Josh Minkins	DB
56	Brown, Renato	OL	6-4	315	R-Jr.	West Palm Beach, Fla. / Palm Beach Central	6	Evan Conley	QB
44	Brown, Selah	DL	6-2	285	R-Fr.	Louisville, Ky. / Male	6	Stanquan Clark	LB WR
20 2	Brown, Victoine	DL DB	6-4 6-0	250 190	R-So. Jr.	Loganville, Ga. / Grayson	7 9	Jimmy Calloway Ahmari Huggins-Bruce	WR
2 76	Brownlee, Jr., Jarvis Burgess, Luke	OL	6-8	300	Fr.	Miami Gardens, Fla. / Carol City New Palestine, Ind. / New Palestine	9	Ashton Gillotte	DL
70	Calloway, Jimmy	WR	6-0	190	R-So.	Morrow, Ga. / Morrow	10	Ben Perry	DB
, 18	Capers, T.J.	LB	6-2	230	Fr.	Miami, Fla. / Columbus	10	Pierce Clarkson	QB
92	Carter, Micah	DL	6-5	265	Fr.	Louisville, Ky. / St. Xavier	11	Jamari Johnson	TE
36	Cheirs, Destin	DB	6-2	185	Fr.	Madisonville, Ky. / North Hopkins	11	Cam'Ron Kelly	DB
36	Churchill, Jatavian	WR	5-10	185	Jr.	Springfield, Ky. / Washington County	12	Brady Allen	QB
58	Clark, Jeff	DL	6-0	280		Powder Springs, Ga. /McEachern/ Georgia State	12	Popeye Williams	DL
6	Clark, Stanquan	LB	6-2	225	Fr.	Miami, Fla. / Miami Central	13	Gilbert Frierson	LB
10	Clarkson, Pierce	QB	6-1	190	Fr.	Bellflower, Calif. / St. John Bosco	13	Jack Plummer	QB
52	Clements, Saadiq	DL	6-5	265	Fr.	Henderson, Ky. / Henderson	14	Sam Vaulton	QB
3	Coleman, Kevin	WR	5-11	180	So.	St. Louis, Mo. / St. Mary's / Jackson State	14	Stephon Herron	DL
51	Collins, Austin	OL	6-3	290	R-So.	Perrysburg, Ohio / Perrysburg	15	Kameron Wilson	DL
6	Conley, Evan	QB	6-2	210	Sr.	Marietta, Ga. / Kell	15	Harrison Bailey	QB
32	Craig, Ryheem	DL	6-3	235	R-So.	Taylorsville, N.C. / Alexander Central	17	Jackson Hamilton	LB
78	Crocker, Joe	OL	6-7	310	Fr.	Nashville, Tenn. / Franklin Academy	17	Travis Egan	QB
93	Dawson, Jared	DL	6-2	305	R-So.	Collierville, Tenn. / Collierville	18	T.J. Capers	LB
19	Domann, Brock	QB	6-2	225	Sr.	Colorado Springs, Colo. / Independence CC	18	Sam Young	QB
86	Downing, Elijah	WR	6-5	200	R-So.	Louisville, Ky. / Ballard	19	Brock Domann	QB
29	Duck, Storm	CB	6-1	200		oiling Springs, N.C. / Boiling Springs / North Carolina	20 21	Victoine Brown	DL DB
30 17	Edwards, Derrick	DB	5-11	180	R-So.	Miami, Fla. / Palmetto	22	D'Angelo Hutchinson Keith Brown	LB
17 67	Egan, Travis Flores, John Paul	QB OL	6-2 6-4	200 305	Fr. R-Sr.	Louisville, Ky. / Bullitt East	22	Keyjuan Brown	RB
88	Fowles, William	WR	6-3	205	Fr.	Arlington, Texas / All Saints/Virginia Hialeah, Fla. / Dade Christian	23	Isaac Guerendo	RB
28	Franklin, Trey	DB	5-10	180	R-Jr.	Warner Robins, Ga. / Iowa Western CC	24	Jaylin Alderman	LB
13	Frierson, Gilbert	LB	6-1	215	R-Sr.	Coconut Grove, Fla. / Coral Gables/Miami	25	Jawhar Jordan	RB
84	Gatewood, Joey	TE	6-3	230	R-Sr.	Jacksonville, Fla. / Bartram / UCF	26	M.J. Griffin	DB
9	Gillotte, Ashton	DL	6-3	270	Jr.	Boca Raton, Fla. / Boca Raton	26	T.J. Martin	RB
66	Glover-Tyson, James	DL	6-5	360	Fr.	Louisville, Ky. / DeSales	27	Devin Neal	DB
68	Gonzalez, Michael	OL	6-4	305	Jr.	Indian Trail, N.C. / Sun Valley	28	Trey Franklin	DB
98	Green, Adonijah	DL	6-6	225	Fr.	Ellenwood, Ga. / Cedar Grove	29	Storm Duck	DB
26	Griffin, M.J.	DB	6-1	210	R-Jr.	Ypsilanti, Mich. / Temple	29	Nathan Salz	WR
19	Groves-Killebrew, Marqui	s DB	6-0	180	R-Fr.	Kennesaw, Ga. / North Cobb	29	Jeremy Hamilton	DB
23	Guerendo, Isaac	RB	6-1	225	R-Jr.	Clayton, Ind. / Avon/Wisconsin	30	Derrick Edwards	DB
79	Gueye, Makhete	OL	6-7	300	R-Fr.	Bradenton, Fla. / Venice Senior	31	Marcus Washington	DG
17	Hamilton, Jackson	LB	6-0	220	R-So.	Woodstock, Ga. / Blessed Trinity Catholic	32	Ryheem Craig	DL
37	Hamilton, Jeremy	DB	6-1	190	R-Fr.	Georgetown, Ky. / Scott County	33	Mario Agyen	RB
14	Herron, Stephen	DL	6-4	240	R-Sr.	Louisville, Ky. / Trinity	33	Jadon Minkins	DB
81	Hicks, Cataurus	WR	5-10	170	Fr.	Miami, Fla. / Miami Central	34	TJ Quinn	LB
93	Hodges, Brady	P	6-1	200	Jr.	Knoxville, Tenn. / Farragut	35	Antonio Watts	DB
83	Houston, Allan	WR	6-1	190	R-Sr.	Greenwich, Conn./Rye Country Day/ Brown	36	Destin Cheirs	DB
61	Hudson, Bryan	OL	6-4	305	Sr.	Georgetown, Ky. / Scott County /Virginia Tech	36	Jatavian Churchill	WR
9	Huggins-Bruce, Ahmari	WR	5-11	170	Jr.	Dillon, S.C. / Dillon	37	Jeremy Hamilton	DB DB
49	Hughes, Kris	DB	5-11	190	Fr.	Morganfield, Ky. / Union County	38 39	Kevin Longstreet	DB
94 21	Hussung, Cole Hutchinson, D'Angelo	K	5-10 6-3	190 195	So. So.	Floyds Knobs, Ind. / Floyd Central	39	Daniel Martens Carter Schwartz	P
21 11	Johnson, Jamari	DB TE	6-3	260		St. Petersburg, Fla. / Northeast Inglewood, Calif. / Inglewood	40	Brock Travelstead	Р К
11 25	Jordan, Jawhar	RB	6-5 5-10	260 180	Fr. R-Jr.	Chandler, Ariz. / Hamilton/Syracuse	40	Ramon Puryear	DL
23 98	Keller, Nick	KD	6-1	185	R-Jr. R-Fr.	Hebron, Ky. / Conner	42	Josh Lifson	TE
90 11	Kelly, Cam'Ron	DB	6-2	210	R-FT.	Chesapeake, Va. / Oscar Smith/ North Carolina	43	Jack Reiger	LB
47	King, Jaedon	DB	6-0	175	Fr.	Columbus, Ind. / Carmel	44	Selah Brown	DL
48	Kochav, Shai	LS	6-3	240	R-So.	Miami, Fla. / TRU Prep	<u>··</u>		
				•			I		
_		_							



2023 University of Louisville Football Rosters

iga	No.	Name	Pos.
Day	45	Duane Martin	TE
SU	46	Darrian Bell	LB
od	47	Jaedon King	WR
sne	48	Shai Kochav	LS
klin	48	Dakadrien Sanders	DB
55	49	Kris Hughes	DB
k's	51	Austin Collins	OL
	52	Saadiq Clements	DL
ate	53	Lance Robinson	OL
art lue	54	Jaxon Panariello	LB
ard	55	Willie Tyler	OL
	56	Renato Brown	OL
ard	58	Jeff Clark	DL
nty	59	Michael Powell	OL
/lor	60	Sam Secrest	OL
vier	61	Bryan Hudson	OL
est	64	Travis Taylor	OL
ert	65	Izaiah Reed	OL
les	66	James Glover-Tyson	OL
ern	67	John Paul Flores	OL
les	68	Michael Gonzalez	OL
ian	70	Trevonte Sylvester	OL
ide	71	Joshua Black	OL
ant	72	Emmanual Sowders	OL
ant	73	Madden Sanker	OL
see	74	Eric Miller	OL
ton	76	Luke Burgess	OL
lan	77	Vincent Lumia	OL
ing	78	Joe Crocker	OL
nce	79	Makhete Gueye	OL
nity	81	Cataurus Hicks	WR
alli	82	Jahlil McClain	WR
nas	83	Allan Houston	WR
wn	84	Joey Gatewood	TE
any	85	Nate Kurisky	TE
ton	86	Elijah Downing	WR
nas	88	William Fowles	WR
wn	89	Gage Reale	TE
ner	90	Jermayne Lole	DT
nati	91	Tawfig Thomas	DL
ate	92	Micah Carter	DL
ing	93	Brady Hodges	Р
ing	93	Jared Dawson	DL
ers	94	William Spencer	DL
fee	94	Cole Hussung	K
ica	95	Mason Reiger	DL
gia	96	R.J. Sorenson	DL
ver	97	Rodney McGraw	DL
600	98	Adonijah Green	DL
eld	98	Nick Keller	K
ion	99	Dezmond Tell	DL
nty	00		

. .

						<u> </u>
85	Kurisky, Nate	TE	6-3	230	R-Fr.	Washington, D.C. / Gonzaga
42	Lifson, Josh	TE	6-3	235	R-Sr.	Louisville, Ky. / Kentucky Country Day
90	Lole, Jermayne	DL	6-3	320	R-Sr.	Long Beach, Calif. / Long Beach Poly/ASU
38	Longstreet, Kevin	DB	5-10	170	Fr.	Inglewood, Calif. / Inglewood
77	Lumia, Vincent	OL	6-3	290	Sr.	Riviera Beach, Fla. / Suncoast / Duquesne
39	Martens, Daniel	DB	5-11	185	So.	Franklin, Wisc. / Franklir
45	Martin, Duane	TE	6-2	260	Jr.	Laurens, S.C. / Laurens District 55
26	T.J. Martin	RB	5-11	200	Fr.	Wilmington, Del. / St. Mark's
82	McClain, Jahlil	WR	5-10	180	Fr.	Bellflower, Calif. / St. John Bosco/Penn State
97	McGraw, Rodney	DL	6-6	260	So.	Chicago, III. / Elkhar
74	Miller, Eric	OL	6-7	305	R-Sr.	Mason, Ohio / William Mason / Purdue
33	Minkins, Jaden	DB	5-11	165	Fr.	Louisville, Ky. / Ballard
5	Minkins, Josh	DB	6-2	195	Jr.	Louisville, Ky. / Ballard
30	Moorman, Kaden	RB	5-11	205	Fr.	Frankfort, Ky. Franklin County
27	Neal, Devin	DB	6-0	205	Jr.	Lexington, Ky. / Douglass/Baylo
54	Panariello, Jaxon	LB	6-2	220	Fr.	Louisville, Ky. / St. Xavie
10	Perry, Benjamin	DB	6-3	205	R-So.	Country Club Hills, III. / Hillcres
13	Plummer, Jack	QB	6-5	215	Sr.	Gilbert, Ariz. / Gilber
59	Powell, Mike	OL	6-2	285	R-Fr.	Louisville, Ky. / DeSales
41	Puryear, Ramon	DL	6-3	260	R-Jr.	Louisville, Ky. / Easterr
34	Quinn, TJ	LB	6-0	230	R-So.	Valdosta, Ga. / Lowndes
89	Reale, Gage	TE	6-2	230	So.	Charlotte, N.C. / Charlotte Christiar
65	Reed, Izaiah	OL	6-5	295	R-Fr.	Jackson, Tenn. / North Side
43	Reiger, Jack	LB	6-1	225	R-Sr.	Hoffman Estates, III. / J.B. Conan
95	Reiger, Mason	DL	6-4	250	Jr.	Hoffman Estates, III. / Conan
3	Riley, Quincy	DB	6-0	185	R-Jr.	Columbia, S.C. / A.C. Flora/Middle Tennessee
53	Robinson, Lance	OL	6-4	295	Jr.	Camilla, Ga. / Mitchell County / Houstor
29	Salz, Nathan	WR	6-0	165	Fr.	Fulshear, Texas / Katy Jordar
73	Sanker, Madden	OL	6-4	310	Fr.	Douglasville, Ga. / South Paulding
48	Saunders, Dakadrien	DB	5-10	185	So.	Eminence, Ky. / Eminence
39	Schwartz, Carter	Р	6-2	215	Fr.	Louisville, Ky. / Trinity
60	Secrest, Sam	OL	6-6	305	R-Fr.	Indianapolis, Ind. / Roncal
96	Sorenson, R.J.	DL	6-3	260	R-So.	West Palm Beach, Fla. /St. Thomas Aquinas
72	Sowders, Emmanual	OL	6-4	290	Gr.	Louisville, Ky. / Jeffersontowr
94	Spencer, William	DL	6-5	315	Fr.	New Albany, Ind. / New Albany
70	Sylvester, Trevonte	OL	6-5	290	R-So.	Breaux Bridge, La./ Breaux Bridge / Houstor
64	Taylor, Travis	OL	6-3	285	Jr.	Houston, Texas / St. Thomas
99	Tell, Dezmond	DL	6-1	290	Jr.	Stockbridge, Ga. / Dutchtowr
91	Thomas, Tawfiq	DL	6-4	310	So.	Tampa, Fla. / Gaithe
2	Thompson, Jadon	WR	6-2	185	Jr.	Chicago, III. / Naperville, III./Cincinnat
1	Thrash, Jamari	WR	6-1	180	R-Jr.	LaGrange, Ga. / Troup County/Georgia State
40	Travelstead, Brock	Κ	6-1	205	Jr.	Acworth, Ga. / North Paulding
32	Travelstead, Hayden	LS	6-1	205	Fr.	Acworth, Ga. / North Paulding
55	Tyler, Willie	OL	6-6	320	R-Sr.	Racine, Wisc. / Racine Lutheran / Rutgers
4	Turner, Maurice	RB	5-10	185	So.	Nicholls, Ga. / Coffee
14	Vaulton, Sam	QB	6-3	215	R-Fr.	Knoxville, Tenn. / Santa Monica
31	Washington, Marcus	DB	6-1	185	R-Fr.	Grovetown, Ga. / Grovetown / Georgia
35	Watts, Antonio	LB	6-2	225	R-Fr.	Columbus, Ga. / Carve
4	Williams, Aaron	CB	6-2	185	Fr.	Corona, Calif. / St. John Bosco
12	Williams, Popeye	DL	6-3	245	So.	Westfield, Ind. / Westfield
15	Wilson, Kameron	DL	6-2	220	R-So.	McDonough, Ga. / Mount Zior
18	Young, Sam	QB	6-3	195	R-Fr.	LaGrange, Ky. / Oldham County
	-					

SERIES NOTES

Head Coach Mark Stoops

- Called "the best program builder in all of college football" a year ago by ESPN analyst Tom Luginbill, Stoops' success hasn't come easily
- Inheriting a program that was 2-10 the year before he arrived, Stoops' rebuilding efforts took time. Two games into the 2016 season his record was 12-26, but the program took off from there and the coach has engineered a 54-33 (.621) mark since.
- Four straight bowl wins the Citrus Bowl on Jan. 1, 2022, the 2020 Gator Bowl, the 2019 Belk Bowl and the Citrus Bowl on Jan. 1, 2019 - first time in school history that UK won four straight bowls
- Stoops earned his first bowl game as head coach in 2016, when the Wildcats overcame an 0-2 start to go 7-3 down the stretch and advance to the TaxSlayer Gator Bowl. UK duplicated seven wins in 2017, playing in the Franklin-American Mortgage Music City Bowl.
- Stoops came to Kentucky from Florida State, where he was defensive coordinator from 2010-12. He inherited a unit ranked 108th in the nation in total defense and turned it into one of the nation's best. In the 2012 season, the Seminoles were second in the nation in total defense, allowing 254.1 vards per game. and sixth nationally in scoring defense at 14.7 points per game.

Scouting Kentucky

- Kentucky dropped to 6-5 and 3-5 in the Southeastern Conference after a 17-14 road loss at South Carolina. It was the second-straight loss for the 'Cats and the second one-possession loss on the year.
- Ray Davis rushed for 61 yards and a touchdown and the Kentucky defense had a big effort but the Cats lost to South Carolina 17-14 at Williams Brice Stadium in Columbia.
- Davis is 10 yards short of hitting the 1,000vard mark on the season, totaling 990 yards and 12 touchdowns this season, while averaging 5.8 yards per carry.
- Devin Leary was 17 of 34 through the air for 171 yards and a touchdown and an interception. The NC State transfer has thrown for 2,234 yards and 20 touchdowns this season, but is completing just 56.4 percent of his throws
- Dane Key caught four passes for 51 yards and Barion Brown caught four for 30 yards and a touchdown. Brown leads the team with 38 receptions for 391 yard, while Tayvion Robinons and Key have each caught 36 passes.
- Sophomore Deone Walker led the UK defensive effort with nine tackles, two tackles for loss, a sack and a quarterback hurry. Linebacker D'Eryk Jackson also had nine tackles for UK.
- The Wildcats are allowing just 109.6 yards on the ground and 347.8 yards of total offense.
- Walker tops the 'Cats with 5.5 sacks and 10.5 tackles for loss.
- Maxwell Hairston, one of the top corners in the SEC, leads the program with five interceptions.

TOP PERFORMANCES - LOUISVILLE

100-Yard Rushing Games

100-1410	Rushing Games	
123	Anthony Shelman	Sept. 3, 1994
133	Calvin Arrington	Sept. 2, 1995
181	Frank Moreau	Sept. 4, 1999
144	Tony Stallings	Sept. 2, 2000
151	Eric Shelton	Aug. 31, 2003
112	Lionel Gates	Sept. 5, 2004
128	Michael Bush	Sept. 4, 2005
128	Michael Bush	Sept. 3, 2006
110	Victor Anderson	Sept. 19, 2009
153	Bilal Powell	Sept. 4, 2010
108	Senorise Perry	Sept. 2, 2012
105	Jeremy Wright	Sept. 2, 2012
100	Senorise Perry	Sept. 14, 2013
186	Lamar Jackson	Nov. 28, 2015
171	Lamar Jackson	Nov. 26, 2016
156	Lamar Jackson	Nov. 25, 2017
142	Javian Hawkins	Nov. 30, 2019
145	Jawhar Jordan	Nov. 26, 2022
	Receiving Games	0 1 0 400 4
107	Jamie Asher	Sept. 3, 1994

Jamie Asner	Sept. 3, 1994
Ibn Green	Sept. 5, 1998
Arnold Jackson	Sept. 5, 1998
Charles Sheffield	Sept. 4, 1999
Deion Branch	Sept. 2, 2000
Zek Parker	Sept. 1, 2001
Harry Douglas	Sept. 15, 2007
DeVante Parker	Nov. 29, 2014
Cole Hikutini	Nov. 26, 2016
d Passing Games	
Chris Redman	Sept. 5, 1998
Chris Redman	Sept. 4, 1999
	Arnold Jackson Charles Sheffield Deion Branch Zek Parker Harry Douglas DeVante Parker Cole Hikutini d Passing Games Chris Redman

30

368	Chris Redman	Sept. 5, 1998
324	Chris Redman	Sept. 4, 1999
368	Dave Ragone	Sept. 1, 2001
366	Brian Brohm	Sept. 15, 2007
381	Kyle Bolin	Nov. 29, 2014

SERIES RECORD

Louisville and Kentucky have met 34 times with the Wildcats holding a 19-15 advantage. The 'Cats have won four consecutive meetings for only the second time in the series.

Date	WLT	Site	Score	Total
Oct. 26, 1912	L	А	0-41	0-41
Nov. 22, 1913	L	Н	0-20	0-61
Nov. 14, 1914	L	А	0-42	0-103
Nov. 6, 1915	L	Н	0-15	0-118
Oct. 14, 1922	L	А	0-73	0-191
Oct. 4, 1924	L	А	0-29	0-220
Sept. 3, 1994	L	А	14-20	14-240
Sept. 2, 1995	W	А	13-10	27-250
Aug. 31, 1996	W	А	38-14	65-264
Aug. 30, 1997	L	А	24-38	89-302
Sept. 5, 1998	L	Н	34-68	123-370
Sept. 4, 1999	W	А	56-28	179-398
Sept. 2, 2000	W	Н	40-34	219-432
Sept. 1, 2001	W	А	36-10	255-442
Sept. 1, 2002	L	Н	17-22	272-464
Aug. 31, 2003	W	Α	40-24	312-488
Sept. 5, 2004	W	Н	28-0	340-488
Sept. 4, 2005	W	А	31-24	371-512
Sept. 3, 2006	W	Н	59-28	430-540
Sept. 15, 2007	L	Α	34-40	464-580
Aug. 31, 2008	L	Н	2-27	466-607
Sept. 19, 2009	L	А	27-31	493-638
Sept. 4, 2010	L	Н	16-23	509-661
Sept. 17, 2011	W	А	24-17	533-678
Sept. 2, 2012	W	Н	32-14	565-692
Sept. 14, 2013	W	А	27-13	592-705
Nov. 29, 2014	W	Н	44-40	636-745
Nov. 28, 2015	W	А	38-24	674-769
Nov. 26, 2016	L	Н	38-41	712-810
Nov. 25, 2017	W	А	44-17	756-827
Nov. 25, 2017 Nov. 24, 2018	L	Н	10-56	766-883
Nov. 30, 2019	L	Α	13-45	779-928
Nov. 27, 2021	L	H	21-52	800-980
Nov. 26, 2022	1	A	13-26	813-1006

STAT COMPARISON

	LOU		OPP	
CATEGORY	VALUE	NAT/ACC	VALUE	NAT/ACC
3rd Down Pct.	37.0	87/9	38.5	71/7
3rd Down Pct. Def.	29.5	11/3	43.4	105/12
Completion Pct.	65.9	23/1	56.3	103/13
Fewest Penalties/G	6.0	69/6	6.8	98/10
Fewest Penalty Yards/G	49.91	57/6	56.00	87/10
First Downs Def.	175	10/2	218	65/10
First Downs Off.	237	47/5	193	105/12
Kickoff Return Def.	19.8	65/4	22.4	99/11
Kickoff Returns	20.1	68/9	22/9	22/4
Net Punting	38.9	60/8	37.0	98/14
Passes Had Intercepted	10	76/6	9	60/11
Passes Intercepted	11	30/5	9	55/8
Passing Offense	256.3	46/4	203.5	91/11
Passing Yards Allowed	219.0	55/9	238.2	90/11
Pass Per Completion	13.6	24/3	12.2	53/9
Punt Return Def.	7.4	69/4	9.5	87/11
Punt Returns	4.6	111/13	9.1	58/13
Red Zone Def.	66.7	2/1	90.0	110/11
Red Zone Off.	80.5	84/10	78.4	100/13
Rushing Def.	98.0	12/2	109.6	20/2
Rushing Off.	185.5	28/4	135.2	90/12
Sacks Allowed	1.82	56/8	1.64	41/3
Scoring Def.	18.4	17/2	24.3	52/8
Scoring Off.	33.2	26/3	27.7	64/9
Tackles for Loss Allowed	4.743	29/1	5.0	41/4
Passing Eff.	155.99	24/2	128.95	80/12
Pass Eff. Def.	120.96	27/5	140.02	93/10
Team Sacks	2.55	24/6	2.27	49/9
Tackles for Loss	6.3	24/6	6.3	34/5
Time of Possession	31:46	24/4	28:14	110/11
Total Defense	317.0	21/2	347/8	40/4
Total Offense	441.8	22/3	338/7	98/11
Turnover Margin	0.45	23/4	-0.09	71/10





LOUISVILLE CERDINIS

LOUISVILLE VERSUS THE ACC

- The Cardinals own a 44-38 all-time mark in the Atlantic Coast Conference since joining the league in 2014.
- The Cardinals are 28-14 all-time at home in the ACC and picked up its seventh consecutive league win at L&N Stadium since falling to Florida State 35-31 to open the home league schedule last season.
- Louisville secured its eighth-straight ACC win at home after the win over Virginia in week 11. Louisville won seven consecutive ACC games during parts of the 2015 and 2016 seasons.
- The Cardinals are 16-24 all-time in the ACC on the road after a 38-31 win over Miami on Nov. 18.

Games	W	L	т	Pct.	
Boston College	16	9	7	0	.563
Clemson	8	0	8	0	.000
Duke	4	4	0	0	1.000
Florida State	23	6	17	0	.261
Georgia Tech	3	1	2	0	.333
Miami, Fla.	16	4	11	1	.281
North Carolina	8	5	3	0	.625
NC State	13	9	4	0	.692
Pittsburgh	20	9	11	0	.450
Syracuse	21	13	8	0	.619
Virginia	12	7	5	0	.583
Virginia Tech	9	3	6	0	.333
Wake Forest	10	7	3	0	.700
Total	163	77	85	1	.475

MILESTONE WATCH

- Jordan is 82 yards away from becoming the 18th 2,000-yard rusher at Louisville.
- Defensive lineman Ashton Gillotte needs one more sack to enter the top 10 for sacks in a season.
- Gillotte needs 4.0 tackles for loss to crack the school's top-10 list for career tackles for loss and needs 0.5 sacks.
- Brock Travelstead moved into 10th with 14 field goals made. He needs one more to move into seventh place.
- Jordan needs one more 100-yard game to move into seventh for season and career 100yard rushing games.

Series History

- The state rivals play for the Governor's Cup trophy.
- UK leads the all-time series 19-15. The Wildcats lead 8-5 in games played in Louisville and have won the last three encounters.
- The Wildcats have won five of the past six meetings, including a 26-13 win last season. The two teams didn't play against one another in 2020 for the first time since 1993.
- Louisville is 10-10 all-time at Kroger Field and have won four of the last six on the road. Louisville did drop a 45-13 decision at Kroger Field in 2019 and last season's loss.
- UK has won the last three meetings at Cardinal Stadium. UK captured a 56-10 win in 2018 and in 2016, the Wildcats secured a thrilling 41-38 last second victory over the No. 11 Cardinals, ending a five-game losing streak to Louisville in the process.
- The Wildcats are looking for the first fivegame winning streak in the series since winning four in a row from 2007-2010.
- The Governor's Cup was created in 1994 as the trophy for the winner of the Kentucky-Louisville game. Donated by The Kroger Company at a cost of \$23,000, the Governor's Cup stands 33 inches tall and weighs 110 pounds. The trophy's base and upright columns are hand-milled black marble. The glass components are optic-grade crystal. All metal parts are 23-karat, gold-plated brass. The cup itself is made of pewter with a 23-karat gold-plated finish.
- The cup was designed by Kendall Costner and sculpted by James Corcoran of Bruce Fox, Inc.
- The Kroger Company also is involved in supporting academic pursuits at the schools. Kroger is donating \$10,000 to each school for each year the game is played. Including this year, Kroger's donations now total \$500,000 -- \$250,000 to each school.

Cards versus the SEC

- Louisville is 21-42-1 against teams from the Southeastern Conference.
- Louisville has lost three in a row against teams from the SEC, with its last win coming in 2019 – a 38-28 win over Mississippi State in the Music City Bowl.

Cards Match ACC Record

- The Cardinals closed the 2023 ACC season at 7-1, matching their best ACC record at 7-1. Louisville also posted a 7-1 mark in 2016 but lost the tiebreaker with Clemson for a chance to play in the ACC title game.
- Louisville's seven conference wins are tied for the most since the program joined the league in 2014.
- The seven conference wins are tied for the second most in school history. Louisville won a school best eight league wins as members of Conference USA in 2004.

Kentucky Players

- The Cardinals have 24 players from the state of Kentucky on their current roster, with one player from Lexington in safety Devin Neal, who attended Douglass High before attending Baylor.
- Danville Darrian Bell

Eminence - Dakadrien Sanders

- Frankort Kaden Moorman
- Georgetown Jeremy Hamilton, Bryan Hudson
- Hebron Nick Keller
- Henderson Saadiq Clements
- LaGrange Sam Young
- Lexington Devin Neal
- Louisville Selah Brown, Micah Carter, Elijah Downing, Travis Egan, Stephen Herron, Josh Lifson, Jadon Minkins, Josh Minkins, Jaxon Panariello, Mike Powell, Ramon Puryear, Carter Schwartz, Emmanual Sowders,
- Madisonville Destin Cheirs
- Springfield Jatavian Churchill

In the CFP Rankings

- Louisville opened the 2023 College Football rankings at No. 15.
- After the second week, the Cards were No. 11 after the 34-3 win over Virginia Tech and moved up to 10th after the third week.
- Louisville made an appearance in the CFP Rankings for the first time since debuting at No. 25 last season.
- Louisville first appeared in the rankings during the 2016 season when it opened at No. 7.
- Louisville was as high as No. 5 in the 2016 rankings before ending at No. 13 after twostraight losses to end the regular season.
- Louisville moved up two spots to No. 9 in the Associated Press Poll, its highest ranking since it was No. 3 on Nov. 13, 2016.

Streaking

- The Cardinals have won 11-straight home games after the win over Virginia on Nov. 9.
- The Cardinals have scored in 298-straight games since being shutout by Florida State during the 2000 season.
- Louisville has won four-straight games against Group of 5 teams since falling to Air Force in the 2021 First Responder Bowl.
- Quarterback Jack Plummer has tossed touchdown passes in three-straight games.
- Plummer has completed better than 64 percent of his throws in four consecutive games.
- Louisville extends its streak of holding opponents scoreless on their first possession to 15 games.
- The Cards have scored 30 or more points in three-straight contests.
- Defensive lineman Ashton Gillotte has started 25 consecutive games and center Bryan Hudson has made 24-straight starts.
- Isaac Guerendo has recorded a rushing touchdown in three consecutive games.
- Wide receiver Kevin Coleman has caught a pass in 11-straight games – the only player on the roster to do so this year.

Overtime Games

- College football introduced overtime during the bowl season in 1995 and adopted it for regular season games in 1996. Since then, Louisville has played in 10 overtime games and has gone 5-5 in those games.
- Louisville hasn't played in an overtime game since winning at Cincinnati 31-24 during the 2013 season.
- Five of the 10 overtime games have come on the road. Louisville is 3-2 at L&N Stadium in extra time.





LOUISYILLE CARDINALS

TRACKING THE CARDS

Week	AP	Coaches	CFP
Week 1	NR	NR	-
Week 2	NR	NR	
Week 3	NR	RV	
Week 4	RV	RV	
Week 5	RV	RV	
Week 6	25	25	
Week 7	14	15	
Week 8	21	21	
Week 9	18	18	
Week 10	15	15	13
Week 11	11	11	11
Week 12	9	9	10
Week 13	9	9	
Week 14			
Week 15			
Week 16			

	COACHES POLL	
1.	Georgia	(11-0)
2. 3. 4. 5. 6. 7. 8. 9.	Michigan	(11-0)
3.	Ohio State	(11-0)
4.	Florida State	(11-O)
5.	Washington	(11-0)
6.	Oregon	(9-1)
7.	Texas	(9-1)
8.	Alabama	(9-1)
9.	Louisville	(9-1)
10.	Oregon State	(8-2)
11.	Missouri	(8-2)
12.	Penn State	(8-2)
13.	Ole Miss	(8-2)
14.	Oklahoma	(8-2)
15.	LSU	(7-3)
16.	Utah	(7-3)
17.	Tulane	(9-1)
18.	Notre Dame	(7-3)
19.	Tennessee	(7-3)
20.	North Carolina	(8-2)
21.	James Madison	(10-0)
22.	Arizona	(8-2)
23.	lowa	(8-2)
24.	Kansas State	(7-3)
25.	Oklahoma State	(7-3)

	ASSOCIATED PRES	S POLL
1.	Georgia	(11-0)
2.	Michigan	(11-0)
З.	Ohio State	(11-0)
4.	Washington	(11-0)
2. 3. 4. 5. 6.	Florida State	(11-0)
6.	Oregon	(9-1)
7.	Texas	(9-1)
8. 9.	Alabama	(9-1)
9.	Louisville	(9-1)
10.	Oregon State	(8-2)
11.	Missouri	(8-2)
12.	Penn State	(8-2)
13.	Ole Miss	(8-2)
14.	Oklahoma	(8-2)
15.	LSU	(7-3)
16.	Utah	(7-3)
17.	Tulane	(9-1)
18.	James Madison	(10-0)
19.	Arizona	(7-3)
20.	Notre Dame	(7-3)
21.	Tennessee	(7-3)
22.	North Carolina	(8-2)
23.	Kansas State	(7-3)
24.	Oklahoma State	(7-3)
25.	Liberty	(10-0)

Date	Opponent	Score
10/7/99	at Army*	52-59 (2 OT)
9/2/00	Kentucky	40-34 (OT)
9/26/02	Florida State	26-20 (OT)
11/14/02	at Southern Miss.*	20-17 (2 OT)
10/4/03	at South Florida*	28-31 (2 OT)
10/15/05	at West Virginia*	44-46 (3 OT)
11/13/10	South Florida*	21-24 (OT)
10/26/12	Cincinnati*	34-31 (OT)
11/24/12	Connecticut*	20-23 (3 OT)
12/5/13	at Cincinnati*	31-24 (OT)

OVERTIME RECORDS

	W-L	Pct.
Overall	5-5	.500
Conference	3-5	.375
Regular Season	5-5	.500
Post-Season	0-0	.000
Home	3-2	.600
Away	2-3	.400
Neutral	0-0	.000
1 overtime period	4-1	.800
2 overtime periods	1-2	.333
3 overtime periods	0-2	.000

Future ACC Schedules

On Oct. 30, the ACC released its scheduling model for 2024-30 with the additions of SMU, Stanford and California.

2024: HOME: Pittsburgh, Miami, Georgia Tech, SMU | **AWAY:** at Boston College, at Virginia, at Clemson, at Stanford

2025: HOME: Boston College, Virginia, Clemson, California | **AWAY:** at Pittsburgh, at Virginia Tech, at Miami, at SMU

2026: HOME: Pittsburgh, Florida State, SMU, Stanford | **AWAY:** at Syracuse, at North Carolina, at NC State, at Georgia Tech

2027: HOME: Syracuse; Wake Forest, Virginia Tech, Clemson | **AWAY:** at Boston College, at Duke, at Miami, at California

2028: HOME: Boston College, NC State, Georgia Tech, California | **AWAY:** at Syracuse, at Virginia Tech, at Clemson, at SMU

2029: HOME: Syracuse, North Carolina, Duke, Virginia Tech | **AWAY:** at Pittsburgh, at Wake Forest, at Georgia Tech, at Stanford

2030: HOME: Boston College, Pittsburgh, Virginia, Georgia Tech | **AWAY:** at Syracuse, at NC State, at Duke, at Florida State

Home-Winning Streak

- Since dropping a 35-31 decision to Florida State last year, the Cardinals have gone on to win the next 11 home games, which is tied for the second longest in school history.
- With a win over Kentucky, the victory would be the 12th-straight, which would be tied for the second longest in school history.
- During the streak, four of the wins have come against teams ranked in the top 25 and two were ranked in the top 10.
- Louisville won a school record 20-straight home contests from 2003-07.
- Head coach Jeff Brohm is 6-0 at his alma mater at home and 41-19 in home games as a head coach during his 10-year career.
- The Cards are 6-0 this season and are defeating the opposition by an average of 30.0 points per game.
- The 11-game home streak is the fourth longest in the country behind Georgia (25), Michigan (21) and Washington (13).



LONGEST HOME WINNING STREAKS

1.	20	2003-07
2.	11	2022-23
	11	1946-48
4.	10	1992-94
	10	1968-71
5.	9	2015-16
	9	1956-58

Non-Conference Success

- After opening the season with a conference win, the Cardinals played their third non-conference opponent on Oct. 7, defeating Notre Dame 33-20. Louisville is 3-0 in this season against non-conference foes.
- Since joining the league, the Cardinals are 28-15 in non-conference action.
- Louisville has won seven of its last eight nonleague games after going 4-1 last season in games played out of the ACC.
- Head coach Jeff Brohm is 23-13 in non-conference games in his 10 seasons as a head coach. He's guided his teams to five wins in its last six non-league games.

Coin Toss to Perfection

- First-year Louisville head coach Jeff Brohm has played the coin toss to his advantage. Brohm likes to win the toss and put his defense on the field first and get the ball to start the second half.
- Brohm's teams has played it to perfection, winning the toss in nine of 11 games (Virginia and NC State won the toss) and putting its defense on the field first to get a stop, which sets his team up to get the ball to start the half.
- The defense has forced a stop on the first drive in all 11 games and 15-straight contests, and the offense has capitalized by scoring on eight of the first 11 drives, including seven touchdowns.
- After forcing Miami to a three-and-out, Louisville marched 69-yards in nine plays to take a 7-0 lead.
- The Cards are 9-1 this season when scoring first.
- Louisville limited Virginia Tech to -11 yards on its opening drive, which led to the Cardinals going nine plays in 5:45 to open the scoring with a Jawhar Jordan 1-yard touchdown run.
- In the 23-0 win over Duke, Louisville forced a punt against Duke and went on a 10-play, 72yard drive that ended with a touchdown and took 5:19 off the clock.
- Louisville got the ball to open the half against Duke and drove 72 yards in 7:28 to kick a field goal and extend its lead to 17-0.

11-1 is Uncommon

- Louisville raised its record to 10-1 with the 38-31 win over Miami – the first time being 10-1 since the 2013 season.
- With a win over Kentucky, the Cardinals will look for their 11th win for only the sixth time in school history and the first 11-win campaign since the 2013 team concluded the year at 12-1 under Charlie Strong.
- Head coach Jeff Brohm is the first coach to win 10 games in his first season on the sidelines at Louisville.
- The Cardinals also went 11-2 in 2012, 12-1 in 2006 and 11-1 in 2004 (with Jeff Brohm on

PAGE 8

USTILE CARDINALS



ALUMNI AFFAIRS

- П First-year Louisville head coach Jeff Brohm has placed an emphasis on making alumni feel welcome around the program, and turned to several former Cardinals to fill his first staff at Louisville. Brohm has added four former players to his staff this season. Offensive coordinator/ quarterback coach Brian Brohm, offensive line coach Richard Owens, and quality control specialists Brandon Sharp and Mark Sander and chief of staff Greg Brohm are new additions to the coaching staff in 2023. Former wide receiver Deion Branch is also in his second season as the Director of Player Development.
- Quarterbacks coach Brian Brohm returns to his alma mater where he starred from 2004 to 2007, and he still ranks among the Cardinals' career leaders in passing attempts (second, 1,185), passing yards (second, 10,775), passing efficiency (second, 157.92), completions (third, 780), completion percentage (third, .658), total offense (fourth, 10,819) and touchdown passes (fourth, 71). Brohm guided the 2006 Cardinals to a school best 12-1 record, including a 24-13 victory over Wake Forest in the Orange Bowl, and a No. 6 national ranking in the Associated Press final poll.
- Offensive line coach Richard Owens was a three-starter for the Cardinals from 2000-03, compiling 36 receptions for 371 yards and seven scores. He caught a career best 20 passes for 182 yards and two touchdowns in 2002 and closed his career with 12 receptions for 121 yards and three scores as a senior.
- Brandon Sharp, who is working as a quality control coach on defense, was four-year starter for the football team as well. Sharp was awarded the Louisville Defensive Coaches Award (2007), Big East second team All-Conference, Big East Conference Defensive Player of the Week (2006) and University of Louisville Dean's List (2003).
- Quality control specialist Mark Sander played for the Cardinals from 1987-90 and still ranks second on the team in career tackles with 488. A linebacker, Sander registered a season high 167 tackles during the 1988 campaign.
- Chief of Staff Greg Brohm was a fouryear letterwinner and a three-year starter at Louisville from 1988 to 1992. He was the starting wide receiver during the Cardinals' 1991 appearance in the Fiesta Bowl, catching passes from his brother, Jeff.

staff). The 2001 squad also concluded the year at 11-2.

11-Win Seasons

2013: 12-1Def. Miami in Russell Athletic Bowl2012: 11-2Def. Florida in Sugar Bowl2006: 12-1Def. Wake Forest in Orange Bowl2004: 11-1Def. Boise State in Liberty Bowl2001: 11-2Def. BYU in Liberty Bowl

Get the Lead

- The Cardinals have dominated opponents in the first quarter this season, outscoring the opposition 90-21 in the opening quarter after giving up a season high 14 points to Miami on Nov. 18.
- In racing out to a 10-1 record, the Cardinals are 9-1 this year when scoring first. Louisville has stopped its opponents on the opening drive in all 11 games, forcing eight punts and recording a pair of interceptions.
- On offense, the Cardinals have scored on eight drives – seven touchdowns and one field goal.
- In securing its 10th win of the season against Miami, the Cardinals held the Hurricanes on three plays and turned around and scored on a nine-play drive.
- The Cardinals have scored touchdowns on their first possession in five of the last six games.
- In two of the last three games, the Cardinals have scored first after tallying drives that have taken 5:00 or more minutes off the clock. Louisville failed to score when it took the opening kickoff in the 31-24 win over Virginia.
- Louisville took its first drive 70 yards in 12 plays to take a 7-0 lead over Notre Dame and a 10-play, 72-yard drive for a touchdown against Duke.
- The Cards hold a 197-97 advantage in the first half of games this season.
- In posting four come-from-behind wins, the Cardinals are outscoring the opposition 88-33 in the fourth quarter.

No Place Like L&N

- The Cardinals are 6-0 at L&N Stadium this season and have been playing at an extremely high level. Louisville is averaging 38.8 points per game at home in 2023 after the 31-24 win over Virginia.
- It was the fifth time the Cards have scored 30 or more points in their stadium.
- The Cardinals are averaging 459.7 yards per game, putting up balanced numbers. In six games, Louisville is averaging 228.0 yards on the ground and 231.7 yards through the air.
- Turnovers have also been at a premium at home as the Cards own a +8 advantage.
- Running back Jawhar Jordan is averaging 121.2 yards rushing per contest at home and has scored nine touchdowns, while quarterback Jack Plummer is completing 74.8 percent of his passes and has tossed 10 touchdown throws.

Brohm in November; Senior Day

- Head coach Jeff Brohm's team's have been solid in the month of November, posting a solid 26-11 in the calendar's 11th month.
- Brohm's teams have won six-straight games in November after the 38-31 win over Miami.
- His teams are 17-4 at home in the month of

November, including 2-0 at Louisville.

- In rivalry games, Brohm has guided his teams to a 4-1 record in games versus Indiana during his six seasons at Purdue.
- Those two teams played for the Old Oaken Bucket, which was also played as the season's final games.
- The Cardinals are 60-43-1 all-time on Senior Day. Louisville has won seven of its last 10 final home games after last season's win over NC State at L&N Stadium.
- Louisville is 16-9 on Senior Day at L&N Stadium and are 1-3 versus Kentucky.
- Brohm has guided his teams to a 7-2 record on Senior Day.

Stopping the Run

- Despite giving up 159 yards on the ground in the win over Miami, the Cardinals bring the 12th-rated rushing defense into the final regular season game of the season. Louisville has allowed only four opponents to rush for over 100 yards in a game – two coming in the last two contests.
- Despite allowing a season-high three rushing touchdowns to the Hurricanes, the Cardinals are rated 29th nationally allowing just 11 rushing touchdowns.
- Louisville has allowed only six runs of over 20 yards this season, which is eighth nationally and just 43 runs of over 10 yards.
- The Cardinals are allowing 3.26 yards a carry this year through 11 contests.
- In six home games this season, Louisville yielding an average of 84.3 yards on the ground and are allowing just 61.0 yards rushing during the month of November.
- Playing in their fourth non-conference game this season, Louisville has allowed an average of 65.3 yards on the ground.

Fourth-Quarter Goal-Line Stands

- In order to go 10-1 in a season, the Cardinals have had to make a number of big plays on defense and that has included two fourth-quarter goal-line stands in wins over Indiana and Miami.
- In the 38-31 victory over the Hurricanes on Nov. 18, the Cardinals held on four plays inside the five yard-line. From the five, Miami gained one yard and threw three-straight incompletions in the final two minutes.
- In the 21-14 victory over Indiana, the Hoosiers had first and goal from the 10-yard line and were stopped on fourth and one when Stanquan Clark and T.J. Quinn stopped the Hoosiers with just over four minutes to play.

Head Coaches at Alma Mater

- Head coach Jeff Brohm, a 1994 graduate of Louisville, is one of 19 current FBS head coaches to lead his alma mater.
- A three-year starter, he still ranks among the Cardinals' career leaders in touchdown passes (tied for eighth, 38), total offense (ninth, 5,410), completion percentage (ninth, .562), passing yards (10th, 5,451), and passing efficiency (ninth, 129.97), passing attempts (10th, 715) and completions (10th, 402) through the 2022 season. Brohm was voted the team's Most Valuable Player during both his junior and senior seasons, and his No. 11 became part of the Louisville Ring of Honor in 2006.



LOUISVILLE CANDINALS

INDIVIDUAL SUPERLATIVES

300-Yard Passing Games Jack Plummer

ouon			
Yds	Opponent	Date	Score
420	Maryland	10/12/19	W, 40-14
327	at lowa	10/19/19	L, 20-26
367	at Minnesota	11/20/20	L, 31-34
334	Nebraska	12/5/20	L, 27-37
313	Oregon State	9/4/21	W, 30-21
406	at USC	11/5/22	L, 35-41
318	UCLA	11/25/22	L, 28-25
388	Boston College	9/23/23	W, 56-28
350	Pitt	10/14/23	L, 21-38
308	Miami	11/18/23	W 38-31

100-Yard Rushing Games

Jawhar Jordan

(9 career, 9 at UofL, 5 in 2023)

Yds	Opponent	Date	Score
117	James Madison	11/5/22	W. 34-10
			,
105	NC State	11/19/22	W, 25-10
145	at Kentucky	11/26/22	L, 13-26
115	vs. Cincinnati	12/17/22	W, 24-7
135	Murray State	9/7/23	W, 56-0
113	vs. Indiana	9/16/23	W, 21-14
134	Boston College	9/23/23	W, 56-28
143	Notre Dame	10/7/23	W, 33-20
163	Duke	10/28/23	W, 23-0

Maurice Turner

Yds	Opponent	Date	Score
160	vs. Cincinnati	12/17/22	W, 24-7

Isaac Guerendo

Yds	Opponent	Date	Score
146	Virginia Tech	11/4/23	W, 34-3
114	Maryland	11/5/22	W, 23-10
* - one at Wisconsin (2022)			

100-YARD RECEIVING PERFORMANCES Ahmari Huggins-Bruce Vds Opponent Date Score

ras	Opponent	Date	Score
151	Eastern Kentucky	9/11/21	W, 30-3
110	Boston College	9/23/23	W, 56-28

Jamari Thrash

Yds	Opponent	Date	Score
103	Arkansas State	11/20/21	W, 28-20
213	Charlotte	9/17/22	L, 41-42
164	Louisiana-Monroe	11/12/22	L, 28-31
136	at James Madison	11/19/22	L, 40-42
167	at Marshall	11/26/22	L, 23-28
159	vs. Indiana	9/16/23	W, 21-14
120	at Pitt	10/14/23	L, 21-38
	der ite	10711/20	2, 2. 00

No Stranger to Top-10 Wins

- One of the reasons head coach Jeff Brohm was lured back to his alma mater was his ability to win big games. In his 10 seasons as a head coach, Brohm has led his teams to four wins over top-10 opponents after Louisville's 33-20 win over No. 10 Notre Dame at L&N Stadium on Oct. 7. The top-10 win was his first at Louisville after securing three at Purdue.
- While with the Boilermakers, Brohm's teams went 3-5 against top-10 teams, including three wins over teams in the top three. In 2021, Brohm led his charges to a win at No. 2 lowa (24-7) and defeated No. 3 Michigan State (40-29). His biggest win came during the 2018 season when Purdue blasted No. 2 Ohio State (49-20).
- Head coach Jeff Brohm faced a top-10 opponent for the 11th time in his career. He now owns a 4-7 all-time mark against teams in the top 10, after the 33-20 win over No. 10 Notre Dame. It was his first top 10 win since a 40-29 win over the Spartans in 2021.
- Brohm has been solid against teams ranked in the top five, posting a 3-4 record with wins over No. 2 lowa in 2021, No. 3 Michigan State in 2021 and No. 2 Ohio State in 2018.
- His teams are 4-8 on the road in top 25 contests and 6-6 at home, including a pair of top three wins over Michigan State and Ohio State

BROHM VS. TOP 25 OPPONENTS

Oct. 28, 2023	#20 Duke	W, 23-0	
Oct. 7, 2023	#10 Notre Dame	W, 33-20	
Oct. 1, 2022	at #21 Minnesota*	20-10	
Nov. 12, 2022	at #21 Illinois*	31-24	
Dec. 3, 2022	vs. #2 Michigan	22-43	
Sept. 18, 2021	at #10 Notre Dame	13-27	
Oct. 16, 2021	at #2 lowa*	24-7	
Oct. 23, 2021	#25 Wisconsin*	13-30	
Nov. 6, 2021	#3 Michigan State*	40-29	
Nov. 13, 2021	at #4 Ohio State*	31-59	
Nov. 14, 2020	#23 Northwestern*	20-27	
Oct. 5, 2019	at #12 Penn State*	7-35	
Oct. 19, 2019	at #23 lowa*	20-26	
Nov. 23, 2019	at #12 Wisconsin*	24-45	
Sept. 22, 2018	#23 Boston College	30-13	
Oct. 20, 2018	#2 Ohio State*	49-20	
Nov. 3, 2018	#16 lowa*	38-36	
Sept. 2, 2017	vs. #16 Louisville	28-35	
Sept. 23, 2017	#8 Michigan*	10-28	
Oct. 14, 2017	at #7 Wisconsin*	9-17	
Nov. 11, 2017	at #23 Northwestern	* 13-23	
Sept. 10, 2016	at #1 Alabama	10-38	
Oct. 24, 2015	at #5 LSU 20-4		
Nov. 28, 2014	at #19 Marshall 67-66 (01		
* Conference game			

TOP 25 MATCH-UPS Date Rk Opponent Rk Score Site Jan. 1, 1991 18 Alabama 25 34-7 Ν Oct. 9, 1993 17 West Virginia 24 34-36 А Nov. 6. 1993 13 Tennessee 10-45 А Nov. 13, 1993 Texas A&M 7-42 20 11 А 17-22 Dec. 29, 2000 22 Colorado St. 23 Ν Dec. 31, 2001 23 Ν BYU 19 28-10 Oct. 14, 2004 18 Miami 3 38-41 А Dec. 31, 2004 7 Boise St. 10 44-40 Ν Jan. 2, 2006 15 Va. Tech 12 24-35 Ν Sept. 16, 2006 12 Miami 17 31-7 Н Nov. 2, 2006 West Virginia 3 44-34 5 Н

COLLEGE FOOTBALL PLAYOFF

1.	Ohio State
2.	Georgia
2. 3. 4.	Michigan
4.	Florida State
 5.	Washington
6.	Oregon
7.	Texas
8. 9.	Alabama
9.	Ole Miss
10.	Penn State
11.	Louisville
12.	Oregon State
13.	Tennessee
14.	Missouri
15.	Oklahoma State
16.	Kansas
17.	Oklahoma
18.	Utah
19.	LSU
20.	Notre Dame

Nov. 9, 2006	3	Rutgers*	15	25-28	А
Jan. 2, 2007	5	Wake Forest	15	24-13	Ν
Jan. 2, 2013	22	Florida	4	33-23	Ν
Dec. 30, 2014	20	Georgia	13	14-37	Ν
Sept. 17, 2016	10	FSU	2	63-20	Н
Oct. 1, 2016	3	Clemson*	5	36-42	Α
Dec. 31, 2016	15	LSU	19	9-29	Ν
Sept. 16, 2017	14	Clemson*	3	21-47	Н
Oct. 5, 2017	17	NC State	24	25-39	Α
Sept. 19, 2020	18	Miami	17	34-47	Н
Sept. 26, 2020	24	Pitt*	21	20-23	Α
Oct. 7, 2023	25	Notre Dame	10	33-20	Н
Oct. 28, 2023	20	Duke	18	23-0	Н

Using Ball Control

- Give head coach Jeff Brohm credit for helping his team manage the football game. In the last three home wins, the Cardinals used a ball control offense to guide them to wins. In three victories, the Cardinals ran the ball 117 times and threw it 57 times in combined 88-27 victories over Duke, Virgina Tech and Virginia. Louisville has averaged 215.7 yards on the ground and won the time of possession battle by holding the ball for an average of 33:45 per game.
- The Cardinals ran it 31 times for 180 yards in the win over Virginia and had one rushing score.
- In the win over the Hokies, the Cardinals rushed 38 times for 231 yards and completed 12-of-13 passes for 151 yards in the 34-3 win. Louisville held the ball for 32:15 in the victory over Hokies. The Cardinals totaled 168 yards on first down and averaged 7.0 yards per play on first down.
- Against the Hokies, Louisville completed 92.3% of its passes with 12-of-13 passing, setting a new school record for completion percentage in a game with a minimum of 10 completions and completed passes to eight different receivers.
- In the shutout victory over Duke, the Cardinals did just enough offensively to dominate the game. Louisville rushed 48 times for 234 yards and controlled the football for 36:51 of the game. In the passing game, Louisville threw it 16 times.



ISVILLE CARDINALS

LAST GAME

LOUISVILLE 38, MIAMI 31				
Team Stats	LOU	MIA		
First Downs	26	21		
Rushes-Yards	34-162	26-159		
Passes	24-37-1	24-39-0		
Passing Yards	308	327		
Total Offense	470	486		
3rd Downs	5-12	6-14		
Turnovers	1	0		
Penalties	4-50	5-50		
Time of Possession	30:21	29:39		

LOU RUSHING LEADERS

Guerendo 15-93-1, Jordan 9-33-0

LOU PASSING LEADERS Plummer 24-37-1-308-3

LOU RECEIVING LEADERS

Kurisky 5-50-1, Bell 4-58-0

LOU DEFENSIVE LEADERS

Neal 8 tackles

LOU SPECIAL TEAMS LEADERS

Hodges 4-44.2

NOTING LAST WEEK'S GAME

- Louisville improves to 4-11-1 in the all-time series vs. Miami, including 1-6-1 in Miami.
- The Cards rise to 10-1 overall for their seventh 10-win season and first since the 2013 Cards finished 12-1.
- Louisville finishes ACC regular season play at 7-1 matching its best ACC record achieved in 2016.
- Louisville clinches second place in the ACC and will face Florida State in the ACC Championship game in Charlotte, N.C. on Dec. 2.
- Jeff Brohm becomes the first coach to take teams to two different Power Five conference championship games in backto-back seasons.
- Brohm took Purdue to the Big Ten Championship vs. Michigan last year and will lead the Cards against Florida State in the ACC Championship on Dec. 2.
- Louisville completes passes to 12 different receivers for the second time this season, matching the total from the Murray State game.
- Louisville scores on its first possession for the eighth time in 11 games this season, including seven touchdowns.
- Louisville extends its streak of holding opponents scoreless on their first possession to 15 games.
- Louisville claims its fourth comeback victory of the season, matching the 2012 Cards for most comebacks.
- RB Isaac Guerendo rushed for 93 yards on 15 carries, scoring on a 12-yard run. He added an 11-yard reception.
- RB Jawhar Jordan became the first Louisville running back to rush for 1,000 yards in a season since Javian Hawkins in 2019.

- Louisville ranks 24th in the country in time of possession, controlling the ball for an average 31:46 per game.
- Louisville has won the time of possession in eight of 11 games this season.
- The Cards have rushed for over 200 yards in four games this year and are 7-0 over the last two seasons when hitting that number.
- After turning the football over three times in a loss to Pitt, the Cardinals have two turnovers in their last four conference wins. Louisville is +8 in their nine wins this season

Brohm Finds New Weapons

- Head coach Jeff Brohm has shown the ability to use his entire roster to achieve this 10-1 record this season, and that was on display against Miami as tight end Nate Kurisky, Trevonte Sylvester and Evan Conley scored touchdowns in the win over the Hurricanes.
- Kurisky scored his second career touchdown when he opened the scoring with a 2-yard touchdown reception.
- An offensive tackle, Sylvester scored his first touchdown on a one-yard touchdown reception. Prior to his touchdown reception, the last offensive lineman to score for the Cards was Mekhi Becton with a one-yard TD run in a 31-7 win vs. Indiana State on Sept. 8, 2018.
- The only other Louisville offensive lineman with a touchdown reception was Shawn Kries in a 39-0 win vs. Northeast Louisiana on Nov. 11, 1995. He recovered a fumble in the end zone following a catch by Miguel Montano, making it officially a receiving touchdown.
- Conley scored his second rushing touchdown, and the first since 2019, when he had a five-yard touchdown rush against Miami.
- A total of 15 different players have scored at least one touchdown this season.
- Twelve different players caught passes in the win over Miami, the second time this season the Cards had that many players catch passes in a game.

Kurisky and Gatewood Make Big Plays

- Head coach Jeff Brohm has preached needing more production from the tight end position and that's exactly what he received in the win over Miami.
- The duo of Nate Kurisky and Joey Gatewood combined to catch eight passes for 101 yards after entering the game with 11 catches for 134 yards in the first 10 games.
- Kurisky caught a career-high five passes for 50 yards and put the Cards on the board with a two-yard reception on the team's first drive. He caught a career long 23-yard reception on 4th and two to keep the initial drive alive.
- A former guarterback, Gatewood moved to the tight end spot after transferring from UCF. Entering the game with just four receptions for 74 yards, Gatewood caught three passes for 51 yards, including a 2-yard reception.
- Josh Lifson also added one reception for 11 yards from the tight end spot.

As the Bell Tolls

The Cardinals have been looking for additional playmakers and they have found one in sophomore Chris Bell. The 6-foot-3 wideout has moved up to second on the team with 23

ACC STANDINGS			
TEAM	ACC	OVERALL	
Florida State	8-0	11-0	
Louisville	7-1	10-1	
NC State	5-2	8-3	
Georgia Tech	5-3	6-5	
North Carolina	4-3	8-3	
Virginia Tech	4-3	5-6	
Clemson	4-4	7-4	
Duke	3-4	6-5	
Boston College	3-4	6-5	
Miami	2-5	6-5	
Pitt	2-5	3-8	
Virginia	1-5	2-8	
Syracuse	1-5	5-6	
Wake Forest	1-6	4-7	

receptions for 365 yards and a pair of scores.

- After catching seven passes for 175 yards and one score, Bell has caught 16 passes for 190 yards and one score.
- The native of Yazoo City, Miss. has recorded a career-high four receptions in three different games, He grabbed four passes for 48 yards and a touchdown in the loss to Pitt and four catches for 58 yards in the win over Miami.
- Bell is averaging a solid 15.9 yards per reception and owns six catches of 20 or more yards.
- The true sophomore caught seven passes for 105 yards as a freshman last year.

Fourth Comeback Victory

- The Cardinals claimed their fourth comefrom-behind victory of the season in the win over Miami. It equals the most in a season since 2012
- Louisville battled back from a 28-23 deficit with a 15-point fourth quarter to defeat Miami 38-31
- Louisville had to recover from a 24-17 deficit to defeat Virginia 31-24 on Nov. 9.
- Placekicker Brock Travelstead booted a school record 53-yard field goal to come back from a 10-0 half-time deficit to defeat NC State 13-10 on the road.
- In the season opener, the Cards trailed Georgia Tech 28-13 at the half before winning 39-34
- The Cardinals own five one-possession wins this season

Big Boys Coming Together

- The UofL offensive line has been one of the most unsung groups in the country, but they continue to perform at a high level each week. Behind a group of three seniors, a junior and one sophomore, the line has led a rushing offense that is averaging 185.5 yards on the ground and is ranked 28th nationally. The Cards have rushed for over 200 yards in two of its last four wins.
- The offensive line has helped produce a 100yard rusher in six of 11 games this season.
- Louisville is allowing 1.82 sacks per game, which ranks eighth in the ACC, and is yielding only 4.73 tackles for loss per game, which is first best in the ACC.
- Miami entered the game ranked seventh nationally in sacks at 3.3 per game and were held without a sack for the first time this season.



LOUSTILE OTTOTALS

2023 HONORS

Jarvis Brownlee • Reese's Senior Bowl Watch List

Storm Duck

Reese's Senior Bowl Watch List

Ashton Gillotte

Wuerffel Award Trophy Watch List
 Chuck Bednarik Midseason Award Watch List
 PFF Edge Defender Third-Team Midseason
 All-American
 CBSSports Midseason All-American Team
 ACC Defensive Lineman of the Week (Nov. 13)
 Bednarik Award Semifinalist

Bryan Hudson

Preseason All-ACC
Outland Trophy Watch List
Rimington Award Watch List
Reese's Senior Bowl Watch List
ACC Offensive Lineman of the Week (Sept. 25)

Jawhar Jordan

Paul Hornung Award Watch List
Doak Walker Award Watch List
Paul Hornung National Player of the Week (Sept.
25)

ACC Back of the Week (Sept. 25)
 ACC Back of the Week (Oct. 31)

Cam'Ron Kelly

• ACC	Defensive Back of the Week (Sept. 25)	
• ACC	Defensive Back of the Week (Oct. 2)	

Jermayne Lole

• Reese's Senior Bowl Watch List

Vincent Lumia

Reese's Senior Bowl Watch List

Jack Plummer

Maxwell Award Watch List
Reese's Senior Bowl Watch List
ACC Quarterback of the Week (Sept. 25)

Jamari Thrash

Reese's Senior Bowl Watch List

Brock Travelstead

ACC Specialist of the Week (Sept. 5)	
ACC Specialist of the Week (Oct 2)	

- The starting offensive line of center Bryan Hudson, guards Austin Collins, Michael Gonzalez, and tackles Willie Tyler and Eric Miller have combined for 121 career starts but only 49 have come together at Louisville.
- Hudson has started 25 games at Louisville after transferring from Virginia Tech and Gonzalez and Collins were both signed as freshman and have 17 and six starts, respectively.
- Miller has started 40 games, 29 at Purdue, and Tyler transferred in from Rutgers and owns 29 starts.

Getting the Ball Down the Field

- The Cardinals have done a good job getting the ball down the field in the passing game. Through 11 games, the Cardinals are third in the league and 24th nationally.
- Louisville is averaging 13.6 yards a completion after this season and have used the big play to achieve a 10-1 record. Wide receiver Kevin Coleman broke open the tie with a 58-yard touchdown reception with 4:17 remaining in the game. It was the sixth 50 or more yard pass play this season, which is 18th in the country.
- Louisville is also tied for fourth in the country with three pass plays of over 70 yards this year.
- In passing yards per attempt, the Cardinals are averaging 9.0 yards per attempt, which is the 15th-best mark nationally.
- At home, the Cardinals are completing 75.0 percent of their passes and are averaging 13.8 yards a completion.
- Quarterback Jack Plummer leads the league and is 15th in the country in passing yards per completion at 13.8. He also is tops in the ACC with an average of 9.0 yards an attempt.

Fourth Quarter Propels Cards to a Pair of Wins

- In order to clinch its first appearance in the ACC title game, the Cardinals needed a pair of big fourth quarters to get to 10-1 overall and 7-1 in the ACC.
- Quarterback Jack Plummer was brilliant in the fourth quarter of those two wins, completing 11-of-14 passes for 238 yards and two touchdowns. He was 6-of-7 for 135 yards and the game-winning touchdown pass to Kevin Coleman and was 5-of-7 against Virginia for 103 yards and one touchdown pass.

- In the 38-31 win over Miami, used a 15-3 final period to clinch that first appearance. Trailing 28-23 in the third quarter, the Cardinals took a 31-28 lead on a six-yard Evan Conley run, and after a long field goal, the Cards sealed the win with a 58-yard reception by Kevin Coleman.
- After Virginia scored 21 points in a four-minute span of the third quarter to erase a 14-0 advantage, the Cardinals were able to win the game by outscoring the Cavaliers 17-3 in the final quarter.
- The Cardinals totaled 187 yards in the final quarter, including 84 on the ground. Isaac Guerendo secured the win with a 73-yard touchdown run with 3:24 to put the Cards ahead 31-24.
- Louisville tied the game at 24-24 when Jack Plummer hit Ahmari Huggins-Bruce with a 52yard strike.
- After Virginia kicked a field goal to go ahead 24-17, the Cardinals held the Cavs to just 44 yards on their final two drives.

70+

- Isaac Guerendo scored the game-winning touchdown with a 73-yard touchdown run late in the fourth quarter in the 31-24 win over Virginia. It was the Cardinals' sixth play this season of 70+ yards.
- Louisville and Tennessee are the only teams in FBS with three plays of at least 70 yards and the Cards are only team with six scrimmage plays of 70+ plays.
- Jawhar Jordan is one of five players with two rushes of over 70 yards and Jamari Thrash is one of 17 players with a pair of 70+ yard receptions.

One-Two Punch

- The duo of Jawhar Jordan and Isaac Guerendo have become one of the better running back duos especially when it comes to putting the ball in the end zone. The combination is one of two groups in the ACC with a pair of players with eight or more rushing touchdowns.
- The UofL duo have combined to record 19 rushing touchdowns. Jordan has 11 rushing scores, while Guerendo has added eight. North Carolina's Omarion Hampton and Drake Maye have 23 rushing touchdowns.
- Jordan and Guerendo are the top rushing

THIS DAY IN HISTORY



Record: 6-3 Streak: W4

Year	Opponent	Site	Score
1915	Transylvania	Н	0-26
1926	Florida Southern	A	13-3
1950	Southern Mississippi	А	28-34
1972	Drake	Н	27-0
1979	Rutgers	Н	7-31
1993	Tulsa	А	28-0
2006	Pittsburgh	А	48-24
2011	South Florida	А	34-24
2017	Kentucky	А	44-17



LOUIS THE CANDIDAS

RECORD BREAKDOWN

Category	Overall	ACC
at L&N Stadium	6-0	4-0
in Away Games	2-1	2-1
at Neutral Sites	2-0	1-0
Day Games	5-0	4-0
Night Games	5-1	4-1
vs. Top 25 teams	2-0	1-0
vs. Top 10 teams	1-0	0-0
vs. Top 5 teams	0-0	0-0
TV games	10-1	7-1
	4-0	4-0
on ESPN	2-0	<u>4-0</u> 1-0
on ABC		
on ESPN2	0-0	0-0
on ESPNU	0-0	0-0
on ACC Network	3-0	2-0
on Big Ten Network	1-0	0-0
on CW	0-1	0-1
Scoring first	9-1	7-1
Opponents score first	1-0	1-0
Leading at halftime	6-1	5-1
Trailing at halftime	3-0	3-0
Tied at halftime	1-0	0-0
Leading after 3rd Q	6-1	4-1
Trailing after 3rd Q	3-1	3-1
Tied after 3rd Q	1-0	1-0
Overtime games	0-0	0-0
Scoring >than 20 pts	1-0	1-0
Scoring 20-29 pts	2-1	1-1
Scoring 30-39 pts	5-0	4-0
Scoring 40-49 pts	0-0	0-0
Scoring 50+ pts	2-0	2-0
	5-0	
Allow > than 20 pts		3-0
Allow 20-29 pts	3-0	2-0
Allow 30-39 pts	2-1	2-1
Allowing 40+ points	0-0	0-0
300-399 yards of offense	5-0	4-0
400-499 yards of offense	4-1	3-1
500-599 yards of offense	1-0	1-0
600+ yards offense	1-0	1-0
Rushing for >than 100 yards	1-1	1-1
Rushing for 150+ yards	8-0	7-0
Passing for less than 300 yar	rds 6-0	5-0
Passing for 300-399 yards	3-1	3-1
Passing for 400-499 yards	0-0	0-0
Passing for 500+ yards	0-0	0-0
Allow > 100 yards rushing	6-1	4-1
Allow 100-199 yards rushing	4-0	4-0
Allow 200+ yds rushing	0-0	0-0
Allow > 200 yards passing	4-0	4-0
Allow 200-299 yards passing		2-1
Allowing 300-399 yards pas		3-0
Allow 400+ yards passing	0-0	0-0
Allow > 300 yards offense	5-1	3-1
Allow 300-399 yards offense		0-0
Allow 400-499 yards of offer		4-0
Allow 500+ yards of offense	0-0	0-0
Having no turnovers	3-0	3-0
Forcing no turnovers	2-1	2-1
Leading turnover margin	6-0	5-0
Trailing turnover margin	1-1	1-1
Tied in turnover margin	3-0	2-0
Having 0-1 takeaways	5-1	4-1
		4-0
Having 2 or more takeawave	00	10
Having 2 or more takeaways Leading in time of possession		6-1

duo in the ACC, combining for 1,594 yards this season. The two combined are averaging 6.6 yards per carry. Jordan leads the ACC at 6.73 yards a carry and Guerendo is third at 6.37.

- Jordan became the first Louisville running back to rush for 1,000 yards in a season since Javian Hawkins in 2019. He rushed for 33 yards on nine carries versus Miami to push his season total to 1,009 yards.
- Guerendo has a career best 585 yards and has scored five touchdowns in the last three games.

First-Year Head Coaches at Louisville

- The 104th season of Louisville football will feature a new look on the sidelines this fall as Jeff Brohm took over as the 24th head coach in program history.
- Brohm is sending the Cardinals back to a bowl game for a third-consecutive season in his debut. If history repeats itself, Brohm could be in store for a solid debut season as 10 of the 14 previous head coaches have recorded a winning record in their first year. Louisville has advanced to a bowl game in five of those seasons previously, most recently in the Music City Bowl in 2019 under Scott Satterfield.
- First-year head coaches have found success in their debut season over the past decade as six of the last seven leaders of the football program have boasted a winning record in their debut season. That list features: Ron Cooper (1995), John L. Smith (1998), Bobby Petrino (2003, 2014), Charlie Strong and Scott Satterfield (2019).
- Brohm is the third head coach all-time to inherit a football program coming off a bowl appearance. He joins the likes of Bobby Petrino, who did it in both 2003 replacing John L. Smith and when he was re-hired in 2014 after Charlie Strong led the Cards to the Russell Athletic Bowl.
- Brohm became the first first-year head coach to win 10 games in his first season.

English Lesson

- While the Cards have a top-25 offense, defensive coordinator Ron English's defense has been stellar with a number of defensive categories ranking in the top 25 of the national rankings.
- Louisville ranks 17th in the country in scoring defense, allowing just 18.4 points per game, but the offense has allowed a pair of "pick six" touchdowns, which would lower the total to 15.7 points per game.
- The Cards have limited six opponents to 20 or fewer points and posted a pair of shutouts. In the red zone, the Cards are the second best in the country at 66.7 percent. Through 11 games, the Cards have allowed just 21 trips, which is the third fewest nationally and opponents have only scored 12 touchdowns, which is the seventh fewest in the nation.
- Louisville's defense has dropped to 21st in the country at 317.0 yards per game and are allowing the opposition to average just 5.2 yards per play, which stands 36th nationally.
- The Cards have only allowed 162 plays of 10 or more yards, which ranks 46th.
- The Cards have been stellar on third down at 29.5 percent, which ranks 11th nationally. In the last three wins, opponents have convert-

ed just 14-of-52 attempts (26.9) and haven't allowed more than six conversions in the last seven games.

- First downs have been non-existent for the opposition as teams have compiled an average of 15.4 per game.
- Louisville's defense has been stellar against the run, ranking 12th nationally at 98.0 yards per game. The Cards are allowing just 3.3 yards per carry and have held five of the last seven opponents to less than 100 yards – and seven of 10 on the season.

Who is Jack Plummer?

- In five seasons, one at California (2022), and four at Purdue (2018-21), quarterback Jack Plummer made 24 starts in 33 games played, connecting on 601 of his 943 passes for 6,500 yards and 47 touchdowns. In that time, he had just 19 interceptions.
- In his lone season at Cal, Plummer completed 282-of-451 passes (62.5%) for 3,095 yards that ranked sixth on Cal's all-time single-season list with 21 touchdowns, which tied him for eighth and nine interceptions for a 131.5 rating. He ranked third in the Pac-12 and tied for 16th nationally in completions per game (23.50) through the end of the 2022 regular season and completed at least 20 passes in 10 of 12 games including each of the last eight. The native of Gilbert, Ariz., threw for three touchdowns or more five times and at least one touchdown pass in 10 of 12 games.
- While at Purdue, Plummer played in 21 games with 13 starts over the final three seasons of his four campaigns at Purdue and completed 319-of-492 passes (64.8%) for 3405 yards with 26 touchdowns and 10 interceptions for a 136.35 guarterback rating. Plummer played in a career-high-tying nine games including starts in each of the first four and helped his squad post a 3-1 record in those contests as a 2021 junior when he completed 87-of-127 passes (68.5%) for 864 yards with seven touchdowns and no interceptions for a 143.84 quarterback rating playing for a team that finished 9-4 overall and defeated Tennessee in the Transperfect Music City Bowl.

Plummer in the Red and White

- In his first season with the Cardinals, Jack Plummer has completed 197 of his 301 passing attempts (65.4 percent) for 2,710 yards, 19 touchdowns and 10 interceptions through 11 games.
- He also owns a 10-1 record as a starter, which is the best record as a first-year starter in school history.
- Plummer has thrown for at least 240 yards and at least one touchdown in eight of his first 11 games at Louisville after throwing for 308 yards and three touchdowns against Miami - the third 300-yard game this season and third three-touchdown performance. The senior is completing 65.4 percent of his passes, which ranks 28th in the country. He's completed 70 percent or better of his throws in four of the first 11 games after completing 91.7 percent versus Virginia Tech-his first win over the Irish after two losses prior in his career. Plummer tied the single game school record for completion percentage, a record not matched since Jim Wagoner set it vs. Drake





LOUISVILLE CITOTITIES

THE GRADUATES NAME DEGREE Harrison Bailey **Urban Studies** Jeff Clark Interdisciplinary Studies **Evan Conley** Marketing Brock Domann Sports Administration Storm Duck Exercise Science John Paul Flores Religion Gilbert Frierson Sociology Joey Gatewood General Studies Isaac Guerendo Finance Stephon Herron **American Studies** Allan Houston Entrepreneurship Studies Bryan Hudson Finance Jawhar Jordan **Criminal Justice** Cam Kelly Psychology Josh Lifson **Business Administration** Jermayne Lole Sociology Nick Lopez **Political Economics** Vincent Lumia Liberal Arts Eric Miller Management Jack Plummer Management Ramon Puryear **Business Administration** Jack Reiger **Business Administration** Emannual Sowders Sports Administration Brock Travelstead Sports Administration Willie Tyler Sports Administration

on Oct. 19, 1974 (minimum 10 completions).

- In two games versus ranked opponents both wins – Plummer was efficient, going 28of-40 for just 262 yards and one touchdown, but didn't throw an interception.
- Through 11 games, Plummer ranks 15th and leads the ACC in passing yards per completion with a 13.8 average and is 18th nationally and first in the league in yards per attempt at 9.0.
- The 6-foot-5 signal caller ranks 45th in the nation in total offense with an average of 250.1 yards per game and is 22nd in passing efficiency. His 19 touchdowns are 39th in the country.
- Plummer is fourth in the FBS with three passes gaining 70 or more yards and 15th with 22 passes gaining 30 or more yards. Twelve of Plummer's 19 touchdown passes have gone for over 20 yards.
- The Cal transfer had an efficient 18-of-21 passes for 388 yards and a career high five touchdowns. The 388 yards was the eighth 300-yard game of his career and his 17th multi-touchdown game of his career.
- Plummer accounted for six touchdowns in Louisville's 56-28 win vs. Boston College, passing for five and running for another. This was the eighth time in program history that a Louisville player has been responsible for six or more touchdowns.
- Plummer completed 15 straight passes before an incompletion on his final attempt, tying him for the fourth longest completion streak in program history.
- The 388 passing yards were the most by a UofL quarterback since Lamar Jackson passed for 393 yards against North Carolina in 2017.
- Plummer guided the Cardinals to 39 points,

the most by a UofL quarterback in his debut since Stefan LeFors led UofL to a 40-24 win at Kentucky. Dave Ragone also led UofL to a 40-34 overtime win over Kentucky in 2002.

- After throwing an incompletion to go 10-for-21 to open the game against Georgia Tech, Plummer would connect on eight of 10 passes to close the game, which included a pair of touchdowns. Plummer accounted for 298 yards of total offense in the win after also rushing for 51. The 51 yards rushing were the second most of his career and the most since he recorded 61 against Nebraska while at Purdue during the 2019 season. It was only the 11th time in 32 games that Plummer recorded a positive rushing total.
- He currently has the 24th-most career yards passing and touchdowns among active players in the FBS (8,991) and (64), respectively.

Love Them Ranked

- The Cardinals have played a pair of ranked opponents this season in Notre Dame and Duke, both wins for the Cards. In those two wins at home, running back Jawhar Jordan has led the charge, running for 206 yards and four touchdowns on 42 carries, while averaging a hefty 7.3 yards per carry.
- In the win over No. 20 Duke on Oct. 28, Jordan matched a career high with 21 carries for a career best 163 yards and a pair of touchdowns. He scored on runs of 14 and 23 yards for the only two touchdowns, while averaging 7.8 yards per carry. He totaled seven runs of 10 or more yards.
- Jordan was also dominant in the win over Notre Dame equaling a career high with 21 touches for 143 yards and scored on runs of 45 and 21 yards in the win over the No. 10 Fighting Irish.

Jordan Surpasses 1,000

- The Cardinals might just have the best running back in the country in Jawhar Jordan. With 33 yards against Miami, Jordan became the 23rd player to rush for 1,000 yards in a season.
- Through 11 games, Jordan has rushed for 1,009 yards and 11 touchdowns, recording five 100-yard games.
- He showed bursts versus Virginia, rushing 17 times for 95 yards to run his season total to 976 yards – 24 short of 1,000.
- Jordan was slowed a little bit for the Virginia Tech game. Despite being limited, Jordan rushed 14 times for 57 yards and the game's first touchdown – the seventh game he scored in this season.
- He was on display in the 23-0 win over Duke on Oct. 28 running 21 times for 163 yards and two scores – the fourth multiple touchdown game of the season.
- Jordan left the Pitt game after rushing twice for eight yards, and it made a difference. The Cards were held to less than 100 yards rushing as a team for only the second time this season.
- With two touchdowns over Duke, Jordan had his fifth career game with multiple rushing touchdowns and sixth game with multiple TDs scored. He ranks 20th nationally and is third in the ACC with 11 rushing scores.

PAGE 14

- In 27 career games with the Cards, Jordan has nine 100-yard rushing games, all coming in the last 16 games after rushing for 163 yards in the win over Duke.
- Entering the Kentucky game, Jordan ranks second in the conference and ranks 22nd nationally with 1,009 yards. The junior is averaging 6.7 yards per carry, which ranks eighth in the country and first in the ACC.
- Jordan stands 26th nationally in rushing yards per game with 91.7 average.
- The Syracuse transfer ranks 22nd in the country with 12 total touchdowns.
- Jordan leads all FBS players with three scrimmage plays of 70+ yards and is tied for the national lead with two rushes of 70+ yards.
- In the win over Boston College, Jordan rushed 18 times for 134 yards and two scores and also caught one pass for a 75-yard touchdown – the third touchdown of over 70 yards this season.
- Jawhar Jordan's 75-yard TD catch is tied for the fourth longest by a UofL running back.
- Jordan scored on a 72-yard run and also had a 74-yard run against Georgia Tech in the season opener, becoming the only player nationally with two runs of over 70 yards this season.
- The redshirt junior has a rushing TD in seven of 12 games dating back to last season.
- As an all-purpose payer, Jordan ranks 28th nationally and is third in the ACC in all-purpose yardage, averaging 115.6 yards per game. He's caught 15 passes for 200 yards and also returned a kick for 63 yards this year.
- Over the last 15 games, nine ending with 100 yards contests, Jordan has rushed for 1,483 and 13 touchdowns, an average 24 yards to became the 18th different player to rush for 1,000 yards in a season and the first running back to do it since Javian Hawkins ran for 1,525 yards in 2019. Quarterback Malik Cunningham (1,031, 2021) was the last player to rush for 1,000 yards in a season.
- Jordan is tied for ninth in school history in career 100-yard rushing games and needs one more this season to tie for seventh in school history for 100-yard rushing games in a season with 10.
- In his third season with the Cards, Jordan has rushed for 1,828 yards and 14 touchdowns after transferring from the Orange, where he totaled 177 yards in two seasons.
- Jordan's 12 touchdown runs in his Louisville career have averaged 27.9 yards and his 13 offensive touchdowns have totaled a 31.5 yard average.

Thrash Closing in on 1,000

- Wide receiver Jamari Thrash has been a great addition to the Louisville offense after transferring from Georgia State. In nine games played, Thrash has 50 receptions for 741 yards and six touchdowns. He needs 259 yards to become the eighth wide receiver to record 1,000 yards in a season.
- Tyler Hudson was the last wide receiver to record 1,000 yards in a season after recording 1,034 yards last year.
- In the win over Duke, Thrash caught seven passes for 73 yards – the fifth game this season of catching five or more passes in a





FBS HEAD COACHES AT ALMA MATER

I DO HEAD OOAOHEO AT AEMA MATER
Air Force – Troy Calhoun
App State – Shawn Clark
Arizona State – Kenny Dillingham
Ball State – Mike Neu
Boise State – Andy Avalos
BYU – Kalani Sitake
Fresno State – Jeff Tedford
Georgia – Kirby Smart
Georgia Tech – Brent Key
Hawaii – Timmy Chang
Louisiana – Michael Desormeaux
Louisville – Jeff Brohm
Miami (Fla.) – Mario Cristobal
Michigan – Jim Harbaugh
New Mexico – Danny Gonzales
Northern Illinois – Thomas Hammock
Oklahoma State – Mike Gundy
Oregon State – Jonathan Smith
Vanderbilt – Clark Lea

game. In a pair of wins over ranked opponents (Notre Dame and Duke), Thrash caught 17 passes for 148 yards and a score.

- Thrash caught a season high nine passes for 120 yards and in the loss to Pitt – his second 100-yard receiving game at Louisville and seventh overall. The Georgia State transfer ranks second in the ACC in receiving yards and is fifth in receiving touchdowns.
- He caught four passes for 159 yards and a touchdown against Indiana, which included an 85-yard touchdown reception –recording the eighth longest touchdown reception in school history. The 159 yards receiving were the fourth-highest of his career.
- Thrash has six receiving touchdowns this season, which is 55th in the country and sixth in the ACC. He's scored at least one touchdown in five of 10 games this season.
- Through 10 games, Thrash is averaging 74.1 yards receiving per game, which is third in the ACC.
- Thrash set a new school record by averaging 39.8 yards per reception (minimum four catches). DeVante Parker held the previous record of 38.3 yards in a 45-35 win at Pittsburgh on Oct. 13, 2012.
- Thrash is averaging 14.8 yards per reception this season, which is ninth in the ACC and is 110th in the country. The junior has four receptions of 40 or more yards, which is the 20th best total in the nation.
- The native of LaGrange, Ga., is averaging 35.1 yards per play on his touchdowns this season. He's scored seven total touchdowns this year six receiving and one rushing score to rank 85th nationally and 10th in the ACC.
- Thrash shares the FBS lead with two receptions of 70+ yards and is one of 33 players with at least one 80-yard catch. He ranks 15th with seven receptions of over 30 yards.
- The 6-foot-2 receiver has caught 154 passes for 2,493 yards and 18 touchdowns in 46 career contests.

More Players Emerging

- Head coach Jeff Brohm continues to look for more playmakers, and he hopes he found two more in wide receivers Chris Bell and Jimmy Calloway, and running back Maurice Turner.
- Bell and Calloway emerged in the loss to Pitt,

combining for nine receptions for 138 yards and one touchdown. Bell caught a career high four passes for 48 yards and scored the team's lone passing touchdown against Pitt. He opened the scoring with a seven-yard touchdown reception from Jack Plummer. Calloway five passes for 90 yards, both career highs, in the loss to Pitt.

- Taking over for Jawhar Jordan, Turner rushed 12 times for 81 yards in the loss to Pitt, including a 30-yard run. He's third on the team in rushing with 196 yards and one touchdown.
- Calloway is fourth on the team with 14 receptions for 187 yards in nine games, while Bell has caught 15 passes for 272 yards and two scores, which are all career highs.
- In the last five games, Bell has caught 10 passes for 176 yards and a pair of touchdowns.

Can Run the Football

- While Jeff Brohm likes to throw the football, his running game doesn't get enough credit. The Cards have put together a pair of 200yard rushing games in wins over Virginia Tech and Duke. Louisville rushed for 231 yards and four touchdowns against the Hokies and 234 yards and two touchdowns in the win over No. 20 Duke- the third and fourth games of totaling more than 200 yards on the ground this season.
- The Cards moved up to 28th nationally with an average of 185.5 yards on the ground.
- Louisville rushed for 185 yards in the win over Notre Dame last month and added 180 in the win over Virginia on Nov. 9.
- Louisville was held to 94 yards in the loss to Pitt and just 20 in the win over NC State.
- Louisville has 13 rushing touchdowns over the last six games, including four against Virginia Tech to give them 25 on the season, which is the 19th-best total in the nation.
- The Cards are averaging a solid 5.0 yards per carry this year, which ranks 27th.
- Louisville has totaled 55 rushes of over 10 yards and 21 over 20 yards this season. Jawhar Jordan recorded one rushing touch-down of over 20 yards against Duke– the eighth touchdown run of 20 or more yards.
- The Cards have rushed for over 180 yards in eight games this year, including a season best 344 yards against Murray State. Louisville opened the season with 227 yards on the ground in the win over Georgia Tech.

The Great Guerendo

- The Cardinals entered the transfer market for a running back and found Wisconsin standout Isaac Guerendo, and the junior has made a huge impact in the last three games.
- In the last three games, Guerendo has rushed 32 times for 333 yards and five touchdowns, while averaging an impressive 10.4 yards per carry.
- In the win over Miami, Guerendo carried 15 times for 93 yards and a 12-yard touchdown run in the first quarter. He posted two runs of 20 or more yards against the Hurricanes.
- Against Virginia, he carried six times for 94 yards and scored the game-winning touchdown on a 73-yard run with over three minutes to play.

- In the win over the Hokies, Guerendo rushed for a career-high 146 yards on 11 carries, scoring on runs of 39, 12, and 36 yards.
- Guerendo is the first Louisville running back to rush for three touchdowns in a game since Javian Hawkins did it in a 48-16 win vs. Florida State on Oct. 24, 2020.
- Guerendo has the first 100-yard rushing game of his Louisville career and the second of his college tenure. At Wisconsin, he rushed for 114 yards versus Maryland for his other 100-yard rushing game.
- The former Badger has made an impact in the first 11 games, totaling 77 carries for 492 yards and seven touchdowns, which is second on the team. He's averaging a solid 6.4 yards a carry and 14/1 yards in the last two contests.
- In the loss to Pitt, Guerendo carried a team high 13 times for 38 yards and his first multi-touchdown game at Louisville.
- Out of the backfield, Guerendo has caught 13 passes for 154 yards after catching three passes for 31 yards against Pitt.
- In the win versus Murray State on Sept. 7, Guerendo tied a team high 11 carries for 63 yards and a touchdown – a one-yard run in the second quarter. He is third on the team with an average of 69.9 all-purpose yards per game.
- While at Wisconsin last season, Guerendo carried 64 times for 385 yards and four scores, while averaging a healthy 6.0 yards per carry. He also caught 17 passes for 115 yards and a score out of the backfield.

More Than Thrash

- While wide receiver Jamari Thrash has stolen most of the headlines, the Cardinals have other wide receivers who have stepped up this season.
- A transfer from Jackson State, Kevin Coleman has caught 19 passes for 234 yards and one score, while averaging a solid 12.3 yards per reception. He's caught a pass in 10-straight games, including a season high five receptions for 26 yards versus Pitt.
- Ahmari Huggins-Bruce is fifth on the team in receiving with 15 catches for 259 yards and three scores. He became the 50th wide receiver in school history to record over 1,000 yards receiving in his career. He's averaging 17.3 yards per reception and scored touchdowns from 52, 45 and 55 yards this season. The junior had a breakout game in a win over Boston College, catching three passes for 110 yards.
- Jimmy Calloway, a Tennessee transfer, has also caught 16 passes for 214 in the first 10 games.
- Sophomore Chris Bell had his best game as a Cardinal in the loss to Pitt, catching four passes for 48 yards and his second touchdown of the season. He's already surpassed his career high with 19 catches for 307 yards.
- At the tight end position, Nate Kurisky, who redshirted last season, stepped up with three receptions for 28 yards against NC State. He's caught seven passes for 58 yards this season, including his first touchdown against Boston College. Kurisky also recorded a career-high five passes for 50 yards and put the Cards



LOUSVILLE OTTOTTAS

CARDINALS IN THE NFL

Yasir Abdullah, OLB	Jacksonville
Jaire Alexander, CB	Green Bay
Tutu Atwell, WR	Los Angeles Rams
Mekhi Becton, OL	New York Jets
Geron Christian. OL	Miami
Kei'Trel Clark, CB	Arizona
Malik Cunningham, Q	B New England
Yaya Diaby, DL	Tampa Bay
Dez Fitzpatrick, WR	Pittsburgh
Tyler Hudson, WR	Los Angeles Rams
Lamar Jackson, QB	Baltimore
DeVante Parker, WR	New England
Sheldon Rankins, DT	Houston
Trevor Reid, OL	Philadelphia

on the board with a two-yard reception on the team's first drive against the Hurricanes. He caught a career long 23-yard reception on 4th and two to keep the initial drive alive and grab the come-from-behind win over Miami. Josh Lifson caught a career high two passes for 12 yards against NC State and has five receptions for 48 yards on the year.

Big Play Offense

- Head coach Jeff Brohm has made the big play a part of the Louisville offense this season in leading the program to the 22nd-best offense in the nation.
- Louisville ranks 15th nationally in yards per play, averaging a hefty 6.7 yards per play this season.
- The Cards have 60 plays of over 20 yards this season, which is the 26th-best mark in the country.
- In plays of 30 or more yards, the Cards have 34, which is tied for the 10th most nationally and are 17th with 17 of over 40 yards.
- Louisville is the only team with six plays of 70 or more yards.

Kelly and Neal Leading Safety Position

- The Cardinals have had injury issues at safety this season with M.J. Griffin suffering a knee injury during the start of fall camp With that injury, the Cardinals have relied on a pair of Power 5 transfers, Devin Neal and Cam'Ron Kelly, to step in and bolster the defense.
- A transfer from Baylor, Neal has started 10 games. He's tied for second on the team in tackles with 59 and has 3.0 tackles for loss. He led the defense with a career-high 11 tackles, including a career-high eight solo tackles. In the win over Virginia and added eight in the win over Miami.
- Neal had his fourth interception of the season along with a pass breakup in the Nov. 9th victory over Virginia. He ranks third in the ACC in picks after 11 games.
- He's the first Cardinal to have four interceptions in a season since Trumaine Washington had four in 2017. He is third in ACC and ranks 33rd nationally with three interceptions.
- In the win over Notre Dame, Neal intercepted two passes to go with eight tackles, 0.5 tackle for loss, and a pass breakup.
- Neal had his first multi-interception game and the first by a Louisville defender since Quincy

Riley intercepted two passes in a 48-21 win vs. No. 10 Wake Forest on Oct. 29, 2022.

- Neal pushed his career interception total to five, including three at Louisville and two during his time at Baylor.
- Last season with the Bears, Neal totaled 41 tackles, 2.0 tackles for loss and registered two interceptions in 11 games.
- Kelly, a transfer from North Carolina, has been named the ACC Defensive Back of the Week twice this season. The native of Chesapeake, Va., Kelly made his eighth start versus Virginia and was second with seven tackles.
- In the win over Indiana on Sept. 16, Kelly equaled his career high with 12 tackles – the same number he had in a game against Notre Dame during the 2020 season with the Tar Heels. He was named the ACC Defensive Back of the Week. He added six tackles, his second interception and forced a fumble in the win over NC State.
- In 10 games, Kelly is second on the team with 52 tackles and is second on the team with a pair of interceptions.
- In limiting the Hoosiers to 357 yards of total offense, Kelly also recorded 2.0 tackles for loss and his sixth career interception and first with the Cards.
- In four seasons with the Tar Heels, Kelly had 180 career tackles and five interceptions in 42 career contests.

Keep Turnovers Coming

- The Cardinals continue to be one of the top teams in the country in forcing turnovers after forcing two turnovers in the win over Virginia. Louisville has forced at least one miscue in three of the last four games and one in every game but three.
- In the win over Virginia Tech, the Cards turned the Hokies over once – the seventh game this year of forcing at least one. The turnover led to a second half touchdown.
- Louisville forced a season-high five turnovers in the win over Notre Dame, recording three interceptions and two fumbles. ND's quarterback Sam Hartman had turned over the football 11 times in the last six quarters dating back to last season's game at Wake Forest when the team turned the football over eight times in Louisville's 48-21 win.
- The Cardinals are 30th in the country and are sixth in the ACC with 18 turnovers gained and are 30th in the country with 11 interceptions.
- Louisville has turned over its opponents at least three times in three games this season and has five games with at least two.
- Louisville was one of the best in the country last season in creating turnovers, finishing 23rd nationally with 30 turnovers gained in 2022.
- The five turnovers against Notre Dame led to 10 points. After Hartman tossed his first interception in 148 attempts, which was a Notre Dame school record, the Cardinals went down and scored the game's first touchdown.
- Louisville ranks 23rd in turnover margin with its +5 margin, creating 18 turnovers and turning it over only 13 times.
- Over the last two seasons, the Cards have forced 46 turnovers over the last 22 games.
- Louisville has recorded at least one turnover in seven of the 10 games and eight of the last

11 dating back to last season.

- The lone turnover, an interception by Cam'Ron Kelly, led to a Louisville touchdown in the first half in the win over Indiana.
- The Cards forced two big turnovers, which led to 10 points in the 39-34 win over Georgia Tech.
- Devin Neal recovered a fumble and intercepted a pass versus the Racers, becoming the first Louisville player to do so in a single game since Kei'Trel Clark did it vs. Syracuse on Nov. 20, 2020.
- Ramon Puryear recorded his first interception on the game's first drive which led to a field goal.
- With the Cardinals clinging to a 29-28 lead in the fourth quarter, Dez Tell sacked Hunter King and forced a fumble that was recovered by Kam Wilson. The Cards would score on the next play to take a 36-28 lead over the Yellow Jackets.

Quinn and Alderman Bolster LB Position

- There were question marks on the defense heading into 2023, especially at the linebacker position where the Cards where starting a pair of new linebackers in T.J. Quinn and Jaylin Alderman. Quinn was a special teams performer for the Cards in 2022 and Alderman didn't see the field.
- Quinn is the team's top tackler through 11 games, totaling 74 tackles after recording a career high 12 tackles in the loss to Pitt and 11 against NC State. Quinn had three-straight double-digit tackle games before breaking it with seven tackles in the win over Duke. He recorded five against Boston College and had the stop on fourth down on the one-yard line against Indiana.
- Quinn ranks 129th nationally and 16th in the ACC with an average of 6.7 tackles per game.
- Alderman is fourth on the team with 49 tackles after registering six against Miami and five in the wins over Virginia and Virginia Tech.
- Earlier this season, Alderman recorded career high eight tackles versus Boston College and a previous career best four against Indiana.
- Quinn responded in his first start against Georgia Tech, recording six tackles and a pass break-up in the win. Alderman, who was making his fourth start and first since 2021, totaled three tackles.

Gillotte Dominating the Opposition

- The junior season could be one of the biggest for junior Ashton Gillotte. Playing on the edge for the first time in Ron English's defense, Gillotte is having a great season in leading the Louisville defense.
- Through the first 11 games, Gillotte has 39 tackles, 13.0 tackles for loss, 10.0 sacks, and leads in the ACC with three forced fumbles.
- Gillotte ranks eight nationally in sacks after recording 1.5 against Virginia to give him a career-high 10 this season. He recorded a pair of sacks in the win over Duke – his second game with two or more sacks this year.
- The native of Boca Raton, Fla., recorded a career high 3.0 sacks in the 56-28 win over Boston College and added one versus NC State. His previous best for sacks was 2.0 against Florida State in 2021.
- Gillotte has recorded 10.0 sacks in the last





LOUSTILE CARDINALS

TRANSFER PORTAL SUCCESS

Brady Allan OD	Durduo
Brady Allen, QB	Purdue
Harrison Bailey, QB	UNLV
Keith Brown, LB	Oregon
Jarvis Brownlee, CB	Florida State
Jimmy Calloway, WR	Tennessee
Jeff Clark, DL	Georgia State
Kevin Coleman, WR	Jackson State
Storm Duck, CB	North Carolina'
John Paul Flores, OL	Virginia
Gilbert Frierson, LB	Miami
Joey Gatewood, TE	UCF
M.J. Griffin, S	Temple
Isaac Guerendo, RB	Wisconsin
Stephen Herron, DE	Stanford
Allan Houston, WR	Brown
Bryan Hudson, OL	Virginia Tech
Jawhar Jordan, RB	Syracuse
Cam'Ron Kelly, DB	North Carolina
Jermayne Lole, DL	Arizona State
Vincent Lumia, OL	Duquesne
Rodney McGraw, DL	Penn State
Eric Miller, OL	Purdue
Jack Plummer, QB	Cal
Devin Neal, DB	Baylor
Quincy Riley, DB	Middle Tennessee
Trevonte Sylvester, OL	Houston
Jadon Thompson, WR	Cincinnati
Jamari Thrash, WR	Georgia State
Willie Tyler, OL	Rutgers
Marcus Washington, D	B Georgia
<u> </u>	

nine games after registering the 1.5 against Virginia. He leads the team with 13.0 tackles for loss and was recently named a Midseason All-American by CBSSports and Pro Football Weekly. He ranks 19th nationally with an average of 1.3 tackles for loss per game.

- Gillotte has been dominant at home, recording 9.0 sacks at L&N Stadium.
- The native of Boca Raton, Fla., made an impact on the game on the first possession of the season in the win over Georgia Tech. On the third play of the game, Gillotte hit Haynes King and the ball popped into the hands of Ramon Puryear for an interception.
- In his first four seasons, Gillotte has recorded 80 tackles and 20.0 sacks in his first 34 games as a defensive lineman. His 20.0 sacks are just 0.5 short of cracking the school's top-10 list.
- He's also been credited with 28.0 tackles for loss in his first three years, which is four short of cracking the top 10 on the school's all-time list.

Two Shutouts in the Same Season

- The Louisville defense had one of its most dominating defensive performances of the season in the 23-0 win over Duke – the second shutout of the season.
- With the 23-0 of No. 20 Duke, the Cardinals shut out a ranked opponent for the first time in program history.
- Louisville shut out a conference opponent for the third time in the past 50 years and the second time since joining the ACC.
- Louisville shut out two opponents in a single season for the first time since 2010 when the Cards blanked Memphis 56-0 and Connecticut 26-0.
- Louisville limited Duke to 202 yards of total offense and 51 yards rushing.
- Duke's 202 yards of total offense is the third lowest total by a ranked Louisville opponent, surpassing only the 175 yards by No. 9 Miami in 1950 and 189 yards by No. 25 Alabama in 1991.
- The Cards had held four straight opponents under 300 yards of total offense for the first time since 2013-14.
- The Cards had held four straight opponents under 100 rushing yards for the first time since 2016.
- Louisville held Duke to nine first downs, matching the lowest by a ranked opponent in program history which came in a 13-13 tie at No. 9 Miami in 1950.
- With their 56-0 win over Murray State, the Cards recorded their first shutout victory since a 30-0 win vs. Syracuse on Nov. 20, 2020, and their largest shutout victory since a 72-0 win vs. Florida International on Sept. 21, 2013. It marked the 95th shutout victory alltime in school history.
- It was the first shutout win in a home opener since the Cards blanked Kentucky 28-0 to open the 2004 home schedule.
- The Cardinals forced eight three-and-outs and allowed the Racers into Louisville territory just three times.
- Louisville forced 10 punts and turned the Racers over three times, forcing two fumbles and recording an interception.

Don't Throw to Riley

- Cornerback Quincy Riley has been a solid corner for the last two seasons since transferring from Middle Tennessee.
- In 2023, Riley is seventh in tackles with 38 and is second on the squad with two interceptions and owns the team lead with nine pass breakups.
- Riley is 22nnd in the country with 11 passes defended.
- Last season, Riley led the team with three interceptions.
- The native of Columbia, S.C., has 12 career interceptions.

Reiger is All Production

- Defensive lineman Mason Reiger is all about production. The junior defensive end recorded the game's only sack in the 38-31 win over Miami. It was his fifth sack in only seven games this season, which is second on the team. He has recorded 16 tackles and 6.0 of them have been behind the line of scrimmage.
- In his career, Reiger has only played in 30 games, but has 17.5 tackles for loss and 8.0 sacks, while forcing four fumbles as well.

Lopez Steps In

- The Cardinals saw another unexpected contributor in the win over Miami. Placecker Nick Lopez booted a 40-yard field goal in the third quarter to give the Cards a 23-21 lead. It was his first field goal after transferring from Cal in the summer.
- Lopez spent three seasons at Cal before enrolling at Louisville late this past summer. He was 1-of-1 during his career with the Bears.

Hodges Takes Over As Punter

- Punter Brady Hodges, who has mainly served as the team's holder, has taken over as the team's punter. In the last four games, Hodges has punted 15 times for an average of 44.3 yards and has a long of 51 yards.
- In the win over Miami, Hodges punted four times for an average of 44.2 yards per punt, including a 51-yarder.
- Against Virginia Tech, Hodges booted the ball four times for an average of 46.0 yards and knocked one inside the 20-yard line.
- Hodges made his debut as a punter against Duke, punting three times for an average of 43.0 yards an attempt.



LOUISVILLE CANDINALS



Overall Record: 76-45 **Louisville Record:** 10-1

THE BROHM FILE

Birthdate: April 24, 1971
Hometown: Louisville, Ky.
Wife: Jennifer
Children: Brady, Brooke
College: Louisville '94

OVERALL HEAD COACHING RECORD LOUISVILLE: 10-1 (2023-) PURDUE: 36-34 (2017-22) WESTERN KENTUCKY: 30-10 (2014-16)

Coaching Experience

2023	Louisville Head Coach			
2017-22	Purdue Head Coach			
2014-16	Western Kentucky Head Coach			
2013	Western Kentucky Asst. HC			
	Offensive Coordinator/QB			
2012	UAB Offensive Coordinator/QB			
2010-11	Illinois Quarterbacks			
2009	Florida Atlantic Quarterbacks			
2008	Louisville Asst. HC/OC			
2007	Louisville Asst. HC/QB			
2003-06	Louisville Quarterbacks			
2002	Louisville Fire Head Coach			

As a Head Coach:

2014	Western Kentucky	Bahamas - W
2015	Western Kentucky	Miami Beach - W
2016	Western Kentucky	Boca Raton- W
2017	Purdue	Foster Farms - W
2018	Purdue	Music City - L
2021	Purdue	Music City - W

As an Assistant:

2003	Louisville	GMAC - L
2004	Louisville	Liberty Bowl - L
2005	Louisville	Gator Bowl - L
2006	Louisville	Orange Bowl - W
2010	Illinois	Texas Bowl - W
2011	Illinois	Fight Hunger Bowl - W



Jeff Brohm, one of the most accomplished signal callers in school history, returns to his alma mater to lead the University of Louisville football program.

Brohm ushers in a new era of UofL football after elevating the Purdue program to unprecedented success during his six seasons as head coach.

Hired on Dec. 5, 2016, he guided the Boilermakers to four bowl appearances and the school's first Big Ten West Divisional title in 2022.

Prior to his arrival in West Lafayette, the Boilermakers won a combined nine games over four seasons. In his six seasons at Purdue, Brohm compiled a 36-34 overall mark with the Boilermakers. He led the program to notable victories, posting three wins over Top 3 teams: No. 2 Ohio State in 2018; No. 2 Iowa in 2021; and, No. 3 Michigan State in 2021.

Over the last two seasons, Brohm's teams compiled a 17-9 record, including a 9-4 mark in 2021 – the school's first nine-win season since 2003. The school achieved back-to-back winning seasons for the first time since 2006-07.

In nine seasons as a head coach, Brohm boasts a career record of 66-44, a .600 winning percentage, and has positioned himself as one of the top offensive minds in the country. His passing offenses have placed in the top 20 in eight of his nine seasons as an FBS coach, which ranked 13th on average over that span.

In his tenure at Purdue, Brohm produced nine National Football League draft picks, highlighted by defensive end George Karlaftis, who was selected as the No. 23 pick in the first round by the Kansas City Chiefs in 2022. Wide receiver Rondale Moore was a second-round selection in 2021 by the Arizona Cardinals, and wideout David Bell was taken in the third round by the Cleveland Browns in 2022.

Playing in Brohm's high-powered offense, several Boilermakers were honored for their accomplishments within the league. Moore and Bell captured back-to-back Big Ten Freshman of the Year awards and Big Ten Wide Receiver of the Year awards, while Brycen Hopkins was tabbed the Big Ten Tight End of the Year in 2019. Moore was also the 2018 Paul Hornung Award winner as the nation's most versatile player.

The 2021 season featured a 9-4 record, the second-most wins in Purdue history. The Boilermakers tied for second in the Big Ten West, which included a pair of Top 5 victories over No. 2 lowa and No. 3 Michigan State, which handed both teams their first loss of their respective campaigns. The Boilermakers capped the campaign with a 48-45 overtime victory over Tennessee at the TransPerfect Music City Bowl in Nashville, Tenn.

Purdue exceeded all expectations in his first season in 2017 and put the program on the map nationally. The Boilermakers won seven games, recaptured both of its rivalry trophies (the Cannon and the Old Oaken Bucket), and finished the season with Foster Farms Bowl victory over Arizona. They followed that up in 2018 with another Bowl appearance, and Top 25 victories over Boston College, Iowa, and a monumental victory over No. 2 Ohio State at Ross-Ade Stadium.

Prior to taking over in West Lafayette, Brohm spent three seasons at Western Kentucky, where he compiled a remarkable 30-10 overall record (.750 winning percentage), including a 19-5 Conference USA mark (.792), from 2014 to 2016. The Hilltoppers were league champions in 2015 and 2016, the school's first back-to-back titles as an FBS member. They won the 2014 Bahamas Bowl (49-48 over Central Michigan) and the 2015 Miami Beach Bowl (45-35 over Miami), as well as the 2016 Boca Raton Bowl (51-31 over Memphis under interim head coach Nick Holt).

Western Kentucky was ranked No. 24 in the final 2015 Associated Press poll.

In his first go-around as a head coach at Western Kentucky, the Hilltoppers were one of the most explosive offensive units in the nation, averaging 44.6 points, 356.6 passing yards and 526.2 yards of total offense per game over three seasons on The Hill.

Under Brohm's tutelage, WKU's starting quarterbacks completed 69.2 percent of their passes and threw 131 touchdowns and just 25 interceptions. The offense averaged a hefty 7.3 yards per play, while running 72.1 plays per game. Brohm's teams rewrote the WKU record book, breaking more than 75 school offensive records since 2013, when the Louisville native served as assistant head coach, offensive coordinator and quarterbacks coach.

Western Kentucky ranked in the top 10 nationally in scoring offense (No. 6 in 2014, No. 3 in 2015 and No. 1 in 2016), passing offense (No. 2 in 2014, No. 4 in 2015 and No. 5 in 2016) and total offense (No. 4 in 2014, No. 9 in 2015 and No. 5 in 2016) each of Brohm's three seasons as head coach.

As an assistant at his alma mater (2003-08), Brohm played an integral role in coaching during the high point of Louisville football. Serving as the quarterbacks coach in 2006, with his brother Brian as the quarterback, the Cardinals finished the season with a school best 12-1 record, which was capped by winning the Orange Bowl – the school's first appearance in the Bowl Championship Series. That season, the offense ranked second nationally in total offense, fourth in scoring offense and were seventh in passing offense and 12th in rushing.

As the offensive coordinator in 2007, Louisville was just as explosive, finishing fourth nationally in passing offense, six in total offense and 18th in scoring.

One of the top quarterbacks in school history, Brohm returns to UofL where he enjoyed an outstanding collegiate career from 1989-93. A three-year starter, he still ranks among the Cardinals' career leaders in touchdown passes (tied for eighth, 38), total offense (ninth, 5,410), completion percentage (ninth, .562), passing yards (10th, 5,451), and passing efficiency (ninth, 129.97), passing attempts (10th, 715) and completions (10th, 402) through the 2022 season. Brohm was voted the team's Most Valuable Player during both his junior and senior seasons, and his No. 11 became part of the Louisville Ring of Honor in 2006.

Professionally, Brohm played eight seasons in the NFL, competing with the San Diego Chargers (1994), Washington Redskins (1995-96), San Francisco 49ers (1997-98), Tampa Bay Buccaneers (1998), Denver Broncos (1999) and Cleveland Browns (2000). In eight career games - all with the 49ers - he completed 37 of 58 passes (63.8 percent) for 353 yards with one touchdown and one interception. His best game came Oct. 27, 1996, when he completed 19 of 30 passes for 176 yards and a touchdown to lead San Francisco to a 10-9 win over the Houston Oilers. In 2001, Brohm played in the XFL for the Orlando Rage and was named first-team All-XFL.

A standout at Trinity High, Brohm was awarded the Kentucky Mr. Football Award as a senior in 1988, while leading the Shamrocks to a state championship and undefeated season. Brohm was named the Kentucky High School Player of the Decade for the 1980s and was inducted into the Kentucky High School Athletic Association Hall of Fame in 2014.

A native of Louisville, Brohm, 51, (born April 24, 1971) earned his bachelor's degree in business administration in 1994. He and his wife, Jennifer, have a son, Brady, and a daughter, Brooke.



Date	Opponent	Cm	npAtt	Pct	Yds	TD	Int	Att	Yds	TD
2023-09-01	Georgia Tech, W	18	31	58.1	247	3	1	9	51	0
2023-09-07	Murray State, W	16	22	72.7	237	1	2	4	12	0
2023-09-16	Indiana, W	13	23	56.5	238	1	1	8	42	0
2023-09-23	Boston College, W	18	21	85.7	388	5	0	6	2	1
2023-09-29	NC State,W	21	35	60.0	286	1	2	9	-21	0
2023-10-7	Notre Dame, W	17	24	70.8	145	1	0	4	-12	0
2023-10-14	Pitt, L	29	52	55.8	350	1	2	6	-33	0
2023-10-28	Duke, W	11	16	68.7	117	0	0	7	-2	0
2023-11-4	Virginia Tech, W	11	12	91.7	141	1	0	5	18	0
2023-11-9	Virginia, W	19	28	67.9	243	2	1	4	-6	0
2023-11-18	Miami, W	24	37	64.9	308	3	1	5	11	0
2022-09-03	California-Davis, W	23	35	65.7	268	3	1	3	-10	0
2022-09-10	UNLV, W	28	39	71.8	278	1	1	7	-16	0
2022-09-17	Notre Dame, L	16	37	43.2	184	1	0	12	34	1
2022-09-24	Arizona, W	18	28	64.3	245	3	0	0	0	0
2022-10-01	Washington State, L	23	33	69.7	272	0	0	7	-28	0
2022-10-15	Colorado, L	29	52	55.8	262	1	1	3	-16	0
2022-10-22	Washington, L	21	34	61.8	245	3	0	5	-28	0
2022-10-29	Oregon, L	20	33	60.6	214	1	2	4	-31	0
2022-11-05	USC, L	35	49	71.4	406	3	1	4	-10	0
2022-11-12	Oregon State, L	22	34	64.7	147	0	1	3	-20	0
2022-11-19	Stanford, W	23	43	53.5	280	1	2	3	-3	0
2022-11-25	UCLA, L	24	34	70.6	318	4	0	1	2	0
2021-09-04	Oregon State, W	29	41	70.7	313	2	0	3	-9	0
2021-09-11	Connecticut, W	16	20	80.0	245	4	0	2	-7	0
2021-09-18	Notre Dame, L	25	36	69.4	187	1	0	4	-3	0
2021-09-25	Illinois, W	12	21	57.1	95	0	0	4	-8	0
2021-10-16	Iowa, W	1	2	50.0	3	0	0	5	20	0
2021-10-23	Wisconsin, L	3	6	50.0	19	0	0	8	0	0
2021-11-27	Indiana, W	1	1	100.0	2	0	0	1	4	0
2020-11-20	Minnesota, L	35	42	83.3	367	3	1	5	22	0
2020-11-28	Rutgers, L	20	35	57.1	237	2	1	6	22	1
2020-12-05	Nebraska, L	33	47	70.2	334	3	0	5	-23	0
2019-09-14	TCU, L	13	29	44.8	181	1	2	7	-4	0
2019-09-28	Minnesota, L	23	41	56.1	245	2	2	8	29	0
2019-10-05	Penn State, L	13	27	48.1	119	1	0	14	-65	0
2019-10-12	Maryland, W	33	41	80.5	420	3	0	5	13	0
2019-10-19	Iowa, L	30	50	60.0	327	2	1	7	4	0
2019-10-26	Illinois, L	7	19	36.8	69	0	1	9	18	0
2019-11-02	Nebraska, W	25	34	73.5	242	2	2	12	61	0
	, ,			100	^				-	



Senior (2022)

- Started all 12 games as the Golden Bears' first new starter at quarterback since Chase Garbers assumed the role during the 2018 campaign and started every game he didn't miss due to injury or illness through the 2021 season

– Completed 282-of-451 passes (62.5%) for 3095 yards that rank sixth on Cal's all-time single-season list with 21 touchdowns that rank tied for eighth and nine interceptions for a 131.5 rating, all career highs other than completion percentage and rating

- Ranks third in the Pac-12 and tied for 16th nationally in completions per game (23.50) through the end of the 2022 regular season and completed at least 20 passes in 10 of 12 games including each of the last eight, as well as fifth in the Pac-12

- Also among national leaders in both passing yards (#22 NCAA) and passing yards per game (#30) through the end of the 2022 regular season

- Threw for three touchdowns or more five times and at least one touchdown pass in 10 of 12 games

- Had a string of 137 consecutive passes over three full games and portions of two others without an interception until he was intercepted on his third pass attempt at Colorado (Cal's all-time record of 185 consecutive passes without an interception was set by Jared Goff in 2014)

– Member of preseason watch lists for the Senior Bowl and the Unitas Golden Arm Award

Purdue (2018-21)

- Played in 21 games with 13 starts over the final three seasons of his four campaigns and completed 319-of-492 passes (64.8%) for 3405 yards with 26 touchdowns and 10 interceptions for a 136.35 quarterback rating

– Played in nine games including starts in each of the first four and helped his squad post a 3-1 record in those contests as a 2021 junior when he completed 87-of-127 passes (68.5%) for 864 yards with seven touchdowns and no interceptions for a 143.84 quarterback rating playing for a team that finished 9-4 overall and defeated Tennessee in the Transperfect Music City Bowl

– Averaged 312.7 passing yards per game as a 2020 sophomore when he played in and started the final three games of the season and completed 88-of-124 passes (70.9%) for 938 yards with eight touchdowns and two interceptions for a 152.57 quarterback rating

– Played in seven games with six starts and completed 144-of-241 passes for 1603 yards with 11 touchdowns and eight interceptions as a 2019 sophomore

- Named the Big Ten Offensive Player of the Week for his performance in a 40-14 win over Maryland as a 2019 sophomore when he completed 33-of-41 passes (80.4%) for 420 yards and three touchdowns with his completions, completion percentage and passing yards career bests

Credited with 105 career rushing attempts for 74 yards with one touchdown
 Trapped opponents inside their own 20-yard line on both of his career punt attempts as a 2020 sophomore in the season finale against Nebraska

- Earned Academic All-Big Ten honors in each of his final three seasons (2019-21)

STATISTICAL HIGHS AND LOWS UNDER JEFF BROHM

LOUISVILLE

Pass Comp Highs

vs. Miami, 2023

vs. NC State, 2023

Pass Comp Lows

vs. Duke, 2023

vs. Indiana, 2023

Scoring Highs

Scoring Lows

29

24

25

21

11

12

13

56

56

39

38

13

21

21

23

vs. Pittsburgh, 2023

vs. Murrav State, 2023

vs. Virginia Tech, 2023

vs. Murray State, 2023

vs. Boston College, 2023

vs. Georgia Tech, 2023

vs. Miami, 2023

vs. NC State, 2023

vs. Indiana, 2023

vs. Duke, 2023

vs. Pittsburgh, 2023

Total Offense Highs

- 690 vs. Murray St., 2023 582 vs. Boston College, 2023
- 474 vs. Georgia Tech, 2023
- 470 vs. Miami, 2023

Total Offense Lows

- 306
 vs. NC State, 2023

 330
 vs. Notre Dame, 2023
- 351 vs. Duke. 2023

First Down Highs

- vs. Murray State, 2023
 vs. Pittsburgh, 2023
- 26 vs. Miami, 2023
- 20 vs. Boston College, 2023
- 21 vs. Georgia Tech, 2023

First Down Lows

- 17 vs. Notre Dame, 2023
- vs. Virginia Tech, 2023
 vs. NC State, 2023

Rushing Highs

- 344 vs. Murray State, 2023
- 234 vs. Duke, 2023 231 vs. Virginia Tech 2
- vs. Virginia Tech, 2023
 vs. Georgia Tech, 2023

Rushing Lows

- 20 vs. NC State, 2023
- 71 vs. Pittsburgh, 2023

Rush Attempt Highs

- 48 vs. Duke, 2023
- 44 vs. Murray State, 2023
- 41 vs. Boston College, 202340 vs. Notre Dame, 2023

10 1011010 20110, 2020

- **Rush Attempt Lows**
- 29 vs. NC State, 2023 31 vs. Virginia, 2023
- 32 Pittsburgh, 2023
- 34 Georgia Tech, 2023
- 34 Miamni, 2023

Passing Highs

- 388 vs. Boston College, 2023
 350 vs. Pittsburgh, 2023
- 346 vs. Murray State, 2023
- 308 vs. Miami, 2023
- 286 vs. NC State, 2023

Passing Lows

- 117 vs. Duke, 2023
- 145 vs. Notre Dame, 2023151 vs. Virginia Tech, 2023

Pass Attempt Highs

- 52 vs. Pittsburgh, 2023 47 vs. Miami, 2023 35 vs. NC State, 2023 34 vs. Murray State, 2023
- 34 vs. Murray State, 202331 vs. Georgia Tech, 2023

01 10.0001gld 10011,2020

Pass Attempt Lows

- vs. Virginia Tech, 2023
 vs. Duke, 2023
- 21 vs. Boston College, 2023

Tota	al Offense Highs
488	vs. Georgia Tech, 2023
486	vs. Miami, 2023
434	vs. Virginia, 2023
434	vs. Virginia, 2023
427	vs. Boston College, 2023
357	vs. Indiana, 2023
Tota	al Offense Lows
140	vs. Virginia Tech, 2023
166	vs. Murray State, 2023
201	vs. NC State, 2023

 201
 vs. NC State, 2023

 202
 vs. Duke, 2023

First Down Highs

- vs. Georgia Tech, 2023
 vs. Boston College, 2023
 vs. Virginia, 2023
 vs. Miami, 2023
 vs. Indiana, 2023
- First Down Lows 8 vs. Murray State, 2023 9 vs. Duke, 2023
- 9 vs. NC State, 2023

Rushing Highs

- 175 vs. Georgia Tech, 2023159 vs. Miami, 2023
- 132 vs. Boston College, 2023120 Virginia, 2023
- 120 VII YII IId, 2023

Rushing Lows

44 vs. Georgia Tech, 2023
51 vs. Duke, 2023
58 vs. Indiana, 2023

Rush Attempt Highs

- 38 vs. Georgia Tech, 2023 36 vs. Virginia 2023
- 36 vs. Virginia, 202333 vs. Pittsburgh, 2023
- 32 vs. Murray State, 2023
- Rush Attempt Lows
- 21 vs. Duke, 2023
- 26 vs. Miami, 2023
- 27 vs. Indiana, 2023
- 28 Notre Dame, 2023
- 28 Virginia Tech, 2023

Passing Highs

- 329 vs. Miami, 2023314 vs. Virginia, 2023
- 313 vs. Georgia Tech, 2023
- 299 vs. Indiana, 2023
- 295 vs. Boston College, 2023
- 254 vs. Notre Dame, 2023

Passing Lows

- 72 vs. Virginia Tech, 2023
- 72 vs. Murray State, 2023
- 112 vs. NC State, 2023

Pass Attempt Highs

- 41 vs. Boston College, 2023
- 39 vs. Miami, 2023
- 38 vs. Notre Dame, 2023
- vs. Georgia Tech, 2023
 vsa. Virginia, 2023

Pass Attempt Lows

- vs. Murray State, 2023
 vs. Virginia Tech, 2023
- 26 vs. Pittsburgh, 2023



OPPONENTS

ghs 🔰 Pass Comp Highs

12 13

13

38

34

31

28

24

0

0

3

10

- 24
 vs. Miami, 2023

 24
 vs. Indiana, 2023

 22
 vs. Notre Dame, 2023

 21
 vs. Boston College, 2023

 20
 vs. Virginia, 2023
 - Pass Comp Lows 12 vs. Duke, 2023
 - vs. Pittsburgh, 2023 vs. Virginia Tech, 2023 vs. NC State, 2023

vs. Pittsburgh, 2023

vs. Miami, 2023

vs. Virginia, 2023

vs. Duke, 2023

vs. Georgia Tech, 2023

vs. Boston College, 2023

vs. Murray State, 2023

vs. Virginia Tech, 2023

vs. NC State, 2023

Scoring Highs

Scoring Lows

LOUISVILLE CARDINALS

LOUISVILLE

2023 (10-1, 7-1 ACC)					
Date	Opponent	Score	W/L		
Sept. 1	vs. Georgia Tech*	39-34	W		
Sept. 7	Murray State	56-0	W		
Sept. 16	vs. Indiana	21-14	W		
Sept. 23	Boston College*	56-28	W		
Sept. 29	at NC State*	13-10	W		
Oct. 7	#10 Notre Dame	33-20	W		
Oct. 14	at Pitt*	21-38	L		
Oct. 28	Duke*	23-0	W		
Nov. 4	Virginia Tech*	34-3	W		
Nov. 9	Virginia*	31-24	W		
Nov. 18	at Miami*	38-31	W		
Nov. 25	Kentucky				

PURDUE

FORDOL					
2022 (8·	-6, 6-3 BIG TEN)W				
DATE	OPPONENT	SCORE	W/L		
Sept. 1	Penn State	31-35	L		
Sept. 10	Indiana State	56-0	W		
Sept. 17	at Syracuse	29-32	L		
Sept. 24	FAU	28-26	W		
Oct. 1	at #21 Minnesota*	20-10	W		
Oct. 8	at Maryland*	31-29	W		
Oct. 15	Nebraska*	43-37	W		
Oct. 22	at Wisconsin*	24-35	L		
Nov. 5	lowa*	3-24	L		
Nov. 12	at #21 Illinois*	31-24	W		
Nov. 19	Northwestern*	17-9	W		
Nov. 26	at Indiana	30-16	W		
Dec. 3	vs. #2 Michigan	22-43	L		

2021 (9-4, 6-3 BIG TEN)

DATE	OPPONENT	SCORE	W/L
DAIE			VV/L
Sept. 4	Oregon State (N)	30-21	W
Sept. 11	at UConn	49-0	W
Sept. 18	at #10 Notre Dame	13-27	L
Sept. 25	Illinois*	13-9	W
Oct. 2	Minnesota*	13-20	L
Oct. 16	at #2 lowa*	24-7	W
Oct. 23	#25 Wisconsin*	13-30	L
Oct. 30	at Nebraska*	28-23	W
Nov. 6	#3 Michigan State*	40-29	W
Nov. 13	at #4 Ohio State*	31-59	L
Nov. 20	vs. Northwestern*	32-14	W
Nov. 27	Indiana*	44-7	W
1	Music City Bowl – Nas	hville, Tenn.	
Dec. 30	vs. Tennessee	48-45 (OT)	W

2020 (2-4, 2-4 BIG TEN)

DATE	OPPONENT	Score	W/L
Oct. 24	lowa*	24-20	W
Oct. 31	at Illinois*	31-24	W
Nov. 14	#23 Northwestern*	20-27	L
Nov. 20	at Minnesota*	31-34	L
Nov. 28	Rutgers*	30-37	L
Dec. 5	Nebraska*	27-37	L

W/L

SCORE

2019 (4-8, 3-6 BIG TEN) DATE OPPONENT

Aug. 30	at Nevada	31-34	L
Sept. 7	Vanderbilt	42-24	W
Sept. 14	TCU	13-24	L
Sept. 28	Minnesota*	31-38	L
Oct. 5	at #12 Penn State*	7-35	L
Oct. 12	Maryland*	40-14	W
Oct. 19	at #23 lowa*	20-26	L
Oct. 26	Illinois*	6-24	L
Nov. 2	Nebraska*	31-27	W
Nov. 9	at Northwestern*	24-22	W
Nov. 23	at #12 Wisconsin*	24-45	L
Nov. 30	Indiana*	41-44 (2 OT)	L

2018 (6-7, 5-4 BIG TEN) DATE OPPONENT W//I Score Aug. 30 Northwestern* 27-31 L 19-20 Sept. 8 Eastern Michigan Т Sept. 15 Missouri 37-40 1 Sept. 22 #23 Boston College 30-13 W W Sept. 29 at Nebraska* 42-28 Oct. 13 at Illinois* 46-7 W Oct. 20 #2 Ohio State* 49-20 W Oct. 27 at Michigan State* 13-23 Т W Nov. 3 #16 lowa* 38-36 Nov. 10 at Minnesota* 10-41 L 44-47 (3 OT) Nov. 17 Wisconsin* L Nov. 24 at Indiana* 28-21 W Music City Bowl - Nashville, Tenn. Dec. 28 vs. Auburn 14-63 L 2017 (7-6, 4-5 BIG TEN) DATE OPPONENT SCORE W/L Sept. 2 vs. #16 Louisville 28-35 L Sept. 8 Ohio 44-21 W Sept. 16 at Missouri 35-3 W Sept. 23 #8 Michigan* 10-28 L Oct. 7 Minnesota* 31-17 W Oct. 14 at #7 Wisconsin* 9-17 L Oct. 21 at Rutgers* 12-14 L Oct. 28 Nebraska* 24-25 L W Nov. 4 Illinois* 29-0 at #23 Northwestern* 13-23 Nov. 11 Т Nov. 18 at Iowa* 24-15 W Nov. 25 Indiana* 31-24 W Foster Farms Bowl - Santa Clara, Calif Dec. 27 vs. Arizona 38-35 W WESTERN KENTUCKY 2016 (11-3, 7-1 C-USA) DATE OPPONENT W/L SCORE Sept.1 Rice* 46-14 W Sept. 10 at #1 Alabama 10-38 L Sept. 17 at Miami (Ohio) 31-24 W Sept. 24 Vanderbilt 30-31 (OT) L Oct. 1 Houston Baptist 50-3 W 5255 Oct. 6 at LA Tech* L Oct. 15 at Middle Tennessee* 44-43 (2OT) W Oct. 22 Old Dominion* 59-24 W Oct. 29 at Florida Atlantic* 52-3 W Nov. 5 FIU* 49-21 W Nov. 12 North Texas* 45-7 W Nov. 26 at Marshall* 60-6 W W Dec. 3 LA Tech# 58-44 Boca Raton Bowl - Boca Ration, Fla. W, 51-31 W Dec. 20 vs. Memphis 2015 (12-2, 8-0 C-USA) DATE OPPONENT SCORE W/L Sept. 3 at Vanderbilt 14-12 W Sept. 10 LA Tech* 41-38 W Sept. 19 at Indiana 35-38 L Sept. 26 Miami (Ohio) 56-14 W Oct. 3 at Rice* 49-10 W Oct. 10 Middle Tennessee* 58-28 W Oct. 15 at North Texas* W 55-28 Oct. 24 at #5 LSU 20-48 L Oct. 31 at Old Dominion* 55-30 W Nov. 7 Florida Atlantic* 35-19 W Nov. 21 at FIU* 63-7 W 49-28 Nov. 27 Marshall* W Dec. 5 Southern Miss 45-28 W Miami Beach Bowl - Miami, Fla. W Dec. 21 vs. South Florida 45-35



2014 (8-	·5, 4-4 C-USA)		
DATE	OPPONENT	SCORE	W/L
Aug. 29	Bowling Green	59-31	W
Sept. 6	at Illinois	34-42	L
Sept. 13	at Middle Tennessee*	47-50 (3OT)	L
Sept. 27	at Navy	36-27	W
Oct. 4	UAB*	39-42	L
Oct. 18	at Florida Atlantic*	38-45	L
Oct. 25	Old Dominion*	66-51	W
Nov. 1	at LA Tech*	10-59	L
Nov. 8	UTEP*	35-27	W
Nov. 15	Army	52-24	W
Nov. 22	UTSA*	45-7	W
Nov. 28	at #19 Marshall	67-66 (OT)	W
В	ahamas Bowl – Nassa	u, Bahamas	
Dec. 24	vs. Central Michigan	49-48	W

L&N FEDERAL CREDIT UNION STADIUM



L&N Stadium, which already was in a class of its own, received a substantial renovation in 2018, and now sits as one of the best facilities in all of college football.

L&N Federal Credit Union, a cooperative, financial institution located in Louisville, has inked a naming rights deal with the University of Louisville that renames Cardinal Stadium to L&N Federal Credit Union Stadium on January 30, 2023.

A 20-year, \$41-million commitment secures the naming rights with the university through 2042. Opened in 1998 and renovated in 2010 and 2019, Cardinal Stadium is a 58,923 seat facility located at the corner of Floyd Street and Central Avenue and is home to the UofL football program.

The Cardinals completed a \$63.3-million dollar expansion of the stadium, which also included a major upgrade to the Howard Schnellenberger Football Complex.

In the recent construction, 5,900 seats were added, providing a unique look in the end zone structure and increasing the total capacity to about 60,800. The construction also generated an additional 25,000 square feet of space.

The expansion included 800 modern club seats, 68 premium loge level boxes, and 12 exclusive field level suites. The club seats have access to a premier gathering area that provide viewing access to the field. Fans in that area have an exclusive view of the players, as they exit the football complex through a tunnel and run onto the gridiron from a middle of the field level entrance.

While the seating areas have drastically improved many of the sightlines, fans also will notice additional amenities that will enhance the game day experience. Two 40-foot by 80-foot LED videoboards were installed in the north end zones and a 24-foot by 92-foot football videoboard was installed in the south end zone. The stadium possesses over 8,000-square feet of ribbon boards throughout the stadium, while a total of 344 feet of ribbon boards are mounted on the east and west sides of the stadium.

L&N Stadium, which opened in 1998, featured a capacity of 42,000. In 2010, over 10,000 additional chairback seats were added to a second deck on the east side of the stadium in the UPS Flight Deck. The project included 33 new luxury suites on the Stites & Harbison Suite Level and 2,000 premium loge seats were added to the east side.

A 60-foot wide Norton's Terrace was constructed at the top of the south end zone, connecting the east and west sides of the stadium. A part of the previous expansion was the PNC Club, a 20,000-square-foot, glass-enclosed area that stretches from end zone to end zone at the loge level on the east side of the stadium.

The temperature-controlled club features a full-service bar, concessions, large-screen televisions, lounge seating and tables. It has more than 1,700 outdoor seats under cover with heaters and fans.

In addition to being available during football games, the PNC Club is used for other com-

STADIUM QUICK FACTS

First Game: Sept. 5, 1998
Result: Kentucky 68, Louisville 34
Stadium Record: 119-45
Capacity: 58,923
Surface: FieldTurf (new in 2023)

TOP L&N STADIUM CROWDS

59,081	vs. Notre Dame, 10/7/23
58,187	vs. Notre Dame, 9/2/19
55,632	vs. Florida State, 9/17/16
55,588	vs. Clemson, 9/16/17
55,428	vs. Miami, 9/1/14
55,414	vs. Florida State, 10/30/14
55,396	vs. Clemson, 9/17/15
55,386	vs. Kentucky, 9/2/12
55,332	vs. Ohio, 9/1/13
55,327	vs. Kentucky, 9/4/10
	58,187 55,632 55,588 55,428 55,414 55,396 55,386 55,332

L&N STADIUM BESTS

Total Yards: 549, Brian Brohm, Syracuse, 2007 Rushing Yds: 275, Anthony Allen, M. Tennessee, 2007

Pass Attempts: 65, Brian Brohm, Syracuse, 2007 Pass Completions: 45, Brian BrohmSyracuse , 2007

Passing Yards: 555, Brian Brohm, Syracuse, 2007 Passing TD: 6, Lamar Jackson, Charlotte, 2016 Receptions: 12, Harry Douglas, Syracuse, 2007 Receiving Yards: 214, DeVante Parker, Florida St., 2014

TEAM

Total Yards: 779, Houston, 2003 Rushing Yards: 445, Houston, 2003 Rushing Touchdowns: 7, Florida State, 2016 (3x)



OFFENSE											
GAME	LT	LG	С	RG	RT	QB	RB	TE	WR	WR	WR
Georgia Tech	Tyler	Gonzalez	Hudson	Brown	Miller	Plummer	Jordan	Lifson	Calloway	Coleman	Thrash
Murray State	Tyler	Gonzalez	Hudson	Brown	Miller	Plummer	Jordan	Lifson	Kurisky	Calloway	Thrash
Indiana	Tyler	Gonzalez	Hudson	Brown	Miller	Plummer	Jordan	Lifson	Calloway	Coleman	Thrash
Boston College	Tyler	Gonzalez	Hudson	Brown	Miller	Plummer	Jordan	Lifson	Bell	Coleman	Thrash
NC State	Tyler	Gonzalez	Hudson	Brown	Miller	Plummer	Jordan	Kurisky	Bell	Coleman	Thrash
Notre Dame	Tyler	Gonzalez	Hudson	Brown	Miller	Plummer	Jordan	Kurisky	Bell	Coleman	Thrash
Pitt	Tyler	Gonzalez	Hudson	Collins	Miller	Plummer	Jordan	Kurisky	Bell	Coleman	Thrash
Duke	Tyler	Gonzalez	Hudson	Collins	Miller	Plummer	Jordan	Kurisky	Bell	Coleman	Thrash
Virginia Tech	Tyler	Gonzalez	Hudson	Colins	Miller	Plummer	Jordan	Kurisky	Martin	Bell	Coleman
Virginia	Tyler	Gonzalez	Hudson	Colins	Miller	Plummer	Jordan	Martin	Bell	Coleman	Thompson
Miami	Tyler	Gonzalez	Hudson	Colins	Miller	Plummer	Jordan	Kurisky	Bell	THrash	Huggins-Bruce
Kentucky											

DEFENSE

GAME	DE	NT	DT	DE	LB	LB	LB	CB	S	S	СВ
Georgia Tech	Gillotte	Tell	Puryear	Herron	Quinn	Alderman	Perry	Riley	Minkins	Neal	Brownlee
Murray State	Gillotte	Tell	Lole	Herron	Quinn	Alderman	Perry	Riley	Kelly	Neal	Brownlee
Indiana	Gillotte	Tell	Lole	Herron	Quinn	Alderman	Perry	Riley	Kelly	Neal	Brownlee
Boston College	Gillotte	Tell	Puryear	Herron	Quinn	Alderman	Perry	Riley	Minkins	Neal	Brownlee
NC State	Gillotte	Tell	Puryear	Herron	Quinn	Alderman	Perry	Riley	Kelly	Neal	Brownlee
Notre Dame	Gillotte	Tell	Puryear	Herron	Quinn	Alderman	Perry	Riley	Kelly	Neal	Brownlee
Pitt	Gillotte	Tell	Puryear	Herron	Quinn	Alderman	Perry	Riley	Kelly	Neal	Brownlee
Duke	Gillotte	Tell	Lole	Herron	Quinn	Alderman	Perry	Riley	Kelly	Minkins	Duck
Virginia Tech	Gillotte	Tell	Lole	Herron	Quinn	Alderman	Perry	Riley	Kelly	Neal	Duck
Virginia	Gillotte	Tell	Lole	Herron	Quinn	Alderman	Perry	Riley	Kelly	Neal	Duck
Miami	Gillotte	Tell	Lole	Herron	Quinn	Alderman	Perry	Riley	Kelly	Neal	Duck
Kentucky											

CAREER STARTS

OFFENSE						
PLAYER	'23	'22	'21	'20	'19	TOTAL
Renato Brown	6	13	12	9	0	40
Eric Miller	11	14	13	0	2	40
Jack Plummer	11	12	4	3	6	36
John Paul Flores	0	6	10	-	10	26
Vincent Lumia	0	11	10	5	-	26
Bryan Hudson	11	13	5	0	0	29
Willie Tyler	11	9	9	-	-	29
Lance Robinson	0	11	12	-	-	23
Jamari Thrash	9	12	1	4	0	26
Kevin Coleman	9	13	-	-	-	22
Michael Gonzalez	: 11	5	1	0	0	17
Jawhar Jordan	11	4	0	0	0	15
A. Huggins-Bruce	e 1	7	1	0	0	9
Jadon Thompson	า1	1	2	-	3	7
Chris Bell	8	0	-	-	-	8
Josh Lifson	4	0	0	0	0	4
Nate Kurisky	7	0	0	0	0	7
Austin Collins	5	0	0	1	0	6
Harrison Bailey	0	0	0	3	0	3
Jimmy Calloway	3	0	0	0	0	3
Duane Martin	2	0	0	0	0	2
Joshua Black	0	0	0	1	0	1
Joey Gatewood	0	0	0	1	0	1

DEFENSE PLAYER **'23 '22 '21 '20** '19 TOTAL Jarvis Brownlee 8 Cam'Ron Kelly Storm Duck Stephen Herron Ashton Gillotte Dezmond Tell Quincy Riley Jermayne Lole Ben Perry Josh Minkins З Gilbert Frierson Devin Neal -Ramon Puryear Jaylin Alderman 11 З T.J. Quinn -_ Jeff Clark _ _ Trey Franklin Keith Brown З --





LOUISVILL	E SCOR	ING DRIVES	5			
o	Total	Drive	Type of	Scoring	Scoring	
Georgia Tech	Plays	Yards	Time	Score	QTR/Time	Scoring Play
	5	12	1:30	FG	12:13/1	Travelstead 33-yd FG
	10	79	4:26	FG	0:21/1	Travelstead 30-yd FG
	6	75	3:21	TD	5:42/2	Coleman 9-yd pass
	13	68	6:34	FG	8:19/3	Travelstead 22-yd FG
	6	65	2:49	TD	4:41/3	Thrash 5-yd pass
	7	80	2:58	TD	8:08/4	Thrash 20-yd pass
	1	74	0:12	TD	3:41/4	Jordan 74-yd run
	4	8	0:22	FG	2:37/4	Travelstead 38-yd FG
	No. of	Total	Drive	Type of	Scoring	
Murray St.	Plays	Yards	Time	Score	QTR/Time	Scoring Play
	6	76	2:58	TD	10:06/1	Thrash 12-yd run
	9	85	3:25	TD	14:38/2	Guerendo 1-yd run
	2	69	0:44	TD	6:37/2	Thrash 73-yd
	2	80	0:33	TD	2:37/2	Jordan 72-yd run
	6	59	2:30	TD	7:08/3	Jordan 1-yd run
	9	54	4:11	TD	0:58/3	Huggins-Bruce 6-yd run
	3	36	0:57	TD	14:55/4	Brown 4-yd run
	10	74	3:45	TD	9:44/4	Gatewood 34-yd pass
	No. of	Total	Drive	Turne of	Cooring	
Indiana	No. of			Type of	Scoring	Cooring Diev
Indiana	Plays	Yards	Time	Score	QTR/Time	Scoring Play
	2	85	0:15	TD	2:34/1	Thrash 85-yd pass
	13	78	6:26	TD	7:44/2	Turner 2-yd rush
	7	69	2:18	TD	1:52/2	Jordan 25-yd rush
	No. of	Total	Drive	Type of	Scoring	
Boston Coll.	Plays	Yards	Time	Score	QTR/Time	Scoring Play
	5	59	2:19	TD	9:47/1	Jordan 33-yd run
	11	62	5:09	TD	3:21/1	Kurisky 1-yd pass
	5	70	2:05	TD	14:12/2	Bruce 45-yd pass
	8	61	4:04	TD	8:43/2	Plummer 9-yd run
	4	55	2:11	TD	3:19/2	Jordan 2-yd run
	3	75	0:25	TD	0:08/2	Thrash 42-yd pass
	1	75	0:14	TD	14:46/3	Jordan 75-yd pass
	1	55	0:09	TD	10:04/3	Bruce 55-yd pass
	No. of	Total	Drive	Type of	Scoring	
NC State		Yards	Time	Score	Time/QTR	
NC State	Plays					Scoring Play
	3	46	0:56	TD	6:38/3	Bell 39-yd pass
	7 10	40 41	3:13 5:13	FG FG	1:32/3 5:32/4	Travelstead 33-yd FG Travelstead 53-yd FG
	10	11	0.10	10	0.02/4	
Notre Dame	No. of	Total	Drive	Type of	Scoring	On a stime Dise
Notre Dame	Plays	Yards	Time	Score	QTR/Time	Scoring Play
	12	70	7:06	TD	1/6:05	Thrash 9-yd pass
	9	48	4:54	FG	3/8:24	Travelstead 44-yd FG
	2	64	0:43	TD	3/5:45	Jordan 45-yd run
	11	75	4:54	TD	4/11:12	Jordan 21-yd run
	4	7	2:18	FG	4/7:31	Travelstead 45-yd FG
	4	-4	2:18	FG	4/5:02	Travelstead 32-yd FG
	4	8	0:22	FG	4/1:35	Travelstead 35-yd FG
	No. of	Total	Drive	Type of	Scoring	
Pitt	Plays	Yards	Time	Score	QTR/Time	Scoring Play
	5	40	2:08	TD	1/11:39	Bell 7-yd pass
	10	75	3:17	TD	2/11:43	Guerendo 1-yd run
	7	75	0:58	TD	2/0:25	Guerendo 5-yd run
	No. of	Total	Drive	Type of	Scoring	
Duke	Plays	Yards	Time	Score	QTR/Time	Scoring Play
	10	72	5:19	TD	1/7:13	Jordan 14-yd run
		49	3:09	TD	1/1:01	Jordan 23-yd run
	6		0.03	υ	1/ 1.01	Jonuari 20-yu Turi
	6			FG	2/0.40	Travoletood 47 vid EC
	9	59	3:49	FG	2/0:49	Travelstead 47-yd FG
				FG FG FG	2/0:49 3/7:32 3/3:24	Travelstead 47-yd FG Travelstead 20-yd FG Travelstead 24-yd FG

DRIVE SUPERLATIVES

Most Plays/Result: 14 vs. Duke, Field Goal Most Yards/Result: 85 vs. Indiana, Touchdown Most Time/Result: 7:28 vs. Duke, Field Goal Shortest Touchdown Drive (Yards): 36 vs. Murray State Shortest Touchdown Drive (Time): 0:15 vs. Indiana Quickest Touchdown to Start Game: Quickest Touchdown to Start a Half



LOUISVILLE SCORING DRIVES

Va. Tech	No. of Plays 9 6 5 3 2	Total Yards 49 88 63 35 44	Drive Time 5:45 2:50 2:17 1:23 0:50	Type of Score TD TD TD TD TD TD	Scoring OTR/Time 1/6:53 2/14:52 3/9:38 3/6:58 4/8:16	Scoring Play Jordan 1-yd run Guerendo 39-yd run Thompson 37-yd pass Guerendo 12-yd run Guerendo 36-yd run
Virginia	No. Plays 5 10 4 1	Total Yards 60 52 85 73	Drive Time 6:42 4:26 1:27 0:12	Type of Score TD FG TD TD	Scoring OTR/Time 1/6:42 4/11:15 4/6:20 4/3:24	Scoring Play Gatewoood 4-yd pass Travelstead 35-yd FG Huggins-Bruce 52-yd pass Guerendo 73-yd run
Miami	No. Plays 9 5 11 8 11 3	Total Yards 69 45 77 46 89 75	Drive Time 4:50 2:49 2:08 3:27 4:54 1:17	Type of Score TD TD TD FG TD TD TD	Scoring OTR/Time 1/8:02 1/0:18 2/0:08 3/11:28 4/11:02 4/4:17	Scoring Play Kurisky 2-yd pass Guerendo 12-yd run Sylvester 1-yd pass Lopez 40-yd FG Conley 5-yd run Coleman 58-yd pass

USYILE OTTOTALS

LONG	EST RUSHES		
Date	Opponent	UL Player	Yds
9/1	Georgia Tech	Jordan	74
11/9	Virginia	Guerendo	73
9/7	Murray State	Jordan	72
10/7	Notre Dame	Jordan	45
9/7	Murray State	Jordan	38
11/9	Virginia	Jordan	42
9/23	Boston College	Jordan	42
9/23	Boston College	Jordan	33
10/14	Pitt	Turner	30
11/4	Virginia Tech	Guerendo	39
11/4	Virginia Tech	Guerendo	36
11/4	Virginia Tech	Guerendo	27
11/18	Miami	Guerendo	26
9/7	Murray State	Moorman	25
9/16	Indiana	Jordan	25
9/7	Murray State	Guerendo	25
10/28	Duke	Jordan	23
10/7	Notre Dame	Jordan	21
11/18	Miami	Guerendo	21
9/16	Indiana	Plummer	20
11/4	Virginia Tech	Guerendo	20
9/7	Murray State	Conley	19
9/1	Georgia Tech	Plummer	16
9/16	Indiana	Jordan	15
9/7	Murray State	Jordan	15

LONGEST PASSES Date Opponent

LONGI Date	EST PASSES Opponent	UL Player	Yds
9/16	Indiana	Thrash	85
9/23	Boston College	Jordan	74
9/23	Murray State	Thrash	73
11/18	Miami	Coleman	58
9/23			55
9/23	Boston College	Huggins-Bruce	52
9/23	Virginia	Huggins-Bruce	52 48
	Boston College	Bell	
9/23	Boston College	Huggins-Bruce	45
9/16	Indiana	Thrash	43
9/23	Boston College	Thrash	42
9/1	Georgia Tech	Coleman	40
9/29	NC State	Bell	39
9/29	NC State	Bell	38
11/4	Virginia Tech	Thompson	37
9/7	Murray State	Gatewood	34
10/14	Pitt	Calloway	34
9/1	Georgia Tech	Bell	33
9/7	Murray State	Jordan	32
9/23	Boston College	Coleman	32
10/14	Pitt	Thrash	31
10/14	Pitt	Thrash	31
9/29	NC State	Thrash	31
9/7	Murray State	Coleman	30
10/14	Pitt	Calloway	27
9/23	Boston College	Turner	27
9/29	NC State	Coleman	26
9/29	NC State	Jordan	26
9/7	Murray State	Guerendo	25
11/9	Virginia	Calloway	23
11/18	Miami	Kurisky	23
9/1	Georgia Tech	Thrash	23
11/18	Miami	Bell	22
11/18	Miiami	Gatewood	22
10/14	Pitt	Bell	22
11/9	Guerendo	Virginia	21
9/1	Georgia Tech	Thrash	21
9/1	Georgia Tech	Thrash	20
9/7	Murray State	Huggins-Bruce	20
10/28	Duke	Thrash	20

LONGEST RETURNS

Date	Opponent	UL Player	Yards
11/18	Miami	Turner	50
9/23	Boston College	Jordan	40
9/29	NC State	Coleman	26
9/1	Georgia Tech	Jordan	23

LOUISVILLE LONG PLAYS BY THE NUMBERS

Long Plays by Yards	No.	TD
100+	0	0
90-99	0	0
80-89	1	1
70-79	5	5
60-69	0	0
50-59	3	3
40-49	9	3
30-39	17	6
20-29	28	4

IDERƏ		
Long Plays by Type	No.	TD
Rushing	21	10
Passing	39	12
Punt Returns	1	0
Kickoff Returns	3	0
Interceptions	0	0
Fumble Returns	0	0

20-YARDS-PLUS BY PLAYER

Player	No.	TD	Rush	Rec	KR	PR	IR	FR	
Jawhar Jordan	15	8	10	3	2	0	0	0	
Jamari Thrash	11	4	0	11	0	0	0	0	
Kevin Coleman	6	1	0	5	0	1	0	0	
Chris Bell	6	1	0	6	0	0	0	0	
A. Huggins-Bruce	e 4	3	0	4	0	0	0	0	
Jimmy Calloway	3	0	0	3	0	0	0	0	
Isaac Guerendo	10	3	8	2	0	0	0	0	
Maurice Turner	3	0	1	1	1	0	0	0	
Joey Gatewood	2	1	0	2	0	0	0	0	
Kaden Moorman	1	0	1	0	0	0	0	0	
Jack Plummer	1	0	1	0	0	0	0	0	
Jadon Thompso	n1	1	0	1	0	0	0	0	
Nate Kurisky	1	0	0	1	0	0	0	0	
Total	63	22	21	39	3	1	0	0	

20-Yards-Plus by Game

Opponent	No.	TD	Rush	Rec	KR	PR	IR	FR	
Georgia Tech	7	2	1	5	1	0	0	0	
Murray State	10	3	4	6	0	0	0	0	
Indiana	4	2	2	2	0	0	0	0	
Boston College	10	5	2	7	1	0	0	0	
NC State	6	1	0	5	0	1	0	0	
Notre Dame	2	2	2	0	0	0	0	0	
Pitt	6	0	1	5	0	0	0	0	
Duke	2	1	1	1	0	0	0	0	
Virginia Tech	5	3	4	1	0	0	0	0	
Virginia	5	2	2	3	0	0	0	0	
Miami	7	1	2	4	1	0	0	0	
Total	64		22	21		З	39		3
1	0		0						

INDIVIDUAL GAME HIGHS

PASSING

Attempts		Completions		Yards	
2023	Career	2023	Career	2023	Career
52 vs. Pitt	52 vs. Pitt, 2023	29 vs. Pitt	35 vs. USC, 2022	388 vs. BC	406 vs. USC, 2022
4 vs. Murray St.	30 vs. Virginia, 2022	4 vs. Murray St.	17 vs. Virginia, 2022	34 vs. Murray St.	275 vs. Virginia, 2022
1 vs. Murray St.	3 vs. Indiana State, 2022	1 vs. Murray St.	1 vs. Indiana State, 2022	7 vs. Murray St.	8 vs. Indiana State, 2022
5 vs. Murray St.	27 vs. Nevada, 2022	3 vs. Murray St.	16 vs. Nevada, 2022	51 vs. Murray St.	209 v. Nevada, 2022
	2023 52 vs. Pitt 4 vs. Murray St. 1 vs. Murray St.	2023 Career 52 vs. Pitt 52 vs. Pitt, 2023 4 vs. Murray St. 30 vs. Virginia, 2022 1 vs. Murray St. 3 vs. Indiana State, 2022	2023 Career 2023 52 vs. Pitt 52 vs. Pitt, 2023 29 vs. Pitt 4 vs. Murray St. 30 vs. Virginia, 2022 4 vs. Murray St. 1 vs. Murray St. 3 vs. Indiana State, 2022 1 vs. Murray St.	2023 Career 2023 Career 52 vs. Pitt 52 vs. Pitt, 2023 29 vs. Pitt 35 vs. USC, 2022 4 vs. Murray St. 30 vs. Virginia, 2022 4 vs. Murray St. 17 vs. Virginia, 2022 1 vs. Murray St. 3 vs. Indiana State, 2022 1 vs. Murray St. 1 vs. Indiana State, 2022	2023 Career 2023 Career 2023 52 vs. Pitt 52 vs. Pitt, 2023 29 vs. Pitt 35 vs. USC, 2022 388 vs. BC 4 vs. Murray St. 30 vs. Virginia, 2022 4 vs. Murray St. 17 vs. Virginia, 2022 34 vs. Murray St. 1 vs. Murray St. 3 vs. Indiana State, 2022 1 vs. Murray St. 1 vs. Murray St. 7 vs. Murray St.

RUSHING

	Attempts		Yards		Touchdowns	
Name	2023	Career	2023	Career	2023	Career
#25 Jawhar Jordan	21 vs. ND/Duke	22 vs. Kentucky, 2022	163 vs. Duke	163 vs. Duke, 2023	2 vs. Duke	2 vs., 4 Times
#4 Maurice Turner	12 vs. Pitt	31 vs. Cincinnati, 2022	81 vs. Pitt	160 vs. Cincinnati, 2022		-
#22 Keyjuan Brown	11 vs. Murray St.	11 vs. Murray St.	65 vs. Murray St.	65 vs. Murray St.	1 vs. Murray St.	1 vs. Murray St.
#23 Isaac Guerendo	13 vs. Pitt	13 vs. Pitt, 2023	146 vs. Va. Tech	146 vs. Va. Tech 2023	3 vs. Va. Tech	3 vs. Va. Tech

RECEIVING

	Receptions		Yards		Touchdowns	
Name	2023	Career	2023	Career	2023	Career
#0 Chris Bell	4 vs. Pitt, UVA	4 vs. Pitt, UVA 2023	85 vs. NC State	85 vs. NC State, 2023	1 vs. NC State	1 vs. NC State, 2023
#1 Jamari Thrash	9 vs. Pitt	10, Two Times	159 vs. Indiana	213 vs. Charlotte, 2022	2 vs. Ga. Tech	2 vs. Ga. Tech, 2023
#2 Jadon Thompson	2 vs. Va. Tech, UVA	5 vs. Tulane, 2022	49 vs. Va. Tech	79 vs. Miami (OH), 2021		1 vs. Va. Tech, 2023
#3 Kevin Coleman	5 vs. Pitt		66 vs. Ga. Tech		1 vs. Ga. Tech	
#7 Jimmy Calloway	5 vs. Pitt	5 vs. Pitt, 2023	90 vs. Pitt	90 vs. Pitt, 2023		1 vs. Pittsburgh, 2021
#9 Huggins-Bruce	3 vs. Indiana/BC	6 vs. Syracuse, 2021	110 vs. BC	151 vs. E. Kentucky, 20212	vs. BC	2 vs. Syracuse, 2021/BC, '23
#11 Jamari Johnson		-		-		-
#42 Josh Lifson	2 vs. NC State	2 vs. NC State 2023	13 vs. Indiana			
#45 Duane Martin	1 vs. Virginia	1 vs. Virginia, 2023	19 vs. Virginia	19 vs. Virgina, 2023		
#84 Joey Gatewood	1 vs. Va. Tech	1 vs. Va Tech, 2023	34 vs. Murray St.	34 vs. Murray St.	1 vs. Murray St.	1 vs. Murray St.
#85 Nate Kurisky	3 vs. NC State	3 vs. NC State 2023	28 vs. NC State, 2023	1 vs. BC, 2023	1 vs. BC	1 vs. BC, 2023
#86 Elijah Downing	1, Murray St.	1, Murray St.	7 vs. Murray St.			

DEFENSE

	Tackles	Sacks			Tackles for Loss	
Name	2023	Career 2023		Career	2023	Career
#2 Jarvis Brownlee	4 vs. Indiana	11 vs. NC State, 2022		1, Three Times		1.5 vs. Kentucky, 2022
#3 Quincy Riley	7 vs. Indiana	13 vs. FAU, 2021		1, Two Times		1, Three Times
#5 Josh Minkins	7 vs. Ga. Tech	7, Ga. Tech, 2023		1 vs. Wake Forest, 2022		1 vs. Wake Forest, 2022
#6 Stanquan Clark	3 vs. Indiana	3 vs. Indiana		-		
#9 Ashton Gillotte	4 vs. Indiana	4 vs. Indiana, 2023 3 vs. BC	5	3 vs. BC, 2023	3 vs. BC	3 vs. BC, 2023, FSU, 2021
#10 Ben Perry	8 vs. Virginia	8 vs. UVA, 2023		-	1 vs. Indiana	1 vs. Indiana, 2023
#11 Cam'Ron Kelly	12 vs. Indiana	12 vs. Indiana, 2023		1 vs. Virginia Tech, 2020	2 vs. Indiana	2 vs. Indiana, 2023
#12 Popeye Williams		1, Three Times				
#13 Gilbert Frierson	1 vs. Duke	8, Virginia Tech, 2022		2 vs. Virginia Tech, 2020		3 vs. Clemson, 2020
#14 Stephen Herron	5 vs. NC State	7 vs. UCLA, 2020		2 vs. Notre Dame, 2022	1 vs. Murray St.	2 vs. Notre Dame, 2022
#21 D'Angelo Hutchinson	2 vs. Indiana	4 vs. Wake Forest, 2022		-		-
#22 Keith Brown	1 vs. Murray St.	7 vs. North Carolina, 2022		-		1 vs. EWU, 2022
#24 Jaylin Alderman	8 vs. BC	8 vs. BC, 2023			1 vs. Murray St.	1 vs. Murray St., 2023
#27 Devin Neal	11 vs. Virginia	11 vs. Virginia, 2023			2 vs. Indiana	2 vs. Indiana, 2023
#28 Trey Franklin	2 vs. Va. Tech	2, Three Times				
#29 Storm Duck	7 vs. Va. Tech	8 vs. Wake Forest, 2022				2 vs. Temple, 2019
#30 Derrick Edwards	1 vs. Ga. Tech	1 vs. Ga. Tech, 2023				
#34 T.J. Quinn	12 vs. Pitt	12 vs. Pitt 2023				
#35 Antonio Watts	4 vs. Ga. Tech	4 vs. Ga. Tech 2023			2 vs. Virginia	2 vs. Virginia. 2023
#41 Ramon Puryear	3 vs. Va. Tech	3 vs. Murray St. 2023		1 vs. UCF, 2022	2 vas. NC State	2 vs. NC State, 2023
#43 Jack Reiger	3 vs. Murray St.	3 vs. Cincinnati, 2022				
#58 Jeff Clark	3 vs. Pitt	7 vs. Appalachian State, 20202 vs. S.	Miss, 2021	0.5 vs. Murray St.	2.5 vs. S. Miss, 202	2
#90 Jermayne Lole	3 vs. Virginia	8 vs. Oregon State, 2019		1.5 vs. USC, 2020	1 vs. Duke	2 vs. Utah, 2018
#91 Tawfig Thomas	2 vs. Ga. Tech	2 vs. Cincinnati, 2022		-		-
#93 Jared Dawson	3 vs. Virginia	3 vs. Virginia 2023		1, Three Times		1, Three Times
#95 Mason Reiger	4 vs. Notre Dame	5 vs. Pitt, 2022		1, Three Times		2 vs. Clemson, 2022
#98 Adonijah Green	1 vs. Ga. Tech	1 vs. Ga. Tech, 2023				
#99 Dez Tell	4 vs. BC	4 vs. BC 2023		1 (Twice)	1 vs. Ga. Tech	1 vs. Cincinnati, 2022





TEAM GAME-BY-GAME STATISTICS

		1st	Rushing	Passing	Total Offense	Punts	Fumbles	Penalties	KO Ret.	Punt Ret.	Int. Ret.		ТОР
	Score	Downs	No-Yds-TD	(C-A-I-Yds-TD)	(Play-Yds)	NoAvg.	NoLost	NoYds	NoYds	NoYds	NoYds.	Conv.	
Louisville	39	21	34-227-1	18-31-1-247-3	65-474	4-46.2	1-0	7-59	1-23	2-6	1-0-0	1-11	29:54
Georgia Tech	34	23	38-175-2	19-32-1-313-3	70-488	4-43.0	1-1	2-20	2-35	3-24	11-0	6-13	30:06
Murray State	0	8	32-94-0	8-22-1-72-0	54-166	10-43.7	2-2	7-65	1-12	0-0	2-55	3-14	28:53
Louisville	56	29	44-344-6	25-34-2-346-2	78-690	2-52.5	3-0	7-44	0-0	6-6	0-0	4-11	31:07
Louisville	21	20	39-184-2	13-23-1-238-1	62-422	3-29.7	0-0	6-50	0-0	2-9-0	1-0-0	7-12	28:48
Indiana	14	19	27-58-1	24-34-1-299-1	61-357	5-39.2	2-0	4-20	0-0	0-0-0	1-0-0	5-13	31:12
Boston College	28	23	31-132-1	21-41-0-295-3	72-427	4-38.8	0-0	7-61	3-49-0	0-0-0	0-0-0	6-14	25:24
Louisville	56	22	41-194-3	18-21-0-388-5	62-582	3-43.3	1-0	4-50	2-33-0	0-0-0	0-0-0	8-13	34:36
Louisville	13	18	29-20-0	21-35-2-286-1	64-306	6-29.7	1-1	10-81	0-0-0	3-42-0	2-14-0	4-15	31:03
NC State	10	9	31-89-1	13-25-2-112-0	56-201	8-40.8	1-1	10-88	1-38-0	2-6-0	2-6-0	3-15	28:57
Notre Dame	20	17	28-44-0	22-38-3-254-1	66-298	4-42.5	2-2	3-35	3-72-0	0-0-0	0-0-0	3-13	31:24
Louisville	33	17	40-185-2	17-24-0-145-1	64-330	4-44.8	2-1	6-35	0-0-0	3-21-0	3-38-0	5-14	28:36
Louisville	21	28	33-94-2	29-52-2-350-1	85-444	3-43.0	5-1	5-25	1-12-0	2-4-0	0-0-0	5-13	33:11
Pitt	38	13	33-88-2	12-26-0-200-2	59-288	7-39.1	1-0	8-87	2-29-0	2-5-0	2-88-1	3-13	26:49
Duke	0	9	21-51-0	12-28-1-151-0	49-202	7-47.7	1-0	10-82	1-21-0	1-6-0	0-0-0	2-12	23:09
Louisville	23	20	48-234-2	11-16-0-117-0	64-351	4-41.2	1-0	4-45	0-0-0	2-4-0	1-4-0	2-10	33:51
Virginia Tech	3	12	28-68-0	13-23-1-72-0	51-140	7-42.3	1-0	6-38	4-79-0	1-17-0	0-0-0	2-11	27:45
Louisville	34	17	38-231-4	12-13-0-151-1	51-382	4-46.0	0-0	6-50	1-10-0	2-13-0	1-15-0	2-8	32:15
Virginia	24	21	36-120-1	20-32-1-314-1	68-434	5-30.4	2-1	13-100	1-19-0	0-0-0	1-28-1	4-15	30:08
Louisville	31	19	31-180-1	19-28-1-243-2	59-423	4-43.5	1-0	7-60	2-37-0	4-21-1	1-0-0	4-11	29:52
Louisville	38	26	34-162-2	24-37-1-308-1	71-470	4-44.2	0-0	4-50	2-70-0	2-6-0	0-0-0	5-12	30:21
Miami	31	21	26-159-3	24-39-0-327-1	65-486	5-44.0	0-0	5-50	3-57-0	1-5-0	1-0-0	6-14	29:39



GAME-BY-GAME LEADERS



OPPONENT	PASSING	RUSHES	RUSH YARDS	RECEPTIONS	RECEIVING YARDS	TACKLES	TFL	SACKS
Georgia Tech	Plummer- 247	Plummer-9	Jordan-96	Thrash-7	Thrash-88	Minkins-7	Tell-1	Tell -1.0
Murray State	Plummer-247	Brown/Guerendo-11	Jordan-135	Guerendo/Calloway-4	Thrash-82	Quinn-6	Gillotte/Alderman-1	Gillotte-1.0
Indiana	Plummer-238	Jordan-18	Jordan - 113	Thrash- 4	Thrash- 159	Kelly - 12	Kelly/Neal 2.0	none
Boston College	Plummer- 388	Jordan -18	Jordan - 134	Thrash - 5	Huggins-Bruce -110	Alderman -8	Gillotte - 2.0	Gillotte - 2.0
NC State	Plummer - 286	Jordan - 16	Jordan -32	Bell/Thrash/Kurisky-3	Bell - 85	Quinn - 11	Puryear - 2.0	Gillotte - 1.0
Notre Dame	Plummer - 145	Jordan - 21	Jordan - 143	Thrash - 8	Thrash - 75	Quinn - 10	Reiger - 2	Reiger 2.0
Pitt	Plummer -350	Guerendo - 13	Turner - 81	Thrash - 9	Thrash -120	Quinn - 12	Reiger - 1	Three - 1
Duke	Plummer -117	Jordan - 21	Jordan- 163	Thrash - 7	Thrash 73	Quinn/Kelly - 7	Gillotte - 2	Gillotte - 2
Virginia Tech	Plummer - 141	Jordan - 14	Guerendo- 146	Bell - 3	Thompson -49	Duck - 7	Watts -2	Three - 1
Virginia	Plummer-243	Jordan - 17	Jordan - 95	Bell - 4	Huggins-Bruce - 52	Neal -11	Gillotte -2	Gillotte - 1.5
Miami	Plummer - 308	Guerendo - 15	Guerendo - 93	Kurisky - 5	Bell/Coleman - 58	Neal - 8	Reiger - 1.5	Reiger- 1.0
Kentucky								-

кептиску

MISCELLANEOUS TRENDS

OPENING DR	IVE - OFFENSI	E
OPPONENT	1ST	2ND
Georgia Tech	FG	Punt
Murray State	TD	Punt
Indiana	Missed FG	Punt
Boston College	TD	TD
NC State	Punt	Punt
Notre Dame	TD	Fumble
Pitt	TD	Downs
Duke	TD	FG
Virginia Tech	TD	Punt
Virginia	Punt	Missed FG
Miami	TD	FG
Kentucky		

GAME-OPENING DRIVES						
	E	OP	PONEN	ſS		
OPPONENT	PTS	PLAYS	YDS	PTS	PLAYS	YDS
Georgia Tech	3	5	12	0	3	7
Murray State	7	6	76	0	3	9
Indiana	0	10	71	0	7	32
Boston College	7	5	59	0	8	34
NC State	0	8	34	0	3	9
Notre Dame	7	12	70	0	4	29
Pitt	7	5	40	0	3	-12
Duke	7	10	72	0	6	3
Virginia Tech	7	9	49	0	3	-11
Virginia	0	3	9	0	5	13
Miami	7	9	69	0	3	7
Kentucky						

SCORING DRIVE ANALYSIS						
	OPPON	IENTS				
YARDAGE	TD	FG	TD	FG		
1-10	0	2	0	1		
11-20	0	1	0	0		
21-30	0	0	0	0		
31-40	3	0	1	0		
41-50	4	1	0	0		
51-60	5	2	1	1		
61-70	3	1	3	0		
71-80	15	1	6	0		
81-90	4	0	0	0		
91+	0	0	0	0		

OPENING DRIVE - DEFENSE						
OPPONENT	1ST	2ND				
Georgia Tech	INT	Punt				
Murray State	Punt	Fumble				
Indiana	Punt	TD				
Boston College	Downs	TD				
NC State	Punt	INT				
Notre Dame	INT	FG				
Pitt	Punt	FG				
Duke	Punt	INT				
Virginia Tech	Punt	INT				
Virginia	Punt	INT				
Miami	Punt	Punt				
Kentucky						

SECOND HALF OPENING DRIVES						
OPPONENT	PTS	PLAYS	-	PTS	PLAYS	
Georgia Tech	3	13	68	0	3	-3
Murray State	0	4	6	0	6	40
Indiana	0	5	13	7	3	54
Boston College	7	1	75	7	7	75
NC State	0	4	10	0	5	60
Notre Dame	0	1	14	3	9	48
Pitt	0	4	9	3	4	6
Duke	3	14	72	0	5	-2
Virginia Tech	0	3	12	0	3	-10
Virginia	0	8	71	0	6	58
Miami	3	8	46	0	5	24
Kentucky						

THREE-AND-OUTS							
OPPONENT	LOUISVILLE 3-&-OUTS/DRIVES	3-&-OUTS/DRIVES					
Georgia Tech	5/13	3//14					
Murray State	1/14	7/13					
Indiana	1/10	0/10					
Boston College	2/12	3/12					
NC State	2/13	6/13					
Notre Dame	3/14	2/15					
Pitt	1/14	5/14					
Duke	2/11	3/10					
Virginia Tech	3/10	4/11					
Virginia	2/12	3/13					
Miami	4/12	3/13					
Kentucky							

CARDINALS	ON COIN F	LIPS RESULT	
Georgia Tech	Won	Defer	W, 39-34
Murray State	Won	Defer	W, 56-0
Indiana	Won	Defer	W, 21-14
Boston College	Won	Defer	W, 56-28
NC State	Loss	Receive	W, 13-10
Notre Dame	Won	Defer	W, 33-20
Pitt	Won	Defer	L, 21-38
Duke	Won	Defer	W, 23-0
Virginia Tech	Won	Defer	W, 34-3
Virginia	Lost	Receive	W, 31-24
Miami	Won	Defer	W, 38-31
Kentucky			

TOTAL DIF

1 +1

2 +1

+1 +1

0 0

0 +4 -3

+1

-1

		_							
IEN1	rs		GIVEAWAY		AKE /eav		-	KEA	WAY
AYS	YDS		OPPONENT	FUM	INT	TOTAL	FUM	INT	TOTAL
3	-3		Georgia Tech	0	1	1	1	1	2
6	40		Murray State	0	2	2	2	1	3
3	54		Indiana	0	1	1	0	1	1
7	75		Boston College	0	0	0	0	0	0
5	60		NC State	0	2	2	0	2	2
9	48		Notre Dame	1	0	1	2	3	5
4	6		Pitt	1	2	3	0	0	0
5	-2		Duke	0	0	0	0	1	1
3	-10		Virginia Tech	0	0	0	0	1	1
6	58		Virginia	0	1	1	1	1	2
5	24		Miami	0	1	1	0	0	0
			Kentucky						

WEATHER C	ONDIT	IONS	
OPPONENT	SITE	TEMP.	WIND
Georgia Tech	Ν	Dome	Ind.
Murray State	Н	Sunny/73 deg.	7 mph
Indiana	Ν	N/Dome	Ind.
Boston College	Н	Sun/80 deg.	7 mph
NC State	А	Sun/69 deg.	4 mph
Notre Dame	Н	Cloudy/56 deg.	11 mph
Pitt	А	Rain/51 deg.	7 mph
Duke	Н	Cloudy/63 deg.	4 mph
Virginia Tech	Н	Cloudy/66 deg.	9 mph
Virginia	Н	Cloudy/58 deg.	6 mph
Miami	А	Cloudy/75 deg.	10 mph
Kentucky			

LOUSVILLE CARDINALS

Louisville	39
Georgia Tech	34

Game 1 · Sept. 1 Mercedes-Benz Stadium ·36,000

		1st	2nd	3rd	4th	F		
Louisville 6 7 10					16	39		
Georgia Tech 0 28 0 6 3						34		
12:13	LOU- Travelste							
0:21	LOU- Travelste							
11:50	GT- Seither 2-	yd pass fro	om King (Ste	wart kick)				
9:03	GT- Cooley 1-y							
5:42	LOU- Colemar	n 9-yd pas	s from Plum	mer (Travelst	tead kick			
3:17	3:17 GT- Cooley 23-yd run (Stewart kick)							
0:42	GT-Lane 48-y	d pass fro	m King (Stev	wart kick)				
8:19	LOU- Travelste	ead 22-yd	FG					
4:41	LOU- Thrash 8	-yd pass i	from Plumm	er (Travelstea	ad kick)			
8:08	LOU- Thrash 2	20-yd pass	s from Plumr	ner (Travelst	ead kick)			
3:41	LOU- Jordan	74-yd run	(Travelstead	kick)				
2:37	LOU- Travelste	ead 38-yd	FG					
1:07	1:07 GT- Singleton 5-yd pass from King (pass failed)							
	GT LOU							
FIRS	T DOWNS			2	1	23		
NET	NET VADDS DUSHING 34-227 38-175							

FIRST DOWNS	21	23
NET YARDS RUSHING	34-227	38-175
NET YARDS PASSING	247	313
CompAttempts-Int	18-31-1	19-32-1
TOTAL OFFENSE YARDS	474	488
Total Offense Plays	65	70
Fumbles: Number-Lost	1-0	1-1
Penalties: Number-Yards	7-59	2-20
PR: Number-Yards-TD	2-6-0	3-24-0
KR: Number-Yds-TD	1-23-0	2-35-0
INT: Number-Yds-TD	11-0	1-0-0
Fumble: Number-Yds-TD	0-0-0	0-0-0
Possession Time	29:54	30:06
Third-Down Conversions	1 of 11	6 of 13
Fourth-Down Conversions	1 of 1	0 of 1
Red-Zone Scores-Chances	6-6	3-5
Sacks By: Number-Yards	1-10	0-0

Individual Statistics

Rushing: UL: Jordan 7-96-1, Plummer 9-51-0, Turner 7-30-0, Guerendo 6-27-0, Calloway 2-14-0, Huggins-Bruce 1-11-0; GT: King 10-53-0, Cooley 9-52-2, Haynes 11-51-0

Passing: UL: Plummer 18-31-1-247-3; GT: King 19-32-1-313-3

Receiving: UL: Thrash 7-88-2, Coleman 3-66-1, Huggins-Bruce 3-18-0, Bell 2-40-0, Calloway 1-16-0, Guerendo 1-13-0, Jordan 1-6-0; GT: Rutherford 5-85-0, Haynes 4-56-0, Lane 3-69-1, Singleton 2-34-1



Game 2 · Sept. 7 L&N Stadium ·45,273

Murray State 0 <th0< th=""> 0 0 <th< th=""><th></th><th>1st</th><th>2nd</th><th>3rd</th><th>4th</th><th>F</th></th<></th0<>		1st	2nd	3rd	4th	F
10:06 LOU-Thrash 12-yd rush (Travelstead kick) 14:38 LOU-Guerendo 1-yd run (Travelstead kick) 6:37 LOU-Jordan 72-yd pass from Plummer (Travelstead kick) 2:37 LOU-Jordan 72-yd run (Travelstead kick) 7:08 LOU-Jordan 1-yd run (Travelstead kick) 7:08 LOU-Jordan 1-yd run (Travelstead kick) 9:44 LOU-Gatewood 34-yd pass from Bailey (Lopez kick) MS NET YARDS RUSHING A4-94 NET YARDS RUSHING A4-94 NET YARDS RUSHING A1-94 NET YARDS RUSHING A1-94 VARDS RUSHING A1-94 VARDS RUSHING A1-94 VARDS RUSHING A1-94 VARDS RUSHING VARDS RUSHING VAL	Murray State		0	0	0	0
M38 LOU- Guerendo 1-yd run (Travelstead kick) 6:37 LOU- Thrash 73-yd pass from Plummer (Travelstead kick) 6:37 LOU- Jordan 72-yd run (Travelstead kick) 2:37 LOU- Jordan 72-yd run (Travelstead kick) 7:08 LOU- Huggins-Bruce 6-yd run (Travelstead kick) 9:44 LOU- Gatewood 34-yd pass from Bailey (Lopez kick) MS LOU MS MS MS MS <td>Louisville</td> <td>7</td> <td>21</td> <td>14</td> <td>14</td> <td>56</td>	Louisville	7	21	14	14	56
MS LOU FIRST DOWNS 8 29 NET YARDS RUSHING 34-94 44-344 NET YARDS PASSING 72 346 CompAttempts-Int 8-22-1 25-34-2 TOTAL OFFENSE YARDS 166 690 Total Offense Plays 54 78 Fumbles: Number-Lost 2-2 3-0 Penalties: Number-Yards 7-65 7-44 PR: Number-Ydrds-TD 0-0-0 6-6-0 KR: Number-Ydrds-TD 1-12-0 0-0-0 INT: Number-Ydrds-TD 2-55-0 1-0-0 Fumble: Number-Yds-TD 2-55-0 1-0-0 Fumble: Number-Yds-TD 0-0-0 0-0-0 Fumble: Number-Yds-TD <t< td=""><td>14:38 LOU- Gueren 6:37 LOU- Thrash 2:37 LOU- Jordan 7:08 LOU- Jordan 0:58 LOU- Huggins 14:55 LOU- Brown</td><td>do 1-yd rur 73-yd pass 72-yd run 1-yd run (1 s-Bruce 6- 4-yd run (T</td><td>n (Travelstea s from Plum (Travelstead Travelstead yd run (Trav ravelstead k</td><td>ad kick) mer (Travels d kick) kick) velstead kick kick)</td><td>)</td><td>k)</td></t<>	14:38 LOU- Gueren 6:37 LOU- Thrash 2:37 LOU- Jordan 7:08 LOU- Jordan 0:58 LOU- Huggins 14:55 LOU- Brown	do 1-yd rur 73-yd pass 72-yd run 1-yd run (1 s-Bruce 6- 4-yd run (T	n (Travelstea s from Plum (Travelstead Travelstead yd run (Trav ravelstead k	ad kick) mer (Travels d kick) kick) velstead kick kick))	k)
FIRST DOWNS 8 29 NET YARDS RUSHING 34-94 44-344 NET YARDS RUSHING 34-94 44-344 NET YARDS PASSING 72 346 CompAttempts-Int 8-22-1 25-34-2 TOTAL OFFENSE YARDS 166 690 Total Offense Plays 54 78 Fumbles: Number-Lost 2-2 3-0 Penalties: Number-Yards 7-65 7-44 PR: Number-Yards-TD 0-0-0 6-6-0 KR: Number-Yds-TD 1-12-0 0-0-0 INT: Number-Yds-TD 2-55-0 1-0-0 Fumble: Number-Yds-TD 0-0-0 0-0-0 Possession Time 28:53 31:07 Third-Down Conversions 3 of 14 4 of 11 Fourth-Down Conversions 1 of 1 3 of 4 Red-Zone Scores-Chances 0-0 5-5	9.44 LOU- Galewo	iou 34-yu j	Jass II UI II D	alley (Lopez	KICK)	
NET YARDS RUSHING 34-94 44-344 NET YARDS PASSING 72 346 CompAttempts-Int 8-22-1 25-34-2 TOTAL OFFENSE YARDS 166 690 Total Offense Plays 54 78 Fumbles: Number-Lost 2-2 3-0 Penalties: Number-Yards 7-65 7-44 PR: Number-Yards-TD 0-0-0 6-60 NT: Number-Yds-TD 1-12-0 0-0-0 INT: Number-Yds-TD 2-55-0 1-0-0 Fumble: Number-Yds-TD 2-55-0 1-0-0 Fumble: Number-Yds-TD 0-0-0 0-0-0 Possession Time 28:53 31:07 Third-Down Conversions 1 of 14 4 of 11 Fourth-Down Conversions 1 of 1 3 of 4				N	IS	LOU
NET YARDS PASSING 72 346 CompAttempts-Int 8-22-1 25-34-2 TOTAL OFFENSE YARDS 166 690 Total Offense Plays 54 78 Fumbles: Number-Lost 2-2 3-0 Penalties: Number-Yards 7-65 7-44 PR: Number-Ydrds-TD 0-0-0 6-6-0 KR: Number-Ydrds-TD 1-12-0 0-0-0 INT: Number-Yds-TD 2-55-0 1-0-0 Fumble: Number-Yds-TD 2-55-0 1-0-0 Fumble: Number-Yds-TD 0-0-0 0-0-0 Fumble: Number-Yds-TD 2-853 31:07 Third-Down Conversions 3 of 14 4 of 11 Fourth-Down Conversions 1 of 1 3 of 4 Red-Zone Scores-Chances 0-0 5-5	FIRST DOWNS				8	29
CompAttempts-Int 8-22-1 25-34-2 TOTAL OFFENSE YARDS 166 690 Total Offense Plays 54 78 Fumbles: Number-Lost 2-2 3-0 Penalties: Number-Yards 7-65 7-44 PR: Number-Yds-TD 0-0-0 6-6-0 KR: Number-Yds-TD 1-12-0 0-0-0 INT: Number-Yds-TD 2-55-0 1-0-0 Fumble: Number-Yds-TD 0-0-0 0-0-0 Possession Time 28:53 31:07 Third-Down Conversions 3 of 14 4 of 11 Fourth-Down Conversions 1 of 1 3 of 4 Red-Zone Scores-Chances 0-0 5-5	NET YARDS RUS	SHING		34-9	94	44-344
TOTAL OFFENSE YARDS 166 690 Total Offense Plays 54 78 Fumbles: Number-Lost 2-2 3-0 Penalties: Number-Yards 7-65 7-44 PR: Number-Yards 0-0-0 6-6-0 KR: Number-Yds-TD 1-12-0 0-0-0 INT: Number-Yds-TD 2-55-0 1-0-0 Fumble: Number-Yds-TD 0-0-0 0-0-0 Possession Time 28:53 31:07 Third-Down Conversions 3 of 14 4 of 11 Fourth-Down Conversions 1 of 1 3 of 4 Red-Zone Scores-Chances 0-0 5-5	NET YARDS PAS	SING		7	72	346
Total Offense Plays 54 78 Fumbles: Number-Lost 2-2 3-0 Penalties: Number-Yards 7-65 7-44 PR: Number-Yards 0-0-0 6-60 KR: Number-Yds-TD 1-12-0 0-0-0 INT: Number-Yds-TD 2-55-0 1-0-0 Fumble: Number-Yds-TD 0-0-0 0-0-0 Possession Time 28:53 31:07 Third-Down Conversions 3 of 14 4 of 11 Fourth-Down Conversions 1 of 1 3 of 4 Red-Zone Scores-Chances 0-0 5-5	CompAttempts	s-Int		8-22	-1 2	25-34-2
Fumbles: Number-Lost 2-2 3-0 Penalties: Number-Yards 7-65 7-44 PR: Number-Yards-TD 0-0-0 6-60 KR: Number-Yds-TD 1-12-0 0-0-0 INT: Number-Yds-TD 2-55-0 1-0-0 Fumble: Number-Yds-TD 0-0-0 0-0-0 Possession Time 28:53 31:07 Third-Down Conversions 3 of 14 4 of 11 Fourth-Down Conversions 1 of 1 3 of 4 Red-Zone Scores-Chances 0-0 5-5	TOTAL OFFENSI	E YARDS	6	16	6	690
Penalties: Number-Yards 7-65 7-44 PR: Number-Yards-TD 0-0-0 6-6-0 KR: Number-Yds-TD 1-12-0 0-0-0 INT: Number-Yds-TD 2-55-0 1-0-0 Fumble: Number-Yds-TD 0-0-0 0-0-0 Possession Time 28:53 31:07 Third-Down Conversions 3 of 14 4 of 11 Fourth-Down Conversions 1 of 1 3 of 4 Red-Zone Scores-Chances 0-0 5-5	Total Offense Pla	ays		5	54	78
PR: Number-Yards-TD 0-0-0 6-6-0 KR: Number-Yds-TD 1-12-0 0-0-0 INT: Number-Yds-TD 2-55-0 1-0-0 Fumble: Number-Yds-TD 0-0-0 0-0-0 Possession Time 28:53 31:07 Third-Down Conversions 3 of 14 4 of 11 Fourth-Down Conversions 1 of 1 3 of 4 Red-Zone Scores-Chances 0-0 5-5	Fumbles: Numb	er-Lost		2	-2	3-0
KR: Number-Yds-TD 1-12-0 0-0-0 INT: Number-Yds-TD 2-55-0 1-0-0 Fumble: Number-Yds-TD 0-0-0 0-0-0 Possession Time 28:53 31:07 Third-Down Conversions 3 of 14 4 of 11 Fourth-Down Conversions 1 of 1 3 of 4 Red-Zone Scores-Chances 0-0 5-5	Penalties: Numb	er-Yard	S	7-6	65	7-44
INT: Number-Yds-TD 2-55-0 1-0-0 Fumble: Number-Yds-TD 0-0-0 0-0-0 Possession Time 28:53 31:07 Third-Down Conversions 3 of 14 4 of 11 Fourth-Down Conversions 1 of 1 3 of 4 Red-Zone Scores-Chances 0-0 5-5	PR: Number-Yar	ds-TD		0-0-	-0	6-6-0
Fumble: Number-Yds-TD0-0-00-0-0Possession Time28:5331:07Third-Down Conversions3 of 144 of 11Fourth-Down Conversions1 of 13 of 4Red-Zone Scores-Chances0-05-5	KR: Number-Yds	s-TD		1-12-	-0	0-0-0
Possession Time28:5331:07Third-Down Conversions3 of 144 of 11Fourth-Down Conversions1 of 13 of 4Red-Zone Scores-Chances0-05-5	INT: Number-Yd	s-TD		2-55-	-0	1-0-0
Third-Down Conversions3 of 144 of 11Fourth-Down Conversions1 of 13 of 4Red-Zone Scores-Chances0-05-5	Fumble: Numbe	r-Yds-Tl)	0-0-	-0	0-0-0
Fourth-Down Conversions1 of 13 of 4Red-Zone Scores-Chances0-05-5	Possession Time	е		28:5	53	31:07
Red-Zone Scores-Chances 0-0 5-5						4 of 11
	Fourth-Down Co	onversio	ns	10	f 1	3 of 4
Sacks By: Number-Yards 1-8 1-5	Red-Zone Score	es-Chan	ces	0-	-0	5-5
	Sacks By: Numb	per-Yarc	ls	1.	-8	1-5

Individual Statistics

Rushing: UL: Jordan 7-135-2, Brown 11-65-1, Guerendo 11-63-1, Moorman 5-38-0, Conley 1-19-0, Thrash 1-12-1, Huggins-Bruce 1-6-1; MSU: Morgan 11-34-0, Williams 7-21-0, Jones 5-19-0

Passing: UL: Plummer 16-22-2-247-1, Bailey 3-5-0-51-1, Domann 4-4-0-34-0, Clarkson 1-2-0-7-0, Allen 1-1-0-7-0; MSU: Williams 7-16-0-68-0, Phoenix 1-5-1-4-0

Receiving: UL: Guerendo 4-47-0, Calloway 4-37-0, Thrash 3-82-1Houston 3-27-0, Jordan 2-43-0, Coleman 2-32-0, Huggins-Bruce 2-17-0, Gatewood 1-34-1; MSU: Bell 4-26-0, Jones 1-23-0, Eke 1-13-0



Game 3 · Sept. 16 Lucas Oil Stadium ·22,840

	1st	2nd	3rd	4th	F
Louisville	7	14	0	0	21
Indiana	0	0	14	0	14
2:34 LOU- Thrash	85-yd pass	from Plum	mer (Travels	tead kick	:)
7:44 LOU-Turner	2-yd run (Tr	avelstead k	(ick)		
1:52 LOU- Jordan	25-yd run	(Travelstea	d kick)		
2:37 LOU- Jordan					
13:46 IU - Lucas 30				kick)	
0:55 IU - Henderso	on 2-yd run	(Freeman l	kick)		
			LO	U	IU
FIRST DOWNS			2	0	19
NET YARDS RUS	SHING		39-18	4	27-58
NET YARDS PAS	SSING		23	8	299
CompAttempt	s-Int		13-23	-1 2	24-34-1
TOTAL OFFENS	e yards	;	42	2	357
Total Offense Pl	ays		6	2	61
Fumbles: Numb	er-Lost		0-	0	2-0
Penalties: Numb	per-Yard	S	6-5	-	4-20
PR: Number-Ya	rds-TD		2-9-	0	0-0-0
KR: Number-Yd			0-0-	-	0-0-0
INT: Number-Yo			1-0-		1-0-0
Fumble: Numbe)	0-0-		0-0-0
Possession Tim			28:4	-	31:12
Third-Down Cor		-	7 of 1	_	5 of 13
Fourth-Down C			1 of		1 of 2
Red-Zone Score			1-	_	1-2
Sacks By: Numb	per-Yard	S	0-	0	2-13

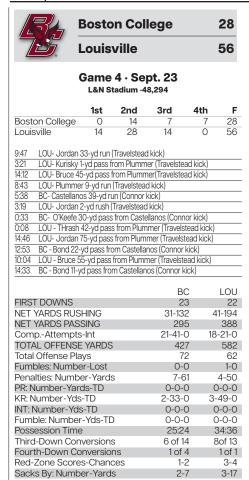
Individual Statistics

Rushing: UL: Jordan 18-113-1, Plummer 8-42-0, Turner 4-18-1, Guerendo 5-16-0, IU: Lucas 8-29-0, Henderson 7-26-1, Jackson 8-11-0

Passing: UL: Plummer 13-23-1-238-1, IU: Jackson 24-34-1-299-1

Receiving: UL: Thrash 4-159-1, Huggins-Bruce 3-28-0, Jordan 2-9-0. Guerendo 1-17-0, Lifson 1-13-0, Thompson 1-7-0; IU: Lucas 10-98-1, McCulley 4-39-0, Camper 3-74-0, Archer 2-38-0

LOUISVILLE CARDINALS



Individual Statistics

Rushing: BC: Castellanos 10-49-1, Robichaux 9-40-0, Broome 5-15-0; UL: Jordan 18-134-2, Guerendo 9-36-0, Domann 3-12-0; Turner 5-10-0, Plummer 6-2-1

Passing: UL: Plummer 18-21-0-388-5, BC: Castellanos 17-33-0-265-3

Receiving: BC: O'Keefe 5-86-1, Griffin 5-76-0, Bond 4-71-2

UL: Thrash 5-71-1, Huggins-Bruce 3-110-2, Turner 3-36-0, Coleman 2-30-0, Guerendo 2-17-0I Jordan 1-75-1, Bell 1-48-0, Kurisky 1-1-1



Game 5 · Sept. 29 Carter Finley Stadium · 56,919

13

10

	1st	2nd	3rd	4th	F
Louisville	0	0	10	3	13
NC State	0	10	0	0	10
6:27 NCSU- Mimm 0:00 NCSU- Narves	son 48-yd	field goal	,		
6:38 LOU - Bell 39-			er (Travelstead	d kick)	
1:32 LOU - Travels					
5:32 LOU- Travelst	ead 53-yd	field goal			
FIRST DOWNS			LOI 1	J B	NCSU 9
NET YARDS RUS	HING		29-20	- 0	31-89
NET YARDS PAS	SING		29	5	388
CompAttempts	s-Int		21-35-	2 1	3-25-2
TOTAL OFFENSE	E YARDS	3	30	6	201
Total Offense Pla	ays		6	4	56
Fumbles: Numbe	er-Lost		1-	-1	1-1
Penalties: Numb	er-Yard	s	10-8	31	10-88
PR: Number-Yar	ds-TD		3-42-0	С	2-6-0
KR: Number-Yds	s-TD		0-0-0	C	1-38-0

INT: Number-Yds-TD 2-14-0 2-6-0 Fumble: Number-Yds-TD 0-0-0 0-0-0 Possession Time 31:03 28:57 Third-Down Conversions 4 of 14 3 of15 Fourth-Down Conversions 0 of 0 2 of 2 Red-Zone Scores-Chances 1-2 1-2 Sacks By: Number-Yards 2-15 4-40 Individual Statistics

Rushing: UL: Jordan 16-32-0, Turner 1-12-0, Plummer 9--21-0; NCSU: Armstrong 17-61-0, Allen 8-22-0, Mimms 4-8-1

Passing: UL: Plummer 21-35-2-286-1, NCSU: Armstrong 13-25-2-112-0

Receiving: UL: Bell 3-85-1, Thrash 3-44-0, Kurisky 3-28-0, Coleman 2-34-0, Calloway 2-31-0, Huggins-Bruce 2-18-0, Lifson 2-12-0; NCSU: Timmons 3-71-0, Rozner 2-17-0, Allen 2-1-0, Mimms 2-0-0. Rooks 1-17-0

赖	#10 Notre Dame	20
	#25 Louisville	33

Game 6 · Oct. 7 L&N Stadium ·59.081

	1st	2nd	3rd	4th	F
Notre Dame	0	7	6	7	20
Louisville	7	0	10	16	33
			ner (Travelstea		
6:58 ND- Faison 3	36-yd pass fi	rom Hartma	an (Shrader ki	ck)	
13:18 ND- Shrader					
8:24 LOU- Travels					
5:45 LOU- Jorda			d kick)		
1:06 ND - Shrade					
11:12 LOU- Jorda			d kick)		
7:31 LOU- Travels					
5:02 LOU - Travel					
3:12 LOU - Travel			· · · · · · · · · · · · · · · · · · ·		
1:35 ND - Evans 6	6-yd pass fro	om Hartmar	n (Shrader kic	k)	
			NE)	LOU
FIRST DOWNS			1	7	17
NET YARDS RU	SHING		28-44	1	40-185
NET YARDS PA	SSING		254	1	145
CompAttemp	ts-Int		22-38-3	3 1	7-24-0
TOTAL OFFENS	SE YARDS	3	298	3	330
Total Offense P	lays		66	5	64
Fumbles: Numb	per-Lost		2-2	2	2-1
Penalties: Num	ber-Yard	S	3-35		6-35
PR: Number-Ya	rds-TD		0-0-0)	3-21-0
KR: Number-Yo			3-72		0-0
INT: Number-Yo	ds-TD		0-0)	3-38-0
Fumble: Numbe)	0-0-0		0-0-0
Possession Tim			28:36		31:24
Third-Down Co			3 of 13	-	5 of 14
Fourth-Down C			0 of 2	2	0 of 0
Red-Zone Scor			1-		3-3
Sacks By: Num	ber-Yard	S	2	2	5

Individual Statistics

Rushing: UL: Jordan 21-143-2, Turner 2-8-0, Guerendo 8-27-0; ND: Love 5-37-0, Estime 10-20-0, Price 1-2-0

Passing: UL: Plummer 17-24-0-145-1, ND: Hartman 22-38-3-254-1

Receiving: UL: Thrash 8-75-1, Jordan 2-9-0, Huggins-Bruce 1-19-0, Gatewood 1-18-0; ND: Evans 4-71-1, Tyree 3-24-0, Flores 3-13-0

LOUISVILLE CANDINALS



11:39	LOU- Bell 7-yd pass from Plummer (Travelstead kick)	
2:37	PITT- Means 46-yd pass from Veileux(TSauls kick)	
11:43	LOU- Guerendo 1-yd run (Travelstead kick)	
1:23	PITT- Flemister 1-yd run (Sauls kick)	
0:25	LOU- Guerendo 5-yd run (Travelstead kick)	
11:32	PITT- Sauls 46-yd field goal	
3:39	PITT- Flemister 3-yd run (Sauls kick)	
0:14	PITT- Devonshire 86-yd interception return (Sauls kick)	
3:03	PITT- Mumpfield 31-yd pass from Veileux (Sauls kick)	
	LOU	Pitt

	LOU	1 100
FIRST DOWNS	28	13
NET YARDS RUSHING	33-94	33-88
NET YARDS PASSING	350	200
CompAttempts-Int	29-52-2	12-26-0
TOTAL OFFENSE YARDS	444	288
Total Offense Plays	85	59
Fumbles: Number-Lost	27:175-1	1-0
Penalties: Number-Yards	5-25	8-87
PR: Number-Yards-TD	2-4-0	2-5-0
KR: Number-Yds-TD	1-12-0	2-29-0
INT: Number-Yds-TD	0-0-0	2-88-1
Fumble: Number-Yds-TD	0-0-0	0-0-0
Possession Time	33:11	26:49
Third-Down Conversions	5 of 13	3 of 13
Fourth-Down Conversions	0 of 4	2 of 2
Red-Zone Scores-Chances	2-4	2-2
Sacks By: Number-Yards	1-5	4-34

Individual Statistics

Rushing: UL: Turner 12-81-0, Guerendo 13-38-2, Jordan 2-8-0; PITT: Hammon 11-50-0, Flemister 13-27-2 Veileux 4-17-0

Passing: UL: Plummer 29-52-2-350-1, PITT: Veileux 12-26-0-200-2

Receiving: UL: Thrash 9-120-0, Calloway 5-90-0, Coleman 5-26-0, Bell 4-48-1, Guerendo 3-31-0; PITT: Means 4-71-1, Mumpfield 3-39-1, Johnson 2-49-0, Bartholomew 2-33-0



21

38

F

21

38

0.4

4th

0

#20 Duke0#18 Louisville23

Game 8 • Oct. 28 L&N Stadium • 52,319

	1st	2nd	3rd	4th	F
Duke	0	0	0	0	0
Louisville	14	3	6	0	23
		-			

7:13 LOU- Jordan 14-yard run (Travelstead kick) 1:01 LOU- Jordan 23-yd run (Travelstead kick)

	LOU- JUI UAIT 23-YU TUIT (Travelsteau Kick)
19	LOU- Travelstead 47-yd field goal

7:32 LOU - Travelstead 20-yd field goal

3:24	LOU - Travelstead 24-yd field go	cal

Duke	LOU
9	20
21-51	48-234
151	117
12-28-1	11-16-0
151	117
49	64
1-0	1-0
10-82	4-45
1-6-0	2-4-0
1-21-0	0-0-0
0-0-0	1-4-1
0-0-0	0-0-0
23:09	36:51
2 of 12	2 of 10
0 of 2	1 of 1
0-0	3-3
2-13	4-24
	21-51 151 12-28-1 151 49 1-0 10-82 1-6-0 1-21-0 0-0-0 0-0-0 23:09 2 of 12 0 of 2 0-0

Individual Statistics

Rushing: UL: Jordan 21-163-2, Guerendo 8-45-0; Duke: Water 5-23-0, Moore 6-15-0 Passing: UL: Plummer 11-16-0-117-0, Duke: Leonard 9-23-1-121-0

Receiving: UL: Thrash 7-73-0, Lifson 1-19-0, Turner 1-11-0, Coleman 1-8-0; Duke: Moore 6-92-0, Calhoun 5-56-0, Coleman 1-3-0



Game 9 · Nov. 4

L&N Stadium · 49.945

	L&N S	tadium · 4	19,945					
	1st	2nd	3rd	4th	F			
Virginia Tech	0	3	0	0	3			
Louisville	7	7	13	7	34			
14:52 LOU- Gueren 0:00 VT- Love 44 9:38 LOU- Thomps	14:52 LOU- Guerendo 39-yd run (Travelstead kick) 0:00 VT- Love 44-yd field goal 9:38 LOU- Thompson 37-yd pass from Plumme (Travelstead kick)							
0.10 LOO-Guerer	iuo 30-yu i	usii(iiavei	SIEdU KICK)					
			V	г	LOU			
FIRST DOWNS			12	-	17			
NET YARDS RUS	SHING		28-68	з з	8-231			
NET YARDS PAS	SSING		72	2	151			
CompAttempt			13-23-	1 12	2-13-0			
TOTAL OFFENS	e yards	5	140)	382			
Total Offense Pl	ays		5	1	51			
Fumbles: Numb	er-Lost		1-0)	0-0			
Penalties: Numb	per-Yard	S	6-38	3	6-50			
PR: Number-Ya	rds-TD		1-17-0) 2	2-13-0			
KR: Number-Yd	s-TD		4-79-0) .	1-10-0			
INT: Number-Yo	ls-TD		0-0-0)	1-15-0			
Fumble: Numbe	r-Yds-TE)	0-0-0) (0-0-0			
Possession Tim	е		27:45	5	32:15			
Third-Down Conversions 2 of 11 2 of 8								
Fourth-Down Conversions 0 of 2 1 of 1								
Red-Zone Score	es-Chan	ces	0-	1	1-1			
Sacks By: Num	ber-Yard	S	1-7	7	4-40			

Individual Statistics

Rushing: UL: Jordan 14-57-1, Guerendo 11-146-3, Plummer 5-18-0, Turner 7-13-0; VT: Tuten 11-57-0, Drones 11-6-0 Passing: UL: Plummer 11-12-0-141-1, Domann 1-1-0-10-0; VT: Drones 12-21-1-69-0

Receiving: UL: Bell 3-43-0, Thompson 2-49-1, Jordan 2-4-0, Gatewood 1-18-0, Coleman 1-10-0, Kurisky 1-10-0, Calloway 1-9-0, Turner 1-8-0; VT: Felton 4-34-0, Lane 3-13-0, Tuten 3-3-0

LOUSVILL CITOTICS

W	Virginia	24
	#11 Louisville	31

Game	10 ·	Nov.	9
L&N Sta	dium	. 49.94	5

	1st	2nd	3rd	4th	F
Virginia	0	0	21	3	24
Louisville	7	7	0	17	31

6:42	LOU- Gatewood 4-yd pass from Plummer (Travelstead kick)	

- 3:04 LOU- Calloway 0-yd blocked punt return (Travelstead kick)
- 4:15 Griese 1-yd rn (Bettridge kick)
- 4:05
 Robinson 28-yd interception return (Bettridge kick)

 0:49
 Washington 42-yd pass from Colandrea (Bettridge kick)
- 0:49
 Washington 42-yd pass from Colandrea (Bettridge kick)

 11:15
 Travelstead 35-yd field goal
- 7:54 Bettridge 38-yd field goal
- 6:20 Huggins-Bruce 52-yd pass from Plummer (Travelstead kick)
- 3:24 Guerendo 73-yd run (Travelstead kick)

	UVA	LOU
FIRST DOWNS	21	19
NET YARDS RUSHING	36-120	31-180
NET YARDS PASSING	314	243
CompAttempts-Int	20-32-1	19-28-1
TOTAL OFFENSE YARDS	434	423
Total Offense Plays	68	59
Fumbles: Number-Lost	2-1	1-0
Penalties: Number-Yards	13-100	7-60
PR: Number-Yards-TD	0-0-0	4-21-0
KR: Number-Yds-TD	1-19-0	2-37-0
INT: Number-Yds-TD	1-28-1	1-0-0
Fumble: Number-Yds-TD	0-0-0	0-0-0
Possession Time	30:08	29:52
Third-Down Conversions	4 of 15	4 of-11
Fourth-Down Conversions	2 of 3	0 of 1
Red-Zone Scores-Chances	2-3	2-3
Sacks By: Number-Yards	2-9	4-20

Individual Statistics

Rushing: UL: Jordan 17-95-0, Guerendo 6-94-1, Conley 1-3-0; ; UVA: Colandrea 14-89-0, Pace 10-22-0.Hollins 5-16-0

Passing: UL: Plummer 19-28-1-243-2, ; UVA: Colandrea 20-31-1-314-1

Receiving: UL: Bell 4-35-0, Thrash 3-22-0, Thompson 2-27-0, Calloway 2-27-0, Jordan 2-15-0, Huggins-Bruce 1-52-0, Guerendo 1-21-0, Martin 1-19-0, Coleman 1-17-0; UVA: Washington 9-155-1

Fields 4-85-0, Jones 2-23-0, Wood 2-18-0. Pace 1-28-0



Game 11 · Nov. 18

Hard Rock Stadium · 44,996

		1st	2nd	3rd	4th	F
Louis	sville	14	6	3	15	38
Miar	ni	14	7	7	3	31
0.00			from Diuman	or (Troyalat	ممط النمايا	
8:02		ky 2-yd pass			ead kick)	
6:06		er 21-yd run (l				
3:17	UM- Restre	po 15-yd pas	s from Van I	Dyke (Borre	gales kick)	
0:18	LOU- Guer	endo 12-yd ru	in (Travelste	ad kick)		
7:42	UM- Smith	34-yd run (Bo	orregales kie	ck)		
0:08	LOU- Sylve	ster 1-yd pas	s from Plum	mer (kick bl	ocked)	
11:28	LOU- Lope	z 40-yd field	goal			
5:48	UM-Fletch	er 1-yd run (B	orregales ki	ck)		
11:02	LOU- Conle	ey 5-yd rush (Lopez kick)			
5:34	UM-Borreg	gales 51-yd fie	eld goal			
4:17	LOU-Coler	nan 58-yd pa	iss from Plui	mmer (Lope	z kick)	

	LOU	MIA
FIRST DOWNS	26	21
NET YARDS RUSHING	34-162	26-159
NET YARDS PASSING	308	327
CompAttempts-Int	24-37-1	24-39-0
TOTAL OFFENSE YARDS	470	486
Total Offense Plays	71	65
Fumbles: Number-Lost	0-0	0-0
Penalties: Number-Yards	4-50	5-50
PR: Number-Yards-TD	2-6-0	1-5-0
KR: Number-Yds-TD	2-70-0	3-57-0
INT: Number-Yds-TD	0-0-0	1-0-0
Fumble: Number-Yds-TD	0-0-0	0-0-0
Possession Time	30:21	29:39
Third-Down Conversions	5 of 12	6 of 14
Fourth-Down Conversions	1 of 1	1 of 2
Red-Zone Scores-Chances	4-5	2-3
Sacks By: Number-Yards	1-10	0-0

Individual Statistics

Rushing: UL: Jordan 9-3-0, Guerendo 15-93-1, Turner 3-14-0, Plummer 5-11-0, Conley 1-5-1; ; MIA: Fletcher 17-126-2; Smith 2-34-1

Passing: UL: Plummer 24-37-1-308-3, ; MIA: Van Dyke 24-39-0-327-1

Receiving: UL: Kurisky 5-50-1, Bell 4-58-0, Gatewood 3-51-0, Coleman 2-58-1, Huggins-Bruce 2-22-0, Calloway 2-19-0, Turner 1-13-0, Lifson 1-11-0, Guerendo 1-11-0, Thrash 1-7-0, Jordan 1-7-0, Sylvester 1-1-1; MIA: Restrepo 8-193-1, Young 6-30-0, George 3-55-0, Smith 3-17-0, Parrish 2-4-0, Fletcher 1-25-0



Clemson, 2016

LOUSVILL CARDINILS		
RUSHING	Louisville	Opponent
Had 400 or more yards:	411, Syracuse, 2017	488, Georgia Tech, 2023
Had 300-399 yards:	344, Murray State, 2023	362, Kentucky, 2021
lad 200-299 yards:	231, Virginia Tech, 2023	248, Clemson, 2022
Had 51-100 yards:	96, Notre Dame, 2020	58, Indiana, 2023
Had 1-50 yards:	20, NC State, 2023	6, Virginia, 2022
Had fewer than 0 yards: Had 70 or more rush attempts:	-1, Pittsburgh, 2015 71, Wichita State, 1977	-14, Boston College, 2015 73, Army, 1991
Had 70 of more rush attempts. Had 60-69 rush attempts:	66, Northern Illinois, 1996	61, Boston College, 2018
Had 50-59 rush attempts:	51, Kentucky, 2019	55, Air Force, 2021
Had seven or more rush touchdowns:	7. Florida State. 2016	7, Kentucky, 2021
Had six rush touchdowns:	6, Murray State, 2013	6, Kentucky, 2021
Had five rush touchdowns:	5, Syracuse, 2017	5, Virginia Tech, 2020
Had four rush touchdowns:	4, Virginia Tech, 2023	4, Ole Miss, 2021
PASSING	Louisville	Opponent
Had 500 or more yards:	555, Syracuse, 2007	571, Kentucky, 1998
Had 400-499 yards:	428, Boston College, 2019	487, Virginia, 2021
Had 300-399 yards:	308. Miami, 2023	327. Miami, 2023
Had 200-299 yards:	247, Georgia Tech, 2023	299. Indiana, 2023
Had fewer than 75 yards:	26, Tulsa, 1991	52, James Madison, 2022
Had 50 or more pass attempts:	52, Pittsburgh, 2023	50. Duke. 2021
Had 40-49 pass attempts:	40, Florida State, 2021	41, Boston College, 2023
Had 30-39 pass attempts:	37, Miami, 2023	39. Miami, 2023
Had 20 or fewer pass attempts:	20, James Madison, 2022	15, Cincinnati, 2022
Had 30 or more pass completions:	30, Wake Forest, 2018	33, Duke, 2021
Had 20-29 pass completions:	24, Miami, 2023	24, Miami, 2023
Had fewer than 10 pass completions:	9, Boston College, 2021	7, Cincinnati, 2022
Had six or more passing touchdowns:	8, Charlotte, 2016	6, Miami, 2019
Had five passing touchdowns:	5, Boston College, 2023	5, Wake Forest, 2019
Had four passing touchdowns:	4, Syracuse, 2021	4, Florida State, 2022
Had three passing touchdowns:	3, Miami, 2023	3, Boston College, 2023
Had zero passing touchdowns:	0, NC State, 2022	0, James Madison, 2022
Had seven passes intercepted:	7, Tennessee St., 1984	Never
Had six passes intercepted:	6, Florida State, 1991	6, Army, 1983
Had five passes intercepted:	5, SMU, 1984	5, Houston, 2000
Had four passes intercepted:	4, Mississippi State, 2017	4, Wake Forest, 2022
Had three passes intercepted:	3, Virginia Tech, 2020	3, Purdue, 2017
Did not throw an interception:	0, Virginia (601, 2020	0, Cincinnati, 2022
Completed passes to 10 or more players:	12, Miami, 2023	9, Georgia Tech, 2023
Completed passes to nine players:	9, Boston College, 2022	9, Boston College, 2023
Completed passes to eight players:	8, Boston College, 2023	8, Indiana, 2023
Completed passes to 10 or more players:	12, Murray State, 2023	0, 110010, 2020
TOTAL OFFENSE	Louisville	Opponent
Had 700 or more yards:	727, Syracuse, 2017	801, Kentucky, 1998
Had 600-699 yards:	690, Murray State, 2023	668, Wake Forest, 2019
Had 500-599 yards:	582, Boston College, 2023	511, Kentucky, 2021
Had 400-499 yards:	470, Miami, 2023	486, Miami, 2023
Had fewer than 100 yards:	13, Arizona State, 1992	80, Murray State, 2017
Ran 85 or more plays:	85, Miami, 2020	90, Wake Forest, 2022
Ran 55 or fewer plays:	51, Virginia Tech, 2023	51, Virginia Tech, 2023
SCORING	Louisville	Opponent
Scored 80 or more points:	100, Washington (Tenn.), 1913	105, Murray State, 1932
Scored 70-79 points:	70, Charlotte, 2016	77, Clemson, 2018
Scored 60-69 points:	62, Duke, 2021	66, Georgia Tech, 2018
Scored 50-59 points:	56, Boston College, 2023	52, Kentucky, 2021
Scored 40-49 points:	48, Wake Forest, 2022	43, Ole Miss, 2021
Scored 30-39 points:	38, Miami, 2023	31, Miami, 2023
Scored 0 points:	0, Florida State, 2000	0, Syracuse, 2020
Won by 45 points or more:	56, Murray State, 2000	46, Kentucky, 2018
Won by 30-44 points:	31, Virginia Tech, 2022	34, Georgia Tech, 2023
Won by 20-29 points:	23, Duke, 2023	24, Syracuse, 2022
Scored on first drive of game:	Virginia Tech, 2023	Clemson, 2022
Recorded a safety:	Syracuse, 2014	Florida State, 2020
Recorded two or more safeties:	Syracuse, 2014 Syracuse, 2014	Florida State, 2020 Florida State, 1979
Scored on a blocked field goal:	West Virginia, 2014	Fiolida State, 1979 Never
Scored on a blocked field goal. Scored on first offensive play of game:	Viest Virginia, 2011 Virginia, 2021	Western Kentucky, 2020
	<u> </u>	
	Louisville	Opponent
Lost eight or more turnovers:	9, Southern Miss, 1982	8, Wake Forest, 2022
_ost seven turnovers:	South Florida, 2007	NC State, 1994
Lost six turnovers:	Southern Miss, 1996	Houston, 2000
Lost five turnovers:	West Virginia, 2008	Clemson, 2016

South I Ionda, 2007 Southern Miss, 1996 West Virginia, 2008 PAGE 34

ost four turnovers:	Cincinnati, 2022	Pitt, 2022
ost four or more fumbles:	4, Southern Miss, 2002	4, Wake Forest, 2022
hrew four or more interceptions:	4, Mississippi State, 2017	4, Wake Forest, 202
id not commit a turnover:	Virginia Tech, 2023	Miami 202
ost a game and did not commit a turnover:	Air Force, 2021	James Madison, 202
wo turnovers returned for TD:	Wake Forest, 2022	Kentucky, 201
wo interceptions returned for TD:	Wake Forest, 2022	East Carolina, 199
wo fumbles returned for TD:	Tennessee Tech, 2008	Kentucky, 2008
DEFENSE	Louisville	Opponen
ecorded 10 or more sacks:	10, Grambling, 2000	11, Houston, 2016
ecorded nine sacks:	Rutgers, 2010	TCU, 200
ecorded eight sacks:	Wake Forest, 2022	LSU, 200
ecorded seven sacks:	Cincinnati, 2022	Pitt, 2020
ecorded six sacks:	Florida State, 2021	Kentucky, 2019
ecorded five sacks:	Notre Dame, 2023	Clemson, 2019
ecorded 10 or more TFL:	10, Cincinnati, 2022	10, James Madison, 202
roke up 10 or more passes:	12, Florida State, 2020	10, Wake Forest, 201
ioke up to of more passes.	12, 1 101104 State, 2020	10, Wake I 01631, 201
PECIAL TEAMS	Louisville	Opponen
eturned a punt for TD:	Eastern Kentucky, 2021	Clemson, 2014
eturned a blocked punt for TD:	Connecticut, 2013	Boston College, 2018
locked punt for a safety:	Texas Christian, 2002	Rutgers, 200
eturned a kickoff for TD:	NC State, 2022	Alabama, 2018
locked a punt:	Wake Forest, 2018	Duke, 202
unted 10 or more times:	10, Boston College, 2018	11, Indiana State, 2018
id not record a punt:	Kentucky, 2017	Kentucky, 2018
locked a field goal:	Western Kentucky, 2018	Syracuse, 2018
locked a PAT:	Georgia Tech, 2020	Miami 2020
ecovered an onside kick:	Miami, 2020	Virginia, 2019
lade five or more field goals:	Never	5, Tulane, 199
lade four field goals:	4, Notre Dame, 2023 Connecticut, 2013	Kentucky, 2023 Alabama, 2018
cored via offense, defense & special teams:		
AISCELLANEOUS	21 Wake Forest 2018	Opponen
lad 30 or more first downs:	31, Wake Forest, 2018	31, Ole Miss, 202
lad 10 or fewer first downs:	10, 2020 Never	9, Duke, 202
lad 20 or more penalties:		Neve
lad 15-19 penalties:	17, Syracuse, 2018 121, Miami, 2019	18, Syracuse, 2022 20, Georgia Tech/Indiana, 2023
lad 100 or more penalty yards:		
lad fewer than 25 penalty yards:	20, Cincinnati, 2022 Wake Forest, 2017	15, Wake Forest, 2022
lad zero penalties:		Pittsburgh, 201
lad 35+ minutes of possession:	35:52, Ole Miss, 2021	35:26, Air Force, 202
coring drive of 15 or more plays: coring drive of 99 yards:	15, Florida State, (TD), 2021 Kentucky, 2017	17 (FG), Air Force, 202 NC sState, 2018
NDIVIDUAL		
USHING		
ushed 30 or more times:	31, Maurice Turner vs. Cincinnati, 2022	
ushed for 300 or more yards:	Never	
ushed for 200-299 yards:	224, Malik Cunningham at Duke, 2021	
ushed for 150-199 yards:	163, Jawhar Jordan vs. Duke, 2023	
B rushed for 100 or more yards:	113, Malik Cunningham vs. USF, 2022	
B rushed for a TD of 50 or more yards:	72, Malik Cunningham at Duke, 2021	
ad four or more rushing touchdowns:	4, Lamar Jackson vs. Florida State, 2016	
lad three rushing touchdowns:	Isaac Guerendo vs. Virgina Tech, 2023	
lad a run of 80 or more yards:	90, Javian Hawkins vs. Virginia Tech, 2020	
lad a run of 70-79 yards:	72, Jawhar Jordan vs. Murray State, 2023	
	1aurice Turner (160) and Jawhar Jordan (115) vs. Cincinnati. okson (199) and Brandon Radcliff (156) at Syracuse, 2016	, 2022
au two players with 100+ rush yarus. Lamar Dad	KSOIT (199) and Drandon Kaddini (190) at Syracuse, 2010	
ASSING assed for 400 or more yards:	417, Lamar Jackson at Marshall, 2016	
assed for 300-399 yards:	308, Jack Plummer vs. Miami, 2023	
ttempted 45 or more passes:	52, Jack Plummer vs. Pittsburgh, 2023	
completed 40 or more passes:	45, Brian Brohm vs. Syracuse, 2007	
· · ·	30, Jawon Pass vs. Wake Forest, 2018	
completed 30-39 passes:		
hrew five or more touchdown passes:	5, Jack Plummer vs. Boston College, 2023	
hrew four touchdown passes:	4, Malik Cunningham vs. Syracuse, 2021	
hrew five or more interceptions:	6, Erik Watts vs. Florida State,1991	
hrew four interceptions:	Lamar Jackson vs. Mississippi State, 2017	
Completed a pass of 75 or more yards:	75, Jack Plummer vs. Boston College, 2023	

RECEIVING



Caught 15 or more passes: 15, Arnold Jackson at Cincinnati, 1999 Had 200 or more receiving yards: 214, DeVante Parker vs, Florida State, 2014 Caught three touchdowns: 3, Tutu Atwell vs. Western Kentucky, 2019 Had two players with 100+ yards receiving: Dez Fitzpatrick (110) and Braden Smith (110) vs. Western Kentucky, 2020 Had two players with 100+ yards receiving: Tutu Atwell (110), Seth Dawkins (170), and Dez Fitzpatrick (100) vs. Mississippi State, 2019 TOTAL OFFENSE Had 500 or more yards: 527, Malik Cunningham at Duke, 2021 Had 400-499 yards: 427, Malik Cunningham at Boston College, 2020 QB had 100 yards or more passesing AND rushing: Malik Cunningham vs. USF, 2022 DEFENSE Intercepted three or more passes: 3, Gerod Holiman at Boston College, 2014 Intercepted two passes: 2, Devin Neal vs. Notre Dame, 2023 Recovered two or more fumbles: 2, Yair Abdullah at Clemson, 2016 Forced two or more sacks: 4, Rodney Gnat vs. Eastern Kentucky, 2010 Recorded four or more sacks: 4, Rodney Gnat vs. Eastern Kentucky, 2010 Recorded three sacks: Ashton Gillotte vs. Boston College, 2023 Recorded three sacks: 15, Gwynnterrio Cole vs. Kentucky, 2010 Recorded three sacks: 15, Gwynnterrio Cole v
Had 200 or more receiving yards: 214, DeVante Parker vs. Florida State, 2014 Caught three touchdowns: 3, Tutu Atwell vs. Western Kentucky, 2019 Had two players with 100+ yards receiving: Dez Fitzpatrick (110) and Braden Smith (110) vs. Western Kentucky, 2020 Had three players with 100+ yards receiving: Tutu Atwell (110), Seth Dawkins (170), and Dez Fitzpatrick (100) vs. Mississippi State, 2019 TOTAL OFFENSE Had 500 or more yards: 527, Malik Cunningham at Duke, 2021 Had 400-499 yards: 427, Malik Cunningham at Boston College, 2020 QB had 100 yards or more passing AND rushing: Malik Cunningham vs. USF, 2022 DEFENSE Intercepted three or more passes: 3, Gerod Holliman at Boston College, 2014 Intercepted two passes: 2, Devin Neal vs. Notre Dame, 2023 Recovered two or more fumbles: 2, Yasir Abdullah at Clemson, 2016 Forced two or more sacks: 4, Rodney Gnat vs. Eastern Kentucky, 2010 Recorded four or more sacks: 4, Rodney Gnat vs. Eastern Kentucky, 2010 Recorded 15 or more tackles: 15, Gwynnterrio Cole vs. Kentucky, 2021
Had 200 or more receiving yards: 214, DeVante Parker vs. Florida State, 2014 Caught three touchdowns: 3, Tutu Atwell vs. Western Kentucky, 2019 Had two players with 100+ yards receiving: Dez Fitzpatrick (110) and Braden Smith (110) vs. Western Kentucky, 2020 Had three players with 100+ yards receiving: Tutu Atwell (110), Seth Dawkins (170), and Dez Fitzpatrick (100) vs. Mississippi State, 2019 TOTAL OFFENSE Had 500 or more yards: 527, Malik Cunningham at Duke, 2021 Had 400-499 yards: 427, Malik Cunningham at Boston College, 2020 QB had 100 yards or more passing AND rushing: Malik Cunningham vs. USF, 2022 DEFENSE Intercepted three or more passes: 3, Gerod Holliman at Boston College, 2014 Intercepted two passes: 2, Devin Neal vs. Notre Dame, 2023 Recovered two or more fumbles: 2, Yasir Abdullah at Clemson, 2016 Forced two or more sacks: 4, Rodney Gnat vs. Eastern Kentucky, 2010 Recorded four or more sacks: 4, Rodney Gnat vs. Eastern Kentucky, 2010 Recorded 15 or more tackles: 15, Gwynnterrio Cole vs. Kentucky, 2021
Caught three touchdowns: 3, Tutu Atwell vs. Western Kentucky, 2019 Had two players with 100+ yards receiving: Dez Fitzpatrick (110) and Braden Smith (110) vs. Western Kentucky, 2020 Had three players with 100+ yards receiving: Tutu Atwell (110), Seth Dawkins (170), and Dez Fitzpatrick (100) vs. Mississippi State, 2019 TOTAL OFFENSE Had 500 or more yards: 527, Malik Cunningham at Duke, 2021 Had 400-499 yards: 427, Malik Cunningham at Boston College, 2020 QB had 100 yards or more passing AND rushing: Malik Cunningham vs. USF, 2022 DEFENSE Intercepted three or more passes: Intercepted two passes: 2, Devin Neal vs. Notre Dame, 2023 Recovered two or more fumbles: 2, Chucky Williams at Clemson, 2016 Forced two or more sacks: 4, Rodney Gnat vs. Eastern Kentucky, 2010 Recorded four or more sacks: A, Rodney Gnat vs. Eastern Kentucky, 2010 Recorded three sacks: Ashton Gillotte vs. Boston College, 2023 Recorded 15 or more tackles: 15, Qwynnterrio Cole vs. Kentucky, 2021
Had three players with 100+ yards receiving:Tutu Atwell (110), Seth Dawkins (170), and Dez Fitzpatrick (100) vs. Mississippi State, 2019 TOTAL OFFENSE Had 500 or more yards: 527, Malik Cunningham at Duke, 2021 Had 400-499 yards: 427, Malik Cunningham at Boston College, 2020 QB had 100 yards or more passing AND rushing: Malik Cunningham vs. USF, 2022 DEFENSE 1 Intercepted three or more passes: 3, Gerod Holliman at Boston College, 2014 Intercepted two passes: 2, Devin Neal vs. Notre Dame, 2023 Recovered two or more fumbles: 2, Yasir Abdullah at Clemson, 2016 Forced two or more fumbles: 2, Yasir Abdullah at Clemson, 2022 Recorded four or more sacks: 4, Rodney Gnat vs. Eastern Kentucky, 2010 Recorded three sacks: Ashton Gillotte vs. Boston College, 2023 Recorded 15 or more tackles: 15, Qwynnterrio Cole vs. Kentucky, 2021
Had three players with 100+ yards receiving:Tutu Atwell (110), Seth Dawkins (170), and Dez Fitzpatrick (100) vs. Mississippi State, 2019 TOTAL OFFENSE Had 500 or more yards: 527, Malik Cunningham at Duke, 2021 Had 400-499 yards: 427, Malik Cunningham at Boston College, 2020 QB had 100 yards or more passing AND rushing: Malik Cunningham vs. USF, 2022 DEFENSE 1 Intercepted three or more passes: 3, Gerod Holliman at Boston College, 2014 Intercepted two passes: 2, Devin Neal vs. Notre Dame, 2023 Recovered two or more fumbles: 2, Yasir Abdullah at Clemson, 2016 Forced two or more fumbles: 2, Yasir Abdullah at Clemson, 2022 Recorded four or more sacks: 4, Rodney Gnat vs. Eastern Kentucky, 2010 Recorded three sacks: Ashton Gillotte vs. Boston College, 2023 Recorded 15 or more tackles: 15, Qwynnterrio Cole vs. Kentucky, 2021
TOTAL OFFENSE Had 500 or more yards: 527, Malik Cunningham at Duke, 2021 Had 400-499 yards: 427, Malik Cunningham at Boston College, 2020 QB had 100 yards or more passing AND rushing: Malik Cunningham vs. USF, 2022 DEFENSE Intercepted three or more passes: 3, Gerod Holliman at Boston College, 2014 Intercepted two passes: 2, Devin Neal vs. Notre Dame, 2023 Recovered two or more fumbles: 2, Chucky Williams at Clemson, 2016 Forced two or more fumbles: 2, Yasir Abdullah at Clemson, 2022 Recorded four or more sacks: 4, Rodney Gnat vs. Eastern Kentucky, 2010 Recorded three sacks: Ashton Gillotte vs. Boston College, 2023 Recorded 15 or more tackles: 15, Qwynnterrio Cole vs. Kentucky, 2021
Had 500 or more yards: 527, Malik Cunningham at Duke, 2021 Had 400-499 yards: 427, Malik Cunningham at Boston College, 2020 QB had 100 yards or more passing AND rushing: Malik Cunningham vs. USF, 2022 DEFENSE Intercepted three or more passes: 3, Gerod Holliman at Boston College, 2014 Intercepted two passes: 2, Devin Neal vs. Notre Dame, 2023 Recovered two or more fumbles: 2, Chucky Williams at Clemson, 2016 Forced two or more fumbles: 2, Yasir Abdullah at Clemson, 2022 Recorded four or more sacks: 4, Rodney Gnat vs. Eastern Kentucky, 2010 Recorded 15 or more tackles: 15, Qwynnterrio Cole vs. Kentucky, 2021
Had 400-499 yards: 427, Malik Cunningham at Boston College, 2020 QB had 100 yards or more passing AND rushing: Malik Cunningham vs. USF, 2022 DEFENSE Intercepted three or more passes: 3, Gerod Holliman at Boston College, 2014 Intercepted two passes: 2, Devin Neal vs. Notre Dame, 2023 Recovered two or more fumbles: 2, Chucky Williams at Clemson, 2016 Forced two or more fumbles: 2, Yasir Abdullah at Clemson, 2022 Recorded four or more sacks: 4, Rodney Gnat vs. Eastern Kentucky, 2010 Recorded 15 or more tackles: 15, Qwynnterrio Cole vs. Kentucky, 2021
QB had 100 yards or more passing AND rushing: Malik Cunningham vs. USF, 2022 DEFENSE Intercepted three or more passes: 3, Gerod Holliman at Boston College, 2014 Intercepted two passes: 2, Devin Neal vs. Notre Dame, 2023 Recovered two or more fumbles: 2, Chucky Williams at Clemson, 2016 Forced two or more fumbles: 2, Yasir Abdullah at Clemson, 2022 Recorded four or more sacks: 4, Rodney Gnat vs. Eastern Kentucky, 2010 Recorded 15 or more tackles: 15, Qwynnterrio Cole vs. Kentucky, 2021
DEFENSE Intercepted three or more passes: 3, Gerod Holliman at Boston College, 2014 Intercepted two passes: 2, Devin Neal vs. Notre Dame, 2023 Recovered two or more fumbles: 2, Chucky Williams at Clemson, 2016 Forced two or more fumbles: 2, Yasir Abdullah at Clemson, 2022 Recorded four or more sacks: 4, Rodney Gnat vs. Eastern Kentucky, 2010 Recorded three sacks: Ashton Gillotte vs. Boston College, 2023 Recorded 15 or more tackles: 15, Qwynnterrio Cole vs. Kentucky, 2021
Intercepted three or more passes:3, Gerod Holliman at Boston College, 2014Intercepted two passes:2, Devin Neal vs. Notre Dame, 2023Recovered two or more fumbles:2, Chucky Williams at Clemson, 2016Forced two or more fumbles:2, Yasir Abdullah at Clemson, 2022Recorded four or more sacks:4, Rodney Gnat vs. Eastern Kentucky, 2010Recorded three sacks:Ashton Gillotte vs. Boston College, 2023Recorded 15 or more tackles:15, Qwynnterrio Cole vs. Kentucky, 2021
Intercepted three or more passes:3, Gerod Holliman at Boston College, 2014Intercepted two passes:2, Devin Neal vs. Notre Dame, 2023Recovered two or more fumbles:2, Chucky Williams at Clemson, 2016Forced two or more fumbles:2, Yasir Abdullah at Clemson, 2022Recorded four or more sacks:4, Rodney Gnat vs. Eastern Kentucky, 2010Recorded three sacks:Ashton Gillotte vs. Boston College, 2023Recorded 15 or more tackles:15, Qwynnterrio Cole vs. Kentucky, 2021
Intercepted two passes:2, Devin Neal vs. Notre Dame, 2023Recovered two or more fumbles:2, Chucky Williams at Clemson, 2016Forced two or more fumbles:2, Yasir Abdullah at Clemson, 2022Recorded four or more sacks:4, Rodney Gnat vs. Eastern Kentucky, 2010Recorded three sacks:Ashton Gillotte vs. Boston College, 2023Recorded 15 or more tackles:15, Qwynnterrio Cole vs. Kentucky, 2021
Recovered two or more fumbles:2, Chucky Williams at Clemson, 2016Forced two or more fumbles:2, Yasir Abdullah at Clemson, 2022Recorded four or more sacks:4, Rodney Gnat vs. Eastern Kentucky, 2010Recorded three sacks:Ashton Gillotte vs. Boston College, 2023Recorded 15 or more tackles:15, Qwynnterrio Cole vs. Kentucky, 2021
Forced two or more fumbles:2, Yasir Abdullah at Clemson, 2022Recorded four or more sacks:4, Rodney Gnat vs. Eastern Kentucky, 2010Recorded three sacks:Ashton Gillotte vs. Boston College, 2023Recorded 15 or more tackles:15, Qwynnterrio Cole vs. Kentucky, 2021
Recorded four or more sacks:4, Rodney Gnat vs. Eastern Kentucky, 2010Recorded three sacks:Ashton Gillotte vs. Boston College, 2023Recorded 15 or more tackles:15, Qwynnterrio Cole vs. Kentucky, 2021
Recorded three sacks: Ashton Gillotte vs. Boston College, 2023 Recorded 15 or more tackles: 15, Qwynnterrio Cole vs. Kentucky, 2021
Recorded 15 or more tackles: 15, Qwynnterrio Cole vs. Kentucky, 2021
Returned an interception for a touchdown: Quincy Riley & Kei'Trel Clark vs. Wake Forest 2022
Returned a fumble for a touchdown: Kei'Trel Clark vs. Pitt, 2022
Recorded 4.5 or more tackles for loss in a game: 4.5, Devonte' Fields at Kentucky, 2015
SPECIAL TEAMS
Scored 13 or more points kicking: 16, Brock Travelstead vs. Georgia Tech, 2023
Made four or more field goals: 4, Brock Travelstead vs. Notre Dame 2023
Made two field goals of 50 or more yards: Never
Made a field goal of 60 or more yards: Never
Had a punt of 70 or more yards: 73, Mark Vassett at Florida State, 2021
Had a punt of 60-69 yards: 68, Mark Vassett at Clemson, 2022
Punted nine or more times: 9, Mason King at Boston College, 2018
Had 100 or more kick return yards: 111, Jawhar Jordan at Syracuse, 2022
Had a kickoff return for a TD: Jawhar Jordan vs. NC State, 2022
Had 100 or more punt return yards: 130, Jaire Alexander vs. Florida State, 2016
Had a punt return for a TD: Braden Smith vs. Eastern Kentucky, 2021
Blocked a punt: Yasir Abdullah vs. Wake Forest, 2018
Blocked a field goal: Jared Goldwire vs. Western Kentucky, 2018
Returned a blocked field goal for touchdown: Andrew Johnson at West Virginia, 2011
Blocked a PAT: Jared Goldwire at Georgia Tech, 2020

>

RESULTS

	Date	Opponent		Score	Overall	Conf	Time	Attend
*	09/01/2023	at Georgia Tech	W	39-34	1-0	1-0	3:43	36101
	09/07/2023	Murray St.	W	56-0	2-0	1-0	3:27	45273
	09/16/2023	vs Indiana	W	21-14	3-0	1-0	3:02	22840
*	09/23/2023	Boston College	W	56-28	4-0	2-0	3:08	48294
*	09/29/2023	at NC State	W	13-10	5-0	3-0	3:23	56919
	10/07/2023	Notre Dame	W	33-20	6-0	3-0	3:22	59081
*	10/14/2023	at Pittsburgh	L	21-38	6-1	3-1	3:35	46296
*	10/28/2023	Duke	W	23-0	7-1	4-1	3:07	52319
*	11/04/2023	Virginia Tech	W	34-3	8-1	5-1	2:45	49945
*	11/09/2023	Virginia	W	31-24	9-1	6-1	3:32	44628
*	11/18/2023	at Miami (FL)	W	38-31	10-1	7-1	3:38	44996

TEAM STATISTICS

	LOU	OPP
Scoring	365	202
Points per game	33.2	18.4
Points Off Turnovers	53	34
First Downs	237	175
Rushing	99	62
Passing	118	95
Penalty	20	18
Rushing Yardage	2041	1078
Yards gained rushing	2296	1380
Yards lost rushing	255	302
Rushing attempts	411	331
Average per rush	5.0	3.3
Average per game	185.5	98.0
TDs Rushing	25	11
Passing Yardage	2819	2409
Comp-Att-Int	207-314-10	188-340-11
Average per pass	9.0	7.1
Average per catch	13.6	12.8
Average per game	256.3	219.0
TDs Passing	20	13
Total offense	4860	3487
Total plays	725	671
Average per play	6.7	5.2
Average per game	441.8	317.0
Kick returns: #-Yards	10-201	20-395
Punt returns: #-Yards	27-123	8-57
Int returns: #-Yards	11-70	10-177
Kick return average	20.1	19.8
Punt return average	4.6	7.1
Int return average	6.4	17.7
Fumbles-Lost	15-3	13-7
Penalties-Yards	66-549	75-646
Average per game	49.9	58.7
Punts-Yards	41-1695	66-2732
Average per punt	41.3	41.4
Net punt average	39.1	38.6
Kickoffs-Yards	72-4535	39-2412
Average per kick	63.0	61.8
Net kick average	39.8	36.7

TEAM STATISTICS (cont.)

	LOU	OPP
Time of possession / game	31:46	28:14
3rd-down conversion	47/127	43/146
3rd-down pct	37%	29%
4rd-down conversion	8/14	9/22
4rd-down pct	57%	41%
Sacks by-Yards	28-189	20-160
Misc Yards	0	0
Touchdowns scored	46	26
Field goals - attempts	15-22	7-10
On-Side kicks	0-0	2-5
Red-zone scores	(33-41) 80%	(14-21) 67%
Red-zone touchdowns	(24-41) 59%	(12-21) 57%
PAT-attempts	(42-44) 95%	(25-25) 100%
2-point conversion-attempts	(1-2) 50%	(0-1) 0%
Attendance	299540	184312
Games / Avg per game	6/49923	4/46078
Neutral site games	-	1/22840

Score by Periods

Team	1st	2nd	3rd	4th	ОТ	тот
Louisville	90	107	80	88	0	365
Opponents	21	76	72	33	0	202

INDIVIDUAL STATISTICS

Rushing

Player	gp	att	gain	loss	net	avg	td	lg	avg/g
Jawhar Jordan	11	150	1021	12	1009	6.7	11	74	91.7
Isaac Guerendo	11	92	602	17	585	6.4	8	73	53.2
Maurice Turner	11	49	222	12	210	4.3	1	30	19.1
Keyjuan Brown	1	11	65	0	65	5.9	1	14	65.0
Ahmari Huggins-Bruce	11	5	46	0	46	9.2	1	19	4.2
Jack Plummer	11	67	222	181	41	0.6	1	20	3.7
Derrick Edwards	10	5	40	2	38	7.6	0	25	3.8
Evan Conley	11	5	30	1	29	5.8	1	19	2.6
Jimmy Calloway	11	3	20	0	20	6.7	0	7	1.8
Jamari Thrash	10	1	12	0	12	12.0	1	12	1.2
Brock Domann	3	3	12	0	12	4.0	0	11	4.0
Pierce Clarkson	1	1	3	0	3	3.0	0	3	3.0
Mario Agyen	1	1	0	0	0	0.0	0	0	0.0
Joey Gatewood	10	1	0	3	-3	-3.0	0	0	-0.3
Brady Hodges	11	1	0	4	-4	-4.0	0	0	-0.4
Kevin Coleman Jr.	11	2	1	8	-7	-3.5	0	1	-0.6
Team	11	14	0	15	-15	-1.1	0	0	-1.4
Total	11	411	2296	255	2041	5.0	25	74	185.5
Opponents	11	331	1380	302	1078	3.3	11	54	98.0

Punt Returns

Player	no.	yds	avg	td	lg
Kevin Coleman Jr.	25	117	4.7	0	26
Ahmari Huggins-Bruce	2	6	3.0	0	3
Jimmy Calloway	0	0	0.0	1	0
Total	27	123	4.6	1	26
Opponents	8	57	7.1	0	17

Interceptions

Player	no.	yds	avg	td	lg
Devin Neal	4	38	9.5	0	34
Cam'Ron Kelly	2	0	0.0	0	0
Quincy Riley	2	14	7.0	0	14
Ramon Puryear	1	-1	-1.0	0	0
Gilbert Frierson	1	4	4.0	0	4
T.J. Quinn	1	15	15.0	0	15
Total	11	70	6.4	0	34
Opponents	10	177	17.7	2	86

Kick Returns

Player	no.	yds	avg	td	lg
Isaac Guerendo	6	73	12.2	0	23
Jawhar Jordan	2	63	31.5	0	40
Maurice Turner	2	65	32.5	0	50
Total	10	201	20.1	0	50
Opponents	20	395	19.8	0	38

Fumble Returns

Player	no.	yds	avg	td	lg
Ramon Puryear	2	0	0.0	0	0
Kam Wilson	1	0	0.0	0	0
Devin Neal	1	0	0.0	0	0
Ashton Gillotte	1	0	0.0	0	0
T.J. Quinn	1	0	0.0	0	0
Jarvis Brownlee	1	0	0.0	0	0
Total	7	0	0.0	0	0
Opponents	3	0	0.0	0	0

Passing

Player	gp	effic	comp-att-int	pct	yds	td	lg	avg/g
Jack Plummer	11	155.3	197-301-10	65.4	2710	19	85	246.4
Harrison Bailey	1	211.7	3-5-0	60.0	51	1	34	51.0
Brock Domann	3	173.9	5-5-0	100.0	44	0	17	14.7
Pierce Clarkson	1	79.4	1-2-0	50.0	7	0	7	7.0
Brady Allen	1	158.8	1-1-0	100.0	7	0	7	7.0
Total	11	156.0	207-314-10	65.9	2819	20	85	256.3
Opponents	11	121.0	188-340-11	55.3	2409	13	55	219.0

Receiving

Player	gp	no.	yds	avg	td	lg	avg/g
Jamari Thrash	10	50	741	14.8	6	85	74.1
Chris Bell	11	23	365	15.9	2	48	33.2
Kevin Coleman Jr.	11	21	292	13.9	2	58	26.5
Jimmy Calloway	11	18	233	12.9	0	34	21.2
Ahmari Huggins-Bruce	11	17	281	16.5	3	55	25.5
Jawhar Jordan	11	15	200	13.3	1	75	18.2
Isaac Guerendo	11	14	165	11.8	0	25	15.0
Nate Kurisky	11	12	108	9.0	2	23	9.8
Jadon Thompson	9	8	105	13.1	1	37	11.7
Maurice Turner	11	8	73	9.1	0	27	6.6
Joey Gatewood	10	7	125	17.9	2	34	12.5
Josh Lifson	11	6	59	9.8	0	19	5.4
Allan Houston III	5	3	27	9.0	0	17	5.4
Trevonte Sylvester	8	1	1	1.0	1	1	0.1
Duane Martin	10	1	19	19.0	0	19	1.9
Elijah Downing	2	1	7	7.0	0	7	3.5
Cataurus Hicks	1	1	11	11.0	0	11	11.0
William Fowles	1	1	7	7.0	0	7	7.0
Total	11	207	2819	13.6	20	85	256.3

INDIVIDUAL STATISTICS

				PAT	-				
Player	td	fg	kick	rush	rcv	pass	dxp	saf	pts
Brock Travelstead	-	14-21	39-41	-	-	-	-	-	81
Jawhar Jordan	12	-	-	-	-	-	-	-	72
Isaac Guerendo	8	-	-	-	-	-	-	-	48
Jamari Thrash	7	-	-	-	1	-	-	-	44
Ahmari Huggins-Bruce	4	-	-	-	-	-	-	-	24
Joey Gatewood	2	-	-	-	-	-	-	-	12
Kevin Coleman Jr.	2	-	-	-	-	-	-	-	12
Chris Bell	2	-	-	-	-	-	-	-	12
Nate Kurisky	2	-	-	-	-	-	-	-	12
Nick Lopez	-	1-1	3-3	-	-	-	-	-	6
Trevonte Sylvester	1	-	-	-	-	-	-	-	6
Jimmy Calloway	1	-	-	-	-	-	-	-	6
Evan Conley	1	-	-	-	-	-	-	-	6
Jack Plummer	1	-	-	-	-	1	-	-	6
Jadon Thompson	1	-	-	-	-	-	-	-	6
Maurice Turner	1	-	-	-	-	-	-	-	6
Keyjuan Brown	1	-	-	-	-	-	-	-	6
Total	46	15-22	42-44	0	1	1	0	0	365
Opponents	26	7-10	25-25	0	0	0	0	0	202

Total Offense						
Player	g	plays	rush	pass	total	avg/g
Jack Plummer	11	368	41	2710	2751	250.1
Jawhar Jordan	11	150	1009	0	1009	91.7
Isaac Guerendo	11	92	585	0	585	53.2
Maurice Turner	11	49	210	0	210	19.1
Keyjuan Brown	1	11	65	0	65	65.0
Brock Domann	3	8	12	44	56	18.7
Harrison Bailey	1	5	0	51	51	51.0
Ahmari Huggins-Bruce	11	5	46	0	46	4.2
Derrick Edwards	10	5	38	0	38	3.8
Evan Conley	11	5	29	0	29	2.6
Jimmy Calloway	11	3	20	0	20	1.8
Jamari Thrash	10	1	12	0	12	1.2
Pierce Clarkson	1	3	3	7	10	10.0
Brady Allen	1	1	0	7	7	7.0
Joey Gatewood	10	1	-3	0	-3	-0.3
Brady Hodges	11	1	-4	0	-4	-0.4
Kevin Coleman Jr.	11	2	-7	0	-7	-0.6
Team	11	0	-15	0	-15	-1.4
Total	11	725	2041	2819	4860	441.8
Opponents	11	671	1078	2409	3487	317.0

Field Goals

Player	fg	pct.	01-19	20-29	30-39	40-49	50-99	lg	blk
Brock Travelstead	14-21	66.7	0-0	3-4	7-10	3-5	1-2	53	0
Nick Lopez	1-1	100.0	0-0	0-0	0-0	1-1	0-0	40	0
Opponents	7-10	70.0	0-0	0-0	1-2	3-4	3-4	54	0

Punting									
Player	no.	yds	avg	lg	tb	fc	i20	50+	blk
Brock Travelstead	26	1031	39.7	55	2	9	6	5	0
Brady Hodges	15	664	44.3	51	0	6	7	2	0
Total	41	1695	41.3	55	2	15	13	7	0
Opponents	66	2732	41.4	62	3	21	17	13	1

FG Sequence

Team Name	Louisville	Opponents
Indiana	38	
Georgia Tech	(33),(30),(22),(38)	54,33
NC State	52,(33),(53)	(48)
Notre Dame	42,(44),(45),(32),(35)	(53),(54)
Pittsburgh	47	(46)
Duke	(47),(20),(24)	
Virginia Tech	31	(44)
Virginia	35,(35)	42,(38)
Miami (FL)	24,(40)	(51)

Kickoffs

Player	no.	yds	avg	tb	ob	retn	net	ydIn
Brock Travelstead	55	3485	63.4	33	0			
Nick Keller	13	801	61.6	6	1			
Cole Hussung	4	249	62.3	3	1			
Total	72	4535	63.0	42	2	20	39.8	25
Opponents	39	2412	61.8	28	0	9	36.7	28

Numbers in (parentheses) indicate field goal was made

INDIVIDUAL STATISTICS

All Purpose

Player	g	rush	rcv	pr	kr	ir	total	avg/g
Jawhar Jordan	11	1009	200	0	63	0	1272	115.6
Isaac Guerendo	11	585	165	0	73	0	823	74.8
Jamari Thrash	10	12	741	0	0	0	753	75.3
Kevin Coleman Jr.	11	-7	292	117	0	0	402	36.5
Chris Bell	11	0	365	0	0	0	365	33.2
Maurice Turner	11	210	73	0	65	0	348	31.6
Ahmari Huggins-Bruce	11	46	281	6	0	0	333	30.3
Jimmy Calloway	11	20	233	0	0	0	253	23.0
Joey Gatewood	10	-3	125	0	0	0	122	12.2
Nate Kurisky	11	0	108	0	0	0	108	9.8
Jadon Thompson	9	0	105	0	0	0	105	11.7
Keyjuan Brown	1	65	0	0	0	0	65	65.0
Josh Lifson	11	0	59	0	0	0	59	5.4
Jack Plummer	11	41	0	0	0	0	41	3.7
Devin Neal	11	0	0	0	0	38	38	3.5
Derrick Edwards	10	38	0	0	0	0	38	3.8
Evan Conley	11	29	0	0	0	0	29	2.6
Allan Houston III	5	0	27	0	0	0	27	5.4
Duane Martin	10	0	19	0	0	0	19	1.9
T.J. Quinn	11	0	0	0	0	15	15	1.4
Quincy Riley	11	0	0	0	0	14	14	1.3
Brock Domann	3	12	0	0	0	0	12	4.0
Cataurus Hicks	1	0	11	0	0	0	11	11.0
Elijah Downing	2	0	7	0	0	0	7	3.5
William Fowles	1	0	7	0	0	0	7	7.0
Gilbert Frierson	11	0	0	0	0	4	4	0.4
Pierce Clarkson	1	3	0	0	0	0	3	3.0
Trevonte Sylvester	8	0	1	0	0	0	1	0.1
Ramon Puryear	11	0	0	0	0	-1	-1	-0.1
Brady Hodges	11	-4	0	0	0	0	-4	-0.4
Team	11	-15	0	0	0	0	-15	-1.4
Total	11	2041	2819	123	201	70	5254	477.6
Opponents	11	1078	2409	57	395	177	4116	374.2

PASSING

Boston College

NC State

Notre Dame

Virginia Tech

Pittsburgh

Duke

Virginia

Miami (FL)

#10 Pierce Clarkson	C	omp	Att	Int I	Pct	Yard	s TD	Long	s Sacked	Effic.
Murray St.		1	2	0 50	D.O	7	7 0	7	0-0	79.4
Totals		1	2	0 50).0	7	7 0	7	0-0	79.4
#12 Brady Allen	Comp	Att	Int	Pct	: ١	Yards	TD	Long	Sacked	Effic.
Murray St.	1	1	0	100.0	_	7	0	7	0-0	158.8
Totals	1	1	0	100.0		7	0	7	0-0	158.8
#13 Jack Plummer	Comp) At	t In	t Pct	t	Yards	TD	Long	Sacked	Effic.
Georgia Tech	18	31	L 1	. 58.1		247	3	40	0-0	150.5
Murray St.	16	22	2 2	. 72.7		247	1	73	1-8	163.9
Indiana	13	23	3 1	. 56.5		238	1	85	2-13	149.1

85.7

60.0

70.8

55.8

68.8

91.7

67.9

64.9

388

286

145

350

117

141

243

308

5

1

1

1

0

1

2

3

75

39

18

34

20

37

52

58

2-7

4-40

2-15

4-48

2-13

1-7

2-9

0-0

319.5

126.6

135.3

111.0

130.2

217.9

157.2

156.1

18

21

17

29

11

11

19

24

21

35

24

52

16

12

28

37

0

2

0

2

0

0

1

1

Totals	197	301	10	65.4	2710	19	85	20-160	155.3
#15 Harrison Bailey	Comp	Att	Int	Pct	Yards	TD	Long	Sacked	Effic.
Murray St.	3	5	0	60.0	51	1	34	0-0	211.7
Totals	3	5	0	60.0	51	1	34	0-0	211.7

#19 Brock Domann	Comp	Att	Int	Pct	Yards	TD	Long	Sacked	Effic.
Murray St.	4	4	0	100.0	34	0	17	0-0	171.4
Virginia Tech	1	1	0	100.0	10	0	10	0-0	184.0
Totals	5	5	0	100.0	44	0	17	0-0	173.9

RUSHING

Player	No-Yds/TD	GaTech	MUR	IND	BC	NCSU	ND	UP	DU	VT	UVa	UM
Jawhar Jordan	150-1009/11	7-96/1	7-135/2	18-113/1	18-134/2	16-32/0	21-143/2	2-8/0	21-163/2	14-57/1	17-95/0	9-33/0
Isaac Guerendo	92-585/8	6-27/0	11-63/1	5-16/0	9-36/0	-	8-27/0	13-38/2	8-45/0	11-146/3	6-94/1	15-93/1
Jack Plummer	67-41/1	9-51/0	4-5/0	8-42/0	6-2/1	921/0	412/0	647/0	72/0	5-18/0	46/0	5-11/0
Maurice Turner	49-210/1	7-30/0	-	4-18/1	5-10/0	1-12/0	2-8/0	12-81/0	8-24/0	7-13/0	-	3-14/0
Keyjuan Brown	11-65/1	DNP	11-65/1	DNP	DNP	DNP	DNP	DNP	DNP	DNP	DNP	DNP
Ahmari Huggins-Bruce	5-46/1	1-11/0	1-6/1	1-5/0	-	-	1-19/0	-	1-5/0	-	-	-
Derrick Edwards	5-38/0	-	5-38/0	-	-	-	-	-	-	-	DNP	-
Evan Conley	5-29/1	-	1-19/0	-	-	-	2-2/0	-	-	-	1-3/0	1-5/1
Jimmy Calloway	3-20/0	2-14/0	-	-	-	-	-	-	-	-	-	1-6/0
Brock Domann	3-12/0	DNP	-	DNP	3-12/0	DNP	DNP	DNP	DNP	-	DNP	DNP
Kevin Coleman Jr.	27/0	-	-	18/0	-	-	-	-	1-1/0	-	-	-
Jamari Thrash	1-12/1	-	1-12/1	-	-	-	-	-	-	DNP	-	-
Pierce Clarkson	1-3/0	DNP	1-3/0	DNP	DNP	DNP	DNP	DNP	DNP	DNP	DNP	DNP
Mario Agyen	1-0/0	DNP	1-0/0	DNP	DNP	DNP	DNP	DNP	DNP	DNP	DNP	DNP
Joey Gatewood	13/0	-	-	DNP	-	-	-	-	-	13/0	-	-
Brady Hodges	14/0	-	-	-	-	-	-	-	-	-	14/0	-

RECEIVING

Player	No-Yds/TD	GaTech	MUR	IND	BC	NCSU	ND	UP	DU	VT	UVa	UM
Jamari Thrash	50-741/6	7-88/2	3-82/1	4-159/1	5-71/1	3-44/0	8-75/1	9-120/0	7-73/0	DNP	3-22/0	1-7/0
Chris Bell	23-365/2	2-40/0	1-2/0	-	1-48/0	3-85/1	-	4-48/1	1-6/0	3-43/0	4-35/0	4-58/0
Kevin Coleman Jr.	21-292/2	3-66/1	2-32/0	1-5/0	2-30/0	2-34/0	1-6/0	5-26/0	1-8/0	1-10/0	1-17/0	2-58/1
Jimmy Calloway	18-233/0	1-16/0	4-37/0	-	-	2-31/0	1-4/0	5-90/0	-	1-9/0	2-27/0	2-19/0
Ahmari Huggins-Bruce	17-281/3	3-18/0	2-17/0	3-28/0	3-110/2	2-18/0	1-16/0	-	-	-	1-52/1	2-22/0
Jawhar Jordan	15-200/1	1-6/0	2-43/0	2-9/0	1-75/1	1-26/0	2-9/0	1-6/0	-	2-4/0	2-15/0	1-7/0
Isaac Guerendo	14-165/0	1-13/0	4-47/0	1-17/0	2-17/0	1-8/0	-	3-31/0	-	-	1-21/0	1-11/0
Nate Kurisky	12-108/2	-	-	-	1-1/1	3-28/0	1-5/0	1-14/0	-	1-10/0	-	5-50/1
Jadon Thompson	8-105/1	DNP	DNP	1-7/0	-	1-0/0	1-7/0	1-15/0	-	2-49/1	2-27/0	-
Maurice Turner	8-73/0	-	-	-	3-36/0	1-0/0	1-5/0	-	1-11/0	1-8/0	-	1-13/0
Joey Gatewood	7-125/2	-	1-34/1	DNP	-	-	1-18/0	-	-	1-18/0	1-4/1	3-51/0
Josh Lifson	6-59/0	-	-	1-13/0	-	2-12/0	-	-	1-19/0	-	1-4/0	1-11/0
Allan Houston III	3-27/0	DNP	3-27/0	DNP	-	-	DNP	DNP	DNP	-	-	DNP
Duane Martin	1-19/0	DNP	-	-	-	-	-	-	-	-	1-19/0	-
Cataurus Hicks	1-11/0	DNP	1-11/0	DNP	DNP	DNP	DNP	DNP	DNP	DNP	DNP	DNP
Elijah Downing	1-7/0	DNP	1-7/0	DNP	DNP	DNP	DNP	DNP	DNP	-	DNP	DNP
William Fowles	1-7/0	DNP	1-7/0	DNP	DNP	DNP	DNP	DNP	DNP	DNP	DNP	DNP
Trevonte Sylvester	1-1/1	-	DNP	-	DNP	DNP	-	-	-	-	-	1-1/1

DEFENSE

27 Devin Neal 11 38 21 59 3-9 . 4-38 11 Cam'Ron Kelly 11 28 31 59 4-5 . 2-0 24 Jaylin Alderman 11 25 24 49 5-17 1-9 24 Jaylin Alderman 11 25 24 49 5-17 1-9	lefense	fense	Fumbles	blkd
27 Devin Neal 11 38 21 59 3-9 . 4-38 11 Cam'Ron Kelly 11 28 31 59 4-5 . 2-0 24 Jaylin Alderman 11 25 24 49 5-17 1-9 24 Jaylin Alderman 11 25 24 49 5-17 1-9	brup q	rup qbh	n fr-yds f	f kick saf
11 Cam'Ron Kelly 11 28 31 59 4-5 . 2-0 24 Jaylin Alderman 11 25 24 49 5-17 1-9 10 Ben Perry 11 18 24 43 4-10 1-7 9 Ashton Gillotte 11 18 24 43 4-10 1-7 29 Storm Duck 10 21 8 29 0.5-0 29 Storm Duck 10 21 8 29 0.5-0 21 Attoino Watts 11 16 10 26 6-19 1-1 9 Dezmond Tell 11 7 11 18 4-17 2-14 9 Mason Reiger 7 11 18 4-17 2-14 <t< td=""><td>2</td><td>2 4</td><td>1-0</td><td></td></t<>	2	2 4	1-0	
24 Jaylin Alderman 11 25 24 49 5-17 1-9 10 Ben Perry 11 19 24 43 4-10 1.7 9 Ashton Gillotte 11 18 21 39 13-70 10-61 3 Quincy Riley 11 22 16 38 .2-14 9 Storm Duck 10 21 8 29 0.5-0 14 Stephen Herron 11 14 12 26 2.5-8 0.5-5 14 Ramon Puryear 11 9 10 19 5-26 3-22 11 9 Dezmond Tell 11 7 11 8 4.17 2.1-1 95 Mason Reiger 7 11 5 16 6-43 5-41 15 Kam Wilson 10 6 5 11 1.5 0.5-4 <	6	6.	1-0	
10 Ben Perry 11 19 24 43 4-10 1-7 . . 9 Ashton Gillotte 11 18 21 39 13-70 10-61 . 29 Storm Duck 10 21 8 29 0.5-0 . . . 31 Matrix 11 14 12 26 2.5-8 0.5-5 . . 35 Antonio Watts 11 16 10 26 6-19 1-1 . . . 41 Ramon Puryear 11 9 10 19 5-26 3-22 1-1 . 90 Dezmond Tell 11 7 11 18 4-17 2-14 . <td>2</td> <td>2 1</td> <td>. 2</td> <td>!</td>	2	2 1	. 2	!
9 Ashton Gillotte 11 18 21 39 13-70 10-61 . 3 Quincy Riley 11 22 16 38 . . 2-14 29 Storm Duck 10 21 8 29 0.5-0 . . 14 Stephen Herron 11 14 12 26 2.5-8 0.5-5 . 35 Antonio Watts 11 16 10 26 6-19 1-1 . 91 Dezmond Tell 11 7 11 18 4-17 2-14 91 Dezmond Tell 11 7 11 18 4-17 2-14 91 Dezmond Tell 11 7 11 18 4-17 2-14 91 Derdonkins 9 14 2 16 </td <td>1</td> <td>1.</td> <td></td> <td></td>	1	1.		
3 Quincy Riley 11 22 16 38 . . 2-14 14 29 Storm Duck 10 21 8 29 0.5-0 . . . 14 Stephen Herron 11 14 12 26 2.5-8 0.5-5 . . 35 Antonio Watts 11 16 10 26 6-19 1-1 . 21 Jarvis Brownlee 8 13 8 21 1-4 . . 41 Ramon Puryear 11 9 10 19 5-26 3-22 11 90 Dezmond Tell 11 7 11 18 4-17 2-14 . 91 Desh Minkins 9 14 2 16 . . . 92 Mason Reiger 7 11 5 16 6-43 5-41 . . . 93 Jared Dawson 8 5 4 9 2.5-15 2.5-15 . . .	3	3 1		
29 Storm Duck 10 21 8 29 0.5-0 . . . 14 Stephen Herron 11 14 12 26 2.5-8 0.5-5 . 35 Antonio Watts 11 16 10 26 6-19 1-1 . . 21 Jarvis Brownlee 8 13 8 21 1-4 . . . 41 Ramon Puryear 11 9 10 19 5-26 3-22 11 95 Mason Reiger 7 11 5 16 6-43 5-41 . . 5 Josh Minkins 9 14 2 16 . . . 6 Stanquan Clark 11 7 6 13 1-1 . . . 10 Jeffery Clark 11 5 7 12 2-6 <td></td> <td>. 5</td> <td>1-0 3</td> <td>3</td>		. 5	1-0 3	3
14 Stephen Herron 11 14 12 26 2.5-8 0.5-5 . 35 Antonio Watts 11 16 10 26 6-19 1-1 . 2 Jarvis Brownlee 8 13 8 21 1-4 . . 41 Ramon Puryear 11 9 10 19 5-26 3-22 1-1 99 Dezmond Tell 11 7 11 18 4-17 2-14 . 95 Mason Reiger 7 11 5 16 6-43 5-41 . . 6 Stanquan Clark 11 7 6 13 1-1 . . . 90 Jermayne Lole 9 4 7 11 4-10 1-5 . . . 91 Jack Namilton 11 6 3 9 <td< td=""><td>8</td><td>8 1</td><td>· .</td><td></td></td<>	8	8 1	· .	
35 Antonio Watts 11 16 10 26 6-19 1-1 . 2 Jarvis Brownlee 8 13 8 21 1-4 . . 41 Ramon Puryear 11 9 10 19 5-26 3-22 1-1 99 Dezmond Tell 11 7 11 18 4-17 2-14 . 95 Mason Reiger 7 11 5 16 6-43 5-41 . . 5 Josh Minkins 9 14 2 16 5 Josh Minkins 9 14 2 16 6 Stanquan Clark 11 5 7 12 2-6 .	6	6 1		
2 jarvis Brownlee 8 13 8 21 1-4 . . 41 Ramon Puryear 11 9 10 19 5-26 3-22 1-1 99 Dezmond Tell 11 7 11 18 4-17 2-14 . 95 Mason Reiger 7 11 5 16 6-43 5-41 . 6 Stanquan Clark 11 7 6 13 1-1 . . 6 Stanquan Clark 11 7 6 13 1-1 . . . 58 Jeffery Clark 11 5 7 12 2-6 . . . 15 Kam Wilson 10 6 5 11 1-5 0.5-4 .		. 6		
41 Ramon Puryear 11 9 10 19 5-26 3-22 1-1 99 Dezmond Tell 11 7 11 18 4-17 2-14 . 95 Mason Reiger 7 11 5 16 6-43 5-41 . 6 Stanquan Clark 11 7 6 13 1-1 . . 78 Jeffery Clark 11 7 6 13 1-1 . . 90 Jermayne Lole 9 4 7 11 4-10 1-5 . . 91 Jackson Hamilton 11 4 7 11 93 Jared Dawson 8 5 4 9 2.5-15 2.5-15 93 Jared Dawson 8 5 4 9 2.5-15 <td></td> <td>. 2</td> <td>. 1</td> <td></td>		. 2	. 1	
99 Dezmond Tell 11 11 18 4-17 2-14 . 95 Mason Reiger 7 11 5 16 6-43 5-41 . 95 Josh Minkins 9 14 2 16 . . . 6 Stanquan Clark 11 7 6 13 1-1 . . 7 Jackson Hamilton 10 6 5 11 4-10 1-5 . . 90 Jermayne Lole 9 4 7 11 4-10 1-5 . <td>4</td> <td>4.</td> <td>1-0</td> <td></td>	4	4.	1-0	
99 Dezmond Tell 11 7 11 18 4-17 2-14 . 95 Mason Reiger 7 11 5 16 6-43 5-41 . 5 Josh Minkins 9 14 2 16 . . . 6 Stanquan Clark 11 7 6 13 1-1 . . 7 Jeffery Clark 11 5 7 12 2-6 . . 90 Jermayne Lole 9 4 7 11 4-10 1-5 . . 93 Jared Dawson 8 5 4 9 2.5-15 2.5-15 30 Derrick Edwards 10 3 2 5 . <td></td> <td>. 4</td> <td>2-0</td> <td></td>		. 4	2-0	
5 Josh Minkins 9 14 2 16 . . . 6 Stanquan Clark 11 7 6 13 1-1 . . 58 Jeffery Clark 11 5 7 12 2-6 . . 90 Jermayne Lole 9 4 7 11 4-10 1-5 . . 91 Jackson Hamilton 11 4 7 11 93 Jared Dawson 8 5 4 9 2.5-15 2.5-15 .		. 1	. 1	
5 Josh Minkins 9 14 2 16 . . . 6 Stanquan Clark 11 7 6 13 1-1 . . 58 Jeffery Clark 11 5 7 12 2-6 . . 90 Jermayne Lole 9 4 7 11 4-10 1-5 . 15 Kam Wilson 10 6 5 11 1-5 0.5-4 . 93 Jared Dawson 8 5 4 9 2.5-15 2.5-15 . 28 Trey Franklin 11 6 3 9 . . . 30 Derrick Edwards 10 3 2 5 . . . 13 Gilbert Frierson 11 4 1 5 1.5-6 . 1.4 43 Jack Reiger 11 1 3 4 . . . 91 Tawfiq Thomas 10 3 1 4 .	1	1 3	. 1	
6 Stanquan Clark 11 7 6 13 1-1 . . 58 Jeffery Clark 11 5 7 12 2-6 . . 90 Jermayne Lole 9 4 7 11 4-10 1-5 . 15 Kam Wilson 10 6 5 11 1-5 0.5-4 . 17 Jackson Hamilton 11 4 7 11 93 Jared Dawson 8 5 4 9 2.5-15 2.5-15 13 Gilbert Frierson 11 4 1 5 1.5-6 .				
58 Jeffery Clark 11 5 7 12 2-6 . . 90 Jermayne Lole 9 4 7 11 4-10 1-5 . 15 Kam Wilson 10 6 5 11 1-5 0.5-4 . 17 Jackson Hamilton 11 4 7 11 . . . 93 Jared Dawson 8 5 4 9 2.5-15 2.5-15 . 28 Trey Franklin 11 6 3 9 . . . 30 Derrick Edwards 10 3 2 5 . . . 13 Gilbert Frierson 11 4 1 5 1.5-6 . . 0 Chris Bell 11 1 3 4 . . . 91 Tawfiq Thomas 10 3 1 4 . . . 92 Ryheem Craig 10 1 1 2 0.5-1			. 1	
90 Jermayne Lole 9 4 7 11 4-10 1-5 . 15 Kam Wilson 10 6 5 11 1-5 0.5-4 . 17 Jackson Hamilton 11 4 7 11 . . . 93 Jared Dawson 8 5 4 9 2.5-15 2.5-15 . 28 Trey Franklin 11 6 3 9 . . . 30 Derrick Edwards 10 3 2 5 . . . 13 Gilbert Frierson 11 4 1 5 1.5-6 . . 0 Chris Bell 11 1 3 4 . . . 91 Tawfiq Thomas 10 3 1 4 . . . 12 D'Angelo Hutchinson 9 2 2 4 . . . 13 Ryheem Craig 10 1 1 2 .		. 2		
15 Kam Wilson 10 6 5 11 1-5 0.5-4 . 17 Jackson Hamilton 11 4 7 11 . . . 93 Jared Dawson 8 5 4 9 2.5-15 2.5-15 . . 28 Trey Franklin 11 6 3 9 . . . 30 Derrick Edwards 10 3 2 5 . . . 13 Gilbert Frierson 11 4 1 5 1.5-6 . . . 0 Chris Bell 11 1 3 4 11 1 2 2 4 12 D'Angelo Hutchinson 9 2 2 4 13 Ryheem Craig 10 1 1 14 Selah Brown	1		i	
17 Jackson Hamilton 11 4 7 11 . . . 93 Jared Dawson 8 5 4 9 2.5-15 2.5-15 . . 28 Trey Franklin 11 6 3 9 30 Derrick Edwards 10 3 2 5 13 Gilbert Frierson 11 4 1 5 1.5-6 . . . 0 Chris Bell 11 1 3 4 11 1 1 3 4 0 Chris Bell 11 1 3 4 .<		. 2		
93 jared Dawson 8 5 4 9 2.5-15 2.5-15 . 28 Trey Franklin 11 6 3 9 . . . 30 Derrick Edwards 10 3 2 5 . . . 13 Gilbert Frierson 11 4 1 5 1.5-6 . . 43 Jack Reiger 11 3 2 5 . . . 0 Chris Bell 11 1 3 4 21 D'Angelo Hutchinson 9 2 2 4 91 Tawfiq Thomas 10 3 1 4 12 Ryheem Craig 10 1 1 2 13 Jack Plummer 11 . 2 2 13 <td>1</td> <td></td> <td></td> <td></td>	1			
28 Trey Franklin 11 6 3 9 . . . 30 Derrick Edwards 10 3 2 5 . . . 13 Gilbert Frierson 11 4 1 5 1.5-6 . . . 43 Jack Reiger 11 3 2 5 . . . 0 Chris Bell 11 1 3 4 . . . 21 D'Angelo Hutchinson 9 2 2 4 . . . 91 Tawfiq Thomas 10 3 1 4 . . . 12 D'Angelo Hutchinson 9 2 2 4 . . . 91 Tawfiq Thomas 10 3 1 4 92 Ryheem Craig 10 1 1 2 44 Selah Brown 4 . 2	-			
30 Derrick Edwards 10 3 2 5 . . . 13 Gilbert Frierson 11 4 1 5 1.5-6 . 1-4 43 Jack Reiger 11 3 2 5 . . . 0 Chris Bell 11 1 3 4 . . . 21 D'Angelo Hutchinson 9 2 2 4 . . . 91 Tawfiq Thomas 10 3 1 4 . . . 4 Maurice Turner 11 1 2 3 . . . 32 Ryheem Craig 10 1 1 2 . . . 44 Selah Brown 4 . 2 2 0.5-1 . . . 48 Shai Kochav 11 . 1 3 Kevin Coleman Jr. 11 1 . .	1			
13 Gilbert Frierson 11 4 1 5 1.5-6 . 1-4 43 Jack Reiger 11 3 2 5 . . . 0 Chris Bell 11 1 3 4 . . . 21 D'Angelo Hutchinson 9 2 2 4 . . . 91 Tawfiq Thomas 10 3 1 4 . . . 4 Maurice Turner 11 1 2 3 . . . 32 Ryheem Craig 10 1 1 2 . . . 44 Selah Brown 4 . 2 2 0.5-1 . . 48 Shai Kochav 11 1 . 1 13 Jack Plummer 11 1 . 1 13 Jack Plummer 11 1 . 1 .		<u> </u>		
43 Jack Reiger 11 3 2 5 . . . 0 Chris Bell 11 1 3 4 . . . 21 D'Angelo Hutchinson 9 2 2 4 . . . 91 Tawfiq Thomas 10 3 1 4 . . . 4 Maurice Turner 11 1 2 3 . . . 32 Ryheem Craig 10 1 1 2 . . . 44 Selah Brown 4 . 2 2 0.5-1 . . 48 Shai Kochav 11 . 2 2 . . . 13 Jack Plummer 11 1 . 1 13 Jack Plummer 11 1 . 1 48 Dakadrien Saunders 1 . 1 1 .		· ·	•	· · ·
0 Chris Bell 11 1 3 4 . . . 21 D'Angelo Hutchinson 9 2 2 4 . . . 91 Tawfiq Thomas 10 3 1 4 . . . 4 Maurice Turner 11 1 2 3 . . . 32 Ryheem Craig 10 1 1 2 . . . 44 Selah Brown 4 . 2 2 0.5-1 . . 48 Shai Kochav 11 . 2 2 . . . 48 Shai Kochav 11 . 1 13 Jack Plummer 11 1 . 1 48 Dakadrien Saunders 1 . 1 1 7 Jimmy Calloway 11 1 . 1 . <td>•</td> <td>· ·</td> <td>•</td> <td></td>	•	· ·	•	
21 D'Angelo Hutchinson 9 2 2 4 . . . 91 Tawfiq Thomas 10 3 1 4 . . . 4 Maurice Turner 11 1 2 3 . . . 32 Ryheem Craig 10 1 1 2 . . . 44 Selah Brown 4 . 2 2 0.5-1 . . 48 Shai Kochav 11 . 2 2 . . . 13 Jack Plummer 11 1 . 1 . . . 13 Jack Plummer 11 1 . 1 . . . 148 Dakadrien Saunders 1 . 1 1 . . . 3 Kevin Coleman Jr. 11 1 . 1 . . . 22 Keith Brown 3 . 1 1 . . <td< td=""><td></td><td>· ·</td><td>· ·</td><td></td></td<>		· ·	· ·	
91 Tawfiq Thomas 10 3 1 4 . . . 4 Maurice Turner 11 1 2 3 . . . 32 Ryheem Craig 10 1 1 2 3 . . . 32 Ryheem Craig 10 1 1 2 . . . 34 Selah Brown 4 . 2 2 0.5-1 . . 44 Selah Brown 4 . 2 2 . . . 48 Shai Kochav 11 . 2 2 . . . 13 Jack Plummer 11 1 . 1 13 Jack Plummer 11 1 . 1 148 Dakadrien Saunders 1 . 1 1 7 Jimmy Calloway 11 1 .	•	· ·		. 1 .
4 Maurice Turner 11 1 2 3 . . . 32 Ryheem Craig 10 1 1 2 . . . 44 Selah Brown 4 . 2 2 0.5-1 . . . 48 Shai Kochav 11 . 2 2 . . . 13 Jack Plummer 11 1 . 1 . . . 13 Jack Plummer 11 1 . 1 . . . 48 Dakadrien Saunders 1 . 1 1 . . . 3 Kevin Coleman Jr. 11 1 . 1 . . . 7 Jimmy Calloway 11 1 . 1 . . . 22 Keith Brown 3 . 1 1 . . . 98 Adonijah Green 3 1 . 1 . . <td>•</td> <td>· ·</td> <td>· ·</td> <td></td>	•	· ·	· ·	
32 Ryheem Craig 10 1 1 2 . . . 44 Selah Brown 4 . 2 2 0.5-1 . . 48 Shai Kochav 11 . 2 2 . . . 25 Jawhar Jordan 11 1 . 1 . . . 13 Jack Plummer 11 1 . 1 . . . 48 Dakadrien Saunders 1 . 1 48 Dakadrien Saunders 1 . 1 3 Kevin Coleman Jr. 11 1 . 1 7 Jimmy Calloway 11 1 . 1 22 Keith Brown 3 . 1 1 46 Darrian Bell 4 . 1 .<	· ·	· · ·	•	
44 Selah Brown 4 . 2 2 0.5-1 . . . 48 Shai Kochav 11 . 2 2 25 Jawhar Jordan 11 1 . 1 13 Jack Plummer 11 1 . 1 48 Dakadrien Saunders 1 . 1 48 Dakadrien Saunders 1 . 1 1 3 Kevin Coleman Jr. 11 1 . 1 7 Jimmy Calloway 11 1 . 1 22 Keith Brown 3 . 1 1 46 Darrian Bell 4 . 1	•	. 1		
48 Shai Kochav 11 . 2 2 . . . 25 Jawhar Jordan 11 1 . 1 . . . 13 Jack Plummer 11 1 . 1 . . . 48 Dakadrien Saunders 1 . 1 3 Kevin Coleman Jr. 11 1 . 1 . . . 7 Jimmy Calloway 11 1 . 1 . . . 22 Keith Brown 3 . 1 1 . . . 22 Keith Brown 3 . 1 1 . . . 46 Darrian Bell 4 . 1 1 . . . 39 Daniel Martens 1 1 . 1 . . . 23 Isaac Guerendo 11 1 1 	1			
25 Jawhar Jordan 11 1 . 1 13 Jack Plummer 11 1 . 1 . . . 48 Dakadrien Saunders 1 . 1 1 . . . 3 Kevin Coleman Jr. 11 1 . 1 . . . 7 Jimmy Calloway 11 1 . 1 22 Keith Brown 3 . 1 1 46 Darrian Bell 4 . 1 1 98 Adonijah Green 3 1 . 1 23 Isaac Guerendo 11 1 . 1 2 Jadon Thompson 9 1 . 1 1	-	<u> </u>	•	
13 Jack Plummer 11 1 . 1 . . . 48 Dakadrien Saunders 1 . 1 1 . . . 3 Kevin Coleman Jr. 11 1 . 1 . . . 7 Jimmy Calloway 11 1 . 1 . . . 22 Keith Brown 3 . 1 1 . . . 46 Darrian Bell 4 . 1 1 . . . 98 Adonijah Green 3 1 . 1 . . . 23 Isaac Guerendo 11 1 . 1 . . . 23 Jadon Thompson 9 1 . 1 . . . 12 Popeye Williams 2 	•	• •	•	
48 Dakadrien Saunders 1 . 1 1 . . . 3 Kevin Coleman Jr. 11 1 . 1 . . . 7 Jimmy Calloway 11 1 . 1 22 Keith Brown 3 . 1 1 22 Keith Brown 3 . 1 1 24 Darrian Bell 4 . 1 1 98 Adonijah Green 3 1 . 1 39 Daniel Martens 1 1 . 1 23 Isaac Guerendo 11 1 . 1 12 Popeye Williams 2 </td <td>•</td> <td>• •</td> <td>•</td> <td></td>	•	• •	•	
3 Kevin Coleman Jr. 11 1 . 1 7 Jimmy Calloway 11 1 . 1 22 Keith Brown 3 . 1 1 46 Darrian Bell 4 . 1 1 98 Adonijah Green 3 1 . 1 39 Daniel Martens 1 1 . 1 23 Isaac Guerendo 11 1 . 1 .<	•		•	
7 Jimmy Calloway 11 1 . 1 22 Keith Brown 3 . 1 1 22 Keith Brown 3 . 1 1 22 Keith Brown 3 . 1 1 46 Darrian Bell 4 . 1 1 98 Adonijah Green 3 1 . 1 .	•	• •		
22 Keith Brown 3 . 1 1 . . . 46 Darrian Bell 4 . 1 1 . . . 98 Adonijah Green 3 1 . 1 . . . 99 Daniel Martens 1 1 . 1 . . . 23 Isaac Guerendo 11 1 . 1 . . . 2 Jadon Thompson 9 1 . 1 . . . 12 Popeye Williams 2 	•	• •	•	
46 Darrian Bell 4 . 1 1 . . . 98 Adonijah Green 3 1 . 1 . . . 39 Daniel Martens 1 1 . 1 . . . 23 Isaac Guerendo 11 1 . 1 . . . 2 Jadon Thompson 9 1 . 1 . . . 12 Popeye Williams 2 	•	• •	•	
98 Adonijah Green 3 1 . 1 .	•	• •	•	
39 Daniel Martens 1 1 . 1 23 Isaac Guerendo 11 1 . 1 2 Jadon Thompson 9 1 . 1 12 Popeye Williams 2 	•	• •	•	• • •
23 Isaac Guerendo 11 1 . 1 2 Jadon Thompson 9 1 . 1 12 Popeye Williams 2 	•	• •	•	
2 Jadon Thompson 9 1 . 11 . . . 12 Popeye Williams 2 . <td< td=""><td>•</td><td></td><td>•</td><td></td></td<>	•		•	
12 Popeye Williams 2 .	•	• •	•	
	•		•	
I I I I I I I I I I I I I I I I I I I		. 1		
Opponents 11 407 334 741 52-238 20-160 10-177 24				

TACKLES

Player	S-A	Total	GaTech	MUR	IND	BC	NCSU	ND	UP	DU	VT	UVa	UM
T.J. Quinn	27-47	74	6-0	4-2	2-3	1-4	4-7	4-6	1-11	1-6	2-3	1-4	1-1
Devin Neal	38-21	59	4-0	3-2	6-2	3-1	2-1	2-6	2-3	1-0	2-0	8-3	5-3
Cam'Ron Kelly	28-31	59	2-0	0-2	6-6	2-0	1-5	3-0	1-4	2-5	4-2	3-4	4-3
Jaylin Alderman	25-24	49	3-0	2-2	4-0	4-4	2-2	2-1	1-4	0-2	3-2	1-4	3-3
Ben Perry	19-24	43	1-0	2-2	1-3	4-1	0-2	2-4	2-3	2-1	1-1	2-6	2-1
Ashton Gillotte	18-21	39	2-0	1-2	2-2	3-0	1-5	2-1	0-3	2-1	2-1	2-5	1-1
Quincy Riley	22-16	38	3-0	2-2	5-2	3-0	2-3	2-2	1-2	1-0	-	1-1	2-4
Storm Duck	21-8	29	4-0	1-1	1-0	DNP	1-0	1-0	3-3	1-0	4-3	3-0	2-1
Antonio Watts	16-10	26	3-1	1-2	-	1-0	-	2-1	1-2	1-3	3-0	2-0	2-1
Stephen Herron	14-12	26	3-0	1-0	1-0	3-1	3-2	-	1-3	0-1	1-2	0-3	1-0
Jarvis Brownlee	13-8	21	1-0	1-0	3-1	4-1	1-1	3-2	0-2	0-1	DNP	DNP	DNP
Ramon Puryear	9-10	19	1-0	1-2	-	1-0	2-3	1-1	-	1-1	2-1	0-1	0-1
Dezmond Tell	7-11	18	3-0	0-2	-	1-3	0-2	-	0-2	-	-	1-2	2-0
Josh Minkins	14-2	16	7-0	DNP	DNP	3-0	-	-	-	1-1	3-1	-	-
Mason Reiger	11-5	16	DNP	DNP	DNP	1-0	DNP	3-1	1-0	2-0	1-2	1-1	2-1
Stanquan Clark	7-6	13	-	1-0	1-2	1-0	1-1	0-1	-	-	1-1	0-1	2-0
Jeffery Clark	5-7	12	2-0	0-1	-	0-1	1-0	-	1-2	0-2	-	1-0	0-1
Kam Wilson	6-5	11	3-0	-	0-2	1-0	0-1	2-2	-	-	-	-	DNP
Jackson Hamilton	4-7	11	-	1-1	-	-	-	0-1	-	0-1	1-2	2-1	0-1
Jermayne Lole	4-7	11	-	-	1-1	DNP	DNP	-	1-0	1-1	0-2	1-2	0-1
Trey Franklin	6-3	9	1-0	1-0	-	1-0	-	-	-	1-1	1-1	-	1-1
Jared Dawson	5-4	9	-	-	1-1	0-1	DNP	DNP	DNP	1-0	0-1	2-1	1-0
Gilbert Frierson	4-1	5	-	-	-	-	1-0	1-0	-	0-1	-	-	2-0
Derrick Edwards	3-2	5	0-1	-	-	2-0	-	1-1	-	-	-	DNP	-
Jack Reiger	3-2	5	0-1	1-0	-	-	-	-	1-1	-	1-0	-	-
Tawfiq Thomas	3-1	4	2-0	-	-	-	-	-	0-1	-	-	1-0	DNP
D'Angelo Hutchinson	2-2	4	DNP	DNP	1-1	1-1	-	-	-	-	-	-	-
Chris Bell	1-3	4	-	-	-	-	-	-	1-0	0-1	0-1	0-1	-
Maurice Turner	1-2	3	0-2	-	-	-	-	-	-	-	-	-	1-0
Ryheem Craig	1-1	2	-	DNP	-	-	1-1	-	-	-	-	-	-
Selah Brown	0-2	2	-	0-2	DNP	-	-	DNP	DNP	DNP	DNP	DNP	DNP
Shai Kochav	0-2	2	0-1	-	-	-	-	-	-	0-1	-	-	-
Jadon Thompson	1-0	1	DNP	DNP	-	-	1-0	-	-	-	-	-	-
Kevin Coleman Jr.	1-0	1	-	-	1-0	-	-	-	-	-	-	-	-
Jimmy Calloway	1-0	1	-	-	-	-	-	-	1-0	-	-	-	-
Jack Plummer	1-0	1	-	1-0	-	-	-	-	-	-	-	-	-
Isaac Guerendo	1-0	1	-	-	-	-	-	-	-	-	1-0	-	-
Jawhar Jordan	1-0	1	1-0	-	-	-	-	-	-	-	-	-	-
Daniel Martens	1-0	1	DNP	1-0	DNP	DNP	DNP	DNP	DNP	DNP	DNP	DNP	DNP
Adonijah Green	1-0	1	1-0	-	-	DNP	DNP	DNP	DNP	DNP	DNP	DNP	DNP
Keith Brown	0-1	1	-	0-1	-	DNP	DNP	DNP	DNP	DNP	DNP	DNP	DNP
Darrian Bell	0-1	1	DNP	0-1	DNP	-	DNP	DNP	DNP	DNP	-	-	DNP
Dakadrien Saunders	0-1	1	DNP	0-1	DNP	DNP	DNP	DNP	DNP			DNP	DNP

SACKS

Player	UA-A	Total	GaTech	MUR	IND	BC	NCSU	ND	UP	DU	VT	UVa	UM
Ashton Gillotte	9-2	10	-	1-5	-	3-10	1-9	1.5-14	-	2-11	-	1.5-12	-
Mason Reiger	5-0	5	DNP	DNP	DNP	-	DNP	2-12	1-5	-	1-14	-	1-10
Ramon Puryear	3-0	3	-	-	-	-	1-6	1-7	-	-	1-9	-	-
Jared Dawson	2-1	2.5	-	-	-	-	DNP	DNP	DNP	1-8	-	1.5-7	-
Dezmond Tell	2-0	2	1-10	-	-	1-4	-	-	-	-	-	-	-
Ben Perry	1-0	1	-	-	-	-	-	-	-	-	1-7	-	-
Jaylin Alderman	1-0	1	-	-	-	1-9	-	-	-	-	-	-	-
Antonio Watts	1-0	1	-	-	-	-	-	-	-	-	-	1-1	-
Jermayne Lole	1-0	1	-	-	-	DNP	DNP	-	-	1-5	-	-	-
Stephen Herron	0-1	0.5	-	-	-	-	-	-	-	-	0.5-5	-	-
Kam Wilson	0-1	0.5	-	-	-	-	-	0.5-4	-	-	-	-	DNP
T.J. Quinn	0-1	0.5	-	-	-	-	-	-	-	-	0.5-5	-	-

TACKLES FOR LOSS

Player	UA-A	Total	GaTech	MUR	IND	BC	NCSU	ND	UP	DU	VT	UVa	UM
Ashton Gillotte	11-4	13.0	-	1.0-5	-	3.0-10	1.0-9	2.5-16	0.5-0	2.0-11	1.0-7	2.0-12	-
Antonio Watts	5-2	6.0	1.0-1	0.5-1	-	-	-	-	-	0.5-1	2.0-7	2.0-9	-
Mason Reiger	5-2	6.0	DNP	DNP	DNP	-	DNP	2.0-12	1.0-5	-	1.5-15	-	1.5-11
Jaylin Alderman	4-2	5.0	-	1.0-2	-	1.0-9	1.5-3	1.0-2	-	-	-	-	0.5-1
Ramon Puryear	3-4	5.0	-	0.5-1	-	-	2.0-8	1.5-8	-	-	1.0-9	-	-
Jermayne Lole	4-0	4.0	-	-	1.0-1	DNP	DNP	-	1.0-1	1.0-5	-	1.0-3	-
Ben Perry	3-2	4.0	-	-	1.0-1	-	-	0.5-0	-	-	1.0-7	1.5-2	-
Cam'Ron Kelly	3-2	4.0	-	-	2.0-3	-	-	-	-	-	-	0.5-1	1.5-1
Dezmond Tell	3-2	4.0	1.0-10	-	-	1.0-4	0.5-1	-	-	-	-	0.5-1	1.0-1
Devin Neal	2-2	3.0	-	-	2.0-7	-	-	0.5-2	-	-	-	-	0.5-0
Jared Dawson	2-1	2.5	-	-	-	-	DNP	DNP	DNP	1.0-8	-	1.5-7	-
Stephen Herron	1-3	2.5	-	1.0-2	-	-	0.5-1	-	0.5-0	-	0.5-5	-	-
T.J. Quinn	0-5	2.5	-	-	-	-	-	0.5-3	1.0-2	0.5-0	0.5-5	-	-
Jeffery Clark	1-2	2.0	-	0.5-0	-	-	1.0-5	-	-	0.5-1	-	-	-
Gilbert Frierson	1-1	1.5	-	-	-	-	-	-	-	0.5-2	-	-	1.0-4
Jarvis Brownlee	1-0	1.0	-	-	-	-	1.0-4	-	-	-	DNP	DNP	DNP
Stanquan Clark	1-0	1.0	-	-	-	-	-	-	-	-	-	-	1.0-1
Kam Wilson	0-2	1.0	-	-	-	-	0.5-1	0.5-4	-	-	-	-	DNP
Storm Duck	0-1	0.5	-	-	-	DNP	-	-	-	-	0.5-0	-	-
Selah Brown	0-1	0.5	-	0.5-1	DNP	-	-	DNP	DNP	DNP	DNP	DNP	DNP

FUMBLES RECOVERED

Player	Number	GaTech	MUR	IND	BC	NCSU	ND	UP	DU	VT	UVa	UM
Ramon Puryear	2	-	-	-	-	1	1	-	-	-	-	-
Jarvis Brownlee	1	-	-	-	-	-	1	-	-	DNP	DNP	DNP
Ashton Gillotte	1	-	-	-	-	-	-	-	-	-	1	-
Kam Wilson	1	1	-	-	-	-	-	-	-	-	-	DNP
Devin Neal	1	-	1	-	-	-	-	-	-	-	-	-
T.J. Quinn	1	-	1	-	-	-	-	-	-	-	-	-

FUMBLE RETURNS

Player	No-Yds	GaTech	MUR	IND	BC	NCSU	ND	UP	DU	VT	UVa	UM
Ramon Puryear	2-0	-	-	-	-	1-0	1-0	-	-	-	-	-
Jarvis Brownlee	1-0	-	-	-	-	-	1-0	-	-	DNP	DNP	DNP
Ashton Gillotte	1-0	-	-	-	-	-	-	-	-	-	1-0	-
Kam Wilson	1-0	1-0	-	-	-	-	-	-	-	-	-	DNP
Devin Neal	1-0	-	1-0	-	-	-	-	-	-	-	-	-
T.J. Quinn	1-0	-	1-0	-	-	-	-	-	-	-	-	-

PUNT RETURNS

Player	No-Yds	GaTech	MUR	IND	BC	NCSU	ND	UP	DU	VT	UVa	UM
Kevin Coleman Jr.	25-117	2-6	4-0	2-9	-	3-42	3-21	2-4	2-4	2-13	3-12	2-6
Ahmari Huggins-Bruce	2-6	-	2-6	-	-	-	-	-	-	-	-	-

KICK RETURNS

Player	No-Yds	GaTech	MUR	IND	BC	NCSU	ND	UP	DU	VT	UVa	UM
Isaac Guerendo	6-73	-	-	-	2-9	-	-	1-7	-	-	2-37	1-20
Maurice Turner	2-65	-	-	-	-	-	-	-	-	1-10	-	1-50
Jawhar Jordan	2-63	1-23	-	-	1-40	-	-	-	-	-	-	-

INTERCEPTION RETURNS

Player	No-Yds	GaTech	MUR	IND	BC	NCSU	ND	UP	DU	VT	UVa	UM
Devin Neal	4-38	-	1-0	-	-	-	2-38	-	-	-	1-0	-
Quincy Riley	2-14	-	-	-	-	1-14	1-0	-	-	-	-	-
Cam'Ron Kelly	2-0	-	-	1-0	-	1-0	-	-	-	-	-	-
T.J. Quinn	1-15	-	-	-	-	-	-	-	-	1-15	-	-
Gilbert Frierson	1-4	-	-	-	-	-	-	-	1-4	-	-	-
Ramon Puryear	11	11	-	-	-	-	-	-	-	-	-	-

THIRD DOWN CONVERSIONS

Date	Opponent		Score	Over	all	1st	Qtr	2nd	Qtr	3rd	Qtr	4th	Qtr	Over	time
09/01/2023	at Georgia Tech	W	39-34	1-11	9.1	0-3	0.0	0-3	0.0	0-3	0.0	1-2	50.0	0-0	0.0
09/07/2023	Murray St.	W	56-0	4-11	36.4	1-2	50.0	1-1	100.0	1-3	33.3	1-5	20.0	0-0	0.0
09/16/2023	vs Indiana	W	21-14	7-12	58.3	1-2	50.0	3-3	100.0	0-2	0.0	3-5	60.0	0-0	0.0
09/23/2023	Boston College	W	56-28	8-12	66.7	4-4	100.0	1-1	100.0	0-2	0.0	3-5	60.0	0-0	0.0
09/29/2023	at NC State	W	13-10	4-14	28.6	1-4	25.0	0-1	0.0	0-2	0.0	3-7	42.9	0-0	0.0
10/07/2023	Notre Dame	W	33-20	5-13	38.5	1-2	50.0	1-4	25.0	1-2	50.0	2-5	40.0	0-0	0.0
10/14/2023	at Pittsburgh	L	21-38	5-13	38.5	1-3	33.3	2-2	100.0	1-3	33.3	1-5	20.0	0-0	0.0
10/28/2023	Duke	W	23-0	2-10	20.0	1-2	50.0	1-3	33.3	0-2	0.0	0-3	0.0	0-0	0.0
11/04/2023	Virginia Tech	W	34-3	2-8	25.0	1-2	50.0	0-1	0.0	1-3	33.3	0-2	0.0	0-0	0.0
11/09/2023	Virginia	W	31-24	4-11	36.4	1-3	33.3	2-4	50.0	0-2	0.0	1-2	50.0	0-0	0.0
11/18/2023	at Miami (FL)	W	38-31	5-12	41.7	1-2	50.0	3-5	60.0	0-3	0.0	1-2	50.0	0-0	0.0
	Louisville			47-127	37.0	13-29	44.8	14-28	50.0	4-27	14.8	16-43	37.2	0-0	0.0
	Opponents				29.5	9-35	25.7	14-43	32.6	8-29	27.6	12-39	30.8	0-0	0.0

FOURTH DOWN CONVERSIONS

Date	Opponent		Score	Ove	erall	1s	t Qtr	2n	d Qtr	3rc	d Qtr	4th	Qtr	Over	time
09/01/2023	at Georgia Tech	W	39-34	1-1	100.0	0-0	0.0	0-0	0.0	1-1	100.0	0-0	0.0	0-0	0.0
09/07/2023	Murray St.	W	56-0	3-4	75.0	0-0	0.0	0-0	0.0	1-1	100.0	2-3	66.7	0-0	0.0
09/16/2023	vs Indiana	W	21-14	0-0	0.0	0-0	0.0	0-0	0.0	0-0	0.0	0-0	0.0	0-0	0.0
09/23/2023	Boston College	W	56-28	1-1	100.0	0-0	0.0	0-0	0.0	0-0	0.0	1-1	100.0	0-0	0.0
09/29/2023	at NC State	W	13-10	0-0	0.0	0-0	0.0	0-0	0.0	0-0	0.0	0-0	0.0	0-0	0.0
10/07/2023	Notre Dame	W	33-20	0-0	0.0	0-0	0.0	0-0	0.0	0-0	0.0	0-0	0.0	0-0	0.0
10/14/2023	at Pittsburgh	L	21-38	0-4	0.0	0-0	0.0	0-0	0.0	0-1	0.0	0-3	0.0	0-0	0.0
10/28/2023	Duke	W	23-0	1-1	100.0	1-1	100.0	0-0	0.0	0-0	0.0	0-0	0.0	0-0	0.0
11/04/2023	Virginia Tech	W	34-3	1-1	100.0	1-1	100.0	0-0	0.0	0-0	0.0	0-0	0.0	0-0	0.0
11/09/2023	Virginia	W	31-24	0-1	0.0	0-0	0.0	0-1	0.0	0-0	0.0	0-0	0.0	0-0	0.0
11/18/2023	at Miami (FL)	W	38-31	1-1	100.0	1-1	100.0	0-0	0.0	0-0	0.0	0-0	0.0	0-0	0.0
	Louisville			8-14	57.1	3-3	100.0	0-1	0.0	2-3	66.7	3-7	42.9	0-0	0.0
	Louisville Opponents			9-22	40.9	0-2	0.0	5-5	100.0	3-5	60.0	1-10	10.0	0-0	0.0

TIME OF POSSESSION

Date	Opponent		Score	Overall	1st Qtr	2nd Qtr	3rd Qtr	4th Qtr	Overtime
09/01/2023	at Georgia Tech	W	39-34	29:54	08:03	06:25	10:47	04:39	00:00
09/07/2023	Murray St.	W	56-0	31:07	04:44	06:39	08:44	11:00	00:00
09/16/2023	vs Indiana	W	21-14	28:48	04:42	09:09	03:51	11:06	00:00
09/23/2023	Boston College	W	56-28	34:36	07:28	08:53	05:47	12:28	00:00
09/29/2023	at NC State	W	13-10	31:03	07:32	06:24	06:35	10:32	00:00
10/07/2023	Notre Dame	W	33-20	31:24	09:51	04:47	05:44	11:02	00:00
10/14/2023	at Pittsburgh	L	21-38	33:11	10:20	07:22	06:36	08:53	00:00
10/28/2023	Duke	W	23-0	36:51	08:28	08:19	09:59	10:05	00:00
11/04/2023	Virginia Tech	W	34-3	32:15	05:45	09:18	07:23	09:49	00:00
11/09/2023	Virginia	W	31-24	29:52	05:45	09:59	06:40	07:28	00:00
11/18/2023	at Miami (FL)	W	38-31	30:21	09:06	07:23	06:31	07:21	00:00
	Louisville		Total	349:22	81:44	84:38	78:37	104:23	00:00
			Avg.	31:46	07:26	07:42	07:09	09:29	00:00
	Opponents		Total	310:38	68:40	94:58	74:02	72:58	00:00
			Avg.	28:14	06:15	08:38	06:44	06:38	00:00

COMPARISON

			First D	owns		Rushing	Passing		Total Offense	Return	Turn-
Opponent	Score	Total	Rush	Pass	Pen	Number-Yards	Comp-AttInt	Yards	Plays-Yards	Yards	Overs
Georgia Tech	39-34	21/23	11/11	9/10	1/2	34-227 / 38-175	18-31-1 / 19-32-1	247 / 313	65-474 / 70-488	28 / 59	1/2
Murray St.	56-0	29/8	15/5	12/3	2/0	44-344 / 32-94	25-34-2 / 8-22-1	346 / 72	78-690 / 54-166	6 / 67	2/3
Indiana	21-14	20/19	10/3	10/13	0/3	39-184 / 27-58	13-23-1 / 24-34-1	238 / 299	62-422 / 61-357	9/0	1/1
Boston College	56-28	22 / 23	9/9	11/13	2/1	41-194 / 31-132	18-21-0 / 21-41-0	388 / 295	62-582 / 72-427	49 / 33	0/0
NC State	13-10	18/9	4/2	11/5	3/2	29-20 / 31-89	21-35-2 / 13-25-2	286 / 112	64-306 / 56-201	56 / 44	3/3
Notre Dame	33-20	17 / 17	10/5	6/10	1/2	40-185 / 28-44	17-24-0 / 22-38-3	145 / 254	64-330 / 66-298	59 / 72	1/5
Pittsburgh	21-38	28 / 13	5/4	18/8	5/1	33-80 / 33-88	29-52-2 / 12-26-0	350 / 200	85-430 / 59-288	16 / 122	3/0
Duke	23-0	20/9	14/2	6/5	0/2	48-234 / 21-51	11-16-0 / 12-28-1	117 / 151	64-351 / 49-202	8 / 27	0/1
Virginia Tech	34-3	17 / 12	8/8	8/3	1/1	38-231 / 28-68	12-13-0 / 13-23-1	151 / 72	51-382 / 51-140	38 / 96	0/1
Virginia	31-24	19 / 21	6/8	10/11	3/2	31-180 / 36-120	19-28-1 / 20-32-1	243 / 314	59-423 / 68-434	49 / 47	1/2
Miami (FL)	38-31	26 / 21	7/5	17/14	2/2	34-162 / 26-159	24-37-1 / 24-39-0	308 / 327	71-470 / 65-486	76 / 62	1/0
Totals	365-202	237 / 175	99 / 62	118 / 95	20 / 18	411-2041 / 331-1078	207-314-10 / 188-340-11	2819 / 2409	725-4860 / 671-3487	394 / 629	13 / 18

	3rd Down	4th Down	Time of	TOP	Avg	Avg	Avg	Punting	Penalties	
Opponents	Conversion	Conversion	Possession	Margin	Yds/Rush	Yds/Pass	Yds/Play	Number-Avg	Number-Yards	Sacks
Georgia Tech	1-11 / 6-13	1-1/0-1	29:54 / 30:06	-00:12	6.7 / 4.6	8.0 / 9.8	7.3 / 7.0	4-46.3 / 4-43.0	7-59.0 / 2-20.0	1/0
Murray St.	4-11 / 3-14	3-4 / 1-1	31:07 / 28:53	02:14	7.8/2.9	10.2 / 3.3	8.8/3.1	2-52.5 / 10-43.7	7-44.0 / 7-65.0	1/1
Indiana	7-12 / 5-13	0-0 / 0-2	28:48 / 31:12	-02:24	4.7 / 2.1	10.3 / 8.8	6.8 / 5.9	3-29.7 / 5-39.2	6-50.0 / 4-20.0	0/2
Boston College	8-12 / 6-14	1-1/1-4	34:36 / 25:24	09:12	4.7 / 4.3	18.5 / 7.2	9.4 / 5.9	3-43.3 / 4-38.8	4-50.0 / 7-61.0	5/2
NC State	4-14 / 3-14	0-0 / 2-2	31:03 / 28:57	02:06	0.7 / 2.9	8.2 / 4.5	4.8 / 3.6	6-29.7 / 8-40.8	10-81.0 / 10-88.0	2/4
Notre Dame	5-13 / 3-13	0-0 / 0-2	31:24 / 28:36	02:48	4.6/1.6	6.0 / 6.7	5.2 / 4.5	4-44.8 / 4-42.5	6-35.0 / 3-35.0	5/2
Pittsburgh	5-13 / 3-13	0-4 / 2-2	33:11 / 26:49	06:22	2.4 / 2.7	6.7 / 7.7	5.1/4.9	3-43.0 / 7-39.1	5-25.0 / 8-87.0	1/4
Duke	2-10 / 2-12	1-1/0-2	36:51 / 23:09	13:42	4.9/2.4	7.3/5.4	5.5/4.1	4-41.3 / 7-47.7	4-45.0 / 10-82.0	4/2
Virginia Tech	2-8 / 2-11	1-1/0-1	32:15 / 27:45	04:30	6.1/2.4	11.6 / 3.1	7.5 / 2.7	4-46.0 / 7-42.3	6-50.0 / 6-38.0	4/1
Virginia	4-11 / 4-15	0-1/2-3	29:52 / 30:08	-00:16	5.8 / 3.3	8.7 / 9.8	7.2 / 6.4	4-43.5 / 5-30.4	7-60.0 / 13-100.0	4/2
Miami (FL)	5-12 / 6-14	1-1/1-2	30:21 / 29:39	00:42	4.8/6.1	8.3 / 8.4	6.6 / 7.5	4-44.3 / 5-44.0	4-50.0 / 5-50.0	1/0
Totals	47-127 / 43-146	8-14 / 9-22	349:22 / 310:38	38:44	5.0 / 3.3	9.0 / 7.1	6.7 / 5.2	41-41.3 / 66-41.4	66-549.0 / 75-646.0	28 / 20

CARDS IN THE RED ZONE

				Times	Times	Total		Rush	Pass	FGs	F	ailed t	o sc	ore in	side	RZ
Date	Opponent		Score	In RZ	Scored	Pts	TDs	TDs	TDs	Made	FGA	Down	Int	Fumb	Half	Game
09/01/2023	at Georgia Tech	W	39-34	6	6	29	3	0	3	3	3	0	0	0	0	0
09/07/2023	Murray St.	W	56-0	5	5	35	5	5	0	0	0	0	0	0	0	0
09/16/2023	vs Indiana	W	21-14	2	1	7	1	1	0	0	1	0	0	0	0	0
09/23/2023	Boston College	W	56-28	4	3	21	3	2	1	0	0	0	0	0	0	1
09/29/2023	at NC State	W	13-10	2	1	3	0	0	0	1	1	0	1	0	0	0
10/07/2023	Notre Dame	W	33-20	3	3	13	1	0	1	2	2	0	0	0	0	0
10/14/2023	at Pittsburgh	L	21-38	5	3	21	3	2	1	0	0	0	1	1	0	0
10/28/2023	Duke	W	23-0	3	3	13	1	1	0	2	2	0	0	0	0	0
11/04/2023	Virginia Tech	W	34-3	3	2	13	2	2	0	0	1	0	0	0	0	0
11/09/2023	Virginia	W	31-24	3	2	10	1	0	1	1	2	0	0	0	0	0
11/18/2023	at Miami (FL)	W	38-31	5	4	28	4	2	2	0	1	0	0	0	0	0
	Totals 33 of 41	. (8	0.5%)	41	33	193	24	15	9	9	13	0	2	1	0	1

OPPONENTS IN THE RED ZONE

				Times	Times	Total		Rush	Pass	FGs	F	ailed t	o so	ore in	side	RZ
Date	Opponent		Score	In RZ	Scored	Pts	TDs	TDs	TDs	Made	FGA	Down	Int	Fumb	Half	Game
09/01/2023	Georgia Tech	W	39-34	5	3	20	3	1	2	0	1	0	0	1	0	0
09/07/2023	Murray St.	W	56-0	0	0	0	0	0	0	0	0	0	0	0	0	0
09/16/2023	Indiana	W	21-14	2	1	7	1	1	0	0	0	1	0	0	0	0
09/23/2023	Boston College	W	56-28	2	1	7	1	0	1	0	0	1	0	0	0	0
09/29/2023	NC State	W	13-10	2	1	7	1	1	0	0	0	0	1	0	0	0
10/07/2023	Notre Dame	W	33-20	1	1	7	1	0	1	0	0	0	0	0	0	0
10/14/2023	Pittsburgh	L	21-38	2	2	15	2	2	0	0	0	0	0	0	0	0
10/28/2023	Duke	W	23-0	0	0	0	0	0	0	0	0	0	0	0	0	0
11/04/2023	Virginia Tech	W	34-3	1	1	3	0	0	0	1	1	0	0	0	0	0
11/09/2023	Virginia	W	31-24	3	2	10	1	1	0	1	1	0	1	0	0	0
11/18/2023	Miami (FL)	W	38-31	3	2	14	2	1	1	0	0	1	0	0	0	0
	Totals 14 of 21	L (6	6.7%)	21	14	90	12	7	5	2	3	3	2	1	0	0

CARDS GAME BY GAME

			Rushi	ng		F	Receiv	ing		Pas	sing			Kio	k Re	tur	ns	Pu	nt Re	tu	ns	tot
Date	Opponent	no.	yds	td	lg	no.	yds	td	lg	cmp-att-int	yds	td	lg	no.	yds	td	lg	no.	yds	td	lg	off
09/01/2023	at Georgia Tech	34	227	1	74	18	247	3	40	18-31-1	247	3	40	1	23	0	23	2	6	0	8	474
09/07/2023	Murray St.	44	344	6	72	25	346	2	73	25-34-2	346	2	73	0	0	0	0	6	6	0	4	690
09/16/2023	vs Indiana	39	184	2	25	13	238	1	85	13-23-1	238	1	85	0	0	0	0	2	9	0	5	422
09/23/2023	Boston College	41	194	3	42	18	388	5	75	18-21-0	388	5	75	3	49	0	40	0	0	0	0	582
09/29/2023	at NC State	29	20	0	12	21	286	1	39	21-35-2	286	1	39	0	0	0	0	3	42	0	26	306
10/07/2023	Notre Dame	40	185	2	45	17	145	1	18	17-24-0	145	1	18	0	0	0	0	3	21	0	12	330
10/14/2023	at Pittsburgh	33	80	2	30	29	350	1	34	29-52-2	350	1	34	1	12	0	7	2	4	0	2	430
10/28/2023	Duke	48	234	2	23	11	117	0	20	11-16-0	117	0	20	0	0	0	0	2	4	0	7	351
11/04/2023	Virginia Tech	38	231	4	39	12	151	1	37	12-13-0	151	1	37	1	10	0	10	2	13	0	9	382
11/09/2023	Virginia	31	180	1	73	19	243	2	52	19-28-1	243	2	52	2	37	0	23	3	12	1	8	423
11/18/2023	at Miami (FL)	34	162	2	26	24	308	3	58	24-37-1	308	3	58	2	70	0	50	2	6	0	5	470
Louisville		411	2041	25	74	207	2819	20	85	207-314-10	2819	20	85	10	201	0	50	27	123	1	26	4860
Opponents		331	1078	11	54	188	2409	13	55	188-340-11	2409	13	55	20	395	0	38	8	57	0	17	3487

Louisville Averages

Games	Avg/ rush	Avg/ catch	Pass effic	KR avg	PR avg	All purpose avg/game	Total offense avg/game
11	5.0	13.6	156.0	20.1	4.6	477.6	441.8

			Т	ackle	S	Sacks	Fu	mble	Pass [Defer	ise	blkd	PAT at	ttemp	ots		off	
Date	Opponent	ua	a	total	tfl-yds	no-yds	ff	fr-yds	int-yds	qbh	brup	kick	kick	rush	rcv	saf	t/o	pts
09/01/2023	at Georgia Tech	53	6	59	2.0-11	1-10	1	1-0	11	3	2	0	3-3	0	0	0	3	39
09/07/2023	Murray St.	25	28	53	5.0-12	1-5	1	2-0	1-0	6	2	0	8-8	0	0	0	21	56
09/16/2023	vs Indiana	36	26	62	6.0-12	0-0	1	0-0	1-0	2	3	0	3-3	0	0	0	7	21
09/23/2023	Boston College	40	18	58	5.0-23	5-23	0	0-0	0-0	4	7	0	8-8	0	0	0	0	56
09/29/2023	at NC State	24	36	60	8.0-32	2-15	1	1-0	2-14	2	1	0	1-1	0	0	0	3	13
10/07/2023	Notre Dame	31	30	61	9.0-47	5-37	2	2-0	3-38	3	4	0	3-3	0	0	0	10	33
10/14/2023	at Pittsburgh	19	46	65	4.0-8	1-5	0	0-0	0-0	1	3	0	3-3	0	0	0	0	21
10/28/2023	Duke	18	30	48	6.0-28	4-24	1	0-0	1-4	2	6	0	2-2	0	0	0	3	23
11/04/2023	Virginia Tech	33	26	59	8.0-55	4-40	1	0-0	1-15	4	2	0	4-5	0	0	0	6	34
11/09/2023	Virginia	32	40	72	9.0-35	4-20	2	1-0	1-0	3	5	1	4-4	0	0	0	0	31
11/18/2023	at Miami (FL)	34	24	58	7.0-19	1-10	0	0-0	0-0	7	2	0	3-4	0	1	0	0	38
Louisville		345	310	655	69.0-282	28-189	10	7-0	11-70	37	37	1	42-44	0	1	0	53	365
Opponents	i	407	334	741	52.0-238	20-160	6	3-0	10-177	19	28	1	25-25	0	0	0	34	202

					Punt	ting					Field	d Goa	ls		Kic	koffs		
Date	Opponent	no.	yds	avg	long	blkd	tb	fc	50+	i20	md-att	long	blkd	no.	yds	avg	tb	ob
09/01/2023	at Georgia Tech	4	185	46.3	48	0	0	1	0	0	4-4	38	0	9	573	63.7	4	0
09/07/2023	Murray St.	2	105	52.5	55	0	1	1	2	1	0-0	0	0	9	567	63.0	6	2
09/16/2023	vs Indiana	3	89	29.7	41	0	0	1	0	2	0-1	0	0	4	260	65.0	4	0
09/23/2023	Boston College	3	130	43.3	52	0	0	1	1	1	0-0	0	0	9	547	60.8	7	0
09/29/2023	at NC State	6	178	29.7	45	0	0	3	0	1	2-3	53	0	4	257	64.3	2	0
10/07/2023	Notre Dame	4	179	44.8	53	0	1	1	1	1	4-5	45	0	8	514	64.3	3	0
10/14/2023	at Pittsburgh	3	129	43.0	52	0	0	0	1	0	0-1	0	0	4	223	55.8	0	0
10/28/2023	Duke	4	165	41.3	48	0	0	2	0	3	3-3	47	0	6	390	65.0	5	0
11/04/2023	Virginia Tech	4	184	46.0	51	0	0	2	1	1	0-1	0	0	6	382	63.7	2	0
11/09/2023	Virginia	4	174	43.5	49	0	0	2	0	2	1-2	35	0	6	387	64.5	5	0
11/18/2023	at Miami (FL)	4	177	44.3	51	0	0	1	1	1	1-2	40	0	7	435	62.1	4	0
Louisville		41	1695	41.3	55	0	2	15	7	13	15-22	53	0	72	4535	63.0	42	2
Opponents		66	2732	41.4	62	1	3	21	13	17	7-10	54	0	39	2412	61.8	28	0

OPPONENTS GAME BY GAME

			Rushi	ng		I	Receiv	ing		Pas	sing			Kio	k Re	tur	ns	Pur	nt Re	tur	ns	tot
Date	Opponent	no.	yds	td	lg	no.	yds	td	lg	cmp-att-int	yds	td	lg	no.	yds	td	lg	no.	yds	td	lg	off
09/01/2023	at Georgia Tech	38	175	2	23	19	313	3	55	19-32-1	313	3	55	2	35	0	18	3	24	0	11	488
09/07/2023	Murray St.	32	94	0	13	8	72	0	23	8-22-1	72	0	23	1	12	0	12	0	0	0	0	166
09/16/2023	vs Indiana	27	58	1	12	24	299	1	41	24-34-1	299	1	41	0	0	0	0	0	0	0	0	357
09/23/2023	Boston College	31	132	1	39	21	295	3	38	21-41-0	295	3	38	2	33	0	20	0	0	0	0	427
09/29/2023	at NC State	31	89	1	13	13	112	0	45	13-25-2	112	0	45	1	38	0	38	0	0	0	0	201
10/07/2023	Notre Dame	28	44	0	13	22	254	2	36	22-38-3	254	2	36	3	72	0	37	0	0	0	0	298
10/14/2023	at Pittsburgh	33	88	2	18	12	200	2	46	12-26-0	200	2	46	2	29	0	23	2	5	0	3	288
10/28/2023	Duke	21	51	0	15	12	151	0	47	12-28-1	151	0	47	1	21	0	21	1	6	0	6	202
11/04/2023	Virginia Tech	28	68	0	16	13	72	0	12	13-23-1	72	0	12	4	79	0	25	1	17	0	17	140
11/09/2023	Virginia	36	120	1	22	20	314	1	48	20-32-1	314	1	49	1	19	0	19	0	0	0	0	434
11/18/2023	at Miami (FL)	26	159	3	54	24	327	1	48	24-39-0	327	1	48	3	57	0	23	1	5	0	5	486
Opponents		331	1078	11	54	188	2409	13	55	188-340-11	2409	13	55	20	395	0	38	8	57	0	17	3487
Louisville		411	2041	25	74	207	2819	20	85	207-314-10	2819	20	85	10	201	0	50	27	123	1	26	4860

Opponents Averages

Games	Avg/ rush	Avg/ catch	Pass effic	KR avg	PR avg	All purpose avg/game	Total offense avg/game
11	3.3	12.8	121.0	19.8	7.1	374.2	317.0

			Т	ackle	S	Sacks	Fu	mble	Pass D	Defer	ise	blkd	PAT at	temp	ts		off	
Date	Opponent	ua	a	total	tfl-yds	no-yds	ff	fr-yds	int-yds	qbh	brup	kick	kick	rush	rcv	saf	t/o	pts
09/01/2023	at Georgia Tech	40	20	60	0.0-0	0-0	1	0-0	1-0	2	4	0	4-4	0	0	0	0	34
09/07/2023	Murray St.	45	34	79	4.0-14	1-8	0	0-0	2-55	0	3	0	0-0	0	0	0	0	0
09/16/2023	vs Indiana	36	24	60	4.0-25	2-13	0	0-0	1-0	3	3	0	2-2	0	0	0	7	14
09/23/2023	Boston College	36	32	68	5.0-14	2-7	0	0-0	0-0	1	1	0	4-4	0	0	0	0	28
09/29/2023	at NC State	32	34	66	8.0-45	4-40	1	1-0	2-6	6	3	0	1-1	0	0	0	3	10
10/07/2023	Notre Dame	34	36	70	5.0-20	2-15	2	1-0	0-0	0	2	0	2-2	0	0	0	3	20
10/14/2023	at Pittsburgh	40	40	80	8.0-62	4-48	2	1-0	2-88	2	8	0	5-5	0	0	0	7	38
10/28/2023	Duke	40	32	72	3.0-16	2-13	0	0-0	0-0	1	2	0	0-0	0	0	0	0	0
11/04/2023	Virginia Tech	37	20	57	7.0-20	1-7	0	0-0	0-0	1	0	0	0-0	0	0	0	0	3
11/09/2023	Virginia	34	28	62	5.0-17	2-9	0	0-0	1-28	1	1	0	3-3	0	0	0	7	24
11/18/2023	at Miami (FL)	33	34	67	3.0-5	0-0	0	0-0	1-0	2	1	1	4-4	0	0	0	7	31
Opponents	;	407	334	741	52.0-238	20-160	6	3-0	10-177	19	28	1	25-25	0	0	0	34	202
Louisville		345	310	655	69.0-282	28-189	10	7-0	11-70	37	37	1	42-44	0	1	0	53	365

					Punt	ting					Field	d Goa	ls		Kic	koffs		
Date	Opponent	no.	yds	avg	long	blkd	tb	fc	50+	i20	md-att	long	blkd	no.	yds	avg	tb	ob
09/01/2023	at Georgia Tech	4	172	43.0	50	0	0	2	1	3	0-2	0	0	5	321	64.2	4	0
09/07/2023	Murray St.	10	437	43.7	55	0	1	1	2	2	0-0	0	0	1	65	65.0	1	0
09/16/2023	vs Indiana	5	196	39.2	52	0	0	2	1	2	0-0	0	0	2	130	65.0	2	0
09/23/2023	Boston College	4	155	38.8	51	0	0	3	1	0	0-0	0	0	5	252	50.4	1	0
09/29/2023	at NC State	8	326	40.8	51	0	0	4	1	2	1-1	48	0	2	130	65.0	2	0
10/07/2023	Notre Dame	4	170	42.5	47	0	0	1	0	0	2-2	54	0	4	260	65.0	4	0
10/14/2023	at Pittsburgh	7	274	39.1	55	0	1	2	1	2	1-1	46	0	7	450	64.3	6	0
10/28/2023	Duke	7	334	47.7	62	0	1	2	3	3	0-0	0	0	1	65	65.0	1	0
11/04/2023	Virginia Tech	7	296	42.3	58	0	0	2	2	1	1-1	44	0	1	42	42.0	0	0
11/09/2023	Virginia	5	152	30.4	44	1	0	0	0	0	1-2	38	0	5	324	64.8	3	0
11/18/2023	at Miami (FL)	5	220	44.0	50	0	0	2	1	2	1-1	51	0	6	373	62.2	4	0
Opponents	;	66	2732	41.4	62	1	3	21	13	17	7-10	54	0	39	2412	61.8	28	0
Louisville		41	1695	41.3	55	0	2	15	7	13	15-22	53	0	72	4535	63.0	42	2

LOUISVILLE HIGHS

RUSHES	48	Duke (10/28/2023)
YARDS RUSHING	344	Murray St. (09/07/2023)
YARDS PER RUSH	7.8	Murray St. (09/07/2023)
TD RUSHES	6	Murray St. (09/07/2023)
PASS ATTEMPTS	52	at Pittsburgh (10/14/2023)
PASS COMPLETIONS	29	at Pittsburgh (10/14/2023)
YARDS PASSING	388	Boston College (09/23/2023)
YARDS PER PASS	18.5	Boston College (09/23/2023)
TD PASSES	5	Boston College (09/23/2023)
TOTAL PLAYS	85	at Pittsburgh (10/14/2023)
TOTAL OFFENSE	690	Murray St. (09/07/2023)
YARDS PER PLAY	9.4	Boston College (09/23/2023)
POINTS	56	Boston College (09/23/2023)
	56	Murray St. (09/07/2023)
SACKS BY	5	Notre Dame (10/07/2023)
	5	Boston College (09/23/2023)
FIRST DOWNS	29	Murray St. (09/07/2023)
PENALTIES	10	at NC State (09/29/2023)
PENALTY YARDS	81	at NC State (09/29/2023)
TURNOVERS	3	at Pittsburgh (10/14/2023)
	3	at NC State (09/29/2023)
PUNTS	6	at NC State (09/29/2023)
PUNTING AVG	52.5	Murray St. (09/07/2023)
LONG PUNT	55	Murray St. (09/07/2023)
PUNTS INSIDE 20	3	Duke (10/28/2023)
LONG PUNT RETURN	26	at NC State (09/29/2023)

LOUISVILLE LOWS

RUSHES	29	at NC State (09/29/2023)
YARDS RUSHING	20	at NC State (09/29/2023)
YARDS PER RUSH	0.7	at NC State (09/29/2023)
TD RUSHES	0	at NC State (09/29/2023)
PASS ATTEMPTS	13	Virginia Tech (11/04/2023)
PASS COMPLETIONS	11	Duke (10/28/2023)
YARDS PASSING	117	Duke (10/28/2023)
YARDS PER PASS	6.0	Notre Dame (10/07/2023)
TD PASSES	0	Duke (10/28/2023)
TOTAL PLAYS		Virginia Tech (11/04/2023)
TOTAL OFFENSE	306	at NC State (09/29/2023)
YARDS PER PLAY	4.8	at NC State (09/29/2023)
POINTS	13	at NC State (09/29/2023)
SACKS BY	0	vs Indiana (N) (09/16/2023)
FIRST DOWNS	17	Virginia Tech (11/04/2023)
	17	Notre Dame (10/07/2023)
PENALTIES	4	at Miami (FL) (11/18/2023)
	4	Duke (10/28/2023)
	4	Boston College (09/23/2023)
PENALTY YARDS	25	at Pittsburgh (10/14/2023)
INTERCEPTIONS BY	0	at Miami (FL) (11/18/2023)
	0	at Pittsburgh (10/14/2023)
	0	Boston College (09/23/2023)
PUNTS	2	Murray St. (09/07/2023)
PUNTING AVG	29.7	at NC State (09/29/2023)
	29.7	vs Indiana (N) (09/16/2023)
LONG PUNT	41	vs Indiana (N) (09/16/2023)
PUNTS INSIDE 20	0	at Pittsburgh (10/14/2023)
	0	at Georgia Tech (09/01/2023)
LONG PUNT RETURN	0	Boston College (09/23/2023)

OPPONENT HIGHS

RUSHES	38	at Georgia Tech (09/01/2023)
YARDS RUSHING	175	at Georgia Tech (09/01/2023)
YARDS PER RUSH	6.1	at Miami (FL) (11/18/2023)
TD RUSHES	3	at Miami (FL) (11/18/2023)
PASS ATTEMPTS	41	Boston College (09/23/2023)
PASS COMPLETIONS	24	at Miami (FL) (11/18/2023)
	24	vs Indiana (N) (09/16/2023)
YARDS PASSING	327	at Miami (FL) (11/18/2023)
YARDS PER PASS	9.8	Virginia (11/09/2023)
TD PASSES	3	Boston College (09/23/2023)
	3	at Georgia Tech (09/01/2023)
TOTAL PLAYS	72	Boston College (09/23/2023)
TOTAL OFFENSE	488	at Georgia Tech (09/01/2023)
YARDS PER PLAY	7.5	at Miami (FL) (11/18/2023)
POINTS	38	at Pittsburgh (10/14/2023)
SACKS BY	4	at Pittsburgh (10/14/2023)
	4	at NC State (09/29/2023)
FIRST DOWNS	23	
		at Georgia Tech (09/01/2023)
PENALTIES	13	Virginia (11/09/2023)
PENALTY YARDS	100	Virginia (11/09/2023)
TURNOVERS	5	Notre Dame (10/07/2023)
PUNTS	10	Murray St. (09/07/2023)
PUNTING AVG	47.7	Duke (10/28/2023)
LONG PUNT	62	Duke (10/28/2023)
PUNTS INSIDE 20	3	Duke (10/28/2023)
	3	at Georgia Tech (09/01/2023)
LONG PUNT RETURN	17	Virginia Tech (11/04/2023)

OPPONENT LOWS

RUSHES	21	Duke (10/28/2023)
YARDS RUSHING		Notre Dame (10/07/2023)
YARDS PER RUSH		Notre Dame (10/07/2023)
TD RUSHES		Virginia Tech (11/04/2023)
	0	Duke (10/28/2023)
	0	Notre Dame (10/07/2023)
	0	Murray St. (09/07/2023)
PASS ATTEMPTS	_	Murray St. (09/07/2023)
PASS COMPLETIONS	8	Murray St. (09/07/2023)
YARDS PASSING	72	Virginia Tech (11/04/2023)
	72	Murray St. (09/07/2023)
YARDS PER PASS	3.1	Virginia Tech (11/04/2023)
TD PASSES	0	Virginia Tech (11/04/2023)
	0	Duke (10/28/2023)
	0	at NC State (09/29/2023)
	0	Murray St. (09/07/2023)
TOTAL PLAYS	49	Duke (10/28/2023)
TOTAL OFFENSE	140	Virginia Tech (11/04/2023)
YARDS PER PLAY	2.7	Virginia Tech (11/04/2023)
POINTS	0	Duke (10/28/2023)
	0	Murray St. (09/07/2023)
SACKS BY	0	at Miami (FL) (11/18/2023)
	0	at Georgia Tech (09/01/2023)
FIRST DOWNS	8	Murray St. (09/07/2023)
PENALTIES	2	at Georgia Tech (09/01/2023)
PENALTY YARDS	20	vs Indiana (N) (09/16/2023)
	20	at Georgia Tech (09/01/2023)
INTERCEPTIONS BY	0	Virginia Tech (11/04/2023)
	0	Duke (10/28/2023)
	0	Notre Dame (10/07/2023)
		Boston College (09/23/2023)
PUNTS	4	Notre Dame (10/07/2023)
	4	Boston College (09/23/2023)
		at Georgia Tech (09/01/2023)
PUNTING AVG		Virginia (11/09/2023)
LONG PUNT		Virginia (11/09/2023)
PUNTS INSIDE 20		Virginia (11/09/2023)
	0	Notre Dame (10/07/2023)
	0	Boston College (09/23/2023)
LONG PUNT RETURN	0	
		Notre Dame (10/07/2023)
		at NC State (09/29/2023)
		Boston College (09/23/2023)
	0	vs Indiana (N) (09/16/2023)
	0	Murray St. (09/07/2023)

GoCards.com

LOUISVILLE INDIVIDUAL HIGHS

RUSHES21Jawhar Jordan vs Duke (10/28/2023) 21YARDS RUSHING163Jawhar Jordan vs Notre Dame (10/07/2023)TD RUSHES3Isaac Guerendo vs Virginia Tech (11/04/2023)LONG RUSH74Jawhar Jordan at Georgia Tech (09/01/2023)PASS ATTEMPTS52Jack Plummer at Pittsburgh (10/14/2023)PASS COMPLETIONS29Jack Plummer at Pittsburgh (10/14/2023)YARDS PASSING388Jack Plummer at Pittsburgh (10/14/2023)LONG RASS51Jack Plummer vs Boston College (09/23/2023)LONG PASS53Jack Plummer vs Boston College (09/23/2023)LONG PASS85Jack Plummer vs Boston College (09/23/2023)LONG PASS9Jamari Thrash at Pittsburgh (10/14/2023)RECEPTIONS9Jamari Thrash vs Indiana (N) (09/16/2023)VARDS RECEIVING159Jamari Thrash vs Indiana (N) (09/16/2023)LONG RECEPTION85Jamari Thrash vs Indiana (N) (09/16/2023)LONG RECEPTION85Jamari Thrash vs Indiana (N) (09/16/2023)PUNTS6Brock Travelstead at NC State (09/29/2023)PUNTS INSIDE 203Brady Hodges vs Duke (10/28/2023)LONG PUNT RETURN26Kevin Coleman Jr. at NC State (09/29/2023)LONG KICKOFF RETURN50Maurice Turner at Miani (FL) (11/18/2023)TACKLES FOR LOSS3Ashton Gillotte vs Boston College (09/23/2023)	-		
YARDS RUSHING163Jawhar Jordan vs Duke (10/28/2023)TD RUSHES3Isaac Guerendo vs Virginia Tech (11/04/2023)LONG RUSH74Jawhar Jordan at Georgia Tech (09/01/2023)PASS ATTEMPTS52Jack Plummer at Pittsburgh (10/14/2023)PASS COMPLETIONS29Jack Plummer at Pittsburgh (10/14/2023)YARDS PASSING388Jack Plummer vs Boston College (09/23/2023)LONG PASS5Jack Plummer vs Boston College (09/23/2023)LONG PASS5Jack Plummer vs Indiana (N) (09/16/2023)RECEPTIONS9Jamari Thrash at Pittsburgh (10/14/2023)YARDS RECEIVING159Jamari Thrash vs Indiana (N) (09/16/2023)TD RECEPTIONS2Ahmari Huggins-Bruce vs Boston College (09/23/2023)LONG RECEPTIONS2Ahmari Huggins-Bruce vs Boston College (09/23/2023)PUNTS6Brock Travelstead at NC State (09/29/2023)PUNTING AVG52.5Brock Travelstead at NC State (09/29/2023)LONG PUNT55Brock Travelstead vs Murray St. (09/07/2023)PUNTIS INSIDE 203Brady Hodges vs Duke (10/28/2023)LONG FUNT RETURN26Kevin Coleman Jr. at NC State (09/29/2023)LONG KICKOFF RETURN50Maurice Turner at Miami (FL) (11/18/2023)TACKLES12T.J. Quinn at Pittsburgh (10/14/2023)SACKS3Ashton Gillotte vs Boston College (09/23/2023)	RUSHES	21	Jawhar Jordan vs Duke (10/28/2023)
TD RUSHES3Isaac Guerendo vs Virginia Tech (11/04/2023)LONG RUSH74Jawhar Jordan at Georgia Tech (09/01/2023)PASS ATTEMPTS52Jack Plummer at Pittsburgh (10/14/2023)PASS COMPLETIONS29Jack Plummer at Pittsburgh (10/14/2023)YARDS PASSING308Jack Plummer vs Boston College (09/23/2023)TD PASSES5Jack Plummer vs Boston College (09/23/2023)LONG PASS85Jack Plummer vs Indiana (N) (09/16/2023)RECEPTIONS9Jamari Thrash at Pittsburgh (10/14/2023)YARDS RECEIVING159Jamari Thrash vs Indiana (N) (09/16/2023)TD RECEPTIONS2Ahmari Huggins-Bruce vs Boston College (09/23/2023)JONG RECEPTIONS2Ahmari Huggins-Bruce vs Boston College (09/23/2023)JUNG RECEPTIONS2Ahmari Huggins-Bruce vs Boston College (09/23/2023)JUNG RECEPTION85Jamari Thrash vs Indiana (N) (09/16/2023)PUNTS6Brock Travelstead at NC State (09/29/2023)PUNTS6Brock Travelstead vs Murray St. (09/07/2023)PUNTS INSIDE 203Brady Hodges vs Duke (10/28/2023)LONG PUNT RETURN26Kevin Coleman Jr. at NC State (09/29/2023)LONG RUCKOFF RETURN50Maurice Turner at Miami (FL) (11/18/2023)TACKLES12T.J. Quinn at Pittsburgh (10/14/2023)SACKS3Ashton Gillotte vs Boston College (09/23/2023)		21	Jawhar Jordan vs Notre Dame (10/07/2023)
LONG RUSH74Jawhar Jordan at Georgia Tech (09/01/2023)PASS ATTEMPTS52Jack Plummer at Pittsburgh (10/14/2023)PASS COMPLETIONS29Jack Plummer at Pittsburgh (10/14/2023)YARDS PASSING388Jack Plummer vs Boston College (09/23/2023)TD PASSES5Jack Plummer vs Boston College (09/23/2023)LONG PASS85Jack Plummer vs Boston College (09/23/2023)LONG PASS9Jack Plummer vs Boston College (09/23/2023)RECEPTIONS9Jamari Thrash at Pittsburgh (10/14/2023)YARDS RECEIVING159Jamari Thrash vs Indiana (N) (09/16/2023)TD RECEPTIONS2Ahmari Huggins-Bruce vs Boston College (09/23/2023)JONG RECEPTIONS2Ahmari Huggins-Bruce vs Boston College (09/23/2023)LONG RECEPTION85Jamari Thrash vs Indiana (N) (09/16/2023)PUNTS6Brock Travelstead at NC State (09/29/2023)PUNTS INSIDE 203Brady Hodges vs Duke (10/28/2023)LONG PUNT RETURN26Kevin Coleman Jr. at NC State (09/29/2023)LONG KICKOFF RETURN50Maurice Turner at Miami (FL) (11/18/2023)TACKLES12T.J. Quinn at Pittsburgh (10/14/2023)SACKS3Ashton Gillotte vs Boston College (09/23/2023)	YARDS RUSHING	163	Jawhar Jordan vs Duke (10/28/2023)
PASS ATTEMPTS52Jack Plummer at Pittsburgh (10/14/2023)PASS COMPLETIONS29Jack Plummer at Pittsburgh (10/14/2023)YARDS PASSING388Jack Plummer vs Boston College (09/23/2023)TD PASSES5Jack Plummer vs Boston College (09/23/2023)LONG PASS85Jack Plummer vs Boston College (09/23/2023)RECEPTIONS9Jamari Thrash at Pittsburgh (10/14/2023)YARDS RECEIVING159Jamari Thrash at Pittsburgh (10/14/2023)TD RECEPTIONS2Ahmari Huggins-Bruce vs Boston College (09/23/2023)LONG RECEPTIONS2Ahmari Huggins-Bruce vs Boston College (09/23/2023)JD RECEPTIONS2Ahmari Huggins-Bruce vs Boston College (09/23/2023)LONG RECEPTION85Jamari Thrash at Georgia Tech (09/01/2023)PUNTS6Brock Travelstead at NC State (09/29/2023)PUNTS52.5Brock Travelstead vs Murray St. (09/07/2023)PUNTS INSIDE 203Brady Hodges vs Duke (10/28/2023)LONG PUNT RETURN26Kevin Coleman Jr. at NC State (09/29/2023)LONG KICKOFF RETURN50Maurice Turner at Miami (FL) (11/18/2023)TACKLES12T.J. Quinn at Pittsburgh (10/14/2023)SACKS3Ashton Gillotte vs Boston College (09/23/2023)	TD RUSHES	3	Isaac Guerendo vs Virginia Tech (11/04/2023)
PASS COMPLETIONS29Jack Plummer at Pittsburgh (10/14/2023)YARDS PASSING388Jack Plummer vs Boston College (09/23/2023)TD PASSES5Jack Plummer vs Boston College (09/23/2023)LONG PASS85Jack Plummer vs Indiana (N) (09/16/2023)RECEPTIONS9Jamari Thrash at Pittsburgh (10/14/2023)YARDS RECEIVING159Jamari Thrash vs Indiana (N) (09/16/2023)TD RECEPTIONS2Ahmari Huggins-Bruce vs Boston College (09/23/2023)2Jamari Thrash vs Indiana (N) (09/16/2023)2Ahmari Huggins-Bruce vs Boston College (09/23/2023)2Jamari Thrash vs Indiana (N) (09/16/2023)2Jamari Thrash vs Indiana (N) (09/16/2023)2Brock Travelstead at NC State (09/29/2023)2Brock Travelstead at NC State (09/29/2023)2Brock Travelstead vs Murray St. (09/07/2023)2Brock Travelstead vs Murray St. (09/29/2023)2Brock Trave	LONG RUSH	74	Jawhar Jordan at Georgia Tech (09/01/2023)
YARDS PASSING388Jack Plummer vs Boston College (09/23/2023)TD PASSES5Jack Plummer vs Boston College (09/23/2023)LONG PASS85Jack Plummer vs Indiana (N) (09/16/2023)RECEPTIONS9Jamari Thrash at Pittsburgh (10/14/2023)YARDS RECEIVING159Jamari Thrash vs Indiana (N) (09/16/2023)TD RECEPTIONS2Ahmari Huggins-Bruce vs Boston College (09/23/2023)Jamari Thrash at Georgia Tech (09/01/2023)2Jamari Thrash at Georgia Tech (09/01/2023)3PUNTS6Brock Travelstead at NC State (09/29/2023)PUNTING AVG52.5Brock Travelstead vs Murray St. (09/07/2023)LONG PUNT55Brock Travelstead vs Murray St. (09/07/2023)PUNTS INSIDE 203Brady Hodges vs Duke (10/28/2023)LONG FRETURN26Kevin Coleman Jr. at NC State (09/29/2023)LONG KICKOFF RETURN50Maurice Turner at Miami (FL) (11/18/2023)TACKLES12T.J. Quinn at Pittsburgh (10/14/2023)SACKS3Ashton Gillotte vs Boston College (09/23/2023)	PASS ATTEMPTS	52	Jack Plummer at Pittsburgh (10/14/2023)
TD PASSES5Jack Plummer vs Boston College (09/23/2023)LONG PASS85Jack Plummer vs Indiana (N) (09/16/2023)RECEPTIONS9Jamari Thrash at Pittsburgh (10/14/2023)YARDS RECEIVING159Jamari Thrash vs Indiana (N) (09/16/2023)TD RECEPTIONS2Ahmari Huggins-Bruce vs Boston College (09/23/2023)Jamari Thrash at Georgia Tech (09/01/2023)3LONG RECEPTION85Jamari Thrash at Georgia Tech (09/01/2023)PUNTS6Brock Travelstead at NC State (09/29/2023)PUNTING AVG52.5Brock Travelstead vs Murray St. (09/07/2023)LONG PUNT55Brock Travelstead vs Murray St. (09/07/2023)PUNTS INSIDE 203Brady Hodges vs Duke (10/28/2023)LONG PUNT RETURN26Kevin Coleman Jr. at NC State (09/29/2023)LONG KICKOFF RETURN50Maurice Turner at Miami (FL) (11/18/2023)TACKLES12T.J. Quinn at Pittsburgh (10/14/2023)SACKS3Ashton Gillotte vs Boston College (09/23/2023)	PASS COMPLETIONS	29	Jack Plummer at Pittsburgh (10/14/2023)
LONG PASS85Jack Plummer vs Indiana (N) (09/16/2023)RECEPTIONS9Jamari Thrash at Pittsburgh (10/14/2023)YARDS RECEIVING159Jamari Thrash vs Indiana (N) (09/16/2023)TD RECEPTIONS2Ahmari Huggins-Bruce vs Boston College (09/23/2023)LONG RECEPTION85Jamari Thrash at Georgia Tech (09/01/2023)PUNTS6Brock Travelstead at NC State (09/29/2023)PUNTS INSIDE 2055Brock Travelstead vs Murray St. (09/07/2023)LONG PUNT RETURN26Kevin Coleman Jr. at NC State (09/29/2023)LONG KICKOFF RETURN50Maurice Turner at Miami (FL) (11/18/2023)TACKLES12T.J. Quinn at Pittsburgh (10/14/2023)SACKS3Ashton Gillotte vs Boston College (09/23/2023)	YARDS PASSING	388	Jack Plummer vs Boston College (09/23/2023)
RECEPTIONS9Jamari Thrash at Pittsburgh (10/14/2023)YARDS RECEIVING159Jamari Thrash vs Indiana (N) (09/16/2023)TD RECEPTIONS2Ahmari Huggins-Bruce vs Boston College (09/23/2023)2Jamari Thrash at Georgia Tech (09/01/2023)LONG RECEPTION859Jamari Thrash vs Indiana (N) (09/16/2023)PUNTS66Brock Travelstead at NC State (09/29/2023)PUNTING AVG555Brock Travelstead vs Murray St. (09/07/2023)PUNTS INSIDE 203LONG PUNT RETURN26LONG KICKOFF RETURN50Maurice Turner at Miami (FL) (11/18/2023)TACKLES1212T.J. Quinn at Pittsburgh (10/14/2023)23Cam'Ron Kelly vs Indiana (N) (09/16/2023)SACKS3	TD PASSES	5	Jack Plummer vs Boston College (09/23/2023)
YARDS RECEIVING159Jamari Thrash vs Indiana (N) (09/16/2023)TD RECEPTIONS2Ahmari Huggins-Bruce vs Boston College (09/23/2023) Jamari Thrash at Georgia Tech (09/01/2023)LONG RECEPTION85Jamari Thrash vs Indiana (N) (09/16/2023)PUNTS6Brock Travelstead at NC State (09/29/2023)PUNTING AVG52.5Brock Travelstead vs Murray St. (09/07/2023)LONG PUNT55Brock Travelstead vs Murray St. (09/07/2023)PUNTS INSIDE 203Brady Hodges vs Duke (10/28/2023)LONG PUNT RETURN26Kevin Coleman Jr. at NC State (09/29/2023)LONG KICKOFF RETURN50Maurice Turner at Miami (FL) (11/18/2023)TACKLES12T.J. Quinn at Pittsburgh (10/14/2023)SACKS3Ashton Gillotte vs Boston College (09/23/2023)	LONG PASS	85	Jack Plummer vs Indiana (N) (09/16/2023)
TD RECEPTIONS2Ahmari Huggins-Bruce vs Boston College (09/23/2023) 2LONG RECEPTION2Jamari Thrash at Georgia Tech (09/01/2023)LONG RECEPTION85Jamari Thrash vs Indiana (N) (09/16/2023)PUNTS6Brock Travelstead at NC State (09/29/2023)PUNTING AVG52.5Brock Travelstead vs Murray St. (09/07/2023)LONG PUNT55Brock Travelstead vs Murray St. (09/07/2023)PUNTS INSIDE 203Brady Hodges vs Duke (10/28/2023)LONG PUNT RETURN26Kevin Coleman Jr. at NC State (09/29/2023)LONG KICKOFF RETURN50Maurice Turner at Miami (FL) (11/18/2023)TACKLES12T.J. Quinn at Pittsburgh (10/14/2023)SACKS3Ashton Gillotte vs Boston College (09/23/2023)	RECEPTIONS	9	Jamari Thrash at Pittsburgh (10/14/2023)
2Jamari Thrash at Georgia Tech (09/01/2023)LONG RECEPTION85PUNTS6Brock Travelstead at NC State (09/29/2023)PUNTING AVG52.5Brock Travelstead vs Murray St. (09/07/2023)LONG PUNT55Brock Travelstead vs Murray St. (09/07/2023)PUNTS INSIDE 203Brady Hodges vs Duke (10/28/2023)LONG PUNT RETURN26Kevin Coleman Jr. at NC State (09/29/2023)LONG KICKOFF RETURN50Maurice Turner at Miami (FL) (11/18/2023)TACKLES12T.J. Quinn at Pittsburgh (10/14/2023)SACKS3Ashton Gillotte vs Boston College (09/23/2023)	YARDS RECEIVING	159	Jamari Thrash vs Indiana (N) (09/16/2023)
LONG RECEPTION85Jamari Thrash vs Indiana (N) (09/16/2023)PUNTS6Brock Travelstead at NC State (09/29/2023)PUNTING AVG52.5Brock Travelstead vs Murray St. (09/07/2023)LONG PUNT55Brock Travelstead vs Murray St. (09/07/2023)PUNTS INSIDE 203Brady Hodges vs Duke (10/28/2023)LONG PUNT RETURN26Kevin Coleman Jr. at NC State (09/29/2023)LONG KICKOFF RETURN50Maurice Turner at Miami (FL) (11/18/2023)TACKLES12T.J. Quinn at Pittsburgh (10/14/2023)SACKS3Ashton Gillotte vs Boston College (09/23/2023)	TD RECEPTIONS	2	Ahmari Huggins-Bruce vs Boston College (09/23/2023)
PUNTS6Brock Travelstead at NC State (09/29/2023)PUNTING AVG52.5Brock Travelstead vs Murray St. (09/07/2023)LONG PUNT55Brock Travelstead vs Murray St. (09/07/2023)PUNTS INSIDE 203Brady Hodges vs Duke (10/28/2023)LONG PUNT RETURN26Kevin Coleman Jr. at NC State (09/29/2023)LONG KICKOFF RETURN50Maurice Turner at Miami (FL) (11/18/2023)TACKLES12T.J. Quinn at Pittsburgh (10/14/2023)SACKS3Ashton Gillotte vs Boston College (09/23/2023)		2	Jamari Thrash at Georgia Tech (09/01/2023)
PUNTING AVG52.5Brock Travelstead vs Murray St. (09/07/2023)LONG PUNT55Brock Travelstead vs Murray St. (09/07/2023)PUNTS INSIDE 203Brady Hodges vs Duke (10/28/2023)LONG PUNT RETURN26Kevin Coleman Jr. at NC State (09/29/2023)LONG KICKOFF RETURN50Maurice Turner at Miami (FL) (11/18/2023)TACKLES12T.J. Quinn at Pittsburgh (10/14/2023)SACKS3Ashton Gillotte vs Boston College (09/23/2023)	LONG RECEPTION	85	Jamari Thrash vs Indiana (N) (09/16/2023)
LONG PUNT55Brock Travelstead vs Murray St. (09/07/2023)PUNTS INSIDE 203Brady Hodges vs Duke (10/28/2023)LONG PUNT RETURN26Kevin Coleman Jr. at NC State (09/29/2023)LONG KICKOFF RETURN50Maurice Turner at Miami (FL) (11/18/2023)TACKLES12T.J. Quinn at Pittsburgh (10/14/2023)SACKS3Ashton Gillotte vs Boston College (09/23/2023)	PUNTS	6	Brock Travelstead at NC State (09/29/2023)
PUNTS INSIDE 203Brady Hodges vs Duke (10/28/2023)LONG PUNT RETURN26Kevin Coleman Jr. at NC State (09/29/2023)LONG KICKOFF RETURN50Maurice Turner at Miami (FL) (11/18/2023)TACKLES12T.J. Quinn at Pittsburgh (10/14/2023)SACKS3Ashton Gillotte vs Boston College (09/23/2023)	PUNTING AVG	52.5	Brock Travelstead vs Murray St. (09/07/2023)
LONG PUNT RETURN26Kevin Coleman Jr. at NC State (09/29/2023)LONG KICKOFF RETURN50Maurice Turner at Miami (FL) (11/18/2023)TACKLES12T.J. Quinn at Pittsburgh (10/14/2023)SACKS3Ashton Gillotte vs Boston College (09/23/2023)	LONG PUNT	55	Brock Travelstead vs Murray St. (09/07/2023)
LONG KICKOFF RETURN 50 Maurice Turner at Miami (FL) (11/18/2023) TACKLES 12 T.J. Quinn at Pittsburgh (10/14/2023) 12 Cam'Ron Kelly vs Indiana (N) (09/16/2023) SACKS 3 Ashton Gillotte vs Boston College (09/23/2023)	PUNTS INSIDE 20	3	Brady Hodges vs Duke (10/28/2023)
TACKLES 12 T.J. Quinn at Pittsburgh (10/14/2023) 12 Cam'Ron Kelly vs Indiana (N) (09/16/2023) SACKS 3 Ashton Gillotte vs Boston College (09/23/2023)	LONG PUNT RETURN	26	Kevin Coleman Jr. at NC State (09/29/2023)
12 Cam'Ron Kelly vs Indiana (N) (09/16/2023) SACKS 3 Ashton Gillotte vs Boston College (09/23/2023)	LONG KICKOFF RETURN	50	Maurice Turner at Miami (FL) (11/18/2023)
SACKS 3 Ashton Gillotte vs Boston College (09/23/2023)	TACKLES	12	T.J. Quinn at Pittsburgh (10/14/2023)
		12	Cam'Ron Kelly vs Indiana (N) (09/16/2023)
TACKLES FOR LOSS 3 Ashton Gillotte vs Boston College (09/23/2023)	SACKS	3	Ashton Gillotte vs Boston College (09/23/2023)
	TACKLES FOR LOSS	3	Ashton Gillotte vs Boston College (09/23/2023)

OPPONENT INDIVIDUAL HIGHS

RUSHES	17	Mark Fletcher Jr. at Miami (FL) (11/18/2023)
	17	Brennan Armstrong at NC State (09/29/2023)
YARDS RUSHING	126	Mark Fletcher Jr. at Miami (FL) (11/18/2023)
TD RUSHES	2	Mark Fletcher Jr. at Miami (FL) (11/18/2023)
	2	C'Bo Flemister at Pittsburgh (10/14/2023)
	2	Trey Cooley at Georgia Tech (09/01/2023)
LONG RUSH	54	
PASS ATTEMPTS	39	Tyler Van Dyke at Miami (FL) (11/18/2023)
PASS COMPLETIONS	24	
	24	Tayven Jackson vs Indiana (N) (09/16/2023)
YARDS PASSING	327	Tyler Van Dyke at Miami (FL) (11/18/2023)
TD PASSES	3	Thomas Castellanos vs Boston College (09/23/2023)
	3	Haynes King at Georgia Tech (09/01/2023)
LONG PASS	55	Haynes King at Georgia Tech (09/01/2023)
RECEPTIONS	10	Jaylin Lucas vs Indiana (N) (09/16/2023)
YARDS RECEIVING	193	Xavier Restrepo at Miami (FL) (11/18/2023)
TD RECEPTIONS	2	Lewis Bond vs Boston College (09/23/2023)
LONG RECEPTION	55	Malik Rutherford at Georgia Tech (09/01/2023)
FIELD GOALS	2	Spencer Shrader vs Notre Dame (10/07/2023)
LONG FIELD GOALS	54	Spencer Shrader vs Notre Dame (10/07/2023)
PUNTS	10	Orion Phillips vs Murray St. (09/07/2023)
PUNTING AVG	47.7	Porter Wilson vs Duke (10/28/2023)
LONG PUNT	62	Porter Wilson vs Duke (10/28/2023)
PUNTS INSIDE 20	3	Porter Wilson vs Duke (10/28/2023)
	3	David Shanahan at Georgia Tech (09/01/2023)
LONG PUNT RETURN	17	Tucker Holloway vs Virginia Tech (11/04/2023)
LONG KICKOFF RETURN	38	Julian Gray at NC State (09/29/2023)
TACKLES	11	Jonas Sanker vs Virginia (11/09/2023)
	11	Terry Moore vs Duke (10/28/2023)
SACKS	2	Payton Wilson at NC State (09/29/2023)
	2	Sean Brown at NC State (09/29/2023)
	2	Aaron Casey vs Indiana (N) (09/16/2023)
TACKLES FOR LOSS	3	Aaron Casey vs Indiana (N) (09/16/2023)
INTERCEPTIONS	1	Kamren Kinchens at Miami (FL) (11/18/2023)
	1	Kam Robinson vs Virginia (11/09/2023)
	1	A.J. Woods at Pittsburgh (10/14/2023)
	1	M.J. Devonshire at Pittsburgh (10/14/2023)
		Shyheim Battle at NC State (09/29/2023)
	1	Bishop Fitzgerald at NC State (09/29/2023)
	1	Phillip Dunnam vs Indiana (N) (09/16/2023)
	1	KaVan Reed vs Murray St. (09/07/2023)
	1	Zayteak McGhee vs Murray St. (09/07/2023)
	1	Clayton Powell-Lee at Georgia Tech (09/01/2023)

PARTICIPATION

##	Player	GP-GS	GaTech	MUR	IND	BC	NCSU	ND	UP	DU	VT	UVa	UM
0	Chris Bell	11/8	XXX	XXX	XXX	START	START	START	START	START	START	START	START
1	Jamari Thrash	10/9	START	START	START	START	START	START	START	START		XXX	START
2	Jadon Thompson	9/1			ХХХ	ХХХ	ХХХ	ХХХ	ХХХ	ХХХ	ХХХ	START	ХХХ
2	Jarvis Brownlee	8/7	START	START	START	START	START	START	START	XXX			
3	Kevin Coleman Jr.	11/9	START	ХХХ	START	START	START	START	START	START	START	START	XXX
3	Quincy Riley	11/11	START	START	START	START	START	START	START	START	START	START	START
4	Maurice Turner	11/0	XXX	XXX	XXX	XXX	ХХХ	XXX	XXX	XXX	XXX	XXX	XXX
4	Aaron Williams	0/0											
5	Josh Minkins	9/3	START			START	XXX	XXX	XXX	START	XXX	XXX	XXX
6	Evan Conley	11/0	XXX	XXX	XXX	XXX	XXX	XXX	XXX	XXX	XXX	XXX	XXX
6	Stanquan Clark	11/0	XXX	XXX	XXX	XXX	XXX	XXX	XXX	XXX	XXX	XXX	XXX
7	Jimmy Calloway	11/3	START	START	START	XXX	XXX	XXX	XXX	XXX	XXX	XXX	XXX
9	Ashton Gillotte	11/11	START	START	START	START	START	START	START	START	START	START	START
9	Ahmari Huggins-Bruce	11/1	XXX	XXX	XXX	XXX	XXX	XXX	XXX	XXX	XXX	XXX	START
10	Ben Perry	11/11	START	START	START	START	START	START	START	START	START	START	START
10	Pierce Clarkson	1/0		XXX									
11	Cam'Ron Kelly	11/9	XXX	START	START	XXX	START	START	START	START	START	START	START
11	Jamari Johnson	2/0		XXX								XXX	
12	Brady Allen	1/0		XXX									
12	Popeye Williams	2/0		XXX		XXX							
13	Gilbert Frierson	11/0	XXX	XXX	XXX	XXX	XXX	XXX	XXX	XXX	XXX	XXX	XXX
13	Jack Plummer	11/11	START	START	START	START	START	START	START	START	START	START	START
14	Stephen Herron	11/11	START	START	START	START	START	START	START	START	START	START	START
14	Sam Vaulton	1/0		XXX									
15	Harrison Bailey	1/0		XXX									
15	Kam Wilson	10/0	XXX XXX	XXX	XXX XXX	XXX XXX	XXX	XXX	XXX XXX	XXX	XXX XXX	XXX	 VVV
17	Jackson Hamilton	11/0		XXX XXX			XXX	XXX		XXX		XXX	XXX
17	Travis Egan Sam Young	1/0 1/0		XXX									
18	T.J. Capers	0/0											
19	Brock Domann	3/0		XXX	···	 XXX					 XXX		
19	Marguis Groves-Killebrew	4/0		XXX	XXX			XXX	XXX				
20	Victoine Brown	0/0											
21	D'Angelo Hutchinson	9/0			XXX	XXX	XXX	XXX	XXX	XXX	XXX	XXX	XXX
22	Keith Brown	3/0	XXX	XXX	XXX								
22	Keyjuan Brown	1/0		XXX									
23	Isaac Guerendo	11/0	ххх	ххх	ххх	ххх	ххх	ххх	ххх	ххх	ххх	ххх	ххх
24	Jaylin Alderman	11/11	START	START	START	START	START	START	START	START	START	START	START
25	Jawhar Jordan	11/11	START	START	START	START	START	START	START	START	START	START	START
26	M.J. Griffin	0/0											
26	T.J. Martin	1/0		ххх									
27	Devin Neal	11/10	START	START	START	START	START	START	START	XXX	START	START	START
28	Trey Franklin	11/0	XXX	ХХХ	ХХХ	ХХХ	ХХХ	XXX	XXX	ххх	ХХХ	ххх	XXX
29	Storm Duck	10/4	XXX	XXX	XXX		ХХХ	XXX	ХХХ	START	START	START	START
29	Jeremy Hamilton	0/0											
30	Derrick Edwards	10/0	XXX	XXX	ХХХ	ХХХ	ХХХ	ХХХ	ХХХ	ХХХ	ХХХ		ХХХ
30	Kaden Moorman	1/0		XXX									
31	Marcus Washington Jr.	11/0	XXX	XXX	ХХХ	XXX	ХХХ	XXX	ХХХ	ХХХ	ХХХ	XXX	ХХХ
32	Ryheem Craig	10/0	XXX		XXX	XXX	XXX	XXX	XXX	XXX	XXX	XXX	XXX
32	Hayden Travelstead	2/0		XXX				XXX					
33	Mario Agyen	1/0		XXX									
33	Jadon Minkins	0/0											
34	T.J. Quinn	11/11	START	START	START	START	START	START	START	START	START	START	START
35	Antonio Watts	11/0	XXX	XXX	XXX	XXX	XXX	XXX	XXX	XXX	XXX	XXX	XXX
36	Jatavian Churchill	1/0		XXX									
38	Kevin Longstreet	1/0		XXX									
39	Carter Schwartz	0/0											
39	Daniel Martens	1/0		XXX									
40	Brock Travelstead	11/0	XXX	XXX	XXX	XXX	XXX	XXX	XXX	XXX	XXX	XXX	XXX
41	Ramon Puryear	11/5	START	XXX	XXX	START	START	START	START	XXX	XXX	XXX	XXX

PARTICIPATION (cont.)

##	Player	GP-GS	GaTech	MUR	IND	BC	NCSU	ND	UP	DU	VT	UVa	UM
42	Josh Lifson	11/4	START	START	START	START	XXX	XXX	XXX	XXX	XXX	XXX	XXX
43	Jack Reiger	11/0	XXX	XXX	XXX	ХХХ	XXX	ХХХ	XXX	ХХХ	XXX	XXX	XXX
44	Selah Brown	4/0	XXX	ХХХ		ХХХ	ХХХ						
45	Duane Martin	10/2		ХХХ	ХХХ	ХХХ	ХХХ	ХХХ	ХХХ	ХХХ	START	START	XXX
46	Darrian Bell	4/0		ххх		ххх					ххх	ххх	
47	Jaedon King	2/0		XXX							XXX		
48	Shai Kochav	11/0	XXX	ХХХ	ххх	ХХХ	ХХХ	ххх	ххх	ххх	ХХХ	ХХХ	ХХХ
48	Dakadrien Saunders	1/0		ХХХ									
49	Kris Hughes	1/0		ххх									
51	Austin Collins	9/5		ХХХ		ХХХ	XXX	ХХХ	START	START	START	START	START
52	Saadiq Clements	0/0											
53	Lance Robinson	0/0											
55	Willie Tyler III	11/11	START	START	START	START	START	START	START	START	START	START	START
56	Renato Brown	6/6	START	START	START	START	START	START					
58	Jeffery Clark	11/0	ХХХ	ххх	ххх	ххх	ХХХ	ххх	ххх	ххх	ххх	ххх	ХХХ
59	Mike Powell	1/0		ХХХ									
60	Sam Secrest	1/0		ХХХ									
61	Bryan Hudson	11/11	START	START	START	START	START	START	START	START	START	START	START
64	Travis Taylor	2/0		ххх							ххх		
65	Izaiah Reed	0/0											
67	John Paul Flores	10/0	ххх	ххх	ххх	ххх	ххх	ххх	ххх	ххх	ххх	ххх	
68	Michael Gonzalez	11/11	START	START	START	START	START	START	START	START	START	START	START
70	Trevonte Sylvester	8/0	XXX		XXX			ХХХ	ххх	ХХХ	ххх	XXX	ХХХ
71	Joshua Black	9/0	XXX	XXX		XXX	XXX	XXX	XXX	XXX	XXX	XXX	
72	Emmanual Sowders	1/0		XXX									
73	Madden Sanker	1/0		ХХХ									
74	Eric Miller	11/11	START	START	START	START	START	START	START	START	START	START	START
76	Luke Burgess	1/0		XXX									
77	Vincent Lumia	1/0		XXX									
78	Joe Crocker	1/0		ХХХ									
79	Makhete Gueye	0/0											
81	Cataurus Hicks	1/0		XXX									
82	Jahill McClain	0/0											
83	Allan Houston III	5/0		XXX		XXX	XXX				XXX	XXX	
84	Joey Gatewood	10/0	XXX	XXX		XXX	XXX	XXX	XXX	XXX	XXX	XXX	XXX
85	Nate Kurisky	11/7	XXX	START	XXX	XXX	START	START	START	START	START	XXX	START
86	Elijah Downing	2/0		XXX							XXX		
88	William Fowles	1/0		XXX									
89	Gage Reale	1/0		XXX									
90	Jermayne Lole	9/6	XXX	START	START			XXX	XXX	START	START	START	START
91	Tawfig Thomas	10/1	XXX	XXX	XXX	XXX	START	XXX	XXX	XXX	XXX	XXX	
	Nick Lopez	2/0		XXX									XXX
92	Micah Carter	0/0											
93	Jared Dawson	8/0	XXX	XXX	XXX	XXX				XXX	XXX	XXX	XXX
93	Brady Hodges	11/0	XXX	XXX	XXX	XXX	XXX	 XXX	 XXX	XXX	XXX	XXX	XXX
94	Cole Hussung	1/0		XXX									
94	William Spencer	0/0				 			 				
95	Mason Reiger	7/0				XXX		XXX	XXX	XXX	XXX	XXX	XXX
96	R.J. Sorensen	0/0											
90	R.J. Sofensen Rodney McGraw	0/0											
97	Nick Keller		 XXX	 XXX		 VVV					 VVV		
	Adonijah Green	4/0			 VVV	XXX					XXX		
98		3/0	XXX	XXX	XXX	 старт	 VVV	 CTADT	 CTADT	 CTADT	 CTADT	 CTADT	 CTADT
99		11/10	START	START	START	START	XXX	START	START	START	START	START	START

FBS RANKINGS

Statistic	National Rank	Conference Rank	Value	National Leader	Value Conference Leader	Value
3rd Down Conversion Pct (130 ranked)	87	9	0.370	Georgia	0.569 North Carolina	0.497
3rd Down Conversion Pct Defense (130 ranked)	11	3	0.295	NC State Texas	0.266 NC State 0.266	0.266
4th Down Conversion Pct (130 ranked)	49	6	0.571	Minnesota	0.857 Boston College	0.743
4th Down Conversion Pct Defense (130 ranked)	31	3	0.409	Western Mich.	0.111 Miami (FL)	0.273
Blocked Kicks (53 ranked)	53	5	1	Illinois	6 Georgia Tech	4
Blocked Kicks Allowed (130 ranked)	45	7	1	44 teams tied	0 6 teams tied	0
Blocked Punts (17 ranked)	17	2	1	Pittsburgh	3 Pittsburgh	3
Blocked Punts Allowed (129 ranked)	1	1	0	72 teams tied	0 10 teams tied	0
Completion Percentage (130 ranked)	23	1	0.659	Oregon	0.779 Louisville	0.659
Defensive TDs (52 ranked)				Arkansas Michigan Washington St.	5 Clemson 5 5	4
Fewest Penalties (130 ranked)	68	6	66	Michigan	32 Wake Forest	45
Fewest Penalties Per Game (130 ranked)	69	6	6.00	Michigan	2.91 Wake Forest	4.09
Fewest Penalty Yards (130 ranked)	57	6	549	Michigan	283 Wake Forest	436
Fewest Penalty Yards Per Game (130 ranked)	57	6	49.91	Michigan	25.73 Wake Forest	39.64
First Downs Defense (130 ranked)	10	2	175	Michigan	136 Clemson	161
First Downs Offense (130 ranked)	47	5	237	Oregon	299 North Carolina	279
Fumbles Lost (128 ranked)	12	1	3	5 teams tied	1 Florida St. Louisville NC State	3 3 3
Fumbles Recovered (129 ranked)	37	6	7	Navy Penn St.	13 Syracuse 13	12
Kickoff Return Defense (130 ranked)	65	4	19.75	North Texas	9.75 Syracuse	15.00
Kickoff Returns (130 ranked)	68	9	20.10	Rutgers	34.75 Florida St.	27.92
Net Punting (130 ranked)	60	8	38.98	lowa	44.88 Florida St.	44.06
Passes Had Intercepted (130 ranked)	76	6	10	Penn St.	1 Florida St.	2
Passes Intercepted (130 ranked)	30	5	11	Liberty	19 NC State	15
Passing Offense (130 ranked)	46	4	256.3	Washington	358.4 North Carolina	311.6
Passing Yards Allowed (130 ranked)	55	9	219.0	Ohio St.	144.4 Virginia Tech	166.5
Passing Yards per Completion (130 ranked)	24	3		Air Force	21.11 Pittsburgh	13.93
Punt Return Defense (130 ranked)	59	7		Kansas	-3.00 Duke	3.18
Punt Returns (130 ranked)	111	13		Army West Point	22.00 North Carolina	
Red Zone Defense (130 ranked)	2	1		Navy	0.654 Louisville	0.667
Red Zone Offense (130 ranked)	84	10		Missouri	0.979 Florida St.	0.913
Rushing Defense (130 ranked)	12	2		UCLA	64.6 Miami (FL)	92.9
Rushing Offense (130 ranked)	28	4		Liberty	282.2 North Carolina	203.2
Sacks Allowed (130 ranked)	56	8		Oregon	0.45 Georgia Tech	1.18
Scoring Defense (130 ranked)	17	2		Michigan	9.0 Florida St.	16.9
Scoring Offense (130 ranked)	26	3		LSU	46.8 Florida St.	40.1
Tackles for Loss Allowed (130 ranked)	29	1	4.73	Liberty	2.64 Boston College Duke Louisville	4.73 4.73 4.73
Team Passing Efficiency (130 ranked)	24	2	155.99	LSU	195.99 Florida St.	160.43
Team Passing Efficiency Defense (130 ranked)	27	5	120.96	Ohio St.	92.73 Florida St.	100.87
Team Sacks (130 ranked)	34	6	2.55	Penn St.	3.73 Miami (FL)	3.00
Team Tackles for Loss (130 ranked)	34	6	6.3	Texas A&M	8.5 Clemson	7.5
Time of Possession (130 ranked)	24	4		Georgia	34:06 Clemson	32:45
Total Defense (130 ranked)	21	2		Michigan	234.8 Clemson	288.6
Total Offense (130 ranked)	22			LSU	562.2 North Carolina	
Turnover Margin (130 ranked)	23			Penn St.	1.64 Florida St. North Carolina	0.91 0.91
Turnovers Gained (130 ranked)	30			Bowling Green	25 Clemson	22
Turnovers Lost (130 ranked)	39		13	Florida St.	5 Florida St.	5
Winning Percentage (130 ranked)	7	2	0.909	6 teams tied	1.000 Florida St.	1.000

FBS RANKINGS

Statistic	Player	National Co Rank	onference. Rank	Value	National Leader	Value	Conference Leader	Value
All Purpose (200 ranked)	Jawhar Jordan Jamari Thrash Isaac Guerendo	28 163 166	-	75.30	Ismail Mahdi, Texas St.		Omarion Hampton, North Carolina	147.09
Blocked Kicks (3 ranked)	Isaac Guerenuo	100	17		Rasheem Biles, Pittsburgh Jer'Zhan Newton, Illinois	3	Rasheem Biles, Pittsburgh	;
Combined Kick Returns (199 ranked)	Kevin Coleman Jr.	185	16	117	Jacob De Jesus, UNLV	810	Brashard Smith, Miami (FL)	548
Completion Percentage (104 ranked)	Jack Plummer	30	2		Bo Nix, Oregon		Tyler Van Dyke, Miami (FL)	0.660
Completions Per Game (100 ranked)	Jack Plummer	49	6		Davis Brin, Ga. Southern		Drake Maye, North Carolina	22.4
Field Goal Percentage (118 ranked)	Brock Travelstead	94	11		Graham Nicholson, Miami (OH) Mason Shipley, Texas St. Alex McPherson, Auburn	1.000 1.000 1.000		0.94
Field Goals Per Game (130 ranked)	Brock Travelstead	38	5		Alex Hale, Oklahoma St.		Noah Burnette, North Carolina	2.00
Forced Fumbles (14 ranked)	Ashton Gillotte	14	2	0.27	Isaac Walker, Ga. Southern	0.45	Marlowe Wax, Syracuse	0.3
Fumbles Recovered (91 ranked)	Ramon Puryear Jarvis Brownlee Ashton Gillotte Devin Neal T.J. Quinn Kam Wilson	17 91 91 91 91 91 91	2 12 12 12 12 12 12	1	Brennan Jackson, Washington St. Isaac Walker, Ga. Southern Drue Watts, Nevada	4 4 4	Terry Lockett, Syracuse	;
Interceptions Per Game (142 ranked)	Devin Neal Cam'Ron Kelly Quincy Riley	14 142 142	3 18 18	0.4 0.2 0.2		0.6	Elijah Jones, Boston College Kamren Kinchens, Miami (FL)	0.0 0.0
Kickoff Return TDs (3 ranked)					Matthew Golden, Houston Jayden Harrison, Marshall	2	6 players tied	
Kickoff Returns (53 ranked)					Jayden Harrison, Marshall	32.5	Brashard Smith, Miami (FL)	30.2
Passes Defended (9 ranked)					Beanie Bishop Jr., West Virginia		Elijah Jones, Boston College	1.4
Passing Efficiency (104 ranked)	Jack Plummer	22	1	155.3	Jayden Daniels, LSU	208.3	Jack Plummer, Louisville	155.3
Passing TDs (152 ranked)	Jack Plummer	38	4		Jayden Daniels, LSU		Haynes King, Georgia Tech	26
Passing Yards (130 ranked)	Jack Plummer	31	3	2,710	Michael Penix Jr., Washington		Drake Maye, North Carolina	3,354
Passing Yards Per Game (130 ranked)	Jack Plummer	35	3		Michael Penix Jr., Washington		Drake Maye, North Carolina	304.9
Passing Yards per Completion (104 ranked)	Jack Plummer	15	1		Kaidon Salter, Liberty		Jack Plummer, Louisville	13.76
Points Responsible For (198 ranked)	Jack Plummer Brock Travelstead Jawhar Jordan	56 137 167	6 16 18	122 81 72	Jayden Daniels, LSU	278	Haynes King, Georgia Tech	200
Points Responsible For Per Game (200 ranked)		58	6		Jayden Daniels, LSU	25.3	Haynes King, Georgia Tech	18.2
	Brock Travelstead Jawhar Jordan	145 186	16 21	7.4 6.5		20.0	ridynee rang, deorgid room	10.1
Punt Return TDs (2 ranked)	Jimmy Calloway	2	1	1	Daequan Hardy, Penn St.	2	Jimmy Calloway, Louisville Alijah Huzzie, North Carolina	1
Punt Returns (46 ranked)	Kevin Coleman Jr.	44	7	4.7	Zachariah Branch, Southern California	20.6	Tucker Holloway, Virginia Tech	16.2
Punting (86 ranked)					James Ferguson-Reynolds, Boise St.	49.8	Alex Mastromanno, Florida St.	46.8
Receiving TDs (131 ranked)	Jamari Thrash	55	6		Brian Thomas Jr., LSU		Keon Coleman, Florida St.	11
Receiving Yards (200 ranked)	Jamari Thrash	58	4		Malik Nabers, LSU		Malik Washington, Virginia	1,311
Receiving Yards Per Game (200 ranked)	Jamari Thrash	41	3		Malik Nabers, LSU		Malik Washington, Virginia	119.2
Receptions Per Game (191 ranked)	Jamari Thrash	50	4		LaJohntay Wester, Fla. Atlantic		Malik Washington, Virginia	8.7
Rush Yards Per Carry (143 ranked)	Jawhar Jordan	8	1		Jayden Daniels, LSU		Jawhar Jordan, Louisville	6.73
Rushing TDs (165 ranked)	Jawhar Jordan Isaac Guerendo	20 58	3	8	Blake Corum, Michigan		Omarion Hampton, North Carolina	
Rushing Yards (200 ranked)	Jawhar Jordan Isaac Guerendo	22 112	2 16	585	Ollie Gordon, Oklahoma St. Omarion Hampton, North Carolina	1,414		
Rushing Yards Per Game (200 ranked)	Jawhar Jordan Isaac Guerendo	26 111	2 16		Ollie Gordon, Oklahoma St. Omarion Hampton, North Carolina	128.5	Omarion Hampton, North Carolina	128.5
Sacks (130 ranked)	Ashton Gillotte	8	1		Trey Moore, UTSA		Ashton Gillotte, Louisville	0.91
Scoring (200 ranked)	Brock Travelstead Jawhar Jordan	56 89	6 10		Blake Corum, Michigan		Noah Burnette, North Carolina	10.4
Solo Tackles (20 ranked)					Tyrice Knight, UTEP	7.1	Jonas Sanker, Virginia	5.9
Tackles For Loss (24 ranked)					Laiatu Latu, UCLA	1.9	Jasheen Davis, Wake Forest	1.5
Total Interceptions (37 ranked)	Devin Neal	11	3	4	Xavier Watts, Notre Dame	7	Elijah Jones, Boston College Kamren Kinchens, Miami (FL)	Ę
Total Offense (200 ranked)	Jack Plummer Jawhar Jordan	45 135	5 13	91.7			Drake Maye, North Carolina	336.1
Total Points Scored (138 ranked)	Brock Travelstead Jawhar Jordan	54 78	6 8	81 72	Blake Corum, Michigan	120	Ryan Fitzgerald, Florida St. Omarion Hampton, North Carolina	96 1 96
Total Tackles (492 ranked)	T.J. Quinn Devin Neal Cam'Ron Kelly Jaylin Alderman	129 285 285 467	16 34 34 56	6.7 5.4 5.4 4.5		15.0	Payton Wilson, NC State	11.2
Total Touchdowns (122 ranked)	Jawhar Jordan Isaac Guerendo Jamari Thrash	22 91 122	2 11 17		Blake Corum, Michigan	20	Omarion Hampton, North Carolina	ι 10
Yards per Pass Attempt (104 ranked)	Jack Plummer	18	1	9.00	Jayden Daniels, LSU	11.81	Jack Plummer, Louisville	9.00
Yards per Reception (199 ranked)	Chris Bell	79	4		Nic Anderson, Oklahoma		Bub Means, Pittsburgh	18.17



LB • 6-1 • 230 • Jr. Valdosta Valdosta, Ga.

24 JAYLIN ALDERMAN

- Played in 13 games as a freshman in 2021
- Did not see game action in 2022

2023 Game-By-Game

Opponent	U-A-T	TFL	Sacks	FF	FR	Int	PBU
Georgia Tech	3-0-3	0	0	0	0	0	0
Murray State	2-2-4	1.0	0	0	0	0	0
Indiana	4-0-4	0	0	0	0	0	0
Boston College	4-4-8	1.0	1.0	0	0	0	0
NC State	2-2-4	1.5	0	0	0	0	0
Notre Dame	2-1-3	1.0	0	0	0	0	0
Pitt	1-4-5	0	0	0	0	0	1
Duke	0-2-2	0	0	0	0	0	0
Virginia Tech	3-2-5	0	0	0	0	0	0
Virginia	1-4-5	0	0	0	0	0	0
Miami	3-3-6	0.5	0	0	0	0	0
Kentucky							
Totals							

Alderman's Career Statistics

Year	GP	U-A-T	TFL	Sacks	FF	FR	Int	PBU
2021	13	11-6-17	0.5	0	0	0	1	0
2022	0	0-0-0	0	0	0	0	0	0
2023	11	25-24-49	5.0	1.0	0	0	0	1
<u>Totals</u>	24	36-30-66	5.5	1.0	0	0	1	1



WR • 6-2 • 225 • So. Greenville Christian Yazoo City, Miss.



• Caught seven passes for 105 yards as a freshman

2023 Game-By-Game

	-				
Opponent	No	Yards	TD	Avg	Long
Georgia Tech	2	40	0	20.0	33
Murray State	1	2	0	2.0	2
Indiana	0	0	0	0	0
Boston College	1	48	0	48.0	48
NC State	3	85	1	28.3	39
Notre Dame	0	0	0	0	0
Pitt	4	48	1	12.0	22
Duke	1	6	0	6.0	6
Virginia Tech	3	43	0	14.3	18
Virginia	4	35	0	8.8	13
Miami	4	58	0	14.5	22
Kentucky					
Totals					

Bell's Career Statistics

Year	GP	No	Yards	TD	Avg	Long
2022	13	7	105	0	15.0	29
2023	11	23	365	2	15.9	48
Totals	24	30	470	2	15.7	48



LB • 6-2 • 235 • Jr. Oregon Lebanon, Ore.

22 KEITH BROWN

- Played in 19 games over two seasons at Oregon
- Recorded 36 career tackles and one sack
- Consensus four-star recruit and top-250 player nationally

2023 Game-By-Game

Opponent	U-A-T	TFL	Sacks	FF	FR	Int	PBU
Georgia Tech	0-0-0	0	0	0	0	0	0
Murray State	0-1-1	0	0	0	0	0	0
Indiana	0-0-0	0	0	0	0	0	0
Boston College			-DNP-				
NC State			-DNP-				
Notre Dame			-DNP-				
Pitt			-DNP-				
Duke			-DNP-				
Virginia Tech			-DNP-				
Virginia			-DNP-				
Miami			-DNP-				
Kentucky							
Totals							

Brown's Career Statistics

Year	GP	U-A-T	TFL	Sacks	FF	FR	Int	PBU
<u>2021*</u>	7	6-9-15	0	0	0	0	0	0
<u>2022*</u>	12	12-9-21	1.0	1.0	0	0	0	0
2023	3	0-1-1	0	0	0	0	0	0
Totals	22	18-19-37	1.0	1.0	0	0	0	0
* at Ore	gon							



DB • 6-0 • 190 • Jr. Florida State Miami Gardens, Fla.

2 JARVIS BROWNLEE, JR.

- 2023 Phil Steele Preseason All-ACC First Team
- 2024 Senior Bowl Watch List
- Started all 13 games in 2022
- Finished third on the team with 66 tackles
- Led the Cardinals with 12 pass breakups
- Spent three years at Florida State, playing in 24 career games

2023 Game-By-Game

Opponent	U-A-T	TFL	Sacks	FF	FR	Int	PBU
Georgia Tech	1-0-1	0	0	0	0	0	0
Murray State	1-0-1	0	0	0	0	0	1
Indiana	3-1-4	0	0	0	0	0	1
Boston College	4-1-5	0	0	0	0	0	2
NC State	1-1-2	1.0	0	0	0	0	0
Notre Dame	3-2-5	0	0	0	1	0	0
Pitt	0-2-2	0	0	0	0	0	0
Duke	0-1-1	0	0	0	0	0	0
Virginia Tech			-DNP-				
Virginia			-DNP-				
Miami			-DNP-				
Kentucky							
Totals							

Brownlee's Career Statistics

Year	GP	U-A-T	TFL	Sacks	FF	FR	Int	PBU
<u>2019*</u>	4	1-0-1	0	0	0	0	0	0
<u>2020*</u>	8	17-9-26	2.0	1.0	0	0	1	1
<u>2021*</u>	12	30-21-51	2.0	0	1	0	2	3
2022	13	51-15-66	2.5	0	0	0	2	12
2023	8	13-8-21	1.0	0	0	1	0	4
Totals	45	112-53-165	7.5	1.0	1	1	5	20
* at Flor	ida S	State						



WR • 6-0 • 190 • R-So. Tennessee Morrow, Ga.

7 JIMMY CALLOWAY

• Caught nine passes for 124 yards and a touchdown in three seasons at Tennessee

2023 Game-By-Game

Opponent	No	Yards	TD	Avg	Long
Georgia Tech	1	16	0	16.0	16
Murray State	4	37	0	9.3	17
Indiana	0	0	0	0	0
Boston College	0	0	0	0	0
NC State	2	31	0	15.5	16
Notre Dame	1	4	0	4.0	4
Pitt	5	90	0	18.0	34
Duke	0	0	0	0	0
Virginia Tech	1	9	0	9.0	9
Virginia	2	27	0	13.5	23
Miami	2	19	0	9.5	15
Kentucky					
Totals					

Calloway's Career Statistics

Year	GP	No	Yards	TD	Avg	Long
<u>2020*</u>	8	2	20	0	10.0	14
<u>2021*</u>	3	5	84	1	16.8	44
<u>2022*</u>	9	2	20	0	10.0	17
2023	11	18	233	0	12.9	34
Totals	31	27	357	1	13.2	44
* at Tenn	essee					



DL • 6-0 • 290 • R-Jr. Georgia State Powder Springs, Ga.

58 JEFF CLARK

• Racked up 92 career tackles, 19.5 TFLs and 9.0 sacks in three seasons at Georgia State

2023 Game-By-Game

Opponent	U-A-T	TFL	Sacks	FF	FR	Int	PBU
Georgia Tech	2-0-2	0	0	0	0	0	0
Murray State	0-1-1	0.5	0	0	0	0	0
Indiana	0-0-0	0	0	0	0	0	0
Boston College	0-1-1	0	0	0	0	0	0
NC State	1-0-1	1.0	0	0	0	0	0
Notre Dame	0-0-0	0	0	0	0	0	0
Pitt	1-2-3	0	0	0	0	0	0
Duke	0-2-2	0.5	0	0	0	0	0
Virginia Tech	0-0-0	0	0	0	0	0	0
Virginia	1-0-1	0	0	0	0	0	0
Miami	0-1-1	0	0	0	0	0	0
Kentucky							
Totals							

Clark's Career Statistics

Year	GP	U-A-T	TFL	Sacks	FF	FR	Int	PBU
<u>2020*</u>	10	13-13-26	6.0	3.5	0	0	0	0
<u>2021*</u>	11	17-10-27	4.0	1.0	0	0	0	0
<u>2022*</u>	12	12-27-39	9.5	4.5	0	0	0	0
2023	11	5-7-12	2.0	0	0	0	0	0
<u>Totals</u>	44	47-57-104	21.5	9.0	0	0	0	0
* at Geo	orgia	State						



LB • 6-3 • 230 • Fr. Miami Central Miami, Fla.

6 STANQUAN CLARK

• Four-star and top-200 recruit by Rivals

2023 Game-By-Game

Opponent	U-A-T	TFL	Sacks	FF	FR	Int	PBU
Georgia Tech	0-0-0	0	0	0	0	0	0
Murray State	1-0-1	0	0	1	0	0	0
Indiana	1-2-3	0	0	0	0	0	0
Boston College	1-0-1	0	0	0	0	0	0
NC State	1-1-2	0	0	0	0	0	0
Notre Dame	0-1-1	0	0	0	0	0	0
Pitt	0-0-0	0	0	0	0	0	0
Duke	0-0-0	0	0	0	0	0	0
Virginia Tech	1-1-2	0	0	0	0	0	0
Virginia	0-1-1	0	0	0	0	0	0
Miami	2-0-2	1.0	0	0	0	0	0
Kentucky							
Totals							

Clark's Career Statistics

Year	GP	U-A-T	TFL	Sacks	FF	FR	Int	PBU
2023	11	7-6-13	1.0	0	1	0	0	0
<u>Totals</u>	11	7-6-13	1.0	0	1	0	0	0



WR • 5-11 • 180 • So. Jackson State St. Louis, Mo.

3 KEVIN COLEMAN

- Caught 32 passes for 475 yards and three scores as a freshman at Jackson State
- Consensus four-star and top-75 recruit in 2022

2023 Game-By-Game

<u>Opponent</u>	No	Yards	TD	Avg	Long
Georgia Tech	3	66	1	22.0	40
Murray State	2	32	0	16.0	30
Indiana	1	5	0	5.0	5
Boston College	2	30	0	15.0	32
NC State	2	34	0	17.0	26
Notre Dame	1	6	0	6.0	6
Pitt	5	26	0	5.2	11
Duke	1	8	0	8.0	8
Virginia Tech	1	10	0	10.0	10
Virginia	1	17	0	17.0	17
Miami	2	58	1	29.0	58
Kentucky					
Totals					

Coleman's Career Statistics

Year	GP	No	Yards	TD	Avg	Long
<u>2022*</u>	13	32	475	3	14.8	85
2023	11	21	292	2	13.9	58
<u>Totals</u>	24	53	767	5	14.5	85
* at Jacks	son State	;				



DL • 6-2 • 305 • R-So. Collierville Collierville, Tenn.



• Totaled 18 tackles and 2.5 sacks in first three seasons at Louisville.

2023 Game-By-Game

<u>Opponent</u>	U-A-T	TFL	Sacks	FF	FR	Int	PBU
Georgia Tech	0-0-0	0	0	0	0	0	0
Murray State	0-0-0	0	0	0	0	0	0
Indiana	1-1-2	0	0	0	0	0	0
Boston College	0-1-1	0	0	0	0	0	0
NC State			-DNP-				
Notre Dame			-DNP-				
Pitt			-DNP-				
<u>Pitt</u> Duke	1-0-1	1.0	-DNP- 1.0	0	0	0	0
	1-0-1 0-1-1	1.0 0		0	0	0	0
Duke			1.0				
Duke Virginia Tech	0-1-1	0	1.0 0	0	0	0	0
Duke Virginia Tech Virginia	0-1-1 2-1-3	0 1.5	1.0 0 1.5	0	0	0	0

Dawson's Career Statistics

Year	GP	U-A-T	TFL	Sacks	FF	FR	Int	PBU
2020	1	0-0-0	0	0	0	0	0	0
2021	5	1-1-2	0	0	0	0	0	0
2022	11	10-6-16	3.0	2.5	1	0	0	0
<u>2023</u>	8	5-4-9	2.5	2.5	0	0	0	0
<u>Totals</u>	25	16-11-27	5.5	5.0	1	0	0	0



QB • 6-2 • 225 • Sr. Independence CC Colorado Springs, Colo.

19 BROCK Domann

- Played in 11 games over first two seasons at UofL
- Started four games in 2022, throwing for 958 yards and four touchdowns

2023 Game-By-Game

Opponent	С	Α	Int	Yds	TD	Lg	Ru-Yds-TD	
Georgia Tech	-DNP-							
Murray State	urray State <u>4 4 0 34 0 17 0</u>							
Indiana	-DNP-							
Boston College	0	0	0	0	0	0	3-12-0	
NC State				-DNP	-			
Notre Dame				-DNP	-			
Pitt				-DNP	-			
Duke				-DNP	-			
Virginia Tech	1	1	0	10	0	10	0-0-0	
Virginia				-DNP	-			
Miami				-DNP	-			
Kentucky								
Totals								

Domann's Career Statistics

Passing

Year	GP	Comp	Att	Int	Yds	TD	Pct	Long
2021	1	0	0	0	0	0	0	0
2022	10	76	141	6	958	4	53.9	54
2023	3	5	5	0	44	0	100.0	17
<u>Totals</u>	14	81	146	6	1002	4	55.5	54

Rushing

Year	GP	No	Yards	TD	Avg	Long
2021	1	2	5	0	2.5	5
2022	10	32	64	1	2.0	44
2023	3	3	12	0	4.0	11
Totals	14	37	81	1	2.2	44



DB • 6-1 • 200 • R-Sr. North Carolina Boiling Springs, N.C.

29 STORM DUCK

- 2024 Senior Bowl Watch List
- Played in 33 career games in four seasons at North Carolina
- 2022 Second Team All-ACC after finishing top 10 in ACC in pass breakups and interceptions

2023 Game-By-Game

Opponent	U-A-T	TFL	Sacks	FF	FR	Int	PBU
Georgia Tech	4-0-4	0	0	0	0	0	0
Murray State	1-1-2	0	0	0	0	0	0
Indiana	1-0-1	0	0	0	0	0	0
Boston College			-DNP-				
NC State	1-0-1	0	0	0	0	0	0
Notre Dame	1-0-1	0	0	0	0	0	0
Pitt	3-3-6	0	0	0	0	0	1
Duke	1-0-1	0	0	0	0	0	1
Virginia Tech	4-3-7	0.5	0	0	0	0	1
Virginia	3-0-3	0	0	0	0	0	2
Miami	2-1-3	0	0	0	0	0	1
Kentucky							
Totals							

Duck's Career Statistics

Year	GP	U-A-T	TFL	Sacks	FF	FR	Int	PBU
<u>2019*</u>	13	28-9-37	2.0	0	0	0	2	7
<u>2020*</u>	2	4-0-4	0	0	0	0	0	2
<u>2021*</u>	6	14-2-16	0	0	0	0	0	1
<u>2022*</u>	12	36-10-46	1.0	0	1	0	3	12
2023	10	21-8-29	0.5	0	0	0	0	6
<u>Totals</u>	43	104-29-133	3.5	0	1	0	5	28
* at Nor	th Ca	arolina						



DB • 5-10 • 185 • R-Jr. Iowa Western CC Warner Robins, Ga.

28 TREY FRANKLIN

- Played in 21 career games in first two seasons at Louisville
- Played the 2020 season at Iowa Western CC

2023 Game-By-Game

Opponent	U-A-T	TFL	Sacks	FF	FR	Int	PBU
Georgia Tech	1-0-1	0	0	0	0	0	0
Murray State	1-0-1	0	0	0	0	0	0
Indiana	0-0-0	0	0	0	0	0	0
Boston College	1-0-1	0	0	0	0	0	0
NC State	0-0-0	0	0	0	0	0	0
Notre Dame	0-0-0	0	0	0	0	0	0
Pitt	0-0-0	0	0	0	0	0	0
Duke	1-1-2	0	0	0	0	0	1
Virginia Tech	1-1-2	0	0	0	0	0	0
Virginia	0-0-0	0	0	0	0	0	0
Miami	1-1-2	0	0	0	0	0	0
Kentucky							
Totals							

Franklin's Career Statistics

Year	GP	U-A-T	TFL	Sacks	FF	FR	Int	PBU
2021	12	9-1-10	0	0	0	0	2	2
2022	9	0-0-0	0	0	0	0	0	1
2023	11	6-3-9	0	0	0	0	0	1
<u>Totals</u>	32	15-4-19	0	0	0	0	2	4



DB/LB • 6-1 • 220 • R-Sr. Miami Coconut Grove, Fla.

13 GILBERT FRIERSON

- Spent five seasons at Miami, playing in 48 games
- Recorded 113 career tackles, 14.5 TFLs and three sacks in addition to two interceptions

2023 Game-By-Game

Opponent	U-A-T	TFL	Sacks	FF	FR	Int	PBU
Georgia Tech	0-0-0	0	0	0	0	0	0
Murray State	0-0-0	0	0	0	0	0	0
Indiana	0-0-0	0	0	0	0	0	0
Boston College	0-0-0	0	0	0	0	0	0
NC State	1-0-1	0	0	0	0	0	0
Notre Dame	1-0-1	0	0	0	0	0	0
Pitt	0-0-0	0	0	0	0	0	0
Duke	0-1-1	0.5	0	0	0	1	0
Virginia Tech	0-0-0	0	0	0	0	0	0
Virginia	0-0-0	0	0	0	0	0	0
Miami	2-0-2	1.0	0	0	0	0	0
Kentucky							
Totals							

Frierson's Career Statistics

Year	GP	U-A-T	TFL	Sacks	FF	FR	Int	PBU
<u>2018*</u>	2	1-0-1	0	0	0	0	0	1
<u>2019*</u>	13	5-10-15	2.0	0	0	0	1	3
<u>2020*</u>	11	29-24-53	9.0	2.0	0	1	0	4
<u>2021*</u>	12	24-17-41	3.5	1.0	0	0	0	0
<u>2022*</u>	10	2-1-3	0	0	0	0	1	0
2023	11	4-1-5	1.5	0	0	0	1	0
<u>Totals</u>	59	65-53-118	16.0	3.0	0	1	3	8
* at Mia	mi							



TE • 6-4 • 245 • R-Sr. UCF Jacksonville, Fla.

84 JOEY GATEWOOD

- Played two seasons at Auburn, one at Kentucky, and two at UCF prior to Louisville
- Four-star recruit as quarterback in 2018

2023 Game-By-Game

<u>Opponent</u>	No	Yards	TD	Avg	Long
Georgia Tech	0	0	0	0	0
Murray State	1	34	1	34.0	34
Indiana	0	0	0	0	0
Boston College	0	0	0	0	0
NC State	0	0	0	0	0
Notre Dame	1	18	0	18.0	18
Pitt	0	0	0	0	0
Duke	0	0	0	0	0
Virginia Tech	1	18	0	18.0	18
Virginia	1	4	1	4.0	4
Miami	3	51	0	17.0	22
Kentucky					
Totals					

Gatewood's Career Statistics Passing

Year	GP	Comp	Att	Int	Yds	TD	Pct	Long
<u>2018*</u>	1	0	1	0	0	0	0	0
<u>2019*</u>	7	5	7	0	54	2	71.4	17
<u>2020^</u>	7	17	35	1	109	0	48.6	12
<u>2021\$</u>	10	2	8	0	17	1	25.0	13
2023	11	0	0	0	0	0	0	0
Totals	36	24	51	1	180	3	47.1	17

Rushing

Year	GP	No	Yards	TD	Avg	Long
<u>2018*</u>	1	3	28	0	9.3	20
<u>2019*</u>	7	29	148	3	5.1	18
2020^	7	25	62	0	2.5	14
2021\$	10	28	142	1	5.1	20
2023	11	1	-3	0	-3.0	0
Totals	36	86	377	4	4.4	20

Receiving

Year	GP	No	Yards	TD	Avg	Long
	uP	110	Tatus	ιυ	AVg	LUIIg
<u>2018*</u>	1	0	0	0	0	0
<u>2019*</u>	7	0	0	0	0	0
<u>2020^</u>	7	0	0	0	0	0
<u>2021\$</u>	10	0	0	0	0	0
<u>2023</u>	11	7	125	2	17.9	34
Totals	36	7	125	2	17.9	34
* at Aubi	ım					
^ at Kent	ucky					
\$ at UCF						



DL • 6-3 • 270 • Jr. Boca Raton Boca Raton, Fla.

9 ASHTON GILLOTTE

- 2023 Wuerffel Trophy Preseason Watch List
- All-ACC honorable mention (2022)
- Racked up 15.0 TFLs and 10.0 sack in first two seasons

2023 Game-By-Game

Opponent	U-A-T	TFL	Sacks	FF	FR	Int	PBU
Georgia Tech	2-0-2	0	0	0	0	0	0
Murray State	1-2-3	1.0	1.0	0	0	0	0
Indiana	2-2-4	0	0	1	0	0	0
Boston College	3-0-3	3.0	3.0	0	0	0	0
NC State	1-5-6	1.0	1.0	0	0	0	0
Notre Dame	2-1-3	2.5	1.5	1	0	0	0
Pitt	0-3-3	0.5	0	0	0	0	0
Duke	2-1-3	2.0	2.0	0	0	0	0
Virginia Tech	2-1-3	1.0	0	1	0	0	0
Virginia	2-5-7	2.0	1.5	0	1	0	0
Miami	1-1-2	0	0	0	0	0	0
Kentucky							
Totals							

Gillotte's Career Statistics

Year	GP	U-A-T	TFL	Sacks	FF	FR	Int	PBU
2021	12	15-4-19	8.0	4.0	0	0	0	0
2022	12	11-12-23	7.0	6.0	0	2	0	1
2023	11	18-21-39	13.0	10.0	3	1	0	0
Totals	35	44-37-81	28.0	20.0	3	3	0	1



RB • 6-1 • 225 • Sr. Wisconsin Clayton, Ind.

23 ISAAC GUERENDO

- Played in 27 games across five seasons at Wisconsin
- Totaled 582 yards and six touchdowns rushing with 124 yards and a score receiving

2023 Game-By-Game

Opponent	No	Yards	TD	Avg	Long
Georgia Tech	6	27	0	4.5	7
Murray State	11	63	1	5.7	25
Indiana	5	16	0	3.2	5
Boston College	9	36	0	4.0	6
NC State	0	0	0	0	0
Notre Dame	8	27	0	3.4	8
Pitt	13	38	2	2.9	10
Duke	8	45	0	5.6	16
Virginia Tech	11	146	3	13.3	39
Virginia	6	94	1	15.7	73
Miami	15	93	1	6.2	26
Kentucky					
Totals					

Guerendo's Career Statistics

Rushing

Year	GP	No	Yards	TD	Avg	Long
<u>2018*</u>	4	0	0	0	0	0
<u>2019*</u>	6	1	1	0	1.0	1
<u>2020*</u>	1	11	36	0	3.3	13
<u>2021*</u>	4	23	160	1	7.0	82
<u>2022*</u>	12	64	385	5	6.0	89
2023	11	92	585	8	6.4	73
Totals	38	191	1167	14	6.1	89

Receiving

Year	GP	No	Yards	TD	Avg	Long
<u>2018*</u>	4	0	0	0	0	0
<u>2019*</u>	6	1	3	0	3.0	3
<u>2020*</u>	1	0	0	0	0	0
<u>2021*</u>	4	2	6	0	3.0	6
<u>2022*</u>	12	17	115	1	6.8	27
2023	11	14	165	0	11.8	25
Totals	38	34	289	1	8.5	27

* at Wisconsin



DL • 6-4 • 240 • R-Sr. Stanford Louisville, Ky.

14 STEPHEN HERRON

- Played in 30 career games in four seasons at Stanford
- 2022 All-Pac-12 Third Team (Phil Steele)
- Owns 13 career TFLs and 10 career sacks entering 2023

2023 Game-By-Game

<u>Opponent</u>	U-A-T	TFL	Sacks	FF	FR	Int	PBU
Georgia Tech	3-0-3	0	0	0	0	0	0
Murray State	1-0-1	1.0	0	0	0	0	0
Indiana	1-0-1	0	0	0	0	0	0
Boston College	3-1-4	0	0	0	0	0	0
NC State	3-2-5	0.5	0	0	0	0	0
Notre Dame	0-0-0	0	0	0	0	0	0
Pitt	1-3-4	0.5	0	0	0	0	0
Duke	0-1-1	0	0	0	0	0	0
Virginia Tech	1-2-3	0.5	0.5	0	0	0	0
Virginia	0-3-3	0	0	0	0	0	0
Miami	1-0-1	0	0	0	0	0	0
Kentucky							
Totals							

Herron's Career Statistics

Year	GP	U-A-T	TFL	Sacks	FF	FR	Int	PBU		
<u>2019*</u>	3	0-2-2	0.5	0.5	0	0	0	0		
<u>2020*</u>	6	10-4-14	3.0	1.0	1	0	0	0		
<u>2021*</u>	9	12-7-19	3.0	3.0	0	0	0	0		
<u>2022*</u>	12	17-20-37	6.5	5.5	2	0	0	0		
2023	11	14-12-26	2.5	0.5	0	0	0	0		
Totals	41	53-45-98	15.5	10.5	3	0	0	0		
* at Sta	* at Stanford									



P • 6-1 • 200 • Jr. Farragut Knoxville, Tenn.



· Spent first two seasons as holder at Louisville

2023 Game-By-Game

Opponent	Punts	Yds	Avg	In20	50+	_
Georgia Tech	0	0	0	0	0	
Murray State	0	0	0	0	0	
Indiana	0	0	0	0	0	
Boston College	0	0	0	0	0	
NC State	0	0	0	0	0	
Notre Dame	0	0	0	0	0	
Pitt	0	0	0	0	0	
Duke	3	129	43.0	3	0	
Virginia Tech	4	184	46.0	1	1	
Virginia	4	174	43.5	2	0	
Miami	4	177	44.2	1	1	
Kentucky						
Totals						

Hodges' Career Statistics

Year	GP	Punts	Yds	Avg	Long	In20	50+
2021	12	0	0	0	0	0	0
2022	13	0	0	0	0	0	0
2023	11	15	664	44.3	51	7	2
Totals	11	15	664	44.3	51	7	2



WR • 5-11 • 170 • Jr. Dillon Dillon, S.C.

9 AHMARI HUGGINS-BRUCE

• Tallied 60 catches for 809 yards and six touchdowns in his first two seasons at Louisville

2023 Game-By-Game

Opponent	No	Yards	TD	Avg	Long
Georgia Tech	3	18	0	6.0	9
Murray State	2	17	0	8.5	20
Indiana	3	28	0	9.3	12
Boston College	3	110	2	36.7	55
NC State	2	18	0	9.0	15
Notre Dame	1	16	0	16.0	16
Pitt	0	0	0	0	0
Duke	0	0	0	0	0
Virginia Tech	0	0	0	0	0
Virginia	1	52	1	52.0	52
Miami	2	22	0	11.0	18
Kentucky					
Totals					

Huggins-Bruce's Career Statistics

Year	GP	No	Yards	TD	Avg	Long
2021	12	29	444	4	15.3	95
2022	12	31	365	2	11.8	55
2023	11	17	281	3	16.5	55
Totals	35	77	1090	9	14.2	95



RB • 5-10 • 185 • R-Jr. Syracuse Long Island, N.Y.

25 JAWHAR Jordan

- Reached 1,000 rushing yards at Miami, the 23rd 1,000 rushing season in program history
- ACC Running Back of the Week after 249 all-purpose yards and 3 TDs against Boston College
- 2023 Phil Steele Preseason All-ACC 2nd Team
- 2023 Doak Walker Award Preseason Watch List
- 2023 Paul Hornung Award Preseason Watch List
- Led the Cards with 815 rushing yards in 2022

2023 Game-By-Game

Opponent	No	Yards	TD	Avg	Long
Georgia Tech	7	96	1	13.7	74
Murray State	7	135	2	19.3	72
Indiana	18	113	1	6.3	25
Boston College	18	134	2	7.4	42
NC State	16	32	0	2.0	8
Notre Dame	21	143	2	6.8	45
Pitt	2	8	0	4.0	5
Duke	21	163	2	7.8	23
Virginia Tech	14	57	1	4.1	14
Virginia	17	95	0	5.6	42
Miami	9	33	0	3.7	9
Kentucky					
Totals					

Jordan's Career Statistics Rushing

Year	GP	No	Yards	TD	Avg	Long
<u>2019*</u>	4	15	105	1	7.0	18
<u>2020*</u>	3	29	72	0	2.5	10
<u>2021</u>	4	14	94	0	6.7	21
2022	13	142	815	4	5.7	49
2023	11	150	1009	11	6.7	74
<u>Totals</u>	35	350	2095	16	6.0	74

Receiving

Year	GP	No	Yards	TD	Avg	Long		
<u>2019*</u>	4	2	87	0	43.5	81		
<u>2020*</u>	3	5	34	0	6.8	18		
<u>2021</u>	4	1	24	0	24.0	24		
<u>2022</u>	13	10	85	0	8.5	15		
<u>2023</u>	11	15	200	1	13.3	75		
Totals	35	33	430	1	13.0	81		
* at Syracuse								



DB • 6-2 • 210 • R-Sr. North Carolina Chesapeake, Va.

11 CAM'RON Kelly

- ACC DB of the Week after tallying a forced fumble and interception at NC State
- Played in 42 career games in four seasons at North Carolina
- 2022 All-ACC Third Team
- Recorded 180 tackles and five interceptions at UNC

2023 Game-By-Game

Opponent	U-A-T	TFL	Sacks	FF	FR	Int	PBU
Georgia Tech	2-0-2	0	0	0	0	0	0
Murray State	0-2-2	0	0	0	0	0	0
Indiana	6-6-12	2.0	0	0	0	1	0
Boston College	2-0-2	0	0	0	0	0	0
NC State	1-5-6	0	0	1	0	1	0
Notre Dame	3-0-3	0	0	0	0	0	0
Pitt	1-4-5	0	0	0	0	0	0
Duke	2-5-7	0	0	0	0	0	1
Virginia Tech	4-2-6	0	0	0	0	0	0
Virginia	3-4-7	0.5	0	1	0	0	0
Miami	4-3-7	1.5	0	0	0	0	1
Kentucky							
Totals							

Kelly's Career Statistics

Year	GP	U-A-T	TFL	Sacks	FF	FR	Int	PBU
<u>2019*</u>	5	5-2-7	0	0	0	0	0	0
<u>2020*</u>	12	32-23-55	1.0	0	1	0	0	3
<u>2021*</u>	13	40-29-69	0.5	0	0	0	4	7
<u>2022*</u>	12	30-19-49	0.5	0	0	0	1	2
2023	11	28-31-59	4.0	0	2	0	2	2
<u>Totals</u>	53	135-104-239	6.0	0	3	0	7	14
* at North Carolina								



TE • 6-3 • 235 • So. Gonzaga Washington, D.C.

85 NATE KURISKY

• Did not see game action in 2022

2023 Game-By-Game

Opponent	No	Yards	TD	Avg	Long
Georgia Tech	0	0	0	0	0
Murray State	0	0	0	0	0
Indiana	0	0	0	0	0
Boston College	1	1	1	1.0	1
NC State	3	28	0	9.3	16
Notre Dame	1	5	0	5.0	5
Pitt	1	14	0	14.0	14
Duke	0	0	0	0	0
Virginia Tech	1	10	0	10.0	10
Virginia	0	0	0	0	0
Miami	5	50	1	10.0	23
Kentucky					
Totals					

Kurisky's Career Statistics

Year	GP	No	Yards	TD	Avg	Long
2022	0	0	0	0	0	0
2023	11	12	108	2	9.0	23
Totals	11	12	108	2	9.0	23





42 JOSH Lifson

• Had two career receptions in first three seasons at Louisville

2023 Game-By-Game

<u>Opponent</u>	No	Yards	TD	Avg	Long
Georgia Tech	0	0	0	0	0
Murray State	0	0	0	0	0
Indiana	1	13	0	13.0	13
Boston College	0	0	0	0	0
NC State	2	12	0	6.0	10
Notre Dame	0	0	0	0	0
Pitt	0	0	0	0	0
Duke	1	19	0	19.0	19
Virginia Tech	0	0	0	0	0
Virginia	1	4	0	4.0	4
Miami	1	11	0	11.0	11
Kentucky					
Totals					

Lifson's Career Statistics

Year	GP	No	Yards	TD	Avg	Long
2020	5	0	0	0	0	0
2021	6	1	28	0	28.0	28
2022	13	1	9	1	9.0	9
2023	11	6	59	0	9.8	19
Totals	35	8	96	1	12.0	28



DB • 6-2 • 200 • Jr. Ballard Louisville, Ky.

5 JOSH MINKINS

- Played in 30 games through three seasons at Louisville
- Has 78 career tackles and two interceptions

2023 Game-By-Game

Opponent	U-A-T	TFL	Sacks	FF	FR	Int	PBU
Georgia Tech	7-0-7	0	0	0	0	0	0
Murray State			-DNP-				
Indiana			-DNP-				
Boston College	3-0-3	0	0	0	0	0	0
NC State	0-0-0	0	0	0	0	0	0
Notre Dame	0-0-0	0	0	0	0	0	0
Pitt	0-0-0	0	0	0	0	0	0
Duke	1-1-2	0	0	0	0	0	0
Virginia Tech	3-1-4	0	0	0	0	0	0
Virginia	0-0-0	0	0	0	0	0	0
Miami	0-0-0	0	0	0	0	0	0
Kentucky							
Totals							

Minkins' Career Statistics

Year	GP	U-A-T	TFL	Sacks	FF	FR	Int	PBU
2020	6	3-3-6	0	0	0	0	0	0
2021	11	8-9-17	0	0	0	0	1	1
2022	13	39-16-55	2.0	1.0	1	0	1	4
<u>2023</u>	9	14-2-16	0	0	0	0	0	0
<u>Totals</u>	39	64-30-94	2.0	1.0	1	0	2	5



DB • 6-0 • 210 • Jr. Baylor Lexington, Ky.

27 DEVIN NEAL

- Named ACC DB of the Week after picking off two passes in win over Notre Dame.
- Played in 33 games in three seasons at Baylor
- Recorded 66 tackles, 3.0 TFLs, two interceptions and a forced fumble with the Bears.

2023 Game-By-Game

Opponent	U-A-T	TFL	Sacks	FF	FR	Int	PBU
Georgia Tech	4-0-4	0	0	0	0	0	0
Murray State	3-2-5	0	0	0	1	1	1
Indiana	6-2-8	2.0	0	0	0	0	0
Boston College	3-1-4	0	0	0	0	0	2
NC State	2-1-3	0	0	0	0	0	0
Notre Dame	2-6-8	0.5	0	0	0	2	1
Pitt	2-3-5	0	0	0	0	0	0
Duke	1-0-1	0	0	0	0	0	1
Virginia Tech	2-0-2	0	0	0	0	0	0
Virginia	8-3-11	0	0	0	0	1	1
Miami	5-3-8	0.5	0	0	0	0	0
Kentucky							
Totals							

Neal's Career Statistics

Year	GP	U-A-T	TFL	Sacks	FF	FR	Int	PBU
<u>2020*</u>	9	2-1-3	0	0	0	0	0	0
<u>2021*</u>	13	16-6-22	1.0	0	1	0	0	0
<u>2022*</u>	11	31-10-41	2.0	1.0	1	0	2	1
2023	11	38-21-59	3.0	0	0	1	4	6
<u>Totals</u>	44	87-38-125	6.0	1.0	2	1	6	7
* at Bay	lor							





Chicago, III. 10 BEN PERRY


• Played in 16 games in his first two seasons at UofL with 47 career tackles

2023 Game-By-Game

Opponent	U-A-T	TFL	Sacks	FF	FR	Int	PBU
Georgia Tech	1-0-1	0	0	0	0	0	0
Murray State	2-2-4	0	0	0	0	0	0
Indiana	1-3-4	1.0	0	0	0	0	1
Boston College	4-1-5	0	0	0	0	0	0
NC State	0-2-2	0	0	0	0	0	0
Notre Dame	2-4-6	0.5	0	0	0	0	2
Pitt	2-3-5	0	0	0	0	0	0
Duke	2-1-3	0	0	0	0	0	0
Virginia Tech	1-1-2	1.0	1.0	0	0	0	0
Virginia	2-6-8	1.5	0	0	0	0	0
Miami	2-1-3	0	0	0	0	0	0
Kentucky							
Totals							

Perry's Career Statistics

Year	GP	U-A-T	TFL	Sacks	FF	FR	Int	PBU
2021	3	2-2-4	0	0	0	0	0	0
2022	13	31-12-43	1.0	0	0	0	0	3
2023	11	19-24-43	4.0	1.0	0	0	0	3
<u>Totals</u>	27	52-38-90	5.0	1.0	0	0	0	6



QB • 6-5 • 215 • Sr. Cal Gilbert, Ariz.

13 JACK PLUMMER

- ACC QB of the Week after six TD game vs. BC
- 2023 Maxwell Award Preseason Watch List
- 2023 Senior Bowl Preseason Watch List
- Played three seasons at Purdue (2018-21) and one at Cal (2022)
- Enters 2023 with 6,524 career passing yards and 47 touchdowns

2023 Game-By-Game

Opponent	С	Α	Int	Yds	TD	Lg	Ru-Yds-TD
Georgia Tech	18	31	1	247	3	40	9-51-0
Murray State	16	22	2	247	1	73	4-5-0
Indiana	13	23	1	238	1	85	8-42-0
Boston College	18	21	0	388	5	75	6-2-1
NC State	21	35	2	286	1	39	9-(-21)-0
Notre Dame	17	24	0	145	1	18	4-(-12)-0
Pitt	29	52	2	350	1	34	6-(-47)-0
Duke	11	16	0	117	0	20	7-(-2)-0
Virginia Tech	11	12	0	141	1	37	5-18-0
Virginia	19	28	1	243	2	52	4-(-6)-0
Miami	24	37	1	308	3	58	5-11-0
Kentucky							
Totals							

Plummer's Career Statistics Passing

Year	GP	Comp	Att	Int	Yds	TD	Pct	Long
<u>2018*</u>	0	0	0	0	0	0	0	0
<u>2019*</u>	9	144	241	8	1603	11	59.8	59
<u>2020*</u>	3	88	124	2	938	8	71.0	89
<u>2021*</u>	9	87	127	0	864	7	68.5	59
2022^	12	282	451	9	3119	21	62.5	58
2023	11	197	301	10	2710	19	65.4	85
<u>Totals</u>	44	798	1244	29	9234	66	64.1	89

Rushing

Year	GP	No	Yards	TD	Avg	Long
<u>2018*</u>	0	0	0	0	0	0
<u>2019*</u>	9	62	56	0	0.9	19
<u>2020*</u>	3	16	21	1	1.3	14
<u>2021*</u>	9	27	-3	0	-0.1	13
2022^	12	52	-126	1	-2.4	24
2023	11	67	41	1	0.6	20
Totals	44	224	-11	3	0.0	24
* at Purd						

* at Purdue

^ at Cal



DL • 6-3 • 270 • R-Jr. Eastern Louisville, Ky.

41 RAMON PURYEAR

• Played in 38 games with 5.5 TFLs and 2.5 sacks through his first four seasons at Louisville.

2023 Game-By-Game

<u>Opponent</u>	U-A-T	TFL	Sacks	FF	FR	Int	PBU
Georgia Tech	1-0-1	0	0	0	0	1	0
Murray State	1-2-3	0.5	0	0	0	0	0
Indiana	0-0-0	0	0	0	0	0	0
Boston College	1-0-1	0	0	0	0	0	0
NC State	2-3-5	2.0	1.0	0	1	0	0
Notre Dame	1-1-2	1.5	1.0	0	1	0	0
Pitt	0-0-0	0	0	0	0	0	0
Duke	1-1-2	0	0	0	0	0	0
Virginia Tech	2-1-3	1.0	1.0	0	0	0	0
Virginia	0-1-1	0	0	0	0	0	0
Miami	0-1-1	0	0	0	0	0	0
Kentucky							
Totals							

Puryear's Career Statistics

Year	GP	U-A-T	TFL	Sacks	FF	FR	Int	PBU
<u>2019</u>	3	0-0-0	0	0	0	0	0	0
<u>2020</u>	10	2-6-8	1.5	0	0	0	0	0
2021	12	4-6-10	1.5	1.0	0	0	0	0
2022	13	7-7-14	2.0	1.5	0	0	0	0
2023	11	9-10-19	5.0	3.0	0	2	1	0
Totals	49	22-29-51	10.0	5.5	0	2	1	0



LB • 6-1 • 230 • R-So. Lowndes Valdosta, Ga.

34 ^{TJ} Quinn

• Played in 14 games through his first two seasons at Louisville.

2023 Game-By-Game

Opponent	U-A-T	TFL	Sacks	FF	FR	Int	PBU
Georgia Tech	6-0-6	0	0	0	0	0	1
Murray State	4-2-6	0	0	0	1	0	0
Indiana	2-3-5	0	0	0	0	0	0
Boston College	1-4-5	0	0	0	0	0	0
NC State	4-7-11	0	0	0	0	0	0
Notre Dame	4-6-10	0.5	0	0	0	0	0
Pitt	1-11-12	1.0	0	0	0	0	0
Duke	1-6-7	0.5	0	0	0	0	1
Virginia Tech	2-3-5	0.5	0.5	0	0	1	0
Virginia	1-4-5	0	0	0	0	0	0
Miami	1-1-2	0	0	0	0	0	0
Kentucky							
Totals							

Quinn's Career Statistics

Year	GP	U-A-T	TFL	Sacks	FF	FR	Int	PBU
2021	1	0-2-2	0	0	0	0	0	0
2022	13	9-9-18	0.5	0	0	0	0	0
2023	11	27-47-74	2.5	0.5	0	1	1	2
<u>Totals</u>	25	36-58-94	3.0	0.5	0	1	1	2



DL • 6-4 • 250 • Jr. Conant Hoffman Estates, III.

95 MASON REIGER

- Named ACC DL of the Week after tallying two sacks and forced fumble against Notre Dame.
- Played in 23 games through three seasons at Louisville
- Racked up 11.5 TFLs and 3.0 sacks

2023 Game-By-Game

Opponent	U-A-T	TFL	Sacks	FF	FR	Int	PBU
Georgia Tech			-DNP-				
Murray State			-DNP-				
Indiana			-DNP-				
Boston College	1-0-1	0	0	0	0	0	0
NC State			-DNP-				
Notre Dame	3-1-4	2.0	2.0	1	0	0	0
Pitt	1-0-1	1.0	1.0	0	0	0	0
Duke	2-0-2	0	0	0	0	0	0
Virginia Tech	1-2-3	1.5	1.0	0	0	0	0
Virginia	1-1-2	0	0	0	0	0	1
Miami	2-1-3	1.5	1.0	0	0	0	0
Kentucky							
Totals							

Reiger's Career Statistics

Year	GP	U-A-T	TFL	Sacks	FF	FR	Int	PBU
2020	1	0	0	0	0	0	0	0
2021	9	7-2-9	4.5	2.0	1	0	0	0
2022	13	11-7-18	7.0	1.0	2	1	0	1
2023	7	11-5-16	6.0	5.0	1	0	0	1
<u>Totals</u>	30	29-14-43	17.5	8.0	4	1	0	2



DB • 6-0 • 185 • R-Jr. Middle Tennessee Columbia, S.C.

3 QUINCY RILEY

- 2023 Senior Bowl Preseason Watch List
- Played in all 13 games in 2022, his first at Louisville
- Led the Cards with three interceptions in 2022

2023 Game-By-Game

Opponent	U-A-T	TFL	Sacks	FF	FR	Int	PBU
Georgia Tech	3-0-3	0	0	0	0	0	1
Murray State	2-2-4	0	0	0	0	0	0
Indiana	5-2-7	0	0	0	0	0	1
Boston College	3-0-3	0	0	0	0	0	2
NC State	2-3-5	0	0	0	0	1	1
Notre Dame	2-2-4	0	0	0	0	1	1
Pitt	1-2-3	0	0	0	0	0	1
Duke	1-0-1	0	0	0	0	0	0
Virginia Tech	0-0-0	0	0	0	0	0	0
Virginia	1-1-2	0	0	0	0	0	1
Miami	2-4-6	0	0	0	0	0	0
Kentucky							
Totals							

Riley's Career Statistics

Year	GP	U-A-T	TFL	Sacks	FF	FR	Int	PBU
<u>2019*</u>	3	3-0-3	0	0	0	0	0	0
<u>2020*</u>	6	11-3-14	1.0	0	0	0	2	4
<u>2021*</u>	9	23-8-31	4.0	1.0	0	0	5	9
2022	13	24-3-27	1.0	1.0	0	0	3	5
2023	11	22-16-38	0	0	0	0	2	8
<u>Totals</u>	44	83-30-113	6.0	2.0	0	0	12	26

* at Middle Tennessee



DL • 6-1 • 290 • Jr. Dutchtown Stockbridge, Ga.

99 DEZMOND TELL

- Played in 34 games through his first three seasons at UofL
- Started all 13 games in 2022, tallying 5.5 TFLs and three sacks

2023 Game-By-Game

Opponent	U-A-T	TFL	Sacks	FF	FR	Int	PBU
Georgia Tech	3-0-3	1.0	1.0	1	0	0	0
Murray State	0-2-2	0	0	0	0	0	0
Indiana	0-0-0	0	0	0	0	0	0
Boston College	1-3-4	1.0	1.0	0	0	0	0
NC State	0-2-2	0.5	0	0	0	0	0
Notre Dame	0-0-0	0	0	0	0	0	0
Pitt	0-2-2	0	0	0	0	0	0
Duke	0-0-0	0	0	0	0	0	0
Virginia Tech	0-0-0	0	0	0	0	0	0
Virginia	1-2-3	0.5	0	0	0	0	0
Miami	2-0-2	1.0	0	0	0	0	0
Kentucky							
Totals							

Tell's Career Statistics

Year	GP	U-A-T	TFL	Sacks	FF	FR	Int	PBU
2020	8	2-3-5	1.0	0	0	0	0	0
2021	13	3-6-9	0.5	0	0	0	0	0
2022	13	11-16-27	5.5	3.0	1	1	0	0
2023	11	7-11-18	4.0	2.0	1	0	0	0
<u>Totals</u>	45	23-36-59	11.0	5.0	2	1	0	0



DL • 6-4 • 300 • So. Gaither Tampa, Fla.

91 TAWFIQ THOMAS

• Played in 11 games in his first season at Louisville with eight tackles

2023 Game-By-Game

Opponent	U-A-T	TFL	Sacks	FF	FR	Int	PBU
Georgia Tech	2-0-2	0	0	0	0	0	0
Murray State	0-0-0	0	0	0	0	0	0
Indiana	0-0-0	0	0	0	0	0	0
Boston College	0-0-0	0	0	0	0	0	0
NC State	0-0-0	0	0	0	0	0	0
Notre Dame	0-0-0	0	0	0	0	0	0
Pitt	0-1-1	0	0	0	0	0	0
Duke	0-0-0	0	0	0	0	0	0
Virginia Tech	0-0-0	0	0	0	0	0	0
Virginia	1-0-1	0	0	0	0	0	0
Miami			-DNP-				
Kentucky							
Totals							

Thomas' Career Statistics

Year	GP	U-A-T	TFL	Sacks	FF	FR	Int	PBU
2022	11	2-6-8	0	0	0	0	0	0
<u>2023</u>	10	3-1-4	0	0	0	0	0	0
Totals	21	5-7-12	0	0	0	0	0	0



WR • 6-2 • 190 • Jr. Cincinnati Chicago, III.

2 JADON Thompson

• Caught 46 passes for 649 yards in three seasons at Cincinnati

2023 Game-By-Game

Opponent	No	Yards	TD	Avg	Long
Georgia Tech			-DNP-		
Murray State			-DNP-		
Indiana	1	7	0	7.0	7
Boston College	0	0	0	0	0
NC State	1	0	0	0.0	0
Notre Dame	1	7	0	7.0	7
Pitt	1	15	0	15.0	15
Duke	0	0	0	0	0
Virginia Tech	2	49	1	24.5	37
Virginia	2	27	0	13.5	17
Miami	0	0	0	0	0
Kentucky					
Totals					

Thompson's Career Statistics

Year	GP	No	Yards	TD	Avg	Long		
2020*	6	6	58	0	9.7	18		
2021*	12	14	208	0	14.9	47		
2022*	12	26	383	1	14.7	39		
2023	9	8	105	1	13.1	37		
Totals	39	54	754	2	14.0	47		
* at Cincinnati								



WR • 6-1 • 185 • R-Jr. Georgia State LaGrange, Ga.

1 JAMARI Thrash

- Scored six touchdowns (5 receiving, 1 rushing) through first three games with Cards
- 2023 Phil Steele Preseason All-ACC 2nd Team
- 2023 Biletnikoff Award Preseason Watch List
- 2023 Senior Bowl Preseason Watch List
- Totaled 104 receptions for 1,752 yards and 12 touchdowns in four seasons at Georgia State
- 2022 Honorable Mention All-America (Phil Steele)
- 2022 All-Sun Belt Conference 1st Team
- Led the Sun Belt and ranked 13th nationally with 1,122 receiving yards in 2022

2023 Game-By-Game

Opponent	No	Yards	TD	Avg	Long
Georgia Tech	7	88	2	12.6	23
Murray State	3	82	1	27.3	73
Indiana	4	159	1	39.8	85
Boston College	5	71	1	14.2	42
NC State	3	44	0	14.7	31
Notre Dame	8	75	1	9.4	14
Pitt	9	120	0	13.3	31
Duke	7	73	0	10.4	20
Virginia Tech			-DNP-		
Virginia	3	22	0	7.3	12
Miami	1	7	0	7.0	7
Kentucky					
Totals					

Thrash's Career Statistics

Year	GP	No	Yards	TD	Avg	Long
<u>2019*</u>	3	2	17	0	8.5	16
<u>2020*</u>	9	9	161	2	17.9	57
<u>2021*</u>	13	32	452	3	14.1	38
<u>2022*</u>	12	61	1122	7	18.4	75
2023	10	50	741	6	14.8	85
Totals	47	154	2493	18	16.2	85
* at Geor	gia State	:				



K • 6-1 • 205 • Jr. North Paulding Acworth, Ga.

40 BROCK TRAVELSTEAD

- Set UofL school record with 53-yd FG at NC State
- Two-time ACC Specialist of the Week (following Georgia Tech and NC State games)
- · Handled kickoff duties through first three seasons

2023 Game-By-Game

Opponent	FGM	FGA	Long	PAT	PTS
Georgia Tech	4	4	38	3-3	15
Murray State	0	0	0	6-6	6
Indiana	0	1	0	3-3	3
Boston College	0	0	0	8-8	8
NC State	2	3	53	1-1	7
Notre Dame	4	5	45	3-3	15
Pitt	0	1	0	3-3	3
Duke	3	3	47	2-2	11
Virginia Tech	0	1	0	4-5	4
Virginia	1	2	35	4-4	7
Miami	0	1	0	2-3	2
Kentucky					
Totals					

Travelstead's Career Statistics

Year	GP	FGM-A	FG%	Long	PAT	PAT%	PTS
2020	11	0-0	0	0	0-0	0	0
2021	13	0-0	0	0	0-0	0	0
2022	13	0-0	0	0	0-0	0	0
2023	11	14-21	66.7	53	39-41	95.1	81
<u>Totals</u>	48	14-21	66.7	53	39-41	95.1	81

Field Goal Breakdown

Year	11-29	30-39	40-49	50+
2020	0-0	0-0	0-0	0-0
2021	0-0	0-0	0-0	0-0
2022	0-0	0-0	0-0	0-0
2023	3-4	7-10	3-5	1-2
Totals	3-4	7-10	3-5	1-2



RB • 5-10 • 190 • So. Coffee Nicholls, Ga.

4 MAURICE TURNER

• Rushed for 314 yards on 65 carries as a freshman

2023 Game-By-Game

Opponent	No	Yards	TD	Avg	Long
Georgia Tech	7	30	0	4.3	10
Murray State	0	0	0	0	0
Indiana	4	18	1	4.5	10
Boston College	5	10	0	2.0	6
NC State	1	12	0	12.0	12
Notre Dame	2	8	0	4.0	5
Pitt	12	81	0	6.8	30
Duke	8	24	0	3.0	15
Virginia Tech	7	13	0	1.9	9
Virginia	0	0	0	0	0
Miami	3	14	0	4.7	9
Kentucky					
Totals					

Turner's Career Statistics

Rushing

Year	GP	No	Yards	TD	Avg	Long
2022	8	65	314	0	4.8	48
2023	11	49	210	1	4.3	30
Totals	19	114	524	1	4.6	48

Receiving

Year	GP	No	Yards	TD	Avg	Long
2022	8	12	72	0	6.0	24
2023	11	8	73	0	9.1	27
Totals	19	20	145	0	7.3	27



LB • 6-2 • 225 • So. Carver Columbus, Ga.

35 ANTONIO WATTS

• Played in one game in 2022

2023 Game-By-Game

Opponent	U-A-T	TFL	Sacks	FF	FR	Int	PBU
Georgia Tech	3-1-4	1.0	0	0	0	0	0
Murray State	1-2-3	0.5	0	0	0	0	0
Indiana	0-0-0	0	0	0	0	0	0
Boston College	1-0-1	0	0	0	0	0	0
NC State	0-0-0	0	0	0	0	0	0
Notre Dame	2-1-3	0	0	0	0	0	0
Pitt	1-2-3	0	0	0	0	0	0
Duke	1-3-4	0.5	0	0	0	0	0
Virginia Tech	3-0-3	2.0	0	0	0	0	0
Virginia	2-0-2	2.0	1.0	1	0	0	0
Miami	2-1-3	0	0	0	0	0	0
Kentucky							
Totals							

Watts' Career Statistics

Year	GP	U-A-T	TFL	Sacks	FF	FR	Int	PBU
2022	1	0-0-0	0	0	0	0	0	0
2023	11	16-10-26	6.0	1.0	1	0	0	0
Totals	12	16-10-26	6.0	1.0	1	0	0	0



DL • 6-3 • 250 • So. Westfield Westfield, Ind.

12 POPEYE WILLIAMS

• Played in six games as a freshman, picking up three tackles

2023 Game-By-Game

<u>Opponent</u>	U-A-T	TFL	Sacks	FF	FR	Int	PBU
Georgia Tech			-DNP-				
Murray State	0-0-0	0	0	0	0	0	0
Indiana			-DNP-				
Boston College	0-0-0	0	0	0	0	0	0
NC State			-DNP-				
Notre Dame			-DNP-				
Pitt			-DNP-				
Duke			-DNP-				
Virginia Tech			-DNP-				
Virginia			-DNP-				
Miami			-DNP-				
Kentucky							
Totals							

Williams' Career Statistics

Year	GP	U-A-T	TFL	Sacks	FF	FR	Int	PBU
2022	6	3-0-3	0	0	0	0	0	0
2023	2	0-0-0	0	0	0	0	0	0
<u>Totals</u>	8	3-0-3	0	0	0	0	0	0



DL • 6-2 • 230 • R-So. Mount Zion McDonough, Ga.

15 KAMERON WILSON

• Totaled seven tackles and a forced fumble in first three seasons at Louisville.

2023 Game-By-Game

Opponent	U-A-T	TFL	Sacks	FF	FR	Int	PBU
Georgia Tech	3-0-3	0	0	0	1	0	0
Murray State	0-0-0	0	0	0	0	0	0
Indiana	0-2-2	0	0	0	0	0	0
Boston College	1-0-1	0	0	0	0	0	0
NC State	0-1-1	0.5	0	0	0	0	0
Notre Dame	2-2-4	0.5	0.5	0	0	0	0
Pitt	0-0-0	0	0	0	0	0	0
Duke	0-0-0	0	0	0	0	0	0
Virginia Tech	0-0-0	0	0	0	0	0	0
Virginia	0-0-0	0	0	0	0	0	0
Miami			-DNP-				
Kentucky							
Totals							

Wilson's Career Statistics

Year	GP	U-A-T	TFL	Sacks	FF	FR	Int	PBU
2020	5	0-0-0	0	0	0	0	0	0
2021	4	1-1-2	0	0	0	0	0	0
2022	7	4-1-5	0	0	1	0	0	1
2023	10	6-5-11	1.0	0.5	0	1	0	0
Totals	26	11-7-18	1.0	0.5	1	1	0	1