

18 NATIONAL CHAMPIONSHIPS » 144 FIRST TEAM ALL-AMERICANS » 76 POSTSEASON GAMES » 42 BOWL VICTORIES » 29 SEC CHAMPIONSHIPS



ALABAMA 🖅 KENTUCKY

NOV. 11, 2023 / 11 A.M. CT / LEXINGTON, KY. KROGER FIELD (57,800)

TV: ESPN

(Play-By-Play: Joe Tessitore, Analyst: Jordan Rodgers, Sideline: Katie George)

RADIO: CRIMSON TIDE SPORTS NETWORK

(Play-By-Play: Chris Stewart, Analyst: Tyler Watts, Sideline: Roger Hoover) CTSN on SiriusXM: 81

CRIMSON TIDE

2023 Record/SEC Record 8-1/6-	0
CFP/AP/USA Today Coaches	8
Head Coach Nick Saba	n
Record at Alabama (Years) 202-28 (17th	ר)
Career Record (Years) 293-70-1 (28th	า)

WILDCATS

2023 Record/SEC Record	6-3/3-3
CFP/AP/USA Today Coaches .	NR/NR/RV
Head Coach	Mark Stoops
Record at Kentucky (Years)	. 72-62 (11th)
Career Record (Years)	. 72-62 (11th)

INSIDE THE SERIES

Overall: 42nd meeting (Alabama leads, 38-2-1)

In Lexington: Alabama leads, 15-2

Current Streak: Alabama, Won 7

Last Meeting: Nov. 21, 2020 - Tuscaloosa (W, 63-3)

Series Notes: Alabama and Kentucky will meet for the 42nd time in series history and the first time in Lexington since 2013 when the cross-divisional foes kick off on Saturday morning. The Crimson Tide holds a 38-2-1 all-time advantage including a 15-2 mark in Lexington. The Tide is currently riding a seven-game winning streak against the Cats dating back to 2003. Alabama head coach Nick Saban is 8-0 for his career against UK, including a perfect 5-0 mark while with the Tide. Kentucky head coach Mark Stoops is 0-3 against Alabama.

SOCIAL MEDIA:



Follow us on X at @AlabamaFTBL

Follow **ALABAMA FOOTBALL** on the social media sites listed for up-to-date news, exclusive content and more.

2023 SCHEDULE

8/8/8 ALABAMA (8-1, 6-0 SEC)

S2	MIDDLE TENNESSEE	SEC Network	W, 56-7
S 9	11/10 TEXAS	ESPN	L, 24-34
S16	at USF	ABC	W, 17-3
S23	15/16 OLE MISS*	CBS	W, 24-10
S30	at Mississippi State*	ESPN	W, 40-17
07	at RV/RV Texas A&M*	CBS	W, 26-20
014	ARKANSAS*	ESPN	W, 24-21
021	17/15 TENNESSEE*	CBS	W, 34-20
N4	14/13/13 LSU*	CBS	W, 42-28
N11	at NR/NR/RV Kentucky*	ESPN	11 a.m.
N18	CHATTANOOGA	SEC Network+	11 a.m.
N25	at Auburn*	TBA	TBA

NR/NR/RV KENTUCKY (6-3, 3-3 SEC)

			• / —
S2	BALL STATE	SEC Network	W, 44-14
S 9	EASTERN KENTUCKY	SEC Network+	W, 28-17
S16	AKRON	ESPNU	W, 35-3
S23	at Vanderbilt*	SEC Network	W, 45-28
S30	22/23 FLORIDA*	ESPN	W, 33-14
	at 1/1 Georgia*	ESPN	L, 13-51
014	RV/25 MISSOURI*	SEC Network	L, 21-38
028	21/20 TENNESSEE*	ESPN	L, 27-33
N4	at Mississippi State*	SEC Network	W, 24-3
N11	8/8/8 ALABAMA*	ESPN	11 a.m.
N18	at South Carolina*	SEC Network	6:30 p.m.
N25	at Louisville	TBA	TBA

* - Conference game BOLD indicates home game Rankings listed are CFP/Associated Press/Coaches All times Central

PAGE 1

CRIMSON TIDE FOOTBALL MEDIA SERVICES						
MONDAY	TUESDAY	WEDNESDAY	THURSDAY	FRIDAY	SATURDAY	SUNDAY
MEDIA DAY Noon - Coach Saban 12:15 p.m Players	PRACTICE 1 p.m Players	SEC COACHES TELECONFERENCE 11 a.m.	NO MEDIA AVAILABILITY	NO MEDIA AVAILABILITY	KENTUCKY 11 a.m. (ESPN)	OFF DAY
		PRACTICE 6 p.m Coach Saban	7 p.m The Nick Saban Show @Baumhowers Victory Grill			

All times CT

MONDAY

Noon - Coach Saban Press Conference – Alabama head coach Nick Saban will be available to the media for his weekly press conference in the Naylor Stone Media Room in the Mal Moore Athletic Facility at 12 p.m. Media may join a Zoom call but questions will not be taken from those on the Zoom. If you are requesting to be added to the e-mail list that receives the link, please contact Josh Maxson. Selected players that have been requested 24 hours in advance will be available on the same Zoom link in the Naylor Stone Media Room following Coach Saban's press conference at 12:15 p.m. Player requests should be made by contacting Josh Maxson or Alex Thompson. Josh can be reached by e-mail (jmaxson@ia.ua.edu) or phone (205) 348-3631. Alex can be reached by e-mail (athompson@ia.ua.edu) or phone (205) 348-6084. Requests must be made no later than 12 p.m. CT on Sunday.

MONDAY PRESS CONFERENCE SCHEDULE

11:00 a.m. - Game notes posted on RollTide.com

12:00 p.m. – Coach Saban available in-person in the Naylor Stone Media Room **12:15 p.m.** – Selected players available in-person in the Naylor Stone Media Room

3 p.m. – Press conference video posted on RollTide.com

<u>TUESDAY</u>

1 p.m. – Selected players available in-person in the Naylor Stone Media Room

WEDNESDAY

10 a.m.-12:10 p.m. – SEC Weekly Teleconference – Nick Saban (11-11:10 a.m.) - 1-877-381-5694 (Confidential). Contact SEC Office 1-205-458-3000 for weekly passcode to access the call

6 p.m. – Coach Saban available to the media in-person in the Naylor Stone Media Room following practice

<u>THURSDAY</u>

No media availability

7 p.m. – The Nick Saban Show gives fans a chance to talk live to head coach Nick Saban from 7-8 p.m. at Baumhowers Victory Grill in Tuscaloosa.

FRIDAY

No media availability

ALABAMA ATHLETICS COMMUNICATIONS Phone: (205) 348-6084 Fax: (205) 348-8841

Assistant Athletics Director, Football Communications: Josh Maxson

Office: (205) 348-3631 e-mail: jmaxson@ia.ua.edu

Assistant Athletics Director, Athletics Communications: Aaron Jordan (Logistics/Credentials) Phone: (205) 913-1979 e-mail: ajordan@ia.ua.edu

Director of Athletics Communications: Alex Thompson (Football Players/Notes) Phone: (440) 666-7615 e-mail: athompson@ia.ua.edu Associate Director of Athletics Communications: Steven Gonzalez (Football Stats) Phone: (602) 803-0521 e-mail: sgonzalez@ia.ua.edu

Assistant Director of Athletics Communications: Anna Grace Nobles Phone: (601) 441-4289 e-mail: anboles@ia.ua.edu

Assistant Director of Athletics Communications: Nathan Sheehan Phone: (847) 846-9894 e-mail: nsheehan@ia.ua.edu

ON THE INTERNET

RollTide.com – Alabama's official athletics website serves as a resource for in-depth information on current and historical Crimson Tide student-athletes, coaches and teams. The football page includes links to rosters, coaching staff, notes packages, practice reports and schedules as well as Tide TV and all of Alabama's rich football history and tradition.

SECsportsmedia.com – Media covering the Southeastern Conference have its own website to get the latest information on the league. Through the services of Sports Systems, Inc., the site has the latest updated standings, results, schedules, statistics, notes and PDF versions of all SEC releases and media guides. On the site, the SEC has a digital image platform that provides access to the SEC's latest photographs, images, logos and links to all of the SEC school media web sites and home pages.

CRIMSON TIDE VIDEO FTP – Links to download footage for broadcast television use only will be emailed when footage is made available. For questions or to be added to the list, please contact Christopher England by e-mail at cengland@ia.ua.edu.

ALABAMA PLAYERS – Interview requests for Alabama players should be made through Alex Thompson (athompson@ia.ua.edu). Player interviews are usually conducted at Monday's press conference beginning at 12:30 p.m. and before practice on Tuesday. All player requests for Monday's press conference need to be made by 5 p.m. on the Sunday before so that proper notice can be given to the players. Players are off limits for interviews beginning Thursday.

GAME CREDENTIALS – Media should apply for credentials at www.RollTide.com/ media. All credentials are held at media will call, which is located in the northeast side of Bryant-Denny Stadium just inside Gate 59. The media will call window opens three hours prior to kickoff. Any questions can be directed to Aaron Jordan (ajordan@ia.ua.edu).



Assistant Director of Athletics Communications:

Stephanie Withey Phone: (864) 380-3852 e-mail: swithey@ia.ua.edu

Athletics Communications Intern: Matthew Steinberg Phone: (443) 832-8654 e-mail: msteinberg@ia.ua.edu



EARLY BIRD GETS THE WIN: Since head coach Nick Saban's arrival in 2007, Alabama has played in 27 games that kicked off at 11:30 a.m. CT or earlier. The Crimson Tide is a perfect 27-0 in those matchups. Saturday's contest with Kentucky will be the second early bird kickoff in 2023 with the Tide having downed Arkansas earlier this season in Tuscaloosa. Alabama is also confirmed for a Nov. 18 morning matchup with Chattanooga which is set for an 11 a.m. start.

UNRANKED, NO PROBLEM UNDER SABAN: With its 24-21 win over Arkansas on Oct. 14, Alabama has won 17 straight against unranked opponents and improved to 121-4 (.968) against unranked opponents under head coach Nick Saban. Included in that record was a streak of 100 consecutive wins over unranked teams, which ranks as the longest streak in FBS history. The streak began with a win over Colorado on Dec. 30, 2007 in the Independence Bowl and ended at Texas A&M in 2021. The previous record was 72 games, shared by Miami (Fla.) (1984-95) and Florida (1989-2000).

ALABAMA vs. THE EAST UNDER SABAN: Since head coach Nick Saban's arrival in Tuscaloosa, the Crimson Tide owns a 46-5 (.902) record against SEC Eastern Division opponents. That record includes an 8-1 (.889) mark in the SEC Championship Game and a 1-1 record in the College Football Playoff National Championship. The only three regular-season losses to Eastern Division foes under Saban are against then-No. 22 Georgia on Sept. 22, 2007, followed by a loss at then-No. 19 South Carolina on Oct. 9, 2010 and finally a last-second loss at then-No. 6 Tennessee on Oct. 15, 2022.

SABAN'S ROAD RECORD: Head coach Nick Saban owns an 88-35-1 (.714) record in road games across his four career stops, including a 60-12 (.833) mark while at Alabama. Saban has notched eight perfect road records with the Crimson Tide (2008, 2009, 2011, 2012, 2015, 2016, 2018 and 2020) and has lost more than one game on the road in only three seasons (2007, 2010, 2022).

SEC ROAD GAMES FOR SABAN: Head coach Nick Saban owns a 68-19 (.782) mark in SEC road games across his time at LSU and Alabama, including a 56-11 (.836) record with the Crimson Tide. Saban has notched nine perfect SEC road seasons (2003, 2008, 2009, 2011, 2012, 2015, 2016, 2018 and 2020).

CLIMBING TO 202: Nick Saban has recorded 202 total victories as the head coach at Alabama following last Saturday's win over then-No. 14/13/13 LSU. The victory over the Tigers moved him past Vince Dooley (Georgia) for the second-most wins at one school in Southeastern Conference history. The conference's all-time leader for victories at the same school is Paul W. "Bear" Bryant with 224 while with the Crimson Tide. The NCAA's all-time leader for Division I wins at the same school is Joe Paterno with 409 at Penn State.

ALABAMA IN THE AP POLL: Alabama's No. 8 ranking in the Week 11 release of the Associated Press Poll marked the 256th consecutive week that the Crimson Tide has appeared in the poll. That streak is the longest active streak in college football. The 256 weeks more than doubles second-place Georgia with the Bulldogs appearing in the poll for 109 consecutive weeks. Alabama's 256 straight weeks tops the Crimson Tide's previous program-long streak of 105 consecutive weeks under head coach Gene Stallings in the mid-1990s.

ALABAMA vs. THE AP: Entering this weekend's contest in Lexington, Alabama has faced the eighth-toughest schedule according to ESPN.com. The Crimson Tide is one of seven teams nationally to have faced four opponents ranked in the current Associated Press Top 25 and is the only team in the country with three wins against teams in the current AP Poll. The Tide is also one of just three teams with three wins against opponents ranked in the AP Top 25 at the time of the game, including against then-No. 15 Ole Miss, then-No. 17 Tennessee and then-No. 13 LSU.

PRONUNCIATION GUIDE

#73 OLAUS ALINEN	OH-louse AH-lee-nin
#3 TERRION Arnold	terry-ON
#30 JIHAAD Campbell.	JUH-haad
#81 CJ DIPPRE	dih-PREE
#92 Justin EBOIGBE	ee-BOYG-bee
#94 EDRIC Hill	ED-rick
#25 JAHLIL Hurley	jah-LIL
#19 Keanu KOHT	COOT
#93 JAH-MARIEN Latham	juh-MARE-ee-en
#12 Dylan LONERGAN	LAWN-er-ginn
#84 Amari NIBLACK	
#91 JAHEIM Oatis	jah-HEEM
#45 Robbie OUZTS	00TS
#42 YHONZAE Pierre	yawn-ZAY
#16 Will REICHARD	RYE-curd
#90 Jordan RENAUD	reh-NOD
#49 QUA RUSSAW	KWAY ROO-saw

ALABAMA FOOTBALL

QUICK FACTS

Location	Tuscaloosa, Ala.
Enrollment	39,623
Founded	April 12, 1831
Conference	Southeastern (West)
Colors	Crimson and White
Nickname	Crimson Tide
President	Dr. Stuart Bell
Director of Athletics	Greg Byrne
Faculty Athletics Representative	Dr. James King

FOOTBALL HISTORY

First Season	1892
All-Time Record	961-336-43 (.733)
All-Time SEC Record	444-173-20 (.713)
National Championships	18
SEC Championships	29
First Team All-Americans	144 players, 180 times
First Team All-Conference	278 players, 369 times
Bowl Appearances/Postseason Games	70/76
Bowl Victories	42

COACHING STAFF

Head Coach	Nick Saban
Alma Mater	Kent State, 1973
Collegiate Career Record (Years)	293-70-1 (28th)
Alabama Record (Years)	202-28 (17th)
Offensive Coordinator	Tommy Rees
Alma Mater	Notre Dame, 2013
Defensive Coordinator	Kevin Steele
Alma Mater	Tennessee, 1981

TEAM INFORMATION

2022 Overall Record	11-2
2022 SEC Record/Finish	6-2/T-First (West)
2022 Bowl	Sugar Bowl
Bowl Result	Alabama 45, Kansas State 20
Final Ranking	No. 5 Associated Press
	No. 5 USA TODAY Coaches

2023 SOUTHEASTERN CONFERENCE STANDINGS

EASTERN DIVISION

School	Overall	SEC
Georgia	9-0	6-0
Missouri	7-2	3-2
Tennessee	7-2	3-2
Kentucky	6-3	3-3
Florida	5-4	3-3
South Carolina	3-6	1-5
Vanderbilt	2-8	0-6

WESTERN DIVISION

School	Overall	SEC
Alabama	8-1	6-0
Ole Miss	8-1	5-1
LSU	6-3	4-2
Texas A&M	5-4	3-3
Auburn	5-4	2-4
Mississippi State	4-5	1-5
Arkansas	3-6	1-5



THE UNIVERSITY OF ALABAMA / CRIMSON TIDE / FOOTBALL NOTES

PRESEASON HONORS

PRESEASON HONORS
Tyler Booker All-American - OG (ESPN.com)
Outland Trophy Watch List
James Burnip Ray Guy Award Watch List
CJ Dippre Mackey Award Watch List
Caleb Downs True Freshman All-American - DB (247 Sports)
Kneeland Hibbett Mannelly Award Watch List
JC Latham First Team All-American - OL (CBS Sports) Second Team All-American - OT (Associated Press) Second Team All-American - OL (Pro Football Focus) Second Team All-American - OL (Walter Camp) Outland Trophy Watch List
Deontae Lawson Butkus Award Watch List
Jase McClellan
Earl Campbell Tyler Rose Award Watch List Maxwell Award Watch List
Kool-Aid McKinstry
First Team All-American - CB (Associated Press) First Team All-American - CB (CBS Sports)
First Team All-American - PR (CBS Sports)
First Team All-American - CB (Pro Football Focus)
First Team All-American - CB (Sports Illustrated) First Team All-American - DB (Walter Camp)
Second Team All-American - DB (Walter Camp) Second Team All-American - RS (Pro Football Focus)
All-American - CB (ESPN.com)
Lott IMPACT Trophy Quarterfinalist
Bednarik Award Watch List
Nagurski Trophy Watch List
Thorpe Award Watch List Walter Camp Player of the Year Watch List
Seth McLaughlin
Rimington Trophy Watch List
Jalen Milroe
Davey O'Brien Award Midseason Watch List
Manning Award Midseason Watch List
Maxwell Award Midseason Watch List
Malachi Moore
Lott IMPACT Trophy Quarterfinalist
Nagurski Trophy Watch List Wuerffel Trophy Watch List
Jaheim Oatis
Outland Trophy Watch List
Kadyn Proctor
True Freshman All-American - DB (247 Sports)
Will Reichard Second Team All-American - K (Sports Illustrated)
Lou Groza Award Watch List
Dallas Turner
First Team All-American - EDGE (Sports Illustrated)
Second Team All-American - EDGE (Associated Press)
Second Team All-American - LB (CBS Sports)
Second Team All-American - EDGE (Pro Football Focus)
All-American - LB/EDGE (ESPN.com)
Bednarik Award Watch List Nagurski Trophy Watch List
Nick Saban
Bryant Award Midseason Watch List
Dodd Trophy Midseason Watch List

ALABAMA IN THE AP SINCE 2008: Alabama began the 2008 season at No. 24 in the Associated Press Preseason Poll. The Crimson Tide opened the year with a dominant 34-10 win over then-No. 9 Clemson in Atlanta, and since that win over the Tigers, UA has not been ranked lower than No. 17 in 255 polls that have followed. According to the College Poll Archive, the Tide is the only team to be represented on all 256 editions of the poll from the start of the 2008 season to the current week. The next closest team is Ohio State with 241 appearances followed by Oklahoma at 232. Alabama has spent 94.9 percent of the 15-plus years ranked in the top 10. A whopping 82.8 percent of that time Alabama has been ranked in the top five. The Crimson Tide has also been ranked No. 1 a total of 109 times since 2008. Only 13 other teams have earned the No. 1 ranking over that time, with the second-most appearances coming from Georgia at 34 and Clemson in third at 23.

38 OF 56: The Nov. 7 release of the College Football Playoff Rankings had the Crimson Tide as the No. 8 team. Alabama has made 38 total appearances in the top four of the 56-week, all-time selection committee rankings. Of those 38 top-four appearances, UA has been No. 1 a total of 24 times. Only six other teams have been ranked No. 1, with the Tide doubling the 12 appearances at No. 1 by second-place Georgia. Clemson is third with eight appearances atop the poll, while Ohio State ranks fourth with five. LSU and Mississippi State are tied for fifth with three appearances apiece at No. 1 while Tennessee is the only other team to appear atop the CFP rankings in their history with one week during the 2022 campaign.

ALABAMA HAS THE MOST WINS SINCE 2008: Dating back to the start of the 2008 season, Alabama has won 195 games, which is the most in the Football Bowl Subdivision. That total is 19 more than second-place Ohio State, who has totaled 176 wins over that stretch.

Total Wins (since 2008)

		/0 E000/	
Team		Wins	2008+09+10+11+12+13+14+15+16+17+18+19+20+21+22+23
1.	ALABAMA	195	12+14+10+12+13+11+12+14+14+13+14+11+13+13+11+8
2.	Ohio State	176	10+11+12+6+12+12+14+12+11+12+13+13+7+11+11+9
3.	Georgia	174	11+10+8+6+10+12+8+10+10+8+13+11+12+8+14+15+9
4.	Clemson	169	7+9+6+10+11+11+10+14+14+12+15+14+10+10+11+5
5.	Oklahoma	162	12+8+12+10+10+11+8+11+11+12+12+12+9+11+6+7
6.	Boise State	159	12+14+12+12+11+8+12+9+10+11+10+12+5+7+10+4

ALWAYS IN THE HUNT: Since the 2008 season, Alabama has played in 181 of 187 regular season games that have had national championship implications. The final three games of the 2010 campaign and the final three weeks of the 2022 schedule marked the only six regular season contests without direct national championship implications over the last 15 seasons.

COACHING ASSIGNMENTS

Tommy Rees - Offensive Coordinator/Quarterbacks	Вох
Kevin Steele - Defensive Coordinator	Вох
Robert Bala - Inside Linebackers	Вох
Joe Cox - Tight Ends	Вох
Robert Gillespie - Running Backs	Field
Coleman Hutzler - Special Teams Coordinator/Outside Linebackers	Field
Freddie Roach - Defensive Line.	Field
Travaris Robinson - Secondary	Field
Holmon Wiggins - Assistant Head Coach of Offense/Wide Receivers	Field
Eric Wolford - Offensive Line.	Field



NON-OFFENSIVE TOUCHDOWNS IN THE SABAN ERA: Alabama recorded its 92nd non-offensive touchdown of the Nick Saban era and second this season with Jihaad Campbell's 24-yard scoop and score against then-No. 17/15 Tennessee on Oct. 21. Campbell's touchdown followed Chris Braswell's 28-yard interception return at Mississippi State on Sept. 30 earlier this year. Since Saban's arrival in 2007, no team in college football has totaled more non-offensive scores than the Crimson Tide. During Saban's tenure, Alabama recorded a single-season record 15 in 2016, which led the Football Bowl Subdivision and was the most in a season by any FBS team in the last 20 years. The Tide also scored a non-offensive touchdown in 10 straight games dating from to the CFP Semifinal against Michigan State on Dec. 31, 2015 to the Texas A&M game on Oct. 22, 2016 for 14 non-offensive scores in that span – four interceptions, four punt returns, five fumble recoveries and a kickoff return.

Non-Offensive TDs in the Saban Era

Season	INT	FR	KOR	PR	BkPR	Totals
2023	1	1	_	_		2
2022	1	1		1	1	4
2021	2	—	2		2	6
2020	3	1		1		5
2019	2	1	1	1	2	7
2018	4	1	1	1		7
2017	2	—				2
2016	6	5		3	1	15
2015	4	_	1	4	1	10
2014	_	1				1
2013	3	_	1	2	1	7
2012	1	1	1			3
2011	3	—		1	1	5
2010	2	—	1		1	4
2009	2	1		1		4
2008	4	1		4		9
2007		_		1		1
TOTALS	40	14	8	20	10	92

NATIONAL RECOGNITION: Since the season-opener against Middle Tennessee on Sept. 2, Alabama players have received national praise for their performances on a weekly basis. Below is a look at the Crimson Tide's honors week-to-week.

2023 National Weekly Honors

Opponent	Player	Honor	
Middle Tennessee	Caleb Downs	SEC Freshman of the Week	
	Jalen Milroe	SEC Offensive Player of the Week	
		Earl Campbell Tyler Rose Award Honor Roll	
Texas	James Burnip	Ray Guy Award Punter of the Week	
Ole Miss	Tyler Booker	SEC Offensive Lineman of the Week	
	Dallas Turner	Bednarik Award Player of the Week	
Mississippi State	Caleb Downs	SEC Freshman of the W	
		Shaun Alexander Award Freshman of the Week	
	Will Reichard	Lou Groza Award 'Star of the Week'	
Texas A&M	Jermaine Burton	Reese's Senior Bowl Offensive Player of the Week	
	Justin Eboigbe	SEC Defensive Lineman of the Week	
	Jalen Milroe	Davey O'Brien 'Great 8' of the Week	
		Earl Campbell Tyler Rose Award Honor Roll	
	Will Reichard	SEC Special Teams Player of the Week	
Arkansas	JC Latham	SEC Offensive Lineman of the Week	
Tennessee	Jihaad Campbell	SEC Defensive Player of the Week	
		Lott IMPACT Trophy Player of the Week	
		Nagurski Trophy National Defensive Player of the Week	
	Jase McClellan	Earl Campbell Tyler Rose Award Honor Roll	
	Will Reichard	SEC Special Teams Player of the Week	
LSU	Jalen Milroe	SEC Offensive Player of the Week	
		Davey O'Brien 'Great 8' of the Week	
		Earl Campbell Tyler Rose Award Player of the Week	
		Manning Award 'Star of the Week'	
		Maxwell Award Player of the Week	
	Nick Saban	Dodd Trophy Coach of the Week	

MIDSEASON ALL-AMERICANS: Numerous outlets released their midseason All-America lists during the week of Oct. 16-20 with the Crimson Tide well-represented. The Associated Press named Kool-Aid McKinstry, Will Reichard and Dallas Turner to their first teams. The trio was also named to CBS Sports' All-America squad while ESPN.com tabbed Reichard, Turner and Terrion Arnold to their team. Reichard and Turner were a part of the midseason lists from both The Athletic and USA Today while Turner and McKinstry were recognized by The Sporting News.

FOOTBALL

ALABAMA IN THE CFP POLL

The College Football Playoff was introduced during the 2014 season with the first ever rankings being released on Oct. 28, 2014. The selection committee members meet weekly on Mondays and Tuesdays to produce rankings. The committee's rankings are announced on ESPN each Tuesday evening for the final six weeks of the season. Alabama holds the record for the most games played (13) and wins (9) in the history of the CFP. The Crimson Tide is also the only team to have appeared in seven of the eight College Football Playoffs. Alabama has gone 6-1 in CFP Semifinal matchups and owns a 3-3 mark in CFP National Championship Games, claiming titles in 2015, 2017 and 2020.

.

COLLEGE FOOTBALL PLAYOFF TOP 25 (NOV. 7)

			Previous
Rank	Team	Record	Rank
1	Ohio State	9-0	1
2	Georgia	9-0	2
3	Michigan	9-0	2 3 4 5 6 7
4	Florida State	9-0	4
5	Washington	9-0	5
6	Oregon	8-1	6
7	TEXAS	8-1	7
8	ALABAMA	8-1	8
9	OLE MISS	8-1	10
10	Penn State	8-1	11
11	Louisville	8-1	13
12	Oregon State	7-2	16
13	TENNESSEE	7-2	17
14	Missouri	7-2	12
15	Oklahoma State	7-2	22
16	Kansas	7-2	21
17	Oklahoma	7-2	9
18	Utah	7-2	18
19	LSU	6-3	14
20	Notre Dame	7-3	15
21	Arizona	6-3	-
22	lowa	7-2	-
23	Tulane	8-1	24
24	North Carolina	7-2	-
25	Kansas State	6-3	23

2023 Opponents in BOLD

SABAN AMONG THE BEST

TOP WINNING PERCENTAGE (DIVISION I) BY ACTIVE COACHES (10+ YEARS)

NICK SABAN	ALABAMA (28TH)	293-70-1	.806
Dabo Swinney	Clemson (16th)	166-43	.794
Jimbo Fisher	Texas A&M (14th)	127-48	.726
Brian Kelly	LSU (20th)	182-69	.725
Jim Harbaugh	Michigan (13th)	111-46	.707

ALABAMA IN THE AP RANKINGS

Alabama has been ranked in 868 of the 1,228 Associated Press college football polls since 1936, according to the AP Poll Archive. The Crimson Tide owns a 537-137-8 (.793) all-time record in games when ranked in the Associated Press college football poll, including a 178-25 (.877) mark under head coach Nick Saban. Alabama is also ranked in the AP poll for the 256th consecutive week, topping its previous streak of 105 consecutive polls from 1991-97 under head coach Gene Stallings. The 256 consecutive weeks is the second-longest stretch by any program in the poll's history, trailing only Nebraska's all-time mark of 348 consecutive weeks. Alabama has started nine seasons at No. 1 (2022, 2021, 2018, 2017, 2016, 2013, 2010, 1978, 1966).

ASSOCIATED PRESS TOP 25 (WEEK 11)

				Previous
Rank	Team (FPV)	Record	Points	Rank
1	Georgia (49)	9-0	1,558	1
2	Michigan (9)	9-0	1,485	2
3	Ohio State (3)	9-0	1,453	3
4	Florida State (2)	9-0	1,411	4
5	Washington	9-0	1,333	5
6	Oregon	8-1	1,240	6
7	TEXAS	8-1	1,190	7
8	ALABAMA	8-1	1,143	2 3 4 5 6 7 8 9
9	Penn State	8-1	1,075	9
10	OLE MISS	8-1	1,027	11
11	Louisville	8-1	926	15
12	Oregon State	7-2	772	16
13	Utah	7-2	734	18
14	TENNESSEE	7-2	703	19
15	Oklahoma State	7-2	660	-
16	Missouri	7-2	644	14
17	Oklahoma	7-2	547	10
18	LSU	6-3	532	13
19	Kansas	7-2	496	22
20	Tulane	8-1	351	21
21	James Madison	9-0	294	23
22	Notre Dame	7-3	270	12
23	Arizona	6-3	176	-
24	North Carolina	7-2	95	-
25	Liberty	9-0	85	-

Others receiving votes: Fresno State 73, Kansas State 73, USC 46, Air Force 26, Toledo 25, UCLA 11, Iowa 6, SMU 5, Duke 4, West Virginia 3, TEXAS A&M 1, NC State 1, Clemson 1.

2023 Opponents in BOLD

COLLEGE PRESS BOX

collegepressbox is the official media website for Division I football. Access and download game notes, quotes, statistics, media guides, headshots, logos and more for all FBS schools, conferences, postseason games, awards and the College Football Playoff. For access, please register for an account at collegepressbox.com/register.



MILROE NAMED TO DAVEY O'BRIEN OB CLASS OF '23: Redshirt sophomore quarterback Jalen Milroe was named to the Davey O'Brien QB Class of 2023, the Davey O'Brien National Quarterback Award announced on Oct. 31. Milroe is one of 35 quarterbacks on the award's initial list. Semifinalists for the O'Brien will be announced on Nov. 14 with finalists named on Nov. 28. The 2023 winner of the Davey O'Brien will be recognized at the Home Depot College Football Awards on Friday, Dec. 8. Alabama has had two O'Brien winners in program history, first with Mac Jones in 2020 followed a year later by Bryce Young.

McKINSTRY EARNS THORPE SEMIFINALIST RECOGNITION: Kool-Aid McKinstry was selected as one of 15 semifinalists for Paycom Jim Thorpe Award on Oct. 31, the Oklahoma Sports Hall of Fame announced on Oct. 31. The Thorpe is presented each year to college football's top defensive back. Three finalists will be named live on ESPN on Nov. 28 with the 2023 winner of the Thorpe Award announced as part of the Home Depot College Football Awards on Dec. 8. Alabama has had two winners in its history, first with Antonio Langham in 1993 and most recently Minkah Fitzpatrick in 2017.

DOWNS NAMED ALEXANDER AWARD SEMIFINALIST: Caleb Downs was selected as one of 14 semifinalists for the Shaun Alexander Freshman of the Year Award on Nov. 1, the Maxwell Football Club announced. The Alexander is presented to the outstanding freshman player in college football. Finalists for the award will be named on Nov. 29 with the winner announced on Dec. 27. Alabama's lone winner of the Alexander was Will Anderson Jr. in 2020 following his standout rookie campaign.

TURNER SELECTED AS LOMBARDI SEMIFINALIST: Dallas Turner was named one of 12 semifinalists for the Lombardi Award, the Rotary Club of Houston announced on Nov. 1. The Lombardi is awarded each year to the college football offensive or defensive lineman who exemplifies the character and discipline of NFL Hall of Famer Vince Lombardi in addition to outstanding performance and ability. A group of four finalists will be named on Nov. 15 with the 2023 Lombardi Award winner being announced at a banquet in Houston in mid-December. Alabama has had three Lombardi Award winners in its history, including Cornelius Bennett (1986), Jonathan Allen (2016) and Will Anderson Jr. (2022).

BUTKUS SEMIFINALIST - DEONTAE LAWSON: Deontae Lawson was named a semifinalist for the Butkus Award, the Butkus Foundation announced on Nov. 6. The Butkus is given annually to the nation's top linebacker at the collegiate and high school levels. The 2023 winner of the Butkus Award will be announced on or before Dec. 7. The Crimson Tide has seen four players take home Butkus honors, including Derrick Thomas (1988), Rolando McClain (2009), C.J. Mosley (2013) and Reuben Foster (2016).

REICHARD NAMED GROZA SEMIFINALIST: Will Reichard was selected as one of 20 semifinalists for the Lou Groza Collegiate Placekicker Award, the Palm Beach Sports Commission announced on Nov. 9. The Groza is given each year to college football's top placekicker. Finalists for the Groza will be named on Nov. 28 with the winner being announced live on ESPN as part of the Home Depot College Football Awards on Dec. 4. Alabama has never had a Groza Award winner in its storied history.

OFFENSIVE NOTES

FIRST-YEAR STARTERS UNDER SABAN: With the exit of two-year starter and 2021 Heisman Trophy winner Bryce Young, the Crimson Tide was tasked with finding a new starting quarterback. Under head coach Nick Saban, a total of eight quarterbacks have maintained their starting role for 10-plus games of a season in which they were named QB1. The list of eight includes: Bryce Young (2021), Mac Jones (2020), Tua Tagovailoa (2018), Jalen Hurts (2016), Jake Coker (2015), Blake Sims (2014), AJ McCarron (2011) and Greg McElroy (2009). All but McCarron won an SEC Championship in their first season while the upperclassmen (redshirt sophomore or above) won four national titles - Jones (redshirt junior), Coker (senior), McCarron (redshirt sophomore) and McElroy (junior).

RUNNING THE BALL vs. THE TIGERS: Alabama relied on its ground game in last weekend's 42-28 win over then-No. 14/13/13 LSU. The Crimson Tide backs racked up a season-high 288 rushing yards on 46 carries to average 6.3 yards per tote with six touchdowns. The 288 rushing yards and 6.3 average were the highest totals in a single game since Oct. 1 of last season at Arkansas when the Tide accumulated 317 yards on 42 carries for a 7.5 yards per carry mark. Alabama's six rushing scores were the most in a single game since Dec. 12, 2020, when the Tide had six against the Razorbacks in Fayetteville.

MILROE SHINES IN PRIMETIME: Jalen Milroe put together perhaps his best performance to date when the Crimson Tide quarterback showed out against then-No. 14/13/13 LSU last weekend. Milroe finished 15-of-23 passing for 219 yards while adding an impressive 155 yards and four touchdowns on 20 carries. The redshirt sophomore set the Alabama single-game record for touchdowns by a quarterback and tied for the second-most rushing scores by any player in UA single-game history. His four rushing touchdowns were the most since Brian Robinson Jr. had four against Ole Miss on Oct. 2, 2021. Milroe's 155 yards were also the fifth-most in a single game by a Tide quarterback and the most since Jalen Hurts had 154 against Fresno State on Sept. 9, 2017. Hurts had 10 rushes and two scores in the matchup with the Bulldogs.



SECOND CHANCE: Quarterback Jalen Milroe has responded in a big way the last six weeks since losing his starting job for the USF game. The redshirt sophomore has led Alabama to six straight SEC victories, including a pair on the road at Mississippi State and at Texas A&M and three top-25 victories. Since his return to the lineup, Milroe is averaging 231.2 passing yards per game (1,387 total) while completing 66.4 percent (87-131) of his passes and accounting for 15 total touchdowns (eight passing).

THROWING THE BOMB: In eight starts this season, Jalen Milroe has completed 114-of-176 passes for 1,836 yards. Milroe leads the SEC and ranks third in the country with a 16.11 yards per completion mark while averaging 10.43 yards per pass attempt, good for second in both the conference and nationally. Overall, the redshirt sophomore owns a 171.1 passing efficiency mark that is second among the league's signal-callers and ranks him eighth in Division I.

HOME RUN HITTER: Jalen Milroe enters this weekend's contest with 13 passing touchdowns on the season. All but one of those scores have been from at least 15 yards out with six scores from 40-plus yards, including a season-long 79-yarder against Arkansas on Oct. 14. Milroe is averaging 38.1 yards on his touchdown strikes.

Milroe's Passing Touchdowns

Yardage
47, 48, 29
<u>49, 39</u> 33
33
-
52, 15, 19
79, 29
10, 46
-
38.1 ypp (495 yards)

CONVERTING IN THE RED: Alabama is 26-for-28 (92.9 percent) on scoring opportunities inside the red zone this season to rank 14th nationally and fourth in the SEC. The Crimson Tide has recorded 18 touchdowns, 15 of which have come on the ground and three through the air, with Will Reichard contributing eight field goals.

SCORING AFTER HALF: Alabama's offense has come out of the halftime break on fire this season. The Crimson Tide has totaled 93 of its 287 points (32.4 percent) in the third quarter of games, its highest point total in any quarter in 2023. The offensive output pairs with a Tide defense that has allowed just 31 points in the third quarter, its fewest of any quarter, and only 63 total points in the second half of games.

500+ YARDS OF TOTAL OFFENSE: Alabama has recorded 500-plus yards of total offense 56 times in the last 122 games (dating to the start of the 2015 season), including the Nov. 4 matchup against then-No. 14/13/13 LSU. Alabama's offense recorded 500-plus yards seven times in both 2022 and 2021, eight times in 2020 and nine times in 2019, with the 2018 roster setting the Alabama single-season record with 500-or-more yards in 12 of the 15 total games.

400+ YARDS OF TOTAL OFFENSE: Alabama has gained 400-plus yards of total offense in 63 of its last 78 games, dating back to the start of the 2018 season. In the 15 instances where the offense did not go over 400 yards Alabama is 13-2.

40-OR-MORE SINCE 2018: Alabama has scored 40-or-more points in 50 of the last 78 games. Fifty leads the nation for the most total games of 40-plus points since the start of the 2018 season. Ohio State has the second-most instances of scoring 40-or-more points over that stretch at 44, while Oklahoma is third with 37.

So	Scoring 40-or-More Points (since 2018)				
Те	am	40-or-More Points/Total Games	Percent		
1.	ALABAMA	50/78	64.1%		

- I	ALADAIVIA	JU/ /0	04.1%
2.	Ohio State	44/72	61.1%
3.	Oklahoma	37/74	50.0%
4.	Clemson	36/77	46.8%
5.	UCF	30/71	42.3%

OPENING DRIVE TOUCHDOWNS: The Crimson Tide has won 51 of its last 52 games when scoring a touchdown on the first offensive possession of the game. The most recent instance came on opening weekend against Middle Tennessee when Jalen Milroe scrambled for six from 21-yards out. Alabama's lone loss when scoring a touchdown on the opening drive during that stretch came at Texas A&M on Oct. 9, 2021.

SCORING STREAK CONTINUES: Alabama extended its school record for consecutive games with a score to 305 thanks to Jalen Milroe's 23-yard rushing touchdown in the opening quarter of the Nov. 4 contest with then-No. 14/13/13 LSU. The Tide was last held off the scoreboard in a 9-0 loss to Auburn on Nov. 18, 2000. Alabama owns a 246-59 (.807) record over the course of the current streak.

ALABAMA IN THE COACHES POLL

The Crimson Tide has enjoyed much success in the coaches' rankings over the past half century. The United Press International debuted the coaches poll in 1950 and ran the poll through the 1990 season. USA TODAY has administered the poll for the past 33 seasons (1991-present) with U.S. LBM coming on the title sponsor of the poll at the start of the 2023 season. Alabama was ranked No. 1 in the 2010 preseason coaches poll after starting out the 2009 preseason poll at No. 5. Alabama remained in the top five the entire season, reaching No. 1 after defeating Florida in the SEC Championship and holding the position to claim the national championship after defeating Texas in Pasadena. The Tide then claimed the No. 1 spot to close out the 2011, 2012, 2015, 2017 and 2020 seasons. The Tide has compiled four UPI (1961, 1964, 1973 and 1979) and seven USA TODAY (1992, 2009, 2011, 2012, 2015, 2017 and 2020) coaches poll national titles.

USA TODAY COACHES TOP 25 (WEEK 11)

				Previous
Rank	Team (FPV)	Record	Points	Rank
1	Georgia (55)	9-0	1,587	1
2	Michigan (4)	9-0	1,479	2
3	Ohio State (5)	9-0	1,468	2 3 4 5 7 6 9
4	Florida State	9-0	1,433	4
5	Washington	9-0	1,357	5
6	Oregon	8-1	1,235	7
7	TEXAS	8-1	1,209	6
8	ALABAMA	8-1	1,187	8
9	Penn State	8-1	1,093	9
10	OLE MISS	8-1	1,052	10
11	Louisville	8-1	938	15
12	TENNESSEE	7-2	785	16
13	Oregon State	7-2	756	19
14	Utah	7-2	747	18
15	Missouri	7-2	658	14
16	Oklahoma	7-2	552	11
17	Oklahoma State	7-2	543	-
18	Kansas	7-2	481	23
19	LSU	6-3	468	13
20	Tulane	8-1	377	21
21	James Madison	9-0	279	24
22	Notre Dame	7-3	264	12
23	North Carolina	7-2	233	25
24	Arizona	6-3	118	-
25	Fresno State	8-1	113	-

Others receiving votes: Air Force 87, Iowa 57, USC 56, Kansas State 52, Liberty 50, Duke 24, UCLA 22, SMU 20, UNLV 10, Toledo 8, NC State 4, **KENTUCKY 4**, Troy 2, West Virginia 1.

2023 Opponents in **BOLD**



2023 UA COACHES' PLAYERS OF THE WEEK

The Alabama coaching staff recognizes players of the week after each game. Below is a game-by-game look at the winners.

MIDDLE TENNESSEE (ANNOUNCED SEPT. 3)

Offense	Isaiah Bond, Tyler Booker, Jalen Milroe
Defense	Chris Braswell, Caleb Downs, Deontae Lawson
Specialists	James Burnip, Kendrick Law, Kool-Aid McKinstry

TEXAS (ANNOUNCED SEPT. 10)

Offense	Kobe Prentice
Defense	Deontae Lawson, Malachi Moore
Specialists	James Burnip, Kendrick Law, Will Reichard

USF (ANNOUNCED SEPT. 17)

Offense	Jase McClellan, Roydell Williams	
Defense	Chris Braswell, Deontae Lawson, Malachi Moore,	
	Dallas Turner	
Specialists	James Burnip, Will Reichard	

OLE MISS (ANNOUNCED SEPT. 24)

Offense	Tyler Booker, Jase McClellan, Jalen Milroe, Robbie Ouzts
Defense	Jihaad Campbell, Kool-Aid McKinstry, Dallas Turner
Specialists	Ja'Corey Brooks, James Burnip

MISSISSIPPI STATE (ANNOUNCED OCT. 1)

Offense	JC Latham, Jase McClellan, Amari Niblack		
Defense	Caleb Downs, Justin Eboigbe, Trezmen Marshall		
Specialists	Kendrick Law, Will Reichard		

TEXAS A&M (ANNOUNCED OCT. 8)

Offense	Isaiah Bond, Jermaine Burton, Jalen Milroe
Defense	Chris Braswell, Justin Eboigbe, Tim Keenan III
Specialists	Chris Braswell, Will Reichard

ARKANSAS (ANNOUNCED OCT. 15)

Offense	JC Latham, Amari Niblack, Kobe Prentice
Defense	Justin Eboigbe
Specialists	James Burnip, Quandarrius Robinson

TENNESSEE (ANNOUNCED OCT. 22)

Offense	Jase McClellan, Jaeden Roberts
Defense	Chris Braswell, Jihaad Campbell, Justin Eboigbe,
	Deontae Lawson
Specialists	Jam Miller, Will Reichard

LSU (ANNOUNCED NOV. 5)

Offense	Tyler Booker, JC Latham, Seth McLaughlin, Jalen Milroe,
	Kadyn Proctor, Jaeden Roberts
Defense	Dallas Turner
Specialists	Bray Hubbard, Kendrick Law

KENTUCKY (ANNOUNCED NOV. 12)

Offense Defense Specialists

CHATTANOOGA (ANNOUNCED NOV. 19)

Offense Defense Specialists

AUBURN (ANNOUNCED NOV. 26)

Offense Defense Specialists **BALL PROTECTION:** In the last 216 games (dating back to the start of the 2008 season), Alabama has turned the ball over only 230 times (123 fumbles, 107 interceptions) for an average of 1.07 turnovers per game. Since 2009, the Tide has turned the ball over only 212 times in 203 games (1.04/game). The 212 turnovers since 2009 includes 87 interceptions in 5,431 attempts (one interception every 62.4 attempts) by UA starting quarterbacks and 32 lost fumbles in 5,359 carries (one fumble lost every 167.5 carries) by the Tide's top two running backs.

McCLELLAN FINDING THE HARD YARDS: Jase McClellan has done the dirty work for the Alabama ground game during the 2023 season. According to Pro Football Focus, the senior ranks 19th nationally in missed tackles forced after a rush with 38 across his team-high 136 carries this season. He has gained 67.6 percent of his rushing yards (427 of 632 yards) after contact this season while averaging 3.14 yards after contact per carry.

BIG PLAY BURTON: Jermaine Burton has emerged as a big-play threat for the Crimson Tide this season. The senior leads UA with 537 yards and five touchdowns on 26 receptions. A total of 15 of his receptions have converted a first down while Burton averages 20.7 yards per reception to lead the SEC and rank ninth nationally in that category.

DEFENSIVE NOTES

LIMITING THE POINTS: Alabama's defense has held its opponents to a combined 160 points on the season, 34 of which came against then-No. 11/10 Texas. Despite the matchup with the Longhorns, the Tide defense is averaging just 17.8 points allowed per game, a total that ranks 18th nationally and second in the SEC.

ADJUSTING AT THE BREAK: The Crimson Tide defense has allowed just 63 points in the second half of games this season, including 31 in the third quarter and 32 in the fourth. Teams are averaging just 7.0 points in the second half against UA, with the defense allowing a touchdown or less in seven contests. Below is a look at how teams have fared against Alabama coming out of the halftime break.

Second-Half Scoring Defense

Opponent	Points
Middle Tennessee	7
Texas	21
USF	0
Ole Miss	3
Mississippi State	7
Texas A&M	3
Arkansas	15
Tennessee	0
LSU	7
TOTAL	63 (7.0 ppg)

PICK PARADE: The Crimson Tide has totaled eight interceptions to start the 2023 campaign and has recorded at least one interception in six of nine total contests this season. For comparison, the Crimson Tide finished with seven total picks across 13 games a season ago.

GETTING IN THE BACKFIELD: The Tide defense has gotten in opponents' backfields with regularity this season. Through nine games, Alabama has accumulated 58.0 tackles for loss (-270 yards) and 29.0 sacks (-203 yards). The Tide is averaging 6.4 tackles for loss per game to rank 30th nationally and is 11th in the country with a 3.2 sacks per game average.

GETTING IN THE BACKFIELD - MORE RECENTLY: In the last six of the last seven contests dating back to the USF matchup, Alabama's defense has finished with at least 6.0 TFLs and 3.0 sacks-or-better each game. Below is a look at how the defense has fared since the Tampa trip.

Defense since Texas

Opponent	Tackles for Loss	Sacks
USF	10.0 (-31 yards)	5.0 (-21 yards)
Ole Miss	10.0 (-48 yards)	5.0 (-32 yards)
Mississippi State	8.0 (-27 yards)	4.0 (-22 yards)
Texas A&M	6.0 (-35 yards)	5.0 (-31 yards)
Arkansas	7.0 (-46 yards)	4.0 (-38 yards)
Tennessee	8.0 (-44 yards)	3.0 (-33 yards)
LSU	1.0 (-4 yards)	1.0 (-4 yards)
TOTAL	50.0 (-235 yards)	27.0 (-181 yards)
AVERAGE	7.1 per game	3.9 per game

KEEPING THE GROUND GAME IN-CHECK: The Crimson Tide defense limited Texas A&M to only 67 yards rushing in their Oct. 7 matchup. Entering this weekend's contest with Kentucky, Alabama's defensive unit has held 20 of its last 37 opponents (dating back to the 2021 season) to less than 100 yards rushing. UA has also limited 10 of the last 22 opponents to 80 yards or less dating back to the start of the 2022 campaign, including three times in 2023.



TURNOVERS, TURNOVERS, TURNOVERS: Alabama has forced at least one turnover in 108 of the last 122 contests (dating back to the start of the 2015 season). During the current run, Alabama has forced 187 turnovers (121 interceptions, 66 fumbles) and returned 42 of those miscues for touchdowns.

SHUTOUTS SINCE 2007: Since head coach Nick Saban arrived in 2007, Alabama has recorded 26 shutouts, including 12 in Southeastern Conference play. With its 34-0 win over Austin Peay on Nov. 19 last year, the Crimson Tide defense has 12 more shutouts than its nearest competitor over that span. Ranking second in shutouts during that time is Ohio State with 14.

10 POINTS OR LESS: Alabama's trademark has been its defense ever since head coach Nick Saban's arrival on campus. Since that first season in Tuscaloosa, Saban-coached defenses have held the Crimson Tide's opponents to 10 points or less on 105 occasions. Dating back to the start of the 2015 season, UA's defense has limited the opposition to 10 or fewer points 49 times across 122 total contests.

Year	10 Points or Less Games/Games	Shutouts
2023	3/9	0
2022	5/13	2
2021	3/15	0
2020	3/13	1
2019	6/13	0
2018	5/15	2
2017	9/14	
2016	9/15	2
2015	6/15	$ \begin{array}{r} 2\\ 2\\ 3\\ 4\\ 3\\ 0\\ 0 \end{array} $
2014	7/14	2
2013	9/13	3
2012	7/14	4
2011	9/13	3
2010	8/13	0
2009	7/14	1
2008	7/14	2
2007	2/13	0

Opponents Held to 10 Points or Less Under Nick Saban

HARD TO FIND THE END ZONE AGAINST THE TIDE: Since the start of the 2009 season, no team has allowed fewer touchdowns than the Crimson Tide. Alabama has surrendered only 356 touchdowns over the last 203 games. That is 53 fewer than second-place lowa (409).

Fewest TDs Allowed (since 2009)

Те	am	Touchdowns
1.	ALABAMA	356
2.	lowa	409
3.	Wisconsin	418
4.	Penn State	433
5.	Ohio State	451
6.	Michigan	452
7.	Georgia	461

TOUGH SLEDDING ON THE GROUND: Alabama's defense has been a force in the run game since head coach Nick Saban's arrival on campus. More recently, the Tide has given up just 86 rushing scores in the last 122 games (dating to the start of the 2015 season). Overall since Saban arrived in 2007, UA has allowed the fewest rushing touchdowns in the nation at 142, a total that is 31 fewer than second-place lowa.

1.	ALABAMA	142
2.	lowa	173
3.	Ohio State	200
4.	Wisconsin	205
5.	Clemson	207
6.	Utah	208

RUSHING DEFENSE: UA has surrendered only 35 individual 100-yard rushing performances dating back to the 2005 season, a mark that is the fewest in the nation. Since head coach Nick Saban's arrival in 2007, the Tide has allowed 30 players to rush for more than 100 yards in a game.

Fewest 100-Yard Rushing Games Allowed (FBS teams since 2005)

1.	ALABAMA	35
2.	Ohio State	47
3.	Georgia	48
4.	Utah	51
5.	Boise State	59
6.	BYU	61

TURNER OFF THE EDGE: Through nine games, Dallas Turner has accumulated 38 total tackles, including a team-high 10.5 for loss (-69 yards) and seven sacks (-55 yards). Turner's seven sacks are tied for second in the SEC and ninth nationally while his 0.78 sacks per game average is second in the conference and ranks 14th in Division I. He is also tied for second in the conference and 11th nationally in total tackles for loss. Turner is on-pace for 14.5 tackles for loss and 9.5 sacks in the regular season. For comparison, Will Anderson Jr. finished with 17 tackles for loss and 10 sacks in 2022 when he swept the national defensive player of the year awards.

BRAS ON THE OTHER SIDE: Chris Braswell has paired with Dallas Turner to make things difficult on opposing offenses. The senior linebacker has accumulated 34 total tackles, including nine for loss (-42 yards) and 6.5 sacks (-38 yards) to rank second on UA, just behind Turner in both categories. Braswell's sack total is third in the SEC while he ranks in the league's top-10 for TFLs.

OUTSIDE LBS WREACKING HAVOC: Alabama outside linebacker Dallas Turner is playing the best football of his career. In addition to his tackle for loss and sack totals, he is 13th in total pressures according to Pro Football Focus with 38, including eight sacks, eight quarterback hits and 22 hurries. Turner has graded out at 10th nationally in pass-rush grade (86.3) and owns a PRP (combines sacks, hits and hurries relative to how many times a player rushes the passer) of 11.7 that is sixth among all Division I defenders. Fellow outside linebacker Chris Braswell is close behind in PRP, ranking 10th nationally at 11.0.

BAMA CORNERS LOCKING IT DOWN: Alabama cornerbacks Kool-Aid McKinstry and Terrion Arnold are two of the top-graded defensive backs according to Pro Football Focus. Among players who have been in coverage on 80 percent of their snaps in 2023, McKinstry has graded out at third nationally with Arnold close behind in 13th. Kool-Aid has been targeted just 31 times in nine games, allowing 139 total yards receiving and ranks 10th in forced incompletions at eight. Arnold is sixth nationally in forced incompletions (9) with a 69.0 NFL passer rating on his targets, ranking 16th nationally.

TIDE SAFEIES SHOWING OUT: Alabama safeties Caleb Downs, Malachi Moore and Jaylen Key are also among the highest rated defensive backs in the country. Downs ranks sixth nationally in coverage grade with three forced incompletions and two picks. Moore has added 37 stops with four tackles for loss and one interception. Jaylen Key has surrendered just a 53.4 NFL passer rating against that ranks ninth nationally among players with 80 percent of their snaps in coverage.

SPECIAL TEAMS NOTES

ALL-TIME POINTS LEADER: Will Reichard is quickly approaching the NCAA's alltime career points mark. Now in his graduate year, Reichard has accumulated 502 total points to rank third in NCAA history and atop the kicking points list. The all-time NCAA record of 530 is held by quarterback Keenan Reynolds of Navy from 2012-15. Below is a look at where Reichard currently sits.

NCAA All-Time Career Points List

Rank	Player (Pos.)	Years	Points
1.	Keenan Reynolds (QB)	2012-15	530
2.	Kenneth Dixon (RB)	2012-15	522
3.	WILL REICHARD (PK)	2019-Present	502

SEC POINTS LEADER - WILL REICHARD: With his PAT make following the Crimson Tide's first touchdown against Arkansas on Oct. 14, Will Reichard became the Southeastern Conference's career points leader. Reichard entered the matchup with the Razorbacks tied at 480 points with former Auburn kicker Daniel Carlson for the league's all-time mark.

MOVING UP THE CAREER FIELD GOALS LIST: Placekicker Will Reichard ranks third on the Alabama career list for field goals with 77. Below is a look at where Reichard ranks entering this weekend.

Alabama	Career	Field	Goals	List	
D					V.

<u>2.</u> 3.	WILL REICHARD	2019-Present	77 (92)
2	Philip Dovle	1987-90	78 (105)
1.	Leigh Tiffin	2006-09	83 (111)
Rank	Player	Years	Field Goals (Attempts)

PATs FOR REICHARD: Will Reichard owns the Crimson Tide's career record for made PATs. Entering this weekend's contest, Reichard has made 271-of-273 career PATs. The senior recorded nine PATs against ULM on Sept. 17 of last season to move past the former record of 186 (188 attempts) by Adam Griffith from 2013-16.

50-PLUS FOR REICHARD: A 50-yard field goal from Will Reichard midway through the fourth quarter against then-No. 17/15 Tennessee represented his second from 50-plus this season. The three-point make was also the seventh for Reichard from 50 yards or better during his career to tie him with Van Tiffin (1983-86) for the Alabama all-time mark. Tiffin used a kicking tee for the entirety of his career.

BIG LEG BURNIP: James Burnip has shined in year three with the Tide. He has accumulated 1,785 yards on 37 punts to average 48.2 yards per boot. Burnip's 48.2 mark is third in the SEC and fifth nationally. The Aussie has boomed 16 punts of 50-plus yards this season, including a career-long 67-yarder at Mississippi State on Sept. 30. The punt against the Bulldogs was Burnip's fourth of 60-plus this season to go with his 61-yarder against then-No. 11/10 Texas on Sept. 9, a 60-yarder one week later at USF and a 63-yarder at Texas A&M on Oct. 7. Burnip's 67-yarder in Starkville was the longest punt for the Crimson Tide since JK Scott's 73-yard kick against Ohio State in the 2014 CFP Semifinal at the Allstate Sugar Bowl.

SERIES NOTES

THE ALABAMA-KENTUCKY SERIES: Alabama and Kentucky will meet for the 42nd time in series history and first time in Lexington since 2013 when the two teams square off on Saturday morning. The Crimson Tide holds a 38-2-1 all-time advantage in the series and has won seven straight against the Wildcats. The two teams first met on Nov. 17, 1917, with Thomas Kelley's Crimson Tide squad posting a 27-0 win in Lexington. UA and UK then met every year from 1922-47, with the exception of 1943 due to World War II. Since that 1947 season, the Tide and Wildcats have met just 15 times with Alabama holding a 14-1 advantage over that stretch. The Alabama-Kentucky series has been played at five different sites, including Birmingham, Lexington, Louisville, Montgomery and Tuscaloosa.

Kentucky (Alabama leads, 38-2-1)

Nentucky (Alaba Date	Result	Site	Score	Total
Nov. 17, 1917	W	A	27-0	27-0
Nov. 18, 1922	L	A	0-6	27-6
Nov. 10, 1923	Ŵ	H	16-8	43-14
Nov. 8, 1924	W	H	42-7	85-21
Nov. 7, 1925	W	Н*	31-0	116-21
Nov. 6, 1926	W	Н*	14-0	130-21
Nov. 5, 1927	W	Н*	21-6	151-27
Nov. 10, 1928	W	H**	14-0	165-27
Nov. 9, 1929	W	H**	24-13	189-40
Nov. 1, 1930	W	А	19-0	208-40
Dct. 31, 1931	W	Н	9-7	217-47
Oct. 29, 1932	W	А	12-7	229-54
Nov. 4, 1933	W	Н*	20-0	249-54
Nov. 3, 1934	W	А	34-14	283-68
Nov. 2, 1935	W	Н*	13-0	296-68
Oct. 31, 1936	W	А	14-0	310-68
Oct. 30, 1937	W	Н	41-0	351-68
Oct. 29, 1938	W	А	26-6	377-74
Nov. 4, 1939	Т	H*	7-7	384-81
Nov. 2, 1940	W	А	25-0	409-81
Nov. 1, 1941	W	Н	30-0	439-81
Oct. 24, 1942	W	А	14-0	453-81
Oct. 27, 1944	W	H**	41-0	494-81
Nov. 3, 1945	W	A***	60-19	554-100
Oct. 26, 1946	W	H**	21-7	575-107
Nov. 1, 1947	W	А	13-0	588-107
Sept. 23, 1972	W	H*	35-0	623-107
Sept. 22, 1973	W	А	28-14	651-121
Oct. 4, 1980	W	Н	45-0	696-121
Sept. 19, 1981	W	А	19-10	715-131
Oct. 1, 1988	W	А	31-27	746-158
Sept. 23, 1989	W	Н	15-3	761-161
Oct. 5, 1996	W	Н	35-7	796-168
Oct. 4, 1997	L/OT	А	34-40	830-208
Sept. 13, 2003	W	Н	27-17	857-225
Oct. 9, 2004	W	А	45-17	902-242
Oct. 4, 2008	W	Н	17-14	919-256
Oct. 3, 2009	W	А	38-20	957-276
Oct. 12, 2013	W	А	48-7	1,005-283
Oct. 1, 2016	W	Н	34-6	1,039-289

2023 PRESEASON ALL-SEC TEAMS

COACHES

First Team (5) JC Latham (OL) Kool-Aid McKinstry (DB, RS) Will Reichard (PK) Dallas Turner (LB) Second Team (7) Tyler Booker (OL) Jermaine Burton (WR) Justin Eboigbe (DL) Kneeland Hibbett (SN) Jase McClellan (RB) Malachi Moore (DB) Jaheim Oatis (DL) *Third Team (3)* Chris Braswell (LB) Ja'Corey Brooks (WR) Tim Smith (DL)

PRESS - MEDIA DAYS

First Team (6) Kneeland Hibbett (SN) JC Latham (OL) Kool-Aid McKinstry (DB/RS) Will Reichard (PK) Dallas Turner (LB)

Second Team (7)

Tyler Booker (OL) Ja'Corey Brooks (WR) Justin Eboigbe (DL) Jase McClellan (RB) Seth McLaughlin (C) Malachi Moore (DB) Jaheim Oatis (DL) *Third Team (3)* Chris Braswell (LB) Jermaine Burton (WR) Tim Smith (DL)



THE UNIVERSITY OF ALABAMA / CRIMSON TIDE / FOOTBALL NOTES

Nov. 21, 2020	W	Н	63-3	1,102-292
*Birmingham				
**Montgomery				
***Louisville, Ky.				

SABAN vs. KENTUCKY: Alabama head coach Nick Saban is 8-0 in his career against Kentucky and owns a 5-0 mark against the Wildcats while at Alabama.

Saban vs. Kentucky (Saban leads, 8-0)

Date	Result	Site	Score	Total
Oct. 14, 2000	W	Н	34-0	34-0
<u>Oct. 13, 2001</u>	W	А	29-25	63-25
Nov. 9, 2002	W	Н	33-30	96-55
Oct. 4, 2008	W	Н	17-14	113-69
<u>Oct. 3, 2009</u>	W	А	38-20	151-89
<u>Oct. 4, 2013</u>	W	А	48-7	199-96
<u>Oct. 1, 2016</u>	W	Н	34-6	233-102
Nov. 21, 2020	W	Н	63-3	296-105

GENERAL NOTES

ALABAMA DEGREES: Alabama's success on the field over the past 16 seasons under Nick Saban has coincided with the Tide's success in the classroom. The 2023 squad is no exception as the Crimson Tide entered the season with 11 student-athletes who already had their degrees in-hand and are wearing an SEC Graduate patch on their jersey. The list of graduates includes Chris Braswell, James Burnip, Darrian Dalcourt, Justin Eboigbe, Terrence Ferguson II, Jaylen Key, Jase McClellan, Seth McLaughlin, Malachi Moore, Will Reichard and Roydell Williams. Since Saban's arrival in 2007, Alabama football has seen a total of 642 degrees earned, including 100 master's.

CHAMPIONS IN THE CLASSROOM: Alabama's achievements in the classroom have been most impressive during national title seasons. Those six squads (2009, 2011, 2012, 2015, 2017 and 2020) included 139 student-athletes who had earned their degrees prior to game time.

APR SUCCESS: According to the most recent Academic Progress Rate (APR) numbers that were announced by the NCAA last May, figures that cover the four-year period extending from the 2018-19 through 2021-22 school years, the Crimson Tide continued to score well above the national cutoff standard. The football program's total average of 995 was tied for the best among all Southeastern Conference schools and bettered the national average for football by more than 25 points. In total, the football program was one of 15 University of Alabama sports to score a 995 or better.

RETURNING HOME: Each year during head coach Nick Saban's tenure at least one Alabama player leaves campus early to declare for the NFL Draft. The Tide staff has made it a point to stay connected with guys who begin their pro careers but have yet to graduate in hopes of one day helping them earn a degree. UA's academics staff has succeeded in that task for a total of 15 players that have returned from pro careers to earn their first or second degree. The list of 15 includes: Ha Ha Clinton-Dix, Terrence Cody, Landon Collins, Glen Coffee, Amari Cooper, Ronnie Harrison, Derrick Henry, Marlon Humphrey, Nico Johnson, Rolando McClain, Dee Milliner, Bo Scarbrough, Vinnie Sunseri, Tua Tagovailoa and Chance Warmack (master's). Additionally, Jimmy Johns returned to the Capstone to receive his degree in May 2023.

McLAUGHLIN NAMED CAMPBELL SEMIFINALIST: Alabama center Seth McLaughlin was selected as a semifinalist for the William V. Campbell Trophy, the National Football Foundation announced on Sept. 27. The Campbell recognizes an individual as the absolute best football scholar-athlete in the nation for his combined academic success, football performance and exemplary leadership. The NFF will announce 12-14 finalists on Oct. 25 with the winner being announced at the 65th NFF Annual Awards Dinner in Las Vegas on Dec. 5.

NEW HIRES: Saban's 2023 coaching staff features three new hires including Robert Bala (inside linebackers), Tommy Rees (offensive coordinator/quarterbacks) and Kevin Steele (defensive coordinator).

ALABAMA'S TV RECORD: Alabama's matchup with then-No. 14/13/13 LSU on CBS last weekend was the Crimson Tide's 481st televised game. Alabama has compiled a 336-141-4 (.703) all-time record in televised games (not including pay-per-view, tape-delayed or closed-circuit telecasts).

200 NATIONAL TV APPEARANCES IN 214 GAMES: Alabama's win over then-No. 14/13/13 LSU last weekend was the Tide's 200th nationally televised game since the start of the 2008 season, including every contest since the start of 2014.

174-9 UNDER SABAN WHEN LEADING AT THE HALF: Under head coach Nick Saban, Alabama is 174-9 (.951) when leading at the half. UA is also 157-4 (.975) when leading by seven or more points at the break during the Saban era. The Crimson Tide has held the lead at the half in 92 of its last 122 games (dating back to the start of the 2015 season).

MOST WINS BY ACTIVE HEAD COACH: Alabama head coach Nick Saban's 288 career wins are the most career victories by an active FBS head coach. Saban ranks just ahead of North Carolina's Mack Brown, who has 281, with LSU's Brian Kelly close behind in third, collecting 279 career wins across his stops.

Most Wins by an Active FBS Head Coach

	Coach	Current School	Wins
1.	NICK SABAN	ALABAMA	288
2.	Mack Brown	North Carolina	281
3.	Brian Kelly	LSU	279
4.	Kirk Ferentz	lowa	205
	Willie Fritz	Tulane	

SABAN MOVING UP SEC WINS LIST: Alabama head coach Nick Saban's 154 conference wins (including SEC championship games) are second on the SEC career conference wins list. Saban is also first in league history for SEC regular season winning percentage at .832 (154-31) with the next closest being Georgia head coach Kirby Smart at .826 (57-12). Additionally, Saban is second on the league's career wins list at 246 victories.

SEC Regular Season Conference Victories*

	Coach	School(s)	Wins
1.	Paul "Bear" Bryant	Kentucky 1946-53/Alabama 1958-82	159
2.	NICK SABAN	LSU 2000-04/Alabama 2007-Present	154
3.	Steve Spurrier	Florida 1990-2001/South Carolina 2005-15	131
4.	Johnny Vaught	Ole Miss 1947-70, 1973	106
5.	Vince Dooley	Georgia 1964-88	105

SEC Regular Season Conference Winning Percentage*#

	Coach	School(s)	Pct.
1.	NICK SABAN	LSU 2000-04/UA 2007-Present	.832
2.	Kirby Smart	Georgia 2016-Present	.826
3.	Robert Neyland	Tennessee 1926-34, 1936-40, 46-52	.787
4.	Frank Thomas	Alabama 1931-46	.765
5.	Paul "Bear" Bryant	Kentucky 1946-53/Alabama 1958-82	.764

Regular Season Victories - All Games*

	Coach	School(s)	Wins
1.	Paul "Bear" Bryant	Kentucky 1946-53/Alabama 1958-82	292
2.	NICK SABAN	LSU 2000-04/Alabama 2007-Present	246
3.	Steve Spurrier	Florida 1990-2001/South Carolina 2005-15	206
4.	Vince Dooley	Georgia 1964-88	201
5.	Dan McGugin	Vanderbilt 1904-17, 1919-34	197

* - all categories include SEC Championship Games; # - minimum five years

TOUGH TO GET SABAN'S TIDE TWICE: During his tenure at Alabama, head coach Nick Saban has suffered 28 total losses. Of those 28 losses, the Crimson Tide and Saban have had the opportunity to face the team that beat them at a later date on 24 occasions. In those 24 rematches, Alabama owns a 22-2 mark when avenging its previous loss. The only two times the Crimson Tide has fallen in back-to-back games against the same opponent is LSU (2010-11) and Ole Miss (2014-15). The Crimson Tide has not yet had the opportunity to bounce back from losses against Utah (2009), Clemson (2018), Georgia (2021) and Texas (2023).

SABAN LEADS IN WINS vs. TOP-FIVE TEAMS: Alabama's 27-6 win over No. 4 Cincinnati in the 2021 College Football Playoff Semifinal at the Goodyear Cotton Bowl Classic on Dec. 31 was Nick Saban's 29th career victory against a team ranked in the top five of the Associated Press Top 25 Poll, the most in college football history. Saban's 29-15 career record in top-five contests gives him a .659 winning percentage, which is also college football's best. Following Saban on the all-time victory list are Bobby Bowden (18/.378 winning percentage), Barry Switzer (15/.516), Woody Hayes (15/.516), Steve Spurrier (15/.429) and Lou Holtz (15/.419).

AGAINST THE TOP 10: Alabama owns an 84-79-1 (.515) all-time record against teams ranked in the top-10 of the Associated Press poll. Since the start of the 2008 season, the Crimson Tide has posted a 35-13 (.729) overall record against top-10 teams, including a 20-7 (.741) mark versus the top 10 since the inception of the College Football Playoff. In Saban's six national championship seasons at Alabama, his teams have gone 18-2 (.900) against top-10 opponents.

BEATING THE BEST: The Crimson Tide is 79-21 (.790) against the Associated Press Top 25 since the start of 2008. That record includes a 3-1 record in 2023 with wins against then-No. 15 Ole Miss on Sept. 23, then-No. 17 Tennessee on Oct. 21 and most recently against then-No. 13 LSU.

SABAN vs. AP TOP 25 OPPOSITION: The Crimson Tide's 42-28 win over then-No. 13 LSU on Nov. 4 was Nick Saban's 103rd career win, and 81st at Alabama, against the Associated Press Top 25. Saban moved past Joe Paterno (86) for the most career wins against the AP Top 25 when he defeated then-No. 22 Auburn on Nov. 28, 2020. The late Florida State legend Bobby Bowden ranks third all-time (82), while Alabama's Paul "Bear" Bryant is fourth (66). Former Duke, Florida and South Carolina coach Steve Spurrier is fifth (64). Saban's winning percentage against AP ranked teams (103-47, .687) tops Bryant (.592), Bowden (.557), Spurrier (.529) and Paterno (.512).

Most Wins vs. Opponents Ranked in the Ass	ociated Press Top 25
Coach	Wins (Pct.)
NICK SABAN	103 (.687)
Joe Paterno	86 (.512)
Bobby Bowden	82 (.557)

 Paul "Bear" Bryant
 66 (.592)

 Steve Spurrier
 64 (.529)

 DOMINATING THE AP TOP 25: Alabama's 45-20 win over then-No. 11 Kansas

 State in the Allstate Sugar Bowl to close out the 2022 campaign was head coach Nick

 Saban's 23rd career win by 25-plus points against a ranked opponent. Saban is the all-time leader for the most wins by 25-plus points in the Associated Press Poll Era (since 1936), sitting just ahead of Bobby Bowden's previous record of 20. Saban is also the NCAA record holder with 25 career wins of 20-plus points against AP top-15

opponents, including the win over the Wildcats. A total of 22 of Saban's career 20-plus point wins against AP top-15 opponents have come while at UA.
50-PLUS vs. RANKED OPPONENTS: Under head coach Nick Saban, Alabama has posted 50-plus points against Associated Press Top 25 teams on seven occasions. The meet recent instance came on Jan. 11. 2021 at the College Feetball Playoff National Content of the cont

posted 50-plus points against Associated Press Top 25 teams on seven occasions. The most recent instance came on Jan. 11, 2021 at the College Football Playoff National Championship Game when the Crimson Tide defeated then-No. 3/3/3 Ohio State, 52-24. Below is a look at Saban's 50-plus point games vs. ranked teams.

Most Po	oints by UA	vs. Ranked	Opponents	Under	Saban

Rank	Opponent	Date	Score (Points)
1.	#21 Texas A&M	Oct. 18, 2014	59-0 (59)
2.	#15 Auburn	Nov. 29, 2014	55-44 (55)
3.	#15 Florida	Dec. 3, 2016	54-16 (54)
4.	#3 Ohio State	Jan. 11, 2021	52-24 (52)
	#11 Florida	Dec. 19, 2020	52-46 (52)
	#13 Texas A&M	Oct. 3, 2020	52-24 (52)
	#20 USC	Sept. 3, 2016	52-6 (52)

SABAN AT No. 1: Alabama head coach Nick Saban has coached the most games as the Associated Press Poll's No. 1 team among active head coaches. Following last season's Oct. 8 victory over Texas A&M, Saban has coached 98 games as the nation's top-ranked team, which is 71 more games than Kirby Smart's 27. Close behind Smart is Dabo Swinney at 21.

MORE THAN A DECADE AT No. 1: With Alabama's Aug. 15 preseason ranking at No. 1 in 2022, the Crimson Tide has been ranked No. 1 in the Associated Press poll at least once each season since 2008. The 15-year streak is the longest by any program and coach in the history of the AP rankings. The previous long streak by any one team was seven seasons by Miami (Fla.) from 1986-92. The previous streak by one coach is six straight seasons, which was accomplished by Frank Leahy at Notre Dame in 1943 and continued from 1946-50 following an absence while Leahy served in the Navy.

SIX RINGS IN 12 SEASONS: The Crimson Tide's win in the 2021 College Football Playoff National Championship Game helped Alabama claim its sixth national title in 12 seasons, making UA the first team in the Associated Press Poll Era (since 1936) to win six championships over a 12-season span. The only other team in college football history to win six titles in a quarter of a century or less was also Alabama, coming across a 19-season stretch from 1961-79.

SIGN WITH THE TIDE, LEAVE WITH A RING: Since Nick Saban's arrival at Alabama in 2007, members of each one of his recruiting classes have won at least one national championship. The 2009 class tops the list with three to their name while the 2008, 2010, 2011, 2012, 2014, 2015 and 2017 classes each achieved two national titles during their time in Tuscaloosa. The 2007, 2013, 2016, 2018, 2019 and 2020 classes can each claim one national title with the latter group still having time to add to that number.

BAMA IN THE NFL

LEADING THE WAY TO THE NFL: As of the 2023 NFL Draft, Alabama has had more draft picks over the last 15 drafts (123) than any other program in the nation. The list of 123 features 12 Super Bowl champions, 27 Pro Bowl selections, 14 First Team All-Pro members and one Offensive Rookie of the Year.

2023 NFL DRAFT: The Crimson Tide saw 10 former players selected in the 2023 NFL Draft, including three first-round picks in quarterback Bryce Young (No. 1, Carolina Panthers), linebacker Will Anderson Jr. (Houston Texans) and running back Jahmyr Gibbs (No. 12, Detroit Lions). Defensive back Brian Branch (Lions) went early in the second round while four former Tide standouts went in the third round - Tyler Steen (Philadelphia Eagles), Byron Young (Las Vegas Raiders), Jordan Battle (Cincinnati Bengals) and Cameron Latu (San Francisco 49ers). Henry To'oTo'o was next up, going in the fifth round (Texans) with DeMarcco Hellams (Atlanta Falcons) rounding out the group following his seventh-round selection.

SABAN AND FIRST ROUND NFL DRAFT PICKS: Since the advent of the NFL Draft, Alabama head coach Nick Saban has produced the most first rounders of any NCAA Division I head coach with 49 players chosen in the opening round of the draft, including 44 while at Alabama. The Crimson Tide's three first-round selections in the 2023 NFL Draft extended Saban's all-time mark, producing 16 more first-rounders than second-place Joe Paterno (33).

Most NFL First Round Draft Picks by Head Coach (through 2023 Draft)

	Coach	School(s)	First Round Pic	ks
1.	NICK SABAN	Toledo/Michigan State/LS	U/Alabama	49
2.	Joe Paterno	Penn State		33
3.	Bobby Bowden	Samford/West Virginia/Florid	a State	32

QUICK HITS ON ALABAMA'S NFL DRAFT SUCCESS: Below is a look at some of Alabama's recent success in the NFL Draft.

- Over the last 15 NFL Drafts, Alabama has produced 123 total picks which is more than any other program in the nation. Of those 123, an impressive 44 (35.8 percent) have been first-rounders.
- Since 2000, the Crimson Tide has produced an NCAA-leading 46 first-rounders, a number that is nine better than the next closet school in Ohio State (37).
- Since 2010, Alabama has had an NCAA-best 43 players selected in the first round, a number that nearly doubles the next closest school in OSU (24).
- In 2023, Bryce Young became the only Alabama player in program history to be selected first overall in the Common Draft Era (since 1967). Young is also the only player to go 1-1 during head coach Nick Saban's career.



- Will Anderson Jr.'s third overall selection matched Marcell Dareus (2011) and Quinnen Williams (2019) for the highest defender taken during Saban's tenure in Tuscaloosa.
- With Young at No. 1 and Anderson Jr. at No. 3, UA produced the first offensive and defensive player taken in the 2023 NFL Draft.
- Jahmyr Gibbs went 12th overall to the Detroit Lions, making him the secondhighest running back selected during Saban's tenure. He trailed only Trent Richardson, who went No. 3 overall to the Cleveland Browns in the 2012 Draft.
- With the selection of Young in the 2023 NFL Draft, Alabama has had at least one player selected in the first round of 15 straight drafts (2009-present) to set the new NCAA record. The Crimson Tide was previously tied with Miami (1995-2008), who owned the old mark of 14 consecutive first-rounders
- Alabama has produced multiple first round picks in 12 of the last 15 NFL Drafts with single first-round selections in 2009, 2015 and 2016.
- With Jameson Williams' selection in the 2022 NFL Draft, Alabama became the just the second college program to produce a first-rounder at wideout in a threeyear stretch. Tennessee also accomplished the feat from 1982-84.
- After the 2021 NFL Draft, Alabama became the first school in the modern draft era to have four wide receivers drafted in the first round in a two-year span (2020 – Henry Ruggs III, Jerry Jeudy; 2021 – DeVonta Smith, Jaylen Waddle).
- Also in 2021, Alabama became one of just two schools (Oklahoma) to have quarterbacks selected in the first round in back-to-back years (2020 –Tua Tagovailoa; 2021 – Mac Jones).
- With the first-round selection of Tagovailoa in the 2020 NFL Draft, Saban has
 produced at least one first-rounder at every starting position on offense and
 defense during his illustrious collegiate head coaching career.

CRIMSON TIDE IN THE NFL: Alabama entered Week 1 of the 2023-24 NFL season with 58 players on active 53-man rosters, the most of any college. In total, the Crimson Tide currently has 74 players on an NFL roster (including reserve/practice squad) and is represented on 26 of the league's 32 teams. Below is a look at where former Crimson Tide standouts are currently playing.

ALABAMA PLAYERS IN THE NFL

ALABAMA PLAYERS IN	I HE NFL	
Jonathan Allen	Washington Commanders	Defensive Tackle
Will Anderson Jr.	Houston Texans	Defensive End
Jalyn Armour-Davis	Baltimore Ravens	Cornerback
^Anthony Averett	Detroit Lions	Cornerback
Christian Barmore	New England Patriots	Defensive Lineman
Jordan Battle	Cincinnati Bengals	Safety
Bradley Bozeman	Carolina Panthers	Center/Guard
Brian Branch	Detroit Lions	Defensive Back
^Deonte Brown	Carolina Panthers	Offensive Guard
Tony Brown	Indianapolis Colts	Cornerback
Isaiah Buggs	Detroit Lions	Defensive Lineman
^Shyheim Carter	Tennessee Titans	Defensive Back
Amari Cooper	Cleveland Browns	Wide Receiver
Lester Cotton	Miami Dolphins	Offensive Guard
Raekwon Davis	Miami Dolphins	Defensive Tackle
Landon Dickerson	Philadelphia Eagles	Offensive Guard
*Trevon Diggs	Dallas Cowboys	Cornerback
^Kenyan Drake	Cleveland Browns	Running Back
^Rashaan Evans	Dallas Cowboys	Linebacker
Minkah Fitzpatrick	Pittsburgh Steelers	Safety
^Miller Forristall	Los Angeles Rams	Tight End
Jahmyr Gibbs	Detroit Lions	Running Back
Da'Shawn Hand	Miami Dolphins	Defensive Tackle
Christian Harris	Houston Texans	Linebacker
*Damien Harris	Buffalo Bills	Running Back
Najee Harris	Pittsburgh Steelers	Running Back
^Ronnie Harrison Jr.	Indianapolis Colts	Safety
*J.C. Hassenauer	New York Giants	Center
DeMarcco Hellams	Atlanta Falcons	Safety
Derrick Henry	Tennessee Titans	Running Back

Marlon Humphrey	Baltimore Ravens	Cornerback
Jalen Hurts	Philadelphia Eagles	Quarterback
Eddie Jackson	Chicago Bears	Defensive Back
*Kareem Jackson	Denver Broncos	Safety
Josh Jacobs	Las Vegas Raiders	Running Back
Anfernee Jennings	New England Patriots	Linebacker
Jerry Jeudy	Denver Broncos	Wide Receiver
Josh Jobe	Philadelphia Eagles	Cornerback
Julio Jones	Philadelphia Eagles	Wide Receiver
Mac Jones	New England Patriots	Quarterback
Ryan Kelly	Indianapolis Colts	Center
*Cameron Latu	San Francisco 49ers	Tight End
^Alex Leatherwood	Cleveland Browns	Offensive Tackle
Phidarian Mathis	Washington Commanders	Defensive Tackle
^AJ McCarron	Cincinnati Bengals	Quarterback
Xavier McKinney	New York Giants	Safety
John Metchie III	Houston Texans	Wide Receiver
C.J. Mosley	New York Jets	Linebacker
Evan Neal	New York Giants	Offensive Tackle
Daron Payne	Washington Commanders	Defensive Tackle
LaBryan Ray	Carolina Panthers	Defensive Tackle
Jarran Reed	Seattle Seahawks	Nose Tackle
Eli Ricks	Philadelphia Eagles	Cornerback
Calvin Ridley	Jacksonville Jaguars	Wide Receiver
A'Shawn Robinson	New York Giants	Defensive Lineman
Brian Robinson Jr.	Washington Commanders	Running Back
Cam Robinson	Jacksonville Jaguars	Offensive Lineman
JK Scott	Los Angeles Chargers	Punter
DeVonta Smith	Philadelphia Eagles	Wide Receiver
Irv Smith Jr.	Cincinnati Bengals	Tight End
Tyler Steen	Philadelphia Eagles	Offensive Lineman
Pat Surtain II	Denver Broncos	Cornerback
Tua Tagovailoa	Miami Dolphins	Quarterback
Dalvin Tomlinson	Cleveland Browns	Defensive Tackle
Henry To'oTo'o	Houston Texans	Linebacker
Jaylen Waddle	Miami Dolphins	Wide Receiver
Levi Wallace	Pittsburgh Steelers	Cornerback
Jameson Williams	Detroit Lions	Wide Receiver
Jonah Williams	Cincinnati Bengals	Offensive Tackle
Quinnen Williams	New York Jets	Defensive Lineman
*Jedrick Wills Jr.	Cleveland Browns	Offensive Tackle
Mack Wilson Sr.	New England Patriots	Linebacker
Bryce Young	Carolina Panthers	Quarterback
Byron Young	Las Vegas Raiders	Defensive Tackle
* - Reserve/Injured	<u> </u>	

^ - Practice Squad Team listed as of Nov. 9, 2023

LEADERS IN THE LEAGUE: Every year, the National Football League allows each of its 32 teams to name up to eight team captains. The start of the 2023-24 season featured 13 former Crimson Tide players who were selected as one of the permanent captains for their respective squad. The list of captains to start the year included Jonathan Allen (Commanders), Derrick Henry (Titans), Jalen Hurts (Eagles), Eddie Jackson (Bears), Kareem Jackson (Broncos), Josh Jacobs (Raiders), Mac Jones (Patriots), Ryan Kelly (Colts), Xavier McKinney (Giants), C.J. Mosley (Jets), DeVonta Smith (Eagles), Tua Tagovailoa (Dolphins) and Bryce Young (Panthers). The Baltimore Ravens do not name team captains, per head coach John Harbaugh's rules, while the Dallas Cowboys name team captains on a game-by-game basis.

70 IN A SEASON: A total of 70 former Crimson Tide players appeared in a game and played at least one snap during the 2022-23 NFL regular season. Alabama became the first program to have 70 former players see game action in any regular season in NFL history. Reggie Ragland earned snaps in the Cleveland Browns' Week 15 matchup with the Baltimore Ravens to push the total to 70. The number of former Tide players to play in an NFL regular-season contest has now increased each year for six consecutive seasons starting with 38 in 2016. The 2017 season saw 44 former players earn game action, breaking Alabama's previous record of 40 in 1987, and was followed by 52 in 2018. The total moved to 62 in 2019, followed by 64 in 2020 and 68 in 2021.

FOOTBALL

ALABAMA FOOTBALL CAREER PARTICIPATION CHART

	Career	2023	2022	2021	2020	2019	Consecutive	Consecutive
	G-GS	G-GS	G-GS	G-GS	G-GS	G-GS	Games	Starts
Jeremiah Alexander	13-0	9-0	4-0 (RS)	_	_	—	9	
Olaus Alinen Trey Amos	2-0 9-1	<u>2-0</u> 9-1	TR			_	9	
Terrion Arnold	20-16	9-9	11-7	RS	_	_	9	9
Anguin Barnes Jr.	1-0	1-0		RS			J	<u> </u>
Jonathan Bennett	1-0		1-0		_	_	_	
Malik Benson	9-4	9-4	TR	_	_		9	
Kendrick Blackshire	22-0	5-0	8-0	9-0	_		_	
Isaiah Bond	22-7	9-6	13-1	_	_	_	22	_
Tyler Booker	20-9	8-8	12-1	_	_	_	6	6
Chris Braswell	36-2	9-2	13-0	14-0	_	_	25	1
James Brockermeyer	11-0	9-0	2-0	RS	_	_	10	—
Ja'Corey Brooks	37-10	9-0	13-8	15-2	—		37	
Tyler Buchner	2-1	2-1	TR			_		
James Burnip (P)	37-37	9-9	13-13	15-15	TR		37	37
Jermaine Burton	22-20	9-8	13-12	TR			22	4
Jihaad Campbell	17-3 39-21	8-3	9-0 7-5	11-11	8-0	7-0	8	2
Darrian Dalcourt CJ Dippre	9-7	6-5 9-7	 TR			/-U	9	2
Caleb Downs	9-9	9-9				_	9	9
Justin Eboigbe	51-23	9-9	4-0 (RS)	15-3	13-9	10-2	9	9
Terrence Ferguson II	9-1	3-1	5-0	1-0 (RS)				<u> </u>
Wilkin Formby	1-0	1-0	J=0					
Monkell Goodwine	5-0	2-0	1-0	2-0 (RS)	_	_	_	
Jalen Hale	8-0	8-0	_		_	_	7	
Jaren Hamilton	1-0	1-0	_			_		
Isaiah Hastings	1-0	_	1-0 (RS)			_	_	_
Justice Haynes	8-0	8-0	_	_	_	_	7	_
Emmanuel Henderson Jr.	17-0	4-0	13-0	_	_	_	4	_
Kneeland Hibbett (SN)	37-37	9-9	13-13	15-15		—	37	37
Bray Hubbard	4-0	4-0	_	—	_	—	3	—
lan Jackson	3-0	_	3-0	RS	_	_	_	_
Justin Jefferson	9-0	9-0	TR	—	_	_	9	—
Tim Keenan III	11-8	9-8	2-0	RS	_	_	9	6
Jaylen Key	9-9	9-9	TR		—		9	9
Antonio Kite	4-0	2-0	2-0 (RS)		—	_	—	
Miles Kitselman	15-0	9-0	6-0	TR	—	_	10	
Keanu Koht	5-0	1-0	4-0	RS				—
Jah-Marien Latham	26-0	9-0	12-0	4-0 (RS)	1-0		20	
JC Latham	36-22	9-9	13-13	14-0	—	_	24	22
Kendrick Law	19-2 23-12	8-2	11-0 11-4	 4-0 (RS)		_	6 4	4
Deontae Lawson Danny Lewis Jr.	14-1	9-1	5-0 (RS)	4-0 (n3)		_	10	<u> </u>
Earl Little II	12-0	9-0	3-0 (RS)			_	9	
Ty Lockwood	1-0	1-0	<u> </u>	_	_		J	
Trezmen Marshall	8-7	8-7	TR	_	_	_	1	_
Jase McClellan	40-14	9-9	13-4	5-1	13-0		22	9
Kool-Aid McKinstry	37-28	9-9	13-13	15-6		_	37	26
Seth McLaughlin	32-20	9-9	11-8	10-3	2-0		14	14
Miles McVay	3-0	3-0	_	_	_		_	_
Jam Miller	22-0	9-0	13-0	_	_		22	_
Jalen Milroe	20-9	8-8	8-1	4-0 (RS)	_	_	6	6
Tony Mitchell	4-0	4-0				_	<u> </u>	_
Roq Montgomery	1-0	1-0	_	_	_	_	_	—
Malachi Moore	47-28	8-8	13-1	15-9	11-10	_	2	2
Shawn Murphy	13-0	8-0	5-0 (RS)	—		_	7	_
Amari Niblack	19-5	9-4	10-1	_			10	2
Jaheim Oatis	20-13	8-3	12-10		_	_	6	—
Robbie Ouzts	33-7	9-4 9-0	13-3 6-0	11-0 PS	_	_	22	
Damon Payne Jr.	15-0 1-0	<u>9-0</u> 1-0	RS	RS	—	_	10	
Khurtiss Perry Jake Pope	7-0	7-0	RS					
Kobe Prentice	22-3	9-0	13-3			_	22	
Shazz Preston	9-0	4-0	5-0 (RS)	_	_	_		_
Elijah Pritchett	<u>9-0</u> 11-0	9-0	2-0 (RS)			_	10	
Kadyn Proctor	9-9	9-9	2=0 (113)	_	_	_	9	9
Will Reichard (PK)	55-55	9-9	13-13	15-15	13-13	5-5	50	50
Jaeden Roberts	10-4	7-4	3-0	RS			6	4
Quandarrius Robinson	29-0	9-0	13-0	7-0	_	_	22	
Ty Simpson	8-0	4-0	4-0 (RS)	_		_		
Charlie Skehan	1-0	_	1-0	_	_	_	_	
DeVonta Smith	19-0	_	10-0	9-0	_	_	_	_
Devonia Siniti		7-0	_		_	_	1	
	7-0					_		_
James Smith Tim Smith	47-14	9-5	13-7	15-2	10-0		47	
James Smith Tim Smith Kristian Story	47-14 34-0	9-5 9-0	13-7 13-0	12-0	_	_	26	—
James Smith Tim Smith Kristian Story Conor Talty	47-14 34-0 2-0	9-5 9-0 2-0	13-7 13-0 —	12-0	_		26	_
James Smith Tim Smith Kristian Story Conor Talty Dallas Turner	47-14 34-0 2-0 37-21	9-5 9-0 2-0 9-9	13-7 13-0 — 13-9	12-0 — 15-3		_	26 — 37	
James Smith Tim Smith Kristian Story Conor Talty Dallas Turner Roydell Williams	47-14 34-0 2-0 37-21 40-0	9-5 9-0 2-0 9-9 9-0	13-7 13-0 — 13-9 13-0	12-0 — 15-3 10-0	 8-0		26 	
James Smith Tim Smith Kristian Story Conor Talty Dallas Turner	47-14 34-0 2-0 37-21	9-5 9-0 2-0 9-9	13-7 13-0 — 13-9	12-0 — 15-3			26 — 37	

111

ALABAMA'S MILESTONE VICTORIES

	VICIONICJ
Win	Result of Game (Date and Site)
1	Alabama 56, Birmingham HS 0
	Nov. 11, 1892 - Birmingham, Ala.
100	Alabama 40, Ola Misa 0
100	Alabama 49, Ole Miss 0 Oct. 11, 1919 - Tuscaloosa, Ala.
150	Alabama 34, Florida 0
	Nov. 14, 1925 - Montgomery, Ala.
200	Alabama 28, George Washington 6
_00	Oct. 8, 1932 - Washington, D.C.
250	Alabama 26, Kentucky 6
	Oct. 29, 1938 - Lexington, Ky.
300	Alabama 54, SW Louisiana 0
	Oct. 12, 1946 - Tuscaloosa, Ala.
350	Alabama 33, Georgia 12
	Oct. 31, 1953 - Athens, Ga.
400	Alabama 36, Miami (Fla.) 3
100	Nov. 10, 1962 - Tuscaloosa, Ala.
450	Alabama 17, Southern Miss 14
	Sept. 28, 1968 - Mobile, Ala.
500	Alabama 21, LSU 7
	Nov. 22, 1973 - Baton Rouge, La.
	Alabama 25 Minsinia Taab 0
550	<u>Alabama 35, Virginia Tech 0</u> Oct. 28, 1978 - Tuscaloosa, Ala.
500	Alabama 28, Southern Miss 16
	Nov. 12, 1983 - Birmingham, Ala.
650	Alabama 32, LSU 16
550	Nov. 11, 1989 - Baton Rouge, La.
700	Alabama 23, Ole Miss 9
	Oct. 21, 1995 - Oxford, Miss.
750	Alabama 34, Tennessee 14
/ 50	Oct. 26, 2002 - Knoxville, Tenn.
800	Alabama 30, Mississippi State 10
	Nov. 13, 2010 - Tuscaloosa, Ala.
850	Alabama 42, Missouri 13
000	Dec. 6, 2014 - Atlanta, Ga.
900	Alabama 29, LSU 0
	Nov. 3, 2018 - Baton Rouge, La.
950	Alabama 30, Ole Miss 24
	Nov. 12, 2022 - Oxford, Miss.

Alabama's 10-win Football seasons (42)

1920 10-1 1925 10-0 1930 10-0 1934 10-0 1945 10-0 1952 10-2 1961 11-0 1962 10-2 1964 10-1 1966 11-0 1971 11-1 1972 10-2 1973 11-1 1974 11-1 1975 11-1 1976 11-1 1977 11-1 1978 11-1 1979 12-0 1980 10-2 1980 10-2 1980 10-2 1980 10-2 1991 11-1 1992 13-0 1993 10-3 1094 12-1 1996 10-3 1999 10-3 2002 10-3 2010 10-3 2011 12-1 2012 13-1 2013 11-2 2014	Year	Record
1925 10-0 1930 10-0 1934 10-0 1945 10-0 1952 10-2 1961 11-0 1962 10-2 1964 10-1 1965 11-0 1971 11-1 1972 10-2 1973 11-1 1974 11-1 1975 11-1 1976 11-1 1977 11-1 1978 11-1 1979 12-0 1980 10-2 1980 10-2 1991 11-1 1992 13-0 1994 12-1 1996 10-3 2002 10-3 2003 14-0 2010 10-3 2011 12-1 2015 14-1 2016 14-1 2017 13-1 2018 14-1 2019 11-2 2011 12-2 2015		
193010-0193410-0194510-0195210-2196111-0196210-2196410-1197511-1197210-2197311-1197511-1197711-1197811-1197912-0198010-2199111-1199213-0199412-1199510-3199910-3200210-3201010-3201112-1201412-2201514-1201614-1201713-1201814-1201914-1201112-2201514-1201911-2202013-0202113-0202113-0202113-0202113-0202113-0202113-0202113-0202113-0		
193410-0194510-0195210-2196111-0196210-2196410-1196511-0197111-1197210-2197311-1197411-1197511-1197811-1197912-0198010-2198610-3198910-2199111-1199213-0199412-1199610-3200210-3200914-0201010-3201112-1201514-1201614-1201713-1201814-1201911-2201112-2201514-1201911-2201112-1201213-1201311-2201412-2201514-1201614-1201713-1201814-1201911-2202013-0202113-0202113-0202113-0		
194510-0195210-2196111-0196210-2196410-1196611-0197111-1197210-2197311-1197411-1197511-1197711-1197811-1197912-0198010-2198610-3198910-2199111-1199213-0199412-1199510-3200210-3201010-3201112-1201514-1201614-1201713-1201814-1201911-2201514-1201614-1201911-2202013-0202113-0202113-0202113-0202113-0		
195210-2196111-0196210-2196410-1196611-0197111-1197210-2197311-1197411-1197511-1197811-1197912-0198010-2198610-3198910-2199111-1199213-0199412-1199510-3200210-3200310-3201010-3201112-1201514-0201614-1201713-1201814-1201911-2201412-2201514-1201614-1201911-2202113-0202113-0202113-0202113-0202113-0		
196111-0196210-2196410-1196611-0197111-1197210-2197311-1197411-1197511-1197711-1197811-1197912-0198010-2198610-3198910-2199111-1199213-0199412-1199510-3200210-3201010-3201112-1201514-1201614-1201713-1201814-1201911-2201412-2201514-1201614-1201713-1201814-1201911-2202013-0202113-0202113-0202113-0		
196210-2196410-1196611-0197111-1197210-2197311-1197411-1197511-1197811-1197912-0198010-2198610-3198910-2199111-1199213-0199412-1199610-3200210-3200812-2200914-0201010-3201112-1201213-1201311-2201412-2201514-1201614-1201713-1201814-1201911-2201112-1201213-1201311-2201412-2201514-1201614-1201713-1201814-1201911-2202013-0202113-2		
196410-1196611-0197111-1197210-2197311-1197411-1197511-1197711-1197811-1197912-0198010-2198610-3198910-2199111-1199213-0199412-1199610-3200210-3200812-2200914-0201010-3201112-1201514-1201614-1201713-1201814-1201911-2202013-0202113-0202113-0202113-0202113-0		
196611-0197111-1197210-2197311-1197411-1197511-1197711-1197811-1197912-0198010-2198610-3198910-2199111-1199213-0199412-1199510-3200210-3200812-2200914-0201010-3201112-1201514-1201614-1201713-1201814-1201911-2202013-0202113-0202113-0202113-0202113-0202113-0202113-0		
197111-1197210-2197311-1197411-1197511-1197711-1197811-1197912-0198010-2198610-3198910-2199111-1199213-0199412-1199610-3200210-3200812-2200914-0201010-3201112-1201213-1201311-2201412-2201514-1201614-1201713-1201814-1201911-2202013-0202113-0202113-0202113-0		
197210-2197311-1197411-1197511-1197711-1197811-1197912-0198010-2198610-3198910-2199111-1199213-0199412-1199610-3200210-3200812-2200914-0201010-3201112-1201213-1201311-2201412-2201514-1201614-1201713-1201814-1201911-2202013-0202113-0202113-0202113-0202113-0		
197311-1197411-1197511-1197511-1197711-1197811-1197912-0198010-2198610-3198910-2199111-1199213-0199412-1199510-3200210-3200314-0201010-3201112-1201213-1201311-2201412-2201514-1201713-1201814-1201911-2202013-0202113-0202113-0202113-0202113-0202113-0202113-0		
197411-1197511-1197711-1197811-1197912-0198010-2198610-3198910-2199111-1199213-0199412-1199610-3200210-3200812-2200914-0201010-3201112-1201514-1201614-1201713-1201814-1201911-2201112-2201514-1201713-1201814-1201911-2202013-0202113-0202113-0202113-0202113-0		
1975 11-1 1977 11-1 1978 11-1 1979 12-0 1980 10-2 1986 10-3 1989 10-2 1991 11-1 1992 13-0 1994 12-1 1996 10-3 2002 10-3 2008 12-2 2009 14-0 2010 10-3 2011 12-1 2012 13-1 2013 11-2 2014 12-2 2015 14-1 2017 13-1 2018 14-1 2019 11-2 2020 13-0 2021 13-0		
197711-1197811-1197912-0198010-2198610-3198910-2199111-1199213-0199412-1199610-3200210-3200812-2200914-0201010-3201112-1201213-1201311-2201412-2201514-1201614-1201713-1201814-1201911-2202013-0202113-2		
197811-1197912-0198010-2198610-3198910-2199111-1199213-0199412-1199610-3200210-3200812-2200914-0201010-3201112-1201514-1201614-1201713-1201814-1201911-2201112-2201514-1201713-1201814-1201911-2202013-0202113-2		
197912-0198010-2198610-3198910-2199111-1199213-0199412-1199610-3200210-3200812-2200914-0201010-3201112-1201514-1201514-1201713-1201814-1201911-2201112-2201311-2201412-2201514-1201713-1201814-1201911-2202013-0202113-2		
198010-2198610-3198910-2199111-1199213-0199412-1199610-3199910-3200210-3200812-2200914-0201010-3201112-1201213-1201311-2201412-2201514-1201713-1201814-1201911-2201412-2201514-1201713-1201814-1201911-2202013-0202113-2		
198610-3198910-2199111-1199213-0199412-1199610-3199910-3200210-3200812-2200914-0201010-3201112-1201213-1201311-2201412-2201514-1201614-1201713-1201814-1201911-2202013-0202113-2		
199111-1199213-0199412-1199610-3199910-3200210-3200812-2200914-0201010-3201112-1201213-1201311-2201412-2201514-1201614-1201713-1201814-1201911-2201112-1201514-1201614-1201713-1201814-1201911-2202013-0202113-2		
199213-0199412-1199610-3199910-3200210-3200812-2200914-0201010-3201112-1201213-1201311-2201412-2201514-1201713-1201814-1201911-2201814-1201911-2202013-0202113-2	1989	10-2
199412-1199610-3199910-3200210-3200812-2200914-0201010-3201112-1201213-1201311-2201412-2201514-1201614-1201713-1201814-1201911-2202013-0202113-2	<u>1991</u>	11-1
199610-3199910-3200210-3200812-2200914-0201010-3201112-1201213-1201311-2201412-2201514-1201614-1201713-1201814-1201911-2202013-0202113-2	1992	13-0
199910-3200210-3200812-2200914-0201010-3201112-1201213-1201311-2201412-2201514-1201614-1201713-1201814-1201911-2202013-0202113-2	1994	12-1
200210-3200812-2200914-0201010-3201112-1201213-1201311-2201412-2201514-1201614-1201713-1201814-1201911-2202013-0202113-2	1996	10-3
200812-2200914-0201010-3201112-1201213-1201311-2201412-2201514-1201614-1201713-1201814-1201911-2202013-0202113-2	1999	10-3
200914-0201010-3201112-1201213-1201311-2201412-2201514-1201614-1201713-1201814-1201911-2202013-0202113-2	2002	10-3
201010-3201112-1201213-1201311-2201412-2201514-1201614-1201713-1201814-1201911-2202013-0202113-2	2008	12-2
201112-1201213-1201311-2201412-2201514-1201614-1201713-1201814-1201911-2202013-0202113-2	2009	14-0
201213-1201311-2201412-2201514-1201614-1201713-1201814-1201911-2202013-0202113-2	2010	10-3
201311-2201412-2201514-1201614-1201713-1201814-1201911-2202013-0202113-2	2011	12-1
2014 12-2 2015 14-1 2016 14-1 2017 13-1 2018 14-1 2019 11-2 2020 13-0 2021 13-2	2012	13-1
2015 14-1 2016 14-1 2017 13-1 2018 14-1 2019 11-2 2020 13-0 2021 13-2	2013	11-2
201614-1201713-1201814-1201911-2202013-0202113-2	2014	
2017 13-1 2018 14-1 2019 11-2 2020 13-0 2021 13-2	2015	14-1
2018 14-1 2019 11-2 2020 13-0 2021 13-2	2016	14-1
2019 11-2 2020 13-0 2021 13-2		
2020 13-0 2021 13-2	2018	14-1
2021 13-2	2019	11-2
	2020	13-0
2022 11-2	2021	13-2
	2022	11-2

BRYANT-DENNY STADIUM ALL-TIME OPPONENTS

Opponent ARKANSAS	Record 14-2
Arkansas State	2-0
Auburn	7-5
Austin Peay	1-0
BYU	1-0
Central Florida Charleston Southern	0-1
CHATTANOOGA	7-0
Cincinnati	2-0
The Citadel	1-0
Clemson	6-0
Colorado State	2-0
Duke	<u>1-0</u> 2-0
<u>Duquesne</u> Florida	8-4
Florida Atlantic	2-0
Florida International	2-0
Florida State	2-0
Fresno State	1-0
<u>Furman</u> Georgia	<u>3-0</u> 6-2
Georgia Southern	1-0
Georgia State	2-0
Hawai'i	1-0
Houston	5-0
Howard Kapt State	<u> </u>
Kent State Kentucky	<u> </u>
LSU	11-9
Louisiana (Lafayette)	5-0
Louisiana Tech	0-1
ULM	3-1
Louisville Mercer	<u> </u>
Memphis	4-0
Miami (Fla.)	6-0
MIDDLE TENNESSEE	3-0
Millsaps	1-0
OLE MISS Mississippi College	<u>21-2</u>
Mississippi College	1-0
Mississippi College Mississippi State Missouri	
Mississippi College Mississippi State Missouri New Mexico State	1-0 40-8-1 1-0 2-0
Mississippi College Mississippi State Missouri New Mexico State NC State	1-0 40-8-1 1-0 2-0 4-0
Mississippi College Mississippi State Missouri New Mexico State NC State North Texas	1-0 40-8-1 1-0 2-0 4-0 4-0
Mississippi College Mississippi State Missouri New Mexico State NC State North Texas North Texas Northern Illinois	1-0 40-8-1 1-0 2-0 4-0 4-0 0-1
Mississippi College Mississippi State Missouri New Mexico State NC State North Texas	1-0 40-8-1 1-0 2-0 4-0 4-0
Mississippi College Mississippi State Missouri New Mexico State NC State North Texas Northern Illinois Oglethorpe Oklahoma Penn State	1-0 40-8-1 1-0 2-0 4-0 4-0 0-1 1-0 0-1 2-2
Mississippi College Mississippi State Missouri New Mexico State NC State North Texas Northern Illinois Oglethorpe Oklahoma	1-0 40-8-1 1-0 2-0 4-0 4-0 0-1 0-1 0-1 2-2 1-0
Mississippi College Mississippi State Missouri New Mexico State NC State North Texas Northern Illinois Oglethorpe Oklahoma Penn State Pensacola N.A.S. Richmond	1-0 40-8-1 1-0 2-0 4-0 4-0 0-1 1-0 0-1 2-2 2 1-0 1-0
Mississippi College Mississippi State Missouri New Mexico State NC State North Texas Northern Illinois Oglethorpe Oklahoma Penn State Pensacola N.A.S. Richmond Rutgers	1-0 40-8-1 1-0 2-0 4-0 0-1 1-0 0-1 2-2 2-2 1-0 1-0 1-0 1-0
Mississippi College Mississippi State Missouri New Mexico State NC State North Texas Northern Illinois Oglethorpe Oklahoma Penn State Pensacola N.A.S. Richmond	1-0 40-8-1 1-0 2-0 4-0 4-0 0-1 1-0 0-1 2-2 2-2 1-0 1-0
Mississippi College Mississippi State Missouri New Mexico State NC State North Texas Northern Illinois Oglethorpe Oklahoma Penn State Pensacola N.A.S. Richmond Rutgers San Jose State	1-0 40-8-1 1-0 2-0 4-0 0-1 1-0 0-1 2-2 1-0 1-0 1-0 1-0 1-0 1-0
Mississippi College Mississippi State Missouri New Mexico State NC State North Texas Northern Illinois Oglethorpe Oklahoma Penn State Pensacola N.A.S. Richmond Rutgers San Jose State Sewanee South Carolina Southern Miss	1-0 40-8-1 1-0 2-0 4-0 4-0 4-0 0-1 1-0 0-1 2-2 2-10 1-0 1-0 1-0 1-0 1-0 1-0 8-1 2-2-1-1
Mississippi College Mississippi State Missouri New Mexico State NC State North Texas Northern Illinois Oglethorpe Oklahoma Penn State Pensacola N.A.S. Richmond Rutgers San Jose State South Carolina Southwestern Presbyterian	1-0 40-8-1 1-0 2-0 4-0 0-1 0-1 2-2 1-0 1-0 0-1 0-1 1-0 0-1 1-0 1-0 1-0 1-0 1-0 1-0 1-0 1-0 1-0 1-10 1-0 1-0
Mississippi College Mississippi State Missouri New Mexico State NC State North Texas Northern Illinois Oglethorpe Oklahoma Penn State Pensacola N.A.S. Richmond Rutgers San Jose State Sewanee South Carolina Southern Miss Southwestern Presbyterian Tampa	1-0 40-8-1 1-0 2-0 4-0 0-1 0-1 2-2 1-0 0-1 0-1 1-0 1-0 1-0 1-0 1-0 1-0 1-0 1-0 1-0 1-0 1-0 1-0 1-0 1-10 1-10 1-10 1-10 1-10
Mississippi College Mississippi State Missouri New Mexico State NC State NOrth Texas North Texas Northern Illinois Oglethorpe Oklahoma Pensacola N.A.S. Richmond Rutgers San Jose State South Carolina Southwestern Presbyterian Tampa Temple	1-0 40-8-1 1-0 2-0 4-0 0-1 1-0 0-1 1-0 0-1 1-0 0-1 1-0 1-0 1-0 1-0 1-0 1-0 1-0 1-0 1-0 1-0 1-0 1-10 1-10 1-10 1-10 1-10 1-10 1-10 1-10 1-10 1-10 1-0 1-0 1-0 1-0
Mississippi College Mississippi State Missouri New Mexico State NC State North Texas Northern Illinois Oglethorpe Oklahoma Penn State Pensacola N.A.S. Richmond Rutgers San Jose State Sewanee South Carolina Southern Miss Southwestern Presbyterian Tampa	1-0 40-8-1 1-0 2-0 4-0 0-1 0-1 2-2 1-0 0-1 0-1 1-0 1-0 1-0 1-0 1-0 1-0 1-0 1-0 1-0 1-0 1-0 1-0 1-0 1-10 1-10 1-10 1-10 1-10
Mississippi College Mississippi State Missouri New Mexico State NC State North Texas North Texas Northern Illinois Oglethorpe Oklahoma Penn State Pensacola N.A.S. Richmond Rutgers San Jose State South Carolina Southwestern Presbyterian Tampa Temple TEXNESSEE Texas A&M	1-0 40-8-1 1-0 2-0 4-0 0-1 1-0 0-1 1-0 0-1 1-0 0-1 1-0 0-1 1-0 <
Mississippi College Mississippi State Missouri New Mexico State NC State North Texas North Texas North Texas Oglethorpe Oklahoma Penn State Pensacola N.A.S. Richmond Rutgers San Jose State South Carolina Southern Miss Southwestern Presbyterian Tampa Temple TEXAS Texas A&M	1-0 40-8-1 1-0 2-0 4-0 0-1 0-1 2-2 1-0 1-0 0-1 2-2 1-0 <
Mississippi College Mississippi State Missouri New Mexico State NC State North Texas North Texas Northern Illinois Oglethorpe Oklahoma Penn State Penn State Richmond Rutgers San Jose State Sowanee South Carolina Southern Miss Southvestern Presbyterian Tampa Temple TEXAS Texas A&M TCU Tulane	1-0 40-8-1 1-0 2-0 4-0 0-1 0-1 2-2 1-0 0-1 2-2 1-0
Mississippi College Mississippi State Mississippi State New Mexico State NC State NC State North Texas North Texas Northern Illinois Oglethorpe Oklahoma Pens State Pensacola N.A.S. Richmond Rutgers San Jose State South Carolina Southern Miss Southwestern Presbyterian Tampa Texas A&M TCU Tulane Tulsa	1-0 40-8-1 1-0 2-0 4-0 0-1 1-0 0-1 1-0 0-1 1-0 0-1 1-0
Mississippi College Mississippi State Missouri New Mexico State NC State North Texas North Texas Northern Illinois Oglethorpe Oklahoma Penn State Penn State Richmond Rutgers San Jose State Sowanee South Carolina Southern Miss Southvestern Presbyterian Tampa Temple TEXAS Texas A&M TCU Tulane	1-0 40-8-1 1-0 2-0 4-0 0-1 0-1 2-2 1-0 0-1 2-2 1-0
Mississippi College Mississippi State Mississippi State New Mexico State NC State North Texas Northern Illinois Oglethorpe Oklahoma Penn State Pensacola N.A.S. Richmond Rutgers San Jose State Sewanee South Carolina Southwestern Presbyterian Tampa Temple TEXAS Texas A&M TCU Tulane Tulsa UCLA Utah State Vanderbilt	1-0 40-8-1 1-0 2-0 4-0 0-1 1-0 0-1 1-0 0-1 1-0 0-1 1-0 0-1 1-0 1-10 1-10 1-10
Mississippi College Mississippi State Mississippi State New Mexico State NC State North Texas Oglethorpe Oklahoma Pensacola N.A.S. Richmond Rutgers San Jose State Sewanee South Carolina Southern Miss Southwestern Presbyterian Tampa Temple TEXAS Texas A&M TCU Tulane Tulsa UCLA Utah State Vanderbilt Villanova	1-0 40-8-1 1-0 2-0 4-0 0-1 0-1 1-0 0-1 0-1 1-0 0-1 1-0 1-10 0-1 0-1
Mississippi College Mississippi State Mississippi State New Mexico State NC State NC State North Texas North Texas Northern Illinois Oglethorpe Oklahoma Penn State Penn State Richmond Rutgers San Jose State Sewanee South Carolina Southern Miss Southern Presbyterian Tampa Temple TEXAS Texas A&M TCU Tulane Tulsa UCLA Utah State Vanderbilt Villanova Virginia Tech	1-0 40-8-1 1-0 2-0 4-0 0-1 0-1 2-2 1-0 0-1 2-2 1-0 1-1 1-1 1-1 1-1 1-1 1-1 <
Mississippi College Mississippi State Missouri New Mexico State NC State North Texas Northern Illinois Oglethorpe Oklahoma Penn State Pensacola N.A.S. Richmond Rutgers San Jose State Sewanee South Carolina Southern Miss Southwestern Presbyterian Tampa Temple TENNESSEE TEXAS Texas A&M TCU Tulane Tulane Tulaa UCLA Utah State Vanderbilt Villanova Virginia Tech Washington	1-0 40-8-1 1-0 2-0 4-0 0-1 1-0 0-1 1-0 0-1 2-2 1-0 1-10 1-10 1-10 1-10 3-0 16-1 0-1 0-1 0-1
Mississippi College Mississippi State Mississippi State New Mexico State NC State NC State North Texas North Texas Northern Illinois Oglethorpe Oklahoma Penn State Penn State Richmond Rutgers San Jose State Sewanee South Carolina Southern Miss Southern Presbyterian Tampa Temple TEXAS Texas A&M TCU Tulane Tulsa UCLA Utah State Vanderbilt Villanova Virginia Tech	1-0 40-8-1 1-0 2-0 4-0 0-1 1-0 0-1 1-0 0-1 1-0 0-1 1-0 1-10 1-10 1-10 1-10 1-1 1-1 1-1 1-1 1-10 1-10
Mississippi College Mississippi State Missouri New Mexico State NC State North Texas Northern Illinois Oglethorpe Oklahoma Penn State Pensacola N.A.S. Richmond Rutgers San Jose State Sewanee South Carolina Southern Miss Southern Miss Southwestern Presbyterian Tampa Temple TENNESSEE TEXAS Texas A&M TCU Tulane Tulsa UCLA UCLA UCLA UCLA UCLA UCLA Virginia Tech Washington Western Carolina	1-0 40-8-1 1-0 2-0 4-0 0-1 1-0 0-1 1-0 0-1 1-0 0-1 1-0 1-10 1-10 1-10 1-10 1-1 1-1 1-1 1-1 1-10 1-10





PREVIOUS COACHING EXPERIENCE Head Coach (2005-06) Miami Dolphins I SU Head Coach (2000-04) Michigan State Head Coach (1995-99) Def. Coordinator (1991-94) Cleveland Browns Head Coach (1990) Toledo Secondary (1988-89) Houston Oilers Defensive Coordinator Michigan State Secondary (1983-87)

YFAR-BY-YFAR RFCORD

TOLEDO (9-2, .818)					
Year	Overall	Conf.	Notes		
1990	9-2	7-1	MAC Champs		
місні	GAN STATE (34-24-1 585	5)		
Year	Overall	Conf.	Notes		
1995	6-5-1	4-3-1	Independence Bowl		
1996	6-6	5-3	Sun Bowl		
1997	7-5	4-4	Aloha Bowl		
1998	6-6	4-4			
1999	9-2	6-2	Second Place Big Ten		
	8-16, .750)				
Year	Overall	Conf.	Notes		
2000	8-4	5-3	Peach Bowl		
2000	10-3		Champions; Sugar Bowl		
2002	8-5		est Champions, Cotton Bowl		
2003	13-1		ICS and SEC Champions		
2004	9-3	6-2	Capital One Bowl		
	DOLPHINS (15-17, .469)	N (
Year	Overall		Notes		

Dolphins' 5-game improvement	9-7	2005
was among NFL's best	6-10	2006

ALABAMA [202-28, .878] (197-28, .876)

Year	Overall	Con	f. Notes
2007	%2-6 (7-6)	1-4 (4-4) Independence Bowl
2008	12-2	8-0	Sugar Bowl
2009	14-0	8-0	BCS and SEC Champions
2010	10-3	5-3	Capital One Bowl Champs
2011	12-1	7-1	BCS National Champions
2012	13-1	7-1	BCS and SEC Champions
2013	11-2	7-1	Sugar Bowl
2014	12-2	7-1	SEC Champions; CFB Playoff
2015	14-1	7-1	CFP and SEC Champions
2016	14-1	8-0	SEC and Peach Bowl Champions
2017	13-1	7-1	CFP National Champions
2018	14-1	8-0	SEC and Orange Bowl Champions
2019	11-2	6-2	Citrus Bowl Champions
2020	13-0	10-0	CFP and SEC Champions
2021	13-2	7-1	SEC and Cotton Bowl Champions
2022	11-2	6-2	Sugar Bowl Champions
2023	8-1	6-0	
% Five wins	s later vacated b	y NCAA	4
COLLEGE:		93-70	-1, .806] 288-70-1 (.804)
TOTAL:	[3	08-87	-1, .779] 303-87-1 (.776)

ALABAMA HEAD COACH NICK SABAN

 Saban has compiled a 293-70-1 (.806) record as a college head coach. He has claimed seven national championships - six at Alabama - 11 conference championships and 23 of his teams will have played in postseason bowl games, including a trip to the BCS National Championship Game following the 2003, 2009, 2011 and 2012 seasons and the College Football Playoff Semifinals in seven of the last nine seasons including six of the last eight CFP National Championship Games.

• Saban is the only coach to win four BCS national championships, the only coach to win back-to-back BCS national championships and the only coach to win three CFP National Championships. He has won seven titles in his last 17 years coaching college football, most recently capturing the CFP National Championship following the 2020 season. Saban is one of three college coaches in the poll era (since 1936) to win three national championships in four years (2009, 2011-12). His title in 2020 moved him past Paul "Bear" Bryant for the most national championships in the poll era with seven.

• In 2009, Saban produced Alabama's first national championship in 17 years by guiding the Crimson Tide to a 14-0 season with dominant wins over Florida in the SEC championship and Texas in the Citi BCS National Championship Game. He then followed that up with his second BCS championship in three years with a 21-0 shutout of LSU following the 2011 season at the Allstate BCS National Championship Game. Saban made it back-to-back BCS national championships in 2012 with a 42-14 win over Notre Dame in the Discover BCS National Championship Game. He took down Clemson, 45-40, to capture title No. 5 following the 2015 season in the CFP National Championship Game and took home his sixth national championship - and fifth at Alabama - in 2017 with a 26-23 overtime win over Georgia in the 2018 CFP National Championship Game. Saban's most recent title came in dominating fashion as the Crimson Tide defeated Ohio State, 52-24, in the 2021 CFP National Championship Game in Miami Gardens, Fla.

• In addition to the on-field success, the 2011 team was also recognized with the Disney Spirit Award, which was presented to snapper Carson Tinker, for the team's response to the community following the tornado that devastated Tuscaloosa on April 27, 2011. The Tide also had extensive success in the classroom that year with 38 SEC Academic Honor Roll selections, a league record, and produced an Academic All-American in Barrett Jones.

• A five-season run at LSU (2000-04) produced a record of 48-16 (.750), one national championship (2003), two Southeastern Conference championships and three SEC West Division championships. The Tigers constructed a 28-12 (.700) record against SEC opponents under Saban's guidance. He was named the 2003 National Coach of the Year by the Associated Press and earned both the Paul W. "Bear" Bryant National Coach of the Year Award and the Eddie Robinson Coach of the Year Award by the Football Writers Association of America.

 Saban served as head coach at Michigan State from 1995-99, his second stint at the East Lansing school as he also spent 1983-87 as the Spartans' defensive coordinator/secondary coach. Saban led MSU to a 34-24-1 (.585) record as head coach, including four postseason appearances. In 1999, Saban led his final Spartans team to a No. 7 national ranking as MSU finished in a tie for second in the Big Ten. The Spartans defeated Notre Dame, Michigan, Ohio State and Penn State in the same year for the first time since 1965 and recorded six wins at home for the first time since the 1912 season.

 Saban's first head coaching position came at the University of Toledo in 1990, as he guided the Rockets to a record of 9-2 that year, finishing as co-champions of the Mid-American Conference. The Rockets ranked among the NCAA leaders in both total defense (12th at 284.8 yards) and scoring defense (16th at 16.2 points) and missed posting an undefeated record by a mere five points.

 A native of Fairmont, W.Va., Saban is a 1973 graduate of Kent State University where he earned a bachelor's degree in business. He earned a master's degree in sports administration from Kent State in 1975. Born October 31, 1951, Saban and his wife, the former Terry Constable, have two children, Nicholas and Kristen. They have one granddaughter, Amélie, and one grandson, James.

At Michigan State, the Sabans started the Nick's Kids Foundation, which they have continued in Tuscaloosa, a vibrant example of their continuing concern for disadvantaged children. Since Nick and Terry arrived in Tuscaloosa, over \$12 million has been distributed to students, teachers and children's causes at over 150 charities through the Nick's Kids Foundation.

 Personally, Nick and Terry have given over \$1 million to their First Generation Scholarship at The University of Alabama. The Sabans also contributed \$1 million to The Crimson Standard, Alabama's 10-year, \$600 million capital campaign. Most recently, the Sabans announced plans for The Saban Center in Tuscaloosa, a learning and discovery center on the Black Warrior River that brings together the Children's Hands-On Museum and the Tuscaloosa Children's Theater. The Sabans made a personal gift of \$1 million to the project and the Nick's Kids Foundation contributed another \$2 million.

SABAN PERSONAL DUICK FACTS

Born:	
Wife:	
Children:	
Grandchildren:	
Education:	

October 31, 1951 Terry Nicholas and Kristen Amélie Saban, James Nickolas Setas Kent State Bachelor's Degree Business (1973)

Kent State Master's Degree Sports Administration (1975)

FOOTBALL

PAGE 16

SABAN YEAR-BY-YEAR RESULTS [PRIOR TO ALABAMA]

1990 - TOLEDO (9-2-0, 7-1 MAC)

Date	Opponent	Score
Sept. 8	at Miami (Ohio)	W, 20-14
Sept. 15	Northern Illinois	W, 23-14
Sept. 22	at Ball State	W, 28-16
Sept. 29	at Ohio	W, 27-20
Oct. 6	Eastern Michigan	W, 37-23
Oct. 13	Bowling Green	W, 19-13
Oct. 20	at Central Michigan	L, 12-13
Oct. 27	Kent State	W, 28-14
Nov. 3	at Western Michigan	W, 37-9
Nov. 10	Navy	L, 10-14
Nov. 17	Arkansas State	W, 43-28

1995 - MICHIGAN STATE (6-5-1, 4-3-1 Big 10)

Date	Opponent	Score
Sept. 9	Nebraska	L, 10-50
Sept. 16	at Louisville	W, 30-7
Sept. 23	at Purdue	T, 35-35
Sept. 30	Boston College	W, 25-21
Oct. 7	lowa (HC)	L, 7-21
<u>Oct. 14</u>	at Illinois	W, 27-21
Oct. 21	Minnesota	W, 34-31
Oct. 28	at Wisconsin	L, 14-45
Nov. 4	Michigan	W, 28-25
Nov. 11	at Indiana	W, 31-13
Nov. 25	Penn State	L, 20-24
Dec. 29	vs. LSU (Independence Bowl)	L, 26-45

1996 - MICHIGAN STATE (6-6, 5-3 Big 10) Date Opponent Aug. 31 Purdue Sent 7 at Nebraska

Aug. 31	Purdue	W, 52-14
Sept. 7	at Nebraska	L, 14-55
Sept. 21	Louisville	L, 20-30
Sept. 28	Eastern Michigan	W, 47-0
Oct. 5	at lowa	L, 30-37
Oct. 12	Illinois (HC)	W, 42-14
Oct. 19	at Minnesota	W, 27-9
Oct. 26	Wisconsin	W, 30-13
Nov. 2	at Michigan	L, 29-45
Nov. 9	Indiana	W, 38-15
Nov. 23	at Penn State	L, 29-32
Dec. 31	vs. Stanford (Sun Bowl)	L, 0-38

1997 - MICHIGAN STATE (7-5, 4-4)

Date	Opponent	Score
Sept. 6	Western Michigan	W, 42-10
Sept. 13	Memphis	W, 51-21
Sept. 20	at Notre Dame	W, 23-7
Oct. 4	Minnesota (HC)	W, 31-10
Oct. 11	at Indiana	W, 38-6
Oct. 18	at Northwestern	L, 17-19
Oct. 25	Michigan	L, 7-23
Nov. 1	Ohio State	L, 13-37
Nov. 8	at Purdue	L, 21-22
Nov. 22	at Illinois	W, 27-17
Nov. 29	Penn State	W, 49-14
Dec. 25	vs. Washington (Aloha Bowl)	L, 23-51

1998 - MICHIGAN STATE (6-6, 4-4 Big 10)

-	
Opponent	Score
Colorado State	L, 16-23
at Oregon	L, 14-48
Notre Dame	W, 45-23
at Michigan	L, 17-29
Central Michigan	W, 38-7
Indiana (HC) (2 OT)	W, 38-31
at Minnesota	L, 18-19
Northwestern	W, 29-5
at Ohio State	W, 28-24
Purdue	L, 24-25
Illinois	W, 41-9
at Penn State	L, 28-51
	at Oregon Notre Dame at Michigan Central Michigan Indiana (HC) (2 OT) at Minnesota Northwestern at Ohio State Purdue Illinois

1999 - MICHIGAN STATE (9-2, 6-2 Big 10)

Date	Opponent	Score
Sept. 2	Oregon	W, 27-20
Sept. 11	Eastern Michigan	W, 51-7
Sept. 18	at Notre Dame	W, 23-13
Sept. 25	at Illinois	W, 27-10
Oct. 2	lowa (HC)	W, 49-3
Oct. 9	Michigan	W, 34-31
Oct. 16	at Purdue	L, 28-52
Oct. 30	at Wisconsin	L, 10-40
Nov. 6	Ohio State	W, 23-7
Nov. 13	at Northwestern	W, 34-0
Nov. 20	Penn State	W, 35-28

2000 - LSU (8-4, 5-3 SEC)

2000 - 130	0 (0 4, 3 3 3 2 0/	
Date	Opponent	Score
Sept. 2	Western Carolina	W, 58-0
Sept. 9	Houston	W, 28-13
Sept. 16	at Auburn	L, 17-34
Sept. 23	UAB (HC)	L, 10-13
Sept. 30	Tennessee (OT)	W, 38-31
Oct. 7	at Florida	L, 9-41
Oct. 14	Kentucky	W, 34-0
Oct. 21	Mississippi State (OT)	W, 45-38
Nov. 4	Alabama	W, 30-28
Nov. 11	at Ole Miss	W, 20-9
Nov. 24	at Arkansas	L, 3-14
Dec. 29	vs. Georgia Tech (Peach Bowl)	W, 28-14

2001 - LSU (10-3, 5-3 SEC)

Score

Date	Opponent	Score
Sept. 1	Tulane	W, 48-17
Sept. 8	Utah State	W, 31-14
Sept. 29	at Tennessee	L, 18-26
Oct. 6	Florida	L, 15-44
Oct. 13	at Kentucky	W, 29-25
Oct. 20	at Mississippi State	W, 42-0
Oct. 27	Ole Miss	L, 24-35
Nov. 3	at Alabama	W, 35-21
Nov. 10	Middle Tennessee (HC)	W, 30-14
Nov. 23	Arkansas	W, 41-38
Dec. 1	Auburn	W, 27-14
Dec. 8	vs. Tennessee (SEC Championship)	W, 30-21
Jan. 1	vs. Illinois (Sugar Bowl)	W, 47-34

2002 - LSU (8-5, 5-3 SEC)

Date	Opponent	Score
Sept. 1	at Virginia Tech	L, 8-26
Sept. 7	The Citadel	W, 35-10
Sept. 14	Miami (Ohio)	W, 33-7
Sept. 28	Mississippi State	W, 31-13
Oct. 5	Louisiana-Lafayette (HC)	W, 48-0
Oct. 12	at Florida	W, 36-7
Oct. 19	South Carolina	W, 38-14
Oct. 26	at Auburn	L, 7-32
Nov. 9	at Kentucky	W, 33-30
Nov. 16	Alabama	L, 0-31
Nov. 23	Ole Miss	W, 14-13
Nov. 29	at Arkansas	L, 20-21
Jan. 1	vs. Texas (Cotton Bowl)	L, 20-35

2003 - LSU (13-1, 7-1 SEC)

2000 200	(10 1, 7 1 020)	
Date	Opponent	Score
Aug. 30	Louisiana-Monroe	W, 49-7
Sept. 6	at Arizona	W, 59-13
Sept. 13	Western Illinois	W, 35-7
Sept. 20	Georgia	W, 17-10
Sept. 27	at Mississippi State	W, 41-6
Oct. 11	Florida	L, 7-19
Oct. 18	at South Carolina	W, 33-7
Oct. 25	Auburn	W, 31-7
Nov. 1	Louisiana Tech (HC)	W, 49-10
Nov. 15	at Alabama	W, 27-3
Nov. 22	at Ole Miss	W, 17-14
Nov. 29	Arkansas	W, 55-24
Dec. 6	vs. Georgia (SEC Championship)	W, 34-13
Jan. 4	vs. Oklahoma (BCS Championship)	W, 21-14

2004 - LSU (9-3, 6-2 SEC)

2004 - LOU	2004 - LSU (9-3, 0-2 SEC)			
Date	Opponent	Score		
Sept. 4	Oregon State (OT)	W, 22-21		
Sept. 11	Arkansas State	W, 55-3		
Sept. 18	at Auburn	L, 9-10		
Sept. 25	Mississippi State	W, 55-0		
Oct. 2	at Georgia	L, 16-45		
<u>Oct. 9</u>	at Florida	W, 24-21		
Oct. 23	Troy (HC)	W, 24-20		
Oct. 30	Vanderbilt	W, 24-7		
Nov. 13	Alabama	W, 26-10		
Nov. 20	Ole Miss	W, 27-24		
Nov. 26	Arkansas	W, 43-14		
Jan. 1	vs. Iowa (Capital One Bowl)	L, 25-30		

2007 - ALABAMA (2-6, 1-4 SEC) [7-6, 4-4 SEC]

Date	Opponent	Score
Sept. 1	Western Carolina	%W, 52-6
Sept. 8	at Vanderbilt	%W, 24-10
Sept. 15	Arkansas	%W, 41-38
Sept. 22	Georgia (OT)	L, 23-26
Sept. 29	vs. Florida State (Jacksonville)	L, 14-21
Oct. 6	Houston (HC)	%W, 30-24
Oct. 13	at Ole Miss	%W, 27-24
Oct. 20	Tennessee	W, 41-17
Nov. 3	LSU	L, 34-41
Nov. 10	at Mississippi State	L, 12-17
Nov. 17	Louisiana-Monroe	L, 14-21
Nov. 25	at Auburn	L, 10-17
Dec. 30	vs. Colorado (Independence Bowl)	W, 30-24
% Later va	cated by NCAA ruling	

2008 - ALABAMA (12-2, 8-0 SEC)

Date	Opponent	Score
Aug. 30	vs. Clemson (Atlanta)	W, 34-10
Sept. 6	Tulane	W, 20-6
Sept. 13	Western Kentucky	W, 41-7
Sept. 20	at Arkansas	W, 49-14
Sept. 27	at Georgia	W, 41-30
Oct. 4	Kentucky	W, 17-14
Oct. 18	Ole Miss	W, 24-20
Oct. 25	at Tennessee	W, 29-9
Nov. 1	Arkansas State (HC)	W, 35-0
Nov. 8	at LSU (OT)	W, 27-21
Nov. 15	Mississippi State	W, 32-7
Nov. 29	Auburn	W, 36-0
Dec. 6	vs. Florida (SEC Championship)	L, 20-31
Jan. 1	vs. Utah (Sugar Bowl)	L, 17-31

2009 - ALABAMA (14-0, 8-0 SEC)

Date	Opponent	Score
Sept. 5	vs. Virginia Tech (Atlanta)	W, 34-24
Sept. 12	Florida International	W, 40-14
Sept. 19	North Texas	W, 53-7
Sept. 26	Arkansas	W, 35-7
Oct. 3	at Kentucky	W, 38-20
Oct. 10	at Ole Miss	W, 22-3
Oct. 17	South Carolina (HC)	W, 20-6
Oct. 24	Tennessee	W, 12-10
Nov. 7	LSU	W, 24-15
Nov. 14	at Mississippi State	W, 31-3
Nov. 21	Chattanooga	W, 45-0
Nov. 27	at Auburn	W, 26-21
Dec. 5	vs. Florida (SEC Championship)	W, 32-13
Jan. 7	vs. Texas (BCS Championship)	W, 37-21

2010 - ALABAMA (10-3, 5-3 SEC)

Date	Opponent	Score
Sept. 4	San Jose State	W, 48-3
Sept. 11	Penn State	W, 24-3
Sept. 18	at Duke	W, 62-13
Sept. 25	at Arkansas	W, 24-20
Oct. 2	Florida	W, 31-6
Oct. 9	at South Carolina	L, 21-35
Oct. 16	Ole Miss (HC)	W, 23-10
Oct. 23	at Tennessee	W, 41-10
Nov. 6	at LSU	L, 21-24
Nov. 13	Mississippi State	W, 30-10
Nov. 18	Georgia State	W, 63-7
Nov. 26	Auburn	L, 27-28
Jan. 1	vs. Michigan State (Capital One Bowl)	W, 49-7



SABAN YEAR-BY-YEAR RESULTS [AT ALABAMA]

2011 - ALABAMA (12-1, 7-1 SEC)

2011 - ALF	10AINIA (12-1, 7-1 3LU)	
Date	Opponent	Score
Sept. 3	Kent State	W, 48-7
Sept. 10	at Penn State	W, 27-11
Sept. 17	North Texas	W, 41-0
Sept. 24	Arkansas	W, 38-14
Oct. 1	at Florida	W, 38-10
Oct. 8	Vanderbilt	W, 34-0
Oct. 15	at Ole Miss	W, 52-7
Oct. 22	Tennessee	W, 37-6
Nov. 5	LSU (OT)	L, 6-9
Nov. 12	at Mississippi State	W, 24-7
Nov. 19	Georgia Southern	W, 45-21
Nov. 26	at Auburn	W, 42-14
Jan. 9	vs. LSU (BCS Championship)	W, 21-0

2012 - ALABAMA (13-1, 7-1 SEC)

Date	Opponent	Score
Sept. 1	vs. Michigan (Arlington)	W, 41-14
Sept. 8	Western Kentucky	W, 35-0
Sept. 15	at Arkansas	W, 52-0
Sept. 22	Florida Atlantic	W, 40-7
Sept. 29	Ole Miss	W, 33-14
Oct. 13	at Missouri	W, 42-10
Oct. 20	at Tennessee	W, 44-13
Oct. 27	Mississippi State	W, 38-7
Nov. 3	at LSU	W, 21-17
Nov. 10	Texas A&M	L, 24-29
Nov. 17	Western Carolina	W, 49-0
Nov. 24	Auburn	W, 49-0
Dec. 1	vs. Georgia (SEC Championship)	W, 32-28
Jan. 7	vs. Notre Dame (BCS Championship)	W, 42-14

2013 - ALABAMA (11-2, 7-1 SEC)

Date	Opponent	Score
Aug. 31	vs. Virginia Tech (Atlanta)	W, 35-10
Sept. 14	at Texas A&M	W, 49-42
Sept. 21	Colorado State	W, 31-6
Sept. 28	Ole Miss	W, 25-0
Oct. 5	Georgia State	W, 45-3
Oct. 12	at Kentucky	W, 48-7
Oct. 19	Arkansas	W, 52-0
Oct. 26	Tennessee	W, 45-10
Nov. 9	LSU	W, 38-17
Nov. 16	at Mississippi State	W, 20-7
Nov. 23	Chattanooga	W, 49-0
Nov. 30	at Auburn	L, 28-34
Jan. 2	vs. Oklahoma (Sugar Bowl)	L, 31-45

2014 - ALABAMA (12-2, 7-1 SEC)

Aug. 30 vs. West Virginia (Atlanta) W, 33-23 Sept. 6 Florida Atlantic W, 41-0 Southern Miss W, 52-12 Sept. 13 Southern Miss W, 42-21 Oct. 4 at Ole Miss L, 17-23 Oct. 11 at Arkansas W, 14-13 Oct. 18 Texas A&M W, 59-0 Oct. 25 at Tennessee W, 34-20 Nov. 8 at LSU (0T) W, 20-13 Nov. 15 Mississippi State W, 25-20 Nov. 22 Western Carolina W, 48-14 Nov. 29 Auburn W, 55-44 Dec. 6 vs. Missouri (SEC Championship) W, 42-13 Jan. 1 vs. Ohio State (CFP Semifinal) L, 35-42	Date	Opponent	Score
Sept. 13 Southern Miss W, 52-12 Sept. 20 Florida W, 42-21 Oct. 4 at Ole Miss L, 17-23 Oct. 11 at Arkansas W, 14-13 Oct. 12 at Arkansas W, 59-0 Oct. 25 at Tennessee W, 34-20 Nov. 8 at LSU (OT) W, 20-13 Nov. 15 Mississippi State W, 25-20 Nov. 22 Western Carolina W, 48-14 Nov. 29 Auburn W, 55-44 Dec. 6 vs. Missouri (SEC Championship) W, 42-13	Aug. 30	vs. West Virginia (Atlanta)	W, 33-23
Sept. 20 Florida W, 42-21 Oct. 4 at Ole Miss L, 17-23 Oct. 11 at Arkansas W, 14-13 Oct. 18 Texas A&M W, 59-0 Oct. 25 at Tennessee W, 34-20 Nov. 8 at LSU (OT) W, 20-13 Nov. 15 Mississippi State W, 25-20 Nov. 22 Western Carolina W, 48-14 Nov. 29 Auburn W, 55-44 Dec. 6 vs. Missouri (SEC Championship) W, 42-13	Sept. 6	Florida Atlantic	W, 41-0
Oct. 4 at Ole Miss L, 17-23 Oct. 11 at Arkansas W, 14-13 Oct. 18 Texas A&M W, 59-0 Oct. 25 at Tennessee W, 34-20 Nov. 8 at LSU (OT) W, 20-13 Nov. 15 Mississippi State W, 25-20 Nov. 22 Western Carolina W, 48-14 Nov. 29 Auburn W, 55-44 Dec. 6 vs. Missouri (SEC Championship) W, 42-13	Sept. 13	Southern Miss	W, 52-12
Oct. 11 at Arkansas W. 14-13 Oct. 18 Texas A&M W, 59-0 Oct. 25 at Tennessee W, 34-20 Nov. 8 at LSU (0T) W, 20-13 Nov. 15 Mississippi State W, 25-20 Nov. 22 Western Carolina W, 48-14 Nov. 29 Auburn W, 55-44 Dec. 6 vs. Missouri (SEC Championship) W, 42-13	Sept. 20	Florida	W, 42-21
Oct. 18 Texas A&M W, 59-0 Oct. 25 at Tennessee W, 34-20 Nov. 8 at LSU (OT) W, 20-13 Nov. 15 Mississippi State W, 25-20 Nov. 22 Western Carolina W, 48-14 Nov. 29 Auburn W, 55-44 Dec. 6 vs. Missouri (SEC Championship) W, 42-13	Oct. 4	at Ole Miss	L, 17-23
Oct. 25 at Tennessee W, 34-20 Nov. 8 at LSU (OT) W, 20-13 Nov. 15 Mississippi State W, 25-20 Nov. 22 Western Carolina W, 48-14 Nov. 29 Auburn W, 55-44 Dec. 6 vs. Missouri (SEC Championship) W, 42-13	Oct. 11	at Arkansas	W, 14-13
Nov. 8 at LSU (OT) W, 20-13 Nov. 15 Mississippi State W, 25-20 Nov. 22 Western Carolina W, 48-14 Nov. 29 Auburn W, 55-44 Dec. 6 vs. Missouri (SEC Championship) W, 42-13	Oct. 18	Texas A&M	W, 59-0
Nov. 15 Mississippi State W, 25-20 Nov. 22 Western Carolina W, 48-14 Nov. 29 Auburn W, 55-44 Dec. 6 vs. Missouri (SEC Championship) W, 42-13	Oct. 25	at Tennessee	W, 34-20
Nov. 22 Western Carolina W, 48-14 Nov. 29 Auburn W, 55-44 Dec. 6 vs. Missouri (SEC Championship) W, 42-13	Nov. 8	at LSU (OT)	W, 20-13
Nov. 29 Auburn W, 55-44 Dec. 6 vs. Missouri (SEC Championship) W, 42-13	Nov. 15	Mississippi State	W, 25-20
Dec. 6 vs. Missouri (SEC Championship) W, 42-13	Nov. 22	Western Carolina	W, 48-14
	Nov. 29	Auburn	W, 55-44
Jan. 1 vs. Ohio State (CFP Semifinal) L, 35-42	Dec. 6	vs. Missouri (SEC Championship)	W, 42-13
	Jan. 1	vs. Ohio State (CFP Semifinal)	L, 35-42

~

2015 - ALABAMA (14-1, 7-1 SEC)

2010 /12/				
Date	Opponent	Score		
Sept. 5	vs. Wisconsin (Arlington)	W, 35-17		
Sept. 12	Middle Tennessee	W, 37-10		
Sept. 19	Ole Miss	L, 37-43		
Sept. 26	Louisiana-Monroe	W, 34-0		
Oct. 3	at Georgia	W, 38-10		
Oct. 10	Arkansas	W, 27-14		
Oct. 17	at Texas A&M	W, 41-23		
Oct. 24	Tennessee	W, 19-14		
Nov. 7	LSU	W, 30-16		
Nov. 14	at Mississippi State	W, 31-6		
Nov. 21	Charleston Southern	W, 56-6		
Nov. 28	at Auburn	W, 29-13		
Dec. 5	vs. Florida (SEC Championship)	W, 29-15		
Dec. 31	vs. Michigan State (CFP Semifinal)	W, 38-0		
Jan. 11	vs. Clemson (CFP Championship)	W, 45-40		

2016 - ALABAMA (14-1, 8-0 SEC)

Date	Opponent	Score
Sept. 3	vs. USC (Arlington)	W, 52-6
Sept. 10	Western Kentucky	W, 38-10
Sept. 17	at Ole Miss	W, 48-43
Sept. 24	Kent State	W, 48-0
Oct. 1	Kentucky	W, 34-6
Oct. 8	at Arkansas	W, 49-30
Oct. 15	at Tennessee	W, 49-10
Oct. 22	Texas A&M	W, 33-14
Nov. 5	at LSU	W, 10-0
Nov. 12	Mississippi State	W, 51-3
Nov. 19	Chattanooga	W, 31-3
Nov. 26	Auburn	W, 30-12
Dec. 3	vs. Florida (SEC Championship)	W, 54-16
Dec. 31	vs. Washington (CFP Semifinal)	W, 24-7
Jan. 9	vs. Clemson (CFP Championship)	L, 31-35

2017 - ALABAMA (13-1, 7-1 SEC)

Date	Opponent	Score
Sept. 2	vs. Florida State (Atlanta)	W, 24-7
Sept. 9	Fresno State	W, 41-10
Sept. 16	Colorado State	W, 41-23
Sept. 23	at Vanderbilt	W, 59-0
Sept. 30	Ole Miss	W, 66-3
Oct. 7	at Texas A&M	W, 27-19
Oct. 14	Arkansas	W, 41-9
Oct. 21	Tennessee	W, 45-7
Nov. 4	LSU	W, 24-10
Nov. 11	at Mississippi State	W, 31-24
Nov. 18	Mercer	W, 56-0
Nov. 25	at Auburn	L. 14-26
Jan. 1	vs. Clemson (CFP Semifinal)	W, 24-6
Jan. 8	vs. Georgia (CFP Championship) (OT)	W, 26-23

2018 - ALABAMA (14-1, 8-0 SEC)

Date	Opponent	Score
Sept. 1	vs. Louisville (Orlando)	W, 51-14
Sept. 8	Arkansas State	W, 57-7
Sept. 15	at Ole Miss	W, 62-7
Sept. 22	Texas A&M	W, 45-23
Sept. 29	Louisiana	W, 56-14
Oct. 6	at Arkansas	W, 65-31
Oct. 13	Missouri (HC)	W, 39-10
Oct. 20	at Tennessee	W, 58-21
Nov. 3	at LSU	W, 29-0
Nov. 10	Mississippi State	W, 24-0
Nov. 17	The Citadel	W, 50-17
Nov. 24	Auburn	W, 52-21
Dec. 1	vs. Georgia (SEC Championship)	W, 35-28
Dec. 29	vs. Oklahoma (CFP Semifinal)	W, 45-34
Jan. 7	vs. Clemson (CFP Championship)	L, 16-44

2019 - ALABAMA (11-2, 6-2 SEC)

Date	Opponent	Score	
Aug. 31	vs. Duke (Atlanta)	W, 42-3	
Sept. 7	New Mexico State	W, 62-10	
Sept. 14	at South Carolina	W, 47-23	
Sept. 21	Southern Miss	W, 49-7	
Sept. 28	Ole Miss	W, 59-31	
Oct. 12	at Texas A&M	W, 47-28	
Oct. 19	Tennessee	W, 35-13	
Oct. 26	Arkansas	W, 48-7	
Nov. 9	LSU	L, 41-46	
Nov. 16	at Mississippi State	W, 38-7	
Nov. 23	Western Carolina	W, 66-3	
Nov. 30	at Auburn	L, 45-48	
Jan. 1	vs. Michigan	W, 35-16	

2020 - ALABAMA (13-0, 10-0 SEC)

Date	Opponent	Score
Sept. 26	at Missouri	W, 38-19
Oct. 3	Texas A&M	W, 52-24
Oct. 10	at Ole Miss	W, 63-48
Oct. 17	Georgia	W, 41-24
Oct. 24	at Tennessee	W, 48-17
Oct. 31	Mississippi State	W, 41-0
Nov. 21	Kentucky	W, 63-3
Nov. 28	Auburn	W, 42-13
Dec. 5	at LSU	W, 55-17
Dec. 12	at Arkansas	W, 52-3
Dec. 19	vs. Florida (SEC Championship)	W, 52-46
Jan. 1	vs. Notre Dame (CFP Semifinal)	W, 31-14
Jan. 11	vs. Ohio State (CFP Championship)	W, 52-24

2021 - ALABAMA (13-2, 7-1 SEC)

Date	Opponent	Score
Sept. 4	vs. Miami (Atlanta)	W, 44-13
Sept. 11	Mercer	W, 48-14
Sept. 18	at Florida	W, 31-29
Sept. 25	Southern Miss	W, 63-14
Oct. 2	Ole Miss	W, 42-21
Oct. 9	at Texas A&M	L, 38-41
Oct. 16	at Mississippi State	W, 49-9
Oct. 23	Tennessee	W, 52-24
Nov. 6	LSU	W, 20-14
Nov. 13	New Mexico State	W, 59-3
Nov. 20	Arkansas	W, 42-35
Nov. 27	Auburn (4 OT)	W, 24-22
Dec. 4	vs. Georgia (SEC Championship)	W, 41-24
Dec. 31	vs. Cincinnati (CFP Semifinal)	W, 27-6
Jan. 10	vs. Georgia (CFP Championship)	L, 18-33

2022 - ALABAMA (11-2, 6-2 SEC)

Date	Opponent	Score
Sept. 3	Utah State	W, 55-0
Sept. 10	at Texas	W, 20-19
Sept. 17	ULM	W, 63-7
Sept. 24	Vanderbilt	W, 55-3
Oct. 1	at Arkansas	W, 49-26
Oct. 8	Texas A&M	W, 24-20
Oct. 15	at Tennessee	L, 49-52
Oct. 22	Mississippi State	W, 30-6
Nov. 5	at LSU (OT)	L, 31-32
Nov. 12	at Ole Miss	W, 30-24
Nov. 19	Austin Peay	W, 34-0
Nov. 26	Auburn	W, 49-27
Dec. 31	vs. Kansas State	W, 45-20

2023 - ALABAMA (8-1, 6-0 SEC)

FOOTBALL

Date	Opponent	Score
Sept. 2	Middle Tennessee	W, 56-7
Sept. 9	Texas	L, 24-34
Sept. 16	at USF	W, 17-3
Sept. 23	Ole Miss	W, 24-10
Sept. 30	at Mississippi State	W, 40-17
Oct. 7	at Texas A&M	W, 26-20
Oct. 14	Arkansas	W, 24-21
Oct. 21	Tennessee	W, 34-20
Nov. 4	LSU	W, 42-28

INDIVIDUAL

INDIVIDUAL Kickoff Returned for a Touchdown	Alabama:	Jameson Williams vs. Southern Miss in Tuscaloosa, Sept. 25, 2021 (100 yards) Jameson Williams vs. Southern Miss in Tuscaloosa, Sept. 25, 2021 (83 yards)
	Opponent:	Devon Achane, Texas A&M in Bryan-College Station, Oct. 9, 2021 (65 yards)
Punt Returned for a Touchdown	Alabama: Opponent:	Brian Branch vs. ULM in Tuscaloosa, Sept. 17, 2022 (68 yards) Antonio Callaway, Florida in Atlanta, Dec. 5, 2015 (85 yards)
Interception Returned for a Touchdown	Alabama: Opponent:	Chris Braswell vs. Mississippi State in Starkville, Sept. 30, 2023 (28 yards) Kelee Ringo, Georgia in Indianapolis, Jan. 10, 2022 (79 yards)
Fumble Return/Recovery for a Touchdown	Alabama: Opponent:	Jihaad Campbell vs. Tennessee in Tuscaloosa, Oct. 21, 2023 (24 yards) John Youngblood, Ole Miss in Oxford, Sept. 17, 2016 (44 yards)
Blocked Punt Returned for a Touchdown	Alabama: Opponent:	Ja'Corey Brooks (blk)/Malachi Moore (ret) vs. ULM in Tuscaloosa, Sept. 17, 2022 (3 yards) Thomas Davis, Georgia in Athens, Oct. 4, 2003 (7 yards)
Blocked Field Goal Returned for a Touchdown	Alabama: Opponent:	Dont'a Hightower (blk)/Dre Kirkpatrick (ret) vs. Ga. Southern in Tuscaloosa, Nov. 19, 2011 (55 yards) Cornelius Washington (blk)/Alec Ogletree (ret), Georgia in Atlanta, Dec. 1, 2012 (55 yards)
Blocked PAT for Two-Point Conversion	Alabama: Opponent:	Kenny Smith, Kecalf Bailey vs. East Carolina in Tuscaloosa, Oct. 17, 1998 Jabari Zuniga (blk)/David Reese (ret), Florida in Atlanta, Dec. 3, 2016
Blocked Punt	Alabama: Opponent:	Ja'Corey Brooks vs. Ole Miss in Tuscaloosa, Sept. 23, 2023 Ike Larsen, Utah State in Tuscaloosa, Sept. 3, 2022
Blocked PAT	Alabama: Opponent:	Xavier McKinney vs. LSU in Tuscaloosa, Nov. 9, 2019 Jayden Peevy, Texas A&M in Bryan-College Station, Oct. 12, 2019
Blocked Field Goal	Alabama: Opponent:	Chris Braswell vs. Texas A&M in Bryan-College Station, Oct. 7, 2023 Jalen Carter, Georgia in Indianapolis, Jan. 10, 2022
300-399 Yards Total Offense	Alabama: Opponent:	374, Jalen Milroe vs. LSU in Tuscaloosa, Nov. 4, 2023 (219 passing, 155 rushing) 382, Jayden Daniels, LSU in Tuscaloosa, Nov. 4, 2023 (219 passing, 163 rushing)
400+ Yards Total Offense	Alabama: Opponent:	451, Bryce Young vs. Tennessee in Knoxville, Oct. 15, 2022 (455 passing, -4 rushing) 441, Hendon Hooker, Tennessee in Knoxville, Oct. 15, 2022 (385 passing, 56 rushing)
100 Yards Rushing	Alabama: Opponent:	155, Jalen Milroe vs. LSU in Tuscaloosa, Nov. 4, 2023 163, Jayden Daniels, LSU in Tuscaloosa, Nov. 4, 2023
200 Yards Rushing	Alabama: Opponent:	206, Jahmyr Gibbs vs. Arkansas in Fayetteville, Oct. 1, 2022 230, Ezekiel Elliott, Ohio State in New Orleans, Jan. 1, 2015
250 Yards Rushing	Alabama: Opponent:	271, Derrick Henry vs. Auburn in Auburn, Nov. 28, 2015 256, Bo Jackson, Auburn in Birmingham, Dec. 3, 1983
300 Yards Rushing	Alabama: Opponent:	Has not occurred Has not occurred
Three Rushing Touchdowns	Alabama: Opponent:	Jahmyr Gibbs vs. Tennessee in Knoxville, Oct. 15, 2022 Clyde Edwards-Helaire, LSU in Tuscaloosa, Nov. 9, 2019
Four Rushing Touchdowns	Alabama: Opponent:	Jalen Milroe vs. LSU in Tuscaloosa, Nov. 4, 2023 N/A
Five Rushing Touchdowns	Alabama: Opponent:	Najee Harris vs. Ole Miss in Oxford, Oct. 10, 2020 N/A
Two 100-Yard Rushers	Alabama: Opponent:	Jalen Hurts (132); Bo Scarbrough (109) vs. Tennessee in Knoxville, Oct. 15, 2016 Jarquez Hunter (134); Robby Ashford (121), Auburn in Tuscaloosa, Nov. 26, 2022
Three or More 100-Yard Rushers	Alabama:	J. Taylor (142); W. Jackson (138); C. Culliver (127); R. Todd (102) vs. Va. Tech in Tuscaloosa, Oct. 27, 1973



///

300-399 Yards Passing	Alabama: Opponent:	321, Jalen Milroe vs. Texas A&M in Bryan-College Station, Oct. 7, 2023 349, Quinn Ewers, Texas in Tuscaloosa, Sept. 9, 2023
400-499 Yards Passing	Alabama:	455, Bryce Young vs. Tennessee in Knoxville, Oct. 15, 2022
······································	Opponent:	408, Kyle Trask, Florida in Atlanta, Dec. 19, 2020
500-599 Yards Passing	Alabama:	559, Bryce Young vs. Arkansas in Tuscaloosa, Nov. 20, 2021
	Opponent:	528, Rohan Davey, LSU in Tuscaloosa, Nov. 3, 2001
Three Passing Touchdowns	Alabama:	Jalen Milroe vs. Texas A&M in Bryan-College Station, Oct. 7, 2023
	Opponent:	Quinn Ewers, Texas in Tuscaloosa, Sept. 9, 2023
Four Passing Touchdowns	Alabama:	Bryce Young vs. Vanderbilt in Tuscaloosa, Sept. 24, 2022
	Opponent:	Deshaun Watson, Clemson in Glendale, Jan. 11, 2016
Five Passing Touchdowns	Alabama:	Bryce Young vs. Kansas State in New Orleans, Dec. 31, 2022
	Opponent:	Hendon Hooker, Tennessee in Knoxville, Oct. 15, 2022
Six Passing Touchdowns	Alabama:	Tua Tagovailoa vs. Ole Miss in Tuscaloosa, Sept. 28, 2019
	Opponent:	Danny Wuerffel, Florida in Atlanta, Dec. 7, 1996
Three Interceptions Thrown	Alabama:	Blake Sims vs. Ohio State in New Orleans, Jan. 1, 2015
Inree Interceptions Inrown	Opponent:	Will Rogers III, Mississippi State in Starkville, Sept. 30, 2023
Four Interceptions Thrown	Alabama: Opponent:	Andrew Zow vs. Central Florida in Tuscaloosa, Oct. 28, 2000 Drew Little, Georgia State in Tuscaloosa, Nov. 18, 2010
	opponent.	
Five Interceptions Thrown	Alabama:	Jeff Rutledge vs. Nebraska in Lincoln, Sept. 17, 1977
	Opponent:	Kent Austin, Ole Miss in Tuscaloosa, Sept. 17, 1983
10 or More Receptions in a Game	Alabama:	13, John Metchie III vs. Auburn in Auburn, Nov. 27, 2021
•	Opponent:	10, Malik Nabers, LSU in Tuscaloosa, Nov. 4, 2023
100-199 Yards Receiving	Alabama:	197, Jermaine Burton vs. Texas A&M in Bryan-College Station, Oct. 7, 2023
	Opponent:	171, Malik Nabers, LSU in Tuscaloosa, Nov. 4, 2023
200, 200 Vanda Basairing	Alabamai	215 Dellasta Carithur, Ohia Ctata is Mismi Cardana, Jan 11, 2021
200-299 Yards Receiving	<u>Alabama:</u> Opponent:	215, DeVonta Smith vs. Ohio State in Miami Gardens, Jan. 11, 2021 207, Jalin Hyatt, Tennessee in Knoxville, Oct. 15, 2022
	••	
Two 100-Yard Receivers	Alabama:	190, Jameson Williams; 173 John Metchie III vs. Arkansas in Tuscaloosa, Nov. 20, 2021
	Opponent:	153, Kadarius Toney; 129, Kyle Pitts, Florida in Atlanta, Dec. 19, 2020
Four or More Field Goals in a Game	Alabama:	153, Kadarius Toney; 129, Kyle Pitts, Florida in Atlanta, Dec. 19, 2020 4, Will Reichard vs. Mississippi State in Starkville, Sept. 30, 2023
	Alabama: Opponent:	153, Kadarius Toney; 129, Kyle Pitts, Florida in Atlanta, Dec. 19, 2020 4, Will Reichard vs. Mississippi State in Starkville, Sept. 30, 2023 4, Bert Auburn, Texas in Austin, Sept. 10, 2022
	Alabama: Opponent: Alabama:	153, Kadarius Toney; 129, Kyle Pitts, Florida in Atlanta, Dec. 19, 2020 4, Will Reichard vs. Mississippi State in Starkville, Sept. 30, 2023 4, Bert Auburn, Texas in Austin, Sept. 10, 2022 50, Will Reichard vs. Tennessee in Tuscaloosa, Oct. 21, 2023
	Alabama: Opponent:	153, Kadarius Toney; 129, Kyle Pitts, Florida in Atlanta, Dec. 19, 2020 4, Will Reichard vs. Mississippi State in Starkville, Sept. 30, 2023 4, Bert Auburn, Texas in Austin, Sept. 10, 2022
50-Yard or Longer Field Goal	Alabama: Opponent: Alabama:	153, Kadarius Toney; 129, Kyle Pitts, Florida in Atlanta, Dec. 19, 2020 4, Will Reichard vs. Mississippi State in Starkville, Sept. 30, 2023 4, Bert Auburn, Texas in Austin, Sept. 10, 2022 50, Will Reichard vs. Tennessee in Tuscaloosa, Oct. 21, 2023 55, Cam Little, Arkansas in Tuscaloosa, Oct. 14, 2023 Jordan Battle vs. Mississippi State in Starkville, Oct. 16, 2021
50-Yard or Longer Field Goal	Alabama: Opponent: Alabama: Opponent:	153, Kadarius Toney; 129, Kyle Pitts, Florida in Atlanta, Dec. 19, 2020 4, Will Reichard vs. Mississippi State in Starkville, Sept. 30, 2023 4, Bert Auburn, Texas in Austin, Sept. 10, 2022 50, Will Reichard vs. Tennessee in Tuscaloosa, Oct. 21, 2023 55, Cam Little, Arkansas in Tuscaloosa, Oct. 14, 2023
50-Yard or Longer Field Goal	Alabama: Opponent: Alabama: Opponent: Alabama: Opponent:	153, Kadarius Toney; 129, Kyle Pitts, Florida in Atlanta, Dec. 19, 2020 4, Will Reichard vs. Mississippi State in Starkville, Sept. 30, 2023 4, Bert Auburn, Texas in Austin, Sept. 10, 2022 50, Will Reichard vs. Tennessee in Tuscaloosa, Oct. 21, 2023 55, Cam Little, Arkansas in Tuscaloosa, Oct. 14, 2023 Jordan Battle vs. Mississippi State in Starkville, Oct. 16, 2021 Daniel Thomas, Auburn in Tuscaloosa, Nov. 26, 2016
50-Yard or Longer Field Goal Two Interceptions in a Game	Alabama: Opponent: Alabama: Opponent: Alabama:	153, Kadarius Toney; 129, Kyle Pitts, Florida in Atlanta, Dec. 19, 2020 4, Will Reichard vs. Mississippi State in Starkville, Sept. 30, 2023 4, Bert Auburn, Texas in Austin, Sept. 10, 2022 50, Will Reichard vs. Tennessee in Tuscaloosa, Oct. 21, 2023 55, Cam Little, Arkansas in Tuscaloosa, Oct. 14, 2023 Jordan Battle vs. Mississippi State in Starkville, Oct. 16, 2021
50-Yard or Longer Field Goal Two Interceptions in a Game Three Interceptions in a Game	Alabama: Opponent: Alabama: Opponent: Alabama: Opponent: Alabama: Opponent:	153, Kadarius Toney; 129, Kyle Pitts, Florida in Atlanta, Dec. 19, 2020 4, Will Reichard vs. Mississippi State in Starkville, Sept. 30, 2023 4, Bert Auburn, Texas in Austin, Sept. 10, 2022 50, Will Reichard vs. Tennessee in Tuscaloosa, Oct. 21, 2023 55, Cam Little, Arkansas in Tuscaloosa, Oct. 14, 2023 Jordan Battle vs. Mississippi State in Starkville, Oct. 16, 2021 Daniel Thomas, Auburn in Tuscaloosa, Nov. 26, 2016 Minkah Fitzpatrick vs. Arkansas in Fayetteville, Oct. 8, 2016 Has not occurred
50-Yard or Longer Field Goal Two Interceptions in a Game Three Interceptions in a Game	Alabama: Opponent: Alabama: Opponent: Alabama: Opponent: Alabama:	153, Kadarius Toney; 129, Kyle Pitts, Florida in Atlanta, Dec. 19, 2020 4, Will Reichard vs. Mississippi State in Starkville, Sept. 30, 2023 4, Bert Auburn, Texas in Austin, Sept. 10, 2022 50, Will Reichard vs. Tennessee in Tuscaloosa, Oct. 21, 2023 55, Cam Little, Arkansas in Tuscaloosa, Oct. 14, 2023 Jordan Battle vs. Mississippi State in Starkville, Oct. 16, 2021 Daniel Thomas, Auburn in Tuscaloosa, Nov. 26, 2016 Minkah Fitzpatrick vs. Arkansas in Fayetteville, Oct. 8, 2016
50-Yard or Longer Field Goal Two Interceptions in a Game Three Interceptions in a Game Three Quarterback Sacks in a Game	Alabama: Opponent: Alabama: Opponent: Alabama: Opponent: Alabama: Opponent: Alabama: Opponent:	153, Kadarius Toney; 129, Kyle Pitts, Florida in Atlanta, Dec. 19, 2020 4, Will Reichard vs. Mississippi State in Starkville, Sept. 30, 2023 4, Bert Auburn, Texas in Austin, Sept. 10, 2022 50, Will Reichard vs. Tennessee in Tuscaloosa, Oct. 21, 2023 55, Cam Little, Arkansas in Tuscaloosa, Oct. 14, 2023 Jordan Battle vs. Mississippi State in Starkville, Oct. 16, 2021 Daniel Thomas, Auburn in Tuscaloosa, Nov. 26, 2016 Minkah Fitzpatrick vs. Arkansas in Fayetteville, Oct. 8, 2016 Has not occurred Christian Harris vs. Georgia in Indianapolis, Jan. 10, 2022 (3.5) Landon Jackson, Arkansas in Tuscaloosa, Oct. 14, 2023
Four or More Field Goals in a Game 50-Yard or Longer Field Goal Two Interceptions in a Game Three Interceptions in a Game Three Quarterback Sacks in a Game Four Quarterback Sacks in a Game	Alabama: Opponent: Alabama: Opponent: Alabama: Opponent: Alabama: Opponent: Alabama: Opponent: Alabama: Opponent:	153, Kadarius Toney; 129, Kyle Pitts, Florida in Atlanta, Dec. 19, 2020 4, Will Reichard vs. Mississippi State in Starkville, Sept. 30, 2023 4, Bert Auburn, Texas in Austin, Sept. 10, 2022 50, Will Reichard vs. Tennessee in Tuscaloosa, Oct. 21, 2023 55, Cam Little, Arkansas in Tuscaloosa, Oct. 14, 2023 Jordan Battle vs. Mississippi State in Starkville, Oct. 16, 2021 Daniel Thomas, Auburn in Tuscaloosa, Nov. 26, 2016 Minkah Fitzpatrick vs. Arkansas in Fayetteville, Oct. 8, 2016 Minkah Fitzpatrick vs. Georgia in Indianapolis, Jan. 10, 2022 (3.5) Landon Jackson, Arkansas in Tuscaloosa, Oct. 14, 2023 Will Anderson Jr. vs. Mississippi State in Starkville, Oct. 16, 2021
50-Yard or Longer Field Goal Fwo Interceptions in a Game Fhree Interceptions in a Game Fhree Quarterback Sacks in a Game	Alabama: Opponent: Alabama: Opponent: Alabama: Opponent: Alabama: Opponent: Alabama: Opponent: Alabama: Opponent:	153, Kadarius Toney; 129, Kyle Pitts, Florida in Atlanta, Dec. 19, 2020 4, Will Reichard vs. Mississippi State in Starkville, Sept. 30, 2023 4, Bert Auburn, Texas in Austin, Sept. 10, 2022 50, Will Reichard vs. Tennessee in Tuscaloosa, Oct. 21, 2023 55, Cam Little, Arkansas in Tuscaloosa, Oct. 14, 2023 Jordan Battle vs. Mississippi State in Starkville, Oct. 16, 2021 Daniel Thomas, Auburn in Tuscaloosa, Nov. 26, 2016 Minkah Fitzpatrick vs. Arkansas in Fayetteville, Oct. 8, 2016 Has not occurred Christian Harris vs. Georgia in Indianapolis, Jan. 10, 2022 (3.5) Landon Jackson, Arkansas in Tuscaloosa, Oct. 14, 2023 Will Anderson Jr. vs. Mississippi State in Starkville, Oct. 16, 2021 Has not occurred
50-Yard or Longer Field Goal Two Interceptions in a Game Three Interceptions in a Game Three Quarterback Sacks in a Game	Alabama: Opponent: Alabama: Opponent: Alabama: Opponent: Alabama: Opponent: Alabama: Opponent: Alabama: Opponent:	153, Kadarius Toney; 129, Kyle Pitts, Florida in Atlanta, Dec. 19, 2020 4, Will Reichard vs. Mississippi State in Starkville, Sept. 30, 2023 4, Bert Auburn, Texas in Austin, Sept. 10, 2022 50, Will Reichard vs. Tennessee in Tuscaloosa, Oct. 21, 2023 55, Cam Little, Arkansas in Tuscaloosa, Oct. 14, 2023 Jordan Battle vs. Mississippi State in Starkville, Oct. 16, 2021 Daniel Thomas, Auburn in Tuscaloosa, Nov. 26, 2016 Minkah Fitzpatrick vs. Arkansas in Fayetteville, Oct. 8, 2016 Minkah Fitzpatrick vs. Georgia in Indianapolis, Jan. 10, 2022 (3.5) Landon Jackson, Arkansas in Tuscaloosa, Oct. 14, 2023 Will Anderson Jr. vs. Mississippi State in Starkville, Oct. 16, 2021

FOOTBALL

W

TEAM

TEAM		
Shutout (Defensive)	Alabama:	vs. Austin Peay (34-0) in Tuscaloosa, Nov. 19, 2022
	Opponent:	Auburn (9-0) in Tuscaloosa, Nov. 18, 2000
Safety	Alabama:	vs. Texas A&M in Bryan-College Station, Oct. 7, 2023 (Justin Eboigbe sack)
*	Opponent:	at Texas A&M in Bryan-College Station, Oct. 7, 2017 (blocked punt out of back of end zone)
Helde Ne Offersies Translations	A la hanna a	
Held to No Offensive Touchdowns	Alabama:	vs. LSU in Tuscaloosa, Nov. 5, 2011 USF in Tampa, Sept. 16, 2023
	Opponent:	USF III Tallipa, Sept. 10, 2023
30 First Downs in a Game	Alabama:	32 vs. Tennessee in Knoxville, Oct. 15, 2022
	Opponent:	30 by Georgia in Atlanta, Dec. 4, 2021
	Alshauss	Que LOU's Dates Dates New 40, 2004
Held Under 10 First Downs	Alabama: Opponent:	8 vs. LSU in Baton Rouge, Nov. 13, 2004 9 by Vanderbilt in Tuscaloosa, Sept. 24, 2022
	opponent.	
450-499 Yards Total Offense	Alabama:	496 vs. Kansas State in New Orleans, Dec. 31, 2022 (321 passing, 175 rushing)
	Opponent:	478 by LSU in Tuscaloosa, Nov. 4, 2023 (272 passing, 206 rushing)
FOO FOO Vanda Tatal Offanaa	Alahamat	
500-599 Yards Total Offense	Alabama: Opponent:	507 vs. LSU in Tuscaloosa, Nov. 4, 2023 (219 passing, 288 rushing) 567 by Tennessee in Knoxville, Oct. 15, 2022 (385 passing, 182 rushing)
	υμμυτιετιτ.	שי זפווופאפר וו אווטאיווש, טעג דט, בטבע נשט אמאווע, דע דער דער דער דער דער דער גער דער גער גער איז איז דער דער ד שי גער
600-699 Yards Total Offense	Alabama:	628 vs. Vanderbilt in Tuscaloosa, Sept. 24, 2022 (400 passing, 228 rushing)
	Opponent:	647 by Ole Miss in Oxford, Oct. 10, 2020 (379 passing, 268 rushing)
700 Verde Tetel Offener	Alakanaa	
700+ Yards Total Offense	Alabama: Opponent:	723 vs. Ole Miss in Oxford, Oct. 10, 2020 (417 passing, 306 rushing) Has not occurred
	υμμυτιετιτ.	
800+ Yards Total Offense	Alabama:	833 vs. Virginia Tech in Tuscaloosa, Oct. 27, 1973 (748 rushing, 85 passing)
	Opponent:	Has not occurred
Held Under 200 Yards Total Offense in a Game	Alabama:	172 vs. Tulane in Tuscaloosa, Sept. 13, 2008 (73 passing, 99 rushing)
	Opponent:	129 by Vanderbilt in Tuscaloosa, Sept. 24, 2022 (115 passing, 14 rushing)
300+ Yards Rushing in a Game	Alabama:	317 vs. Arkansas in Fayetteville, Oct. 1, 2022
0	Opponent:	318 by Auburn in Tuscaloosa, Nov. 26, 2022
400+ Yards Rushing in a Game	Alabama: Opponent:	409 vs. Tennessee in Knoxville, Oct. 15, 2016 485 by USC in Birmingham, Sept. 12, 1970
	Opponent.	485 by USC III Birningham, Sept. 12, 1970
450+ Yards Rushing in a Game	Alabama:	496 vs. Vanderbilt in Nashville, Sept. 23, 2017
0	Opponent:	485 by USC in Birmingham, Sept. 12, 1970
500+ Yards Rushing in a Game	Alabama:	514 vs. Mississippi State in Starkville, Nov. 1, 1986
	Opponent:	Has not occurred
600+ Yards Rushing in a Game	Alabama:	748 vs. Virginia Tech in Tuscaloosa, Oct. 27, 1973
~~~~~~~~~~~~~~~~~~~~~~~~~~~~~~~~~~~~~~	Opponent:	Has not occurred
700 V ID I		
700+ Yard Rushing in a Game	Alabama: Opponent:	748 vs. Virginia Tech in Tuscaloosa, Oct. 27, 1973 Has not occurred
		mas not occurred
Held Under 100 Yards Rushing in a Game	Alabama:	23 vs. Texas A&M in Bryan-College Station, Oct. 7, 2023
<b>N</b>	Opponent:	67 by Texas A&M in Bryan-College Station, Oct. 7, 2023
Negative Yards Rushing in a Game	Alabama:	Has not occurred
	Opponent:	-1 by Mississippi State in Starkville, Oct. 16, 2021
300-399 Yards Passing	Alabama:	321 vs. Texas A&M in Bryan-College Station, Oct. 7, 2023
	Opponent:	349 by Texas in Tuscaloosa, Sept. 9, 2023
400-499 Yards Passing	Alabama:	455 vs. Tennessee in Knoxville, Oct. 15, 2022
	Opponent:	408 by Florida in Atlanta, Dec. 19, 2020

500 Yards Passing	Alabama:	559 vs. Arkansas in Tuscaloosa, Nov. 20, 2021
	Opponent:	528 by LSU in Tuscaloosa, Nov. 3, 2001
Held Under 100 Yards Passing	Alabama:	57 vs. Washington in Atlanta, Dec. 31, 2016
	Opponent:	87 by USF in Tampa, Sept. 16, 2023
200 Yards in Punt Returns	Alabama:	262 vs. ULM in Tuscaloosa, Sept. 17, 2022
	Opponent:	Has not occurred
200 Yards in Kickoff Returns	Alabama:	250 vs. Boston College in Birmingham, Sept. 8, 1984
	Opponent:	243 (8) by Virginia Tech in Atlanta, Sept. 5, 2009
Scored 50-59 Points in a Game	Alabama:	56 vs. Middle Tennessee in Tuscaloosa, Sept. 2, 2023
	Opponent:	52 by Tennessee in Knoxville, Oct. 15, 2022
Scored 60-69 Points in a Game	Alabama:	63 vs. ULM in Tuscaloosa, Sept. 17, 2022
	Opponent:	Has not occurred
Scored 70-79 Points in a Game	Alabama:	77 vs. Virginia Tech in Tuscaloosa, Oct. 27, 1973
	Opponent:	78 by Vanderbilt in Nashville, Oct. 20, 1906
Scored 80-89 Points in a Game	Alabama:	89 vs. Delta State in Tuscaloosa, Sept. 21, 1950
	Opponent:	Has not occurred
Scored 90 or More Points in a Game	Alabama:	110 vs. Marion Institute in Tuscaloosa, Sept. 30, 1922
	Opponent:	Has not occurred
Four Interceptions Thrown in a Game	Alabama:	vs. Kent State in Tuscaloosa, Sept. 3, 2011 (AJ McCarron, 2; Phillip Sims, 2)
	Opponent:	by Western Carolina in Tuscaloosa, Nov. 23, 2019 (Tyrie Adams 4)
Final Advantage Theorem in a Course		
Five Interceptions Thrown in a Game	Alabama: Opponent:	vs. Penn State in Tuscaloosa, Oct. 29, 1990 (Gary Hollingsworth, 4; Danny Woodson, 1) by Ole Miss in Tuscaloosa, Sept. 17, 1983 (Kent Austin, 5)
Five or More Quarterback Sacks in a Ga	ame Alabama:	5.0 vs. Texas A&M in Bryan-College Station, Oct. 7, 2023
The of More Quarterback Sacks III a Go	Opponent:	5.0 by Arkansas in Tuscaloosa, Oct. 14, 2023
	••	
Five or More Fumbles	Alabama:	7 vs. South Carolina in Columbia, Sept. 29, 2001 (lost two) 5 by Florida in Atlanta, Dec. 19, 2020 (lost two)
	Opponent:	
40 Minutes Time of Possession	Alabama:	40:26 vs. Tennessee in Tuscaloosa, Oct. 23, 2021
	Opponent:	N/A
Five Turnovers	Alabama:	vs. Ole Miss in Tuscaloosa, Sept. 19, 2015 (3 INT, 2 FUM)
	Opponent:	by Western Carolina in Tuscaloosa, Nov. 23, 2019 (4 INT, 1 FUM)
	Alahamat	Artistana in Tusselasse, Cost 25, 1000
Six Turnovers	Alabama: Opponent:	vs. Arkansas in Tuscaloosa, Sept. 25, 1999 by Tennessee in Knoxville, Oct. 26, 2002
Penalized for 100 Yards	Alabama:	102 vs. Auburn in Tuscaloosa, Nov. 26, 2022
	Opponent:	100 by Mississippi State in Tuscaloosa, Oct. 22, 2022
Penalized for Less Than 20 Yards	Alabama:	5 yards vs. Tennessee in Tuscaloosa, Oct. 21, 2023
	Opponent:	13 by Arkansas in Tuscaloosa, Oct. 14, 2023
15 or More Penalties	Alabama:	17 vs. Tennessee in Knoxville, Oct. 15, 2022
	Opponent:	15 by Mississippi State in Starkville, Nov. 11, 2000
Recovered Onside Kick	Alabama: Opponent:	vs. Clemson in Glendale, Jan. 11, 2016 (Adam Griffith kick/Marlon Humphrey recovery) by Arkansas in Fayetteville, Oct. 1, 2022
	υρροπόπι.	שי הואמוואמא ווו דמיכונפיוווס, טכו. ד, 2022
Two-Point Conversion	Alabama:	vs. Ole Miss in Tuscaloosa, Sept. 23, 2023 (Ty Simpson rush)
	Opponent:	by Arkansas in Tuscaloosa, Oct. 14, 2023

FOOTBALL

# **CRIMSON TIDE SPORTS NETWORK**

The multimedia rights holder for The University of Alabama is Crimson Tide Sports Marketing. CTSM is a joint venture of Learfield Communications of Jefferson City, Mo., and IMG College, based in Winston Salem, N.C. Jim Carabin serves as the network's general manager. CTSM may be reached by calling (205) 348-9600.

## Alabama Football on Radio and TV

Live Radio:	Crimson Tide Sports Network CTSN on SiriusXM: 81
Live TV:	ESPN Joe Tessitore, Jordan Rodgers, Katie George

## CTSN Media Services

Saturday, Nov. 11	8 a.m. (CT)	Crimson Tide Pregame Show presented by Beatbox Join Roger Hoover live from the press box at Kroger Field with Cory Reamer and Christian Miller
	9 a.m.	Conecuh Sausage Crimson Tide Tailgate Show Roger Hoover and Tyler Watts preview today's game
	10 a.m.	Nick Saban Interview Chris Stewart chats with Alabama head coach Nick Saban about today's game
	10:10 a.m.	Everwood Countdown to Kickoff Join Chris Stewart, Tyler Watts and Roger Hoover live from Kroger Field
	11 a.m.	Kickoff Chris Stewart with the play-by-play, Tyler Watts with color commentary and Roger Hoover from the sidelines
	2 p.m.	Regions Bank 5th Quarter Show Roger Hoover and Tyler Watts with game stats and analysis along with the Nick Saban press conference and player interviews
	3 p.m.	Everwood Crimson Tide Postgame Party Roger Hoover live from Kroger Field with Cory Reamer for more postgame reports and analysis

# **CTSN RADIO AFFILIATES**

CTSN RADIO AFF	ILIATES
Anniston	WHMA-FM 95.3
Arab	WAFN-FM 92.7
Ashland	WCKF-FM 100.7
Atlanta, Ga.	WMLB-AM 1690
Birmingham	WBHJ-HD2 95.7
Birmingham Birmingham	WBPT-FM 106.9 WENN-AM 1320
Brewton	WKNU-FM 106.3
Centre	WEIS-FM 100.5
Centre	WEIS-AM 990
Chattanooga, Tenn.	WUUQ-FM 97.3
Chattanooga, Tenn.	WUUQ-FM 99.3
Columbia, Tenn.	WKOM-FM 101.7
Columbus, Ga.	WIOL-FM 95.7
Cookeville, Tenn.	WUCT-FM 94.1
Cookeville, Tenn. Corinth, Miss.	WUCT-AM 1600 WADI-FM 95.3
Cowan, Tenn.	WZYX-FM 94.5
Cowan, Tenn.	WZYX-FM 95.3
Cowan, Tenn.	WZYX-AM 1440
Cullman	WFMH-AM 1340
Decatur	WAFN-AM 1310
Dothan	WBBK-FM 93.1
Fayette	WLDX-FM 97.1
Fayette	WLDX-AM 990
Fayetteville, Tenn.	WEKR-FM 98.5
Fayetteville, Tenn.	WEKR-AM 1240 WYTK-FM 93.9
Florence Fort Walton Beach, Fla.	WTKE-FM 103.3
Gadsden	WAAX-FM 101.9
Gadsden	WAAX-AM 570
Georgiana/Greenville	WFXX-FM 107.7
Haleyville	WWWH-FM 92.7
Hartsville, Tenn.	WTNK-FM 93.5
Hartsville, Tenn.	WTNK-AM 1090
Hattiesburg, Miss.	WFOR-FM 92.7
Hattiesburg, Miss.	WFOR-AM 1400
Huntsville	WZZN-FM 97.7 WJQS-FM 106.3
Jackson, Miss. Jackson, Miss.	WJQS-AM 1400
Jasper	WJLX-FM 101.5
Jasper	WJLX-AM 1240
Lawrenceburg, Tenn.	WDXE-AM 1370
Linden/Demopolis	WINL-FM 98.5
Meridian, Miss.	WALT-FM 102.1
Mobile	WZEW-FM 92.1
Monroeville	WMFC-FM 99.3
Montgomery Opelika/Auburn	WXFX-FM 95.1
Panama City Beach, Fla.	WZMG-AM 910 WBPC-FM 95.1
Pensacola, Fla.	WPNN-FM 103.7
Pensacola, Fla.	WPNN-AM 790
Port Saint Joe, Fla.	WFCT-FM 105.5
Priceville	WAFN-FM 104.9
Russellville	WGOL-FM 100.7
Russellville	WGOL-AM 920
Scottsboro	WKEA-FM 98.3
Selma Sportophurg S.C.	WDXX-FM 100.1
Spartanburg, S.C. Sylacauga	WASC-AM 1530 WFEB-FM 100.9
Sylacauga	WFEB-AM 1340
Tallassee	WTLS-FM 94.7
Tallassee	WTLS-FM 106.9
Tallassee	WTLS-AM 1300
Tuscaloosa	WFFN-FM 95.3
Tuscaloosa	WTUG-HD2 92.9
Tuscaloosa	WTID-FM 100.9
Vernon	WJEC-FM 106.5
West Point, Ga.	WCJM-FM 100.9 WPCH-AM 1310
West Point, Ga. Winfield	WKXM-FM 97.7

# 2023 ALABAMA ROSTER

NUMERICAL ROSTER	N	o. Name	Pos.	Class	Ht.	Wt.	Exp.	Hometown/Last School
1 Kool-Aid McKinstry	DB 13		WR	Fr.	5-10	186	HS	Owasso, Okla./Owasso
	DB 35		LB	R-Fr.	6-2	249	RS	Alabaster, Ala./Thompson
2 Caleb Downs 2 Jase McClellan	RB 73	Olaus Alinen	OL	Fr.	6-6	326	HS	Pori, Finland/The Loomis Chaffee School (Conn.)
3 Terrion Arnold	DB 9	Trey Amos	DB	Sr.	6-1	197	TR	New Iberia, La./Catholic-New Iberia/Louisiana
<ul><li>3 Terrion Arnold</li><li>3 Jermaine Burton</li></ul>	WR 3	Terrion Arnold	DB	R-So.	6-0	196	1L	Tallahassee, Fla./John Paul II Catholic
4 Jalen Milroe	QB 51	Noland Asberry	LB	So.	6-1	190	WO	Mobile, Ala./Davidson
<ul> <li>4 Jalen Milroe</li> <li>4 Kristian Story</li> <li>5 Roydell Williams</li> <li>6 Jaylen Key</li> </ul>	DB 56		LB	So.	5-8	190	SQ	Tuscaloosa, Ala./American Christian Academy
5 Roydell Williams	RB 59	Anquin Barnes Jr.	DL	R-So.	6-5	314	SQ	Montgomery, Ala./Robert E. Lee
	DB 98		PK	So.	6-2	175	SQ	Murfreesboro, Tenn./Stewarts Creek
6 Kobe Prentice	WR 27	Jonathan Bennett	RB	Sr.	5-10	180	SQ	Birmingham, Ala./Oak Mountain
7 Ja'Corey Brooks	WR 11	Malik Benson	WR	Jr.	6-1	195	TR	Lansing, Kan./Lansing/Hutchinson C.C.
8 Tyler Buchner	QB 40		LB	Jr.	6-2	233	2L	Duncanville, Texas/Duncanville
8 DeVonta Smith	DB 17		WR	So.	5-11	182	1L	Buford, Ga./Buford
9 Trey Amos	DB 52	Tyler Booker Chris Braswell	OL	So.	6-5	352	1L	New Haven, Conn./IMG Academy
10 Eli Holstein	QB 41 WR 58		LB	Sr. R-So.	6-3 6-3	255	2L SQ	Baltimore, Md./Saint Frances Academy
<ul><li>11 Malik Benson</li><li>12 Antonio Kite</li></ul>	WR 58 DB 7	James Brockermeyer Ja'Corey Brooks	OL WR	n-su. Jr.	6-3 6-2	285 195	2L	Fort Worth, Texas/All Saints Episcopal Miami, Fla./IMG Academy
12 Dylan Lonergan	QB 8	Tyler Buchner	QB	R-So.	6-1	215	TR	San Diego, Calif./The Bishop's School/Notre Dame
13 Cole Adams	WR 86		P	R-Jr.	6-6	220	2L	Mount Macedon, Victoria AU/Victoria University, Melbourne
13 Malachi Moore	DB 3	Jermaine Burton	WR	Sr.	6-0	194	1L	Calabasas, Calif./Calabasas/Georgia
14 Jalen Hale	WR 48		DB	So.	6-1	200	SQ	Alexandria, Va./Hayfield
15 Ty Simpson	QB 19		QB	Fr.	6-1	190	HS	Woodstock, Ontario/Mobile Christian School
15 Dallas Turner	LB 30		LB	So.	6-3	230	1L	Erial, N.J./IMG Academy
16 Cade Carruth	QB 16		QB	So.	6-1	195	SQ	Trussville, Ala./Hewitt-Trussville
16 Will Reichard	PK 52	Braylon Chatman	LB	Fr.	6-0	200	HS	Trussville, Ala./Hewitt-Trussville
17 Isaiah Bond	WR 42	MJ Chirgwin	WR	So.	6-0	195	SQ	Huntington Beach, Calif./Huntington Beach
17 Trezmen Marshall	LB 35	Zarian Courtney	WR	Sr.	6-2	183	SQ	Arlington, Texas/Timberview/Texas Col./Kilgore J.C./Okla. Baptist
18 Bray Hubbard	DB 71	Darrian Dalcourt	OL	Gr.	6-3	320	4L	Havre de Grace, Md./Saint Frances Academy
18 Shazz Preston	WR 46	Chase Davis	DB	So.	6-1	182	SQ	Tuscaloosa, Ala./Paul W. Bryant
19 Miguel Camboia	QB 36		WR	Fr.	5-10	175	HS	Northport, Ala./Tuscaloosa County
19 Keanu Koht	LB 81	CJ Dippre	TE	Jr.	6-5	257	TR	Scranton, Pa./Lakeland/Maryland
19 Kendrick Law	WR 2	Caleb Downs	DB	Fr.	6-0	203	HS	Hoschton, Ga./Mill Creek
20 Earl Little II	DB 92	Justin Eboigbe	DL	R-Sr.	6-5	292	3L	Forest Park, Ga./Forest Park
21 Jake Pope	DB 43	Robert Ellis	TE	Sr.	6-0	220	SQ	Enterprise, Ala./Enterprise
<ul><li>22 Justice Haynes</li><li>23 Jaren Hamilton</li></ul>	RB 69	Terrence Ferguson II	OL	R-So.	6-4	322	1L	Fort Valley, Ga./Peach
<ul><li>23 Jaren Hamilton</li><li>24 Emmanuel Henderson Jr.</li></ul>	WR 39 WR 54	Kaleb Fleming	WR LB	So. Sr.	6-1 6-0	205	WO SQ	Macomb Township, Mich./Spain Park
25 Jahlil Hurley	DB 75	Kyle Flood Jr. Wilkin Formby	OL	Sr. Fr.	6-7	212 320	HS	Middlesex, N.J./Saint Joseph Tuscaloosa, Ala./Northridge
25 Jahlil Hurley 25 Richard Young	RB 46	Peyton Fox	TE	So.	6-4	225	SQ.	Pelham, Ala./Northinge
26 Jam Miller	RB 41	JR Gardner	RB	50. Fr.	0-4 5-11	185	HS	Gulf Shores, Ala./Gulf Shores
27 Jonathan Bennett	RB 95		DL	R-So.	6-4	290	SQ	Upper Marlboro, Md./Rock Creek Christian Academy
27 Tony Mitchell	DB 14		WR	Fr.	6-1	189	HS	Longview, Texas/Longview
28 Justin Jefferson	LB 23		WR	Fr.	6-1	200	HS	Gainesville, Fla./F.W. Buchholz
28 Michael Lorino III	RB 96		PK	Fr.	6-3	185	HS	Birmingham, Ala./Mountain Brook
29 Dezz Ricks	DB 99		DL	R-Fr.	6-4	290	RS	Toronto, Canada/Clearwater Academy International (Fla.)
30 Jihaad Campbell	LB 22	Justice Haynes	RB	Fr.	5-11	205	HS	Buford, Ga./Buford
31 Keon Keeley	LB 24	Emmanuel Henderson Jr.	WR	So.	6-1	185	1L	Hartford, Ala./Geneva County
31 Conor Talty	PK 48	Kneeland Hibbett	SN	Jr.	6-2	245	2L	Florence, Ala./Florence
32 Deontae Lawson	LB 66		OL	Fr.	6-3	315	HS	Tuscaloosa, Ala./Northridge
32 Jay Loper Jr.	WR 94		DL	Fr.	6-3	294	HS	Kansas City, Mo./North Kansas City
33 Hunter Osborne	DL 63		OL	So.	6-2	240	SQ	Birmingham, Ala./Mountain Brook
33 Walter Sansing			QB	Fr.	6-4	237	HS	Zachary, La./Zachary
<ul><li>33 Jack Standeffer</li><li>34 Terrance Howard</li></ul>	WR 34		DB	Fr.	5-11	180	HS	Missouri City, Texas/Ridge Point
34 Coby McNeal	DB 18 TE 25	Bray Hubbard	DB	Fr.	6-2	195	HS	Ocean Springs, Miss./Ocean Springs
34 Quandarrius Robinson		Jahlil Hurley	DB	Fr.	6-2	170	HS	Florence, Ala./Florence
35 Jeremiah Alexander	LB 39 LB 36	Jake Ivie Ian Jackson	DB	Fr.	6-0	205	HS SQ	Alabaster, Ala./Thompson Prattville, Ala./Prattville
35 Zarian Courtney	WR 28	Justin Jefferson	LB LB	R-So. Jr.	6-1 6-1	235 225	TR	Memphis, Tenn./Bartlett/Pearl River C.C.
36 Sawyer Deerman	WR 31		LB	Fr.	6-5	242	HS	Tampa, Fla./Berkeley Prep
36 Ian Jackson	LB 96		DL	R-So.	6-2	315	SQ	Birmingham, Ala./Ramsay
37 Ty Roper	DB 6	Jaylen Key	DB	Gr.	6-2	210	TR	Quincy, Fla./Amos P. Godby/UAB
37 Sam Willoughby	WR 12	Antonio Kite	DB	R-Fr.	6-1	182	RS	Anniston, Ala./Anniston
38 Alijah May	DB 88		TE	Jr.	6-5	250	1L	Lyndon, Kan./Lyndon/Hutchinson C.C.
39 Kaleb Fleming	WR 19		LB	R-So.	6-4	232	SQ	Vero Beach, Fla./Vero Beach
39 Jake Ivie	DB 93	Jah-Marien Latham	DL	R-Jr.	6-3	275	1L	Reform, Ala./Pickens County
39 Peyton Yates	DB 65		OL	Jr.	6-6	360	2L	Oak Creek, Wis./IMG Academy
40 Kendrick Blackshire	LB 19	Kendrick Law	WR	So.	5-11	201	1L	Shreveport, La./Captain Shreve
41 Chris Braswell	LB 32		LB	R-So.	6-2	230	1L	Mobile, Ala./Mobile Christian
41 JR Gardner	RB 87	Danny Lewis Jr.	TE	R-Fr.	6-5	255	RS	New Iberia, La./Westgate
42 MJ Chirgwin	WR 20	Earl Little II	DB	R-Fr.	6-1	186	RS	Fort Lauderdale, Fla./American Heritage

FOOTBALL

W

# 2023 ALABAMA ROSTER

NUU		No.	Name	Pos.	Class	Ht.	Wt.	Evn	Hometown/Last School
<u>42</u>	MERICAL ROSTER Yhonzae Pierre LB	89	Ty Lockwood	TE	Fr.	6-5	234	Exp. HS	Thompson's Station, Tenn./Independence
42	Robert Ellis TE	12	Dylan Lonergan	QB	Fr.	6-2	212	HS	Snellville, Ga./Brookwood
43	Shawn Murphy LB	32	Jay Loper Jr.	WR	So.	5-11	180	SQ	Daphne, Ala./Bayside Academy
44	Damon Payne Jr. DL	28	Michael Lorino III	RB	So.	6-0	185	SQ	Birmingham, Ala./Mountain Brook
44	Charlie Skehan TE	17	Trezmen Marshall	LB	R-Sr.	6-1	236	TR	Homerville, Ga./Clinch County/Georgia
45	Caleb McDougle DB	38	Alijah May	DB	Jr.	5-11	195	SQ	Pinson, Ala./Pinson Valley
45	Robbie Ouzts TE	2	Jase McClellan	RB	Sr.	5-11	212	3L	Aledo, Texas/Aledo
46	Chase Davis DB	45	Caleb McDougle	DB	Sr.	5-11	207	SQ	Muscle Shoals, Ala./Muscle Shoals
46	Peyton Fox TE	1	Kool-Aid McKinstry	DB	Jr.	6-1	195	2L	Birmingham, Ala./Pinson Valley
47	Kolby Peavy DB	56	Seth McLaughlin	OL	Sr.	6-4	305	2L	Buford, Ga./Buford
47	James Smith DL	34	Coby McNeal	TE	R-So.	6-5	250	TR	Dothan, Ala./Ashford/Colorado State
47	Adam Thorsland TE Prince Butler DB	54 26	Miles McVay Jam Miller	OL RB	Fr.	6-6 5-10	350	HS 1L	East Saint Louis, III./East Saint Louis
48 48	Prince Butler DB Kneeland Hibbett SN	4	Jam Milroe	QB	So. R-So.	5-10 6-2	211 220	IL 1L	Tyler, Texas/Tyler Legacy Katy, Texas/Tompkins
40 48	Hayden Neighbors WR	27	Tony Mitchell	DB	n-30. Fr.	6-2	205	HS	Alabaster, Ala./Thompson
40 49	Jax Porter TE	55	Rog Montgomery	OL	Fr.	6-3	332	HS	Anniston, Ala./Anniston
49	Qua Russaw LB	13	Malachi Moore	DB	Sr.	6-0	198	3L	Trussville, Ala./Hewitt-Trussville
49	Conner Warhurst DB	43	Shawn Murphy	LB	R-Fr.	6-2	225	RS	Manassas, Va./Unity Reed
50	Brock O'Quinn SN	48	Hayden Neighbors	WR	Jr.	6-3	185	SQ	Huntsville, Ala./Huntsville
50	Tim Smith DL	84	Amari Niblack	TE	So.	6-4	233	1L	Saint Petersburg, Fla./Lakewood
51	Noland Asberry LB	91	Jaheim Oatis	DL	So.	6-5	320	1L	Columbia, Miss./Columbia
52	Tyler Booker OL	50	Brock O'Quinn	SN	Fr.	6-1	210	HS	Southlake, Texas/Southlake Carroll
52	Braylon Chatman LB	33	Hunter Osborne	DL	Fr.	6-4	275	HS	Trussville, Ala./Hewitt-Trussville
52	Alex Rozier SN	45	Robbie Ouzts	TE	Jr.	6-4	265	2L	Rock Hill, S.C./Rock Hill
53	Vito Perri LB	44	Damon Payne Jr.	DL	R-So.	6-4	303	1L	Belleville, Mich./Belleville
53	Kade Wehby SN	47	Kolby Peavy	DB	Fr.	6-1	180	HS	Monroeville, Ala./Excel
54 54	Kyle Flood Jr. LB Miles McVav OL	53	Vito Perri	LB	R-Fr.	5-11	178	RS	Alpharetta, Ga./Alpharetta
54 55	Miles McVay OL Rog Montgomery OL	97 62	Khurtiss Perry Davis Peterson	DL	R-Fr.	6-2	265	RS HS	Pike Road, Ala./Pike Road
55	Bennett Whisenhunt LB	42	Yhonzae Pierre	OL LB	Fr. Fr.	6-1 6-3	235 223	нs HS	Birmingham, Ala./Mountain Brook Eufaula, Ala./Eufaula
56	JD Baird LB	21	Jake Pope	DB	R-Fr.	6-1	192	RS	Buford, Ga./Buford
56	Seth McLaughlin OL	49	Jax Porter	TE	R-Fr.	6-6	232	RS	Dallas, Texas/IMG Academy
57	Elijah Pritchett OL	6	Kobe Prentice	WR	So.	5-10	182	1L	Calera, Ala./Calera
57	John Thornton II LB	18	Shazz Preston	WR	R-Fr.	6-0	202	RS	Saint James, La./Saint James
58	James Brockermeyer OL	57	Elijah Pritchett	OL	R-Fr.	6-6	312	RS	Columbus, Ga./Carver
58	Jordan Smith LB	74	Kadyn Proctor	OL	Fr.	6-7	360	HS	Des Moines, Iowa/Southeast Polk
59	Anquin Barnes Jr. DL	16	Will Reichard	PK	Gr.	6-1	194	4L	Hoover, Ala./Hoover
61	Graham Roten OL	90	Jordan Renaud	DL	Fr.	6-4	261	HS	Sarasota, Fla./Tyler Legacy
62	Davis Peterson OL	29	Dezz Ricks	DB	Fr.	6-1	182	HS	Norfolk, Va./IMG Academy
63	Wilder Hines OL	77	Jaeden Roberts	OL	R-So.	6-5	316	SQ	Houston, Texas/North Shore
64	Mac Smith OL	34	Quandarrius Robinson	LB	Sr.	6-5	231	2L	Birmingham, Ala./Jackson-Olin
65 66	JC Latham OL Baker Hickman OL	68	Billy Roby	OL	Fr.	5-11	245	HS	Huntsville, Ala./Huntsville
68	Billy Roby OL	37 61	Ty Roper Crobom Poton	DB	So.	5-8	189	SQ SQ	Foley, Ala./Foley
69	Terrence Ferguson II OL	52	Graham Roten Alex Rozier	OL SN	Jr. So.	6-3 6-4	285 220	SQ	Fairview, Tenn./Christ Presbyterian Academy Hattiesburg, Miss./Oak Grove
71	Darrian Dalcourt OL	49	Qua Russaw	LB	50. Fr.	6-2	242	HS	Montgomery, Ala./Carver
73	Olaus Alinen OL	33	Walter Sansing	DB	Fr.	5-10	160	HS	Homewood, Ala./Homewood
74	Kadyn Proctor OL	97	Reid Schuback	PK	Jr.	6-0	185	SQ	Poway, Calif./Poway
75	Wilkin Formby OL	99	Nick Serpa	Р	So.	6-4	215	SQ	Foothill Ranch, Calif./Trabuco Hills
77	Jaeden Roberts OL	15	Ty Simpson	QB	R-Fr.	6-2	203	RS	Martin, Tenn./Westview
81	CJ Dippre TE	44	Charlie Skehan	TE	Sr.	6-1	232	SQ	Columbia, S.C./Cardinal Newman
84	Amari Niblack TE	8	DeVonta Smith	DB	Jr.	6-0	194	2L	Cincinnati, Ohio/La Salle
85	Lane Whisenhunt LB	47	James Smith	DL	Fr.	6-3	296	HS	Montgomery, Ala./Carver
86	James Burnip P	58	Jordan Smith	LB	Sr.	5-10	210	SQ	Chelsea, Ala./Chelsea
87	Danny Lewis Jr. TE	64	Mac Smith	OL	Fr.	6-3	270	HS	Birmingham, Ala./Mountain Brook
88	Miles Kitselman TE	50	Tim Smith	DL	Sr.	6-4	302	3L	Gifford, Fla./Sebastian River
89 90	Ty Lockwood TE Jordan Renaud DL	33	Jack Standeffer	WR	So.	5-10	160	SQ	Tuscaloosa, Ala./Tuscaloosa Academy
91	Jaheim Oatis DL	4	Kristian Story	DB	Sr.	6-1	211	2L	Lanett, Ala./Lanett
92	Justin Eboigbe DL	31 57	Conor Talty John Thornton II	PK LB	Fr. Fr.	6-1 6-1	195 205	HS HS	Chicago, III./Saint Rita Columbus, Ga./Pacelli
93	Jah-Marien Latham DL	47	Adam Thorsland	TE	Jr.	6-5	205	SQ	Walhalla, S.C./Walhalla
94	Edric Hill DL	15	Dallas Turner	LB	Jr.	6-4	242	2L	Fort Lauderdale, Fla./Saint Thomas Aquinas
95	Monkell Goodwine DL	49	Conner Warhurst	DB	Fr.	6-2	190	HS	Russellville, Ala./Russellville
96	Reed Harradine PK	53	Kade Wehby	SN	Jr.	5-9	185	SQ	Plantation, Fla./Saint Thomas Aquinas
96	Tim Keenan III DL	55	Bennett Whisenhunt	LB	Sr.	6-1	222	SQ	Vestavia Hills, Ala./Vestavia Hills
97	Khurtiss Perry DL	85	Lane Whisenhunt	LB	Fr.	6-2	285	HS	Vestavia Hills, Ala./Vestavia Hills
97	Reid Schuback PK	5	Roydell Williams	RB	Sr.	5-10	214	3L	Hueytown, Ala./Hueytown
98	Upton Bellenfant PK	37	Sam Willoughby	WR	Sr.	5-10	165	SQ	Vestavia Hills, Ala./Vestavia Hills
99	Isaiah Hastings DL	39	Peyton Yates	DB	So.	5-10	180	SQ	Eads, Tenn./Briarcrest Christian
99	Nick Serpa P	25	Richard Young	RB	Fr.	5-11	200	HS	Lehigh Acres, Fla./Lehigh Senior
				-					

///

114

## ALABAMA CRIMSON TIDE DEPTH CHART

DEFEN	ISE						
DE	91	Jaheim Oatis	6-5	320	So.	Columbia, Miss.	
	50	Tim Smith	6-4	302	Sr.	Gifford, Fla.	
NG	47 96	James Smith Tim Keenan III	6-3 6-2	296 315	Fr. R-So.	Montgomery, Ala. Birmingham, Ala.	
NG	90 44	Damon Payne Jr.	6-4	303	R-So.	Belleville, Mich.	
	59	Anquin Barnes Jr.	6-5	314	R-So.	Montgomery, Ala.	
DE	92	Justin Eboigbe	6-5 6-3	292 275	R-Sr. R-Jr.	Forest Park, Ga.	
SAM	93 15	Jah-Marien Latham Dallas Turner	6-4	242	Jr.	Reform, Ala. Fort Lauderdale, Fla.	
	34	Quandarrius Robinson	6-5	231	Sr.	Birmingham, Ala.	
MIKE	17	Trezmen Marshall	6-1	236	R-Sr.	Homerville, Ga.	
WILL	40 32	Kendrick Blackshire Deontae Lawson	<u>6-2</u> 6-2	233 230	Jr. R-So.	Duncanville, Texas Mobile, Ala.	OR
VVILL	30	Jihaad Campbell	6-3	230	So.	Erial, N.J.	011
	43	Shawn Murphy	6-2	225	R-Fr.	Manassas, Va.	
JACK	<u>28</u> 41	Justin Jefferson Chris Braswell	<u>6-1</u> 6-3	225 255	Jr. Sr.	Memphis, Tenn. Baltimore, Md.	
UNUN	19	Keanu Koht	6-4	232	R-So.	Vero Beach, Fla.	OR
	35	Jeremiah Alexander	6-2	249	R-Fr.	Alabaster, Ala.	
СВ	1 12	Kool-Aid McKinstry Antonio Kite	6-1 6-1	195 182	Jr. R-Fr.	Birmingham, Ala. Anniston, Ala.	
СВ	3	Terrion Arnold	6-0	196	R-So.	Tallahassee, Fla.	
	9	Trey Amos	6-1	197	Sr.	New Iberia, La.	
FS	6	Jaylen Key Kristian Stany	6-2	210	Gr.	Quincy, Fla. Lanett. Ala.	OR
	4 8	Kristian Story DeVonta Smith	6-1 6-0	211 194	Sr. Jr.	Cincinnati, Ohio	Un
SS	2	Caleb Downs	6-0	203	Fr.	Hoschton, Ga.	
	27	Tony Mitchell	6-2	205	Fr.	Alabaster, Ala.	OR
STAR	21 13	Jake Pope Malachi Moore	<u>6-1</u> 6-0	<u> </u>	R-Fr. Sr.	Buford, Ga. Trussville, Ala.	
onar	20	Earl Little II	6-1	186	R-Fr.	Fort Lauderdale, Fla.	
OFFEN	ISE						
LT	74 57	Kadyn Proctor Elijah Pritchett	6-7 6-6	360 312	Fr. R-Fr.	Des Moines, Iowa Columbus, Ga.	
LG	52	Tyler Booker	6-5	352	So.	New Haven, Conn.	
	69	Terrence Ferguson II	6-4	322	R-So.	Fort Valley, Ga.	
С	56 58	Seth McLaughlin James Brockermeyer	6-4 6-3	305 285	Sr. R-So.	Buford, Ga. Fort Worth, Texas	
RG	77	Jaeden Roberts	6-5	316	R-So.	Houston, Texas	OR
	71	Darrian Dalcourt	6-3	320	Gr.	Havre de Grace, Md.	0.1
RT	65	JC Latham	6-6	360	Jr.	Oak Creek, Wis.	
TE	54 81	Miles McVay CJ Dippre	<u>6-6</u> 6-5	350 257	Fr. Jr.	East Saint Louis, III. Scranton, Pa.	OR
	87	Danny Lewis Jr.	6-5	255	R-Fr.	New Iberia, La.	
	84	Amari Niblack	6-4	233	So.	Saint Petersburg, Fla.	OR
QB	45 4	Robbie Ouzts Jalen Milroe	<u>6-4</u> 6-2	265 220	Jr. R-So.	Rock Hill, S.C. Katy, Texas	
0.0	15	Ty Simpson	6-2	203	R-Fr.	Martin, Tenn,	
	8	Tyler Buchner	6-1	215	R-So.	San Diego, Calif.	
RB	12	Dylan Lonergan Jase McClellan	<u>6-2</u> 5-11	212 212	Fr. Sr.	Snellville, Ga. Aledo, Texas	
ΠD	5	Roydell Williams	5-10	212	Sr.	Hueytown, Ala.	
	26	Jam Miller	5-10	211	So.	Tyler, Texas	
WR (Z)	<u>22</u> 3	Justice Haynes Jermaine Burton	<u>5-11</u> 6-0	<u>205</u> 194	Fr. Sr.	Buford, Ga. Calabasas, Calif.	
• • • • • \ <i>L</i> /	3 19	Kendrick Law	5-11	201	S0.	Shreveport, La.	
140 00	18	Shazz Preston	6-0	202	R-Fr.	Saint James, La.	0.0
WR (X)	11 7	Malik Benson	6-1 6-2	195 195	Jr.	Lansing, Kan. Miami, Fla.	OR
	/ 14	Ja'Corey Brooks Jalen Hale	6-2 6-1	189	Jr. Fr.	IVIIami, Fia. Longview, Texas	
WR (H)	17	Isaiah Bond	5-11	182	So.	Buford, Ga.	
	6	Kobe Prentice	5-10	182	So.	Calera, Ala.	
	13	Cole Adams	5-10	186	Fr.	Owasso, Okla.	
SPECI	AL TEAN	MS					
PK/KO	16	Will Reichard	6-1	194	Gr.	Hoover, Ala.	
	31	Conor Talty	6-1	195	Fr.	Chicago, III.	
HOLD	86	James Burnip Colo Adama	6-6 5-10	220	R-Jr.	Mount Macedon, Victoria AU	
Р	<u>13</u> 86	Cole Adams James Burnip	<u>5-10</u> 6-6	186 220	Fr. R-Jr.	Owasso, Okla. Mount Macedon, Victoria AU	
	16	Will Reichard	6-1	194	Gr.	Hoover, Ala.	
SN	48	Kneeland Hibbett	6-2	245	Jr.	Florence, Ala.	
PR	1 17	Kool-Aid McKinstry Isaiah Bond	6-1 5-11	195 182	Jr. So.	Birmingham, Ala. Buford, Ga.	
	17	Cole Adams	5-10	182	50. Fr.	Owasso, Okla.	
KOR	19	Kendrick Law	5-11	201	So.	Shreveport, La.	AND
	7	Ja'Corey Brooks	6-2	195	Jr.	Miami, Fla.	
	3 13	Terrion Arnold Cole Adams	6-0 5-10	196 186	R-So. Fr.	Tallahassee, Fla. Owasso, Okla.	AND
	i J	UNE AUGINA	J-10	100	11.	Uwa33U, UNIA.	



III.

# SCHEDULE/RESULTS/RECORD BREAKDOWN

## **Team Results**

	Date	Opponent		Score	Overall	Conf	Time	Attend
	09/02/2023	Middle Tenn.	W	56-7	1-0	0-0	3:11	100077
	09/09/2023	Texas	L	24-34	1-1	0-0	3:25	100077
	09/16/2023	at South Fla.	W	17-3	2-1	0-0	4:06	65138
*	09/23/2023	Ole Miss	W	24-10	3-1	1-0	3:04	100077
*	09/30/2023	at Mississippi St.	W	40-17	4-1	2-0	3:11	60111
*	10/07/2023	at Texas A&M	W	26-20	5-1	3-0	3:18	108101
*	10/14/2023	Arkansas	W	24-21	6-1	4-0	3:14	100077
*	10/21/2023	Tennessee	W	34-20	7-1	5-0	3:25	100077
*	11/04/2023	LSU	W	42-28	8-1	6-0	3:13	100077

# TEAM STATISTICS

FOOTBALL

	BAMA	OP
Scoring	287	160
Points per game	31.9	17.8
Points Off Turnovers	60	20
First Downs	177	154
Rushing	85	64
Passing	78	77
Penalty	14	13
Rushing Yardage	1465	1076
Yards gained rushing	1790	1334
Yards lost rushing	325	258
Rushing attempts	361	306
Average per rush	4.1	3.5
Average per game	162.8	119.6
TDs Rushing	19	6
Passing Yardage	1975	1853
Comp-Att-Int	128-206-5	174-288-8
Average per pass	9.6	6.4
Average per catch	15.4	10.6
Average per game	219.4	205.9
TDs Passing	13	12
Total offense	3440	2929
Total plays	567	594
Average per play	6.1	4.9
Average per game	382.2	325.4
Kick returns: #-Yards	14-325	16-254
Punt returns: #-Yards	12-59	7-78
Int returns: #-Yards	8-101	5-63
Kick return average	23.2	15.9
Punt return average	4.9	11.1
Int return average	12.6	12.6
Fumbles-Lost	11-3	11-3
Penalties-Yards	55-443	51-396
Average per game	49.2	44.0
Punts-Yards	41-1950	42-1964
Average per punt	47.6	46.8
Net punt average	42.4	44.9
Kickoffs-Yards	57-3610	38-2363
Average per kick	63.3	62.2
Net kick average	40.7	39.6
Time of possession / game	30:37	29:23
3rd-down conversion	57/120	46/131
3rd-down pct	48%	35%
4rd-down conversion	1/2	7/22

//

## BREAKDOWN

Overall	8-1
Home	5-1
Away	3-0
Neutral	0-0
SEC	6-0
Non-Conference	2-1
Overtime	0-0
Day	5-0
Night	3-1
vs. Top 25	3-1
vs. Top 15	2-1
vs. Top 10	0-0
vs. Top 5	0-0
Scores First	3-0
Opponent Scores First	5-1
Leading after 1st Qtr	4-0
Trailing after 1st Qtr	3-1
Tied after 1st Qtr	1-0
Leading at Half	3-0
Trailing at Half	3-1
Tied at Half	2-0
Leading after 3rd Qtr	8-1
Trailing after 3rd Qtr	0-0
Tied after 3rd Qtr	0-0
Wins Coin Toss	5-1
Loses Coin Toss	3-0
Natural Grass	8-1
Artificial Surface	0-0

# **SCORE BY QUARTERS**

	1st	2nd	3rd	4th	ОТ	Total
Alabama	55	78	93	61	0	287
Opponents	42	55	31	32	0	160

**PAGE 27** 

## ALABAMA GAME-BY-GAME STATISTICS

															_							
Rushing					Receiv	ing		Passing			Kick Returns			Punt Returns			tot					
Date	Opponent	no.	yds	td	lg	no.	yds	td	lg	cmp-att-int	yds	td	lg	no.	yds	td	lg	no.	yds	td	lg	off
09/02/2023	Middle Tenn.	40	205	5	25	17	226	3	48	17-24-0	226	3	48	1	23	0	23	6	67	0	33	431
09/09/2023	Texas	35	107	0	20	14	255	2	49	14-27-2	255	2	49	1	18	0	18	1	-6	0	0	362
09/16/2023	at South Fla.	42	203	2	48	10	107	0	45	10-23-0	107	0	45	1	22	0	22	1	-1	0	0	310
09/23/2023	Ole Miss	45	131	1	22	17	225	1	54	17-21-1	225	1	54	0	0	0	0	0	0	0	0	356
09/30/2023	at Mississippi St.	43	193	3	53	10	164	0	27	10-13-0	164	0	27	3	73	0	30	1	-4	0	0	357
10/07/2023	at Texas A&M	26	23	0	15	21	321	3	52	21-33-1	321	3	52	3	80	0	30	1	-1	0	0	344
10/14/2023	Arkansas	42	177	1	35	10	238	2	79	10-21-0	238	2	79	0	0	0	0	1	11	0	11	415
10/21/2023	Tennessee	42	138	1	29	14	220	2	46	14-21-1	220	2	46	1	21	0	21	1	-7	0	0	358
11/04/2023	LSU	46	288	6	23	15	219	0	42	15-23-0	219	0	42	4	88	0	30	0	0	0	0	507
Alabama		361	1465	19	53	128	1975	13	79	128-206-5	1975	13	79	14	325	0	30	12	59	0	33	3440
Opponents		306	1076	6	40	174	1853	12	50	174-288-8	1853	12	50	16	254	0	35	7	78	0	46	2929

## **Alabama Averages**

(	Games	Avg/ rush	Avg/ catch	Pass effic	KR avg	PR avg	All purpose avg/game	Total offense avg/game		
	9	4.1	15.4	158.6	23.2	4.9	436.1	382.2		

			Т	ackle	S	Sacks	Fι	Imble	Pass I	Defen	ise	blkd	PAT at	ttempts		off	
Date	Opponent	ua	a	total	tfl-yds	no-yds	ff	fr-yds	int-yds	qbh l	brup	kick	kick	rush rcv	saf	t/o	pts
09/02/2023	Middle Tenn.	36	28	64	7.0-31	3-25	2	1-2	1-13	6	1	0	8-8	0 0	0	14	56
09/09/2023	Texas	35	42	77	2.0-7	0-0	1	0-0	0-0	3	6	0	1-1	0 1	0	0	24
09/16/2023	at South Fla.	38	48	86	9.0-28	4-18	1	1-0	1-0	1	3	0	2-2	0 0	0	7	17
09/23/2023	Ole Miss	40	22	62	10.0-48	5-32	2	0-0	1-37	8	4	1	1-1	1 0	0	8	24
09/30/2023	at Mississippi St.	20	60	80	8.0-27	4-22	0	0-0	3-41	5	2	0	4-4	0 0	0	17	40
10/07/2023	at Texas A&M	32	32	64	6.0-35	5-31	0	0-0	1-0	7	2	1	3-3	0 0	1	7	26
10/14/2023	Arkansas	35	32	67	7.0-46	4-38	0	0-0	0-0	4	1	0	3-3	0 0	0	0	24
10/21/2023	Tennessee	45	32	77	8.0-44	3-33	1	1-24	0-0	4	4	0	4-4	0 0	0	0	34
11/04/2023	LSU	29	24	53	1.0-4	1-4	0	0-0	1-10	2	6	0	6-6	0 0	0	7	42
Alabama		310	320	630	58.0-270	29-203	7	3-26	8-101	40	29	2	32-32	1 1	1	60	287
Opponents		305	330	635	58.0-307	37-256	4	3-0	5-63	21	16	0	17-17	01	0	20	160

					Punt	ting					Field	d Goa	ls		Kic	koffs		
Date	Opponent	no.	yds	avg	long	blkd	tb	fc	50+	i20	md-att	long	blkd	no.	yds	avg	tb	ob
09/02/2023	Middle Tenn.	3	139	46.3	53	0	0	1	1	1	0-0	0	0	9	580	64.4	6	0
09/09/2023	Texas	5	263	52.6	61	0	0	1	3	3	3-3	51	0	5	325	65.0	4	0
09/16/2023	at South Fla.	8	369	46.1	60	0	3	1	2	4	1-1	30	0	4	260	65.0	4	0
09/23/2023	Ole Miss	3	145	48.3	56	0	0	3	1	0	3-3	48	0	6	371	61.8	2	2
09/30/2023	at Mississippi St.	3	160	53.3	67	0	1	1	1	1	4-4	48	0	9	544	60.4	4	0
10/07/2023	at Texas A&M	6	257	42.8	63	0	1	3	1	1	1-1	39	0	5	307	61.4	2	0
10/14/2023	Arkansas	7	349	49.9	59	0	1	2	5	2	1-1	30	0	5	323	64.6	3	0
10/21/2023	Tennessee	5	218	43.6	52	0	1	1	1	2	2-2	50	0	7	451	64.4	5	0
11/04/2023	LSU	1	50	50.0	50	0	0	1	1	1	0-2	0	0	7	449	64.1	2	0
Alabama		41	1950	47.6	67	0	7	14	16	15	15-17	51	0	57	3610	63.3	32	2
Opponents		42	1964	46.8	71	1	1	8	15	15	11-16	55	1	38	2363	62.2	22	1

## Alabama Inside Opponent Red-Zone

				Times	Times	Total		Rush	Pass	FGs	F	ailed t	0 S	core in	side	RZ
Date	Opponent		Score	In RZ	Scored	Pts	TDs	TDs	TDs	Made	FGA	Down	Int	Fumb	Half	Game
09/02/2023	Middle Tenn.	W	56-7	4	4	28	4	4	0	0	0	0	0	0	0	0
09/09/2023	Texas	L	24-34	1	1	3	0	0	0	1	1	0	0	0	0	0
09/16/2023	at South Fla.	W	17-3	3	3	17	2	2	0	1	1	0	0	0	0	0
09/23/2023	Ole Miss	W	24-10	5	4	16	1	1	0	3	3	0	1	0	0	0
09/30/2023	at Mississippi St.	W	40-17	4	4	20	2	2	0	2	2	0	0	0	0	0
10/07/2023	at Texas A&M	W	26-20	2	2	14	2	0	2	0	0	0	0	0	0	0
10/14/2023	Arkansas	W	24-21	2	2	10	1	1	0	1	1	0	0	0	0	0
10/21/2023	Tennessee	W	34-20	3	2	14	2	1	1	0	0	0	1	0	0	0
11/04/2023	LSU	W	42-28	4	4	28	4	4	0	0	0	0	0	0	0	0
	Totals 26 of 28	(92	2.9%)	28	26	150	18	15	3	8	8	0	2	0	0	0





W

## **OPPONENT GAME-BY-GAME STATISTICS**

			Rushi	ng			Receiv	ing		Pa	ssing			Kio	k Re	tur	ns	Pur	nt Re	etu	rns	tot
Date	Opponent	no.	yds	td	lg	no.	yds	td	lg	cmp-att-int	yds	td	lg	no.	yds	td	lg	no.	yds	td	lg	off
09/02/2023	Middle Tenn.	26	78	0	30	24	133	1	21	24-35-1	133	1	21	2	21	0	14	0	0	0	0	211
09/09/2023	Texas	37	105	1	14	24	349	3	50	24-38-0	349	3	50	1	22	0	22	0	0	0	0	454
09/16/2023	at South Fla.	46	177	0	31	14	87	0	15	14-28-1	87	0	15	0	0	0	0	3	22	0	10	264
09/23/2023	Ole Miss	29	56	1	14	21	245	0	40	21-36-1	245	0	40	2	26	0	16	0	0	0	0	301
09/30/2023	at Mississippi St.	35	154	1	29	15	107	1	22	15-27-3	107	1	22	5	110	0	35	0	0	0	0	261
10/07/2023	at Texas A&M	35	67	1	9	14	239	1	37	14-25-1	239	1	37	2	26	0	21	1	46	0	46	306
10/14/2023	Arkansas	36	100	0	23	14	150	2	25	14-24-0	150	2	25	2	36	0	21	2	5	0	4	250
10/21/2023	Tennessee	38	133	0	18	28	271	2	39	28-41-0	271	2	39	1	0	0	0	1	5	0	5	404
11/04/2023	LSU	24	206	2	40	20	272	2	46	20-34-1	272	2	46	1	13	0	13	0	0	0	0	478
Opponents		306	1076	6	40	174	1853	12	50	174-288-8	1853	12	50	16	254	0	35	7	78	0	46	2929
Alabama		361	1465	19	53	128	1975	13	79	128-206-5	1975	13	79	14	325	0	30	12	59	0	33	3440

## **Opponents Averages**

Games	Avg/ rush	Avg/ catch	Pass effic	KR avg	PR avg	All purpose avg/game	Total offense avg/game
9	3.5	10.6	122.7	15.9	11.1	369.3	325.4

			Т	ackle	s	Sacks	Fu	umble	Pass I	Defer	ıse	blkd	PAT a	ttemp	ots		off	
Date	Opponent	ua	a	total	tfl-yds	no-yds	ff	fr-yds	int-yds	qbh	brup	kick	kick	rush	rcv	saf	t/o	pts
09/02/2023	Middle Tenn.	43	30	73	4.0-21	2-16	0	0-0	0-0	1	3	0	1-1	0	0	0	0	7
09/09/2023	Texas	36	20	56	9.0-37	5-31	0	0-0	2-48	4	1	0	4-4	0	0	0	10	34
09/16/2023	at South Fla.	23	52	75	8.0-37	5-32	0	1-0	0-0	5	3	0	0-0	0	0	0	3	3
09/23/2023	Ole Miss	38	38	76	9.0-44	4-29	0	0-0	1-0	1	0	0	1-1	0	0	0	0	10
09/30/2023	at Mississippi St.	21	68	89	7.0-30	4-23	1	0-0	0-0	1	0	0	2-2	0	0	0	0	17
10/07/2023	at Texas A&M	34	24	58	8.0-49	6-43	2	1-0	1-15	3	2	0	2-2	0	0	0	0	20
10/14/2023	Arkansas	36	24	60	5.0-34	5-34	0	0-0	0-0	1	3	0	1-1	0	1	0	0	21
10/21/2023	Tennessee	35	38	73	5.0-38	4-36	1	1-0	1-0	3	1	0	2-2	0	0	0	7	20
11/04/2023	LSU	39	36	75	3.0-17	2-12	0	0-0	0-0	2	3	0	4-4	0	0	0	0	28
Opponents	;	305	330	635	58.0-307	37-256	4	3-0	5-63	21	16	0	17-17	0	1	0	20	160
Alabama		310	320	630	58.0-270	29-203	7	3-26	8-101	40	29	2	32-32	1	1	1	60	287

					Punt	ing					Field	l Goa	ls		Kic	koffs		
Date	Opponent	no.	yds	avg	long	blkd	tb	fc	50+	i20	md-att	long	blkd	no.	yds	avg	tb	ob
09/02/2023	Middle Tenn.	8	400	50.0	59	0	0	1	5	2	0-1	0	0	2	130	65.0	1	0
09/09/2023	Texas	3	150	50.0	56	0	0	0	1	1	2-3	32	0	7	453	64.7	5	0
09/16/2023	at South Fla.	5	222	44.4	56	0	0	0	1	2	1-1	44	0	2	130	65.0	1	0
09/23/2023	Ole Miss	5	190	38.0	53	1	0	2	1	2	1-2	35	0	3	195	65.0	3	0
09/30/2023	at Mississippi St.	3	135	45.0	54	0	0	1	1	0	1-1	31	0	4	253	63.3	1	0
10/07/2023	at Texas A&M	4	151	37.8	45	0	1	1	0	2	2-3	22	1	5	325	65.0	2	0
10/14/2023	Arkansas	7	377	53.9	70	0	0	1	4	4	2-2	55	0	5	325	65.0	5	0
10/21/2023	Tennessee	5	266	53.2	71	0	0	0	2	2	2-2	26	0	5	260	52.0	3	1
11/04/2023	LSU	2	73	36.5	40	0	0	2	0	0	0-1	0	0	5	292	58.4	1	0
Opponents		42	1964	46.8	71	1	1	8	15	15	11-16	55	1	38	2363	62.2	22	1
Alabama		41	1950	47.6	67	0	7	14	16	15	15-17	51	0	57	3610	63.3	32	2

## **Opponents Inside Alabama Red-Zone**

				Times	Times	Total		Rush	Pass	FGs	F	ailed t	o score	ins	side	RZ
Date	Opponent		Score	In RZ	Scored	Pts	TDs	TDs	TDs	Made	FGA	Down	Int Fun	nb I	lalf	Game
09/02/2023	Middle Tenn.	W	56-7	2	1	7	1	0	1	0	1	0	0	0	0	0
09/09/2023	Texas	L	24-34	4	4	20	2	1	1	2	2	0	0	0	0	0
09/16/2023	South Fla.	W	17-3	0	0	0	0	0	0	0	0	0	0	0	0	0
09/23/2023	Ole Miss	W	24-10	4	2	10	1	1	0	1	2	1	0	0	0	0
09/30/2023	Mississippi St.	W	40-17	3	3	17	2	1	1	1	1	0	0	0	0	0
10/07/2023	Texas A&M	W	26-20	4	3	13	1	1	0	2	2	1	0	0	0	0
10/14/2023	Arkansas	W	24-21	2	2	15	2	0	2	0	0	0	0	0	0	0
10/21/2023	Tennessee	W	34-20	4	3	13	1	0	1	2	2	1	0	0	0	0
11/04/2023	LSU	W	42-28	2	2	14	2	2	0	0	0	0	0	0	0	0
	Totals 20 of 2	5 (8	80.0%)	25	20	109	12	6	6	8	10	3	0	0	0	0

//





# UNIVERSITY OF ALABAMA / CRIMSON TIDE / FOOTBALL STATISTICS

## TEAM COMPARISON GAME-BY-GAME

			First D	owns		Rushing	Passing		Total Offense	Return	Turn-
Opponent	Score	Total	Rush	Pass	Pen	Number-Yards	Comp-AttInt	Yards	Plays-Yards	Yards	Overs
Middle Tenn.	56-7	24/13	13/5	7/7	4/1	40-205 / 26-78	17-24-0 / 24-35-1	226 / 133	64-431 / 61-211	105/21	0/2
Texas	24-34	18/23	7/7	10/12	1/4	35-107 / 37-105	14-27-2 / 24-38-0	255 / 349	62-362 / 75-454	12 / 70	2/0
South Fla.	17-3	16/14	10/10	3/4	3/0	42-203 / 46-177	10-23-0 / 14-28-1	107 / 87	65-310 / 74-264	21/22	1/2
Ole Miss	24-10	20/17	9/4	9/12	2/1	45-131 / 29-56	17-21-1 / 21-36-1	225 / 245	66-356 / 65-301	37 / 26	1/1
Mississippi St.	40-17	17 / 15	9/10	8/5	0/0	43-193 / 35-154	10-13-0 / 15-27-3	164 / 107	56-357 / 62-261	110/110	0/3
Texas A&M	26-20	16/16	2/5	14/8	0/3	26-23 / 35-67	21-33-1 / 14-25-1	321/239	59-344 / 60-306	79 / 87	2/1
Arkansas	24-21	18/13	11/5	7/6	0/2	42-177 / 36-100	10-21-0 / 14-24-0	238 / 150	63-415 / 60-250	11/41	0/0
Tennessee	34-20	20/22	7/10	10/12	3/0	42-138 / 38-133	14-21-1 / 28-41-0	220/271	63-358 / 79-404	38 / 5	2/1
LSU	42-28	28/21	17/8	10/11	1/2	46-288 / 24-206	15-23-0 / 20-34-1	219/272	69-507 / 58-478	98/13	0/1
Totals	287-160	177 / 154	85 / 64	78 / 77	14 / 13	361-1465 / 306-1076	128-206-5 / 174-288-8	1975 / 1853	567-3440 / 594-2929	511 / 395	8/11

	3rd Down	4th Down	Time of	ТОР	Avg	Avg	Avg	Punting	Penalties	
Opponents	Conversion	Conversion	Possession	Margin	Yds/Rush	Yds/Pass	Yds/Play	Number-Avg	Number-Yards	Sacks
Middle Tenn.	10-13 / 6-16	0-0 / 0-0	29:03 / 30:57	-01:54	5.1/3.0	9.4 / 3.8	6.7 / 3.5	3-46.3 / 8-50.0	2-19.0 / 9-84.0	3/2
Texas	5-14 / 7-18	1-1/2-3	27:29 / 32:31	-05:02	3.1/2.8	9.4 / 9.2	5.8/6.1	5-52.6 / 3-50.0	10-90.0 / 4-40.0	0/5
South Fla.	5-15 / 5-17	0-0 / 2-6	29:34 / 30:26	-00:52	4.8 / 3.8	4.7 / 3.1	4.8 / 3.6	8-46.1 / 5-44.4	5-35.0 / 5-40.0	4/5
Ole Miss	6-13 / 3-14	0-0 / 3-4	34:23 / 25:37	08:46	2.9/1.9	10.7 / 6.8	5.4 / 4.6	3-48.3 / 5-38.0	6-60.0 / 8-69.0	5/4
Mississippi St.	5-12 / 5-13	0-0 / 0-3	30:10 / 29:50	00:20	4.5 / 4.4	12.6/4.0	6.4 / 4.2	3-53.3 / 3-45.0	6-40.0 / 3-15.0	4/4
Texas A&M	4-12 / 4-12	0-1/0-1	29:09 / 30:51	-01:42	0.9/1.9	9.7 / 9.6	5.8 / 5.1	6-42.8 / 4-37.8	14-99.0 / 4-20.0	5/6
Arkansas	6-14 / 4-14	0-0 / 0-0	29:49 / 30:11	-00:22	4.2 / 2.8	11.3 / 6.3	6.6 / 4.2	7-49.9 / 7-53.9	5-45.0 / 2-13.0	4/5
Tennessee	5-13 / 8-18	0-0 / 0-3	32:19 / 27:41	04:38	3.3 / 3.5	10.5 / 6.6	5.7 / 5.1	5-43.6 / 5-53.2	1-5.0 / 8-55.0	3/4
LSU	11-14 / 4-9	0-0 / 0-2	33:33 / 26:27	07:06	6.3 / 8.6	9.5 / 8.0	7.3 / 8.2	1-50.0 / 2-36.5	6-50.0 / 8-60.0	1/2
Totals	57-120 / 46-131	1-2 / 7-22	275:29 / 264:31	10:58	4.1 / 3.5	9.6 / 6.4	6.1 / 4.9	41-47.6 / 42-46.8	55-443.0 / 51-396.0	29 / 37

Note: Game totals are displayed in the format TEAM/OPPONENT for each category

## ALABAMA INDIVIDUAL STATISTICS

### Rushing

Player	gp	att	gain	loss	net	avg	td	lg	avg/g
Jase McClellan	9	136	649	17	632	4.6	5	29	70.2
Roydell Williams	9	73	399	4	395	5.4	2	48	43.9
Jalen Milroe	8	97	531	234	297	3.1	9	53	37.1
Jamarion Miller	9	17	78	6	72	4.2	0	19	8.0
Justice Haynes	8	10	62	0	62	6.2	0	16	7.8
Tyler Buchner	2	3	20	0	20	6.7	1	9	10.0
Richard Young	1	5	19	1	18	3.6	0	11	18.0
Ty Simpson	4	12	32	33	-1	-0.1	2	11	-0.3
Team	9	8	0	30	-30	-3.8	0	0	-3.3
Total	9	361	1790	325	1465	4.1	19	53	162.8
Opponents	9	306	1334	258	1076	3.5	6	40	119.6

## Passing

Player	gp	effic	comp-att-int	pct	yds	td	lg	avg/g
Jalen Milroe	8	171.1	114-176-5	64.8	1836	13	79	229.5
Tyler Buchner	2	69.1	8-19-0	42.1	61	0	20	30.5
Ty Simpson	4	114.1	6-11-0	54.5	78	0	45	19.5
Total	9	158.6	128-206-5	62.1	1975	13	79	219.4
Opponents	9	122.7	174-288-8	60.4	1853	12	50	205.9

## Receiving

Player	gp	no.	yds	avg	td	lg	avg/g
Isaiah Bond	9	28	420	15.0	3	52	46.7
Jermaine Burton	9	26	537	20.7	5	54	59.7
Amari Niblack	9	12	218	18.2	3	39	24.2
Kobe Prentice	9	12	208	17.3	1	79	23.1
Jase McClellan	9	11	114	10.4	0	42	12.7
Roydell Williams	9	8	19	2.4	0	7	2.1
Malik Benson	9	8	91	11.4	0	27	10.1
CJ Dippre	9	7	130	18.6	0	45	14.4
Kendrick Law	8	7	79	11.3	0	34	9.9
Ja'Corey Brooks	9	3	30	10.0	0	25	3.3
Jalen Hale	8	3	68	22.7	1	33	8.5
Robbie Ouzts	9	2	26	13.0	0	21	2.9
Jamarion Miller	9	1	35	35.0	0	35	3.9
Total	9	128	1975	15.4	13	79	219.4
Opponents	9	174	1853	10.6	12	50	205.9

11

# ALABAMA INDIVIDUAL STATISTICS

## Interceptions

Player	no.	yds	avg	td	lg
Terrion Arnold	2	47	23.5	0	37
Caleb Downs	2	11	5.5	0	11
Jaylen Key	1	13	13.0	0	13
Malachi Moore	1	0	0.0	0	0
Chris Braswell	1	28	28.0	1	28
Jihaad Campbell	1	2	2.0	0	2
Total	8	101	12.6	1	37
Opponents	5	63	12.6	0	32

## **Kick Returns**

Player	no.	yds	avg	td	lg
Kendrick Law	11	273	24.8	0	30
Terrion Arnold	1	22	22.0	0	22
Ja'Corey Brooks	1	19	19.0	0	19
Robbie Ouzts	1	11	11.0	0	11
Total	14	325	23.2	0	30
Opponents	16	254	15.9	0	35

## **Fumble Returns**

Player	no.	yds	avg	td	lg
Jihaad Campbell	1	24	24.0	1	24
Kendrick Blackshire	1	2	2.0	0	2
James Smith	1	0	0.0	0	0
Total	3	26	8.7	1	24
Opponents	3	0	0.0	0	0

## Scoring

				PAT	•							
Player	td	fg	kick	rush	rcv	pass	dxp	saf	pts			
Will Reichard	-	15-17	31-31	-	-	-	-	-	76			
Jalen Milroe	9	-	-	-	-	1	-	-	54			
Jermaine Burton	5	-	-	-	-	-	-	-	30			
Jase McClellan	5	-	-	-	-	-	-	-	30			
Isaiah Bond	3	-	-	-	1	-	-	-	20			
Amari Niblack	3	-	-	-	-	-	-	-	18			
Ty Simpson	2	-	-	1	-	-	-	-	14			
Roydell Williams	2	-	-	-	-	-	-	-	12			
Chris Braswell	1	-	-	-	-	-	-	-	6			
Tyler Buchner	1	-	-	-	-	-	-	-	6			
Jihaad Campbell	1	-	-	-	-	-	-	-	6			
Kobe Prentice	1	-	-	-	-	-	-	-	6			
Jalen Hale	1	-	-	-	-	-	-	-	6			
Conor Talty	-	-	1-1	-	-	-	-	-	1			
Total	34	15-17	32-32	1	1	1	0	1	287			
Opponents	18	11-16	17-17	0	1	1	0	0	160			

## Total Offense

Player	g	plays	rush	pass	total	avg/g
Jalen Milroe	8	273	297	1836	2133	266.6
Jase McClellan	9	136	632	0	632	70.2
Roydell Williams	9	73	395	0	395	43.9
Tyler Buchner	2	22	20	61	81	40.5
Ty Simpson	4	23	-1	78	77	19.3
Jamarion Miller	9	17	72	0	72	8.0
Justice Haynes	8	10	62	0	62	7.8
Richard Young	1	5	18	0	18	18.0
Team	9	0	-30	0	-30	-3.3
Total	9	567	1465	1975	3440	382.2
Opponents	9	594	1076	1853	2929	325.4

FOOTBALL

## **Punt Returns**

Player	no.	yds	avg	td	lg
Kool-Aid McKinstry	11	58	5.3	0	33
Isaiah Bond	1	1	1.0	0	1
Total	12	59	4.9	0	33
Opponents	7	78	11.1	0	46

## Punting

Player	no.	yds	avg	lg	tb	fc	i20	50+	blk
James Burnip	37	1785	48.2	67	6	11	14	16	0
Will Reichard	4	165	41.3	45	1	3	1	0	0
Total	41	1950	47.6	67	7	14	15	16	0
Opponents	42	1964	46.8	71	1	8	15	15	1

## Kickoffs

Player	no.	yds	avg	tb	ob	retn	net	ydln
Will Reichard	55	3491	63.5	32	2			
Conor Talty	2	119	59.5	0	0			
Total	57	3610	63.3	32	2	15	40.7	24
Opponents	38	2363	62.2	22	1	14	39.6	25

## All Purpose

Player		rush	rcv	pr	kr	ir	total	avg/g
Jase McClellan	9	632	114	0	0	0	746	82.9
Jermaine Burton	9	0	537	0	0	0	537	59.7
Isaiah Bond	9	0	420	1	0	0	421	46.8
Roydell Williams	9	395	19	0	0	0	414	46.0
Kendrick Law	8	0	79	0	273	0	352	44.0
Jalen Milroe	8	297	0	0	0	0	297	37.1
Amari Niblack	9	0	218	0	0	0	218	24.2
Kobe Prentice	9	0	208	0	0	0	208	23.1
CJ Dippre	9	0	130	0	0	0	130	14.4
Jamarion Miller	9	72	35	0	0	0	107	11.9
Malik Benson	9	0	91	0	0	0	91	10.1
Terrion Arnold	9	0	0	0	22	47	69	7.7
Jalen Hale	8	0	68	0	0	0	68	8.5
Justice Haynes	8	62	0	0	0	0	62	7.8
Kool-Aid McKinstry	9	0	0	58	0	0	58	6.4
Ja'Corey Brooks	9	0	30	0	19	0	49	5.4
Robbie Ouzts	9	0	26	0	11	0	37	4.1
Chris Braswell	9	0	0	0	0	28	28	3.1
Tyler Buchner	2	20	0	0	0	0	20	10.0
Richard Young	1	18	0	0	0	0	18	18.0
Jaylen Key	9	0	0	0	0	13	13	1.4
Caleb Downs	9	0	0	0	0	11	11	1.2
Jihaad Campbell	8	0	0	0	0	2	2	0.3
Ty Simpson	4	-1	0	0	0	0	-1	-0.3
Team	9	-30	0	0	0	0	-30	-3.3
Total	9	1465	1975	59	325	101	3925	436.1
Opponents		1076	1853	78	254	63	3324	369.3

//

# ALABAMA DEFENSIVE STATISTICS

## **Team Defense**

				Та	ckles		Sacks	Pass	defen	se	Fumble	blkd		
##	Player	gp	ua	а	tot	tfl/yds	no-yds	int-yds	brup	qbh	fr-yds	ff	kick	saf
2	Caleb Downs	9	48	28	76	1-2		2-11	1			1		
32	Deontae Lawson	8	22	30	52	3.5-21	2-18		2	4				
6	Jaylen Key	9	23	23	46	1.5-2		1-13	1					
92	Justin Eboigbe	9	17	28	45	6.5-29	4-26		1	4				
3	Terrion Arnold	9	24	21	45	5-21	1-9	2-47	8	1				
30	Jihaad Campbell	8	18	24	42	3-8	0.5-2	1-2		2	1-24			
17	Trezmen Marshall	8	18	23	41	3.5-18	2.5-18			1				
15	Dallas Turner	9	19	19	38	10.5-69	7-55		1	11		2		
13	Malachi Moore	8	19	18	37	4-10		1-0	4	1				
41	Chris Braswell	9	12	22	34	9-42	6.5-38	1-28	1	4		2	1	
96	Tim Keenan III	9	12	18	30	1.5-7	1-6			6				
50	Tim Smith	9	8	14	22	1.5-6	1.5-6			1				
1	Kool-Aid McKinstry	9	16	5	21	1-2			5					
91	Jaheim Oatis	8	7	12	19	0.5-5	0.5-5		2	1				
34	Quandarrius Robinson	9	11	4	15	2-13	1-8							
40	Kendrick Blackshire	5	8	6	14	1-2				1	1-2	1		
4	Kristian Story	9	5	4	9									
9	Trey Amos	9	4	4	8				2					
93	Jah-Marien Latham	9	2	4	6	1.5-12	1.5-12		1	3				
44	Damon Payne Jr.	9		5	5	0.5-0								
5	Roydell Williams	9	2	1	3									
28	Justin Jefferson	9	2	1	3							1		
26	Jamarion Miller	9	2	1	3									
20	Earl Little	8	1	1	2									
19	Keanu Koht	1	1	1	2	1-1								
81	CJ Dippre	9	1		1							•		
27	Tony Mitchell	4		1	1									
18	Bray Hubbard	4	1		1									
35	Jeremiah Alexander	9		1	1									
7	Ja'Corey Brooks	9	1		1								1	
43	Shawn Murphy	8	1		1									
47	James Smith	7	1		1						1-0			
4	Jalen Milroe	8	1		1									
19	Kendrick Law	8		1	1									
11	Malik Benson	9	1		1									
31	Conor Talty	2	1		1									
22	Justice Haynes	8	1		1									
	Totals	9	310	320	630	58-270	29-203	8-101	29	40	3-26	7	2	1
	Opponents	9	305	330	635	58-307	37-256	5-63	16	21	3-0	4	0	0





W

77

# UNIVERSITY OF ALABAMA / CRIMSON TIDE / FOOTBALL STATISTICS

# PARTICIPATION CHART

000000000000000000000000000000000000000000000000000000000000000000000000000000000000000000000000000000000000000000000000000000000000000000000000000000000000000000000000000000000000000000000000000000000000	##	Disver	GP-GS	MTSU	UT	USF	ОМ	MSU	TA&M	Ark	UT	LSU	##	Player	GP-GS	MTSU	UT	USF	ОМ	MSU	TA&M	Ark	UT	LSU
2         Description         0         17.00         17.00         17.00         17.00         17.00         17.00         17.00         17.00         17.00         17.00         17.00         17.00         17.00         17.00         17.00         17.00         17.00         17.00         17.00         17.00         17.00         17.00         17.00         17.00         17.00         17.00         17.00         17.00         17.00         17.00         17.00         17.00         17.00         17.00         17.00         17.00         17.00         17.00         17.00         17.00         17.00         17.00         17.00         17.00         17.00         17.00         17.00         17.00         17.00         17.00         17.00         17.00         17.00         17.00         17.00         17.00         17.00         17.00         17.00         17.00         17.00         17.00         17.00         17.00         17.00         17.00         17.00         17.00         17.00         17.00         17.00         17.00         17.00         17.00         17.00         17.00         17.00         17.00         17.00         17.00         17.00         17.00         17.00         17.00         17.00         1		Player			-												01	03F			TAQM		-	
2         Second         9         STAT         ST	-		:				:		:										1	1				
i         strat         St			1												1	1								
1         5         TAM         5AM         SAM         SAM        SAM         SAM         SAM															1			1						
4         5         8         5         5         5         7         7         7         7         7         7         7         7         7         7         7         7         7         7         7         7         7         7         7         7         7         7         7         7         7         7         7         7         7         7         7         7         7         7         7         7         7         7         7         7         7         7         7         7         7         7         7         7         7         7         7         7         7         7         7         7         7         7         7         7         7         7         7         7         7         7         7         7         7         7         7         7         7         7         7         7         7         7         7         7         7         7         7         7         7         7         7         7         7         7         7         7         7         7         7         7         7         7         7         7         7																	1							
4)       5       5       5       5       5       5       5       5       5       6       7       7       7       7       7       7       7       7       7       7       7       7       7       7       7       7       7       7       7       7       7       7       7       7       7       7       7       7       7       7       7       7       7       7       7       7       7       7       7       7       7       7       7       7       7       7       7       7       7       7       7       7       7       7       7       7       7       7       7       7       7       7       7       7       7       7       7       7       7       7       7       7       7       7       7       7       7       7       7       7       7       7       7       7       7       7       7       7       7       7       7       7       7       7       7       7       7       7       7       7       7       7       7       7       7       7       7       7														-	1									
5         b         5         b         5         b         5         b         5         b         5         b         5         b         5         b         5         b         5         5         5         5         5         5         5         5         5         5         5         5         5         5         5         5         5         5         5         5         5         5         5         5         5         5         5         5         5         5         5         5         5         5         5         5         5         5         5         5         5         5         5         5         5         5         5         5         5         5         5         5         5         5         5         5         5         5         5         5         5         5         5         5         5         5         5         5         5         5         5         5         5         5         5         5         5         5         5         5         5         5         5         5         5         5         5         5         5														17	1				-					
		·					1							1			:		:	:				
9         50         57.47         57.47         57.47         57.47         57.47         57.47         57.47         57.47         57.47         57.47         57.47         57.47         57.47         57.47         57.47         57.47         57.47         57.47         57.47         57.47         57.47         57.47         57.47         57.47         57.47         57.47         57.47         57.47         57.47         57.47         57.47         57.47         57.47         57.47         57.47         57.47         57.47         57.47         57.47         57.47         57.47         57.47         57.47         57.47         57.47         57.47         57.47         57.47         57.47         57.47         57.47         57.47         57.47         57.47         57.47         57.47         57.47         57.47         57.47         57.47         57.47         57.47         57.47         57.47         57.47         57.47         57.47         57.47         57.47         57.47         57.47         57.47         57.47         57.47         57.47         57.47         57.47         57.47         57.47         57.47         57.47         57.47         57.47         57.47         57.47         57.47         57.47														:										
	-		:				:		:			:	42	11	0/0					1		1		
y         y         y         y         y         y         y         y         y         y         y         y         y         y         y         y         y         y         y         y         y         y         y         y         y         y         y         y         y         y         y         y         y         y         y         y         y         y         y         y         y         y         y         y         y         y         y         y         y         y         y         y         y         y         y         y         y         y         y         y         y         y         y         y         y         y         y         y         y         y         y         y         y         y         y         y         y         y         y         y         y         y         y         y         y         y         y         y         y         y         y         y         y         y         y         y         y         y         y         y         y         y         y         y         y         y         y															1	1				1				
9         Texp         90         700         700         700         700         700         700         700         700         700         700         700         700         700         700         700         700         700         700         700         700         700         700         700         700         700         700         700         700         700         700         700         700         700         700         700         700         700         700         700         700         700         700         700         700         700         700         700         700         700         700         700         700         700         700         700         700         700         700         700         700         700         700         700         700         700         700         700         700         700         700         700         700         700         700         700         700         700         700         700         700         700         700         700         700         700         700         700         700         700         700         700        700         700         700	7		9/0	XXX	ххх	ХХХ	XXX	XXX	XXX		ххх		43	Robert Ellis	0/0									
9         9         9000         10000         10000         10000         10000         10000         10000         10000         10000         10000         10000         10000         10000         10000         10000         10000         10000         10000         10000         10000         10000         10000         10000         10000         10000         10000         10000         10000         10000         10000         10000         10000         10000         10000         10000         10000         10000         10000         10000         10000         10000         10000         10000         10000         10000         10000         10000         10000         10000         10000         10000         10000         10000         10000         10000         10000         10000         10000         10000         10000         10000         10000         10000         10000         10000         10000         10000         10000         10000         10000         10000         10000         10000         10000         10000         10000         10000         10000         10000         10000         10000         10000         10000         10000         10000         10000         10000 </td <td></td> <td></td> <td>1</td> <td></td> <td></td> <td></td> <td>1</td> <td></td> <td></td> <td></td> <td></td> <td></td> <td>43</td> <td>Shawn Murphy</td> <td>8/0</td> <td>XXX</td> <td></td> <td>XXX</td> <td>XXX</td> <td>XXX</td> <td>XXX</td> <td>XXX</td> <td>XXX</td> <td>XXX</td>			1				1						43	Shawn Murphy	8/0	XXX		XXX						
11         Add         Cons         Cons        Cons        Cons	9		9/1	XXX	XXX	XXX	XXX	XXX	XXX	START	XXX	XXX	44	Damon Payne Jr.	9/0	XXX								
image         image <t< td=""><td>10</td><td>Eli Holstein</td><td>0/0</td><td></td><td></td><td></td><td></td><td></td><td></td><td></td><td></td><td></td><td>44</td><td>Charlie Skehan</td><td>0/0</td><td></td><td></td><td></td><td></td><td></td><td></td><td></td><td></td><td></td></t<>	10	Eli Holstein	0/0										44	Charlie Skehan	0/0									
12         13         14         14         14         14         14         14         14         14         14         14         14         14         14         14         14         14         14         14         14         14         14         14         14         14         14         14         14         14         14         14         14         14         14         14         14         14         14         14         14         14         14         14         14         14         14         14         14         14         14         14         14         14         14         14         14         14         14         14         14         14         14         14         14         14         14         14         14         14         14         14         14         14         14         14         14         14         14         14         14         14         14         14         14         14         14         14         14         14         14         14         14         14         14         14         14         14         14         14         14         14<	11	Malik Benson	9/4	XXX	XXX	XXX	START	START	START	START	XXX	XXX	44	Tonio Ross	0/0									
13         Start         St	12	Antonio Kite	2/0	XXX							ххх		45	Robbie Ouzts	9/4	XXX	START	XXX	START	XXX	START	START	XXX	XXX
13         14         14         14         14         14         14         14         14         14         14         14         14         14         14         14         14         14         14         14         14         14         14         14         14         14         14         14         14         14         14         14         14         14         14         14         14         14         14         14         14         14         14         14         14         14         14         14         14         14         14         14         14         14         14         14         14         14         14         14         14         14         14         14         14         14         14         14         14         14         14         14         14         14         14         14         14         14         14         14         14         14         14         14         14         14         14         14         14         14         14         14         14         14         14         14         14         14         14         14         14         14<	12	Dylan Lonergan	0/0										45	Caleb McDougle	0/0									
14 14 15 15 15 15 15 15 15 15 15 15 15 15 15 15 15 15 15 15 15 15 15 15 15 15 15 15 15 15 15 15 15 15 15 15 15 15 15 15 15 15 15 15 15 15 15 15 15 15 15 15 15 15 15 15 15 15 15 15 15 15 15 15 15 15 15 15 15 15 15 15 15 15 15 15 15 15 15 15 15 15 15 15 15 15 15 15 15 15 15 15 15 15 15 15 15 15 15 15 15 15 15 15 15 15 15 15 15 15 15 15 15 15 15 15 15 15 15 15 15 15 15 15 15 15 15 15 15 15 15 15 15 15 15 15 15 15 15 15 15 15 15 15 15 15 15 15 15 15 15 15 15 15 15 15 15 15 15 15 15 15 15 15 15 15 15 15 15 15 <td>13</td> <td>Malachi Moore</td> <td>8/8</td> <td>START</td> <td>START</td> <td>START</td> <td>START</td> <td>START</td> <td>START</td> <td></td> <td>START</td> <td>START</td> <td>46</td> <td>Chase Davis</td> <td>0/0</td> <td> </td> <td></td> <td></td> <td></td> <td></td> <td></td> <td></td> <td></td> <td></td>	13	Malachi Moore	8/8	START	START	START	START	START	START		START	START	46	Chase Davis	0/0									
13         13         13         13         13         13         13         13         13         13         13         13         13         13         13         13         13         13         13         13         13         13         13         13         13         13         13         13         13         13         13         13         13         13         13         13         13         13         13         13         13         13         13         13         13         13         13         13         13         13         13         13         13         13         13         13         13         13         13         13         13         13         13         13         13         13         13         13         13         13         13         13         13         13         13         13         13         13         13         13         13         13         13         13         13         13         13         13         13         13         13         13         13         13         13         13         13         13         13         13         13         13<	13	Cole Adams	0/0										46	Peyton Fox	0/0									
15         17         Typenpon         40         XXX         XXX </td <td>14</td> <td>Jalen Hale</td> <td>8/0</td> <td>XXX</td> <td></td> <td>ХХХ</td> <td>XXX</td> <td>ХХХ</td> <td>XXX</td> <td>ХХХ</td> <td>ХХХ</td> <td>XXX</td> <td>47</td> <td>Adam Thorsland</td> <td>0/0</td> <td> </td> <td></td> <td></td> <td></td> <td></td> <td></td> <td></td> <td></td> <td></td>	14	Jalen Hale	8/0	XXX		ХХХ	XXX	ХХХ	XXX	ХХХ	ХХХ	XXX	47	Adam Thorsland	0/0									
15         17         17         17         17         17         17         17         17         17         17         17         17         17         17         17         17         17         17         17         17         17         17         17         17         17         17         17         17         17         17         17         17         17         17         17         17         17         17         17         17         17         17         17         17         17         17         17         17         17         17         17         17         17         17         17         17         17         17         17         17         17         17         17         17         17         17         17         17         17         17         17         17         17         17         17         17         17         17         17         17         17         17         17         17         17         17         17         17         17         17         17         17         17         17         17         17         17         17         17         17         17<	15	Dallas Turner	9/9	START	47	Kolby Peavy	0/0																	
16         Carbon         100         100         100         100         100         100         100         100         100         100         100         100         100         100         100         100         100         100         100         100         100         100         100         100         100         100         100         100         100         100         100         100         100         100         100         100         100         100         100         100         100         100         100         100         100         100         100         100         100         100         100         100         100         100         100         100         100         100         100         100         100         100         100         100         100         100         100         100         100         100         100         100         100         100         100         100         100         100         100         100         100         100         100         100         100         100         100         100         100         100         100         100         100         100         100 </td <td>15</td> <td>Ty Simpson</td> <td>4/0</td> <td>XXX</td> <td></td> <td>XXX</td> <td>XXX</td> <td>XXX</td> <td></td> <td></td> <td></td> <td></td> <td>47</td> <td>James Smith</td> <td>7/0</td> <td>XXX</td> <td></td> <td>XXX</td> <td>XXX</td> <td>XXX</td> <td>XXX</td> <td>XXX</td> <td></td> <td>XXX</td>	15	Ty Simpson	4/0	XXX		XXX	XXX	XXX					47	James Smith	7/0	XXX		XXX	XXX	XXX	XXX	XXX		XXX
16         176         170         XXX         XXX        XXX         XXX         XXX	16	Will Reichard	9/0	XXX	48	Kneeland Hibbett	9/0	XXX																
17         17         17         17         17         17         17         17         17         18         17         18         17         18         17         18         17         18         17         18         17         18         17         18         17         18         17         18         17         18         17         18         17         18         17         18         17         18         17         18         17         18         17         18         18         18         18         18         18         18         18         18         18         18         18         18         18         18         18         18         18         18         18         18         18         18         18         18         18         18         18         18         18         18         18         18         18         18         18         18         18         18         18         18         18         18         18         18         18         18         18         18         18         18         18         18         18         18         18         18         18         18<	16	Cade Carruth	0/0											Prince Butler										
17         18         18         19         19         19         19         19         19         19         19         19         19         19         19         19         19         19         19         19         19         19         19         19         19         19         19         19         19         19         19         19         19         19         19         19         19         19         19         19         19         19         19         19         19         19         19         19         19         19         19         19         19         19         19         19         19         19         19         19         19         19         19         19         19         19         19         19         19         19         19         19         19         19         19         19         19         19         19         19         19         19         19         19         19         19         19         19         19         19         19         19         19         19         19         19         19         19         19         19         19         19<	16	Jaren Hamilton	1/0	XXX									48	Hayden Neighbors	1									
18 18 18 18 18 18 18 18 18 18 18 18 18 18 18 18 18 18 18 18 18 18 18 18 18 18 18 18 18 18 18 18 18 18 18 18 18 18 18 18 18 18 18 18 18 18 18 18 18 18 18 18 18 18 18 18 18 18 18 18 18 18 18 18 18 18 18 18 18 18 18 18 18 18 18 18 18 18 18 18 18 18 18 18 18 18 18 18 18 18 18 18 18 18 18 18 18 18 18 18 18 18 18 18 18 18 18 18 18 18 18 18 18 18 18 18 18 18 18 18 18 18 18 18 18 18 18 18 18 18 18 18 18 18 18 18 18 18 18 18 18 18 18 18 18 18 18 18 18 18 18 18 18 18 18 18 18 18 18 18 18 18 18 18 18 18 18 18 18 <th< td=""><td>17</td><td>Trezmen Marshall</td><td>8/7</td><td>START</td><td>START</td><td>START</td><td>START</td><td>START</td><td>START</td><td>START</td><td></td><td>XXX</td><td>49</td><td>Jax Porter</td><td>0/0</td><td></td><td></td><td></td><td></td><td></td><td></td><td></td><td></td><td></td></th<>	17	Trezmen Marshall	8/7	START		XXX	49	Jax Porter	0/0															
18         Bay Hubbard         40         XX         XX      <	17	Isaiah Bond		START	START	START	XXX	START	XXX	START	START	XXX			1									
19         Kenn koht         10         Kenn koht         Kenn koht <td></td> <td></td> <td></td> <td></td> <td></td> <td></td> <td></td> <td>XXX</td> <td>XXX</td> <td></td> <td></td> <td></td> <td></td> <td>1</td> <td>1 · · ·</td> <td></td> <td></td> <td></td> <td></td> <td></td> <td></td> <td></td> <td></td> <td></td>								XXX	XXX					1	1 · · ·									
19         Kendrick Law         802         XXX         XXX         START         XXX         XXX         XXX         START         START </td <td></td> <td></td> <td></td> <td></td> <td></td> <td></td> <td></td> <td></td> <td></td> <td>XXX</td> <td>XXX</td> <td>XXX</td> <td></td> <td>1</td> <td></td> <td>XXX</td> <td>XXX</td> <td>START</td> <td>XXX</td> <td>START</td> <td>START</td> <td>START</td> <td>START</td> <td>XXX</td>										XXX	XXX	XXX		1		XXX	XXX	START	XXX	START	START	START	START	XXX
19         Miguel Camboia         00         n.m.           20         Fact Little         000         NXX         XXX         XXX         XXX         N.X         XXX         N.X	_								:															
20         Earl Little         9/0         XXX			1	XXX	XXX		XXX	START	XXX	XXX	XXX	START		1 · · · · · · · · · · · · · · · · · · ·	1									
121         jake Pope         7/0         XX         XXX	_		1 · · ·												1	START	START		START	START	START	START	START	START
22       justice Haynes       8/0       XXX												XXX		1				1						
24       Emmanuel Henderson       4/0          XXX       XXX      XXX       XXX       XXX <td></td> <td>1</td> <td></td> <td></td> <td></td> <td></td> <td></td>																			1					
25         Jahili Huriey         0/0                                                                                                      <								XXX						1 · · · · · · · · · · · · · · · · · · ·	1	-			1					
10         XXX									XXX	XXX	XXX	XXX		1				1						
26       Jamarion Miller       9/0       XXX			:											1 1 1										
27       Jonathan Bennetti       9/0 <td>-</td> <td></td> <td></td> <td></td> <td></td> <td>:</td> <td>:</td> <td></td> <td>:</td> <td></td> <td></td> <td>:</td> <td></td> <td></td> <td>1 · · ·</td> <td></td> <td></td> <td>1</td> <td>~~~</td> <td>1</td> <td></td> <td>1</td> <td></td> <td></td>	-					:	:		:			:			1 · · ·			1	~~~	1		1		
27       Tony Mitchell       400       XXX														1										
28       Michael Lorino       0/0 <td></td> <td>START</td> <td></td> <td>-</td> <td>START</td> <td></td> <td></td> <td>START</td> <td>START</td>																	START		-	START			START	START
28       Justin Jefferson       90       XXX				~~~	~~~		~~~	~~~						-	1									
29       Dezz Ricks       0/0	_		1 · · ·	 XXX		· *	1				-													
30       Jihaad Campbell       8/3        XXX																	1		1	1	1	1	1	
31       Keon Keeley       0/0														17	:				1					
31       Conor Taity       200       XXX			:					STANT				STANT		1.7	1		:	1	1	XXX		1	1	:
32       Deontae Lawson       8/8       START			t	XXX				XXX						1.	1			1		1		1		
32       Jay Loper Jr.       0/0 <td></td> <td>1 I I I I I I I I I I I I I I I I I I I</td> <td></td> <td>-</td> <td></td> <td></td> <td></td> <td>1</td> <td></td> <td></td> <td></td> <td></td>														1 I I I I I I I I I I I I I I I I I I I		-				1				
33       Jack Standeffer       0/0 <td></td> <td></td> <td>:</td> <td></td> <td>1</td> <td></td> <td></td> <td></td> <td>1</td> <td></td> <td></td> <td></td> <td>1</td> <td>1</td> <td></td>			:											1				1				1	1	
33       Hunter Osborne       0/0 <td></td> <td>1</td> <td>1</td> <td>-</td> <td></td> <td></td> <td></td> <td></td> <td></td> <td></td> <td></td> <td></td>														1	1	-								
33       Walter Sansing       0/0		*																						
34       Quandarrius Robinson       9/0       XXX       XXX<			1												1				1					
34       Coby McNeal       0/0       0/0       0/0       0/0       0/0       0/0       0/0       0/0       0/0       0/0       0/0       0/0       0/0       0/0       0/0       0/0       0/0       0/0       0/0       0/0       0/0       0/0       0/0       0/0       0/0       0/0       0/0       0/0       0/0       0/0       0/0       0/0       0/0       0/0       0/0       0/0       0/0       0/0       0/0       0/0       0/0       0/0       0/0       0/0       0/0       0/0       0/0       0/0       0/0       0/0       0/0       0/0       0/0       0/0       0/0       0/0       0/0       0/0       0/0       0/0       0/0       0/0       0/0       0/0       0/0       0/0       0/0       0/0       0/0       0/0       0/0       0/0       0/0       0/0       0/0       0/0       0/0       0/0       0/0       0/0       0/0       0/0       0/0       0/0       0/0       0/0       0/0       0/0       0/0       0/0       0/0       0/0       0/0       0/0       0/0       0/0       0/0       0/0       0/0       0/0       0/0       0/0       0/0       0/0	_	-	1 · · ·										66		0/0									
34       Terrance Howard       0/0															1	-		1						
35       Jeremiah Alexander       9/0       XXX       XXX <td></td> <td>XXX</td> <td></td> <td>START</td> <td>XXX</td> <td></td> <td></td> <td>1</td> <td>1</td> <td></td>																XXX		START	XXX			1	1	
35       Zarian Courtney       0/0			:				1						71			START		START	START				XXX	
36 Ian Jackson 0/0 0	-		:										73	Olaus Alinen	2/0	XXX				XXX				
36 Sawyer Deerman 0/0													74	Kadyn Proctor	9/9	START								
	36	Sawyer Deerman	0/0										75	Wilkin Formby	1/0	XXX								

##	Player	GP-GS	MTSU	UT	USF	ОМ	MSU	TA&M	Ark	UT	LSU
77	Jaeden Roberts	7/4	XXX			XXX	XXX	START	START	START	START
81	CJ Dippre	9/7	XXX	START	START	START	START	START	XXX	START	START
84	Amari Niblack	9/4	START	XXX	START	XXX	XXX	XXX	XXX	START	START
85	Lane Whisenhunt	0/0									
86	James Burnip	9/0	XXX								
87	Danny Lewis	9/1	START	XXX							
88	Miles Kitselman	9/0	XXX								
89	Ty Lockwood	1/0	XXX								
90	Jordan Renaud	0/0									
91	Jaheim Oatis	8/3	START	START		START	XXX	XXX	XXX	XXX	XXX
92	Justin Eboigbe	9/9	START								
93	Jah-Marien Latham	9/0	XXX								
94	Edric Hill	0/0									
95	Monkell Goodwine	2/0	XXX				XXX				
96	Tim Keenan III	9/8	START	START	XXX	START	START	START	START	START	START
96	Reed Harradine	0/0									
97	Reid Schuback	0/0									
97	Khurtiss Perry	1/0	XXX								
98	Upton Bellenfant	0/0									
99	Isaiah Hastings	0/0									
99	Nick Serpa	0/0									



FOOTBALL

____

# ALABAMA RUSHING/RECEIVING/PASSING GAME-BY-GAME

Rushing										
Player	No-Yds/TD	MTSU	UT	USF	ОМ	MSU	TA&M	Ark	UT	LSU
Jase McClellan	136-632/5	10-39/1	12-45/0	13-74/0	17-105/1	15-63/1	12-45/0	16-83/0	27-115/1	14-63/1
Jalen Milroe	97-297/9	7-48/2	15-44/0	DNP	16-28/0	11-69/2	831/0	1119/1	9-3/0	20-155/4
Roydell Williams	73-395/2	7-36/0	6-12/0	17-129/1	8-21/0	10-44/0	6-9/0	7-68/0	6-20/0	6-56/1
Jamarion Miller	17-72/0	4-14/0	2-6/0	1-1/0	16/0	1-0/0	-	4-40/0	-	4-17/0
Ty Simpson	121/2	2-12/1	DNP	912/1	-	11/0	DNP	DNP	DNP	DNP
Justice Haynes	10-62/0	4-29/0	DNP	-	-	4-22/0	-	2-11/0	-	-
Richard Young	5-18/0	5-18/0	DNP	DNP	DNP	DNP	DNP	DNP	DNP	DNP
Tyler Buchner	3-20/1	1-9/1	DNP	2-11/0	DNP	DNP	DNP	DNP	DNP	DNP

## Receiving

Player	No-Yds/TD	MTSU	UT	USF	ОМ	MSU	TA&M	Ark	UT	LSU
Isaiah Bond	28-420/3	5-76/1	1-34/0	4-42/0	1-10/0	1-17/0	7-96/1	1-8/0	3-77/1	5-60/0
Jermaine Burton	26-537/5	3-62/1	2-58/1	1-7/0	2-62/0	-	9-197/2	2-60/0	4-62/1	3-29/0
Amari Niblack	12-218/3	2-49/1	2-45/1	-	1-3/0	3-61/0	1-12/0	2-43/1	1-5/0	-
Kobe Prentice	12-208/1	3-20/0	5-68/0	-	-	-	1-5/0	2-93/1	-	1-22/0
Jase McClellan	11-114/0	-	1-12/0	1-6/0	2-12/0	2-25/0	2-6/0	1-5/0	1-6/0	1-42/0
Malik Benson	8-91/0	1-5/0	2-33/0	1-0/0	-	1-27/0	1-5/0	1-4/0	1-17/0	-
Roydell Williams	8-19/0	1-4/0	1-5/0	1-2/0	3-13/0	-	-	-	1-0/0	15/0
CJ Dippre	7-130/0	1-5/0	-	1-45/0	2-28/0	1-26/0	-	-	1-15/0	1-11/0
Kendrick Law	7-79/0	-	-	DNP	2-11/0	1-5/0	-	-	2-38/0	2-25/0
Jalen Hale	3-68/1	1-5/0	DNP	-	2-63/1	-	-	-	-	-
Ja'Corey Brooks	3-30/0	-	-	-	1-2/0	1-3/0	-	1-25/0	-	-
Robbie Ouzts	2-26/0	-	-	1-5/0	1-21/0	-	-	-	-	-
Jamarion Miller	1-35/0	-	-	-	-	-	-	-	-	1-35/0

#4 Jalen Milroe	Comp	Att	Int	Pct	Yards	TD	Long	Sacked	Effic.
Middle Tenn.	13	18	0	72.2	194	3	48	2-16	217.8
Texas	14	27	2	51.9	255	2	49	5-31	140.8
Ole Miss	17	21	1	81.0	225	1	54	4-29	177.1
Mississippi St.	10	12	0	83.3	164	0	27	4-23	198.1
Texas A&M	21	33	1	63.6	321	3	52	6-43	169.3
Arkansas	10	21	0	47.6	238	2	79	5-34	174.2
Tennessee	14	21	1	66.7	220	2	46	4-36	176.6
LSU	15	23	0	65.2	219	0	42	2-12	145.2
Totals	114	176	5	64.8	1836	13	79	32-224	171.1

#8 Tyler Buchner	Comp	Att	Int	Pct	Yards	TD	Long	Sacked	Effic.
Middle Tenn.	3	5	0	60.0	27	0	20	0-0	105.4
South Fla.	5	14	0	35.7	34	0	13	0-0	56.1
Totals	8	19	0	42.1	61	0	20	0-0	69.1

#15 Ty Simpson	Comp	Att	Int	Pct	Yards	TD	Long	Sacked	Effic.
Middle Tenn.	1	1	0	100.0	5	0	5	0-0	142.0
South Fla.	5	9	0	55.6	73	0	45	5-32	123.7
Mississippi St.	0	1	0	0.0	0	0	0	0-0	0.0
Totals	6	11	0	54.5	78	0	45	5-32	114.1



# ALABAMA TACKLES GAME-BY-GAME

## **Total Tackles**

	<b>C A</b>	Total	MTCH	117	LICE	014	MCU	TACM	A mlz	117	1 6 11
Player	S-A		MTSU		USF			TA&M		UT	100
Caleb Downs	48-28	76	6-2	5-5	2-2	2-3	5-8	5-2	6-1	8-1	9-4
Deontae Lawson	22-30	52	4-3	1-7	4-6	0-1	DNP	3-2	4-2	6-6	0-3
Jaylen Key	23-23	46	2-2	6-1	2-2	3-2	2-7	0-2	4-3	4-3	0-1
Terrion Arnold	24-21	45	1-4	2-2	2-6	6-2	1-2	1-3	4-0	3-1	4-1
Justin Eboigbe	17-28	45	0-2	2-2	1-5	2-1	1-5	2-3	2-3	5-3	2-4
Jihaad Campbell	18-24	42	DNP	-	3-4	7-0	0-14	1-0	-	6-4	1-2
Trezmen Marshall	18-23	41	3-1	5-5	1-3	1-2	1-8	3-2	4-1	DNP	0-1
Dallas Turner	19-19	38	0-2	1-2	5-2	3-2	1-4	3-1	1-2	3-2	2-2
Malachi Moore	19-18	37	1-1	1-4	5-3	5-1	2-4	0-2	DNP	3-2	2-1
Chris Braswell	12-22	34	2-2	0-2	4-3	1-2	0-2	0-5	2-3	2-2	1-1
Tim Keenan III	12-18	30	-	1-4	0-1	2-1	1-2	4-4	1-3	1-2	2-1
Tim Smith	8-14	22	-	2-1	4-5	1-2	-	1-2	0-2	0-1	0-1
Kool-Aid McKinstry	16-5	21	2-1	4-1	0-1	3-0	-	5-0	1-0	1-1	0-1
Jaheim Oatis	7-12	19	2-1	2-2	DNP	1-0	0-1	0-4	1-1	0-3	1-0
Quandarrius Robinson	11-4	15	2-0	0-1	2-0	-	1-0	1-0	3-3	2-0	-
Kendrick Blackshire	8-6	14	4-1	1-2	1-1	1-2	1-0	DNP	DNP	DNP	DNP
Kristian Story	5-4	9	2-1	0-1	-	-	-	2-0	0-2	-	1-0
Trey Amos	4-4	8	0-1	-	-	-	1-0	-	0-2	0-1	3-0
Jah-Marien Latham	2-4	6	-	-	1-0	-	0-2	-	1-2	-	-
Damon Payne Jr.	0-5	5	-	-	0-2	0-1	-	-	0-1	-	0-1
Roydell Williams	2-1	3	1-0	-	0-1	-	-	1-0	-	-	-
Jamarion Miller	2-1	3	-	-	0-1	1-0	-	-	-	1-0	-
Justin Jefferson	2-1	3	-	-	-	1-0	0-1	-	1-0	-	-
Keanu Koht	1-1	2	1-1	DNP	DNP	DNP	DNP	DNP	DNP	DNP	DNP
Earl Little	1-1	2	1-1	-	-	-	-	-	-	DNP	-
Jalen Milroe	1-0	1	-	1-0	DNP	-	-	-	-	-	-
Ja'Corey Brooks	1-0	1	-	-	-	-	1-0	-	-	-	-
Malik Benson	1-0	1	-	-	1-0	-	-	-	-	-	-
Bray Hubbard	1-0	1	-	DNP	DNP	DNP	DNP	DNP	-	-	1-0
Justice Haynes	1-0	1	-	DNP	-	-	1-0	-	-	-	-
Conor Talty	1-0	1	-	DNP	DNP	DNP	1-0	DNP	DNP	DNP	DNP
Shawn Murphy	1-0	1	1-0	DNP	-	-	-	-	-	-	-
James Smith	1-0	1	1-0	DNP	-	-	-	-	-	DNP	-
CJ Dippre	1-0	1	-	1-0	-	-	-	-	-	-	-
Kendrick Law	0-1	1	-	-	DNP	-	-	-	0-1	-	-
Tony Mitchell	0-1	1	0-1	-	DNP	-	-	DNP	DNP	DNP	DNP
Jeremiah Alexander	0-1	1	0-1	-	-	-	-	-	-	-	-

____

# SUPERLATIVES

RUSHES	27	Jase McClellan vs Tennessee (10/21/2023)
YARDS RUSHING	155	Jalen Milroe vs LSU (11/04/2023)
TD RUSHES	4	Jalen Milroe vs LSU (11/04/2023)
LONG RUSH	53	Jalen Milroe at Mississippi St. (09/30/2023)
PASS ATTEMPTS	33	Jalen Milroe at Texas A&M (10/07/2023)
PASS COMPLETIONS	21	Jalen Milroe at Texas A&M (10/07/2023)
YARDS PASSING	321	Jalen Milroe at Texas A&M (10/07/2023)
TD PASSES	3	Jalen Milroe at Texas A&M (10/07/2023)
	3	Jalen Milroe vs Middle Tenn. (09/02/2023)
LONG PASS	79	Jalen Milroe vs Arkansas (10/14/2023)
RECEPTIONS	9	Jermaine Burton at Texas A&M (10/07/2023)
YARDS RECEIVING	197	Jermaine Burton at Texas A&M (10/07/2023)
TD RECEPTIONS	2	Jermaine Burton at Texas A&M (10/07/2023)
LONG RECEPTION	79	Kobe Prentice vs Arkansas (10/14/2023)
PUNTS	8	James Burnip at South Fla. (09/16/2023)
PUNTING AVG	53.3	James Burnip at Mississippi St. (09/30/2023)
LONG PUNT	67	James Burnip at Mississippi St. (09/30/2023)
PUNTS INSIDE 20	4	James Burnip at South Fla. (09/16/2023)
LONG PUNT RETURN	33	Kool-Aid McKinstry vs Middle Tenn. (09/02/2023)
LONG KICKOFF RETURN	30	Kendrick Law vs LSU (11/04/2023)
	30	Kendrick Law at Texas A&M (10/07/2023)
	30	Kendrick Law at Mississippi St. (09/30/2023)
TACKLES	14	Jihaad Campbell at Mississippi St. (09/30/2023)
SACKS	2	Chris Braswell vs Tennessee (10/21/2023)
	2	Dallas Turner vs Ole Miss (09/23/2023)
TACKLES FOR LOSS	3.5	Dallas Turner vs Ole Miss (09/23/2023)

RUSHES	23	Byrum Brown at South Fla. (09/16/2023)
YARDS RUSHING	163	Jayden Daniels vs LSU (11/04/2023)
TD RUSHES	1	Josh Williams vs LSU (11/04/2023)
	1	Jayden Daniels vs LSU (11/04/2023)
	1	Le'Veon Moss at Texas A&M (10/07/2023)
	1	Mike Wright at Mississippi St. (09/30/2023)
	1	Jaxson Dart vs Ole Miss (09/23/2023)
	1	Jonathon Brooks vs Texas (09/09/2023)
LONG RUSH	40	Jayden Daniels vs LSU (11/04/2023)
PASS ATTEMPTS	41	Joe Milton III vs Tennessee (10/21/2023)
PASS COMPLETIONS	28	Joe Milton III vs Tennessee (10/21/2023)
YARDS PASSING	349	Quinn Ewers vs Texas (09/09/2023)
TD PASSES	3	Quinn Ewers vs Texas (09/09/2023)
LONG PASS	50	Quinn Ewers vs Texas (09/09/2023)
RECEPTIONS	10	Malik Nabers vs LSU (11/04/2023)
		Squirrel White vs Tennessee (10/21/2023)
YARDS RECEIVING	171	Malik Nabers vs LSU (11/04/2023)
TD RECEPTIONS	2	Adonai Mitchell vs Texas (09/09/2023)
LONG RECEPTION	50	Ja'Tavion Sanders vs Texas (09/09/2023)
FIELD GOALS	2	Charles Campbell vs Tennessee (10/21/2023)
	2	Cam Little vs Arkansas (10/14/2023)
	2	Randy Bond at Texas A&M (10/07/2023)
		Bert Auburn vs Texas (09/09/2023)
LONG FIELD GOALS	55	Cam Little vs Arkansas (10/14/2023)
PUNTS	7	Max Fletcher vs Arkansas (10/14/2023)
PUNTING AVG	53.9	Max Fletcher vs Arkansas (10/14/2023)
LONG PUNT	71	Jackson Ross vs Tennessee (10/21/2023)
PUNTS INSIDE 20	4	Max Fletcher vs Arkansas (10/14/2023)
LONG PUNT RETURN	46	Ainias Smith at Texas A&M (10/07/2023)
LONG KICKOFF RETURN	35	Zavion Thomas at Mississippi St. (09/30/2023)
TACKLES		Jett Johnson at Mississippi St. (09/30/2023)
SACKS	3.5	Landon Jackson vs Arkansas (10/14/2023)
TACKLES FOR LOSS	4	Daquan Evans at South Fla. (09/16/2023)
INTERCEPTIONS	1	Jaylen McCollough vs Tennessee (10/21/2023)
	1	Bryce Anderson at Texas A&M (10/07/2023)
	1	Zamari Walton vs Ole Miss (09/23/2023)
	1	Jahdae Barron vs Texas (09/09/2023)
	1	Jerrin Thompson vs Texas (09/09/2023)

Alabama - Game Highs		
RUSHES	46	
YARDS RUSHING	288	LSU (11/04/2023)
YARDS PER RUSH	6.3	LSU (11/04/2023)
TD RUSHES	6	LSU (11/04/2023)
PASS ATTEMPTS	33	at Texas A&M (10/07/2023)
PASS COMPLETIONS	21	at Texas A&M (10/07/2023)
YARDS PASSING	321	at Texas A&M (10/07/2023)
YARDS PER PASS	12.6	at Mississippi St. (09/30/2023)
TD PASSES		at Texas A&M (10/07/2023)
	3	Middle Tenn. (09/02/2023)
TOTAL PLAYS	69	LSU (11/04/2023)
TOTAL OFFENSE	507	LSU (11/04/2023)
YARDS PER PLAY	7.3	LSU (11/04/2023)
POINTS	56	Middle Tenn. (09/02/2023)
SACKS BY	5	at Texas A&M (10/07/2023)
	5	Ole Miss (09/23/2023)
FIRST DOWNS	28	LSU (11/04/2023)
PENALTIES	14	at Texas A&M (10/07/2023)
PENALTY YARDS	99	at Texas A&M (10/07/2023)
TURNOVERS	2	Tennessee (10/21/2023)
	2	at Texas A&M (10/07/2023)
	2	Texas (09/09/2023)
PUNTS	8	at South Fla. (09/16/2023)
PUNTING AVG	53.3	at Mississippi St. (09/30/2023)
LONG PUNT	67	at Mississippi St. (09/30/2023)
PUNTS INSIDE 20	4	at South Fla. (09/16/2023)
LONG PUNT RETURN	33	Middle Tenn. (09/02/2023)

RUSHES	46	at South Fla. (09/16/2023)
YARDS RUSHING	206	LSU (11/04/2023)
YARDS PER RUSH	8.6	LSU (11/04/2023)
TD RUSHES	2	LSU (11/04/2023)
PASS ATTEMPTS	41	Tennessee (10/21/2023)
PASS COMPLETIONS	28	Tennessee (10/21/2023)
YARDS PASSING	349	Texas (09/09/2023)
YARDS PER PASS	9.6	at Texas A&M (10/07/2023)
TD PASSES	3	Texas (09/09/2023)
TOTAL PLAYS	79	Tennessee (10/21/2023)
TOTAL OFFENSE	478	LSU (11/04/2023)
YARDS PER PLAY	8.2	LSU (11/04/2023)
POINTS	34	Texas (09/09/2023)
SACKS BY	6	at Texas A&M (10/07/2023)
FIRST DOWNS	23	Texas (09/09/2023)
PENALTIES	9	Middle Tenn. (09/02/2023)
PENALTY YARDS	84	Middle Tenn. (09/02/2023)
TURNOVERS	3	at Mississippi St. (09/30/2023)
PUNTS	8	Middle Tenn. (09/02/2023)
PUNTING AVG	53.9	Arkansas (10/14/2023)
LONG PUNT	71	Tennessee (10/21/2023)
PUNTS INSIDE 20	4	Arkansas (10/14/2023)
LONG PUNT RETURN	46	at Texas A&M (10/07/2023)



W

### **ALABAMA DRIVE CHARTS**

Average field position 4th down conversions

MIDDLE TENNE	SSEE
--------------	------

			Drive	Started		1	Drive En	ded	Consu	imed		1
Team	Qtr	Spot	Time	Obta	ined	Spot	Time	How lost	PI - Yds	TOP	Team	Qtr
ALA	1st	ALA37	13:47	Pu	nt	MT 00	10:49	*TOUCHDOWN	6 - 63	02:58	ALA	1st
ALA		MT 47	09:21	Pu	nt	MT 00	04:15	*TOUCHDOWN	11 - 47	05:06	ALA	
ALA		ALA10	00:20	Pu	int	ALA16	12:28	Punt	6 - 6	02:52	ALA	
ALA	2nd	ALA20	08:48	FieldGoa	lMissed	ALA35	05:48	Punt	6 - 15	03:00	ALA	2nd
ALA		MT 42	03:42	Interce	eption	MT 00	03:07	*TOUCHDOWN	2 - 42	00:35	ALA	
ALA		MT 47	02:05	Pu	nt	MT 00	01:58	*TOUCHDOWN	1 - 47	00:07	ALA	
ALA		ALA12	00:53	Pu	nt	ALA31	00:00	End of half	3 - 19	00:53	ALA	3rd
ALA	3rd	ALA25	15:00	Kick	koff	MT 00	12:54	*TOUCHDOWN	6 - 75	02:06	ALA	
ALA		MT 34	11:06	Pu	nt	MT 00	10:25	*TOUCHDOWN	2 - 34	00:41	ALA	4th
ALA		ALA25	08:15	Pu	nt				3 - 5	00:00	ALA	
ALA		ALA23	00:25	Kick	koff	MT 00	10:38	*TOUCHDOWN	10 - 77	04:47	ALA	
ALA	4th	MT 33	09:15	Fum	ble	MT 00	05:58	*TOUCHDOWN	6 - 33	03:17		
ALA		ALA11	00:49	Pu	int	ALA13	00:00	End of half	2 - 2	00:49	Alabama	
											Time of pr	ossession
Alabama				Q1	Q2	Q3	Q4	H1	H2	Total	3rd down	conversions
Time of p	ossession			08:24	07:07	05:04	08:28	15:31	13:32	29:03	Average f	ield position
3rd down	conversion	s		5-6	1-2	3-4	1-1	6-8	4-5	10-13	4th down	conversions

#### **MISSISSIPPI STATE** Drive Started Spot Drive Ended

How lost

How lost

Punt *FIELD GOAL

*TOUCHDOWN

Punt Punt

Punt

Interception *TOUCHDOWN

*TOUCHDOWN Fumble

Punt

Punt Downs

H1

T Consu

PI - Yds

3 - -4 6 - 49

5 - 66 3 - -11

3 - -12

5 - 30

7 - 30

6 - 39

6 - 80

3 - -6 7 - 13

H2

TOP 02:07 01:56

02:06 02:31

00:56

02:40

03:49

02:57

02:37 00:35 02:14

02:11 02:11

Total

29:09

4-12

BAMA31

0-1

Drive Ended

Time 08:49 03:31

14:51 10:05

09:01

00:43

11:06

07:29

00:22 11:09 06:41

03:37 00:00

Q4

Consumed

ream	Qtr	Spot	Time	Obta	inea	Spot	rime		now lost	PI- tas	TOP	
ALA	1st	ALA30	14:55	Kic	koff	ALA32	12:22		Punt	4 - 2	02:33	÷.
ALA		ALA49	10:48	Pu	unt	MSU49	08:22		Punt	3 - 2	02:26	
ALA		ALA30	06:09	Ρι	unt	MSU00	04:48	*T(	DUCHDOWN	3 - 70	01:21	
ALA	2nd	ALA24	12:37	Kic	koff	MSU30	10:07	*F	IELD GOAL	6 - 46	02:30	
ALA		ALA25	06:26	Kic	koff	MSU00	01:07	*T(	DUCHDOWN	12 - 75	05:19	
ALA		MSU31	00:57	Interc	eption	MSU00	00:31	*T(	DUCHDOWN	3 - 31	00:26	
ALA	3rd	ALA26	09:02	Kic	koff	MSU20	02:50	*F	IELD GOAL	12 - 54	06:12	
ALA		ALA20	01:31	Ρι	unt	ALA28	00:14		Punt	3 - 8	01:17	
ALA	4th	MSU34	12:33	Dov	wns	MSU16	09:04	*F	IELD GOAL	6 - 18	03:29	
ALA		MSU34	07:38	Interc	eption	MSU30	06:08	۴F	IELD GOAL	4 - 4	01:30	
ALA		ALA28	02:46	Dov	wns	ALA50	00:00	1	End of half	4 - 22	02:46	
Alabama				Q1	Q2	Q3		Q4	H1	H2	Total	
Time of pr	ossession			06:25	08:22	07:38	0	7:45	14:47	15:23	30:10	
3rd down	conversions			0-2	3-4	2-4		0-2	3-6	2-6	5-12	
Average f	ield position			ALA36	ALA39	ALA23	M	SU47	ALA38	ALA41	ALA39	
4th down	conversions			0-0	0-0	0-0		0-0	0-0	0-0	0-0	

**TEXAS A&M** 

Spot BAMA15 A&M21

A&M00

BAMA05

BAMA13

A&M45

A&M37

A&M00

A&M00 BAMA29 BAMA42

BAMA26

A&M35

Q3

1

Obtained

Downs Kickoff

Punt Punt

Kickoff

Kickoff

Kickoff

Interception

Punt Punt FieldGoalMissed

Kickoff

Kickoff

Q2

### **TEXAS**

ALA35 0-0

ALA39 0-0

ALA35 0-0

ALA36 0-0

ALA35 0-0

1

Qtr

1st

2nd

3rd

4th

Spot BAMA19 BAMA30

BAMA34

BAMA16

BAMA25

BAMA25

BAMA33

A&M39

BAMA20

BAMA14 BAMA37

BAMA32

A&M48

Team BAMA BAMA

BAMA

BAMA

BAMA

BAMA

BAMA

BAMA

BAMA BAMA

BAMA

BAMA

Alabama

Time of possession

3rd down conversions

Average field position

4th down conversions

Drive Sta

Time 10:56 05:27

01:57 12:36 09:57

03:23

14:55

10:26

02:59 11:44

08:55

05:48 02:11

Q1

ALA36 0-0

ALA33 0-0

			Driv	e Started		1	Drive En	ded	Consi	umed
Team	Qtr	Spot	Time	Obta	ined	Spot	Time	How lost	PI - Yds	TOP
ALA	1st					ALA41	08:27	Interception	7 - 38	00:00
ALA		ALA25	04:42	Kic	koff	TEX24	14:55	*FIELD GOAL	12 - 51	04:47
ALA	2nd	ALA25	13:26	Kic	koff	ALA32	10:30	Punt	6 - 7	02:56
ALA		ALA25	04:05	Kic	koff	ALA47	01:58	Punt	4 - 22	02:07
ALA		ALA38	01:34	Pu	unt	TEX12	00:00	*FIELD GOAL	8 - 50	01:34
ALA	3rd	ALA25	15:00	Kic	koff	TEX33	11:04	*FIELD GOAL	7 - 42	03:56
ALA						ALA41	07:50	Punt	3 - 21	00:00
ALA		ALA24	06:26	FieldGo	alMissed	ALA14	04:59	Punt	310	01:27
ALA		ALA41	02:52	Dov	wns	TEX00	00:14	*TOUCHDOWN	5 - 59	02:38
ALA	4th	ALA25	14:05	Kic	koff	ALA25	13:54	Interception	1 - 0	00:11
ALA		ALA25	13:50	Kic	koff	TEX00	11:08	*TOUCHDOWN	6 - 75	02:42
ALA		ALA20	08:18	Kic	koff	ALA12	07:14	Punt	38	01:04
Alabama				Q1	Q2	Q3	Q4	H1	H2	Total
Time of p	ossession			04:42	06:42	08:01	04:02	11:24	12:03	23:27
3rd down	conversion	IS		0-2	2-5	2-5	1-2	2-7	3-7	5-14
Average f	ield positio	n		ALA25	ALA29	ALA30	ALA23	ALA28	ALA27	ALA27
4th down	conversion	IS		1-1	0-0	0-0	0-0	1-1	0-0	1-1

labama	Q1	Q2	Q3	Q4	H1	H2	Total
ime of possession	04:42	06:42	08:01	04:02	11:24	12:03	23:27
rd down conversions	0-2	2-5	2-5	1-2	2-7	3-7	5-14
verage field position	ALA25	ALA29	ALA30	ALA23	ALA28	ALA27	ALA27
th down conversions	1-1	0-0	0-0	0-0	1-1	0-0	1-1

					USF					
			Drive Sta	rted	1	Driv	/e Ended		Cons	umed
Team	Qtr	Spot	Time	Obtained	Spot	Time	H	ow lost	PI - Yds	TOP
Ala	1st	Ala25	15:00	Kickoff	Ala48	13:09		Punt	4 - 23	01:51
Ala		Ala50	11:23	Punt	USF44	10:27		Punt	3 - 6	00:56
Ala		Ala12	06:54	Kickoff	Ala27	05:00		Punt	5 - 15	01:54
Ala		USF49	01:50	Downs	USF40	14:07		Punt	6 - 9	02:43
Ala	2nd	Ala28	07:29	Downs	USF47	04:48		Punt	8 - 25	02:41
Ala		USF25	04:19	Fumble	USF12	02:10	*FIE	LD GOAL	5 - 13	02:09
Ala		Ala25	00:29	Punt	Ala47	00:00	En	d of half	5 - 22	00:29
Ala	3rd	USF50	12:00	Downs	Ala43	09:52		Punt	37	02:08
Ala		Ala16	06:54	Punt	USF00	04:35	*TOL	JCHDOWN	6 - 84	02:19
Ala		Ala22	01:40	Downs	Ala33	13:27		Punt	5 - 11	03:13
Ala	4th	Ala22	11:48	Punt	Ala41	08:47		Punt	5 - 19	03:01
Ala		Ala20	06:29	Interception	USF00	00:33	*TOL	ICHDOWN	11 - 80	05:56
Alabama				Q1	Q2	Q3	Q4	H1	H2	Total
Time of po	ossession			06:45	06:12	06:07	10:30	12:57	16:37	29:34
3rd down o	conversions			1-5	2-4	0-2	2-4	3-9	2-6	5-15
Average fi	eld position			Ala35	Ala43	Ala29	Ala21	Ala38	Ala26	Ala33
4th down o	conversions			0-0	0-0	0-0	0-0	0-0	0-0	0-0

	ω.	<u>u</u> -	au			
	06:07	06:16	09:28	07:18	12:23	16:46
	1-3	0-3	2-2	1-4	1-6	3-6
	BAMA28	BAMA22	BAMA38	BAMA3	4 BAMA25	BAMA36
	0-0	0-0	0-0	0-1	0-0	0-1
		AF	RANS	SAS		
	Drive Started	1		Drive Er	ded	
Spot	Time	Obtained	Spot	Time	How lost	PI - 1
ALA11	13:39	Punt	ALA16	11:37	Punt	3 -
ALA25	09:15	Kickoff	ALA44	06:20	Punt	5 -
ALA25	02:05	Kickoff	ARK00	00:58	*TOUCHDOWN	3 -

				-							
			Drive St	arted			Dri	ve Ended		Cons	umed
Team	Qtr	Spot	Time	Obtained		Spot	Time		How lost	PI - Yds	TOP
ALA	1st	ALA11	13:39	Punt	A	LA16	11:37		Punt	3 - 5	02:02
ALA		ALA25	09:15	Kickoff	A	LA44	06:20		Punt	5 - 19	02:55
ALA		ALA25	02:05	Kickoff	A	RK00	00:58	*T(	DUCHDOWN	3 - 75	01:07
ALA	2nd	ALA17	14:05	Punt	A	RK00	08:52	*T(	DUCHDOWN	10 - 83	05:13
ALA		ALA36	06:42	Punt	A	RK00	04:41	*T(	DUCHDOWN	5 - 64	02:01
ALA		ALA16	02:47	Punt	A	LA39	00:50		Punt	7 - 23	01:57
ALA	3rd	ALA25	15:00	Kickoff	A	RK43	12:31		Punt	6 - 32	02:29
ALA		ALA11	11:02	Punt	A	RK12	07:47	*F	IELD GOAL	7 - 77	03:15
ALA		ALA29	05:51	Punt	A	LA32	04:55		Punt	3 - 3	00:56
ALA		ALA25	00:33	Kickoff	A	LA16	13:58		Punt	39	01:35
ALA	4th	ALA25	10:59	Kickoff	A	LA25	09:59		Punt	3 - 0	01:00
ALA		ALA35	05:19	Punt	A	RK37	00:00	I	End of half	9 - 28	05:19
Alabama				Q1	Q2	Q	3	Q4	H1	H2	Total
Time of po	ossession			06:04	09:11	07:1	3	07:21	15:15	14:34	29:49
3rd down o	conversions			1-3	3-4	0-4	ļ.	2-3	4-7	2-7	6-14
Average fi	eld position			ALA20	ALA23	ALA	23	ALA30	ALA22	ALA25	ALA23

					OLE		S			
			Driv	e Started		1	Drive En	ded	Cons	umed
Team	Qtr	Spot	Time	Obt	ained	Spot	Time	How lost	PI - Yds	TOP
ALA	1st	ALA09	12:59	P	unt	OM 30	06:57	*FIELD GOAL	11 - 61	06:02
ALA		ALA25	03:55	Kic	koff	ALA23	02:36	Punt	32	01:19
ALA		ALA25	01:15	P	unt	OM 09	09:48	Interception	12 - 66	06:27
ALA	2nd	OM 01	07:44	P	unt	OM 22	05:42	*FIELD GOAL	421	02:02
ALA		ALA10	05:03	P	unt	ALA28	01:01	Punt	8 - 18	04:02
ALA		ALA20	00:13	FieldGo	alMissed	ALA18	00:00	End of half	12	00:13
ALA	3rd	ALA25	15:00	Kic	koff	OM 05	11:09	*FIELD GOAL	9 - 70	03:51
ALA		ALA41	09:07	Interd	ception	OM 00	06:29	*TOUCHDOWN	6 - 59	02:38
ALA		ALA25	00:34	Kic	koff	OM 00	12:10	*TOUCHDOWN	6 - 75	03:24
ALA	4th	ALA29	10:34	P	unt	ALA29	08:15	Punt	3 - 0	02:19
ALA		ALA18	02:06	Do	wns	ALA40	00:00	End of half	6 - 22	02:06
Alabama				Q1	Q2	Q3	Q4	H1	H2	Total
Time of p	ossession			08:36	11:29	07:03	07:15	20:05	14:18	34:23
3rd down	conversion	s		3-6	1-3	1-2	1-2	4-9	2-4	6-13
Average f	field positio	n		ALA20	ALA43	ALA30	ALA24	ALA31	ALA28	ALA30
4th down	conversion	s		0-0	0-0	0-0	0-0	0-0	0-0	0-0

					EN	INE	99EE				
	1		Drive Star	ted	1		Driv	ve Ended		Consi	umed
Team	Qtr	Spot	Time	Obtained		Spot	Time	H	low lost	PI - Yds	TOP
ALA	1st	ALA25	12:39	Kickoff		ALA34	10:45		Punt	3 - 9	01:54
ALA		ALA30	09:10	Punt		TEN47	07:30		Punt	4 - 23	01:40
ALA		ALA25	02:00	Kickoff		ALA23	01:16		Fumble	32	00:44
ALA		ALA21	00:07	Kickoff		TEN43	12:18		Punt	5 - 36	02:49
ALA	2nd	ALA41	11:10	Punt		TEN00	07:05	*TO	UCHDOWN	9 - 59	04:05
ALA		TEN34	05:29	Downs		TEN20	03:10	In	terception	4 - 14	02:19
ALA		ALA35	00:12	Kickoff		ALA34	00:00	E	nd of half	31	00:12
ALA	3rd	ALA25	15:00	Kickoff		TEN00	14:19	*TO	UCHDOWN	2 - 75	00:41
ALA		ALA30	12:31	Punt		TEN24	08:33	*FI	ELD GOAL	6 - 46	03:58
ALA		TEN47	06:24	Downs		TEN00	03:42	*TO	UCHDOWN	5 - 47	02:42
ALA		ALA12	01:08	Punt		TEN32	08:17	*FI	ELD GOAL	15 - 56	07:51
ALA	4th	ALA03	06:46	Punt		ALA12	03:53		Punt	3 - 9	02:53
ALA		ALA14	02:00	Downs		ALA21	01:33		Punt	3 - 7	00:27
Alabama				Q1	Q2		Q3	Q4	H1	H2	Total
Time of po	ssession			04:29	09:18	(	18:29	10:03	13:47	18:32	32:19
3rd down o	onversions			0-4	2-2		3-5	0-2	2-6	3-7	5-13
Average fi	eld position			ALA25	ALA47	A	LA30	ALA09	ALA35	ALA23	ALA29
4th down c	onversions			0-0	0-0		0-0	0-0	0-0	0-0	0-0

Alabama	Q1	Q2	Q3	Q4	H1	H2	Total
Time of possession	06:04	09:11	07:13	07:21	15:15	14:34	29:49
3rd down conversions	1-3	3-4	0-4	2-3	4-7	2-7	6-14
Average field position	ALA20	ALA23	ALA23	ALA30	ALA22	ALA25	ALA23
4th down conversions	0-0	0-0	0-0	0-0	0-0	0-0	0-0

### TENINECCEE



### ALABAMA DRIVE CHARTS

					L	SU				
	1		Driv	e Started		1	Drive En	ded	Cons	umed
Team	Qtr	Spot	Time	Obta	ained	Spot	Time	How lost	PI - Yds	TOP
ALA	1st	ALA25	15:00	Kic	koff	ALA35	12:28	Punt	6 - 10	02:32
ALA		ALA24	09:42	Kic	koff	LSU00	07:14	*TOUCHDOWN	5 - 76	02:28
ALA		ALA42	04:43	Do	wns	LSU00	00:25	*TOUCHDOWN	9 - 58	04:18
ALA	2nd	ALA29	11:21	FieldGo	alMissed	LSU29	07:14	Missed FG	7 - 42	04:07
ALA		ALA26	03:03	Kic	koff	LSU00	01:01	*TOUCHDOWN	9 - 74	02:02
ALA		ALA41	00:02	Kic	koff	LSU39	00:00	End of half	1 - 20	00:02
ALA	3rd	ALA30	11:08	Kic	koff	LSU00	07:30	*TOUCHDOWN	9 - 70	03:38
ALA		ALA32	03:54	Pi	unt	LSU00	01:01	*TOUCHDOWN	6 - 68	02:53
ALA	4th	LSU25	14:37	Interc	eption	LSU00	13:01	*TOUCHDOWN	3 - 25	01:36
ALA		ALA25	11:40	Pi	unt	LSU25	04:30	Missed FG	12 - 50	07:10
ALA		ALA27	02:28	Do	wns	ALA36	00:00	End of half	4 - 9	02:28
Alabama				Q1	Q2	Q3	Q4	H1	H2	Total
Time of p	ossession			09:22	06:20	06:37	11:14	15:42	17:51	33:33
3rd down	conversion	S		3-4	4-5	2-2	2-3	7-9	4-5	11-14
Average f	eld position	1		ALA30	ALA32	ALA31	ALA42	ALA31	ALA38	ALA34
4th down	conversion	S		0-0	0-0	0-0	0-0	0-0	0-0	0-0





W



### **OPPONENT DRIVE CHARTS**

FOOTBALL

Team Qtr MT 1st MT 2nd MT 2nd MT 3rd MT 3rd MT 4th MT 4th MT 4th MT 4th MT 4th MT 4th MT 2st MT 4th MT 4th MT 4th MT 5rd MT 4th MT 2st MT 4th MT 2st MT 4th MT 4	ns on ns Spot TEX2: ALA30 TEX0: TEX0: TEX0: TEX0: TEX0: TEX2: ALA00 TEX2: TEX2: TEX0: TEX2: TEX2: TEX2: TEX2: TEX2:	10.49         04:15           12:26         05:48           03:07         01:58           12:25         10:38           10:25         10:38           10:25         10:38           10:25         10:38           10:25         10:38           10:25         10:38           10:25         10:38           10:50         15:00           11:08         10:56           10:30         01:58           10:55         10:30           01:58         10:56           07:50         04:59           00:14         13:54	Obtained           Kickoff           Kickoff           Kickoff           Punt           Punt           Kickoff           Kickoff           Kickoff           Kickoff           Kickoff           Kickoff           Kickoff           Kickoff           Sickoff           Kickoff           Sickoff           MT 25           MT           0-0	53 03 6 2 25 MT 0 0 0 TEXAS Spot ALA04 ALA04 ALA04 ALA04 ALA11 TEX10	::58 C :-4 Γ 17 Ν I+0	How lost           Punt           Punt           Punt           Punt           Interception           Punt           Punt           Punt           Punt           Punt           Punt           Punt           Punt           Punt           State           Punt           Punt           Fumble           Punt           Furmble           Punt           Funt           6:32           14:29           1:3           3:9           T 22           MT 25           0:0           0:0	Const PI - Yds 3 - 5 3 - 2 7 - 13 10 - 55 6 - 23 3 - 12 4 - 15 3 - 1 3 - 4 11 - 68 3 - 10 6 - 11 H2 10:30 3 - 7 MT 19 0 - 0 Const PI - Yds	TOP           01:13           01:28           03:55           03:40           02:06           01:02           01:02           01:03           01:04           00:00           01:23           05:00           05:00           Total           24:59           6:16           MT 23           0:0	3rd down Average	Ctr 1st 2nd 3rd 4th cossession conversions lield position conversions	Spot MSU01 MSU25 MSU25 MSU25 MSU28 MSU28 MSU28 MSU28 MSU28 MSU28	Orive Started           Time           12:22           08:22           04:48           03:51           09:59           01:03           00:24           15:00           02:50           00:14           08:35           2-6           MSU18           0-0	Obtained Punt Punt Kickoff Kickoff Kickoff Kickoff Kickoff Punt Kickoff Punt Kickoff Punt Kickoff Punt Color 00:38 2-2 MSU30 0-0	Spot           MSU05           MSU16           MSU29           ALA13           ALA0           MSU27           MSU28           MSU26           ALA0           MSU27           MSU28           MSU34           MSU34           MSU34           MSU34           MSU26           07:22           1.3           MSU26           0.1	Drive Ender           Time           Time           10:48           06:09           06:31           12:44           06:26           06:37           00:57           00:51           12:43           07:38           02:46           07:15           06:21           07:15           06:21	d How lost Purt Purt Interception *FIELD GOAL *TOUCHDOWN Interception Downs Interception Downs H1 15:13 4:8 MSU23 0.0	Pi - Yds           3 - 4           3 - 4           3 - 4           1 - 1           1 - 2           1 - 0           1 - 2           1 - 1           3 - 6           6 - 6           4 - 6           4 - 7           1.5           MSU28           0 - 3	Utter           TOP           01:34           02:13           02:13           06:07           03:33           00:06           00:24           05:49           01:19           02:41           01:21           03:14           29:50           5-13           MSU25           0-3
MT 1st MT MT Starter MT MT MT AT MT	MT 2: MT 2: MT 2: MT 3: MT 1: MT 0: MT 0: MT 2: MT 0: MT 2: MT 1: MT 2: MT 1: MT 2: MT 1: MT 2: MT 2:	15:00           10:49           04:15           12:28           05:49           05:43           05:43           12:51           10:25           10:38           05:49           05:49           05:49           05:49           05:49           06:27           14:55           10:30           01:58           00:58           00:58           00:59           00:14           13:54	Kickoff Kickoff Punt Punt Rickoff Kickoff Kickoff Kickoff Kickoff O6:36 0-3 0-3 MT 25 MT 25 MT 0-0 0 0 Vickoff Interception Kickoff Interception Kickoff Punt Punt Punt Kickoff Punt Kickoff	MT 20 MT 20 MT 27 MT 38 ALA14 MT 40 MT 40 MT 40 MT 99 MT 29 ALA00 MT 25 MT 29 2 2 2 5 3 0 0 0 0 0 0 0 0 0 0 0 0 0	13:47           09:21           09:20           00:20           00:20           03:42           02:05           00:53           11:06           00:53           00:53           00:53           00:53           00:53           00:53           00:53           00:53           00:49           23           558           C44           17           No           Drive           Drive           04:42           13:26	Punt           State           Punt           Punt           Punt           Punt           Punt           State           Punt           C4           H1           6:32           1:3           3:9           T 22           MT 25           0:0           0:0           0:0	3 - 6 3 - 2 7 - 13 10 - 55 6 - 23 3 - 12 4 - 15 3 - 1 3 - 4 11 - 68 3 - 10 6 - 11 <b>H2</b> 10:30 3 - 7 MT 19 0 - 0	01:13 01:28 03:55 03:40 02:06 01:02 01:02 01:02 01:02 01:02 01:02 01:02 01:02 01:23 05:00 <b>Total</b> 24:59 6-16 MT 23 0-0	MSU MSU MSU MSU MSU MSU MSU MSU MSU MSU	1st 2nd 3rd 4th ppi St. conversions lield position	MSU01 MSU20 MSU25 MSU25 MSU36 MSU27 MSU28 MSU25 MSU25 MSU28 MSU28	12:22 08:22 04:48 03:51 09:59 01:03 00:24 15:00 02:50 00:14 08:35 2.6 MSU18	Punt Punt Kickoff Kickoff Kickoff Kickoff Kickoff Kickoff Kickoff Kickoff Kickoff Kickoff Kickoff Kickoff Kickoff Kickoff Kickoff Kickoff Kickoff Kickoff Kickoff Kickoff Kickoff Kickoff Kickoff Kickoff Kickoff Kickoff Kickoff Kickoff Kickoff Kickoff Kickoff Kickoff Kickoff Kickoff Kickoff Kickoff Kickoff Kickoff Kickoff Kickoff Kickoff Kickoff Kickoff Kickoff Kickoff Kickoff Kickoff Kickoff Kickoff Kickoff Kickoff Kickoff Kickoff Kickoff Kickoff Kickoff Kickoff Kickoff Kickoff Kickoff Kickoff Kickoff Kickoff Kickoff Kickoff Kickoff Kickoff Kickoff Kickoff Kickoff Kickoff Kickoff Kickoff Kickoff Kickoff Kickoff Kickoff Kickoff Kickoff Kickoff Kickoff Kickoff Kickoff Kickoff Kickoff Kickoff Kickoff Kickoff Kickoff Kickoff Kickoff Kickoff Kickoff Kickoff Kickoff Kickoff Kickoff Kickoff Kickoff Kickoff Kickoff Kickoff Kickoff Kickoff Kickoff Kickoff Kickoff Kickoff Kickoff Kickoff Kickoff Kickoff Kickoff Kickoff Kickoff Kickoff Kickoff Kickoff Kickoff Kickoff Kickoff Kickoff Kickoff Kickoff Kickoff Kickoff Kickoff Kickoff Kickoff Kickoff Kickoff Kickoff Kickoff Kickoff Kickoff Kickoff Kickoff Kickoff Kickoff Kickoff Kickoff Kickoff Kickoff Kickoff Kickoff Kickoff Kickoff Kickoff Kickoff Kickoff Kickoff Kickoff Kickoff Kickoff Kickoff Kickoff Kickoff Kickoff Kickoff Kickoff Kickoff Kickoff Kickoff Kickoff Kickoff Kickoff Kickoff Kickoff Kickoff Kickoff Kickoff Kickoff Kickoff Kickoff Kickoff Kickoff Kickoff Kickoff Kickoff Kickoff Kickoff Kickoff Kickoff Kickoff Kickoff Kickoff Kickoff Kickoff Kickoff Kickoff Kickoff Kickoff Kickoff Kickoff Kickoff Kickoff Kickoff Kickoff Kickoff Kickoff Kickoff Kickoff Kickoff Kickoff Kickoff Kickoff Kickoff Kickoff Kickoff Kickoff Kickoff Kickoff Kickoff Kickoff Kickoff Kickoff Kickoff Kickoff Kickoff Kickoff Kickoff Kickoff Kickoff Kickoff Kickoff Kickoff Kickoff Kickoff Kickoff Kickoff Kickoff Kickoff Kickoff Kickoff Kickoff Kickoff Kickoff Kickoff Kickoff Kickoff Kickoff Kickoff Kickoff Kickoff Kickoff Kickoff Kickoff Kickoff Kickoff Kickoff Kickoff Kickoff Kickoff Kickoff Kick	MSU05 MSU16 MSU29 ALA13 ALA00 MSU26 ALA00 MSU26 ALA00 MSU26 ALA00 MSU31 MSU34 MSU24 ALA28 07:22 1-3 MSU26	0:48 06:09 03:51 12:44 06:26 00:57 00:00 09:11 01:31 11:2:33 07:38 02:46 07:15 0-2 MSU30	Punt Interception "FIELD GOAL "TOUCHDOWN Interception End of hall "TOUCHDOWN Punt OuchDOWN Downs Interception Downs Interception Downs H1 15:13 4-8 MSU23	3 - 4 34 34 12 - 62 9 - 64 1 - 0 12 11 - 75 3 - 6 6 - 6 4 - 6 7 - 30 H2 14:37 1-5 MSU28	01:34 02:13 00:57 06:07 03:33 00:06 00:24 05:49 01:19 02:41 01:19 02:41 01:19 02:41 01:19 02:41 03:14 <b>Total</b> 29:50 5-13 MSU25
MT 2nd MT 2nd MT 3rd MT 3rd MT 3rd MT 4th MT 4th MT 4th MT 4th MT 5rd Mrme of possession 3rd down conversior Average field positic th down conversior Average field positic th down conversior Team 0r TEX 1st TEX 1st TEX 2nd TEX 1st TEX 2nd TEX 2nd TEX 2nd TEX 1st TEX 2nd TEX 1st TEX 2nd TEX 1st TEX 2nd TEX 1st TEX 1st TEX 1st TEX 1st TEX 1st TEX 1st TEX 2nd TEX 1st TEX 1st	MT 22 MT 3 MT 11 MT 22 MT 22 MT 22 MT 10 MT 22 MT 11 ms on ns Spot TEX22 ALA33 TEX22 TEX07 TEX07 TEX22 TEX07 TEX22 TEX23 ALA34	04:15           12:28           05:48           03:07           12:51           10:25           10:38           05:49           Time           15:00           11:55           10:38           15:00           08:27           14:55           10:38           10:56           07:50           04:59           10:36           10:56           10:39           11:08	Kickoff           Punt           Punt           Punt           Rickoff           Kickoff           Kickoff           Kickoff           Kickoff           O6:36         07           0-3         3           MT 25         MT           0-0         0           Kickoff         Kickoff           Interception         Kickoff           Punt         Punt           Punt         Kickoff           Punt         Kickoff	MT 38 ALA14 MT 40 MT 41 MT 40 MT 09 MT 29 ALA00 MT 25 MT 29 2 2 5 5 3 6 2 2 5 5 3 6 2 2 5 5 3 6 2 2 5 5 MT 2 9 0 0 0 0 0 0 0 0 0 0 0 0 0 0 0 0 0 0	00:20 08:48 02:05 00:53 11:06 08:15 00:32 09:15 00:49 33 558 C 44 N 00 S Drive i Time 04:42 13:26	Punt Missed FG Interception Punt Punt Punt TOUCHDOWN Fumble Punt 6:32 14:29 6:32 14:29 13 3:9 T 22 MT 25 0-0 0:0	7 - 13 10 - 55 6 - 23 3 - 12 4 - 15 3 - 1 3 - 4 11 - 68 3 - 10 6 - 11 H2 10:30 3 - 7 MT 19 0 - 0 Cons	03:55 03:40 02:06 01:02 01:02 01:05 01:45 02:10 00:00 01:23 05:00 <b>Total</b> 24:59 6-16 MT 23 0-0	MSU MSU MSU MSU MSU MSU MSU MSU MSU MSU	2nd 3rd 4th ossession ield position	MSU25 MSU25 MSU36 MSU27 MSU28 MSU25 MSU25 MSU28 MSU28 MSU18	04:48 03:51 09:59 01:03 00:24 15:00 02:50 00:14 08:59 06:00 014 08:35 2.6 MSU18	Kickoff Kickoff Kickoff Kickoff Kickoff Kickoff Punt Kickoff Kickoff Kickoff Sickoff Kickoff Kickoff Kickoff Kickoff Kickoff	MSU29 ALA13 ALA00 MSU27 MSU26 ALA00 MSU31 MSU34 MSU34 ALA28	03:51 12:44 06:26 00:57 00:00 09:11 01:31 12:33 07:38 02:46 02:46 07:15 0.24 MSU30	Interception "FIELD GOAL "TOUCHDOWN Interception End of half "TOUCHDOWN Punt Downs Interception Downs H1 15:13 4-8 MSU23	3 - 4 12 - 62 9 - 64 1 - 0 12 11 - 75 3 - 6 6 - 6 4 - 6 7 - 30 H2 14:37 1-5 MSU28	00:57 06:07 03:33 00:06 00:24 05:49 01:19 02:41 01:21 03:14 29:50 5-13 MSU25
AT 2nd AT 2nd AT 4n AT 3rd AT 3rd AT 4th AT 4th AT 4th AT 4th AT 4th AT 4th AT 5 Atddle Tenn. Time of possession rd down conversion Atddle Tenn. Time of possession rd down conversion Atddle Tenn. Tex 2nd Tex 2nd Tex 2nd Tex 4th Tex 4th Tex 4th Tex 4th Tex 4th Tex 4th Tex 4th Te	MT 3 MT 1: MT 2: MT 00 MT 2: MT 10 MT 2: MT 10 MT 2: MT 10 MT 2: MT 10 MT 2: MT 10 MT 2: MT 10 MT 2: MT 2: M	12.28 05.48 03.07 01:58 12:51 10:25 10:38 05.49 05.49 05.49 05.49 05.49 05.49 05.49 05.49 05.49 05.49 05.49 05.49 05.49 05.49 05.49 05.49 05.49 05.49 05.49 05.49 05.49 05.49 05.49 05.49 05.49 05.49 05.49 05.49 05.49 05.49 05.49 05.49 05.49 05.49 05.49 05.49 05.49 05.49 05.49 05.49 05.49 05.49 05.49 05.49 05.49 05.49 05.49 05.49 05.49 05.49 05.49 05.49 05.49 05.49 05.49 05.49 05.49 05.49 05.49 05.49 05.49 05.49 05.49 05.49 05.49 05.49 05.49 05.49 05.49 05.49 05.49 05.49 05.49 05.49 05.49 05.49 05.49 05.49 05.49 05.49 05.49 05.49 05.49 05.49 05.49 05.49 05.49 05.49 05.49 05.49 05.49 05.49 05.49 05.49 05.49 05.49 05.49 05.49 05.49 05.49 05.49 05.49 05.49 05.49 05.49 05.49 05.49 05.49 05.49 05.49 05.49 05.49 05.49 05.49 05.49 05.49 05.49 05.49 05.49 05.49 05.49 05.49 05.49 05.49 05.49 05.49 05.49 05.49 05.49 05.49 05.49 05.49 05.49 05.49 05.49 05.49 05.49 05.49 05.49 05.49 05.49 05.49 05.49 05.49 05.49 05.49 05.49 05.49 05.49 05.49 05.49 05.49 05.49 05.49 05.49 05.49 05.49 05.49 05.49 05.49 05.49 05.49 05.49 05.49 05.49 05.49 05.49 05.49 05.49 05.49 05.49 05.49 05.49 05.49 05.49 05.49 05.49 05.49 05.49 05.49 05.49 05.49 05.49 05.49 05.49 05.49 05.49 05.49 05.49 05.49 05.49 05.49 05.49 05.49 05.49 05.49 05.49 05.49 05.49 05.49 05.49 05.49 05.49 05.49 05.49 05.49 05.49 05.49 05.49 05.49 05.49 05.49 05.49 05.49 05.49 05.49 05.49 05.49 05.49 05.49 05.49 05.49 05.49 05.49 05.49 05.49 05.49 05.49 05.49 05.49 05.49 05.49 05.49 05.49 05.49 05.49 05.49 05.49 05.49 05.49 05.49 05.49 05.49 05.49 05.49 05.49 05.49 05.49 05.49 05.49 05.49 05.49 05.49 05.49 05.49 05.49 05.49 05.49 05.49 05.49 05.49 05.49 05.49 05.49 05.49 05.49 05.49 05.49 05.49 05.49 05.49 05.49 05.49 05.49 05.49 05.49 05.49 05.49 05.49 05.49 05.49 05.49 05.49 05.49 05.49 05.49 05.49 05.49 05.49 05.49 05.49 05.49 05.49 05.49 05.49 05.49 05.49 05.49 05.49 05.49 05.49 05.49 05.49 05.49 05.49 05.49 05.49 05.49 05.49 05.49 05.49 05.49 05.49 05.49 05.49 05.49 05.49 05.49 05.49 05.49 05.49 05.49 05.49 05.49 05.49 05.49 05.49 05.49 05.49 05.49 05.49 05.49 05.49 05.490	Punt Punt Kickoff Kickoff Kickoff Kickoff Kickoff 06:36 0-3 0-3 3 MT 25 MT 25 MT 0-0 0 0 ted	ALA14 MT 40 MT 13 MT 40 MT 99 ALA00 MT 29 MT 29 Z 2 C C C C C C C C C C C C C C C C C C	08:48 03:42 02:05 00:53 11:06 00:15 00:32 09:15 00:49 20:49 17 M 00 5 <b>Drive</b> [ <b>Drive</b> ] 04:42 13:26	Missed FG Interception Punt Punt Punt Punt TOUCHDOWN Fumble Punt 6:32 14:29 1-3 3-9 T 22 MT 25 0-0 0-0	10 - 55 6 - 23 3 - 12 4 - 15 3 - 1 3 - 4 11 - 68 3 - 10 6 - 11 <b>H2</b> 10:30 3 - 7 MT 19 0 - 0	03:40 02:06 01:02 01:05 01:45 02:10 00:00 01:23 05:00 <b>Total</b> 24:59 6-16 MT 23 0-0	MSU MSU MSU MSU MSU MSU MSU MSU MSU Time of p 3rd down Average	3rd 4th ppi St. conversions field position	MSU25 MSU36 MSU27 MSU28 MSU25 MSU25 MSU28 MSU28 MSU18	03:51 09:59 01:03 00:24 15:00 02:50 00:14 08:59 06:00 <b>01</b> 08:35 2-6 MSU18	Kickoff Kickoff Kickoff Kickoff Kickoff Punt Kickoff Kickoff Kickoff Z2 06:38 2-2 MSU30	ALA13 ALA00 MSU27 MSU26 ALA00 MSU31 MSU34 MSU24 ALA28 Q3 07:22 1-3 MSU26	12:44 06:26 00:57 00:00 09:11 12:33 07:38 02:46 07:15 07:15 07:15 07:15 07:15 07:15 07:15 07:15 07:15 07:15 07:15 07:15 07:15 07:15 07:15 07:15 07:15 07:15 07:15 07:15 07:15 07:15 07:15 07:15 07:15 07:15 07:15 07:15 07:15 07:15 07:15 07:15 07:15 07:15 07:15 07:15 07:15 07:15 07:15 07:15 07:15 07:15 07:15 07:15 07:15 07:15 07:15 07:15 07:15 07:15 07:15 07:15 07:15 07:15 07:15 07:15 07:15 07:15 07:15 07:15 07:15 07:15 07:15 07:15 07:15 07:15 07:15 07:15 07:15 07:15 07:15 07:15 07:15 07:15 07:15 07:15 07:15 07:15 07:15 07:15 07:15 07:15 07:15 07:15 07:15 07:15 07:15 07:15 07:15 07:15 07:15 07:15 07:15 07:15 07:15 07:15 07:15 07:15 07:15 07:15 07:15 07:15 07:15 07:15 07:15 07:15 07:15 07:15 07:15 07:15 07:15 07:15 07:15 07:15 07:15 07:15 07:15 07:15 07:15 07:15 07:15 07:15 07:15 07:15 07:15 07:15 07:15 07:15 07:15 07:15 07:15 07:15 07:15 07:15 07:15 07:15 07:15 07:15 07:15 07:15 07:15 07:15 07:15 07:15 07:15 07:15 07:15 07:15 07:15 07:15 07:15 07:15 07:15 07:15 07:15 07:15 07:15 07:15 07:15 07:15 07:15 07:15 07:15 07:15 07:15 07:15 07:15 07:15 07:15 07:15 07:15 07:15 07:15 07:15 07:15 07:15 07:15 07:15 07:15 07:15 07:15 07:15 07:15 07:15 07:15 07:15 07:15 07:15 07:15 07:15 07:15 07:15 07:15 07:15 07:15 07:15 07:15 07:15 07:15 07:15 07:15 07:15 07:15 07:15 07:15 07:15 07:15 07:15 07:15 07:15 07:15 07:15 07:15 07:15 07:15 07:15 07:15 07:15 07:15 07:15 07:15 07:15 07:15 07:15 07:15 07:15 07:15 07:15 07:15 07:15 07:15 07:15 07:15 07:15 07:15 07:15 07:15 07:15 07:15 07:15 07:15 07:15 07:15 07:15 07:15 07:15 07:15 07:15 07:15 07:15 07:15 07:15 07:15 07:15 07:15 07:15 07:15 07:15 07:15 07:15 07:15 07:15 07:15 07:15 07:15 07:15 07:15 07:15 07:15 07:15 07:15 07:15 07:15 07:15 07:15 07:15 07:15 07:15 07:15 07:15 07:15 07:15 07:15 07:15 07	*FIELD GOAL *TOLCHDOWN Interception End of half *TOLCHDOWN Punt Downs Interception Downs Ht 15:13 4.8 MSU23	12 - 62 9 - 64 1 - 0 12 11 - 75 3 - 6 6 - 6 4 - 6 7 - 30 <b>H2</b> 14:37 1-5 MSU28	06:07 03:33 00:06 00:24 05:49 01:19 02:41 01:21 03:14 29:50 5-13 MSU25
T Global Control Contr	MT 11 MT 22 MT 22 MT 22 MT 10 ms on ns Spot TEX2 TEX2 TEX2 TEX2 TEX2 TEX2 TEX2 TEX2	05:48 03:07 01:58 12:51 10:25 10:38 05:49 07:49 07:49 07:49 07:49 10:38 07:49 07:49 10:58 10:56 10:56 10:56 10:56 10:56 10:56 10:56 10:56 10:56 10:56 11:56 11:56	Punt Kickoff Kickoff Kickoff Kickoff O6:36 07 0-3 3 MT 25 MT 0-0 0 ted <u>Obtained</u> Kickoff Interception Kickoff Punt Kickoff Punt Kickoff	MT 40 MT 13 MT 40 MT 99 MT 29 ALA00 MT 25 MT 29 2 C 53 0 36 2 25 MT 29 2 25 MT 29 0 0 0 0 0 0 0 0 0 0 0 0 0 0 0 0 0 0 0	03:42 02:05 00:53 11:06 06:15 00:32 09:15 00:32 09:15 00:49 03:49 00:49 00:49 <b>Drive</b> <b>Time</b> 04:42 13:26	Interception Punt Punt Punt TOUCHDOWN Fumble Punt 6:32 14:29 1-3 3-9 T 22 MT 25 0-0 0-0 Ended	6 - 23 312 4 - 15 3 - 1 3 - 4 11 - 68 3 - 10 6 - 11 <b>H2</b> 10:30 3-7 MT 19 0-0	02:06 01:02 01:05 01:45 02:10 00:00 01:23 05:00 <b>Total</b> 24:59 6-16 MT 23 0-0	MSU MSU MSU MSU MSU MSU MSU MSU MISSISSI Time of p 3rd down Average	3rd 4th ppi St. conversions field position	MSU36 MSU27 MSU28 MSU25 MSU25 MSU28 MSU28	09:59 01:03 00:24 15:00 02:50 00:14 08:35 06:00 01 08:35 2-6 MSU18	Kickoff Kickoff Kickoff Kickoff Kickoff Punt Kickoff Kickoff Q2 06:38 -2-2 MSU30	ALA00 MSU27 MSU26 ALA00 MSU31 MSU34 MSU24 ALA28 07:22 1-3 MSU26	06:26 00:57 00:00 09:11 12:33 07:38 02:46 <b>Q4</b> 07:15 0-2 MSU30	*TOUCHDOWN Interception End of half *TOUCHDOWN Punt Downs Interception Downs H1 15:13 4-8 MSU23	9 - 64 1 - 0 12 11 - 75 3 - 6 6 - 6 4 - 6 7 - 30 H2 14:37 1-5 MSU28	03:33 00:06 00:24 05:49 01:19 02:41 01:21 03:14 <b>Total</b> 29:50 5-13 MSU25
T 3rd T 3rd T 4th	MT 22 MT 00 MT 22 MT 12 MT 11 ms on ns Spot TEX22 TEX22 TEX20 TEX20 TEX20 TEX20 TEX20 TEX20 TEX20 TEX20 TEX20 TEX20 TEX20 TEX20 TEX20 TEX20 TEX20 TEX20 TEX20 TEX20 TEX20 TEX20 TEX20 TEX20 TEX20 TEX20 TEX20 TEX20 TEX20 TEX20 TEX20 TEX20 TEX20 TEX20 TEX20 TEX20 TEX20 TEX20 TEX20 TEX20 TEX20 TEX20 TEX20 TEX20 TEX20 TEX20 TEX20 TEX20 TEX20 TEX20 TEX20 TEX20 TEX20 TEX20 TEX20 TEX20 TEX20 TEX20 TEX20 TEX20 TEX20 TEX20 TEX20 TEX20 TEX20 TEX20 TEX20 TEX20 TEX20 TEX20 TEX20 TEX20 TEX20 TEX20 TEX20 TEX20 TEX20 TEX20 TEX20 TEX20 TEX20 TEX20 TEX20 TEX20 TEX20 TEX20 TEX20 TEX20 TEX20 TEX20 TEX20 TEX20 TEX20 TEX20 TEX20 TEX20 TEX20 TEX20 TEX20 TEX20 TEX20 TEX20 TEX20 TEX20 TEX20 TEX20 TEX20 TEX20 TEX20 TEX20 TEX20 TEX20 TEX20 TEX20 TEX20 TEX20 TEX20 TEX20 TEX20 TEX20 TEX20 TEX20 TEX20 TEX20 TEX20 TEX20 TEX20 TEX20 TEX20 TEX20 TEX20 TEX20 TEX20 TEX20 TEX20 TEX20 TEX20 TEX20 TEX20 TEX20 TEX20 TEX20 TEX20 TEX20 TEX20 TEX20 TEX20 TEX20 TEX20 TEX20 TEX20 TEX20 TEX20 TEX20 TEX20 TEX20 TEX20 TEX20 TEX20 TEX20 TEX20 TEX20 TEX20 TEX20 TEX20 TEX20 TEX20 TEX20 TEX20 TEX20 TEX20 TEX20 TEX20 TEX20 TEX20 TEX20 TEX20 TEX20 TEX20 TEX20 TEX20 TEX20 TEX20 TEX20 TEX20 TEX20 TEX20 TEX20 TEX20 TEX20 TEX20 TEX20 TEX20 TEX20 TEX20 TEX20 TEX20 TEX20 TEX20 TEX20 TEX20 TEX20 TEX20 TEX20 TEX20 TEX20 TEX20 TEX20 TEX20 TEX20 TEX20 TEX20 TEX20 TEX20 TEX20 TEX20 TEX20 TEX20 TEX20 TEX20 TEX20 TEX20 TEX20 TEX20 TEX20 TEX20 TEX20 TEX20 TEX20 TEX20 TEX20 TEX20 TEX20 TEX20 TEX20 TEX20 TEX20 TEX20 TEX20 TEX20 TEX20 TEX20 TEX20 TEX20 TEX20 TEX20 TEX20 TEX20 TEX20 TEX20 TEX20 TEX20 TEX20 TEX20 TEX20 TEX20 TEX20 TEX20 TEX20 TEX20 TEX20 TEX20 TEX20 TEX20 TEX20 TEX20 TEX20 TEX20 TEX20 TEX20 TEX20 TEX20 TEX20 TEX20 TEX20 TEX20 TEX20 TEX20 TEX20 TEX20 TEX20 TEX20 TEX20 TEX20 TEX20 TEX20 TEX20 TEX20 TEX20 TEX20 TEX20 TEX20 TEX20 TEX20 TEX20 TEX20 TEX20 TEX20 TEX20 TEX20 TEX20 TEX20 TEX20 TEX20 TEX20 TEX20 TEX20 TEX20 TEX20 TEX20 TEX20 TEX20 TEX20 TEX20 TEX20 TEX20 TEX20 TEX20 TEX20 TEX20 TEX20 TEX20 TEX20 TEX20 TEX20 TEX20 TEX20 TEX20 TEX20 TEX20 TEX20 TEX20 TEX20 TEX2	03:07 01:58 12:51 10:25 10:25 10:25 10:28 05:49 05:49 05:49 05:49 05:49 05:49 05:49 05:49 05:49 05:49 05:49 05:49 05:49 05:49 05:49 05:49 05:49 05:49 05:49 05:49 05:49 05:49 05:49 05:49 05:49 05:49 05:49 05:49 05:49 05:49 05:49 05:49 05:49 05:49 05:49 05:49 05:49 05:49 05:49 05:49 05:49 05:49 05:49 05:49 05:49 05:49 05:49 05:49 05:49 05:49 05:49 05:49 05:49 05:49 05:49 05:49 05:49 05:49 05:49 05:49 05:49 05:49 05:49 05:49 05:49 05:49 05:49 05:49 05:49 05:49 05:49 05:49 05:49 05:49 05:49 05:49 05:49 05:49 05:49 05:49 05:49 05:49 05:49 05:49 05:49 05:49 05:49 05:49 05:49 05:49 05:49 05:49 05:49 05:49 05:49 05:49 05:49 05:49 05:49 05:49 05:49 05:49 05:49 05:49 05:49 05:49 05:49 05:49 05:49 05:49 05:49 05:49 05:49 05:49 05:49 05:49 05:49 05:49 05:49 05:49 05:49 05:49 05:49 05:49 05:49 05:49 05:49 05:49 05:49 05:49 05:49 05:49 05:49 05:49 05:49 05:49 05:49 05:49 05:49 05:49 05:49 05:49 05:49 05:49 05:49 05:49 05:49 05:49 05:49 05:49 05:49 05:49 05:49 05:49 05:49 05:49 05:49 05:49 05:49 05:49 05:49 05:49 05:49 05:49 05:49 05:49 05:49 05:49 05:49 05:49 05:49 05:49 05:49 05:49 05:49 05:49 05:49 05:49 05:49 05:49 05:49 05:49 05:49 05:49 05:49 05:49 05:49 05:49 05:49 05:49 05:49 05:49 05:49 05:49 05:49 05:49 05:49 05:49 05:49 05:49 05:49 05:49 05:49 05:49 05:49 05:49 05:49 05:49 05:49 05:49 05:49 05:49 05:49 05:49 05:49 05:49 05:49 05:49 05:49 05:49 05:49 05:49 05:49 05:49 05:49 05:49 05:49 05:49 05:49 05:49 05:49 05:49 05:49 05:49 05:49 05:49 05:49 05:49 05:49 05:49 05:49 05:49 05:49 05:49 05:49 05:49 05:49 05:49 05:49 05:49 05:49 05:49 05:49 05:49 05:49 05:49 05:49 05:49 05:49 05:49 05:49 05:49 05:49 05:49 05:49 05:49 05:49 05:49 05:49 05:49 05:49 05:49 05:49 05:49 05:49 05:49 05:49 05:49 05:49 05:49 05:49 05:49 05:49 05:49 05:49 05:49 05:49 05:49 05:49 05:49 05:49 05:49 05:49 05:49 05:49 05:49 05:49 05:49 05:49 05:49 05:49 05:49 05:49 05:49 05:49 05:49 05:49 05:49 05:49 05:49 05:49 05:49 05:49 05:49 05:49 05:49 05:49 05:49 05:49 05:49 05:49 05:49 05:49 05:49 05:49 05:49 05:49 05:49 05:49 05:49 05 05 05 05 05 05 05 050	Kickoff         Kickoff           Kickoff         Kickoff           Kickoff         Kickoff           Kickoff         O           06:36         07           0-3         33           MT 25         MT           0-0         O           Kickoff         Interception           Kickoff         Punt           Punt         Kickoff           Punt         Kickoff           Kickoff         Kickoff	MT 40 MT 29 ALA00 MT 29 ALA00 MT 29 2 2 25 MT 29 2 25 MT 0 0 0 0 0 0 0 0 0 0 0 0 0 0 0 0 0 0 0	02:05 00:53 00:53 00:32 00:32 00:32 00:49 33 33 17 N H0 558 C Drive I Time 04:42 13:26	Punt Punt Punt TOUCHDOWN Fumble Punt 6:32 14:29 1-3 3-9 T 22 MT 25 0-0 0-0	312 4 - 15 3 - 11 3 - 4 11 - 68 3 - 10 6 - 11 <b>H2</b> 10:30 3 - 7 MT 19 0 - 0	01:02 01:05 01:45 02:10 00:00 01:23 05:00 <b>Total</b> 24:59 6-16 6-16 MT 23 0-0	MSU MSU MSU MSU MSU MSU MSU MIssissi Time of p 3rd down Average	3rd 4th ppi St. conversions field position	MSU27 MSU28 MSU25 MSU25 MSU28 MSU28	01:03 00:24 15:00 02:50 00:14 08:59 06:00 <b>01</b> 08:35 2-6 MSU18	Kickoff Kickoff Kickoff Punt Kickoff Kickoff Kickoff C2 06:38 2-2 MSU30	MSU27 MSU26 ALA00 MSU31 MSU34 MSU24 ALA28 07:22 1-3 MSU26	00:57 00:00 09:11 12:33 07:38 02:46 <b>Q4</b> 07:15 0-2 MSU30	Interception End of half *TOUCHDOWN Punt Downs Interception Downs H1 15:13 4.8 MSU23	1 - 0 12 11 - 75 3 - 6 6 - 6 4 - 6 7 - 30 H2 14:37 1-5 MSU28	00:06 00:24 05:49 01:19 02:41 01:21 03:14 <b>Total</b> 29:50 5-13 MSU25
T 3rd T 4th T 4th	MT 00 MT 22 MT 22 MT 11 ns on ns Spot TEX22 ALA30 TEX22 TEX00 TEX22 TEX00 TEX22 TEX00 TEX22 TEX00 TEX22 TEX20 TEX22 TEX20 TEX22 TEX20	I         12:51           I         10:25           I         10:38           O5:49         05:49           Time         15:00           I         15:00           0:27         14:55           I         0:38           10:58         10:30           01:56         07:50           04:59         04:59           I         00:14           13:54         11:08	Kickoff         Kickoff           Kickoff         0           06:36         07           0-3         3           MT 25         MT           0-0         0           ted         0           Kickoff         National State           Kickoff         National State           Vickoff         National State           Vickoff         Punt           Punt         Kickoff           Punt         Kickoff           Punt         Kickoff           Punt         Kickoff	MT 09 MT 29 ALA00 MT 35 MT 29 2 C 53 03 6 2 25 MT 0 0 0 0 0 0 0 0 0 0 0 0 0 0 0 0 0 0 0	11:06 08:15 00:32 09:15 00:49 <b>23</b> <b>23</b> <b>23</b> <b>24</b> 17 N H-0 <b>5</b> <b>5</b> <b>5</b> <b>17</b> N H-0 <b>17</b> N H-0 <b>17</b> N H-0 <b>17</b> N H-0 <b>17</b> N H-0 <b>17</b> N H-0 <b>17</b> N H-0 H-0 H-0 H-0 H-0 H-0 H-0 H-0 H-0 H-0	Punt Punt TOUCHDOWN Fumble Punt 6:32 14:29 1-3 3-9 T 22 MT 25 0-0 0-0 0-0	3 - 1 3 - 4 11 - 68 3 - 10 6 - 11 <b>H2</b> 10:30 3-7 MT 19 0-0	01:45 02:10 00:00 01:23 05:00 <b>Total</b> 24:59 6-16 MT 23 0-0	MSU MSU MSU MSU MSU MISSISSI Time of p 3rd down Average	4th oppi St. conversions field position	MSU25 MSU25 MSU28 MSU18	15:00 02:50 00:14 08:59 06:00 <b>Q1</b> 08:35 2-6 MSU18	Kickoff Kickoff Punt Kickoff Kickoff 06:38 2-2 MSU30	ALA00 MSU31 MSU34 MSU24 ALA28 07:22 1-3 MSU26	09:11 01:31 12:33 07:38 02:46 <b>Q4</b> 07:15 0-2 MSU30	*TOUCHDOWN Punt Downs Interception Downs H1 15:13 4:8 MSU23	11 - 75 3 - 6 6 - 6 4 - 6 7 - 30 H2 14:37 1-5 MSU28	05:49 01:19 02:41 01:21 03:14 <b>Total</b> 29:50 5-13 MSU25
T     4th       T     4th       T     4th       T     4th       ddle Tenn.     me of possession       am     Qtr       age field position     adown conversion       am     Qtr       XX     1st       XX     2nd       XX     4th       XX     X       Xxas     me of possession       down conversion     down conversion	MT 22 MT 22 MT 12 ms on ns Spot TEX21 ALA31 TEX21 TEX01 TEX21 TEX01 TEX22 TEX31 TEX22 TEX31	Drive Sta 05:49 Drive Sta 10:38 05:49 Drive Sta 15:00 08:27 14:55 10:30 01:58 10:30 01:58 10:56 10:58 10:58 10:58 10:58 10:58 10:58 10:58 10:58 10:58 10:58 10:58 10:58 10:58 10:58 10:58 10:58 10:58 10:58 10:58 10:58 10:58 10:58 10:58 10:58 10:58 10:58 10:58 10:58 10:58 10:58 10:58 10:58 10:58 10:58 10:58 10:58 10:58 10:58 10:58 10:58 10:58 10:58 10:58 10:58 10:58 10:58 10:58 10:58 10:58 10:58 10:58 10:58 10:58 10:58 10:58 10:58 10:58 10:58 10:58 10:58 10:58 10:58 10:58 10:58 10:58 10:58 10:58 10:58 10:58 10:58 10:55 10:55 10:55 10:55 10:55 10:55 10:55 10:55 10:55 10:55 10:55 10:55 10:55 10:55 10:55 10:55 10:55 10:55 10:55 10:55 10:55 10:55 10:55 10:55 10:55 10:55 10:55 10:55 10:55 10:55 10:55 10:55 10:55 10:55 10:55 10:55 10:55 10:55 10:55 10:55 10:55 10:55 10:55 10:55 10:55 10:55 10:55 10:55 10:55 10:55 10:55 10:55 10:55 10:55 10:55 10:55 10:55 10:55 10:55 10:55 10:55 10:55 10:55 10:55 10:55 10:55 10:55 10:55 10:55 10:55 10:55 10:55 10:55 10:55 10:55 10:55 10:55 10:55 10:55 10:55 10:55 10:55 10:55 10:55 10:55 10:55 10:55 10:55 10:55 10:55 10:55 10:55 10:55 10:55 10:55 10:55 10:55 10:55 10:55 10:55 10:55 10:55 10:55 10:55 10:55 10:55 10:55 10:55 10:55 10:55 10:55 10:55 10:55 10:55 10:55 10:55 10:55 10:55 10:55 10:55 10:55 10:55 10:55 10:55 10:55 10:55 10:55 10:55 10:55 10:55 10:55 10:55 10:55 10:55 10:55 10:55 10:55 10:55 10:55 10:55 10:55 10:55 10:55 10:55 10:55 10:55 10:55 10:55 10:55 10:55 10:55 10:55 10:55 10:55 10:55 10:55 10:55 10:55 10:55 10:55 10:55 10:55 10:55 10:55 10:55 10:55 10:55 10:55 10:55 10:55 10:55 10:55 10:55 10:55 10:55 10:55 10:55 10:55 10:55 10:55 10:55 10:55 10:55 10:55 10:55 10:55 10:55 10:55 10:55 10:55 10:55 10:55 10:55 10:55 10:55 10:55 10:55 10:55 10:55 10:55 10:55 10:55 10:55 10:55 10:55 10:55 10:55 10:55 10:55 10:55 10:55 10:55 10:55 10:55 10:55 10:55 10:55 10:55 10:55 10:55 10:55 10:55 10:55 10:55 10:55 10:55 10:55 10:55 10:55 10:55 10:55 10:55 10:55 10:55 10:55 10:55 10:55 10:55 10:55 10:55 10:55 10:55 10:55 10:55 10:55 10:55 10:55 10:55 10:55 10:55 10:55 10:55 10:55 10:55 10:555	Kickoff           Kickoff           06:36         07           0-3         33           MT 25         MT           0-0         0           Interception           Kickoff         Funt           Punt         Kickoff           Punt         Kickoff           Punt         Kickoff	MT 29 ALA00 MT 35 MT 29 2 2 5 3 0 0 0 0 0 0 0 0 0 0 0 0 0 0 0 0 0 0	08:15 00:32 09:15 00:49 33 558 C 14 177 N 60 S Drive 1 Time	Punt *TOUCHDOWN Fumble Punt 6:32 14:29 1:3 3:9 T 22 MT 25 0:0 0:00 Ended How lost	3 - 4 11 - 68 3 - 10 6 - 11 <b>H2</b> 10:30 3-7 MT 19 0-0	02:10 00:00 01:23 05:00 <b>Total</b> 24:59 6-16 MT 23 0-0	MSU MSU MSU MSU MIssissi Time of p 3rd down Average	4th oppi St. conversions field position	MSU25 MSU28 MSU18	02:50 00:14 08:59 06:00 <b>Q1</b> 08:35 2-6 MSU18	Kickoff Punt Kickoff Kickoff 06:38 2-2 MSU30	MSU31 MSU34 MSU24 ALA28 07:22 1-3 MSU26	01:31 12:33 07:38 02:46 <b>Q4</b> 07:15 0-2 MSU30	Punt Downs Interception Downs H1 15:13 4-8 MSU23	3 - 6 6 - 6 4 - 6 7 - 30 H2 14:37 1-5 MSU28	01:19 02:41 01:21 03:14 <b>Total</b> 29:50 5-13 MSU25
r dth r 4th ddle Tenn. me of possession errage field positic id own conversion down conversion ta down conversion x 2nd X 2nd X 2nd X 2nd X 3rd X 3rd X 3rd X 4th X 3rd X 4th X 3rd X 4th X 4th	MT 22 MT 11 ns ns Spot TEX21 ALA33 TEX22 TEX21 TEX21 TEX21 TEX21 TEX21 TEX21 TEX21 TEX21 TEX21 TEX21 TEX21	Drive Sta Drive Sta Time 15:00 08:27 14:55 10:30 01:58 01:58 01:56 07:50 04:59 00:14 13:54 11:08	Kickoff           Q1         Q           06:36         07           0-3         3           MT 25         MT           0-0         0           ted           Kickoff           Ntreception           Kickoff           Punt           Kickoff           Punt           Kickoff           Punt           Kickoff           Punt           Kickoff	ALA00 MT 35 MT 29 2 C C 53 0 0 0 0 C C 225 MT 0 0 0 C C 25 0 0 0 0 0 0 0 0 0 0 0 0 0	00:32 09:15 00:49 33 5:58 C 44 17 T N -0 S Drive 1 Time	*TOUCHDOWN Fumble Punt 6:32 14:29 1:3 3-9 T 22 MT 25 0:0 0:0 0:0 Ended How lost	11 - 68 3 - 10 6 - 11 10:30 3 - 7 MT 19 0 - 0 Cons	00:00 01:23 05:00 <b>Total</b> 24:59 6-16 MT 23 0-0	MSU MSU MSU Mississi Time of p 3rd down Average	oppi St. ossession conversions field position	MSU28 MSU18	00:14 08:59 06:00 <b>Q1</b> 08:35 2-6 MSU18	Punt Kickoff Kickoff 06:38 2-2 MSU30	MSU34 MSU24 ALA28 07:22 1-3 MSU26	12:33 07:38 02:46 <b>Q4</b> 07:15 0-2 MSU30	Downs Interception Downs H1 15:13 4-8 MSU23	6 - 6 4 - 6 7 - 30 H2 14:37 1-5 MSU28	02:41 01:21 03:14 <b>Total</b> 29:50 5-13 MSU25
r dth ddle Tenn. me of possession erage field positic down conversion down conversion down conversion the down conversion down conversion do	MT 11 Ans on ns Spot TEX2: ALA3: TEX2: TEX0: TEX0: TEX2: TEX2: TEX2: TEX2: TEX2: TEX2: TEX2: TEX2: TEX2: TEX2: TEX2: TEX2: TEX2: TEX2: TEX2: TEX2: TEX2: TEX2: TEX2: TEX2: TEX2: TEX2: TEX2: TEX2: TEX2: TEX2: TEX2: TEX2: TEX2: TEX2: TEX2: TEX2: TEX2: TEX2: TEX2: TEX2: TEX2: TEX2: TEX2: TEX2: TEX2: TEX2: TEX2: TEX2: TEX2: TEX2: TEX2: TEX2: TEX2: TEX2: TEX2: TEX2: TEX2: TEX2: TEX2: TEX2: TEX2: TEX2: TEX2: TEX2: TEX2: TEX2: TEX2: TEX2: TEX2: TEX2: TEX2: TEX2: TEX2: TEX2: TEX2: TEX2: TEX2: TEX2: TEX2: TEX2: TEX2: TEX2: TEX2: TEX2: TEX2: TEX2: TEX2: TEX2: TEX2: TEX2: TEX2: TEX2: TEX2: TEX2: TEX2: TEX2: TEX2: TEX2: TEX2: TEX2: TEX2: TEX2: TEX2: TEX2: TEX2: TEX2: TEX2: TEX2: TEX2: TEX2: TEX2: TEX2: TEX2: TEX2: TEX2: TEX2: TEX2: TEX2: TEX2: TEX2: TEX2: TEX2: TEX2: TEX2: TEX2: TEX2: TEX2: TEX2: TEX2: TEX2: TEX2: TEX2: TEX2: TEX2: TEX2: TEX2: TEX2: TEX2: TEX2: TEX3: TEX2: TEX2: TEX2: TEX3: TEX2: TEX3: TEX2: TEX3: TEX2: TEX3: TEX2: TEX3: TEX3: TEX3: TEX2: TEX3: TEX3: TEX3: TEX3: TEX3: TEX3: TEX3: TEX3: TEX3: TEX3: TEX3: TEX3: TEX3: TEX3: TEX3: TEX3: TEX3: TEX3: TEX3: TEX3: TEX3: TEX3: TEX3: TEX3: TEX3: TEX3: TEX3: TEX3: TEX3: TEX3: TEX3: TEX3: TEX3: TEX3: TEX3: TEX3: TEX3: TEX3: TEX3: TEX3: TEX3: TEX3: TEX3: TEX3: TEX3: TEX3: TEX3: TEX3: TEX3: TEX3: TEX3: TEX3: TEX3: TEX3: TEX3: TEX3: TEX3: TEX3: TEX3: TEX3: TEX3: TEX3: TEX3: TEX3: TEX3: TEX3: TEX3: TEX3: TEX3: TEX3: TEX3: TEX3: TEX3: TEX3: TEX3: TEX3: TEX3: TEX3: TEX3: TEX3: TEX3: TEX3: TEX3: TEX3: TEX3: TEX3: TEX3: TEX3: TEX3: TEX3: TEX3: TEX3: TEX3: TEX3: TEX3: TEX3: TEX3: TEX3: TEX3: TEX3: TEX3: TEX3: TEX3: TEX3: TEX3: TEX3: TEX3: TEX3: TEX3: TEX3: TEX3: TEX3: TEX3: TEX3: TEX3: TEX3: TEX3: TEX3: TEX3: TEX3: TEX3: TEX3: TEX3: TEX3: TEX3: TEX3: TEX3: TEX3: TEX3: TEX3: TEX3: TEX3: TEX3	Drive Stat           Time           15:00           02:75           14:55           10:30           01:58           07:59           04:59           00:14           13:54	Kickoff           06:36         07           0-3         33           MT 25         MT           0-0         0           ted         0           Kickoff         Kickoff           Interception         Kickoff           Punt         Kickoff           Punt         Kickoff           Punt         Kickoff	MT 35 MT 29 2 C 2 53 03 6 2 25 MT 0 0 0 TEEXAS ALA04 ALA04 ALA00 ALA11 TEX10	09:15 00:49 33 5:58 C 44 7 17 N 60 S Drive 13:26	Fumble Punt           04         H1           6:32         14:29           1:3         3:9           T 22         MT 25           0:0         0:0	3 - 10 6 - 11 10:30 3-7 MT 19 0-0	01:23 05:00 24:59 6-16 MT 23 0-0	MSU MSU Mississi Time of p 3rd down Average	oppi St. ossession conversions field position	MSU18	08:59 06:00 <b>Q1</b> 08:35 2-6 MSU18	Kickoff Kickoff 06:38 2-2 MSU30	MSU24 ALA28 07:22 1-3 MSU26	07:38 02:46 07:15 0-2 MSU30	Interception Downs H1 15:13 4-8 MSU23	4 - 6 7 - 30 <b>H2</b> 14:37 1-5 MSU28	01:21 03:14 <b>Total</b> 29:50 5-13 MSU25
T iddle Tenn. me of possession d down conversion d down conversion eam <u>Qtr</u> EX 1st EX 2nd EX 2nd EX 2nd EX 3rd EX 3rd EX EX EX 4th EX EX EX 8th EX 4th EX 8th EX 8t	MT 11 Ans on ns Spot TEX2: ALA3: TEX2: TEX0: TEX0: TEX2: TEX2: TEX2: TEX2: TEX2: TEX2: TEX2: TEX2: TEX2: TEX2: TEX2: TEX2: TEX2: TEX2: TEX2: TEX2: TEX2: TEX2: TEX2: TEX2: TEX2: TEX2: TEX2: TEX2: TEX2: TEX2: TEX2: TEX2: TEX2: TEX2: TEX2: TEX2: TEX2: TEX2: TEX2: TEX2: TEX2: TEX2: TEX2: TEX2: TEX2: TEX2: TEX2: TEX2: TEX2: TEX2: TEX2: TEX2: TEX2: TEX2: TEX2: TEX2: TEX2: TEX2: TEX2: TEX2: TEX2: TEX2: TEX2: TEX2: TEX2: TEX2: TEX2: TEX2: TEX2: TEX2: TEX2: TEX2: TEX2: TEX2: TEX2: TEX2: TEX2: TEX2: TEX2: TEX2: TEX2: TEX2: TEX2: TEX2: TEX2: TEX2: TEX2: TEX2: TEX2: TEX2: TEX2: TEX2: TEX2: TEX2: TEX2: TEX2: TEX2: TEX2: TEX2: TEX2: TEX2: TEX2: TEX2: TEX2: TEX2: TEX2: TEX2: TEX2: TEX2: TEX2: TEX2: TEX2: TEX2: TEX2: TEX2: TEX2: TEX2: TEX2: TEX2: TEX2: TEX2: TEX2: TEX2: TEX2: TEX2: TEX2: TEX2: TEX2: TEX2: TEX2: TEX2: TEX2: TEX2: TEX2: TEX2: TEX2: TEX2: TEX2: TEX2: TEX3: TEX2: TEX2: TEX2: TEX3: TEX2: TEX3: TEX2: TEX3: TEX2: TEX3: TEX2: TEX3: TEX3: TEX3: TEX2: TEX3: TEX3: TEX3: TEX3: TEX3: TEX3: TEX3: TEX3: TEX3: TEX3: TEX3: TEX3: TEX3: TEX3: TEX3: TEX3: TEX3: TEX3: TEX3: TEX3: TEX3: TEX3: TEX3: TEX3: TEX3: TEX3: TEX3: TEX3: TEX3: TEX3: TEX3: TEX3: TEX3: TEX3: TEX3: TEX3: TEX3: TEX3: TEX3: TEX3: TEX3: TEX3: TEX3: TEX3: TEX3: TEX3: TEX3: TEX3: TEX3: TEX3: TEX3: TEX3: TEX3: TEX3: TEX3: TEX3: TEX3: TEX3: TEX3: TEX3: TEX3: TEX3: TEX3: TEX3: TEX3: TEX3: TEX3: TEX3: TEX3: TEX3: TEX3: TEX3: TEX3: TEX3: TEX3: TEX3: TEX3: TEX3: TEX3: TEX3: TEX3: TEX3: TEX3: TEX3: TEX3: TEX3: TEX3: TEX3: TEX3: TEX3: TEX3: TEX3: TEX3: TEX3: TEX3: TEX3: TEX3: TEX3: TEX3: TEX3: TEX3: TEX3: TEX3: TEX3: TEX3: TEX3: TEX3: TEX3: TEX3: TEX3: TEX3: TEX3: TEX3: TEX3: TEX3: TEX3: TEX3: TEX3: TEX3: TEX3: TEX3: TEX3: TEX3: TEX3: TEX3: TEX3: TEX3: TEX3: TEX3: TEX3: TEX3: TEX3: TEX3	Drive Stat           Time           15:00           02:75           14:55           10:30           01:58           07:59           04:59           00:14           13:54	Kickoff           06:36         07           0-3         33           MT 25         MT           0-0         0           ted         0           Kickoff         Kickoff           Interception         Kickoff           Punt         Kickoff           Punt         Kickoff           Punt         Kickoff	MT 29 2 2 C 5 3 0 6 2 2 5 MT 0 0 0 0 0 0 0 0 0 0 0 0 0 0 0 0 0 0	00:49 33 1:59 C 44 1 17 N H0 Drive Time 04:42 13:26	Punt 04 H1 6:32 14:29 1:3 3:9 T 22 MT 25 0:0 0:0 Ended How lost	6 - 11 <b>H2</b> 10:30 3-7 MT 19 0-0 <b>Cons</b>	05:00 <b>Total</b> 24:59 6-16 MT 23 0-0	MSU Mississi Time of p 3rd down Average	ossession conversions field position		06:00 Q1 08:35 2-6 MSU18	Kickoff Q2 06:38 2-2 MSU30	ALA28 Q3 07:22 1-3 MSU26	Q4 07:15 0-2 MSU30	Downs H1 15:13 4-8 MSU23	H2 14:37 1-5 MSU28	03:14 Total 29:50 5-13 MSU25
error of possession d down conversion errage field positic h down conversion EX 1st EX 2nd EX	ns on ns Spot TEX2: ALA30 TEX0: TEX0: TEX0: TEX0: TEX0: TEX2: ALA00 TEX2: TEX2: TEX2: TEX3:	Time           15:00         08:27           14:55         10:30           01:58         10:56           07:50         04:59           00:14         13:54           11:08         11:08	06:36 07 0-3 3 MT 25 MT 0-0 0 ted 00tained Kickoff Interception Kickoff Punt Vunt Punt Kickoff Punt Kickoff	53 03 6 2 25 MT 0 0 0 TEXAS Spot ALA04 ALA04 ALA04 ALA04 ALA11 TEX10	58 0 44 1 17 N 60 <b>Drive</b> <b>Time</b> 04:42 13:26	6.32 14:29 1-3 3-9 T 22 MT 25 0-0 0-0 Ended How lost	10:30 3-7 MT 19 0-0	24:59 6-16 MT 23 0-0	Time of p 3rd down Average	ossession conversions field position		08:35 2-6 MSU18	06:38 2-2 MSU30	07:22 1-3 MSU26	07:15 0-2 MSU30	15:13 4-8 MSU23	14:37 1-5 MSU28	29:50 5-13 MSU25
eam Otr verage field position h down conversion EX 1st EX 2nd EX 2nd EX 2nd EX 3rd EX 3rd EX EX 4th EX 4th EX ex EX ard EX 4th	ns on ns Spot TEX2: ALA30 TEX0: TEX0: TEX0: TEX0: TEX0: TEX2: ALA00 TEX2: TEX2: TEX2: TEX3:	Time           15:00         08:27           14:55         10:30           01:58         10:56           07:50         04:59           00:14         13:54           11:08         11:08	0-3 3 MT 25 MT 0-0 0 ted Obtained Kickoff Interception Kickoff Punt Punt Kickoff Punt Kickoff	6 2 25 MT 0 0 TEXAS Spot ALA04 ALA04 ALA00 ALA11 TEX10	-:4 F 17 N -0 <b>Drive</b> <u>Time</u> 04:42 13:26	1-3 3-9 T 22 MT 25 0-0 0-0 Ended How lost	3-7 MT 19 0-0	6-16 MT 23 0-0	3rd down Average	conversions field position		2-6 MSU18	2-2 MSU30	1-3 MSU26	0-2 MSU30	4-8 MSU23	1-5 MSU28	5-13 MSU25
eem Otr TEX 1st TEX 2nd EX 2nd EX 2nd EX 2nd EX 3nd EX 3nd EX EX EX 4th EX 4th EX TEX 1st TEX 3nd EX 1st TEX 3nd TEX 3nd	Spot           TEX2:           ALA3:           TEX2:           TEX0:           TEX2:           TEX0:           TEX2:           TEX0:           TEX2:           TEX0:           TEX2:           TEX0:           TEX2:           TEX2:           TEX2:           TEX3:	Time           15:00         08:27           14:55         10:30           01:58         10:56           07:50         04:59           00:14         13:54           11:08         11:08	MT 25 MT 0-0 0 ted Obtained Kickoff Interception Kickoff Punt Kickoff Punt Kickoff	25 MT 0 0 TEXAS Spot ALA04 ALA00 ALA11 TEX10	T 17 N +0 <b>Drive</b> <u>Time</u> 04:42 13:26	T 22 MT 25 0-0 0-0 Ended How lost	MT 19 0-0 Cons	MT 23 0-0	Average	field position		MSU18	MSU30	MSU26	MSU30		MSU28	
EX 1st EX 2nd EX 2nd EX EX EX 3rd EX EX EX 4th EX EX EX time of possession red down conversior	TEX2! ALA3( TEX2! TEX0' TEX0' TEX2! TEX2! TEX2! ALA0: TEX2! TEX3(	Time           15:00         08:27           14:55         10:30           01:58         10:56           07:50         04:59           00:14         13:54           11:08         11:08	ted <u>Obtained</u> Kickoff Interception Kickoff Punt Punt Kickoff Punt Kickoff	Spot ALA04 ALA00 ALA11 TEX10	Drive Time 04:42 13:26	How lost												
EX         1st           EX         2nd           EX         2nd           EX         2nd           EX         2nd           EX         2nd           EX         3rd           EX         2x           EX         4th           EX         EX           EX         4th           Ime of possession         ime of advance conversion	TEX2! ALA3( TEX2! TEX0' TEX0' TEX2! TEX2! TEX2! ALA0: TEX2! TEX3(	Time           15:00         08:27           14:55         10:30           01:58         10:56           07:50         04:59           00:14         13:54           11:08         11:08	ted <u>Obtained</u> Kickoff Interception Kickoff Punt Punt Kickoff Punt Kickoff	Spot ALA04 ALA00 ALA11 TEX10	Drive Time 04:42 13:26	How lost												
EX         1st           EX         2nd           EX         2nd           EX         2nd           EX         2nd           EX         2nd           EX         3rd           EX         2x           EX         4th           EX         EX           EX         4th           Ime of possession         ime of advance conversion	TEX2! ALA3( TEX2! TEX0' TEX0' TEX2! TEX2! TEX2! ALA0: TEX2! TEX3(	Time           15:00         08:27           14:55         10:30           01:58         10:56           07:50         04:59           00:14         13:54           11:08         11:08	Obtained Kickoff Interception Kickoff Punt Kickoff Punt Funt Kickoff	ALA04 ALA00 ALA11 TEX10	Time 04:42 13:26	How lost				ı.			TEX	AS A8				
EX         1st           EX         2nd           EX         2nd           EX         2nd           EX         2nd           EX         2nd           EX         3rd           EX         2x           EX         4th           EX         EX           EX         4th           Ime of possession         ime of advance conversion	TEX2! ALA3( TEX2! TEX0' TEX0' TEX2! TEX2! TEX2! ALA0: TEX2! TEX3(	5 15:00 08:27 14:55 10:30 01:58 10:56 07:50 04:59 00:14 13:54 11:08	Kickoff Interception Kickoff Punt Vickoff Punt Punt Kickoff	ALA04 ALA00 ALA11 TEX10	04:42 13:26				Team	Qtr	Spot	Drive Started Time	Obtained	Spot	Drive End Time	How lost	PI - Yds	sumed TOP
EX 2nd EX 2nd EX EX EX 3rd EX EX EX EX 4th EX EX exas EX EX exas	ALA30 TEX22 TEX00 TEX02 TEX00 TEX22 TEX00 TEX22 ALA00 TEX22 TEX30	08:27 14:55 10:30 01:58 10:56 07:50 04:59 00:14 13:54 11:08	Interception Kickoff Punt Punt Kickoff Punt Kickoff	ALA00 ALA11 TEX10	13:26	*FIELD GOAL	7 - 27	TOP 00:00	A&M	1st	A&M25	15:00	Kickoff	BAMA19	10:56	Downs	8 - 56	04:04
EX EX EX EX EX EX EX EX EX EX EX EX EX E	TEX0 TEX2 TEX2 TEX0 TEX3 TEX2 ALA0 TEX2 TEX3	10:30 01:58 10:56 07:50 04:59 00:14 13:54 11:08	Kickoff Punt Punt Kickoff Punt Punt Kickoff	ALA11 TEX10			10 - 26	00:00	A&M		BAMA44	08:49	Punt	BAMA05	05:34	*FIELD GOAL	7 - 39	03:15
EX EX 3rd EX 3rd EX EX EX 4th EX EX EX EX EX EX EX EX EX EX EX EX EX	TEX0 TEX2 TEX2 TEX0 TEX3 TEX2 ALA0 TEX2 TEX3	10:30 01:58 10:56 07:50 04:59 00:14 13:54 11:08	Punt Punt Kickoff Punt Punt Kickoff	ALA11 TEX10		*TOUCHDOWN	4 - 75	01:29	A&M	<u> </u>	A&M19	03:29	Kickoff	A&M27	01:57	Punt	3 - 8	01:32
X 3rd X X X X X X X 4th X 2 X me of possession d down conversion	TEX2: TEX0 TEX3 TEX2: ALA0 TEX2: TEX3	10:56 07:50 04:59 00:14 13:54 11:08	Kickoff Punt Punt Kickoff			*FIELD GOAL	14 - 82	06:25	A&M A&M	2nd	A&M21 BAMA22	14:45 10:05	Kickoff Punt	BAMA48 BAMA00	12:36 09:57	Punt *TOUCHDOWN	4 - 31 1 - 22	02:09 00:08
X X X X X X X X X X X X X X X X X X X	TEX0 TEX3 TEX2 ALA0 TEX2 TEX3	07:50 04:59 00:14 13:54 11:08	Punt Punt Kickoff		01:34	Punt	3 - 1	00:24	A&M		A&M47	09:01	Punt	BAMA00 BAMA00	03:23	*TOUCHDOWN	11 - 53	05:38
EX E	TEX3 TEX2 ALA0 TEX2 TEX3	04:59 00:14 13:54 11:08	Punt Kickoff	ALA24	06:26	Missed FG	3 - 9 6 - 70	00:00 01:24	A&M		A&M20	00:43	Punt	A&M23	00:00	End of half	1 - 3	00:43
X 4th X 2X X 4th X 2X xas I down conversion	TEX2 ALA0 TEX2 TEX3	00:14 13:54 11:08		ALA24 ALA41	06:26	Downs	8 - 20	01:24	A&M	3rd	A&M35	11:06	Interception	A&M37	10:26	Interception	2 - 2	00:40
x X X X X X X X X X X X X X X X X X X X	TEX2 TEX3	11:08	Interception	ALA00	14:05	*TOUCHDOWN	3 - 75	01:09	A&M		A&M25	07:29 00:22	Kickoff Kickoff	BAMA45	02:59 11:44	Punt	7 - 30 8 - 30	04:30
xas ne of possession d down conversior	TEX3			ALA00	13:50	*TOUCHDOWN	1-5	00:04	A&M A&M	4th	A&M25 BAMA29	11:09	Fumble	BAMA45 BAMA24	11:44 08:55	Punt Missed FG	8 - 30 4 - 5	03:38 02:14
xas ne of possession I down conversior		07:14	Kickoff Punt	ALA00	08:23	*TOUCHDOWN	7 - 75 12 - 34	02:45 00:00	A&M		A&M16	06:41	Punt	A&M00	05:55	*SAFETY	216	02:14
ne of possession down conversion			Punt				12 - 34	00:00	A&M		A&M36	03:37	Punt	BAMA02	02:11	*FIELD GOAL	5 - 62	01:26
down conversion			Q1 Q2	Q: 8 05:3	-	24 H1 :58 16:08	H2 16:23	Total 32:31	Texas A	έM		Q1	Q2	Q3	Q4	H1	H2	Total
			1-4 4-6			-4 5-10	2-8	7-18	Time of p	ossession		08:53	08:44	05:32	07:42	17:37	13:14	30:51
			EX48 TEX			X50 TEX27	TEX35	TEX32		conversions		1-4	2-3	1-3	0-2	3-7	1-5	4-12
h down conversion	ns		1-1 0-0	1-3	2 (	-0 1-1	1-2	2-3		ield position conversions		A&M33 0-1	A&M42 0-0	A&M28 0-0	A&M41 0-0	A&M38 0-1	A&M35 0-0	A&M36 0-1
				USF									AR	KANS	AS			
'eam Qtr	Spo	Drive Sta t Time	ted Obtained	Spot	Drive E Time	nded How lost	Consu PI - Yds	Imed TOP				Drive Started	1	_	Drive Ended		Const	
SF 1st	USF		Punt	USF14	11:23	Punt	3 - 3	01:46	Team	Qtr	Spot	Time	Obtained	Spot	Time	How lost	PI - Yds	TOP
SF SF	USF2 Ala3		Punt Punt	USF37 Ala26	08:09 07:08	Punt *FIELD GOAL	5 - 17 4 - 4	02:18 01:01	ARK ARK	1st	ARK25 ARK36	15:00 11:37	Kickoff Punt		13:39 09:15	Punt *FIELD GOAL	3 - 5 7 - 27	01:21 02:22
SF	USF		Punt	USF49	07:08	Downs	9 - 31	03:10	ARK		ARK20	06:20	Punt		02:05	*FIELD GOAL	8 - 49	04:15
SF 2nd	USF		Punt	Ala28	07:29	Downs	15 - 52	06:38	ARK		ARK25	00:58	Kickoff		14:05	Punt	3 - 9	01:53
SF	USF		Punt	USF25	04:19	Fumble	2 - 5	00:29	ARK	2nd	ARK23	08:46	Kickoff		06:42 02:47	Punt	37	02:04
SF SF 3rd	USF: USF:		Kickoff	USF41 USE50	00:29 12:00	Punt	6 - 16 7 - 25	01:41 03:00	ARK		ARK25 ARK10	04:41 00:50	Kickoff Punt		02:47	Punt End of half	3 - 9 2 - 6	01:54 00:50
SF SIU	USF		Punt	USF35	06:54	Punt	5 - 18	02:58	ARK	3rd	ARK11	12:31	Punt		11:02	Punt	3 - 8	01:29
SF	USF	5 04:35	Kickoff	Ala22	01:40	Downs	8 - 53	02:55	ARK		ARK15	07:41	Kickoff		05:51	Punt	34	01:50
SF 4th	USF		Punt	USF22	11:48	Punt	3 - 7	01:39	ARK		ARK23	04:55	Punt			*TOUCHDOWN	10 - 77	04:22
SF SF	USF: USF:		Punt Kickoff	Ala41 USF20	06:29 00:00	Interception End of half	6 - 28 25	02:18 00:33	ARK ARK	4th	ARK31 ARK08	13:58 09:59	Punt Punt		10:59 05:19	*TOUCHDOWN Punt	9 - 69 8 - 27	02:59 04:40
																	110	
puth Fla. me of possession			Q1 Q2 08:15 08:4	Q: B 08:		24 H1 :30 17:03	H2 13:23	Total 30:26	Arkansa Time of a	ossession		Q1 08:56	Q2 05:49	Q3 07:47	Q4 07:39	H1 14:45	H2 15:26	Total 30:11
ne of possession I down conversior			1-5 08:4 1-5 2-5	5 08:		-30 17:03 -2 3-10	2-7	30:26 5-17		conversions		2-6	0-2	0-3	2-3	2-8	2-6	4-14
erage field positio	on		ISF30 USF	2 USF	22 US	F24 USF26	USF23	USF25		field position		ARK2					ARK18	ARK21
n down conversior	ns		0-1 1-2	0-3	2 1	-1 1-3	1-3	2-6	4th down	conversions		0-0	0-0	0-0	0-0	0-0	0-0	0-0
			٥	LE MI	SS								TEN	INESS	EE			
	1	Drive Sta	ted	1	Drive I		Cons		_			Drive Started			Drive Ende		Cons	
eam Qtr M 1st	Spot	Time	Obtained	Spot	Time	How lost	PI - Yds	TOP	Team TEN	Qtr 1st	Spot TEN25	Time 15:00	Obtained Kickoff	Spot ALA00	Time 12:39	*TOUCHDOWN	PI - Yds 8 - 75	02:21
vl 1st vl	OM 25 OM 25	15:00 06:57	Kickoff Kickoff	ALA50 ALA00	12:59 03:55	Punt *TOUCHDOWN	5 - 25 7 - 75	02:01	TEN	151	TEN25 TEN14	10:45	Punt	TEN22	09:10	Punt	3 - 8	02:21
n A	OM 21	02:36	Punt	OM 28	03:55	Punt	3 - 7	03:02	TEN		TEN15	07:30	Punt	ALA06	02:00	*FIELD GOAL	15 - 79	05:30
A 2nd	OM 20	09:48	Interception	OM 05	07:44	Punt	315	02:04	TEN		ALA23	01:16	Fumble	ALA08	00:11	*FIELD GOAL	5 - 15	01:05
л л	OM 35		Kickoff	OM 41	05:03	Punt	3 - 6	00:39	TEN	2nd	TEN20	12:18	Punt	TEN19	11:10	Punt	31	01:08
	OM 27 OM 35	01:01 11:03	Punt Kickoff	ALA17 OM 49	00:13 09:07	Missed FG Interception	8 - 56 5 - 14	00:48 01:56	TEN TEN		TEN25 TEN20	07:05 03:10	Kickoff Interception	TEN34 ALA00	05:29 00:12	Downs *TOUCHDOWN	4 - 9 10 - 80	01:36 02:58
1 3rd 1	OM 35 OM 24		Kickoff	ALA18	09:07	*FIELD GOAL	5 - 14 14 - 58	01:56	TEN	3rd	TEN04	14:13	Kickoff	TEN12	12:31	Punt	3 - 8	02.58
l 4th	OM 17	11:47	Kickoff	OM 18	10:34	Punt	4 - 1	01:13	TEN		TEN25	08:33	Kickoff	TEN47	06:24	Downs	6 - 22	02:09
1	OM 27		Punt	ALA18	02:06	Downs	15 - 55	06:09	TEN		TEN25	03:42	Kickoff	TEN32	01:08	Punt	3 - 7	02:34
									TEN	4th	TEN25	08:17	Kickoff	TEN24	07:26	Fumble	31	00:51
Miss			Q1 Q2	Q	3	Q4 H1	H2	Total	TEN TEN		TEN25 TEN44	07:26 03:53	Kickoff Punt	TEN26 ALA14	06:46 02:00	Punt Downs	3 - 1 9 - 42	00:40 01:53
			06:24 03:			2:45 09:55	15:42	25:37	TEN		TEN37	03:53	Punt	ALA 14 ALA 33	02:00	End of half	9 - 42 6 - 30	01:53
			1-3 0- OM 24 OM			0-4 1-6 M 22 OM 26	2-8 OM 26	3-14 OM 26										
I down conversion			0-0 0-			2-3 0-0	3-4	3-4	Tenness	ee		Q1						Total
I down conversion erage field position	ns								Theory C.	0000			Q2	Q3	Q4	H1	H2	
I down conversion erage field position	ns									ossession conversions		10:31 4-7	05:42 2-4	Q3 06:31 0-3	Q4 04:57 2-4	H1 16:13 6-11	H2 11:28 2-7	27:41
ne of possession d down conversion erage field position n down conversion	ns								3rd down	ossession conversions field position		10:31	05:42 2-4	06:31 0-3	04:57 2-4	16:13 6-11	11:28	27:41

//

Time of possession	10:31	05:42	06:31	04:57	16:13	11:28
3rd down conversions	4-7	2-4	0-3	2-4	6-11	2-7
Average field position	TEN33	TEN22	TEN18	TEN33	TEN28	TEN26
4th down conversions	0-0	0-1	0-1	0-1	0-1	0-2

PAGE 39

### ALABAMA DRIVE CHARTS

					L	SU				
	1		Driv	e Started		1	Drive En	ded	Cons	umed
Team	Qtr	Spot	Time	Obta	ained	Spot	Time	How lost	PI - Yds	TOP
LSU	1st	LSU15	12:28	Pi	unt	ALA00	09:46	*TOUCHDOWN	5 - 85	02:42
LSU		LSU25	07:14	Kic	koff	ALA42	04:43	Downs	6 - 33	02:31
LSU		LSU17	00:19	Kic	koff	ALA29	11:21	Missed FG	8 - 54	03:58
LSU	2nd	LSU29	07:14	FieldGo	alMissed	ALA00	03:09	*TOUCHDOWN	8 - 71	04:05
LSU		LSU25	01:01	Kic	koff	ALA00	00:05	*TOUCHDOWN	5 - 75	00:56
LSU	3rd	LSU25	15:00	Kic	koff	ALA00	11:14	*TOUCHDOWN	9 - 75	03:46
LSU		LSU25	07:30	Kic	koff	LSU35	03:54	Punt	6 - 10	03:36
LSU		LSU25	01:01	Kic	koff	LSU27	14:37	Interception	2 - 2	01:24
LSU	4th	LSU25	13:01	Kic	koff	LSU35	11:40	Punt	3 - 10	01:21
LSU		LSU25	04:30	FieldGo	alMissed	ALA27	02:28	Downs	7 - 48	02:02
LSU				Q1	Q2	Q3	Q4	H1	H2	Total
Time of p	ossession			05:38	08:40	08:23	03:46	14:18	12:09	26:27
3rd down	conversion	S		0-2	2-2	2-3	0-2	2-4	2-5	4-9
Average f	ield position	n		LSU19	LSU27	LSU25	LSU25	LSU22	LSU25	LSU24
4th down	conversion	5		0-1	0-0	0-0	0-1	0-1	0-1	0-2





W



### ALABAMA BY QUARTER STATS

### **3rd-Down Conversions**

Date	Opponent		Score	Over	all	1st	Qtr	2nd	Qtr	3rd	Qtr	4th	Qtr	Over	time
09/02/2023	Middle Tenn.	W	56-7	10-13	76.9	4-4	100.0	2-4	50.0	2-3	66.7	2-2	100.0	0-0	0.0
09/09/2023	Texas	L	24-34	5-14	35.7	0-2	0.0	2-5	40.0	2-5	40.0	1-2	50.0	0-0	0.0
09/16/2023	at South Fla.	W	17-3	5-15	33.3	1-4	25.0	2-5	40.0	0-1	0.0	2-5	40.0	0-0	0.0
09/23/2023	Ole Miss	W	24-10	6-13	46.2	2-4	50.0	2-5	40.0	1-2	50.0	1-2	50.0	0-0	0.0
09/30/2023	at Mississippi St.	W	40-17	5-12	41.7	0-2	0.0	3-4	75.0	2-4	50.0	0-2	0.0	0-0	0.0
10/07/2023	at Texas A&M	W	26-20	4-12	33.3	1-3	33.3	0-3	0.0	2-2	100.0	1-4	25.0	0-0	0.0
10/14/2023	Arkansas	W	24-21	6-14	42.9	1-3	33.3	3-4	75.0	0-3	0.0	2-4	50.0	0-0	0.0
10/21/2023	Tennessee	W	34-20	5-13	38.5	0-3	0.0	2-3	66.7	1-2	50.0	2-5	40.0	0-0	0.0
11/04/2023	LSU	W	42-28	11-14	78.6	3-4	75.0	4-5	80.0	2-2	100.0	2-3	66.7	0-0	0.0
	Alabama			57-120	47.5	12-29	41.4	20-38	52.6	12-24	50.0	13-29	44.8	0-0	0.0
	Opponents			46-131	35.1	11-36	30.6	18-37	48.6	9-29	31.0	8-29	27.6	0-0	0.0

### **4th-Down Conversions**

Date	Opponent		Score	Ονε	erall	1s	t Qtr	2nc	l Qtr	3rd	l Qtr	4th	Qtr	Over	time
09/02/2023	Middle Tenn.	W	56-7	0-0	0.0	0-0	0.0	0-0	0.0	0-0	0.0	0-0	0.0	0-0	0.0
09/09/2023	Texas	L	24-34	1-1	100.0	1-1	100.0	0-0	0.0	0-0	0.0	0-0	0.0	0-0	0.0
09/16/2023	at South Fla.	W	17-3	0-0	0.0	0-0	0.0	0-0	0.0	0-0	0.0	0-0	0.0	0-0	0.0
09/23/2023	Ole Miss	W	24-10	0-0	0.0	0-0	0.0	0-0	0.0	0-0	0.0	0-0	0.0	0-0	0.0
09/30/2023	at Mississippi St.	W	40-17	0-0	0.0	0-0	0.0	0-0	0.0	0-0	0.0	0-0	0.0	0-0	0.0
10/07/2023	at Texas A&M	W	26-20	0-1	0.0	0-0	0.0	0-0	0.0	0-0	0.0	0-1	0.0	0-0	0.0
10/14/2023	Arkansas	W	24-21	0-0	0.0	0-0	0.0	0-0	0.0	0-0	0.0	0-0	0.0	0-0	0.0
10/21/2023	Tennessee	W	34-20	0-0	0.0	0-0	0.0	0-0	0.0	0-0	0.0	0-0	0.0	0-0	0.0
11/04/2023	LSU	W	42-28	0-0	0.0	0-0	0.0	0-0	0.0	0-0	0.0	0-0	0.0	0-0	0.0
	Alabama			1-2	50.0	1-1	100.0	0-0	0.0	0-0	0.0	0-1	0.0	0-0	0.0
	Opponents			7-22	31.8	1-4	25.0	1-3	33.3	2-6	33.3	3-9	33.3	0-0	0.0

### **Time of Possession**

FOOTBALL

Date	Opponent		Score	Overall	1st Qtr	2nd Qtr	3rd Qtr	4th Qtr	Overtime
09/02/2023	Middle Tenn.	W	56-7	29:03	08:04	07:27	04:39	08:53	00:00
09/09/2023	Texas	L	24-34	27:29	02:28	11:24	09:35	04:02	00:00
09/16/2023	at South Fla.	W	17-3	29:34	04:55	08:02	04:27	12:10	00:00
09/23/2023	Ole Miss	W	24-10	34:23	07:21	12:44	06:29	07:49	00:00
09/30/2023	at Mississippi St.	W	40-17	30:10	06:25	08:22	07:38	07:45	00:00
10/07/2023	at Texas A&M	W	26-20	29:09	04:10	08:13	09:28	07:18	00:00
10/14/2023	Arkansas	W	24-21	29:49	06:04	09:11	06:40	07:54	00:00
10/21/2023	Tennessee	W	34-20	32:19	04:22	09:25	07:21	11:11	00:00
11/04/2023	LSU	W	42-28	33:33	09:22	06:20	06:37	11:14	00:00
	Alabama		Total	275:29	53:11	81:08	62:54	78:16	00:00
			Avg.	30:37	05:55	09:01	06:59	08:42	00:00
	Opponents		Total	264:31	66:30	69:11	65:55	62:55	00:00
			Avg.	29:23	07:23	07:41	07:19	06:59	00:00

Π.

//



### SATURDAY, SEPTEMBER 2 • BRYANT-DENNY STADIUM • TUSCALOOSA, ALA. ATTENDANCE: 100,077 • TV: SEC NETWORK

**TUSCALOOSA, Ala.** – The No. 4/3 Alabama football team opened the 2023 campaign with a resounding 56-7 win over Middle Tennessee in front of a sold-out crowd at Bryant-Denny Stadium. With the victory, the Crimson Tide won its 21st consecutive home game which stands as the fourth-best streak in program history.

Making just his second career start, quarterback Jalen Milroe shined against the Blue Raiders, accounting for five touchdowns and 242 total yards of offense. Milroe closed the night with 194 yards and three touchdowns through the air, while also rushing seven times for 48 yards and a pair of scores.

Eight different receivers caught at least one pass in the win, led by Isaiah Bonds five catches for 76 yards and a touchdown. Both Jermaine Burton (3 receptions, 62 yards) and Amari Niblack (2 receptions, 49 yards) also found the back of the endzone for Alabama.

Defensively, the Tide was led by Caleb Downs' eight tackles, which included six solo stops, while Deontae Lawson added seven tackles, two tackles for loss and a sack. As a unit, Alabama combined to make three sacks, seven tackles for loss, six quarterback hurries and a pair of turnovers.

	1	2	3	4	Score	
Middle Tennessee	0	0	7	0	7	
Alabama	14	14	14	14	56	

#### SCORING SUMMARY

1st	10:49	UA	Jalen Milroe 21 yard rush (Will Reichard kick), 6-63, 2:58	MT 0 - UA 7
	04:15	UA	Jase McClellan 1 yard rush (Will Reichard kick), 11-47, 5:06	MT 0 - UA 14
2nd	03:07	UA	Jalen Milroe 13 yard rush (Will Reichard kick), 2-42, 0:35	MT 0 - UA 21
	01:58	UA	Isaiah Bond 47 yard pass from Jalen Milroe (Will Reichard kick), 1-47, 0:07	MT 0 - UA 28
3rd	12:54	UA	Jermaine Burton 48 yard pass from Jalen Milroe (Will Reichard kick), 6-75, 2:06	MT 0 - UA 35
	10:25	UA	Amari Niblack 29 yard pass from Jalen Milroe (Will Reichard kick), 2-34, 0:41	MT 0 - UA 42
	00:32	MT	Bryce Bailey 7 yard pass from Nicholas Vattiato (Zeke Rankin kick), 11-68, 0:00	MT 7 - UA 42
4th	10:38	UA	Tyler Buchner 9 yard rush (Will Reichard kick), 10-77, 4:47	MT 7 - UA 49
	05:58	UA	Ty Simpson 1 yard rush (Conor Talty kick), 6-33, 3:17	MT 7 - UA 56

TIME DETAILS	MT	UA
FIRST DOWNS	13	24
RUSHES-YARDS (NET)	26-78	40-205
PASSING YDS (NET)	133	226
Passes Comp-Att-Int	24-35-1	17-24-0
TOTAL OFFENSE PLAYS-YARDS	61-211	64-431
Fumble Returns-Yards	0-0-0	1-2-0
Punt Returns-Yards	0-0-0	6-67-0
Kickoff Returns-Yards	2-21-0	1-23-0
Interception Returns-Yards	0-0-0	1-13-0
Punts (Number-Avg)	8-50.0	3-46.3
Fumbles-Lost	3-1	1-0
Penalties-Yards	9-84	2-19
Possession Time	24:59	29:03
Third-Down Conversions	6 of 16	10 of 13
Fourth-Down Conversions	0 of 0	0 of 0
Red-Zone Scores-Chances	0-1	4-4
Sacks By: Number-Yards	2-16	3-25

RUSHING: MT - Jekail Middlebrook 8-32; Nicholas Vattiato 6-16; Frank Peasant 3-10; Jaiden Credle 4-8; Raymond Banner 2-6; DJ Riles 1-3; Kyle Lowe 1-3. UA - Jalen Milroe 7-48; Jase McClellan 10-39; Roydell Williams 7-36; Justice Haynes 4-29; Richard Young 5-18; Jam Miller 4-14; Ty Simpson 2-12.

PASSING: MT - Nicholas Vattiato 21-32-1-127; DJ Riles 2-2-0-4; Kyle Lowe 1-1-0-minus 1. UA - Jalen Milroe 13-18-0-194; Tyler Buchner 3-5-0-27; Ty Simpson 1-1-0-5.

**RECEIVING:** MT - Jaiden Credle 4-25; DJ England-Chisolm 3-16; Elijah Metcalf 3-12; Holden Willis 2-15; Jacob Coleman 2-13; Bryce Bailey 2-10; Jeremy Tate Jr. 2-7; A.J. Foley 2-6; Jekail Middlebrook 1-21; Justin Olson 1-6; Javonte Sherman 1-4; Kalani Norris 1-minus 2. UA - Isaiah Bond 5-76; Jermaine Burton 3-62; Kobe Prentice 3-20; Amari Niblack 2-49; CJ Dippre 1-5; Malik Benson 1-5; Roydell Williams 1-4.

INTERCEPTIONS: UA - Jaylen Key 1-13.

FUMBLES: MT - DJ England-Chisolm 1-0, Jacob Coleman 1-1, Nicholas Vattiato 1-0.



### SATURDAY, SEPTEMBER 9 • BRYANT-DENNY STADIUM • TUSCALOOSA, ALA. ATTENDANCE: 100,077 • TV: ESPN

**TUSCALOOSA, Ala.** – The No. 3/3 Alabama football team dropped a 34-24 decision to No. 11/10 Texas. The Longhorns trailed by a field goal entering the fourth quarter of play but scored three touchdowns in less than a six-minute span to pull away for the victory.

The loss was Alabama's first at home since Nov. 9, 2019 (lost 46-41 to then-No. 1 LSU), while it's the first time since Nov. 17, 2007 that the Tide has lost a non-conference home game (lost 21-14 to ULM). The defeat not only ended UA's 21-game overall home-winning streak, but also snapped a streak of 43 consecutive home wins over non-conference opponents.

Alabama quarterback Jalen Milroe finished the night with 299 yards of combined offense, passing for 255 yards and a pair of touchdowns through the air while also rushing for 44 yards on 15 carries. Kobe Prentice had five receptions for 68 yards while Jermaine Burton (2 receptions, 58 yards) and Amari Niblack (2 receptions, 45 yards) each found the back of the end zone.

Defensively, the Tide was led by Caleb Downs and Trezmen Marshall, who each finished with 10 tackles, while Deontae Lawson added eight stops.

	1	2	3	4	Score
Texas	3	10	0	21	34
Alabama	0	6	10	8	24

#### SCORING SUMMARY

1st	04:42	UT	Bert Auburn 32 yard field goal, 10-26, 3:45	UT 3 - UA 0
2nd	14:55	UA	Will Reichard 42 yard field goal, 12-51, 4:47	UT 3 - UA 3
	13:26	UT	Xavier Worthy 44 yard pass from Quinn Ewers (Bert Auburn kick), 4-75, 1:29	UT 10 - UA 3
	04:05	UT	Bert Auburn 29 yard field goal, 14-82, 6:25	UT 13 - UA 3
	00:00	UA	Will Reichard 30 yard field goal, 8-50, 1:34	UT 13 - UA 6
3rd	11:04	UT	Will Reichard 51 yard field goal, 7-42, 3:56	UT 13 - UA 9
	00:14	UA	Jermaine Burton 49 yard pass from Jalen Milroe (Will Reichard kick), 5-59, 2:38	UT 13 - UA 16
4th	14:05	UT	Adonai Mitchell 7 yard pass from Quinn Ewers (Bert Auburn kick), 3-75, 1:09	UT 20 - UA 16
	13:50	UT	Jonathon Brooks 5 yard rush (Bert Auburn kick), 1-5, 0:04	UT 27 - UA 16
	11:08	UA	Amari Niblack 39 yard pass from Jalen Milroe (Isaiah Bond pass from Jalen Milroe), 6-75, 2:42	UT 27 - UA 24
	08:23	UT	Adonai Mitchell 39 yard pass from Quinn Ewers (Bert Auburn kick), 7-75, 2:45	UT 34 - UA 24

FIRST DOWNS         24           RUSHES-YARDS (NET)         37-105           PASSING YDS (NET)         349           Passes Comp-Att-Int         24-38-0	18 35-107 255 14-27-2 62-362
PASSING YDS (NET) 349	255 14-27-2
	14-27-2
Passes Comp-Att-Int 24-38-0	
	62-362
TOTAL OFFENSE PLAYS-YARDS 75-454	
Fumble Returns-Yards 0-0-0	0-0-0
Punt Returns-Yards 0-0-0	16-0
Kickoff Returns-Yards 1-22-0	1-18-0
Interception Returns-Yards 2-48-0	0-0-0
Punts (Number-Avg) 3-50.0	5-52.6
Fumbles-Lost 2-0	0-0
Penalties-Yards 4-40	10-90
Possession Time 32:31	23:27
Third-Down Conversions 7 of 18	5 of 14
Fourth-Down Conversions 2 of 3	1 of 1
Red-Zone Scores-Chances 4-4	1-1
Sacks By: Number-Yards 5-31	0-0

RUSHING: UT - Jonathon Brooks 14-57; CJ Baxter 11-31; Quinn Ewers 3-11; Keilan Robinson 3-6; Adonai Mitchell 1-5; Xavier Worthy 1-3; Jaydon Blue 1-minus 2. UA - Jase McClellan 12-45; Jalen Milroe 15-44; Roydell Williams 6-12; Jamarion Miller 2-6.

PASSING: UT - Quinn Ewers 24-38-0-349. UA - Jalen Milroe 14-27-2-255.

**RECEIVING:** UT - Ja'Tavion Sanders 5-114; Xavier Worthy 5-75; CJ Baxter 4-21; Adonai Mitchell 3-78; Jordan Whittington 3-44; Jaydon Blue 1-7; Jonathon Brooks 1-4; Quinn Ewers 1-3. UA - Kobe Prentice 5-68; Jermaine Burton 2-58; Amari Niblack 2-45; Malik Benson 2-33; Isaiah Bond 1-34; Jase McClellan 1-12; Roydell Williams 1-5.

INTERCEPTIONS: UT - Jahdae Barron 1-16; Jerrin Thompson 1-32.

FUMBLES: UT - Adonai Mitchell 1-0; Quinn Ewers 1-0.







### SATURDAY, SEPTEMBER 16 • RAYMOND JAMES STADIUM • TAMPA, FLA. ATTENDANCE: 65,138 • TV: ABC

TAMPA, Fla. – The No. 10/10 Alabama football team defeated South Florida 17-3 in Raymond James Stadium. The Crimson Tide and Bulls were deadlocked in a 3-3 tie at intermission, however, back-up quarterback Ty Simpson led the team to 17 unanswered points to pull out the victory.

Simpson was solid after being inserted into the lineup late in the first half. For the day, he completed 5-of-9 passes for 73 yards and guided the Crimson Tide to all three of its scores – a field goal just before halftime and touchdown drives of 84 yards in the third quarter and 80 yards in the fourth quarter to take the victory.

Running back Roydell Williams had a career game, rushing for 129 yards on 17 carries (7.6 yards per carry) and a touchdown in the victory. As a team, Alabama ran the ball for a total of 203 yards on 42 carries for a 4.8 yards per rush.

The defense was dominant, allowing only a first quarter field goal after a muffed punt deep in Alabama's territory. The Tide was led by Deontae Lawson's 10 total tackles which included 1 sack and 1.5 tackles for loss. Meanwhile, Dallas Turner also had a big game with 2.5 sacks and seven total tackles, including five unassisted.

	1	2	3	4	Score	
Alabama	0	3	7	7	17	
USF	3	3	7	7	3	

#### SCORING SUMMARY

1st	07:08	USF	John Cannon 44 yard field goal, 4-4, 1:01	UA 0 - USF 3
2nd	02:10	UA	Will Reichard 30 yard field goal, 5-13, 2:09	UA 3 - USF 3
3rd	04:35	UA	Roydell Williams 1 yard rush (Will Reichard kick), 6-84, 2:19	UA 10 - USF 3
4th	00:33	UA	Ty Simpson 1 yard rush (Will Reichard kick), 11-80, 5:56	UA 17 - USF 3

TIME DETAILS	UA	USF
FIRST DOWNS	16	14
RUSHES-YARDS (NET)	42-203	46-177
PASSING YDS (NET)	107	87
Passes Comp-Att-Int	10-23-0	14-28-1
TOTAL OFFENSE PLAYS-YARDS	65-310	74-264
Fumble Returns-Yards	0-0-0	0-0-0
Punt Returns-Yards	11-0	3-22-0
Kickoff Returns-Yards	1-22-0	0-0-0
Interception Returns-Yards	1-0-0	0-0-0
Punts (Number-Avg)	8-46.1	5-44.4
Fumbles-Lost	1-1	1-1
Penalties-Yards	5-35	5-40
Possession Time	29:34	30:26
Third-Down Conversions	5 of 15	5 of 17
Fourth-Down Conversions	0 of 0	2 of 6
Red-Zone Scores-Chances	3-3	0-0
Sacks By: Number-Yards	5-21	5-32

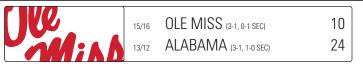
RUSHING: UA - Roydell Williams 17-129; Jase McClellan 13-74; Tyler Buchner 2-11; Jam Miller 1-1; Ty Simpson 9-minus 12. USF - Byrum Brown 23-92; Nay'Quan Wright 15-62; K'wan Powell 4-10; Michel Dukes 2-6; Kelley Joiner 1-4; Gunnar Greenwald 1-3.

PASSING: UA - Tyler Buchner 5-14-0-34; Ty Simpson 5-9-0-73. USF - Byrum Brown 14-28-1-87.

**RECEIVING:** UA - Isaiah Bond 4-42; CJ Dippre 1-45; Jermaine Burton 1-7; Jase McClellan 1-6; Robbie Ouzts 1-5; Roydell Williams 1-2; Malik Benson 1-0. USF - Sean Atkins 6-42; Naiem Simmons 3-20; Weston Wolff 2-17; Michel Dukes 1-9; Kelley Joiner 1-4; K'wan Powell 1-minus 5.

INTERCEPTIONS: UA - Malachi Moore 1-0.

FUMBLES: UA - Kool-Aid McKinstry 1-1. USF - Byrum Brown 1-1.



### SATURDAY, SEPTEMBER 23 • BRYANT-DENNY STADIUM • TUSCALOOSA, ALA. ATTENDANCE: 100,077 • TV: CBS

**TUSCALOOSA, Ala.** – The No. 13/12 Alabama football team used a strong second half to overpower No. 15/16 Ole Miss, 24-10. The contest was the Southeastern Conference opener for both teams.

The Crimson Tide collected 241 of its 356 yards of total offense in the second half and outscored the Rebels 18-3 en route to the team's eighth consecutive win in the series.

Jalen Milroe returned to his starting role at quarterback, connecting on 17-of-21 passes for 225 yards and a touchdown through the air. Wide receivers Jalen Hale and Jermaine Burton led the team in receiving as each finished with a pair of catches for 63 and 62 yards, respectively. Meanwhile, Jase McClellan became the second Alabama running back in as many weeks to eclipse the century mark for rushing yards, finishing with 105 on 17 carries to average an impressive 6.2 yards per tote. McClellan found the end zone from eight yards out and added a 22-yard run on the day, the longest by either team.

Alabama was led on defense by Terrion Arnold, who finished with eight tackles, an interception and a pair of quarterback hurries. Dallas Turner had another big game with two sacks and 3.5 tackles for loss, while Chris Braswell and Tim Smith each recorded 1.5 sacks in the contest.

	1	2	3	4	Score
Ole Miss	7	0	3	0	10
Alabama	3	3	11	7	24

#### SCORING SUMMARY

1st	06:57	UA	Will Reichard 48 yard field goal, 11-61, 6:02	OM 0 - UA 3
	03:55	OM	Jaxson Dart 10 yard rush (Caden Davis kick), 7-75, 3:02	OM 7 - UA 3
2nd	05:42	UA	Will Reichard 40 yard field goal, 421, 2:02	OM 7 - UA 6
3rd	11:09	UA	Will Reichard 23 yard field goal, 9-70, 3:51	OM 7 - UA 9
	06:29	UA	Jalen Hale 33 yard pass from Jalen Milroe (Ty Simpson rush), 6-59, 2:38	OM 7 - UA 17
	00:34	OM	Caden Davis 35 yard field goal, 14-58, 5:51	OM 10 - UA 17
4th	12:10	UA	Jase McClellan 8 yard rush (Will Reichard kick), 6-75, 3:24	OM 10 - UA 24

TIME DETAILS	OM	UA
FIRST DOWNS	17	30
RUSHES-YARDS (NET)	29-56	45-131
PASSING YDS (NET)	245	225
Passes Comp-Att-Int	21-36-1	17-21-1
TOTAL OFFENSE PLAYS-YARDS	65-301	66-356
Fumble Returns-Yards	0-0-0	0-0-0
Punt Returns-Yards	0-0-0	1-4-0
Kickoff Returns-Yards	2-26-0	0-0-0
Interception Returns-Yards	1-0-0	1-37-0
Punts (Number-Avg)	5-38.0	3-48.3
Fumbles-Lost	2-0	1-0
Penalties-Yards	8-69	6-60
Possession Time	25:37	34:23
Third-Down Conversions	6 of 13	6 of 13
Fourth-Down Conversions	3 of 4	0 of 0
Red-Zone Scores-Chances	2-4	4-5
Sacks By: Number-Yards	4-29	5-32

**RUSHING:** 0M - Quinshon Judkins 13-56; Jaxson Dart 12-6; Ulysses Bentley IV 1-3; Dayton Wade 2-2; Jordan Watkins 1-minus 9. UA - Jase McClellan 17-105; Jalen Milroe 16-28; Roydell Williams 8-21; Jamarion Miller 1-minus 6.

PASSING: OM - Jaxson Dart 20-35-1-244. UA - Jalen Milroe 17-21-1-225.

**RECEIVING:** OM - Jordan Watkins 9-57; Dayton Wade 5-88; Ulysses Bentley IV 3-41; Caden Prieskom 1-21; Zakhari Franklin 1-16; Kyirin Heath 1-12. UA - Roydell Williams 3-13; Jalen Hale 2-63; Jermaine Burton 2-62; CJ Dippre 2-28; Jase McClellan 2-12; Kendrick Law 2-11; Robbie Ouzts 1-21; Isaiah Bond 1-10; Amari Niblack 1-3; Ja'Corey Brooks 1-2.

INTERCEPTIONS: OM - Zamari Walton 1-0. UA - Terrion Arnold 1-37

FUMBLES: OM - Ulysses Bentley IV 1-0; Jaxson Dart 1-0.









### SATURDAY, SEPTEMBER 30 • DAVIS WADE STADIUM • STARKVILLE, MISS. ATTENDANCE: 60,111 • TV: ESPN

**STARKVILLE, Miss.** – The No. 12/11 Alabama football team overwhelmed Mississippi State, using a balanced offensive attack and strong defensive performance on the way to a 40-17 victory in Davis Wade Stadium.

The Crimson Tide combined for 357 total yards of offense which included 164 yards through the air and 193 on the ground. Additionally, the defense had another strong outing as it accounted for three interceptions, a pick-six and eight tackles for loss in the win.

Quarterback Jalen Milroe had another solid night, completing 10-of-12 passes for 169 yards. He also rushed the ball 11 times for 69 yards and a pair of scores to account for 238 yards of total offense. Both Jase McClellan (15 rushes for 63 yards and a touchdown) and Roydell Williams (10 rushes for 44 yards) also produced in the ground game as the duo combined for 107 yards on 25 carries and a touchdown (4.3 yards per carry).

The Crimson Tide was led defensively on the night by Jihaad Campbell's career-high 14 tackles to go with an interception, tackle for loss and a half sack. Caleb Downs had 13 tackles which included five solo stops and a pick, while Trezmen Marshall added nine tackles, including a team-high two tackles for loss and 1.5 sacks.

	1	2	3	4	Score	
Alabama	14	17	3	6	40	
Mississippi State	0	10	7	0	17	

#### SCORING SUMMARY

000	onnia	001011		
1st	04:48	UA	Jalen Milroe 53 yard rush (Will Reichard kick), 3-70, 1:21	UA 7 - MSU 0
	03:51	UA	Chris Braswell 28 yard interception return (Will Reichard kick), 0:57	UA 14 - MSU 0
2nd	12:44	MSU	Kyle Ferrie 31 yard field goal, 12-62, 6:07	UA 14 - MSU 3
	10:07	UA	Will Reichard 48 yard field goal, 6-46, 2:30	UA 17 - MSU 3
	06:26	MSU	Mike Wright 15 yard rush (Kyle Ferrie kick), 9-64, 3:33	UA 17 - MSU 10
	01:07	UA	Jase McClellan 2 yard rush (Will Reichard kick), 12-75, 5:19	UA 24 - MSU 10
	00:31	UA	Jalen Milroe 10 yard rush (Will Reichard kick), 3-31, 0:26	UA 31 - MSU 10
3rd	09:11	MSU	Jeffrey Pittman 1 yard pass from Will Rogers (Kyle Ferrie kick), 11-75, 5:49	UA 31 - MSU 17
	02:50	UA	Will Reichard 38 yard field goal, 12-54, 6:12	UA 34 - MSU 17
4th	09:04	UA	Will Reichard 34 yard field goal, 6-18, 3:29	UA 37 - MSU 17
	06:08	UA	Will Reichard 48 yard field goal, 4-4, 1:30	UA 40 - MSU 17

TIME DETAILS	UA	MSU
FIRST DOWNS	17	15
RUSHES-YARDS (NET)	43-193	35-154
PASSING YDS (NET)	164	107
Passes Comp-Att-Int	10-13-0	15-27-3
TOTAL OFFENSE PLAYS-YARDS	56-357	62-261
Fumble Returns-Yards	0-0-0	0-0-0
Punt Returns-Yards	14-0	3-22-0
Kickoff Returns-Yards	3-73-0	5-110-0
Interception Returns-Yards	3-41-1	0-0-0
Punts (Number-Avg)	3-53.3	3-45.0
Fumbles-Lost	2-0	0-0
Penalties-Yards	6-40	3-15
Possession Time	30:10	29:50
Third-Down Conversions	5 of 12	5 of 13
Fourth-Down Conversions	0 of 0	0 of 3
Red-Zone Scores-Chances	4-4	3-3
Sacks By: Number-Yards	4-22	4-23

**RUSHING:** UA - Jalen Milroe 11-69; Jase McClellan 15-68; Roydell Williams 10-44; Justice Haynes 4-22; Jam Miller 1-0; Ty Simpson 1-minus 1. MSU - Jo'Quavious Marks 9-69; Jeffrey Pittman 7-35; Seth Davis 4-20; Mike Wright 3-19; Keyvone Lee 2-7; Will Rogers 7-6; Lideatrick Griffin 2-1.

PASSING: UA - Jalen Milroe 10-12-0-164; Ty Simpson 0-1-0-0. MSU - Will Rogers 15-27-3-107.

**RECEIVING:** UA - Amari Niblack 3-61; Jase McClellan 2-19; Malik Benson 1-27; CJ Dippre 1-26; Isaiah Bond 1-17; Kendrick Law 1-5; Ja'Corey Brooks 1-3. MSU - Lideatrick Griffin 5-21; Antonio Harmon 3-21; Freddie Roberson 2-23; Zavion Thomas 1-8; Jo'Quavious Marks 1-7; Seth Davis 1-4.

INTERCEPTIONS: UA - Jihaad Campbell 1-2; Caleb Downs 1-11; Chris Braswell 1-28.

FUMBLES: UA - Kool-Aid McKinstry 1-0.



### SATURDAY, OCTOBER 7 • KYLE FIELD • BRYAN-COLLEGE STATION, TEXAS ATTENDANCE: 108,101 • TV: CBS

**BRYAN-COLLEGE STATION, Texas** – The No. 11/10 Alabama football team continued its winning ways with a 26-20 road victory at Texas A&M. With the victory, the Crimson Tide improves to 5-1 overall and sits atop the SEC Western Division with a perfect 3-0 record.

Quarterback Jalen Milroe had a strong showing in his first appearance at Kyle Field, throwing for a career-best 321 yards on 21-of-33 passing and three touchdowns. Wide receiver Jermaine Burton was the main beneficiary of Milroe's efforts, as he finished with nine catches for 197 yards and a touchdown. Isaiah Bond was next in line behind Burton, closing with 96 yards receiving on seven catches and a score.

The Crimson Tide defense continued its impressive play this season - especially in the second half - allowing the Aggies only three points and 103 total yards of offense after intermission. Defensive lineman Tim Keenan III stepped up to lead the team with eight tackles and a sack, while Caleb Downs added seven tackles and an interception.

	1	2	3	4	Score	
Alabama	3	7	14	2	26	
Texas A&M	3	14	0	3	20	

#### SCORING SUMMARY

1st	05:34	TAMU	Rany Bond 22 yard field goal, 7-39, 3:15	UA 0 - TAMU 3
	03:31	UA	Will Reichard 39 yard field goal, 6-49, 1:56	UA 3 - TAMU 3
2nd	14:51	UA	Isaiah Bond 52 yard pass from Jalen Milroe (Will Reichard kick), 5-66, 2:06	UA 10 - TAMU 3
	09:57	TAMU	Jake Johnson 22 yard pass from Max Johnson (Randy Bond kick), 1-22, 0:08	UA 10 - TAMU 10
	03:23	TAMU	Le'Veon Moss 1 yard rush (Randy Bond kick), 11-53, 5:38	UA 10 - TAMU 17
3rd	07:29	UA	Jermaine Burton 15 yard pass from Jalen Milroe (Will Reichard kick), 6-39, 2:57	UA 17 - TAMU 17
	00:22	UA	Jermaine Burton 19 yard pass from Jalen Milroe (Will Reichard kick), 6-80, 2:37	UA 24 - TAMU 17
4th	05:55	UA	Safety, 0:46	UA 26 - TAMU 17
4th	02:11	TAMU	Randy Bond 20 yard field goal, 5-62, 1:26	UA 26 - TAMU 20

Turi	02.11	17 4110	nunuy bona zo yara nola goal, o oz, 1.20

TIME DETAILS	UA	TAMU
FIRST DOWNS	16	16
RUSHES-YARDS (NET)	26-23	35-67
PASSING YDS (NET)	321	239
Passes Comp-Att-Int	21-33-1	14-25-1
TOTAL OFFENSE PLAYS-YARDS	59-344	60-306
Fumble Returns-Yards	0-0-0	0-0-0
Punt Returns-Yards	11-0	1-46-0
Kickoff Returns-Yards	3-80-0	2-26-0
Interception Returns-Yards	1-0-0	1-15-0
Punts (Number-Avg)	6-42.8	4-37.8
Fumbles-Lost	4-1	2-0
Penalties-Yards	14-99	4-19
Possession Time	29:09	30:51
Third-Down Conversions	4 of 12	4 of 12
Fourth-Down Conversions	0 of 1	0 of 1
Red-Zone Scores-Chances	2-2	3-4
Sacks By: Number-Yards	5-31	6-43

RUSHING: UA - Jase McClellan 12-45; Roydell Williams 6-9; Jalen Milroe 8-12. Texas A&M - Le'Veon Moss 16-49; Amari Daniels 4-17; Rueben Owens 3-8; Max Johnson 12-28.

PASSING: UA - Jalen Milroe 21-33-1-321. Texas A&M - Max Johnson 14-25-1-239.

**RECEIVING:** UA - Jermaine Burton 9-197; Isaiah Bond 7-96; Jase McClellan 2-6; Amari Niblack 1-12; Kobe Prentice 1-5; Malik Benson 1-5. Texas A&M - Ainias Smith 4-88; Jake Johnson 4-45; Evan Stewart 3-46; Moose Muhammad II 2-49; Le'Veon Moss 1-11.

INTERCEPTIONS: UA - Caleb Downs 1-0. Texas A&M - Bryce Anderson 1-15.

FUMBLES: UA - Kool-Aid McKinstry 1-0, Jalen Milroe 1-0, Jermaine Burton 1-1. Texas A&M - Rueben Owens 1-0, Ainias Smith 1-0.





21

24

### 2023 RECAPS AND BOX SCORES



### SATURDAY, OCTOBER 14 • BRYANT-DENNY STADIUM • TUSCALOOSA, ALA. ATTENDANCE: 100,077 • TV: ESPN

**TUSCALOOSA, Ala.** – The No. 11/10 Alabama football team defeated the Arkansas Razorbacks, 24-21, in front of a sellout crowd inside Bryant-Denny Stadium. The Crimson Tide built an 18-point lead late in the third quarter and held on for the victory to remain unbeaten in SEC play.

With the win, head coach Nick Saban earned his 200th on-field victory at Alabama, improving to 200-28 (.877) in 17 seasons at the Capstone.

Quarterback Jalen Milroe completed 10-of-21 passes for 238 yards through the air (23.8 yards per pass) and a pair of touchdowns. It is the fourth time in his six starts this season that he has thrown for at least 220 yards and at least two touchdowns. Both Kobe Prentice (two receptions, 93 yards) and Jermaine Burton (two receptions, 60 yards) had touchdown receptions in the contest.

Overall, it was a balanced offensive attack as the Tide's 415 yards of total offence included 177 yards on the ground. Running back Jase McClellan led the group with 83 yards on 16 carries (5.2 yards per carry) while Roydell Wiliams added 68 yards on seven rushing attempts (9.7 ypc).

The Crimson Tide defense limited the Razorbacks to 250 yards of total offense led by Jaylen Key, who finished with seven tackles, including 1.5 tackles for loss. Caleb Downs also added seven stops as he and Key were two of seven UA defensive players who had at least five tackles in the game.

	1	2	3	4	Score	
Arkansas	6	0	7	8	21	
Alabama	7	14	3	0	24	

#### SCORING SUMMARY

1st	09:15	ARK	Cam Little 55 yard field goal, 7-27, 2:22	ARK 3 - UA 0
	02:05	ARK	Cam Little 49 yard field goal, 8-49, 4:15	ARK 6 - UA 0
	00:58	UA	Kobe Prentice 79 yard pass from Jalen Milroe (Will Reichard kick), 3-75, 1:07	ARK 6 - UA 7
2nd	08:52	UA	Jalen Milroe 1 yard rush (Will Reichard kick), 10-83, 5:13	ARK 6 - UA 14
	04:41	UA	Amari Niblack 29 yard pass from Jalen Milroe (Will Reichard kick), 5-64, 2:01	ARK 6 - UA 21
3rd	07:47	UA	Will Reichard 30 yard field goal, 7-77, 3:15	ARK 6 - UA 24
	00:33	ARK	Isaiah Sategna 5 yard pass from KJ Jefferson (Cam Little kick), 10-77, 4:22	ARK 13 - UA 24
4.1	40.50	A DI/		0.50 ADI/ 04 114.04

4th 10:59 ARK Rashod Dubinion 14 yard pass from KJ Jefferson (Andrew Armstrong pass from KJ Jefferson), 9-69, 2:59 ARK 21 - UA 24

TIME DETAILS	ARK	UA
FIRST DOWNS	13	18
RUSHES-YARDS (NET)	36-100	42-177
PASSING YDS (NET)	150	238
Passes Comp-Att-Int	14-24-0	10-21-0
TOTAL OFFENSE PLAYS-YARDS	60-250	63-415
Fumble Returns-Yards	0-0-0	0-0-0
Punt Returns-Yards	2-5-0	1-11-0
Kickoff Returns-Yards	2-36-0	0-0-0
Interception Returns-Yards	0-0-0	0-0-0
Punts (Number-Avg)	7-53.9	7-49.9
Fumbles-Lost	0-0	1-0
Penalties-Yards	2-13	5-45
Possession Time	30:11	29:49
Third-Down Conversions	4 of 14	6 of 14
Fourth-Down Conversions	0 of 0	0 of 0
Red-Zone Scores-Chances	2-2	2-2
Sacks By: Number-Yards	5-34	4-38

RUSHING: ARK - AJ Green 6-44; Rashod Dubinion 14-26; KJ Jefferson 14-26; Dominique Johnson 1-4. UA - Jase McClellan 16-83; Roydell Williams 7-68; Jam Miller 4-40; Justice Haynes 4-29; Jalen Milroe 11-minus 19.

PASSING: ARK - KJ Jefferson 14-24-0-150. UA - Jalen Milroe 10-21-0-238.

RECEIVING: ARK - Andrew Armstrong 4-48; Isaac TeSlaa 4-25; Isaiah Sategna 2-17; Var'Keyes Gumms 1-25; Ty Washington 1-24; Rashod Dubinion 1-14; AJ Green 1-minus 5. UA - Kobe Prentice 2-93; Jermaine Burton 2-60; Amari Niblack 2-43; Ja'Corey Brooks 1-25; Isaiah Bond 1-8; Jase McClellan 1-5; Malik Benson 1-4.

INTERCEPTIONS: None.

FUMBLES: None.



### SATURDAY, OCTOBER 21 • BRYANT-DENNY STADIUM • TUSCALOOSA, ALA. Attendance: 100,077 • TV: CBS

20

34

TUSCALOOSA, Ala. – The No. 11/8 Alabama football team dominated the second half on its way to a 34-20 come-from-behind victory over No. 17/15 Tennessee in front of a sold-out crowd at Bryant-Denny Stadium.

The Crimson Tide fell behind 13-0 early and entered the locker room at halftime trailing 20-7. However, UA scored on its first four drives of the second half and went on to outscore UT 27-0 over the final 30 minutes of play.

Alabama dominated the statistics in the second half, limiting Tennessee to only 129 yards and 3.9 yards per play compared to 225 total yards and 7.0 yards per play for the Tide. Deontae Lawson led the defense with 12 tackles for the game, with Jihaad Campbell adding 10 tackles and a fumble recovery that he ran back for a touchdown. In all, the Alabama defense combined for eight tackles for loss, four sacks and four pass breakups.

Quarterback Jalen Milroe completed 14-of-21 passes for 220 and a pair of scores, marking the fifth time in seven starts this season that he has thrown for at least 220 yards and at least two touchdowns. Jermaine Burton had four catches for 62 yards and a touchdown while Isaiah Bond also found paydirt, finishing with three catches for 77 yards.

Running back Jase McClellan once again led the ground attack, finishing with 115 of the Crimson Tide's 138 total rushing yards.

	1	2	3	4	Score	
Tennessee	13	7	0	0	20	
Alabama	0	7	17	10	34	

#### SCORING SUMMARY

1st	12:39	UT	Squirrel White 39 yard pass from Joe Milton III (Charles Campbell kick), 8-75, 2:21	UT 7 - UA 0
	02:00	UT	Charles Campbell 24 yard field goal, 15-79, 5:30	UT 10 - UA 0
	00:11	UT	Charles Campbell 26 yard field goal, 5-15, 1:05	UT 13 - UA 0
2nd	07:05	UA	Jermaine Burton 10 yard pass from Jalen Milroe (Will Reichard kick), 9-59, 4:05	UT 13 - UA 7
	00:12	UT	McCallan Castles 6 yard pass from Joe Milton III (Charles Campbell kick), 10-80, 2:58	UT 20 - UA 7
3rd	14:19	UA	lsaiah Bond 46 yard pass from Jalen Milroe (Will Reichard kick), 2-75, 0:41	UT 20 - UA 14
	08:33	UA	Will Reichard 42 yard field goal, 6-46, 3:58	UT 20 - UA 17
	03:42	UA	Jase McClellan 5 yard rush (Will Reichard kick), 5-47, 2:42	UT 20 - UA 24
4th	08:17	UA	Will Reichard 50 yard field goal, 15-56, 7:51	UT 20 - UA 27
	07:26	UA	Jihaad Campbell 24 yard fumble return (Will Reichard kick), 0:51	UT 20 - UA 34

TIME DETAILS	UT	UA
FIRST DOWNS	22	20
RUSHES-YARDS (NET)	38-133	42-138
PASSING YDS (NET)	271	220
Passes Comp-Att-Int	28-41-0	14-21-1
TOTAL OFFENSE PLAYS-YARDS	79-404	63-358
Fumble Returns-Yards	0-0-0	1-24-1
Punt Returns-Yards	1-5-0	17-0
Kickoff Returns-Yards	1-0-0	1-21-0
Interception Returns-Yards	1-0-0	0-0-0
Punts (Number-Avg)	5-53.2	5-43.6
Fumbles-Lost	1-1	1-1
Penalties-Yards	8-55	1-5
Possession Time	27:41	32:19
Third-Down Conversions	8 of 18	5 of 13
Fourth-Down Conversions	0 of 3	0 of 0
Red-Zone Scores-Chances	3-4	2-3
Sacks By: Number-Yards	4-36	3-33

RUSHING: UT - Joe Milton III 15-59; Dylan Sampson 4-28; Jabari Small 8-24; Jaylen Wright 11-22. UA - Jase McClellan 27-115; Roydell Williams 6-20; Jalen Milroe 9-36.

PASSING: UT - Joe Milton III 28-41-0-271. UA - Jalen Milroe 14-21-1-220.

RECEIVING: UT - Squirrel White 10-111; Jaylen Wright 7-44; Ramel Keyton 5-71; McCallan Castles 2-12; Dylan Sampson 2-9; Jacob Warren 1-14; Kaleb Webb 1-10. UA - Jermaine Burton 4-62; Isaiah Bond 3-77; Kendrick Law 2-38; Malik Benson 1-17; CJ Dippre 1-15; Jase McClellan 1-6; Amari Niblack 1-5; Roydell Williams 1-0.

INTERCEPTIONS: UT - Jaylen McCollough 1-0.

FUMBLES: UT - Joe Milton III 1-1. UA - Jalen Milroe 1-1.



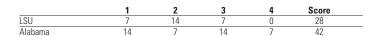




**TUSCALOOSA, Ala.** – Quarterback Jalen Milroe finished with 374 total yards and four rushing touchdowns to lead the No. 8/8/8 Alabama football team past No. 14/13/13 LSU, 42-28.

As a team, the Crimson Tide combined to rush for a season-high 288 yards and six touchdowns in the victory. Milroe finished with 155 rushing yards, the fifth-most by a UA quarterback in a game in school history, while his four rushing touchdowns were the most-ever by an Alabama signal-caller. Jase McClellan (14-63) and Roydell Williams (6-56) also found paydirt for the Tide, which closed the night with an average of 6.3 yards per tote (46 carries).

In addition to the ground attack, Milroe accounted 219 yards through the air on 15-of-23 passing, with Isaiah Bond leading the wide receivers with five catches for 60 yards. Defensively, Caleb Downs had a game-high 13 tackles, including nine solo stops.



#### SCORING SUMMARY

1st	09:46	LSU	Malik Nabers 46 yard pass from Jayden Daniels (Damian Ramos kick), 5-85, 2:42	LSU 7 - UA 0
	07:14	UA	Jalen Milroe 23 yard rush (Will Reichard kick), 5-76, 2:28	LSU 7 - UA 7
	00:25	UA	Jalen Milroe 4 yard rush (Will Reichard kick), 9-58, 4:18	LSU 7 - UA 14
2nd	03:09	LSU	Jayden Daniels 9 yard rush (Damian Ramos kick), 8-71, 4:05	LSU 14 - UA 14
	01:01	UA	Jalen Milroe 21 yard rush (Will Reichard kick), 9-74, 2:02	LSU 14 - UA 21
	00:05	LSU	Kyren Lacy 26 yard pass from Jayden Daniels (Damian Ramos kick), 5-75, 0:56	LSU 21 - UA 21
3rd	11:14	LSU	Josh Williams 2 yard rush (Damian Ramos kick), 9-75, 3:46	LSU 28 - UA 21
	07:30	UA	Roydell Williams 16 yard rush (Will Reichard kick), 9-70, 3:38	LSU 28 - UA 28
	01:01	UA	Jalen Milroe 11 yard rush (Will Reichard kick), 6-68, 2:53	LSU 28 - UA 35
4th	13:01	UA	Jase McClellan 10 yard rush (Will Reichard kick), 3-25, 1:36	LSU 28 - UA 42

TIME DETAILS	LSU	UA
FIRST DOWNS	21	28
RUSHES-YARDS (NET)	24-206	46-288
PASSING YDS (NET)	272	219
Passes Comp-Att-Int	20-34-1	15-23-0
TOTAL OFFENSE PLAYS-YARDS	58-478	69-507
Fumble Returns-Yards	0-0-0	0-0-0
Punt Returns-Yards	0-0-0	0-0-0
Kickoff Returns-Yards	1-13-0	4-88-0
Interception Returns-Yards	0-0-0	1-10-0
Punts (Number-Avg)	2-36.5	1-50.0
Fumbles-Lost	0-0	0-0
Penalties-Yards	8-60	6-50
Possession Time	26:27	33:33
Third-Down Conversions	4 of 9	11 of 14
Fourth-Down Conversions	0 of 2	0 of 0
Red-Zone Scores-Chances	2-2	4-4
Sacks By: Number-Yards	2-12	1-4

RUSHING: LSU - Jayden Daniels 11-163; Logan Diggs 8-24; Josh Williams 4-19; John Emery Jr. 1-0. UA - Jalen Milroe 20-155; Jase McClellan 14-63; Roydell Williams 6-56; Jam Miller 4-17.

PASSING: LSU - Jayden Daniels 15-24-1-219; Garrett Nussmeier 5-10-0-53. UA - Jalen Milroe 15-23-0-219.

**RECEIVING:** LSU - Malik Nabers 10-171; Brian Thomas Jr. 3-36; Mason Taylor 3-19; Kyren Lacy 2-39; Josh Williams 1-6; Kaleb Jackson 1-4. UA - Isaiah Bond 5-60; Jermaine Burton 3-29; Kendrick Law 2-25; Jase McClellan 1-42; Jam Miller 1-35; Kobe Prentice 1-22; CJ Dippre 1-11; Roydell Williams 1-minus 5.

INTERCEPTIONS: UA - Terron Arnold 1-10

FUMBLES: None.









LB / R-Fr. / 6-2 / 249 / RS

REDSHIRT FRESHMAN (2023): Redshirted in his first year with the Crimson Tide ... inside backer who moved to the outside to start the season ... totaled one tackle in nine games of action. Middle Tennessee: Recorded one tackle in the season opener. Texas: Saw time in the top-15 matchup. USF: Worked on special teams in Tampa. Ole Miss: Contributed on special teams against the Rebels. Mississippi State: Returned to the inside backer group for the game ... saw time on special teams. Texas A&M: Earned reps on special teams. Arkansas: Played on special teams. Tennessee: Saw time against the Vols. LSU: Worked on special teams in the top-15 matchup.

### **ALEXANDER'S CAREER STATISTICS**

		Т	ackle		Fum	nbles					
Year	G-S	TT	UT	AT	TFL	QBH	Sacks	FF	FR	PBU	INT
2022	4-0	1	0	1	0-0	0	0-0	0	0-0	0	0-0
2023	9-0	1	0	1	0-0	0	0-0	0	0-0	0	0-0
TOTAL	13-0	2	0	2	0-0	0	0-0	0	0-0	0	0-0

### ALEXANDER'S CAREER BESTS

1 (twice); last vs. Middle Tennessee, 2023 Tackles





Pori, Finland The Loomis Chaffee School

OL / Fr. / 6-6 / 326 / HS

FRESHMAN (2023): International prospect along the offensive line ... seen time in two games. Middle Tennessee: Saw his first collegiate action against the Blue Raiders. Mississippi State: Came off the bench to get four reps in the fourth guarter.



New Iberia. La. Catholic/Louisiana

DB / Sr. / 6-1 / 197 / TR

SENIOR (2023): Talented defensive back transfer from Louisiana ... provides the UA secondary with an option at corner and safety ... contributed two pass breakups to go with eight tackles in his first season with the Tide. Middle Tennessee: Saw significant minutes in his first game at Alabama ... recorded one tackle on the night. Texas: Broke up one pass against the Longhorns. USF: Earned snaps on defense and special teams in Tampa. Ole Miss: Contributed to the Tide's defensive and special teams efforts. Mississippi State: Recorded one tackle against the Bulldogs. Texas A&M: Worked on defense and special teams in Bryan-College Station. Arkansas: Made his first career start for the Tide ... finished with two tackles on the day. Tennessee: Broke up a pass and added a tackle against the Vols. LSU: Contributed three tackles on the night.

### AMOS' CAREER STATISTICS (AT ALABAMA)

		T	ackle	es				Fum	bles		
Year	G-S	TT	UT	AT	TFL	QBH	Sacks	FF	FR	PBU	INT
2023	9-1	8	4	4	0-0	0	0-0	0	0-0	2	0-0
AMC	)s' c	ARE	ER	BES	TS (	at a	LABAN	AN)			
Tackle										5	2023
Pass B	Breaku	ips			1	(twice	e); last v	/s. T	enne	ssee,	2023
	1			k							
			-								
	4		-			TEF	RIO	Ν			
		5		8		ΔΓ	<b>INC</b>		Π		
		-121									
		No.									
						Talla	hasse	סב	Fla		
SIL			$\langle A \rangle$				n Paul			nolic	
00	1.5	0.									
DB	/ K	-20	. /	b-L	1/	196	/ 1L				

SOPHOMORE (2023): Returned to his starting corner spot this fall ... totaled 45 tackles, including five for loss (-21 yards) and one sack (-9 yards) ... also broken up a team-high eight passes while adding two interceptions and a guarterback hurry ... selected as a midseason All-American by ESPN. com. Middle Tennessee: Totaled five tackles and a pass breakup in the season opener. Texas: Recorded four tackles, including one for loss (-5 yards) ... also added a pass breakup. USF: Tallied eight tackles and a pass breakup against the Bulls. Ole Miss: Led the Tide with eight total tackles ... added two pass breakups to go with an interception for a return of 37 yards. Mississippi State: Recorded three tackles, including one for loss (-1 yard) ... also pressured the State quarterback once. Texas A&M: Broke up a key fourth-quarter pass in the end zone to keep the Aggies off the board and force a punt ... added four tackles, including half a stop for a loss (-2


yards) in Bryan-College Station. Arkansas: Totaled four tackles against the Hogs, including his first sack of the season (-9 yards). **Tennessee:** Made four tackles on the day, including one for loss (-4 yards). LSU: Picked off a pass in the fourth quarter, returning the ball 10 yards ... the interception led to an eventual Tide touchdown to seal the victory ... also broke up two passes and registered five tackles on the night.

ARN	ARNOLD'S CAREER STATISTICS										
		Т	ackle		Fum	nbles					
Year	G-S	TT	UT	AT	TFL	QBH	Sacks	FF	FR	PBU	INT
2022	11-7	45	34	11	1-1	0	0-0	0	1-0	8	1-21
2023	9-9	45	24	21	5-21	1	1-9	0	0-0	8	2-47
TOTAL	. 20-16	90	58	32	6-22	1	1-9	0	1-0	16	3-68

### KICKOFF RETURNS

Year	G	No.	Yards	Avg.	TD	LP				
2022	1	1	22	22.0	0	22				

ARNOLD'S CAREER BESTS							
Tackles	10 at Ole Miss, 2022						
Tackles for Loss	1 (five times); last vs. Tennessee, 2023						
Yards Lost	9 vs. Arkansas, 2023						
Sacks	1 vs. Arkansas, 2023						
Yards Lost	9 vs. Arkansas, 2023						
Quarterback Hurries	1 at Mississippi State, 2023						
Interceptions	1 (three times); last vs. LSU, 2023						
Return Yards	37 vs. Ole Miss, 2023						
Pass Breakups	2 (four times); last vs. LSU, 2023						
Fumble Recoveries	1 at Ole Miss, 2022						
Kickoff Returns	1 at USF, 2023						
Kickoff Return Yards	22 at USF, 2023						
Long Kickoff Return	22 at USF, 2023						



DL / R-So. / 6-5 / 314 / SQ

SOPHOMORE (2023): Provides depth for the Tide's veteran defensive line rotation. Middle Tennessee: Saw his first career action against the Blue Raiders.

BARNES JR.'S CAREER STATISTICS											
		Т	ackle	es				Fun	nbles		
Year	G-S	TT	UT	AT	TFL	QBH	Sacks	FF	FR	PBU	INT
2023	1-0	0	0	0	0-0	0	0-0	0	0-0	0	0-0





||| 11 MALIK BENSON

Lansing, Kan. Lansing/Hutchinson C.C.

WR / Jr. / 6-1 / 195 / TR

JUNIOR (2023): Speedy wideout who transferred to Alabama from the junior college ranks ... came to Tuscaloosa as the top-rated JUCO transfer at any position ... totaled eight receptions for 91 yards at wideout ... also registered one tackle on special teams. Middle Tennessee: Recorded one catch for a gain of five yards in his Crimson Tide debut. Texas: Totaled 33 yards on two catches with a long gain of 27. USF: Caught one pass for no gain while adding a tackle on punt coverage. Ole Miss: Got the start at wideout against the Rebels. Mississippi State: Hauled in one pass for a 27-yard gain in his start in Starkville. Texas A&M: Started against the Aggies, recording one catch for a gain of five yards. Arkansas: Recorded one catch for a fouryard gain in his start on Homecoming. Tennessee: Converted a first down on his 17-vard reception against the Vols. LSU: Earned playing time in the top-15 matchup.

BENSON'S CAREER STATISTICS (AT ALABAMA)											
Rushing						Receiving					
Year	G-S	Att.	Yds.	Avg.	TD	LP	Rec.	Yds.	Avg.	TD	LP
2023	9-4	0	0	0.0	0		8	91	114	0	27

### BENSON'S CAREER BESTS (AT ALABAMA)

Receptions	2 vs. Texas, 2023
Receiving Yards	33 vs. Texas, 2023
Long Reception	27 (twice); last at Mississippi State, 2023
Tackles	1 at USF, 2023



|||40 KENDRICK BLACKSHIRE

Duncanville, Texas Duncanville

LB / Jr. / 6-2 / 233 / 2L

JUNIOR (2023): Hard-hitting linebacker who has been a staple on special teams ... earned an expanded role at linebacker ... recorded 14 total tackles, including one for loss (-2 yards) ... also pressured the quarterback once while forcing and recovering a fumble. Middle Tennessee: Totaled five tackles on the night ... also forced and recovered a fumble, ripping the ball out of the Blue Raider wideout's grips. Texas: Recorded three tackles in the top-15 matchup. USF: Posted two stops on the day. Ole Miss: Saw extended playing time in the absence of Deontae Lawson ... finished with three tackles, including one for loss (-2 yards) ... added one guarterback hurry. Mississippi State: Notched one tackle in Starkville.

<b>BLACKSHIRE'S CAREER STATISTIC</b>	S	
	_	

			Fumbles								
Year	G-S	TT	UT	AT	TFL	QBH	Sacks	FF	FR	PBU	INT
2021	9-0	3	2	1	0-0	0	0-0	0	0-0	0	0-0
2022	8-0	б	2	4	1-5	1	0-0	0	0-0	0	0-0
2023	5-0	14	8	6	1-2	1	0-0	1	1-2	0	0-0
TOTAL	22-0	23	12	11	2-7	2	0-0	1	1-2	0	0-0

Tackles	5 vs. Middle Tennessee, 2023
Tackles for Loss	1 (twice); last vs. Ole Miss, 2023
Yards Lost	5 vs. ULM, 2022
Quarterback Hurries	1 (twice); last vs. Ole Miss, 2023
Forced Fumbles	1 vs. Middle Tennessee, 2023
Fumble Recoveries	1 vs. Middle Tennessee, 2023
Fumble Return Yards	2 vs. Middle Tennessee, 2023



#### Offensive Player of the Week - UA Coaching Staff Middle Tennessee, Texas A&M


SOPHOMORE (2023): Second-year wideout who earned a starting role during fall camp ... leads UA with 28 receptions totaling 420 yards and three scores ... also returned one punt on the season ... selected as one of the Alabama coaching staff's offensive players of the week for his performance against Middle Tennessee and at Texas A&M. Middle **Tennessee:** Led all wideouts with five receptions and 76 yards while adding one touchdown ... had a long reception of 47 yards against the Blue Raiders. Texas: Recorded one catch for 34 yards and a first down across his four targets on the night. USF: Totaled 42 yards on his team-leading four receptions. Ole Miss: Caught one of his three targets for a gain of 10 yards and a first down. Mississippi State: Recorded one catch for a gain of 17 yards in Starkville. Texas A&M: Hauled in seven of his nine targets for 96 yards and a touchdown ... converted five first downs to go with a 52-yard score ... averaged 13.7 yards per reception with his 52-yarder representing the long play by either team. Arkansas: Caught one pass for a gain of eight yards. Tennessee: Led the Tide wideouts with 77 yards and one score across his three catches ... converted a pair of first downs to go with his 46-yard touchdown. LSU: Recorded five receptions for 60 yards, both team-high marks ... had a long gain of 21 while converting three first downs on the night.

BON	D'S (	CARI	ER	STAT	ISTI	CS						
Rushing								Receiving				
Year	G-S	Att.	Yds.	Avg.	TD	LP	Rec.	Yds.	Avg.	TD	LP	
2022	13-1	0	0	0.0	0		17	220	12.9	1	53	
2023	9-6	0	0	0.0	0		28	420	15.0	3	52	
TOTAL	22-7	0	0	0.0	0		45	640	14.2	4	53	
PUNT	PUNT RETURNS											
Year		G	N	lo.	Ya	rds	A	vg.	TD		LP	
2022		1		1	3	34	34	4.0	0		34	

#### 2023 10 0 1 TOTAL 17.5 34 35 n

#### BOND'S CAREER BESTS

Receptions	7 at Texas A&M, 2023
Receiving Yards	96 at Texas A&M, 2023
Long Reception	53 at Arkansas, 2022
Touchdowns	1 (four times); last vs. Tennessee, 2023
<b>Two-Point Reception</b>	1 vs. Texas, 2023
Punt Returns	1 (twice); last vs. Middle Tennessee, 2023
Punt Return Yards	34 vs. ULM, 2022
Long Punt Return	34 vs. ULM, 2022



New Haven, Conn. IMG Academy

OL / So. / 6-5 / 352 / 1L

SEC Offensive Lineman of the Week (Ole Miss)

Offensive Player of the Week - UA Coaching Staff Middle Tennessee, Ole Miss, LSU

SOPHOMORE (2023): Talented offensive lineman who played significant minutes in his first season at the Capstone ... earned a starting role at left guard in the fall ... started eight games this season sat out the USF game with back spasms ... has 34 knockdown blocks to average a team-high 4.3 per game ... allowed only two half sacks and three pressures across 446 snaps ... has not missed an assignment ... named to the Outland Trophy Watch List, recognizing the top interior lineman in college football ... garnered preseason All-America honors from ESPN.com ... earned SEC Offensive Lineman of the Week recognition for his play against Ole Miss ... selected as an Alabama offensive player of the week by the Tide coaches following the Middle Tennessee and Ole Miss contests while the entire offensive line was recognized following the LSU game. Middle Tennessee: Recorded a career-high seven knockdown blocks ... helped the Tide rush for 226 yards while accounting for 431 yards of total offense and 56 points. Texas: Finished with two knockdown blocks in the top-15 matchup. Ole Miss: Totaled a team-high six knockdown blocks ... helped the Tide rush for 131 yards, including 105 yards from Jase McClellan who averaged 6.2 vards per carry with a touchdown ... was credited with half of a sack but did not allow any pressures, hits or have any missed assignments ... provided time for Jalen Milroe to throw for 225 yards and a score on 17-of-21 passing. Mississippi State: Opened holes for 193 rushing yards and 357 yards of total offense ... matched his career-high total with seven knockdown blocks ... did not allow a sack, hurry or quarterback hit ... did not miss an assignment on the night. Texas A&M: Helped spark the Alabama offense in the second half as the Tide scored 14 third-quarter points to take control of the game ... surrendered half of a sack and two pressures ... did not miss an assignment ... had two knockdown blocks. Arkansas: Opened holes for 177 rushing vards and provided time for another 238 through the air ... blocked for 83 yards from McClellan, 68 from Roydell Williams and 40 from Jam Miller ... accounted for two knockdown blocks ... did not allow a sack or guarterback hit ... surrendered two pressures. Tennessee: Led the Crimson Tide offensive line with six knockdown blocks ... opened

holes for 138 rushing yards ... helped McCellan rush for 115 yards and a touchdown ... did not allow a sack, pressure or quarterback hit. **LSU:** Opened holes for a season-high 303 rushing yards gained with a net of 288 yards and six rushing touchdowns ... had two knockdown blocks ... did not allow a sack, pressure or quarterback hit ... provided time for Milroe to throw for 219 yards on 15-of-23 passing ... blocked for a school-record four rushing touchdowns by a quarterback and 155 total rushing yards for Milroe who finished with 374 total yards of offense ... the entire Alabama line was named offensive players of the week by the Crimson Tide coaching staff after UA compiling a season-high 507 yards.



CHRIS BRASWELL

|||41

Baltimore, Md. Saint Frances Academy

LB / Sr. / 6-3 / 255 / 2L

 Defensive Player of the Week - UA Coaching Staff Middle Tennessee, USF, Texas A&M, Tennessee
 Special Teams Player of the Week - UA Coaching Staff Texas A&M

SENIOR (2023): A veteran edge defender in the Crimson Tide defense ... ranks third in the SEC for sacks at 6.5 (-38 yards ) ... recorded 34 total stops, including nine for loss (-42 yards) to go with his sacks ... intercepted a pass for a 28-yard touchdown while blocking one field goal ... also contributed two forced fumbles, one pass breakup and four guarterback hurries ... named one of the defensive players of the week by the Alabama coaching staff for his play against Middle Tennessee, USF, Texas A&M and Tennessee ... also selected as a special teams player of the week by the UA coaches for efforts against the Aggies. Middle Tennessee: Provided consistent pressure off the edge all night against the Blue Raiders ... totaled four tackles, including one sack (-5 yards), while adding a quarterback pressure ... also forced one fumble. Texas: Notched two tackles in the top-15 matchup. USF: Recorded seven stops, including a team-high three tackles for loss (-8 yards) .... added one sack (-5 yards), a quarterback hurry and one pass breakup in Tampa. Ole Miss: Spent the night in the Rebels' backfield ... finished with three tackles, including 1.5 sacks (-9 yards) ... helped the Tide total five sacks for a second consecutive game. Mississippi State: Picked off a pass and returned the interception 28 yards for a score ... also contributed two total tackles by night's end. Texas A&M: Recorded five tackles, including one sack (-3 yards), to go with a quarterback hurry ... also blocked an Aggie field goal, plowing through the right side of the line to get his hands on the kick. Arkansas: Totaled five tackles, including half a stop for a loss (-1 yard). Tennessee: Finished with four tackles on the day, including a team-high two sacks (-16 yards) ... forced a key fumble with his sack late in the fourth quarter to seal the victory for the Tide ... also registered one guarterback pressure. LSU: Recorded two stops against the Tigers.

BRA	BRASWELL'S CAREER STATISTICS										
		T	ackle	es				Fun	nbles		
Year	G-S	TΤ	UT	AT	TFL	QBH	Sacks	FF	FR	PBU	INT
2021	14-0	13	7	6	1-1	2	0-0	0	0-0	0	0-0
2022	13-0	20	8	12	4-23	6	2.5-12	1	0-0	0	0-0
2023	9-2	34	12	22	9-42	4	6.5-38	2	0-0	1	1-28
TOTAL	36-2	67	27	40	14-66	12	9-50	3	0-0	1	1-28

### BRASWELL'S CAREER BESTS

Tackles	7 at USF, 2023
Tackles for Loss	3 at USF, 2023
Yards Lost	16 vs. Tennessee, 2023
Sacks	2 vs. Tennessee, 2023
Yards Lost	16 vs. Tennessee, 2023
Quarterback Hurries	2 (twice); last vs. Texas A&M, 2022
Interceptions	1 at Mississippi State, 2023
Return Yards	28 at Mississippi State, 2023
Touchdowns (INT return)	1 at Mississippi State, 2023
Pass Breakups	1 at USF, 2023
Forced Fumbles	1 (three times); last vs. Tennessee, 2023
Blocked Field Goal	1 at Texas A&M, 2023
Blocked Punt	1 vs. Mercer, 2021



OL / R-So. / 6-3 / 285 / SQ

**SOPHOMORE (2023):** The Tide's backup center ... played on special teams in every game this season. **Middle Tennessee:** Earned nine snaps in the opener against the Blue Raiders. **Mississippi State:** Entered off the bench to get four reps at center in the fourth quarter.



 Special Teams Player of the Week - UA Coaching Staff Ole Miss

JUNIOR (2023): Veteran wideout who serves as a leader in the Tide's receiver group ... caught three passes for 30 yards ... contributed one kickoff return for 19 yards ... also added a blocked punt and one tackle on special teams ... selected as a special teams player of the week by the Alabama coaching staff for his play against Ole Miss. Middle Tennessee: Targeted twice in his half of play. Texas: Rotated in at wideout against the Longhorns ... also saw time on kickoff return. USF: Saw time at wide receiver and on kick return. Ole Miss: Blocked a punt by the Rebels, flying around the left side of the line to dive in front of the ball ... added one reception for a two-yard gain from his wide receiver post. Mississippi State: Returned one kickoff for a gain of 19 yards while adding a tackle on special teams ... also caught one pass for three yards. **Texas A&M:** Saw time against the Aggies. **Arkansas:** Hauled in one pass for a 25-yard gain and a Tide first down. **Tennessee:** Worked at wideout and on kickoff return against the Volunteers. **LSU:** Exited the game early with an upper body injury.

BRO	OKS'	CA	REER	STA	TIS	rics	3				
		Rus	shing					Rece	eiving		
Year	G-S	Att.	Yds.	Avg.	TD	LP	Rec.	Yds.	Avg.	TD	LP
2021	15-2	0	0	0.0	0		15	192	12.8	2	44
2022	13-8	0	0	0.0	0		39	674	17.3	8	41
2023	9-0	0	0	0.0	0		3	30	10.0	0	25
TOTAL	37-10	0	0	0.0	0		57	896	15.7	10	44

#### KICKOFF RETURNS

RICKUFF	REIURIN	3				
Year	G	No.	Yards	Avg.	TD	LP
2022	13	7	106	15.1	0	24
2023	9	1	19	19.0	0	19
TOTAL	22	8	125	15.6	0	24

Receptions	7 at LSU, 2022
Receiving Yards	117 vs. Vanderbilt, 2022
Long Reception	44 vs. Cincinnati, 2021
Touchdowns	2 vs. Vanderbilt, 2022
Two-Point Reception	1 at Tennessee, 2022
Kickoff Returns	3 vs. Auburn, 2022
Kickoff Return Yards	57 vs. Auburn, 2022
Long Kickoff Return	24 vs. Auburn, 2022
Blocked Punt	1 (three times); last vs. Ole Miss, 2023
Tackles	1 at Mississippi State, 2023



III 8 Tyler BUCHNER

San Diego, Calif. The Bishop's School/Notre Dame

QB / R-So. / 6-1 / 215 / TR

**REDSHIRT SOPHOMORE (2023):** Quarterback transfer from Notre Dame where he worked under Tide offensive coordinator Tommy Rees ... seen time in two games with one start. **Middle Tennessee:** Entered at quarterback and completed three passes for 27 yards ... also rushed one time for a nine-yard touchdown. **USF:** Got the start against the Bulls ... finished 5-of-14 for 34 yards through the air ... added two rushes for 11 yards.

BUC	HNE	R'S CAREE	R S1	TATI	STI	CS	(AT	AL	ABAI	MA	
		Passing		Rushing							
Year	G-S	Com-Att-Int	Pct.	Yds	TD	LP	No.	Yds	Avg.	TD	LP
2023	2-1	8-19-0	42.1	61	0	20	3	20	6.7	1	9

<b>BUCHNER'S CARE</b>	ER BESTS (AT ALABAMA)
Completions	5 at USF, 2023
Attempts	14 at USF, 2023
Passing Yards	34 at USF, 2023
Long Pass	20 vs. Middle Tennessee, 2023
Rushes	2 at USF, 2023
Rushing Yards	11 at USF, 2023
Long Rush	9 vs. Middle Tennessee, 2023
Touchdowns	1 vs. Middle Tennessee, 2023





Mt. Macedon, Victoria AU Victoria Uni., Melbourne

P / R-Jr. / 6-6 / 220 / 2L

Ray Guy Award Punter of the Week (Texas) Special Teams Player of the Week - UA Coaching Staff Middle Tennessee, Texas, USF, Ole Miss, Arkansas

JUNIOR (2023): Returned to his starting punter spot for year three at the Capstone ... also serves as the holder on all kicks ... ranks third in the SEC and fifth nationally with a 48.2 yards per punt average

... accumulated 1,785 yards on 37 punts ... boomed 16 punts of 50-plus yards, including four for 60-plus highlighted by a career-long 67-yarder at Mississippi State ... added to the Ray Guy Award Watch List after week two of this season ... earned Ray Guy Award Punter of the Week recognition following the top-15 matchup with the Longhorns ... selected as a special teams player of the week by the Alabama coaches for his play against Middle Tennessee, Texas, USF, Ole Miss and Arkansas. Middle Tennessee: Called on to punt three times ... accumulated 139 yards on three punts with a long boot of 53 yards ... averaged 46.3 yards per punt and dropped one kick inside the 20. Texas: Totaled 263 yards on five punts against the Longhorns ... averaged 52.6 yards per boot with a career-long 61-yard punt ... pinned UT inside the 20 on three of his kicks. USF: Punted eight times for 369 yards to average 46.1 yards per boot with a long kick of 60 ... pinned the Bulls inside the 20 on four of his punts. Ole Miss: Called on to punt three times in the top-25 matchup ... accumulated 145 yards for an average of 48.3 yards per kick with a long of 56. Mississippi State: Boomed a careerlong 67-yard punt as part of his three boots on the night ... accumulated 160 total yards for an average of 53.3 yards per punt. Texas A&M: Left the game in the second quarter after suffering a lower-body injury ... punted twice for 92 yards with a long of 63 prior to his exit. Arkansas: Averaged 49.9 yards per punt across his seven boots for a combined 349 yards ... five of his punts went for 50-plus with a long of 59 on the day. Tennessee: Punted five times for 218 yards to average 43.6 yards per kick with a long of 52. LSU: Called on to punt just once, sending the boot 50 yards with no return.

BURNIP'S CAREER STATISTICS (AT ALABAMA)											
PUNTS	S					In			Ret.	Net	Net
Year	G-S	No.	Yds	Avg.	Lng	20	50+	Blk	Yds	Yds	Avg.
2021	15-15	48	1,878	39.1	50	15	1	0	79	1,799	37.5
2022	13-13	44	1,861	42.3	58	15	6	0	67	1,794	40.8
2023	9-9	37	1,785	48.2	67	14	16	0	78	1,707	46.1
TOTAL	37-37	129	5,524	42.8	67	44	23	0	224	5,300	41.1

BURNIP'S C	AREER BESTS (AT ALABAMA)
Punts	8 at USF, 2023
Punt Yards	369 at USF, 2023
Long Punt	67 at Mississippi State, 2023
Average	53.3 (three punts) at Mississippi State, 2023



**JERMAINE** BURTON Calabasas, Calif. Calabasas/Georgia

WR / Sr. / 6-0 / 194 / 1L

Reese's Senior Bowl Off. Player of the Week (Texas A&M) Offensive Player of the Week - UA Coaching Staff Texas A&M

SENIOR (2023): Senior wideout in the Tide's deep receiver corps ... leads the SEC and ranks ninth nationally with a 20.7 yards per catch average ... accumulated a team-high 537 yards and five touchdowns across 26 catches ... named the Reese's Senior Bowl Offensive Player of the Week for his play at Texas A&M ... earned offensive player of the week recognition from the Alabama coaching staff for his efforts against the Aggies. Middle Tennessee: Caught three passes for 62 yards with a touchdown ... recorded a long reception of 48 yards for his score. Texas: Totaled two receptions for 58 yards and a touchdown ... found the end zone from 49 yards out. USF: Finished with one reception for seven vards. Ole Miss: Hauled in both targets for a combined 62 yards. Mississippi State: Saw time against the Bulldogs but did not record any stats. Texas A&M: Put together a monster game in Bryan-College Station ... caught an Alabama career-high nine passes for 197 yards and two touchdowns ... converted seven first downs on his other receptions ... averaged 21.9 vards per catch with explosive plays of 45, 21, 15, 46 and 19 yards. Arkansas: Recorded two first downs across his pair of catches for 60 vards with a long reception of 44. Tennessee: Led the Tide receivers with four catches for 62 yards and a touchdown ... converted three first downs to go with his 10-yard score. **LSU:** Caught three passes for 29 yards against the Tigers.

BUF	TON	s c <i>i</i>	AREE	R ST	ATI	STIC	:S (A	T AL	ABA	MA]	
		Rus	hing			Rece	eiving				
Year	G-S	Att.	Yds.	Avg.	TD	LP	Rec.	Yds.	Avg.	TD	LP
2022	13-12	0	0	0.0	0		40	677	16.9	7	52
2022	0.0	0	0	0.0	0		26	E 9 7	20.7	E	E A

TOTAL 22-20 0 0 0.0 0 -- 66 1.214 18.4 12 54

BURTON'S CAREER BESTS (AT ALABAMA)									
Receptions	9 at Texas A&M, 2023								
Receiving Yards	197 at Texas A&M, 2023								
Long Reception	54 vs. Ole Miss, 2023								
Touchdowns	2 (three times); last at Texas A&M, 2023								



||| 30 JIHAAD CAMPBELL

Erial. N.J. IMG Academy

LB / So. / 6-3 / 230 / 1L

- Lott IMPACT Trophy Player of the Week (Tennessee) Nagurski National Player of the Week (Tennessee)
- SEC Defensive Player of the Week (Tennessee)
- **Defensive Player of the Week UA Coaching Staff** Ole Miss, Tennessee

**SOPHOMORE (2023):** Athletic linebacker who spent time on special teams as a freshman ... works in the Tide's middle linebacker rotation ... missed the season opener recovering from injury ... racked up 42 tackles, including three for loss (-8 yards) and half a sack (-2 yards) ... also contributed two quarterback pressures, intercepted a pass with a return of two yards and returned a fumble 24 yards for a touchdown ... named the Nagurski Trophy National Player of the Week and the Lott IMPACT Trophy Player of the Week following the Tennessee game ... also earned SEC Defensive Player of the Week accolades for his output against the Vols ... selected as one of the defensive players of the week by the Alabama coaches for his play against Ole Miss and Tennessee. Texas: Returned from injury to see time at linebacker and on special teams. **USF:** Saw his most extensive playing time to date ... finished with seven tackles, including one for loss (-1 yard). Ole Miss: Stepped up in the absence of Deontae Lawson, entering the game late in the second guarter ... finished second on the Tide defense with seven total tackles. Mississippi State: Led the Tide defense with 14 tackles to double his season output ... made one tackle for loss (-3 yards) and contributed to half a sack (-2 yards) ... also pressured the State guarterback while adding an interception with a two-yard return. Texas A&M: Recorded one tackle and a quarterback hurry against the Aggies. Arkansas: Rotated in at linebacker but did not record any stats. Tennessee: Picked up the fumble forced by Chris Braswell, carrying the ball 24 yards into the end zone to make it a two-score game late in the fourth quarter ... also contributed 10 tackles to rank second on UA, including one for loss (-4 yards). LSU: Recorded three tackles in his start against the Tigers.

CAN	CAMPBELL'S CAREER STATISTICS											
		T	ackle	es				Fun	nbles			
Year	G-S	TT	UT	AT	TFL	QBH	Sacks	FF	FR	PBU	INT	
2022	9-0	1	0	1	0-0	0	0-0	0	0-0	0	0-0	
2023	8-3	42	18	24	3-8	2	0.5-2	0	1-24	0	1-2	
TOTAL	17-3	43	18	25	3-8	2	0.5-2	0	1-24	0	1-2	

### CAMPBELL'S CAREER BESTS

Tackles	14 at Mississippi State, 2023
Tackles for Loss 1	(three times); last vs. Tennessee, 2023
Yards Lost	4 vs. Tennessee, 2023
Sacks	0.5 at Mississippi State, 2023
Yards Lost	2 at Mississippi State, 2023
Quarterback Hurries	1 (twice); last at Texas A&M, 2023
Interceptions	1 at Mississippi State, 2023
Return Yards	2 at Mississippi State, 2023
Fumble Recoveries	1 vs. Tennessee, 2023
Fumble Return Yards	24 vs. Tennessee, 2023
Touchdowns (Fumble Reco	·····



III 71 DARRIAN DALCOURT

Havre de Grace, Md. Saint Frances Academy

OL / Gr. / 6-3 / 320 / 4L

GRADUATE (2023): In this third year as at least a part-time starter along the Crimson Tide's offensive line ... made five starts this season at guard and played in six games ... played 293 snaps and has six knockdown blocks ... missed the Texas A&M and Arkansas games due to a shoulder injury. Middle Tennessee: Started and played 43 snaps as the Crimson Tide rolled up 431 total yards, including 226 rushing and 56 points. Texas: Recorded two knockdown blocks in the top-15 matchup. USF: Opened holes for the Crimson Tide to rush for 203 yards while controlling the fourth guarter at the line of scrimmage. Ole Miss: Registered two knockdown blocks ... helped the Tide rush for 131 yards, including 105 yards from Jase McClellan who averaged 6.2 yards per carry with a touchdown ... did not allow a sack, a pressures, a quarterback hit or miss an assignment ... provided time for Jalen Milroe to throw for 225 yards and a score on 17-of-21 passing. Mississippi State: Opened holes for 193 rushing yards and 357 yards of total offense ... had two knockdown blocks ... did not allow a sack, hurry or guarterback hit. Tennessee: Played two snaps at guard off the bench.



(// **81** 

Scranton, Pa. Lakeland/Maryland

TE / Jr. / 6-5 / 257 / TR

JUNIOR (2023): Productive tight end that transferred to Alabama following two seasons at Maryland ... seen time in nine games with seven starts for the Tide ... totaled 130 yards on seven catches ... also made one tackle ... named to the Mackey Award Watch List, an honor presented to the nation's top tight end. Middle Tennessee: Caught one pass for five yards in his Alabama debut. Texas: Got the start against the Longhorns ... contributed one tackle. **USF:** Hauled in one pass for a 45-yard gain against the Bulls. **Ole Miss:** Combined for 28 yards on two catches in the SEC opener. **Mississippi State:** Converted a first down with his lone reception of 26 yards against the Bulldogs. **Texas A&M:** Got the start in Bryan-College Station but did not record any stats. **Arkansas:** Saw time against the Hogs. **Tennessee:** Caught one pass for a gain of 15 yards and a Tide first down. **LSU:** Converted a first down on his lone reception for a gain of 11 yards.

		Rus	hing		Receiving							
Year	G-S	Att.	Yds.	Avg.	TD	LP	Rec.	Yds.	Avg.	TD	LP	
2023	9-7	0	0	0.0	0		7	130	18.6	0	45	
DIPI	PRE'S	CA	REEF	BES	STS	(AT	ALA	BAN	IA)			
Recep	tions							2 vs.	Ole N	liss,	2023	
Receiv	/ing Ya	rds							45 at	USF,	2023	
Long Reception							45 at USF, 2023					
Tackles						1 vs. Texas, 2023						



DB / Fr. / 6-0 / 203 / HS

- Shaun Alexander Freshman of the Year (Semifinalist)
- SEC Freshman of the Week (Middle Tennessee)
- SEC Freshman of the Week (Mississippi State)
- Shaun Alexander Freshman of the Week (Miss. State) Defensive Player of the Week - UA Coaching Staff Middle Tennessee, Mississippi State

FRESHMAN (2023): Earned the starting strong safety spot for the Tide ... leads UA and ranks fifth in the SEC with 76 stops, including one for loss (-2 yards) ... also broke up a pass, forced a fumble and recorded two interceptions for a combined 11 return yards ... selected as a semifinalist for the Shaun Alexander Freshman of the Year Award ... garnered preseason true freshman All-America accolades from 247 Sports ... named SEC Freshman of the Week for his play against Middle Tennessee and at Mississippi State ... also earned Shaun Alexander Freshman of the Week accolades for his output in Starkville ... selected as one of the Alabama coaching staff's defensive players of the week for his efforts against the Blue Raiders and Bulldogs. Middle Tennessee: Got the start at safety in his first collegiate game for the Crimson Tide ... finished with a team-high eight total tackles, including one for loss (-2 yards) ... helped the UA defense limit MTSU to only 133 yards passing. Texas: Tied for the team-high total for tackles with 10 stops ... also forced a fumble against the Longhorns. USF: Finished with four tackles in the non-conference pairing. Ole Miss: Posted five stops to go with a pass breakup against the Rebels. Mississippi State: Recorded a season-high 13 tackles in Starkville ... added his first career interception, returning the pick 11 yards. Texas A&M: Forced a huge turnover with a highlight-reel interception early in the third quarter ... also contributed seven tackles to rank second on

... also contributed seven tackles to rank second on the Tide defense. **Arkansas:** Tied for the team lead in tackles with seven stops against the Razorbacks. **Tennessee:** Accumulated nine tackles on the day. **LSU:** Led the Crimson Tide defense with a seasonhigh tying 13 tackles.

		Т	ackle	es				Fun	nbles		
Year	G-S	TT	UT	AT	TFL	QBH	Sacks	FF	FR	PBU	INT
2023	9-9	76	48	28	1-2	0	0-0	1	0-0	1	2-1
DOV	VNS'	CA	REE	R BI	ESTS						

TUCKICS	15 ((WICC), last V3. 200, 2025
Tackles for Loss	1 vs. Middle Tennessee, 2023
Yards Lost	2 vs. Middle Tennessee, 2023
Interceptions	1 (twice); last at Texas A&M, 2023
Return Yards	11 at Mississippi State, 2023
Pass Breakups	1 vs. Ole Miss, 2023
Forced Fumbles	1 vs. Texas, 2023



**III 92** JUSTIN EBOIGBE

Forest Park, Ga. Forest Park

DL / R-Sr. / 6-5 / 292 / 3L

 SEC Defensive Lineman of the Week (Texas A&M)
 Defensive Player of the Week - UA Coaching Staff Mississippi State, Texas A&M, Arkansas, Tennessee

REDSHIRT SENIOR (2023): Suffered a seasonending injury in 2022 before redshirting ... returned to full health this spring ... totaled 45 tackles to tie for fourth on UA, including 6.5 for loss (-29 yards) and four sacks (-26 yards) ... also pressured the quarterback four times while breaking up one pass ... named the SEC Defensive Lineman of the Week for his play at Texas A&M ... selected as one of the defensive players of the week by the Alabama coaches for his play against Mississippi State. Texas A&M, Arkansas and Tennessee. Middle Tennessee: Finished with two tackles in his start against the Blue Raiders. Texas: Recorded four tackles, including one for loss (-2 yards), while adding a quarterback hurry. USF: Totaled five tackles in Tampa, including half a sack (-2 yards). Ole Miss: Contributed three stops against the Rebels. Mississippi State: Totaled six stops, including half a sack (-4 yards), to go with a quarterback hurry. Texas A&M: Registered five tackles, including a team-high 1.5 sacks (-10 yards) ... notched the key sack in the Aggies' end zone for a safety to make it a two-score game late. Arkansas: Accumulated five tackles, including half a sack (-6 yards) ... also contributed a pass breakup and one quarterback hurry. Tennessee: Played a key role in helping Alabama shut out the Vols in the second half ... finished with a career-high eight tackles, including 1.5 for loss (-1 yard). LSU: Posted six tackles, including one sack (-4 yards).

### EBOIGBE'S CAREER STATISTICS

		Т	ackle	es			Fumbles					
Year	G-S	TΤ	UT	AT	TFL	QBH	Sacks	FF	FR	PBU	Int	
2019	10-2	10	6	4	3-4	1	1.5-2	0	0-0	0	0-0	
2020	13-9	19	10	9	0.5-1	3	0-0	0	0-0	0	1-4	
2021	15-3	19	8	11	0.5-1	2	0.5-1	0	2-0	2	0-0	
2022	4-0	11	5	6	0.5-0	2	0-0	0	0-0	0	0-0	
2023	9-9	45	17	28	6.5-29	4	4-26	0	0-0	1	0-0	
TOTAL	51-23	104	46	58	11-35	12	6-29	0	2-0	3	1-4	

Tackles	8 vs. Tennessee, 2023
Tackles for Loss	2 vs. Western Carolina, 2019
Yards Lost	10 at Texas A&M, 2023
Sacks	1.5 at Texas A&M, 2023
Yards Lost	10 at Texas A&M, 2023
Quarterback Hurries	1 (12 times); last vs. Arkansas, 2023
Interceptions	1 vs. Georgia, 2020
Return Yards	4 vs. Georgia, 2020
Pass Breakups	1 (three times); last vs. Arkansas, 2023
Fumble Recoveries	1 (twice); last vs. New Mexico State, 2021



# |||69 TERRENCE FERGUSON II

Fort Valley, Ga. Peach

OL / R-So. / 6-4 / 322 / 1L

SOPHOMORE (2023): Powerful offensive lineman who can play center or guard ... made his first career start against USF in Tampa. Middle Tennessee: Came off the bench in the season opener to record 21 snaps ... recorded two knockdown blocks in the win. **USF:** Opened holes for the Crimson Tide to rush for 203 yards while controlling the fourth quarter at the line of scrimmage. Ole Miss: Came off the bench for eight snaps at right guard.



||| 75 WILKIN FORMBY

Tuscaloosa, Ala. Northridge

OL / Fr. / 6-7 / 320 / HS

FRESHMAN (2023): Highly touted offensive line recruit from Tuscaloosa. Middle Tennessee: Came off the bench in the season opener to record two snaps against the Blue Raiders.




**|||95** MONKELL GOODWINE

Upper Marlboro, Md. Rock Creek Christian Aca.

DL / R-So. / 6-4 / 290 / SQ

SOPHOMORE (2023): A depth piece on the Tide's veteran defensive front ... seen time in two games. Middle Tennessee: Rotated in against the Blue Raiders. Mississippi State: Saw time up front in Starkville.



FRESHMAN (2023): Excelled during fall camp to earn himself a spot in the Tide's deep receiver rotation ... seen his playing time continue to increase, working in eight games ... recorded three receptions for 68 yards and a touchdown. Middle Tennessee: Caught one pass for five yards in his Alabama debut. USF: Saw extended minutes at wideout against the Bulls. Ole Miss: Notched his first career touchdown as part of his two catches for 63 yards ... made a highlight reel catch in the back of the end zone for a 33-yard score. Mississippi State: Saw time against the Bulldogs but did not record any stats. Texas A&M: Earned playing time in Bryan-College Station. Arkansas: Targeted twice on the day but did not record a catch. Tennessee: Saw time at wideout against the Vols. LSU: Earned snaps on offense in the top-15 matchup.

### HALE'S CAREER STATISTICS

WR / Fr. / 6-1 / 189 / HS

		Rus	shing					Rece	eiving		
Year	G-S	Att.	Yds.	Avg.	TD	LP	Rec.	Yds.	Avg.	TD	LP
2023	8-0	0	0	0.0	0		3	68	22.7	1	33

HALE'S CAREER BESTS	S
Receptions	2 vs. Ole Miss, 2023
Receiving Yards	63 vs. Ole Miss, 2023
Long Reception	33 vs. Ole Miss, 2023
Touchdowns	1 vs. Ole Miss, 2023



WR / Fr. / 6-1 / 200 / HS

FRESHMAN (2023): A talented wideout who provides the Crimson Tide with depth at receiver. Middle Tennessee: Saw time against the Blue Raiders for his first collegiate action.

### HAMILTON'S CAREER STATISTICS

		Rus	hing					Rece	eiving		
Year	G-S	Att.	Yds.	Avg.	TD	LP	Rec.	Yds.	Avg.	TD	LP
2023	1-0	0	0	0.0	0		0	0	0.0	0	



Buford. Ga.

### RB / Fr. / 5-11 / 205 / HS

FRESHMAN (2023): One of the top running back prospects who enrolled early and excelled during spring ball ... contributes on special teams while also working at tailback ... carried 10 times for 61 yards with a long rush of 16 ... also made one tackle. Middle Tennessee: Made his Alabama debut against the Blue Raiders ... averaged 7.3 yards per carry on four rushes for 29 yards. **USF:** Saw time on special teams in the non-conference pairing. Ole Miss: Worked on special teams against the Rebels. Mississippi State: Totaled 22 yards on four rushes in Starkville ... also contributed one tackle on special teams. Texas A&M: Saw time on special teams against the Aggies. Arkansas: Carried twice for 11 combined yards. Tennessee: Worked on the Tide's special teams units. LSU: Saw time on special teams against the Tigers.

HAY	NES'	CAR	EER	STA	TIST	ICS					
		Rus	hing					Rece	eiving		
Year	G-S	Att.	Yds.	Avg.	TD	LP	Rec.	Yds.	Avg.	TD	LP
2023	8-0	10	62	6.2	0	16	0	0	0.0	0	

### HAYNES' CAREER BESTS

Rushes	4 (twice); last at Mississippi State, 2023
Rushing Yards	29 vs. Middle Tennessee, 2023
Long Rush	16 vs. Middle Tennessee, 2023
Tackles	1 at Mississippi State, 2023



WR / So. / 6-1 / 185 / 1L

SOPHOMORE (2023): Returned to the field after spending the first part of the season recovering from injury ... contributes on special teams while also working at wideout. Texas A&M: Made his sophomore debut against the Aggies. Arkansas: Saw time on special teams. Tennessee: Worked on special teams against the Vols. LSU: Earned snaps on special teams in the top-15 matchup.

		Rus	shing					Rece	eiving		
Year	G-S	Att.	Yds.	Avg.	TD	LP	Rec.	Yds.	Avg.	TD	LP
2022	13-0	0	0	0.0	0		1	14	14.0	0	14
2023	4-0	0	0	0.0	0		0	0	0.0	0	
TOTAL	17-0	0	0	0.0	0		0	0	0.0	0	14
кіско	FF RE	TURI	NS								
		G	N	lo.	Ya	rds	A	vg.	TD		LP
Year		U									
		2		1		8	8	.0	0		8
Year 2022 HEN	DERS	2	-			0	0		0		8

Receiving Yards	14 vs. Austin Peay, 2022
Long Reception	14 vs. Austin Peay, 2022
Kickoff Returns	1 vs. Austin Peay, 2022
Kickoff Return Yards	8 vs. Austin Peay, 2022
Long Kickoff Return	8 vs. Austin Peay, 2022
Tackles	1 (three times); last vs. Auburn, 2022



|||48 **KNEELAND** HIBBETT

Florence, Ala. Florence

SN / Jr. / 6-2 / 245 / 2L

JUNIOR (2023): The Crimson Tide's starting long snapper ... earned the starting job as a true freshman and resumed his role this season ... named to the Mannelly Award Watch List, presented since 2019 to the nation's top long snapper.



LSU

FRESHMAN (2023): Came to UA as a two-way player and has settled in at defensive back ... contributes on special teams ... selected as one of the special teams players of the week by the Alabama coaching staff for his play against LSU. Middle Tennessee: Saw his first collegiate action against the Blue Raiders. Arkansas: Worked on special teams in the Homecoming game. Tennessee: Saw time on kickoff coverage against the Volunteers. LSU: Continued his solid play on special teams ... recorded one solo stop on kickoff coverage.

HUE	BAR	D'S	CA	<b>SEE</b>	R ST/	ATIST	ICS				
		Т	ackle	es				Fun	bles		
Year	G-S	TT	UT	AT	TFL	QBH	Sacks	FF	FR	PBU	INT
2023	4-0	1	1	0	0-0	0	0-0	0	0-0	0	0-0

### **HUBBARD'S CAREER BESTS**

Tackles



///**28** JUSTIN JEFFERSON

1 vs. LSU. 2023

Memphis, Tenn. Bartlett/Pearl River C.C.

LB / Jr. / 6-1 / 225 / TR

JUNIOR (2023): Athletic linebacker who came to Tuscaloosa from the junior college ranks ... works on special teams while also seeing time at linebacker

... totaled three tackles and a forced fumble. Middle Tennessee: Saw his first action as a member of the Crimson Tide. Texas: Earned snaps on special teams against the Longhorns. USF: Worked on special teams in Tampa. Ole Miss: Forced a fumble with a huge hit on special teams. Mississippi State: Made one tackle on kickoff coverage against the Bulldogs. Texas A&M: Saw time on special teams in Bryan-College Station. Arkansas: Recorded one tackle on kickoff coverage. Tennessee: Worked on special teams against the Volunteers. LSU: Saw time on special teams.

JEFFERSON'S CAREER STATISTICS (AT ALABAM Tackles Fumbles											
Year	G-S	TT	UT	AT	TFL	QBH	Sacks	FF	FR	PBU	INT
2023	9-0	3	2	1	0-0	0	0-0	1	0-0	0	0-0
JEFFERSON'S CAREER BESTS (AT ALABAMA)											

1 (three times); last vs. Arkansas, 2023 Forced Fumbles 1 vs. Ole Miss. 2023 **|||96** TIM



**Defensive Player of the Week - UA Coaching Staff** Texas A&M

SOPHOMORE (2023): Powerful defensive lineman who worked to get his weight down this spring ... earned a starting spot at nose tackle this fall ... totaled 30 tackles, including 1.5 for loss (-7 yards) and one sack (-6 yards) ... also registered six quarterback hurries ... selected as one of the defensive players of the week by the Alabama coaches for his play at Texas A&M. Middle Tennessee: Made his first career start against the Blue Raiders. Texas: Recorded five tackles and a quarterback hurry in the top-15 matchup. USF: Rotated in along the defensive line ... finished with one stop against the Bulls. Ole Miss: Totaled a team-high three quarterback hurries to go with three tackles in the SEC opener. Mississippi State: Recorded three tackles in his start against the Bulldogs. Texas

A&M: Led the Tide defense with eight tackles, including one sack (-6 yards). Arkansas: Finished with four tackles and a quarterback hurry in the Homecoming matchup. Tennessee: Contributed three tackles, including half a stop for loss (-1 yard), while adding one guarterback hurry. LSU: Collected three tackles against the Tigers.

KEE	NAN	III's	S C/	<b>ARE</b>	ER ST	ATIS	TICS				
		Т	ackle	Fumbles							
Year	G-S	TT	UT	AT	TFL	QBH	Sacks	FF	FR	PBU	INT
2022	2-0	1	0	1	0.5-0	0	0-0	0	0-0	0	0-0
2023	9-8	30	12	18	1.5-7	6	1-6	0	0-0	0	0-0
TOTAL	11-8	31	12	19	2-7	6	1-6	0	0-0	0	0-0

KEENAN III'S CAREER BESTS							
Tackles	8 at Texas A&M, 2023						
Tackles for Loss	1 at Texas A&M, 2023						
Yards Lost	6 at Texas A&M, 2023						
Sacks	1 at Texas A&M, 2023						
Yards Lost	6 at Texas A&M, 2023						
Quarterback Hurries	3 vs. Ole Miss, 2023						



Quincy, Fla. Amos P. Godby/UAB

DB / Gr. / 6-2 / 210 / TR

GRADUATE (2023): Versatile defensive back transfer who came to Tuscaloosa from UAB ... earned a starting spot in the secondary this fall ... ranks third on UA with 46 total tackles, including 1.5 for loss (-2 yards) ... also broke up a pass and recorded one interception with a return of 13 yards. Middle Tennessee: Had his night cut short due to injury in the start against  ${\sf MTSU}$  ... picked off a pass and returned it 13 yards for the Tide's first turnover of the year ... also recorded four tackles prior to his exit. Texas: Came back from injury to post seven tackles against the Longhorns. USF: Finished with four tackles in Tampa. Ole Miss: Recorded five stops against the Rebels. Mississippi State: Totaled nine tackles in Starkville. Texas A&M: Finished with two tackles on the day. Arkansas: Tied for the team lead with seven tackles, including a team-high 1.5 for loss (-2 yards). Tennessee: Recorded seven stops against the Vols. LSU: Left the game just before halftime with a lower body injury ... notched one tackle and a pass breakup prior to his exit.

KEY	KEY'S CAREER STATISTICS (AT ALABAMA)											
		Fum	nbles									
Year	G-S	TT	UT	AT	TFL	QBH	Sacks	FF	FR	PBU	INT	
2023	9-9	46	23	23	1.5-2	0	0-0	0	0-0	1	1-13	

KEY'S CAREER BESTS (AT ALABAMA)						
Tackles	9 at Mississippi State, 2023					
Tackles for Loss	1.5 vs. Arkansas, 2023					
Yards Lost	2 vs. Arkansas, 2023					
Interceptions	1 vs. Middle Tennessee, 2023					
Return Yards	13 vs. Middle Tennessee, 2023					
Pass Breakups	1 vs. LSU, 2023					
······································	=					



||| 12 ANTONIO KITE

Anniston, Ala. Anniston

DB / R-Fr. / 6-1 / 182 / RS

REDSHIRT FRESHMAN (2023): Redshirted in his first season after seeing time in two games ... provides the Tide with depth in a veteran secondary. Middle Tennessee: Saw time against the Blue Raiders. Tennessee: Worked on special teams against the Volunteers.

KITE	KITE'S CAREER STATISTICS										
		Т	ackle	Fumbles							
Year	G-S	TT	UT	AT	TFL	QBH	Sacks	FF	FR	PBU	INT
2022	2-0	0	0	0	0-0	0	0-0	0	0-0	0	0-0
2023	2-0	0	0	0	0-0	0	0-0	0	0-0	0	0-0
TOTAL	4-0	0	0	0	0-0	0	0-0	0	0-0	0	0-0





TE / Jr. / 6-5 / 250 / 1L

JUNIOR (2023): Came to Alabama from the junior college ranks ... seen time in nine games. Middle **Tennessee:** Saw time on offense and special teams against the Blue Raiders. Texas: Earned minutes in the top-15 matchup. USF: Worked on special teams against the Bulls. Ole Miss: Continued his role on special teams. Mississippi State: Saw time on special teams in Starkville. Texas A&M: Recorded snaps on special teams. Arkansas: Earned playing time against the Hogs. Tennessee: Worked on special teams. LSU: Continued his work on special teams in the top-15 matchup.

KITS	ELM	AN'S	S CA	REER	ST	ATIS	STIC	s (A1	r al <i>i</i>	ABA	MA)
		Rus	hing					Rece	eiving		
Year	G-S	Att.	Yds.	Avg.	TD	LP	Rec.	Yds.	Avg.	TD	LP
2022	6-0	0	0	0.0	0		2	18	9.0	0	13
2023	9-0	0	0	0.0	0		0	0	0.0	0	
TOTAL	15-0	0	0	0.0	0		2	18	9.0	0	13

KITSELMAN'S CAREER BESTS (AT ALABAMA)						
Receptions	2 vs. Utah State, 2022					
Receiving Yards	18 vs. Utah State, 2022					
Long Reception	13 vs. Utah State, 2022					



KEANU KOHT

||| 19

Vero Beach, Fla. Vero Beach

LB / R-So. / 6-4 / 232 / SQ

SOPHOMORE (2023): Battled injuries his first two seasons at the Capstone ... returned to full strength this fall. Middle Tennessee: Recorded two tackles. including one for loss (-1 yard) against the Blue Raiders.

KOH	KOHT'S CAREER STATISTICS										
		T	ackle	Fumbles							
Year	G-S	TT	UT	AT	TFL	QBH	Sacks	FF	FR	PBU	INT
2022	4-0	0	0	0	0-0	0	0-0	0	0-0	0	0-0
2023	1-0	2	1	1	1-1	0	0-0	0	0-0	0	0-0
TOTAL	5-0	2	1	1	1-1	0	0-0	0	0-0	0	0-0

### KOHT'S CAREER BESTS

Tackles	2 vs. Middle Tennessee, 2023
Tackles for Loss	1 vs. Middle Tennessee, 2023
Yards Lost	1 vs. Middle Tennessee, 2023



DL / R-Jr. / 6-3 / 275 / 1L

JUNIOR (2023): Expanded his role along the Tide's defensive front to see time in all nine games this season ... recorded six tackles, including 1.5 sacks (-12 yards) ... also notched three guarterback hurries to go with one pass breakup. Middle Tennessee: Saw time in the season opener. Texas: Rotated in along the defensive line in the top-15 matchup. USF: Totaled one stop against the Bulls. Ole Miss: Worked along the defensive front in the SEC opener. Mississippi State: Finished with two tackles, including half a sack (-1 yard) ... also broke up one pass and pressured the State quarterback twice. Texas A&M: Recorded one quarterback hurry against the Aggies. Arkansas: Totaled three tackles, including one sack (-11 yards). Tennessee: Rotated in along the defensive front against the Vols. LSU: Saw time along the defensive line in the top-15 pairing.

LAT	НАМ	'S C	AR	EER	STAT	ISTI	CS				
		Т	ackle	Fumbles							
Year	G-S	TT	UT	AT	TFL	QBH	Sacks	FF	FR	PBU	INT
2020	1-0	0	0	0	0-0	0	0-0	0	0-0	0	0-0
2021	4-0	1	1	0	0-0	0	0-0	0	0-0	0	0-0
2022	12-0	4	1	3	0-0	2	0-0	0	0-0	0	0-0
2023	9-0	б	2	4	1.5-12	3	1.5-12	0	0-0	1	0-0
TOTAL	26-0	11	4	7	1.5-12	5	1.5-12	0	0-0	1	0-0

### LATHAM'S CAREER BESTS

Tackles	3 vs. Arkansas, 2023
Tackles for Loss	1 vs. Arkansas, 2023
Yards Lost	11 vs. Arkansas, 2023
Sacks	1 vs. Arkansas, 2023
Yards Lost	11 vs. Arkansas, 2023
Quarterback Hurries	2 at Mississippi State, 2023
Pass Breakups	1 at Mississippi State, 2023



|||65 LATHAM

Oak Creek, Wis. IMG Academy

OL / Jr. / 6-6 / 360 / 2L

SEC Offensive Lineman of the Week (Arkansas) **Offensive Player of the Week - UA Coaching Staff** Mississippi State, Arkansas, LSU

JUNIOR (2023): Laid claim to the starting job at right tackle last season and returned to that role this fall ... used the offseason to add weight and reduce body fat ... started all nine games this season at right tackle and 21 for his career ... has 30 knockdown blocks across 578 snaps of his junior campaign for an average of 3.3 per contest ... allowed just two sacks in 287 pass sets ... selected to the Outland Trophy Watch List, presented annually to the nation's top interior lineman ... earned preseason first team All-America recognition from CBS Sports

... also tabbed as a preseason second team All-American by the Associated Press, Pro Football Focus and Walter Camp ... selected as the SEC Offensive Lineman of the Week following his play against Arkansas ... named an Alabama offensive player of the week following the Mississippi State and Arkansas victories ... joined the entire line who was recognized by the Tide coaches after the LSU game. Middle Tennessee: Recorded five knockdown blocks ... helped the Tide rush for 226 yards while accounting for 431 yards of total offense and 56 points. Texas: Recorded three knockdown blocks against the Longhorns. USF: Opened holes for the Crimson Tide to rush for 203 yards while controlling the game in the fourth guarter at the line of scrimmage ... surrendered one sack and recorded two knockdown blocks. Ole Miss: Registered five knockdown blocks ... helped the Tide rush for 131 yards, including 105 yards from Jase McClellan who averaged 6.2 yards per carry with a touchdown ... did not allow a sack, a pressures a quarterback hit or miss an assignment ... provided time for Jalen Milroe to throw for 225 yards and a score on 17-of-21 passing. Mississippi State: Opened holes for 193 rushing yards and 357 yards of total offense ... set a career-high with seven knockdown blocks .. did not allow a sack, hurry or quarterback hit ... did not miss an assignment on the night. Texas A&M: Helped spark the Alabama offense in the second half as the Tide scored 14 third-guarter points to take control of the game ... recorded a team-high five knockdown blocks ... allowed one sack. Arkansas: Opened holes for 177 rushing yards and provided time for another 238 through the air ... blocked for 83 yards from McClellan, 68 from Roydell Williams and 40 from Jam Miller ... did not allow a sack, pressure or quarterback hit. Tennessee: Anchored

the Crimson Tide's offensive front in a 34-20 win over the Vols ... had one knockdown block ... opened holes for 138 rushing yards ... helped McCellan rush for 115 yards and a touchdown ... did not allow a sack, pressure or quarterback hit. LSU: Opened holes for a season-high 303 rushing yards gained with a net of 288 yards and six rushing touchdowns ... had two knockdown blocks ... did not allow a sack or guarterback hit ... provided time for Milroe to throw for 219 yards on 15-of-23 passing ... blocked for a school-record four rushing touchdowns by a quarterback and 155 yards rushing by Milroe who finished with 374 yards of offense ... the entire line was named offensive players of the week by the Crimson Tide coaching staff after helping to compile a season-high 507 yards of offense.



/// **19** kendrick LAW

Shreveport, La. Captain Shreve

WR / So. / 5-11 / 201 / 1L

#### Special Teams Player of the Week - UA Coaching Staff Middle Tennessee, Texas, Mississippi State, LSU

SOPHOMORE (2023): Talented wideout who also plays a key role on special teams ... caught seven passes for 79 yards ... added 11 kick returns for a combined 273 yards with a long of 30 ... also made one tackle on special teams ... named a special teams player of the week by the UA coaching staff for his play against Middle Tennessee, Texas, Mississippi State and LSU. Middle Tennessee: Made his first appearance at kick returner, bringing back one kick for a gain of 23 yards ... also had an impact on the Tide's coverage teams while seeing action at wideout. Texas: Returned one kickoff for a gain of 18 yards ... also saw snaps at wide receiver. Ole Miss: Made his way back to the field after missing the USF contest due to illness ... caught two passes for 11 yards against the Rebels. Mississippi State: Combined for 54 yards on two kickoff returns with a long return of 30 on the game's first play ... added one reception for five yards from his wideout spot. Texas A&M: Returned three kickoffs for 80 yards with a long return of 30 ... also saw time at receiver. Arkansas: Contributed one tackle on punt coverage. Tennessee: Caught two passes for 38 yards from his receiver post ... added one kickoff return for a gain of 21. LSU: Combined for 77 yards on three kickoff returns with a long gain of 30 ... added two receptions for 25 yards.

LAW	LAW'S CAREER STATISTICS										
		Rus	hing					Rece	eiving		
Year	G-S	Att.	Yds.	Avg.	TD	LP	Rec.	Yds.	Avg.	TD	LP
2022	11-0	0	0	0.0	0		8	103	12.9	0	39
2023	8-2	0	0	0.0	0		7	79	11.3	0	34
TOTAL	19-2	0	0	0.0	0		15	182	12.1	0	39
IUIAL	172	•	•	0.0	•		10	102	12.1	•	`

#### **KICKOFF RETURNS**

Year	G	No.	Yards	Avg.	TD	LP
2023	8	11	273	24.8	0	30

### LAW'S CAREER BESTS

Receptions				
Receiving Yards				
Long Reception				
Kickoff Returns				
<b>Kickoff Return Yards</b>				
Long Kickoff Return				
Tackles				

3 at Ole Miss, 2022 52 vs. Auburn, 2022 39 vs. Auburn, 2022 3 (twice); last vs. LSU, 2023 80 at Texas A&M, 2023 30 (twice); last vs. LSU, 2023 2 vs. Kansas State, 2022



LB / R-So. / 6-2 / 230 / 1L

#### Butkus Award (Semifinalist)

Defensive Player of the Week - UA Coaching Staff Middle Tennessee, Texas, USF, Tennessee

SOPHOMORE (2023): Took control of a starting middle linebacker role this fall ... recorded 52 tackles to rank second on UA, including 3.5 for loss (-21 yards) and two sacks (-18 yards) ... added four quarterback hurries and a pair of pass breakups ... semifinalist for the Butkus Award, which is presented annually to the nation's top linebacker ... named to the watch list for the Butkus to start the season ... selected as one of the defensive players of the week by the Crimson Tide coaching staff for his play against Middle Tennessee, Texas, USF and Tennessee. Middle Tennessee: Directed an Alabama defense that allowed just 78 yards rushing and only 211 yards of total offense ... contributed seven tackles, including a team-high two for loss (-14 yards) ... also registered one sack (-12 yards) and a quarterback hurry. Texas: Finished second on UA with eight total tackles. USF: Recorded a teambest and career-high 10 tackles, including 1.5 for loss (-7 yards) and one sack (-6 yards). Ole Miss: Exited the game after suffering an injury midway through the second quarter ... totaled one tackle and a quarterback hurry prior to his departure. Texas A&M: Returned to action after missing the Mississippi State contest ... recorded five tackles and a pass breakup against the Aggies. Arkansas: Directed a Tide defense that limited the Hogs to only 250 vards of total offense ... finished with six tackles on the day. Tennessee: Led UA with 12 total stops ... also broke up one pass and added a quarterback hurry. LSU: Had his night cut short due to injury ... recorded three tackles and a quarterback hurry prior to his exit.

LAV	LAWSON'S CAREER STATISTICS										
		T	ackle	Fumbles							
Year	G-S	TT	UT	AT	TFL	QBH	Sacks	FF	FR	PBU	INT
2021	4-0	0	0	0	0-0	0	0-0	0	0-0	0	0-0
2022	11-4	51	24	27	2.5-7	0	0-0	0	0-0	4	0-0
2023	8-8	52	22	30	3.5-21	4	2-18	0	0-0	2	0-0
TOTAL	23-12	103	46	57	6-28	4	2-18	0	0-0	6	0-0

### LAWSON'S CAREER BESTS

Tackles Tackles for Loss Yards Lost Sacks Yards Lost Quarterback Hurries Pass Breakups 12 vs. Tennessee, 2023 2 vs. Middle Tennessee, 2023 14 vs. Middle Tennessee, 2023 1 (twice); last at USF, 2023 12 vs. Middle Tennessee, 2023 1 (four times); last vs. LSU, 2023 2 at Ole Miss, 2022





New Iberia, La. Westgate

TE / R-Fr. / 6-5 / 255 / RS

**SOPHOMORE (2023):** Redshirted in his first season at the Capstone ... worked to expand his role at tight end this year ... seen time in nine games with one start. **Middle Tennessee:** Made his first career start in the season opener. **Texas:** Saw time against the Longhorns but did not record any stats. **USF:** Earned snaps on offense in Tampa. **Ole Miss:** Worked on offense in the SEC opener. **Mississippi State:** Saw time on offense and special teams against the Bulldogs. **Texas A&M:** Contributed on offense and special teams. **Arkansas:** Earned snaps on offense and special teams against the Hogs. **Tennessee:** Saw time against the Volunteers. **LSU:** Worked on offense and special teams in the top-15 matchup.

LEW	LEWIS JR'S CAREER STATISTICS										
		Rus	hing					Rece	eiving		
Year	G-S	Att.	Yds.	Avg.	TD	LP	Rec.	Yds.	Avg.	TD	LP
2022	5-0	0	0	0.0	0		0	0	0.0	0	
2023	9-1	0	0	0.0	0		0	0	0.0	0	
TOTAL	14-1	0	0	0.0	0		0	0	0.0	0	



DB / R-Fr. / 6-1 / 186 / RS

**REDSHIRT FRESHMAN (2023):** Making an impact on special teams while providing depth in the Tide's deep defensive back group ... totaled two tackles on the season. **Middle Tennessee:** Recorded two tackles against the Blue Raiders. **Texas:** Worked on defense and special teams in the top-15 contest. **USF:** Saw time against the Bulls. **Ole Miss:** Earned snaps on defense and special teams in the SEC opener. **Mississippi State:** Contributed to the special teams efforts in Starkville. **Texas A&M:** Saw time on special teams. **Arkansas:** Worked on special teams in the Homecoming matchup. **Tennessee:** Earned snaps on special teams. **LSU:** Saw time on special teams against the Tigers.

MARSHALL'S CAREER STATISTICS (AT ALABAMA)

Tackles

Yards Lost

### LITTLE II'S CAREER STATISTICS

		Т	ackle	Fumbles							
Year	G-S	TT	UT	AT	TFL	QBH	Sacks	FF	FR	PBU	INT
2022	3-0	0	0	0	0-0	0	0-0	0	0-0	0	0-0
2023	9-0	2	1	1	0-0	0	0-0	0	0-0	0	0-0
TOTAL	12-0	2	1	1	0-0	0	0-0	0	0-0	0	0-0

### LITTLE II'S CAREER BESTS

2 vs. Middle Tennessee, 2023 Tackles



## |||89 TΥ LOCKWOOD

Thompson's Station, Tenn. Independence

TE / Fr. / 6-5 / 234 / HS

FRESHMAN (2023): Big-bodied tight end who joined the Crimson Tide in the latest recruiting group. Middle Tennessee: Saw his first collegiate action in the season opener.

LOC	KWO	00'8	S CA	REER	ST	ATIS	TIC	S			
		Rus	shing		Receiving						
Year	G-S	Att.	Yds.	Avg.	TD	LP	Rec.	Yds.	Avg.	TD	LP
2023	1-0	0	0	0.0	0		0	0	0.0	0	

K	

Homerville, Ga.

Clinch County/Georgia

MARSHALL

||| 17

TREZMEN

LB / R-Sr. / 6-1 / 236 / TR

### **Defensive Player of the Week - UA Coaching Staff** Mississippi State

SENIOR (2023): Talented veteran who transferred in from Georgia ... immediately stepped into the middle linebacker spot ... recorded 41 total tackles, including 3.5 for loss (-18 yards) and 2.5 sacks (-18 yards) ... also registered one quarterback pressure ... selected as one of the defensive players of the week by the UA coaching staff for his play at Mississippi State. Middle Tennessee: Recorded four tackles in his first start as a member of the Crimson Tide. Texas: Tied for the team-high total for tackles with 10 stops. USF: Recorded four stops against the Bulls, including half a tackle for loss. Ole Miss: Finished with three tackles in the SEC opener. Mississippi State: Totaled nine tackles in Starkville. including a team-high two for loss (-11 yards) and 1.5 sacks (-11 yards). Texas A&M: Notched five tackles and a quarterback hurry against the Aggies. Arkansas: Finished with six total tackles, including one sack (-7 yards) on the day. LSU: Recorded one tackle against the Tigers.

Year	G-S	TT	UT	AT	TFL	QBH	Sacks	FF	FR	PBU	INT
2023	8-7	41	18	23	3.5-18	1	2.5-18	0	0-0	0	0-0
MA	<b>RSHA</b>	LL'	S C/	ARE	ER BI	ESTS	[AT A	LA	BAN	IA)	
Tackle	es							10	vs. T	'exas,	2023
Tackle	es for	Loss					2 at Mis	siss	ippi :	State,	2023
Yards	Lost					1	1 at Mis	siss	ippi	State,	2023
Sacks						1.	5 at Mis	siss	ippi :	State,	2023

Fumbles

11 at Mississippi State, 2023



RB / Sr. / 5-11 / 212 / 3L

#### Earl Campbell Tyler Rose Honor Roll (Tennessee) Offensive Player of the Week - UA Coaching Staff USF, Ole Miss, Mississippi State, Tennessee

**SENIOR (2023):** Stepped into the starting role at running back as a senior ... leads the Crimson Tide with 136 carries and 632 yards to go with five rushing touchdowns ... also added 11 receptions for 114 yards ... selected to the Maxwell Award Watch List ... named to the Earl Campbell Tyler Rose Award Watch List, which is presented each year to the top player from Texas ... named to the Earl Campbell Tyler Rose Honor Roll for his play against Tennessee

... earned offensive player of the week recognition from the UA coaching staff for his play against USF, Ole Miss, Mississippi State and Tennessee. Middle Tennessee: Made the start against the Blue Raiders ... rushed a team-high 10 times for 39 yards and a score ... found the end zone from one-yard out with a long rush of 20 on the night. **Texas:** Paced the Tide with 45 yards on 12 carries ... also added one catch for a 12-yard gain and a first down. USF: Totaled 74 yards on 13 rushes to average 5.7 yards per carry ... helped the Tide rack up 203 rushing yards on the afternoon ... added one reception for a six-yard gain. Ole Miss: Led the Crimson Tide with 17 rushes for 105 yards and a touchdown ... averaged 6.2 yards per carry, including an eight-yard score to go with a long rush of 22 ... added two receptions for 12 yards. Mississippi State: Carried 15 times for 63 yards and a score ... added two receptions for 25 yards. Texas A&M: Accumulated 45 yards on 12 carries

... also contributed two receptions for six yards, including the game-clinching catch that resulted in an eight-vard gain and a first down on the Tide's final drive. Arkansas: Rushed 16 times for 83 yards with a long gain of 18 ... added one reception for a five-yard gain. Tennessee: Put together a standout performance against the Vols as the Crimson Tide leaned on him in the run game ... carried the ball a career-high 27 times for 115 yards and a touchdown ... had a long rush of 29 and converted five first downs while averaging 4.3 yards per tote ... also caught one pass for a gain of six. LSU: Totaled 63 yards and a touchdown on 14 carries ... also converted a first down with his explosive 42-yard reception.

WICO			shing			ATISTICS Receiving					
Year	G-S	Att.	Yds.	Avg.	TD	LP	Rec.	Yds.	Avg.	TD	LP
2020	13-0	23	245	10.7	2	80	1	1	1.0	0	1
2021	5-1	40	191	4.8	1	27	10	97	9.7	3	21
2022	13-4	112	655	5.8	7	81	14	174	12.4	3	65
2023	9-9	136	632	4.6	5	29	11	114	10.4	0	42
TOTAL	40-14	311	1,723	5.5	15	81	36	386	10.7	6	65
кіско	FF RE	TURI	NS								
Voar		C	N	lo	V-	rde	Δ.	u a	тп		ID

Year	G	No.	Yards	Avg.	TD	LP
2020	6	0	0	0.0	0	
2021	2	0	0	0.0	0	
TOTAL	8	0	0	0.0	0	

### McCLELLAN'S CAREER BESTS

Rushes	27 vs. Tennessee, 2023
Rushing Yards	156 vs. Austin Peay, 2022
Long Rush	81 at Texas, 2022
Touchdowns	2 vs. Austin Peay, 2022
Receptions	4 at Florida, 2021
Receiving Yards	74 at LSU, 2022
Long Reception	65 at LSU, 2022
Touchdowns	2 vs. Utah State, 2022
Tackles	2 vs. Mercer, 2021
Touchdowns (Blocked Punt)	1 vs. Mercer, 2021



# ///1 KOOL-AID McKINSTRY

Birmingham, Ala. **Pinson Valley** 

DB / Jr. / 6-1 / 195 / 2L

- Jim Thorpe Award (Semifinalist) Defensive Player of the Week - UA Coaching Staff
  - Ole Miss
- Special Teams Player of the Week UA Coaching Staff Middle Tennessee

JUNIOR (2023): One of the nation's top corners ... also serves as the Tide's punt returner who is a threat every time he touches the ball ... broken up five passes to go with 21 tackles, including one for loss (-2 yards) ... also returned 11 punts for 58 combined yards with a long gain of 33 ... selected as a semifinalist for the Jim Thorpe Award, presented each year to the nation's top defensive back ... earned midseason All-America honors at corner from CBS Sports and USA Today while being named to the Associated Press' first team ... selected to the watch lists for the Bednarik, Lott and Nagurski - all presented to the nation's top defender

... also tabbed to the Thorpe Award Watch List, an award that recognizes the top defensive back in college football ... named to the Walter Camp Player of the Year Watch List ... a preseason first team All-American by the AP, CBS, Pro Football Focus, Sports Illustrated and Walter Camp ... also tabbed as a second-teamer by PFF at return specialist ... one of ESPN.com's preseason All-Americans ... selected as one of the UA coaching staff's special teams players of the week for his efforts against Middle Tennessee ... named a defensive player of the week by the Tide coaches for his play against Ole Miss. Middle Tennessee: Returned five punts for a combined 66 yards ... recorded a long return of 33 yards to set up an eventual Crimson Tide touchdown ... also contributed three tackles from his starting corner spot on defense. Texas: Totaled five tackles



and a pass breakup against the Longhorns. USF: Recorded one tackle and a pass breakup in the non-conference pairing. Ole Miss: Helped UA's secondary limit the high-powered Rebel offense to only 245 yards passing and 10 total points ... recorded three tackles, including one for loss (-2 yards), while adding a pass breakup. Mississippi State: Did not allow a completion on the night, breaking up one pass ... played a key role in limiting the Bulldogs to only 107 yards passing. Texas A&M: Registered five tackles on the day. Arkansas: Returned one punt for a gain of 11 yards ... added one tackle from his corner post. Tennessee: Broke up one pass and added two tackles against the Vols ... also returned one punt for no gain. LSU: Posted one tackle on the night.

#### MCKINSTRY'S CAREER STATISTICS Fumbles Tackles Year G-S TT UT AT TFL QBH Sacks FF FR PBU INT 2021 15-6 26 9 17 1-13 0 1-13 0 0-0 2022 13-13 35 29 6 2-16 0 1-12 0 0-0 15 1-26 1-2 0 0-0 5 0-0 2023 9-9 21 16 5 0 0-0 TOTAL 37-28 82 54 28 4-31 0 2-25 0 0-0 21 2-26

PUNT RETURNS										
Year	G	No.	Yards	Avg.	TD	LP				
2022	13	21	332	15.8	0	45				
2023	9	11	58	5.3	0	33				
TOTAL	22	32	390	12.2	0	45				

Tackles	7 at Texas, 2022
Tackles for Loss	1 (four times); last vs. Ole Miss, 2023
Yards Lost	13 at Auburn, 2021
Sacks	1 (twice); last at Texas, 2022
Yards Lost	13 at Auburn, 2021
Interceptions	1 (twice); last vs. Austin Peay, 2022
Return Yards	26 vs. Austin Peay, 2022
Pass Breakups	4 vs. Mississippi State, 2022
Punt Returns	5 (twice); last vs. Middle Tennessee, 2023
Punt Return Yards	136 vs. ULM, 2022
Long Punt Return	45 at Arkansas, 2022



|||56 SFTH McLAUGHLIN

Buford, Ga. Buford

OL / Sr. / 6-4 / 305 / 2L

### Offensive Player of the Week - UA Coaching Staff LSU

SENIOR (2023): Alabama's starting center the second half of last season ... returned to his starting role along the Tide's veteran offensive front ... started all nine games at center for the Crimson Tide ... named to the watch list for the Rimington Trophy which goes to the nation's top center each season. Middle Tennessee: Opened holes for the Crimson Tide to rush for 226 yards while accounting for 431 yards of total offense and 56 points. Texas: Recorded the highest grade along the offensive line against the Longhorns. USF: Opened holes for the Crimson Tide to rush for 203 yards while controlling the game at the line of scrimmage all fourth guarter. Ole Miss: Registered two knockdown blocks ... helped the Tide rush for 131 yards, including 105

vards from Jase McClellan who averaged 6.2 vards per carry with a touchdown ... credited with half of a sack allowed, but did not surrender a pressure, quarterback hit or miss an assignment ... provided time for Jalen Milroe to throw for 225 yards and a score on 17-of-21 passing. Mississippi State: Opened holes for 193 rushing yards and 357 yards of total offense ... had two knockdown blocks ... did not allow a sack, hurry or a guarterback hit ... did not miss an assignment. Texas A&M: Made all of the calls in Alabama's road win ... helped the Alabama offense in the second half as the Tide scored 14 third-quarter points to take control of the game ... did not allow a sack or a pressure ... did not miss an assignment ... had two knockdown blocks. Arkansas: Opened holes for 177 rushing yards and provided time for another 238 through the air ... blocked for 83 yards from McClellan, 68 from Roydell Williams and 40 from Jam Miller ... did not allow a sack or quarterback hit ... surrendered one pressure. Tennessee: Made the call for the Crimson Tide's offensive front in a 34-20 win over the Vols ... had one knockdown block ... opened holes for 138 rushing yards ... helped McCellan rush for 115 yards and a touchdown ... did not allow a sack or a guarterback hit. LSU: Opened holes for a season-high 303 rushing yards gained with a net of 288 yards and six rushing touchdowns ... had one knockdown block ... did not allow a sack, pressure or quarterback hit ... provided time for Milroe to throw for 219 vards on 15-of-23 passing ... blocked for a school-record four rushing touchdowns by a guarterback and 155 yards rushing by Milroe who finished with 374 yards of total offense ... the entire line was named offensive players of the week by the Crimson Tide coaching staff after helping to compile a season-high 507 yards of offense.



East Saint Louis, III. East Saint Louis

OL / Fr. / 6-6 / 350 / HS

FRESHMAN (2023): Imposing offensive lineman who was highly recruited ... played in three games. Middle Tennessee: Played nine snaps in the opener against the Blue Raiders. Ole Miss: Came off the bench for one snap at right tackle. Mississippi State: Came off the bench to get four reps in the fourth guarter.



### RB / So. / 5-10 / 211 / 1L

**Special Teams Player of the Week - UA Coaching Staff** Tennessee

SOPHOMORE (2023): Expanded his role in the Tide's deep running back room while continuing his work on special teams ... rushed 17 times for 72 yards as a sophomore ... added one reception for 35 yards ... also contributed three tackles on special teams ... selected as one of the special teams players of the week by the UA coaching staff for his play against Tennessee. Middle Tennessee: Carried four times for 14 yards against the Blue Raiders. Texas: Combined for six yards on two carries in the top-15 matchup. USF: Rushed one time while recording a tackle on special teams. Ole Miss: Recorded one tackle and rushed one time against the Rebels. Mississippi State: Totaled one carry in Starkville. Texas A&M: Contributed on offense and special teams against the Aggies. Arkansas: Accumulated 40 yards on four carries with a long rush of 19 ... converted two first downs for the Tide. Tennessee: Continued his steady play on special teams ... made a big stop on punt coverage late in the fourth quarter to put the Vols in unfavorable field position. LSU: Came up with a huge reception for a 35-yard gain ... also rushed four times for 17 yards.

MILLER'S CAREER STATISTICS											
		Rus	hing		Receiving						
Year	G-S	Att.	Yds.	Avg.	TD	LP	Rec.	Yds.	Avg.	TD	LP
2022	13-0	33	223	6.8	2	40	1	-1	-1.0	0	0
2023	9-0	17	72	4.2	0	19	1	35	35.0	0	35
TOTAL	22-0	50	295	5.9	2	40	2	34	17.0	0	35

MILLER'S CARE	ER BESTS
Rushes	10 vs. Austin Peay, 2022
Rushing Yards	63 vs. Vanderbilt, 2022
Long Rush	40 vs. Vanderbilt, 2022
Touchdowns	2 vs. Vanderbilt, 2022
Receptions	1 (twice); last vs. LSU, 2023
Receiving Yards	35 vs. LSU, 2023
Tackles	1 (three times); last vs. Tennessee, 2023





QB / R-So. / 6-2 / 220 / 1L

- Davey O'Brien QB Class of 2023
- SEC Offensive Player of the Week (Middle Tenn.)
- Earl Campbell Tyler Rose Honor Roll (Middle Tenn.)
- Davey O'Brien 'Great 8' of the Week (Texas A&M)
- Earl Campbell Tyler Rose Honor Roll (Texas A&M)
- SEC Offensive Player of the Week (LSU)
- Davey O'Brien 'Great 8' of the Week (LSU)
- Earl Campbell Tyler Rose Player of the Week (LSU) Manning 'Star of the Week' List (LSU)
- Maxwell Player of the Week (LSU)
- Offensive Player of the Week UA Coaching Staff Middle Tennessee. Ole Miss. Texas A&M. LSU

SOPHOMORE (2023): Spent his redshirt freshman season backing up first overall pick Bryce Young, making one start on the year ... earned the starting quarterback role to start his sophomore campaign ... did not play in the USF contest before being named the starter to open SEC play ... ranks second in the conference and eighth nationally in passer efficiency rating at 171.1 ... leads the SEC and ranks third in Division I with a 16.11 yards per completion mark ... averaging 10.43 yards per pass attempt to rank second in the conference and country .... completed 114-of-176 passes for 1,836 yards and 13 touchdowns compared to five interceptions ... also rushed 97 times for 297 vards and nine scores ... added to the Maxwell Award Watch List after the LSU matchup ... named to the Davey O'Brien QB Class of 2023 on Oct. 31 ... tabbed to the O'Brien Award Midseason Watch List following the Texas A&M contest ... named to the Manning Award Midseason Watch List after the Arkansas matchup ... selected as one of the Davey O'Brien 'Great 8' of the Week for his output at Texas A&M and against LSU ... picked up Earl Campbell Tyler Rose Honor Roll recognition following Middle Tennessee and Texas A&M while being named the award's Player of the Week after the LSU game ... also selected as the Maxwell Award Player of the Week and was a Manning Award 'Star of the Week' for his performance against the Tigers ... named SEC Offensive Player of the Week for his play against MTSU and LSU ... selected as one of the UA coaching staff's offensive players of the week for his efforts against the Blue Raiders, Ole Miss, Texas A&M and LSU. Middle Tennessee: Accounted for five total touchdowns in his start, including three passing and two rushing to become the only guarterback in Alabama history to throw for three and rush for two in the same game ... finished 13-of-18 passing for 194 yards with three scores ... added a team-high 48 yards rushing and two touchdowns on seven carries with a long rush of 25. Texas: Completed 14-of-27 passes for 255 yards with two touchdowns and a pair of interceptions also rushed 15 times for 44 yards. Ole Miss: Finished 17-of-21 passing for 225 yards and a touchdown ... completed at least one pass to 10 different receivers on the day ... also accumulated 28 yards on the ground. Mississippi State: Put together an efficient passing night, finishing 10-of12 for 164 vards ... added 11 rushes for a team-high 69 yards and two scores on the ground. Texas A&M: Recorded a career-high 321 yards and three touchdowns to go with one interception on 21-of-33 passing ... completed at least one pass to six different receivers on the afternoon ... added eight rushes with a long carry of 12. Arkansas: Completed 10-of-21 passes for 238 yards and two touchdowns ... added 11 carries and a score on the ground. Tennessee: Finished 14-of-21 for 220 yards with two touchdowns and an interception ... also rushed nine times for a combined three yards. LSU: Provided a spark with both his leas and arm. accounting for 374 yards of total offense ... carried 20 times for 155 yards and four touchdowns to set the Alabama single-game mark for rushing scores by a quarterback ... averaged 7.8 yards per rush with seven rushes of 10-plus yards while converting eight first downs ... also went 15-of-23 for 219 yards through the air.

### MILROE'S CAREER STATISTICS

Passing Rushing G-S Com-Att-Int Pct. Yds TD LP No. Yds Avg. TD LP Year 42.8 41 1 24 15 57 3.8 0 15 2021 3-7-0 4-0 2022 8-1 31-53-3 58.5 297 5 35 31 263 8.5 1 77 8-8 114-176-5 64.8 1,836 13 79 97 297 3.1 9 53 2023 TOTAL 20-9 148-236-8 62.7 2,174 19 79 143 617 4.3 10 77

### MILROE'S CAREER BESTS

Completions	21 at Texas A&M, 2023
Attempts	33 at Texas A&M, 2023
Passing Yards	321 at Texas A&M, 2023
Long Pass	79 vs. Arkansas, 2023
Touchdowns	3 (three times); last at Texas A&M, 2023
Rushes	20 vs. LSU, 2023
Rushing Yards	155 vs. LSU, 2023
Long Rush	77 at Arkansas, 2022
Touchdowns	4 vs. LSU, 2023



FRESHMAN (2023): Contributes on special teams in his first season with UA ... recorded one tackle in four games of action. Middle Tennessee: Recorded one tackle in his first collegiate action. Texas: Saw time against the Longhorns. Ole Miss: Earned time on special teams in the SEC opener. Mississippi State: Worked on special teams in Starkville.

MITCHELL'S CAREER STATISTICS											
		ackle	es		Fumbles						
Year	G-S	TT	UT	AT	TFL	QBH	Sacks	FF	FR	PBU	INT
2023	4-0	1	0	1	0-0	0	0-0	0	0-0	0	0-0

### MITCHELL'S CAREER BESTS

Tackles

1 vs. Middle Tennessee. 2023





Anniston, Ala. Anniston

### OL / Fr. / 6-3 / 332 / HS

FRESHMAN (2023): Talented local offensive line prospect in the latest recruiting cycle. Middle Tennessee: Saw his first collegiate action against the Blue Raiders.



Trussville, Ala. Hewitt-Trussville

DB / Sr. / 6-0 / 198 / 3L

•

#### **Defensive Player of the Week - UA Coaching Staff** Texas, USF

SENIOR (2023): Versatile defensive back who can play multiple positions in the Alabama secondary ... recorded 37 tackles, including four for loss (-10 vards) ... also broke up four passes to go with an interception and one quarterback hurry ... selected to the watch lists for the Lott and Nagurski trophies, each of which is presented to the nation's top defender ... also recognized for his community service with a spot on the Wuerffel Trophy Watch List ... selected as one of the defensive players of the week by the UA coaching staff for his play against Texas and at USF. Middle Tennessee: Made the start at safety but had his night cut short due to injury ... recorded two tackles prior to his exit. Texas: Battled through injuries during the week but was able to suit up against the Longhorns ... recorded five tackles and a pass breakup on the night. USF: Directed a Tide secondary unit that allowed just 87 yards passing on the day ... totaled eight tackles, including one for loss (-5 yards) ... also picked off a pass in the end zone to keep the Bulls off the board late. Ole Miss: Registered six tackles, including one for loss (-2 yards) ... added a quarterback hurry on the final play of the game, forcing a turnover on downs to seal the victory for the Tide. Mississippi State: Played a key role in limiting the Bulldogs to only 261 yards on the night ... totaled six tackles, including two for loss (-3 yards). Texas A&M: Exited the game early due to injury ... recorded two stops during his time on the field. **Tennessee:** Returned to the field after missing the Arkansas contest ... finished with five tackles and a pass breakup

against the Volunteers. LSU: Broke up one pass and added three tackles on the night.



### MOORE'S CAREER STATISTICS

	Fumbles										
Year	G-S	TT	UT	AT	TFL	QBH	Sacks	FF	FR	PBU	INT
2020	11-11	44	27	17	4-8	2	0-0	1	1-28	б	3-42
2021	15-9	17	11	6	2-3	1	0-0	0	0-0	1	11
2022	13-1	31	19	12	1.5-12	0	1.5-12	0	0-0	5	0-0
2023	8-8	37	19	18	4-10	1	0-0	0	0-0	4	1-0
TOTAL	. 47-29	129	76	53	11.5-33	34	1.5-12	1	1-28	16	5-41

### **MOORE'S CAREER BESTS**

Tackles	8 (twice); last at USF, 2023
Tackles for Loss 2	(twice); last at Mississippi State, 2023
Yards Lost	10 vs. Kansas State, 2022
Sacks	1 vs. Kansas State, 2022
Yards Lost	10 vs. Kansas State, 2022
Quarterback Hurries	1 (four times); last vs. Ole Miss, 2023
Interceptions	1 (five times); last at USF, 2023
Return Yards	42 vs. Georgia, 2020
Pass Breakups	2 (four times); last vs. Texas, 2023
Forced Fumbles	1 at Tennessee, 2020
Fumble Recoveries	1 at Tennessee, 2020
Fumble Return Yards	28 at Tennessee, 2020
Touchdowns (Fumble Recov	rery) 1 at Tennessee, 2020
Touchdowns (Blocked Punt)	1 vs. ULM, 2022



# |||43 SHAWN MURPHY

Manassas, Va. Unity Reed


LB / R-Fr. / 6-2 / 225 / RS

REDSHIRT FRESHMAN (2023): Contributes on special teams while working for added reps on defense ... totaled one tackle in eight games of action. Middle Tennessee: Recorded one tackle in the season opener. USF: Saw time against the Bulls. Ole Miss: Worked on defense and special teams in the SEC opener. Mississippi State: Earned snaps on special teams against the Bulldogs. Texas A&M: Saw time on special teams. Arkansas: Contributed to the Tide's special teams efforts. Tennessee: Worked on special teams against the Vols. LSU: Saw time in the top-15 matchup.

MURPHY'S CAREER STATISTICS												
Tackles								Fumbles				
Year	G-S	TT	UT	AT	TFL	QBH	Sacks	FF	FR	PBU	INT	
2022	5-0	2	2	0	0-0	0	0-0	0	0-0	1	0-0	
2023	8-0	1	1	0	0-0	0	0-0	0	0-0	0	0-0	
TOTAL	13-0	3	3	0	0-0	0	0-0	0	0-0	1	0-0	

MURPHY	'S CAREE	R BI	ESTS	

Tackles	(three times); last vs. Middle Tennessee, 2023
Pass Breakups	1 vs. Kansas State, 2022



Saint Petersburg, Fla. Lakewood

|||84

TE / So. / 6-4 / 233 / 1L

### Offensive Player of the Week - UA Coaching Staff Mississippi State, Arkansas

SOPHOMORE (2023): Athletic, pass-catching tight end ... recorded 12 receptions for 218 yards and three scores in nine games of action, including three starts ... selected as one of the offensive players of the week for his efforts at Mississippi State and against Arkansas. Middle Tennessee: Got the start against the Blue Raiders ... recorded two catches for 49 yards and a touchdown ... found the end zone from 29 yards away while converting a first down on his other reception. Texas: Caught two passes for 45 yards and a touchdown ... scored on a 39-yard reception. USF: Saw time at tight end in the nonconference pairing. Ole Miss: Hauled in a three-yard reception against the Rebels. Mississippi State: Led Alabama in targets, receptions and receiving yards in Starkville ... hauled in three passes for 61 yards with a long reception of 23 ... converted a Tide first down on all three catches. Texas A&M: Caught one his four targets for a gain of 12 yards and a first down. Arkansas: Hauled in both of his targets for a combined 43 yards ... converted one first down to go with a touchdown from 29 yards out. Tennessee: Caught one pass for a gain of five yards. LSU: Targeted twice against the Tigers but did not record a catch.

NIBLACK'S CAREER STATISTICS											
		Receiving									
Year	G-S	Att.	Yds.	Avg.	TD	LP	Rec.	Yds.	Avg.	TD	LP
2022	10-1	0	0	0.0	0		1	15	15.0	1	15
2023	9-3	0	0	0.0	0		12	218	18.2	3	39
TOTAL	19-4	0	0	0.0	0		13	233	17.9	4	39

NIBLACK'S CAREER BESTS									
Receptions	3 at Mississippi State, 2023								
Receiving Yards	61 at Mississippi State, 2023								
Long Reception	39 vs. Texas, 2023								
Touchdowns	1 (four times); last vs. Arkansas, 2023								



JAHEIM OATIS

Columbia. Miss. Columbia


DL / So. / 6-5 / 320 / 1L

SOPHOMORE (2023): An imposing presence up front on the Tide defensive line ... played in eight games while starting three, missing the USF contest ... totaled 19 tackles, including half a sack (-5 yards), to go with one quarterback hurry and two pass breakups ... named to the Outland Trophy Watch List, which is presented annually to the nation's top interior lineman. Middle Tennessee: Recorded three tackles in the season opener. Texas: Finished with four tackles and a pass breakup against the Longhorns. Ole Miss: Posted one stop in the SEC opener. Mississippi State: Contributed one tackle in Starkville. Texas A&M: Accumulated four tackles against the Aggies, including half a sack. Arkansas: Recorded two tackles in the Homecoming contest. Tennessee: Finished with three tackles and a quarterback hurry on the day. LSU: Posted one tackle and a pass breakup against the Tigers.

DAT	DATIS' CAREER STATISTICS												
	Fumbles												
Year	G-S	TΤ	UT	AT	TFL	QBH	Sacks	FF	FR	PBU	INT		
2022	12-10	29	10	19	2-9	4	1-8	0	0-0	2	0-0		
2023	8-3	19	7	12	0.5-5	1	0.5-5	0	0-0	2	0-0		
TOTAL	20-13	48	17	31	2.5-14	5	1.5-13	0	0-0	4	0-0		

#### **OATIS' CAREER BESTS**

Pass Breakups	1 (four times); last vs. LSU, 2023					
Quarterback Hurries	1 (five times); last vs. Tennessee, 2023					
Yards Lost	8 at Arkansas, 2022					
Sacks	1 at Arkansas, 2022					
Yards Lost	8 at Arkansas, 2022					
Tackles for Loss	1 at Arkansas, 2022					
Tackles	8 at Arkansas, 2022					



TE / Jr. / 6-4 / 265 / 2L

. Offensive Player of the Week - UA Coaching Staff Ole Miss

JUNIOR (2023): Tight end/H-back hybrid who has seen significant plaving time in his first two seasons with the Crimson Tide ... worked in nine games with four starts ... recorded two receptions for 26 yards ... also returned one kickoff for an 11-yard gain ... selected as one of the offensive players of the week by the Alabama coaching staff for his play against Ole Miss. Middle Tennessee: Saw time against the Blue Raiders. Texas: Made his



first start of the season in the top-15 matchup. USF: Caught one pass for a gain of five yards. Ole Miss: Got the starting nod against the Rebels ... totaled one reception for 21 yards, picking up a crucial first down to extend UA's offensive drive that resulted in an eventual touchdown ... also provided solid perimeter blocking, helping the Tide rack up a combined 131 rushing yards. Mississippi State: Targeted once in Starkville but did not post any stats. Texas A&M: Made the start against the Aggies. Arkansas: Got the start in the Homecoming matchup. Tennessee: Saw time against the Vols. LSU: Returned one kickoff for a gain of 11 yards.

OUZ	OUZTS' CAREER STATISTICS														
		Rus	shing				Rece	eiving							
Year	G-S	Att.	Yds.	Avg.	TD	LP	Rec.	Yds.	Avg.	TD	LP				
2021	11-0	0	0	0.0	0		1	8	8.0	0	8				
2022	13-3	0	0	0.0	0		4	43	10.8	0	17				
2023	9-4	0	0	0.0	0		2	26	13.0	0	21				
TOTAL	33-7	0	0	0.0	0		7	77	11.0	0	21				

### **OUZTS' CAREER BESTS**

Receptions	2 vs. Auburn, 2022
Receiving Yards	29 vs. Auburn, 2022
Long Reception	21 vs. Ole Miss, 2023
Kickoff Returns	1 vs. LSU, 2023
Kickoff Return Yards	11 vs. LSU, 2023
Long Kickoff Return	11 vs. LSU, 2023



|||44 DAMON PAYNE JR.

Belleville, Mich. Belleville


DL / R-So. / 6-4 / 303 / 1L

SOPHOMORE (2023): Carved out a role along the Alabama defensive front in year two ... recorded five stops, including half a tackle for loss. Middle Tennessee: Saw time in the season opener. Texas: Rotated in along the defensive line. USF: Totaled two tackles against the Bulls. Ole Miss: Finished with one stop, including half a tackle for loss. Mississippi State: Rotated up front along the defensive front in Starkville. Texas A&M: Saw time against the Aggies. Arkansas: Recorded one tackle in the Homecoming matchup. Tennessee: Rotated in on the defensive line. LSU: Finished with one tackle on the night.

### PAYNE JR.'S CAREER STATISTICS

		Т	ackle	es				Fun	nbles		
Year	G-S	TT	UT	AT	TFL	QBH	Sacks	FF	FR	PBU	INT
2022	6-0	7	4	3	0.5-1	0	0-0	0	1-0	0	0-0
2023	9-0	5	0	5	0.5-0	0	0-0	0	0-0	0	0-0
TOTAL	15-0	12	4	8	1-1	0	0-0	0	1-0	0	0-0


PAYNE JR.'S CAREER BESTS							
Tackles	3 vs. Mississippi State, 2022						
Tackles for Loss	0.5 (twice); last vs. Ole Miss, 2023						
Yards Lost	1 vs. ULM, 2022						
Fumble Recoveries	1 vs. Austin Peay, 2022						



DL / R-Fr. / 6-2 / 265 / RS

REDSHIRT FRESHMAN (2023): Provides depth in the defensive line rotation. Middle Tennessee: Saw his first collegiate action against the Blue Raiders.

PER	PERRY'S CAREER STATISTICS											
	Tackles							Fumbles				
Year	G-S	TT	UT	AT	TFL	QBH	Sacks	FF	FR	PBU	INT	
2023	1-0	0	0	0	0-0	0	0-0	0	0-0	0	0-0	



DB / R-Fr. / 6-1 / 192 / RS

REDSHIRT FRESHMAN (2023): Redshirted after his first season in Tuscaloosa ... works on special teams. Middle Tennessee: Earned his first collegiate snaps against the Blue Raiders. Texas: Saw time on special teams in the top-15 matchup. USF: Worked on the Tide's special teams units. Ole Miss: Saw time on special teams. Mississippi State: Earned reps on kickoff coverage against the Bulldogs. Texas A&M: Entered on special teams. Tennessee: Saw time on punt coverade.



WR / So. / 5-10 / 182 / 1L

. **Offensive Player of the Week - UA Coaching Staff** Texas, Arkansas

SOPHOMORE (2023): Another weapon to the Tide's deep wide receiver corps ... totaled 12 receptions for 208 yards and a touchdown ... selected as one of the offensive players of the week by the

Alabama coaches following his efforts against Texas and Arkansas. Middle Tennessee: Recorded three receptions for 20 yards in the season opener. Texas: Caught five of his six targets for a team-high 68 yards ... converted three first downs with a long reception of 28 yards on the night. USF: Targeted once against the Bulls but did not record any stats. Ole Miss: Earned snaps in the SEC opener. Mississippi State: Rotated in at wideout against the Bulldogs. Texas A&M: Recorded one catch for a five-yard gain. Arkansas: Led the Tide with 93 yards receiving on two catches ... hauled in a career-long 79-yard touchdown, the longest play by either team on the day. Tennessee: Saw time at wideout against the Vols. LSU: Caught one pass for a gain of 22 vards and a Tide first down.

PRE	PRENTICE'S CAREER STATISTICS												
		Rus	hing			Rece	eiving	2					
Year	G-S	Att.	Yds.	Avg.	TD	LP	Rec.	Yds.	Avg.	TD	LP		
2022	13-3	0	0	0.0	0		31	337	10.9	2	47		
2023	9-0	0	0	0.0	0		12	208	17.3	1	79		
TOTAL	22-3	0	0	0.0	0		43	545	12.7	3	79		

PRENTICE'S CAREER BESTS								
Receptions	9 at Tennessee, 2022							
Receiving Yards	93 vs. Arkansas, 2023							
Long Reception	79 vs. Arkansas, 2023							
Touchdowns	1 (three times); last vs. Arkansas, 2023							



Saint James, La. Saint James

WR / R-Fr. / 6-0 / 202 / RS

REDSHIRT FRESHMAN (2023): Provides depth in UA's receiver room while also working on special teams. Middle Tennessee: Saw time against the Blue Raiders. Mississippi State: Worked on special teams and at wideout in Starkville. Texas A&M: Earned snaps on special teams. Arkansas: Saw time on special teams.

PRES	PRESTON'S CAREER STATISTICS											
Rushing Receiving												
Year	G-S	Att.	Yds.	Avg.	TD	LP	Rec.	Yds.	Avg.	TD	LP	
2022	5-0	0	0	0.0	0		0	0	0.0	0		
2023	4-0	0	0	0.0	0		0	0	0.0	0		
TOTAL	9-0	0	0	0.0	0		0	0	0.0	0		



Columbus, Ga. Carver

ELIJAH

|||57

PRITCHETT

OL / R-Fr. / 6-6 / 312 / RS

REDSHIRT FRESHMAN (2023): Big-bodied offensive lineman who works at tackle ... redshirted in his first season with the Crimson Tide ... played in nine games this season. Middle Tennessee: Played seven snaps in the opener. Texas: Saw time against the Longhorns. USF: Entered for one snap against the Bulls. Ole Miss: Played 14 snaps at left tackle ... allowed one sack and one pressure. Mississippi State: Came off the bench to get 15 reps at left tackle. Texas A&M: Played 12 snaps in a reserve role against the Aggies. Arkansas: Helped open holes for 177 rushing yards and provided time for another 238 through the air ... provided blocks for 83 yards from McClellan, 68 from Roydell Williams and 40 from Jam Miller ... played 25 snaps ... allowed two sacks. Tennessee: Saw time on special teams. LSU: Provided blocks on special teams.



KADYN PROCTOR

Des Moines, Iowa Southeast Polk

OL / Fr. / 6-7 / 360 / HS

### Offensive Player of the Week - UA Coaching Staff LSU

FRESHMAN (2023): The top offensive tackle prospect in the latest recruiting cycle ... earned a starting spot at left tackle during fall camp ... started all nine games this season ... has 11 knockdown blocks in 507 snaps ... selected along with the entire offensive line as one of the Alabama coaching staff's offensive players of the week following LSU. Middle Tennessee: Recorded one knockdown block ... helped the Tide rush for 226 yards while accounting for 431 yards of total offense and 56 points. Texas: Recorded three knockdown blocks in the top-15 matchup. **USF:** Opened holes for the Crimson Tide to rush for 203 yards while controlling the line of scrimmage in the fourth quarter of the game ... had two knockdown blocks. Ole Miss: Registered one knockdown block in 56 snaps against the Rebels ... helped the Tide rush for 131 yards, including 105 yards from Jase McClellan who averaged 6.2 yards per carry with a touchdown ... provided time for Jalen Milroe to throw for 225 yards and a score on 17-of-21 passing. Mississippi State: Opened holes for 193 rushing yards and 357 yards of total offense ... had two knockdown blocks ... did not allow a sack, hurry or quarterback hit. Texas A&M: Started and played 47 snaps at left tackle. Arkansas: Opened holes for 177 rushing yards and provided time for another 238 through the air ... blocked for 83 yards from McClellan, 68 from Roydell Williams and 40 from Jam Miller ... played 42 snaps at left tackle. Tennessee: Played his best game to date in the Crimson Tide's win a 34-20 win over the Vols ... had two knockdown blocks ... opened holes for 138 rushing yards ... helped McCellan rush for 115 yards and a touchdown ... did not allow a sack, pressure or quarterback hit. LSU: Opened holes for a season-high 303 rushing yards gained with a net of 288 yards and six rushing touchdowns ... allowed one sack but no pressures or quarterback hits ... provided time for Milroe to throw for 219 yards on 15-of-23 passing ... blocked for a school-record four rushing touchdowns by a quarterback and 155 vards rushing by Milroe who finished with 374 yards of total offense ... the entire line was named offensive players of the week by the Crimson Tide coaching staff after helping to compile a season-high 507 yards of offense.



### PK / Gr. / 6-1 / 194 / 4L

#### Lou Groza Award (Semifinalist)

- Lou Groza Award 'Star of the Week' (Mississippi State)
- SEC Special Teams Player of the Week (Texas A&M)
- SEC Special Teams Player of the Week (Tennessee)
- Special Teams Player of the Week UA Coaching Staff Texas, USF, Mississippi State, Texas A&M, Tennessee

GRADUATE (2023): One of the most reliable placekickers in college football history ... the NCAA's all-time kicking points leader who ranks third overall on the career points list ... the SEC's all-time leader for career points with 502 on 77 field goals and 271 made PATs ... also the Alabama record holder for career PATs and is third on the program's list for career field goals ... ... totaled 76 points in his final season on 15-of-17 field goals and 31 PATs in as many tries this season ... called on to punt four times for 165 yards with a long kick of 45 ... added 55 kickoffs for 3,491 yards to average 63.5 yards per kick with 32 touchbacks ... named a semifinalist for the Lou Groza Award, presented annually to the nation's top placekicker ... selected as a midseason All-American by CBS Sports, ESPN.com, The Athletic and USA Today ... also tabbed to the Associated Press' first team on the outlet's midseason list ... named to the Groza Award Watch List to start the season ... selected as a preseason second team All-American by Sports Illustrated ... named one of the Lou Groza Award 'Stars of the Week' for his play at Mississippi State ... selected as the SEC Special Teams Player of the Week for his output at Texas A&M and against Tennessee ... earned special teams player of the week honors from the Alabama coaches for his play against Texas, USF, Mississippi State, Texas A&M and Tennessee. Middle Tennessee: Made all seven PAT attempts on the night ... added eight kickoffs for a combined 519 yards to average 64.9 yards per boot with six touchbacks. Texas: Finished with 11 points on the

night, converting three field goals to go with a pair of PATs ... hit on his three-point tries from 42, 30 and a season-long 51 yards ... also kicked off five times for a combined 325 yards with four touchbacks. USF: Made a 30-yard field goal while adding two PATs in Tampa ... added four kickoffs for a combined 260 yards and four touchbacks. Ole Miss: Totaled 10 points on three field goals and a PAT ... hit from 48, 40 and 23 yards ... recorded two touchbacks across his six kickoffs for 371 combined yards. Mississippi State: Accumulated a single-game career-high 16 points thanks to four field goals and four PATs ... hit on his three-point tries from 48, 38, 34 and 48 to tie his career mark for field goals in a game ... added eight kickoffs for 486 yards with four touchbacks. Texas A&M: Finished perfect again on kicking tries. nailing his only field goal attempt from 39 yards and hitting three extra points ... also stepped in at punter following an injury to James Burnip ... racked up 165 yards on four punts to average 41.2 yards per boot with a long punt of 45 ... averaged 61.4 yards across five kickoffs with two touchbacks. Arkansas: Made his lone field goal while adding three PATs ... kicked off five times with three touchbacks. Tennessee: Contributed 10 points in the rivalry matchup ... made all four PATs while hitting on field goals of 42 and 50 ... added seven kickoffs for 451 yards to average 64.4 vards per boot with five touchbacks. LSU: Made all six PAT tries to take over the top spot on the NCAA's career kicking points list ... also kicked off seven times for 449 vards.

### REICHARD'S CAREER STATISTICS

KICKOFFS	S				
Year	No.	Yards	Avg.	TB	OB
2019	29	1,831	63.1	22	1
2020	69	3,614	52.4	14	2
2021	106	6,264	59.1	59	4
2022	95	5,948	62.6	47	0
2023	55	3,491	63.5	32	2
TOTAL	354	21,148	59.7	174	9

	Extra	Points		F			
Year	G-S	XP-A	Pct.	FG-A	Pct.	Long	Pts.
2019	5-5	21-22	95.5	4-7	57.1	49	33
2020	13-13	84-84	100.0	14-14	100.0	52	126
2021	15-15	71-72	98.6	22-28	78.6	51	137
2022	13-13	64-64	100.0	22-26	84.6	52	130
2023	9-9	31-31	100.0	15-17	88.2	51	76
TOTAL	55-55	271-273	99.3	77-92	83.7	52	502

#### FIELD GOAL BREAKDOWN

1-19	20-29	30-39	40-49	50+
0-0	2-2	0-1	2-4	0-0
0-0	5-5	5-5	3-3	1-1
0-0	5-5	9-10	7-11	1-2
0-0	5-5	8-9	6-7	3-5
0-0	1-1	6-6	6-8	2-2
0-0	18-18	27-31	24-33	7-10
	0-0 0-0 0-0 0-0	0-0 5-5 0-0 5-5 0-0 5-5 0-0 5-5 0-0 1-1	0-0 5-5 5-5 0-0 5-5 9-10 0-0 5-5 8-9 0-0 1-1 6-6	0-0         5-5         5-5         3-3           0-0         5-5         9-10         7-11           0-0         5-5         8-9         6-7           0-0         1-1         6-6         6-8

PUNTS						In			Ret.	Net	Net
Year	G-S	No.	Yds.	Avg.	Lng.	20	50+	Blk.	Yds.	Yds.	Avg.
2019	3-2	4	152	38.0	41	1	0	0	3	149	37.3
2023	1-0	4	165	41.3	45	1	0	0	0	165	41.3
TOTAL	4-2	8	317	39.6	45	2	0	0	3	314	39.3

FOOTBALL

REICH	ARD'S	CAREER	BESTS
ILL IOI		OANEEN	DEGIO

Kickoffs	10 (twice); last vs. Utah State, 2022
Kickoff Yards	648 vs. Utah State, 2022
Kickoff Average	65.0 (six times); last at USF, 2023
Field Goals Made	4 (three times); last at Miss. State, 2023
Field Goal Attempts	5 vs. Georgia, 2021
Long Field Goal	52 (twice); last at Texas, 2022
PAT Made	9 (four times); last vs. ULM, 2022
PAT Attempts	9 (four times); last vs. ULM, 2022
Points	16 at Mississippi State, 2023
Punts	4 at Texas A&M, 2023
Punt Yards	165 at Texas A&M, 2023
Long Punt	45 at Texas A&M, 2023
Average	41.3 (four punts) at Texas A&M, 2023
Tackles	1 vs. Auburn, 2022

/// 77

ROBERTS

Houston, Texas

JAEDEN



 OL / R-So. / 6-5 / 316 / SQ

## Offensive Player of the Week - UA Coaching Staff Tennessee, LSU

SOPHOMORE (2023): Returned for his third season in Tuscaloosa ... has played in nine games this fall with four straight starts entering this weekend ... selected as one of the offensive players of the week by the Alabama coaching staff for his efforts against Tennessee and was part of the Crimson Tide line that was recognized as a whole against LSU. Middle Tennessee: Played seven snaps in the opener against the Blue Raiders. Ole Miss: Played one snap along the offensive front against the Rebels. Mississippi State: Came off the bench to get four reps in the fourth guarter. Texas A&M: Made his first career start at right guard ... helped spark the Alabama offense in the second half as the Tide scored 14 third-quarter points to take control of the game ... had three knockdown blocks. Arkansas: Opened holes for 177 rushing yards and provided time for another 238 through the air ... blocked for 83 yards from McClellan, 68 from Roydell Williams and 40 from Jam Miller ... did not allow a sack or quarterback hit ... surrendered two pressures. **Tennessee:** Battled through an in-game ankle injury to play 63 of 65 offensive snaps in the Crimson Tide's 34-20 win over the Vols ... opened holes for 138 rushing yards ... helped McCellan rush for 115 yards and a touchdown ... had one knockdown block ... did not allow a sack, pressure or quarterback hit. LSU: Opened holes for a season-high 303 rushing vards gained with a net of 288 yards and six rushing touchdowns ... allowed one sack but no pressures or quarterback hits ... provided time for Milroe to throw for 219 yards on 15-of-23 passing ... blocked for a school-record four rushing touchdowns by a quarterback and 155 yards rushing by Milroe who finished with 374 yards of total offense ... the entire line was named offensive players of the week by the Crimson Tide coaching staff after helping to compile a season-high 507 yards of offense.



QUANDARRIUS ROBINSON

|||34

Birmingham, Ala. Jackson-Olin

LB / Sr. / 6-5 / 231 / 2L

Special Teams Player of the Week - UA Coaching Staff Arkansas

SENIOR (2023): Major contributor on special teams who has also seen time on defense ... earned a larger role in the outside linebacker group during the fall ... totaled 15 tackles, including two for loss (-13 yards) and one sack (-8 yards) ... selected as one of the special teams players of the week by the UA coaches for his output against Arkansas. Middle Tennessee: Recorded two tackles on the night, including one sack (-8 yards). Texas: Made one stop against the Longhorns. USF: Finished with two tackles in the non-conference pairing. Ole Miss: Saw time against the Rebels. Mississippi State: Recorded one stop on kickoff coverage. Texas A&M: Made a huge stop on punt coverage. Arkansas: Totaled a career-high six tackles on the day, including three on the Tide's special teams units ... recorded two stops on punt team and one on kickoff coverage ... also registered three tackles, including one for loss (-5 yards), from his outside linebacker post. Tennessee: Registered two tackles on defense against the Volunteers. LSU: Rotated in on defense while continuing his work on special teams in the top-15 matchup.

ROE	BINSC	JN'S	6 CA	REE	ER ST	ATIS	TICS				
		Т	ackle	es				Fum	nbles		
Year	G-S	TT	UT	AT	TFL	QBH	Sacks	FF	FR	PBU	INT
2021	7-0	0	0	0	0-0	0	0-0	0	0-0	0	0-0
2022	13-0	7	3	4	0.5-3	0	0.5-3	0	0-0	0	0-0
2023	9-0	15	11	4	2-13	0	1-8	0	0-0	0	0-0
TOTAL	. 29-0	22	14	8	2.5-16	0	1.5-11	0	0-0	0	0-0

### **ROBINSON'S CAREER BESTS**

Tackles	6 vs. Arkansas, 2023
Tackles for Loss	1 (twice); last vs. Arkansas, 2023
Yards Lost	8 vs. Middle Tennessee, 2023
Sacks	1 vs. Middle Tennessee, 2023
Yards Lost	8 vs. Middle Tennessee, 2023

ΤY

||| 15

SIMPSON

Martin. Tenn.



Westview

QB / R-Fr. / 6-2 / 203 / RS

**REDSHIRT FRESHMAN (2023):** Talented signalcaller who redshirted after his first season with the Crimson Tide ... seen time in four games ... completed 6-of-11 passes for 78 yards ... also rushed 12 times with two rushing scores and a twopoint conversion. **Middle Tennessee:** Rushed twice for 12 yards, including a one-yard touchdown ... also completed one pass for a gain of five yards. **USF:** Entered late in the second quarter to lead the Tide to 17 unanswered points ... finished 5-of-9 for 73 yards through the air ... added nine rushes and a score on the ground. **Ole Miss:** Came in for a two-point try, rushing up the middle for the score. **Mississippi State:** Entered late in the game against the Bulldogs.

SIM	PSO	N'S CAREE	R ST	ATIS	STI	CS					
	1	Passing					R	ushir	ng		
Year	G-S	Com-Att-Int	Pct.	Yds	TD	LP	No.	Yds	Avg.	TD	LP
2022	4-0	4-5-0	80.0	35	0	14	0	0	0.0	0	
2023	4-0	6-11-0	54.5	78	0	45	12	-1	0.1	2	11
TOTAL	8-0	10-16-0	62.5	113	0	45	12	-1	0.1	2	11

Completions	5 at USF, 2023
Attempts	9 at USF, 2023
Passing Yards	73 at USF, 2023
Long Pass	45 at USF, 2023
Rushes	9 at USF, 2023
Rushing Yards	12 vs. Middle Tennessee, 2023
Long Rush	11 vs. Middle Tennessee, 2023
Touchdowns	1 (twice); last at USF, 2023
Two-Point Rush	1 vs. Ole Miss, 2023



DL / Fr. / 6-3 / 296 / HS

FRESHMAN (2023): Traveled up the road from Montgomery to join the Crimson Tide in the latest recruiting cycle... seen time in seven games with one tackle and a fumble recovery to his name. Middle Tennessee: Notched one stop in his collegiate debut. USF: Recovered a fumble against the Bulls. Ole Miss: Rotated in along the Tide defensive front. Mississippi State: Saw time against the Bulldogs. Texas A&M: Worked along the defensive line in Bryan-College Station. Arkansas: Rotated in up front against the Razorbacks. LSU: Earned snaps on defense in the top-15 matchup.

SM	TH'S	CA	REE	RS	TATI	STIC	5					
		Т	ackle	es			Fumbles					
Year	G-S	TT	UT	AT	TFL	QBH	Sacks	FF	FR	PBU	INT	
2023	7-0	1	1	0	0-0	0	0-0	0	1-0	0	0-0	
SM	TH'S	CA	REE	RB	ESTS	;						
Tackle	es					1	vs. Mida	lle T	enne	essee,	2023	
Fumb	e Rec	overi	es						1 a	t USF,	2023	



||| 50 TIM SMITH Gifford, Fla.

Sebastian River

DL / Sr. / 6-4 / 302 / 3L

SENIOR (2023): Veteran defender who returns a wealth of experience ... seen time in all nine games with five starts ... totaled 22 tackles, including 1.5 sacks (-6 yards), to go with a quarterback hurry. Middle Tennessee: Rotated up front against the Blue Raiders. Texas: Totaled three tackles in the top-15 matchup. USF: Started against the Bulls ... ranked second on the Tide defense with nine total tackles. **Ole Miss:** Provided pressure up the middle all day ... recorded three tackles, including 1.5 sacks (-6 yards) ... helped limit the Rebels to only 10 points. Mississippi State: Got the start up front in Starkville. Texas A&M: Notched three tackles and a quarterback hurry in his start against the Aggies. Arkansas: Made the start on Homecoming, finishing with two tackles. Tennessee: Recorded one tackle in his start against the Vols. LSU: Posted one tackle on the night.

SMI	TH'S	CA	REE	RS	TATIS	STICS	S				
		Т	ackle	es				Fun	nbles		
Year	G-S	TT	UT	AT	TFL	QBH	Sacks	FF	FR	PBU	INT
2020	10-0	14	8	б	2.5-10	1	1-8	1	2-0	0	0-0
2021	15-2	24	10	14	4-8	0	0.5-1	0	0-0	1	0-0
2022	13-7	20	8	12	2-6	0	1-4	0	0-0	0	0-0
2023	9-5	22	8	14	1.5-6	1	1.5-6	0	0-0	0	0-0
TOTAL	. 47-14	80	34	46	10-30	2	4-19	1	2-0	1	0-0

Tackles	9 at USF, 2023
Tackles for Loss	1.5 (twice); last vs. Ole Miss, 2023
Yards Lost	8 at Arkansas, 2020
Sacks	1.5 vs. Ole Miss, 2023
Yards Lost	8 at Arkansas, 2020
Quarterback Hurries	1 (twice); last at Texas A&M, 2023
Pass Breakups	1 vs. New Mexico State, 2021
Forced Fumbles	1 vs. Mississippi State, 2020



Fumble Recoveries



1 (twice); last vs. Florida, 2020

Lanett. Ala. Lanett


### DB / Sr. / 6-1 / 211 / 2L

SENIOR (2023): A special teams standout who also rotates in on defense ... totaled nine tackles. Middle Tennessee: Recorded three total tackles against the Blue Raiders. Texas: Contributed one tackle on kickoff coverage ... also saw time at safety. USF: Worked on defense and special teams against the Bulls. Ole Miss: Saw time in the SEC opener. Mississippi State: Earned snaps against the Bulldogs. Texas A&M: Worked on defense and special teams in Bryan-College Station ... totaled two stops on the day. Arkansas: Earned expanded playing time on defense in the absence of Malachi Moore ... recorded two tackles. Tennessee: Saw time on defense and special teams against the Volunteers. LSU: Registered one tackle on the night.

STO	STORY'S CAREER STATISTICS										
		Т	ackle	es				Fun	nbles		
Year	G-S	TT	UT	AT	TFL	QBH	Sacks	FF	FR	PBU	INT
2021	12-0	2	1	1	0-0	0	0-0	0	0-0	0	0-0
2022	13-0	5	5	0	0-0	0	0-0	0	0-0	0	0-0
2023	9-0	9	5	4	0-0	0	0-0	0	0-0	0	0-0
TOTAL	. 34-0	16	11	5	0-0	0	0-0	0	0-0	0	0-0

#### STORY'S CAREER BESTS

3 (twice): last vs. Middle Tennessee. 2023 Tackles



PK / Fr. / 6-1 / 195 / HS

FRESHMAN (2023): A highly recruited kicking prospect out of Chicago ... joined the Crimson Tide during the summer ... made one PAT ... also kicked off twice for 119 combined yards with one tackle on coverage. Middle Tennessee: Made one PAT during his collegiate debut ... also recorded a 61-yard boot on his lone kickoff. Mississippi State: Kicked off once for 58 yards, making a huge tackle out of bounds to stop the Bulldog return.

Year	No	. Y	ards	Avg.	ТВ		OB			
2023	2		119	59.5	0		0			
Extra Point		Points		Field Go		ıls				
Year	G-S	XP-A	Pct.	FG-A	Pct.	Long	Pts.			
2023	2-0	1-1	100.0	0-0	0.0		1			
FIELD (	GOAL BRE	AKDOWN	4							
Year	1-1	9 20	0-29	30-39	<b>40-49</b> 0-0		50+			
2023	0-0	)	0-0	0-0			0-0			
TALT	Y'S CAF	IEER BE	STS							
Kickoff	S	1	(twice); l	ast at Mi	ddle Ter	nnessee	, 2023			
Kickoff	Yards		(	61 vs. Mi	ddle Ter	nnessee	, 2023			
Kickoff Average			61.0 vs. Middle Tennessee, 2023							
PAT Made			1 vs. Middle Tennessee, 2023							
PAT Attempts			1 vs. Middle Tennessee, 2023							
Points			1 vs. Middle Tennessee, 2023							
Tackles			1 at Mississippi State, 2023							



Fort Lauderdale, Fla. Saint Thomas Aquinas

LB / Jr. / 6-4 / 242 / 2L

Lombardi Award (Semifinalist)

Bednarik Player of the Week (Ole Miss)

**Defensive Player of the Week - UA Coaching Staff** USF. Ole Miss. LSU

JUNIOR (2023): A threat off the edge who is one of the top defenders in all of college football ... tied for second in the SEC and ninth nationally with seven sacks (-55 yards) ... averaging 0.78 sacks per game to rank second in the league and 14th in the country ... tied for second in the conference and 11th in Division I in tackles for loss with 10.5 (-69 yards) ... recorded 38 total tackles while adding a teamhigh 11 quarterback hurries, two forced fumbles and a pass breakup ... named a semifinalist for the Lombardi Award ... earned midseason All-America honors from CBS Sports, ESPN.com, The Athletic, USA Today and The Sporting News ... also tabbed to the Associated Press' first team on the outlet's midseason list ... named to the watch lists for the Bednarik and Nagurski, both of which are presented annually to the nation's top defensive player ... selected as a preseason first team All-American by Sports Illustrated ... tabbed as a preseason secondteamer by the AP, CBS and Pro Football Focus ... also earned preseason All-America recognition from ESPN.com ... named the Bednarik Player of the Week for his output against Ole Miss ... selected as one of the defensive players of the week by the Alabama coaching staff for his efforts against USF, Ole Miss and LSU. Middle Tennessee: Provided consistent pressure off the edge all evening ... recorded a team-high four guarterback hurries ... also contributed two tackles, including half a stop for a loss (-1 yard). Texas: Totaled three tackles and a guarterback pressure against the Longhorns. USF: Accounted for seven total tackles, including a team-high 2.5 sacks (-8 yards) ... his 2.5 sacks were half of the Tide's season-high five in the game ... also forced a fumble on the afternoon. Ole Miss: Led the Alabama defense in production points as he spotted the stat sheet to open SEC play ... posted five tackles, including a team-high 3.5 for loss (-27 yards) and two sacks (-17 yards) ... also pressured the guarterback twice while forcing a fumble with a huge hit on the Rebels' signal-caller. Mississippi State: Notched another sack (-4 yards), part of his five total tackles in Starkville. Texas A&M: Finished with four total tackles, including 1.5 for loss (-9 yards) and one sack (-7 yards) ... also tallied one quarterback hurry, part of the Tide's seven on the day. Arkansas: Recorded three tackles, including half a sack (-5 yards) ... also pressured the Hogs' quarterback twice on the day. Tennessee: Tied for the team-high mark in tackles for loss with two (-18 yards), part of his five stops on the day ... also registered a huge sack (-17 yards) on UT's final offensive drive to help seal the victory. LSU: Led the Alabama defense in production points against the Tigers ... totaled four tackles, a quarterback hurry and one pass breakup ... his tip led to a Tide



PAGE 63

interception, setting up the eventual final touchdown of the night to seal the victory

TUR	INER'	S C	ARE	ER	STAT	ISTI	CS				
		Ta	ackle	s				Fun	nbles		
Year	G-S	TT	UT	AT	TFL	QBH	Sacks	FF	FR	PBU	INT
2021	15-3	30	14	16	10-58	5	8.5-52	0	1-0	0	0-0
2022	13-10	37	16	21	8-29	9	4-18	0	1-11	0	0-0
2023	9-9	38	19	19	10.5-69	9 11	7-55	2	0-0	1	0-0
TOTAL	37-22	105	49	56	28.5-156	25	19.5-125	5 2	2-11	1	0-0

#### **TURNER'S CAREER BESTS** Tackles 8 at Arkansas, 2022 Tackles for Loss 3.5 vs. Ole Miss. 2023 Yards Lost 27 vs. Ole Miss, 2023 2 (four times); last vs. Ole Miss, 2023 Sacks Yards Lost 17 (twice); last vs. Tennessee, 2023 Quarterback Hurries 4 vs. Middle Tennessee, 2023 **Pass Breakups** 1 vs. LSU, 2023 Forced Fumbles 1 (twice); last vs. Ole Miss, 2023 **Fumble Recoveries** 1 (twice); last at Tennessee, 2022 Fumble Return Yards 11 at Tennessee, 2022 Touchdowns (Fumble Recovery) 1 at Tennessee, 2022



# ROYDELL WILLIAMS

Huevtown, Ala. Hueytown

RB / Sr. / 5-10 / 214 / 3L

Offensive Player of the Week - UA Coaching Staff . USF

SENIOR (2023): Veteran who pairs with Jase McClellan as the lead backs in Alabama's deep running back room ... accumulated 395 yards to go with two touchdowns on 73 carries ... also caught eight passes for 19 yards ... added three tackles on special teams ... selected as one of the offensive players of the week by the Alabama coaching staff for his play at USF. Middle Tennessee: Carried the ball seven times for 36 yards with a long gain of 11 ... also caught one pass for a four-yard gain while adding a tackle on special teams. Texas: Totaled 12 yards on six carries ... also caught one pass for a gain of five yards against the Longhorns. USF: Had a career day against the Bulls ... rushed 17 times for 129 yards and a score to lead UA's ground game ... averaged a team-high 7.6 yards per carry with a long rush of 48 ... added one reception for two yards to go with a tackle on punt coverage. Ole Miss: Led UA with three receptions total 13 yards ... also rushed eight times for 21 yards against the Rebels. Mississippi State: Accumulated 44 yards on 10 carries in Starkville. Texas A&M: Rushed six times for nine yards ... added one tackle on special teams ... also saw time at kickoff returner. Arkansas: Totaled 68 yards on seven carries with a long rush of 35. Tennessee: Carried the ball six times for 20 yards while adding one reception for no gain. LSU: Totaled 56 yards and a score on just six carries ... averaged 9.3 yards per tote with a long gain of 16 on his touchdown run ... added one reception for no gain.

WIL	LIAM	S' C	AREI	ER S'	TATI	STI	CS						
Rushing							Receiving						
Year	G-S	Att.	Yds.	Avg.	TD	LP	Rec.	Yds.	Avg.	TD	LP		
2020	8-0	19	71	3.7	1	11	0	0	0.0	0			
2021	10-0	48	284	5.9	1	55	5	57	11.4	1	24		
2022	13-0	56	250	4.5	4	16	5	37	7.4	0	15		
2023	9-0	73	395	5.4	2	48	8	19	2.4	0	7		
TOTAL	40-0	196	1,000	5.1	8	55	18	113	6.3	1	24		
KICKOFF RETURNS													
Year		G	N	lo.	Ya	rds	A	vg.	TD		LP		
2023		2		0		0	0	.0	0				
WIL	LIAM	S' C	ARE	ER BI	EST	S							
Rushes 17 at USF, 2023													

Rushes	17 at USF, 2023
Rushing Yards	129 at USF, 2023
Long Rush	55 vs. Southern Miss, 2021
Touchdowns	2 at LSU, 2022
Receptions	3 vs. Ole Miss, 2023
Receiving Yards	28 at Texas A&M, 2021
Long Reception	24 vs. LSU, 2021
Touchdowns	1 at Texas A&M, 2021
Tackles	2 vs. Auburn, 2022



RB / Fr. / 5-11 / 200 / HS

Rush

Rushi

Long

FRESHMAN (2023): The top-rated running back in the latest recruiting cycle ... provides depth in the Tide's deep running back room. Middle Tennessee: Carried five times for 18 yards in his collegiate debut.

YOUNG'S CAREER STATISTICS											
		Rus	shing					Rece	eiving		
Year	G-S	Att.	Yds.	Avg.	TD	LP	Rec.	Yds.	Avg.	TD	LP
2023	1-0	5	18	3.6	0	11	0	0	0.0	0	
YOU	NG'S	CA	REER	BES	TS						

es	5 vs. Middle Tennessee, 2023
ing Yards	18 vs. Middle Tennessee, 2023
Rush	11 vs. Middle Tennessee, 2023