

# WOMEN'S

## Kentucky Wildcats vs. Furman Paladins

Sunday, Dec. 17 at 1 p.m. ET

Rupp Arena at Central Bank Center (20,500) in Lexington, Ky.

UK Athletics Communication and Public Relations · (859) 396-0368 · UKathletics.com Cami Moore · (859) 396-0368 · camiranmoore@uky.edu

TV - SEC Network+ PBP: Jeff Piecoro Analyst: Christi Thomas Radio - UK Sports Network 630 AM WLAP (Lexington) PBP: Darren Headrick

**Live Stats** kentucky.statbroadcast.com

Tickets (home games) UKathletics.com/tickets

**Follow the Wildcats** X: @KentuckyWBB Instagram: @KentuckyWBB Facebook: /KentuckyWBB

## 2023-24 KENTUCKY SCHEDULE

Novemb	er		
1	KENTUCKY STATE [EXH]		W, 88-71
7	ETSU	SECN+	W, 74-66
11	USC UPSTATE	SECN+	W, 82-54
14	AUSTIN PEAY	SECN+	L, 68-63
19	at Florida Gulf Coast	ESPN+	L, 59-48
23	vs. 10/16 NC State <sup>^</sup>	ESPN+	L, 84-55
24	vs. 3/4 Colorado <sup>^</sup>	ESPN+	L, 96-53
25	vs. Cincinnati^	ESPN+	L, 65-41
30	BOSTON COLLEGE%	SECN	W, 83-81
Decemb	er		
3	TENNESSEE TECH	SECN+	W, 73-67
6	MINNESOTA	SECN+	L, 76-57
10	at 18/18 Louisville	ACCN	L, 73-61
17	FURMAN	SECN+	1 P.M. ET
21	LIPSCOMB	SECN+	11 A.M. ET
31	SAMFORD	SECN+	1 P.M. ET
January			
4	ARKANSAS*	SECN+	7 P.M.
7	at Tennessee*	SECN	Noon
11	VANDERBILT*	SECN+	7 P.M.
15	at South Carolina*	SECN	7 p.m.
21	MISSOURI*	SECN+	2 P.M.
25	at Arkansas*	SECN+	8 p.m.
28	at Alabama*	SECN	5 p.m.
Februar	v		
1	MISSISSIPPI STATE*	SECN+	7 P.M.
4	at Georgia*	SECN	Noon
11	TEXAS A&M*	ESPN2/SECN	4 P.M.
15	at Auburn*	SECN	7 p.m.
18	FLORIDA*	SECN	NOON
22	at Mississippi State*	SECN+	7:30 p.m.
25	SOUTH CAROLINA*	SECN	3 P.M.
29	OLE MISS*	SECN+	7 P.M.
March			
3	at LSU*	SECN	2 p.m.
6-10	SEC Tournament	SECN	TBA

## All time in ET

### **BOLD / ALL CAPS** – Home game

^ – Paradise Jam (U.S. Virgin Islands / University of Virgin Islands Sports and Fitness Cente)

% - ACC / SEC Challenge

\* - SEC game



Record: 4-7, 0-0 SEC

Home: 4-2 | Away: 0-2 | Neutral: 0-3

Rupp: 1-1 | Transylvania: 3-0 | Georgetown: 0-1

Ranking: NR (AP) / NR (Coaches) Last Game: def. by Louisville (A), 73-61 Head Coach: Kyra Elzy (Tennessee, '99/'01) Overall: 53-47 (.530) (Fourth Season) at UK: 53-47 (.530) (Fourth Season)



Record: 7-5, 0-0 SoCon

Home: 4-1 | Away: 2-3 | Neutral: 1-1 Ranking: NR (AP) / NR (Coaches) Last Game: def. Elon (H), 73-47 Head Coach: Pierre Curtis (JMU, '10) Overall: 7-5 (.583) (First Season) at Furman: 7-5 (.583) (First Season)

## **QUICK FACTS**

- Game Promotional(s) / Themes:
  - Holiday Game: Fans are encouraged to wear their tackiest holiday sweater and join the women's basketball players and staff for an afternoon celebrating the holiday season.
  - The annual Junior Wildcat Club Holiday Party will take place at this game, featuring holiday fun. Sign your junior Wildcat up today at UKathletics.com/junior-wildcat-club/.
- Emma King, who is coming off four straight starts, graduated with her first degree Friday, receiving a Bachelor of Science in Health Sciences on Dec.
- The Wildcats are two wins away from 900 program wins.
  - The program is in its 50th season in 2023-24, holding an 898-595 (.602) overall record.
- Ajae Petty, a senior forward, is coming off three straight double-doubles, including her 18 point / 10 rebound performance at No. 18/18 Louisville on Dec. 10
  - The Wildcat was recently named the Southeastern Conference Player of the Week (Week 4), her first honor of that kind, for helping Kentucky defeat Boston College (Nov. 30) and Tennessee Tech (Dec. 3) on back-to-back 20-plus point games and back-to-back double-doubles, including a 30-15 and a 20-10.
- The Wildcat is now in the league's top three in:
  - First in double-doubles (6)
  - Second in FG% (61.8%) Second in rebounds (110)
  - Third in FT attempts (72)
  - Third in FTs made (41)
- Third in rebounds per game (10.0)
- Maddie Scherr, a senior guard, returned to action at No. 18/18 Louisville on Dec. 10, after sitting out the previous two games in concussion protocol.
  - She led UK in points (22), 3-pointers (4), steals (3) and blocks (1), while she also added two assists.
  - The Wildcat has actually missed four games total this season (two because of an ankle injury; two because of concussion protocol). The Wildcats are 4-0 this season - all four of their wins - when at least four
- players score in double digits.
- UK is one of two programs in the Southeastern Conference that will have played at least six Power 5 opponents in the nonconference (South Carolina leads with seven such opponents).
  - In fact, UK's six Power 5 opponents came within a seven-game stretch.
- UK has battled injuries of late, using seven different starting lineups over an eight-game stretch in the middle of nonconference season.
- Kentucky has three new home courts in 2023-24, because of the \$82 million renovation happening at Memorial Coliseum.
  - UK is 1-1 at Rupp Arena at Central Bank Center this season.





## **2023-24 KENTUCKY ROSTER**

NUMERICAL					
No.	Name	Hometown / HS / Previous School	Pos.	Ht.	Yr.
0	Brooklynn Miles	Frankfort, Ky. / Franklin County HS / Tennessee	G	5-5	Jr.
2	Saniah Tyler	Florissant, Mo. / Incarnate Word Academy	G	5-6	So.
3	Jordy Griggs	Moreno Valley, Calif. / Montverde Academy	G	6-2	Fr.
4	Eniya Russell	Baltimore, Md. / Saint Vincent Pallotti HS / S. Carolina	G	6-0	Sr.
5	Cassidy Rowe	Virgie, Ky. / Shelby Valley HS	G	5-5	So.
13	Ajae Petty	Baltimore, Md. / Baltimore Polytechnic Inst. / LSU	F	6-3	Sr.
20	Amiya Jenkins	Lexington, Ky. / Anderson County HS	G	5-10	So.
21	Nyah Leveretter	Blythewood, S.C. / Westwood H	F	6-2	Sr.
22	Maddie Scherr	Florence, Ky. / Ryle HS / Oregon	G	5-10	Sr.
24	Zennia Thomas	Lyndhurst, Ohio / Warrensville Heights HS	F	6-2	So.
34	Emma King	Stanford, Ky. / Lincoln County HS	G	5-10	Gr.
44	Janae Walker	Tyrone, Ga. / Sandy Creek HS	F	6-3	Fr.

		ALPHABETICAL			
No.	Name	Hometown / HS / Previous School	Pos.	Ht.	Yr.
3	Jordy Griggs	Moreno Valley, Calif. / Montverde Academy	G	6-2	Fr.
20	Amiya Jenkins	Lexington, Ky. / Anderson County HS	G	5-10	So.
34	Emma King	Stanford, Ky. / Lincoln County HS	G	5-10	Gr.
21	Nyah Leveretter	Blythewood, S.C. / Westwood HS	F	6-2	Sr.
0	Brooklynn Miles	Frankfort, Ky. / Franklin County HS / Tennessee	G	5-5	Jr.
13	Ajae Petty	Baltimore, Md. / Baltimore Polytechnic Inst. / LSU	F	6-3	Sr.
5	Cassidy Rowe	Virgie, Ky. / Shelby Valley HS	G	5-5	So.
4	Eniya Russell	Baltimore, Md. / Saint Vincent Pallotti HS / S. Carolina	G	6-0	Sr.
22	Maddie Scherr	Florence, Ky. / Ryle HS / Oregon	G	5-10	Sr.
24	Zennia Thomas	Lyndhurst, Ohio / Warrensville Heights HS	F	6-2	So.
2	Saniah Tyler	Florissant, Mo. / Incarnate Word Academy	G	5-6	So.
44	Janae Walker	Tyrone, Ga. / Sandy Creek HS	F	6-3	Fr.

## **Coaching Staff**

Head Coach: Kyra Elzy (Tennessee, 1999, 2001) – 4th season, 12th at Kentucky

Assoc. Head Coach: Niya Butts (Tennessee, 2000; Tennessee Tech, 2002) – 3rd season, 13th at UK

Assistant Coach: Jen Hoover (Wake Forest, 1991) – 2nd season Assistant Coach: Crystal Kelly (Western Kentucky, 2008) – 1st season

Associate Coach of Player Development: Jenny Huth (Colorado, 2002) – 1st season Associate Coach of Player Relations: Jaamal Rhodes (Augusta State, 2005) – 1st season

## **PRONUNCIATION**

AMIYA JENKINS UH-ME-UH
NYAH LEVERETTER NIGH-UH LEV-ER-ETT-ER
ENIYA RUSSELL EH-NIGH-UH

MADDIE SCHERR SHEER
ZENNIA THOMAS ZE-NIGH-UH
SANIAH TYLER SUH-NIGH-UH

## BY CLASS

### Graduate Students (1)

Emma King

#### Seniors (4)

Nyah Leveretter Ajae Petty Eniya Russell Maddie Scherr

#### Juniors (1)

Brooklynn Miles

## Sophomores (4)

Amiya Jenkins Cassidy Rowe Zennia Thomas Saniah Tyler

### Freshmen (2)

Jordy Griggs Janae Walker

## **BY HEIGHT**

5-5	Brooklynn Miles
	Cassidy Rowe
5-6	Saniah Tyler
5-10	Amiya Jenkins
	Emma King
	Maddie Scherr
6-0	Eniya Russell
6-2	Jordy Griggs
	Nyah Leveretter
	Zennia Thomas
6-3	Ajae Petty
	Janae Walker





## 2023-24 KENTUCKY TV / RADIO CHART



G - 5-5 - Jr. Frankfort, Ky. (Franklin County HS/Tennessee)



G - 5-6 - So. Florissant, Mo. (Incarnate Word Academy)



G - 6-2 - Fr. Moreno Valley, Calif. (Montverde Academy)



G - 6-0 - Sr. Baltimore, Md. (Saint Vincent Pallotti HS/ South Carolina)



G - 5-5 - So. Virgie, Ky. (Shelby Valley HS)



F - 6-3 - Sr. Baltimore, Md. (Baltimore Polytechnic Inst./LSU



G - 5-10 - So. Lexington, Ky. (Anderson County HS)



F - 6-2 - Sr. Blythewood, S.C. (Westwood HS)



G - 5-10 - Sr. Florence, Ky.

(Ryle HS/Oregon)



F - 6-2 - So. Lyndhurst, Ohio (Warrensville Heights HS)



G - 5-10 - Gr. Stanford, Ky. (Lincoln County HS)



F - 6-3 - Fr. Tyrone, Ga. (Sandy Creek HS)



Head Coach Fourth Season (12th Overall at Kentucky)



Associate Head Coach Third Season (13th Overall at Kentucky)



Assistant Coach Second Season



Assistant Coach First Season



Associate Coach of Player Development First Season



Associate Coach of Player Relations First Season



Assistant AD / WBB Director of Operations





### **NATIONAL POLLS (WEEK 6)**

	THE ASSOCIATED PRESS TOP 25	
1	South Carolina (36)	9-0
2	UCLA	9-0
3	NC State	10-0
4	lowa	10-1
5	Texas	10-0
6	USC	8-0
7	LSU	9-1
8	Colorado	9-1
9	Stanford	8-1
10	Baylor	7-0
11	Utah	8-2
12	Kansas State	9-1
	Ohio State	8-1
14	Notre Dame	7-1
15	Indiana	8-1
16	Virginia Tech	7-2
17	UConn	6-3
18	Louisville	9-1
19	Marquette	9-0
20	Creighton	7-1
21	Gonzaga	10-2
22	Florida State	7-3
23	UNLV	9-0
24	Miami	8-0
25	North Carolina	6-4

Others receiving votes: Texas A&M 10, Mississippi State 3, Minnesota 2, Ole Miss 1

	USA TODAY/COACHES TOP 25	
1	South Carolina (32)	9-0
2	UCLA	9-0
3	lowa	10-1
4	NC State	10-0
5	USC	8-0
6	LSU	9-1
7	Texas	10-0
8	Colorado	9-1
9	Stanford	8-1
10	Utah	8-2
11	Ohio State	8-1
12	Notre Dame	7-1
13	Baylor	7-0
14	Virginia Tech	7-2
15	Indiana	8-1
16	Kansas State	9-1
17	Louisville	9-1
18	UConn	6-3
19	Marquette	9-0
20	Creighton	7-1
21	Gonzaga	10-2
22	Florida State	7-3
23	Miami	8-0
24	UNLV	9-0
25	North Carolina	6-4

Other UK opps receiving votes: Mississippi State 6

## BY THE BIG BLUE NUMBERS

Kentucky natives on the team

wins in Kentucky Women's Basketball history

number of wins for Kentucky inside Rupp Arena

former Miss Kentucky Basketballs on the team

percent graduation rate for four-year players under Coach Elzy at Kentucky

seasons of varsity status

wins by Kyra Elzy as head coach of the Kentucky Wildcats

straight semesters with a overall team GPA above a 3.0

number of returners on the team

combined years of coaching experience among the four coaches

NCAA Tournament appearances since 2009-10

Kyra Elzy is the eighth head coach in program history





#### **GAME NOTES**

## **INSIDE THE SERIES: KENTUCKY-FURMAN**

- Kentucky leads Furman in the all-time series, 1-0.
  - In the lone contest, UK defeated FU, 74-35, at home on Dec. 6, 2008.

### **EMMA KING IS A GRADUATE STUDENT!**

- Emma King, a graduate guard, who is in her fifth season with the University of Kentucky women's basketball program, earned her first degree this December, and will play the rest of the season with a Southeastern Conference graduate patch.
  - The Stanford, Kentucky, native earned a Bachelor of Science in Health Sciences on Dec. 15.
- The Wildcat is now currently pursuing her Master of Science in Finance.

### **SEC PLAYER OF THE WEEK** (WEEK 4)

- Ajae Petty was crowned the Southeastern Conference Player of the Week, it was announced by the league office Tuesday, Dec. 5.
  - The Wildcat led her team with a career-high 33 points and a career-high 15
    rebounds to push Kentucky past Tennessee Tech on Dec. 3. She became just the
    fourth player in program history to record a 30-15 double-double on points and
    rebounds, and the first player to do so in over a decade.
  - It didn't just mark her first 30-plus point performance, but it also marked her first 20-plus point performance. It also marked Kentucky's first 30-plus point performance since Rhyne Howard dropped 32 against LSU in March 2022.
  - Furthermore, it also marked the Baltimore, Maryland, native's fourth double-double through nine games in 2023-24. The Wildcat also added a steal, an assist and a career-high tying three blocks.
  - That performance came after putting up 17 points and eight rebounds to help Kentucky defeat Boston College in the ACC / SEC Challenge to snap a five-game losing streak on Nov. 30, which at the time, was her second-best point performance in her career.


### **OVERCOMING OBSTACLES**

- UK head coach Kyra Elzy is not interested in making excuses or allowing excuses for the current losing slump, however we have taken note of several obstacles that the Cats have had to - or are working to - overcome.
  - UK has three new home courts this season because of the \$82 million renovation happening at Memorial Coliseum.
    - In fact, UK's first five games of the season were in five different locations, including its first three home games:
      - Clive M. Beck Center (Transylvania University)
      - Rupp Arena at Central Bank Center
      - Davis-Reid Alumni Gym (Georgetown College)
  - Injuries are inevitable -
    - Maddie Scherr missed four games total two games with an ankle injury and two games in concussion protocol.
    - Cassidy Rowe was unavailable for one game.
    - Amiya Jenkins is currently unavailable with a shoulder injury.
    - Nyah Leveretter, who started 21 games last season, continues her recovery from an ACL tear at the end of 2022-23.
  - One tough schedule -
    - Kentucky is one of two programs in the Southeastern Conference that will
      have played at least six Power 5 teams in the nonconference season (South
      Carolina leads with seven such opponents). In fact, UK's six Power 5 opponents came within a seven-game stretch.
    - The Wildcats have also met tough mid-majors in the nonconference season, including ETSU and at FGCU, both of whom were picked to win their leagues in 2023-24.

#### **PROBABLE STARTERS**



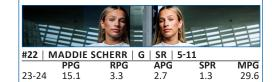
Vocal court leader ... Relentless defender ... Pass-first point guard ... Leading Kentucky in assists (39) ... Had a career-high seven assists against Austin Peay on Nov. 14 ... Began the season scoring 10 points in each of the first two games ... Transfer from Tennessee ... Named 2021 Miss Kentucky Basketball.




Has made at least one 3-pointer in all 11 games this season ... Has made 3+ 3-pointers in four games this season ... Had a career-high four 3-pointers against Tennessee Tech on Dec. 3 ... Leading Kentucky and ranked eighth in the SEC with 21 3-pointers in 2023-24 ... Played in nine games as a freshman in 2022-23, including three SEC games, combining for six points, two 3-pointers, two rebounds and two steals.



Coming off three straight double-doubles ... Named SEC Player of the Week (Week 4) for a combined 50 points (65.6 FG%), 23 rebounds and four blocks to help UK defeat Boston College on Nov. 30 and Tennessee Tech on Dec. 3 ... That included a 33 point / 15 rebound performance against UTT ... Currently second in SEC in FG% (61.8) ... Six double-doubles in 2023-24 ... Huge offseason, improving mind and body, which has had a big affect on the team and its mindset in 2023-24 ... PR'd in all of her strength and conditioning tests prior to fall practice.



Coming off 22 points, five rebounds, three steals, two assists and one block at UofL on Dec. 10 ... Has missed four games this season (Nov. 14 & 19 - ankle injury; Dec. 3 & 6 - concussion protocol) ... Returns this season as Kentucky's leader in rebounds, assists and blocks in 2022-23 ... Broke school record in free-throw percentage in 2022-23 (80-87, 92.0%) ... Led the SEC in FT% in 2022-23, too.



Coming off four straight starts where she played a career-high 37+ minutes in three of those games ... Coming off a team-lead six assists at UofL on Dec. 3 ... Grabbed a career-high seven rebounds against BC on Nov. 30 and UTT on Dec. 3 ... Also coming off a career-high 14 points against UTT on Dec. 3.





#### **KENTUCKY'S RECORD WHEN...** ALL SEC Leading or tied at halftime 0-0 Trailing at halftime Shoot 50 percent or higher 0-0 1-6 1-0 0-0 Shoot 60 percent or higher 0-0 0-0 Shoot less than 50 percent 0-0 0-0 Shoot higher percentage than opp. Shoot lower percentage than opp 0-0 Opp. shoot 50 percent or higher 0-0 Opp. shoot 60 percent or higher 0-0 0-0 Opp. shoot worse than 50 percent 3-4 0-0 0-5 0-0 Score less than 60 points 0-0 Score 60 or more points 4-0 Score 70 or more points Score 80 or more points 2-0 0-0 Score 90 or more points 0-0 0-0 Score 100 or more points 0-0 0-0 0-0 0-0 Opp. score less than 50 points Opp. score 50 or more points 4-7 0-0 3-6 0-0 Opp. score 60 or more points Opp. score 70 or more points 1-4 0-0 Opp. score 80 or more points 1-2 0-0 Opp. score 90 or more points Opp. score 100 or more points 0-0 0-0 Outrebound or same as opponent 2-3 0-0 Outrebounded by opponent 2-4 0-0 0-0 Commit fewer turnovers than opp 3-1 0-1 0-0 Commit same turnovers as opp. 0-0 Commit more turnovers than opp. 1-5 Commit single digit turnovers 1-0 0-0 Force 20 or more turnovers 0-0 Force 25 or more turnovers 0-0 0-0 Force 30 or more turnovers 0-0 0-0 Make 6 or more 3-pointers 2-3 0 - 02-4 0-0 Make 5 or fewer 3-pointers 3-4 0-0 Opp. make 6 or more 3-pointers 1-3 0-0 Opp. make 5 or fewer 3-pointers Game decided by 10 pts or less: 3-1 0-0 Game decided by 1-5 pts: Game decided by 6-10 pts: 2-0 0-0 Game decided by 11-15 pts: 0-2 0-0 Game decided by 16+ pts: 1-4 0-0 0-0 0-0 Overtime games: 0-0 Televised games: SEC Network+ 4-7 3-2 0-0 **ACC Network** 0-1 0-0 ESPN+ 0-0 **ESPNU** 0-0 0-0 ESPN2 0-0 0-0 0-0 **ESPN** 0-0 SEC Network 0-0 1-0 0-0 Games vs. AP ranked opponents: Games vs. AP Top 10 0 - 30-2 0-0 Games following a loss: 0-0 Games following a win: More points in the paint than opp.: 0-0 Fewer points in the paint than opp. 0-4 0-0 Same points in the paint than opp.: 1-1 0-0 0-0 More points off turnovers: Fewer points off turnovers: 0-5 0-0 0-0 0-0 Same points off turnovers: 0-0 More bench points than opp.: 2-1 1-6 Fewer bench points than opp.: Same bench points as opp. 1-0 0-0 More 2nd-chance points than opp.: 4-4 Fewer 2nd-chance points than opp.: 0-3 0-0 Same 2nd-chance points as opp. 0-0 0-0 0-0 At least one UK player scores 10+: 4-6 At least two UK players score 10+: 4-5 0-0 At least three UK players score 10+ 0-0 At least four UK players score 10+: 4-0 0-0 At least five UK players score 10+: 3-0 0-0 At least six UK players score 10+ 0-0 At least seven UK players score 10+: 0-0 0-0 At least eight UK players score 10+: 0-0 0-0 0-0 On Monday: 0-0 0-0 On Tuesday: 1-1 On Wednesday: 0-1 0-0 On Thursday: 1-1 0-0 On Friday: 0-0 On Saturday: 0-0 On Sunday: 1-2 0-0 In November: 3-5 0-0 0-0 In December: 1-2 0-0 0-0 In January: In February: 0-0 0-0 In March: 0-0 0-0

In April:

## **BACK-TO-BACK IN THE "W" COLUMN**

#### **VS. BOSTON COLLEGE (NOV. 30)**

- Kentucky battled to a triumph over Boston College, 83-81, in the ACC / SEC Women's
  Basketball Challenge at the Clive M. Beck Center on Nov. 30, snapping a five-game losing streak.
  - Meanwhile, UK was shorthanded two players, before star guard Maddie Scherr also went out in the third quarter after a tough fall.
- The Wildcats set season highs in -
  - 51.6% from the field (32-of-62), 50.0% from the arc (7-of-14), 19 assists, 10 steals and five blocks.
    - In fact, five players dished out at least three assists.
- Kentucky battled through 11 ties and 12 lead changes to secure the triumph.
  - The game was even tied, 81-81, with 10 seconds on the clock. Eniya Russell, however, grabbed a defensive rebound off a Boston College missed free throw.
     UK called its final timeout of the game, as head coach Kyra Elzy drew up a play for Russell, who went straight to the basket for a layup at the buzzer to win the game.

#### **VS. TENNESSEE TECH (DEC. 3)**

- The Wildcats came back three days later to defeat the Golden Eagles, 73-67, Sunday in another "give it all you got" performance.
  - Once again, UK was down familiar players in Amiya Jenkins, Maddie Scherr and Zennia Thomas. Just six players played substantial minutes (Janae Walker was the seventh player, but she had just two minutes in the game).
- Kentucky shot 44.6 percent from the field (25-of-56).
  - The Wildcats were 42.9 percent from the arc (6-of-14), their second-best performance from long range this season.
- For the second straight game and for the fourth time through nine games this season, at least four players scored in double digits.
  - UK is 4-0 when at least four players score in double digits.
- UK set a season-high six blocks.
- The Wildcats' 18 assists are second most this season, only behind their 19 assists in the most previous game against Boston College on Nov. 30.

#### **NEXT WOMAN UP**

- The Wildcats have had seven different lineups in 2023-24. In fact, the Cats had seven different starting lineups in an eight-game stretch, in part because of injuries.
  - Game 3 Miles, Tyler, Jenkins, Russell, Petty
  - Game 4 -Miles, Tyler, Jenkins, King, Petty
  - Game 5 Miles, Scherr, Jenkins, Thomas, Petty
  - Game 6 Miles, Scherr, Tyler, Jenkins, Petty
  - Game 8 Miles, Scherr, Tyler, King, Petty
  - Game 9 Miles, Rowe, Tyler, King, Petty
  - Game 10 Miles, Tyler, Russell, King, Petty





#### AJAE PETTY IS SETTING THE TONE

#### THE INVESTMENT

- Ajae Petty, a senior post player, had a huge off-season that has made an impact on both herself and her teammates.
  - She did every workout recommended to her during both summer breaks, which paid dividends when she came back for summer practice.
    - She actually PR'd in every strength and conditioning category from a season ago.
  - She attributes her "new self" to several things:
    - Coach Elzy challenged her before the first summer break.
    - Petty realized she has a lot of support and a lot of resources and she wanted to start taking advantage of all that was given to her.
    - Her renewed mindset... she now embraces every challenge she is met with.
- As you would expect, Ajae's 180, mentally and physically, has completely influenced the team... they have had a total mindset shift since 2022-23.
  - More than ever before, they are embracing hard work and are receptive to what it takes to win.
  - More than ever before, they have developed a strong player-led culture.
  - They have put the past behind them and have a common goal of being the best versions of themselves.

#### THE RETURN

- Ajae Petty reset her career high in scoring twice, and in rebounding three times, already this season.
- The Wildcat is currently leading her team in both scoring (16.1) and rebounding (10.0).
  - She also ranks high in the Southeastern Conference, including:
    - First in double-doubles (6)
    - Second in FG% (61.8%)
    - Second in rebounds (110)
    - Third in FT attempts (72)
    - Third in FTs made (41)
    - Third in rebounds per game (10.0)
- She has put up a double-double in six of 11 games this season, already four more than
  the amount she earned in 2022-23.
  - She is <u>one of just three players in the league</u> to have at least six double-doubles thus far this season.

## **50TH ANNIVERSARY**

- The Wildcats are celebrating their 50th anniversary of varsity status in 2023-24.
  - Sue Feamster became the first UK women's basketball head coach of the modern era, after the program regained its varsity status in 1974.
- In celebration of the 50th jubilee, Big Blue Nation can expect in-game elements such as:
  - Guest appearances and on-court recognitions
  - Recap videos and feature story videos
  - Trivia games
  - Decade-themed giveaways
- Throughout the season, fans can also enjoy:
  - "Where are they now" updates
  - Interviews and Q&As
  - A printable and digital timeline experience and more

## **KENTUCKY UNDER COACH ELZY**

2021 Hesent, Total	
Home Games	33-19
Memorial Coliseum	27-13
Rupp Arena	3-5
Transylvania	3-0
Georgetown	0-1
Road Games	11-20
Neutral Sites	
SEC Games	
Home	
Road	0 15
NUdu	3-13
Regular season, nonconference	
Home	23-6
Road	
Neutral	1-4
vs. ranked teams in nonconference	2-7
SEC Tournament	7-2
NCAA Tournament	1-2
Leading or tied at halftime	44-11
Trailing at halftime Shoot 50 percent or higher	8-36
Shoot 50 percent or higher	18-1
Shoot less than 50 percent	35-46
Shoot higher percentage than opp	36-5
Shoot lower percentage than opp	17-42
Shooting same percentage as opp	0-0
Shooting same percentage as opp Opp. shoots worse than 50 percent	48-37
Opp. shoots worse than 50 percent	4-1∩
Score fewer than 60 points	_ე_ე
Score 60 or more points	52-25
Score 70 or more points	15_0
Score 80 or more points	25
Score 90 or more points	/-0
Score 100 or more points	0-0
Opp. scores 30 or fewer points	0-0
Opp. scores 40 or fewer points	1-0
Opp. scores 50 or fewer points	8-1
Opp. scores 50 or fewer points Opp. scores 60 or fewer points	25-5
Opp. scores 60 or more points	27-41
Opp. scores 70 or more points	12-34
Opp. scores 80 or more points	4-13
Opp. scores 90 or more points	0-3
Outrebounds or same as opponent	34-17
Jurrepounded by opponent	19-30
Commits fewer turnovers than onn	39-30
Commits fewer turnovers than opp	39-21
Commits fewer turnovers than opp Commits same turnovers as opp	39-21 2-2
Commits fewer turnovers than opp Commits same turnovers as opp Commits more turnovers than opp	39-21 2-2 12-24
Commits fewer turnovers than opp	39-21 2-2 12-24 4-0
Commits fewer turnovers than opp	39-21 2-2 12-24 4-0
Commits fewer turnovers than opp	39-21 2-2 12-24 4-0
Commits fewer turnovers than opp	39-21 2-2 12-24 4-0
Commits fewer turnovers than opp	39-21 2-2 12-24 4-0
Commits fewer turnovers than opp	39-21 2-2 12-24 4-0
Commits fewer turnovers than opp	39-21 2-2 12-24 4-0
Commits fewer turnovers than opp  Commits same turnovers as opp  Commits more turnovers than opp  Force 30 or more turnovers  Makes 6 or more 3-pointers  Makes 5 or fewer 3-pointers  Game decided by 10 pts or fewer  Game decided by 6-10 pts  Game decided by 11-15 pts  Game decided by 11-15 pts  Game decided by 16+ pts	39-212-212-244-035-2019-2721-239-812-15
Outrebounded by opponent	39-212-212-244-035-2019-2721-239-812-15
Commits fewer turnovers than opp	39-21 2-2 12-24 4-0 35-20 19-27 21-23 9-8 12-15 8-6 23-18 1-0
Commits fewer turnovers than opp	39-212-212-244-035-2019-2721-239-812-158-623-181-052-46
Commits fewer turnovers than opp  Commits same turnovers as opp	39-21 2-2 12-24 35-20 19-27 21-23 9-8 12-15 8-6 23-18 52-46 52-46
Commits fewer turnovers than opp  Commits same turnovers as opp  Commits more turnovers than opp  Force 30 or more turnovers  Makes 6 or more 3-pointers  Makes 5 or fewer 3-pointers  Same decided by 10 pts or fewer  Game decided by 1-5 pts  Game decided by 6-10 pts.  Game decided by 11-15 pts.  Game decided by 16+ pts  Dvertime games  Felevised games (including + games)  Games vs. ranked opponents  Games vs. top 10 ranked opponents  Games following a loss	39-212-212-244-035-2019-2721-239-812-158-623-181-052-469-22-1317-26
Commits fewer turnovers than opp	39-212-212-2435-2019-2721-239-812-158-623-181-052-469-222-1317-26
Commits fewer turnovers than opp	39-212-212-244-035-2019-2721-239-812-158-623-181-052-469-222-1317-2632-2130-6
Commits fewer turnovers than opp Commits same turnovers as opp Commits more turnovers than opp Force 30 or more turnovers Makes 6 or more 3-pointers Makes 5 or fewer 3-pointers Game decided by 10 pts or fewer Game decided by 1-5 pts Game decided by 11-15 pts Game decided by 11-15 pts Game decided by 16+ pts Divertime games Felevised games (including + games) Games vs. ranked opponents Games vs. top 10 ranked opponents Games following a loss Games following a win More points in the paint than opp Fewer points in the paint than opp	39-212-212-2435-2019-2721-2321-2323-181-052-469-222-1317-2632-2130-21
Commits fewer turnovers than opp Commits same turnovers as opp Commits more turnovers than opp Force 30 or more turnovers Makes 6 or more 3-pointers. Makes 5 or fewer 3-pointers. Same decided by 10 pts or fewer Game decided by 1-5 pts Game decided by 1-15 pts. Game decided by 11-15 pts. Game decided by 16+ pts Dvertime games Felevised games (including + games) Games vs. ranked opponents Games vs. top 10 ranked opponents Games following a loss Games following a win More points in the paint than opp. Fewer points in the paint than opp	39-212-212-2435-2019-2721-239-812-153-1623-181-052-469-222-1317-2632-2130-619-374-4
Commits fewer turnovers than opp	39-212-212-2435-2019-2721-239-812-158-623-181-052-469-222-1317-2630-619-374-4
Commits fewer turnovers than opp	39-212-212-2435-2019-2721-239-812-158-623-181-052-469-222-1317-2630-619-374-4
Commits fewer turnovers than opp Commits same turnovers as opp Commits more turnovers as opp Force 30 or more turnovers Makes 6 or more 3-pointers Makes 5 or fewer 3-pointers Game decided by 10 pts or fewer Game decided by 1-5 pts Game decided by 1-15 pts Game decided by 11-15 pts Game decided by 16+ pts Divertime games Felevised games (including + games) Games vs. ranked opponents Games vs. top 10 ranked opponents Games vs. top 10 ranked opponents Games following a loss Games following a win More points in the paint than opp Fewer points in the paint than opp More bench points than opp More bench points than opp Fewer bench points than opp	39-214-035-2019-2721-239-812-158-623-181-052-469-222-1317-2632-2130-619-37
Commits fewer turnovers than opp Commits same turnovers as opp Commits more turnovers than opp Force 30 or more turnovers Makes 6 or more 3-pointers Makes 5 or fewer 3-pointers Game decided by 10 pts or fewer Game decided by 1-5 pts Game decided by 11-15 pts Game decided by 16+ pts Overtime games Felevised games (including + games) Games vs. ranked opponents Games vs. top 10 ranked opponents Games following a loss Games following a win More points in the paint than opp Fewer points in the paint than opp More bench points than opp Fewer bench points than opp	39-212-212-2435-2019-2721-2312-159-812-151-052-469-2231-2632-1817-2632-1137-1937-1933-13-253-2
Commits fewer turnovers than opp Commits same turnovers as opp Commits more turnovers than opp Force 30 or more turnovers Makes 6 or more 3-pointers. Makes 5 or fewer 3-pointers. Same decided by 10 pts or fewer Game decided by 1-5 pts Game decided by 1-11 pts Game decided by 11-15 pts Game decided by 16+ pts Dvertime games Televised games (including + games) Games vs. ranked opponents Games vs. top 10 ranked opponents Games following a loss Games following a win More points in the paint than opp Fewer points in the paint than opp Fewer points in the paint than opp Fewer bench points than opp Fewer bench points than opp Same bench points than opp	39-212-212-2435-2019-2721-239-812-158-623-181-052-469-222-1317-2632-2130-619-374-437-193-253-2234-20
Commits fewer turnovers than opp Commits same turnovers as opp Commits more turnovers as opp Force 30 or more turnovers Makes 6 or more 3-pointers Makes 5 or fewer 3-pointers Game decided by 10 pts or fewer Game decided by 1-5 pts Game decided by 1-15 pts Game decided by 11-15 pts Game decided by 16+ pts Divertime games Felevised games (including + games) Games vs. ranked opponents Games vs. top 10 ranked opponents Games vs. top 10 ranked opponents Games following a loss Games following a win More points in the paint than opp Fewer points in the paint than opp Fewer bench points than opp Fewer bench points than opp Fewer bench points as opp More 2nd-chance points than opp Fewer 2nd-chance points than opp	39-214-035-2019-2721-239-812-158-623-181-052-469-222-1317-2632-2130-619-374-437-1913-2534-2034-20
Commits fewer turnovers than opp Commits same turnovers as opp Commits more turnovers as opp Force 30 or more turnovers Makes 6 or more 3-pointers Makes 5 or fewer 3-pointers Game decided by 10 pts or fewer Game decided by 1-5 pts Game decided by 1-15 pts Game decided by 11-15 pts Game decided by 16+ pts Divertime games Felevised games (including + games) Games vs. ranked opponents Games vs. ranked opponents Games following a loss Games following a win More points in the paint than opp Fewer points in the paint than opp Fewer points in the paint than opp Fewer bench points than opp Fewer 2nd-chance points than opp Fewer 2nd-chance points than opp Fewer 2nd-chance points than opp	39-212-212-2435-2019-2721-2321-2319-81-052-469-2221-317-2632-2130-619-374-437-193-23-23-23-23-23-23-23-23-23-23-23-23-23-23-23-23-23-23-2
Commits fewer turnovers than opp Commits same turnovers as opp Commits more turnovers than opp Force 30 or more turnovers Makes 6 or more 3-pointers Makes 5 or fewer 3-pointers Game decided by 10 pts or fewer Game decided by 1-5 pts Game decided by 1-15 pts Game decided by 16+ pts Overtime games Felevised games (including + games) Games vs. ranked opponents Games vs. top 10 ranked opponents Games following a loss Games following a win More points in the paint than opp Fewer points in the paint than opp Fewer bench points than opp Fewer bench points than opp Fewer 2nd-chance points than opp Fewer 2nd-chance points than opp Same 2nd-chance points than opp Fewer 2nd-chance points than opp Same 2nd-chance points as opp On Monday	39-212-212-2435-2019-2721-239-812-151-052-469-2231-317-2632-2130-374-437-1932-313-234-2018-253-234-203-2
Commits fewer turnovers than opp Commits same turnovers as opp Commits more turnovers than opp Force 30 or more turnovers Makes 6 or more 3-pointers. Makes 5 or fewer 3-pointers. Makes 5 or fewer 3-pointers. Same decided by 10 pts or fewer Game decided by 1-5 pts Game decided by 1-15 pts. Game decided by 16+ pts Dvertime games Televised games (including + games) Games vs. ranked opponents Games vs. top 10 ranked opponents Games following a loss Games following a win More points in the paint than opp Fewer points in the paint than opp Fewer bench points than opp Fewer bench points than opp Same bench points than opp Fewer bench points than opp Same bench points than opp Fewer 2nd-chance points than opp Fewer 2nd-chance points than opp Don Monday On Tuesday	39-212-212-2435-2019-2721-239-812-158-623-181-052-469-222-1317-2632-2130-619-374-437-1913-2534-2018-2534-2018-25
Commits fewer turnovers than opp Commits same turnovers as opp Commits more turnovers than opp Force 30 or more turnovers. Makes 6 or more 3-pointers. Makes 5 or fewer 3-pointers. Makes 5 or fewer 3-pointers. Game decided by 10 pts or fewer. Game decided by 1-5 pts. Game decided by 1-15 pts. Game decided by 16+ pts. Divertime games. Televised games (including + games). Games vs. ranked opponents. Games vs. ranked opponents. Games following a loss. Games following a win. More points in the paint than opp. Fewer points in the paint than opp. Fewer bench points than opp. More bench points than opp. Fewer bench points than opp. Fewer 2nd-chance points than opp. Fewer 2nd-chance points than opp. Don Monday Don Wednesday Don Wednesday	39-212-212-2435-2019-2721-239-812-158-623-181-052-469-2221-2330-619-374-437-1934-2018-253-23-23-23-2
Commits fewer turnovers than opp Commits same turnovers as opp	39-212-212-2435-2019-2721-2319-812-1531-2632-1632-1632-1632-174-437-1932-1832-2132-2132-2132-2132-2132-2132-2132-2132-21
Commits fewer turnovers than opp Commits same turnovers as opp Commits more turnovers than opp Force 30 or more turnovers Makes 6 or more 3-pointers Makes 5 or fewer 3-pointers Game decided by 10 pts or fewer Game decided by 1-5 pts Game decided by 1-15 pts Game decided by 16+ pts Overtime games Felevised games (including + games) Games vs. ranked opponents Games vs. top 10 ranked opponents Games following a loss Games following a win More points in the paint than opp Fewer points in the paint than opp Fewer bench points than opp Fewer bench points than opp Fewer bench points than opp Fewer 2nd-chance points than opp Fewer 2nd-chance points than opp Same 2nd-chance points as opp On Monday On Tuesday On Trusday On Friday	39-212-212-2435-2019-2721-239-812-151-052-469-2213-3217-2632-2137-1913-534-2018-253-223-23-23-23-23-23-23-23-23-23-23-23-23-23-23-23-23-2
Commits fewer turnovers than opp Commits same turnovers as opp Commits more turnovers than opp Force 30 or more turnovers Makes 6 or more 3-pointers Makes 5 or fewer 3-pointers Same decided by 10 pts or fewer Game decided by 1-5 pts Game decided by 1-15 pts Game decided by 11-15 pts Game decided by 16+ pts Dvertime games Televised games (including + games) Games vs. top 10 ranked opponents Games vs. top 10 ranked opponents Games following a loss Games following a win More points in the paint than opp Fewer points in the paint than opp Fewer points in the paint than opp Fewer bench points than opp Fewer bench points than opp Same bench points than opp Fewer 2nd-chance points than opp Fewer 2nd-chance points than opp Don Monday Don Tuesday Don Friday Don Saturday Don Saturday	39-212-212-2435-2019-2721-239-812-159-812-153-163-181-1052-4632-113-263-1817-2632-213-2619-373-29
Commits fewer turnovers than opp Commits same turnovers as opp Commits more turnovers as opp Force 30 or more turnovers Makes 6 or more 3-pointers Makes 5 or fewer 3-pointers Game decided by 10 pts or fewer Game decided by 1-5 pts Game decided by 1-15 pts Game decided by 11-15 pts Game decided by 16+ pts Divertime games Felevised games (including + games) Games vs. ranked opponents Games vs. top 10 ranked opponents Games vs. top 10 ranked opponents Games following a loss Games following a win More points in the paint than opp Fewer points in the paint than opp Fewer bench points than opp Fewer bench points than opp Fewer bench points as opp More 2nd-chance points than opp Fewer 2nd-chance points than opp Fewer 2nd-chance points than opp Fown 3nd 3nd 3nd 3nd 3nd 3nd 3nd 3nd 3nd 3n	39-212-24-035-2019-279-812-158-623-181-052-469-222-1317-2632-2130-619-374-437-1913-2534-2018-253-234-2018-25
Commits fewer turnovers than opp Commits same turnovers as opp Commits more turnovers as opp Force 30 or more turnovers Makes 6 or more 3-pointers Makes 5 or fewer 3-pointers Game decided by 10 pts or fewer Game decided by 1-5 pts Game decided by 1-15 pts Game decided by 11-15 pts Game decided by 16+ pts Dvertime games Felevised games (including + games) Games vs. ranked opponents Games vs. ranked opponents Games following a loss Games following a win More points in the paint than opp Fewer points in the paint than opp Fewer points in the paint than opp Fewer bench points than opp Fewer bench points than opp Fewer bench points than opp Fewer 2nd-chance points than opp Fewer 2nd-chance points than opp Fewer 2nd-chance points than opp Fower 2nd-chance points than opp	39-212-212-2435-2019-2721-2321-231-052-469-222-1317-2619-374-437-193-23-33-
Commits fewer turnovers than opp Commits more turnovers as opp Commits more turnovers than opp Force 30 or more turnovers Makes 6 or more 3-pointers Makes 5 or fewer 3-pointers Game decided by 10 pts or fewer Game decided by 1-5 pts Game decided by 1-15 pts Game decided by 16+ pts Overtime games Felevised games (including + games) Games vs. ranked opponents Games vs. top 10 ranked opponents Games following a loss Games following a win More points in the paint than opp Fewer points in the paint than opp Fewer points in the paint than opp Fewer bench points than opp Fewer bench points than opp Fewer 2nd-chance points than opp Fewer 2nd-chance points than opp On Monday On Tuesday On Tuesday On Sturday On Saturday On Sunday On Sounday	39-212-212-2435-2019-2721-239-812-151-052-469-2213-317-2632-2130-619-3719-3731-2931-2931-2931-2931-2931-2931-2931-29
Commits fewer turnovers than opp Commits same turnovers as opp Commits more turnovers than opp Force 30 or more turnovers. Makes 6 or more 3-pointers. Makes 5 or fewer 3-pointers. Makes 5 or fewer 3-pointers. Same decided by 10 pts or fewer. Game decided by 1-5 pts Game decided by 1-15 pts. Game decided by 16+ pts. Decrtime games Televised games (including + games). Games vs. top 10 ranked opponents. Games vs. top 10 ranked opponents. Games following a loss Games following a win More points in the paint than opp. Fewer points in the paint than opp. Fewer bench points than opp. Fewer bench points than opp. Fewer bench points as opp. More 2nd-chance points than opp. Fewer 2nd-chance points than opp. Fewer 2nd-chance points than opp. Tewer 2nd-chance points than opp. Tewer 2nd-chance points than opp. Tewer 2nd-chance points than opp. Ton Monday.  On Tuesday.  On Tuesday.  On Tursday  On Saturday.  On Saturday.  On Saturday.  On Saturday.  On Sanday  In December  In January	39-212-212-2435-2019-2721-239-812-159-812-159-812-153-23-183-23-1913-253-23-33-33-33-33-33-33-33-33-3
Commits fewer turnovers than opp Commits same turnovers as opp Commits more turnovers as opp Force 30 or more turnovers Makes 6 or more 3-pointers Makes 5 or fewer 3-pointers Game decided by 10 pts or fewer Game decided by 1-5 pts Game decided by 1-15 pts Game decided by 11-15 pts Game decided by 16+ pts Dvertime games Felevised games (including + games) Games vs. ranked opponents Games vs. top 10 ranked opponents Games following a loss Games following a win More points in the paint than opp Fewer points in the paint than opp Fewer points in the paint than opp Fewer bench points than opp Fewer bench points than opp Fewer bench points than opp Fewer 2nd-chance points than opp Fewer 2nd-chance points than opp Forme 2nd-chance points as opp On Tuesday On Tuesday On Thursday On Saturday On Saturday On Saturday On Sounday In January In February	39-212-212-249-812-159-812-159-812-159-812-159-812-159-812-151-052-4619-3717-2619-3719-3719-3719-3719-3715-152-215-152-412-910-1512-910-159-12
Commits fewer turnovers than opp Commits more turnovers as opp Commits more turnovers than opp Force 30 or more turnovers Makes 6 or more 3-pointers Makes 5 or fewer 3-pointers Game decided by 10 pts or fewer Game decided by 1-5 pts Game decided by 1-15 pts Game decided by 16+ pts Divertime games Felevised games (including + games) Games vs. ranked opponents Games vs. ranked opponents Games following a loss Games following a win More points in the paint than opp Fewer points in the paint than opp Fewer points in the paint than opp Fewer bench points than opp Fewer bench points than opp Fewer bench points than opp Fewer 2nd-chance points than opp Fewer 2nd-chance points than opp Foame 2nd-chance points as opp On Monday On Thursday On Thursday On Friday On Saturday On Saturday On Sunday In Poecember In Poecember In February In March	39-212-212-249-812-159-812-151052-4617-2617-2619-374-437-1932-1317-2632-1317-2632-1317-2632-1317-2632-1330-6 .
Commits fewer turnovers than opp Commits same turnovers as opp Commits more turnovers as opp Force 30 or more turnovers Makes 6 or more 3-pointers Makes 5 or fewer 3-pointers Game decided by 10 pts or fewer Game decided by 1-5 pts Game decided by 1-15 pts Game decided by 11-15 pts Game decided by 16+ pts Dvertime games Felevised games (including + games) Games vs. ranked opponents Games vs. top 10 ranked opponents Games following a loss Games following a win More points in the paint than opp Fewer points in the paint than opp Fewer points in the paint than opp Fewer bench points than opp Fewer bench points than opp Fewer bench points than opp Fewer 2nd-chance points than opp Fewer 2nd-chance points than opp Forme 2nd-chance points as opp On Tuesday On Tuesday On Thursday On Saturday On Saturday On Saturday On Sounday In January In February	39-212-212-249-812-159-812-151052-4617-2617-2619-374-437-1932-1317-2632-1317-2632-1317-2632-1317-2632-1330-6 .





COACHING POSITIONS			
POST PLAYERS	JEN HOOVER		
	CRYSTAL KELLY		
WINGS	NIYA BUTTS		
	JAAMAL RHODES		
GUARDS	JENNY HUTH		

SEC STANI	DINGS (A	S OF DE	C. 15)
Team	SEC	All	PCT
South Carolina	0-0	9-0	1.000
LSU	0-0	10-1	.909
Texas A&M	0-0	9-1	.900
Vanderbilt	0-0	9-1	.900
Alabama	0-0	10-2	.833
Mississippi State	0-0	10-2	.833
Auburn	0-0	8-2	.800
Georgia	0-0	7-2	.778
Arkansas	0-0	8-3	.727
Ole Miss	0-0	7-3	.700
Florida	0-0	6-3	.667
Missouri	0-0	7-4	.636
Tennessee	0-0	5-5	.500
Kentucky	0-0	4-7	.363

CAREER	CAREER DOUBLE-DOUBLES				
<b>AJAE PETTY (8 CARE</b>	AE PETTY (8 CAREER)				
2023-24 (6)					
ETSU	11/07/23	12 pts, 13 rbs			
Austin Peay	11/14/23	19 pts, 14 rbs			
at FGCU	11/19/23	15 pts, 13 rbs			
Tennessee Tech	12/03/23	33 pts, 15 rbs			
Minnesota	12/06/23	20 pts, 12 rbs			
at Louisville	12/10/23	18 pts, 10 rbs			
2022-23 (2)					
UNC-Greensboro	12/04/22	10 pts, 12 rbs			
at Minnesota	12/07/22	16 pts, 12 rbs			

- Kentucky tipped off its jubilee at Big Blue Madness, introducing almost every head coach on stage at the annual event, passing a torch from coach to coach.
  - Sue Feamster (1971-76)
  - Debbie Yow (1976-80) Was unable to attend
  - Terry Hall (1980-87) She lost her long, agonizing fight with ovarian cancer on July 14, 1997. Her youngest sister, Mardee (Hall) McNay, stood in her place
  - Sharon Fanning (1987-95)
  - Bernadette Mattox (1995-2003)
  - Mickie DeMoss (2003-07)
  - Matthew Mitchell (2007-20)
  - Kyra Elzy (2020-Pres.)

## **OFFSEASON AWARDS**

- Following summer practices, the team issued three awards:
  - The Wildcat Award Cassidy Rowe
    - Someone who exudes "the culture player."
  - Most Improved Award Emma King
    - Someone who has shown great improvement from the season before.
  - MVP Award Ajae Petty
    - Someone who both exudes "the culture player" and has shown a great deal of improvement. Someone who has taken on a clear and obvious leadership role and who has set the standard on and off the court.

## PLAY TOGETHER, STAY TOGETHER

- Brooklynn Miles and Maddie Scherr played together in sixth and seventh grade for the Kentucky Royals and 11th and 12th grade for Kentucky Premier.
- Cassidy Rowe and Maddie Scherr played together in Summer 2016 for Kentucky Premier.
- Emma King and Maddie Scherr played together in Summer 2018 for Kentucky Premier.
- Amiya Jenkins and Cassidy Rowe played together in Summer 2019 for Kentucky Premier.
- Amiya Jenkins, Brooklynn Miles and Maddie Scherr played together in Summer 2019 for Kentucky Premier.
- Amiya Jenkins and Brooklynn Miles played together in Summer 2020 for Kentucky Premier.

## "THE CLOSEST TEAM I HAVE EVER BEEN A PART OF"

- The Wildcats speak fondly of their team chemistry ahead of the upcoming season, so much so, many of them describe it as the closest team they have ever been a part of.
- That is evident by their random, fun, team initiatives, including coming to practice one time over the summer all wearing colorful wigs to prank the coaches and them begging head coach Kyra Elzy to have a sleepover (coaches and players) during fall practice.

## ...AND I ROCK KENTUCKY BLUE!

- Drake gifted the University of Kentucky men's and women's basketball teams his brand new NOCTA Glides, embellished with a "UK" logo on them.
- John Calipari surprised the women's team with them a week before the season began.

### A REMINDER OF HOW KENTUCKY ENDED LAST SEASON

- 14th-seed Kentucky became the lowest seeded team to ever reach the Southeastern Conference Tournament Quarterfinals last March.
  - 14th-seed Kentucky defeated both 11th-seed Florida (first round) and sixth-seed
    Alabama (second round) to meet third-seed Tennessee in the quarterfinals. It
    marked UK's 14th straight appearance in the quarterfinals, which is the longest
    active streak in the SEC (South Carolina is second with 12).
  - In Kentucky's win over Alabama in the second round, then-junior guard Maddie
    Scherr scored 19 points with three rebounds, four assists, six blocks and two steals
    in nearly 40 minutes. Her six blocks set a new program record for most blocks in an
    SEC Tournament game.
  - Also after Kentucky defeated Alabama in the second round, Kyra Elzy owned a 7-1
    record in the SEC Tournament, which tied with Melanie Balcomb of Vanderbilt for
    the best eight-game start for a head coach in tournament history.





### **TOP-10 PERFORMANCES & RECORDS IN 2022-23**

Team Blocks (Single Season)		
Rank	Value	Year
8.	135	2005-06
9.	132	2022-23
10.	131	2015-16

#### Player Free Throw Percentage (Single Season)

Rank	Player	Year	FTM	FTA	Pct.
1.	Maddie Scherr	2022-23	80	87	.920
2.	Bria Goss	2013-14	127	141	.901
3.	Jenny Pfeiffer	2005-06	94	106	.887

#### Team Free Throw Percentage (Single Game)

Rank	Pct.	Opponent	Value	Date
1.	100.0	vs. Missouri	12-of-12	01/13/13
	100.0	vs. Furman	11-of-11	12/06/08
	100.0	vs. Chattanooga	11-of-11	03/20/04
	100.0	vs. Morehead		1977
5.	96.2	vs. South Carolina	25-of-26	02/02/23
6.	95.8	vs. Wake Forest	23-of-24	12/30/04

### **Player Consecutive Free Throws Made**

Rank	Player	Span	Year	Value	
1.	Maddie Scherr	Over nine games	2022-23	39	
2.	Bria Goss	Over nine games	2014-15	31	
3.	Alexis Jennings	Over 11 games	2015-16	27	_

## **SCHERR EFFORT**

- Just in case you forgot how good Maddie Scherr is...
  - In 2022-23, she played and started in 29 games, averaging 11.6 points per game and 5.1 rebounds in 31.7 minutes per game on the season ... She added 125 assists (4.3 apg), 62 steals (2.1 spg) and 32 blocks (1.1 bpg)
  - Concluded the regular season ranked fourth in the SEC in apg (4.2), fourth in the SEC in steals (55), fifth in the SEC in assists (110) and sixth in the SEC in spg (2.1)
  - She also concluded the regular season as the SEC leader and school-record holder in FT% (80-87, 91.8%)
  - She shot 38.5 percent from the field (110-286) and 33.6 percent from the arc (37-110)
  - She doubled her offensive production from the nonconference schedule to the conference schedule, from 7.3 ppg in the nonconference to 14.9 points per game in the conference
  - Reset her career high in scoring four times this season, all against top-25 teams, including 18 vs. UofL, 22 vs. LSU, 25 vs. USC and 27 vs. Tennessee
  - In late January 2023, she was the only player in the SEC averaging at least 5.0 in three statistical categories on the season (10.2 ppg, 5.6 rpg, 5.0 apg)
  - Scored in double digits 17 times, at least 15 points nine times, at least 20 points three times and at least 25 points two times
  - Led Kentucky in assists in 19 games, in blocks in 12 games and in steals in 11 games
  - Set a new program record for most blocks in an SEC Tournament game when she recorded six in Kentucky's win against Alabama in the 2023 SEC Tournament Second Round, adding 19 points, four assists, three rebounds and two steals

### **CAREER 20-POINT SCORING GAMES**

MADDIE SCHERR (5 CAREER)					
2023-24 (2)					
25	vs. Cincinnati	11/25/23			
22	at Louisville	12/10/23			
22	at Louisville	12/10/23			
2022-23 (3)					
22	LSU	01/08/22			
25	South Carolina	01/12/23			
27	Tennessee	02/26/23			
AJAE PETTY	(2 CAREER)				
2023-24 (2)	<u></u>				
33	Tennessee Tech	12/03/23			
20	Minnesota	12/06/23			
20	Willinesota	12/00/23			
ENIYA RUSSELL (1 CAREER)					
	LLL (I CANLLN)				
2023-24 (1)					
21	Boston College	11/30/23			





### **UK IN NCAA/SEC STATS**

OK IN NCAA/SEC STATS					
TEAM (AS OF DEC. 15)					
Category	NCAA Rank	SEC Rank	Stat		
Ast/TO Ratio	234	14	0.7		
Asts/game	257	13	11.6		
Bench/game	304	13	13.1		
Blks/game	171	12	3.1		
FG%	210	13	39.9		
FG% defense	327	14	45.8		
Fouls/game	156	10	16.6		
FT Attempts	56	6	20.64		
FT%	270	10	65.6		
FT Made/game	88	7	13.55		
Reb. margin	268	14	-3		
Def. Rebs/game	313	14	22		
Off. Rebs/game	239	13	10.7		
Rebs/game	307	14	32.73		
Scoring Def.	297	13	71.5		
Scoring Margin	286	14	-8.8		
Scoring Off.	232	14	62.7		
Steals/game	338	14	5.1		
3FG Atm./game	257	10	16.8		
3FG%	284	13	26.5		
3FG% defense	286	13	34.1		
3FG/game	288	10	4.5		
TO margin	254	12	-1.91		
TOs Forced	283	12	14.64		
TOs/game	192	13	16.5		
W-L%	261	14	36.4		

#### INDIVIDUAL

NCAA	SEC	NAT'L	VALUE
Assist/TO Ratio			
Brooklynn Miles	17	240	1.22
Assists			
Brooklynn Miles	7	113	39
Assists Per Game			
Brooklynn Miles	9	198	3.5
Field Goal Percentage			
Ajae Petty	2	18	61.8
Field Goals			
Ajae Petty	6	47	68
Free Throw Attempts			
Ajae Petty	3	5	72
Free Throws			
Ajae Petty	3	47	41
Points			
Ajae Petty	7	55	177
Points Per Game			
Ajae Petty	8	131	16.1
Rebounds			
Ajae Petty	2	10	110
Rebounds Per Game			
Ajae Petty	3	24	10.0
Three Pointers			
Saniah Tyler	8	112	21
Three Pointers Per Game			
Saniah Tyler	9	194	1.91

### MEMORIAL COLISEUM UNDERGOING RENOVATIONS

- UK's home court, Memorial Coliseum, is undergoing an \$82 million renovation this season.
  - Kentucky women's basketball, gymnastics and volleyball are "taking over" Rupp
    Area in 2023-24, as it was named the official home floor for those sports for the
    upcoming season.
- · Kentucky women's basketball is also getting a renovated locker room and team lounge.

#### NYAH LEVERETTER IS HEALING FROM ACL TEAR

- Nyah Leveretter, a senior forward, sustained a torn anterior cruciate ligament in her right knee during the Kentucky-Vanderbilt game in Memorial Gymnasium in Nashville, Tennessee, on Feb. 19, 2023.
  - She missed the remainder of last season.
- The Wildcat played in all 26 games and made 21 starts until her accident, including the prior 16 straight.
  - She was averaging 2.5 points per game and 3.9 rebounds per game, while adding
     2.8 points and 4.2 rebounds per game in conference action.

### **OUT BUT NOT DOWN**

- The Wildcat had her first surgery in February and second surgery in September. However, she is taking full advantage of her recovery time:
  - NCAA DI Women's Basketball Student-Athlete Engagement Group appointee (2023-24)
  - UK SAAC Vice President (2023-24)
  - Nike, Inc. intern in New York City (Summer 2023)
  - CSC Academic All-District Team (2022-23)
  - SEC Academic Honor Roll (2021, 2022, 2023)
  - SEC Men's and Women's Basketball Leadership Council (2022-23, 2023-24)
  - Frank G. Ham Society of Character (2022-23)
  - National Association of Black Journalists club member
  - She is also interning with Susan Lax (Slax), UK football's sports information director, this fall.

### WHAT YOU DON'T KNOW ABOUT NYAH LEVERETTER

- Nyah Leveretter is never late and lives a very structured life. Coming from a military family, the lessons she has learned about organization and discipline directly translate to her life as a student athlete.
  - The Wildcat was born at Fort Campbell, Kentucky, an Army base that sits right on the border of Tennessee and the Bluegrass State. She lived there for a few years and moved to Japan once she turned five.
- Being in a military family, there are some ideals and practices that become so normal you don't realize it.
  - "I'm a very structured person. Like very. And I didn't realize it until I was around other people who weren't as structured," Leveretter said. "I felt like I was a structure maniac, and they weren't and it drives me insane. When people are late to things, it makes me tick so bad. And I didn't realize it was because I was raised this way."
- This shows up for her as a student as well.
  - "Even when I'm turning in assignments, I don't like turning things in late,"
     Leveretter said. "I don't ever do that. If I don't have an A, or at least a B, I'm mad at myself, like really mad."





#### **OFFSEASON HIRES**

- UK head coach Kyra Elzy hired several new, good coaching and staff hires in the offseason:
  - Assistant coach Crystal Kelly
  - Associate coach of player development Jenny Huth (will also serve as the program's additional on-court coach granted to them by the NCAA)
  - Associate coach of player relations Jaamal Rhodes (will also serve as the program's additional on-court coach granted to them by the NCAA)
  - NIL director Liz Brown
  - Coaching video coordinator Jerod McCullan
  - Recruiting assistant Jodi Ansert

### **ELZY & KELLY GO WAY BACK**

- When Kyra Elzy was an assistant coach at Western Kentucky (2002-04), she recruited Crystal Kelly, who was a Miss Kentucky Basketball and 2x Gatorade Player of the Year out of Sacred Heart in Louisville.
  - Elzy pulled out all the stops to recruit her, including carving dozens and dozens
    of pumpkins for her and also driving more than an hour to get her food from her
    favorite restaurant
- Crystal Kelly ended up signing to WKU, and still to this day holds more than a dozen records there.

#### **BALTIMORE BABIES**

- Ajae Petty, a senior who transfered from LSU before last season, and Eniya Russell, also a senior who transfered from South Carolina prior to last season, were reunited at last in 2022-23.
- The pair of Baltimore natives first met while playing on their middle school basketball team. They played several seasons together until they were separated by high school transfers and college commitments, only to be finally reunited as teammates last season.
  - "Living with Eniya has made this transfer a lot smoother for me, especially with having someone to relate to," Petty said.
  - This duo joined the team with a secret weapon knowing what to expect from one another at all times.
  - "I know when she wants the ball and where she wants it," Russell said. "I know what she's capable of. We've been playing together for so long, I just know her game."
- **Fun Fact:** If you ask them both the biggest difference between their prior programs and Kentucky, they will simultaneously say, "conditioning!"

### LEADERSHIP COMMITTEE

- The coaching staff formed a "leadership committee" in Summer 2022. Emma King,
   Nyah Leveretter and Maddie Scherr were on the leadership committee last season and returned to it in 2023-24.
  - The team also voted in Ajae Petty and Cassidy Row to join the leadership committee in Summer 2023.

#### STAT SUPERLATIVES

UK career statistical superlatives among current players:

Most Games Played for UK:

Emma King, 81

Most Games Started for UK:

Maddie Scherr, 36

**Consecutive Games Started for UK:** 

Maddie Scherr, 36

Games with Double-Figure Scoring:

	<u> 2023-24</u>	<u>Career</u>
Maddie Scherr	6	27
Ajae Petty	9	19
Eniya Russell	6	10
Saniah Tyler	4	4
Brooklynn Miles	2	3
Amiya Jenkins	2	2
Emma King	1	2
Zennia Thomas	1	1

Current Streak of Consecutive Games Played with Double-Figure Scoring:

Maddie Scherr, 4 Ajae Petty, 4

Current Streak of Consecutive Games with Double-Figure Rebounding:

Ajae Petty, 3

Games with a Double-Double:

	<u>2023-24</u>	Career
Ajae Petty	6	8

Current Streak of Consecutive Games with Double-Double:

Ajae Petty, 3

40+ point games:	<u>2023-24</u> 	Career 
<b>30+ point games:</b>	<u>2023-24</u>	Career
Ajae Petty	1	1
20+ point games:	2023-24	Career
Maddie Scherr	2	5
Ajae Petty	2	2
Eniva Russell	1	1

Current Streak of Consecutive 20+ point games:

Maddie Scherr, 1

Current Streak of Consecutive Games with a 3-pointer:

Saniah Tyler, 11 Maddie Scherr, 3 Emma King, 2 Cassidy Rowe, 1

Current Streak of Consecutive Games with at least one steal:

Ajae Petty, 3 Maddie Scherr, 1



### **MAMBA & MAMBACITA SKILLS ACADEMY**

- The Mamba & Mambacita Sports Foundation partnered with the University of Kentucky men's and women's basketball programs to put on the second annual Mamba & Mambacita Sports Foundation Skills Academy on Oct. 26, 2023.
  - Once again, it was held at the Joe Craft Center, and the event hosted 175 underserved kids – 100 girls and 75 boys – from the Lexington area.
- Mamba & Mambacita Sports Foundation Ambassador Natalia
  Bryant attended UK's first skills academy in 2022, while Mamba &
  Mambacita Sports Foundation Executive Director Kat Conlon represented the foundation on site in both 2022 and 2023.
- Each year, the event has begun with a spirited introduction of the Mamba & Mambacita Sports Foundation by Kentucky women's basketball head coach Kyra Elzy. That was followed by a moving speech about the Mamba Mentality Five Pillars by Kentucky men's basketball head coach John Calipari.
- The campers were then divided into teams, led by the Wildcats'
  men's and women's basketball coaches, staff and players. The
  teams rotated through almost a dozen stations during the two
  hours, where the campers learned a Kobe Bryant-inspired principle, and then took part in a practice drill related to that principle,
  at each stop.
- Printed materials with Kobe Bryant quotes and action photos have complemented each station to serve as a visual representation of the basketball legend.

## **KOBE & GIGI SHOES**

 Kentucky was one of six schools selected to wear Kobe and Gigi NIKE shoes in 2023-24, thanks to its commitment to hosting Mamba & Mambacita Sports Foundation Skills Academies for undeserved children.

### **606 STRONG**

- Cassidy Rowe's family and community were directly affected by the Eastern Kentucky floods last summer.
  - The Virgie, Kentucky, native and sophomore guard tells a great story about how her parents had to trudge through knee-deep water to evacuate to their neighbor's house on higher ground.
  - Meanwhile, Rowe texted her father to see if her childhood basketball goal was ok. He told her it wasn't, it had been washed away. He ended up finding it floating down the flood stream.
  - Her home ended up being ok, just some property damage.
     However, many, many folks around neighborhood were not so fortunate.
  - Rowe and her family were and continue to be very active in their community in the aftermath of the flooding, handing out meals and cleaning.
- Rowe, Emma King and alumnae Blair Green and Maci Morris all natives of Eastern Kentucky or otherwise known as the 606 - hosted a "606 Camp" for 606 residents at North Laurel High School last August.
  - The cost to attend was \$40 per player or \$60 for two in a family, while all proceeds from the camp went directly to the Foundation for Appalachian Kentucky Crisis Fund.



## THE MAGIC "80"

- UK holds a remarkable 381-26 (.936) record since 1974 when scoring 80 points or more.
  - Kentucky is 2-0 when scoring at least 80 points in 2023-24.
- The last loss came vs. DePaul on Dec. 9, 2021 when the Cats fell 94-85. UK is 10-1 this year.

### **UK IN OVERTIME**

 UK is 31-28 all-time in overtime games, including 1-1 under Kyra Elzy.

### **KENTUCKY ALL-TIME**

Kentucky is 898-595 (.602) in its 50th season of varsity competition.

## **KENTUCKY ALL-TIME AT HOME**

- Kentucky is 521-194 all-time at home (.729), including:
  - 488-172 (.739) all-time in Memorial Coliseum
  - 31-23 (.574) all-time in Rupp Arena
  - 1-0 (1.000) at the Clive M. Beck Center
  - 0-1 (0.000) at the Davis-Reid Alumni Gym
- If you do the math, you will notice UK's losses in Memorial Coliseum, Rupp Arena, Clive M. Beck Center (Transylvania) and the Davis-Reid Alumni Gym are two more than UK has home losses.
  - That reason is UK's NCAA Tournament Sweet 16 game vs. Washington at Rupp Arena on March 25, 2016 and its NCAA Tournament game vs. Indiana on March 18, 1983 at Memorial Coliseum cannot count towards UK's home record.

## 81 YEARS OF COLLEGIATE COACHING EXPERI-ENCE

- Of the four Kentucky coaches, three have seen time at head coach at major Power Five programs.
  - Kyra Elzy is in her fourth season as the head coach at Kentucky, then associate head coach Niya Butts was the head coach at Arizona from 2008-16, and finally, Jen Hoover was the head coach at High Point in 2011-12, then Wake Forest from 2012-22.
- Between the four of them, including assistant coach Crystal Kelly, they have a combined 81 years of collegiate coaching experience as a full-time assistant coach or head coach.
- Fun Fact: Between Elzy and Butts, the two coaches have a combined 23 years of experience as members of the coaching staff at Kentucky, a testament to the culture of the program and the athletic department.







## WILDCATS SHINE IN THE CLASSROOM

- The Wildcats have had a 3.0 team GPA or better each of the last 20 semesters, including six semesters under Kyra Elzy.
- She has put an emphasis on academics since arriving on campus as an assistant coach several years ago. In more than a decade of seasons with her on staff (2008-12, (2016-pres.), UK has a 100 percent graduation rate among four-year players.

#### Team GPA Under Head Coach Kyra Elzy

Semester	GPA	
Fall 2020	3.253	
Spring 2021	3.390	
Fall 2021	3.179	
Spring 2022	3.000	
Fall 2022	3.144	
Spring 2023	3.315	

## **18 STRAIGHT YEARS TOP 25 IN ATTENDANCE**

- Kentucky averaged 4,500 or more fans every year from 2003-04 to 2019-20, ranking among the nation's top 25 in attendance for those 18 seasons (excluding the pandemic season in 2020-21).
  - The Wildcats took a hit during the pandemic and after the pandemic, but are gradually seeing a rise in attendance since.
- Kentucky was involved in two of the top-25 most attended games in the nation in 2019-20, including 11,256 fans against Louisville at Rupp Arena, which ranked 23rd.

### MISS KENTUCKY

The program currently has three Miss Kentucky Basketball honorees reppin' Blue and White, including Maddie Scherr, Brooklynn Miles and Amiya Jenkins. Something to note about Miss Kentucky Basketball is there is only one! The commonwealth does not name a Miss Kentucky Basketball per class.

### All-Time Miss Kentucky Basketballs Who Played at Kentucky

Year	Name	High School
1977	Geri Grigsby	McDowell HS
1980	Lisa Collins	Lauren County HS
1986	Kris Miller	Owensboro Catholic
1992	Becky McKinley	Bullitt East HS
2005	Carly Ormerod	Sacred Heart HS
2006	Arnika Brown	Christian County HS
2007	Rebecca Gray	Scott County HS
2009	A'dia Mathies	Louisville Iroquois
2010	Sarah Beth Barnette	Lexington Christian Academy
2013	Makayla Epps	Marion County HS
2015	Maci Morris	Bell County HS
2020	Maddie Scherr	Ryle HS
2021	Brooklynn Miles	Franklin County HS
2022	Amiya Jenkins	Anderson County HS





	STARTING LINEUP RECORDS					
Team	G	G	G	G	F	Result
KENTUCKY STATE [EXH] ETSU USC UPSTATE AUSTIN PEAY at FGCU vs. 10/16 NC State vs. 3/4 Colorado vs. Cincinnati BOSTON COLLEGE TENNESSEE TECH MINNESOTA at 18/18 Louisville FURMAN LIPSCOMB SAMFORD ARKANSAS at Tennessee VANDERBILT at South Carolina MISSOURI at Arkansas at Alabama MISSISSIPPI STATE at Georgia TEXAS A&M at Auburn FLORIDA at Mississippi State SOUTH CAROLINA OLE MISS at LSU	MILES	SCHERR SCHERR TYLER TYLER SCHERR SCHERR SCHERR ROWE TYLER SCHERR	TYLER TYLER JENKINS JENKINS TYLER TYLER TYLER TYLER TYLER TYLER TYLER RUSSELL TYLER	THOMAS JENKINS RUSSELL KING THOMAS JENKINS KING KING KING	PETTY	W, 88-71 W, 74-66 W, 82-54 L, 68-63 L, 59-48 L, 96-53 L, 65-41 W, 83-81 W, 73-67 L, 76-57 L, 73-61
Record by Lineups: 1-1 0-1 1-0 2-2 0-1 0-1	MILES MILES MILES MILES MILES MILES MILES MILES	SCHERR TYLER ROWE SCHERR SCHERR TYLER RUSSELL	TYLER RUSSELL TYLER TYLER JENKINS JENKINS TYLER	KING KING KING JENKINS THOMAS KING JENKINS	PETTY PETTY PETTY PETTY PETTY PETTY PETTY PETTY	

## **Bold** indicates last starting lineup used

## **COMEBACK CATS (LARGEST COMEBACKS)**

- Miami (Ohio), 53-34, 16:27 in second half, (won, 77-71) 11/21/00 1
- Miami (Ohio), 14:35 in second half, (won, 108-102, OT) 12/21/02 2. -18
  - Middle Tenn., 31-13, 3:54 in first half, (won, 68-66) 1/8/89 -18
- 4. -17 Oregon State, 38-21, 2:29 in first half (won 73-70) 11/25/04

  - -17 WKU, 30-47, 17:09 in second half, (won 76-63) 12/22/03
  - -17 Villanova, 19-2, 11:52 in first half (won 63-54) 12/29/96
- 7. Florida, 30-14, 8:09 in second quarter (won 81-75) 01/15/23 -16
  - -16 Louisville, 32-16, 6:44 in first half (won 77-68) 12/7/14
  - South Carolina, 30-46 in second half, (won, 78-74) 2/14/13 -16
  - -16 Vanderbilt, 53-37, 11:19 in second half (won, 74-68) 1/6/89
  - Ole Miss, 24-8, 6:51 in first half (won, 69-61) 2/8/07 -16
- South Carolina, 45-30, 4:45 in third quarter (won, 64-62) 03/06/22 11. -15
  - -15 Mississippi State, 72-57, 7:10 in fourth quarter (won, 81-74) 2/15/22
  - Mississippi State, 54-39, 15:18 in second half (won, 76-67) 3/6/15 -15
- 12. -14 Baylor, 40-26, 18:31 in the second half (won, 74-64) 11/17/14
  - -14 Louisville, 21-7, 11:16 in first half (won 69-64) 12/1/13
  - Louisville, 35-21, 15:08 in second half (won, 48-47) 2/2/12 -14
  - -14 Florida, 20-6, 12:46 in first half (won, 71-67) 3/2/12
  - -14 Mississippi St., 40-26, 18:52 in second half (won, 76-65) 3/6/10
  - -14 Xavier, 40-26, 18:49 in second half (won, 67-62) 3/24/05 -14 Toledo, 32-18, 5:43 in second half (won, 85-76) 3/24/90
  - -14 Auburn, 22-8, 8:36 in first half (won 91-90 2OT) 2/2/86
  - Indiana, 28-14, 6:44 in second guarter (won 72-68) 12/6/2020





## RUPP ARENA RECORDS

## SINGLE-GAME ATTEN-DANCE RECORDS -RUPP ARENA

Since	1978 -		
1.	23,706	#2/2 Duke	12/22/13
2.	22,075	#8/9 Baylor	11/17/14
3.	18,488	DePaul	12/7/12
4.	17,150	#13 Duke	12/20/15
5.	14,508	#6/5 Duke	12/8/11
6.	14,425	Louisville	12/10/15
7.	13,689	#1 Tennessee	1/26/06
8.	13,225	Arizona State	12/11/16
9.	11,256	#7 Louisville	12/15/19
10	10,390	#7 Rutgers	1/12/80
11.	10,192	Louisville	12/28/05
12.	10,031	Florida	02/03/19
13.	9,120	Alabama	2/26/06
14.	8,921	#7 Tennessee	12/31/17
15.	8,335	#9 LSU	1/27/08
16.	7,297	RV/#24 Louisville	12/11/22
17.	7,128	Arkansas	2/18/07
18.	7,126	#11 Georgia	2/15/07
19.	6,629	Auburn	1/19/06
20.	6,521	#10 South Carolina	1/21/18

1977 (0-1)

- Rupp Arena is entering its 48th season in 2023-24.
- Because of the \$82 million renovation going on at Memorial Coliseum throughout the season, the women's basketball program (alongside gymnastics and volleyball) will play majority of its games inside Rupp Arena in 2023-24. That includes 12 games - four nonconference games and all eight Southeastern Conference games.
- The Wildcats usually play at least one game inside Rupp Arena each season, giving Big Blue Nation a unique opportunity to see and experience a game inside the stunning arena but at a more affordable cost.
- A center-hung scoreboard, ribbon boards, a new sound system and lighting were installed over 2014-15 and 2015-16. Chair-back seating was installed in the uppersideline area prior to 2019-20. Two club areas for season ticket holders opened in 2021-22, with a third opening during 2022-23.
- Following renovations in 2019, capacity was lowered to 20,500.
- In 2013-14, UK women's basketball set the new single-game attendance record when 23,706 fans saw Kentucky face No. 2 Duke in Rupp Arena on Dec. 22, 2013. The attendance marked the largest crowd ever to see a college women's basketball game in the Commonwealth — the previous mark was 22,152 for the first Kentucky-Louisville game played in the KFC Yum! Center on Dec. 5, 2010.

## **RUPP ARENA ALL-TIME HOME RECORD - 31-23 (.574)**

2005-06 (2-2)

L)			
Northern	83-89	Lost	
Detroit-Mercy	80-61	Won	
(3-0)			
Carson-Newman	96-58	Won	
Indiana	102-52	Won	
Rutgers	97-78	Won	
1)			
	93-54	Won	
Car 3011-INCWITTALL	JJ-J <del>4</del>	VVOII	
))			
	83-68	Won	
	23 00		
))			
	74-61	Won	
L)			
Ole Miss	69-72	Lost	
	76-48	Won	
	64-71	Lost	
Ole Miss	64-71	Lost	
Ole Miss			
Ole Miss		Lost	
Ole Miss  Dayton			
Ole Miss  Dayton  Di	95-68	Won	
Ole Miss  Dayton			
Ole Miss  Dayton  Slant Storida	95-68	Won	
Ole Miss  Dayton  Di Florida  (1-0)	95-68	Won	
Ole Miss  Dayton  Slant Storida	95-68	Won	
Ole Miss  Dayton  Di Florida  (1-0)	95-68	Won	
Ole Miss  Dayton  Dayton  Florida  (1-0)  Marshall  (1-1)	95-68	Won Won	
Ole Miss Dayton Dayton Florida (1-0) Marshall (1-1) North Carolina	95-68 63-55 75-42	Won Won Lost	
Ole Miss  Dayton  Dayton  Florida  (1-0)  Marshall  (1-1)	95-68 63-55 75-42	Won Won Lost	
Ole Miss Dayton Dayton Florida (1-0) Marshall (1-1) North Carolina	95-68 63-55 75-42	Won Won Lost	_
Ole Miss  Dayton  Dayton  Florida  (1-0)  Marshall  (1-1)  North Carolina  Louisville  (3-0)	95-68 63-55 75-42 59-75 84-80 (O	Won Won Lost	
Ole Miss  Dayton  Dayton  Florida  (1-0)  Marshall  (1-1)  North Carolina Louisville  (3-0)  Nicholls State	95-68 63-55 75-42 59-75 84-80 (O <sup>-1</sup>	Won Won Lost T) Won Won	
Ole Miss  Dayton  Dayton  Solution  Florida  (1-0)  Marshall  (1-1)  North Carolina  Louisville  (3-0)  Nicholls State  Wake Forest	95-68 63-55 75-42 59-75 84-80 (O <sup>-1</sup>	Won Won Lost	
	Detroit-Mercy (3-0) Carson-Newman Indiana Rutgers D) Carson-Newman	Detroit-Mercy 80-61  (3-0)  Carson-Newman 96-58 Indiana 102-52 Rutgers 97-78  D)  Carson-Newman 93-54  D)  Indiana 83-68  D)  Ohio State 74-61  L)  Ole Miss 69-72  (1-1)	Detroit-Mercy 80-61 Won  (3-0)  Carson-Newman 96-58 Won Indiana 102-52 Won Rutgers 97-78 Won  D)  Carson-Newman 93-54 Won  O)  Indiana 83-68 Won  O)  Ohio State 74-61 Won  (1-1)

Dec. 28	Louisville	55-64	Lost	
Jan. 19	Auburn	57-71	Lost	
Jan. 26	Tennessee	66-63	Won	
Feb. 26	Alabama	80-60	Won	
2006-07				
Dec. 17		83-46	Won	
Jan. 25				
Feb. 15		72-82 (OT		
Feb. 18	Arkansas	87-60	Won	
2007-08	1-4)			
Nov. 30		74-78 (01	) Lost	
	Louisville	65-80	Lost	
Jan. 27	LSU	46-72	Lost	
Feb. 7	Ole Miss	69-54	Won	
	South Carolina	57-65	Lost	
2011-12	1-0)			
Dec. 8	Duke	72-65	Won	
2012-13	1-0)			
Dec. 7	DePaul	96-64	Won	
2013-14				
Dec. 22	Duke	61-69	Lost	
2014-15 (	1-0)			
Nov. 17	Baylor	74-64	Won	
2015-16				
Dec. 10		72-54	Won	
Dec. 20	Duke	71-61	Won	
Mar. 25	Washington	72-85	Lost*	
2016-17 (	0-1)			
Dec. 11	Arizona State	73-71ot	Lost	
2017-18	U 3)			
	Tennessee	63-49	Lost	
		63-49 81-64	Lost Lost	
Jan. 21	Tennessee			

2018-19 (	2018-19 (2-0)									
Nov. 15	Virginia	63-51	Won							
Feb. 3	Florida	62-51	Won							
2019-20 (	1-1)									
Dec. 11	Winthrop	91-36	Won							
Dec. 15	Louisville	67-66	Lost							
2020-21 (	2-0)									
Jan. 28	Alabama	81-68	Won							
Feb. 11	Tennessee	71-56	Won							
2021-22 (	0-2)									
Dec. 9	DePaul	94-85	Lost							
Jan. 23	Ole Miss	63-54	Lost							
2022-23 (	0-2)									
Dec. 11	Louisville	86-72	Lost							
Jan. 8	LSU	67-48	Lost							
2023-24 (	1-1)									
Nov. 11	USC Upstate	82-54	Won							
Dec. 6	Minnesota	76-57	Lost							

\*Note: The Washington game in 2015-16 is not allowed to count towards **UK's home record** since it was an NCAA Regional.





### WHEN WAS THE LAST TIME ...

#### **SCORING**

A player scored 40+ points: 43, Rhyne Howard, at Alabama, 1-9-20 A player scored 30+ points: 33, Ajae Petty vs. Tennessee Tech, 12/3/23 A player scored 25+ points: 33, Ajae Petty vs. Tennessee Tech, 12/3/23 A player scored 20+ points: 22, Maddie Scherr at Louisville, 12/10/23

Player came off the bench to score 20 or more points: 21, Robyn Benton at Texas A&M, 2-23-23

Two players score 20 or more points in a game: 24, Robyn Benton; 22, Jada Walker at Mississippi State, 1-22-23

Three players had 20 or more points in a game: vs. Morehead St., 11-18-15 (28, Alexis Jennings; 22, Janee Thompson; 21 Makayla Epps)

Two players score 30 points or more in a game: n/a

A player record five or more consecutive 20-plus point games: 8 by Rhyne Howard (20 at Arkansas, 2-9-20; 26 vs. MSU, 2-16-20; 21 at Ole Miss, 2-20-20; 24 vs. SC, 2-23-20; 25 vs. UGA, 2-27-20; 26 at VU, 3-1-20; 24 vs. Tennessee, 3-6-20; 26 vs. Miss. St., 3-7-20)

A player record four or more consecutive 20-plus point games: 4 by Rhyne Howard (24 vs. Ole Miss, 1-23-22; 29 at Auburn, 1-25-22; 25 at Vanderbilt, 1-27-22; 23 at LSU, 1-30-22)

A player record three or more consecutive 20-plus point games: 3 by Dre'una Edwards (24 at Alabama, 2-13-22; 23 vs. Miss. State, 2-15-22; 20 vs. Vanderbilt, 2-17-22)

A player record back-to-back 20-plus point games: Ajae Petty (33, vs. Tennessee Tech, 12-3-23; 24, vs. Minnesota, 12-6-23)

A player record four or more consecutive 25-plus point games: 5 by Rhyne Howard (26 vs. UofL, 12-15-19; 29 at Cal, 12-21-19; 28 at South Carolina, 1-2-20; 37 vs. Tennessee, 1-5-20; 43 at Alabama, 1-9-20)

A player record back-to-back 30-plus point games: Rhyne Howard 37 vs. Tennessee, 1-5-20; 43 at Alabama, 1-9-20

A player score 20+ points in the 1st half: 24, Rhyne Howard vs. Auburn, 2-27-22

A player score 20+ points in the 2nd half and OT: 20, Dre'una Edwards at Mizzou, 2-24-22

A player hit a last-second shot to win the game: Eniya Russell vs. Boston College, 11-30-23 (hit the game-winning layup with 00.05 remaining in the contest to put Kentucky up 83-81)

A freshman score 25 points or more: 25, Rhyne Howard vs. Missouri, 3-8-19

All five starters in double figures: vs. ETSU, 11-7-23 No player scored in double figures: vs. NC State, 11-23-25

#### **DOUBLE-DOUBLES**

A player record a double-double: Ajae Petty (18pts/10rbs) at Louisville, 12/10/23

10-20 Game: Evelyn Akhator (14pts/23rebs) vs. Ohio State, 3-19-17 20-20 Game: Valerie Still (42 pts/20 rbs) vs. Charleston, 12-19-82

**20-10 Game:** Ajae Petty (20pts/12rbs) vs. Minnesota, 12-6-23

**30-10 Game:** Ajae Petty (33pts/15rbs) vs. Tennessee Tech, 12-3-23 **30-15 Game:** Ajae Petty (33pts/15rbs) vs. Tennessee Tech, 12-3-23

More than one player with a double-double in the same game: Rhyne Howard (19pts/12rebs) and Dre'una Edwards (30pts/10rebs) at Mizzou, 2-24-22

Three players with a double-double in the same game: Alexis
Jennings (28pts, 13rebs), Evelyn Akhator (12pts, 16rebs),
Makayla Epps (21pts, 11rebs, 12asts) vs. Morehead State, 11-18-15

A player record back-to-back double-doubles: Ajae Petty (20pts/12rbs) vs. Minnesota, 12-6-23; (18pts/10rbs) at Louisville, 12/10/23

More than one player record back-to-back double-doubles:

Rhyne Howard (29pts/10rebs) and Dre'una Edwards (17pts/13rebs)at Arkansas, 2-20-22; Rhyne Howard (19pts/12rebs) and Dre'una Edwards (30pts/10rebs) at Mizzou, 2-24-22

**Double-Double in Points and Rebs:** Ajae Petty (18pts/10rbs) at Louisville, 12-10-23

**Double-Double in Points and Assists:** Jada Walker (21pts/10asts) vs. Coastal Carolina, 11-13-22

Double-Double in Points and Blocks: n/a

**Double-Double in Points and Steals:** Chasity Patterson (17pts/10stls) vs. Wofford, 12-19-30

A player record four or more consecutive double-doubles: 5 by Dre'una Edwards (11pts/12rebs) vs. SC Upstate, 12-19-21; (14pts/14rebs) vs. UofL, 12-12-21, (17pts/11rebs) vs. Merrimack, 12-5-21, (19pts/10rebs) vs. WVU, 12-1-21, (122pts/11rebs) vs. La Salle, 11-27-21

A player record five or more consecutive double-doubles: 5 by Dre'una Edwards (11pts/12rebs) vs. SC Upstate, 12-19-21; (14pts/14rebs) vs. UofL, 12-12-21, (17pts/11rebs) vs. Merrimack, 12-5-21, (19pts/10rebs) vs. WVU, 12-1-21, (122pts/11rebs) vs. La Salle, 11-27-21

A player record a triple-double in a game: (3rd in school history) Rhyne Howard, vs. Winthrop, (22pts, 10ast, 10 rebs) 11-21-21

#### FIELD GOALS

Made 12 FG in a game: 13, Ajae Petty vs. Tennessee Tech, 12-3-23

Made 13 FG in a game: 13, Ajae Petty vs. Tennessee Tech, 12-3-23

Made 14 FG in a game: 14, Dre'una Edwards at Mizzou, 2-24-22

Made 15 FG in a game: 18, Makayla Epps vs. Mississippi State, 1-12-15

Made 16 FG in a game: 18, Makayla Epps vs. Mississippi State, 1-12-15

Made 17 FG in a game: 18, Makayla Epps vs. Mississippi State, 1-12-15

Made 18 FG in a game: 18, Makayla Epps vs. Mississippi State, 1-12-15

A player record a perfect game (at least five FGs made): Makayla

Epps vs. Middle Tennessee, 12-12-14 (6-of-6 FGs)

5 or more players score in double figures: 5 vs. USC Upstate (11-11-23)
 - Ajae Petty (19), Eniya Russell (14), Maddie Scherr (12), Brooklynn Miles (10), Zennia Thomas (10)

6 or more players score in double figures: 6 vs. WCU (12-18-18) - Wyatt (16), Morris (13), Howard (18), Murray (11), Paschal (11), Roper (12)
7 or more players score in double figures: 8 vs. Lipscomb (11-21-13) - Stallworth (14), Walker (10), Thompson (16), Goss (18), Evans (12), O'Neill (11), Pinkett (15), Harper (12)

## FIELD GOALS ATTEMPTED

Attempted 29 FG in a game: 30, Makayla Epps vs. Miss. State, 1-12-15 Attempted 28 FG in a game: 30, Makayla Epps vs. Miss. State, 1-12-15 Attempted 27 FG in a game: 27, Rhyne Howard vs. Tennessee, 1-5-20 Attempted 26 FG in a game: 26, Rhyne Howard at Ole Miss, 2-4-21 Attempted 25 FG in a game: 25, Rhyne Howard vs. Ole Miss, 2-28-21 Attempted 24 FG in a game: 24, Rhyne Howard vs. Georgia, 3-5-21 Attempted 23 FG in a game: 23, Rhyne Howard vs. Ole Miss, 1-23-22 Attempted 22 FG in a game: 22, Robyn Benton vs. Ohio, 12-21-22 Attempted 21 FG in a game: 21, Maddie Scherr vs. Tennessee, 2-26-23 Attempted 20 FG in a game: 21, Maddie Scherr vs. Tennessee, 2-26-23

### THREE-POINTERS

A player with 5 in a game: 5, Maddie Scherr vs. NC State, 11-25-23
A player with 6 in a game: 6, Rhyne Howard vs. LSU, 3-4-22
A player with 7 in a game: \*8, Rhyne Howard vs. Auburn, 2-27-22
A player with 8 in a game: \*8, Rhyne Howard vs. Auburn, 2-27-22
Attempted 10 or more in a game: 13, Rhyne Howard vs. Auburn, 2-27-22
Made 7+ in back-to-back games: \*7, Rhyne Howard vs. Tennessee, 1-5-20; 7, Rhyne Howard at Alabama, 1-9-20

#### **FREE THROWS**

Made 10 FT in a game: 13, Robyn Benton at South Carolina, 2-2-23 Made 11 FT in a game: 13, Robyn Benton at South Carolina, 2-2-23





#### WHEN WAS THE LAST TIME ...

Made 12 FT in a game: 13, Robyn Benton at South Carolina, 2-2-23 Made 13+ FT in a game: 13, Robyn Benton at South Carolina, 2-2-23 Attempted 10 FT in a game: 14, Robyn Benton at South Carolina, 2-2-23 Attempted 11 FT in a game: 14, Robyn Benton at South Carolina, 2-2-23 Attempted 12 FT in a game: 14, Robyn Benton at South Carolina, 2-2-23 Attempted 15+ FTs in a game: 15, Makayla Epps vs. Miami,11-11-16 Hit 100% (10+ attempts): 10-of-10, Robyn Benton at Florida, 1-15-23

#### **REBOUNDS**

A player with 10+ rebounds: 10, Ajae Petty at Louisville, 12-10-23 A player with 11+ rebounds: 12, Ajae Petty vs. Minnesota, 12-6-23 A player with 12+ rebounds: 12, Ajae Petty vs. Minnesota, 12-6-23 A player with 13+ rebounds: 15, Ajae Petty vs. Tenn. Tech, 12-3-23 A player with 14+ rebounds: 15, Ajae Petty vs. Tenn. Tech, 12-3-23 A player with 15+ rebounds: 15, Ajae Petty vs. Tenn. Tech, 12-3-23 A player with 16+ rebounds: 17, Adebola Adeyeye vs. Florida, 3-1-23 A player with 17+ rebounds: 17, Adebola Adeyeye vs. Florida, 3-1-23 A player with 18+ rebounds: 23, Evelyn Akhator vs. Ohio St., 3-19-17 A player with 19+ rebounds: 23, Evelyn Akhator vs. Ohio St., 3-19-17 A player with 20+ rebounds: 23, Evelyn Akhator vs. Ohio St., 3-19-17 A player with 21+ rebounds: 23, Evelyn Akhator vs. Ohio St., 3-19-17 A player with 25+ rebounds: \*27, Valerie Still vs. National College, 2-9-82 A player with back-to-back games with 15+ rebounds: Evelyn Akhator 15 rebs at Alabama (1-12-17); 16 rebs vs. Georgia (1-15-17) 10+ Rebs in 3 consecutive games: 3, Ajae Petty (Dec. 3-Dec. 10, 2023) 10+ Rebs in four consecutive games: 5, Dre'una Edwards (Nov. 27-Dec. 19,

2022)

10+ Rebs in four consecutive games: 5, Dre una Edwards (Nov. 27-Dec. 19

**10+ Rebs in five consecutive games:** 5, Dre'una Edwards (Nov. 27-Dec. 19, 2022)

10+ Rebs in six consecutive games: 7, Eleia Roddy (2008)

Two players grab 10+ rebounds in a game: 12, Rhyne Howard and 10, Dre'una Edwards at Mizzou, 2-24-22

Three players grab 10+ rebounds in a game: 16, Akhator; 13, Jennings; 11, Epps vs. Morehead State, 11-18-15

### **ASSISTS**

A player with 8+ assists in a game: 8, Maddie Scherr, 1-29-23
A player with 9+ assists in a game: 11, Maddie Scherr, 11-23-22
A player with 10+ assists in a game: 11, Maddie Scherr, 11-23-22
A player with 11+ assists in a game: 11, Maddie Scherr, 11-23-22
A player with 12+ assists in a game: 12, Makayla Epps vs. Morehead State, 11-18-15

## **BLOCKS**

A player with 5 or more blocks in a game: 6, Maddie Scherr vs. Alabama, 3-2-23

A player with 6 or more blocks in a game: 6, Maddie Scherr vs. Alabama, 3-2-23

A player with 7 or more blocks in a game: \*7, DeNesha Stallworth vs. Texas A&M, 2-18-13

#### STEVIO

A player with 5 steals in a game: 6, Jada Walker vs. Alabama, 3-2-23
A player with 6 steals in a game: 6, Jada Walker vs. Alabama, 3-2-23
A player with 7 steals in a game: 7, Rhyne Howard vs. Tennessee, 2-11-21
A player with 8 steals in a game: 10, Chasity Patterson vs. Wofford, 12-19-20
A player with 9 steals in a game: 10, Chasity Patterson vs. Wofford, 12-19-20
A player with 10 steals in a game: 10, Chasity Patterson vs. Wofford, 12-19-20
A player with 11 or more steals in a game: \*11, Leslie Nichols vs.
Louisville, 2-14-86

#### **MINUTES**

Played every minute of a game: 40, Blair Green vs. Alabama, 3-2-23; 40,

Maddie Scherr vs. Alabama, 3-2-23

Played over 40 minutes: 44, Rhyne Howard vs. TAMU, 2-6-22 Played over 45 minutes: 45, Makayla Epps & Makenzie Cann at

Louisville, 12-4-16

Played over 50 minutes: 51, Kastine Evans vs. Baylor - 4OT, 12-6-13

#### FOULS

Four or more UK players foul out in a game: Jennifer Humphrey, Sarah Elliott, Chanté Bowman, Brittany Edelen vs. Louisville, 12-3-06

#### THE LAST TIME KENTUCKY...

Won a game by 20 or more pts: +28 (82-54) vs. USC Upstate, 11-11-23 Won an SEC game by 20 or more pts: +23 (77-54) vs. Missouri, 1-29-23 Won a game by 30 or more pts: +34 (90-56) vs. Merrimack, 12-5-21 Won an SEC game by 30 or more pts: +42 (94-52) at Ole Miss, 2-20-20 Won a game by 40 or more pts: +45 (92-47) vs. Winthrop, 11-21-21 Won an SEC game by 40 or more points: +42 (94-52) at Ole Miss, 2-20-20 Won a game by 50 or more pts: +61 (98-37) vs. Wofford, 12/19/20 Won an SEC game by 50 or more pts: \*+53 (100-47) vs. Miss. St., 1-17-13 Won a game by 60 or more pts: +61 (98-37) vs. Wofford, 12/19/20 Won a game by 70 or more pts: +75 (100-25) vs. Jacksonville St.,11-15-11 Scored 100 pts or more in a game: 100 vs. Evansville, 12-5-17 Scored 100 pts or more in an SEC game: 108 vs. Ole Miss, 2-13-14 Scored 90 points or more in a game: 95 vs. Ohio, 12-21-22 Scored 90 points or more in three straight games: 96 vs. Wagner, 11-10-13; 103 vs. Georgia Southern, 11-13-13; 96 vs. Central Michigan, 11-17-13

Scored 90 points or more in four straight games: 4 - 96 vs. Wagner, 11-10-13; 103 vs. Georgia Southern, 11-13-13; 96 vs. Central Michigan, 11-17-13, 116 vs. Lipscomb 11-12-13

Scored 80 points or more in a game: 83 vs. Boston College, 11-30-23 Scored 50 points or more in the first half: 50 vs. Winthrop, 11-21-21 Scored 50 points or more in the second half: 50 vs. Florida, 3-1-23 Scored 60 points or more in first half: 60 vs. Grambling, 12-29-13 Scored 60 points or more in second half: 62 vs. Ohio, 12-21-22 Lost a game by 20 or more points: -24 (64-41) vs. Cincinnati, 11-25-23 Lost a game by 30 or more points: -43 (96-53) vs. Colorado, 11-24-23 Lost a game by 40 or more points: -43 (96-53) vs. Colorado, 11-24-23 Lost an SEC game by 40 or more pts: -44 (39-83) vs. Tennessee, 1-27-01 Lost a game by 50 or more points: -72 (38-110) vs. Tennessee, 1-21-01 Lost a game by 60 or more points: -72 (38-110) vs. Tennessee, 1-21-01 Lost a game by 70 or more points: -72 (38-110) vs. Tennessee, 1-21-01 Allowed 100 points: 103 by Arkansas, 2-3-20

Allowed 90 or more points: 96 by Colorado, 11-24-23 Scored fewer than 50 points: 48 at FGCU, 11-19-23 Scored fewer than 40 points: 36 vs. LSU, 12-18-2005 Scored fewer than 25 points in a half: 19 (2nd) vs. Minnesota, 12-6-23

Scored fewer than 20 points in a half: 19 (2nd) vs. Minnesota, 12-6-23 Held opponent to 50 points or fewer: 50 vs. Georgia, 02-16-23 Held opponent to 40 points or fewer: 44 vs. USC Upstate, 12-19-21

Held opponent to 30 points or fewer: 24 by Jackson St., 11-29-15 Held opponent to 20 pts or fewer in the 1st half: 19 vs. USC Upstate,

11-11-23

Held opponent to 20 pts or fewer in the 2nd half: 16 vs. Presby., 11-9-21
Held SEC opp. to 20 pts or fewer in the 1st half: 18 vs. Missouri, 1-31-21
Held an opponent to 10 points or fewer in the first half: \*9 by
Charleston Southern, 12-10-04

Held an opponent to 10 points or fewer in the second half: \*7 by Jackson St., 11-29-15

Won a game after trailing at the half: ETSU, 11-7-23 (30-28) Won a game after trailing 10+ at the half: Indiana, 12-6-20 (36-23) Won an SEC game after trailing at the half: vs. Alabama, 3-2-23 (32-26) Won after trailing at the half at home: ETSU, 11-7-23 (30-28)





#### WHEN WAS THE LAST TIME ...

When was It Was It Won after trailing at the half on the road: at Florida, 1-15-23 (36-30) Scored 100 or more points and lost: n/a
Scored 80 points or more and lost: vs. DePaul, 12-9-21 (94-85)
Scored 50 points or fewer and won: 50 at Virginia, 11-16-19
Game decided by one point: at Mississippi State, 1/22/23 (77-76)
Game decided by two points: vs. Boston College, 11-30-23 (83-81)
Game decided by three points: vs. Auburn, 1-22-223 (L, 71-68)
Shot 50 percent or better vs. nonconference opponent: 51.6% (32-of-62) vs. Boston College, 11-30-23
Shot 50 percent or better vs. SEC opponent: 50.0% (27-of-54) vs. Alabama, 3-2-23
Shot 50 percent or better in consecutive games: 50.9% (29-57), vs.
WVU, 12-1-21; 53.7% (36-67), vs. Merrimack, 12-5-21
Shot 55 percent or better: 58.2% (32-of-55) vs. UNC-Greensboro, 12-4-22

Shot 60 percent or better: 64.7 vs. Alabama, 1-25-18

Shot 70 percent or higher in a half: 71.4 (1st half) vs. Middle Tenn., 12-15-18

Shot 60 percent or higher from 3: 60.0 vs. Middle Tenn., 12-15-18 Shot 30 percent or lower: 26.1 vs. Cincinnati, 11-25-23

Shot 20 percent or lower: 20.0 vs. Georgia, (12-of-60), 3-02-07 Shot 15 percent or lower in a half: 13.6 (1st half) vs. USC (3-of-22), 3-2-08

Held an opponent to lower than 30 percent: 26.4% (14-of-53) by Dayton, 11-23-22

Held an opponent to lower than 20 percent: 15.6% (7-of-45) by Jackson State, 11-29-15

Held an opponent to lower than 15 percent in a half: 8.5% (1st half) vs. Wofford, 12-19-20

Opponent shot 50 percent or better: 52.4% vs. Boston College, 11-30-23 Opponent shot 60 percent or better: 63.6% by South Carolina, 1-12-23 Opponent shot 50 percent or better in consecutive games: Two straight - NC State, 54.8% (34-of-62), 11-23-23; Colorado, 59.7% (37-of-62), 11-24-23

Did not hit a 3-pointer: vs. DePaul, 12-9-21 (0-of-14)

Held opponent without a 3-pointer: South Carolina, 12-23-20 (0-of-5)
Held consecutive opponents without a 3-pointer: Delaware State,
11-10-12 (0-of-0) and Baylor, 11-13-12 (0-3)

Opponent hit 10 or more 3-pointers: 13 by Minnesota, 12-6-23

Hit 10 or more 3-pointers: 10 at Missouri, 12-29-22 Hit 11 or more 3-pointers: 12 vs. Tennessee, 3-5-21 Hit 12 or more 3-pointers: 12 vs. Tennessee, 3-5-21 Hit 13 or more 3-pointers: 14 at Miss. State, 1-3-21 Hit 16 or more 3-pointers: \*16 at Alabama, 1-9-20

Hit 10+ 3s in three straight games: \*Four straight - Charlotte 10 (12/04), Samford 11 (12/08), Winthrop 13 (12/11), UofL (12/15)

Pulled down 60 or more rebounds: \*67 vs. Morehead State, 11-18-15 Pulled down 65 or more rebounds: \*67 vs. Morehead State, 11-18-15

Had 20 or more Reb. than Opp: 23 vs. UNA, 11-11-21 (50-27) Had 30 or more assists in a game: 30 vs. Merrimack, 12-5-21

Had 20 or more assists in a game: 25 vs. Ohio, 12-21-22

Had 20 or more assists in three straight games: 3 - 23 vs. Auburn, 2-27-2022; 20 vs. Miss. State, 3-3-22; 20 vs. LSU, 3-4-22

Had 20 or more assists in four straight games: 32 vs. Morehead St., 11-18-15; 24 vs. Colorado 11-22-15; 26 vs. Eastern Michigan 11-25-15; 22 vs. Jackson State 11-29-15

Had 20 or more assists in five straight games: 26 vs. Louisville (2/23/82); 25 vs. Alabama (2/26/82); 29 vs. LSU (2/27/82), 27 vs. Tennessee (2/28/82) and 24 vs. Illinois (3/14/82)

Had 19 or more blocks in a game: \*19 vs. North Carolina A&T, 12-6-05 Had 10 or more blocks in a game: 10 vs. WVU, 12-1-21

Opponent had 10 or more blocks in a game: 14 at S. Carolina, 2-2-23 Had 15 or more steals in a game: 17 at Florida, 1-15-23

Had 20 or more steals in a game: 23 vs. Alabama State, 11-7-18
Had 25 or more steals in a game: \*28 vs. West Virginia, 12-12-93
Opponent had 15 or more steals in a game: 16 by Colorado, 11-24-23
Forced 30 or more turnovers in a game: 32 vs. Coastal Carolina, 11-11-22
Forced 30 or more turnovers in an SEC game: 31 vs. Tennessee, 3-3-13
Forced 40 or more turnovers in a game: 43 vs. Alabama State, 11-7-18
Committed 30 or more turnovers in a game: 30 at Florida, 1-31-16
Committed 30 or more turnovers and won: 34 vs. Green Bay, 3-19-12

Committed five turnovers or fewer: 5 vs. NC State, 3-25-19
Committed 10 turnovers or fewer in a noncon game: 7 vs. ETSU, 11/7/23

Committed 10 turnovers or fewer in an SEC game: 7 vs. Tennessee, 3-5-21 Opponent committed fewer than 10 turnovers: 9 by Cincinnati, 11-25-23 Attempted 40 FT: 42 vs. Tennessee St., 3-20-15

Attempted fewer than five FT: 4 vs. Murray State, 12-16-22

Made 30 FT: 31 vs. Tennessee St., 3-20-15

Made 40 FT: 49\* vs. Baylor, 12-6-13

Hit 100 percent from the free-throw line (min. 10 made): \*12-of-12 vs. Missouri, 1-13-13

Won an overtime game: at Miss. State, 1-3-21, (92-86) (A) 1OT Lost an overtime game: vs. Missouri, 3-8-19 (70-68) (N) 1OT Played a double-overtime game: vs. Miss. State, 2-12-15 (92-90) (H) Played a triple-overtime game: vs. Baylor, 12-6-13 (133-130) (N) 4OT Played a quadruple-overtime game: vs. Baylor, 12-6-13 (133-130) (N) 4OT Started three freshmen in a game: (Evans, Conwright, Drake) vs. UTC, 12-11-10

Started four freshmen in a game: (Mendeng, Helm, Hawthorne, Stoglin) vs. Tennessee, 1-27-2001

Defeated a Top-5 opponent: 3-6-22 - NR UK 64 - #1/1 vs. S. Carolina 62 (N) - SEC Tournament Championship

**Defeated a Top-10 opponent:** 3-6-22 - NR UK 64 - #1/1 vs. S. Carolina 62 (N) - SEC Tournament Championship

Defeated a Top-25 opponent: 3-6-22 - NR UK 64 - #1/1 vs. S. Carolina 62 (N) - SEC Tournament Championship

Defeated a Top-25 non-conference opponent at home: 1-6-22 - #21/20 UK 84 - vs. #15/14 Georgia 76 (H)

Defeated a Top-25 non-conference opponent on the road: 11-15-15 - #17/18 UK 68 - #15/15 Arizona State 64 (A)

Defeated a Top-25 opponent at a neutral site: 3-6-22 - NR UK 64 - #1/1 vs. S. Carolina 62 (N) - SEC Tournament Championship

**Defeated a Top-10 SEC opponent at home:** 2-11-21 - #20/18 UK 71 - vs. #16/19 Tennessee 64 (H)

**Defeated a Top-25 SEC opponent at home:** 1-6-22- #21/20 UK 84 - vs. #15/14 Georgia 76 (H)

**Defeated a Top-25 opponent on the road:** 2-25-21- #19/17 UK 62 - vs. #17/18 Georgia 58 (A)

Defeated a Top-25 SEC opponent on the road: 1-3-21- #13/11 UK 92 - vs. #12/13 Mississippi State 86 (A)

Defeated a Top-10 opponent on the road: 12-7-14 - UK 77 - #7/7 Louisville 68 (A)

Defeated a Top-10 SEC opponent on the road: 2-16-14 - UK 75 - #8/8 Tennessee 71 (A)

Was defeated by an unranked opp. (while ranked) at home: vs. Ole Miss (63-54), 1-23-22 (#23/22)

Was defeated by an unranked opp. (while ranked) on the road: at Ole Miss (60-72), 2-4-21 (#15/14)

Was defeated by an unranked opp. (while ranked) at a neutral site: vs. Iowa (86-72), 3-23-21 (#18/19)

<sup>\*</sup> Denotes a school record





## **MISCELLANEOUS AND**

LEADING SCORER	
Ajae Petty	5 3 2 2
Eniya Russell	3
Amiya Jenkins	2
Maddie Scherr	1
Saniah Tyler	1
LEADING REBOUNDER Ajae Petty	10
Eniya Russell	1
Amiya Jenkins	1
Emma King	1
LEADER IN ASSISTS	
Brooklynn Miles	6
Maddie Scherr	2
Cassidy Rowe	2
Emma King	1
Eniya Russell	1
CHARGES DRAWN	
Kentucky	22
Cassidy Rowe	7
Emma King	7
Saniah Tyler	3
Eniya Russell	1
Zennia Thomas	1
Janae Walker	3
Opponent	9
10-SEC. BACKCOURT VIOLATION FO	DRCED
Kentucky Opponent	
5-SEC. OUT-OF-BOUNDS CALLS FO	ORCED
Kentucky	
Opponent	1
SHOT CLOCK VIOLATIONS FO	
Kentucky	6
Opponent	8
20-POINT SCORING GAMES	
Ajae Petty	2
Maddie Scherr	2
Eniya Russell	1
30-POINT SCORING GAMES	
Ajae Petty	1
40-POINT SCORING GAMES	
DOUBLE-FIGURE SCORING GA	
Ajae Petty	9
Eniya Russell	6
Maddie Scherr Saniah Tyler	6
Brooklynn Miles	7
Amiya Jenkins	4 2 2
Zennia Thomas	1
Emma King	1
DOUBLE-FIGURE REBOUND G	6 6
20-PLUS REBOUNDING GAME	: <u>S</u> 
CEACON DOUBLE DOUBLES	
Ajae Petty	6
TECHNICAL FOULS	
Kentucky	2
Zennia Thomas	2
Opponent	2
UK'S FIRST SUBSTITUTION	
Eniya Russell	4
Zennia Thomas	3 2
Emma King	2
Cassidy Rowe	2
Janae Walker	1

MISCELLANEOL	JS AN
FIRST TO SCORE  Ajae Petty Emma King Amiya Jenkins Eniya Russell	3 2 2 2
Saniah Tyler Brooklynn Miles JUMP BALLS CONTROLLED	1 1
Kentucky Opponent  RUNS OF 10 OR BETTER Kentucky	2
Opponent  LARGEST HALFTIME LEAD	10
LARGEST HALFTIME LEAD (SEC	<u>:)</u>
vs. NC State  LARGEST HALFTIME DEFICIT (S	-31 SEC)
LARGEST UK LEAD USC Upstate LARGEST UK WIN	+30
	+28
LARGEST UK DEFICIT vs. Colorado  LARGEST UK DEFICIT (SEC)	-43
LARGEST UK LOSS vs. Colorado	-43
LARGEST UK LOSS (SEC)	
MOST CONSECUTIVE POINTS USC Upstate  MOST CONSECUTIVE POINTS (	19 ( <b>SEC)</b>
MOST CONSECUTIVE OPP. POI vs. NC State	NTS 15
MOST CONSECUTIVE OPP. PTS ( LARGEST LEAD IN 1ST HALF	(SEC)
USC Upstate  LARGEST DEFICIT IN 1ST HALF vs. NC State	+26
LARGEST LEAD IN 2ND HALF USC Upstate LARGEST DEFICIT IN 2ND HALI	+30
vs. Colorado	-43

LARGEST LEAD IN LOSS vs. Colorado

LARGEST 1ST HALF DEFICIT IN WIN ETSU -7

LARGEST 2ND HALF DEFICIT IN WIN ETSU -9

LARGEST 1ST HALF DEFICIT IN SEC WIN

					<b>≥</b> ®
SPECIALTY ST	ATS				
JI ECINEI I JI	~! <del>-</del>				
	SP	ECIALTY S	ΤΔΤς		
PP - Points in the pain				Second-ch	ance noints
FB - Fast break points			overs, zna -	Jecona-ci	iance points,
I b - I ast bleak politis	, br - belicii	points			
	VENIT	UCKY/OPP	ONENT		
Opponent	PP	POT	2nd	FB	ВР
ETSU	36/32	16/11	15/14	11/2	8/8
USC Upstate	58/28	21/4	15/14	11/13	28/11
Austin Peay	34/32	13/10	12/2	5/12	6/13
at FGCU	28/32	14/28	16/7	2-9	8-0
vs. 10/11 NC State	10/42	15/14	10/6	4/14	26/28
vs. 3/4 Colorado	28/56	9/42	5/11	10/23	15/34
vs. Cincinnati	4/28	0/14	5/23	9/0	4/21
Boston College	42/42	17/10	15/14	9/11	24/17
Tennessee Tech	38/18	16/12	15/14	6/0	12/23
Minnesota	28/26	12/17	15/14	4/5	4/6
at 18/18 Louisville	34/34	11/23	0/11	2/8	9/24
TOTAL	340/370	144/185	122/118	71/78	136/185
IOIAL	340/370	144/105	122/110	/1//0	130/103
CHITCH E	DEE TUDOM	VC - INIDIVI	DUAL/SEAS	ON TOTA	
			ation and ov		NL3
Player	tillee Illillul	FT-FTA	ation and ov	Pct.	
Emma King		6-6		1.000	
Eniya Russell		3-4		.750	
Amiya Jenkins		5-7		.714	
Brooklynn Miles		4-7		.571	
Ajae Petty		6-11		.545	
Zennia Thomas		2-4		.500	
Saniah Tyler		1-2		.500	
Janae Walker		1-2		.500	
TOTAL		28-43		.651	
IOIAL		20 43		.031	

LARGEST 2ND HALF DEFICIT IN SEC WIN
-------------------------------------

LONGEST WINNING STREAK Nov. 30-Dec. 3 Nov. 7-Nov. 11	2 2
LONGEST SEC WINNING STRE	AK
Nov. 14-Nov. 25	5
LARGEST ROAD CROWD	

at FGCU

11,291





## 2023-24 COMBINED STATS



## 2023-24 Kentucky Women's Basketball Combined Team Statistics All games

Page 1/1 **as of Dec 10, 2023** 

### **Game Records**

Record	Overall	Home	Away	Neutral
ALL GAMES	4-7	4-2	0-2	0-3
CONFERENCE	0-0	0-0	0-0	0-0
NON-CONFERENCE	4-7	4-2	0-2	0-3

## Score by Periods

Team	1st	2nd	3rd	4th	ОТ	тот
Kentucky	173	171	165	181	0	690
Opponents	202	176	239	172	0	789

#### **Team Box Score**

	III BUX SCUIE							_														
No	Player				Tota	ıl	3-Poi	nt	F-Throw		Rebounds											
NO.	riayei	GP-GS	MIN	AVG	FG-FGA	FG%	3FG-3FGA	3FG%	FT-FTA	FT%	OFF	DEF	TOT	AVG	PF	DQ	Α	TO	BLK	STL	PTS	AVG
13	PETTY, Ajae	11-11	317:38	28.9	68-110	.618	0-0	.000	41-72	.569	36	74	110	10.0	34	0	7	34	9	11	177	16.1
22	SCHERR, Maddie	7-7	207:21	29.6	33-87	.379	12-38	.316	28-35	.800	7	16	23	3.3	19	1	19	13	7	9	106	15.1
4	RUSSELL, Eniya	11-2	240:13	21.8	40-98	.408	3-14	.214	23-33	.697	9	30	39	3.5	27	0	21	24	4	8	106	9.6
20	JENKINS, Amiya	7-7	185:52	26.6	22-53	.415	2-10	.200	14-23	.609	11	19	30	4.3	14	1	5	11	0	5	60	8.6
2	TYLER, Saniah	11-10	324:29	29.5	33-118	.280	21-68	.309	5-8	.625	5	17	22	2.0	25	1	6	15	0	7	92	8.4
0	MILES, Brooklynn	11-11	348:03	31.6	20-54	.370	2-13	.154	17-27	.630	5	28	33	3.0	24	0	39	32	1	10	59	5.4
34	KING, Emma	11-5	282:43	25.7	18-55	.327	6-26	.231	10-11	.909	14	24	38	3.5	18	0	17	19	5	2	52	4.7
24	THOMAS, Zennia	7-1	79:07	11.3	4-14	.286	0-2	.000	6-10	.600	5	7	12	1.7	9	0	1	11	4	1	14	2.0
3	GRIGGS, Jordy	2-0	11:16	5.6	1-3	.333	1-1	1.000	0-0	.000	0	0	0	0.0	1	0	0	2	0	0	3	1.5
44	WALKER, Janae	7-0	52:54	7.6	4-8	.500	0-0	.000	1-2	.500	4	8	12	1.7	5	0	0	2	3	0	9	1.3
5	ROWE, Cassidy	10-1	150:24	15.0	3-16	.188	2-13	.154	4-6	.667	0	7	7	0.7	7	0	13	7	1	3	12	1.2
Tea	ım										22	12	34					12				
Tot	al	11	2200		246-616	.399	49-185	.265	149-227	.656	118	242	360	32.7	183	3	128	182	34	56	690	62.7
Op	ponents	11	2200		299-653	.458	73-214	.341	116-159	.730	114	279	393	35.7	218	4	183	161	34	82	789	71.7

## Team Statistics

	UK	OPP
Scoring	690	789
Points per game	62.7	71.7
Scoring margin	-9.0	-
Field goals-att	246-616	299-653
Field goal pct	.399	.458
3 point fg-att	49-185	73-214
3-point FG pct	.265	.341
3-pt FG made per game	4.5	6.6
Free throws-att	149-227	116-159
Free throw pct	.656	.730
F-Throws made per game	13.5	10.5
Rebounds	360	393
Rebounds per game	32.7	35.7
Rebounding margin	-3.0	-
Assists	128	183
Assists per game	11.6	16.6
Turnovers	182	161
Turnovers per game	16.5	14.6
Turnover margin	-1.9	-
Assist/turnover ratio	0.7	1.1
Steals	56	82
Steals per game	5.1	7.5
Blocks	34	34
Blocks per game	3.1	3.1
Winning streak	0	
Home win streak	0	-
Attendance	8579	13154
Home games-Avg/Game	6-1430	2-6577
Neutral site-Avg/Game	-	3-691

### **Team Results**

i eam Results				
Date	Opponent		Score	Att.
11/07/2023	ETSU	W	74-66	1139
11/11/2023	USC Upstate	W	82-54	1465
11/14/2023	Austin Peay	L	63-68	936
11/19/2023	at FGCU	L	48-59	1863
11/23/2023	vs NC State	L	55-84	624
11/24/2023	vs Colorado	L	53-96	524
11/25/2023	vs Cincinnati	L	41-65	924
11/30/2023	Boston College	W	83-81	910
12/03/2023	Tennessee Tech	W	73-67	743
12/06/2023	Minnesota	L	57-76	3386
12/10/2023	at Louisville	L	61-73	11291



## 2023-24 GAME-BY-GAME BOX SCORES

**EXH** KENTUCKY 88, KENTUCKY STATE 71 - FINAL

Nov. 1, 2023 • Lexington, Ky. (Rupp Arena)

							Ke	ntu	cky S 23 Ruo	St. a	t Ke	entu	cky							Game D	uration: 1 dance: 5,4
VC	AA,								-24 Wc							Offic	ata: T	roy Win	ders, Charles W	atson, Las	aren Niem
Centu	cky St 71		Res	FG		FT		h	nds	-	uls		_	_		DI.	cks		Chart	na By P	and and
NO.	Name		Min	M-A		M-A				PF		TP	AS	то	ST	BS	BA	+/-	1st FG%	6-19	31.6
34	Erica Jones	F	12:34	2-6	1-1	0-0	1	2	3	5	0	5	0	2	0	0	2	-15	3PT%	1-6	16.7
3	Taleah Dilworth	G	35:36	9-20	0-2	3-3	4	4	8	2	4	21	5	4	2	0	2	-9	FT%	0-0	01
5	Naja Fenelon	G	31:38	3-6	2-3	0-0	0	3	3	4	0	8	4	4	0	0	0	-13	2nd FG%	7-16	43.8
11	Gracen Kerr	G	36:03	8-21	3-9	4-4	1	1	2	2	2	23	7	3	0	0	3	-14	3PT%	1-1	100.0
22	Sydney Thomas	G	33:53	1-4	0-0	0-0		3	4	5	0	2	0	3	1	0	1	-8	FT%	3-3	100
21	Mondrea Williams		27:59	4-8	0-0	0-2	5	5	10	2	1	8	1	2	2	1	0	0	ard FG%	7-15	46.7
10	Jorien Issom		11:27	2-2	0-0	0-0		0	0	2	0	4	1	2	0	0	0	-10	3PT%	2-4	50.0
31	Kayla Thompson		08:25	0-0		0-0		1	1	2	0	0	0	1	0	0	0	-7	FT%	2-4	501
	Nya Caruthers		02:25	0-0	0-0	0-0		0	0	0	0	0	0	0	0	0	0	-9	4th FG%	9-17	52.9
Fear	n						2	0	2			0		3		•			3PT%	2-4	50.0
Tota	is			29-67	6-15	7-9	14	19	33	24	7	71	18	24	5	1	8	-17	FT%	2-2	100
												Te	chni	ical F	oul	s:Tes	ım 1	<sup>13</sup> 3:33	GM FG%	29-67	43.3
																			3PT%	6-15	40.0
																			FT%	7-9	77.8

				FG	3P	FT	Re	bou	inds	Fo	uls	70	•	то		Blo	cks	+/-	Shooti	ng By Pi	eriod
NO.	. Name		Min	M-A	M-A	M-A	OR	DR	TOT	PF	FD	IP	AS	10	51	BS	BA	+/-	1st FG%	9-17	52.9%
13	Ajae Petty	F	28:15	8-10	0-0	3-8	5	8	13	0	5	19	2	2	2	1	1	15	3PT%	1-6	16.7%
24	Zennia Thomas	F	16:18	4-7	0-1	1-2	1	3	4	3	1	9	0	1	1	2	0	6	FT%	5-6	83.3%
0	Brooklynn Miles	G	28:11	2-4	0-0	5-6	1	2	3	1	3	9	5	3	1	0	0	15	2 <sup>nd</sup> FG%	6-11	54.5%
2	Saniah Tyler	G	24:58	4-9	2-4	2-2	1	1	2	3	1	12	2	0	0	1	0	1	3PT%	1-2	50.0%
22	Maddie Scherr	G	27:43	1-6	1-2	4-4	0	1	1	0	2	7	5	1	2	1	0	20	FT%	8-10	80%
20	Amiya Jenkins		12:20	3-4	0-0	1-2	2	2	4	0	7	7	2	3	1	0	0	15	ard FG%	11-18	61.1%
34	Emma King		21:40	4-7	0-2	4-4	1	2	3	1	1	12	2	1	1	2	0	10	3PT%	1,3	33.3%
5	Cassidy Rowe		17:01	0-4	0-3	0-0	0	2	2	0	1	0	4	1	0	0	0	5	FT%	2.4	50%
4	Eniya Russell		12:35	6-8	0-0	0-0	0	1	1	0	1	12	2	3	1	1	0	1	4th FG%	6-13	46.2%
44	Janae Walker		09:02	0-0	0-0	1-4	0	2	2	0	2	1	0	0	0	0	0	-2	3PT%	0.1	0.0%
3	Jordy Griggs		01:57	0-0	0-0	0-0	0	0	0	0	0	0	0	0	0	0	0	-1	FT%	6-12	50%
Tea	m			•		•	1	0	1			0		0					GM FG%	32-59	54.2%
Tota	nis			32-59	3-12	21-32	12	24	36	8	24	88	24	15	9	8	1	17	3PT%	3-12	25.0%
_					_		_	_	_	_	-				. 7	_	- 57	3:55	FT%	21-32	65.6%

	KS	UKY	Points from	Ke	UKY	Peri	- 416	. n.	200	۸.,	of a se
Biggest lead	0./18 10.00	24 (3rd 1:23)									
00				8	30		1st	2nd	3rd	4th	TOT
Best Scoring Run	5(1 <sup>st</sup> 5:13)	11(2 <sup>nd</sup> 9:22)	Paint	36	56	KS					-
ead Changes		0	Second Chance	14	11	KS	13	18	18	22	71
Times Tied		2	Fast Breaks	2	16	UKY	24	21	ne.	10	AA.
ime with Lead	00:00	38:35	Bench	12	32	OKI	24	21	20	10	00

AUSTIN PEAY 68, KENTUCKY 63 - FINAL

	744 1 Peav - 68		D.	oord: 1-			Au	stin /14/23	Peay Davis- Mon	at Reid	Ker	ntuc	ky			Offi	icials:	Dee Ki	rtrer	Frank Ste	Game Di Atte	ime: 6:00 f uration: 2: ndance: 9 ori Chambe
NU SUIT	1 Peay - 00		ne	FG.	3P	FT	B	bou	inds	Fo	uls	_				Blo	ocks	a/e	г	Shooti	ng By Pı	eriod
NO.	Name		Min	M-A	M-A	M-A	on	DR	TOT	PF	FD	ΤP	AS	то	ST	BS	BA	+/-	195	FG%	6-14	42.9%
15	Cur'Tiera Haywood	F	25:07	6-10	3-5	0-0	0	9	9	1	2	15	4	3	0	1	0	2		3PT%	1-4	25.09
32	Gabby Smalls	F	05:25	1-2	0-0	0-0	0	0	0	4	0	2	1	0	0	0	0	-8		FT%	1-2	50%
1	Sandra Lin	G	34:51	4-5	1-2	0-2	0	1	1	0	3	9	6	5	3	0	0	4	2 <sup>n</sup>	FG%	7-14	50.09
3	Anala Nelson	G	37:32	7-14	0.2	7-9	0	8	8	3	8	21	4	4	2	0	0	1		3PT%	2.5	40.09
25	Tiya Douglas	G	35:22	3-9	0-5	0-0	0	1	1	2	1	6	2	1	0	2	0	1		FT%	0.0	09
21	Shamarre Hale		18:24	1-4	0-0	0-0	3	2	5	4	0	2	0	1	1	1	3	6	arc	FG%	9-13	69.29
4	Alyssa Hargrove		14:59	2-3	2-3	0-0	0	1	1	5	2	6	0	2	0	1	0	8	Г	3PT%	1.3	33.39
5	Abby Cater		13:41	0-0	0-0	1-2	0	3	3	4	1	1	0	2	1	2	0	11		FT%	2-3	66.7%
10	La'Nya Foster		14:40	2-3	0-0	0-0	0	2	2	3	0	4	1	1	0	0	0	0	att	FG%	5-10	50.0%
Fean	n						0	2	2			2		0					ľ	3PT%	2.5	40.0%
Tota	ls			27-51	6-17	8-13	3	29	32	26	17	68	18	19	7	7	3	5		FT%	5-8	62.5%
				•									T	echn	ical	Foul	ls::N	ONE	GI	IFG%	27-51	52.99
																			Г	3PT%	6-17	35.39
																				FT%	8.13	61.5%

ame ae Petty pooklynn Miles aniah Tyler niya Russell	G	Min 34:53 31:58 27:14	FG M-A 7-15 2-6 4-18	3P M-A 0-0 0-0	FT M-A 5-9 4-5	on 8		TOT	2		TP		то		85	ВА	+/-	195	FG%	5-15	33.39
ooklynn Miles miah Tyler niya Russell	G	31:58	2-6				6	14	2	-											
niah Tyler niya Russell	G			0-0							19	0	2	3	0	2	-5	1	3PT%	0-4	0.09
niya Russell		27:14	4.18			0	4	4	4	4	8	7	2	0	0	0	-3	ı	FT%	0-0	09
	G			3-13	0-0	0	0	0	2	4	11	0	1	3	0	3	-19	2 <sup>no</sup>	FG%	6-16	37.59
		27:50	3-14	0-1	5-6	4	3	7	2	5	11	1	3	0	1	2	4	Г	3PT%	3-7	42.99
miya Jenkins	G	25:26	4-10	0-2	0-0	2	3	5	5	0	8	1	2	1	0	0	3		FT%	3-6	509
mma King			1-5	1-3	0-0	2	1	3	1	2	3	1	1	0	0	0	-1	3rd	FG%	4-13	30.89
nnia Thomas		16:53	1-1	0-0	0-0	0	3	3	1	2	2	0	1	0	2	0	-5	Г	3PT%	0-3	0.09
assidy Rowe		09:36	0-1	0-1	1-2	0	0	0	0	1	1	2	0	1	0	0	1	ı	FT%	5-7	71.49
						2	1	3			0		0					4th	FG%	7-26	26.99
			22-70	4-20	15-22	18	21	39	17	26	63	12	12	8	3	7	-5	ľ	3PT%	1-6	16.79
					•							T	echn	ical	Foul	ls::N	ONE		FT%	7-9	77.89
																		GN	IFG%	22-70	31.49
																		ı	3PT%	4-20	20.09
																		1	FT%	15-22	68.29
n	ma King nnia Thomas	ma King mia Thomas	ma King 26:11 nnia Thomas 16:53 ssidy Rowe 09:36	ma King 26:11 1-5 nnia Thomas 16:53 1-1 ssidy Rowe 09:36 0-1	ma King 26:11 1-5 1-3 nnia Thomas 16:53 1-1 0-0 scidy Rowe 09:36 0-1 0-1	ma King 26:11 1-5 1-3 0-0 nia Thomas 16:53 1-1 0-0 0-0 scidy Rowe 09:36 0-1 0-1 1-2	ma King 26:11 1-5 1-3 0-0 2 nia Thomas 16:53 1-1 0-0 0-0 0 sidy Rowe 09:36 0-1 0-1 1-2 0 2	ma King 26:11 1-5 1-3 0-0 2 1 nia Thomas 16:53 1-1 0-0 0-0 0 3 ssidy Rowe 09:36 0-1 0-1 1-2 0 0	ma King 26:11 1-5 1-3 0-0 2 1 3 nia Thomas 16:53 1-1 0-0 0-0 0 3 3 sistly Rowe 09:36 0-1 0-1 1-2 0 0 0 0	ma King 28:11 1-5 1-3 0-0 2 1 3 1 nia Thomas 16:53 1-1 0-0 0-0 0 3 3 1 sidy Rowe 09:36 0-1 0-1 1-2 0 0 0 0 0 2 1 3	ma King 26:11 1-5 1-3 0-0 2 1 3 1 2 nia Thomas 16:53 1-1 0-0 0-0 0 3 3 1 2 sidy Rowe 09:36 0-1 0-1 1-2 0 0 0 0 1 1	ma King 26:11 1-5 1-3 0-0 2 1 3 1 2 3 nia Thomas 16:53 1-1 0-0 0-0 0 3 3 1 2 2 sidy Rowe 09:36 0-1 0-1 1-2 0 0 0 0 1 1 3 0	ma King 28:11 1.5 1.3 0.0 2 1.3 1.2 3 1.0 1.0 1.0 1.0 1.0 1.0 1.0 1.0 1.0 1.0	ma King 28:11 1-5 1-3 0-0 2 1 3 1 2 3 1 1 1 min Thomas 16:53 1-1 0-0 0 0 3 3 1 2 2 0 1 1 sixty Rowe 09:36 0-1 0-1 1-2 0 0 0 0 0 0 1 1 2 0 0 1 2 0 1 1 2 0 0 0 0	ma King 26:11 1-5 1-3 0-0 2 1 3 1 2 3 1 1 1 0 1 1 1 1 1 1 1 1 1 1 1 1 1 1 1	ma King 26:11 1.5 1.3 0.0 2 1 3 1 2 3 1 1 0 0 1 1 1 1 1 1 1 1 1 1 1 1 1 1 1	ma King 28:11 1.5 1.3 0.0 2 2 1.3 1 2 3 1 1 0 0 0 0 1 1 1 1 1 1 1 1 1 1 1 1 1	ma King 28:11 1-5 1-3 0-0 2 1 3 1 2 3 1 1 1 0 0 0 0 -1 1 1 1 1 1 1 1 1 1 1 1	ma King 28:11   5   1:3   0:0   2   1:3   1:2   3   1   1   0   0:0   1   prevision masking   1:55   1:1   0:0   0:0   3:3   1:2   2:0   1:0   0:0   1   prevision masking   1:55   1:1   0:0   0:0   1:1   2:0   0:0   0:0   1:1   2:0   0:0   0:0   1   1:2   0:0   0:0   1   1:2   0:0   0:0   1   1:2   0:0   0:0   1:1   2:0   0:0   0:0   1:1   2:0   0:0   0:0   1:1   2:0   0:0   0:0   1:0   1:0   0:0   0:0   1:0   0:0	ma King 28:11 1:5 1:3 0:0 2 1:3 1:2 3 1:1 0:0 0:0 1:1 1:1 1:1 0:0 0:0 1:1 1:1	ma King 28:11 1 5 1 5 1 0 0 0 2 1 3 1 2 3 1 1 0 0 0 0 1 5 9 1 9 1 1 1 1 1 1 1 1 1 1 1 1 1 1 1

	APU	UKY				_					
Biggest lead	13 (3 <sup>rd</sup> 1:01)	0.4410.00			UKY						
				10	13		1st	2nd	3rd	4th	TOT
Best Scoring Run	9(2 <sup>nd</sup> 8:42)	8(2 <sup>nd</sup> 4:42)	Paint	32	34						
Lead Changes	1		Second Chance	2	12	APU	14	16	21	17	68
Times Tied	5		Fast Breaks	12	5	UKY			40	00	63
Time with Lead	33:04	00:35	Bench	13	6	UKT	10	18	13	22	63

No. 3/4 Colorado 96, Kentucky 53 - FINAL

Nov. 24, 2023 • U.S. Virgin Islands (UVI Sports & Fitness Center)

NC	'AA				114	24/23 UV	Ke	ntu ts an	cky : cky : d Fitner 4 Worr	at C	olo	rad	0	nalie W	lest		Offic	siate: Pr	yan Durham, As	Game Di	me: 1:00 f uration: 2:
Centu	icky - 53		Re	FG	4 3P	FT		tore	ınds		uls	_	_				ocks			na By P	
NO	Name		Min	M.A	MA.A	M-A			TOT			TP	AS	то	ST	BIC	RA	+/-	at FG%	6.13	46.2%
13	Aiae Petty		27:01	3-5	0-0	5-9	3	4	7	2	5	11	2	10	2	1	0	-20	3PT%	0.2	0.09
0	Brooklynn Miles	G		2-3	0-0	0-0	0	3	3	3	0	4	1	4	1	0	1	-20	FT%	2.2	1009
2	Saniah Tyler	G	27:25	2-7	1-5	0-0	0	2	2	1	0	5	0	2	0	0	0	-40	and FG%	6.11	54.59
20	Amiya Jenkins	G	20:20	2-5	0-0	1-1	1	2	3	3	2	5	1	1	0	0	0	-21	3PT%	1.5	20.09
22	Maddie Scherr	G	28:38	3-9	0-3	7-8	0	1	1	3	4	13	3	2	0	1	0	-11	FT%	7,12	58.39
34	Emma King		16:10	0-1	0-1	0-0	1	1	2	0	1	0	1	0	1	0	0	-10	and FG%	3.6	50.09
4	Eniya Russell		28:06	5-8	0-0	4-7	0	1	1	4	8	14	0	3	1	2	0	-43	3PT%	0.1	0.09
44	Janae Walker		12:59	0-1	0-0	0-0	0	0	0	3	1	0	0	0	0	0	1	-23	FT%	8-11	72.79
5	Cassidy Rowe		07:57	0-2	0-1	0-0	0	2	2	0	0	0	0	2	0	0	0	-18	4th FG%	2-11	18.29
24	Zennia Thomas		04:13	0-0	0-0	1-2	0	0	0	1	0	1	0	2	0	0	0	-9	3PT%	0.2	0.09
Tear	n						2	0	2			0		1					FT%	1-2	509
Tota	ls			17-41	1-10	18-27	7	16	23	20	21	53	8	27	5	4	2	-43	GM FG%	17-41	41.59
													T	echn	ical	Fou	ls::N	ONE	3PT%	1-10	10.09
																			FT%	18-27	66.79
																			Dead	Ball Reb	unds:7,
Color	ado - 96		Re	FG	3P	-		. h. e.	and a					_		D.		_	Chart	D. D	
	Name		Min	FG M-A	3P	FT M-A			unds TOT	IFC	ouls	TP	40	то	OT	150	ocks	46	Shooti	ng By P	50.09

			FG	35	F 1	He	DOU	inas	FC	uis	TD	AC	TO	OT	BIO	CKS	4/-	SHOOL	ng by r	Eriod
NO.	Name	Min	M-A	M-A	M-A	on	DR	TOT	PF	FD	11-	мо	1.0	31	BS	BA	*/*	1st FG%	10-20	50.0%
21	Aaronette Vonleh F	22:30	7-10	0-0	5-7	3	1	4	2	4	19	3	2	1	0	0	15	3PT%	1-5	20.0%
11	Quay Miller C	16:50	3-7	1-2	3-3	1	2	3	2	3	10	1	2	1	0	0	18	FT%	4-6	66.7%
00		24:29	7-12	1-3	0-0	0	1	1	2	2	15	3	1	1	0	1	17	2nd FG%	9-14	64.3%
2	Tameiya Sadler G	25:08	5-8	0-1	0-1	2	0	2	2	3	10	3	0	5	0	0	16	3PT%	2-4	50.0%
3	Frida Formann G	25:27	2-2	1-1	3-3	0	1	1	1	1	8	5	1	2	0	0	22	FT%	0-1	0%
24	Maddie Nolan	14:22	2-2	1-1	0-0	0	2	2	4	0	5	2	0	1	0	0	16	2 <sup>rd</sup> FG%	9-13	69.2%
15	Kindyll Wetta	20:14	4-6	1-1	2-2	0	3	3	4	3	11	2	2	5	0	1	23	3PT%	1-1	100.0%
45	Charlotte Whittaker	10:40		0-1	0-0	1	3	4	1	1	2	0	2	0	0	0	16	FT%	9.9	100%
4	Sara-Rose Smith	19:23	2-6	0-2	1-2	2	5	7	1	1	5	1	1	0	1	0	25	4th FG%	9-15	60.0%
25	Brianna McLeod	08:21	2-4	0-0	1-2	0	1	1	1	1	5	0	0	0	1	2	15	3PT%	1-2	50.0%
23	Mikayla Johnson	06:03	2-2	0-0	0-0	0	0	0	0	0	4	0	0	0	0	0	16	FT%	4-6	66.7%
1	Jadyn Atchison	04:13	0-1	0-0	0-0	0	0	0	2	0	0	2	0	0	0	0	9	GM FG%	37-62	59.7%
31	Sophie Gerber	02:20	0-0	0-0	2-2	0	0	0	0	1	2	0	0	0	0	0	7	3PT%	5-12	41.7%
Tear	n					3	0	3			0		1					FT%	17-22	77.3%
Tota	ls		37-62	5-12	17-22	12	19	31	23	20	96	22	12	16	2	4	43	Dead	Ball Reb	ounds: 2,
						-	Tech	nnica	l Fo	uls:	Ben	ch 2	1d4:2	1Sh	errod	3rd1	0:00			
	UK	COL	٦.																	
			P	oints!	rom	10	JK	COL	-I II	Peri	nd b	v Pe	rind	Son	rina					

1	Kentucky 74, ETSU 66 - FINAL

Nov. 7, 2023 • Lexington, Ky. (Clive M. Beck Center)

да					c	11/	TS		Ker	tuc Lex	ky ington	inal				Officia	la: Kes	in Pathtel, Felici		ration: i
- 66		Res			ET	D.	har	ndo	Ea	ula				_	Dia	aka		Chart	D. D	
Name		Min	M-A	M-A	M-A						TP	AS	то	ST	BS	BA	+/-	1 <sup>st</sup> FG%	6-18	33.3
Jakhyia Davis	С	24:28	2-6	0-0	1-2	2	6	8	4	4	5	0	0	0	1	1	-9	3PT%	2.5	40.0
Nevaeh Brown	G	37:20	4-16	1-2	1-4	1	5	6	4	5	10	1	1	0	0	1	-4	FT%	2.2	100
Courtney Moore	G	35:21	7-12	2-6	1-2	0	2	2	3	3	17	2	2	0	0	1	-9	and FG%	4-13	30.8
Breanne Beatty	G	27:36	1-6	0-4	2-2	3	0	3	5	1	4	1	2	0	0	0	-7	3PT%	2-5	40.0
Kendall Folley	G	31:41	9-14	0-2	4-4	1	4	5	1	3	22	5	5	2	0	0	-13	FT%	4-6	66.7
Meghan Downing		12:07	0-0	0-0	1-2	0	3	3	3	2	1	0	0	0	0	0	5	3rd FG%	9-14	64.3
Journee McDaniel		13:59	0-2	0-2	0-0	2	2	4	5	0	0	0	1	1	0	0	-4	3PT%	1.6	16.7
Brecken Snotherly		03:20	0-0	0-0	0-0	0	0	0	1	0	0	0	0	0	0	0	0	FT%	1.2	50
Jailevah Cotton		07:52	2-4	2-3	1-2	0	0	0	1	2	7	0	0	1	0	0	3	ath EON	0.10	37.5
Meleah Kirtner		00:55	0-0	0-0	0-0	0	0	0	0	0	0	0	0	0	0	0	0			0.0
Sarah Thompson		01:59	0-1	0-0	0-0	0	0	0	0	0	0	0	0	0	0	0	2	FT%	4.8	50
Samiah Puckett		03:23	0-0	0-0	0-0	0	0	0	1	0	0	0	0	0	0	0	-4	OM FOR	25.61	41.0
n		_				4	2	6			^		0					3PT%	5.19	26.3
ls			25-61	5-19	11-18	13	24		28	20	66	9	11	4	1	3	-8	FT%	11-18	61.1
cky - 74			cord: 1-	0	11-18		24	37					11		Fou	ls::N		FT% Dead	11-18 Ball Reb	61.1 ounds:
cky - 74		Rec	cord: 1-	3P	FT	Re	24 bou	37	Fo	uls			11 echn		Fou	ls::N		FT% Dead	11-18 Ball Reb	61.1 ounds:
cky - 74 Name		Rec	FG M-A	3P M-A	FT M-A	Re	24 bou	37 inds	Fo	uls FD	66 TP	AS	11 schn	st	Ble	ls::N	e/•	FT% Dead Shoot 1st FG%	11-18 Ball Rebi	61.1 ounds: - eriod 41.2
Name Ajae Petty	F	Min 27:25	FG M-A 4-7	3P M-A	FT M-A 4-9	Re on 4	bou pn 9	37 inds tot 13	Fo	uls FD	66 TP	AS 1	11 echn	ical	Fou Ble BS	ls::N ocks BA	+/- 13	FT% Dead Shoot 1st FG% 3PT%	11-18 Ball Rebi Ing By Pr 7-17 1-4	61.1 ounds:- eriod 41.2 25.0
cky - 74  Name  Ajse Petty  Brooklynn Miles	G	Min 27:25 30:52	FG M-A 4-7 3-6	3P M-A 0-0 0-1	FT M-A 4-9 4-6	Re on 4	bou pr 9	37 inds TOT 13 3	For PF 4	uls FD 9	66 TP 12 10	AS	TO 1	ST 0	Ble BS	ls::N	*/* 13 2	FT% Dead Shoot 1st FG% 3PT% FT%	11-18 Ball Reb ing By P 7-17 1-4 6-7	61.1 bunds: 4 eriod 41.2 25.0 85.7
Name Ajse Petty Brooklynn Miles Saniah Tyler	G	Min 27:25 30:52 24:53	FG M-A 4-7 3-6 5-12	3P M-A 0-0 0-1 2-6	FT M-A 4-9 4-6 2-3	Re on 4	bot pr 9 3 0	37 inds TOT 13 3 0	Fo pr 4 1 3	uls FD 9 3 4	TP 12 10 14	AS 1 4 0	11 schn	ST 0 1	Ble BS 1 0 0	ls::N	#/* 13 2 14	FT% Dead Shoot 1st FG% 3PT% FT% 2nd FG%	11-18 Ball Rebi Ing By Po 7-17 1-4 6-7 3-14	61.1 bunds: - eriod 41.2 25.0 85.7 21.4
Name Ajae Petty Brooklynn Miles Saniah Tyler Amiya Jenkins	G G	Min 27:25 30:52 24:53 34:29	FG M-A 4-7 3-6 5-12 5-7	3P M-A 0-0 0-1 2-6 0-2	FT M-A 4-9 4-6 2-3 6-10	Re on 4 0 0	24 box 9 3 0 3	37 inds TOT 13 3 0 4	Fo pp 4 1 3 4	uls 9 3 4 7	12 10 14 16	AS 1 4 0 0	TO 1 1 0 1	ST 0 1 1	Ble BS 1 0 0	DOKS BA 0 1 0	+/- 13 2 14 5	FT% Dead Shoot 1st FG% 3PT% FT% 2nd FG% 3PT%	11-18 Ball Rebi Ing By Pi 7-17 1-4 6-7 3-14 0-4	61.: ounds: eriod 41.2 25.0 85.3 21.4
Name Ajse Petty Brooklynn Miles Sanish Tyler Amiya Jenkins Maddie Scherr	G	Min 27:25 30:52 24:53 34:29 32:33	FG M-A 4-7 3-6 5-12 5-7 5-14	3P M-A 0-0 0-1 2-6 0-2 0-4	FT M-A 4-9 4-6 2-3 6-10 4-4	Re on 4 0 0 1 3	24 box 9 3 0 3	37 inds tot 13 3 0 4 5	Fo 9# 4 1 3 4 5	9 3 4 7 2	TP 12 10 14 16 14	AS 1 4 0 0 3	11 TO 1 1 1 1 1 1 1 1 1 1 1 1 1 1 1 1 1	ST 0 1 1 1 1 1	Ble BS	0 1 0 0	+/- 13 2 14 5 8	FT% Dead Shoot 1st FG% 3PT% FT% 2nd FG% 3PT% FT%	11-18 Ball Rebi ing By Pr 7-17 1-4 6-7 3-14 0-4 1-4	61.1 bunds: - eriod 41.2 25.0 85.7 21.4 0.0 25
Name Ajae Petty Brooklynn Miles Saniah Tyler Amiya Jenkins Maddie Scherr Zenria Thomas	G G	Min 27:25 30:52 24:53 34:29 32:33 12:30	FG M-A 4-7 3-6 5-12 5-7 5-14 0-2	3P M-A 0-0 0-1 2-6 0-2 0-4 0-1	FT M-A 4-9 4-6 2-3 6-10 4-4 0-0	Re on 4 0 0 1 3 2	24 bou 9 3 0 3 2	37 Inds TOT 13 3 0 4 5	Fo pr 4 1 3 4 5	uls 9 3 4 7 2	TP 12 10 14 16 14 0	AS 1 4 0 0 3 0	11 schn	ST 0 1 1 1 0	Ble 85 1 0 0 0 0 2	0 1 0 0 0 0 0	+/- 13 2 14 5 8	FT% Dead Shoot 1st FG% 3PT% FT% 2nd FG% 3PT% FT% 3nd FG%	11-18 Ball Rebe 10g By Pr 7-17 1-4 6-7 3-14 0-4 1-4 8-15	61.1 bunds: - eriod 41.2 25.0 85.7 21.4 0.0 25 53.3
Name Ajse Petty Brooklynn Miles Saniah Tyler Amiya Jenkins Maddie Scherr Zennia Thomas Emma King	G G	Min 27:25 30:52 24:53 34:29 32:33 12:30 09:25	FG M-A 4-7 3-6 5-12 5-7 5-14 0-2 1-3	3P M-A 0-0 0-1 2-6 0-2 0-4 0-1 0-0	FT M-A 4-9 4-6 2-3 6-10 4-4 0-0 0-0	Re on 4 0 0 1 3 2	24 box 9 3 0 3 2 0	37 13 3 0 4 5 2 2	Fo py 4 1 3 4 5 1 0	9 3 4 7 2 0	TP 12 10 14 16 14 0 2	AS 1 4 0 0 3 0 0	11 1 0 1 1 2 0	ST 0 1 1 1 0 0	Ble 85 1 0 0 0 0 2 0	0 0 0 0 0 0	+/- 13 2 14 5 8 0 -4	FT% Dead Shoot 1st FG% 3PT% FT% 2nd FG% 3PT% FT% 3nd FG% 3PT%	11-18 Ball Rebe 7-17 1-4 6-7 3-14 0-4 1-4 8-15 1-4	61.1 bunds: eriod 41.2 25.0 85.1 21.4 0.0 25.0 25.0 25.0
Name Ajac Petty Brooklynn Miles Saniah Tyler Amiya Jenkins Maddie Scherr Zennia Thomas Emma King Cassidy Rowe	G G	Min 27:25 30:52 24:53 34:29 32:33 12:30 09:25 08:27	FG M-A 4-7 3-6 5-12 5-7 5-14 0-2 1-3 0-0	3P M-A 0-0 0-1 2-6 0-2 0-4 0-1 0-0 0-0	FT M-A 4-9 4-6 2-3 6-10 4-4 0-0 0-0 1-2	Re on 4 0 0 1 3 2 1 0	24 box 9 3 0 3 2 0 1 3	37 13 3 0 4 5 2 2 3	Fo pr 4 1 3 4 5 1 0	9 3 4 7 2 0 0	12 10 14 16 14 0 2 1	AS 1 4 0 0 3 0	11 rechn 1 1 0 1 1 1 2 0 0 0	ST 0 1 1 1 1 0 0 0 0	Bid 85 1 0 0 0 0 0 2 0 0 0	0 0 0 0 0 0 0	+/- 13 2 14 5 8 0 -4 0	FT% Dead Shoot 1st FG% 3PT% FT% 2sd FG% 3PT% 3PT% 5T% 3rd FG% 3PT% FT%	11-18 Ball Rebe 10g By Pr 7-17 1-4 6-7 3-14 0-4 1-4 8-15	61.1 bunds: eriod 41.2 25.0 85.1 21.4 0.0 25.0 25.0 25.0
Name Ajse Petty Brooklynn Miles Saniah Tyler Amiya Jenkins Maddie Scherr Zennia Thomas Emma King	G G	Min 27:25 30:52 24:53 34:29 32:33 12:30 09:25	FG M-A 4-7 3-6 5-12 5-7 5-14 0-2 1-3	3P M-A 0-0 0-1 2-6 0-2 0-4 0-1 0-0	FT M-A 4-9 4-6 2-3 6-10 4-4 0-0 0-0	Re on 4 0 0 1 3 2	24 box 9 3 0 3 2 0	37 13 3 0 4 5 2 2	Fo py 4 1 3 4 5 1 0	9 3 4 7 2 0	TP 12 10 14 16 14 0 2	AS 1 4 0 0 3 0 0	11 1 0 1 1 2 0	ST 0 1 1 1 0 0	Ble 85 1 0 0 0 0 2 0	0 0 0 0 0 0	+/- 13 2 14 5 8 0 -4	FT% Dead Shoot 1st FG% 3PT% FT% 2nd FG% 3PT% FT% 3nd FG% 3PT%	11-18 Ball Rebe 7-17 1-4 6-7 3-14 0-4 1-4 8-15 1-4	61.1 bunds: - eriod 41.2 25.0 85.7 21.4 0.0 25
	Name Jakhyla Davis Nevaeh Brown Courtney Moore Breanne Beatty Kendall Folley Menan Downing John Downing John Downing Jailey Ab Cotton Meleah Ketner Sarah Thompson Samiah Puckett	- 66  Name  Jakhyla Davis  Novaeh Brown  G  Courtney Moore  Breamne Beathy  G  Kendal Folley  G  Meghan Downing  Journee McDaniel  Journee McDaniel  Joseph Cotton  Meleah Krimer  Sarrah Thompson  Sarrah Thompson	66         Re           Name         Min           Jakhyris Davis         C 34 28           Novaeh Brown         G 3720           Novaeh Brown         G 3720           Courtney Moore         G 1521           Breame Beathy         G 2736           Kendal Folley         G 2736           Meghan Dowring         1207           Journew McDariel         13:59           Brecken Snotherly         03:20           Jalleyah Cotton         Meleah Krimer           Sarban Thompson         01:59           Sarnah Thompson         01:59           Sarmish Puckett         03:22	Name   Man     FG	. Record: 0 + 1 − 1 − 1 − 1 − 1 − 1 − 1 − 1 − 1 − 1	Name   Record   0-1	Name   Name	Name	Record : 61   Record : 61   FT   Record : 61   Record : 62   Record :	Name   Name	Record : 0   P	Name   Name	Recent -   Prince -   Recent -   Recent -   Prince -   Prince -   Recent -		Record -0-1	Record: 0-1   Float   Record: 0-1   Record	Section   Sect	Name	Second Heat	*** Record 9-1 ***   Property   P

	ETSU	UK	Points from	ETSU	ш	_		_		_	
Biggest lead	m	th	Politis Irolli	EIOU		Perio	d b	y Per	iod	Sco	ring
			Turnovers	11	16		1st	2nd	3rd	4th	TOT
Best Scoring Run	14(2 <sup>nd</sup> 3:37)	7(3 <sup>rd</sup> 2:33)	Paint	32	36						
Lead Changes	3		Second Chance	14	15	ETSU	16	14	20	16	66
Times Tied			Fast Breaks	2	11	UK	21	7	22	24	74
Time with Lead	17:45	19:12	Bench	8	8	UK	21	-	22	24	/

FGCU 59, KENTUCKY 48 - FINAL

Nov. 19. 2023 • Fort Myers, Fla. (Alico Arena)

NC	aa_						1	Ker	sketsa Ituck Vico Are Ventuck	y at	FG ort M	CU yers.									Game Du	me: 2:00 / iration: 1: lance: 1,0 Officia
Centu	cky - 48		Res	ord: 2-			_			_	_	_	_	_	_	_			_			
NO.	Name		Min	FG	3P	FT		bor		Fo		TP	AS	то	ST	Blo	cks RA	+/-	eat	Shooti FG%	ng By Po	ariod 37.5%
13	Aiae Petty		34:40	7-8	0-0	1-5	4	9	13	3	4	15	1	2	1	2	0	-17	1	3PT%	1.3	33.39
	Brooklynn Miles	G		1-5	0-2	0-4	0	5	5	1	3	2	3	2	0	0	1	-10	1	FT%	0.2	00.07
	Saniah Tyler	G	18-56	1-5	1-2	0-0	1	1	2	5	1	3	0	3	0	0	1	-17	and	FG%	6.15	40.05
	Amiya Jenkins	G	35:58	7-17	1-4	3-4	1	5	6	0	2	18	1	3	1	0	0	-10	1	3PT%	0.4	0.09
34	Emma King	G	31:30	0-5	0-4	2-2	1	3	4	2	1	2	0	1	0	0	0	-11		FT%	0.2	09
4	Eniya Russell		20:59	2-8	0-1	0-0	1	2	3	2	1	4	1	2	2	0	0	9	ord	FG%	3.9	33.39
24	Zennia Thomas		08:40	0-1	0-0	0-0	0	2	2	1	0	0	0	1	0	0	0	5	ľ	3PT%	0.2	0.09
5	Cassidy Rowe		15:19	1-1	0-0	2-2	0	0	0	2	2	4	0	1	1	0	0	-4	1	FT%	6-9	66.79
Tean	1						3	0	3			0		3					ath	FG%	7-18	38.99
Total	l\$			19-50	2-13	8-17	11	27	38	16	14	48	6	18	5	2	2	-11	1	3PT%	1-4	25.09
													Т	echi	nical	Fou	ls::N	ONE		FT%	2-4	509
																			GM	FG%	19-50	38.09
																			1	зрт%	2-13	15.49
																				FT%	8-17	47.19
																				Dead	Ball Rebo	ounds: 3,
GCU	- 59		Re	ord: 3-1					_	-	_	_	_	_			_		_	_		
	Name		Min	FG M-A	3P M-A	FT M-A			unds		uls	TP	AS	тс	ST	Blo	ocks BA	+/-	١	Shooti FG%	ng By P	2riod 44.49
	Name Aiulu Thatha	_	Min 28:46	2-5	M-A 0-3	M-A 4-4	0		4	10	4	8	H.	0	2	0	0	11	1281	FG% 3PT%	8-18	12.59
	Ajuu Inama Liiu Exeudu				0-3	0.0	1	4	- 4	1	9	10	2	0	2	1	0	111	1	391%	1-8	12.59

NO.	Name	Min	M-A	M-A	M-A	OR	DR	TOT	PF	FD	IP	AS	10	51	85	BA	+/-	1st FG%	8-18	44.4%
5	Ajulu Thatha F	28:46	2-5	0-3	4-4	0	4	4	1	4	8	1	0	2	0	0	11	3PT%	1-8	12.5%
24	Uju Ezeudu F	28:58	5-13	0-6	0-0	1	4	5	2	2	10	2	0	2	1	0	9	FT%	1-1	100%
2	Sofia Persson G	24:47	5-6	2-3	0-0	1	2	3	1	1	12	1	1	0	0	0	18	2 <sup>nd</sup> FG%	5-14	35.7%
4	Dolly Cairns G	39:01	5-10	1-5	5-5	0	2	2	2	3	16	6	4	2	0	0	15	3PT%	1-10	10.0%
11	Maddie Antenucci G	29:38	4-11	2-8	3-4	0	5	5	4	4	13	1	0	2	0	0	14	FT%	1-2	50%
22	Brylee Bartram	10:08	0-4	0-4	0-0	0	4	4	0	0	0	2	1	0	0	0	-6	ard FG%	6-11	54.5%
21	Kierra Adams	16:29	0-2	0-1	0-0	0	2	2	3	0	0	0	3	1	0	1	3	3PT%	3-6	50.0%
3	Cerina Rolle	10:01	0-0	0-0	0-2	0	0	0	1	1	0	0	0	1	0	0	-1	FT%	10-10	100%
12	Alyssa Jimenez	09:15	0-1	0-0	0-0	1	3	4	0	0	0	0	0	0	0	1	4	4th FG%	2-9	22.2%
10	Jordan Campbell	00:59	0-0	0-0	0-2	0	0	0	0	1	0	0	0	0	0	0	-4	3PT%	0-6	0.0%
14	Shekinah Guthrie	00:59	0-0	0-0	0-0	0	0	0	0	0	0	0	0	0	1	0	-4	FT%	0-4	0%
20	Maca Retamales	00:59	0-0	0-0	0-0	0	0	0	0	0	0	0	1	0	0	0	-4	GM FG%	21-52	40.4%
Tear	n	•	•		•	2	0	2			0		2					3PT%	5-30	16.7%
Tota	ls		21-52	5-30	12-17	5	26	31	14	16	59	13	12	10	2	2	11	FT%	12-17	70.6%
												Te	chn	ical	Fou	s::N	ONE	Dead	Ball Reb	ounds:4,0
	KENT	FGC	U		from	_		ITIE		a -		ad b					_			

	KENT	FGCU			_						
mr				KENT	FGCU	Perio	d b	/ Per	iod	Sco	ring
Biggest lead	0 (134 10:00)	24 (3 <sup>rd</sup> 0:06)	Turnovers	14	28		1st	2nd	3rd	4th	TOT
Best Scoring Run	13(4th 5:40)	11(1 <sup>st</sup> 7:12)	Paint	28	32		-	_			48
Lead Changes		0	Second Chance	16	7	KENT	7	12	12	17	48
Times Tied		0	Fast Breaks	2	9	FGCU	10	10	nc.	4	59
Time with Lead	00:00	39:33	Bench	8	0	raco	10	12	20	~	39

CINCINNATI 65, KENTUCKY 41 - FINAL

NC	саа						Cin	Bask cinn 23 Fe 23-24	nati :	at P	Cent	uck	у								nation: ndance:
Cinci	innati - 65		Re	cord: 3-	3											•	Officia	is: Da	re Rafalski, Kars	Hunter, A	ngelese (
	. Name		Min	FG M-A	3P M-A	FT M-A		bout		Fo	rp	ΤP	AS	то	ST	Blo	ocks BA	4/-		ng By P	
20	Jilian Haves	F		4-9	0-0	5-5	5	5	101	1	6	13	3	1	2	0	1	18	1 <sup>st</sup> FG% 3PT%	6-16	37.5 50.0
22	Malea Williams	F		3-7	0-0	1-2	2	2	4	1	2	7	2	0	1	1	0	20	5F1%	3.4	75
32	Destiny Thomas	C		6-8	0-0	1-2	4	1	5	0	1	13	0	0	0	0	0	8	and FG%	6-17	35.3
5	Braylyn Milton	G		1-4	0-0	2.2	0	1	1	4	3	4	1	1	0	0	0	15	3PT%	2.4	50.0
34	A'riel Jackson	G		2-7	1-2	2.2	0	2	2	3	3	7	0	2	0	0	0	8	3P1%	1.2	50.0
10	Brianna Byars	G	18:50	0-2	0-0	0-0	1	2	3	3	0	0	0	0	1	0	0	15			
3	Reagan Jackson		20:30	4-10	3-3	2.2	0	2	2	1	1	13	0	2	0	0	0	21	3rd FG%	7-15	46.7
1	Nia Clark		10:57	1-4	0-0	0-0	1	0	1	0	1	2	0	1	1	0	0	-5	3PT%	0-1	0.0
11	Ta'Ziah Jenks		13:01	2-4	0-0	2-2	1	3	4	2	2	6	1	0	1	1	0	9	FT%	7.7	100
6	Aicha Dia		12:00	0-2	0-0	0-0	1	2	3	1	1	0	2	1	0	0	1	17	4th FG%	4-12	33.3
7	Alcha Dia Abby Holtman		06:35	0-2	0-0	0-0	1	0	1	0	0	0	1	0	0	0	0	-6	3PT%	1-3	33.3
			00.33	0.3	0.2	0.0				U	- 0		÷	1	v	v	0	-0	FT%	4-4	100
Tear							0	2	2			0				-	_		GM FG%	23-60	
Tota	nis		_	23-60		15-17	16	22	38	16	20	65	10 Te	9	6 ical	2 Foul	2 ls::N	24 ONE	3PT% FT%	23-60 4-10 15-17 Ball Reb	40.0 88.2
Tota			Re	23-60 cord: 2-	5		16	22	38			65	Te	9 echn	ical	Foul	ls::N	ONE	3PT% FT% Dead	4-10 15-17 Ball Reb	40.0 88.2 ounds: \$
Tota	nis		Re	cord: 2-		15-17 FT M-A	16	22 bour	38		20 uls			9		Foul			3PT% FT% Dead	4-10 15-17	40.0 88.2 ounds: 3
Tota	ucky - 41	F	Min	cord: 2-	5 3P	FT	16	22 bour	38	Fo	uls	65	Te	9 echn	ical	Foul	ls::N	ONE	3PT% FT% Dead	4-10 15-17 Ball Rebi	40.0 88.2 bunds: 3 arlod 30.0
Tota Cents	ucky - 41 . Name	F	Min 25:41	cord: 2- FG M-A	5 3P M-A	FT M-A	16 Re	22 bour	38	Fo	uls ro	65 TP	AS	9 TO	ST	Blo Bs	ls::N	e/-	3PT% FT% Dead Shoot 1st FG%	4-10 15-17 Ball Rebi ng By Po 3-10	40.0 88.2 aunds: 3 ariod 30.0 20.0
Tota Cents	ucky - 41  Name Ajae Petty		Min 25:41 30:31	FG M-A 0-4	3P M-A	FT M-A 4-4	Re on	bour pr	38 nds ror 7	Fo pr	uls ro	65 TP	AS 0	9 echn TO	ST 0	Blo ss	ls::N cks BA	+/- -24	3PT% FT% Dead Shoot 1*1 FG% 3PT%	4-10 15-17 Ball Reb ng By P 3-10 1-5	40.0° 88.2° bunds: 3 arlod 30.0° 20.0° 66.7°
NO.	ucky - 41  Name Ajae Petty Brooklynn Miles	G	Min 25:41 30:31 34:15	FG M-A 0-4 1-4	3P M-A 0-0 0-1	FT M-A 4-4 1-1	Re on 3	bour pn 4 3	38 101 7 4	F0 9F 3 2 2	uls ro 2	65 TP 4 3 5	AS 0 2	TO 4 2 2	ST 0	Blo BS 0	ls::N ecks BA 1 0	*/- -24 -22	3PT% FT% Dead Shoot 1st FG% 3PT% FT%	4-10 15-17 Ball Reb ng By P 3-10 1-5 2-3	40.0° 88.2° bunds: 3 ariod 30.0° 20.0° 66.7° 18.2°
NO.	ucky - 41  Name Ajae Petty Brooklynn Miles Saniah Tyler	G	Min 25:41 30:31 34:15 22:07	cord: 2- FG M-A 0-4 1-4 2-11	3P M-A 0-0 0-1 1-8	FT M-A 4-4 1-1 0-0	16 on 3 1 2	bour pr 4 3	38 101 7 4 3	3 2 2	ro 2 1	65 TP 4 3 5	AS 0 2 0	TO 4 2 2	ST 0 0	Blo BS 0 0	ls::N ecks BA 1 0	+/- -24 -22 -20	3PT% FT% Dead Shoot 1 <sup>st</sup> FG% 3PT% FT% 2 <sup>nd</sup> FG%	4-10 15-17 Ball Rebi ng By Po 3-10 1-5 2-3 2-11	40.0° 88.2° bunds: 3 arlod 30.0° 20.0° 66.7° 18.2° 16.7°
NO.	ucky - 41  Name Ajae Petty Brooklynn Miles Saniah Tyler Amiya Jenkins	G G	Min 25:41 30:31 34:15 22:07	0-4 1-4 2-11 0-1	3P M-A 0-0 0-1 1-8 0-1	FT M-A 4-4 1-1 0-0 0-0	16 OR 3 1 2 0	bour pr 4 3 1 2	38 105 7 4 3 2	F0 9F 3 2 2	2 1 0	65 TP 4 3 5	AS 0 2 0 1	TO 4 2 2	ST 0 0 0	Blo BS 0 0 0	ls::N ecks BA 1 0 1	+/- -24 -22 -20 -9	3PT% FT% Dead Shoot 1st FG% 3PT% FT% 2nd FG% 3PT%	4-10 15-17 Ball Rebi ng By Pr 3-10 1-5 2-3 2-11 1-6	40.0° 88.2° bunds: 3 arlod 30.0° 20.0° 66.7° 18.2° 16.7° 100°
NO. 13 0 2 20 22	Name Ajae Petty Brooklynn Miles Saniah Tyler Amiya Jenkins Maddie Scherr	G G	Min 25:41 30:31 34:15 22:07 36:14	ord: 2- FG M-A 0-4 1-4 2-11 0-1 8-19	3P M-A 0-0 0-1 1-8 0-1 5-12	FT M-A 4-4 1-1 0-0 0-0 4-5	16 OR 3 1 2 0 1	22 bour pn 4 3 1 2	38 101 7 4 3 2 3	3 2 2 1 2	2 1 0 1 8	65 4 3 5 0 25	AS 0 2 0 1 1	9 TO 4 2 2 1 5	ST 0 0 0	Blo BS 0 0 0 0	ls:N	+/- -24 -22 -20 -9 -16	3PT% FT% Dead Shoot 1** FG% 3PT% FT% 2** FG% 3PT% FT%	4-10 15-17 Ball Rebe 3-10 1-5 2-3 2-11 1-6 6-6	40.0° 88.2° sunds: 3 arlod 30.0° 20.0° 66.7° 18.2° 16.7° 100° 33.3°
NO. 13 0 2 20 22 24	Name Ajae Petty Brooklynn Miles Saniah Tyler Amiya Jenkins Maddie Scherr Zennia Thomas Eniya Russell Emma King	G G	Min 25:41 30:31 34:15 22:07 36:14 16:51 05:47 18:29	0-4 1-4 2-11 0-1 8-19 0-1	3P M-A 0-0 0-1 1-8 0-1 5-12 0-0 0-0 0-3	FT M-A 4-4 1-1 0-0 0-0 4-5 1-2	16 OR 3 1 2 0 1 1 0 2	22 bour 4 3 1 2 2 2 1 2	38 rot 7 4 3 2 3 3	FC 9F 3 2 2 1 2 4 3 3	uls FD 2 1 0 1 8 3 1	TP 4 3 5 0 25 1 1 2	AS 0 2 0 1 1 0 1 1 1	TO 4 2 2 1 5 3 1 2	ST 0 0 0 0 1 0 1 1	Bio 85 0 0 0 0 0 0 0	1 0 1 0 0 0 0 0 0	+/24 -22 -20 -9 -16 -9 2 -16	3PT% FT% Dead Shoot 1st FG% 3PT% FT% 2nd FG% 3PT% FT% 3PT% 3PT% 3PT%	4-10 15-17 Ball Rebi ng By Po 3-10 1-5 2-3 2-11 1-6 6-6 4-12	40.0' 88.2' sunds: 3 seriod 30.0' 20.0' 66.7' 18.2' 16.7' 100' 33.3' 37.5'
NO. 13 0 2 20 22 24 4	ucky - 41  Name  Ajac Petty Brooklynn Miles Sanish Tyler Amiya Jerkins Maddie Scherr Zennia Thomas Eniya Russel Emma King Janae Walker	G G	Min 25:41 30:31 34:15 22:07 36:14 16:51 05:47 18:29 02:41	0-4 1-4 2-11 0-1 8-19 0-1 0-0 1-5 0-0	3P 8-A 0-0 0-1 1-8 0-1 5-12 0-0 0-0 0-3 0-0	FT M-A 4-4 1-1 0-0 0-0 4-5 1-2 1-2 0-0 0-0	16 OR 3 1 2 0 1 1 1 0	22 bour 4 3 1 2 2 2 2 1 2	38 TOT 7 4 3 2 3 3 1 4 1	Fc 2 2 1 2 4 3 3 0	uls FD 2 1 0 1 8 3 1 0 0	TP 4 3 5 0 25 1 1 2 0	AS 0 2 0 1 1 0 1 1 0 0	TO 4 2 1 5 3 1 2 0	ST 0 0 0 0 0 1 0 1 0 0	Bio 85 0 0 0 0 2 0 0 0 0 0 0 0 0 0 0 0 0 0 0	1 0 0 0 0 0 0 0 0 0	+/- -24 -22 -20 -9 -16 -9 2	3PT% FT% Dead Shoot 1st FG% 3PT% FT% 2nd FG% 3PT% FT% 3rd FG% 3PT%	4-10 15-17 Ball Rebr 3-10 1-5 2-3 2-11 1-6 6-6 4-12 3-8	40.0 88.2 sunds: 3 eriod 30.0 20.0 66.7 18.2 16.7 100 33.3 37.5 0
NO. 13 0 2 20 22 24 4 34	Name Ajae Petty Brooklynn Miles Saniah Tyler Amiya Jenkins Maddie Scherr Zennia Thomas Eniya Russell Emma King	G G	Min 25:41 30:31 34:15 22:07 36:14 16:51 05:47 18:29	0-4 1-4 2-11 0-1 8-19 0-0 1-5	3P M-A 0-0 0-1 1-8 0-1 5-12 0-0 0-0 0-3	FT M-A 4-4 1-1 0-0 0-0 4-5 1-2 1-2 0-0	16 OR 3 1 2 0 1 1 0 2	22 bour 4 3 1 2 2 2 1 2	38 105 107 107 108 108 108 108 108 108 108 108	FC 9F 3 2 2 1 2 4 3 3	uls FD 2 1 0 1 8 3 1	TP 4 3 5 0 25 1 1 2	AS 0 2 0 1 1 0 1 1 1	TO 4 2 2 1 5 3 1 2	ST 0 0 0 0 1 0 1 1	Bio 85 0 0 0 0 0 0 0	1 0 1 0 0 0 0 0 0	+/24 -22 -20 -9 -16 -9 2 -16	3PT% FT% Dead Shoot 1*1 FG% 3PT% FT% 2*2 FG% 3PT% FT% 3*2 FG% 3*2 FG% 3*3 FG% 4*4 FG%	4-10 15-17 Ball Reb 3-10 1-5 2-3 2-11 1-6 6-6 4-12 3-8 0-0	40.0° 88.2° sunds: 3 seriod 30.0° 66.7° 18.2° 16.7° 100° 33.3° 37.5° 0° 23.1°
NO. 13 0 2 20 22 24 4 34 44	Name Ajac Petly Brooklynn Miles Saniah Tyler Amiya Jerkins Maddie Scherr Zennia Thomas Eniya Russel Emma King Janae Walker Cassidy Rowe	G G	Min 25:41 30:31 34:15 22:07 36:14 16:51 05:47 18:29 02:41	0-4 1-4 2-11 0-1 8-19 0-1 0-0 1-5 0-0	3P 8-A 0-0 0-1 1-8 0-1 5-12 0-0 0-0 0-3 0-0	FT M-A 4-4 1-1 0-0 0-0 4-5 1-2 1-2 0-0 0-0	16 OR 3 1 2 0 1 1 0 2 0	22 bour 4 3 1 2 2 2 2 1 2	38 TOT 7 4 3 2 3 3 1 4 1	Fc 2 2 1 2 4 3 3 0	uls FD 2 1 0 1 8 3 1 0 0	TP 4 3 5 0 25 1 1 2 0	AS 0 2 0 1 1 0 1 1 0 0	TO 4 2 1 5 3 1 2 0	ST 0 0 0 0 0 1 0 1 0 0	Bio 85 0 0 0 0 2 0 0 0 0 0 0 0 0 0 0 0 0 0 0	1 0 0 0 0 0 0 0 0	+/24 -22 -20 -9 -16 -9 2 -16 -2	3PT% FT% Dead Shoot 1st FG% 3PT% FT% 2nd FG% 3PT% 3rd FG% 3PT% FT%	4-10 15-17 Ball Rebe ng By Pr 3-10 1-5 2-3 2-11 1-6 6-6 4-12 3-8 0-0 3-13	40.0° 88.2° sunds: 3 seriod 30.0° 20.0° 66.7° 18.2° 16.7° 100° 33.3° 37.5° 0° 23.1° 14.3°
NO. 13 0 2 20 22 24 4 34 44 5	sta  Name Ajac Petty Brooklym Miles Sanish Tyler Amiya Jarkins Maddle Scherr Zennis Thomas Eniya Russel Janae Walker Gassidy Rowe	G G	Min 25:41 30:31 34:15 22:07 36:14 16:51 05:47 18:29 02:41	0-4 1-4 2-11 0-1 8-19 0-1 0-0 1-5 0-0	5 3P M-A 0-0 0-1 1-8 0-1 5-12 0-0 0-0 0-3 0-0 0-1	FT M-A 4-4 1-1 0-0 0-0 4-5 1-2 1-2 0-0 0-0	16 OR 3 1 2 0 1 1 0 2 0 0	22 bour 4 3 1 2 2 2 1 2 1 0	38 nds ror 7 4 3 2 3 3 1 4 1 0	Fc 2 2 1 2 4 3 3 0	2 1 0 1 8 3 1 0 0	TP 4 3 5 0 25 1 1 2 0 0	AS 0 2 0 1 1 0 1 1 0 0	9 TO 4 2 2 1 5 3 1 2 0	ST 0 0 0 0 0 1 0 1 0 0	Bio 85 0 0 0 0 2 0 0 0 0 0 0 0 0 0 0 0 0 0 0	1 0 0 0 0 0 0 0 0	+/24 -22 -20 -9 -16 -9 2 -16 -2	3PT% FT% Dead Shoot 1st FG% 3PT% FT% 2nd FG% 3rd FG% 3PT% FT% 3rd FG% 3PT% 4sh FG% 3PT%	4-10 15-17 Ball Rebe ng By Pr 3-10 1-5 2-3 2-11 1-6 6-6 4-12 3-8 0-0 3-13 1-7	40.0° 88.2° sunds: 3 seriod 30.0° 20.0° 66.7° 18.2° 16.7° 100° 33.3° 37.5° 0° 23.1° 14.3° 60°
NO. 13 0 2 20 22 24 4 4 4 5 Tear	sta  Name Ajac Petty Brooklym Miles Sanish Tyler Amiya Jarkins Maddle Scherr Zennis Thomas Eniya Russel Janae Walker Gassidy Rowe	G G	Min 25:41 30:31 34:15 22:07 36:14 16:51 05:47 18:29 02:41	0-4 1-4 2-11 0-1 8-19 0-1 0-0 1-5 0-0 0-1	5 3P M-A 0-0 0-1 1-8 0-1 5-12 0-0 0-0 0-3 0-0 0-1	FT M-A 4-4 1-1 0-0 0-0 4-5 1-2 1-2 0-0 0-0	16 Re on 3 1 2 0 1 1 1 0 2 0 0 3 3 1 2 0 0 3	22 bour 4 3 1 2 2 2 1 2 1 0	38 105 107 7 4 3 2 3 3 1 4 1 0 5	FC PF 3 2 2 1 2 4 3 3 0 0	2 1 0 1 8 3 1 0 0	TP 4 3 5 0 25 1 1 2 0 0 0	AS 0 2 0 1 1 0 0 0 6	9 TO 4 2 1 5 3 1 2 0 0 1 21	ST 0 0 0 0 1 0 1 0 0 0 0 0 0 0 0 0 0 0 0	Bio 85 0 0 0 0 0 0 0 0 0 0 0 0 0 0 0 0 0 0	0 0 0 0 0 0 0 0 0 0 0 0 0 0 0 0 0 0 0	+/24 -22 -20 -9 -16 -9 2 -16 -2 -4	3PT% FT% Dead Shoot 1 <sup>st</sup> FG% 3PT% FT% 2 <sup>nd</sup> FG% 3PT% 57% 3 <sup>rd</sup> FG% 3PT% FT% 4 <sup>th</sup> FG% 3PT% FT%	4-10 15-17 Ball Reb 3-10 1-5 2-3 2-11 1-6 6-6 4-12 3-8 0-0 3-13 1-7 3-5	40.0° 88.2° cunds: 3
NO. 13 0 2 20 22 24 4 4 4 5 Tear	sta  Name Ajac Petty Brooklym Miles Sanish Tyler Amiya Jarkins Maddle Scherr Zennis Thomas Eniya Russel Janae Walker Gassidy Rowe	G G	Min 25:41 30:31 34:15 22:07 36:14 16:51 05:47 18:29 02:41	0-4 1-4 2-11 0-1 8-19 0-1 0-0 1-5 0-0 0-1	5 3P M-A 0-0 0-1 1-8 0-1 5-12 0-0 0-0 0-3 0-0 0-1	FT M-A 4-4 1-1 0-0 0-0 4-5 1-2 1-2 0-0 0-0	16 Re on 3 1 2 0 1 1 1 0 2 0 0 3 3 1 2 0 0 3	22 bour 4 3 1 2 2 2 1 2 1 0	38 105 107 7 4 3 2 3 3 1 4 1 0 5	FC PF 3 2 2 1 2 4 3 3 0 0	2 1 0 1 8 3 1 0 0	TP 4 3 5 0 25 1 1 2 0 0 0	AS 0 2 0 1 1 0 0 0 6	9 TO 4 2 1 5 3 1 2 0 0 1 21	ST 0 0 0 0 1 0 1 0 0 0 0 0 0 0 0 0 0 0 0	Bio 85 0 0 0 0 0 0 0 0 0 0 0 0 0 0 0 0 0 0	BA 1 0 0 0 0 0 0 0 0 0 0 0 0 0 0 0 0 0 0	+/24 -22 -20 -9 -16 -9 2 -16 -2 -4	3PT% FT% Dead Shoot 1st FG% 3PT% FT% 2nd FG% 3PT% FT% 3rd FG% 4st FG% 3PT% FT% 4st FG% 3PT% FT% GM FG%	4-10 15-17 Ball Rebi 3-10 1-5 2-3 2-11 1-6 6-6 4-12 3-8 0-0 3-13 1-7 3-5 12-46	
NO. 13 0 2 20 22 24 4 4 4 5 Tear	sta  Name Ajac Petty Brooklym Miles Sanish Tyler Amiya Jarkins Maddle Scherr Zennis Thomas Eniya Russel Janae Walker Gassidy Rowe	G G	Min 25:41 30:31 34:15 22:07 36:14 16:51 05:47 18:29 02:41	0-4 1-4 2-11 0-1 8-19 0-1 0-0 1-5 0-0 0-1	5 3P M-A 0-0 0-1 1-8 0-1 5-12 0-0 0-0 0-3 0-0 0-1	FT M-A 4-4 1-1 0-0 0-0 4-5 1-2 1-2 0-0 0-0	16 Re on 3 1 2 0 1 1 1 0 2 0 0 3 3 1 2 0 0 3	22 bour 4 3 1 2 2 2 1 2 1 0	38 105 107 7 4 3 2 3 3 1 4 1 0 5	FC PF 3 2 2 1 2 4 3 3 0 0	2 1 0 1 8 3 1 0 0	TP 4 3 5 0 25 1 1 2 0 0 0	AS 0 2 0 1 1 0 0 0 6	9 TO 4 2 1 5 3 1 2 0 0 1 21	ST 0 0 0 0 1 0 1 0 0 0 0 0 0 0 0 0 0 0 0	Bio 85 0 0 0 0 0 0 0 0 0 0 0 0 0 0 0 0 0 0	0 0 0 0 0 0 0 0 0 0 0 0 0 0 0 0 0 0 0	+/24 -22 -20 -9 -16 -9 2 -16 -2 -4	3PT% FF% Dead Shoot 1 <sup>81</sup> FG% 3PT% FF% 3PT% 9rd FG% 3PT% FF% 4 <sup>th</sup> FG% 3PT% FF% GM FG% 3PT% FF% FF% FF% FF% FF% FF% FF% FF% FF% F	4-10 15-17 Ball Rebr ng By Pr 3-10 1-5 2-3 2-11 1-6 6-6 4-12 3-8 0-0 3-13 1-7 3-5 12-46 6-26	40.0 88.2 2 2 2 2 2 2 2 2 2 2 2 2 2 2 2 2 2
NO. 13 0 2 20 22 24 4 4 4 4 5 Tear	ucky - 41  Name Ajao Pethy Brooklym Miles Sanlah Tyler Amiya Jerkins Maddie Scherr Zernis Thomas Entiya Russel Emma King Janae Walker Cassidy Rowe	G G	Min 25:41 30:31 34:15 22:07 36:14 16:51 05:47 18:29 02:41	ord: 2- FG 8-A 0-4 1-4 2-11 0-1 8-19 0-1 0-0 1-5 0-0 0-1	5 3P M-A 0-0 0-1 1-8 0-1 5-12 0-0 0-3 0-0 0-1 6-26	FT M-A 4-4 1-1 0-0 4-5 1-2 1-2 0-0 0-0 0-0	16 Re on 3 1 2 0 1 1 0 2 0 0 3 1 1 1 1 0 0 1 1 1 1 1 1 1 1 1 1 1 1 1	22 bour on 4 3 1 2 2 2 1 2 1 0 2	38 105 7 4 3 2 3 3 1 4 1 0 5 33	Fc PF 3 2 2 1 2 4 3 3 0 0 0	2 1 0 1 8 3 1 0 0 0	TP 4 3 5 0 25 1 1 2 0 0 41	AS 0 2 0 1 1 0 0 1 1 0 0 0 6 Te	9 4 2 1 5 3 1 2 0 0 1 21	ST 0 0 0 0 1 0 0 0 0 0 0 0 0 0 0 0 0 0 0	Blo 85 0 0 0 0 0 0 0 0 0 0 0 0 0 0 0 0 0 0	Is::N  ICKS  BA  1  0  0  0  0  0  0  2  Is::N	+/24 -22 -20 -9 -16 -9 2 -16 -2 -4	3PT% FF% Dead Shoot 1 <sup>81</sup> FG% 3PT% FF% 3PT% 9rd FG% 3PT% FF% 4 <sup>th</sup> FG% 3PT% FF% GM FG% 3PT% FF% FF% FF% FF% FF% FF% FF% FF% FF% F	4-10 15-17 Ball Rebr ng By Pr 3-10 1-5 2-3 2-11 1-6 6-6 4-12 3-8 0-0 3-13 1-7 3-5 12-46 6-26 11-14	40.0 88.2 30.0 20.0 66.7 10.0 33.3 37.5 ( 23.1 14.3 60 26.1 78.6
NO. 13 0 2 20 22 24 4 34 44 5 Tear	ucky -41  Name Ajao Pelly Brooklynn Miles Sanish Tyler Amiya Jerkins Maddie Scher Zemia Thomas Emiya Russel Emma King Janae Walker Cassidy Rowe m	G G G G	Min 25:41 30:31 34:15 22:07 36:14 16:51 05:47 18:29 02:41 07:24	ecord: 2- FG M-A 0-4 1-4 2-11 0-1 8-19 0-1 1-5 0-0 0-1	5 3P M-A 0-0 0-1 1-8 0-1 5-12 0-0 0-0 0-3 0-0 0-1	FT M-A 4-4 1-1 0-0 0-0 4-5 1-2 1-2 0-0 0-0 11-14	16 Re on 3 1 2 0 1 1 0 2 0 0 3 1 1 2 0 0 3 1 1 1 0 0 0 0 0 0 0 0 0 0 0 0 0 0	22 bour 4 3 1 2 2 2 1 2 1 0	38 105 107 7 4 3 2 3 3 1 4 1 0 5	Fc PF 3 2 2 1 2 4 3 3 0 0 0	2 1 0 1 8 3 1 0 0 0	TP 4 3 5 0 25 1 1 2 0 0 0 41	AS 0 2 0 1 1 0 0 0 6	9 echn 4 2 2 1 5 3 1 2 0 0 1 21	ST 0 0 0 0 0 1 0 0 0 0 0 0 0 0 0 0 0 0 0	Blo BS 0 0 0 0 0 0 0 0 0 0 0 0 0	1 0 0 0 0 0 0 0 0 0 0 0 0 0 0 0 0 0 0 0	+/24 -22 -20 -9 -16 -9 2 -16 -2 -4	3PT% FF% Dead Shoot 1 <sup>81</sup> FG% 3PT% FF% 3PT% 9rd FG% 3PT% FF% 4 <sup>th</sup> FG% 3PT% FF% GM FG% 3PT% FF% FF% FF% FF% FF% FF% FF% FF% FF% F	4-10 15-17 Ball Rebr ng By Pr 3-10 1-5 2-3 2-11 1-6 6-6 4-12 3-8 0-0 3-13 1-7 3-5 12-46 6-26 11-14	40) 88: 30) 20) 66: 18: 10 33: 37: 23: 14: 6: 26: 27:

2

KENTUCKY 82, USC UPSTATE 54 - FINAL

Nov. 11, 2023 • Lexington, Ky. (Rupp Arena)

OC	Upstate - 54		ne	cord: 0-0		_			_	_	_	_	_	_	_		_	_			
				FG	3P	FT		boun		Fo		TP	AS	то	ST	Blo		+/-		ng By Pi	
	Name		Min	M-A	M-A	M-A	OR	DR 1		PF			-	-	-	BS	BA		1st FG%	5-16	31.3
21	Rebekah Gordi			8-13	0-2	1-1	1	3	4	4	2	17	1	1	0	1	0	-10	3PT%	2-8	25.0
33	AC Markham	F	17:14	0-3	0-0	0-0	0	5		2	0	0	0	3	1	0	0	-2	FT%	0-0	0
1	Jeni Levine	G		2-6	0-2	0-2	1	2	3	3	1	4	2	5	2	1	0	-23	2nd FG%	3-13	23.1
3	Dakota Reeves			6-11	6-11	0-0	0	2		1	1	18	0	1	0	0	1	-15	3PT%	1-5	20.0
14	Trinity Johnson	ı G		1-8	0-1	2-2	1	1	2	5	2	4	9	8	1	0	1	-25	FT%	0-0	0
11	Isabell West		15:33	1-2	1-1	0-0	1	2		0	1	3	1	1	1	1	0	-16	3 <sup>rd</sup> FG%	9-15	60.0
22	Gracie Barnes		11:59	2-4	0-2	0-0	0	0	0	1	0	4	0	0	0	0	0	-13	3PT%	2-4	50.0
0	Zora Fray-Chin	n	14:35	1-2	0-0	0-0	0	1		3	1	2	1	1	0	0	0	-8	FT%	1-1	100
45	Mae Afoa		14:43	1-6	0-2	0-0	0	4		0	1	2	0	1	0	0	1	-15	4th FG%	5-14	35.7
23	Maggie Brown		06:00	0-1	0-0	0-0	1	0		0	0	0	0	0	0	0	0	-9	3PT%	2-6	33.3
12	Cali Levine		05:21	0-1	0-1	0-0	0	1		0	1	0	1	0	0	0	0	-2	FT%	2-4	50
2	Macy Wike		03:34	0-1	0-1	0-0	0	0	0	0	0	0	0	0	0	0	0	-2	GM FG%	22.58	37.9
Tear	n						3	2	5			0		1					3PT%	7,23	30.4
Tota	ils			22-58	7-23	3-5	8	23	31	19	10	54	15	22	5	3	3	-28	FT%	3.5	60.0
Cent.	icky - 82		Re	FG	3P	FT	IF	lebou	ınds	IF	ouls		_			Ble	ocks		Shooti	na By Pi	eriod
				FG	3P						ouls	TF	AS	то	ST			+/-			
NO.	Name		Min	FG M-A	3P M-A	M-A	0	R DR	тот	Pf	FD				-	85	BA		1st FG%	11-21	52.4
NO.	Name Ajae Petty	F	Min 18:10	FG M-A 9-11	3P M-A 0-0	M-A 1-2	0	R DR	тот	3	FD 1	19	0	2	0	0	0	17		11-21	52.4 0.0
NO. 13 0	Name Ajae Petty Brooklynn Mile:	s G	Min 18:10 26:55	FG M-A 9-11 4-6	3P M-A 0-0 0-1	M-A 1-2 2-3	0	7 3	9 3	Pf	1 2	19	0 4	2	0	0	0 1	17 11	1 <sup>st</sup> FG% 3PT% FT%	11-21 0-3 3-6	52.4 0.0 50
NO. 13 0 2	Name Ajae Petty Brooklynn Miles Saniah Tyler	s G G	Min 18:10 26:55 31:06	FG M-A 9-11 4-6 3-11	3P M-A 0-0 0-1 1-6	M-A 1-2 2-3 1-1	0	7 3 0	9 3 0	3 0 1	1 2 2	19 10 8	0 4 0	2 1 1	0 1 0	0 0 0	0 1 0	17 11 35	1 <sup>st</sup> FG% 3PT% FT% 2 <sup>nd</sup> FG%	11-21 0-3 3-6 6-14	52.4 0.0 50 42.9
NO. 13 0	Name Ajae Petty Brooklynn Mile:	s G	Min 18:10 26:55 31:06 18:50	FG M-A 9-11 4-6	3P M-A 0-0 0-1	M-A 1-2 2-3	0	7 3 0 2	9 3	3	1 2	19 10 8 5	0 4 0 0	2	0 1 0 2	0	0 1	17 11	1 <sup>st</sup> FG% 3PT% FT% 2 <sup>nd</sup> FG% 3PT%	11-21 0-3 3-6 6-14 2-7	52.4 0.0 50 42.9 28.6
NO. 13 0 2 20	Name Ajae Petty Brooklynn Miles Saniah Tyler Amiya Jenkins	s G G G	Min 18:10 26:55 31:06 18:50	FG M-A 9-11 4-6 3-11 2-5	3P M-A 0-0 0-1 1-6 0-0	M-A 1-2 2-3 1-1 1-3	0	7 3 0 0 2 5	9 3 0 4	3 0 1	1 2 2 3	19 10 8 5	0 4 0 0 6	2 1 1 2 0	0 1 0	0 0 0 0 1	0 1 0 1 1	17 11 35 12 20	1 <sup>at</sup> FG% 3PT% FT% 2 <sup>nd</sup> FG% 3PT% FT%	11-21 0-3 3-6 6-14 2-7 6-8	52.4 0.0 50 42.9 28.6 75
NO. 13 0 2 20 22 24	Name Ajae Petty Brooklynn Miles Sanish Tyler Amiya Jenkins Maddie Scherr Zennia Thomas	s G G G	Min 18:10 26:55 31:06 18:50 28:15 13:20	FG M-A 9-11 4-6 3-11 2-5 3-11	3P M-A 0-0 0-1 1-6 0-0 1-5	1-2 2-3 1-1 1-3 5-5	0	7 3 0 2 5 5 0	9 3 0 4 6	3 0 1 1	1 2 2 3 3	19 10 8 5 12	0 4 0 0 6	1 1 2	0 1 0 2 3	0 0 0	0 1 0 1 1 1	17 11 35 12 20 3	1 <sup>st</sup> FG% 3PT% FT% 2 <sup>nd</sup> FG% 3PT% FT% 3 <sup>rd</sup> FG%	11-21 0-3 3-6 6-14 2-7 6-8 9-19	52.4 0.0 50 42.9 28.6 75 47.4
13 0 2 20 22	Name Ajae Petty Brooklynn Miles Sanish Tyter Amiya Jenkins Maddie Scherr Zennia Thomas Emma King	s G G G	Min 18:10 26:55 31:06 18:50 28:15	FG M-A 9-11 4-6 3-11 2-5 3-11 3-5	3P M-A 0-0 0-1 1-6 0-0 1-5 0-0	1-2 2-3 1-1 1-3 5-5 4-6 0-0	0 0 0	7 3 3 0 2 2 5 1 1	9 3 0 4 6 2	3 0 1 1 1 1 0	1 2 2 3 3 4 1	19 10 8 5	0 4 0 0 6 1 1	2 1 1 2 0 2	0 1 0 2 3	0 0 0 0 1 0	0 1 0 1 1 1 0 0	17 11 35 12 20 3 5	1 <sup>st</sup> FG% 3PT% FT% 2 <sup>nd</sup> FG% 3PT% FT% 3 <sup>rd</sup> FG% 3PT%	11-21 0-3 3-6 6-14 2-7 6-8 9-19 0-6	52.4 0.0 50 42.9 28.6 75 47.4 0.0
NO. 13 0 2 20 22 24 34	Name Ajae Petty Brooklynn Miles Sanish Tyler Amiya Jenkins Maddie Scherr Zennia Thomas	s G G G	Min 18:10 26:55 31:06 18:50 28:15 13:20 16:50	9-11 4-6 3-11 2-5 3-11 3-5 1-5	3P M-A 0-0 0-1 1-6 0-0 1-5 0-0 0-3	M-A 1-2 2-3 1-1 1-3 5-5 4-6	2 1	7 3 0 0 2 5 5 1 1 7	9 3 0 4 6 2	3 0 1 1 1	1 2 2 3 3 4	19 10 8 5 12 10 2	0 4 0 0 6 1 1	2 1 1 2 0 2	0 1 0 2 3 0	0 0 0 0 1	0 1 0 1 1 1	17 11 35 12 20 3	1 <sup>at</sup> FG% 3PT% FT% 2 <sup>nd</sup> FG% 3PT% FT% 3 <sup>nd</sup> FG% 3PT% FT%	11-21 0-3 3-6 6-14 2-7 6-8 9-19 0-6 3-3	52.4 0.0 50 42.9 28.6 75 47.4 0.0
NO. 13 0 2 20 22 24 34 4	Name Ajae Petty Brooklynn Miles Sanish Tyler Amiya Jenkins Maddie Scherr Zennia Thomas Emma King Eniya Russell	s G G G	Min 18:10 26:55 31:06 18:50 28:15 13:20 16:50 23:54	9-11 4-6 3-11 2-5 3-11 3-5 1-5 6-10	3P M-A 0-0 0-1 1-6 0-0 1-5 0-0 0-3 0-2	1-2 2-3 1-1 1-3 5-5 4-6 0-0 2-2	2 1 2 2 2 2 2 2 2 2 2 2 2 2 2 2 2 2 2 2	7 3 0 0 2 5 1 1 1 7 1 1 1	9 3 0 4 6 2 1	3 0 1 1 1 1 0 2	1 2 2 3 3 4 1	19 10 8 5 12 10 2 14 0	0 4 0 0 6 1 1 1 2	2 1 1 2 0 2 0 3	0 1 0 2 3 0 0 1	0 0 0 0 1 0 0	0 1 0 1 1 0 0 0 0	17 11 35 12 20 3 5 28 7	1 <sup>st</sup> FG% 3PT% FT% 2 <sup>nd</sup> FG% 3PT% FT% 3 <sup>rd</sup> FG% 3PT% FT% 4 <sup>th</sup> FG%	11.21 0.3 3.6 6.14 2.7 6.8 9.19 0.6 3.3 6.12	52.4 0.0 50 42.9 28.6 75 47.4 0.0 100
NO. 13 0 2 20 22 24 34 4 5	Name Ajae Petty Brooklynn Miles Saniah Tyler Amiya Jenkins Maddie Scherr Zennia Thomas Emma King Eniya Russell Cassidy Rowe Janae Walker	s G G G	Min 18:10 26:55 31:06 18:50 28:15 13:20 16:50 23:54 15:28 05:21	9-11 4-6 3-11 2-5 3-11 3-5 1-5 6-10 0-1 1-1	3P M-A 0-0 0-1 1-6 0-0 1-5 0-0 0-3 0-2 0-1 0-0	M-A 1-2 2-3 1-1 1-3 5-5 4-6 0-0 2-2 0-0 0-0	0 0 0 2 1 1 2 2 0 0 0 0 0 0 0 0 0 0 0 0	7 3 0 0 2 5 5 1 1 1 7 1 2	9 3 0 4 6 2 1 9 1	3 0 1 1 1 1 1 0 2	1 2 2 3 3 4 1 1 2	19 10 8 5 12 10 2 14 0	0 4 0 0 6 1 1 1 2 2 0	2 1 1 2 0 2 0 3 1	0 1 0 2 3 0 0 1 0	0 0 0 0 1 0 0 0 1 1	BA 0 1 0 1 1 1 0 0 0 0 0	17 11 35 12 20 3 5 28 7 2	1 <sup>st</sup> FG% 3PT% FT% 2 <sup>nd</sup> FG% 3PT% FT% 3 <sup>nd</sup> FG% 3PT% FT% 4 <sup>th</sup> FG% 3PT%	11-21 0-3 3-6 6-14 2-7 6-8 9-19 0-6 3-3 6-12 0-2	52.4 0.0 50 42.9 28.6 75 47.4 0.0 100 50.0
NO. 13 0 2 20 22 24 34 4 5 44 3	Name Ajae Petty Brooklynn Miler Sanish Tyler Amiya Jenkins Maddie Scherr Zennia Thomas Emma King Eniya Russell Cassidy Rowe Janae Walker Jordy Griggs	s G G G	Min 18:10 26:55 31:06 18:50 28:15 13:20 16:50 23:54 15:28	9-11 4-6 3-11 2-5 3-11 3-5 1-5 6-10 0-1	3P M-A 0-0 0-1 1-6 0-0 1-5 0-0 0-3 0-2 0-1	M-A 1-2 2-3 1-1 1-3 5-5 4-6 0-0 2-2 0-0	2 1 2 2 2 2 2 2 2 2 2 2 2 2 2 2 2 2 2 2	7 3 0 2 5 5 1 1 7 1 2 0	9 3 0 4 6 2 1 9	3 0 1 1 1 1 0 2 0 0	1 2 2 3 3 4 1 1 2	19 10 8 5 12 10 2 14 0	0 4 0 0 6 1 1 1 2 2	2 1 1 2 0 2 0 3 1	0 1 0 2 3 0 0 1	0 0 0 0 1 0 0 0	0 1 0 1 1 1 0 0 0 0 0	17 11 35 12 20 3 5 28 7	1 <sup>st</sup> FG% 3PT% FT% 2 <sup>nd</sup> FG% 3PT% FT% 3 <sup>nd</sup> FG% 3PT% FT% 4 <sup>th</sup> FG% 3PT% FT%	11.21 0.3 3.6 6.14 2.7 6.8 9.19 0.6 3.3 6.12 0.2 4.5	52.4 0.0 50 42.9 28.6 75 47.4 0.0 100 50.0 80
NO. 13 0 2 20 22 24 34 4 5 44 3 Tear	Name Ajae Petty Brooklynn Miles Sanish Tyler Amiya Jenkins Maddie Scherr Zennia Thomas Emma King Eniya Russell Cassidy Rowe Janae Walker Jordy Griggs	s G G G	Min 18:10 26:55 31:06 18:50 28:15 13:20 16:50 23:54 15:28 05:21	FG M-A 9-11 4-6 3-11 2-5 3-11 3-5 1-5 6-10 0-1 1-1 0-0	3P M-A 0-0 0-1 1-6 0-0 1-5 0-0 0-3 0-2 0-1 0-0 0-0	M-A 1-2 2-3 1-1 1-3 5-5 4-6 0-0 2-2 0-0 0-0	0 0 0 2 1 1 1 2 0 0 0 0 0 0 0 0 0 0 0 0	7 3 0 0 2 5 1 1 1 2 0 1 1	9 3 0 4 6 2 1 9 1 3 0	3 0 1 1 1 1 0 2 0 0	1 2 2 3 3 4 1 1 2 0	19 10 8 5 12 10 2 14 0 2	0 4 0 0 6 6 1 1 1 2 2 0 0	2 1 1 2 0 2 0 3 1 1 2	0 1 0 2 3 0 0 1 0	0 0 0 0 1 0 0 0 1 1 0 0	8A 0 1 0 1 1 0 0 0 0 0 0	17 11 35 12 20 3 5 28 7 2	1 <sup>st</sup> FG% 3PT% FT% 2 <sup>nd</sup> FG% 3PT% FT% 3 <sup>nd</sup> FG% 3PT% FT% 4 <sup>th</sup> FG% 3PT% FT% GM FG%	11-21 0-3 3-6 6-14 2-7 6-8 9-19 0-6 3-3 6-12 0-2 4-5 32-66	52.4 0.0 50 42.9 28.6 75 47.4 0.0 100 50.0 80 48.5
NO. 13 0 2 20 22 24 34 4 5 44 3	Name Ajae Petty Brooklynn Miles Sanish Tyler Amiya Jenkins Maddie Scherr Zennia Thomas Emma King Eniya Russell Cassidy Rowe Janae Walker Jordy Griggs	s G G G	Min 18:10 26:55 31:06 18:50 28:15 13:20 16:50 23:54 15:28 05:21	FG M-A 9-11 4-6 3-11 2-5 3-11 3-5 1-5 6-10 0-1 1-1 0-0	3P M-A 0-0 0-1 1-6 0-0 1-5 0-0 0-3 0-2 0-1 0-0	M-A 1-2 2-3 1-1 1-3 5-5 4-6 0-0 2-2 0-0 0-0	0 0 0 2 1 1 1 2 0 0 0 0 0 0 0 0 0 0 0 0	7 3 0 2 5 5 1 1 7 1 2 0	9 3 0 4 6 2 1 9 1 3	3 0 1 1 1 1 0 2 0 0	1 2 2 3 3 4 1 1 2 0	19 10 8 5 12 10 2 14 0 2	0 0 4 0 0 6 6 1 1 1 2 2 0 0 0	2 1 1 2 0 2 0 3 1 1 1 2 0	0 1 0 2 3 0 0 1 0 0 0	0 0 0 0 1 0 0 0 1 1 1 0 0 3	BA 0 1 0 1 1 1 0 0 0 0 0 0 0 0 0 0 0 0 0	17 11 35 12 20 3 5 28 7 2 0	1 <sup>st</sup> FG% 3PT% FT% 2 <sup>nd</sup> FG% 3PT% FT% 3 <sup>nd</sup> FG% 3PT% FT% 4 <sup>th</sup> FG% 3PT% GM FG% 3PT%	11-21 0-3 3-6 6-14 2-7 6-8 9-19 0-6 3-3 6-12 0-2 4-5 32-66 2-18	52.4 0.0 50 42.9 28.6 75 47.4 0.0 100 50.0 80 48.5 11.1
NO. 13 0 2 20 22 24 34 4 5 44 3 Tear	Name Ajae Petty Brooklynn Miles Sanish Tyler Amiya Jenkins Maddie Scherr Zennia Thomas Emma King Eniya Russell Cassidy Rowe Janae Walker Jordy Griggs	s G G G	Min 18:10 26:55 31:06 18:50 28:15 13:20 16:50 23:54 15:28 05:21	FG M-A 9-11 4-6 3-11 2-5 3-11 3-5 1-5 6-10 0-1 1-1 0-0	3P M-A 0-0 0-1 1-6 0-0 1-5 0-0 0-3 0-2 0-1 0-0 0-0	M-A 1-2 2-3 1-1 1-3 5-5 4-6 0-0 2-2 0-0 0-0	0 0 0 2 1 1 1 2 0 0 0 0 0 0 0 0 0 0 0 0	7 3 0 0 2 5 1 1 1 2 0 1 1	9 3 0 4 6 2 1 9 1 3 0	3 0 1 1 1 1 0 2 0 0	1 2 2 3 3 4 1 1 2 0	19 10 8 5 12 10 2 14 0 2	0 0 4 0 0 6 6 1 1 1 2 2 0 0 0	2 1 1 2 0 2 0 3 1 1 1 2 0	0 1 0 2 3 0 0 1 0 0 0	0 0 0 0 1 0 0 0 1 1 1 0 0 3	8A 0 1 0 1 1 0 0 0 0 0 0	17 11 35 12 20 3 5 28 7 2 0	1 <sup>st</sup> FG% 3PT% FT% 2 <sup>nd</sup> FG% 3PT% FT% 3 <sup>nd</sup> FG% 3PT% FT% 4 <sup>th</sup> FG% 3PT% GM FG% 3PT% FT%	11-21 0-3 3-6 6-14 2-7 6-8 9-19 0-6 3-3 6-12 0-2 4-5 32-66 2-18 16-22	52.4 0.0 50 42.9 28.6 75 47.4 0.0 100 50.0 80 48.5 11.1 72.7
NO. 13 0 2 20 22 24 34 4 5 44 3 Tear	Name Ajae Petty Brooklynn Miles Sanish Tyler Amiya Jenkins Maddie Scherr Zennia Thomas Emma King Eniya Russell Cassidy Rowe Janae Walker Jordy Griggs	s G G G	Min 18:10 26:55 31:06 18:50 28:15 13:20 16:50 23:54 15:28 05:21 01:51	FG M-A 9-11 4-6 3-11 2-5 3-11 3-5 1-5 6-10 0-1 1-1 0-0	3P M-A 0-0 0-1 1-6 0-0 1-5 0-0 0-3 0-2 0-1 0-0 0-0 2-18	M-A 1-2 2-3 1-1 1-3 5-5 4-6 0-0 2-2 0-0 0-0 0-0	0 0 0 2 1 1 1 2 0 0 0 0 0 0 0 0 0 0 0 0	R DR	9 3 0 4 6 2 1 9 1 3 0 4 4 4 2	3 0 1 1 1 1 0 2 0 0 1	1 2 2 3 3 4 1 1 2 0 0	19 10 8 5 12 10 2 14 0 2 0	0 4 0 0 0 6 1 1 1 2 2 0 0 0 To	2 1 1 2 0 2 0 3 1 1 2 0 1 5 1 1 2 0 1 1 1 1 1 1 1 1 1 1 1 1 1 1 1 1	0 1 0 2 3 0 0 1 0 0 0 7	0 0 0 0 1 0 0 0 1 1 1 0	BA 0 1 0 1 1 0 0 0 0 0 0 0 0 0 0 0 0 0 0	17 11 35 12 20 3 5 28 7 2 0	1 <sup>st</sup> FG% 3PT% FT% 2 <sup>nd</sup> FG% 3PT% FT% 3 <sup>nd</sup> FG% 3PT% FT% 4 <sup>th</sup> FG% 3PT% GM FG% 3PT% FT%	11-21 0-3 3-6 6-14 2-7 6-8 9-19 0-6 3-3 6-12 0-2 4-5 32-66 2-18	52.4 0.0 50 42.9 28.6 75 47.4 0.0 100 50.0 80 48.5 11.1 72.7
NO. 13 0 2 20 22 24 34 4 5 44 3 Tear	Name Ajae Petty Brooklynn Miles Sanish Tyler Amiya Jenkins Maddie Scherr Zennia Thomas Emma King Eniya Russell Cassidy Rowe Janae Walker Jordy Griggs n	s G G G G	Min 18:10 26:55 31:06 18:50 28:15 13:20 16:50 23:54 15:28 05:21 01:51	9-11 4-6 3-11 2-5 3-11 3-5 1-5 6-10 0-1 1-1 0-0	3P M-A 0-0 0-1 1-6 0-0 1-5 0-0 0-3 0-2 0-1 0-0 0-0 2-18	8-A 1-2 2-3 1-1 1-3 5-5 4-6 0-0 2-2 0-0 0-0 0-0	0 0 0 2 1 1 1 2 0 0 0 0 0 0 0 0 0 0 0 0	R DR DR 1 7 3 1 0 0 1 2 5 1 1 1 1 2 2 1 0 0 1 1 1 1 2 1 0 0 1 1 1 1	9 3 0 4 6 2 1 9 1 3 0 4 42 C UK	3 0 1 1 1 1 1 0 2 0 0 1	1 2 2 3 3 4 1 1 2 0 0	19 10 8 5 12 10 2 14 0 2 0 0	0 4 0 0 0 6 1 1 1 2 2 0 0 0 To	2 1 1 2 0 2 0 3 1 1 2 0 1 2 0 0 3	0 1 0 2 3 0 0 1 0 0 0 7	0 0 0 0 0 1 0 0 0 1 1 1 0 0 0 7 7 8 7	BA 0 1 0 0 1 1 0 0 0 0 0 0 0 0 0 0 0 0 0	17 11 35 12 20 3 5 28 7 2 0	1 <sup>st</sup> FG% 3PT% FT% 2 <sup>nd</sup> FG% 3PT% FT% 3 <sup>nd</sup> FG% 3PT% FT% 4 <sup>th</sup> FG% 3PT% GM FG% 3PT% FT%	11-21 0-3 3-6 6-14 2-7 6-8 9-19 0-6 3-3 6-12 0-2 4-5 32-66 2-18 16-22	52.4 0.0 50 42.9 28.6 75 47.4 0.0 100 50.0 80 48.5 11.1 72.7
NO. 13 0 2 20 22 24 34 4 5 44 3 Tear	Name Ajae Petty Brooklynn Miles Sanish Tyler Amiya Jenkins Maddie Scherr Zennia Thomas Emma King Eniya Russell Cassidy Rowe Janae Walker Jordy Griggs n	S G G G G G G G G G G G G G G G G G G G	Min 18:10 26:55 31:06 18:50 28:15 13:20 16:50 23:54 15:28 05:21 01:51	9-11 4-6 3-11 2-5 3-11 3-5 1-5 6-10 0-1 1-1 0-0 32-66	3P M-A 0-0 0-1 1-6 0-0 1-5 0-0 0-3 0-2 0-1 0-0 0-0 2-18	8-A 1-2 2-3 1-1 1-3 5-5 4-6 0-0 2-2 0-0 0-0 0-0	0 0 0 2 1 1 1 2 0 0 0 0 0 0 0 0 0 0 0 0	R DR	9 3 0 4 6 2 1 9 1 3 0 4 42	3 0 1 1 1 1 0 2 0 0 1	1 2 2 3 3 4 1 1 2 0 0	19 10 8 5 12 10 2 14 0 2 0 0	0 4 0 0 0 6 1 1 1 2 2 0 0 0 To	2 1 1 2 0 2 0 3 1 1 2 0 1 2 0 0 3	0 1 0 2 3 0 0 1 0 0 0 7	0 0 0 0 0 1 0 0 0 1 1 1 0 0 0 7 7 8 7	BA 0 1 0 0 1 1 0 0 0 0 0 0 0 0 0 0 0 0 0	17 11 35 12 20 3 5 28 7 2 0	1 <sup>st</sup> FG% 3PT% FT% 2 <sup>nd</sup> FG% 3PT% FT% 3 <sup>nd</sup> FG% 3PT% FT% 4 <sup>th</sup> FG% 3PT% GM FG% 3PT% FT%	11-21 0-3 3-6 6-14 2-7 6-8 9-19 0-6 3-3 6-12 0-2 4-5 32-66 2-18 16-22	52.4 0.0 50 42.9 28.6 75 47.4 0.0 100 50.0 80 48.5 11.1 72.7

5	No. 10/16 NC STATE 84, KENTUCKY 55 - FINAL

Nov. 23, 2023 • U.S. Virgin Islands (UVI Sports & Fitness Center)

NC	ZAA				110	23/23 UV	Ke	entu	iketha ICKY d Fitnes N Work	at I	IC S	Stati	e	nalie V	Aest					Ga
Kentu	ucky - 55		Re	cord: 2-	3												Offic	ists: Jo	hn Capolino, Ki	ma N
				FG	3P	FT	Re	bot	ınds	Fo	uls	ΤP		то	~~	Blo	ocks	4/-	Shoot	ing
NO.	. Name		Min	M-A	M-A	M-A	OR	DR	TOT	PF	FD	IP	AS	10	51	85	BA	+/-	1 <sup>st</sup> FG%	5
13	Ajae Petty	F	21:25	2-5	0-0	5-6	0	2	2	3	3	9	1	3	0	0	0	-25	3PT%	3
24	Zennia Thomas	F	06:41	0-4	0-1	0-0	0	0	0	0	1	0	0	0	0	0	1	-12	FT%	
0	Brooklynn Miles	G	29:36	0-1	0-1	5-6	0	4	4	3	5	5	1	3	2	0	0	-37	2nd FG%	1
20	Amiya Jenkins	G	28:42	2-8	1-1	3-5	4	2	6	0	3	8	1	1	0	0	0	-16	3PT%	-
22	Maddie Scherr	G	21:18	2-10	1-4	2-2	1	0	1	2	4	7	1	2	2	0	0	-28	FT%	
4	Eniya Russell		16:56	4-9	1-2	0-0	1	0	1	2	2	9	0	1	0	0	0	-21	3rd FG%	3
2	Saniah Tyler		28:42	3-14	3-7	0-0	0	1	1	3	0	9	1	1	0	0	1	-12	3PT%	-
34	Emma King		21:14	3-5	2-4	0-0	2	4	6	1	0	8	1	2	0	0	0	-2	FT%	
44	Janae Walker		17:16	0-1	0-0	0-0	2	2	4	2	1	0	0	1	0	2	0	-2	4th FG%	7
5	Cassidy Rowe		08:10	0-2	0-2	0-0	0	0	0	0	2	0	2	0	0	0	0	10	3PT%	5
Tear	n						0	3	3	Г		0		3					FT%	- 3
Tota	ıls			16-59	8-22	15-19	10	18	28	16	21	55	8	17	4	2	2	-29	GM EG%	16
													Т	echr	ical	For	de::N	ONE	3PT%	8
																			FT%	15
	tate - 84		Re	cord: 5-	0														Dead	Bal
						FT		hou	nde	Fo	uls					RIA	cks		Shoot	
WC S				FG	3P	F 1														
	Name		Min	FG M-A	M-A	M-A		DR	тот	PF	FD	TP	AS	то	ST	BS	ВА	+/-	1 <sup>st</sup> FG%	13
	Name Mimi Collins	F	Min 20:41						тот	PF 1	FD 3	<b>TP</b>	AS 1	TO 1	ST 0			37		
		F		M-A	M-A	M-A	on	DR		PF 1 2			1 2		-	BS	ВА		1 <sup>st</sup> FG%	13
	Mimi Collins	C	20:41	M-A 4-8	M-A 1-2	M-A 1-2	on 0	DR 4	4	1	3		1	1	0	0	0	37	1 <sup>st</sup> FG% 3PT%	1
NO. 2 1	Mimi Collins River Baldwin Aziaha James Madison Hayes	G G	20:41 20:17 19:42 21:34	M-A 4-8 5-7 3-6 5-6	M-A 1-2 0-0 1-2 3-4	M-A 1-2 1-2 0-0 2-2	0 2 1 0	4 4 7 3	4 6 8 3	1 2 4 2	3 2 2 1	10 11 7 15	1 2 5 1	1 0 4 2	0 0 1 1	0 1 0 0	0 1 0 0	37 34 25 36	1 <sup>st</sup> FG% 3PT% FT%	1
NO. 2 1 10 21 22	Mimi Collins River Baldwin Aziaha James Madison Hayes Saniya Rivers	G G	20:41 20:17 19:42 21:34 20:42	M-A 4-8 5-7 3-6 5-6 6-9	M-A 1-2 0-0 1-2 3-4 0-2	M-A 1-2 1-2 0-0 2-2 1-1	0 2 1 0	4 4 7 3	4 6 8 3 3	1 2 4 2 1	3 2 2 1 1	10 11 7 15 13	1 2 5 1 2	1 0 4 2	0 0 1 1 3	0 1 0 0 0	0 1 0 0 0	37 34 25 36 24	1 <sup>st</sup> FG% 3PT% FT% 2 <sup>nd</sup> FG%	1
NO. 2 1 10 21 22 35	Mimi Collins River Baldwin Aziaha James Madison Hayes Saniya Rivers Zoe Brooks	G G	20:41 20:17 19:42 21:34	M-A 4-8 5-7 3-6 5-6	M-A 1-2 0-0 1-2 3-4	M-A 1-2 1-2 0-0 2-2	0 2 1 0	4 4 7 3	4 6 8 3	1 2 4 2	3 2 2 1	10 11 7 15	1 2 5 1	1 0 4 2	0 0 1 1	0 1 0 0	0 1 0 0	37 34 25 36	1 <sup>st</sup> FG% 3PT% FT% 2 <sup>nd</sup> FG% 3PT%	1

Bigg	est lead	2 (1 <sup>st</sup> 9:40)		— Р	oints f urnov		_	UK 15	NC:		Pe			Perio							
		UK	NCST	_									Т	echr	nical	Fou	ils::N	IONE	Dead	Ball Reb	ounds: 4, 0
Tota	ls			34-62	7-19	9-13	9	36	45	21	16	84						29	FT%	9-13	69.2%
Tear	n				. –		3	0	3			0		0					3PT%	7-19	36.8%
	Jannah Eissa		05:13	0-0	0-0	0-0	0	0	0	1	0	0	0	1	0	0	0	-9	GM FG%	34-62	54.8%
20	Katie Peneuet	ta	10:00		0-2	0-0	1	2	3	0	0	0	0	0	0	0	0	-13	FT%	2-2	100%
15	Lizzy Williams		09:28		0-0	0-0	0	2	2	2	1	4	1	4	0	0	0	-10	3PT%	0.4	0.0%
	Laci Steele		21:27	2-7	2-4	0-0	0	1	1	1	0	6	1	1	0	0	1	7	4th FG%	3-13	23.1%
11	Maddie Cox		19:42		0-1	0-0	2	3	5	1	1	6	1	1	1	1	0	-7	FT%	0.0	0%
42	Mallory Collies		10:15	2-2	0-0	2-4	0	3	3	3	3	6	0	1	2	0	0	5	3PT%	3-4	75.0%
35	Zoe Brooks		20:59	2-5	0-2	2-2	0	4	4	3	2	6	5	2	0	0	0	16	3rd FG%	9-11	81.8%
22	Saniya Rivers		G 20:42	6-9	0-2	1-1	0	3	3	1	1	13	2	0	3	0	0	24	FT%	4-8	50%
21	Madison Haye	es	G 21:34	5-6	3-4	2-2	0	3	3	2	1	15	1	2	1	0	0	36	3PT%	2-6	33.3%
10	Aziaha James		G 19:42	3-6	1-2	0-0	1	7	8	4	2	7	5	4	1	0	0	25	2 <sup>nd</sup> FG%	9-17	52.9%
1	River Baldwin		C 20:17	5-7	0-0	1.2	2	4	6	2	2	11	2	0	0	1	1	34	FT%	3-3	100%
2	Mimi Callins		F 20:41	4-8	1-2	1-2	0	4	4	1	3		1	1	0	0	0	37	3PT%	2-5	40.0%

UK	NCSI									
0.0450.00	an officer									
			15	14		1st	2nd	3rd	4th	TOT
9(4th 3:10)	15(1st 5:07)	Paint	10	42						55
	1	Second Chance	10	6	UK	16	8	10	21	55
	1	Fast Breaks	4	14		٠.	0.4	~	۰	84
00:15	38:45	Bench	26	28	NCSI	31	24	21	8	84
	2 (1 <sup>st</sup> 9:40) 9(4 <sup>th</sup> 3:10)	2 (1 <sup>st</sup> 9:40) 42 (3 <sup>rd</sup> 0:03) 9(4 <sup>th</sup> 3:10) 15(1 <sup>st</sup> 5:07) 1	2 (1 <sup>st</sup> 9.40) 42 (3 <sup>rd</sup> 0.03) Turnovers 9(4 <sup>th</sup> 3:10) 15(1 <sup>st</sup> 5.07) Paint 1 Second Chance 1 Fast Breaks	2 (1 <sup>st</sup> 9:40) 42 (3 <sup>rd</sup> 0:03)   Points from UK   15 (94 <sup>th</sup> 3:10)   15(1 <sup>st</sup> 5:07)   Paint 10   1   1   1   1   1   1   1   1   1	2 (1 <sup>st</sup> 9-40) 42 (3 <sup>rd</sup> 0-03) Turnovers 15 14 Paint 10 42 Paint 10 45 Fast Breaks 4 14	Points from UK   NCST   Perio     Perio     Perio     Perio   Perio     Perio     Perio   Pe	Points from   UK   NCS1   Period b	Points from UK   NCST   Period by Period   Points   Poi	Points from   UK NCS1    Period by Period   Period by Period   P	Points from UK   NCS1   Period by Period Sco   2 (1 <sup>st</sup> 9.40)   42 (3 <sup>st</sup> 9.07)   Turnovers   15   14

KENTUCKY 83, BOSTON COLLEGE 81 - FINAL

nter)

N	ov. 30, 20	)2	3 •	Le	exi	ng	gto	or	١,	K١	y.	((	أأر	V	е	M	١. ا	Be	ck (
									sketba										
									Colle										
NC	24					1			M Wor				ngton						
•	,							3023-2	24 Won	10113	Bask	ebal				0	Mirial	ar Bro	Gubevan, Te
Bosto	in College - 81		Re	cord: 3-	5											-		,	
				FG	3P	FT	Re	bou	nds	Fo	uls					Blo	icks		Sho
NO.	Name		Min	M-A	M-A	M-A	OR	DR	TOT	PF	FD	TP	AS	10	ST	BS	BA	+/-	1 <sup>st</sup> FG9
32	Teya Sidberry	F	32:41	7-11	0-2	0-0	1	6	7	2	-	14	5	2	1	1	0	-11	3PT
2	Kaylah Ivey	G	30:15	1-3	1-2	1-2	0	1	1	1	1	4	9	2	0	0	0	2	FT%
21	Andrea Daley	G	28:43	6-14	0-1	2-2	2	3	5	3	3	14	1	3	0	1	4	0	2 <sup>nd</sup> FG9
24	Dontavia Waggoner	G	26:13	5-10	0-0	6-8	4	3	7	4	7	16	2	3	1	0	1	-8	3PT
30	T'yana Todd	G	30:54	7-11	2-4	0-0	0	1	1	2	1	16	4	1	1	0	0	-4	FT%
4	JoJo Lacey		28:19	6-12	3-6	0-0	2	7	9	1	2	15	2	2	0	0	0	1	3rd FG9
14	Kayla Lezama		11:42	1-2	0-1	0-0	0	0	0	2	0	2	2	0	0	0	0	10	3PT
0	Nene Ndiaye		11:13	0-0	0-0	0-0	1	1	2	1	1	0	2	3	2	1	0	0	FT%
Tear	n		•	•	•	•	1	0	1			0		0					ath FG9
Tota	ls			33-63	6-16	9-12	11	22	33	16	16	81	27	16	5	3	5	-2	3PT
													Tr	chr	nical	Fou	de::N	IONE	FT%
																			GM FG9
																			3PT
																			FT%
																			De
Kentu	icky - 83		Re	cord: 3		_	_					_	_	_		_			_
	Name		Min	FG	3P	FT			unds		ouls	TP	AS	то	ST		ocks	+/-	Sho
13	Aiae Petty	F		M-A R-12	0-0	M-A	4		TOT	3		17	0	2		1		7	181 FG9
			32:10	4-7	1-2	0-0		0			1				0		1		FT%
0	Brooklynn Miles						1		1	3		9	6	2	4	1	1	2	
2	Saniah Tyler Maddie Scherr	G	36:27	4-9	3-4	0-0 4-6	0	2	2	0		11	3	0	3	0	0	2	2 <sup>nd</sup> FG9
										12			3		0	2			3PT
22 34	Emma King		37:14	4-10	1-3	0-1	1	6	7	3		9	3	4	0	1	0	2	FT%
				7-13	1-3 0-1 1-1	0-1 7-9 0-0	0	6 4 0	7 4 0	3 4		9 21 3	3 4 0	3	2	0	0	1	3rd FG

	BC	UK	Points from	ВС	UK	Per	hoi	hv P	erior	l Sci	orino
		4 (3 <sup>rd</sup> 6:59)	Turnovers	10	17	-					TOT
Best Scoring Run	6(3 <sup>rd</sup> 6:14)	6(3 <sup>rd</sup> 6:59)	Paint	42	42	$\vdash$					
Lead Changes	1	2	Second Chance	14	15	BC	21	19	24	17	81
Times Tied	1	1	Fast Breaks	11	9	UK	ï	24	20	22	83
Time with Lead	25:44	07:58	Bench	17	24	UK	17	24	20	22	83



9



## 2023-24 GAME-BY-GAME BOX SCORES

KENTUCKY 73, TENNESSEE TECH 67 - FINAL

Official Basketball Box Score - Final Tennessee Tech at Kentucky 12/03/23 Clive M. Beck Center, Lexington

Dec. 3, 2023 • Lexington, Ky. (Clive M. Beck Center)

				FG	3P	FT	Re	bou	ınds	Fo	uls					Blo	cks			Shootii	ng By Po	eriod
NO.	Name		Min	M-A	M-A	M-A	on	DR	тот	PF	FD	IΡ	AS	10	ST	BS	BA	+/-	18	FG%	5-13	38.5
4	Anna Walker	F	19:32	3-6	1-4	1-2	1	5	6	4	1	8	2	1	1	4	0	2	Ш	3PT%	1-3	33.3
5	Yaubryon Chambers	F	11:15	1-4	0-0	0-0	0	0	0	2	1	2	0	0	1	1	0	-10	Ш	FT%	4-5	80
2	Jennifer Sullivan	G	06:31	0-1	0-0	0-0	0	0	0	1	0	0	0	2	1	0	1	-6	2 <sup>n</sup>	d FG%	8-19	42.1
10	Reagan Hurst	G	17:02	1-5	0-1	2-2	2	3	5	4	2	4	0	2	1	0	2	-4		3PT%	3-8	37.5
11	Maaliya Owens	G	37:43	8-16	6-12	8-8	1	4	5	2	6	30	2	3	1	1	0	-3		FT%	0.0	0
33	Reghan Grimes		27:42	4-11	0-0	1-1	3	1	4	3	4	9	5	2	0	0	1	-7	3"	FG%	5-15	33.3
1	Cayla Cowart		24:49	0-5	0-2	0-0	0	2	2	3	0	0	4	1	1	0	1	-9	1	3PT%	2.4	50.0
22	Peyton Carter		25:15	2-6	1-5	0-0	1	1	2	1	3	5	0	0	0	0	0	-5	Ш	FT%	4-4	100
42	Kiera Hill		21:31	3-8	0-0	0-0	2	3	5	2	0	6	0	0	0	1	0	3	-11	FG%	5.19	26.3
14	Harley Paynter		08:40	1-4	1-3	0-0	0	2	2	1	0	3	1	1	1	0	1	9	-	3PT%	3-12	25.0
ear	n		•	•	•		4	2	6			0		1						FT%	4.4	100
Tota	is			23-66	9-27	12-13	14	23	37	23	17	67	14	13	7	7	6	-6	GI	# FG%	23.66	34.8
_							_			_		_	T	chn	ical	Eou	leN	ONE		3PT%	9-27	33.3
															·cui			OIL		ETM	12.12	92.2

			FG	3P	FT	Re	bou	inds	Fo	uls	-		то		Blo	cks	+/-		Shooti	ig By Po	riod
NO.	Name	Min	M-A	M-A	M-A	OR	DR	TOT	PF				10	51	BS	BA	+/-	1 <sup>st</sup> F	G%	9-18	50.0%
13	Ajae Petty F	35:42	13-20	0-0	7-13	3	12	15	3	12	33	1	1	1	3	1	5	3	PT%	3-6	50.0%
0	Brooklynn Miles G	33:04	0-4	0-1	1-2	2	2	4	3	1	1	3	6	0	0	2	15		T%	0-0	0%
2	Saniah Tyler G	32:41	4-11	4-7	1-2	0	4	4	4	1	13	1	2	0	0	2	-2	2 <sup>nd</sup> I	G%	7-15	46.7%
5	Cassidy Rowe G	34:12	0-2	0-2	0-0	0	0	0	2	3	0	6	1	0	0	0	3		PT%	3-5	60.0%
34	Emma King G	37:23	3-7	0-1	8-8	3	4	7	2	6	14	2	5	0	3	1	8		T%	2.5	40%
4	Eniya Russell	24:34	5-12	2-3	0-0	0	3	3	3	0	12	5	1	1	0	1	5	ard p	-G%	6-13	46.2%
44	Janae Walker	02:25	0-0	0-0	0-0	0	0	0	0	0	0	0	0	0	0	0	-4	Γ:	BPT%	0-1	0.0%
Tear	1					2	1	3			0		1					1	T%	2-4	50%
Tota	ls		25-56	6-14	17-25	10	26	36	17	23	73	18	17	2	6	7	6	4th I	G%	3-10	30.0%
												Te	echn	ical	Foul	s::N	ONE		BPT%	0-2	0.0%
																			T%	13-16	81.3%
																		GM I	G%	25-56	44.6%
																			SPT%	6-14	42.9%
																			T%	17-25	68.0%
																			Dead	Ball Rebo	unds: 6, 2

	TTU	UKY									
			Points from	TTU	UKY	Perio	d bo	v Pe	riod	Scr	rina
liggest lead	0 (1 <sup>st</sup> 10:00)	12 (1 <sup>st</sup> 2:14)	Turnovers	12	16						TOT
est Scoring Run	7(2 <sup>nd</sup> 2:45) 8(3 <sup>rd</sup> 9:50		Paint	18	38	$\vdash$		_		-	-
ead Changes		Ó	Second Chance	14	15	TTU	15	19	16	17	67
imes Tied		2	Fast Breaks	0	6		٠.				73
ime with Lead	00:00 38:06		Bench	23	12	UKT	21	19	14	19	/3
ime with Lead	00:00	38:06	Bench	23	12	UKY	21	19	14	19	73

10 MINNESOTA 76, KENTUCKY 57 - FINAL

Dec. 6, 2023 • Lexington, Ky. (Rupp Arena)

Official Basketball Box Score - Final Minnesota at Kentucky 12/05/23 Memorial Collegum, Lexington

Minn	sota - 76		Re	cord: 8-																	
				FG	3P	FT	Re	bou	nds	Fo	uls	тр	AS	то	ет	Blo	cks	46	Shooti	ng By Po	ariod
NO.	Name		Min	M-A	M-A	M-A	on	DR	TOT	PF	FD		~~		٠.	83	BA	***	1st FG%	5-12	41.79
24	Mallory Heyer		35:31	4-12	2-6	3-4	0	6	6	0	2	13	2	3	0	1	0	18	3PT%	4-6	66.79
25	Grace Grocholski	F	29:08	5-8	5-7	0-0	1	4	5	3	2	15	2	0	2	0	0	22	FT%	2-2	1009
52	Sophie Hart	С	23:26	4-7	0-0	0-0	4	6	10	4	0	8	3	0	1	1	0	30	2 <sup>nd</sup> FG%	8-18	44.49
3	Amaya Battle	G	31:38	4-10	0-1	1-2	0	2	2	0	1	9	6	3	0	0	0	20	3PT%	3-6	50.09
10	Mara Braun	G	35:44	9-15	5-7	2-2	0	3	3	2	3	25	2	0	0	1	0	20	FT%	1-2	509
41	Niamya Holloway		13:24	0-2	0-0	0-0	1	1	2	2	0	0	2	2	2	1	1	-12	3rd FG%	8-14	57.19
30	Janay Sanders		13:20	0-1	0-0	1-2	1	0	1	3	2	1	3	4	1	0	0	3	3PT%	3-6	50.09
1	Ayianna Johnson		80:80	0-1	0-0	0-0	0	0	0	3	0	0	1	0	0	0	0	-4	FT%	1-2	509
5	Maggie Czinano		08:15	2-3	1-1	0-0	0	0	0	0	0	5	1	0	0	0	1	0	4th FG%	7.16	43.89
12	Ajok Madol		00:52	0-1	0-0	0-0	0	0	0	0	0	0	0	0	0	0	0	-2	3PT%	34	75.09
15	Brynn Senden		00:17	0-0	0-0	0-0	0	0	0	0	0	0	0	0	0	0	0	0	FT%	34	759
34	McKynnlie Dalan		00:17	0-0	0-0	0-0	0	0	0	0	0	0	0	0	0	0	0	0	GM FG%	28-60	46.79
Tear	n						1	3	4			0		0					3PT%	13-22	59.19
Tota	ís			28-60	13-22	7-10	8	25	33	17	10	76	22	12	6	4	2	19	FT%	7-10	70.09

	Saniah Tyler	G	37:06	3-11	1-5	1-2	1	3	4	0	2	8	1	1	0	0	2	-20	200	FG%	8-15	53
	Eniya Russell	G	35:29	6-15	0-2	3-5	1	6	7	2	4	15	5	5	1	1	0	-15		3PT%	2-2	100
	Emma King	G	38:54	2-6	1-2	0-0	1	1	2	2	0	5	1	3	0	1	1	-19		FT%	3-7	42
	Janae Walker		03:51	0-1	0-0	1-2	1	2	3	0	1	1	0	0	0	0	0	4	3rd	FG%	4-13	30
	Jordy Griggs		09:25	1-3	1-1	0-0	0	0	0	0	0	3	0	0	0	0	0	-4	П	3PT%	1-3	33
	n						2	2	4			0		0						FT%	2.5	4
la	ıls			21-53	4-12	11-21	11	22	33	10	17	57	12	16	4	2	4	-19	atth	FG%	2-10	20
													Te	chn	ical	Fou	ls::N	ONE		3PT%	1-4	25
																				FT%	3-6	5
																			GN	FG%	21-53	39
																				3PT%	4-12	33
																				FT%	11-21	52

	MIN	UK	T										
			ł	Points from	MIN	UK	F	Perio	od b	w Pe	rioc	Scr	orino
Biggest lead	23 (4 <sup>th</sup> 1:55)	2 (1 <sup>st</sup> 8:20)	l	Turnovers	17	12	F						TOT
Best Scoring Run	11(3 <sup>rd</sup> 6:30)	7(1st 3:08)	ı	Paint	26	28	ŀ		_	-		-	-
Lead Changes	1	1	t	Second Chance	14	15	ľ	MIN	16	20	20	20	76
Times Tied	8		Fast Breaks	5	4	ı	шv	17	21	11	۰	57	
Time with I ead	28-42	06:18	T	Bench	6		ш	υĸ	17	21	11	ø	37

11 No. 18/18 LOUISVILLE 73, KENTUCKY 61

Dec. 10, 2023 • Louisville, Ky. (KFC Yum! Center)

	acky - 61		1160	cord: 4	3P	FT	0.1	ound	-	onto:	_	_								- D- D	and and
	Manage 1		Min	FG M-A	M-A	M-A		ound:		FD	TP	AS	то	ST	Blo	CKS BA	+/-			7.14	eriod 50 i
13	Aiae Petty	F	31:37	8-12	0-0	2-2		9 10	4	3	18	1	4	2	1	0	-10		3PT%	2-7	28.0
0	Brooklynn Miles	G	30:41	1-6	0-0	0.0		1 1	2	1	2	3	5	0	0	1	-10		3P1%	0.1	28.1
2	Saniah Tyler	G		2-9	1-5	0-0		3 4	4	0	5	0	2	0	0	0	-8		FG%	5.12	41.
22	Maddie Scherr	G		8-15	4-7	2-5		5 5	4		22	2	2	3	1	0	-15	2	SPT%	1.3	33 :
34	Emma King	G	29:23	2-3	1-2	0-0		0 0	4	3	5	6	1	0	0	0	-13		FT%	0.0	33.
5	Cassidy Rowe	G	23:23	1-4	1-4	0-0		1 1	2	0	3	1	2	0	0	0	-4		FG%	6.17	35.
4	Eniya Russell		10:39	0-2	0-1	0-0		1 1	1	0	0	1	2	0	0	0	1	3~	SPT%		
44	Janae Walker		08:21	3-4	0-0	0-0		1 1	0	3	6	0	0	0	0	0	-2	1	3P1%	2-6	33.1
Tear	m							0 0	+-		0	-	1	•		-	-		FG%	7.12	-
Tota				25-55	7-21	4-7		21 23	21	16	61	14	19	5	2	1	-12	4***	SPT%		58.3
	<i></i>			20.00	7.21	77	-		12.	10	VI					_	ONE		3P1%	2-5	40.0
																	OIL				
																	OIL	GM	FG%	25-55	
	sville - 73		Res	cord: 9-	3P	FT	Ri	eboun	is I	ouls	Im		170		. Ble	ocks		GM	SPT% FT% Dead		
	aville - 73		Res			FT M-A		nuode		ouls	TP	AS	то	ST	. Ble	ocks BA	<b>*/-</b>		SPT% FT% Dead	25-55 7-21 4-7 Bell Reb:	33.1 57. ounds:
		F		FG	3P			DR T	от		TP	AS	TO 1					1st	3PT% FT% Dead	25-55 7-21 4-7 Ball Reb:	33.5 57. cunds: eriod 40.1
NO.	. Name	F	Min	FG M-A	3P M-A	M-A	OR	DR T	В	f FD	13 10	1 3		ST	85	BA	<b>4</b> /-	jat	FG% 3PT% FT% Dead Shootii FG%	25-55 7-21 4-7 Bell Reb: ng By Pe 6-15	33.3 57.3 ounds: eriod 40.1 50.1
NO.	. Name Nyla Harris	F	Min 29:55 27:52 26:31	FG M-A 6-9	3P M-A 0-0	M-A	on 4	4 4	B B	2 3	13 10 13	1 3	1	ST 3	0	BA 1	+/- 10 12 2	jat	FG% SPT% FT% Dead Shootli FG% 3PT%	25-55 7-21 4-7 Ball Reb: ng By Pi 6-15 3-6	33.1 57. cunds: eriod 40.1 50.1
NO. 2 44 1 12	Name Nyla Harris Olivia Cochran Sydney Taylor Kiki Jefferson	F G G	Min 29:55 27:52 26:31 16:55	FG M-A 6-9 4-7	3P M-A 0-0 0-0 3-8 0-2	1-4 2-4 2-2 7-8	4 4 0 2	DR 1	B B 2	2 3 2 4 2 1 1 5	13 10 13	1 3 2 0	1 0 5 1	ST 3	0 0 0	1 0 0 0	+/- 10 12 2 5	jat	FG% 3PT% FT% Dead Shootii FG% 3PT% FT%	25-55 7-21 4-7 Bell Reb: ng By Pi 6-15 3-6 3-4	33.1 57.1 ounds: eriod 40.1 50.1 79
NO. 2 44 1 12	Name Nyla Harris Olivia Cochran Sydney Taylor	F G G	Min 29:55 27:52 26:31 16:55 21:29	FG M-A 6-9 4-7 4-13 2-4 1-4	3P M-A 0-0 0-0 3-8 0-2 0-0	1-4 2-4 2-2 7-8 0-0	4 4 0 2	4 4 4 2 5 4	88 88 22 77	2 3 2 4 2 1 1 5 3 1	13 10 13 11 2	1 3 2 0 3	1 0 5 1 4	ST 3 1 0 0 1	0 0 0	0 0 0 1	+/- 10 12 2 5	jat	FG% Shootin FG% 3PT% Ff% Shootin FG% 3PT% FT%	25-55 7-21 4-7 Bell Rebs 9-99 Pr 6-15 3-6 3-4 4-12	33.1 57.1 cunds: eriod 40.1 50.1 79 33.1 25.1
NO. 2 44 1 12 15 11	Name Nyla Harris Olivia Cochran Sydney Taylor Kiki Jefferson Nina Rickards Elif Istanbulluoglu	F G G	Min 29:55 27:52 26:31 16:55 21:29 12:34	FG M-A 6-9 4-7 4-13 2-4 1-4 0-2	3P M-A 0-0 0-0 3-8 0-2	M-A 1-4 2-4 2-2 7-8 0-0 0-0	0R 4 4 0 2 1	4 4 4 2 5 4	B B B 2 7 5	2 3 2 4 2 1 1 5 3 1 2 4	13 10 13 11 2 0	1 3 2 0 3 1	1 0 5 1	ST 3 1 0 0	0 0 0 0 0 1	8A 1 0 0 0 1	+/- 10 12 2 5 -1 3	1st 2 <sup>nd</sup>	FG% 3PT% FT% Dead Shootii FG% 3PT% FT% FG% 3PT% FF%	25-55 7-21 4-7 Bell Reb: ng By Pr 6-15 3-6 3-4 4-12 1-4	33.1 57.1 ounds: eriod 40.1 50.1 71 33.1 25.1
NO. 2 44 1 12 15 11 30	Name Nyla Harris Olivia Cochran Sydney Taylor Kiki Jefferson Nina Rickards Elif Istanbulluoglu Jayda Curry	F G G	Min 29:55 27:52 26:31 16:55 21:29 12:34 19:59	FG M-A 6-9 4-7 4-13 2-4 1-4 0-2 2-7	3P M-A 0-0 0-0 3-8 0-2 0-0 0-1 1-4	N-A 1-4 2-4 2-2 7-8 0-0 0-0	0R 4 4 0 2 1 1	4 4 4 2 5 4 1 2	B B B 22 77 55 22 22	2 3 2 4 2 1 1 5 3 1 2 4	13 10 13 11 2 0 5	1 3 2 0 3 1	1 0 5 1 4 0 4	STT 3 1 0 0 0 1 0 0 1	0 0 0 0 0 1	1 0 0 0 1 0 0	+/- 10 12 2 5 -1 3 13	1 <sup>at</sup>	FG% 3PT% FT% Dead Shootii FG% 3PT% FT% FG% 3PT% FF%	25-55 7-21 4-7 Bell Reb: 6-15 3-6 3-4 4-12 1-4 1-2	33.5 57. cunds:
NO. 2 44 1 12 15 11 30 24	Name Nyla Harris Olivia Cochran Sydney Taylor Kiki Jefferson Nina Rickards Elif Istanbulluoglu Jayda Curry Eylia Love	F G G	Min 29:55 27:52 26:31 16:55 21:29 12:34 19:59 24:56	FG M-A 6-9 4-7 4-13 2-4 1-4 0-2 2-7 6-8	3P M-A 0-0 0-0 3-8 0-2 0-0 0-1 1-4 1-1	M-A 1-4 2-4 2-2 7-8 0-0 0-0 1-1	08 4 4 0 2 1 1 0 3	DR 1 4 4 2 5 4 1 2 2	B B B 2 7 5 2 2 2 5	2 3 2 4 2 1 1 5 3 1 2 4 1 0	13 10 13 11 2 0 5	1 3 2 0 3 1 1	1 0 5 1 4 0 4 2	STT 3 1 0 0 1 1 0 1 2	0 0 0 0 0 1 0	0 0 0 1 0 0 0	+/- 10 12 2 5 -1 3 13	1 <sup>at</sup>	FG% 3PT% FT% Dead Shootii FG% 3PT% FT% FG% 3PT% FT% FG%	25-55 7-21 4-7 Bell Reb: ng By Pi 6-15 3-6 3-4 4-12 1-4 1-2 9-17	33.1 57.1 ounds: eriod 40.1 50.1 75 33.1 25.1 51
NO. 2 44 1 12 15 11 30 24 13	Name Nyla Harris Olivis Cochran Sydney Taylor Kiki Jefferson Nina Rickards Elif Istanbulluoglu Jayds Curry Eyila Love Merissah Russell	F G G	Min 29:55 27:52 26:31 16:55 21:29 12:34 19:59 24:56 18:21	FG M-A 6-9 4-7 4-13 2-4 1-4 0-2 2-7 6-8 2-5	3P M-A 0-0 0-0 3-8 0-2 0-0 0-1 1-4 1-1 1-3	M-A 1-4 2-4 2-2 7-8 0-0 0-0 0-0 1-1 0-0	08 4 4 0 2 1 1 0 3 0	DR 1 4 4 2 5 4 1 2 2 4	B B B 2 2 7 7 5 5 5 6 6 6 6 6 6 6 6 6 6 6 6 6 6 6	2 3 2 4 2 1 1 5 3 1 2 4 1 0 1 3 2 0	13 10 13 11 2 0 5 14 5	1 3 2 0 3 1 1 2	1 0 5 1 4 0 4 2	ST 3 1 0 0 1 1 0 1 2 0	0 0 0 0 0 1 0 0	8A 1 0 0 0 1 0 0 0 0	+/- 10 12 2 5 -1 3 13 11 7	2 <sup>nd</sup>	FG% 3PT% FG% 3PT% FF% 3PT% FF% 3PT% FG% 3PT% FF% 3PT% FG% 5PT% FG% FG% 5PT% FG% FG% FG% FG% FG% FG% FG% FG% FG% FG	25-55 7-21 4-7 Bell Reb: ng By Pi 6-15 3-6 3-4 4-12 1-4 1-2 9-17 1-5	33.1 57.1 cunds: eriod 40.1 50.1 71 33.1 25.1 51 52.1
NO. 2 44 1 12 15 11 30 24 13 23	Name Nyla Harris Olivia Cochran Sydney Taylor Kiki Jefferson Nina Rickards Elif Istanbulluoglu Jayda Curry Eylia Love Merissah Russell Alexia Mobiley	F G G	Min 29:55 27:52 26:31 16:55 21:29 12:34 19:59 24:56	FG M-A 6-9 4-7 4-13 2-4 1-4 0-2 2-7 6-8	3P M-A 0-0 0-0 3-8 0-2 0-0 0-1 1-4 1-1	M-A 1-4 2-4 2-2 7-8 0-0 0-0 1-1	08 4 4 0 2 1 1 0 3 0 0	DR 1 4 4 2 5 4 1 2 2 4 0	B B B 2 7 5 5 5 5 6 4 4 0 0 0 0 0 0 0 0 0 0 0 0 0 0 0 0 0	2 3 2 4 2 1 1 5 3 1 2 4 1 0	13 10 13 11 2 0 5 14 5	1 3 2 0 3 1 1 2	1 0 5 1 4 0 4 2 0	STT 3 1 0 0 1 1 0 1 2	0 0 0 0 0 1 0	0 0 0 1 0 0 0	+/- 10 12 2 5 -1 3 13	2 <sup>nd</sup>	FG% 3PT% FG% 3PT% FF% FF% 3PT% FF% FF% FF% FF% FF% FF% FF% FF% FF% F	25-55 7-21 4-7 Bell Reb: 6-15 3-6 3-4 4-12 1-4 1-2 9-17 1-5 3-5	33.: 57.: ounds: eriod 40.: 50.: 79 33.: 25.: 51 52.: 61 63.:
NO. 2 44 1 12 15 11 30 24 13	Name Nyla Harris Olivia Cochran Sydney Taylor Kiki Jefferson Nina Rickards Elif Istanbulluoglu Jayda Curry Eylia Love Merissah Russell Alexia Mobiley	F G G	Min 29:55 27:52 26:31 16:55 21:29 12:34 19:59 24:56 18:21 01:29	FG M-A 6-9 4-7 4-13 2-4 1-4 0-2 2-7 6-8 2-5 0-0	3P M-A 0-0 0-0 3-8 0-2 0-0 0-1 1-4 1-1 1-3 0-0	N-A 1-4 2-4 2-2 7-8 0-0 0-0 0-0 1-1 0-0	4 4 0 2 1 1 0 3 0 0	DR 1 4 4 2 5 4 1 2 4 0 2	B B B 22 77 55 5 5 6 4 4 0 0 2 2	2 3 2 4 2 1 1 5 3 1 2 4 1 0 1 3 2 0 0 0	13 10 13 11 2 0 5 14 5 0	1 3 2 0 3 1 1 2	1 0 5 1 4 0 4 2	ST 3 1 0 0 1 1 0 1 2 0	0 0 0 0 0 1 0 0	8A 1 0 0 0 1 0 0 0 0	+/- 10 12 2 5 -1 3 13 11 7	2 <sup>nd</sup>	FG% 3PT% FG% 5PT% FG% 3PT% FG% APT% FG%	25-55 7-21 4-7 Bell Reb: 6-15 3-6 3-4 4-12 1-4 1-2 9-17 1-5 3-5 8-15	33.: 57.: cunds: eriod 40.1 50.1 79 33.: 25.1 50.1 61 53.: 25.1
NO. 2 44 1 12 15 11 30 24 13 23	Name Nyla Harris Olivia Cochran Sydney Taylor Kiki Jefferson Nina Rickards Elf Istanbulluoglu Jayda Curry Eylia Love Merissah Russell Alexia Mobley m	F G G	Min 29:55 27:52 26:31 16:55 21:29 12:34 19:59 24:56 18:21 01:29	FG M-A 6-9 4-7 4-13 2-4 1-4 0-2 2-7 6-8 2-5	3P M-A 0-0 0-0 3-8 0-2 0-0 0-1 1-4 1-1 1-3 0-0	N-A 1-4 2-4 2-2 7-8 0-0 0-0 0-0 1-1 0-0	4 4 0 2 1 1 0 3 0 0	DR 1 4 4 2 5 4 1 2 4 0 2	DT   188   1	2 3 2 4 2 1 1 5 3 1 2 4 1 0 1 3 2 0	13 10 13 11 2 0 5 14 5	1 3 2 0 3 1 1 2	1 0 5 1 4 0 4 2 0	ST 3 1 0 0 1 1 0 1 2 0	0 0 0 0 0 1 0 0	1 0 0 0 1 0 0 0 0 0 0 0 0	+/- 10 12 2 5 -1 3 13 11 7	1st 2 <sup>md</sup> 3 <sup>nd</sup>	FG% 3PT% FG% FG% APT% FG% 3PT% FG% APT%	25-55 7-21 4-7 Bell Reb: 6-15 3-6 3-4 4-12 1-4 1-2 9-17 1-5 3-5 8-15 1-4	33.1 57.1 ounds: eriod 40.1 50.1 71 33.1 25.1 52.1 60
NO. 2 44 1 12 15 11 30 24 13 23 Tear	Name Nyla Harris Olivia Cochran Sydney Taylor Kiki Jefferson Nina Rickards Elf Istanbulluoglu Jayda Curry Eylia Love Merissah Russell Alexia Mobley m	F G G	Min 29:55 27:52 26:31 16:55 21:29 12:34 19:59 24:56 18:21 01:29	FG M-A 6-9 4-7 4-13 2-4 1-4 0-2 2-7 6-8 2-5 0-0	3P M-A 0-0 0-0 3-8 0-2 0-0 0-1 1-4 1-1 1-3 0-0	N-A 1-4 2-4 2-2 7-8 0-0 0-0 0-0 1-1 0-0	4 4 0 2 1 1 0 3 0 0	DR 1 4 4 2 5 4 1 2 4 0 2	B B B 22 77 55 5 5 6 4 4 0 0 2 2	2 3 2 4 2 1 1 5 3 1 2 4 1 0 1 3 2 0 0 0	13 10 13 11 2 0 5 14 5 0	1 3 2 0 3 1 1 2 1 0	1 0 5 1 4 0 4 2 0 1 0	ST 3 1 0 0 1 1 2 0 0 0	0 0 0 0 0 0 1 0 0 0 0	8A 1 0 0 0 1 0 0 0 0 0 0	+/- 10 12 2 5 -1 3 13 11 7 -2	1st 2 <sup>md</sup> 3 <sup>nd</sup>	FG% Shooti FG% PG% 3PT% FG% 3PT% FG% 3PT% FG% 3PT% FG% 3PT% FG% 3PT% FG% 3PT% FG% 3PT% FG%	25-55 7-21 4-7 Bell Reb: 6-15 3-6 3-4 4-12 1-4 1-2 9-17 1-5 3-5 8-15 1-4 6-8	33.: 57.: cunds: eriod 40.: 50.: 79 33.: 25.: 52.: 61 53.: 25.: 79
NO. 2 44 1 12 15 11 30 24 13 23 Tear	Name Nyla Harris Olivia Cochran Sydney Taylor Kiki Jefferson Nina Rickards Elf Istanbulluoglu Jayda Curry Eylia Love Merissah Russell Alexia Mobley m	F G G	Min 29:55 27:52 26:31 16:55 21:29 12:34 19:59 24:56 18:21 01:29	FG M-A 6-9 4-7 4-13 2-4 1-4 0-2 2-7 6-8 2-5 0-0	3P M-A 0-0 0-0 3-8 0-2 0-0 0-1 1-4 1-1 1-3 0-0	N-A 1-4 2-4 2-2 7-8 0-0 0-0 0-0 1-1 0-0	4 4 0 2 1 1 0 3 0 0	DR 1 4 4 2 5 4 1 2 4 0 2	B B B 22 77 55 5 5 6 4 4 0 0 2 2	2 3 2 4 2 1 1 5 3 1 2 4 1 0 1 3 2 0 0 0	13 10 13 11 2 0 5 14 5 0	1 3 2 0 3 1 1 2 1 0	1 0 5 1 4 0 4 2 0 1 0	ST 3 1 0 0 1 1 2 0 0 0	0 0 0 0 0 0 1 0 0 0 0	8A 1 0 0 0 1 0 0 0 0 0 0	+/- 10 12 2 5 -1 3 13 11 7 -2	1st 2 <sup>md</sup> 3 <sup>nd</sup>	FG% 3PT% FT% PG% 3PT% FT% FF% 3PT% FT% FF% 3PT% FT% FF% 3PT% FT% FF% SPT% FT% FF% SPT% FF% SP	25-55 7-21 4-7 Ball Rebs ng By Pi 6-15 3-6 3-4 4-12 1-4 1-2 9-17 1-5 3-5 8-15 1-4 6-8 27-59	33. 57. counds: seriod 40. 77. 33. 25. 52. 20. 6 53. 25. 7. 45.

## **Head Coach** KYRA ELZY





		YEAR-E	BY-YEAR A	S HE	AD COACH
Year	School	Position	Record	SEC	Postseason
2023-24	Kentucky	Head Coach	4-7	0-0	
2022-23	Kentucky	Head Coach	12-19	2-14	SEC Tournament Quarterfinals
2021-22	Kentucky	Head Coach	19-12	8-8	SEC Tournament Champions/NCAA 1st Rd.
2020-21	Kentucky	Head Coach	18-9	9-6	SEC Tournament QF/NCAA 2nd Round
Total	at UK	<b>Head Coach</b>	53-47 (.530)		
	vs. SEC	<b>Head Coach</b>	19-28 (.404)		
	Overall	<b>Head Coach</b>	53-47 (.530)		

		YEAR-BY-YEAR	AS AS	SIST	ANT COACH
Year	School	Position	Record	SEC/	Conf. Postseason
2019-20	Kentucky	Associate Head Coach	22-8	10-6	SEC Tournament SF/NCAA canceled
2018-19	Kentucky	Associate Head Coach	25-8	11-5	SEC Tournament QF/NCAA 2nd Rd.
2017-18	Kentucky	Associate Head Coach	15-17	6-10	SEC Tournament QF
2016-17	Kentucky	Associate Head Coach	22-11	11-5	SEC Tournament SF/NCAA 2nd Rd.
2015-16	Tennessee	Associate Head Coach	22-14	8-8	NCAA Elite Eight
2014-15	Tennessee	Assistant Coach	30-6	15-1	SEC Reg. Season Champ./NCAA Elite Eight
2013-14	Tennessee	Assistant Coach	29-6	13-3	SEC Tournament Champ./NCAA Sweet 16
2012-13	Tennessee	Assistant Coach	27-8	14-3	SEC Reg. Season Champ./NCAA Elite Eight
2011-12	Kentucky	Associate Head Coach	28-7	13-3	SEC Reg. Season Champ./NCAA Elite Eight
2010-11	Kentucky	Associate Head Coach	25-9	11-5	SEC Tournament Finals/NCAA 2nd Rd.
2009-10	Kentucky	Assistant Coach	28-8	11-5	SEC Tournament Finals/NCAA Elite Eight
2008-09	Kentucky	Assistant Coach	16-16	5-9	WNIT Second Round
2007-08	Kansas	Assistant Coach	17-16	4-12	WNIT Third Round
2006-07	Kansas	Assistant Coach	11-20	4-12	Big 12 Tournament 2nd Rd.
2005-06	Kansas	Assistant Coach	17-13	5-11	WNIT First Round
2004-05	Kansas	Assistant Coach	12-16	5-11	Big 12 Tournament 1st Rd.
2003-04	WKU	Assistant Coach	20-14	12-2	Sun Belt Tourn. Runner-up/WNIT Third Rd.
2002-03	WKU	Assistant Coach	22-9	12-2	Sun Belt Tourn. Champ./NCAA 1st Rd.
Total	at UK	Assistant Coach	181-94 (.	658)	·
	Overall	Assistant Coach	388-206	(.653)	

### **DID YOU KNOW?**

- Kyra Elzy is in the Kentucky High School Basketball Hall of Fame for her storied career at Oldham County High School. During her high school days, she was a two-time All-American selection by Parade Magazine and Street & Smith and considered by some to be the best high school basketball player in Kentucky history She led her Oldham County team to two KHSAA regional titles and a semifinal appearance in the 1993 KHSAA Sweet 16. Overall, she scored 3,000 points with 1,700 rebounds, 449 assists and 516 steals over a stellar career.
- An all-around athlete, Kyra also saw success in cross country and track and field where she was a state champion in the 400-meter dash as a iunior in high school.
- Elzy holds a bachelor's degree in psychology from Tennessee in 1999 and a master's degree in cultural studies and education with an emphasis in
- sports psychology from UT in 2001.
   As a student-athlete at UT from 1996-2001, Elzy's game excelled under Hall of Famer Pat Summitt. A four-year letterwinner, Elzy was a member of two national championship teams (1997, 1998), a national runner-up squad (2000), four SEC regular-season championships (1998, 1999, 2000, 2001) and three SEC Tournament titles (1998, 1999, 2000).
- During her time in Knoxville, she played in 126 games and earned the Holly Warlick Defensive Player of the Year award in 1997 and the Unsung Hero Award in 1998. Elzy became just the fifth freshman in Tennessee history to start her first game as a Lady Vol when she started at guard in the 1996-97 season opener against Austin Peay. She also earned another distinction during her playing career, becoming the first UT player to earn her master's degree while still playing.

#### **AWARDS & HONORS**

- In 2022-23, under head coach Kyra Elzy, 14-seeded Kentucky became the lowest seeded team to ever reach the Southeastern Conference Tournament Quarterfinals after it defeated 11th-seeded Florida in the first round and sixth-seeded Alabama in the second round.
  - It marked UK's 14th straight appearance in the quarterfinals, which was the longest active streak in the SEC at the time (South Carolina is second with 12).
  - After Kentucky defeated Alabama in the second round, Coach Elzy owned a 7-1 record in the SEC Tournament, which tied with Melanie Balcomb of Vanderbilt for the best eight-game start for a head coach in tournament history.
- Kyra Elzy produced the program's first ever No. 1 WNBA Draft pick in Rhyne Howard, who was taken first
  overall by the Atlanta Dream on April 11, 2022.
  - In the process, Elzy helped UK become one of just 16 programs in the nation to produce a No. 1 WNBA
- · Kyra Elzy is the only coach in program history to lead her team to back-to-back NCAA Tournaments in her
- In 2022, Kyra Elzy led the Kentucky women's basketball program to its second SEC Tournament Title in program history, and its first since 1982, when it defeated No. 1 South Carolina, 64-62, at Bridgestone Arena in Nashville, Tenn., on March 6, 2022.
  - Elzy, who holds an impressive 5-1 record in her two-year tenure in the SEC Tournament, guided UK to the championship game for the first time since 2014. Elzy became the fifth coach in league history to win the tournament title in the first two seasons on
  - the job, joining Joe Ciampi (Auburn), Jim Foster (Vanderbilt), Melanie Balcomb (Vanderbilt) and Holly Warlick (Tennessee).
  - Kentucky, who was the seventh seed at the conference tournament, became the second-lowest seed to ever win the SEC Women's Basketball Tournament.
- Elzy's Wildcats became the only No. 7 seed in any power five conference tournament ever to defeat the No. 1, 2, and 3 seeds to earn the conference tournament title.
- Moreover, the Wildcats became the fourth team to ever defeat the No. 1 team in the Associated Press Poll in the SEC Tournament championship game. In defeating the top-ranked Gamecocks, Elzy aided UK to just its second win ever against a No. 1 team
- in the AP Poll. In just her second season at the helm of the program (2021-22), Kyra Elzy helped Kentucky to a 10-game
- win streak, UK's longest win streak in conference action in a decade (2011-12) WBCA Rookie Coach of the Year in 2021 after becoming the first UK head coach to lead their team to the NCAA Tournament in their first season at the helm.
- Named espnW National Coach of the Week on January 4, 2021, after back-to-back top-12 wins to start conference action (then-No. 10 Arkansas and then-No. 12 Mississippi State). It marked the first time Kentucky has ever earned back-to-back wins against teams ranked in the top-12 of the AP poll.
- Became the eighth head coach in UK women's basketball history as UK AD Mitch Barnhart named her
- head coach on Dec. 14, 2020 following the retirement of Matthew Mitchell. Kyra Elzy married Dexter Lander in August 2012 and the couple have one son Jackson, who was born in



## **BROOKLYN MILES**

#0 • GUARD • JR • 5-5

## FRANKFORT, KY. / FRANKLIN COUNTY HS

## **O** bkk.\_13



miles\_brooklyn

## **EXTRA STATS**

LAIRAJI	Α.	<i></i>
23.	-24	Career
10+ Points	2	3
15+ Points		
20+ Points		
25+ Points		
30+ Points		
35+ Points		
40+ Points		
Made 3+ 3FG		
10+ Rebs		
Double-dbls		
3+ Assists	8	22
2+ Steals	2	10
Led UK in Pts		
Led UK in Rebs		
Led UK in Asts	6	6

Led UK in Stls

Led UK in Blks

Opponents	Min.	FG	3P	FT	O-D-T	PF	Pts	Α	то	Stl	Blk
Kentucky State [EXH]	28:11	2-4	0-0	5-6	1-2-3	1	9	5	3	1	0
ETSU	30:52	3-6	0-1	4-6	0-3-3	1	10	4	1	1	0
USC Upstate	26:55	4-6	0-1	2-3	0-3-3	0	10	4	1	1	0
Austin Peay	31:58	2-6	0-0	4-5	0-4-4	4	8	7	2	0	0
at FGCU	33:60	1-5	0-2	0-4	0-5-5	1	2	3	2	0	0
vs. 10/16 NC State	29:36	0-1	0-1	5-6	0-4-4	3	5	1	3	2	0
vs. 3/4 Colorado	27:11	2-3	0-0	0-0	0-3-3	3	4	1	4	1	0
vs. Cincinnati	30:31	1-4	0-1	1-1	1-3-4	2	3	2	2	0	0
Boston College	32:10	4-7	1-2	0-0	1-0-1	3	9	6	2	4	1
Tennessee Tech	33:04	0-4	0-1	1-2	2-2-4	3	1	3	6	0	0
Minnesota	39:06	2-6	1-2	0-0	1-0-1	2	5	5	4	1	0
at 18/18 Louisville	32:41	1-6	0-2	0-0	0-1-1	2	2	3	5	0	0
Furman											
Lipscomb											
Samford											
Arkansas											
at Tennessee											
Vanderbilt											
at South Carolina											
Missouri											
at Arkansas											
at Alabama											
Mississippi State											
at Georgia											
Texas A&M											
at Auburn											
Florida											
at Mississippi State											
South Carolina											
Ole Miss											
at LSU											

	CAREER HIGHS
POINTS:	11 vs. Georgia State, 12/12/21
FGM:	4 (2x) LAST VS. BOSTON COLLEGE, 11/30/23
FGA:	7 vs. Boston College, 11/30/23
FTM:	5 vs. NC State, 11/23/23
FTA:	6 (3x) last vs. NC State, 11/23/23
3FGM:	2 (2x) last vs. Chattanooga, 12/27/21
3FGA:	3 (2x) LAST VS. USC UPSTATE, 11/11/23
O-REBOUNDS:	2 (5x) last vs. Tennessee Tech, 12/3/23
D-REBOUNDS:	6 vs. Chattanooga, 12/27/21
TOTAL REBOUNDS:	6 vs. Chattanooga, 12/27/21
ASSISTS:	7 vs. Austin Peay, 11/14/23
BLOCKS:	1 (2x) LAST VS. BOSTON COLLEGE 11/30/23
STEALS:	4 vs. Boston College 11/30/23
MINUTES:	39 vs. Minnesota, 12/6/23

3

	SEASON HIGHS
POINTS:	10 (2x) last vs. USC Upstate, 11/11/23
FGM:	4 (2x) last vs. Boston College, 11/30/23
FGA:	7 vs. Boston College, 11/30/23
FTM:	5 vs. NC State, 11/23/23
FTA:	6 (2x) LAST VS. NC STATE, 11/23/23
3FGM:	1 (2x) last vs. Minnesota, 12/6/23
3FGA:	2 (4x) last at Louisville, 12/10/23
O-REBOUNDS:	2 vs. Tennessee Tech, 12/3/23
D-REBOUNDS:	5 AT FGCU, 11/19/23
TOTAL REBOUNDS:	5 AT FGCU, 11/19/23_
ASSISTS:	7 vs. Austin Peay, 11/14/23_
BLOCKS:	1 vs. Boston College, 11/30/23
STEALS:	4 vs. Boston College, 11/30/23
MINUTES:	39 vs. Minnesota, 12/6/23

		-																	_	_
				Field G	Field Goals 3-Point			F-Throws Rebounds									Scor	ring		
SEASON	TEAM	GP-GS	MIN/AVG	FG-FGA	FG%	3FG-3FGA	3FG%	FT-FTA	FT%	OFF	DEF	TOT	AVG	PF-FO	Α	то	BLK	STL	PTS	AVG
2021-22	UT	33-0	645/19.5	33-85	.388	7-31	.226	10-24	.417	17	76	93	2.8	41-0	67	59	1	29	83	2.5
2022-23	UT	23-0	165/7.2	7-15	.467	1-6	.167	4-10	.400	1	22	23	1.0	10-0	16	18	0	8	19	0.8
2023-24	UK	11-11	348/31.6	20-54	.370	2-13	.154	17-27	.630	5	28	33	3.0	24-0	39	32	1	10	59	5.4
TOTAL F	OR UK	11-11	348/31.6	20-54	.370	2-13	.154	17-27	.630	5	28	33	3.0	24-0	39	32	1	10	59	5.4
тот	AL	67-11	1157/17.3	60-154	.390	10-50	.200	31-61	.508	23	126	149	2.2	75-0	122	109	2	47	161	2.4



## **SANIAH TYLER**

#2 • GUARD • 50 • 5-6

2023-24 (SOPHOMORE)

## FLORISSANT, MO. / INCARNATE WORD ACADEMY

## stthepg\_



\_saniah\_tyler31

## EXTRA STATS ...

10+ Points 15+ Points	<b>23-24</b> 4	Career 4
15+ Points	4	4
20 1 0		
20+ Points		
25+ Points		
30+ Points		
35+ Points		
40+ Points		
Made 3+ 3FG	i 4	4
10+ Rebs		
Double-dbls		
3+ Assists	1	1
2+ Steals	2	2
Led UK in Pts	1	1
Led UK in Rel	os	
Led UK in Ast	S	
Led UK in Stl	5 2	2
Led UK in Blk	S	
	35+ Points 40+ Points Made 3+ 3FG 10+ Rebs Double-dbls 3+ Assists 2+ Steals Led UK in Pts Led UK in Ast Led UK in Stls	35+ Points 40+ Points Made 3+ 3FG 4 10+ Rebs Double-dbls 3+ Assists 1 2+ Steals 2 Led UK in Pts 1 Led UK in Rebs Led UK in Asts

FOED ET (DOI 114	<u> </u>										
Opponents	Min.	FG	3P	FT	O-D-T	PF	Pts	Α	то	Stl	Blk
Kentucky State [EXH]	24:58	4-9	2-4	2-2	1-1-2	3	12	2	0	0	1
ETSU	24:53	5-12	2-6	2-3	0-0-0	3	14	0	0	1	0
USC Upstate	31:06	3-11	1-6	1-1	0-0-0	1	8	0	1	0	0
Austin Peay	27:14	4-18	3-13	0-0	0-0-0	2	11	0	1	3	0_
at FGCU	18:56	1-5	1-2	0-0	1-1-2	5	3	0	3	0	0
vs. 10/16 NC State	28:42	3-14	3-7	0-0	0-1-1	3	9	1	1	0	0
vs. 3/4 Colorado	27:25	2-7	1-5	0-0	0-2-2	1	5	0	2	0	0
vs. Cincinnati	34:15	2-11	1-8	0-0	2-1-3	2	5	0	2	0	0
Boston College	36:27	4-9	3-4	0-0	0-2-2	0	11	3	0	3	0_
Tennessee Tech	32:41	4-11	4-7	1-2	0-4-4	4	13	11	2	0	0
Minnesota	37:06	3-11	1-5	1-2	1-3-4	0	8	1	1	0	0
at 18/18 Louisville	25:45	2-9	1-5	0-0	1-3-4	4	5	0	2	0	0
<u>Furman</u>											
Lipscomb											
Samford											
Arkansas											
at Tennessee											
<u>Vanderbilt</u>											
at South Carolina											
Missouri											
at Arkansas											
at Alabama											
Mississippi State											
at Georgia											
Texas A&M											

	CAREER HIGHS
POINTS:	14 vs. East Tennessee State, 11/7/23
FGM:	5 vs. East Tennessee State, 11/7/23
FGA:	18 vs. Austin Peay, 11/14/23
FTM:	2 vs. East Tennessee State, 11/7/23
FTA:	3 vs. East Tennessee State, 11/7/23
3FGM:	4 vs. Tennessee Tech, 12/3/23
3FGA:	13 vs. Austin Peay, 11/14/23
O-REBOUNDS:	2 vs. Cincinnati, 11/25/23
D-REBOUNDS:	4 vs. Tennessee Tech, 12/3/23
TOTAL REBOUNDS:	4 (2x) LAST AT LOUISVILLE, 12/10/23
ASSISTS:	3 vs. Boston College, 11/30/23
BLOCKS:	
STEALS:	3 (2x) LAST VS. BOSTON COLLEGE, 11/30/23
MINUTES:	37 vs. Minnesota, 12/6/23

at Auburn Florida

at Mississippi State
South Carolina
Ole Miss
at LSU

9	SEASON HIGHS
POINTS:	14 vs. East Tennessee State, 11/7/23
FGM:	5 vs. East Tennessee State, 11/7/23
FGA:	18 vs. Austin Peay, 11/14/23
FTM:	2 vs. East Tennessee State, 11/7/23
FTA:	3 vs. East Tennessee State, 11/7/23
3FGM:	4 vs. Tennessee Tech, 12/3/23
3FGA:	13 vs. Austin Peay, 11/14/23
O-REBOUNDS:	2 vs. Cincinnati, 11/25/23
D-REBOUNDS:	4 vs. Tennessee Tech, 12/3/23
TOTAL REBOUNDS:	4 (3x) last at Louisville, 12/10/23
ASSISTS:	3 vs. Boston College, 11/30/23
BLOCKS:	
STEALS:	3 (2x) LAST VS. BOSTON COLLEGE, 11/30/23
MINUTES:	37 vs. Minnesota, 12/6/23

			Field G	ioals	3-Poir	nt	F-Thr	ows	ı	Rebo	unds	5						Sco	ring		
SEA	SON	TEAM	GP-GS	MIN/AVG	FG-FGA	FG%	3FG-3FGA	3FG%	FT-FTA	FT%	OFF	DEF	тот	AVG	PF-FO	Α	то	BLK	STL	PTS	AVG
202	2-23	UK	9-0	25/2.8	2-11	.182	2-7	.286	0-1	.000	0	2	2	0.2	7-0	0	1	0	2	6	0.7
202	23-24	UK	11-10	324/29.5	33-118	.280	21-68	.309	5-8	.625	5	17	22	2.0	25-1	6	15	0	7	92	8.4
	TOTA	AL.	20-10	350/17.5	35-129	.271	23-75	.307	5-9	.556	5	19	24	1.2	32-1	6	16	0	9	98	4.9



## **JORDY GRIGGS**

#3 • GUARD • FR • 6-2

## **MORENO VALLEY, CALIF. / MONTVERDE ACADEMY HS**

## jordybeballin



## EXTRA STATS ...

23-24 Career

23-24 Care
10+ Points
15+ Points
20+ Points
25+ Points
30+ Points
35+ Points

40+ Points Made 3+ 3FG

10+ Rebs Double-dbls

3+ Assists 2+ Steals

Led UK in Pts

Led UK in Rebs Led UK in Asts

Led UK in Stls Led UK in Blks

2023-24 (FRESI	(NAMH										
Opponents	Min.	FG	3P	FT	O-D-T	PF	Pts	Α	TO	Stl	Blk
Kentucky State [EXH]	01:57	0-0	0-0	0-0	0-0-0	0	0	0	0	0	0
ETSU					DNP						
USC Upstate	01:51	0-0	0-0	0-0	0-0-0	1	0	0	2	0	0
Austin Peay					DNP						
at FGCU					DNP						
vs. 10/16 NC State					DNP						
vs. 3/4 Colorado					DNP						
vs. Cincinnati					DNP						
Boston College					DNP						
Tennessee Tech					DNP						
Minnesota	09:25	1-3	1-1	0-0	0-0-0	0	3	0	0	0	0
at 18/18 Louisville					DNP						
Furman											
Lipscomb											
Samford											
Arkansas											
at Tennessee											
Vanderbilt											
at South Carolina											
Missouri											
at Arkansas											
at Alabama											
Mississippi State											
at Georgia											
Texas A&M											
at Auburn											
<u>Florida</u>											
at Mississippi State											
South Carolina											
Ole Miss											
at LSU											

C	AREER HIGHS
POINTS:	3 vs. Minnesota, 12/6/23
FGM:	1 vs. Minnesota, 12/6/23
FGA:	3 vs. Minnesota, 12/6/23
FTM:	
FTA:	
3FGM:	1 vs. Minnesota, 12/6/23
3FGA:	1 vs. Minnesota, 12/6/23
O-REBOUNDS:	
D-REBOUNDS:	
TOTAL REBOUNDS:	
ASSISTS:	
Вьоскя:	
STEALS:	
MINUTES:	9 vs. Minnesota, 12/6/23

SEAS	ON HIGHS
POINTS:	3 vs. Minnesota, 12/6/23
FGM:	1 vs. Minnesota, 12/6/23
FGA:	3 vs. Minnesota, 12/6/23
FTM:	<u></u>
FTA:	
3FGM:	1 vs. Minnesota, 12/6/23
3FGA:	1 vs. Minnesota, 12/6/23
O-REBOUNDS:	
D-REBOUNDS:	
TOTAL REBOUNDS:	
Assists:	
BLOCKS:	
STEALS:	
MINUTES:	9 vs. Minnesota, 12/6/23

			Field C	Goals	3-Poi	nt	F-Thr	ows	R	ebo	unds					Scoring		
	SEASON TE	EAM	GP-GS	MIN/AVG	FG-FGA	FG%	3FG-3FGA	3FG%	FT-FTA	FT%	OFF [	)EF	TOT AVG	PF-FO A	TO	BLK	STL	PTS AVG
	2023-24 l	UK	2-0	11/5.6	1-3	.333	1-1	1.000	0-0	.000	0	0	0.0	1-0 0	2	0	0	3 1.5
	TOTAL		2-0	11/5.6	1-3	.333	1-1	1.000	0-0	.000	0	0	0.0	1-0 0	2	0	0	3 1.5



nixxel.\_

eniyar1

## **ENIYA RUSSELL**

#4 • GUARD • SR • 6-0

## **BALTIMORE, MD. / ST. VINCENT PALLOTTI HS / S. CAROLINA**

## 2023-24 (SENIOR)

ı	Opponents	Min.	FG	3P	FT	O-D-T	PF	Pts	Α	TO	Stl	Blk
l	Kentucky State [EXH]	12:35	6-8	0-0	0-0	0-1-1	0	12	2	3	1	1
ì	ETSU	19:27	2-7	0-1	1-2	0-2-2	2	5	1	0	0	0
ı	USC Upstate	23:54	6-10	0-2	2-2	2-7-9	2	14	2	3	1	0
	Austin Peay	27:50	3-14	0-1	5-6	4-3-7	2	11	1	3	0	1
	at FGCU	20:59	2-8	0-1	0-0	1-2-3	2	4	1	2	2	0
	vs. 10/16 NC State	16:56	4-9	1-2	0-0	1-0-1	2	9	0	1	0	0
	vs. 3/4 Colorado	28:06	5-8	0-0	4-7	0-1-1	4	14	0	3	1	2
	vs. Cincinnati	05:47	0-0	0-0	1-2	0-1-1	3	1	1	1	0	0
	Boston College	26:34	7-13	0-1	7-9	0-4-4	4	21	4	3	2	0
	Tennessee Tech	24:34	5-12	2-3	0-0	0-3-3	3	12	5	1	1	0
	Minnesota	35:29	6-15	0-2	3-5	1-6-7	2	15	5	5	1	1
	at 18/18 Louisville	10:39	0-2	0-1	0-0	0-1-1	1	0	1	2	0	0
٠	<u>Furman</u>											

## **EXTRA STATS...**

	23-24	Career
10+ Points	6	10
15+ Points	2	2
20+ Points	1	1
25+ Points		
30+ Points		
35+ Points		
40+ Points		
Made 3+ 3FG	ì	
10+ Rebs		
Double-dbls		
3+ Assists	3	9
2+ Steals	2	4
Led UK in Pts	3	3
Led UK in Rel	os 1	1
Led UK in Ast	s 1	2
Led UK in Stl	2	3

2

Led UK in Blks

	at 18/18 Louisville
Career	<u>Furman</u>
10	Lipscomb
_	Samford
2	Arkansas
1	at Tennessee
	Vanderbilt
	at South Carolina
	Missouri
	at Arkansas
	at Alabama
	Mississippi State
	at Georgia
	Texas A&M
	at Auburn
9	Florida
4	at Mississippi State
3	South Carolina
1	Ole Miss
	at LSU
2	
3	
3	

	CAREER HIGHS
POINTS:	21 vs. Boston College, 11/30/23
FGM:	7 vs. Boston College, 11/30/23
FGA:	15 vs. Minnesota, 12/6/23
FTM:	7 vs. Boston College, 11/30/23
FTA:	9 vs. Boston College, 11/30/23
3FGM:	2 (3x) LAST VS. TENNESSEE TECH, 12/3/23
3FGA:	3 (5x) last vs. Tennessee Tech, 12/3/23
O-REBOUNDS:	4 vs. Austin Peay, 11/14/23
D-REBOUNDS:	7 VS. USC UPSTATE, 11/11/23
TOTAL REBOUNDS:	9 vs. USC UPSTATE, 11/11/23
Assists:	5 (2x) last vs. Minnesota, 12/6/23
BLOCKS:	2 vs. Colorado, 11/24/23
STEALS:	2 (6x) LAST VS. BOSTON COLLEGE, 11/30/23
MINUTES:	35 vs. Minnesota, 12/6/23

	SEASON HIGHS
POINTS:	21 vs. Boston College, 11/30/23
FGM:	7 vs. Boston College, 11/30/23
FGA:	15 vs. Minnesota, 12/6/23
FTM:	7 vs. Boston College, 11/30/23
FTA:	9 vs. Boston College, 11/30/23
3FGM:	2 vs. Tennessee Tech, 12/3/23
3FGA:	3 vs. Tennessee Tech, 12/3/2
O-REBOUNDS:	4 vs. Austin Peay, 11/14/23
D-REBOUNDS:	7 vs. USC Upstate, 11/11/23
TOTAL REBOUNDS:	9 vs. USC Upstate, 11/11/23
ASSISTS:	5 (2x) last vs. Minnesota, 12/6/23
BLOCKS:	2 vs. Colorado, 11/24/23
STEALS:	2 (2x) LAST VS. BOSTON COLLEGE, 11/30/23
MINUTES:	35 vs. Minnesota, 12/6/23

				Field Goals 3-Point F-Throws Rebounds				5						Scoring						
SEASON	TEAM	GP-GS	MIN/AVG	FG-FGA	FG%	3FG-3FGA	3FG%	FT-FTA	FT%	OFF	DEF	TOT	AVG	PF-FO	Α	то	BLK	STL	PTS	AVG
2020-21	USC	26-0	168/6.5	22-66	.333	4-20	.200	21-35	.600	3	21	24	0.9	21-0	7	15	3	8	69	2.7
2021-22	USC	23-0	177/7.7	19-45	.422	5-12	.417	10-17	.588	5	25	30	1.3	18-0	19	16	2	4	53	2.3
2022-23	UK	23-0	256/11.1	30-87	.345	6-22	.273	20-35	.571	12	23	35	1.5	28-1	23	34	6	9	86	3.7
2023-24	UK	11-2	240/21.8	40-98	.408	3-14	.214	23-33	.697	9	30	39	3.5	27-0	21	24	4	8	106	9.6
TOTAL F	OR UK	34-2	497/14.6	70-185	.378	9-36	.250	43-68	.632	21	53	74	2.2	55-1	44	58	10	17	192	5.6
TOTA	٩L	83-2	842/10.1	111-296	.375	18-68	.265	74-120	.617	29	99	128	1.5	94-1	70	89	15	29	314	3.8



## **CASSIDY ROWE**

#5 • GUARD • 50 • 5-5

**VIRGIE, KY. / SHELBY VALLEY HS** 

## 2023-24 (SOPHOMORE)

Lipscomb Samford

**Arkansas** 

		3P	FT	O-D-T	PF	Pts	Α	TO	Stl	Blk
17:01	0-4	0-3	0-0	0-2-2	0	0	4	1	0	0
08:27	0-0	0-0	1-2	0-3-3	0	1	0	0	0	0
15:28	0-1	0-1	0-0	0-1-1	0	0	2	1	0	1
09:36	0-1	0-1	1-2	0-0-0	0	1	2	0	1	0
15:19	1-1	0-0	2-2	0-0-0	2	4	0	1	1	0
08:10	0-2	0-2	0-0	0-0-0	0	0	2	0	0	0
07:57	0-2	0-1	0-0	0-2-2	0	0	0	2	0	0
07:24	0-1	0-1	0-0	0-0-0	0	0	0	0	0	0
20:29	1-2	1-1	0-0	0-0-0	1	3	0	0	1	0
34:12	0-2	0-2	0-0	0-0-0	2	0	6	1	0	0
			DN	P (unavailab	le)					
23:23	1-4	1-4	0-0	0-1-1	2	3	1	2	0	0
	17:01 08:27 15:28 09:36 15:19 08:10 07:57 07:24 20:29 34:12	08:27         0-0           15:28         0-1           09:36         0-1           15:19         1-1           08:10         0-2           07:57         0-2           07:24         0-1           20:29         1-2           34:12         0-2	17:01         0-4         0-3           08:27         0-0         0-0           15:28         0-1         0-1           09:36         0-1         0-1           15:19         1-1         0-0           08:10         0-2         0-2           07:57         0-2         0-1           07:24         0-1         0-1           20:29         1-2         1-1           34:12         0-2         0-2	17:01         0-4         0-3         0-0           08:27         0-0         0-0         1-2           15:28         0-1         0-1         0-0           09:36         0-1         0-1         1-2           15:19         1-1         0-0         2-2           08:10         0-2         0-2         0-0           07:57         0-2         0-1         0-0           07:24         0-1         0-1         0-0           20:29         1-2         1-1         0-0           34:12         0-2         0-2         0-0	17:01         0-4         0-3         0-0         0-2-2           08:27         0-0         0-0         1-2         0-3-3           15:28         0-1         0-1         0-0         0-1-1           09:36         0-1         0-1         1-2         0-0-0           15:19         1-1         0-0         2-2         0-0-0           08:10         0-2         0-2         0-0         0-0-0           07:57         0-2         0-1         0-0         0-2-2           07:24         0-1         0-1         0-0         0-0-0           20:29         1-2         1-1         0-0         0-0-0           34:12         0-2         0-2         0-0         0-0-0           DNP (unavailab	17:01         0-4         0-3         0-0         0-2-2         0           08:27         0-0         0-0         1-2         0-3-3         0           15:28         0-1         0-1         0-0         0-1-1         0           09:36         0-1         0-1         1-2         0-0-0         0           15:19         1-1         0-0         2-2         0-0-0         2           08:10         0-2         0-2         0-0         0-0-0         0           07:57         0-2         0-1         0-0         0-2-2         0           07:24         0-1         0-1         0-0         0-0-0         0           20:29         1-2         1-1         0-0         0-0-0         1           34:12         0-2         0-2         0-0         0-0-0         2           DNP (unavailable)	17:01         0-4         0-3         0-0         0-2-2         0         0           08:27         0-0         0-0         1-2         0-3-3         0         1           15:28         0-1         0-1         0-0         0-1-1         0         0           09:36         0-1         0-1         1-2         0-0-0         0         1           15:19         1-1         0-0         2-2         0-0-0         2         4           08:10         0-2         0-2         0-0         0-0-0         0         0           07:57         0-2         0-1         0-0         0-2-2         0         0           07:24         0-1         0-1         0-0         0-0-0         0         0           20:29         1-2         1-1         0-0         0-0-0         1         3           34:12         0-2         0-2         0-0         0-0-0         2         0           DNP (unavailable)	17:01         0-4         0-3         0-0         0-2-2         0         0         4           08:27         0-0         0-0         1-2         0-3-3         0         1         0           15:28         0-1         0-1         0-0         0-1-1         0         0         2           09:36         0-1         0-1         1-2         0-0-0         0         1         2           15:19         1-1         0-0         2-2         0-0-0         2         4         0           08:10         0-2         0-2         0-0         0-0-0         0         0         2           07:57         0-2         0-1         0-0         0-2-2         0         0         0         0           07:24         0-1         0-1         0-0         0-0-0         0         0         0         0           20:29         1-2         1-1         0-0         0-0-0         1         3         0         34:12         0-2         0-2         0-0         0-0-0         2         0         6	17:01         0-4         0-3         0-0         0-2-2         0         0         4         1           08:27         0-0         0-0         1-2         0-3-3         0         1         0         0           15:28         0-1         0-1         0-0         0-1-1         0         0         2         1           09:36         0-1         0-1         1-2         0-0-0         0         1         2         0           15:19         1-1         0-0         2-2         0-0-0         2         4         0         1           08:10         0-2         0-2         0-0         0-0-0         0         0         2         0           07:57         0-2         0-1         0-0         0-2-2         0         0         0         2           07:24         0-1         0-1         0-0         0-0-0         0         0         0         0           20:29         1-2         1-1         0-0         0-0-0         1         3         0         0           34:12         0-2         0-2         0-0         0-0-0         2         0         6         1 <td>17:01         0-4         0-3         0-0         0-2-2         0         0         4         1         0           08:27         0-0         0-0         1-2         0-3-3         0         1         0         0         0           15:28         0-1         0-1         0-0         0-1-1         0         0         2         1         0           09:36         0-1         0-1         1-2         0-0-0         0         1         2         0         1           15:19         1-1         0-0         2-2         0-0-0         2         4         0         1         1           08:10         0-2         0-2         0-0         0-0-0         0         0         2         0         0           07:57         0-2         0-1         0-0         0-2-2         0         0         0         2         0           07:24         0-1         0-1         0-0         0-0-0         0         0         0         0         0           20:29         1-2         1-1         0-0         0-0-0         1         3         0         0         1         3           &lt;</td>	17:01         0-4         0-3         0-0         0-2-2         0         0         4         1         0           08:27         0-0         0-0         1-2         0-3-3         0         1         0         0         0           15:28         0-1         0-1         0-0         0-1-1         0         0         2         1         0           09:36         0-1         0-1         1-2         0-0-0         0         1         2         0         1           15:19         1-1         0-0         2-2         0-0-0         2         4         0         1         1           08:10         0-2         0-2         0-0         0-0-0         0         0         2         0         0           07:57         0-2         0-1         0-0         0-2-2         0         0         0         2         0           07:24         0-1         0-1         0-0         0-0-0         0         0         0         0         0           20:29         1-2         1-1         0-0         0-0-0         1         3         0         0         1         3           <

## **EXTRA STATS...**

crowe\_5

crowe\_523

23-24 Career 10+ Points 15+ Points 20+ Points 25+ Points 30+ Points 35+ Points 40+ Points Made 3+ 3FG 10+ Rebs Double-dbls 3+ Assists 1 2+ Steals Led UK in Pts Led UK in Rebs

Led UK in Asts

Led UK in Stls Led UK in Blks

at Tennessee Vanderbilt at South Carolina Missouri at Arkansas at Alabama Mississippi State at Georgia Texas A&M at Auburn <u>Florida</u> at Mississippi State South Carolina Ole Miss at LSU 2 3

1

1

	CAREER HIGHS
POINTS:	4 AT FGCU, 11/19/23
FGM:	1 (4x) last at Louisville, 12/10/23
FGA:	4 AT LOUISVILLE, 12/10/23
FTM:	2 (3x) LAST AT FGCU, 11/19/23
FTA:	2 (6x) LAST AT FGCU, 11/19/23
3FGM:	1 (2x) LAST AT LOUISVILLE, 12/10/23
3FGA:	4 AT LOUISVILLE, 12/10/23
O-REBOUNDS:	<u></u>
D-REBOUNDS:	3 vs. East Tennessee State, 11/7/23
TOTAL REBOUNDS:	3 vs. East Tennessee State, 11/7/23
ASSISTS:	6 vs. Tennessee Tech, 12/3/23
BLOCKS:	1 vs. USC Upstate, 11/11/23
STEALS:	1 (4x) LAST VS. BOSTON COLLEGE, 11/30/23
MINUTES:	34 vs. Tennessee Tech, 12/3/23

9	SEASON HIGHS
POINTS:	4 AT FGCU, 11/19/23
FGM:	1 (3x) last at Louisville, 12/10/23
FGA:	4 AT LOUISVILLE, 12/10/23
FTM:	2 AT FGCU, 11/19/23
FTA:	2 (3x) LAST AT FGCU, 11/19/23
3FGM:	1 (2x) LAST AT LOUISVILLE, 12/10/23
3FGA:	4 AT LOUISVILLE, 12/10/23
O-REBOUNDS:	<u></u>
D-REBOUNDS:	3 vs. East Tennessee State, 11/7/23
TOTAL REBOUNDS:	3 vs. East Tennessee State, 11/7/23
ASSISTS:	6 vs. Tennessee Tech, 12/3/23
BLOCKS:	1 vs. USC Upstate, 11/11/23
STEALS:	1 (3x) LAST VS. BOSTON COLLEGE, 11/30/23
MINUTES:	34 vs. Tennessee Tech, 12/3/23

				Field G	Goals 3-Point F-Throw			ows	Rebounds									Scoring		
SEASON	TEAM	GP-GS	MIN/AVG	FG-FGA	FG%	3FG-3FGA	3FG%	FT-FTA	FT%	OFF	DEF	TOT	AVG	PF-FO	Α	то	BLK	STL	PTS	AVG
2022-23	UK	13-0	54/4.1	1-6	.167	0-3	.000	4-4	1.000	0	2	2	0.2	4-0	4	4	0	1	6	0.5
2023-24	UK	10-1	150/15.0	3-16	.188	2-13	.154	4-6	.667	0	7	7	0.7	7-0	13	7	1	3	12	1.2
тот	AL	23-1	204/8.9	4-22	.182	2-16	.125	8-10	.800	0	9	9	0.4	11-0	17	11	1	4	18	0.8



## **AJAE PETTY**

2023-24 (SENIOR)

## #13 • FORWARD • SR • 6-3

## **BALTIMORE, MD. / BALTIMORE POLYTECHNIC INST. / LSU**

## ojaepetty



## EXTRA STATS ...

	23-24	Career
10+ Points	9	19
15+ Points	7	9
20+ Points	2	2
25+ Points	1	1
30+ Points	1	1
35+ Points		
40+ Points		
Made 3+ 3FG		
10+ Rebs	6	8
Double-dbls	6	8
3+ Assists		1
2+ Steals	4	9
Led UK in Pts	5	5
Led UK in Rel	os 10	21
Led UK in Ast	S	
Led UK in Stls	4	6
Led UK in Blk	s 3	12

ECES-E4 (SENIO	נחי										
Opponents	Min.	FG	3P	FT	O-D-T	PF	Pts	Α	то	Stl	Blk
Kentucky State [EXH]	28:15	8-10	0-0	3-8	5-8-13	0	19	2	2	2	1
ETSU	27:25	4-7	0-0	4-9	4-9-13	4	12	1	1	0	1
USC Upstate	18:10	9-11	0-0	1-2	2-7-9	3	19	0	2	0	0
Austin Peay	34:53	7-15	0-0	5-9	8-6-14	2	19	0	2	3	0
at FGCU	34:40	7-8	0-0	1-5	4-9-13	3	15	1	2	1	2
vs. 10/16 NC State	21:25	2-5	0-0	5-6	0-2-2	3	9	1	3	0	0
vs. 3/4 Colorado	27:01	3-5	0-0	5-9	3-4-7	2	11	2	10	2	1_
vs. Cincinnati	25:41	0-4	0-0	4-4	3-4-7	3	4	0	4	0	0
Boston College	24:54	8-12	0-0	1-1	4-4-8	3	17	0	2	0	1
Tennessee Tech	35:42	13-20	0-0	7-13	3-12-15	3	33	1	1	1	3
Minnesota	36:09	7-11	0-0	6-12	4-8-12	4	20	0	3	2	0
at 18/18 Louisville	31:37	8-12	0-0	2-2	1-9-10	4	18	1	4	2	11
<u>Furman</u>											
Lipscomb											
Samford											
Arkansas											
at Tennessee											
<u>Vanderbilt</u>											
at South Carolina											
Missouri											
at Arkansas											
at Alabama											
Mississippi State											
at Georgia											
Texas A&M											
at Auburn											
<u>Florida</u>											
at Mississippi State											
South Carolina											
Ole Miss											

	CAREER HIGHS
POINTS:	33 vs. Tennessee Tech, 12/3/23
FGM:	13 vs. Tennessee Tech, 12/3/23
FGA:	20 vs. Tennessee Tech, 12/3/23
FTM:	7 vs. Tennessee Tech, 12/3/23
FTA:	13 vs. Tennessee Tech, 12/3/23
3FGM:	<u></u> _
3FGA:	<u></u> _
O-REBOUNDS:	8 vs. Austin Peay, 11/14/23
D-REBOUNDS:	12 vs. Tennessee Tech, 12/3/23
TOTAL REBOUNDS:	15 vs. Tennessee Tech, 12/3/23
ASSISTS:	3 vs. Оню, 12/21/22
Вьоскя:	3 (3x) LAST VS. TENNESSEE TECH, 12/3/23
STEALS:	4 AT TEXAS A&M, 02/23/23
MINUTES:	36 (2x) last vs. Minnesota, 12/6/23

at LSU

SE	ASON HIGHS
POINTS:	33 vs. Tennessee Tech, 12/3/23
FGM:	13 vs. Tennessee Tech, 12/3/23
FGA:	20 vs. Tennessee Tech, 12/3/23
FTM:	7 vs. Tennessee Tech, 12/3/23
FTA:	13 vs. Tennessee Tech, 12/3/23
3FGM:	<u></u> _
3FGA:	<u></u>
O-REBOUNDS:	8 vs. Austin Peay, 11/14/23
D-REBOUNDS:	12 vs. Tennessee Tech, 12/3/23
TOTAL REBOUNDS:	15 vs. Tennessee Tech, 12/3/23
ASSISTS:	2 vs. Colorado, 11/24/23
BLOCKS:	3 vs. Tennessee Tech, 12/3/23
STEALS:	3 vs. Austin Peay, 11/14/23
MINUTES:	36 (2x) last vs. Minnesota, 12/6/23

					Field G	oals	3-Poir	nt	F-Thre	ows		Rebo	unds							Sco	ring
SEAS	ON	TEAM	GP-GS	MIN/AVG	FG-FGA	FG%	3FG-3FGA	3FG%	FT-FTA	FT%	OFF	DEF	TOT	AVG	PF-FO	Α	то	BLK	STL	PTS	AVG
2020-	-21	LSU	19-0	96/5.1	8-17	.471	0-0	.000	1-3	.333	8	10	18	0.9	11-0	1	7	2	0	17	0.9
2021-	-22	LSU	12-0	68/5.6	9-16	.563	0-0	.000	11-21	.524	8	21	29	2.4	6-0	1	4	4	2	29	2.4
2022-	-23	UK	29-0	439/15.1	71-130	.546	0-0	.000	24-54	.444	50	87	137	4.7	56-0	18	54	21	20	166	5.7
2023-	-24	UK	11-11	318/28.9	68-110	.618	0-0	.000	41-72	.569	36	74	110	10.0	34-0	7	34	9	11	177	16.1
TOTA	L F	OR UK	40-11	756/18.9	139-240	.579	0-0	.000	65-126	.516	86	161	247	6.2	90-0	25	88	30	31	343	8.6
Т	OTA	\L	71-11	920/13.0	156-273	.571	0-0	.000	77-150	.513	102	192	294	4.1	107-0	27	99	36	33	389	5.5



## **AMIYA JENKINS**

#20 • GUARD • 50 • 5-10

## **LEXINGTON, KY. / ANDERSON COUNTY HS**

## itsamiy.aaa



## EXTRA STATS ...

	23-24	Career
10+ Points	3	3
15+ Points	2	2
20+ Points		
25+ Points		
30+ Points		
35+ Points		
40+ Points		
Made 3+ 3FG		
10+ Rebs		
Double-dbls		
3+ Assists		2
2+ Steals	1	3
Led UK in Pts	1	1
Led UK in Reb	s 1	1
Led UK in Ast	5	
Led UK in Stls	1	2
Led UK in Blks	6	

2023-24 (SOPH	OMORE	:า									
Opponents	Min.	FG	3P	FT	O-D-T	PF	Pts	Α	то	Stl	Blk
Kentucky State [EXH]	12:20	3-4	0-0	1-2	2-2-4	0	7	2	3	1	0
ETSU	34:29	5-7	0-2	6-10	1-3-4	4	16	0	1	1	0
USC Upstate	18:50	2-5	0-0	1-3	2-2-4	1	5	0	2	2	0
Austin Peay	25:26	4-10	0-2	0-0	2-3-5	5	8	1	2	1	0
at FGCU	35:58	7-17	1-4	3-4	1-5-6	0	18	1	3	1	0
vs. 10/16 NC State	28:42	2-8	1-1	3-5	4-2-6	0	8	1	1	0	0
vs. 3/4 Colorado	20:20	2-5	0-0	1-1	1-2-3	3	5	1	1	0	0
vs. Cincinnati	22:07	0-1	0-1	0-0	0-2-2	1	0	1	1	0	0
Boston College				D	NP (shoulde	r)					
Tennessee Tech				D	NP (shoulde	r)					
Minnesota				D	NP (shoulde	r)					
at 18/18 Louisville				D	NP (shoulde	r)					
<u>Furman</u>											
Lipscomb											
Samford											
Arkansas											
at Tennessee											
<u>Vanderbilt</u>											
at South Carolina											
Missouri											
at Arkansas											
at Alabama											
Mississippi State											
at Georgia											
Texas A&M											
at Auburn											
Florida											
at Mississippi State											
South Carolina											
Ole Miss											
at LSU											

	CAREER HIGHS
POINTS:	18 AT FGCU, 11/19/23
FGM:	7 AT FGCU, 11/19/23
FGA:	17 AT FGCU, 11/19/23
FTM:	6 vs. East Tennessee State, 11/7/23
FTA:	10 vs. East Tennessee State, 11/7/23
3FGM:	1 (4x) last vs. NC State, 11/23/23
3FGA:	4 AT FGCU, 11/19/23
O-REBOUNDS:	4 vs. NC State, 11/23/23
D-REBOUNDS:	6 at Vanderbilt, 02/19/23
TOTAL REBOUNDS:	8 at Vanderbilt, 02/19/23
ASSISTS:	3 (2x) Last vs. Florida, 03/01/23
BLOCKS:	1 (2x) at Vanderbilt, 02/19/23
STEALS:	2 (3x) LAST VS. USC UPSTATE, 11/11/23
MINUTES:	36 AT FGCU, 11/19/23

	SEASON HIGHS
POINTS:	18 AT FGCU, 11/19/23
FGM:	7 AT FGCU, 11/19/23
FGA:	17 AT FGCU, 11/19/23
FTM:	6 vs. East Tennessee State, 11/7/23
FTA:	10 vs. East Tennessee State, 11/7/23
3FGM:	1 (2x) last vs. NC State, 11/23/23
3FGA:	4 AT FGCU, 11/19/23
O-REBOUNDS:	4 vs. NC State, 11/23/23
D-REBOUNDS:	5 AT FGCU, 11/19/23
TOTAL REBOUNDS:	6 (2x) last vs. NC State, 11/23/23
ASSISTS:	1 (5x) last vs. Cincinnati, 11/25/23
BLOCKS:	
STEALS:	2 vs. USC Upstate, 11/11/23
MINUTES:	36 AT FGCU, 11/19/23

					Field G	oals	3-Poir	nt	F-Thr	ows		Rebo	unds							Sco	ring
SE	ASON	TEAM	GP-GS	MIN/AVG	FG-FGA	FG%	3FG-3FGA	3FG%	FT-FTA	FT%	OFF	DEF	TOT	AVG	PF-FO	Α	то	BLK	STL	PTS	AVG
20	22-23	UK	26-0	231/8.9	30-81	.370	3-18	.167	21-31	.677	12	22	34	1.3	24-0	9	31	1	8	84	3.2
20	23-24	UK	7-7	186/26.6	22-53	.415	2-10	.200	14-23	.609	11	19	30	4.3	14-1	5	11	0	5	60	8.6
	TOTA	AL .	33-7	417/12.6	52-134	.388	5-28	.179	35-54	.648	23	41	64	1.9	38-1	14	42	1	13	144	4.4



## **NYAH LEVERETTER**

#21 • FORWARD • SR • 6-2

2023-24 (SENIOR)

**BLYTHEWOOD, S.C. / WESTWOOD HS** 

## nyahh.levv



## **EXTRA STATS ...**

### 23-24 Career 10+ Points 15+ Points 20+ Points 25+ Points 30+ Points 35+ Points 40+ Points Made 3+ 3FG 10+ Rebs 1 Double-dbls 3+ Assists 1 2+ Steals 2 Led UK in Pts 7 Led UK in Rebs Led UK in Asts Led UK in Stls

Led UK in Blks

LOLD LT (DEMI											
Opponents	Min.	FG	3P	FT	O-D-T	PF	Pts	Α	то	Stl	Blk
Kentucky State [EXH]					P (ACL recove						
ETSU				DNI	P (ACL recove	ery)					
USC Upstate				DNI	P (ACL recove	ery)					
Austin Peay				DNI	P (ACL recove	ery)					
at FGCU				DNI	P (ACL recove	ery)					
vs. 10/16 NC State				DNI	P (ACL recove	ery)					
vs. 3/4 Colorado				DNI	P (ACL recove	ery)					
vs. Cincinnati				DNF	P (ACL recove	ery)					
Boston College				DNF	P (ACL recove	ery)					
Tennessee Tech				DNF	P (ACL recove	ery)					
Minnesota				DNI	P (ACL recove	ery)					
at 18/18 Louisville				DNF	P (ACL recove	ery)					
Furman											
Lipscomb											
Samford											
Arkansas											
at Tennessee											
Vanderbilt											
at South Carolina											
Missouri											
at Arkansas											
at Alabama											
Mississippi State											
at Georgia											
Texas A&M											
at Auburn											
Florida											
at Mississippi State											
South Carolina											
Ole Miss											
at LSU											

	CAREER HIGHS
POINTS:	8 (3x) LAST VS. MISSOURI, 01/29/23
FGM:	3 (5x) last last vs. Missouri, 01/29/23
FGA:	8 vs. Wofford, 12/19/20
FTM:	4 (2x) last vs. Alabama, 02/09/23
FTA:	6 vs. Arkansas, 01/01/23
3FGM:	
3FGA:	
O-REBOUNDS:	7 vs. Wofford, 12/19/20
D-REBOUNDS:	6 (2x) last vs. Georgia, 02/16/23
TOTAL REBOUNDS:	11 vs. Auburn, 01/26/23
ASSISTS:	3 vs. Georgia, 02/16/23
Вьоскя:	6 AT VANDERBILT, 1/27/22
STEALS:	3 AT ALABAMA, 2/13/22
MINUTES:	38 vs. Georgia, 02/16/23

8

SEASON HIGHS	
POINTS:	
FGM:	
FGA:	
FTM:	
FTA:	
3FGM:	
3FGA:	
O-REBOUNDS:	
D-REBOUNDS:	
TOTAL REBOUNDS:	
Assists:	
BLOCKS:	
STEALS:	
MINUTES:	

				Field G	oals	3-Poir	nt	F-Thr	ows		Rebo	unds							Sco	ring
SEASON	TEAM	GP-GS	MIN/AVG	FG-FGA	FG%	3FG-3FGA	3FG%	FT-FTA	FT%	OFF	DEF	TOT	AVG	PF-FO	Α	то	BLK	STL	PTS	AVG
2020-21	UK	14-0	94/6.7	5-14	.357	0-0	.000	4-9	.444	14	12	26	1.9	14-0	1	5	3	0	14	1.0
2021-22	UK	25-11	444/17.7	16-32	.500	0-0	.000	23-33	.697	23	42	65	2.6	51-0	10	25	17	8	55	2.2
2022-23	UK	26-21	517/19.9	20-57	.351	0-0	.000	26-37	.703	51	51	102	3.9	59-1	6	35	15	10	66	2.5
TOTA	AL	65-32	1055/16.2	41-103	.398	0-0	.000	53-79	.671	88	105	193	3.0	124-1	17	65	35	18	135	2.1



## **MADDIE SCHERR**

#22 • GUARD • SR • 5-10

2023-24 (SENIOR)

FLORENCE, KY. / RYLE HS / OREGON

## o maddiescherr



EXTRA 5	ΓΑΤ⊆	<b>5</b>
23	3-24 (	Career
10+ Points	6	27
15+ Points	2	12
20+ Points	2	5
25+ Points	1	3
30+ Points		
35+ Points		
40+ Points		
Made 3+ 3FG	2	7
10+ Rebs		1
Double-dbls		
3+ Assists	4	49
2+ Steals	3	43
Led UK in Pts	2	6
Led UK in Rebs		5
Led UK in Asts	2	20
Led UK in Stls	4	14
Led UK in Blks	4	15

Opponents	Min.	FG	3P	FT	O-D-T	PF	Pts	Α	то	Stl	Blk
Kentucky State [EXH]	27:43	1-6	1-2	4-4	0-1-1	0	7	5	1	2	1
ETSU	32:33	5-14	0-4	4-4	3-2-5	5	14	3	1	1	0
USC Upstate	28:15	3-11	1-5	5-5	1-5-6	1	12	6	0	3	1
Austin Peay					DNP (ankle)						
at FGCU					DNP (ankle)						
vs. 10/16 NC State	21:18	2-10	1-4	2-2	1-0-1	2	7	1	2	2	0
vs. 3/4 Colorado	28:38	3-9	0-3	7-8	0-1-1	3	13	3	2	0	1_
vs. Cincinnati	36:14	8-19	5-12	4-5	1-2-3	2	25	1	5	0	2
Boston College	22:12	4-9	1-3	4-6	1-1-2	2	13	3	1	0	2
Tennessee Tech					(concussion	-					
Minnesota					(concussion	protocol)					
at 18/18 Louisville	38:11	8-15	4-7	2-5	0-5-5	4	22	2	2	3	1_
<u>Furman</u>											
Lipscomb											
Samford											
Arkansas											
at Tennessee											
<u>Vanderbilt</u>											
at South Carolina											
Missouri											
at Arkansas											
at Alabama											
Mississippi State											
at Georgia											
Texas A&M											
at Auburn											
<u>Florida</u>											
at Mississippi State											
South Carolina											
Ole Miss											
at LSU											

	CAREER HIGHS
POINTS:	27 vs. Tennessee, 02/26/23
FGM:	10 (2x) LAST VS. TENNESSEE, 02/26/23
FGA:	21 vs. Tennessee, 02/26/23
FTM:	8 (3x) last vs. Alabama, 02/03/23
FTA:	9 vs. Alabama, 02/03/23
3FGM:	5 (2x) last vs. Cincinnati, 11/25/23
3FGA:	12 vs. Cincinnati, 11/25/23
O-REBOUNDS:	4 (3x) LAST VS. ARKANSAS, 01/01/23
D-REBOUNDS:	7 (2x) last vs. Auburn, 01/26/23
TOTAL REBOUNDS:	10 vs. Arkansas, 01/01/23
Assists:	11 vs. Dayton, 11/23/22
BLOCKS:	6 vs. Alabama, 02/03/23
STEALS:	6 vs. Carroll (MT), 1/02/22
MINUTES:	40 (2x) last vs. Alabama, 02/03/23

	SEASON HIGHS
POINTS:	25 vs. Cincinnati, 11/25/23
FGM:	8 (2x) last at Louisville, 12/10/23
FGA:	19 vs. Cincinnati, 11/25/23
FTM:	7 vs. Colorado, 11/24/23
FTA:	8 vs. Colorado, 11/24/23
3FGM:	5 vs. Cincinnati, 11/25/23
3FGA:	12 vs. Cincinnati, 11/25/23
O-REBOUNDS:	3 vs. East Tennessee State, 11/7/23
D-REBOUNDS:	5 (2x) last at Louisville, 12/10/23
TOTAL REBOUNDS:	6 vs. USC Upstate, 11/11/23
ASSISTS:	6 vs. USC Upstate, 11/11/23
BLOCKS:	2 (2x) LAST VS. BOSTON COLLEGE, 11/30/23
STEALS:	3 (2x) LAST AT LOUISVILLE, 12/10/23
MINUTES:	38 AT LOUISVILLE, 12/10/23

				Field G	oals	3-Poir	3-Point				Rebo	unds							Sco	ring
SEASON	TEAM	GP-GS	MIN/AVG	FG-FGA	FG%	3FG-3FGA	3FG%	FT-FTA	FT%	OFF	DEF	TOT	AVG	PF-FO	Α	то	BLK	STL	PTS	AVG
2020-21	Oregon	22-4	336/15.3	17-59	.288	6-19	.316	11-14	.786	16	25	41	1.9	31-0	36	27	2	25	51	2.3
2021-22	Oregon	31-28	848/27.4	55-160	.344	22-67	.328	15-19	.789	33	82	115	3.7	68-3	102	54	10	46	147	4.7
2022-23	UK	29-29	920/31.7	110-286	.385	37-110	.336	80-87	.920	42	105	147	5.1	77-4	125	77	32	62	337	11.6
2023-24	UK	7-7	207/29.6	33-87	.379	12-38	.316	28-35	.800	7	16	23	3.3	19-1	19	13	7	9	106	15.1
TOTAL I	FOR UK	36-36	1128/31.3	143-373	.383	49-148	.331	108-122	.885	49	121	170	4.7	96-5	144	90	39	71	443	12.3
TOT	ΓAL	89-68	2312/26.0	215-592	.363	77-234	.329	134-155	.865	98	228	326	3.7	195-8	282	171	51	142	641	7.2



## **ZENNIA THOMAS**

#24 • FORWARD • 50 • 6-2

## LYNDHURST, OHIO / WARRENSVILLE HEIGHTS HS



24.slinky

## ThomasZennia

EATRA	SIAI	<b>&gt;</b>
	23-24	Career
0+ Points	1	1
E L Doints		

15+ Points 20+ Points 25+ Points 30+ Points 35+ Points 40+ Points Made 3+ 3FG 10+ Rebs Double-dbls 3+ Assists 2+ Steals Led UK in Pts Led UK in Rebs

Led UK in Asts Led UK in Stls 1 1 2 Led UK in Blks 2

2023-24 (SOPH	OMORE	:)									
Opponents	Min.	FG	3P	FT	O-D-T	PF	Pts	Α	TO	Stl	Blk
Kentucky State [EXH]	16:18	4-7	0-1	1-2	1-3-4	3	9	0	1	1	2
ETSU	12:30	0-2	0-1	0-0	2-0-2	1	0	0	2	0	2
USC Upstate	13:20	3-5	0-0	4-6	2-0-2	1	10	1	2	0	0
Austin Peay	16:53	1-1	0-0	0-0	0-3-3	1	2	0	1	0	2
at FGCU	08:40	0-1	0-0	0-0	0-2-2	1	0	0	1	0	0
vs. 10/16 NC State	06:41	0-4	0-1	0-0	0-0-0	0	0	0	0	0	0
vs. 3/4 Colorado	04:13	0-0	0-0	1-2	0-0-0	1	1	0	2	0	0
vs. Cincinnati	16:51	0-1	0-0	1-2	1-2-3	4	1	0	3	1	00
Boston College					IP (suspende						
Tennessee Tech				DN	IP (suspende	ed)					
Minnesota					IP (suspende						
at 18/18 Louisville				DN	IP (suspende	ed)					
<u>Furman</u>											
<u>Lipscomb</u>											
<u>Samford</u>											
<u>Arkansas</u>											
at Tennessee											
<u>Vanderbilt</u>											
at South Carolina											
Missouri											
at Arkansas											
at Alabama											
Mississippi State											
at Georgia											
Texas A&M											
at Auburn											
<u>Florida</u>											
at Mississippi State											
South Carolina											
Ole Miss											

	CAREER HIGHS
POINTS:	10 vs. USC Upstate, 11/11/23
FGM:	3 (2x) LAST VS. USC UPSTATE, 11/11/23
FGA:	5 vs. USC UPSTATE, 11/11/23
FTM:	4 vs. USC UPSTATE, 11/11/23
FTA:	6 vs. USC UPSTATE, 11/11/23
3FGM:	<u></u>
3FGA:	1 (2x) last vs. NC State, 11/23/23
O-REBOUNDS:	2 (2x) LAST VS. USC UPSTATE, 11/11/23
D-REBOUNDS:	3 vs. Austin Peay, 11/14/23
TOTAL REBOUNDS:	3 (2x) LAST VS. CINCINNATI, 11/25/23
Assists:	1 (2x) LAST VS. USC UPSTATE, 11/11/23
BLOCKS:	2 (2x) LAST VS. AUSTIN PEAY, 11/14/23
STEALS:	1 vs. Cincinnati, 11/25/23
MINUTES:	17 (2x) last vs. Cincinnati, 11/25/23

at LSU

	SEASON HIGHS
POINTS:	10 vs. USC UPSTATE, 11/11/23
FGM:	3 vs. USC UPSTATE, 11/11/23
FGA:	5 vs. USC UPSTATE, 11/11/23
FTM:	4 vs. USC Upstate, 11/11/23
FTA:	6 VS. USC UPSTATE, 11/11/23
3FGM:	
3FGA:	1 (2x) LAST VS. NC STATE, 11/23/23
O-REBOUNDS:	2 (2x) LAST VS. USC UPSTATE, 11/11/23
D-REBOUNDS:	3 vs. Austin Peay, 11/14/23
TOTAL REBOUNDS:	3 (2x) LAST VS. CINCINNATI, 11/25/23
ASSISTS:	1 vs. USC Upstate, 11/11/23
BLOCKS:	2 (2x) last vs. Austin Peay, 11/14/23
STEALS:	1 vs. Cincinnati, 11/25/23
MINUTES:	17 (2x) last vs. Cincinnati, 11/25/23

					Field G	ioals	3-Poi	F-Thr	F	Rebo	unds	5						Scoring		
SEA	ASON	TEAM	GP-GS	MIN/AVG	FG-FGA	FG%	3FG-3FGA	3FG%	FT-FTA	FT%	OFF	DEF	тот	AVG	PF-FO	Α	то	BLK	STL	PTS AVG
202	22-23	UK	10-0	44/4.4	4-8	.500	0-0	.000	1-6	.167	2	5	7	0.7	5-0	1	1	1	0	9 0.9
202	23-24	UK	7-1	79/11.3	4-14	.286	0-2	.000	6-10	.600	5	7	12	1.7	9-0	1	11	4	1	14 2.0
	TOTA	<b>AL</b>	17-1	123/7.3	8-22	.364	0-2	.000	7-16	.438	7	12	19	1.1	14-0	2	12	5	1	23 1.4



## **EMMA KING**

Min.

**2023-24 (GRADUATE)** 

Opponents

## #34 • GUARD • GR • 5-10

## STANFORD, KY. / LINCOLN COUNTY HS

FG

Emma\_King34

Emma\_King34

## **EXTRA STATS...**

23-24 Career 1 10+ Points 15+ Points 20+ Points 25+ Points 30+ Points 35+ Points 40+ Points Made 3+ 3FG 10+ Rebs Double-dbls 3+ Assists 2+ Steals 1 Led UK in Pts 1 Led UK in Rebs 1 Led UK in Asts 1 2 2 Led UK in Stls 1

2

Led UK in Blks

Kentucky State [EXH]	21:40	4-7	0-2	4-4	1-2-3	1	12	2	1	1	2
ETSU	09:25	1-3	0-0	0-0	1-1-2	0	2	0	0	0	0
USC Upstate	16:50	1-5	0-3	0-0	0-1-1	0	2	1	0	0	0_
Austin Peay	26:11	1-5	1-3	0-0	2-1-3	1	3	1	1	0	0
at FGCU	31:30	0-5	0-4	2-2	1-3-4	2	2	0	1	0	00
vs. 10/16 NC State	21:14	3-5	2-4	0-0	2-4-6	1	8	1	2	0	0
vs. 3/4 Colorado	16:10	0-1	0-1	0-0	1-1-2	0	0	1	0	1	0
vs. Cincinnati	18:29	1-5	0-3	0-0	2-2-4	3	2	1	2	1	00
Boston College	37:14	4-10	1-3	0-1	1-6-7	3	9	3	4	0	1
Tennessee Tech	37:23	3-7	0-1	8-8	3-4-7	2	14	2	5	0	3_
Minnesota	38:54	2-6	1-2	0-0	1-1-2	2	5	1	3	0	1_
at 18/18 Louisville	29:23	2-3	1-2	0-0	0-0-0	4	5	6	1	0	0_
<u>Furman</u>											
Lipscomb											
Samford											
Arkansas											
at Tennessee											
<u>Vanderbilt</u>											
at South Carolina											
Missouri											
at Arkansas											
at Alabama											
Mississippi State											
at Georgia											
Texas A&M											

O-D-T

PF

Pts

то

Stl

Blk

	CAREER HIGHS
POINTS:	14 vs. Tennessee Tech, 12/3/23
FGM:	5 vs. Auburn, 1/25/22
FGA:	13 vs. Auburn, 1/25/22
FTM:	8 vs. Tennessee Tech, 12/3/23
FTA:	8 vs. Tennessee Tech, 12/3/23
3FGM:	2 (2x) last vs. NC State, 11/23/23
3FGA:	8 at Vanderbilt, 1/27/22
O-REBOUNDS:	3 vs. Tennessee Tech, 12/3/23
D-REBOUNDS:	6 vs. Boston College, 11/30/23
TOTAL REBOUNDS:	7 (2x) LAST VS. TENNESSEE TECH, 12/3/23
ASSISTS:	6 AT LOUISVILLE, 12/10/23
Вьоскя:	3 vs. Tennessee Tech, 12/3/23
STEALS:	2 vs. Vanderbilt, 2/17/22
MINUTES:	39 vs. Minnesota, 12/6/23

at Auburn

at Mississippi State

South Carolina Ole Miss

Florida

at LSU

6

5	EASON HIGHS
POINTS:	14 vs. Tennessee Tech, 12/3/23
FGM:	4 vs. Boston College, 11/30/23
FGA:	10 vs. Boston College, 11/30/23
FTM:	8 vs. Tennessee Tech, 12/3/23
FTA:	8 vs. Tennessee Tech, 12/3/23
3FGM:	2 vs. NC State, 11/23/23
3FGA:	4 (2x) last vs. NC State, 11/23/23
O-REBOUNDS:	3 vs. Tennessee Tech, 12/3/23
D-REBOUNDS:	6 vs. Boston College, 11/30/23
TOTAL REBOUNDS:	7 (2x) LAST VS. TENNESSEE TECH, 12/3/23
ASSISTS:	6 AT LOUISVILLE, 12/10/23
BLOCKS:	3 vs. Tennessee Tech, 12/3/23
STEALS:	1 (2x) LAST VS. CINCINNATI, 11/25/23
MINUTES:	39 vs. Minnesota, 12/6/23

				Field G	oals	3-Poi	3-Point		F-Throws		Rebounds								Scor	ring
SEASON	TEAM	GP-GS	MIN/AVG	FG-FGA	FG%	3FG-3FGA	3FG%	FT-FTA	FT%	OFF	DEF	тот	AVG	PF-FO	Α	то	BLK	STL	PTS	AVG
2019-20	UK	15-0	105/7.0	7-31	.226	4-19	.211	3-5	.600	0	3	3	0.2	11-0	6	4	0	2	21	1.4
2020-21	UK	5-2	44/8.8	0-12	.000	0-4	.000	2-2	1.000	0	5	5	1.0	5-0	5	4	0	2	2	0.4
2021-22	UK	26-2	359/13.8	26-78	.333	3-32	.094	3-5	.600	6	26	32	1.2	23-0	31	29	8	9	58	2.2
2022-23	UK	24-2	204/8.5	12-43	.279	3-21	.143	3-4	.750	0	12	12	0.5	14-0	14	16	5	5	30	1.3
2023-24	UK	11-5	283/25.7	18-55	.327	6-26	.231	10-11	.909	14	24	38	3.5	18-0	17	19	5	2	52	4.7
ТОТ	AL	81-11	994/12.3	63-219	.288	16-102	.157	21-27	.778	20	70	90	1.1	71-0	73	72	18	20	163	2.0



## **JANAE WALKER**

## #44 • FORWARD • FR • 6-3

## **TYRONE, GA. / SANDY CREEK HS**

## janaewalkerr\_



## **EXTRA STATS ...**

23-24 Career

10+ Points 15+ Points 20+ Points 25+ Points 30+ Points 35+ Points 40+ Points Made 3+ 3FG 10+ Rebs Double-dbls 3+ Assists 2+ Steals Led UK in Pts Led UK in Rebs Led UK in Asts

Led UK in Stls Led UK in Blks

2

2

2023-24 (FRESI	(NAMH										
Opponents	Min.	FG	3P	FT	O-D-T	PF	Pts	Α	TO	Stl	Blk
Kentucky State [EXH]	09:02	0-0	0-0	1-4	0-2-2	0	1	0	0	0	0
ETSU					DNP						
USC Upstate	05:21	1-1	0-0	0-0	1-2-3	0	2	0	1	0	1_
Austin Peay					DNP						
at FGCU					DNP						
vs. 10/16 NC State	17:16	0-1	0-0	0-0	2-2-4	2	0	0	1	0	2_
vs. 3/4 Colorado	12:59	0-1	0-0	0-0	0-0-0	3	0	0	0	0	0_
vs. Cincinnati	02:41	0-0	0-0	0-0	0-1-1	0	0	0	0	0	0_
Boston College					DNP						
Tennessee Tech	02:25	0-0	0-0	0-0	0-0-0	0	0	0	0	0	00
Minnesota	03:51	0-1	0-0	1-2	1-2-3	0	1	0	0	0	0_
at 18/18 Louisville	08:21	3-4	0-0	0-0	0-1-1	0	6	0	0	0	0_
<u>Furman</u>											
Lipscomb											
Samford											
Arkansas											
at Tennessee											
Vanderbilt											
at South Carolina											
Missouri											
at Arkansas											
at Alabama											
Mississippi State											
at Georgia											
Texas A&M											
at Auburn											
Florida at Mississippi State											
South Carolina											
Ole Miss											
at LSU											
dl LSU											

	CAREER HIGHS
POINTS:	6 AT LOUISVILLE, 12/10/23
FGM:	3 AT LOUISVILLE, 12/10/23
FGA:	4 AT LOUISVILLE, 12/10/23
FTM:	1 vs. Minnesota, 12/6/23
FTA:	2 vs. Minnesota, 12/6/23
3FGM:	
3FGA:	
O-REBOUNDS:	2 vs. NC State, 11/23/23
D-REBOUNDS:	2 (3x) LAST VS. MINNESOTA, 12/6/23
TOTAL REBOUNDS:	4 vs. NC State, 11/23/23
ASSISTS:	
BLOCKS:	2 vs. NC State, 11/23/23
STEALS:	
MINUTES:	17 vs. NC State, 11/23/23

SE	ASON HIGHS
POINTS:	6 AT LOUISVILLE, 12/10/23
FGM:	3 AT LOUISVILLE, 12/10/23
FGA:	4 AT LOUISVILLE, 12/10/23
FTM:	1 vs. Minnesota, 12/6/23
FTA:	2 vs. Minnesota, 12/6/23
3FGM:	<u></u>
3FGA:	<u></u>
O-REBOUNDS:	2 vs. NC State, 11/23/23
D-REBOUNDS:	2 (3x) LAST VS. MINNESOTA, 12/6/23
TOTAL REBOUNDS:	4 vs. NC State, 11/23/23
Assists:	<u></u>
BLOCKS:	2 vs. NC State, 11/23/23
STEALS:	<u></u>
MINUTES:	17 vs. NC State, 11/23/23

			Field G	3-Poi	3-Point F-Thre		hrows F		Rebounds							Scoring				
SEASON	TEAM	GP-GS	MIN/AVG	FG-FGA	FG%	3FG-3FGA	3FG%	FT-FTA	FT%	OFF	DEF	тот	AVG	PF-FO	Α	то	BLK	STL	PTS	AVG
2023-24	UK	7-0	53/7.6	4-8	.500	0-0	.000	1-2	.500	4	8	12	1.7	5-0	0	2	3	0	9	1.3
TOTA	AL.	7-0	53/7.6	4-8	.500	0-0	.000	1-2	.500	4	8	12	1.7	5-0	0	2	3	0	9	1.3