

MIZZOU STRATEGIC COMMUNICATIONS 1 CHAMPIONS DRIVE SUITE 200 COLUMBIA, MO 65211-3110 • MUTIGERS.COM

#### 2023-24 SCHEDULE/RESULTS

#### NOVEMBER

6	BELMONT	W, 72-61
9	INDIANA STATE	W, 98-57
12	Saint Louis	L, 93-85
14	NORTH ALABAMA	W, 83-72
20	SOUTHERN INDIANA	W, 96-62
24	Tennessee Tech^	W, 66-65
25	Kent State^	L, 67-64
30	at Virginia*	L, 87-81

#### DECEMBER

2	SEMO	W, 88-43
6	MISSOURI STATE	W, 81-63
9	Kansas State%	L, 84-56
17	at Illinois	W, 69-66
21	KANSAS CITY	W, 85-42

#### JANUARY

4	at LSU	L, 92-72
7	ALABAMA	L, 79-64
11	SOUTH CAROLINA	L, 81-57
14	at Vanderbilt	W, 65-63
18	GEORGIA	W, 69-57
21	at Kentucky	1 PM
25	TEXAS A&M	8 PM
28	ARKANSAS	2 PM

#### FEBRUARY

at Tennessee	1 PM
at South Carolina	6 PM
AUBURN	1 PM
at Arkansas	3 PM
at Florida	5 PM
OLE MISS	6 PM
VANDERBILT	7 PM
	at South Carolina AUBURN at Arkansas at Florida OLE MISS

#### MARCH

3	at Mississippi State	2 PM
6-10	SEC Tournament	TBD

^ - Daytona Beach Classic; \* - SEC/ACC Challenge; % - Bill Snyder Classic (St. Joe, Mo.) Home games listed in BOLD CAPS; All times Central and subject to change

# SOCIAL MEDIA

• X @MizzouAthlet	tics   @MizzouWBB  @CoachPingeton
• Hashtag	#MIZ
Instagram	@MizzouAthletics   @MizzouWBB
• Facebook	

#### STRATEGIC COMMUNICATIONS

Phone (C):	
Email:	tlowe@missouri.edu
Web:	MUTigers.com
•	•
Research included in Mizzou's we	eekly notes produced by
Toby Lowe, Sam Collins, Sam Ho	rner, Andrew Melroe, RJ
Layton, Bob Brendal	

E	MISSOURI	KENTUCKY
	11-7, 2-3 SEC	8-10, 1-3 SEC
	SUNDAY, JAN 21, 2024 • 1	P.M. CT • RUPP ARENA • LEXINGTON, KY.
	MISSOURI TIGERS	GAME INFORMATION
	Head Coach Robin Pingeton	Facility Rupp Arena
E,	Record at Mizzou 236-188 (14th Year)	Capacity 20,545
	Overall Record 571-345 (28th Year)	TV SECN+
	•	Radio KTGR / 1580 AM / 105.1 FM
	KENTUCKY WILDCATS	<b>Online</b> The Varsity Network: "Search Mizzou"
	Head Coach Kyra Elzy	Series Record UK leads, 11-5
الم کرد	Record at School 57-50 (4th Year)	On the Road UK leads, 6-1

Last Meeting UK won, 77-54 (1.29.23)

#### SERIES BREAKDOWN

Missouri Women's Basketball travels to Kentucky to face with Wildcats after defeating Georgia on Thursday to mark its second consecutive SEC victory. Kentucky leads the all-time series between the programs 11-5 including a 6-1 record in Lexington.

#### PREGAME PRESS

 $\boldsymbol{\cdot}$  Sunday will be the Tigers first game ever in Rupp Arena

Overall Record 57-50 (4th Year)

Hayley Frank led Missouri against Georgia with 24 points, the forward needs 47 to pass Julie Helm (1996-00) for fourth on the program's career scoring list

• Mama Dembele currently ranks first in the SEC with 7.0 assists per game (T3rd nationally) and second in the conference with 3.4 steals (7th nationally)

Dembele is 13 assists shy of passing Sophie Cunningham (15-19) for fourth on Mizzou's all-time leaderboard
Mizzou generates much of its offense from beyond the arc, ranks second in the SEC (28th nationally) in 3-point percentage (36.6%) and 19th in the country (2nd in SEC) with 8.8 makes per contest

• Frank has drawn 26 charges on the year

Grace Slaughter scored 16 points against Georgia and ranks third among SEC freshmen in scoring at 11.4 points
 per game

• Frank leads the SEC and ranks 12th nationally in free-throw percentage (90.5%). The forward held a streak of 34 consecutive makes at the free-throw line from Nov. 24 - Dec. 17.

Slaughter (42.9%) and freshman Abbey Schreacke (41.4%) rank 5th and 6th respectively in the SEC in 3-point percentage
 STARTING LINEUPS

PROBABLE	STARTERS

NAME	POS	НТ	YR	PPG	RPG	APG	FG%	3FG%
Mama Dembele	G	5-8	Sr.	9.6	4.9	7.0	.426	.292
Grace Slaughter	G	6-2	Fr.	11.4	3.3	0.9	.494	.429
Ashton Judd	G	6-1	So.	13.5	6.3	1.6	.421	.322
Hayley Frank	F	6-1	Sr.	16.9	6.8	1.9	.471	.385
Hannah Linthacum	F	6-4	Fr.	3.7	2.7	0.4	.575	.333
	Mama Dembele Grace Slaughter Ashton Judd Hayley Frank	Mama DembeleGGrace SlaughterGAshton JuddGHayley FrankF	Mama DembeleG5-8Grace SlaughterG6-2Ashton JuddG6-1Hayley FrankF6-1	Mama DembeleG5-8Sr.Grace SlaughterG6-2Fr.Ashton JuddG6-1So.Hayley FrankF6-1Sr.	Mama DembeleG5-8Sr.9.6Grace SlaughterG6-2Fr.11.4Ashton JuddG6-1So.13.5Hayley FrankF6-1Sr.16.9	Mama Dembele         G         5-8         Sr.         9.6         4.9           Grace Slaughter         G         6-2         Fr.         11.4         3.3           Ashton Judd         G         6-1         So.         13.5         6.3           Hayley Frank         F         6-1         Sr.         16.9         6.8	Mama Dembele         G         5-8         Sr.         9.6         4.9         7.0           Grace Slaughter         G         6-2         Fr.         11.4         3.3         0.9           Ashton Judd         G         6-1         So.         13.5         6.3         1.6           Hayley Frank         F         6-1         Sr.         16.9         6.8         1.9	Mama Dembele         G         5-8         Sr.         9.6         4.9         7.0         .426           Grace Slaughter         G         6-2         Fr.         11.4         3.3         0.9         .494           Ashton Judd         G         6-1         So.         13.5         6.3         1.6         .421           Hayley Frank         F         6-1         Sr.         16.9         6.8         1.9         .471

#### OFF THE BENCH

#	NAME	POS	нт	YR	PPG	RPG	APG	FG%	3FG%	
5	Hilke Fredrappe	F	6-3	Fr.	2.2	1.2	0.9	.378	.200	
7	Lucija Milkovic	С	6-6	Fr.	1.2	0.8	0.3	.375	.500	
20	Sarah Linthacum	F	6-3	Jr.	0.9	1.6	0.1	.500	-	
21	Averi Kroenke	G	5-11	So.	-	-	-	-	-	
23	Abbey Schreacke	G	6-0	Fr.	7.9	3.3	1.7	.481	.414	
30	Angelique Ngalakulondi	F	6-2	Sr.	5.3	4.5	0.8	.486	.000	
40	Micah Linthacum	F	6-4	R-Sr.	0.8	0.8	0.0	.667	-	
43	Abby Feit	F	6-1	Gr.	7.0	3.6	1.2	.447	.356	
1	De'Myla Brown	NCAA TRANSFER GUIDELINES								

# TV/RADIO CHART

٠

1

4

5

•

7

•

14

•-----

20

21

23

•

24

•-----

30

•

34

•-----

40

•-----

43

# 2023-24 MISSOURI WOMEN'S BASKETBALL

6	GRACE SLAUGHTER	PPG	RPG	APG	FG%	3FG%	FT%	
	G•6-2•FR.	11.4	3.3	0.9	.494	.429	.786	
MIZZOU	GRAIN VALLEY, MO.	LAST GAME: 16 vs	s Georgia (1/18/	2024)	CH SCORING:	21 vs St Louis (12	L/12/23)	
	DE'MYLA BROWN	PPG	RPG	APG	FG%	3FG%	FT%	
	G•5-7•GR.	-	-	-	-	-	-	
IZZOU	NORTH LITTLE ROCK, ARK.	NCAA TRANSFER	GUIDELINES		'	'		
	MAMA DEMBELE	PPG	RPG	APG	FG%	3FG%	FT%	
	G • 5-6 • SR.	9.6	4.9	7.0	.426	.292	.804	
NIZZO	MANLLEU, SPAIN	LAST GAME: 6 vs	Georgia (1/18/2	2024)	CH SCORING:	' 34 at Lehigh (11/	28/21]	
6	HILKE FELDRAPPE	PPG	RPG	APG	FG%	3FG%	FT%	
	F•6-3•FR.	2.2	1.2	0.9	.378	.200	.286	
MIZZOU	BERLIN, GERMANY	LAST GAME: 2 vs	Georgia (1/18/2	024)	CH SCORING:	11 vs KANSAS Cl	TY (12/21/23)	
	LUCIJA MILKOVIC	PPG	RPG	APG	FG%	3FG%	FT%	
E.	C•6-6•FR.	1.2	0.8	0.3	.375	.500	.000	
IZZO	SIBENIK, CROATIA	LAST GAME: 2 at l	KANSAS CITY (1	2/21/23]	CH SCORING:	3 vs Indiana State	(11/9/23)	
	ABBY FEIT	PPG	RPG	APG	FG%	3FG%	FT%	
	F•6-1•GR.	7.0	3.6	1.2	.447	.356	.813	
	NORMAL, ILL.	LAST GAME: 4 vs	Georgia (1/18/2	2024]	CH SCORING:	25 at NC State (1	/12/20]	
	<b>SARAH LINTHACUM</b> F • 6-3 • JR.	PPG	RPG	APG	FG%	3FG%	FT%	
		0.9	1.6	0.1	.500	.000	.500	
MIZZ DI	JEFFERSON CITY, MO.	LAST GAME: 0 vs	Georgia (1/18/2	024)	CH SCORING: 24 vs. Arkansas (1/8/23)(3/3/22			
	<b>AVERI KROENKE</b> G • 5-11 • SO	PPG	RPG	APG	FG%	3FG%	FT%	
M		-	-	-	-	-	-	
UZZOL	COLUMBIA, MO. / LINCOLN, MO.	LAST GAME:			CH SCORING:	9 vs. Bradley (11/	(10/22)	
60	<b>ABBEY SCHREACKE</b> G • 6-0 • FR.	PPG	RPG	APG	FG%	3FG%	FT%	
		7.9	3.3	1.7	.481	.414	.542	
IZZOU	QUINCY, ILL.	LAST GAME: 5 vs	Georgia (1/18/2	024)	CH SCORING:	17 vs Indiana Sta	te (11/9/23)	
	ASHTON JUDD	PPG	RPG	APG	FG%	3FG%	FT%	
M	G • 6-1 • SO.	13.5	6.3	1.6	.421	.322	.786	
220	WEST PLAINS, MO.	LAST GAME: 6 vs	Georgia (1/18/2	024)	CH SCORING: 31 vs Indiana State (11/9/23))			
	ANGELIQUE NGALAKULONDI	PPG	RPG	APG	FG%	3FG%	FT%	
	F•6-2•GR.	5.3	4.5	0.8	.486	.000	.615	
2200	MANCHESTER, N.H.	LAST GAME: 8 at	/irginia (11/30/	23)	CH SCORING:	14 vs. Tennessee	[1/22/23]	
	HANNAH LINTHACUM	PPG	RPG	APG	FG%	3FG%	FT%	
	F•6-4•FR.	3.7	2.7	0.4	.575	.333	.692	
IZZOU	JEFFERSON CITY, MO.	LAST GAME: 6 vs	Georgia (1/18/2	024)	CH SCORING:	20 vs KANSAS Cl	TY (12/21/23)	
	MICAH LINTHACUM	PPG	RPG	APG	FG%	3FG%	FT%	
12	F•6-4•R-SR.	0.8	0.8	0.0	.667	.000	1.000	
IZZO	JEFFERSON CITY, MO.	LAST GAME: 0 at l	_SU (12/21/23)		CH SCORING:	12 vs. Omaha (12,	/9/22]	
	HAYLEY FRANK	PPG	RPG	APG	FG%	3FG%	FT%	
	F·6-1·GR.	16.9	6.8	1.9	.471	.385	.906	
	STRAFFORD, MO.		s Georgia (1/18,	(2024)		) 30 vs Kent State		

# QUICK FACTS

#### GENERAL INFORMATION

Name	University of Missouri
Location	Columbia, Mo.
Founded	
Nickname	Tigers
Enrollment	
Colors	Gold & Black
Arena	Mizzou Arena (15,061)
Affiliation	NCAA Division I
Conference	Southeastern (SEC)
President	Dr. Mun Y. Choi
Alma Mater	Illinois, 1987
Athletics Director	Desireé Reed-Francois
Alma Mater	UCLA, 1994

# **TEAM INFORMATION**

2022-23 Overall Record	
2022-23 SEC Record	6-10 / 9th
Letterwinners Returning	6
Letterwinners Lost	4
Starters Returning	2
Starters Lost	3
Newcomers	8

# WOMEN'S BASKETBALL STAFF

Head CoachRobin Pingeton (14th season)
Alma MaterSt. Ambrose, 1990
Career Record 568-342
Record at Mizzou 233-185
SEC Record
Assistant Head CoachPreston Beverly
Alma Mater Virginia Military Insitute, 2006
Assistant CoachChris Bracey
Alma MaterWest Texas A&M, 2003
Assistant CoachJasmine James
Alma Mater
Director of Basketball OperationsJenny Putnam
Alma MaterSt. Ambrose, 2001
Special Assistant to the Head CoachJulia Ford
Alma MaterBentley, 2020

# WOMEN'S BASKETBALL HISTORY

First varsity season	
All-Time Record	
All-Time Home Record	
All-Time Record at Mizzou Arena	200-102 (19)
NCAA Appearances	13
1982, 1983, 19	84, 1985, 1986
1994, 20	01, 2004, 2006
2016, 20	17, 2018, 2019
Last NCAA Opponent	Iowa (L, 68-52)
NCAA Iowa City Re	gion, 2nd Round
WNIT Appearances	9
2000, 2002, 20	03, 2007, 2013
2014, 2015, 2020, 20	)21, 2022, 2023
Last WNIT OpponentKa	ansas (W, 61-51)
	Second Round

# STRATEGIC COMMUNICATIONS

WBB Contact	Toby Lowe
Cell	
Email	tlowe@missouri.edu
Website	MUTigers.com
Social (TW / FB / IG)	@MizzouWBB

# 2023-24 MIZZOU WOMEN'S BASKETBALL ROSTER

NUM	ERICAL ROSTER				
#	NAME	HT.	POS.	CL	HOMETOWN / HS / PREVIOUS SCHOOL
0	Grace Slaughter	6-2	G	Fr.	Grain Valley, Mo. / Grain Valley
1	De'Myla Brown	5-7	G	Gr.	North Little Rock, Ark. / North Little Rock / Houston
4	Mama Dembele	5-6	G	Jr.	Manlleu, Spain / IES Joaquim Blume
5	Hilke Feldrappe	6-3	F	Fr.	Berlin, Germany
7	Lucija Milkovic	6-6	С	Fr.	Sibenik, Croatia
14	Abby Feit	6-1	G/F	Gr.	Normal, III. / Normal Community / Evansville
20	Sarah Linthacum	6-3	F	So.	Jefferson City, Mo. / Jefferson City
21	Averi Kroenke	5-11	G	Fr.	Columbia, Mo. / Rock Bridge
23	Abbey Schreacke	6-0	G	Fr.	Quincy, III. / Quincy Norte Dame
24	Ashton Judd	6-1	G	Fr.	West Plains, Mo. / West Plains
30	Angelique Ngalakulondi	6-3	F	Gr.	Manchester, N.H. / Proctor Academy / UMass
34	Hannah Linthacum	6-3	F	Fr.	Jefferson City, Mo. / Jefferson City
40	Micah Linthacum	6-4	F	R-Jr.	Jefferson City, Mo. / Jefferson City
43	Hayley Frank	6-1	F	Sr.	Strafford, Mo. / Strafford

# ALPHABETICAL ROSTER

#	NAME	HT.	POS.	CL	HOMETOWN / HS / PREVIOUS SCHOOL
1	De'Myla Brown	5-7	G	Gr.	North Little Rock, Ark. / North Little Rock / Houston
4	Mama Dembele	5-6	G	Jr.	Manlleu, Spain / IES Joaquim Blume
14	Abby Feit	6-1	F	Gr.	Normal, III. / Normal Community / Evansville
5	Hilke Feldrappe	6-3	F	Fr.	Berlin, Germany
43	Hayley Frank	6-1	F	Sr.	Strafford, Mo. / Strafford
24	Ashton Judd	6-1	G	Fr.	West Plains, Mo. / West Plains
21	Averi Kroenke	5-11	G	Fr.	Columbia, Mo. / Rock Bridge
34	Hannah Linthicum	6-3	F	Fr.	Jefferson City, Mo. / Jefferson City
40	Micah Linthacum	6-4	F	R-Jr.	Jefferson City, Mo. / Jefferson City
20	Sarah Linthacum	6-3	F	So.	Jefferson City, Mo. / Jefferson City
7	Lucija Milkovic	6-6	С	Fr.	Sibenik, Croatia
30	Angelique Ngalakulondi	6-2	F	Gr.	Manchester, N.H. / Proctor Academy / UMass
34	Da'Necia Trusty	6-3	F	R-Fr.	Houston, Texas / Alief Hastings
23	Abbey Schreacke	6-0	G	Fr.	Quincy, III. / Quincy Norte Dame
0	Grace Slaughter	6-2	G	Fr.	Grain Valley, Mo. / Grain Valley

#### **COACHING STAFF** NAME TITLE **Robin Pingeton** Head Coach Assistant Coach Preston Beverly Chris Bracey Assistant Coach Jasmine James Assistant Coach Jenny Putnam Director of Basketball Operations Julia Ford Special Assistant to the Head Coach Head Video Coordinator Winson Tam Haley Troup Graduate Assistant London Foster Graduate Assistant Chante Stonewall Graduate Assistant

PRONUNCIATION GUIDE		
NAME	TITLE	
Robin Pingeton	Pinge-ton	
De'Myla Brown	Deh-MY-lah	
Mama Dembele	Dem-BELL-ay	
Hilke Feldrappe Hi-kah fed-	RAHP-peh (hill without the I)	
Abby Feit	Fight	
Micah Linthacum	Mike-ah lin-Thah-come	
Lucija Milkovic	Loot-see-ah Milk-oh-vich	
Angelique Ngalakulondi	gala-kuh-LON-dee	
Averi Kroenke	CRON-key	
Abbey Schreacke	Shrek	

# 2023-24 MISSOURI WOMEN'S BASKETBALL

# NOTING THE TIGERS

# **ROSTER RELOAD**

- Missouri added eight newcomers during the offseason - Grace Slaughter, De'Myla Brown, Hilke Feldrappe, Lucija Milkovic, Abby Feit, Abbey Schreacke, Angelique Ngalakulondi, Hannah Linthacum.
- Grace Slaughter: A McDonald's All-American, Slaughter was the No. 1 overall recruit in the state of Missouri and the No. 58 ranked player nationally.
- Hilke Feldrappe: Played three seasons of professional basketball for ALBA Berlin and represented her home country of Germany in the FIBA U19 World Cup this summer.
- Lucija Milkovic: Played the last four seasons for ZYK Sibenik in the Croatia Premier League; represented her home country in the FIBA U18 European Championships last July.
- Abby Feit: Transferred from Evansville where she scored 1,612 points over four seasons with the Aces. Named to the MVC Second Team in 2022-23, the MVC First Team in 2021-22 and was named the conference freshman of the year following the 2019-20 season.
- Abbey Schreacke: Three-time All-State player out of Quincy Notre Dame. Led Quincy to the Class 2A state championship in 2022. 2023 Illinois High School Association Player of the Year. Finished career as all-time leading scorer in Quincy Notre Dame history (2,507), passing Mizzou alum Jordan Frericks.
- Angelique Ngalakulondi: Transferred to the Tigers following four seasons at UMass.
   Ranked first in the Atlantic 10 in field goal percentage (56.6%) with the Minutewomen.
   2018 New Hampshire Gatorade Player of the Year.
- Hannah Linthacum: Fourth generation Tiger who joins sisters Micah and Sarah on the Tigers roster. Missouri Class 5 player of the year out of Jefferson City High School. Totaled over 1,000 points and 1,000 rebounds during her prep career.

#### **TO BE FRANK**

- Hayley Frank returned to the Tigers for her fifth season.
- Frank was named to the Preseason All-SEC First Team by the leagues' coaches.
- Member of the 2022-23 All-SEC First Team.
- Led the Tigers and ranked eighth in the conference with 15.4 points per game last

season.

.

.

- Frank scored a career-high 30 points against Kent State (Nov. 25)
- Shot 46.6 percent from the field a season ago to rank sixth in the SEC
- Currently ranks fifth on Missouri's all-time scoring leaderboard with 1,879 points. She sits 46 points behind Julie Helm (1996-00) for fourth
- Frank ranks 11th in the conference in fieldgoal percentage 47.1% and 10th in the SEC in 3-point percentage 38.5%
- Represented Missouri on the SEC Basketball Leadership Council last summer.

#### A FAMILY AFFAIR

- Freshman Hannah Linthacum joined sisters Micah and Sarah on the Tigers 2023-24 roster
- The Linthacums are Fourth-generation
   Tigers with their great-grandfather,
   grandfather and father all having played
   football for Mizzou
- All three sister played their prep careers at Jefferson City High School
- The trio joins sibling pairings, the Porters (Bri and Cierra), Stocks (Morgan and Maddie) and Cunninghams (Sophie and Lindsey) during the Pingeton era.
- Hannah Linthacum scored a career best 20 points against Kanas City (Dec. 21)

# JUDD'S JOURNEY

- Ashton scored a career-high 31 points behind seven 3-pointers against Indiana State (Nov. 9)
- Judd's scoring total marked the first time a Tiger has scored 30+ points in a contest since Lauren Hansen recorded 34 against Lehigh on Nov. 28, 2021
- She followed up the outing with 21 points against Saint Louis marking the first time in her young career that the West Plains, Mo. native has scored 20+ in consecutive contests
- Judd currently is tied for 16th in the conference in scoring (13.5)
- Judd averaged 7.4 points and 3.0 rebounds per game during her freshman season.
- Judd became the first Tiger since Mama Dembele to land on the All-SEC Freshman Team in 2022-23
- The West Plains, Mo. native, ranked third in the SEC and set a Missouri freshman record with a 44.9% 3-point percentage

	TEAM STATS	
MIZ		UK
11-7	OVERALL RECORD	8-10
2-3	Conf. Record	1-3
8-2	Home Record	8-3
2-3	Away Record	0-4
1-2	Neutral Record	0-3
69th	NET	167th
36th	SOS	47th
75.1	Points/Game	65.3
68.6	Points Against	73.1
.459	FG %	.408
.398	Opp. FG%	.466
.366	3-Point FG%	.276
.288	Opp 3-Point FG%	.323
8.8	3-Pointers/Game	4.5
.750	FT %	.651
38.6	Rebounds/Game	33.3
2.3	Rebound Margin	-3.1
15.6	Assists/Game	12.2
16.0	Turnovers/Game	16.3
13.9	Opp.Turnovers/Gm	15.9
-2.1	Turnover Margin	0.4
1.0	Ast/Turnover Ratio	0.7
7.3	Steals/Game	6.7
2.2	Blocks/Game	3.2

# MIZZOU SCORING LEADERBOARD

PLAYER	POINTS
1. SOPHIE CUNNINGHAM (2015-19)	2,187
2. JONI DAVIS (1981-85)	2,126
3. RENEE KELLY (1983-87)	2,119
4. JULIE HELM (1996-00)	1,925
5. HAYLEY FRANK (2019-PRES.)	1,879
6. SHARON FARRAH (1975-79)	1,820
7. NANCY RUTTER (1974-78)	1,643
8. LORRAINE FERRET (1979-83)	1,624
9. EVAN UNRAU (2000-04)	1,597
10. ERIKA MARTIN (1992-96)	1,535

# MIZZOU CAREER ASSISTS LEADERBOARD

PLAYER	ASSISTS
1. KERENSA BARR (99-03)	489
2. LIANNA DOTY (12-17)	483
3. AMY FORDHAM (90-94)	470
4. SOPHIE CUNNINGHAM (15-19)	390
5. MAMA DEMBELE (20-Pres.)	378
6. DEE-DEE POLK (82-84)	372
7. RAESHARA BROWN (07-11)	337
8. LATOYA BOND (02-06)	331
9. LISA ELLIS (84-88)	324
10. JONI DAVIS (81-85)	323

RECORD BY STARTING LINEUP	
LINEUP	RECORD
Slaughter, Dembele, Frank, Ngalakulondi, Judd	5-3
Slaughter, Dembele, Frank, H. Linthacum, Judd	6-2
Slaughter, Dembele, Frank, Feit, Judd	0-1
Slaughter, Schreacke, Frank, H. Linthacum	0-1

# NOTING THE TIGERS

- Judd Finished third on the team with 88 field goals Last season
- She was Named SEC Freshman of the Week on Feb. 21, 2023
- Scored in double figures four times during a five-game stretch

# GOING WITH GRACE

- Following a 13-point effort against North Alabama (Nov. 12), Slaughter scored in double-figures in each of the four games of her collegiate tenure. She is the first to accomplish that statistical feat since Sophie Cunningham in 2015.
- Grace Slaughter scored 10 points and grabbed 10 rebounds in her collegiate debut.
   With the performance she became the first Tiger since Sophie Cunningham (11/13/15 -Missouri St.) to record a double-double in her opening contest
- Grace ranks third among SEC freshman in scoring at 11.4 points per game

# MAMA MAKIN' MOVES

- Mama Dembele scored a career high 20 points in the Tigers victory over Illinois (Dec. 17)
- Dembele recorded a double-double in consecutive game for the first time in her career (Nov. 12-14)
- Dembele currently ranks first in the SEC with 7.0 assists per game (T3rd nationally) and second in the conference with 3.4 steals (7th nationally)
- The point guard recorded a career best 14 assists against Saint Louis (Nov. 12)

# SCOUTING THE SCHEDULE

- Missouri's schedule features four games against in-state opponents.
- The Tigers competed in the Daytona Beach Classic where they faced Tennessee Tech (W, 66-65) (Nov. 24) and Kent State (Nov. 25) (L, 67-64).
- Mizzou will played Virginia in the inaugural SEC/ACC Challenge on Nov. 30 in Charlottesville, Va.
- The Tigers faced Kansas State in the first edition of the Bill Snyder Classic on Dec. 9. The contest was played in St. Joe, Mo. the hometown of the legendary football coach.
- Mizzou defeated Illinois in the annual Braggin' Rights showdown on Dec. 17.
- The Tigers open SEC play on the road against defending national champion LSU.
- Missouri was defeated by No. 1 South

# 2023-24 MISSOURI WOMEN'S BASKETBALL

- Carolina in Mizzou Arena on Jan. 11.
  The 2023-24 regular season will conclude following a road matchup against Mississippi State on March 3.
- The SEC tournament will be played March 6-10 in Greenville, S.C.

# A LOOK BACK

- Missouri finished the 2022-23 campaign with an 18-14 overall record and a second-round appearance in the WNIT.
- The postseason appearance marked the program's 10th in the last 11 seasons.
- The Tigers began the season 14-2 including a 3-0 start in SEC play.

# TOP OF THE CLASS

- Mizzou posted an all-time record GPA of 3.621 during the 2023 fall semester
- Last year, Missouri achieved a program-record GPA of 3.571
- The mark was the highest in the SEC and ranked second among Power Five schools.
- Ashton Judd and Averi Kroenke landed on the 2022-23 SEC First-Year Academic Honor Roll.
- Micah Linthacum and Sarah Linthacum appeared on the 2022-23 SEC Winter Academic Honor Roll.
- Mama Dembele won a 2023 Arther Ashe Jr. Sports Scholar award for her combined efforts on the court and in the classroom.
- Missouri ranked No. 23 on the 2022-23 WBCA Academic Honor Roll.

# SIDELINE STAFF

- The 2023-24 season will feature a new look for the Tigers on the sidelines as Pingeton added several additions to her coaching and support staff prior to the season.
- Shortly following the conclusion of last season, longtime assistant coach Jenny Putnman moved into a support staff role as the director of basketball operations.
- In May, Pingeton added Preston Beverly as an assistant coach.
- Beverly has over 15 years of coaching experience and spent the previous two seasons as the head coach of Evangel in Springfield, Mo.
- Beverly had previously spent time at Hofstra, William and Mary, Lincoln College of New England, Nyack College and Bowdoin College.
- Later in the month, Pingeton acquired Julia Ford as special assistant to the head coach.
- Prior to arriving in Columbia, Ford spent last season at Coastal Carolina.
- She spent the 2020-21 and 2021-22 seasons at Clemson.
- Ford previously played college basketball at Bentley under hall-of-fame coach Barbara Stephens.

- Coming from a basketball family, Ford's brother Andrew works in the Brooklyn Nets front office, her brother Dave is the director of operations for the WCC.
- Ford's father played collegiately at Providence coached at Manhattan College and Niagara, while her uncle Sean is the USA Basketball national team director.
- Ford's mother was a former cheerleader at Providence.
- In August, Winson Tam joined the Tigers as head video coordinator.
- Tam spent the previous year as a video assistant with the Seattle Storm.
- He has previously served in the collegiate ranks at Villanova.
- Originally from Hong Kong, Tam is trilingual speaking English, Cantonese, and Mandarin Chinese
- Haley Troup, Missouri's all-time leader in games played remains with the program in a graduate assistant role following the conclusion of her playing career last season.

# JUNGLE MAKEOVER

- Mizzou Arena will feature several new facility enhancements this season.
- All seats in the home venue have been replaced changing colors from the original gold to black.
- A new video board has been installed at the center of the arena. The board measures at 16.4 feet by 24.6 feet. It also has two 5.75-foot by 16.4-foot underbelly displays. In total there is a 50% increase in overall screen size compared to the previous board.
- New LED lighting has been installed to enhance both the in-person and broadcast viewing of contests.


# **TIGERS IN THE PROS**

- 2019 Graduate Sophie Cunningham completed her fifth year with the Phoenix Mercury this summer.
- The round two pick 13 WNBA draft selection signed a new two-year deal with the professional organization in the offseason
- Cunningham averaged 11.3 and 2.8 rebounds last season.
- The Columbia native currently serves as an analyst for the Phoenix Suns pregame show on Bally Sports West.

# NIL INNOVATION

- On July 6, 2023, Missouri Governor Mike Parsons signed groundbreaking NIL legislation. The new regulations benefiting Mizzou student-athletes are as follows:
- Allows individuals employed by, or closely associated with, universities in the state of Missouri to assist with negotiation of NIL deals on

# **MIZZOU ARENA**



# BUILT: 1997 RENOVATED: 2023 CAPACITY: 15,061 OVERALL RECORD: 201-104

#### **FACILITY NOTES**

- Built in 2004, Mizzou Arena has served as home to Missouri men's and women's basketball ever since.
- For nearly two decades Mizzou Arena has been one of the country's top home-court venues thanks to the state-of-the-art facilities, locker rooms and a full-length practice gym which is open to Tigers student-athletes 24/7.
- With a capacity over 15,000, Norm Stewart Court has become one of the toughest road venues in the SEC.
- Ahead of the 2023-24 season, Mizzou Athletics completed renovations to the arena that included a new video board, and brand new seats that were switch from gold to black.
- The video board measures at 16.4 feet by 24.6 feet. It also has two 5.75-foot by 16.4-foot underbelly displays.
- New led lighting has been installed to enhance both the in-person and broadcast viewing of contests
- A state-of-the-art projector system has been implemented to greatly enhance pregame entertainment. The projection will create a three dimensional look on the court.
- In 2021, new locker rooms for both teams were finished. The locker rooms included updated player lounges, private taping bays, dressing rooms and film rooms. The project also added audio, visual, and equipment charging stations as well as gaming equipment.
- Prior to the 2018-2019 season a complete remake of the Mizzou coaching offices was finished. Entryways and offices were renovated, providing fresh graphics and redesigns suited for

the needs of the men's and women's basketball staffs.

- Mizzou Arena is also home to a private Athletic Performance Center, built specifically to train basketball athletes. The performance center has strength training and cardio equipment designed specifically by the strength staff to maximize student-athletes abilities on and off the court.
- Across the hall from the performance center holds the Mizzou Athletic Training room. The training room comes complete with aqua therapy and hydro pools, as well as treatment tables and offices for Mizzou Sports Medicine.
- Nutritional needs can also be met at Mizzou Arena, as both locker rooms have nutrition stations to enhance the recovery of the student-athletes.
- During the offseason, Mizzou Arena serves as Central Missouri's market venue for concerts, high school state championships, and many other events.

ATTENDANCE RECORDS AT MIZZOU ARENA				
DATE	OPP.	RESULT	ATT.	
1.2/18/18	TENNESSEE	W, 77-73	11,092	
2.2/17/19	TENNESSEE	L, 62-60	8,559	
3.1/14/16	TENNESSEE	L, 71-55	7,989	
4.12/16/04	STANFORD	L, 71-55	7,585	
5.1/31/04	COLORADO	L, 68-66	7,154	
6.3/3/19	ALABAMA	W, 82-47	6,527	
7.12/29/15	CHARLOTTE	W, 88-71	6,154	
8.12/30/21	S. CAROLINA	W, 70-69	6,139	
9.2/28/16	VANDERBILT	L, 56-52	5,998	
10.1/24/16	FLORIDA	W, 79-64	5,941	

#### AVERAGE ATTENDANCE IN PINGETON ERA

SEASON	ATTENDANCE
2010-11	1,538
2011-12	1,539
2012-13	1,393
2013-14	1,419
2014-15	1,696
2015-16	3,990
2016-17	3,117
2017-18	4,366
2018-19	4,669
2019-20	3,832
2020-21	1,708
2021-22	1,956
2022-23	2,462

# TIGER TALLIES

# INSIDE THE NUMBERS

DOUBLE-DIGIT SCORING	2023-24	CAREER
HAYLEY FRANK	16	111
ASHTON JUDD	13	23
MAMA DEMBELE	10	10
GRACE SLAUGHTER	10	10
ABBEY SCHREACKE	7	7
ABBY FEIT	5	5
HANNAH LINTHACUM	1	1
HILKE FELDRAPPE	1	1

20-29+ POINT GAMES	2023-24	CAREER
HAYLEY FRANK	6	30
ASHTON JUDD	4	4
GRACE SLAUGHTER	1	1
MAMA DEMBELE	1	1
HANNAH LINTHACUM	1	1

10-REBOUND GAME	2023-24	CAREER
ASHTON JUDD	3	4
HAYLEY FRANK	1	4
GRACE SLAUGHTER	1	1

GAMES AS MIZZOU'S LEADING SCORER	2023-24
HAYLEY FRANK	10, (T3
ASHTON JUDD	4, [T2]
MAMA DEMBELE	2, (T1)
GRACE SLAUGHTER	1
HANNAH LINTHACUM	1

GAMES AS MIZZOU'S LEADING REBOUNDER	2023-24
HAYLEY FRANK	8, (T1)
ASHTON JUDD	6, (T2)
ABBY FEIT	2, (T1)
MAMA DEMBELE	2
GRACE SLAUGHTER	1,[T1]]
HILKE FELDRAPPE	1,[T1]
ANGELIQUE NGALAKULONDI	1,[T1]
ABBEY SCHREACKE	1,[T1]
HANNAH LINTHACUM	1,[T1]

GAMES WITH THE MOST POINTS OFF THE BENCH	2023-24
ABBEY SCHREACKE	10, (T1)
ABBEY FEIT	8
HANNAH LINTHACUM	1,[T1]

#### CRUNCHIN' THE NUMBERS

AFTER A WIN	5-4
AFTER A LOSS	4-3
LARGEST LEAD (HALF)	26 (VS. KANSAS CITY., DEC 21)
LARGEST DEFICIT (HALF)	13 (VS SOUTH CAROLINA, JAN 11)
LARGEST MARGIN (VICTORY	) 45 (VS. SEMO., NOV 20)
LARGEST MARGIN (DEFEA	T) 28 (VS K-STATE, DEC 9)
MOST POINTS (HALF) 51	(H1 VS VS. SOUTHERN IND., NOV 20)
FEWEST POINTS (HALF)	23 (H2 VS ALABAMA, JAN 7)
MOST POINTS (QUARTER)	29 (20 VS. SOUTHERN IND., NOV 20)
FEWEST POINTS (QUARTER	2) 6 ( Q3 VS ALABAMA, JAN 7)

# **RECORD WHEN...**

	2023-24
OVERALL	11-7
НОМЕ	8-2
AWAY	2-3
NEUTRAL	1-2
CONFERENCE	2023-24
SEC	2-3
SEC HOME	1-2
SEC AWAY	1-1
SEC TOURNAMENT	0-0
	2023-24
SCORING 59 OR BELOW	0-2
SCORING 60-69	4-2
SCORING 70-79	1-1
SCORING 80-89	4-2
SCORING 90 OR MORE	2-0
OPPONENT SCORING	2023-24
OPPONENT SCORING 59 OR BELOW	4-0
OPPONENT SCORING 60-69	6-1
OPPONENT SCORING 70-79	2-0
OPPONENT SCORING 80-89	0-3
OPPONENT SCORING 90 OR MORE	0-3
INDIVIDUAL	2023-24
MIZZOU PLAYER SCORES 20+	8-4
REBOUNDING	2023-24
OUT REBOUNDING OPPONENT	8-0
OUT REBOUNDED	3-5
EQUAL REBOUNDS	0-2
TURNOVERS	2022-24
FEWER TURNOVERS	<b>2023-24</b> 4-0
MORE TURNOVERS	7-7
EQUAL TURNOVERS	0-0
	2023-24
SHOOTING PERCENTAGE SHOOT 50% OR BETTER	5-1
SHOOT 50% OR BETTER SHOOT 45-49.9%	5-1
SHOOT 50% OR BETTER SHOOT 45-49.9% SHOOT 40-44.9%	5-1 5-2 1-1
SHOOT 50% OR BETTER SHOOT 45-49.9% SHOOT 40-44.9%	5-1
SHOOT 50% OR BETTER SHOOT 45-49.9% SHOOT 40-44.9% SHOOT 39.9% OR LESS	5-1 5-2 1-1
SHOOT 50% OR BETTER SHOOT 45-49.9% SHOOT 40-44.9% SHOOT 39.9% OR LESS <b>OPPONENT SHOOTING PERCENTAGE</b>	5-1 5-2 1-1 0-3
SHOOT 50% OR BETTER SHOOT 45-49.9% SHOOT 40-44.9% SHOOT 39.9% OR LESS OPPONENT SHOOTING PERCENTAGE OPPONENT SHOOTS 50% OR BETTER OPPONENT SHOOTS 45-49.9%	5-1 5-2 1-1 0-3 <b>2023-24</b>
SHOOT 50% OR BETTER SHOOT 45-49.9% SHOOT 40-44.9% SHOOT 39.9% OR LESS OPPONENT SHOOTING PERCENTAGE OPPONENT SHOOTS 50% OR BETTER OPPONENT SHOOTS 45-49.9% OPPONENT SHOOTS 40-44.9%	5-1 5-2 1-1 0-3 <b>2023-24</b> 0-3
SHOOT 50% OR BETTER SHOOT 45-49.9% SHOOT 40-44.9% SHOOT 39.9% OR LESS OPPONENT SHOOTING PERCENTAGE OPPONENT SHOOTS 50% OR BETTER OPPONENT SHOOTS 45-49.9% OPPONENT SHOOTS 40-44.9%	5-1 5-2 1-1 0-3 <b>2023-24</b> 0-3 0-2
SHOOT 50% OR BETTER SHOOT 45-49.9% SHOOT 40-44.9% SHOOT 39.9% OR LESS OPPONENT SHOOTING PERCENTAGE OPPONENT SHOOTS 50% OR BETTER OPPONENT SHOOTS 45-49.9% OPPONENT SHOOTS 40-44.9% OPPONENT SHOOTS 39.9% OR LESS	5-1 5-2 1-1 0-3 <b>2023-24</b> 0-3 0-2 1-2
SHOOT 50% OR BETTER	5-1 5-2 1-1 0-3 <b>2023-24</b> 0-3 0-2 1-2
SHOOT 50% OR BETTER SHOOT 45-49.9% SHOOT 40-44.9% SHOOT 39.9% OR LESS OPPONENT SHOOTING PERCENTAGE OPPONENT SHOOTS 50% OR BETTER OPPONENT SHOOTS 45-49.9% OPPONENT SHOOTS 40-44.9% OPPONENT SHOOTS 39.9% OR LESS CRUNCHIN' THE NUMBERS	5-1 5-2 1-1 0-3 <b>2023-24</b> 0-3 0-2 1-2 10-0
SHOOT 50% OR BETTER SHOOT 45-49.9% SHOOT 40-44.9% SHOOT 39.9% OR LESS OPPONENT SHOOTING PERCENTAGE OPPONENT SHOOTS 50% OR BETTER OPPONENT SHOOTS 45-49.9% OPPONENT SHOOTS 40-44.9% OPPONENT SHOOTS 39.9% OR LESS CRUNCHIN' THE NUMBERS LEADING AFTER 1Q	5-1 5-2 1-1 0-3 <b>2023-24</b> 0-3 0-2 1-2 1-2 10-0 9-2
SHOOT 50% OR BETTER SHOOT 45-49.9% SHOOT 40-44.9% SHOOT 39.9% OR LESS OPPONENT SHOOTING PERCENTAGE OPPONENT SHOOTS 50% OR BETTER OPPONENT SHOOTS 45-49.9% OPPONENT SHOOTS 40-44.9% OPPONENT SHOOTS 39.9% OR LESS CRUNCHIN' THE NUMBERS LEADING AFTER 10 TRAILING AFTER 10 TIED AFTER 10	5-1 5-2 1-1 0-3 <b>2023-24</b> 0-3 0-2 1-2 10-0 9-2 1-5
SHOOT 50% OR BETTER SHOOT 45-49.9% SHOOT 40-44.9% SHOOT 39.9% OR LESS OPPONENT SHOOTING PERCENTAGE OPPONENT SHOOTS 50% OR BETTER OPPONENT SHOOTS 45-49.9% OPPONENT SHOOTS 40-44.9% OPPONENT SHOOTS 39.9% OR LESS CRUNCHIN' THE NUMBERS LEADING AFTER 10 TRAILING AFTER 10 TIED AFTER 10 LEADING AT THE HALF	5-1 5-2 1-1 0-3 <b>2023-24</b> 0-3 0-2 1-2 10-0 9-2 1-5 1-5 1-0
SHOOT 50% OR BETTER SHOOT 45-49.9% SHOOT 40-44.9% SHOOT 39.9% OR LESS OPPONENT SHOOTING PERCENTAGE OPPONENT SHOOTS 50% OR BETTER OPPONENT SHOOTS 45-49.9% OPPONENT SHOOTS 40-44.9% OPPONENT SHOOTS 39.9% OR LESS CRUNCHIN' THE NUMBERS LEADING AFTER 10 TRAILING AFTER 10 TIED AFTER 10 LEADING AT THE HALF TRAILING AT THE HALF	5-1 5-2 1-1 0-3 <b>2023-24</b> 0-3 0-2 1-2 10-0 9-2 1-5 1-5 1-0 8-1
SHOOT 50% OR BETTER SHOOT 45-49.9% SHOOT 40-44.9% SHOOT 39.9% OR LESS OPPONENT SHOOTING PERCENTAGE OPPONENT SHOOTS 50% OR BETTER OPPONENT SHOOTS 45-49.9% OPPONENT SHOOTS 40-44.9% OPPONENT SHOOTS 39.9% OR LESS CRUNCHIN' THE NUMBERS LEADING AFTER 10 TRAILING AFTER 10	5-1 5-2 1-1 0-3 <b>2023-24</b> 0-3 0-2 1-2 10-0 9-2 1-5 1-5 1-0 8-1 3-5
SHOOT 50% OR BETTER SHOOT 45-49.9% SHOOT 40-44.9% SHOOT 39.9% OR LESS OPPONENT SHOOTING PERCENTAGE OPPONENT SHOOTS 50% OR BETTER OPPONENT SHOOTS 40-44.9% OPPONENT SHOOTS 40-44.9% OPPONENT SHOOTS 39.9% OR LESS CRUNCHIN' THE NUMBERS LEADING AFTER 10 TRAILING AFTER 10 TIED AFTER 10 LEADING AT THE HALF TRAILING AT THE HALF TRAILING AT THE HALF TIED AT THE HALF	5-1 5-2 1-1 0-3 <b>2023-24</b> 0-3 0-2 1-2 10-0 9-2 1-5 1-5 1-0 8-1 3-5 0-1
SHOOT 50% OR BETTER SHOOT 45-49.9% SHOOT 40-44.9% SHOOT 39.9% OR LESS OPPONENT SHOOTING PERCENTAGE OPPONENT SHOOTS 50% OR BETTER OPPONENT SHOOTS 45-49.9% OPPONENT SHOOTS 45-49.9% OPPONENT SHOOTS 40-44.9% OPPONENT SHOOTS 39.9% OR LESS CRUNCHIN' THE NUMBERS LEADING AFTER 10 TRAILING AFTER 10 TRAILING AFTER 10 LEADING AT THE HALF TRAILING AT THE HALF TIED AT THE HALF LEADING AFTER 30	5-1 5-2 1-1 0-3 <b>2023-24</b> 0-3 0-2 1-2 10-0 9-2 1-5 1-0 8-1 3-5 0-1 9-2
SHOOT 50% OR BETTER SHOOT 45-49.9% SHOOT 40-44.9% SHOOT 39.9% OR LESS OPPONENT SHOOTING PERCENTAGE OPPONENT SHOOTS 50% OR BETTER OPPONENT SHOOTS 45-49.9% OPPONENT SHOOTS 45-49.9% OPPONENT SHOOTS 40-44.9% OPPONENT SHOOTS 39.9% OR LESS CRUNCHIN' THE NUMBERS LEADING AFTER 10 TRAILING AFTER 10 TRAILING AFTER 10 LEADING AT THE HALF TRAILING AT THE HALF TIED AT THE HALF LEADING AFTER 30 TRAILING AFTER 30	5-1 5-2 1-1 0-3 2023-24 0-3 0-2 1-2 10-0 9-2 1-5 1-0 8-1 3-5 0-1 9-2 2-5
SHOOT 50% OR BETTER SHOOT 45-49.9% SHOOT 40-44.9% SHOOT 39.9% OR LESS OPPONENT SHOOTING PERCENTAGE OPPONENT SHOOTS 50% OR BETTER OPPONENT SHOOTS 45-49.9% OPPONENT SHOOTS 45-49.9% OPPONENT SHOOTS 40-44.9% OPPONENT SHOOTS 39.9% OR LESS CRUNCHIN' THE NUMBERS LEADING AFTER 10 TRAILING AFTER 10 TRAILING AFTER 10 TIED AFTER 10 LEADING AT THE HALF TRAILING AT THE HALF TIED AT THE HALF LEADING AFTER 30 TRAILING AFTER 30	5-1 5-2 1-1 0-3 2023-24 0-3 0-2 1-2 10-0 9-2 1-5 1-0 8-1 3-5 0-1 9-2 2-5 0-0 3-1 0-2
SHOOT 50% OR BETTER SHOOT 45-49.9% SHOOT 40-44.9% SHOOT 39.9% OR LESS OPPONENT SHOOTING PERCENTAGE OPPONENT SHOOTS 50% OR BETTER OPPONENT SHOOTS 45-49.9% OPPONENT SHOOTS 45-49.9% OPPONENT SHOOTS 40-44.9% OPPONENT SHOOTS 39.9% OR LESS CRUNCHIN' THE NUMBERS LEADING AFTER 10 TRAILING AFTER 10 TIED AFTER 10 LEADING AFTER 10 LEADING AT THE HALF TRAILING AT THE HALF TRAILING AT THE HALF TRAILING AFTER 30 TIED AFTER 30 FINAL MARGIN 1-3 FINAL MARGIN 1-14	5-1 5-2 1-1 0-3 2023-24 0-3 0-2 1-2 10-0 9-2 1-5 1-0 8-1 3-5 0-1 9-2 2-5 0-0 3-1
SHOOT 50% OR BETTER SHOOT 45-49.9% SHOOT 40-44.9% SHOOT 39.9% OR LESS OPPONENT SHOOTING PERCENTAGE OPPONENT SHOOTS 50% OR BETTER OPPONENT SHOOTS 45-49.9% OPPONENT SHOOTS 45-49.9% OPPONENT SHOOTS 40-44.9% OPPONENT SHOOTS 39.9% OR LESS CRUNCHIN' THE NUMBERS LEADING AFTER 10 TRAILING AFTER 10 TED AFTER 10 LEADING AFTER 10 TIED AFTER 10 LEADING AT THE HALF TRAILING AT THE HALF TIED AT THE HALF LEADING AFTER 30 TRAILING AFTER 30 FINAL MARGIN 1-3 FINAL MARGIN 4-10	5-1 5-2 1-1 0-3 2023-24 0-3 0-2 1-2 10-0 9-2 1-5 1-0 8-1 3-5 0-1 9-2 2-5 0-0 3-1 0-2

# SOUTHEASTERN CONFERENCE

# 2023-24 STANDINGS

	SI	EC	OVEI	RALL
	w	L	w	L
SOUTH CAROLINA	4	D	16	D
LSU	4	1	17	2
VANDERBILT	4	1	17	2
TENNESSEE	4	1	11	6
TEXAS A&M	2	2	14	З
ARKANSAS	2	2	14	5
OLE MISS	2	2	12	5
ALABAMA	2	З	15	5
MISSISSIPPI STATE	2	З	15	5
MISSOURI	2	З	11	7
FLORIDA	1	З	10	6
KENTUCKY	1	З	8	10
AUBURN	1	4	12	6
GEORGIA	1	4	10	8

# WEEKLY RANKINGS

# ASSOCIATED PRESS TOP 25 (Jan. 14)

ASSUCIATED PRESS TUP 20 (Jan. 14)				
	TEAM	RECORD	PTS	
1	SOUTH CAROLINA (36)	14-0	900	
2	IOWA	17-1	843	
З	COLORADO	15-1	814	
4	NC STATE	15-1	777	
5	UCLA	14-1	750	
6	SOUTHERN CAL	13-1	744	
7	KANSAS STATE	17-1	692	
8	STANFORD	15-2	608	
9	UCONN	14-3	597	
10	LSU	16-2	537	
11	TEXAS	16-2	515	
12	BAYLOR	14-2	492	
13	LOUISVILLE	15-2	460	
14	VIRGINIA TECH	13-3	419	
15	FLORIDA STATE	14-4	365	
16	INDIANA	14-2	351	
17	GONZAGA	16-2	345	
18	OHIO STATE	13-3	336	
19	NOTRE DAME	11-4	301	
20	UTAH	12-5	187	
21	CREIGHTON	13-3	144	
22	MARQUETTE	15-2	129	
23	NORTH CAROLINA	12-5	106	
24	IOWA STATE	12-4	80	
25	UNLV	14-1	69	
-				

# WBCA TOP 25 COACHES POLL (Jan. 16)

	TEAM	RECORD	PTS
1	SOUTH CAROLINA	16-0	800
2	IOWA	17-1	763
3	COLORADO	15-1	726
4	SOUTHERN CALIFORNIA	13-1	692
5	NORTH CAROLINA STATE	15-1	656
5	UCLA	14-1	656
7	KANSAS STATE	17-1	591
8	STANFORD	15-2	549
9	LSU	16-2	516
10	CONNECTICUT	14-3	511
11	TEXAS	16-2	449
12	LOUISVILLE	15-2	444
13	BAYLOR	14-2	406
14	VIRGINIA TECH	13-3	368
15	OHIO STATE	13-3	343
16	INDIANA	14-2	341
17	GONZAGA	16-2	308
18	FLORIDA STATE	14-4	272
19	NOTRE DAME	12-3	231
20	UTAH	12-5	187
21	CREIGHTON	13-3	159
22	MARQUETTE	15-2	135
23	UNLV	14-1	83
24	NORTH CAROLINA	12-5	57
25	SYRACUSE	14-2	47

# 2023-24 MISSOURI WOMEN'S BASKETBALL

# MIZZOU HIGHS & LOWS

INDIVIDUAL HIGHS	
POINTS	31 (Judd Nov. 9)
REBOUNDS	13 (Judd, Dec 21)
ASSISTS	14 (Dembele, Nov. 12)
STEALS	10 (Dembele Nov. 12)
FG MADE	11 (Judd Nov. 9)
3-PT MADE	7 (Judd Nov. 9 )
FREE THROWS	11 (Frank, Nov. 25)
BLOCKS	2 (Frank, Nov. 30, Feit Jan 14)
TURNOVERS	8 (Judd, Nov. 14)

# **TEAM HIGHS**

I LAM NIGHJ	
POINTS	98
POINTS (HALF)	51
POINTS (QUARTER)	29
REBOUNDS	54
ASSISTS	27
STEALS	13
FG MADE	36
FG ATTEMPTS	73
FG %	58.1 %
FREE THROW %	100%
3-PT FG MADE	16
3-PT FG ATTEMPTS	32
3-PT FG%	59.3%
BLOCKS	5
TURNOVERS	25
FOULS	29

# TEAM LOWS

POINTS	56
POINTS (HALF)	25
POINTS (QUARTER)	9
REBOUNDS	31
ASSISTS	6
STEALS	2
FG MADE	18
FG ATTEMPTS	56
FG %	29.0 %
FREE THROW %	58.3%
3-PT FG MADE	2
3-PT FG ATTEMPTS	8
3-PT FG%	14.3%
BLOCKS	0
TURNOVERS	11
FOULS	10

# **OPPONENT HIGHS & LOWS**

# TEAM HIGHS

I CAM HIUNS	
POINTS	93
POINTS (HALF)	54
POINTS (QUARTER)	36
REBOUNDS	48
ASSISTS	25
STEALS	19
FG MADE	36
FG ATTEMPTS	78
FG %	51.6 %
FREE THROW %	87.5%
3-PT FG MADE	15
3-PT FG ATTEMPTS	34
3-PT FG%	53.3%
BLOCKS	7
TURNOVERS	22
FOULS	23

# TEAM LOWS

POINTS	42
POINTS (HALF)	16
POINTS (QUARTER)	6
REBOUNDS	26
ASSISTS	6
STEALS	5
FG MADE	16
FG ATTEMPTS	60
FG %	26.1%
FREE THROW %	37.5%
3-PT FG MADE	3
3-PT FG ATTEMPTS	15
3-PT FG%	16.7%
BLOCKS	0
TURNOVERS	9
FOULS	9

TEAM

CATEGORY	GAME
WON BY 20+ POINTS	26, AT TEXAS A&M (2/20/2023)
WON BY 30+ POINTS	34, VS. SOUTHERN INDIANA (11/20/2023)
WON BY 40+ POINTS	43, VS. KANSAS CITY (12/21/2023)
LOST BY 20+ POINTS	24, VS. SOUTH CAROLINA (1/11/2024)
LOST BY 30+ POINTS	33, VS. NO.1/2 SOUTH CAROLINA (1/16/2020)
WON AN OVERTIME GAME	VS. AUBURN (72-63) (1/6/2022)
WON A DOUBLE OVERTIME GAME	VS. WESTERN ILLINDIS (72-69) (WNIT) (3/19/2003)
WON A ROAD OVERTIME GAME	AT OLE MISS (73-72) (1/20/2013)
WON HOME OVERTIME GAME	VS. AUBURN (72-63) (1/6/2022)
LOST HOME OVERTIME GAME	VS. NEBRASKA (85-90) (11/10/2019)
WON NEUTRAL OVERTIME GAME	VS. DRAKE (77-76) (NCAA TOURNAMENT) (3/22/2019)
SCORE 100+ POINTS	100, VS. OLE MISS (1/23/2017)
ALLOWED 100+ POINTS	101, AT NO.10/9 IOWA STATE (2/19/2000)
FOUR PLAYERS IN DOUBLE FIGURES	ASHTON JUDD (19), HAYLEY FRANK (17), GRACE SLAUGHTER (12), ABBY FEIT (11) AT VANDERBILT (1/14/2024)
FIVE PLAYERS IN DOUBLE FIGURES	H. FRANK (15), A. JUDD (12), G. SLAUGHTER (11), A. SCHREACKE (10), M. DEMBELE (10) VS. ALABAMA (1/7/2024)
SHOT 60% OR BETTER FROM THE FIELD	61.2% (30-49) VS. SOUTHERN ILLINDIS (12/20/2020)
SHOT 70% OR BETTER FROM THE FIELD	72.5% (50-69) VS. OKLAHOMA (1/22/1983)
SHOT 40% OR BETTER FROM BEHIND THREE-POINT LINE	40.9% (9-22) AT VANDERBILT (1/14/2024)
SHOT 50% OR BETTER FROM BEHIND THE THREE-POINT L	INE .500 (16-32) VS. SOUTHERN INDIANA (11/20/2023)
LAST TIME DID NOT MAKE A 3-POINTER	VS. DLE MISS (2/3/2022)
MADE 10+ THREE-POINTERS	10, VS. SOUTH CAROLINA (1/11/2024)
ATTEMPTED 30+ THREE-POINTERS	30, AT LSU (1/4/2024)
MADE 20+ FREE THROWS	25, AT FLORIDA (2/27/2022)
ATTEMPTED 35+ FREE THROWS	38, VS. NEBRASKA (11/10/20219)
50+ REBOUNDS IN A GAME	54, VS. KANSAS CITY (12/21/2023)
25 REBOUNDS OR LESS IN A GAME	25, VS. TENNESSEE (2/25/2021)
HAD 20+ ASSISTS	23, VS. SDUTHERN INDIANA (11/20/2023)
HAD 10+ STEALS	10, AT VANDERBILT (1/14/2024)
HAD LESS THAN 10 TURNOVERS	9, VS. WAKE FOREST (11/21/2022)

# PLAYER

CATEGORY	GAME
SCORE 40+ POINTS	42, SOPHIE CUNNINGHAM VS. WAKE FOREST (11/22/2015)
SCORED 30+ POINTS	30, HAYLEY FRANK VS. KENT STATE (11/25/2023)
TWO PLAYERS SCORE 20+ POINTS	ASHTON JUDD (26), HAYLEY FRANK (26) VS. SOUTHERN INDIANA (11/20/2023)
TWO PLAYERS WITH 10+ REBOUNDS	GRACE SLAUGHTER (10), ASHTON JUDD (10) VS. BELMONT (11/6/2023)
POSTED A DOUBLE-DOUBLE	MAMA DEMBELE (10 PTS/10 AST) VS. ALABAMA (12/21/2023)
TWO PLAYERS WITH A DOUBLE-DOUBLE	ASHTON JUDD (20 PTS, 10 REB), MAMA DEMBELE (10 PTS/12 AST) VS. MISSOURI STATE (12/6/2023)
POSTED A TRIPLE-DOUBLE	CHRISTINE FLORES (25PTS/14REB/10BLKS) VS. EASTERN ILLINOIS (12/7/2011)
LED TEAM IN PTS/REB/STL	AIJHA BLACKWELL (20PTS/20REB/2STL) VS. ALABAMA A&M (12/12/2021)
MADE 10+ FIELD GOALS	10, HAYLEY FRANK VS. GEORGIA (1/18/2024)
MADE 5+ THREE-POINTERS	5, HAYLEY FRANK AT VANDERBILT (1/14/2024)
MADE 10+ FREE THROWS	11, HAYLEY FRANK VS. KENT STATE (11/25/2023)
ATTEMPTED 10+ FREE THROWS	11, HAYLEY FRANK VS. KENT STATE (11/25/2023)
HAD 15+ REBOUNDS	18, AIJHA BLACKWELL VS. MISSISSIPPI STATE (2/20/2022)
HAD 10+ ASSISTS	12, MAMA DEMBELE VS. MISSOURI STATE (12/6/2023)
HAD 5+ STEALS	6, MAMA DEMBELE AT VANDERBILT (1/14/2024)
HAD 5+ BLOCKS	5, LADAZHIA WILLIAMS AT FLORIDA (1/28/2021)
PLAYED 40+ MINUTES	HAYLEY FRANK (40), AT VANDERBILT (1/14/2024)

# PLAYER

.

STAT	GAME
42	SOPHIE CUNNINGHAM VS. WAKE FOREST (11/22/15)
42	SOPHIE CUNNINGHAM VS. WAKE FOREST (11/22/15)
42	SOPHIE CUNNINGHAM VS. WAKE FOREST (11/22/15)
40	NANCY RUTTER AT GRACELAND (1/5/77)
41	RENEE KELLY VS. OKLAHOMA (1/25/86)
39 (2X)	LYNETTE WOODARD [KANSAS] (2/15/80) AND KAREN CANNON [PHILLIPS] (1/9/76)
17	RENEE KELLY VS. CHATTANOOGA (1/5/87)
32	JENNIE SKIMBO VS. SOUTHEASTERN LOUISIANA (11/25/79)
1.000	[13-OF-13], RENEE KELLY VS. OKLAHOMA STATE (1/14/86)
11	MORGAN EYE VS. AUBURN (1/6/13)
18	MORGAN EYE VS. AUBURN (1/6/13); AT KANSAS STATE (3/22/15)
1.000 [6-0F-6]	HANNAH SCHUCHTS VS. DUKE (11/25/18)
	[5-OF-5] - TRACY LOZIER AT NORTHERN IOWA (12/11/02)
	LINDSEY CUNNINGHAM VS. ARKANSAS (02/12/17)
17	KERENSA BARR VS. DAVIDSON (11/25/01)
21	RENEE KELLY VS. COLORADO (1/24/87)
1.000 [14-0F-14]	LISA PLUMMER VS. KANSAS (11/24/79), TRACY ELLIS VS. TENNESSEE TECH (12/12/87)
[11-OF-11]	CIERRA PORTER VS. KENTUCKY (01/30/17), CIERRA PORTER VS. ARKANSAS (2/28/19)
[11-OF-11]	HAYLEY FRANK VS. KENT STATE (11/23/23)
[10-OF-10]	SOPHIE CUNNINGHAM (3/22/19)
23	KESHA BONDS VS. MISSOURI-ST. LOUIS (1/20/97)
15	DEE-DEE POLK VS. COLORADO (3/6/84)
11	AMANDA LASSITER AT SAN DIEGO STATE (11/27/99)
	42 42 42 40 41 39 (2X) 17 32 1.000 11 18 1.000 (6-0F-6) 17 21 1.000 (14-0F-14) (11-0F-11) (11-0F-11) (11-0F-10] 23 15

# PLAYER

CATEGORY	STAT	OPPONENT
POINTS	776	JONI DAVIS (1984-85)
POINTS PER GAME	25.0	JONI DAVIS (1984-85)
FIELD GOALS MADE	326	JONI DAVIS (1984-85)
FIELD GOAL PERCENTAGE (MIN. 100 ATT.)	.612	KESHA BONDS (95-96)
3-POINT FIELD GOALS MADE	112	MORGAN EYE (2012-13)
3-PT FIELD GOALS ATTEMPTED	269	MORGAN EYE (2012-13)
3-PT PERCENTAGE (MIN. 30 ATT.)	.473	LINDEY CUNNINGHAM (2015-16)
FREE-THROWS MADE	211	NANCY RUTTER (1976-77)
FREE THROWS ATTEMPTED	280	NANCY RUTTER (1976-77)
FREE THROW PERCENTAGE (MIN. 50 ATT.)	.912	CAROLYN SAVANT (2006-07)
REBOUNDS	395	RENEE KELLY (1985-86)
REBOUND AVERAGE	13.0	AIJHA BLACKWELL (2021-22)
BLOCKED SHOTS	93	CHRISTINE FLORES (2011-12)
ASSISTS	233	DEE-DEE POLK (1983-84)
STEALS	98	AMANDA LASSITER (2000-01)

# TEAM

CATEGORY	STAT	OPPONENT
POINTS SCORED IN A HALF:	65	VS. BRADLEY (12/8/13)
FEWEST POINTS SCORED IN A HALF:	11	AT ARKANSAS [2/17/13]
POINTS BY OPPONENT IN A HALF:	66	VS. TEXAS [3/14/86]
FEWEST POINTS BY OPPONENT IN A HALF:	7	VS. SAINT LOUIS (2/12/78)
POINTS SCORED:	126	VS. BRADLEY (12/8/13)
POINTS SCORED ON HOME COURT:	126	VS. BRADLEY [12/8/13]
POINTS SCORED ON OPPONENT'S COURT:	119	AT BETHANY COLLEGE (1/3/77)
POINTS SCORED ON A NEUTRAL COURT:	103	VS. OREGON STATE AT PLAINVIEW, TEXAS (11/24/84)
POINTS SCORED IN A LOSING EFFORT:	111	VS. KANSAS [3 OTS] (1/29/83)
POINTS SCORED BY OPPONENT:	118	2X, USC (12/27/85) AND KANSAS [3 OTS] (1/29/83)
POINTS SCORED BY BOTH TEAMS:	229	VS. KANSAS [111/118 (3 OTS); [1/29/83]]
FEWEST POINTS SCORED:	33	4 TIMES, LAST VS. PRINCETON (12/18/19)
FEWEST POINTS BY OPPONENT:	21	BY BETHANY COLLEGE (1/3/77)
FEWEST POINTS (BOTH TEAMS):	63	VS. COLUMBIA COLLEGE [47-16] (11/22/74)
BIGGEST VICTORY MARGIN:	98 [119-21]	VS. BETHANY COLLEGE (1/3/77)
WORST MARGIN OF DEFEAT:	50	[118-68] VS. USC (12/27/85)
FIELD GOALS MADE:	58	VS. CLEVELAND STATE (11/17/85)
FIELD GOALS ATTEMPTED:	102	VS. BYU (12/14/85)
FIELD GOAL PERCENTAGE:	.725 [50-0F-69]	VS. OKLAHOMA (1/22/83)
3-POINT FIELD GOALS MADE:	18	VS. AUBURN (1/6/13), 18 VS. BRADLEY (12/8/13), 18, VS. FLORIDA (2/21/21)
3-POINT FIELD GOALS ATTEMPTED:	40	VS. LAMAR (12/20/15)
3-POINT FIELD GOAL PERCENTAGE (MIN. 10 ATT.):	.700	7-0F-10, AT NORTHERN IOWA (12/11/02)
FREE THROWS MADE:	38	VS. JACKSON STATE (12/28/94)
FREE THROWS ATTEMPTED:	52	VS. JACKSON STATE (12/28/94)
FREE THROW PERCENTAGE (MIN. 10 MADE):	1.000	3X, 21-OF-21 VS. OKLAHOMA (1/28/04), 10-OF-10 VS. UNF (11/20/11), 13-OF-13 AT ALABAMA (3/1/20)
REBOUNDS:	68	VS. CHICAGO STATE (12/13/91)
BLOCKED SHOTS:	14	VS. IOWA STATE (1983-84) AND VS. EASTERN ILLINOIS (12/7/11)
ASSISTS:	41	VS. CLEVELAND STATE (11/17/84)
STEALS	30	VS. MISSOURI STATE (11/22/1996)
PERSONAL FOULS	38	VS. KANSAS (1/29/1983)

# ROBIN PINGETON

#### LEADING THE WAY

Pingeton is entering her 14th season at Mizzou with four NCAA Tournament berths and 10 overall postseason appearances added to her resume during her time in Columbia.

Overall, Pingeton has led her teams to six NCAA Tournament berths and 19 postseason appearances.

#### ALL SHE HAS DONE IS WIN

She is 1-of-29 active Division-I head coaches with 500+ career wins, and just 1-of-14 at the helm of a Power Five program to reach the monumental milestone. Her 560 career victories currently rank second among active SEC head coaches.

#### RESTORE THE ROAR

Pingeton has restored a proud Mizzou Women's Basketball tradition and has recorded a 236-188 (.559) record with her teams reaching the 20-win total in four seasons.

In her first 14 seasons, she has guided the Tigers to 22 wins over top-25 teams and seven over teams ranked in the top 10.

On Dec. 30, 2021, Pingeton coached Missouri past No. 1 ranked South Carolina. The victory marked the Tigers' first win over the nation's top-seeded team in school history.

Among program history, Pingeton currently ranks second in winning percentage [.558] and victories [236], trailing only Mizzou Hall of Famer Joann Rutherford [.617, 423-261] in both categories.

# ON COURT SUCCESS

In 26 years overall as a head coach, Pingeton's career record stands at 571-345 (.623). She has led her squads to postseason play 19 times and has mentored 44 All-Conference honorees, nine All-Americans, seven Academic All-Americans and five Conference Players of the Year.

She has won three regular season conference titles, two postseason conference tournaments and has three times been named Conference Coach of the Year.

#### THE PINGETON RESUME

Before Mizzou, Pingeton spent seven years leading the Illinois State Redbirds, where she amassed a 144-81 (.640) record. During her tenure, she led Illinois State to three Missouri Valley Conference Regular Season Titles, two MVC Tournament Championships, two NCAA Tournament berths and three WNIT appearances.

Prior to Illinois State, Pingeton spent three seasons as an assistant coach at Iowa State, including the 2002-03 season as the associate head coach. During her time in Ames, the Cyclones went 66-33 and made two NCAA Tournaments and won the 2001 Big 12 Tournament title.

Pingeton started her coaching career in 1992 at St. Ambrose, her alma mater. In eight seasons she helped qualify St. Ambrose for five NAIA National Tournaments including Elite Eight berths in 1996 and 2000.

#### PINGETON PLAYING DAYS

A 1990 graduate of St. Ambrose, Pingeton stands as the school's all-time scoring leader with 2,502 points and earned All-American honors in basketball and softball. She also played three seasons of professional basketball in the Women's Basketball Association.

#### PERSONAL

Pingeton and her husband, Rich, are the proud parents of two sons, Blake, born on June 9, 2006 and Zach, born July 5, 2011. In her limited spare time, Pingeton enjoys spending time with her family on their boat and playing golf.





PERSONAL INFORMATION Born: July 9, 1968 Hometown: Atkins, Iowa Husband: Rich Children: Blake, Zach Education: St. Ambrose, 1990 Twitter @CoachPingeton Instagram @CoachPingeton

# COACHING CAREER

YEAR	SCHOOL	POSITION
1992-00	St. Ambrose	Head Coach
2000-03	Iowa State	Associate Coach
2003-10	Illinois State	Head Coach
2010-pres.	Missouri	Head Coach

# HEAD COACHING RECORD

				REGORD
YEAR	SCHOOL	OVERALL	CONF.	NOTABLE
1992-93	St. Ambrose	22-8 (.733)	22-8	MCC Tournament
1993-94	St. Ambrose	25-7 (.791)	10-2	NAIA First Round
1994-95	St. Ambrose	19-11 (.633)	0-0	N/A
1995-96	St. Ambrose	29-6 (.829)	14-0	NAIA Elite Eight
1996-97	St. Ambrose	27-7 [.794]	10-2	NAIA First Round
1997-98	St. Ambrose	19-15 (.559)	8-2	NAIA Sweet 16
1998-99	St. Ambrose	30-7 (.811)	11-1	NAIA Elite Eight
2003-04	Illinois State	16-13 (.552)	9-9	MVC Tournament
2004-05	Illinois State	13-18 (.419)	7-11	MVC Tourn. Champs, NCAA First Rd.
2005-06	Illinois State	12-16 (.429)	7-11	MVC Tournament
2006-07	Illinois State	22-11 (.667)	13-5	WNIT First Round
2007-08	Illinois State	26-7 (.788)	13-5	MVC Tourn. Champs, NCAA First Rd.
2008-09	Illinois State	27-8 [.771]	15-3	MVC Reg. Sea. Champs., WNIT Semi-Finals
2009-10	Illinois State	28-8 (.778)	16-2	MVC Reg. Sea. Champs., WNIT Semi-Finals
2010-11	Missouri	13-18 (.419)	5-11	Big 12 Tournament
2011-12	Missouri	13-18 (.419)	2-16	Big 12 Tournament
2012-13	Missouri	17-15 (.531)	6-10	WNIT First Round
2013-14	Missouri	17-14 (.548)	6-10	WNIT First Round
2014-15	Missouri	19-14 (.576)	7-9	WNIT Quarterfinals
2015-16	Missouri	22-10 (.688)	8-8	NCAA Second Round
2016-17	Missouri	22-11 (.667)	11-5	NCAA Second Round
2017-18	Missouri	24-8 (.750)	11-5	NCAA First Round
2018-19	Missouri	24-11 (.647)	10-6	NCAA Second Round
2019-20	Missouri	9-22 (.290)	5-11	SEC Tournament
2020-21	Missouri	9-13 (.409)	5-9	WNIT First Round
2021-22	Missouri	18-13 (.581)	7-9	WNIT First Round
2022-23	Missouri	18-14 (.562)	6-10	WNIT Second Round
2023-24	Missouri	9-7 (.692)	-	-
TOTALS	Missouri	236-188	91-12	2
	Career	571-345	246-6	4

#### **CHRIS BRACEY** ASSISTANT COACH

SIXTH SEASON • WEST TEXAS A&M (0.3

PRESTON BEVERYLY

ASSISTANT COACH

quarterfinals.

director.

FIRST SEASON • VMI '06

- · In his sixth season as an assistant coach on Robin Pingeton's staff since joining the program prior to the 2018-19 season.
- Bracey spent eight seasons playing professional basketball in Europe before returning to his hometown of Chicago to coach high school basketball for five years.
- Bracey graduated with a Bachelor of Arts in Criminal Justice from West Texas A&M University and obtained a Master's of Arts in Teaching from National Louis University.

· An experienced veteran in the coaching realm with over 15

years spent on the sidelines, Beverley came to the Tigers after

two seasons as the head coach of Evangel where he led the

Valor to consecutive appearances in the Heart Tournament

Beverly spent the 2019-20 season as an assistant at Hofstra.

From 2015-19. Beverly coached at Richard Bland College of

William & Mary while also working as the assistant athletic









#### **JULIA FORD** SPECIAL ASSISTANT TO THE HEAD COACH FIRST SEASON · BENTLEY '20

- Spent last season as an assistant coach at Coastal Carolina last season. With the Chanticleers, she led the development of two All-Sun Belt honorees.
- Served as a graduate assistant for two seasons at Clemson.
- Ford played basketball at Bentley University under Hall of Fame coach Barbara Stevens.
- Brother Andrew works in the Brooklyn Nets front office. Dad Dave coached at Mannahattan and Niagara, Uncle Sean is the USA Basketball National Team Director. Brother Dave is the director of operations for the WCC.



# CHANTE STONEWALL **GRADUATE ASSISTANT**

SECOND SEASON • DEPAUL '20

- In her second season on the Mizzou women's basketball staff as a graduate assistant after joining the program in May of 2022.
- A decorated athletes at DePaul, Stonewall closed her career with All-America Honorable Mention acclaim (AP. WBCA. USBWA) as well as All-Big East First Team and Defensive Player of Year honors. She led the 2020 DePaul squad in scoring (17.4 PPG) on a roster that ranked No. 2 nationally in points per game. assists and made 3-pointers per game.

Played professional basketball overseas in France and Hungary.



#### LONDON FOSTER **GRADUATE ASSISTANT** FIRST SEASON • AVILA '23

- Foster begins her first season at Missouri after joining the Tigers as a graduate assistant in August of 2023.
- Spent the last four years playing collegiately at Avila University in Kansas City, Mo.
- Prior to Avila, she had a pair of one-year stints at John A. Logan College and the College of Wooster, respectively.
- A 2023 graduate of Avila, Foster holds a bachelor's of science in kinesioloav.









# **JASMINE JAMES** ASSISTANT COACH

SECOND SEASON • GEORGIA '13

- Enters her second season as an assistant coach for the University of Missouri women's basketball staff.
- 2013 WNBA Draft pick and had a four-year professional career. As a collegiate player, James was a freshman All-American during the 2009-10 season at Georgia. She went on to earn second team All-SEC honors during the 2012-13 season.
- Spent two seasons on staff at Tennessee Tech, leading the Golden Eagles to Ohio Valley Conference Tournament Championship in 2022.

# JENNY PUTNAM

# DIRECTOR OF BASKETBALL OPERATIONS

14th SEASON • ST. AMBROSE 'O1

- · Spent 14 years as an assistant coach on Robin Pingeton's staff. Transitioned to the role of Director of Basketball Operations
- prior to the season. Recognized as a top recruiter, Putnam was instrumental in
- recruiting and signing Mizzou's heralded 2015 freshman class that was ranked 17th nationally by Prospect Nation.
- Played collegiately at St. Ambrose under Pingeton.
- A native of Moline, III., Putnam has three sons, Jack, Tyler and Callen.

# WINSON TAM

HEAD VIDEO COORDINATOR

- FIRST SEASON DREXEL '20
- · Came to Mizzou in August after two years as a video assistant with the WNBA team Seattle Storm under the fame coach Noelle Quinn.
- Tam spent one year at Villanova University, where he contributed to the women's basketball team under head coach Denise Dillon.
- A 2020 graduate of Drexel University, Tam received a bachelor's degree in sport management while he served as a team manager for the women's basketball team.
- A native of Hong Kong, Tam is trilingual, speaking English, Cantonese and Mandarin Chinese.

#### HALEY TROUP **GRADUATE ASSISTANT**

FIRST SEASON • MISSOURI '23

- In her sixth season with the Missouri Women's Basketball since starting her playing career during the 2017-18 season.
- Led the Tigers to 101 wins, a feat that ranks third-all in Missouri history, four postseason appearances and two trips to the NCAA Tournament, Was a member of back-to-back 24-win seasons from 2017-19
- A two-time graduate of Missouri, Troup holds a master's of education with an emphasis in positive coaching and a bachelor's degree in parks. recreation, sport and tourism with an emphasis in sport management.

# ALLISON MOSEL ATHLETIC TRAINER

- 12TH SEASON DAKOTA WESLEYAN '01
- Came to Mizzou in the Fall 2012 to serve as the athletic trainer for women's basketball. She was promoted to a senior associate director of sports medicine role in fall 2021.
- Serves on the SEC Sports Medicine Scholarship Committee, Mizzou Athletics Committee on Inclusive Excellence (MAICE), Tiger Leadership Institute.
- Holds a master's dregree (MSEd.) in health and physical education From Northwest Missouri State.

# TYLER STUART

ASSISTANT DIRECTOR ATHLETIC PERFORMANCE THIRD SEASON • ANDERSON UNIVERSITY '07

- Joined the University of Missouri Athletic Performance staff in the summer of 2021 as an assistant athletic performance Coach.
- Stuart came to Mizzou following one season at the University of Cincinnati, where he worked with men's basketball and tennis.
  - Served three seasons (2017-20) as the director of strength and conditioning for the University of New Mexico's men's basketball program
- He is married to Elizabeth Stuart, a registered dietitian with Mizzou Football, and the couple has two sons; Jack and Graham.

# ALYSSA BLAIR

# SPORT ADMINISTRATOR (SECONDARY) SECOND SEASON · FGCU '21

- · Came to Mizzou in May of 2021 as Assistant Director of the Tiger Scholarship Fund, promoted to Director of TSF in August.
- In her first season serving as the secondary sport administrator for the women's basketball program.
- Two time graduate of Florida Gulf Coast University with a bachelors degree in accounting and masters of business administration in data analytics
- Played collegiately at FGCU from 2017-21. Finished 14th on the program's career games played list.



# TOBY LOWE

ASSOCIATE DIRECTOR OF STRATEGIC COMMUNICATION SECOND SEASON • MISSOURI '20

- · Enters his second season as the primary communication's contact for the women's basketball program.
- Prior to arriving in Columbia, he served as a communications assistant with the Louisiana Ragin' Caiuns overseeing the men's basketball program and a secondary role with the football program.
- Worked as a graduate assistant with VCU Athletics in 2020-21 while obtaining a masters of Sport Leadership.
- A 2020 graduate of Mizzou with a bachelor's of arts in journalism with an emphasis in strategic communication.





# **RACHEL BLUNT** SPORT ADMINISTRATOR

SECOND SEASON • SEMO '09

- · Served as the Deputy Athletic Director/Administration and Senior Woman Administrator at Central Michigan University
- Assistant AD/Compliance at Southeast Missouri State University from 2013-16.
- Blunt played four years of basketball at SEMO, helping the Redhawks to back-to-back Ohio Valley Conference Championships in 2007 and 2008. She has two degrees from SEMO, earning a bachelor's degree in sport management in 2009 and a master's in finance in 2011.

# **JESSICA BUSER**

#### ACADEMIC SERVICES SEVENTH SEASON • NEBRASKA

- · Joined the Mizzou Made Academics staff in June 2017 and currently serves as Assistant Director.
- Previously held the position of Tutoring and Retention Coordinator at the University of Iowa and has also worked with the tutoring program in Athlete Services at Kansas State University.
- Earned BA and MA degrees from the University of Nebraska-Lincoln and was a graduate instructor for six years at Florida State University, Jessica and her husband Patrick have two children. Henry and Emilia.



# CARSON LUTTENEGGER

ASSISTANT DIRECTOR OF MARKETING SECOND SEASON • IOWA STATE '22

- In his second season with the Tigers and first year with the Mizzou women's basketball program serving as the marketing coordinator.
- Previously worked as an athletic marketing intern at Iowa State from 2021-22
- Graduated from ISU with a bachelors of science logistics, materials, and supply chain management



# **GRACE SLAUGHTER**

# 2023-24 MISSOURI WOMEN'S BASKETBALL

📢 GUARD • 6-2 • FRESHMAN • HEALTH SCIENCES • GRAIN VALLEY, MO.

# y @graciekkay10 🛛 🞯 @grace.sslaughter

# • 2023 MISSOURI GATORADE PLAYER OF THE YEAR

- MCDONALDS ALL-AMERICAN
- WON GOLD AS A MEMBER OF THE 2021 U16 JR. OLYMPIC TEAM
- MISSOURI CLASS 6 PLAYER OF THE YEAR
- FOUR-TIME ALL-STATE HONOREE / FOUR-TIME ALL-DISTRICT AND ALL-CONFERENCE HONOREE
- MBCA CLASS 6 MISS MISSOURI SHOW-ME BASKETBALL
- ALL-TIME LEADING SCORER AT GRAIN VALLEY WITH 2,575 POINTSS
- THE FIRST TIGER TO RECORD A DOUBLE-DOUBLE IN A COLLEGIATE DEBUT SINCE SOPHIE CUNNINGHAM DID SO ON NOV. 13, 2015

• FIRST TIGER SINCE SOPHIE CUNNINGHAM TO SCORE DOUBLE-DIGIT POINTS FOR THE FOURTH STRAIGHT GAME TO START HER TIGER CAREER

• FIRST TRUE-FRESHMAN TO SCORE IN DOUBLE-FIGURES IN SEVEN OF HER FIRST NINE GAMES SINCE HAY-

#### \_\_\_\_\_ LEY FRANK

					GAM	E-BY-	GAM	E ST/	ATS							
OPPONENT	DATE	ST.	MIN	PTS	REB	AST	STL	BLK	T/0	FG	FG%	3PT	3P%	FT	FT%	PF
VS. BELMONT	11/6/23	*	39	10	10	0	0	0	2	5-12	41.7	0-3	0.0	0-0	0.0	0
VS. INDIANA STATE	11/9/23	*	27	17	2	1	0	0	З	6-11	54.5	2-4	50.0	3-3	100.0	1
AT ST. LOUIS	11/12/23	*	38	21	0	0	0	0	2	9-12	75.0	3-4	75.0	0-0	0.0	З
VS. NORTH ALABAMA	11/14/23	*	34	13	8	2	0	0	З	6-14	42.9	0-1	0.0	1-1	100.0	0
VS. SOUTHERN INDIANA	11/20/23	*	24	6	5	4	0	0	2	2-8	25.0	0-2	0.0	2-2	100.0	1
TENNESSEE TECH	11/24/23	*	38	18	З	1	0	0	2	8-8	100.0	2-2	100.0	0-0	0.0	1
KENT STATE	11/25/23	*	36	7	4	2	0	0	1	3-12	25.0	1-7	14.3	0-0	0.0	0
AT VIRGINIA	11/30/23	*	40	17	З	2	0	0	З	6-9	66.7	3-5	60.0	2-2	100.0	1
VS. SEMO	12/2/23	*	25	11	5	0	0	0	2	5-8	62.5	1-3	33.3	0-0	0.0	1
VS. MISSOURI STATE	12/6/23	*	25	7	1	0	0	0	1	3-8	37.5	1-1	100.0	0-0	0.0	0
KANSAS STATE	12/9/23	*	29	6	2	0	0	0	1	2-10	20.0	2-7	28.6	0-0	0.0	1
AT ILLINDIS	12/17/23	*	34	8	4	0	2	0	2	4-9	44.4	0-3	0.0	0-0	0.0	1
VS. KANSAS CITY	12/21/23	*	28	6	З	0	0	0	0	3-7	42.9	0-1	0.0	0-0	0.0	0
AT LSU	1/4/24	*	25	7	0	1	0	0	1	3-7	42.9	1-2	50.0	0-0	0.0	1
VS. ALABAMA	1/7/24	*	25	11	1	0	1	0	З	5-7	71.4	1-3	33.3	0-0	0.0	2
VS. SOUTH CAROLINA	1/11/24	*	36	12	2	1	0	0	1	4-11	36.4	2-2	100.0	2-2	100.0	0
AT VANDERBILT	1/14/24	*	31	12	2	1	0	0	0	5-9	55.6	2-3	66.7	0-2	0.0	0
VS. GEORGIA	1/18/24	*	37	16	4	2	1	0	З	6-10	60.0	3-3	100.0	1-2	50.0	2
AT. KENTUCKY	1/21/24		-	-	-	-	-	-	-	-	-	-	-	-	-	-
VS. TEXAS A&M	1/25/24		-	-	-	-	-	-	-	-	-	-	-	-	-	-
VS. ARKANSAS	1/28/24		-	-	-	-	-	-	-	-	-	-	-	-	-	-
AT TENNESSEE	2/4/24		-	-	-	-	-	-	-	-	-	-	-	-	-	-
AT SOUTH CAROLINA	2/8/24		-	-	-	-	-	-	-	-	-	-	-	-	-	-
VS. AUBURN	2/11/24		-	-	-	-	-	-	-	-	-	-	-	-	-	-
AT ARKANSAS	2/18/24		-	-	-	-	-	-	-	-	-	-	-	-	-	-
AT FLORIDA	2/22/24		-	-	-	-	-	-	-	-	-	-	-	-	-	-
VS. OLE MISS	2/26/24		-	-	-	-	-	-	-	-	-	-	-	-	-	-
VS. VANDERBILT	2/29/24		-	-	-	-	-	-	-	-	-	-	-	-	-	-
AT MISSISSIPPI STATE	3/3/24		-	-	-	-	-	-	-	-	-	-	-	-	-	-

#### MINUTES

SEASON: 40, VS. VIRGINIA (11/30/23) CAREER: 40, VS. VIRGINIA (11/30/23)

								CARE	ER STAT	S								
SEASON	G-GS	MIN	MPG	FG-A	FG%	3FG-A	3FG%	FT-A	FT%	0	D	REB / AVG	PF	FO	AST / TO	BS / S	ТР	AVG.
2023-24	18-18	570	31.7	85-172	.494	24-56	.429	11-14	.786	15	44	59 / 3.3	15	0	17/32	0/4	205	11.4
TOTALS	18-18	570	31.7	85-172	.494	24-56	.429	11-14	.786	15	44	59 / 3.3	15	0	17 / 32	0/4	205	11.4



#### SEASON/CAREER HIGHS

#### POINTS

SEASON: 21, VS. SLU (11/12/23)	
CAREER: 21, VS. SLU (11/12/23)	

#### FIELD GOALS

SEASON: 9,	VS. SLU (11/12/23)	
CAREER: 9,	VS. SLU (11/12/23)	

#### **FIELD GOAL ATTEMPTS**

SEASON: 14, VS. NORTH ALABAMA (11/14/23) CAREER: 14, VS. NORTH ALABAMA (11/14/23)

#### **3-POINTERS**

SEASON: 3 (3X), LAST VS. GEORGIA (1/18/24) CAREER: 3 (3X), LAST VS. GEORGIA (1/18/24)

#### **3-POINT ATTEMPTS**

SEASON: 7 (2X), LAST VS. KANSAS STATE (12/9/23) CAREER: 7(2X), LAST VS. KANSAS STATE (12/9/23)

#### FREE THROWS

SEASON: 3, VS. INDIANA STATE [11/9/23] CAREER: 3, VS. INDIANA STATE [11/9/23]

#### FREE THROW ATTEMPTS

SEASON: 3, VS. INDIANA STATE (11/9/23) CAREER:3, VS. INDIANA STATE (11/9/23)

#### ASSISTS

SEASON: 4, VS. SOUTHERN INDIANA (11/20/23) CAREER: 4. VS. SOUTHERN INDIANA (11/20/23)

#### BLOCKS

SEASON: CAREER:

#### REBOUNDS

SEASON: 10, VS. BELMONT (11/6/23) CAREER:10, VS. BELMONT (11/6/23)

#### STEALS

SEASON: 2, AT ILLINOIS (12/17/23) CAREER: 2, AT ILLINOIS (12/17/23)

# **DE'MYLA BROWN**

**SEASON/CAREER HIGHS** 

POINTS SEASON: CAREER: 22, VS. MIZZOU (12/22/21)

# FIELD GOALS

SEASON: CAREER: 9, VS. MIZZOU (12/22/21)

#### FIELD GOAL ATTEMPTS

SEASON: CAREER: 21 VS. MIZZOU (12/22/21)

#### **3-POINTERS**

SEASON: CAREER: 3 (3x), LAST AT PENN STATE (1/16/22

#### **3-POINT ATTEMPTS**

SEASON: CAREER: 8 (2x), LAST VS. OHIO STATE (1/6/22)

# FREE THROWS

SEASON: CAREER: 6 (2x), LAST VS. PURDUE (1/20/22)

#### FREE THROW ATTEMPTS

SEASON: CAREER: 6 (2x), LAST VS. PURDUE (1/20/22

# ASSISTS

SEASON: CAREER: 4 (3x), LAST AT PENN STATE (1/16/22)

#### BLOCKS

SEASON: CAREER: 1 (3x), LASTVS. FLORIDASTATE (11/19/22

# REBOUNDS

SEASON:

# CAREER: 5, AT OHIO STATE (1/6/22)

STEALS

# CAREER: 5, AT PENN STATE (1/16/22)

# MINUTES

SEASON: CAREER: 32, VS. MIZZOU (12/22/21)

# • JOINED MISSOURI IN THE OFFSEASON FROM HOUSTON • AVERAGED 5.9 POINTS AND 2.1 REBOUNDS LAST SEASON FOR THE COUGARS

• INELIGIBLE FOR THE 2023-24 SEASON DUE TO NCAA TRANSFER REGULATIONS

- NJCAA ALL-AMERICAN AT CHIPOLA COLLEGE
- 2021 FCSAA STATE/NJCAA DISTRICT VIII TOURNAMENT MVP
- MCDONALD'S ALL-AMERICAN NOMINEE

💓 @demylabrown

• TWO-TIME ARKANSAS ALL-STATE (2018 & 2019)

				GAMI	E-BY-	GAM	IE ST	ATS							
OPPONENT	DATE	ST. MIN	PTS	REB	AST	STL	BLK	T/0	FG	FG%	3PT	3P%	FT	FT%	PF
VS. BELMONT	11/6/23	-	-	-	-	-	-	-	-	-	-	-	-	-	-
VS. INDIANA STATE	11/9/23	-	-	-	-	-	-	-	-	-	-	-	-	-	-
AT ST. LOUIS	11/12/23	-	-	-	-	-	-	-	-	-	-	-	-	-	-
VS. NORTH ALABAMA	11/14/23	-	-	-	-	-	-	-	-	-	-	-	-	-	-
VS. SOUTHERN INDIANA	11/20/23	-	-	-	-	-	-	-	-	-	-	-	-	-	-
TENNESSEE TECH	11/24/23	-	-	-	-	-	-	-	-	-	-	-	-	-	-
KENT STATE	11/25/23	-	-	-	-	-	-	-	-	-	-	-	-	-	-
AT VIRGINIA	11/30/23	-	-	-	-	-	-	-	-	-	-	-	-	-	-
VS. SEMO	12/2/23	-	-	-	-	-	-	-	-	-	-	-	-	-	-
VS. MISSOURI STATE	12/6/23	-	-	-	-	-	-	-	-	-	-	-	-	-	-
KANSAS STATE	12/9/23	-	-	-	-	-	-	-	-	-	-	-	-	-	-
AT ILLINOIS	12/17/23	-	-	-	-	-	-	-	-	-	-	-	-	-	-
VS. KANSAS CITY	12/21/23	-	-	-	-	-	-	-	-	-	-	-	-	-	-
AT LSU	1/4/24	-	-	-	-	-	-	-	-	-	-	-	-	-	-
VS. ALABAMA	1/7/24	-	-	-	-	-	-	-	-	-	-	-	-	-	-
VS. SOUTH CAROLINA	1/11/24	-	-	-	-	-	-	-	-	-	-	-	-	-	-
AT VANDERBILT	1/14/24	-	-	-	-	-	-	-	-	-	-	-	-	-	-
VS. GEORGIA	1/18/24	-	-	-	-	-	-	-	-	-	-	-	-	-	-
AT. KENTUCKY	1/21/24	-	-	-	-	-	-	-	-	-	-	-	-	-	-
VS. TEXAS A&M	1/25/24	-	-	-	-	-	-	-	-	-	-	-	-	-	-
VS. ARKANSAS	1/28/24	-	-	-	-	-	-	-	-	-	-	-	-	-	-
AT TENNESSEE	2/4/24	-	-	-	-	-	-	-	-	-	-	-	-	-	-
AT SOUTH CAROLINA	2/8/24	-	-	-	-	-	-	-	-	-	-	-	-	-	-
VS. AUBURN	2/11/24	-	-	-	-	-	-	-	-	-	-	-	-	-	-
AT ARKANSAS	2/18/24	-	-	-	-	-	-	-	-	-	-	-	-	-	-
AT FLORIDA	2/22/24	-	-	-	-	-	-	-	-	-	-	-	-	-	-
VS. OLE MISS	2/26/24	-	-	-	-	-	-	-	-	-	-	-	-	-	-
VS. VANDERBILT	2/29/24	-	-	-	-	-	-	-	-	-	-	-	-	-	-
AT MISSISSIPPI STATE	3/3/24				_	_	_	_			_	-	_	_	

#### **CAREER STATS** SEASON G-GS MIN MPG FG-A FG% 3FG-A 3FG% FT-A FT% D REB / AVG PF FO AST / TO BS/S AVG. 0 ΤР 2019-20 14-0 73 5.2 7-20 .350 3-10 .300 7-8 .875 1 7 8/0.6 5 Ο 6/7 1/8 24 1.7 2021-22 27-12 568 21.0 68-236 .288 24-89 .270 58-70 .829 46 53/2.0 53 п 39 / 38 1/30 218 7.6 2022-23 14-0 238 17.0 30-83 .361 10-36 .278 13-18 .722 6 23 29/2.1 26 0 11/18 1/16 7.1 83 2023-24 878 15.7 105-339 37-135 .274 78-96 90 / 1.6 56 / 63 3/54 55-12 .310 .813 14 76 84 0 325 TOTALS 5.5

# @ @demylabrown\_5

📢 😡 GUARD • 5-7 • GRADUATE • JOURNALISM • NORTH LITTLE ROCK, ARK./ HOUSTON

# **MAMA DEMBELE**

# 

#### SEASON/CAREER HIGHS

#### POINTS

SEASON: 20, AT ILLINOIS (12/17/23) CAREER: 20, AT ILLINOIS (12/17/23)

# FIELD GOALS

SEASON: 8 (2X), LAST AT. ILLINOIS (12/17/23) CAREER: 8 (2X), LAST AT. ILLINOIS (12/17/23)

# FIELD GOAL ATTEMPTS

SEASON: 15, AT. ILLINOIS (12/17/23) CAREER: 15, AT. ILLINOIS (12/17/23)

#### **3-POINTERS**

SEASON: 2, VS. TENNESSEE TECH (11/24/23) CAREER: 3, VS. ARKANSAS (1/9/22)

#### **3-POINT ATTEMPTS**

SEASON: 4, VS. SOUTHERN INDIANA (11/20/23) CAREER: 4(5x), LASTVS. SOUTHERNINDIANA (11/20/23)

#### FREE THROWS

SEASON: 5 (2X), LAST VS. KANSAS STATE (12/9/23) CAREER: 9, AT FLORIDA (2/27/22)

#### FREE THROW ATTEMPTS

SEASON: 6 (3X), LAST AT. LSU (1/4/24) CAREER: 10, AT FLORIDA (2/27/22)

#### ASSISTS

SEASON: 14, VS. SLU (11/12/23) CAREER: 14, VS. SLU (11/12/23)

# BLOCKS

SEASON: CAREER: 1 (3x), LAST VS. MURRAY STATE (11/11/21)

#### REBOUNDS

SEASON: 9, VS. GERGIA (1/18/24) CAREER: 9, VS. GERGIA (1/18/24)

#### STEALS

SEASON: 10, VS. NORTH ALABAMA (11/14/23) CAREER: 10, VS. NORTH ALABAMA (11/14/23)

#### MINUTES

SEASON: 41, AT VIRGINIA (11/30/23) CAREER: 44, VS. SOUTH CAROLINA (12/30/21)

•	•	•	•	1	•	•	•	•	•	٠	•	•		•	1	•	•	٠	•	•	1	•	•	•	•	•	•	•	•	•	1	•	•	•	•	•	• •	•	•	•	•	• •	•	• •	•	• •	•	•	• •	•	•	•	•	٠	• •	•	•	•	• •	•	•	•	٠	•

# 🞯 @mamadembele\_4

• 2023 ARTHUR ASHE JR. SPORTS SCHOLAR AWARD

- FLUENT IN FIVE LANGUAGES ENGLISH, SPANISH, FRENCH, CATALAN AND BAMBARA
- FINISHED TOP 15 IN SEC AND LED MIZZOU WITH 3.0 ASSISTS PER GAME LAST SEASON
  - LED SPAIN TO A GOLD MEDAL AT THE 2022 U18 EUROPEAN CHAMPIONSHIPS
  - 2020-21 ALL-SEC FRESHMAN TEAM

• HELPED LEAD SPAIN TO A BRONZE MEDAL FINISH AND EARNED ALL-STAR RECOGNITION AT THE 2018 U16 EUROPEAN CHAMPIONSHIPS

RECORDED 10 STEALS VERSUS NORTH ALABAMA, MARKING THE MOST STEALS BY A TIGER IN A GAME, AND

IS THE SECOND-MOST IN A GAME IN PROGRAM HISTORY.

• RECORDED SIX ASSISTS AGAINST KANSAS STATE TO MOVE INTO TO SEVENTH PLACE ALL-TIME IN PROGRAM HISTORY IN ASSISTS.

DPPONENT         DATE         ST.         MIN         PTS         REB         AST         ST.         BLK         T/O         FG         FG%         3PT         3P%         FT         FT           VS. BELMONT         11/6/23         *         31         15         4         5         2         0         1         5-7         71.4         0-1         0.0         5-6         83.           VS. SELMONT         11/9/23         *         20         4         4         7         3         0         6         0-2         0.0         0-0         0.0         4-4         10           AT ST. LOUIS         11/12/23         *         33         13         8         14         3         0         6         6-14         42.9         0.0         1-2         50.           VS. NORTH ALABAMA         11/12/23         *         24         12         4         4         10         0         3         5-11         45.5         1-3         33.3         1-2         50.           VS. SOUTHERN INDIANA         11/20/23         *         28         10         2         2-10         20.0         0.0         0.0         0.0         0.0								ATS	IE ST/	GAM	E-BY-	GAME					<u>.</u>
VS. INDIANA STATE       11/9/23       *       20       4       4       7       3       0       6       0-2       0.0       0-0       0.0       4-4       100         AT ST. LOUIS       11/12/23       *       33       13       8       14       3       0       6       6-14       42.9       0-3       0.0       1-2       50         VS. NORTH ALABAMA       11/12/23       *       24       12       4       4       10       0       3       5-11       45.5       1-3       33.3       1-2       50         VS. NORTH ALABAMA       11/20/23       *       22       10       2       9       2       0       2       4-8       50.0       2-4       50.0       0-0       0.0         VS. SOUTHERN INDIANA       11/20/23       *       38       18       3       1       0       0       2       8-8       100.0       2-2       100.0       0-0       0.0       2-2       100.0       0-0       0.0       2-2       100.0       0-0       0.0       2-2       100.0       0-0       0.0       2-2       100.0       0-0       0.0       0-0       0.0       0.0       0-0 <td< th=""><th>PF</th><th>FT%</th><th>FT</th><th>3P%</th><th>3PT</th><th>FG%</th><th>FG</th><th>T/0</th><th>BLK</th><th>STL</th><th>AST</th><th>REB</th><th>PTS</th><th>MIN</th><th>ST.</th><th>DATE</th><th>1</th></td<>	PF	FT%	FT	3P%	3PT	FG%	FG	T/0	BLK	STL	AST	REB	PTS	MIN	ST.	DATE	1
AT ST. LOUIS       11/12/23 * 33       13       8       14       3       0       6       6-14       42.9       0-3       0.0       1-2       50         VS. NORTH ALABAMA       11/12/23 * 24       12       4       4       10       0       3       5-11       45.5       1-3       33.3       1-2       50         VS. SOUTHERN INDIANA       11/20/23 * 22       10       2       9       2       0       2       4-8       50.0       2-4       50.0       0-0       0.0         TENNESSEE TECH       11/25/23 * 39       6       4       4       2       0       3       2-7       28.6       0-0       0.0       2-2       100.0       0-0       0.0         AT VIRGINIA       11/30/23 * 41       6       6       7       3       1       2       2-10       20.0       0-0       0.0       2-2       100.0         VS. SEMO       12/2/23 * 20       0       6       3       3       0       1       0-2       0.0       0-0       0.0       2-2       100.0         VS. MISSOURI STATE       12/8/23 * 34       11       4       6       2       0       2       3-7       42.9	4	83.3	5-6	0.0	0-1	71.4	5-7	1	0	2	5	4	15	31	*	11/6/23	VS. BELMONT
VS. NORTH ALABAMA       11/14/23       *       24       12       4       4       10       0       3       5-11       45.5       1-3       33.3       1-2       50.0         VS. SOUTHERN INDIANA       11/20/23       *       22       10       2       9       2       0       2       4-8       50.0       2-4       50.0       0-0       0.0         TENNESSEE TECH       11/24/23       *       38       18       3       1       0       0       2       8-8       100.0       2-2       100.0       0-0       0.0         AT VIRGINIA       11/30/23       *       41       6       6       7       3       1       2       2-10       20.0       0-0       0.0       2-2       100.0         VS. SEMO       12/2/23       *       20       0       6       3       3       0       1       0-2       0.0       0-0       0.0       2-2       100.0         VS. MISSOURI STATE       12/6/23       *       27       10       8       12       3       8-15       53.3       0-3       0.0       0-0       0.0       5-6       83.3         AT ILLINDIS       12/17/23	) 2	100.0	4-4	0.0	0-0	0.0	0-2	6	0	З	7	4	4	20	*	11/9/23	VS. INDIANA STATE
VS. SOUTHERN INDIANA       11/20/23       *       22       10       2       9       2       0       2       4-8       50.0       2-4       50.0       0-0       0.1         TENNESSEE TECH       11/24/23       *       38       18       3       1       0       0       2       8-8       100.0       2-2       100.0       0-0       0.1         AT VIRGINIA       11/25/23       *       39       6       4       4       2       0       3       2-7       28.6       0-0       0.0       2-2       100.0         AT VIRGINIA       11/30/23       *       41       6       6       7       3       1       2       2-10       20.0       0-0       0.0       2-2       100.0         VS. SEMO       12/2/23       *       20       0       6       3       3       0       1       0-2       0.0       0-0       0.0       0-0       0.0       2-2       100         VS. SEMO       12/2/23       *       34       11       4       6       2       0       3       8-15       53.3       0-3       0.0       0-0       0.0       5.6       83.3	5	50.0	1-2	0.0	0-3	42.9	6-14	6	0	З	14	8	13	33	*	11/12/23	AT ST. LOUIS
TENNESSEE TECH       11/24/23 * 38       18       3       1       0       0       2       8-8       100.0       2-2       100.0       0-0       0.1         30       AT VIRGINIA       11/25/23 * 39       6       4       4       2       0       3       2-7       28.6       0-0       0.0       2-2       100.0       0-0       0.1         41       11/30/23 * 41       6       6       7       3       1       2       2-10       20.0       0-0       0.0       2-2       100.0         VS. SEM0       12/2/23 * 20       0       6       3       3       0       1       0-2       0.0       0-0       0.0       2-2       100.0         VS. MISSOURI STATE       12/6/23 * 27       10       8       12       3       0       4       4-6       66.7       1-2       50.0       1-2       50.0         KANSAS STATE       12/6/23 * 34       11       4       6       5       7       0       3       8-15       53.3       0-3       0.0       4-4       100.0         VS. KANSAS CITY       12/17/23 * 35       20       3       4       2       0       3       6-12	4	50.0	1-2	33.3	1-3	45.5	5-11	З	0	10	4	4	12	24	*	11/14/23	VS. NORTH ALABAMA
HART STATE       11/25/23 *       39       6       4       4       2       0       3       2-7       28.6       0-0       0.0       2-2       100         AT VIRGINIA       11/30/23 *       41       6       6       7       3       1       2       2-10       20.0       0-0       0.0       2-2       100         VS. SEMO       12/2/23 *       20       0       6       3       3       0       1       0-2       0.0       0-0       0.0       2-2       100         VS. SEMO       12/2/23 *       20       0       6       3       3       0       1       0-2       0.0       0-0       0.0       0-0       0.0         VS. MISSOURI STATE       12/6/23 *       27       10       8       12       3       0       4       4-6       66.7       1-2       50.0       1-2       50.0         KANSAS STATE       12/9/23 *       34       11       4       6       2       0       3       8-15       53.3       0-3       0.0       0-0       0.0       4-4       100         VS. KANSAS CITY       12/21/23 *       21       4       6       5       7	1	0.0	0-0	50.0	2-4	50.0	4-8	2	0	2	9	2	10	22	*	11/20/23	VS. SOUTHERN INDIANA
AT VIRGINIA       11/30/23       *       41       6       6       7       3       1       2       2-10       20.0       0-0       0.0       2-2       100         VS. SEMO       12/2/23       *       20       0       6       3       3       0       1       0-2       0.0       0-0       0.0       0-6       83       3       0       4       4-6       66.7       1-2       50.0       0-0       0.0       5-6       83       41       10       3       0       3       8-15       53.3       0-3       0.0       0-0       0.0       2-2       8       8       0.0       0.0<	1	0.0	0-0	100.0	2-2	100.0	8-8	2	0	0	1	З	18	38	*	11/24/23	TENNESSEE TECH
Bit       VS. SEMO       12/2/23       *       20       0       6       3       3       0       1       0-2       0.0       0-0       0.0       0-0       0.0 <td>) 3</td> <td>100.0</td> <td>2-2</td> <td>0.0</td> <td>0-0</td> <td>28.6</td> <td>2-7</td> <td>З</td> <td>0</td> <td>2</td> <td>4</td> <td>4</td> <td>6</td> <td>39</td> <td>*</td> <td>11/25/23</td> <td>KENT STATE</td>	) 3	100.0	2-2	0.0	0-0	28.6	2-7	З	0	2	4	4	6	39	*	11/25/23	KENT STATE
VS. MISSOURI STATE       12/6/23       *       27       10       8       12       3       0       4       4-6       66.7       1-2       50.0       1-2       50.0         MANSAS STATE       12/9/23       *       34       11       4       6       2       0       2       3-7       42.9       0-0       0.0       5-6       83.         AT ILLINDIS       12/17/23       *       35       20       3       4       2       0       3       8-15       53.3       0-3       0.0       4-4       100         VS. KANSAS CITY       12/17/23       *       35       20       3       4       2       0       3       8-15       53.3       0-3       0.0       4-4       100         VS. KANSAS CITY       12/21/23       *       21       4       6       5       7       0       3       2-10       20.0       0-3       0.0       4-4       100         AT LSU       1/4/24       *       37       15       6       9       5       0       3       4-8       50.0       0-0       0.0       2-3       66         VS. SOUTH CAROLINA       1/11/24       *	) 4	100.0	2-2	0.0	0-0	20.0	2-10	2	1	З	7	6	6	41	*	11/30/23	T VIRGINIA
ANSAS STATE       12/9/23       *       34       11       4       6       2       0       2       3-7       42.9       0-0       0.0       5-6       83         AT ILLINDIS       12/17/23       *       35       20       3       4       2       0       3       8-15       53.3       0-3       0.0       4-4       100         VS. KANSAS CITY       12/17/23       *       21       4       6       5       7       0       3       2-10       20.0       0-3       0.0       0-0       0.0         AT LSU       1/4/24       *       37       15       6       9       5       0       3       6-12       50.0       0-1       0.0       3-6       50.0         VS. ALABAMA       1/7/24       *       34       10       3       10       3       0       3       4-8       50.0       0-0       0.0       2-3       66         VS. SOUTH CAROLINA       1/11/24       -	2	0.0	0-0	0.0	0-0	0.0	0-2	1	0	З	З	6	0	20	*	12/2/23	VS. SEMO
AT ILLINDIS       12/17/23 *       35       20       3       4       2       0       3       8-15       53.3       0-3       0.0       4-4       100         VS. KANSAS CITY       12/21/23 *       21       4       6       5       7       0       3       2-10       20.0       0-3       0.0       0-0       0.0         AT LSU       1/4/24 *       37       15       6       9       5       0       3       6-12       50.0       0-1       0.0       3-6       50.0         VS. ALABAMA       1/7/24 *       34       10       3       10       3       0       3       4-8       50.0       0-0       0.0       2-3       66         VS. ALABAMA       1/11/24 *       35       6       5       9       6       0       2       2-8       25.0       0-0       0.0       2-2       100         VS. SOUTH CAROLINA       1/11/24 *       35       6       9       5       0       0       5       2-4       50.0       2-3       66.7       0-0       0.0       2-2       100         VS. GEORGIA       1/18/24 *       35       6       9       5       0	2	50.0	1-2	50.0	1-2	66.7	4-6	4	0	З	12	8	10	27	*	12/6/23	VS. MISSOURI STATE
AT ILLINDIS       12/17/23 *       35       20       3       4       2       0       3       8-15       53.3       0-3       0.0       4-4       100         VS. KANSAS CITY       12/21/23 *       21       4       6       5       7       0       3       2-10       20.0       0-3       0.0       0-0       0.0         AT LSU       1/4/24 *       37       15       6       9       5       0       3       6-12       50.0       0-1       0.0       3-6       50.0         VS. ALABAMA       1/7/24 *       34       10       3       10       3       0       3       4-8       50.0       0-0       0.0       2-3       66         VS. ALABAMA       1/11/24 *       35       6       5       9       6       0       2       2-8       25.0       0-0       0.0       2-2       100         VS. SOUTH CAROLINA       1/11/24 *       35       6       9       5       0       0       5       2-4       50.0       2-3       66.7       0-0       0.0       2-2       100         VS. GEORGIA       1/18/24 *       35       6       9       5       0	0	83.3	5-6	0.0	0-0	42.9	3-7	2	0	2	6	4	11	34	*	12/9/23	KANSAS STATE
AT LSU       1/4/24 * 37       15       6       9       5       0       3       6-12       50.0       0-1       0.0       3-6       50.0         VS. ALABAMA       1/7/24 * 34       10       3       10       3       0       3       4-8       50.0       0-0       0.0       2-3       66         VS. ALABAMA       1/1/24 * 34       10       3       10       3       0       3       4-8       50.0       0-0       0.0       2-3       66         VS. SOUTH CAROLINA       1/11/24       -	) 4	100.0	4-4	0.0	0-3	53.3	8-15	З	0	2	4	З	20	35	*	12/17/23	
VS. ALABAMA       1/7/24       *       34       10       3       10       3       0       3       4-8       50.0       0-0       0.0       2-3       66         VS. SOUTH CAROLINA       1/11/24       - <td>1</td> <td>0.0</td> <td>0-0</td> <td>0.0</td> <td>0-3</td> <td>20.0</td> <td>2-10</td> <td>З</td> <td>0</td> <td>7</td> <td>5</td> <td>6</td> <td>4</td> <td>21</td> <td>*</td> <td>12/21/23</td> <td>VS. KANSAS CITY</td>	1	0.0	0-0	0.0	0-3	20.0	2-10	З	0	7	5	6	4	21	*	12/21/23	VS. KANSAS CITY
VS. SOUTH CAROLINA       1/11/24       - </td <td>З</td> <td>50.0</td> <td>3-6</td> <td>0.0</td> <td>0-1</td> <td>50.0</td> <td>6-12</td> <td>З</td> <td>0</td> <td>5</td> <td>9</td> <td>6</td> <td>15</td> <td>37</td> <td>*</td> <td>1/4/24</td> <td>- AT LSU</td>	З	50.0	3-6	0.0	0-1	50.0	6-12	З	0	5	9	6	15	37	*	1/4/24	- AT LSU
AT VANDERBILT       1/14/24 * 35       6       5       9       6       0       2       2-8       25.0       0-0       0.0       2-2       100         VS. GEORGIA       1/18/24 * 35       6       9       5       0       0       5       2-4       50.0       2-3       66.7       0-0       0.0       2-2       100         AT. KENTUCKY       1/21/24       - <t< td=""><td>2</td><td>66.7</td><td>2-3</td><td>0.0</td><td>0-0</td><td>50.0</td><td>4-8</td><td>З</td><td>0</td><td>З</td><td>10</td><td>З</td><td>10</td><td>34</td><td>*</td><td>1/7/24</td><td>VS. ALABAMA</td></t<>	2	66.7	2-3	0.0	0-0	50.0	4-8	З	0	З	10	З	10	34	*	1/7/24	VS. ALABAMA
VS. GEORGIA       1/18/24 * 35       6       9       5       0       0       5       2-4       50.0       2-3       66.7       0-0       0.1         AT. KENTUCKY       1/21/24       -	-	-	-	-	-	-	-	-	-	-	-	-	-	-		1/11/24	VS. SOUTH CAROLINA
AT. KENTUCKY       1/21/24       -	) 2	100.0	2-2	0.0	0-0	25.0	2-8	2	0	6	9	5	6	35	*	1/14/24	AT VANDERBILT
VS. TEXAS A&M       1/25/24       -	4	0.0	0-0	66.7	2-3	50.0	2-4	5	0	0	5	9	6	35	*	1/18/24	- VS. GEORGIA
VS. ARKANSAS         1/28/24         -	-	-	-	-	-	-	-	-	-	-	-	-	-	-		1/21/24	AT. KENTUCKY
AT TENNESSEE 2/4/24	-	-	-	-	-	-	-	-	-	-	-	-	-	-		1/25/24	VS. TEXAS A&M
ATTENNESSEE 2/4/24	-	-	-	-	-	-	-	-	-	-	-	-	-	-		1/28/24	VS. ARKANSAS
_ AT SOUTH CAROLINA 2/8/24	-	-	-	-	-	-	-	-	-	-	-	-	-	-		2/4/24	AT TENNESSEE
	-	-	-	-	-	-	-	-	-	-	-	-	-	-		2/8/24	AT SOUTH CAROLINA
_ VS. AUBURN 2/11/24	-	-	-	-	-	-	-	-	-	-	-	-	-	-		2/11/24	- VS. AUBURN
AT ARKANSAS 2/18/24	-	-	-	-	-	-	-	-	-	-	-	-	-	-		2/18/24	AT ARKANSAS
AT FLORIDA 2/22/24	-	-	-	-	-	-	-	-	-	-	-	-	-	-		2/22/24	
1] VS. DLE MISS 2/26/24	-	-	-	-	-	-	-	-	-	-	-	-	-	-		2/26/24	
Image: state	-	-	-	-	-	-	-	-	-	-	-	-	-	-		2/29/24	VS. VANDERBILT
AT MISSISSIPPI STATE 3/3/24	-	-	-	-	-	-	-	-	-	-	-	-	-	-		3/3/24	AT MISSISSIPPI STATE

								CARE	ER STAT	S								
SEASON	G-GS	MIN	MPG	FG-A	FG%	3FG-A	3FG%	FT-A	FT%	0	D	REB / AVG	PF	FO	AST / TO	BS / S	ТР	AVG.
2020-21	22-22	487	22.1	26-75	.347	5-25	.200	16-24	.667	6	32	38/1.7	46	1	61/45	2/35	73	3.3
2021-22	31-31	915	29.4	58-155	.374	17-53	.321	29-43	.674	13	58	71/2.3	71	1	112/79	1/44	162	5.2
2022-23	28-24	614	21.9	37-98	.378	5-24	.208	27-43	.628	11	63	74/2.6	54	0	84 / 50	0 / 28	108	3.9
2023-24	17-17	524	30.8	60-141	.426	7-24	.292	37-46	.804	10	74	84 / 4.9	46	1	119/52	1/58	164	9.6
TOTALS	98-94	2540	25.9	181-469	.386	34-126	.270	109-156	.699	40	227	267 / 2.7	217	3	378 / 226	4/165	505	5.2

# 2023-24 MISSOURI WOMEN'S BASKETBALL

# **HILKE FELDRAPPE**

# 2023-24 MISSOURI WOMEN'S BASKETBALL

# 📢 FORWARD • 6-3 • FRESHMAN • UNDECLARED • BERLIN, GERMANY

# @hilke.feldrappe

- PLAYED THREE SEASONS OF PROFESSIONAL BASKETBALL FOR ALBA BERLIN
- REPRESENTED HER HOME COUNTRY OF GERMANY IN THE FIBA U19 WORLD CUP THIS SUMMER
- AVERAGED A DOUBLE-DOUBLE WITH 13.0 POINTS AND 11.0 REBOUNDS LAST SEASON FOR HER

PROFESSIONAL TEAM

# **SEASON/CAREER HIGHS**

#### POINTS

SEASON: 11, VS. KANSAS CITY (12/21/23) CAREER: 11, VS. KANSAS CITY (12/21/23)

#### FIELD GOALS

SEASON: 5, VS, KANSAS CITY (12/21/23) CAREER: 5, VS, KANSAS CITY (12/21/23)

#### FIELD GOAL ATTEMPTS

SEASON: 7 (2X), LAST VS. KANSAS CITY (12/21/23) CAREER: 7 (2X), LASTVS. KANSAS CITY (12/21/23)

#### **3-POINTERS**

SEASON:1(3X),LASTVS.SOUTHCAROLINA(1/11/24) CAREER: 1 (3X), LAST VS. SOUTH CAROLINA (1/11/24)

#### **3-POINT ATTEMPTS**

SEASON: 3, VS. SEMO (12/2/23) CAREER: 3, VS. SEMO (12/2/23)

#### FREE THROWS

SEASON:1(2X),LASTVS.SOUTHCAROLINA(1/11/24) CAREER: 1 (2X), LASTVS. SOUTH CAROLINA (1/11/24)

#### FREE THROW ATTEMPTS

SEASON:2(3X),LASTVS.SOUTHCAROLINA (1/11/24) CAREER: 2 (3X), LASTVS. SOUTH CAROLINA (1/11/24)

#### ASSISTS

SEASON: 4, VS. SEMO (12/2/23) CAREER: 4, VS. SEMO (12/2/23)

#### BLOCKS

SEASON: 1, VS. SEMO (12/2/23) CAREER: 1, VS. SEMO (12/2/23)

#### REBOUNDS

SEASON: 5. VS. INDIANA STATE (11/9/23) CAREER: 5, VS. INDIANA STATE (11/9/23)

#### STEALS

SEASON: 3, VS. SEMO [12/2/23] CAREER: 3, VS. SEMO (12/2/23)

#### MINUTES

SEASON: 21, VS. SEMO (12/2/23) CAREER: 21, VS. SEMO (12/2/23)

				GAM	E-BY-	GAM	IE ST/	ATS							
OPPONENT	DATE S	ST. MIN	PTS	REB	AST	STL	BLK	T/0	FG	FG%	3PT	3P%	FT	FT%	PF
VS. BELMONT	11/6/23	-	-	-	-	-	-	-	-	-	-	-	-	-	-
VS. INDIANA STATE	11/9/23	20	5	5	3	2	0	З	2-4	50.0	1-1	100.0	0-0	0.0	2
AT ST. LOUIS	11/12/23	1	0	0	0	0	0	1	0-1	0.0	0-1	0.0	0-0	0.0	З
VS. NORTH ALABAMA	11/14/23	5	0	0	0	0	0	0	0-0	0.0	0-0	0.0	0-0	0.0	1
VS. SOUTHERN INDIANA	11/20/23	15	2	4	1	0	0	0	1-3	33.3	0-1	0.0	0-0	0.0	0
TENNESSEE TECH	11/24/23	1	0	0	0	0	0	0	0-0	0.0	0-0	0.0	0-0	0.0	0
KENT STATE	11/25/23	-	-	-	-	-	-	-	-	-	-	-	-	-	-
AT VIRGINIA	11/30/23	-	-	-	-	-	-	-	-	-	-	-	-	-	-
VS. SEMO	12/2/23	21	5	1	4	З	1	2	2-7	28.6	0-3	0.0	1-2	50.0	1
VS. MISSOURI STATE	12/6/23	16	2	1	2	0	0	1	1-2	50.0	0-1	0.0	0-2	0.0	З
KANSAS STATE	12/9/23	13	0	1	0	1	0	0	0-1	0.0	0-0	0.0	0-0	0.0	0
AT ILLINOIS	12/17/23	4	0	0	0	0	0	0	0-1	0.0	0-1	0.0	0-0	0.0	0
VS. KANSAS CITY	12/21/23	20	11	4	3	1	0	2	5-7	71.4	1-2	50.0	0-1	0.0	1
AT LSU	1/4/24	14	2	1	0	0	1	1	1-3	33.3	0-2	0.0	0-0	0.0	2
VS. ALABAMA	1/7/24	7	0	0	0	0	0	0	0-0	0.0	0-0	0.0	0-0	0.0	0
VS. SOUTH CAROLINA	1/11/24	19	4	1	1	1	0	1	1-5	20.0	1-1	100.0	1-2	50.0	1
AT VANDERBILT	1/14/24	7	0	0	0	0	0	0	0-1	0.0	0-1	0.0	0-0	0.0	0
VS. GEORGIA	1/18/24	9	2	0	0	1	0	2	1-2	50.0	0-1	0.0	0-0	0.0	2
AT. KENTUCKY	1/21/24	-	-	-	-	-	-	-	-	-	-	-	-	-	-
VS. TEXAS A&M	1/25/24	-	-	-	-	-	-	-	-	-	-	-	-	-	-
VS. ARKANSAS	1/28/24	-	-	-	-	-	-	-	-	-	-	-	-	-	-
AT TENNESSEE	2/4/24	-	-	-	-	-	-	-	-	-	-	-	-	-	-
AT SOUTH CAROLINA	2/8/24	-	-	-	-	-	-	-	-	-	-	-	-	-	-
VS. AUBURN	2/11/24	-	-	-	-	-	-	-	-	-	-	-	-	-	-
AT ARKANSAS	2/18/24	-	-	-	-	-	-	-	-	-	-	-	-	-	-
AT FLORIDA	2/22/24	-	-	-	-	-	-	-	-	-	-	-	-	-	-
VS. OLE MISS	2/26/24	-	-	-	-	-	-	-	-	-	-	-	-	-	-
VS. VANDERBILT	2/29/24	-	-	-	-	-	-	-	-	-	-	-	-	-	-
AT MISSISSIPPI STATE	3/3/24	-	-	-	-	-	-	-	-	-	-	-	-	-	-
															-

								CARE	ER STAT	S								
SEASON	G-GS	MIN	MPG	FG-A	FG%	3FG-A	3FG%	FT-A	FT%	0	D	REB / AVG	PF	FO	AST / TO	BS / S	ТР	AVG.
2023-24	15-0	175	11.7	14-37	.378	3-15	.200	2-7	.286	5	13	18/1.2	16	0	14/13	2/9	33	2.2
TOTALS	15-0	175	11.7	14-37	.378	3-15	.200	2-7	.286	5	13	18 / 1.2	16	0	14/13	2/9	33	2.2



# LUCIJA MILKOVIC

# 2023-24 MISSOURI WOMEN'S BASKETBALL

# 📢 CENTER • 6-6 • FRESHMAN • UNDECLARED • SIBENIK, CROATIA

# 🞯 @lucija\_\_milkovic

- PLAYED FOUR SEASONS OF PROFESSIONAL BASKETBALL FOR ZKK SIBENIK
- AVERAGED 6.4 POINTS AND 5.5 REBOUNDS IN 22 GAMES LAST SEASON
- REPRESENTED HER HOME COUNTRY CROATIA AT THE U18 FIBA EUROPEAN CHAMPIONSHIPS LAST SUMMER

CAME-BV-CAME STAT



#### **SEASON/CAREER HIGHS**

#### POINTS

SEASON: 3, VS. INDIANA STATE (11/9/23) CAREER: 3, VS. INDIANA STATE (11/9/23)

#### FIELD GOALS

SEASON: 1 (3X), LAST VS. KANSAS CITY (12/21/23) CAREER: 1 (3X), LAST VS. KANSAS CITY (12/21/23)

#### FIELD GOAL ATTEMPTS

SEASON: 2 (4X), LAST VS. KANSAS CITY (12/21/23) CAREER: 2 (4X), LAST VS. KANSAS CITY (12/21/23)

#### **3-POINTERS**

SEASON: 1, VS. INDIANA STATE (11/9/23) CAREER: 1, VS. INDIANA STATE (11/9/23)

#### **3-POINT ATTEMPTS**

SEASON: 2, VS. INDIANA STATE (11/9/23) CAREER: 2, VS. INDIANA STATE (11/9/23)

# FREE THROWS

SEASON: CAREER:

# FREE THROW ATTEMPTS

SEASON:

CAREER:

# ASSISTS

SEASON: 2, VS. SEMO (12/2/23) CAREER: 2, VS. SEMO (12/2/23)

#### BLOCKS

SEASON: 1, (2X) VS. SOUTHERN INDIANA (11/20/23) CAREER: 1, (2X) VS. SOUTHERN INDIANA (11/20/23)

#### REBOUNDS

SEASON: 3, VS. MISSOURI STATE (12/6/23) CAREER: 3, VS. MISSOURI STATE (12/6/23)

#### STEALS

SEASON: 1, VS. SOUTHERN INDIANA (11/20/23) CAREER: 1, VS. SOUTHERN INDIANA (11/20/23)

#### MINUTES

SEASON: 6, VS. SEMO (12/2/23) CAREER: 6, VS. SEMO (12/2/23)

OPPONENT	DATE	ST. MIN	PTS	REB	AST	STL	BLK	T/0	FG	FG%	3PT	3P%	FT	FT%	PF
VS. BELMONT	11/6/23	-	-	-	-	-	-	-	-	-	-	-	-	-	-
VS. INDIANA STATE	11/9/23	5	З	0	0	0	1	0	1-2	50.0	1-2	50.0	0-0	0.0	2
AT ST. LOUIS	11/12/23	-	-	-	-	-	-	-	-	-	-	-	-	-	-
VS. NORTH ALABAMA	11/14/23	-	-	-	-	-	-	-	-	-	-	-	-	-	-
VS. SOUTHERN INDIANA	11/20/23	4	0	1	0	1	1	D	0-0	0.0	0-0	0.0	0-0	0.0	0
TENNESSEE TECH	11/24/23	-	-	-	-	-	-	-	-	-	-	-	-	-	-
KENT STATE	11/25/23	-	-	-	-	-	-	-	-	-	-	-	-	-	-
AT VIRGINIA	11/30/23	-	-	-	-	-	-	-	-	-	-	-	-	-	-
VS. SEMO	12/2/23	6	2	1	2	0	0	1	1-2	50.0	0-0	0.0	0-0	0.0	1
VS. MISSOURI STATE	12/6/23	3	0	З	0	0	0	2	0-2	0.0	0-0	0.0	0-0	0.0	1
KANSAS STATE	12/9/23	4	2	0	0	0	0	1	1-2	50.0	0-0	0.0	0-0	0.0	1
AT ILLINOIS	12/17/23	-	-	-	-	-	-	-	-	-	-	-	-	-	-
VS. KANSAS CITY	12/21/23	-	-	-	-	-	-	-	-	-	-	-	-	-	-
AT LSU	1/4/24	-	-	-	-	-	-	-	-	-	-	-	-	-	-
VS. ALABAMA	1/7/24	-	-	-	-	-	-	-	-	-	-	-	-	-	-
VS. SOUTH CAROLINA	1/11/24	-	-	-	-	-	-	-	-	-	-	-	-	-	-
AT VANDERBILT	1/14/24	-	-	-	-	-	-	-	-	-	-	-	-	-	-
VS. GEORGIA	1/18/24	-	-	-	-	-	-	-	-	-	-	-	-	-	-
AT. KENTUCKY	1/21/24	-	-	-	-	-	-	-	-	-	-	-	-	-	-
VS. TEXAS A&M	1/25/24	-	-	-	-	-	-	-	-	-	-	-	-	-	-
VS. ARKANSAS	1/28/24	-	-	-	-	-	-	-	-	-	-	-	-	-	-
AT TENNESSEE	2/4/24	-	-	-	-	-	-	-	-	-	-	-	-	-	-
AT SOUTH CAROLINA	2/8/24	-	-	-	-	-	-	-	-	-	-	-	-	-	-
VS. AUBURN	2/11/24	-	-	-	-	-	-	-	-	-	-	-	-	-	-
AT ARKANSAS	2/18/24	-	-	-	-	-	-	-	-	-	-	-	-	-	-
AT FLORIDA	2/22/24	-	-	-	-	-	-	-	-	-	-	-	-	-	-
VS. OLE MISS	2/26/24	-	-	-	-	-	-	-	-	-	-	-	-	-	-
VS. VANDERBILT	2/29/24	-	-	-	-	-	-	-	-	-	-	-	-	-	-
AT MISSISSIPPI STATE	3/3/24	-	-	-	-	-	-	-	-	-	-	-	-	-	-

#### **CAREER STATS** REB / AVG SEASON G-GS MIN MPG FG-A FG% 3FG-A 3FG% FT-A FT% 0 D PF FO AST / TO BS / S ΤР AVG. 2023-24 6-0 22 3.7 3-8 .375 1-2 .500 0-0 .000 1 4 5/0.8 5 0 2/4 2/1 7 1.2 TOTALS 6-0 22 3.7 3-8 .375 1-2 .500 0-0 .000 1 4 5/0.8 5 0 2/4 2/1 7 1.2

# **ABBY FEIT**

#### SEASON/CAREER HIGHS

#### POINTS

SEASON: 13 (2X), LASTVS. KANSAS STATE (12/9/23) CAREER: 29, AT EASTERN ILLINOIS (11/20/21)

#### FIELD GOALS

SEASON: 6, VS. MISSOURI STATE (12/6/23) CAREER: 13, VS. BRESCIA (11/5/19)

# FIELD GOAL ATTEMPTS

SEASON: 11, VS. KANSAS STATE (12/9/23) CAREER: 24, ATEASTERN ILLNIOIS (11/20/21)

#### **3-POINTERS**

SEASON:3(2X), LASTVS. KANSASCITY(12/21/23) CAREER: 6, VS. DRAKE (3/3/22)

# **3-POINT ATTEMPTS**

SEASON: 6 (2X), LAST VS. KANSAS STATE (12/9/23) CAREER: 11, AT ILLINOIS (12/15/19)

#### FREE THROWS

SEASON: 3, VS. KANSAS STATE (12/9/23) CAREER: 10, VS. CHICAGO STATE (11/16/22

#### FREE THROW ATTEMPTS

SEASON: 3 (2X), LAST VS. VANDERBILT (1/14/24) CAREER: 13, VS. MURRAY STATE (12/3/19)

#### ASSISTS

SEASON: 3 (3X), LASTVS. SOUTH CAROLINA (1/11/24) CAREER: 5 (3X) VS. BELLARMINE (12/7/2021

#### BLOCKS

SEASON: 2, AT VANDERBILT (1/14/24) CAREER: 4 (6x) LAST AT VALPO (1/5/23)

#### REBOUNDS

SEASON: 7, AT. LSU (1/4/24) CAREER: 17, VS. CHICAGO STATE (11/16/22)

#### STEALS

SEASON: 2, AT. ILLINOIS (12/17/23) CAREER: 6, VS. OAKLAND CITY (12/16/20)

#### MINUTES

SEASON: 29, VS. KANSAS STATE (12/9/23) CAREER: 45 (2x), AT EASTERN ILLINOIS (11/20/21

0	@abby.feit

• TRANSFERRED TO MIZZOU IN THE OFFSEASON AFTER FOUR SEASONS AT EVANSVILLE

📢 🕺 GUARD/FORWARD • 6-1 • GRADUATE • CLINICAL LAB. SCIENCE • NORMAL, ILL. /EVANSIVILLE

- SCORED OVER 1,500 POINTS WHILE WITH THE ACES
- RANKED SEVENTH IN THE MVC SCORING 15.5 POINTS PER GAME LAST SEASON
- FINISHED FIFTH IN THE CONFERENCE WITH 7.6 REBOUNDS PER CONTEST IN 2022-23
- 2022-23 ALL-MVC SECOND TEAM
- 2021-22 ALL-MVC FIRST TEAM
- TWO-TIME ALL-MVC HONORABLE MENTION
- 2019-20 MVC FRESHMAN OF THE YEAR
- FINISHED FOURTH IN MVC IN SCORING AVERAGE WITH 15.1 PPG IN 2021-22
- AMASSED 13 DOUBLE-DOUBLES IN 2021-22

					GAMI	E-BY-	GAM	E ST/	ATS							
OPPONENT	DATE	ST.	MIN	PTS	REB	AST	STL	BLK	T/0	FG	FG%	3PT	3P%	FT	FT%	PF
VS. BELMONT	11/6/23		15	4	2	0	0	0	1	1-4	25.0	1-3	33.3	1-2	50.0	1
VS. INDIANA STATE	11/9/23		19	2	5	3	1	0	2	1-4	25.0	0-1	0.0	0-0	0.0	2
AT ST. LOUIS	11/12/23		21	6	2	3	1	0	1	2-6	33.3	2-6	33.3	0-0	0.0	2
VS. NORTH ALABAMA	11/14/23		18	2	2	1	1	0	1	1-1	100.0	0-0	0.0	0-0	0.0	1
VS. SOUTHERN INDIANA	11/20/23		18	З	З	0	0	0	0	1-2	50.0	1-2	50.0	0-0	0.0	0
TENNESSEE TECH	11/24/23		21	9	2	1	0	0	0	3-6	50.0	1-3	33.3	2-2	100.0	2
KENT STATE	11/25/23		27	5	6	2	0	0	0	2-7	28.6	1-4	25.0	0-0	0.0	1
AT VIRGINIA	11/30/23		7	0	З	0	0	0	0	0-2	0.0	0-2	0.0	0-0	0.0	1
VS. SEMO	12/2/23		22	11	5	0	1	0	0	5-7	71.4	1-2	50.0	0-0	0.0	1
VS. MISSOURI STATE	12/6/23		17	13	0	1	0	0	0	6-8	75.0	1-3	33.3	0-0	0.0	1
KANSAS STATE	12/9/23	*	29	13	8	1	0	1	0	4-11	36.4	2-6	33.3	3-3	100.0	1
AT ILLINOIS	12/17/23		26	9	2	1	2	0	5	3-5	60.0	3-4	75.0	0-0	0.0	З
VS. KANSAS CITY	12/21/23		18	12	5	1	0	0	0	4-6	66.7	3-4	75.0	1-1	100.0	1
AT LSU	1/4/24		27	11	7	1	1	0	2	4-10	40.0	2-6	33.3	1-1	100.0	2
VS. ALABAMA	1/7/24		23	6	5	1	2	1	0	2-6	33.3	1-4	25.0	1-2	50.0	2
VS. SOUTH CAROLINA	1/11/24		24	5	2	3	0	1	0	1-7	14.3	1-4	25.0	2-2	100.0	2
AT VANDERBILT	1/14/24		23	11	4	1	0	2	1	4-8	50.0	1-4	25.0	2-3	66.7	4
VS. GEORGIA	1/18/24		17	4	2	1	1	0	2	2-3	66.7	0-1	0.0	0-0	0.0	2
AT. KENTUCKY	1/21/24		-	-	-	-	-	-	-	-	-	-	-	-	-	-
VS. TEXAS A&M	1/25/24		-	-	-	-	-	-	-	-	-	-	-	-	-	-
VS. ARKANSAS	1/28/24		-	-	-	-	-	-	-	-	-	-	-	-	-	-
AT TENNESSEE	2/4/24		-	-	-	-	-	-	-	-	-	-	-	-	-	-
AT SOUTH CAROLINA	2/8/24		-	-	-	-	-	-	-	-	-	-	-	-	-	-
VS. AUBURN	2/11/24		-	-	-	-	-	-	-	-	-	-	-	-	-	-
AT ARKANSAS	2/18/24		-	-	-	-	-	-	-	-	-	-	-	-	-	-
AT FLORIDA	2/22/24		-	-	-	-	-	-	-	-	-	-	-	-	-	-
VS. OLE MISS	2/26/24		-	-	-	-	-	-	-	-	-	-	-	-	-	-
VS. VANDERBILT	2/29/24		-	-	-	-	-	-	-	-	-	-	-	-	-	-
AT MISSISSIPPI STATE	3/3/24		-	-	-	-	-	-	-	-	-	-	-	-	-	-

								CARE	ER STAT	rs								
SEASON	G-GS	MIN	MPG	FG-A	FG%	3FG-A	3FG%	FT-A	FT%	٥	D	REB / AVG	PF	FO	AST / TO	BS / S	ТР	AVG.
2019-20	29-29	1060	36.6	149-339	.440	45-129	.349	54-80	.675	41	204	245 / 8.4	60	2	59 / 84	42 / 43	396	13.7
2020-21	23-23	800	34.8	119-284	.419	33-106	.311	72-97	.742	21	159	180 / 7.8	36	0	29 / 65	23/33	343	14.9
2021-22	29-29	1001	34.5	164-378	.434	50-152	.329	60-83	.723	58	201	259 / 8.9	66	2	40/64	38 / 52	438	15.1
2022-23	28-28	906	32.4	157-352	.446	54-159	.340	66-87	.759	35	179	214 / 7.6	56	1	36 / 77	28/33	434	15.5
2023-24	18-1	373	20.7	46-103	.447	21-59	.356	13-16	.813	16	49	65 / 3.6	29	0	21/15	5/10	126	7.0
TOTALS	127-110	4154	32.6	635-1456	.436	203-605	.336	265-363	.730	171	792	963 / 7.6	247	5	185 / 305	136 / 171	1738	13.7

# 2023-24 MISSOURI WOMEN'S BASKETBALL

# SARAH LINTHACUM

# 2023-24 MISSOURI WOMEN'S BASKETBALL

# 💓 @sarahlinthacum

# 🞯 @sarahplinthacum

- 2022-23 WINTER SEC ACADEMIC HONOR ROLL
- · 2022-23 SEC COMMUNITY SERVICE TEAM

• 2021-22 FIRST-YEAR SEC ACADEMIC HONOR ROLL

- MIDDLE OF THREE LINTHACUM SISTER ON THE ROSTER, JOINED BY MICAH AND HANNAH
- APPEARED IN A CAREER-HIGH 30 GAMES LAST SEASON
- SCORED A CAREER-BEST NINE POINTS IN A WIN OVER BRADLEY (NOV. 10, 2022)
- 2021 CLASS 6A ALL-STATE HONORS
- · 2019-20 MBCA CLASS 5 ALL-STATE HONORS
- THREE-TIME ALL-DISCTRICT

#### **GAME-BY-GAME STATS** OPPONENT ST. MIN PTS REB AST STL BLK T/O FG% ЗРТ 3P% PF DATE FG FT FT% VS. BELMONT 2 0 0 0 0-0 0.0 0-0 0.0 0-0 0.0 11/6/23 Ο 2 1 1 VS. INDIANA STATE 11/9/23 13 4 З 2 0 2 2-2 100.0 0-0 0.0 0-2 0.0 1 1 AT ST. LOUIS 11/12/23 VS. NORTH ALABAMA 11/14/23 VS. SOUTHERN INDIANA 11/20/23 8 2 0-0 100.0 0 5 1 0 0 1 0.0 0-0 0.0 2-2 TENNESSEE TECH 11/24/23 6 2 0 0 0 0 100.0 0 2 0-1 0.0 0-0 0.0 2-2 KENT STATE 11/25/23 AT VIRGINIA 11/30/23 З Ο 0 0 0 0 0-0 0.0 0-0 0.0 0-0 0.0 0 1 VS SEMO 12/2/23 8 2 З Π Π Π Π 1-2 50.0 **N-N** ΠΠ N-2 ΠΠ 1 VS. MISSOURI STATE 12/6/23 13 2 2 Π 1 Π 1 1-1 100 D **N-N** ΠΠ **N-N** ΠΠ Π KANSAS STATE 12/9/23 1 Ο Ο Ο Ο Ο 1 0-0 0.0 0-0 0.0 0-0 0.0 1 AT ILLINDIS 12/17/23 VS KANSAS CITY 12/21/23 Π **N-N** ΠП ΠП пп 9 Π 1 Π 1 1 **N-N N-N** Π 1/4/24 AT LSU 4 Ο Ο Ο 0-0 0.0 0.0 0-0 0.0 Ο Ο Ο 0-0 1 VS. ALABAMA 1/7/24 З Π Π 0 0-0 0.0 0.0 1-2 50.0 0 1 1 0-0 VS. SOUTH CAROLINA 1/11/24 AT VANDERBILT 1/14/24 З Ο 0 Ο Ο 0 Ο 0-1 0.0 0-0 0.0 0-0 0.0 0 VS. GEORGIA 0 1/18/24 З 0 1 0 Ο 0 0 0-0 0.0 0-0 0.0 0-0 0.0 AT. KENTUCKY 1/21/24 \_ VS. TEXAS A&M 1/25/24 \_ VS. ARKANSAS 1/28/24 AT TENNESSEE 2/4/24 \_ \_ \_ \_ \_ \_ \_ \_ \_ AT SOUTH CAROLINA 2/8/24 \_ \_ \_ \_ \_ \_ \_ \_ -\_ -VS ALIBLIRN 2/11/24 \_ \_ \_ \_ \_ ---AT ARKANSAS 2/18/24 \_ -\_ --AT FLORIDA 2/22/24 -\_ VS. OLE MISS 2/26/24 VS. VANDERBILT 2/29/24 --AT MISSISSIPPI STATE 3/3/24



#### POINTS

SEASON: 4. VS. INDIANA STATE [11/9/23] CAREER: 9, VS. BRADLEY (11/20/22)

#### FIELD GOALS

SEASON: 2, VS. INDIANA STATE [11/9/23] CAREER: 4, VS. BRADLEY (11/10/22)

#### FIELD GOAL ATTEMPTS

SEASON: 2 (2X), LAST VS. SEMO (12/2/23) CAREER: 7, VS. BRADLEY (11/10/22)

# **3-POINTERS**

SEASON:	
CAREER:	

# **3-POINT ATTEMPTS**

SEASON: CAREER:

#### FREE THROWS

SEASON: 2 (4X), LAST VS. SEMD (12/2/23) CAREER: 2 (5X), LAST VS. SEMD (12/2/23)

#### FREE THROW ATTEMPTS

SEASON: 2 (5X), LAST VS SOUTH CAROLINA (1/11/24) CAREER: 3. VS. BRADLEY (11/10/22)

#### ASSISTS

SEASON: 1 (2X) VS. SOUTHERN INDIANA (11/20/23) CAREER: 2 (2x), LAST AT KENTUCKY (1/29/23)

#### BLOCKS

SEASON: 1, VS KANSAS CITY (12/21/23) CAREER: 2, AT ALABAMA (1/5/23)

#### REBOUNDS

SEASON: 5. VS. SOUTHERN INDIANA [11/20/23] CAREER: 13, VS. UMASS (12/3/22)

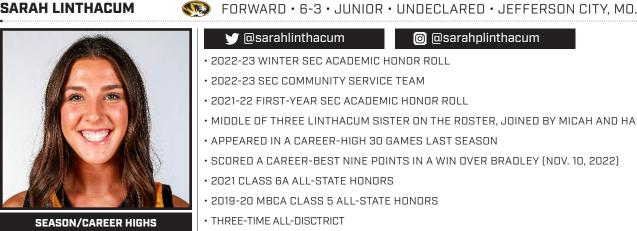
#### STEALS

SEASON: 2, VS. INDIANA STATE [11/9/23] CAREER: 2 VS. INDIANA STATE (11/9/23)

#### MINUTES

SEASON: 13 (2X), LAST VS. MISSOURI STATE (12/6/23) CAREER: 29. VS. UMASS (12/3/22)

	CAREER STATS																	
SEASON	G-GS	MIN	MPG	FG-A	FG%	3FG-A	3FG%	FT-A	FT%	0	D	REB / AVG	PF	FD	AST / TO	BS / S	TP	AVG.
2021-22	15-0	79	5.6	5-8	.625	0-0	.000	1-3	.333	4	10	14/1.0	9	0	0/5	0/1	11	0.8
2022-23	30-6	276	9.2	21-38	.553	0-0	.000	7-15	.467	17	43	60 / 2.0	28	0	12/23	5/6	49	1.6
2023-24	14-0	85	6.1	4-8	.500	0-0	.000	5-10	.500	5	18	23/1.6	5	0	2/10	1/3	13	0.9
TOTALS	59-6	440	7.5	30-54	.556	0-0	.000	13-28	.464	26	71	97 / 1.6	42	0	14/38	6/10	73	1.2



# **AVERI KROENKE**

• NO. 74 OVERALL PLAYER IN CLASS OF 2022 BY ESPNW HOOPGURLZ

• THREE-TIME MISSOURI ALL-STATE HONOREE (2021-22, 2020-21, 2019-20)

• THIRD COUSIN OF LOS ANGELES RAMS OWNER STAN KROENKE

• APPEARED IN 29 GAMES DURING FRESHMAN SEASON

• TWO-TIME CMAC CONFERENCE PLAYER OF THE YEAR

@akswish1

Y

# 📢 🕠 GUARD • 5-11 • SOPHOMORE • SPEECH PATHOLOGY • COLUMBIA, MO.

• NO. 2 RECRUIT IN CLASS OF 2022 IN STATE OF MISSOURI ACCORDING TO ESPNW

@averi\_kroenke

· SCORED A CAREER-HIGH SEVEN POINTS ON TWO OCCASIONS AGAINST OMAHA AND TENNESSEE LAST YEAR



**SEASON/CAREER HIGHS** 

# POINTS

SEASON: CAREER: 7 (2x), LAST VS. TENNESSEE (1/22/23)

CAREER: 7 (2x), LASTVS. TENNESSEE (1/22/23)					GAM	E-BY-	GAM	IE STAT	S							
FIELD GOALS	OPPONENT	DATE SI	. MIN	PTS	REB	AST	STL	BLK T	/0 1	FG	FG%	3PT	3P%	FT	FT%	PF
SEASON:	VS. BELMONT	11/6/23	-	-	-	-	-	-	-	-	-	-	-	-	-	-
CAREER: 3 (2x), LAST VS. TENNESSEE (1/22/23)	VS. INDIANA STATE	11/9/23	-	-	-	-	-	-	-	-	-	-	-	-	-	-
FIELD GOAL ATTEMPTS	AT ST. LOUIS	11/12/23	-	-	-	-	-	-	-	-	-	-	-	-	-	-
SEASON:	VS. NORTH ALABAMA	11/14/23	-	-	-	-	-	-	-	-	-	-	-	-	-	-
CAREER: 6, VS. OMAHA (12/9/22)	VS. SOUTHERN INDIANA	11/20/23	-	-	-	-	-	-	-	-	-	-	-	-	-	-
	TENNESSEE TECH	11/24/23	-	-	-	-	-	-	-	-	-	-	-	-	-	-
3-POINTERS	KENT STATE	11/25/23	-	-	-	-	-	-	-	-	-	-	-	-	-	-
SEASON:	AT VIRGINIA	11/30/23	-	-	-	-	-	-	-	-	-	-	-	-	-	-
CAREER:	VS. SEMO	12/2/23	-	-	-	-	-	-	-	-	-	-	-	-	-	-
	VS. MISSOURI STATE	12/6/23	-	-	-	-	-	-	-	-	-	-	-	-	-	-
3-POINT ATTEMPTS	KANSAS STATE	12/9/23	-	-	-	-	-	-	-	-	-	-	-	-	-	-
SEASON:	AT ILLINOIS	12/17/23	-	-	-	-	-	-	-	-	-	-	-	-	-	-
CAREER: 1 (3x), LAST VS. MISSISSIPPI ST. (2/16/23)	VS. KANSAS CITY	12/21/23	-	-	-	-	-	-	-	-	-	-	-	-	-	-
FREE THROWS	AT LSU	1/4/24	-	-	-	-	-	-	-	-	-	-	-	-	-	-
SEASON:	VS. ALABAMA	1/7/24	-	-	-	-	-	-	-	-	-	-	-	-	-	-
CAREER: 2(2x) LAST VS. VIRGINIA TECH (11/23/22)	VS. SOUTH CAROLINA	1/11/24	-	-	-	-	-	-	-	-	-	-	-	-	-	-
	AT VANDERBILT	1/14/24	-	-	-	-	-	-	-	-	-	-	-	-	-	-
FREE THROW ATTEMPTS	VS. GEORGIA	1/18/24	-	-	-	-	-	-	-	-	-	-	-	-	-	-
SEASON:	AT. KENTUCKY	1/21/24	-	-	-	-	-	-	-	-	-	-	-	-	-	-
CAREER: 4, VS. MISSOURI STATE (11/7/22)	VS. TEXAS A&M	1/25/24	-	-	-	-	-	-	-	-	-	-	-	-	-	-
	VS. ARKANSAS	1/28/24	-	-	-	-	-	-	-	-	-	-	-	-	-	-
ASSISTS	AT TENNESSEE	2/4/24	-	-	-	-	-	-	-	-	-	-	-	-	-	-
SEASON:	AT SOUTH CAROLINA	2/8/24	-	-	-	-	-	-	-	-	-	-	-	-	-	-
CAREER: 3, VS. OMAHA (12/9/22)	VS. AUBURN	2/11/24	-	-	-	-	-	-	-	-	-	-	-	-	-	-
BLOCKS	AT ARKANSAS	2/18/24	-	-	-	-	-	-	-	-	-	-	-	-	-	-
SEASON:	AT FLORIDA	2/22/24	-	-	-	-	-	-	-	-	-	-	-	-	-	-
CAREER: 2 (2x), LAST AT ARKANSAS (2/13/23)	VS. DLE MISS	2/26/24	-	-	-	-	-	-	-	-	-	-	-	-	-	-
	VS. VANDERBILT	2/29/24	-	-	-	-	-	-	-	-	-	-	-	-	-	-
REBOUNDS	AT MISSISSIPPI STATE	3/3/24	-	-	-	-	-	-	-	-	-	-	-	-	-	-

# SEASON:

CAREER: 8, VS. OMAHA (12/9/22)

# STEALS

SEASON:

CAREER: 5, VS. TENNESSEE [1/22/23]	
------------------------------------	--

# MINUTES

SEASON:

CAREER: 33, VS. TENNESSEE [1/22/23]

								CARE	ER STAT	S								
SEASON	G-GS	MIN	MPG	FG-A	FG%	3FG-A	3FG%	FT-A	FT%	0	D	REB / AVG	PF	FO	AST / TO	BS / S	ТР	AVG.
2022-23	29-0	286	9.9	17-48	.354	0-3	.000	7-13	.538	14	26	40 / 1.4	30	0	17/22	9/16	41	1.4
2023-24	-	-	-	-	-	-	-	-	-	-	-	-	-	-	-	-	-	-
TOTAL	29-0	286	9.9	17-48	.354	0-3	.000	7-13	.538	14	26	40 / 1.4	30	0	17 / 22	9/16	41	1.4

# ABBEY SCHREACKE

CORD AND A CLASS 2A STATE CHAMPIONSHIP AS A JUNIOR IN 2021-22

• MOTHER PLAYED VOLLEYBALL AND RAN TRACK AT MONMOUTH

🐨 🖸 abbeyschreacke

 THREE-TIME ALL-STATE PERFORMER • 2023 IHSA PLAYER OF THE YEAR

JORDAN FRERICKS

📢 📢 GUARD • 6-0 • FRESHMAN • HEALTH SCIENCE / EDUCATION • QUINCY, ILL.

 @abbeyschreacke
 • FINISHED CAREER AS ALL-TIME LEADING SCORER IN QUINCY NOTRE DAME HISTORY PASSING MIZZOU ALUM

• AVERAGED 26.2 POINTS, 8.7 REBOUNDS, AND 3.2 ASSISTS PER GAME TO LEAD THE RAIDERS TO A 30-3 RE-



SEASON/CAREER HIGHS

#### POINTS

SEASON: 17, VS. INDIANA STATE (11/9/23) CAREER: 17, VS. INDIANA STATE (11/9/23)

#### FIELD GOALS

SEASON: 6 (2x), LAST VS. SEMD (12/2/23) CAREER:6 (2x), LAST VS. SEMD (12/2/23)

#### **FIELD GOAL ATTEMPTS**

SEASON: 11. VS. SEMO (12/2/23) CAREER: 11, VS. SEMO [12/2/23]

#### **3-POINTERS**

SEASON: 4 (2x), LAST VS. SEMD (12/2/23) CAREER: 4 (2x), LAST VS. SEMD (12/2/23)

#### **3-POINT ATTEMPTS**

SEASON: 9, VS. SEMD [12/2/23] CAREER: 9, VS. SEMO (12/2/23)

#### FREE THROW

SEASON: 4, VS. KANSAS CITY (12/21/23) CAREER: 4, VS. KANSAS CITY (12/21/23)

#### FREE THROW ATTEMPTS

SEASON: 4(2x), LASTVS. KANSAS CITY (12/21/23) CAREER: 4(2x). LASTVS. KANSAS CITY(12/21/23)

#### ASSISTS

SEASON: 4 (2x), LAST VS. N. ALABAMA (11/14/23) CAREER: 4 (2x), LAST VS. N. ALABAMA (11/14/23)

#### BLOCKS

SEASON: 1 (4x), LAST VS. ALABAMA (1/7/24) CAREER: 1 (4x), LAST VS. ALABAMA (1/7/24)

#### REBOUNDS

SEASON: 6 (3x), LAST VS. UMKC (12/21/23) CAREER: 6 (3x), LAST VS. UMKC (12/21/23)

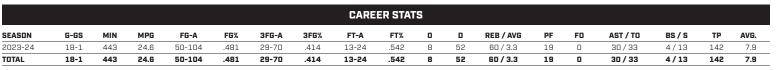
#### STEALS

SEASON: 2 (2x) LAST VS. GEORGIA (1/18/24) CAREER: 2 (2x) LAST VS. GEORGIA (1/18/24)

#### MINUTES

SEASON: 36, VS. SOUTH CAROLINA (1/11/23) CAREER: 36, VS. SOUTH CAROLINA (1/11/23)

GAME-BY-GAME STATS																
OPPONENT	DATE	ST.	MIN	PTS	REB	AST	STL	BLK	т/о	FG	FG%	3PT	3P%	FT	FT%	PF
VS. BELMONT	11/6/23		25	7	З	0	1	1	1	2-6	33.3	1-4	25.0	2-2	100.0	1
VS. INDIANA STATE	11/9/23		24	17	4	4	1	0	4	6-8	75.0	4-5	80.0	1-1	100.0	2
AT ST. LOUIS	11/12/23		20	10	З	1	1	0	2	4-6	66.7	2-4	50.0	0-0	0.0	1
VS. NORTH ALABAMA	11/14/23		30	8	5	4	0	1	5	3-5	60.0	2-3	66.7	0-2	0.0	З
VS. SOUTHERN INDIANA	11/20/23		24	11	1	З	1	0	2	4-6	66.7	3-5	60.0	0-2	0.0	2
TENNESSEE TECH	11/24/23		19	0	6	0	0	1	З	0-2	0.0	0-1	0.0	0-0	0.0	0
KENT STATE	11/25/23		14	0	1	0	0	0	0	0-1	0.0	0-1	0.0	0-0	0.0	1
AT VIRGINIA	11/30/23		33	15	6	1	1	0	1	5-6	83.3	3-4	75.0	2-3	66.7	1
VS. SEMO	12/2/23		30	16	4	2	0	0	0	6-11	54.5	4-9	44.4	0-0	0.0	1
VS. MISSOURI STATE	12/6/23		25	9	1	2	1	0	0	3-6	50.0	1-3	33.3	2-4	50.0	0
KANSAS STATE	12/9/23		26	6	2	2	1	0	2	2-8	25.0	1-5	20.0	1-2	50.0	0
AT ILLINOIS	12/17/23		29	8	З	1	1	0	1	3-4	75.0	2-3	66.7	0-2	0.0	1
VS. KANSAS CITY	12/21/23		25	9	6	4	0	0	З	2-4	50.0	1-3	33.3	4-4	100.0	1
AT LSU	1/4/24		19	8	4	0	0	0	1	3-7	42.9	1-4	25.0	1-2	50.0	2
VS. ALABAMA	1/7/24		31	10	З	1	2	1	З	4-10	40.0	2-7	28.6	0-0	0.0	0
VS. SOUTH CAROLINA	1/11/24	*	36	З	6	2	1	0	1	1-7	14.3	1-5	20.0	0-0	0.0	1
AT VANDERBILT	1/14/24		11	0	0	2	0	0	1	0-2	0.0	0-2	0.0	0-0	0.0	1
VS. GEORGIA	1/18/24		21	5	1	1	2	0	2	2-5	40.0	1-2	50.0	0-0	0.0	1
AT. KENTUCKY	1/21/24		-	-	-	-	-	-	-	-	-	-	-	-	-	-
VS. TEXAS A&M	1/25/24		-	-	-	-	-	-	-	-	-	-	-	-	-	-
VS. ARKANSAS	1/28/24		-	-	-	-	-	-	-	-	-	-	-	-	-	-
AT TENNESSEE	2/4/24		-	-	-	-	-	-	-	-	-	-	-	-	-	-
AT SOUTH CAROLINA	2/8/24		-	-	-	-	-	-	-	-	-	-	-	-	-	-
VS. AUBURN	2/11/24		-	-	-	-	-	-	-	-	-	-	-	-	-	-
AT ARKANSAS	2/18/24		-	-	-	-	-	-	-	-	-	-	-	-	-	-
AT FLORIDA	2/22/24		-	-	-	-	-	-	-	-	-	-	-	-	-	-
VS. OLE MISS	2/26/24		-	-	-	-	-	-	-	-	-	-	-	-	-	-
VS. VANDERBILT	2/29/24		-	-	-	-	-	-	-	-	-	-	-	-	-	-
AT MISSISSIPPI STATE	3/3/24		-	-	-	-	-	-	-	-	-	-	-	-	-	-



2 | MUTIGERS.COM

# ASHTON JUDD

# 📢 😡 GUARD • 6-1 • SOPHOMORE • UNDECLARED • WEST PLAINS, MO..

SCORED IN DOUBLE FIGURES IN FIVE GAMES TO BEGIN 2023-24 SEASON

• FINISHED THIRD ON THE TEAM WITH 88 FIELD GOALS LAST SEASON

· LED WEST PLAINS TO THE 2021-22 MISSOURI CLASS 5 STATE TITLE

NAMED SEC FRESHMAN OF THE WEEK ON FEB. 21, 2023
2021-22 MISSOURI CLASS 5 PLAYER OF THE YEAR

0

• AVERAGED 7.4 POINTS AND 3.0 REBOUNDS PER GAME DURING FRESHMAN CAMPAIGN

Djuddaashton

• RANKED THIRD IN THE SEC AND SET A MISSOURI FRESHMAN RECORD WITH A 44.9% 3-POINT PERCENTAGE

• SET PROGRAM RECORDS FOR MOST SINGLE-GAME POINTS (45), REBOUNDS, (23), ASSISTS (12), WITH WEST PLAINS



57

@ashton\_judd

· 2022-23 ALL-SEC FRESHMAN TEAM

#### **SEASON/CAREER HIGHS**

#### POINTS

SEASON: 31, VS. INDIANA STATE (11/9/23) CAREER: 31, VS. INDIANA STATE (11/9/23)

#### FIELD GOALS

SEASON: 11, VS. INDIANA STATE (11/9/23) CAREER: 11, VS. INDIANA STATE (11/9/23)

#### FIELD GOAL ATTEMPTS

SEASON: 20, VS. MISSOURI STATE (12/6/23) CAREER: 20, VS. MISSOURI STATE (12/6/23)

#### **3-POINTERS**

SEASON: 7, VS. INDIANA STATE (11/9/23) CAREER: 7, VS. INDIANA STATE (11/9/23)

#### **3-POINT ATTEMPTS**

SEASON: 9, VS. INDIANA STATE (11/9/23) CAREER: 9, VS. INDIANA STATE (11/9/23)

#### **FREE THROWS**

SEASON: 6, VS. SOUTHERN INDIANA (11/20/23) CAREER: 6, VS. SOUTHERN INDIANA (11/20/23)

#### FREE THROW ATTEMPTS

SEASON: 7, VS. SOUTHERN INDIANA (11/20/23) CAREER: 7, VS. SOUTHERN INDIANA (11/20/23)

#### ASSISTS

SEASON: 4 (2x), VS. LAST S. CAROLINA (1/11/23) CAREER: 4 (2x), VS. SOUTH CAROLINA (1/11/23)

#### BLOCKS

SEASON: 1 (6x), LAST VS. UMKC (12/21/23) CAREER: 2 (2x). LAST VS. VANDERBILT (2/2/23)

#### REBOUNDS

SEASON: 13, VS. KANSAS CITY (12/21/23) CAREER: 13, VS. KANSAS CITY (12/21/23)

# STEALS

SEASON: 2, VS. TENNESSEE TECH (11/24/23) CAREER: 4 (2x), LAST AT ARKANSAS (2/12/23)

#### MINUTES

SEASON

2022-23

2023-24

TOTAL

SEASON: 42, AT VIRGINIA (11/30/23) CAREER: 42, AT VIRGINIA (11/30/23)

								UANE		•							
	G-GS	MIN	MPG	FG-A	FG%	3FG-A	3FG%	FT-A	FT%	٥	D	REB / AVG	PF	FO	AST / TO	BS / S	ТР
3	32-0	644	20.1	88-191	.461	31-69	.449	31-39	.795	25	71	96 / 3.0	66	1	19/67	7/18	238
Ļ	18-18	526	29.2	91-216	.421	28-87	.322	33-42	.786	32	81	113/6.3	47	3	28 / 58	6/11	243
	50-18	1170	23.4	179-407	.440	59-156	.378	64-81	.790	57	152	209 / 4.2	113	4	47 / 125	13 / 29	481

**GAME-BY-GAME STATS** OPPONENT DATE ST. MIN PTS REB AST STL BLK T/O FG FG% 3PT 3P% FT FT% PF 5 VS BELMONT 11/6/23 32 10 10 П З 4-11 364 П-4 ΠΠ 2-3 667 1 VS. INDIANA STATE 11/9/23 24 31 2 Ο З 11-14 78.6 7-9 77.8 2-2 100.0 1 2 1 AT ST. LOUIS 11/12/23 35 21 6 0 1 1 2 9-16 56.3 3-6 50.0 0-0 0.0 5 VS. NORTH ALABAMA 11/14/23 29 1П 12 4 П 1 8 4-15 267 П-4 пп 2-2 100 D 4 **VS. SOUTHERN INDIANA** 11/20/23 28 26 5 З Ο 5 8-16 50.0 4-8 50.0 6-7 85.7 0 1 TENNESSEE TECH 25 Π 28.6 ΠΠ 50 O 5 11/24/23 5 1 2 1 1 2-7 П-4 1-2 KENT STATE 100 D 11/25/23 \* 35 13 5 2 1 Π 2 5-10 50 O 1-3 777 2-2 З AT VIRGINIA 11/30/23 42 6 2 З 5-12 41.7 1-5 20.0 3-6 50.0 4 \* 14 1 1 VS SEMO 12/2/23 Π Π 0 З 40.0 4N N 2-3 66.7 1 \* 21 12 6 4-10 2-5 VS. MISSOURI STATE 12/6/23 \* 27 20 10 Π Π П З 8-20 4N N 4-8 5N N **N-N** пп П 2-14 KANSAS STATE 12/9/23 30 R З 0 0 2 14.3 0-4 0.0 2-2 100.0 1 1 AT ILLINOIS З 273 167 ΠΠ 12/17/23 24 7 8 Π 3-11 1-6 **N-N** 4 1 1 VS KANSAS CITY 12/21/23 24 12 13 2 Π 1 1 5-15 777 1-5 2N N 1-2 50 0 1 AT LSU 1/4/24 0 7 40.0 1-3 33.3 0-0 0.0 4 22 5 2 1 0 2 - 5VS. ALABAMA 57.1 0.0 100.0 З 1/7/24 26 12 7 1 0 0 2 4-7 0-2 4-4 VS. SOUTH CAROLINA 1/11/24 34 16 7 4 Π П 6 6-13 462 1-4 25 N 3-3 100 D З AT VANDERBILT 1/14/24 39 19 7 0 Ο 4 8-13 61.5 1-4 25.0 2-2 100.0 2 1 VS GEORGIA 1/18/24 30 Б З З Π 2-8 25.0 1-3 33.3 1-2 50 O Π З 1 AT KENTLICKY 1/21/24 \_ \_ \_ \_ \_ -----VS. TEXAS A&M 1/25/24 \_ -\_ \_ \_ \_ \_ VS. ARKANSAS 1/28/24 AT TENNESSEE 2/4/24 AT SOUTH CAROLINA 2/8/24 VS ALIBLIRN 2/11/24 AT ARKANSAS 2/18/24 AT FLORIDA 2/22/24 VS. OLE MISS 2/26/24 VS VANDERBILT 2/29/24 AT MISSISSIPPI STATE 3/3/24

AVG.

7.4

13

9.6

# ANGELIQUE NGALAKULONDI 🔊 FORWARD • 6-2 • GRADUATE • SOCIOLOGY • MANCHESTER, N.H., UMASS



# SEASON/CAREER HIGHS

#### POINTS

SEASON: 9 (2x), LAST VS. S. INDIANA (11/20/23) CAREER: 21, AT ARIZONA STATE (12/2/22)

#### FIELD GOALS

SEASON: 4 (3x), LAST VS. S. INDIANA (11/20/23) CAREER: 10, AT ARIZONA STATE (12/2/22)

#### FIELD GOAL ATTEMPTS

SEASON: 7 (4x), LAST AT VIRGINIA (11/30/23) CAREER: 14, VS. MAINE (11/14/22)

#### **3-POINTERS**

SEASON:	
CAREER:	

#### **3-POINT ATTEMPTS**

SEASON: 1. VS. NORTH ALABAMA (11/14/23) CAREER: 1, VS. NORTH ALABAMA (11/14/23)

#### FREE THROWS

SEASON: 2 (3x), LAST VIRGINIA (11/30/23) CAREER: 6. AT RICHMOND (1/15/22)

#### FREE THROW ATTEMPTS

SEASON: 6, AT VIRGINIA (11/30/23) CAREER: 8, AT RICHMOND (1/15/22)

#### ASSISTS

SEASON: 2, VS. INDIANA STATE (11/9/23) CAREER: 4, AT GEORGE WASHINGTON (1/22/22)

#### BLOCKS

SEASON: 1 (4x), LAST VS. TEN. TECH (11/25/23) CAREER: 4 (2x), AT FIU (11/27/22)

#### REBOUNDS

SEASON: 8, VS. SOUTHERN INDIANA (11/20/23) CAREER: 15, VS. ALBANY (3/17/23)

#### STEALS

SEASON: 2, VS. NORTH ALABAMA (11/14/23) CAREER: 2 (8x), LASTVS. N. ALABAMA (11/14/23)

#### MINUTES

SEASON: 17, AT VIRGINIA (11/30/23) CAREER: 35, AT RICHMOND (1/15/22)

	CAREER STATS																	
SEASON	G-GS	MIN	MPG	FG-A	FG%	3FG-A	3FG%	FT-A	FT%	٥	D	REB / AVG	PF	FO	AST / TO	BS / S	TP	AVG.
2019-20	12-0	219	18.3	20-45	.444	0-0	.000	15-23	.652	26	33	59 / 4/9	32	2	4/13	15/5	55	4.6
2020-21	17-0	194	11.4	33-55	.600	0-0	.000	18-23	.783	34	22	56 / 3.3	22	0	3/16	10/5	84	4.9
2021-22	33-23	726	22.0	119-193	.617	0-0	.000	50-80	.625	101	84	185 / 5.6	84	З	28/32	29/22	288	8.7
2022-23	33-32	621	18.8	107-189	.566	0-0	.000	41-67	.612	101	87	188 / 5.7	81	1	31/37	31/12	255	7.7
2023-24	8-8	100	12.5	17-35	.500	0-1	.000	8-13	.615	14	22	36 / 4.5	20	2	6/7	4/6	42	5.3
TOTAL	103-63	1860	18.0	296-517	.575	0-1	.000	132-206	.640	276	248	524 / 5.0	239	8	72 / 105	89 / 50	724	7.0

**GAME-BY-GAME STATS** OPPONENT DATE ST. MIN PTS REB AST STL BLK T/O FG FG% 3PT 3P% FT FT% VS BELMONT 25 N 100 D 11/6/23 12 Δ З П П 1-4 **N-N** ΠΠ 2-2 1 VS. INDIANA STATE 11/9/23 14 8 5 2 4-7 57.1 0-0 0.0 0-0 0.0 1 1 1 AT ST. LOUIS 11/12/23 11 2 5 0 0 0 2 1-2 50.0 0-0 0.0 0-0 0.0 VS. NORTH ALABAMA 11/14/23 13 9 7 1 2 1 Π 4-7 571 П-1 пп 1-2 50.0 **VS. SOUTHERN INDIANA** 11/20/23 16 9 8 0 1 Ο 4-7 57.1 0-0 0.0 1-1 100.0 TENNESSEE TECH 2 <u>n-n</u> ΠΠ **N-N** ΠΠ 2-2 100.0 11/24/23 11 2 1 Π Π 1 KENT STATE 11/25/23 \* 7 Π 1 1 Π 1 Π Π-1 ΠП **N-N** пп **N-N** пп AT VIRGINIA 11/30/23 \* 17 8 5 1 1 0 2 3-7 42.9 0-0 0.0 2-6 33.3 VS. SEMO 12/2/23 \_ \_ \_ \_ VS. MISSOURI STATE 12/6/23 KANSAS STATE 12/9/23 AT ILLINDIS 12/17/23 VS KANSAS CITY 12/21/23 \_ \_ \_ \_ AT LSU 1/4/24 VS. ALABAMA 1/7/24 VS. SOUTH CAROLINA 1/11/24 AT VANDERBILT 1/14/24 VS GEORGIA 1/18/24 AT KENTLICKY 1/21/24 \_ \_ \_ ---\_ VS. TEXAS A&M 1/25/24 \_ \_ \_ -\_ \_ -\_ VS. ARKANSAS 1/28/24 AT TENNESSEE 2/4/24 AT SOUTH CAROLINA 2/8/24

PF

4

1

5

П

2

5

П

З

-

\_

\_

# @angeliquexox

• TRANSFERED TO MIZZOU IN THE OFFSEASON FOLLOWING FOUR SEASONS AT UMASS

RANKED FIRST IN THE ATLANTIC 10 IN FIELD GOAL PERCENTAGE (.566) LAST SEASON

• APPEARED IN 33 GAMES, STARTING IN 30 FOR THE MINUTEWOMEN IN 2022-23, AVERAGING 18.8 MINUTES PER GAME

• SCORED A CAREER-HIGH 21 POINTS, SEVEN REBOUNDS AND FOUR BLOCKS ON 76.9% SHOOTING IN 19 MIN-

- 2018 NEW HAMPSHIRE GATORADE OF PLAYER OF THE YEAR
- RANKED NO. 278 NATIONALLY IN CLASS OF 2019

2/11/24

2/18/24

2/22/24

2/26/24

2/29/24

3/3/24

MOVED TO THE UNITED STATES FROM THE CONGO DURING HER CHILDHOOD

UTES AGAINST ARIZONA STATE (DEC. 2, 2022)

VS ALIBLIRN

AT FLORIDA

VS. OLE MISS

VS. VANDERBILT

AT MISSISSIPPI STATE

AT ARKANSAS

0

# HANNAH LINTHACUM

@hlinthacum

MISSOURI CLASS 5 PLAYER OF THE YEAR

ACHIEVED 1000 POINTS AND 1000 REBOUNDS
 EARNED ACADEMIC ALL-STATE HONORS

TWO-TIME ALL-STATE BASKETBALL AND VOLLEYBALL

Y

FOR MIZZOU

# 📢 FORWARD • 6-4 • FRESHMAN • (MAJOR) • JEFFERSON CITY, MO.

O @hannahlinthacum

• FOURTH-GENERATION TIGER: GREAT-GRANDFATHER, GRANDFATHER AND FATHER ALL PLAYED FOOTBALL

• YOUNGEST OF THREE LINTHACUM SISTER ON THE ROSTER, JOINED BY MICAH AND SARAH



SEASON/CAREER HIGHS

#### POINTS

SEASON: 20, VS. KANSAS CITY (12/21/23) CAREER: 20, VS. KANSAS CITY (12/21/23)

#### FIELD GOALS

SEASON: 7, VS. KANSAS CITY (12/21/23) CAREER: 7, VS. KANSAS CITY (12/21/23)

#### FIELD GOAL ATTEMPTS

SEASON: 11, VS. KANSAS CITY (12/21/23) CAREER: 11, VS. KANSAS CITY (12/21/23)

#### **3-POINTERS**

SEASON: 2, VS. KANSAS CITY (12/21/23) CAREER: 2, VS. KANSAS CITY (12/21/23)

#### **3-POINT ATTEMPTS**

SEASON: 3, VS. KANSAS CITY (12/21/23) CAREER: 3, VS. KANSAS CITY (12/21/23)

#### FREE THROWS

SEASON: 4, VS. KANSAS CITY (12/21/23) CAREER: 4, VS. KANSAS CITY (12/21/23)

#### FREE THROW ATTEMPTS

SEASON: 5, VS. KANSAS CITY (12/21/23) CAREER: 5, VS. KANSAS CITY (12/21/23)

#### ASSISTS

SEASON: 2, VS. INDIANA STATE (11/9/23) CAREER: 2, VS. INDIANA STATE (11/9/23)

#### BLOCKS

SEASON: 1 (3x), LAST AT ILLINOIS (12/17/23) CAREER: 1 (3x), LAST AT ILLINOIS (12/17/23)

#### REBOUNDS

SEASON: 6 (4x), LAST VS. MO. ST. (12/6/23) CAREER: 6 (4x), LAST VS. MO. ST. (12/6/23)

#### STEALS

SEASON: 1 (3x), LAST VS. UMKC (12/21/23) CAREER: 1 (3x), LAST VS. UMKC (12/21/23)

#### MINUTES

SEASON: 20, VS. KANSAS CITY (12/21/23) CAREER: 20, VS. KANSAS CITY (12/21/23)

					GAME	E-BY-	GAM	E ST/	ATS							
OPPONENT	DATE	ST.	MIN	PTS	REB	AST	STL	BLK	т/о	FG	FG%	3PT	3P%	FT	FT%	PF
VS. BELMONT	11/6/23		14	7	6	0	1	0	1	2-3	66.7	0-0	0.0	3-4	75.0	З
VS. INDIANA STATE	11/9/23		9	4	З	2	0	0	0	2-3	66.7	0-1	0.0	0-0	0.0	2
AT ST. LOUIS	11/12/23		10	0	2	0	1	0	0	0-0	0.0	0-0	0.0	0-0	0.0	1
VS. NORTH ALABAMA	11/14/23		7	0	0	0	0	0	1	0-1	0.0	0-0	0.0	0-0	0.0	0
VS. SOUTHERN INDIANA	11/20/23		7	1	2	0	0	1	0	0-1	0.0	0-0	0.0	1-2	50.0	2
TENNESSEE TECH	11/24/23		10	4	6	1	0	0	1	1-1	100.0	0-0	0.0	2-3	66.7	З
KENT STATE	11/25/23		6	З	1	0	0	1	1	1-1	100.0	1-1	100.0	0-0	0.0	З
AT VIRGINIA	11/30/23		2	0	0	0	0	0	0	0-0	0.0	0-0	0.0	0-0	0.0	
VS. SEMO	12/2/23	*	17	9	6	0	0	0	2	3-4	75.0	0-1	0.0	3-4	75.0	2
VS. MISSOURI STATE	12/6/23	*	16	4	6	1	0	0	0	1-3	33.3	0-1	0.0	2-2	100.0	1
KANSAS STATE	12/9/23		6	1	0	0	0	0	1	0-0	0.0	0-0	0.0	1-2	50.0	1
AT ILLINOIS	12/17/23	*	13	4	2	0	0	1	2	1-2	50.0	0-0	0.0	2-2	100.0	1
VS. KANSAS CITY	12/21/23	*	20	20	З	1	1	0	0	7-11	63.6	2-3	66.7	4-5	80.0	0
AT LSU	1/4/24	*	14	2	4	1	0	0	2	1-1	100.0	0-0	0.0	0-0	0.0	2
VS. ALABAMA	1/7/24	*	17	0	1	0	0	0	2	0-3	0.0	0-1	0.0	0-0	0.0	З
VS. SOUTH CAROLINA	1/11/24	*	9	0	0	1	0	0	0	0-1	0.0	0-1	0.0	0-0	0.0	4
AT VANDERBILT	1/14/24	*	11	0	2	0	0	0	1	0-1	0.0	0-0	0.0	0-2	0.0	2
VS. GEORGIA	1/18/24	*	16	6	4	1	0	0	1	3-3	100.0	0-0	0.0	0-0	0.0	4
AT. KENTUCKY	1/21/24		-	-	-	-	-	-	-	-	-	-	-	-	-	-
VS. TEXAS A&M	1/25/24		-	-	-	-	-	-	-	-	-	-	-	-	-	-
VS. ARKANSAS	1/28/24		-	-	-	-	-	-	-	-	-	-	-	-	-	-
AT TENNESSEE	2/4/24		-	-	-	-	-	-	-	-	-	-	-	-	-	-
AT SOUTH CAROLINA	2/8/24		-	-	-	-	-	-	-	-	-	-	-	-	-	-
VS. AUBURN	2/11/24		-	-	-	-	-	-	-	-	-	-	-	-	-	-
AT ARKANSAS	2/18/24		-	-	-	-	-	-	-	-	-	-	-	-	-	-
AT FLORIDA	2/22/24		-	-	-	-	-	-	-	-	-	-	-	-	-	-
VS. OLE MISS	2/26/24		-	-	-	-	-	-	-	-	-	-	-	-	-	-
VS. VANDERBILT	2/29/24		-	-	-	-	-	-	-	-	-	-	-	-	-	-
AT MISSISSIPPI STATE	3/3/24		-	-	-	-	-	-	-	-	-	-	-	-	-	-

								CARE	ER STAT	S								
SEASON	G-GS	MIN	MPG	FG-A	FG%	3FG-A	3FG%	FT-A	FT%	0	D	REB / AVG	PF	FO	AST / TO	BS / S	TP	AVG.
2023-24	18-9	205	11.4	23-40	.575	3-9	.333	18-26	.692	18	30	48 / 2.7	35	0	8/15	З/З	67	3.7
TOTAL	18-9	205	11.4	23-40	.575	3-9	.333	18-26	.692	18	30	48 / 2.7	35	0	8/15	3/3	67	3.7

5 | MUTIGERS.COM

# MICAH LINTHACUM

# FORWARD • 6-4• SENIOR• HEALTH SCIENCE • JEFFERSON CITY, MO.



#### SEASON/CAREER HIGHS

#### POINTS

SEASON: 3, VS. KANSAS CITY (12/21/23) CAREER: 12, VS. OMAHA, 12/9/22)

#### FIELD GOALS

SEASON: 1 (2x), LAST VS. UMKC (12/21/23) CAREER: 5, VS. OMAHA (12/9/22)

#### FIELD GOAL ATTEMPTS

SEASON: 1 (3x), LAST VS. UMKC (12/21/23) CAREER: 5 (2x), LAST VS. OMAHA (12/9/22)

#### **3-POINTERS**

SEASON:	
CAREER: 2, VS. OMAHA	[12/9/22]

#### **3-POINT ATTEMPTS**

SEASON: CAREER: 2, VS. OMAHA (12/9/22)

# FREE THROWS

SEASON: 3, VS. KANSAS CITY (12/21/23) CAREER: 2 (2x), LASTVS. BRADLEY (11/10/22)

#### FREE THROW ATTEMPTS

SEASON: 3, VS. KANSAS CITY (12/21/23) CAREER: 4, VS. ORAL ROBERTS, (12/19/20)

#### ASSISTS

SEASON: CAREER: 2, VS. OMAHA (12/9/22)

#### BLOCKS

SEASON:

# CAREER: 1 (4x), LAST VS. OMAHA (12/9/22)

#### REBOUNDS

SEASON: 2, VS. SEMO (12/2/23) CAREER: 5, VS. ORAL ROBERTS, (12/19/20)

# STEALS

SEASON: 1 (3x), LAST VS. UMKC (12/21/23) CAREER: 1 (5x), LAST VS. UMKC (12/21/23)

#### MINUTES

SEASON

2020-21

2021-22

2022-23

2023-24

TOTAL

SEASON: 6 (2x), LAST VS. SEMO (12/2/23) CAREER: 21, VS. OMAHA (12/9/22)

								CARE	ER STAT	S							
	G-GS	MIN	MPG	FG-A	FG%	3FG-A	3FG%	FT-A	FT%	0	D	REB / AVG	PF	FO	AST / TO	BS / S	
-	10-0	60	6.0	5-12	.417	0-0	.000	2-5	.400	4	11	15/1.5	11	0	1/7	1/1	
2	11-0	42	3.8	6-13	.462	1-1	1.000	0-2	.000	5	2	7 / 0.6	З	0	0/1	0/0	
3	19-0	97	5.1	13-17	.765	4-5	.800	2-2	1.000	З	4	7 / 0.4	11	0	4/5	3/1	
Ļ	6-0	24	4.0	2-3	.667	0-0	.000	1-1	1.000	1	4	5 / 0.8	З	0	0/1	0/2	
	46-0	223	4.8	26-45	.578	5-6	.833	5-10	.500	13	21	34 / .7	28	0	5/14	4/4	

 • OLDEST OF THREE LINTHACUM SISTER ON THE ROSTER, JOINED BY SARAH AND HANNAH

• FOURTH-GENERATION TIGER; GREAT-GRANDFATHER, GRANDFATHER AND FATHER ALL PLAYED FOOTBALL FOR MIZZOU

• 2022-23 WINTER SEC ACADEMIC HONOR ROLL

• 2020-21 WINTER SEC ACADEMIC HONOR ROLL

- 2019-20 FIRST-YEAR SEC ACADEMIC HONOR ROLL
- APPEARED IN A CAREER HIGH 19 GAMES FOR THE TIGERS IN 2022-23
- FINISHED THE SEASON SHOOTING 76.5 PERCENT FROM THE FIELD, INCLUDING FOUR THREES
- RANKED AS THE NO. 18 FORWARD IN THE CLASS OF 2019 BY ESPNW HOOPGURLZ
- TWO-TIME ALL-DISTRICT IN BASKETBALL

				GAM	E-BY-	GAM	E ST/	ATS							
OPPONENT	DATE ST.	MIN	PTS	REB	AST	STL	BLK	T/0	FG	FG%	3PT	3P%	FT	FT%	P
VS. BELMONT	11/6/23	-	-	-	-	-	-	-	-	-	-	-	-	-	
VS. INDIANA STATE	11/9/23	6	0	2	0	0	0	0	0-1	0.0	0-0	0.0	0-0	0.0	(
AT ST. LOUIS	11/12/23	-	-	-	-	-	-	-	-	-	-	-	-	-	
VS. NORTH ALABAMA	11/14/23	-	-	-	-	-	-	-	-	-	-	-	-	-	
VS. SOUTHERN INDIANA	11/20/23	5	0	1	0	1	0	0	0-0	0.0	0-0	0.0	0-0	0.0	
TENNESSEE TECH	11/24/23	-	-	-	-	-	-	-	-	-	-	-	-	-	
KENT STATE	11/25/23	-	-	-	-	-	-	-	-	-	-	-	-	-	
AT VIRGINIA	11/30/23	-	-	-	-	-	-	-	-	-	-	-	-	-	
VS. SEMO	12/2/23	6	2	0	0	0	0	1	1-1	100.0	0-0	0.0	0-0	0.0	
VS. MISSOURI STATE	12/6/23	З	0	1	0	0	0	0	0-0	0.0	0-0	0.0	0-0	0.0	
KANSAS STATE	12/9/23	-	-	-	-	-	-	-	-	-	-	-	-	-	
AT ILLINDIS	12/17/23	-	-	-	-	-	-	-	-	-	-	-	-	-	
VS. KANSAS CITY	12/21/23	З	З	1	0	1	0	0	1-1	100.0	0-0	0.0	1-1	100.0	
AT LSU	1/4/24	1	0	0	0	0	0	0	0-0	0.0	0-0	0.0	0-0	0.0	
VS. ALABAMA	1/7/24	-	-	-	-	-	-	-	-	-	-	-	-	-	
VS. SOUTH CAROLINA	1/11/24	-	-	-	-	-	-	-	-	-	-	-	-	-	
AT VANDERBILT	1/14/24	-	-	-	-	-	-	-	-	-	-	-	-	-	
VS. GEORGIA	1/18/24	-	-	-	-	-	-	-	-	-	-	-	-	-	
AT. KENTUCKY	1/21/24	-	-	-	-	-	-	-	-	-	-	-	-	-	
VS. TEXAS A&M	1/25/24	-	-	-	-	-	-	-	-	-	-	-	-	-	
VS. ARKANSAS	1/28/24	-	-	-	-	-	-	-	-	-	-	-	-	-	
AT TENNESSEE	2/4/24	-	-	-	-	-	-	-	-	-	-	-	-	-	
AT SOUTH CAROLINA	2/8/24	-	-	-	-	-	-	-	-	-	-	-	-	-	
VS. AUBURN	2/11/24	-	-	-	-	-	-	-	-	-	-	-	-	-	
AT ARKANSAS	2/18/24	-	-	-	-	-	-	-	-	-	-	-	-	-	
AT FLORIDA	2/22/24	-	-	-	-	-	-	-	-	-	-	-	-	-	
VS. OLE MISS	2/26/24	-	-	-	-	-	-	-	-	-	-	-	-	-	
VS. VANDERBILT	2/29/24	-	-	-	-	-	-	-	-	-	-	-	-	-	
AT MISSISSIPPI STATE	3/3/24	-	-	-	-	-	-	-	-	-	-	-	-	-	

TP

12

13

32

5

62

AVG.

1.2

1.2

17

0.8

1.3

# HAYLEY FRANK

# 📢 📢 FORWARD • 6-1 • GRADUATE • ARCHITECTURAL STUDIES • STRAFFORD, MO.



**SEASON/CAREER HIGHS** 

#### POINTS

SEASON: 30, VS. KENT STATE (11/25/23) CAREER: 30, VS. KENT STATE (11/25/23)

#### FIELD GOALS

SEASON: 11, VS. NORTH ALABAMA (11/14/23) CAREER: 11, VS. NORTH ALABAMA (11/14/23)

#### FIELD GOAL ATTEMPTS

SEASON: 19 (2x), LAST VS. LSU (1/6/24) CAREER: 19 (2x), LAST VS. LSU (1/6/24)

#### **3-POINTERS**

SEASON: 6, VS. SOUTHERN INDIANA (11/20/23) CAREER: 7, VS. TEXAS A&M (1/23/22)

#### **3-POINT ATTEMPTS**

SEASON: 10, VS. SOUTHERN INDIANA (11/20/23) CAREER: 19 (2x), LAST VS. LSU (1/6/24)

#### FREE THROWS

SEASON: 11, VS. KENT STATE (11/25/23) CAREER: 11(2x), LASTVS.KENTSTATE(11/25/23)

#### FREE THROW ATTEMPTS

SEASON: 11, VS. KENT STATE (11/25/23) CAREER: 11(2x), LASTVS. KENTSTATE (11/25/23)

#### ASSISTS

SEASON: 4 (2x), LAST S. CAROLINA (1/11/23) CAREER: 5 VS. ALABAMA (3/4/21)

#### BLOCKS

SEASON: 2 (5x), LAST VS. UMKC (12/21/23) CAREER: 4, VS. AUBURN (1/6/20)

#### REBOUNDS

SEASON: 11, VS. SOUTHERN INDIANA (11/20/23) CAREER: 13, VS. ARKANSAS, (3/3/22)

#### STEALS

SEASON: 2 (2x), LASTVS. KENTSTATE (11/25/23) CAREER: 4, AT ALABAMA (3/1/20)

#### MINUTES

SEASON: 40, AT VIRGINIA (11/30/23) CAREER: 42, AT LSU (1/13/22)

								CARE	ER STAT	s								
SEASON	G-GS	MIN	MPG	FG-A	FG%	3FG-A	3FG%	FT-A	FT%	0	D	REB / AVG	PF	FO	AST / TO	BS / S	ТР	AVG.
2019-20	31-8	752	24.3	119-274	.434	48-126	.381	79-90	.878	48	76	124 / 4.0	85	4	34 / 63	7 / 20	365	11.8
2020-21	20-17	604	30.2	88-165	.533	37-82	.451	40-46	.870	31	69	100 / 5.0	49	1	28/34	7/7	253	12.7
2021-22	31-31	1012	32.6	157-307	.511	80-173	.462	71-82	.866	31	126	157 / 5.1	80	1	47 / 48	21/17	465	15.0
2022-23	32-32	1028	32.1	172-369	.466	75-183	.410	73-86	.849	38	98	136 / 4.3	90	З	54 / 60	19/34	492	15.4
2023-24	18-18	578	32.1	107-227	.471	42-109	.385	48-53	.906	19	104	123 / 6.8	58	З	34 / 37	11/12	304	16.9
TOTAL	132-109	3974	30.1	643-1342	.479	282-673	.419	311-357	.871	167	473	640 / 4.8	362	12	197 / 242	65 /90	1879	14.2

7 | MUTIGERS.COM

🍯 🛛 🖉 @hayfrank43

# @hayley\_frank43

• PRESEASON ALL-SEC FIRST TEAM (COACHES)

• TOP-10 IN SCORING IN MIZZOU HISTORY

• REPRESENTED MISSOURI ON THE SEC BASKETBALL LEADERSHIP COUNCIL

• RANKED FOURTH IN SEC FOR 3-POINT FIELD GOALS MADE AND 3-POINT FIELD GOAL PCT LAST SEASON

- · 2022-23 ALL-SEC FIRST TEAM, 2021-22 ALL-SEC SECOND TEAM, 2019-20 ALL-SEC FRESHMAN TEAM
- THREE TIME WINTER SEC ACADEMIC HONOR ROLL MEMBER (2022-23, 2021-22, 2020-21)
- 2019-20 FIRST YEAR SEC ACADEMIC HONOR ROLL
- TWO-TME GATORADE MISSOURI GIRLS BASKETBALL PLAYER OF THE YEAR

• FINISHED AS THE STATE RECORD HOLDER IN REBOUNDS (1,629) AND 3-POINT PERCENTAGE (54.3, MINIMUM 100 MADE 3S) WHILE RANKING FIFTH IN ASSISTS (824) AND EIGHTH IN POINTS (3,003)

					GAME	E-BY-	GAM	IE ST	ATS_							
OPPONENT	DATE	ST.	MIN	PTS	REB	AST	STL	BLK	T/0	FG	FG%	3PT	3P%	FT	FT%	Р
VS. BELMONT	11/6/23	*	29	15	7	0	1	2	2	6-17	35.3	1-6	16.7	2-2	100.0	4
VS. INDIANA STATE	11/9/23	*	19	З	4	2	1	0	1	1-4	25.0	1-4	25.0	0-0	0.0	4
AT ST. LOUIS	11/12/23	*	30	12	7	З	1	0	1	3-11	27.3	2-5	40.0	4-5	80.0	4
VS. NORTH ALABAMA	11/14/23	*	35	29	7	1	0	0	1	11-18	61.1	2-4	50.0	5-6	83.3	4
VS. SOUTHERN INDIANA	11/20/23	*	35	29	7	1	0	0	1	11-18	61.1	2-4	50.0	5-6	83.3	4
TENNESSEE TECH	11/24/23	*	33	10	2	0	0	0	2	3-8	37.5	2-3	66.7	2-2	100.0	4
KENT STATE	11/25/23	*	36	30	8	2	2	2	4	8-19	42.1	3-8	37.5	11-11	100.0	4
AT VIRGINIA	11/30/23	*	40	21	7	2	0	2	6	6-14	42.9	2-9	22.2	7-7	100.0	5
VS. SEMO	12/2/23	*	24	18	9	4	0	0	1	7-9	77.8	1-3	33.3	3-3	100.0	1
VS. MISSOURI STATE	12/6/23	*	28	14	9	0	0	0	1	5-11	45.5	2-5	40.0	2-2	100.0	1
KANSAS STATE	12/9/23	*	32	13	9	1	0	0	З	5-11	45.5	1-4	25.0	2-2	100.0	5
AT ILLINOIS	12/17/23	*	35	13	9	2	0	0	1	4-8	50.0	1-3	33.3	4-6	66.7	1
VS. KANSAS CITY	12/21/23	*	28	6	7	З	0	2	2	2-8	25.0	2-5	40.0	0-0	0.0	З
AT LSU	1/4/24	*	37	22	2	2	0	0	1	8-19	42.1	4-12	33.3	2-2	100.0	З
VS. ALABAMA	1/7/24	*	37	15	7	0	1	0	2	6-12	50.0	1-3	33.3	2-2	100.0	2
VS. SOUTH CAROLINA	1/11/24	*	35	16	6	4	0	1	4	6-12	50.0	4-8	50.0	0-0	0.0	4
AT VANDERBILT	1/14/24	*	40	17	8	1	З	0	1	6-12	50.0	5-8	62.5	0-0	0.0	З
VS. GEORGIA	1/18/24	*	32	24	4	5	1	0	1	10-18	55.6	1-8	12.5	3-3	100.0	5
AT. KENTUCKY	1/21/24		-	-	-	-	-	-	-	-	-	-	-	-	-	-
VS. TEXAS A&M	1/25/24		-	-	-	-	-	-	-	-	-	-	-	-	-	-
VS. ARKANSAS	1/28/24		-	-	-	-	-	-	-	-	-	-	-	-	-	-
AT TENNESSEE	2/4/24		-	-	-	-	-	-	-	-	-	-	-	-	-	-
AT SOUTH CAROLINA	2/8/24		-	-	-	-	-	-	-	-	-	-	-	-	-	-
VS. AUBURN	2/11/24		-	-	-	-	-	-	-	-	-	-	-	-	-	-
AT ARKANSAS	2/18/24		-	-	-	-	-	-	-	-	-	-	-	-	-	-
AT FLORIDA	2/22/24		-	-	-	-	-	-	-	-	-	-	-	-	-	-
VS. OLE MISS	2/26/24		-	-	-	-	-	-	-	-	-	-	-	-	-	-
VS. VANDERBILT	2/29/24		-	-	-	-	-	-	-	-	-	-	-	-	-	-
AT MISSISSIPPI STATE	3/3/24		-	-	-	-	-	-	-	-	-	-	-	-	-	-

# **RADIO/TV CHART**



**G**RAIN VALLEY, MO.



1 NORTH LITTLE ROCK, ARK.



4 MANLLEU, SPAIN



5 BERLIN, GERMANY



SIBENIK, CROATIA





**20** JEFFERSON CITY, MO.



MIZZOU ABBEY SCHREACKE 6-0 • G • FR. QUINCY, ILL. 23



ANGELIQUE NGALAKULONDI 6-2 • F • GR. **30** MANCHESTER, N.H.

















**PRONOUNCIATION GUIDE** 

ROBIN PINGETON	PINGE (RHYMES WITH HINGE)-TON
DE'MYLA BROWN	DEH-MY-LUH
MAMA DEMBELE	DEM-BELL-AY
HILKE FELDRAPPE	
LUCIJA MILKOVIC	
ANGELIQUE NGALAKULONDI	GALA-KUH-LON-DEE
MICAH LINTHACUM	LIN-THUH-COME
SARAH LINTHACUM	LIN-THUH-COME
HANNAH LINTHACUM	LIN-THUH-COME
AVERI KROENKE	CRON-KEY

PRONOUNCIATI	ON GUIDE

		-
	JENNY PUTNAM	DIRECTOR OF BASKETBALL OPERATIONS
	JULIA FORD	SPECIAL ASSISTANT TO THE HC
STAFF	WINSON TAM	HEAD VIDEO COORDINATOR
l s	CHANTE STONEWALL	GRADUATE ASSISTANT
	HALEY TROUP	GRADUATE ASSISTANT
2	LONDON FOSTER	GRADUATE ASSISTANT
SUPPORT	ALLISON MOSEL	ATHLETIC TRAINER
'n	TYLER STUART	ATHLETIC PERFORMANCE
	JESSICA BUSER	ACADEMIC SERVICES
	RACHEL BLUNT	SPORT ADMINISTRATOR

**PRONUNCIATIONS**