

## 2023-24 TEXAS A&M BASKETBALL

Game 16 vs. Kentucky 1 p.m. | Saturday, Jan. 13, 2024 | ESPN Reed Arena, Bryan/College Station, Texas (12,989 cap.)

Game 17 at Arkansas 8 p.m. | Tuesday, Jan. 16, 2024 | SEC Network Bud Walton Arena, Fayetteville, Ark. (19,200)

TWITTER: @AGGIEMBK /// INSTAGRAM: @AGGIEMBK /// FACEBOOK: /AGGIEMBK /// #GIGEM /// #getBETTER

### **2023-24 SCHEDULE**

November	
6 (Mon.) TAMU-COMME	RCE (SECN+) W, 78-46
10 (Fri.) at Ohio State (P	eacock) W, 73-66
14 (Tue.) at SMU (ESPN+)	W, 79-66
17 (Fri.) ORAL ROBERTS	G (SECN+) W, 74-66
23 (Thu.) # vs. Penn State (	ESPN) W, 89-77
24 (Fri.) # vs. No. 19/20 FA	U (ESPN2) L, 96-89
25 (Sun.) # vs. Iowa State (I	ESPN2) W, 73-69
29 (Wed.) & at Virginia (ESP	N2) L, 59-47
December	
6 (Wed.) <b>DEPAUL</b> (SEC N	etwork) W, 89-64
10 (Sun.) MEMPHIS (ESPN	2) L, 81-75
16 (Sat.) % vs. No. 4/3 Houst	on (ESPN2) L, 70-66
22 (Fri.) <b>HCU</b> (SEC Netwo	rk) W, 79-52
30 (Sat.) PRAIRIE VIEW A	<b>ErM</b> (SEC Network) W, 79-54
January	
6 (Sat.) * LSU (SEC Netwo	ork) L, 68-53
9 (Tue.) * at No. 16/16 Aubu	rn (ESPN2) L, 66-55
13 (Sat.) * No. 6/6 KENTUC	KY (ESPN) 1 p.m.

16 (Tue.)	* at Arkansas (SEC Network)	8 p.m.
20 (Sat.)	* at LSU (ESPN/ESPN2/ESPNU)	3 p.m.
23 (Tue.)	* MISSOURI (SEC Network)	8 p.m.
27 (Sat.)	* OLE MISS (SEC Network)	7:30 p.m.

TV: Dan Shulman (PxP) + Jay Bilas (Analyst) + Jess Sims (reporter)

RADIO: Andrew Monaco (PxP) + Dr. John Thornton (Analyst)

#### **February**

3 (Sat.)	*	FLORIDA (ESPN2)	3 p.m.
7 (Wed.)	*	at Missouri (ESPN2)	8 p.m.
10 (Sat.)	*	TENNESSEE (ESPN/ESPN2)	7 p.m.
13 (Tue.)	*	at Vanderbilt (ESPN2/ESPNU)	6 p.m.
17 (Sat.)	*	at Alabama (ESPN/ESPN2)	11 a.m.
20 (Tue.)	*	ARKANSAS (ESPN)	6 p.m.
24 (Sat.)	*	at Tennessee (ESPN/ESPN2)	7 p.m.
28 (Wed.)	*	SOUTH CAROLINA (SEC Network)	7:30 p.m.

#### March

6 (Wed.)	* MISSISSIPPI STATE (ESPN2/ESPNU)	8 p.m.
9 (Sat.)	* at Ole Miss (CBS)	1 p.m.
13 (Wed.)	+ SEC Tournament	
21 (Thu.)	NCAA 1st/2nd Rounds (Site TBD)	
28 (Thu.)	NCAA Regionals (Site TBD	

#### April

6 (Sat.) NCAA Final Four (Glendale, Ariz.)

2 (Sat.) \* at Georgia (SEC Network)

- \* SEC Game
- # ESPN Events Inv. (ESPN Wide World of Sports, Kissimmee, Fla.)
- & ACC-SEC Challenge
- % The Halal Guys Showcase (Toyota Center, Houston)
- + SEC Tournament (Bridgestone Arena, Nashville, Tenn.)
- \$ NCAA 1st/2nd Rounds (Wells Fargo Arena, Des Moines, Iowa)

#### **NEXT UP:**

#### KENTUCKY





**TEAM RECORD: 12-2** 

**CONFERENCE:** Southeastern

STREAK: W6

**RANKING:** #6 (AP) / #6 (CP) / #17 (NET)

LAST GAME:

Jan. 9, 2024 at Kentucky 90, Missouri 77

**HEAD COACH:** John Calipari (15th season)





**TEAM RECORD: 9-6** 

**CONFERENCE:** Southeastern

STREAK: L2

**RANKING: NR (AP) / NR (CP) / #39 (NET)** 

LAST GAME:

Jan. 9, 2024

**HEAD COACH:** 

at Auburn 66. Texas A&M 55 Buzz Williams (5th season)

#### **AGGIES VS. WILDCATS**

The Aggies face a daunting task as they seek to get back on the winning track against the No. 6 Kentucky Wildcats at 1 p.m. on Saturday at Reed Arena.

- The Aggies will be seeking to tally its first ranked win of the year against the Wildcats, who enter the game on a 6-game winning streak. Previously, Texas A&M lost narrow top 25 decisions to then-No. 19 FAU, No. 4 Houston and No. 16 Auburn. The Aggies' most recent AP Top 25 win was over No. 2 Alabama on 3/4/2023.
- Under Buzz Williams, the Aggies are 0-3 against Kentucky with losses at Reed Arena in 2020 and 2022 and a 76-67 road loss last season. Williams faced the Wildcats once prior to his arrival in Aggieland as the 2017-18 Virginia Tech Hokies dropped a 93-86 decision in Lexington on 12/16/2017.
- UK leads the series 13-4 and has won four straight.

#### TRENDS AND NOTABLES

- The Aggies are No. 39 in the NET and have a 3-4 record against Ouad 1 opponents.
- . The Aggies remain the nation's top offensive rebounding team (18.3/G) and average nearly 2.0 more offensive rebounds/game than any other DI team (No. 2 Florida averages 16.5/G).
- The Aggies have lost the offensive rebounding battle twice this season - 14-13 vs. LSU on 1/6 and 17-15 vs. Iowa State on 11/26

- Texas A&M stands atop KenPom's offensive rebounding percentage at 44.6, but the team's adjusted offensive efficiency has fall from No. 5 prior to the LSU game to No. 27 heading into the UK game.
- Wade Taylor IV's 17.3 scoring average ranks No. 3 nationally among DI players that have also posted 60 or more assists and 35+ steals.
- Henry Coleman III, Johni Broome (AUB) and Tyrese Samuel (UF) are the only SEC players averaging 10+ points/8+ rebounds/G.
- Andersson Garcia has emerged as the SEC's leading rebounder at 8.7/G despite coming off the bench in 12-of-15 games. As a reserve, Garcia ranks No. 1 nationally in offensive rebounds/G (3.) and No. 2 in total rebounds/G (7.8).
- Garcia and Coleman rank No. 1 and No. 3 in rebounds/G among SEC players.
- Tyrece Radford has averaged 12.0 pts/6.7 rebs in 3 games since his full-time return from injury suffered at ESPN Events Invitational over Thanksgiving week.
- Hayden Hefner has averaged 5.8 3FGA/G over his last 10 games (32.8%) after averaging just 3.0 3FGA in the first 5 games (40.0%).
- Since earning just 21 total FTA in back-to-back games vs. UVa (11/29) and DePaul (12/6), the Aggies have averaged 27.8 FTA in their last 6 games.

#### **MOST RECENT STARTING 5:**



5 p.m.

HEFNER Nederland, Texas



TÄYLOR IV Dallas, Texas



WILDENS **LEVEQUE** Brockton, Mass.



COLEMAN III 15 Richmond, Va.



TYRECE RADFORD Baton Rouge, La

#### **DOMINICAN RODMAN:**

Drawing comparisons to former NBA great Dennis Rodman for his tenacious defense and rebounding prowess, senior F <u>Andersson Garcia</u> emerged as the SEC's top rebounder and one of the nation's best on the offensive glass.

- Garcia leads the SEC with an average of 8.7 rebounds per game, despite being in the starting lineup for only three games. He's steadily moved to the top of the SEC statistics by averaging 11.2 boards over the past six games.
- Among players that have come off the bench in at least eight games, he is averaging a NCAA DI-best 3.9 offensive rebounds/G and ranks No. 2 in total rebounds per game at 7.8.
- Among all players, Garcia ranks No. 4 nationally (No. 1 in SEC) in offensive rebounds/G at 4.2.
- After coming off the bench in 44 of his first 45 games at Texas A&M, the native of Moca, Dominican Republic made starts vs. HCU, Prairie View A&M and LSU. His first start of the season on 12/22 resulted in a career-highs in offensive, defensive and total rebounds (9/10/19), as well as assists (4) and blocks (2). He followed with his first career double-double (11 pts./12 reb.) on 12/30.
- Garcia contributes 5.2 points and 8.7 rebounds per game with a team-best 10 blocks while also ranking No. 2 on the team in assists (25) and steals (20). He is one of eight players nationally averaging at least 8.5 rebounds per game while also contributing at least 25 assists. 20 steals and 10 blocks.

#### **DO-IT-ALL DOMINICAN**

(DI Players averaging 8.5 rebs/G + 25 ast, 20 stl, 10 blk)

Player, School	Reb./G	Ast.	Stl.	Blk.
Hunter Dickinson, Kansas	11.9	27	20	17
Jonathan Mogbo, San Fran.	10.6	47	30	17
Riley Minix, Morehead St.	9.4	36	21	19
Seydou Traore, Manhattan	9.1	29	23	16
Earl Timberlake, Bryant	8.8	73	23	24
Andersson Garcia, Texas A&M	l 8.7	25	20	10
Nana Owusu-Anane, Brown	8.6	26	20	18
Devin Carter, Providence	8.5	47	23	17

#### **DI Offensive Rebounds Leaders**

Player, School	Off-Reb./G
Isaiah Cozart, Eastern Kentucky	4.6
Drew Cisse, Western Illinois	4.6
Mitchell Saxen, St. Mary's (CA)	4.4
Andersson Garcia, Texas A&M	4.2
Jaden Bediako, Seton Hall	4.1
Joel Soriano, St. John's	4.1
Micah Handlogten, Florida	4
Jonnivius Smith, Buffalo	4
Jonathan Mogbo, San Fran.	3.9
Lahat Thioune, South Dakota	3.9

#### **COLEMAN CONSISTENCY:**

Senior F <u>Henry Coleman III</u> ranks No. 3 in rebounding (8.4/G), No. 2 in field goal percentage (.613) and No. 3 in double-doubles among SEC players.

 Coleman, from Richmond, Va., is one of only three SEC players averaging double figure points and 8.0 rebounds per game.

#### SEC's 10-Point/8-Rebound Players

(Sorted by Rebounds/G)

Player, School	Rebs./G	Pts./G
Johni Broome, Auburn	8.5	15.3
Henry Coleman III, Texas A&M	8.4	12.5
Tyrese Samuel, Florida	8.3	13.3

#### **DOUBLING THE FUN:**

With five double-doubles already in 2023-24, Coleman III has matched his career high for double-doubles in a season. "Hen" also had five double-doubles in each of the past two seasons.

- Coleman's five double-doubles rank No. 3 in the SEC.
- He was named SEC Player of the Week on 11/20 after posting double-doubles in wins over SMU and ORU.
- He had three straight double-doubles entering the ESPN Events Invitational and then produced a season-high 24 points with six rebounds in the win over Penn State. He had hit 4-of-5 shots vs. FAU before exiting at the 3:03 of the first half. He missed the entire second half and the subsequent game vs. Iowa State before returning to the lineup vs. UVa.

#### SEC DOUBLE-DOUBLE LEADERS

Player, School	<b>Double Doubles</b>
Johni Broome, Auburn	6
Tyrese Samuel, Florida	6
Henry Coleman III, Texas A&M	5
Jonas Aidoo, Tennessee	3
Jimmy Bell Jr., Mississippi St.	3
Trevon Brazile, Arkansas	3
Allen Flanigan, Ole Miss	3

#### **FILLING THE BOX SCORE:**

<u>Wade Taylor IV</u>, the 6-foot do-it-all dynamo from Dallas, Texas, is one of five Division I players averaging 15.0+ points while also compiling at least 60 assists and 35 steals.

#### **MAKING THEIR TEAMS GO**

(Sorted by Points/G)

Player, School	Pts./G	Ast.	Stl.	
Jamarii Thomas, Norfolk St.	17.7	68	42	
DeMarcus Sharp, Austin Peay	17.5	80	41	
Wade Taylor IV, Texas A&M	17.3	60	36	
Kadary Richmond, Seton Hall	15.9	74	35	
Rasheed Bello, Purdue-FW	15.6	70	36	

#### **SMALL STATURE, BIG STAGE:**

Taylor IV's 17.3 scoring ranks No. 5 among power conference players at 6-feet tall or shorter:

Player, School	Ht.	Pts./G	
RJ Davis, North Carolina	6' 0''	20.3	
Kanye Clary, Penn St.	5' 11''	18.8	
Kevin Miller, Wake Forest	6' 0''	17.9	
Dug McDaniel, Michigan	5' 11"	17.8	
Wade Taylor IV, Texas A&M	6' 0''	17.3	
Max Abmas, Texas	6' 0''	17.1	
Ezra Manjon, Vanderbilt	6' 0''	16.7	
Markus Burton, Notre Dame	5' 11"	15.9	
Sahvir Wheeler, Washington	5' 9''	15.2	
Josh Hubbard, Mississippi St.	5' 10''	15.1	



#### **TEXAS A&M QUICK FACTS**

Location	Bryan-College Station, Texas 77842
Founded	1872 (opened 1876)
Enrollment	77,495 (Fall 2023)
Nickname	Aggies
Colors	Maroon and White
Conference	Southeasterr
Home Court	Reed Arena (12,989)
Chancellor	John Sharp (Texas A&M '72)
President (interi	im) General (Ret.) Mark A. Welsh II (U.S. Air Force Academy '76)
Dir. of Athletics	Ross Bjork (Emporia State '95
Faculty Ath. Rep	Paul J. Batista, JD (Trinity '73)
Head Coach	Buzz Williams (Oklahoma City '94)
Assoc. Head Coa	ach Devin Johnson (UNO '08)
Assistant Coach	es Steve Roccaforte (Lamar '89)
	Lyle Wolf (Transylvania '10)
Special Asst to I	HC Dale Layer (Eckerd College '80)
Director of BKB	<b>Ops</b> Vince Walden (Longwood '01
Chief of Staff	Luke Hillin (Texas A&M '15
Dir. of Sport Per	f. Steve Gephardt (Arizona St. '04
Dir. of Scouting	T.J. Ryan (Franklin College '18
Dir. of Player Rel	ations Antonio McKenzie (UNT '04
Sr. Assoc. AT	Eddie Benion (Missouri '95
Admin. Coor.	Landry Moffett (Texas A&M '22)
Graduate Assist	ant Cal Furgal (Texas A&M '22
Program Aide	Wabissa Bede (Virginia Tech '20
2022-23 Record	25-10, 15-3 SEC (2nd
Home: 15-1	Away: 7-4   Neutral: 3-5
Lettermen R	eturning/Lost 8/6
Starters Ret	urning/Lost 4/
2023 Postse	ason NCAA Tournament (7-seed)

#### **POSTSEASON HISTORY**

NCAA Appearances	.15
(1951, 64, 69, 75, 80, 87, 2006, 07, 08, 09, 10, 11, 16, 18,	23)
All-Time NCAA Tourney Record13	-16
<b>Sweet 16 Appearances</b> 1951*, 69†, 80, 07, 16, * 16-team field † 25-team field	18
<b>NIT Appearances</b> 8 (1979, 82, 85, 86, 94, 05, 15, <b>All-Time NIT Record</b>	,
CBI Appearances1 (20	,
All-Time CBI Record	1-1



#### **TURNING POINT**

Since snapping a painful eight-game losing skid with a 56-55 win over Florida on Feb. 15, 2022, Texas A&M Basketball has emerged as the conference's winningest team in terms of total wins and SEC wins.

#### **Total Wins by SEC Teams**

(Since Feb. 15, 2022 | As of Jan. 11, 2024)

,			
School	<b>Total Games</b>	W-L	Pct.
Texas A&M	65	46-19	0.708
Tennessee	62	45-17	0.726
Alabama	60	44-16	0.733
Arkansas	63	40-23	0.635
Auburn	58	39-19	0.672
Kentucky	57	39-18	0.684
Mississippi State	59	37-22	0.627
Missouri	59	35-24	0.593
Vanderbilt	64	33-31	0.516
Florida	57	30-27	0.526
Georgia	54	28-26	0.519
LSU	57	28-29	0.491
South Carolina	54	28-26	0.519
Ole Miss	55	27-28	0.491

#### Wins vs. SEC Regular Season + Tournament (Since Feb. 15, 2022 | As of Jan. 11, 2024)

School	Total Games	W-L	Pct.
Texas A&M	33	25-8	0.758
Alabama	30	24-6	0.800
Tennessee	31	21-10	0.677
Kentucky	29	19-10	0.655
Vanderbilt	32	17-15	0.531
Auburn	28	16-12	0.571
Arkansas	30	15-15	0.500
Mississippi State	31	14-17	0.452
Missouri	31	14-17	0.452
Florida	28	12-16	0.429
LSU	30	9-21	0.300
South Carolina	28	9-19	0.321
Georgia	28	8-20	0.286
Ole Miss	29	6-23	0.207

#### **ON THE OFFENSIVE GLASS**

Texas A&M's 18.3 offensive rebounds/game rank No. 1 nationally and its 10.1 rebound margin ranks No. 15 nationally.

- The Aggies remain the nation's top offensive rebounding team (18.3/G) and average nearly 2.0 more offensive rebounds/game than any other DI team (No. 2 Florida averages 16.5/G).
- The Aggies have lost the offensive rebounding battle twice this season - 14-13 vs. LSU on 1/6 and 17-15 vs. lowa State on 11/26.
- Texas A&M stands atop KenPom's offensive rebounding percentage at 44.6, but the team's adjusted offensive efficiency has fall from No. 5 prior to the LSU game to No. 27 heading into the UK game.
- Dominance on the offensive glass has led to A&M shooting 110 more FGA than its opponents (7.3/G).
   Oppponents have shot more balls than the Aggies just twice this season, including last Saturday vs. LSU (59 to 67).

#### **Division I Top Offensive Rebounding Teams**

School, Conference	O-Reb/G
Texas A&M, SEC	18.3
Florida, SEC	16.5
Towson, Coastal Athletic	15.8
South Carolina State, Mid-Eastern	15.8
St. John's, Big East	15.6

#### KenPom's Offensive Rebounding % Leaders

School, Conference	O-Reb %
Texas A&M, SEC	44.6
Towson, Coastal Athletic	42.2
St. John's, Big East	41.2
Houston, Big 12	41.1
Florida, SEC	41.0

#### **TEAM EFFORT ON OFF. GLASS:**

Texas A&M has six players on its roster with at least 20 offensive rebounds and five players with more 40.0% of their total rebounds being offensive boards.

#### **Crashing the Offensive Glass**

(Sorted by Offensive Rebounds)

Player	O-Rbs.	Total	Pct.
Andersson Garcia	63	130	.485
Henry Coleman III	47	118	.399
Jace Carter	30	73	.411
Solomon Washington	29	60	.484
Wildens Leveque	27	48	.563
Tyrece Radford	24	51	.471

#### **BEST AGAINST THE BEST:**

Among DI players with multiple games vs. AP Top 25 teams, <u>Wade Taylor IV</u> ranks No. 5 nationally iwth a 25.7 scoring average.

- Taylor scored a career-high 35 points vs. then No. 19 FAU and earned SEC Player of the Week honors after pouring in 34 points against No. 4 Houston last Saturday at the Toyota Center.
- Taylor and Villanova's Eric Dixon are the only DI players with multiple 30-point games vs ranked teams.

### <u>DI Scoring Leaders vs. AP Top 25 Teams</u> (Min. 2 Games)

Player, School	Gm.	Pts./G	
Eric Dixon, Villanova	2	33.0	
David Jones, Memphis	4	28.3	
Johnell Davis, FAU	3	26.7	
Erik Reynolds II, St. Joseph's	2	26.0	
Wade Taylor IV, Texas A&M	3	25.7	

#### **TAYLOR IV'S CAREER HIGH:**

<u>Wade Taylor IV</u> poured in a career-high 35 points vs. No. 13 FAU in game 2 of the ESPN Events Inv.

- Taylor is one of three DI players to log at least 35 points and 5 assists in a game this season.
- It was the most points by an Aggie during the Buzz Williams era at Texas A&M (since 2019-20) and the highest point total by an Aggie since Elston Turner had 37 vs. Ole Miss in 2013.
- It was the third-most points in the 17-year history of the Orlando tournament. Markus Howard of Marquette holds the top two spots with 51 and 40 in 2019.

#### DI Players w. 35 Pts / 5 Asts in a Game (2023-24)

Player, School	Pts.	Asts.	Opponent
Tyler Thomas, Hofstra	40	5	vs. High Point
Noah Reynolds, WiscGB	39	6	vs. Wright State
Tucker DeVries, Drake	36	6	Lipscomb
Wade Taylor IV, Texas A&M	35	5	vs. No. 19 FAU

25 25

# FERRIS\* MOWERS COACHES POLL POWERED BY USA TODAY SPORTS

#### **AGGIES IN THE RANKINGS**

Auc	AP (Pts.)	Coaches (Pts.)	NET
Pre	15 (597)	19 (231)	
N13	13 (728)	15 (334)	
N20	12 (867)	13 (432)	
N27	14 (646)	13 (326)	-
D4	21 (306)	19 (194)	14
D11	RV (58)	RV (56)	23
D18	RV (9)	RV (7)	21
D25	RV (9)	RV (3)	19
J1	RV (13)	RV (1)	24
J8	NR	NR	39
J15			
J22			
J29			
F5			
F12			
F19			
F26			
M4			
M12			
A2			



#### **SOCK LEADERBOARD:**

Aggie Basketball rewards each 'Charge Taken' with a pair of socks.

Washington	23 23 23 23 23
Lawrence	434343
Radford	23
Taylor IV	<i>25</i>

#### **TALKING TURKEY:**

In Aggie Basketball vernacular, a "Turkey" is three defensive stops in a row

#### November

TAMU-C	000000
at Ohio State	• • •
at SMU	0000000
ORU	
vs. Penn State	• •
vs. FAU	0000
vs. Iowa State	000000
at Virginia	******

#### **December**

DEPAUL	
MEMPHIS	
vs. Houston	
HCU	0000000
PVA&M	*****

#### January

LSII

200	(All III the Inet Hall)
at Auburn	
KENTUCKY	
at Arkansas	
at LSU	
MISSOURI	
OLE MISS	

(ΔII in the first half)

### FEBRUARY FLORIDA

at Missouri
TENNESSEE
at Vanderbilt
at Alabama
ARKANSAS
at Tennessee

#### March

SOUTH CAROLINA

at Georgia
MISSISSIPPI STATE
at Ole Miss

#### **ONE OF A KIND RADFORD**

Tyrece Radford is the nation's lone 6-foot-3 or shorter player with 1,500+ points and 750+ rebounds for his career. He is one of three 1,500/750 guards nationally and one of 11 1,500/750 players of any size.

### Active Players with 1,500 Point/750 Rebounds (Sorted by Points)

Player, School	Ht.	Pts.	Rebs.
Armando Bacot, North Carolina	6'11"	2026	1497
Hunter Dickinson, Kansas	7'2"	1900	965
Zach Edey, Purdue	7'4"	1882	1013
Baylor Scheierman, Creighton	6'7"	1875	1070
Tanner Holden, Wright St.	6'6"	1881	802
Tyler Burton, Villanova	6'7"	1762	932
Johni Broome, Auburn	6'10"	1682	1033
Charles Pride, St. Bonaventure	6'4"	1657	824
Josh Oduro, Providence	6'9"	1591	828
Tyrece Radford, Texas A&M	6'3"	1565	791
Norchad Omier, Miami (Fla.)	6'7"	1558	1150

As of Jan. 11, 2024

#### PRESEASON PROGNOSTICATIONS:

Texas A&M was picked to finish second in the SEC race in the league's preseason media poll and the Aggies' standout guard tandem of <u>Wade Taylor IV</u> and <u>Tyrece Radford</u> have received their share of preseason acclaim.

- The projected second-place finish was the Aggies' highest preseason predicted finish since joining the SEC in 2012-13.
- Taylor became Texas
   A&M's first-ever preseason
   SEC Player of the Year
   (media poll), and he was a
   unanimous first-team All-SEC
   selection.
- Taylor was named to the 2024 Bob Cousy Award and NABC Division I Player of the Year watch lists, and he was mentioned on preseason All-America teams from Dick Vitale of ESPN, CBSsports. com, Foxsports.com and Jon Rothstein of CollegeHoops. com.



**WADE TAYLOR** 



**TYRECE RADFORD** 

 Radford, a second-team All-SEC pick by the league coaches a year ago, was a second-team selection by the coaches again in 2023-24.

#### **SIGNING DAY UPDATE:**

Texas A&M announced the addition of a pair of prep standouts, Andre Mills Jr. and George Turkson, who will join the Aggies for the 2024-25 season.

- Mills Jr. earned All-New England Prep School honors as a junior at Brimmer and May School (Mass.) after averaging 22.0 points, 7.0 rebounds and 4.0 assists as a junior in 2022-23.
- Turkson is a consensus National Top 100 prospect after averaging a double-double in points and rebounds for Bradford Christian Academy (Mass.) last season.
- Both Mills and Turkson competed for the Mass Rivals AAU program.

#### **21-POINT RALLY VS. ISU:**

The 21-point rally vs. Iowa State in the 3rd-place game of the ESPN Event Invitational stands as the largest in school history.

 The Aggies also rallied from a 21-point deficit against then No. 4 Houston on 12/16 to tie the game at 63-63 at the 1:30 mark, but the Cougars prevailed 70-66 at the Toyota Center in the Halal Guys Showcase.

#### **TEXAS A&M'S BIGGEST RALLIES**

Deficit	Score (Time)	Opponent (Date)	Result				
21	35-14 (2:44 1H)	vs. Iowa State (11/26/2023)	W, 73-69				
(16-0 run	from 2:44 of 1st to 18	3:18 of 2nd narrows deficit to 5 po	ints)				
21	53-32 (15:39 2H)	vs. Houston (12/16/2023)	L, 70-66				
(Aggies t	ie game at 63-63 at 1:	:30 mark, but can't surpass Couga	ars)				
18	48-30 (14:23 2H)	at Nebraska (02/24,2009)	W, 57-55				
(Buzzer b	eater by Josh Carter	for win)					
17	53-36 (14:55 H)	vs. Virginia Tech (11/25/2016)	) W, 68-65				
(DJ Hogg	's 3 puts Aggies ahea	ad by one, 2-pointer provides winr	ning margin)				
17	(2H)	at Penn State (01/02/2005)	W, 62-60				
(Acie Law hits two free throws for winning margin)							
15	27-12 (9:04 1H)	NW St. (12/27/2022)	W. 64-52				
(Aggies whittle deficit to five points by halftime, win comfortably)							

### WINNINGEST TEXAS A&M HEAD COACHES

(By Total Victories)

	(2)	rotur Fro	101100)	
Rk.	Head Coach	Years	Season	s Record (Pct.)
1.	Shelby Metcalf	1963-90	27	438-306 (.589)
2.	Billy Kennedy	2011-19	8	151-116 (.566)
3.	Mark Turgeon	2007-11	4	97-40 (.708)
4.	Bob Rogers	1957-63	6	92-52 (.639)
5.	D.X. Bible	1920-27	7	90-47 (.657)
6.	<b>Buzz Williams</b>	2019-	5th	83-53 (.610)
7.	Tony Barone	1991-98	7	76-120 (.388)
8.	Billy Gillispie	2004-07	3	70-26 (.729)
9.	J.B. Reid	1929-35	6	66-52 (.559)
10.	Melvin Watkins	1998-04	6	60-112 (.349)

#### (By Winning Percentage, min. 60 games )

( *	<i>y</i>	oroontago,		oo garrioo )
1.	Billy Gillispie	2004-07	3	70-26 (.729)
2.	Mark Turgeon	2007-11	4	97-40 (.708)
3.	D.X. Bible	1920-27	7	90-47 (.657)
4.	Bob Rogers	1957-63	6	92-52 (.639)
5.	<b>Buzz Williams</b>	2019-	5th	83-53 (.610)

#### **BAHAMAS TOUR:**

Texas A&M had its once-every-four-years international tour last summer with a week-long tour of the Bahamas from Aug. 6-12.

 While in Nassau and Paradise Island, the Aggies played a trio of FIBA rules exhibitions at the Atlantis Resort. The Aggies came away with a sweep of Raw Talent Elite (100-49), BC Zalgiris Kaunas (89-59) and the Puerto Rico National Team (83-70).

#### **EXHIBITION SZN:**

Texas A&M played a pair of exhibition contests in the preseason -- vs. Baylor at home and a neutral site contest vs. Texas Tech in Denton, Texas.

- On 10/20, the Aggies beat Baylor, 78-73, at Reed Arena with Wade Taylor IV and Tyrece Radford leading the way with 20 points each.
- On 10/29, the Aggies fell to Texas Tech, 89-84, at the Compete 4 Cause Classic with proceeds benefitting families impacted by the Maui wildfires. Taylor IV poured in 25 points while Henry Coleman III and Andersson Garcia both pulled down a game-high nine rebounds.





#### **BASKETBALL RADIO CREW:**

Veteran radio broadcasters Andrew Monaco (right) and Dr. John Thornton describe the action for the 25-station Texas A&M Radio Network.

- The "Voice of the Aggies," Andrew Monaco is in his sixth season as the play-by-play voice for the Texas A&M men's basketball, football and baseball teams, as well as the host of the coach's radio show for those teams. Prior to Texas A&M, Monaco spent 16 seasons with the San Antonio Spurs and was a part of the broadcast crew covering two NBA titles.
- A team captain on the Aggies' SWC Championship team in 1974-75, Dr. John Thornton has served as the color analyst for the men's basketball team for many years. Also the SEC Newcomer of the Year in 1973-74, Thornton was an assistant coach from 1981-90 and served as interim head coach in 1990 before embarking on a long career as an administrator for Texas A&M Athletics.

#### **TEXAS A&M RADIO NETWORK:**

Fans can listen to all Texas A&M Men's Basketball games, as well as the Buzz Williams Radio Show, across the state of Texas on the Texas A&M Radio Network or worldwide inside the 12th Man Mobile app.

Coverage Area	Station	Freq #
Atlanta	KPYN	103.9 FM
Atlanta	KPYN	900 AM
Austin	KJCE	1370 AM
Austin	KKMJ	95.5-2 HD2
Brenham	KWHI	101.7 FM
Brenham	KWHI	1280 AM
Carthage	KGAS	104.3 FM
College Station	WTAW	94.5 FM
College Station	WTAW	1620 AM
Dallas (Farmersville)	KXEZ	92.1 FM
El Campo	KULP	106.7 FM
El Campo	KULP	1390 AM
Granbury	KPIR	1420 AM
Hamilton	KCLW	900 AM
Henderson	KWRD	98.5 FM
Henderson	KWRD	1470 AM
Houston	KFNC	92.5 FM
Houston	KFNC	97.5 FM
Levelland	KLVT	1230 AM
Marshall	KMHT	103.9 FM
San Antonio	KZDC	94.5 FM
San Antonio	KZDC	1250 AM
Stamford/Abilene	KLGD	106.9 FM
Texarkana	KTRG	94.1 FM
Victoria	KVNN	1340 AM

#### **ABOUT LAST YEAR (TEAM):**

- The Aggies earned an invitation to the NCAA Tournament for the first time since 2018.
- The 2022-23 Aggies won 15 SEC games, which broke the previous high of 13 conference wins by the 2015-16 SEC Championship team.
- It was the most conference wins for the Aggies in any league in exactly 100 years, matching the 1922-23 cagers that were led by all-conference selection, E. King Gill, who is also known as the original 12th Man.
- The Aggies were undefeated at home in conference play (9-0) for the first time since the 1979-80 squad went 8-0 at G. Rollie White Coliseum.
- Led the nation in total free throws made and FTM/G at 662 and 18.9, while ranking No. 2 nationally in total free throws attempts and FTA/G at 872 and 24.9.

#### **ABOUT LAST YEAR (INDIVIDUAL):**

- Wade Taylor IV led the SEC in free throws (173) and FT percentage (.878) and was third in the league in free throw attempts (197).
- Additionally, Taylor IV finished in the SEC top five in scoring average (16.3), points (572), field goals (160), assists (137), steals (61) and 3-pointers (79).
- Taylor IV was one of four players nationally with more than 500 points, 50 steals, 125 assists and 150 free throws made.
- Tyrece Radford ranked No. 4 in FTM (148), No. 7 FTA (186) and No. 7 in FT% (.796).
- Taylor IV and Radford were the top guard scoring tandem for the full season (1,012) and SEC play (556).
- Taylor IV set a school record with a .878 free throw percentage.
- Radford was one of 10 players in the SEC to average more than 13 points and five rebounds per game, and he was the only player under 6-foot-7 to do it.

#### **ABOUT LAST YEAR (BUZZ):**

- Buzz Williams became the first Texas A&M head coach to lead the Aggies to back-to-back seasons with 25 or more wins.
- Williams took his third different program to the NCAA Tournament in 2022-23. He also took Marquette (2009, 2010, 2011, 2012, 2013) and Virginia Tech (2017, 2018, 2019) to the NCAA Tournament.
- Williams earned SEC Coach of the Year honors from the Associated Press for the second time in four seasons at Texas A&M.
- Williams also received SEC Co-Coach of the Year honors by a vote of his peers in 2022-23.

#### **RANDOM NOTABLES:**

- Buzz Williams' assistants have a combined 93 years
  of experience on his coaching staff, more than any
  other staff in the nation.
- The SEC Player of the Week honors for Henry
  Coleman III (11/20) and Wade Taylor IV (12/18) have
  already matched the most in any single season for
  the Aggies since joining the SEC, and it's the first
  time the Maroon & White have had two POWs during
  the non-conference schedule.

### **REED ARENA**

#### ATTENDANCE HISTORY

#### 13,000-PLUS CROWDS (21)

14,036	vs. Kentucky	1/19/2022
13,888	vs. LSU	1/9/2016
13,717	vs. Texas	2/27/2010
13,657	vs. Kansas	2/15/2010
13,648	vs. Texas Tech	1/30/2010
13,584	vs. Oklahoma State	2/16/2008
13,555	vs. Texas	1/30/2008
13,300	vs. Texas	1/31/2011
13,263	vs. Kentucky	2/10/2018
13,203	vs. Missouri	3/3/2007
13,196	vs. Texas	2/5/2007
13,187	vs. Oklahoma State	1/20/2007
13,176	vs. Texas	3/1/2006
13,158	vs. Oklahoma	2/2/2008
13,151	vs. St. Joseph's (NIT)	3/23/2005
13,136	vs. Texas Tech	2/26/2005
13,051	vs. Baylor	2/24/2007
13,048	vs. Oklahoma	1/27/2007
13,021	vs. Baylor	2/6/2010
13,016	vs. Oklahoma State	2/12/2005
13,007	vs. Missouri	3/7/2009

#### **TOP 10 SEASON AVERAGES**

Average	Year	Games	Record
10,343	2007-08	20	16-4
9,889	2009-10	16	15-1
9,812	2006-07	19	18-1
9,438	2008-09	18	16-2
9,280	2022-23	16	15-1
9,128	2017-18	16	13-3
9,000	2010-11	17	15-2
8,956	2015-16	18	17-1
8,854	2023-24	7	5-2
8,161	2016-17	16	11-5
	10,343 9,889 9,812 9,438 9,280 9,128 9,000 8,956 <b>8,854</b>	10,343     2007-08       9,889     2009-10       9,812     2006-07       9,438     2008-09       9,280     2022-23       9,128     2017-18       9,000     2010-11       8,956     2015-16       8,854     2023-24	10,343     2007-08     20       9,889     2009-10     16       9,812     2006-07     19       9,438     2008-09     18       9,280     2022-23     16       9,128     2017-18     16       9,000     2010-11     17       8,956     2015-16     18       8,854     2023-24     7

#### REED RECORD BY YEAR

1998-99	9-5
1999-00	5-7
2000-01	7-7
2001-02	5-9
2002-03	10-4
2003-04	5-9
2004-05	17-3
2005-06	16-2
2006-07	18-1
2007-08	16-4
2008-09	16-2
2009-10	15-1
2010-11	15-2
2011-12	11-7
2012-13	12-6
2013-14	17-3
2014-15	14-4
2015-16	17-1
2017-18	13-3
2016-17	11-4
2017-18	12-3
2018-19	13-3
2019-20	11-6
2020-21	6-4
2021-22	16-4
2022-23	15-1
2023-24	5-2
TOTAL	327-102

### WHAT'S UNIQUE ABOUT AGGIE HOOPS?

#### **GAMEDAY VIBES**

 During gameday shoot-arounds, the Aggies traditionally vibe to The Commodores Pandora station on the team Turtlebox (founded by an Aggie) bluetooth speaker.



#### **BIRTHDAY SHENANIGANS**

 On player or staff member's birthdays, Williams honors the occasion with an emoji-filled tweet that always includes a wrong number of birthdays for the celebrator.

#### **GETTING THE JUICE**

Prior to practices, the team draws into a huddle at midcourt and Buzz Williams distributes "The Juice" to the team, which is actually simply hand sanitizer. Williams has been distributing "The Juice" prior to practices since his days at Marquette to ward off the spread of germs in the winter months.

#### **TURKEYS AND SOCKS**

- In Aggie Basketball vernacular, a "turkey" is when an opponent is held scoreless on three straight possessions. When the team has posted consecutive stops, the Aggie bench calls out "turkey, turkey" to implore the five on the floor to get another stop.
- Taking charges on defense is valued by Aggie
  Basketball, and the team rewards a charge taken
  by presenting a pair of socks to the charge taker.

#### **CULTURE WALL**

 After road game shoot-arounds, everyone on the trip gets on the court for a fun photo.
 If the Aggies win, the photo is posted on @ teamcoachbuzz and added to the "Culture Wall" in the locker room.

#### **PROFESSOR BUZZ**

Always seeking to connect to young people, Williams has guest-lectured for the School of Military Science (SOMS) class at Texas A&M the past two fall semesters. His lectures, originating from Rudder Forum inside the Rudder Theatre Complex, have featured topics such as "Learning How You Learn," "Leading Through Change," "The Birthday Paradox," The Principal-Agent Problem"and "Never Assume Anything." Williams also taught similar classes at Virginia Tech.



#### **#GETBETTER EXPLAINED**

 #getBETTER is the mantra for Buzz Williams and his teams. It refers to "the continual improvement in all facets of life. Always finding something to work on, to make progress on. Never being satisfied. Always looking for ways to grow."

#### **READING IS FUN**

• Buzz Williams is a voracious reader, generally completing 4-5 books every month. On Oct. 2, 2023, he tweeted from @TeamCoachBuzz his "3rd Quarter 2023 Reads" with a list of the 39 books he consumed in the first nine months of 2023. For the last 11 years, Williams has selected and gifted a book to every player, staff member and their family on the initial road trip of the season. Describing his commitment to reading, Williams said, "Who you are today and who you will be five years from today are the people you meet and the books that you read. Regardless of the genre of book that you read, they say it's worth five years of experience." (Source: @AggieMBK/Dec. 16, 2023)

#### **QUOTE SHIRTS**

During the course of a season, Williams distributes 12 "Quote Shirts" to his players and staff that carry a life lesson or story behind its design for which the people within the men's basketball family can relate. Here are 2023-24's Quote Shirts so far:

'ACTION Weighs More Than Inaction'

'If You See It, Say It'

'Time Either Promotes or Exposes Who You Are'

#### **BEING THANKFUL**

A staple of every road trip are the Aggies' **Thank You** letters. Each coach/player/staff member on the trip writes a Thank You letter to someone in their life at the first team meal of the roadie.

#### **BUZZ'S BUNCH**

"Buzz's Bunch" connects young people with special needs to the game of basketball with an invitation to a game in the fall and a summer clinic. Originally founded during William's time in Milwaukee, Wisconsin at Marquette, Buzz's Bunch continued during his time in Blacksburg, Virginia at Virginia Tech and now at Texas A&M. Every player, coach and staff member has been lucky to develop a relationship, learn and grown from these children as Buzz's Bunch has grown to more than 500 members spanning all three cities.

#### **SHOOTING WITH BUZZ**

"Shooting with Buzz" is a staple of the Aggies' practice regimen. As described by the Bryan-College Station Eagle: "Each player must move their way through 18 shooting spots – some straight catch and shoot and some off of movement – and make 7 of 10 shots. The clock starts after the player's first make and stops once the whole circuit is done. Managers rebound the shots and pass a ball to Williams, who stands near the player, handing the ball off for each shot. On the sideline, a manager stands in front of a giant white board, keeping tallies of the players score at each position. On the other side, a record book of times it took to complete the course are logged."

Williams told the Eagle the impetus for "Shooting with Buzz" was, "I wanted to try to figure out a way, coming off of COVID and all the protocols and having, in essence, a completely revamped roster – how could I find some time working, while at the same time not screaming, while, in an unspoken way, they know I'm trying to invest in their life and in their game."

### - NUMERICAL / ALPHABETICAL ROSTER -

# **TEXAS A&M BASKETBALL**

#### **NUMERICAL**

#	Player	Pos.	Ht.	Wt.	ClExp.	Hometown / High School / Previous School
0	Jace Carter	G	6'-6"	220	JrTR	Titusville, Fla. / Astronaut / Illinois-Chicago
2	Hayden Hefner	G	6'-6"	185	Sr3L	Nederland, Texas / Nederland
3	Bryce Lindsay	G	6'-3"	190	FrHS	Baltimore, Md. / St. Frances Academy (Md.) / IMG Academy (Fla.)
4	Wade Taylor IV	G	6'-0"	175	Jr2L	Dallas, Texas / Lancaster
5	Eli Lawrence	G	6'-5"	190	GrTR	Atlanta, Ga. / Tri-Cities / Middle Tennessee
9	Rob Dockery	G/F	6'-6"	205	FrHS	Washington D.C. / Jackson-Reed
10	Wildens Leveque	F/C	6'-10"	255	GrTR	Brockton, Mass. / Gould Academy / South Carolina / UMass
11	Andersson Garcia	F	6'-7"	215	Sr1L	Moca, Dominican Republic / Hamilton Heights (Tenn.) / Mississippi State
13	Solomon Washington	F	6'-7"	220	So1L	New Orleans, La. / Carver
15	Henry Coleman III	F	6'-8"	245	Sr2L	Richmond, Va. / Trinity Episcopal School / Duke
21	Tyler Ringgold	F	6'-8"	220	FrHS	Baton Rouge, La. / Southern Lab
23	Tyrece Radford	G	6'-3"	190	Gr2L	Baton Rouge, La. / McKinley / Virginia Tech
24	Jaelyn Lee	G	6'-8"	200	FrRS	Paris, Texas / Paris
32	Brandon White	С	6'-10"	245	FrHS	Spencer, N.C. / Winston-Salem Christian / Donda Academy (Calif.)
34	Julius Marble	F	6'-9"	235	Sr1L	Dallas, Texas / Dallas Jesuit / Michigan State
35	Manny Obaseki	G	6'-4"	195	Jr2L	Allen, Texas / John Paul II

#### **ALPHABETICAL**

#	Player	Pos.	Ht.	Wt.	ClExp.	Hometown / High School / Previous School
0	Jace Carter	G	6'-6"	220	JrTR	Titusville, Fla. / Astronaut / Illinois-Chicago
15	Henry Coleman III	F	6'-8"	245	Sr2L	Richmond, Va. / Trinity Episcopal School / Duke
9	Rob Dockery	G/F	6'-6"	205	FrHS	Washington D.C. / Jackson-Reed
11	Andersson Garcia	F	6'-7"	215	Sr1L	Moca, Dominican Republic / Hamilton Heights (Tenn.) / Mississippi State
2	Hayden Hefner	G	6'-6"	185	Sr3L	Nederland, Texas / Nederland
5	Eli Lawrence	G	6'-5"	190	GrTR	Atlanta, Ga. / Tri-Cities / Middle Tennessee
24	Jaelyn Lee	G	6'-8"	200	FrRS	Paris, Texas / Paris
10	Wildens Leveque	F/C	6'-10"	255	GrTR	Brockton, Mass. / Gould Academy / South Carolina / UMass
3	Bryce Lindsay	G	6'-3"	190	FrHS	Baltimore, Md. / St. Frances Academy (Md.) / IMG Academy (Fla.)
34	Julius Marble	F	6'-9"	235	Sr1L	Dallas, Texas / Dallas Jesuit / Michigan State
35	Manny Obaseki	G	6'-4"	195	Jr2L	Allen, Texas / John Paul II
23	Tyrece Radford	G	6'-3"	190	Gr2L	Baton Rouge, La. / McKinley / Virginia Tech
21	Tyler Ringgold	F	6'-8"	220	FrHS	Baton Rouge, La. / Southern Lab
4	Wade Taylor IV	G	6'-0"	175	Jr2L	Dallas, Texas / Lancaster
13	Solomon Washington	F	6'-7"	220	So1L	New Orleans, La. / Carver
32	Brandon White	С	6'-10"	245	FrHS	Spencer, N.C. / Winston-Salem Christian / Donda Academy (Calif.)

#### **COACHING STAFF**

Head Coach: Buzz Williams (5th season)

Associate Head Coach: Devin Johnson (5th season) Assistant Coach: Steve Roccaforte (3rd season)

Assistant Coach: Lyle Wolf (5th season)

Special Assistant to the Head Coach: Dale Layer (5th season)

Chief of Staff: Luke Hillin (7th season)

Director of Basketball Operations: Vince Walden (5th season)

Director of Creative Design and Branding: Josh Chambers (5th season)

Director of Scouting: TJ Ryan (5th season)

Senior Associate Athletic Trainer: Eddie Benion (5th season) Director of Sports Performance: Steve Gephardt (4th season)

#### **PRONUNCIATION GUIDE**

Wildens Leveque WILL-dens lah-VECK (as in heck)
Manny Obaseki oh-BASS-uh-key (BASS as in GLASS)

Tyrece Radford tie-reese

Wabissa Bede (staff) wa-BEE-sah BEE-dee

Director of Player Relations: Antonio McKenzie (3rd season) Administrative Coordinator: Landry Moffett (2nd season)

Program Aide: Wabissa Bede (3rd Season) Graduate Assistant: Cal Furgal (2nd season)

### - HEAD COACH -

# **BUZZ WILLIAMS**



#### **THE WILLIAMS FILE**

NEW ORLEANS (1 year)

HOMETOWN ......Van Alstyne, Texas WIFE ..... ..... the former Corey Norman CHILDREN .....Zera. Calvin. Mason and Addyson COLLEGE ..... ..... Oklahoma City University (Bachelor's degree in kinesiology, 1994) Texas A&M-Kingsville (Master's in kinesiology, 1999)

14-17

#### **HEAD COACHING RECORD**

Docard (Sun Balt)

years	Record (Sun Beit)	Postseason
2006-07	14-17 (9-9, 4th W)	
MARQUE	TTE (6 years)	139-69
Years	Record (Big East)	Postseason
2008-09	25-10 (12-6, 5th)	NCAA (2nd Rd)
2009-10	22-12 (11-7, t5th)	NCAA (1st Rd)
2010-11	22-15 (9-9, t9th)	NCAA (Sweet 16)
2011-12	27-8 (14-4, 2nd)	NCAA (Sweet 16)
2012-13	26-9 (14-4, t1st)	NCAA (Elite 8)
2013-14	17-15 (9-9, 6th)	
VIRGINIA	TECH (5 years)	100-69

VIRGINIA	(5 years)	100-69
Years	Record (ACC)	Postseason
2014-15	11-22 (2-16, 15th)	
2015-16	20-15 (10-8, t7th)	NIT (2nd Rd)
2016-17	22-11 (10-8, t7th)	NCAA (1st Rd)
2017-18	21-12 (10-8, 7th)	NCAA (1st Rd)
2018-19	26-9 (12-6, 5th)	NCAA (Sweet 16)

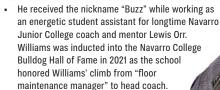
TEXAS A	&M (5th year)	83-53
Years	Record (SEC)	Postseason
2019-20	16-14 (10-8, t6th)	COVID-19
2020-21	8-10 (2-8, 13th)	
2021-22	27-13 (9-9, t5th)	NIT (Finalist)
2022-23	25-10 (15-3, 2nd)	NCAA (1st Rd)
2023-24	9-6	
TOTAL (17	th year)	336-208

<sup>\*</sup>The first two games of the 2021-22 season are not reflected in Williams' record.

#### **BUZZ WILLIAMS AT A GLANCE**

- Buzz Williams is in his fifth season as the head coach at Texas A&M and his 17th year as a collegiate head coach.
- Prior to being named head coach of the Aggies on April 3, 2019, Williams served as head coach at Virginia Tech (5 years, 2014-19), Marquette (6 years, 2008-14) and New Orleans (1 year, 2006-07).
- Last summer, the Texas A&M University System Board of Regents approved a contract extension for Williams through the 2028 season. Director of Athletics Ross Bjork said, "Buzz Williams is a tremendous leader and role model for our student-athletes, and he's a great example of Texas A&M's core values. He's taken our men's basketball team to new heights over the past two seasons with even brighter days ahead. It was an easy decision to ensure that Buzz is here in Aggieland for many years to come as we continue our mission of creating opportunities through championship athletics."

With the Aggies' invitation to the 2023 NCAA Tournament, Williams has become one of a handful of Div. I head coaches to take three different programs to the "Big Dance." He's coached in 19 NCAA Tournament games and produced 10 victories, which rank No. 22 in both categories among active Div. I head coaches. For his age (51) and his number of years as a head coach (16), Williams is the active leader in total victories, NCAA Tournament games and NCAA Tournament victories.



Brent Langdon Williams or "Buzz" was born in Greenville, Texas and grew up in the small Texas town of Van Alstyne (population 4,369), which is located 50 miles north of the Cotton Bowl in Dallas, Texas. Van Alstyne is pronounced Van ALL-steen.

This is Williams' second stint at Texas A&M - he also served as assistant coach/recruiting coordinator on Billy Gillispie's first staff at Texas A&M from 2004-06.

Williams is one of the few NCAA Div. I head coaches that did not play college basketball. Instead, he was a student/graduate assistant at Navarro JC, Oklahoma City University and TAMU-Kingsville.

Perhaps the most impactful initiative by Williams was the founding of "Buzz's Bunch," which connects young people with special needs to the game of basketball with an annual Buzz's Bunch game in the fall and a summer clinic. Originally founded during William's time at Marquette, Buzz's Bunch continued at Virginia Tech and now at Texas A&M. Buzz's Bunch has grown to more than 500 members spanning all three cities.

Williams was named the Associated Press SEC Coach of the Year in 2019-20 and again in 2022-23.

He has nine NCAA Tournament appearances in 16 postseason opportunities as a head coach, including four career Sweet 16 appearances (3 at Marquette, 1 at Virginia Tech) and one Elite Eight appearance (2013 Marquette)

He has won 20-or-more games in 11 of his 16 seasons as a head coach.

His 52 wins over the past two seasons were a program record and he became the first Texas A&M head coach to win 25 or more games in backto-back seasons in school history.

He's coached, recruited or developed 16 NBA players over the course of his career, totaling over \$400 million in total salaries and nearly 3,000 games played.





#### **MOLDING YOUNG MINDS:**

Buzz Williams has presented a series of lectures to the SOMS (School of Military Science) 380: Workshop in Leadership Education class for the past two fall semesters in a collaboration with Texas A&M's Corps of Cadets and the Hollingsworth Center for Ethical Leadership.

- Dr. Dave Keller, Director of the Hollingsworth Center, said, "The Hollingsworth Center works primarily with students who are not going into the military upon graduation, although we certainly have several that do. Our SOMS [School of Military Science] program of study begins during the spring semester of their sophomore year, where we focus on helping cadets find their strengths and lead from a perspective of authenticity.
- Keller added, "SOMS 380 is the second course for our students. It focuses heavily on finding their leadership constraints and blind spots, and then developing an action plan to intentionally improve in these critical areas. In later semesters, students learn more about the science of leadership, along with how to lead teams and organizations more effectively."
- Dr. Darin Paine, Associate Director for the Hollingsworth Center, said, "Whenever cadets can learn from a presenter such as Coach Buzz Williams, there are many opportunities for personal and professional gain. It could reinforce what they are already learning in SOMS, or present a new concept, or allow them to hear something that applies to their life right now. There are countless opportunities to benefit from an experience like this. Coach Williams is a high achiever, lifelong learner, and very enthusiastic about teaching. He has so much to offer and we are thrilled with this partnership."
- One of the class attendees, junior Luke White, told the Bryan-College Station Eagle: "I think it's really cool that he's doing this. He's going beyond being just a coach. He's really trying to connect with us as students."
- Among the featured topics for series have been: "Learning How You Learn," "Leading Through Change," "The Birthday Paradox," The Principal-Agent Problem" and "Never Assume Anything." Williams also taught similar classes during his time as the head coach at Virginia Tech.
- For more information about SOMS 380 and the Hollingsworth Center for Ethical Leadership, go to: corps.tamu.edu.









### - COACHING / SUPPORT STAFF -

# **TEXAS A&M BASKETBALL**





BUZZ WILLIAMS HEAD COACH 5TH SEASON



DEVIN JOHNSON ASSOCIATE HEAD COACH 5TH SEASON



STEVE ROCCAFORTE ASSISTANT COACH 3RD SEASON



LYLE
WOLF
ASSISTANT COACH
5TH SEASON



DALE LAYER SPECIAL ASST. TO THE HEAD COACH 5TH SEASON



LUKE HILLIN CHIEF OF STAFF 6TH SEASON



VINCE WALDEN DIR. OF BKB OPERATIONS 5TH SEASON



JOSH CHAMBERS DIR. OF CREATIVE 5TH SEASON



TJ RYAN DIR. OF SCOUTING 5TH SEASON



EDDIE BENION SENIOR ASSOC. ATHLETIC TRAINER 4TH SEASON



STEVE GEPHARDT DIR. OF STRENGTH & COND. 4TH SEASON



ANTONIO MCKENZIE DIR. OF PLAYER RELATIONS 3RD SEASON



MOFFETT
ADMIN. COORDINATOR
2ND SEASON



MACY RICHARDSON SCHOLASTIC SUPERVISOR 2ND SEASON



WABISSA BEDE PROGRAM AIDE 3RD SEASON



CAL FURGAL GRADUATE ASSISTANT 2ND SEASON

### – AGGIES –

# IN THE NBA

#### **AGGIES IN THE NBA (ACTIVE)**

Player	Current Team	1st Year
Alex Caruso	Chicago Bulls	2016
Dexter Dennis	Dallas Mavercicks	2023
Danuel House	Philadelphia 76ers	2016
Quenton Jackson	Windy City Bulls (G-League)	2022
DeAndre Jordan	Denver Nuggets	2008
Khris Middleton	Milwaukee Bucks	2012
Robert Williams III	Boston Celtics	2018

#### **WILLIAMS AND THE NBA**

Buzz Williams has coached, recruited or developed 16 NBA players over the course of his career, totaling over \$400 million in total salaries and over 3,000 games played entering 2023-24 (sorted by career NBA games).

School	Games	Career Earnings
Marquette	950	\$113,710,937
Marquette	754	\$218,589,766
Marquette	753	\$65,671,189
Virginia Tech	217	\$14, 349,113
Marquette	191	\$4,246,167
Marquette	72	\$3,372,973
Marquette	49	\$796,188
Virginia Tech	43	\$784,140
Marquette	15	\$50,000
Marquette	10	\$50,000
Texas A&M	9	\$219,630
Marquette	7	\$192,228
Marquette	6	\$29,843
Virginia Tech	0	\$94,742
Texas A&M	0	\$1,119,563
Virginia Tech	0	\$40,000
	Marquette Marquette Virginia Tech Marquette Marquette Marquette Virginia Tech Marquette Virginia Tech Marquette Marquette Marquette Texas A&M Marquette Virginia Tech Texas A&M	Marquette 950 Marquette 754 Marquette 753 Virginia Tech 217 Marquette 191 Marquette 72 Marquette 49 Virginia Tech 43 Marquette 15 Marquette 10 Texas A&M 9 Marquette 7 Marquette 6 Virginia Tech 0 Texas A&M 0

Source: Basketball-Reference.com (entering 2023-24 NBA season)





### - TEXAS A&M -

# SEASON/CAREER BESTS

### #0 JACE CARTER G | 6'-6" | 220 | JR.-TR | TITUSVILLE, FLA.

	;	Season Highs	Ca	reer Highs
PTS	14	vs. DePaul (12/6/23)	28	vs. Stonehill (11/21/22)
RBS	12	vs. HCU (12/22/23)	12	3x, last vs. HCU (12/22/23)
AST	3	2x, last vs. DePaul (12/6/23)	4	2x, last at Missouri St. (01/24/23)
STL	2	4x, last vs. PVAM (12/30/23)	4	4x, last at Evansville (02/22/23)
BLK	2	at SMU (11/14/23)	2	10x, last at SMU (11/14/23)
3PM	4	vs. DePaul (12/6/23)	5	3x, last at Murray St. (01/14/23)
MIN	33	vs. Houston (12/16/23)	43	2x, last at Drake (01/10/23)

### #2 HAYDEN HEFNER G | 6'-6" | 185 | SR.-3L | NEDERLAND, TEXAS

		Season Highs		Career Highs
PTS	24	vs. HCU (12/22/23)	24	vs. HCU (12/22/23)
RBS	7	vs. PVAM (12/30/23)	7	vs. PVAM (12/30/23)
AST	3	2x, vs. LSU (1/6/24)	3	4x, last vs ORU (11/17/23)
STL	2	vs. Iowa St. (11/26/23)	3	vs Mississippi St. (3/5/22)
BLK	1	vs. Houston (12/16/23)	1	7x, last vs. Houston (12/16/23)
3PM	4	vs. FAU (11/24/23)	5	vs Missouri (2/5/22)
MIN	28	vs. ORU (11/17/23)	28	vs. ORU (11/17/23)

#### #3 BRYCE LINDSAY G | 6'-3" | 190 | FR.-HS | BALTIMORE, MD.

		Season Highs		Career Highs
PTS	10	vs. DePaul (12/6/23)	10	vs. DePaul (12/6/23)
RBS	1	2x, last vs. DePaul (12/6/23)	1	2x, last vs. DePaul (12/6/23)
AST	2	vs. HCU (12/22/23)	2	vs. HCU (12/22/23)
STL	1	2x, at at Virginia (11/29/23)	1	vs. TAMU-C (11/6/23
BLK	1	vs. TAMU-C (11/6/23)	1	vs. TAMU-C (11/6/23)
3PM	2	vs. DePaul (12/6/23)	2	vs. DePaul (12/6/23)
MIN	15	vs. DePaul (12/6/23)	15	vs. DePaul (12/6/23)

### **#4 WADE TAYLOR IV** $_{G|6'-0"|175|JR.-2L|DALLAS, TEXAS}$

		Season Highs	Career Highs	
PTS	35	vs. Iowa St. (11/26/23)	35 vs. lowa St. (11/26/23)	
RBS	6	2x, last vs. LSU (1/6/24)	7 vs Vanderbilt (1/28/23)	
AST	8	vs. Memphis (12/10/23)	9 vs SMU (11/30/22)	
STL	6	2x, last vs. LSU (1/6/24)	6 3x, last vs. LSU (1/6/24)	
FTM	8	2x, last vs. Houston (12/16/23)	16 vs Tennessee (2/21/23)	
FTA	9	2x, last vs. Houston (12/16/23)	17 vs Tennessee (2/21/23)	
3PM	6	vs. Houston (12/16/23)	6 vs. Houston (12/16/23)	
MIN	39	vs. LSU (1/6/24)	39 vs. LSU (1/6/24)	

#### #5 ELI LAWRENCE G | 6'-5" | 190 | GR.-TR | ATLANTA, GA.

		Season Highs		Career Highs
PTS	11	vs. TAMU-C (11/6/23)	27	at UTSA (02/01/20)
RBS	3	2x, last at Virginia (11/29/23)	11	Western Ky. (12/31/22))
AST	1	4x, last at Auburn (1/9/24)	5	UAB (01/16/23)
STL	2	vs. HCU (12/22/23)	4	at Western Ky. (02/09/23)
BLK	1	2x, last at Auburn (1/9/24)	2	UAB (01/16/23)
3PM	2	vs. TAMU-C (11/6/23)	5	at Western Ky. (02/09/23
MIN	13	at Virginia (11/29/23)	44	UAB (03/11/22)

#### #10 WILDENS LEVEQUE F/C | 6"-10" | 255 | GR.-TR | BROCKTON, MASS.

		Season Highs		Career Highs
PTS	6	vs. Iowa St. (11/26/23)	16	vs. Kentucky (2/8/22)
RBS	7	vs. Iowa St. (11/26/23)	11	vs. Western Kentucky (11/14/21)
AST	1	vs. Houston (12/16/23)	3	(4x) last: vs. Loyola Chi (2/14/23)
STL	1	vs. TAMU-C (11/6/23)	3	(3x) last: at George Mason (2/1/23)
BLK	2	at SMU (11/14/23)	5	vs. Colorado (11/17/22)
3PM	-		2	at USF (11/29/22)
MIN	22	vs. Iowa St. (11/26/23)	32	vs. Princeton (11/12/21)

#### #11 ANDERSSON GARCIA F | 6'-7" | 215 | SR.-1L | MOCA, DOMINICAN REPUBLIC

		Season Highs		Career Highs
PTS	11	vs. PVAM (12/30/23)	14	at Texas A&M (3/5/22)
RBS	19	vs. HCU (12/22/23)	19	vs. HCU (12/22/23)
0-RBS	9	vs. HCU (12/22/23)	9	vs. HCU (12/22/23)
AST	4	2x, last vs. HCU (12/22/23)	4	4x, last vs. HCU (12/22/23)
STL	4	2x, last at Auburn (1/9/24)	4	3x, last at Auburn (1/9/24)
BLK	2	2x, last vs. HCU (12/22/23)	2	4x, last vs. HCU (12/22/23)
MIN	35	vs. HCU (12/22/23)	35	vs. HCU (12/22/23)

#### #13 SOLOMON WASHINGTON F | 6'-7" | 220 | SO.-1L | NEW ORLEANS, LA.

		Season Highs		Career Highs
PTS	18	vs. Iowa St. (11/26/23)	18	vs. Iowa St. (11/26/23
RBS	8	vs. FAU (11/24/23)	8	vs. FAU (11/24/23)
AST	5	vs. HCU (12/22/23)	5	vs. HCU (12/22/23)
STL	3	vs. Memphis (12/10/23)	3	vs. Memphis (12/10/23)
BLK	2	at SMU (11/14/23)	2	4x, last at SMU (11/14/23)
3РМ	3	vs. Iowa St. (11/26/23)	3	vs. Iowa St. (11/26/23)
MIN	30	vs. Iowa St. (11/26/23)	30	vs. Iowa St. (11/26/23)

#### #15 HENRY COLEMAN III F | 6'-8" | 245 | SR.-21L | RICHMOND, VA.

		Season Highs		Career Highs
PTS	24	vs. Penn St. (11/23/23)	27	vs North Florida (11/10/21)
RBS	15	at SMU (11/14/23)	15	3x, last at SMU (11/14/23)
0-RBS	6	at SMU (11/14/23)	8	vs. Alabama (3/4/23)
AST	3	vs. DePaul (12/6/23)	6	at DePaul (11/25/22)
STL	2	5x, last vs. HCU (12/22/23)	5	vs Florida (3/10/22)
BLK		-	2	3x, last at LSU (1/26/22)
MIN	37	vs. Houston (12/16/23)	41	vs Florida (3/10/22)

### #23 TYRECE RADFORD G | 6'-3" | 190 | GR.-2L | BATON ROUGE, LA.

		Season Highs		Career Highs
PTS	21	2x, last at SMU (11/14/23)	31	at DePaul (11/25/22)
RBS	7	3x, last at Auburn (1/9/24)	14	vs Alcorn (3/15/22)
AST	4	2x, last vs. ORU (11/17/23)	6	3x, last at Arkansas (1/31/23)
STL	3	at Auburn (1/9/24)	4	at Wake Forest (1/14/20)
FTM	5	at Auburn (1/9/24)	11	at DePaul (11/25/22)
FTA	6	2x, last at Auburn (1/9/24)	13	at DePaul (11/25/22)
3РМ	4	at SMU (11/14/23)	5	vs Auburn (3/11/22)
MIN	35	at Ohio St. (11/10/23)	50	vs Miami (2/19/20)

#### **#34 JULIUS MARBLE** F | 6'-9" | 235 | SR.-1L | DALLAS, TEXAS

	Season Highs	Career Highs
PTS	-	21 vs Tennessee (2/21/23)
RBS	-	10 vs Illinois (2/19/22)
AST	-	2 3x, last vs Arkansas (2/15/23)
STL	-	2 2x, last vs SMU (11/30/22)
BLK	-	2 6x, last vs Alabama (3/4/23)
3РМ	-	1 at Rutgers (1/28/21)
MIN	-	37 vs Florida (1/18/23)

### #35 MANNY OBASEKI G | 6'-4" | 195 | JR.-2L | ALLEN, TEXAS

		Season Highs		Career Highs
PTS	21	vs. Memphis (12/10/23)	21	vs. Memphis (12/10/23)
RBS	4	2x, last vs. FAU (11/24/23)	9	vs. Northwestern St. (12/21/21)
AST	2	2x, last vs. DePaul (12/6/23)	4	vs. Georgia (2/22/22)
STL	2	2x, last vs. vs. PVAM (12/30/23)	2	5x, last vs. HCU (12/22/23)
BLK	2	vs. ORU (11/17/23)	2	2x, last vs. ORU (11/17/23)
3PM	1	4x, last vs. DePaul (12/6/23)	2	3x, last at Memphis (12/17/22)
MIN	22	2x, last vs. Memphis (12/10/23)	30	vs. Washington St. (3/29/22)

## **SEASON STATS**

**Game Records** 

Record	Overall	Home	Away	Neutral
ALL GAMES	9-6	5-2	2-2	2-2
CONFERENCE	0-2	0-1	0-1	0-0
NON-CONFERENCE	9-4	5-1	2-1	2-2

Score by Periods

-	Score by remous				
1	Team	1st	2nd	ОТ	тот
l	Texas A&M	529	569	0	1098
1	Opponents	471	529	0	1000

**Team Box Score** 

NI a	Diamer				Tota	ı	3-Poir	nt	F-Thre	ow		Rebo	unds									
NO.	Player	GP-GS	MIN	AVG	FG-FGA	FG%	3FG-3FGA	3FG%	FT-FTA	FT%	OFF	DEF	TOT	AVG	PF	DQ	Α	то	BLK	STL	PTS	AVG
4	TAYLOR IV, Wade	15-15	468:34	31.2	83-228	.364	29-114	.254	65-78	.833	5	40	45	3.0	45	0	60	49	1	36	260	17.3
15	COLEMAN III, Henry	14-14	413:32	29.5	68-111	.613	0-1	.000	39-53	.736	47	71	118	8.4	17	0	17	14	0	16	175	12.5
23	RADFORD, Tyrece	10-9	283:51	28.4	45-116	.388	9-34	.265	23-32	.719	24	27	51	5.1	14	0	22	9	2	6	122	12.2
2	HEFNER, Hayden	15-15	332:28	22.2	46-120	.383	25-73	.342	17-29	.586	14	24	38	2.5	17	0	17	22	1	8	134	8.9
0	CARTER, Jace	15-6	338:03	22.5	31-97	.320	12-59	.203	21-31	.677	30	43	73	4.9	23	0	8	10	3	10	95	6.3
13	WASHINGTON, Solomon	13-1	240:03	18.5	25-52	.481	4-18	.222	17-22	.773	29	31	60	4.6	29	1	10	4	7	9	71	5.5
11	GARCIA, Andersson	15-3	421:11	28.1	22-50	.440	3-8	.375	31-45	.689	63	67	130	8.7	44	2	25	17	10	20	78	5.2
35	OBASEKI, Manny	15-0	177:30	11.8	28-76	.368	6-20	.300	13-26	.500	6	12	18	1.2	23	0	10	12	3	7	75	5.0
5	LAWRENCE, Eli	13-0	101:42	7.8	14-47	.298	5-27	.185	5-10	.500	1	12	13	1.0	7	0	3	4	2	3	38	2.9
10	LEVEQUE, Wildens	14-12	160:11	11.4	10-29	.345	0-0	.000	10-12	.833	27	21	48	3.4	14	0	2	8	11	1	30	2.1
3	LINDSAY, Bryce	8-0	53:55	6.7	6-18	.333	2-11	.182	0-2	.000	0	1	1	0.1	6	0	5	6	0	2	14	1.8
24	LEE, Jaelyn	5-0	09:01	1.8	1-2	.500	0-0	.000	4-5	.800	0	2	2	0.4	1	0	0	0	1	0	6	1.2
Tea	im										29	18	47					4				
Tot	al	15	3000		379-946	.401	95-365	.260	245-345	.710	275	369	644	42.9	240	3	179	159	41	118	1098	73.2
Ор	ponents	15	3000		344-836	.411	119-355	.335	193-266	.726	150	342	492	32.8	285	6	205	184	75	80	1000	66.7

**Team Statistics** 

	TA&M	OPP
Scoring	1098	1000
Points per game	73.2	66.7
Scoring margin	+6.5	-
Field goals-att	379-946	344-836
Field goal pct	.401	.411
3 point fg-att	95-365	119-355
3-point FG pct	.260	.335
3-pt FG made per game	6.3	7.9
Free throws-att	245-345	193-266
Free throw pct	.710	.726
F-Throws made per game	16.3	12.9
Rebounds	644	492
Rebounds per game	42.9	32.8
Rebounding margin	+10.1	-
Assists	179	205
Assists per game	11.9	13.7
Turnovers	159	184
Turnovers per game	10.6	12.3
Turnover margin	+1.7	-
Assist/turnover ratio	1.1	1.1
Steals	118	80
Steals per game	7.9	5.3
Blocks	41	75
Blocks per game	2.7	5.0
Winning streak	0	-
Home win streak	0	-
Attendance	61976	42738
Home games-Avg/Game	7-8854	4-10685
Neutral site-Avg/Game	-	4-4843

**Team Results** 

ream Results				
Date	Opponent		Score	Att.
11/06/2023	Tex. A&M-Commerce	W	78-46	8802
11/10/2023	at Ohio St.	W	73-66	12704
11/14/2023	at SMU	W	79-66	6852
11/17/2023	Oral Roberts	W	74-66	10689
11/23/2023	vs Penn St.	W	89-77	3061
11/24/2023	vs Fla. Atlantic	L	89-96	2194
11/26/2023	vs Iowa St.	W	73-69	1964
11/29/2023	at Virginia	L	47-59	14061
12/06/2023	DePaul	W	89-64	8310
12/10/2023	Memphis	L	75-81	9565
12/16/2023	vs Houston	L	66-70	12152
12/22/2023	Houston Christian	W	79-52	5475
12/30/2023	Prairie View	W	79-54	8610
01/06/2024	LSU	L	53-68	10525
01/09/2024	at Auburn	L	55-66	9121

## **SEC ONLY STATS**

**Game Records** 

Record	Overall	Home	Away	Neutral								
ALL GAMES	0-2	0-1	0-1	0-0								
CONFERENCE	0-2	0-1	0-1	0-0								
NON-CONFERENCE	0-0	0-0	0-0	0-0								

Score by Periods

Team	1st	2nd	ОТ	тот
Texas A&M	54	54	0	108
Opponents	60	74	0	134

Team Box Score

Na	Player				Tota	al	3-Poi	nt	F-Th	row		Rebo	ound	s								
NO.	Player	GP-GS	MIN	AVG	FG-FGA	FG%	3FG-3FGA	3FG%	FT-FTA	FT%	OFF	DEF	тот	AVG	PF	DQ	Α	то	BLK	STL	PTS	AVG
4	TAYLOR IV, Wade	2-2	74:20	37.2	10-36	.278	3-20	.150	8-9	.889	1	8	9	4.5	7	0	1	6	0	9	31	15.5
23	RADFORD, Tyrece	2-2	67:31	33.8	8-31	.258	3-9	.333	6-8	.750	7	6	13	6.5	3	0	5	6	0	4	25	12.5
15	COLEMAN III, Henry	2-2	66:13	33.1	7-14	.500	0-0	.000	7-7	1.000	2	7	9	4.5	1	0	0	7	0	2	21	10.5
2	HEFNER, Hayden	2-2	47:02	23.5	3-15	.200	1-11	.091	5-7	.714	2	3	5	2.5	5	0	4	4	0	1	12	6.0
11	GARCIA, Andersson	2-1	62:17	31.1	3-9	.333	1-1	1.000	4-6	.667	9	9	18	9.0	8	0	3	5	0	4	11	5.5
35	OBASEKI, Manny	2-0	13:05	6.5	1-4	.250	0-1	.000	1-4	.250	1	0	1	0.5	2	0	0	1	0	0	3	1.5
10	LEVEQUE, Wildens	2-1	23:02	11.5	1-4	.250	0-0	.000	1-2	.500	1	6	7	3.5	4	0	0	1	2	0	3	1.5
0	CARTER, Jace	2-0	40:12	20.1	0-6	.000	0-3	.000	2-2	1.000	3	9	12	6.0	4	0	1	0	1	1	2	1.0
5	LAWRENCE, Eli	1-0	06:18	6.3	0-2	.000	0-2	.000	0-0	.000	0	1	1	1.0	0	0	1	0	1	0	0	0.0
Tea	im										6	3	9					1				
Tot	al	2	400		33-121	.273	8-47	.170	34-45	.756	32	52	84	42.0	34	0	15	31	4	21	108	54.0
Ор	ponents	2	400		47-118	.398	11-46	.239	29-37	.784	22	58	80	40.0	35	0	34	24	13	13	134	67.0

**Team Statistics** 

	TA&M	OPP
Scoring	108	134
Points per game	54.0	67.0
Scoring margin	-13.0	-
Field goals-att	33-121	47-118
Field goal pct	.273	.398
3 point fg-att	8-47	11-46
3-point FG pct	.170	.239
3-pt FG made per game	4.0	5.5
Free throws-att	34-45	29-37
Free throw pct	.756	.784
F-Throws made per game	17.0	14.5
Rebounds	84	80
Rebounds per game	42.0	40.0
Rebounding margin	+2.0	-
Assists	15	34
Assists per game	7.5	17.0
Turnovers	31	24
Turnovers per game	15.5	12.0
Turnover margin	-3.5	-
Assist/turnover ratio	0.5	1.4
Steals	21	13
Steals per game	10.5	6.5
Blocks	4	13
Blocks per game	2.0	6.5
Winning streak	0	-
Home win streak	0	-
Attendance	10525	9121
Home games-Avg/Game	1-10525	1-9121
Neutral site-Avg/Game	-	0-0

**Team Results** 

Date	Opponent		Score	Att.
01/06/2024	LSU	L	53-68	10525
01/09/2024	at Auburn	L	55-66	9121

### TEXAS A&M MISCELLANEOUS STATISTICS (SEASON / CAREER) INDIVIDUAL GAME LEADERS

PLAYER	10+ POINTS	20+ POINTS	30+ POINTS	10+ REB.	15+ REB.	10+ ASSISTS	DOUBLE-DOUBLES	POINTS	REBOUNDS	ASSISTS
CARTER	3/3	- /-	- /-	2 / 2	- /-	- /-	1 /1	1/1	2 / 2	- /-
COLEMAN III	5 / 42	3 / 8	- /-	5 / 15	1 / 2	- /-	5 / 29	4 / 16	7 / 33	<b>-/</b> 5
GARCIA	1/3	- /-	- / -	5 / 6	1 / 1	- / -	1 / 1	- /-	5 / 10	1 / 4
HEFNER	3 / 8	1 /1	- / -	- /2	- / -	- / -	- / -	2 / 4	- /1	1 / 2
LAWRENCE	1/1	- /-	- /-	- /-	- /-	- /-	- /-	- /-	- /-	- /-
LEVEQUE	-/-	- /-	- /-	- /-	- /-	- /-	- /-	- /-	- /-	- /-
LINDSAY	1/1	- /-	- /-	- /-	- /-	- /-	- /-	- /-	- /-	- /-
MARBLE	— / 14	<b>-/2</b>	- /-	- /-	- /-	- /-	- /-	<b>-/3</b>	- / 8	- /-
OBASEKI	2 / 11	1/1	- /-	- /-	- /-	- /-	- /-	1 / 2	- /1	- / 3
RADFORD	5 / 49	2 / 7	-/ 2	<b>-/6</b>	- /-	- /-	<b>-/2</b>	2 / 27	1 / 25	2 / 11
TAYLOR IV	7 / 37	3 / 16	2/2	- /-	- /-	- /-	- /-	4 / 25	1 / 2	9 / 44
WASHINGTON	2 / 4	- /-	- /-	- /-	- /-	- /-	- /-	1/1	-/	1/1

#### **DOUBLE TROUBLE**

DOUBLE-DOUBLES (5)	
Henry Coleman III	at Ohio State (20 pts, 11 reb)
Henry Coleman III	at SMU (13 pts, 15 reb)
Henry Coleman III	vs. Oral Roberts (19 pts, 10 reb)
Henry Coleman III	at Virginia (16 pts, 14 reb)
Jace Carter	vs. Houston Christian (10 pts, 12 reb)
Henry Coleman III	
Andersson Garcia	

THREE PLAYERS FINISHED IN DOUBLES FIGURES (5)

at Ohio State	
vs. Oral Roberts	
vs. Penn State	
	Taylor IV (35), Hefner (14), Obaseki (13)
vs. HCU	Hefner (24), Carter (10), Taylor IV (10)

**FOUR PLAYERS FINISHED IN DOUBLE FIGURES (2)** 

vs. Texas A&M-Commerce	:Hefner (19), Taylor IV (16), Lawrence (11),
at SMU	. Radford (21), Taylor IV (15), Coleman III (13), Carter (10)
	Coleman`III (20), Taylor IV (14), Garcia (11), Radford (11)

SIX PLAYERS FINISHED IN DOUBLE FIGURES (1)

vs. DePaul	Carter (14), Coleman III (13), Taylor IV (13), I	lefner (10),
	Lindsay (10), 0	baseki (10)

#### **OVERTIME GAMES**

Overall Overtime Record	42-57 (0-0 This Season)
Home Overtime Record	14-19
Reed Arena Overtime Record	6-9
Road Overtime Record	
Double Overtime Record	8-12
Triple Overtime Record	0-2
Quadruple Overtime Record	
Five-Overtime Record	0-1
Postseason Overtime Record	1-3
Last OT Played	vs Florida (W, 83-80, 3/10/22)
Last Double OT (2 OT)vs Abilene	e Christian (W, 81-80, 11/12/21)
Last Triple OT (4 OT)vs	Tennessee (L, 85-93, 2/23/13)

## THE LAST TIME...

TEXAS A&M	
Scored 100 Points	
Shot 60 Percent From the Field	
Shot 50 Percent From 3-Point Range (more than	n 10 attempts)53% (10-19) vs Vanderbilt, 3/11/23
Did Not Make a 3-Pointer	0-for-13 vs Hartford, 1/3/15
	30 vs Auburn 12/7/23
	vs. PVAMU, 12/30/23
Had Five or More Dlayers Score in Double Figures	es
Had Two Dlavere Score 20 Dointe	vs Penn State, 11/23/23
Man an a Duzzar Dagter	30 vs Texas, 2/3/9981-80 on a running three by TJ Starks at Alabama, 1/12/19
A TEXAS A&M PLAYER	. Coleman III (20 pt./13 reb.) and Garcia (11 pt./12 reb.) vs. PVAMU, 12/22/23
Had a Triple Double	. Coleman III (20 pt./13 feb.) and Garcia (11 pt./12 feb.) vs. PvAMU, 12/22/23
	Bernard King (20 pt./10 reb./10 ast.) vs Texas Tech, 1/9/02
	27 points & 21 rebounds, Rynn Wright vs UNLV, 12/15/78
Had 20 Rebounds	21, Vernon Smith and Rynn Wright vs UNLV, 12/15/78
	19, Andersson Garcia vs. Houston Christian, 12/22/23
	11, Duane Wilson vs Buffalo, 12/21/17
	6, Wade Taylor IV vs. LSU, 1/6/24
	8, Josh Nebo vs Oregon State, 12/21/19
	10, Wade Taylor IV vs. Houston, 12/16/23
Made 10 Free Throws	10, Wade Taylor IV & Tyrece Radford vs. Alabama, 3/4/23
Had 15 Free Throw Attempts	17, Wade Taylor IV vs Tennessee, 2/21/23
AN OPPOSING TEAM	
Scored 100 Points	
Shot 60 Percent From the Field	
	29.6% by TAMÜ-C, 11/6/23
	53 by Missouri, 3/13/14
Made 30 Free Throws	40 by Missouri, 3/13/14
	50 by Auburn, 1/16/19
	19 by LSU, 1/23/13
AN OPPOSING PLAYER	,
Scored 30 Points	
	20, Eric Chenowith of Kansas, 1/14/98
	5, Jordan Wright of Vanderbilt, 3/11/23
	5, Ryan Dunn of Virginia 11/29/23
0 010010	

### **2023-24 SEASON SUPERLATIVES**

### TEXAS A&M

#### **TEAM GAME HIGHS**

Points	89	3x, last vs. DePaul (12/6/23)
		vs. DePaul (12/6/23)
		vs. ORU (11/17/23)
		vs. Penn State (11/23/23)
3 Pt Field Goals Made	14	vs. DePaul (12/6/23)
		vs. Memphis (12/10/23)
3 Pt Fg Percentage	. 45.5(10-22)	vs. FAU (11/24/23)
Free Throws Made	28	vs. HCU (12/22/23)
Free Throw Attempts	38	2x, last vs. PVAMU (12/30/23)
		at Auburn (1/9/24)
Rebounds	63	vs. PVAMU (12/30/23)
Assists	21	vs. TAMU-C (11/6/23)
		vs. Memphis (12/10/23)
Blocked Shots	8	at SMU (11/14/23)
Turnovers	19	at Auburn (1/9/24)
Fouls	21	3x, last vs. Memphis (12/10/23)

#### **TEAM GAME LOWS**

Points	47	at Virginia (11/29/23)
Field Goals Made	15	vs. LSU (1/16/24)
		vs. Houston (12/16/23)
Field Goal Percentage	25.4(15-59)	vs. LSU (1/16/24)
3 Pt Field Goals Made	2	at Ohio State (11/10/23)
3 Pt Fg Attempts	14	vs Penn State (11/23/23)
3 Pt Fg Percentage	9.1(2-22)	vs ORU (11/17/23)
Free Throws Made	5	vs. DePaul (12/6/23)
		vs. DePaul (12/6/23)
Free Throw Percentage	52.6(20-38)	vs. PVAMU (12/30/23)
Rebounds	30	vs. DePaul (12/6/23)
Assists	7	2x, last vs. LSU (1/16/24)
Steals	3	2x, last vs Penn State (11/23/23)
Blocked Shots	1	4x, last vs. Memphis (12/10/23)
Turnovers	4	vs. DePaul (12/6/23)
Fouls	11	2x, last vs ORU (11/17/23)

#### **PLAYER GAME HIGHS**

Points	35	Taylor IV vs. FAU (11/24/23)
Field Goals Made	12	Taylor IV vs. FAU (11/24/23)
Field Goal Att	26	Taylor IV vs. FAU (11/24/23)
Fg Pct (MIN 5 MADE)	100.0(7-7).	Coleman III vs ORU (11/17/23)
3-Point Fg Att	14	
3-Pt Fg Pct (MIN 4 MADE)	62.5(5-8)	Taylor IV vs. FAU (11/24/23)
		Taylor IV vs TAMU-C (11/10/23)
Free Throws Made	8	
		Coleman III vs Penn State (11/23/23)
		Taylor IV vs ORU (11/17/23)
Free Throw Att	10	Garcia vs. PVAMU (12/30/23)
		Coleman III vs Penn State (11/23/23)
Ft Pct (MIN 10 MADE)		
Rebounds	19	Garcia vs. HCU (12/22/23)
Assists	8	Taylor IV vs. Memphis (12/10/23)
Steals	6	2x, last Taylor IV vs. LSU (1/16/24)
Blocked Shots	2	Garcia vs. HCU (12/22/23)
		2x, Leveque vs Iowa State (11/26/23)
		Garcia vs ORU (11/17/23)
		Obaseki vs ORU (11/17/23)
		Carter at SMU (11/14/23)
		Washington at SMU (11/14/23)

### **OPPONENTS**

#### **TEAM GAME HIGHS**

Points	96	FAU (11/24/23)
Field Goals Made	30	FAU (11/24/23)
		LSÙ (1/6/24)
		FAU (11/24/23)
3 Pt Field Goals Made	16	FAU (11/24/23)
		Iowa State (11/26/23)
3 Pt Fg Percentage	53.3(16-30)	FAU (11/24/23)
Free Throws Made	22	Memphis (12/10/23)
		Memphis (12/10/23)
Free Throw Percentage	87.0(20-23)	FAU (11/24/23)
Rebounds	46	LSU (1/6/24)
		3x, last Auburn (1/9/24)
		2x, last Iowa State (11/26/23)
Blocked Shots	10	2x, last Houston (12/16/23)
Turnovers	18	HCU (12/22/23)
		PVAMU (12/30/23)

#### **TEAM GAME LOWS**

Points	46	TAMU-C (11/6/23)
Field Goals Made	16	TAMU-C (11/6/23)
Field Goal Attempts	42	DePaul (12/6/23)
Field Goal Percentage	29.6(16-54)	TAMU-C (11/6/23)
3 Pt Field Goals Made	4	TAMU-C/Ohio State
3 Pt Fg Attempts	15	PVAMU (12/30/23)
3 Pt Fg Percentage	14.3(4-28)	TAMU-C (11/6/23)
Free Throws Made	6	Virginia (11/29/23)
Free Throw Attempts	6	Virginia (11/29/23)
		Ohio State (11/10/23)
Rebounds	20	Penn State (11/23/23)
Assists	9	2x, last HCU (12/22/23)
		4x, last Houston (12/16/23)
Blocked Shots	1	Penn State (11/23/23)
Turnovers	8	ORU/FAU
Fouls	11	Virginia (11/29/23)

## **RESULTS AND LEADERS**

RECORD	<b>OVERALL</b>	<b>HOME</b>	<u>AWAY</u>	<b>NEUTRAL</b>
ALL GAMES	9-6	5-2	2-2	2-2
CONFERENCE	0-2	0-1	0-1	0-0
NON-CONFERENCE	9-4	5-1	2-1	2-2

DATE (DAY)	OPPONENT	RESULT	SCORE	ATT.	HIGH POINTS	HIGH REBOUNDS	HIGH ASSISTS
Nov. 6 (Mon.)	TAMU-COMMERCE	W	78-46	8,802	Hefner (19)	Coleman III (8)	Taylor IV (6)
Nov. 10 (Fri.)	at Ohio State	W	73-66	12,704	Taylor IV, Radford (21)	Garcia (13)	Taylor IV (4)
Nov. 14 (Tue.)	at SMU	W	79-66	6,852	Radford (21)	Coleman III (15)	Taylor IV (5)
Nov. 17 (Fri.)	ORAL ROBERTS	W	74-66	10,689	Coleman III (19)	Coleman III (10)	Taylor IV, Radford (4)
Nov. 23 (Thu.) #	vs. Penn State	W	89-77	3,061	Coleman III (24)	Coleman, Taylor, Radford (6)	Garcia (4)
Nov. 24 (Fri.) #	vs. FAU	L	89-96	2,194	Taylor IV (35)	Garcia (13)	Taylor IV (5)
Nov. 26 (Sun.) #	vs. Iowa State	W	73-69	1,964	Washington (18)	Carter (8)	Taylor IV (4)
Nov. 29 (Wed.) &	at Virginia	L	47-59	14,061	Coleman III (16)	Coleman III (14)	Taylor IV (4)
Dec. 6 (Wed.)	DEPAUL	W	89-64	8,310	Carter (14)	Coleman III (9)	Taylor IV (6)
Dec. 10 (Sun.)	MEMPHIS	L	75-81	9,565	Obaskei (21)	Garcia (14)	Taylor IV (8)
Dec. 16 (Sat.) %	vs. Houston	L	66-70	12,152	Taylor IV (34)	Coleman III (12)	Taylor IV (4)
Dec. 22 (Fri.)	HOUSTON CHRISTIA	N W	79-52	5,475	Hefner (24)	Garcia (19)	Washington (5)
Dec. 30 (Sat.)	PRAIRIE VIEW A&M	W	79-54	8,610	Coleman III (20)	Coleman III (13)	Taylor IV (4)
Jan. 6 (Sat.) *	LSU	L	53-68	10,525	Taylor IV (23)	Carter (7)	Hefner (3)
Jan. 9 (Tue.) *	at Auburn	L	55-66	9,121	Coleman III (17)	Garcia (13)	Radford (3)
Jan. 13 (Sat.) *	KENTUCKY						
Jan. 16 (Tue.) *	at Arkansas						
Jan. 20 (Sat.) *	at LSU						
Jan. 23 (Tue.) *	MISSOURI						
Jan. 27 (Sat.) *	OLE MISS						
Feb. 3 (Sat.) *	FLORIDA						
Feb. 7 (Wed.) *	at Missouri						
Feb. 10 (Sat.) *	TENNESSEE						
Feb. 13 (Tue.) *	at Vanderbilt						
Feb. 17 (Sat.) *	at Alabama						
Feb. 20 (Tue.) *	ARKANSAS						
Feb. 24 (Sat.) *	at Tennessee						
Feb. 28 (Wed.) *	SOUTH CAROLINA						
March 2 (Sat.) *	at Georgia						
March 6 (Wed.) *	MISSISSIPPI STATE						
March 9 (Sat.) *	at Ole Miss			<u> </u>			

 $<sup>\</sup>textit{\# - ESPN Events Invitational (Orlando, Fla.); \& - ACC/SEC Challenge; \& - The Halal Guys Showcase, Toyota Center; * - SEC Game; \\$ 

MARGIN	1	2	3	4	5	6	7	8	9	10	11	12	13	14	15	16	17	18	19	20	21	22	23	24	25	25+	30+	35+
Victory	_	-	-	1	_	_	1	1	_	-	_	1	1	_	_	_	_	_	_	_	_	_	_	_	2	1	1	_
Defeat	_	_	_	1	_	1	1	_	_	_	1	1	_	_	1	_	_	_	_	_	_	_	_	_	_	_	_	_
Largest Ho	me V	Vin:					Larg	est H	ome l	Loss:					Large	est Ro	oad/N	eutra	l Win	:			Larg	est R	oad/N	Neutra	l Loss	3:
32 (A&M 78	8, TAI	MU-C	46)				15 (A	\&M 5	3, LS	U 68)					13 (A	&M 7	9, SM	U 66)					12 (	\&M 4	17, FAI	U 59)		

## **STARTING LINEUPS**

DATE (DAY)	OPPONENT	STARTER 1	STARTER 2	STARTER 3	STARTER 4	STARTER 5	W-L	FIRST OFF BENCH
Nov. 6 (Mon.	TAMU-COMMERCE	Hefner	Taylor IV	Leveque	Coleman III	Radford	1-0	3 players (15:51)
Nov. 10 (Fri.)	at Ohio State	Hefner	Taylor IV	Leveque	Coleman III	Radford	2-0	Garcia (18:18)
Nov. 14 (Tue.)	at SMU	Hefner	Taylor IV	Leveque	Coleman III	Radford	3-0	Garcia (16:02)
Nov. 17 (Fri.)	ORAL ROBERTS	Hefner	Taylor IV	Leveque	Coleman III	Radford	4-0	Garcia (17:07)
Nov. 23 (Thu.)	# vs. Penn State	Hefner	Taylor IV	Leveque	Coleman III	Radford	5-0	Garcia (17:28)
Nov. 24 (Fri.)	# vs. FAU	Hefner	Taylor IV	Leveque	Coleman III	Radford	5-1	Garcia (17:39)
Nov. 26 (Sun.)	# vs. Iowa State	Hefner	Taylor IV	Leveque	Carter	Washington	1-0	Garcia (18:06)
Nov. 29 (Wed.)	& at Virginia	Hefner	Taylor IV	Leveque	Coleman III	Carter	0-1	Garcia (16:42)
Dec. 6 (Wed.)	DEPAUL	Hefner	Taylor IV	Leveque	Coleman III	Carter	1-1	Garcia (18:04)
Dec. 10 (Sun.)	MEMPHIS	Hefner	Taylor IV	Leveque	Coleman III	Radford	5-2	Garcia (17:19)
Dec. 16 (Sat.)	% vs. Houston	Hefner	Taylor IV	Leveque	Coleman III	Carter	0-2	Garcia (17:28)
Dec. 22 (Fri.)	HOUSTON CHRISTIAN	l Hefner	Taylor IV	Garcia	Coleman III	Carter	1-0	2 players (14:53)
Dec. 30 (Sat.)	PRAIRIE VIEW A&M	Hefner	Taylor IV	Garcia	Coleman III	Carter	2-0	Washington (14:31)
Jan. 6 (Sat.)	* LSU	Hefner	Taylor IV	Garcia	Coleman III	Radford	0-1	Leveque (14:30)
Jan. 9 (Tue.)	* at Auburn	Hefner	Taylor IV	Leveque	Coleman III	Radford	5-3	Garcia (16:47)
Jan. 13 (Sat.)	* KENTUCKY							
Jan. 16 (Tue.)	* at Arkansas							
Jan. 20 (Sat.)	* at LSU							
Jan. 23 (Tue.)	* MISSOURI							
Jan. 27 (Sat.)	* OLE MISS							
Feb. 3 (Sat.)	* FLORIDA							
Feb. 7 (Wed.)	* at Missouri							
Feb. 10 (Sat.)	* TENNESSEE							
Feb. 13 (Tue.)	* at Vanderbilt							
Feb. 17 (Sat.)	* at Alabama							
Feb. 20 (Tue.)	* ARKANSAS							
Feb. 24 (Sat.)	* at Tennessee							
Feb. 28 (Wed.)	* SOUTH CAROLINA							
March 2 (Sat.)	* at Georgia							
March 6 (Wed.)	* MISSISSIPPI STATE							
March 9 (Sat.)	* at Ole Miss							

Starting Combinations: 5
1st Off Bench Leader: Garcia (12), Washington (3) Carter (1), Obaseki (1), Leveque (1)

## **TEXAS A&M / OPPONENT GAME-BY-GAME STATS**

		TOT/	AL	3-PT	RS			REBOU	NDS							
Date	Texas A&M/Opponent	FG-FGA	Pct	3FG-FGA	Pct	FT-FTA	Pct	Off-Def-Tot	Avg	PF	Α	TO	Blk	Stl	Pts	Avg
N 6	Texas A&M	28-60	46.7	11-28	39.3	11-17	64.7	16-31-47	47.0	11	21	11	3	6	78	78.0
N 10	TAMU-Commerce Texas A&M	16-54 27-63	29.6 42.9	4-28 3-18	14.3	10-14 16-23	71.4 69.6	7-18-25 16-29-45	25.0 46.0	18	9 8	10 6	5 1	9	73	46.0 75.5
14 10	at Ohio State	26-62	41.9	4-19	21.2	10-23	58.8	12-23-35	30.0	21	11	8	10	3	66	56.0
N 14	Texas A&M	25-67	37.3	7-25	28.0	22-27	81.5	17-26-43	45.0	15	14	7	8	11	79	76.7
	at SMU	23-65	35.4	10-23	43.5	10-13	76.9	16-27-43	34.3	24	15	16	4	5	66	59.3
N 17	Texas A&M Oral Roberts	26-73 22-52	35.6 42.3	2-22 11-28	9.1 39.3	20-24 11-15	83.3 73.3	28-25-53 6-23-29	47.0 33.0	11 19	13 12	5 8	5 8	5 2	74 66	76.0 61.0
N 23	Texas A&M	34-57	59.6	5-14	35.7	16-21	76.2	12-21-33	44.3	17	12	10	1	3	89	78.0
20	vs. Penn State	28-53	52.8	6-19	31.6	15-22	68.2	7-13-20	31.6	19	9	9	1	5	77	64.0
N 24	Texas A&M	32-67	47.8	10-22	45.5	15-20	75.0	22-19-41	43.8	21	8	12	3	6	89	80.2
N 26	vs. FAU	30-56	53.6 40.6	16-30	53.3 25.0	20-23 15-25	87.0 60.0	7-16-23 15-27-42	32.0 43.4	20	18	13	3	11	96 73	70.0 79.3
N 20	Texas A&M vs. Iowa State	26-64 21-61	34.4	6-24 9-34	25.0 265	18-27	66.7	17-27-44	43.4 31.3	20	14	16	2	9	73 69	79.3 69.4
N 29	Texas A&M	17-56	30.4	4-23	17.4	9-12	75.0	18-24-42	43.3	12	7	16	1	7	47	75.3
	at Virginia	22-53	41.5	9-25	36.0	6-6	100.0	7-23-30	31.1	11	14	10	8	8	59	68.1
D 6	Texas A&M	35-66	53.0	14-31	45.2	5-9	55.6	15-15-30	41.8	14	20	4	2	9	89	76.8
D 10	DePaul Texas A&M	23-42 25-64	54.8 39.1	8-16 6-33	50.0 18.2	10-17 19-24	58.8 79.2	5-18-23 16-19-35	30.2 41.1	13	15 13	15 12	1	13	64 75	67.7 76.6
D 10	Memphis	25-52	48.1	9-22	40.9	22-29	75.9	11-26-37	30.9	20	15	16	2	8	81	69.0
D 16	Texas A&M	21-55	38.2	9-27	33.3	15-22	68.2	17-20-37	40.7	13	11	11	4	5	66	75.6
	vs. Houston	26-61	42.6	11-27	40.7	7-8	87.5	16-21-37	31.5	16	18	11	10	2	70	69.1
D 22	Texas A&M HCU	22-64 17-51	34.4 33.3	7-27 6-23	25.9 26.1	28-38 12-19	73.7 63.2	22-27-49 9-26-35	41.4 31.8	16 24	15 9	7 18	3 3	8 3	79 52	75.9 67.7
D 30	Texas A&M	28-69	40.6	3-24	12.5	20-38	52.6	29-34-69	43.1	16	12	14	2	10	79	76.2
2 00	Prairie View A&M	18-56	32.1	5-15	33.3	13-19	68.4	8-23-31	31.7	25	12	15	3	8	54	66.6
J 6	Texas A&M	15-59	25.4	5-28	17.9	18-26	69.2	13-27-40	42.9	14	7	12	2	10	53	74.5
	LSU	27-67	40.3	6-24	25.0	8-11	72.7	14-32-46	32.7	20	16	12	7	6	68	66.7
J 9	Texas A&M at Auburn	18-62 20-51	29.0 39.2	3-19 5-22	15.8 22.7	16-19 21-26	84.2 80.8	19-25-44 8-26-34	42.9 32.8	20 15	8 18	19 12	2 6	11 7	55 66	73.2 66.7
J 13	Texas A&M	20 01	00.2	0 22	LL./	21 20	00.0	0 20 01	02.0	10	10	- 12				
	Kentucky															
J 16	Texas A&M															
J 20	at Arkansas Texas A&M															
3 20	at LSU															
J 23	Texas A&M															
	Missouri															
J 27	Texas A&M Ole Miss															
F 3	Texas A&M															
	Florida															
F 7	Texas A&M															
F 40	at Missouri															
F 10	Texas A&M Tennessee															
F 13	Texas A&M															
	at Vanderbilt															
F 17	Texas A&M															
F 20	at Alabama Texas A&M															
1 20	Arkansas															
F 24	Texas A&M															
	at Tennessee															
F 28	Texas A&M South Carolina															
M 2	Texas A&M															
	at Georgia															
M 6	Texas A&M															
MC	Mississippi State															
M 9	Texas A&M at Ole Miss															
M	Texas A&M															
	SEC Tournament															
Texas A		379-946	40.1	95-365	26.0	245-345	71.0	275-369-644	42.9	240	179	159	41	118	1098	73.2
OPPON	ENIS	344-836	41.1	119-355	33.5	193-266	72.6	150-342-492	32.8	285	205	184	75	80	1000	66.7



### JACE CARTER

0

JUNIOR (TR) • GUARD • 6-6 • 220

TITUSVILLE, FLA. • ASTRONAUT • ILLINOIS-CHICAGO
MAJOR: AG LEADERSHIP EDUCATION DEVELOPMENT | MINOR: COMM

\chi jacecarter0

**☑** jacecarter0

	•	SEASON HIGHS		CAREER HIGHS							
PTS	14	vs. DePaul (12/6/23)	PTS	28	vs. Stonehill (11/21/22)						
RBS	12	vs. HCU (12/22/23)	RBS	12	3x, last vs. HCU (12/22/23)						
AST	3	vs. TAMU-C (11/6/23)	AST	4	2x, last at Missouri St. (1/24/23)						
STL	2	3x, last vs. PVAMU (12/30/23)	STL	4	4x, last at Evansville (2/22/23)						
BLK	2	at SMU (11/14/23)	BLK	2	10x, last at SMU (11/14/23)						
3РМ	4	vs. DePaul (12/6/23)	3РМ	5	3x, last at Murray St. (1/14/23)						
MIN	33	vs. Houston (12/16/23)	MIN	43	2x, last at Drake (1/10/23)						

GAME-BY-GAME STATISTICS											
	Min	FG-A-Pct	3FG-A-Pct	FT-A-Pct	O-D-Tot	PF	Α	T0	Blk	Stl	Pts
11/6 TAMU-COMMERCE	19	2-8250	1-6167	3-4750	2-2-4	1	3	1	0	0	8
11/10 at Ohio State	18	0-1000	0-1000	0-1000	0-2-2	0	0	0	0	1	0
11/14 at SMU	14	4-7571	1-3333	1-2500	1-3-4	0	0	0	2	2	10
11/17 ORAL ROBERTS	11	0-3000	0-3000	1-2500	1-2-3	0	0	0	0	0	1
11/23 # vs. Penn State	24	2-9222	1-3333	1-2500	1-3-4	3	0	1	0	0	6
11/24 # vs. FAU	24	1-1-1.000	0-0000	3-4750	4-1-5	4	0	1	0	1	5
11/26 # vs. Iowa State	30	2-8250	0-3000	5-6833	5-3-8	2	1	0	0	0	9
11/29 & at Virginia	29	3-8375	1-4250	0-0000	0-3-3	0	0	1	0	0	7
12/6 DEPAUL	25	5-12417	4-11364	0-0000	0-1-1	1	1	0	0	0	14
12/10 MEMPHIS	19	3-7429	1-5200	2-2-1.000	1-1-2	2	0	1	0	2	9
12/16 % vs. Houston	33	3-11273	1-7143	0-0000	2-1-3	1	1	2	0	0	7
12/22 HCU	27	3-10300	1-6167	3-4750	5-7-12	2	1	1	0	1	10
12/30 PRAIRIE VIEW A&M	26	3-6500	1-4250	0-2000	5-5-10	3	0	2	0	2	7
1/6 * LSU	22	0-3000	0-2000	2-2-1.000	1-6-7	1	1	0	1	1	2
1/9 * at Auburn	18	0-3000	0-1000	0-0000	2-3-5	3	0	0	0	0	0
1/13 * KENTUCKY											
1/16 * at Arkansas											
1/20 * at LSU											
1/23 * MISSOURI											
1/27 * OLE MISS											
2/3 * FLORIDA											
2/7 * at Missouri											
2/10 * TENNESSEE											
2/13 * at Vanderbilt											
2/17 * at Alabama											
2/20 * ARKANSAS											
2/24 * at Tennessee											
2/28 * SOUTH CAROLINA											
3/2 * at Georgia											
3/6 * MISSISSIPPI STATE											
3/9 * at Ole Miss											

		C	ΑF	REE	R S	STA	T	ST	IC	S - A	LL	. 0	46	N	1E	S			
	GP-GS	Min	Avg	FG-A	Pct	3FG-A	Pct	FT-A	Pct	O-D-Tot	Avg	PF	F0	Α	T0	Blk	Stl	Pts	Avg
2021-22	21-17	527	25.1	61-141	.433	26-68	.382	22-32	.688	47-67-114	5.4	56	2	12	23	12	14	170	8.1
2022-23	30-30	1053	35.1	171-375	.456	53-176	.301	102-149	.685	47-163-210	7.0	74	2	48	65	22	53	497	16.6
2023-24	15-6	339	22.6	31-97	.320	12-59	.203	21-31	.677	30-43-73	4.9	23	0	8	10	3	10	95	6.3
TOTAL	66-53	1920	29.4	263-613	.429	91-303	.303	145-212	.684	124-273-397	6.0	153	4	68	98	37	77	762	11.6

\*Spent two seasons at Illinois -Chicago (2021-23)

#### at Illinois-Chicago

Earned second-team All-Missouri Valley honors as a sophomore at Illinois-Chicago in 2022-23 while averaging a team-high 16.6 points and 7.0 rebounds per game with team-high 53 steals ... Was one of four players nationally and the lone Missouri Valley Conference player to average more than 16.0 points while also totaling more than 50 steals and 200 rebounds during the 2022-23 campaign ... Posted five double-doubles in points and rebounds, and he had eight games with 20-or-more points, including a career-high 28 vs. Stonehill ... As a freshman, Carter earned a spot on the Horizon League All-Freshman Team after starting 17 of the final 18 games of the season while contributing 8.1 points and 5.4 rebounds per game ... In two seasons at UIC, Carter averaged 13.1 points and 6.4 rebounds while seeing action in 51 games with 47 appearances in the starting lineup.

#### **High School**

Coached by Kyle Gilreath at Astronaut High School ... was the 2020 and 2021 Class 4A Player of the Year by the Florida Athletics Coaches Association (FACA) and the Brevard Sports Network, as well as the 2021 State All-Star MVP ... Was the Florida Today Player of the Year in 2021 (no vote in 2020) ... Class 4A All-State by FACA and Source Hoops ... Named first-team All-Space Coast in 2019 and 2020 by Florida Today ... Fourtime All-Cape Coast Conference selection ... As a senior, Carter averaged 24 points, 9 rebounds, 2 assists and 2 steals with a high scoring game of 45 vs. THS ... For his high school career, Carter set Astronaut school records for rebounds (862), field goals (811), 3-pointers (133), steals (224) and free throws (451) ... Was a four-year letterman for the War Eagles and led team to 83 wins in 109 games played.



### **HAYDEN HEFNER**

**SENIOR (3L) • GUARD • 6-6 • 185 NEDERLAND, TEXAS** • **NEDERLAND HIGH SCHOOL** 

**MAJOR: MARKETING** 

🗶 haydenhefner5 🖸 haydenhefner.\_

	•	SEASON HIGHS		CAREER HIGHS							
PTS	24	vs. HCU (12/22/23)	PTS	24	vs. HCU (12/22/23)						
RBS	7	vs. PVAMU (12/30/23)	RBS	7	vs. PVAMU (12/30/23)						
AST	3	3x, last vs. LSU (1/6/24)	AST	3	6x, last vs. LSU (1/6/24)						
STL	2	2x, last vs. DePaul (12/6/23)	STL	3	vs Mississippi State (3/5/22)						
BLK	1	vs. Houston (12/16/23)	BLK	1	7x, last vs. Houston (12/16/23)						
3РМ	4	vs. FAU (11/24/23)	3РМ	5	vs. Missouri (2/5/22)						
MIN	28	vs. ORU (11/17/23)	MIN	28	vs. ORU (11/17/23)						

$\sim$ $\wedge$ $\wedge$		$\frown$ A RAE	STATIST	
	1-4-3-4	CANIC	3 I A I I 3 I	

		Min	FG-A-Pct	3FG-A-Pct	FT-A-Pct	O-D-Tot	PF	Α	T0	Blk	Stl	Pts
11/6	TAMU-COMMERCE	20	7-10700	3-6500	2-5400	1-3-4	0	2	2	0	0	19
11/10	at Ohio State	27	1-3333	1-1-1.000	1-2500	1-1-2	0	1	0	0	0	4
11/14	at SMU	16	2-7286	1-5200	0-0000	0-0-0	0	0	1	0	1	5
11/17	ORAL ROBERTS	28	3-6500	0-1000	0-1000	4-1-5	1	3	0	0	1	6
11/23 #	t vs. Penn State	15	2-3667	1-2500	0-0000	0-0-0	3	1	2	0	0	5
11/24 #	t vs. FAU	19	5-10500	4-9444	0-0000	0-1-1	1	0	2	0	0	14
11/26 #	t vs. Iowa State	24	3-9333	2-5400	1-4250	2-4-6	3	0	0	0	2	9
11/29 8	at Virginia	18	1-9111	1-4250	0-0000	0-0-0	0	1	2	0	0	3
12/6	DEPAUL	24	4-8500	2-5400	0-0000	2-2-4	0	3	1	0	2	10
12/10	MEMPHIS	22	3-9333	3-7429	0-0000	0-0-0	3	0	2	0	0	9
12/16 %	vs. Houston	20	2-2-1.000	2-2-1.000	1-2500	0-2-2	0	1	2	1	0	7
12/22	HCU	25	7-14500	3-8375	7-8875	1-1-2	1	0	1	0	0	24
12/30	PRAIRIE VIEW A&M	26	3-15200	1-7143	0-0000	1-6-7	0	1	3	0	1	7
1/6 *	* LSU	24	0-8000	0-6000	4-5800	0-3-3	2	3	1	0	1	4
1/9 *	* at Auburn	23	3-7429	1-5200	1-2500	2-0-2	3	1	3	0	0	8
1/13	* KENTUCKY											
1/16 *	* at Arkansas											
1/20 *	* at LSU											
1/23	* MISSOURI											
1/27 *	* OLE MISS											
2/3 *	* FLORIDA											
2/7 *	* at Missouri											
2/10 *	* TENNESSEE											
2/13 *	* at Vanderbilt											
2/17	* at Alabama											
2/20 *	* ARKANSAS											
2/24 *	* at Tennessee											
2/28 *	* SOUTH CAROLINA											
3/2	* at Georgia											
3/6 *	* MISSISSIPPI STATE											
3/9 *	* at Ole Miss											

### **CAREER STATISTICS • ALL GAMES**

	GP-GS	Min	Avg	FG-A	Pct	3FG-A	Pct	FT-A	Pct	O-D-Tot	Avg	PF	F0	Α	T0	Blk	Stl	Pts	Avg
2020-21	15-4	176	11.7	10-31	.323	8-26	.308	3-4	.750	0-15-15	1.0	18	1	8	5	0	3	31	2.1
2021-22	29-0	322	11.1	36-93	.387	17-56	.304	12-19	.632	15-16-31	1.1	27	1	17	21	3	18	101	3.5
2022-23	32-1	349	10.9	36-87	.414	19-54	.352	19-24	.792	1-22-23	0.7	35	0	17	27	4	8	110	3.4
2023-24	15-15	331	22.1	46-120	.383	25-73	.342	17-29	.586	14-24-38	2.5	17	0	17	22	1	8	134	8.9
TOTAL	91-20	1178	12.9	128-331	.387	69-209	.330	51-76	.671	30-77-107	1.2	97	2	59	75	8	37	376	4.1

#### 2022-23 (Junior)

Was one of the Aggies' top backcourt options off the bench with 102 points and a team-best 17 3-pointers as a reserve ... Saw action in 32 games with a start in the Aggies' win over Loyola-Chicago at the Myrtle Beach Invitational (11/20) ... Chipped in 3.4 points per game and had six games with multiple 3-pointers ... Connected on 79.2 percent of his free throw attempts (19of-24).

#### 2021-22 (Sophomore)

Appeared in 29 games ... Averaged 3.5 points and 1.1 rebounds per game in 11.0 minutes of action ... Scored a career-high 17 points against Missouri (2/5) while hitting five 3-pointers.

#### 2020-21 (Freshman)

Played in 15 games with four total starts, including three against SEC opponents (UT, MSU, UM) ... Played a season-high 22 minutes against UNO and UTRGV ... Buried three 3-pointers to account for all of his season-high nine points in his collegiate debut against UNO on 11/29 ... Returned to the court for the first time since Dec. 12 and put up six points in the win over Auburn ... Hauled in a season-high five rebounds at South Carolina ... Dished a season-high three assists against Vanderbilt in the SEC Tournament.

#### **High School**

Coached by Brian English at Nederland HS ... Three-star prospect by 247Sports, ESPN and Rivals ... Ranked No. 47 shooting guard nationally by 247Sports ... Hefner earned district MVP after leading Nederland to a 21-5A district title as a senior ... Named TABC All-State and a UIL 5A All-State recipient in 2019-20 after averaging 18 points, 6 rebounds and 3 assists ... Earned firstteam Super Gold honors by Beaumont Enterprise in 2018-19 and 2019-20 ... Played AAU for the Houston Defenders on the Under Armor Circuit where he averaged 11.0 points, 3.5 rebounds, 1.8 assists and 1.3 steals.



### **BRYCE LINDSAY**

3

FRESHMAN (HS) • GUARD • 6-3 • 190

BALTIMORE, MD. • ST. FRANCES ACADEMY • IMG ACADEMY (FLA.)

**MAJOR: SPORT MANAGEMENT** 

**X** brycelindsayy

**brycelindsayy** 

	s	EASON HIGHS			CAREER HIGHS
PTS	10	vs. Depaul (12/6/23)	PTS	10	vs. Depaul (12/6/23)
RBS	1	vs. TAMU-C (11/6/23)	RBS	1	vs. TAMU-C (11/6/23)
AST	2	vs. HCU (12/22/23)	AST	2	vs. HCU (12/22/23)
STL	1	2x, last at Virginia (11/29/23)	STL	1	2x, last at Virginia (11/29/23)
BLK			BLK		
3РМ	2	vs. Depaul (12/6/23)	3РМ	2	vs. Depaul (12/6/23)
MIN	15	vs. Depaul (12/6/23)	MIN	15	vs. Depaul (12/6/23)

Min   FG-A-PC   3FG-A-PC   FT-A-PC   O-D-Tot   FF   A   TO   BIK   St   Pt	G/	ME	E-BY-	GAM	STA	TIST	ГІС	S				
11/10 at Ohio State  11/14 at SMU 7 0-1000 0-1000 0-0000 0-0-0 1 1 1 0 0 0 0  11/17 ORAL ROBERTS 5 2-3667 0-1000 0-0000 0-0-0 0 0 0 0 0 0 0 4  11/23 # vs. Penn State  11/124 # vs. FAU 2 0-0000 0-0000 0-2000 0-0-0 0 0 0 1 0 0 0  11/26 # vs. lowa State 2 0-0000 0-0000 0-0000 0-0-0 0 0 0		Min	FG-A-Pct	3FG-A-Pct	FT-A-Pct	O-D-Tot	PF	Α	T0	Blk	Stl	Pts
11/14 at SMU 7 0-1000 0-1000 0-0000 0-0-0 1 1 1 1 0 0 0 0 11/17 ORAL ROBERTS 5 2-3667 0-1000 0-0000 0-0-0 0 0 0 0 0 0 4 11/23 # vs. Penn State 11/24 # vs. FAU 2 0-0000 0-0000 0-0-0 0 0 0 0 0 0 0 0	11/6 TAMU-COMMERCE	14	0-3000	0-1000	0-0000	0-1-1	1	1	2	0	1	0
11/17       ORAL ROBERTS       5       2-3667       0-1000       0-0000       0-0-0       0       0       0       0       4         11/23 # vs. Penn State       11/24 # vs. FAU       2       0-0000       0-0000       0-2000       0-0-0       0	11/10 at Ohio State											
11/23 # vs. Penn State  11/24 # vs. FAU	11/14 at SMU	7	0-1000	0-1000	0-0000	0-0-0	1	1	1	0	0	0
11/24 # vs. FAU       2 0-0-000       0-0-000       0-2-000       0-0-0       0 0 1 0 0 0 0 0 0 0 0 0 0 0 0 0 0 0 0 0	11/17 ORAL ROBERTS	5	2-3667	0-1000	0-0000	0-0-0	0	0	0	0	0	4
11/26 # vs. lowa State	11/23 # vs. Penn State											
11/29 & at Virginia 2 0-0000 0-0000 0-0000 0-0-0 0 0 1 0 1 0 1 0 1 12/6 DEPAUL 15 4-8500 2-6333 0-0000 0-0-0 3 1 1 0 0 10 12/10 MEMPHIS 12/16 % vs. Houston 12/22 HCU 8 0-3000 0-2000 0-0-0 1 2 0 0 0 0 12/30 PRAIRIE VIEW A&M 1/6 * LSU 1/9 * at Auburn 1/13 * KENTUCKY 1/16 * at Arkansas 1/20 * at LSU 1/23 * MISSOURI 1/27 * OLE MISS 2/3 * FLORIDA 2/7 * at Missouri 2/10 * at Vanderbilt 2/17 * at Alabama 2/20 * ARKANSAS 2/24 * at Tennessee 2/28 * SOUTH CAROLINA 3/2 * at Georgia 3/6 * MISSISSIPPI STATE	11/24 # vs. FAU	2	0-0000	0-0000	0-2000	0-0-0	0	0	1	0	0	0
12/6 DEPAUL 15 4-8500 2-6333 0-0000 0-0-0 3 1 1 0 0 10 12/10 MEMPHIS 12/16 % vs. Houston 12/22 HCU 8 0-3000 0-2000 0-0-0 1 2 0 0 0 12/30 PRAIRIE VIEW A&M 1/6 * LSU 1/9 * at Auburn 1/1/3 * KENTUCKY 1/16 * at Arkansas 1/20 * at LSU 1/23 * MISSOURI 1/27 * OLE MISS 2/3 * FLORIDA 2/7 * at Missouri 2/10 * TENNESSEE 2/13 * at Vanderbilt 2/17 * at Alabama 2/20 * ARKANSAS 2/24 * at Tennessee 2/28 * SOUTH CAROLINA 3/2 * at Georgia 3/6 * MISSISSIPPI STATE	11/26 # vs. Iowa State	2	0-0000	0-0000	0-0000	0-0-0	0	0	0	0	0	0
12/10 MEMPHIS  12/16 % vs. Houston  12/22 HCU 8 0-3000 0-2000 0-0-00 1 2 0 0 0 0  12/30 PRAIRIE VIEW A&M  1/6 * LSU  1/9 * at Auburn  1/13 * KENTUCKY  1/16 * at Arkansas  1/20 * at LSU  1/23 * MISSOURI  1/27 * OLE MISS  2/3 * FLORIDA  2/7 * at Missouri  2/10 * TENNESSEE  2/13 * at Vanderbilt  2/17 * at Alabama  2/20 * ARKANSAS  2/24 * at Tennessee  2/28 * SOUTH CAROLINA  3/2 * at Georgia  3/6 * MISSISSIPPI STATE	11/29 & at Virginia	2	0-0000	0-0000	0-0000	0-0-0	0	0	1	0	1	0
12/16 % vs. Houston  12/22 HCU 8 0-3000 0-2000 0-0-0 1 2 0 0 0  12/30 PRAIRIE VIEW A&M  1/6 * LSU  1/9 * at Auburn  1/13 * KENTUCKY  1/16 * at Arkansas  1/20 * at LSU  1/23 * MISSOURI  1/27 * OLE MISS  2/3 * FLORIDA  2/7 * at Missouri  2/10 * TENNESSEE  2/13 * at Vanderbilt  2/17 * at Alabama  2/20 * ARKANSAS  2/24 * at Tennessee  2/28 * SOUTH CAROLINA  3/2 * at Georgia  3/6 * MISSISSIPPI STATE	12/6 DEPAUL	15	4-8500	2-6333	0-0000	0-0-0	3	1	1	0	0	10
12/22 HCU 8 0-3000 0-2000 0-0-0 1 2 0 0 0 0 1 12/30 PRAIRIE VIEW A&M  1/6 * LSU  1/9 * at Auburn  1/13 * KENTUCKY  1/16 * at Arkansas  1/20 * at LSU  1/23 * MISSOURI  1/27 * OLE MISS  2/3 * FLORIDA  2/7 * at Missouri  2/10 * TENNESSEE  2/13 * at Vanderbilt  2/17 * at Alabama  2/20 * ARKANSAS  2/24 * at Tennessee  2/28 * SOUTH CAROLINA  3/2 * at Georgia  3/6 * MISSISSIPPI STATE	12/10 MEMPHIS											
12/30 PRAIRIE VIEW A&M  1/6 * LSU  1/9 * at Auburn  1/13 * KENTUCKY  1/16 * at Arkansas  1/20 * at LSU  1/23 * MISSOURI  1/27 * OLE MISS  2/3 * FLORIDA  2/7 * at Missouri  2/10 * TENNESSEE  2/13 * at Vanderbilt  2/17 * at Alabama  2/20 * ARKANSAS  2/24 * at Tennessee  2/28 * SOUTH CAROLINA  3/2 * at Georgia  3/6 * MISSISSIPPI STATE	12/16 % vs. Houston											
1/6 * LSU  1/9 * at Auburn  1/13 * KENTUCKY  1/16 * at Arkansas  1/20 * at LSU  1/23 * MISSOURI  1/27 * OLE MISS  2/3 * FLORIDA  2/7 * at Missouri  2/10 * TENNESSEE  2/13 * at Vanderbilt  2/17 * at Alabama  2/20 * ARKANSAS  2/24 * at Tennessee  2/28 * SOUTH CAROLINA  3/2 * at Georgia  3/6 * MISSISSIPPI STATE	12/22 HCU	8	0-3000	0-2000	0-0000	0-0-0	1	2	0	0	0	0
1/9       * at Auburn         1/13       * KENTUCKY         1/16       * at Arkansas         1/20       * at LSU         1/23       * MISSOURI         1/27       * OLE MISS         2/3       * FLORIDA         2/7       * at Missouri         2/10       * TENNESSEE         2/13       * at Vanderbilt         2/17       * at Alabama         2/20       * ARKANSAS         2/24       * at Tennessee         2/28       * SOUTH CAROLINA         3/2       * at Georgia         3/6       * MISSISSIPPI STATE	12/30 PRAIRIE VIEW A&M											
1/13 * KENTUCKY  1/16 * at Arkansas  1/20 * at LSU  1/23 * MISSOURI  1/27 * OLE MISS  2/3 * FLORIDA  2/7 * at Missouri  2/10 * TENNESSEE  2/13 * at Vanderbilt  2/17 * at Alabama  2/20 * ARKANSAS  2/24 * at Tennessee  2/28 * SOUTH CAROLINA  3/2 * at Georgia  3/6 * MISSISSIPPI STATE	1/6 * LSU											
1/16 * at Arkansas  1/20 * at LSU  1/23 * MISSOURI  1/27 * OLE MISS  2/3 * FLORIDA  2/7 * at Missouri  2/10 * TENNESSEE  2/13 * at Vanderbilt  2/17 * at Alabama  2/20 * ARKANSAS  2/24 * at Tennessee  2/28 * SOUTH CAROLINA  3/2 * at Georgia  3/6 * MISSISSIPPI STATE	1/9 * at Auburn											
1/20 * at LSU 1/23 * MISSOURI 1/27 * OLE MISS 2/3 * FLORIDA 2/7 * at Missouri 2/10 * TENNESSEE 2/13 * at Vanderbilt 2/17 * at Alabama 2/20 * ARKANSAS 2/24 * at Tennessee 2/28 * SOUTH CAROLINA 3/2 * at Georgia 3/6 * MISSISSIPPI STATE	1/13 * KENTUCKY											
1/23 * MISSOURI         1/27 * OLE MISS         2/3 * FLORIDA         2/7 * at Missouri         2/10 * TENNESSEE         2/13 * at Vanderbilt         2/17 * at Alabama         2/20 * ARKANSAS         2/24 * at Tennessee         2/28 * SOUTH CAROLINA         3/2 * at Georgia         3/6 * MISSISSIPPI STATE	1/16 * at Arkansas											
1/27 * OLE MISS 2/3 * FLORIDA 2/7 * at Missouri 2/10 * TENNESSEE 2/13 * at Vanderbilt 2/17 * at Alabama 2/20 * ARKANSAS 2/24 * at Tennessee 2/28 * SOUTH CAROLINA 3/2 * at Georgia 3/6 * MISSISSIPPI STATE	1/20 * at LSU											
2/3 * FLORIDA 2/7 * at Missouri 2/10 * TENNESSEE 2/13 * at Vanderbilt 2/17 * at Alabama 2/20 * ARKANSAS 2/24 * at Tennessee 2/28 * SOUTH CAROLINA 3/2 * at Georgia 3/6 * MISSISSIPPI STATE	1/23 * MISSOURI											
2/7       * at Missouri         2/10       * TENNESSEE         2/13       * at Vanderbilt         2/17       * at Alabama         2/20       * ARKANSAS         2/24       * at Tennessee         2/28       * SOUTH CAROLINA         3/2       * at Georgia         3/6       * MISSISSIPPI STATE	1/27 * OLE MISS											
2/10 * TENNESSEE         2/13 * at Vanderbilt         2/17 * at Alabama         2/20 * ARKANSAS         2/24 * at Tennessee         2/28 * SOUTH CAROLINA         3/2 * at Georgia         3/6 * MISSISSIPPI STATE	2/3 * FLORIDA											
2/13 * at Vanderbilt         2/17 * at Alabama         2/20 * ARKANSAS         2/24 * at Tennessee         2/28 * SOUTH CAROLINA         3/2 * at Georgia         3/6 * MISSISSIPPI STATE	2/7 * at Missouri											
2/17 * at Alabama         2/20 * ARKANSAS         2/24 * at Tennessee         2/28 * SOUTH CAROLINA         3/2 * at Georgia         3/6 * MISSISSIPPI STATE	2/10 * TENNESSEE											
2/20 * ARKANSAS  2/24 * at Tennessee  2/28 * SOUTH CAROLINA  3/2 * at Georgia  3/6 * MISSISSIPPI STATE	2/13 * at Vanderbilt											
2/24 * at Tennessee 2/28 * SOUTH CAROLINA 3/2 * at Georgia 3/6 * MISSISSIPPI STATE	2/17 * at Alabama											
2/28 * SOUTH CAROLINA 3/2 * at Georgia 3/6 * MISSISSIPPI STATE	2/20 * ARKANSAS											
3/2 * at Georgia 3/6 * MISSISSIPPI STATE	2/24 * at Tennessee											
3/6 * MISSISSIPPI STATE	2/28 * SOUTH CAROLINA											
- 1	3/2 * at Georgia											
3/9 * at Ole Miss	3/6 * MISSISSIPPI STATE											
	3/9 * at Ole Miss											

		C	ΑF	REE	RS	STA	TI	ST	IC	<b>5 - A</b>	LL	. (	ĀΑ	N	1E:	S			
	GP-GS	Min	Avg	FG-A	Pct	3FG-A	Pct	FT-A	Pct	O-D-Tot	Avg	PF	F0	Α	T0	Blk	Stl	Pts	Avg
2023-24	8-0	55	6.9	6-18	.333	2-11	.182	0-2	.000	0-1-1	0.1	6	0	5	6	0	2	14	1.8

#### **High School**

Played a post-graduate season at IMG Academy in Bradenton, Fla. ... Averaged 19.6 points, 3.0 rebounds and 3.0 assists for St. Frances Academy (Md.) in 2021-22 while leading the Panthers to a 35-6 record ... Coached by Nick Myles at St. Frances ... Poured in a season-high 41 points in a victory over Glenelg Country ... Prior to his time at St. Frances, Lindsay helped lead Baltimore Polytechnic to a Maryland Class 3A state championship as a freshman ... Rated a four-star prospect by Rivals.com, Lindsay chose Texas A&M over Villanova, West Virginia and South Carolina.



### WADE TAYLOR IV

JUNIOR • GUARD • 6-0 • 175

DALLAS, TEXAS • LANCASTER HIGH SCHOOL

MAJOR: COMMUNICATION

**X** wadetaylorIV **O** thewadetayloriv

	SEASON HIG	нѕ	C	AREER HIGHS
PTS	35 vs. Iowa Stat	re (11/26/23) <b>PTS</b>	35	vs. Iowa State (11/26/23)
RBS	6 vs. Penn Stat	te (11/23/23) <b>RBS</b>	7	vs Vanderbilt (1/28/23)
AST	8 vs. Memphi	is (12/10/23) <b>AST</b>	9	vs SMU (11/30/22)
STL	6 at SM	U (11/14/23) <b>STL</b>	6	2x, last at SMU (11/14/23)
BLK	1 at SM	U (11/14/23) <b>BLK</b>	1	5x, last at SMU (11/14/23)
3РМ	6 vs. Housto	n (12/16/23) <b>3PM</b>	6	vs. Houston (12/16/23)
MIN	39 vs. l	_SU (1/6/24)   <b>MIN</b>	39	vs. LSU (1/6/24)

		GAM	E-BY-	GAME	E STA	TIST	ΓIC	<b>:</b>				
		Min	FG-A-Pct	3FG-A-Pct	FT-A-Pct	O-D-Tot	PF	Α	T0	Blk	Stl	Pts
11/6	TAMU-COMN	MERCE 22	6-11545	4-7571	0-0000	0-4-4	2	6	1	0	2	16
11/10	at Ohio State	30	8-21381	1-9111	4-6667	0-2-2	4	4	2	0	2	21
11/14	at SMU	34	4-17235	0-7000	7-9778	1-1-2	1	5	2	1	6	15
11/17	ORAL ROBER	TS 30	4-13308	0-3000	8-8-1.000	1-3-4	2	4	3	0	3	16
11/23 =	# vs. Penn Sta	te 32	8-13615	2-5400	5-7714	0-6-6	3	3	6	0	1	23
11/24 =	# vs. FAU	34	12-26462	5-8625	6-7857	0-3-3	2	5	3	0	0	35
11/26	# vs. lowa Stat	te 35	5-15333	0-6000	4-4-1.000	0-2-2	4	4	8	0	3	14
11/29	& at Virginia	36	2-10200	1-6167	4-6667	0-4-4	3	4	5	0	0	9
12/6	DEPAUL	25	4-10400	4-7571	1-2500	0-2-2	3	6	0	0	1	13
12/10	MEMPHIS	35	3-14214	0-9000	3-4750	1-1-2	4	8	5	0	4	9
12/16	% vs. Houston	35	10-22455	6-14429	8-9889	1-2-3	3	4	3	0	3	34
12/22	HCU	22	2-8250	2-6333	4-4-1.000	0-1-1	3	2	2	0	0	10
12/30	PRAIRIE VIE	N A&M 25	5-12417	1-7143	3-3-1.000	0-1-1	4	4	3	0	2	14
1/6	* LSU	39	8-20400	3-12250	4-5800	1-5-6	4	0	4	0	6	23
1/9	* at Auburn	36	2-16125	0-8000	4-4-1.000	0-3-3	3	1	2	0	3	8
1/13	* KENTUCKY											
1/16	* at Arkansas											
1/20	* at LSU											
1/23	* MISSOURI											
1/27	* OLE MISS											
2/3	* FLORIDA											
2/7	* at Missouri											
2/10	* TENNESSEE											
2/13	* at Vanderbilt	t										
2/17	* at Alabama											
2/20	* ARKANSAS											
2/24	* at Tennessee	9										
2/28	* SOUTH CARC	DLINA										
3/2	* at Georgia											
3/6	* MISSISSIPPI	STATE										

		C	<u>A F</u>	REE	<u>R</u> 9	STA		ST		S • Al	<u> </u>	<u>. C</u>	<u> </u>	<u>\N</u>	旦	<u>s</u>			
	GP-GS	Min	Avg	FG-A	Pct	3FG-A	Pct	FT-A	Pct	O-D-Tot	Avg	PF	F0	Α	T0	Blk	Stl	Pts	Avg
2021-22	40-14	699	17.5	106-311	.341	44-158	.278	73-94	.777	13-59-72	1.8	80	0	87	70	3	47	329	8.2
2022-23	35-33	1005	28.7	160-404	.396	79-222	.356	173-197	.878	14-82-96	2.7	96	1	137	92	2	61	572	16.3
2023-24	15-15	470	31.3	83-228	.364	29-114	.254	65-78	.833	5-40-45	3.0	45	0	60	49	1	36	260	17.3
TOTAL	90-62	2174	24.2	349-943	.370	152-494	.308	311-369	.843	32-181-213	2.4	221	1	284	211	6	144	1161	12.9

- 2023-24 Preseason SEC Player of the Year (media)
- 2023-24 Bob Cousy Award Watch List
- 2023-24 NABC DI Player of the Year Watch List
- 2023-24 Preseason 1st-Team All-SEC (Coaches, Media)
- 2023 SEC All-Tournament Team
- 2023 All-SEC First Team (AP, Coaches)
- 2023 Third-Team All-American (Stadium.com)
- 2023 NABC Second-Team All-District 20
- SEC Player of the Week (12/18/23)

#### 2022-23 (Sophomore)

Was a consensus first-team All-SEC selection and received third-team All-America honors from Stadium.com ... Averaged 16.5 points, which ranked No. 3 in the SEC for the full season, while leading the SEC in free throws made with 168 and FT% with an 87.5% success rate ... Taylor ranked fourth in assists (136) and fifth in steals (60) ... Was one of three NCAA DI players with 500+ points, 125+ assists and 50+ steals while making 85% or better on free throw attempts ... Poured in a career-high 28 points in the Aggies' 67-61 win over No. 2 Alabama (3/4) ... Had 12 games with 20 or more points ... Had a career-high nine assists in win over SMU (11/30) ... Posted a career-high six steals in road win over DePaul (11/25).

#### 2021-22 (Freshman)

Appeared in all 40 games with 14 starts, including the last 13 games ... Averaged 8.2 points, 2.2 assists and 1.8 rebounds per game for the season ... Was named SEC Freshman of the Week after scoring 19 points with five 3-pointers in the win at Oregon State (12/18) Scored a season-high 25 points at Arkansas (1/22) ... Scored in double figures in 15 games ... Dished out a season-high six assists against Dallas Christian (12/27).

#### **High School**

Ranked as a four-star prospect in the 247Sports Composite ... Tabbed as the No. 119 player nationally and No. 18 point guard in the country ... Ranked as the No. 7 player in the state of Texas ... Scored over 2,000 points in his high school career ... Helped lead Lancaster High School to a No. 1 ranking in 5A in 2020 ... Averaged 15.7 points, 4.3 assists and 3.3 steals per game as a junior.



### **ELI LAWRENCE**

5

**GRADUATE (TR) • GUARD • 6-5 • 190** 

ATLANTA, GA. • TRI-CITIES HIGH SCHOOL • MIDDLE TENNESSEE BACHELOR'S DEGREE: LEISURE, SPORT AND TOURISM STUDIES GRADUATE PROGRAM: HOSPITALITY MANAGEMENT & TOURISM

o loadedli

		SEASON HIGHS			CAREER HIGHS
PTS	11	vs. TAMU-C (11/6/23)	PTS	27	at UTSA (02/01/20)
RBS	3	2x, last at Virginia (11/29/23)	RBS	11	Western Ky. (12/31/22))
AST	1	3x, last at Auburn (1/9/24)	AST	5	UAB (01/16/23)
STL	2	vs. HCU (12/22/23)	STL	4	at Western Ky. (02/09/23)
BLK	1	2x, last at Auburn (1/9/24)	BLK	2	UAB (01/16/23)
3РМ	2	vs. TAMU-C (11/6/23)	3РМ	5	at Western Ky. (02/09/23
MIN	13	at Virginia (11/29/23)	MIN	44	UAB (03/11/22)

	G/	<b>ME</b>	E-BY-	GAME	STA	TIST	ΓΙΟ	<u>:</u>				
		Min	FG-A-Pct	3FG-A-Pct	FT-A-Pct	0-D-Tot	PF	Α	T0	Blk	Stl	Pts
11/6	TAMU-COMMERCE	11	4-6667	2-3667	1-1-1.000	0-1-1	0	0	1	0	0	11
11/10	at Ohio State	5	1-2500	0-1000	0-0000	0-0-0	1	0	1	0	0	2
11/14	at SMU	4	0-2000	0-0000	0-0000	0-0-0	0	0	0	0	0	0
11/17	ORAL ROBERTS	6	1-5200	0-3000	0-0000	1-0-1	0	0	0	0	0	2
11/23 #	vs. Penn State	8	1-2500	1-2500	0-0000	0-1-1	0	1	0	0	0	3
11/24 #	vs. FAU	5	1-4250	0-2000	0-0000	0-0-0	0	0	0	0	0	2
11/26 #	vs. Iowa State	12	2-8250	1-4250	1-2500	0-3-3	0	1	0	1	0	6
11/29 &	at Virginia	13	1-6167	1-4250	0-0000	0-3-3	4	0	2	0	0	3
12/6	DEPAUL	8	1-2500	0-0000	0-0000	0-0-0	0	0	0	0	1	2
12/10	MEMPHIS											
12/16 %	vs. Houston	7	0-1000	0-1000	1-2500	0-0-0	0	0	0	0	0	1
12/22	HCU	10	2-4500	0-2000	2-5400	0-1-1	1	0	0	0	2	6
12/30	PRAIRIE VIEW A&M	6	0-3000	0-3000	0-0000	0-2-2	1	0	0	0	0	0
1/6 *	LSU											
1/9 *	at Auburn	6	0-2000	0-2000	0-0000	0-1-1	0	1	0	1	0	0
1/13 *	KENTUCKY											
1/16 *	at Arkansas											
1/20 *	at LSU											
1/23 *	MISSOURI											
1/27 *	OLE MISS											
2/3 *	FLORIDA											
2/7 *	at Missouri											
	TENNESSEE											
2/13 *	at Vanderbilt											
2/17 *	at Alabama											
2/20 *	ARKANSAS											
2/24 *	at Tennessee											
2/28 *	SOUTH CAROLINA											
3/2 *	at Georgia											
3/6 *	MISSISSIPPI STATE											
3/9 *	at Ole Miss											

		C	ΑF	REE	R S	STA	П	ST	IC	S - A	ЦЦ	. (	46	N	1E:	S			
	GP-GS	Min	Avg	FG-A	Pct	3FG-A	Pct	FT-A	Pct	O-D-Tot	Avg	PF	F0	Α	T0	Blk	Stl	Pts	Avg
2019-20	31-0	484	15.6	61-153	.399	28-89	.315	32-42	.762	24-67-91	2.9	55	1	27	24	3	22	182	5.9
2020-21	20-3	317	15.9	36-103	.350	17-53	.321	13-29	.448	7-50-57	2.9	37	0	15	20	4	7	102	5.1
2021-22	37-37	989	26.7	140-342	.409	59-178	.331	62-81	.765	36-124-160	4.3	94	3	35	44	15	47	401	10.8
2022-23	32-31	964	30.1	133-316	.421	53-156	.340	71-87	.816	32-99-131	4.1	85	2	44	51	10	36	390	12.2
2023-24	13-0	101	7.8	14-47	.298	5-27	.185	5-10	.500	1-12-13	1.0	7	0	3	4	2	3	38	2.9
Total	133-71	2862	21.7	384-961	.400	162-503	.322	183-249	.735	100-352-452	2 3.4	278	6	124	143	34	115	1113	8.4

\*Spent four seasons at Middle Tennessee (2019-2023)

#### 2019-23 (At Middle Tennessee)

Lawrence earned second-team All-Conference USA honors at Middle Tennessee in 2022-23 while leading the Blue Raiders in scoring with 12.2 points per game and producing career-highs in assists (44), field goal percentage (.421), 3-point percentage (.340) and free throw percentage (.816) ... Produced 10 or more points in 22 games and hit the 20-point level four times in 2022-23 with a season-high of 21 points in games at Western Kentucky, at Rice and Chattanooga ... Logged a double-double with 13 points and a career-high 11 rebounds in a home victory over WKU ... In the Blue Raiders' win over NCAA Tournament semifinalist Florida Atlantic on Feb. 16, Lawrence scored 13 points and grabbed three rebounds and chipped in MT's final three points via free throws in the four-point win (74-70) ... In four seasons at MTSU, Lawrence posted 1,075 points, 439 rebounds, 121 assists and 112 steals in 120 career games. He started 71 games, including 68 of the last 69 games he appeared ... He earned his bachelor's degree from the College of Behavioral and Health Sciences and has one season of collegiate eligibility remaining.

#### **High School**

Lawrence was a standout high school player at Tri-Cities High School in Atlanta where he was coached by Omari Forts ... He averaged over 22 points and 10 rebounds for his prep career, and he earned first-team all-region honors and second-team all-state recognition as a senior.



## **WILDENS LEVEQUE**

GRADUATE (TR) • FORWARD/CENTER • 6-10 • 255

BROCKTON. MASS. • GOULD ACADEMY • SOUTH CAROLINA • UMASS

BACHELOR'S DEGREE: PSYCHOLOGICAL & BRAIN SCIENCES
GRADUATE PROGRAM: PUBLIC MANAGEMENT

**X** WildensLeveque

**w15dens** 

		SEASON HIGHS		C	AREER HIGHS
PTS	6	vs. Iowa State (11/26/23)	PTS	16	vs. Kentucky (2/8/22)
RBS	7	vs. Iowa State (11/26/23)	RBS	11	vs. Western Kentucky (11/14/21)
AST	1	2x, last vs. Houston (12/16/23)	AST	3 (4x)	last: vs. Loyola Chicago (2/14/23)
STL	1	vs. TAMU-C (11/6/23)	STL	3 (3x)	last: at George Mason (2/1/23)
BLK	2	at SMU (11/14/23)	BLK	5	vs. Colorado (11/17/22)
3РМ			3РМ	2	at USF (11/29/22)
MIN	22	vs. Iowa State (11/26/23)	MIN	32	vs. Princeton (11/12/21)

G/	<b>YME</b>	-BY-	GAM	STA	TIST	LIC	<u> </u>				
	Min	FG-A-Pct	3FG-A-Pct	FT-A-Pct	O-D-Tot	PF	Α	TO	Blk	Stl	Pts
11/6 TAMU-COMMERCE	14	1-1-1.000	0-0000	2-2-1.000	3-3-6	0	0	1	1	1	4
11/10 at Ohio State	4	0-1000	0-0000	0-0000	1-0-1	0	0	0	0	0	0
11/14 at SMU	11	0-1000	0-0000	0-0000	1-2-3	1	0	1	2	0	0
11/17 ORAL ROBERTS	14	1-7143	0-0000	0-0000	4-1-5	0	0	1	0	0	2
11/23 # vs. Penn State	5	0-0000	0-0000	2-2-1.000	1-0-1	0	0	0	1	0	2
11/24 # vs. FAU	7	1-2500	0-0000	0-0000	1-1-2	1	0	0	1	0	2
11/26 # vs. Iowa State	22	3-4750	0-0000	0-0000	2-5-7	3	0	0	2	0	6
11/29 & at Virginia	14	0-1000	0-0000	5-6833	4-0-4	1	0	1	1	0	5
12/6 DEPAUL	16	2-3667	0-0000	0-0000	3-1-4	1	1	0	0	0	4
12/10 MEMPHIS	8	1-3333	0-0000	0-0000	3-1-4	1	0	0	0	0	2
12/16 % vs. Houston	10	0-0000	0-0000	0-0000	0-1-1	2	1	1	1	0	0
12/22 HCU											
12/30 PRAIRIE VIEW A&M	10	0-2000	0-0000	0-0000	3-0-3	0	0	2	0	0	0
1/6 * LSU	10	0-0000	0-0000	1-2500	0-3-3	1	0	0	1	0	1
1/9 * at Auburn	13	1-4250	0-0000	0-0000	1-3-4	3	0	1	1	0	2
1/13 * KENTUCKY											
1/16 * at Arkansas											
1/20 * at LSU											
1/23 * MISSOURI											
1/27 * OLE MISS											
2/3 * FLORIDA											
2/7 * at Missouri											
2/10 * TENNESSEE											
2/13 * at Vanderbilt											
2/17 * at Alabama											
2/20 * ARKANSAS											
2/24 * at Tennessee											
2/28 * SOUTH CAROLINA											
3/2 * at Georgia											
3/6 * MISSISSIPPI STATE											
3/9 * at Ole Miss											

		C	ΑF	REE	R S	STA		ST	<u>IC</u>	S • A	<u>LL</u>	<u>. C</u>	ÀΑ	<u> N</u>	1E	S			
	GP-GS	Min	Avg	FG-A	Pct	3FG-A	Pct	FT-A	Pct	O-D-Tot	Avg	PF	F0	Α	T0	Blk	Stl	Pts	Avg
2019-20	30-8	291	9.7	28-46	.609	0-0	.000	17-37	.459	36-41-77	2.6	62	0	6	16	15	10	73	2.4
2020-21	21-15	387	18.4	52-89	.584	0-0	.000	25-39	.641	45-56-101	4.8	60	0	11	24	13	9	129	6.1
2021-22	29-28	604	20.8	77-130	.592	0-0	.000	37-64	.578	61-76-137	4.7	87	4	17	27	31	24	191	6.6
2022-23	28-25	550	19.6	59-137	.431	4-24	.167	31-41	.756	47-82-129	4.6	78	3	23	31	33	16	153	5.5
2023-24	14-12	158	11.3	10-29	.345	0-0	.000	10-12	.833	27-21-48	3.4	14	0	2	8	11	1	30	2.1
Total	122-88	1992	16.5	226-431	.524	4-24	.167	120-193	.623	216-276-492	2 4.0	301	8	59	106	103	60	576	4.7

\*Spent three seasons at South Carolina (2019-22) and a season at UMass (2022-23)

#### 2019-23 (At UMass, South Carolina)

Started 76 games while seeing action in 108 career games for South Carolina (2019-22) and UMass (2022-23) ... Playing for head coach Frank Martin at both schools, Leveque posted 546 points, 444 rebounds and 92 blocks in four seasons of action ... A consistently strong offensive rebounder, 42.6 percent of his total rebounds have come off the offensive glass ... Tallied his career highs in points and rebounds with 16 points vs. Kentucky and 11 rebounds vs. Western Kentucky, both in 2021-22 ... While at South Carolina, Leveque helped the Gamecocks to a 4-0 mark against the Maroon & White while chipping in 16 points, 12 rebounds and four blocks ... At UMass in 2022-23, Leveque led the Minutemen with 33 blocks and was third on the team with 129 rebounds while starting 25 times in 28 games played ... Averaged 5.5 points and 4.6 rebounds for the season ... Helped UMass win the Myrtle Beach Invitational crown while setting a tournament record with a career-high five blocks against the Colorado Buffaloes ... Posted a double-double with 11 points and 10 rebounds in a road win over South Florida and had a season-high 12 points against George Mason.

#### **High School**

All-NEPSAC Class AA honoree after senior season at Gould Academy ... Averaged 14 points, 13 rebounds, and two blocks per game as a junior at Gould ... Tabbed the No. 2 ranked player in Massachusetts by ESPN.



\* FLORIDA

2/10

2/13

2/20

2/24

2/28

\* at Missouri

\* TENNESSEE

\* at Vanderbilt

at Alabama

\* ARKANSAS

\* at Georgia

\* at Ole Miss

\* at Tennessee

\* SOUTH CAROLINA

\* MISSISSIPPI STATE

### ANDERSSON GARCIA

SENIOR • FORWARD • 6-7 • 215

MOCA, DOMINICAN REPUBLIC • HAMILTON HEIGHTS (TN) • MISSISSIPPI STATE **MAJOR: RECREATION, PARK & TOURISM SCIENCE** 

x mamba\_\_\_11

**☑** \_mamba11\_

	SE	ASON HIGHS		C	AREER HIGHS
PTS	11	vs. PVAMU (12/30/23)	PTS	14	at Texas A&M (3/5/22)
RBS	19	vs. HCU (12/22/23)	RBS	19	vs. HCU (12/22/23)
AST	4	2x, last vs. HCU (12/22/23)	AST	4	4x, last vs. HCU (12/22/23)
STL	4	2x, last at Auburn (1/9/24)	STL	4	3x, last at Auburn (1/9/24)
BLK	2	2x, last vs. HCU (12/22/23)	BLK	2	4x, last vs. HCU (12/22/23)
3РМ	1	3x, last at Auburn (1/9/24)	3РМ	1	13x, last at Auburn (1/9/24)
MIN	35	vs. HCU (12/22/23)	MIN	35	vs. HCU (12/22/23)

GA	ME	-BY-	GAME	STA	TIST	ΓIC	S				
	Min	FG-A-Pct	3FG-A-Pct	FT-A-Pct	O-D-Tot	PF	Α	T0	Blk	Stl	Pts
11/6 TAMU-COMMERCE	20	0-2000	0-1000	0-0000	1-2-3	1	1	0	0	1	0
11/10 at Ohio State	26	1-3333	0-0000	2-2-1.000	7-6-13	5	0	1	1	0	4
11/14 at SMU	29	1-5200	0-0000	4-4-1.000	4-2-6	2	2	0	1	0	6
11/17 ORAL ROBERTS	23	0-4000	0-1000	2-2-1.000	3-4-7	2	1	0	2	0	2
11/23 # vs. Penn State	28	1-1-1.000	0-0000	0-0000	4-1-5	2	4	0	0	1	2
11/24 # vs. FAU	32	0-0000	0-0000	2-2-1.000	6-7-13	5	0	2	1	2	2
11/26 # vs. Iowa State	29	4-4-1.000	0-0000	1-4250	3-3-6	2	2	1	0	4	9
11/29 & at Virginia	28	1-1-1.000	0-0000	0-0000	1-4-5	2	1	2	0	2	2
12/6 DEPAUL	22	3-3-1.000	1-1-1.000	2-3667	2-3-5	1	2	0	1	2	9
12/10 MEMPHIS	26	1-2500	0-1000	4-6667	7-7-14	4	2	2	1	2	6
12/16 % vs. Houston	28	2-4500	0-1000	1-2500	3-1-4	4	1	0	1	0	5
12/22 HCU	35	3-8375	1-1-1.000	2-4500	9-10-19	2	4	3	2	1	9
12/30 PRAIRIE VIEW A&M	32	2-4500	0-1000	7-10700	4-8-12	4	2	1	0	1	11
1/6 * LSU	32	2-5400	0-0000	1-2500	3-2-5	4	1	3	0	0	5
1/9 * at Auburn	30	1-4250	1-1-1.000	3-4750	6-7-13	4	2	2	0	4	6
1/13 * KENTUCKY											
1/16 * at Arkansas			•	•							
1/20 * at LSU											
1/23 * MISSOURI											
1/27 * OLE MISS											

		C	ΑF	REE	R S	STA	T	ST	IC	S • AI	Į.	. 0	à A	N	ΙE	s			
	GP-GS	Min	Avg	FG-A	Pct	3FG-A	Pct	FT-A	Pct	O-D-Tot	Avg	PF	F0	Α	TO	Blk	Stl	Pts	Avg
2020-21	11-0	35	3.2	11-18	.611	2-4	.500	1-4	.250	8-4-12	1.1	2	0	4	3	1	4	25	2.3
2021-22	33-3	486	14.7	49-90	.544	5-16	.313	40-69	.580	47-93-140	4.2	54	1	46	41	7	37	143	4.3
2022-23	34-1	561	16.5	33-65	.508	4-10	.400	38-53	.717	70-79-149	4.4	84	6	27	26	7	20	108	3.2
2023-24	15-3	420	28.0	22-50	.440	3-8	.375	31-45	.689	63-67-130	8.7	44	2	25	17	10	20	78	5.2
TOTAL	93-7	1505	15.6	115-223	.516	14-38	.368	110-171	.643	188-243-431	4.6	184	9	102	85	25	81	354	3.8

\*Spent two seasons at Mississippi State (2020-22)

#### 2022-23 (Junior)

One of the SEC's top rebounders and defenders off the bench ... Was the SEC's top rebounder off the bench with a league-best 69 offensive boards and 142 total rebounds ... Garcia's 69 offensive boards off the bench ranked No. 6 nationally and No. 1 among players in the power five leagues ... Was the Aggies' bench leader in points (105), offensive, defensive and total rebounds, steals (20) and free throws made and attempted (35-of-49) ... For the season, Garcia averaged 3.2 points and 4.4 rebounds per game while seeing action in 34 games with one start (at DePaul) ... scored a season-high 11 points twice (vs. Auburn (2/7), at Mississippi State (2/25)) and grabbed a season-best 10 rebounds vs. Arkansas (2/15) ... team was 15-2 when he scored three or more points and 12-2 when he logged five or more rebounds.

2021-22 (Sophomore at Mississippi State) Garcia saw action in 33 games where he broke into the starting lineup during State's three postseason contests (March 10-16) ... Improved his season averages to 4.3 points, 4.2 rebounds, 1.4 assists and 1.1 steals per game ... Eight of his top nine scoring efforts came against SEC opponents ... State won 10 of 13 games when Garcia scored at least six points ... Grabbed five or more rebounds 14 times, handed out multiple assists on 13 occasions and collected multiple steals 12 times ... Amassed 6.9 points, 7.3 rebounds, 2.3 assists and 1.7 steals per game over his last nine appearances (Feb. 18-March 16).

2020-21 (Freshman at Mississippi State) Garcia made 11 appearances off the bench where he averaged 2.3 points, 1.1 rebounds, 0.4 assists and 0.4 steals per game.

#### **High School**

Prepped under Zach Ferrell at Hamilton Heights Christian Academy in Chattanooga, Tennessee ... Posted 9.0 points, 9.6 rebounds and 3.7 assists per game and shot 61 percent from the floor during his senior season ... Hamilton Heights went 28-3, won the NACA National Championship and earned a USA Today top 20 national finish in 2019-20 ... Played the AAU circuit for the Atlanta Celtics where he won the 2019 Adidas Gauntlet U17 in Birmingham...





### **SOLOMON WASHINGTON**

13

SOPHOMORE • FORWARD • 6-7 • 220

NEW ORLEANS, LA. • CARVER HIGH SCHOOL

MAJOR: GENERAL STUDIES

**⋈** nolimitssa\_1

onolimit\_sa

	S	EASON HIGHS		ı	CAREER HIGHS
PTS	18	vs. Iowa State (11/26/23)	PTS	18	vs. Iowa State (11/26/23)
RBS	8	vs. FAU (11/24/23)	RBS	8	vs. FAU (11/24/23)
AST	5	vs. HCU (12/22/23)	AST	5	vs. HCU (12/22/23)
STL	3	vs. Memphis (12/10/23)	STL	3	vs. Memphis (12/10/23)
BLK	2	at SMU (11/14/23)	BLK	2	4x, last at SMU (11/14/23)
3РМ	3	vs. Iowa State (11/26/23)	3РМ	3	vs. Iowa State (11/26/23)
MIN	30	vs. Iowa State (11/26/23)	MIN	30	vs. Iowa State (11/26/23)

11/10 at 0h 11/14 at SN	U-COMMERCE 2 nio State 1	<b>1in</b> 23	FG-A-Pct	3FG-A-Pct	FT-A-Pct	0.0.7.4						
11/10 at 0h 11/14 at SM	nio State 1	23			FI-A-PUL	O-D-Tot	PF	Α	TO	Blk	Stl	Pts
11/14 at SN			4-9444	1-3333	1-1-1.000	2-5-7	2	1	0	0	0	10
		14	0-1000	0-1000	1-2500	0-4-4	4	0	0	0	0	1
44.447 ODAI	MU 1	12	1-2500	0-0000	2-2-1.000	1-3-4	5	0	0	2	0	4
11/17 ORAL	L ROBERTS 1	14	2-6333	0-3000	0-0000	4-1-5	1	0	0	1	1	4
11/23 # vs. P	enn State 1	15	3-3-1.000	0-0000	0-0000	2-1-3	3	1	0	0	0	6
11/24 # vs. FA	AU 2	27	1-5200	0-1000	4-4-1.000	5-3-8	2	1	0	1	0	6
11/26 # vs. lo	owa State 3	30	6-9667	3-4750	3-5600	1-5-6	3	1	1	0	1	18
11/29 & at Vir	rginia 1	16	1-4250	0-3000	0-0000	1-2-3	0	0	0	0	2	2
12/6 DEPA	AUL 1	14	1-2500	0-0000	0-1000	2-1-3	4	1	0	0	1	2
12/10 MEM	IPHIS 1	17	2-2-1.000	0-0000	1-2500	1-1-2	2	0	0	0	3	5
12/16 % vs. H	ouston 2	21	2-3667	0-1000	2-2-1.000	5-2-7	1	0	1	1	0	6
12/22 HCU	2	26	1-4250	0-2000	2-2-1.000	3-2-5	0	5	0	1	0	4
12/30 PRAI	RIE VIEW A&M 1	11	1-2500	0-0000	1-1-1.000	2-1-3	2	0	2	1	1	3
1/6 * LSU												
1/9 * at Au	ıburn											
1/13 * KENT	ГИСКҮ											
1/16 * at Ar	kansas											
1/20 * at LS	SU											
1/23 * MISS	SOURI											
1/27 * OLE !	MISS											
2/3 * FLOR	RIDA											
2/7 * at Mi	issouri											
2/10 * TENN	NESSEE											
2/13 * at Va	ınderbilt											
2/17 * at Ala	abama											
2/20 * ARK	ANSAS											
2/24 * at Te	nnessee											
2/28 * SOUT	TH CAROLINA											-
3/2 * at Ge	eorgia											
3/6 * MISS	SISSIPPI STATE											
3/9 * at Ole	e Miss											

		C	AF	<u> REE</u>	<b>R</b> \$	STA	$\mathbf{Z}\mathbf{\Pi}\mathbf{\Pi}$	<u>ST</u>		5 • A	<u> </u>	. C	λA	<u>VIV</u>	旦	5			
	GP-GS	Min	Avg	FG-A	Pct	3FG-A	Pct	FT-A	Pct	O-D-Tot	Avg	PF	F0	Α	T0	Blk	Stl	Pts	Avg
3	21_//	376	121	33-60	/170	1.15	267	28-35	ຂຸດດ	10-10-80	2 0	5.0	1	10	15	16	15	QΩ	3.2

TOTAL	44-5	616	14.0	58-121	.479	8-33	.242	45-57	.789	69-80-149	3.4	87	2	20	19	23	24	169	3.8
2023-24	13-1	240	18.5	25-52	.481	4-18	.222	17-22	.773	29-31-60	4.6	29	1	10	4	7	9	71	5.5
2022-23	31-4	3/6	12.1	33-69	.4/8	4-15	.26/	28-35	.800	40-49-89	2.9	58	1	10	15	16	15	98	3.2

#### 2022-23 (Freshman)

Made four starts while seeing action in 31 games in his first season in Aggieland ... Provided an offensive and defensive spark off the bench ... Consistently strong on the offensive glass, Washington ranked No. 7 in the SEC with 33 offensive boards off the bench ... Among SEC bench players, "Solo" tied for 12th in blocked shots (14) and ranked No. 14 in total rebounds (75) ... Chipped in 3.2 points and 2.9 rebounds per game for the season ... Ranked second on the team in free throw percentage, hitting 28-of-35 from the charity stripe ... Scored a season-high 12 points against Colorado in the Myrtle Beach Invitational (11/18) ... Pulled down a season-high seven boards (three offensive) in the Aggies' 67-61 win over No. 2 Alabama ... Played 10 or more minutes in 22 games with a high of 19 minutes twice (vs. Boise State, vs. Oregon

#### **High School**

Was named the 2022 Gatorade Louisiana Boys Basketball Player of the Year ... Rated as a three-start prospect and the No. 1 ranked recruit from Louisiana in the 247Sports Composite ... Led the George Washington Carver Collegiate Academy to a 33-5 record and a Class 4A state championship after averaging 14.9 points, 11.1 rebounds, 3.0 assists, 2.6 blocks and 2.4 steals per game in 2021-22 ... Recorded 23 double-doubles, including a 14-point, 20-rebound performance in the state championship game in which he also had nine assists and six blocks ... Was a two-time first team all-state selection and amassed 1,642 points and 1,435 rebounds in his career ... Maintained a 3.05 GPA in the classroom, and volunteered locally with Thrive New Orleans and as a youth camp counselor.



### **HENRY COLEMAN III**

15

JUNIOR • FORWARD • 6-8 • 245
RICHMOND, VA. • TRINITY EPISCOPAL SCHOOL • DUKE
MAJOR: POLITICAL SCIENCE

X hencoleman3

henrycolemann3

	•	SEASON HIGHS		ı	CAREER HIGHS
PTS	24	vs. Penn State (11/23/23)	PTS	27	vs North Florida (11/10/21)
RBS	15	at SMU (11/14/23)	RBS	15	3x, last at SMU (11/14/23)
AST	3	vs. DePaul (12/6/23)	AST	6	at DePaul (11/25/22)
STL	2	5x, last vs. HCU (12/22/23)	STL	5	vs Florida (3/10/22)
BLK			BLK	2	3x, last at LSU (1/26/22)
3РМ			3РМ	-	-
MIN	37	vs. Houston (12/16/23)	MIN	41	vs Florida (3/10/22)

	G/	<b>YME</b>	-BY-	GAME	STA	TIST	LIC	;5				
		Min	FG-A-Pct	3FG-A-Pct	FT-A-Pct	O-D-Tot	PF	Α	TO	Blk	Stl	Pts
11/6	TAMU-COMMERCE	22	0-0000	0-0000	1-2500	2-6-8	2	1	2	0	0	1
11/10	at Ohio State	36	8-14571	0-0000	4-4-1.000	4-7-11	1	2	0	0	0	20
11/14	at SMU	32	4-6667	0-0000	5-5-1.000	6-9-15	2	2	1	0	1	13
11/17	ORAL ROBERTS	30	7-7-1.000	0-0000	5-6833	5-5-10	3	0	0	0	0	19
11/23 #	vs. Penn State	33	8-11727	0-0000	8-10800	2-4-6	1	1	0	0	1	24
11/24 #	vs. FAU	14	4-5800	0-0000	0-0000	0-0-0	1	1	0	0	1	8
11/26 #	vs. Iowa State											
11/29 &	at Virginia	35	8-14571	0-0000	0-0000	7-7-14	1	1	1	0	2	16
12/6	DEPAUL	26	6-10600	0-0000	1-1-1.000	5-4-9	0	3	0	0	2	13
12/10	MEMPHIS	27	2-5400	0-0000	2-2-1.000	1-5-6	1	2	1	0	2	6
12/16 %	vs. Houston	37	2-7286	0-1000	2-5400	3-9-12	2	2	1	0	2	6
12/22	HCU	26	3-6500	0-0000	2-4500	3-2-5	2	1	0	0	2	8
12/30	PRAIRIE VIEW A&M	30	9-12750	0-0000	2-7286	7-6-13	0	1	1	0	1	20
1/6 *	LSU	31	0-3000	0-0000	4-4-1.000	0-4-4	0	0	0	0	1	4
1/9 *	at Auburn	35	7-1636	0-0000	3-3-1.000	2-3-5	1	0	7	0	1	17
1/13 *	KENTUCKY											
1/16 *	at Arkansas											
1/20 *	at LSU											
1/23 *	MISSOURI											
1/27 *	OLE MISS											
2/3 *	FLORIDA											
2/7 *	at Missouri											
2/10 *	TENNESSEE											
2/13 *	at Vanderbilt											
2/17 *	at Alabama											
2/20 *	ARKANSAS											
2/24 *	at Tennessee											
2/28 *	SOUTH CAROLINA											
3/2 *	at Georgia											
3/6 *	MISSISSIPPI STATE											
3/9 *	at Ole Miss											

		C	ΑF	REE	R S	STA	T	ST	IC	S • Al	LL	. 0	ÀΑ	N	1E:	S			
	GP-GS	Min	Avg	FG-A	Pct	3FG-A	Pct	FT-A	Pct	O-D-Tot	Avg	PF	F0	Α	T0	Blk	Stl	Pts	Avg
2020-21	19-0	95	5.0	10-20	.500	0-1	.000	1-5	.200	13-13-26	1.4	5	0	3	5	6	3	21	1.1
2021-22	39-36	1043	26.7	160-285	.561	0-3	.000	109-159	.686	102-140-242	6.2	90	3	24	40	16	50	429	11.0
2022-23	35-31	948	27.1	118-222	.532	0-2	.000	80-113	.708	79-122-201	5.7	63	1	33	53	4	30	316	9.0
2023-24	14-14	414	29.6	68-111	.613	0-1	.000	39-53	.736	47-71-118	8.4	17	0	17	14	0	16	175	12.5
TOTAL	107-81	2497	23.1	356-638	.558	0-7	.000	229-330	.694	241-347-588	5.5	175	4	77	112	26	99	941	8.8

\*Spent the 2020-21 season at Duke

- 2023 SEC Community Service Team
- Chair, SEC Basketball Leadership Council
- Participant, SEC Spring Meetings 2022, 2023
- SEC Player of the Week (11/20/23)

#### 2022-23 (Junior)

Averaged 9.0 points and 5.7 rebounds while playing in all 35 games with 31 starts ... team leader in total rebounds with 201 and offensive boards with 79 ... had five double-doubles in points and rebounds, including an 18-point/15-rebound effort on the road against Arkansas (1/31) ... also had double-doubles vs. Abilene Christian (13-11 on 11/11), Missouri (10-10 on 1/11), South Carolina (12-11 on 1/14) and Arkansas (16-11 on 3/10) ... Posted 17 games with double-digit points, including a season-high of 24 vs. Northwestern State (12/27) ... had five games with 10 or more rebounds (season high of 15 at Arkansas, 1/31).

#### **2021-22** (Sophomore)

Appeared in 39 games making 26 starts ... Ranked second on the team in scoring at 11.0 points per game and tied for the team lead with 6.2 rebounds per game ... Scored a career-high 27 points in the season-opening win over North Florida (11/10) ... Registered five double-doubles, all of which came against SEC teams.

#### 2020-21 (Freshman at Duke)

Appeared in 19 games as a freshman, including each of the final 11 contests of the season ... Shot 10-of-20 (.500) from the field and averaged 1.1 points with 1.4 rebounds per contest.

#### **High School**

A four-star power forward ... Ranked as the No. 52 player overall, the No. 10 power forward and the No. 5 player in the state of Virginia in ESPN 100's rankings for the class of 2020 ... Averaged 22.8 points, 12.8 rebounds and 3.4 assists per game as a senior at Trinity Episcopal School ... Put up 25.6 points and 12.1 rebounds per contest as a junior.

#### Personal

Father, Hank, played football at Virginia Tech (1991-95) ... was the senior class president at Trinity Episcopal School ... Named to Scholar and Head Master's List in high school ... Also played baseball in high school.





### TYRECE RADFORD

**23** 

SENIOR • GUARD • 6-3 • 190
BATON ROUGE, LA. • McKINLEY • VIRGINIA TECH
MAJOR: RECREATION & YOUTH DEVELOPMENT

\chi tyreceradford23 🖸 23oots

	:	SEASON HIGHS			CAREER HIGHS
PTS	21	2x, last at SMU (11/14/23)	PTS	31	at DePaul (11/25/22)
RBS	7	2x, last vs. PVAMU (12/30/23)	RBS	14	vs Alcorn (3/15/22)
AST	4	2x, last vs. ORU (11/17/23)	AST	6	3x, last at Arkansas (1/31/23)
STL	3	at Auburn (1/9/24)	STL	4	at Wake Forest (1/14/20)
BLK	1	vs. TAMU-C (11/6/23)	BLK	2	6x, last vs South Carolina (1/19/22)
3РМ	4	at SMU (11/14/23)	3РМ	5	vs Auburn (3/11/22)
MIN	35	vs. OSU (11/10/23)	MIN	50	vs Miami (2/19/20)

	GA	ME	-BY-	GAME	STA	TIST	ΓIC	S				
		Min	FG-A-Pct	3FG-A-Pct	FT-A-Pct	O-D-Tot	PF	Α	TO	Blk	Stl	Pts
11/6	TAMU-COMMERCE	23	4-8500	0-1000	1-2500	1-3-4	1	4	0	1	0	9
11/10	at Ohio State	35	8-17471	1-5200	4-6667	2-3-5	2	0	1	0	0	21
11/14	at SMU	32	7-15467	4-7571	3-5600	2-5-7	2	3	1	0	1	21
11/17	ORAL ROBERTS	31	4-12333	1-4250	2-3667	2-3-5	1	4	0	0	0	11
11/23 #	vs. Penn State	33	7-12583	0-2000	0-0000	2-4-6	1	1	0	0	0	14
11/24 #	vs. FAU	18	1-2500	0-0000	0-0000	2-0-2	2	1	1	0	1	2
11/26 #	vs. Iowa State											
	at Virginia											
12/6	DEPAUL											
12/10	MEMPHIS	24	3-9333	0-5000	2-2-1.000	1-1-2	2	1	0	0	0	8
12/16 %	vs. Houston											
12/22	HCU											
12/30	PRAIRIE VIEW A&M	20	3-10300	0-1000	5-6833	5-2-7	0	3	0	1	0	11
1/6 *	LSU	34	4-18222	2-7286	1-2500	4-2-6	1	2	3	0	1	11
1/9 *	at Auburn	34	4-13308	1-2500	5-6833	3-4-7	2	3	3	0	3	14
1/13 *	KENTUCKY											
1/16 *	at Aikaiisas											
1/20 *	at LSU											
1/23 *	MISSOURI											
1/27 *	OLE MISS											
2/3 *	TEOTILDA											
2/7 *	at Missouri											
2/10 *	LEININESSEE											
2/13 *	at validerbilt											
2/17 *	at Alabama											
2/20 *	ARKANSAS											
2/24 *	at lelliessee											
2/28 *	SOUTH CAROLINA											
3/2 *	at Georgia											
3/6 *	MISSISSIPPI STATE											
3/9 *	at Ole Miss											

		C	ΑF	REE	R S	STA	П	ST	IC	S - A	10	. c	3A	N	1E	S	\ \ \ \ \ \ \ \ \ \ \ \ \ \ \ \ \ \ \	\ \ \ \ \ \ \ \ \ \ \ \ \ \ \ \ \ \ \	
	GP-GS	Min	Avg	FG-A	Pct	3FG-A	Pct	FT-A	Pct	O-D-Tot	Avg	PF	FO	Α	TO	Blk	Stl	Pts	Avg
2019-20	32-29	847	26.5	134-222	.604	1-12	.083	56-81	.691	70-129-199	6.2	47	0	55	25	10	31	325	10.2
2020-21	18-18	583	32.4	82-149	.550	7-24	.292	49-64	.766	35-72-107	5.9	28	0	37	18	7	10	220	12.2
2021-22	40-40	1203	30.1	168-345	.487	47-117	.402	51-76	.671	91-158-249	6.2	54	1	57	52	12	46	434	10.9
2022-23	35-35	1091	31.2	137-355	.386	42-134	.313	148-186	.796	63-122-185	5.3	63	1	85	64	9	30	464	13.3
2023-24	10-9	284	28.4	45-116	.388	9-34	.265	23-32	.719	24-27-51	5.1	14	0	22	9	2	6	122	12.2
TOTAL	135-131	4005	29.8	566-1187	.477	106-321	.330	327-439	.745	283-508-791	1 5.9	206	2	256	168	40	123	1565	11.6

\*Spent two seasons at Virginia Tech (2019-21)

- 2023-24 Preaseason All-SEC Second Team (Coaches)
- 2023 All-SEC Second Team (Coaches)

#### 2022-23 (Senior)

Started every game for the second straight year with 35 starts ... Earned second-team All-SEC honors after scoring 13.3 points and pulling down 5.3 rebounds per game in 2022-23 ... Radford was only SEC player under 6-foot-7 to average more than 13.0 points/5.0 rebounds per game ... A force in the paint despite his 6-foot-2 height, Radford's 1.8 offensive rebounds/game ranked No. 2 nationally while his total rebounds average ranked No. 10. ... Connected on 79.6 percent of his attempts from the charity stripe ... Had 26 games with double-digit points.

#### 2021-22 (Junior)

Started in all 40 games and tied for the team lead in rebounding at 6.2 per game ... Averaged 10.9 points per game, which ranked third on the team ... Scored in double figures in 26 games.

#### 2020-21 (Sophomore at Virginia Tech)

Saw action in 18 games with 18 starts ... Averaged 12.2 points and 5.9 rebounds per game... Had a season-high 21 points vs. South Florida on 11/29 and 20 points vs. North Carolina in the ACC Tournament ... Dropped 18 points against seventh-seeded Florida (3/19) in the first round of the NCAA Tournament, while posting four rebounds and two assists.

#### 2019-20 (Redshirt Freshman at Virginia Tech)

Played in all 32 games, drawing 29 starts ...
Finished with the 17th-best offensive efficiency rating (no minimum usage rate) in the nation at 126.1, according to KenPom ... Was one of only two ACC players and one of seven high-majors to finish the season averaging more than 10 points, six rebounds and shooting over 60 percent.

#### 2018-19

Redshirted.

#### **High School**

Attended McKinley High School in Baton Rouge, Louisiana, starting four years ... All-Metro performer at McKinley as a senior ... Averaged 22.0 points, 6.0 rebounds and 4.0 assists as a senior, leading Panthers to state semifinals ... Second team All-State as a senior ... First team all-district and All-Metro and second-team Class 5A all-state performer, averaging 17.8 points, 4.5 rebounds and 4.2 assists as a junior.





### **MANNY OBASEKI**

35

SOPHOMORE • GUARD • 6-4 • 189 ALLEN, TEXAS • JOHN PAUL II MAJOR: BUSINESS ADMINISTRATION

🗙 mannyyobaseki 🖸 aisoxsa

Pts

0

Stl

	5	SEASON HIGHS			CAREER HIGHS
PTS	21	vs. Memphis (12/10/23)	PTS	21	vs. Memphis (12/10/23)
RBS	4	2x, last vs. FAU (11/24/23)	RBS	9	vs. Northwestern State (12/21/21)
AST	2	2x, last vs. DePaul (12/6/23)	AST	4	vs. Georgia (2/22/22)
STL	2	vs. HCU (12/22/23)	STL	2	5x, last vs. HCU (12/22/23)
BLK	2	vs. ORU (11/17/23)	BLK	2	2x, last vs. ORU (11/17/23)
3РМ	2	vs. Memphis (12/10/23)	3РМ	2	4x, last vs. Memphis (12/10/23)
MIN	22	2x, last vs. Memphis (12/10/23)	MIN	30	vs. Washington State (3/29/22)

**GAME-BY-GAME STATISTICS** 

	Min	FG-A-Pct	3FG-A-Pct	FT-A-Pct	O-D-Tot	PF	Α	T0
TAMU-COMMERCE	9	0-1000	0-0000	0-0000	0-0-0	0	2	1
at Ohio State	5	0-0000	0-0000	0-0000	0-1-1	1	1	0
		TAMU-COMMERCE 9	TAMU-COMMERCE 9 0-1000	TAMU-COMMERCE 9 0-1000 0-0000	TAMU-COMMERCE 9 0-1000 0-0000 0-0000	TAMU-COMMERCE 9 0-1000 0-0000 0-0000 0-0-0	TAMU-COMMERCE 9 0-1000 0-0000 0-0000 0-0-0 0	TAMU-COMMERCE 9 0-1000 0-0000 0-0000 0-0-0 0 2

11/10 at Ohio State	5	0-0000	0-0000	0-0000	0-1-1	1	1	0	0	0	0
11/14 at SMU	9	2-4500	1-2500	0-0000	0-0-0	1	1	0	0	0	5
11/17 ORAL ROBERTS	8	2-7286	1-3333	2-2-1.000	1-3-4	1	1	0	2	0	7
11/23 # vs. Penn State	7	2-3667	0-0000	0-0000	0-0-0	1	0	1	0	0	4
11/24 # vs. FAU	18	6-12500	1-2500	0-1000	2-2-4	3	0	2	0	1	13
11/26 # vs. Iowa State	16	1-7143	0-2000	0-0000	1-2-3	4	1	3	0	1	2
11/29 & at Virginia	9	0-3000	0-2000	0-0000	0-0-0	1	0	1	0	0	0
12/6 DEPAUL	22	4-7571	1-1-1.000	1-2500	0-0-0	1	2	2	0	0	10
12/10 MEMPHIS	22	7-13538	2-6333	5-6833	0-1-1	2	0	1	0	0	21
12/16 % vs. Houston	9	0-5000	0-0000	0-0000	0-1-1	0	1	0	0	0	0
12/22 HCU	19	1-7143	0-0000	2-2-1.000	1-1-2	4	0	0	0	2	4
12/30 PRAIRIE VIEW A&M	14	2-3667	0-1000	2-9222	0-1-1	2	1	0	0	2	6
1/6 * LSU	8	1-2500	0-1000	1-4250	0-0-0	1	0	1	0	0	3
1/9 * at Auburn	5	0-2000	0-0000	0-0000	1-0-1	1	0	0	0	0	0

1/13 \* KENTUCKY

1/16 \* at Arkansas

1/20 \* at LSU

1/23 \* MISSOURI

1/27 \* OLE MISS

2/3 \* FLORIDA

2/7 \* at Missouri

2/10 \* TENNESSEE

2/13 \* at Vanderbilt

2/17 \* at Alabama

2/20 \* ARKANSAS

2/24 \* at Tennessee

/28 \* SOUTH CAROLINA

3/2 \* at Georgia

3/6 \* MISSISSIPPI STATE

3/9 \* at Ole Miss

		C	ΑF	REE	RS	STA	TI	ST	IC	S • A	ԼԼ	. C	Aκ	M	IE	S			
	GP-GS	Min	Avg	FG-A	Pct	3FG-A	Pct	FT-A	Pct	0-D-Tot	Avg	PF	FO	Α	TO	Blk	Stl	Pts	Avg
2021-22	38-17	497	13.1	48-136	.353	7-29	.241	32-54	.593	21-48-69	1.8	43	1	28	24	11	18	135	3.6
2022-23	20-0	276	13.8	36-84	.429	5-13	.385	27-36	.750	3-25-28	1.4	29	1	19	26	3	7	104	5.2
2023-24	15-0	180	12.0	28-76	.368	6-20	.300	13-26	.500	6-12-18	1.2	23	0	10	12	3	7	75	5.0

73-17 951 13.0 112-296 .378 18-62 .290 72-116 .621 30-85-115 1.6 95 2 57 62 17 32 314 4.3

#### 2022-23 (Sophomore)

Averaged 5.2 points per game to rank as the Aggies' top scoring option off the bench ... Provided instant offense as his 5.2 points average ranked No. 2 in the SEC among bench players that played less than 15 minutes per game ... Saw action in 20 games, all as a reserve, as he missed 15 games due to a broken bone in his hand suffered in the SEC opener against Florida (1/4) ... Connected on 38.5 percent of his 3-point attempts, which was second-best on the team ... Had a season-high 14 points on the road against Memphis (12/17) ... Collected a season-high five rebounds against Murray State (11/17) ... Recorded two steals against Oregon State (12/11).

#### 2021-22 (Freshman)

Played in 38 games with 17 starts ... Averaged 3.6 points and 1.8 rebounds ... Registered season highs in points (19) and rebounds (9) in the win over Northwestern State (12/21) ... Tallied 19 points in the win over Georgia (2/22) ... Poured in 14 points against Washington State (3/29) in the NIT semifinal ... Added 11 points and seven rebounds against Oregon (3/19) in the second round of the NIT.

#### High School

Ranked as a four-star prospect in the 247Sports Composite ... Tabbed as the No. 33 player nationally and No. 6 shooting guard ... Ranked as the No. 3 player in the state of Texas ... Earned a spot on the TAPPS 6A All-State First Team in 2021 ... Helped lead John Paul II to a state semifinal appearance and scored 19 points with four rebounds, three assists, two steals and a block ... An all-state selection and District 9-6A MVP in 2020 after averaging 12.1 points, 4.4 rebounds and 3.1 assists at Allen High School.

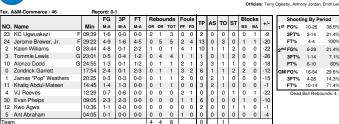
### **GAMES 1-4 BOX SCORES**

#### Game 1 | Nov. 6, 2023 | Texas A&M 78, TAMU-Commerce 46

Reed Arena | Bryan-College Station, Texas

### Official Basketball Box Score - Final Tex. A&M-Commerce at Texas A&M

35.79 63.69 43.39 42.9% 66.7% 46.7% 39.3%



lotais	10-34 4-28	10-14	/ 18	20	10 11	40	ກ	10	9	5	3	-32
·							T	echn	ical	Fou	ls::N	ONE
Texas A&M - 78	Record: 1-0											

			FG	3P	FT	Re	bou	ınds	Fo	uls	TD	AS	то	ст	Blo	cks	+/-	8	Shootir	ng By Pe
NO.	Name	Min	M-A	M-A	M-A	OR	DR	TOT	PF	FD	11-	AS	10	31	BS	BA	+/-	1 <sup>st</sup> F	G%	15-30
10	Wildens Leveque F	14:14	1-1	0-0	2-2	3	3	6	0	1	4	0	1	1	1	0	10	3	PT%	5-14
15	Henry Coleman III F	21:56	0-0	0-0	1-2	2	6	8	2	1	1	1	2	0	0	0	15	F	T%	7-11
2	Hayden Hefner G	19:33	7-10	3-6	2-5	1	3	4	0	5	19	2	2	0	0	0	16	2 <sup>nd</sup> F	G%	13-30
4	Wade Taylor IV G	22:12	6-11	4-7	0-0	0	4	4	2	3	16	6	1	2	0	-1	20	3	PT%	6-14
23	Tyrece Radford G	23:31	4-8	0-1	1-2	1	3	4	1	3	9	4	0	0	1	1	28	F	T%	4-6
0	Jace Carter	19:18	2-8	1-6	3-4	2	2	4	1	2	8	3	1	0	0	- 1	13	GM F	G%	28-60
11	Andersson Garcia	20:44	0-2	0-1	0-0	1	2	3	1	0	0	1	0	1	0	0	17	3	PT%	11-28
13	Solomon Washington	23:06	4-9	1-3	1-1	2	5	7	2	2	10	1	0	0	0	- 1	22	F	T%	11-17
3	Bryce Lindsay	13:31	0-3	0-1	0-0	0	1	1	1	0	0	1	2	1	0	0	10		Dead I	Ball Rebo
5	Eli Lawrence	10:30	4-6	2-3	1-1	0	1	1	0	1	11	0	1	0	0	0	3			
35	Manny Obaseki	08:38	0-1	0-0	0-0	0	0	0	0	0	0	2	1	1	1	1	4			
24	Jaelyn Lee	02:47	0-1	0-0	0-0	0	0	0	1	0	0	0	0	0	0	0	2			
Tea	m			•	•	4	1	5			0		0		•					
Tota	als		28-60	11-28	11-17	16	31	47	11	18	78	21	11	6	3	5	32			
												т	ohni	l leni	Eaul	e - · N/	ONE			

	Tecl	nnical	Fouls::N	ION

	TAMC	TAMU							
			Points from	TAMC	TAMU	Period b	v Pe	riod S	corina
Biggest lead	2 (1 <sup>st</sup> 19:10)	32 (2 <sup>nd</sup> 5:42)	Turnovers	14	6	. 000	1st	2nd	TOT
Best Scoring Run	11(1st 8:47)	12(1st 12:49)	Paint	22	24				
Lead Changes		1	Second Chance	2	6	TAMC	27	19	46
Times Tied		1	Fast Breaks	8	6	TAMU	42	36	78
Time with Lead	00:23	38:30	Bench	17	29	IAMU	42	36	78

#### Game 2 | Nov. 10, 2023 | Texas A&M 73, Ohio State 66

Schottenstein Center | Columbus, Ohio



Official Basketball Box Score - Final Texas A&M at Ohio State

48.3% 28.6% 20% 36.4% 0.0% 75% 41.9% 21.1% 58.8%

Tovos	A&M - 73		Do.	cord: 2-	n												•	micia	is. Dilali Duisey	, Dull Daily
Texas	1 AQM - 13		ne	FG	3P	FT	Re	bou	nds	Fo	uls					Blo	cks		Shooti	ng By Pe
NO.	Name		Min	M-A	M-A	M-A			тот	-	FD	TP	AS	то	ST	BS	BA	+/-	1 <sup>st</sup> FG%	12-31
10	Wildens Levegue	F	04:01	0-1	0-0	0-0	1	0	1	0	0	0	0	0	0	0	1	-3	3PT%	3-11
15	Henry Coleman III	F	36:05	8-14	0-0	4-4	4	7	11	1	3	20	2	0	0	0	2	9	FT%	7-11
2	Hayden Hefner	G	27:08	1-3	1-1	1-2	1	1	2	0	3	4	1	0	0	0	1	6	2 <sup>nd</sup> FG%	15-32
4	Wade Taylor IV	G	30:03	8-21	1-9	4-6	0	2	2	4	6	21	4	2	2	0	5	6	3PT%	0-7
23	Tyrece Radford	G	34:03	8-17	1-5	4-6	2	3	5	2	4	21	0	1	0	0	1	7	FT%	9-12
11	Andersson Garcia		26:23	1-3	0-0	2-2	7	6	13	5	3	4	0	1	0	1	0	6	GM FG%	27-63
0	Jace Carter		18:02	0-1	0-1	0-1	0	2	2	0	1	0	0	0	1	0	0	-1	3PT%	3-18
5	Eli Lawrence		05:48	1-2	0-1	0-0	0	0	0	1	0	2	0	1	0	0	0	3	FT%	16-23
13	Solomon Washington		13:19	0-1	0-1	1-2	0	4	4	4	1	1	0	0	0	0	0	2	Dead	Ball Rebo
35	Manny Obaseki		05:09	0-0	0-0	0-0	0	1	1	1	0	0	1	0	0	0	0	0		
Tear	n						1	3	4			0		1						
Tota	ls			27-63	3-18	16-23	16	29	45	18	21	73	8	6	3	1	10	7		
													Τe	chn	ical	Foul	s::N	ONE		

Ohio	State - 66		Re	cord: 1-	1															
				FG	3P	FT	Re	bou	nds	Fo	uls	ΤP	40	то		Blo	cks	+/-	Shooti	ng By Peri
NO.	Name		Min	M-A	M-A	M-A	OR	DR	тот	PF	FD	IP	AS	10	51	BS	BA	+/-	1st FG%	14-29
10	Jamison Battle	F	23:13	4-8	2-5	0-0	2	2	4	5	1	10	0	2	1	0	0	1	3PT%	4-14
34	Felix Okpara	С	21:26	1-3	0-0	1-2	0	3	3	2	2	3	0	0	0	4	0	-6	FT%	1-5
1	Roddy Gayle Jr.	G	36:29	4-12	0-3	1-2	2	5	7	2	1	9	6	2	0	0	0	-1	2 <sup>nd</sup> FG%	12-33
2	Bruce Thornton	G	30:50	8-20	2-8	6-9	0	2	2	2	9	24	5	0	1	0	0	-10	3PT%	0-5
12	Evan Mahaffey	G	30:26	2-3	0-0	2-2	1	4	5	3	2	6	0	0	0	2	0	-12	FT%	9-12
0	Scotty Middleton		15:49	1-5	0-1	0-1	0	0	0	2	1	2	0	1	0	1	0	-4	GM FG%	26-62
23	Zed Key		18:34	4-5	0-0	0-1	4	3	7	2	2	8	0	1	0	0	1	-1	3PT%	4-19
4	Dale Bonner		15:48	2-5	0-1	0-0	0	0	0	2	0	4	0	1	0	0	0	-3	FT%	10-17
21	Devin Royal		07:00	0-1	0-1	0-0	1	2	3	1	0	0	0	1	0	3	0	1	Dead	Ball Rebou
15	Bowen Hardman		00:25	0-0	0-0	0-0	0	0	0	0	0	0	0	0	0	0	0	0		
Tear	n						2	2	4			0		0						
Tota	ls			26-62	4-19	10-17	12	23	35	21	18	66	11	8	2	10	1	-7		

							Te	echnic	al Fouls	s::N
	A&M	OSU	Points from	Δ&M	osu	Period	b D.			1
Biggest lead	7 (2 <sup>nd</sup> 0:25)	7 (1 <sup>st</sup> 18:09)	Turnovers	5	6	Perioa	1st	2nd	TOT	
Best Scoring Run	6(1st 16:43)	7(1st 18:09)	Paint	38	30					
Lead Changes	1	19	Second Chance	19	9	A&M	34	39	73	
Times Tied		7	Fast Breaks	0	11	osu	33	33	66	
Time with Lead	18:41	17:42	Bench	7	14	030	33	33	00	

#### Game 3 | Nov. 14, 2023 | Texas A&M 79, SMU 66

Moody Coliseum | Dallas, Texas



Texas A&M at SMU

Technical Fouls::NONE

exas	AQW - 79		ne	cora: 3-	U																
				FG	3P	FT	Re	bou	ınds	Fo	uls	тп	۸.	то	ст	Blo	cks	+/-	Shooti	ing By Pe	riod
NO.	Name		Min	M-A	M-A	M-A	OR	DR	TOT	PF	FD	IP	AS	10	51	BS	BA	+/-	1 <sup>st</sup> FG%	15-40	37.5%
10	Wildens Leveque	F	11:00	0-1	0-0	0-0	1	2	3	1	1	0	0	1	0	2	0	8	3PT%	5-16	31.3%
15	Henry Coleman III	F	32:14	4-6	0-0	5-5	6	9	15	2	3	13	2	1	1	0	0	7	FT%	4-4	100%
2	Hayden Hefner	G	16:17	2-7	1-5	0-0	0	0	0	0	0	5	0	1	1	0	0	7	2 <sup>nd</sup> FG%	10-27	37.0%
4	Wade Taylor IV	G	34:24	4-17	0-7	7-9	1	1	2	1	9	15	5	2	6	1	0	17	3PT%	2-9	22.2%
23	Tyrece Radford	G	31:55	7-15	4-7	3-5	2	5	7	2	3	21	3	1	1	0	1	24	FT%	18-23	78.3%
11	Andersson Garcia		28:15	1-5	0-0	4-4	4	2	6	2	3	6	2	0	0	1	1	10	GM FG%	25-67	37.3%
0	Jace Carter		14:17	4-7	1-3	1-2	1	3	4	0	1	10	0	0	2	2	0	1	3PT%	7-25	28.0%
3	Bryce Lindsay		06:26	0-1	0-1	0-0	0	0	0	1	0	0	1	1	0	0	0	-6	FT%	22-27	81.5%
13	Solomon Washington		12:00	1-2	0-0	2-2	1	3	4	5	3	4	0	0	0	2	1	1	Dead	Ball Rebo	unds: 3, 0
5	Eli Lawrence		04:20	0-2	0-0	0-0	0	0	0	0	1	0	0	0	0	0	0	-5			
35	Manny Obaseki		08:22	2-4	1-2	0-0	0	0	0	1	0	5	1	0	0	0	1	3			
24	Jaelyn Lee		00:30	0-0	0-0	0-0	0	0	0	0	0	0	0	0	0	0	0	-2			
Tear	am						1	1	2			0		0							
Tota	le			25-67	7-25	22-27	17	26	43	15	24	79	14	7	11	Я	4	13			

SMU	- 66		Re	cord: 3	-1																
				FG	3P	FT	Re	bou	ınds	Fo	uls	TD	AS	τ0	СТ	Blo	cks		Shoot	ing By Pe	eriod
NO.	Name		Min	M-A	M-A	M-A	OR	DR	TOT	PF	FD	IP	AS	10	51	BS	BA	+/-	1st FG%	11-31	35.5%
10	Samuell Williamson	F	20:01	1-7	0-0	1-2	2	7	9	2	2	3	2	1	0	0	0	-2	3PT%	6-11	54.5%
22	Keon Ambrose-Hylton	F	25:03	2-5	0-1	0-0	4	0	4	1	0	4	2	0	0	0	0	-6	FT%	4-6	66.7%
0	B.J. Edwards	G	16:46	0-4	0-0	0-0	2	2	4	1	1	0	3	3	1	0	1	0	2 <sup>nd</sup> FG%	12-34	35.3%
1	Zhuric Phelps	G	33:02	3-15	0-4	7-8	2	4	6	4	5	13	3	5	2	2	3	-7	3PT%	4-12	33.3%
3	Chuck Harris	G	35:39	8-17	5-7	0-0	0	1	1	4	2	21	2	2	0	0	3	-11	FT%	6-7	85.7%
2	Jalen Smith		24:16	2-6	2-5	0-0	1	3	4	2	0	6	1	3	0	0	1	-10	GM FG%	23-65	35.4%
12	Tyreek Smith		21:09	3-4	0-0	1-1	1	3	4	5	2	7	0	1	0	0	0	-12	3PT%	10-23	43.5%
5	Ricardo Wright		02:36	0-0	0-0	0-0	0	0	0	0	0	0	0	0	1	0	0	-5	FT%	10-13	76.9%
15	Ja'Heim Hudson		10:55	1-1	0-0	0-0	2	1	3	1	1	2	0	0	0	1	0	-5	Dead	Ball Rebo	unds:3,
24	Emory Lanier		10:33	3-6	3-6	1-2	0	1	1	4	2	10	2	0	1	1	0	-7			

23-65 10-23 10-13 16 27 43 24 15 66 15 16 5 4 8 -13

							rec	inicai	rouis:
	TAMU	SMU	Points from	TAMU	CMII	Period b	_		
Biggest lead	15 (2 <sup>nd</sup> 0:34)	4 (1 <sup>st</sup> 6:51)	Turnovers	20	8	Period b	•	2nd	TOT
Best Scoring Run	9(1st 3:39)	8(1 <sup>st</sup> 6:51)	Paint	28	22		-		
Lead Changes	2		Second Chance	20	13	TAMU	39	40	79
Times Tied	3		Fast Breaks	2	10	SMU	32	34	66
Time with I ead	32:52	02:42	Rench	25	25	SWIU	32	34	00

#### Game 4 | Nov. 17, 2023 | Texas A&M 74, ORU 66

Reed Arena | Bryan-College Station, Texas



Oral Roberts at Texas A&M 11/17/23 Reed Arena, Bryan-College Station 2023-24 Men's Basketball

50.0

Name		Min	M-A	M-A	M-A	OR	DR	тот	PF	FD	IP	AS	10	31	BS	BA	+/-	l
DeShang Weaver	F	34:26	5-11	2-7	2-2	3	2	5	1	2	14	0	1	0	6	1	-10	ı
Josh Jones	С	14:05	1-1	0-0	2-2	0	1	1	2	2	4	0	0	0	0	0	6	ı
Kareem Thompson	G	40:00	4-10	4-9	0-0	0	6	6	1	0	12	2	1	1	0	0	-8	ı
Issac McBride	G	38:32	9-17	4-7	5-7	0	5	5	3	3	27	7	1	0	0	0	-2	ı
Jailen Bedford	G	26:00	3-10	1-4	1-2	2	5	7	4	3	8	0	1	0	1	3	-12	l
Sir Issac Herron		19:53	0-0	0-0	1-2	0	2	2	4	1	1	1	0	0	1	0	-4	ı
Jalen Miller		18:56	0-3	0-1	0-0	0	2	2	2	0	0	2	2	1	0	1	-3	l
Braeden Moore		01:08	0-0	0-0	0-0	0	0	0	0	0	0	0	0	0	0	0	-2	ı
Trey Phipps		07:00	0-0	0-0	0-0	0	0	0	2	0	0	0	0	0	0	0	-5	ı
Cam Amboree		00:01	0-0	0-0	0-0	0	0	0	0	0	0	0	0	0	0	0	0	l
m						1	0	1			0		2					ı
nls		22-52	11-28	11-15	6	23	29	19	11	66	12	8	2	8	5	-8	ı	
	DeShang Weaver Josh Jones Kareem Thompson Issac McBride Jailen Bedford Sir Issac Herron Jalen Miller Braeden Moore Trey Phipps Cam Amboree m	DeShang Weaver F Josh Jones C Kareem Thompson G Issac McBride G Jalien Bedford G Sir Issac Herron Jalen Miller Braeden Moore Trey Phipps Cam Amboree	DeShang Weaver         F         34:26           Josh Jones         C         14:05           Kareem Thompson         G         40:00           Issac McBride         G         38:32           Jailen Bedford         G         26:00           Sir Issac Herron         19:53         Jalen Miller           Braaden Moore         01:08         18:56           Braaden Moore         07:00         Cam Amboree         00:01	DeShang Weaver         F         34:28         5-11           Josh Jones         C         14:05         1-1           Kareem Thompson         G         000         4-10           Issae McBride         G         88:32         9-17           Jalien Bedford         G         88:00         3-10           Sir Issac Herron         19:53         0-0           Jalen Miller         18:56         0-3           Breaden Moore         01:08         0-0           Trey Phipps         07:00         0-0           Cam Amboree         00:01         0-0	DeShang Weaver         F         34:26         5.11         2.7           Josh Jones         14:05         1.0         0.0           Kareem Thompson         G         40:00         4:10         4.9           Issae McBride         G         38:32         9:17         4.7           Jalien Bedford         G         60:00         3:0         10         0.0           Jalen Miller         18:56         0.3         0.1         0.0         0.0           Bradder Moore         01:08         0.0         0.0         0.0           Trey Phips         07:00         0.0         0.0           Cam Amboree         00:01         0.0         0.0	DeShang Weaver         F         3426         5-11         2.7         2-2           Josh Jones         C         1400         1-1         0-0         2-2           Kareem Thompson         G         400         1-1         0-0         2-2           Issae McBride         G         8332         9-17         4-7         5-7           Jalen Beldrod         G         2800         3-0         1-0         1-2           Jalen Miller         1856         0-0         0-0         0-0           Breaderi Moore         10108         0-0         0-0         0-0           Trey Phips         07:00         0-0         0-0         0-0           Cam Amboree         00:01         0-0         0-0         0-0	DeShang Weaver	DeShang Weaver         F         34-28         5-11         2-7         2-2         3         2           Josh Jones         C         14-05         1-1         0-0         2-2         0         1           Kareem Thompson         G         400         4-0         0-0         0         0         0         0         0         0         0         0         0         0         0         0         0         0         0         0         5         0         5         0 </td <td>DeShang Weaver Josh Ang Weaver Josh John Jones         F 34-26 S-11 Josh Jones Jones Josh John Jones C 14-05 I-1 Josh Jones Jones Josh Josh Jones Jo</td> <td>  DeShang Weaver</td> <td>  Name</td> <td>  Name</td> <td>  Name</td> <td>  Name</td> <td>  DeShang Weaver</td> <td>  Name</td> <td>  Name</td> <td>  Name</td>	DeShang Weaver Josh Ang Weaver Josh John Jones         F 34-26 S-11 Josh Jones Jones Josh John Jones C 14-05 I-1 Josh Jones Jones Josh Josh Jones Jo	DeShang Weaver	Name	Name	Name	Name	DeShang Weaver	Name	Name	Name

\$\$\text{shooting By Pe}\$

1st FG% 11-22

3PT% 5-12

FT% 4-5

2nd FG% 11-30

3PT% 6-16

FT% 7-10

GM FG% 22-52

3PT% 11-28

FT% 11-15

Dead Ball Raboo 42.3% 39.3% 73.3%

76.9% 29.3% 14.3% 90.9% 35.6% 9.1% 83.3%

Texas	A&M - 74		Re	cord: 4-	0																	
				FG	3P	FT	Re	bou	ınds	Fo	uls	TD		то	ОТ.	Blo	cks	+/-		Shootii	ng By P	erio
NO.	Name		Min	M-A	M-A	M-A	OR	DR	TOT	PF	FD	IP	AS	10	31	BS	BA	+/-	1 <sup>st</sup>	FG%	14-32	
10	Wildens Leveque	F	13:34	1-7	0-0	0-0	4	1	5	0	0	2	0	1	0	0	1	-6		3PT%	0-8	
15	Henry Coleman III	F	29:33	7-7	0-0	5-6	5	5	10	3	5	19	0	0	0	0	0	-3		FT%	10-13	
2	Hayden Hefner	G	28:18	3-6	0-1	0-1	4	1	5	1	1	6	3	0	1	0	0	6	2 <sup>nc</sup>	FG%	12-41	
4	Wade Taylor IV	G	30:02	4-13	0-3	8-8	1	3	4	2	7	16	4	3	3	0	-1	5		3PT%	2-14	
23	Tyrece Radford	G	31:02	4-12	1-4	2-3	2	3	5	1	3	11	4	0	0	0	2	11		FT%	10-11	
11	Andersson Garcia		23:28	0-4	0-1	2-2	3	4	7	2	1	2	1	0	0	2	2	11	GN	IFG%	26-73	
0	Jace Carter		10:43	0-3	0-3	1-2	1	2	3	0	1	1	0	0	0	0	0	5		3PT%	2-22	
3	Bryce Lindsay		05:07	2-3	0-1	0-0	0	0	0	0	0	4	0	0	0	0	0	-1		FT%	20-24	
13	Solomon Washington		14:24	2-6	0-3	0-0	4	1	5	1	0	4	0	0	1	1	1	11	_	Dead	Ball Reb	our
35	Manny Obaseki		08:18	2-7	1-3	2-2	1	3	4	1	1	7	1	0	0	2	-1	3				
5	Eli Lawrence		05:31	1-5	0-3	0-0	1	0	1	0	0	2	0	0	0	0	0	-2				
Tear	n						2	2	4			0		1								
Tota	ıls			26-73	2-22	20-24	28	25	53	11	19	74	13	5	5	5	8	8				

0-0	4	1	5	1	0	4	0	0	1	1	1	11	Dead Ball Re
2-2	1	3	4	1	1	7	1	0	0	2	1	3	
0-0	1	0	1	0	0	2	0	0	0	0	0	-2	
	2	2	4			0		1				•	
0-24	28	25	53	11	19	74	13	5	5	5	8	8	
							Te	echni	ical I	Fou	ls::N	ONE	
from	1	OF	RU T	TAMU	7	Perio	od b	v Pe	riod	Sco	oring		
vers		3	3	10	٦ŀ			1st	2nc		TOT		

	ORU	TAMU	Points from	OBII	TAMU				
Biggest lead	et		Points from	URU	IAMU	Period b	y Pei	riod S	coring
		13 (2 <sup>nd</sup> 12:46)	Turnovers	3	10		1st	2nd	TOT
Best Scoring Run	7(2 <sup>nd</sup> 16:26)	8(2 <sup>nd</sup> 19:50)	Paint	14	42	0.001		05	
Lead Changes		7	Second Chance	4	22	ORU	31	35	66
Times Tied		7	Fast Breaks	3	6	TAMU	38	36	74
Time with Lead	11:53	25:05	Bench	1	20	IAWO	30	30	/4

### **GAMES 5-8 BOX SCORES**

#### Game 5 | Nov. 23, 2023 | Texas A&M 89, Penn State 77

ESPN Events Invitational | State Farm Field House, Orlando, Fla.

### Official Basketball Box Score - Final Penn St. at Texas A&M

-	®							2023	-24 Mei	n's B	asket	ball					Officia	ls: Don	Daily, Courtney	Green. Ke	ith Patters
Penn	St 77		Re	cord: 4-	1														.,,		
				FG	3P	FT	Re	eboι	nds	Fo	uls	TD	AS	τ0	СТ	Blo	cks		Shooti	ing By Pe	eriod
NO.	Name		Min	M-A	M-A	M-A	OR	DR	TOT	PF	FD	IP	AS	10	31	BS	BA	+/-	1st FG%	10-26	38.5%
22	Qudus Wahab	F	23:40	4-5	0-0	1-2	2	3	5	4	2	9	1	1	2	1	1	-15	3PT%	3-9	33.3%
24	Zach Hicks	F	26:49	2-8	1-6	0-0	1	1	2	2	1	5	0	1	0	0	0	-1	FT%	9-12	75%
0	Kanye Clary	G	32:45	8-14	0-2	3-4	0	2	2	1	4	19	4	3	1	0	0	-13	2 <sup>nd</sup> FG%	18-27	66.7%
1	Ace Baldwin Jr.	G	35:20	4-10	3-6	1-2	0	0	0	2	1	12	2	1	1	0	0	-14	3PT%	3-10	30.0%
3	Nick Kern	G	24:19	3-5	0-1	3-5	0	2	2	3	3	9	2	1	1	0	0	4	FT%	6-10	60%
4	Puff Johnson		29:42	5-8	1-2	4-5	4	0	4	3	4	15	0	0	0	0	0	-6	GM FG%	28-53	52.8%
11	Leo O'Boyle		08:07	0-0	0-0	0-0	0	1	1	2	0	0	0	0	0	0	0	1	3PT%	6-19	31.6%
2	D'Marco Dunn		07:45	2-2	1-1	0-0	0	1	1	2	0	5	0	0	0	0	0	-3	FT%	15-22	68.2%
5	Jameel Brown		05:21	0-1	0-1	0-0	0	0	0	0	0	0	0	0	0	0	0	-7	Dead	Ball Rebo	unds: 4,
21	RayQuawndis Mitchell		06:12	0-0	0-0	3-4	0	1	1	0	2	3	0	1	0	0	0	-6			
Tea	n						0	2	2			0		1							
Tota	ils			28-53	6-19	15-22	7	13	20	19	17	77	9	9	5	1	1	-12			

												Te	chn	ical	Fou	ls::N	ONE					
Texas	A&M - 89		Re	cord: 5-	0																	
				FG	3P	FT	Re	bou	ınds	Fo	uls	τn	AS	τ0	СТ	Blo	cks	+/-		Shooti	ng By Pe	riod
NO.	Name		Min	M-A	M-A	M-A	OR	DR	тот	PF	FD	IP	AS	10	31	BS	BA	+/-	15	t FG%	14-25	56.0
10	Wildens Leveque	F	05:55	0-0	0-0	2-2	1	0	1	0	1	2	0	0	0	1	0	2		3PT%	2-8	25.0
15	Henry Coleman III	F	32:19	8-11	0-0	8-10	2	4	6	1	8	24	1	0	1	0	1	16		FT%	9-11	81.8
2	Hayden Hefner	G	15:24	2-3	1-2	0-0	0	0	0	3	0	5	1	2	0	0	0	3	2r	d FG%	20-32	62.5
4	Wade Taylor IV	G	31:30	8-13	2-5	5-7	0	6	6	3	6	23	3	6	1	0	0	14		3PT%	3-6	50.0
23	Tyrece Radford	G	33:34	7-12	0-2	0-0	2	4	6	1	1	14	1	0	0	0	0	10		FT%	7-10	70
11	Andersson Garcia		28:14	1-1	0-0	0-0	4	1	5	2	0	2	4	0	1	0	0	4	GI	M FG%	34-57	59.6
0	Jace Carter		23:22	2-9	1-3	1-2	1	3	4	3	1	6	0	1	0	0	0	9		3PT%	5-14	35.7
5	Eli Lawrence		07:45	1-2	1-2	0-0	0	1	1	0	1	3	1	0	0	0	0	-3		FT%	16-21	76.2
13	Solomon Washington		14:46	3-3	0-0	0-0	2	1	3	3	1	6	1	0	0	0	0	2		Dead	Ball Rebo	unds:
35	Manny Obaseki		07:11	2-3	0-0	0-0	0	0	0	1	0	4	0	1	0	0	0	3				
Tear	n						0	1	1			0		0								
Tota	ils			34-57	5-14	16-21	12	21	33	17	19	89	12	10	3	1	- 1	12				

							Te	chnica	I Fouls:
	PSU	TAM	Points from	DCII	TAM				1
Biggest lead	4 (1 <sup>st</sup> 11:36)	12 (2 <sup>nd</sup> 0:37)	Turnovers	13	10	Perio	a by P	2nd	TOT
Best Scoring Run	7(1 <sup>st</sup> 15:32)	10(1st 3:44)	Paint	38	56		_		
Lead Changes	, ,,,	8	Second Chance	7	23	PSU	32	45	77
Times Tied		4	Fast Breaks	13	2	TAN	39	50	
Time with Lead	06:48	31:48	Bench	23	21	IAN	1 39	50	89

#### Game 6 | Nov. 24, 2023 | #19 FAU 96, #12 Texas A&M 89

ESPN Events Invitational | State Farm Field House, Orlando, Fla.



#### Official Basketball Box Score - Final Texas A&M at Fla. Atlantic 11/24/23 State Farm Field House, Lake Buena Vista, Fla. 2023-24 Men's Basketball

	•						- 1	023-	24 min	15 00	iskeli	Jan				0	fficial	s- Doug	Sirmons, Byron	Jarrett Ch	nance Mor
Texas	s A&M - 89		Re	cord: 5	-1											•					
				FG	3P	FT	Re	bou	nds	Fo	uls	TD		то	СТ	Blo	cks	+/-	Shoot	ing By Pe	eriod
NO.	Name		Min	M-A	M-A	M-A	OR	DR	TOT	PF	FD	IP	AS	10	51	BS	BA	+/-	1st FG%	17-32	53.19
10	Wildens Leveque	F	06:57	1-2	0-0	0-0	1	1	2	1	0	2	0	0	0	1	0	0	3PT%	7-11	63.69
15	Henry Coleman III	F	13:35	4-5	0-0	0-0	0	0	0	1	0	8	1	0	1	0	0	-10	FT%	3-4	759
2	Hayden Hefner	G	19:53	5-10	4-9	0-0	0	1	1	1	1	14	0	2	0	0	1	-22	2 <sup>nd</sup> FG%	15-35	42.99
4	Wade Taylor IV	G	33:44	12-26	5-8	6-7	0	3	3	2	7	35	5	3	0	0	0	1	3PT%	3-11	27.39
23	Tyrece Radford	G	18:15	1-2	0-0	0-0	2	0	2	2	0	2	1	1	1	0	0	-13	FT%	12-16	759
11	Andersson Garcia		31:25	0-0	0-0	2-2	6	7	13	5	4	2	0	2	2	1	0	-1	GM FG%	32-67	47.89
0	Jace Carter		23:30	1-1	0-0	3-4	4	1	5	4	2	5	0	1	1	0	0	7	3PT%	10-22	45.59
5	Eli Lawrence		05:30	1-4	0-2	0-0	0	0	0	0	1	2	0	0	0	0	0	-4	FT%	15-20	75.09
13	Solomon Washington		26:50	1-5	0-1	4-4	5	3	8	2	3	6	1	0	0	1	1	4	Dead	Ball Rebo	ounds: 2,
35	Manny Obaseki		17:52	6-12	1-2	0-1	2	2	4	3	1	13	0	2	1	0	1	9			
24	Jaelyn Lee		00:12	0-0	0-0	0-0	0	0	0	0	0	0	0	0	0	0	0	0			
3	Bryce Lindsay		02:18	0-0	0-0	0-2	0	0	0	0	1	0	0	1	0	0	0	-6			
Tear	n						2	1	3			0		0							
Tota	ils			32-67	10-22	15-20	22	19	41	21	20	89	8	12	6	3	3	-7			
_							oob	nior	J Eo	ulau	Mod	hine	ton.	sto	17Te	udor	IV/ 43	st <sub>1</sub> .22			

												9				,			
Fla. A	Atlantic - 96		Re	cord: 4-	1														
				FG	3P	FT	Re	bou	ınds	Fo	uls	TP	AS	то	ст	Blo	cks	+/-	Shoot
NO.	Name		Min	M-A	M-A	M-A	OR	DR	TOT	PF	FD	115	AS	10	31	BS	BA	+/-	1st FG%
50	Vladislav Goldin	F	21:58	3-4	0-0	4-4	2	2	4	4	7	10	2	0	0	3	0	15	3PT%
1	Johnell Davis	G	33:10	9-15	6-9	2-2	1	1	2	4	2	26	3	1	1	0	2	12	FT%
12	Jalen Gaffney	G	32:53	2-5	2-3	6-6	1	3	4	1	1	12	5	1	0	0	0	3	2 <sup>nd</sup> FG%
15	Alijah Martin	G	37:36	9-19	5-12	2-2	1	6	7	2	2	25	1	1	1	0	1	11	3PT%
23	Brandon Weatherspoon	G	29:21	3-5	1-2	3-4	2	2	4	2	3	10	2	0	1	0	0	7	FT%
4	Bryan Greenlee		23:22	4-7	2-4	2-2	0	0	0	1	2	12	5	2	1	0	0	-2	GM FG%
25	Tre Carroll		16:30	0-1	0-0	1-3	0	1	1	3	2	1	0	1	0	0	0	-7	3PT%
0	Brenen Lorient		03:27	0-0	0-0	0-0	0	0	0	2	0	0	0	1	0	0	0	-1	FT%
5	Isaiah Gaines		01:43	0-0	0-0	0-0	0	0	0	1	0	0	0	0	0	0	0	-3	Dead
Tear	n						0	1	1			0		1					
Tota	ils			30-56	16-30	20-23	7	16	23	20	19	96	18	8	4	3	3	7	

	Shooti	ng By Pe	eriod
1	1st FG%	16-28	57.1%
1	3PT%	7-14	50.0%
1	FT%	7-9	77.8%
ı	2 <sup>nd</sup> FG%	14-28	50.0%
ı	3PT%	9-16	56.3%
П	FT%	13-14	92.9%
	GM FG%	30-56	53.6%
П	3PT%	16-30	53.3%
ı	FT%	20-23	87.0%
1	Dead	Ball Rebo	unds: 2, 0
П			

							rec	nnicai	rouis::
	TAM	FAU	Points from	TAM	FAU				
Biggest lead	3 (1st 14:00)	18 (2 <sup>nd</sup> 12:21)	Turnovers	6	23	Period	,		
Best Scoring Run	- \	15(1st 5:38)	Paint				1st	2nd	TOT
	8(210 9:59)	15(15.38)		40	28	TAM	44	45	89
Lead Changes		4	Second Chance		14			-10	00
Times Tied		8	Fast Breaks	15	22	FAU	46	50	96
Time with Lead	03:17	31:20	Bench	28	13	1 40	40	50	30

#### Game 7 | Nov. 26, 2023 | #12 Texas A&M 73, Iowa State 69

ESPN Events Invitational | State Farm Field House, Orlando, Fla.



### Texas A&M at lowa St.

Officials: Don Daily, Tyler Kumpf, Shane Staggs

Texas	s A&M - 73		Re	cord: 6-	1																
				FG	3P	FT	Re	bou	nds	Fo	uls	TP	40	то	ст	Blo	cks	+/-	Shooti	ng By Pe	riod
NO.	Name		Min	M-A	M-A	M-A	OR	DR	TOT	PF	FD	11-	AS	10	31	BS	BA	+/-	1 <sup>st</sup> FG%	9-31	29.0%
10	Wildens Leveque	F	22:24	3-4	0-0	0-0	2	5	7	3	0	6	0	0	0	2	0	4	3PT%	2-13	15.4%
13	Solomon Washington	F	30:05	6-9	3-4	3-5	1	5	6	3	4	18	1	1	1	0	1	7	FT%	5-9	55.6%
0	Jace Carter	G	30:11	2-8	0-3	5-6	5	3	8	2	3	9	1	0	0	0	1	4	2 <sup>nd</sup> FG%	17-33	51.5%
2	Hayden Hefner	G	23:56	3-9	2-5	1-4	2	4	6	3	3	9	0	0	2	0	0	-7	3PT%	4-11	36.4%
4	Wade Taylor IV	G	34:50	5-15	0-6	4-4	0	2	2	4	3	14	4	8	3	0	0	7	FT%	10-16	62.5%
11	Andersson Garcia		28:47	4-4	0-0	1-4	3	3	6	2	4	9	2	1	4	0	0	-7	GM FG%	26-64	40.6%
35	Manny Obaseki		15:54	1-7	0-2	0-0	1	2	3	4	1	2	1	3	1	0	0	2	3PT%	6-24	25.0%
3	Bryce Lindsay		02:14	0-0	0-0	0-0	0	0	0	0	0	0	0	0	0	0	0	-1	FT%	15-25	60.0%
5	Eli Lawrence		11:39	2-8	1-4	1-2	0	3	3	0	2	6	1	0	0	1	0	11	Dead	Ball Rebo	unds: 4, 1
Tear	n				•	•	1	0	1			0		0							
Tota	ıls			26-64	6-24	15-25	15	27	42	21	20	73	10	13	11	3	2	4			
_										•			Te	ochn	ical	Foul	eNi	ONE			

													16	ecnn	ıcaı	roui	S::IV	ONE			
Iowa	St 69		Re	cord: 5-	2																
				FG	3P	FT	Re	bou	nds	Fo	uls	TD	AS	то	ет	Blo	cks	+/-	Shooti	ng By Po	eriod
NO.	Name		Min	M-A	M-A	M-A	OR	DR	тот	PF	FD	IP	AS	10	31	BS	BA	+/-	1st FG%	12-28	42.9%
0	Tre King	Т	18:37	0-2	0-0	2-2	1	3	4	4	2	2	1	3	0	0	0	2	3PT%	7-15	46.7%
12	Robert Jones	F	30:52	3-5	0-0	3-4	3	5	8	3	5	9	0	0	2	1	0	-8	FT%	4-5	80%
22	Milan Momcilovic	F	33:35	5-14	4-13	1-2	0	1	1	1	1	15	0	1	0	1	0	-2	2 <sup>nd</sup> FG%	9-33	27.3%
3	Tamin Lipsey	G	34:01	3-11	0-4	4-8	5	9	14	5	5	10	4	2	3	0	1	-3	3PT%	2-19	10.5%
10	Keshon Gilbert	G	32:45	4-11	2-4	4-4	0	2	2	1	4	14	7	6	3	0	2	-6	FT%	14-22	63.6%
5	Curtis Jones		21:21	5-13	2-9	0-0	3	2	5	2	0	12	1	3	0	0	0	1	GM FG%	21-61	34.4%
33	Omaha Biliew		05:55	0-0	0-0	0-0	1	1	2	0	0	0	0	0	1	0	0	5	3PT%	9-34	26.5%
1	Jackson Paveletzke		22:39	1-5	1-4	4-7	0	2	2	3	4	7	1	1	0	0	0	-6	FT%	18-27	66.7%
4	Demarion Watson		00:17	0-0	0-0	0-0	0	0	0	1	0	0	0	0	0	0	0	-3	Dead	Ball Rebo	ounds: 4, 2
Tear	n						4	2	6			0		0							
Tota	ls			21-61	9-34	18-27	17	27	44	20	21	69	14	16	9	2	3	-4			

							Tec	hnical	Fouls:	1
	TAM	ISU	Points from	TAM	1911	n				
Biggest lead	8 (2 <sup>nd</sup> 0:44)	21 (1st 2:44)	Turnovers	19	12	Perio			coring	
Best Scoring Run	- , - ,	,	Turriovers	_			1st	2nd	TOT	
	16(2110 18:18)	8(15134)		30	18	TAM	25	48	73	
Lead Changes	1		Second Chance	16	19	I AW	23	40	7.5	
Times Tied	3		Fast Breaks	18	17	ISU	35	34	69	
Time with Lead	12:30	25:42	Bench	17	19	150	35	34	69	

#### Game 8 | Nov. 29, 2023 | at Virginia 59, #12 Texas A&M 47

ACC/SEC Challenge | John Paul Jones Arena, Charlottesville, Va.



Texas A&M at Virginia

				FG	3P	FT	Re	bou	ınds	Fo	uls	ТР	AS	то.	ет	Blo	cks	+/-
NO.	Name		Min	M-A	M-A	M-A	OR	DR	TOT	PF	FD	11-	AS	10	31	BS	BA	+/
10	Wildens Leveque	F	14:04	0-1	0-0	5-6	4	0	4	1	3	5	0	1	0	1	1	-1
15	Henry Coleman III	F	35:00	8-14	0-0	0-0	7	7	14	1	1	16	1	1	2	0	3	-1
0	Jace Carter	G	29:26	3-8	1-4	0-0	0	3	3	0	0	7	0	1	0	0	2	-1
2	Hayden Hefner	G	18:04	1-9	1-4	0-0	0	0	0	0	1	3	1	2	0	0	0	-4
4	Wade Taylor IV	G	35:42	2-10	1-6	4-6	0	4	4	3	5	9	4	5	0	0	1	-6
11	Andersson Garcia		27:52	1-1	0-0	0-0	1	4	5	2	0	2	1	2	2	0	0	6
5	Eli Lawrence		13:07	1-6	1-4	0-0	0	3	3	4	1	3	0	2	0	0	0	
13	Solomon Washington		16:17	1-4	0-3	0-0	1	2	3	0	0	2	0	0	2	0	1	-1
35	Manny Obaseki		08:36	0-3	0-2	0-0	0	0	0	1	0	0	0	1	0	0	0	-:
3	Bryce Lindsay		01:52	0-0	0-0	0-0	0	0	0	0	0	0	0	1	1	0	0	(
ean	n						5	1	6			0		0				Т
ota	ls			17-56	4-23	9-12	18	24	42	12	11	47	7	16	7	1	8	-1

+/-	Shooti	ng By Pe	eriod
<b>T</b> /-	1st FG%	10-27	37.0%
-17	3PT%	2-11	18.2%
-10	FT%	4-5	80%
-13	2 <sup>nd</sup> FG%	7-29	24.1%
-4	3PT%	2-12	16.7%
-9	FT%	5-7	71.4%
6	GM FG%	17-56	30.4%
-1	3PT%	4-23	17.4%
-10	FT%	9-12	75.0%
-2	Dead	Ball Rebo	unds: 1, 0
0			
-12			

irgir	nia - 59		Rec	ord: 6-1														
				FG	3P	FT	Re	bou	nds	Fo	uls	ΤP	40	то	ет	Blo	cks	+/-
NO.	Name		Min	M-A	M-A	M-A	OR	DR	TOT	PF	FD	11-	АЗ	10	31	BS	BA	+/-
2	Reece Beekman	G	34:30	4-8	0-1	4-4	0	1	1	2	4	12	5	1	3	2	0	13
4	Andrew Rohde	G	37:06	5-14	3-8	0-0	0	6	6	2	1	13	3	3	0	0	0	16
11	Isaac McKneely	G	31:59	4-11	2-7	0-0	0	1	1	1	1	10	2	1	0	0	0	2
13	Ryan Dunn	G	36:07	4-8	2-4	2-2	0	5	5	0	1	12	0	1	3	5	0	9
34	Jacob Groves	G	31:30	5-8	2-4	0-0	1	3	4	2	2	12	3	0	0	0	0	12
35	Leon Bond III		07:41	0-2	0-0	0-0	0	0	0	0	1	0	0	0	1	0	1	1
0	Blake Buchanan		05:32	0-0	0-0	0-0	2	0	2	2	1	0	0	2	1	0	0	-2
12	Elijah Gertrude		07:37	0-1	0-1	0-0	0	1	1	1	1	0	0	0	0	1	0	-2
22	Jordan Minor		02:35	0-0	0-0	0-0	0	2	2	1	0	0	0	0	0	0	0	3
10	Taine Murray		05:23	0-1	0-0	0-0	0	1	-1	0	0	0	1	0	0	0	0	8
Tean	n			•			4	3	7			0		2				
Tota	ls			22-53	9-25	6-6	7	23	30	11	12	59	14	10	8	8	1	12

1 <sup>st</sup> FG%	11-26	
	11-20	42.3%
3PT%	5-11	45.5%
FT%	0-0	0%
2 <sup>nd</sup> FG%	11-27	40.7%
3PT%	4-14	28.6%
FT%	6-6	100%
GM FG%	22-53	41.5%
3PT%	9-25	36.0%
FT%	6-6	100.0%

0	0	8
_		_

							16	JiiiiiCa	rouis.
	TAM	UVA	Points from	TAM	UVA	n · ·			
Biggest lead	3 (1st 5:08)	14 (2 <sup>nd</sup> 5:12)	Turnovers	8	10	Period	1st	2nd	TOT
Best Scoring Run	10(1st 5:08)	10(2 <sup>nd</sup> 17:40)		24	20				
Lead Changes		2	Second Chance	16	3	TAM	26	21	47
Times Tied		2	Fast Breaks	3	3	UVA	27	32	59
Time with Lead	05:10	32:49	Bench	7	0	OVA	21	32	39

### **GAMES 9-12 BOX SCORES**

#### Game 9 | Dec. 6 2023 | Texas A&M 89, DePaul 64

Reed Arena | Bryan-College Station, Texas

### Official Basketball Box Score - Final DePaul at Texas A&M

DePaul - 64		Re	cord: 1-	7																	
			FG	3P	FT	Re	bou	nds	Fo	uls	-	AS		~=	Blo	cks			Shooti	ng By Pe	eriod
NO. Name		Min	M-A	M-A	M-A	OR	DR	TOT	PF	FD	IP	AS	10	SI	BS	BA	+/-	1 <sup>st</sup>	FG%	10-20	50.0
21 Da'Sean Nelson	F	34:34	6-8	1-2	0-0	0	6	6	2	1	13	3	2	1	0	0	-26		3PT%	4-10	40.0
25 Jeremiah Oden	F	24:22	1-6	1-2	0-0	0	2	2	2	2	3	0	1	0	0	0	-31		FT%	6-12	50
<ol><li>Chico Carter, Jr.</li></ol>	G	33:41	7-9	4-6	3-6	0	1	1	1	3	21	4	2	0	0	0	-19	2 <sup>no</sup>	FG%	13-22	59.1
22 Elijah Fisher	G	28:12	2-4	0-1	2-4	2	1	3	0	2	6	2	3	0	2	0	-27		3PT%	4-6	66.7
23 Caleb Murphy	G	13:15	0-1	0-0	0-0	0	0	0	0	1	0	0	1	0	0	1	-27		FT%	4-5	80
4 K.T. Raimey		19:17	1-3	1-3	0-0	0	1	1	0	0	3	2	0	0	0	0	-3	GN	IFG%	23-42	54.8
5 Churchill Abass		06:37	1-1	0-0	0-0	0	3	3	4	0	2	0	1	0	0	0	-3		3PT%	8-16	50.0
10 Jaden Henley		20:50	2-3	0-0	2-3	1	0	1	2	2	6	3	3	0	0	0	4		FT%	10-17	58.8
12 Mac Etienne		06:56	0-1	0-0	0-0	1	1	2	1	0	0	0	0	0	1	0	-3		Dead	Ball Rebo	ounds: 6
11 Keyondre Young		12:16	3-6	1-2	3-4	1	3	4	1	3	10	1	1	1	0	1	10				
Team						0	0	0			0		1								

13	2	4	9	-	*23
Te	echn	ical	Fou	ls::N	ONE

Texas	A&M - 89		Red	cord: 7-2	2													
				FG	3P	FT	Re	bou	nds	Fo	uls	ΤP	AS	τ0	ОТ.	Blo	cks	+/-
NO.	Name		Min	M-A	M-A	M-A	OR	DR	TOT	PF	FD	IP	AS	10	51	BS	BA	+/-
10	Wildens Leveque	F	16:14	2-3	0-0	0-0	3	1	4	1	0	4	1	0	0	0	1	1
15	Henry Coleman III	F	26:31	6-10	0-0	1-1	5	4	9	0	3	13	3	0	2	0	1	24
0	Jace Carter	G	24:57	5-12	4-11	0-0	0	1	1	1	0	14	1	0	0	0	0	13
2	Hayden Hefner	G	23:46	4-8	2-5	0-0	2	2	4	0	1	10	3	1	2	0	0	26
4	Wade Taylor IV	G	25:09	4-10	4-7	1-2	0	2	2	3	2	13	6	0	1	0	1	32
11	Andersson Garcia		22:26	3-3	1-1	2-3	2	3	5	1	3	9	2	0	2	1	0	24
13	Solomon Washington		13:29	1-2	0-0	0-1	2	1	3	4	1	2	1	0	1	0	0	1
35	Manny Obaseki		21:44	4-7	1-1	1-2	0	0	0	1	1	10	2	2	0	0	0	9
3	Bryce Lindsay		14:51	4-8	2-6	0-0	0	0	0	3	1	10	1	1	0	0	0	-7
5	Eli Lawrence		07:55	1-2	0-0	0-0	0	0	0	0	1	2	0	0	1	0	0	1
24	Jaelyn Lee		02:58	1-1	0-0	0-0	0	1	1	0	0	2	0	0	0	1	0	1
Tean	1						1	0	1			0		0				
Tota	ls .			35-66	14-31	5-9	15	15	30	14	13	89	20	4	9	2	3	25

1	Shooti	ng By Pe	eriod
1	1st FG%	24-37	64.9%
1	3PT%	11-18	61.1%
Н	FT%	3-5	60%
	2 <sup>nd</sup> FG%	11-29	37.9%
	3PT%	3-13	23.1%
ı	FT%	2-4	50%
ı	GM FG%	35-66	53.0%
ı	3PT%	14-31	45.2%
	FT%	5-9	55.6%
ı	Dead	Ball Rebo	unds: 1, 0

echnical	Fouls::NONI

	DEPL	TAMU	D	DED:					
Biggest lead	0 (48) 00.00)	34 (2 <sup>nd</sup> 19:46)		DEPL	TAMU	Period b	y Per	riod S	coring
	. ( ,	- ( /	Turnovers	9	17		1st	2nd	TOT
Best Scoring Run	9(2 <sup>nd</sup> 7:37)	17(1st 2:54)	Paint	28	38	DED:			-
Lead Changes		0	Second Chance	8	19	DEPL	30	34	64
Times Tied		0	Fast Breaks	4	2	TAMU	62	27	89
Time with Lead	00:00	39:02	Bench	21	35	IAMU	02	2/	09

#### Game 10 | Dec. 10 2023 | Memphis 81, Texas A&M 75

Reed Arena | Bryan-College Station, Texas

NC44

## Official Basketball Box Score - Final **Memphis at Texas A&M** 12/10/23 Reed Arena, Bryan-College Static 2023-24 Men's Basketball

_				cord: 7-															
				FG	3P	FT	Re	bou	nds	Fo	uls	тр	46	то	ет	Blo	cks	+/-	Shooti
NO.	Name		Min	M-A	M-A	M-A	OR	DR	TOT	PF	FD	11-	AS	10	31	BS BA		+/-	1 <sup>st</sup> FG%
2	Nick Jourdain	T	28:37	2-4	0-1	0-0	2	1	3	3	1	4	2	1	0	0	0	8	3PT%
4	Ashton Hardaway	F	14:24	0-2	0-2	0-0	0	3	3	1	1	0	2	0	2	0	0	11	FT%
8	David Jones	F	34:32	8-17	5-9	8-8	1	6	7	2	4	29	0	3	2	2	0	6	2 <sup>nd</sup> FG%
23	Malcolm Dandridge	С	11:36	1-1	0-0	1-2	2	5	7	5	1	3	1	2	0	0	0	8	3PT%
11	Jahvon Quinerly	G	34:10	8-13	2-5	6-8	1	3	4	2	6	24	5	1	1	0	0	2	FT%
9	Caleb Mills		23:33	4-7	2-3	3-4	1	2	3	4	2	13	1	3	1	0	0	-10	GM FG%
10	Jaykwon Walton		30:29	1-6	0-2	3-5	3	4	7	3	5	5	2	6	1	0	1	0	3PT%
1	Jayhlon Young		09:05	1-2	0-0	1-2	1	0	-1	0	1	3	2	0	1	0	0	3	FT%
25	Jayden Hardaway		09:48	0-0	0-0	0-0	0	0	0	0	0	0	0	0	0	0	0	8	Dead
0	Jonathan Pierre		03:46	0-0	0-0	0-0	0	0	0	0	0	0	0	0	0	0	0	-6	
Tear	n						0	2	2			0		0					
Tota	ls			25-52	9-22	22-29	11	26	37	20	21	81	15	16	8	2	1	6	

	1 <sup>st</sup> FG%	12-27	44.4%
3	3PT%	4-13	30.8%
1	FT%	10-10	100%
ì	2 <sup>nd</sup> FG%	13-25	52.0%
ŝ	3PT%	5-9	55.6%
2	FT%	12-19	63.2%
0	GM FG%	25-52	48.1%
)	3PT%	9-22	40.9%
3	FT%	22-29	75.9%
ŝ	Dead	Ball Rebo	unds: 4, 0
3			
	l		
5			

Texas	A&M - 75		Re	cord: 7-	3													
				FG	3P	FT	Re	bou	nds	Fo	Fouls		40	то	ОТ.	Blo	cks	. ,
NO.	Name		Min	M-A	M-A	M-A	OR	DR	TOT	PF	FD	TP	AS	10	51	BS	BA	+/-
10	Wildens Leveque	F	08:46	1-3	0-0	0-0	3	1	4	1	2	2	0	0	0	0	1	-8
15	Henry Coleman III	F	27:28	2-5	0-0	2-2	1	5	6	1	1	6	2	1	2	0	0	0
2	Hayden Hefner	G	21:28	3-9	3-7	0-0	0	0	0	3	1	9	0	2	0	0	0	-1
4	Wade Taylor IV	G	34:37	3-14	0-9	3-4	1	1	2	4	2	9	8	5	4	0	0	5
23	Tyrece Radford	G	24:07	3-9	0-5	2-2	1	1	2	2	1	8	1	0	0	0	1	-9
11	Andersson Garcia		26:11	1-2	0-1	4-6	7	7	14	4	4	6	2	2	2	1	0	0
0	Jace Carter		18:58	3-7	1-5	2-2	1	1	2	2	2	9	0	1	2	0	0	-13
13	Solomon Washington		17:11	2-2	0-0	1-2	1	1	2	2	2	5	0	0	3	0	0	-3
35	Manny Obaseki		21:13	7-13	2-6	5-6	0	1	1	2	5	21	0	1	0	0	0	-1
Tear	n						1	1	2			0		0				
Tota	ls			25-64	6-33	19-24	16	19	35	21	20	75	13	12	13	1	2	-6
													Τ.		1	F	I N I	ONE

	Shooti	ng By Pe	riod
1 <sup>st</sup>	FG%	10-33	30.3%
	3PT%	3-17	17.6%
	FT%	6-8	75%
2 <sup>nd</sup>	FG%	15-31	48.4%
	3PT%	3-16	18.8%
	FT%	13-16	81.3%
GM	FG%	25-64	39.1%
	3PT%	6-33	18.2%
	FT%	19-24	79.2%
	Dead	Ball Rebo	unds: 2, 0

						Te	chni	cal Fo	uls::N
	MEMP	TAMU	Points from	МЕМР	TAMU	Period b	v Doi	ind S	corina
Biggest lead	14 (2 <sup>nd</sup> 3:54)	3 (1st 11:20)	Turnovers	14	16	r eriou b	1st	2nd	TOT
Best Scoring Run	9(1st 0:01)	8(2 <sup>nd</sup> 17:19)	Paint	24	34				
Lead Changes	4	1	Second Chance	11	13	MEMP	38	43	81
Times Tied		5	Fast Breaks	6	9	TAMU	29	46	75
Time with Lead	35:15	01:50	Bench	21	41	IAMU	29	46	/5

#### Game 11 | Dec. 16, 2023 | No. 4 Houston 70, Texas A&M 66

Toyota Center, Houston, Texas



### Official Basketball Box Score - Final Texas A&M at Houston

Texas	A&M - 66		Re	cord: 7-	4																
				FG	3P	FT	Re	bou	ınds	Fo	uls	τn	40	то	СТ	Blo	cks	+/-	Shooti	ng By Pe	eriod
NO.	Name		Min	M-A	M-A	M-A	OR	DR	TOT	PF	FD	IP	AS	10	31	BS	ВА	+/-	1st FG%	7-23	30.4%
10	Wildens Leveque	F	09:43	0-0	0-0	0-0	0	1	1	2	0	0	1	1	0	1	0	-6	3PT%	2-10	20.0%
15	Henry Coleman III	F	36:36	2-7	0-1	2-5	3	9	12	2	4	6	2	1	2	0	1	3	FT%	7-10	70%
0	Jace Carter	G	32:23	3-11	1-7	0-0	2	1	3	1	0	7	1	2	0	0	3	6	2 <sup>nd</sup> FG%	14-32	43.8%
2	Hayden Hefner	G	20:02	2-2	2-2	1-2	0	2	2	0	1	7	1	2	0	1	0	-1	3PT%	7-17	41.2%
4	Wade Taylor IV	G	34:24	10-22	6-14	8-9	1	2	3	3	6	34	4	3	3	0	2	10	FT%	8-12	66.7%
11	Andersson Garcia		28:17	2-4	0-1	1-2	3	1	4	4	3	5	1	0	0	1	1	4	GM FG%	21-55	38.2%
35	Manny Obaseki		09:28	0-5	0-0	0-0	0	1	1	0	0	0	1	0	0	0	2	-19	3PT%	9-27	33.3%
13	Solomon Washington		21:47	2-3	0-1	2-2	5	2	7	1	1	6	0	1	0	1	1	-8	FT%	15-22	68.2%
5	Eli Lawrence		07:21	0-1	0-1	1-2	0	0	0	0	1	1	0	0	0	0	0	-9	Dead	Ball Rebo	unds: 3, 0
Tear	n						3	1	4			0		1							
Tota	ls			21-55	9-27	15-22	17	20	37	13	16	66	11	11	5	4	10	-4			

#### Technical Fouls: Taylor IV 2<sup>nd</sup>16:00

Houst	ton - 70		Re	cord: 11	-0																	
				FG	3P	FT	Re	bou	ınds	Fo	uls	тп	AS	то	ет	Blo	cks	+/-	She	ootir	ng By Pe	riod
NO.	Name		Min	M-A	M-A	M-A	OR	DR	TOT	PF	FD	11-	AS	10	31	BS	BA	+/-	1 <sup>st</sup> FG	%	15-28	53.6%
5	Ja'Vier Francis	F	16:38	2-5	0-0	1-1	2	3	5	4	1	5	0	1	0	3	0	-2	3P	Γ%	5-11	45.5%
13	J'Wan Roberts	F	36:11	5-8	0-0	0-0	4	7	11	3	3	10	7	0	0	1	0	1	FT	%	3-4	75%
1	Jamal Shead	G	32:11	5-11	2-3	0-0	0	3	3	3	1	12	8	2	1	2	2	-6	2 <sup>nd</sup> FG	%	11-33	33.3%
4	LJ Cryer	G	36:53	5-15	4-10	3-3	1	2	3	0	1	17	1	2	0	0	0	5	3P	Γ%	6-16	37.5%
21	Emanuel Sharp	G	35:23	7-17	5-13	2-2	5	1	6	2	4	21	0	2	1	0	2	0	FT <sup>c</sup>	6	4-4	100%
25	Joseph Tugler		21:25	2-4	0-0	0-0	3	2	5	3	2	4	1	0	0	3	0	1	GM FG	%	26-61	42.6%
11	Damian Dunn		15:43	0-1	0-1	1-2	0	1	1	1	1	1	1	3	0	0	0	15	3P1	۲%	11-27	40.7%
23	Terrance Arceneaux		05:36	0-0	0-0	0-0	0	0	0	0	0	0	0	0	0	1	0	6	FT9	6	7-8	87.5%
Tear	n						1	2	3			0		1					D	ead I	Ball Rebo	ounds: 0, 0
Tota	ıls			26-61	11-27	7-8	16	21	37	16	13	70	18	11	2	10	4	4				

18	11	2	10	4	4
т,	achn	ical	Foul	eNi	JNE

	TAMU	HOU	Points from	TAMU	HOII	n	_		
Biggest lead	7 (1st 17:15)	21 (2 <sup>nd</sup> 15:39)	Turnovers	9	10	Period b		2nd	
Best Scoring Run	12(2 <sup>nd</sup> 12:19)	7(1 <sup>st</sup> 13:22)	Paint	20	28				
Lead Changes		3	Second Chance	21	9	TAMU	23	43	66
Times Tied		2	Fast Breaks	4	11	HOU	38	32	70
Time with Lead	05:45	32:53	Bench	12	5	поо	30	32	70

#### Game 12 | Dec. 22, 2023 | Texas A&M 79, HCU 52

Reed Arena | Bryan-College Station, Texas



Houston Christian at Texas A&M
12/22/23 Reed Arena, Bryan-College Station
2023-24 Men's Basketball

			FG	3P	FT	Re	bou	ınds	Fo	uls	TP	AS	то.	от.	Blo	cks	+/-	l
NO.	Name	Min	M-A	M-A	M-A	OR	DR	TOT	PF	FD	IP	AS	10	31	BS	BA	+/-	l
4	Bonke Maring F	20:15	0-2	0-0	2-2	0	6	6	5	2	2	1	3	0	0	0	0	ı
11	Tristan Moore F	26:46	4-12	3-6	3-3	0	2	2	0	1	14	0	3	0	0	0	-21	l
33	Michael Imariagbe F	21:56	2-4	0-0	0-0	0	6	6	5	1	4	0	2	0	2	1	-13	ı
2	Pierce Bazil G	32:03	2-9	0-5	1-3	2	1	3	2	2	5	4	1	0	0	0	-16	ı
10	Marcus Greene G	36:53	6-13	3-8	3-6	1	2	3	3	5	18	4	5	2	0	1	-24	ı
7	Dominic Capriotti	18:03	0-2	0-2	0-0	0	4	4	4	1	0	0	0	0	0	0	-10	ı
20	Chigozie Achara	11:37	0-1	0-0	0-1	1	1	2	2	1	0	0	1	0	0	0	-17	l
5	Porter Bazil	16:55	2-5	0-1	0-0	2	2	4	1	1	4	0	2	0	1	0	-17	l
21	Nate Hudson	13:29	1-2	0-0	3-4	1	0	1	2	2	5	0	0	1	0	1	-15	l
14	Nathan Self	02:03	0-1	0-1	0-0	0	0	0	0	0	0	0	0	0	0	0	-2	l
Tear	n		•			2	2	4			0		1					l
Tota	ls		17-51	6-23	12-19	9	26	35	24	16	52	9	18	3	3	3	-27	l
												Te	echn	ical	Foul	ls::N	ONE	

3PT% 2-12 1 1 FT% 5-9 5 3 2nd FG% 10-25 4	6.9%
1 FT% 5-9 5 2 <sup>nd</sup> FG% 10-25 4	
2 <sup>nd</sup> FG% 10-25 4	6.7%
	5.6%
	0.0%
	6.4%
FT% 7-10	70%
	3.3%
	6.1%
	3.2%
Dead Ball Rebound	is: 5, 0
!	

				FG	3P	FT	Re	bou	nds	Fo	uls	тп	40	то	ет	Blo	cks	+/-	Shooti	ng By Pe	riod
NO.	Name		Min	M-A	M-A	M-A	OR	DR	TOT	PF	FD	11-	AS	10	31	BS	BA	+/-	1 <sup>st</sup> FG%	11-28	39.3%
11	Andersson Garcia	F	34:55	3-8	1-1	2-4	9	10	19	2	2	9	4	3	1	2	0	34	3PT%	3-12	25.0%
15	Henry Coleman III	F	26:18	3-6	0-0	2-4	3	2	5	2	3	8	1	0	2	0	0	11	FT%	15-20	75%
0	Jace Carter (	3	27:19	3-10	1-6	3-4	5	7	12	2	4	10	1	1	1	0	0	12	2 <sup>nd</sup> FG%	11-36	30.6%
2	Hayden Hefner (	3	25:00	7-14	3-8	7-8	1	1	2	1	4	24	0	1	0	0	1	34	3PT%	4-15	26.7%
4	Wade Taylor IV (	3	22:24	2-8	2-6	4-4	0	1	1	3	2	10	2	2	0	0	0	10	FT%	13-18	72.2%
13	Solomon Washington		25:57	1-4	0-2	2-2	3	2	5	0	4	4	5	0	0	1	0	23	GM FG%	22-64	34.4%
35	Manny Obaseki		18:08	1-7	0-0	2-2	1	1	2	4	1	4	0	0	2	0	2	7	3PT%	7-27	25.9%
5	Eli Lawrence		09:49	2-4	0-2	2-5	0	1	1	1	2	6	0	0	2	0	0	7	FT%	28-38	73.7%
3	Bryce Lindsay		07:36	0-3	0-2	0-0	0	0	0	1	0	0	2	0	0	0	0	-4	Dond	Poll Poho	undo: 4. 0

	1" FG%	11-28	39.3%
4	3PT%	3-12	25.0%
1	FT%	15-20	75%
2	2 <sup>nd</sup> FG%	11-36	30.6%
4	3PT%	4-15	26.7%
0	FT%	13-18	72.2%
3	GM FG%	22-64	34.4%
•	3PT%	7-27	25.9%
7	FT%	28-38	73.7%
4	Dead	Ball Reb	ounds: 4, 0

						1e	cnni	cai Fo	uis::NC
	HOUC	TAMU	Points from	ноис	ТАМП	Period b	n.		
Biggest lead	0 (1 <sup>st</sup> 20:00)	35 (2 <sup>nd</sup> 7:06)	Turnovers	8	25	Period b	1st	2nd	TOT
Best Scoring Run	8(2 <sup>nd</sup> 5:17)	11(2 <sup>nd</sup> 19:52)	Paint	18	26				
Lead Changes		0	Second Chance	7	20	HOUC	21	31	52
Times Tied		1	Fast Breaks	3	12	TAMU	40	39	79
Time with Lead	00:00	38:13	Bench	9	18	IAMU	40	39	79

### **GAMES 13-16 BOX SCORES**

#### Game 13 | Dec. 30 2023 | Texas A&M 79, Prairie View A&M 54

Reed Arena | Bryan-College Station, Texas

### Official Basketball Box Score - Final Prairie View at Texas A&M

Prairi	e View - 54	Re	cord: 5-	-8																
			FG	3P	FT	Re	bοι	nds	Fo	uls			то	~-	Blo	cks	,	Shooti	ng By Pe	eriod
NO.	Name	Min	M-A	M-A	M-A	OR	DR	TOT	PF	FD	IP	AS	10	SI	BS	BA	+/-	1st FG%	5-20	25.0%
13	Justin Nimmer F	06:23	1-1	0-0	0-1	0	0	0	1	1	2	0	1	0	0	0	-2	3PT%	1-5	20.0%
25	Chris Felix, Jr. F	16:47	1-5	0-0	6-6	2	1	3	4	3	8	0	0	0	1	0	-9	FT%	10-13	76.9%
0	Kevin McGaskey G	28:52	0-2	0-0	0-2	0	4	4	4	1	0	6	4	0	0	0	-20	2 <sup>nd</sup> FG%	13-36	36.1%
11	Nick Gazelas G	31:54	1-6	0-3	0-0	1	1	2	3	0	2	0	1	2	0	0	-35	3PT%	4-10	40.0%
14	Javontae Hopkins G	36:46	7-19	1-3	5-7	1	2	3	3	5	20	1	2	2	0	1	-22	FT%	3-6	50%
3	Brian Myles	21:02	3-9	0-1	0-1	4	4	8	4	1	6	0	2	0	1	0	-27	GM FG%	18-56	32.1%
4	Charles Smith IV	33:37	3-10	2-5	0-0	0	5	5	3	4	8	2	3	1	1	0	-13	3PT%	5-15	33.3%
1	Charles Lane, Jr.	12:15	2-4	2-3	2-2	0	2	2	0	1	8	2	0	3	0	1	3	FT%	13-19	68.4%
33	Mckinley Harris	12:24	0-0	0-0	0-0	0	2	2	3	0	0	1	0	0	0	0	0	Dead	Ball Rebo	ounds: 2, 0
Tear	n				-	0	2	2			0		2		•					
T-4-			10.50	F 45	10 10	^	00	0.4	0.5	40		40	45	^	•	•	0.5			

	18-56	5-15	13-19	8	23	31	25	16	54	12	15	8	3	2	-25
										Te	echn	ical	Fou	ls::N	ONE
R۵	cord: 9.	4													

													16	cnn	icai	roui	SHIN	DINE
Texas	A&M - 79		Re	cord: 9-	4													
				FG	3P	FT	Re	bou	ınds	Fo	uls	ΤP	AS	Τ0	от	Blo	cks	+/-
NO.	Name		Min	M-A	M-A	M-A	OR	DR	TOT	PF	FD	11-	AS	10	31	BS	ВА	+/-
11	Andersson Garcia	т	31:58	2-4	0-1	7-10	4	8	12	4	5	11	2	1	1	0	0	26
15	Henry Coleman III	F	29:44	9-12	0-0	2-7	7	6	13	0	4	20	1	1	1	0	1	21
0	Jace Carter	G	25:25	3-6	1-4	0-2	5	5	10	3	1	7	0	2	2	0	0	20
2	Hayden Hefner	G	26:37	3-15	1-7	0-0	1	6	7	0	1	7	1	3	1	0	0	23
4	Wade Taylor IV	G	25:13	5-12	1-7	3-3	0	1	1	4	2	14	4	3	2	0	0	18
13	Solomon Washington		10:52	1-2	0-0	1-1	2	1	3	2	2	3	0	2	1	1	0	0
23	Tyrece Radford		19:53	3-10	0-1	5-6	5	2	7	0	5	11	3	0	0	1	2	9
35	Manny Obaseki		13:52	2-3	0-1	2-9	0	1	-1	2	5	6	1	0	2	0	0	0
10	Wildens Leveque		10:17	0-2	0-0	0-0	3	0	3	0	0	0	0	2	0	0	0	1
5	Eli Lawrence		06:09	0-3	0-3	0-0	0	2	2	1	0	0	0	0	0	0	0	7
Tear	n					•	2	2	4			0		0				
Tota	ls			28-69	3-24	20-38	29	34	63	16	25	79	12	14	10	2	3	25

+/-		0110011	g D,	
	1 <sup>st</sup>	FG%	13-30	43.3%
26		3РТ%	1-14	7.1%
21		FT%	7-20	35%
20	2 <sup>nd</sup>	FG%	15-39	38.5%
23		3РТ%	2-10	20.0%
18		FT%	13-18	72.2%
0	GM	FG%	28-69	40.6%
9		3PT%	3-24	12.5%
0		FT%	20-38	52.6%
1		Dead	Ball Rebo	unds: 7, 0

	PVAM	TAMU
Biggest lead	0 (1st 20:00)	26 (2 <sup>nd</sup> 7:15)
Best Scoring Run	5(1st 5:36)	13(1 <sup>st</sup> 15:11)
Lead Changes		0
Times Tied		0
Times with I and	00.00	70.00

Points from	PVAM	TAMU	Period b	y Pei	riod S	coring
Turnovers	12	16			2nd	TOT
Paint	20	48		-		
Second Chance	4	25	PVAM	21	33	54
Fast Breaks	17	7	TAMU	34	45	79
Bench	22	20	IAMU	34	45	79

#### Game 14 | Jan. 6, 2024 | LSU 68, Texas A&M 53

Reed Arena | Bryan-College Station, Texas

NC44

Official Basketball Box Score - Final LSU at Texas A&M

LSU -	68	Re	cord: 9-	5 (1-0)																
			FG	3P	FT	Re	bou	ınds	Fo	uls	ΤP	AS	τ0	СТ	Blo	cks		Shootii	ng By Pe	riod
NO.	Name	Min	M-A	M-A	M-A	OR	DR	TOT	PF	FD	IP	AS	10	51	BS	BA	+/-	1st FG%	11-33	33.3%
20	Derek Fountain	22:43	1-4	0-2	0-0	1	2	3	3	1	2	2	0	0	1	0	2	3PT%	4-13	30.8%
9	Will Baker (	22:15	2-5	0-0	2-2	4	1	5	3	3	6	2	3	0	2	-1	6	FT%	4-6	66.7%
1	Carlos Stewart C	14:07	1-4	0-2	0-0	0	0	0	0	0	2	1	0	0	0	0	1	2 <sup>nd</sup> FG%	16-34	47.1%
3	Jalen Cook C	27:28	5-13	2-5	1-1	0	4	4	3	3	13	3	3	2	1	0	9	3PT%	2-11	18.2%
6	Jordan Wright C	35:47	7-16	2-6	4-6	3	7	10	3	5	20	2	4	2	1	0	10	FT%	4-5	80%
12	Hunter Dean	17:45	2-2	0-0	0-0	1	4	5	0	0	4	0	0	0	1	0	9	GM FG%	27-67	40.3%
13	Jalen Reed	17:17	4-7	0-1	0-0	1	1	2	3	0	8	2	0	2	1	0	13	3PT%	6-24	25.0%
2	Mike Williams III	08:37	1-5	0-3	0-0	1	2	3	2	0	2	2	1	0	0	0	7	FT%	8-11	72.7%
0	Trae Hannibal	20:38	1-3	0-0	1-2	0	3	3	2	2	3	2	0	0	0	1	13	Dead	Ball Rebo	ounds: 1, 1
15	Tyrell Ward	13:23	3-8	2-5	0-0	0	1	1	1	0	8	0	0	0	0	0	5			
Tear	n					3	7	10			0		1							
Tota	ls		27-67	6-24	8-11	14	32	46	20	14	68	16	12	6	7	2	15			

	Technical Fouls::NONE

Texas	s A&M - 53		Re	cord: 9-	5 (0-1)													
				FG	3P	FT	Re	bοι	nds	Fo	uls		AS		~=	Blo	cks	,
NO.	Name		Min	M-A	M-A	M-A	OR	DR	TOT	PF	FD	IP	AS	10	51	BS	BA	+/-
11	Andersson Garcia	F	31:45	2-5	0-0	1-2	3	2	5	4	2	5	1	3	0	0	1	-15
15	Henry Coleman III	F	31:24	0-3	0-0	4-4	0	4	4	0	2	4	0	0	1	0	1	-5
2	Hayden Hefner	G	23:53	0-8	0-6	4-5	0	3	3	2	2	4	3	1	1	0	0	1
4	Wade Taylor IV	G	38:05	8-20	3-12	4-5	1	5	6	4	7	23	0	4	6	0	1	-15
23	Tyrece Radford	G	33:52	4-18	2-7	1-2	4	2	6	1	3	11	2	3	1	0	4	-9
10	Wildens Leveque		09:37	0-0	0-0	1-2	0	3	3	1	1	1	0	0	0	1	0	-6
0	Jace Carter		22:51	0-3	0-2	2-2	1	6	7	1	1	2	1	0	1	1	0	-16
35	Manny Obaseki		08:33	1-2	0-1	1-4	0	0	0	1	2	3	0	1	0	0	0	-10
Tear	n						4	2	6			0		0				
Tota	ıls			15-59	5-28	18-26	13	27	40	14	20	53	7	12	10	2	7	-15
					•		•						Te	echr	ical	Fou	ls::N	ONE

+/-		Shooti	ng By Pe	eriod
	1 <sup>st</sup>	FG%	8-27	29.6%
-15		3PT%	2-16	12.5%
-5		FT%	14-17	82.4%
1	2 <sup>nd</sup>	FG%	7-32	21.9%
-15		3PT%	3-12	25.0%
-9		FT%	4-9	44.4%
-6	GM	FG%	15-59	25.4%
-16		3PT%	5-28	17.9%
-10		FT%	18-26	69.2%
		Dead	Ball Rebo	unds: 6, 1
-15				

	LSU	TAMU	Points from	1 911	TAMU		_		
Biggest lead	15 (2 <sup>nd</sup> 1:17)	5 (1st 15:27)	Turnovers	11	9	Period b	y Pei	2nd	TOT
Best Scoring Run	9(2 <sup>nd</sup> 8:07)	8(1 <sup>st</sup> 15:27)		36	20				
Lead Changes	4		Second Chance	18	3	LSU	30	38	68
Times Tied	4		Fast Breaks	4	6	TAMU	32	21	53
Time with Lead	23:24	14:10	Bench	25	6	IAWU	32	-1	55

#### Game 15 | Jan. 9, 2024 | No. 16 Auburn 66, Texas A&M 55

Neville Arena | Auburn, Ala.



Official Basketball Box Score - Final Texas A&M at Auburn

25.7% 16.7% 33.3% 14.3% 93.3% 29.0% 15.8% 84.2%

Officials: Don Daily Owen Shortt Michael Roberts

I CAG	Maii - 33		110	coiu. o-	0 (0-2)															
				FG	3P	FT	Re	bοι	ınds	Fo	uls	тр	40	то	ет	Blo	cks	+/-	Shooti	ng By Peri
NO.	Name		Min	M-A	M-A	M-A	OR	DR	TOT	PF	FD	115	AS	10	31	BS	BA	+/-	1 <sup>st</sup> FG%	9-35
10	Wildens Leveque	Т	13:25	1-4	0-0	0-0	1	3	4	3	0	2	0	1	0	1	0	-1	3PT%	2-12
15	Henry Coleman III	F	34:49	7-11	0-0	3-3	2	3	5	1	4	17	0	7	1	0	0	-1	FT%	2-4
2	Hayden Hefner	G	23:09	3-7	1-5	1-2	2	0	2	3	1	8	1	3	0	0	0	2	2 <sup>nd</sup> FG%	9-27
4	Wade Taylor IV	G	36:15	2-16	0-8	4-4	0	3	3	3	3	8	1	2	3	0	0	-5	3PT%	1-7
23	Tyrece Radford	G	33:39	4-13	1-2	5-6	3	4	7	2	3	14	3	3	3	0	2	-6	FT%	14-15
11	Andersson Garcia		30:32	1-4	1-1	3-4	6	7	13	4	3	6	2	2	4	0	2	-16	GM FG%	18-62
0	Jace Carter		17:21	0-3	0-1	0-0	2	3	5	3	0	0	0	0	0	0	1	-18	3PT%	3-19
35	Manny Obaseki		04:32	0-2	0-0	0-0	1	0	1	1	0	0	0	0	0	0	1	-10	FT%	16-19
5	Eli Lawrence		06:18	0-2	0-2	0-0	0	1	1	0	1	0	1	0	0	1	0	0	Dead	Ball Rebou
Tear	n						2	1	3			0		1						
Tota	ıls			18-62	3-19	16-19	19	25	44	20	15	55	8	19	11	2	6	-11		

												T	echn	ical	Fou	ls::N	ONE	
Aubu	rn - 66	Re	cord: 1	3-2 (2-0	0)													
			FG	3P	FT	Re	bοι	ınds	Fo	uls	TP	•	то	СТ	Blo	cks	+/-	ı
NO.	Name	Min	M-A	M-A	M-A	OR	DR	TOT	PF	FD	IP	AS	10	31	BS	BA	+/-	1 <sup>st</sup>
2	Jaylin Williams	F 34:58	8-10	1-2	5-5	1	7	8	2	5	22	3	1	0	0	0	15	ıl
4	Johni Broome	F 28:09	1-4	0-0	8-10	1	6	7	1	6	10	2	2	0	4	0	4	ıl
5	Chris Moore	F 11:02	0-2	0-1	0-0	0	0	0	0	0	0	0	0	0	0	0	2	2 <sup>nd</sup>
1	Aden Holloway (	18:38	2-6	2-6	0-0	0	1	1	1	0	6	1	1	0	0	0	-12	ı
12	Denver Jones (	18:49	0-4	0-3	2-2	0	0	0	2	2	2	1	0	2	0	0	3	ı
10	Chad Baker-Mazara	27:07	1-6	0-3	0-1	2	2	4	4	1	2	1	3	2	2	0	8	GM
31	Chaney Johnson	05:02	0-3	0-1	0-0	1	1	2	3	0	0	0	2	0	0	0	-4	ıl
0	K.D. Johnson	21:11	4-8	2-3	4-6	1	2	3	0	3	14	2	0	2	0	2	8	ıl
3	Tre Donaldson	21:22	1-5	0-3	2-2	0	0	0	0	2	4	6	3	0	0	0	23	_
44	Dylan Cardwell	11:51	3-3	0-0	0-0	1	4	5	2	1	6	2	0	1	0	0	7	i
24	Lior Berman	01:51	0-0	0-0	0-0	0	0	0	0	0	0	0	0	0	0	0	1	1

	Shooti	ng By Pe	riod
1 <sup>st</sup>	FG%	11-30	36.7%
	3PT%	3-13	23.1%
	FT%	5-7	71.4%
2 <sup>nd</sup>	FG%	9-21	42.9%
	3PT%	2-9	22.2%
	FT%	16-19	84.2%
GM	IFG%	20-51	39.2%
	3PT%	5-22	22.7%
	FT%	21-26	80.8%


Techn	ical	Foul	ls::N	ON

	TAM	AUB							
Dimensal least	3 (1 <sup>st</sup> 16:20)	11 (2 <sup>nd</sup> 0:29)	Points from	TAM	AUB	Period by Period Scor			
Biggest lead			Turnovers	9	17		1st	2nd	T
Best Scoring Run	7(1st 16:20)	8(1 <sup>st</sup> 11:07)	Paint	22	28				Ť
Lead Changes	4		Second Chance	10	1	TAM	22	33	5
Times Tied	3		Fast Breaks	3	14	AUB	30	36	6
Time with Lead	08:02	29:19	Bench	6	26	AUB	30	36	0

### - RADIO-TV ROSTER -


# **TEXAS A&M BASKETBALL**











































**PRONUNCIATION GUIDE** WILDENS LEVEQUE WILL-dens lah-VECK (as in heck) Manny OBASEKI Oh-BASS-uh-key (BASS as in GLASS)

**TYRECE Radford** Tie-reese

DALLAS, TEXAS