	2 FINAL FOURS   13 SWEET 16 APPEARANCES   25 NCAA TOURNAMENT APPEARANCES   26 WCC REGULAR SEASON TITLES   21 WCC TOURNAMENT T	ITLE
game <b>24</b>	Gonzaga Bulldogs (17-6, 8-2) at #17/15 Kentucky Wildcats (16-6, 6-4 SEC) rebruary 10   1 p.m. PT   Lexington, Ky.   Rupp Arena <b>TELEVISION:</b> CBS (Brad Nessler, Bill Raftery, and Jay Wright) <b>RADIO:</b> Gonzaga Sports Properties (Tom Hudson and Adam Morrison) <b>SERIES INFO:</b> This is the third all-time meeting between Gonzaga and Kentucky. The series is plit with Kentucky winning the first meeting and the Zags winning last season's matchup.	

FIRST MEETING: The Wildcats beat Gonzaga 80-72 in the 2002 Maui Invitational.

LAST MEETING: Last season, No. 2 Gonzaga beat No. 4 Kentucky in Spokane, 88-72.

GONZAGA	PPG	RPG	APG	17-6	<b>Overall Record</b>	16-6	KENTUCKY	PPG	RPG	APG
Graham Ike	15.0	7.3	0.9	84.7	Points Per Game	89.7	Antonio Reeves	19.7	4.3	1.7
Anton Watson	14.8	7.6	2.7	67.6	Opponent's PPG	78.3	Rob Dillingham	15.5	3.0	4.1
Nolan Hickman	13.0	2.1	2.5	50.7%	FG Percentage	49.2%	Tre Mitchell	12.3	7.6	3.1
Ryan Nembhard	12.4	3.7	5.8	39.4%	<b>Opponent's FG%</b>	42.0%	Reed Sheppard	12.0	4.3	4.2
Braden Huff	10.8	4.2	0.7	33.9%	<b>3PT Percentage</b>	41.1%	D.J. Wagner	12.0	1.9	3.7
LAST 5 GAMES W, 96-64, Portlat L, 62-64, Saint N W, 92-58, LMU ( W, 82-73, Pacific W, 77-72, San Fr	nd (Feb 1ary's ( Jan. 30 ; (Jan.	(Feb. 3 )) 27)		31.5% 69.7% 40.7 32.0 16.0 10.4 7.3	FT Percentage Rebounds Per Gam Opponent Rebs PG Assists Per Game Turnovers Per Gam Steals Per Game	74.6% e 39.0 37.5 18.1 e 9.9 7.8	W, 109-77, L, 92-103, L, 91-94 W, 63-57, J L, 62-79, South	Vander Fennes I, Florid Arkansa	bilt (F see (F la (Ja as (Ja	eb. 3) n. 31) n. 27)
HEAD COACH				3.7	Blocks Per Game	5.9	5.9 HEAD COA			
Mark Few (705-1	41) 25	ith yea	ar	26	NET Ranking	23				

#### THE TIPOFF

- Gonzaga travels to Kentucky for the first time for a matchup with the No. 17 Wildcats Saturday at 1 p.m. PT. This will be the third all-time meeting between the programs, with the series split. Kentucky won the first meeting in the 2002 Maui Invitational, and the Bulldogs won last season's matchup in the Spokane Arena.

- The Bulldogs are coming off a 96-64 win over Portland Wednesday in Spokane. Braden Huff scored 25 points, Anton Watson added 20, Nolan Hickman had 12 points and shot 4 for 6 from beyond the arc and Ryan Nembhard had 10 points and a game-high six assists with no turnovers. GU jumped out to a 19-1 lead and led by 37 late. - The Zags are 12-0 this season when scoring 80 points and 12-0 when shooting 50 percent from the field.

- Gonzaga leads the West Coast Conference in field goal percentage (50.7, 5th in NCAA Div. 1), scoring margin (17.1, 4th in NCAA Div. 1), rebounds per game (40.7, 16th in NCAA Div. 1), and scoring (84.7, 12th NCAA Div. 1) - Ryan Nembhard leads the conference dishing out 5.8 assists per game and assist-to-turnover ratio (2.66).

- Head Coach Mark Few reached the 700 win plateau in his head coaching career at Pepperdine. Few ranks second in NCAA Div. 1 history behind Kentucky's Adolph Rupp (700-136) as the fastest to 700 wins.

- Few currently boasts the best winning percentage among active head coaches at 83.3 percent, which also is the best in NCAA Div. 1 all-time with a minimum of 10 seasons.

- The Bulldogs have won 159 straight games when leading by 10 or more points at halftime.

- Anton Watson moved to No. 2 in program history with 199 steals in his career, trailing only John Stockton.

#### PROBABLE STARTERS (Based on previous

0 NEMBHARD	33 GREGG	11 HICKMAN	13 IKE	22 WATSON
MIN 34.9	MIN 20.9	MIN 34.4	MIN 22.4	MIN 29.7
PPG 12.4	PPG 8.3	PPG 13.0	PPG 15.0	PPG 14.8
FG% 43.3	FG% 50.4	FG% 44.6	FG% 60.4	FG% 60.9
AST 5.78	3FG% 33.9	3FG% 38.1	FT% 76.3	3FG% 44.4
AST/TO 2.66	RPG 5.7	RPG 2.1	RPG 7.3	RPG 7.6
STL 1.13	STL 1.13	AST 2.52	BLK 0.57	STL 1.61

2023-24 SCHEDULE/RESULTS	(H: 10·2; A: 3·2; N:4·2)

	GU	Opp	OLL/IILJOLIJ (N. 10-2, A	I. J*Z, N.4*Z)	
Date	Rank	Rank	Opponent	ту	Time/Result
	EMBER				
3	11/12	·]·	# LEWIS-CLARK STATE	КНО	W, 96-58
10	11/12		YALE	KHQ/ROOT	W, 86-71
14	11/12		EASTERN OREGON	KHQ/ROOT PLUS	W, 123-57
20	11/10	2/2	% vs. Purdue	ESPN2	L, 63-73
21	11/10	- -	% vs. Syracuse	ESPN2	W, 76-57
22	11/10	RV/24	% vs. UCLA	ESPN2	W, 69-65
28	11/10	- -	CSU BAKERSFIELD	KHQ/ROOT PLUS	W, 81-65
DEC	EMBER				
2	11/10	RV/RV	@ vs. USC	ESPN	W, 89-76
5	7/8	- -	ARKANSAS PINE BLUFF	KHQ/ROOT PLUS	W, 111-71
9	7/8	- -	at Washington	ESPN2	L, 73-78
11	10/13	- -	MISSISSIPPI VALLEY ST	KHQ/ROOT PLUS	W, 78-40
15	10/13		& vs. UConn	ESPN2	L, 63-76
20	15/16		JACKSON STATE	KHQ/ROOT	W, 100-76
29	13/16	RV/RV	SAN DIEGO STATE	ESPN2	L, 74-84
JAN	UARY				
4	24/25	·]-	* + PEPPERDINE	KHQ/ROOT PLUS	W, 86-60
6	24/25	- -	* SAN DIEGO	KHQ/ROOT	W, 101-74
11	23/21	·[·	* at Santa Clara	ESPN	L, 76-77
18	RV/RV	·[·	* at Pepperdine	KHQ/ROOT PLUS	W, 86-61
20	RV/RV	·[·	* at San Diego	KHQ/ROOT	W, 105-63
25	RV/RV	RV/-	* SAN FRANCISCO	ESPN2	W, 77-72
27	RV/RV	- -	* at Pacific	KAYU/ROOT	W, 82-73
30	RV/RV	· -	* LOYOLA MARYMOUNT	ESPN	W, 92-58
FEBI	RUARY				
3	RV/RV	RV/RV	* SAINT MARY'S	ESPN	L, 62-64
7	RV/RV	·[·	* PORTLAND	CBS Sports Net	W, XX-XX
10	RV/RV	17/15	at Kentucky	CBS	1 p.m.
15	- -	· -	* at Loyola Marymount	CBS Sports Net	6 p.m.
17	- -	·[·	* PACIFIC	KHQ/ROOT	6 p.m.
22	- -	- -	* at Portland	KHQ/ROOT	6 p.m.
24	- -	- -	* SANTA CLARA	ESPN or ESPN2	7 p.m.
29	- -	- -	*^ at San Francisco	ESPN2	8 p.m.
MAC	RCH				
IVIAL					
2	- -	- -	* at Saint Mary's	ESPN	7 p.m.

Pacific times and HOME GAMES are in all caps

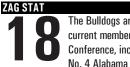
# Exhibition game % Maui Invitational (Honolulu - Stan Sheriff Center) @ Legends of Basketball Las Vegas Invitational (MGM Grand Arena)

& Continental Tire Seattle Tin-Off (Climate Pledne Arena)

\* West Coast Conference game + Game Played at Spokane Arena

Game Played at Chase Cente

! WCC Championships - Las Vegas (Orleans Arena)



The Bulldogs are 18-11 all-time versus current members from the Southeastern Conference, including a 100-90 win over No. 4 Alabama in Birmingham in the last

meeting with the SEC last season on Dec. 17. The Zags have won eight of its last 10 games against current SEC

# opponents.

#### **ON THIS DATE** Feb. 10, 2015

Kyle Wiltjer scored 29 points and made a pair of 3-pointers in a key second half run that helped No. 2 Gonzaga win its 17th straight, 81-70 over San Francisco. Kevin Pangos added 17 points and Byron Wesley had 12 for the Bulldogs, who are off to the best start in school history at 24-1. The game was tied at 38 at halftime. - Gonzaga is 11-7 all-time on Feb. 10



2023-24 PLAYER	RNOTES									
	Ryan Nembhard	PPG	RPG	APG	SPG	BPG	FG%	3FG% FT%	Season Highs:	Points: 22-CSU Bakers. (11/28/23) Rebounds: 7-Arkansas-PB (12/5/23)
	6-0   175   Jr.	23-24 12.4 WCC 12.6	3.7 3.2	5.8 5.9	1.1 1.5	0.0 0.0	43.3 48.9	30.6 73.9 50.0 60.0		Assists: 12-at San Diego (1/20/24) Made 3s: 4-vs. San Diego (1/6/24)
	rora, Ont.   Creighton	CAREER 11.9 22-23 12.1	3.6 4.0	4.9 4.8	1.0 0.7	0.1 0.1	42.3 43.2	33.0 79.0 35.6 87.1	Career Highs:	Points: 30-Baylor (3/19/23) Rebounds: 11- 2x, last at DePaul (3/4/23)
	ciology onounced NIM-hard	23BE 12.3	4.9	4.3	0.8	0.1	45.0	33.3 86.8		Assists: 12-2x, last at USD (1/20/24) Made 3s: 4- 4x, San Diego (1/6/24)
	Steele Venters	PPG	RPG	APG	SPG	BPG	FG%	3FG% FT%	Season Highs:	Points:
	6.7   195   RJr.	23-24 0.0 24WCC 0.0	0.0 0.0	0.0 0.0	0.0 0.0	0.0 0.0	0.0 0.0	0.0 0.0 0.0 0.0		Rebounds: Assists:
	ensburg, Wash.	CAREER 13.5	3.0	1.6	0.7	0.5	45.4	40.3 84.6	Career Highs:	Made 3s: Points: 33- ND State (12/3/22)
ADDRESS OF T	stern Washington	22-23 15.3 23BS 13.0	2.8 3.0	1.5 1.6	0.8 0.6	0.4 0.4	45.7 45.7	37.1 84.5 41.0 87.7		Rebounds: 9- at Idaho State (2)24/22) Assists: 6- Walla Walla (11/15/21) Made 3s: 6- Southern Utah (12/2/21)
	ganizational Leadership Luka Krajnović	PPG	RPG	APG	SPG	BPG	FG%	3FG% FT%	Season Highs:	
	6-5   185   Fr.	23-24 3.7 WCC 4.3	1.8 1.7	0.8 0.3	0.6 0.3	0.0 0.0	50.0 62.5	33.3 70.0 50.0 100		Rebounds: 4-Eastern Ore. (11/14/23) Assists: 3-Arkansas-PB (12/5/23)
	greb, Croatia	CAREER 3.7	1.8	0.3	0.5	0.0	50.0	33.3 70.0	Career Highs:	<u>Made 3s:</u> 1-Eastern Ore. (11/14/23) <u>Points:</u> 7-2x, last ArkPB (12/5/23)
	ort Management									Rebounds: 4-Eastern Ore. (11/14/23) Assists: 3-Arkansas-PB (12/5/23)
	nounced cry-nah-vitch	PPG	RPG	APG	SPG	BPG	FG%	3FG% FT%	Season Highs:	<u>Made 3s:</u> 1-Eastern Ore. (11/14/23) Points: 15-USC (12/2/23)
	Dusty Stromer   6-6   192   Fr.	23-24 5.5	3.9	1.4	0.7	0.5	33.3	32.9 86.2	ooucon mgnor	Rebounds: 8-UCLA (11/22/23) Assists: 5-2x, last at USD (1/20/24)
And the second	erman Oaks, Calif.	WCC 4.2 CAREER 5.5	3.2 3.9	1.2 1.4	0.7 0.7	0.5 0.5	30.8 33.3	33.3 80.0 32.9 86.2	Career Highs:	Made 3s: 4-USC (12/2/23) Points: 15-USC (12/2/23)
	tre Dame									Rebounds: 8-UCLA (11/22/23) Assists: 5-2x, last at USD (1/20/24)
	ychology	DDC	DDC	400	000	DDC	F.C.1/	2500/ 570/	Casaa Uisha	Made 3s: 4-USC (12/2/23)
	Nolan Hickman   6-2   183   Jr.	<b>PPG</b> 23-24 13.0	<b>RPG</b> 1.5	<b>APG</b> 2.5	<b>SPG</b> 1.3	<b>BPG</b> 0.4	<b>FG%</b> 44.6	3FG% FT% 38.1 82.9	Season Highs:	Points: 24-vs. LMU (1/30/24) Rebounds: 5-MVST (12/11/23) Assists: 5-3x, last <u>vs. LMU (1/30/24)</u>
	attle, Wash.	WCC 14.0 CAREER 8.1	2.0 2.0	2.6 2.3	1.6 0.9	0.4 0.3	45.9 43.5	40.9 72.2 35.3 79.3	Career Highs:	Made 3s: 4-2x, last vs. LMU(1/30/24) Points: 24-vs. LMU (1/30/24)
	asatch Academy	22-23 7.7 23WCC 7.6	2.4 2.6	3.1 2.6	1.0 1.0	0.3 0.3	42.0 42.4	35.4 81.3 30.6 70.6	Galeer nights.	Rebounds: 7-Kent State (12/5/22) Assists: 8- Baylor (12/2/22)
	ort Management									Made 3s: 5- vs. Chicago State (3/1/23)
	3 Graham Ike	PPG 23-24 15.0	<b>RPG</b> 7.3	<b>APG</b> 0.9	<b>SPG</b> 0.7	<b>BPG</b> 0.6	<b>FG%</b> 60.4	<b>3FG% FT%</b> 38.5 76.3	Season Highs:	Points: 25-Eastern Ore. (11/14/23) Rebounds: 14-Syracuse (11/21/23) Assists: 3-Eastern Ore. (11/14/23)
	<b>6-9   240   RJr.</b> Irora, Colo.   Wyoming	WCC 15.5 CAREER 16.5	6.2 8.1	0.8 1.1	0.4 0.6	0.7 0.4	61.6 54.7	50.0 80.0 32.0 72.5	• ··· ·	Blocks: 2-2x, last San Diego (1/6/24)
3 Contraction of the local sector of the local	onomics-Arts	21-22 19.5	9.6	1.3	0.7	0.3	51.0	27.3 71.6	Career Highs:	Points: 35-Denver (12/2/21) Rebounds: 18- at San Jose State (2/13/22) Assists: 3-5x, Jast EOU (11/14/23)
pro	nounced Eek-kay	22MW 20.3	10.6	1.2	0.6	0.5	49.0	25.0 74.4		Blocks: 2-4x, last San Diego (1/6/24)
	Pavle Stosic	PPG 23-24 1.0	<b>RPG</b> 0.8	<b>APG</b> 0.2	<b>SPG</b> 0.1	<b>BPG</b> 0.3	FG% 33.3	3FG% FT% 0.0 0.0	Season Highs:	Rebounds: 3-Arkansas-PB (12/5/23)
AND COMPANY	<b>6-9   215   Fr.</b> š, Serbia	WCC 0.0 Career 1.0	0.6 0.8	0.2 0.2	0.2 0.1	0.2 0.3	0.0 33.3	0.0 0.0 0.0 0.0		Assists: 1-2x, last San Diego (1/6/24) Blocks: 2-Eastern Ore. (11/14/23)
A COLORED IN	ort Management	CARLER 1.0	0.0	0.2	0.1	0.0	55.5	0.0 0.0	Season Highs:	Rebounds: 3-Arkansas-PB (12/5/23)
Charles Constant	nounced paw-vlay stow-sitch									<u>Assists:</u> 1-2x, last <u>San Diego (1/6/24)</u> <u>Blocks:</u> 2-Eastern Ore. (11/14/23)
	l Jun Seok Yeo	PPG 23-24 2.7	<b>RPG</b> 1.5	<b>APG</b> 0.3	<b>SPG</b> 0.1	<b>BPG</b> 0.3	<b>FG%</b> 42.9	<b>3FG% FT%</b> 15.0 66.7	Season Highs:	Rebounds: 7-Eastern Or. (11/14/23)
	6-8   215   So.	WCC 1.9	1.1	0.1	0.3	0.1	38.5	0.0 75.0		Assists: 4-Eastern Ore. (11/14/23) Made 3s: 2-MVST (12/11/23)
	oul, Korea   Korea Univ. ort Management	CAREER 2.7	1.5	0.3	0.1	0.3	42.9	15.0 66.7	Season Highs:	Points: 10-Arkansas-PB (12/5/23) Rebounds: 7-Eastern Or. (11/14/23)
	nounced JUNE Suh-k YO									Assists: 4-Eastern Ore. (11/14/23) Made 3s: 2-MVST (12/11/23)
	2 Anton Watson	<b>PPG</b> 23-24 14.8	<b>RPG</b> 7.6	<b>APG</b> 2.7	<b>SPG</b> 1.6	<b>BPG</b> 0.5	<b>FG%</b> 60.9	<b>3FG% FT%</b> 44.4 62.5	Season Highs:	Points: 32-2x, last vs. SCU (1/11/24) Rebounds: 13-2x, CSUB (11/18/23)
F	6-8   228   Gr.	WCC 15.5	7.6	2.9	1.7	0.5	69.2	42.9 62.2		Assists: 6-Jackson St. (12/20/23) Blocks: 1-10x, last vs. LMU (1/30/24)
And the second se	okane, Wash. nzaga Prep	CAREER 9.2 22-23 11.1	5.1 6.2	1.9 2.4	1.4 1.8	0.5 0.7	59.5 60.8	30.4 61.8 33.3 54.8	Career Highs:	Points: 32-2x, last vs. SCU (1/11/24) Rebounds: 13-4x, CSUB (11/81/23)
	ganizational Leadership	23WCC 12.9	6.2	2.4	2.0	0.4	64.8	35.3 54.8		Assists: 8- Pepperdine (12/31/22) Blocks: 3- Northwestern State (12/20/21)
	5 Colby Brooks	PPG	RPG	APG 0.1	SPG	BPG	FG%	3FG% FT%	Season Highs:	Points: 5-at San Diego (1/20/24) Rebounds: 7-Eastern Or. (11/14/23)
F	6·7   215   RJr.	23-24 1.6 WCC 1.4	1.7 1.0	0.1 0.0	0.0 0.0	0.0 0.0	38.5 33.3	50.0 80.0 0.0 100		Assists: 1-Arkansas-PB (12/5/23) Blocks:
	s Angeles, Calif. yola HS	CAREER 2.1 22-23 2.6	1.4 1.0	0.1 0.0	0.1 0.3	0.0 0.0	54.2 72.7	33.3 66.7 50.0 50.0	Career Highs:	Points: 7- Eastern Oregon (12/28/22) Rebounds: 7-Eastern Or. (11/14/23)
And in case of the local division of the loc	mmunication Studies	23WCC 2.5	0.8	0.0	0.3	0.0	80.0	0.0 66.7		Assists: 1-Arkansas-PB (12/5/23) Made 3s: 1- Eastern Oregon (12/28/22)
33	3 Ben Gregg	PPG	RPG	APG	SPG	BPG	FG%	3FG% FT%	Season Highs:	Points: 22-vs. San Diego (1/6/24) Rebounds: 11-at USD (1/20/24)
F	6·10   230   Jr.	23-24 8.3 WCC 9.8	5.7 7.2	1.0 1.7	1.0 1.2	0.6 0.7	50.4 50.0	33.9 77.6 31.1 75.9		Assists: 5:at San Diego (1/20/24) Made 3s: 2:5x, last vs. USF (1/25/24)
the second se	ackamas, Ore. ackamas	CAREER 4.6 22-23 5.1	3.1 3.0	0.6 0.7	0.5 0.5	0.5 0.7	47.9 50.4	34.7 72.7 37.7 76.2	Career Highs:	<u>Points:</u> 22-vs. San Diego (1/6/24) <u>Rebounds:</u> 11-at USD (1/20/24)
All a design of the local data	ort Management	23WCC 5.5	3.2	0.8	0.4	0.7	50.7	33.3 64.7		Assists: 5-at San Diego (1/20/24) Blocks: 3-3x, last vs. LMU (1/30/24)
	Braden Huff	PPG	RPG	APG	SPG	BPG	FG%	3FG% FT%	Season Highs:	Points: 26-at San Diego (1/20/24) Rebounds: 9-2x, Jack. St. (12/20/23)
F	6-10   242   RFr.	23-24 10.8 WCC 11.2	4.2 4.2	0.7 1.0	0.3 0.1	0.6 0.6	61.6 61.7	34.7 45.5 31.8 45.5		<u>Assists:</u> 3-vs. San Diego (1/6/24) <u>Made 3s:</u> 3-Syracuse (11/21/23)
	en Ellyn, III. enbard West	CAREER 10.8	4.2	0.7	0.3	0.6	61.6	34.7 45.5	Season Highs:	Points: 26-at San Diego (1/20/24) Rebounds: 9-2x, Jack. St. (12/20/23)
the second se	declared Business									Assists: 3-vs. San Diego (1/6/24) Made 3s: 3-Syracuse (11/21/23)
51										

2022-23 Preseason Second Team All-BIG EAST ... 2022 Maui Invitational All-Tournament Team . 2022-23 Cousy Point Guard Award Watch List ... 2021-22 Big East Freshman of the Year ... 2021 Paradise Jam All-Tournament Team ... guided Canada to a bronze medal at the FIBA U19 Basketball World Cup in 2021 2022-23 Big Sky MVP ... 2022-23 1st Team All-Big Sky ... 2022-23 Big Sky All-Academic Team ... 2021-22 2nd Team All-Big Sky ... 1,130 caree points ... 31 20-point games ... Averaged 23 points, eight rebounds and five assists per game as a senior in high school ... 1st team 2A All-State selection as a junior avo'd 26 points per game Croatia-Premijer Liga Most Valuable Player of Year and First Team All-League ... played Bosco in the Croatian Premier League, Krajnovic averaged 17.6 points, while shooting 52.7 percent from the field ... led the league with the most total points... 2022 Under-18 Euro Championship A, Krajnovic averaged 13.1 points in seven games for Croatia Led HS to CIF D1 title by averaging 17.3 ppg, 5.4 rpg, 2.2 apg and 1.2 spg a senior ... A repeat selection to the L.A. Times All-Star Team and all-CIFSS open division team ... four-star recruit according to ESPN and 247Sports. He ranks as the 34th top recruit in his class on ESPN 100 ... avg'd 20.2 ppg, 6.6 rpg and 1.4 spg as junior Seven 5+ assist games last season ... played in all 32 as a freshman ... 2021-22 WCC All-Fresh man Team ... 24th-ranked player in the Class of 2021 ... Named a McDonald's All-American and the Utah player of the year by MaxPreps ... averaged 16 points, 3.3 assists and 2.5 rebounds per game as HS senior. Sat out 2022-23 season with injury ... 2022-23 Preseason Mountain West Player of the Year ... 2022-23 First Team All-MW by the media and Second Team by the coaches ... ranked 2nd in MW in scoring and rebounding ... avg'd 11.2 ppg and 5.4 rpg as a freshman in 12 games with seven starts ... 3-star recruit in high school Played with the Serbian Top 18 national team in the European Top 18 Challengers tournament in 2021 ... scored 33 points in 5 games, while grabbing 4.2 rpg ... appeared in 8 games in two Adidas Next Generation tournaments in Italy and Turkey with Zaragoza U18 ... also a member of Casademont Zaragoza in the Champions League. Attended the NBA Global Academy in Australia, graduated from Yongsan High School ... at 2021 FIBA U-19 World Cup in Latvia, Yeo avg'd a tour nament-high 25.6 ppg, and 10.6 rpg which was 2nd in the event ... helped Korea's senior national team qualify for the FIBA Asia Cup 2021 avg'd 12.3 ppg and 4 rpg with national team 2022-23 Honorable Mention All-WCC ... 2nd in WCC at 66.0 2pt% ... Finished fifth in the WCC for steals per game at 1.3 and totaled 40 steals ... played in all 32 games as sophomore, making 17 starts ... appeared in 15 games as a freshman ... ranked 46th on 247 Sports and was a four-star recruit of Spokane's Gonzaga Prep Appeared in 8 games last season, a total of 22 minutes ... In high school avg'd 16 ppg and 8 rpg as a senior ... named All-Mission League Second Team as a senior ... was a first team selection to the All-Tournament team in three different tournaments ... avg'd 10 ppg and 5 rpg as a junior .. AAU basketball with BTI Elite. Appeared in 17 games in 2021-22 ... graduated early, joined Zags as a freshman in 2020-21 ... Played in 18 games for GU in 2020-21 ... No. 29 recruit in ESPN's top 100 in 2020-21 ... as HS junior Oregon Gatorade Player of the Year, after averaging 21.1 points, 9.3 rebounds and 3.3 assists per game

Redshirted last season ... Four-star recruit according to ESPN and 247Sports .... Named Mr Basketball in Illinois as senior ... averaged 16.4 points, 5.7 rebounds, 3.2 assists and 1.3 steals while shooting 61% from the field as a senior ... led Glenbard West to the Illinois 4A title ... 17.5 ppg, 6.5 rpg, 2.8 apg and 1.5 blocks as a junior

# GENERAL

Location	Spokane, Wash.
Founded	
Total Enrollment	7,253
Undergraduate	5,093
Master's Students	1,407
Doctoral Students	255
Law Students	498
Campus Size	152 acres
Nickname	Bulldogs
Colors	Navy and white
Conference	West Coast (WCC)

# **ADMINISTRATION**

President	.Dr. Thayne M. McCulloh
Alma Mater	Gonzaga '89
Athletic Director	Chris Standiford
Alma Mater	Gonzaga '91
Athletic Phone	(509) 313-4202
Ticket Office Phone	(509) 313-6000

# **SPORTS INFORMATION**

Asst. AD/Communications (M	BB) Barrett Henderson
Office Phone	(509) 313-4288
Cell Phone	(541) 805-5687
Email	hendersonb@gonzaga.edu
SID Mailing Address	
	Gonzaga Athletics
	502 E. Boone Ave.
	.Spokane, WA 99258-0066
Web Site	www.GoZags.com
Twitter	@ZagMBB
Instagram	@ZagMBB
Facebook	/ZagMBB

# **RADIO INFORMATION**

Gonzaga Sports Properties

Contact	Mark Livingston
Address	
	Gonzaga Athletics
	502 E. Boone Ave.
	Spokane, WA 99258-0066
Phone	(509) 313-5729
Play-by-Play Announcer	Tom Hudson
Email	tomhudson@icloud.com
Analyst	Adam Morrison

# McCARTHEY ATHLETIC CENTER

Year Opened	
Capacity	6,000
Consecutive sellouts	294 (11/19/04-present)
Straight sellouts overall	316 (since 11/8/01)
Record	
Undefeated seasons (last)	7 (2021-22)
Conference Record	147-8 (.947)
Undefeated seasons (last)	12 (2021-22)

# 2023-24 ROSTER NUMERICAL ROSTER

1401						
No.	Name	Pos.	Ht.	Wt.	Yr.	Hometown/High School/College
0	Ryan Nembhard	G	6-0	175	JR	Aurora, ON/Montverde/Creighton
2	Steele Venters	G	6-7	195	RJR	Ellensburg, WA/Ellensburg/Eastern Washington
3	Luka Krajnović	G	6-5	185	FR	Zagreb, Croatia
4	Dusty Stromer	G	6-6	192	FR	Sherman Oaks, CA/Notre Dame
10	Joaquim ArauzMoore	G	6-1	170	FR	Ross, CA/Branson
11	Nolan Hickman	G	6-2	183	JR	Seattle, WA/Wasatch Academy
13	Graham Ike	F	6-9	240	RJR	Aurora, CO/Overland/Wyoming
14	Pavle Stosic	F	6-9	215	FR	Niš, Serbia
15	Joe Few	G	6-0	170	RSO	Spokane, WA/Gonzaga Prep
21	Jun Seok Yeo	F	6-8	215	SO	Seoul, South Korea/NBA Global Academy/Yongsan/Korea U.
22	Anton Watson	F	6-8	228	GR	Spokane, WA/Gonzaga Prep
25	Colby Brooks	F	6-7	215	RJR	Los Angeles, CA/Loyola
33	Ben Gregg	F	6-10	230	JR	Clackamas, OR/Clackamas
34	Braden Huff	F	6-10	242	RFR	Glen Ellyn, IL/Glenbard West
	HABETICAL ROST	_				
<u>No.</u>	Name	Pos.	Ht.	Wt.	Yr.	Hometown/High School/College
10	Joaquim ArauzMoore		6-1	170	FR	Ross, CA/Branson
25	Colby Brooks	F	6-7	215	RJR	Los Angeles, CA/Loyola
15	Joe Few	G	6-0	170	RSO	Spokane, WA/Gonzaga Prep
33	Ben Gregg	F	6-10	230	JR	Clackamas, OR/Clackamas
11	Nolan Hickman					
34	Notali Hickillali	G	6-2	183	JR	Seattle, WA/Wasatch Academy
	Braden Huff	G F	6-2 6-10	183 242	JR RFR	Seattle, WA/Wasatch Academy Glen Ellyn, IL/Glenbard West
13						-
13 3	Braden Huff	F	6-10	242	RFR	Glen Ellyn, IL/Glenbard West
	Braden Huff Graham Ike	F F	6-10 6-9	242 240	RFR RJR	Glen Ellyn, IL/Glenbard West Aurora, CO/Overland/Wyoming
3	Braden Huff Graham Ike Luka Krajnović	F F G	6-10 6-9 6-5	242 240 185	RFR RJR FR	Glen Ellyn, IL/Glenbard West Aurora, CO/Overland/Wyoming Zagreb, Croatia
3 0	Braden Huff Graham Ike Luka Krajnović Ryan Nembhard	F F G G	6-10 6-9 6-5 6-0	242 240 185 175	RFR RJR FR JR	Glen Ellyn, IL/Glenbard West Aurora, CO/Overland/Wyoming Zagreb, Croatia Aurora, ON/Montverde/Creighton
3 0 14	Braden Huff Graham Ike Luka Krajnović Ryan Nembhard Pavle Stosic	F F G G F	6-10 6-9 6-5 6-0 6-9	242 240 185 175 215	RFR RJR FR JR FR	Glen Ellyn, IL/Glenbard West Aurora, CO/Overland/Wyoming Zagreb, Croatia Aurora, ON/Montverde/Creighton Niš, Serbia
3 0 14 4	Braden Huff Graham Ike Luka Krajnović Ryan Nembhard Pavle Stosic Dusty Stromer	F F G F G	6-10 6-9 6-5 6-0 6-9 6-6	242 240 185 175 215 192	RFR RJR FR JR FR FR	Glen Ellyn, IL/Glenbard West Aurora, CO/Overland/Wyoming Zagreb, Croatia Aurora, ON/Montverde/Creighton Niš, Serbia Sherman Oaks, CA/Notre Dame
3 0 14 4 2	Braden Huff Graham Ike Luka Krajnović Ryan Nembhard Pavle Stosic Dusty Stromer Steele Venters	F G G F G	6-10 6-9 6-5 6-0 6-9 6-6 6-7	242 240 185 175 215 192 195	RFR RJR FR JR FR FR RJR	Glen Ellyn, IL/Glenbard West Aurora, CO/Overland/Wyoming Zagreb, Croatia Aurora, ON/Montverde/Creighton Niš, Serbia Sherman Oaks, CA/Notre Dame Ellensburg, WA/Ellensburg/Eastern Washington

# **COACHING STAFF**

Head Coach: Mark Few (25th Season), Oregon, 1987 Assistant Coach: Brian Michaelson (11th Season), Gonzaga, 2005 Assistant Coach: R-Jay Barsh (First Season) Puget Sound, 2007 Assistant Coach: Stephen Gentry (Third Season), Gonzaga, 2006 Assistant Coach: Zach Norvell Jr. (First Season), Gonzaga, 2023 Assistant Coach - Director of Operations: Jorge Sanz (Sixth Season), Florida Atlantic, 2011 Video Coordinator: Kurt Baumbauer (Second Season), Gonzaga, 2017 Strength and Conditioning: Travis Knight (18th Season), Gonzaga, 2000 Athletic Trainer: Josh Therrien (Eighth Season), Washington State, 2007

# **PRONUNCIATION GUIDE**

Gonzaga: Gone-ZAG-uh (Zag rhymes with "bag") Graham IKE: Eek-kay Luka KRAJNOVIC: cry-nah-vitch

# **BREAKDOWN BY LOCATION**

Washington (4): Few, Hickman, Venters, Watson California (3): ArauzMoore, Brooks, Stromer Colorado (1): Ike Illinois (1): Huff Oregon (1): Gregg

**BREAKDOWN BY CLASS** 

Graduate (1): Watson Junior (6): Brooks, Gregg, Hickman, Ike, Nembhard, Venters JUN SEOK YEO: JUNE Suh-k YO PAVLE STOSIC: paw-vlay stow-sitch

Ontario (1): Nembhard Croatia (1): Krajnović Serbia (1): Stosic South Korea (1): Yeo

Sophomore (2): Few, Yeo Freshman (5): ArauzMoore, Huff, Krajnović, Stosic, Stromer





# HEAD COACH - MARK FEW



## NOTES

Gonzaga University head coach Mark Few has established himself as one of the most successful coaches in NCAA Division I basketball annals in his 24 seasons at the helm, and in the process has made Bulldog basketball a household name across the country. He served as an assistant coach at GU for 10 seasons prior to take the reins of the program. Few has put together one of the most dominating runs in NCAA history, especially in the West Coast Conference. The Zags have won or shared 22 regular season league titles in his 24 seasons (all but the 1999-2000 and 2011-12 season) and taken home the conference tournament championship 19 times. The Bulldogs won or shared 11 straight West Coast Conference regular-season titles from 2000-11 and from 2012-23, which are the third-best streaks all-time in the NCAA Division I ranks behind UCLA's 13 Pac-10 Conference titles from 1967-79 and Kansas's 14 Big 12 Conference titles from 2005-18. Few led Gonzaga to the national championship game in the program's first-ever Final Four in 2017, and again in the second Final Four in 2021. Under Few, GU has appeared in five Elite Eight appearances (2015, 2017, 2019, 2021 and 2023) and 12 Sweet 16 appearances (2000, '01, '06, '09, '15, '16, '17, '18, '19, '21, '22, '23). He has coached 21 All-Americans, nine Academic All-Americans, 98 all-conference selections, 17 WCC Players of the Year, 10 league newcomers of the year and nine league defenders of the year. Few has also cultivated NBA talent, including current NBA players in Domantas Sabonis, Kelly Olynyk, Zach Collins, Rui Hachimura, Brandon Clarke, Jalen Suggs, Corey Kispert, Chet Holmgren, Andrew Nembhard, Julian Strawther and Filip Petrusev. He also helped recruit and develop Dan Dickau, Richie Frahm, Adam Morrison, Jeremy Pargo, Elias Harris, Austin Daye, Rob Sacre, Ronny Turiaf, Kevin Pangos, Killian Tillie and Joel Ayayi, all NBA players. Morrison was the highest-drafted player in GU history when he was taken No. 3 overall by the Charlotte Bobcats in 2006, but Holmgren was taken second overall by the Oklahoma City Thunder in the 2022 draft.

Entering the 2023-24 Season, Few:

Is the winningest active coach by percentage at .836 (688-135)

Ranks second in winning percentage after 21 seasons at .828 (599-124), second after 22 seasons at .834 (630-125) and second after 23 seasons at .836 (657-129).

• Is in the Top 15 among active Division I coaches for most 20-win seasons with 24, never having won less than 20 games in a season ... Is first for most consecutive 20-win seasons for active coaches with 24

In December 2021, Few was named as an assistant coach for the USA men's national team. The coaching staff for the 2022-24 USA Basketball Men's National Team was announced when USA Basketball Men's National Team managing director Grant Hill officially named eight-time NBA championship Golden State Warriors head coach Steve Kerr to lead the USA Men's National Team. Additionally, Few, Miami Heat head mentor Erik Spoelstra and Los Angeles Clippers head coach Tyron Lue will complete the 2022-24 USA National Team coaching staff as assistant coaches. As an assistant coach, Few will help lead the USA National Team in 2022-24, which will include all USA Men's National Team training camps, the 2023 FIBA World Cup that was held in the Philippines, Japan, and Indonesia, and the 2024 Summer Olympic Games that are scheduled for July 26-Aug. 11 in Paris, France. Few was an assistant coach to the Team USA Select Team at the USA Basketball Men's National Team Training Camp in Las Vegas in 2021. Few served as an assistant coach with the 2019 Select Team and was one of nine assistants at the national team's 2018 minicamp in Las Vegas. He was the head coach for the United States team that took third place at the 2015 Pan American Games, and he was an assistant coach when the U.S. won a gold medal at the 2012 FIBA Americas U18 Tournament.

For all that Few has accomplished on the court, his achievements off of it are equally impressive. In 2002, Mark and his wife Marcy initiated the Spokane branch of Coaches vs Cancer. The Few's annual event would become the largest Coaches vs Cancer fundraiser across the country. Quietly and without fanfare, Few has created a culture of giving at Gonzaga. In 2007, Gonzaga began hosting the Ronald McDonald House Charities Classic. For six seasons, these annual games helped raise over \$750,000 for Spokane's Ronald McDonald House. Building on their success with Coaches vs Cancer, the Fews and others in the Spokane region launched the Community Cancer Fund in 2014 to keep more money in the local market while devoting more resources to cancer patients, their families and the local organizations that serve them. In the last six years, the Community Cancer Fund has raised over 17 million dollars bringing the total raised over 18 years between the organizations to well over 25 million dollars. Among the highlights, the charity established a 3-million-dollar endowment to fund Camp Good Times, a week-long summer camp for kids with cancer.

And this year, the Community Cancer Fund worked to increase lodging options for cancer patients and their families traveling to the region for treatment, which included the completion and opening of a 5-million-dollar Hospitality Center at Kootenai Health and a campus expansion of Spokane's Ronald McDonald House.

	Ove	erall	Conf.		WCC	
Year	W	L	W	L	Finish	Post-Season
2024	17	6	7	2		
2023	31	6	14	2	T-1st	NCAA Elite Eight
2022	28	4	13	1	1st	NCAA Sweet 16
2021	31	1	15	0	1st	NCAA Runner-Up
2020	31	2	15	1	1st	NCAA Canceled
2019	33	4	16	0	1st	NCAA Elite Eight
2018	32	5	17	1	1st	NCAA Sweet 16
2017	37	2	17	1	1st	NCAA Runner-Up
2016	28	8	15	3	T-1st	NCAA Sweet 16
2015	35	3	17	1	1st	NCAA Elite Eight
2014	29	7	15	3	1st	NCAA 3rd Round
2013	32	3	16	0	1st	NCAA 3rd Round
2012	26	7	13	3	2nd	NCAA 3rd Round
2011	25	10	11	3	T-1st	NCAA 3rd Round
2010	27	7	12	2	1st	NCAA 2nd Round
2009	28	6	14	0	1st	NCAA Sweet 16
2008	25	8	13	1	1st	NCAA 1st Round
2007	23	11	11	3	1st	NCAA 1st Round
2006	29	4	14	0	1st	NCAA Sweet 16
2005	26	5	12	2	1st	NCAA 2nd Round
2004	28	3	14	0	1st	NCAA 2nd Round
2003	24	9	12	2	1st	NCAA 2nd Round
2002	29	4	13	1	1st	NCAA 1st Round
2001	26	7	13	1	1st	NCAA Sweet 16
2000	26	9	11	3	2nd	NCAA Sweet 16

#### TOTAL 705 141 337 36

#### ASSISTANT COACH

HEAD COACH

	Ove	erall	Con	ıf.	WCC	
Year	W	L	W	L	Finish	Post-Season
1999	28	7	12	2	1st	NCAA Elite Eight
1998	24	10	10	4	1st	NIT - 2nd Round
1997	15	12	8	6	T-4th	
1996	21	9	10	4	T-1st	NIT
1995	21	9	7	7	4th	NCAA
1994	22	8	12	2	1st	NIT 2nd Round
1993	19	9	10	4	2nd	
1992	20	10	8	6	3rd	
GRADU	ATE	ASSI	STAI	NT C	OACH	
Overall		Con	ıf.	WCC		
Year	W	L	W	L	Finish	Post-Season
1991	14	14	5	9	4th	
1990	8	20	3	11	8th	

WCC Regular-Season Titles (25) 2013-23; 2001-11; 1998-99; 1996; 1994 WCC Tournament Titles (21) 2020-23; 2013-18; 2009-11; 2004-07; 1999-02;95 WCC Tournament Championship Games (28) 1998-2023; 1995-96; 1992 NCAA Tournament Appearances (24) 1999-2023; 1995 NIT Appearances (3) 1998, 1996, 1994





# **ABOUT THE WILDCATS**

- After a pair of home losses, Kentucky cruised to a 109-77 win at Vanderbilt in its last outing. The Wildcats finished 55.4 percent from the field and made 15 threes. Six Wildcats scored in double-digits led by Antonio Reeves' 24 points with six three-pointers. Rob Dillingham made four threes and had 20 points with nine assists. Aaron Bradshaw grabbed seven rebounds. - Kentucky boasts the nation's top scoring offense at 89.7 points per game, and is No. 1 in three-point percentage at 41.1. The Wildcats made 10.2 shots from behind-the-arc per game which is 12th in the country. - Kentucky is also fourth in NCAA Div. 1 in assist-to-turnover ratio (1.83) and seventh in blocks per game (6.0) and fastbreak points per game (16.45). - Reeves is third in the SEC averaging 19.7 points per game, and is seventh in the nation shooting 44.4 percent from three-point range.

- Reed Sheppard is ninth in the country averaging 2.41 steals per game. He adds 12 points per game and a team-best 4.18 assists.

- Dillingham chips in 15.5 points per outing.

- Tre Mitchell grabs a team-high 7.6 rebounds per game, and scores 12.3 points per game.

#### **SERIES INFO**

 The third all-time meeting between GU and Kentucky.
 Last season, No. 2 Gonzaga beat No. 4 Kentucky in Spokane, 88-72. Rasir Bolton scored 24 points, Drew Timme added 22, and Julian Strawther had 20 points and 14 rebounds. Anton Watson had 10 points and 10 rebounds and spent the evening guarding reigning player of the year Oscar Tshiebwe.

In the first matchup, the Wildcats beat Gonzaga 80-72 in the 2002 Maui Invitational. Kentucky was ranked 15th and the Zags were No. 20. Blake Stepp scored a game-high 24 points with five three-pointers to lead GU.
The Bulldogs are 18-11 all-time versus current members from the Southeastern Conference, including a 100-90 win over No. 4 Alabama in Birmingham in the last meeting with the SEC last season on Dec. 17.
Gonzaga has won eight of its last 10 games against current SEC opponents.

#### **UP NEXT**

 The 103rd all-time meeting between GU and Loyola Marymount. GU has a 80-22 advantage in the series.
 GU has won 31 of the last 33 meetings.

The Bulldogs are 48-4 against LMU under Mark Few.
 In the matchup earlier this season in Spokane on Jan.
 30, Nolan Hickman scored a career-high 24 points and Gonzaga rolled to a 92-58 victory over Loyola Marymount. Five Zags finished in double-digit scoring. The Bulldogs led 45-29 at halftime and scored the first 12 points and 23 of the first 25 in the second half to blow open the game.

Gonzaga is 30-14 all-time at LMU and has won 11 straight in Los Angeles. The Lions' last home win in the series came on Feb. 18, 2010, 74-66, in Los Angeles.
In the last season's meeting in Los Angeles, No. 13 Gonzaga avenged an earlier loss to Loyola Marymount with a 108-65 rout in L.A. Six players scored in double figures for the Bulldogs as they led the entire game and opened a 51-point advantage less than six minutes into the second half. According to STATS Perform, it was the largest road win by a Div. I team in the last 40 years against a team they had lost to at home earlier

in the season. Anton Watson scored 16, while Nolan Hickman had 11 points.

- Gonzaga is 41-7 at home against the Lions.

- The Zags won the first all-time meeting between the programs, 75-71, in Spokane in 1953.

# **MILESTONE WATCH**

- Anton Watson is 13 points from passing Gary Bell Jr. (1,291) for 27th on the program's all-time scoring list.

- Watson is one steal from 200 in his career.

- Watson has played 139 games at GU, which is sixth in program history. Kevin Pangos is fifth at 142 games. Josh Perkins owns the record at 153.

- Watson is 122-17 (87.7) in his career appearances, his 122 wins rank sixth all-time at GU, tied with Kevin Pangos and Kyle Dranginis. Corey Kispert and Silas Melson are tied for third at 126, and Przemek Karnowski owns the record at 137.

#### WHERE WE RANK

- GU is fifth in the nation in field goal percentage (50.7) and 14th in field goal percentage defense (39.4).

- The Zags lead the WCC in scoring offense (84.7), which also ranks 12th in the nation. GU is fourth in the country in scoring margin at 17.1, which tops the conference.

- Gonzaga is 13th in the country in rebound margin (8.7), and 17th averaging 40.70 rebounds per game.

- The Bulldogs' 1.54 assist-to-turnover ratio also tops the West Coast Conference.

- Ryan Nembhard tops the WCC in assists per game (5.8), which also ranks 26th in the country. He also leads the WCC in assist-to-turnover ratio (2.66).

#### **DIALING FROM DEEP**

- Gonzaga made a season-high 15 three-pointers in the win over Portland. The Zags were 15-of-33 (45.5 percent) from behind-the-arc.

- Seven Bulldogs made a three, led by Nolan Hickman's 4-for-6 shooting from deep.

- GU is 15-0 this season when shooting 30 percent from behind-the-perimeter.

- The Zags are shooting 38.4 percent from three-point range in their wins and 20 percent in the losses.

- Gonzaga is 14-1 when making six or more threes in a game, with the loss being against Purdue (6-32).

#### THE TAMING OF THE LIONS

Gonzaga cruised to a 92-58 win over LMU in Spokane.
The Zags shot 66.7 percent (16-24) from the field in the first half and finished at 59 percent.

 The Bulldogs led 45.29 at halftime and scored the first 12 points and 23 of the first 25 in the second half.

Gonzaga finished with a season-low five turnovers to 19 assists. The Bulldogs forced 20 LMU turnovers and had 12 steals. The Zags had a season-high nine blocks.
GU outscored the Lions 56-16 in the paint.

# **GOLDEN GRAHAM**

- Graham Ike has scored 20 or more points in four of the last seven games and has a team-high eight 20-point games.

 He is averaging 15.0 points per conference game, which ranks sixth in the West Coast Conference.
 The junior is shooting 60.4 percent from the field,

which ranks third in the conference.

# IKE NAMED TO MALONE AWARD TOP TEN

- Graham Ike was named one of the 10 candidates for the 2024 Karl Malone Power Forward of the Year Award.

- Named after Class of 2010 Hall of Famer and two-time NBA Most Valuable Player Karl Malone, the annual honor in its ninth year recognizes the top power forwards in Division I men's college basketball. A national committee of top college basketball personnel determined the watch list of 20 candidates in November, which has now been narrowed to 10.

#### WATSON NAMED TO ERVING AWARD TOP TEN

 Anton Watson was named one of the 10 candidates for the 2024 Julius Erving Small Forward of the Year Award.

 Named after Class of 1993 Hall of Famer and 16-year professional basketball player Julius Erving, the annual honor in its 10th year recognizes the top small forwards in Division I men's college basketball. A national committee of top college basketball personnel determined the watch list of 20 candidates in November, which has now been narrowed to 10.

#### **BALANCING ACT**

- Five Zags have finished in double-digit scoring in four of the last six games.

- In the win over USC, six Bulldogs scored in double-figures, and Anton Watson had nine points.

- GU had at least three double-digit scorers in 22 of its first 23 games of the season, with five double-digit scorers in six of the games, and three outings with six double-digit scorers.

#### **KEEPING IT 1000**

- Ryan Nembhard reached the 1,000-point plateau in his collegiate career in the win at Pacific.

- The junior needed nine points and scored 12.
- Nembhard joins, Anton Watson (1,279) and Graham Ike
- (1,122) as the third Zag to have 1,000 career points.
- Nolan Hickman sits at 747 points in his career.

# **CAPTAIN AMERICA**

Gonzaga Head Coach Mark Few will be an assistant on Team USA at this summer's Olympics in Paris.
He served as an assistant coach for the USA National Team this past summer and helped guide Team USA to the semifinals at the FIBA World Cup in Manila, Philippines.

Few was named on the coaching staff for the 2023
 FIBA World Cup and the 2024 Olympics last February.
 He is on a staff that includes USA Head Coach and
 Golden State Warriors Head Coach Steve Kerr, Miami
 Heat Head Coach Erik Spoelstra and Clippers Head
 Coach Tyronn Lue.

Few was an assistant coach at the 2018 USA National Team minicamp, he was named an assistant coach for the 2019 USA Men's Select Team, a team that helped prepare the USA World Cup Team prior to playing in China. He returned in 2021 as an assistant coach for the USA Men's Select Team to help prepare the gold medalist U.S. Olympic Team prior to playing in Tokyo.
Few served as head coach of the 2015 U.S. Pan American Men's Basketball Team, a squad composed of collegiate players, and led the team to a bronze medal, and he also was an assistant coach for the gold medalist 2012 USA U18 National Team and a court coach



#### BEST WINNING PERCENTAGE SINCE 2010-11

	W	L	Pct.	
1. <i>Gonzaga</i>	398	62	.865	
2. Kansas	382	89	.811	
3. Duke	361	98	.786	
4. Arizona	347	105	.768	
5. Kentucky	352	110	.762	

#### **BEST WINNING PERCENTAGE LAST TEN SEASONS**

	W	L	Pct.
1. Gonzaga	347	45	.885
2. Kansas	315	79	.799
3. Villanova	300	84	.781
4. Duke	302	86	.778
5 Arizona	294	85	776

#### BEST WINNING PERCENTAGE LAST FIVE SEASONS

	W	L	Pct.
1. Gonzaga	154	17	.901
2. Houston	149	26	.851
3. Kansas	137	36	.792
4. San Diego State	129	36	.782
5. Liberty	131	37	.780

#### BEST WINNING PERCENTAGE LAST THREE SEASONS

	W	L	Pct.
1. Gonzaga	90	11	.891
2. Houston	93	14	.869
3. Arizona	78	20	.796
4. Baylor	78	20	.796
5. San Diego State	78	21	.788

#### **BEST HOME PERCENTAGE LAST FIVE SEASONS**

	W	L	Pct.
1. Gonzaga	77	1	.987
2. Kansas	75	4	.949
3. Liberty	78	5	.94
4. S Dakota State	62	4	.939
5. Houston	80	6	.930

#### BEST TRUE ROAD PERCENTAGE SINCE 2010-11

	W	L	Pct.
1. Gonzaga	107	22	.829
2. Wichita State	102	39	.723
3. Saint Mary's	89	42	.679
4. Kansas	90	48	.652
5. Belmont	126	72	.636

#### **BEST ROAD PERCENTAGE LAST FIVE SEASONS**

	W	L	Pct.
1. Gonzaga	38	5	.884
2. Houston	39	13	.750
3. Vermont	46	19	.708
4. Belmont	50	22	.694
5. San Diego State	34	16	.680

#### **BEST FIELD GOAL PERCENTAGE SINCE 2010-11**

	FGM	FGA	Pct.
1. Gonzaga	13594	26814	0.507
2. Belmont	12056	24955	0.483
3. Kansas	13049	27320	0.478
4. Bellarmine	2290	4796	0.477
5. Creighton	12254	25733	0.476

#### BEST FIELD GOAL PERCENTAGE LAST FIVE SEASONS

	FGM	FGA	Pct.	
1. Gonzaga	5537	10525	0.526	
2. South Dakota State	4443	9015	0.493	
3. Dayton	4133	8420	0.491	
4. Loyola (IL)	4050	8350	0.485	
5. Belmont	4777	9859	0.485	

#### MOST POINTS PER GAME LAST FIVE SEASONS

	Points	Avg.	
1. Gonzaga	15016	87.8	
2. lowa	13382	80.6	
3. Alabama	13269	78.9	

#### MOST POINTS PER GAME LAST THREE SEASONS

8232

82.3

	Wins	Seasons	
1. Gonzaga	8888	88.0	
2. Alabama	8279	80.4	

# for the 2009 USA Men's U19 World Cup/World University Games Team training camp.

### **STREAKS VERSUS THE WCC**

 Here's a look at the current streaks over league foes, with GU's last loss versus the opponent at home and on the road. The numbers in parenthesis represents the Zags' win streaks at home and on the road.

WCC Opponent	Wins	Last Road Loss	Last Home Loss
100 opponent	11110	Eust Houu Euss	Eust Home Euss

47	2002 (21)	1998 (26)
28	2012 (10)	1989 (34)
19	1976 (9)	(7)
17	2014 (8)	2003 (18)
18	2014 (8)	2000 (24)
2	2010 (11)	2023 (1)
-	2024 (-)	2007 (16)
-	2023 (-)	2018 (-)
	28 19 17 18 2	28         2012 (10)           19         1976 (9)           17         2014 (8)           18         2014 (8)           2         2010 (11)           -         2024 (-)

## MORE IMPRESSIVE WCC STATS

- Since the 2016-17 season, the Zags have won 115 out of their last 123 West Coast Conference regular season games. Including the WCC Tournament, GU is 130-9 over that span.

- The Bulldogs have won 73 of their last 79 games against conference competition dating back to the 2019-20 season.

# THERE'S NO PLACE LIKE HOME

- Since the McCarthey Athletic Center opened in 2004, Gonzaga boasts a 276-18 record at home.

- The Zags' 93.9 winning percentage at home since 2004-05 ranks second in the nation.

- GU has sold out every game since the 6,000-seat McCarthey Athletic Center opened, a streak of 294 games.

# LIFE ON THE ROAD

- Since the 2016-17 season, Gonzaga is a national best 61-8 (88.4) in true road games. Saint Mary's has the next best true road win percentage at 72.9 (51-19).

- Since the 2007-08 season, the Zags are 132-31 in true road games. GU's 81.9-win pct. in true road games is best in the nation. - Since the 2005-06 season, Gonzaga is 263-77 in road or neutral games. The Zags' 77.6-win percentage in road or neutral games tops the nation over that span.

#### **BIG NIGHT FOR BEN**

- Gonzaga's Ben Gregg had career-highs of 22 points, four steals and two assists in a career-high 25 minutes in the win over San Diego in Spokane.

- Gregg went 8-for-15 from the field, 2-of-6 from three, and made all four of his free-throws.

#### **TRIPLE THE DOUBLE-DOUBLES**

- Three Zags finished with double-doubles in the win at San Diego. Ben Gregg finished with 15 points and 11 rebounds, Anton Watson had 12 points and 10 rebounds, and Ryan Nembhard scored 12 points and dished out 12 assists.

- It was the first time GU had three double-doubles in the same game since 2018 at Creighton. Brandon Clarke (27 pts, 10 rbs), Rui Hachimura (22 pts, 11 rbs), and Josh Perkins (13 pts, 13 asts) all had double-doubles in the win in Omaha.

# **B HUFF B TOUGH**

- Braden Huff racked up a career-high 26 points on 12-of-17

shooting from the field in the win at San Diego.

- It was the most by a Gonzaga freshman since Jalen Suggs scored 27 points against Iowa in 2020.

#### FANTASTIC FINISH IN MALIBU

# HISTORY

First Season1908
All-time Record 1,806-1,115 (.617)
NCAA Tournament Appearances25
Record44-24
Last (Round) 2023 (Elite Eight)
Consecutive
NCAA Sweet 16 Appearances (last) 13 (2023)
NCAA Elite Eight Appearances (last)6 (2023)
NCAA Final Four Appearances (last)2 (2021)
NIT Appearances (last)3 (1998)
WCC Championships (last) 26 (2023)
WCC Tournament titles (last) 21 (2023)

# **TEAM INFORMATION**

2022-23 Record	
Home	15-1
Away	7-2
Neutral	
WCC Record	
Home	7-1
Away	7-1
Finish	
Tournament	Champions
NCAA Tournament	Elite Eight
Associated Press Final Ranking	9
USA Today Final Ranking	
Starters Returning/Lost	
Letterwinners Returning/Lost	
Points/Rebounds Returning	

# **COACHES AND STAFF**

Head Coach	
Alma Mater	- 0
Record at Gonzaga	
Overall Record	
Assistant Coach	
Alma Mater	Gonzaga '05
Season on staff	
Assistant Coach	R-Jay Barsh
Alma Mater	Puget Sound '07
Season on staff	First
Assistant Coach	Stephen Gentry
Alma Mater	Gonzaga '06
Season on staff	Third
Assistant Coach	Zach Norvell Jr.
Alma Mater	Gonzaga '23
Season on staff	First
Assistant Coach - Director of Operation	ns Jorge Sanz
Alma Mater F	
Season on staff	Sixth
Video Coordinator	Kurt Baumbauer
Alma Mater	
Season on staff	
Strength and Conditioning Coach	
Alma Mater	
Season on staff	0
Athletic Trainer	
Administrative Assistant	
Academic Support Services	
Creative Director - Recruiting	



3. Iowa



Associated Press Top 25			
(Fel	o. 5)	REC	PTS
1	UConn (45)	20-2	1509
2	Purdue (16)	21-2	1479
3	North Carolina	18-4	1352
4	Kansas	18-4	1322
5	Houston	19-3	1273
6	Tennessee	16-5	1211
7	Marquette	17-5	1173
8	Arizona	17-5	1077
9	Duke	16-5	924
10	Illinois	17-5	893
11	Wisconsin	16-6	838
12	Auburn	18-4	818
13	Baylor	16-5	730
14	lowa State	16-5	700
15	South Carolina	19-3	564
16	Alabama	16-6	520
17	Kentucky	15-6	513
18	Dayton	18-3	493
19	Creighton	16-6	484
20	Florida Atlantic	18-4	431
	BYU	16-5	425
	Utah State	19-3	286
-	Texas Tech	16-5	156
24	San Diego State	17-5	141
25	New Mexico	18-4	123
	o receiving votes:		
TCU 72, Indiana St 53, Boise St. 49,			
Colorado St. 43, Virginia 32, Texas 22,			
01/1	ahama 17 Miasiasin	.: 10 W	aching

Colorado St. 43, Virginia 32, Texas 22, Oklahoma 17, Mississippi 10, Washington St 6, Memphis 5, Appalachian St 4, *Gonzaga* 2, Grand Canyon 1, Michigan St. 1.

(Fel	<b>A Today/Coaches'</b> 1 p. 5)	REC	PTS
1	UConn (25)	20-2	793
2	Purdue (7)	21-2	775
3	North Carolina	18-4	710
4	Kansas	18-4	683
5	Houston	19-3	662
6	Tennessee	16-5	647
7	Marquette	17-5	573
8	Arizona	17-5	525
9	Wisconsin	16-6	505
10	Duke	16-5	469
11		18-4	450
12	Illinois	17-5	430
13	Baylor	16-5	394
14	lowa State	16-5	387
15	Kentucky	15-6	297
16		16-6	285
17		18-3	265
18	Creighton	16-6	261
19	BYU	16-5	234
20		19-3	221
21		19-3	167
22	Florida Atlantic	18-4	161
23	Texas Tech	16-5	133
24	San Diego State	17-5	68
25	New Mexico	18-4	60
Also receiving votes: Saint Mary's			'
57; Indiana State 45; TCU 36; Colorad			
Cto	to 22: Virginia 17: 0	klahoma	12.

57; Indiana State 45; TCU 36; Colorado State 32; Virginia 17; Oklahoma 12; Grand Canyon 12; Northwestern 8; Boise State 7; *Gonzaga* 6; Texas 5; Michigan State 4; Ole Miss 2; App State 2

# PLAYER CAPSULES

#0 RYAN NEMBHARD

 $\textbf{6-0} \bullet JR \bullet G \bullet Aurora, Ont.$ 

- 2022-23: Started all 37 games in his sophomore season with Creighton... Averaged 12.1 points per game, and dished 176 total assists... Scored a career-high 30 points against Baylor in the NCAA Tournament... Improved his three point, field goal, and free throw percentages from last season... Named to the Maui Invitational All-Tournament Team after averaging 20.3 points and 4.3 assists... Named to the Bob Cousy Point Guard of the Year Watch List and Preseason Second Team All-BIG EAST.
- 2021-22: In his freshman year, started 27 games for Creighton... Averaged 11.3 points per game, including scoring a season-high 23 points against Xavier... Recorded 34.8 minutes per game and 4.4 assists per game this season, ranking third in the BIG EAST... Included on the BIG EAST All-Freshman Team... Named the BIG EAST Freshman of the Year.
- High School: Was ranked the 62nd player in the country, and a five-star recruit, by ESPN... Went 24-1 as a senior and 25-0 as a junior at Monteverde Academy... Won the GEICO High School National Championship his senior year... Averaged 14.3 points and 9.0 assists at the FIBA U16 Americas Championship in 2019.

# **#2 STEELE VENTERS**

- 6-7 RJR G Ellensburg, Wash.
- 2022-23: Started all 34 games and was named the Big Sky's Most Valuable Player... Averaged 15.3 points per game on 45.7% shooting from the field... Ranked third in three pointers and sixth in made field goals in the Big Sky... Ended the season averaging 2.8 rebounds and 1.5 assists per game... Unanimous selection for the All-Big Sky First Team... Also selected to the Big Sky All-Academic Team.
- 2021-22: Started 33 games and averaged a team-high 16.7 points per game... Shot 43.7% from three this season, ranking sixth in the nation for three point percentage... Scored in double digits 26 times... Averaged 33.7 minutes, 3.9 rebounds, and 2.2 assists per game... Named to the All-Big Sky Second Team.
- 2020-21: Saw action in 17 games... As a walk-on, averaged 3.6 points and 1.4 rebounds in 9.6 minutes per game... Was selected to the Winter Big Sky Conference All-Academic Team.
- 2019-20: Redshirted.
- High School: Averaged 23 points, eight rebounds and five assists per game his senior year... Won the Central Washington Athletic Conference title his senior year... Selected to the Associated Press 2A All-State List after his junior season... Scored over 1,200 points throughout his career.

# #3 LUKA KRAJNOVIC

 $\textbf{6-5} \bullet FR \bullet G \bullet Zagreb, Croatia$ 

 Before Gonzaga: Playing with KK Bosco, a team in the Croatian Premier League, averaged 17.6 points per game and shot 52.7% from the field... Named the Croatia-Premijer Liga Most Valuable Player of Year... Also included on the All-League First Team... Averaged 13.1 points and 5.1 rebounds per game at 2022 Under-18 Euro Championships.

# #4 DUSTY STROMER

 $6-6 \bullet FR \bullet G \bullet$  Sherman Oaks, Calif.

 High School: Ranked as the 34th player, and a four-star recruit, by ESPN... Averaged 17.3 points, 5.4 rebounds, and 2.2 assists per game his senior season... Won the CIF D1 title his senior year... Named the Mission League MVP, and was a repeat selection to the L.A. Times All-Star Team and All-CIFSS Division Team... Did not play his sophomore season due the to COVID-19 pandemic, but averaged 13.1 points and 3.9 rebounds his freshman season.

# #10 JOAQUIM ARAUZMOORE

 $6-1 \bullet FR \bullet G \bullet Ross, Calif.$ 

 High School: Ranked as the #23 player in Northern California in 2022... Averaged 15.2 points per game, with 131 assists and 89 steals, his senior season.. Shot 49% from three and 53% from the field... Named to the All-MCLA First Team... Earned the Marin Independent Journal Player of the Week Award.

# #11 NOLAN HICKMAN

6-2 • JR • G • Seattle, Wash.

- 2022-23: Started in 36 games, and performed in all 37 games, his sophomore season... Ranked second on the team and seventh in the WCC with 116 assists... Led the Gonzaga backcourt in blocks, with 11, and steals, with 36... Played a career-high 28.1 minutes per game, including all 40 minutes against Kent State... Scored a career-high 20 points against Santa Clara.
- 2021-22: Played in all 32 games... Averaged 5.1 points per game, posting a season-high 16 points against Central Michigan... Finished tied for fourth on the team for steals per game at 0.6, and 20 total on the year... 49 rebounds on the year, of which 46 were defensively... Named to the WCC All-Freshman Team.
- High School: Hickman was the 24th-ranked player in the Class of 2021, and a five-star recruit, according to ESPN... Named a McDonald's All-American and the Utah player of the year by MaxPreps... Averaged 16 points, 3.3 assists and 2.5 rebounds per game as a senior, earning All-American honors and leading Wasatch Academy (Utah) to a top-10 national ranking and a spot in the Geico Nationals.

# #13 GRAHAM IKE

- $\textbf{6-9} \bullet \text{RJR} \bullet \text{F} \bullet \text{Aurora, Colo.}$
- 2022-23: Reshirted.
- 2021-22: Started in all 33 games for Wyoming, averaging 19.5 points and 9.6 rebounds per game... Scored a career-high 35 points against Denver, and grabbed a career-high 18 rebounds against San Jose State... Scored in double figures in 34 games, including nine games with over 25 points... Shot 51% from the field... Named to the All-Mountain West First Team by the media.
- 2020-21: Performed in 12 games, starting the final seven games of the season... Averaged 11.2 points and 5.4 rebounds per game... Scored a season-high 32 points in the first round of the Mountain West tournament...Finished the season with a 60% field goal percentage.
- High School: Was a three-star recruit, and averaged 12 points and 8.5 rebounds per game his senior year before injury... Ended his junior year averaging 17.6 points and 12.0 rebounds per game... Named Second-Team All-Colorado after his junior year.

# #14 PAVLE STOSIC

**6-9 ●** FR ● F ● Niš, Serbia

 Before Gonzaga: Performed with the Serbian Top 18 national team in 2021, recording 20.0 minutes and 4.2 rebounds per game... Scored a total of 33 points in the tournament, including a 12 point and nine rebound performance against Georgia... Also performed in eight games in two Adidas Next Generation tournaments with Zaragoza U18... Member of Cassademont Zaragoza in the Champions League.

# #15 JOE FEW

 $6 \cdot 0 \bullet JR \bullet G \bullet Spokane, Wash.$ 

- 2022-23: Did not perform due to injury.
- 2021-22: Saw action in 13 games, averaging 1.7 minutes per game... Grabbed nine rebound and dished four assists this season... Scored first career point against BYU on Jan. 13.
- High School: Performed in 32 games at Gonzaga Prep, averaging 7.7 points his senior year... Helped Gonzaga Prep earn a 12-2 league record his junior year, and played in the state tournament game.

# #21 JUN SEOK YEO

6-8 • SO • F • Seoul, South Korea

 Before Gonzaga: Transferring from Korea University... Performing in the 2021 FIBA U-19 World Cup, averaged an impressive 25.6 points and 10.6 rebounds per game... Finshed with 27 points and 13 rebounds against Argentina, and 26 points and 12 rebounds against Spain... Also scored 31 points against Puerto Rico and 36 points against Japan... Helped Korea's senior national team qualify for the 2021 FIBA Asia Cup, averaging 12.3 points per game...



# WEST COAST CONFERENCE

WEST COAST						
2023-24 Preseason	2023 WCC Preseason Team					
1. Saint Mary's (5)	61	Alex Duc	as	Sain	t Mary's	
2. <i>Gonzaga</i> (4)	60	Graham	lke	Gon	zaga	
3. San Francisco	45	Keli Leau	ipepe	LMU	J	
4. Loyola Marymount	42	Aidan Ma	ahaney	Saint Mary's		
5. Santa Clara	41	Houston	Mallette	Pep	Pepperdine	
6. Portland	27	Ryan Ne	embhard	Gon	zaga	
7. Pepperdine	22	Jevon Po	orter	Pep	perdine	
8. Pacific	16			Port	rtland	
9. San Diego	10	Mitchell Saxen Saint Mary's		t Mary's		
(First place votes)		Anton W	Vatson	Gon	zaga	
-	WCC	PCT	OVER	PCT	STREAK	
Saint Mary's	10-0	1.000	19-6	.760	W11	
0			10.0			
Gonzaga	8-2	.800	17-6	.739	W1	
Gonzaga San Francisco	8-2 7-2	.800 .778			W1 W3	
			17-6	.739		
San Francisco	7-2	.778	17-6 18-6	.739 .750	W3	
San Francisco Santa Clara	7-2 6-3	.778 .667	17-6 18-6 15-9	.739 .750 .625	W3 L2	
San Francisco Santa Clara San Diego	7-2 6-3 4-6	.778 .667 .400	17-6 18-6 15-9 14-11	.739 .750 .625 .560	W3 L2 W2	
San Francisco Santa Clara San Diego LMU	7-2 6-3 4-6 3-6	.778 .667 .400 .333	17-6 18-6 15-9 14-11 10-13	.739 .750 .625 .560 .435	W3 L2 W2 L3	

# **AROUND THE WCC**

- F. 6 Saint Mary's def. Pacific, 84-43
- Gonzaga def. Portland, 96-64 F. 7 San Diego def. Loyola Marymount, 79-77

F. 8	San Francisco at Pepperdine	8 p.m.
F. 10	Gonzaga at Kentucky	1 p.m.
	Saint Mary's at Portland	5:30 p.m.
	Pepperdine at Loyola Marymount	6 p.m.
	San Diego at Pacific	7 p.m.
	Santa Clara at San Francisco	7 p.m.
F. 15	Gonzaga at Loyola Marymount	6 p.m.
	Portland at San Diego	7 p.m.
	Pacific at Santa Clara	7 p.m.
	Pepperdine at Saint Mary's	8 p.m.

# WCC PLAYER OF THE WEEK

February 5: Jonathan Mogbo, San Francisco January 29: Graham Ike, Gonzaga January 24: Joshua Jefferson, Saint Mary's January 15: Jonathan Mogbo, San Francisco January 8: Jonathan Mogbo, San Francisco January 2: Luke Barrett, Saint Mary's December 26: Malik Thomas, San Francisco December 18: Mitchell Saxen, Saint Mary's December 11: Dominick Harris, Loyola Marymount December 4: Ryan Nembhard, Gonzaga November 27: Anton Watson, Gonzaga November 20: Justice Hill, Loyola Marymount November 13: Carlos Marshall Jr., Santa Clara

# WCC FRESHMAN OF THE WEEK

February 5: Bol Dengdit, Portland January 29: Kevin Patton Jr., San Diego January 24: Braden Huff, Gonzaga January 15: Kevin Patton Jr., San Diego January 8: Tyler Harris, Portland January 2: Dragos Lungu, San Diego December 26: Braden Huff, Gonzaga December 18: Kevin Patton Jr., San Diego December 11: Nils Cooper, Pepperdine December 4: Braden Huff, Gonzaga November 27: Ryan Beasley, San Francisco November 20: Tyler Harris, Portland November 13: Tyler Harris, Portland

Recorded 16.2 points and 1.8 blocks per game at the 2018 FIBA U18 Asian Championships.

# **#22 ANTON WATSON**

- 6-8 GR F Spokane, Wash.
- 2022-23: Started and played in all 37 games this season, averaging a career-high 29.0 minutes and 11.1 points per game... Recorded a career-high 6.2 rebounds and 2.4 assists per outing... Ended the season with 66 steals and 25 blocks, leading the Zags in both categories... Shot 60.8% from the field and 33.3% from three... Dished a career-high eight assists against Pepperdine, and tied a career-high with 13 rebounds against Pacific... Grabbed a career-high 88 offensive rebounds... Now second for the most career steals in the NCAA Tournament, with 17 total steals... Named a WCC Honorable Mention.
- 2021-22: Appeared in all 32 games... Scored a total of 235 points, posting a season- high against Pepperdine with 19 points... Recorded a career-best 11 rebounds at Santa Clara and had four double digit rebounding games... Had a total of 149 rebounds; 104 defensively... 60 assists... Finished fifth in WCC for steals per game at 1.3 and totaled 40 steals.
- 2020-21: Played in all 32 games, making 17 starts... Averaged 6.2 points per game... Had a career-best performance at Portland with 23 points... Scored double-digits seven times... Recorded a career-best 10 rebounds against Pepperdine.
- 2019-2020: Appeared in 15 games, making five starts and averaging 4.9 points and 3.1 rebounds... Missed the final 14 games of the season with shoulder injury... Recorded season-high 15 points and eight rebounds in a win over North Dakota.
- High School: Led Gonzaga Prep to a pair of 4A state titles... Averaged 21.6 points, 7.1 rebounds and 3.8 assists as a senior... Was named the Associated Press and Seattle Times All-State Player of the Year in 2018 and 2019... Two-time state tournament MVP and two-time Greater Spokane

# **#25 COLBY BROOKS**

League MVP.

- 6-7 RJR F Los Angeles, Calif.
- 2022-23: Performed in eight games, recording 2.6 points and 1.0 rebounds per outing... Played 22 total minutes this season... Ended the season with a 72.7% field goal and 80.0% free throw percentage... Dropped a career-high seven points against North Florida.
- High School: Averaged 16 points and eight rebounds per game, and was named to the All-Mission League Second Team in his senior season... Earned the MVP of the St. Ignatius Tournament after averaging 18 points and six rebounds per game... Played AAU basketball with BTI Elite.

# **#33 BEN GREGG**

- 6-10 JR F Clackamas, Ore.
- 2022-23: Saw action in 36 games, recording a career-high 12.1 minutes and 5.1 points per game ... Registed 22 blocks and 10 steals this season... Averaged 3.0 rebounds per game, including a career-high eight rebounds against Santa Clara... Dropped a career-high 18 points against San Diego... Had a career-high three blocks against TCU in the NCAA Tournament... Shot 50.4% from the field and 37.7% from three.
- 2021-22: Appeared in 17 games... Posted a career-high eight points versus Alcorn... Finished

with a total of 40 points on the year, with an average of 2.4 points per game ... 34 rebounds , of which 21 were defensively... 10 assists... 8 blocks.

- 2020-21: Played in 18 games... Recorded 17 points, earning season-high four against San Diego ... Shot 41.2% from the field... Totaled 18 rebounds, of which 15 were defensive.
- High School: High School: Graduated early, joined the Zags as a freshman in 2020-21... No. 29 in ESPN's top 100... Following his junior season at Clackamas High School, was named the Oregon Gatorade Player of the Year.

## **#34 BRADEN HUFF**

6-10 • RFR • F • Glen Ellyn, III.

- 2022-23: Redshirted.
- High School: Listed as a four-star recruit by ESPN... Named Mr. Basketball in Illinois after averaging 16.4 points, 5.7 rebounds, 1.3 steals, and 61% field goal percentage his senior year... Dropped 19 points in the Illinois 4A state title game... Led his team to a #6 national ranking and a record of 37-1... Recorded 17.5 points and 6.5 rebound per game as a junior, and 15.7 points and 2.7 blocks per game as a sophomore.





# **RECORDS WHEN**

RECORDS WHEN			
Leading at halftime Trailing at halftime Tied at halftime	23-24 14-3 2-3 1-0	<u>Under Few</u> 576-40 109-93 20-9	
Leading with 10:00 remaining	16-3	147-25*	
Trailing with 10:00 remaining	1-3	38-73*	
Tied with 10:00 remaining	0-0	6-6*	
Leading with 5:00 remaining	17-2	510-22*	
Trailing with 5:00 remaining	0-3	29-77*	
Tied with 5:00 remaining	0-1	7-5*	
In Overtime	0.0	23-12	
GU outrebounds opponents	15-3	564-60	
GU is outrebounded	2-3	111-72	
Same amount of rebounds	0-0	20-9	
GU commits more turnovers	6-4	251-88	
Opponent commits more turnovers	10-2	133-41	
Same amount of turnovers	1-0	49-10	
GU has more fouls than opponent	4-3	145-83	
Opponent has more fouls than GU	12-2	134-49	
Same amount of fouls	1-1	41-8	
GU shoots 50 percent or better	13-0	427-19	
Opponent shoots 50 percent or better	0-2	35-36	
GU shoots less than 50 percent	4-6	276-122	
Opponent shoots less than 50 percent	17-4	656-105	
GU shoots better than opponent	17-1	660-46	
Opponent shoots better than GU	0-5	45-94	
Same shooting percentage	0-0	3-0	
GU has more free-throw attempts	11-3	537-59	
Opponent has more free-throw atts	6-2	143-76	
Same amount of free-throw attempts	0-1	22-6	
GU bench outscores opponent bench	11-1	314-39*	
Opponent bench outscores GU bench	6-4	215-60*	
Benches score the same	0-1	16-4*	
GU makes 10 or more three-pointers	5-0	154-15	
GU makes 9 or less three-pointers	12-6	547-126	
GU shoots above 75 FT percentage	7-2	289-54	
GU shoots below 75 FT percentage	10-4	45-86	
Games decided by 1-5 points	2-3	102-54	
Games decided by 6-10 points	1-2	115-44	
Games decided by 11-15 points	2-1	114-21	
Games decided by 16 or more points	12-0	361-22	
GU scores 50 or less	0-0	0-5	
GU scores between 51-59	0-0	11-10	
GU scores between 60-69	1-3	77-57	
GU scores between 70-79	3-3	184-53	
GU scores between 80-89	6-0	232-11	
GU scores between 90-99	2-0	137-4	
GU scores 100 or more	5-0	64-1	
Opponent scores 50 or less	1-0	82-0	
Opponent scores between 51-59	3-0	160-1	
Opponent scores between 60-69	6-1	245-27	
Opponent scores between 70-79	7-4	156-53	
Opponent scores between 80-89	0-1	48-45	
Opponent scores between 90-99	0-0	12-11	
Opponent scores 100 or more	0-0	2-4	
Vs. Top 25 Team	1-0	47-51	
Vs. Top 10 Team	0-2	14-31	
In November	5-1	126-20	
In December	4-3	136-47	
In January	7-1	178-19	
In February	1-1	167-26	
In March	0-0	100-26	
In April	0-0	2-2	
On Monday	1-1	71-11	
On Tuesday	5-0	63-14	
On Wednesday	3-0	52-12	
On Thursday	3-1	171-27	
On Friday	1-2	49-15	
On Saturday	4-2	248-54	
On Sunday	0-0	50-7	

By Opponent

#### WHEN WAS THE LAST TIME ... TEAM Gonzaga Was Ranked (AP Poll) Mar. 14, 2022 No. 1 Top 5 (2-5) Nov. 14, 2022 Top 10 (6-10) Dec. 11, 2023 Gonzaga Played a Ranked Opponent (AP Poll) No. 1 vs. No. 1 Duke (89-87) on Nov. 21, 2018 Top 5 vs. No. 5 UConn (63-76) on Dec. 15, 2023 Top 10 vs. No. 9 UConn (54-82) on Mar. 25, 2023 Top 25 vs. No. 24 UCLA (69-65) on Nov. 22, 2023 Gonzaga Beat a Ranked Opponent (AP Poll) Top 5 vs. No. 4 Alabama (100-90) on Dec. 17, 2022 Top 10 vs. No. 7 UCLA (79-76) on Mar. 23, 2023 vs. No. 24 UCLA (69-65) on Nov. 22, 2023 Top 25 100 Points by a Team By Gonzaga 105, at San Diego (1/20/24) 103 by North Carolina (12/15/18) By Opponent 30-39 <u>Point Win</u> 96-64, vs. Portland (2/7/24) By Gonzaga By Opponent 76-41, vs. Duke (12/19/09) Overtime Game 93-90 vs. UCLA (4/3/21) Gonzaga Win Gonzaga Loss 78-70 at Saint Mary's (2/4/23) Double Overtime Game Gonzaga Win 90-86 vs. Stanford (1/31/07) 105-111 vs. Florida (11/24/17) Gonzaga Loss Won The Game In The Final Seconds Julian Strawther three pointer at 7.2 seconds By Gonzaga Gonzaga defeated UCLA 79-76 (3/23/23) By Opponent Roosevelt Jones layup at 0.2 seconds Butler defeated Gonzaga 64-63 (1/19/13) Made Fewer Than 20 Field Goals 19, UCLA (11/22/23) By Gonzaga By Opponent 19, by Pepperdine (1/4/24) Had 70+ Field Goal Attempts 79, vs. Arkansas-Pine Bluff (12/5/23) By Gonzaga By Opponent 70, by San Diego (1/20/24) Made 10+ Three-Point Field Goals 15, vs. Portland (2/7/24) By Gonzaga 11, by San Francisco (1/25/24) By Opponent Had 30 + Three-Point Field Goals Attempts By Gonzaga 33, vs. Portland (2/7/24) 34, by Portland (2/7/24) By Opponent Shot 20 Percent or Less From 3-Point Line .200 (2-of-20), vs. Santa Clara (1/11/24) By Gonzaga .125 (3-of-24), by Syracuse (11/21/23) By Opponent Made 5 or Fewer Free Throws 5, vs. Portland (2/7/24) Bv Gonzaga By Opponent 3, by Loyola Marymount (1/30/24) Shot Over 90 Percent From The Foul Line .904 (19-of 21), Kentucky (11/20/22) By Gonzaga 1.000 (9-of-9), by CSU Bakersfield (11/28/23) By Opponent Shot 100 Percent From The Foul Line By Gonzaga 19-of-19, Washington (12/5/18) 9-of-9, by CSU Bakersfield (11/28/23) By Opponent Had 20-29 Assists By Gonzaga 21, vs. Portland (2/7/24) By Opponent 21, by Santa Clara (1/11/24)

Had 20 + Turnovers 20, at Texas (11/16/22) Bv Gonzaga By Opponent 20, by Loyola Marymount (1/30/24) Committed 10 or Fewer Turnovers 6, vs. Portland (2/7/24) Bv Gonzaga

7, vs. Portland (2/7/24)

INDIVIDUAL 30-39 Points by a	Playor
By Gonzaga By Opp.	32, Anton Watson, vs. Santa Clara (1/11/24) 36, Brandon Miller, Alabama (12/17/22)
<u>Two Players Score</u> By Gonzaga	<u>ed 20 or More Points</u> Braden Huff (25) & Anton Watson (20),
By Opp.	vs. Portland (2/7/24) Reese Waters (22) & Jaedon LeDee (20), by San Diego State (12/29/23)
10+ Field Goals N	Nade by a Player
By Gonzaga By Opp.	11, Braden Huff, vs. Portland (2/7/24) 12, Boogie Ellis, USC (12/2/23)
20-29 Field Goal A	Attempts by a Player
By Gonzaga By Opp.	24, Drew Timme, vs. UCLA (3/23/23) 21, Boogie Ellis, USC (12/2/23)
Player Shot .800 By Gonzaga	<u>With 10 + Field Goals Attempts</u> 9-of-11 (.818), Anton Watson,
Ву Орр.	vs. Portland (2/7/24) 8-of-10 (.800), Anthony Crump,
Бу брр.	Northern Illinois (12/12/22)
	s Made by a Player E. Nelan Historian va. Chiagga State (2(1)22)
By Gonzaga By Opp.	5, Nolan Hickman, vs. Chicago State (3/1/23) 5, Ken Evans, Jackson State (12/20/23)
	al Attempts by a Player
By Gonzaga By Opp.	10, Nolan Hickman, at Pepperdine (1/18/24) 10, Juan Sebastian Gorosito, Portland (2/7/24)
10+ Free Throws	Mada hy a Playor
	10, Graham Ike, vs. San Francisco (1/25/24)
Ву Орр.	11, Logan Johnson, Saint Mary's (2/25/23)
	Attempted by a Player
By Gonzaga By Opp.	11, Graham Ike, vs. San Francisco (1/25/24) 13, Houston Mallette, Pepperdine (1/4/24)
	Attempted by a Player
By Gonzaga By Opp.	15, Filip Petrusev, Loyola Marymount (2/6/20) 15, Logan Johnson, Saint Mary's (2/25/23)
	With 10+ Free Throw Attempts
By Gonzaga By Opp.	10-of-10, Zach Norvell Jr., Idaho State (11/6/18) 11-of-11, Jordan Ford, Saint Mary's (3/10/20)
10+ Rebounds by	
By Gonzaga By Opp.	12, Graham Ike, vs. Saint Mary's (2/3/24) 11, Joshua Jefferson, Saint Mary's (2/3/24)
<u>15 + Rebounds by</u>	
By Gonzaga By Opp.	17, Drew Timme, Kent State (12/5/22) 15, Oscar Tshiebwe, Kentucky (11/20/22)
<u>Two Players with</u> By Gonzaga	<u>10 or More Rebounds</u> Graham Ike (12), Ben Gregg (10), & Anton Watson
(10), vs. Saint Ma By Opp.	ry's (2/3/24) 11, Mitchel Saxen & 10, Kyle Bowen, Saint Mary's (2/4/23)
E . Offonsivo Poh	ounde by a Player
<u>5+ Offensive Reb</u> By Gonzaga By Opp.	5, Anton Watson, vs. Santa Clara (1/11/24) 5, Ndewedo Newbury, San Francisco (1/25/24)
10+ Assists by a	Plaver
By Gonzaga By Opp.	12, Ryan Nembhard, at San Diego (1/20/24) 10, Andre Jackson Jr., UConn (3/25/23)
5+ Blocked Shots	s by a Player
By Gonzaga By Opp.	7, Chet Holmgren, vs. Georgia State (3/17/22) 5, Franck Kepnang, Washington (12/9/23)
5+ Steals by a Pla	ayer
By Gonzaga By Opp.	6, Anton Watson, vs. Santa Clara (1/11/24) 5, Jevon Porter, Pepperdine (1/4/24)

Double-Double by a Player 16/10, Anton Watson & 12/12, Graham Ike By Gonzaga vs. Saint Mary's (2/3/24) By Opp. 16/11, Joshua Jefferson, Saint Mary's (2/3/24)





2022 24 65460						CAREER SUPERLATIVI	ES		
2023-24 SEASO						PLAYED/STARTED		CAREER ST	TREAK
		, vs. CSU Bakersfield, 11/28/23	Points	30, Baylor, 3/19/23		Anton Watson	23-23	139-82	59
	7, v	s. Arkansas-Pine Bluff, 12/5/23	Rebounds	11, 2x, last at DePaul, 3/4/23		Ben Gregg	23-7	94-7	7
Stan un 18		12, at San Diego, 1/20/24	Assists	12, 2x, last at San Diego, 1/20/24	1	Nolan Hickman	23-23	92-59	28
		4, vs. San Diego, 1/6/24	Steals	4, 2x, last vs. San Diego, 1/6/24		Ryan Nembhard	23-23	87-87	87
A 6- 11		s. Arkansas-Pine Bluff, 12/5/23	Blocks	1, 5x, last vs. Arkansas-PB, 12/5/		Steele Venters		84-67	
	SEASON, 8	3x, last vs. Saint Mary's, 2/3/24	Minutes	47, at Providence, 2/14/23	CAREER	Graham Ike	23-23	68-63	63
	0			5   Aurora, ON   Montverde Academy		Dusty Stromer Braden Huff	23-15 23-0	23-15 23-0	-
	U	RIAN NEMDRARD	K G 6-0 17	6   Aurora, UN   Montverde Academy		Joe Few	23-0 10-0	23-0	
			Points	33, vs. North Dakota St., 12/3/22	,	Jun Seok Yeo	20-1	20-1	
			Rebounds	9, at Idaho St., 1/24/22		Colby Brooks	9-0	17-0	
			Assists	6, vs. Walla Walla, 11/15/21		Pavle Stosic	10-0	10-0	
			Steals	3, 6x, last vs. Walla Walla, 11/15	21	Luka Krajnović	9-0	9-0	-
			Blocks	4, at Portland St., 12/30/21					
Contraction of the second	SEASON		Minutes	43, vs. Montana St., 2/17/22	CAREER	DOUBLE-DIGIT GAMES	2023-24	CAREER	
				· ·		Anton Watson	19	63	
	2	<b>STEELE VENTERS</b> RJF	R G 6-7 195	;   Ellensburg, WA   Eastern Washingto	n	Ryan Nembhard Graham Ike	18 18	59 56	
						Steele Venters	10	56 55	
Consideration of the		7, 3x, last vs. Portland, 2/7/24	Points	7, 3x, last vs. Portland, 2/7/24		Nolan Hickman	18	36	
	0	5, vs. Portland, 2/7/24	Rebounds	5, vs. Portland, 2/7/24 3, vs. Arkansas-Pine Bluff, 12/5/2	0	Ben Gregg	10	16	
0		rs. Arkansas-Pine Bluff, 12/5/23 Mississippi Valley St., 12/11/23	Assists Steals	2, vs. Mississippi Valley St., 12/1		Braden Huff	12	12	
	∠, VS.	wississippi valley ot., 12/11/23	Stears Blocks	∠, vs. iviississiµµi valley st., 12/1	1/20	Dusty Stromer	3	3	
0 - 5 - 12	CEACON 2	21, 2x, last vs. MVST, 12/11/23	Minutes	21, 2x, last vs. MVST, 12/11/23	****	Jun Seok Yeo	1	1	
( CURINE )					CAKEEK				
	3	LUKA KRAJNOVIC	8 6 6-5 185	Zagreb, Croatia   KK Bosco		Rebounds	2023-24	CAREER	
						Graham Ike	6	21	
STATISTICS AND		15, USC, 12/2/23	Points	15, USC, 12/2/23		Anton Watson Ryan Nembhard	7	19 4	
AN VIA	-	8, UCLA, 11/22/23	Rebounds	8, UCLA, 11/22/23		Ben Gregg	2	2	
All per ser the	5	i, 2x, last at San Diego, 1/20/24	Assists	5, 2x, last at San Diego, 1/20/24		Don Grogg	-	-	
		2, 5x, last vs. LMU, 1/30/24	Steals	2, 5x, last vs. LMU, 1/30/24		20+ POINTS	2023-24	CAREER	
	OFACON	2, 2x, last vs. LMU, 1/30/24 40, UCLA, 11/22/23	Blocks Minutes	2, 2x, last vs. LMU, 1/30/24 40, UCLA, 11/22/23	040550	Graham Ike	8	24	
	SEASON	40, 00LA, 11/22/25	winnutes	40, 00ER, 11/22/20	CAREER	Steele Venters		19	
	4	<b>DUSTY STROMER</b> FR	G 6-6 192	Sherman Oaks, CA   Notre Dame		Ryan Nembhard	2	9	
						Anton Watson Braden Huff	5 3	6 3	
States States			Points Debourde			Nolan Hickman	1	2	
260000000000			Rebounds Assists			Ben Gregg	1	1	
63			Steals						
			Blocks			8 + REBOUNDS	2023-24	CAREER	
6 6-5 3	SEASON		Minutes		CAREER	Graham Ike	9	37	
Series /	OLNOON				UNILLI	Anton Watson Ben Gregg	10 7	30 8	
	10	JOAQUIM ARAUZM	OORE FR	G   6-1   170   Ross, CA   Branson		Steele Venters	1	o 7	
		24, vs. LMU, 1/30/24	Points			Ryan Nembhard		5	
	Бус	Mississippi Valley St., 12/11/23	Rebounds	24, vs. LMU, 1/30/24 7, Kent State, 12/5/22		Braden Huff	2	2	
	J, V3.	5, 3x, last vs. LMU, 1/30/24	Assists	8, Baylor, 12/2/22		Dusty Stromer	1	1	
	3	3, 2x, last vs. San Diego, 1/6/24	Steals	3, 5x, last vs. San Diego, 1/6/24		-			
100		2, 2x, last at San Diego, 1/20/24	Blocks	2, 4x, last at San Diego, 1/20/24		5 + ASSISTS	2023-24	CAREER	
2 -2		40, 5x, last at Pacific, 1/27/24	Minutes	40, 5x, last at Pacific, 1/27/24	CAREER	Ryan Nembhard Nolan Hickman	17 3	52 10	
TABBOT						Anton Watson	1	6	
1-1	11	NOLAN HICKMAN JF	R G 6-2 183	Seattle, WA Wasatch Academy		Steele Venters		4	
	21	5, vs. Eastern Oregon, 11/14/23	Points	35, vs. Denver, 12/2/21		Dusty Stromer	2	2	
	20	14, Syracuse, 11/21/23	Rebounds	18, at San Jose St., 2/12/22		Ben Gregg	1	1	
	3,	2x, last at Pepperdine, 1/18/24	Assists	3, 6x, last at Pepperdine, 1/18/24		0 0000	0000.07	040550	
0		4, Syracuse, 11/21/23	Steals	4, 2x, last Syracuse, 11/21/23		<u>3 + BLOCKS</u> Ben Gregg	2023-24	CAREER 3	
	2	2, 2x, last vs. San Diego, 1/6/24	Blocks	2, 3x, last vs. San Diego, 1/6/24		Ben Gregy Braden Huff	1	1	
Carol C	SEASON	35, vs. Saint Mary's, 2/3/24	Minutes	40, 2x, last at Colo St., 2/23/22	CAREER	Anton Watson		1	
Sec. 1	12		0124014	coluu :		Steele Venters		1	
and the second s	13	<b>GRAHAM IKE</b> RJR F 6	-9   240   Auro	ra, CO   wyoming		0.075116			
	4, v	s. Arkansas-Pine Bluff, 12/5/23	Points	4, vs. Arkansas-Pine Bluff, 12/5/2	3	3+ STEALS	2023-24	CAREER	
personal states of		s. Arkansas-Pine Bluff, 12/5/23	Rebounds	3, vs. Arkansas-Pine Bluff, 12/5/2		Anton Watson Ryan Nembhard	6 2	25 8	
	1	I, 2x, last vs. San Diego, 1/6/24	Assists	1, 2x, last vs. San Diego, 1/6/24		Steele Venters	2	8 6	
1000		1, vs. Pepperdine, 1/4/24	Steals	1, vs. Pepperdine, 1/4/24		Ben Gregg	4	4	
8 60 1	2	2, vs. Eastern Oregon, 11/14/23	Blocks	2, vs. Eastern Oregon, 11/14/23		Nolan Hickman	1	4	
	SEASON	8, 2x, last vs. Ark-PB, 12/5/23	Minutes	8, 2x, last vs. Ark-PB, 12/5/23	CAREER	Graham Ike	2	3	
Marine Street	14	PAVLE STOSIC FR F 6	-9   215   Nič	Serbia   Casademont Zaragoza		Braden Huff	1	1	
- And			, כואן כו בן כ	sensia   cusaacinoni zarayoza		Joe Few	1	1	





3, vs. Eastern Oregon, 11/14/23 2, vs. Mississippi Valley St., 12/11/23 2, 3x, last vs. MVST, 12/11/23 3,vs. Eastern Oregon, 11/14/23 1,vs. Eastern Oregon, 11/14/23 SEASON 14, vs. Eastern Oregon, 11/14/23 <b>15</b> JOE FEW JR   G   6-0   170	Points Rebounds Assists Steals Blocks Minutes	3, vs. Eastern Oregon, 11/14/23 2, 2x, last vs. MVST, 12/11/23 2, 3x, last vs. MVST, 12/11/23 3, vs. Eastern Oregon, 11/14/23 14, vs. Eastern Oregon, 11/14/23 <b>CAREER</b> Gonzaga Prep	DOUBLE-DOUBLE TRACKER         2023-24         Graham Ike       6         Anton Watson       7         Ryan Nembhard       1         Ben Gregg       1         CURRENT STREAKS	20 14 5 1
10, vs. Arkansas-Pine Bluff, 12/5/23 7, vs. Eastern Oregon, 11/14/23 4, vs. Eastern Oregon, 11/14/23 1, 2x, last vs. Portland, 2/7/24 2, vs. Mississippi Valley St., 12/11/23 SEASON23, vs. Miss. Valley St., 12/11/23 JUN SEOK YEO S0 F 6	Points Rebounds Assists Steals Blocks Minutes	10, vs. Arkansas-Pine Bluff, 12/5/23 7, vs. Eastern Oregon, 11/14/23 4, vs. Eastern Oregon, 11/14/23 1, 2x, last vs. Portland, 2/7/24 2, vs. Mississippi Valley St., 12/11/23 23, vs. Miss. Valley St., 12/11/23 <b>CAREER</b> I, South Korea   Korea University	Overall Unranked teams anywhere Ranked teams anywhere Home Home WCC Home non-conference Home unranked non-conference Home ranked teams Home unranked teams	Won 1 Won 1 Lost 1 Won 1 Lost 1 Lost 1 Won 5 Won 1
32, 2x, last vs. Santa Clara, 1/11/24 13, 4x, last Washington, 12/9/23 6, vs. Jackson State, 12/20/23 6, vs. Santa Clara, 1/11/24 1, 11x, last vs. Portland, 2/7/24 SEASO19, 4x, last vs. Saint Mary's, 2/3/24 22 ANTON WATSON GR	Points Rebounds Assists Steals Blocks Minutes	32, 2x, last vs. Santa Clara, 1/11/24 13, 5x, last Washington, 12/9/23 8, vs. Pepperdine, 12/31/22 6, vs. Santa Clara, 1/11/24 3, NW St., 12/21/20 40, 4x, last vs. Saint Mary's, 2/3/2#AREER Spokane. WA   Gonzaga Prep	Road Road WCC Road ranked teams Road unranked teams Neutral Neutral ranked teams Neutral unranked teams UNIFORM RECORDS	Won 3 Won 3 Lost 4 Won 3 Lost 1 Lost 1 Won 19
5, at San Diego, 1/20/24 7, vs. Eastern Oregon, 11/14/23 1, vs. Arkansas-Pine Bluff, 12/5/23 SEASON 10, vs. Eastern Oregon, 11/14/23 25 COLBY BROOKS RJR   F	Points Rebounds Assists Steals Blocks Minutes	7, vs. Eastern Oregon, 12/28/22 7, vs. Eastern Oregon, 11/14/23 1, vs. Arkansas-Pine Bluff, 12/5/23 1, 2x, last at LMU, 2/16/23 3, North Florida, 11/7/22 10, vs. Eastern Oregon, 11/14/23 <b>CAREER</b>	2023-24           White         7-4           Gonzaga         6-1           ZAGS Throwback         1-3           Gray         3-1           Navy         3-1           Black         2-0           Teal         1-0	Since           16-17         08-09           156-15         312-35           131-11         287-31           25-4         25-4           9-2         9-2           43-4         92-26           27-6         51-15           4-0         5-0
22, vs. San Diego, 1/6/24 11, at San Diego, 1/20/24 5, at San Diego, 1/20/24 4, vs. San Diego, 1/20/24 4, vs. San Diego, 1/6/24 3, vs. LMU, 1/30/24 37, at Pacific, 1/27/24 BEN GREGG JR   F   6-10	Points Rebounds Assists Steals Blocks Minutes	22, vs. San Diego, 1/6/24 11, at San Diego, 1/20/24 5, at San Diego, 1/20/24 4, vs. San Diego, 1/6/24 3, 3x, last vs. LMU, 1/30/24 37, at Pacific, 1/27/24 <b>CAREER</b>	Royal Blue     1-0       Consecutive Made Free Throws (act Graham Ike       Nolan Hickman       Braden Huff       Colby Brooks       Ben Gregg       Dusty Stromer	8 7 4 3 2 2
26, at San Diego, 1/20/24 9, 2x, last vs Jackson State, 12/20/23 3, 2x, last vs. Portland, 2/7/24 3, vs. Mississippi Valley St., 12/11/23 3, vs. Arkansas-Pine Bluff, 12/5/23 SEASON 24, vs. Portland, 2/7/24 34 BRADEN HUFF RFR   F	Points Rebounds Assists Steals Blocks Minutes	26, at San Diego, 1/20/24 9, 2x, last vs Jackson State, 12/20/23 3, 2x, last vs. Portland, 2/7/24 3, vs. Mississippi Valley St., 12/11/23 3, vs. Arkansas-Pine Bluff, 12/5/23 24, vs. Portland, 2/7/24 <b>CAREER</b>	Steele Venters Luka Krajnovic Anton Watson Ryan Nembhard Jun Seok Yeo <u>Consecutive Games with a Three-Po</u> Ben Gregg Ryan Nembhard	2 2 1 1 1 1 <u>int Field Goal</u> 6/6 5/7
	ן ט- וט   צַיּצַ	סופוו בווקוו, וב ן סופוושמוע אופצנ	Anton Watson Nolan Hickman Dusty Stromer Braden Huff Luka Krajnovic Steele Venters Graham Ike Jun Seok Yeo	2/4 1/10 1/4 1/4 1/1 0/18 0/2 0/1

 Jun Seok Yeo
 0/1

 Colby Brooks
 0/1

 \* First number is active streak, second is career longest streak







#### 2023-24 Gonzaga Men's Basketball Gonzaga Team Game-by-Game Comparison (as of Feb 07, 2024) All games



Opponent	1st	2nd	Score	Mar	Total FG	FG Pct	3-Pointers	3FG Pct	Free Throws	FT Pct	Rebound	s Assis	T/Over	Block	Steal	Fouls
YALE	47/42	39/29	86-71	+15	32-64/24-59	.500/.407	7-19/9-24	.368/.375	15-21/14-14	.714/1000	42/28 +	14 13/15	10/11	0/1	9/8	16/20
EASTERN ORE.	63/30	60/27	123-57	+66	52-82/22-76	.634/.289	7-22/6-30	.318/.200	12-21/7-13	.571/.538	62/29 +3	33 23/5	11/13	7/2	7/7	15/19
Purdue	35/30	28/43	63-73	(10)	26-69/28-60	.377/.467	6-32/4-17	.188/.235	5-8/13-16	.625/.813	38/38	- 13/11	14/13	2/3	12/9	19/12
Syracuse	39/25	37/32	76-57	+19	30-64/23-64	.469/.359	7-20/3-24	.350/.125	9-12/8-10	.750/.800	48/28 +2	20 17/6	18/13	2/5	8/11	14/16
UCLA	38/34	31/31	69-65	+4	23-53/19-54	.434/.352	6-16/4-14	.375/.286	17-29/23-31	.586/.742	37/35 +	2 11/9	12/10	4/3	3/5	25/26
CSU BAKERSFIELD	44/29	37/36	81-65	+16	30-57/25-62	.526/.403	5-14/6-19	.357/.316	16-20/9-9	.800/1000	38/27 +	11 10/8	9/10	3/4	4/4	10/18
Southern California	44/37	45/39	89-76	+13	34-65/31-66	.523/.470	12-22/6-22	.545/.273	9-12/8-17	.750/.471	39/33 +	6 17/12	13/10	4/3	6/6	17/14
ARKPINE BLUFF	59/30	52/41	111-71	+40	45-79/19-71	.570/.268	10-24/15-44	.417/.341	11-14/18-24	.786/.750	65/28 +3	37 28/15	15/8	6/3	5/5	17/17
Washington	48/42	25/36	73-78	(5)	26-61/25-55	.426/.455	5-18/7-20	.278/.350	16-20/21-25	.800/.840	28/36 (8	3)   11/11	12/19	4/6	9/3	22/13
MISSISSIPPI VAL.	38/18	40/22	78-40	+38	27-57/16-55	.474/.291	5-24/4-15	.208/.267	19-28/4-10	.679/.400	42/33 +	9 21/8	8/18	6/1	11/7	14/19
UConn	34/45	29/31	63-76	(13)	23-59/29-52	.390/.558	2-12/7-17	.167/.412	15-21/11-15	.714/.733	32/26 +	6 5/16	11/9	3/5	4/7	12/16
JACKSON ST.	41/29	59/47	100-76	+24	34-65/26-78	.523/.333	5-18/13-32	.278/.406	27-39/11-16	.692/.688	51/44 +	7 20/17	8/8	6/2	7/4	15/24
SAN DIEGO ST.	37/38	37/46	74-84	(10)	25-59/32-64	.424/.500	5-19/8-25	.263/.320	19-25/12-16	.760/.750	35/33 +	2 14/9	13/11	2/3	7/5	13/17
PEPPERDINE	45/27	41/33	86-60	+26	32-57/19-58	.561/.328	8-19/7-19	.421/.368	14-18/15-23	.778/.652	41/31 +	10 18/12	14/12	4/3	4/6	23/18
SAN DIEGO	55/35	46/39	101-74	+27	39-69/29-66	.565/.439	10-23/9-23	.435/.391	13-21/7-13	.619/.538	39/36 +	3 27/14	9/19	5/5	14/7	12/18
Santa Clara	34/40	42/37	76-77	(1)	32-67/29-65	.478/.446	2-20/9-28	.100/.321	10-14/10-14	.714/.714	31/44 (1	3) 8/21	10/18	2/2	11/6	15/14
Pepperdine	40/40	46/21	86-61	+25	36-64/22-56	.563/.393	8-20/6-18	.400/.333	6-12/11-14	.500/.786	42/26 +	16 19/10	7/9	2/2	4/6	17/14
San Diego	54/27	51/36	105-63	+42	39-69/24-70	.565/.343	10-25/6-26	.400/.231	17-26/9-11	.654/.818	51/29 +2	22 28/12	8/10	5/2	7/5	13/19
SAN FRANCISCO	30/31	47/41	77-72	+5	24-52/25-64	.462/.391	7-21/11-33	.333/.333	22-34/11-14	.647/.786	32/41 (	9)   12/10	7/15	3/2	9/4	14/25
Pacific	34/35	48/38	82-73	+9	28-53/25-53	.528/.472	8-22/6-16	.364/.375	18-26/17-22	.692/.773	34/20 +	14 9/10	12/9	3/3	7/7	19/20
LMU (CA)	45/29	47/29	92-58	+34	36-61/23-62	.590/.371	7-15/9-24	.467/.375	13-17/3-4	.765/.750	30/33 (3	3) 19/6	5/20	9/0	12/3	8/14
SAINT MARY'S (CA)	34/33	28/31	62-64	(2)	24-55/25-55	.436/.455	3-14/7-18	.214/.389	11-15/7-13	.733/.538	36/30 +	6 5/11	7/5	1/1	4/4	15/15
PORTLAND	50/23	46/41	96-64	+32	38-68/23-64	.559/.359	15-33/9-34	.455/.265	5-5/9-11	1000/.818	43/29 +	14 21/9	6/7	1/0	4/1	17/11

Note: Game totals are displayed in the format TEAM/OPPONENT for each category

		POINTS	BREAKDOWN					GAME TRENDS
	Off Turnovers	2nd Chance	In Paint	Fast Break	Bench	Ties	Leads	Largest Deficit
Nov. 10 - Yale	13-8	20-8	44-20	14-11	25-22	8	8	18 (38-56   16:27, 2nd) Dec. 15 - UConn
Nov. 14 - Eastern Oregon	22-6	21-6	84-18	24-5	58-36	0	0	
Nov. 20 - Purdue	19-13	10-9	30-44	14-11	10-14	2	4	Largest Deficit Overcome
Nov. 21 - Syracuse	15-17	25-8	44-36	18-4	15-7	0	0	13 (25-38   2:28, 1st) Jan. 11 - Santa Clara
Nov. 22 - UCLA	15-10	18-10	22-24	11-5	9-17	0	6	- GU regained lead 58-56 (11:37, 2nd)
Nov. 28 - CSU Bakersfield	13-13	14-13	38-26	17-4	14-17	0	0	
Dec. 2 - USC	15-10	14-18	40-46	21-8	26-17	0	0	Largest Deficit Overcome in Win
Dec. 5 - Arkansas Pine Bluff	9-17	21-4	60-8	28-19	49-9	0	0	10 (6-16   15:33, 1st) Nov. 10 - Yale
Dec. 9 - Washington	15-8	9-11	32-34	11-15	13-11	5	3	- GU regained lead 22-21 (10:19, 1st)
Dec. 11 · Mississippi Valley S	t 24-9	10-11	36-20	12-2	39-11	0	0	о т. ч. н. и и
Dec. 15 - UConn	8-17	15-8	40-42	7-6	7-17	0	0	Games Trailed at Half
Dec. 20 - Jackson State	9-11	17-13	50-14	16-10	31-15	0	2	34-45 Dec. 15 - UConn
Dec. 29 - San Diego State	19-21	11-10	36-40	14-12	11-32	8	6	37-38 Dec. 29 - San Diego State
Jan. 4 - Pepperdine	13-10	10-7	44-18	14-3	21-14	1	1	34-40 Jan. 11 Santa Clara
Jan. 6 San Diego	27-6	13-18	52-32	21-4	35-9	2	0	30-34 Jan. 25 - San Francisco
Jan. 11 - Santa Clara	12-11	12-15	48-34	11-10	14-19	9	6	34-35 Jan. 27 - Pacific
Jan. 18 - Pepperdine	8-6	7-5	42-22	5-9	17-18	5	8	
Jan. 20 - San Diego	12-8	15-6	54-30	32-9	47-22	3	3	
Jan. 25 - San Francisco	19-8	5-15	28-24	20-7	4-14	8	15	
Jan. 27 - Pacific	16-16	12-8	38-32	11-8	6-19	4	8	
Jan. 30 - Loyola Marymount	29-2	12-13	56-16	10-2	20-26	0	2	
Feb. 3 - Saint Mary's	4-11	15-8	36-28	1-4	2-2	2	13	
Feb. 7 - Portland	14-5	6-8	34-24	12-2	42-11	0	0	
TOTALS	347-244	291-234	988-632	344-170	515-378			
AVERAGE PER GAME	15.1-10.6	12.7-10.2	43.0-27.5	15.0-7.4	22.4-16.4			





# 2023-24 Gonzaga Men's Basketball Points-rebounds-assists All games

				0	3	4	11	13	14	15	21	22	25	33
Opponent	Date	Score		NEMBHARD,R	KRAJNOVIC,	STROMER, DU	HICKMAN,NO	IKE,GRAHAM	STOSIC,PAV	FEW,JOE	YEO,JUN SE	WATSON,ANT	BROOKS,COL	GREGG,BEN
Yale	11/10/2023	86-71	W	16-4-7	0-0-0	8-3-1	15-2-3	11-3-0	DNP	DNP	0-0-0	11-12-2	DNP	6-5-0
Eastern Ore.	11/14/2023	123-57	W	6-4-3	7-4-2	2-2-1	12-4-5	25-11-3	2-0-0	3-1-2	9-7-4	20-6-2	4-7-0	10-6-1
vs Purdue	11/20/2023	63-73	L	11-3-6	2-0-0	9-6-1	11-1-2	14-7-0	DNP	DNP	0-0-0	8-2-4	DNP	2-6-0
vs Syracuse	11/21/2023	76-57	W	11-5-7	1-3-0	3-5-3	19-2-0	16-14-1	0-0-1	0-0-0	0-0-0	12-13-3	DNP	5-2-1
vs UCLA	11/22/2023	69-65	W	12-3-4	DNP	2-8-0	11-0-2	3-5-2	DNP	DNP	5-1-0	32-7-2	DNP	4-8-0
CSU Bakersfield	11/28/2023	81-65	W	22-2-5	DNP	10-3-0	13-3-0	11-6-2	DNP	DNP	2-1-0	11-13-2	DNP	0-0-0
vs Southern California	12/02/2023	89-76	W	15-2-7	DNP	15-5-2	10-3-4	14-10-1	DNP	DNP	0-0-0	9-5-1	DNP	14-8-2
ArkPine Bluff	12/05/2023	111-71	W	7-7-6	7-3-3	8-4-4	13-3-5	17-9-2	4-3-0	0-0-2	10-4-0	15-7-4	3-2-1	8-8-1
at Washington	12/09/2023	73-78	L	12-3-7	DNP	0-3-0	17-0-1	18-6-1	DNP	DNP	2-1-1	13-13-1	DNP	11-1-0
Mississippi Val.	12/11/2023	78-40	W	6-4-5	3-1-1	7-2-5	5-5-3	13-8-0	2-2-0	0-2-2	6-4-0	8-4-3	0-0-0	11-4-1
vs UConn	12/15/2023	63-76	L	15-6-2	DNP	8-6-0	8-1-3	5-5-0	DNP	DNP	0-0-0	20-4-0	DNP	6-4-0
Jackson St.	12/20/2023	100-76	W	11-5-6	DNP	8-6-2	18-1-3	22-11-1	2-0-0	0-0-0	6-3-0	10-8-6	0-1-0	6-5-1
San Diego St.	12/29/2023	74-84	L	15-5-9	DNP	5-4-1	7-4-1	20-10-0	DNP	DNP	0-0-0	16-4-3	DNP	9-2-0
Pepperdine	01/04/2024	86-60	W	10-2-7	DNP	6-5-1	14-4-3	20-7-1	0-1-0	0-0-1	0-2-0	15-6-3	2-0-0	8-7-1
San Diego	01/06/2024	101-74	W	18-6-9	DNP	5-2-3	17-1-4	19-8-0	0-0-1	0-0-0	4-0-1	7-5-4	0-1-0	22-7-2
at Santa Clara	01/11/2024	76-77	L	21-4-5	DNP	0-2-0	4-2-2	5-3-0	DNP	DNP	DNP	32-9-1	DNP	0-5-0
at Pepperdine	01/18/2024	86-61	W	5-5-8	DNP	6-3-0	19-3-1	24-7-3	DNP	0-0-0	2-0-0	16-8-2	DNP	5-10-4
at San Diego	01/20/2024	105-63	W	12-3-12	DNP	11-5-5	13-1-2	6-6-0	0-1-0	2-0-0	3-4-0	12-10-3	5-3-0	15-11-5
San Francisco	01/25/2024	77-72	W	13-1-6	DNP	4-3-0	11-2-1	22-7-1	DNP	DNP	0-0-0	15-7-3	DNP	12-5-1
at Pacific	01/27/2024	82-73	W	12-4-1	DNP	0-1-0	19-3-4	20-3-1	DNP	DNP	DNP	12-11-3	DNP	13-8-0
LMU (CA)	01/30/2024	92-58	W	7-2-4	6-0-0	2-4-1	24-3-5	20-2-2	0-1-0	0-1-1	2-1-0	10-5-4	0-0-0	11-5-1
Saint Mary's (CA)	02/03/2024	62-64	L	18-1-1	0-0-0	0-0-0	7-0-2	12-12-0	DNP	DNP	DNP	16-10-2	DNP	7-10-0
Portland	02/07/2024	96-64	W	10-4-6	7-5-1	8-7-2	12-1-2	7-7-0	0-0-0	DNP	2-1-0	20-5-4	0-1-0	5-4-3

Opponent	Date	Score		34 HUFF,BRADE
Yale	11/10/2023	86-71	W	19-9-0
Eastern Ore.	11/14/2023	123-57	W	23-6-0
vs Purdue	11/20/2023	63-73	L	6-6-0
vs Syracuse	11/21/2023	76-57	W	9-3-1
vs UCLA	11/22/2023	69-65	W	0-2-1
CSU Bakersfield	11/28/2023	81-65	W	12-4-1
vs Southern California	12/02/2023	89-76	W	12-2-0
ArkPine Bluff	12/05/2023	111-71	W	19-7-0
at Washington	12/09/2023	73-78	L	0-0-0
Mississippi Val.	12/11/2023	78-40	W	17-4-1
vs UConn	12/15/2023	63-76	L	1-2-0
Jackson St.	12/20/2023	100-76	W	17-9-1
San Diego St.	12/29/2023	74-84	L	2-1-0
Pepperdine	01/04/2024	86-60	W	11-4-1
San Diego	01/06/2024	101-74	W	9-5-3
at Santa Clara	01/11/2024	76-77	L	14-5-0
at Pepperdine	01/18/2024	86-61	W	9-2-1
at San Diego	01/20/2024	105-63	W	26-5-1
San Francisco	01/25/2024	77-72	W	0-4-0
at Pacific	01/27/2024	82-73	W	6-4-0
LMU (CA)	01/30/2024	92-58	W	10-5-1
Saint Mary's (CA)	02/03/2024	62-64	L	2-1-0
Portland	02/07/2024	96-64	W	25-7-3

# **STARTERS**

Nov. 10 - Yale	Nembhard	Hickman	Stromer	Watson	lke
Nov. 14 - Eastern Oregon	Nembhard	Hickman	Stromer	Watson	lke
Nov. 20 - Purdue	Nembhard	Hickman	Stromer	Watson	lke
Nov. 21 - Syracuse	Nembhard	Hickman	Stromer	Watson	lke
Nov. 22 - UCLA	Nembhard	Hickman	Stromer	Watson	lke
Nov. 28 - CSU Bakersfield	Nembhard	Hickman	Stromer	Watson	lke
Dec. 2 - USC	Nembhard	Hickman	Stromer	Watson	lke
Dec. 5 - Arkansas Pine Bluff	Nembhard	Hickman	Yeo	Watson	lke
Dec. 9 - Washington	Nembhard	Hickman	Stromer	Watson	lke
Dec. 11 - Mississippi Valley State	Nembhard	Hickman	Stromer	Watson	lke
Dec. 15 - UConn	Nembhard	Hickman	Stromer	Watson	lke
Dec. 20 - Jackson State	Nembhard	Hickman	Stromer	Watson	lke
Dec. 29 - San Diego State	Nembhard	Hickman	Stromer	Watson	lke
Jan. 4 - Pepperdine	Nembhard	Hickman	Stromer	Watson	lke
Jan. 6 - San Diego	Nembhard	Hickman	Stromer	Watson	lke
Jan. 11 - Santa Clara	Nembhard	Hickman	Stromer	Watson	lke
Jan. 18 - Pepperdine	Nembhard	Hickman	Gregg	Watson	lke
Jan. 20 - San Diego	Nembhard	Hickman	Gregg	Watson	lke
Jan. 25 - San Francisco	Nembhard	Hickman	Gregg	Watson	lke
Jan. 27 - Pacific	Nembhard	Hickman	Gregg	Watson	lke
Jan. 30 - Loyola Marymount	Nembhard	Hickman	Gregg	Watson	lke
Feb. 3 - Saint Mary's	Nembhard	Hickman	Gregg	Watson	lke
Feb. 7 - Portland	Nembhard	Hickman	Gregg	Watson	lke







# **Game Records**

Record	Overall	Home	Away	Neutral
ALL GAMES	17-6	11-2	3-2	3-2
CONFERENCE	8-2	5-1	3-1	0-0
NON-CONFERENCE	9-4	6-1	0-1	3-2

# **Team Results**

Date	Opponent		Score	Att.	High Points	High Rebounds
11/10/2023	Yale	W	86-71	6000	(19) HUFF, Braden	(12) WATSON, Anton
11/14/2023	Eastern Ore.	W	123-57	6000	(25) IKE, Graham	(11) IKE, Graham
11/20/2023	vs Purdue	L	63-73	4838	(14) IKE, Graham	(7) IKE, Graham
11/21/2023	vs Syracuse	W	76-57	3602	(19) HICKMAN, Nolan	(14) IKE, Graham
11/22/2023	vs UCLA	W	69-65	3757	(32) WATSON, Anton	(8) GREGG, Ben
						(8) STROMER, Dusty
11/28/2023	CSU Bakersfield	W	81-65	6000	(22) NEMBHARD, Ryan	(13) WATSON, Anton
12/02/2023	vs Southern California	W	89-76	8116	(15) NEMBHARD, Ryan	(10) IKE, Graham
					(15) STROMER, Dusty	
12/05/2023	ArkPine Bluff	W	111-71	6000	(19) HUFF, Braden	(9) IKE, Graham
12/09/2023	at Washington	L	73-78	9294	(18) IKE, Graham	(13) WATSON, Anton
12/11/2023	Mississippi Val.	W	78-40	6000	(17) HUFF, Braden	(8) IKE, Graham
12/15/2023	vs UConn	L	63-76	16405	(20) WATSON, Anton	(6) NEMBHARD, Ryan
						(6) STROMER, Dusty
12/20/2023	Jackson St.	W	100-76	6000	(22) IKE, Graham	(11) IKE, Graham
12/29/2023	San Diego St.	L	74-84	6000	(20) IKE, Graham	(10) IKE, Graham
01/04/2024	Pepperdine	W	86-60	12015	(20) IKE, Graham	(7) IKE, Graham
						(7) GREGG, Ben
01/06/2024	San Diego	W	101-74	6000	(22) GREGG, Ben	(8) IKE, Graham
01/11/2024	at Santa Clara	L	76-77	4200	(32) WATSON, Anton	(9) WATSON, Anton
01/18/2024	at Pepperdine	W	86-61	3128	(24) IKE, Graham	(10) GREGG, Ben
01/20/2024	at San Diego	W	105-63	3007	(26) HUFF, Braden	(11) GREGG, Ben
01/25/2024	San Francisco	W	77-72	6000	(22) IKE, Graham	(7) WATSON, Anton
						(7) IKE, Graham
01/27/2024	at Pacific	W	82-73	3164	(20) IKE, Graham	(11) WATSON, Anton
01/30/2024	LMU (CA)	W	92-58	6000	(24) HICKMAN, Nolan	(5) WATSON, Anton
						(5) GREGG, Ben
						(5) HUFF, Braden
02/03/2024	Saint Mary's (CA)	L	62-64	6000	(18) NEMBHARD, Ryan	(12) IKE, Graham
02/07/2024	Portland	W	96-64	6000	(25) HUFF, Braden	(7) IKE, Graham
						(7) HUFF, Braden
						(7) STROMER, Dusty

# **Attendance Summary**

	Games	Attend	Avg/Game
Home	13	84015	6463
Away	5	22793	4559
Neutral	5	36718	7344
Total	23	143526	6240







Gonzaga - Game Highs			
POINTS	123		Eastern Ore. (11/14/2023)
	111		ArkPine Bluff (12/05/2023)
	105		at San Diego (01/20/2024)
	101		San Diego (01/06/2024)
	100		Jackson St. (12/20/2023)
FIELD GOALS MADE	52		Eastern Ore. (11/14/2023)
	45		ArkPine Bluff (12/05/2023)
FIELD GOAL ATTEMPTS	82		Eastern Ore. (11/14/2023)
	79		ArkPine Bluff (12/05/2023)
FIELD GOAL PERCENTAGE	.634	(52-82)	Eastern Ore. (11/14/2023)
	.590	(36-61)	LMU (CA) (01/30/2024)
3 PT FG MADE	15		Portland (02/07/2024)
	12		vs Southern California (N) (12/02/2023)
3 PT FG ATTEMPTS	33		Portland (02/07/2024)
	32		vs Purdue (N) (11/20/2023)
3 PT FG PERCENTAGE	.545	(12-22)	vs Southern California (N) (12/02/2023)
	.467	(7-15)	LMU (CA) (01/30/2024)
FREE THROWS MADE	27		Jackson St. (12/20/2023)
	22		San Francisco (01/25/2024)
FREE THROW ATTEMPTS	39		Jackson St. (12/20/2023)
	34		San Francisco (01/25/2024)
FREE THROW PERCENTAGE	1.000	(5-5)	Portland (02/07/2024)
	.800	(16-20)	at Washington (12/09/2023)
	.800	(16-20)	CSU Bakersfield (11/28/2023)
REBOUNDS	65		ArkPine Bluff (12/05/2023)
	62		Eastern Ore. (11/14/2023)
ASSISTS	28		at San Diego (01/20/2024)
	28		ArkPine Bluff (12/05/2023)
STEALS	14		San Diego (01/06/2024)
	12		LMU (CA) (01/30/2024)
	12		vs Purdue (N) (11/20/2023)
BLOCKED SHOTS	9		LMU (CA) (01/30/2024)
	7		Eastern Ore. (11/14/2023)
TURNOVERS	18		vs Syracuse (N) (11/21/2023)
	15		ArkPine Bluff (12/05/2023)
FOULS	25		vs UCLA (N) (11/22/2023)
	23		Pepperdine (01/04/2024)







Opponent - Game Highs			
POINTS	84		San Diego St. (12/29/2023)
	78		at Washington (12/09/2023)
	77		at Santa Clara (01/11/2024)
	76		Jackson St. (12/20/2023)
	76		vs UConn (N) (12/15/2023)
	76		vs Southern California (N) (12/02/2023)
FIELD GOALS MADE	32		San Diego St. (12/29/2023)
	31		vs Southern California (N) (12/02/2023)
FIELD GOAL ATTEMPTS	78		Jackson St. (12/20/2023)
	76		Eastern Ore. (11/14/2023)
FIELD GOAL PERCENTAGE	.558	(29-52)	vs UConn (N) (12/15/2023)
	.500	(32-64)	San Diego St. (12/29/2023)
3 PT FG MADE	15		ArkPine Bluff (12/05/2023)
	13		Jackson St. (12/20/2023)
3 PT FG ATTEMPTS	44		ArkPine Bluff (12/05/2023)
	34		Portland (02/07/2024)
3 PT FG PERCENTAGE	.412	(7-17)	vs UConn (N) (12/15/2023)
	.406	(13-32)	Jackson St. (12/20/2023)
FREE THROWS MADE	23		vs UCLA (N) (11/22/2023)
	21		at Washington (12/09/2023)
FREE THROW ATTEMPTS	31		vs UCLA (N) (11/22/2023)
	25		at Washington (12/09/2023)
FREE THROW PERCENTAGE	1.000	(14-14)	Yale (11/10/2023)
	1.000	(9-9)	CSU Bakersfield (11/28/2023)
REBOUNDS	44		at Santa Clara (01/11/2024)
	44		Jackson St. (12/20/2023)
ASSISTS	21		at Santa Clara (01/11/2024)
	17		Jackson St. (12/20/2023)
STEALS	11		vs Syracuse (N) (11/21/2023)
	9		vs Purdue (N) (11/20/2023)
BLOCKED SHOTS	6		at Washington (12/09/2023)
	5		San Diego (01/06/2024)
	5		vs UConn (N) (12/15/2023)
	5		vs Syracuse (N) (11/21/2023)
TURNOVERS	20		LMU (CA) (01/30/2024)
	19		San Diego (01/06/2024)
	19		at Washington (12/09/2023)
FOULS	26		vs UCLA (N) (11/22/2023)
	25		San Francisco (01/25/2024)









Gonzaga - Game Lows			
POINTS	62		Saint Mary's (CA) (02/03/2024)
	63		vs UConn (N) (12/15/2023)
	63		vs Purdue (N) (11/20/2023)
	69		vs UCLA (N) (11/22/2023)
	73		at Washington (12/09/2023)
FIELD GOALS MADE	23		vs UConn (N) (12/15/2023)
	23		vs UCLA (N) (11/22/2023)
FIELD GOAL ATTEMPTS	52		San Francisco (01/25/2024)
	53		at Pacific (01/27/2024)
	53		vs UCLA (N) (11/22/2023)
FIELD GOAL PERCENTAGE	.377	(26-69)	vs Purdue (N) (11/20/2023)
	.390	(23-59)	vs UConn (N) (12/15/2023)
3 PT FG MADE	2		at Santa Clara (01/11/2024)
	2		vs UConn (N) (12/15/2023)
3 PT FG ATTEMPTS	12		vs UConn (N) (12/15/2023)
	14		Saint Mary's (CA) (02/03/2024)
	14		CSU Bakersfield (11/28/2023)
3 PT FG PERCENTAGE	.100	(2-20)	at Santa Clara (01/11/2024)
	.167	(2-12)	vs UConn (N) (12/15/2023)
FREE THROWS MADE	5		Portland (02/07/2024)
	5		vs Purdue (N) (11/20/2023)
FREE THROW ATTEMPTS	5		Portland (02/07/2024)
	8		vs Purdue (N) (11/20/2023)
FREE THROW PERCENTAGE	.500	(6-12)	at Pepperdine (01/18/2024)
	.571	(12-21)	Eastern Ore. (11/14/2023)
REBOUNDS	28		at Washington (12/09/2023)
	30		LMU (CA) (01/30/2024)
ASSISTS	5		Saint Mary's (CA) (02/03/2024)
	5		vs UConn (N) (12/15/2023)
STEALS	3		vs UCLA (N) (11/22/2023)
	4		Portland (02/07/2024)
	4		Saint Mary's (CA) (02/03/2024)
	4		at Pepperdine (01/18/2024)
	4		Pepperdine (01/04/2024)
	4		vs UConn (N) (12/15/2023)
	4		CSU Bakersfield (11/28/2023)
BLOCKED SHOTS	0		Yale (11/10/2023)
	1		Portland (02/07/2024)
	1		Saint Mary's (CA) (02/03/2024)
TURNOVERS	5		LMU (CA) (01/30/2024)
	6		Portland (02/07/2024)
FOULS	8		LMU (CA) (01/30/2024)
	10		CSU Bakersfield (11/28/2023)







# 2023-24 Gonzaga Men's Basketball Team High/Low Analysis All games

Opponent - Game Lows			
POINTS	40		Mississippi Val. (12/11/2023)
	57		vs Syracuse (N) (11/21/2023)
	57		Eastern Ore. (11/14/2023)
	58		LMU (CA) (01/30/2024)
	60		Pepperdine (01/04/2024)
FIELD GOALS MADE	16		Mississippi Val. (12/11/2023)
	19		Pepperdine (01/04/2024)
	19		ArkPine Bluff (12/05/2023)
	19		vs UCLA (N) (11/22/2023)
FIELD GOAL ATTEMPTS	52		vs UConn (N) (12/15/2023)
	53		at Pacific (01/27/2024)
FIELD GOAL PERCENTAGE	.268	(19-71)	ArkPine Bluff (12/05/2023)
	.289	(22-76)	Eastern Ore. (11/14/2023)
3 PT FG MADE	3		vs Syracuse (N) (11/21/2023)
	4		Mississippi Val. (12/11/2023)
	4		vs UCLA (N) (11/22/2023)
	4		vs Purdue (N) (11/20/2023)
3 PT FG ATTEMPTS	14		vs UCLA (N) (11/22/2023)
	15		Mississippi Val. (12/11/2023)
3 PT FG PERCENTAGE	.125	(3-24)	vs Syracuse (N) (11/21/2023)
	.200	(6-30)	Eastern Ore. (11/14/2023)
FREE THROWS MADE	3		LMU (CA) (01/30/2024)
	4		Mississippi Val. (12/11/2023)
FREE THROW ATTEMPTS	4		LMU (CA) (01/30/2024)
	9		CSU Bakersfield (11/28/2023)
FREE THROW PERCENTAGE	.400	(4-10)	Mississippi Val. (12/11/2023)
	.471	(8-17)	vs Southern California (N) (12/02/2023)
REBOUNDS	20		at Pacific (01/27/2024)
	26		at Pepperdine (01/18/2024)
	26		vs UConn (N) (12/15/2023)
ASSISTS	5		Eastern Ore. (11/14/2023)
	6		LMU (CA) (01/30/2024)
	6		vs Syracuse (N) (11/21/2023)
STEALS	1		Portland (02/07/2024)
	3		LMU (CA) (01/30/2024)
	3		at Washington (12/09/2023)
BLOCKED SHOTS	0		Portland (02/07/2024)
	0		LMU (CA) (01/30/2024)
TURNOVERS	5		Saint Mary's (CA) (02/03/2024)
	7		Portland (02/07/2024)
FOULS	11		Portland (02/07/2024)
	12		vs Purdue (N) (11/20/2023)







# 2023-24 Gonzaga Men's Basketball Player Highs Analysis All games

# Gonzaga - Individual Game Highs

		Anton Watson at Santa Clara (01/11/2024)
		Anton Watson vs UCLA (N) (11/22/2023)
26		Braden Huff at San Diego (01/20/2024)
25		Braden Huff vs Portland (02/07/2024)
25		Graham Ike vs Eastern Ore. (11/14/2023)
14		Anton Watson at Santa Clara (01/11/2024)
14		Anton Watson vs UCLA (N) (11/22/2023)
19		Ryan Nembhard at Santa Clara (01/11/2024)
18		Anton Watson at Santa Clara (01/11/2024)
18		Nolan Hickman vs Yale (11/10/2023)
.933	(14-15)	Anton Watson vs UCLA (N) (11/22/2023)
.917	(11-12)	Graham Ike vs Eastern Ore. (11/14/2023)
4		Nolan Hickman vs Portland (02/07/2024)
4		Nolan Hickman vs LMU (CA) (01/30/2024)
4		Ryan Nembhard vs San Diego (01/06/2024)
4		Nolan Hickman vs Pepperdine (01/04/2024)
4		Dusty Stromer vs Southern California (N) (12/02/2023)
10		Nolan Hickman at Pepperdine (01/18/2024)
9		Dusty Stromer vs Southern California (N) (12/02/2023)
9		Ryan Nembhard vs Purdue (N) (11/20/2023)
1.000	(3-3)	Anton Watson vs UCLA (N) (11/22/2023)
		Ben Gregg vs ArkPine Bluff (12/05/2023)
		Graham Ike vs Eastern Ore. (11/14/2023)
		Graham Ike vs San Francisco (01/25/2024)
		Graham Ike vs Jackson St. (12/20/2023)
14		Graham Ike vs Jackson St. (12/20/2023)
11		Graham Ike vs San Francisco (01/25/2024)
1.000	(6-6)	Nolan Hickman at Pacific (01/27/2024)
		Ben Gregg vs Mississippi Val. (12/11/2023)
		Ryan Nembhard vs UCLA (N) (11/22/2023)
1.000		Ryan Nembhard vs Jackson St. (12/20/2023)
1.000		Graham Ike vs Saint Mary's (CA) (02/03/2024)
1.000		Ben Gregg vs San Francisco (01/25/2024)
1.000	(4-4)	Anton Watson at Santa Clara (01/11/2024)
1.000	(4-4)	Ben Gregg vs San Diego (01/06/2024)
1.000	(4-4)	Graham Ike vs Pepperdine (01/04/2024)
1.000	(4-4)	Ben Gregg vs San Diego St. (12/29/2023)
1.000	(4-4)	Nolan Hickman vs Jackson St. (12/20/2023)
1.000	(4-4)	Ben Gregg at Washington (12/09/2023)
1.000	(4-4)	Ryan Nembhard at Washington (12/09/2023)
1.000	(4-4)	Graham Ike vs Southern California (N) (12/02/2023)
1.000	(3-3)	Colby Brooks at San Diego (01/20/2024)
1.000	(3-3)	Graham Ike vs Mississippi Val. (12/11/2023)
1.000	(3-3)	Nolan Hickman vs Syracuse (N) (11/21/2023)
1.000	(3-3)	Nolan Hickman vs Eastern Ore. (11/14/2023)
1.000	(3-3)	Braden Huff vs Yale (11/10/2023)
14		Graham Ike vs Syracuse (N) (11/21/2023)
13		Anton Watson at Washington (12/09/2023)
17		Anton Watson vs CSU Bakersfield (11/28/2023)
13		
13		Anton Watson vs Syracuse (N) (11/21/2023)
		Anton Watson vs Syracuse (N) (11/21/2023) Ryan Nembhard at San Diego (01/20/2024)
13		
13 12		Ryan Nembhard at San Diego (01/20/2024) Ryan Nembhard vs San Diego (01/06/2024)
13 12 9		Ryan Nembhard at San Diego (01/20/2024)
	25 25 14 14 19 18 33 .933 .917 4 4 4 4 4 4 4 4 4 4 4 4 4 4 4 4 10 9 9 9 1.000	32         26         25         25         25         25         14         14         19         18         .933       (14-15)         .917       (11-12)         4







# 2023-24 Gonzaga Men's Basketball Player Highs Analysis All games

# **Opponent - Individual Game Highs**

Opponent - Individual Game Highs	· · · ·		
POINTS	28		Boogie Ellis vs Southern California (N) (12/02/2023)
	26		Joe French vs ArkPine Bluff (12/05/2023)
	25		Ken Evans vs Jackson St. (12/20/2023)
	25		Zach Edey vs Purdue (N) (11/20/2023)
	24		Deuce Turner vs San Diego (01/06/2024)
FIELD GOALS MADE	12		Boogie Ellis vs Southern California (N) (12/02/2023)
	9		Judah Mintz vs Syracuse (N) (11/21/2023)
FIELD GOAL ATTEMPTS	21		Boogie Ellis vs Southern California (N) (12/02/2023)
	19		Joe French vs ArkPine Bluff (12/05/2023)
	19		Rashad Williams vs ArkPine Bluff (12/05/2023)
	19		Kaleb Higgins vs CSU Bakersfield (11/28/2023)
FIELD GOAL PERCENTAGE (min 5 made)	.750	(6-8)	Modestas Kancleris vs CSU Bakersfield (11/28/2023)
	.750	(6-8)	Braden Smith vs Purdue (N) (11/20/2023)
3 PT FG MADE	8		Joe French vs ArkPine Bluff (12/05/2023)
	5		Ken Evans vs Jackson St. (12/20/2023)
3 PT FG ATTEMPTS	12		Joe French vs ArkPine Bluff (12/05/2023)
	12		Rashad Williams vs ArkPine Bluff (12/05/2023)
3 PT FG PERCENTAGE (min 2 made)	1.000	(2-2)	Paul Mulcahy at Washington (12/09/2023)
	.800	(4-5)	John Poulakidas vs Yale (11/10/2023)
FREE THROWS MADE	9		Houston Mallette vs Pepperdine (01/04/2024)
	9		Jaedon LeDee vs San Diego St. (12/29/2023)
	9		Zach Edey vs Purdue (N) (11/20/2023)
FREE THROW ATTEMPTS	13		Houston Mallette vs Pepperdine (01/04/2024)
	12		Jaedon LeDee vs San Diego St. (12/29/2023)
FREE THROW PERCENTAGE (min 3 made)	1.000	(8-8)	Kylen Milton vs ArkPine Bluff (12/05/2023)
	1.000	(6-6)	Malik Thomas vs San Francisco (01/25/2024)
	1.000	(6-6)	Keion Brooks Jr. at Washington (12/09/2023)
	1.000	(6-6)	August Mahoney vs Yale (11/10/2023)
	1.000	(4-4)	Christoph Tilly at Santa Clara (01/11/2024)
	1.000	(4-4)	Jordan O'Neal vs Jackson St. (12/20/2023)
	1.000	(4-4)	Lazar Stefanovic vs UCLA (N) (11/22/2023)
	1.000	(4-4)	Casey Simmons vs Yale (11/10/2023)
	1.000	(3-3)	Vukasin Masic vs Portland (02/07/2024)
	1.000	(3-3)	Jaden Alexander vs CSU Bakersfield (11/28/2023)
	1.000	(3-3)	JJ Starling vs Syracuse (N) (11/21/2023)
REBOUNDS	14		Michael Ajayi vs Pepperdine (01/04/2024)
	14		Zach Edey vs Purdue (N) (11/20/2023)
ASSISTS	6		Moe Odum at Pacific (01/27/2024)
	6		Adama Bal at Santa Clara (01/11/2024)
	6		
	6		Dragos Lungu vs San Diego (01/06/2024)
	1		
	6		Dragos Lungu vs San Diego (01/06/2024)
STEALS	6 6		Dragos Lungu vs San Diego (01/06/2024) Isaiah Collier vs Southern California (N) (12/02/2023)
STEALS	6 6 6		Dragos Lungu vs San Diego (01/06/2024) Isaiah Collier vs Southern California (N) (12/02/2023) Braden Smith vs Purdue (N) (11/20/2023)
STEALS BLOCKED SHOTS	6 6 5		Dragos Lungu vs San Diego (01/06/2024) Isaiah Collier vs Southern California (N) (12/02/2023) Braden Smith vs Purdue (N) (11/20/2023) Jevon Porter vs Pepperdine (01/04/2024)
	6 6 5 5		Dragos Lungu vs San Diego (01/06/2024) Isaiah Collier vs Southern California (N) (12/02/2023) Braden Smith vs Purdue (N) (11/20/2023) Jevon Porter vs Pepperdine (01/04/2024) Braden Smith vs Purdue (N) (11/20/2023)
BLOCKED SHOTS	6 6 5 5 5		Dragos Lungu vs San Diego (01/06/2024) Isaiah Collier vs Southern California (N) (12/02/2023) Braden Smith vs Purdue (N) (11/20/2023) Jevon Porter vs Pepperdine (01/04/2024) Braden Smith vs Purdue (N) (11/20/2023) Franck Kepnang at Washington (12/09/2023)
BLOCKED SHOTS	6 6 5 5 5 4		Dragos Lungu vs San Diego (01/06/2024)Isaiah Collier vs Southern California (N) (12/02/2023)Braden Smith vs Purdue (N) (11/20/2023)Jevon Porter vs Pepperdine (01/04/2024)Braden Smith vs Purdue (N) (11/20/2023)Franck Kepnang at Washington (12/09/2023)Naheem McLeod vs Syracuse (N) (11/21/2023)
BLOCKED SHOTS TURNOVERS	6 6 5 5 5 4 6		Dragos Lungu vs San Diego (01/06/2024)Isaiah Collier vs Southern California (N) (12/02/2023)Braden Smith vs Purdue (N) (11/20/2023)Jevon Porter vs Pepperdine (01/04/2024)Braden Smith vs Purdue (N) (11/20/2023)Franck Kepnang at Washington (12/09/2023)Naheem McLeod vs Syracuse (N) (11/21/2023)Deuce Turner vs San Diego (01/06/2024)
BLOCKED SHOTS TURNOVERS	6 6 5 5 5 4 6 6		Dragos Lungu vs San Diego (01/06/2024)Isaiah Collier vs Southern California (N) (12/02/2023)Braden Smith vs Purdue (N) (11/20/2023)Jevon Porter vs Pepperdine (01/04/2024)Braden Smith vs Purdue (N) (11/20/2023)Franck Kepnang at Washington (12/09/2023)Naheem McLeod vs Syracuse (N) (11/21/2023)Deuce Turner vs San Diego (01/06/2024)Sahvir Wheeler at Washington (12/09/2023)
BLOCKED SHOTS TURNOVERS	6 6 5 5 5 4 6 6 6 5		Dragos Lungu vs San Diego (01/06/2024)Isaiah Collier vs Southern California (N) (12/02/2023)Braden Smith vs Purdue (N) (11/20/2023)Jevon Porter vs Pepperdine (01/04/2024)Braden Smith vs Purdue (N) (11/20/2023)Franck Kepnang at Washington (12/09/2023)Naheem McLeod vs Syracuse (N) (11/21/2023)Deuce Turner vs San Diego (01/06/2024)Sahvir Wheeler at Washington (12/09/2023)Ndewedo Newbury vs San Francisco (01/25/2024)
	6 6 5 5 5 4 6 6 6 5 5 5		Dragos Lungu vs San Diego (01/06/2024)Isaiah Collier vs Southern California (N) (12/02/2023)Braden Smith vs Purdue (N) (11/20/2023)Jevon Porter vs Pepperdine (01/04/2024)Braden Smith vs Purdue (N) (11/20/2023)Franck Kepnang at Washington (12/09/2023)Naheem McLeod vs Syracuse (N) (11/21/2023)Deuce Turner vs San Diego (01/06/2024)Sahvir Wheeler at Washington (12/09/2023)Ndewedo Newbury vs San Francisco (01/25/2024)Malik Thomas vs San Francisco (01/25/2024)
BLOCKED SHOTS TURNOVERS	6 6 5 5 4 6 6 5 5 5 5 5		Dragos Lungu vs San Diego (01/06/2024)Isaiah Collier vs Southern California (N) (12/02/2023)Braden Smith vs Purdue (N) (11/20/2023)Jevon Porter vs Pepperdine (01/04/2024)Braden Smith vs Purdue (N) (11/20/2023)Franck Kepnang at Washington (12/09/2023)Naheem McLeod vs Syracuse (N) (11/21/2023)Deuce Turner vs San Diego (01/06/2024)Sahvir Wheeler at Washington (12/09/2023)Ndewedo Newbury vs San Francisco (01/25/2024)Malik Thomas vs San Francisco (01/25/2024)Boubacar Coulibaly at Pepperdine (01/18/2024)





# 2023-24 GONZAGA BASKETBALL | CAREER STATS



# 2023-24 Gonzaga Men's Basketball Season/Career Statistics All games

Page 1/1 as of Feb 08, 2024

Summary

				Seaso	n Stat	istics	5							Caree	r Stati	istics				
Player	GP-GS	MIN/G	FG%	3FG%	FT%	R/G	A/G	STL	BLK	PTS/G	GP-GS	MIN/G	FG%	3FG%	FT%	R/G	A/G	STL	BLK	PTS/G
BROOKS, Colby	9-0	3.8	.385	.000	.571	1.7	0.1	0	0	1.6	17-0	3.4	.542	.333	.667	1.4	0.1	2	0	2.1
FEW, Joe	10-0	5.0	.200	.000	.300	0.4	0.8	3	1	0.5	23-0	3.2	.071	.000	.333	0.6	0.5	3	1	0.3
GREGG, Ben	23-7	20.9	.504	.339	.776	5.7	1.0	26	13	8.3	94-7	11.4	.479	.347	.727	3.1	0.6	46	48	4.6
HICKMAN, Nolan	23-23	34.4	.446	.381	.829	2.1	2.5	29	10	13.0	92-59	25.8	.435	.353	.793	2.0	2.3	85	28	8.1
HUFF, Braden	23-0	15.0	.616	.347	.455	4.2	0.7	6	14	10.8	23-0	15.0	.616	.347	.455	4.2	0.7	6	14	10.8
IKE, Graham	23-23	22.4	.604	.385	.763	7.3	0.9	16	13	15.0	68-63	26.7	.547	.320	.725	8.1	1.1	44	26	16.5
KRAJNOVIC, Luka	9-0	10.6	.500	.333	.700	1.8	0.8	5	0	3.7	9-0	10.6	.500	.333	.700	1.8	0.8	5	0	3.7
NEMBHARD, Ryan	23-23	34.9	.433	.306	.739	3.7	5.8	26	1	12.4	87-87	34.5	.423	.330	.790	3.6	4.9	86	5	11.9
STOSIC, Pavle	10-0	4.0	.333	.000	.000	0.8	0.2	1	3	1.0	10-0	4.0	.333	.000	.000	0.8	0.2	1	3	1.0
STROMER, Dusty	23-15	26.1	.333	.329	.862	3.9	1.4	17	12	5.5	23-15	26.1	.333	.329	.862	3.9	1.4	17	12	5.5
WATSON, Anton	23-23	29.7	.609	.444	.625	7.6	2.7	37	12	14.8	139-82	22.8	.595	.304	.618	5.1	1.9	199	76	9.2
YEO, Jun Seok	20-1	8.1	.429	.150	.667	1.5	0.3	2	5	2.7	20-1	8.1	.429	.150	.667	1.5	0.3	2	5	2.7

#### Scoring Season Statistics **Career Statistics** Player FG-FGA FG% 3FG-3FGA 3FG% FT-FTA FT% PTS PTS/G FG-FGA FG% 3FG-3FGA 3FG% FT-FTA FT% PTS PTS/G BROOKS, Colby 5-13 .385 0-1 .000 4-7 .571 14 1.6 13-24 .542 1-3 .333 8-12 .667 35 2.1 .071 FEW, Joe 1-5 .200 0-2 .000 3-10 .300 5 0.5 1-14 0-6 .000 4-12 6 0.3 .333 GREGG, Ben 62-123 .504 21-62 .339 45-58 .776 190 8.3 151-315 .479 50-144 .347 80-110 .727 432 4.6 HICKMAN, Nolan 111-249 .446 48-126 .381 29-35 .829 299 13.0 282-648 .435 118-334 .353 65-82 .793 747 8.1 HUFF, Braden 106-172 17-49 106-172 17-49 .616 .347 20-44 .455 249 10.8 .616 .347 20-44 .455 249 10.8 IKE, Graham .547 134-222 428-783 .604 5-13 .385 71-93 .763 344 15.0 8-25 .320 258-356 .725 1122 16.5 .500 KRAJNOVIC, Luka 12-24 .500 2-6 .333 7-10 .700 33 3.7 12-24 2-6 .333 7-10 .700 33 3.7 NEMBHARD, Ryan 106-245 .433 22-72 .306 51-69 .739 285 12.4 382-903 .423 108-327 .330 166-210 .790 1038 11.9 STOSIC, Pavle 5-15 .333 0-6 .000 0-2 .000 10 1.0 5-15 .333 0-6 .000 0-2 .000 10 1.0 STROMER, Dusty 26-79 .862 26-79 .329 5.5 38-114 .333 .329 25-29 127 5.5 38-114 .333 25-29 .862 127 1279 WATSON, Anton 137-225 505-849 .595 41-135 .609 16-36 .444 50-80 .625 340 14.8 .304 228-369 .618 9.2 YEO, Jun Seok 18-42 .429 3-20 .150 .667 53 2.7 18-42 .429 3-20 .150 14-21 2.7 14-21 .667 53

			S	eason S	tatistic	s					С	areer S	tatistic	5		
Player	O-REB	D-REB	TOTAL	PF	FO	Α	то	A/TO	O-REB	D-REB	TOTAL	PF	FO	Α	то	A/TO
BROOKS, Colby	5	10	15	4	0	1	2	0.5	7	16	23	6	0	1	5	0.2
FEW, Joe	0	4	4	4	0	8	2	4.0	2	11	13	6	0	12	2	6.0
GREGG, Ben	34	97	131	43	0	24	15	1.6	96	196	292	142	2	59	48	1.2
HICKMAN, Nolan	3	46	49	35	0	58	36	1.6	14	174	188	126	0	215	107	2.0
HUFF, Braden	37	60	97	41	1	15	11	1.4	37	60	97	41	1	15	11	1.4
IKE, Graham	53	114	167	60	1	21	40	0.5	160	389	549	213	6	73	172	0.4
KRAJNOVIC, Luka	3	13	16	9	0	7	10	0.7	3	13	16	9	0	7	10	0.7
NEMBHARD, Ryan	9	76	85	39	1	133	50	2.7	28	289	317	165	3	428	212	2.0
STOSIC, Pavle	3	5	8	8	0	2	4	0.5	3	5	8	8	0	2	4	0.5
STROMER, Dusty	25	64	89	46	0	32	24	1.3	25	64	89	46	0	32	24	1.3
WATSON, Anton	54	120	174	50	0	62	32	1.9	231	473	704	312	5	271	154	1.8
YEO, Jun Seok	9	20	29	23	0	6	7	0.9	9	20	29	23	0	6	7	0.9





# **QUICKIE GAME RECORDS**

#### Points

- 52 Frank Burgess vs. UC-Davis (1-26-61)
- 50 Jean Claude Lefebvre vs. Whitworth (2-18-58)

Individual Game

#### Field Goals Made

20 - Jean Claude Lefebvre vs. Whitworth (2-18-58)

#### Free Throws Made

- 16 Ronny Turiaf vs. Cincinnati (NCAA 3-20-03)
- 16 Blake Stepp vs. Washington (12-2-02)
- 16 Ronny Turiaf vs. Indiana (11-26-02)
- 16 Frank Burgess (4 times)

# Free Throw Percentage (1.000 - min. 10 attempts)

- (15-15) Sam Dower vs. Santa Clara (3-8-14)
- (15-15) Geoff Goss vs. Idaho State (1-6-93)
- (15-15) Frank Burgess vs. Idaho (3-3-61)

#### Rebounds

- 33 Jim Dixon vs. Eastern Washington (1-23-61)
- 28 Paul Cathey vs. Nevada-Las Vegas (12-28-77)

#### <u>Assists</u>

- 16 Blake Stepp vs. Long Beach State (12-20-02)
- 14 Andrew Nembhard at Pepperdine (2-16-22)
- 14 Joel Ayayi at Portland (1-9-21)
- 13 Josh Perkins at Creighton (12-1-18)
- 13 Jeremy Pargo vs. Virginia Tech (11-24-07)
- 13 Derek Raivio vs. Montana (11-21-04)
- 13 Blake Stepp vs. Idaho (11-21-03)
- 13 Matt Santangelo vs. Loyola Marymount (2-11-00)
- 13 John Stockton vs. Portland (2-11-84)
- 13 John Stockton vs. San Diego (1-19-84)
- 13 Ken Tyler vs. Montana State (2-1-75)

#### Steals (Under Mark Few)

- 7 Derek Raivio vs. Montana (11-21-04)
- 6 Andrew Nembhard at BYU (2-5-22)
- 6 Nigel Williams-Goss vs. Saint Mary's (3-7-17)
- 6 David Stockton vs. South Dakota (11-18-12)
- 6 Jeremy Pargo vs. Loyola Marymount (2-11-08)
- 6 Derek Raivio vs. Loyola Marymount (1-6-07)

#### Blocks (Under Mark Few)

- 7 Chet Holmgren vs. Dixie State (11-9-21)
- 7 · Chet Holmgren vs. Georgia State (3-17-22)
- 7 Przemek Karnowski vs. Saint Mary's (1-2-14)
- 6 Chet Holmgren vs. San Francisco (3-7-22)
- 6 Chet Holmgren at San Francisco (2-24-22)
- 6 Chet Holmgren vs. BYU (1-13-22)
- 6 Brandon Clarke vs. Texas Southern (11-10-18)
- 6 Brandon Clarke vs. Duke (11-21-18)
- 6 Zach Collins vs. South Carolina (4-1-17)
- 6 Austin Daye vs. Idaho (11-13-07)
- 6 Josh Heytvelt at Pepperdine (2-3-07)
- 6 Robert Sacre at Pepperdine (2-20-10)
- 6 Abdulla Kuso at San Diego (2-18-08)
- 6 Abdulla Kuso vs. Duke (12-21-06)

GAME 24 | at KENTUCKY

- Team Game <u>Points Scored - Gonzaga</u> 136 vs. Loyola Marymount, 2-18-89 (L 147-136)
- Points Scored Opponent 147 - Loyola Marymount, 2-18-89 (147-146)
- Biggest Margin of Victory 78 - Eastern Oregon, 12-28-22 (120-42) 66 - Eastern Oregon, 11-15-23 (123-57) 61 - Denver, 12-21-18 (101-40)
- Biggest Margin of Defeat 69 vs. Montana, 2-5-45 (103-34)

#### Rebounds

74 vs. Idaho, 1-22-66

Field Goals Made 52 vs. Eastern Oregon, 11-15-23

#### Field Goals Attempted 84 vs. Loyola Marymount, 1-19-90

Field Goal Percentage - Game

71.8 vs. Saint Mary's, 1-13-96 (28-39) 70.8 vs. Washington State, 12-28-03 (34-48) 70.4 vs. Warner Pacific, 12-21-88 (38-54)

Field Goal Percentage - Half 84.5 vs. Denver, 12-21-18 (101-40) 80.0 vs. San Francisco, 1-16-88 (16-20) 80.0 vs. Santa Clara, 1-23-82 (12-15)

#### Free Throws Made

41 vs. Davidson, 12-12-09 41 vs. Fairfield, 12-11-90 37 vs. San Francisco, 1-15-94 36 vs. Santa Clara, 2-12-81 36 vs. Eastern Washington, 11-11-11 36 vs. BYU, 2-23-12

#### Free Throws Attempted

54 vs. Davidson, 12-12-09 53 vs. Loyola Marymount, 2-24-84 51 vs. Fairfield, 12-11-90 51 vs. Eastern Washington, 11-11-11

#### Free Throw Percentage - Game (Min. 10 attempts)

1.000 vs. BYU, 1-25-14 (12-12) 1.000 vs. Michigan State, 11-22-05 (26-26)\* (12-12 in OT) 1.000 vs. Eastern Washington, 12-11-93 (20-20) 1.000 vs. Pepperdine, 1-13-11 (12-12

#### WHERE ARE THEY NOW

Bryan Alberts (2014-17) Höttur in Iceland Premier League

Martynas Arlauskas (2019-22) Pieno Zvaiozdes in Lithuanian LKL

<u>Joel Ayayi (2017-21)</u> Nanterre 92 in French LNB Pro A

Rasir Bolton (2021-23)

Telenet Giants Antwerp in BNXT Belgian League

Chiba Jets Funabashi in Japanese Super League Brandon Clarke (2017-19)

Memphis Grizzlies in the NBA Zach Collins (2016-17)

San Antonio Spurs in the NBA Aaron Cook (2020-21)

BC Nevėžis in Lithuanian LKL Geno Crandall (2018-19)

Hapoel Be'er Sheva B.C. in Israeli Premier League Austin Daye (2007-10)

Victoria Libertas in Italian Serie A

<u>Micah Downs (2006-09)</u> Portimonense in Portuguese Liga Betclic

<u>Admon Gilder (2019-20)</u> G-League Ignite in NBA G League

Rui Hachimura (2016-19) Los Angeles Lakers in the NBA

Elias Harris (2009-13) Bayern Munich in German BBL

Chet Holmgren (2021-22) Oklahoma City Thunder in the NBA

<u>Jeremy Jones (2015-19)</u> FE Nagoya in Japanese B2 League

<u>Corey Kispert (2017-21)</u> Washington Wizards in the NBA

Guy Landry Edi (2010-13) Calgary Surge in CEBL

<mark>Jordan Mathews (2016-17)</mark> PGE Spojnia Stargard in Polish EBL

<u>Eric McClellan (2014-16)</u> Enosis Neon Paralimni in Cyprus Division A

<u>Silas Melson (2014-18)</u> MHP Riesen Ludwigsburg in German Bundesliga

Andrew Nembhard (2020-22) Indiana Pacers in the NBA

Kelly Olynyk (2010-14) Utah Jazz in the NBA

<u>Kevin Pangos (2011-15)</u> Olimpia Milano in Italian Lega Basket Serie A

Jeremy Pargo (2005-09) G-League Ignite in NBA G League

<u>Josh Perkins (2014-19)</u> BC Uralmash Yekaterinburg in VTB United League in Russia

Domantas Sabonis (2014-16) Sacramento Kings in the NBA Malachi Smith (2021-23)

Rip City Remix in NBA G League David Stockton (2010-14) G-League Ignite in NBA G League

Julian Strawther (2020-23) Denver Nuggets in the NBA

Wisconsin Herd in NBA G League

Nigel Williams-Goss (2015-17) Olympiacos B.C. in Greek Basketball League

Kyle Wiltjer (2014-16)

Olympique Antibes in French Second Division Johnathan Williams III (2015-18)

Reyer Venezia in Italian Lega Basket Serie A Ryan Woolridge (2018-19)

Naturtex-SZTE Szedeák in Hungarian A Division

GONZAGA

Phoenix Super LPG in Philippine Basketball Association

Jalen Suggs (2020-21)

Orlando Magic in the NBA

Drew Timme (2019-23)

Byron Wesley (2014-15)

# LAST FOUR BOXES

ĸ	44						1	ort	land artwy 5-245	at	Gor ate C	zag	a				ome	ala:W	erse Hanta, Pbg	Garne I Atter	Time: 5:00 Duration: 1 ndance: 6/
orti	and - 64		R	econt: 1	-16 (3	-7)												_			
NO.	Name		Min	FO HA	3P NA	PT MA			TOT	Pu H	HD	ΤР	AS	то	ST	Błu BS	BA	+5-	Structh 1 <sup>M</sup> FG%	9-34	eriod 26.5%
3	Yuto Yamanou Williams	chi- F	19:36	4-8	1-4	2-3	1	4	5	0	4	11	0	0	1	0	0	-12	SPT% FT%	4-17 1-2	23.5% 50%
24	Bol Dengdit	F	34:12	4-14	2.7	2.2	2	6	8	2	2	12	1	0	0	0	0	-27	2nd pg/s	14-30	45.7%
0	Vukasin Masic	G	35:49	4-12	1-5	3-3	0	3	3	0	2	12	5	2	0	0	Ô	-31	3PTN	5-17	29.45
2	Tyler Robertso	n G	32:18	2.9	1-5	0.0	0	4	4	4	6	5	2	2	0	0	0	-23	FT%	8.9	88.9%
4	Juan Sebastia	n Gorosito G	31:54	5-12	3-10	0-0	٥	1	1	3	٥	13	1	2	0	0	1	-30	GMFG% 3PT%	23-84 9-34	35.9% 26.9%
23	Vasilije Vucinic		11:14	2-4	0-0	2-3	2	0	2	0	2	6	0	0	0	0	0	-14	FTS	9-11	81.8%
5	Chris Austin		21:22	1-2	0-0	0-0	0	3	3	2	1	2	0	1	0	0	0	-16	Dead B	al Babs	ands: 1.
10	Coleman Lemi	68	13:35	1-3	1-3	0-0	0	0	0	0	0	3	0	0	0	0	0	-7			
Fear	m						0	3	3	-	_	0		0	_		_	-			
l'otr	ils.			23-64	0.34	9-11	5	24	29	11	17	64	9	7	1	0	1	-32			
			_											ichn	ical	Fou	is: N	ONE			
ionz	aga - 96		R	econt:	17-6 (8	-2)															
				FG	3P	FT	R	bo	unde	Fe	uls	-	AS	то		Bic	cks	+/-	Shootin	ng By P	boing
NO.	Name		Min	A-M	M-A	M-A	08	DR	TOT	PF	FD.	1.6	~	10	-01	88	BA,	40	1 <sup>61</sup> FG%	19-33	57.6%
13	Graham Ike	F	13:28	3-5	0-0	1-1	0	7	7	4	4	7	0	3	0	0	0	19	3PT%	9-17	52.9%
22	Anton Watson	F	25:08	9-11	2-3	0-0	1	4	5	1	2	20	4	0	0	1	0	21	FT%	3-3	100%
33	Ben Gregg	F	19:21	1-5	1-4	2-2	0	4	4	1	1	5	3	0	1	0	0	24	2nd PG%	19-35	54.3%
0	Ryan Nembha	rd G	30:14	4-8	2-4	0-0	1	3	4	2	1	10	6	0	0	0	0	33	3PT%	6-16	37.5%
11	Nolan Hickman	n G	27:39	4.7	4-6	0-0	0	1	1	0	0	12	2	0	0	0	0	20	FT%	2-2	100%
4	<b>Dusty Stromer</b>	r	30:42	2-7	2-6	2-2	1	6	7	2	3	8	2	1	1	0	0	20	OMF0%	38-68	55.9%
34	Braden Huff		24:13	11-16	3-5	0-0	2	5	7	2	0	25	3	0	0	0	0	13	3PTN FTN	15-33 5-5	45.5%
3	Luka Krajnovic	:	14:55	3-4	1-2	0-0	1	4	-5	2	0	7	1	2	1	0	0	12			arada: 0.
21	Jun Seok Yeo		07:12	1.2	0-1	0.0	0	1	1	1	0	2	0	0	1	0	0	-1	Dead B	al Pato	unds: 0,
14	Pavle Stosic		04:49	0-2	0-1	0-0	0	0	0	2	0	0	0	0	0	0	0	-1			
25	Colby Brooks		02:19	0-1	0-1	0-0	0	1	-1	0	0	0	0	0	0	0	0	0			
Tear	n						0	1	-1			в		0							
l ota	ils			38-68	15-3	3 5-6	6	37	43	17	11	96	21	6	4	1	0	32			
		868		GON	_								Te	chn	Ical	Fou	ISC N	ONE			
		POR			- 1	Point	s fri	DITIN.	1	POF	G	DN	Pr	riod	byi	Peri	od S	corin	q		
	est lead	0 (1 51 20:00				Turne	we	rs		5	1	4	Ē		T1	a 2	nd	TO	r l		
	Scoring Run	9 (2 <sup>nd</sup> 14:28	3) 10 (1	<sup>61</sup> 143		Paint	_			24	3	4	E	or	1	-	-		-		
	d Changes		0			Seco	nd (	har	nce	8	T	8	F	١OR		3	61	64			
Time	rs Tied		0			Fast I	See:	aka.		2	1	2			1	-			1		
														ION	1.51		68	98			

Saint	Mary's (CA) - 64		R	cord: 1	18-6 (9	4)														
NO.	Name		Min	FG M-A	3P M-A	FT M-A	Re OR	DR TO		FD	ΤP	AS	то	ST	Blo BS	CKS BA	+/-	Shooti 1 <sup>st</sup> FG%	ing By Pr 13-32	eriod 40.6%
5	Joshua Jefferson	F	40:00	7-14	1-3	1-1	1	10 11	2	2	16	4	1	0	0	0	2	3PT%		33.39
11	Mtchell Saxen	C	35:43	6-10	0-0	3-8	4	2 6	4	6	15	0	2	0	0	1	4	FT%	3-5	60%
3	Augustas Marciulionis	G	37:57	4-9	2-3	1-2	0	3 3	3	3	11	4	1	2	0	0	0	2nd FG%	12-23	52.29
20	Aidan Mahaney	G	34:22	7-17	4-10	2-2	0	0 0	3	2	20	1	0	1	0	0	5	3PT%		50.09
44	Alex Ducas	G	25:58	0-1	0-1	0-0	2	3 5	0	1	0	2	1	0	0	0	-7	FT%	4-8	509
1	Harry Wessels		04:17	0-0	0-0	0-0	0	1 1	2	0	0	0	0	0	0	0	-2	GMFG%	25-55	45.5%
33	Luke Barrett		14:02	0-1	0-0	0-0	0	0 0	1	0	0	0	0	0	1	0	9	3PT%		38.9%
2	Jordan Ross		07:41	1-3	0-1	0-0	0	2 2	0	1	2	0	0	1	0	0	-1	FT%	7-13	53.8%
Tear	m						1	1 2			0		0				-	Dead	Ball Rebo	unds: 2,
Tota	als	_		25-55	7-18	7.13	8	22 30	10	i 15		11	5	4	1	1	2			
Gonz	aga - 62		Re	FG	6-6 (7 3P	2) FT	Re	bound	sF	ouls	70	1				s: N cks	ONE	Shoot	ing By Pi	ariod
				FG	3P	FT	1.000		- I C		ТР	1	то		Blo	cks	ONE +/-			
NO.	Name	F	Min	FG M-A	3P M-A	FT M-A	OR	DR TO	T P	FRD		AS	то	ST	Blo	cks BA	+/-	Shoot 1 <sup>st</sup> FG% 3PT%	15-28	53.6%
NO. 13	Name Graham ke		Min 35:09	FG M-A 4-10	3P M-A 0-1	FT M-A 4-4	0R	10 1	T P	F FD	12	AS 0	<b>TO</b>	<b>ST</b> 1	Blo BS 0	cks BA 0	*/-	1 <sup>st</sup> FG%	15-28	53.6% 20.0%
NO. 13 22	Name Graham ke Anton Watson	F	Min 35:09 40:00	FG M-A 4-10 6-10	3P M-A 0-1 1-1	FT M-A 4-4 3-4	0R	DR T0	T P	F FD	12 16	AS 0 2	<b>TO</b> 2 1	ST 1 1	Blo BS 0	cks BA 0 0	*/- 7 -2	1 <sup>st</sup> FG% 3PT%	15-28 1-5	53.6% 20.0% 75%
NO. 13 22 33	Name Graham Ike Anton Watson Ben Gregg	F	Min 35:09 40:00 31:55	FG M-A 4-10 6-10 3-7	3P M-A 0-1 1-1 1-4	FT M-A 4-4 3-4 0-1	0R 2 4 3	DR T0 10 1 6 1 7 1	T P	4 3	12 16 7	AS 0 2 0	<b>TO</b> 2 1 0	ST 1 1	Blo 85 0 0 0	cks BA 0 0 0	*/- 7 -2 2	1 <sup>st</sup> FG% 3PT% FT%	15-28 1-5 3-4 9-27	53.6% 20.0% 75% 33.3%
NO. 13 22 33 0	Name Graham Ike Anton Watson Ben Gregg Ryan Nembhard	FG	Min 35:09 40:00 31:55 40:00	FG M-A 4-10 6-10 3-7 7-13	3P M-A 0-1 1-1 1-4 1-2	FT M-A 4-4 3-4	0R 2 4 3 0	DR 10 10 1 6 1 7 1 1 1	T P 2 4 0 4 0 3	4 3 1 6	12 16	AS 0 2 0 1	2 1 0 3	ST 1 1 1	Blo BS 0	cks BA 0 0 0 0	+- 7 -2 -2 -2	1 <sup>st</sup> FG% 3PT% FT% 2 <sup>nd</sup> FG%	15-28 1-5 3-4 9-27	53.6% 20.0% 75% 33.3% 22.2%
NO. 13 22 33 0 11	Name Graham Ike Anton Watson Ben Gregg	FG	Min 35:09 40:00 31:55	FG M-A 4-10 6-10 3-7	3P M-A 0-1 1-1 1-4 1-2 0-5	FT M-A 4-4 3-4 0-1 3-5	0R 2 4 3	DR 10 10 1 6 1 7 1 1 1	7 P 2 4 0 4 0 3 1 1	F FD 4 3 1 6	12 16 7 18	AS 0 2 0	<b>TO</b> 2 1 0	ST 1 1	Blo 85 0 0 0 0	cks BA 0 0 0	*/- 7 -2 2	1 <sup>st</sup> FG% 3PT% FT% 2 <sup>nd</sup> FG% 3PT% FT% GMFG%	15-28 1-5 3-4 9-27 2-9 8-11 24-55	53.6% 20.0% 75% 33.3% 22.2% 72.7%
NO. 13 22 33 0 11	Name Graham Ike Anton Watson Ben Gregg Ryan Nembhard Nolan Hickman	FG	Min 35:09 40:00 31:55 40:00 37:04	FG M-A 4-10 6-10 3-7 7-13 3-12	3P M-A 0-1 1-1 1-4 1-2	FT M-A 4-4 3-4 0-1 3-5 1-1	0R 2 4 3 0 0	DR TO 10 1 6 1 7 1 1 1 0 0	T P 2 4 0 4 0 3 1 1 1	F FD 4 3 1 6 1 0	12 16 7 18 7	AS 0 2 0 1 2	2 1 0 3 1	ST 1 1 1 0	Blo 85 0 0 0 0 1	cks BA 0 0 0 0 0	*/- 7 -2 -2 -2 -2 -4	1 <sup>st</sup> FG% 3PT% FT% 2 <sup>nd</sup> FG% 3PT% FT% GMFG% 3PT%	15-28 1-5 3-4 9-27 2-9 8-11 24-55 3-14	53.6% 20.0% 75% 33.3% 22.2% 72.7% 43.6% 21.4%
NO. 13 22 33 0 11 4 3	Name Graham ike Anton Watson Ben Gregg Ryan Nembhard Nolan Hickman Dusty Stromer	FG	Min 35:09 40:00 31:55 40:00 37:04 08:05	FG M-A 4-10 6-10 3-7 7-13 3-12 0-1	3P M-A 0-1 1-1 1-4 1-2 0-5 0-0	FT M-A 4-4 3-4 0-1 3-5 1-1 0-0	0R 2 4 3 0 0 0	DR T0 10 1 6 1 7 1 1 1 0 0	T P 2 4 0 4 0 3 1 1 1	F FD 4 3 1 6 1 0 0	12 16 7 18 7 0	AS 0 2 0 1 2 0	TO 2 1 0 3 1 0	ST 1 1 1 1 0 0	Blo 85 0 0 0 0 1 0	cks BA 0 0 0 0 0 1	*- 7 2 2 2 4 4	1 <sup>51</sup> FG% 3PT% FT% 2 <sup>nd</sup> FG% 3PT% FT% GMFG% 3PT% FT%	15-28 1-5 3-4 9-27 2-9 8-11 24-55 3-14 11-15	53.6% 20.0% 75% 33.3% 22.2% 72.7% 43.6% 21.4% 73.3%
NO. 13 22 33 0 11 4 3	Name Graham ke Anton Watson Ben Gregg Ryan Nembhard Nolan Hokman Dusty Stromer Luke Krejnovic Braden Huff	FG	Min 35:09 40:00 31:55 40:00 37:04 08:05 02:56	FG M-A 4-10 6-10 3-7 7-13 3-12 0-1 0-0	3P M-A 0-1 1-1 1-4 1-2 0-5 0-0 0-0 0-0	FT M-A 3-4 0-1 3-5 1-1 0-0 0-0	0R 2 4 3 0 0 0 0 0 0	DR T 10 1 6 1 7 1 1 1 0 0 0 0	T P 2 4 0 4 0 3 1 1 1 1 1	F FD 4 3 1 6 1 0 0	12 16 7 18 7 0 0	AS 0 2 0 1 2 0 0	2 1 0 3 1 0 0	ST 1 1 1 0 0	Blo 0 0 0 1 0	cks BA 0 0 0 0 0 1 0	**- 7 ·2 2 ·2 4 4 2	1 <sup>51</sup> FG% 3PT% FT% 2 <sup>nd</sup> FG% 3PT% FT% GMFG% 3PT% FT%	15-28 1-5 3-4 9-27 2-9 8-11 24-55 3-14	53.6% 20.0% 75% 33.3% 22.2% 72.7% 43.6% 21.4% 73.3%
NO. 13 22 33 0 11 4 3 34	Name Graham ke Anton Watson Ben Gregg Ryan Nembhard Nolan Hickman Dustv Stromer Luka Krajnovic Braden Huff n	FG	Min 35:09 40:00 31:55 40:00 37:04 08:05 02:56	FG M-A 4-10 6-10 3-7 7-13 3-12 0-1 0-0	38P M-A 0-1 1-1 1-4 1-2 0-5 0-0 0-0 0-1 0-1	FT M-A 3-4 0-1 3-5 1-1 0-0 0-0 0-0	0R 2 4 3 0 0 0 0 0 0 0 1	0R T 10 1 6 1 7 1 1 2 0 0 0 0 1 2 1 2 1 2 1 2 1 2 1 2 1 2 1 2	T P 2 4 0 4 0 3 1 1 1 1	F FD 4 3 1 6 1 0 0	12 16 7 18 7 0 0 2 0	AS 0 2 0 1 2 0 0 0 0 0	2 1 0 3 1 0 0 0	ST 1 1 1 0 0	Blo 0 0 0 1 0	cks BA 0 0 0 0 0 1 0	**- 7 ·2 2 ·2 4 4 2	1 <sup>51</sup> FG% 3PT% FT% 2 <sup>nd</sup> FG% 3PT% FT% GMFG% 3PT% FT%	15-28 1-5 3-4 9-27 2-9 8-11 24-55 3-14 11-15	53.6% 20.0% 75% 33.3% 22.2% 72.7% 43.6% 21.4% 73.3%
NO. 13 22 33 0 11 4 3 34 Tear	Name Graham ke Anton Watson Ben Gregg Ryan Nembhard Nolan Hickman Dustv Stromer Luka Krajnovic Braden Huff n	FG	Min 35:09 40:00 31:55 40:00 37:04 08:05 02:56	FG M-A 4-10 6-10 3-7 7-13 3-12 0-1 0-0 1-2	38P M-A 0-1 1-1 1-4 1-2 0-5 0-0 0-0 0-1 0-1	FT M-A 3-4 0-1 3-5 1-1 0-0 0-0 0-0	0R 2 4 3 0 0 0 0 0 0 0 1	0R T 10 1 6 1 7 1 1 2 0 0 0 0 1 2 1 2 1 2 1 2 1 2 1 2 1 2 1 2	T P 2 4 0 4 0 3 1 1 1 1	4 3 1 6 1 0 0	12 16 7 18 7 0 0 2 0	AS 0 2 0 1 2 0 0 0 0 0 0 0 0 0 0 0 0 0 0 0	TO 2 1 0 3 1 0 0 0 0 7	ST 1 1 1 1 0 0 0 0 0	Blo 0 0 0 1 0	cks BA 0 0 0 0 0 1 0 0	*** 7 2 2 2 4 4 2 9 2	1 <sup>51</sup> FG% 3PT% FT% 2 <sup>nd</sup> FG% 3PT% FT% GMFG% 3PT% FT% Dead	15-28 1-5 3-4 9-27 2-9 8-11 24-55 3-14 11-15	53.6% 20.0% 75% 33.3% 22.2% 72.7% 43.6% 21.4% 73.3%
NO. 13 22 33 0 11 4 3 34 Tear	Name Graham ke Anton Watson Ben Gregg Ryan Nembhard Nolan Hickman Dustv Stromer Luka Krajnovic Braden Huff n	FGG	Min 35:09 40:00 31:55 40:00 37:04 08:05 02:56 04:51	FG M-A 4-10 6-10 3-7 7-13 3-12 0-1 0-0 1-2	38P 0-1 1-1 1-4 1-2 0-5 0-0 0-0 0-1 3-14	FT 4-4 3-4 0-1 3-5 1-1 0-0 0-0 0-0 11-15	0R 2 4 3 0 0 0 0 0 0 1 10	DR T 10 1 6 1 7 1 1 0 0 0 0 0 0 1 2 26 3	2 4 ) 4 ) 3 1 1 1 1 5 1	F FD 4 3 1 6 1 0 0 0 0 0	12 16 7 18 7 0 0 2 0 62	AS 0 2 0 1 2 0 0 0 0 5 Te	TO 2 1 0 3 1 0 0 0 7 chm	ST 1 1 1 1 0 0 0 0 0 4	Bio 85 0 0 0 0 1 0 0 0 1 5 0	cks BA 0 0 0 0 1 0 0 1 5: N	+- 7 -2 2 -2 -2 -2 -2 -2 -2 -2 -2 -2 -2 -2 -	1 <sup>51</sup> FG% 3PT% FT% 2 <sup>nd</sup> FG% 3PT% FT% GM FG% 3PT% FT% Dead1	15-28 1-5 3-4 9-27 2-9 8-11 24-55 3-14 11-15	53.6% 20.0% 75% 33.3% 22.2% 72.7% 43.6% 21.4% 73.3%
NO. 13 22 33 0 11 4 34 Tear Tota	Name Graham ke Anton Watson Ban Gregg Ryan Nambhard Nolan Hickman Dusty Stromer Luke Krajnovic Braden Huff m ats	F G G	Min 35:09 40:00 31:55 40:00 37:04 08:05 02:56 04:51 04:51	FG M-A 4-10 6-10 3-7 7-13 3-12 0-1 0-0 1-2 24-55 DN	3P M-A 0-1 1-1 1-4 1-2 0-5 0-0 0-0 0-1 3-14 Po	FT M-A 3-4 0-1 3-5 1-1 0-0 0-0 0-0	0R 2 4 3 0 0 0 0 0 0 0 1 10	DR 10 10 1 6 1 7 1 1 7 0 0 0 0 0 0 1 7 1 2 6 3	2 4 ) 4 ) 3 1 1 1 1 5 1	4 3 1 6 1 0 0	12 16 7 18 7 0 0 2 0 62	AS 0 2 0 1 2 0 0 0 0 5 Te	TO 2 1 0 3 1 0 0 0 7 chn	ST 1 1 1 1 0 0 0 0 0 4 ical	Blo 0 0 0 1 0 0 1 5 0 0 1 5 0 0	cks BA 0 0 0 0 0 0 1 0 0 1 0 0 1 5: N	+/- 7 -2 -2 -2 -2 -4 -4 2 -9 -2 ONE	1 <sup>51</sup> FG% 3PT% FT% 2 <sup>nd</sup> FG% 3PT% FT% GM FG% 3PT% FT% Dead1	15-28 1-5 3-4 9-27 2-9 8-11 24-55 3-14 11-15	53.6% 20.0% 75% 33.3% 22.2% 72.7% 43.6% 21.4% 73.3%
NO. 13 22 33 0 11 4 3 34 Tear Tota Bigg	Anton Katson Graham ke Anton Watson Ben Grogg Ryan Nembhard Nolan Hektman Dusty Stromer Luka Krajnovic Braden Huff m dis SMCC gest lead 6(2 m <sup>2</sup> g)	F F G G	Min 35:09 40:00 31:55 40:00 37:04 06:05 02:56 04:51 04:51 9 (1 <sup>st</sup>	FG M-A 4-10 6-10 3-7 7-13 3-12 0-1 0-0 1-2 24-55 24-55 DN 14:17)	3P M-A 0-1 1-1 1-4 1-2 0-5 0-0 0-1 3-14 Po Tu	FT 4-4 3-4 0-1 3-5 1-1 0-0 0-0 0-0 11-15 ints fi	0R 2 4 3 0 0 0 0 0 0 0 1 10	DR T( 10 1 6 1 7 1 1 7 0 0 0 0 1 2 26 3 S	T P 2 4 0 4 0 3 1 1 1 1 5 1 MC 1	F PD 4 3 1 6 1 0 0 0 5 15	12 16 7 18 7 0 0 2 0 62	AS 0 2 0 1 2 0 0 0 0 0 0 0 5 Te	TO 2 1 0 3 1 0 0 0 0 7 chn	ST 1 1 1 1 0 0 0 0 0 4 ical / Pe	Bio 85 0 0 0 0 1 0 0 0 0 1 5 0	cks BA 0 0 0 0 0 0 1 0 0 1 0 0 1 5: N	+- 7 -2 2 -2 -2 -2 -2 -2 -2 -2 -2 -2 -2 -2 -	1 <sup>51</sup> FG% 3PT% FT% 2 <sup>nd</sup> FG% 3PT% FT% GM FG% 3PT% FT% Dead1	15-28 1-5 3-4 9-27 2-9 8-11 24-55 3-14 11-15	53.6% 20.0% 75% 33.3% 22.2% 72.7% 43.6% 21.4% 73.3%
NO. 13 22 33 0 11 4 3 34 Tear Tota Bigg Best	Name Graham like Anton Watson Ban Grogg Ryan Nembhard Dusity Shroman Dusity Shroman Dusity Shroman Braden Huff m als SMCC gest lead 0 (2 m <sup>6</sup> 0) Scoring Run (3 (1 m <sup>6</sup> ))	F F G G () (48) (23)	Min 35:09 40:00 31:55 40:00 37:04 08:05 02:56 04:51 9 (1 <sup>st</sup> 7 (1 <sup>st</sup>	FG M-A 4-10 6-10 3-7 7-13 3-12 0-1 0-0 1-2 24-55 24-55 DN 14:17)	3P M-A 0-1 1-1 1-4 1-2 0-5 0-0 0-0 0-1 3-14 Po Tu Pa	FT 4-4 3-4 0-1 3-5 1-1 0-0 0-0 0-0 11-15 ints fi	0R 2 4 3 0 0 0 0 0 0 0 1 1 10	DR T 10 1 6 1 7 1 1 7 0 0 0 0 1 2 26 3 S	T P 2 4 0 4 0 3 1 1 1 1 1 1 1 1 1 1 1 1 1	F FD 4 3 1 6 1 0 0 0 5 15	12 16 7 18 7 0 0 2 0 62	AS 0 2 0 1 2 0 0 0 0 5 Te	TO 2 1 0 3 1 0 0 0 0 7 chn	ST 1 1 1 1 0 0 0 0 0 4 ical	Blo 0 0 0 1 0 0 1 5 0 0 1 5 0 0	cks BA 0 0 0 0 0 0 1 0 0 1 5: N Scool	+/- 7 2 2 2 2 2 4 4 2 -9 -2 ONE ring	1 <sup>51</sup> FG% 3PT% FT% 2 <sup>nd</sup> FG% 3PT% FT% GM FG% 3PT% FT% Dead1	15-28 1-5 3-4 9-27 2-9 8-11 24-55 3-14 11-15	53.6% 20.0% 75% 33.3% 22.2% 72.7% 43.6% 21.4% 73.3%
NO. 13 22 33 0 11 4 34 Tear Tota Bigg Best	Anton Katson Graham ke Anton Watson Ben Grogg Ryan Nembhard Nolan Hektman Dusty Stromer Luka Krajnovic Braden Huff m dis SMCC gest lead 6(2 **0)	F F G G (48) (23)	Min 35:09 40:00 31:55 40:00 37:04 06:05 02:56 04:51 04:51 9 (1 <sup>st</sup>	FG M-A 4-10 6-10 3-7 7-13 3-12 0-1 0-0 1-2 24-55 24-55 DN 14:17)	3P M-A 0-1 1-1 1-4 1-2 0-5 0-0 0-0 0-1 3-14 3-14 Po 0-2 0-1 0-1 1-1 1-4 1-2 0-5 0-0 0-0 0-1 1-1 1-4 1-2 0-5 0-1 0-1 1-1 1-4 1-2 0-5 0-1 1-1 1-4 1-2 0-5 0-0 0-1 1-1 1-1 1-4 1-2 0-5 0-0 0-0 0-1 1-1 1-2 0-5 0-0 0-0 0-0 0-0 0-0 0-0 0-0 0-0 0-0	FT M-A 4-4 3-4 0-1 3-5 1-1 0-0 0-0 0-0 0-0 111-15 ints fi rmove int	0R 2 4 3 0 0 0 0 0 0 0 1 1 10 rom	DR TO 10 1 6 1 7 1 1 7 0 0 0 0 1 2 26 3 5 ince		F FD 4 3 1 6 1 0 0 0 0 0 5 15 5 15 3 6 0 0 0 0 0 0 0 0 0 0 0 0 0 0 0 0 0 0	12 16 7 18 7 0 0 2 0 62	AS 0 2 0 1 2 0 0 0 0 0 0 0 5 Te	TO 2 1 0 3 1 0 0 0 0 7 7 chn	ST 1 1 1 1 0 0 0 0 0 4 ical / Pe	Blo Blo 0 0 0 1 0 0 1 0 0 1 Foul riod 2nd	cks BA 0 0 0 0 0 1 0 0 1 5: N Scool 1 T	*/- 7 2 2 2 2 2 4 4 2 9 -2 0 NE oT	1 <sup>51</sup> FG% 3PT% FT% 2 <sup>nd</sup> FG% 3PT% FT% GM FG% 3PT% FT% Dead1	15-28 1-5 3-4 9-27 2-9 8-11 24-55 3-14 11-15	53.6% 20.0% 75% 33.3% 22.2% 72.7% 43.6% 21.4% 73.3%

6 Genius

Oficial Basketball Box Score - Final LMU (CA) at Gonzaga Game Time: 300 PM Game Duration: 150 Attendance: 6000 NC44 2023-24 
 Min
 Arr
 Total (Network)
 T Marrie Ref. Threes Made LMU (CA) - 58 
 Efforting
 By Provided

 YF F005
 11:27
 40:7%

 SPTN
 5:14
 35:7%

 SPTN
 5:26
 30:5%

 SPTN
 5:26
 30:5%

 SPTN
 5:24
 30:7%

 SPTN
 6:24
 30:7%

 SPTN
 9:24
 30:7%

 SPTN
 9:24
 25:7%

 Deed Ball Reloands: 1, 1
 Deed Ball Reloands: 1, 1
 ND. Name 23 Alex Nerkvladze 34 Kel Laaupepe 15 Lars Thiemann 4 Will Johnston 55 Dominick Harris 3 Justice Hill 5 Justice Hill 5 Justice Hill Justin Wright Michael Graham 21 Michael Grahan 13 Lamaj Lewis 41 Kevin Carney 
 Description
 <thDescription</th>
 <thDescription</th>
 Technical Fouls: Tea m 2 nd 0:23 Gonzaga - 92 Shooting By Period pt PC%, 16-24 06.7%, 3PTN, 3-5 60.0%, PTN, 10-12 80.37%, 3PTN, 4-10 440.0%, PTN, 5-36 00%, GM PC%, 3-61 59.0%, 3PTN, 1-17 76.5%, Dead Ball Rebounds 2,0 NO. Name 13 Graham ke 13 Carbam ke 22 Anton Watson 23 Ben Grogg 0 Rejan Narrothard 11 Nolan Hochman 4 Duaty Stroeme 3 Braden Hudf 3 Luta Kniptovic 21 Jun Seck Yeo 15 Jos Few 14 Prate Stosic 25 Colby Brooks Toam 
 LMU
 GCN
 Points from
 LMU (GON
 Period by Period LMU GON

Game Time: 7:00 PM Game Duration: 1:57 Attendance: 3,164 Official Basketball Box S core - Final Gonzaga at Pacific 01/27/24 Alex G. Spanos Center, Stockton 2023-24 Men's Basketbal NCAA Officials: Byan Holmes, Glen Mayberry, Matt Bafferty Gonzaga · 
 155 6-1

 3P
 TR
 Rebounds
 Fords
 TP
 AS
 TO
 ST
 Blocks
 +/ 

 1
 1-1
 3-4
 0
 3
 2
 3
 20
 1
 3
 0
 1
 1
 9

 0
 0.1
 2-3
 2
 3
 20
 1
 3
 0
 1
 1
 9

 1
 1-1
 3-4
 0
 3
 2
 3
 20
 1
 3
 0
 1
 1
 9

 1
 1-1
 3-4
 7
 11
 4
 11
 3
 2
 0
 1
 1
 0
 1
 1
 0
 1
 1
 1
 1
 1
 1
 0
 1
 1
 1
 1
 1
 1
 1
 1
 1
 1
 1
 1
 1
 1
 1
 1
 1
 1
 1
 1
 1
 1
 1
 1
 1</ FG M-A 8-11 
 FG
 3P

 Min
 M-A

 F 23:51
 8-11

 F 28:24
 5.8

 F 35:51
 8-11

 F 36:52
 3-6

 G 37:30
 4-9

 G 40:00
 5-10

 S 15:56
 3-6

 15:56
 3-6

 17:27
 0-3
 riod 46.2% 18.2% 57.1% 59.3% 54.5% 83.3% 52.8% 36.4% 69.2% g By Pe NO. Name 13 Graham Ike 12-26 2-11 8-14 FG% 3PT% FT% 22 Anton Watson 33 Ben Gregg 2nd FG% 16-27 16-27 6-11 10-12 28-53 8-22 18-26 3PT% FT% AFG% 3PT% FT% 0 Ryan Nembhard 11 Nolan Hickman 34 Braden Huff 4 Dusty Stromer Totals 28-53 8-22 18-26 8 26 34 19 20 82 9 12 7 3 3 9 ls: 6, 0 Technical Fouls::NONE 
 Beauty Structure
 <th Pacific - 73 Shooting By Pe riod +/-NO. Name 13 Cam Denson 33 Judson Martindale FG% 3PT% FT% 44.8% 36.4% 71.4% 13-29 -4 -7 -14 -6 -13 0 -4 0 -2 -1 6 4-11 5-7 34 Makai Richards nd FG% 12-24 50.0% 
 a FG%
 12-24

 3PT%
 2-5

 FT%
 12-15

 M FG%
 25-53

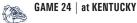
 3PT%
 6-16

 FT%
 17-22
 40.0% 80% 47.2% 37.5% 77.3% 1 Donovan Williams 4 Moe Odum 4 Moe Odum 25 Nick Blake 21 Villiam Garcia Adsten 30 Tan Yildizoglu 5 Lesown Hallums Jr. 3 Tyler Beard 0 Greg Outlaw Team 0 25-53 6-16 17-22 4 16 20 20 19 73 10 9 7 3 Technical Fouls Totals 3 -9 GON PAC

			Points from		PAC				
Biggest lead	13 (2 <sup>nd</sup> 2:10)	- (40t 4 4 4 m)			I AU	Period	ру Ре	erioa S	coring
Diggest lead	13 (2 2:10)	5 (1*** 14:47)	Turnovers	16	16		1st	2nd	TOT
Best Scoring Run	8(2 <sup>nd</sup> 15:06)	9(2 <sup>nd</sup> 8:16)	Paint	38	32				
Lead Changes	8		Second Chance	12	8	GON	34	48	82
Times Tied	4		Fast Breaks	11	8	PAC	35	38	73
Time with Lead	28:07	07:09	Bench	6	19	FAC	35	30	13

🖙 🕒 Genius

S G Genius





# 2023-24 GONZAGA BASKETBALL | CONFERENCE SEASON STATS



# 2023-24 Gonzaga Men's Basketball Combined Team Statistics In Conference games

# Page 1/1 as of Feb 08, 2024

Game Records					_ Score by Periods								
Record	Overall	Home	Away	Neutral	Team	1st	2nd	ОТ	тот				
ALL GAMES	8-2	5-1	3-1	0-0	-	421	442	0	863				
CONFERENCE	8-2	5-1	3-1	0-0	Gonzaga			0					
NON-CONFERENCE	0-0	0-0	0-0	0-0	Opponents	320	346	0	666				

Геа	m Box Score																					
No	Diavar				Tota	I	3-Poir	nt	F-Thr	ow		Reb	ounds	5								
NO.	Player	GP-GS	MIN	AVG	FG-FGA	FG%	3FG-3FGA	3FG%	FT-FTA	FT%	OFF	DEF	тот	AVG	PF	DQ	Α	то	BLK	STL	PTS	AVG
22	WATSON, Anton	10-10	295:07	29.5	63-91	.692	6-14	.429	23-37	.622	28	48	76	7.6	24	0	29	14	5	17	155	15.5
13	IKE, Graham	10-10	230:32	23.1	61-99	.616	1-2	.500	32-40	.800	8	54	62	6.2	28	1	8	18	7	4	155	15.5
11	HICKMAN, Nolan	10-10	347:21	34.7	50-109	.459	27-66	.409	13-18	.722	1	19	20	2.0	15	0	26	12	4	16	140	14.0
0	NEMBHARD, Ryan	10-10	352:59	35.3	46-94	.489	16-32	.500	18-30	.600	2	30	32	3.2	19	1	59	14	0	15	126	12.6
34	HUFF, Braden	10-0	152:02	15.2	50-81	.617	7-22	.318	5-11	.455	12	30	42	4.2	19	1	10	2	6	1	112	11.2
33	GREGG, Ben	10-7	266:07	26.6	33-66	.500	10-33	.303	22-29	.759	11	61	72	7.2	18	0	17	8	6	12	98	9.8
3	KRAJNOVIC, Luka	3-0	25:01	8.3	5-8	.625	1-2	.500	2-2	1.000	1	4	5	1.7	2	0	1	2	0	1	13	4.3
4	STROMER, Dusty	10-3	229:05	22.9	12-39	.308	10-30	.333	8-10	.800	8	24	32	3.2	18	0	12	10	5	7	42	4.2
21	YEO, Jun Seok	7-0	54:48	7.8	5-13	.385	0-5	.000	3-4	.750	2	6	8	1.1	6	0	1	3	1	2	13	1.9
25	BROOKS, Colby	5-0	12:38	2.5	2-6	.333	0-1	.000	3-3	1.000	3	2	5	1.0	2	0	0	1	0	0	7	1.4
15	FEW, Joe	5-0	18:32	3.7	1-3	.333	0-1	.000	0-4	.000	0	1	1	0.2	0	0	2	0	0	0	2	0.4
14	STOSIC, Pavle	5-0	15:47	3.2	0-6	.000	0-4	.000	0-0	.000	1	2	3	0.6	2	0	1	1	1	1	0	0.0
Теа	m										9	12	21									
Tot	al	10	2000		328-615	.533	78-212	.368	129-188	.686	86	293	379	37.9	153	3	166	85	35	76	863	86.3
Ор	oonents	10	2000		244-613	.398	79-239	.331	99-139	.712	94	225	319	31.9	168	3	115	124	20	49	666	66.6

# **Team Statistics**

	GONZ	OPP
Scoring	863	666
Points per game	86.3	66.6
Scoring margin	+19.7	-
Field goals-att	328-615	244-613
Field goal pct	.533	.398
3 point fg-att	78-212	79-239
3-point FG pct	.368	.331
3-pt FG made per game	7.8	7.9
Free throws-att	129-188	99-139
Free throw pct	.686	.712
F-Throws made per game	12.9	9.9
Rebounds	379	319
Rebounds per game	37.9	31.9
Rebounding margin	+6.0	-
Assists	166	115
Assists per game	16.6	11.5
Turnovers	85	124
Turnovers per game	8.5	12.4
Turnover margin	+3.9	-
Assist/turnover ratio	2.0	0.9
Steals	76	49
Steals per game	7.6	4.9
Blocks	35	20
Blocks per game	3.5	2.0
Winning streak	1	-
Home win streak	1	-
Attendance	42015	13499
Home games-Avg/Game	6-7003	4-3375
Neutral site-Avg/Game	-	0-0

Team Results									
Date	Opponent		Score	Att.					
01/04/2024	Pepperdine	W	86-60	12015					
01/06/2024	San Diego	W	101-74	6000					
01/11/2024	at Santa Clara	L	76-77	4200					
01/18/2024	at Pepperdine	W	86-61	3128					
01/20/2024	at San Diego	W	105-63	3007					
01/25/2024	San Francisco	W	77-72	6000					
01/27/2024	at Pacific	W	82-73	3164					
01/30/2024	LMU (CA)	W	92-58	6000					
02/03/2024	Saint Mary's (CA)	L	62-64	6000					
02/07/2024	Portland	W	96-64	6000					





# 2023-24 GONZAGA BASKETBALL | OVERALL SEASON STATS



# 2023-24 Gonzaga Men's Basketball Combined Team Statistics All games

# Page 1/1 as of Feb 08, 2024

Game Records					Score by Periods				
Record	Overall	Home	Away	Neutral	Team	1st	2nd	ОТ	тот
ALL GAMES	17-6	11-2	3-2	3-2	Conzogo	988	961	0	1040
CONFERENCE	8-2	5-1	3-1	0-0	Gonzaga			0	1949
NON-CONFERENCE	9-4	6-1	0-1	3-2	Opponents	749	806	0	1555

Теа	m Box Score																					
No	Player				Tota		3-Poir	nt	F-Thre	w		Rebo	ounds	5								
NO.	Flayer	GP-GS	MIN	AVG	FG-FGA	FG%	3FG-3FGA	3FG%	FT-FTA	FT%	OFF	DEF	тот	AVG	PF	DQ	Α	то	BLK	STL	PTS	AVG
13	IKE, Graham	23-23	514:38	22.4	134-222	.604	5-13	.385	71-93	.763	53	114	167	7.3	60	1	21	40	13	16	344	15.0
22	WATSON, Anton	23-23	682:48	29.7	137-225	.609	16-36	.444	50-80	.625	54	120	174	7.6	50	0	62	32	12	37	340	14.8
11	HICKMAN, Nolan	23-23	792:11	34.4	111-249	.446	48-126	.381	29-35	.829	3	46	49	2.1	35	0	58	36	10	29	299	13.0
0	NEMBHARD, Ryan	23-23	802:30	34.9	106-245	.433	22-72	.306	51-69	.739	9	76	85	3.7	39	1	133	50	1	26	285	12.4
34	HUFF, Braden	23-0	344:51	15.0	106-172	.616	17-49	.347	20-44	.455	37	60	97	4.2	41	1	15	11	14	6	249	10.8
33	GREGG, Ben	23-7	479:34	20.9	62-123	.504	21-62	.339	45-58	.776	34	97	131	5.7	43	0	24	15	13	26	190	8.3
4	STROMER, Dusty	23-15	601:20	26.1	38-114	.333	26-79	.329	25-29	.862	25	64	89	3.9	46	0	32	24	12	17	127	5.5
3	KRAJNOVIC, Luka	9-0	94:60	10.6	12-24	.500	2-6	.333	7-10	.700	3	13	16	1.8	9	0	7	10	0	5	33	3.7
21	YEO, Jun Seok	20-1	162:11	8.1	18-42	.429	3-20	.150	14-21	.667	9	20	29	1.5	23	0	6	7	5	2	53	2.7
25	BROOKS, Colby	9-0	34:12	3.8	5-13	.385	0-1	.000	4-7	.571	5	10	15	1.7	4	0	1	2	0	0	14	1.6
14	STOSIC, Pavle	10-0	40:28	4.0	5-15	.333	0-6	.000	0-2	.000	3	5	8	0.8	8	0	2	4	3	1	10	1.0
15	FEW, Joe	10-0	50:18	5.0	1-5	.200	0-2	.000	3-10	.300	0	4	4	0.4	4	0	8	2	1	3	5	0.5
Теа	am										27	45	72					6				
Tot	tal	23	4600		735-1449	.507	160-472	.339	319-458	.697	262	674	936	40.7	362	3	369	239	84	168	1949	84.7
Op	ponents	23	4600		563-1429	.394	171-542	.315	258-355	.727	228	509	737	32.0	399	6	257	277	61	130	1555	67.6

# **Team Statistics**

	GONZ	OPP	Date
Scoring	1949	1555	11/1
Points per game	84.7	67.6	11/1
Scoring margin	+17.1	-	11/2
Field goals-att	735-1449	563-1429	11/2
Field goal pct	.507	.394	11/2
3 point fg-att	160-472	171-542	11/2
3-point FG pct	.339	.315	12/0
3-pt FG made per game	7.0	7.4	12/0
Free throws-att	319-458	258-355	12/0
Free throw pct	.697	.727	12/1
F-Throws made per game	13.9	11.2	12/1
Rebounds	936	737	12/2
Rebounds per game	40.7	32.0	12/2
Rebounding margin	+8.7	-	01/0
Assists	369	257	01/0
Assists per game	16.0	11.2	01/1
Turnovers	239	277	01/1
Turnovers per game	10.4	12.0	01/2
Turnover margin	+1.7	-	01/2
Assist/turnover ratio	1.5	0.9	01/2
Steals	168	130	01/3
Steals per game	7.3	5.7	
Blocks	84	61	02/0
Blocks per game	3.7	2.7	
Winning streak	1	-	
Home win streak	1	-	
Attendance	84015	22793	
Home games-Avg/Game	13-6463	5-4559	
Neutral site-Avg/Game	-	5-7344	

Date	Opponent		Score	Att.
11/10/2023	Yale	W	86-71	6000
11/14/2023	Eastern Ore.	W	123-57	6000
11/20/2023	vs Purdue	L	63-73	4838
11/21/2023	vs Syracuse	W	76-57	3602
11/22/2023	vs UCLA	W	69-65	3757
11/28/2023	CSU Bakersfield	W	81-65	6000
12/02/2023	vs Southern California	W	89-76	8116
12/05/2023	ArkPine Bluff	W	111-71	6000
12/09/2023	at Washington	L	73-78	9294
12/11/2023	Mississippi Val.	W	78-40	6000
12/15/2023	vs UConn	L	63-76	16405
12/20/2023	Jackson St.	W	100-76	6000
12/29/2023	San Diego St.	L	74-84	6000
01/04/2024	Pepperdine	W	86-60	12015
01/06/2024	San Diego	W	101-74	6000
01/11/2024	at Santa Clara	L	76-77	4200
01/18/2024	at Pepperdine	W	86-61	3128
01/20/2024	at San Diego	W	105-63	3007
01/25/2024	San Francisco	W	77-72	6000
01/27/2024	at Pacific	W	82-73	3164
01/30/2024	LMU (CA)	W	92-58	6000
02/03/2024	Saint Mary's (CA)	L	62-64	6000
02/07/2024	Portland	W	96-64	6000





# 2023-24 GONZAGA BASKETBALL | TV/RADIO ROSTER



Ryan Nembhard G | 6-0 | 175 | Jr. Aurora, Ont.



**Steele Venters** G | 6-7 | 195 | Jr. Ellensburg, Wash.



Luka Krajnović G | 6-5 | 185 | Fr. Zagreb, Croatia



**Dusty Stromer** G | 6-6 | 192 | Fr. Sherman Oaks, Calif.



Joaquim ArauzMoore G | 6-1 | 170 | Fr. Ross, Calif.



Nolan Hickman G | 6-2 | 183 | Jr. Seattle, Wash.



Graham Ike F | 6-9 | 240 | RJr. Aurora, Colo.



**Pavle Stosic** F | 6-9 | 196 | Fr. Niš, Serbia



Joe Few G | 6-0 | 170 | RSo. Spokane, Wash.



Jun Seok Yeo F | 6-8 | 215 | So. Seoul, Korea



**Anton Watson** F | 6-8 | 228 | Gr. Spokane, Wash.



**Colby Brooks** F | 6-7 | 215 | RJr. Los Angeles, Calif.



**R-Jay Barsh Assistant Coach** First Season




Ben Gregg F | 6-10 | 230 | Jr. Clackamas, Ore.



**Stephen Gentry Assistant Coach** Third Season



**Braden Huff** F | 6-10 | 242 | RFr. Glen Ellyn, Ill.



Zach Norvell Jr. **Assistant Coach** First Season



Mark Few **Head Coach** 25th Season



Jorge Sanz Assistant Coach - Dir. of Ops Fifth Season



**Brian Michaelson Assistant Coach** 11th Season



