# BASKETBALL WOMEN'S

2023-24 KENTUCKY SCHEDULE

**KENTUCKY STATE [EXH]** 

# Kentucky Wildcats vs. 1/1 South Carolina Gamecocks Sunday, Feb. 25 at 3 p.m. ET

3

NTUC.

Rupp Arena at Central Bank Center (20,500) in Lexington, Ky.

UK Athletics Communication and Public Relations · (859) 396-0368 · UKathletics.com Cami Moore · (859) 396-0368 · camiranmoore@uky.edu

**TV - SEC Network PBP: Tiffany Greene** Analyst: Brooke Weisbrod

**ETSU** 

**USC UPSTATE** 

AUSTIN PEAY

at Florida Gulf Coast

vs. 10/16 NC State^

vs. 3/4 Colorado^

vs. Cincinnati<sup>^</sup>

November

1

7

11

14

19

23

24

25

30

6

10

17

21

31

Decembe 3

Radio - UK Sports Network 630 AM WLAP (Lexington) PBP: Darren Headrick

SECN+

SECN+

SECN+

ESPN+

ESPN+

ESPN+

ESPN+

Live Stats kentucky.statbroadcast.com

W, 88-71

W, 74-66

W, 82-54

L, 68-63

L. 59-48

L, 84-55

L, 96-53

L, 65-41

Tickets (home games) UKathletics.com/tickets

**Follow the Wildcats** X: @KentuckyWBB Instagram: @KentuckyWBB Facebook: /KentuckyWBB

Record: 11-16, 4-9 SEC Home: 10-5 | Away: 1-8 | Neutral: 0-3 Rupp: 6-4 | Transylvania: 4-0 | Georgetown: 0-1 Ranking: NR (AP) / NR (Coaches) Last Game: def. Mississippi State (A), 78-68 Head Coach: Kyra Elzy (Tennessee, '99/'01) Overall: 60-56 (.517) (Fourth Season) at UK: 60-56 (.517) (Fourth Season) R

Record: 26-0, 13-0 SEC Home: 14-0 Away: 10-0 Neutral: 2-0 Ranking: No. 1 (AP) / No. 1 (Coaches) Last Game: def. Alabama (H), 72-44 Head Coach: Dawn Staley (Virginia, '92) Overall: 600-186 (.763) (24th Season) at USC: 428-106 (.802) (16th Season)

# **QUICK FACTS**

V, 72-59		Quicitine
	•	Promotional(s) / Game Themes:
		<ul> <li>Senior Day: Kentucky will recognize graduate student Emma King</li> </ul>
		and seniors Nyah Leveretter and Eniya Russell on Senior Day.
V, 73-63		• Fandemonium: Big Blue Nation is encouraged to enter to win prizes
L, 87-69		throughout the game including a TV and Beats headphones.
L, 95-73		<ul> <li>Enjoy an entertaining performance by Umbrella Lina at halftime.</li> </ul>
L, 98-36	•	The University of Kentucky women's basketball program is in its 50th sea-
V, 76-71		son in 2023-24, holding a 905-604 (.599) overall record.
		<ul> <li>The program reached 900 program wins with its triumph over Lip-</li> </ul>
L, 88-61		scomb, 87-80, on Dec. 21.
L, 91-74	•	The Wildcats conclude the Southeastern Conference schedule by facing
		the top three teams in the league (vs. USC, vs. Ole Miss, at LSU).
	•	Ajae Petty, a senior forward, who is leading UK in both scoring (14.6) and
-74 (OT)		rebounding (10.7), is now in the league's top three overall this season in:
L, 72-65		• Second in offensive rebounds (4.0) and 16th in the nation
,		<ul> <li>Second in FT attempts (152) and 26th in the nation</li> <li>Third in FG% (52.7) and 51st in the nation</li> </ul>
L, 61-44		<ul> <li>Third in rebounds (288) and 10th in the nation</li> </ul>
., 78-50		<ul> <li>Third in rebounds (200) and 10th in the nation</li> <li>Third in rebounds per game (10.7) and 14th in the nation</li> </ul>
V, 81-77		Third in double-doubles (15) and 10th in the nation
N, 78-68	۲	Petty needs just five more rebounds to tie for 10th on UK's all-time, sin-
3 P.M.		gle-season rebounds list (see Fact Book page 59).
7 P.M.	•	Eniya Russell, who played for South Carolina her freshman and sophomore
		seasons, has scored in double digits in six of the last nine games, including
		three 20+ point performances.
2		That nine-game stretch includes a buzzer beater to send Mississippi
2 p.m.		State to overtime on Feb. 1 and a career-high 24-point performance to help defeat Florida on Feb. 18.
TBA		<ul> <li>She has come off the bench during that nine-game stretch.</li> </ul>
		The Wildcats are averaging 32.6 bench points over the last three games,
		with Saniah Tyler and Eniya Russell helping boast that number.
		• The Cats are ranked fourth in the SEC in bench points overall this
		season (21.3).
s Sports	•	Kentucky has used 11 starting combinations this season, but have used the
5 5001 15		same lineup in the last two games, boasting a 2-0 record with it.
	•	Maddie Scherr, a senior guard from Florence, Kentucky, has scored in dou-
		ble-digits in 18 of her 23 games this season.
		Despite playing four less games than her fellow starters, she leads
		the team in assists (84) and in steals (39), while she is narrowly sec-
		<ul> <li>ond on the team in scoring (13.2) and rebounding (4.9).</li> <li>The Bluegrass native missed four games this season (two to an ankle</li> </ul>
		injury and two to concussion protocol), and UK went 1-3 in those
		contests.
	•	Saniah Tyler, a sophomore guard from Florissant, Missouri, has made a
		3-pointer in 22 of her 27 games this season, including going 6-of-8 in the
		win at Mississippi State on Feb. 22.
		Pluggrass natives Cassidy Power (22) and Emma King (18) are nock and nock

Bluegrass natives Cassidy Rowe (23) and Emma King (18) are neck-and-neck

Kentucky has three new home courts in 2023-24, because of the \$82 mil-

leading the team in charges drawn.

lion renovation happening at Memorial Coliseum.

vs. Ciricinnati	LJFINI	L, UJ-41
<b>BOSTON COLLEGE%</b>	SECN	W, 83-81
er		
TENNESSEE TECH	SECN+	W, 73-67
MINNESOTA	SECN+	L, 76-57
at 18/18 Louisville	ACCN	L, 73-61
FURMAN	SECN+	W, 75-45
LIPSCOMB	SECN+	W, 87-80
SAMFORD	SECN+	W, 72-59
ARKANSAS*	SECN+	W, 73-63
at Tennessee*	SECN	L, 87-69
RV/24 VANDERBILT*	SECN+	L, 95-73
at 1/1 South Carolina*	SECN	L, 98-36
MISSOURI*	SECN+	W, 76-71
at Arkansas*	SECN+	L, 88-61
at Alabama*	SECN	L, 91-74
	CECN1	L 77 74 (OT)
RV/RV MISSISSIPPI ST.*	SECN+	L, 77-74 (OT)
at Georgia* TEXAS A&M*	SECN SECN	L, 72-65
at Auburn*	SECN	L, 61-44
	SECIN	L, 78-50

18	FLORIDA*	SECN	W, 81-7
22	at RV/NR Mississippi State*	SECN+	W, 78-6
25	1/1 SOUTH CAROLINA*	SECN	3 P.N
29	OLE MISS*	SECN+	7 P.N
March			
3	at LSU*	SECN	2 p.r

3	at LSU*	SECN	2 p.i
6-10	SEC Tournament	SECN	TE

All time in ET

BOLD / ALL CAPS – Home game

^ – Paradise Jam (U.S. Virgin Islands / University of Virgin Islands and Fitness Cente)

% – ACC / SEC Challenge

\* – SEC game





# 2023-24 KENTUCKY ROSTER

		NUMERICAL			
No.	Name	Hometown / HS / Previous School	Pos.	Ht.	Yr.
0	Brooklynn Miles	Frankfort, Ky. / Franklin County HS / Tennessee	G	5-5	Jr.
2	Saniah Tyler	Florissant, Mo. / Incarnate Word Academy	G	5-6	So.
3	Jordy Griggs	Moreno Valley, Calif. / Montverde Academy	G	6-2	Fr.
4	Eniya Russell	Baltimore, Md. / Saint Vincent Pallotti HS / S. Carolina	G	6-0	Sr.
5	Cassidy Rowe	Virgie, Ky. / Shelby Valley HS	G	5-5	So.
13	Ajae Petty	Baltimore, Md. / Baltimore Polytechnic Inst. / LSU	F	6-3	Sr.
20	Amiya Jenkins	Lexington, Ky. / Anderson County HS	G	5-10	So.
21	Nyah Leveretter	Blythewood, S.C. / Westwood H	F	6-2	Sr.
22	Maddie Scherr	Florence, Ky. / Ryle HS / Oregon	G	5-10	Sr.
34	Emma King	Stanford, Ky. / Lincoln County HS	G	5-10	Gr.
44	Janae Walker	Tyrone, Ga. / Sandy Creek HS	F	6-3	Fr.

		ALPHABETICAL			
No.	Name	Hometown / HS / Previous School	Pos.	Ht.	Yr.
3	Jordy Griggs	Moreno Valley, Calif. / Montverde Academy	G	6-2	Fr.
20	Amiya Jenkins	Lexington, Ky. / Anderson County HS	G	5-10	So.
34	Emma King	Stanford, Ky. / Lincoln County HS	G	5-10	Gr.
21	Nyah Leveretter	Blythewood, S.C. / Westwood HS	F	6-2	Sr.
0	Brooklynn Miles	Frankfort, Ky. / Franklin County HS / Tennessee	G	5-5	Jr.
13	Ajae Petty	Baltimore, Md. / Baltimore Polytechnic Inst. / LSU	F	6-3	Sr.
5	Cassidy Rowe	Virgie, Ky. / Shelby Valley HS	G	5-5	So.
4	Eniya Russell	Baltimore, Md. / Saint Vincent Pallotti HS / S. Carolina	G	6-0	Sr.
22	Maddie Scherr	Florence, Ky. / Ryle HS / Oregon	G	5-10	Sr.
2	Saniah Tyler	Florissant, Mo. / Incarnate Word Academy	G	5-6	So.
44	Janae Walker	Tyrone, Ga. / Sandy Creek HS	F	6-3	Fr.

# **COACHING STAFF**

Head Coach: Kyra Elzy (Tennessee, 1999, 2001) – 4th season, 12th at Kentucky Assoc. Head Coach: Niya Butts (Tennessee, 2000; Tennessee Tech, 2002) – 3rd season, 13th at UK Assistant Coach: Jen Hoover (Wake Forest, 1991) – 2nd season Assistant Coach: Crystal Kelly (Western Kentucky, 2008) – 1st season Associate Coach of Player Development: Jenny Huth (Colorado, 2002) – 1st season Associate Coach of Player Relations: Jaamal Rhodes (Augusta State, 2005) – 1st season

# PRONUNCIATION

AMIYA JENKINS NYAH LEVERETTER ENIYA RUSSELL MADDIE SCHERR SANIAH TYLER UH-ME-UH NIGH-UH LEV-ER-ETT-ER EH-NIGH-UH SHEER SUH-NIGH-UH

# **BY CLASS**

### Graduate Students (1)

Emma King

## Seniors (4)

Nyah Leveretter Ajae Petty Eniya Russell Maddie Scherr

### Juniors (1)

**Brooklynn Miles** 

# Sophomores (3)

Amiya Jenkins Cassidy Rowe Saniah Tyler

Freshmen (2)

Jordy Griggs Janae Walker

# **BY HEIGHT**

5-5	Brooklynn Miles
	Cassidy Rowe
5-6	Saniah Tyler
5-10	Amiya Jenkins
	Emma King
	Maddie Scherr
6-0	Eniya Russell
6-2	Jordy Griggs
	. Nyah Leveretter
6-3	Ajae Petty
	Janae Walker





# 2023-24 KENTUCKY TV / RADIO CHART



BROOKLYNN Ο MILES

G - 5-5 - Jr. Frankfort, Ky. (Franklin County HS/Tennessee)



G - 5-6 - So. Florissant, Mo. (Incarnate Word Academy)



G - 6-2 - Fr. Moreno Valley, Calif. (Montverde Academy)



G - 6-0 - Sr. Baltimore, Md. (Saint Vincent Pallotti HS/ South Carolina)



G - 5-5 - So. Virgie, Ky. (Shelby Valley HS)







JANAE WALKER 





JENNY HUTH

Associate Coach of Player Development First Season



G - 5-10 - So. Lexington, Ky. (Anderson County HS)



Head Coach Fourth Season (12th Overall at Kentucky)



Associate Coach of Player Relations **First Season** 



F - 6-2 - Sr. Blythewood, S.C. (Westwood HS)



Associate Head Coach Third Season (13th Overall at Kentucky)



Assistant AD / WBB Director of Operations



G - 5-10 - Sr. Florence, Ky. (Ryle HS/Oregon)



Assistant Coach Second Season



G - 5-10 - Gr.

Stanford, Ky. (Lincoln County HS)



Assistant Coach First Season



LEVERETTER

# KENTUCKY women's basketball



# **BY THE BIG BLUE NUMBERS**

Kentucky na<mark>tives</mark> on the team

wins in Kentucky Women's Basketball history

number of wins for Kentucky inside Rupp Arena

former Miss Kentucky Basketballs on the team

percent graduation rate for four-year players under Coach Elzy at Kentucky

seasons of varsity status

wins by Kyra Elzy as h<mark>ead coach of t</mark>he Kentucky Wildcats

straight semesters with a overall team GPA above a 3.0

number of returners on the team

combined years of coaching experience among the four coaches

NCAA Tournament appearances since 2009-10

Kyra Elzy is the eighth head coach in program history

	THE ASSOCIATED PRESS TOP 25	
1	South Carolina (35)	25-0
2	Ohio State	22-3
3	Stanford	23-3
4	lowa	23-3
5	Texas	24-3
6	NC State	23-3
7	USC	20-4
8	Virginia Tech	22-4
9	Oregon State	21-4
10	Kansas State	22-4
11	Colorado	20-5
12	UCLA	20-5
13	LSU	21-4
14	Indiana	21-3
15	UConn	22-5
16	Gonzaga	26-2
17	Syracuse	22-4
18	Utah	19-7
19	Notre Dame	18-6
20	Louisville	21-6
21	Creighton	21-3
22	West Virginia	22-3
23	Oklahoma	18-7
24	Baylor	19-6
25	Princeton	20-3

NATIONAL POLLS (WEEK 16)

Others receiving votes: Mississippi State 2, Tennessee 1

	USA TODAY/COACHES TOP 25	
1	South Carolina (32)	25-0
2	Ohio State	22-3
3	Stanford	23-3
4	Iowa	23-3
5	Texas	24-3
6	NC State	23-3
7	USC	20-4
8	Virginia Tech	22-4
9	Kansas State	22-4
10	LSU	22-4
11	Colorado	20-5
12	UCLA	20-5
13	UConn	23-5
14	Oregon State	21-4
15	Gonzaga	26-2
16	Indiana	21-4
17	Syracuse	22-4
18	Notre Dame	19-6
19	Utah	19-7
20	Louisville	21-6
21	Creighton	21-4
22	West Virginia	22-3
23	Princeton	20-3
24	Baylor	19-6
25	Oklahoma	18-7

Other UK opps receiving votes: Tennessee 4





# **GAME NOTES**

# THE KENTUCKY-SOUTH CAROLINA SERIES

## INSIDE THE SERIES

- The Wildcats and the Gamecocks are permanent rivals.
  - The two teams have played a home-and-home every season since 1995-96.
- Kentucky narrowly trails the all-time meetings with South Carolina, 40-35, in a series that began in 1979.
  - UK leads USC, 20-13, in games played in Lexington.
- The Gamecocks hold a three-game winning streak over the Wildcats.
  - The last time UK defeated USC was March 6, 2022, 64-62, to win the 2022 Southeastern Conference Tournament.
  - The last time UK defeated USC in Lexington was March 1, 2015, 67-56.

### **KENTUCKY VS. RANKED OPPONENTS**

- The Wildcats are 81-239 all-time against Associated Press ranked opponents.
  - The Cats are 0-4 against AP ranked opponents in 2023-24.
- Kentucky went 0-5 against Associated Press ranked teams last season in 2022-23 and 4-7 against ranked teams in 2021-22, which included defeating three of its last four ranked opponents of the season.
- The Wildcats' last ranked win was against then-No. 1 South Carolina, 64-62, to win the 2022 Southeastern Conference Tournament in Nashville, Tennessee, on March 6, 2022.
  - That was also Kentucky's last ranked win when UK was unranked.

### **KENTUCKY VS. NO. 1 OPPONENTS**

- Kentucky is 2-23 all-time against No. 1 teams in the Associated Press poll.
  - Both wins came when UK was unranked.
- The Wildcats' last top-ranked win was against then-No. 1 South Carolina, 64-62, to win the 2022 Southeastern Conference Tournament in Nashville, Tennessee, on March 6, 2022.

# **TWO STRAIGHT**

The Wildcats are in the midst of a two-game winning streak, which snapped a six-game losing streak before that.

### VS. FLORIDA (FEB. 18)

- Kentucky overcame a third-quarter, eight-point deficit to defeat Florida, 81-77, at home.
- UK's 81 points marked a season high in SEC games this season.
  - UK moved to 4-0 on the season when it scores at least 80 points.
  - UK had four double-digit scorers.
- UK had a season-high tying 42 bench points.
- UK went 22-of-33 from the line, both of which are season highs in the SEC.
- UK took a season-best seven charges.
- UK led UF in rebounds, 43-35.

### AT MISSISSIPPI STATE (FEB. 22)

- Kentucky overcame a fourth-quarter, 10-point deficit to defeat Mississippi State, 78-68, on the road.
  - The Cats concluded the game on a season-high tying 19-0 run.
- UK had four double-digit scorers.
- UK had two 20+ point scorers.
- UK had eight 3-pointers, including six from Saniah Tyler.
- UK had 39 bench points, its second most on the season.
- UK shot a season-high 81.8 percent from the line on 18-of-22.
- UK led MSU in rebounds, 40-38.

# PROBABLE STARTERS

				1 M	
#0   BR	OOKLYN	IN MILES   0	i   JR   5-9	5	
	PPG	RPG	APG	SPR	MPG
23-24	6.1	2.8	2.8	1.2	29.9
SEC	6.5	2.8	2.1	1.4	28.7

Coming off 3 pts, 3 rbs and 2 asts in win at Mississippi State on Feb. 22 ... Has set career highs in both scoring (14 pts) and rebounding (7 rbs) this SEC season ... Vocal court leader ... Relentless defender ... Has scored 10+ pts in three SEC games ... Pass-first point guard ... Transfer from Tennessee ... Named 2021 Miss Kentucky Basketball.

#13   A	JAE PETT	Y   F   SR	6-3				
	PPG	RPG	APG	SPR	MPG		
23-24	14.6	10.7	1.0	1.3	30.8		
SEC	13.2	11.5	1.0	1.3	32.5		

Coming off 20 pts and 12 rbs in win at Mississippi State on Feb. 22 ... It marked her third straight double-double and 15th of the season ... Third in SEC in rpg (10.7) ... Averages 4.0 offensive boards per game ... Third in SEC in FG% (52.7) ... Huge offseason, improving mind and body, which has had a big affect on the team and its mindset in 2023-24 ... PR'd in all of her strength and conditioning tests prior to fall practice.

#20   A	MIYA JEN	IKINS   G	SO   5-10				
	PPG	RPG	APG	SPR	MPG		
23-24	7.5	3.3	0.5	0.6	21.4		
SEC	5.9	2.7	0.4	0.5	17.9		

Coming off 6 pts, 3 rbs and 2 stls in win at Mississippi State on Feb. 22 ... Recently had 10 pts, 7 rbs and an ast in win over Florida on Feb. 18 ... Has one 20-point game this season ... Sat out for five games in the nonconference season for a shoulder injury ... Played in 26 games in 2022-23, averaging 3.2 points per game and 1.3 rebounds per game in 8.9 minutes per game.

Ĩ					
#22   N		CHERR   G		)	
	PPG	RPG	APG	SPR	MPG
23-24	13.2	4.9	3.7	1.7	33.8
SEC	11.2	5.5	3.5	1.6	35.4

Coming off 11 pts, 7 asts, 6 rbs and 2 stls in win at Mississippi State on Feb. 22 ... Has had at least one steal in last seven straight games ... Versatile player, does a lot of everything ... Has missed four games this season (Nov. 14 & 19 - ankle injury; Dec. 3 & 6 - concussion protocol) ... Returned this season as Kentucky's leader in rbs, asts and blks in 2022-23 ... Broke school record in FT% in 2022-23 (80-87, 92.0%) ... Led the SEC in FT% in 2022-23, too.

#34   E	MMA KIN	IG   G   GR	5-10		
	PPG	RPG	APG	SPR	MPG
23-24	4.4	2.7	1.1	0.6	20.8
SEC	4.0	2.1	0.7	0.7	16.9

Was in the midst of 17 straight starts, until she came off the bench in game at Auburn on Feb. 15 ... Rejoined the starting lineup in the recent back-to-back wins ... Brings a veteran-leadership to the huddle ... Has earned careerhighs this season - her fifth season - in pts (14), FTs made (8), 3FG made (2), rbs (7), asts (6), blks (3), stls (3) and min (39) ... Has taken 18 charges this season ... Coach calls her a "utility" because she will play every position, even has played at the "5."

# KENTUCKY

# **KENTUCKY'S RECORD WHEN...**

KENTOCKT 5 RECORD	WHEN	
Leading or tied at halftime	<u>ALL</u> 9-4	SEC 4-3
Trailing at halftime	9-4 2-12	4-3 0-6
Shoot 50 percent or higher	3-0	0-0
Shoot 60 percent or higher	0-0	0-0
Shoot less than 50 percent	8-16	4-9
Shoot higher percentage than opp.	6-0	2-0
Shoot lower percentage than opp Opp. shoot 50 percent or higher	5-16 2-6	2-9 0-3
Opp. shoot 60 percent of higher	0-0	0-0
Opp. shoot worse than 50 percent	10-8	5-4
Score less than 60 points	0-8	0-3
Score 60 or more points	11-8	4-6
Score 70 or more points Score 80 or more points	11-3 4-0	4-3 1-0
Score 90 or more points	0-0	0-0
Score 100 or more points	0-0	0-0
Opp. score less than 50 points	1-0	0-0
Opp. score 50 or more points	10-16	4-9
Opp. score 60 or more points Opp. score 70 or more points	8-15 4-12	4-9 2-8
Opp. score 80 or more points	2-7	0-5
Opp. score 90 or more points	0-4	0-3
Opp. score 100 or more points	0-0	0-0
Outrebound or same as opponent	8-4	4-1
Outrebounded by opponent Commit fewer turnovers than opp.	3-12 7-5	0-8 1-4
Commit same turnovers as opp.	2-2	2-1
Commit more turnovers than opp.	2-9	1-4
Commit single digit turnovers	2-0	0-0
Force 20 or more turnovers	3-2	0-2
Force 25 or more turnovers Force 30 or more turnovers	1-0 0-0	0-0 0-0
Make 6 or more 3-pointers	6-7	2-4
Make 5 or fewer 3-pointers	5-9	2-5
Opp. make 6 or more 3-pointers	6-8	2-4
Opp. make 5 or fewer 3-pointers	5-8	2-5
Game decided by 10 pts or less:	8-3 3-2	4-2 2-1
Game decided by 1-5 pts: Game decided by 6-10 pts:	5-2	2-1
Game decided by 11-15 pts:	1-2	0-0
Game decided by 16+ pts:	2-11	0-7
Overtime games:	0-1	0-1
Televised games:	11-16	4-9
SEC Network+ ACC Network	9-5 0-2	3-3 0-1
ESPN+	0-4	0-0
ESPNU	0-0	0-0
ESPN2	0-0	0-0
ESPN SEC Network	0-0 2-5	0-0 1-5
SEC Network Games vs. ranked op (AP or Coaches):	0-5	0-2
Games vs. Top 10 (AP or Coaches)	0-3	0-1
Games following a loss:	4-12	2-7
Games following a win:	6-4	2-2
More points in the paint than opp.:	6-3	1-1 3-8
Fewer points in the paint than opp.: Same points in the paint than opp.:	4-12 1-1	3-8 0-0
More points off turnovers:	10-4	3-2
Fewer points off turnovers:	1-12	1-7
Same points off turnovers:	0-0	0-0
More bench points than opp.:	9-7 1-9	4-6 0-3
Fewer bench points than opp.: Same bench points as opp.:	1-9	0-3
More 2nd-chance points than opp.:	10-7	4-3
Fewer 2nd-chance points than opp.:	1-9	0-6
Same 2nd-chance points as opp.:	0-0	0-0
At least one UK player scores 10+:	11-15	4-9
At least two UK players score 10+: At least three UK players score 10+	11-13 11-6	4-8 4-4
At least four UK players score 10+:	8-3	3-3
At least five UK players score 10+:	2-1	0-1
At least six UK players score 10+:	0-0	0-0
At least seven UK players score 10+:	0-0	0-0
At least eight UK players score 10+: On Monday:	0-0 0-1	0-0 0-1
On Tuesday:	1-1	0-1
On Wednesday:	0-1	0-0
On Thursday:	4-5	2-4
On Friday:	0-1	0-0
On Saturday: On Sunday:	1-1 5-6	0-0 2-4
In November:	3-5	0-0
In December:	4-2	0-0
In January:	2-5	2-5
In February:	2-4	2-4
In March: In April:	0-0 0-0	0-0 0-0
	0-0	0-0

## THE ONES THAT GOT AWAY

- The Wildcats have led their opponents in the second half in <u>eight of their 13</u> SEC games this season.
  - The Cats are 4-4 in those games.
  - The ones that got away are as follows:
    - at Tennessee Had a 17-point lead in the first half and a 10-point lead at halftime
    - vs. Mississippi State Had a six-point lead in the fourth quarter and lost in OT
    - at Georgia Tied at halftime and held a two-point lead in the third quarter
    - vs. Texas A&M Tied at halftime and held a two-point lead in the third quarter

# AJAE PETTY IS SETTING THE TONE

## THE INVESTMENT

- Ajae Petty, a senior post player, had a huge off-season that has made an impact on both herself and her teammates.
  - She did every workout recommended to her during both summer breaks, which paid dividends when she came back for summer practice.
    - She actually PR'd in every strength and conditioning category from a season ago.
  - She attributes her "new self" to several things:
    - Coach Elzy challenged her before the first summer break.
    - Petty realized she has a lot of support and a lot of resources and she wanted to start taking advantage of all that was given to her.
    - Her renewed mindset... she now embraces every challenge she is met with.
  - As you would expect, Ajae's 180, mentally and physically, has completely influenced the team... they have had a total mindset shift since 2022-23.
    - More than ever before, they are embracing hard work and are receptive to what it takes to win.
    - More than ever before, they have developed a strong player-led culture.
    - They have put the past behind them and have a common goal of being the best versions of themselves.

### THE RETURN

 Ajae Petty reset her career high in scoring twice, and in rebounding five times, already this season.

#### Career High in Scoring: 33 points; Career High in Rebounding: 21 rebounds

- The Wildcat is currently leading the team in scoring (14.6) and rebounding (10.7).
  - She also ranks high in the Southeastern Conference, including:
    - Second in offensive rebounds (4.0) and 16th in the nation
    - Second in FT attempts (152) and 26th in the nation
    - Third in FG% (52.7) and 51st in the nation
    - Third in rebounds (288) and 10th in the nation
    - Third in rebounds per game (10.7) and 14th in the nation
    - Third in double-doubles (15) and 10th in the nation
- She has put up a double-double in 15 of 27 games in 2023-24, including an active streak of three straight.
  - She is <u>one of just three players in the league</u> to have at least 15 double-doubles up to this point in the season.
  - Of her 15 double-doubles, she has a 30-15, a 20-20, a 20-15 and three 20-10s.

# **20-20 VISION**

- Ajae Petty led Kentucky with 23 points, a career-high 21 rebounds, two blocks and two steals against Vanderbilt on Jan. 11.
- She is the first player to record a 20-20 double-double since Valerie Still did so against Charleston on Dec. 19, 1982.
  - Ajae Petty and Valerie Still are the only two players in program history to record a 20-20 double-double in program history. In fact, it has only been done three times in program history, twice by Valerie Still and now once by Ajae Petty.





# SEC PLAYER OF THE WEEK: 33 PTS, 15 RBS

- Ajae Petty was crowned the Southeastern Conference Player of the Week, it was announced by the league office Tuesday, Dec. 5.
  - The Wildcat led her team with a career-high 33 points and a career-high 15 rebounds to push Kentucky past Tennessee Tech on Dec. 3. She became just the fourth player in program history to record a 30-15 double-double on points and rebounds, and the first player to do so in over a decade.
  - It didn't just mark her first 30-plus point performance, but it also marked her first 20-plus point performance. It also marked Kentucky's first 30-plus point performance since Rhyne Howard dropped 32 against LSU in March 2022.
  - Furthermore, it also marked the Baltimore, Maryland, native's fourth double-double through nine games in 2023-24. The Wildcat also added a steal, an assist and a career-high tying three blocks.
  - That performance came after putting up 17 points and eight rebounds to help Kentucky defeat Boston College in the ACC / SEC Challenge to snap a five-game losing streak on Nov. 30, which at the time, was her second-best point performance in her career.

# **RAVING OVER RUSSELL**

- Eniya Russell, a senior guard from Baltimore, Maryland, has scored in double digits in six of her last nine games.
- She first found her groove in the middle of Southeastern Conference action, averaging 16.5 points per game through a four-game stretch (vs. Missouri on Jan. 21 vs. Mississippi State on Feb. 1).
  - During that four-game stretch, Russell:
    - Led her team with back-to-back, 20-point games.
    - Led her team with an impressive 54.9 FG% (28-48).
    - Scored on a buzzer-beater to go to overtime against Mississippi State.
    - Scored in double digits in all four games.
- The Wildcat again showed glimmers of that dominance in her recent performance in Kentucky's win over Florida on Feb. 18.
  - Russell had a career-high, 24-point performance on 8-of-15 from the field and 7-of-10 at the line in just 24 minutes of action. She added five rebounds, three assists, two steals and a block in that game.
- Her efficiency at the rim makes her a pretty likely candidate for late-game situations, as she has laid in two buzzer-beaters in 2023-24.
  - vs. Boston College on Nov. 30 to win, 83-81
  - vs. Mississippi State on Feb. 1 to force overtime, 66-66

# **START ME UP**

- Kentucky held at least a 10-point lead at halftime over each of its first two opponents to start Southeastern Conference action:
  - +12 against Arkansas (Jan. 4)
  - +10 at Tennessee (Jan. 7)
- In fact, UK led by as many as 14 points in the first half against Arkansas and as many as 17 points in the first half at Tennessee.
  - Kentucky held Arkansas to a season-low 14 points in the first half, including a season-low eight points in the first quarter and a season-low six points in the second quarter.
  - Kentucky scored 49 points on Tennessee in the first half, which were the most first-half points allowed by UT in a game since Feb. 4, 1997, when Wisconsin scored 50 first half points against Tennessee.

## KENTUCKY UNDER COACH ELZY

(2021-Present) Total	
(2021-Present) Total Home Games	39-22
Memorial Coliseum Rupp Arena	
Transylvania	
Georgetown	
Road Games	12-26
Neutral Sites	
SEC Games	
Home Road	
Regular season, nonconference	
Home	25-6
Road	2-5
Neutral	
vs. ranked teams in nonconference	
SEC Tournament NCAA Tournament	
Leading or tied at halftime	
Trailing at halftime	9-42
Shoot 50 percent or higher	20-1
Shoot less than 50 percent	
Shoot higher percentage than opp	
Shoot lower percentage than opp	21-51
Shooting same percentage as opp Opp. shoots worse than 50 percent	54-43
Opp. shoots 50 percent or higher	
Score fewer than 60 points	0-23
Score 60 or more points	59-31
Score 70 or more points	52-12
Score 80 or more points	
Score 90 or more points Score 100 or more points	0-7
Opp. scores 30 or fewer points	0-0
Opp. scores 40 or fewer points	1-0
Opp. scores 50 or fewer points Opp. scores 60 or fewer points	9-1
Opp. scores 60 or more points Opp. scores 70 or more points	32-50
Opp. scores 80 or more points	
Opp. scores 90 or more points	0-6
Outrebounds or same as opponent	40-18
Outrebounded by opponent	20-38
Commits fewer turnovers than opp	43-25
Commits same turnovers as opp.	13_27
Force 30 or more turnovers	
Makes 6 or more 3-pointers	39-24
Makes 5 or fewer 3-pointers Game decided by 10 pts or fewer	22-32
Game decided by 10 pts or fewer	26-25
Game decided by 1-5 pts Game decided by 6-10 pts	15_16
Game decided by 0-10 pts	9-6
Game decided by 16+ pts	24-25
Overtime games	1-2
Televised games (including + games)	50.55
Games vs. ranked opponents (AP or Coaches)	
Companya ton 10 ranked ennements (AD or Col	9-24
Games vs. top 10 ranked opponents (AP or Co.)	9-24 )2-14
Games vs. top 10 ranked opponents (AP or Co.) Games following a loss	9-24 )2-14 20-33
Games vs. top 10 ranked opponents (AP or Co. Games following a loss Games following a win More points in the paint than opp	9-24 )2-14 20-33 36-23 33-7
Games vs. top 10 ranked opponents (AP or Co. Games following a loss Games following a win More points in the paint than opp Fewer points in the paint than opp	9-24 )2-14 20-33 36-23 33-7 23-45
Games vs. top 10 ranked opponents (AP or Co. Games following a loss Games following a win More points in the paint than opp Fewer points in the paint than opp Same points in the paint than opp	9-24 )2-14 20-33 36-23 33-7 23-45 4-4
Games vs. top 10 ranked opponents (AP or Co. Games following a loss Games following a win More points in the paint than opp Fewer points in the paint than opp Same points in the paint than opp More bench points than opp	9-24 )2-14 20-33 36-23 33-7 23-45 4-4 44-25
Games vs. top 10 ranked opponents (AP or Co. Games following a loss More points in the paint than opp Fewer points in the paint than opp Same points in the paint than opp More bench points than opp Fewer bench points than opp	9-24 )2-14 20-33 36-23 33-7 23-45 4-4 44-25 13-28
Games vs. top 10 ranked opponents (AP or Co. Games following a loss	9-24 )2-14 20-33 36-23 33-7 23-45 4-4 44-25 13-28 3-2
Games vs. top 10 ranked opponents (AP or Co. Games following a loss More points in the paint than opp Fewer points in the paint than opp Same points in the paint than opp More bench points than opp Fewer bench points than opp	9-24 )2-14 20-33 36-23 33-7 23-45 4-4 44-25 13-28 3-2 40-23
Games vs. top 10 ranked opponents (AP or Co. Games following a loss	9-24 )2-14 20-33 36-23 33-7 23-45 4-4 44-25 13-28 3-2 40-23 19-31 2-2
Games vs. top 10 ranked opponents (AP or Co. Games following a loss	9-24 )2-14 20-33 36-23 33-7 23-45 44 44-25 13-26 3-2 40-23 40-23 2-2 3-3
Games vs. top 10 ranked opponents (AP or Co. Games following a loss	9-24 )2-14 20-33 36-23 33-7 23-45 44 44-25 13-28 40-23 40-23 19-31 2-2 3-3 3-2
Games vs. top 10 ranked opponents (AP or Co. Games following a loss	9-24 )2-14 33-7 33-7 23-45 44 44-25 13-28 40-23 19-31 2-2 3-2 3-2 3-2 3-2 3-2 3-2 3-2
Games vs. top 10 ranked opponents (AP or Co. Games following a loss	9-24 )2-14 20-33 36-23 33-7 23-45 4-4 44-25 13-28 32 19-31 2-2 3-3 3-2 3-3 3-2 3-2 3-3 3-2 3-3 3-2 3-3 3-3 3-3 3-3 3-3 3-3 3-3 3-7 2-4 33-7 34-7
Games vs. top 10 ranked opponents (AP or Co. Games following a loss	9-24 )2-14 20-33 33-7 23-45 4-4 44-25 3-2 40-23 19-31 2-2 3-3 3-2 3-3 3-2 3-3 3-2 3-3 3-2 3-2 3-3 3-2
Games vs. top 10 ranked opponents (AP or Co. Games following a loss	9-24 )2-14 20-33 36-23 33-7 23-45 4-425 44-25 40-23 19-31 2-2 19-31 2-2 19-31 2-2 
Games vs. top 10 ranked opponents (AP or Co. Games following a loss	9-24 )2-14 20-33 36-23 33-7 23-45 4-2 44-25 44-25 40-23 9-31 2-2 3-3 3-2 3-2 3-3 3-2
Games vs. top 10 ranked opponents (AP or Co. Games following a loss	9-24 )2-14 20-33 36-23 33-7 23-45 44-25 44-25 44-25 40-23 9-31 2-2 3-3 3-2
Games vs. top 10 ranked opponents (AP or Co. Games following a loss Games following a win. More points in the paint than opp Fewer points in the paint than opp More bench points than opp Fewer bench points than opp Fewer bench points as opp More 2nd-chance points than opp Fewer 2nd-chance points than opp Same 2nd-chance points as opp On Monday On Tuesday On Thursday On Friday On Saurday On Sunday In November In December In January	9-24 )2-14 20-33 36-23 33-7 23-45 4-4 44-25 13-28 3-2 40-23 19-31 2-2 3-2 7-2 7-2 7-2 4-15-7 15-7 12-20
Games vs. top 10 ranked opponents (AP or Co. Games following a loss	9-24 )2-14 20-33 36-23 33-7 4-4 44-25 44-25 44-25 40-23 19-31 2-2 19-31 2-2 



# KENTUCKY



COACHING POSITIONS		
POST PLAYERS	JEN HOOVER	
	CRYSTAL KELLY	
WINGS	NIYA BUTTS	
	JAAMAL RHODES	
GUARDS	JENNY HUTH	

SEC STAN	DINGS (A	S OF FEE	3.23)
Team	SEC	All	РСТ
South Carolina	13-0	26-0	1.000
LSU	10-3	23-4	.852
Ole Miss	9-4	19-7	.731
Tennessee	9-4	16-9	.640
Alabama	7-6	20-8	.714
Mississippi State	7-6	20-8	.714
Arkansas	6-7	18-10	.643
Texas A&M	7-7	18-8	.692
Vanderbilt	6-7	19-8	.704
Auburn	5-8	16-10	.615
Florida	5-8	14-11	.560
KENTUCKY	4-9	11-16	.407
Missouri	2-11	11-15	.423
Georgia	2-11	11-15	.423
1			

# **CAREER DOUBLE-DOUBLES**

AJAE PETTY (17 CAREER)					
2023-24 (15)					
ETSU	11/07/23	12 pts, 13 rbs			
Austin Peay	11/14/23	19 pts, 14 rbs			
at FGCU	11/19/23	15 pts, 13 rbs			
Tennessee Tech	12/03/23	33 pts, 15 rbs			
Minnesota	12/06/23	20 pts, 12 rbs			
at Louisville	12/10/23	18 pts, 10 rbs			
Samford	12/31/23	22 pts, 13 rbs			
Arkansas	01/04/24	22 pts, 19 rbs			
at Tennessee	01/07/24	14 pts, 14 rbs			
Vanderbilt	01/11/24	23 pts, 21 rbs			
Missouri	01/21/24	12 pts, 10 rbs			
Mississippi State	02/01/24	11 pts, 10 rbs			
at Auburn	02/15/24	13 pts, 13 rbs			
Florida	02/18/24	10 pts, 11 rbs			
at Mississippi State	02/22/24	20 pts, 12 rbs			
2022-23 (2)					
UNC-Greensboro	12/04/22	10 pts, 12 rbs			
at Minnesota	12/07/22	16 pts, 12 rbs			

# WHEN YOUR NAME GETS CALLED...

- Seven of the 10 active Cats have scored in double digits in <u>multiple</u> games in 2023-24.
  Five of the 10 active Cats have led UK in scoring in <u>multiple</u> games in 2023-24.
- Kentucky has produced three games this season where at least five players scored in double digits.
  - In fact, all five <u>starters</u> scored in double digits in the season opener against ETSU on Nov. 7, marking the first time since against Oklahoma on March 21, 2016.
- Five Wildcats have recorded 20-plus points in at least one game this season, while four Cats have recorded 20-plus points in <u>multiple</u> games in 2023-24.
  - In fact, three players scored 20+ points against Lipscomb on Dec. 21, marking the first time since against Morehead on Nov. 18, 2015.

#### **NEXT WOMAN UP**

- The Wildcats have had **11 different** starting combinations in 2023-24.
  - In fact, the Cats had eight different starting combinations within a 10-game stretch in the middle of the nonconference (*in part because of injuries*).
- Kentucky has used the same starting combination in its last two games.
  - UK is 2-0 using that starting combination.

## **OVERCOMING OBSTACLES**

- UK head coach Kyra Elzy is not interested in making excuses or allowing excuses for the loses on the nonconference schedule, however we have taken note of several obstacles that the Cats have had to - or are working to - overcome.
  - UK has three new home courts this season because of the \$82 million renovation happening at Memorial Coliseum.
    - In fact, UK's first five games of the season were in five different locations, including its first three <u>home</u> games:
      - Clive M. Beck Center (Transylvania University)
      - Rupp Arena at Central Bank Center
      - Davis-Reid Alumni Gym (Georgetown College)
  - Injuries are inevitable -
    - Maddie Scherr missed four games total two games with an ankle injury and two games in concussion protocol.
    - Cassidy Rowe missed one game.
    - Amiya Jenkins missed five games with a shoulder injury.
    - Nyah Leveretter, who started 21 games last season, continues her recovery from an ACL tear at the end of 2022-23.
    - One tough schedule -
      - Kentucky is one of two programs in the Southeastern Conference that has played at least six Power 5 teams in the nonconference season (South Carolina leads with seven such opponents). In fact, UK's six Power 5 opponents came within a seven-game stretch.
      - The Wildcats also met tough mid-majors in the nonconference season, including ETSU and at FGCU, both of whom were picked to win their leagues in 2023-24.





# THE FOUR-GAME WIN STREAK

- The Wildcats rode a season-best, four-game win streak heading into their second game of Southeastern Conference action (Dec. 17 through Jan. 4). Though Jan. 4, the Cats also had won six of their previous eight games, too. In fact, their lone pair of loses in that time came with disclaimers:
  - In their loss against Minnesota (76-57) on Dec. 6, they had just seven available players, including their two freshmen, who have played very limited minutes in 2023-24. UK actually led UM, 38-36, at halftime, but ran out of gas in the second half.
  - In their loss at No. 18/18 Louisville (73-61) on Dec. 10, there were eight ties and nine lead changes. Even as late as the third quarter, there were two ties and four lead changes. Previous starter Amiya Jenkins also was unavailable in the game, too.
- Kentucky's four-game win streak revealed a lot of upside about the team going right into SEC action, as it has set season highs in the following categories from those four games:
  - Points 87 vs. Lipscomb on Dec. 21
  - FG% 54.4% vs. Furman on Dec. 17 / Second best (52.5) vs. Lipscomb on Dec. 21
  - **3FG Made** 8 vs. Lipscomb on Dec. 21
  - Rebounds 45 vs. Arkansas on Jan. 4
  - Assists 20 vs. Furman on Dec. 17
  - Steals 12 vs. Furman on Dec. 17 / Second best 10 vs. Samford on Dec. 31
  - Turnovers forced 25 vs. Furman on Dec. 17 / Second best 22 vs. Samford on Dec. 31

# **POST-PARADISE**

Kentucky earned a couple crucial back-to-back wins when it returned from the Paradise Jam in the U.S. Virgin Islands, snapping a five-game losing streak with two straight triumphs.

## VS. BOSTON COLLEGE (NOV. 30)

- Kentucky battled to a triumph over Boston College, 83-81, in the ACC / SEC Women's Basketball Challenge at the Clive M. Beck Center on Nov. 30, snapping a five-game losing streak.
  - Meanwhile, UK was shorthanded two players, before star guard Maddie Scherr also went out in the third quarter after a tough fall.
- The Wildcats set season highs in -
  - 51.6% from the field (32-of-62), 50.0% from the arc (7-of-14), 19 assists, 10 steals and five blocks.
    - In fact, five players dished out at least three assists.
  - Kentucky battled through 11 ties and 12 lead changes to secure the triumph.
  - The game was even tied, 81-81, with 10 seconds on the clock. Eniya Russell, however, grabbed a defensive rebound off a Boston College missed free throw. UK called its final timeout of the game, as head coach Kyra Elzy drew up a play for Russell, who went straight to the basket for a layup at the buzzer to win the game.

# **CAREER 20-POINT SCORING GAMES**

LARE	ER 20-POINT SCORI	NG GAME
	SCHERR (7 CAREER)	
<b>2023-24</b> 25	(4) vs. Cincinnati	11/25/2
23	at Louisville	12/10/2
25	Lipscomb	12/21/2
20	Vanderbilt	01/11/2
2022-23	(3)	
22	LSU	01/08/2
25	South Carolina	01/12/2
27	Tennessee	02/26/2
	TTY (7 CAREER)	
2023-24		12/02/2
33	Tennessee Tech	12/03/2
20	Minnesota	12/06/2
22	Samford	12/31/2
22	Arkansas	01/04/2
23	Vanderbilt	01/11/2
25	at Georgia	02/04/2
20	at Mississippi State	02/22/2
	USSELL (4 CAREER)	
<b>2023-24</b> 21		11/20/2
	Boston College	11/30/2
20	Missouri	01/21/2
20	at Arkansas	01/25/2
18	Florida	02/18/2
SANIAH	TYLER (2 CAREER)	
<b>2023-24</b> 22	(2) Lipscomb	12/21/2
22	at Mississippi State	02/22/2
22	at mississippi state	02/22/2
AMIYA J 2023-24	ENKINS (1 CAREER)	
2023-24	Lipscomb	12/21/2

# KENTUCKY



# UK IN NCAA/SEC STATS

TEAM (AS OF FEB. 23)				
Category	NCAA Rank	SEC Rank	Stat	
Ast/TO Ratio	246	14	0.71	
Asts/game	243	13	11.7	
Bench/game	83	4	21.3	
Blks/game	158	12	3.1	
FG%	190	13	40.2	
FG% defense	346	14	46	
Fouls/game	193	12	17.1	
FT Attempts	55	5	19.48	
FT%	326	14	64.4	
FT Made/game	120	10	12.56	
Reb. margin	286	14	-3.9	
Def. Rebs/game	310	14	22.4	
Off. Rebs/game	164	12	11.7	
Rebs/game	277	14	34.15	
Scoring Def.	330	14	74	
Scoring Margin	297	14	-8.1	
Scoring Off.	167	13	65.9	
Steals/game	259	12	6.7	
3FG Atm./game	255	9	16.7	
3FG%	241	10	29	
3FG% defense	195	9	31	
3FG/game	264	10	4.9	
TO margin	194	11	-0.19	
TOs Forced	160	8	16.26	
TOs/game	205	14	16.4	
W-L%	235	14	40.7	

#### INDIVIDUAL

NCAA	SEC	NAT'L	VALUE
Assists/Turnover Ratio			
Maddie Scherr	17	215	1.24
Assists Per Game			
Maddie Scherr	11	167	3.7
Double Doubles			
Ajae Petty	3	10	15
Field Goal Percentage			
Ajae Petty	3	51	52.7
Field Goals			
Ajae Petty	7	97	156
Free Throw Attempts			
Ajae Petty	2	26	152
Free Throw Percentage			
Maddie Scherr	5	125	80.4
Minutes Per Game			
Maddie Scherr	5	144	33.6
Points			
Ajae Petty	12	149	393
Points Per Game			
Ajae Petty	12	200	14.6
Rebounds			
Ajae Petty	3	10	288
Rebounds Per Game			
Ajae Petty	3	14	10.7
Steals Per Game			
Maddie Scherr	14	226	1.7
Three Point Attempts			
Saniah Tyler	3	134	147
Three Pointers			
Saniah Tyler	7	147	51
Three Pointers Per Game			
Saniah Tyler	9	193	1.9

# POST-PARADISE (CONT.)

#### VS. TENNESSEE TECH (DEC. 3)

- The Wildcats came back three days later to defeat the Golden Eagles, 73-67, Sunday in another "give it all you got" performance.
  - Once again, UK was down familiar players in Amiya Jenkins, Maddie Scherr and Zennia Thomas. Just six players played substantial minutes (Janae Walker was the seventh player, but she had just two minutes in the game).
- Kentucky shot 44.6 percent from the field (25-of-56).
  - The Wildcats were 42.9 percent from the arc (6-of-14), their second-best performance from long range this season.
- For the second straight game and for the fourth time through nine games this season, at least four players scored in double digits.
- UK set a season-high six blocks.
  - The Wildcats' 18 assists are second most this season, only behind their 19 assists in the most previous game against Boston College on Nov. 30.

## **50TH ANNIVERSARY**

- The Wildcats are celebrating their 50th anniversary of varsity status in 2023-24.
  - Sue Feamster became the first UK women's basketball head coach of the modern era, after the program regained its varsity status in 1974.
- In celebration of the 50th jubilee, Big Blue Nation can expect in-game elements such as:
- Guest appearances and on-court recognitions
  - Recap videos and feature story videos
  - Trivia games
  - Decade-themed giveaways
- Throughout the season, fans can also enjoy:
  - "Where are they now" updates
  - Interviews and Q&As
  - A printable and digital timeline experience and more
- Kentucky tipped off its jubilee at Big Blue Madness, introducing almost every head coach on stage at the annual event, passing a torch from coach to coach.
  - Sue Feamster (1971-76)
  - Debbie Yow (1976-80) Was unable to attend
  - Terry Hall (1980-87) She lost her long, agonizing fight with ovarian cancer on July 14, 1997. Her youngest sister, Mardee (Hall) McNay, stood in her place
  - Sharon Fanning (1987-95)
  - Bernadette Mattox (1995-2003)
  - Mickie DeMoss (2003-07)
  - Matthew Mitchell (2007-20)
  - Kyra Elzy (2020-Pres.)

# 900 PROGRAM WINS

- The University of Kentucky women's basketball program reached 900 program wins with its triumph over Lipscomb, 87-80, on Dec. 21. At the time of the win:
  - The Cats ranked in the top 50 in program wins among Division I teams.
  - The Cats ranked 26th in program wins among Power 5 teams.
  - The Cats ranked sixth in program wins among SEC teams.

# CATS THAT CARE

- The Wildcats volunteered more than an hour at The Lantern at Morning Pointe Alzheimer's Center of Excellence on Dec. 19, making crafts with the residents.
- Each player sat next to a resident, as the whole group made reindeer inspired ornaments together.





# **EMMA KING IS A GRADUATE STUDENT**

- Emma King, a graduate guard, who is in her fifth season with the University of Kentucky women's basketball program, earned her first degree this December, and will play the rest of the season with a Southeastern Conference graduate patch.
  - The Stanford, Kentucky, native earned a Bachelor of Science in Health Sciences on Dec. 15.
- The Wildcat is now currently pursuing her Master of Science in Finance.

## **OFFSEASON AWARDS**

- Following summer practices, the team issued three awards:
  - The Wildcat Award Cassidy Rowe
    - Someone who exudes "the culture player."
  - Most Improved Award Emma King
  - Someone who has shown great improvement from the season before.
  - MVP Award Ajae Petty
    - Someone who both exudes "the culture player" and has shown a great deal of improvement. Someone who has taken on a clear and obvious leadership role and who has set the standard on and off the court.

# BORN IN THE BLUEGRASS: PLAY TOGETHER, STAY TOGETHER

- All five Bluegrass natives on the roster have played with each other prior to coming together on the current Kentucky team:
  - Brooklynn Miles and Maddie Scherr played together in sixth and seventh grade for the Kentucky Royals and 11th and 12th grade for Kentucky Premier.
  - Cassidy Rowe and Maddie Scherr played together in Summer 2016 for Kentucky Premier.
  - Emma King and Maddie Scherr played together in Summer 2018 for Kentucky Premier.
  - Amiya Jenkins and Cassidy Rowe played together in Summer 2019 for Kentucky Premier.
  - Amiya Jenkins, Brooklynn Miles and Maddie Scherr played together in Summer 2019 for Kentucky Premier.
  - Amiya Jenkins and Brooklynn Miles played together in Summer 2020 for Kentucky Premier.

# MADDIE SCHERR, JEN HOOVER JERSEYS HONORED

- Maddie Scherr, a senior guard, had her jersey retired at Ryle High School on Jan. 31.
  - She held Ryle team records in total points (2,297), rebounds (1,094), assists (679), steals (535) and blocks (233) when she graduated in 2020.
- Jen Hoover, an assistant coach, had a banner raised in her name at LJVM Coliseum at Wake Forest on Feb. 1.
  - The All-America and Wake Forest Hall of Famer remains the program's second all-time leading scorer (1,728 pts) and rebounder (1,006 rbs), while she also still holds career records for FGs (763), FG% (.607) and double-doubles (50).

# **"THE CLOSEST TEAM I HAVE EVER BEEN A PART OF"**

- The Wildcats speak fondly of their team chemistry ahead of the upcoming season, so much so, many of them describe it as the closest team they have ever been a part of.
- That is evident by their random, fun, team initiatives, including coming to practice one time over the summer all wearing colorful wigs to prank the coaches and them begging head coach Kyra Elzy to have a sleepover (coaches and players) during fall practice.

# ...AND I ROCK KENTUCKY BLUE!

- Drake gifted the University of Kentucky men's and women's basketball teams his brand new NOCTA Glides, embellished with a "UK" logo on them.
- John Calipari surprised the women's team with them a week before the season began.

# STAT SUPERLATIVES

UK career statistical superlatives among current players:

Most Games Played for UK: Emma King, 97

Most Games Started for UK: Maddie Scherr, 52

**Consecutive Games Started for UK:** Maddie Scherr, 52

#### Games with Double-Figure Scoring:

	2023-24	Career
Maddie Scherr	18	39
Ajae Petty	21	31
Eniya Russell	14	18
Saniah Tyler	13	13
Brooklynn Miles	6	7
Amiya Jenkins	6	6
Emma King	2	3

Current Streak of Consecutive Games Played with Double-Figure Scoring: Ajae Petty, 6 Maddie Scherr, 4

Eniya Russell, 2 Saniah Tyler, 1

Aj

Current Streak of Consecutive Games with Double-Figure Rebounding: Ajae Petty, 3

Games with a Double-Double:

	2023-24	Career
ae Petty	15	17

Current Streak of Consecutive Games with Double-Double: Ajae Petty, 3

40+ point games:	<u>2023-24</u>	Career
<b>30+ point games:</b>	<u>2023-24</u>	<u>Career</u>
Ajae Petty	1	1
<b>20+ point games:</b>	<u>2023-24</u> 7	Career 7

Ajae Petty	7	7
Maddie Scherr	4	7
Eniya Russell	4	4
Saniah Tyler	2	2
Amiya Jenkins	1	1

Current Streak of Consecutive 20+ point games: Ajae Petty, 1 Saniah Tyler, 1

Current Streak of Consecutive Games with a 3-pointer: Maddie Scherr, 2 Brooklynn Miles, 2 Saniah Tyler, 1

Current Streak of Consecutive Games with at least one steal: Maddie Scherr, 7

Aniya Russell, 2 Ajae Petty, 1 Amiya Jenkins, 1 Saniah Tyler, 1





# A REMINDER OF HOW KENTUCKY ENDED LAST SEASON

- 14th-seed Kentucky became the lowest seeded team to ever reach the Southeastern Conference Tournament Quarterfinals last March.
  - 14th-seed Kentucky defeated both 11th-seed Florida (first round) and sixth-seed Alabama (second round) to meet thirdseed Tennessee in the quarterfinals. It marked UK's 14th straight appearance in the quarterfinals, which is the longest active streak in the SEC (South Carolina is second with 12).
  - In Kentucky's win over Alabama in the second round, then-junior guard Maddie Scherr scored 19 points with three rebounds, four assists, six blocks and two steals in nearly 40 minutes. Her six blocks set a new program record for most blocks in an SEC Tournament game.
  - Also after Kentucky defeated Alabama in the second round, Kyra Elzy owned a 7-1 record in the SEC Tournament, which tied with Melanie Balcomb of Vanderbilt for the best eightgame start for a head coach in tournament history.

# TOP-10 PERFORMANCES & RECORDS IN 2022-23

Team E	Team Blocks (Single Season)					
Rank Value Year						
8.	135	2005-06				
9.	132	2022-23				
10.	131	2015-16				

#### Player Free Throw Percentage (Single Season)

Rank	Player	Year	FTM	FTA	Pct.
1.	Maddie Scherr	2022-23	80	87	.920
2.	Bria Goss	2013-14	127	141	.901
3.	Jenny Pfeiffer	2005-06	94	106	.887

#### Team Free Throw Percentage (Single Game)

Rank	Pct.	Opponent	Value	Date
1.	100.0	vs. Missouri	12-of-12	01/13/13
	100.0	vs. Furman	11-of-11	12/06/08
	100.0	vs. Chattanooga	11-of-11	03/20/04
	100.0	vs. Morehead		1977
5.	96.2	vs. South Carolina	25-of-26	02/02/23
6.	95.8	vs. Wake Forest	23-of-24	12/30/04

#### **Player Consecutive Free Throws Made**

Rank	Player	Span	Year	Value
1.	Maddie Scherr	Over nine games	2022-23	39
2.	Bria Goss	Over nine games	2014-15	31
3.	Alexis Jennings	Over 11 games	2015-16	27

# SCHERR EFFORT

- Just in case you forgot how good Maddie Scherr is...
  - In 2022-23, she played and started in 29 games, averaging 11.6 points per game and 5.1 rebounds in 31.7 minutes per game on the season ... She added 125 assists (4.3 apg), 62 steals (2.1 spg) and 32 blocks (1.1 bpg)
  - Concluded the regular season ranked fourth in the SEC in apg (4.2), fourth in the SEC in steals (55), fifth in the SEC in assists (110) and sixth in the SEC in spg (2.1)
  - She also concluded the regular season as the SEC leader and school-record holder in FT% (80-87, 91.8%)
  - She shot 38.5 percent from the field (110-286) and 33.6 percent from the arc (37-110)
  - She doubled her offensive production from the nonconference schedule to the conference schedule, from 7.3 ppg in the nonconference to 14.9 points per game in the conference
  - Reset her career high in scoring four times this season, all against top-25 teams, including 18 vs. UofL, 22 vs. LSU, 25 vs. USC and 27 vs. Tennessee
  - In late January 2023, she was the only player in the SEC averaging at least 5.0 in three statistical categories on the season (10.2 ppg, 5.6 rpg, 5.0 apg)
  - Scored in double digits 17 times, at least 15 points nine times, at least 20 points three times and at least 25 points two times
  - Led Kentucky in assists in 19 games, in blocks in 12 games and in steals in 11 games
  - Set a new program record for most blocks in an SEC Tournament game when she recorded six in Kentucky's win against Alabama in the 2023 SEC Tournament Second Round, adding 19 points, four assists, three rebounds and two steals

# MEMORIAL COLISEUM UNDERGOING RENOVATIONS

- UK's home court, Memorial Coliseum, is undergoing an \$82 million renovation this season.
  - Kentucky women's basketball, gymnastics and volleyball are "taking over" Rupp Area in 2023-24, as it was named the official home floor for those sports for the upcoming season.
- Kentucky women's basketball is also getting a renovated locker room and team lounge.

# NYAH LEVERETTER IS HEALING FROM ACL TEAR

- Nyah Leveretter, a senior forward, sustained a torn anterior cruciate ligament in her right knee during the Kentucky-Vanderbilt game in Memorial Gymnasium in Nashville, Tennessee, on Feb. 19, 2023.
  - She missed the remainder of last season.
- The Wildcat played in all 26 games and made 21 starts until her accident, including the prior 16 straight.
  - She was averaging 2.5 points per game and 3.9 rebounds per game, while adding 2.8 points and 4.2 rebounds per game in conference action.

# KENTUCKY WOMEN'S BASKETBALL



# **OUT BUT NOT DOWN**

- The Wildcat had her first surgery in February and second surgery in September. However, she is taking full advantage of her recovery time:
  - NCAA DI Women's Basketball Student-Athlete Engagement Group appointee (2023-24)
  - UK SAAC Vice President (2023-24)
  - Nike, Inc. intern in New York City (Summer 2023)
  - CSC Academic All-District Team (2022-23)
  - SEC Academic Honor Roll (2021, 2022, 2023)
  - SEC Men's and Women's Basketball Leadership Council (2022-23, 2023-24)
  - Frank G. Ham Society of Character (2022-23)
  - National Association of Black Journalists club member
  - She also interned with Susan Lax (Slax), UK football's sports information director, in Fall 2023.

# WHAT YOU DON'T KNOW ABOUT NYAH LEVERETTER

- Nyah Leveretter is never late and lives a very structured life. Coming from a military family, the lessons she has learned about organization and discipline directly translate to her life as a student athlete.
  - The Wildcat was born at Fort Campbell, Kentucky, an Army base that sits right on the border of Tennessee and the Bluegrass State. She lived there for a few years and moved to Japan once she turned five.
- Being in a military family, there are some ideals and practices that become so normal you don't realize it.
  - "I'm a very structured person. Like very. And I didn't realize it until I was around other people who weren't as structured," Leveretter said. "I felt like I was a structure maniac, and they weren't and it drives me insane. When people are late to things, it makes me tick so bad. And I didn't realize it was because I was raised this way."
- This shows up for her as a student as well.
  - "Even when I'm turning in assignments, I don't like turning things in late," Leveretter said. "I don't ever do that. If I don't have an A, or at least a B, I'm mad at myself, like really mad."

# **OFFSEASON HIRES**

- UK head coach Kyra Elzy hired several new, good coaching and staff hires in the offseason:
  - Assistant coach Crystal Kelly
  - Associate coach of player development Jenny Huth (will also serve as the program's additional on-court coach granted to them by the NCAA)
  - Associate coach of player relations Jaamal Rhodes (*will also* serve as the program's additional on-court coach granted to them by the NCAA)
  - NIL director Liz Brown
  - Coaching video coordinator Jerod McCullan
  - Recruiting assistant Jodi Ansert

# **ELZY & KELLY GO WAY BACK**

- When Kyra Elzy was an assistant coach at Western Kentucky (2002-04), she recruited Crystal Kelly, who was a Miss Kentucky Basketball and 2x Gatorade Player of the Year out of Sacred Heart in Louisville.
  - Elzy pulled out all the stops to recruit her, including carving dozens and dozens of pumpkins for her and also driving more than an hour to get her food from her favorite restaurant.
- Crystal Kelly ended up signing to WKU, and still to this day holds more than a dozen records there.

# **BALTIMORE BABIES**

- Ajae Petty, a senior who transfered from LSU before last season, and Eniya Russell, also a senior who transfered from South Carolina prior to last season, were reunited at last in 2022-23.
- The pair of Baltimore natives first met while playing on their middle school basketball team. They played several seasons together until they were separated by high school transfers and college commitments, only to be finally reunited as teammates last season.
  - "Living with Eniya has made this transfer a lot smoother for me, especially with having someone to relate to," Petty said.
  - This duo joined the team with a secret weapon knowing what to expect from one another at all times.
  - "I know when she wants the ball and where she wants it," Russell said. "I know what she's capable of. We've been playing together for so long, I just know her game."
- Fun Fact: If you ask them both the biggest difference between their prior programs and Kentucky, they will simultaneously say, "conditioning!"

# **LEADERSHIP COMMITTEE**

- The coaching staff formed a "leadership committee" in Summer 2022. Emma King, Nyah Leveretter and Maddie Scherr were on the leadership committee last season and returned to it in 2023-24.
  - The team also voted in Ajae Petty and Cassidy Row to join the leadership committee in Summer 2023.

# KENTUCKY. WOMEN'S BASKETBALL



# MAMBA & MAMBACITA SKILLS ACADEMY

- The Mamba & Mambacita Sports Foundation partnered with the University of Kentucky men's and women's basketball programs to put on the second annual Mamba & Mambacita Sports Foundation Skills Academy on Oct. 26, 2023.
  - Once again, it was held at the Joe Craft Center, and the event hosted 175 underserved kids – 100 girls and 75 boys – from the Lexington area.
- Mamba & Mambacita Sports Foundation Ambassador Natalia Bryant attended UK's first skills academy in 2022, while Mamba & Mambacita Sports Foundation Executive Director Kat Conlon represented the foundation on site in both 2022 and 2023.
- Each year, the event has begun with a spirited introduction of the Mamba & Mambacita Sports Foundation by Kentucky women's basketball head coach Kyra Elzy. That was followed by a moving speech about the Mamba Mentality Five Pillars by Kentucky men's basketball head coach John Calipari.
- The campers were then divided into teams, led by the Wildcats' men's and women's basketball coaches, staff and players. The teams rotated through almost a dozen stations during the two hours, where the campers learned a Kobe Bryant-inspired principle, and then took part in a practice drill related to that principle, at each stop.
- Printed materials with Kobe Bryant quotes and action photos have complemented each station to serve as a visual representation of the basketball legend.

# **KOBE & GIGI SHOES**

 Kentucky was one of six schools selected to wear Kobe and Gigi NIKE shoes in 2023-24, thanks to its commitment to hosting Mamba & Mambacita Sports Foundation Skills Academies for undeserved children.

# 606 STRONG

- Cassidy Rowe's family and community were directly affected by the Eastern Kentucky floods last summer.
  - The Virgie, Kentucky, native and sophomore guard tells a great story about how her parents had to trudge through knee-deep water to evacuate to their neighbor's house on higher ground.
  - Meanwhile, Rowe texted her father to see if her childhood basketball goal was ok. He told her it wasn't, it had been washed away. He ended up finding it floating down the flood stream.
  - Her home ended up being ok, just some property damage.
     However, many, many folks around neighborhood were not so fortunate.
  - Rowe and her family were and continue to be very active in their community in the aftermath of the flooding, handing out meals and cleaning.
- Rowe, Emma King and alumnae Blair Green and Maci Morris all natives of Eastern Kentucky or otherwise known as the 606 - hosted a "606 Camp" for 606 residents at North Laurel High School last August.
  - The cost to attend was \$40 per player or \$60 for two in a family, while all proceeds from the camp went directly to the Foundation for Appalachian Kentucky Crisis Fund.

# THE MAGIC "80"

- UK holds a remarkable 383-26 (.936) record since 1974 when scoring 80 points or more.
  - Kentucky is 4-0 when scoring at least 80 points in 2023-24.
- The last loss came vs. DePaul on Dec. 9, 2021 when the Cats fell 94-85.

# **UK IN OVERTIME**

• UK is 31-29 all-time in overtime games, including 1-2 under head coach Kyra Elzy.

# **KENTUCKY ALL-TIME**

• Kentucky is 905-604 (.599) in its 50th season of varsity competition.

# **KENTUCKY ALL-TIME AT HOME**

- Kentucky is 528-197 all-time at home (.728), including:
  - 488-172 (.739) all-time in Memorial Coliseum
  - 36-26 (.581) all-time in Rupp Arena
  - 4-0 (1.000) at the Clive M. Beck Center
  - 0-1 (0.000) at the Davis-Reid Alumni Gym
- If you do the math, you will notice UK's losses in Memorial Coliseum, Rupp Arena, Clive M. Beck Center (Transylvania) and the Davis-Reid Alumni Gym are two more than UK has home losses.
  - That reason is UK's NCAA Tournament Sweet 16 game vs. Washington at Rupp Arena on March 25, 2016 and its NCAA Tournament game vs. Indiana on March 18, 1983 at Memorial Coliseum cannot count towards UK's home record.

# 81 YEARS OF COLLEGIATE COACHING EXPERI-ENCE

- Of the four Kentucky coaches, three have seen time at head coach at major Power Five programs.
  - Kyra Elzy is in her fourth season as the head coach at Kentucky, then associate head coach Niya Butts was the head coach at Arizona from 2008-16, and finally, Jen Hoover was the head coach at High Point in 2011-12, then Wake Forest from 2012-22.
- Between the four of them, including assistant coach Crystal Kelly, they have a combined 81 years of collegiate coaching experience as a full-time assistant coach or head coach.
- Fun Fact: Between Elzy and Butts, the two coaches have a combined 23 years of experience as members of the coaching staff at Kentucky, a testament to the culture of the program and the athletic department.



# WILDCATS SHINE IN THE CLASSROOM

- The Wildcats have had a 3.0 team GPA or better each of the last 21 semesters, including seven semesters under Kyra Elzy.
- She has put an emphasis on academics since arriving on campus as an assistant coach several years ago. In more than a decade of seasons with her on staff (2008-12, (2016-pres.), UK has a 100 percent graduation rate among four-year players.

#### Team GPA Under Head Coach Kyra Elzy

Semester	GPA
Fall 2020	3.253
Spring 2021	3.390
Fall 2021	3.179
Spring 2022	3.000
Fall 2022	3.144
Spring 2023	3.315
Fall 2023	3.431

## **18 STRAIGHT YEARS TOP 25 IN ATTENDANCE**

- Kentucky averaged 4,500 or more fans every year from 2003-04 to 2019-20, ranking among the nation's top 25 in attendance for those 18 seasons (excluding the pandemic season in 2020-21).
  - The Wildcats took a hit during the pandemic and after the pandemic, but are gradually seeing a rise in attendance since.
- Kentucky was involved in two of the top-25 most attended games in the nation in 2019-20, including 11,256 fans against Louisville at Rupp Arena, which ranked 23rd.

### **MISS KENTUCKY**

The program currently has three Miss Kentucky Basketball honorees reppin' Blue and White, including Maddie Scherr, Brooklynn Miles and Amiya Jenkins. Something to note about Miss Kentucky Basketball is there is only one! The commonwealth does not name a Miss Kentucky Basketball per class.

#### All-Time Miss Kentucky Basketballs Who Played at Kentucky

Year	Name	High School
1977	Geri Grigsby	McDowell HS
1980	Lisa Collins	Laurel County HS
1986	Kris Miller	Owensboro Catholic
1992	Becky McKinley	Bullitt East HS
2005	Carly Ormerod	Sacred Heart Academy
2006	Arnika Brown	Christian County HS
2007	Rebecca Gray	Scott County HS
2009	A'dia Mathies	Louisville Iroquois
2010	Sarah Beth Barnette	Lexington Christian Academy
2013	Makayla Epps	Marion County HS
2015	Maci Morris	Bell County HS
2020	Maddie Scherr	Ryle HS
2021	Brooklynn Miles	Franklin County HS
2022	Amiya Jenkins	Anderson County HS



# ENTULKY



STARTING LINEUP RECORDS						
Team	G	G	G	G	F	Result
Team KENTUCKY STATE [EXH] ETSU USC UPSTATE AUSTIN PEAY at FGCU vs. 10/16 NC State vs. 3/4 Colorado vs. Cincinnati BOSTON COLLEGE TENNESSEE TECH MINNESOTA at 18/18 Louisville FURMAN LIPSCOMB SAMFORD ARKANSAS at Tennessee RV/24 VANDERBILT at 1/1 South Carolina MISSOURI at Arkansas at Alabama RV/RV MISSISSIPPI STATE at Georgia	G MILES				F           PETTY           PETTY	Result W, 88-71 W, 74-66 W, 82-54 L, 68-63 L, 59-48 L, 84-55 L, 96-53 L, 65-41 W, 83-81 W, 73-67 L, 73-61 W, 75-45 W, 87-80 W, 72-59 W, 73-63 L, 98-36 U, 95-73 L, 98-36 W, 76-71 L, 88-61 L, 91-74 L, 77-74 (OT) L, 72-65
at Georgia TEXAS A&M at Auburn FLORIDA at RV/NR Mississippi State 1/1 SOUTH CAROLINA OLE MISS at LSU Record by Lineups: 4-3 2-0 2-2 2-3 1-0 0-1 0-1 0-1 0-1 0-1 0-1 0-3	MILES MILES ROWE ROWE MILES MILES MILES MILES MILES MILES MILES MILES MILES	SCHERR ROWE SCHERR SCHERR SCHERR SCHERR SCHERR ROWE ROWE SCHERR TYLER RUSSELL TYLER SCHERR	JENKINS TYLER SCHERR JENKINS JENKINS TYLER TYLER TYLER SCHERR JENKINS JENKINS TYLER RUSSELL JENKINS	KING KING WALKER KING KING JENKINS KING WALKER THOMAS KING JENKINS KING JENKINS KING KING	PETTY PETTY PETTY PETTY PETTY PETTY PETTY PETTY PETTY PETTY PETTY PETTY PETTY PETTY PETTY PETTY PETTY	L, 72-65 L, 61-44 L, 78-50 <b>W, 81-77</b> W, 78-68

Bold indicates last starting lineup used

7.

12.

## **COMEBACK CATS** (LARGEST COMEBACKS)

- -19 Miami (Ohio), 53-34, 16:27 in second half, (won, 77-71) 11/21/00 1.
- 2. Miami (Ohio), 14:35 in second half, (won, 108-102, OT) 12/21/02 -18
- Middle Tenn., 31-13, 3:54 in first half, (won, 68-66) 1/8/89 -18 4
  - Oregon State, 38-21, 2:29 in first half (won 73-70) 11/25/04 -17
  - WKU, 30-47, 17:09 in second half, (won 76-63) 12/22/03 -17
  - -17 Villanova, 19-2, 11:52 in first half (won 63-54) 12/29/96
  - -16 Florida, 30-14, 8:09 in second quarter (won 81-75) 01/15/23
  - Louisville, 32-16, 6:44 in first half (won 77-68) 12/7/14 -16
  - -16 South Carolina, 30-46 in second half, (won, 78-74) 2/14/13
  - Vanderbilt, 53-37, 11:19 in second half (won, 74-68) 1/6/89 -16
- -16 Ole Miss, 24-8, 6:51 in first half (won, 69-61) 2/8/07 11.
  - -15 South Carolina, 45-30, 4:45 in third quarter (won, 64-62) 03/06/22
  - Mississippi State, 72-57, 7:10 in fourth quarter (won, 81-74) 2/15/22 -15
  - Mississippi State, 54-39, 15:18 in second half (won, 76-67) 3/6/15 -15
  - -14 Baylor, 40-26, 18:31 in the second half (won, 74-64) 11/17/14
  - Louisville, 21-7, 11:16 in first half (won 69-64) 12/1/13 -14
  - Louisville, 35-21, 15:08 in second half (won, 48-47) 2/2/12 -14
  - -14 Florida, 20-6, 12:46 in first half (won, 71-67) 3/2/12
  - Mississippi St., 40-26, 18:52 in second half (won, 76-65) 3/6/10 -14
  - Xavier, 40-26, 18:49 in second half (won, 67-62) 3/24/05 -14
  - -14 Toledo, 32-18, 5:43 in second half (won, 85-76) 3/24/90
  - -14 Auburn, 22-8, 8:36 in first half (won 91-90 2OT) 2/2/86
  - -14 Indiana, 28-14, 6:44 in second guarter (won 72-68) 12/6/2020





# **RUPP ARENA RECORDS**

SINGLE-GAME ATTEN-DANCE RECORDS -RUPP ARENA

Since	Since 1978 -					
1.	23,706	#2/2 Duke	12/22/13			
2.	22,075	#8/9 Baylor	11/17/14			
3.	18,488	DePaul	12/7/12			
4.	17,150	#13 Duke	12/20/15			
5.	14,508	#6/5 Duke	12/8/11			
6.	14,425	Louisville	12/10/15			
7.	13,689	#1 Tennessee	1/26/06			
8.	13,225	Arizona State	12/11/16			
9.	11,256	#7 Louisville	12/15/19			
10	10,390	#7 Rutgers	1/12/80			
11.	10,192	Louisville	12/28/05			
12.	10,031	Florida	02/03/19			
13.	9,120	Alabama	2/26/06			
14.	8,921	#7 Tennessee	12/31/17			
15.	8,335	#9 LSU	1/27/08			
16.	7,297	RV/#24 Louisville	12/11/22			
17.	7,128	Arkansas	2/18/07			
18.	7,126	#11 Georgia	2/15/07			
19.	6,629	Auburn	1/19/06			
20.	6,521	#10 South Carolina	1/21/18			

• Rupp Arena is entering its 48th season in 2023-24.

- Because of the \$82 million renovation going on at Memorial Coliseum throughout the season, the women's basketball program (alongside gymnastics and volleyball) will play majority of its games inside Rupp Arena in 2023-24. That includes 12 games four nonconference games and all eight Southeastern Conference games.
- The Wildcats usually play at least one game inside Rupp Arena each season, giving Big Blue Nation a unique opportunity to see and experience a game inside the stunning arena but at a more affordable cost.
- A center-hung scoreboard, ribbon boards, a new sound system and lighting were installed over 2014-15 and 2015-16. Chair-back seating was installed in the upper-sideline area prior to 2019-20. Two club areas for season ticket holders opened in 2021-22, with a third opening during 2022-23.
- Following renovations in 2019, capacity was lowered to 20,500.
- In 2013-14, UK women's basketball set the new single-game attendance record when 23,706 fans saw Kentucky face No. 2 Duke in Rupp Arena on Dec. 22, 2013. The attendance marked the largest crowd ever to see a college women's basketball game in the Commonwealth — the previous mark was 22,152 for the first Kentucky-Louisville game played in the KFC Yum! Center on Dec. 5, 2010.

# **RUPP ARENA ALL-TIME HOME RECORD - 36-26 (.580)**

#### 1977 (0-1)

19// (0-1	)		
	Northern	83-89	Lost
1979 (1-0	)		
	Detroit-Mercy	80-61	Won
<u>1979-80 (</u>	3-0)		
Dec. 8	Carson-Newman	96-58	Won
Dec. 15	Indiana	102-52	Won
Jan. 12	Carson-Newman Indiana Rutgers	97-78	Won
<u>1980 (1-0</u>	) Carson-Newman		
Dec. 13	Carson-Newman	93-54	Won
<u>1981 (1-0</u>	)		
Dec. 8	Indiana	83-68	Won
1984 (1-0			
Nov. 27	Ohio State	74-61	Won
1986 (0-1	)		
Jan. 8	Ole Miss	69-72	Lost
<u>1989-90 (</u>			
Dec. 4	Indiana	76-48	Won
Jan. 27	Ole Miss	64-71	Lost
1990 (1-0	)		
Dec. 15	Davton	95-68	Won
	,		
<u>1995 (1-0</u>			
Jan. 4	Florida	63-55	Won
<u>2002-03 (</u>	1-0)		
Jan. 2	Marshall	75-42	Won
2003-04 (			
	North Carolina		
Dec. 3	Louisville	84-80 (OT)	Won
	3-0)		
	Nicholls State		
	Wake Forest	66-61	Won
	Georgia	71-63	Won
			-

2005-06 (2-2)						
Dec. 28	Louisville	55-64	Lost			
Jan. 19	Auburn	57-71	Lost			
Jan. 26	Tennessee	66-63	Won			
Feb. 26	Alabama	80-60	Won			
2006-07						
	Ark-Pine Bluff	83-46	Won			
Jan. 25						
Feb. 15		72-82 (OT)				
Feb. 18	Arkansas	87-60	Won			
2007-08	(1.4)					
Nov. 30		74-78 (OT)	Lost			
Doc 20	Louisvillo	65-80	Lost			
Jan 27	Louisville LSU	46-72	Lost			
	Ole Miss	69-54	Won			
	South Carolina	57-65	Lost			
Warch 2	South Carolina	57-05	LOST			
2011-12	(1-0)					
Dec. 8		72-65	Won			
2012-13						
	DePaul	96-64	Won			
2013-14	(0-1)					
Dec. 22	Duke	61-69	Lost			
2014 15	(1.0)					
2014-15 Nov. 17		74-64	Won			
NOV. 17	Бауюг	74-04	won			
2015-16	(2-0)					
Dec. 10		72-54	Won			
Dec. 20	Duke	71-61	Won			
Mar. 25	Washington	72-85	Lost*			
	0.1					
2016-17						
Dec. 11	Arizona State	73-71ot	Lost			
2017-18						
	Tennessee	63-49	Lost			
Jan. 21	South Carolina	81-64	Lost			
Feb. 4	LSU	72-70	Lost			

2018-19	(2-0)		
Nov. 15	Virginia	63-51	Won
Feb. 3	Florida	62-51	Won
<u>2019-20</u>			
Dec. 11	Winthrop	91-36	Won
Dec. 15	Louisville	67-66	Lost
2020-21	(2-0)		
Jan. 28	Alabama	81-68	Won
Feb. 11	Tennessee	71-56	Won
2021-22	(0-2)		
Dec. 9	DePaul	94-85	Lost
Jan. 23	Ole Miss	63-54	Lost
2022-23	(0-2)		
Dec. 11	Louisville	86-72	Lost
Jan. 8	LSU	67-48	Lost
2023-24	(6-4)		
Nov. 11	USC Upstate	82-54	Won
Dec. 6	Minnesota	76-57	Lost
Dec. 17	Furman	75-45	Won
Dec. 21	Lipscomb	87-80	Won
Jan. 4	Arkansas	73-62	Won
Jan. 11	Vanderbilt	95-73	Lost
Jan. 21	Missouri	76-71	Won
Feb. 1	Mississippi State	77-74 (OT)	Lost
Feb. 11	Texas A&M	61-44	Lost
Feb. 18	Florida	81-77	Won

\*Note: The Washington game in 2015-16 is not allowed to count towards **UK's home record** since it was an NCAA Regional.

# KENTUCKY.



# WHEN WAS THE LAST TIME ...

#### SCORING

- A player scored 40+ points: 43, Rhyne Howard, at Alabama, 1-9-20 A player scored 30+ points: 33, Ajae Petty vs. Tennessee Tech, 12-3-23 A player scored 25+ points: 25, Maddie Scherr vs. Lipscomb, 12-21-23
- A player scored 20+ points: 22, Maddle Scherr vs. Lipscorio, 12-2. A player scored 20+ points: 22, Saniah Tyler; 20, Ajae Petty at Mississippi State, 2-22-24
- Player came off the bench to score 20 or more points: 24, Eniya Russell vs. Florida, 2-18-24
- Two players score 20 or more points in a game: 22, Saniah Tyler; 20, Ajae Petty at Mississippi State, 2-22-24
- Three players had 20 or more points in a game: 25, Maddie Scherr; 22, Saniah Tyler; 20, Amiya Jenkins vs. Lipscomb, 12-21-23

Two players score 30 points or more in a game: n/a

- A player record five or more consecutive 20-plus point games: 8 by Rhyne Howard (20 at Arkansas, 2-9-20; 26 vs. MSU, 2-16-20; 21 at Ole Miss, 2-20-20; 24 vs. SC, 2-23-20; 25 vs. UGA, 2-27-20; 26 at VU, 3-1-20; 24 vs. Tennessee, 3-6-20; 26 vs. Miss. St., 3-7-20)
- A player record four or more consecutive 20-plus point games: 4 by Rhyne Howard (24 vs. Ole Miss, 1-23-22; 29 at Auburn, 1-25-22; 25 at Vanderbilt, 1-27-22; 23 at LSU, 1-30-22)
- A player record three or more consecutive 20-plus point games: 3 by Dre'una Edwards (24 at Alabama, 2-13-22; 23 vs. Miss. State, 2-15-22; 20 vs. Vanderbilt, 2-17-22)
- A player record back-to-back 20-plus point games: Eniya Russell (20, vs. Missouri, 1-4-24; 20, at Arkansas 1-25-24)
- A player record four or more consecutive 25-plus point games: 5 by Rhyne Howard (26 vs. UofL, 12-15-19; 29 at Cal, 12-21-19; 28 at South Carolina, 1-2-20; 37 vs. Tennessee, 1-5-20; 43 at Alabama, 1-9-20)
- A player record back-to-back 30-plus point games: Rhyne Howard 37 vs. Tennessee, 1-5-20; 43 at Alabama, 1-9-20
- A player score 20+ points in the 1st half: 24, Rhyne Howard vs. Auburn, 2-27-22
- A player score 20+ points in the 2nd half and OT: 20, Dre'una Edwards at Mizzou, 2-24-22
- A player hit a last-second shot to win the game: Eniya Russell vs. Boston College, 11-30-23 (hit the game-winning layup with 00.05 remaining in the contest to put Kentucky up 83-81)
- A freshman score 25 points or more: 25, Rhyne Howard vs. Missouri, 3-8-19

All five starters in double figures: vs. ETSU, 11-7-23 No player scored in double figures: vs. NC State, 11-23-25

#### DOUBLE-DOUBLES

- A player record a double-double: Ajae Petty (20pts/12rbs) at Mississippi State, 2-22-24
- 10-20 Game: Ajae Petty (23pts/21rbs) vs. Vanderbilt, 1-11-24
- **20-20 Game:** (3rd in school history) Ajae Petty (23pts/21rbs) vs. Vanderbilt, 1-11-24
- 20-10 Game: Ajae Petty (20pts/12rbs) at Mississippi State, 2-22-24
- 20-15 Game: Ajae Petty (23pts/21rbs) vs. Vanderbilt, 1-11-24
- 30-10 Game: Ajae Petty (33pts/15rbs) vs. Tennessee Tech, 12-3-23
- 30-15 Game: Ajae Petty (33pts/15rbs) vs. Tennessee Tech, 12-3-23
- More than one player with a double-double in the same game: Rhyne Howard (19pts/12rebs) and Dre'una Edwards (30pts/10rebs) at Mizzou, 2-24-22
- Three players with a double-double in the same game: Alexis Jennings (28pts, 13rebs), Evelyn Akhator (12pts, 16rebs), Makayla Epps (21pts, 11rebs, 12asts) vs. Morehead State, 11-18-15

A player record back-to-back double-doubles: Ajae Petty (13pts/13rbs) at Auburn, 1-15-24; (10pts/11rbs) vs. Florida, 2-18-24; (20pts/12rbs) at Mississippi State, 2-22-24

More than one player record back-to-back double-doubles:

Rhyne Howard (29pts/10rebs) and Dre'una Edwards (17pts/13rebs)at Arkansas, 2-20-22; Rhyne Howard (19pts/12rebs)

- and Dre'una Edwards (30pts/10rebs) at Mizzou, 2-24-22 **Double-Double in Points and Rebs:** Ajae Petty (20pts/12rbs) at Mississippi State, 2-22-24
- **Double-Double in Points and Assists:** Jada Walker (21pts/10asts) vs. Coastal Carolina, 11-13-22
- Double-Double in Points and Blocks: n/a
- Double-Double in Points and Steals: Chasity Patterson (17pts/10stls) vs. Wofford, 12-19-30
- A player record four or more consecutive double-doubles: 4 by Ajae Petty (22pts, 13rbs) vs. Samford, 12-31-23; (22pts/19rbs) vs. Arkansas, 1/4/24; (14pts/14rbs) at Tennessee, 1-7-24; (23pts/21rbs) vs. Vanderbilt, 1-11-24
- A player record five or more consecutive double-doubles: 5 by Dre'una Edwards (11pts/12rebs) vs. SC Upstate, 12-19-21; (14pts/14rebs) vs. UofL, 12-12-21, (17pts/11rebs) vs. Merrimack, 12-5-21, (19pts/10rebs) vs. WVU, 12-1-21, (122pts/11rebs) vs. La Salle, 11-27-21
- A player record a triple-double in a game: (3rd in school history) Rhyne Howard, vs. Winthrop, (22pts, 10ast, 10 rebs) 11-21-21

#### FIELD GOALS

Made 12 FG in a game: 13, Ajae Petty vs. Tennessee Tech, 12-3-23
Made 13 FG in a game: 13, Ajae Petty vs. Tennessee Tech, 12-3-23
Made 14 FG in a game: 14, Dre'una Edwards at Mizzou, 2-24-22
Made 15 FG in a game: 18, Makayla Epps vs. Mississippi State, 1-12-15
Made 16 FG in a game: 18, Makayla Epps vs. Mississippi State, 1-12-15
Made 17 FG in a game: 18, Makayla Epps vs. Mississippi State, 1-12-15
Made 18 FG in a game: 18, Makayla Epps vs. Mississippi State, 1-12-15
A player record a perfect game (at least five FGs made): Makayla
Epps vs. Middle Tennessee, 12-12-14 (6-of-6 FGs)
5 or more players score in double figures: 5 at Alabama - (14) Brooklynn
Miles, (14) Saniah Tyler, (20) Amiya Jenkins, (4) Eniya Russell and (22)
Maddie Scherr.
Cormora players score in dauble figures: Eve WCU (12, 19, 19) Must

- 6 or more players score in double figures: 6 vs. WCU (12-18-18) Wyatt (16), Morris (13), Howard (18), Murray (11), Paschal (11), Roper (12)
- 7 or more players score in double figures: 8 vs. Lipscomb (11-21-13) - Stallworth (14), Walker (10), Thompson (16), Goss (18), Evans (12), O'Neill (11), Pinkett (15), Harper (12)

#### FIELD GOALS ATTEMPTED

Attempted 29 FG in a game: 30, Makayla Epps vs. Miss. State, 1-12-15 Attempted 28 FG in a game: 30, Makayla Epps vs. Miss. State, 1-12-15 Attempted 27 FG in a game: 27, Rhyne Howard vs. Tennessee, 1-5-20 Attempted 26 FG in a game: 26, Rhyne Howard at Ole Miss, 2-4-21 Attempted 25 FG in a game: 25, Rhyne Howard vs. Ole Miss, 2-28-21 Attempted 24 FG in a game: 24, Rhyne Howard vs. Ole Miss, 2-28-21 Attempted 23 FG in a game: 23, Rhyne Howard vs. Ole Miss, 1-23-22 Attempted 22 FG in a game: 22, Robyn Benton vs. Ohio, 12-21-22 Attempted 21 FG in a game: 21, Ajae Petty vs. Vanderbilt, 1-11-24 Attempted 20 FG in a game: 21, Ajae Petty vs. Vanderbilt, 1-11-24

#### THREE-POINTERS

A player with 5 in a game: 6, Saniah Tyler at Mississippi State, 2-22-24 A player with 6 in a game: 6, Saniah Tyler at Mississippi State, 2-22-24 A player with 7 in a game: \*8, Rhyne Howard vs. Auburn, 2-27-22 A player with 8 in a game: \*8, Rhyne Howard vs. Auburn, 2-27-22 Attempted 10 or more in a game: 13, Rhyne Howard vs. Auburn, 2-27-22 Made 7+ in back-to-back games: \*7, Rhyne Howard vs. Tennessee, 1-5-20; 7, Rhyne Howard at Alabama, 1-9-20

# KENTUCKY.



# WHEN WAS THE LAST TIME ...

#### FREE THROWS

Made 10 FT in a game: 13, Robyn Benton at South Carolina, 2-2-23 Made 11 FT in a game: 13, Robyn Benton at South Carolina, 2-2-23 Made 12 FT in a game: 13, Robyn Benton at South Carolina, 2-2-23 Made 13+ FT in a game: 13, Robyn Benton at South Carolina, 2-2-23 Attempted 10 FT in a game: 10, Eniya Russell vs. Florida, 2-18-24 Attempted 11 FT in a game: 14, Robyn Benton at South Carolina, 2-2-23 Attempted 12 FT in a game: 14, Robyn Benton at South Carolina, 2-2-23 Attempted 12 FT in a game: 14, Robyn Benton at South Carolina, 2-2-23 Attempted 15+ FTs in a game: 15, Makayla Epps vs. Miami,11-11-16 Hit 100% (10+ attempts): 10-of-10, Robyn Benton at Florida, 1-15-23

#### REBOUNDS

A player with 10+ rebounds: 12, Ajae Petty at Mississippi State, 2-22-24 A player with 11+ rebounds: 12, Ajae Petty at Mississippi State, 2-22-24 A player with 12+ rebounds: 12, Ajae Petty at Mississippi State, 2-22-24 A player with 13+ rebounds: 13, Ajae Petty at Auburn, 2-15-24 A player with 13+ rebounds: 16, Ajae Petty at Arkansas, 1-25-24 A player with 15+ rebounds: 16, Ajae Petty at Arkansas, 1-25-24 A player with 15+ rebounds: 16, Ajae Petty at Arkansas, 1-25-24 A player with 16+ rebounds: 16, Ajae Petty at Arkansas, 1-25-24 A player with 16+ rebounds: 21, Ajae Petty vs. Vanderbilt, 1-11-24 A player with 18+ rebounds: 21, Ajae Petty vs. Vanderbilt, 1-11-24 A player with 19+ rebounds: 21, Ajae Petty vs. Vanderbilt, 1-11-24 A player with 20+ rebounds: 21, Ajae Petty vs. Vanderbilt, 1-11-24 A player with 21+ rebounds: 21, Ajae Petty vs. Vanderbilt, 1-11-24 A player with 25+ rebounds: 21, Ajae Petty vs. National College, 2-9-82 A player with back-to-back games with 15+ rebounds: Evelyn Akhator

- 15 rebs at Alabama (1-12-17); 16 rebs vs. Georgia (1-15-17)
- **10+ Rebs in three consecutive games:** 3, Ajae Petty (Feb. 15-22, 2024) **10+ Rebs in four consecutive games:** 4, Ajae Petty (Dec. 31-Jan. 11, 2024)
- 10+ Rebs in five consecutive games: 5, Dre'una Edwards (Nov. 27-Dec. 19, 2022)
- 10+ Rebs in six consecutive games: 7, Eleia Roddy (2008)
- Two players grab 10+ rebounds in a game: 12, Rhyne Howard and 10, Dre'una Edwards at Mizzou, 2-24-22
- Three players grab 10+ rebounds in a game: 16, Akhator; 13, Jennings; 11, Epps vs. Morehead State, 11-18-15

#### ASSISTS

### A player with 8+ assists in a game: 8, Maddie Scherr, 12-17-23

- A player with 9+ assists in a game: 11, Maddie Scherr, 11-23-22
- A player with 10+ assists in a game: 11, Maddie Scherr, 11-23-22
- A player with 11+ assists in a game: 11, Maddie Scherr, 11-23-22
- A player with 12+ assists in a game: 12, Makayla Epps vs. Morehead State, 11-18-15

#### BLOCKS

- A player with 5 or more blocks in a game: 6, Maddie Scherr vs. Alabama, 3-2-23
- A player with 6 or more blocks in a game: 6, Maddie Scherr vs. Alabama, 3-2-23
- A player with 7 or more blocks in a game: \*7, DeNesha Stallworth vs. Texas A&M, 2-18-13

#### STEALS

A player with 5 steals in a game: 5, Maddie Scherr vs. Furman, 12-17-23 A player with 6 steals in a game: 6, Jada Walker vs. Alabama, 3-2-23 A player with 7 steals in a game: 7, Rhyne Howard vs. Tennessee, 2-11-21 A player with 8 steals in a game: 10, Chasity Patterson vs. Wofford, 12-19-20 A player with 9 steals in a game: 10, Chasity Patterson vs. Wofford, 12-19-20 A player with 10 steals in a game: 10, Chasity Patterson vs. Wofford, 12-19-20 A player with 11 or more steals in a game: \*11, Leslie Nichols vs.

Louisville, 2-14-86

#### MINUTES

 Played every minute of a game: 40, Maddie Scherr vs. Vanderbilt, 1-11-24
 Played over 40 minutes: 2 vs. Mississippi State, 2-1-24, (41) Brooklynn Miles, (43) Maddie Scherr

- Played over 45 minutes: 45, Makayla Epps & Makenzie Cann at Louisville, 12-4-16
- Played over 50 minutes: 51, Kastine Evans vs. Baylor 4OT, 12-6-13

#### FOULS

Four or more UK players foul out in a game: Jennifer Humphrey, Sarah Elliott, Chanté Bowman, Brittany Edelen vs. Louisville, 12-3-06

#### THE LAST TIME KENTUCKY...

Won a game by 20 or more pts: +30 (75-45) vs. Furman, 12-17-23 Won an SEC game by 20 or more pts: +23 (77-54) vs. Missouri, 1-29-23 Won a game by 30 or more pts: +30 (75-45) vs. Furman, 12-17-23 Won an SEC game by 30 or more pts: +42 (94-52) at Ole Miss, 2-20-20 Won a game by 40 or more pts: +45 (92-47) vs. Winthrop, 11-21-21 Won an SEC game by 40 or more points: +42 (94-52) at Ole Miss, 2-20-20 Won a game by 50 or more pts: +41 (98-37) vs. Wofford, 12/19/20 Won an SEC game by 50 or more pts: +53 (100-47) vs. Miss. St., 1-17-13 Won a game by 60 or more pts: +61 (98-37) vs. Wofford, 12/19/20 Won a game by 60 or more pts: +61 (98-37) vs. Wofford, 12/19/20 Won a game by 70 or more pts: +75 (100-25) vs. Jacksonville St.,11-15-11 Scored 100 pts or more in a game: 100 vs. Evansville, 12-5-17 Scored 100 pts or more in an SEC game: 108 vs. Ole Miss, 2-13-14 Scored 90 points or more in a game: 95 vs. Ohio, 12-21-22 Scored 90 points or more in three straight games: 96 vs. Wagner,

11-10-13; 103 vs. Georgia Southern, 11-13-13; 96 vs. Central Michigan, 11-17-13

Scored 90 points or more in four straight games: 4 - 96 vs. Wagner, 11-10-13; 103 vs. Georgia Southern, 11-13-13; 96 vs. Central Michigan, 11-17-13, 116 vs. Lipscomb 11-12-13

Scored 80 points or more in a game: 81 vs. Florida, 2-18-24 Scored 50 points or more in the first half: 50 vs. Winthrop, 11-21-21 Scored 50 points or more in the second half: 50 vs. Lipscomb, 12-21-23 Scored 60 points or more in first half: 60 vs. Grambling, 12-29-13 Scored 60 points or more in second half: 62 vs. Ohio, 12-21-22 Lost a game by 20 or more points: -28 (78-50) at Auburn, 2-15-24 Lost a game by 30 or more points: -62 (98-36) vs. S. Carolina, 1-15-24 Lost a game by 40 or more points: -62 (98-36) vs. S. Carolina, 1-15-24 Lost an SEC game by 40 or more pts: -62 (98-36) vs. S. Carolina, 1-15-24 Lost a game by 50 or more points: -62 (98-36) vs. S. Carolina, 1-15-24 Lost a game by 60 or more points: -62 (98-36) vs. S. Carolina, 1-15-24 Lost a game by 70 or more points: -72 (38-110) vs. Tennessee, 1-21-01 Allowed 100 points: 103 by Arkansas, 2-3-20 Allowed 90 or more points: 98 by South Carolina, 1-15-24 Scored fewer than 50 points: 44 vs. Texas A&M, 2-11-24 Scored fewer than 40 points: 36 at South Carolina, 1-15-24 Scored fewer than 25 points in a half: 18 (1st) at Auburn, 2-15-24 Scored fewer than 20 points in a half: 18 (1st) at Auburn, 2-15-24 Held opponent to 50 points or fewer: 45 vs. Furman, 12-17-23 Held opponent to 40 points or fewer: 44 vs. USC Upstate, 12-19-21 Held opponent to 30 points or fewer: 24 by Jackson St., 11-29-15 Held opponent to 20 pts or fewer in the 1st half: 24 vs. Texas A&M,

2-11-24

Held opponent to 20 pts or fewer in the 2nd half: 16 vs. Presby., 11-9-21 Held SEC opp. to 20 pts or fewer in the 1st half: 24 vs. Texas A&M, 2-11-24

Held an opponent to 10 points or fewer in the first half: \*9 by Charleston Southern, 12-10-04

Held an opponent to 10 points or fewer in the second half: \*7 by Jackson St., 11-29-15

Won a game after trailing at the half: Lipscomb, 12-21-23 (46-37)

# KENTUCKY.



# WHEN WAS THE LAST TIME ...

Won a game after trailing 10+ at the half: Indiana, 12-6-20 (36-23) Won an SEC game after trailing at the half: vs. Alabama, 3-2-23 (32-26) Won after trailing at the half at home: Lipscomb, 12-21-23 (46-37) Won after trailing at the half on the road: at Florida, 1-15-23 (36-30)

Scored 100 or more points and lost: n/a Scored 80 points or more and lost: vs. DePaul, 12-9-21 (94-85) Scored 50 points or fewer and won: 50 at Virginia, 11-16-19 Game decided by one point: at Mississippi State, 1/22/23 (77-76) Game decided by two points: vs. Boston College, 11-30-23 (83-81) Game decided by three points: vs. Mississippi State, 2-1-24 (L, 77-74) Shot 50 percent or better vs. nonconference opponent: 52.5% (31-of-

59) vs. Lipscomb, 12-21-23

Shot 50 percent or better vs. SEC opponent: 50.0% (27-of-54) vs. Alabama, 3-2-23

Shot 50 percent or better in consecutive games: 52.5% (31-of-59) vs. Lipscomb, 12-21-23; 54.4% (31-of-57) vs. Furman, 12-17-23

- Shot 55 percent or better: 58.2% (32-of-55) vs. UNC-Greensboro, 12-4-22
- Shot 60 percent or better: 64.7 vs. Alabama, 1-25-18

Shot 70 percent or higher in a half: 71.4 (1st half) vs. Middle Tenn., 12-15-18

- Shot 60 percent or higher from 3: 60.0 vs. Middle Tenn., 12-15-18 Shot 30 percent or lower: 24.6 at South Carolina, 1-15-24
- Shot 20 percent or lower: 20.0 vs. Georgia, (12-of-60), 3-02-07
- Shot 15 percent or lower in a half: 13.6 (1st half) vs. USC (3-of-22), 3-2-08
- Held an opponent to lower than 30 percent: 26.4% (14-of-53) by Dayton, 11-23-22
- Held an opponent to lower than 20 percent: 15.6% (7-of-45) by Jackson State, 11-29-15
- Held an opponent to lower than 15 percent in a half: 8.5% (1st half) vs. Wofford, 12-19-20

Opponent shot 50 percent or better: 58.8% by S. Carolina, 1-15-24

Opponent shot 60 percent or better: 63.6% by South Carolina, 1-12-23

- **Opponent shot 50 percent or better in consecutive games:** Three straight 53.3% by Tennessee, 1-7-24; 58.5% by Vanderbilt, 1-11-24; 58.8% by South Carolina 1-15-24
- **Did not hit a 3-pointer:** vs. Arkansas, 1-4-24 (0-of-10) **Held opponent without a 3-pointer:** South Carolina, 12-23-20 (0-of-5) **Held consecutive opponents without a 3-pointer:** Delaware State,

11-10-12 (0-of-0) and Baylor, 11-13-12 (0-3)

- **Opponent hit 10 or more 3-pointers:** 10 by Arkansas, 1-25-24
- Hit 10 or more 3-pointers: 10 at Missouri, 12-29-22
- Hit 11 or more 3-pointers: 12 vs. Tennessee, 3-5-21
- Hit 12 or more 3-pointers: 12 vs. Tennessee, 3-5-21
- Hit 13 or more 3-pointers: 14 at Miss. State, 1-3-21
- Hit 16 or more 3-pointers: \*16 at Alabama, 1-9-20
- Hit 10+ 3s in three straight games: \*Four straight Charlotte 10 (12/04), Samford 11 (12/08), Winthrop 13 (12/11), UofL (12/15)
- Pulled down 60 or more rebounds: \*67 vs. Morehead State, 11-18-15 Pulled down 65 or more rebounds: \*67 vs. Morehead State, 11-18-15
- Had 20 or more Reb. than Opp: 23 vs. UNA, 11-11-21 (50-27)
- Had 30 or more assists in a game: 30 vs. Merrimack, 12-5-21
- Had 20 or more assists in a game: 20 vs. Furman, 12-17-22
- Had 20 or more assists in three straight games: 3 23 vs. Auburn, 2-27-2022; 20 vs. Miss. State, 3-3-22; 20 vs. LSU, 3-4-22
- Had 20 or more assists in four straight games: 32 vs. Morehead St., 11-18-15; 24 vs. Colorado 11-22-15; 26 vs. Eastern Michigan 11-25-15; 22 vs. Jackson State 11-29-15

Had 20 or more assists in five straight games: 26 vs. Louisville (2/23/82); 25 vs. Alabama (2/26/82); 29 vs. LSU (2/27/82), 27 vs. Tennessee (2/28/82) and 24 vs. Illinois (3/14/82)

Had 19 or more blocks in a game: \*19 vs. North Carolina A&T, 12-6-05

Had 10 or more blocks in a game: 10 vs. WVU, 12-1-21

**Opponent had 10 or more blocks in a game:** 14 at S. Carolina, 2-2-23 **Had 15 or more steals in a game:** 17 at Florida, 1-15-23 **Had 20 or more steals in a game:** 23 vs. Alabama State, 11-7-18 **Had 25 or more steals in a game:** \*28 vs. West Virginia, 12-12-93

**Opponent had 15 or more steals in a game:** 15 by Auburn, 2-15-24

Forced 30 or more turnovers in a game: 32 vs. Coastal Carolina, 11-11-22 Forced 30 or more turnovers in an SEC game: 31 vs. Tennessee, 3-3-13 Forced 40 or more turnovers in a game: 43 vs. Alabama State, 11-7-18 Committed 30 or more turnovers in a game: 30 at Florida, 1-31-16 Committed 30 or more turnovers and won: 34 vs. Green Bay, 3-19-12 Committed five turnovers or fewer: 5 vs. NC State, 3-25-19

Committed 10 turnovers or fewer in a noncon game: 8 vs. Samford, 12-31-23

Committed 10 turnovers or fewer in an SEC game: 7 vs. Tennessee, 3-5-21 Opponent committed fewer than 10 turnovers: 9 by Cincinnati, 11-25-23 Attempted 40 FT: 42 vs. Tennessee St., 3-20-15

- Attempted fewer than five FT: 4 vs. Murray State, 12-16-22
- Made 30 FT: 31 vs. Tennessee St., 3-20-15
- Made 40 FT: 49\* vs. Baylor, 12-6-13
- Hit 100 percent from the free-throw line (min. 10 made): \*12-of-12 vs. Missouri, 1-13-13
- Won an overtime game: at Miss. State, 1-3-21, (92-86) (A) 1OT
- Lost an overtime game: vs. Mississippi State, 2-1-24 (77-74) (H) 1OT Played a double-overtime game: vs. Miss. State, 2-12-15 (92-90) (H)
- Played a triple-overtime game: vs. Baylor, 12-6-13 (133-130) (N) 4OT Played a quadruple-overtime game: vs. Baylor, 12-6-13 (133-130) (N) 4OT
- Started three freshmen in a game: (Evans, Conwright, Drake) vs. UTC, 12-11-10

Started four freshmen in a game: (Mendeng, Helm, Hawthorne, Stoglin) vs. Tennessee, 1-27-2001

- **Defeated a Top-5 opponent:** 3-6-22 NR UK 64 #1/1 vs. S. Carolina 62 (N) SEC Tournament Championship
- Defeated a Top-10 opponent: 3-6-22 NR UK 64 #1/1 vs. S. Carolina 62 (N) SEC Tournament Championship
- Defeated a Top-25 opponent: 3-6-22 NR UK 64 #1/1 vs. S. Carolina 62 (N) SEC Tournament Championship
- Defeated a Top-25 non-conference opponent at home: 1-6-22 #21/20 UK 84 vs. #15/14 Georgia 76 (H)
- Defeated a Top-25 non-conference opponent on the road: 11-15-15 -#17/18 UK 68 - #15/15 Arizona State 64 (A)
- Defeated a Top-25 opponent at a neutral site: 3-6-22 NR UK 64 #1/1 vs. S. Carolina 62 (N) SEC Tournament Championship
- Defeated a Top-10 SEC opponent at home: 2-11-21 #20/18 UK 71 vs. #16/19 Tennessee 64 (H)
- Defeated a Top-25 SEC opponent at home: 1-6-22- #21/20 UK 84 vs. #15/14 Georgia 76 (H)
- Defeated a Top-25 opponent on the road: 2-25-21- #19/17 UK 62 vs. #17/18 Georgia 58 (A)
- Defeated a Top-25 SEC opponent on the road: 1-3-21- #13/11 UK 92 vs. #12/13 Mississippi State 86 (A)
- Defeated a Top-10 opponent on the road: 12-7-14 UK 77 #7/7 Louisville 68 (A)
- Defeated a Top-10 SEC opponent on the road: 2-16-14 UK 75 #8/8 Tennessee 71 (A)
- Was defeated by an unranked opp. (while ranked) at home: vs. Ole Miss (63-54), 1-23-22 (#23/22)
- Was defeated by an unranked opp. (while ranked) on the road: at Ole Miss (60-72), 2-4-21 (#15/14)
- Was defeated by an unranked opp. (while ranked) at a neutral site: vs. lowa (86-72), 3-23-21 (#18/19)

\* Denotes a school record

# WO EN'S BASKETB



# **MISCELLANEOUS AND SPECIALTY STATS**

		MI
LEADING SCORER		UK'S FIRST S
Ajae Petty	11	Eniya Russell
Eniya Russell	7	Saniah Tyler
Saniah Tyler Maddie Scherr	5 4	Amiya Jenkins Cassidy Rowe
Amiya Jenkins	2	Zennia Thoma
Brooklynn Miles	1	Brooklynn Mi
		Emma King
LEADING REBOUNDER		Janae Walker
Ajae Petty	25	
Maddie Scherr Eniya Russell	1 1	FIRST TO SCO Ajae Petty
Amiya Jenkins	1	Emma King
Emma King	1	Maddie Scher
		Amiya Jenkins
LEADER IN ASSISTS	12	Eniya Russell
Maddie Scherr Brooklynn Miles	13 9	Brooklynn Mi Saniah Tyler
Eniya Russell	3	Sumar Tyler
Cassidy Rowe	2	JUMP BALLS
Ajae Petty	2	Kentucky
Emma King	1	Opponent
CHARGES DRAWN		RUNS OF 10
Kentucky	58	Kentucky
Cassidy Rowe	23	Opponent
Emma King	18	
Janae Walker Saniah Tyler	6 4	LARGEST HA USC Upstate
Amiya Jenkins	2	OSC Opstate
Brooklynn Miles	2	LARGEST HA
Maddie Scherr	1	Arkansas
Eniya Russell	1	
Zennia Thomas Opponent	25	LARGEST HA vs. NC State
opponent	25	vs. We state
<b>10-SEC. BACKCOURT VIOLATION F</b>	ORCED	LARGEST HA
Kentucky	2	at South Caro
Opponent		
5-SEC. OUT-OF-BOUNDS CALLS F	ORCED	LARGEST UK USC Upstate
Kentucky		Furman
Opponent	1	
	DCED	LARGEST UK at Tennessee
SHOT CLOCK VIOLATIONS FO Kentucky	9	at lennessee
Opponent	12	LARGEST UK
		Furman
20-POINT SCORING GAMES		
Ajae Petty Maddie Scherr	7 4	LARGEST UK at Mississippi
Eniya Russell	4	Arkansas
Saniah Tyler	2	
Amiya Jenkins	1	LARGEST UK
30-POINT SCORING GAMES		at South Caro
Ajae Petty	1	LARGEST UK
, jud i ditiy	-	at South Caro
40-POINT SCORING GAMES		
		LARGEST UK at South Caro
DOUBLE-FIGURE SCORING G	AMES	at south caro
Ajae Petty		
Maddie Scherr	21	LARGEST UK
	21 18	at South Caro
Eniya Russell	21 18 14	at South Caro
Eniya Russell Saniah Tyler	21 18 14 13	at South Caro
Eniya Russell Saniah Tyler Amiya Jenkins	21 18 14	at South Caro MOST CONS at Mississippi
Eniya Russell Saniah Tyler Amiya Jenkins Brooklynn Miles Emma King	21 18 14 13 6	at South Caro
Eniya Russell Saniah Tyler Amiya Jenkins Brooklynn Miles	21 18 14 13 6 6	at South Caro <u>MOST CONSI</u> at Mississippi USC Upstate <u>MOST CONSI</u>
Eniya Russell Saniah Tyler Amiya Jenkins Brooklynn Miles Emma King Zennia Thomas	21 18 14 13 6 6 2 1	at South Caro MOST CONS at Mississippi USC Upstate
Eniya Russell Saniah Tyler Amiya Jenkins Brooklynn Miles Emma King Zennia Thomas DOUBLE-FIGURE REBOUND (	21 18 14 13 6 2 1 5AMES	at South Caro <u>MOST CONS</u> at Mississippi USC Upstate <u>MOST CONS</u> at Mississippi
Eniya Russell Saniah Tyler Amiya Jenkins Brooklynn Miles Emma King Zennia Thomas	21 18 14 13 6 6 2 1	at South Caro <u>MOST CONSI</u> at Mississippi USC Upstate <u>MOST CONSI</u>
Eniya Russell Saniah Tyler Amiya Jenkins Brooklynn Miles Emma King Zennia Thomas DOUBLE-FIGURE REBOUND ( Ajae Petty 20-PLUS REBOUNDING GAM	21 18 14 13 6 2 1 5 <b>SAMES</b> 16 <b>ES</b>	at South Caro <u>MOST CONSI</u> at Mississippi USC Upstate <u>MOST CONSI</u> at Mississippi <u>MOST CONSI</u> at Arkansas
Eniya Russell Saniah Tyler Amiya Jenkins Brooklynn Miles Emma King Zennia Thomas DOUBLE-FIGURE REBOUND ( Ajae Petty	21 18 14 13 6 6 2 1 5 5 5 5 5 5 5 5 5 5 5 5 5 5 5 5 5 5	at South Caro MOST CONSI at Mississippi USC Upstate MOST CONSI at Mississippi MOST CONSI at Arkansas MOST CONSE
Eniya Russell Saniah Tyler Amiya Jenkins Brooklynn Miles Emma King Zennia Thomas DOUBLE-FIGURE REBOUND ( Ajae Petty 20-PLUS REBOUNDING GAMI Ajae Petty	21 18 14 13 6 2 1 5 <b>SAMES</b> 16 <b>ES</b>	at South Caro <u>MOST CONSI</u> at Mississippi USC Upstate <u>MOST CONSI</u> at Mississippi <u>MOST CONSI</u> at Arkansas
Eniya Russell Saniah Tyler Amiya Jenkins Brooklynn Miles Emma King Zennia Thomas DOUBLE-FIGURE REBOUND ( Ajae Petty 20-PLUS REBOUNDING GAMI Ajae Petty SEASON DOUBLE-DOUBLES	21 18 14 13 6 2 1 5 <b>SAMES</b> 16 <b>ES</b>	at South Caro <u>MOST CONSI</u> at Mississippi USC Upstate <u>MOST CONSI</u> at Mississippi <u>MOST CONSI</u> at Arkansas <u>MOST CONSE</u> at Arkansas
Eniya Russell Saniah Tyler Amiya Jenkins Brooklynn Miles Emma King Zennia Thomas DOUBLE-FIGURE REBOUND ( Ajae Petty 20-PLUS REBOUNDING GAMI Ajae Petty SEASON DOUBLE-DOUBLES Ajae Petty	21 18 14 13 6 6 2 1 5AMES 16 ES	at South Caro MOST CONSI at Mississippi USC Upstate MOST CONSI at Mississippi MOST CONSI at Arkansas MOST CONSE
Eniya Russell Saniah Tyler Amiya Jenkins Brooklynn Miles Emma King Zennia Thomas DOUBLE-FIGURE REBOUND ( Ajae Petty 20-PLUS REBOUNDING GAMI Ajae Petty SEASON DOUBLE-DOUBLES Ajae Petty TECHNICAL FOULS	21 18 14 13 6 6 2 1 1 5AMES 16 ES 15	at South Caro MOST CONSI at Mississippi USC Upstate MOST CONSI at Arkansas MOST CONSE at Arkansas MOST CONSE at Arkansas LARGEST LEA USC Upstate
Eniya Russell Saniah Tyler Amiya Jenkins Brooklynn Miles Emma King Zennia Thomas DOUBLE-FIGURE REBOUND ( Ajae Petty 20-PLUS REBOUNDING GAMI Ajae Petty SEASON DOUBLE-DOUBLES Ajae Petty TECHNICAL FOULS Kentucky	21 18 14 13 6 2 1 15 <b>5AMES</b> 16 <b>ES</b> 15 4	at South Caro MOST CONSI at Mississippi USC Upstate MOST CONSI at Arkansas MOST CONSE at Arkansas LARGEST LEA USC Upstate LARGEST DEE
Eniya Russell Saniah Tyler Amiya Jenkins Brooklynn Miles Emma King Zennia Thomas DOUBLE-FIGURE REBOUND ( Ajae Petty 20-PLUS REBOUNDING GAMI Ajae Petty SEASON DOUBLE-DOUBLES Ajae Petty TECHNICAL FOULS Kentucky Zennia Thomas	21 18 14 13 6 6 2 1 1 5AMES 16 ES 15	at South Caro MOST CONSI at Mississippi USC Upstate MOST CONSI at Arkansas MOST CONSE at Arkansas MOST CONSE at Arkansas LARGEST LEA USC Upstate
Eniya Russell Saniah Tyler Amiya Jenkins Brooklynn Miles Emma King Zennia Thomas DOUBLE-FIGURE REBOUND ( Ajae Petty 20-PLUS REBOUNDING GAMI Ajae Petty SEASON DOUBLE-DOUBLES Ajae Petty TECHNICAL FOULS Kentucky	21 18 14 13 6 6 2 1 1 5AMES 16 ES 15 15 4 2	at South Caro MOST CONSI at Mississippi USC Upstate MOST CONSI at Arkansas MOST CONSE at Arkansas LARGEST LEA USC Upstate LARGEST DEE

K'S FIRST SUBSTITUTION	
niya Russell	12
aniah Tyler miya Jenkins	9
assidy Rowe	3 3 3 2 2
ennia Thomas	3
rooklynn Miles	2
mma King anae Walker	2
	-
IRST TO SCORE	
jae Petty	8 6
mma King 1addie Scherr	6
miya Jenkins	2
niya Russell	2
rooklynn Miles aniah Tyler	2 1
	T
UMP BALLS CONTROLLED	
entucky	18
pponent	9
UNS OF 10 OR BETTER	
entucky	<u>7</u> 29
pponent	29
ARGEST HALFTIME LEAD	
ISC Upstate	+26
ARGEST HALFTIME LEAD (SE	()
rkansas	+12
ARGEST HALFTIME DEFICIT s. NC State	-31
s. Ne state	51
ARGEST HALFTIME DEFICIT	
t South Carolina	-25
ARGEST UK LEAD	
ISC Upstate	+30
urman	+30
ARGEST UK LEAD (SEC)	
t Tennessee	+17
ARGEST UK WIN urman	+30
ARGEST UK WIN (SEC)	10
t Mississippi State rkansas	+10 +10
	. 10
ARGEST UK DEFICIT	
t South Carolina	-62
ARGEST UK DEFICIT (SEC)	
t South Carolina	-62
ARGEST UK LOSS	
t South Carolina	-62
ARGEST UK LOSS (SEC) t South Carolina	-62
south carolina	-02
OST CONSECUTIVE POINTS	
t Mississippi State ISC Upstate	19 19
	15
<b>10ST CONSECUTIVE POINTS</b>	
t Mississippi State	19
OST CONSECUTIVE OPP. PC	DINTS
t Arkansas	18
OST CONSECUTIVE OPP. PTS	
t Arkansas	18
ARGEST LEAD IN 1ST HALF ISC Upstate	+26
oc opsiale	FZU
ARGEST DEFICIT IN 1ST HAL	F
s. NC State	-31
ARGEST LEAD IN 2ND HALF	
	120

USC Upstate

Furman

+30 +30

Opponent

	KENT	<b>UCKY/O</b> PP	ONENT		
Opponent	PP	POT	2nd	FB	BP
ETSU	36/32	16/11	15/14	11/2	8/8
USC Upstate	<b>58</b> /28	21/4	15/2	11/13	28/11
Austin Peay	34/32	13/10	12/2	5/12	6/13
at FGCU	28/32	14/28	16/7	2-9	8-0
vs. 10/11 NC State	10/42	15/14	10/6	4/14	26/28
vs. 3/4 Colorado	28/56	9/42	5/11	10/23	15/34
vs. Cincinnati	4/28	0/14	5/23	9/0	4/21
Boston College	42/42	17/10	15/14	9/11	24/17
Tennessee Tech	38/18	16/12	15/14	6/0	12/23
Minnesota	28/26	12/17	15/14	4/5	4/6
at 18/18 Louisville	34/34	11/23	0/11	2/8	9/24
Furman	44/30	25/11	6/21	<b>18</b> /4	31/20
Lipscomb	38/48	<b>27</b> /15	10/6	12/4	<b>42</b> /14
Samford	46/28	22/10	16/3	14/4	13/10
Arkansas	46/28	12/10	8/5	4/0	22/10
at Tennessee	34/48	17/10	8/7	9/12	26/18
RV/24 Vanderbilt	40/52	10/25	17/13	7/12	12/25
at 1/1 South Carolina	14/54	0/34	5/17	6/28	19/45
Missouri	28/34	16/15	15/7	7/6	26/10
at Arkansas	34/40	12/24	<b>19</b> /18	8/3	35/9
at Alabama	36/50	15/20	7/12	17/18	32/22
RV/RV Mississippi State	42/40	22/9	9/18	4/0	32/14
at Georgia	26/30	13/15	6/12	0/9	29/6
Texas A&M	14/42	13/14	6/13	4/4	13/3
at Auburn	32/46	15/38	11/23	10/22	17/21
Florida	40/44	7/12	15/6	6/4	<b>42</b> /30
at Mississippi State	24/40	17/15	11/10	12/6	39/3
TOTAL	878/904	387/462	291/309	209/214	366/445

SPECIALTY STATS PP - Points in the paint; POT - Points off turnovers; 2nd - Second-chance points;

FB - Fast break points; BP - Bench points

# 878/904 387/462 291/309 209/214 366/445

**CLUTCH FREE THROWS - INDIVIDUAL/SEASON TOTALS** 

(final <u>three</u>	minutes of regulation a	nd overtime)	
Player	FT-FTA	Pct.	
Emma King	8-8	1.000	
Cassidy Rowe	3-3	1.000	
Amiya Jenkins	7-9	.778	
Maddie Scherr	3-4	.750	
Saniah Tyler	7-10	.700	
Ajae Petty	13-19	.684	
Brooklynn Miles	10-15	.667	
Eniya Russell	10-18	.555	
Zennia Thomas	2-4	.500	
Janae Walker	1-2	.500	

LARGEST DEFICIT IN 2ND HALF at South Carolina -62 LARGEST LEAD IN LOSS +17 at Tennessee LARGEST 1ST HALF DEFICIT IN WIN Lipscomb -13 LARGEST 2ND HALF DEFICIT IN WIN Lipscomb -13 LARGEST 1ST HALF DEFICIT IN WIN (SEC) -9 Missouri LARGEST 2ND HALF DEFICIT IN WIN (SEC) at Mississippi State -10 LONGEST WINNING STREAK Dec. 17-Jan. 4 4 LONGEST SEC WINNING STREAK Feb. 18-Pres. 2 LONGEST LOSING STREAK 6 Jan. 25-Feb. 15

LARGEST ROAD CROWD	
at South Carolina	15,929





# 2023-24 COMBINED STATS



# 2023-24 Kentucky Women's Basketball Combined Team Statistics All games

Page 1/1 as of Feb 23, 2024

Game Records					Score by Periods						
Record	Overall	Home	Away	Neutral	Team	1st	2nd	3rd	4th	от	тот
ALL GAMES	11-16	10-5	1-8	0-3	Kentucky	417	425	437	491	0	1778
CONFERENCE	4-9	3-3	1-6	0-0				-		0	
NON-CONFERENCE	7-7	7-2	0-2	0-3	Opponents	481	452	595	460	11	1999

Геа	n Box Score																					
No	Player				Total		3-Point F-Throw			w	Rebounds											
NO.	Player	GP-GS	MIN	AVG	FG-FGA	FG%	3FG-3FGA	3FG%	FT-FTA	FT%	OFF	DEF	тот	AVG	PF	DQ	Α	то	BLK	STL	PTS	AVG
13	PETTY, Ajae	27-27	832:42	30.8	156-296	.527	0-0	.000	81-152	.533	108	180	288	10.7	70	0	27	81	24	34	393	14.6
22	SCHERR, Maddie	23-23	772:39	33.6	97-287	.338	34-115	.296	76-94	.809	39	74	113	4.9	69	6	84	68	17	39	304	13.2
4	RUSSELL, Eniya	27-2	559:17	20.7	106-243	.436	7-32	.219	55-82	.671	30	63	93	3.4	63	0	42	62	15	20	274	10.1
2	TYLER, Saniah	27-13	709:09	26.3	92-276	.333	51-147	.347	28-41	.683	10	37	47	1.7	60	2	14	37	1	17	263	9.7
20	JENKINS, Amiya	21-12	449:37	21.4	61-143	.427	8-23	.348	27-41	.659	18	52	70	3.3	39	1	10	35	4	12	157	7.5
0	MILES, Brooklynn	27-25	808:27	29.9	60-147	.408	6-34	.176	39-64	.609	16	59	75	2.8	51	0	76	63	3	33	165	6.1
34	KING, Emma	27-20	562:36	20.8	45-121	.372	10-48	.208	18-25	.720	24	49	73	2.7	47	0	29	35	6	16	118	4.4
5	ROWE, Cassidy	26-11	464:46	17.9	23-70	.329	14-49	.286	7-9	.778	1	25	26	1.0	27	0	32	18	4	6	67	2.6
24	THOMAS, Zennia	7-1	79:07	11.3	4-14	.286	0-2	.000	6-10	.600	5	7	12	1.7	9	0	1	11	4	1	14	2.0
3	GRIGGS, Jordy	3-0	12:59	4.3	1-3	.333	1-1	1.000	0-0	.000	0	1	1	0.3	1	0	0	2	0	0	3	1.0
44	WALKER, Janae	23-1	173:41	7.6	9-26	.346	0-0	.000	2-8	.250	13	19	32	1.4	25	0	1	12	6	2	20	0.9
Теа	m										52	40	92					20				
Tot	al	27	5425		654-1626	.402	131-451	.290	339-526	.644	316	606	922	34.1	461	9	316	444	84	180	1778	65.9
Ор	oonents	27	5425		757-1646	.460	158-509	.310	325-433	.751	308	718	1026	38.0	506	18	452	439	116	209	1999	74.0

	UK	OPP	Date	Opponent		Score	Att
Scoring	1778	1999	11/07/2023	ETSU	W	74-66	1139
Points per game	65.9	74.0	11/11/2023	USC Upstate	w	82-54	1465
Scoring margin	-8.2	-	11/14/2023	Austin Peay	L	63-68	936
Field goals-att	654-1626	757-1646	11/19/2023	at FGCU	L	48-59	1863
Field goal pct	.402	.460	11/23/2023	vs NC State	L	55-84	624
3 point fg-att	131-451	158-509	11/24/2023	vs Colorado	L	53-96	524
3-point FG pct	.290	.310	11/25/2023	vs Cincinnati	L	41-65	924
3-pt FG made per game	4.9	5.9	11/30/2023	Boston College	W	83-81	910
Free throws-att	339-526	325-433	12/03/2023	Tennessee Tech	w	73-67	743
Free throw pct	.644	.751	12/06/2023	Minnesota	L	57-76	3386
F-Throws made per game	12.6	12.0	12/10/2023	at Louisville	L	61-73	11291
Rebounds	922	1026	12/17/2023	Furman	w	75-45	3287
Rebounds per game	34.1	38.0	12/21/2023	Lipscomb	w	87-80	3424
Rebounding margin	-3.9	-	12/31/2023	Samford	w	72-59	1010
Assists	316	452	01/04/2024	Arkansas	W	73-63	2998
Assists per game	11.7	16.7	01/07/2024	at Tennessee	L	69-87	8823
Turnovers	444	439	01/11/2024	Vanderbilt	L	73-95	3339
Turnovers per game	16.4	16.3	01/15/2024	at South Carolina	L	36-98	15929
Turnover margin	-0.2	-	01/21/2024	Missouri	W	76-71	3665
Assist/turnover ratio	0.7	1.0	01/25/2024	at Arkansas	L	61-88	3719
Steals	180	209	01/28/2024	at Alabama	L	74-91	2444
Steals per game	6.7	7.7	02/01/2024	Mississippi St.	Lot	74-77	3743
Blocks	84	116	02/04/2024	at Georgia	L	65-72	3177
Blocks per game	3.1	4.3	02/11/2024	Texas A&M	L	44-61	3632
Winning streak	2	4.5	02/15/2024	at Auburn	L	50-78	2653
Home win streak	1	-	02/18/2024	Florida	W	81-77	4692
	38369	55874	02/22/2024	at Mississippi St.	W	78-68	5975
Attendance							
Home games-Avg/Game	15-2558	9-6208					
Neutral site-Avg/Game	-	3-691					





# 2023-24 SEC COMBINED STATS



# 2023-24 Kentucky Women's Basketball Combined Team Statistics In Conference games

Page 1/1 as of Feb 23, 2024

Game Records					Score by Periods						
Record	Overall	Home	Away	Neutral	Team	1st	2nd	3rd	4th	ОТ	тот
ALL GAMES	4-9	3-3	1-6	0-0		187	205	215	239	0	854
CONFERENCE	4-9	3-3	1-6	0-0	Kentucky					0	
NON-CONFERENCE	0-0	0-0	0-0	0-0	Opponents	222	234	313	246	11	1026

#### Team Box Score


No	Player				Tota	I	3-Poi	nt	F-Thr	ow		Rebo	ounds	;								
NO.	Flayer	GP-GS	MIN	AVG	FG-FGA	FG%	3FG-3FGA	3FG%	FT-FTA	FT%	OFF	DEF	тот	AVG	PF	DQ	Α	то	BLK	STL	PTS	AVG
13	PETTY, Ajae	13-13	421:55	32.5	69-149	.463	0-0	.000	33-67	.493	60	90	150	11.5	32	0	13	40	10	17	171	13.2
4	RUSSELL, Eniya	13-0	285:56	22.0	61-137	.445	4-18	.222	30-47	.638	20	30	50	3.8	31	0	17	35	11	12	156	12.0
22	SCHERR, Maddie	13-13	459:45	35.4	48-160	.300	16-62	.258	34-40	.850	28	44	72	5.5	43	5	45	45	8	21	146	11.2
2	TYLER, Saniah	13-3	308:10	23.7	43-123	.350	23-64	.359	18-27	.667	5	16	21	1.6	27	1	4	16	1	7	127	9.8
0	MILES, Brooklynn	13-11	373:08	28.7	32-75	.427	4-17	.235	17-29	.586	7	29	36	2.8	25	0	27	26	1	18	85	6.5
20	JENKINS, Amiya	12-5	214:52	17.9	28-75	.373	4-10	.400	11-16	.688	5	27	32	2.7	20	0	5	19	3	6	71	5.9
34	KING, Emma	13-12	219:08	16.9	20-50	.400	4-20	.200	8-12	.667	7	20	27	2.1	25	0	9	13	0	9	52	4.0
5	ROWE, Cassidy	13-7	247:58	19.1	13-40	.325	10-30	.333	3-3	1.000	0	12	12	0.9	16	0	15	10	2	2	39	3.0
44	WALKER, Janae	13-1	94:08	7.2	3-16	.188	0-0	.000	1-4	.250	9	9	18	1.4	15	0	1	8	2	2	7	0.5
Теа	im										29	19	48					8				
Tot	al	13	2625		317-825	.384	65-221	.294	155-245	.633	170	296	466	35.8	234	6	136	220	38	94	854	65.7
Op	ponents	13	2625		386-824	.468	70-232	.302	184-239	.770	163	372	535	41.2	231	11	229	214	70	114	1026	78.9

# **Team Statistics**


	UK	OPP
Scoring	854	1026
Points per game	65.7	78.9
Scoring margin	-13.2	-
Field goals-att	317-825	386-824
Field goal pct	.384	.468
3 point fg-att	65-221	70-232
3-point FG pct	.294	.302
3-pt FG made per game	5.0	5.4
Free throws-att	155-245	184-239
Free throw pct	.633	.770
F-Throws made per game	11.9	14.2
Rebounds	466	535
Rebounds per game	35.8	41.2
Rebounding margin	-5.3	-
Assists	136	229
Assists per game	10.5	17.6
Turnovers	220	214
Turnovers per game	16.9	16.5
Turnover margin	-0.5	-
Assist/turnover ratio	0.6	1.1
Steals	94	114
Steals per game	7.2	8.8
Blocks	38	70
Blocks per game	2.9	5.4
Winning streak	2	-
Home win streak	1	-
Attendance	22069	42720
Home games-Avg/Game	6-3678	7-6103
Neutral site-Avg/Game	-	0-0

Team Results				
Date	Opponent		Score	Att.
01/04/2024	Arkansas	w	73-63	2998
01/07/2024	at Tennessee	L	69-87	8823
01/11/2024	Vanderbilt	L	73-95	3339
01/15/2024	at South Carolina	L	36-98	15929
01/21/2024	Missouri	w	76-71	3665
01/25/2024	at Arkansas	L	61-88	3719
01/28/2024	at Alabama	L	74-91	2444
02/01/2024	Mississippi St.	Lot	74-77	3743
02/04/2024	at Georgia	L	65-72	3177
02/11/2024	Texas A&M	L	44-61	3632
02/15/2024	at Auburn	L	50-78	2653
02/18/2024	Florida	w	81-77	4692
02/22/2024	at Mississippi St.	W	78-68	5975


# KENTUCKY WOMEN'S BASKETBALL



# KENTUCKY WOMEN'S BASKETBALL



# KENTUCK WOMEN'S BASKETBALL







# 2023-24 GAME-BY-GAME BOX SCORES

Feb. 22, 20	24	+ •	Ju	3 I F					lic	<b>C</b>	- 1										
							·						u		μ	п	ey	C	.011		
MCAA					к	ente	uck	iketbal y at I	Miss	iss	ippi	St.								Game Ti Game Du Attenc	
WC AIA								4 Worn					,	Miris	der Pr	alami f	in vinch	Water	Incine	Seales, E	kian Garl
entucky - 78		Rec	ord: 11	16 (44	9)														,		
			FG	ЗP	FT		bou		For		TP	AS	то	ST		cks	+/-			ng By Pi	
NO. Name		Min	M-A	M-A	M-A		DR	TOT		FD				÷	85	BA			FG%	9-17	52.9
13 Ajae Petty		34:05	7-14	0-0	6-8	4	8	12	1	5	20	1	2	1	0	2	2		3PT%	5-9	55.6
5 Cassidy Rowe	G	16:38	0-3	0-3	0-0	0	2	2	3	0	0	2	0	0	0	0	-11		FT%	4-4	100
20 Amiya Jenkins 22 Maddie Scherr		20:14	2-8	0-0	2-2	0	3	3	0	1	6	0	2	2	0	3	7		FG%	4-19	21.1
22 Maddie Scherr 34 Emma King	G	37:25	4-14	1-7	2-2	3	3	2	4	2	11	7	4	2	0	0	11		3PT%	0-8	0.0
0 Brooklynn Miles		22:38	1-2	1-1	0-0	1	2	3	0	1	2	2	2	0	0	0	-8		FT%	0-0	0
2 Saniah Tyler		21:20	7-10	6-8	2.2	0	1	1	0	2	22	0	0	1	0	0	22			5-14	35.7
4 Eniva Russell		27:53	4-11	0-3	6-8	1	6	7	2	4	14	3	2	3	1	0	23		3PT% FT%	2-4 7.10	50.0 70
44 Janae Walker		05:55	0-0	0-0	0-0	1	0	1	1											7-10	
eam																					
						1				0	0	0	0	0	0	0	8		FG%	8-14	
otale			26.64	8.22	18.22		2	3	Ċ		0		0					Ľ	3PT%	1-2	50.0
otals			26-64	8-23	18-22	1 11			13			15	0 12	9	1	5	10	Ē	3PT% FT%	1-2 7-8	50.0 87.5
otals	_		26-64	8-23	18-22		2	3	Ċ		0	15	0 12	9	1	5		GM	3PT%	1-2	50.0 87.5 40.6
Fotals			26-64	8-23	18-22		2	3	Ċ		0	15	0 12	9	1	5	10	GM	3PT% FT% FG%	1-2 7-8 26-64	50.0 87.5 40.6 34.8
					-		2	3	Ċ		0	15	0 12	9	1	5	10	GM	3PT% FT% FG% 3PT% FT%	1-2 7-8 26-64 8-23	57.1 50.0 87.5 40.6 34.8 81.8 xunds: 1
Fotals Nississippi St 68			cord: 20	-8 (7-6		11	2	3 40	13	16	0	15	0 12	9	1 Fou	5 Is::N	10	GM	3PT% FT% FG% 3PT% FT% Deed	1-2 7-8 26-64 8-23 18-22 Ball Reb:	50.0 87.5 40.6 34.8 81.8 sunds: 1
ississippi St 68		Rec	ord: 20 FG	-8 (7-6 3P	FT	11 Ret	2 29	3 40	13 Fou	16 Is	0	15	0 12 schr	9	1 Fou	5 Is::N	10	GM	3PT% FT% FG% 3PT% FT% Dead	1-2 7-8 26-64 8-23 18-22 Ball Reb:	50.0 87.5 40.6 34.8 81.8 sunds: 1 ariod
ississippi St 68 NO. Name	-	Rec	FG M-A	-8 (7-6 3P M-A	FT M-A	11 Ret on	2 29 0000	3 40 nds TOT	13 Fou	16 Is	0 78	15 Te	0 12 schr	9 ical	1 Fou Blo ss	5 Is::N cks BA	10 ONE +/+	GM	3PT% FG% 3PT% FT% Dead Shootin FG%	1-2 7-8 26-64 8-23 18-22 Ball Reb: <b>19 By Pi</b> 10-18	50.0 87.5 40.6 34.8 81.8 81.8 sunds: 1 arlod 55.6
ississippi St 68 IO. Name 5 Erynn Barnum		Rec Min 32:13	FG M-A 6-11	-8 (7-6 3P M-A 0-1	FT M-A 1-3	Ret or 2	2 29 0000 070 2	3 40 nds <u>tot</u> 4	13 Fou	16 16 3	0 78 TP 13	15 Te AS 2	0 12 schr	9 ical ST	1 Fou Blo BS	5 Is::N cks BA 0	10 ONE +/- -5	GM	3PT% FT% SPT% FT% Dead Shootin FG% 3PT%	1-2 7-8 26-64 8-23 18-22 Ball Reb: <b>10-18</b> 1-6	50.0 87.5 40.6 34.8 81.8 81.8 bunds: 1 arlod 55.6 16.7
ississippi St 68 IO. Name 5 Erynn Barnum 4 Jessika Carter	C	Rec Min 32:13 37:05	FG M-A 6-11 10-18	8 (7-6 3P M-A 0-1 0-1	FT M-A 1-3 0-1	Ret on 2 4	2 29 29 00 00 2 16	3 40 nds ToT 4 20	13 PF 1 2 2	16 Is 70 3 4	0 78 13 20	15 Te AS 2 0	0 12 schr 70 4	9 ical ST 1 2	1 Fou Blo BS 1 4	5 Is::N EA 0 0	10 ONE +/- -5 -1	GM 1 <sup>st</sup>	3PT% FT% SPT% FT% Dead Shootii FG% 3PT% FT%	1-2 7-8 26-64 8-23 18-22 Ball Rabi 10-18 1-6 1-2	50.0 87.5 40.6 34.8 81.8 sunds: 1 still 55.6 16.7 50
ississippi St 68 40. Name 5 Erynn Barnum 4 Jessika Carter 2 Jerkaila Jordan	G	Rec Min 32:13 37:05 31:01	FG M-A 6-11 10-18 3-9	8 (7-6 3P M-A 0-1 0-1 2-4	FT 1-3 0-1 2-2	Ret on 2 4 0	2 29 29 0000 08 2 16 4	3 40 nds <u>tot</u> 4 20 4	13 Fou 2 2 3	16 15 70 3 4 2	0 78 TP 13 20 10	15 Te AS 2 0 3	0 12 schr 7 0 4 7	9 iical ST 1 2 1	1 Fou Blo BS 1 4 0	5 Is::N BA 0 0	10 ONE +/* -5 -1 -1	GM 1 <sup>st</sup> 2 <sup>nd</sup>	3PT% FG% 3PT% FT% Dead Shootii FG% 3PT% FT% FG%	1-2 7-8 26-64 8-23 18-22 Ball Rabi 10-18 1-6 1-2 4-15	50.0 87.5 40.6 34.8 81.8 sunds: 1 55.6 16.7 50 26.7
Ississippi St 68 40. Name 5. Erynn Barnum 4. Jessika Carter 2. Jerkaila Jordan 3. Lauren Park-Lane	G	Rec Min 32:13 37:05	FG M-A 6-11 10-18	8 (7-6 3P M-A 0-1 0-1	FT M-A 1-3 0-1	11 0 11 2 4 0 0	2 29 29 00 00 2 16	3 40 nds ToT 4 20	13 Fou PF 1 2 2 3 5	16 15 70 3 4 2	0 78 13 20	15 Te AS 2 0	0 12 schr 70 4	9 ical ST 1 2	1 Fou Blo BS 1 4	5 Is::N cks BA 0 0	10 ONE +/- -5 -1	GM 1 <sup>st</sup> 2 <sup>nd</sup>	3PT% FG% 3PT% FT% Dead Shootin FG% 3PT% FG% 3PT%	1-2 7-8 26-64 8-23 18-22 Ball Rabi 10-18 1-6 1-2 4-15 1-5	50.0 87.5 40.6 34.8 81.8 55.6 16.7 50 26.7 20.0
Isaisaippi St 68 IO. Name 5 Erynn Barnum 4 Jessika Carter 2 Jerkaila Jordan 3 Lauren Park-Lane 21 Debreasha Powe	G	Rec 32:13 37:05 31:01 30:06 29:30	6-11 10-18 3-9 5-11	8 (7-6 3P 0-1 0-1 2-4 1-4 3-6	FT M-A 1-3 0-1 2-2 2-2	11 0R 2 4 0 1	2 29 boui pr 2 16 4 3	3 40 nds ToT 4 20 4 3	13 Fou PF 2 2 3 5 0	16 16 3 4 2 3	0 78 13 20 10 13 9	15 Te AS 2 0 3 6	0 12 schr TO 0 4 7 0	9 iical 5 T 1 2 1 1 2	1 Fou Blo BS 1 4 0	5 Is::N BA 0 0 0 0 0	10 ONE +/+ -5 -1 -1 13 -2	GM 1 <sup>st</sup> 2 <sup>nd</sup>	3PT% FG% 3PT% FT% Dead Shootii FG% 3PT% FT% FG% 3PT% FT%	1-2 7-8 26-64 8-23 18-22 Bail Rub: 10-18 1-6 1-2 4-15 1-5 3-5	50.0 87.5 40.6 34.8 81.8 55.6 16.7 50 26.7 20.0 60
Ississippi St 68 KO. Name 5 Erynn Barnum 4 Jessika Carter 2 Jerkalia Jordan 3 Lauren Park-Lane 21 Debreasha Powe 0 Darrione Rogers	G	Rec Min 32:13 37:05 31:01 30:06	FG M-A 6-11 10-18 3-9 5-11 3-8	8 (7-6 3P M-A 0-1 0-1 2-4 1-4	FT M-A 1-3 0-1 2-2 2-2 0-0	Ret on 2 4 0 1 0	2 29 00000 08 2 16 4 3 2	3 40 nds TOT 4 20 4 3 3	13 Fou 2 2 3 5 0 0	16 16 3 4 2 3 0	0 78 13 20 10 13	15 Te AS 2 0 3 6 2	0 12 schr 0 4 7 0 0	9 iical ST 1 2 1	1 Fou Blo Bs 1 4 0 0	5 Is::N BA 0 0 0 0	10 ONE +/- -5 -1 -1 13	GM 1 <sup>st</sup> 2 <sup>nd</sup>	3PT% FG% 3PT% FT% Dead Shootin FG% 3PT% FT% FG% SPT% FT% FG%	1-2 7-8 26-64 8-23 18-22 Bail Rub: 10-18 1-6 1-2 4-15 1.5 3-5 12-19	50.0 87.5 40.6 34.8 81.8 bunds: 1 arlod 55.6 16.7 50 26.7 20.0 60 63.2
Ississippi St68 IO. Name 5 Erynn Barnum 4 Jeszika Carter 2 Jerkaila Jordan 3 Lauren Park-Lane 21 Debreasta-Powe 0 Barione Rogers 1 Mijacio Sheppard	G	Rec 32:13 37:05 31:01 30:06 29:30 11:53	FG M-A 6-11 10-18 3-9 5-11 3-8 0-2	8 (7-6 3P 0-1 0-1 2-4 1-4 3-6 0-2	FT 1-3 0-1 2-2 2-2 0-0 0-0	11 Ret or 2 4 0 1 0 0 0	2 29 0 0 0	3 40 101 4 20 4 3 3 0	13 Fou 2 2 3 5 0 0 3	16 16 3 4 2 3 0 0	0 78 13 20 10 13 9 0	15 Te AS 2 0 3 6 2 3	0 12 schr 0 4 7 0 0 1	9 ical 5 5 7 1 2 1 1 2 0	1 Fou Blo BS 1 4 0 0 0 0	5 s::N ba 0 0 0 0 0 0 0 0 0 0 0 0 0	+/+ -5 -1 13 -2 -21	GM 1 <sup>st</sup> 2 <sup>nd</sup>	3PT% FG% 3PT% FT% Dead Shootii FG% 3PT% FT% FG% 3PT% FT%	1-2 7-8 26-64 8-23 18-22 Bail Rub: 10-18 1-6 1-2 4-15 1-5 3-5	50.0 87.5 40.6 34.8 81.8 55.6 16.7 50 26.7 20.0 60 63.2 75.0
Ississippi SL - 68 CC. Name 5 Erynn Baruam 4 Jessika Carter 2 Jerkalla Jordan 3 Lauren Park-Lane 21 Debreasha Powe 0 Barrione Rogers 14 Mjacio Sheppard 24 Quanirah Montague	0000	Rec 32:13 37:05 31:01 30:06 29:30 11:53 18:49	FG M-A 6-11 10-18 3-9 5-11 3-8 0-2 0-2	8 (7-6 3P M-A 0-1 0-1 2-4 1-4 3-6 0-2 0-0	FT M-A 1-3 0-1 2-2 2-2 0-0 0-0 1-2	111 Ret or 2 4 0 1 0 0 0 0 0 0	2 29 0000 08 2 16 4 3 2 0 1	3 40 10 4 20 4 3 3 0 1	13 Fou 2 3 5 0 0 3 1	16 16 3 4 2 3 0 0 1	0 78 13 20 10 13 9 0 1	15 Te AS 2 0 3 6 2 3 4	0 12 schr 0 4 7 0 0 1 4	9 iical 1 2 1 1 2 0 1	1 Fou 85 1 4 0 0 0 0 0	5 cks BA 0 0 0 0 0 0 1	10 ONE +/- -5 -1 -1 13 -2 -21 -20	GM 1 <sup>st</sup> 2 <sup>nd</sup> 3 <sup>rd</sup>	3PT% FG% 3PT% FT% Dead Shootin FG% 3PT% FG% 3PT% FG% 3PT% FG% 3PT%	1-2 7-8 26-64 8-23 18-22 Ball Reb: 10-18 1-6 1-2 4-15 1-5 3-5 12-19 3-4	50.0 87.5 40.6 34.8 81.8 81.8 cunds: 1 arlod 55.6 16.7
Ississippi St 68 5 Erynn Barnum 4 Jessika Carter 2 Jerkalia Jordan 3 Lauren Park-Lane 21 Detreasha Powe 0 Damione Rogers 14 Mijacio Sheppard 24 Guanirah Montague 2 Jasmine Broms-Hagge	0000	Rec Min 32:13 37:05 31:01 30:06 29:30 11:53 18:49 02:59	FG M-A 6-11 10-18 3-9 5-11 3-8 0-2 0-2 0-2 1-1	8 (7-6 3P 0-1 0-1 2-4 1-4 3-6 0-2 0-0 0-0 0-0	FT M-A 1-3 0-1 2-2 2-2 0-0 0-0 1-2 0-0	111 Ret or 2 4 0 1 0 0 0 0 0 0	2 29 29 29 20 20 20 20 20 20 20 20 20 20 20 20 20	3 40 10 4 20 4 3 3 0 1 1 1	13 Fou 2 3 5 0 0 3 1	16 10 3 4 2 3 0 0 1 0	0 78 13 20 10 13 9 0 1 2	15 Te 2 0 3 6 2 3 4 0	0 12 schr 0 4 7 0 0 4 7 0 1 4 0	9 ical 1 2 1 1 2 0 1 0	1 Fou 85 1 4 0 0 0 0 0 0 0 0	5 s::N cks BA 0 0 0 0 0 0 1 0	10 ONE +/- -5 -1 -1 13 -2 -21 -21 -21 -21 -21	GM 1 <sup>st</sup> 2 <sup>nd</sup> 3 <sup>rd</sup>	3PT% FG% 3PT% FT% Dead Shootin FG% 3PT% FT% FG% 3PT% FT% FG% 3PT% FT%	1-2 7-8 26-64 8-23 18-22 Ball Reb: 10-18 1-6 1-2 4-15 1-5 3-5 12-19 3-4 2-3	50.0 87.5 40.6 34.8 81.8 55.6 16.7 50 26.7 20.0 60 63.2 75.0 66.7
Ississippi SL - 68 5 Erynn Barnum 4 Jessika Carter 2 Jerkala Jordan 3 Lauren Pak-Lane 21 Debreasha Powe 20 Darriote Rogers 14 Mjracis Sheppard 4 Quarinah Nontague 22 Jasrime Brown-Hagge eam	0000	Rec 32:13 37:05 31:01 30:06 29:30 11:53 18:49 02:59 06:25	FG M-A 6-11 10-18 3-9 5-11 3-8 0-2 0-2 0-2 1-1	8 (7-6 3P 0-1 0-1 2-4 1-4 3-6 0-2 0-0 0-0 0-0 0-0	FT M-A 1-3 0-1 2-2 2-2 0-0 0-0 1-2 0-0	Ret or 2 4 0 1 0 0 0 0 0 1	2 29 0 0 1 1 0 1 0	3 40 1 20 4 3 3 0 1 1 1 0 2	13 Fou 2 2 3 5 0 0 3 1 0	16 18 70 3 4 2 3 0 0 1 0 0	0 78 13 20 10 13 9 0 1 2 0	15 Te 2 0 3 6 2 3 4 0	0 12 schr 0 4 7 0 0 4 7 0 1 4 0	9 ical 1 2 1 1 2 0 1 0	1 Fou 85 1 4 0 0 0 0 0 0 0 0	5 s::N cks BA 0 0 0 0 0 0 1 0	10 ONE +/- -5 -1 -1 13 -2 -21 -21 -21 -21 -21	GM 1 <sup>st</sup> 2 <sup>nd</sup> 3 <sup>rd</sup>	3PT% FG% 3PT% FT% Data Data Shootin FG% 3PT% FG% 3PT% FG% 3PT% FG% SPT% FG%	1.2 7.8 26.64 8.23 18.22 Ball Reb: 10.18 1.6 1.2 4.15 1.5 3.5 12.19 3.4 2.3 2.10	50.0 87.5 40.6 34.8 81.8 81.8 81.8 55.6 16.7 50 26.7 20.0 60 60 26.7 20.0 60 60 27.5 0 60 60 20.7 20.0
Ississippi SL - 68 5 Erynn Barnum 4 Jessika Carter 2 Jerkala Jordan 3 Lauren Pak-Lane 21 Debreasha Powe 20 Darriote Rogers 14 Mjracis Sheppard 4 Quarinah Nontague 22 Jasrime Brown-Hagge eam	0000	Rec 32:13 37:05 31:01 30:06 29:30 11:53 18:49 02:59 06:25	FG M-A 6-11 10-18 3-9 5-11 3-8 0-2 0-2 1-1 0-0	8 (7-6 3P 0-1 0-1 2-4 1-4 3-6 0-2 0-0 0-0 0-0 0-0	FT M-A 1-3 0-1 2-2 2-2 0-0 0-0 1-2 0-0 0-0 0-0	Ret or 2 4 0 1 0 0 0 0 0 1	2 29 0 0 1 1 0 1 1 0	3 40 1 20 4 3 3 0 1 1 1 0 2	13 Fou 2 2 3 5 0 0 3 1 0	16 18 70 3 4 2 3 0 0 1 0 0	0 78 13 20 10 13 9 0 1 2 0 0	15 Te AS 2 0 3 6 2 3 4 0 0 20	0 12 schr 0 4 7 0 0 1 4 0 1 1 1 7	9 iical 1 2 1 1 2 0 1 0 0 0 8	1 Fou Blo Bs 1 4 0 0 0 0 0 0 0 0 5	5 <b>BA</b> 0 0 0 0 0 0 0 1 1 1	10 ONE -5 -1 -1 13 -2 -21 -21 -21 -21 -21 -21	GM 1 <sup>st</sup> 2 <sup>nd</sup> 3 <sup>rd</sup>	3PT% FG% 3PT% FG% 3PT% FG% 3PT% FG% 3PT% FG% 3PT% FG% 3PT% FG% 3PT%	1.2 7.8 26.64 8.23 18.22 Ball Rab: 10.18 1.6 1.2 4.15 1.5 3.5 12.19 3.4 2.3 2.10 1.3	50.0 87.5 40.6 34.8 81.8 81.8 81.8 81.8 55.6 16.7 50 26.7 50 60 60 26.7 20.0 60 60 27.5 0 60.7 33.3
Ississippi St 68 5 Erynn Barum 4 Jessika Carter 2 Jerkala Jordan 3 Lauren Park-Lane 21 Debreasha Powe 0 Darrione Rogers 14 Mjacki Sheppard 24 Cuanitah Montague	0000	Rec 32:13 37:05 31:01 30:06 29:30 11:53 18:49 02:59 06:25	FG M-A 6-11 10-18 3-9 5-11 3-8 0-2 0-2 1-1 0-0	8 (7-6 3P 0-1 0-1 2-4 1-4 3-6 0-2 0-0 0-0 0-0 0-0	FT M-A 1-3 0-1 2-2 2-2 0-0 0-0 1-2 0-0 0-0 0-0	Ret or 2 4 0 1 0 0 0 0 0 1	2 29 0 0 1 1 0 1 1 0	3 40 1 20 4 3 3 0 1 1 1 0 2	13 Fou 2 2 3 5 0 0 3 1 0	16 18 70 3 4 2 3 0 0 1 0 0 0	0 78 13 20 10 13 9 0 1 2 0 0	15 Te AS 2 0 3 6 2 3 4 0 0 20	0 12 schr 0 4 7 0 0 1 4 0 1 1 1 7	9 iical 1 2 1 1 2 0 1 0 0 0 8	1 Fou Blo Bs 1 4 0 0 0 0 0 0 0 0 5	5 <b>BA</b> 0 0 0 0 0 0 0 1 1 1	10 ONE -5 -1 -1 -1 -1 -2 -21 -21 -21 -21 -21 -21	GM 1 <sup>st</sup> 2 <sup>nd</sup> 3 <sup>rd</sup> 4 <sup>th</sup>	3PT% FG% 3PT% Peed Shooth FG% 3PT% FG% 3PT% FF% SPT% FF% SPT% FF%	1.2 7.8 26.64 8.23 18.22 Ball Rab: 10.18 1.6 1.2 4.15 1.5 3.5 12.19 3.4 2.10 1.3 0.0	50.0 87.5 40.6 34.8 81.8 81.8 81.8 55.6 16.7 50 26.7 50 60 60 26.7 50 60 60 26.7 50 60 60 26.7 50 0 60 60 20.0 60 60 20.0 5 50 60 75 0 60 60 60 60 60 60 60 60 60 60 60 60 6

			Turnovers	17	15		1st	2nd	3rd	4th	TOT
Best Scoring Run	19(4 <sup>th</sup> 1:04)	17(3rd 7:16)	Paint	24	40		27		-		78
Lead Changes		3	Second Chance	11	10	UK	27	8	19	24	78
Times Tied		2	Fast Breaks	12	6	MSU	222	10	20	6	68
Time with Lead	14:24	24:31	Bench	39	3	MOU	22	12	20	5	00

# Head Coach **KYRA ELZY**





#### **DID YOU KNOW?**

- Kyra Elzy is in the Kentucky High School Basketball Hall of Fame for her storied career at Oldham County High School. During her high school days, she was a two-time All-American selection by Parade Magazine and Street & Smith and considered by some to be the best high school basketball player in Kentucky history She led her Oldham County team to two KHSAA regional titles and a semifinal appearance in the 1993 KHSAA Sweet 16. Overall, she scored 3,000 points with 1,700 rebounds, 449 assists and 516 steals over a stellar career.
- An all-around athlete, Kyra also saw success in cross country and track and field where she was a state champion in the 400-meter dash as a iunior in high school.
- Elzy holds a bachelor's degree in psychology from Tennessee in 1999 and a master's degree in cultural studies and education with an emphasis in
- sports psychology from UT in 2001.
  As a student-athlete at UT from 1996-2001, Elzy's game excelled under Hall of Famer Pat Summitt. A four-year letterwinner, Elzy was a member of two national championship teams (1997, 1998), a national runner-up squad (2000), four SEC reg ular-season championships (1998, 1999, 2000, 2001) and three SEC Tournament titles (1998, 1999, 2000).
- During her time in Knoxville, she played in 126 games and earned the Holly Warlick Defensive Player of the Year award in 1997 and the Unsung Hero Award in 1998. Elzy became just the fifth freshman in Tennessee history to start her first game as a Lady Vol when she started at guard in the 1996-97 season opener against Austin Peay. She also earned another distinction during her playing career, becoming the first UT player to earn her master's degree while still playing.

YEAR-BY-YEAR AS HEAD COACH									
Year	School	Position	Record	SEC	Postseason				
2023-24	Kentucky	Head Coach	11-16	4-9					
2022-23	Kentucky	Head Coach	12-19	2-14	SEC Tournament Quarterfinals				
2021-22	Kentucky	Head Coach	19-12	8-8	SEC Tournament Champions/NCAA 1st Rd				
2020-21	Kentucky	Head Coach	18-9	9-6	SEC Tournament QF/NCAA 2nd Round				
Total	at UK	Head Coach	60-56 (.517)						
	vs. SEC	Head Coach	23-37 (.383)						
	Overall	Head Coach	60-56 (.517)						

	,	YEAR-BY-YEAR	AS AS	SIST	ANT COACH
Year	School	Position	Record	SEC/	Conf. Postseason
2019-20	Kentucky	Associate Head Coach	22-8	10-6	SEC Tournament SF/NCAA canceled
2018-19	Kentucky	Associate Head Coach	25-8	11-5	SEC Tournament QF/NCAA 2nd Rd.
2017-18	Kentucky	Associate Head Coach	15-17	6-10	SEC Tournament QF
2016-17	Kentucky	Associate Head Coach	22-11	11-5	SEC Tournament SF/NCAA 2nd Rd.
2015-16	Tennessee	Associate Head Coach	22-14	8-8	NCAA Elite Eight
2014-15	Tennessee	Assistant Coach	30-6	15-1	SEC Reg. Season Champ./NCAA Elite Eight
2013-14	Tennessee	Assistant Coach	29-6	13-3	SEC Tournament Champ./NCAA Sweet 16
2012-13	Tennessee	Assistant Coach	27-8	14-3	SEC Reg. Season Champ./NCAA Elite Eight
2011-12	Kentucky	Associate Head Coach	28-7	13-3	SEC Reg. Season Champ./NCAA Elite Eight
2010-11	Kentucky	Associate Head Coach	25-9	11-5	SEC Tournament Finals/NCAA 2nd Rd.
2009-10	Kentucky	Assistant Coach	28-8	11-5	SEC Tournament Finals/NCAA Elite Eight
2008-09	Kentucky	Assistant Coach	16-16	5-9	WNIT Second Round
2007-08	Kansas	Assistant Coach	17-16	4-12	WNIT Third Round
2006-07	Kansas	Assistant Coach	11-20	4-12	Big 12 Tournament 2nd Rd.
2005-06	Kansas	Assistant Coach	17-13	5-11	WNIT First Round
2004-05	Kansas	Assistant Coach	12-16	5-11	Big 12 Tournament 1st Rd.
2003-04	WKU	Assistant Coach	20-14	12-2	Sun Belt Tourn. Runner-up/WNIT Third Rd.
2002-03	WKU	Assistant Coach	22-9	12-2	Sun Belt Tourn. Champ./NCAA 1st Rd.
Total	at UK	Assistant Coach	181-94 (.	658)	
	Overall	Assistant Coach	388-206	(.653)	

#### **AWARDS & HONORS**

- In 2022-23, under head coach Kyra Elzy, 14-seeded Kentucky became the lowest seeded team to ever reach the Southeastern Conference Tournament Quarterfinals after it defeated 11th-seeded Florida in the first round and sixth-seeded Alabama in the second round.
  - It marked UK's 14th straight appearance in the guarterfinals, which was the longest active streak in the SEC at the time (South Carolina is second with 12).
  - After Kentucky defeated Alabama in the second round, Coach Elzy owned a 7-1 record in the SEC Tournament, which tied with Melanie Balcomb of Vanderbilt for the best eight-game start for a head coach in tournament history.
- Kyra Elzy produced the program's first ever No. 1 WNBA Draft pick in Rhyne Howard, who was taken first
  overall by the Atlanta Dream on April 11, 2022.
- In the process, Elzy helped UK become one of just 16 programs in the nation to produce a No. 1 WNBA Draft Pick.
- Kyra Elzy is the only coach in program history to lead her team to back-to-back NCAA Tournaments in her
- First two years at the helm of the program, doing so in 2020-21 and 2021-22.
  In 2022, Kyra Elzy led the Kentucky women's basketball program to its second SEC Tournament Title in program history, and its first since 1982, when it defeated No. 1 South Carolina, 64-62, at Bridgestone Arena in Nashville, Tenn., on March 6, 2022.
  - Elzy, who holds an impressive 5-1 record in her two-year tenure in the SEC Tournament, guided UK to the championship game for the first time since 2014. Elzy became the fifth coach in league history to win the tournament title in the first two seasons on
  - the job, joining Joe Ciampi (Auburn), Jim Foster (Vanderbilt), Melanie Balcomb (Vanderbilt) and Holly Warlick (Tennessee).
  - Kentucky, who was the seventh seed at the conference tournament, became the second-lowest seed to ever win the SEC Women's Basketball Tournament.
  - Elzy's Wildcats became the only No. 7 seed in any power five conference tournament ever to defeat the No. 1, 2, and 3 seeds to earn the conference tournament title.
  - Moreover, the Wildcats became the fourth team to ever defeat the No. 1 team in the Associated Press Poll in the SEC Tournament championship game. In defeating the top-ranked Gamecocks, Elzy aided UK to just its second win ever against a No. 1 team
  - in the AP Poll.
- In just her second season at the helm of the program (2021-22), Kyra Elzy helped Kentucky to a 10-game win streak, UK's longest win streak in conference action in a decade (2011-12)
- WBCA Rookie Coach of the Year in 2021 after becoming the first UK head coach to lead their team to the NCAA Tournament in their first season at the helm.
- Named espnW National Coach of the Week on January 4, 2021, after back-to-back top-12 wins to start conference action (then-No. 10 Arkansas and then-No. 12 Mississippi State). It marked the first time Kentucky has ever earned back-to-back wins against teams ranked in the top-12 of the AP poll.
  - Became the eighth head coach in UK women's basketball history as UK AD Mitch Barnhart named her
- head coach on Dec. 14, 2020 following the retirement of Matthew Mitchell. Kyra Elzy married Dexter Lander in August 2012 and the couple have one son Jackson, who was born in 2016.



# **BROOKLYNN MILES** #0 • GUARD • JR • 5-5

# FRANKFORT, KY. / FRANKLIN COUNTY HS

# 2023-24 (JUNIOR)



miles\_brooklyn

EXTRA S	ΓΑΤ	'S
23	8-24	Career
10+ Points	6	7
15+ Points		
20+ Points		
25+ Points		
30+ Points		
35+ Points		
40+ Points		
Made 3+ 3FG		
10+ Rebs		
Double-dbls		
3+ Assists	16	30
2+ Steals	9	17
Led UK in Pts	1	1
Led UK in Rebs		
Led UK in Asts	9	9

Led UK in Stls

Led UK in Blks

9

2

9

2

	Opponents	Min.	FG	3P	FT	O-D-T	PF	Pts	Α	то	Stl	Blk
	Kentucky State [EXH]	28:11	2-4	0-0	5-6	1-2-3	1	9	5	3	1	0
	ETSU	30:52	3-6	0-1	4-6	0-3-3	1	10	4	1	1	0
	USC Upstate	26:55	4-6	0-1	2-3	0-3-3	0	10	4	1	1	0
	Austin Peay	31:58	2-6	0-0	4-5	0-4-4	4	8	7	2	0	0
	at FGCU	33:60	1-5	0-2	0-4	0-5-5	1	2	3	2	0	0
	vs. 10/16 NC State	29:36	0-1	0-1	5-6	0-4-4	3	5	1	3	2	0
	vs. 3/4 Colorado	27:11	2-3	0-0	0-0	0-3-3	3	4	1	4	1	0
	vs. Cincinnati	30:31	1-4	0-1	1-1	1-3-4	2	3	2	2	0	0
	Boston College	32:10	4-7	1-2	0-0	1-0-1	3	9	6	2	4	1
	Tennessee Tech	33:04	0-4	0-1	1-2	2-2-4	3	1	3	6	0	0
-	Minnesota	39:06	2-6	1-2	0-0	1-0-1	2	5	5	4	1	0
-	at 18/18 Louisville	32:41	1-6	0-2	0-0	0-1-1	2	2	3	5	0	0
er	Furman	26:47	0-2	0-2	0-0	1-0-1	0	0	1	2	1	1
7	Lipscomb	28:07	2-5	0-1	4-7	3-1-4	2	8	3	0	1	0
	Samford	32:22	6-11	0-1	1-1	0-1-1	0	13	6	3	3	0
	Arkansas	30:36	4-9	0-2	4-5	1-2-3	2	12	1	2	1	0
	at Tennessee	28:20	3-7	0-1	0-0	1-1-2	3	6	0	2	2	0
	RV/24 Vanderbilt	31:26	5-6	1-2	0-2	1-1-2	3	11	2	1	1	0
	at 1/1 South Carolina	23:24	1-5	0-0	0-0	0-2-2	0	2	1	3	2	0
	Missouri	29:56	1-5	0-2	2-2	2-2-4	2	4	3	3	1	0
	at Arkansas	21:49	3-7	0-1	2-4	0-0-0	4	8	1	1	0	0
	at Alabama	31:55	6-7	0-1	2-3	0-3-3	2	14	5	2	1	0
	RV/RV Miss. State	40:33	1-7	0-2	4-5	1-6-7	2	6	3	3	2	0
	at Georgia	24:55	1-6	1-2	0-0	0-2-2	1	3	3	0	2	0
	Texas A&M	31:34	2-6	0-2	1-2	0-2-2	1	5	3	1	1	0
20	at Auburn	31:15	2-5	0-0	0-2	0-2-2	1	4	3	4	3	0
30	Florida	24:47	2-3	1-1	2-4	0-4-4	4	7	0	2	2	1
17	at Mississippi State	22:38	1-2	1-1	0-0	1-2-3	0	3	2	2	0	0
1	South Carolina											
	Ole Miss											
q	at LSU											

	CAREER HIGHS
POINTS:	14 at Alabama, 01/28/24
FGM:	6 (2x) last at Alabama, 01/28/24
FGA:	11 vs. Samford, 12/31/23
FTM:	5 vs. NC State, 11/23/23
FTA:	7 vs. Lipscomb, 12/21/23
3FGM:	2 (2x) last vs. Chattanooga, 12/27/21
3FGA:	3 (2x) last vs. Chattanooga, 12/27/21
O-REBOUNDS:	<u>З vs. Lipscomb, 12/21/23</u>
D-REBOUNDS:	6 (2x) last vs. Mississippi State, 02/01/24
TOTAL REBOUNDS:	7 vs. Mississippi State, 02/01/24
Assists:	7 vs. Austin Peay, 11/14/23
BLOCKS:	1 (4x) last vs. Florida, 02/18/24
STEALS:	4 vs. Boston College 11/30/23
Minutes:	41 vs. Mississippi State, 02/01/24

	SEASON HIGHS
POINTS:	14 AT ALABAMA, 01/28/24
FGM:	6 (2x) last at Alabama, 01/28/24
FGA:	11 vs. Samford, 12/31/23
FTM:	5 vs. NC State, 11/23/23
FTA:	7 vs. Lipscomb, 12/21/23
3FGM:	1 (6x) last at Mississippi State, 02/22/24
3FGA:	2 (11x) last vs. Texas A&M, 02/11/24
O-REBOUNDS:	3 vs. Lipscomb, 12/21/23
D-REBOUNDS:	6 vs. Mississippi State, 02/01/24
TOTAL REBOUNDS:	7 vs. Mississippi State, 02/01/24
Assists:	7 vs. Austin Peay, 11/14/23
BLOCKS:	1 (3x) Last vs. Florida, 02/18/24
STEALS:	4 vs. Boston College, 11/30/23
MINUTES:	41 vs. Mississippi State, 02/01/24

				Field G	oals	3-Poir	nt	F-Thr	ows		Rebo	unds						Sco	Scoring	
SEASON	TEAM	GP-GS	MIN/AVG	FG-FGA	FG%	3FG-3FGA	3FG%	FT-FTA	FT%	OFF	DEF	тот	AVG	PF-FO	Α	то	BLK	STL	PTS	AVG
2021-22	UT	33-0	645/19.5	33-85	.388	7-31	.226	10-24	.417	17	76	93	2.8	41-0	67	59	1	29	83	2.5
2022-23	UT	23-0	165/7.2	7-15	.467	1-6	.167	4-10	.400	1	22	23	1.0	10-0	16	18	0	8	19	0.8
2023-24	UK	27-25	808/29.9	60-147	.408	6-34	.176	39-64	.609	16	59	75	2.8	51-0	76	63	3	33	165	6.1
TOTAL F	OR UK	27-25	808/29.9	60-147	.408	6-34	.176	39-64	.609	16	59	75	2.8	51-0	76	63	3	33	165	6.1
тот	AL	83-25	1618/19.5	100-247	.405	14-71	.197	53-98	.541	34	157	191	2.3	102-0	159	140	4	70	267	3.2



# **SANIAH TYLER** #2 • GUARD • 50 • 5-6

# FLORISSANT, MO. / INCARNATE WORD ACADEMY

# 2023-24 (SOPHOMORE)



<b>23-24 Ca</b> 10+ Points 13 15+ Points 4	<b>reer</b> 13 4
15+ Points 4	4
10.101100 4	
20+ Points 2	2
25+ Points	
30+ Points	
35+ Points	
40+ Points	
Made 3+ 3FG 10	10
10+ Rebs	
Double-dbls	
3+ Assists 1	1
2+ Steals 4	4
Led UK in Pts 5	5
Led UK in Rebs	
Led UK in Asts	
Led UK in Stls 4	4
Led UK in Blks 1	1

	<u>2023-24 (30PR</u>	JMUKE	; <b>j</b>									
	Opponents	Min.	FG	3P	FT	O-D-T	PF	Pts	Α	то	Stl	Blk
	Kentucky State [EXH]	24:58	4-9	2-4	2-2	1-1-2	3	12	2	0	0	1
	ETSU	24:53	5-12	2-6	2-3	0-0-0	3	14	0	0	1	0
	USC Upstate	31:06	3-11	1-6	1-1	0-0-0	1	8	0	1	0	0
	Austin Peay	27:14	4-18	3-13	0-0	0-0-0	2	11	0	1	3	0
	at FGCU	18:56	1-5	1-2	0-0	1-1-2	5	3	0	3	0	0
	vs. 10/16 NC State	28:42	3-14	3-7	0-0	0-1-1	3	9	1	1	0	0
	vs. 3/4 Colorado	27:25	2-7	1-5	0-0	0-2-2	1	5	0	2	0	0
	vs. Cincinnati	34:15	2-11	1-8	0-0	2-1-3	2	5	0	2	0	0
	Boston College	36:27	4-9	3-4	0-0	0-2-2	0	11	3	0	3	0
	Tennessee Tech	32:41	4-11	4-7	1-2	0-4-4	4	13	1	2	0	0
	Minnesota	37:06	3-11	1-5	1-2	1-3-4	0	8	1	1	0	0
	at 18/18 Louisville	25:45	2-9	1-5	0-0	1-3-4	4	5	0	2	0	0
r	Furman	27:40	6-8	3-3	2-2	0-1-1	3	17	2	4	1	0
3	Lipscomb	24:15	8-15	3-8	3-4	0-1-1	3	22	0	2	2	0
4	Samford	24:35	2-12	1-4	0-0	0-2-2	2	5	2	0	0	0
1	Arkansas	20:21	1-7	0-4	3-4	0-2-2	3	5	2	0	0	0
2	at Tennessee	26:03	4-11	2-2	0-0	0-1-1	4	10	0	2	2	1
	RV/24 Vanderbilt	21:49	2-9	1-7	2-2	0-1-1	2	7	0	2	1	0
	at 1/1 South Carolina	23:08	5-15	3-9	0-0	0-3-3	1	13	0	2	0	0
	Missouri	34:38	3-8	2-7	2-2	1-0-1	1	10	2	1	1	0
	at Arkansas	25:51	1-10	0-4	1-3	1-1-2	2	3	0	0	1	0
	at Alabama	23:15	5-10	4-6	0-0	0-1-1	2	14	0	1	1	0
0	RV/RV Miss. State	24:32	5-13	1-7	3-6	2-2-4	2	14	0	2	0	0
	at Georgia	21:12	6-7	4-4	2-2	0-1-1	5	18	0	1	0	0
	Texas A&M	09:28	0-3	0-0	0-0	0-0-0	1	0	0	2	0	0
	at Auburn	26:06	0-7	0-2	2-4	1-1-2	4	2	0	2	0	0
1	Florida	30:28	4-13	0-4	1-2	0-2-2	0	9	0	1	0	0
4	at Mississippi State	21:20	7-10	6-8	2-2	0-1-1	0	22	0	0	1	0
5	South Carolina											
-	Ole Miss											
	at LSU											

# **CAREER HIGHS**

POINTS:	22 (2x) last at Mississippi State, 02/22/24
FGM:	8 vs. Lipscomb, 12/21/23
FGA:	18 vs. Austin Peay, 11/14/23
FTM:	3 (3x) last vs. Mississippi State, 02/01/24
FTA:	6 vs. Mississippi State, 02/01/24
3FGM:	6 at Mississippi State, 02/22/24
3FGA:	13 vs. Austin Peay, 11/14/23
O-REBOUNDS:	2 (2x) last vs. Mississippi State, 02/01/24
D-REBOUNDS:	4 vs. Tennessee Tech, 12/03/23
TOTAL REBOUNDS:	4 (4x) last vs. Mississippi State, 02/01/24
Assists:	3 vs. Boston College, 11/30/23
BLOCKS:	1 AT TENNESSEE, 01/07/24
Steals:	3 (2x) last vs. Boston College, 11/30/23
MINUTES:	37 vs. Minnesota, 12/06/23

	SEASON HIGHS
POINTS:	22 (2x) last at Mississippi State, 02/22/24
FGM:	8 vs. Lipscomb, 12/21/23
FGA:	18 vs. Austin Peay, 11/14/23
FTM:	3 (3x) last vs. Mississippi State, 02/01/24
FTA:	6 vs. Mississippi State, 02/01/24
<u>3FGM:</u>	6 at Mississippi State, 02/22/24
<u>3FGA:</u>	13 vs. Austin Peay, 11/14/23
O-REBOUNDS:	2 (2x) last vs. Mississippi State, 02/01/24
D-REBOUNDS:	4 vs. Tennessee Tech, 12/03/23
TOTAL REBOUNDS:	4 (4x) last vs. Mississippi State, 02/01/24
Assists:	3 vs. Boston College, 11/30/23
BLOCKS:	1 AT TENNESSEE, 01/07/24
STEALS:	3 (2x) last vs. Boston College, 11/30/23
MINUTES:	37 vs. Minnesota, 12/06/23

				Field G	ioals	3-Poir	nt	F-Thr	ows		Rebo	unds	5						Sco	ring
SEASON	TEAM	GP-GS	MIN/AVG	FG-FGA	FG%	3FG-3FGA	3FG%	FT-FTA	FT%	OFF	DEF	тот	AVG	PF-FO	Α	то	BLK	STL	PTS	AVG
2022-23	UK	9-0	25/2.8	2-11	.182	2-7	.286	0-1	.000	0	2	2	0.2	7-0	0	1	0	2	6	0.7
2023-24	UK	27-13	709/26.3	92-276	.333	51-147	.347	28-41	.683	10	37	47	1.7	60-2	14	37	1	17	263	9.7
тот	AL	36-13	734/20.4	94-287	.328	53-154	.344	28-42	.667	10	39	49	1.4	67-2	14	38	1	19	269	7.5



jordybeballin

jordybeballin

EXTRA STATS

 $\mathbb{X}$ 

10+ Points 15+ Points 20+ Points 25+ Points 30+ Points 35+ Points 40+ Points Made 3+ 3FG 10+ Rebs Double-dbls 3+ Assists 2+ Steals Led UK in Pts Led UK in Rebs Led UK in Asts Led UK in Stls Led UK in Blks

# **JORDY GRIGGS** #3 • GUARD • FR • 6-2

# **MORENO VALLEY, CALIF. / MONTVERDE ACADEMY HS**

## 2023-24 (FRESHMAN)

SB	Opponents	Min.	FG	3P	FT	O-D-T	PF	Pts	Α	то	Stl	Blk
	Kentucky State [EXH]	01:57	0-0	0-0	0-0	0-0-0	0	0	0	0	0	0
	ETSU					DNP						
	USC Upstate	01:51	0-0	0-0	0-0	0-0-0	1	0	0	2	0	0
	Austin Peay					DNP						
beballin	at FGCU					DNP						
DEDUIIII	vs. 10/16 NC State					DNP						
	vs. 3/4 Colorado					DNP						
/beballin	vs. Cincinnati					DNP						
	Boston College					DNP						
	Tennessee Tech					DNP						
STATS	Minnesota	09:25	1-3	1-1	0-0	0-0-0	0	3	0	0	0	0
	at 18/18 Louisville					DNP						
23-24 Career	Furman	01:43	0-0	0-0	0-0	0-1-1	0	0	0	0	0	0
	Lipscomb					DNP						
	Samford					DNP						
	Arkansas					DNP						
	at Tennessee					DNP						
	RV/24 Vanderbilt					DNP						
	at 1/1 South Carolina					DNP						
	Missouri					DNP						
	at Arkansas					DNP						
	at Alabama					DNP						
G	RV/RV Miss. State					DNP						
	at Georgia					DNP						
	Texas A&M					DNP						
	at Auburn					DNP						
	Florida					DNP						
	at Mississippi State					DNP						
.s	South Carolina											
ebs	Ole Miss											
sts	at LSU											

CAREE	R HIGHS
POINTS:	3 vs. Minnesota, 12/06/23
FGM:	1 vs. Minnesota, 12/06/23
FGA:	3 vs. Minnesota, 12/06/23
FTM:	
FTA:	
3FGM:	1 vs. Minnesota, 12/06/23
3FGA:	1 vs. Minnesota, 12/06/23
O-REBOUNDS:	
D-REBOUNDS:	1 vs. Furman, 12/17/23
Total Rebounds:	1 vs. Furman, 12/17/23
Assists:	
BLOCKS:	
STEALS:	
MINUTES:	9 vs. Minnesota, 12/06/23

SEASON	HIGHS
POINTS:	3 vs. Minnesota, 12/06/23
FGM:	1 vs. Minnesota, 12/06/23
FGA:	3 vs. Minnesota, 12/06/23
FTM:	
FTA:	
3FGM:	1 vs. Minnesota, 12/06/23
3FGA:	1 vs. Minnesota, 12/06/23
O-REBOUNDS:	
D-REBOUNDS:	1 vs. Furman, 12/17/23
TOTAL REBOUNDS:	1 vs. Furman, 12/17/23
Assists:	
BLOCKS:	
STEALS:	
MINUTES:	9 vs. Minnesota, 12/06/23

					Field Goals		3-Point		F-Throws		Rebounds							Scoring	
SEASON T	EAM	GP-GS	MIN/AVG	FG-FGA	FG%	3FG-3FGA	3FG%	FT-FTA	FT%	OFF DI	EF TC	T AVG	PF-FO	A	то	BLK	STL	PTS	AVG
2023-24	UK	3-0	13/4.3	1-3	.333	1-1	1.000	0-0	.000	0	1	1 0.3	1-0	0	2	0	0	3	1.0
TOTAL	L	3-0	13/4.3	1-3	.333	1-1	1.000	0-0	.000	0	1	1 0.3	1-0	0	2	0	0	3	1.0



# **ENIYA RUSSELL** #4 • GUARD • SR • 6-0

# BALTIMORE, MD. / ST. VINCENT PALLOTTI HS / S. CAROLINA

# 2023-24 (SENIOR)

Ø	nixxel
$\mathbb{X}$	eniyarl

_			

# EXTRA STATS ...

	23-24	Career	F
10+ Points	14	18	L
15+ Points	7	7	2
20+ Points	4	4	2
25+ Points			
30+ Points			
35+ Points			<u>1</u> 2
40+ Points			
Made 3+ 3FG	i		F
10+ Rebs			2
Double-dbls			1
3+ Assists	6	12	
2+ Steals	6	8	2
Led UK in Pts	7	7	2
Led UK in Rel	os 1	1	2
Led UK in Ast	s 3	4	-
Led UK in Stls	5	6	
Led UK in Blk	s 9	10	
L			

	Opponents	Min.	FG	3P	FT	O-D-T	PF	Pts	Α	то	Stl	Blk
	Kentucky State [EXH]	12:35	6-8	0-0	0-0	0-1-1	0	12	2	3	1	1
-	ETSU	19:27	2-7	0-1	1-2	0-2-2	2	5	1	0	0	0
	USC Upstate	23:54	6-10	0-2	2-2	2-7-9	2	14	2	3	1	0
	Austin Peay	27:50	3-14	0-1	5-6	4-3-7	2	11	1	3	0	1
	at FGCU	20:59	2-8	0-1	0-0	1-2-3	2	4	1	2	2	0
	vs. 10/16 NC State	16:56	4-9	1-2	0-0	1-0-1	2	9	0	1	0	0
	vs. 3/4 Colorado	28:06	5-8	0-0	4-7	0-1-1	4	14	0	3	1	2
	vs. Cincinnati	05:47	0-0	0-0	1-2	0-1-1	3	1	1	1	0	0
	Boston College	26:34	7-13	0-1	7-9	0-4-4	4	21	4	3	2	0
	Tennessee Tech	24:34	5-12	2-3	0-0	0-3-3	3	12	5	1	1	0
	Minnesota	35:29	6-15	0-2	3-5	1-6-7	2	15	5	5	1	1
••	at 18/18 Louisville	10:39	0-2	0-1	0-0	0-1-1	1	0	1	2	0	0
eer	Furman	19:37	4-5	0-0	2-2	0-2-2	2	10	3	1	0	0
18	Lipscomb	06:17	0-0	0-0	0-0	0-1-1	0	0	0	1	0	0
	Samford	07:14	1-3	0-0	0-0	1-0-1	3	2	1	1	0	0
7	Arkansas	13:53	4-9	0-0	1-2	0-4-4	1	9	0	2	0	1
4	at Tennessee	21:28	7-15	1-2	1-1	1-4-5	1	16	2	2	1	0
	RV/24 Vanderbilt	04:01	0-2	0-1	0-0	0-1-1	0	0	0	1	0	0
	at 1/1 South Carolina	18:39	3-8	0-1	0-0	1-1-2	1	6	1	4	0	1
	Missouri	25:38	8-17	0-2	4-6	5-2-7	4	20	0	2	2	0
	at Arkansas	25:14	8-13	1-2	3-6	4-3-7	3	20	2	4	0	1
	<u>at Alabama</u>	21:56	5-7	0-0	1-3	0-1-1	3	11	0	3	1	0
	RV/RV Miss. State	28:48	7-14	0-1	1-1	1-0-1	4	15	1	2	2	2
	at Georgia	25:11	3-10	0-1	3-6	0-2-2	4	9	1	1	1	1
	Texas A&M	25:59	3-11	1-3	0-0	1-3-4	1	7	2	3	0	2
	at Auburn	23:18	1-5	0-1	3-4	1-3-4	4	5	2	4	0	1
12	<u>Florida</u>	23:58	8-15	1-1	7-10	5-0-5	3	24	3	5	2	1
8	at Mississippi State	27:53	4-11	0-3	6-8	1-6-7	2	14	3	2	3	1
7	South Carolina											
	Ole Miss											
1	at LSU											

CAREER HIGHS
24 vs. Florida, 02/18/24
0(2x) + x = x = 02/10/24

POINTS:	24 vs. Florida, 02/18/24
FGM:	8 (3x) last vs. Florida, 02/18/24
FGA:	17 vs. Missouri, 01/21/24
FTM:	7 (2x) last vs. Florida, 02/18/24
FTA:	10 vs. Florida, 02/18/24
3FGM:	2 (3x) LAST VS. TENNESSEE TECH, 12/03/23
3FGA:	3 (7x) last at Mississippi State, 02/22/24
O-REBOUNDS:	5 (2x) last vs. Florida, 02/18/24
D-REBOUNDS:	7 vs. USC Upstate, 11/11/23
TOTAL REBOUNDS:	9 vs. USC Upstate, 11/11/23
Assists:	5 (2x) last vs. Minnesota, 12/06/23
BLOCKS:	2 (3x) last vs. Texas A&M, 02/11/24
STEALS:	3 AT MISSISSIPPI STATE, 02/22/24
Minutes:	35 vs. Minnesota, 12/06/23

	SEASON HIGHS
POINTS:	24 vs. Florida, 02/18/24
FGM:	8 (3x) last vs. Florida, 02/18/24
FGA:	17 vs. Missouri, 01/21/24
FTM:	7 (2x) last vs. Florida, 02/18/24
FTA:	10 vs. Florida, 02/18/24
3FGM:	2 vs. Tennessee Tech, 12/03/23
3FGA:	3 (3x) last at Mississippi State, 02/22/24
O-REBOUNDS:	5 (2x) last vs. Florida, 02/18/24
D-REBOUNDS:	7 vs. USC Upstate, 11/11/23
Total Rebounds:	9 vs. USC Upstate, 11/11/23
Assists:	5 (2x) last vs. Minnesota, 12/06/23
BLOCKS:	2 (3x) last vs. Texas A&M, 02/11/24
STEALS:	3 AT MISSISSIPPI STATE, 02/22/24
MINUTES:	35 vs. Minnesota, 12/06/23

				Field G	oals	3-Poir	F-Throws Rebounds								Sco	ring				
SEASON	TEAM	GP-GS	MIN/AVG	FG-FGA	FG%	3FG-3FGA	3FG%	FT-FTA	FT%	OFF	DEF	тот	AVG	PF-FO	Α	то	BLK	STL	PTS	AVG
2020-21	USC	26-0	168/6.5	22-66	.333	4-20	.200	21-35	.600	3	21	24	0.9	21-0	7	15	3	8	69	2.7
2021-22	USC	23-0	177/7.7	19-45	.422	5-12	.417	10-17	.588	5	25	30	1.3	18-0	19	16	2	4	53	2.3
2022-23	UK	23-0	256/11.1	30-87	.345	6-22	.273	20-35	.571	12	23	35	1.5	28-1	23	34	6	9	86	3.7
2023-24	UK	27-2	559/20.7	106-243	.436	7-32	.219	55-82	.671	30	63	93	3.4	63-0	42	62	15	20	274	10.1
TOTAL F	OR UK	50-2	816/16.3	136-330	.412	13-54	.241	75-117	.641	42	86	128	2.6	91-1	65	96	21	29	360	7.2
тот	AL	99-2	1161/11.7	177-441	.401	22-86	.256	106-169	.627	50	132	182	1.8	130-1	91	127	26	41	482	4.9



# **CASSIDY ROWE** #5 • GUARD • SO • 5-5

# VIRGIE, KY. / SHELBY VALLEY HS

# 2023-24 (SOPHOMORE)





# EXTRA STATS

	23-24	Career
10+ Points		
15+ Points		
20+ Points		
25+ Points		
30+ Points		
35+ Points		
40+ Points		
Made 3+ 3FG	ì	
10+ Rebs		
Double-dbls		
3+ Assists	1	1
2+ Steals		
Led UK in Pts		
Led UK in Rel	os	
Led UK in Ast	s 2	3
Led UK in Stl	5	
Led UK in Blk	s 2	2

Opponents	Min.	FG	3P	FT	O-D-T	PF	Pts	Α	то	Stl	Bl
Kentucky State [EXH]	17:01	0-4	0-3	0-0	0-2-2	0	0	4	1	0	0
ETSU	08:27	0-0	0-0	1-2	0-3-3	0	1	0	0	0	0
USC Upstate	15:28	0-1	0-1	0-0	0-1-1	0	0	2	1	0	1
Austin Peay	09:36	0-1	0-1	1-2	0-0-0	0	1	2	0	1	C
at FGCU	15:19	1-1	0-0	2-2	0-0-0	2	4	0	1	1	C
vs. 10/16 NC State	08:10	0-2	0-2	0-0	0-0-0	0	0	2	0	0	C
vs. 3/4 Colorado	07:57	0-2	0-1	0-0	0-2-2	0	0	0	2	0	(
vs. Cincinnati	07:24	0-1	0-1	0-0	0-0-0	0	0	0	0	0	C
Boston College	20:29	1-2	1-1	0-0	0-0-0	1	3	0	0	1	C
Tennessee Tech	34:12	0-2	0-2	0-0	0-0-0	2	0	6	1	0	(
Minnesota				DN	<u>P (unavailab</u>	le)					
at 18/18 Louisville	23:23	1-4	1-4	0-0	0-1-1	2	3	1	2	0	(
Furman	30:02	3-7	1-3	0-0	1-4-5	1	7	2	1	1	1
Lipscomb	21:38	2-4	1-3	0-0	0-2-2	0	5	0	0	0	(
Samford	14:44	2-3	0-0	0-0	0-0-0	3	4	2	0	0	(
Arkansas	25:56	1-4	0-3	2-2	0-2-2	2	4	1	0	0	(
at Tennessee	18:20	2-4	2-3	0-0	0-0-0	2	6	2	0	1	C
RV/24 Vanderbilt	21:49	1-2	1-2	0-0	0-0-0	1	3	2	0	0	1
at 1/1 South Carolina	22:54	0-2	0-1	0-0	0-2-2	1	0	1	1	0	1
Missouri	12:51	1-3	1-3	0-0	0-0-0	1	3	1	0	0	C
at Arkansas	12:22	1-3	0-1	0-0	0-0-0	0	2	1	2	0	(
at Alabama	18:47	2-4	2-3	1-1	0-2-2	0	7	2	1	1	(
RV/RV Miss. State	07:19	1-2	1-2	0-0	0-0-0	0	3	0	0	0	(
at Georgia	22:52	1-3	0-1	0-0	0-2-2	2	2	2	1	0	(
Texas A&M	32:10	2-6	2-5	0-0	0-2-2	1	6	1	1	0	(
at Auburn	20:06	1-2	1-2	0-0	0-0-0	2	3	0	3	0	(
Florida	15:54	0-2	0-1	0-0	0-0-0	1	0	0	1	0	(
at Mississippi State	16:38	0-3	0-3	0-0	0-2-2	3	0	2	0	0	(
South Carolina											
Ole Miss											
at LSU											

	CAREER HIGHS
POINTS:	7 (2x) last at Alabama, 01/28/24
FGM:	3 vs. Furman, 12/17/23
FGA:	7 vs. Furman, 12/17/23
FTM:	2 (4x) last vs. Arkansas, 01/04/24
FTA:	2 (7x) last vs. Arkansas, 01/04/24
3FGM:	2 (3x) last vs. Texas A&M, 02/11/24
3FGA:	5 vs. Texas A&M, 02/11/24
O-REBOUNDS:	1 vs. Furman, 12/17/23
D-REBOUNDS:	4 vs. Furman, 12/17/23
TOTAL REBOUNDS:	5 vs. Furman, 12/17/23
Assists:	6 vs. Tennessee Tech, 12/03/23
BLOCKS:	1 (4x) Last at South Carolina, 01/15/24
STEALS:	1 (7x) last at Alabama, 01/28/24
MINUTES:	34 vs. Tennessee Tech, 12/03/23

	SEASON HIGHS
Points:	7 (2x) last at Alabama, 01/28/24
FGM:	3 vs. Furman, 12/17/23
FGA:	7 vs. Furman, 12/17/23
FTM:	2 (2x) last vs. Arkansas, 01/04/24
FTA:	2 (4x) last vs. Arkansas, 01/04/24
3FGM:	2 (3x) last vs. Texas A&M, 02/11/24
3FGA:	5 vs. Texas A&M, 02/11/24
O-REBOUNDS:	1 vs. Furman, 12/17/23
D-REBOUNDS:	4 vs. Furman, 12/17/23
TOTAL REBOUNDS:	5 vs. Furman, 12/17/23
Assists:	6 vs. Tennessee Tech, 12/03/23
ВLOCKS:	1 (4x) Last at South Carolina, 01/15/24
Steals:	1 (6x) last at Alabama, 01/28/24
Minutes:	34 vs. Tennessee Tech, 12/03/23

				Field G	ioals	3-Point		F-Throws			Rebounds									Scoring	
SEASON	TEAM	GP-GS	MIN/AVG	FG-FGA	FG%	3FG-3FGA	3FG%	FT-FTA	FT%	OFF	DEF	тот	AVG	PF-FO	Α	то	BLK	STL	PTS	AVG	
2022-23	UK	13-0	54/4.1	1-6	.167	0-3	.000	4-4	1.000	0	2	2	0.2	4-0	4	4	0	1	6	0.5	
2023-24	UK	26-11	465/17.9	23-70	.329	14-49	.286	7-9	.778	1	25	26	1.0	27-0	32	18	4	6	67	2.6	
тот	AL	39-11	518/13.3	24-76	.316	14-52	.269	11-13	.846	1	27	28	0.7	31-0	36	22	4	7	73	1.9	



# **AJAE PETTY** #13 • FORWARD • 5R • 6-3

# BALTIMORE, MD. / BALTIMORE POLYTECHNIC INST. / LSU

# <u>2023-24 (SENIOR)</u>



X AjaePetty15

# EXTRA STATS ...

	23-24	Career
10+ Points	21	31
15+ Points	13	15
20+ Points	7	7
25+ Points	2	2
30+ Points	1	1
35+ Points		
40+ Points		
Made 3+ 3FG	i	
10+ Rebs	16	18
Double-dbls	15	17
3+ Assists	2	3
2+ Steals	13	18
Led UK in Pts	11	11
Led UK in Rel	os 25	36
Led UK in Ast	s 2	2
Led UK in Stle	5 10	12
Led UK in Blk	s 11	20

	Opponents	Min.	FG	3P	FT	O-D-T	PF	Pts	Α	то	Stl	Blk
	Kentucky State [EXH]	28:15	8-10	0-0	3-8	5-8-13	0	19	2	2	2	1
	ETSU	27:25	4-7	0-0	4-9	4-9-13	4	12	1	1	0	1
	USC Upstate	18:10	9-11	0-0	1-2	2-7-9	3	19	0	2	0	0
	Austin Peay	34:53	7-15	0-0	5-9	8-6-14	2	19	0	2	3	0
	at FGCU	34:40	7-8	0-0	1-5	4-9-13	3	15	1	2	1	2
	vs. 10/16 NC State	21:25	2-5	0-0	5-6	0-2-2	3	9	1	3	0	0
	vs. 3/4 Colorado	27:01	3-5	0-0	5-9	3-4-7	2	11	2	10	2	1
	vs. Cincinnati	25:41	0-4	0-0	4-4	3-4-7	3	4	0	4	0	0
	Boston College	24:54	8-12	0-0	1-1	4-4-8	3	17	0	2	0	1
	Tennessee Tech	35:42	13-20	0-0	7-13	3-12-15	3	33	1	1	1	3
	Minnesota	36:09	7-11	0-0	6-12	4-8-12	4	20	0	3	2	0
_	at 18/18 Louisville	31:37	8-12	0-0	2-2	1-9-10	4	18	1	4	2	1
er	Furman	26:00	7-12	0-0	2-3	3-6-9	1	16	3	3	2	1
31	Lipscomb	34:16	3-8	0-0	1-4	2-4-6	3	7	2	4	2	2
15	Samford	32:54	9-17	0-0	4-6	7-6-13	0	22	2	0	2	2
-	Arkansas	33:38	11-19	0-0	0-1	4-15-19	1	22	3	3	1	0
7	at Tennessee	37:05	7-14	0-0	0-3	6-8-14	3	14	0	2	2	0
2	RV/24 Vanderbilt	35:19	9-21	0-0	5-9	11-10-21	4	23	1	4	2	2
1	at 1/1 South Carolina	26:30	1-5	0-0	0-4	2-3-5	3	2	1	2	2	0
	Missouri	36:19	4-6	0-0	4-4	3-7-10	3	12	0	5	0	2
	at Arkansas	28:42	3-8	0-0	0-2	3-13-16	2	6	2	3	1	0
	at Alabama	25:58	1-4	0-0	0-2	4-3-7	3	2	0	1	1	0
	RV/RV Miss. State	33:50	4-11	0-0	3-6	7-3-10	3	11	1	3	1	2
18	at Georgia	30:49	9-17	0-0	7-10	2-3-5	4	25	1	3	2	1
17	Texas A&M	35:11	4-10	0-0	3-5	2-5-7	1	11	2	3	2	2
	at Auburn	31:11	6-14	0-0	1-5	9-4-13	2	13	0	7	2	1
3	Florida	33:19	3-6	0-0	4-8	3-8-11	2	10	1	2	0	0
18	at Mississippi State	34:05	7-14	0-0	6-8	4-8-12	1	20	1	2	1	0
11	South Carolina											
36	Ole Miss											
	at LSU											
2												

C	AREER HIGHS
POINTS:	33 vs. Tennessee Tech, 12/03/23
FGM:	13 vs. Tennessee Tech, 12/03/23
FGA:	21 vs. Vanderbilt, 01/11/24
FTM:	7 (2x) last at Georgia, 02/04/24
FTA:	13 vs. Tennessee Tech, 12/03/23
3FGM:	
3FGA:	
O-REBOUNDS:	11 vs. Vanderbilt, 01/11/24
D-REBOUNDS:	15 vs. Arkansas, 01/04/24
TOTAL REBOUNDS:	21 vs. Vanderbilt, 01/11/24
Assists:	3 (3x) last vs. Arkansas, 01/04/24
BLOCKS:	3 (3x) last vs. Tennessee Tech, 12/03/23
STEALS:	4 AT TEXAS A&M, 02/23/23
MINUTES:	37 at Tennessee, 01/07/24

	SEASON HIGHS
POINTS:	33 vs. Tennessee Tech, 12/03/23
FGM:	13 vs. Tennessee Tech, 12/03/23
FGA:	21 vs. Vanderbilt, 01/11/24
FTM:	7 (2x) last at Georgia, 02/04/24
FTA:	13 vs. Tennessee Tech, 12/03/23
3FGM:	
3FGA:	
O-REBOUNDS:	11 vs. Vanderbilt, 01/11/24
D-REBOUNDS:	15 vs. Arkansas, 01/04/24
TOTAL REBOUNDS:	21 vs. Vanderbilt, 01/11/24
Assists:	3 (2x) last vs. Arkansas, 01/04/24
BLOCKS:	3 vs. Tennessee Tech, 12/03/23
STEALS:	3 vs. Austin Peay, 11/14/23
MINUTES:	37 AT TENNESSEE, 01/07/24

				Field G	oals	3-Poi	3-Point		F-Throws		Rebounds								Sco	ring
SEASO	N TEA	1 GP-GS	MIN/AVG	FG-FGA	FG%	3FG-3FGA	3FG%	FT-FTA	FT%	OFF	DEF	тот	AVG	PF-FO	Α	то	BLK	STL	PTS	AVG
2020-2	1 LSU	19-0	96/5.1	8-17	.471	0-0	.000	1-3	.333	8	10	18	0.9	11-0	1	7	2	0	17	0.9
2021-2	2 LSU	12-0	68/5.6	9-16	.563	0-0	.000	11-21	.524	8	21	29	2.4	6-0	1	4	4	2	29	2.4
2022-2	3 UK	29-0	439/15.1	71-130	.546	0-0	.000	24-54	.444	50	87	137	4.7	56-0	18	54	21	20	166	5.7
2023-2	4 UK	27-27	833/30.8	156-296	.527	0-0	.000	81-152	.533	108	180	288	10.7	70-0	27	81	24	34	393	14.6
TOTAL	FOR U	< 56-27	1271/22.7	227-426	.533	0-0	.000	105-206	.510	158	267	425	7.6	126-0	45	135	45	54	559	10.0
то	TAL	87-27	1435/16.5	244-459	.532	0-0	.000	117-230	.509	174	298	472	5.4	143-0	47	146	51	56	605	7.0



# **AMIYA JENKINS** #20 • GUARD • 50 • 5-10

# **LEXINGTON, KY. / ANDERSON COUNTY HS**

# 2023-24 (SOPHOMORE)



Amiy\_aaa

# EXTRA STATS ...

	23-24	Career	
10+ Points	6	6	
15+ Points	3	3	
20+ Points	1	1	
25+ Points			
30+ Points			
35+ Points			
40+ Points			
Made 3+ 3FG	i 1	1	
10+ Rebs			
Double-dbls			
3+ Assists		2	
2+ Steals	3	5	
Led UK in Pts	1	1	
Led UK in Rel	bs 1	1	
Led UK in Ast	S		
Led UK in Stle	5 2	3	
Led UK in Blk	s 1	1	

	<u>2023-24 (30PR</u>	UMURE	J									
	Opponents	Min.	FG	3P	FT	O-D-T	PF	Pts	Α	то	Stl	Blk
	Kentucky State [EXH]	12:20	3-4	0-0	1-2	2-2-4	0	7	2	3	1	0
	ETSU	34:29	5-7	0-2	6-10	1-3-4	4	16	0	1	1	0
	USC Upstate	18:50	2-5	0-0	1-3	2-2-4	1	5	0	2	2	0
	Austin Peay	25:26	4-10	0-2	0-0	2-3-5	5	8	1	2	1	0
	at FGCU	35:58	7-17	1-4	3-4	1-5-6	0	18	1	3	1	0
	vs. 10/16 NC State	28:42	2-8	1-1	3-5	4-2-6	0	8	1	1	0	0
	vs. 3/4 Colorado	20:20	2-5	0-0	1-1	1-2-3	3	5	1	1	0	0
	vs. Cincinnati	22:07	0-1	0-1	0-0	0-2-2	1	0	1	1	0	0
	Boston College				D	NP (shoulde	r)					
	Tennessee Tech				D	NP (shoulde	r)					
	Minnesota				D	NP (shoulde	r)					
	at 18/18 Louisville				D	NP (shoulde	r)					
r	Furman				D	NP (shoulde	r)					
6	Lipscomb	27:51	9-11	2-3	0-0	1-3-4	3	20	0	2	0	1
3	Samford	21:02	2-4	0-0	2-2	1-3-4	2	6	0	3	1	0
-	Arkansas	27:40	4-10	0-1	0-0	0-3-3	3	8	0	1	1	1
1	at Tennessee	05:52	0-2	0-0	0-0	0-1-1	0	0	0	3	1	0
	RV/24 Vanderbilt	19:25	2-4	0-0	1-3	0-1-1	1	5	1	2	0	0
	at 1/1 South Carolina	15:36	0-0	0-0	0-0	0-3-3	4	0	1	2	2	1
	Missouri	08:15	1-5	0-0	0-0	0-1-1	0	2	1	0	0	0
	at Arkansas	24:32	4-9	1-2	2-2	3-2-5	1	11	0	3	0	0
	at Alabama	20:32	5-12	3-4	0-2	1-3-4	3	13	0	4	0	0
1	RV/RV Miss. State	22:46	3-8	0-1	0-0	1-1-2	1	6	0	1	0	1
	at Georgia	07:31	1-1	0-0	0-0	0-0-0	1	2	1	1	0	0
	Texas A&M				DNP	(coaches de	cision)					
_	at Auburn	16:21	3-6	0-1	2-2	0-2-2	2	8	0	0	0	0
2	Florida	26:08	3-10	0-1	4-5	0-7-7	4	10	1	0	0	0
5	at Mississippi State	20:14	2-8	0-0	2-2	0-3-3	0	6	0	2	2	0
1	South Carolina											
1	Ole Miss											
-	at LSU											

CAREER HIGHS	
20 vs. Lipscoi	v

POINTS:	20 vs. Lipscomb, 12/21/23_
FGM:	9 vs. Lipscomb, 12/21/23_
FGA:	17 AT FGCU, 11/19/23
FTM:	6 vs. East Tennessee State, 11/07/23
FTA:	10 vs. East Tennessee State, 11/07/23
3FGM:	3 at Alabama, 01/28/24
3FGA:	4 (2x) last at Alabama, 01/28/24
O-REBOUNDS:	4 vs. NC State, 11/23/23
D-REBOUNDS:	7 vs. Florida, 02/18/24
TOTAL REBOUNDS:	8 at Vanderbilt, 02/19/23
Assists:	3 (2x) LAST VS. FLORIDA, 03/01/23
BLOCKS:	1 (6x) last vs. Mississippi State, 02/01/24
STEALS:	2 (5x) last at Mississippi State, 02/22/24
MINUTES:	36 AT FGCU, 11/19/23

	SEASON HIGHS
POINTS:	20 vs. Lipscomb, 12/21/23
FGM:	9 vs. Lipscomb, 12/21/23
FGA:	17 AT FGCU, 11/19/23
FTM:	6 vs. East Tennessee State, 11/07/23
FTA:	10 vs. East Tennessee State, 11/07/23
3FGM:	3 at Alabama, 01/28/24
3FGA:	4 (2x) last at Alabama, 01/28/24
O-REBOUNDS:	4 vs. NC State, 11/23/23
D-REBOUNDS:	7 vs. Florida, 02/18/24
TOTAL REBOUNDS:	7 vs. Florida, 02/18/24
Assists:	1 (10x) last vs. Florida, 02/18/24
BLOCKS:	1 (4x) last vs. Mississippi State, 02/01/24
STEALS:	2 (3x) last at Mississippi State, 02/22/24
MINUTES:	36 AT FGCU, 11/19/23

				Field G	ioals	3-Point		F-Throws		Rebounds									Sco	ring
SEASON	TEAM	GP-GS	MIN/AVG	FG-FGA	FG%	3FG-3FGA	3FG%	FT-FTA	FT%	OFF	DEF	тот	AVG	PF-FO	Α	то	BLK	STL	PTS	AVG
2022-23	UK	26-0	231/8.9	30-81	.370	3-18	.167	21-31	.677	12	22	34	1.3	24-0	9	31	1	8	84	3.2
2023-24	UK	21-12	450/21.4	61-143	.427	8-23	.348	27-41	.659	18	52	70	3.3	39-1	10	35	4	12	157	7.5
TOTAL 47		47-12	681/14.5	91-224	.406	11-41	.268	48-72	.667	30	74	104	2.2	63-1	19	66	5	20	241	5.1



O nyahh.levv

nyahlev02

EXTRA STATS.

 $\mathbb{X}$ 

10+ Points 15+ Points 20+ Points 25+ Points 30+ Points 35+ Points 40+ Points Made 3+ 3FG 10+ Rebs Double-dbls 3+ Assists 2+ Steals Led UK in Pts Led UK in Rebs Led UK in Asts Led UK in Stls Led UK in Blks

# **NYAH LEVERETTER** #21 · FORWARD · SR · 6-2

# BLYTHEWOOD, S.C. / WESTWOOD HS

# 2023-24 (SENIOR)

	<u>2023-24 (32NI)</u>	JKJ										
	Opponents	Min.	FG	3P	FT	O-D-T	PF	Pts	Α	то	Stl	Blk
	Kentucky State [EXH]	]			DNF	P (ACL recover	ry)					
	ETSU				DNF	o (ACL recover	ry)					
F. 88 62	USC Upstate				DNF	o (ACL recover	ry)					
	Austin Peay				DNF	o (ACL recover	ry)					
h.levv	at FGCU				DNF	o (ACL recover	ry)					
II.IEVV	vs. 10/16 NC State				DNF	o (ACL recover	ry)					
	vs. 3/4 Colorado				DNF	o (ACL recover	ry)					
lev02	vs. Cincinnati				DNF	o (ACL recover	ry)					
	Boston College				DNF	o (ACL recover	ry)					
	Tennessee Tech				DNF	o (ACL recover	ry)					
STATS	Minnesota				DNF	o (ACL recover	ry)					
	at 18/18 Louisville				DNF	o (ACL recover	ry)					
23-24 Career	Furman				DNF	o (ACL recover	ry)					
	Lipscomb				DNF	o (ACL recover	ry)					
	Samford				DNF	P (ACL recover	ry)					
	Arkansas				DNF	o (ACL recover	ry)					
	at Tennessee				DNF	P (ACL recover	ry)					
	RV/24 Vanderbilt				DNF	P (ACL recover	ry)					
	at 1/1 South Carolina	a			DNF	P (ACL recover	ry)					
	Missouri				DNF	P (ACL recover	ry)					
	at Arkansas					P (ACL recover						
-	at Alabama					P (ACL recover						
G	RV/RV Miss. State					P (ACL recover						
1	at Georgia					P (ACL recover						
	Texas A&M					P (ACL recover						
1	at Auburn					P (ACL recover						
1	Florida					P (ACL recover						
2	at Mississippi State				DNF	P (ACL recover	ry)					
S	South Carolina											
ebs 7	Ole Miss											
sts	at LSU											
31.3												

	CAREER HIGHS
POINTS:	8 (3x) last vs. Missouri, 01/29/23
FGM:	3 (5x) last last vs. Missouri, 01/29/23
FGA:	8 vs. Wofford, 12/19/20
FTM:	4 (2x) last vs. Alabama, 02/09/23
FTA:	6 vs. Arkansas, 01/01/23
3FGM:	
3FGA:	
O-REBOUNDS:	7 vs. Wofford, 12/19/20
D-REBOUNDS:	6 (2x) last vs. Georgia, 02/16/23
TOTAL REBOUNDS:	11 vs. Auburn, 01/26/23
ASSISTS:	3 vs. Georgia, 02/16/23
BLOCKS:	6 at Vanderbilt, 01/27/22
STEALS:	3 at Alabama, 02/13/22
MINUTES:	38 vs. Georgia, 02/16/23

8

SEASON HIGHS	
POINTS:	
FGM:	
FGA:	
FTM:	
FTA:	
3FGM:	
3FGA:	
O-REBOUNDS:	
D-REBOUNDS:	
TOTAL REBOUNDS:	
Assists:	
BLOCKS:	
STEALS:	
MINUTES:	

				Field Goals		3-Point		F-Throws		Rebounds									Sco	ring
SEASON	TEAM	GP-GS	MIN/AVG	FG-FGA	FG%	3FG-3FGA	3FG%	FT-FTA	FT%	OFF	DEF	тот	AVG	PF-FO	Α	то	BLK	STL	PTS	AVG
2020-21	UK	14-0	94/6.7	5-14	.357	0-0	.000	4-9	.444	14	12	26	1.9	14-0	1	5	3	0	14	1.0
2021-22	UK	25-11	444/17.7	16-32	.500	0-0	.000	23-33	.697	23	42	65	2.6	51-0	10	25	17	8	55	2.2
2022-23	UK	26-21	517/19.9	20-57	.351	0-0	.000	26-37	.703	51	51	102	3.9	59-1	6	35	15	10	66	2.5
тот	AL	65-32	1055/16.2	41-103	.398	0-0	.000	53-79	.671	88	105	193	3.0	124-1	17	65	35	18	135	2.1



# **MADDIE SCHERR** #22 • GUARD • SR • 5-10

# FLORENCE, KY. / RYLE HS / OREGON

FG

3P

FT

O-D-T

PF

Pts

Α

то

Stl

Blk

1 0 1

0 1 2

2

## 2023-24 (SENIOR)

Opponents Min.

		Kentucky State [EXH]	27:43	1-6	1-2	4-4	0-1-1	0	7	5	1	2
		ETSU	32:33	5-14	0-4	4-4	3-2-5	5	14	3	1	1
		USC Upstate	28:15	3-11	1-5	5-5	1-5-6	1	12	6	0	3
		Austin Peay					DNP (ankle)					
err		at FGCU					DNP (ankle)					
en		vs. 10/16 NC State	21:18	2-10	1-4	2-2	1-0-1	2	7	1	2	2
		vs. 3/4 Colorado	28:38	3-9	0-3	7-8	0-1-1	3	13	3	2	0
ner	r	vs. Cincinnati	36:14	8-19	5-12	4-5	1-2-3	2	25	1	5	0
		Boston College	22:12	4-9	1-3	4-6	1-1-2	2	13	3	1	0
		Tennessee Tech				DNP	(concussion	protocol)				
TS		Minnesota				DNP	(concussion	protocol)				
		at 18/18 Louisville	38:11	8-15	4-7	2-5	0-5-5	4	22	2	2	3
C	areer	Furman	30:00	5-12	3-7	0-0	1-4-5	2	13	8	5	5
;	39	Lipscomb	38:05	7-16	2-5	9-13	1-4-5	3	25	7	4	3
	16	Samford	37:27	4-12	1-3	5-6	2-6-8	2	14	5	1	1
	7	Arkansas	29:14	0-0	0-0	3-4	3-2-5	5	3	3	6	1
		at Tennessee	34:35	5-15	1-5	2-2	1-3-4	5	13	5	1	0
	4	RV/24 Vanderbilt	40:00	6-16	2-6	6-6	1-0-1	1	20	3	3	2
		at 1/1 South Carolina	34:38	3-19	1-6	2-2	4-0-4	1	9	2	5	2
		Missouri	36:54	5-12	3-7	6-8	1-8-9	5	19	6	2	2
		at Arkansas	26:43	1-10	0-2	0-0	2-5-7	5	2	1	5	0
		at Alabama	36:52	5-18	0-6	1-2	4-5-9	2	11	6	2	3
	10	RV/RV Miss. State	43:17	7-17	3-8	2-2	4-4-8	2	19	5	5	3
	1	at Georgia	39:02	1-6	1-4	1-2	1-3-4	2	4	4	5	1
		Texas A&M	39:46	3-11	2-5	2-2	2-3-5	2	10	1	2	2
	60	at Auburn	33:47	4-14	0-3	3-4	1-6-7	4	11	1	2	2
)	60	Florida	27:32	4-8	2-3	4-4	1-2-3	5	14	1	3	1
	53	at Mississippi State	37:25	4-14	1-7	2-2	3-3-6	4	11	7	4	2
Ļ	8	South Carolina										
	6	Ole Miss										

0	maddiesche
X	maddlesche

# EXTRA STATS ...

			<u>ut 10/1</u>
	23-24	Career	<u>Furman</u>
10+ Points	18	39	<u>Lipscom</u>
15+ Points	6	16	Samfor
20+ Points	4	7	Arkansa
25+ Points	2	4	<u>at Tenn</u> RV/24 ∖
30+ Points			at 1/1 S
35+ Points			Missou
40+ Points			at Arka
			<u>at Alaba</u>
Made 3+ 3FG	i 5	10	<u>RV/RV ľ</u>
10+ Rebs		1	<u>at Geor</u>
Double-dbls			<u>Texas A</u>
3+ Assists	15	60	at Aubu
			Florida
2+ Steals	13	53	at Miss
Led UK in Pts	4	8	<u>South C</u>
Led UK in Rel	os 1	6	Ole Mis
Led UK in Ast	s 13	31	at LSU
Led UK in Stle	5 12	22	
Led UK in Blk	s 9	20	
L			

	CAREER HIGHS
POINTS:	27 vs. Tennessee, 02/26/23
FGM:	10 (2x) last vs. Tennessee, 02/26/23
FGA:	21 vs. Tennessee, 02/26/23
FTM:	9 vs. Lipscomb, 12/21/23
FTA:	13 vs. Lipscomb, 12/21/23
3FGM:	5 (2x) last vs. Cincinnati, 11/25/23
3FGA:	12 vs. Cincinnati, 11/25/23
O-REBOUNDS:	4 (6x) last vs. Mississippi State, 02/01/24
D-REBOUNDS:	8 vs. Missouri, 01/21/24
Total Rebounds:	10 vs. Arkansas, 01/01/23
Assists:	11 vs. Dayton, 11/23/22
BLOCKS:	6 vs. Alabama, 02/03/23
STEALS:	6 vs. Carroll (MT), 01/02/22
Minutes:	43 vs. Mississippi State, 02/01/24

	SEASON HIGHS
POINTS:	25 (2x) last vs. Lipscomb, 12/21/23
FGM:	8 (2x) last at Louisville, 12/10/23
FGA:	19 (2x) last at South Carolina, 01/15/24
FTM:	9 vs. Lipscomb, 12/21/23
FTA:	13 vs. Lipscomb, 12/21/23
3FGM:	5 vs. Cincinnati, 11/25/23
3FGA:	12 vs. Cincinnati, 11/25/23
O-REBOUNDS:	4 (3x) last vs. Mississippi State, 02/01/24
D-REBOUNDS:	8 vs. Missouri, 01/21/24
TOTAL REBOUNDS:	9 (2x) last at Alabama, 01/28/24
Assists:	8 vs. Furman, 12/17/23
BLOCKS:	2 (5x) last at Auburn, 01/17/24
STEALS:	5 vs. Furman, 12/17/23
MINUTES:	43 vs. Mississippi State, 02/01/24

				Field Goals		3-Point		F-Throws		Rebounds							Scoring			
SEASON	TEAM	GP-GS	MIN/AVG	FG-FGA	FG%	3FG-3FGA	3FG%	FT-FTA	FT%	OFF	DEF	тот	AVG	PF-FO	Α	то	BLK	STL	PTS	AVG
2020-21	Oregon	22-4	336/15.3	17-59	.288	6-19	.316	11-14	.786	16	25	41	1.9	31-0	36	27	2	25	51	2.3
2021-22	Oregon	31-28	848/27.4	55-160	.344	22-67	.328	15-19	.789	33	82	115	3.7	68-3	102	54	10	46	147	4.7
2022-23	UK	29-29	920/31.7	110-286	.385	37-110	.336	80-87	.920	42	105	147	5.1	77-4	125	77	32	62	337	11.6
2023-24	UK	23-23	773/33.6	97-287	.338	34-115	.296	76-94	.809	39	74	113	4.9	69-6	84	68	17	39	304	13.2
TOTAL I	FOR UK	52-52	1693/32.6	207-573	.361	71-225	.316	156-181	.862	81	179	260	5.0	146-10	209	145	49	101	641	12.3
TOTAL		105-84	2877/27.4	279-792	.352	99-311	.318	182-214	.850	130	286	416	4.0	245-13	347	226	61	172	839	8.0



# EMMA KING #34 • GUARD • GR • 5-10

# **STANFORD, KY. / LINCOLN COUNTY HS**

# 2023-24 (GRADUATE)



Emma\_King34

# EXTRA STATS ....

	22.24	<b>6</b>	<u> </u>
	23-24	Career	E
10+ Points	2	3	L
15+ Points			<u>F</u> <u>L</u> <u>S</u> <u>A</u>
20+ Points			<u> </u>
25+ Points			
30+ Points			<u>F</u> 2
35+ Points			N
40+ Points			<u>a</u>
Made 3+ 3FG	ì		<u>a</u> F
10+ Rebs			<u>a</u>
Double-dbls			
3+ Assists	2	7	<u>e</u> F
2+ Steals	4	5	à
Led UK in Pts			<u>s</u>
Led UK in Rel	bs 1	1	
Led UK in Ast	s 1	2	2
Led UK in Stl	s 5	6	
Led UK in Blk	s 2	6	

	Opponents	Min.	FG	3P	FT	O-D-T	PF	Pts	Α	то	Stl	Blk
	Kentucky State [EXH]	21:40	4-7	0-2	4-4	1-2-3	1	12	2	1	1	2
	ETSU	09:25	1-3	0-0	0-0	1-1-2	0	2	0	0	0	0
	USC Upstate	16:50	1-5	0-3	0-0	0-1-1	0	2	1	0	0	0
	Austin Peay	26:11	1-5	1-3	0-0	2-1-3	1	3	1	1	0	0
	at FGCU	31:30	0-5	0-4	2-2	1-3-4	2	2	0	1	0	0
	vs. 10/16 NC State	21:14	3-5	2-4	0-0	2-4-6	1	8	1	2	0	0
	vs. 3/4 Colorado	16:10	0-1	0-1	0-0	1-1-2	0	0	1	0	1	0
	vs. Cincinnati	18:29	1-5	0-3	0-0	2-2-4	3	2	1	2	1	0
	Boston College	37:14	4-10	1-3	0-1	1-6-7	3	9	3	4	0	1
	Tennessee Tech	37:23	3-7	0-1	8-8	3-4-7	2	14	2	5	0	3
	Minnesota	38:54	2-6	1-2	0-0	1-1-2	2	5	1	3	0	1
	at 18/18 Louisville	29:23	2-3	1-2	0-0	0-0-0	4	5	6	1	0	0
er	Furman	24:11	4-9	0-2	0-2	3-2-5	1	8	1	2	2	0
3	Lipscomb	13:58	0-0	0-0	0-0	0-1-1	1	0	2	1	0	0
	Samford	22:36	3-7	0-0	0-0	0-2-2	2	6	0	0	3	1
	Arkansas	16:56	3-5	0-0	4-6	0-3-3	3	10	2	3	2	0
	at Tennessee	25:22	1-7	0-4	2-2	2-2-4	3	4	1	1	2	0
	RV/24 Vanderbilt	21:30	2-5	0-1	0-0	1-1-2	1	4	1	0	1	0
	at 1/1 South Carolina	21:41	2-5	0-1	0-0	1-1-2	2	4	0	2	1	0
	Missouri	12:53	2-4	1-2	0-0	1-1-2	3	5	0	1	1	0
	at Arkansas	26:24	2-4	1-2	2-4	1-2-3	1	7	0	1	1	0
	at Alabama	09:06	1-2	0-1	0-0	0-0-0	3	2	1	0	0	0
	RV/RV Miss. State	12:45	0-2	0-2	0-0	0-1-1	0	0	1	1	0	0
	at Georgia	19:16	1-4	0-1	0-0	0-1-1	3	2	0	1	0	0
	Texas A&M	21:03	2-6	1-4	0-0	1-2-3	1	5	2	1	1	0
_	at Auburn	06:59	1-1	0-0	0-0	0-2-2	0	2	0	0	0	0
7	Florida	11:20	2-3	1-1	0-0	0-2-2	3	5	1	2	0	0
5	at Mississippi State	13:52	1-2	0-1	0-0	0-2-2	2	2	0	0	0	0
	South Carolina											
1	Ole Miss											
	at LSU											
2												

	CAREER HIGHS
POINTS:	14 vs. Tennessee Tech, 12/03/23
FGM:	5 vs. Auburn, 01/25/22
FGA:	13 vs. Auburn, 01/25/22
FTM:	8 vs. Tennessee Tech, 12/03/23
FTA:	8 vs. Tennessee Tech, 12/03/23
<u>3FGM:</u>	2 (2x) LAST VS. NC STATE, 11/23/23
<u>3FGA:</u>	8 at Vanderbilt, 01/27/22
O-REBOUNDS:	3 (2x) LAST VS. FURMAN, 12/17/23
D-REBOUNDS:	6 vs. Boston College, 11/30/23
TOTAL REBOUNDS:	7 (2x) LAST VS. TENNESSEE TECH, 12/03/23
Assists:	6 AT LOUISVILLE, 12/10/23
BLOCKS:	3 vs. Tennessee Tech, 12/03/23
STEALS:	3 vs. Samford, 12/31/23
Minutes:	39 vs. Minnesota, 12/06/23

	SEASON HIGHS
POINTS:	14 vs. Tennessee Tech, 12/03/23
FGM:	4 (2x) Last vs. Furman, 12/17/23
FGA:	10 vs. Boston College, 11/30/23
FTM:	8 vs. Tennessee Tech, 12/03/23
FTA:	8 vs. Tennessee Tech, 12/03/23
3FGM:	2 vs. NC State, 11/23/23
3FGA:	4 (4x) last vs. Texas A&M, 02/11/24
O-REBOUNDS:	3 (2x) Last vs. Furman, 12/17/23
D-REBOUNDS:	6 vs. Boston College, 11/30/23
Total Rebounds:	7 (2x) LAST VS. TENNESSEE TECH, 12/03/23
Assists:	6 AT LOUISVILLE, 12/10/23
BLOCKS:	3 vs. Tennessee Tech, 12/03/23
STEALS:	3 vs. Samford, 12/31/23
MINUTES:	39 vs. Minnesota, 12/06/23

				Field Goals		3-Point		F-Throws		Rebounds									Scor	ring
SEASON	TEAM	GP-GS	MIN/AVG	FG-FGA	FG%	3FG-3FGA	3FG%	FT-FTA	FT%	OFF	DEF	тот	AVG	PF-FO	Α	то	BLK	STL	PTS	AVG
2019-20	UK	15-0	105/7.0	7-31	.226	4-19	.211	3-5	.600	0	3	3	0.2	11-0	6	4	0	2	21	1.4
2020-21	UK	5-2	44/8.8	0-12	.000	0-4	.000	2-2	1.000	0	5	5	1.0	5-0	5	4	0	2	2	0.4
2021-22	UK	26-2	359/13.8	26-78	.333	3-32	.094	3-5	.600	6	26	32	1.2	23-0	31	29	8	9	58	2.2
2022-23	UK	24-2	204/8.5	12-43	.279	3-21	.143	3-4	.750	0	12	12	0.5	14-0	14	16	5	5	30	1.3
2023-24	UK	27-20	563/20.8	45-121	.372	10-48	.208	18-25	.720	24	49	73	2.7	47-0	29	35	6	16	118	4.4
TOTAL 97-2		97-26	1274/13.1	90-285	.316	20-124	.161	29-41	.707	30	95	125	1.3	100-0	85	88	19	34	229	2.4



janaewalkerr\_

janaewalkerr\_

EXTRA STATS .

3

3

O)

 $\mathbb{X}$ 

10+ Points 15+ Points 20+ Points 25+ Points 30+ Points 35+ Points 40+ Points Made 3+ 3FG 10+ Rebs Double-dbls 3+ Assists 2+ Steals Led UK in Pts Led UK in Rebs Led UK in Asts Led UK in Stls Led UK in Blks

# **JANAE WALKER** #44 • FORWARD • FR • 6-3

# **TYRONE, GA. / SANDY CREEK HS**

## 2023-24 (FRESHMAN)

	Opponents	Min.	FG	3P	FT	O-D-T	PF	Pts	Α	то	Stl	Blk
	Kentucky State [EXH]	09:02	0-0	0-0	1-4	0-2-2	0	1	0	0	0	0
	ETSU					DNP						
	USC Upstate	05:21	1-1	0-0	0-0	1-2-3	0	2	0	1	0	1
	Austin Peay					DNP						
	at FGCU					DNP						
walkerr_	vs. 10/16 NC State	17:16	0-1	0-0	0-0	2-2-4	2	0	0	1	0	2
	vs. 3/4 Colorado	12:59	0-1	0-0	0-0	0-0-0	3	0	0	0	0	0
walkerr	vs. Cincinnati	02:41	0-0	0-0	0-0	0-1-1	0	0	0	0	0	0
	Boston College					DNP						
	Tennessee Tech	02:25	0-0	0-0	0-0	0-0-0	0	0	0	0	0	0
STATS	Minnesota	03:51	0-1	0-0	1-2	1-2-3	0	1	0	0	0	0
	at 18/18 Louisville	08:21	3-4	0-0	0-0	0-1-1	0	6	0	0	0	0
23-24 Career	Furman	14:00	2-2	0-0	0-0	0-2-2	2	4	0	2	0	1
	Lipscomb	05:33	0-0	0-0	0-0	0-0-0	2	0	0	0	0	0
	Samford	07:06	0-0	0-0	0-2	0-0-0	1	0	0	0	0	0
	Arkansas	01:46	0-0	0-0	0-0	0-0-0	1	0	0	1	1	0
	at Tennessee	02:55	0-1	0-0	0-0	1-2-3	0	0	0	0	0	0
	RV/24 Vanderbilt	04:41	0-2	0-0	0-0	1-0-1	1	0	1	0	0	0
	at 1/1 South Carolina	13:30	0-2	0-0	0-0	1-1-2	2	0	0	2	0	0
	Missouri	02:36	0-0	0-0	1-2	0-0-0	0	1	0	0	0	1
	at Arkansas	08:23	1-1	0-0	0-2	1-1-2	1	2	0	2	0	0
	at Alabama	11:39	0-2	0-0	0-0	0-1-1	4	0	0	1	0	0
G	RV/RV Miss. State	11:11	0-1	0-0	0-0	0-0-0	1	0	0	0	0	0
	at Georgia	09:11	0-2	0-0	0-0	1-1-2	2	0	0	0	0	0
	Texas A&M	04:49	0-0	0-0	0-0	0-0-0	0	0	0	0	0	0
	at Auburn	10:57	1-4	0-0	0-0	3-1-4	1	2	0	1	1	1
	Florida	06:35	1-1	0-0	0-0	0-2-2	1	2	0	1	0	0
	at Mississippi State	05:55	0-0	0-0	0-0	1-0-1	1	0	0	0	0	0
S	South Carolina											
bs	Ole Miss											
	at LSU											
its												

C	AREER HIGHS		SEASON HIGHS
POINTS:	6 AT LOUISVILLE, 12/10/23	POINTS:	6 AT LOUISVILLE, 12/10/23
FGM:	3 AT LOUISVILLE, 12/10/23	FGM:	3 AT LOUISVILLE, 12/10/23
FGA:	4 (2x) last at Auburn, 01/15/24	FGA:	4 (2x) last at Auburn, 01/15/24
FTM:	1 (2x) last vs. Missouri, 01/21/24	FTM:	1 (2x) last vs. Missouri, 01/21/24
FTA:	2 (4x) last at Arkansas, 01/25/24	FTA:	2 (4x) last at Arkansas, 01/25/24
3FGM:		3FGM:	
3FGA:		3FGA:	
O-REBOUNDS:	3 AT AUBURN, 01/15/24	O-REBOUNDS:	3 at Auburn, 01/15/24
D-REBOUNDS:	2 (6x) last vs. Florida, 02/18/24	D-REBOUNDS:	2 (6x) last vs. Florida, 02/18/24
Total Rebounds:	4 (2x) last at Auburn, 01/15/24	TOTAL REBOUNDS:	4 (2x) last at Auburn, 01/15/24
Assists:	1 vs. Vanderbilt, 01/11/24	Assists:	1 vs. Vanderbilt, 01/11/24
BLOCKS:	2 vs. NC State, 11/23/23	BLOCKS:	2 vs. NC State, 11/23/23
STEALS:	1 (2x) last at Auburn, 01/15/24	STEALS:	1 (2x) last at Auburn, 01/15/24
MINUTES:	17 vs. NC State, 11/23/23	MINUTES:	17 vs. NC State, 11/23/23

		Field Goals		3-Poir	3-Point		F-Throws		Rebounds								Scoring			
SEASON	TEAM	GP-GS	MIN/AVG	FG-FGA	FG%	3FG-3FGA	3FG%	FT-FTA	FT%	OFF	DEF	тот	AVG	PF-FO	Α	то	BLK	STL	PTS	AVG
2023-24	UK	23-1	174/7.6	9-26	.346	0-0	.000	2-8	.250	13	19	32	1.4	25-0	1	12	6	2	20	0.9
тот	4L	23-1	174/7.6	9-26	.346	0-0	.000	2-8	.250	13	19	32	1.4	25-0	1	12	6	2	20	0.9