K F. INTUCA 3 KENTUCKY Kentucky Wildcats vs. Florida Gators Sunday, Feb. 18 at Noon ET Rupp Arena at Central Bank Center (20,500) in Lexington, Ky. WOMEN'S BASKETBALL UK Athletics Communication and Public Relations · (859) 396-0368 · UKathletics.com Cami Moore · (859) 396-0368 · camiranmoore@uky.edu TV - SEC Network Radio - UK Sports Network Live Stats Tickets (home games) **Follow the Wildcats** 630 AM WLAP (Lexington) **PBP: Roy Philpott** kentucky.statbroadcast.com UKathletics.com/tickets X: @KentuckyWBB Analyst: Aja Ellison **PBP: Darren Headrick** Instagram: @KentuckyWBB Facebook: /KentuckyWBB Record: 9-16, 2-9 SEC 2023-24 KENTUCKY SCHEDULE Home: 9-5 | Away: 0-8 | Neutral: 0-3 Rupp: 5-4 | Transylvania: 4-0 | Georgetown: 0-1 November W, 88-71 KENTUCKY STATE [EXH] Ranking: NR (AP) / NR (Coaches) ETSU W, 74-66 SECN+ Last Game: def. by Auburn (A), 78-50 **USC UPSTATE** SECN+ W, 82-54 Head Coach: Kyra Elzy (Tennessee, '99/'01) AUSTIN PEAY SECN+ L, 68-63 Overall: 58-56 (.508) (Fourth Season) at Florida Gulf Coast ESPN+ L. 59-48 R at UK: 58-56 (.508) (Fourth Season) vs. 10/16 NC State^ ESPN+ L, 84-55 vs. 3/4 Colorado^ L, 96-53 ESPN+ vs. Cincinnati^ ESPN+ L, 65-41 Record: 13-10, 4-7 SEC Home: 7-4 | Away: 3-6 | Neutral: 3-0 **BOSTON COLLEGE%** SECN W, 83-81 Ranking: NR (AP) / NR (Coaches) Last Game: def. by Ole Miss (H), 77-66 (OT) December **TENNESSEE TECH** SECN+ W, 73-67 Head Coach: Kelly Rae Finley (Colorado State, '08) **MINNESOTA** SECN+ L, 76-57 Overall: 53-36 (.595) (Third Season) at 18/18 Louisville ACCN L, 73-61 at UF: 53-36 (.595) (Third Season) **FURMAN** SECN+ W, 75-45 LIPSCOMB W, 87-80 SECN+ **QUICK FACTS** SAMFORD SECN+ W, 72-59 Promotional(s) / Game Themes: Alumni Day: The University of Kentucky women's basketball program will celebrate 50 years of varsity status all-game-long when it recognizes more **ARKANSAS*** SECN+ W, 73-63 than 90 alumni from all decades with on-court appearances and intentionally at Tennessee* SECN L, 87-69 crafted video elements. The University of Kentucky women's basketball program is in its 50th season in 2023-**RV/24 VANDERBILT*** SECN+ L, 95-73 L, 98-36 24, holding a 903-604 (.599) overall record. at 1/1 South Carolina* SECN The program reached 900 program wins with its triumph over Lipscomb, 87-**MISSOURI*** SECN+ W, 76-71 80. on Dec. 21. at Arkansas* SECN+ L, 88-61 Ajae Petty, a senior forward, who is leading UK in both scoring (14.5) and rebounding at Alabama* SECN L, 91-74 (10.6), is now in the league's top three overall this season in: Second in rebounds (265) and 11th in the nation Second in offensive rebounds (4.0) and 16th in the nation February Second in FT attempts (136) and 32nd in the nation **RV/RV MISSISSIPPI ST.*** L, 77-74 (OT) SECN+ Third in FG% (52.9) and 50th in the nation at Georgia* SECN L, 72-65 Third in rebounds per game (10.6) and 17th in the nation **TEXAS A&M*** SECN L, 61-44 Third in double-doubles (13) and 16th in the nation Eniya Russell, a senior guard from Baltimore, Maryland, found her groove in the at Auburn* SECN L, 78-50 middle of SEC action, averaging 16.5 points per game through a four-game stretch (vs. **FLORIDA*** SECN NOON Missouri on Jan. 21 - vs. Mississippi State on Feb. 1). at Mississippi State* SECN+ 7:30 p.m. During that four-game stretch, Russell: 3 P.M. **SOUTH CAROLINA*** SECN Led her team with back-to-back, 20-point games. **OLE MISS*** SECN+ 7 P.M. Led her team with an impressive 54.9 FG% (28-48). Scored on a buzzer-beater to go to overtime against Mississippi State. Scored in double digits in all four games. In UK's overtime loss to MSU on Feb. 1, with eight seconds on the clock in regat LSU* SECN 2 p.m. ulation, Russell drove to the basket for a layup with three seconds remaining **SEC Tournament** SECN TBA to tie the game, 66-66, to go to overtime. It marked her second buzzer-beater

All time in ET

1

7

11

14

19

23

24

25

30

3

6

10

17

21

31

4

7

11

15

21

25

28

1

4

11

15

18

22

25

29

3

6-10

March

January

BOLD / ALL CAPS – Home game

^ – Paradise Jam (U.S. Virgin Islands / University of Virgin Islands Sports and Fitness Cente)

% – ACC / SEC Challenge

* – SEC game

scoring (13.3) and rebounding (5.0). The Bluegrass native missed four games this season (two to an ankle injury and two to concussion protocol), and UK went 1-3 in those contests.

this season, including her last-second layup in Kentucky's win over Boston

The Cats are ranked sixth in the SEC in bench points overall this season (19.7).

Despite playing four less games than her fellow starters, she leads the team

in assists (76) and in steals (36), while she is narrowly second on the team in

The Wildcats are averaging 25.4 bench points over the last eight games, with Russell

Maddie Scherr, a senior guard from Florence, Kentucky, has scored in double-digits in

College on Nov. 30.

helping boast that number.

16 of her 21 games this season.

- Saniah Tyler, a sophomore guard from Florissant, Missouri, has made a 3-pointer in 21
- of her 25 games this season, including recently going 4-of-4 at Georgia on Feb. 4. Bluegrass natives Cassidy Rowe (20) and Emma King (16) are neck-and-neck leading the team in charges drawn.
- Kentucky has three new home courts in 2023-24, because of the \$82 million renovation happening at Memorial Coliseum.





2023-24 KENTUCKY ROSTER

| | | NUMERICAL | | | |
|-----|-----------------|--|------|------|-----|
| No. | Name | Hometown / HS / Previous School | Pos. | Ht. | Yr. |
| 0 | Brooklynn Miles | Frankfort, Ky. / Franklin County HS / Tennessee | G | 5-5 | Jr. |
| 2 | Saniah Tyler | Florissant, Mo. / Incarnate Word Academy | G | 5-6 | So. |
| 3 | Jordy Griggs | Moreno Valley, Calif. / Montverde Academy | G | 6-2 | Fr. |
| 4 | Eniya Russell | Baltimore, Md. / Saint Vincent Pallotti HS / S. Carolina | G | 6-0 | Sr. |
| 5 | Cassidy Rowe | Virgie, Ky. / Shelby Valley HS | G | 5-5 | So. |
| 13 | Ajae Petty | Baltimore, Md. / Baltimore Polytechnic Inst. / LSU | F | 6-3 | Sr. |
| 20 | Amiya Jenkins | Lexington, Ky. / Anderson County HS | G | 5-10 | So. |
| 21 | Nyah Leveretter | Blythewood, S.C. / Westwood H | F | 6-2 | Sr. |
| 22 | Maddie Scherr | Florence, Ky. / Ryle HS / Oregon | G | 5-10 | Sr. |
| 34 | Emma King | Stanford, Ky. / Lincoln County HS | G | 5-10 | Gr. |
| 44 | Janae Walker | Tyrone, Ga. / Sandy Creek HS | F | 6-3 | Fr. |
| | | | | | |

| | | ALPHABETICAL | | | |
|-----|-----------------|--|------|------|-----|
| No. | Name | Hometown / HS / Previous School | Pos. | Ht. | Yr. |
| 3 | Jordy Griggs | Moreno Valley, Calif. / Montverde Academy | G | 6-2 | Fr. |
| 20 | Amiya Jenkins | Lexington, Ky. / Anderson County HS | G | 5-10 | So. |
| 34 | Emma King | Stanford, Ky. / Lincoln County HS | G | 5-10 | Gr. |
| 21 | Nyah Leveretter | Blythewood, S.C. / Westwood HS | F | 6-2 | Sr. |
| 0 | Brooklynn Miles | Frankfort, Ky. / Franklin County HS / Tennessee | G | 5-5 | Jr. |
| 13 | Ajae Petty | Baltimore, Md. / Baltimore Polytechnic Inst. / LSU | F | 6-3 | Sr. |
| 5 | Cassidy Rowe | Virgie, Ky. / Shelby Valley HS | G | 5-5 | So. |
| 4 | Eniya Russell | Baltimore, Md. / Saint Vincent Pallotti HS / S. Carolina | G | 6-0 | Sr. |
| 22 | Maddie Scherr | Florence, Ky. / Ryle HS / Oregon | G | 5-10 | Sr. |
| 2 | Saniah Tyler | Florissant, Mo. / Incarnate Word Academy | G | 5-6 | So. |
| 44 | Janae Walker | Tyrone, Ga. / Sandy Creek HS | F | 6-3 | Fr. |

COACHING STAFF

Head Coach: Kyra Elzy (Tennessee, 1999, 2001) – 4th season, 12th at Kentucky Assoc. Head Coach: Niya Butts (Tennessee, 2000; Tennessee Tech, 2002) – 3rd season, 13th at UK Assistant Coach: Jen Hoover (Wake Forest, 1991) – 2nd season Assistant Coach: Crystal Kelly (Western Kentucky, 2008) – 1st season Associate Coach of Player Development: Jenny Huth (Colorado, 2002) – 1st season Associate Coach of Player Relations: Jaamal Rhodes (Augusta State, 2005) – 1st season

PRONUNCIATION

AMIYA JENKINS NYAH LEVERETTER ENIYA RUSSELL MADDIE SCHERR SANIAH TYLER UH-ME-UH NIGH-UH LEV-ER-ETT-ER EH-NIGH-UH SHEER SUH-NIGH-UH

BY CLASS

Graduate Students (1)

Emma King

Seniors (4)

Nyah Leveretter Ajae Petty Eniya Russell Maddie Scherr

Juniors (1)

Brooklynn Miles

Sophomores (3)

Amiya Jenkins Cassidy Rowe Saniah Tyler

Freshmen (2)

Jordy Griggs Janae Walker

BY HEIGHT

| 5-5 | Brooklynn Miles |
|------|-------------------|
| | Cassidy Rowe |
| 5-6 | Saniah Tyler |
| 5-10 | Amiya Jenkins |
| | Emma King |
| | Maddie Scherr |
| 6-0 | Eniya Russell |
| 6-2 | Jordy Griggs |
| | . Nyah Leveretter |
| 6-3 | Ajae Petty |
| | Janae Walker |





2023-24 KENTUCKY TV / RADIO CHART



BROOKLYNN Ο MILES

G - 5-5 - Jr. Frankfort, Ky. (Franklin County HS/Tennessee)



G - 5-6 - So. Florissant, Mo. (Incarnate Word Academy)



G - 6-2 - Fr. Moreno Valley, Calif. (Montverde Academy)



G - 6-0 - Sr. Baltimore, Md. (Saint Vincent Pallotti HS/ South Carolina)



G - 5-5 - So. Virgie, Ky. (Shelby Valley HS)







JANAE WALKER





JENNY HUTH

Associate Coach of Player Development First Season



G - 5-10 - So. Lexington, Ky. (Anderson County HS)



Head Coach Fourth Season (12th Overall at Kentucky)



Associate Coach of Player Relations **First Season**



F - 6-2 - Sr. Blythewood, S.C. (Westwood HS)



Associate Head Coach Third Season (13th Overall at Kentucky)



Assistant AD / WBB Director of Operations



G - 5-10 - Sr. Florence, Ky. (Ryle HS/Oregon)



Assistant Coach Second Season



G - 5-10 - Gr.

Stanford, Ky. (Lincoln County HS)



Assistant Coach First Season



LEVERETTER

KENTUCKY women's basketball



BY THE BIG BLUE NUMBERS

Kentucky na<mark>tives</mark> on the team

wins in Kentucky Women's Basketball history

number of wins for Kentucky inside Rupp Arena

former Miss Kentucky Basketballs on the team

percent graduation rate for four-year players under Coach Elzy at Kentucky

seasons of varsity status

wins by Kyra Elzy as he<mark>ad coach of</mark> the Kentucky Wildcats

straight semesters with a overall team GPA above a 3.0

number of returners on the team

combined years of coaching experience among the four coaches

NCAA Tournament appearances since 2009-10

Kyra Elzy is the eighth head coach in program history

| | THE ASSOCIATED PRESS TOP 25 | |
|----|-----------------------------|------|
| 1 | South Carolina (35) | 23-0 |
| 2 | Ohio State | 21-3 |
| 3 | Stanford | 22-3 |
| 4 | Iowa | 22-3 |
| 5 | Texas | 22-3 |
| 6 | NC State | 21-3 |
| 7 | Kansas State | 21-3 |
| 8 | Colorado | 20-4 |
| 9 | UCLA | 19-4 |
| 10 | USC | 17-4 |
| 11 | Oregon State | 20-3 |
| 12 | Virginia Tech | 20-4 |
| 13 | LSU | 21-4 |
| 14 | Indiana | 20-3 |
| 15 | UConn | 20-5 |
| 16 | Notre Dame | 18-5 |
| 17 | Gonzaga | 24-2 |
| 18 | Louisville | 20-5 |
| 19 | Syracuse | 20-4 |
| 20 | Creighton | 20-3 |
| 21 | Baylor | 18-5 |
| 22 | Utah | 18-7 |
| 23 | Oklahoma | 17-6 |
| 24 | West Virginia | 20-3 |
| 25 | Princeton | 18-3 |
| | | |

NATIONAL POLLS (WEEK 15)

Others receiving votes: Tennessee 1, Mississippi State 1

| A TODAY/COACHES TOP 2 | 5 |
|-----------------------|--|
| South Carolina (35) | 23-0 |
| Ohio State | 21-3 |
| Stanford | 22-3 |
| lowa | 22-3 |
| Texas | 22-3 |
| Kansas State | 21-3 |
| NC State | 21-3 |
| Colorado | 20-4 |
| UCLA | 19-4 |
| USC | 17-4 |
| LSU | 21-4 |
| Indiana | 20-3 |
| Virginia Tech | 20-4 |
| UConn | 20-5 |
| Oregon State | 20-3 |
| Gonzaga | 24-2 |
| Notre Dame | 18-5 |
| Louisville | 20-5 |
| Creighton | 20-3 |
| Syracuse | 20-4 |
| Baylor | 18-5 |
| Utah | 18-7 |
| West Virginia | 20-3 |
| Princeton | 18-3 |
| Oklahoma | 17-6 |
| | Ohio State Stanford Iowa Texas Kansas State NC State Colorado UCLA USC LSU Indiana Virginia Tech UConn Oregon State Gonzaga Notre Dame Louisville Creighton Syracuse Baylor Utah West Virginia Princeton |

Other UK opps receiving votes: Tennessee 1





GAME NOTES

THE KENTUCKY-FLORIDA SERIES

INSIDE THE SERIES

- Kentucky leads Florida, 36-27, in the all-time series, which began in 1978.
 - UK leads UF in Lexington, 16-12.
- The Wildcats possess a two-game win streak over the Gators, winning both matchups in 2022-23, including the lone contest in the regular season and the Southeastern Conference Tournament First Round.

THE LAST 10 MEETINGS: KENTUCKY-FLORIDA

| Date | Score | Outcome (Site) | Date | Score | Outcome (Site) |
|---------|-------|----------------|---------|-------|----------------|
| 3/1/23 | 72-57 | W (N) | 2/2/20 | 62-70 | L (A) |
| 1/15/23 | 81-75 | W (A) | 1/12/20 | 65-45 | W (A) |
| 1/20/22 | 77-52 | L (H) | 2/03/19 | 62-51 | W (H) |
| 3/4/21 | 73-64 | W (N) | 1/11/18 | 56-53 | W (A) |
| 2/15/21 | 88-80 | W (A) | 2/19/16 | 67-48 | W (H) |

RAVING OVER RUSSELL

- Eniya Russell, a senior guard from Baltimore, Maryland, found her groove in the middle of Southeastern Conference action, averaging 16.5 points per game through a fourgame stretch (vs. Missouri on Jan. 21 - vs. Mississippi State on Feb. 1).
 - During that four-game stretch, Russell:
 - Led her team with back-to-back, 20-point games.
 - Led her team with an impressive 54.9 FG% (28-48).
 - Scored on a buzzer-beater to go to overtime against Mississippi State.
 - Scored in double digits in all four games.
- Russell's efficiency at the rim makes her a pretty likely candidate for late-game situations, as she has laid in two buzzer-beaters in 2023-24.
 - vs. Boston College on Nov. 30 to win, 83-81
 - vs. Mississippi State on Feb. 1 to force overtime, 66-66

AJAE PETTY IS SETTING THE TONE

THE INVESTMENT

- Ajae Petty, a senior post player, had a huge off-season that has made an impact on both herself and her teammates.
 - She did every workout recommended to her during both summer breaks, which paid dividends when she came back for summer practice.
 - She actually PR'd in every strength and conditioning category from a season ago.
 - She attributes her "new self" to several things:
 - Coach Elzy challenged her before the first summer break.
 - Petty realized she has a lot of support and a lot of resources and she wanted to start taking advantage of all that was given to her.
 - Her renewed mindset... she now embraces every challenge she is met with.
- As you would expect, Ajae's 180, mentally and physically, has completely influenced the team... they have had a total mindset shift since 2022-23.
 - More than ever before, they are embracing hard work and are receptive to what it takes to win.
 - More than ever before, they have developed a strong player-led culture.
 - They have put the past behind them and have a common goal of being the best versions of themselves.

PROBABLE STARTERS



Has set career highs in both scoring (14 pts) and rebounding (7 rbs) this SEC season ... Vocal court leader ... Relentless defender ... Has had at least one steal in last five straight games, including three at Auburn ... Has scored 10+ pts in three SEC games ... Pass-first point guard ... Transfer from Tennessee ... Named 2021 Miss Kentucky Basketball.

| | | | T | | |
|---------|----------|------------|-----|-----|------|
| #13 A | JAE PETT | Y F SR | 6-3 | | |
| | PPG | RPG | APG | SPR | MPG |
| 23-24 | 14.5 | 10.6 | 1.0 | 1.3 | 30.6 |
| SEC | 12.8 | 11.5 | 1.0 | 1.5 | 32.2 |

Coming off 11th game leading UK in scoring (13 pts) and 23rd game leading UK in rebounding (13 rbs) at Auburn on Feb. 15 ... It marked her 13th double-double of season ... Has had at least one steal in last six straight games ... Second in SEC in rbs (265) ... Third in SEC in FG% (52.9) ... Huge offseason, improving mind and body, which has had a big affect on the team and its mindset in 2023-24 ... PR'd in all of her strength and conditioning tests prior to fall practice.

| #20 A | MIYA JEN | IKINS G | SO 5-10 | | |
|---------|----------|-----------|-----------|-----|------|
| | PPG | RPG | APG | SPR | MPG |
| 23-24 | 7.4 | 3.2 | 0.5 | 0.5 | 21.2 |
| SEC | 55 | 2.2 | 0.4 | 0.4 | 16.0 |

Coming off 8 pts and 2 rbs in 16 minutes at Auburn on Feb. 15 ... Sat out for five games in the nonconference season for a shoulder injury ... Led Kentucky with 16 points in season-opening win against ETSU on Nov. 7 ... Played in 26 games in 2022-23, averaging 3.2 points per game and 1.3 rebounds per game in 8.9 minutes per game.

| #22 N | | | SR 5-10 | | |
|---------|------|-----|-----------|-----|------|
| | PPG | RPG | APG | SPR | MPG |
| 23-24 | 13.3 | 5.0 | 3.6 | 1.7 | 33.7 |
| SEC | 11.0 | 5.7 | 3.4 | 1.6 | 35.9 |

Coming off 11 pts, 7 rbs, 2 stls and 2 blks at Auburn on Feb. 15 ... Has had at least one steal in last five straight games ... Versatile player, does a lot of everything ... Has missed four games this season (Nov. 14 & 19 - ankle injury; Dec. 3 & 6 - concussion protocol) ... Returned this season as Kentucky's leader in rbs, asts and blks in 2022-23 ... Broke school record in FT% in 2022-23 (80-87, 92.0%) ... Led the SEC in FT% in 2022-23, too.

| #34 E | ΜΜΑ ΚΙΝ | G G GR | 5-10 | | |
|---------|---------|------------|------|-----|------|
| | PPG | RPG | APG | SPR | MPG |
| 23-24 | 4.4 | 2.8 | 1.1 | 0.6 | 21.5 |
| SEC | 4.1 | 2.1 | 0.7 | 0.8 | 17.6 |

Was in the midst of 17 straight starts, until she came off the bench in last game at Auburn on Feb. 15... Brings a veteran-leadership to the huddle ... Has earned careerhighs this season - her fifth season - in pts (14), FTs made (8), 3FG made (2), rbs (7), asts (6), blks (3), stls (3) and min (39) ... Has taken 16 charges this season ... Coach calls her a "utility" because she will play every position, even has played at the "5."

KENTUCKY

KENTUCKY'S RECORD WHEN ...

| RENTOCRY S RECORD U | | |
|--|--------------|------------|
| Leading or tied at halftime | ALL 7-4 | 2-3 |
| Trailing at halftime | 2-12 | 0-6 |
| Shoot 50 percent or higher | 3-0 | 0-0 |
| Shoot 60 percent or higher | 0-0 6-16 | 0-0 2-9 |
| Shoot less than 50 percent Shoot higher percentage than opp. | 5-0 | 1-0 |
| Shoot lower percentage than opp | 4-16 | 1-9 |
| Opp. shoot 50 percent or higher | 2-6 | 0-3 |
| Opp. shoot 60 percent or higher | 0-0 8-8 | 0-0 3-4 |
| Opp. shoot worse than 50 percent Score less than 60 points | 0-0 | 0-3 |
| Score 60 or more points | 9-8 | 2-6 |
| Score 70 or more points | 9-3 | 2-3 |
| Score 80 or more points Score 90 or more points | 3-0 0-0 | 0-0 0-0 |
| Score 100 or more points | 0-0 | 0-0 |
| Opp. score less than 50 points | 1-0 | 0-0 |
| Opp. score 50 or more points | 8-16 | 2-9 |
| Opp. score 60 or more points Opp. score 70 or more points | 6-15 3-12 | 2-9 1-8 |
| Opp. score 80 or more points | 2-7 | 0-5 |
| Opp. score 90 or more points | 0-4 | 0-3 |
| Opp. score 100 or more points | 0-0 6-4 | 0-0 2-1 |
| Outrebound or same as opponent Outrebounded by opponent | 3-12 | 0-8 |
| Commit fewer turnovers than opp. | 6-5 | 0-4 |
| Commit same turnovers as opp. | 2-2 | 2-1 |
| Commit more turnovers than opp. | 1-9 | 0-4 |
| Commit single digit turnovers Force 20 or more turnovers | 2-0 3-2 | 0-0 0-2 |
| Force 25 or more turnovers | 1-0 | 0-0 |
| Force 30 or more turnovers | 0-0 | 0-0 |
| Make 6 or more 3-pointers | 5-7 | 1-4 |
| Make 5 or fewer 3-pointers Opp. make 6 or more 3-pointers | 4-9 5-8 | 1-5 1-4 |
| Opp. make 5 or fewer 3-pointers | 4-8 | 1-5 |
| Game decided by 10 pts or less: | 6-3 | 2-2 |
| Game decided by 1-5 pts: | 2-2 4-1 | 1-1 |
| Game decided by 6-10 pts: Game decided by 11-15 pts: | 4-1 1-2 | 1-1 0-0 |
| Game decided by 16+ pts: | 2-11 | 0-7 |
| Overtime games: | 0-1 | 0-1 |
| Televised games: SEC Network+ | 9-16 8-5 | 2-9 2-3 |
| ACC Network | 0-2 | 0-1 |
| ESPN+ | 0-4 | 0-0 |
| ESPNU | 0-0 | 0-0 |
| ESPN2 ESPN | 0-0 0-0 | 0-0 0-0 |
| SEC Network | 1-5 | 0-5 |
| Games vs. ranked op (AP or Coaches): | 0-5 | 0-2 |
| Games vs. Top 10 (AP or Coaches) | 0-3 | 0-1 |
| Games following a loss: Games following a win: | 3-12 5-4 | 1-7 1-2 |
| More points in the paint than opp.: | 6-3 | 1-1 |
| Fewer points in the paint than opp.: | 2-12 | 1-8 |
| Same points in the paint than opp.: | 1-1 | 0-0 2-2 |
| More points off turnovers: Fewer points off turnovers: | 9-4 0-12 | 2-2 0-7 |
| Same points off turnovers: | 0-0 | 0-0 |
| More bench points than opp.: | 7-7 | 2-6 |
| Fewer bench points than opp.: | 1-9 1-0 | 0-3 0-0 |
| Same bench points as opp.: More 2nd-chance points than opp.: | 8-7 | 2-3 |
| Fewer 2nd-chance points than opp.: | 1-9 | 0-6 |
| Same 2nd-chance points as opp.: | 0-0 | 0-0 |
| At least one UK player scores 10+: | 9-15 9-13 | 2-9 2-8 |
| At least two UK players score 10+: At least three UK players score 10+ | 9-13 | 2-8 |
| At least four UK players score 10+: | 6-3 | 1-3 |
| At least five UK players score 10+: | 2-1 | 0-1 |
| At least six UK players score 10+: At least seven UK players score 10+: | 0-0 0-0 | 0-0 0-0 |
| At least eight UK players score 10+: | 0-0 | 0-0 |
| On Monday: | 0-1 | 0-1 |
| On Tuesday: | 1-1 | 0-0 |
| On Wednesday: | 0-1 3-5 | 0-0 1-4 |
| On Thursday: On Friday: | 3-5 0-1 | 1-4 0-0 |
| On Saturday: | 1-1 | 0-0 |
| On Sunday: | 4-6 | 1-4 |
| In November: | 3-5 4-2 | 0-0 0-0 |
| In December: In January: | 4-2 2-5 | 2-5 |
| In February: | 0-4 | 0-4 |
| In March: | 0-0 | 0-0 |
| In April: | 0-0 | 0-0 |
| | | |

AJAE PETTY IS SETTING THE TONE (CONT.)

THE RETURN

• Ajae Petty reset her career high in scoring twice, and in rebounding five times, already this season.

• Career High in Scoring: 33 points; Career High in Rebounding: 21 rebounds

- The Wildcat is currently leading the team in scoring (14.5) and rebounding (10.6).
 - She also ranks high in the Southeastern Conference, including:
 - Second in rebounds (265) and 11th in the nation
 - Second in offensive rebounds (4.0) and 16th in the nation
 - Second in FT attempts (136) and 32nd in the nation
 - Third in FG% (52.9) and 50th in the nation
 - Third in rebounds per game (10.6) and 17th in the nation
 - Third in double-doubles (13) and 16th in the nation
- She has put up a double-double in 13 of 25 games in 2023-24, including four straight games (Dec. 31 Jan. 11).
 - She is one of just four players in the league to have at least 13 double-doubles up to this point in the season.
 - Of her 13 double-doubles, she has a 30-15, a 20-20, a 20-15 and two 20-10s.

20-20 VISION

- Ajae Petty led Kentucky with 23 points, a career-high 21 rebounds, two blocks and two steals against Vanderbilt on Jan. 11.
- She is the first player to record a 20-20 double-double since Valerie Still did so against Charleston on Dec. 19, 1982.
 - Ajae Petty and Valerie Still are the only two players in program history to record a 20-20 double-double in program history. In fact, it has only been done three times in program history, twice by Valerie Still and now once by Ajae Petty.

SEC PLAYER OF THE WEEK: 33 PTS, 15 RBS

- Ajae Petty was crowned the Southeastern Conference Player of the Week, it was announced by the league office Tuesday, Dec. 5.
 - The Wildcat led her team with a career-high 33 points and a career-high 15 rebounds to push Kentucky past Tennessee Tech on Dec. 3. She became just the fourth player in program history to record a 30-15 double-double on points and rebounds, and the first player to do so in over a decade.
 - It didn't just mark her first 30-plus point performance, but it also marked her first 20-plus point performance. It also marked Kentucky's first 30-plus point performance since Rhyne Howard dropped 32 against LSU in March 2022.
 - Furthermore, it also marked the Baltimore, Maryland, native's fourth double-double through nine games in 2023-24. The Wildcat also added a steal, an assist and a career-high tying three blocks.
 - That performance came after putting up 17 points and eight rebounds to help Kentucky defeat Boston College in the ACC / SEC Challenge to snap a five-game losing streak on Nov. 30, which at the time, was her second-best point performance in her career.

SO CLOSE

- The Wildcats have tied or led their Southeastern Conference opponents at halftime in five of their 11 league games.
 - The Cats are 2-3 in those games.
- That stat doesn't include UK's tied-in-regulation game against Mississippi State, 66-66, on Feb. 1 to force overtime.







START ME UP

- Kentucky held at least a 10-point lead at halftime over each of its first two opponents to start Southeastern Conference action:
 - +12 against Arkansas (Jan. 4)
 - +10 at Tennessee (Jan. 7)
- In fact, UK led by as many as 14 points in the first half against Arkansas and as many as 17 points in the first half at Tennessee.
 - Kentucky held Arkansas to a season-low 14 points in the first half, including a season-low eight points in the first quarter and a season-low six points in the second quarter.
 - Kentucky scored 49 points on Tennessee in the first half, which were the most first-half points allowed by UT in a game since Feb. 4, 1997, when Wisconsin scored 50 first half points against Tennessee.

WHEN YOUR NAME GETS CALLED...

- Seven of the 10 active Cats have scored in double digits in <u>multiple</u> games in 2023-24.
 Five of the 10 active Cats have led UK in scoring in <u>multiple</u> games in 2023-24.
- Kentucky has produced three games this season where at least five players scored in double digits.
 - In fact, all five <u>starters</u> scored in double digits in the season opener against ETSU on Nov. 7, marking the first time since against Oklahoma on March 21, 2016.
- Five Wildcats have recorded 20-plus points in at least one game this season, while three Cats have recorded 20-plus points in <u>multiple</u> games in 2023-24.
 - In fact, three players scored 20+ points against Lipscomb on Dec. 21, marking the first time since against Morehead on Nov. 18, 2015.

NEXT WOMAN UP

- The Wildcats have had **10 different** starting combinations in 2023-24.
 - In fact, the Cats had eight different starting combinations within a 10-game stretch in the middle of the nonconference (*in part because of injuries*).
- Kentucky has used three different starting combinations over the last three games.

OVERCOMING OBSTACLES

- UK head coach Kyra Elzy is not interested in making excuses or allowing excuses for the loses on the nonconference schedule, however we have taken note of several obstacles that the Cats have had to or are working to overcome.
 - UK has three new home courts this season because of the \$82 million renovation happening at Memorial Coliseum.
 - In fact, UK's first five games of the season were in five different locations, including its first three <u>home</u> games:
 - Clive M. Beck Center (Transylvania University)
 - Rupp Arena at Central Bank Center
 - Davis-Reid Alumni Gym (Georgetown College)
 - Injuries are inevitable -
 - Maddie Scherr missed four games total two games with an ankle injury and two games in concussion protocol.
 - Cassidy Rowe missed one game.
 - Amiya Jenkins missed five games with a shoulder injury.
 - Nyah Leveretter, who started 21 games last season, continues her recovery from an ACL tear at the end of 2022-23.
 - One tough schedule -
 - Kentucky is one of two programs in the Southeastern Conference that has played at least six Power 5 teams in the nonconference season (South Carolina leads with seven such opponents). In fact, UK's six Power 5 opponents came within a seven-game stretch.
 - The Wildcats also met tough mid-majors in the nonconference season, including ETSU and at FGCU, both of whom were picked to win their leagues in 2023-24.

KENTUCKY UNDER COACH ELZY

| (2021-Present) Total Home Games | |
|--|---|
| | |
| Memorial Coliseum | |
| Rupp Arena7 | |
| Transylvania4 | -0 |
| Georgetown0 | -1 |
| Road Games11-2 | 26 |
| Neutral Sites | |
| SEC Games | |
| Home | |
| Road9-2 | |
| Regular season, nonconference29-1 | 15 |
| Home25 | |
| Road2- | |
| Neutral1 | |
| vs. ranked teams in nonconference | |
| SEC Tournament | |
| NCAA Tournament | -2 |
| Leading or tied at halftime | 14 |
| Trailing at halftime | 12 |
| Shoot 50 percent or nigner | -1 |
| Shoot less than 50 percent | »5 |
| Shoot higher percentage than opp | |
| Shoot lower percentage than opp | 1 |
| Shooting same percentage as opp0 | -0 |
| Opp. shoots worse than 50 percent | 13 |
| Opp. shoots 50 percent or higher | 13 |
| Score fewer than 60 points | |
| Score 60 or more points | 17 |
| Score 70 or more points | |
| Score 80 or more points | |
| Score 90 or more points | |
| Score 100 or more points | 0 |
| Opp. scores 40 or fewer points | |
| Opp. scores 50 or fewer points | -0 |
| Opp. scores 60 or fewer points | -1 |
| Opp. scores 60 or more points | -5 |
| | |
| Opp. scores 70 or more points | +Z 1 0 |
| Opp. scores 90 or more points | 6 |
| Outrebounds or same as opponent | -0 |
| Outrebounded by opponent | LO |
| | |
| Commits fewer turnovers than onn 12-3 | 38 |
| Commits fewer turnovers than opp42-2 | 25 |
| Commits fewer turnovers than opp | 25 -3 |
| Commits fewer turnovers than opp42-2 Commits same turnovers as opp4 Commits more turnovers than opp | 25 -3 27 |
| Commits fewer turnovers than opp | 25 -3 27 -0 |
| Commits fewer turnovers than opp. 42-2 Commits same turnovers as opp. 4 Commits more turnovers than opp. 12-2 Force 30 or more turnovers. 4 Makes 6 or more 3-pointers. 38-2 | 25 -3 27 -0 24 |
| Commits fewer turnovers than opp | 25 -3 27 -0 24 32 |
| Commits fewer turnovers than opp | 25 -3 27 -0 24 32 |
| Commits fewer turnovers than opp. 42-2 Commits same turnovers as opp. 4 Commits more turnovers than opp 12-2 Force 30 or more turnovers. 4 Makes 6 or more 3-pointers. 38-2 Makes 5 or fewer 3-pointers. 21-3 Game decided by 10 pts or fewer. 24-2 Game decided by 1-5 pts 10 | 25 -3 27 -0 24 32 25 -9 |
| Commits fewer turnovers than opp. 42-2 Commits same turnovers as opp. 4 Commits more turnovers than opp 12-2 Force 30 or more turnovers. 4 Makes 6 or more 3-pointers. 38-2 Makes 5 or fewer 3-pointers. 21-3 Game decided by 10 pts or fewer. 24-2 Game decided by 1-5 pts 10 | 25 -3 27 -0 24 32 25 -9 |
| Commits fewer turnovers than opp.42-2Commits same turnovers as opp.4Commits more turnovers than opp12-2Force 30 or more turnovers .4Makes 6 or more 3-pointers38-2Makes 5 or fewer 3-pointers21-3Game decided by 10 pts or fewer24-2Game decided by 1-5 pts10-1Game decided by 11-15 pts9 | 25 -3 27 -0 24 25 -9 16 -6 |
| Commits fewer turnovers than opp. 42-2 Commits same turnovers as opp. 4 Commits more turnovers than opp 12-2 Force 30 or more turnovers. 4 Makes 6 or more 3-pointers. 38-2 Makes 5 or fewer 3-pointers. 21-3 Game decided by 10 pts or fewer. 24-2 Game decided by 1-5 pts. 10 Game decided by 6-10 pts 14-1 Game decided by 11-15 pts. 9 Game decided by 16+ pts 24-2 Overtime games. 11 | 25 -3 27 -0 24 32 -0 24 32 -9 16 -6 25 -2 |
| Commits fewer turnovers than opp. 42-2 Commits same turnovers as opp. 4 Commits more turnovers than opp 12-2 Force 30 or more turnovers. 4 Makes 6 or more 3-pointers. 38-2 Makes 5 or fewer 3-pointers. 21-3 Game decided by 10 pts or fewer. 24-2 Game decided by 1-5 pts. 10 Game decided by 6-10 pts 14-1 Game decided by 11-15 pts. 9 Game decided by 16+ pts 24-2 Overtime games. 11 | 25 -3 27 -0 24 32 -0 24 32 -9 16 -6 25 -2 |
| Commits fewer turnovers than opp. 42-2 Commits same turnovers as opp. 4 Commits more turnovers than opp 12-2 Force 30 or more turnovers. 4 Makes 6 or more 3-pointers. 38-2 Makes 5 or fewer 3-pointers. 21-3 Game decided by 10 pts or fewer. 24-2 Game decided by 1-5 pts. 10 Game decided by 6-10 pts 14-1 Game decided by 11-15 pts 9-2 Game decided by 16+ pts 24-2 Overtime games. 12 Televised games (including + games). 57-5 | 25 -3 27 -0 24 25 -9 16 -6 25 -2 55 |
| Commits fewer turnovers than opp. 42-2 Commits same turnovers as opp. 4 Commits more turnovers than opp. 12-2 Force 30 or more turnovers. 4 Makes 6 or more 3-pointers. 38-2 Makes 5 or fewer 3-pointers. 21-3 Game decided by 10 pts or fewer 24-2 Game decided by 1-5 pts 10 Game decided by 6-10 pts 14-1 Game decided by 16+ pts 9 Game decided by 16+ pts 24-2 Overtime games. 10 Games ys, ranked opponents (AP or Coaches) 9-7-5 | 25 -3 27 -0 24 25 -9 16 -6 25 -2 55 24 |
| Commits fewer turnovers than opp. 42-2 Commits same turnovers as opp. 4 Commits more turnovers than opp 12-2 Force 30 or more turnovers. 4 Makes 6 or more 3-pointers. 38-2 Makes 5 or fewer 3-pointers. 21-3 Game decided by 10 pts or fewer. 24-2 Game decided by 1-5 pts. 10 Game decided by 6-10 pts 14-1 Game decided by 11-15 pts 9-2 Game decided by 16+ pts 24-2 Overtime games. 12 Televised games (including + games). 57-5 | 25 -3 27 -0 24 32 -9 16 -6 25 -2 52 4 14 |
| Commits fewer turnovers than opp. 42-2 Commits same turnovers as opp. 4 Commits more turnovers than opp 12-2 Force 30 or more turnovers than opp 12-2 Force 30 or more turnovers. 4 Makes 6 or more 3-pointers. 38-2 Makes 5 or fewer 3-pointers. 21-3 Game decided by 10 pts or fewer 24-2 Game decided by 1-5 pts 10 Game decided by 6-10 pts 14-1 Game decided by 16+ pts 9-9 Game decided by 16+ pts 24-2 Overtime games. 10 Games vs. ranked opponents (AP or Coaches). 9-7 Games vs. top 10 ranked opponents (AP or Co.) 2-1 | 25 -3 27 -0 24 25 -0 -0 25 -0 25 -0 25 -0 25 -0 25 -0 25 -0 25 -0 25 -0 25 -0 25 -0 25 -0 25 -0 -0 -0 -0 -0 -0 -0 -0 -0 -0 -0 -0 -0 |
| Commits fewer turnovers than opp.42-2Commits same turnovers as opp.4Commits more turnovers as opp.12-2Force 30 or more turnovers.4Makes 6 or more 3-pointers.38-2Game decided by 10 pts or fewer.24-2Game decided by 1-5 pts.10Game decided by 1-15 pts.10Game decided by 11-15 pts.9Game decided by 16+ pts.24-2Overtime games.1Televised games (including + games).57-5Games vs. top 10 ranked opponents (AP or Coaches).9-2Games following a loss.19-3Games following a win35-2 | 25 -3 27 -0 24 25 -9 16 -6 25 -25 24 23 23 25 -9 25 24 25 24 25 24 25 24 25 25 24 25 25 24 25 25 25 25 25 25 25 25 25 25 25 25 25 |
| Commits fewer turnovers than opp. 42-2 Commits same turnovers as opp. 4 Commits more turnovers than opp 12-2 Force 30 or more turnovers than opp 12-2 Force 30 or more turnovers. 4 Makes 6 or more 3-pointers. 38-2 Makes 5 or fewer 3-pointers. 21-3 Game decided by 10 pts or fewer 24-2 Game decided by 1-5 pts 10 Game decided by 6-10 pts 14-1 Game decided by 16+ pts 9-9 Game decided by 16+ pts 9-2 Overtime games. 10 Televised games (including + games) 57-5 Games vs. ranked opponents (AP or Coaches) 9-2 Games following a loss 19-3 Games following a loss 19-3 More points in the paint than opp 33-5 | 25 -3 27 -0 24 25 -9 16 -25 24 23 2-5 24 23 2-5 24 23 2-5 24 23 2-5 24 2-5 2-5 24 2-5 2-5 2-5 2-7 -25 -25 2-7 -25 -25 -25 -25 2-7 -25 -25 -25 -25 -25 -25 -25 -25 -25 -25 |
| Commits fewer turnovers than opp.42-2Commits same turnovers as opp.4Commits more turnovers as opp.12-2Force 30 or more turnovers.4Makes 6 or more 3-pointers.38-2Game decided by 10 pts or fewer.24-2Game decided by 1-5 pts.10Game decided by 1-15 pts.10Game decided by 11-15 pts.9Game decided by 16+ pts.24-2Overtime games.1Televised games (including + games).57-5Games vs. top 10 ranked opponents (AP or Coaches).9-2Games following a loss.19-3Games following a win35-2 | 25 -3 -0 24 25 -0 24 25 -0 24 25 -0 25 -25 24 23 25 -25 24 23 2-3 -25 -25 24 23 2-3 2-3 2-3 2-3 2-3 2-0 24 2-5 -25 -25 -25 -25 -25 -25 -25 -25 -25 |
| Commits fewer turnovers than opp. 42-2 Commits same turnovers as opp. 4 Commits more turnovers than opp 12-2 Force 30 or more turnovers. 4 Makes 6 or more 3-pointers. 38-2 Makes 5 or fewer 3-pointers. 21-3 Game decided by 10 pts or fewer. 24-2 Game decided by 1-5 pts. 10 Game decided by 1-15 pts. 90 Game decided by 16+ pts 24-2 Overtime games. 11 Televised games (including + games). 57-5 Games vs. ranked opponents (AP or Coaches). 9-2 Games following a loss. 19-3 Games following a loss. 19-3 Games following a inthe paint than opp. 33 Fewer points in the paint than opp. 21-4 Same points in the paint than opp. 42-2 | 25 -37 -04 25 -96 -25 24 232 -96 -25 24 23 23 -75 45 -25 24 23 23 -75 45 24 25 -25 24 25 -25 24 25 -25 24 25 -25 25 25 25 25 25 25 25 25 25 25 25 25 2 |
| Commits fewer turnovers than opp. 42-2 Commits same turnovers as opp. 4 Commits more turnovers than opp 12-2 Force 30 or more turnovers than opp 12-2 Force 30 or more turnovers. 4 Makes 6 or more 3-pointers. 38-2 Makes 5 or fewer 3-pointers. 21-3 Game decided by 10 pts or fewer 24-2 Game decided by 1-5 pts 10 Game decided by 6-10 pts 14-1 Game decided by 16+ pts 9-9 Game decided by 16+ pts 24-2 Overtime games. 10 Televised games (including + games) 57-5 Games vs. top 10 ranked opponents (AP or Coaches). 9-7 Games following a loss. 19-3 Game points in the paint than opp 21-4 Same points in the paint than opp 42-2 Fewer bench points than opp 42-2 Fewer bench points than opp 42-2 | 25 -37 -04 25 -04 -05 -05 -05 -05 -05 -05 -05 -05 -05 -05 |
| Commits fewer turnovers than opp.42-2Commits same turnovers as opp.4Commits more turnovers as opp.4Force 30 or more turnovers.4Makes 6 or more 3-pointers.83-2Makes 5 or fewer 3-pointers.21-3Game decided by 10 pts or fewer.24-2Game decided by 1-5 pts.10Game decided by 6-10 pts.14-1Game decided by 11-15 pts.9Game decided by 16+ pts.24-2Overtime games.1Televised games (including + games).57-5Games vs. top 10 ranked opponents (AP or Coaches).9-2Games following a loss.19-3Games following a win.35-2More points in the paint than opp.21-4Same points in the paint than opp.4-4 | 25 -37 -04 25 -04 -05 -05 -05 -05 -05 -05 -05 -05 -05 -05 |
| Commits fewer turnovers than opp.42-2Commits same turnovers as opp.4Commits more turnovers as opp.4Force 30 or more turnovers.4Makes 6 or more 3-pointers.38-2Makes 5 or fewer 3-pointers.21-3Game decided by 10 pts or fewer.24-2Game decided by 1-5 pts10Game decided by 1-15 pts9Game decided by 11-15 pts9Game decided by 16+ pts24-2Overtime games1Televised games (including + games)57-5Games vs. top 10 ranked opponents (AP or Coaches)9-2Games following a loss.19-3Game points in the paint than opp33-7More points in the paint than opp42-2Fewer bench points than opp33-7Same ben | 25-37-04225-96-65-2544333-75-458-23 |
| Commits fewer turnovers than opp.42-2Commits same turnovers as opp.4Commits more turnovers as opp.12-2Force 30 or more turnovers.4Makes 6 or more 3-pointers.38-2Game decided by 10 pts or fewer.24-2Game decided by 1-5 pts.10Game decided by 1-15 pts.10Game decided by 11-15 pts.92Game decided by 16+ pts.24-2Overtime games.11Televised games (including + games).57-5Games vs. top 10 ranked opponents (AP or Coaches)9-2Games following a loss.19-3Game points in the paint than opp21-4Same points in the paint than opp42-2Fewer points in the paint than opp33-7Same bench points than opp33-7Same bench points than opp34-7Same bench points than opp34-7Same bench points than opp34-7Same bench points than opp34-7Fewer 2nd-chance points than opp38-7Fewer 2nd-chance points than opp38-7 | 25 -37 -04 25 -26 -25 24 -25 -25 -25 -25 -25 -25 -25 -25 -25 -25 |
| Commits fewer turnovers than opp.42-2Commits same turnovers as opp.4Commits more turnovers than opp12-2Force 30 or more turnovers than opp12-2Force 30 or more turnovers.4Makes 6 or more 3-pointers38-2Makes 5 or fewer 3-pointers21-3Game decided by 10 pts or fewer24-2Game decided by 1-5 pts10Game decided by 6-10 pts14-1Game decided by 16+ pts9Game decided by 16+ pts24-2Overtime games.10Games vs. ranked opponents (AP or Coaches)9-2Games vs. top 10 ranked opponents (AP or Co.)2-1Games following a loss.19-3Games following a loss.19-3Game points in the paint than opp21-4Same points in the paint than opp42-2Same bench points than opp33-7Same bench points than opp33-7Same bench points than opp33-7Same bench points than opp33-7Same 2nd-chance points than opp38-2Same 2nd-chance points than opp38-2Same 2nd-chance points than opp21-4Same 2nd-chance points than opp38-2Same 2nd-chance points than opp38-2 <td< td=""><td>25327042259665252443337545282312</td></td<> | 25327042259665252443337545282312 |
| Commits fewer turnovers than opp.42-2Commits same turnovers as opp.4Commits more turnovers as opp.12-2Force 30 or more turnovers.4Makes 6 or more 3-pointers.38-2Makes 5 or fewer 3-pointers.21-3Game decided by 10 pts or fewer.24-2Game decided by 1-5 pts.10Game decided by 6-10 pts.14-1Game decided by 16+ pts.24-2Overtime games.1Televised games (including + games).57-5Games vs. top 10 ranked opponents (AP or Coaches).9-2Games following a loss.19-3Game points in the paint than opp.21-4Same points in the paint than opp.21-4Same points in the paint than opp.3-2Fewer points in the paint than opp.3-2Fewer bench points than opp.3-2Fewer bench points than opp.3-3More bench points than opp.3-2Fewer 2nd-chance points than opp.3-2Fewer 2nd-chance points as opp.3Monday.3 | 253270422596652524433375452823123 |
| Commits fewer turnovers than opp.42-2Commits same turnovers as opp.4Commits more turnovers as opp.12-2Force 30 or more turnovers.4Makes 6 or more 3-pointers.38-2Makes 5 or fewer 3-pointers.21-3Game decided by 10 pts or fewer.24-2Game decided by 1-5 pts.10Game decided by 6-10 pts.14-1Game decided by 11-15 pts.9Game decided by 16+ pts.24-2Overtime games.1Televised games (including + games).57-5Games vs. top 10 ranked opponents (AP or Coaches).9-2Games following a loss.19-3Games following a loss.19-3Games points in the paint than opp.21-4Same points in the paint than opp.21-4Same bench points than opp.38-2Fewer bench points than opp.38-2More bench points than opp.38-2Games 2nd-chance points than opp.38-2Fewer 2nd-chance points than opp.38-2Fewer 2nd-chance points than opp.38-2Gon Monday.30On Monday.30On Monday.3Same 2nd-chance points as opp.21-4Same 2nd-chance points as opp.38-2Gon Monday.30On Monday.30On Monday.30On Monday.30On Monday.30On Monday.30On Monday.30On Monday.30Same 2nd-chance points than opp.21-4< | 25327043259665224433375458231232 -24222554433375458231232 -352433275458231232 -352433275458231232 |
| Commits fewer turnovers than opp.42-2Commits same turnovers as opp | 25327043259665224433375458231232 -2422594433375458231232 -32312323231232231223223 |
| Commits fewer turnovers than opp.42-2Commits same turnovers as opp | 25370425966525443337545823123229 |
| Commits fewer turnovers than opp.42-2Commits same turnovers as opp.4Commits more turnovers as opp.12-2Force 30 or more turnovers.4Makes 6 or more 3-pointers.38-2Makes 5 or fewer 3-pointers.21-3Game decided by 10 pts or fewer.24-2Game decided by 1-5 pts.10Game decided by 6-10 pts.14-1Game decided by 16+ pts.24-2Overtime games.1Televised games (including + games).57-5Games vs. top 10 ranked opponents (AP or Coaches).9-2Games following a loss.19-3Game points in the paint than opp.21-4Same points in the paint than opp.21-4Same points in the paint than opp.33-7Fewer points in the paint than opp.33-7Fewer bench points than opp.32-7Fewer bench points than opp.32-7Fewer bench points than opp.32-7Fewer 2nd-chance points than opp.32-7Fewer 2nd-chance points as opp.3More 2nd-chance points as opp.3On Tuesday.3On Wednesday.7On Friday.2-7 | 253704259665254433375458231232294 |
| Commits fewer turnovers than opp.42-2Commits same turnovers as opp.4Commits more turnovers as opp.12-2Force 30 or more turnovers.4Makes 6 or more 3-pointers.38-2Makes 5 or fewer 3-pointers.21-3Game decided by 10 pts or fewer.24-2Game decided by 1-5 pts.10Game decided by 6-10 pts.14-1Game decided by 11-15 pts.9Game decided by 16+ pts.24-2Overtime games.1Televised games (including + games).57-5Games vs. top 10 ranked opponents (AP or Coaches).9-2Games following a loss.19-3Games following a loss.19-3Games points in the paint than opp.21-4Same points in the paint than opp.21-4Same points in the paint than opp.38-2Fewer points in the paint than opp.38-2Fewer such points than opp.38-2Fewer 2nd-chance points than opp.38-2Fewer 2nd-chance points than opp.38-2Fewer 2nd-chance points as opp.2On Monday.3On Tursday.7On Thursday.7On Friday.2On Saturday.4 | 2-37-0425-96652-2544333754582312-32-294-2 |
| Commits fewer turnovers than opp.42-2Commits same turnovers as opp.4Commits more turnovers than opp12-2Force 30 or more turnovers.4Makes 6 or more 3-pointers.38-2Makes 5 or fewer 3-pointers.21-3Game decided by 10 pts or fewer24-2Game decided by 1-5 pts.10Game decided by 6-10 pts.14-1Game decided by 16+ pts9Game decided by 16+ pts24-2Overtime games.14-1Game decided by 16+ pts24-2Overtime games.19-2Games vs. ranked opponents (AP or Coaches).9-2Games following a loss.19-3Games following a loss.19-3Games following a loss.19-3Game points in the paint than opp21-4Same points in the paint than opp21-4Same bench points than opp32-2Same bench points as opp33-2Same bench points than opp19-3Same 2nd-chance points than opp19-3Same 2nd-chance points than opp19-3Same 2nd-chance points than opp20-7On Monday.30On Tuesday.70On Thursday.70On Saturday.40On Sturday.21-2On Sturday.21-2On Sturday.21-2On Sturday.21-2On Sturday.21-2On Sturday.21-2On Sturday.21-2On Sturday.21-2On Sturday.21-2 <tr< td=""><td>2-37-0422-96652-2544333754582312-32-294-24</td></tr<> | 2-37-0422-96652-2544333754582312-32-294-24 |
| Commits fewer turnovers than opp.42-2Commits same turnovers as opp.4Commits more turnovers than opp12-2Force 30 or more turnovers.4Makes 6 or more 3-pointers.38-2Makes 5 or fewer 3-pointers.21-3Game decided by 10 pts or fewer.24-2Game decided by 1-5 pts.10Game decided by 6-10 pts.14-1Game decided by 16+ pts.9Game decided by 16+ pts.24-2Overtime games.10Televised games (including + games).57-5Games vs. top 10 ranked opponents (AP or Coaches).9-2Games following a loss.19-3Games following a win35-2More points in the paint than opp.21-4Same points in the paint than opp.13-2Same bench points than opp.13-2Same bench points than opp.33-2Fewer bench points than opp.33-2Fewer 2nd-chance points than opp.32-2Same bench points as opp.3On Tuesday.3On Wednesday.7On Thursday.7On Friday.2On Saturday.21-2In November15 | 2-37-04225966522544333754582312-322942247 |
| Commits fewer turnovers than opp.42-2Commits same turnovers as opp.4Commits more turnovers than opp12-2Force 30 or more turnovers.4Makes 6 or more 3-pointers.38-2Makes 5 or fewer 3-pointers.21-3Game decided by 10 pts or fewer.24-2Game decided by 1-5 pts.10Game decided by 6-10 pts.14-1Game decided by 16+ pts.24-2Overtime games.1Televised games (including + games).57-5Games vs. top 10 ranked opponents (AP or Coaches).9-2Games following a loss.19-3Game points in the paint than opp.21-4Same points in the paint than opp.21-4Same points in the paint than opp.3-2Fewer points in the paint than opp.3-2Fewer bench points than opp.3-2Fewer bench points than opp.3-2Same bench points as opp.3More 2nd-chance points than opp.3-2Same 2nd-chance points as opp.3On Tuesday.3On Saturday.4On Saturday.4On Sunday.21-7In November15In December15 | 2-37-04259665254433275458231232-2942479 |
| Commits fewer turnovers than opp.42-2Commits same turnovers as opp.4Commits more turnovers than opp12-2Force 30 or more turnovers.4Makes 6 or more 3-pointers.38-2Makes 5 or fewer 3-pointers.21-3Game decided by 10 pts or fewer.24-2Game decided by 1-5 pts.10Game decided by 6-10 pts.14-1Game decided by 16+ pts.24-2Overtime games.1Televised games (including + games).57-5Games vs. top 10 ranked opponents (AP or Coaches).9-2Games following a loss.19-3Games following a loss.19-3Games points in the paint than opp.21-4Same points in the paint than opp.21-4Same points in the paint than opp.3-2Fewer points in the paint than opp.3-2Fewer points in the paint than opp.3-3More bench points than opp.3-3More 2nd-chance points than opp.3-3Fewer 2nd-chance points as opp.3-3On Wednesday.3-3On Wednesday.3-3On Wednesday.3-3On Sunday.2-12In November15-11In January.12-2 | 2-37-0425966525443327545823123229424790 |
| Commits fewer turnovers than opp.42-2Commits same turnovers as opp | 2537042259665254433775458231232294247906 |
| Commits fewer turnovers than opp.42-2Commits same turnovers as opp.4Commits more turnovers than opp12-2Force 30 or more turnovers.4Makes 6 or more 3-pointers.38-2Makes 5 or fewer 3-pointers.21-3Game decided by 10 pts or fewer.24-2Game decided by 1-5 pts.10Game decided by 6-10 pts.14-1Game decided by 16+ pts.24-2Overtime games.1Televised games (including + games).57-5Games vs. top 10 ranked opponents (AP or Coaches).9-2Games following a loss.19-3Games following a loss.19-3Games points in the paint than opp.21-4Same points in the paint than opp.21-4Same points in the paint than opp.3-2Fewer points in the paint than opp.3-2Fewer points in the paint than opp.3-3More bench points than opp.3-3More 2nd-chance points than opp.3-3Fewer 2nd-chance points as opp.3-3On Wednesday.3-3On Wednesday.3-3On Wednesday.3-3On Sunday.2-12In November15-11In January.12-2 | 25370422596652544333754582312322942479064 |



| COACHING POSITIONS | | | |
|--------------------|---------------|--|--|
| POST PLAYERS | JEN HOOVER | | |
| | CRYSTAL KELLY | | |
| WINGS | NIYA BUTTS | | |
| | JAAMAL RHODES | | |
| GUARDS | JENNY HUTH | | |

| SEC STAN | DINGS (A | S OF FE | 3.16) |
|-------------------|----------|---------|-------|
| Team | SEC | All | РСТ |
| South Carolina | 11-0 | 24-0 | 1.000 |
| LSU | 8-3 | 21-4 | .840 |
| Tennessee | 8-4 | 15-9 | .625 |
| Mississippi State | 7-4 | 20-6 | .769 |
| Ole Miss | 7-4 | 17-7 | .708 |
| Alabama | 6-5 | 19-7 | .731 |
| Vanderbilt | 6-6 | 19-7 | .731 |
| Arkansas | 5-6 | 17-9 | .654 |
| Auburn | 5-6 | 16-8 | .667 |
| Texas A&M | 5-6 | 17-7 | .708 |
| Florida | 4-7 | 13-10 | .565 |
| Georgia | 2-9 | 11-13 | .458 |
| KENTUCKY | 2-9 | 9-16 | .360 |
| Missouri | 2-9 | 11-13 | .458 |
| | | | |

CAREER DOUBLE-DOUBLES

AJAE PETTY (15 CAREER) 2023-24 (13) 11/07/23 FTSU 12 pts. 13 rbs Austin Peay 11/14/23 19 pts, 14 rbs 15 pts, 13 rbs at FGCU 11/19/23 33 pts, 15 rbs Tennessee Tech 12/03/23 20 pts, 12 rbs Minnesota 12/06/23 at Louisville 12/10/23 18 pts, 10 rbs Samford 12/31/23 22 pts, 13 rbs 01/04/24 22 pts, 19 rbs Arkansas at Tennessee 01/07/24 14 pts, 14 rbs Vanderbilt 01/11/24 23 pts, 21 rbs 12 pts, 10 rbs Missouri 01/21/24 Mississippi State 02/01/24 11 pts, 10 rbs 02/15/24 13 pts, 13 rbs at Auburn 2022-23 (2) , 12 rbs

| 2022 23 (2) | | |
|----------------|----------|----------------|
| UNC-Greensboro | 12/04/22 | 10 pts, 12 rbs |
| at Minnesota | 12/07/22 | 16 pts, 12 rbs |

THE FOUR-GAME WIN STREAK

.

- The Wildcats rode a season-best, four-game win streak heading into their second game of Southeastern Conference action (Dec. 17 through Jan. 4). Though Jan. 4, the Cats also had won six of their previous eight games, too. In fact, their lone pair of loses in that time came with disclaimers:
 - In their loss against Minnesota (76-57) on Dec. 6, they had just seven available ٠ players, including their two freshmen, who have played very limited minutes in 2023-24. UK actually led UM, 38-36, at halftime, but ran out of gas in the second half.
 - In their loss at No. 18/18 Louisville (73-61) on Dec. 10, there were eight ties and • nine lead changes. Even as late as the third quarter, there were two ties and four lead changes. Previous starter Amiya Jenkins also was unavailable in the game, too.
- Kentucky's four-game win streak revealed a lot of upside about the team going right . into SEC action, as it has set season highs in the following categories from those four games:
 - Points 87 vs. Lipscomb on Dec. 21
 - FG% 54.4% vs. Furman on Dec. 17 / Second best (52.5) vs. Lipscomb on Dec. 21
 - 3FG Made 8 vs. Lipscomb on Dec. 21
 - Rebounds 45 vs. Arkansas on Jan. 4
 - . Assists - 20 vs. Furman on Dec. 17
 - Steals 12 vs. Furman on Dec. 17 / Second best 10 vs. Samford on Dec. 31
 - Turnovers forced 25 vs. Furman on Dec. 17 / Second best 22 vs. Samford on Dec. 31

POST-PARADISE

Kentucky earned a couple crucial back-to-back wins when it returned from the Paradise Jam in the U.S. Virgin Islands, snapping a five-game losing streak with two straight triumphs.

VS. BOSTON COLLEGE (NOV. 30)

- Kentucky battled to a triumph over Boston College, 83-81, in the ACC / SEC Women's Basketball Challenge at the Clive M. Beck Center on Nov. 30, snapping a five-game losing streak.
 - Meanwhile, UK was shorthanded two players, before star guard Maddie Scherr • also went out in the third quarter after a tough fall.
- The Wildcats set season highs in -•
 - 51.6% from the field (32-of-62), 50.0% from the arc (7-of-14), 19 assists, 10 steals and five blocks.
 - In fact, five players dished out at least three assists.
 - Kentucky battled through 11 ties and 12 lead changes to secure the triumph.
 - The game was even tied, 81-81, with 10 seconds on the clock. Eniya Russell, however, grabbed a defensive rebound off a Boston College missed free throw. UK called its final timeout of the game, as head coach Kyra Elzy drew up a play for Russell, who went straight to the basket for a layup at the buzzer to win the game.





12/21/23

12/21/23

POST-PARADISE (CONT.)

VS. TENNESSEE TECH (DEC. 3)

- The Wildcats came back three days later to defeat the Golden Eagles, 73-67, Sunday in another "give it all you got" performance.
 - Once again, UK was down familiar players in Amiya Jenkins, Maddie Scherr and Zennia Thomas. Just six players played substantial minutes (Janae Walker was the seventh player, but she had just two minutes in the game).
- Kentucky shot 44.6 percent from the field (25-of-56).
 - The Wildcats were 42.9 percent from the arc (6-of-14), their second-best performance from long range this season.
- For the second straight game and for the fourth time through nine games this season, at least four players scored in double digits.
- UK set a season-high six blocks.
- The Wildcats' 18 assists are second most this season, only behind their 19 assists in the most previous game against Boston College on Nov. 30.

50TH ANNIVERSARY

- The Wildcats are celebrating their 50th anniversary of varsity status in 2023-24.
 - Sue Feamster became the first UK women's basketball head coach of the modern ٠ era, after the program regained its varsity status in 1974.
- In celebration of the 50th jubilee, Big Blue Nation can expect in-game elements such as:
 - Guest appearances and on-court recognitions
 - Recap videos and feature story videos .
 - Trivia games
 - Decade-themed giveaways
 - Throughout the season, fans can also enjoy:
 - "Where are they now" updates .
 - Interviews and Q&As
 - A printable and digital timeline experience and more
- Kentucky tipped off its jubilee at Big Blue Madness, introducing almost every head coach on stage at the annual event, passing a torch from coach to coach.
 - Sue Feamster (1971-76) .
 - Debbie Yow (1976-80) Was unable to attend
 - Terry Hall (1980-87) She lost her long, agonizing fight with ovarian cancer on July 14, 1997. Her youngest sister, Mardee (Hall) McNay, stood in her place
 - Sharon Fanning (1987-95) .
 - Bernadette Mattox (1995-2003)
 - Mickie DeMoss (2003-07)
 - Matthew Mitchell (2007-20)
 - Kyra Elzy (2020-Pres.)

900 PROGRAM WINS

- The University of Kentucky women's basketball program reached 900 program wins with its triumph over Lipscomb, 87-80, on Dec. 21. At the time of the win:
 - The Cats ranked in the top 50 in program wins among Division I teams.
 - The Cats ranked 26th in program wins among Power 5 teams.
 - The Cats ranked sixth in program wins among SEC teams.

CATS THAT CARE

- The Wildcats volunteered more than an hour at The Lantern at Morning Pointe Alzheimer's Center of Excellence on Dec. 19, making crafts with the residents.
- Each player sat next to a resident, as the whole group made reindeer inspired ornaments together.

| CAREER | 20-POINT SCORING | GAMES | | | | |
|--------------------------|--------------------------|----------|--|--|--|--|
| | MADDIE SCHERR (7 CAREER) | | | | | |
| 2023-24 (4) | | | | | | |
| 25 | vs. Cincinnati | 11/25/23 | | | | |
| 22 | at Louisville | 12/10/23 | | | | |
| 25 | Lipscomb | 12/21/23 | | | | |
| 20 | Vanderbilt | 01/11/24 | | | | |
| 2022-23 (3) | | | | | | |
| 22 | LSU | 01/08/22 | | | | |
| 25 | South Carolina | 01/12/23 | | | | |
| 27 | Tennessee | 02/26/23 | | | | |
| | | | | | | |
| AJAE PETTY | (6 CAREER) | | | | | |
| 2023-24 (6) | | | | | | |
| 33 | Tennessee Tech | 12/03/23 | | | | |
| 20 | Minnesota | 12/06/23 | | | | |
| 22 | Samford | 12/31/23 | | | | |
| 22 | Arkansas | 01/04/24 | | | | |
| 23 | Vanderbilt | 01/11/24 | | | | |
| 25 | at Georgia | 02/04/24 | | | | |
| ENIYA RUSSELL (3 CAREER) | | | | | | |
| 2023-24 (3) | | | | | | |
| 2023-24 (3) 21 | Boston College | 11/30/23 | | | | |
| 21 | Boston College | 11/30/23 | | | | |

| 21 | buston conege | 11/30/23 |
|----|---------------|----------|
| 20 | Missouri | 01/21/24 |
| 20 | at Arkansas | 01/25/24 |
| | | |

SANIAH TYLER (1 CAREER) 2023-24 (1)

| 22 | Lipscomb | |
|----|----------|--|

AMIYA JENKINS (1 CAREER)

2023-24 (1) Lipscomb

KENTUCKY



UK IN NCAA/SEC STATS

| TEAM (AS OF FEB. 16) | | | | |
|----------------------|-----------|----------|-------|--|
| Category | NCAA Rank | SEC Rank | Stat | |
| Ast/TO Ratio | 244 | 14 | 0.71 | |
| Asts/game | 242 | 13 | 11.8 | |
| Bench/game | 124 | 5 | 19.7 | |
| Blks/game | 145 | 11 | 3.2 | |
| FG% | 202 | 13 | 40 | |
| FG% defense | 343 | 14 | 46.1 | |
| Fouls/game | 182 | 11 | 17 | |
| FT Attempts | 75 | 8 | 18.84 | |
| FT% | 335 | 14 | 63.5 | |
| FT Made/game | 152 | 10 | 11.96 | |
| Reb. margin | 297 | 14 | -4.6 | |
| Def. Rebs/game | 328 | 14 | 21.8 | |
| Off. Rebs/game | 159 | 12 | 11.7 | |
| Rebs/game | 291 | 14 | 33.56 | |
| Scoring Def. | 331 | 14 | 74.1 | |
| Scoring Margin | 308 | 14 | -9.3 | |
| Scoring Off. | 186 | 13 | 64.8 | |
| Steals/game | 270 | 12 | 6.6 | |
| 3FG Atm./game | 256 | 9 | 16.6 | |
| 3FG% | 261 | 10 | 28.4 | |
| 3FG% defense | 217 | 10 | 31.5 | |
| 3FG/game | 266 | 10 | 4.7 | |
| TO margin | 199 | 11 | -0.32 | |
| TOs Forced | 162 | 8 | 16.28 | |
| TOs/game | 212 | 14 | 16.6 | |
| W-L% | 268 | 14 | 36 | |
| | | | | |

INDIVIDUAL

| NCAA | SEC | NAT'L | VALUE |
|-------------------------|-----|-------|-------|
| Assists/Turnover Ratio | | | |
| Maddie Scherr | 17 | 218 | 1.25 |
| Assists Per Game | | | |
| Maddie Scherr | 11 | 170 | 3.6 |
| Blocks Per Game | | | |
| Ajae Petty | 14 | 222 | 0.9 |
| Double Doubles | | | |
| Ajae Petty | 3 | 16 | 13 |
| Field Goal Percentage | | | |
| Ajae Petty | 3 | 50 | 52.9 |
| Field Goals | | | |
| Ajae Petty | 10 | 101 | 146 |
| Free Throw Attempts | | | |
| Ajae Petty | 2 | 32 | 136 |
| Free Throw Percentage | | | |
| Maddie Scherr | 8 | 139 | 79.5 |
| Minutes Per Game | | | |
| Maddie Scherr | 5 | 131 | 33.7 |
| Points | | | |
| Ajae Petty | 13 | 146 | 363 |
| Points Per Game | | | |
| Ajae Petty | 13 | 198 | 14.5 |
| Rebounds | | | |
| Ajae Petty | 2 | 11 | 265 |
| Rebounds Per Game | | | |
| Ajae Petty | 3 | 17 | 10.6 |
| Steals Per Game | | | |
| Maddie Scherr | 16 | 219 | 1.7 |
| Three Point Attempts | | | |
| Saniah Tyler | 4 | 141 | 135 |
| Three Pointers Per Game | | | |
| Saniah Tyler | 12 | 229 | 1.8 |

EMMA KING IS A GRADUATE STUDENT

- Emma King, a graduate guard, who is in her fifth season with the University of Kentucky women's basketball program, earned her first degree this December, and will play the rest of the season with a Southeastern Conference graduate patch.
 - The Stanford, Kentucky, native earned a Bachelor of Science in Health Sciences on Dec. 15.
- The Wildcat is now currently pursuing her Master of Science in Finance.

OFFSEASON AWARDS

- Following summer practices, the team issued three awards:
 - The Wildcat Award Cassidy Rowe
 - Someone who exudes "the culture player."
 - Most Improved Award Emma King
 - Someone who has shown great improvement from the season before.
 - MVP Award Ajae Petty
 - Someone who both exudes "the culture player" and has shown a great deal of improvement. Someone who has taken on a clear and obvious leadership role and who has set the standard on and off the court.

BORN IN THE BLUEGRASS: PLAY TOGETHER, STAY TOGETHER

- All five Bluegrass natives on the roster have played with each other prior to coming together on the current Kentucky team:
 - Brooklynn Miles and Maddie Scherr played together in sixth and seventh grade for the Kentucky Royals and 11th and 12th grade for Kentucky Premier.
 - Cassidy Rowe and Maddie Scherr played together in Summer 2016 for Kentucky Premier.
 - Emma King and Maddie Scherr played together in Summer 2018 for Kentucky Premier.
 - Amiya Jenkins and Cassidy Rowe played together in Summer 2019 for Kentucky Premier.
 - Amiya Jenkins, Brooklynn Miles and Maddie Scherr played together in Summer 2019 for Kentucky Premier.
 - Amiya Jenkins and Brooklynn Miles played together in Summer 2020 for Kentucky Premier.

MADDIE SCHERR, JEN HOOVER JERSEYS HONORED

- Maddie Scherr, a senior guard, had her jersey retired at Ryle High School on Jan. 31.
 - She held Ryle team records in total points (2,297), rebounds (1,094), assists (679), steals (535) and blocks (233) when she graduated in 2020.
- Jen Hoover, an assistant coach, had a banner raised in her name at LJVM Coliseum at Wake Forest on Feb. 1.
 - The All-America and Wake Forest Hall of Famer remains the program's second all-time leading scorer (1,728 pts) and rebounder (1,006 rbs), while she also still holds career records for FGs (763), FG% (.607) and double-doubles (50).

"THE CLOSEST TEAM I HAVE EVER BEEN A PART OF"

- The Wildcats speak fondly of their team chemistry ahead of the upcoming season, so much so, many of them describe it as the closest team they have ever been a part of.
- That is evident by their random, fun, team initiatives, including coming to practice one time over the summer all wearing colorful wigs to prank the coaches and them begging head coach Kyra Elzy to have a sleepover (coaches and players) during fall practice.

...AND I ROCK KENTUCKY BLUE!

- Drake gifted the University of Kentucky men's and women's basketball teams his brand new NOCTA Glides, embellished with a "UK" logo on them.
- John Calipari surprised the women's team with them a week before the season began.





- 14th-seed Kentucky became the lowest seeded team to ever reach the Southeastern Conference Tournament Quarterfinals last March.
 - 14th-seed Kentucky defeated both 11th-seed Florida (first round) and sixth-seed Alabama (second round) to meet third-seed Tennessee in the quarterfinals. It marked UK's 14th straight appearance in the quarterfinals, which is the longest active streak in the SEC (South Carolina is second with 12).
 - In Kentucky's win over Alabama in the second round, then-junior guard Maddie Scherr scored 19 points with three rebounds, four assists, six blocks and two steals in nearly 40 minutes. Her six blocks set a new program record for most blocks in an SEC Tournament game.
 - Also after Kentucky defeated Alabama in the second round, Kyra Elzy owned a 7-1 record in the SEC Tournament, which tied with Melanie Balcomb of Vanderbilt for the best eight-game start for a head coach in tournament history.

TOP-10 PERFORMANCES & RECORDS IN 2022-23

| Team Blocks (Single Season) | | | |
|-----------------------------|-------|---------|--|
| Rank | Value | Year | |
| 8. | 135 | 2005-06 | |
| 9. | 132 | 2022-23 | |
| 10. | 131 | 2015-16 | |

Player Free Throw Percentage (Single Season)

| | | | | / | |
|------|----------------|---------|-----|-----|------|
| Rank | Player | Year | FTM | FTA | Pct. |
| 1. | Maddie Scherr | 2022-23 | 80 | 87 | .920 |
| 2. | Bria Goss | 2013-14 | 127 | 141 | .901 |
| 3. | Jenny Pfeiffer | 2005-06 | 94 | 106 | .887 |

Team Free Throw Percentage (Single Game)

| Rank | Pct. | Opponent | Value | Date |
|------|-------|--------------------|----------|----------|
| 1. | 100.0 | vs. Missouri | 12-of-12 | 01/13/13 |
| | 100.0 | vs. Furman | 11-of-11 | 12/06/08 |
| | 100.0 | vs. Chattanooga | 11-of-11 | 03/20/04 |
| | 100.0 | vs. Morehead | | 1977 |
| 5. | 96.2 | vs. South Carolina | 25-of-26 | 02/02/23 |
| 6. | 95.8 | vs. Wake Forest | 23-of-24 | 12/30/04 |

Player Consecutive Free Throws Made

| Rank | Player | Span | Year | Value |
|------|-----------------|-----------------|---------|-------|
| 1. | Maddie Scherr | Over nine games | 2022-23 | 39 |
| 2. | Bria Goss | Over nine games | 2014-15 | 31 |
| 3. | Alexis Jennings | Over 11 games | 2015-16 | 27 |

STAT SUPERLATIVES

UK career statistical superlatives among current players:

Most Games Played for UK: Emma King, 95

Most Games Started for UK: Maddie Scherr, 50

Consecutive Games Started for UK: Maddie Scherr, 50

Games with Double-Figure Scoring:

| | <u>2023-24</u> | Career |
|-----------------|----------------|--------|
| Maddie Scherr | 16 | 37 |
| Ajae Petty | 19 | 29 |
| Eniya Russell | 12 | 16 |
| Saniah Tyler | 12 | 12 |
| Brooklynn Miles | 6 | 7 |
| Amiya Jenkins | 5 | 5 |
| Emma King | 2 | 3 |
| | | |

Current Streak of Consecutive Games Played with Double-Figure Scoring: Ajae Petty, 4 Maddie Scherr, 2

Current Streak of Consecutive Games with Double-Figure Rebounding: Ajae Petty, 1

Games with a Double-Double:

| | 2023-24 | Career |
|------------|---------|--------|
| Ajae Petty | 13 | 15 |

Current Streak of Consecutive Games with Double-Double: Ajae Petty, 1

| 40+ point games: | <u>2023-24</u> | Career |
|-------------------------|----------------|---------------|
| | | |
| 30+ point games: | <u>2023-24</u> | <u>Career</u> |
| Ajae Petty | 1 | 1 |
| 20+ point games: | 2023-24 | Career |
| Maddie Scherr | 4 | 7 |
| Ajae Petty | 6 | 6 |
| Eniya Russell | 3 | 3 |
| Saniah Tyler | 1 | 1 |

Current Streak of Consecutive 20+ point games:

1

1

Current Streak of Consecutive Games with a 3-pointer:

Cassidy Rowe, 2

Amiya Jenkins

Current Streak of Consecutive Games with at least one steal: Ajae Petty, 6 Brooklynn Miles, 5 Maddie Scherr, 5 Janae Walker, 1



KENTUCKY.



SCHERR EFFORT

- Just in case you forgot how good Maddie Scherr is...
 - In 2022-23, she played and started in 29 games, averaging 11.6 points per game and 5.1 rebounds in 31.7 minutes per game on the season ... She added 125 assists (4.3 apg), 62 steals (2.1 spg) and 32 blocks (1.1 bpg)
 - Concluded the regular season ranked fourth in the SEC in apg (4.2), fourth in the SEC in steals (55), fifth in the SEC in assists (110) and sixth in the SEC in spg (2.1)
 - She also concluded the regular season as the SEC leader and school-record holder in FT% (80-87, 91.8%)
 - She shot 38.5 percent from the field (110-286) and 33.6 percent from the arc (37-110)
 - She doubled her offensive production from the nonconference schedule to the conference schedule, from 7.3 ppg in the nonconference to 14.9 points per game in the conference
 - Reset her career high in scoring four times this season, all against top-25 teams, including 18 vs. UofL, 22 vs. LSU, 25 vs. USC and 27 vs. Tennessee
 - In late January 2023, she was the only player in the SEC averaging at least 5.0 in three statistical categories on the season (10.2 ppg, 5.6 rpg, 5.0 apg)
 - Scored in double digits 17 times, at least 15 points nine times, at least 20 points three times and at least 25 points two times
 - Led Kentucky in assists in 19 games, in blocks in 12 games and in steals in 11 games
 - Set a new program record for most blocks in an SEC Tournament game when she recorded six in Kentucky's win against Alabama in the 2023 SEC Tournament Second Round, adding 19 points, four assists, three rebounds and two steals

MEMORIAL COLISEUM UNDERGOING RENOVATIONS

- UK's home court, Memorial Coliseum, is undergoing an \$82 million renovation this season.
 - Kentucky women's basketball, gymnastics and volleyball are "taking over" Rupp Area in 2023-24, as it was named the official home floor for those sports for the upcoming season.
- Kentucky women's basketball is also getting a renovated locker room and team lounge.

NYAH LEVERETTER IS HEALING FROM ACL TEAR

- Nyah Leveretter, a senior forward, sustained a torn anterior cruciate ligament in her right knee during the Kentucky-Vanderbilt game in Memorial Gymnasium in Nashville, Tennessee, on Feb. 19, 2023.
 - She missed the remainder of last season.
- The Wildcat played in all 26 games and made 21 starts until her accident, including the prior 16 straight.
 - She was averaging 2.5 points per game and 3.9 rebounds per game, while adding 2.8 points and 4.2 rebounds per game in conference action.

OUT BUT NOT DOWN

- The Wildcat had her first surgery in February and second surgery in September. However, she is taking full advantage of her recovery time:
 - NCAA DI Women's Basketball Student-Athlete Engagement Group appointee (2023-24)
 - UK SAAC Vice President (2023-24)
 - Nike, Inc. intern in New York City (Summer 2023)
 - CSC Academic All-District Team (2022-23)
 - SEC Academic Honor Roll (2021, 2022, 2023)
 - SEC Men's and Women's Basketball Leadership Council (2022-23, 2023-24)
 - Frank G. Ham Society of Character (2022-23)
 - National Association of Black Journalists club member
 - She also interned with Susan Lax (Slax), UK football's sports information director, in Fall 2023.

WHAT YOU DON'T KNOW ABOUT NYAH LEVERETTER

- Nyah Leveretter is never late and lives a very structured life.
 Coming from a military family, the lessons she has learned about organization and discipline directly translate to her life as a student athlete.
 - The Wildcat was born at Fort Campbell, Kentucky, an Army base that sits right on the border of Tennessee and the Bluegrass State. She lived there for a few years and moved to Japan once she turned five.
- Being in a military family, there are some ideals and practices that become so normal you don't realize it.
 - "I'm a very structured person. Like very. And I didn't realize it until I was around other people who weren't as structured," Leveretter said. "I felt like I was a structure maniac, and they weren't and it drives me insane. When people are late to things, it makes me tick so bad. And I didn't realize it was because I was raised this way."
- This shows up for her as a student as well.
 - "Even when I'm turning in assignments, I don't like turning things in late," Leveretter said. "I don't ever do that. If I don't have an A, or at least a B, I'm mad at myself, like really mad."

OFFSEASON HIRES

- UK head coach Kyra Elzy hired several new, good coaching and staff hires in the offseason:
 - Assistant coach Crystal Kelly
 - Associate coach of player development Jenny Huth (will also serve as the program's additional on-court coach granted to them by the NCAA)
 - Associate coach of player relations Jaamal Rhodes (*will also serve as the program's additional on-court coach granted to them by the NCAA*)
 - NIL director Liz Brown
 - Coaching video coordinator Jerod McCullan
 - Recruiting assistant Jodi Ansert





ELZY & KELLY GO WAY BACK

- When Kyra Elzy was an assistant coach at Western Kentucky (2002-04), she recruited Crystal Kelly, who was a Miss Kentucky Basketball and 2x Gatorade Player of the Year out of Sacred Heart in Louisville.
 - Elzy pulled out all the stops to recruit her, including carving dozens and dozens of pumpkins for her and also driving more than an hour to get her food from her favorite restaurant.
- Crystal Kelly ended up signing to WKU, and still to this day holds more than a dozen records there.

BALTIMORE BABIES

- Ajae Petty, a senior who transfered from LSU before last season, and Eniya Russell, also a senior who transfered from South Carolina prior to last season, were reunited at last in 2022-23.
- The pair of Baltimore natives first met while playing on their middle school basketball team. They played several seasons together until they were separated by high school transfers and college commitments, only to be finally reunited as teammates last season.
 - "Living with Eniya has made this transfer a lot smoother for me, especially with having someone to relate to," Petty said.
 - This duo joined the team with a secret weapon knowing what to expect from one another at all times.
 - "I know when she wants the ball and where she wants it," Russell said. "I know what she's capable of. We've been playing together for so long, I just know her game."
- Fun Fact: If you ask them both the biggest difference between their prior programs and Kentucky, they will simultaneously say, "conditioning!"

LEADERSHIP COMMITTEE

- The coaching staff formed a "leadership committee" in Summer 2022. Emma King, Nyah Leveretter and Maddie Scherr were on the leadership committee last season and returned to it in 2023-24.
 - The team also voted in Ajae Petty and Cassidy Row to join the leadership committee in Summer 2023.

MAMBA & MAMBACITA SKILLS ACADEMY

- The Mamba & Mambacita Sports Foundation partnered with the University of Kentucky men's and women's basketball programs to put on the second annual Mamba & Mambacita Sports Foundation Skills Academy on Oct. 26, 2023.
 - Once again, it was held at the Joe Craft Center, and the event hosted 175 underserved kids – 100 girls and 75 boys – from the Lexington area.
- Mamba & Mambacita Sports Foundation Ambassador Natalia Bryant attended UK's first skills academy in 2022, while Mamba & Mambacita Sports Foundation Executive Director Kat Conlon represented the foundation on site in both 2022 and 2023.
- Each year, the event has begun with a spirited introduction of the Mamba & Mambacita Sports Foundation by Kentucky women's basketball head coach Kyra Elzy. That was followed by a moving speech about the Mamba Mentality Five Pillars by Kentucky men's basketball head coach John Calipari.
- The campers were then divided into teams, led by the Wildcats' men's and women's basketball coaches, staff and players. The teams rotated through almost a dozen stations during the two hours, where the campers learned a Kobe Bryant-inspired principle, and then took part in a practice drill related to that principle, at each stop.
- Printed materials with Kobe Bryant quotes and action photos have complemented each station to serve as a visual representation of the basketball legend.

KOBE & GIGI SHOES

 Kentucky was one of six schools selected to wear Kobe and Gigi NIKE shoes in 2023-24, thanks to its commitment to hosting Mamba & Mambacita Sports Foundation Skills Academies for undeserved children.

606 STRONG

- Cassidy Rowe's family and community were directly affected by the Eastern Kentucky floods last summer.
 - The Virgie, Kentucky, native and sophomore guard tells a great story about how her parents had to trudge through knee-deep water to evacuate to their neighbor's house on higher ground.
 - Meanwhile, Rowe texted her father to see if her childhood basketball goal was ok. He told her it wasn't, it had been washed away. He ended up finding it floating down the flood stream.
 - Her home ended up being ok, just some property damage.
 However, many, many folks around neighborhood were not so fortunate.
 - Rowe and her family were and continue to be very active in their community in the aftermath of the flooding, handing out meals and cleaning.
- Rowe, Emma King and alumnae Blair Green and Maci Morris all natives of Eastern Kentucky or otherwise known as the 606 - hosted a "606 Camp" for 606 residents at North Laurel High School last August.
 - The cost to attend was \$40 per player or \$60 for two in a family, while all proceeds from the camp went directly to the Foundation for Appalachian Kentucky Crisis Fund.

KENTUCKY. women's basketball



THE MAGIC "80"

- UK holds a remarkable 382-26 (.936) record since 1974 when scoring 80 points or more.
 - Kentucky is 3-0 when scoring at least 80 points in 2023-24.
- The last loss came vs. DePaul on Dec. 9, 2021 when the Cats fell 94-85.

UK IN OVERTIME

• UK is 31-29 all-time in overtime games, including 1-2 under head coach Kyra Elzy.

KENTUCKY ALL-TIME

• Kentucky is 903-604 (.599) in its 50th season of varsity competition.

KENTUCKY ALL-TIME AT HOME

- Kentucky is 527-197 all-time at home (.728), including:
 - 488-172 (.739) all-time in Memorial Coliseum
 - 35-26 (.574) all-time in Rupp Arena
 - 4-0 (1.000) at the Clive M. Beck Center
 - 0-1 (0.000) at the Davis-Reid Alumni Gym
- If you do the math, you will notice UK's losses in Memorial Coliseum, Rupp Arena, Clive M. Beck Center (Transylvania) and the Davis-Reid Alumni Gym are two more than UK has home losses.
 - That reason is UK's NCAA Tournament Sweet 16 game vs. Washington at Rupp Arena on March 25, 2016 and its NCAA Tournament game vs. Indiana on March 18, 1983 at Memorial Coliseum cannot count towards UK's home record.

81 YEARS OF COLLEGIATE COACHING EXPERI-ENCE

- Of the four Kentucky coaches, three have seen time at head coach at major Power Five programs.
 - Kyra Elzy is in her fourth season as the head coach at Kentucky, then associate head coach Niya Butts was the head coach at Arizona from 2008-16, and finally, Jen Hoover was the head coach at High Point in 2011-12, then Wake Forest from 2012-22.
- Between the four of them, including assistant coach Crystal Kelly, they have a combined 81 years of collegiate coaching experience as a full-time assistant coach or head coach.
- Fun Fact: Between Elzy and Butts, the two coaches have a combined 23 years of experience as members of the coaching staff at Kentucky, a testament to the culture of the program and the athletic department.

WILDCATS SHINE IN THE CLASSROOM

- The Wildcats have had a 3.0 team GPA or better each of the last 21 semesters, including seven semesters under Kyra Elzy.
- She has put an emphasis on academics since arriving on campus as an assistant coach several years ago. In more than a decade of seasons with her on staff (2008-12, (2016-pres.), UK has a 100 percent graduation rate among four-year players.

Team GPA Under Head Coach Kyra Elzy

| Semester | GPA |
|-------------|-------|
| Fall 2020 | 3.253 |
| Spring 2021 | 3.390 |
| Fall 2021 | 3.179 |
| Spring 2022 | 3.000 |
| Fall 2022 | 3.144 |
| Spring 2023 | 3.315 |
| Fall 2023 | 3.431 |

18 STRAIGHT YEARS TOP 25 IN ATTENDANCE

- Kentucky averaged 4,500 or more fans every year from 2003-04 to 2019-20, ranking among the nation's top 25 in attendance for those 18 seasons (excluding the pandemic season in 2020-21).
 - The Wildcats took a hit during the pandemic and after the pandemic, but are gradually seeing a rise in attendance since.
- Kentucky was involved in two of the top-25 most attended games in the nation in 2019-20, including 11,256 fans against Louisville at Rupp Arena, which ranked 23rd.

MISS KENTUCKY

The program currently has three Miss Kentucky Basketball honorees reppin' Blue and White, including Maddie Scherr, Brooklynn Miles and Amiya Jenkins. Something to note about Miss Kentucky Basketball is there is only one! The commonwealth does not name a Miss Kentucky Basketball per class.

All-Time Miss Kentucky Basketballs Who Played at Kentucky

| Year | Name | High School |
|------|---------------------|-----------------------------|
| 1977 | Geri Grigsby | McDowell HS |
| 1980 | Lisa Collins | Laurel County HS |
| 1986 | Kris Miller | Owensboro Catholic |
| 1992 | Becky McKinley | Bullitt East HS |
| 2005 | Carly Ormerod | Sacred Heart Academy |
| 2006 | Arnika Brown | Christian County HS |
| 2007 | Rebecca Gray | Scott County HS |
| 2009 | A'dia Mathies | Louisville Iroquois |
| 2010 | Sarah Beth Barnette | Lexington Christian Academy |
| 2013 | Makayla Epps | Marion County HS |
| 2015 | Maci Morris | Bell County HS |
| 2020 | Maddie Scherr | Ryle HS |
| 2021 | Brooklynn Miles | Franklin County HS |
| 2022 | Amiya Jenkins | Anderson County HS |





| | | STARTING L | INEUP RECOR | DS | | |
|--|---|---|---|---|---|--|
| Team | G | G | G | G | F | Result |
| Team KENTUCKY STATE [EXH] ETSU USC UPSTATE AUSTIN PEAY at FGCU vs. 10/16 NC State vs. 3/4 Colorado vs. Cincinnati BOSTON COLLEGE TENNESSEE TECH MINNESOTA at 18/18 Louisville FURMAN LIPSCOMB SAMFORD ARKANSAS at Tennessee RV/24 VANDERBILT at 1/1 South Carolina MISSOURI at Arkansas at Alabama RV/RV MISSISSIPPI STATE at Georgia TEXAS A&M at Auburn FLORIDA | G MILES | | | | F PETTY PETTY <td>Result W, 88-71 W, 74-66 W, 82-54 L, 68-63 L, 59-48 L, 84-55 L, 96-53 L, 65-41 W, 83-81 W, 73-67 L, 73-61 W, 75-45 W, 87-80 W, 72-59 W, 73-63 L, 87-69 L, 95-73 L, 98-36 W, 76-71 L, 88-61 L, 91-74 L, 72-65 L, 61-44 L, 78-50</td> | Result W, 88-71 W, 74-66 W, 82-54 L, 68-63 L, 59-48 L, 84-55 L, 96-53 L, 65-41 W, 83-81 W, 73-67 L, 73-61 W, 75-45 W, 87-80 W, 72-59 W, 73-63 L, 87-69 L, 95-73 L, 98-36 W, 76-71 L, 88-61 L, 91-74 L, 72-65 L, 61-44 L, 78-50 |
| at Mississippi State SOUTH CAROLINA OLE MISS at LSU Record by Lineups: 4-3 2-2 2-3 1-0 0-1 0-1 0-1 0-1 0-1 0-1 0-1 0-1 0-3 | MILES MILES MILES MILES MILES MILES MILES MILES MILES | ROWE SCHERR SCHERR ROWE ROWE SCHERR TYLER RUSSELL TYLER SCHERR | SCHERR TYLER TYLER SCHERR JENKINS JENKINS TYLER RUSSELL JENKINS | KING JENKINS KING KING WALKER THOMAS KING JENKINS KING KING | PETTY PETTY PETTY PETTY PETTY PETTY PETTY PETTY PETTY | |

Bold indicates last starting lineup used

7.

11.

12.

COMEBACK CATS (LARGEST COMEBACKS)

- 1. -19 Miami (Ohio), 53-34, 16:27 in second half, (won, 77-71) 11/21/00
- 2. -18 Miami (Ohio), 14:35 in second half, (won, 108-102, OT) 12/21/02
 - -18 Middle Tenn., 31-13, 3:54 in first half, (won, 68-66) 1/8/89
- 4. -17 Oregon State, 38-21, 2:29 in first half (won 73-70) 11/25/04 -17 WKU, 30-47, 17:09 in second half, (won 76-63) 12/22/03
 - -17 Villanova, 19-2, 11:52 in first half (won 63-54) 12/29/96
 - -16 Florida, 30-14, 8:09 in second quarter (won 81-75) 01/15/23
 - -16 Louisville, 32-16, 6:44 in first half (won 77-68) 12/7/14
 - -16 South Carolina, 30-46 in second half, (won, 78-74) 2/14/13
 - -16 Vanderbilt, 53-37, 11:19 in second half (won, 74-68) 1/6/89
 - -16 Ole Miss, 24-8, 6:51 in first half (won, 69-61) 2/8/07
 - -15 South Carolina, 45-30, 4:45 in third quarter (won, 64-62) 03/06/22
 - -15 Mississippi State, 72-57, 7:10 in fourth quarter (won, 81-74) 2/15/22
 - -15 Mississippi State, 54-39, 15:18 in second half (won, 76-67) 3/6/15
 - -14 Baylor, 40-26, 18:31 in the second half (won, 74-64) 11/17/14
 - -14 Louisville, 21-7, 11:16 in first half (won 69-64) 12/1/13
 - -14 Louisville, 35-21, 15:08 in second half (won, 48-47) 2/2/12
 - -14 Florida, 20-6, 12:46 in first half (won, 71-67) 3/2/12
 - -14 Mississippi St., 40-26, 18:52 in second half (won, 76-65) 3/6/10
 - -14 Xavier, 40-26, 18:49 in second half (won, 67-62) 3/24/05
 - -14 Toledo, 32-18, 5:43 in second half (won, 85-76) 3/24/90
 - -14 Auburn, 22-8, 8:36 in first half (won 91-90 2OT) 2/2/86
 - -14 Indiana, 28-14, 6:44 in second quarter (won 72-68) 12/6/2020





RUPP ARENA RECORDS

SINGLE-GAME ATTEN-DANCE RECORDS -RUPP ARENA

| Since | 1978 - | | |
|-------|--------|--------------------|----------|
| 1. | 23,706 | #2/2 Duke | 12/22/13 |
| 2. | 22,075 | #8/9 Baylor | 11/17/14 |
| 3. | 18,488 | DePaul | 12/7/12 |
| 4. | 17,150 | #13 Duke | 12/20/15 |
| 5. | 14,508 | #6/5 Duke | 12/8/11 |
| 6. | 14,425 | Louisville | 12/10/15 |
| 7. | 13,689 | #1 Tennessee | 1/26/06 |
| 8. | 13,225 | Arizona State | 12/11/16 |
| 9. | 11,256 | #7 Louisville | 12/15/19 |
| 10 | 10,390 | #7 Rutgers | 1/12/80 |
| 11. | 10,192 | Louisville | 12/28/05 |
| 12. | 10,031 | Florida | 02/03/19 |
| 13. | 9,120 | Alabama | 2/26/06 |
| 14. | 8,921 | #7 Tennessee | 12/31/17 |
| 15. | 8,335 | #9 LSU | 1/27/08 |
| 16. | 7,297 | RV/#24 Louisville | 12/11/22 |
| 17. | 7,128 | Arkansas | 2/18/07 |
| 18. | 7,126 | #11 Georgia | 2/15/07 |
| 19. | 6,629 | Auburn | 1/19/06 |
| 20. | 6,521 | #10 South Carolina | 1/21/18 |

• Rupp Arena is entering its 48th season in 2023-24.

- Because of the \$82 million renovation going on at Memorial Coliseum throughout the season, the women's basketball program (alongside gymnastics and volleyball) will play majority of its games inside Rupp Arena in 2023-24. That includes 12 games four nonconference games and all eight Southeastern Conference games.
- The Wildcats usually play at least one game inside Rupp Arena each season, giving Big Blue Nation a unique opportunity to see and experience a game inside the stunning arena but at a more affordable cost.
- A center-hung scoreboard, ribbon boards, a new sound system and lighting were installed over 2014-15 and 2015-16. Chair-back seating was installed in the upper-sideline area prior to 2019-20. Two club areas for season ticket holders opened in 2021-22, with a third opening during 2022-23.
- Following renovations in 2019, capacity was lowered to 20,500.
- In 2013-14, UK women's basketball set the new single-game attendance record when 23,706 fans saw Kentucky face No. 2 Duke in Rupp Arena on Dec. 22, 2013. The attendance marked the largest crowd ever to see a college women's basketball game in the Commonwealth — the previous mark was 22,152 for the first Kentucky-Louisville game played in the KFC Yum! Center on Dec. 5, 2010.

RUPP ARENA ALL-TIME HOME RECORD - 35-26 (.574)

1977 (0-1)

| T311 (0-T |) | | |
|-------------------|-------------------------------------|------------|------|
| | Northern | 83-89 | Lost |
| 1979 (1-0 |) | | |
| | Detroit-Mercy | 80-61 | Won |
| <u> 1979-80 (</u> | 3-0) | | |
| Dec. 8 | Carson-Newman | 96-58 | Won |
| Dec. 15 | Indiana | 102-52 | Won |
| Jan. 12 | Carson-Newman Indiana Rutgers | 97-78 | Won |
| <u>1980 (1-0</u> |) | | |
| Dec. 13 | Carson-Newman | 93-54 | Won |
| |) | | |
| Dec. 8 | Indiana | 83-68 | Won |
| 1984 (1-0 |) | | |
| <u>1504 (10</u> | Ohio State | 74-61 | Won |
| | | /4-01 | won |
| 1986 (0-1 |) | | |
| Jan. 8 | Ole Miss | 69-72 | Lost |
| <u>1989-90 (</u> | 1-1) | | |
| Dec. 4 | | 76-48 | Won |
| Jan. 27 | Ole Miss | 64-71 | Lost |
| 1990 (1-0 |) | | |
| | Dayton | 95-68 | Won |
| | | 55 00 | WOII |
| <u>1995 (1-0</u> |) | | |
| Jan. 4 | Florida | 63-55 | Won |
| <u>2002-03 (</u> | 1-0) Marshall | | |
| Jan. 2 | Marshall | 75-42 | Won |
| <u>2003-04 (</u> | | | |
| | North Carolina | | |
| Dec. 3 | Louisville | 84-80 (OT) | Won |
| | 3-0) | | |
| | Nicholls State | | Won |
| Dec. 30 | Wake Forest | 66-61 | Won |
| lan 13 | Georgia | 71-63 | Won |
| 5011. 15 | COLEIN | , 1 05 | |

| 2005-06 | (2-2) | | |
|-----------|-------------------|------------|--------|
| Dec. 28 | | 55-64 | Lost |
| Jan. 19 | Auburn | 57-71 | Lost |
| Jan. 26 | Tennessee | 66-63 | Won |
| Feb. 26 | Alabama | 80-60 | Won |
| 2006 07 | (2.2) | | |
| 2006-07 | Ark-Pine Bluff | 02.40 | 14/202 |
| Dec. 17 | | 83-46 | Won |
| Jan. 25 | Mississippi State | | |
| Feb. 15 | | 72-82 (OT) | |
| Feb. 18 | Arkansas | 87-60 | Won |
| 2007-08 | (1-4) | | |
| Nov. 30 | | 74-78 (OT) | Lost |
| Dec. 20 | Louisville | 65-80 | Lost |
| Jan. 27 | LSU | 46-72 | Lost |
| Feb. 7 | Ole Miss | 69-54 | Won |
| March 2 | South Carolina | 57-65 | Lost |
| | | | |
| 2011-12 | | | |
| Dec. 8 | | 72-65 | Won |
| 2012-13 | | | |
| Dec. 7 | DePaul | 96-64 | Won |
| 2013-14 (| (0-1) | | |
| Dec. 22 | | 61-69 | Lost |
| Dec. 22 | Duke | 01-09 | LUSI |
| 2014-15 | | | |
| Nov. 17 | Baylor | 74-64 | Won |
| | | | |
| 2015-16 | | | |
| Dec. 10 | | 72-54 | Won |
| Dec. 20 | | 71-61 | Won |
| Mar. 25 | Washington | 72-85 | Lost* |
| 2016-17 | (0-1) | | |
| | Arizona State | 73-71ot | Lost |
| 500.11 | | , 5 / 100 | 2031 |
| 2017-18 | (0-3) | | |
| Dec. 31 | Tennessee | 63-49 | Lost |
| Jan. 21 | South Carolina | 81-64 | Lost |
| Feb. 4 | LSU | 72-70 | Lost |
| | | | |

| 2018-19 | (2-0) | | |
|--------------------|-------------------|----------------|------|
| Nov. 15 | Virginia | 63-51 | Won |
| Feb. 3 | Florida | 62-51 | Won |
| | | | |
| 2019-20 | | | |
| Dec. 11 | Winthrop | 91-36 | Won |
| Dec. 15 | Louisville | 67-66 | Lost |
| | | | |
| 2020-21 | | | |
| Jan. 28 | Alabama | 81-68 | Won |
| Feb. 11 | Tennessee | 71-56 | Won |
| | | | |
| 2021-22 | | | |
| Dec. 9 | DePaul | 94-85 | Lost |
| Jan. 23 | Ole Miss | 63-54 | Lost |
| 2022.22 | (0.2) | | |
| 2022-23 Dec. 11 | Louisville | 86-72 | Lost |
| Jan. 8 | Louisville | 86-72 67-48 | Lost |
| Jan. o | LSU | 07-48 | LOSI |
| 2023-24 | (5-4) | | |
| Nov. 11 | USC Upstate | 82-54 | Won |
| Dec. 6 | Minnesota | 76-57 | Lost |
| Dec. 17 | Furman | 75-45 | Won |
| Dec. 21 | Lipscomb | 87-80 | Won |
| Jan. 4 | Arkansas | 73-62 | Won |
| Jan. 11 | Vanderbilt | 95-73 | Lost |
| Jan. 21 | Missouri | 76-71 | Won |
| Feb. 1 | Mississippi State | 77-74 (OT) | Lost |
| Feb. 11 | Texas A&M | 61-44 | Lost |

*Note: The Washington game in 2015-16 is not allowed to count towards **UK's home record** since it was an NCAA Regional.

KENTUCKY.



WHEN WAS THE LAST TIME ...

SCORING

- A player scored 40+ points: 43, Rhyne Howard, at Alabama, 1-9-20 A player scored 30+ points: 33, Ajae Petty vs. Tennessee Tech, 12-3-23 A player scored 25+ points: 25, Maddie Scherr vs. Lipscomb, 12-21-23
- A player scored 20+ points: 25, Ajae Petty at Georgia, 2-4-24
- Player came off the bench to score 20 or more points: 20, Eniya Russell at Arkansas, 1-25-24
- Two players score 20 or more points in a game: 23, Ajae Petty; Maddie Scherr vs. Vanderbilt, 1-11-24
- Three players had 20 or more points in a game: 25, Maddie Scherr; 22, Saniah Tyler; 20, Amiya Jenkins vs. Lipscomb, 12-21-23
- Two players score 30 points or more in a game: n/a
- A player record five or more consecutive 20-plus point games: 8 by Rhyne Howard (20 at Arkansas, 2-9-20; 26 vs. MSU, 2-16-20; 21 at Ole Miss, 2-20-20; 24 vs. SC, 2-23-20; 25 vs. UGA, 2-27-20; 26 at VU, 3-1-20; 24 vs. Tennessee, 3-6-20; 26 vs. Miss. St., 3-7-20)
- A player record four or more consecutive 20-plus point games: 4 by Rhyne Howard (24 vs. Ole Miss, 1-23-22; 29 at Auburn, 1-25-22; 25 at Vanderbilt, 1-27-22; 23 at LSU, 1-30-22)
- A player record three or more consecutive 20-plus point games: 3 by Dre'una Edwards (24 at Alabama, 2-13-22; 23 vs. Miss. State, 2-15-22; 20 vs. Vanderbilt, 2-17-22)
- A player record back-to-back 20-plus point games: Eniya Russell (20, vs. Missouri, 1-4-24; 20, at Arkansas 1-25-24)
- A player record four or more consecutive 25-plus point games: 5 by Rhyne Howard (26 vs. UofL, 12-15-19; 29 at Cal, 12-21-19; 28 at South Carolina, 1-2-20; 37 vs. Tennessee, 1-5-20; 43 at Alabama, 1-9-20)
- A player record back-to-back 30-plus point games: Rhyne Howard 37 vs. Tennessee, 1-5-20; 43 at Alabama, 1-9-20
- A player score 20+ points in the 1st half: 24, Rhyne Howard vs. Auburn, 2-27-22
- A player score 20+ points in the 2nd half and OT: 20, Dre'una Edwards at Mizzou, 2-24-22
- A player hit a last-second shot to win the game: Eniya Russell vs. Boston College, 11-30-23 (hit the game-winning layup with 00.05 remaining in the contest to put Kentucky up 83-81)
- A freshman score 25 points or more: 25, Rhyne Howard vs. Missouri, 3-8-19

All five starters in double figures: vs. ETSU, 11-7-23

No player scored in double figures: vs. NC State, 11-23-25

DOUBLE-DOUBLES

- A player record a double-double: Ajae Petty (13pts/13rbs) at Auburn, 2-15-24
- 10-20 Game: Ajae Petty (23pts/21rbs) vs. Vanderbilt, 1-11-24
- **20-20 Game:** (3rd in school history) Ajae Petty (23pts/21rbs) vs. Vanderbilt, 1-11-24
- 20-10 Game: Ajae Petty (23pts/21rbs) vs. Vanderbilt, 1-11-24
- 20-15 Game: Ajae Petty (23pts/21rbs) vs. Vanderbilt, 1-11-24
- 30-10 Game: Ajae Petty (33pts/15rbs) vs. Tennessee Tech, 12-3-23
- 30-15 Game: Ajae Petty (33pts/15rbs) vs. Tennessee Tech, 12-3-23
- More than one player with a double-double in the same game: Rhyne Howard (19pts/12rebs) and Dre'una Edwards (30pts/10rebs) at Mizzou, 2-24-22
- Three players with a double-double in the same game: Alexis Jennings (28pts, 13rebs), Evelyn Akhator (12pts, 16rebs), Makayla Epps (21pts, 11rebs, 12asts) vs. Morehead State, 11-18-15
- A player record back-to-back double-doubles: Ajae Petty (14pts/14rbs) at Tennessee, 1-7-24; (23pts/21rbs) vs. Vanderbilt, 1-11-24
- More than one player record back-to-back double-doubles: Rhyne Howard (29pts/10rebs) and Dre'una Edwards (17pts/13rebs)at Arkansas, 2-20-22; Rhyne Howard (19pts/12rebs)

and Dre'una Edwards (30pts/10rebs) at Mizzou, 2-24-22 Double-Double in Points and Rebs: Ajae Petty (13pts/13rbs) at

- Auburn, 2-15-24
- **Double-Double in Points and Assists:** Jada Walker (21pts/10asts) vs. Coastal Carolina, 11-13-22

Double-Double in Points and Blocks: n/a

- Double-Double in Points and Steals: Chasity Patterson (17pts/10stls) vs. Wofford, 12-19-30
- A player record four or more consecutive double-doubles: 4 by Ajae Petty (22pts, 13rbs) vs. Samford, 12-31-23; (22pts/19rbs) vs. Arkansas, 1/4/24; (14pts/14rbs) at Tennessee, 1-7-24; (23pts/21rbs) vs. Vanderbilt, 1-11-24
- A player record five or more consecutive double-doubles: 5 by Dre'una Edwards (11pts/12rebs) vs. SC Upstate, 12-19-21; (14pts/14rebs) vs. UofL, 12-12-21, (17pts/11rebs) vs. Merrimack, 12-5-21, (19pts/10rebs) vs. WVU, 12-1-21, (122pts/11rebs) vs. La Salle, 11-27-21
- A player record a triple-double in a game: (3rd in school history) Rhyne Howard, vs. Winthrop, (22pts, 10ast, 10 rebs) 11-21-21

FIELD GOALS

Made 12 FG in a game: 13, Ajae Petty vs. Tennessee Tech, 12-3-23 Made 13 FG in a game: 13, Ajae Petty vs. Tennessee Tech, 12-3-23 Made 14 FG in a game: 14, Dre'una Edwards at Mizzou, 2-24-22 Made 15 FG in a game: 18, Makayla Epps vs. Mississippi State, 1-12-15 Made 16 FG in a game: 18, Makayla Epps vs. Mississippi State, 1-12-15 Made 17 FG in a game: 18, Makayla Epps vs. Mississippi State, 1-12-15 Made 18 FG in a game: 18, Makayla Epps vs. Mississippi State, 1-12-15 A player record a perfect game (at least five FGs made): Makayla Epps vs. Middle Tennessee, 12-12-14 (6-of-6 FGs) 5 or more players score in double figures: 5 at Alabama - (14) Brooklynn Miles (14) Sanjah Tyler (20) Amiya Lenkins (4) Eniva Russell and (22)

- Miles, (14) Saniah Tyler, (20) Amiya Jenkins, (4) Eniya Russell and (22) Maddie Scherr. 6 or more players score in double figures: 6 vs. WCLL(12-18-18) - Wyatt
- 6 or more players score in double figures: 6 vs. WCU (12-18-18) Wyatt (16), Morris (13), Howard (18), Murray (11), Paschal (11), Roper (12)
- 7 or more players score in double figures: 8 vs. Lipscomb (11-21-13) - Stallworth (14), Walker (10), Thompson (16), Goss (18), Evans (12), O'Neill (11), Pinkett (15), Harper (12)

FIELD GOALS ATTEMPTED

Attempted 29 FG in a game: 30, Makayla Epps vs. Miss. State, 1-12-15 Attempted 28 FG in a game: 30, Makayla Epps vs. Miss. State, 1-12-15 Attempted 27 FG in a game: 27, Rhyne Howard vs. Tennessee, 1-5-20 Attempted 26 FG in a game: 26, Rhyne Howard at Ole Miss, 2-4-21 Attempted 25 FG in a game: 25, Rhyne Howard vs. Ole Miss, 2-28-21 Attempted 24 FG in a game: 24, Rhyne Howard vs. Ole Miss, 2-28-21 Attempted 23 FG in a game: 23, Rhyne Howard vs. Ole Miss, 1-23-22 Attempted 22 FG in a game: 22, Robyn Benton vs. Ohio, 12-21-22 Attempted 21 FG in a game: 21, Ajae Petty vs. Vanderbilt, 1-11-24 Attempted 20 FG in a game: 21, Ajae Petty vs. Vanderbilt, 1-11-24

THREE-POINTERS

A player with 5 in a game: 5, Maddie Scherr vs. NC State, 11-25-23 A player with 6 in a game: 6, Rhyne Howard vs. LSU, 3-4-22 A player with 7 in a game: *8, Rhyne Howard vs. Auburn, 2-27-22 A player with 8 in a game: *8, Rhyne Howard vs. Auburn, 2-27-22 Attempted 10 or more in a game: 13, Rhyne Howard vs. Auburn, 2-27-22 Made 7+ in back-to-back games: *7, Rhyne Howard vs. Tennessee, 1-5-

20; 7, Rhyne Howard at Alabama, 1-9-20

FREE THROWS

Made 10 FT in a game: 13, Robyn Benton at South Carolina, 2-2-23 Made 11 FT in a game: 13, Robyn Benton at South Carolina, 2-2-23

KENTUCKY. women's basketball



WHEN WAS THE LAST TIME ...

Made 12 FT in a game: 13, Robyn Benton at South Carolina, 2-2-23 Made 13+ FT in a game: 13, Robyn Benton at South Carolina, 2-2-23 Attempted 10 FT in a game: 10, Ajae Petty at Georgia, 2-4-24 Attempted 11 FT in a game: 14, Robyn Benton at South Carolina, 2-2-23 Attempted 12 FT in a game: 14, Robyn Benton at South Carolina, 2-2-23 Attempted 15+ FTs in a game: 15, Makayla Epps vs. Miami,11-11-16 Hit 100% (10+ attempts): 10-of-10, Robyn Benton at Florida, 1-15-23

REBOUNDS

A player with 10+ rebounds: 13, Ajae Petty at Auburn, 2-15-24 A player with 11+ rebounds: 13, Ajae Petty at Auburn, 2-15-24 A player with 12+ rebounds: 13, Ajae Petty at Auburn, 2-15-24 A player with 13+ rebounds: 13, Ajae Petty at Auburn, 2-15-24 A player with 13+ rebounds: 16, Ajae Petty at Arkansas, 1-25-24 A player with 15+ rebounds: 16, Ajae Petty at Arkansas, 1-25-24 A player with 16+ rebounds: 16, Ajae Petty at Arkansas, 1-25-24 A player with 16+ rebounds: 16, Ajae Petty at Arkansas, 1-25-24 A player with 16+ rebounds: 21, Ajae Petty vs. Vanderbilt, 1-11-24 A player with 18+ rebounds: 21, Ajae Petty vs. Vanderbilt, 1-11-24 A player with 19+ rebounds: 21, Ajae Petty vs. Vanderbilt, 1-11-24 A player with 20+ rebounds: 21, Ajae Petty vs. Vanderbilt, 1-11-24 A player with 21+ rebounds: 21, Ajae Petty vs. Vanderbilt, 1-11-24 A player with 25+ rebounds: 21, Ajae Petty vs. National College, 2-9-82 A player with back-to-back games with 15+ rebounds: Evelyn Akhator 15 rebs at Alabama (1-12-17); 16 rebs vs. Georgia (1-15-17)

- 10+ Rebs in three consecutive games: 4, Ajae Petty (Dec. 31-Jan. 11, 2024)
- 10+ Rebs in four consecutive games: 4, Ajae Petty (Dec. 31-Jan. 11, 2024)
 10+ Rebs in five consecutive games: 5, Dre'una Edwards (Nov. 27-Dec. 19, 2022)
- 10+ Rebs in six consecutive games: 7, Eleia Roddy (2008)
- Two players grab 10+ rebounds in a game: 12, Rhyne Howard and 10, Dre'una Edwards at Mizzou, 2-24-22
- Three players grab 10+ rebounds in a game: 16, Akhator; 13, Jennings; 11, Epps vs. Morehead State, 11-18-15

ASSISTS

A player with 8+ assists in a game: 8, Maddie Scherr, 12-17-23 A player with 9+ assists in a game: 11, Maddie Scherr, 11-23-22

- A player with 10+ assists in a game: 11, Maddie Scherr, 11-23-22
- A player with 10⁺ assists in a game: 11, Maddle Scherr, 11-23-22 A player with 11+ assists in a game: 11, Maddle Scherr, 11-23-22
- A player with 12+ assists in a game: 12, Makayla Epps vs. Morehead State, 11-18-15

BLOCKS

- A player with 5 or more blocks in a game: 6, Maddie Scherr vs. Alabama, 3-2-23
- A player with 6 or more blocks in a game: 6, Maddie Scherr vs. Alabama, 3-2-23
- A player with 7 or more blocks in a game: *7, DeNesha Stallworth vs. Texas A&M, 2-18-13

STEALS

A player with 5 steals in a game: 5, Maddie Scherr vs. Furman, 12-17-23 A player with 6 steals in a game: 6, Jada Walker vs. Alabama, 3-2-23 A player with 7 steals in a game: 7, Rhyne Howard vs. Tennessee, 2-11-21 A player with 8 steals in a game: 10, Chasity Patterson vs. Wofford, 12-19-20 A player with 9 steals in a game: 10, Chasity Patterson vs. Wofford, 12-19-20 A player with 10 steals in a game: 10, Chasity Patterson vs. Wofford, 12-19-20 A player with 10 steals in a game: 10, Chasity Patterson vs. Wofford, 12-19-20 A player with 11 or more steals in a game: *11, Leslie Nichols vs. Louisville, 2-14-86

MINUTES

Played every minute of a game: 40, Maddie Scherr vs. Vanderbilt, 1-11-24 Played over 40 minutes: 2 vs. Mississippi State, 2-1-24, (41) Brooklynn

Miles, (43) Maddie Scherr

Played over 45 minutes: 45, Makayla Epps & Makenzie Cann at Louisville, 12-4-16

Played over 50 minutes: 51, Kastine Evans vs. Baylor - 40T, 12-6-13

FOULS

Four or more UK players foul out in a game: Jennifer Humphrey, Sarah Elliott, Chanté Bowman, Brittany Edelen vs. Louisville, 12-3-06

THE LAST TIME KENTUCKY ...

Won a game by 20 or more pts: +30 (75-45) vs. Furman, 12-17-23 Won an SEC game by 20 or more pts: +23 (77-54) vs. Missouri, 1-29-23 Won a game by 30 or more pts: +30 (75-45) vs. Furman, 12-17-23 Won an SEC game by 30 or more pts: +42 (94-52) at Ole Miss, 2-20-20 Won a game by 40 or more pts: +45 (92-47) vs. Winthrop, 11-21-21 Won an SEC game by 40 or more points: +42 (94-52) at Ole Miss, 2-20-20 Won a game by 50 or more pts: +61 (98-37) vs. Wofford, 12/19/20 Won an SEC game by 50 or more pts: +53 (100-47) vs. Miss. St., 1-17-13 Won a game by 60 or more pts: +61 (98-37) vs. Wofford, 12/19/20 Won a game by 60 or more pts: +61 (98-37) vs. Wofford, 12/19/20 Won a game by 70 or more pts: +61 (98-37) vs. Jacksonville St., 11-15-11 Scored 100 pts or more in a game: 100 vs. Evansville, 12-5-17 Scored 100 pts or more in an SEC game: 108 vs. Ole Miss, 2-13-14 Scored 90 points or more in three straight games: 96 vs. Wagner, 11 10 13: 102 vs. Goarria Scuthern 11 13 13: 06 vs. Coatral

11-10-13; 103 vs. Georgia Southern, 11-13-13; 96 vs. Central Michigan, 11-17-13

Scored 90 points or more in four straight games: 4 - 96 vs. Wagner, 11-10-13; 103 vs. Georgia Southern, 11-13-13; 96 vs. Central Michigan, 11-17-13, 116 vs. Lipscomb 11-12-13

Scored 80 points or more in a game: 87 vs. Lipscomb, 12-23-23 Scored 50 points or more in the first half: 50 vs. Winthrop, 11-21-21 Scored 50 points or more in the second half: 50 vs. Lipscomb, 12-21-23 Scored 60 points or more in first half: 60 vs. Grambling, 12-29-13 Scored 60 points or more in second half: 62 vs. Ohio, 12-21-22 Lost a game by 20 or more points: -28 (78-50) at Auburn, 2-15-24 Lost a game by 30 or more points: -62 (98-36) vs. S. Carolina, 1-15-24 Lost a game by 40 or more points: -62 (98-36) vs. S. Carolina, 1-15-24 Lost an SEC game by 40 or more pts: -62 (98-36) vs. S. Carolina, 1-15-24 Lost a game by 50 or more points: -62 (98-36) vs. S. Carolina, 1-15-24 Lost a game by 60 or more points: -62 (98-36) vs. S. Carolina, 1-15-24 Lost a game by 70 or more points: -72 (38-110) vs. Tennessee, 1-21-01 Allowed 100 points: 103 by Arkansas, 2-3-20 Allowed 90 or more points: 98 by South Carolina, 1-15-24 Scored fewer than 50 points: 44 vs. Texas A&M, 2-11-24 Scored fewer than 40 points: 36 at South Carolina, 1-15-24 Scored fewer than 25 points in a half: 18 (1st) at Auburn, 2-15-24 Scored fewer than 20 points in a half: 18 (1st) at Auburn, 2-15-24 Held opponent to 50 points or fewer: 45 vs. Furman, 12-17-23 Held opponent to 40 points or fewer: 44 vs. USC Upstate, 12-19-21 Held opponent to 30 points or fewer: 24 by Jackson St., 11-29-15 Held opponent to 20 pts or fewer in the 1st half: 24 vs. Texas A&M, 2-11-24

Held opponent to 20 pts or fewer in the 2nd half: 16 vs. Presby., 11-9-21 Held SEC opp. to 20 pts or fewer in the 1st half: 24 vs. Texas A&M, 2-11-24

- Held an opponent to 10 points or fewer in the first half: *9 by Charleston Southern, 12-10-04
- Held an opponent to 10 points or fewer in the second half: *7 by Jackson St., 11-29-15

Won a game after trailing at the half: Lipscomb, 12-21-23 (46-37) Won a game after trailing 10+ at the half: Indiana, 12-6-20 (36-23) Won an SEC game after trailing at the half: vs. Alabama, 3-2-23 (32-26) Won after trailing at the half at home: Lipscomb, 12-21-23 (46-37)

ENTUCKY

22



WHEN WAS THE LAST TIME ...

Won after trailing at the half on the road: at Florida, 1-15-23 (36-30) Had 20 or more steals in a game: 23 vs. Alabama State, 11-7-18 Had 25 or more steals in a game: *28 vs. West Virginia, 12-12-93 Scored 100 or more points and lost: n/a Scored 80 points or more and lost: vs. DePaul, 12-9-21 (94-85) Opponent had 15 or more steals in a game: 15 by Auburn, 2-15-24 Scored 50 points or fewer and won: 50 at Virginia, 11-16-19 Forced 30 or more turnovers in a game: 32 vs. Coastal Carolina, 11-11-22 Forced 30 or more turnovers in an SEC game: 31 vs. Tennessee, 3-3-13 Game decided by one point: at Mississippi State, 1/22/23 (77-76) Game decided by two points: vs. Boston College, 11-30-23 (83-81) Forced 40 or more turnovers in a game: 43 vs. Alabama State, 11-7-18 Game decided by three points: vs. Mississippi State, 2-1-24 (L, 77-74) Committed 30 or more turnovers in a game: 30 at Florida, 1-31-16 Shot 50 percent or better vs. nonconference opponent: 52.5% (31-of-Committed 30 or more turnovers and won: 34 vs. Green Bay, 3-19-12 Committed five turnovers or fewer: 5 vs. NC State, 3-25-19 59) vs. Lipscomb, 12-21-23 Shot 50 percent or better vs. SEC opponent: 50.0% (27-of-54) vs. Alabama, Committed 10 turnovers or fewer in a noncon game: 8 vs. Samford, 3-2-23 12-31-23 Shot 50 percent or better in consecutive games: 52.5% (31-of-59) vs. Committed 10 turnovers or fewer in an SEC game: 7 vs. Tennessee, 3-5-21 Lipscomb, 12-21-23; 54.4% (31-of-57) vs. Furman, 12-17-23 Opponent committed fewer than 10 turnovers: 9 by Cincinnati, 11-25-23 Attempted 40 FT: 42 vs. Tennessee St., 3-20-15 Shot 55 percent or better: 58.2% (32-of-55) vs. UNC-Greensboro, 12-4-Attempted fewer than five FT: 4 vs. Murray State, 12-16-22 Shot 60 percent or better: 64.7 vs. Alabama, 1-25-18 Made 30 FT: 31 vs. Tennessee St., 3-20-15 Shot 70 percent or higher in a half: 71.4 (1st half) vs. Middle Tenn., Made 40 FT: 49* vs. Baylor, 12-6-13 12-15-18 Hit 100 percent from the free-throw line (min. 10 made): *12-of-12 vs. Missouri, 1-13-13 Shot 60 percent or higher from 3: 60.0 vs. Middle Tenn., 12-15-18 Shot 30 percent or lower: 24.6 at South Carolina, 1-15-24 Won an overtime game: at Miss. State, 1-3-21, (92-86) (A) 10T Shot 20 percent or lower: 20.0 vs. Georgia, (12-of-60), 3-02-07 Lost an overtime game: vs. Mississippi State, 2-1-24 (77-74) (H) 10T Shot 15 percent or lower in a half: 13.6 (1st half) vs. USC (3-of-22), Played a double-overtime game: vs. Miss. State, 2-12-15 (92-90) (H) 3-2-08 Played a triple-overtime game: vs. Baylor, 12-6-13 (133-130) (N) 40T Held an opponent to lower than 30 percent: 26.4% (14-of-53) by Played a quadruple-overtime game: vs. Baylor, 12-6-13 (133-130) (N) 4OT Dayton, 11-23-22 Started three freshmen in a game: (Evans, Conwright, Drake) vs. UTC, Held an opponent to lower than 20 percent: 15.6% (7-of-45) 12-11-10 Started four freshmen in a game: (Mendeng, Helm, Hawthorne, by Jackson State, 11-29-15 Held an opponent to lower than 15 percent in a half: 8.5% (1st half) Stoglin) vs. Tennessee, 1-27-2001 vs. Wofford, 12-19-20 Defeated a Top-5 opponent: 3-6-22 - NR UK 64 - #1/1 vs. S. Carolina Opponent shot 50 percent or better: 58.8% by S. Carolina, 1-15-24 62 (N) - SEC Tournament Championship Opponent shot 60 percent or better: 63.6% by South Carolina, 1-12-23 Defeated a Top-10 opponent: 3-6-22 - NR UK 64 - #1/1 vs. S. Carolina Opponent shot 50 percent or better in consecutive games: Three 62 (N) - SEC Tournament Championship straight - 53.3% by Tennessee, 1-7-24; 58.5% by Vanderbilt, 1-11-24; Defeated a Top-25 opponent: 3-6-22 - NR UK 64 - #1/1 vs. S. Carolina 58.8% by South Carolina 1-15-24 62 (N) - SEC Tournament Championship Did not hit a 3-pointer: vs. Arkansas, 1-4-24 (0-of-10) Defeated a Top-25 non-conference opponent at home: 1-6-22 -Held opponent without a 3-pointer: South Carolina, 12-23-20 (0-of-5) #21/20 UK 84 - vs. #15/14 Georgia 76 (H) Held consecutive opponents without a 3-pointer: Delaware State, Defeated a Top-25 non-conference opponent on the road: 11-15-15 -11-10-12 (0-of-0) and Baylor, 11-13-12 (0-3) #17/18 UK 68 - #15/15 Arizona State 64 (A) Opponent hit 10 or more 3-pointers: 10 by Arkansas, 1-25-24 Defeated a Top-25 opponent at a neutral site: 3-6-22 - NR UK 64 -Hit 10 or more 3-pointers: 10 at Missouri, 12-29-22 #1/1 vs. S. Carolina 62 (N) - SEC Tournament Championship Hit 11 or more 3-pointers: 12 vs. Tennessee, 3-5-21 Defeated a Top-10 SEC opponent at home: 2-11-21 - #20/18 UK 71 -Hit 12 or more 3-pointers: 12 vs. Tennessee, 3-5-21 vs. #16/19 Tennessee 64 (H) Hit 13 or more 3-pointers: 14 at Miss. State, 1-3-21 Defeated a Top-25 SEC opponent at home: 1-6-22- #21/20 UK 84 - vs. Hit 16 or more 3-pointers: *16 at Alabama, 1-9-20 #15/14 Georgia 76 (H) Defeated a Top-25 opponent on the road: 2-25-21- #19/17 UK 62 - vs. Hit 10+ 3s in three straight games: *Four straight - Charlotte 10 (12/04), Samford 11 (12/08), Winthrop 13 (12/11), UofL (12/15) #17/18 Georgia 58 (A) Pulled down 60 or more rebounds: *67 vs. Morehead State, 11-18-15 Defeated a Top-25 SEC opponent on the road: 1-3-21- #13/11 UK 92 -Pulled down 65 or more rebounds: *67 vs. Morehead State, 11-18-15 vs. #12/13 Mississippi State 86 (A) Had 20 or more Reb. than Opp: 23 vs. UNA, 11-11-21 (50-27) Defeated a Top-10 opponent on the road: 12-7-14 - UK 77 - #7/7 Had 30 or more assists in a game: 30 vs. Merrimack, 12-5-21 Louisville 68 (A) Had 20 or more assists in a game: 20 vs. Furman, 12-17-22 Defeated a Top-10 SEC opponent on the road: 2-16-14 - UK 75 - #8/8 Had 20 or more assists in three straight games: 3 - 23 vs. Auburn, Tennessee 71 (A) Was defeated by an unranked opp. (while ranked) at home: vs. 2-27-2022; 20 vs. Miss. State, 3-3-22; 20 vs. LSU, 3-4-22 Had 20 or more assists in four straight games: 32 vs. Morehead St., Ole Miss (63-54), 1-23-22 (#23/22) 11-18-15; 24 vs. Colorado 11-22-15; 26 vs. Eastern Michigan 11-25-Was defeated by an unranked opp. (while ranked) on the road: 15; 22 vs. Jackson State 11-29-15 at Ole Miss (60-72), 2-4-21 (#15/14) Had 20 or more assists in five straight games: 26 vs. Louisville Was defeated by an unranked opp. (while ranked) at a neutral site: (2/23/82); 25 vs. Alabama (2/26/82); 29 vs. LSU (2/27/82), 27 vs. vs. Iowa (86-72), 3-23-21 (#18/19) Tennessee (2/28/82) and 24 vs. Illinois (3/14/82) Had 19 or more blocks in a game: *19 vs. North Carolina A&T, 12-6-05 * Denotes a school record Had 10 or more blocks in a game: 10 vs. WVU, 12-1-21 Opponent had 10 or more blocks in a game: 14 at S. Carolina, 2-2-23

Had 15 or more steals in a game: 17 at Florida, 1-15-23

EN'S BASKETBA



MISCELLANEOUS AND SPECIALTY STATS

SPECIALTY STATS

PP - Points in the paint; POT - Points off turnovers; 2nd - Second-chance points; FB - Fast break points; BP - Bench points

| LEADING SCORER | | UK'S |
|--|--|--|
| Ajae Petty | 11 | Eniya |
| Eniya Russell | 6 | Saniał |
| Saniah Tyler Maddie Scherr | 4 4 | Amiya Cassid |
| Amiya Jenkins | 2 | Zennia |
| Brooklynn Miles | 1 | Emma |
| LEADING BEROUNDER | | Janae |
| LEADING REBOUNDER Ajae Petty | 23 | FIRST |
| Maddie Scherr | 1 | Ajae P |
| Eniya Russell | 1 | Madd |
| Amiya Jenkins Emma King | 1 1 | Emma Amiya |
| | T | Eniya |
| LEADER IN ASSISTS | | Brook |
| Maddie Scherr | 12 | Saniał |
| Brooklynn Miles Cassidy Rowe | 9 2 | JUMP |
| Ajae Petty | 2 | Kentu |
| Eniya Russell | 2 | Oppor |
| Emma King | 1 | RUNS |
| CHARGES DRAWN | | Kentu |
| Kentucky | 50 | Oppor |
| Cassidy Rowe | 20 | |
| Emma King Janae Walker | 16 5 | LARG USC U |
| Saniah Tyler | 4 | 0000 |
| Amiya Jenkins | 2 | LARG |
| Brooklynn Miles | 1 | Arkan |
| Eniya Russell Zennia Thomas | 1 1 | LARG |
| Opponent | 22 | vs. NC |
| | | |
| 10-SEC. BACKCOURT VIOLATION FOR Kentucky | 2 | LARG at Sou |
| Opponent | | 41 500 |
| | 00050 | LARG |
| 5-SEC. OUT-OF-BOUNDS CALLS F Kentucky | ORCED | USC U Furma |
| Opponent | 1 | Turrit |
| | | LARG |
| SHOT CLOCK VIOLATIONS FO | | at Ten |
| Kentucky Opponent | 8 12 | LARG |
| | | Furma |
| 20-POINT SCORING GAMES | 6 | |
| Ajae Petty Maddie Scherr | 4 | LARG Arkan |
| Eniya Russell | 3 | |
| Saniah Tyler | 1 | LARG |
| Amiya Jenkins | 1 | |
| | | at Sou |
| 30-POINT SCORING GAMES | | at Sou LARG |
| 30-POINT SCORING GAMES Ajae Petty | 1 | |
| Ajae Petty | 1 | <u>LARG</u> at Sou |
| | 1 | LARG at Sou LARG |
| Ajae Petty 40-POINT SCORING GAMES | | LARG at Sou LARG at Sou |
| Ajae Petty 40-POINT SCORING GAMES DOUBLE-FIGURE SCORING G | AMES | LARG at Sou LARG at Sou LARG |
| Ajae Petty 40-POINT SCORING GAMES DOUBLE-FIGURE SCORING G. Ajae Petty | | LARG at Sou LARG at Sou |
| Ajae Petty 40-POINT SCORING GAMES DOUBLE-FIGURE SCORING G | AMES 19 | LARG at Sou LARG at Sou LARG at Sou MOST |
| Ajae Petty 40-POINT SCORING GAMES DOUBLE-FIGURE SCORING GAMES Ajae Petty Maddie Scherr Eniya Russell Saniah Tyler | 19 16 12 12 | LARG at Sou LARG at Sou LARG at Sou |
| Ajae Petty 40-POINT SCORING GAMES DOUBLE-FIGURE SCORING GA Ajae Petty Maddie Scherr Eniya Russell Saniah Tyler Brooklynn Miles | AMES 19 16 12 12 6 | LARG at Sou at Sou <u>LARG</u> at Sou MOST USC U |
| Ajae Petty 40-POINT SCORING GAMES DOUBLE-FIGURE SCORING G. Ajae Petty Maddie Scherr Eniya Russell Saniah Tyler Brooklynn Miles Amiya Jenkins | 19 16 12 12 | LARG at Sou LARG at Sou LARG at Sou MOST |
| Ajae Petty 40-POINT SCORING GAMES DOUBLE-FIGURE SCORING GA Ajae Petty Maddie Scherr Eniya Russell Saniah Tyler Brooklynn Miles | 19 16 12 12 6 5 | LARG at Sou at Sou LARG at Sou MOST USC U MOST Arkan |
| Ajae Petty 40-POINT SCORING GAMES DOUBLE-FIGURE SCORING GA Ajae Petty Maddie Scherr Eniya Russell Saniah Tyler Brooklynn Miles Amiya Jenkins Emma King Zennia Thomas | 19 16 12 12 6 5 2 1 | LARG at Sou LARG at Sou <u>LARG</u> at Sou <u>MOST</u> JSC U MOST |
| Ajae Petty 40-POINT SCORING GAMES DOUBLE-FIGURE SCORING G. Ajae Petty Maddie Scherr Eniya Russell Saniah Tyler Brooklynn Miles Amiya Jenkins Emma King | 19 16 12 12 6 5 2 1 | LARG at Sou at Sou LARG at Sou MOST USC U MOST Arkan |
| Ajae Petty 40-POINT SCORING GAMES DOUBLE-FIGURE SCORING GA Ajae Petty Maddie Scherr Eniya Russell Saniah Tyler Brooklynn Miles Amiya Jenkins Emma King Zennia Thomas DOUBLE-FIGURE REBOUND C Ajae Petty | 19 16 12 12 5 2 1 5 5 2 1 5 5 2 1 5 5 2 1 5 2 1 5 2 1 5 2 1 5 2 1 5 5 2 1 5 5 2 1 5 5 2 1 5 5 2 1 5 5 2 1 5 5 2 1 5 5 2 1 5 5 2 1 5 5 2 1 5 5 5 2 1 5 5 2 1 5 5 5 1 5 5 2 1 1 5 5 5 1 5 5 1 1 1 1 1 1 1 1 1 1 1 1 1 | LARG at Sou LARG at Sou MOST USC U MOST Arkan at Ark |
| Ajae Petty 40-POINT SCORING GAMES DOUBLE-FIGURE SCORING GAMES Ajae Petty Maddie Scherr Eniya Russell Saniah Tyler Brooklynn Miles Amiya Jenkins Emma King Zennia Thomas DOUBLE-FIGURE REBOUND C Ajae Petty 20-PLUS REBOUNDING GAMI | 19 16 12 12 5 2 1 5 5 2 1 5 5 2 1 5 5 2 1 5 2 1 5 2 1 5 2 1 5 2 1 5 5 2 1 5 5 2 1 5 5 2 1 5 5 2 1 5 5 2 1 5 5 2 1 5 5 2 1 5 5 2 1 5 5 2 1 5 5 5 2 1 5 5 2 1 5 5 5 1 5 5 2 1 1 5 5 5 1 5 5 1 1 1 1 1 1 1 1 1 1 1 1 1 | LARG at Sou LARG at Sou MOST USC U MOST Arkan: at Ark |
| Ajae Petty 40-POINT SCORING GAMES DOUBLE-FIGURE SCORING GA Ajae Petty Maddie Scherr Eniya Russell Saniah Tyler Brooklynn Miles Amiya Jenkins Emma King Zennia Thomas DOUBLE-FIGURE REBOUND C Ajae Petty | 19 16 12 12 5 2 1 5 5 2 1 5 5 2 1 5 5 2 1 5 2 1 5 2 1 5 2 1 5 2 1 5 5 2 1 5 5 2 1 5 5 2 1 5 5 2 1 5 5 2 1 5 5 2 1 5 5 2 1 5 5 2 1 5 5 2 1 5 5 5 2 1 5 5 2 1 5 5 5 1 5 5 2 1 1 5 5 5 1 5 5 1 1 1 1 1 1 1 1 1 1 1 1 1 | LARG at Sou LARG at Sou MOST USC U MOST Arkan at Ark |
| Ajae Petty 40-POINT SCORING GAMES DOUBLE-FIGURE SCORING G. Ajae Petty Maddie Scherr Eniya Russell Saniah Tyler Brooklynn Miles Amiya Jenkins Emma King Zennia Thomas DOUBLE-FIGURE REBOUND G Ajae Petty 20-PLUS REBOUNDING GAMI Ajae Petty SEASON DOUBLE-DOUBLES | AMES 19 16 12 12 6 5 2 1 5 5 2 1 5 5 2 1 5 5 2 1 5 2 1 5 2 1 5 2 1 4 5 5 2 1 1 5 5 2 1 4 5 5 2 1 1 5 5 2 1 1 5 5 2 1 1 5 5 2 1 1 5 5 2 1 1 5 5 2 1 1 5 5 2 1 1 5 5 2 1 1 5 5 2 1 1 5 5 2 1 1 5 5 2 1 1 5 5 2 1 1 5 5 2 1 1 5 5 2 1 1 5 5 2 1 1 5 5 1 1 5 5 1 5 1 1 5 5 1 1 1 5 5 1 1 1 5 5 1 1 5 5 1 1 1 5 5 1 1 1 1 1 5 5 1 1 1 1 1 1 1 1 1 1 1 1 1 | LARG at Sou LARG at Sou MOST USC U MOST Arkan at Ark |
| Ajae Petty 40-POINT SCORING GAMES DOUBLE-FIGURE SCORING G Ajae Petty Maddie Scherr Eniya Russell Saniah Tyler Brooklynn Miles Amiya Jenkins Emma King Zennia Thomas DOUBLE-FIGURE REBOUND (Ajae Petty 20-PLUS REBOUNDING GAMI Ajae Petty | 19 16 12 12 5 2 1 5 5 2 1 5 5 2 1 5 5 2 1 5 2 1 5 2 1 5 2 1 5 2 1 5 5 2 1 5 5 2 1 5 5 2 1 5 5 2 1 5 5 2 1 5 5 2 1 5 5 2 1 5 5 2 1 5 5 2 1 5 5 5 2 1 5 5 2 1 5 5 5 1 5 5 2 1 1 5 5 5 1 5 5 1 1 1 1 1 1 1 1 1 1 1 1 1 | LARG at Sou LARG at Sou MOST USC U MOST Arkan Arkan at Ark MOST at Ark LARG USC U |
| Ajae Petty 40-POINT SCORING GAMES DOUBLE-FIGURE SCORING G. Ajae Petty Maddie Scherr Eniya Russell Saniah Tyler Brooklynn Miles Amiya Jenkins Emma King Zennia Thomas DOUBLE-FIGURE REBOUND G Ajae Petty 20-PLUS REBOUNDING GAMI Ajae Petty SEASON DOUBLE-DOUBLES | AMES 19 16 12 12 6 5 2 1 5 5 2 1 5 5 2 1 5 5 2 1 5 2 1 5 2 1 5 2 1 4 5 5 2 1 1 5 5 2 1 4 5 5 2 1 1 5 5 2 1 1 5 5 2 1 1 5 5 2 1 1 5 5 2 1 1 5 5 2 1 1 5 5 2 1 1 5 5 2 1 1 5 5 2 1 1 5 5 2 1 1 5 5 2 1 1 5 5 2 1 1 5 5 2 1 1 5 5 2 1 1 5 5 2 1 1 5 5 1 1 5 5 1 5 1 1 5 5 1 1 1 5 5 1 1 1 5 5 1 1 5 5 1 1 1 5 5 1 1 1 1 1 5 5 1 1 1 1 1 1 1 1 1 1 1 1 1 | LARG at Sou LARG at Sou MOST USC U MOST Arkan MOST at Ark LARG |
| Ajae Petty 40-POINT SCORING GAMES DOUBLE-FIGURE SCORING G. Ajae Petty Maddie Scherr Eniya Russell Saniah Tyler Brooklynn Miles Amiya Jenkins Emma King Zennia Thomas DOUBLE-FIGURE REBOUND G Ajae Petty 20-PLUS REBOUNDING GAMI Ajae Petty SEASON DOUBLE-DOUBLES Ajae Petty TECHNICAL FOULS Kentucky | AMES 19 16 12 12 6 5 2 1 1 5 5 2 1 1 5 5 2 1 1 5 5 2 1 1 5 2 1 1 5 2 1 1 5 2 1 1 5 2 1 1 1 5 2 1 1 1 5 2 1 1 5 2 1 1 5 2 1 1 5 2 1 1 5 2 1 1 5 2 1 1 5 2 1 1 5 2 1 1 5 2 1 1 5 2 1 1 5 2 1 1 5 2 1 1 5 2 1 1 5 2 1 1 5 5 2 1 1 5 5 5 1 5 5 5 1 5 5 5 5 5 5 5 5 5 5 5 5 5 | LARG at Sou LARG at Sou MOST USC U MOST Arkan: MOST at Ark MOST at Ark LARG USC U LARG vs. NC |
| Ajae Petty 40-POINT SCORING GAMES DOUBLE-FIGURE SCORING GAMES Ajae Petty Maddie Scherr Eniya Russell Saniah Tyler Brooklynn Miles Amiya Jenkins Emma King Zennia Thomas DOUBLE-FIGURE REBOUND G Ajae Petty 20-PLUS REBOUNDING GAMI Ajae Petty SEASON DOUBLE-DOUBLES Ajae Petty TECHNICAL FOULS Kentucky Zennia Thomas | AMES 19 16 12 12 6 5 2 1 4 ES 1 13 4 2 | LARG at Sou LARG at Sou MOST USC U MOST Arkan at Ark MOST at Ark LARG USC U LARG vs. NC LARG |
| Ajae Petty 40-POINT SCORING GAMES DOUBLE-FIGURE SCORING G. Ajae Petty Maddie Scherr Eniya Russell Saniah Tyler Brooklynn Miles Amiya Jenkins Emma King Zennia Thomas DOUBLE-FIGURE REBOUNDIG Ajae Petty 20-PLUS REBOUNDING GAMI Ajae Petty SEASON DOUBLE-DOUBLES Ajae Petty TECHNICAL FOULS Kentucky Zennia Thomas Eniya Russell | AMES 19 16 12 12 6 5 2 1 1 5 5 2 1 1 5 5 2 1 1 5 5 2 1 1 5 2 1 1 5 2 1 1 5 2 1 1 5 2 1 1 1 5 2 1 1 1 5 2 1 1 5 2 1 1 5 2 1 1 5 2 1 1 5 2 1 1 5 2 1 1 5 2 1 1 5 2 1 1 5 2 1 1 5 2 1 1 5 2 1 1 5 2 1 1 5 2 1 1 5 2 1 1 5 5 2 1 1 5 5 5 1 5 5 5 1 5 5 5 5 5 5 5 5 5 5 5 5 5 | LARG at Sou LARG at Sou MOST USC U MOST Arkan at Ark MOST at Ark LARG USC U LARG vs. NC LARG USC U |
| Ajae Petty 40-POINT SCORING GAMES DOUBLE-FIGURE SCORING GAMES Ajae Petty Maddie Scherr Eniya Russell Saniah Tyler Brooklynn Miles Amiya Jenkins Emma King Zennia Thomas DOUBLE-FIGURE REBOUND G Ajae Petty 20-PLUS REBOUNDING GAMI Ajae Petty SEASON DOUBLE-DOUBLES Ajae Petty TECHNICAL FOULS Kentucky Zennia Thomas | AMES 19 16 12 12 6 5 2 1 1 6 5 2 1 1 6 5 2 1 1 5 2 1 1 5 2 1 1 1 2 1 1 2 1 2 1 2 1 2 1 2 1 2 1 2 1 2 1 2 1 2 1 2 1 2 1 1 2 1 2 1 1 2 1 2 1 1 2 1 1 2 1 1 2 1 1 2 1 1 2 1 1 2 1 1 2 1 1 4 5 2 1 1 4 5 2 1 1 4 5 2 1 1 4 5 2 1 1 4 5 2 1 1 4 5 2 1 1 4 5 2 1 1 4 5 2 1 1 4 5 2 1 1 1 1 1 1 1 1 1 1 1 1 1 | LARG at Sou LARG at Sou MOST USC U MOST Arkan at Ark MOST at Ark LARG USC U LARG vs. NC LARG |

| UK'S FIRST SUBSTITUTION |
|---|
| Eniya Russell 11 Saniah Tyler 8 |
| Amiya Jenkins 3 |
| Cassidy Rowe 3 Zennia Thomas 3 |
| Emma King 2 |
| Janae Walker 1 FIRST TO SCORE |
| Ajae Petty 7 |
| Maddie Scherr 6 Emma King 5 |
| Amiya Jenkins 2 |
| Eniya Russell 2 Brooklynn Miles 2 |
| Saniah Tyler 1 |
| JUMP BALLS CONTROLLED Kentucky 17 |
| Opponent 8 |
| RUNS OF 10 OR BETTER |
| Kentucky 6 Opponent 27 |
| LARGEST HALFTIME LEAD |
| USC Upstate +26 |
| LARGEST HALFTIME LEAD (SEC)Arkansas+12 |
| LARGEST HALFTIME DEFICIT |
| vs. NC State -31 |
| LARGEST HALFTIME DEFICIT (SEC) at South Carolina -25 |
| LARGEST UK LEAD |
| USC Upstate +30 Furman +30 |
| LARGEST UK LEAD (SEC) |
| at Tennessee +17 |
| LARGEST UK WIN Furman +30 |
| LARGEST UK WIN (SEC) |
| Arkansas +10 |
| LARGEST UK DEFICITat South Carolina-62 |
| LARGEST UK DEFICIT (SEC) |
| at South Carolina -62 |
| LARGEST UK LOSSat South Carolina-62 |
| LARGEST UK LOSS (SEC) |
| at South Carolina -62 |
| MOST CONSECUTIVE POINTSUSC Upstate19 |
| MOST CONSECUTIVE POINTS (SEC) Arkansas 12 |
| MOST CONSECUTIVE OPP. POINTS at Arkansas 18 |
| MOST CONSECUTIVE OPP. PTS (SEC) at Arkansas 18 |
| LARGEST LEAD IN 1ST HALF USC Upstate +26 |
| LARGEST DEFICIT IN 1ST HALF vs. NC State -31 |
| LARGEST LEAD IN 2ND HALF |
| USC Upstate +30 Furman +30 |
| |
| LARGEST DEFICIT IN 2ND HALFat South Carolina-62 |

| | KENT | KENTUCKY/OPPONENT | | | | | | | |
|-------------------------|---------------|-------------------|---------------|--------------|---------------|--|--|--|--|
| Opponent | PP | POT | 2nd | FB | BP | | | | |
| ETSU | 36/32 | 16/11 | 15/14 | 11/2 | 8/8 | | | | |
| USC Upstate | 58 /28 | 21/4 | 15/2 | 11/13 | 28/11 | | | | |
| Austin Peay | 34/32 | 13/10 | 12/2 | 5/12 | 6/13 | | | | |
| at FGCU | 28/32 | 14/28 | 16/7 | 2-9 | 8-0 | | | | |
| vs. 10/11 NC State | 10/42 | 15/14 | 10/6 | 4/14 | 26/28 | | | | |
| vs. 3/4 Colorado | 28/56 | 9/42 | 5/11 | 10/23 | 15/34 | | | | |
| vs. Cincinnati | 4/28 | 0/14 | 5/23 | 9/0 | 4/21 | | | | |
| Boston College | 42/42 | 17/10 | 15/14 | 9/11 | 24/17 | | | | |
| Tennessee Tech | 38/18 | 16/12 | 15/14 | 6/0 | 12/23 | | | | |
| Minnesota | 28/26 | 12/17 | 15/14 | 4/5 | 4/6 | | | | |
| at 18/18 Louisville | 34/34 | 11/23 | 0/11 | 2/8 | 9/24 | | | | |
| Furman | 44/30 | 25/11 | 6/21 | 18 /4 | 31/20 | | | | |
| Lipscomb | 38/48 | 27 /15 | 10/6 | 12/4 | 42 /14 | | | | |
| Samford | 46/28 | 22/10 | 16/3 | 14/4 | 13/10 | | | | |
| Arkansas | 46/28 | 12/10 | 8/5 | 4/0 | 22/10 | | | | |
| at Tennessee | 34/48 | 17/10 | 8/7 | 9/12 | 26/18 | | | | |
| RV/24 Vanderbilt | 40/52 | 10/25 | 17/13 | 7/12 | 12/25 | | | | |
| at 1/1 South Carolina | 14/54 | 0/34 | 5/17 | 6/28 | 19/45 | | | | |
| Missouri | 28/34 | 16/15 | 15/7 | 7/6 | 26/10 | | | | |
| at Arkansas | 34/40 | 12/24 | 19 /18 | 8/3 | 35/9 | | | | |
| at Alabama | 36/50 | 15/20 | 7/12 | 17/18 | 32/22 | | | | |
| RV/RV Mississippi State | 42/40 | 22/9 | 9/18 | 4/0 | 32/14 | | | | |
| at Georgia | 26/30 | 13/15 | 6/12 | 0/9 | 29/6 | | | | |
| Texas A&M | 14/42 | 13/14 | 6/13 | 4/4 | 13/3 | | | | |
| at Auburn | 32/46 | 15/38 | 11/23 | 10/22 | 17/21 | | | | |
| TOTAL | 814/820 | 363/435 | 265/293 | 191/204 | 485/412 | | | | |

CLUTCH FREE THROWS - INDIVIDUAL/SEASON TOTALS

(final three minutes of regulation and overtime)

| (initial <u>three</u> minutes of regulation and overtime) | | | | | | | | |
|---|--------|-------|--|--|--|--|--|--|
| Player | FT-FTA | Pct. | | | | | | |
| Emma King | 8-8 | 1.000 | | | | | | |
| Cassidy Rowe | 3-3 | 1.000 | | | | | | |
| Amiya Jenkins | 7-9 | .778 | | | | | | |
| Maddie Scherr | 3-4 | .750 | | | | | | |
| Brooklynn Miles | 8-11 | .727 | | | | | | |
| Ajae Petty | 13-19 | .684 | | | | | | |
| Saniah Tyler | 4-6 | .667 | | | | | | |
| Eniya Russell | 5-10 | .500 | | | | | | |
| Zennia Thomas | 2-4 | .500 | | | | | | |
| Janae Walker | 1-2 | .500 | | | | | | |
| TOTAL | 54-76 | .710 | | | | | | |

| LARGEST LEAD IN LOSS at Tennessee | +17 |
|---|------------------------|
| LARGEST 1ST HALF DEFICI Lipscomb | <u>T IN WIN</u> -13 |
| LARGEST 2ND HALF DEFICI Lipscomb | <u>r in win</u> -13 |
| LARGEST 1ST HALF DEFICIT II (SEC) | |
| Missouri | -9 N WIN |
| (SEC) Arkansas | -2 |
| LONGEST WINNING STREA Dec. 17-Jan. 4 | 4 |
| LONGEST SEC WINNING S | TREAK |
| Jan. 4 | 1 |
| Jan. 21 | 1 |
| LONGEST LOSING STREAK | |
| Jan. 25-Pres. | 6 |
| LARGEST ROAD CROWD | |
| at South Carolina | 15,929 |





2023-24 COMBINED STATS



2023-24 Kentucky Women's Basketball Combined Team Statistics All games

Page 1/1 as of Feb 16, 2024

| Game Records | | | | | Score by Periods | | | | | | | | | |
|----------------|---------|------|------|---------|------------------|-----|-----|-----|-----|----|------|--|--|--|
| Record | Overall | Home | Away | Neutral | Team | 1st | 2nd | 3rd | 4th | ОТ | тот | | | |
| ALL GAMES | 9-16 | 9-5 | 0-8 | 0-3 | | 373 | 398 | 400 | 440 | 0 | 1619 | | | |
| CONFERENCE | 2-9 | 2-3 | 0-6 | 0-0 | Kentucky | | | | | 0 | | | | |
| NON-CONFERENCE | 7-7 | 7-2 | 0-2 | 0-3 | Opponents | 442 | 423 | 540 | 438 | 11 | 1854 | | | |

| | | | | Total 3-Point | | | F-Throw Rebounds | | | | | | | | | | | | | | | |
|-----|------------------|-------|--------|---------------|----------|------|------------------|-------|---------|------|-----|-----|-----|------|-----|----|-----|-----|-----|-----|------|------|
| No. | Player | GP-GS | MIN | AVG | FG-FGA | | 3FG-3FGA | | FT-FTA | FT% | | DEF | | | PF | DQ | Α | то | BLK | STL | PTS | AVG |
| 13 | PETTY, Ajae | 25-25 | 765:19 | 30.6 | 146-276 | .529 | 0-0 | .000 | 71-136 | .522 | 101 | 164 | 265 | 10.6 | 67 | 0 | 25 | 77 | 24 | 33 | 363 | 14.5 |
| 22 | SCHERR, Maddie | 21-21 | 707:42 | 33.7 | 89-265 | .336 | 31-105 | .295 | 70-88 | .795 | 35 | 69 | 104 | 5.0 | 60 | 5 | 76 | 61 | 17 | 36 | 279 | 13.3 |
| 4 | RUSSELL, Eniya | 25-2 | 507:26 | 20.3 | 94-217 | .433 | 6-28 | .214 | 42-64 | .656 | 24 | 57 | 81 | 3.2 | 58 | 0 | 36 | 55 | 13 | 15 | 236 | 9.4 |
| 2 | TYLER, Saniah | 25-13 | 657:22 | 26.3 | 81-253 | .320 | 45-135 | .333 | 25-37 | .676 | 10 | 34 | 44 | 1.8 | 60 | 2 | 14 | 36 | 1 | 16 | 232 | 9.3 |
| 20 | JENKINS, Amiya | 19-10 | 403:15 | 21.2 | 56-125 | .448 | 8-22 | .364 | 21-34 | .618 | 18 | 42 | 60 | 3.2 | 35 | 1 | 9 | 33 | 4 | 10 | 141 | 7.4 |
| 0 | MILES, Brooklynn | 25-25 | 761:02 | 30.4 | 57-142 | .401 | 4-32 | .125 | 37-60 | .617 | 15 | 53 | 68 | 2.7 | 47 | 0 | 74 | 59 | 2 | 31 | 155 | 6.2 |
| 34 | KING, Emma | 25-18 | 537:23 | 21.5 | 42-116 | .362 | 9-46 | .196 | 18-25 | .720 | 24 | 45 | 69 | 2.8 | 42 | 0 | 28 | 33 | 6 | 16 | 111 | 4.4 |
| 5 | ROWE, Cassidy | 24-9 | 432:15 | 18.0 | 23-65 | .354 | 14-45 | .311 | 7-9 | .778 | 1 | 23 | 24 | 1.0 | 23 | 0 | 30 | 17 | 4 | 6 | 67 | 2.8 |
| 24 | THOMAS, Zennia | 7-1 | 79:07 | 11.3 | 4-14 | .286 | 0-2 | .000 | 6-10 | .600 | 5 | 7 | 12 | 1.7 | 9 | 0 | 1 | 11 | 4 | 1 | 14 | 2.0 |
| 3 | GRIGGS, Jordy | 3-0 | 12:59 | 4.3 | 1-3 | .333 | 1-1 | 1.000 | 0-0 | .000 | 0 | 1 | 1 | 0.3 | 1 | 0 | 0 | 2 | 0 | 0 | 3 | 1.0 |
| 44 | WALKER, Janae | 21-1 | 161:11 | 7.7 | 8-25 | .320 | 0-0 | .000 | 2-8 | .250 | 12 | 17 | 29 | 1.4 | 23 | 0 | 1 | 11 | 6 | 2 | 18 | 0.9 |
| Теа | am | | | | | | | | | | 48 | 34 | 82 | | | | | 20 | | | | |
| Tot | tal | 25 | 5025 | | 601-1501 | .400 | 118-416 | .284 | 299-471 | .635 | 293 | 546 | 839 | 33.6 | 425 | 8 | 294 | 415 | 81 | 166 | 1619 | 64.8 |
| Op | ponents | 25 | 5025 | | 701-1520 | .461 | 150-476 | .315 | 300-394 | .761 | 290 | 663 | 953 | 38.1 | 461 | 15 | 420 | 407 | 106 | 190 | 1854 | 74.2 |

Team Statistics

Team Results

| | UK | OPP | Date | Opponent | | Score | Att. |
|------------------------|----------|----------|------------|-------------------|-----|-------|-------|
| Scoring | 1619 | 1854 | 11/07/2023 | ETSU | W | 74-66 | 1139 |
| Points per game | 64.8 | 74.2 | 11/11/2023 | USC Upstate | W | 82-54 | 1465 |
| Scoring margin | -9.4 | - | 11/14/2023 | Austin Peay | L | 63-68 | 936 |
| Field goals-att | 601-1501 | 701-1520 | 11/19/2023 | at FGCU | L | 48-59 | 1863 |
| Field goal pct | .400 | .461 | 11/23/2023 | vs NC State | L | 55-84 | 624 |
| 3 point fg-att | 118-416 | 150-476 | 11/24/2023 | vs Colorado | L | 53-96 | 524 |
| 3-point FG pct | .284 | .315 | 11/25/2023 | vs Cincinnati | L | 41-65 | 924 |
| 3-pt FG made per game | 4.7 | 6.0 | 11/30/2023 | Boston College | W | 83-81 | 910 |
| Free throws-att | 299-471 | 300-394 | 12/03/2023 | Tennessee Tech | W | 73-67 | 743 |
| Free throw pct | .635 | .761 | 12/06/2023 | Minnesota | L | 57-76 | 3386 |
| F-Throws made per game | 12.0 | 12.0 | 12/10/2023 | at Louisville | L | 61-73 | 11291 |
| Rebounds | 839 | 953 | 12/17/2023 | Furman | W | 75-45 | 3287 |
| Rebounds per game | 33.6 | 38.1 | 12/21/2023 | Lipscomb | w | 87-80 | 3424 |
| Rebounding margin | -4.6 | - | 12/31/2023 | Samford | w | 72-59 | 1010 |
| Assists | 294 | 420 | 01/04/2024 | Arkansas | W | 73-63 | 2998 |
| Assists per game | 11.8 | 16.8 | 01/07/2024 | at Tennessee | L | 69-87 | 8823 |
| Turnovers | 415 | 407 | 01/11/2024 | Vanderbilt | L | 73-95 | 3339 |
| Turnovers per game | 16.6 | 16.3 | 01/15/2024 | at South Carolina | L | 36-98 | 15929 |
| Turnover margin | -0.3 | 10.5 | 01/21/2024 | Missouri | W | 76-71 | 3665 |
| Assist/turnover ratio | 0.7 | 1.0 | 01/25/2024 | at Arkansas | L | 61-88 | 3719 |
| Steals | 166 | 1.0 | 01/28/2024 | at Alabama | L | 74-91 | 2444 |
| Steals per game | 6.6 | 7.6 | 02/01/2024 | Mississippi St. | Lot | 74-77 | 3743 |
| Blocks | 81 | 106 | 02/04/2024 | at Georgia | L | 65-72 | 3177 |
| | 3.2 | | 02/11/2024 | Texas A&M | L | 44-61 | 3632 |
| Blocks per game | | 4.2 | 02/15/2024 | at Auburn | L | 50-78 | 2653 |
| Winning streak | 0 | - | | | | | |
| Home win streak | 0 | - | | | | | |
| Attendance | 33677 | 49899 | | | | | |
| Home games-Avg/Game | 14-2406 | 8-6237 | | | | | |
| Neutral site-Avg/Game | - | 3-691 | | | | | |





2023-24 SEC COMBINED STATS



2023-24 Kentucky Women's Basketball Combined Team Statistics In Conference games

Page 1/1 as of Feb 16, 2024

| Game Records | | | | | _ Score by Periods | | | | | | | | | |
|----------------|---------|------|------|---------|--------------------|-----|-----|-----|-----|----|-----|--|--|--|
| Record | Overall | Home | Away | Neutral | Team | 1st | 2nd | 3rd | 4th | ОТ | тот | | | |
| ALL GAMES | 2-9 | 2-3 | 0-6 | 0-0 | | 143 | 178 | 178 | 188 | 0 | 695 | | | |
| CONFERENCE | 2-9 | 2-3 | 0-6 | 0-0 | Kentucky | - | - | | | 0 | | | | |
| NON-CONFERENCE | 0-0 | 0-0 | 0-0 | 0-0 | Opponents | 183 | 205 | 258 | 224 | 11 | 881 | | | |

Team Box Score


| Na | Player | | | | Tota | I | 3-Poir | nt | F-Thr | ow | Rebounds | | 5 | | | | | | | | | |
|-----|------------------|-------|--------|------|---------|------|----------|------|---------|-------|----------|-----|-----|------|-----|----|-----|-----|-----|-----|-----|------|
| NO. | Flayer | GP-GS | MIN | AVG | FG-FGA | FG% | 3FG-3FGA | 3FG% | FT-FTA | FT% | OFF | DEF | тот | AVG | PF | DQ | Α | то | BLK | STL | PTS | AVG |
| 13 | PETTY, Ajae | 11-11 | 354:32 | 32.2 | 59-129 | .457 | 0-0 | .000 | 23-51 | .451 | 53 | 74 | 127 | 11.5 | 29 | 0 | 11 | 36 | 10 | 16 | 141 | 12.8 |
| 22 | SCHERR, Maddie | 11-11 | 394:48 | 35.9 | 40-138 | .290 | 13-52 | .250 | 28-34 | .824 | 24 | 39 | 63 | 5.7 | 34 | 4 | 37 | 38 | 8 | 18 | 121 | 11.0 |
| 4 | RUSSELL, Eniya | 11-0 | 234:05 | 21.3 | 49-111 | .441 | 3-14 | .214 | 17-29 | .586 | 14 | 24 | 38 | 3.5 | 26 | 0 | 11 | 28 | 9 | 7 | 118 | 10.7 |
| 2 | TYLER, Saniah | 11-3 | 256:23 | 23.3 | 32-100 | .320 | 17-52 | .327 | 15-23 | .652 | 5 | 13 | 18 | 1.6 | 27 | 1 | 4 | 15 | 1 | 6 | 96 | 8.7 |
| 0 | MILES, Brooklynn | 11-11 | 325:43 | 29.6 | 29-70 | .414 | 2-15 | .133 | 15-25 | .600 | 6 | 23 | 29 | 2.6 | 21 | 0 | 25 | 22 | 0 | 16 | 75 | 6.8 |
| 20 | JENKINS, Amiya | 10-3 | 168:30 | 16.9 | 23-57 | .404 | 4-9 | .444 | 5-9 | .556 | 5 | 17 | 22 | 2.2 | 16 | 0 | 4 | 17 | 3 | 4 | 55 | 5.5 |
| 34 | KING, Emma | 11-10 | 193:55 | 17.6 | 17-45 | .378 | 3-18 | .167 | 8-12 | .667 | 7 | 16 | 23 | 2.1 | 20 | 0 | 8 | 11 | 0 | 9 | 45 | 4.1 |
| 5 | ROWE, Cassidy | 11-5 | 215:27 | 19.6 | 13-35 | .371 | 10-26 | .385 | 3-3 | 1.000 | 0 | 10 | 10 | 0.9 | 12 | 0 | 13 | 9 | 2 | 2 | 39 | 3.5 |
| 44 | WALKER, Janae | 11-1 | 81:38 | 7.4 | 2-15 | .133 | 0-0 | .000 | 1-4 | .250 | 8 | 7 | 15 | 1.4 | 13 | 0 | 1 | 7 | 2 | 2 | 5 | 0.5 |
| Теа | im | | | | | | | | | | 25 | 13 | 38 | | | | | 8 | | | | |
| Tot | al | 11 | 2225 | | 264-700 | .377 | 52-186 | .280 | 115-190 | .605 | 147 | 236 | 383 | 34.8 | 198 | 5 | 114 | 191 | 35 | 80 | 695 | 63.2 |
| Ор | ponents | 11 | 2225 | | 330-698 | .473 | 62-199 | .312 | 159-200 | .795 | 145 | 317 | 462 | 42.0 | 186 | 8 | 197 | 182 | 60 | 95 | 881 | 80.1 |

Team Statistics


| | UK | OPP |
|------------------------|---------|---------|
| Scoring | 695 | 881 |
| Points per game | 63.2 | 80.1 |
| Scoring margin | -16.9 | - |
| Field goals-att | 264-700 | 330-698 |
| Field goal pct | .377 | .473 |
| 3 point fg-att | 52-186 | 62-199 |
| 3-point FG pct | .280 | .312 |
| 3-pt FG made per game | 4.7 | 5.6 |
| Free throws-att | 115-190 | 159-200 |
| Free throw pct | .605 | .795 |
| F-Throws made per game | 10.5 | 14.5 |
| Rebounds | 383 | 462 |
| Rebounds per game | 34.8 | 42.0 |
| Rebounding margin | -7.2 | - |
| Assists | 114 | 197 |
| Assists per game | 10.4 | 17.9 |
| Turnovers | 191 | 182 |
| Turnovers per game | 17.4 | 16.5 |
| Turnover margin | -0.8 | - |
| Assist/turnover ratio | 0.6 | 1.1 |
| Steals | 80 | 95 |
| Steals per game | 7.3 | 8.6 |
| Blocks | 35 | 60 |
| Blocks per game | 3.2 | 5.5 |
| Winning streak | 0 | - |
| Home win streak | 0 | - |
| Attendance | 17377 | 36745 |
| Home games-Avg/Game | 5-3475 | 6-6124 |
| Neutral site-Avg/Game | - | 0-0 |

Team Results Date Opponent Score Att. 01/04/2024 W 73-63 2998 Arkansas 01/07/2024 69-87 8823 at Tennessee L 01/11/2024 Vanderbilt L 73-95 3339 01/15/2024 at South Carolina 36-98 15929 L 01/21/2024 Missouri W 76-71 3665 01/25/2024 at Arkansas L 61-88 3719 01/28/2024 74-91 2444 at Alabama L 02/01/2024 Mississippi St. Lot 74-77 3743 02/04/2024 65-72 3177 at Georgia L 02/11/2024 Texas A&M 44-61 3632 L 02/15/2024 at Auburn 50-78 2653 L


KENTUCKY WOMEN'S BASKETBALL



KENTUCKY WOMEN'S BASKETBALL



KENTUCK WOMEN'S BASKETBALL



Fast Break

Head Coach **KYRA ELZY**





DID YOU KNOW?

- Kyra Elzy is in the Kentucky High School Basketball Hall of Fame for her storied career at Oldham County High School. During her high school days, she was a two-time All-American selection by Parade Magazine and Street & Smith and considered by some to be the best high school basketball player in Kentucky history She led her Oldham County team to two KHSAA regional titles and a semifinal appearance in the 1993 KHSAA Sweet 16. Overall, she scored 3,000 points with 1,700 rebounds, 449 assists and 516 steals over a stellar career.
- An all-around athlete, Kyra also saw success in cross country and track and field where she was a state champion in the 400-meter dash as a iunior in high school.
- Elzy holds a bachelor's degree in psychology from Tennessee in 1999 and a master's degree in cultural studies and education with an emphasis in
- sports psychology from UT in 2001.
 As a student-athlete at UT from 1996-2001, Elzy's game excelled under Hall of Famer Pat Summitt. A four-year letterwinner, Elzy was a member of two national championship teams (1997, 1998), a national runner-up squad (2000), four SEC regular-season championships (1998, 1999, 2000, 2001) and three SEC Tournament titles (1998, 1999, 2000).
- During her time in Knoxville, she played in 126 games and earned the Holly Warlick Defensive Player of the Year award in 1997 and the Unsung Hero Award in 1998. Elzy became just the fifth freshman in Tennessee history to start her first game as a Lady Vol when she started at guard in the 1996-97 season opener against Austin Peay. She also earned another distinction during her playing career, becoming the first UT player to earn her master's degree while still playing.

| | YEAR-BY-YEAR AS HEAD COACH | | | | | | | | | |
|---------|----------------------------|------------|--------------|------|--------------------------------------|--|--|--|--|--|
| Year | School | Position | Record | SEC | Postseasor | | | | | |
| 2023-24 | Kentucky | Head Coach | 9-16 | 2-9 | - | | | | | |
| 2022-23 | Kentucky | Head Coach | 12-19 | 2-14 | SEC Tournament Quarterfinals | | | | | |
| 2021-22 | Kentucky | Head Coach | 19-12 | 8-8 | SEC Tournament Champions/NCAA 1st Rd | | | | | |
| 2020-21 | Kentucky | Head Coach | 18-9 | 9-6 | SEC Tournament QF/NCAA 2nd Round | | | | | |
| Total | at UK | Head Coach | 58-56 (.508) | | | | | | | |
| | vs. SEC | Head Coach | 21-37 (.362) | | | | | | | |
| | Overall | Head Coach | 58-56 (.508) | | | | | | | |

| | ٢ | YEAR-BY-YEAR | AS AS | SIST | ANT COACH |
|---------|-----------|----------------------|-----------|-------|--|
| Year | School | Position | Record | SEC/ | Conf. Postseason |
| 2019-20 | Kentucky | Associate Head Coach | 22-8 | 10-6 | SEC Tournament SF/NCAA canceled |
| 2018-19 | Kentucky | Associate Head Coach | 25-8 | 11-5 | SEC Tournament QF/NCAA 2nd Rd. |
| 2017-18 | Kentucky | Associate Head Coach | 15-17 | 6-10 | SEC Tournament QF |
| 2016-17 | Kentucky | Associate Head Coach | 22-11 | 11-5 | SEC Tournament SF/NCAA 2nd Rd. |
| 2015-16 | Tennessee | Associate Head Coach | 22-14 | 8-8 | NCAA Elite Eight |
| 2014-15 | Tennessee | Assistant Coach | 30-6 | 15-1 | SEC Reg. Season Champ./NCAA Elite Eight |
| 2013-14 | Tennessee | Assistant Coach | 29-6 | 13-3 | SEC Tournament Champ./NCAA Sweet 16 |
| 2012-13 | Tennessee | Assistant Coach | 27-8 | 14-3 | SEC Reg. Season Champ./NCAA Elite Eight |
| 2011-12 | Kentucky | Associate Head Coach | 28-7 | 13-3 | SEC Reg. Season Champ./NCAA Elite Eight |
| 2010-11 | Kentucky | Associate Head Coach | 25-9 | 11-5 | SEC Tournament Finals/NCAA 2nd Rd. |
| 2009-10 | Kentucky | Assistant Coach | 28-8 | 11-5 | SEC Tournament Finals/NCAA Elite Eight |
| 2008-09 | Kentucky | Assistant Coach | 16-16 | 5-9 | WNIT Second Round |
| 2007-08 | Kansas | Assistant Coach | 17-16 | 4-12 | WNIT Third Round |
| 2006-07 | Kansas | Assistant Coach | 11-20 | 4-12 | Big 12 Tournament 2nd Rd. |
| 2005-06 | Kansas | Assistant Coach | 17-13 | 5-11 | WNIT First Round |
| 2004-05 | Kansas | Assistant Coach | 12-16 | 5-11 | Big 12 Tournament 1st Rd. |
| 2003-04 | WKU | Assistant Coach | 20-14 | 12-2 | Sun Belt Tourn. Runner-up/WNIT Third Rd. |
| 2002-03 | WKU | Assistant Coach | 22-9 | 12-2 | Sun Belt Tourn. Champ./NCAA 1st Rd. |
| Total | at UK | Assistant Coach | 181-94 (. | 658) | |
| | Overall | Assistant Coach | 388-206 | .653) | |

AWARDS & HONORS

- In 2022-23, under head coach Kyra Elzy, 14-seeded Kentucky became the lowest seeded team to ever reach the Southeastern Conference Tournament Quarterfinals after it defeated 11th-seeded Florida in the first round and sixth-seeded Alabama in the second round.
 - It marked UK's 14th straight appearance in the guarterfinals, which was the longest active streak in the SEC at the time (South Carolina is second with 12).
 - After Kentucky defeated Alabama in the second round, Coach Elzy owned a 7-1 record in the SEC Tournament, which tied with Melanie Balcomb of Vanderbilt for the best eight-game start for a head coach in tournament history.
- Kyra Elzy produced the program's first ever No. 1 WNBA Draft pick in Rhyne Howard, who was taken first
 overall by the Atlanta Dream on April 11, 2022.
- In the process, Elzy helped UK become one of just 16 programs in the nation to produce a No. 1 WNBA Draft Pick.
- Kyra Elzy is the only coach in program history to lead her team to back-to-back NCAA Tournaments in her
- First two years at the helm of the program, doing so in 2020-21 and 2021-22.
 In 2022, Kyra Elzy led the Kentucky women's basketball program to its second SEC Tournament Title in program history, and its first since 1982, when it defeated No. 1 South Carolina, 64-62, at Bridgestone Arena in Nashville, Tenn., on March 6, 2022.
 - Elzy, who holds an impressive 5-1 record in her two-year tenure in the SEC Tournament, guided UK to the championship game for the first time since 2014. Elzy became the fifth coach in league history to win the tournament title in the first two seasons on
 - the job, joining Joe Ciampi (Auburn), Jim Foster (Vanderbilt), Melanie Balcomb (Vanderbilt) and Holly Warlick (Tennessee).
 - Kentucky, who was the seventh seed at the conference tournament, became the second-lowest seed to ever win the SEC Women's Basketball Tournament.
 - Elzy's Wildcats became the only No. 7 seed in any power five conference tournament ever to defeat the No. 1, 2, and 3 seeds to earn the conference tournament title.
 - Moreover, the Wildcats became the fourth team to ever defeat the No. 1 team in the Associated Press Poll in the SEC Tournament championship game. In defeating the top-ranked Gamecocks, Elzy aided UK to just its second win ever against a No. 1 team
 - in the AP Poll.
- In just her second season at the helm of the program (2021-22), Kyra Elzy helped Kentucky to a 10-game win streak, UK's longest win streak in conference action in a decade (2011-12)
- WBCA Rookie Coach of the Year in 2021 after becoming the first UK head coach to lead their team to the NCAA Tournament in their first season at the helm.
- Named espnW National Coach of the Week on January 4, 2021, after back-to-back top-12 wins to start conference action (then-No. 10 Arkansas and then-No. 12 Mississippi State). It marked the first time Kentucky has ever earned back-to-back wins against teams ranked in the top-12 of the AP poll.
 - Became the eighth head coach in UK women's basketball history as UK AD Mitch Barnhart named her head coach on Dec. 14, 2020 following the retirement of Matthew Mitchell. Kyra Elzy married Dexter Lander in August 2012 and the couple have one son Jackson, who was born in
- 2016.



BROOKLYNN MILES #0 • GUARD • JR • 5-5

FRANKFORT, KY. / FRANKLIN COUNTY HS

2023-24 (JUNIOR)



miles_brooklyn

| EXTRA STATS | | | | | | | |
|----------------|--------|--------|--|--|--|--|--|
| 2 | 3-24 0 | Career | | | | | |
| 10+ Points | 6 | 7 | | | | | |
| 15+ Points | | | | | | | |
| 20+ Points | | | | | | | |
| 25+ Points | | | | | | | |
| 30+ Points | | | | | | | |
| 35+ Points | | | | | | | |
| 40+ Points | | | | | | | |
| Made 3+ 3FG | | | | | | | |
| 10+ Rebs | | | | | | | |
| Double-dbls | | | | | | | |
| 3+ Assists | 16 | 30 | | | | | |
| 2+ Steals | 8 | 16 | | | | | |
| Led UK in Pts | 1 | 1 | | | | | |
| Led UK in Rebs | ; | | | | | | |
| Led UK in Asts | 9 | 9 | | | | | |
| Led UK in Stls | 8 | 8 | | | | | |
| Led UK in Blks | 1 | 1 | | | | | |

| | Opponents | Min. | FG | 3P | FT | O-D-T | PF | Pts | Α | то | Stl | Blk |
|----|-----------------------|-------|------|-----|-----|-------|----|-----|---|----|-----|-----|
| | Kentucky State [EXH] | 28:11 | 2-4 | 0-0 | 5-6 | 1-2-3 | 1 | 9 | 5 | 3 | 1 | 0 |
| | ETSU | 30:52 | 3-6 | 0-1 | 4-6 | 0-3-3 | 1 | 10 | 4 | 1 | 1 | 0 |
| | USC Upstate | 26:55 | 4-6 | 0-1 | 2-3 | 0-3-3 | 0 | 10 | 4 | 1 | 1 | 0 |
| | Austin Peay | 31:58 | 2-6 | 0-0 | 4-5 | 0-4-4 | 4 | 8 | 7 | 2 | 0 | 0 |
| | at FGCU | 33:60 | 1-5 | 0-2 | 0-4 | 0-5-5 | 1 | 2 | 3 | 2 | 0 | 0 |
| | vs. 10/16 NC State | 29:36 | 0-1 | 0-1 | 5-6 | 0-4-4 | 3 | 5 | 1 | 3 | 2 | 0 |
| | vs. 3/4 Colorado | 27:11 | 2-3 | 0-0 | 0-0 | 0-3-3 | 3 | 4 | 1 | 4 | 1 | 0 |
| | vs. Cincinnati | 30:31 | 1-4 | 0-1 | 1-1 | 1-3-4 | 2 | 3 | 2 | 2 | 0 | 0 |
| | Boston College | 32:10 | 4-7 | 1-2 | 0-0 | 1-0-1 | 3 | 9 | 6 | 2 | 4 | 1 |
| | Tennessee Tech | 33:04 | 0-4 | 0-1 | 1-2 | 2-2-4 | 3 | 1 | 3 | 6 | 0 | 0 |
| | Minnesota | 39:06 | 2-6 | 1-2 | 0-0 | 1-0-1 | 2 | 5 | 5 | 4 | 1 | 0 |
| | at 18/18 Louisville | 32:41 | 1-6 | 0-2 | 0-0 | 0-1-1 | 2 | 2 | 3 | 5 | 0 | 0 |
| er | Furman | 26:47 | 0-2 | 0-2 | 0-0 | 1-0-1 | 0 | 0 | 1 | 2 | 1 | 1 |
| 7 | Lipscomb | 28:07 | 2-5 | 0-1 | 4-7 | 3-1-4 | 2 | 8 | 3 | 0 | 1 | 0 |
| | Samford | 32:22 | 6-11 | 0-1 | 1-1 | 0-1-1 | 0 | 13 | 6 | 3 | 3 | 0 |
| | Arkansas | 30:36 | 4-9 | 0-2 | 4-5 | 1-2-3 | 2 | 12 | 1 | 2 | 1 | 0 |
| | at Tennessee | 28:20 | 3-7 | 0-1 | 0-0 | 1-1-2 | 3 | 6 | 0 | 2 | 2 | 0 |
| | RV/24 Vanderbilt | 31:26 | 5-6 | 1-2 | 0-2 | 1-1-2 | 3 | 11 | 2 | 1 | 1 | 0 |
| | at 1/1 South Carolina | 23:24 | 1-5 | 0-0 | 0-0 | 0-2-2 | 0 | 2 | 1 | 3 | 2 | 0 |
| | Missouri | 29:56 | 1-5 | 0-2 | 2-2 | 2-2-4 | 2 | 4 | 3 | 3 | 1 | 0 |
| | at Arkansas | 21:49 | 3-7 | 0-1 | 2-4 | 0-0-0 | 4 | 8 | 1 | 1 | 0 | 0 |
| | at Alabama | 31:55 | 6-7 | 0-1 | 2-3 | 0-3-3 | 2 | 14 | 5 | 2 | 1 | 0 |
| | RV/RV Miss. State | 40:33 | 1-7 | 0-2 | 4-5 | 1-6-7 | 2 | 6 | 3 | 3 | 2 | 0 |
| | at Georgia | 24:55 | 1-6 | 1-2 | 0-0 | 0-2-2 | 1 | 3 | 3 | 0 | 2 | 0 |
| | Texas A&M | 31:34 | 2-6 | 0-2 | 1-2 | 0-2-2 | 1 | 5 | 3 | 1 | 1 | 0 |
| | at Auburn | 31:15 | 2-5 | 0-0 | 0-2 | 0-2-2 | 1 | 4 | 3 | 4 | 3 | 0 |
| 80 | Florida | | | | | | | | | | | |
| .6 | at Mississippi State | | | | | | | | | | | |
| 1 | South Carolina | | | | | | | | | | | |
| | Ole Miss | | | | | | | | | | | |
| | at LSU | | | | | | | | | | | |
| 9 | | | | | | | | | | | | |

| | CAREER HIGHS |
|-----------------|---|
| POINTS: | 14 at Alabama, 01/28/24 |
| FGM: | 6 (2x) last at Alabama, 01/28/24 |
| FGA: | 11 vs. Samford, 12/31/23 |
| FTM: | 5 vs. NC State, 11/23/23 |
| FTA: | 7 vs. Lipscomb, 12/21/23 |
| 3FGM: | 2 (2x) last vs. Chattanooga, 12/27/21 |
| 3FGA: | 3 (2x) last vs. Chattanooga, 12/27/21 |
| O-REBOUNDS: | 3 vs. Lipscomb, 12/21/23 |
| D-REBOUNDS: | 6 (2x) last vs. Mississippi State, 02/01/24 |
| Total Rebounds: | 7 vs. Mississippi State, 02/01/24 |
| Assists: | 7 vs. Austin Peay, 11/14/23 |
| BLOCKS: | 1 (3x) last vs. Furman, 12/17/23 |
| STEALS: | 4 vs. Boston College 11/30/23 |
| MINUTES: | 41 vs. Mississippi State, 02/01/24 |

| | SEASON HIGHS |
|-----------------|--------------------------------------|
| POINTS: | 14 at Alabama, 01/28/24 |
| FGM: | 6 (2x) last at Alabama, 01/28/24 |
| FGA: | 11 vs. Samford, 12/31/23 |
| FTM: | 5 vs. NC State, 11/23/23 |
| FTA: | 7 vs. Lipscomb, 12/21/23 |
| 3FGM: | 1 (4x) last at Georgia, 02/04/24 |
| 3FGA: | 2 (11x) last vs. Texas A&M, 02/11/24 |
| O-REBOUNDS: | <u>З vs. Lipscomb, 12/21/23</u> |
| D-REBOUNDS: | 6 vs. Mississippi State, 02/01/24 |
| TOTAL REBOUNDS: | 7 vs. Mississippi State, 02/01/24 |
| Assists: | 7 vs. Austin Peay, 11/14/23 |
| BLOCKS: | 1 (2x) Last vs. Furman, 12/17/23 |
| STEALS: | 4 vs. Boston College, 11/30/23 |
| MINUTES: | 41 vs. Mississippi State, 02/01/24 |

| | | | | Field G | oals | 3-Poii | nt | F-Thr | ows | | Rebo | unds | | | | | | | Scol | ring |
|---------|-------|-------|-----------|---------|------|----------|------|--------|------|-----|------|------|-----|-------|-----|-----|-----|-----|------|------|
| SEASON | TEAM | GP-GS | MIN/AVG | FG-FGA | FG% | 3FG-3FGA | 3FG% | FT-FTA | FT% | OFF | DEF | тот | AVG | PF-FO | Α | то | BLK | STL | PTS | AVG |
| 2021-22 | UT | 33-0 | 645/19.5 | 33-85 | .388 | 7-31 | .226 | 10-24 | .417 | 17 | 76 | 93 | 2.8 | 41-0 | 67 | 59 | 1 | 29 | 83 | 2.5 |
| 2022-23 | UT | 23-0 | 165/7.2 | 7-15 | .467 | 1-6 | .167 | 4-10 | .400 | 1 | 22 | 23 | 1.0 | 10-0 | 16 | 18 | 0 | 8 | 19 | 0.8 |
| 2023-24 | UK | 25-25 | 761/30.4 | 57-142 | .401 | 4-32 | .125 | 37-60 | .617 | 15 | 53 | 68 | 2.7 | 47-0 | 74 | 59 | 2 | 31 | 155 | 6.2 |
| TOTAL F | OR UK | 25-25 | 761/30.4 | 57-142 | .401 | 4-32 | .125 | 37-60 | .617 | 15 | 53 | 68 | 2.7 | 47-0 | 74 | 59 | 2 | 31 | 155 | 6.2 |
| тот | 4L | 81-25 | 1570/19.4 | 97-242 | .401 | 12-69 | .174 | 51-94 | .543 | 33 | 151 | 184 | 2.3 | 98-0 | 157 | 136 | 3 | 68 | 257 | 3.2 |



SANIAH TYLER #2 • GUARD • 50 • 5-6

FLORISSANT, MO. / INCARNATE WORD ACADEMY

2023-24 (SOPHOMORE)



| 2 | 3-24 | - |
|----------------|------|--------|
| ۷. | | Career |
| 10+ Points | 12 | 12 |
| 15+ Points | 3 | 3 |
| 20+ Points | 1 | 1 |
| 25+ Points | | |
| 30+ Points | | |
| 35+ Points | | |
| 40+ Points | | |
| Made 3+ 3FG | 9 | 9 |
| 10+ Rebs | | |
| Double-dbls | | |
| 3+ Assists | 1 | 1 |
| 2+ Steals | 4 | 4 |
| Led UK in Pts | 4 | 4 |
| Led UK in Rebs | | |
| Led UK in Asts | | |
| Led UK in Stls | 4 | 4 |
| Led UK in Blks | 1 | 1 |

| | Opponents | Min. | FG | 3P | FT | O-D-T | PF | Pts | Α | то | Stl | Blk |
|----|-----------------------|-------|------|------|-----|-------|----|-----|---|----|-----|-----|
| | Kentucky State [EXH] | 24:58 | 4-9 | 2-4 | 2-2 | 1-1-2 | 3 | 12 | 2 | 0 | 0 | 1 |
| | ETSU | 24:53 | 5-12 | 2-6 | 2-3 | 0-0-0 | 3 | 14 | 0 | 0 | 1 | 0 |
| | USC Upstate | 31:06 | 3-11 | 1-6 | 1-1 | 0-0-0 | 1 | 8 | 0 | 1 | 0 | 0 |
| | Austin Peay | 27:14 | 4-18 | 3-13 | 0-0 | 0-0-0 | 2 | 11 | 0 | 1 | 3 | 0 |
| | at FGCU | 18:56 | 1-5 | 1-2 | 0-0 | 1-1-2 | 5 | 3 | 0 | 3 | 0 | 0 |
| | vs. 10/16 NC State | 28:42 | 3-14 | 3-7 | 0-0 | 0-1-1 | 3 | 9 | 1 | 1 | 0 | 0 |
| | vs. 3/4 Colorado | 27:25 | 2-7 | 1-5 | 0-0 | 0-2-2 | 1 | 5 | 0 | 2 | 0 | 0 |
| | vs. Cincinnati | 34:15 | 2-11 | 1-8 | 0-0 | 2-1-3 | 2 | 5 | 0 | 2 | 0 | 0 |
| | Boston College | 36:27 | 4-9 | 3-4 | 0-0 | 0-2-2 | 0 | 11 | 3 | 0 | 3 | 0 |
| | Tennessee Tech | 32:41 | 4-11 | 4-7 | 1-2 | 0-4-4 | 4 | 13 | 1 | 2 | 0 | 0 |
| | Minnesota | 37:06 | 3-11 | 1-5 | 1-2 | 1-3-4 | 0 | 8 | 1 | 1 | 0 | 0 |
| | at 18/18 Louisville | 25:45 | 2-9 | 1-5 | 0-0 | 1-3-4 | 4 | 5 | 0 | 2 | 0 | 0 |
| er | Furman | 27:40 | 6-8 | 3-3 | 2-2 | 0-1-1 | 3 | 17 | 2 | 4 | 1 | 0 |
| 12 | Lipscomb | 24:15 | 8-15 | 3-8 | 3-4 | 0-1-1 | 3 | 22 | 0 | 2 | 2 | 0 |
| 3 | Samford | 24:35 | 2-12 | 1-4 | 0-0 | 0-2-2 | 2 | 5 | 2 | 0 | 0 | 0 |
| - | Arkansas | 20:21 | 1-7 | 0-4 | 3-4 | 0-2-2 | 3 | 5 | 2 | 0 | 0 | 0 |
| 1 | at Tennessee | 26:03 | 4-11 | 2-2 | 0-0 | 0-1-1 | 4 | 10 | 0 | 2 | 2 | 1 |
| | RV/24 Vanderbilt | 21:49 | 2-9 | 1-7 | 2-2 | 0-1-1 | 2 | 7 | 0 | 2 | 1 | 0 |
| | at 1/1 South Carolina | 23:08 | 5-15 | 3-9 | 0-0 | 0-3-3 | 1 | 13 | 0 | 2 | 0 | 0 |
| | Missouri | 34:38 | 3-8 | 2-7 | 2-2 | 1-0-1 | 1 | 10 | 2 | 1 | 1 | 0 |
| | at Arkansas | 25:51 | 1-10 | 0-4 | 1-3 | 1-1-2 | 2 | 3 | 0 | 0 | 1 | 0 |
| | at Alabama | 23:15 | 5-10 | 4-6 | 0-0 | 0-1-1 | 2 | 14 | 0 | 1 | 1 | 0 |
| 9 | RV/RV Miss. State | 24:32 | 5-13 | 1-7 | 3-6 | 2-2-4 | 2 | 14 | 0 | 2 | 0 | 0 |
| | at Georgia | 21:12 | 6-7 | 4-4 | 2-2 | 0-1-1 | 5 | 18 | 0 | 1 | 0 | 0 |
| | Texas A&M | 09:28 | 0-3 | 0-0 | 0-0 | 0-0-0 | 1 | 0 | 0 | 2 | 0 | 0 |
| | at Auburn | 26:06 | 0-7 | 0-2 | 2-4 | 1-1-2 | 4 | 2 | 0 | 2 | 0 | 0 |
| 1 | Florida | | | | | | | | | | | |
| 4 | at Mississippi State | | | | | | | | | | | |
| 4 | South Carolina | | | | | | | | | | | |
| | Ole Miss | | | | | | | | | | | |
| | at LSU | | | | | | | | | | | |
| | | | | | | | | | | | | |

| CAD | HIGHS | - |
|-----|-----------|---|
| | | |

| POINTS: | 22 vs. Lipscomb, 12/21/23 |
|-----------------|---|
| FGM: | 8 vs. Lipscomb, 12/21/23 |
| FGA: | 18 vs. Austin Peay, 11/14/23 |
| FTM: | 3 (3x) last vs. Mississippi State, 02/01/24 |
| FTA: | 6 vs. Mississippi State, 02/01/24 |
| 3FGM: | 4 (3x) last at Georgia, 02/04/24 |
| 3FGA: | 13 vs. Austin Peay, 11/14/23 |
| O-REBOUNDS: | 2 (2x) last vs. Mississippi State, 02/01/24 |
| D-REBOUNDS: | 4 vs. Tennessee Tech, 12/03/23 |
| TOTAL REBOUNDS: | 4 (4x) last vs. Mississippi State, 02/01/24 |
| Assists: | 3 vs. Boston College, 11/30/23 |
| BLOCKS: | 1 AT TENNESSEE, 01/07/24 |
| STEALS: | 3 (2x) last vs. Boston College, 11/30/23 |
| MINUTES: | 37 vs. Minnesota, 12/06/23 |

| | SEASON HIGHS |
|-----------------|---|
| POINTS: | 22 vs. Lipscomb, 12/21/23 |
| FGM: | 8 vs. Lipscomb, 12/21/23 |
| FGA: | 18 vs. Austin Peay, 11/14/23 |
| FTM: | 3 (3x) last vs. Mississippi State, 02/01/24 |
| FTA: | 6 vs. Mississippi State, 02/01/24 |
| 3FGM: | 4 (3x) last at Georgia, 02/04/24 |
| 3FGA: | 13 vs. Austin Peay, 11/14/23 |
| O-REBOUNDS: | 2 (2x) last vs. Mississippi State, 02/01/24 |
| D-REBOUNDS: | 4 vs. Tennessee Tech, 12/03/23 |
| TOTAL REBOUNDS: | 4 (4x) last vs. Mississippi State, 02/01/24 |
| Assists: | 3 vs. Boston College, 11/30/23 |
| BLOCKS: | 1 AT TENNESSEE, 01/07/24 |
| STEALS: | 3 (2x) last vs. Boston College, 11/30/23 |
| MINUTES: | 37 vs. Minnesota, 12/06/23 |

| | | | Field G | ioals | 3-Poir | nt | F-Thr | ows | | Rebo | ounds | 5 | | | | | | Sco | ring | |
|---------|------|-------|----------|--------|--------|----------|-------|--------|------|------|-------|-----|-----|-------|----|----|-----|-----|------|-----|
| SEASON | TEAM | GP-GS | MIN/AVG | FG-FGA | FG% | 3FG-3FGA | 3FG% | FT-FTA | FT% | OFF | DEF | тот | AVG | PF-FO | Α | то | BLK | STL | PTS | AVG |
| 2022-23 | UK | 9-0 | 25/2.8 | 2-11 | .182 | 2-7 | .286 | 0-1 | .000 | 0 | 2 | 2 | 0.2 | 7-0 | 0 | 1 | 0 | 2 | 6 | 0.7 |
| 2023-24 | UK | 25-13 | 657/26.3 | 81-253 | .320 | 45-135 | .333 | 25-37 | .676 | 10 | 34 | 44 | 1.8 | 60-2 | 14 | 36 | 1 | 16 | 232 | 9.3 |
| тот | AL | 34-13 | 683/20.1 | 83-264 | .314 | 47-142 | .331 | 25-38 | .658 | 10 | 36 | 46 | 1.4 | 67-2 | 14 | 37 | 1 | 18 | 238 | 7.0 |



jordybeballin

jordybeballin

10+ Points 15+ Points 20+ Points 25+ Points 30+ Points 35+ Points 40+ Points Made 3+ 3FG 10+ Rebs Double-dbls 3+ Assists 2+ Steals Led UK in Pts Led UK in Rebs Led UK in Asts Led UK in Stls Led UK in Blks

EXTRA STATS ..

JORDY GRIGGS #3 • GUARD • FR • 6-2

MORENO VALLEY, CALIF. / MONTVERDE ACADEMY HS

2023-24 (FRESHMAN)

| STD AND | Opponents | Min. | FG | 3P | FT | O-D-T | PF | Pts | Α | то | Stl | Blk |
|--------------|-----------------------|-------|-----|-----|-----|-------|----|-----|---|----|-----|-----|
| | Kentucky State [EXH] | 01:57 | 0-0 | 0-0 | 0-0 | 0-0-0 | 0 | 0 | 0 | 0 | 0 | 0 |
| | ETSU | | | | | DNP | | | | | | |
| | USC Upstate | 01:51 | 0-0 | 0-0 | 0-0 | 0-0-0 | 1 | 0 | 0 | 2 | 0 | 0 |
| | Austin Peay | | | | | DNP | | | | | | |
| beballin | at FGCU | | | | | DNP | | | | | | |
| DEDUIIII | vs. 10/16 NC State | | | | | DNP | | | | | | |
| | vs. 3/4 Colorado | | | | | DNP | | | | | | |
| /beballin | vs. Cincinnati | | | | | DNP | | | | | | |
| | Boston College | | | | | DNP | | | | | | |
| | Tennessee Tech | | | | | DNP | | | | | | |
| STATS | Minnesota | 09:25 | 1-3 | 1-1 | 0-0 | 0-0-0 | 0 | 3 | 0 | 0 | 0 | 0 |
| | at 18/18 Louisville | | | | | DNP | | | | | | |
| 23-24 Career | Furman | 01:43 | 0-0 | 0-0 | 0-0 | 0-1-1 | 0 | 0 | 0 | 0 | 0 | 0 |
| | Lipscomb | | | | | DNP | | | | | | |
| | Samford | | | | | DNP | | | | | | |
| | Arkansas | | | | | DNP | | | | | | |
| | at Tennessee | | | | | DNP | | | | | | |
| | RV/24 Vanderbilt | | | | | DNP | | | | | | |
| | at 1/1 South Carolina | | | | | DNP | | | | | | |
| | Missouri | | | | | DNP | | | | | | |
| | at Arkansas | | | | | DNP | | | | | | |
| | at Alabama | | | | | DNP | | | | | | |
| G | RV/RV Miss. State | | | | | DNP | | | | | | |
| | at Georgia | | | | | DNP | | | | | | |
| | Texas A&M | | | | | DNP | | | | | | |
| | at Auburn | | | | | DNP | | | | | | |
| | Florida | | | | | | | | | | | |
| | at Mississippi State | | | | | | | | | | | |
| ts | South Carolina | | | | | | | | | | | |
| ebs | Ole Miss | | | | | | | | | | | |
| sts | at LSU | | | | | | | | | | | |
| | | | | | | | | | | | | |

| CAREER | HIGHS | |
|-----------------|---------------------------|------------|
| POINTS: | 3 vs. Minnesota, 12/06/23 | Po |
| FGM: | 1 vs. Minnesota, 12/06/23 | FC |
| FGA: | 3 vs. Minnesota, 12/06/23 | <u>F0</u> |
| FTM: | | <u>F</u> T |
| FTA: | | <u>F</u> T |
| 3FGM: | 1 vs. Minnesota, 12/06/23 | <u>3</u> F |
| 3FGA: | 1 vs. Minnesota, 12/06/23 | <u>3</u> F |
| O-REBOUNDS: | | <u>0</u> . |
| D-REBOUNDS: | 1 vs. Furman, 12/17/23 | D- |
| Total Rebounds: | 1 vs. Furman, 12/17/23 | TC |
| Assists: | | <u>A</u> |
| ВLOCKS: | | Βι |
| STEALS: | | <u>Sт</u> |
| Minutes: | 9 vs. Minnesota, 12/06/23 | M |

| | SEASON HIGHS |
|-----------------|---------------------------|
| POINTS: | 3 vs. Minnesota, 12/06/23 |
| FGM: | 1 vs. Minnesota, 12/06/23 |
| FGA: | 3 vs. Minnesota, 12/06/23 |
| FTM: | |
| FTA: | |
| 3FGM: | 1 vs. Minnesota, 12/06/23 |
| 3FGA: | 1 vs. Minnesota, 12/06/23 |
| O-REBOUNDS: | |
| D-REBOUNDS: | 1 vs. Furman, 12/17/23 |
| TOTAL REBOUNDS: | 1 vs. Furman, 12/17/23 |
| ASSISTS: | |
| BLOCKS: | |
| STEALS: | |
| MINUTES: | 9 vs. Minnesota, 12/06/23 |

| | | | Field G | Goals | 3-Poi | nt | F-Thr | ows | Re | ebou | unds | | | | | | | Sco | ring |
|------------|---------|---------|---------|-------|----------|-------|--------|------|-------|------|-------|-----|-------|---|----|-----|-----|-----|------|
| SEASON TEA | M GP-GS | MIN/AVG | FG-FGA | FG% | 3FG-3FGA | 3FG% | FT-FTA | FT% | OFF D | EF 1 | ΓΟΤ Α | VG | PF-FO | Α | то | BLK | STL | PTS | AVG |
| 2023-24 UK | 3-0 | 13/4.3 | 1-3 | .333 | 1-1 | 1.000 | 0-0 | .000 | 0 | 1 | 1 (| 0.3 | 1-0 | 0 | 2 | 0 | 0 | 3 | 1.0 |
| TOTAL | 3-0 | 13/4.3 | 1-3 | .333 | 1-1 | 1.000 | 0-0 | .000 | 0 | 1 | 1 (|).3 | 1-0 | 0 | 2 | 0 | 0 | 3 | 1.0 |



ENIYA RUSSELL #4 • GUARD • SR • 6-0

BALTIMORE, MD. / ST. VINCENT PALLOTTI HS / S. CAROLINA

2023-24 (SENIOR)

| Ø | nixxel |
|--------------|---------|
| \mathbb{X} | eniyarl |



EXTRA STATS ...

| | 23-24 | Career | F | | | | |
|----------------|-------|--------|---------------|--|--|--|--|
| 10+ Points | 12 | 16 | L | | | | |
| 15+ Points | 6 | 6 | <u>S</u> A | | | | |
| 20+ Points | 3 | 3 | a | | | | |
| 25+ Points | | | <u>R</u> | | | | |
| 30+ Points | | | <u>a</u> | | | | |
| 35+ Points | | | <u>N</u> a | | | | |
| 40+ Points | | | <u>a</u> | | | | |
| Made 3+ 3FG | | | | | | | |
| 10+ Rebs | | | <u>a</u> T | | | | |
| Double-dbls | | | <u>T</u> a | | | | |
| 3+ Assists | 4 | 10 | Ĕ | | | | |
| 2+ Steals | 4 | 6 | <u>a</u> | | | | |
| Led UK in Pts | 6 | 6 | <u>S</u> | | | | |
| Led UK in Rel | os 1 | 1 | <u>C</u> a | | | | |
| Led UK in Ast | s 2 | 3 | - | | | | |
| Led UK in Stle | 3 | 4 | | | | | |
| Led UK in Blk | s 7 | 8 | | | | | |

| | Opponents | Min. | FG | 3P | FT | O-D-T | PF | Pts | Α | то | Stl | Blk |
|-----|-----------------------|-------|------|-----|-----|-------|----|-----|---|----|-----|-----|
| | Kentucky State [EXH] | 12:35 | 6-8 | 0-0 | 0-0 | 0-1-1 | 0 | 12 | 2 | 3 | 1 | 1 |
| - | ETSU | 19:27 | 2-7 | 0-1 | 1-2 | 0-2-2 | 2 | 5 | 1 | 0 | 0 | 0 |
| | USC Upstate | 23:54 | 6-10 | 0-2 | 2-2 | 2-7-9 | 2 | 14 | 2 | 3 | 1 | 0 |
| | Austin Peay | 27:50 | 3-14 | 0-1 | 5-6 | 4-3-7 | 2 | 11 | 1 | 3 | 0 | 1 |
| | at FGCU | 20:59 | 2-8 | 0-1 | 0-0 | 1-2-3 | 2 | 4 | 1 | 2 | 2 | 0 |
| | vs. 10/16 NC State | 16:56 | 4-9 | 1-2 | 0-0 | 1-0-1 | 2 | 9 | 0 | 1 | 0 | 0 |
| | vs. 3/4 Colorado | 28:06 | 5-8 | 0-0 | 4-7 | 0-1-1 | 4 | 14 | 0 | 3 | 1 | 2 |
| | vs. Cincinnati | 05:47 | 0-0 | 0-0 | 1-2 | 0-1-1 | 3 | 1 | 1 | 1 | 0 | 0 |
| | Boston College | 26:34 | 7-13 | 0-1 | 7-9 | 0-4-4 | 4 | 21 | 4 | 3 | 2 | 0 |
| | Tennessee Tech | 24:34 | 5-12 | 2-3 | 0-0 | 0-3-3 | 3 | 12 | 5 | 1 | 1 | 0 |
| | Minnesota | 35:29 | 6-15 | 0-2 | 3-5 | 1-6-7 | 2 | 15 | 5 | 5 | 1 | 1 |
| | at 18/18 Louisville | 10:39 | 0-2 | 0-1 | 0-0 | 0-1-1 | 1 | 0 | 1 | 2 | 0 | 0 |
| eer | Furman | 19:37 | 4-5 | 0-0 | 2-2 | 0-2-2 | 2 | 10 | 3 | 1 | 0 | 0 |
| 16 | Lipscomb | 06:17 | 0-0 | 0-0 | 0-0 | 0-1-1 | 0 | 0 | 0 | 1 | 0 | 0 |
| 6 | <u>Samford</u> | 07:14 | 1-3 | 0-0 | 0-0 | 1-0-1 | 3 | 2 | 1 | 1 | 0 | 0 |
| | Arkansas | 13:53 | 4-9 | 0-0 | 1-2 | 0-4-4 | 1 | 9 | 0 | 2 | 0 | 1 |
| 3 | at Tennessee | 21:28 | 7-15 | 1-2 | 1-1 | 1-4-5 | 1 | 16 | 2 | 2 | 1 | 0 |
| | RV/24 Vanderbilt | 04:01 | 0-2 | 0-1 | 0-0 | 0-1-1 | 0 | 0 | 0 | 1 | 0 | 0 |
| | at 1/1 South Carolina | | 3-8 | 0-1 | 0-0 | 1-1-2 | 1 | 6 | 1 | 4 | 0 | 1 |
| | Missouri | 25:38 | 8-17 | 0-2 | 4-6 | 5-2-7 | 4 | 20 | 0 | 2 | 2 | 0 |
| | at Arkansas | 25:14 | 8-13 | 1-2 | 3-6 | 4-3-7 | 3 | 20 | 2 | 4 | 0 | 1 |
| | <u>at Alabama</u> | 21:56 | 5-7 | 0-0 | 1-3 | 0-1-1 | 3 | 11 | 0 | 3 | 1 | 0 |
| | RV/RV Miss. State | 28:48 | 7-14 | 0-1 | 1-1 | 1-0-1 | 4 | 15 | 1 | 2 | 2 | 2 |
| | at Georgia | 25:11 | 3-10 | 0-1 | 3-6 | 0-2-2 | 4 | 9 | 1 | 1 | 1 | 1 |
| | Texas A&M | 25:59 | 3-11 | 1-3 | 0-0 | 1-3-4 | 1 | 7 | 2 | 3 | 0 | 2 |
| | at Auburn | 23:18 | 1-5 | 0-1 | 3-4 | 1-3-4 | 4 | 5 | 2 | 4 | 0 | 1 |
| 10 | <u>Florida</u> | | | | | | | | | | | |
| 6 | at Mississippi State | | | | | | | | | | | |
| 6 | South Carolina | | | | | | | | | | | |
| 1 | Ole Miss | | | | | | | | | | | |
| - | at LSU | | | | | | | | | | | |
| 3 | | | | | | | | | | | | |

| | CAREER HIGHS |
|-----------------|---|
| POINTS: | 21 vs. Boston College, 11/30/23 |
| FGM: | 8 (2x) last at Arkansas, 01/25/24 |
| FGA: | 17 vs. Missouri, 01/21/24 |
| FTM: | 7 vs. Boston College, 11/30/23 |
| FTA: | 9 vs. Boston College, 11/30/23 |
| 3FGM: | 2 (3x) Last vs. Tennessee Tech, 12/03/23 |
| 3FGA: | 3 (6x) last vs. Texas A&M, 02/11/24 |
| O-REBOUNDS: | 5 vs. Missouri, 01/21/24 |
| D-REBOUNDS: | 7 vs. USC Upstate, 11/11/23 |
| Total Rebounds: | 9 vs. USC Upstate, 11/11/23 |
| Assists: | 5 (2x) last vs. Minnesota, 12/06/23 |
| BLOCKS: | 2 (3x) last vs. Texas A&M, 02/11/24 |
| STEALS: | 2 (8x) last vs. Mississippi State, 02/01/24 |
| MINUTES: | 35 vs. Minnesota, 12/06/23 |

| | SEASON HIGHS |
|-----------------|---|
| POINTS: | 21 vs. Boston College, 11/30/23 |
| FGM: | 8 (2x) last at Arkansas, 01/25/24 |
| FGA: | 17 vs. Missouri, 01/21/24 |
| FTM: | 7 vs. Boston College, 11/30/23 |
| FTA: | 9 vs. Boston College, 11/30/23 |
| 3FGM: | 2 vs. Tennessee Tech, 12/03/23 |
| 3FGA: | 3 (2x) last vs. Texas A&M, 02/11/24 |
| O-REBOUNDS: | 5 vs. Missouri, 01/21/24 |
| D-REBOUNDS: | 7 vs. USC Upstate, 11/11/23 |
| TOTAL REBOUNDS: | 9 vs. USC Upstate, 11/11/23 |
| Assists: | 5 (2x) last vs. Minnesota, 12/06/23 |
| BLOCKS: | 2 (3x) last vs. Texas A&M, 02/11/24 |
| STEALS: | 2 (4x) last vs. Mississippi State, 02/01/24 |
| Minutes: | 35 vs. Minnesota, 12/06/23 |

| | | | | Field G | oals | 3-Poir | nt | F-Thro | ows | | Rebo | ounds | | | | | | | Sco | ring |
|---------|-------|-------|-----------|---------|------|----------|------|--------|------|-----|------|-------|-----|-------|----|-----|-----|-----|-----|------|
| SEASON | TEAM | GP-GS | MIN/AVG | FG-FGA | FG% | 3FG-3FGA | 3FG% | FT-FTA | FT% | OFF | DEF | тот | AVG | PF-FO | Α | то | BLK | STL | PTS | AVG |
| 2020-21 | USC | 26-0 | 168/6.5 | 22-66 | .333 | 4-20 | .200 | 21-35 | .600 | 3 | 21 | 24 | 0.9 | 21-0 | 7 | 15 | 3 | 8 | 69 | 2.7 |
| 2021-22 | USC | 23-0 | 177/7.7 | 19-45 | .422 | 5-12 | .417 | 10-17 | .588 | 5 | 25 | 30 | 1.3 | 18-0 | 19 | 16 | 2 | 4 | 53 | 2.3 |
| 2022-23 | UK | 23-0 | 256/11.1 | 30-87 | .345 | 6-22 | .273 | 20-35 | .571 | 12 | 23 | 35 | 1.5 | 28-1 | 23 | 34 | 6 | 9 | 86 | 3.7 |
| 2023-24 | UK | 25-2 | 507/20.3 | 94-217 | .433 | 6-28 | .214 | 42-64 | .656 | 24 | 57 | 81 | 3.2 | 58-0 | 36 | 55 | 13 | 15 | 236 | 9.4 |
| TOTAL F | OR UK | 48-2 | 764/15.9 | 124-304 | .408 | 12-50 | .240 | 62-99 | .626 | 36 | 80 | 116 | 2.4 | 86-1 | 59 | 89 | 19 | 24 | 322 | 6.7 |
| тот | AL | 97-2 | 1109/11.4 | 165-415 | .398 | 21-82 | .256 | 93-151 | .616 | 44 | 126 | 170 | 1.8 | 125-1 | 85 | 120 | 24 | 36 | 444 | 4.6 |



CASSIDY ROWE #5 • GUARD • 50 • 5-5

VIRGIE, KY. / SHELBY VALLEY HS

2023-24 (SOPHOMORE) Opponents Min. FG





EXTRA STATS ..

| | 23-24 | Career | | | | | |
|----------------|------------|--------|--|--|--|--|--|
| 10+ Points | | | | | | | |
| 15+ Points | | | | | | | |
| 20+ Points | | | | | | | |
| 25+ Points | 25+ Points | | | | | | |
| 30+ Points | | | | | | | |
| 35+ Points | | | | | | | |
| 40+ Points | | | | | | | |
| Made 3+ 3FG | | | | | | | |
| 10+ Rebs | | | | | | | |
| Double-dbls | | | | | | | |
| 3+ Assists | 1 | 1 | | | | | |
| 2+ Steals | | | | | | | |
| Led UK in Pts | | | | | | | |
| Led UK in Reb | S | | | | | | |
| Led UK in Ast | 5 2 | 3 | | | | | |
| Led UK in Stls | | | | | | | |
| Led UK in Blks | 5 2 | 2 | | | | | |

| T | | UMURE | J | | | | | | | | | |
|-----|-----------------------|-------|-----|-----|-----|--------------|------|-----|---|----|-----|-----|
| | Opponents | Min. | FG | 3P | FT | O-D-T | PF | Pts | Α | то | Stl | Blk |
| | Kentucky State [EXH] | 17:01 | 0-4 | 0-3 | 0-0 | 0-2-2 | 0 | 0 | 4 | 1 | 0 | 0 |
| | ETSU | 08:27 | 0-0 | 0-0 | 1-2 | 0-3-3 | 0 | 1 | 0 | 0 | 0 | 0 |
| | USC Upstate | 15:28 | 0-1 | 0-1 | 0-0 | 0-1-1 | 0 | 0 | 2 | 1 | 0 | 1 |
| | Austin Peay | 09:36 | 0-1 | 0-1 | 1-2 | 0-0-0 | 0 | 1 | 2 | 0 | 1 | 0 |
| | at FGCU | 15:19 | 1-1 | 0-0 | 2-2 | 0-0-0 | 2 | 4 | 0 | 1 | 1 | 0 |
| | vs. 10/16 NC State | 08:10 | 0-2 | 0-2 | 0-0 | 0-0-0 | 0 | 0 | 2 | 0 | 0 | 0 |
| | vs. 3/4 Colorado | 07:57 | 0-2 | 0-1 | 0-0 | 0-2-2 | 0 | 0 | 0 | 2 | 0 | 0 |
| | vs. Cincinnati | 07:24 | 0-1 | 0-1 | 0-0 | 0-0-0 | 0 | 0 | 0 | 0 | 0 | 0 |
| | Boston College | 20:29 | 1-2 | 1-1 | 0-0 | 0-0-0 | 1 | 3 | 0 | 0 | 1 | 0 |
| | Tennessee Tech | 34:12 | 0-2 | 0-2 | 0-0 | 0-0-0 | 2 | 0 | 6 | 1 | 0 | 0 |
| | Minnesota | | | | DN | P (unavailab | ole) | | | | | |
| | at 18/18 Louisville | 23:23 | 1-4 | 1-4 | 0-0 | 0-1-1 | 2 | 3 | 1 | 2 | 0 | 0 |
| eer | Furman | 30:02 | 3-7 | 1-3 | 0-0 | 1-4-5 | 1 | 7 | 2 | 1 | 1 | 1 |
| | Lipscomb | 21:38 | 2-4 | 1-3 | 0-0 | 0-2-2 | 0 | 5 | 0 | 0 | 0 | 0 |
| | Samford | 14:44 | 2-3 | 0-0 | 0-0 | 0-0-0 | 3 | 4 | 2 | 0 | 0 | 0 |
| | Arkansas | 25:56 | 1-4 | 0-3 | 2-2 | 0-2-2 | 2 | 4 | 1 | 0 | 0 | 0 |
| | at Tennessee | 18:20 | 2-4 | 2-3 | 0-0 | 0-0-0 | 2 | 6 | 2 | 0 | 1 | 0 |
| | RV/24 Vanderbilt | 21:49 | 1-2 | 1-2 | 0-0 | 0-0-0 | 1 | 3 | 2 | 0 | 0 | 1 |
| | at 1/1 South Carolina | 22:54 | 0-2 | 0-1 | 0-0 | 0-2-2 | 1 | 0 | 1 | 1 | 0 | 1 |
| | Missouri | 12:51 | 1-3 | 1-3 | 0-0 | 0-0-0 | 1 | 3 | 1 | 0 | 0 | 0 |
| | at Arkansas | 12:22 | 1-3 | 0-1 | 0-0 | 0-0-0 | 0 | 2 | 1 | 2 | 0 | 0 |
| | at Alabama | 18:47 | 2-4 | 2-3 | 1-1 | 0-2-2 | 0 | 7 | 2 | 1 | 1 | 0 |
| | RV/RV Miss. State | 07:19 | 1-2 | 1-2 | 0-0 | 0-0-0 | 0 | 3 | 0 | 0 | 0 | 0 |
| | at Georgia | 22:52 | 1-3 | 0-1 | 0-0 | 0-2-2 | 2 | 2 | 2 | 1 | 0 | 0 |
| | Texas A&M | 32:10 | 2-6 | 2-5 | 0-0 | 0-2-2 | 1 | 6 | 1 | 1 | 0 | 0 |
| | at Auburn | 20:06 | 1-2 | 1-2 | 0-0 | 0-0-0 | 2 | 3 | 0 | 3 | 0 | 0 |
| 1 | Florida | | | | | | | | | | | |
| | at Mississippi State | | | | | | | | | | | |
| | South Carolina | | | | | | | | | | | |
| | Ole Miss | | | | | | | | | | | |
| | at LSU | | | | | | | | | | | |
| 3 | | | | | | | | | | | | |
| | | | | | | | | | | | | |

| | CAREER HIGHS |
|-----------------|---|
| POINTS: | 7 (2x) last at Alabama, 01/28/24 |
| FGM: | 3 vs. Furman, 12/17/23 |
| FGA: | 7 vs. Furman, 12/17/23 |
| FTM: | 2 (4x) last vs. Arkansas, 01/04/24 |
| FTA: | 2 (7x) last vs. Arkansas, 01/04/24 |
| <u>3FGM:</u> | 2 (3x) last vs. Texas A&M, 02/11/24 |
| <u>3FGA:</u> | 5 vs. Texas A&M, 02/11/24 |
| O-REBOUNDS: | 1 vs. Furman, 12/17/23 |
| D-REBOUNDS: | 4 vs. Furman, 12/17/23 |
| Total Rebounds: | 5 vs. Furman, 12/17/23 |
| Assists: | 6 vs. Tennessee Tech, 12/03/23 |
| BLOCKS: | 1 (4x) Last at South Carolina, 01/15/24 |
| STEALS: | 1 (7x) last at Alabama, 01/28/24 |
| Minutes: | 34 vs. Tennessee Tech, 12/03/23 |

| | SEASON HIGHS |
|-----------------|---|
| Points: | 7 (2x) last at Alabama, 01/28/24 |
| FGM: | 3 vs. Furman, 12/17/23 |
| FGA: | 7 vs. Furman, 12/17/23 |
| FTM: | 2 (2x) last vs. Arkansas, 01/04/24 |
| FTA: | 2 (4x) last vs. Arkansas, 01/04/24 |
| 3FGM: | 2 (3x) last vs. Texas A&M, 02/11/24 |
| 3FGA: | 5 vs. Texas A&M, 02/11/24 |
| O-REBOUNDS: | 1 vs. Furman, 12/17/23 |
| D-REBOUNDS: | 4 vs. Furman, 12/17/23 |
| Total Rebounds: | 5 vs. Furman, 12/17/23 |
| Assists: | 6 vs. Tennessee Tech, 12/03/23 |
| BLOCKS: | 1 (4x) Last at South Carolina, 01/15/24 |
| STEALS: | 1 (6x) last at Alabama, 01/28/24 |
| Minutes: | 34 vs. Tennessee Tech, 12/03/23 |

| | Field | | | Field G | ioals | 3-Poii | nt | F-Thr | ows | | Rebo | unds | 5 | | | | | | Sco | ring |
|---------|-------|-------|----------|---------|-------|----------|------|--------|-------|-----|------|------|-----|-------|----|----|-----|-----|-----|------|
| SEASON | TEAM | GP-GS | MIN/AVG | FG-FGA | FG% | 3FG-3FGA | 3FG% | FT-FTA | FT% | OFF | DEF | тот | AVG | PF-FO | Α | то | BLK | STL | PTS | AVG |
| 2022-23 | UK | 13-0 | 54/4.1 | 1-6 | .167 | 0-3 | .000 | 4-4 | 1.000 | 0 | 2 | 2 | 0.2 | 4-0 | 4 | 4 | 0 | 1 | 6 | 0.5 |
| 2023-24 | UK | 24-9 | 432/18.0 | 23-65 | .354 | 14-45 | .311 | 7-9 | .778 | 1 | 23 | 24 | 1.0 | 23-0 | 30 | 17 | 4 | 6 | 67 | 2.8 |
| тот | AL | 37-9 | 486/13.1 | 24-71 | .338 | 14-48 | .292 | 11-13 | .846 | 1 | 25 | 26 | 0.7 | 27-0 | 34 | 21 | 4 | 7 | 73 | 2.0 |



AJAE PETTY #13 • FORWARD • SR • 6-3

BALTIMORE, MD. / BALTIMORE POLYTECHNIC INST. / LSU

2023-24 (SENIOR)



X AjaePetty15

EXTRA STATS ...

| | 23-24 | Career | Ē |
|----------------|-------|--------|----------|
| 10+ Points | 19 | 29 | |
| 15+ Points | 12 | 14 | |
| 20+ Points | 6 | 6 | E E |
| 25+ Points | 2 | 2 | Ē |
| 30+ Points | 1 | 1 | ŝ |
| 35+ Points | | | <u>1</u> |
| 40+ Points | | | 6 |
| Made 3+ 3FG | | | Ē |
| 10+ Rebs | 14 | 16 | ŝ |
| Double-dbls | 13 | 15 | |
| 3+ Assists | 2 | 3 | Ē |
| 2+ Steals | 13 | 18 | 2 |
| Led UK in Pts | 11 | 11 | 2 |
| Led UK in Reb | os 23 | 34 | |
| Led UK in Ast | s 2 | 2 | 2 |
| Led UK in Stls | 10 | 12 | |
| Led UK in Blk | s 11 | 20 | |
| | | | |

| | Opponents | Min. | FG | 3P | FT | O-D-T | PF | Pts | Α | то | Stl | Blk |
|----|-----------------------|-------|-------|-----|------|----------|----|-----|---|----|-----|-----|
| | Kentucky State [EXH] | 28:15 | 8-10 | 0-0 | 3-8 | 5-8-13 | 0 | 19 | 2 | 2 | 2 | 1 |
| | ETSU | 27:25 | 4-7 | 0-0 | 4-9 | 4-9-13 | 4 | 12 | 1 | 1 | 0 | 1 |
| | USC Upstate | 18:10 | 9-11 | 0-0 | 1-2 | 2-7-9 | 3 | 19 | 0 | 2 | 0 | 0 |
| | Austin Peay | 34:53 | 7-15 | 0-0 | 5-9 | 8-6-14 | 2 | 19 | 0 | 2 | 3 | 0 |
| | at FGCU | 34:40 | 7-8 | 0-0 | 1-5 | 4-9-13 | 3 | 15 | 1 | 2 | 1 | 2 |
| | vs. 10/16 NC State | 21:25 | 2-5 | 0-0 | 5-6 | 0-2-2 | 3 | 9 | 1 | 3 | 0 | 0 |
| | vs. 3/4 Colorado | 27:01 | 3-5 | 0-0 | 5-9 | 3-4-7 | 2 | 11 | 2 | 10 | 2 | 1 |
| | vs. Cincinnati | 25:41 | 0-4 | 0-0 | 4-4 | 3-4-7 | 3 | 4 | 0 | 4 | 0 | 0 |
| | Boston College | 24:54 | 8-12 | 0-0 | 1-1 | 4-4-8 | 3 | 17 | 0 | 2 | 0 | 1 |
| | Tennessee Tech | 35:42 | 13-20 | 0-0 | 7-13 | 3-12-15 | 3 | 33 | 1 | 1 | 1 | 3 |
| | Minnesota | 36:09 | 7-11 | 0-0 | 6-12 | 4-8-12 | 4 | 20 | 0 | 3 | 2 | 0 |
| | at 18/18 Louisville | 31:37 | 8-12 | 0-0 | 2-2 | 1-9-10 | 4 | 18 | 1 | 4 | 2 | 1 |
| er | Furman | 26:00 | 7-12 | 0-0 | 2-3 | 3-6-9 | 1 | 16 | 3 | 3 | 2 | 1 |
| 29 | Lipscomb | 34:16 | 3-8 | 0-0 | 1-4 | 2-4-6 | 3 | 7 | 2 | 4 | 2 | 2 |
| 14 | Samford | 32:54 | 9-17 | 0-0 | 4-6 | 7-6-13 | 0 | 22 | 2 | 0 | 2 | 2 |
| | Arkansas | 33:38 | 11-19 | 0-0 | 0-1 | 4-15-19 | 1 | 22 | 3 | 3 | 1 | 0 |
| 6 | at Tennessee | 37:05 | 7-14 | 0-0 | 0-3 | 6-8-14 | 3 | 14 | 0 | 2 | 2 | 0 |
| 2 | RV/24 Vanderbilt | 35:19 | 9-21 | 0-0 | 5-9 | 11-10-21 | 4 | 23 | 1 | 4 | 2 | 2 |
| 1 | at 1/1 South Carolina | 26:30 | 1-5 | 0-0 | 0-4 | 2-3-5 | 3 | 2 | 1 | 2 | 2 | 0 |
| | Missouri | 36:19 | 4-6 | 0-0 | 4-4 | 3-7-10 | 3 | 12 | 0 | 5 | 0 | 2 |
| | at Arkansas | 28:42 | 3-8 | 0-0 | 0-2 | 3-13-16 | 2 | 6 | 2 | 3 | 1 | 0 |
| | at Alabama | 25:58 | 1-4 | 0-0 | 0-2 | 4-3-7 | 3 | 2 | 0 | 1 | 1 | 0 |
| | RV/RV Miss. State | 33:50 | 4-11 | 0-0 | 3-6 | 7-3-10 | 3 | 11 | 1 | 3 | 1 | 2 |
| 16 | at Georgia | 30:49 | 9-17 | 0-0 | 7-10 | 2-3-5 | 4 | 25 | 1 | 3 | 2 | 1 |
| 15 | Texas A&M | 35:11 | 4-10 | 0-0 | 3-5 | 2-5-7 | 1 | 11 | 2 | 3 | 2 | 2 |
| - | at Auburn | 31:11 | 6-14 | 0-0 | 1-5 | 9-4-13 | 2 | 13 | 0 | 7 | 2 | 1 |
| 3 | Florida | | | | | | | | | | | |
| 18 | at Mississippi State | | | | | | | | | | | |
| 11 | South Carolina | | | | | | | | | | | |
| 34 | Ole Miss | | | | | | | | | | | |
| 2 | at LSU | | | | | | | | | | | |
| 2 | | | | | | | | | | | | |

| C | AREER HIGHS |
|-----------------|--|
| POINTS: | 33 vs. Tennessee Tech, 12/03/23 |
| FGM: | 13 vs. Tennessee Tech, 12/03/23 |
| FGA: | 21 vs. Vanderbilt, 01/11/24 |
| FTM: | 7 (2x) last at Georgia, 02/04/24 |
| FTA: | 13 vs. Tennessee Tech, 12/03/23 |
| <u>3FGM:</u> | |
| <u>3FGA:</u> | |
| O-REBOUNDS: | 11 vs. Vanderbilt, 01/11/24 |
| D-REBOUNDS: | 15 vs. Arkansas, 01/04/24 |
| Total Rebounds: | 21 vs. Vanderbilt, 01/11/24 |
| Assists: | 3 (3x) last vs. Arkansas, 01/04/24 |
| BLOCKS: | 3 (3x) last vs. Tennessee Tech, 12/03/23 |
| Steals: | 4 AT TEXAS A&M, 02/23/23 |
| MINUTES: | 37 AT TENNESSEE, 01/07/24 |

| | SEASON HIGHS |
|-----------------|------------------------------------|
| POINTS: | 33 vs. Tennessee Tech, 12/03/23 |
| FGM: | 13 vs. Tennessee Tech, 12/03/23 |
| FGA: | 21 vs. Vanderbilt, 01/11/24 |
| FTM: | 7 (2x) last at Georgia, 02/04/24 |
| FTA: | 13 vs. Tennessee Tech, 12/03/23 |
| 3FGM: | |
| 3FGA: | |
| O-REBOUNDS: | 11 vs. Vanderbilt, 01/11/24 |
| D-REBOUNDS: | 15 vs. Arkansas, 01/04/24 |
| TOTAL REBOUNDS: | 21 vs. Vanderbilt, 01/11/24 |
| Assists: | 3 (2x) last vs. Arkansas, 01/04/24 |
| BLOCKS: | 3 vs. Tennessee Tech, 12/03/23 |
| STEALS: | 3 vs. Austin Peay, 11/14/23 |
| MINUTES: | 37 at Tennessee, 01/07/24 |

| | | | | Field G | oals | 3-Poir | nt | F-Thro | ws | | Rebo | unds | | | | | | | Sco | ring |
|---------|--------|-------|-----------|---------|------|----------|------|---------|------|-----|------|------|------|-------|----|-----|-----|-----|-----|------|
| SEASON | I TEAM | GP-GS | MIN/AVG | FG-FGA | FG% | 3FG-3FGA | 3FG% | FT-FTA | FT% | OFF | DEF | тот | AVG | PF-FO | Α | то | BLK | STL | PTS | AVG |
| 2020-21 | LSU | 19-0 | 96/5.1 | 8-17 | .471 | 0-0 | .000 | 1-3 | .333 | 8 | 10 | 18 | 0.9 | 11-0 | 1 | 7 | 2 | 0 | 17 | 0.9 |
| 2021-22 | LSU | 12-0 | 68/5.6 | 9-16 | .563 | 0-0 | .000 | 11-21 | .524 | 8 | 21 | 29 | 2.4 | 6-0 | 1 | 4 | 4 | 2 | 29 | 2.4 |
| 2022-23 | UK | 29-0 | 439/15.1 | 71-130 | .546 | 0-0 | .000 | 24-54 | .444 | 50 | 87 | 137 | 4.7 | 56-0 | 18 | 54 | 21 | 20 | 166 | 5.7 |
| 2023-24 | UK | 25-25 | 765/30.6 | 146-276 | .529 | 0-0 | .000 | 71-136 | .522 | 101 | 164 | 265 | 10.6 | 67-0 | 25 | 77 | 24 | 33 | 363 | 14.5 |
| TOTAL | FOR UK | 54-25 | 1204/22.3 | 217-406 | .534 | 0-0 | .000 | 95-190 | .500 | 151 | 251 | 402 | 7.4 | 123-0 | 43 | 131 | 45 | 53 | 529 | 9.8 |
| TOT | TAL | 85-25 | 1368/16.1 | 234-439 | .533 | 0-0 | .000 | 107-214 | .500 | 167 | 282 | 449 | 5.3 | 140-0 | 45 | 142 | 51 | 55 | 575 | 6.8 |



AMIYA JENKINS #20 • GUARD • 50 • 5-10

LEXINGTON, KY. / ANDERSON COUNTY HS

2023-24 (SOPHOMORE)



| EVT | | CT | TC | |
|-----|-------|----|-----|--|
| EX1 | I K A | | 413 | |
| | | | | |

| | | | ŝ |
|---------------|-------|--------|----------|
| | 23-24 | Career | Ī |
| 10+ Points | 5 | 5 | <u> </u> |
| 15+ Points | 3 | 3 | 2 |
| 20+ Points | 1 | 1 | |
| 25+ Points | | | ŀ |
| 30+ Points | | | ŝ |
| 35+ Points | | | 1 |
| 40+ Points | | | - |
| Made 3+ 3FG | i 1 | 1 | I |
| 10+ Rebs | | | ġ |
| Double-dbls | | | |
| 3+ Assists | | 2 | Ē |
| 2+ Steals | 2 | 4 | i |
| Led UK in Pts | 1 | 1 | |
| Led UK in Rel | bs 1 | 1 | 9 |
| Led UK in Ast | :S | | 2 |
| Led UK in Stl | 5 2 | 3 | |
| Led UK in Blk | s 1 | 1 | |
| L | | | |

| Opponents | Min. | FG | 3P | FT | 0-D-T | PF | Pts | Α | то | Stl | Blk |
|-----------------------|-------|------|-----|------|-------------|---------|-----|---|----|-----|-----|
| Kentucky State [EXH] | 12:20 | 3-4 | 0-0 | 1-2 | 2-2-4 | 0 | 7 | 2 | 3 | 1 | 0 |
| ETSU | 34:29 | 5-7 | 0-2 | 6-10 | 1-3-4 | 4 | 16 | 0 | 1 | 1 | 0 |
| USC Upstate | 18:50 | 2-5 | 0-0 | 1-3 | 2-2-4 | 1 | 5 | 0 | 2 | 2 | 0 |
| Austin Peay | 25:26 | 4-10 | 0-2 | 0-0 | 2-3-5 | 5 | 8 | 1 | 2 | 1 | 0 |
| at FGCU | 35:58 | 7-17 | 1-4 | 3-4 | 1-5-6 | 0 | 18 | 1 | 3 | 1 | 0 |
| vs. 10/16 NC State | 28:42 | 2-8 | 1-1 | 3-5 | 4-2-6 | 0 | 8 | 1 | 1 | 0 | 0 |
| vs. 3/4 Colorado | 20:20 | 2-5 | 0-0 | 1-1 | 1-2-3 | 3 | 5 | 1 | 1 | 0 | 0 |
| vs. Cincinnati | 22:07 | 0-1 | 0-1 | 0-0 | 0-2-2 | 1 | 0 | 1 | 1 | 0 | 0 |
| Boston College | | | | D | NP (shoulde | r) | | | | | |
| Tennessee Tech | | | | D | NP (shoulde | r) | | | | | |
| Minnesota | | | | D | NP (shoulde | r) | | | | | |
| at 18/18 Louisville | | | | D | NP (shoulde | r) | | | | | |
| | | | | D | NP (shoulde | r) | | | | | |
| Lipscomb | 27:51 | 9-11 | 2-3 | 0-0 | 1-3-4 | 3 | 20 | 0 | 2 | 0 | 1 |
| Samford | 21:02 | 2-4 | 0-0 | 2-2 | 1-3-4 | 2 | 6 | 0 | 3 | 1 | 0 |
| Arkansas | 27:40 | 4-10 | 0-1 | 0-0 | 0-3-3 | 3 | 8 | 0 | 1 | 1 | 1 |
| at Tennessee | 05:52 | 0-2 | 0-0 | 0-0 | 0-1-1 | 0 | 0 | 0 | 3 | 1 | 0 |
| RV/24 Vanderbilt | 19:25 | 2-4 | 0-0 | 1-3 | 0-1-1 | 1 | 5 | 1 | 2 | 0 | 0 |
| at 1/1 South Carolina | 15:36 | 0-0 | 0-0 | 0-0 | 0-3-3 | 4 | 0 | 1 | 2 | 2 | 1 |
| Missouri | 08:15 | 1-5 | 0-0 | 0-0 | 0-1-1 | 0 | 2 | 1 | 0 | 0 | 0 |
| at Arkansas | 24:32 | 4-9 | 1-2 | 2-2 | 3-2-5 | 1 | 11 | 0 | 3 | 0 | 0 |
| at Alabama | 20:32 | 5-12 | 3-4 | 0-2 | 1-3-4 | 3 | 13 | 0 | 4 | 0 | 0 |
| RV/RV Miss. State | 22:46 | 3-8 | 0-1 | 0-0 | 1-1-2 | 1 | 6 | 0 | 1 | 0 | 1 |
| at Georgia | 07:31 | 1-1 | 0-0 | 0-0 | 0-0-0 | 1 | 2 | 1 | 1 | 0 | 0 |
| Texas A&M | | | | DNP | (coaches de | cision) | | | | | |
| at Auburn | 16:21 | 3-6 | 0-1 | 2-2 | 0-2-2 | 2 | 8 | 0 | 0 | 0 | 0 |
| Florida | | | | | | | | | | | |
| at Mississippi State | | | | | | | | | | | |
| South Carolina | | | | | | | | | | | |
| Ole Miss | | | | | | | | | | | |
| at LSU | | | | | | | | | | | |
| | | | | | | | | | | | |
| | | | | | | | | | | | |

| | CAREER HIGHS |
|-----------------|---------------------------------------|
| POINTS: | 20 vs. Lipscomb, 12/21/23 |
| FGM: | 9 vs. Lipscomb, 12/21/23 |
| FGA: | 17 AT FGCU, 11/19/23 |
| FTM: | 6 vs. East Tennessee State, 11/07/23 |
| FTA: | 10 vs. East Tennessee State, 11/07/23 |
| 3FGM: | 3 at Alabama, 01/28/24 |
| 3FGA: | 4 (2x) last at Alabama, 01/28/24 |
| O-REBOUNDS: | 4 vs. NC State, 11/23/23 |
| D-REBOUNDS: | 6 at Vanderbilt, 02/19/23 |
| TOTAL REBOUNDS: | 8 at Vanderbilt, 02/19/23 |
| Αςςιστο | 3 (2x) LAST VS FLORIDA 03/01/23 |

| TOTAL REBOUNDS: | 8 at Vanderbilt, 02/19/23 |
|-----------------|---|
| Assists: | 3 (2x) LAST VS. FLORIDA, 03/01/23 |
| BLOCKS: | 1 (6x) last vs. Mississippi State, 02/01/24 |
| STEALS: | 2 (4x) Last at South Carolina, 01/15/23 |
| Minutes: | 36 AT FGCU, 11/19/23 |

| | SEASON HIGHS |
|-----------------|---|
| POINTS: | 20 vs. Lipscomb, 12/21/23 |
| FGM: | 9 vs. Lipscomb, 12/21/23 |
| FGA: | 17 AT FGCU, 11/19/23 |
| FTM: | 6 vs. East Tennessee State, 11/07/23 |
| FTA: | 10 vs. East Tennessee State, 11/07/23 |
| 3FGM: | 3 at Alabama, 01/28/24 |
| 3FGA: | 4 (2x) last at Alabama, 01/28/24 |
| O-REBOUNDS: | 4 vs. NC State, 11/23/23 |
| D-REBOUNDS: | 5 AT FGCU, 11/19/23 |
| TOTAL REBOUNDS: | 6 (2x) LAST VS. NC STATE, 11/23/23 |
| Assists: | 1 (9x) last at Georgia, 02/04/24 |
| BLOCKS: | 1 (4x) last vs. Mississippi State, 02/01/24 |
| STEALS: | 2 (2x) Last at South Carolina, 01/15/23 |
| MINUTES: | 36 AT FGCU, 11/19/23 |

| | | Field G | ioals | 3-Poii | nt | F-Thr | ows | F | Rebo | unds | 5 | | | | | | Sco | ring | | |
|---------|------|---------|----------|--------|------|----------|------|--------|------|------|-----|-----|-----|-------|----|----|-----|------|-----|-----|
| SEASON | TEAM | GP-GS | MIN/AVG | FG-FGA | FG% | 3FG-3FGA | 3FG% | FT-FTA | FT% | OFF | DEF | тот | AVG | PF-FO | Α | то | BLK | STL | PTS | AVG |
| 2022-23 | UK | 26-0 | 231/8.9 | 30-81 | .370 | 3-18 | .167 | 21-31 | .677 | 12 | 22 | 34 | 1.3 | 24-0 | 9 | 31 | 1 | 8 | 84 | 3.2 |
| 2023-24 | UK | 19-10 | 403/21.2 | 56-125 | .448 | 8-22 | .364 | 21-34 | .618 | 18 | 42 | 60 | 3.2 | 35-1 | 9 | 33 | 4 | 10 | 141 | 7.4 |
| тот | AL | 45-10 | 635/14.1 | 86-206 | .417 | 11-40 | .275 | 42-65 | .646 | 30 | 64 | 94 | 2.1 | 59-1 | 18 | 64 | 5 | 18 | 225 | 5.0 |



O nyahh.levv

nyahlev02

EXTRA STATS ..

 \mathbb{X}

10+ Points 15+ Points 20+ Points 25+ Points 30+ Points 35+ Points 40+ Points Made 3+ 3FG 10+ Rebs Double-dbls 3+ Assists 2+ Steals Led UK in Pts Led UK in Rebs Led UK in Asts Led UK in Stls

Led UK in Blks

NYAH LEVERETTER #21 • FORWARD • SR • 6-2

BLYTHEWOOD, S.C. / WESTWOOD HS

2023-24 (SENIOR)

| | 2023-24 (SENI | UKJ | | | | | | | | | | |
|--------------|----------------------|------|----|----|----|---------------|------|-----|---|----|-----|-----|
| | Opponents | Min. | FG | 3P | FT | O-D-T | PF | Pts | Α | то | Stl | Blk |
| | Kentucky State [EXH |] | | | DN | P (ACL recove | ery) | | | | | |
| | ETSU | | | | DN | P (ACL recove | ery) | | | | | |
| 4. (8 BB | USC Upstate | | | | DN | P (ACL recove | ery) | | | | | |
| | Austin Peay | | | | DN | P (ACL recove | ery) | | | | | |
| h.levv | at FGCU | | | | DN | P (ACL recove | ery) | | | | | |
| 11.1000 | vs. 10/16 NC State | | | | DN | P (ACL recove | ery) | | | | | |
| | vs. 3/4 Colorado | | | | DN | P (ACL recove | ery) | | | | | |
| lev02 | vs. Cincinnati | | | | DN | P (ACL recove | ery) | | | | | |
| | Boston College | | | | DN | P (ACL recove | ery) | | | | | |
| | Tennessee Tech | | | | DN | P (ACL recove | ery) | | | | | |
| STATS | Minnesota | | | | DN | P (ACL recove | ery) | | | | | |
| | at 18/18 Louisville | | | | DN | P (ACL recove | ery) | | | | | |
| 23-24 Career | Furman | | | | DN | P (ACL recove | ery) | | | | | |
| | Lipscomb | | | | DN | P (ACL recove | ery) | | | | | |
| | Samford | | | | DN | P (ACL recove | ery) | | | | | |
| | <u>Arkansas</u> | | | | DN | P (ACL recove | ery) | | | | | |
| | at Tennessee | | | | DN | P (ACL recove | ery) | | | | | |
| | RV/24 Vanderbilt | | | | DN | P (ACL recove | ery) | | | | | |
| | at 1/1 South Carolin | a | | | DN | P (ACL recove | ery) | | | | | |
| | Missouri | | | | DN | P (ACL recove | ery) | | | | | |
| | at Arkansas | | | | DN | P (ACL recove | ery) | | | | | |
| | <u>at Alabama</u> | | | | DN | P (ACL recove | ery) | | | | | |
| G | RV/RV Miss. State | | | | DN | P (ACL recove | ery) | | | | | |
| 1 | <u>at Georgia</u> | | | | DN | P (ACL recove | ery) | | | | | |
| | Texas A&M | | | | DN | P (ACL recove | ery) | | | | | |
| 1 | <u>at Auburn</u> | | | | DN | P (ACL recove | ery) | | | | | |
| 1 | <u>Florida</u> | | | | | | | | | | | |
| 2 | at Mississippi State | | | | | | | | | | | |
| S | South Carolina | | | | | | | | | | | |
| ebs 7 | Ole Miss | | | | | | | | | | | |
| | at LSU | | | | | | | | | | | |
| sts | | | | | | | | | | | | |
| | | | | | | | | | | | | |

| | CAREER HIGHS |
|-----------------|---|
| POINTS: | 8 (3x) last vs. Missouri, 01/29/23 |
| FGM: | 3 (5x) last last vs. Missouri, 01/29/23 |
| FGA: | 8 vs. Wofford, 12/19/20 |
| FTM: | 4 (2x) last vs. Alabama, 02/09/23 |
| FTA: | 6 vs. Arkansas, 01/01/23 |
| 3FGM: | |
| 3FGA: | |
| O-REBOUNDS: | 7 vs. Wofford, 12/19/20 |
| D-REBOUNDS: | 6 (2x) last vs. Georgia, 02/16/23 |
| TOTAL REBOUNDS: | 11 vs. Auburn, 01/26/23 |
| ASSISTS: | 3 vs. Georgia, 02/16/23 |
| BLOCKS: | 6 at Vanderbilt, 01/27/22 |
| STEALS: | 3 at Alabama, 02/13/22 |
| MINUTES: | 38 vs. Georgia, 02/16/23 |

8

| SEASON HIGHS |
|-----------------|
| POINTS: |
| FGM: |
| FGA: |
| FTM: |
| <u>FTA:</u> |
| <u>3FGM:</u> |
| <u>3FGA:</u> |
| O-REBOUNDS: |
| D-REBOUNDS: |
| TOTAL REBOUNDS: |
| Assists: |
| BLOCKS: |
| STEALS: |
| Minutes: |

| | | | | Field G | oals | 3-Poir | nt | F-Thr | ows | | Rebo | unds | | | | | | | Sco | ring |
|---------|------|-------|-----------|---------|------|----------|------|--------|------|-----|------|------|-----|-------|----|----|-----|-----|-----|------|
| SEASON | TEAM | GP-GS | MIN/AVG | FG-FGA | FG% | 3FG-3FGA | 3FG% | FT-FTA | FT% | OFF | DEF | тот | AVG | PF-FO | Α | то | BLK | STL | PTS | AVG |
| 2020-21 | UK | 14-0 | 94/6.7 | 5-14 | .357 | 0-0 | .000 | 4-9 | .444 | 14 | 12 | 26 | 1.9 | 14-0 | 1 | 5 | 3 | 0 | 14 | 1.0 |
| 2021-22 | UK | 25-11 | 444/17.7 | 16-32 | .500 | 0-0 | .000 | 23-33 | .697 | 23 | 42 | 65 | 2.6 | 51-0 | 10 | 25 | 17 | 8 | 55 | 2.2 |
| 2022-23 | UK | 26-21 | 517/19.9 | 20-57 | .351 | 0-0 | .000 | 26-37 | .703 | 51 | 51 | 102 | 3.9 | 59-1 | 6 | 35 | 15 | 10 | 66 | 2.5 |
| тот | AL | 65-32 | 1055/16.2 | 41-103 | .398 | 0-0 | .000 | 53-79 | .671 | 88 | 105 | 193 | 3.0 | 124-1 | 17 | 65 | 35 | 18 | 135 | 2.1 |



O)

 \mathbb{X}

20+ Points

25+ Points

2+ Steals

Led UK in Blks

MINUTES:

9

20

MADDIE SCHERR #22 • GUARD • SR • 5-10

FLORENCE, KY. / RYLE HS / OREGON

2023-24 (SENIOR)

| | 6 I D | | Opponents | Min. | FG | 3P | FT | O-D-T | PF | Pts | А | то | Stl | Blk |
|----------------|--------|--------|-----------------------|-------|------|------|------|-------------|----|-----|---|----|-----|-----|
| All a man | 1/1 | | Kentucky State [EXH] | 27:43 | 1-6 | 1-2 | 4-4 | 0-1-1 | 0 | 7 | 5 | 1 | 2 | 1 |
| NIUC | | | ETSU | 32:33 | 5-14 | 0-4 | 4-4 | 3-2-5 | 5 | 14 | 3 | 1 | 1 | 0 |
| F | AM | | USC Upstate | 28:15 | 3-11 | 1-5 | 5-5 | 1-5-6 | 1 | 12 | 6 | 0 | 3 | 1 |
| | | | Austin Peay | | | | | DNP (ankle) | | | | | | |
| 🔘 maddi | esche | rr | at FGCU | | | | | DNP (ankle) | | | | | | |
| | Cocine | | vs. 10/16 NC State | 21:18 | 2-10 | 1-4 | 2-2 | 1-0-1 | 2 | 7 | 1 | 2 | 2 | 0 |
| | | | vs. 3/4 Colorado | 28:38 | 3-9 | 0-3 | 7-8 | 0-1-1 | 3 | 13 | 3 | 2 | 0 | 1 |
| 💥 madd1 | lesche | err | vs. Cincinnati | 36:14 | 8-19 | 5-12 | 4-5 | 1-2-3 | 2 | 25 | 1 | 5 | 0 | 2 |
| | | | Boston College | 22:12 | 4-9 | 1-3 | 4-6 | 1-1-2 | 2 | 13 | 3 | 1 | 0 | 2 |
| | | | Tennessee Tech | | | | | (concussion | | | | | | |
| EXTRA 9 | 5TAT | 'S | Minnesota | | | | | (concussion | | | | | | |
| | | - | at 18/18 Louisville | 38:11 | 8-15 | 4-7 | 2-5 | 0-5-5 | 4 | 22 | 2 | 2 | 3 | 1 |
| | 23-24 | Career | Furman | 30:00 | 5-12 | 3-7 | 0-0 | 1-4-5 | 2 | 13 | 8 | 5 | 5 | 1 |
| 10+ Points | 16 | 37 | Lipscomb | 38:05 | 7-16 | 2-5 | 9-13 | 1-4-5 | 3 | 25 | 7 | 4 | 3 | 0 |
| 15+ Points | 6 | 16 | Samford | 37:27 | 4-12 | 1-3 | 5-6 | 2-6-8 | 2 | 14 | 5 | 1 | 1 | 1 |
| 20+ Points | 4 | 7 | Arkansas | 29:14 | 0-0 | 0-0 | 3-4 | 3-2-5 | 5 | 3 | 3 | 6 | 1 | 0 |
| | | , | at Tennessee | 34:35 | 5-15 | 1-5 | 2-2 | 1-3-4 | 5 | 13 | 5 | 1 | 0 | 0 |
| 25+ Points | 2 | 4 | RV/24 Vanderbilt | 40:00 | 6-16 | 2-6 | 6-6 | 1-0-1 | 1 | 20 | 3 | 3 | 2 | 0 |
| 30+ Points | | | at 1/1 South Carolina | | 3-19 | 1-6 | 2-2 | 4-0-4 | 1 | 9 | 2 | 5 | 2 | 2 |
| 35+ Points | | | Missouri | 36:54 | 5-12 | 3-7 | 6-8 | 1-8-9 | 5 | 19 | 6 | 2 | 2 | 2 |
| 40+ Points | | | at Arkansas | 26:43 | 1-10 | 0-2 | 0-0 | 2-5-7 | 5 | 2 | 1 | 5 | 0 | 0 |
| | - | 10 | at Alabama | 36:52 | 5-18 | 0-6 | 1-2 | 4-5-9 | 2 | 11 | 6 | 2 | 3 | 1 |
| Made 3+ 3FG | 5 | 10 | RV/RV Miss. State | 43:17 | 7-17 | 3-8 | 2-2 | 4-4-8 | 2 | 19 | 5 | 5 | 3 | 0 |
| 10+ Rebs | | 1 | at Georgia | 39:02 | 1-6 | 1-4 | 1-2 | 1-3-4 | 2 | 4 | 4 | 5 | 1 | 0 |
| Double-dbls | | | Texas A&M | 39:46 | 3-11 | 2-5 | 2-2 | 2-3-5 | 2 | 10 | 1 | 2 | 2 | 1 |
| 3+ Assists | 14 | 59 | at Auburn | 33:47 | 4-14 | 0-3 | 3-4 | 1-6-7 | 4 | 11 | 1 | 2 | 2 | 2 |
| | 12 | 52 | Florida | | | | | | | | | | | |
| 2+ Steals | | - | at Mississippi State | | | | | | | | | | | |
| Led UK in Pts | 4 | 8 | South Carolina | | | | | | | | | | | |
| Led UK in Reb | s 1 | 6 | Ole Miss | | | | | | | | | | | |
| Led UK in Asts | 5 12 | 30 | at LSU | | | | | | | | | | | |
| Led UK in Stls | 12 | 22 | | | | | | | | | | | | |
| Leu UK III SUS | 12 | 22 | | | | | | | | | | | | |

| CAREER HIGHS | | | | | | | | | | |
|-----------------|---|--|--|--|--|--|--|--|--|--|
| POINTS: | 27 vs. Tennessee, 02/26/23 | | | | | | | | | |
| FGM: | 10 (2x) last vs. Tennessee, 02/26/23 | | | | | | | | | |
| FGA: | 21 vs. Tennessee, 02/26/23 | | | | | | | | | |
| FTM: | 9 vs. Lipscomb, 12/21/23 | | | | | | | | | |
| FTA: | 13 vs. Lipscomb, 12/21/23 | | | | | | | | | |
| 3FGM: | 5 (2x) last vs. Cincinnati, 11/25/23 | | | | | | | | | |
| 3FGA: | 12 vs. Cincinnati, 11/25/23 | | | | | | | | | |
| O-REBOUNDS: | 4 (6x) last vs. Mississippi State, 02/01/24 | | | | | | | | | |
| D-REBOUNDS: | 8 vs. Missouri, 01/21/24 | | | | | | | | | |
| Total Rebounds: | 10 vs. Arkansas, 01/01/23 | | | | | | | | | |
| Assists: | 11 vs. Dayton, 11/23/22 | | | | | | | | | |
| BLOCKS: | 6 vs. Alabama, 02/03/23 | | | | | | | | | |
| STEALS: | 6 vs. Carroll (MT), 01/02/22 | | | | | | | | | |

43 vs. Mississippi State, 02/01/24

| | SEASON HIGHS |
|-----------------|---|
| POINTS: | 25 (2x) last vs. Lipscomb, 12/21/23 |
| FGM: | 8 (2x) last at Louisville, 12/10/23 |
| FGA: | 19 (2x) last at South Carolina, 01/15/24 |
| FTM: | 9 vs. Lipscomb, 12/21/23 |
| FTA: | 13 vs. Lipscomb, 12/21/23 |
| 3FGM: | 5 vs. Cincinnati, 11/25/23 |
| 3FGA: | 12 vs. Cincinnati, 11/25/23 |
| O-REBOUNDS: | 4 (3x) last vs. Mississippi State, 02/01/24 |
| D-REBOUNDS: | 8 vs. Missouri, 01/21/24 |
| TOTAL REBOUNDS: | 9 (2x) last at Alabama, 01/28/24 |
| Assists: | 8 vs. Furman, 12/17/23 |
| BLOCKS: | 2 (5x) last at Auburn, 01/17/24 |
| STEALS: | 5 vs. Furman, 12/17/23 |
| MINUTES: | 43 vs. Mississippi State, 02/01/24 |

| | | | | Field Goals 3-Point F-Throw | | | ws | | Rebo | unds | | | | | | | Sco | ring | | |
|---------|--------|--------|-----------|-----------------------------|------|----------|------|---------|------|------|-----|-----|-----|--------|-----|-----|-----|------|-----|------|
| SEASON | TEAM | GP-GS | MIN/AVG | FG-FGA | FG% | 3FG-3FGA | 3FG% | FT-FTA | FT% | OFF | DEF | тот | AVG | PF-FO | Α | то | BLK | STL | PTS | AVG |
| 2020-21 | Oregon | 22-4 | 336/15.3 | 17-59 | .288 | 6-19 | .316 | 11-14 | .786 | 16 | 25 | 41 | 1.9 | 31-0 | 36 | 27 | 2 | 25 | 51 | 2.3 |
| 2021-22 | Oregon | 31-28 | 848/27.4 | 55-160 | .344 | 22-67 | .328 | 15-19 | .789 | 33 | 82 | 115 | 3.7 | 68-3 | 102 | 54 | 10 | 46 | 147 | 4.7 |
| 2022-23 | UK | 29-29 | 920/31.7 | 110-286 | .385 | 37-110 | .336 | 80-87 | .920 | 42 | 105 | 147 | 5.1 | 77-4 | 125 | 77 | 32 | 62 | 337 | 11.6 |
| 2023-24 | UK | 21-21 | 708/33.7 | 89-265 | .336 | 31-105 | .295 | 70-88 | .795 | 35 | 69 | 104 | 5.0 | 60-5 | 76 | 61 | 17 | 36 | 279 | 13.3 |
| TOTAL I | FOR UK | 50-50 | 1628/32.6 | 199-551 | .361 | 68-215 | .316 | 150-175 | .857 | 77 | 174 | 251 | 5.0 | 137-9 | 201 | 138 | 49 | 98 | 616 | 12.3 |
| тот | TAL | 103-82 | 2812/27.3 | 271-770 | .352 | 96-301 | .319 | 176-208 | .846 | 126 | 281 | 407 | 4.0 | 236-12 | 339 | 219 | 61 | 169 | 814 | 7.9 |



EMMA KING #34 • GUARD • GR • 5-10

STANFORD, KY. / LINCOLN COUNTY HS

2023-24 (GRADUATE)



Emma_King34

EXTRA STATS ...

| | | | al |
|---------------|-------|--------|------------------|
| | 23-24 | Career | Fu |
| 10+ Points | 2 | 3 | Lip |
| 15+ Points | | | <u>Sa</u> |
| 20+ Points | | | Ar |
| 25+ Points | | | at R\ |
| 30+ Points | | | at |
| 35+ Points | | | M |
| | | | at |
| 40+ Points | | | <u>at</u> |
| Made 3+ 3FG | i | | <u>R\</u> |
| 10+ Rebs | | | <u>at</u> |
| Double-dbls | | | <u>Te</u> |
| 3+ Assists | 2 | 7 | <u>at</u> Flo |
| 2+ Steals | 4 | 5 | at |
| Led UK in Pts | | | Sc |
| Led UK in Rel | os 1 | 1 | <u>0</u> |
| Led UK in Ast | s 1 | 2 | <u>at</u> |
| Led UK in Stl | 5 5 | 6 | |
| Led UK in Blk | s 2 | 6 | |
| | | | |

| <u>2023-24 (GRADI</u> | JATEJ | | | | | | | | | | |
|-----------------------|-------|------|-----|-----|-------|----|-----|---|----|-----|-----|
| Opponents | Min. | FG | 3P | FT | 0-D-T | PF | Pts | Α | то | Stl | Blk |
| Kentucky State [EXH] | 21:40 | 4-7 | 0-2 | 4-4 | 1-2-3 | 1 | 12 | 2 | 1 | 1 | 2 |
| ETSU | 09:25 | 1-3 | 0-0 | 0-0 | 1-1-2 | 0 | 2 | 0 | 0 | 0 | 0 |
| USC Upstate | 16:50 | 1-5 | 0-3 | 0-0 | 0-1-1 | 0 | 2 | 1 | 0 | 0 | 0 |
| Austin Peay | 26:11 | 1-5 | 1-3 | 0-0 | 2-1-3 | 1 | 3 | 1 | 1 | 0 | 0 |
| at FGCU | 31:30 | 0-5 | 0-4 | 2-2 | 1-3-4 | 2 | 2 | 0 | 1 | 0 | 0 |
| vs. 10/16 NC State | 21:14 | 3-5 | 2-4 | 0-0 | 2-4-6 | 1 | 8 | 1 | 2 | 0 | 0 |
| vs. 3/4 Colorado | 16:10 | 0-1 | 0-1 | 0-0 | 1-1-2 | 0 | 0 | 1 | 0 | 1 | 0 |
| vs. Cincinnati | 18:29 | 1-5 | 0-3 | 0-0 | 2-2-4 | 3 | 2 | 1 | 2 | 1 | 0 |
| Boston College | 37:14 | 4-10 | 1-3 | 0-1 | 1-6-7 | 3 | 9 | 3 | 4 | 0 | 1 |
| Tennessee Tech | 37:23 | 3-7 | 0-1 | 8-8 | 3-4-7 | 2 | 14 | 2 | 5 | 0 | 3 |
| Minnesota | 38:54 | 2-6 | 1-2 | 0-0 | 1-1-2 | 2 | 5 | 1 | 3 | 0 | 1 |
| at 18/18 Louisville | 29:23 | 2-3 | 1-2 | 0-0 | 0-0-0 | 4 | 5 | 6 | 1 | 0 | 0 |
| Furman | 24:11 | 4-9 | 0-2 | 0-2 | 3-2-5 | 1 | 8 | 1 | 2 | 2 | 0 |
| Lipscomb | 13:58 | 0-0 | 0-0 | 0-0 | 0-1-1 | 1 | 0 | 2 | 1 | 0 | 0 |
| Samford | 22:36 | 3-7 | 0-0 | 0-0 | 0-2-2 | 2 | 6 | 0 | 0 | 3 | 1 |
| Arkansas | 16:56 | 3-5 | 0-0 | 4-6 | 0-3-3 | 3 | 10 | 2 | 3 | 2 | 0 |
| at Tennessee | 25:22 | 1-7 | 0-4 | 2-2 | 2-2-4 | 3 | 4 | 1 | 1 | 2 | 0 |
| RV/24 Vanderbilt | 21:30 | 2-5 | 0-1 | 0-0 | 1-1-2 | 1 | 4 | 1 | 0 | 1 | 0 |
| at 1/1 South Carolina | 21:41 | 2-5 | 0-1 | 0-0 | 1-1-2 | 2 | 4 | 0 | 2 | 1 | 0 |
| Missouri | 12:53 | 2-4 | 1-2 | 0-0 | 1-1-2 | 3 | 5 | 0 | 1 | 1 | 0 |
| at Arkansas | 26:24 | 2-4 | 1-2 | 2-4 | 1-2-3 | 1 | 7 | 0 | 1 | 1 | 0 |
| at Alabama | 09:06 | 1-2 | 0-1 | 0-0 | 0-0-0 | 3 | 2 | 1 | 0 | 0 | 0 |
| RV/RV Miss. State | 12:45 | 0-2 | 0-2 | 0-0 | 0-1-1 | 0 | 0 | 1 | 1 | 0 | 0 |
| at Georgia | 19:16 | 1-4 | 0-1 | 0-0 | 0-1-1 | 3 | 2 | 0 | 1 | 0 | 0 |
| Texas A&M | 21:03 | 2-6 | 1-4 | 0-0 | 1-2-3 | 1 | 5 | 2 | 1 | 1 | 0 |
| at Auburn | 06:59 | 1-1 | 0-0 | 0-0 | 0-2-2 | 0 | 2 | 0 | 0 | 0 | 0 |
| <u>Florida</u> | | | | | | | | | | | |
| at Mississippi State | | | | | | | | | | | |
| South Carolina | | | | | | | | | | | |
| Ole Miss | | | | | | | | | | | |
| at LSU | | | | | | | | | | | |
| | | | | | | | | | | | |

| | CAREER HIGHS |
|-----------------|--|
| POINTS: | 14 vs. Tennessee Tech, 12/03/23 |
| FGM: | 5 vs. Auburn, 01/25/22 |
| FGA: | 13 vs. Auburn, 01/25/22 |
| FTM: | 8 vs. Tennessee Tech, 12/03/23 |
| FTA: | 8 vs. Tennessee Tech, 12/03/23 |
| 3FGM: | 2 (2x) LAST VS. NC STATE, 11/23/23 |
| 3FGA: | 8 at Vanderbilt, 01/27/22 |
| O-REBOUNDS: | 3 (2x) Last vs. Furman, 12/17/23 |
| D-REBOUNDS: | 6 vs. Boston College, 11/30/23 |
| Total Rebounds: | 7 (2x) LAST VS. TENNESSEE TECH, 12/03/23 |
| ASSISTS: | 6 AT LOUISVILLE, 12/10/23 |
| BLOCKS: | 3 vs. Tennessee Tech, 12/03/23 |
| STEALS: | 3 vs. Samford, 12/31/23 |
| MINUTES: | 39 vs. Minnesota, 12/06/23 |

| | SEASON HIGHS |
|-----------------|--|
| POINTS: | 14 vs. Tennessee Tech, 12/03/23 |
| FGM: | 4 (2x) Last vs. Furman, 12/17/23 |
| FGA: | 10 vs. Boston College, 11/30/23 |
| FTM: | 8 vs. Tennessee Tech, 12/03/23 |
| FTA: | 8 vs. Tennessee Tech, 12/03/23 |
| <u>3FGM:</u> | 2 vs. NC State, 11/23/23 |
| <u>3FGA:</u> | 4 (4x) last vs. Texas A&M, 02/11/24 |
| O-REBOUNDS: | 3 (2x) Last vs. Furman, 12/17/23 |
| D-REBOUNDS: | 6 vs. Boston College, 11/30/23 |
| TOTAL REBOUNDS: | 7 (2x) LAST VS. TENNESSEE TECH, 12/03/23 |
| Assists: | 6 AT LOUISVILLE, 12/10/23 |
| BLOCKS: | 3 vs. Tennessee Tech, 12/03/23 |
| STEALS: | 3 vs. Samford, 12/31/23 |
| Minutes: | 39 vs. Minnesota, 12/06/23 |

| | | | | Field G | oals | 3-Poir | nt | F-Throws Rebounds | | | | Scoring | | | | | | | | |
|---------|------|-------|-----------|---------|------|----------|------|-------------------|-------|-----|-----|---------|-----|-------|----|----|-----|-----|-----|-----|
| SEASON | TEAM | GP-GS | MIN/AVG | FG-FGA | FG% | 3FG-3FGA | 3FG% | FT-FTA | FT% | OFF | DEF | тот | AVG | PF-FO | Α | то | BLK | STL | PTS | AVG |
| 2019-20 | UK | 15-0 | 105/7.0 | 7-31 | .226 | 4-19 | .211 | 3-5 | .600 | 0 | 3 | 3 | 0.2 | 11-0 | 6 | 4 | 0 | 2 | 21 | 1.4 |
| 2020-21 | UK | 5-2 | 44/8.8 | 0-12 | .000 | 0-4 | .000 | 2-2 | 1.000 | 0 | 5 | 5 | 1.0 | 5-0 | 5 | 4 | 0 | 2 | 2 | 0.4 |
| 2021-22 | UK | 26-2 | 359/13.8 | 26-78 | .333 | 3-32 | .094 | 3-5 | .600 | 6 | 26 | 32 | 1.2 | 23-0 | 31 | 29 | 8 | 9 | 58 | 2.2 |
| 2022-23 | UK | 24-2 | 204/8.5 | 12-43 | .279 | 3-21 | .143 | 3-4 | .750 | 0 | 12 | 12 | 0.5 | 14-0 | 14 | 16 | 5 | 5 | 30 | 1.3 |
| 2023-24 | UK | 25-18 | 537/21.5 | 42-116 | .362 | 9-46 | .196 | 18-25 | .720 | 24 | 45 | 69 | 2.8 | 42-0 | 28 | 33 | 6 | 16 | 111 | 4.4 |
| тот/ | AL | 95-24 | 1249/13.1 | 87-280 | .311 | 19-122 | .156 | 29-41 | .707 | 30 | 91 | 121 | 1.3 | 95-0 | 84 | 86 | 19 | 34 | 222 | 2.3 |



janaewalkerr_

janaewalkerr_

EXTRA STATS ..

3

3

O)

 \mathbb{X}

10+ Points 15+ Points 20+ Points 25+ Points 30+ Points 35+ Points 40+ Points Made 3+ 3FG 10+ Rebs Double-dbls 3+ Assists 2+ Steals Led UK in Pts Led UK in Rebs Led UK in Asts Led UK in Stls Led UK in Blks

JANAE WALKER #44 • FORWARD • FR • 6-3

TYRONE, GA. / SANDY CREEK HS

2023-24 (FRESHMAN)

| | Opponents | Min. | FG | 3P | FT | O-D-T | PF | Pts | Α | то | Stl | Blk |
|--------------|-----------------------|-------|-----|-----|-----|-------|----|-----|---|----|-----|-----|
| | Kentucky State [EXH] | 09:02 | 0-0 | 0-0 | 1-4 | 0-2-2 | 0 | 1 | 0 | 0 | 0 | 0 |
| | ETSU | | | | | DNP | | | | | | |
| | USC Upstate | 05:21 | 1-1 | 0-0 | 0-0 | 1-2-3 | 0 | 2 | 0 | 1 | 0 | 1 |
| | Austin Peay | | | | | DNP | | | | | | |
| walkerr | at FGCU | | | | | DNP | | | | | | |
| wuikerr_ | vs. 10/16 NC State | 17:16 | 0-1 | 0-0 | 0-0 | 2-2-4 | 2 | 0 | 0 | 1 | 0 | 2 |
| | vs. 3/4 Colorado | 12:59 | 0-1 | 0-0 | 0-0 | 0-0-0 | 3 | 0 | 0 | 0 | 0 | 0 |
| walkerr | vs. Cincinnati | 02:41 | 0-0 | 0-0 | 0-0 | 0-1-1 | 0 | 0 | 0 | 0 | 0 | 0 |
| - | Boston College | | | | | DNP | | | | | | |
| | Tennessee Tech | 02:25 | 0-0 | 0-0 | 0-0 | 0-0-0 | 0 | 0 | 0 | 0 | 0 | 0 |
| STATS | Minnesota | 03:51 | 0-1 | 0-0 | 1-2 | 1-2-3 | 0 | 1 | 0 | 0 | 0 | 0 |
| | at 18/18 Louisville | 08:21 | 3-4 | 0-0 | 0-0 | 0-1-1 | 0 | 6 | 0 | 0 | 0 | 0 |
| 23-24 Career | Furman | 14:00 | 2-2 | 0-0 | 0-0 | 0-2-2 | 2 | 4 | 0 | 2 | 0 | 1 |
| | Lipscomb | 05:33 | 0-0 | 0-0 | 0-0 | 0-0-0 | 2 | 0 | 0 | 0 | 0 | 0 |
| | Samford | 07:06 | 0-0 | 0-0 | 0-2 | 0-0-0 | 1 | 0 | 0 | 0 | 0 | 0 |
| | Arkansas | 01:46 | 0-0 | 0-0 | 0-0 | 0-0-0 | 1 | 0 | 0 | 1 | 1 | 0 |
| | at Tennessee | 02:55 | 0-1 | 0-0 | 0-0 | 1-2-3 | 0 | 0 | 0 | 0 | 0 | 0 |
| | RV/24 Vanderbilt | 04:41 | 0-2 | 0-0 | 0-0 | 1-0-1 | 1 | 0 | 1 | 0 | 0 | 0 |
| | at 1/1 South Carolina | 13:30 | 0-2 | 0-0 | 0-0 | 1-1-2 | 2 | 0 | 0 | 2 | 0 | 0 |
| | Missouri | 02:36 | 0-0 | 0-0 | 1-2 | 0-0-0 | 0 | 1 | 0 | 0 | 0 | 1 |
| | at Arkansas | 08:23 | 1-1 | 0-0 | 0-2 | 1-1-2 | 1 | 2 | 0 | 2 | 0 | 0 |
| | <u>at Alabama</u> | 11:39 | 0-2 | 0-0 | 0-0 | 0-1-1 | 4 | 0 | 0 | 1 | 0 | 0 |
| Ĵ | RV/RV Miss. State | 11:11 | 0-1 | 0-0 | 0-0 | 0-0-0 | 1 | 0 | 0 | 0 | 0 | 0 |
| | at Georgia | 09:11 | 0-2 | 0-0 | 0-0 | 1-1-2 | 2 | 0 | 0 | 0 | 0 | 0 |
| | Texas A&M | 04:49 | 0-0 | 0-0 | 0-0 | 0-0-0 | 0 | 0 | 0 | 0 | 0 | 0 |
| | at Auburn | 10:57 | 1-4 | 0-0 | 0-0 | 3-1-4 | 1 | 2 | 0 | 1 | 1 | 1 |
| | Florida | | | | | | | | | | | |
| | at Mississippi State | | | | | | | | | | | |
| 5 | South Carolina | | | | | | | | | | | |
| bs | Ole Miss | | | | | | | | | | | |
| | at LSU | | | | | | | | | | | |
| ts | | | | | | | | | | | | |
| (- | | | | | | | | | | | | |

| C | AREER HIGHS | | SEASON HIGHS |
|-----------------|------------------------------------|-----------------|------------------------------------|
| POINTS: | 6 AT LOUISVILLE, 12/10/23 | POINTS: | 6 AT LOUISVILLE, 12/10/23 |
| FGM: | 3 AT LOUISVILLE, 12/10/23 | FGM: | 3 AT LOUISVILLE, 12/10/23 |
| FGA: | 4 (2x) last at Auburn, 01/15/24 | FGA: | 4 (2x) last at Auburn, 01/15/24 |
| FTM: | 1 (2x) last vs. Missouri, 01/21/24 | FTM: | 1 (2x) last vs. Missouri, 01/21/24 |
| FTA: | 2 (4x) last at Arkansas, 01/25/24 | FTA: | 2 (4x) last at Arkansas, 01/25/24 |
| 3FGM: | | 3FGM: | |
| 3FGA: | | 3FGA: | |
| O-REBOUNDS: | 3 at Auburn, 01/15/24 | O-REBOUNDS: | 3 at Auburn, 01/15/24 |
| D-REBOUNDS: | 2 (5x) last at Tennessee, 01/07/24 | D-REBOUNDS: | 2 (5x) last at Tennessee, 01/07/24 |
| TOTAL REBOUNDS: | 4 (2x) last at Auburn, 01/15/24 | TOTAL REBOUNDS: | 4 (2x) last at Auburn, 01/15/24 |
| Assists: | 1 vs. Vanderbilt, 01/11/24 | Assists: | 1 vs. Vanderbilt, 01/11/24 |
| BLOCKS: | 2 vs. NC State, 11/23/23 | BLOCKS: | 2 vs. NC State, 11/23/23 |
| STEALS: | 1 (2x) last at Auburn, 01/15/24 | STEALS: | 1 (2x) last at Auburn, 01/15/24 |
| MINUTES: | 17 vs. NC State, 11/23/23 | MINUTES: | 17 vs. NC State, 11/23/23 |

| | | | Field Goals 3-Point | | | nt | F-Thr | Rebounds | | | | | | | | | Scoring | | | |
|---------|------|-------|---------------------|--------|------|----------|-------|----------|------|-----|-----|-----|-----|-------|---|----|---------|-----|-----|-----|
| SEASON | TEAM | GP-GS | MIN/AVG | FG-FGA | FG% | 3FG-3FGA | 3FG% | FT-FTA | FT% | OFF | DEF | тот | AVG | PF-FO | A | то | BLK | STL | PTS | AVG |
| 2023-24 | UK | 21-1 | 161/7.7 | 8-25 | .320 | 0-0 | .000 | 2-8 | .250 | 12 | 17 | 29 | 1.4 | 23-0 | 1 | 11 | 6 | 2 | 18 | 0.9 |
| тоти | ۹L | 21-1 | 161/7.7 | 8-25 | .320 | 0-0 | .000 | 2-8 | .250 | 12 | 17 | 29 | 1.4 | 23-0 | 1 | 11 | 6 | 2 | 18 | 0.9 |