

GAME 28 | THURSDAY, FEB. 29 | AT KENTUCKY | 6:00 PM CT | LEXINGTON, KY. | RUPP ARENA 🌐 OleMissSports.com | 🌐 OleMissGameday.com | 💥 @OleMissWBB | OleMissWBB | f OleMissWBB

2023-24 SCHEDULE

DATE	OPPONENT	TV	TIME/RESULT				
Novemb			<u>IIIIE/IIEJOEI</u>				
Nov. 6	QUEENS (NC)	SECN+	W, 91-44				
Nov. 9	OKLAHOMA	SECN	L, 70-80				
Nov. 15	TEMPLE	SECN+	W. 80-63				
	vs. Howard!	FloHoops	W, 67-54				
Nov. 19	vs. Arizona!	FloHoops	W, 56-47				
Nov. 20	vs. Michigan!	ESPN2	W, 60-49				
Nov. 25	LITTLE ROCK	SECN+	W, 58-45				
Nov. 29	LOUISVILLE@	ESPNU	L, 58-64				
			_,				
Decemb	er						
Dec. 2	at Southern Miss	ESPN+	L, 59-61				
Dec. 12	MISS. VALLEY STATE	SECN+	W, 84-56				
Dec. 18	at South Alabama	ESPN+	W, 64-41				
Dec. 21	at Arkansas-Pine Bluff	ESPN+	W, 62-47				
Dec. 30	ALCORN STATE	SECN+	W, 72-37				
January							
Jan. 4	at Alabama*	SECN+	W, 55-45				
Jan. 7	LSU*	ESPN	L, 73-84				
Jan. 11	AUBURN*	SECN+	W, 58-55				
Jan. 14	at Mississippi State*	SECN	L, 57-69				
Jan. 21	at Georgia*	SECN	W, 69-59				
Jan. 25	FLORIDA*	SECN	W, 81-70				
Jan. 28	TENNESSEE*	ESPN	W, 80-75				
Februar	у						
Feb. 1	at Vanderbilt*	SECN+	W, 67-61				
Feb. 4	at South Carolina*	ESPN2	L, 56-85				
Feb. 8	TEXAS A&M*	SECN+	L, 52-73				
Feb. 15	at Florida*	SECN+	W, 77-67 (OT)				
Feb. 18	MISSISSIPPI STATE*	SECN+	W, 75-71 (OT)				
Feb. 22	GEORGIA*	SECN+	W, 73-51				
Feb. 26	at Missouri	SECN	W, 66-45				
Feb. 29	at Kentucky	SECN+	6:00 P.M.				
March							
	ARKANSAS*	SECN	3:00 P.M.				
Mar. 6-10	SEC Tournament\$						
	ALL TIMES CENTRAL						
* SEC contest							
! - Battle4Atlantis - Nassau, Bahamas							
@ - SEC/ACC Challenge							
\$ 2024 9	SEC Tournament						



OLE MISS REBELS

20-7, 10-4 SEC Head Coach: Yolett McPhee-McCuin Career: 193-145 (11th Year) at Ole Miss: 99-82 (6th Year)

KENTUCKY WILDCATS

11-17, 4-10 SEC Head Coach: Kyra Elzy Career: 60-57 (4th Year) at UK: Same

ON THE AIR

SEC NETWORK + Play-by-Play: Jeff Piecoro Color: Matthew Mitchell

OLE MISS LEARFIELD

- **NETWORK** Radio: 105.1 FM Online: OleMissSports.com



Mobile: Tuneln Play-by-Play: Graham Doty

LIVE STATS StatBroadcast OleMissStats.com



STARTING FIVE

Two regular season games remain for the Rebels as they look to make history in reaching 12 wins in SEC play for the first time in program history. Next up, a trip to Lexington to face Kentucky for the first time this season.

the second coach in program history to reach the 100 win mark. She is currently 99-82 in Oxford.



Madison Scott continues to climb in the record books in her fourth season at Ole Miss, most recently earning her 26th career double-double at Florida to move to No. 8 all-time in the Rebel record book.

In her sixth year at the helm of Ole Miss, head coach Yolett McPhee-McCuin is one victory away from becoming



Ole Miss loves to defend as its defense is the engine to the entire Rebel team, and held its 30th opponent in school history to under the 50-point mark at Missouri. Eight of those games have come under McPhee-McCuin.



The Ole Miss defense remains one of the best with the Rebels ranking fourth in the SEC overall in holding opponents

to an average of 59.1 points per game. Around the rim, Ole Miss ranks fourth nationally in blocks per game with 6.2.

PROJECTED STARTERS

15.25 B	2 MARQUESHA DAVIS	PTS 13.9	REB 4.9	AST 1.2	STL 1.5	FG% .455	FT% .693
	rd • 6-0 • Senior ehee, Ark. • Springdale • Arkansas						
	3 KENNEDY TODD-WILLIAMS	PTS	REB	AST	STL	FG%	FT%
Guar Guar	d • 6-0 • Senior* sonville, N.C. • Jacksonville • North Carolina	9.6	4.6	2.2	1.2	.364	.763
	5 SNUDDA COLLINS	PTS	REB	AST	STL	FG%	FT%
5 SNUDDA C Forward • 6-1 • Senior Brookhaven, Miss. • Brookhaven	vard • 6-1 • Senior	9.7	2.0	1.0	0.6	.316	.821
		PTS	REB	AST	STL	FG%	FT%
Gua Gua	24 MADISON SCOTT rd/Forward +6-3 + Senior* an Head, Md. + Bishop McNamara	11.8	6.0	3.2	0.9	.484	.690
	82 RITA IGBOKWE	PTS	REB	AST	STL	FG%	FT%
00		5.0	6.0	0.3	0.8	.504	.373

Center •6-4 • Senior Jonesboro, Ga. • Mundy's Mill • Pitt



OUICK FACTS

Name Ole Miss (Nickname	
Location	
Founded	
Enrollment	
School Colors	
Chancellor	
Faculty Representative	Dr. Ron Rychlak
Athletics Director	Keith Carter
Conference	Southeastern (SEC)
Stadium	The Pavilion at Ole Miss
Capacity	
Head Coach	
Record at Ole Miss	
Career Record	193-145 (11th season)
2022-23 Record	
SEC Record/Finish	11-5/4th
Postseason	
Letterwinners Returning/Lost	
Starters Returning/Lost	
All-Time Record	
All-Time Record	

MEDIA SERVICES

OLE MISS ATHLETIC COMMUNICATIONS

Women's Basketball Contact: Assistant Director, Athletics Communications - Madeline Marshall Email: mgmarsh1@olemiss.edu Cell: 662-832-3563

CREDENTIALS

Please contact the Athletics Communications office for game credentials. Requests for credentials should be emailed to mgmarsh1@olemiss.edu, and will be limited to working members of the media. Credentials will be held at Will Call located at the media entrance on the Hill Drive side of The Pavilion at Ole Miss. Seating priority will be given to the media that cover Ole Miss basketball on a regular basis. Credentials are non-transferable and unauthorized use is strictly prohibited.

INTERVIEW POLICY

All interview requests - coaches and players - MUST be coordinated through Madeline Marshall in the Athletics Communications office. During the week, head coach Yolett McPhee-McCuin and Rebel players will be available for interview before or after practice unless arranged otherwise. There will be no gameday player interviews until after the game.

POSTGAME INTERVIEWS

Coach McPhee-McCuin will address the media approximately 10 minutes after the game in the media room. Selected players will be brought into the interview room with the head coach. Visiting coach and player interviews will be coordinated through the visiting team's media relations contact.

MEDIA TIMEOUTS

Media timeouts (2:45 in length) will be taken in the following manner:

- One per guarter (First called timeout prior to the 5 min mark or the first deaball at or below the 5 min mark)

Quarter breaks may be used as media timeout

- First called timeout in the second half becomes a media timeout. - If it is a free throw situation, the shots will be taken following the timeout per NCAA regulations

NUMERICAL ROSTER

#	NAME	POS.	HT.	YREXP.	HOMETOWN / PREVIOUS SCHOOL
1	KK Deans	G	5-8	Gr. / TR	Greensboro, N.C. / Florida
2	Marquesha Davis	G	6-0	Sr. / 1L	McGehee, Ark. / Arkansas
3	Kennedy Todd-Williams	G	6-0	Sr.* / TR	Jacksonville, N.C. / North Carolina
5	Snudda Collins	F	6-1	Sr.* / 3L	Brookhaven, Miss. / Brookhaven
10	J'Adore Young	С	6-4	Fr. / HS	Mauldin, S.C. / Greenville
12	Marija Avlijas	G	5-11	Fr. / HS	Belgrade, Serbia / Art Basket
13	Mariyah Noel	G	5-11	Fr. / HS	Kansas City, Kan. / Bonner Springs
20	Ayanna Thompson	G	6-1	So. / 1L	Desoto, Texas / Desoto
21	Zakiya Stephenson	G	5-4	Fr. / HS	Virginia Beach, Va. / Princess Anne
22	Tyia Singleton	F	6-2	Gr. / 1L	Winter Haven, Fla. / Rutgers
23	Elauna Eaton	G	6-0	Jr. / 1L	Helena, Ark. / Arkansas
24	Madison Scott	F	6-3	Sr.* / 3L	Indian Head, Md. / Bishop McNamara
32	Rita Igbokwe	С	6-4	Sr. / 1L	Jonesboro, Ga. / Pitt
33	Kharyssa Richardson	F	6-2	So. / TR	Douglasville, Ga. / Auburn
35	Rhema Collins	F	6-2	Fr. / HS	Nassau, Bahamas / The Webb School (Tenn.)

* - Has an additional year of eligibility due to the COVID-19 pandemic

ALPHABETICAL ROSTER

#	NAME	POS.	HT.	YREXP.	HOMETOWN / PREVIOUS SCHOOL
12	Marija Avlijas	G	5-11	Fr. / HS	Belgrade, Serbia / Art Basket
35	Rhema Collins	F	6-2	Fr. / HS	Nassau, Bahamas / The Webb School (Tenn.)
5	Snudda Collins	F	6-1	Sr.* / 3L	Brookhaven, Miss. / Brookhaven
2	Marquesha Davis	G	6-0	Sr. / 1L	McGehee, Ark. / Arkansas
1	KK Deans	G	5-8	Gr. / TR	Greensboro, N.C. / Florida
23	Elauna Eaton	G	6-0	Jr. / 1L	Helena, Ark. / Arkansas
32	Rita Igbokwe	С	6-4	Sr. / 1L	Jonesboro, Ga. / Pitt
13	Mariyah Noel	G	5-11	Fr. / HS	Kansas City, Kan. / Bonner Springs
33	Kharyssa Richardson	F	6-2	So. / TR	Douglasville, Ga. / Auburn
24	Madison Scott	F	6-3	Sr.* / 3L	Indian Head, Md. / Bishop McNamara
22	Tyia Singleton	F	6-2	Gr. / 1L	Winter Haven, Fla. / Rutgers
21	Zakiya Stephenson	G	5-4	Fr. / HS	Virginia Beach, Va. / Princess Anne
20	Ayanna Thompson	G	6-1	So. / 1L	Desoto, Texas / Desoto
3	Kennedy Todd-Williams	G	6-0	Sr.* / TR	Jacksonville, N.C. / North Carolina
10	J'Adore Young	С	6-4	Fr. / HS	Mauldin, S.C. / Greenville

* - Has an additional year of eligibility due to the COVID-19 pandemic

HEAD COACH

Yolett McPhee-McCuin - Sixth Year (Rhode Island, 2004) Record at Ole Miss: 99-82 Career Record: 193-145

ASSISTANT COACHES

Chris Ayers - Sixth Year (Florida A&M, 2008) Patrick Henry - Second Year (Ohio, 1998) Bojan Jankovic - Second Year (College of the Ozarks, 2006) Erika Sisk - Second Year (Ole Miss, 2016) Jaida Williams - Second Year (Cal Poly Pomona, 2005)

GRADUATE ASSISTANT MANAGERS

Grace Goodhart - Graduate Manager (North Texas, 2019) Ashton Hopp - Graduate Manager (Kansas, 2021) Brooke Moore - Graduate Manager (Purdue, 2022)

PRONUNCIATION GUIDE MARIJA AVILJAS	MAR-e-UH AVE-lee-USH	Junio
RHEMA Collins	re-MUH	Sopł
SNUDDA Collins	SNUH-duh	Fres
MARQUESHA Davis	Mar-QWEE-Shuh	
MARIYAH Noel	MUH-rye-AH	BY H
Rita IGBOKWE	lg-bock-way	
BOJAN JANKOVIC	BOY-jen YAHN-ko-vitch	6-4
ZAKIYA Stephenson	ZUH-kye-YUH	6-3
YOLETT MCPHEE-MCCUIN	yo-LEÍT	6-3
AYANNA Thompson	mack-FEE mick-CUE-in EYE-Yanna	6-1
		60

SUPPORT STAFF Michonné Gamble-Rivers - Assistant AD for Player Engagement (Rhode Island, 2008) Chelsea Wolf - Coordinator of Basketball Operations (Ramapo Coll., 2009) Zachary Hopp - Coordinator of Scouting & Analytics (Kansas, 2021) Jake Whitehead - Coordinator of Video Services (SIU Edwardsville, 2020) 2020)

Brianna Patton - Assistant Director of Recruiting Operations (Georgia, 2018) Tevin Shears- Manager of Creative Content (Limestone, 2017) Tim Boeni - Head Strength & Conditioning Coach (Temple, 2010) Meredith Pendergast - Associate Director of Health and Sports Performance (Troy, 2012)

BY LOCATION	
Arkansas (2)	Davis, Eaton
Bahamas (1)	R. Collins
Florida (1)	Singleton
Georgia (2)	lgbokwe, Richardson
Kansas (1)	Noel
Maryland (1)	Scott
Mississippi (1)	S. Collins
North Carolina (2)	Deans, Todd-Williams
Serbia (1)	Avlijas
South Carolina (1)	Young
Texas (1)	Thompson
Virginia(1)	Stephenson

BY CLASS

Graduates (2)	Deans, Singleton
Seniors (5) S. Collins, Davis, I	gbokwe, Scott, Todd-Williams
Juniors (1)	Eaton
Sophomores (2)	Richardson, Thompson
Freshmen (5) Avlijas, R. Colli	ns, Noel, Stephenson, Young

BY HEIGHT 6-4 6-3

6-0 5-11

5-8 5-4

Igbokwe, Young
Scott
R. Collins, Richardson, Singleton
S. Collins, Thompson
Davis, Eaton, Todd-Williams
Avlijas, Noel
Deans
Stephenson

BROADCAST NOTES
ADCAST NOTES
LAST GAME: NOTES: Out for the remainder of the season due to injury Graduate transfer from Florida Led the Gators last season in points (14.1 PPG) Spent three seasons at West Virginia, appearing in 74 games for the Mountaineers Two-Time All-Big 12 Honorable Mention selection.

1		KK DEANS	S			
	25		Greensbor			
G		PTS 9.3	REB 3.8	AST 3.8	<u>\$</u> 1.3	
2		MARQUES	SHA DAVIS			
2	26	6-0 Sr.	McGehee,	Ark. Arkar	Isas	
G		PTS 13.9	REB 4.9	AST 1.2	<u>\$</u> 1,5	
3			TODD-WILL		115	
J			* Jacksonv			na
G		PTS 9.6	REB 4.6	AST 2.2	\$ 1.2	
5	3MK	SNUDDA	COLLINS		onunciation:	SN
-	6.6		' Brookha			n
G		PTS 9.7	REB 2.0	AST 1.0	S 0.6	
10		J'ADORE \	YOUNG			
10	E		Greenville,			
C	e	PTS 2.2	REB 1.3	AST 	S 0.7	
12		MARIJA A	VLIJAS			
12			Belgrade, S			
G	9	PTS 1.9	REB 0.6	AST 0.6	S 0.3	
13		MARIYAH	NOEL			
		5-11 Fr PTS	: Kansas (REB	City, Kan. E AST	Bonner Sprir S	ngs
F		1.7	0.9	0.4	0.2	
20	P		THOMPSON			
		6-1 So. PTS	Desoto, T REB	exas Desc AST	oto S	
G		0.8	0.7	0.3	0.3	
21	163		TEPHENSON			
0	3	5-4 Fr. PTS	Virginia Be REB	each, Va. AST	Princess Ani S	ne
G		2.5	1.3	1.7	0.9	
22	63	TYIA SINO		-		
		6-2 Gr. PTS	Winter Hav REB	/en, Fla. F AST	utgers S	
1	R 2	4.0	5.6	0.7	0.6	
23	(Delas	ELAUNA E	ATON Helena, Ar	k Arkane	as	
	-	PTS	REB	AST	S	
G		1.1	0.3	0.3	0.1	
24	Contraction of the	MADISON			lichon M-N	
E.	125	6-2 Sr.* PTS	i Indian He REB	ead, Ind. E AST	Sishop McNa S	ama
F		11.8	6.0	3.2	0.9	
32		RITA IGBO		0 1 5		
0		6-4 Sr. PTS	Jonesboro REB	, Ga. Pitt AST	S	
C		5.0	6.0	0.3	0.8	
33	Gal		A RICHARD		hurn	
F	S	PTS	REB	AST	S	
-		6.0	3.1	0.5	0.6	
35	462	RHEMA CO		Pahama-	The W-4	h
_		6-2 Fr.	Nassau,	Danamas		ึงเ

LAST GAME: --

I AST GAME: 7 points, 3 rebounds, 2 assists

LAST GAME: 12 points, 5 rebounds, team-high 4 assists

from deep with 52 made three's ... Boasts 70 career starts.

BROADCAST N

FT%

.762

FT%

.693

FT%

.763

FT%

.821

FT%

.750

FT%

.389

FT%

.625

FT%

.750

FT%

.720

FT%

.815

FT%

1.000

FT%

.690

FT%

.373

FT%

.691

FT%

.667

FG%

.390

FG%

.455

FG%

.364

FG%

.316

FG%

.500

FG%

.444

FG%

.417

FG%

.206

FG%

.373

FG%

.414

FG%

.240

FG%

.484

FG%

.504

FG%

.454

FG%

.286

AST

0.2

REB

1.2

PTS

0.1

Bahamas | The Webb School (Tenn.)

ad, Ind. | Bishop McNamara

Pronunciation: SNUH-duh

LAST GAME: 14 points, tied season-high 4 threes, 1 rebound

NOTES: Lone Mississippi native on the Rebel roster ... Appeared in all 34 games as a junior ... Drained a team-high 54 three's in 2022-23 ... Knocked down five triples in a game three times throughout last season ... Averaged 8.9 points per game last season.

NOTES: Tied career-high 3 assists and 2 three-pointers against Temple ... Transferred to Ole Miss in January of 2022 from Arkansas ... Played in all 34 games for the Rebels last year, making 26 starts ... Averaged double-figures as a

NOTES: Cheryl Miller Award Top-20 Watchlist ... Transferred to Ole Miss following three seasons at North Carolina ...

Second Team All-ACC in 2022-23 ... Ranked second in scoring for the Tar Heels last season (13.4 PPG) ... Carried UNC

senior* (10.5 PPG) ... Posted a career-high 26 points in the SEC finale at Alabama.

LAST GAME: --

NOTES: Standout at Greenville High School, averaging 18.5 points, 13.9 rebounds and 6.7 blocks as a junior ... Ranked as the No. 3 player in south Carolina by Prep Girls Hoops ... Rated as a four-star prospect and the No. 99 player in the country by ESPN's HoopGurlz.

LAST GAME: --

NOTES: Ranked as the third-best recruit in Europe by WorldWideHoops in the class of 2023 ... Participated in multiple Basketball Without Borders events ... Named the MVP at the 2021 European Challengers, scoring 25.1 PPG ... Represented Serbia at the 2023 FIBA European U18 Championships, averaging 20.6 points over seven games.

LAST GAME: 4 rebounds, 1 assist, 1 block

NOTES: Three-sport athlete out of Bonner Springs, lettering in volleyball, basketball and track ... Averaged 23.0 PPG as a junior ... Two-time Kansas 5A State discus champion.

LAST GAME: Saw 2 minutes of action off the bench

NOTES: Earned career high 2 assists and tied career-high 3 free throws at South Alabama .. Came in off the bench in 30 games as a freshman ... Notched a career-high 12 points in the win against Kentucky .. Drained three triples in the NCAA Tournament win over No. 1 Stanford ... Averaged 12.5 MPG.

LAST GAME: Tied career-high 6 points, career-high 4 rebounds, 2 steals

NOTES: Tied career high 5 assists and 2 rebounds against Temple ... Led Princess Anne to back-to-back 5A state championships in 2021 and 2022 ... Rated as the No. 29 player in Virginia by MaxPreps ... Ranked as a four-star prospect and the No. 88 player in the nation by ESPN's HoopGurlz.

LAST GAME: 8 points, team-high 9 rebounds, 1 steal

NOTES: Sixth season of collegiate action, spending four years at Rutgers prior to Ole Miss ... Played in all 34 games last season for Ole Miss, starting in 26 ... Totaled a career-best season in blocks, with 46 rejections ... Averaged 5.7 points and 5.6 rebounds in 2022-23.

LAST GAME: Saw 1 minutes of action off the bench

NOTES: Came in off the bench in 29 games for the Rebels in 2022-23 ... Knocked down 22 triples as a sophomore ... Tallied a season-high 11 points twice last season.

LAST GAME: 10 points, 3 rebounds, 2 steals

NOTES: Preseason First Team All-SEC (Coaches) ... Preaseason Second Team All-SEC (Media) ... Cheryl Miller Award Top-20 Watchlist ... 2022-23 Second Team All-SEC, 2022-23 SEC All Defensive Team ... 2020-21 SEC Freshman of the Year ... 23 Career double-doubles, 10th All-Time at Ole Miss ... Boasts 91 career starts.

LAST GAME: 4 points, 6 rebounds, 1 steal

NOTES: Transferred to Ole Miss following three seasons at Pitt ... Appeared in 33 games last season, with three starts ... Tallied a team-high 49 blocks ... Tied a career-best with six rejections against No. 1 South Carolina ... Top-Five nationally in active career blocks.

LAST GAME: 5 points, 2 rebounds, 3-for-3 at free throw line

NOTES: Shot first career three-pointer against Oklahoma ... Registered a career-high 7 free throws and tied her careerhigh 16 points versus Temple ... Spent one season at Auburn prior to transferring to Ole Miss ... Played in 28 games for the Tigers, starting in all but one ... Led AU in rejections with 23 blocks ... AAU teammate of Rita Igbokwe.

LAST GAME: 1 rebound in 2 minutes of action off the bench

NOTES: Second Bahamian to play under McPhee-McCuin at Ole Miss ... Integral part of The Webb School winning back-to-back Tennessee Division II-A state championships in 2021 and 2022 ... Represented the Bahamas at the 2019 Centrobasket U17 Women's Championship.

HEAD COACH YOLETT MCPHEE-MCCUIN



Head coach Yolett McPhee-McCuin has elevated Ole Miss women's basketball back into the national spotlight throughout her five seasons in Oxford. The 2022-23 campaign generated plenty of noise in leading the Rebels to its 19th NCAA Tournament appearance and shook up the country in advancing to its 11th Sweet 16 in program history.

Cultivating a roster through the use of the transfer portal and with Rebel returners, McPhee-McCuin guided a team with seven newcomers to its second straight NCAA Tournament appearance for the first time since the 2004 & 2005 seasons. Reaching 20-wins also proved to hit another milestone for Ole Miss, reaching the 20-win mark in back-to-back seasons for the only time since 1993-94 & 1994-95.

After reaching an 11-2 mark through its non-conference slate, Ole Miss hit the ground running at the start of SEC play by rattling off five consecutive victories to begin 5-0. One of these first five wins included the Rebels' first win over Mississippi State in Starkville since 2004. The Rebels kept their momentum rolling against the Bulldogs in Oxford, completing the first regular season sweep over MSU since 2004.

This Rebel squad came together multiple ways in the face of adversity, including engineering the best comeback in program history after facing a 19-point deficit at halftime at Arkansas. Defensively, Ole Miss clamped down on the Razorbacks to erase the Arkansas lead and force overtime. From then on, it was all Ole Miss to complete the comeback and take down Arkansas, 76-73. Not only was it the largest comeback in program history, but the third biggest between two SEC teams and ranks ninth in the NCAA record book.

The wins continued to come, with Ole Miss earning 11 SEC victories to tie a program record and seal its second-straight fourth place finish. The 11 victories were the most for the Rebels since the conference went to the 16-game SEC schedule. Following an appearance in the SEC Tournament Semifinals, the Rebels heard their name called on Selection Sunday as an eight seed to reach the program's 19th NCAA Tournament appearance.

A First-Round dominant, 71-48 victory over No. 8 Gonzaga highlighted by its trademark defense kept the Bulldogs at bay with a program-lowest in points allowed in an NCAA Tournament game. Going up against No. 1 Stanford in the Second-Round, Ole Miss took control of the Cardinal in a game in which they never trailed to knock off the top-seeded host team, 54-49 to reach the Rebels' 11th Sweet 16. The Rebels became the first team since 2009 to halt a No. 1 seed from advancing to the third round.

Development has been a key theme for McPhee-McCuin, by molding transfer Angel Baker into a First Team All-SEC point guard and a WBCA Honorable Mention All-American. In her third year with Madison Scott, the 2021 SEC Freshman of the Year, elevated her game to earn Second Team All-SEC and All Defensive Team honors for 2023. McPhee-McCuin wrapped up her fourth season in Oxford in 2021-22 with revitalized energy surrounding the Ole Miss women's basketball program, leading the Rebels to their 18th NCAA Tournament appearance and their first in 15 seasons with one of the most tenacious defenses in the country.

The 2021-22 campaign was one to be remembered, as McPhee-McCuin raised the bar with the expectation of the NCAA Tournament or bust from the get-go, Ole Miss rose to the occasion, accomplishing just that. Following a seasonopening loss, the Rebels responded by rattling off 13 straight wins for the third-longest winning streak in program history on the way to a 23-win season.

Following its second-ranked win of the season at No. 23 Kentucky and fourth straight in SEC play, the Rebels saw themselves slotted in the AP Poll on Jan. 24 at No. 24 for the program's first ranking in 15 years. Defensively, Ole Miss shattered program records with a season-high 142 blocks and held a record 10 opponents under 50 points, for the most in a single season.

Once SEC play hit, the Rebels did not cool off, picking up 10 conference wins for the second time in Ole Miss history. A 10-6 conference record pushed the Rebels into a fourth-place SEC finish for its best since 1994. With a double bye secured for the SEC Tournament in Nashville, Ole Miss knocked off No. 23 Florida to advance to its ninth semifinal appearance and first since 1993 before ultimately falling to top-seeded South Carolina. Just a little over a week later, jubilation occurred with Ole Miss seeing its name called on Selection Sunday for the first time since 2007 as a seven seed.

Under her tutelage, Shakira Austin earned First Team All-SEC honors for the second straight season, and garnered national acclaim as one of the best centers throughout Division I hoops. Bringing in transfer guard Angel Baker from Wright State proved to be key, as she went on to be named the SEC's Sixth-Woman of the Year, for the first in Ole Miss history.

McPhee-McCuin made history of her own after the 2021-22 campaign, becoming the first woman in Bahamian history to coach at the men's national level serving as an assistant with the Bahamas Men's Senior National Team during World Cup qualifiers.

Ole Miss bounced back from an 0-16 SEC season in 2019-20 to a 15-12 (4-10 SEC) campaign in 2020-21 that saw the Rebels come dangerously close to crashing the Big Dance. The Rebels knocked off three top-25 teams in the span of a month -- including a season-sweep of nationally ranked Kentucky and a momentous upset of No. 13 Arkansas in the First Round of the SEC Tournament to mark the first SEC Quarterfinal appearance for Ole Miss since 2010. The Rebels nearly knocked off No. 14 Tennessee in that quarterfinal, which would have marked the first SEC Semifinal appearance since 1993 and likely would have pushed the Rebels into the NCAA Tournament.

THE MCPHEE-MCCUIN FILE							
HOME	TOWN	FR	EEPORT,	BAHAMAS			
ALMA	MATER	RHO)DE ISLA	ND (2004)			
CAREER	RECORD	193-145 (.571)					
	YEAR	-BY-YEA	R RECOR	RD			
Year	School	W-L	Conf.	Postseason			
2023-24		20-7	10-4				
2022-23		25-9	11-5	NCAA Sweet 16			
2021-22		23-9	10-6				
2020-21	Ole Miss	15-12	4-10	WNIT Runners-Up			
2019-20		7-23	0-16				
2018-19		9-22	3-13				
2017-18		24-9	12-2	WNIT			
2016-17	Jacksonville	23-9	11-3	WNIT			
2015-16	Jacksonville	22-11	11-3	NCAA First Round			
2014-15	Jacksonville	12-17	6-8				
	Jacksonville	13-17	10-8				
TOTAL	11 Seasons	193-145	86-79				
	CO	ACHING	CAREER				
Year	School			Position			
2019-Pre	s. Ole Miss			Head Coach			
2014-18	Jacksonville	9		Head Coach			
2011-13	Clemson	ŀ	Asst. Coac	h/Recruiting Coord.			
2009-10							
2008	Portland						

The Rebels were on the outside looking in on the Big Dance despite ending the regular season with a NET of 43, five NET top-100 wins, four NET top-50 wins, and a brutal final stretch that included going 4-4 in their last eight games against an average NET of 16.8 (with only two games at home). But Coach Yo and Ole Miss took that chip on their shoulder into the WNIT with a fury, advancing all the way to the championship game after playing superb team basketball -- the furthest postseason run in program history regardless of tournament. Ole Miss fell to a dominant Rice squad in that title game, but that could do little to dampen the spirits of a program with its sights set on even higher bars in the years to come.

Asst. Coach/Recruiting Coord.

Frank Phillips College (Texas) Assistant Coach

Ark.-Pine Bluff

2006-07

2005

Much of the success for the Rebels in 2020-21 came in the form of Honorable Mention All-American and First-Team All-SEC member Shakira Austin, who immediately asserted herself as one of the most feared players in the SEC and the nation after transferring to Ole Miss from Maryland in the offseason. Austin was the first First-Team selection for Ole Miss since 2014-15 and ended up on the Lisa Leslie Top-10 list, but she wasn't alone. Ole Miss' highly-touted top-ranked recruiting class from 2019 lived up to the hype in their first season, with Madison Scott earning SEC Freshman of the Year honors and Snudda Collins being named alongside her on the SEC All-Freshman team.

The swift turnaround is even more impressive when taking stock of where the Rebels were when she took over. Coach Yo took the reigns of a Rebel program her first year in 2018-19 that had just four returners and willed it to outperform all the preseason polls that had picked Ole Miss unanimously to finish last. The Rebels improved their SEC win total by two games from the year before, winning three conference contests — one of which was a thrilling 55-49 win at No. 16 Kentucky on Jan. 13, 2019. The win was the first over a ranked team on the road for Ole Miss since 2011 and the first win in general at UK since 2007.

HEAD COACH YOLETT MCPHEE-MCCUIN



McPhee-McCuin also mentored graduate transfer Crystal Allen, who in her lone season donning a Rebel jersey became one of the most electrifying players in the SEC. Allen finished the season third in the conference at 18.3 PPG and was named second-team All-SEC – the first Rebel to earn All-SEC honors since 2014-15.

She followed that up by signing the SEC's top-ranked recruiting class in 2019-20, which included two five-star signees and the first McDonald's All-American in Ole Miss women's basketball history in Madison Scott.

Coach Yo was named the Rebels' ninth head coach on April 4, 2018, the first black female head coach in Ole Miss women's basketball history.

"I am extremely humbled and grateful for the opportunity to be the women's basketball coach at the University of Mississippi," McPhee-McCuin said. "Once I stepped on campus, there was no doubt in my mind that Ole Miss had the potential to be a force to be reckoned with -- not only in the SEC but nationally as well."

McPhee-McCuin spent the previous five seasons transforming Jacksonville into a perennial power in the Atlantic Sun Conference. During her tenure as head coach, McPhee-McCuin led the Dolphins to a 94-63 record (50-24 in ASUN play) and postseason appearances in each of her last three seasons.

McPhee-McCuin, who has also served as the national team head coach for her native Bahamas, took over a program at Jacksonville that had only won 20 or more games in a season twice in its entire history and proceeded to march the Dolphins to three-straight 20-win campaigns in her final three years.

In 2015-16, McPhee-McCuin and the Dolphins made history, capturing the program's first ASUN Tournament title and NCAA Tournament berth with an upset in the conference championship game over two-time defending champion Florida Gulf Coast. The victory snapped FGCU's seven-year, 71-game home streak against ASUN opponents and boosted lacksonville to a 22-11 record.

McPhee-McCuin's team followed that up with two more 20-win seasons and the first two WNIT appearances in JU history in

2016-17 (23-9, 11-3 ASUN) and 2017-18 (24-9, 12-2) with the final season seeing the Dolphins break the school record for single-season wins. In 2016-17, Jacksonville was the Ione ASUN program to receive votes in the USA Today Coaches Poll and earned the first WNIT at-large ever given to an ASUN team.

Prior to her time at Jacksonville, McPhee-McCuin was an assistant at Clemson from 2011-13, where she was recognized as one of the top assistants in the nation by National Women's Basketball Insider. While with the Tigers, McPhee-McCuin solidified her reputation as one of the best recruiters in the country, spearheading the No. 16 class in the nation in her final year at Clemson, which included five McDonalds All-America nominees.

Before her stint at Clemson, McPhee-McCuin was on staff at Pittsburgh for two seasons in 2009 and 2010. She was part of a pair of postseason appearances with the Panthers, who rose to No. 14 in the national rankings and advanced to a Sweet 16.

Her coaching career also includes stops at Portland, Frank Phillips College, and Arkansas-Pine Bluff, where she earned her master's degree in physical education with a perfect 4.0 GPA.

McPhee-McCuin received her bachelor's in business management and administration from Rhode Island in 2004, playing in 56 games over her junior and senior years at URI and helping the Rams advance to the 2003 A-10 title game. She played her first two seasons at Miami-Dade Community College.

In addition to her collegiate coaching duties, McPhee-McCuin served as the head coach for the Bahamian national team from 2013-17. Her crowning achievement was the first Caribbean Basketball Confederation title for the Bahamas in 10 years after a 55-51 win over Jamaica to qualify for the 2016 CentroBasket Championship. The success capped a very successful tournament outing with a perfect 5-0 record, and McPhee-McCuin became the first female coach to win a CBC title.

McPhee-McCuin was the first Bahamian woman to sign a Division I letter of intent to play basketball, becoming a trailblazer in the process for other aspiring athletes from her

home country. She is the first Bahamian woman to coach at a Division I program and was the first black female head coach at Jacksonville.

McPhee-McCuin is also part of two Halls of Fame across both her playing and coaching career. In 2016, she was inducted into the Bahamian Athletic Hall of Fame alongside Buddy Hield (of the NBA's Sacramento Kings) and Jonquel Jones (of the WNBA's Connecticut Sun). In 2013, she was inducted into the New England Basketball Hall of Fame and was one of 10 recipients of the Pathfinder Award for their distinguished achievement outside of New England.

An active member of the coaching community, McPhee-McCuin is a member of the "So You Want to be a Coach" program through the WBCA, and she holds membership in the Women of Color Association. In 2013, McPhee-McCuin joined the Center of Coaching Excellence's yearly class.

Throughout her coaching career, McPhee-McCuin has had a large impact in every community in which she has coached. She developed a foundation in the Bahamas called the NoCeilings with Coach Yo, which helps the development of children through education and athletics. Additionally, she was involved in numerous community service projects at her other coaching stops.

In addition to the growth she has facilitated on the court throughout her career, McPhee-McCuin, and her staff have instilled importance in community engagement both through service and via dialogue with fans and supporters.

Coach Yo also emphasizes teaching, developing, and inspiring through character-building and leadership development, as best evidenced by her trademark motto #NoCeilings, which serves as a rallying cry both within the program and to those familiar with her in the basketball community. Her point of emphasis with #NoCeilings is to preach a way of life, especially to young women, about living without limits to what can be achieved both on the court and in life.

Born April 30, 1982, the former Yolett McPhee and her husband, Kelly McCuin, have two daughters: Yasmine and Yuri.



SERIES NOTES

OLE MISS VS. KENTUCKY

Ole Miss boasts four straight wins over the Wildcats dating back to 2021, and leads the all-time series 27-19.

In Lexington, Ole Miss holds a slight advantage at 12-10 and has won its last two in the Bluegrass state.

CURRENT REBELS AGAINST UK Snudda Collins

	Points	Rebounds	Assists	
2/4/21	5	5	1	
2/28/21	12	3	0	
1/23/22	12	2	0	
2/13/23	5	4	0	
Average	8.5	3.5	0.3	

Madison Scott

	Points	Rebounds	Assists
2/4/21	9	8	2
2/28/21	12	10	2
1/23/22	10	7	2
2/13/23	10	12	4
Average	10.3	9.3	2.5

Marquesha Davis

	Points	Rebounds	Assists
2/13/23	14	10	0
Average	14.0	10.0	0.0

Tyia Singleton

Average 11.0

	Points	Rebounds	Assists
2/13/23	4	5	1.0
Average	4.0	5.0	1.0
÷			
Elauna E	aton		
	Points	Rebounds	Assists
2/13/23	11	2	1

FINAL 2022-23 REGULAR SEASON SEC STANDINGS

2.0

1.0

School	SEC	Pct.	All	Pct.
South Carolina	16-0	1.000	36-1	.973
LSU	15-1	.938	34-2	.944
Tennessee	13-3	.810	25-12	.676
Ole Miss	11-5	.688	25-9	.735
Mississippi State	9-7	.563	22-11	.667
Alabama	9-7	.563	20-11	.645
Georgia	9-7	.563	22-12	.647
Arkansas	7-9	.438	24-13	.649
Missouri	6-10	.375	18-14	.563
Auburn	5-11	.312	16-15	.516
Florida	5-11	.312	19-15	.559
Vanderbilt	3-13	.188	12-19	.387
Texas A&M	2-14	.125	9-20	.310
Kentucky	2-14	.125	12-19	.387

Elauna Eaton

	Points	Rebounds	Assists
2/13/23	12	3	1
Average	12.0	3.0	1.0

SCOUTING THE WILDCATS

At a 4-10 record in SEC play, the Wildcats have begun to find some momentum toward the latter part of the season with wins in two of their last three games.

Kentucky boasts one of the deepest benches in the SEC, averaging 21.4 points per game of production to rank third in the conference.

Ajae Petty ranks as one of the most productive players in the league, with 15 double-doubles this season for the 13th most nationally. Petty also sits at No. 3 in the SEC, draining 52.9% of her shots from the field.

TEAM NOTES

LAST TIME OUT

Ole Miss posted a standout defensive performance at Missouri on Monday, limiting the Tigers offense in a 66-46 victory from Columbia.

From the jump, the Rebels shut down the Tigers offense quickly in limiting Mizzou to a mere 17 points in the first half for their lowest in a half this season.

Coming off of missing the last two games due to injury, Snudda Collins didn't skip a beat with a season-tying best four three pointers and a gamehigh 14 points.

DEFENSE GETS DUBS

Locking down Missouri and holding the Tigers to 45 points on its home court, Ole Miss held yet another SEC opponent to under 50 points for the second time this season.

Ole Miss has now held 30 SEC opponents to under 50 points in a game throughout program history, with eight of those games coming under head coach Yolett McPhee-McCuin.

NO THREE'S HERE

The motto of 'dictate and disrupt' from the Rebels causes havoc on other opponents offenses, and Ole Miss once again proved its power over Missouri, holding the Tigers scoreless from beyond the arc.

Since the 2011-12 season, Ole Miss is the only team to hold Missouri scoreless from three. Not only did the Rebels accomplish the feat on Monday,

STATS STACK UP



67.6	◄ POINTS PER GAME	65.5
41.1	◄ FG%	40.0
25.7	3FG%	29.0
68.8	 ■ FT% 	63.6
41.1	REBOUNDS PER GAME	33.9
12.3	ASSISTS PER GAME	11.7
6.0	■ BLOCKS PER GAME	3.0
8.0		6.7
59.1	SCORING DEFENSE	75.1
38.3	✓ FG% DEFENSE	46.6
31.9	■ 3FG% DEFENSE	31.9
+7.8	REBOUND Margin	+4.0
0.8	AST-TO Ratio	0.7

PRESEASON NODS AND SEASON HONORS

MADISON SCOTT

- Preseason First Team All-SEC (Coaches)
- Preseason Second Team All-SEC (Media)
- Cheryl Miller Award Preseason Watch List
- Naismith Award Preseason Watch List
- SEC Athlete of the Week 11/21
- SEC Athlete of the Week 2/20

KENNEDY TODD-WILLIAMS

Cheryl Miller Award Preseason Watch List

RANKED WINS UNDER MCPHEE-MCCUIN (10)

Date	Орр.	Score
01-13-19	at No. 16 Kentucky	W, 55-49
02-04-21	No. 15 KENTUCKY	W, 72-60
02-28-21	at No. 19 Kentucky	W, 73-68
03-04-21	vs. No. 13 Arkansas	W, 69-60
12-21-21	vs. No. 18 South Florida	W, 61-53
01-23-22	at No. 23 Kentucky	W, 63-54
03-04-22	vs. No. 23 Florida	W, 70-60
01-29-23	at No. 24 Arkansas	W, 76-73 (OT)
03-17-23	vs. No. 19 Gonzaga	W, 71-48
03-19-23	vs. No. 5 Stanford	W, 54-49



GAMES HOLDING OPP. UNDER 50 POINTS

Season	Total Games	Opp. Under 50 Points
2023-24	27	9
2022-23	34	8
2021-22	32	10
2020-21	27	5
2019-20	30	1
2018-19	31	3
2017-18	31	4
2016-17	31	5
2015-16	30	4
2014-15	33	4
2013-14	32	0
2012-13	29	2
2011-12	30	3
2010-11	29	0
2009-10	32	4
2008-09	33	7
2007-08	29	2
2006-07	35	7
2005-06	31	2
2004-05	29	1
2003-04	31	1
2002-03	28	3
2001-02	28	2
2000-01	30	4
1999-00	28	2
1998-99	28	0
1997-98	31	2
1996-97	27	1
1995-96	29	2
1994-95	29	6
1993-94	33	6
1992-93	29	3
1991-92	23	3
1990-91	29	6
1989-90	32	5
1988-89	31	2
1987-88	31	3
1986-87	30	0
1985-86	31	5
1984-85	32	3
1983-84	30	3
1982-83	32	3
1981-82	32	3
1980-81	26	1
1979-80	37	0
1978-79	40	1
1977-78	40	2
1976-77	28	2
1975-76	26	5

HOME SWEET HOME (REGULAR SEASON)

Category	Home	Road	Neutral
Scoring	72.1	63.2	61.0
Scoring Defense	61.9	58.0	50.0
Scoring Margin	+10.2	+5.2	+11.0
FG%	43.5	38.1	39.3
3PT%	28.6	26.1	12.5
FT%	66.1	72.9	70.0
Opp. FG%	38.8	40.4	30.3
Opp. 3PT%	33.5	32.3	25.5
Rebounds	41.1	40.7	42.7
Reb. Margin	+7.2	+9.2	+5.7
Assists	15.2	9.4	8.7
Steals	9.4	7.0	4.7
Blocks	6.8	5.1	5.7
Turnovers	16.1	14.8	15.3
Turnovers Forced	18.3	16.3	15.7

but did the exact same thing against the Tigers in 2022, holding Missouri 0-for-7 from deep.

KEEP SHINING QUE

Hard work from Marquesha Davis has been recognized throughout the state of Mississippi, with Davis being named as one of three finalists for the Gillom Trophy.

In honor of Rebel great, Peggie Gillom, the trophy is awarded each year to the top collegiate women's basketball player in the state of Mississippi. Ole Miss has won the last three, with Shakira Austin claiming back-to-back trophies in 2021-22 and Angel Baker in 2023.

THREE TIMES AS NICE

Reaching 20 wins with its victory over Missouri, Ole Miss has hit the mark for the third straight season and for the 21st time in program history.

Not only did the Rebels reach 20 wins, they also hit 10 wins in SEC play for the third year in a row for the first time in program history.

REJECTIONS JUST MEAN MORE

Already touted as one of the best defensive teams in the SEC, Ole Miss has had a remarkable stretch around the rim the past few seasons as well as this year with a total of 163 blocks and counting.

The 163 rejections along with a single-season program record of 174 last year, make Ole Miss one of four programs in the SEC to have 150 blocks or more the past two seasons.

GOING MADi

When a shot from Madison Scott goes up in the air, there is a high probability that it's going in. The senior currently paces the Rebels in field goal percentage with 150 or more attempts at 48.4%.

If the trend continues for Scott, she will become the second Rebel in Ole Miss women's basketball history to lead the team in field goal percentage for four seasons in a row.

HELP A FRIEND OUT

We all know that sharing is caring, and against Georgia the Rebels tied their SEC best in assists with 19 dimes on 28 made field goals.

The Rebels have dished out 10 or more assists in nine SEC games to date this season.

STAYING ON BRAND

Holding Georgia to a mere three points in the second quarter in Oxford and 15 points in the half,

REBEL WINS VS. AP TOP-10 (30)

Date	Орр. (OM Rank	Score
03-19-23	#5 Stanford	NR	54-49
01-21-16	#9 Kentucky	NR	73-65
01-24-10	#8 Georgia	NR	66-65
03-25-07	#9 Oklahoma	NR	90-82
03-20-07	#6 Maryland	NR	89-78
01-11-07	#5 LSU	NR	77-74
02-14-05	#7 Rutgers	NR	67-57
02-04-96	#3 Tennessee	20	78-72
01-24-96	#5 Vanderbilt	23	72-53
03-06-93	#5 Auburn	NR	69-55
03-26-92	#9 Penn State	5	75-72
01-18-92	#2 Tennessee	10	80-78 (OT)
03-17-90	#5 UNLV	NR	66-62
01-20-90	#5 Georgia	NR	68-65
03-04-89	#8 Georgia	12	78-69
12-12-88	#10 Texas	6	88-67
02-04-87	#9 LSU	7	84-67
01-31-87	#3 Tennessee	8	69-65
03-20-86	#7 Auburn	11	56-55 (OT)
02-05-86	#10 Tennessee	8	68-54
02-13-85	#9 Auburn	8	66-65
02-15-84	#6 Tennessee	7	67-65
02-11-84	#9 LSU	8	79-65
01-14-84	#6 LSU	9	78-77
01-12-80	#2 Stephen F. Austin		79-68
12-14-78	#5 Stephen F. Austin	18	71-66
02-25-78	#5 Delta State	NR	73-72
01-28-77	#1 Delta State	NR	73-72
01-18-77	#8 Mississippi Colleg	e NR	82-81

the Rebels stuck to their roots as a defensive brand of basketball.

The 15 points in half tied the fewest allowed against an SEC team since 2015-16.

CARDIAC REBS

Forcing overtime for the second game in-a-row against Mississippi State, Ole Miss found itself playing in extra time in back-to-back games for the

OLE MISS IN WINS VS. LOSSES (REGULAR SEASON)

Category	Wins	Losses
Scoring	70.0	60.9
Scoring Defense	54.1	73.6
Scoring Margin	+15.9	-12.7
FG%	42.4	37.0
3PT%	25.2	27.0
FT%	69.7	65.8
Opp. FG%	35.6	46.2
Opp. 3PT%	30.6	36.5
Rebounds	43.0	37.9
Reb. Margin	+11.2	-2.0
Assists	12.9	10.9
Steals	8.2	7.4
Blocks	6.3	5.3
Turnovers	15.0	17.0
Turnovers Forced	17.7	16.1

SERIES HISTORY VS. KENTUCKY (UM LEADS 27-19)

Date	Result	Location
02/13/23	UM, 74-52	at Oxford
	UM, 63-53	at Lexington
02/28/21		
· · · · ·		
02/20/20	· · · · · , - · · - - · · · · · ·	
01/13/19		
02/22/18	,	
01/26/17	UK, 89-57	at Lexington
01/21/16	UM, 73-65	at Oxford
02/23/15	UM, 67-59	at Oxford
01/04/16	UK, 64-58	at Lexington
02/13/14		
02/28/13		
02/02/12		
01/27/11		
02/01/10		
02/01/09	,	
02/07/08		
02/08/07	UK, 69-61	at Oxford
01/14/07	· \ /	at Lexington
02/16/06	UK, 65-61	at Lexington
01/22/06	UK, 81-75	at Oxford
01/16/05	UK, 70-63	at Lexington
02/01/04		
01/23/03		
02/07/02		
02/22/01		at Levington
02/24/00		
02/25/99	,	
01/10/99	,	
01/10/98	,	
01/02/97	,	
01/03/96		
12/17/94		
12/18/93	UM, 51-47	at Lexington
02/20/93		
02/23/92		
02/16/91		
01/27/90		
01/28/89		
02/02/88		
01/28/87	,	
01/08/86	,	5
02/03/85	· · · · · , · · · · · ·	
02/01/84	UK, 69-59	
02/09/80	UM, 79-62	at Knoxville^

SERIES NOTES...

At Oxford: Ole Miss leads 14-8 At Lexington: Ole Miss leads 12-10 At Neutral Sites: Series tied 1-1 Longest UM Streak: 8 (1992-99) Longest UK Streak: 6 (2010-2015) Biggest UM Win: 31 (1/2/97 - at Oxford) Biggest UK Win: 42 (2/20/20 - at Oxford) Most UM Points: 90 (2/1/04 - at Oxford) Most UK Points: 108 (2/13/14 - at Lexington) Last 10 Meetings: Ole Miss leads 7-3

first time in program history.

Not only did the Rebels force extra time, but the two wins are Ole Miss first back-to-back overtime wins in school history.

Ole Miss is now 25-26 in overtime games and 15-7 against opponents when at home.

HOME IS WHERE THE HEART IS

A win against Georgia provided Ole Miss with its 10th victory of the season at home. The Rebels had not won 10 or more games at home for three seasons in a row since the 2006-09 campaigns.

Ole Miss now has 26 seasons with 10 or more wins at home.

WHEN IN DOUBT, MADI'S GOT IT COVERED

Down by eight with five minutes to play against Mississippi State, Madison Scott scored nine points in the fourth quarter and hit a last second layup for Ole Miss to send the game to overtime against the Bulldogs.

Scott's efforts against Mississippi State and Florida earned her SEC Co-Player of the Week honors for the second time this season and the second time in her career after averaging 23.5 points and 10.5 rebounds on the week.

With the honor, Scott is the first Rebel to earn multiple SEC Player of the Week honors since Armintie Price during the 2006-07 campaign.

THREE-HEADED MONSTER

The trio of Marquesha Davis, Madison Scott and Kennedy Todd-Williams, popped off against Florida and Mississippi State with the three combining for 60.0 points per game against Florida and Mississippi State.

The three currently average 35.3 points per game for the Rebels, with Davis leading the way at 13.9 points per game.

STEPPING IT UP

Shooting at an efficient 10-of-14 from the floor in Gainesville, Madison Scott notched a new career-high with 27 points. Scott also grabbed 12 rebounds for her 26th career double-double.

Scott's 27 points tied the most by a Rebel in a single game since Shakira Austin also scored 27 points against Florida in the 2022 SEC Tournament.

DIRTY GLASS? WE'LL CLEAN IT

The Rebels could not be stopped off the boards against Florida, out-rebounding the Gators, 55 to 27 for a total margin of +28.

The margin is the fourth time Ole Miss has out-rebounded an SEC opponent by 20 or more rebounds since 2000 and the highest mark in the 21st century.

WE LOVE FREE BASKETBALL

Forcing overtime on the road at Florida and going on a tear in the final five minutes to win by 10, Ole Miss picked up its largest overtime victory since taking down Central Michigan in Oxford in 2007. It was also Ole Miss' largest road overtime win since defeating Arkansas in Fayetteville in 2007.

SNUDDA WITH THE SPLASH

Ole Miss' lone Mississippian in Snudda Collins continues to make an impact in her fourth year as a Rebel, with the Brookhaven, native draining her 165th career three against Texas A&M to move into the top-five in program history. With 172 made triples, she is 11 away from moving to the top-four.

Collins already ranks fourth overall in three's attempted at Ole Miss with a total of 563 triples attempted.

KEEP THE GLASS CLEAN

Ranking in the top half of the SEC in rebounds per game at No. 6 with an average of 41.1 per game, Ole Miss is 20-0 this season when out-rebounding its opponents.

This year, Ole Miss has collected three games with 50 plus rebounds and 16 with 40 or more. The Rebels snagged a season-high 55 rebounds against Queens and at Florida.

10 IS THE MAGIC NUMBER

Sitting at 10-4 in conference play, Ole Miss has reached at least eight wins in SEC play for the third season in a row and hit 10 in a row against Mizzou.

The 2021-22 Rebels won 10 and the 2022-23 team won 11 games in SEC play. Reaching the 10 win milestone is the first time in program history that Ole Miss has won 10 SEC games three years in a row for the first time in program history.

THRIVING AT THE LINE

As one of the nation's top teams at reaching the free throw line, the Rebels have excelled from the charity stripe against Tennessee and Vanderbilt. Ole Miss currently ranks ninth nationally and second in the SEC, averaging 23.1 trips to the line per game.

Against Tennessee and at Vanderbilt, the Rebels shot a season-high 83.3% from the stripe. Against the Lady Vols, Ole Miss went 10-of-12 and at Vanderbilt shot 20-of-24.



AP TOP-25 • FEB, 26

	AF TUF-23	° FED. 2	20	
Ran	k Team (1st-Place)	W-L	Points	Last
1	South Carolina (35)	27-0	875	1
2	Ohio State	24-3	837	2
2 3	Texas	26-3	796	2 5 3 8
4	Stanford	24-4	734	3
5	Virginia Tech	23-4	721	8
6	lowa	24-4		4
7	USC	21-5		7
8	UCLA	21-5	607	12
9	LSU	24-4		13
10	UConn	24-5		15
11	Oregon State	22-5	519	9
12	NC State	23-5		6
13	Colorado	20-6		11
14	Indiana	20-6	453	14
15	Kansas State	23-5		10
16	Gonzaga	28-2		16
17	Notre Dame	21-6	340	19
18	Utah	20-8		18
19	Syracuse	23-5		17
20	Oklahoma	20-7	199	23
21	Baylor	21-6		24
22	Louisville	22-7	136	20
23	Creighton	22-4	125	21
24	UNLV	24-2		NR
24	West Virginia	22-5	61	22

Others receiving votes: Fairfield 49, Duke 33, Princeton 7, North Carolina 5, Florida St. 3, Columbia 2, Ole Miss 1

USA TODAY/WBCA COACHES TOP-25 • FEB. 27

Ran	k Team (1st-Place)	W-L	Points	Last
1	South Carolina (32)	27-0	800	1
2	Ohio State	24-3	767	2
3	Texas	26-3	724	5
4	Virginia Tech	23-4	659	8
5	Stanford	24-4	651	3
6	lowa	24-4	636	4
7	LSU	24-4	592	10
8	UCLA	22-5	550	12
9	USC	21-5	549	7
10	UConn	24-5	508	13
11	NC State	23-5	462	6
12	Indiana	22-4	431	16
13	Gonzaga	28-2	408	15
14	Kansas State	23-5	392	9
15	Colorado	20-7	385	11
16	Oregon State	22-5	346	14
17	Notre Dame	21-6	288	18
18	Utah	20-8	223	19
19	Syracuse	23-5	212	17
20	Creighton	22-4	200	21
21	Baylor	21-6	174	24
22	Okĺahoma	20-7	132	25
23	Louisville	22-7	114	20
24	UNLV	24-2	73	NR
25	West Virginia	22-5	56	22
	-			

Others receiving votes: Princeton 22; Fairfield 14; Duke 14; Saint Joseph's 8; Ball State 5; Michigan State 2; Tennessee 1; Richmond 1; Kansas 1

QUEEN QUE

For the first time in her career, Marquesha Davis tallied three straight 20-point outings with 23 points against Florida, another 23 against Tennessee and a season-high 25 points at Vanderbilt.

She was first Rebel since Shakira Austin in 2021 to tally 20-point performances in three games in a row.

Davis has notched six 20-point games this season and nine total in her career, with all nine coming during her time as a Rebel.

WE SEE YOU RICH

Coming off the bench against Tennessee, Kharyssa Richardson was a key component of Ole Miss' win with 21 points in her 18 minutes of action.

Shooting 9-of-10 from the floor, Richardson's 21 points set a new career-high and tied the best field goal percentage by a Rebel this season with 10 or more attempts.

In her first season as a Rebel, Richardson is averaging 6.0 points per outing along with 3.1 rebounds per game.

HEATING UP

For the first time in over two seasons, Ole Miss' offense hit a high stride in conference play in scoring 80 plus points in two consecutive games.

Dropping 81 points against Florida and then 80 against Tennessee marked the first time Ole Miss achieved the feat since scoring 80 plus points from Jan. 13-20, 2022 against Alabama, Mississippi State and Texas A&M.

This season, Ole Miss has reached the 80-point mark in five games.

SHOOTING IT LIGHTS OUT

For the first time since 2010, the Rebels shot over 50% in back-to-back SEC contests with a high clip against both Georgia and Florida in January.

Against the Bulldogs, Ole Miss shot 51.7% from the field and followed that up with a 50.8% performance against Florida.

HOTTY (KENNEDY) TODDY

Entering SEC play, Kennedy Todd-Williams has picked it up in her first season with the Rebels, reaching double-figures in scoring in nine out of

TIME LED-REGULAR SEASON (BY PERCENTAGE)

Opponent	Led	Trailed	Tied	% Led
Queens	37:01	1:58	1:01	.925
Oklahoma	14:24	22:52	2:44	.360
Temple	39:11	0:00	0:49	.980
vs. Howard	23:52	10:18	5:50	.597
vs. Arizona	16:56	22:19	0:45	.423
vs. Michigan	36:53	0:00	3:07	.922
Little Rock	37:09	0:00	2:51	.929
Louisville	4:56	28:26	6:38	.123
at Southern Miss	28:28	9:13	2:19	.712
MVSU	38:22	0:00	1:38	.959
at South Alabama	39:39	0:00	0:21	.991
at ArkPine Bluff	21:21	8:25	10:14	.534
Alcorn St.	39:12	0:00	0:48	.980
at Alabama	32:59	6:08	0:53	.825
LSU	2:04	35:18	2:38	.052
Auburn	37:37	0:00	2:23	.940
at MSU	14:26	18:05	7:29	.361
at Georgia	31:56	5:15	2:49	.798
Florida	38:49	0:00	1:11	.962
Tennessee	20:06	15:30	4:24	.502
at Vanderbilt	26:06	11:15	2:39	.653
at South Carolina	4:25	33:28	2:07	.110
Texas A&M	8:12	29:00	2:48	.205
at Florida	4:14	38:17	2:29	.094
MSU	28:53	13:42	2:25	.642
Georgia	32:40	3:48	3:32	.817
at Missouri	36:21	3:18	0:21	.909
TOTAL	695:22	316:35	76:52	.641

14 conference games.

Against Florida in Oxford, Todd-Williams notched her second-consecutive game with at least five points, five rebounds and five assists and boasts seven 5/5/5 games in her career.

EXPERIENCE THROUGH AND THROUGH

Seven Rebels boast over 100 games played throughout their collegiate careers, with experience running deep through the roster.

Ole Miss is the only school in the SEC to have seven players appear in 100 plus collegiate games.

THE ROAD TO 100

Sitting at 99 wins at the helm of the Rebels, head coach Yolett McPhee-McCuin is one win away from hitting 100 at Ole Miss.

McPhee-McCuin would become the second coach in Ole Miss women's basketball history to reach the milestone, joining the legendary Van Chancellor who tallied 439 wins during his historic tenure in Oxford.

THRIVING IN THE THIRD

Coming out of the half proves to be a key time for the Rebel offense to thrive with Ole Miss scoring

2023-24 SEC PRESEASON POLL

COACHES Rank Team ISH 2

- South Carolina 3 Tennessee 4 Ole Miss 5
- Mississippi State Texas A&M
- 6 7 Arkansas
- 8 Alabama
- 9 Georgia
- 10 Florida
- 11 Missouri
- 12 Auburn 13 Vanderbilt
- 14 Kentucky

MEDIA

- Rank Team South Carolina 2 3 Tennessee 4 5 Ole Miss Mississippi State 6 7 Arkansas Georgia 8 9 Texas A&M Alabama 10 Florida
- Missouri 11
- 12 Auburn
- 13 Kentucky 14 Vanderbilt

2023-24 SEC PRESEASON TEAMS

<u>COACHES</u> <u>Player of the Year</u> Angel Reese, LSU

First Team All-SEC Angel Reese, LSU Hailey Van Lith, LSU Madison Scott, Ole Miss Jessika Carter, Mississippi State Hayley Frank, Missouri Kamilla Cardoso, South Carolina Rickea Jackson, Tennessee Janiah Barker, Texas A&M

<u>Second Team All-SEC</u> Makayla Daniels, Arkansas

Flau'jae Johnson, LSU Aneesha Morrow, LSU Erynn Barnum, Mississippi State JerKaila Jordan, Mississippi State Te-Hina Paopao, South Carolina Tamari Key, Tennessee Jewel Spear, Tennessee Aicha Coulibaly, Texas A&M

MEDIA

Player of the Year Angel Reese, LSU

Preseason All-SEC First Team Flau'Jae Johnson, LSU

Angel Reese, LSU Hailey Van Lith, LSU Kamila Cardoso, South Carolina Rickea Jackson, Tennessee

Preseason All-SEC Second Team Aneesha Morrow, LSU

Madison Scott, Ole Miss Jessika Carter, Mississippi State Jewel Spear, Tennessee Aicha Coulibaly, Texas A&M Jordyn Cambridge, Vanderbilt

SEC STANDINGS

	CONFEI W-L	RENCE Pct.	н	А	OVERAI	LL Pct.	н	А	N	I Streak	vs. T10	vs. T25
^South Carolina	14-0	1.000	7-0	7-0	27-0	1.000	14-0	11-0	2-0	W27	4-0	6-0
LSU	11-3	.786	6-1	5-2	24-4	.857	15-1	7-2	2-1	W6	1-1	1-2
Ole Miss	10-4	.714	5-2	5-2	20-7	.741	10-4	7-3	3-0	W4	0-2	0-3
Tennessee	9-5	.643	5-2	4-3	16-10	.615	10-4	5-4	1-2	L1	0-2	1-6
Alabama	8-6	.571	4-3	4-3	21-8	.724	14-3	5-4	2-1	W1	0-2	1-3
Vanderbilt	7-7	.500	2-5	5-2	20-8	.714	11-5	7-3	2-0	W1	0-2	0-3
Mississippi State	7-7	.500	3-3	4-4	20-9	.690	10-4	7-5	3-0	L4	1-1	1-1
Texas A&M	6-8	.429	3-5	3-3	18-9	.667	12-4	5-5	1-0	L1	0-2	0-3
Arkansas	6-8	.429	4-3	2-5	18-11	.621	10-5	4-5	4-1	L2	0-2	1-2
Auburn	6-8	.429	5-2	1-6	17-10	.630	13-3	4-7	0-0	W1	1-2	1-2
Florida	5-9	.357	4-3	1-6	14-12	.538	8-4	3-8	3-0	L1	0-2	0-3
Kentucky	4-10	.286	3-4	1-6	11-17	.393	10-5	1-9	0-3	L1	0-4	0-7
Georgia	3-11	.214	3-4	0-7	12-15	.444	8-6	1-8	3-1	W1	0-1	0-1
Missouri	2-12	.143	1-6	1-6	11-16	.407	8-6	2-8	1-2	L9	0-3	1-4

^-SEC Champion

Scott - Ole Miss

ATHLETE OF THE WEEK

• 11/14 - Kamilla Cardoso - South Carolina

• 12/12 - Te-Hina Paopao - South Carolina

• 1/2 - Darrione Rogers - Mississippi State

11/28 - Aneesha Morrow - LSU

12/5 - Ajae Petty - Kentucky

• 11/21 - Raven Johnson - South Carolina & Madison

SEC WEEKLY HONORS

FRESHMAN OF THE WEEK

- 11/14 Savannah Scott Auburn
- 11/21 Taliah Scott Arkansas
- 11/28 Essence Cody Alabama & Taliah Scott -Arkansas
- 12/5 Taliah Scott Arkansas
- 12/12 Taliah Scott Arkansas
- 12/19 Mikaylah Williams LSU
- 12/26 Taliah Scott Arkansas

• 1/16 - Khamil Pierre - Vanderbilt

1/9 - Mikaylah Williams - LSU

South Carolina

• 1/2 - Quanirah Montague - MSU & Khamil Pierre -VU

1/23 - Mikaylah Williams - LSU & MiLaysia Fulwiley -

1/30 - Essence Cody - Alabama & Miracle Sheppard - MSU

• 2/6 - MiLaysia Fulwiley - South Carolina

• 2/13 - Khamil Pierre - Vanderbilt

• 2/20 - Khamil Pierre - Vanderbilt

• 2/27 - Khamil Pierre- Vanderbilt

- 1/9 Rickea Jackson Tennessee
- 1/16 Honesty Scott-Grayson Auburn & Jessika Carter - MSU

12/19 - Angel Reese - LSU & Jessika Carter - MSU

12/26 - Lauren Park-Lane - Mississippi State

- 1/23 Angel Reese LSU
- 1/30 Jerkaila Jordan MSU & Kamilla Cardoso -South Carolina
- 2/6 Sarah Ashlee Barker Alabama & Jewel Spear
- Tennessee
- 2/13 Angel Reese LSU
- 2/20 Madison Scott UM & Kamilla Cardoso SC
- 2/27 Angel Reese LSU

27% of its overall points this season in the third quarter.

For individual Rebels, the third guarter also seems to be comfortable with Marguesha scoring the most points for a single player in a quarter this season for Ole Miss, with 10 points in the third against Auburn.

IF YOU BUILD IT, THEY WILL COME

Smashing the previous Ole Miss women's basketball attendance record of 8,958 with 9,074 fans attended Ole Miss's match-up at the SJB Pavilion against LSU.

The rise has proven the growth of women's basketball in Oxford, with the crowd beating the previous attendance record against an SEC opponent as well of 6,563 against No. 1 South Carolina last season.

IT'S ALWAYS A PARTY

Dictating and disrupting opposing teams never stops for Ole Miss as the Rebels threw a block party at Coleman Coliseum against Alabama with 12 blocks as a team.

Six Rebels combined for 12 rejections, with Rita Igbokwe leading the way with five. The 12 blocks set an Ole Miss record for the most against a team



BY THE NUMBERS

• Overall
Home Overall (SEC)
• Day Games (SEC)
November Games
Monday Games
Overtime Games

REBELS' RECORD WHEN..

Leading at the half
Out-rebounds opponent
Shoots 50 percent or better
 Shoots 30 percent or better from 3-pt7-2 Shoots under 30 percent from 3-pt13-5
 Shoots 70 percent or better from FT line . 13-2 Shoots 60-69 percent from FT line 6-3 Shoots under 60 percent from FT line 1-2
Opp. shoots 50 percent or better0-1 Opp. shoots 40-49 percent4-6 Opp. shoots under 40 percent16-0
• Opp. shoots 30 percent or better from 3-pt 7-4 • Opp. shoots under 30 percent from 3-pt 13-2
Commits 15 turnovers or more
Forces 15 turnovers or more
 Has less (or same) turnovers than opp 15-4 Has more turnovers than opponent 5-3

on the road. COME AT HER

At 6-4, Rita Igbokwe has remained one of the nation's best defenders throughout her five years of collegiate play. After setting block records at Pitt, Igbokwe remains just as record breaking as a Rebel.

At UAPB, Igbokwe snagged a season-high 13 rebounds while also swatting a career-high eight rejections against the Golden Lions.

The eight blocks are the second most by any SEC player this season, third most in a single-game this season in Division I women's basketball, and rank second all-time in a game at Ole Miss.

Igbokwe ranks seventh in the SEC averaging 1.7 rejections per game.

SHUTTING DOWN SHOOTERS

By dictating and disrupting, Ole Miss has held 16 of its opponents to under 40% shooting from the field.

The Rebels have also held five of its opponents ot its lowest single-game point total of the season.

DEFENSE TRAVELS

Once again, Ole Miss made sure to pack its defense for its trip to Mobile and held the laguars to a season-low 41 points and shortly followed up holding Alcorn State to 37 points. This is the sixth time under McPhee-McCuin that her team has kept its opponent under the mark.

This season Ole Miss has held 23 out of its 27 opponents to under its scoring average when they have faced off against the Rebels.

BOXING OUT

So far this season, Ole Miss has outrebounded three opponents with a margin of 20 or more. In the McPhee-McCuin era, the Rebels have held a margin of 20+ against 13 opponents.

The six years prior to McPhee-McCuin arriving in Oxford, the Rebels only had a 20+ margin three times.

BLOCK TO THE TOP

Swatting 14 shots against MVSU, Ole Miss set a new single-game program record against the Devilletes.

The 14 blocks also marked a new SJB Pavilion record, shattering the previous of nine.

Ole Miss' massive performance with 14 rejections are the third most in Division I women's basketball this season.

SUPERLATIVES

BIGGEST OLE MISS LEAD: 47, vs. Queens (11-06-23)

BIGGEST OLE MISS DEFICIT: 29, 2x, last vs. Texas A&M (02-08-24)

BIGGEST OLE MISS LEAD IN A LOSS: 11, at Southern Miss (12-02-23)

BIGGEST OLE MISS DEFICIT IN A WIN: 16, at Florida (02-15-24)

BIGGEST OLE MISS HALFTIME LEAD: 20, vs. Florida (01-25-24)

BIGGEST OLE MISS HALFTIME DEFICIT: 13, vs. LSU (01-07-24)

BEST OLE MISS 1ST HALF FG%: .568, vs. Florida (01-25-24)

WORST OLE MISS 1ST HALF FG%: .273, at South Alabama (12-18-23)

BEST OLE MISS 2ND HALF FG%: .588, vs. Queens (11-06-23)

WORST OLE MISS 2ND HALF FG%: .259, at Alabama (01-05-23)

MOST POINTS BY OLE MISS IN 1ST HALF: 48, vs. Florida (01-25-24)

FEWEST POINTS BY OLE MISS IN 1ST HALF: 16, vs. Arizona (11-19-23)

MOST POINTS BY OPPONENT IN 1ST HALF: 50, vs. LSU (01-07-24)

FEWEST POINTS BY OPPONENT IN 1ST HALF: 15, 2x, last vs. Georgia (02-22-24)

MOST POINTS BY OLE MISS IN 2ND HALF: 50, vs. Queens (11-06-23)

FEWEST POINTS BY OLE MISS IN 2ND HALF: 23, at Southern Miss (12-02-23)

MOST POINTS BY OPPONENT IN 2ND HALF: 45, at South Carolina (02-06-24)

FEWEST POINTS BY OPPONENT IN 2ND HALF: 16, vs. Alcorn St. (12-30-23)

BIGGEST HALFTIME LEAD BLOWN: 4, at Southern Miss (12-02-23)

BIGGEST HALFTIME DEFICIT ERASED: 8, at Florida (02-15-24)

BIGGEST MARGIN OF VICTORY: 47, vs. Queens (11-06-23)

BIGGEST MARGIN OF DEFEAT: 29, at South Carolina (02-06-24)

GAME-BY-GAME STARTING LINEUPS Opponent Date Result PG G G/F G/F F/C Lineup Record Queens Nov. 6 W, 91-41 Davis Todd-Williams Scott #1 1-0 Deans Singleton Oklahoma Nov. 9 L, 80-70 Deans Davis Todd-Williams Scott Singleton #1 1-1 Nov. 15 W, 80-63 Todd-Williams #2 1-0 Temple Deans Davis Avlijas Richardson vs. Howard Nov. 18 W, 67-54 Todd-Williams Richardson Deans Davis Scott #3 1-0 vs. Arizona Nov. 19 W, 56-47 Deans Davis Todd-Williams Scott Richardson #3 2-0 Todd-Williams vs. Michigan Nov. 20 W, 60-49 Deans Davis Scott Richardson #3 3-0 Avlijas Little Rock Nov. 25 W, 58-45 Davis Todd-Williams Scott Richardson #4 1-0 Davis Louisville Nov. 29 L, 64-58 Todd-Williams Collins Scott Richardson #5 0-1 at Southern Miss. Dec. 2 L, 61-59 Stephenson Davis Collins Scott Iqbokwe #6 0-1 MVSU Dec. 12 W, 84-56 Stephenson Davis Collins Thompson Igbokwe #7 1-0 at South Alabama Dec. 18 W. 64-41 Scott Davis Collins Singleton Iqbokwe #8 1-0 at UAPB Dec. 21 W, 62-47 Scott Davis Collins Singleton Iqbokwe #8 2-0 Alcorn State Dec. 30 W, 76-37 Scott Davis Collins Singleton Iqbokwe #8 3-0 at Alabama Jan. 4 W, 55-45 Scott Collins Singleton Igbokwe #8 4-0 Davis LSU Jan. 7 L, 84-73 Scott Davis Collins Singleton Igbokwe #8 4-1 Auburn Jan. 11 W, 58-55 Scott Davis Todd-Williams Singleton Iqbokwe #9 1-0 4-2 at Mississippi State Jan. 14 L, 69-57 Scott Davis Collins Singleton Igbokwe #8 Davis Jan. 21 Scott Todd-Williams Collins #9 1-0 at Georgia W, 69-59 Iqbokwe Florida Jan. 25 W, 81-70 Scott Davis Todd-Williams Collins Igbokwe #9 2-0 Tennessee Jan. 28 W, 80-75 Scott Davis Todd-Williams Collins Igbokwe #9 3-0 at Vanderbilt Feb. 1 W, 67-61 Scott Todd-Williams Collins #9 4-0 Davis Igbokwe Todd-Williams at South Carolina Feb. 4 L, 85-56 Scott Davis Collins Singleton #10 0-1 Todd-Williams Texas A&M Feb. 8 L, 72-53 Scott Davis Collins Singleton #10 0-2 at Florida Feb. 15 W, 77-67 (OT) Scott Davis Todd-Williams Collins Igbokwe #9 5-0 Mississippi State Feb. 18 W, 75-71 (OT) Scott Davis Todd-Williams Stephenson Igbokwe #11 1-0 W, 73-51 Todd-Williams Stephenson Georgia Feb. 22 Scott Davis Igbokwe #11 2-0 W, 66-45 at Missouri Feb. 26 Scott Davis Todd-Williams Collins Iqbokwe #9 6-0 at Kentucky Feb. 29 Arkansas March 3

REBEL STARTING/GAMES PLAYED HISTORY

	CAREER STARTS		CAREER GAMES PLAYED					
Name	Season	Career	Name	Season	Career			
Marija Avlijas	2	2	Marija Avlijas	16	16			
Rhema Collins			Rhema Collins	9	9			
Snudda Collins	17	70	Snudda Collins	25	118			
Marquesha Davis	27	54	Marquesha Davis	27	112			
KK Deans	6	81	KK Deans	6	114			
Elauna Eaton		2	Elauna Eaton	16	73			
Rita Igbokwe	17	19	Rita Igbokwe	27	140			
Mariyah Noel			Mariyah Noel	16	16			
Kharyssa Richardson	6	33	Kharyssa Richardson	27	55			
Madison Scott	25	111	Madison Scott	26	116			
Tyia Singleton	11	84	Tyia Singleton	26	146			
Zakiya Stephenson	4	4	Zakiya Stephenson	24	24			
Ayanna Thompson	1	1	Ayanna Thompson	24	53			
Kennedy Todd-Williams	19	89	Kennedy Todd-Williams	27	116			
J'Adore Young			J'Adore Young	6	6			

GAME NOTES



GAME LEADERS	GAME-BY-GAME SPECIALTY STATS									
POINTS	Opponent	Date	Result	Paint	Off TO	2nd Chance	FB	Bench		
1 - Avlijas	Queens	Nov. 6	W, 91-44	50	28	20	15	46		
6 - Collins	Oklahoma	Nov. 9	L, 80-70	26	15	12	12	27		
12 - Davis 1 - Deans	Temple	Nov. 15	W, 80-63	34	12	16	19	28		
1 - Richardson	vs. Howard	Nov. 18	W, 67-54	34	14	19	10	13		
7 - Scott	vs. Arizona	Nov. 19	W, 56-47	32	17	12	12	4		
1 - Todd-Williams	vs. Michigan	Nov. 20	W, 60-49	36	12	9	9	27		
DEBOUNDC	Little Rock	Nov. 25	W, 58-45	28	23	5	3	29		
REBOUNDS 2 - Davis	Louisville	Nov. 29	L, 64-58	28	19	4	8	10		
1 - Deans	at Southern Mis	s Dec. 2	L, 61-59	20	19	14	12	13		
9 - Igbokwe	MVSU	Dec. 12	W, 84-56	50	23	20	16	44		
1 - Richardson	at South Alabama	Dec. 18	W, 64-41	28	17	24	5	18		
10 - Scott	at UAPB	Dec. 21	W, 62-47	32	15	8	17	11		
5 - Singleton 2 - Todd-Williams	Alcorn State	Dec. 30	W, 76-37	30	22	11	8	41		
	at Alabama	Jan. 4	W, 55-45	30	24	12	12	18		
ASSISTS	LSU	Jan. 7	L, 84-73	36	18	10	19	14		
1 - Avlijas	Auburn	Jan. 11	W, 58-55	34	15	15	8	17		
1 - Davis	at Mississippi St	. Jan. 14	L, 69-57	18	13	16	8	9		
3 - Deans	at Georgia	Jan. 21	W, 69-59	36	14	10	4	11		
1 - Noel 1 - Richardson	Florida	Jan. 25	W, 81-70	40	27	5	14	16		
8 - Todd-Williams	Tennessee	Jan. 28	W, 80-75	44	15	11	18	27		
12 - Scott	at Vanderbilt	Feb. 1	W, 67-61	30	21	16	12	9		
1 - Singleton	at South Carolina	Feb. 4	L, 65-56	26	2	6	9	16		
4 - Stephenson	Texas A&M	Feb. 8	L, 72-53	22	17	11	8	10		
20-PT GAMES	at Florida	Feb. 15	W, 77-67 (OT)	38	25	18	14	8		
1 - Collins	Mississippi St.	Feb. 18	W, 75-71 (OT)	26	11	18	11	6		
6 - Davis	Georgia	Feb. 22	W, 73-51	34	23	19	11	12		
1 - Richardson	at Missouri	Feb. 26	W, 66-45	14	20	18	3	19		
3 - Scott 1 - Todd-Williams	AVERAGE			31.8	17.8	13.1	10.5	17.9		
i - iouu-williams	at Kentucky	Feb. 29								
DOUBLE-DIGITS	Arkansas	March 3								

The Rebels have had six games in the McPhee-McCuin era with double-figure blocks.

Nationally, Ole Miss ranks fourth overall with an average of 6.0 rejections per game and second in the SEC.

SUPER-TEAM

The victory against Mississippi Valley State was truly a collective effort, with six Rebels ending their night in double-digit scoring.

The effort marked the first game since Dec. 2 of 2020 where six Rebels reached the mark.

Two Rebels currently average double-figures with Marguesha Davis and Madison Scott each averaging 10.0 points per contest or more.

SHE'S A FRESHMAN!

Against Louisville, freshman Zakiya Stephenson sure made her presence known with a career-high six assists and three steals against the Cardinals.

Stephenson is the first Rebel since 2019-20 to dish out five or more assists in multiple games.

POINTS ARE HARD TO STEAL FROM US

For the third consecutive game in a row, once again Ole Miss held its opponent to under 50 points in scoring against Little Rock. Out of 21 games this season, Ole Miss has kept eight of its opponents under the threshold.

This is the third time in program history the Rebels have held three straight opponents under 50 points and the second under McPhee-McCuin. The 2021-22 Rebels and the 1990-91 teams are the only others that have held its opponents to the mark.

BATTLE. WON.

In her home country of the Bahamas, head coach Yolett McPhee-McCuin had herself quite the homecoming with Ole Miss defeating Howard,

Arizona and Michigan to claim the 2023 Bad Boy Mowers Battle4Atlantis Championship.

5 - Scott

DOUBLE-DIGIT REBOUNDS

2 - Singleton

1 - Avlijas 13 - Collins

21 - Davis

3 - Deans 3 - Iqbokwe 5 - Richardson

16 - Scott

1 - Davis

6 - Iqbokwe

2 - Singleton

14 - Todd-Williams

1 - Todd-Williams

DOUBLE-DIGIT ASSISTS

DOUBLE-DOUBLES

- 1 Davis
- 2 Igbokwe
- 3 Scott
- 1 Todd-Williams

SEC INDIVIDUAL RANKINGS (TOP-10) • (FEB. 27)

Rita Igbokwe 7th. Blocks (1.78) 9th. Offensive Rebounds (2.78)

Marquesha Davis 10th. FG Percentage (.455)

GAME-BY-GAME LEAD/DEFICIT										
Opponent	Date	Result	Largest Lead	Largest Deficit	Time Led	Time Trailed	Time Tied			
Queens	Nov. 6	W, 91-44	47 (4Q, 0:32)	3 (1Q, 9:32)	37:01	1:58	1:01			
Oklahoma	Nov. 9	L, 80-70	5 (1Q, 3:24)	14 (4Q, 1:43)	14:24	22:52	2:44			
Temple	Nov. 15	W, 80-63	24 (4Q, 2:28)	0 (1Q, 10:00)	39:11	0:00	0:49			
vs. Howard	Nov. 18	W, 67-54	13 (4Q, 0:11)	7 (2Q, 5:57)	23:52	10:18	6:30			
vs. Arizona	Nov. 19	W, 56-47	10 (4Q, 1:52)	11 (2Q, 4:13)	16:56	22:19	0:45			
vs. Michigan	Nov. 20	W, 60-49	20 (4Q, 6:42)	0 (1Q, 10:00)	36:53	0:00	3:07			
Little Rock	Nov. 25	W, 58-45	15 (2Q, 4:24)	0 (1Q, 10:00)	37:09	0:00	2:51			
Louisville	Nov. 29	L, 64-58	4 (2Q, 1:10)	8 (4Q, 3:45)	4:56	28:26	6:38			
at Southern Miss	Dec. 2	L, 61-59	11 (3Q, 4:34)	4 (2Q, 4:03)	28:28	9:13	2:19			
MVSU	Dec. 12	W, 84-56	29 (4Q, 2:12)	0 (1Q, 10:00)	38:22	0:00	1:38			
at South Alabama	Dec. 18	W, 64-41	23 (4Q, 1:31)	0 (1Q, 10:00)	39:39	0:00	0:21			
at UAPB	Dec. 21	W, 62-47	15 (4Q, 0:55)	4 (1Q, 3:44)	21:21	8:25	10:14			
Alcorn State	Dec. 30	W, 76-37	41 (4Q, 0:42)	0 (1Q, 10:00)	39:12	0:00	0:48			
at Alabama	Jan. 4	W, 55-45	14 (4Q, 4:02)	5 (1Q, 7:02)	32:59	6:08	0:53			
LSU	Jan. 7	L, 84-73	4 (1Q, 2:17)	15 (4Q, 6:02)	2:04	35:18	2:38			
Auburn	Jan. 11	W, 58-55	18 (3Q, 3:50)	0 (1Q, 10:00)	37:37	0:00	2:23			
at Mississippi St.	Jan. 14	L, 69-57	4 (2Q, 8:36)	12 (4Q, 0:32)	14:26	18:05	7:29			
at Georgia	Jan. 21	W, 69-59	12 (2Q, 3:34)	3 (1Q, 2:19)	31:56	5:15	2:49			
Florida	Jan. 25	W, 81-70	20 (2Q, 0:25)	0 (1Q, 10:00)	38:49	0:00	1:11			
Tennessee	Jan. 28	W, 80-75	7 (4Q, 5:41)	7 (1Q, 4:04)	20:06	15:30	4:24			
at Vanderbilt	Feb. 1	W, 67-61	9 (4Q, 8:20)	5 (1Q, 6:28)	26:06	11:15	2:39			
at South Carolina	Feb. 4	L, 85-56	3 (1Q, 6:04)	29 (4Q, 0:26)	4:25	33:28	2:07			
Texas A&M	Feb. 8	L, 72-53	7 (1Q, 3:23)	29 (4Q, 4:15)	8:12	29:00	2:48			
at Florida	Feb. 15	W, 77-67(0	T)10 (10T, 0:41)	16 (2Q, 8:51)	4:14	38:17	2:29			
Mississippi St.	Feb. 18	W, 75-71(0	T)12 (1Q, 6:20)	8 (4Q, 6:38)	28:53	13:42	2:25			
Georgia	Feb. 22	W, 73-51	26 (4Q, 4:43)	4 (1Q, 3:14)	32:40	3:48	3:32			
at Missouri	Feb. 26	W, 66-45	25 (4Q, 2:16)	3 (1Q, 7:01)	36:21	3:18	0:21			
at Kentucky	Feb. 29									
Arkansas	March 3									

SEC TEAM RA	SEC TEAM RANKINGS • (FEB. 27)										
CATEGORY	OLE MISS	RANK									
Assist/Turnover Ratio	0.79	13									
Assists	12.42	11									
Blocked Shots	6.19	2									
FG Percentage	.412	9									
FG Percentage Defense	.383	6									
Free Throw Percentage	.684	10									
Rebounding Margin	+7.46	4									
Defensive Rebounds	33.69	2									
Defensive Rebounds PG	25.81	9									
Offensive Rebounds	41.15	6									
Offensive Rebounds PG	15.35	3									
Scoring Defense	59.69	4									
Scoring Margin	+7.96	7									
Scoring Offense	67.65	11									
Steals	8.00	10									
3 Point FG Made	2.96	14									
3 Point FG Percentage	.252	14									
3 Point Percentage Def.	.325	11									
Turnover Margin	+1.58	9									

In the championship game against Michigan, Ole Miss shut down the Wolverine offense and came together as a team to win, 60-49.

Off the bench, Marija Avlijas led the Rebels in scoring with a career-high 11 points. Madison Scott joined her in double-figures with 10 points. 10 Rebels made their way into the scoring column, with 12 hitting the court for Ole Miss.

The title is the second tournament win under McPhee-McCuin after winning the 2021 Raising the B.A.R. Invitational Powered by Cal in Berkeley.

WE LOVE NO. 1

Despite leaving the islands with a trophy, Ole Miss lost starting point guard KK Deans for the season.

After suffering a non-contact knee injury in the opening minutes against Michigan, Deans will undergo season ending surgery.

The graduate transfer had been averaging 9.3

points and led the Rebels with 3.8 assists per game. Deans reached double-figure scoring in three games, including a season-high 16 points against Temple.

According to ESPN, Deans was rated as one of ESPN's Top-15 available transfers. Through 114 career appearances, the Greensboro, N.C., native had been averaging 11.6 points per game and accumulated 365 assists.

MVP! MVP! MVP!

Showing up and showing out in the Bahamas, Madison Scott was dominant throughout all three games at the Battle4Atlantis, averaging 13.7 points and 10.6 rebounds per game.

Her stellar performance earned the senior the tournament's most valuable player and all tournament team honors. In the opener against Howard, Scott dropped a career-high tying 21 points and was electric off the glass with a seasonhigh 14 rebounds against the Bison.



The SEC recognized Scott's efforts as well, with her earning SEC Co-Athlete of the Week Honors. The accolade was the first SEC Athlete of the Week honors for Ole Miss since Angel Baker earned the award in December of 2021 and the first of Scott's career.

DICTATE AND DISRUPT

It should be well known by now the goals of the Ole Miss defense to dictate and disrupt and the Rebels sure made Arizona and Michigan uncomfortable, holding the two programs to under 50 points at 47 and 49.

In yet another defensive clinic in the Battle4Atlantis Championship game against Michigan, Ole Miss held yet another Power Five team under 50 points in the second straight game for the first time in program history.

MILESTONE WATCH SNUDDA COLLINS

• 172 career made three's - No. 5 all-time in Ole Miss history.

 $\bullet\,$ 563 attempted three's - fourth all-time at Ole Miss.

• 913 - 87 points away from reaching 1,000 career.

MARQUESHA DAVIS

• 937 career points - 63 points away from hitting 1,000 in her career.

RITA IGBOKWE

• 254 career blocks.

• 97 blocks at Ole Miss - 19 from top-five in program history

• 48 blocks this season - 12 from top-four in a single-season at Ole Miss.

MADISON SCOTT

• 1236 career-points became the 29th player to score 1,000 points at Ole Miss.

 $\bullet\,$ 72 career games in double-digit scoring - one from No. 10 at Ole Miss.

• 26 career double-doubles - currently sits tied for No. 8 at Ole Miss.

 $\bullet\,$ 320 career free-throws made - 14 away from top-five at Ole Miss.

• 83 assists this season - 17 away from first 100 assist season in career.

• 102 career blocks - 13 away from top-five at Ole Miss.

KENNEDY TODD-WILLIAMS

• 1186 career-points - 35th 1,000 career-point scorer at Ole Miss.

• 60 assists this season - 12 away from a personal career single-season best.

FLOAT LIKE A BUTTERFLY, STING LIKE QUE

Ever since cracking the starting lineup midway through last season, Marquesha Davis has blossomed as one of Ole Miss' stars.

Her calm demeanor has proven to be a key factor for the Rebels, averaging 12.0 points and 4.8 rebounds per game in her Ole Miss career.

Against No. 7 LSU , Davis put on a then season-best performance with 24 points. In 27 games this year, Davis is averaging 13.9 points per contest.

Her play in the Bahamas earned her Battle4Atlantis All-Tournament Team honors after averaging 12.7 points throughout the tournament.

WE DEFEND LIKE NO OTHER

An intense defensive battle against Arizona once again proved how dangerous the Ole Miss defense is, only allowing 47 points against a potent Wildcat offense.

Ole Miss followed up this performance, holding Michigan to 49 points.

The Rebels have now held their last two Pac-12 opponents to under 50-points in scoring, keeping Stanford to 49 last year in the NCAA Tournament.

Since the start of the 2021-22 season, Ole Miss has now held 10 Power Five opponents under 50 points.

SHOTS UP AND ON POINT

While the Rebels were smoothly spreading the ball around against Temple, Ole Miss was draining its shots at a high percentage. 51.8% on the game to be exact.

A big first quarter in which the Rebs shot 10-15 from the field for a clip of 66.7%, aided the team to record its highest field goal percentage against a non-conference opponent since Ole Miss shot 53.7% at Cincinnati in December of 2021.

HOME SWEET HOME

Rebel nation has turned the SJB Pavilion into an intimidating environment for visiting teams, especially in the non-conference slate.

Ole Miss has won 24 of its last 27 games at home against non-conference visitors, dating back to the 2020 season.

DYNAMIC DUO

Now in year four together, Snudda Collins and Madison Scott feed off one another with the pair

BY THE QUARTER

TEAM

SCORING

MOST 28 - 2x, last 1Q vs. Florida - 01/25/24

FEWEST 6 - 4Q at MSU - 01/14/24

FEWEST ALLOWED 3 - 2x - last 2Q vs. Georgia - 02/23/24

MOST ALLOWED 27 - 1Q vs. Tennessee - 01/28/24

FIELD GOALS

MADE 12 - 2x - last 1Q vs. Florida - 01/25/24

ATTEMPTS 21 - 3x - last 4Q at Florida - 02/15/24

REBOUNDING

TOTAL 16 - 3x - last 4Q at Florida - 02/15/24

INDIVIDUAL

SCORING

10 points - 2x - last Marquesha Davis - 3Q vs. Georgia - 02/23/24

REBOUNDING

6 - Rita Igbokwe - 4Q vs. MSU - 02/18/24

ASSISTS Madiate Sat

5 - Madison Scott - 3Q s. Auburn - 01/11/24

GAME 28 • AT KENTUCKY • FEB. 29

contributing to each other's success on the court.

When both Collins and Scott finish in double-figure scoring, the Rebels are bound to win at a record of 17-2.

DIME DROPPIN' AND NOT STOPPIN'

Sharing is truly caring and against Queens, Ole Miss dished out 24 assists on 34 made field goals. Within the first quarter alone, the Rebels issued an assist on each of their six made shots.

KK Deans led the Rebels with six helpers, followed by Zakiya Stephenson with five. Eight Rebels contributed to the assist account, with Ole Miss issuing the most assists in the first game of a season under McPhee-McCuin.

STEADY GOING SLIM

After choosing to return to the Rebels this offseason and utilize her sixth season of eligibility, Tyia Singleton is now one of the most tenured players in Division I women's basketball.

Singleton has appeared in 147 games in her collegiate career, making 84 starts. She sits tied for 29th nationally in active games played.

GUESS WHO'S BACK?

In spite of the losses of leaders in Angel Baker and Myah Taylor, the Rebels bring back a strong core of starters in Marquesha Davis, Madison Scott and Tyia Singleton as well as extra depth coming off the bench with Snudda Collins, Elauna Eaton, Rita Igbokwe and Ayanna Thompson.

WHAT'S BACK FOR 2023-24?

- Points: 1,521 of 2,334 (65.1%)
- Rebounds: 1,091 of 1,421 (76.8%)
- Assists: 169 of 419 (40.3%)
- Blocks: 155 of 174 (89.0%)
- 3-Pointers: 101 of 164 (61.5%) Snudda Collins accounted for 55 of 164 (33.5%)

NO. 4 BUT WANTING MORE

In both the SEC Coaches and the Media Polls, Ole Miss was chosen to finish No. 4 in the conference for the third consecutive year in a row.

Yet another finish in the top-five of the SEC, would give the rebels its third straight finish as one of the best in the SEC for the first time since 1985-1988.

MY OH MADI

16

The development of Madison Scott since her arrival on campus has been undeniable, with the McDonald's All-American out of Bishop McNamara proving her progress each season.

Year three proved to be the best yet, with the rising senior earning Second Team All-SEC and SEC All-Defensive accolades as a junior. Totaling a team leading 11 double-doubles in 2022-23, Scott was also the Rebels' most efficient shooter with a team leading .510 field goal percentage.

Scott enters year four in Oxford touted as one of the best in the conference, earning First Team All-SEC acclaim by the league's coaches and a spot on the Cheryl Miller Award Preseason Watch List as one of the nation's top forwards.

OFF THE LINE

Three-point defense has been a point of emphasis during the Coach Yo era, with 120 of 176 opponents being held to five or fewer.

1st Season (2018-19) 17-of-32 (53.1%)

2nd Season (2019-20) 21-of-30 (70.0%)

3rd Season (2020-21) 14-of-22 (63.6 %)

4th Season (2021-22) 22-of-31 (70.9%)

5th Season (2022-23) 29-34 (85.2%)

6th Season (2023-24) 17-27 (62.9%)

WHAT'S NEXT?

One regular season game remains for the Rebels as they return home on Sunday (March 3) to take on Arkansas and honor five seniors.

Tip from the SJB Pavilion against the Razorbacks is set for 3:00 p.m. CT, airing nationally on SEC Network.

SEC ACTIVE CAREER POINTS LEADERS (FEB. 27)

- 1. 2094 Rickea Jackson; Tennessee; 2019-24 2. 1978 Hayley Frank; Missouri; 2019-24
- 3. 1811 Makayla Daniels; Arkansas; 2019-24
- 4. 1667 Jessika Carter; Mississippi St.; 2018-20,2022-24
- 5. 1529 H. Scott-Grayson; Auburn; 2020-24
- 6. 1338 Erynn Barnum; Mississippi State; 2022-24
- 7. 1329 Aicha Coulibaly; Texas A&M; 2022-24
- 8. 1322 Samara Spencer; Arkansas; 2021-24
- 9. 1287 Angel Reese; LSU; 2022-24
- 10. 1256 Jerkaila Jordan; Mississippi State; 2021-24

SEC ACTIVE CAREER REBOUNDING LEADERS (FEB. 27)

- 1. 1074 Jessika Carter; Mississippi St.; 2018-20,2022-24
- 2. 866 Angel Reese; LSU; 2022-24
- 3. 821 Javyn Nicholson; Georgia; 2019-24
- **4. 820 Madison Scott ; Ole Miss; 2020-24** 5. 743 Erynn Barnum; Mississippi State; 2022-24
- 6. 713 Rickea Jackson; Tennessee; 2019-24
- 7. 703 Kamilla Cardoso; South Carolina; 2021-24
- 8. 688 Tamari Key; Tennessee; 2019-24 9. 672 - Sacha Washington; Vanderbilt; 2021-24
- 10. 671 Hayley Frank; Missouri; 2019-24

SEC ACTIVE CAREER ASSIST LEADERS (FEB. 27)

- 1. 426 Mama Dembele; Missouri; 2020-24
- 2. 413 Jordyn Cambridge; Vanderbilt; 2018-19,21,23-24
- 3. 391 Makayla Daniels; Arkansas; 2019-24
- 4. 354 Samara Spencer; Arkansas; 2021-24
- 5. 302 Jamya Mingo-Young; Auburn; 2022-24
- 6. 297 Chloe Chapman; Georgia; 2019-24
- 7. 258 Sarah Ashlee Barker; Alabama; 2020-24
- 8. 251 Raven Johnson; South Carolina; 2021-24
- 9. 226 Madison Scott ; Ole Miss; 2020-24
- 10. 221 Jasmine Powell; Tennessee; 2022-24

SEC ACTIVE CAREER BLOCK LEADERS (FEB. 27)

1. 332 - Tamari Key; Tennessee; 2019-24

2. 234 - Jessika Carter; Mississippi St.; 2018-20,2022-24

- 3. 182 Kamilla Cardoso; South Carolina; 2021-24
- 4. 119 Erynn Barnum; Mississippi State; 2022-24
- 5. 105 Sacha Washington; Vanderbilt; 2021-24
- 6. 102 Madison Scott ; Ole Miss; 2020-24
- 7. 97 Rita Igbokwe; Ole Miss; 2022-24
- 8. 95 Ashlyn Watkins; South Carolina; 2022-24
- 9. 93 Faith Dut; Florida; 2019-24
- 10. 90 Maryam Dauda; Arkansas; 2022-24



Game Records					_ Score by Periods							
Record	Overall	Home	Away	Neutral	Team	1st	2nd	3rd	4th	ОТ	тот	
ALL GAMES	20-7	10-4	7-3	3-0	Ole Miss	440	431	494	435	25	1825	
CONFERENCE	10-4	5-2	5-2	0-0				-		25		
NON-CONFERENCE	10-3	5-2	2-1	3-0	Opponents	372	365	420	429	11	1597	

	Discourse				Tota		3-Poi	nt	F-Thr	ow		Reb	ounds									
NO.	Player	GP-GS	MIN	AVG	FG-FGA	FG%	3FG-3FGA	3FG%	FT-FTA	FT%	OFF	DEF	тот	AVG	PF	DQ	Α	то	BLK	STL	PTS	AVG
2	DAVIS, Marquesha	27-27	731:10	27.1	148-325	.455	10-41	.244	70-101	.693	42	89	131	4.9	45	0	32	43	16	40	376	13.9
24	SCOTT, Madison	26-25	801:04	30.8	109-225	.484	2-9	.222	87-126	.690	56	100	156	6.0	58	0	83	62	19	24	307	11.8
5	COLLINS, Snudda	25-17	659:08	26.4	79-250	.316	30-107	.280	55-67	.821	9	40	49	2.0	64	3	24	42	16	14	243	9.7
3	TODD-WILLIAMS, Kennedy	27-19	772:04	28.6	87-239	.364	11-52	.212	74-97	.763	50	74	124	4.6	46	0	60	45	16	33	259	9.6
1	DEANS, Kirsten	6-6	125:50	21.0	16-41	.390	8-24	.333	16-21	.762	4	19	23	3.8	9	0	23	11	1	8	56	9.3
33	RICHARDSON, Kharyssa	27-6	442:53	16.4	59-130	.454	7-13	.538	38-55	.691	20	64	84	3.1	43	0	14	41	15	17	163	6.0
32	IGBOKWE, Rita	27-17	555:14	20.6	57-113	.504	0-0	.000	22-59	.373	75	88	163	6.0	53	2	9	40	48	22	136	5.0
22	SINGLETON, Tyia	26-11	510:50	19.6	41-99	.414	1-18	.056	22-27	.815	57	89	146	5.6	48	1	19	46	19	15	105	4.0
21	STEPHENSON, Zakiya	24-4	255:08	10.6	19-51	.373	5-11	.455	18-25	.720	6	24	30	1.3	35	1	41	34	2	22	61	2.5
10	YOUNG, J'Adore	6-0	36:30	6.1	5-10	.500	0-1	.000	3-4	.750	4	4	8	1.3	6	0	0	4	2	4	13	2.2
12	AVLIJAS, Marija	16-2	139:43	8.7	12-27	.444	0-6	.000	7-18	.389	5	5	10	0.6	14	0	9	14	2	5	31	1.9
13	NOEL, Mariyah	16-0	118:18	7.4	10-24	.417	2-8	.250	5-8	.625	5	9	14	0.9	11	1	7	7	3	3	27	1.7
35	COLLINS, Rhema	9-0	45:23	5.0	2-7	.286	1-1	1.000	6-9	.667	5	6	11	1.2	6	0	2	4	2	1	11	1.2
23	EATON, Elauna	16-0	70:54	4.4	6-25	.240	3-20	.150	3-3	1.000	2	3	5	0.3	6	0	4	2	0	1	18	1.1
20	THOMPSON, Ayanna	23-1	187:55	8.2	7-34	.206	2-8	.250	3-4	.750	5	12	17	0.7	19	0	6	10	2	7	19	0.8
Теа	am										70	69	139					14				
Tot	tal	27	5452		657-1600	.411	82-319	.257	429-624	.688	415	695	1110	41.1	463	8	333	419	163	216	1825	67.6
Op	ponents	27	5450		581-1515	.383	121-379	.319	314-440	.714	291	609	900	33.3	509	10	325	466	86	186	1597	59.1

Team Statistic	S
-----------------------	---

	OM	OPP	
Scoring	1825	1597	
Points per game	67.6	59.1	
Scoring margin	+8.4	-	
Field goals-att	657-1600	581-1515	
Field goal pct	.411	.383	
3 point fg-att	82-319	121-379	
3-point FG pct	.257	.319	
3-pt FG made per game	3.0	4.5	
Free throws-att	429-624	314-440	
Free throw pct	.688	.714	
F-Throws made per game	15.9	11.6	
Rebounds	1110	900	
Rebounds per game	41.1	33.3	
Rebounding margin	+7.8	-	
Assists	333	325	
Assists per game	12.3	12.0	
Turnovers	419	466	
Turnovers per game	15.5	17.3	
Turnover margin	+1.7	-	
Assist/turnover ratio	0.8	0.7	
Steals	216	186	
Steals per game	8.0	6.9	
Blocks	163	86	
Blocks per game	6.0	3.2	
Winning streak	4	-	
Home win streak	2	-	
Attendance	49839	44335	L
Home games-Avg/Game	14-3560	10-4434	
Neutral site-Avg/Game	-	3-205	

Date	Opponent		Score	Att.
11/06/2023	Queens (NC)	W	91-44	7196
11/09/2023	Oklahoma	L	70-80	3070
11/15/2023	Temple	W	80-63	2335
11/18/2023	vs Howard	W	67-54	284
11/19/2023	vs Arizona	W	56-47	207
11/20/2023	vs Michigan	W	60-49	124
11/25/2023	Little Rock	W	58-45	2258
11/29/2023	Louisville	L	58-64	2694
12/02/2023	at Southern Miss.	L	59-61	2653
12/12/2023	Mississippi Val.	W	84-56	2443
12/18/2023	at South Alabama	W	64-41	617
12/21/2023	at ArkPine Bluff	W	62-47	2246
12/30/2023	Alcorn	W	76-37	2266
01/04/2024	at Alabama	W	55-45	2140
01/07/2024	LSU	L	73-84	9074
01/11/2024	Auburn	W	58-55	2350
01/14/2024	at Mississippi St.	L	57-69	7101
01/21/2024	at Georgia	W	69-59	3646
01/25/2024	Florida	W	81-70	2450
01/28/2024	Tennessee	W	80-75	3863
02/01/2024	at Vanderbilt	W	67-61	2106
02/04/2024	at South Carolina	L	56-85	18000
02/08/2024	Texas A&M	L	53-72	2599
02/15/2024	at Florida	Wot	77-67	1686
02/18/2024	Mississippi St.	Wot	75-71	4736
02/22/2024	Georgia	W	73-51	2505
02/26/2024	at Missouri	W	66-45	4140

SEASON STATS

8

Δ

V

GAME BY GAME COMPARISON



 \bigwedge

THE STAT CREW SYSTEM Ole Miss Team Game-by-Game Comparison (as of Jan 17, 2024) All games



Opponent	1st	2nd	Score	Mar	Total FG	FG Pct	3-Pointers	3FG Pct	Free Throws	FT Pct	Rebo	unds	Assist	T/Over	Block	Steal	Fouls
QUEENS (NC)	41/27	50/17	91-44	+47	34-68/17-55	.500/.309	6-20/3-11	.300/.273	17-35/7-13	.486/.538	55/28	+27	24/6	12/22	4/0	11/5	15/26
OKLAHOMA	39/38	31/42	70-80	(10)	23-71/28-64	.324/.438	5-21/4-18	.238/.222	19-29/20-23	.655/.870	45/46	(1)	10/21	14/19	7/2	8/7	24/20
TEMPLE	42/26	38/37	80-63	+17	29-56/23-68	.518/.338	6-13/6-21	.462/.286	16-21/11-14	.762/.786	44/32	+12	17/11	19/12	6/2	8/7	16/19
Howard	30/30	37/24	67-54	+13	23-64/19-54	.359/.352	2-22/5-17	.091/.294	19-25/11-15	.760/.733	46/36	+10	12/7	15/18	6/2	3/6	19/22
Arizona	16/22	40/25	56-47	+9	21-57/19-59	.368/.322	1-11/3-17	.091/.176	13-21/6-8	.619/.750	42/40	+2	7/14	15/18	6/10	7/7	13/20
Michigan	27/19	33/30	60-49	+11	24-52/15-62	.462/.242	2-7/6-21	.286/.286	10-14/13-16	.714/.813	40/35	+5	7/7	16/11	5/2	4/3	15/13
LITTLE ROCK	26/15	32/30	58-45	+13	18-48/19-53	.375/.358	4-11/1-8	.364/.125	18-23/6-7	.783/.857	40/26	+14	10/12	19/15	4/2	4/8	10/19
LOUISVILLE	30/28	28/36	58-64	(6)	22-51/18-44	.431/.409	1-11/3-6	.091/.500	13-28/25-36	.464/.694	36/33	+3	12/8	21/18	5/1	7/8	26/24
Southern Miss.	36/32	23/29	59-61	(2)	21-58/21-44	.362/.477	6-16/5-13	.375/.385	11-16/14-17	.688/.824	31/32	(1)	14/12	11/18	4/1	8/3	19/13
MISSISSIPPI VAL.	39/22	45/34	84-56	+28	29-62/21-64	.468/.328	1-8/6-21	.125/.286	25-35/8-12	.714/.667	44/35	+9	11/13	15/24	14/5	8/7	13/27
South Alabama	31/19	33/22	64-41	+23	21-63/18-55	.333/.327	5-18/2-10	.278/.200	17-23/3-6	.739/.500	52/32	+20	8/8	12/18	5/4	6/5	10/20
ArkPine Bluff	24/24	38/23	62-47	+15	22-61/17-56	.361/.304	1-8/4-16	.125/.250	17-22/9-15	.773/.600	43/34	+9	12/9	12/12	11/4	10/5	13/18
ALCORN	39/21	37/16	76-37	+39	24-47/14-46	.511/.304	5-15/4-14	.333/.286	23-30/5-10	.767/.500	38/24	+14	15/6	17/22	3/0	17/8	13/22
Alabama	27/16	28/29	55-45	+10	18-58/16-55	.310/.291	0-7/5-15	.000/.333	19-24/8-14	.792/.571	44/41	+3	9/12	13/18	12/5	9/8	16/15
LSU	37/50	36/34	73-84	(11)	24-60/31-66	.400/.470	3-11/8-13	.273/.615	22-27/14-22	.815/.636	36/44	(8)	14/15	19/19	8/3	11/9	20/20
AUBURN	27/21	31/34	58-55	+3	24-60/16-55	.400/.291	1-4/3-12	.250/.250	9-15/20-24	.600/.833	43/35	+8	13/8	21/18	10/4	8/6	21/18
Mississippi St.	30/31	27/38	57-69	(12)	22-57/27-54	.386/.500	2-12/3-10	.167/.300	11-17/12-15	.647/.800	37/29	+8	9/15	18/14	3/3	4/7	16/14
Georgia	34/27	35/32	69-59	+10	30-58/24-50	.517/.480	5-12/2-5	.417/.400	4-12/9-10	.333/.900	29/27	+2	18/13	6/13	3/6	5/4	12/12
FLORIDA	48/28	33/42	81-70	+11	30-59/23-60	.508/.383	2-7/7-17	.286/.412	19-31/17-21	.613/.810	40/31	+9	18/15	17/20	6/5	12/10	21/24
TENNESSEE	39/39	41/36	80-75	+5	34-70/30-62	.486/.484	2-12/8-18	.167/.444	10-12/7-10	.833/.700	38/30	+8	19/17	11/15	8/2	9/2	14/12
Vanderbilt	30/29	37/32	67-61	+6	22-51/21-53	.431/.396	3-10/8-17	.300/.471	20-24/11-21	.833/.524	39/29	+10	3/10	18/16	3/3	5/8	22/18
South Carolina	31/40	25/45	56-85	(29)	19-56/28-58	.339/.483	2-7/2-10	.286/.200	16-21/27-42	.762/.643	37/40	(3)	4/18	21/10	3/7	4/11	31/17
TEXAS A&M	29/35	24/37	53-72	(19)	20-55/27-60	.364/.450	5-11/6-15	.455/.400	8-14/12-12	.571/1000	29/41	(12)	13/21	15/15	7/4	10/12	13/12
Florida	26/34	38/30	77-67	+10	27-69/23-59	.391/.390	0-7/9-21	.000/.429	23-32/12-16	.719/.750	55/27	+28	7/10	25/26	5/0	11/14	20/24
MISSISSIPPI ST.	38/32	25/31	75-71	+4	25-68/29-71	.368/.408	5-17/5-15	.294/.333	20-30/8-12	.667/.667	49/43	+6	18/18	16/19	9/3	11/8	14/22
GEORGIA	29/15	44/36	73-51	+22	28-61/20-47	.459/.426	2-7/3-11	.286/.273	15-24/8-13	.625/.615	38/26	+12	19/13	10/18	4/4	8/4	14/20
Missouri	26/17	40/28	66-45	+21	23-60/17-41	.383/.415	5-14/0-7	.357/.000	15-19/11-16	.789/.688	40/24	+16	10/6	12/18	2/2	8/5	24/18

Note: Game totals are displayed in the format TEAM/OPPONENT for each category

SEASON STATS



Game Records					Score by Periods						
Record	Overall	Home	Away	Neutral	Team	1st	2nd	3rd	4th	ОТ	тот
ALL GAMES	10-4	5-2	5-2	0-0	Ole Miss	225	226	247	217	25	940
CONFERENCE	10-4	5-2	5-2	0-0	Ole Miss	-	-		217		
NON-CONFERENCE	0-0	0-0	0-0	0-0	Opponents	217	197	245	239	11	909

Tea	m Box Score																					
No	Player				Tota	I	3-Poi	nt	F-Thre	w		Rebo	ounds									
NO.	riayei	GP-GS	MIN	AVG	FG-FGA	FG%	3FG-3FGA	3FG%	FT-FTA	FT%	OFF	DEF	тот	AVG	PF	DQ	Α	то	BLK	STL	PTS	AVG
2	DAVIS, Marquesha	14-14	424:30	30.3	93-200	.465	4-22	.182	38-53	.717	21	50	71	5.1	27	0	17	25	7	26	228	16.3
24	SCOTT, Madison	14-14	462:11	33.0	64-146	.438	1-6	.167	57-77	.740	23	51	74	5.3	32	0	53	42	10	15	186	13.3
3	TODD-WILLIAMS, Kennedy	14-11	451:37	32.3	53-137	.387	7-27	.259	47-63	.746	34	41	75	5.4	27	0	45	28	10	19	160	11.4
5	COLLINS, Snudda	12-11	344:22	28.7	31-115	.270	15-49	.306	26-28	.929	3	12	15	1.3	38	3	11	21	10	10	103	8.6
33	RICHARDSON, Kharyssa	14-0	198:19	14.2	32-60	.533	4-8	.500	12-20	.600	7	28	35	2.5	23	0	7	16	8	3	80	5.7
32	IGBOKWE, Rita	14-12	339:15	24.2	29-59	.492	0-0	.000	9-27	.333	45	57	102	7.3	34	2	7	23	23	13	67	4.8
22	SINGLETON, Tyia	14-6	290:26	20.7	22-50	.440	0-6	.000	6-9	.667	35	48	83	5.9	33	1	9	24	10	11	50	3.6
21	STEPHENSON, Zakiya	12-2	126:45	10.6	11-29	.379	4-7	.571	11-17	.647	3	9	12	1.0	14	0	15	19	1	13	37	3.1
10	YOUNG, J'Adore	5-0	29:05	5.8	4-8	.500	0-1	.000	3-4	.750	4	3	7	1.4	5	0	0	3	1	3	11	2.2
13	NOEL, Mariyah	9-0	49:37	5.5	4-11	.364	0-2	.000	2-4	.500	5	1	6	0.7	8	1	3	3	1	0	10	1.1
20	THOMPSON, Ayanna	10-0	88:52	8.9	2-17	.118	1-4	.250	0-0	.000	1	5	6	0.6	11	0	2	6	2	2	5	0.5
23	EATON, Elauna	7-0	24:14	3.5	1-8	.125	1-6	.167	0-0	.000	0	1	1	0.1	3	0	3	0	0	0	3	0.4
12	AVLIJAS, Marija	4-0	05:54	1.5	0-0	.000	0-0	.000	0-0	.000	0	0	0	0.0	1	0	1	1	0	0	0	0.0
35	COLLINS, Rhema	4-0	14:53	3.7	0-2	.000	0-0	.000	0-0	.000	1	2	3	0.8	2	0	1	2	0	0	0	0.0
Теа	m										33	31	64					9				
Tot	al	14	2850		346-842	.411	37-138	.268	211-302	.699	215	339	554	39.6	258	7	174	222	83	115	940	67.1
Ор	oonents	14	2850		332-791	.420	69-186	.371	176-248	.710	151	316	467	33.4	246	5	191	239	51	108	909	64.9

NON-CONFERENCE

Game Records					Score by Periods						
Record	Overall	Home	Away	Neutral	Team	1st	2nd	3rd	4th	ОТ	тот
ALL GAMES	10-3	5-2	2-1	3-0	Ole Miss	215	205	247	218	0	885
CONFERENCE	0-0	0-0	0-0	0-0	OIE MISS	215				0	
NON-CONFERENCE	10-3	5-2	2-1	3-0	Opponents	155	168	175	190	0	688

	Blasses				Tota		3-Poi	nt	F-Thr	ow		Rebo	unds									
NO.	Player	GP-GS	MIN	AVG	FG-FGA	FG%	3FG-3FGA	3FG%	FT-FTA	FT%	OFF	DEF	тот	AVG	PF	DQ	Α	то	BLK	STL	PTS	AVG
2	DAVIS, Marquesha	13-13	306:39	23.6	55-125	.440	6-19	.316	32-48	.667	21	39	60	4.6	18	0	15	18	9	14	148	11.4
5	COLLINS, Snudda	13-6	314:46	24.2	48-135	.356	15-58	.259	29-39	.744	6	28	34	2.6	26	0	13	21	6	4	140	10.8
24	SCOTT, Madison	12-11	338:53	28.2	45-79	.570	1-3	.333	30-49	.612	33	49	82	6.8	26	0	30	20	9	9	121	10.1
1	DEANS, Kirsten	6-6	125:50	21.0	16-41	.390	8-24	.333	16-21	.762	4	19	23	3.8	9	0	23	11	1	8	56	9.3
3	TODD-WILLIAMS, Kennedy	13-8	320:27	24.7	34-102	.333	4-25	.160	27-34	.794	16	33	49	3.8	19	0	15	17	6	14	99	7.6
33	RICHARDSON, Kharyssa	13-6	244:34	18.8	27-70	.386	3-5	.600	26-35	.743	13	36	49	3.8	20	0	7	25	7	14	83	6.4
32	IGBOKWE, Rita	13-5	215:59	16.6	28-54	.519	0-0	.000	13-32	.406	30	31	61	4.7	19	0	2	17	25	9	69	5.3
22	SINGLETON, Tyia	12-5	220:24	18.4	19-49	.388	1-12	.083	16-18	.889	22	41	63	5.3	15	0	10	22	9	4	55	4.6
12	AVLIJAS, Marija	12-2	133:49	11.2	12-27	.444	0-6	.000	7-18	.389	5	5	10	0.8	13	0	8	13	2	5	31	2.6
13	NOEL, Mariyah	7-0	68:41	9.8	6-13	.462	2-6	.333	3-4	.750	0	8	8	1.1	3	0	4	4	2	3	17	2.4
35	COLLINS, Rhema	5-0	30:30	6.1	2-5	.400	1-1	1.000	6-9	.667	4	4	8	1.6	4	0	1	2	2	1	11	2.2
10	YOUNG, J'Adore	1-0	07:25	7.4	1-2	.500	0-0	.000	0-0	.000	0	1	1	1.0	1	0	0	1	1	1	2	2.0
21	STEPHENSON, Zakiya	12-2	128:24	10.7	8-22	.364	1-4	.250	7-8	.875	3	15	18	1.5	21	1	26	15	1	9	24	2.0
23	EATON, Elauna	9-0	46:41	5.2	5-17	.294	2-14	.143	3-3	1.000	2	2	4	0.4	3	0	1	2	0	1	15	1.7
20	THOMPSON, Ayanna	13-1	99:02	7.6	5-17	.294	1-4	.250	3-4	.750	4	7	11	0.8	8	0	4	4	0	5	14	1.1
Tea	am										37	38	75					5				
To	tal	13	2602		311-758	.410	45-181	.249	218-322	.677	200	356	556	42.8	205	1	159	197	80	101	885	68.1
Op	ponents	13	2600		249-724	.344	52-193	.269	138-192	.719	140	293	433	33.3	263	5	134	227	35	78	688	52.9

SEASON STATS



Game Records					Score by Periods						
Record	Overall	Home	Away	Neutral	Team	1st	2nd	3rd	4th	ОТ	тот
ALL GAMES	10-4	10-4	0-0	0-0	Ole Miss	263	240	257	238	12	1010
CONFERENCE	5-2	5-2	0-0	0-0	Ole Miss			257		12	
NON-CONFERENCE	5-2	5-2	0-0	0-0	Opponents	203	194	233	229	8	867

	-				Tota	I	3-Poi	nt	F-Thr	ow		Rebo	ounds									
NO.	. Player	GP-GS	MIN	AVG	FG-FGA	FG%	3FG-3FGA	3FG%	FT-FTA	FT%	OFF	DEF	тот	AVG	PF	DQ	Α	то	BLK	STL	PTS	AVG
2	DAVIS, Marquesha	14-14	357:34	25.5	78-160	.488	1-17	.059	39-62	.629	14	49	63	4.5	18	0	18	21	8	24	196	14.0
24	SCOTT, Madison	13-12	382:36	29.4	56-118	.475	0-3	.000	43-65	.662	23	51	74	5.7	26	0	45	30	10	11	155	11.9
1	DEANS, Kirsten	3-3	69:21	23.1	10-22	.455	7-15	.467	7-9	.778	4	12	16	5.3	5	0	19	9	1	6	34	11.3
5	COLLINS, Snudda	12-7	304:53	25.4	43-109	.394	16-51	.314	32-41	.780	4	17	21	1.8	28	0	14	22	6	8	134	11.2
3	TODD-WILLIAMS, Kennedy	14-11	373:40	26.7	39-118	.331	6-23	.261	40-56	.714	26	34	60	4.3	21	0	37	20	11	23	124	8.9
33	RICHARDSON, Kharyssa	14-3	246:39	17.6	40-78	.513	6-8	.750	19-28	.679	13	33	46	3.3	24	0	10	22	11	11	105	7.5
32	IGBOKWE, Rita	14-8	283:49	20.3	32-64	.500	0-0	.000	14-32	.438	38	42	80	5.7	28	0	5	22	23	13	78	5.6
22	SINGLETON, Tyia	14-6	251:27	18.0	24-50	.480	1-10	.100	13-17	.765	29	43	72	5.1	25	0	11	22	14	8	62	4.4
21	STEPHENSON, Zakiya	14-3	167:02	11.9	13-33	.394	5-9	.556	6-8	.750	3	15	18	1.3	21	1	35	22	2	15	37	2.6
10	YOUNG, J'Adore	4-0	29:39	7.4	3-5	.600	0-0	.000	3-4	.750	4	4	8	2.0	3	0	0	4	2	4	9	2.3
13	NOEL, Mariyah	11-0	83:55	7.6	8-20	.400	1-7	.143	5-8	.625	2	8	10	0.9	6	0	6	4	2	3	22	2.0
12	AVLIJAS, Marija	10-2	84:47	8.5	7-13	.538	0-1	.000	6-14	.429	4	3	7	0.7	8	0	5	10	1	3	20	2.0
35	COLLINS, Rhema	5-0	23:27	4.7	1-4	.250	0-0	.000	6-9	.667	4	2	6	1.2	1	0	1	2	2	0	8	1.6
23	EATON, Elauna	11-0	57:56	5.3	5-19	.263	3-16	.188	1-1	1.000	1	3	4	0.4	5	0	3	1	0	0	14	1.3
20	THOMPSON, Ayanna	12-1	110:18	9.2	5-23	.217	2-8	.250	0-0	.000	2	6	8	0.7	14	0	4	6	2	3	12	1.0
Теа	am										36	46	82					8				
To	tal	14	2827		364-836	.435	48-168	.286	234-354	.661	207	368	575	41.1	233	1	213	225	95	132	1010	72.1
Op	ponents	14	2825		316-815	.388	67-200	.335	168-229	.734	160	314	474	33.9	285	4	184	256	37	100	867	61.9

AWAY STATS

Game Records					Score by Periods						
Record	Overall	Home	Away	Neutral	Team	1st	2nd	3rd	4th	ОТ	тот
ALL GAMES	7-3	0-0	7-3	0-0	Ole Miss	127	158	173	151	12	632
CONFERENCE	5-2	0-0	5-2	0-0		137			151	13	
NON-CONFERENCE	2-1	0-0	2-1	0-0	Opponents	134	135	152	156	3	580

					Tota	I	3-Poi	nt	F-Thr	ow		Rebo	unds									
No.	Player	GP-GS	MIN	AVG	FG-FGA	FG%	3FG-3FGA	3FG%	FT-FTA	FT%	OFF	DEF	тот	AVG	PF	DQ	Α	то	BLK	STL	PTS	AVG
2	DAVIS, Marquesha	10-10	303:53	30.4	55-138	.399	7-21	.333	25-32	.781	23	32	55	5.5	22	0	11	18	5	14	142	14.2
3	TODD-WILLIAMS, Kennedy	10-5	312:40	31.3	37-90	.411	5-21	.238	33-40	.825	23	26	49	4.9	20	0	20	21	4	7	112	11.2
24	SCOTT, Madison	10-10	319:06	31.9	37-85	.435	2-5	.400	35-46	.761	19	31	50	5.0	23	0	32	28	6	10	111	11.1
5	COLLINS, Snudda	10-10	287:28	28.7	30-115	.261	12-46	.261	21-24	.875	2	15	17	1.7	30	3	8	16	8	6	93	9.3
32	IGBOKWE, Rita	10-9	221:05	22.1	23-43	.535	0-0	.000	6-23	.261	32	40	72	7.2	20	2	4	12	20	8	52	5.2
22	SINGLETON, Tyia	9-5	218:26	24.3	16-41	.390	0-6	.000	8-8	1.000	26	40	66	7.3	21	1	7	23	4	7	40	4.4
33	RICHARDSON, Kharyssa	10-0	135:08	13.5	16-39	.410	1-4	.250	10-16	.625	6	19	25	2.5	17	0	1	11	3	5	43	4.3
21	STEPHENSON, Zakiya	8-1	75:56	9.5	5-16	.313	0-1	.000	12-17	.706	2	9	11	1.4	9	0	6	9	0	7	22	2.8
10	YOUNG, J'Adore	2-0	06:51	3.4	2-5	.400	0-1	.000	0-0	.000	0	0	0	0.0	3	0	0	0	0	0	4	2.0
13	NOEL, Mariyah	5-0	34:23	6.9	2-4	.500	1-1	1.000	0-0	.000	3	1	4	0.8	5	1	1	3	1	0	5	1.0
35	COLLINS, Rhema	4-0	21:56	5.5	1-3	.333	1-1	1.000	0-0	.000	1	4	5	1.3	5	0	1	2	0	1	3	0.8
20	THOMPSON, Ayanna	8-0	60:40	7.6	1-6	.167	0-0	.000	3-4	.750	2	6	8	1.0	4	0	2	2	0	4	5	0.6
12	AVLIJAS, Marija	3-0	21:23	7.1	0-4	.000	0-3	.000	0-0	.000	0	1	1	0.3	4	0	0	0	0	0	0	0.0
23	EATON, Elauna	3-0	06:07	2.0	0-2	.000	0-1	.000	0-0	.000	0	0	0	0.0	0	0	1	1	0	1	0	0.0
Теа	m										26	18	44					2				
Tot	al	10	2025		225-591	.381	29-111	.261	153-210	.729	165	242	407	40.7	183	7	94	148	51	70	632	63.2
Op	ponents	10	2025		212-525	.404	40-124	.323	116-172	.674	92	223	315	31.5	169	5	113	163	35	70	580	58.0

 $\left(\right)$

SEASON STATS



IN WINS

Game Records					Score by Periods						
Record	Overall	Home	Away	Neutral	Team	1st	2nd	3rd	4th	ОТ	тот
ALL GAMES	20-0	10-0	7-0	3-0	Ola Miss	210	221	202	25.2	25	1200
CONFERENCE	10-0	5-0	5-0	0-0	Ole Miss	318	321	383	352	25	1399
NON-CONFERENCE	10-0	5-0	2-0	3-0	Opponents	253	230	286	302	11	1082

					Total		3-Poi	nt	F-Thr	ow		Rebo	ounds									
No.	Player	GP-GS	MIN	AVG	FG-FGA	FG%	3FG-3FGA	3FG%	FT-FTA	FT%	OFF	DEF	тот	AVG	PF	DQ	Α	то	BLK	STL	PTS	AVG
2	DAVIS, Marquesha	20-20	530:54	26.5	109-235	.464	6-29	.207	57-80	.713	31	71	102	5.1	29	0	28	31	15	30	281	14.1
24	SCOTT, Madison	19-18	571:44	30.1	88-167	.527	1-6	.167	61-87	.701	44	74	118	6.2	37	0	59	44	16	23	238	12.5
3	TODD-WILLIAMS, Kennedy	20-15	604:42	30.2	74-192	.385	6-38	.158	59-79	.747	42	61	103	5.2	30	0	50	29	12	26	213	10.7
1	DEANS, Kirsten	5-5	93:26	18.7	13-30	.433	6-17	.353	12-17	.706	2	15	17	3.4	7	0	18	8	0	7	44	8.8
5	COLLINS, Snudda	18-11	432:33	24.0	51-161	.317	23-69	.333	27-32	.844	7	28	35	1.9	46	3	18	27	10	6	152	8.4
33	RICHARDSON, Kharyssa	20-5	316:13	15.8	41-90	.456	4-9	.444	33-46	.717	9	51	60	3.0	27	0	12	28	10	12	119	6.0
32	IGBOKWE, Rita	20-14	419:11	21.0	46-89	.517	0-0	.000	21-45	.467	57	70	127	6.4	37	1	4	31	38	19	113	5.7
22	SINGLETON, Tyia	20-6	399:35	20.0	32-78	.410	1-14	.071	19-21	.905	47	78	125	6.3	34	0	15	33	14	13	84	4.2
12	AVLIJAS, Marija	11-2	118:27	10.8	12-25	.480	0-5	.000	7-18	.389	5	5	10	0.9	7	0	7	11	2	4	31	2.8
10	YOUNG, J'Adore	4-0	26:27	6.6	4-8	.500	0-0	.000	3-4	.750	4	3	7	1.8	3	0	0	3	1	2	11	2.8
21	STEPHENSON, Zakiya	17-3	180:17	10.6	14-36	.389	4-8	.500	13-19	.684	4	21	25	1.5	23	0	29	26	2	14	45	2.6
13	NOEL, Mariyah	12-0	115:09	9.6	10-24	.417	2-8	.250	5-8	.625	5	9	14	1.2	11	1	7	6	3	3	27	2.3
23	EATON, Elauna	13-0	63:58	4.9	6-25	.240	3-20	.150	3-3	1.000	1	3	4	0.3	5	0	3	1	0	0	18	1.4
35	COLLINS, Rhema	6-0	23:21	3.9	1-4	.250	0-0	.000	6-9	.667	4	3	7	1.2	3	0	1	2	2	0	8	1.3
20	THOMPSON, Ayanna	18-1	156:08	8.7	5-28	.179	2-7	.286	3-4	.750	4	12	16	0.9	15	0	6	8	1	5	15	0.8
Теа	im										44	45	89					12				
Tot	al	20	4052		506-1192	.424	58-230	.252	329-472	.697	310	549	859	43.0	314	5	257	300	126	164	1399	70.0
Op	ponents	20	4050		401-1125	.356	90-294	.306	190-273	.696	205	430	635	31.8	389	9	215	353	65	129	1082	54.1

IN LOSSES

Game Records					Score by Periods						
Record	Overall	Home	Away	Neutral	Team	1st	2nd	3rd	4th	ОТ	тот
ALL GAMES	0-7	0-4	0-3	0-0	Ole Miss	122	110	111	83	0	426
CONFERENCE	0-4	0-2	0-2	0-0	OIE MISS	122	-	111		0	
NON-CONFERENCE	0-3	0-2	0-1	0-0	Opponents	119	135	134	127	0	515

Team Box Score

No	Player				Tota		3-Poi	nt	F-Throw Rebounds													
NO.	riayei	GP-GS	MIN	AVG	FG-FGA	FG%	3FG-3FGA	3FG%	FT-FTA	FT%	OFF	DEF	тот	AVG	PF	DQ	Α	то	BLK	STL	PTS	AVG
2	DAVIS, Marquesha	7-7	200:15	28.6	39-90	.433	4-12	.333	13-21	.619	11	18	29	4.1	16	0	4	12	1	10	95	13.6
5	COLLINS, Snudda	7-6	226:35	32.4	28-89	.315	7-38	.184	28-35	.800	2	12	14	2.0	18	0	6	15	6	8	91	13.0
1	DEANS, Kirsten	1-1	32:24	32.4	3-11	.273	2-7	.286	4-4	1.000	2	4	6	6.0	2	0	5	3	1	1	12	12.0
24	SCOTT, Madison	7-7	229:21	32.8	21-58	.362	1-3	.333	26-39	.667	12	26	38	5.4	21	0	24	18	3	1	69	9.9
3	TODD-WILLIAMS, Kennedy	7-4	167:22	23.9	13-47	.277	5-14	.357	15-18	.833	8	13	21	3.0	16	0	10	16	4	7	46	6.6
33	RICHARDSON, Kharyssa	7-1	126:41	18.1	18-40	.450	3-4	.750	5-9	.556	11	13	24	3.4	16	0	2	13	5	5	44	6.3
22	SINGLETON, Tyia	6-5	111:15	18.5	9-21	.429	0-4	.000	3-6	.500	10	11	21	3.5	14	1	4	13	5	2	21	3.5
32	IGBOKWE, Rita	7-3	136:03	19.4	11-24	.458	0-0	.000	1-14	.071	18	18	36	5.1	16	1	5	9	10	3	23	3.3
21	STEPHENSON, Zakiya	7-1	74:52	10.7	5-15	.333	1-3	.333	5-6	.833	2	3	5	0.7	12	1	12	8	0	8	16	2.3
35	COLLINS, Rhema	3-0	22:02	7.3	1-3	.333	1-1	1.000	0-0	.000	1	3	4	1.3	3	0	1	2	0	1	3	1.0
10	YOUNG, J'Adore	2-0	10:03	5.0	1-2	.500	0-1	.000	0-0	.000	0	1	1	0.5	3	0	0	1	1	2	2	1.0
20	THOMPSON, Ayanna	5-0	31:47	6.4	2-6	.333	0-1	.000	0-0	.000	1	0	1	0.2	4	0	0	2	1	2	4	0.8
13	NOEL, Mariyah	4-0	03:09	0.8	0-0	.000	0-0	.000	0-0	.000	0	0	0	0.0	0	0	0	1	0	0	0	0.0
12	AVLIJAS, Marija	5-0	21:15	4.3	0-2	.000	0-1	.000	0-0	.000	0	0	0	0.0	7	0	2	3	0	1	0	0.0
23	EATON, Elauna	3-0	06:56	2.3	0-0	.000	0-0	.000	0-0	.000	1	0	1	0.3	1	0	1	1	0	1	0	0.0
Теа	am										26	24	50					2				
Tot	tal	7	1400		151-408	.370	24-89	.270	100-152	.658	105	146	251	35.9	149	3	76	119	37	52	426	60.9
Ор	ponents	7	1400		180-390	.462	31-85	.365	124-167	.743	86	179	265	37.9	120	1	110	113	21	57	515	73.6

TEAM GAME-BY-GAME

				Total		3-Pointe	ers	Free th	ows		Reb	ounds								
Opponent	Date	Score		FG-FGA	РСТ	3FG-3FGA	РСТ	FT-FTA	РСТ	OFF	DEF	тот	AVG	PF	Α	то	BLK	STL	PTS	AVG
Queens (NC)	11/06/2023	91-44	W	34-68	.500	6-20	.300	17-35	.486	19	36	55	55.0	15	24	12	4	11	91	91.0
Oklahoma	11/09/2023	70-80	L	23-71	.324	5-21	.238	19-29	.655	22	23	45	50.0	24	10	14	7	8	70	80.5
Temple	11/15/2023	80-63	W	29-56	.518	6-13	.462	16-21	.762	12	32	44	48.0	16	17	19	6	8	80	80.3
vs Howard	11/18/2023	67-54	W	23-64	.359	2-22	.091	19-25	.760	17	29	46	47.5	19	12	15	6	3	67	77.0
vs Arizona	11/19/2023	56-47	W	21-57	.368	1-11	.091	13-21	.619	16	26	42	46.4	13	7	15	6	7	56	72.8
vs Michigan	11/20/2023	60-49	W	24-52	.462	2-7	.286	10-14	.714	10	30	40	45.3	15	7	16	5	4	60	70.7
Little Rock	11/25/2023	58-45	W	18-48	.375	4-11	.364	18-23	.783	10	30	40	44.6	10	10	19	4	4	58	68.9
Louisville	11/29/2023	58-64	L	22-51	.431	1-11	.091	13-28	.464	14	22	36	43.5	26	12	21	5	7	58	67.5
at Southern Miss.	12/02/2023	59-61	L	21-58	.362	6-16	.375	11-16	.688	17	14	31	42.1	19	14	11	4	8	59	66.6
Mississippi Val.	12/12/2023	84-56	W	29-62	.468	1-8	.125	25-35	.714	17	27	44	42.3	13	11	15	14	8	84	68.3
at South Alabama	12/18/2023	64-41	W	21-63	.333	5-18	.278	17-23	.739	23	29	52	43.2	10	8	12	5	6	64	67.9
at ArkPine Bluff	12/21/2023	62-47	W	22-61	.361	1-8	.125	17-22	.773	14	29	43	43.2	13	12	12	11	10	62	67.4
Alcorn	12/30/2023	76-37	W	24-47	.511	5-15	.333	23-30	.767	9	29	38	42.8	12	15	16	3	17	76	68.1
at Alabama	01/04/2024	55-45	W	18-58	.310	0-7	.000	19-24	.792	17	27	44	42.9	16	9	13	12	9	55	67.1
LSU	01/07/2024	73-84	L	24-60	.400	3-11	.273	22-27	.815	13	23	36	42.4	20	14	19	8	11	73	67.5
Auburn	01/11/2024	58-55	W	24-60	.400	1-4	.250	9-15	.600	20	23	43	42.4	21	13	21	10	8	58	66.9
at Mississippi St.	01/14/2024	57-69	L	22-57	.386	2-12	.167	11-17	.647	17	20	37	42.1	16	9	18	3	4	57	66.4
at Georgia	01/21/2024	69-59	W	30-58	.517	5-12	.417	4-12	.333	12	17	29	41.4	12	18	6	3	5	69	66.5
Florida	01/25/2024	81-70	W	30-59	.508	2-7	.286	19-31	.613	11	29	40	41.3	21	18	17	6	12	81	67.3
Tennessee	01/28/2024	80-75	W	34-70	.486	2-12	.167	10-12	.833	14	24	38	41.2	14	19	11	8	9	80	67.9
at Vanderbilt	02/01/2024	67-61	W	22-51	.431	3-10	.300	20-24	.833	13	26	39	41.0	22	3	18	3	5	67	67.9
at South Carolina	02/04/2024	56-85	L	19-56	.339	2-7	.286	16-21	.762	10	27	37	40.9	31	4	21	3	4	56	67.3
Texas A&M	02/08/2024	53-72	L	20-55	.364	5-11	.455	8-14	.571	12	17	29	40.3	13	13	15	7	10	53	66.7
at Florida	02/15/2024	77-67	Wot	27-69	.391	0-7	.000	23-32	.719	26	29	55	41.0	20	7	25	5	11	77	67.1
Mississippi St.	02/18/2024	75-71	Wot	25-68	.368	5-17	.294	20-30	.667	20	29	49	41.3	14	18	16	9	11	75	67.4
Georgia	02/22/2024	73-51	W	28-61	.459	2-7	.286	15-24	.625	14	24	38	41.2	14	19	10	4	8	73	67.7
at Missouri	02/26/2024	66-45	W	23-60	.383	5-14	.357	15-19	.789	16	24	40	41.1	24	10	12	2	8	66	67.6
Total		1825		657-1600	.411	82-319	.257	429-624	.688	415	695	1110	41.1	463	333	419	163	216	1825	67.6
Opponents		1597		581-1515	.383	121-379	.319	314-440	.714	291	609	900	33.3	509	325	466	86	186	1597	59.1

Ole Miss Averages

SEASON STATS

Ŵ

Games Played	Points/ game	FG Pct	3FG Pct	FT Pct	Rebounds/ game	Assists/ game	Turnovers/ game	Assist/Turnover ratio	Steals/ game	Blocks/ game
27	67.6	41.1	25.7	68.8	41.1	12.3	15.5	0.8	8.0	6.0

SEASON/CAREER STATS

Summary

		Season Statistics P-GS MIN/G FG% 3FG% FT% R/G A/G STL B											(Career	Stati	stics				
Player	GP-GS	MIN/G	FG%	3FG%	FT%	R/G	A/G	STL	BLK	PTS/G	GP-GS	MIN/G	FG%	3FG%	FT%	R/G	A/G	STL	BLK	PTS/G
AVLIJAS, Marija	16-2	8.7	.444	.000	.389	0.6	0.6	5	2	1.9	16-2	8.7	.444	.000	.389	0.6	0.6	5	2	1.9
COLLINS, Rhema	9-0	5.0	.286	1.000	.667	1.2	0.2	1	2	1.2	9-0	5.0	.286	1.000	.667	1.2	0.2	1	2	1.2
COLLINS, Snudda	25-17	26.4	.316	.280	.821	2.0	1.0	14	16	9.7	118-70	24.7	.320	.306	.706	2.0	0.6	70	57	7.7
DAVIS, Marquesha	27-27	27.1	.455	.244	.693	4.9	1.2	40	16	13.9	112-54	18.3	.449	.248	.681	3.6	0.7	107	34	8.4
DEANS, Kirsten	6-6	21.0	.390	.333	.762	3.8	3.8	8	1	9.3	114-81	27.3	.399	.362	.822	3.4	3.2	158	14	11.6
EATON, Elauna	16-0	4.4	.240	.150	1.000	0.3	0.3	1	0	1.1	73-2	10.1	.308	.315	.885	0.9	0.2	14	2	2.7
IGBOKWE, Rita	27-17	20.6	.504	.000	.373	6.0	0.3	22	48	5.0	140-69	18.9	.465	.000	.471	6.2	0.3	88	254	4.7
NOEL, Mariyah	16-0	7.4	.417	.250	.625	0.9	0.4	3	3	1.7	16-0	7.4	.417	.250	.625	0.9	0.4	3	3	1.7
RICHARDSON, Kharyssa	27-6	16.4	.454	.538	.691	3.1	0.5	17	15	6.0	55-33	18.9	.442	.333	.736	3.9	0.4	42	39	6.6
SCOTT, Madison	26-25	30.8	.484	.222	.690	6.0	3.2	24	19	11.8	116-111	27.9	.502	.182	.671	7.1	1.9	123	102	10.7
SINGLETON, Tyia	26-11	19.6	.414	.056	.815	5.6	0.7	15	19	4.0	146-84	18.5	.460	.163	.677	4.9	0.5	79	135	4.6
STEPHENSON, Zakiya	24-4	10.6	.373	.455	.720	1.3	1.7	22	2	2.5	24-4	10.6	.373	.455	.720	1.3	1.7	22	2	2.5
THOMPSON, Ayanna	23-1	8.2	.206	.250	.750	0.7	0.3	7	2	0.8	53-1	10.6	.336	.315	.800	1.3	0.3	9	4	2.1
TODD-WILLIAMS, Kennedy	27-19	28.6	.364	.212	.763	4.6	2.2	33	16	9.6	116-89	27.9	.391	.296	.757	5.2	1.9	139	47	10.2
YOUNG, J'Adore	6-0	6.1	.500	.000	.750	1.3	0.0	4	2	2.2	6-0	6.1	.500	.000	.750	1.3	0.0	4	2	2.2

			Seas	on Sta	tistics						Care	er Stat	istics			
Player	FG-FGA	FG%	3FG-3FGA	3FG%	FT-FTA	FT%	PTS	PTS/G	FG-FGA	FG%	3FG-3FGA	3FG%	FT-FTA	FT%	PTS	PTS/G
AVLIJAS, Marija	12-27	.444	0-6	.000	7-18	.389	31	1.9	12-27	.444	0-6	.000	7-18	.389	31	1.9
COLLINS, Rhema	2-7	.286	1-1	1.000	6-9	.667	11	1.2	2-7	.286	1-1	1.000	6-9	.667	11	1.2
COLLINS, Snudda	79-250	.316	30-107	.280	55-67	.821	243	9.7	302-943	.320	172-563	.306	137-194	.706	913	7.7
DAVIS, Marquesha	148-325	.455	10-41	.244	70-101	.693	376	13.9	358-798	.449	31-125	.248	190-279	.681	937	8.4
DEANS, Kirsten	16-41	.390	8-24	.333	16-21	.762	56	9.3	430-1077	.399	171-472	.362	291-354	.822	1322	11.6
EATON, Elauna	6-25	.240	3-20	.150	3-3	1.000	18	1.1	61-198	.308	51-162	.315	23-26	.885	196	2.7
IGBOKWE, Rita	57-113	.504	0-0	.000	22-59	.373	136	5.0	270-581	.465	0-0	.000	114-242	.471	654	4.7
NOEL, Mariyah	10-24	.417	2-8	.250	5-8	.625	27	1.7	10-24	.417	2-8	.250	5-8	.625	27	1.7
RICHARDSON, Kharyssa	59-130	.454	7-13	.538	38-55	.691	163	6.0	138-312	.442	7-21	.333	81-110	.736	364	6.6
SCOTT, Madison	109-225	.484	2-9	.222	87-126	.690	307	11.8	457-910	.502	2-11	.182	320-477	.671	1236	10.7
SINGLETON, Tyia	41-99	.414	1-18	.056	22-27	.815	105	4.0	276-600	.460	8-49	.163	105-155	.677	665	4.6
STEPHENSON, Zakiya	19-51	.373	5-11	.455	18-25	.720	61	2.5	19-51	.373	5-11	.455	18-25	.720	61	2.5
THOMPSON, Ayanna	7-34	.206	2-8	.250	3-4	.750	19	0.8	42-125	.336	17-54	.315	12-15	.800	113	2.1
TODD-WILLIAMS, Kennedy	87-239	.364	11-52	.212	74-97	.763	259	9.6	416-1063	.391	102-345	.296	252-333	.757	1186	10.2
YOUNG, J'Adore	5-10	.500	0-1	.000	3-4	.750	13	2.2	5-10	.500	0-1	.000	3-4	.750	13	2.2

			Se	eason S	tatistic	s					Ca	areer S	tatistic	s		
Player	O-REB	D-REB	TOTAL	PF	FO	Α	то	A/TO	O-REB	D-REB	TOTAL	PF	FO	Α	TO	A/TO
AVLIJAS, Marija	5	5	10	14	0	9	14	0.6	5	5	10	14	0	9	14	0.6
COLLINS, Rhema	5	6	11	6	0	2	4	0.5	5	6	11	6	0	2	4	0.5
COLLINS, Snudda	9	40	49	64	3	24	42	0.6	58	174	232	237	4	75	124	0.6
DAVIS, Marquesha	42	89	131	45	0	32	43	0.7	121	283	404	154	1	79	131	0.6
DEANS, Kirsten	4	19	23	9	0	23	11	2.1	67	325	392	299	6	365	300	1.2
EATON, Elauna	2	3	5	6	0	4	2	2.0	9	54	63	48	0	16	28	0.6
IGBOKWE, Rita	75	88	163	53	2	9	40	0.2	366	497	863	366	13	38	181	0.2
NOEL, Mariyah	5	9	14	11	1	7	7	1.0	5	9	14	11	1	7	7	1.0
RICHARDSON, Kharyssa	20	64	84	43	0	14	41	0.3	74	141	215	116	0	21	78	0.3
SCOTT, Madison	56	100	156	58	0	83	62	1.3	298	522	820	275	4	226	233	1.0
SINGLETON, Tyia	57	89	146	48	1	19	46	0.4	303	412	715	364	14	69	242	0.3
STEPHENSON, Zakiya	6	24	30	35	1	41	34	1.2	6	24	30	35	1	41	34	1.2
THOMPSON, Ayanna	5	12	17	19	0	6	10	0.6	30	37	67	73	0	16	37	0.4
TODD-WILLIAMS, Kennedy	50	74	124	46	0	60	45	1.3	202	402	604	244	2	217	217	1.0
YOUNG, J'Adore	4	4	8	6	0	0	4	0.0	4	4	8	6	0	0	4	0.0

10

N.

Λ

SEASON STATS

0 2

THE LAST TIME

THE LAST TIME

AN OLE MISS TEAM...

 \bigwedge

AN OLE MISS TEAM	
Scored 100+ points at home	
Scored 100+ points on the road 110, vs. Delaware State (Nov. 18, 2017, Neutral)
Scored 100+ points and lost Never Happened	d
Scored 110+ points	I)
Won an overtime game	
Lost an overtime game	/
Won a double overtime game	/
Lost a double overtime game	
5	/
Played a triple overtime game W, 102-101 (30T) at LSU (Feb. 7, 2010	
Played a four-overtime game	
Won an NCAA Tournament game	
Won a WNIT game)
Won an SEC Tournament game)
Made 40+ field goals	i)
Made 50+ field goals	í)
Made 10+ three-point field goals	
Had 20+ rebound margin	
Had 25+ rebound margin	/
Had 30+ rebound margin	
5	/
Had 50+ rebounds	
Had 60+ rebounds	
Had 70+ rebounds)
Had three players with 10+ rebounds	
Robertson (10), Lewis (10), Thomas (10) at Sam Houston State (Nov. 17, 2009	
Attempted 30+ free throws	
Attempted 35+ free throws	
Attempted 40+ free throws)
Attempted 45+ free throws	
Attempted 50+ free throws50, vs. Mississippi University for Women (Jan. 24, 1976	
Made 25+ free throws)
Made 30+ free throws	
Made 35+ free throws	j)
Had 25+ assists	
Had 30+ assists	
Had 35+ assists	
Had 25+ turnovers	
Had 35+ turnovers	
Forced 25+ turnovers	/
Forced 30+ turnovers	/
Forced 35+ turnovers	/
Forced 45+ turnovers	
Had 15+ steals	/
Had 20+ steals	
Had 25+ steals	
Blocked 5+ shots9, vs. Mississippi State (Feb. 18, 2024	/
Blocked 10+ shots	/
Scored 50 points or less	
Scored 40 points or less	
Scored 50 or fewer and won	
Beat a ranked team)
Beat a ranked team on the road 76-73, at #24 Arkansas at Arkansas (Jan. 29, 2023)
Kept every player on a team out of double figures vs. Alabama A&M (Nov. 28, 2022	.)
Had all five starters score in double figures vs. Louisiana (Dec. 12, 2018	5)
Had five+ players score in double figures 6, vs. Mississippi Valley State (Dec. 12, 2023))
Had no players score in double figures	
Overcame a 10-point+ halftime deficit to win	·
Overcame a 15-point+ halftime deficit to win	·
	·

AN OLE MISS PLAYER...

Scored 20+ points
Scored 30+ points
Scored 40+ points
Attempted 15+ field goals17, Marquesha Davis vs. Mississippi State (Feb. 18, 2024)
Attempted 20+ field goals 21, Marquesha Davis at Florida (Feb. 15, 2024)
Attempted 25+ field goals 25, Shakira Austin vs. Rice (Mar. 28, 2021)
Recorded a double-double Kennedy Todd-Williams, 17 points & 11 rebounds & Rita Igbokwe, 11 points & 14
reboundsvs. Mississippi State (Feb. 18, 2024)
Recorded a triple-double Kayla Melson, 11 pts., 11 rbs. & 11 ast. vs. SE La. (Nov. 13, 2009)
Had 10+ assists 10, Mimi Reid, vs. LSU (Jan. 4, 2021)
Had 15+ assists 15, Kim Bullard vs. Middle Tennessee (Dec. 21, 1985)
Had 5+ blocks
Had 8+ blocks
Had 10+ blocks

Had 5+ steals
Had 8+ steals
Had 10+ steals 12, Armintie Price vs. Illinois (Dec. 2, 2006)
Had 15+ rebounds Madison Scott, Tyia Singleton vs. Jacksonville (Dec. 14, 2022)
Had 20+ rebounds
Made 10+ field goals
Made 15+ field goals
Made 10+ free throws
Made 15+ free throws
Attempted 10+ free throws
Attempted 15+ free throws
Attempted 20+ free throws
Made 25 straight free throws
Made 45 straight free throws
Made 5+ three-pointers
Made 8+ three-pointers
Made 10+ three-pointers
Attempted 10+ three-pointers
Attempted 15+ three-pointers
Had 10+ offensive rebounds
Had 10+ defensive rebounds 11, Madison Scott vs. Kentucky (Feb. 13, 2023)
Had 20+ points and 20+ rebounds
Armintie Price, 22 points & 20 rebounds at Miss. State (Jan. 26, 2006)
Had a double-double in two straight games
Madison Scott vs. Howard (Nov. 18, 2023), vs. Arizona (Nov. 19, 2023)
Had a double-double in three straight games
. Madison Scott vs. Jacksonville, (Dec. 14, 2022), vs. McNeese State (Dec. 17, 2022), at Temple
(Dec. 21, 2022)
Had a double-double in four straight games
Had a double-double in five straight games.
at Alabama (Feb. 11, 2021), vs. #14 Kentucky (Feb. 4, 2021), and at LSU (Jan. 31, 2021)
Had a double-double in seven straight games Armintie Price, Jan. 14-Feb. 8, 2007

1.1 at Alabama (16b. 11, 2021), vs. $\frac{1}{14}$ (enducing (16b. 4, 2021), and at 250 (Jan. 51, 2021)
Had a double-double in seven straight games Armintie Price, Jan. 14-Feb. 8, 2007
Had 10+ double-doubles in a season
Shot 100% from the floor (min. 5) Madison Scott (8-of-8) at Cincinnati (Dec. 5, 2021)
Played 40 minutes
Played more than 40 minutes
Fouled out Snudda Collins at Florida (Feb. 15, 2024)

AN OLE MISS OPPONENT...

Scored 100+ points	108, (Feb. 16, 2020 vs. #23 Arkansas)
Scored 100+ points in Oxford	108, (Feb. 16, 2020 vs. #23 Arkansas)
Made 40+ field goals	42, (Jan. 16, 2003 at Georgia)
Made 10+ three-pointers	11, (Feb. 20, 2020 vs. #14 Kentucky)
Had 50+ rebounds	50, (Feb. 7, 2022 vs. #14 LSU)
Had 60+ rebounds	62, (Jan. 10, 2016 vs. Florida)
Had 20+ rebounding margin	. 23, (Jan. 30, 2020, vs. #1 South Carolina)
Had 25+ rebounding margin	33, (Jan. 9, 2020 vs. #23 Tennessee)
Attempted 35+ free throws	36 (Nov. 29, 2023 vs. #22 Louisville)
Made 30+ free throws	
Had 25+ turnovers	
Had 20+ steals	22, (Jan. 29, 2015 at LSU)
Had 30+ assists	
Scored 50 points or less	45 (Feb, 26, 2024 at Missouri)
Scored 40 points or less	37 (Dec. 30, 2023 vs. Alcorn State)

AN OLE MISS OPPONENT'S PLAYER...

THE VEE MILOU OF FOREITT OF ENTER.	
Scored 20+ points	26, Javyn Nicholson vs. Georgia (Feb. 22, 2024)
Scored 30+ points	30, Jewel Spear vs. Tennessee (Jan. 28, 2024)
Scored 40+ points	43, Nina Davis (Dec. 7, 2014 vs Baylor)
Attempted 15+ field goals	22, Javyn Nicholson vs. Georgia (Feb. 22, 2024)
Attempted 25+ field goals	25, Leilani Correra vs. Florida (Jan. 25, 2024)
	13, Javyn Nicholson vs. Georgia (Feb. 22, 2024)
Made 8 + three-pointers	
Made 10+ free throws	
Had 15+ rebounds	
Had 10+ assists	10, Khayla Pointer vs. #14 LSU (Feb. 7, 2022)
Had 8+ steals	
Had 5+ blocks	5, Breya Cunningham vs. Arizona (Nov. 19, 2023)
Had a double-double Lauren Ware	e, 20 points & 11 rebounds vs. Texas A&M (Feb. 8, 2024)
Had a triple-double	Khayla Pointer, 16 points, 11 rebounds, 10 assists
	(Feb. 7, 2022, vs. #14 LSU)



GAME HIGHS/LOWS

OPPONENT SEASON LOWS

Category	Stat	Game
Points	37	vs. Alcorn State (12-30-23)
Field Goals Made	14	vs. Alcorn State (12-30-23
Field Goal Attempts	41	at Missouri (02-26-24)
Field Goal Percentage	.242 (15-62)	vs. Michigan (11-20-23)
3 Pt Field Goals Made	0	at Missouri (02-26-24)
3 Pt Fg Attempts	7	at Missouri (02-26-24)
3 Pt Fg Percentage	.176 (3-17)	vs. Arizona (11-19-23)
Free Throws Made	3	at South Alabama (12-18-23)
Free Throw Attempts		at South Alabama (12-18-23)
Rebounds	24	vs. Alcorn State (12-30-23
Assists	6	3x, last at Missouri (02-26-24)
Steals		vs. Tennessee (01-28-24)
Blocked Shots	0	
Turnovers	10	at #1 South Carolina (02-04-24)
Fouls	12	2x, last vs. Texas A&M (02-08-24)

OLE MISS INDIVIDUAL HIGHS

Category	Stat	Game
Points	27	Madison Scott at Florida (02-15-24)
Field Goals Made	11	Marquesha Davis vs. Tennessee (01-28-24)
Field Goal Att.	22	vs. Tennessee (01-28-24)
Fg Pct (Min 5 Made)	.900 (9-10)	2x, last Kharyssa Richardson vs. Tennessee (01-28-24)
3-Point Fg Made	4	2x, last Snudda Collins at Missouri (02-26-24)
3-Point Fg Att.	82x	Snudda Collins last vs. Texas A&M (02-08-24)
3-Pt Fg Pct (2 Made)	1.000 (2-2)	2x, last Kharyssa Richardson vs. Tennessee (01-28-24)
Free Throws Made	11	Madison Scott vs. #7 LSU (01-07-24)
Free Throw Att.	14	Kennedy Todd-Williams vs. Florida (01-25-24)
Ft Pct (Min 3 Made)	1.000 (6-6)	7x, last Kennedy Todd-Williams at Missouri (02-26-24)
Rebounds	142	, last Rita Igbokwe vs. Mississippi State (02-18-24)
Assists	8 3x,	ast Kennedy Todd-Williams vs. Florida (01-25-24)
Steals	4	7x, last Marquesha Davis vs. Georgia (02-22-24)
Blocked Shots	8	Rita Igbokwe at UAPB (12-21-23)
Turnovers	7	Madison Scott vs. Auburn (01-12-24)
Fouls	5	Snudda Collins at Florida (02-15-24)

OPPONENT INDIVIDUAL HIGHS

•••••	•••••	
Category	Stat	Game
Points	33	Leilani Correa vs. Florida (01-25-24)
Field Goals Made	13	Javyn Nicholson vs. Georgia (02-22-24)
Field Goal Att.	25	Leilani Correa vs. Florida (01-25-24)
Fg Pct (Min 5 Made)	.733 (11-15)	Jessika Carter at Mississippi State (01-14-24)
3-Point Fg Made	4	4x, last Iyana Moore at Vanderbilt (02-01-24)
3-Point Fg Att.	9	Tyanna Walker vs. Howard (11-18-23)
3-Pt Fg Pct (2 Made)	.750 (3-4)	Leilani Correa vs. Florida (01-25-24)
Free Throws Made	11	Laila Phelia vs. Michigan (11-20-23)
Free Throw Att.	13	Leilani Correa vs. Florida (01-25-24)
Ft Pct (Min 3 Made)	1.000 (8-8)	3x, last Domonique Davis at Southern Miss (12-02-23)
Rebounds	11	Lauren Ware vs. Texas A&M (02-08-24)
Assists	82x,	Lauren Park-Lane vs. Mississippi State (02-18-24)
Steals	6	Jeriah Warren at Florida (02-15-24)
Blocked Shots	5	Breya Cunningham vs. Arizona (11-19-23)
Turnovers	7	2x, last Aliyah Matharu at Florida (02-15-24)
Fouls	53>	, last Jessika Carter & Darrionne Rogers vs. MSU (02-18-24)

OLE MISS SEASON HIGHS

Category	Stat	Game
Points	91	vs. Queens (11-06-23)
Field Goals Made	34	2x, last vs. Tennessee (01-28-24)
Field Goal Attempts	71	vs. Oklahoma (11-09-23)
Field Goal Percentage	.518 (29-56)	vs. Temple (11-15-23)
3 Pt Field Goals Made	6	
3 Pt Fg Attempts	22	vs. Howard (11-18-23)
3 Pt Fg Percentage	.462 (6-13)	vs. Temple (11-15-23)
Free Throws Made	25	vs. Mississippi Valley State (12-12-23)
Free Throw Attempts	35	2x, last vs. Mississippi Valley State (12-12-23)
Free Throw Percentage	.833 (10-12)	2x, last at Vanderbilt (02-01-24)
Rebounds	55	
Assists	24	vs. Queens (11-06-23)
Steals	17	vs. Alcorn State (12-30-23)
Blocked Shots	14	vs. Mississippi Valley State (12-12-23)
Turnovers	25	at Florida (02-15-24)
Fouls	31	at #1 South Carolina (02-04-24)

OLE MISS SEASON LOWS

Category	Stat	Game
Points	53	vs. Texas A&M (02-08-24)
Field Goals Made	18	2x, last at Alabama (01-04-24)
Field Goal Attempts	47	vs. Alcorn State (12-30-23
Field Goal Percentage	.310 (18-58)	at Alabama (01-04-24)
3 Pt Field Goals Made	0	2x, last at Florida (02-15-24)
3 Pt Fg Attempts	4	vs. Auburn (01-12-24)
3 Pt Fg Percentage	.000 (0-7)	2x, last at Florida (02-15-24)
Free Throws Made	4	at Georgia (01-21-24)
Free Throw Attempts	12	2x, last vs. Tennessee (01-28-24)
Free Throw Percentage	.333 (4-12)	at Georgia (01-21-24)
Rebounds	29	2x, last vs. Texas A&M (02-08-24)
Assists		at Vanderbilt (02-01-24)
Steals	3	vs. Howard (11-18-23)
Blocked Shots	2	at Missouri (02-26-24)
Turnovers	6	at Georgia (01-21-24)
Fouls	10	2x, last at South Alabama (12-18-23)

OPPONENT SEASON HIGHS

Category	Stat	Game
Points	85	at #1 South Carolina (02-04-24)
Field Goals Made	31	vs. #7 LSU (01-07-24)
Field Goal Attempts	71	vs. Mississippi State (02-18-24)
Field Goal Percentage	.500 (27-54).	at Mississippi State (01-14-24)
3 Pt Field Goals Made	9	at Florida (02-15-24)
3 Pt Fg Attempts	21	
3 Pt Fg Percentage	.615 (8-13)	vs. #7 LSU (01-07-24)
Free Throws Made	27	at #1 South Carolina (02-04-24)
Free Throw Attempts	42	at #1 South Carolina (02-04-24)
Free Throw Percentage	.900 (9-10)	at Georgia (01-21-24)
Rebounds	46	vs. Oklahoma (11-09-23)
Assists	21	2x, last vs. Texas A&M (02-08-24)
Steals		vs. Texas A&M (02-08-24)
Blocked Shots	10	vs. Arizona (11-19-23)
Turnovers	26	at Florida (02-15-24)
Fouls	27	vs. Mississippi Valley State (12-12-23)



TAD SMITH COLISEUM RECORDS

			INDIVIDUAL (OL	E MISS)	
Points:	39	Peggie Gillo	m	vs. Jackson State	12-12-77
FG att:	34	Peggie Gillo	m	vs. Jackson State	12-12-77
FG made:	18	Jennifer Gillo	om	vs. Tennessee	02-05-86
3-pt att:	22	Torri Lewis		vs New Orleans	12-14-15
3-pt made:	10	Torri Lewis		vs. New Orleans	12-14-15
FT att:	18	Frankie Boy		vs. Montana State	11-27-99
FT made:	14	Amber Watts		vs. Louisiana Tech	11-24-04
Rebounds:	20	Jennifer Gillo	om	vs. Vanderbilt	12-03-83
Assists:	15	Kim Bullard		vs. Middle Tennessee	12-19-85
	15	Maxine Tuck		vs. LSU	02-11-84
D	15	Dana Forter	nberry	vs. Alabama	02-21-83
Blocks:	7	Susan Byrd		vs. Southern	02-09-94
Steals:	12	Armintie Pri	ce	vs Illinois	12-02-06
			TEAM (OLE N	AISS)	
Points:	112		vs. Arkansa	s-Pine Bluff	01-05-04
FG att:	101		vs. Tougaloo)	12-03-75
FG made:	45		vs. Mississip	opi College	02-03-84
FG pct:	.631	(41-65)	vs. New Orle	eans	12-01-04
3-pt att:	38		vs. New Orle	eans	12-14-15
3-pt made:	16		vs. Auburn		02-21-99
3-pt pct:	.714	(5-7)	vs. South Ca	arolina	01-18-07
FT att:	48		vs. Mississip	ppi University for Women	01-26-79
FT made:	37		vs. Mississip	ppi University for Women	01-26-79
	37		vs. Blue Mo	untain	11-28-78
FT pct:	1.00	0 (17-17)	vs. Mississip	opi State	01-19-03
Rebounds:	69		vs. Gramblin	ig State	12-16-04
Assists:	35		vs. Mississip		02-1685
Blocks:	11		vs. Memphis	5	11-19-08
Steals:	28		vs. UALR		11-27-01
			INDIVIDUAL (OP	PONENT)	
Points:	43	Nina Davis		Baylor	12-07-14
FG att:	32	Cindy Brogo	lon	Mercer	12-03-76
FG made:	16	D. Everett		Unifirst AAU	01-03-76
3-pt att:	18	Brittany Was	shington	Southern	11-20-15
3-pt made:	7	Dominique \	Vashington	Arkansas	02-26-06
FT att:	19	Nina Davis		Baylor	12-07-14
Ft made:	15	Nina Davis		Baylor	12-07-14
Rebounds:	24	Diana Lyons	;	Southern Miss	12-10-77
Assists:	15	Temeka Johi	nson	LSU	01-17-02
Blocks:	7	Claduia War	ren	Southeastern Louisiana	01-19-80
Steals:	7 (7)	() Toniesha Ma	ack (last)	Grambling	12-03-11
			TEAM (OPPOI	NENT)	
Points:	119		Tennessee	,	02-08-01
FG att:	91		Tugaloo		12-03-75
FG made:	37		LSU		01-01-12
FG pct:	.643	(27-42)	LSU		01-21-01
3-pt att:	38	()	Southeaster	n Louisiana	12-04-08
3-pt made:	16		Southeaster	n Louisana	12-04-08
3-pt pct:	.750	(12-16)	Western Ker	ntucky	03-14-01
		(9-12)	Vanderbilt	,	01-03-10
FT att:	48	()	Mississippi l	University for Women	01-26-79
FT made:	37			Jniversity for Women	01-26-79
	37		Blue Mounta		11-28-78
FT pct:		0 (12-12)	NC State		12-21-07
1		0 (7-7)	Florida		01-08-04
		0 (8-8)	Florida		01-31-10
Rebounds:	61	()	Central Mich	nigan	12-14-11
Assists:	27		Georgia	5	02-07-96
Blocks:	11		Tennessee		02-02-99
Steals:	18		Tulane		11-21-97
	-		-		

	S	IB PAVILION REC	ORDS	
		INDIVIDUAL (OLE MIS	(22	
Points:	34 Crystal All	en vs.	. North Florida	12-28-19
FG att:	25 Madinah N	luhammad vs.	. Arkansas State	12-02-17
FG made:	12 Taylor Mai	nuel vs.	. Grambling State	03-16-17
3-pt att:	15 Crystal All	en vs.	. North Florida	12-28-19
3-pt made:	9 Crystal All	en vs.	. North Florida	12-28-19
FT att:	16 Shakira Au	ustin vs.	. Jackson State	12-15-20
	16 Alissa Alst	on vs.	. Middle Tennessee	11-29-17
FT made:	14 Alissa Alst	on vs.	. Middle Tennessee	11-29-17
Rebounds:	16 Madison S	cott vs.	. Jacksonville	12-14-23
Assists:	11 Mimi Reid	VS	. Louisiana	12-12-18
Blocks:	8 Dominique		. Georgia Southern	12-16-19
Steals:	8 Valerie Ne		. Louisiana Tech	11-23-19
		TEAM (OLE MICC)		
Points:	104	TEAM (OLE MISS) vs. Alcorn State		12-08-20
FG att:	81	vs. Florida		01-07-18
FG all: FG made:	40	vs. Alcorn State		12-08-20
		vs. Alcorn State		
FG pct:	.615 (40-65)			12-08-20
3-pt att:	35	vs. Florida		01-07-18
3-pt made:	15	vs. Alabama		02-11-18
3-pt pct:	.600 (12-20)	vs. Alabama Sta		12-28-19
-T att:	42	vs. Jackson Stat		12-15-20
-T made:	30	vs. Jackson Stat	e	12-15-20
T pct:	.923 (11-13)	vs. Belmont		11-11-21
Rebounds:	62	vs. Savannah St	12-08-18	
Assists:	26	vs. Alcorn State		12-08-20
Blocks:	14	vs. Mississippi V	alley State	12-12-23
Steals:	24	vs. Mississippi V	alley State	12-18-16
		INDIVIDUAL (OPPONE	NT)	
Points:	33 Leilani Cor		prida	01-25-24
FG att:	26 Rhyne Hov	ward Ke	ntucky	02-04-21
FG made:	13 Caliya Rob	inson Ge	orgia	02-19-18
	13 Javyn Nich	iolson Ge	orgia	02-22-24
3-pt att:	,	Imanda Mendoza Troy		11-21-17
3-pt made:	6 Amanda M		-	11-21-17
FT att:	17 Chennedy		xas A&M	02-02-19
FT made:	17 Chennedy		xas A&M	02-02-19
Rebounds:	18 Teaira Mc		ssissippi State	02-12-17
Assists:				01-04-21
Assists: Blocks:	,	Khayla Pointer LSU Tamari Kev Tennessee		01-04-21
		•		
Steals:	6 Aaliyah Wi 6 Carrie She		xas A&M utheast Missouri	02-21-21 12-14-19
	U Carrie She	pilai u 50	uneast missouri	12-14-13
	100	TEAM (OPPONENT))	02.16.22
Points:	108	Arkansas T		02-16-20
FG att:	93	Troy		11-21-17
FG made:	38	Arkansas		02-16-20
FG pct:	.644 (38-59)	Arkansas		02-16-20
3-pt att:	36	Troy		11-21-17
3-pt made:	12	Missouri		01-18-18
	12	Troy		11-21-17
	12	Arkansas		01-06-19
3-pt pct:	.750 (3-4)	Auburn		
FT att:	40	LSU		02-11-16 02-09-17
FT made:	28	LSU		02-09-17
FT pct:	.929 (13-14)	Kentucky		02-20-20
Rebounds:	62	Florida		01-10-16
Assists:	25	Tennessee		
				03-03-19
Blocks:	8	Mississippi State	5	02-21-16
Steals:	16	South Carolina		02-25-16



GAME 1 • QUEENS (W, 91-44)

Quee	ns (NC) - 44			Re	cord:																-			
					FC	G	3P	FT	Re	bou	nds	Fo	uls	ΤР	AS	то	ST	Blo	cks	+/-		Shooti	ng By Pe	eriod
NO.	Name			Min	M		M-A	M-A	OR	DR		PF	FD		2		51	BS	BA	- /-	1 st	FG%	6-13	46.29
0	Jordyn Weave	r	F	17:12	2-	2	0-0	0-0	1	1	2	2	2	4	0	2	1	0	0	-13		3PT%	1-3	33.3%
21	Kinley Brown		F	17:00	2-	5	0-1	0-0	0	0	0	5	0	4	2	4	1	0	1	-22		FT%	0-0	0%
8	Autumn Westn	noreland	С	28:09	1-	4	0-1	0-0	1	2	3	2	1	2	0	1	1	0	0	-39	2 nd	FG%	5-15	33.39
2	Alexandria Joh	nson	G	21:42	3-1	10	1-2	4-4	0	1	1	3	2	11	0	5	0	0	1	-23		3PT%	2-5	40.0%
з	Nicole Gwynn		G	24:57	4-1	14	1-4	2-3	1	5	6	1	4	11	0	1	0	0	0	-19		FT%	2-3	66.79
1	Adia Brisker			20:54	2-	8	0-1	1-4	0	6	6	2	2	5	1	1	1	0	0	-27	3rd	FG%	1-12	8.39
15	Hawa Balde-C	amara		11:35	0-	1	0-0	0-0	0	1	1	4	1	0	1	0	0	0	1	-7	Ē	3PT%	0-1	0.09
20	Amari Davis			20:57	0	4	0-0	0-0	0	1	1	3	0	0	0	0	1	0	0	-26		FT%	1-4	25%
4	Kaitlyn Adams			02:08	0-	0	0-0	0-0	0	0	0	1	0	0	0	2	0	0	0	-9	ath	FG%	5-15	33.39
5	Tameia Shaw			14:48	1-3	3	0-1	0-2	0	1	1	2	3	2	1	6	0	0	1	-21		3PT%	0-2	0.09
24	Tiziana Huici			04:23	0-	0	0-0	0-0	0	0	0	1	0	0	0	0	0	0	0	-12		ET%	4-6	66.79
12	Kennedy Fuller	r		16:16	2-	4	1-1	0-0	0	1	1	0	0	5	1	0	0	0	0	-17	GM	EG%	17-55	30.99
Tear	n								1	5	6			0		0						3PT%	3-11	27.39
Tota	ls				17-	55	3-11	7-13	4	24	28	26	15	44	6	22	5	0	4	-47		FT%	7-13	53.89
					FC	G	3P	FT	R	ebo	unds	Fo	ouls	тр			0.7	Bl	ocks	,		Shooti	ng By Pe	eriod
NO.	Name			Min	M-1	A	M-A	M-A	OF	DF	тот	PF	FD	IP	AS	то	ST	BS	BA	+/-	1 st	FG%	6-18	33.39
2	Marquesha Da	avis	F	16:51	4-9	9	0-2	1-2	1	2	3	0	3	9	3	1	1	1	0	18		3PT%	3-8	37.5%
22	Tyia Singleton		F	13:29	1.3	3	0-1	3-3	1	7	8	3	2	5	2	1	1	2	0	22		FT%	5-8	62.5%
24	Madison Scott		F	20:44	7-1	10	0-1	1-3	5	5	10	1	3	15	з	0	2	0	0	40	2 nd	FG%	8-16	50.0%
1	Kirsten Deans		G	15:54	2-4		2-4	0-2	0	3	3	1	1	6	6	2	2	0	0	21		3PT%	0-4	0.0%
з	Kennedy Todd		G	21:22	4-1		0-1	2-4	4		7	2	3	10	2	2	1	0	0	29		FT%	5-9	55.6%
5	Snudda Collins	5		19:49	6-1		2-4	3-4	0		1	1	3	17	1	0	0	0	0	18	3rd	FG%	12-21	57.19
12	Marija Avlijas			12:31	0-0		0-0	4-8	1	2	3	2	4	4	0	1	0	1	0	7		3PT%	1-5	20.0%
20	Ayanna Thomp	oson		17:03	2-3	-	1-1	0-0	0	0	0	2	0	5	2	0	0	0	0	10		FT%	3-5	60%
32	Rita Igbokwe			13:46	2-4		0-0	2-5	2		3	1	3	6	0	2	0	0	0	10	4 th	FG%	8-13	61.5%
23	Elauna Eaton			09:50	0-4		0-4	0-0	0		1	0	1	0	0	1	0	0	0	10		3PT%	2-3	66.7%
33	Kharyssa Rich	hardson		14:60	3-4		0-0	0-2	0		3	1	2	6	0	1	1	0	0	12		FT%	4-13	30.89
13	Mariyah Noel			10:27	1-4		0-1	0-0	0		2	0	0	2	0	0	1	0	0	18	GN	FG%	34-68	50.0%
21	Zakiya Stephe	nson		13:19	2-4	4	1-1	1-2	0	2	2	1	1	6	5	1	2	0	0	20		3PT%	6-20	30.0%
Tear	n								5	4	9			0		0						FT%	17-35	48.69
Tota	ls				34-6	68	6-20	17-35	19	36	55	15	26	91	24	12	11	4	0	47		Dead	Ball Rebo	unds: 9,
															Т	echn	ical	Fou	ls::N	ONE				
		QUEENS		MISS		Po	ints f	rom		OUE	ENS	MIS	S	-	Davia	d bv	Dee	ind (n			
Bigg	jest lead	3 (1 st 9:32)	47	(4 th 0:3	32)		rnove		-1		2	28		-	erio						-			

	GOLLING	101133	Points from	QUEENS	MICC						
Biggest lead		the second	Points from	QUEENS	MI33	Period	by I	Peric	od Si	corii	ng
55		47 (4 th 0:32)		12	28		1st	2nd	3rd	4th	TOT
Best Scoring Run	6(2 nd 2:58)	17(2 nd 6:07)	Paint	14	50						
Lead Changes		1	Second Chance	2	20	QUEENS	13	14	3	14	44
Times Tied		1	Fast Breaks	0	15	MISS	20	21	20	22	01
Time with Lead	01:58	37:01	Bench	12	46	WI35	20	21	20	22	91
											<u> </u>

GAME 2 • OKLAHOMA (L, 80-70)

	ioma - 80		110	cord: 2-	0													_	-			
				FG	3P	FT		bou			uls	ΤР	AS	то	ST	Blo	icks	+/-	Г		ng By Pe	eriod
	Name		Min	M-A	M-A	M-A			тот	PF	FD		ę			BS	BA		11	st FG%	4-12	33.3
32	Sahara Williams	F		5-11	0-0	3-3	0	10	10	1	3	13	4	1	0	0	1	6		3PT%	0-4	0.0
1	Nevaeh Tot	G		0-5	0-3	2-2	0	4	4	0	1	2	4	з	2	0	1	8		FT%	9-10	90
12	Payton Verhulst	G		2-7	0-2	2-2	1	3	4	4	2	6	5	1	1	0	2	8	2	nd FG%	8-17	47.1
15	Lexy Keys	G	28:39	4-10	1-5	2-2	3	0	3	2	1	11	2	1	1	1	1	26		3PT%	2-4	50.0
24	Skylar Vann	G	26:01	9-18	2-5	4-5	2	2	4	з	5	24	з	4	1	0	1	17		FT%	3-4	75
25	Landry Allen		05:58	0-1	0-0	0-0	0	3	3	1	1	0	0	2	0	1	1	-8	3	rd FG%	9-17	52.9
20	Aubrey Joens		14:59	3-5	1-3	2-2	2	4	6	1	2	9	0	0	0	0	0	-2	ſ	3PT%	1-4	25.0
2	Reyna Scott		12:24	2-3	0-0	2-3	0	1	1	3	4	6	1	2	1	0	0	-3		FT%	5-6	83.3
4	Kennady Tucker		11:60	0-0	0-0	1-2	0	0	0	2	2	1	2	4	0	0	0	-13	41	th FG%	7-18	38.9
5	Kiersten Johnson		04:44	0-1	0-0	0-0	0	0	0	0	1	0	0	1	1	0	0	-2	Г	3PT%	1-6	16.7
0	Beatrice Culliton		13:22	3-3	0-0	2-2	2	2	4	3	2	8	0	0	0	0	0	13		FT%	3-3	100
Tear	n						5	2	7			0		0					6	M EG%	28-64	43.8
Tota	ls			28-64	4-18	20-23	15	31	46	20	24	80	21	19	7	2	7	10	ľ	3PT%	4-18	22.2
													T	ohn	ical	Four	Is::N			FT%	20-23	87.0
															-cui			0.42		Dead	Ball Rebo	unds: 1
Ole M	liss - 70		Re	cord: 1-	1																	
				FG	3P	FT	Re	bou	nds	Fo	uls	ΤР		то	ST	Blo	icks	+/-	Г	Shootin	ng By Pe	eriod
NO	Name		Min	M-A	M-A	M-A	OR	DR	TOT	PF	FD	110	мЭ	10	51	BS	BA	+/-	12	st FG%	5-19	26.3
2	Marquesha Davis	F	24:44	5-11	0-1	1-2	1	1	2	2	1	11	1	2	2	1	0	-15	ľ	3PT%	1-3	33.3
	Marquesha Davis Tyia Singleton	F		5-11 0-1	0-1 0-1	1-2 0-0	1					0	1 0	2	2 0	1	0	-15 -7	ſ	3PT% FT%	1-3 7-8	
2			14:06					1	2	2	1								24			87.5
2 22	Tyia Singleton	F	14:06 30:45	0-1	0-1	0-0	1	1 0	2	2 4	1	0	0	1	0	1	0	-7	2	FT%	7-8	87.5 41.2
2 22 24	Tyia Singleton Madison Scott	F	14:06 30:45 32:24	0-1 2-9	0-1 0-0	0-0 3-4	1 3	1 0 5	2 1 8 6 5	2 4 4 2 3	1 1 4 2 3	0 7 12 13	0	1	0 0	1 0	0	-7 -10	2	FT% nd FG%	7-8 7-17	87.5 41.2 28.6
2 22 24 1	Tyia Singleton Madison Scott Kirsten Deans	F	14:06 30:45 32:24	0-1 2-9 3-11	0-1 0-0 2-7	0-0 3-4 4-4	1 3 2	1 0 5 4	2 1 8 6	2 4 4 2	1 1 4 2	0 7 12	0 2 5	1 1 3	0 0 1	1 0 1	0 1 0	-7 -10 -3	-	FT% nd FG% 3PT%	7-8 7-17 2-7	87.5 41.2 28.6 55.6
2 22 24 1 3	Tyia Singleton Madison Scott Kirsten Deans Kennedy Todd-Williams	F	14:06 30:45 32:24 29:40	0-1 2-9 3-11 4-13	0-1 0-0 2-7 2-5	0-0 3-4 4-4 3-4	1 3 2 3	1 0 5 4 2	2 1 8 6 5	2 4 4 2 3	1 1 4 2 3	0 7 12 13	0 2 5 0	1 1 3 1	0 0 1	1 0 1 2	0 1 0 0	-7 -10 -3 -2	-	FT% nd FG% 3PT% FT%	7-8 7-17 2-7 5-9	87.5 41.2 28.6 55.6 37.5
2 22 24 1 3 33	Tyia Singleton Madison Scott Kirsten Deans Kennedy Todd-Williams Kharyssa Richardson	F	14:06 30:45 32:24 29:40 23:44	0-1 2-9 3-11 4-13 4-9	0-1 0-0 2-7 2-5 1-1	0-0 3-4 4-4 3-4 1-4	1 3 2 3 3	1 0 5 4 2 4	2 1 8 6 5 7	2 4 4 2 3 3	1 4 2 3 3	0 7 12 13 10	0 2 5 0	1 3 1 2	0 0 1 1	1 0 1 2 2	0 1 0 0	-7 -10 -3 -2 4	-	FT% 3PT% FT% rd FG% 3PT%	7-8 7-17 2-7 5-9 6-16	87.5 41.2 28.6 55.6 37.5 33.3
2 22 24 1 3 33 5	Tyia Singleton Madison Scott Kirsten Deans Kennedy Todd-Williams Kharyssa Richardson Snudda Collins	F	14:06 30:45 32:24 29:40 23:44 26:50	0-1 2-9 3-11 4-13 4-9 4-14	0-1 0-0 2-7 2-5 1-1 0-6	0-0 3-4 4-4 3-4 1-4 7-9	1 3 2 3 3 0	1 5 4 2 4 2	2 1 8 6 5 7 2	2 4 2 3 3 3	1 4 2 3 3 5	0 7 12 13 10 15	0 2 5 0 1	1 3 1 2 4	0 1 1 1	1 0 1 2 2 0	0 1 0 0 1 0	-7 -10 -3 -2 4 -7	3	FT% 3PT% FT% d FG% 3PT% FT%	7-8 7-17 2-7 5-9 6-16 1-3 5-8	87.5 41.2 28.6 55.6 37.5 33.3 62.5
2 22 24 1 3 33 5 12	Tyia Singleton Madison Scott Kirsten Deans Kennedy Todd-Williams Kharyssa Richardson Snudda Collins Marija Avlijas	F	14:06 30:45 32:24 29:40 23:44 26:50 03:50	0-1 2-9 3-11 4-13 4-9 4-14 0-0	0-1 0-0 2-7 2-5 1-1 0-6 0-0	0-0 3-4 4-4 3-4 1-4 7-9 0-0	1 3 2 3 3 0 0	1 5 4 2 4 2 0	2 1 8 6 5 7 2 0	2 4 4 2 3 3 3 1	1 4 2 3 3 5 0	0 7 12 13 10 15 0	0 2 5 0 1 1 0	1 3 1 2 4 0	0 1 1 1 1 1	1 0 1 2 2 0 0	0 1 0 0 1 0 0	-7 -10 -3 -2 4 -7 0	3	FT% 3PT% FT% FT% 3PT% FT% FT%	7-8 7-17 2-7 5-9 6-16 1-3 5-8 5-19	87.5 41.2 28.6 55.6 37.5 33.3 62.5 26.3
2 22 24 1 3 33 5 12 20	Tyia Singleton Madison Scott Kirsten Deans Kennedy Todd-Williams Kharyssa Richardson Snudda Collins Marija Avlijas Ayanna Thompson	F	14:06 30:45 32:24 29:40 23:44 26:50 03:50 07:00	0-1 2-9 3-11 4-13 4-9 4-14 0-0 1-2	0-1 0-0 2-7 2-5 1-1 0-6 0-0 0-0	0-0 3-4 4-4 3-4 1-4 7-9 0-0 0-0	1 3 2 3 3 0 0	1 5 4 2 4 2 0 0	2 1 8 6 5 7 2 0 1	2 4 4 2 3 3 3 1 2	1 4 2 3 5 0 0	0 7 12 13 10 15 0 2	0 2 5 0 1 1 0 0	1 3 1 2 4 0 0	0 1 1 1 1 1 1	1 0 1 2 2 0 0 0	0 1 0 1 0 1 0 0 0 0	-7 -10 -3 -2 4 -7 0 0	3	FT% 3PT% FT% FG% 3PT% FT% FT% th FG% 3PT%	7-8 7-17 2-7 5-9 6-16 1-3 5-8 5-19 1-8	87.5 41.2 28.6 55.6 37.5 33.3 62.5 26.3 12.5
2 22 24 1 3 33 5 12 20 32	Tyia Singleton Madison Scott Kirsten Deans Kennedy Todd-Williams Kharyssa Richardson Snudda Collins Marija Avlijas Ayanna Thompson Rita Igbokwe	F	14:06 30:45 32:24 29:40 23:44 26:50 03:50 07:00 01:58	0-1 2-9 3-11 4-13 4-9 4-14 0-0 1-2 0-0	0-1 0-0 2-7 2-5 1-1 0-6 0-0 0-0 0-0 0-0	0-0 3-4 4-4 3-4 1-4 7-9 0-0 0-0 0-0 0-2	1 3 2 3 3 0 0 1 1	1 5 4 2 4 2 0 0 0 0	2 1 8 6 5 7 2 0 1 1	2 4 4 2 3 3 3 1 2 0	1 4 2 3 3 5 0 0 1	0 7 12 13 10 15 0 2 0	0 2 5 0 1 1 0 0 0	1 3 1 2 4 0 0 0	0 1 1 1 1 1 1 0	1 0 1 2 2 0 0 0 0 0 0	0 1 0 1 0 1 0 0 0 0 0	-7 -10 -3 -2 4 -7 0 0 -4	3 ¹ 4 ¹	FT% 3PT% FT% FT% 3PT% FT% FT% th FG% 3PT% FT%	7-8 7-17 2-7 5-9 6-16 1-3 5-8 5-19 1-8 2-4	87.5 41.2 28.6 55.6 37.5 33.3 62.5 26.3 12.5 50
2 22 24 1 3 33 5 12 20 32 21	Tyia Singleton Madison Scott Kirsten Deans Kennedy Todd-Williams Kharyssa Richardson Snudda Collins Marija Avlijas Ayanna Thompson Rita Igbokwe Zakiya Stephenson Elauna Eaton	F	14:06 30:45 32:24 29:40 23:44 26:50 03:50 07:00 01:58 03:09	0-1 2-9 3-11 4-13 4-9 4-14 0-0 1-2 0-0 0-1	0-1 0-0 2-7 2-5 1-1 0-6 0-0 0-0 0-0 0-0 0-0	0-0 3-4 4-4 3-4 1-4 7-9 0-0 0-0 0-0 0-2 0-0	1 3 2 3 3 0 0 1 1 0	1 5 4 2 4 2 0 0 0 0 0	2 1 8 6 5 7 2 0 1 1 1 0	2 4 2 3 3 3 1 2 0 0	1 4 2 3 5 0 0 1 0	0 7 12 13 10 15 0 2 0 0	0 2 5 0 1 1 0 0 0 0 0	1 3 1 2 4 0 0 0 0	0 1 1 1 1 1 1 0 0	1 0 1 2 2 0 0 0 0 0 0 0	0 1 0 1 0 0 0 0 0 0 0 0	-7 -10 -3 -2 4 -7 0 0 -4 -4	3 ¹ 4 ¹	FT% 3PT% FT% FG% 3PT% FT% FT% th FG% 3PT%	7-8 7-17 2-7 5-9 6-16 1-3 5-8 5-19 1-8	87.5 41.2 28.6 55.6 33.3 62.5 26.3 12.5 50 32.4
2 22 24 1 33 5 12 20 32 21 23	Tyia Singleton Madison Scott Kirsten Deans Kennedy Todd-Williams Kharyssa Richardson Snudda Collins Marija Avlijas Ayanna Thompson Rita Igbökwe Zakiya Stephenson Elauna Eaton n	F	14:06 30:45 32:24 29:40 23:44 26:50 03:50 07:00 01:58 03:09	0-1 2-9 3-11 4-13 4-9 4-14 0-0 1-2 0-0 0-1	0-1 0-0 2-7 2-5 1-1 0-6 0-0 0-0 0-0 0-0 0-0	0-0 3-4 4-4 3-4 1-4 7-9 0-0 0-0 0-0 0-2 0-0	1 3 2 3 0 0 1 1 0 1 6	1 5 4 2 4 2 0 0 0 0 0 0 0 0 0	2 1 8 6 5 7 2 0 1 1 0 1 1 0	2 4 2 3 3 3 1 2 0 0 0	1 4 2 3 3 5 0 0 1 0 0	0 7 12 13 10 15 0 2 0 0 0	0 2 5 0 1 1 0 0 0 0 0	1 3 1 2 4 0 0 0 0 0	0 1 1 1 1 1 1 0 0	1 0 1 2 2 0 0 0 0 0 0 0	0 1 0 1 0 0 0 0 0 0 0 0	-7 -10 -3 -2 4 -7 0 0 -4 -4	3 ¹ 4 ¹	FT% 3PT% FT% d FG% 3PT% FT% th FG% 3PT% FT% M FG% 3PT%	7-8 7-17 2-7 5-9 6-16 1-3 5-8 5-19 1-8 2-4 23-71 5-21	33.3 87.5 41.2 28.6 55.6 37.5 33.3 62.5 26.3 12.5 50 32.4 23.8 65.5
2 22 24 1 3 3 3 5 12 20 32 21 23 21 23	Tyia Singleton Madison Scott Kirsten Deans Kennedy Todd-Williams Kharyssa Richardson Snudda Collins Marija Avlijas Ayanna Thompson Rita Igbökwe Zakiya Stephenson Elauna Eaton n	F	14:06 30:45 32:24 29:40 23:44 26:50 03:50 07:00 01:58 03:09	0-1 2-9 3-11 4-13 4-9 4-14 0-0 1-2 0-0 0-1 0-1 0-0	0-1 0-0 2-7 2-5 1-1 0-6 0-0 0-0 0-0 0-0 0-0 0-0 0-0	0-0 3-4 4-4 3-4 1-4 7-9 0-0 0-0 0-2 0-0 0-0 0-0 0-0	1 3 2 3 0 0 1 1 0 1 6	1 5 4 2 4 2 0 0 0 0 0 0 5	2 1 8 6 5 7 2 0 1 1 0 1 1 1	2 4 2 3 3 3 1 2 0 0 0	1 4 2 3 3 5 0 0 1 0 0	0 7 12 13 10 15 0 2 0 0 0 0 0	0 2 5 0 1 1 1 0 0 0 0 0 0 0 10	1 3 1 2 4 0 0 0 0 0 0 0 0 1 4	0 1 1 1 1 1 1 0 0 0 0 0 8	1 0 1 2 2 0 0 0 0 0 0 0 0 0 0 7	0 1 0 1 0 0 0 0 0 0 0 0 0 0	-7 -10 -3 -2 4 -7 0 0 -4 -4 -4 -2 -10	3 ¹ 4 ¹	FT% and FG% 3PT% FT% and FG% 3PT% FT% FT% AM FG% 3PT% FT%	7-8 7-17 2-7 5-9 6-16 1-3 5-8 5-19 1-8 2-4 23-71	87.5 41.2 28.6 55.6 37.5 33.3 62.5 26.3 12.5 50 32.4 23.8 65.5
2 22 24 1 3 3 3 5 12 20 32 21 23 21 23	Tyia Singleton Madison Scott Kristen Deans Kennedy Todd-Williams Kharysa Richardson Srudda Collins Marija Avijas Ayanna Thompson Rita Igbokwe Zakiya Stephenson Elauna Eaton n Is	F	14:06 30:45 32:24 29:40 23:44 26:50 03:50 07:00 01:58 03:09 01:49	0-1 2-9 3-11 4-13 4-9 4-14 0-0 1-2 0-0 0-1 0-1 0-0	0-1 0-0 2-7 2-5 1-1 0-6 0-0 0-0 0-0 0-0 0-0 0-0 0-0	0-0 3-4 4-4 3-4 1-4 7-9 0-0 0-0 0-2 0-0 0-0 0-0 0-0	1 3 2 3 0 0 1 1 0 1 6	1 5 4 2 4 2 0 0 0 0 0 0 5	2 1 8 6 5 7 2 0 1 1 0 1 1 1	2 4 2 3 3 3 1 2 0 0 0	1 4 2 3 3 5 0 0 1 0 0	0 7 12 13 10 15 0 2 0 0 0 0 0	0 2 5 0 1 1 1 0 0 0 0 0 0 0 10	1 3 1 2 4 0 0 0 0 0 0 0 0 1 4	0 1 1 1 1 1 1 0 0 0 0 0 8	1 0 1 2 2 0 0 0 0 0 0 0 0 0 0 7	0 1 0 1 0 0 0 0 0 0 0 0 0	-7 -10 -3 -2 4 -7 0 0 -4 -4 -4 -2 -10	3 ¹ 4 ¹	FT% and FG% 3PT% FT% and FG% 3PT% FT% FT% AM FG% 3PT% FT%	7-8 7-17 2-7 5-9 6-16 1-3 5-8 5-19 1-8 2-4 23-71 5-21 19-29	87.5 41.2 28.6 55.6 37.5 33.3 62.5 26.3 12.5 50 32.4 23.8 65.5
2 22 24 1 3 33 5 12 20 32 21 23 Tear Tota	Tyia Singleton Madison Scott Kristen Deans Kennedy Todd-Williams Kharysa Richardson Snudda Collins Marija Avlijas Ayanna Thompson Ritia Igbökwe Zakiya Stephenson Elauna Eaton n Is SOU	F G G	14:06 30:45 32:24 29:40 23:44 26:50 03:50 07:00 01:58 03:09 01:49 01:49	0-1 2-9 3-11 4-13 4-9 4-14 0-0 1-2 0-0 0-1 0-0 23-71	0-1 0-0 2-7 2-5 1-1 0-6 0-0 0-0 0-0 0-0 0-0 0-0 0-0	0-0 3-4 4-4 3-4 1-4 7-9 0-0 0-0 0-0 0-2 0-0 0-0 0-0 19-29	1 3 2 3 3 0 0 1 1 1 0 1 6 22	1 5 4 2 4 2 0 0 0 0 0 0 5	2 1 8 6 5 7 2 0 1 1 0 1 1 1	2 4 2 3 3 3 1 2 0 0 0 24	1 4 2 3 3 5 0 0 1 0 0 1 0 20	0 7 12 13 10 15 0 2 0 0 0 0 0 70	0 2 5 0 1 1 1 0 0 0 0 0 0 0 0 0 10	1 1 3 1 2 4 0 0 0 0 0 0 0 0 14 echn	0 0 1 1 1 1 1 1 1 0 0 0 8 ical	1 0 1 2 2 0 0 0 0 0 0 0 0 0 0 7 Fou	0 1 0 1 0 1 0 0 0 0 0 0 0 0 0 0 0 0 0	-7 -10 -3 -2 4 -7 0 0 -4 -4 -4 -2 -10	3 ¹ 4 ¹	FT% and FG% 3PT% FT% and FG% 3PT% FT% FT% AM FG% 3PT% FT%	7-8 7-17 2-7 5-9 6-16 1-3 5-8 5-19 1-8 2-4 23-71 5-21 19-29	87.5 41.2 28.6 55.6 37.5 33.3 62.5 26.3 12.5 50 32.4 23.8 65.5
2 22 24 1 33 5 12 20 32 21 23 Tear Tota Bigg	Tyia Singletion Madison Scott Kirsten Deans Kharyssa Richardson Snudda Collina Marija Avlijas Ayarına Thompson Rita Igbökwe Zakiya Stephenson Elauna Eaton n Is Southar Colling Ita (d ² 12)	F G G 43) 5	14:06 30:45 32:24 29:40 23:44 26:50 03:50 07:00 01:58 03:09 01:49 01:49	0-1 2-9 3-11 4-13 4-9 4-14 0-0 1-2 0-0 0-1 0-0 23-71 Pi Tu	0-1 0-0 2-7 2-5 1-1 0-6 0-0 0-0 0-0 0-0 0-0 0-0 0-0 5-21	0-0 3-4 4-4 3-4 1-4 7-9 0-0 0-0 0-0 0-2 0-0 0-0 19-29	1 3 2 3 3 0 0 1 1 0 1 6 22	1 5 4 2 4 2 0 0 0 0 0 0 5 23	2 1 8 6 5 7 2 0 1 1 1 0 1 1 1 45	2 4 2 3 3 3 1 2 0 0 0 24	1 4 2 3 3 5 0 0 1 0 0 1 0 20	0 7 12 13 10 15 0 2 0 0 0 0 70 70	0 2 5 0 1 1 1 0 0 0 0 0 0 0 0 0 10	1 1 2 4 0 0 0 0 0 0 14 echn	0 1 1 1 1 1 1 1 0 0 0 8 ical	1 0 1 2 2 0 0 0 0 0 0 0 0 0 0 7 Four	0 1 0 1 0 1 0 0 0 0 0 0 0 0 0 0 0 0 0	-7 -10 -3 -2 4 -7 0 0 -4 -4 -4 -2 -10	3 ¹ 4 ¹	FT% and FG% 3PT% FT% and FG% 3PT% FT% FT% AM FG% 3PT% FT%	7-8 7-17 2-7 5-9 6-16 1-3 5-8 5-19 1-8 2-4 23-71 5-21 19-29	87.5 41.2 28.6 55.6 37.5 33.3 62.5 26.3 12.5 50 32.4 23.8 65.5
2 22 24 1 33 5 12 20 32 21 23 Tear Tota Bigg	Tyia Singleton Madison Scott Kristen Deans Kennedy Todd-Williams Kharysa Richardson Snudda Collins Marija Avlijas Ayanna Thompson Ritia Igbökwe Zakiya Stephenson Elauna Eaton n Is SOU	F G G 43) 5	14:06 30:45 32:24 29:40 23:44 26:50 03:50 07:00 01:58 03:09 01:49 01:49	0-1 2-9 3-11 4-13 4-9 4-14 0-0 1-2 0-0 0-1 0-0 23-71 Pi Tu	0-1 0-0 2-7 2-5 1-1 0-6 0-0 0-0 0-0 0-0 0-0 0-0 0-0 5-21	0-0 3-4 4-4 3-4 1-4 7-9 0-0 0-0 0-0 0-2 0-0 0-0 19-29	1 3 2 3 3 0 0 1 1 0 1 6 22	1 5 4 2 4 2 0 0 0 0 0 0 5 23	2 1 8 6 5 7 2 0 1 1 1 0 1 1 1 1 45 OM	2 4 2 3 3 3 1 2 0 0 0 0 24	1 1 2 3 3 5 0 0 1 0 0 20 Peri	0 7 12 13 10 15 0 2 0 0 0 0 0 70 70 od b	0 2 5 0 1 1 1 0 0 0 0 0 0 0 0 0 0 0 0 0 0 0	1 1 3 1 2 4 0 0 0 0 0 0 0 0 14 schn 3rd	0 1 1 1 1 1 1 1 0 0 0 0 8 ical Scot 4th	1 0 1 2 2 0 0 0 0 0 0 0 0 0 0 0 0 0 0 0	0 1 0 1 0 1 0 0 0 0 0 0 0 0 0 0 0 0 0	-7 -10 -3 -2 4 -7 0 0 -4 -4 -4 -2 -10	3 ¹ 4 ¹	FT% and FG% 3PT% FT% and FG% 3PT% FT% FT% AM FG% 3PT% FT%	7-8 7-17 2-7 5-9 6-16 1-3 5-8 5-19 1-8 2-4 23-71 5-21 19-29	87.5 41.2 28.6 55.6 37.5 33.3 62.5 26.3 12.5 50 32.4 23.8 65.5
2 22 24 1 3 33 5 12 20 32 21 23 Tear Tota Bigg	Tyia Singletion Madison Scott Kirsten Deans Kharyssa Richardson Snudda Collina Marija Avlijas Ayarına Thompson Rita Igbökwe Zakiya Stephenson Elauna Eaton n Is Southar Colling Ita (d ² 12)	F G G 43) 5	14:06 30:45 32:24 29:40 23:44 26:50 03:50 07:00 01:58 03:09 01:49 01:49	0-1 2-9 3-11 4-13 4-9 4-14 0-0 1-2 0-0 0-1 0-0 23-71 Pa 24) Pa 20) Pa 23-71	0-1 0-0 2-7 2-5 1-1 0-6 0-0 0-0 0-0 0-0 0-0 0-0 0-0 0-0 0-0	0-0 3-4 4-4 3-4 1-4 7-9 0-0 0-0 0-0 0-2 0-0 0-0 19-29	1 3 2 3 3 0 0 1 1 1 0 1 6 22	1 0 5 4 2 4 2 4 2 0 0 0 0 0 0 0 5 23 DU	2 1 8 6 5 7 2 0 1 1 1 0 1 1 1 45 OM	2 4 2 3 3 3 1 2 0 0 0 0 24	1 4 2 3 3 5 0 0 1 0 0 1 0 20	0 7 12 13 10 15 0 2 0 0 0 0 70 70	0 2 5 0 1 1 0 0 0 0 0 0 0 0 0 10 Te	1 1 2 4 0 0 0 0 0 0 14 echn	0 1 1 1 1 1 1 1 0 0 0 8 ical	1 0 1 2 2 0 0 0 0 0 0 0 0 0 0 7 Four	0 1 0 1 0 1 0 0 0 0 0 0 0 0 0 0 0 0 0	-7 -10 -3 -2 4 -7 0 0 -4 -4 -4 -2 -10	3 ¹ 4 ¹	FT% and FG% 3PT% FT% and FG% 3PT% FT% FT% AM FG% 3PT% FT%	7-8 7-17 2-7 5-9 6-16 1-3 5-8 5-19 1-8 2-4 23-71 5-21 19-29	87.5 41.2 28.6 55.6 37.5 33.3 62.5 26.3 12.5 50 32.4 23.8 65.5
2 22 24 1 3 33 5 12 20 32 21 23 Tear Tota Bigg Best Lead	Tyis Siroleton Madison Scott Kirsten Deans Kennedy Todd-Williams Kharyssa Richtardson Srudda Collins Marjia Avlijas Ayarna Thompson Rita lybökwe Taka bybökwe Rita lybökwe Rita lybökwe Rita lybökwe Buna Eaton Is Sooring Run 04/# 13:	F G G 43) 5 32) 8	14:06 30:45 32:24 29:40 23:44 26:50 03:50 07:00 01:58 03:09 01:49 01:49	0-1 2-9 3-11 4-13 4-9 4-14 0-0 1-2 0-0 0-1 0-0 23-71 23-71	0-1 0-0 2-7 2-5 1-1 0-6 0-0 0-0 0-0 0-0 0-0 0-0 0-0 0-0 0-0	0-0 3-4 4-4 3-4 1-4 7-9 0-0 0-0 0-0 0-0 0-0 0-0 19-29 from ers	1 3 2 3 3 0 0 1 1 1 0 1 6 22	1 0 5 4 2 4 2 0 0 0 0 0 0 5 23 DU 14 42	2 1 8 6 5 7 2 0 1 1 1 0 1 1 1 45 OM 15 26	2 4 2 3 3 3 1 2 0 0 0 0 24	1 1 2 3 3 5 0 0 1 0 0 20 Peri	0 7 12 13 10 15 0 2 0 0 0 0 0 70 70 od b	0 2 5 0 1 1 1 0 0 0 0 0 0 0 0 0 0 0 0 0 0 0	1 1 3 1 2 4 0 0 0 0 0 0 0 0 0 14 schn riod 3rd 24	0 1 1 1 1 1 1 1 0 0 0 0 8 ical Scot 4th	1 0 1 2 2 0 0 0 0 0 0 0 0 0 0 0 0 0 0 0	0 1 0 1 0 1 0 0 0 0 0 0 0 0 0 0 0 0 0	-7 -10 -3 -2 4 -7 0 0 -4 -4 -4 -2 -10	3 ¹ 4 ¹	FT% and FG% 3PT% FT% and FG% 3PT% FT% FT% AM FG% 3PT% FT%	7-8 7-17 2-7 5-9 6-16 1-3 5-8 5-19 1-8 2-4 23-71 5-21 19-29	87.5 41.2 28.6 55.6 37.5 33.3 62.5 26.3 12.5 50 32.4 23.8 65.5

SY GENERATS

GAME 3 • TEMPLE (W, 80-63)

	le - 63			FG	3P	FT	Po	bou	nde	Fo	ule					Blo	cke			Shooti	na By Pe	ariod
NO.	Name		Min	M-A	M-A	M-A	OR		TOT	PF		TP	AS	то	ST	BS	BA	+/-	151		2-11	18.25
14	Ines Piper	F	09:22	1-2	0-0	0-0	1	1	2	3	0	2	0	0	0	0	0	-5		3PT%	0-4	0.03
21	Rayne Tucker	F	34:07	1-6	1-2	0-0	1	7	8	4	2	3	2	1	2	2	2	-21		FT%	9-11	81.89
2	Aleah Nelson	G	28:12	2-8	1-3	0-0	1	1	2	0	1	5	4	6	1	0	2	-17	2nd	FG%	5-18	27.8
12	Demi Washington	G	26:24	6-10	1-2	1-1	2	2	4	3	2	14	0	0	0	0	1	-11	-	3PT%	2-7	28.6
55	Tiarra East	G	38:06	7-24	1-5	9-9	1	1	2	2	6	24	1	3	0	0	1	-17		FT%	1-1	100
22	Tarriyonna Gary		22:57	1-8	1-6	0-0	1	0	1	0	1	3	0	0	0	0	0	5	3rd	FG%	7-17	41.2
11	Tristen Taylor		14:53	3-4	1-2	0-2	0	0	0	1	3	7	3	0	2	0	0	-3	-	3PT%	3-6	50.0
25	Denise Solis		07:54	0-0	0-0	0-0	0	2	2	3	0	0	0	1	0	0	0	-8		ET%	0-0	0
8	Jaleesa Molina		08:51	2-3	0-0	1-2	2	1	3	2	1	5	0	1	1	0	0	1	ath	EG%	9-22	40.9
1	Kendall Currence		09:15	0-3	0-1	0-0	2	1	3	1	0	0	1	0	1	0	0	-9		3PT%	1-4	25.0
Tear	n						4	1	5			0		0						FT%	1-2	50
Tota	ls			23-68	6-21	11-14	15	17	32	19	16	63	11	12	7	2	6	-17	GM	EG%	23-68	33.8
													Т	chn	ical	Foul	e…N	ONF		3PT%	6-21	28.6
Die N	liss - 80		Re	cord: 2-	1 3P	FT	Re	bou	inds	Fo	uls					Blo	ocks				11-14 Ball Rebo	ounds: 1
			Re			FT M-A		bou	Inds		uls	ТР	AS	то	ST	Blo	BA	+/-	154	Dead	Ball Rebo	ounds: 1
	liss - 80 Name Marguesha Davis	F	Min	FG	3P							TP	AS	то 1	ST			+/- 13	1 st	Dead	Ball Rebo	eriod 66.7
NO.	Name	F	Min 22:49	FG M-A	3P M-A	M-A	OR	DR	тот	PF	FD					BS	BA		1 st	Dead Shootin FG%	Ball Rebo ng By Pe 10-15	eriod 66.7 50.0
NO. 2	Name Marquesha Davis		Min 22:49 19:01	FG M-A 6-9	3P M-A 0-0	M-A 1-2	OR 1	DR 3	тот 4	PF 1	FD 2	13	1	1	1	BS 1	ва 0	13	Ĺ	Dead Shootin FG% 3PT%	Ball Rebo ng By Pe 10-15 1-2	eriod 66.7 50.0 75
NO. 2 33	Name Marquesha Davis Kharyssa Richardson Kirsten Deans	F	Min 22:49 19:01	FG M-A 6-9 4-9	3P M-A 0-0 1-1	M-A 1-2 7-7	OR 1 1	DR 3 1	тот 4 2	PF 1 0	FD 2 5	13 16	1	1	1	BS 1 0	ва 0 1	13 18	Ĺ	Dead Shootin FG% 3PT% FT%	Ball Rebo ng By Pe 10-15 1-2 3-4	eriod 66.7 50.0 75 46.7
NO. 2 33 1	Name Marquesha Davis Kharyssa Richardson	F G G	Min 22:49 19:01 21:03	FG M-A 6-9 4-9 5-7	3P M-A 0-0 1-1 3-4	M-A 1-2 7-7 3-3	OR 1 1 2	DR 3 1 5	тот 4 2 7	PF 1 0 2	FD 2 5 3	13 16 16	1 1 8	1 1 4	1 1 3	BS 1 0 0	BA 0 1 0	13 18 20	Ĺ	Dead Shootin FG% 3PT% FT%	Ball Rebo ng By Pe 10-15 1-2 3-4 7-15	eriod 66.7 50.0 75 46.7 25.0
NO. 2 33 1 3	Name Marquesha Davis Kharyssa Richardson Kirsten Deans Kennedy Todd-Williams	F G G	Min 22:49 19:01 21:03 21:53	FG M-A 6-9 4-9 5-7 1-4	3P M-A 0-0 1-1 3-4 0-1	M-A 1-2 7-7 3-3 1-2	0R 1 2 2	DR 3 1 5 1	тот 4 2 7 3	PF 1 2 0	FD 2 5 3 3	13 16 16 3	1 1 8 0	1 1 4 1	1 1 3 1	BS 1 0 0	BA 0 1 0 0	13 18 20 11	2 nd	Dead Shootin FG% 3PT% FT% FG% 3PT%	Ball Rebo ng By Pe 10-15 1-2 3-4 7-15 1-4	eriod 66.7 50.0 75 46.7 25.0 75 75
NO. 2 33 1 3 12	Name Marquesha Davis Kharyssa Richardson Kirsten Deans Kennedy Todd-Williams Marija Avlijas	F G G	Min 22:49 19:01 21:03 21:53 15:14	FG M-A 6-9 4-9 5-7 1-4 2-4	3P M-A 0-0 1-1 3-4 0-1 0-0	M-A 1-2 7-7 3-3 1-2 0-0	OR 1 2 2 1	DR 3 1 5 1	TOT 4 2 7 3 2	PF 1 0 2 0 2	FD 2 5 3 3 1	13 16 16 3 4	1 1 8 0 0	1 1 4 1 3	1 1 3 1 0	BS 1 0 0 0 0	BA 0 1 0 0 0	13 18 20 11 10	2 nd	Dead Shootin FG% 3PT% FT% FG% 3PT% FT%	Ball Rebo 10-15 1-2 3-4 7-15 1-4 3-4	eriod 66.7 50.0 75 46.7 25.0 75 35.7
NO. 2 33 1 3 12 5	Name Marquesha Davis Kharyssa Richardson Kirsten Deans Kennedy Todd-Williams Marija Avlijas Snudda Collins	F G G	Min 22:49 19:01 21:03 21:53 15:14 14:07	FG M-A 6-9 4-9 5-7 1-4 2-4 3-7	3P M-A 0-0 1-1 3-4 0-1 0-0 2-3	M-A 1-2 7-7 3-3 1-2 0-0 2-2	OR 1 2 2 1 1	DR 3 1 5 1 1 1	TOT 4 2 7 3 2 2 2	PF 1 0 2 0 2 2 2	FD 2 5 3 3 1 1	13 16 16 3 4 10	1 1 8 0 0 0	1 1 4 1 3 2	1 1 3 1 0 0	BS 1 0 0 0 0 0	BA 0 1 0 0 0 0	13 18 20 11 10 8	2 nd	Dead Shootii FG% 3PT% FG% 3PT% FT% FG%	Ball Rebo ng By Pe 10-15 1-2 3-4 7-15 1-4 3-4 5-14	eriod 66.7 50.0 75 46.7 25.0 75 35.7 33.3
NO. 2 33 1 3 12 5 13	Name Marquesha Davis Kharyssa Richardson Kirsten Deans Kennedy Todd-Williams Marija Avlijas Snudda Collins Mariyah Noel	F G G	Min 22:49 19:01 21:03 21:53 15:14 14:07 08:17	FG M-A 6-9 4-9 5-7 1-4 2-4 3-7 0-1	3P M-A 0-0 1-1 3-4 0-1 0-0 2-3 0-1	M-A 1-2 7-7 3-3 1-2 0-0 2-2 0-0	OR 1 2 2 1 1 0	DR 3 1 5 1 1 1 1 0	TOT 4 2 7 3 2 2 2 0	PF 1 0 2 0 2 0 0 0 0 0 0 0 0 0 0 0 0 0 0 0	FD 2 5 3 3 1 1 0	13 16 16 3 4 10 0	1 1 8 0 0 0 0	1 1 4 1 3 2 0	1 1 3 1 0 0 0	BS 1 0 0 0 0 0 0 0	BA 0 1 0 0 0 1 1 0	13 18 20 11 10 8 -6	2 nd 3 rd	Dead Shootii FG% 3PT% FG% 3PT% FG% 3PT%	Ball Rebo ng By Pe 10-15 1-2 3-4 7-15 1-4 3-4 5-14 1-3	eriod 66.7 50.0 75 46.7 25.0 75 35.7 33.3 88.9
NO. 2 33 1 3 12 5 13 21 24 32	Name Marquesha Davis Kharyssa Richardson Kirsten Deans Kennedy Todd-Williams Marija Aviljas Srudda Collins Mariyah Noel Zakiya Stephenson Madison Scott Rita Igbokwe	F G G	Min 22:49 19:01 21:03 21:53 15:14 14:07 08:17 10:23	FG M-A 6-9 4-9 5-7 1-4 2-4 3-7 0-1 0-0	3P M-A 0-0 1-1 3-4 0-1 0-0 2-3 0-1 0-0	M-A 1-2 7-7 3-3 1-2 0-0 2-2 0-0 0-0 0-0	OR 1 1 2 2 1 1 0 0	DR 3 1 5 1 1 1 1 0 2 4 2	TOT 4 2 7 3 2 2 2 0 2 5 3	PF 1 0 2 0 2 0 2 3 1	FD 2 5 3 1 1 0 0	13 16 16 3 4 10 0 4 10	1 1 8 0 0 0 0 5	1 1 4 1 3 2 0 1 2 1	1 1 3 1 0 0 0 0	BS 1 0 0 0 0 0 0 0 0 0	BA 0 1 0 0 0 1 0 0 0 0 0 0	13 18 20 11 10 8 -6 0	2 nd 3 rd	Dead Shootin FG% 3PT% FG% 3PT% FG% 3PT% FG% 3PT% FT%	Ball Rebo ng By Pe 10-15 1-2 3-4 7-15 1-4 3-4 5-14 1-3 8-9	eriod 66.7 50.0 75 46.7 25.0 75 35.7 33.3 88.9 58.3
NO. 2 33 1 3 12 5 13 21 24	Name Marquesha Davis Kharyssa Richardson Kirsten Deans Kennedy Todd-Williams Mariyah Noel Zakiya Stephenson Madison Scott Rita Igbokwe Tyia Singleton	F G G	Min 22:49 19:01 21:03 21:53 15:14 14:07 08:17 10:23 20:30 18:15 19:10	FG M-A 6-9 4-9 5-7 1-4 2-4 3-7 0-1 0-0 1-3	3P M-A 0-0 1-1 3-4 0-1 0-0 2-3 0-1 0-0 0-0	M-A 1-2 7-7 3-3 1-2 0-0 2-2 0-0 0-0 0-0 2-3	OR 1 2 2 1 1 0 0 1	DR 3 1 5 1 1 1 1 0 2 4	TOT 4 2 7 3 2 2 2 0 2 5	PF 1 0 2 0 2 2 0 2 3 1 0	FD 2 5 3 1 1 0 0 2	13 16 16 3 4 10 0 0 4	1 1 8 0 0 0 0 5 1	1 1 4 1 3 2 0 1 2	1 1 3 1 0 0 0 0 0 0	BS 1 0 0 0 0 0 0 0 0 1	BA 0 1 0 0 0 1 0 0 0 0 0	13 18 20 11 10 8 -6 0 17 4 -4	2 nd 3 rd	Dead Shootin FG% 3PT% FG% 3PT% FG% 3PT% FG% FG% FG%	Ball Rebo ng By Pe 10-15 1-2 3-4 7-15 1-4 3-4 5-14 1-3 8-9 7-12	
NO. 2 33 1 3 12 5 13 21 24 32 22 20	Name Marquesha Davis Kharyssa Richardson Kristen Deans Kennedy Todd-Williams Marja Avliga Snudda Collins Marja Avliga Snudda Collins Marja Noel Zakiya Stephenson Madison Scott Ria tjobokwe Tyia Singleton Ayanna Thompson	F G G	Min 22:49 19:01 21:03 21:53 15:14 14:07 08:17 10:23 20:30 18:15 19:10 03:06	FG M-A 6-9 4-9 5-7 1-4 2-4 3-7 0-1 0-0 1-3 5-6 1-4 0-0	3P M-A 0-0 1-1 3-4 0-1 0-0 2-3 0-1 0-0 0-0 0-0 0-0	M-A 1-2 7-7 3-3 1-2 0-0 2-2 0-0 0-0 2-3 0-2	OR 1 2 2 1 1 0 0 1 1 1 0 1 1 1 0 1 1 1 1 1 2 1 1 1 1 1 2 1 1 1 1 1 1 1 1 1 1 1 1 1	DR 3 1 5 1 1 1 1 0 2 4 2	TOT 4 2 7 3 2 2 2 0 2 5 3	PF 1 0 2 0 2 0 2 3 1	FD 2 5 3 1 1 0 2 2 2	13 16 16 3 4 10 0 4 10 2 0	1 1 8 0 0 0 0 5 1 0 1 0 1 0	1 1 4 1 3 2 0 1 2 1 3 0	1 1 3 1 0 0 0 0 0 0 0 1 1 1 0	BS 1 0 0 0 0 0 0 0 0 0 1 4 0 0	BA 0 1 0 0 0 1 0 0 0 0 0 0 0 0 0 0 0	13 18 20 11 10 8 -6 0 17 4	2 nd 3 rd 4 th	Dead Shootin FG% 3PT% FT% 4 FG% 3PT% FG% 3PT% FG% 3PT%	Ball Rebo ng By Pe 10-15 1-2 3-4 7-15 1-4 3-4 5-14 1-3 8-9 7-12 3-4	eriod 66.7 50.0 75 46.7 25.0 75 35.7 33.3 88.9 58.3 75.0 50
NO. 2 33 1 3 12 5 13 21 24 32 22	Name Marquesha Davis Kharyssa Richardson Kirsten Deans Kennedy Todd-Williams Mariyah Noel Zakiya Stephenson Madison Scott Rita Igbokwe Tyia Singleton	F G G	Min 22:49 19:01 21:03 21:53 15:14 14:07 08:17 10:23 20:30 18:15 19:10	FG M-A 6-9 4-9 5-7 1-4 2-4 3-7 0-1 0-0 1-3 5-6 1-4	3P M-A 0-0 1-1 3-4 0-1 0-0 2-3 0-1 0-0 0-0 0-0 0-0 0-2	M-A 1-2 7-7 3-3 1-2 0-0 2-2 0-0 0-0 2-3 0-2 0-0	OR 1 1 2 2 1 1 0 0 1 1 1 1 1 0 0 1 1 1 1 2 2 1 1 1 1 2 2 1 1 1 2 2 1 1 1 1 2 2 1 1 1 1 2 2 1 1 1 1 2 1 1 1 1 2 1 1 1 1 1 1 2 1 1 1 1 1 1 1 1 1 1 1 1 1	DR 3 1 5 1 1 1 1 1 0 2 4 2 6 0 1	TOT 4 2 7 3 2 2 0 2 5 3 7 0 1	PF 1 0 2 0 2 2 0 2 3 1 0	FD 2 5 3 3 1 1 1 0 0 2 2 0	13 16 16 3 4 10 0 0 4 10 2 0 2	1 1 8 0 0 0 0 5 1 0 1	1 1 4 1 3 2 0 1 2 1 3 0 0	1 1 3 1 0 0 0 0 0 1 1	BS 1 0 0 0 0 0 0 0 1 4 0	BA 0 1 0 0 0 1 0 0 0 0 0 0 0 0	13 18 20 11 10 8 -6 0 17 4 -4	2 nd 3 rd 4 th	Dead FG% 3PT% FT% FG% 3PT% FG% 3PT% FG% 3PT% FG% 3PT% FT%	Ball Rebo ng By Pe 10-15 1-2 3-4 7-15 1-4 3-4 5-14 1-3 8-9 7-12 3-4 2-4	eriod 66.7 50.0 75 46.7 25.0 75 35.7 33.3 88.9 58.3 75.0
NO. 2 33 1 3 12 5 13 21 24 32 22 20	Name Marquesha Davis Kharyssa Richardson Kristen Deans Kennedy Todd-Williams Marija Avlijas Snudda Collins Mariyah Noel Zakiya Stephenson Madison Scott Rila Igbokwe Tyla Singleton Ayanna Thompson Elauna Eaton	F G G	Min 22:49 19:01 21:03 21:53 15:14 14:07 08:17 10:23 20:30 18:15 19:10 03:06	FG M-A 6-9 4-9 5-7 1-4 2-4 3-7 0-1 0-0 1-3 5-6 1-4 0-0	3P M-A 0-0 1-1 3-4 0-1 0-0 2-3 0-1 0-0 0-0 0-0 0-0 0-2 0-0 0-2 0-0	M-A 1-2 7-7 3-3 1-2 0-0 2-2 0-0 0-0 2-3 0-2 0-0 0-0 0-0 0-0 0-0 0-0	OR 1 1 2 1 1 2 1 1 0 0 1 1 1 0 0 1 1 1 0 0 1 1 0 0 1 1 0 0 0 1 0 0 0 0 0 0 0 0 0 0 0 0 0	DR 3 1 5 1 1 1 1 1 0 2 4 2 6 0	TOT 4 2 7 3 2 2 0 2 5 3 7 0	PF 1 0 2 0 2 2 0 2 3 1 0 2 3 1 0 2	FD 2 5 3 1 1 1 0 2 2 0 0 0	13 16 16 3 4 10 0 4 10 2 0	1 1 8 0 0 0 0 5 1 0 1 0 1 0	1 1 4 1 3 2 0 1 2 1 3 0	1 1 3 1 0 0 0 0 0 0 0 1 1 1 0	BS 1 0 0 0 0 0 0 0 0 1 4 0 0 0 1 4 0 0 0 0 0 0 0 0 0 0 0 0 0	BA 0 1 0 0 0 1 0 0 0 0 0 0 0 0 0 0 0	13 18 20 11 10 8 -6 0 17 4 -4 -5	2 nd 3 rd 4 th	Dead Shootlin FG% 3PT% FG% 3PT% FG% 3PT% FG% 3PT% FG% SPT% FT%	Ball Rebo ng By Pe 10-15 1-2 3-4 7-15 1-4 3-4 5-14 1-3 8-9 7-12 3-4 2-4 29-56	eriod 66.7 50.0 75 46.7 25.0 75 35.7 33.3 88.9 58.3 58.3 50 50 51.8

TU OM Points from TU OM Biggest lead 0 (1^{st1} 10:00) (24 (4^b 2:26)) Turnovers 25 12 Best Scoring Run 10(3^{sd} 5:16) 7(1^{st1}:756) Paint 34 34 Lead Changes 0 5 Fast Breaks 12 19 13 17 20 63 Times Tide 0 0 18 15 28 0 04 16 19 19 80

GAME 4 • vs. HOWARD (W, 67-54)

łowa																							
					FG	3P	FT	Rel	bou	nds	For	JIS	тр	AS	то	ST	Blo	cks	+/-		Shootir	ng By Pe	riod
NO.	Name		N	Min	M-A	M-A	M-A	OR	DR	тот	PF	FD	IP	AS	10	51	BS	BA	+/-	1 st	FG%	5-13	38.5%
14	Vanessa Blak	ie I	- 28	8:43	2-2	0-0	1-2	1	1	2	2	1	5	0	2	0	0	0	-13		3PT%	0-2	0.05
25	Nile Miller	1	20	0:58	2-6	0-1	2-2	2	4	6	4	1	6	0	0	3	1	1	7		FT%	3-4	75%
2	Iyanna Warren	n C	G 30	0:23	5-12	1-2	7-9	1	3	4	2	9	18	2	1	1	0	0	1	2 nd	FG%	5-12	41.75
23	Tyana Walker			7:25	4-18	2-9	0-0	1	1	2	3	0	10	0	0	0	0	4	-3		3PT%	1-2	50.05
33	Kaniyah Harris	s C	G 35	5:59	1-5	0-2	1-2	0	4	4	4	3	3	2	4	0	1	0	-15		FT%	6-7	85.75
32	Janyah Bohar			2:46	1-4	0-0	0-0	0	1	1	0	0	2	2	4	0	0	0	-8	3rd	FG%	5-14	35.75
11	Sa'lah Heming	gway	11	1:16	0-1	0-1	0-0	1	0	1	4	1	0	0	1	0	0	0	-12		3PT%	2.7	28.65
22	Kaiya Creek			7:08	2-3	1-1	0-0	0	2	2	2	1	5	1	3	2	0	0	-4		FT%	1-2	501
5	Marissa Steel		19	9:11	1-1	0-0	0-0	0	8	8	1	3	2	0	0	0	0	0	-14	ath	FG%	4-15	26.75
3	Nyla Cooper		06	6:12	1-2	1-1	0-0	0	0	0	0	0	3	0	0	0	0	1	-4	~	3PT%	2-6	33.35
Tear	n							2	4	6			0		3						FT%	1-2	50%
Tota	ls				19-54	5-17	11-15	8	28	36	22	19	54	7	18	6	2	6	-13	GN	FG%	19-54	35.21
														Te	echn	ical	Fou	Is: N	ONE		3PT%	5-17	29.49
																					FT%	11-15	73.39
																					Dead I	Ball Rebo	unds: 2
Die N	liss - 67			Rec	cord: 3-																		
					FG	3P	FT		bou	inds	Fo	uls	ΤР	AS	то	ST		ocks	+/-		Shootin	ng By Pe	riod
NO.	Name		N	Min	M-A	M-A	M-A	OR	DR	тот	PF	FD	110	~~		۰.	BS	BA	· • • ·	1 st	FG%	7-18	38.91
NO. 2	Name Marquesha Da	avis I		Vin 7:00	M-A 4-9	м-а 0-1	M-A 4-4	OR 3	DR 1	тот 4	PF 1	FD 4	12	2	1	0	BS 1	ВА 0	12	1 st	FG% 3PT%	7-18 0-4	
	Marquesha Da Madison Scot	t I	27	7:00 4:19		0-1 0-1	4-4 3-5	3 6	1 8	4 14	1 2	4 6	12 21	2	1 2	0			12 12	1 st			0.0%
2 24 33	Marquesha Da Madison Scot Kharyssa Rick	t I hardson I	= 27 34 25	7:00 4:19 5:35	4-9 9-10 1-4	0-1 0-1 0-0	4-4 3-5 4-5	3 6 0	1 8 3	4 14 3	1 2 1	4 6 4	12 21 6	2 2 2	1 2 4	0 2 0	1 1 1	0 0 1	12 12 8	Ĺ	3PT%	0-4	0.05
2 24	Marquesha Da Madison Scot Kharyssa Rick Kirsten Deans	t I hardson I s C	27 34 25 3 25	7:00 4:19 5:35 5:41	4-9 9-10 1-4 1-8	0-1 0-1 0-0 1-7	4-4 3-5 4-5 4-5	3 6 0	1 8	4 14	1 2 1 3	4 6 4 2	12 21 6 7	2 2 2 2	1 2 4 1	0 2 0 0	1 1 1 0	0 0 1 0	12 12 8 16	Ĺ	3PT% FT%	0-4 3-5	0.05 605 35.75
2 24 33 1 3	Marquesha Di Madison Scot Kharyssa Ricl Kirsten Deans Kennedy Todo	tt I hardson I s C d-Williams C	= 27 = 34 = 25 6 25 6 28	7:00 4:19 5:35 5:41 8:35	4-9 9-10 1-4 1-8 4-15	0-1 0-1 0-0 1-7 0-5	4-4 3-5 4-5 4-5 0-0	3 6 0 0	1 8 3 4 4	4 14 3 4 4	1 2 1 3 2	4 6 4 2	12 21 6 7 8	2 2 2 2 2	1 2 4 1 0	0 2 0 0	1 1 1 0	0 1 0	12 12 8 16 13	Ĺ	3PT% FT% FG%	0-4 3-5 5-14	0.0* 60* 35.7* 0.0*
2 24 33 1	Marquesha Di Madison Scot Kharyssa Ricl Kirsten Deans Kennedy Todo Snudda Collin	tt I hardson I s C d-Williams C	27 34 25 6 25 6 28 20	7:00 4:19 5:35 5:41 8:35 0:48	4-9 9-10 1-4 1-8 4-15 2-9	0-1 0-0 1-7 0-5 1-5	4-4 3-5 4-5 4-5 0-0 0-0	3 6 0	1 8 3 4 4 4	4 14 3 4	1 2 1 3 2 3	4 6 4 2	12 21 6 7 8 5	2 2 2 2	1 2 4 1	0 2 0 0	1 1 0 1 1	0 1 0 1 0	12 12 8 16 13 2	2 ^{nc}	3PT% FT% FG% 3PT%	0-4 3-5 5-14 0-6	0.0 60 35.7 0.0 75
2 24 33 1 3 5 12	Marquesha Da Madison Scot Kharyssa Ricl Kirsten Deans Kennedy Todo Snudda Collin Marija Avlijas	tt I hardson I s C d-Williams C is	27 34 25 6 25 6 28 20 04	7:00 4:19 5:35 5:41 8:35 0:48 4:21	4-9 9-10 1-4 1-8 4-15 2-9 0-0	0-1 0-1 1-7 0-5 1-5 0-0	4-4 3-5 4-5 4-5 0-0 0-0 0-2	3 6 0 0 0 0 1	1 8 3 4 4 4 4 0	4 14 3 4 4 4 4 1	1 2 1 3 2 3 1	4 6 4 2 1 0	12 21 6 7 8 5 0	2 2 2 2 2 1 1	1 2 4 1 0 1	0 2 0 0 1 0 0	1 1 1 0 1 1 1 0	0 1 0 1 0 0	12 12 8 16 13 2 -5	2 ^{nc}	3PT% FT% FG% 3PT% FT%	0-4 3-5 5-14 0-6 3-4	0.0% 60% 35.7% 0.0% 75% 25.0%
2 24 33 1 3 5	Marquesha D. Madison Scot Kharyssa Ricl Kirsten Deans Kennedy Todo Snudda Collin Marija Avlijas Tyia Singleton	tt I hardson I s C d-Williams C is	27 34 25 6 25 6 28 20 04 08	7:00 4:19 5:35 5:41 8:35 0:48 4:21 8:15	4-9 9-10 1-4 1-8 4-15 2-9 0-0 0-2	0-1 0-0 1-7 0-5 1-5 0-0 0-0	4-4 3-5 4-5 0-0 0-0 0-2 0-0	3 6 0 0 0	1 8 3 4 4 4 0 3	4 14 3 4 4 4	1 2 1 3 2 3	4 6 4 2 1	12 21 6 7 8 5	2 2 2 2 2 1 1 0	1 2 4 1 0 1 1 1 0	0 2 0 1 0 0 0 0 0	1 1 1 1 1 1 0 0	0 1 0 1 0 0 0 0	12 12 8 16 13 2 -5 0	2 ^{nc}	3PT% FT% FG% 3PT% FT% FG%	0-4 3-5 5-14 0-6 3-4 4-16	0.0 60 35.7 0.0 75 25.0 16.7
2 24 33 1 3 5 12 22 23	Marquesha Da Madison Scot Kharyssa Ricl Kirsten Deans Kennedy Todo Snudda Collin Marija Avlijas Tyia Singleton Elauna Eaton	tt I hardson I s C d-Williams C is	27 34 25 6 25 6 28 20 04 08 05	7:00 4:19 5:35 5:41 8:35 0:48 4:21 8:15 5:23	4-9 9-10 1-4 1-8 4-15 2-9 0-0 0-2 1-4	0-1 0-0 1-7 0-5 1-5 0-0 0-0 0-3	4-4 3-5 4-5 0-0 0-0 0-2 0-0 2-2	3 6 0 0 0 1 1 1	1 8 3 4 4 4 0 3 0	4 14 3 4 4 4 1 4 1 4 1	1 2 1 3 2 3 1 0 1	4 6 4 2 1 0 1 0 1	12 21 6 7 8 5 0 4	2 2 2 2 2 1 1 0 0	1 2 4 1 0 1 1 0 0 0	0 2 0 1 0 0 0 0 0 0	1 1 1 1 1 1 0 0 0 0	0 1 0 1 0 0 0 0 0	12 12 8 16 13 2 -5 0 2	2 ^{nc} 3 rd	3PT% FT% FG% 3PT% FT% FG% 3PT%	0-4 3-5 5-14 0-6 3-4 4-16 1-6	0.09 609 35.79 0.09 759 25.09 16.79 909
2 24 33 1 3 5 12 22	Marquesha Di Madison Scot Kharyssa Rick Kirsten Deans Kennedy Todo Snudda Collin Marija Avlijas Tyia Singleton Elauna Eaton Rita Igbokwe	hardson I s C d-Williams C is	27 34 25 6 25 6 25 6 28 20 04 04 05 05 09	7:00 4:19 5:35 5:41 8:35 0:48 4:21 8:15 5:23 9:34	4-9 9-10 1-4 1-8 4-15 2-9 0-0 0-2 1-4 1-3	0-1 0-0 1-7 0-5 1-5 0-0 0-0 0-3 0-0	4-4 3-5 4-5 0-0 0-0 0-2 0-0 2-2 2-2	3 6 0 0 0 0 1 1	1 8 3 4 4 4 0 3 0 1	4 14 3 4 4 4 4 1 4	1 2 1 3 2 3 1 0 1 1	4 4 2 1 0 1 0	12 21 6 7 8 5 0 4 4	2 2 2 2 2 1 1 0 0 0	1 2 4 1 0 1 1 0 0 2	0 2 0 1 0 0 0 0 0	1 1 1 1 1 0 0 0 0 1	0 1 0 1 0 0 0 0 0 0 0	12 12 8 16 13 2 -5 0	2 ^{nc} 3 rd	3PT% FT% 3PT% FT% FG% 3PT% FT%	0-4 3-5 5-14 0-6 3-4 4-16 1-6 9-10	0.09 609 35.79 0.09 759 25.09 16.79 909 43.89
2 24 33 1 3 5 12 22 23 32 20	Marquesha Di Madison Scot Kharyssa Ricl Kirsten Deans Kennedy Todc Snudda Collin Marija Avlijas Tyla Singletom Elauna Eaton Rita Igbokwe Ayanna Thom	hardson I hardson I s C d-Williams C is n	27 34 25 28 28 20 04 08 05 09 04	7:00 4:19 5:35 5:41 8:35 0:48 4:21 8:15 5:23 9:34 4:58	4-9 9-10 1-4 1-8 4-15 2-9 0-0 0-2 1-4 1-3 0-0	0-1 0-0 1-7 0-5 1-5 0-0 0-0 0-0 0-3 0-0 0-0 0-0	4-4 3-5 4-5 0-0 0-0 0-2 0-0 2-2 2-2 2-2 0-0	3 6 0 0 1 1 1 1 1	1 8 3 4 4 4 0 3 0 1 0	4 14 3 4 4 4 1 4 1 2 1	1 2 1 3 2 3 1 0 1 1 1 0	4 6 4 2 1 0 1 0 1 1 1 1 1	12 21 6 7 8 5 0 0 4 4 0	2 2 2 2 2 1 1 0 0 0	1 2 4 1 0 1 1 0 0 2 0	0 2 0 1 0 0 0 0 0 0 0 0	1 1 1 1 1 1 0 0 0 1 0	0 1 0 1 0 0 0 0 0 0 0 0	12 12 8 16 13 2 -5 0 2 6 1	2 ^{nc} 3 rd	3PT% FT% FG% 3PT% FG% 3PT% FT% FT% FG%	0-4 3-5 5-14 0-6 3-4 4-16 1-6 9-10 7-16	0.09 609 35.79 0.09 759 25.09 16.79 909 43.89 16.79
2 24 33 1 3 5 12 22 23 32 20 21	Marquesha Di Madison Scot Kharyssa Ricl Kirsten Deans Kennedy Todk Snudda Collin Marija Avlijas Tyla Singleton Elauna Eaton Rita Igbokwe Ayanna Thom Zakiya Stephe	hardson I hardson I s C d-Williams C is n	27 34 25 28 28 20 04 08 05 09 04	7:00 4:19 5:35 5:41 8:35 0:48 4:21 8:15 5:23 9:34	4-9 9-10 1-4 1-8 4-15 2-9 0-0 0-2 1-4 1-3	0-1 0-0 1-7 0-5 1-5 0-0 0-0 0-3 0-0	4-4 3-5 4-5 0-0 0-0 0-2 0-0 2-2 2-2	3 6 0 0 0 1 1 1 1 1 1 1	1 8 3 4 4 4 0 3 0 1	4 14 3 4 4 4 1 4 1 2 1 1	1 2 1 3 2 3 1 0 1 1	4 4 2 1 0 1 0 1 1 1	12 21 6 7 8 5 0 0 4 4 0 0	2 2 2 2 2 1 1 0 0 0	1 2 4 1 0 1 1 0 2 0 2 0 2	0 2 0 1 0 0 0 0 0 0 0	1 1 1 1 1 0 0 0 0 1	0 1 0 1 0 0 0 0 0 0 0	12 12 8 16 13 2 -5 0 2 6	2 ^{nc} 3 rd 4 th	3PT% FT% FG% 3PT% FG% 3PT% FG% 3PT% FG% 3PT%	0-4 3-5 5-14 0-6 3-4 4-16 1-6 9-10 7-16 1-6	0.0% 60% 35.7% 0.0% 75% 25.0% 16.7% 90% 43.8% 16.7% 66.7%
2 24 33 1 3 5 12 22 23 32 20	Marquesha Di Madison Scot Kharyssa Ricl Kirsten Deans Kennedy Todk Snudda Collin Marija Avlijas Tyla Singleton Elauna Eaton Rita Igbokwe Ayanna Thom Zakiya Stephe	hardson I hardson I s C d-Williams C is n	27 34 25 28 28 20 04 08 05 09 04	7:00 4:19 5:35 5:41 8:35 0:48 4:21 8:15 5:23 9:34 4:58	4-9 9-10 1-4 1-8 4-15 2-9 0-0 0-2 1-4 1-3 0-0	0-1 0-0 1-7 0-5 1-5 0-0 0-0 0-0 0-3 0-0 0-0 0-0	4-4 3-5 4-5 0-0 0-0 0-2 0-0 2-2 2-2 2-2 0-0	3 6 0 0 1 1 1 1 1	1 8 3 4 4 4 0 3 0 1 0	4 14 3 4 4 4 1 4 1 2 1	1 2 1 3 2 3 1 0 1 1 0 4	4 6 4 2 1 0 1 1 1 1 1 1	12 21 6 7 8 5 0 4 4 0 0 4 0 0	2 2 2 2 1 1 0 0 0 0 0	1 2 4 1 0 1 1 0 0 2 0	0 2 0 1 0 0 0 0 0 0 0 0	1 1 1 1 1 1 0 0 0 1 0	0 1 0 1 0 0 0 0 0 0 0 0	12 12 8 16 13 2 -5 0 2 6 1 -2	2 ^{nc} 3 rd 4 th	3PT% FT% FG% 3PT% FG% 3PT% FG% 3PT% FG% 5PT%	0-4 3-5 5-14 0-6 3-4 4-16 1-6 9-10 7-16 1-6 4-6	0.0% 60% 35.7% 0.0% 75% 25.0% 16.7% 90% 43.8% 16.7% 66.7%
2 24 33 1 3 5 12 22 23 32 20 21	Marquesha Di Madison Scot Kharyssa Rick Kinsten Deans Snudda Collin Marija Avlijas Tyla Singleton Elauna Eaton Rita Igbokwe Ayanna Thom Zakiya Stephen	hardson I hardson I s C d-Williams C is n	27 34 25 28 28 20 04 08 05 09 04	7:00 4:19 5:35 5:41 8:35 0:48 4:21 8:15 5:23 9:34 4:58 5:31	4-9 9-10 1-4 1-8 4-15 2-9 0-0 0-2 1-4 1-3 0-0	0-1 0-0 1-7 0-5 1-5 0-0 0-0 0-0 0-3 0-0 0-0 0-0	4-4 3-5 4-5 0-0 0-0 0-2 0-0 2-2 2-2 2-2 0-0	3 6 0 0 0 1 1 1 1 1 1 1	1 8 3 4 4 4 0 3 0 1 0	4 14 3 4 4 4 1 4 1 2 1 1	1 2 1 3 2 3 1 0 1 1 1 0	4 6 4 2 1 0 1 1 1 1 1 1	12 21 6 7 8 5 0 0 4 4 0 0	2 2 2 2 2 1 1 0 0 0	1 2 4 1 0 1 1 0 2 0 2 0 2	0 2 0 1 0 0 0 0 0 0 0 0	1 1 1 1 1 1 0 0 0 1 0	0 1 0 1 0 0 0 0 0 0 0 0	12 12 8 16 13 2 -5 0 2 6 1	2 ^{nc} 3 rd 4 th	3PT% FT% FG% 3PT% FG% 3PT% FG% 3PT% FT% FG%	0-4 3-5 5-14 0-6 3-4 4-16 1-6 9-10 7-16 1-6 4-6 23-64	0.0% 60% 35.7% 0.0% 75% 25.0% 16.7% 90% 43.8% 16.7% 66.7% 35.9% 9.1%
2 24 33 1 3 5 12 22 23 32 20 21 Tear	Marquesha Di Madison Scot Kharyssa Rick Kinsten Deans Snudda Collin Marija Avlijas Tyla Singleton Elauna Eaton Rita Igbokwe Ayanna Thom Zakiya Stephen	hardson I hardson I s C d-Williams C is n	27 34 25 28 28 20 04 08 05 09 04	7:00 4:19 5:35 5:41 8:35 0:48 4:21 8:15 5:23 9:34 4:58 5:31	4-9 9-10 1-4 1-8 4-15 2-9 0-0 0-2 1-4 1-3 0-0 0-0 0-0	0-1 0-1 0-0 1-7 0-5 1-5 0-0 0-0 0-0 0-3 0-0 0-0 0-0 0-0	4-4 3-5 4-5 0-0 0-0 0-2 0-0 2-2 2-2 2-2 0-0 0-0 0-0	3 6 0 0 0 1 1 1 1 1 1 1 2	1 8 4 4 0 3 0 1 0 0 1 0 0	4 14 3 4 4 4 1 4 1 2 1 1 3	1 2 1 3 2 3 1 0 1 1 0 4	4 6 4 2 1 0 1 1 1 1 1 1	12 21 6 7 8 5 0 4 4 0 0 4 0 0	2 2 2 2 2 2 2 2 2 2 2 2 2 1 1 0 0 0 0 0	1 2 4 1 0 1 1 1 0 0 2 0 2 1 15	0 2 0 0 1 0 0 0 0 0 0 0 0 0 0 3	1 1 1 0 1 1 0 0 0 1 0 0 0 6	0 0 1 0 0 0 0 0 0 0 0 0 0 2	12 12 8 16 13 2 -5 0 2 6 1 -2	2 ^{nc} 3 rd 4 th	3PT% FG% 3PT% FG% 3PT% FG% 3PT% FG% 3PT% FG% 3PT% FG% 3PT% FG%	0-4 3-5 5-14 0-6 3-4 4-16 1-6 9-10 7-16 1-6 4-6 23-64 2-22	0.09 609 35.79 0.09 759 25.09 16.79 909 43.89 16.79 66.79 35.99 9.19 76.09
2 24 33 1 3 5 12 22 23 32 20 21 Tear	Marquesha Di Madison Scot Kharyssa Rick Kinsten Deans Snudda Collin Marija Avlijas Tyla Singleton Elauna Eaton Rita Igbokwe Ayanna Thom Zakiya Stephen	tt I hardson I b hardson I b d-Williams C d-Williams C is n n pson enson	27 34 28 28 28 28 28 28 28 28 28 28	7:00 4:19 5:35 5:41 8:35 0:48 4:21 8:15 5:23 9:34 4:58 5:31	4-9 9-10 1-4 1-8 4-15 2-9 0-0 0-2 1-4 1-3 0-0 0-0 0-0 23-64	0-1 0-0 1-7 0-5 1-5 0-0 0-0 0-0 0-0 0-0 0-0 0-0 2-22	4-4 3-5 4-5 0-0 0-2 0-0 2-2 2-2 2-2 0-0 0-0 0-0 19-25	3 6 0 0 1 1 1 1 1 1 2 17	1 8 3 4 4 4 4 0 3 0 1 0 0 1 29	4 14 3 4 4 4 4 1 1 2 1 1 2 1 1 3 46	1 2 3 2 3 1 0 1 1 0 4 19	4 6 4 2 1 0 1 1 1 1 1 1	12 21 6 7 8 5 0 4 4 0 0 4 0 0	2 2 2 2 2 2 2 2 2 2 2 2 2 1 1 0 0 0 0 0	1 2 4 1 0 1 1 1 0 0 2 0 2 1 15	0 2 0 0 1 0 0 0 0 0 0 0 0 0 0 3	1 1 1 0 1 1 0 0 0 1 0 0 0 6	0 0 1 0 0 0 0 0 0 0 0 0 0 2	12 12 8 16 13 2 -5 0 2 6 1 -2 13	2 ^{nc} 3 rd 4 th	3PT% FG% 3PT% FG% 3PT% FG% 3PT% FG% 3PT% FG% 3PT% FG% 3PT% FG%	0-4 3-5 5-14 0-6 3-4 4-16 1-6 9-10 7-16 1-6 4-6 23-64 2-22 19-25	38.99 0.09 609 35.79 0.09 759 25.09 16.79 909 43.89 16.79 66.79 35.99 9.19 76.09
2 24 33 1 3 5 12 22 23 20 21 Tear Tota	Marquesha Di Madison Scot Kharyssa Ricl Kirsten Deans Kennedy Todo Snudda Collin Marija Avlijas Tyia Singleton Elauna Eaton Rita Igbokwe Ayanna Thom Zakiya Stephen Is	tt I hardson I bardson I de Williams C de Williams C de Villiams C de Vi	27 34 25 325 325 325 325 325 325 325 325 325	7:00 4:19 5:35 5:41 8:35 5:41 8:15 5:23 9:34 4:58 5:31	4-9 9-10 1-4 1-8 4-15 2-9 0-0 0-2 1-4 1-3 0-0 0-0 23-64	0-1 0-1 0-0 1-7 0-5 1-5 0-0 0-0 0-0 0-3 0-0 0-0 0-0 0-0	4-4 3-5 4-5 0-0 0-2 0-0 2-2 2-2 2-2 0-0 0-0 0-0 19-25	3 6 0 0 1 1 1 1 1 1 2 17	1 8 3 4 4 4 0 3 0 1 0 0 1 29 HOV	4 14 3 4 4 4 4 1 1 2 1 1 2 1 1 3 46	1 2 3 2 3 1 0 1 1 0 4 19	4 6 4 2 1 0 1 0 1 1 1 1 1 22	12 21 6 7 8 5 0 0 4 4 0 0 0 67	2 2 2 2 2 2 2 2 2 2 2 2 2 2 2 2 2 2 2	1 2 4 1 0 1 1 1 0 0 2 0 2 1 15	0 2 0 1 0 0 0 0 0 0 0 0 0 0 0 0 0 0 0 0	1 1 1 0 1 1 0 0 1 0 0 1 0 0 5 6	0 0 1 0 0 0 0 0 0 0 0 0 0 0 0 0 0 0 0	12 12 8 16 13 2 -5 0 2 6 1 -2 13	2 ^{nc} 3 rd 4 th	3PT% FG% 3PT% FG% 3PT% FG% 3PT% FG% 3PT% FG% 3PT% FG% 3PT% FG%	0-4 3-5 5-14 0-6 3-4 4-16 1-6 9-10 7-16 1-6 4-6 23-64 2-22 19-25	0.09 609 35.79 0.09 759 25.09 16.79 909 43.89 16.79 66.79 35.99 9.19 76.09
2 24 33 1 3 5 12 22 23 32 20 21 Tear Tota Bigg	Marquesha Di Madison Scot Kharyssa Rich Kirsten Deans Kennedy Todd Snudda Collin Marija Avlijas Tyia Singleton Biana Eaton Rita Igbokwe Ayanna Thom Zakiya Stephen Is est lead	tt 1 hardson 1 d-Williams 0 is hpson enson HOW 7 (2 nd 5:57)	27 34 25 3 28 20 04 05 09 04 05	7:00 4:19 5:35 5:41 8:35 5:41 8:35 5:48 4:21 8:15 5:23 9:34 4:58 5:31	4-9 9-10 1-4 1-8 4-15 2-9 0-0 0-2 1-4 1-3 0-0 0-0 23-64	0-1 0-0 1-7 0-5 1-5 0-0 0-0 0-0 0-0 0-0 0-0 0-0 2-22	4-4 3-5 4-5 0-0 0-2 0-0 2-2 2-2 0-0 0-0 19-25 from	3 6 0 0 1 1 1 1 1 1 2 17	1 8 3 4 4 4 4 0 3 0 1 0 0 1 29	4 14 3 4 4 4 4 1 1 2 1 1 2 1 1 3 46	1 2 1 3 2 3 1 0 1 1 0 4 19	4 6 4 2 1 0 1 0 1 1 1 1 1 22	12 21 6 7 8 5 0 0 4 4 4 0 0 0 67	2 2 2 2 2 2 2 1 1 0 0 0 0 0 0 0 12 Te	1 2 4 1 0 1 1 0 2 0 2 1 15 schn	0 2 0 1 0 0 0 0 0 0 0 0 0 0 0 0 0 0 0 0	1 1 1 0 1 1 0 0 1 0 0 1 0 0 6 Fou	0 0 1 0 1 0 0 0 0 0 0 0 2 Is::N	12 12 8 16 13 2 -5 0 2 6 1 -2 13	2 ^{nc} 3 rd 4 th	3PT% FG% 3PT% FG% 3PT% FG% 3PT% FG% 3PT% FG% 3PT% FG% 3PT% FG%	0-4 3-5 5-14 0-6 3-4 4-16 1-6 9-10 7-16 1-6 4-6 23-64 2-22 19-25	0.09 609 35.79 0.09 759 25.09 16.79 909 43.89 16.79 66.79 35.99 9.19 76.09
2 24 33 1 3 5 12 22 23 32 20 21 Tear Tota Bigg	Marquesha Di Madison Scot Kharyssa Ricl Kirsten Deans Kennedy Todo Snudda Collin Marija Avlijas Tyia Singleton Elauna Eaton Rita Igbokwe Ayanna Thom Zakiya Stephen Is	tt 1 hardson 1 d-Williams 0 is hpson enson HOW 7 (2 nd 5:57)	27 34 25 3 28 20 04 05 09 04 05	7:00 4:19 5:35 5:41 8:35 5:41 8:35 5:48 4:21 8:15 5:23 9:34 4:58 5:31	4-9 9-10 1-4 1-8 4-15 2-9 0-0 0-2 1-4 1-3 0-0 0-0 23-64	0-1 0-0 1-7 0-5 1-5 0-0 0-0 0-0 0-0 0-0 0-0 0-0 2-22	4-4 3-5 4-5 0-0 0-2 0-0 2-2 2-2 0-0 0-0 19-25 from	3 6 0 0 1 1 1 1 1 1 2 17	1 8 3 4 4 4 0 3 0 1 0 0 1 29 HOV	4 14 3 4 4 4 4 1 1 2 1 1 3 46	1 2 1 3 2 3 1 0 1 1 0 4 19 E	4 6 4 2 1 0 1 1 1 1 22 Pe	12 21 6 7 8 5 0 0 4 4 4 0 0 0 67	2 2 2 2 1 1 0 0 0 0 0 0 0 0 12 Te by 1 5 5 2	1 2 4 1 0 1 1 0 2 0 2 1 1 5 echn Peric	0 2 0 0 1 0 0 0 0 0 0 0 0 0 0 0 0 0 0 0	1 1 1 1 0 0 0 1 0 0 1 0 0 0 5 0 0 0 0 5 0 0 0 0	0 0 1 0 1 0 0 0 0 0 0 0 0 0 0 0 0 0	12 12 8 16 13 2 -5 0 2 6 1 -2 13	2 ^{nc} 3 rd 4 th	3PT% FG% 3PT% FG% 3PT% FG% 3PT% FG% 3PT% FG% 3PT% FG% 3PT% FG%	0-4 3-5 5-14 0-6 3-4 4-16 1-6 9-10 7-16 1-6 4-6 23-64 2-22 19-25	0.09 609 35.79 0.09 759 25.09 16.79 909 43.89 16.79 66.79 35.99 9.19 76.09
2 24 33 1 3 5 12 22 23 32 20 21 Tear Tota Bigg Best	Marquesha Di Madison Scot Kharyssa Rich Kirsten Deans Kennedy Todd Snudda Collin Marija Avlijas Tyia Singleton Biana Eaton Rita Igbokwe Ayanna Thom Zakiya Stephen Is est lead	tt 1 hardson 1 s C d-Williams C s n n pson enson 7 (2nd 5:57) 11(2 nd 5:57)	27 34 25 28 28 20 04 05 04 05 05 04 05	7:00 4:19 5:35 5:41 8:35 5:41 8:35 5:48 4:21 8:15 5:23 9:34 4:58 5:31	4-9 9-10 1-4 1-8 4-15 2-9 0-0 0-2 1-4 1-3 0-0 0-0 23-64	0-1 0-1 0-0 1-7 0-5 1-5 0-0 0-0 0-0 0-0 0-0 0-0 0-0 0-0 0-0 0	4-4 3-5 4-5 0-0 0-2 0-0 2-2 2-2 0-0 0-0 19-25 from	3 6 0 0 1 1 1 1 1 1 1 1 1 1 1 7	1 8 3 4 4 4 4 0 1 0 0 1 29 HOV 12 18 10	4 14 3 4 4 4 4 1 4 1 2 1 1 3 46	1 2 1 3 2 3 1 0 1 1 1 0 4 19 .E	4 6 4 2 1 0 1 0 1 1 1 1 1 22	12 21 6 7 8 5 0 0 4 4 4 0 0 0 67	2 2 2 2 2 1 1 0 0 0 0 0 0 0 0 12 Te by	1 2 4 1 0 1 1 1 0 0 2 0 2 1 1 5 echn	0 2 0 0 1 0 0 0 0 0 0 0 0 0 0 0 0 0 0 0	1 1 1 1 0 0 0 1 0 0 1 0 0 0 5 0 0 0 0 7 0 0 0 0 7 1 0 0 0 0 0 0 0 0 0	0 0 1 0 1 0 0 0 0 0 0 0 2 Is::N	12 12 8 16 13 2 -5 0 2 6 1 -2 13	2 ^{nc} 3 rd 4 th	3PT% FG% 3PT% FG% 3PT% FG% 3PT% FG% 3PT% FG% 3PT% FG% 3PT% FG%	0-4 3-5 5-14 0-6 3-4 4-16 1-6 9-10 7-16 1-6 4-6 23-64 2-22 19-25	0.09 609 35.79 0.09 759 25.09 16.79 909 43.89 16.79 66.79 35.99 9.19 76.09
2 24 33 1 3 5 12 22 23 32 20 21 Tear Tota Bigg Best Lead	Marquesha Di Madison Scot Kharyssa Rickaryssa Kinsten Deans Sundda Collin Marija Avlijas Tyla Singleton Elauna Eaton Rita Igbokwe Ayania Thom Zakiya Stephen n Is est lead Scoring Run	tt I hardson I o Contractor I o Cont	27 34 25 28 28 20 04 05 04 05 05 04 05	7:00 4:19 5:35 5:41 8:35 5:41 8:35 5:48 4:21 8:15 5:23 9:34 4:58 5:31	4-9 9-10 1-4 1-8 4-15 2-9 0-0 0-2 1-4 1-3 0-0 0-0 23-64	0-1 0-1 0-0 1-7 0-5 1-5 0-0 0-0 0-0 0-0 0-0 0-0 0-0 0-0 0-0 0	4-4 3-5 4-5 0-0 0-2 2-2 2-2 2-2 0-0 0-0 19-25 from vers	3 6 0 0 1 1 1 1 1 1 1 1 1 1 1 7	1 8 3 4 4 4 4 0 3 0 1 0 0 1 29 HOV 12 18	4 14 3 4 4 4 4 1 4 1 2 1 1 1 3 46	1 2 1 3 2 3 1 0 1 1 1 0 4 19 E 4 4 9	4 6 4 2 1 0 1 1 1 1 22 Pe	12 21 6 7 8 5 0 4 4 0 0 4 4 0 0 67 67	2 2 2 2 2 1 1 0 0 0 0 0 0 0 0 0 12 Te by	1 2 4 1 0 1 1 0 2 0 2 1 15 echn Peric nd 3 7 1	0 2 0 0 1 0 0 0 0 0 0 0 0 0 0 0 0 0 0 0	1 1 1 1 0 0 1 1 0 0 1 0 0 1 0 0 Fou Fou	0 0 1 0 1 0 0 0 0 0 0 0 0 0 0 0 0 0	12 12 8 16 13 2 -5 0 2 6 1 -2 13	2 ^{nc} 3 rd 4 th	3PT% FG% 3PT% FG% 3PT% FG% 3PT% FG% 3PT% FG% 3PT% FG% 3PT% FG%	0-4 3-5 5-14 0-6 3-4 4-16 1-6 9-10 7-16 1-6 4-6 23-64 2-22 19-25	0.09 609 35.79 0.09 759 25.09 16.79 909 43.89 16.79 66.79 35.99 9.19 76.09

EV DEMONS SPONTS

BOX SCORES

GAME 5 • vs. ARIZONA ((W, 56-47)
------------------------	------------

| na - 47 | | Rec | cord: 5- | 1 | |
 |

 |

 |
 |
 | |
 | | |
 | | | |
 | |
|--|---|---|--|---|---
--

--

--
--
--
--
--
---|---|---|--
---|---
---|--|--
--|--|
| | | | FG | 3P | FT | Re
 | bou

 | nds

 | Fou
 | ıls
 | тп | 40
 | то | ет | Blo
 | cks | | Shoo | ting By P
 | eriod |
| Name | | Min | M-A | M-A | M-A | OR
 | DR

 | тот

 | PF
 | FD
 | 115 | AS
 | 10 | 31 | BS
 | BA | +/- | 1 st FG% | 5-17
 | 29.4% |
| Esmery Martinez | F | 33:18 | 3-11 | 1-5 | 0-0 | 2
 | 4

 | 6

 | 3
 | 1
 | 7 | 3
 | 3 | 2 | 0
 | 2 | -6 | 3PT% | 0-4
 | 0.0% |
| | F | 27:49 | 5-12 | 0-1 | 2-2 | 3
 | 4

 | 7

 | 3
 | 4
 | 12 | 2
 | 3 | 1 | 2
 | 1 | 9 | FT% | 1-2
 | 50% |
| Breya Cunningham | F | 18:43 | 3-6 | 0-0 | 0-0 | 6
 | 2

 | 8

 | 2
 | 0
 | 6 | 1
 | 2 | 1 | 5
 | 0 | 0 | 2 nd FG% | 5-15
 | 33.3% |
| | | 38:24 | 2-4 | 2-4 | | 0
 | 4

 |

 | 2
 |
 | | 3
 | 1 | | 1
 | 0 | | 3PT% | 1-6
 | 16.7% |
| | G | 30:43 | 1-11 | 0-4 | | 0
 | 3

 |

 | 1
 |
 | |
 | | | 0
 | | | FT% | 0-0
 | 0% |
| | | 23:11 | 3-9 | | | 1
 | 2

 |

 |
 |
 | |
 | | | 1
 | | | 3rd FG% | 4-14
 | 28.6% |
| | | 06:29 | 0-1 | 0-1 | 0-0 | 0
 | 0

 | 0

 | 1
 | 1
 | 0 | 1
 | 1 | 0 | 0
 | 0 | 1 | 3PT% | 1-4
 | 25.0% |
| | | 11:59 | 2-3 | 0-0 | 0-0 | 1
 | 2

 | 3

 | 5
 | 0
 | 4 | 1
 | 1 | 0 | 1
 | 0 | -5 | FT% | 2-2
 | 100% |
| Courtney Blakely | | 09:24 | 0-2 | 0-1 | 0-0 | 0
 |

 | 2

 | 2
 | 0
 | 0 | 0
 | 1 | 1 | 0
 | 0 | -10 | 4th FG% | 5-13
 | 38.5% |
| n | | | · | · | · . | 1
 | 3

 | 4

 |
 |
 | 0 |
 | 3 | |
 | | | 3PT% | 1-3
 | 33.3% |
| ls | | | 19-59 | 3-17 | 6-8 | 14
 | 26

 | 40

 | 20
 | 13
 | 47 | 14
 | 18 | 7 | 10
 | 6 | -9 | FT% | 3-4
 | 75% |
| | | | | | |
 |

 |

 |
 |
 | | Т
 | echr | nical | Fou
 | ls::N | ONE | GM FG% | 19-59
 | 32.2% |
| | | | | | |
 |

 |

 |
 |
 | |
 | | |
 | | | 3PT% | 3-17
 | 17.6% |
| | | | | | |
 |

 |

 |
 |
 | |
 | | |
 | | | FT% | 6-8
 | 75.0% |
| | | | | | |
 |

 |

 |
 |
 | |
 | | |
 | | | Dea | d Ball Reb
 | ounds: 2, 0 |
| liss - 56 | | Rec | | | |
 |

 |

 |
 |
 | |
 | | |
 | | | |
 | |
| | | | FG | 3P | FT | R
 | ebo

 | unds

 | Fo
 | uls
 | _ |
 | то | ~ | Blo
 | cks | | Shoo | ting By P
 | boire |
| | | | | | |
 |

 |

 |
 |
 | |
 | | |
 | | | |
 | |
| Name | | Min | M-A | M-A | M-A |
 | R DF

 |

 |
 | FD
 | |
 | | | BS
 | BA | +/- | 1 st FG% | 3-15
 | 20.0% |
| Marquesha Davis | | 23:47 | 7-11 | 1-1 | 2-3 | 2
 | 4

 | 6

 | 1
 | 3
 | 17 | 0
 | 2 | 2 | 2
 | 0 | 14 | 3PT% | 3-15
0-3
 | 20.0%
0.0% |
| Marquesha Davis
Madison Scott | F | 23:47
35:35 | 7-11
3-6 | 1-1
0-0 | 2-3
4-6 | 2
 | 4

 | 6

 | 1 4
 | 3
 | 17
10 | 0
 | 2 | 2
0 | 2
 | 0 | 14
9 | | 3-15
 | 20.0% |
| Marquesha Davis
Madison Scott
Kharyssa Richardson | F | 23:47
35:35
17:58 | 7-11
3-6
2-6 | 1-1
0-0
0-1 | 2-3
4-6
1-2 | 270
 | 4

 | 6
11
3

 | 1
4
0
 | 3
4
3
 | 17
10
5 | 031
 | 2
2
3 | 2
0
0 | 2
1
0
 | 0 1 1 | 14
9
4 | 3PT% | 3-15
0-3
 | 20.0%
0.0% |
| Marquesha Davis
Madison Scott
Kharyssa Richardson
Kirsten Deans | F
F
G | 23:47
35:35
17:58
25:43 | 7-11
3-6
2-6
4-9 | 1-1
0-0
0-1
0-2 | 2-3
4-6
1-2
5-7 | 2
7
0
 | 4
4
3
2

 | 6
11
3
2

 | 1
4
0
1
 | 3
4
3
6
 | 17
10
5
13 | 0
3
1
2
 | 2
2
3
1 | 2
0
0
2 | 2
1
0
0
 | 0
1
1
0 | 14
9
4
6 | 3PT%
FT%
2 nd FG%
3PT% | 3-15
0-3
1-2
3-11
0-2
 | 20.0%
0.0%
50%
27.3%
0.0% |
| Marquesha Davis
Madison Scott
Kharyssa Richardson
Kirsten Deans
Kennedy Todd-Williams | F | 23:47
35:35
17:58
25:43
30:25 | 7-11
3-6
2-6
4-9
3-9 | 1-1
0-0
0-1
0-2
0-3 | 2-3
4-6
1-2
5-7
1-1 | 2
7
0
0
 | 4
4
3
2
6

 | 6
11
3
2
7

 | 1
4
0
1
 | 3
4
3
6
2
 | 17
10
5
13
7 | 0
3
1
2
1
 | 2
2
3
1
2 | 2
0
0
2
2 | 2
1
0
0
 | 0
1
1
0
2 | 14
9
4
6
7 | 3PT%
FT%
2 nd FG% | 3-15
0-3
1-2
3-11
 | 20.0%
0.0%
50%
27.3% |
| Marquesha Davis
Madison Scott
Kharyssa Richardson
Kirsten Deans
Kennedy Todd-Williams
Snudda Collins | F
F
G | 23:47
35:35
17:58
25:43
30:25
20:13 | 7-11
3-6
2-6
4-9
3-9
1-7 | 1-1
0-0
0-1
0-2
0-3
0-2 | 2-3
4-6
1-2
5-7
1-1
0-0 | 2
7
0
0
1
 | 4
4
3
2
6
3

 | 6
11
3
2
7
4

 | 1
4
0
1
1
2
 | 3
4
3
6
2
0
 | 17
10
5
13
7
2 | 0
3
1
2
1
0
 | 2
2
3
1
2
2 | 2
0
2
2
0 | 2
1
0
0
0
0
 | 0
1
1
0
2
4 | 14
9
4
6
7
10 | 3PT%
FT%
2 nd FG%
3PT% | 3-15
0-3
1-2
3-11
0-2
 | 20.0%
0.0%
50%
27.3%
0.0% |
| Marquesha Davis
Madison Scott
Kharyssa Richardson
Kirsten Deans
Kennedy Todd-Williams
Snudda Collins
Marija Avlijas | F
G
G | 23:47
35:35
17:58
25:43
30:25
20:13
01:35 | 7-11
3-6
2-6
4-9
3-9
1-7
0-0 | 1-1
0-0
0-1
0-2
0-3
0-2
0-2
0-0 | 2-3
4-6
1-2
5-7
1-1
0-0
0-0 | 2
7
0
1
1
 | 4
3
2
6
3
0

 | 6
11
3
2
7
4
0

 | 1
4
0
1
1
2
1
 | 3
4
3
6
2
0
0
 | 17
10
5
13
7
2
0 | 0
3
1
2
1
0
0
 | 2
2
3
1
2
2
1 | 2
0
2
2
0
0
0 | 2
1
0
0
0
0
0
 | 0
1
1
0
2
4
0 | 14
9
4
6
7
10
-4 | 3PT%
FT%
2 nd FG%
3PT%
FT% | 3-15
0-3
1-2
3-11
0-2
3-4
10-17
 | 20.0%
0.0%
50%
27.3%
0.0%
75% |
| Marquesha Davis
Madison Scott
Kharyssa Richardson
Kirsten Deans
Snudda Collins
Marija Avlijas
Rita Igbokwe | F
G
G | 23:47
35:35
17:58
25:43
30:25
20:13
01:35
25:53 | 7-11
3-6
2-6
4-9
3-9
1-7
0-0
1-3 | 1-1
0-0
0-1
0-2
0-3
0-2
0-0
0-0 | 2-3
4-6
1-2
5-7
1-1
0-0
0-0
0-2 | 2
7
0
1
1
0
3
 | 4
4
3
2
6
3
0
2

 | 6
11
3
2
7
4
0
5

 | 1
4
0
1
1
2
1
2
 | 3
4
3
6
2
0
0
1
 | 17
10
5
13
7
2
0
2 | 0
3
1
2
1
0
0
0
 | 2
2
3
1
2
2
1
1 | 2
0
2
2
0
0
1 |
2
1
0
0
0
0
0
2 | 0
1
1
2
4
0
2 | 14
9
4
6
7
10
-4
10 | 3PT%
FT%
2 nd FG%
3PT%
FT%
3 rd FG% | 3-15
0-3
1-2
3-11
0-2
3-4
10-17
 | 20.0%
0.0%
50%
27.3%
0.0%
75%
58.8% |
| Marquesha Davis
Madison Scott
Kharyssa Richardson
Kirsten Deans
(Kennedy Todd-Williams
Snudda Collins
Marija Avlijas
Rita Igbokwe
Ayanna Thompson | F
G
G | 23:47
35:35
17:58
25:43
30:25
20:13
01:35
25:53
02:20 | 7-11
3-6
2-6
4-9
3-9
1-7
0-0
1-3
0-1 | 1-1
0-0
0-1
0-2
0-3
0-2
0-0
0-0
0-0
0-0 | 2-3
4-6
1-2
5-7
1-1
0-0
0-0
0-2
0-0 | 2
7
0
1
1
 | 4
4
3
6
3
0
2
0

 | 6
11
3
2
7
4
0
5
0

 | 1
4
0
1
1
2
1
2
0
 | 3
4
3
6
2
0
0
1
0
 | 17
10
5
13
7
2
0
2
0 | 0
3
1
2
1
0
0
0
0
 | 2
2
3
1
2
2
1
1
0 | 2
0
2
2
0
0
1
0 | 2
1
0
0
0
0
0
 | 0
1
1
0
2
4
0
2
0
0 | 14
9
4
6
7
10
-4
10
0 | 3PT%
FT%
2 nd FG%
3PT%
FT%
3 rd FG%
3PT% | 3-15
0-3
1-2
3-11
0-2
3-4
10-17
1-2
 | 20.0%
0.0%
50%
27.3%
0.0%
75%
58.8%
50.0% |
| Marquesha Davis
Madison Scott
Kharyssa Richardson
Kirsten Deans
Snudda Collins
Marija Avlijas
Rita Igbokwe | F
G
G | 23:47
35:35
17:58
25:43
30:25
20:13
01:35
25:53 | 7-11
3-6
2-6
4-9
3-9
1-7
0-0
1-3 | 1-1
0-0
0-1
0-2
0-3
0-2
0-0
0-0 | 2-3
4-6
1-2
5-7
1-1
0-0
0-0
0-2 | 2
7
0
1
1
0
3
0
0
0
0
 | 4
4
3
6
3
0
2
0
1

 | 6
11
3
2
7
4
0
5
0

 | 1
4
0
1
1
2
1
2
 | 3
4
3
6
2
0
0
1
 | 17
10
5
13
7
2
0
2
0
0
2
0 | 0
3
1
2
1
0
0
0
 | 2
2
3
1
2
2
1
1
0
1 | 2
0
2
2
0
0
1 |
2
1
0
0
0
0
0
2 | 0
1
1
2
4
0
2 | 14
9
4
6
7
10
-4
10 | 3PT%
FT%
2 nd FG%
3PT%
FT%
3 rd FG%
3PT%
FT% | 3-15
0-3
1-2
3-11
0-2
3-4
10-17
1-2
4-5
5-14
 | 20.0%
0.0%
50%
27.3%
0.0%
75%
58.8%
50.0%
80% |
| Marquesha Davis
Madison Scott
Kharyssa Richardson
Kirsten Deans
(Kennedy Todd-Williams
Snudda Collins
Marija Avlijas
Rita Igbokwe
Ayanna Thompson | F
G
G | 23:47
35:35
17:58
25:43
30:25
20:13
01:35
25:53
02:20 | 7-11
3-6
2-6
4-9
3-9
1-7
0-0
1-3
0-1 | 1-1
0-0
0-1
0-2
0-3
0-2
0-0
0-0
0-0
0-0 | 2-3
4-6
1-2
5-7
1-1
0-0
0-0
0-2
0-0 | 2
7
0
1
1
3
0
0
0
2
 | 4
4
3
6
3
0
2
0
1

 | 6
11
3
2
7
4
0
5
0
1
3

 | 1
4
0
1
1
2
1
2
0
1
 | 3
4
3
6
2
0
0
1
1
0
1
 | 17
10
5
13
7
2
0
2
0
0
0
0
0 | 0
3
1
2
1
0
0
0
0
0
0
 | 2
2
3
1
2
2
1
1
0
1
0 | 2
0
2
2
0
0
1
0 |
2
1
0
0
0
0
0
2
0 | 0
1
1
0
2
4
0
2
0
0 | 14
9
4
6
7
10
-4
10
0 | 3PT%
FT%
2 nd FG%
3PT%
FT%
3 rd FG%
3PT%
FT%
4 th FG% | 3-15
0-3
1-2
3-11
0-2
3-4
10-17
1-2
4-5
5-14
 | 20.0%
0.0%
50%
27.3%
0.0%
75%
58.8%
50.0%
80%
35.7% |
| Marquesha Davis
Madison Scott
Kharyssa Richardson
Kirsten Deans
Kennedy Todd-Williams
Snudda Collins
Aurija Avlijas
Rita Igbokwe
Ayaana Thompson
Tyla Singleton | F
G
G | 23:47
35:35
17:58
25:43
30:25
20:13
01:35
25:53
02:20
16:31 | 7-11
3-6
2-6
4-9
3-9
1-7
0-0
1-3
0-1 | 1-1
0-0
0-1
0-2
0-3
0-2
0-0
0-0
0-0
0-0
0-2 | 2-3
4-6
1-2
5-7
1-1
0-0
0-0
0-2
0-0 | 2
7
0
1
1
3
0
0
2
 | 4
4
3
6
3
0
2
0
1

 | 6
11
3
2
7
4
0
5
0
1
3

 | 1
4
0
1
1
2
1
2
0
1
 | 3
4
3
6
2
0
0
1
0
 | 17
10
5
13
7
2
0
2
0
0
0
0
0 | 0
3
1
2
1
0
0
0
0
0
0
 | 2
2
3
1
2
2
1
1
0
1 | 2
0
2
2
0
0
1
0 |
2
1
0
0
0
0
0
2
0 | 0
1
1
0
2
4
0
2
0
0 | 14
9
4
6
7
10
-4
10
0 | 2 nd FG%
3PT%
2 nd FG%
3PT%
FT%
3 rd FG%
3PT%
FT%
4 th FG%
3PT% | 3-15
0-3
1-2
3-11
0-2
3-4
10-17
1-2
4-5
5-14
0-4
 | 20.0%
0.0%
50%
27.3%
0.0%
58.8%
50.0%
80%
35.7%
0.0% |
| Marquesha Davis
Madison Scott
Kharyssa Richardson
Kirsten Deans (
Kennedy Todd-Williams (
Snudda Collins
Marija Avlijas
Ritla Igbokwe
Ayanna Thompson
Tyia Singleton
n | F
G
G | 23:47
35:35
17:58
25:43
30:25
20:13
01:35
25:53
02:20
16:31 | 7-11
3-6
2-6
4-9
3-9
1-7
0-0
1-3
0-1
0-5 | 1-1
0-0
0-1
0-2
0-3
0-2
0-0
0-0
0-0
0-0
0-2 | 2-3
4-6
1-2
5-7
1-1
0-0
0-0
0-2
0-0
0-0
0-0 | 2
7
0
1
1
3
0
0
2
 | 4
4
3
6
3
0
2
0
1

 | 6
11
3
2
7
4
0
5
0
1
3

 | 1
4
0
1
1
2
1
2
0
1
 | 3
4
3
6
2
0
0
1
1
0
1
 | 17
10
5
13
7
2
0
2
0
0
0
0
0 | 0
3
1
2
1
0
0
0
0
0
0
7
 | 2
2
3
1
2
2
1
1
2
1
1
0
1
0
15 | 2
0
2
2
0
0
1
0
0
7 |
2
1
0
0
0
0
2
0
1 | 0
1
1
0
2
4
0
2
0
0
0 | 14
9
4
6
7
10
-4
10
0
-11 | 2 nd FG%
2 nd FG%
3PT%
FT%
3 rd FG%
3PT%
FT%
4 th FG%
3PT%
FT% | 3-15
0-3
1-2
3-11
0-2
3-4
10-17
1-2
4-5
5-14
0-4
5-10
21-57
 | 20.0%
0.0%
50%
27.3%
0.0%
75%
58.8%
50.0%
80%
35.7%
0.0%
50% |
| Marquesha Davis
Madison Scott
Kharyssa Richardson
Kirsten Deans (
Kennedy Todd-Williams (
Snudda Collins
Marija Avlijas
Ritla Igbokwe
Ayanna Thompson
Tyia Singleton
n | F
G
G | 23:47
35:35
17:58
25:43
30:25
20:13
01:35
25:53
02:20
16:31 | 7-11
3-6
2-6
4-9
3-9
1-7
0-0
1-3
0-1
0-5 | 1-1
0-0
0-1
0-2
0-3
0-2
0-0
0-0
0-0
0-0
0-2 | 2-3
4-6
1-2
5-7
1-1
0-0
0-0
0-2
0-0
0-0
0-0 | 2
7
0
1
1
3
0
0
2
 | 4
4
3
6
3
0
2
0
1

 | 6
11
3
2
7
4
0
5
0
1
3

 | 1
4
0
1
1
2
1
2
0
1
 | 3
4
3
6
2
0
0
1
1
0
1
 | 17
10
5
13
7
2
0
2
0
0
0
0
0 | 0
3
1
2
1
0
0
0
0
0
0
7
 | 2
2
3
1
2
2
1
1
2
1
1
0
1
0
15 | 2
0
2
2
0
0
1
0
0
7 |
2
1
0
0
0
0
2
0
1 | 0
1
1
0
2
4
0
2
0
0
0 | 14
9
4
6
7
10
-4
10
0
-11
9 | 3PT%
FT%
2 nd FG%
3PT%
FT%
3 rd FG%
3PT%
FT%
4 th FG%
3PT%
FT%
GM FG% | 3-15
0-3
1-2
3-11
0-2
3-4
10-17
1-2
4-5
5-14
0-4
5-10
21-57
 | 20.0%
0.0%
50%
27.3%
0.0%
58.8%
50.0%
80%
35.7%
0.0%
50%
36.8% |
| Marquesha Davis
Madison Scott
Kharyssa Richardson
Kirsten Deans (
Kennedy Todd-Williams (
Snudda Collins
Marija Avlijas
Ritla Igbokwe
Ayanna Thompson
Tyia Singleton
n | F
G
G | 23:47
35:35
17:58
25:43
30:25
20:13
01:35
25:53
02:20
16:31 | 7-11
3-6
2-6
4-9
3-9
1-7
0-0
1-3
0-1
0-5 | 1-1
0-0
0-1
0-2
0-3
0-2
0-0
0-0
0-0
0-0
0-2 | 2-3
4-6
1-2
5-7
1-1
0-0
0-0
0-2
0-0
0-0 | 2
7
0
1
1
3
0
0
2
 | 4
4
3
6
3
0
2
0
1

 | 6
11
3
2
7
4
0
5
0
1
3

 | 1
4
0
1
1
2
1
2
0
1
 | 3
4
3
6
2
0
0
1
1
0
1
 | 17
10
5
13
7
2
0
2
0
0
0
0
0 | 0
3
1
2
1
0
0
0
0
0
0
7
 | 2
2
3
1
2
2
1
1
2
1
1
0
1
0
15 | 2
0
2
2
0
0
1
0
0
7 |
2
1
0
0
0
0
2
0
1 | 0
1
1
0
2
4
0
2
0
0
0 | 14
9
4
6
7
10
-4
10
0
-11
9 | 3PT%
FT%
2 nd FG%
3PT%
FT%
3 rd FG%
3PT%
FT%
GM FG%
3PT%
FT% | 3-15
0-3
1-2
3-11
0-2
3-4
10-17
1-2
4-5
5-14
0-4
5-10
21-57
1-21
13-21
 | 20.0%
0.0%
50%
27.3%
0.0%
75%
58.8%
50.0%
80%
35.7%
0.0%
50%
36.8%
9.1% |
| Marquesha Davis
Madison Scott
Kharyssa Richardson
Kirsten Deans (
Kennedy Todd-Williams (
Snudda Collins
Marija Avlijas
Ritla Igbokwe
Ayanna Thompson
Tyia Singleton
n | F
G
G | 23:47
35:35
17:58
25:43
30:25
20:13
01:35
25:53
02:20
16:31 | 7-11
3-6
2-6
4-9
3-9
1-7
0-0
1-3
0-1
0-5
21-57 | 1-1
0-0
0-1
0-2
0-3
0-2
0-0
0-0
0-0
0-0
0-2 | 2-3
4-6
1-2
5-7
1-1
0-0
0-0
0-0
0-0
0-0
0-0
13-2 | 2
7
0
0
1
1
1
0
3
0
0
2
1
1
 | 4
4
3
2
6
3
0
2
0
1
1
5
20

 | 6
11
3
2
7
4
0
5
0
1
3
3
42

 | 1
4
0
1
1
2
1
2
0
1
 | 3
4
3
6
2
0
0
1
0
1
20
 | 17
10
5
13
7
2
0
2
0
0
0
0
0 | 0
3
1
2
1
0
0
0
0
0
0
7
 | 2
2
3
1
2
2
1
1
2
1
1
0
1
0
15 | 2
0
2
2
0
1
0
1
0
7 |
2
1
0
0
0
0
2
0
1
Fou | 0
1
1
0
2
4
0
2
0
0
0
10
11
10 | 14
9
4
6
7
10
-4
10
0
-11
9 | 3PT%
FT%
2 nd FG%
3PT%
FT%
3 rd FG%
3PT%
FT%
GM FG%
3PT%
FT% | 3-15
0-3
1-2
3-11
0-2
3-4
10-17
1-2
4-5
5-14
0-4
5-10
21-57
1-21
13-21
 | 20.0%
0.0%
50%
27.3%
0.0%
58.8%
50.0%
80%
35.7%
0.0%
50%
36.8%
9.1%
61.9% |
| 1 | Maya Nnaji
Breya Cunningham
Helena Pueyo
Kailyn Gilbert
Sali Kourouma
Jada Wiliams
Isis Beh | Esmey Marinez F F
Breya Cumingham F
Breya Cumingham F
Helena Pueyo G
Kalyn Cilbert G
Sali Kouroum G
Sali Kouroum G
Jada Williams
Isis Beh
Courtney Blakely
m
isis
set | Esmey Martinez F 33:18
Maya Niaj F 27:49
Breya Cumingham F 18:43
Helena Puyo G 38:24
Kalyn Gibert G 30:42
Sali Kourooma 22:11
Jada Williams 06:29
Isis Beh 11:59
Courtiny Blakely 03:24
m | Name Min Ist. Esmery Murine F 3318 3-11 Maya Nhaji F 18/33 6- Breya Curvingham F 18/33 6- Helena Pueyo G 38/24 2-4 Kalyn Gilbert G 30/33 1-11 Sait Kourouma 22:11 30 1-11 Jada Williams 06:29 0-1 1-35 Jada Williams 06:29 0-2 1-32 Courtney Blakely 09:24 0-2 19-59 Ma Hes 19-59 19-59 | Name Min IsA State Esmery Martine F 3318 15 Maya Nhaji F 7749 512 61 Berge Curningham F 843 64 00 Helena Pueyo 0 8254 24 24 Kalyn Gibert G 8264 24 24 Jada Willams 0529 0-1 6-1 Jada Willams 0529 0-1 6-1 Lisk Beh 1159 23 0-0 Courting Blaidly 0924 0.2 0.1 Mark 11950 3.17 Mark 19-50 3.17 His - 55 Record:+1 1 | Name Min Na. Na. <td>Name Min Ma <thm< td=""><td>Name Min 14. 14. 14. 14. 14. 16. 10.<td>Name Min 144. 144. 144. 144. 145. 167. <th1< td=""><td>Name Min Na. Max Max<td>Name Min Ma Ma</td><td>Name Min lixa <thlixa< th=""> lixa l</thlixa<></td><td>Name Min is A is A</td><td>Name Min va. va. va. va. or or pr pr DF Name Emergy Aurring F 313 15 10 0 2 4 6 1 7 3 1 7 3 1 15 0 0 0 2 4 6 1 7 3 1 15 0 0 0 2 4 6 2 8 4 7 3 1 12 3 1 15 0 6 2 8 2 3 1 12 3 1 12 3 1 12 3 1 12 3 1 12 3 1 12 3 1 2 2 2 1 3 1 2 2 2 1 1 3 1 2 3 1 1 1 1 1 1 1 <td< td=""><td>Name Min u.s. <thu.s.< th=""> u.s. u.s. u</thu.s.<></td><td>Name Min ux <thu< td=""><td>Name Min is A is A</td><td>Name Min isa Min isa Min Name Name To To To To To Si Name Min Name Min Name Min Name Min Name Min Name Name Name Name Name Name Name Name</td><td>Name Min sa. Max Max<td>Name Min is A is A</td></td></thu<></td></td<></td></td></th1<></td></td></thm<></td> | Name Min Ma Ma <thm< td=""><td>Name Min 14. 14. 14. 14. 14. 16. 10.<td>Name Min 144. 144. 144. 144. 145. 167. <th1< td=""><td>Name Min Na. Max Max<td>Name Min Ma Ma</td><td>Name Min lixa <thlixa< th=""> lixa l</thlixa<></td><td>Name Min is A is A</td><td>Name Min va. va. va. va. or or pr pr DF Name Emergy Aurring F 313 15 10 0 2 4 6 1 7 3 1 7 3 1 15 0 0 0 2 4 6 1 7 3 1 15 0 0 0 2 4 6 2 8 4 7 3 1 12 3 1 15 0 6 2 8 2 3 1 12 3 1 12 3 1 12 3 1 12 3 1 12 3 1 12 3 1 2 2 2 1 3 1 2 2 2 1 1 3 1 2 3 1 1 1 1 1 1 1 <td< td=""><td>Name Min u.s. <thu.s.< th=""> u.s. u.s. u</thu.s.<></td><td>Name Min ux <thu< td=""><td>Name Min is A is A</td><td>Name Min isa Min isa Min Name Name To To To To To Si Name Min Name Min Name Min Name Min Name Min Name Name Name Name Name Name Name Name</td><td>Name Min sa. Max Max<td>Name Min is A is A</td></td></thu<></td></td<></td></td></th1<></td></td></thm<> | Name Min 14. 14. 14. 14. 14. 16. 10. <td>Name Min 144. 144. 144. 144. 145. 167. <th1< td=""><td>Name Min Na. Max Max<td>Name Min Ma Ma</td><td>Name Min lixa <thlixa< th=""> lixa l</thlixa<></td><td>Name Min is A is A</td><td>Name Min va. va. va. va. or or pr pr DF Name Emergy Aurring F 313 15 10 0 2 4 6 1 7 3 1 7 3 1 15 0 0 0 2 4 6 1 7 3 1 15 0 0 0 2 4 6 2 8 4 7 3 1 12 3 1 15 0 6 2 8 2 3 1 12 3 1 12 3 1 12 3 1 12 3 1 12 3 1 12 3 1 2 2 2 1 3 1 2 2 2 1 1 3 1 2 3 1 1 1 1 1 1 1 <td< td=""><td>Name Min u.s. <thu.s.< th=""> u.s. u.s. u</thu.s.<></td><td>Name Min ux <thu< td=""><td>Name Min is A is A</td><td>Name Min isa Min isa Min Name Name To To To To To Si Name Min Name Min Name Min Name Min Name Min Name Name Name Name Name Name Name Name</td><td>Name Min sa. Max Max<td>Name Min is A is A</td></td></thu<></td></td<></td></td></th1<></td> | Name Min 144. 144. 144. 144. 145. 167. <th1< td=""><td>Name Min Na. Max Max<td>Name Min Ma Ma</td><td>Name Min lixa <thlixa< th=""> lixa l</thlixa<></td><td>Name Min is A is A</td><td>Name Min va. va. va. va. or or pr pr DF Name Emergy Aurring F 313 15 10 0 2 4 6 1 7 3 1 7 3 1 15 0 0 0 2 4 6 1 7 3 1 15 0 0 0 2 4 6 2 8 4 7 3 1 12 3 1 15 0 6 2 8 2 3 1 12 3 1 12 3 1 12 3 1 12 3 1 12 3 1 12 3 1 2 2 2 1 3 1 2 2 2 1 1 3 1 2 3 1 1 1 1 1 1 1 <td< td=""><td>Name Min u.s. <thu.s.< th=""> u.s. u.s. u</thu.s.<></td><td>Name Min ux <thu< td=""><td>Name Min is A is A</td><td>Name Min isa Min isa Min Name Name To To To To To Si Name Min Name Min Name Min Name Min Name Min Name Name Name Name Name Name Name Name</td><td>Name Min sa. Max Max<td>Name Min is A is A</td></td></thu<></td></td<></td></td></th1<> | Name Min Na. Max Max <td>Name Min Ma Ma</td> <td>Name Min lixa <thlixa< th=""> lixa l</thlixa<></td> <td>Name Min is A is A</td> <td>Name Min va. va. va. va. or or pr pr DF Name Emergy Aurring F 313 15 10 0 2 4 6 1 7 3 1 7 3 1 15 0 0 0 2 4 6 1 7 3 1 15 0 0 0 2 4 6 2 8 4 7 3 1 12 3 1 15 0 6 2 8 2 3 1 12 3 1 12 3 1 12 3 1 12 3 1 12 3 1 12 3 1 2 2 2 1 3 1 2 2 2 1 1 3 1 2 3 1 1 1 1 1 1 1 <td< td=""><td>Name Min u.s. <thu.s.< th=""> u.s. u.s. u</thu.s.<></td><td>Name Min ux <thu< td=""><td>Name Min is A is A</td><td>Name Min isa Min isa Min Name Name To To To To To Si Name Min Name Min Name Min Name Min Name Min Name Name Name Name Name Name Name Name</td><td>Name Min sa. Max Max<td>Name Min is A is A</td></td></thu<></td></td<></td> | Name Min Ma Ma | Name Min lixa lixa <thlixa< th=""> lixa l</thlixa<> | Name Min is A is A | Name Min va. va. va. va. or or pr pr DF Name Emergy Aurring F 313 15 10 0 2 4 6 1 7 3 1 7 3 1 15 0 0 0 2 4 6 1 7 3 1 15 0 0 0 2 4 6 2 8 4 7 3 1 12 3 1 15 0 6 2 8 2 3 1 12 3 1 12 3 1 12 3 1 12 3 1 12 3 1 12 3 1 2 2 2 1 3 1 2 2 2 1 1 3 1 2 3 1 1 1 1 1 1 1 <td< td=""><td>Name Min u.s. <thu.s.< th=""> u.s. u.s. u</thu.s.<></td><td>Name Min ux <thu< td=""><td>Name Min is A is A</td><td>Name Min isa Min isa Min Name Name To To To To To Si Name Min Name Min Name Min Name Min Name Min Name Name Name Name Name Name Name Name</td><td>Name Min sa. Max Max<td>Name Min is A is A</td></td></thu<></td></td<> | Name Min u.s. u.s. <thu.s.< th=""> u.s. u.s. u</thu.s.<> | Name Min ux ux <thu< td=""><td>Name Min is A is A</td><td>Name Min isa Min isa Min Name Name To To To To To Si Name Min Name Min Name Min Name Min Name Min Name Name Name Name Name Name Name Name</td><td>Name Min sa. Max Max<td>Name Min is A is A</td></td></thu<> | Name Min is A is A | Name Min isa Min isa Min Name Name To To To To To Si Name Min Name Min Name Min Name Min Name Min Name Name Name Name Name Name Name Name | Name Min sa. Max Max <td>Name Min is A is A</td> | Name Min is A is A |

Discontinued			Points from	ARZ	OLE	Peri	od t	y Pe	riod	Sco	oring
Biggest lead	11 (2 nd 4:13)	10 (4 th 1:42)	Turnovers	6	17	-	1st	2nd	3rd	4th	TOT
Best Scoring Run	5(2 nd 6:02)	13(3rd 4:34)	Paint	26	32						47
Lead Changes	1		Second Chance	13	12	ARZ	11	11	11	14	4/
Times Tied	1	-	Fast Breaks	8	12	OLE	7		25	15	56
Time with Lead	22:19	16:56	Bench	13	4	OLE	1	9	25	15	30

GAME 6 • vs. MICHIGAN (W, 60-49)

				FG	3P	FT	Re	bou	inds	Fo	uls					Blo	cks		SI	hootir	na By Pe	eriod
NO.	Name		Min	M-A	M-A	M-A	OR	DR	тот	PF	FD	TP	AS	то	ST	BS	BA	+/-	1 st F0	3%	2-15	13.3
33	Taylor Williams	F	22:18	2-9	0-0	1-2	2	2	4	1	2	5	0	2	1	0	2	-7	3F	•т%	2-4	50.0
44	Cameron Williams	F	25:48	2-5	0-0	1-2	4	4	8	3	2	5	0	1	0	0	0	-4	FI	F%	5-6	83.3
	Lauren Hansen		29:07	1-9	0-4	0-0	0	1	1	1	1	2	0	0	0	0	0	-23	2 nd F	G%	2-12	16.7
5	Laila Phelia	G	38:09	4-18	2-8	11-12	2	1	3	1	5	21	2	2	0	1	2	-7	38	РТ%	0-3	0.0
10	Jordan Hobbs	G	30:43	2-9	2-5	0-0	1	2	3	1	2	6	3	2	0	0	1	-7	F	Т%	4-6	66.7
22	Chyra Evans		11:55	0-2	0-0	0-0	2	0	2	1	0	0	1	0	1	0	0	-7	ard Fe	G%	3-17	17.6
0	Elissa Brett		16:13	2-5	2-3	0-0	1	3	4	2	3	6	1	2	0	0	0	3	35	PT%	1-7	14.3
30	Elise Stuck		08:02	0-1	0-0	0-0	0	1	1	3	0	0	0	0	0	0	0	-12	E	Т%	4-4	100
20	Alyssa Crockett		13:54	2-3	0-1	0-0	1	1	2	0	0	4	0	2	1	1	0	6	ath Fe	0%	8-18	44.4
11	Greta Kampschroeder		02:44	0-1	0-0	0-0	0	1	1	0	0	0	0	0	0	0	0	1		PT%	3-7	42.9
21	Taylor Woodson		01:07	0-0	0-0	0-0	0	0	0	0	0	0	0	0	0	0	0	2		T%	0-0	
earr	1						4	2	6			0		0					GM F	296	15-62	24.2
		-		15-62	6-21	13-16	17	18	35	13	15	49	7	11	3	2	5	-11		01/0 PT%	6-21	28.6
otal	s																					
fotal	is 5 - 60		Rec	ord: 5-		FT	Rel	bou	nds	Fo	ule	-	-	-			-	ONE			13-16 Ball Rebo	ounds:
fotal le Mi	iss - 60			ord: 5-	3P	FT		bou		For		ТР	Te AS	echn TO		Blo	icks	ONE +/-	SI	Dead E	Ball Rebo	ounds: eriod
fotal le Mi	iss - 60 Name	_	Min	FG M-A	3P M-A	M-A	OR	DR	тот	PF	FD		AS	то	ST	Blo	BA	+/-	SI 1 st F(Dead E hootir 3%	Ball Rebo ng By Pe 8-15	eriod
fotal le Mi NO. 2	iss - 60 Name Marquesha Davis	F	Min 18:55	FG M-A 4-7	3P M-A 1-1	M-A 0-0	OR 0	DR 3	тот	PF 3	FD 1	9	AS	TO	ST 0	Blo BS 0	BA 0	+/-	SI 1 st FC 3F	Dead E hootin 3% PT%	Ball Rebo ng By Pe 8-15 0-1	eriod 53.3 0.0
ie Mi NO. 2	iss - 60 Name Marquesha Davis Madison Scott	F	Min 18:55 29:29	FG M-A 4-7 4-6	3P M-A 1-1 0-0	M-A 0-0 2-4	0R 0 1	DR 3 6	тот 3 7	РF 3 3	FD 1 4	9 10	AS 1	TO 1 0	ST 0	Blo BS 0 1	BA 0 0	+/- -4 1	SI 1 st FC 3F	Dead E hootin 3% PT% F%	Ball Rebo ng By Pe 8-15 0-1 0-2	eriod 53.3 0.0
10 Mil	iss - 60 Name Marquesha Davis Madison Scott Kharyssa Richardson	F	Min 18:55 29:29 17:32	FG M-A 4-7 4-6 0-3	3P M-A 1-1 0-0 0-0	M-A 0-0 2-4 4-4	0R 0 1	DR 3 6 6	тот 3 7 7	PF 3 3	FD 1 4 2	9 10 4	AS 1 1 0	TO 1 0 1	ST 0 1	Blc BS 0 1 0	0 0 1	+/- -4 1 3	SI 1 st FC 3F F1 2 nd F6	Dead E hootin 3% PT% F% G%	Ball Rebo ng By Pe 8-15 0-1 0-2 5-11	eriod 53.3 0.0 45.5
rotal 1e Mi 2 24 33 1	iss - 60 Name Marquesha Davis Madison Scott Kharyssa Richardson Kirsten Deans	F F G	Min 18:55 29:29 17:32 05:05	FG M-A 4-7 4-6 0-3 1-2	3P M-A 1-1 0-0 0-0 0-0	M-A 0-0 2-4 4-4 0-0	0R 0 1 1 0	DR 3 6 6	тот 3 7 7 1	PF 3 3 1 0	FD 1 4 2 0	9 10 4 2	AS 1 1 0 0	TO 1 0 1 0	ST 0 1 1 0	Blo BS 0 1 0 0	BA 0 0 1 0	+/- -4 1 3 2	SI 1 st F(3F 2 nd F(3F	Dead E hootir 3% PT% G% PT%	Ball Rebo ng By Pe 8-15 0-1 0-2 5-11 0-2	eriod 53.3 0.0 0 45.5 0.0
rotal le Mi 2 24 33 1 3	iss - 60 Name Marquesha Davis Madison Scott Kharyssa Richardson Kirsten Deans Kennedy Todd-Williams	F	Min 18:55 29:29 17:32 05:05 26:44	FG M-A 4-7 4-6 0-3 1-2 4-7	3P M-A 1-1 0-0 0-0 0-0 0-0	M-A 0-0 2-4 4-4 0-0 0-0	0R 0 1 1 0 0	DR 3 6 6 1 4	тот 3 7 7 1 4	PF 3 3 1 0 2	FD 1 4 2 0 0	9 10 4 2 8	AS 1 1 0 0	TO 1 0 1 0 2	0 1 1 0 0	Blc BS 0 1 0 0 0	0 0 0 1 0 0	+/- -4 1 3 2 11	SI 1 st F(3F F1 2 nd F1 3F 5F	Dead B hootin 3% PT% F% G% PT% F%	Ball Rebo ng By Pe 8-15 0-1 0-2 5-11 0-2 1-2	eriod 53.3 0.0 0 45.5 0.0 50
10 Mile Mile Mile Mile Mile Mile Mile Mile	iss - 60 Name Marquesha Davis Madison Scott Kharyssa Richardson Kirsten Deans Kennedy Todd-Williams Snudda Collins	F F G	Min 18:55 29:29 17:32 05:05 26:44 25:46	FG M-A 4-7 4-6 0-3 1-2 4-7 3-10	3P M-A 1-1 0-0 0-0 0-0 0-0 1-3	M-A 0-0 2-4 4-4 0-0 0-0 2-2	0R 0 1 1 0 0 2	DR 3 6 6 1 4 1	тот 3 7 7 1 4 3	PF 3 3 1 0 2 1	FD 1 4 2 0 0 2	9 10 4 2 8 9	AS 1 1 0 0 1	TO 1 0 1 2 1	ST 0 1 1 0 0 0	Blc BS 0 1 0 0 0 0 1	0 0 1 0 1 0	*/- -4 1 3 2 11 6	SI 1 st FC 3F FT 2 nd FC 3F 3 rd FC	Dead E hootin 3% PT% F% G% PT% T% G%	Ball Rebo 8-15 0-1 0-2 5-11 0-2 1-2 7-17	eriod 53.3 0.0 45.5 0.0 50 41.2
rotal NO. 2 24 33 1 3 5 12	iss - 60 Name Marguesha Davis Madison Scott Kharyssa Richardson Kranedy Todd-Williams Snudda Collins Snudda Collins	F F G	Min 18:55 29:29 17:32 05:05 26:44 25:46 27:37	FG M-A 4-7 4-6 0-3 1-2 4-7 3-10 5-10	3P M-A 1-1 0-0 0-0 0-0 0-0 1-3 0-2	M-A 0-0 2-4 4-4 0-0 0-0 2-2 1-2	0R 0 1 1 0 0 2 0	DR 3 6 6 1 4 1 1	TOT 3 7 7 1 4 3 1	PF 3 3 1 0 2 1 0	FD 1 4 2 0 0 2 1	9 10 4 2 8 9 11	AS 1 1 0 0 1 3	TO 1 0 1 2 1 2	ST 0 1 1 0 0 2	Bic BS 0 1 0 0 0 1 1	0 0 0 1 0 0 1 0 0 1 0	+/- -4 1 3 2 11 6 5	SI 1 st FC 3F F1 2 nd FC 3F 3 rd FC 3 rd FC	Dead E hootir 3% 7% 7% G% PT% F% G% PT%	Ball Rebo ng By Pe 8-15 0-1 0-2 5-11 0-2 1-2 7-17 0-1	eriod 53.3 0.0 45.5 0.0 50 41.2 0.0
rotal NO. 2 24 33 1 3 5 12 22	iss - 60 Name Marquesha Davis Madison Scott Karyssa Richardson Kirsten Deans Kennedy Todd-Williams Snudda Collins Marija Avijas Tyria Singleton	F F G	Min 18:55 29:29 17:32 05:05 26:44 25:46 27:37 16:12	FG M-A 4-7 4-6 0-3 1-2 4-7 3-10 5-10 1-1	3P M-A 1-1 0-0 0-0 0-0 1-3 0-2 0-0	M-A 0-0 2-4 4-4 0-0 0-0 2-2 1-2 1-2 1-2	OR 0 1 1 0 0 2 0 1	DR 3 6 6 1 4 1 1 2	TOT 3 7 7 1 4 3 1 3	PF 3 3 1 0 2 1 0 1	FD 1 4 2 0 0 2 1 1 1 1	9 10 4 2 8 9 11 3	AS 1 1 0 0 1 3 1	TO 1 0 1 2 1 2 0	ST 0 1 1 0 0 0 2 0	Blc BS 0 1 0 0 0 1 1 1 0	0 0 0 1 0 0 1 0 0 1 0 0	+/- -4 1 3 2 11 6 5 13	SI 1 st F(3F 2 nd F(3 rd F(3 rd F(3 rd F(3 rd F(Dead E hootin 3% 7% 5% 6% 7% 6% 7% 7%	Ball Rebo 8-15 0-1 0-2 5-11 0-2 1-2 7-17 0-1 7-8	eriod 53.3 0.0 45.5 0.0 50 41.2 0.0 87.5
Total 10 Mile Mile 22 24 33 1 3 5 12 22 32	kas - 60 Marquesha Davis Marison Scott Kharyssa Richardson Kristen Deans Kennedy Todd-Williams Smudda Collins Marija Avlijas Tyla Singleton Tyla Singleton	F F G	Min 18:55 29:29 17:32 05:05 26:44 25:46 27:37 16:12 14:54	FG M-A 4-7 4-6 0-3 1-2 4-7 3-10 5-10 1-1 0-0	3P M-A 1-1 0-0 0-0 0-0 1-3 0-2 0-0 0-0 0-0	M-A 0-0 2-4 4-4 0-0 0-0 2-2 1-2 1-2 0-0	OR 0 1 1 0 0 2 0 1 1	DR 3 6 1 4 1 1 2 3	TOT 3 7 7 1 4 3 1 3 4	PF 3 3 1 0 2 1 0 1 2	FD 1 4 2 0 0 2 1 1 2 2	9 10 4 2 8 9 11 3 0	AS 1 1 0 0 0 1 3 1 0	TO 1 0 1 2 1 2 0 3	ST 0 1 1 0 0 0 2 0 0	Blo BS 0 1 0 0 0 1 1 1 0 2	BA 0 0 1 0 0 1 0 0 0 0 0	+/- -4 1 3 2 11 6 5 13 4	SI 1 st FC 3F 2 nd FC 3 rd FC 3 rd FC 3 rd FC 4 th FC	Dead E hootin 3% 7% 6% 7% 6% 7% 6% 7% 6% 7% 6%	Ball Rebo 8-15 0-1 0-2 5-11 0-2 1-2 7-17 0-1 7-8 4-9	eriod 53.3 0.0 45.5 0.0 50 41.2 0.0 87.5 44.4
rotal NO. 2 24 33 1 3 5 12 22 32 20	Iss - 60 Name Marguesha Davis Madison Scott Kraryssa Richardson Kirsten Deans Kennedy Todd-Williams Snudda Collins Marija Avijas Marija Avijas Najelon Rita Igbokwe Ayanna Thompson	F F G	Min 18:55 29:29 17:32 05:05 26:44 25:46 27:37 16:12 14:54 09:38	FG M-A 4-7 4-6 0-3 1-2 4-7 3-10 5-10 1-1 0-0 1-4	3P M-A 1-1 0-0 0-0 0-0 1-3 0-2 0-0	M-A 0-0 2-4 4-4 0-0 0-0 2-2 1-2 1-2 1-2	OR 0 1 1 0 0 2 0 1	DR 3 6 6 1 4 1 1 2	TOT 3 7 7 1 4 3 1 3	PF 3 3 1 0 2 1 0 1	FD 1 4 2 0 0 2 1 1 1 1	9 10 4 2 8 9 11 3	AS 1 1 0 0 1 3 1	TO 1 0 1 2 1 2 0	ST 0 1 1 0 0 0 2 0	Blc BS 0 1 0 0 0 1 1 1 0	0 0 0 1 0 0 1 0 0 1 0 0	+/- -4 1 3 2 11 6 5 13	Si 1 st F(3F 2 nd F(3F 3 rd F(3 ^r	Dead E hootin 3% PT% F% G% PT% G% PT% G% PT% F% G% PT%	Ball Rebo 8-15 0-1 0-2 5-11 0-2 1-2 7-17 0-1 7-8 4-9 2-3	eriod 53.3 0.0 45.5 0.0 50 41.2 0.0 87.5 44.4 66.7
In the minimum of the	kas - 60 Marquesha Davis Marison Scott Kharyssa Richardson Kennedy Todd-Williams Snudda Collins Marja Avlijas Tyla Singleton Tyla Singleton Rita Igbokwe Ayanna Thompson Zakiya Stephenson	F F G	Min 18:55 29:29 17:32 05:05 26:44 25:46 27:37 16:12 14:54 09:38 06:40	FG M-A 4-7 4-6 0-3 1-2 4-7 3-10 5-10 1-1 0-0 1-4 1-2	3P M-A 1-1 0-0 0-0 0-0 1-3 0-2 0-0 0-0 0-0 0-0 0-0 0-1	M-A 0-0 2-4 4-4 0-0 0-0 2-2 1-2 1-2 1-2 0-0 0-0 0-0 0-0 0-0 0-0	OR 0 1 1 0 2 0 2 0 1 1 1 0 0 0	DR 3 6 1 4 1 1 2 3 0 0	TOT 3 7 7 1 4 3 1 3 4 0 0	PF 3 3 1 0 2 1 0 1 2 1 1 1 2 1 1 1 2 1 1 1 2 1 1 1 1 1 1 1 1 1 1 1 1 1	FD 1 4 2 0 0 2 1 1 2 0 0 0 0 0 0 0 0 0 0 0 0 0	9 10 4 2 8 9 11 3 0 2 2	AS 1 1 0 0 1 3 1 0 0 0	TO 1 0 1 0 2 1 2 0 3 2 1 1	ST 0 1 1 0 0 0 2 0 0 0 0 0 0 0	Blc BS 0 1 0 0 0 0 1 1 1 0 2 0 0 0	Cks BA 0 0 1 0 0 1 0 0 0 0 0 0 0 0 0 0	+/- -4 1 3 2 11 6 5 13 4 10 4	Si 1 st F(3F 2 nd F(3F 3 rd F(3 rd F(3F 5 5 5 5 5 5 5 5 5 5 5 5 5 5 5 5 5 5	Dead E hootin 3% 7% 6% 7% 6% 7% 6% 7% 7% 7% 7%	Ball Rebo 8-15 0-1 0-2 5-11 0-2 1-2 7-17 0-1 7-8 4-9 2-3 2-2	eriod 53.3 0.0 45.5 0.0 50 41.2 0.0 87.5 44.4 66.7 100
In the minimum of the	iss - 60 Name Marquesha Davis Madison Scott Kharysa Richardson Kranedy Todd Williams Srudda Collins Marija Avijas Srudda Collins Marija Avijas Srudda Collins Marija Avijas Srudda Collins Marija Avijas Srudda Collins Marija Avijas Srudda Collins Marija Avijas Studa Collins Marija Avijas Studa Collins Marija Avijas Studa Collins Marija Avijas Marija Avijas Studa Collins Marija Avijas Marija Avijas Studa Collins Marija Avijas Marija Avijas Studa Collins Marija Studa Collins Marija Avijas Studa Collins Marija Studa Collins Marija Avijas Studa Collins Marija Avijas Studa Collins Marija Avijas Studa Collins Marija Avijas Studa Collins Marija Avijas Marija Avijas	F F G	Min 18:55 29:29 17:32 05:05 26:44 25:46 27:37 16:12 14:54 09:38	FG M-A 4-7 4-6 0-3 1-2 4-7 3-10 5-10 1-1 0-0 1-4	3P M-A 1-1 0-0 0-0 0-0 1-3 0-2 0-0 0-0 0-0 0-0	M-A 0-0 2-4 4-4 0-0 0-0 2-2 1-2 1-2 1-2 0-0 0-0 0-0 0-0	OR 0 1 1 0 0 2 0 1 1 1 0	DR 3 6 1 4 1 1 2 3 0	TOT 3 7 7 1 4 3 1 3 4 0	PF 3 3 1 0 2 1 0 1 2 1 2 1	FD 1 4 2 0 0 2 1 1 2 1 2 0 0 0 2 1 1 2 0	9 10 4 2 8 9 11 3 0 2	AS 1 1 0 0 1 3 1 0 0 0 0 0	TO 1 0 1 0 2 1 2 0 3 2	ST 0 1 1 0 0 0 2 0 0 0 0 0	Blc BS 0 1 0 0 0 0 1 1 1 0 2 0	0 0 1 0 1 0 0 1 0 0 0 0 0 0	+/- -4 1 3 2 11 6 5 13 4 10	SI 1 st FC 3F 2 nd FC 3 rd FC 3 rd FC 3F 4 th FC 3F 5 5 6 M FC	Dead E hootir 3% 7% 5% 6% 7% 6% 6% 7% 6% 6% 7% 6% 6%	Ball Rebo 8-15 0-1 0-2 5-11 0-2 1-2 7-17 0-1 7-8 4-9 2-3 2-2 24-52	eriod 53.3 0.0 45.5 0.0 50 41.2 0.0 87.5 44.4 66.7 100 46.2
Total NO. 2 24 33 1 22 32 20 21 23	ss - 60 Name Marquesh Davis Madion Scott Kharysa Richardson Kennedy Tod-Williams Snudda Colline Snudda Colline	F F G	Min 18:55 29:29 17:32 05:05 26:44 25:46 27:37 16:12 14:54 09:38 06:40	FG M-A 4-7 4-6 0-3 1-2 4-7 3-10 5-10 1-1 0-0 1-4 1-2	3P M-A 1-1 0-0 0-0 0-0 1-3 0-2 0-0 0-0 0-0 0-0 0-1 0-0	M-A 0-0 2-4 4-4 0-0 0-0 2-2 1-2 1-2 1-2 0-0 0-0 0-0 0-0 0-0 0-0	0R 0 1 1 0 0 2 0 1 1 0 0 0 0 0 4	DR 3 6 1 4 1 1 2 3 0 0 0 0	TOT 3 7 1 4 3 1 3 4 0 0 0	PF 3 3 1 0 2 1 0 1 2 1 0 1 2 1 0 1 2 1 0 1 1 1 1 1 1 1 1 1 1 1 1 1	FD 1 4 2 0 0 2 1 1 2 0 0 0 0 0 0 0 0 0 0 0 0 0	9 10 4 2 8 9 11 3 0 2 2 0	AS 1 1 0 0 1 3 1 0 0 0 0 0	TO 1 0 1 0 2 1 2 0 3 2 1 0 3 2 1 0 3 2 1 0 3 2 1 0 3 2 1 0 3 2 1 0 3 2 1 0 3 2 1 0 1 1 1 0 1 0 1 0 1 1 0 1 0 1 1 0 1 0 1 0 1 1 1 1 1 1 1 1 1 1 1 1 1	ST 0 1 1 0 0 0 2 0 0 0 0 0 0 0	Blc BS 0 1 0 0 0 0 1 1 0 0 2 0 0 0	Cks BA 0 0 1 0 0 1 0 0 0 0 0 0 0 0 0 0	+/- -4 1 3 2 11 6 5 13 4 10 4	SI 1 st FC 3F 2 nd F6 3 rd F6 3F 4 th F6 3F 5 GM F6 3F 3F	Dead E hootin 3% 7% 6% 7% 6% 7% 6% 7% 7% 7% 7%	Ball Rebo 8-15 0-1 0-2 5-11 0-2 1-2 7-17 0-1 7-8 4-9 2-3 2-2	eriod 53.3 0.0 45.5 0.0 50 41.2 0.0 87.5 44.4 66.7 100

			Points from								
Biggest lead	0 /15110-001	20 (4 th 6:42)		mic	OLE						
55			Turnovers	16	12		1st	2nd	3rd	4th	TOT
Best Scoring Run	7(4 th 0:22)	9(3rd 1:10)	Paint	14	36	MIC	-				49
Lead Changes		D	Second Chance	21	9	MIC	11	8	11	19	49
Times Tied		D	Fast Breaks	0	9	OLE	10		21	10	60
Time with Lead	00:00	36:53	Bench	10	27	OLE	10		21	12	60

ST CENTRE STATS

SY DEMILIAS SPORTS

GAME 7 • LITTLE ROCK (W, 58-45)

ittle I	Rock - 45		Rec	ord: 0-5																	
				FG	3P	FT	Re	ebou	inds	Fo	uls	TP	24	то	ст	Blo	icks	+/-	Shoot	ing By P	eriod
NO.	Name		Min	M-A	M-A	M·A	OR	DR	тот	PF	FD		73	10	51	BS	BA	T /-	1 st FG%	2-11	18.25
0	Leilani Wimbish-Gay	F	30:38	3-10	0-3	2-2	1	5	6	4	1	8	3	2	3	0	0	-4	3PT%	0-1	0.0
11	Faith Lee	F	35:03	7-18	0-0	2-2	0	2	2	3	2	16	3	4	0	0	2	-5	FT%	1-2	50
14	Trinity Hudson	F	04:17	0-0	0-0	0-0	0	0	0	0	1	0	0	0	2	1	0	-10	2nd FG%	4-11	36.4
2	Jaiyah Harris-Smith	G	37:32	1-5	0-2	0-0	0	2	2	3	1	2	5	4	1	0	0	-11	3PT%	0-1	0.0
3	Jayla Brooks	G	36:17	4-11	1-3	1-2	3	2	5	4	3	10	1	2	1	0	1	-5	FT%	2-2	100
22	Mesi Triplett		37:00	4-9	0-0	1-1	0	3	3	4	2	9	0	1	1	1	1	-9	3rd FG%	7-14	50.0
4	Sha'Nequa Henry		14:38	0-0	0-0	0-0	0	1	1	1	0	0	0	1	0	0	0	-9	3PT%	0-3	0.0
10	Lamariyee Williams		04:35	0-0	0-0	0-0	1	0	1	0	0	0	0	0	0	0	0	-12	FT%	2-2	100
Гearr	1						0	6	6			0		1					4th FG%	6-17	35.3
Fotal	s			19-53	1-8	6-7	5	21	26	19	10	45	12	15	8	2	4	-13	3PT%	1-3	33.3
													1	Fech	nica	Fou	Is::N	IONE	FT%	1-1	100
																			GM FG%	19-53	35.8
																			3PT%	1-8	12.5
																			FT%	6-7	85.7

				FG	3P	FT	Re	bou	inds	Fo	uls	-		то		Blo	cks	,	Shooti	ng By Pe	riod
NO.	Name		Min	M-A	M-A	M-A	OR	DR	тот	PF	FD	IP	AS	10	51	BS	BA	+/-	1 st FG%	3-13	23.1%
2	Marquesha Davis	F	25:52	3-7	0-0	5-8	1	5	6	1	5	11	1	2	1	0	0	7	3PT%	0-2	0.0%
24	Madison Scott	F	25:32	3-3	0-0	3-4	1	1	2	1	3	9	2	4	1	1	0	1	FT%	5-6	83.3%
33	Kharyssa Richardson	F	16:13	0-4	0-0	0-0	0	3	3	2	1	0	0	2	1	2	0	13	2 nd FG%	6-13	46.2%
3	Kennedy Todd-Williams	G	22:59	0-5	0-1	2-2	0	2	2	2	2	2	0	0	0	0	0	2	3PT%	3-6	50.09
12	Marija Avlijas	G	18:08	3-6	0-1	1-1	2	0	2	0	1	7	0	3	1	0	0	0	FT%	0-0	09
21	Zakiya Stephenson		10:38	0-2	0-0	4-4	0	3	3	0	3	4	4	0	0	0	0	10	3rd FG%	3-11	27.39
22	Tyia Singleton		18:56	2-6	1-2	2-2	3	6	9	0	1	7	2	2	0	0	1	15	3PT%	0-1	0.09
5	Snudda Collins		25:25	4-7	2-4	1-2	0	4	4	2	1	11	1	2	0	0	0	11	FT%	6-9	66.79
23	Elauna Eaton		08:13	1-2	1-2	0-0	0	0	0	0	0	3	0	0	0	0	0	2	4th FG%	6-11	54.59
32	Rita Igbokwe		13:41	1-3	0-0	0-0	2	1	3	2	1	2	0	3	0	1	1	0	3PT%	1-2	50.09
20	Ayanna Thompson		11:03	1-2	0-0	0-0	0	0	0	0	0	2	0	0	0	0	0	3	FT%	7-8	87.59
13	Mariyah Noel		03:20	0-1	0-1	0-0	0	0	0	0	1	0	0	1	0	0	0	1	GM EG%	18-48	37.59
Tear	n						1	5	6			0		0					3PT%	4-11	36.4%
Tota	ls			18-48	4-11	18-23	10	30	40	10	19	58	10	19	4	4	2	13	FT%	18-23	78.3%

	LB	UM									
Discussed in a d		-	Points from	LR	UM	Per	iod	by Pr	eriod	1 Sc	oring
	- ()	15 (2 nd 4:24)	Turnovers	12	12		1st	2nd	3rd	4th	TOT
Best Scoring Run	6(2 nd 2:45)	8(1st 2:11)	Paint	22	18						
Lead Changes		0	Second Chance	3	5	LR	5	10	16	14	45
Times Tied		2	Fast Breaks	4	3	им		15	12	~~	58
Time with Lead	00:00	37:09	Bench	9	29	UM		15	12	20	28

GAME 8 • LOUISVILLE (L, 64-58)

ouis																							
					FG	3P	FT	Re	ebou	nds	Fo	uls	TP	AS	то	ST	Blo	cks	+/-			ng By P	eriod
	Name		Mi		M-A	M-A	M-A		DR			FD				-	BS	BA		1 st	FG%	4-13	30.8
2	Nyla Harris		F 20:		1-4	0-0	2-2	0	3	3	4	3	4	0	1	1	0	1	12		3PT%	1-2	50.0
44	Olivia Cochra	n I	F 32:	32	2-10	0-0	3-4	1	3	4	5	5	7	0	1	0	1	3	3		FT%	5-7	71.4
1	Sydney Taylo	r (G 29:	07	3-6	2-3	0-0	0	6	6	2	0	8	0	5	1	0	1	6	2nd	FG%	5-12	41.7
12	Kiki Jefferson		G 23:		5-8	0-1	6-8	1	0	1	4	6	16	2	1	0	0	0	11		3PT%	0-1	0.0
15	Nina Rickards	. (G 39:	24	4-6	0-0	7-10	1	з	4	0	5	15	3	3	3	0	0	5		FT%	4-4	100
30	Jayda Curry		19:		2-6	1-1	3-4	1	0	1	2	3	8	1	2	1	0	0	1	3rd	FG%	6-8	75.0
13	Merissah Rus	sell	11:	28	0-2	0-1	3-6	2	2	4	2	3	з	1	3	0	0	0	-1		3PT%	1-1	100.0
24	Eylia Love		16:		1-2	0-0	0-0	0	4	4	4	0	2	0	0	2	0	0	-10		FT%	9-15	60
11	Elif Istanbulluc	oglu	07:	37	0-0	0-0	1-2	0	1	1	1	1	1	1	1	0	0	0	3	dth	FG%	3-11	27.3
Tear	n							3	2	5			0		1						3PT%	1-2	50.0
Tota	ls				18-44	3-6	25-36	9	24	33	24	26	64	8	18	8	1	5	6		FT%	7-10	70
														Т	echr	ical	Fou	ls::N	ONE	GN	IFG%	18-44	40.9
																					3PT%	3-6	50.0
																					FT%	25-36	69.4
																					Dead	Ball Reb	ounds: 6
Die N	liss - 58			Rec	ord: 6-															_			
					FG	3P	FT	B	oho	unds	Fo				то	ST	Blo	ocks			Shooti	ng By P	eriod
	Name		Mi		M-A	M-A	M-A		DR	тот	PF	FD	TP	AS	то		BS	BA	*/-	1 st	FG%	7-14	50.0
2	Marquesha D		F 27:	26	5-13	0-2	2-6	0	DR 6	тот 6	PF 3	FD 5	12	1	1	1	0	0	3	1 st	FG% 3PT%	7-14 0-3	0.0
	Marquesha D Snudda Collin	s	F 27: F 35:	26 00	5-13 8-13	0-2 1-5		0	6 2	тот 6 2	PF	FD			1 2	1 0		0	3 -6	ľ	FG% 3PT% FT%	7-14	0.0
2 5 24	Marquesha D Snudda Collin Madison Scot	s t	F 27: F 35: F 26:	26 00 07	5-13 8-13 2-3	0-2 1-5 0-0	2-6 5-8 0-4	0 0 2	6 2 3	тот 6 2 5	PF 3 3 4	FD 5 7 4	12 22 4	1 0 1	1 2 2	1 0 0	0 1 1	0 0 0	3 -6 3	ľ	FG% 3PT%	7-14 0-3	0.0
2	Marquesha D. Snudda Collin Madison Scot Kharyssa Ric	s t hardson	F 27: F 35: F 26: F 24:	26 00 07 38	5-13 8-13 2-3 2-4	0-2 1-5 0-0 0-0	2-6 5-8 0-4 2-2	0 0 2 2	6 2 3	тот 6 2 5 3	PF 3 3	FD 5 7 4 2	12 22	1 0 1 1	1 2 2 4	1 0 0 1	0 1 1 1	0 0 0	3 -6 3 -4	ľ	FG% 3PT% FT%	7-14 0-3 0-1	0.0 0 46.2
2 5 24 33 3	Marquesha D. Snudda Collin Madison Scot Kharyssa Ricl Kennedy Todo	s t hardson	F 27: F 35: F 26: F 24: G 23:	26 00 07 38 07	5-13 8-13 2-3 2-4 1-7	0-2 1-5 0-0 0-0 0-2	2-6 5-8 0-4 2-2 2-2	0 0 2 2 0	6 2 3 1 2	тот 6 2 5 3 2	PF 3 3 4 4 1	FD 5 7 4 2 1	12 22 4 6 4	1 0 1	1 2 2 4 3	1 0 1 2	0 1 1 1 0	0 0 0 0	3 -6 3 -4 -6	ľ	FG% 3PT% FT% FG%	7-14 0-3 0-1 6-13	0.0 0 46.2 0.0
2 5 24 33 3 12	Marquesha D. Snudda Collin Madison Scot Kharyssa Ricl Kennedy Todo Marija Avlijas	s t hardson d-Williams (F 27: F 35: F 26: F 24: G 23: 05:	26 00 07 38 07 51	5-13 8-13 2-3 2-4 1-7 0-0	0-2 1-5 0-0 0-0 0-2 0-0	2-6 5-8 0-4 2-2 2-2 0-0	0 2 2 0 0	6 2 3 1 2 0	TOT 6 2 5 3 2 0	PF 3 3 4 4 1 3	FD 5 7 4 2 1 0	12 22 4 6 4 0	1 0 1 1 2 1	1 2 4 3 2	1 0 1 2 0	0 1 1 1 0 0	0 0 0 0 0	3 -6 3 -4 -6 -5	2 ^{nc}	FG% 3PT% FT% FG% 3PT%	7-14 0-3 0-1 6-13 0-4	0.0 0 46.2 0.0 100
2 5 24 33 3 12 22	Marquesha D. Snudda Collin Madison Scot Kharyssa Rici Kennedy Todo Marija Avlijas Tyia Singleton	s t hardson d-Williams (F 27: F 35) F 26) F 24: G 23: 05: 15:	26 00 07 38 07 51 13	5-13 8-13 2-3 2-4 1-7 0-0 1-2	0-2 1-5 0-0 0-0 0-2 0-0 0-0	2-6 5-8 0-4 2-2 2-2 0-0 2-2	0 2 2 0 0 3	6 2 3 1 2 0	TOT 6 2 5 3 2 0 4	PF 3 4 4 1 3 0	FD 5 7 4 2 1 0 2	12 22 4 6 4 0 4	1 0 1 1 2 1 0	1 2 4 3 2 1	1 0 1 2 0 0	0 1 1 1 0 0 0	0 0 0 0 0 0	3 -6 3 -4 -6 -5 -12	2 ^{nc}	FG% 3PT% FT% FG% 3PT% FT%	7-14 0-3 0-1 6-13 0-4 4-4	0.0 0 46.2 0.0 100 25.0
2 5 24 33 3 12 22 32	Marquesha D. Snudda Collin Madison Scot Kharyssa Ricl Kennedy Todo Marija Avlijas Tyia Singleton Rita Igbokwe	s t hardson d-Williams (F 27: F 35: F 26: F 24: G 23: 05: 15: 13:	26 00 07 38 07 51 13 31	5-13 8-13 2-3 2-4 1-7 0-0 1-2 1-2	0-2 1-5 0-0 0-0 0-2 0-0 0-0 0-0	2-6 5-8 0-4 2-2 2-2 0-0 2-2 0-4	0 2 2 0 0 3 2	6 2 3 1 2 0 1 3	TOT 6 2 5 3 2 0 4 5	PF 3 4 4 1 3 0 3	FD 5 7 4 2 1 0 2 2 2	12 22 4 6 4 0 4 2	1 0 1 1 2 1 0 0	1 2 4 3 2 1	1 0 1 2 0 0 0 0	0 1 1 1 0 0 0 2	0 0 0 0 0 0 1	3 -6 3 -4 -6 -5 -12 3	2 ^{nc}	FG% 3PT% FT% FG% 3PT% FT% FG%	7-14 0-3 0-1 6-13 0-4 4-4 3-12	0.0 0 46.2 0.0 100 25.0 33.3
2 5 24 33 3 12 22 32 35	Marquesha D. Snudda Collin Madison Scot Kharyssa Ricl Kennedy Todo Marija Avlijas Tyia Singleton Rita Igbokwe Rhema Collins	s t hardson d-Williams (n s	F 27: F 35: F 26: F 24: G 23: 05: 15: 13: 03:	26 00 07 38 07 51 13 31 54	5-13 8-13 2-3 2-4 1-7 0-0 1-2 1-2 0-0	0-2 1-5 0-0 0-0 0-2 0-0 0-0 0-0 0-0	2-6 5-8 0-4 2-2 2-2 0-0 2-2 0-4 0-4	0 2 2 0 0 3 2 0	6 2 3 1 2 0 1 3 0	TOT 6 2 5 3 2 0 4 5 0	PF 3 4 4 1 3 0 3 0	FD 5 7 4 2 1 0 2 2 0	12 22 4 6 4 0 4 2 0	1 0 1 1 2 1 0 0 0	1 2 4 3 2 1 1 0	1 0 1 2 0 0 0 0 0	0 1 1 1 0 0 0 2 0	0 0 0 0 0 1 0	3 -6 3 -4 -6 -5 -12 3 6	2 ^{n c} 3 rd	FG% 3PT% FT% FG% 3PT% FG% 3PT%	7-14 0-3 0-1 6-13 0-4 4-4 3-12 1-3	0.0 0 46.2 0.0 100 25.0 33.3 63.6
2 5 24 33 3 12 22 32 32 35 21	Marquesha D. Snudda Collin Madison Scot Kharyssa Rick Kennedy Tode Marija Avlijas Tyia Singleton Rita Igbokwe Rhema Collins Zakiya Stephe	s t hardson d-Williams (n s	F 27: F 35: F 26: F 24: G 23: 05: 15: 13: 03: 21:	26 00 07 38 07 51 13 31 54 27	5-13 8-13 2-3 2-4 1-7 0-0 1-2 1-2 0-0 2-6	0-2 1-5 0-0 0-2 0-0 0-0 0-0 0-0 0-0 0-0	2-6 5-8 0-4 2-2 2-2 0-0 2-2 0-4 0-0 0-0 0-0	0 2 2 0 2 2 0 0 3 2 0 0	6 2 3 1 2 0 1 3 0 1 3 0	TOT 6 2 5 3 2 0 4 5 0 4 5 0 1	PF 3 4 4 1 3 0 3 0 5	FD 5 7 4 2 1 0 2 2 0 1 1	12 22 4 6 4 0 4 2 0 4 2 0 4	1 0 1 1 2 1 0 0 0 6	1 2 4 3 2 1 1 0 4	1 0 1 2 0 0 0 0 0 3	0 1 1 0 0 0 2 0 0	0 0 0 0 0 1 0 0 0	3 -6 3 -4 -6 -5 -12 3 6 -5	2 ^{n c} 3 rd	FG% 3PT% FT% 3PT% FG% FT% FG% 3PT% FT%	7-14 0-3 0-1 6-13 0-4 4-4 3-12 1-3 7-11	0.0 0 46.2 0.0 100 25.0 33.3 63.6 50.0
2 5 24 33 12 22 32 35 21 13	Marquesha D. Snudda Collin Madison Scot Kharyssa Rici Kennedy Todo Marija Avlijas Tyia Singleton Rita Igbokwe Rhema Collini Zakiya Stephe Mariyah Noel	s t d-Williams (1 s anson	F 27: F 35: F 26: F 24: G 23: 05: 15: 13: 03: 21: 01:	26 00 07 38 07 51 13 31 54 27 04	5-13 8-13 2-3 1-7 0-0 1-2 1-2 0-0 2-6 0-0	0-2 1-5 0-0 0-2 0-0 0-0 0-0 0-0 0-0 0-1 0-1	2-6 5-8 0-4 2-2 2-2 0-0 2-2 0-4 0-0 0-0 0-0 0-0	0 2 2 0 0 3 2 0 0 0 0 0	6 2 3 1 2 0 1 3 0 1 3 0 1 0	TOT 6 2 5 3 2 0 4 5 0 4 5 0 1 0	PF 3 4 4 1 3 0 3 0 5 0	FD 5 7 4 2 1 0 2 2 0 1 0 1 0	12 22 4 6 4 0 4 2 0 4 0 4 0	1 0 1 1 2 1 0 0 0 6 0	1 2 4 3 2 1 1 0 4 0	1 0 1 2 0 0 0 0 3 0	0 1 1 0 0 2 0 0 0 0 0	0 0 0 0 1 0 0 0 0 0 0 0	3 -6 3 -4 -6 -5 -12 3 6 -5 -4	2 ^{n c} 3 rd	FG% 3PT% FT% 3PT% FT% FG% 3PT% FT% FG%	7-14 0-3 0-1 6-13 0-4 4-4 3-12 1-3 7-11 6-12	50.0 0.0 0 46.2 0.0 100 25.0 33.3 63.6 50.0 0.0 16.7
2 5 24 33 12 22 32 35 21 13	Marquesha D. Snudda Collin Madison Scot Kharyssa Rick Kennedy Tode Marija Avlijas Tyia Singleton Rita Igbokwe Rhema Collins Zakiya Stephe	s t d-Williams (1 s anson	F 27: F 35: F 26: F 24: G 23: 05: 15: 13: 03: 21:	26 00 07 38 07 51 13 31 54 27 04	5-13 8-13 2-3 2-4 1-7 0-0 1-2 1-2 0-0 2-6	0-2 1-5 0-0 0-2 0-0 0-0 0-0 0-0 0-0 0-0	2-6 5-8 0-4 2-2 2-2 0-0 2-2 0-4 0-0 0-0 0-0	0 2 2 0 3 2 0 3 2 0 0 0 0 0 0 0	8 DR 6 2 3 1 2 0 1 3 0 1 3 0 1 0 1 0 0 0	ToT 6 2 5 3 2 0 4 5 0 4 5 0 1 0 0	PF 3 4 4 1 3 0 3 0 5	FD 5 7 4 2 1 0 2 2 0 1 1	12 22 4 6 4 0 4 2 0 4 2 0 4 0 4 0 0	1 0 1 1 2 1 0 0 0 6	1 2 4 3 2 1 1 0 4	1 0 1 2 0 0 0 0 0 3	0 1 1 0 0 0 2 0 0	0 0 0 0 0 1 0 0 0	3 -6 3 -4 -6 -5 -12 3 6 -5	2 ^{nc} 3 rd 4 th	FG% 3PT% FT% 3PT% FG% 3PT% FG% 3PT% 5G% 3PT%	7-14 0-3 0-1 6-13 0-4 4-4 3-12 1-3 7-11 6-12 0-1	0.0 0 46.2 0.0 100 25.0 33.3 63.6 50.0 0.0 16.7
2 5 24 33 12 22 32 35 21 13	Marquesha D. Snudda Collin Madison Scot Kharyssa Riic Kennedy Todo Marija Avlijas Tyia Singleton Rita Igbokwe Rhema Collinu Zakiya Stephe Mariyah Noel Ayanna Thom	s t d-Williams (1 s anson	F 27: F 35: F 26: F 24: G 23: 05: 15: 13: 03: 21: 01:	26 00 07 38 07 51 13 31 54 27 04 42	5-13 8-13 2-3 2-4 1-7 0-0 1-2 1-2 0-0 2-6 0-0 0-1	0-2 1-5 0-0 0-2 0-0 0-0 0-0 0-0 0-0 0-1 0-1	2-6 5-8 0-4 2-2 2-2 0-0 2-2 0-4 0-0 0-0 0-0 0-0 0-0	0 2 2 0 0 3 2 0 0 0 0 0	8 DR 6 2 3 1 2 0 1 1 3 0 1 3 0 1 0 0 0 3	ToT 6 2 5 3 2 0 4 5 0 4 5 0 1 0 1 0 8	PF 3 3 4 4 1 3 0 3 0 5 0 0 0	FD 5 7 4 2 1 0 2 2 0 1 0 0 1 0 0	12 22 4 6 4 0 4 2 0 4 2 0 4 0 0 0 0	1 0 1 1 2 1 0 0 0 6 0	1 2 2 4 3 2 1 1 0 4 0 0 1	1 0 1 2 0 0 0 0 3 0	0 1 1 0 0 2 0 0 0 0 0	0 0 0 0 1 0 0 0 0 0 0 0	3 -6 3 -4 -6 -5 -12 3 6 -5 -4	2 ^{nc} 3 rd 4 th	FG% 3PT% FT% 3PT% FG% 3PT% FT% FG% 3PT% FT%	7-14 0-3 0-1 6-13 0-4 4-4 3-12 1-3 7-11 6-12 0-1 2-12	0.0 0.0 46.2 0.0 100 25.0 33.3 63.6 50.0 0.0 16.7 43.1
2 5 24 33 12 22 32 35 21 13 20	Marquesha D. Snudda Collin Madison Scot Kharyssa Rick Marija Avijas Tyia Singleton Rita Igbokwe Rhema Collins Zakiya Stepha Mariyah Noel Ayanna Thom	s t d-Williams (1 s anson	F 27: F 35: F 26: F 24: G 23: 05: 15: 13: 03: 21: 01:	26 00 07 38 07 51 13 31 54 27 04 42	5-13 8-13 2-3 1-7 0-0 1-2 1-2 0-0 2-6 0-0	0-2 1-5 0-0 0-2 0-0 0-0 0-0 0-0 0-0 0-1 0-1	2-6 5-8 0-4 2-2 2-2 0-0 2-2 0-4 0-0 0-0 0-0 0-0	0 2 2 0 3 2 0 3 2 0 0 0 0 0 0 0	8 DR 6 2 3 1 2 0 1 1 3 0 1 0 0 0 3	ToT 6 2 5 3 2 0 4 5 0 4 5 0 1 0 0	PF 3 4 4 1 3 0 3 0 5 0	FD 5 7 4 2 1 0 2 2 0 1 0 1 0	12 22 4 6 4 0 4 2 0 4 2 0 4 0 4 0 0	1 0 1 1 2 1 0 0 0 6 0	1 2 4 3 2 1 1 0 4 0 0	1 0 1 2 0 0 0 0 3 0	0 1 1 0 0 2 0 0 0 0 0	0 0 0 0 1 0 0 0 0 0 0 0	3 -6 3 -4 -6 -5 -12 3 6 -5 -4	2 ^{nc} 3 rd 4 th	FG% 3PT% FT% 3PT% FG% 3PT% FT% FG% 3PT% FT%	7-14 0-3 0-1 6-13 0-4 4-4 3-12 1-3 7-11 6-12 0-1 2-12 22-51	0.0 0 46.2 0.0 100 25.0 33.3 63.6 50.0 0.0
2 5 24 33 12 22 32 32 35 21 13 20 Tear	Marquesha D. Snudda Collin Madison Scot Kharyssa Rick Marija Avijas Tyia Singleton Rita Igbokwe Rhema Collins Zakiya Stepha Mariyah Noel Ayanna Thom	s t d-Williams (1 s anson	F 27: F 35: F 26: F 24: G 23: 05: 15: 13: 03: 21: 01:	26 00 07 38 07 51 13 31 54 27 04 42	5-13 8-13 2-3 2-4 1-7 0-0 1-2 1-2 0-0 2-6 0-0 0-1	0-2 1-5 0-0 0-2 0-0 0-0 0-0 0-0 0-0 0-1 0-1	2-6 5-8 0-4 2-2 2-2 0-0 2-2 0-4 0-0 0-0 0-0 0-0 0-0	0 2 2 0 3 2 0 3 2 0 0 0 5	8 DR 6 2 3 1 2 0 1 1 3 0 1 3 0 1 0 0 0 3	ToT 6 2 5 3 2 0 4 5 0 4 5 0 1 0 1 0 8	PF 3 3 4 4 1 3 0 3 0 5 0 0 0	FD 5 7 4 2 1 0 2 2 0 1 0 0 1 0 0 2 2 4	12 22 4 6 4 0 4 2 0 4 0 4 0 0 0 0 58	1 0 1 1 2 1 0 0 0 6 0 0 0 12	1 2 4 3 2 1 1 0 4 0 0 1 21	1 0 1 2 0 0 0 0 0 0 0 0 0 0 0 7	0 1 1 1 0 0 0 2 0 0 0 0 0 0 0 5	0 0 0 0 0 1 0 0 0 0 0 0 0 1	3 -6 3 -4 -6 -5 -12 3 6 -5 -5 -4 -3	2 ^{nc} 3 rd 4 th	FG% 3PT% FT% FG% 3PT% FG% 3PT% FG% 3PT% FG% 3PT% FT%	7-14 0-3 0-1 6-13 0-4 4-4 3-12 1-3 7-11 6-12 0-1 2-12 22-51 1-11	0.0 0 46.2 0.0 100 25.0 33.3 63.6 50.0 0.0 16.7 43.1 9.1 46.4
2 5 24 33 12 22 32 32 35 21 13 20 Tear	Marquesha D. Snudda Collin Madison Scot Kharyssa Rick Marija Avijas Tyia Singleton Rita Igbokwe Rhema Collins Zakiya Stepha Mariyah Noel Ayanna Thom	s t hardson d-Williams s enson upson	F 27: F 35: F 26: F 24: G 23: 05: 15: 13: 03: 21: 01: 02:	26 00 07 38 07 51 13 31 54 27 04 42	5-13 8-13 2-3 2-4 1-7 0-0 1-2 1-2 0-0 2-6 0-0 0-1	0-2 1-5 0-0 0-2 0-0 0-0 0-0 0-0 0-0 0-1 0-1	2-6 5-8 0-4 2-2 2-2 0-0 2-2 0-4 0-0 0-0 0-0 0-0 0-0	0 2 2 0 3 2 0 3 2 0 0 0 5	8 DR 6 2 3 1 2 0 1 1 3 0 1 3 0 1 0 0 0 3	ToT 6 2 5 3 2 0 4 5 0 4 5 0 1 0 1 0 8	PF 3 3 4 4 1 3 0 3 0 5 0 0 0	FD 5 7 4 2 1 0 2 2 0 1 0 0 1 0 0 2 2 4	12 22 4 6 4 0 4 2 0 4 0 4 0 0 0 0 58	1 0 1 1 2 1 0 0 0 6 0 0 0 12	1 2 4 3 2 1 1 0 4 0 0 1 21	1 0 1 2 0 0 0 0 0 0 0 0 0 0 0 7	0 1 1 1 0 0 0 2 0 0 0 0 0 0 0 5	0 0 0 0 0 1 0 0 0 0 0 0 0 1	3 -6 3 -4 -6 -5 -12 3 6 -5 -4 -3 -6	2 ^{nc} 3 rd 4 th	FG% 3PT% FT% FG% 3PT% FG% 3PT% FG% 3PT% FG% 3PT% FT%	7-14 0-3 0-1 6-13 0-4 4-4 3-12 1-3 7-11 6-12 0-1 2-12 22-51 1-11 13-28	0.0 0 46.2 0.0 100 25.0 33.3 63.6 50.0 0.0 16.7 43.1 9.1 46.4
2 5 24 33 12 22 32 35 21 13 20 Tear Tota	Marquesha D. Snudda Colin Madison Scot Kharyssa Rici Kennedy Todd Marija Avlijas Tyia Singleton Rita Igbokwe Rhema Collins Zakiya Stephe Mariyah Noel Ayanna Thom n	s t hardson d-Williams (anson upson UL	F 27: F 35: F 26: F 24: G 23: 05: 15: 13: 03: 21: 01: 02: UI	26 00 07 38 07 51 13 31 54 27 04 42	5-13 8-13 2-3 2-4 1-7 0-0 1-2 1-2 0-0 2-6 0-0 0-1 22-51	0-2 1-5 0-0 0-2 0-0 0-0 0-0 0-0 0-0 0-1 0-1	2-6 5-8 0-4 2-2 2-2 0-0 2-2 0-4 0-0 0-0 0-0 0-0 13-28	0 2 2 0 0 3 2 0 0 0 0 5 14	8 DR 6 2 3 1 2 0 1 1 3 0 1 3 0 1 0 0 0 3	ToT 6 2 5 3 2 0 4 5 0 4 5 0 1 0 1 0 8	PF 3 3 4 4 4 1 3 0 3 0 5 0 0 5 0 27	FD 5 7 4 2 1 0 2 2 0 1 0 0 1 0 2 2 4 2 4	12 22 4 6 4 0 4 2 0 4 2 0 4 0 0 0 58 Tecl	1 0 1 1 2 1 0 0 0 6 0 0 0 12	1 2 4 3 2 1 1 0 4 0 0 1 21	1 0 1 2 0 0 0 0 0 0 0 0 0 0 0 0 0 0 0 0	0 1 1 1 0 0 0 0 0 0 0 0 0 0 0 0 0 0 0 0	0 0 0 0 0 1 0 0 0 0 0 0 0 1	3 -6 3 -4 -6 -5 -12 3 6 -5 -4 -3 -6	2 ^{nc} 3 rd 4 th	FG% 3PT% FT% FG% 3PT% FG% 3PT% FG% 3PT% FG% 3PT% FT%	7-14 0-3 0-1 6-13 0-4 4-4 3-12 1-3 7-11 6-12 0-1 2-12 22-51 1-11 13-28	0.0 0 46.2 0.0 100 25.0 33.3 63.6 50.0 0.0 16.7 43.1 9.1 46.4
2 5 24 33 12 22 32 32 32 21 13 20 Tear Tota Bigg	Marquesha D. Snudda Collin Madison Scot Kharyssa Rici Kennedy Todd Marija Avlijas Tyla Singleton Rita Igbokwe Rhema Collin Zakiya Stephe Mariyah Noel Ayanna Thom n Is est lead	s t hardson d-Williams s anson pson UL 8 (4 th 3:45) d	F 2757 F 353 F 263 053 053 053 053 053 053 053 053 053 05	26 20 26 20 38 07 38 07 51 13 31 54 27 04 42 1:10	5-13 8-13 2-3 2-4 1-7 0-0 1-2 1-2 0-0 0-1 2-6 0-0 0-1 22-51 Tu	0-2 1-5 0-0 0-0 0-0 0-0 0-0 0-0 0-1 0-1 0-1 1-11	2-6 5-8 0-4 2-2 2-2 0-0 2-2 0-4 0-0 0-0 0-0 0-0 13-28	0 2 2 0 0 3 2 0 0 0 0 0 5 14	8 DR 6 2 3 1 2 0 1 2 0 1 3 0 1 0 0 1 0 0 3 3 4 22	тот 6 2 5 3 2 0 4 5 0 4 5 0 4 5 0 1 0 0 8 36	PF 3 3 4 4 4 1 3 0 3 0 5 0 0 5 0 27	FD 5 7 4 2 1 0 2 2 0 1 0 2 4 2 4 Perio	12 22 4 6 4 0 4 2 0 4 0 4 0 0 58 Tecl	1 0 1 1 2 1 0 0 0 6 0 0 6 0 0 12 12 12 12	1 2 4 3 2 1 1 0 4 0 0 1 21 21	1 0 1 2 0 0 0 0 0 0 0 0 0 0 0 0 0 0 0 0	0 1 1 0 0 0 2 0 0 0 0 0 0 0 0 0 0 0 0 0	0 0 0 0 0 1 0 0 0 0 0 0 0 1	3 -6 3 -4 -6 -5 -12 3 6 -5 -4 -3 -6	2 ^{nc} 3 rd 4 th	FG% 3PT% FT% FG% 3PT% FG% 3PT% FG% 3PT% FG% 3PT% FT%	7-14 0-3 0-1 6-13 0-4 4-4 3-12 1-3 7-11 6-12 0-1 2-12 22-51 1-11 13-28	0.0 0 46.2 0.0 100 25.0 33.3 63.6 50.0 0.0 16.7 43.1 9.1 46.4
2 5 24 33 3 12 22 35 21 13 20 Tear Tota Bigg	Marquesha D. Snudda Collin Madison Scott Khanyssa Rici Kennedy Todd Marija Avijasa Tyia Singleton Rita Igbokwe Rhema Collina Zakiya Stephe Mariyah Noel Ayanna Thom n Is set lead Scoring Run	s t hardson 3-Williams (5 s anson pson 8 (4 th 3:45) 4 7(3 rd 6:39) 5	F 27: F 35: F 26: F 24: G 23: 05: 15: 13: 03: 21: 01: 02: UI	26 20 26 20 38 07 38 07 51 13 31 54 27 04 42 1:10	5-13 8-13 2-3 2-4 1-7 0-0 1-2 1-2 0-0 2-6 0-0 0-1 22-51 <u>Pc</u> Tu Pa	0-2 1-5 0-0 0-0 0-2 0-0 0-0 0-0 0-0 0-0	2-6 5-8 0-4 2-2 2-2 0-0 2-2 0-4 0-0 0-0 0-0 0-0 13-28	0 2 2 0 0 3 2 0 0 0 0 5 14	0 DR 6 2 3 1 2 0 1 3 0 1 3 0 1 3 0 1 2 0 1 3 0 1 2 0 1 3 0 1 2 0 1 1 2 0 1 1 2 0 1 1 2 0 1 1 2 0 1 1 2 0 1 1 2 0 1 1 2 0 1 1 2 0 1 1 2 0 1 1 2 0 1 1 2 0 1 1 2 0 1 1 2 0 1 1 2 0 1 1 1 2 0 1 1 1 1 1 1 1 1 1 1 1 1 1	TOT 6 2 5 3 2 0 4 4 5 0 1 0 0 8 8 3 6 UM 19 28	PF 3 3 4 4 1 3 0 3 0 5 0 0 0 27	FD 5 7 4 2 1 0 2 2 0 1 0 0 1 0 0 2 4 0 2 2 0 1 0 0 2 2 0 1 0 0 2 2 0 1 0 0 2 2 0 0 1 0 9 0 1 0 9 0 1 0 9 0 1 0 9 0 0 1 0 0 0 0	12 22 4 6 4 0 4 2 0 4 2 0 4 0 4 0 0 58 Tecl	1 1 1 1 2 1 0 0 0 6 0 0 12 nnic y Pee 2nd	1 2 4 3 2 1 1 1 0 4 0 0 1 1 21 al Fo 3rd	1 0 1 2 0 0 0 0 0 0 0 0 0 0 0 0 0 0 0 0	0 1 1 1 0 0 0 0 0 0 0 0 0 0 0 0 0 0 0 0	0 0 0 0 0 1 0 0 0 0 0 0 0 1	3 -6 3 -4 -6 -5 -12 3 6 -5 -4 -3 -6	2 ^{nc} 3 rd 4 th	FG% 3PT% FT% FG% 3PT% FG% 3PT% FG% 3PT% FG% 3PT% FT%	7-14 0-3 0-1 6-13 0-4 4-4 3-12 1-3 7-11 6-12 0-1 2-12 22-51 1-11 13-28	0.0 46.2 0.0 100 25.0 33.3 63.6 50.0 0.0 16.7 43.1 9.1 46.4
2 5 24 33 3 12 22 32 35 21 13 20 Tear Tota Bigg Best	Marquesha D. Snudda Collin Madison Scott Khanyssa Rici Kennedy Todd Marija Avliga Tyia Singleton Rita Igbölwe Rhema Collin: Zakiya Steph Mariya Noel Ayanna Thom n Is est lead Scoring Run Changes	s t hardson d-Williams s nson yson 7(3 rd 3:45) 4 7(3 rd 3:45) 4	F 2757 F 353 F 263 053 155 133 033 211 013 013 025 025	26 20 26 20 38 07 38 07 51 13 31 54 27 04 42 1:10	5-13 8-13 2-3 2-4 1-7 0-0 1-2 1-2 0-0 2-6 0-0 0-1 22-51 Pc Tu Pa Se	0-2 1-5 0-0 0-0 0-2 0-0 0-0 0-0 0-0 0-0	2-6 5-8 0-4 2-2 2-2 0-0 2-2 0-4 0-0 0-0 0-0 0-0 13-28 from ers	0 2 2 0 0 3 2 0 0 0 0 5 14	0 DR 6 2 3 1 2 0 1 2 0 1 3 0 1 3 0 1 3 0 1 2 0 1 3 0 1 2 0 1 3 0 1 2 0 1 2 0 1 2 0 1 2 0 1 2 0 1 2 0 1 2 0 1 2 0 1 2 0 1 2 0 1 2 0 1 2 0 1 2 0 1 1 2 0 1 1 2 0 1 1 2 0 1 1 2 0 1 1 2 1 1 1 2 1 1 1 1 1 1 1 1 1 1 1 1 1	TOT 6 2 5 3 2 0 4 4 5 0 0 4 5 0 1 0 0 8 8 36 9 28 4	PF 3 3 4 4 1 3 0 3 0 5 0 0 0 27	FD 5 7 4 2 1 0 2 2 0 1 0 0 1 0 0 2 4 2 0 1 0 0 2 2 0 1 0 0 2 2 0 1 2 0 2 2 0 1 1 0 2 2 0 1 1 0 2 2 0 0 1 1 0 1 0	12 22 4 6 4 0 4 2 0 4 0 4 0 0 0 58 Tecl	1 1 1 1 2 1 0 0 0 6 0 0 12 nnic y Pee 2nd	1 2 4 3 2 1 1 1 0 4 0 0 1 1 21 al Fo 3rd	1 0 1 2 0 0 0 0 0 0 0 0 0 0 0 0 0 0 0 0	0 1 1 0 0 0 2 0 0 0 0 0 0 0 0 0 0 0 0 0	0 0 0 0 0 1 0 0 0 0 0 0 0 1	3 -6 3 -4 -6 -5 -12 3 6 -5 -4 -3 -6	2 ^{nc} 3 rd 4 th	FG% 3PT% FT% FG% 3PT% FG% 3PT% FG% 3PT% FG% 3PT% FT%	7-14 0-3 0-1 6-13 0-4 4-4 3-12 1-3 7-11 6-12 0-1 2-12 22-51 1-11 13-28	0.0 46.2 0.0 100 25.0 33.3 63.6 50.0 0.0 16.7 43.1 9.1 46.4
2 5 24 33 3 12 22 35 21 13 20 Tear Tota Bigg Best	Marquesha D. Snudda Collin Madison Scott Khanyssa Rici Kennedy Todd Marija Avijasa Tyia Singleton Rita Igbokwe Rhema Collina Zakiya Stephe Mariyah Noel Ayanna Thom n Is set lead Scoring Run	s t hardson 3-Williams (5 s anson pson 8 (4 th 3:45) 4 7(3 rd 6:39) 5	F 2757 F 353 F 263 053 155 133 033 211 013 013 025 025	26 00 07 38 07 51 13 31 54 27 04 42 1:10	5-13 8-13 2-3 2-4 1-7 0-0 1-2 1-2 1-2 0-0 0-1 2-6 0-0 0-1 22-51 Pc Tu Pa Se Fa	0-2 1-5 0-0 0-0 0-2 0-0 0-0 0-0 0-0 0-0	2-6 5-8 0-4 2-2 2-2 0-0 2-2 0-4 0-0 0-0 0-0 0-0 13-28 from ers	0 0 2 2 0 0 3 2 0 0 0 0 0 5 14 xe	0 DR 6 2 3 1 2 0 1 3 0 1 3 0 1 3 0 1 2 0 1 3 0 1 2 0 1 3 0 1 2 0 1 1 2 0 1 1 2 0 1 1 2 0 1 1 2 0 1 1 2 0 1 1 2 0 1 1 2 0 1 1 2 0 1 1 2 0 1 1 2 0 1 1 2 0 1 1 2 0 1 1 2 0 1 1 2 0 1 1 2 0 1 1 1 2 0 1 1 1 1 1 2 1 1 1 1 1 1 1 1 1 1 1 1 1	TOT 6 2 5 3 2 0 4 4 5 0 1 0 0 8 8 3 6 UM 19 28	PF 3 3 4 4 1 3 0 3 0 5 0 0 27	FD 5 7 4 2 1 0 2 2 0 1 0 0 2 2 0 1 0 0 2 4 9 ertic	12 22 4 6 4 0 4 2 0 4 0 4 2 0 4 0 0 58 Tecl 1 st 1 4	1 0 1 1 2 1 0 0 0 6 0 0 0 1 2 1 1 2 1 0 0 0 0 0 1 1 2 1 0 0 0 0	1 2 4 3 2 1 1 1 0 4 0 0 1 2 1 21 al Fo 3rd - 22	1 0 1 2 0 0 0 0 0 0 0 0 0 0 0 0 0 0 0 0	0 1 1 1 0 0 0 0 0 0 0 0 0 0 0 0 0 0 0 0	0 0 0 0 0 1 0 0 0 0 0 0 0 1	3 -6 3 -4 -6 -5 -12 3 6 -5 -4 -3 -6	2 ^{nc} 3 rd 4 th	FG% 3PT% FT% FG% 3PT% FG% 3PT% FG% 3PT% FG% 3PT% FT%	7-14 0-3 0-1 6-13 0-4 4-4 3-12 1-3 7-11 6-12 0-1 2-12 22-51 1-11 13-28	0.0 0 46.2 0.0 100 25.0 33.3 63.6 50.0 0.0 16.7 43.1 9.1 46.4

DIVESTATS

BY GEMILIS SPORTS



GAME 10 • MISSISSIPPI VALLEY STATE (W, 84-56)

GAME 9 • at SOUTHERN MISS (L, 61-59)

Ole N	liss - 59		Re	cord: 6-	3																
				FG	3P	FT	Re	bou	inds	Fo	uls	ΤР	••	то		Blo	cks	+/-	Shoo	ting By P	eriod
NO.	Name		Min	M-A	M-A	M-A	OR	DR	тот	PF	FD	IP	AS	10	51	BS	BA	+/-	1 st FG%	8-12	66.7%
2	Marquesha Davis	F	32:39	5-12	3-4	2-2	3	0	3	2	1	15	2	1	1	0	0	2	3PT%	4-6	66.7%
5	Snudda Collins	F	33:12	4-17	1-8	5-7	1	4	5	2	4	14	2	1	1	1	1	7	FT%	2-4	50%
24	Madison Scott	F	31:24	3-7	0-0	1-2	3	3	6	3	2	7	4	2	0	1	0	-2	2nd FG%	4-15	26.7%
32	Rita Igbokwe	F	14:50	3-4	0-0	0-2	1	0	1	1	2	6	1	0	0	1	0	4	3PT%	2-3	66.7%
21	Zakiya Stephenson	G	25:49	1-2	0-1	2-2	2	1	з	4	1	4	3	1	1	0	0	6	FT%	4-5	80%
3	Kennedy Todd-Williams		17:56	1-3	1-1	0-0	0	0	0	1	2	з	0	2	0	1	0	-12	3rd FG%	5-14	35.7%
12	Marija Avlijas		07:33	0-2	0-1	0-0	0	0	0	2	0	0	0	0	0	0	0	-7	3PT%	0-3	0.0%
33	Kharyssa Richardson		21:07	3-8	0-0	1-1	3	0	3	2	1	7	0	2	3	0	0	-7	FT%	3-4	75%
23	Elauna Eaton		01:40	0-0	0-0	0-0	0	0	0	0	0	0	1	1	1	0	0	-2	4th EG%	4-17	23.5%
35	Rhema Collins		12:37	1-3	1-1	0-0	0	2	2	2	0	з	1	1	1	0	0	5	3PT%	0-4	0.0%
20	Ayanna Thompson		01:13	0-0	0-0	0-0	0	0	0	0	0	0	0	0	0	0	0	-4	FT%	2.3	66.7%
Tear	n						4	4	8			0		0					GM EG%	21-58	36.2%
Tota	ls			21-58	6-16	11-16	17	14	31	19	13	59	14	11	8	4	1	-2	3PT%		37.5%
										_			T	chn	ical	Foul	le…N	ONF	FT%	11-16	68.8%
																			Dea	1 Ball Reb	ounds: 3. 0
Sout	hern Miss - 61		Re	cord: 7-	0																
				FG	3P	FT	Re	bou	unds	Fo	uls	ΤР	AS	то	ST	Blo	ocks	+/-	Shoo	ting By P	eriod
NO.	Name		Min	M-A	M-A	M-A	OR	DR	тот	PF	FD	110	AS	10	31	BS	BA	+/-	1 st FG%	5-8	62.5%
45	Melyia Grayson	С	37:03	2-3	0-0	2-2	4	5	9	3	4	6	0	3	1	1	0	2	3PT%	2-4	50.0%
0	Brikayla Gray	G	22:22	2-4	0-0	0-0	1	3	4	0	0	4	0	1	0	0	0	-1	FT%	6-6	100%
2	Domonique Davis	G	33:09	8-14	1-3	8-8	0	1	1	2	7	25	5	4	0	0	1	-4	2nd FG%	6-11	54.5%
4	Lani Cornfield	G	28:41	3-7	0-2	3-5	0	4	4	4	5	9	5	6	0	0	0	6	3PT%	2-5	40.0%
12	Morgan Sieper	G	31:56	4-7	4-7	0-0	1	1	2	2	0	12	1	0	0	0	0	-2	FT%	0-1	0%
14	Nyla Jean		14:33	0-0	0-0	1-2	0	4	4	0	2	1	1	1	1	0	0	1	3rd FG%	4-13	30.8%
3	Jacorriah Bracey		29:20	2-9	0-1	0-0	2	3	5	2	1	4	0	1	1	0	3	8	3PT%	1-3	33.3%
10	Mahoganie Williams		02:57	0-0	0-0	0-0	0	0	0	0	0	0	0	0	0	0	0	0	FT%	3-4	75%

3 0 2 32 13 19 61 12 18 3 1 4 2 Technical Fouls::NONE

3PT% FT% M FG% 3PT% FT% 0-1 5-6 21-44 5-13 83.39 47.79 38.59

	UM	USM	Points from	1184	USM	-					
Biggest lead	11 (3 rd 4:34)	A (ond Aloo)				Perie	od b	у Ре	riod	Sco	ring
55				19	12		1st	2nd	3rd	4th	TOT
Best Scoring Run	8(2 nd 0:52)	10(4 th 3:36)	Paint	20	28						
Lead Changes	5	5	Second Chance	14	6	UM	22	14	13	10	59
Times Tied	3	3	Fast Breaks	12	6	USM	10	14	12	17	61
Time with Lead	28:28	09:13	Bench	13	5	05M	18	14	12	17	01

				FG	3P					E .						D1.				Oheet		
						FT			nds	Fo		TP	AS	то	ST	Blo		+/-			ng By P	
	Name		Min	M-A	M-A	M-A	OR		тот	PF						BS	BA		15	* FG%	4-12	33.3
21	Amberly Brown	F	12:24	0-3	0-0	0-0	1	1	2	1	0	0	0	4	1	2	0	-11		3PT%	2-7	28.6
23	Syann Holmes	F	23:08	0-3	0-0	0-0	1	1	2	2	0	0	1	2	0	0	0	-18		FT%	0-0	05
0	Sadie Williams	G	17:00	0-1	0-0	0-0	0	2	2	2	0	0	2	1	0	0	0	-11	2	d FG%	3-9	33.3
1	Sh'Diamond McKnight	G	20:02	7-17	2-7	0-0	2	0	2	4	0	16	2	3	1	0	1	-14		3PT%	2-4	50.09
2	Jaylia Reed	G	38:57	3-14	1-5	1-4	1	5	6	1	3	8	7	2	1	1	5	-26		FT%	4-7	57.19
11	Leah Turner		20:37	3-8	3-8	0-0	0	1	1	4	1	9	1	5	1	0	1	-16	31	d FG%	7-23	30.4
3	Lizzie Walker		15:14	0-2	0-0	0-0	0	0	0	3	0	0	0	0	1	0	2	-13		3PT%	2-6	33.3
20	Ja'la Douglas		21:56	5-9	0-0	0-1	2	3	5	4	1	10	0	1	1	2	4	-10		FT%	4-5	804
22	Aaliyah Duranham		23:24	3-6	0-1	7-7	4	3	7	4	6	13	0	3	1	0	0	-17	4 ^t	h FG%	7-20	35.09
12	Leah Perry		07:18	0-1	0-0	0-0	0	2	2	2	2	0	0	0	0	0	1	-4		3PT%	0-4	0.0
Tear	n						6	0	6			0		3						FT%	0-0	05
Tota	ls			21-64	6-21	8-12	17	18	35	27	13	56	13	24	7	5	14	-28	G	MFG%	21-64	32.89
													Т	echn	ical	Fou	ls::N	ONE		3PT%	6-21	28.6%
																				FT%	8-12	66.7%
																				Dead	Ball Reb	ounds: 3.
Ole M	liss - 84		Re	cord: 7-	3														_			
				FG	3P	FT	Re	bou	inds	Fo	ouls	ΤР	AS	то	ст	Blo	ocks	+/-		Shooti	ng By P	eriod
NO.	Name		Min	M-A	M-A	M-A	OR	DR	тот	PF	FD		A.3	10	31	BS	BA	w/~	18	* FG%	7-16	43.8%
2	Marquesha Davis	F	21:37	3-6	0-1	4-5	0	2	2	1	7	10	0	1	1	1	0	15		3PT%	0-1	0.03
								2	2	1		10	0									
5	Snudda Collins	F		6-8	1-2	1-2	0	2	2	1	3	10	2	2	1	0	0	18		FT%	4-4	
5 32	Rita Igbokwe	F								· ·									2			100
			25:15	6-8	1-2	1-2	0	2	2	2	3	14	2	2	1	0	0	18	2	FT%	4-4	100 ⁴
32	Rita Igbokwe	F	25:15 23:54 11:55	6-8 3-10	1-2 0-0	1-2 6-7	0 5	2	2 10	2 1	3 4	14 12	2 0 1 3	2	1 2	0	0	18 27	2'	FT% d FG%	4-4 7-16	100 ⁴ 43.8 ⁴ 20.0 ⁴
32 20	Rita Igbokwe Ayanna Thompson	F	25:15 23:54 11:55	6-8 3-10 0-3	1-2 0-0 0-1	1-2 6-7 0-0	0 5 0	2 5 3	2 10 3	2 1 1	3 4 0	14 12 0	2 0 1	2 1 1	1 2 0	0 2 0	0 0 0	18 27 10		FT% d FG% 3PT%	4-4 7-16 1-5	1009 43.89 20.09 54.59
32 20 21	Rita Igbokwe Ayanna Thompson Zakiya Stephenson	F	25:15 23:54 11:55 19:37	6-8 3-10 0-3 2-3	1-2 0-0 0-1 0-0	1-2 6-7 0-0 0-0	0 5 0 0	2 5 3	2 10 3 3	2 1 1 0	3 4 0 0	14 12 0 4	2 0 1 3	2 1 1 2	1 2 0 1	0 2 0 1	0 0 0 1	18 27 10 10		FT% d FG% 3PT% FT%	4-4 7-16 1-5 6-11	1009 43.89 20.09 54.59 50.09
32 20 21 3	Rita Igbokwe Ayanna Thompson Zakiya Stephenson Kennedy Todd-Williams Tyia Singleton Marija Avlijas	F	25:15 23:54 11:55 19:37 22:39 24:06 11:26	6-8 3-10 0-3 2-3 4-11	1-2 0-0 0-1 0-0 0-1	1-2 6-7 0-0 0-0 2-2	0 5 0 1 5 0	2 5 3 3 3 3 3 0	2 10 3 4 8 0	2 1 1 0 1	3 4 0 2 2 1	14 12 0 4 10 11 2	2 0 1 3 2 0 2	2 1 1 2 1	1 2 0 1 0 0 1	0 2 0 1 1 4 0	0 0 1 2 0 0	18 27 10 10 17 14 10		FT% d FG% 3PT% FT% d FG%	4-4 7-16 1-5 6-11 7-14	100 ⁴ 43.8 ⁴ 20.0 ⁴ 54.5 ⁴ 50.0 ⁴ 0.0 ⁴
32 20 21 3 22	Rita Igbokwe Ayanna Thompson Zakiya Stephenson Kennedy Todd-Williams Tyia Singleton	F	25:15 23:54 11:55 19:37 22:39 24:06	6-8 3-10 0-3 2-3 4-11 4-8	1-2 0-0 0-1 0-0 0-1 0-1	1-2 6-7 0-0 0-0 2-2 3-4	0 5 0 0 1 5	2 5 3 3 3 3 3	2 10 3 3 4 8	2 1 1 0 1 3	3 4 0 0 2 2	14 12 0 4 10 11	2 0 1 3 2 0	2 1 1 2 1 4	1 2 0 1 0	0 2 0 1 1 4	0 0 1 2 0	18 27 10 10 17 14		FT% d FG% 3PT% FT% d FG% 3PT% FT%	4-4 7-16 1-5 6-11 7-14 0-0	1009 43.89 20.09 54.59 50.09 0.09 809
32 20 21 3 22 12	Rita Igbokwe Ayanna Thompson Zakiya Stephenson Kennedy Todd-Williams Tyia Singleton Marija Avlijas	F	25:15 23:54 11:55 19:37 22:39 24:06 11:26	6-8 3-10 0-3 2-3 4-11 4-8 1-2	1-2 0-0 0-1 0-0 0-1 0-1 0-1 0-0	1-2 6-7 0-0 2-2 3-4 0-2	0 5 0 1 5 0	2 5 3 3 3 3 3 0	2 10 3 4 8 0	2 1 1 0 1 3 0	3 4 0 2 2 1	14 12 0 4 10 11 2	2 0 1 3 2 0 2	2 1 2 1 4 0	1 2 0 1 0 0 1	0 2 0 1 1 4 0	0 0 1 2 0 0	18 27 10 10 17 14 10	3'	FT% d FG% 3PT% FT% d FG% 3PT% FT%	4-4 7-16 1-5 6-11 7-14 0-0 12-15	100° 43.8° 20.0° 54.5° 50.0° 80° 50.0°
32 20 21 3 22 12 23	Rita Igbokwe Ayanna Thompson Zakiya Stephenson Kennedy Todd-Williams Tyia Singleton Marija Avlijas Elauna Eaton	F	25:15 23:54 11:55 19:37 22:39 24:06 11:26 04:24	6-8 3-10 0-3 2-3 4-11 4-8 1-2 0-1	1-2 0-0 0-1 0-0 0-1 0-1 0-1 0-0 0-1	1-2 6-7 0-0 2-2 3-4 0-2 0-0	0 5 0 0 1 5 0 0	2 5 3 3 3 3 3 0 0	2 10 3 4 8 0 0	2 1 1 0 1 3 0 1	3 4 0 2 2 1 0	14 12 0 4 10 11 2 0	2 0 1 3 2 0 2 0	2 1 2 1 4 0 0	1 2 0 1 0 0 1 0	0 2 0 1 1 4 0 0	0 0 1 2 0 0 0 0	18 27 10 10 17 14 10 2	3'	FT% 3PT% FT% d FG% 3PT% FT% FT% h FG%	4-4 7-16 1-5 6-11 7-14 0-0 12-15 8-16	1009 43.89 20.09 54.59 50.09 809 50.09 50.09
32 20 21 3 22 12 23 33	Rita Igbokwe Ayanna Thompson Zakiya Stephenson Kennedy Todd-Willams Tyia Singleton Marija Avlijas Elauna Eaton Kharyssa Richardson	F	25:15 23:54 11:55 19:37 22:39 24:06 11:26 04:24 16:25	6-8 3-10 0-3 2-3 4-11 4-8 1-2 0-1 4-5	1-2 0-0 0-1 0-1 0-1 0-1 0-0 0-1 0-0	1-2 6-7 0-0 2-2 3-4 0-2 0-0 3-4	0 5 0 1 5 0 0 3	2 5 3 3 3 3 0 0 3	2 10 3 4 8 0 0 6	2 1 1 0 1 3 0 1 0	3 4 0 2 2 1 0 3	14 12 0 4 10 11 2 0 11	2 0 1 3 2 0 2 0 1	2 1 2 1 4 0 0 1	1 2 0 1 0 0 1 0 1 0 0	0 2 0 1 1 4 0 0 1	0 0 1 2 0 0 0 0 1	18 27 10 10 17 14 10 2 6	3 ^r 4 ^t	FT% d FG% 3PT% FT% d FG% 3PT% FT% h FG% 3PT% FT%	4-4 7-16 1-5 6-11 7-14 0-0 12-15 8-16 0-2	100° 43.8° 20.0° 54.5° 50.0° 80° 50.0° 50.0° 60°
32 20 21 3 22 12 23 33 13	Rita Igbokwe Ayanna Thompson Zakiya Stephenson Kennedy Todd-Williams Tyia Singleton Marija Avlijas Elauna Eaton Kharyssa Richardson Mariyah Noel Rhema Collins	F	25:15 23:54 11:55 19:37 22:39 24:06 11:26 04:24 16:25 13:36	6-8 3-10 0-3 2-3 4-11 4-8 1-2 0-1 4-5 1-3	1-2 0-0 0-1 0-1 0-1 0-1 0-0 0-1 0-0 0-1	1-2 6-7 0-0 2-2 3-4 0-2 0-0 3-4 3-4	0 5 0 1 5 0 0 3 0 3	2 5 3 3 3 3 3 0 0 3 1	2 10 3 4 8 0 0 6 1	2 1 1 0 1 3 0 1 0 2	3 4 0 2 2 1 0 3 2	14 12 0 4 10 11 2 0 11 5	2 0 1 3 2 0 2 0 1 0	2 1 2 1 4 0 0 1 1	1 2 0 1 0 0 1 0 1 0 2	0 2 0 1 1 4 0 0 1 2	0 0 1 2 0 0 0 0 1 0 1 0	18 27 10 10 17 14 10 2 6 14	3 ^r 4 ^t	FT% d FG% 3PT% FT% d FG% 3PT% FT% h FG% 3PT%	4-4 7-16 1-5 6-11 7-14 0-0 12-15 8-16 0-2 3-5	1009 43.89 20.09 54.59 50.09 809 50.09 609 609 46.89 12.59
32 20 21 3 22 12 23 33 13 35	Rita Igbokwe Ayanna Thompson Zakiya Stephenson Kennedy Todd-Williams Tyia Singleton Marija Avlijas Elauna Eaton Kharyssa Richardson Mariyah Noel Rhiyah Noel Rhiyah Soel Rhiyah Soel Rhiyah Rhiyah Soel Rhiyah Soel Rhiyah Soel Rhiyah Rhiy	F	25:15 23:54 11:55 19:37 22:39 24:06 11:26 04:24 16:25 13:36	6-8 3-10 0-3 2-3 4-11 4-8 1-2 0-1 4-5 1-3	1-2 0-0 0-1 0-0 0-1 0-1 0-0 0-1 0-0 0-1 0-0	1-2 6-7 0-0 2-2 3-4 0-2 0-0 3-4 3-4	0 5 0 1 5 0 3 0 3 0 2	2 5 3 3 3 3 0 0 3 1 0	2 10 3 4 8 0 0 6 1 2	2 1 1 0 1 3 0 1 0 2 1	3 4 0 2 2 1 0 3 2	14 12 0 4 10 11 2 0 11 5 5	2 0 1 3 2 0 2 0 1 0	2 1 1 2 1 4 0 0 1 1 1 1	1 2 0 1 0 0 1 0 1 0 2	0 2 0 1 1 4 0 0 1 2	0 0 1 2 0 0 0 0 1 0 1 0	18 27 10 10 17 14 10 2 6 14	3 ^r 4 ^t	FT% d FG% 3PT% FT% d FG% 3PT% FT% h FG% 3PT% FT% M FG% 3PT%	4-4 7-16 1-5 6-11 7-14 0-0 12-15 8-16 0-2 3-5 29-62 1-8	100° 43.8° 20.0° 54.5° 50.0° 80° 50.0° 60° 46.8° 12.5°
32 20 21 3 22 12 23 33 13 35 Tear	Rita Igbokwe Ayanna Thompson Zakiya Stephenson Kennedy Todd-Williams Tyia Singleton Marija Avlijas Elauna Eaton Kharyssa Richardson Mariyah Noel Rhiyah Noel Rhiyah Soel Rhiyah Soel Rhiyah Rhiyah Soel Rhiyah Soel Rhiyah Soel Rhiyah Rhiy	F	25:15 23:54 11:55 19:37 22:39 24:06 11:26 04:24 16:25 13:36	6-8 3-10 0-3 2-3 4-11 4-8 1-2 0-1 4-5 1-3 1-2	1-2 0-0 0-1 0-0 0-1 0-1 0-0 0-1 0-0 0-1 0-0	1-2 6-7 0-0 2-2 3-4 0-2 0-0 3-4 3-4 3-5	0 5 0 0 1 5 0 0 0 3 0 2 1	2 5 3 3 3 3 3 0 0 0 3 1 0 2	2 10 3 4 8 0 0 6 1 2 3	2 1 1 0 1 3 0 1 0 2 1	3 4 0 2 2 1 0 3 2 3	14 12 0 4 10 11 2 0 11 5 5 0	2 0 1 3 2 0 2 0 1 0 0 1 0 0 1 1 0 0	2 1 2 1 4 0 0 1 1 1 1 0 15	1 2 0 1 0 0 1 0 0 2 0 0 8	0 2 0 1 1 4 0 0 1 2 2 1 4	0 0 1 2 0 0 0 1 0 1 0 1 5	18 27 10 10 17 14 10 2 6 14 -3	3 ^r 4 ^t	FT% FT% SPT% FT% FG% SPT% FT% FT% MFG% SPT% FT% FT%	4-4 7-16 1-5 6-11 7-14 0-0 12-15 8-16 0-2 3-5 29-62	1009 43.89 20.09 54.59 50.09 0.09 809 50.09 609 46.89 12.59 71.49
32 20 21 3 22 12 23 33 13 35 Tear	Rita Igokwe Ayanna Thompson Zakiya Stephenson Kennedy Todd-Williams Tyis Singleton Marija Avlijas Elauna Eaton Kharysa Richardson Mariyah Noel Rhema Colins n Is	F	25:15 23:54 11:55 19:37 22:39 24:06 11:26 04:24 16:25 13:36 05:06	6-8 3-10 0-3 2-3 4-11 4-8 1-2 0-1 4-5 1-3 1-2	1-2 0-0 0-1 0-0 0-1 0-1 0-0 0-1 0-0 0-1 0-0	1-2 6-7 0-0 2-2 3-4 0-2 0-0 3-4 3-4 3-5	0 5 0 0 1 5 0 0 0 3 0 2 1	2 5 3 3 3 3 3 0 0 0 3 1 0 2	2 10 3 4 8 0 0 6 1 2 3	2 1 1 0 1 3 0 1 0 2 1	3 4 0 2 2 1 0 3 2 3	14 12 0 4 10 11 2 0 11 5 5 0	2 0 1 3 2 0 2 0 1 0 0 1 0 0 1 1 0 0	2 1 2 1 4 0 0 1 1 1 1 0 15	1 2 0 1 0 0 1 0 0 2 0 0 8	0 2 0 1 1 4 0 0 1 2 2 1 4	0 0 1 2 0 0 0 1 0 1 0 1 5	18 27 10 10 17 14 10 2 6 14 -3 28	3 ^r 4 ^t	FT% FT% SPT% FT% FG% SPT% FT% FT% MFG% SPT% FT% FT%	4-4 7-16 1-5 6-11 7-14 0-0 12-15 8-16 0-2 3-5 29-62 1-8 25-35	1009 43.89 20.09 54.59 50.09 0.09 809 50.09 609 46.89 12.59 71.49
32 20 21 3 22 12 23 33 35 Tear Tota	Rita Igokwe Ayanna Thompson Zakiya Stephenson Kennedy Todd-Williams Tylis Singleton Mariga Aviljas Elauna Eaton Kharysa Richardson Mariyah Noel Rhema Collins n Is	G	25:15 23:54 11:55 19:37 22:39 24:06 11:26 04:24 16:25 13:36 05:06	6-8 3-10 0-3 2-3 4-11 4-8 1-2 0-1 4-5 1-3 1-2 29-62	1-2 0-0 0-1 0-0 0-1 0-0 0-1 0-0 0-1 0-0 0-1 0-0	1-2 6-7 0-0 2-2 3-4 0-2 0-0 3-4 3-4 3-5	0 5 0 0 1 5 0 0 0 3 0 2 1	2 5 3 3 3 3 3 0 0 0 3 1 0 2	2 10 3 4 8 0 0 6 1 2 3 44	2 1 1 0 1 3 0 1 1 0 2 1 1 3 13	3 4 0 2 2 1 0 3 2 2 3 2 27	14 12 0 4 10 11 2 0 11 2 0 11 5 5 0 84	2 0 1 3 2 0 2 0 1 0 0 1 0 0 1 1 0 0	2 1 1 2 1 4 0 0 1 1 1 1 0 15	1 2 0 1 0 0 1 0 0 2 0 0 8 8	0 2 0 1 1 4 0 1 2 2 14 Fou	0 0 0 1 2 0 0 0 0 0 0 1 0 1 5 5	18 27 10 10 17 14 10 2 6 14 -3 28	3 ^r 4 ^t	FT% FT% SPT% FT% FG% SPT% FT% FT% MFG% SPT% FT% FT%	4-4 7-16 1-5 6-11 7-14 0-0 12-15 8-16 0-2 3-5 29-62 1-8 25-35	1009 43.89 20.09 54.59 50.09 0.09 809 50.09 609 46.89 12.59 71.49
32 20 21 3 22 12 23 33 13 35 Tear Tota	Rita Igokwe Ayanna Thompson Zakiya Stephenson Kennedy Todd-Williams Tyis Singleton Marija Avlijas Elauna Eaton Kharysa Richardson Mariyah Noel Rhema Colins n Is	G	25:15 23:54 11:55 19:37 22:39 24:06 11:26 04:24 16:25 13:36 05:06	6-8 3-10 0-3 2-3 4-11 4-8 1-2 0-1 4-5 1-3 1-2 29-62	1-2 0-0 0-1 0-0 0-1 0-0 0-1 0-0 0-1 0-0 0-1 0-0	1-2 6-7 0-0 2-2 3-4 0-2 0-0 3-4 3-4 3-5 25-35	0 5 0 0 1 5 0 0 0 3 0 2 1	2 5 3 3 3 3 0 0 0 3 1 0 2 27	2 10 3 4 8 0 0 6 1 2 3 44	2 1 1 0 1 3 0 1 3 0 1 0 2 1 1 3 1 3 1 3 1 3 1 3 1 3 1 3 1 1 1 0 1 1 1 1	3 4 0 2 2 1 0 3 2 2 3 2 27	14 12 0 4 10 11 2 0 11 5 5 0 84	2 0 1 3 2 0 2 0 1 0 0 1 0 0 1 1 0 0 1 1 7 0 0 1 7 0 1 7 0 2 0 1 7 0 2 0 1 7 0 1 7 0 1 7 0 1 7 0 1 7 0 1 0 1 1 0 1 1 0 1 1 0 1 1 0 1 1 1 1	2 1 1 2 1 4 0 0 1 1 1 1 0 15 echn	1 2 0 1 0 0 1 0 0 2 0 0 8 8 ical	0 2 0 1 1 4 0 0 1 2 2 2 14 Fou	0 0 0 1 2 0 0 0 0 0 1 0 1 0 1 5 5 s::N	18 27 10 10 17 14 10 2 6 14 -3 28	3 ^r 4 ^t	FT% FT% SPT% FT% FG% SPT% FT% FT% MFG% SPT% FT% FT%	4-4 7-16 1-5 6-11 7-14 0-0 12-15 8-16 0-2 3-5 29-62 1-8 25-35	100° 43.8° 20.0° 54.5° 50.0° 80° 50.0° 60° 46.8° 12.5° 71.4°
32 20 21 3 22 12 23 33 13 35 Tear Tota Bigg	Rita Igokwe Ayanna Thompson Zakiya Stephenson Kennedy Todd-Williams Tylis Singleton Mariga Aviljas Elauna Eaton Kharysa Richardson Mariyah Noel Rhema Collins n Is	6 G G 0) 2	25:15 23:54 11:55 19:37 22:39 24:06 11:26 04:24 16:25 13:36 05:06	6-8 3-10 0-3 2-3 4-11 4-8 1-2 0-1 4-5 1-3 1-2 29-62	1-2 0-0 0-1 0-0 0-1 0-0 0-1 0-0 0-1 0-0 0-1 0-0 0-1 0-0 0-1 1-8	1-2 6-7 0-0 2-2 3-4 0-2 0-0 3-4 3-4 3-5 25-35	0 5 0 0 1 5 0 0 0 3 0 2 1	2 5 3 3 3 3 3 3 0 0 3 1 0 2 27	2 10 3 3 4 8 0 0 6 1 2 3 44 7 0 0 6 1 2 3 44	2 1 1 3 0 1 3 0 1 0 2 1 1 3 13 M	3 4 0 2 2 1 0 3 2 3 2 3 2 7 Pe	14 12 0 4 10 11 2 0 11 5 5 0 84	2 0 1 3 2 0 2 0 1 0 0 1 0 0 1 1 0 0 1 1 1 0 0 1 1 1 2 0 0 1 2 0 1 2 0 1 2 0 1 2 0 1 2 0 1 2 0 1 1 0 1 5 0 1 1 0 1 1 0 1 1 0 0 1 1 1 0 1 1 1 0 1	2 1 1 2 1 4 0 0 1 1 1 1 1 0 15 echn echn echn f 3rd	1 2 0 1 0 0 1 0 0 2 0 0 2 0 8 8 iical	0 2 0 1 1 4 0 0 1 2 2 14 Fou TO	0 0 1 2 0 0 0 1 2 0 0 0 1 1 5 1 5 ::N	18 27 10 10 17 14 10 2 6 14 -3 28	3 ^r 4 ^t	FT% FT% SPT% FT% FG% SPT% FT% FT% MFG% SPT% FT% FT%	4-4 7-16 1-5 6-11 7-14 0-0 12-15 8-16 0-2 3-5 29-62 1-8 25-35	100° 43.8° 20.0° 54.5° 50.0° 80° 50.0° 60° 46.8° 12.5° 71.4°
32 20 21 3 22 12 23 33 13 35 Tear Tota Bigg	Rita Igolokwe Ayanan Thompson Zakiya Stephenson Xennedy Todd-Williams Trja Singleton Marija Avlijas Elauna Eaton Kharysa Richardson Rhema Collins n Isis	6 G G 0) 2	25:15 23:54 11:55 19:37 22:39 24:06 11:26 04:24 16:25 13:36 05:06 05:06	6-8 3-10 0-3 2-3 4-11 4-8 1-2 0-1 4-5 1-3 1-2 29-62 F	1-2 0-0 0-1 0-1 0-1 0-1 0-1 0-0 0-1 0-0 0-1 0-0 0-1 0-0 0-1 0-0 0-1 0-0 0-1 0-0 0-1 0-0 0-1 0-0 0-1 0-1	1-2 6-7 0-0 2-2 3-4 0-2 0-0 3-4 3-4 3-5 25-35	0 5 0 0 1 5 0 0 3 0 2 1 17	2 5 3 3 3 3 0 0 3 1 0 2 27 M	2 10 3 3 4 8 0 0 6 1 2 3 44 7 0 0 6 1 2 3 44 7 0 0 5	2 1 1 3 0 1 3 0 1 0 2 1 1 3 0 2 1 1 3 0 0 2 1 3 0 0 2 1 3 0 0 2 1 3 0 0 2 1 3 0 0 2 1 3 0 0 2 1 1 3 0 0 1 1 3 0 0 1 1 3 0 1 1 3 0 1 1 3 1	3 4 0 2 2 1 0 3 2 2 3 2 27	14 14 12 0 4 10 11 2 0 11 5 5 0 84 riod	2 0 1 3 2 0 2 0 1 0 0 1 0 0 1 1 0 0 1 1 7 0 0 1 7 0 1 7 0 2 0 1 7 0 2 0 1 7 0 1 7 0 1 7 0 1 7 0 1 7 0 1 0 1 1 0 1 1 0 1 1 0 1 1 0 1 1 1 1	2 1 1 2 1 4 0 0 1 1 1 1 1 0 15 echn echn echn f 3rd	1 2 0 1 0 0 1 0 0 2 0 0 8 8 ical	0 2 0 1 1 4 0 0 1 2 2 2 14 Fou	0 0 1 2 0 0 0 1 2 0 0 0 1 1 5 1 5 ::N	18 27 10 10 17 14 10 2 6 14 -3 28	3 ^r 4 ^t	FT% FT% SPT% FT% FG% SPT% FT% FT% MFG% SPT% FT% FT%	4-4 7-16 1-5 6-11 7-14 0-0 12-15 8-16 0-2 3-5 29-62 1-8 25-35	100° 43.8° 20.0° 54.5° 50.0° 80° 50.0° 60° 46.8° 12.5° 71.4°
32 20 21 3 22 12 23 33 13 35 Tear Tota Bigg Best Lead	Rita Igolokwe Ayanan Thompson Zakiya Stephenson Kennedy Todd-Williams Tyla Singleton Marija Avligas Elauna Eaton Mariyah Noel Rhema Collins n Is Is Is Is Is Is Is Is Is Is Is Is Is	F G G 0) 2	25:15 23:54 11:55 19:37 22:39 24:06 11:26 04:24 16:25 13:36 05:06 05:06	6-8 3-10 0-3 2-3 4-11 4-8 1-2 0-1 4-5 1-3 1-2 29-62 1-1 29-62	1-2 0-0 0-1 0-1 0-0 0-1 0-1 0-0 0-1 0-0 0-1 0-0 0-1 0-0 0-1 0-0 0-1 0-0 0-1 0-0 0-1 0-0 0-1 0-0 0-1 0-0 0-1 0-0 0-0	1-2 6-7 0-0 2-2 3-4 0-2 0-0 3-4 3-4 3-5 25-35 25-35	0 5 0 0 1 5 0 0 3 0 2 1 17	2 5 3 3 3 3 3 0 0 0 3 1 0 2 27 M 5 30	2 10 3 3 4 8 0 6 1 2 3 44 / OI 2 3 44 / OI	2 1 1 0 1 3 0 1 0 2 1 1 3 0 1 1 3 0 0 0 0 0	3 4 0 2 2 1 0 3 2 3 2 3 2 7 Pe	14 12 0 4 10 11 2 0 11 5 5 0 84 riod	2 0 1 3 2 0 2 0 1 0 0 1 0 0 1 1 0 0 0 1 1 1 0 0 0 1 1 1 2 0 0 1 2 0 0 1 2 0 0 1 2 0 0 1 2 0 0 1 1 0 0 1 0 0 1 0 0 1 0 0 1 0 0 1 0 0 1 0 0 1 0 0 1 0 0 0 1 0 0 0 0 1 0	2 1 1 2 1 4 0 0 1 1 1 1 1 0 15 echn echn echn f 3rd	1 2 0 1 0 0 1 0 0 2 0 2 0 8 sical	0 2 0 1 1 4 0 0 1 2 2 2 14 Fou	0 0 1 2 0 0 0 1 2 0 0 0 1 1 5 N	18 27 10 10 17 14 10 2 6 14 -3 28	3 ^r 4 ^t	FT% FT% SPT% FT% FG% SPT% FT% FT% MFG% SPT% FT% FT%	4-4 7-16 1-5 6-11 7-14 0-0 12-15 8-16 0-2 3-5 29-62 1-8 25-35	1009 43.89 20.09 54.59 50.09 0.09 809 50.09 609 46.89 12.59 71.49

CIVESTATS

BY DENTURE SPORTS

Total

GAME 11 • at SOUTH ALABAMA (W, 64-41)

				FG	ЗP	FT	B	lebo	unds	Fo	uls					Blo	ocks			Shooti	na By Pe	boire
NO.	Name		Min	M-A	M-A	M-A	0	R DF	тот		FD	TP	AS	то	ST	BS	BA	+/-	1	I st FG%	4-17	23.
2	Marguesha Davis	F	22:57	4-11	0-1	4-8	5	5 2	7	1	5	12	2	1	1	1	0	19	1	3PT%	1-4	25.
5	Snudda Collins	F	25:38	2-13	2-7	2-2	1	1	2	2	4	8	0	1	0	1	0	11		FT%	7-7	10
22	Tyia Singleton	F	27:08	3-9	0-3	1-1	4	4	8	1	1	7	0	3	1	1	2	14	2	nd FG%	5-16	31
24	Madison Scott	F	23:38	4-7	1-1	2-2	1	4	5	0	1	11	2	1	0	0	0	12		3PT%	1-4	25
32	Rita Igbokwe	F	19:09	4-9	0-0	0-0	5	54	9	2	0	8	0	1	0	2	2	13		FT%	4-8	
3	Kennedy Todd-Williams		23:52	2-7	1-3	5-6	1	1	2	0	4	10	3	1	1	0	0	8		rd FG%	8-19	42
33	Kharyssa Richardson		18:20	1-3	0-0	0-0	0	6	6	1	0	2	0	2	1	0	0	11	ľ	3PT%	2-6	33
20	Ayanna Thompson		12:53	0-0	0-0	3-4	1	2	3	0	4	3	1	1	2	0	0	3		ET%	0-0	
21	Zakiya Stephenson		03:54	0-1	0-0	0-0	0) 1	1	1	0	0	0	0	0	0	0	3		th FG%	4-11	36
12	Marija Avlijas		12:58	0-2	0-2	0-0	0) 1	1	1	1	0	0	0	0	0	0	13	4	3PT%	1-4	25
13	Mariyah Noel		07:18	1-1	1-1	0-0	0	0 0	0	0	0	3	0	1	0	0	0	6		FT%	6-8	20
35	Rhema Collins		02:15	0-0	0-0	0-0	0	0 (0	1	0	0	0	0	0	0	0	2	6	3M FG%	21-63	33
ear	n						5	5 3	8			0		0						3PT%	5-18	27
ota	ls					17-2		3 29		10	20	64	8 Te	12 chn	6 ical	5 Fou	4 Is::N	23 ONE		FT%	17-23 Ball Rebo	73
ota				21-63		17-2	3 23	3 29	52	10 Fou	le	64	Te	echn	ical	Fou	ls::N	ONE		FT% Dead	17-23	73 ounds
ota	ls			cord: 7-4			3 23	bou	52	Fou	le	64	Te		ical		ls::N			FT% Dead	17-23 Ball Rebo	73 ounds eriod
outi	l s n Alabama - 41	F	Rec	FG	3P	FT	3 23 Re	bou) 52 nds	Fou	Is .	64	Te	echn	ical	Fou	ls::N	ONE	1	FT% Dead Shootin	17-23 Ball Rebo	73 ounds eriod 23
outi	ls n Alabama - 41 Name	F	Rec Min	FG M-A	3P M-A	FT M-A	3 2 Rel OR	bou DR	nds	Fou PF	ls . D	64 TP	Te AS	TO	ical ST	Fou Blo BS	cks BA	ONE +/-	1	FT% Dead Shootii	17-23 Ball Rebo ng By Pe 4-17	73 ounds eriod 23
outi	Is n Alabama - 41 Name Kiana Anderson		Rec Min 21:12	FG M-A 4-9	3P M-A 0-2	FT M-A 0-1	3 23 Rel OR 1	bou DR 6	nds TOT 7	Fou PF 1 4 3	ls . D	64 TP 8	Те АS 0	TO 2	ical ST 0	Fou Blo BS 2	cks BA 0	+/- -14	ľ	FT% Dead Shootii I st FG% 3PT%	17-23 Ball Rebo ng By Pe 4-17 0-3	73 ounds eriod 23 C
outi 14 8 4	ls n Alabama - 41 Name Kiana Anderson Zena Elias	C	Rec Min 21:12 19:07	FG M-A 4-9 1-3	3P M-A 0-2 0-0	FT M-A 0-1 0-0	3 23 Rel 0R 1 1	bou DR 6 3	nds TOT 7 4	Fou PF 4 3 4	Is . D 2	64 TP 8 2	AS 0 0	2 1	ical ST 0 1	Fou Blo BS 2 1	CKS BA 0 0	+/- -14 -14	ľ	FT% Dead Shootin I st FG% 3PT% FT%	17-23 Ball Rebo ng By Pe 4-17 0-3 0-0	73 ounds eriod 23 0 33
outi NO. 14 8	Is Nabama - 41 Name Kiana Anderson Zena Elias Michiyah Simmons	G	Rec Min 21:12 19:07 28:04	FG M-A 4-9 1-3 1-7	3P M-A 0-2 0-0 0-3	FT M-A 0-1 0-0 1-2	8 23 3 23 0 R 1 1 0	bou DR 6 3	nds TOT 7 4 1	Fou PF 1 4 3 4 0	ls . D 2 1 3	64 TP 8 2 3	AS 0 4	TO 2 1 5	ical ST 0 1 0	Blo BS 2 1 0	cks BA 0 0	+/- -14 -14 -17	ľ	FT% Dead Shootin 1 st FG% 3PT% FT% Pnd FG%	17-23 Ball Rebo 4-17 0-3 0-0 4-12	73 ounds 23 0 33 33
NO. 14 8 4 11	Is Alabama - 41 Name Kiana Anderson Zena Elias Michiyah Simmons Nadia Howard	G	Rec Min 21:12 19:07 28:04 16:53	FG M-A 4-9 1-3 1-7 0-2	3P M-A 0-2 0-0 0-3 0-0	FT M-A 0-1 0-0 1-2 0-0	8 0R 0 R 1 1 0 0	bou DR 6 3 1 2	nds TOT 7 4 1 2	Fou PF 1 4 3 4 0 2	ls . 2 1 3 1	64 TP 8 2 3 0	AS 0 4 1	TO 2 1 5 1	ical ST 0 1 0 0	Blo BS 2 1 0 0	Cks BA 0 0 0 0	+/- -14 -14 -17 -15	2	FT% Dead Shootin 3PT% FT% 2nd FG% 3PT% FT%	17-23 Ball Rebo 4-17 0-3 0-0 4-12 1-3	73 ounds 23 0 33 33
outi NO. 14 8 4 11 24 2	Is Alabama - 41 Name Kiana Anderson Zena Elias Michiyah Simmons Nadia Howard Jordan Rosier	G	Rec Min 21:12 19:07 28:04 16:53 25:16	FG M-A 4-9 1-3 1-7 0-2 0-2	3P M-A 0-2 0-0 0-3 0-0 0-1	FT M-A 0-1 0-0 1-2 0-0 0-0	Rel 0R 1 1 0 0 0	bou DR 6 3 1 2 1	nds TOT 7 4 1 2 1	Fou PF 1 4 3 4 0 2 2	ls . 2 1 3 1 0	64 TP 8 2 3 0 0	Te AS 0 4 1 1	TO 2 1 5 1 1	ical ST 0 1 0 0 0	Fou BIO BS 2 1 0 0 0	Cks BA 0 0 0 0 0	+/- -14 -14 -17 -15 -18	2	FT% Dead Shootin 1 st FG% 3PT% FT% 2 nd FG% 3PT% FT%	17-23 Ball Rebo 4-17 0-3 0-0 4-12 1-3 2-4 6-11	73 ounds 23 0 33 33 54
NO. 14 11 24 2 33	Is Name Kiana Anderson Zena Elias Michiyah Simmons Nadia Howard Jordan Rosier Kelsey Thompson	G	Rec 21:12 19:07 28:04 16:53 25:16 35:00	FG M-A 4-9 1-3 1-7 0-2 0-2 4-16	3P M-A 0-2 0-0 0-3 0-0 0-1 0-2	FT M-A 0-1 0-0 1-2 0-0 0-0 0-0	Rel 0R 1 1 0 0 1	bou DR 6 3 1 2 1 1	nds TOT 7 4 1 2 1 2	Fou PF 1 4 3 4 0 2 2 5	ls . 2 1 3 1 0 0 0	64 TP 8 2 3 0 0 8	AS 0 4 1 1 1	TO 2 1 5 1 3	ical ST 0 1 0 0 2	Fou BIO BS 2 1 0 0 0 0 0	cks BA 0 0 0 0 0 3	+/- -14 -14 -17 -15 -18 -19	2	FT% Dead Shootin 1 st FG% 3PT% FT% 2 nd FG% 3 ^{pT%} FT%	17-23 Ball Rebo ng By Pe 4-17 0-3 0-0 4-12 1-3 2-4	73 ounds 23 0 33 33 54
NO. 14 8 4 11 24 2 33 22	Is Alabama - 41 Name Kiana Anderson Zena Elias Michiyah Simmons Nadia Howard Jordan Rosier Kelsey Thompson Emani Burks Rachel Leggett	G	Rec 21:12 19:07 28:04 16:53 25:16 35:00 23:15	FG M-A 4-9 1-3 1-7 0-2 0-2 4-16 4-9	3P M-A 0-2 0-0 0-3 0-0 0-1 0-2 0-0	FT M-A 0-1 0-0 1-2 0-0 0-0 0-0 0-0 0-0	Rel 0R 1 1 0 0 1 1 1	bou DR 6 3 1 2 1 1 5	nds TOT 7 4 1 2 1 2 6	Fou PF 1 4 3 4 0 2 5	ls . 2 1 3 1 0 0 0	64 TP 8 2 3 0 0 8 8	AS 0 4 1 1 1 0	2 1 5 1 3 0	ical ST 0 1 0 0 2 1	Blo BS 2 1 0 0 0 0 1	cks BA 0 0 0 0 0 3 1	+/- -14 -14 -17 -15 -18 -19 -6	2	FT% Dead Shooti I st FG% 3PT% FT% 3PT% FT% 3PT% 3PT%	17-23 Ball Rebo 4-17 0-3 0-0 4-12 1-3 2-4 6-11 1-2	73 ounds 23 0 33 33 33 54 50
outi NO. 14 8 4 11 24 233 22 ear	Is Alabama - 41 Name Kiana Anderson Zena Elias Michiyah Simmons Nadia Howard Jordan Rosier Kelsey Thompson Emani Burks Rachel Leggett n	G	Rec 21:12 19:07 28:04 16:53 25:16 35:00 23:15	FG M-A 4-9 1-3 1-7 0-2 0-2 4-16 4-9 4-7	3P M-A 0-2 0-0 0-3 0-0 0-1 0-2 0-0	FT M-A 0-1 0-0 1-2 0-0 0-0 0-0 0-0 2-3	Rei 0R 1 1 0 0 1 1 1 0 0 1 1 3 4	bou DR 6 3 1 2 1 1 5	nds TOT 7 4 1 2 1 2 6 4 5	Fou PF 1 4 3 4 0 2 2 5 0	ls . 22 1 3 1 0 0 0 3	64 64 7 7 8 2 3 0 0 8 8 8 12	Te AS 0 0 4 1 1 1 1 0 1	TO 2 1 5 1 3 0 3	ical ST 0 1 0 0 2 1	Blo BS 2 1 0 0 0 0 1	cks BA 0 0 0 0 0 3 1	+/- -14 -14 -17 -15 -18 -19 -6	2	FT% Dead Shootli 1 st FG% 3PT% FT% 2 nd FG% 3PT% FT% 3 rd FG% 3PT% FT%	17-23 Ball Rebo 4-17 0-3 0-0 4-12 1-3 2-4 6-11 1-2 0-1	73 bunds 23 0 33 33 33 54 50 26
NO. 14 8 4 11 24 2 33 22 Fear	Is Alabama - 41 Name Kiana Anderson Zena Elias Michiyah Simmons Nadia Howard Jordan Rosier Kelsey Thompson Emani Burks Rachel Leggett n	G	Rec 21:12 19:07 28:04 16:53 25:16 35:00 23:15	FG M-A 4-9 1-3 1-7 0-2 0-2 4-16 4-9 4-7	3P M-A 0-2 0-0 0-3 0-0 0-1 0-2 0-0 2-2	FT M-A 0-1 0-0 1-2 0-0 0-0 0-0 0-0 2-3	Rei 0R 1 1 0 0 1 1 1 0 0 1 1 3 4	bou DR 6 3 1 2 1 1 5 1 1 5 1	nds TOT 7 4 1 2 1 2 6 4 5	Fou PF 1 4 3 4 0 2 2 5 0	ls . 22 1 3 1 0 0 0 3	64 TP 8 2 3 0 0 8 8 12 0	AS 0 0 4 1 1 1 0 1 8	TO 2 1 5 1 1 3 0 3 2 18	ical ST 0 1 0 0 2 1 1 1 5	Blo BS 2 1 0 0 0 0 1 0 4	cks BA 0 0 0 0 0 0 1 1	+/- -14 -14 -17 -15 -18 -19 -6 -12 -23	2334	FT% Dead Shootli 1st FG% 3PT% FT% 2nd FG% 3PT% FT% 3pT% FT% 3PT% FT%	17-23 Ball Rebo 4-17 0-3 0-0 4-12 1-3 2-4 6-11 1-2 0-1 4-15	73 bunds 23 0 33 33 33 54 50 26 0
NO. 14 8 4 11 24 2 33 22 Fear	Is Alabama - 41 Name Kiana Anderson Zena Elias Michiyah Simmons Nadia Howard Jordan Rosier Kelsey Thompson Emani Burks Rachel Leggett n	G	Rec 21:12 19:07 28:04 16:53 25:16 35:00 23:15	FG M-A 4-9 1-3 1-7 0-2 0-2 4-16 4-9 4-7	3P M-A 0-2 0-0 0-3 0-0 0-1 0-2 0-0 2-2	FT M-A 0-1 0-0 1-2 0-0 0-0 0-0 0-0 2-3	Rei 0R 1 1 0 0 1 1 1 0 0 1 1 3 4	bou DR 6 3 1 2 1 1 5 1 1 5 1	nds TOT 7 4 1 2 1 2 6 4 5	Fou PF 1 4 3 4 0 2 2 5 0	ls . 22 1 3 1 0 0 0 3	64 TP 8 2 3 0 0 8 8 12 0	AS 0 0 4 1 1 1 0 1 8	TO 2 1 5 1 1 3 0 3 2 18	ical ST 0 1 0 0 2 1 1 1 5	Blo BS 2 1 0 0 0 0 1 0 4	Cks BA 0 0 0 0 0 0 0 3 1 1 5	+/- -14 -14 -17 -15 -18 -19 -6 -12 -23	3	ET% Dead Shooth 1st FG% 3PT% FT% 3PT% 3PT% 3PT% 3PT% 3PT% 3PT% 3PT%	17-23 Ball Rebo 4-17 0-3 0-0 4-12 1-3 2-4 6-11 1-2 0-1 4-15 0-2	73 punds 23 0 33 33 33 54 50 26 0 0
NO. 14 8 4 11 24	Is Alabama - 41 Name Kiana Anderson Zena Elias Michiyah Simmons Nadia Howard Jordan Rosier Kelsey Thompson Emani Burks Rachel Leggett n	G	Rec 21:12 19:07 28:04 16:53 25:16 35:00 23:15	FG M-A 4-9 1-3 1-7 0-2 0-2 4-16 4-9 4-7	3P M-A 0-2 0-0 0-3 0-0 0-1 0-2 0-0 2-2	FT M-A 0-1 0-0 1-2 0-0 0-0 0-0 0-0 2-3	Rei 0R 1 1 0 0 1 1 1 0 0 1 1 3 4	bou DR 6 3 1 2 1 1 5 1 1 5 1	nds TOT 7 4 1 2 1 2 6 4 5	Fou PF 1 4 3 4 0 2 2 5 0	ls . 22 1 3 1 0 0 0 3	64 TP 8 2 3 0 0 8 8 12 0	AS 0 0 4 1 1 1 0 1 8	TO 2 1 5 1 1 3 0 3 2 18	ical ST 0 1 0 0 2 1 1 1 5	Blo BS 2 1 0 0 0 0 1 0 4	Cks BA 0 0 0 0 0 0 0 3 1 1 5	+/- -14 -14 -17 -15 -18 -19 -6 -12 -23	3	Shootin 1st FT% Shootin FT% 1st FG% 3PT% FT% prd FG% 3PT% FT% str FG% str FG% str FG% str FG% str FG%	17-23 Ball Rebo 4-17 0-3 0-0 4-12 1-3 2-4 6-11 1-2 0-1 4-15 0-2 1-1	73 ounds

	OM	USA									
			Points from	OM	USA	Perie	od h	v Po	riod	Sco	ning
	23 (4 th 1:31)		Turnovers	17	4						TOT
Best Scoring Run	10(1 st 6:07)	5(3rd 9:14)	Paint	28	24	-					
Lead Changes	()	Second Chance	24	6	ом	16	15	18	15	64
Times Tied	()	Fast Breaks	5	5	USA	8	44	13	0	41
Time with Lead	39:39	00:00	Bench	18	28	USA	0		13	9	41

GAME 12 • at ARKANSAS-PINE BLUFF (W, 62-47)

Die M					3P																	
				FG		FT		ebou			uls	ΤР	AS	то	ST		ocks	+/-			ng By Pe	
	Name		Min	M-A	M-A	M-A		DR	TOT		FD					BS	BA		15	FG%	5-14	35.7%
2	Marquesha Davis	F		4-14	1-4	4-4	3	6	9	1	6	13	1	2	1	1	2	13		3PT%	0-1	0.0%
5	Snudda Collins	F		3-13	0-3	1-1	0	3	3	2	0	7	1	2	1	1	0	4		FT%	2-3	66.79
22	Tyia Singleton	F	32:25	4-6	0-0	2-2	0	6	6	2	4	10	2	3	0	0	0	14	2 ⁿ	d FG%	6-18	33.39
24	Madison Scott	F		3-11	0-0	6-8	2	1	3	1	4	12	6	3	3	1	1	25		3PT%	0-3	0.09
32	Rita Igbokwe	F		3-5	0-0	3-5	6	7	13	0	3	9	1	1	2	8	0	19		FT%	0-0	09
3	Kennedy Todd-Williams		32:12	5-8	0-1	1-2	2	5	7	4	1	11	1	0	1	0	1	11	3rc	FG%	5-11	45.59
21	Zakiya Stephenson		03:29	0-1	0-0	0-0	0	0	0	0	0	0	0	0	1	0	0	-4		3PT%	1-2	50.09
33	Kharyssa Richardson		07:15	0-3	0-0	0-0	0	0	0	3	0	0	0	1	0	0	0	-5		FT%	11-14	78.69
20	Ayanna Thompson		05:21	0-0	0-0	0-0	0	1	1	0	0	0	0	0	1	0	0	-2	4 th	FG%	6-18	33.39
Tean							1	0	1			0		0						3PT%	0-2	0.09
Tota	ls			22-61	1-8	17-22	14	29	43	13	18	62	12	12	10	11	4	15		FT%	4-5	809
													Te	echr	ical	Fou	ls::N	ONE	GI	I FG%	22-61	36.1%
																				3PT%	1-8	12.59
																				FT%	17-22	77.3%
ArkP	Pine Bluff - 47		Rec	ord: 4-						-		_	_			_		_	_			
				FG	3P	FT		bou		Fo		ТР	AS	то	ST	Blo		+/-			ng By P	
NO.	Name	0	Min	FG M-A	3P M-A	M-A	OR	DR	тот	PF	FD				-	BS	BA		15	FG%	5-13	38.59
NO. 23	Name Maori Davenport	С	Min 16:21	FG M-A 0-4	3P M-A 0-0	M-A 0-0	OR 0	DR 3	тот	PF 2	FD 1	0	0	1	0	BS 1	ва 2	-12	15	FG% 3PT%	5-13 2-5	38.5% 40.0%
NO. 23 00	Name Maori Davenport Zaay Green	G	Min 16:21 37:19	FG M-A 0-4 5-18	3P M-A 0-0 1-7	M-A 0-0 1-2	0R 0	DR 3 7	тот 3 8	PF 2 1	FD 1 3	0	0	1 4	0	BS 1 0	ва 2 3	-12 -15	Ĺ	FG% 3PT% FT%	5-13 2-5 1-4	38.59 40.09 259
NO. 23 00 5	Name Maori Davenport Zaay Green Jelissa Reese	G	Min 16:21 37:19 32:43	FG M-A 0-4 5-18 2-5	3P M-A 0-0 1-7 0-0	M-A 0-0 1-2 1-2	0R 0 1 2	DR 3 7 3	тот 3 8 5	PF 2 1 2	FD 1 3 2	0 12 5	0 6 1	1 4 4	0 0 2	BS 1 0 0	BA 2 3 0	-12 -15 -11	Ĺ	FG% 3PT% FT% FG%	5-13 2-5 1-4 3-13	38.5% 40.0% 25% 23.1%
NO. 23 00 5 15	Name Maori Davenport Zaay Green Jelissa Reese Coriah Beck	G G G	Min 16:21 37:19 32:43 27:47	FG M-A 0-4 5-18 2-5 4-9	3P M-A 0-0 1-7 0-0 2-3	M-A 0-0 1-2 1-2 4-5	0R 0 1 2 1	DR 3 7 3 2	тот 3 8 5 3	PF 2 1 2 5	FD 1 3 2 3	0 12 5 14	0 6 1 1	1 4 4 1	0 0 2 0	BS 1 0 0	BA 2 3 0 2	-12 -15 -11 -3	Ĺ	FG% 3PT% FT% d FG% 3PT%	5-13 2-5 1-4 3-13 0-2	38.5% 40.0% 25% 23.1% 0.0%
NO. 23 00 5 15 25	Name Maori Davenport Zaay Green Jelissa Reese Coriah Beck Kaila Walker	G	Min 16:21 37:19 32:43 27:47 29:02	FG M-A 0-4 5-18 2-5 4-9 0-4	3P M-A 0-0 1-7 0-0 2-3 0-2	M-A 0-0 1-2 1-2 4-5 0-0	0R 0 1 2 1	DR 3 7 3 2 1	TOT 3 8 5 3 2	PF 2 1 2 5 2	FD 1 3 2 3 1	0 12 5 14 0	0 6 1 1 0	1 4 4 1	0 0 2 0 2	BS 1 0 0 0 0	BA 2 3 0 2 1	-12 -15 -11 -3 -3	2 ⁿ	FG% 3PT% FT% 4 FG% 3PT% FT%	5-13 2-5 1-4 3-13 0-2 5-5	38.59 40.09 259 23.19 0.09 1009
NO. 23 00 5 15 25 1	Name Maori Davenport Zaay Green Jelissa Reese Coriah Beck Kaila Walker Corina Carter	G G G	Min 16:21 37:19 32:43 27:47 29:02 09:53	FG M-A 0-4 5-18 2-5 4-9 0-4 0-0	3P M-A 0-0 1-7 0-0 2-3 0-2 0-0	M-A 0-0 1-2 1-2 4-5 0-0 0-0	0R 0 1 2 1 1 0	DR 3 7 3 2 1 0	тот 3 8 5 3 2 0	PF 2 1 2 5 2 1	FD 1 3 2 3 1 0	0 12 5 14 0 0	0 6 1 1 0 0	1 4 4 1 1 0	0 0 2 0 2 0	BS 1 0 0 0 0 0	BA 2 3 0 2 1 0	-12 -15 -11 -3 -3 -9	Ĺ	FG% 3PT% FT% 4 FG% 3PT% FT% 4 FG%	5-13 2-5 1-4 3-13 0-2 5-5 3-14	38.5% 40.0% 25% 23.1% 0.0% 100% 21.4%
NO. 23 00 5 15 25 1 54	Name Maori Davenport Zaay Green Jelissa Reese Coriah Beck Kaila Walker Corina Carter Maya Peat	G G G	Min 16:21 37:19 32:43 27:47 29:02 09:53 20:47	FG M-A 0-4 5-18 2-5 4-9 0-4 0-0 3-6	3P M-A 0-0 1-7 0-0 2-3 0-2 0-0 0-0	M-A 0-0 1-2 1-2 4-5 0-0 0-0 2-4	0R 0 1 2 1 1 0 0	DR 3 7 3 2 1 0 5	TOT 3 8 5 3 2 0 5	PF 2 1 2 5 2 1 3	FD 1 3 2 3 1 0 2	0 12 5 14 0 8	0 6 1 1 0 0	1 4 4 1 1 0	0 0 2 0 2 0 0	BS 1 0 0 0 0 0 3	BA 2 3 0 2 1 0 2	-12 -15 -11 -3 -3 -9 3	2 ⁿ	FG% 3PT% FT% d FG% 3PT% FT% FG% 3PT%	5-13 2-5 1-4 3-13 0-2 5-5 3-14 2-6	38.59 40.09 259 23.19 0.09 1009 21.49 33.39
NO. 23 00 5 15 25 1 54 3	Name Maori Davenport Zaay Green Jelissa Reese Coriah Beck Kala Walker Corina Carter Maya Peat Demetria Shephard	G G G	Min 16:21 37:19 32:43 27:47 29:02 09:53 20:47 17:01	FG M-A 0-4 5-18 2-5 4-9 0-4 0-0 3-6 2-8	3P M-A 0-0 1-7 0-0 2-3 0-2 0-0 0-0 1-4	M-A 0-0 1-2 1-2 4-5 0-0 0-0 2-4 0-0	0R 0 1 2 1 1 0 0 0	DR 3 7 3 2 1 0 5 1	TOT 3 8 5 3 2 0 5 1	PF 2 1 2 5 2 1 3 1	FD 1 3 2 3 1 0 2 0	0 12 5 14 0 0 8 5	0 6 1 1 0 0 1 0	1 4 4 1 1 0 1 0	0 0 2 0 2 0 0 0 1	BS 1 0 0 0 0 0 3 0	BA 2 3 0 2 1 0 2 0 2 0	-12 -15 -11 -3 -3 -9 3 -11	2 ⁿ 3 ^{rc}	FG% 3PT% FT% 3PT% FG% 3PT% FG% 3PT% FT%	5-13 2-5 1-4 3-13 0-2 5-5 3-14 2-6 1-2	38.59 40.09 259 23.19 0.09 1009 21.49 33.39 509
NO. 23 00 5 15 25 1 54 3 4	Name Maori Davenport Zaay Green Jelissa Reese Coriah Beck Kaila Walker Corina Carter Maya Peat Demetria Shephard Kourtney Rittenberry	G G G	Min 16:21 37:19 32:43 27:47 29:02 09:53 20:47 17:01 05:12	FG M-A 0-4 5-18 2-5 4-9 0-4 0-0 3-6 2-8 0-0	3P M-A 0-0 1-7 0-0 2-3 0-2 0-0 0-0 1-4 0-0	M-A 0-0 1-2 1-2 4-5 0-0 0-0 2-4 0-0 0-0 0-0	0R 0 1 2 1 1 0 0 0 0 0	DR 3 7 3 2 1 0 5 1 1	TOT 3 8 5 3 2 0 5 1 1	PF 2 1 2 5 2 1 3 1 0	FD 1 3 2 3 1 0 2 0 0 0	0 12 5 14 0 8 5 0	0 6 1 1 0 0 1 0 0	1 4 1 1 0 1 0 0	0 0 2 0 2 0 0 0 1 0	BS 1 0 0 0 0 0 3 0 0 0 0	BA 2 3 0 2 1 0 2 0 0 0	-12 -15 -11 -3 -3 -9 3 -11 -6	2 ⁿ	FG% 3PT% FT% FG% 3PT% FG% 3PT% FT% FT%	5-13 2-5 1-4 3-13 0-2 5-5 3-14 2-6 1-2 6-16	38.59 40.09 259 23.19 0.09 1009 21.49 33.39 509 37.59
NO. 23 00 5 15 25 1 54 3 4 14	Name Maori Davenport Zaay Green Jelissa Reese Coriah Beck Kaila Walker Corina Carter Maya Peat Demetria Shephard Dometria Shephard Kourtney Rittenbery Azatia Robinson	G G G	Min 16:21 37:19 32:43 27:47 29:02 09:53 20:47 17:01	FG M-A 0-4 5-18 2-5 4-9 0-4 0-0 3-6 2-8	3P M-A 0-0 1-7 0-0 2-3 0-2 0-0 0-0 1-4	M-A 0-0 1-2 1-2 4-5 0-0 0-0 2-4 0-0	0R 0 1 2 1 1 0 0 0 0 2	DR 3 7 3 2 1 0 5 1 1 0	TOT 3 8 5 3 2 0 5 1 1 2	PF 2 1 2 5 2 1 3 1	FD 1 3 2 3 1 0 2 0	0 12 5 14 0 8 5 0 3	0 6 1 1 0 0 1 0	1 4 1 1 0 1 0 0 0	0 0 2 0 2 0 0 0 1	BS 1 0 0 0 0 0 3 0	BA 2 3 0 2 1 0 2 0 2 0	-12 -15 -11 -3 -3 -9 3 -11	2 ⁿ 3 ^{rc}	FG% 3PT% FT% FG% 3PT% FG% 3PT% FT% FG% 3PT%	5-13 2-5 1-4 3-13 0-2 5-5 3-14 2-6 1-2 6-16 0-3	38.59 40.09 259 23.19 0.09 1009 21.49 33.39 509 37.59 0.09
NO. 23 00 5 15 25 1 54 3 4 14 Tean	Name Maori Daverport Zaay Green Jelissa Reese Coriah Beck Kala Walker Corina Carter Maya Peat Demetria Shephard Kourtney Ritenberry Azaria Robinson n	G G G	Min 16:21 37:19 32:43 27:47 29:02 09:53 20:47 17:01 05:12	FG M-A 0-4 5-18 2-5 4-9 0-4 0-0 3-6 2-8 0-0 1-2	3P M-A 0-0 1-7 0-0 2-3 0-2 0-0 0-0 1-4 0-0 0-0 0-0	M-A 0-0 1-2 1-2 4-5 0-0 0-0 2-4 0-0 0-0 1-2	08 0 1 2 1 1 1 0 0 0 0 2 2	DR 3 7 3 2 1 0 5 1 1 0 2	TOT 3 8 5 3 2 0 5 1 1 2 4	PF 2 1 2 5 2 1 3 1 0 1 1	FD 1 3 2 3 1 0 2 0 0 1 1	0 12 5 14 0 8 5 0 3 0	0 6 1 1 0 0 1 0 0 0 0	1 4 1 1 0 1 0 0 0 0	0 2 0 2 0 0 1 0 0	BS 1 0 0 0 0 0 3 0 0 0 0 0	BA 2 3 0 2 1 0 2 0 0 1	-12 -15 -11 -3 -3 -9 3 -11 -6 -8	2 ⁿ 3 ^{rc} 4 th	FG% 3PT% FT% 4FG% 3PT% FT% 4FG% 3PT% FT% 5G% 3PT% FT%	5-13 2-5 1-4 3-13 0-2 5-5 3-14 2-6 1-2 6-16 0-3 2-4	38.5% 40.0% 25% 23.1% 0.0% 100% 21.4% 33.3% 50% 37.5% 0.0% 50%
NO. 23 00 5 15 25 1 54 3 4 14	Name Maori Daverport Zaay Green Jelissa Reese Coriah Beck Kala Walker Corina Carter Maya Peat Demetria Shephard Kourtney Ritenberry Azaria Robinson n	G G G	Min 16:21 37:19 32:43 27:47 29:02 09:53 20:47 17:01 05:12	FG M-A 0-4 5-18 2-5 4-9 0-4 0-0 3-6 2-8 0-0	3P M-A 0-0 1-7 0-0 2-3 0-2 0-0 0-0 1-4 0-0 0-0 0-0	M-A 0-0 1-2 1-2 4-5 0-0 0-0 2-4 0-0 0-0 0-0	0R 0 1 2 1 1 0 0 0 0 2	DR 3 7 3 2 1 0 5 1 1 0	TOT 3 8 5 3 2 0 5 1 1 2	PF 2 1 2 5 2 1 3 1 0 1 1	FD 1 3 2 3 1 0 2 0 0 0	0 12 5 14 0 8 5 0 3	0 6 1 1 0 0 1 0 0 0 9	1 4 4 1 1 0 1 0 0 0 0 0 12	0 0 2 0 2 0 0 1 0 0 1 0 0 5	BS 1 0 0 0 0 0 0 3 0 0 0 0 0 0 4	BA 2 3 0 2 1 0 2 0 0 1 1 1 1 1 1	-12 -15 -11 -3 -3 -9 3 -11 -6 -8 -8	2 ⁿ 3 ^{rc} 4 th	FG% 3PT% FT% 4FG% 3PT% FT% 4FG% 3PT% 5G% 3PT% FT% 4FG%	5-13 2-5 1-4 3-13 0-2 5-5 3-14 2-6 1-2 6-16 0-3 2-4 17-56	38.5% 40.0% 25% 23.1% 0.0% 100% 21.4% 33.3% 50% 37.5% 0.0% 50% 30.4%
NO. 23 00 5 15 25 1 54 3 4 14 Tean	Name Maori Daverport Zaay Green Jelissa Reese Coriah Beck Kala Walker Corina Carter Maya Peat Demetria Shephard Kourtney Ritenberry Azaria Robinson n	G G G	Min 16:21 37:19 32:43 27:47 29:02 09:53 20:47 17:01 05:12	FG M-A 0-4 5-18 2-5 4-9 0-4 0-0 3-6 2-8 0-0 1-2	3P M-A 0-0 1-7 0-0 2-3 0-2 0-0 0-0 1-4 0-0 0-0 0-0	M-A 0-0 1-2 1-2 4-5 0-0 0-0 2-4 0-0 0-0 1-2	08 0 1 2 1 1 1 0 0 0 0 2 2	DR 3 7 3 2 1 0 5 1 1 0 2	TOT 3 8 5 3 2 0 5 1 1 2 4	PF 2 1 2 5 2 1 3 1 0 1 1	FD 1 3 2 3 1 0 2 0 0 1 1	0 12 5 14 0 8 5 0 3 0	0 6 1 1 0 0 1 0 0 0 9	1 4 4 1 1 0 1 0 0 0 0 0 12	0 0 2 0 2 0 0 1 0 0 1 0 0 5	BS 1 0 0 0 0 0 0 3 0 0 0 0 0 0 4	BA 2 3 0 2 1 0 2 0 0 1 1 1 1 1 1	-12 -15 -11 -3 -3 -9 3 -11 -6 -8	2 ⁿ 3 ^{rc} 4 th	FG% 3PT% FT% FG% 3PT% FG% 3PT% FG% 3PT% FT% FG% 3PT% FT%	5-13 2-5 1-4 3-13 0-2 5-5 3-14 2-6 1-2 6-16 0-3 2-4 17-56 4-16	38.59 40.09 259 23.19 0.09 21.49 33.39 509 37.59 0.09 509 30.49 25.09
NO. 23 00 5 15 25 1 54 3 4 14 Tean	Name Maori Daverport Zaay Green Jelissa Reese Coriah Beck Kala Walker Corina Carter Maya Peat Demetria Shephard Kourtney Ritenberry Azaria Robinson n	G G G	Min 16:21 37:19 32:43 27:47 29:02 09:53 20:47 17:01 05:12	FG M-A 0-4 5-18 2-5 4-9 0-4 0-0 3-6 2-8 0-0 1-2	3P M-A 0-0 1-7 0-0 2-3 0-2 0-0 0-0 1-4 0-0 0-0 0-0	M-A 0-0 1-2 1-2 4-5 0-0 0-0 2-4 0-0 0-0 1-2	08 0 1 2 1 1 1 0 0 0 0 2 2	DR 3 7 3 2 1 0 5 1 1 0 2	TOT 3 8 5 3 2 0 5 1 1 2 4	PF 2 1 2 5 2 1 3 1 0 1 1	FD 1 3 2 3 1 0 2 0 0 1 1	0 12 5 14 0 8 5 0 3 0	0 6 1 1 0 0 1 0 0 0 9	1 4 4 1 1 0 1 0 0 0 0 0 12	0 0 2 0 2 0 0 1 0 0 1 0 0 5	BS 1 0 0 0 0 0 0 3 0 0 0 0 0 0 4	BA 2 3 0 2 1 0 2 0 0 1 1 1 1 1 1	-12 -15 -11 -3 -3 -9 3 -11 -6 -8 -8	2 ⁿ 3 ^{rc} 4 th	FG% 3PT% FT% 4FG% 3PT% FT% 5PG% 3PT% FT% 4FG% 3PT% FT% 5PT% FT%	5-13 2-5 1-4 3-13 0-2 5-5 3-14 2-6 1-2 6-16 0-3 2-4 17-56 4-16 9-15	38.59 40.09 259 23.19 0.09 1009 21.49 33.39 509 37.59 0.09 509 30.49 25.09 60.09
NO. 23 00 5 15 25 1 54 3 4 14 Tean	Name Maori Davenport Zany Gren Joliasa Reese Coriah Back Kala Walker Corina Carter Maya Peat Demetria Shephard Kourthey Ritenberry Azaria Robinson 1 Is	G G G	Min 16:21 37:19 32:43 27:47 29:02 09:53 20:47 17:01 05:12 03:55	FG M-A 0-4 5-18 2-5 4-9 0-4 0-0 3-6 2-8 0-0 1-2 17-56	3P M-A 0-0 1-7 0-0 2-3 0-2 0-0 0-0 1-4 0-0 0-0 0-0	M-A 0-0 1-2 1-2 4-5 0-0 0-0 2-4 0-0 0-0 1-2	08 0 1 2 1 1 1 0 0 0 0 2 2	DR 3 7 3 2 1 0 5 1 1 0 2	TOT 3 8 5 3 2 0 5 1 1 2 4	PF 2 1 2 5 2 1 3 1 0 1 1	FD 1 3 2 3 1 0 2 0 0 1 1	0 12 5 14 0 8 5 0 3 0	0 6 1 1 0 0 1 0 0 0 9	1 4 4 1 1 0 1 0 0 0 0 0 12	0 0 2 0 2 0 0 1 0 0 1 0 0 5	BS 1 0 0 0 0 0 0 3 0 0 0 0 0 0 4	BA 2 3 0 2 1 0 2 0 0 1 1 1 1 1	-12 -15 -11 -3 -3 -9 3 -11 -6 -8 -8	2 ⁿ 3 ^{rc} 4 th	FG% 3PT% FT% 4FG% 3PT% FT% 5PG% 3PT% FT% 4FG% 3PT% FT% 5PT% FT%	5-13 2-5 1-4 3-13 0-2 5-5 3-14 2-6 1-2 6-16 0-3 2-4 17-56 4-16	38.5% 40.0% 25% 23.1% 0.0% 100% 21.4% 33.3% 50% 37.5% 0.0% 50% 30.4% 25.0% 60.0%
NO. 23 00 5 15 25 1 54 3 4 14 Tean Tota	Nane Mani Daverport Zava Green Jelissa Reese Corials Back Kalla Waker Corian Garter Maya Peat Demetria Sheghard Kourthey Riterberry Azaria Robinson n Is Is	GGGG	Min 16:21 37:19 32:43 27:47 29:02 09:53 20:47 17:01 05:12 03:55 UAPB	FG M-A 0-4 5-18 2-5 4-9 0-4 0-0 3-6 2-8 0-0 1-2 17-56	3P M-A 0-0 1-7 0-0 2-3 0-2 0-0 0-0 1-4 0-0 0-0 0-0	M-A 0-0 1-2 1-2 4-5 0-0 0-0 2-4 0-0 0-0 2-4 0-0 0-0 1-2 9-15	08 0 1 2 1 1 0 0 0 0 0 0 2 2 9	DR 3 7 3 2 1 0 5 1 1 0 2 25	TOT 3 8 5 3 2 0 5 1 1 2 4	PF 2 1 2 5 2 1 3 1 0 1 1 8	FD 1 3 2 3 1 0 2 0 0 1 13	0 12 5 14 0 8 5 0 3 0 47	0 6 1 1 0 0 0 0 9 9 Te	1 4 4 1 1 0 0 0 0 0 0 12	0 0 2 0 2 0 0 1 0 0 1 0 0 5	BS 1 0 0 0 0 0 0 0 0 0 0 0 0 0	BA 2 3 0 2 1 0 2 0 0 1 1 1 1 1 1 1 1 1 1 1	-12 -15 -11 -3 -3 -9 3 -11 -6 -8 -8	2 ⁿ 3 ^{rc} 4 th	FG% 3PT% FT% 4FG% 3PT% FT% 5PG% 3PT% FT% 4FG% 3PT% FT% 5PT% FT%	5-13 2-5 1-4 3-13 0-2 5-5 3-14 2-6 1-2 6-16 0-3 2-4 17-56 4-16 9-15	38.5% 40.0% 25% 23.1% 0.0% 100% 21.4% 33.3% 50% 37.5% 0.0% 50% 30.4% 25.0% 60.0%
NO. 23 00 5 15 25 1 54 3 4 14 Tean Tota	Name Maori Davenport Zany Gren Joliasa Reese Coriah Back Kala Walker Corina Carter Maya Peat Demetria Shephard Kourthey Ritenberry Azaria Robinson 1 Is	GGGG	Min 16:21 37:19 32:43 27:47 29:02 09:53 20:47 17:01 05:12 03:55 UAPB	FG M-A 0-4 5-18 2-5 4-9 0-4 0-0 3-6 2-8 0-0 1-2 17-56	3P M-A 0-0 1-7 0-0 2-3 0-2 0-0 0-0 1-4 0-0 0-0 4-16	M-A 0-0 1-2 1-2 4-5 0-0 0-0 2-4 0-0 0-0 1-2 9-15	08 0 1 2 1 1 0 0 0 0 0 0 2 2 9	DR 3 7 3 2 1 0 5 1 1 0 2 25	TOT 3 8 5 3 2 0 5 1 1 2 4 34	PF 2 1 2 5 2 1 3 1 0 1 1 1 8 PB	FD 1 3 2 3 1 0 2 0 0 1 13	0 12 5 14 0 8 5 0 3 0 47 erio	0 6 1 1 0 0 1 0 0 0 9	1 4 4 1 1 0 0 0 0 0 0 12 echr	0 0 2 0 2 0 0 1 0 0 1 0 0 5 iical	BS 1 0 0 0 0 0 0 0 0 0 0 0 0 0	BA 2 3 0 2 1 0 2 0 0 1 1 11 11 15::N	-12 -15 -11 -3 -3 -9 3 -11 -6 -8 -8	2 ⁿ 3 ^{rc} 4 th	FG% 3PT% FT% 4FG% 3PT% FT% 5PG% 3PT% FT% 4FG% 3PT% FT% 5PT% FT%	5-13 2-5 1-4 3-13 0-2 5-5 3-14 2-6 1-2 6-16 0-3 2-4 17-56 4-16 9-15	38.59 40.09 259 23.19 0.09 1009 21.49 33.39 509 37.59 0.09 509 30.49 25.09 60.09

		-	Points from	MISS	UAPB	Perio	d by	/ Per	ind:	Sco	rina
Biggest lead	15 (4 th 0:55)	4 (1 st 3:44)	Turnovers	15	6						TOT
Best Scoring Run	8(3 rd 7:00)	5(1 st 3:44)	Paint	32	18	-	-				
Lead Changes	8		Second Chance	8	7	MISS	12	12	22	16	62
Times Tied	8		Fast Breaks	17	5	UAPB	10		0		47
Time with Lead	21:21	08:25	Bench	11	16	UAPB	13	P.1	э	14	47

ET GENERATS

BOX SCORES 1

GAME 13 • ALCORN 3	STATE (W, 76-37)
--------------------	------------------

Alcor	n - 37		Rec	ord: 2-	9																
				FG	3P	FT	Re	bou	nds	For	uls	TP	AS	то	ST	Blo	cks	+/-	Shooti	ng By Pe	eriod
NO.	Name		Min	M-A	M-A	M-A	OR	DR	тот	PF	FD		A3	10	31	BS	BA	T /-	1 st FG%	4-12	33.3%
2	Nakia Cheatham	F 3	31:47	4-10	2-4	0-1	0	7	7	3	1	10	0	5	4	0	1	-39	3PT%	1-4	25.0%
14	Arene lyekekpolor	F 1	17:30	0-5	0-2	0-0	0	1	1	2	0	0	1	1	0	0	1	-14	FT%	0-1	0%
25			30:47	2-9	1-5	0-0	0	3	3	3	0	5	1	3	1	0	0	-36	2 nd FG%	5-10	50.0%
3	Nia McCalphia 0	3 1	16:49	0-0	0-0	0-0	0	1	1	1	1	0	0	5	0	0	0	-24	3PT%	2-3	66.7%
11			25:30	5-11	0-1	3-4	2	2	4	4	3	13	0	2	0	0	0	-24	FT%	0-0	0%
21	Akyriale Ford		16:36	0-1	0-0	0-0	0	2	2	4	0	0	0	1	0	0	0	-18	3rd FG%	1-9	11.1%
4	Kailyn Watkins	1	17:40	1-2	0-0	1-2	0	0	0	3	3	3	0	1	0	0	1	-10	3PT%	0-3	0.0%
12	Ashanti Backus		23:11	2-5	1-2	0-1	0	0	0	1	2	5	1	2	0	0	0	-15	FT%	2-4	50%
20	Kiarra Henderson	2	20:10	0-3	0-0	1-2	2	1	3	1	2	1	3	2	2	0	0	-15	4th FG%	4-15	26.7%
Tea	n						2	1	3			0		0					3PT%	1-4	25.0%
Tota	lls			14-46	4-14	5-10	6	18	24	22	12	37	6	22	7	0	3	-39	FT%	3-5	60%
													T	echn	nical	Fou	Is::N	ONE	GM FG%	14-46	30.4%
																			3PT%	4-14	28.6%
																			FT%	5-10	50.0%
																			_	0.0	50.0% ounds: 1, 0
Ole N	liss - 76		Rec	ord: 10															Dead	Ball Reb	ounds: 1, 0
				FG	3P	FT			unds		puls	тр	45	то	ST		ocks	4/4	Dead Shootin	Ball Reb	ounds: 1, 0 eriod
NO.	Name		Min	FG M-A	3P M-A	M-A	OR	DR	тот	PF	FD	тр	AS	-	ST	BS	BA	+/-	Dead Shootii 1 st FG%	Ball Reb	ounds: 1, 0 eriod 46.2%
NO . 2	Name Marquesha Davis	F 1	Min 14:45	FG M-A 1-6	3P M-A 0-1	M-A 2-2	оя 1	DR 4	тот 5	PF 1	FD 2	4	0	2	2	BS 0	ва 0	14	Dead Shootin 1 st FG% 3PT%	Ball Reb ng By P 6-13 3-8	eriod 46.2% 37.5%
NO. 2 5	Name Marquesha Davis Snudda Collins	F 1 F 1	Min 14:45 15:57	FG M-A 1-6 2-7	3P M-A 0-1 2-6	M-A 2-2 0-0	0R	DR 4	тот 5 0	PF 1 1	FD 2 0	4	0	2	2 0	вs 0 0	ва 0 0	14 19	Dead Shootin 1 st FG% 3PT% FT%	Ball Reb ng By Pe 6-13	ounds: 1, 0 eriod 46.2%
NO. 2 5 22	Name Marquesha Davis Snudda Collins Tyia Singleton	F 1 F 1 F 1	Min 14:45 15:57 14:55	FG M-A 1-6 2-7 2-2	3P M-A 0-1 2-6 0-0	M-A 2-2 0-0 2-2	0R 1 0 2	DR 4 0 2	тот 5 0 4	PF 1 1 0	FD 2 0 1	466	032	2 1 3	2 0 1	BS 0 0	ва 0 0	14 19 11	Dead Shootin 1 st FG% 3PT%	Ball Reb ng By P 6-13 3-8	eriod 46.2% 37.5%
NO. 2 5 22 24	Name Marquesha Davis Snudda Collins Tyia Singleton Madison Scott	F 1 F 1 F 2	Min 14:45 15:57 14:55 23:17	FG M-A 1-6 2-7 2-2 4-4	3P M-A 0-1 2-6 0-0 0-0	M-A 2-2 0-0 2-2 3-4	0R 1 0 2 1	0 2 5	тот 5 0 4 6	PF 1 1 0 0	FD 2 0 1 2	4 6 6 11	0 3 2 3	2 1 3 1	2 0 1 0	BS 0 0 0 1	BA 0 0 0	14 19 11 24	Dead Shootin 1 st FG% 3PT% FT% 2 nd FG% 3PT%	Ball Rebs 6-13 3-8 5-6 8-14 1-3	eriod 46.2% 37.5% 83.3% 57.1% 33.3%
NO. 2 5 22 24 32	Name Marquesha Davis Snudda Collins Tyia Singleton Madison Scott Rita Igbokwe	F 1 F 1 F 2 F 1	Min 14:45 15:57 14:55 23:17 18:53	FG M-A 1-6 2-7 2-2 4-4 4-5	3P M-A 0-1 2-6 0-0 0-0 0-0 0-0	M-A 2-2 0-0 2-2 3-4 0-1	0F 1 2 1 0	DR 4 0 2 5 2	тот 5 0 4 6 2	PF 1 1 0 0 3	FD 2 0 1 2 2	4 6 11 8	0 3 2 3 0	2 1 3 1 1	2 0 1 0 3	BS 0 0 0 1 0	BA 0 0 0 0 0	14 19 11 24 14	Dead Shootin 1 st FG% 3PT% FT% 2 nd FG%	Ball Rebs 6-13 3-8 5-6 8-14	eriod 46.2% 37.5% 83.3% 57.1%
NO 2 5 22 24 32 3	Name Marquesha Davis Snudda Collins Tyia Singleton Madison Scott Rita Igbokwe Kennedy Todd-Williams	F 1 F 1 F 2 F 1 1	Min 14:45 15:57 14:55 23:17 18:53 19:04	FG M-A 1-6 2-7 2-2 4-4 4-5 1-2	3P M-A 0-1 2-6 0-0 0-0 0-0 0-0 0-1	M-A 2-2 0-0 2-2 3-4 0-1 8-9	0R 1 2 1 0 2	DR 4 0 2 5 2 0	тот 5 0 4 6 2 2	PF 1 1 0 0 3 0	FD 2 0 1 2 2 6	4 6 11 8 10	0 3 2 3 0 2	2 1 3 1 1 2	2 0 1 0 3 4	BS 0 0 1 1 0 1	BA 0 0 0 0 0 0 0	14 19 11 24 14 30	Dead Shootin 1 st FG% 3PT% FT% 2 nd FG% 3PT%	Ball Rebs 6-13 3-8 5-6 8-14 1-3	eriod 46.2% 37.5% 83.3% 57.1% 33.3%
NO. 2 22 24 32 33	Name Marquesha Davis Snudda Collins Tyla Singleton Madison Scott Rita Igbokwe Kennedy Todd-Williams Kharyssa Richardson	F 1 F 1 F 2 F 1 I 2	Min 14:45 15:57 14:55 23:17 18:53 19:04 21:46	FG M-A 1-6 2-7 2-2 4-4 4-5 1-2 3-8	3P M-A 0-1 2-6 0-0 0-0 0-0 0-0 0-1 1-2	M-A 2-2 0-0 2-2 3-4 0-1 8-9 3-4	0R 1 0 2 1 0 2 0	DR 4 0 2 5 2 0 3	TOT 5 0 4 6 2 2 3	PF 1 1 0 3 0 2	FD 2 0 1 2 2 6 4	4 6 11 8 10	0 3 2 3 0 2 0	2 1 3 1 1 2 1	2 0 1 0 3 4 4	BS 0 0 1 1 0 1 0	BA 0 0 0 0 0 0 0 0	14 19 11 24 14 30 22	Dead Shootii 1 st FG% 3PT% FT% 2 nd FG% 3PT% FT%	Ball Rebo 6-13 3-8 5-6 8-14 1-3 2-4	eriod 46.2% 37.5% 83.3% 57.1% 33.3% 50%
NO 2 22 24 32 33 13	Name Marquesha Davis Snudda Collins Tyia Singleton Madison Scott Rita Igbokwe Kennedy Todd-Williams Kharyssa Richardson Mariyah Noel	F 1 F 1 F 2 F 1 1 2 2	Min 14:45 15:57 14:55 23:17 18:53 19:04 21:46 24:39	FG M-A 1-6 2-7 2-2 4-4 4-5 1-2 3-8 3-5	3P M-A 0-1 2-6 0-0 0-0 0-0 0-1 1-2 1-1	M-A 2-2 0-0 2-2 3-4 0-1 8-9 3-4 0-0	0 1 2 1 0 2 0 0 0	DR 4 0 2 5 2 0 3 5	TOT 5 0 4 6 2 2 3 5	PF 1 1 0 3 0 2 1	FD 2 0 1 2 2 6 4 0	4 6 11 8 10 10 7	0 3 2 3 0 2 0 4	2 1 3 1 1 2 1 1 1	2 0 1 0 3 4 4 4 0	BS 0 0 1 0 1 0 1 0 0 0	BA 0 0 0 0 0 0 0 0 0 0	14 19 11 24 14 30 22 22	Dead Shootin 1 st FG% 3PT% FT% 2 nd FG% 3PT% FT% 3 rd FG%	Ball Reb: 6-13 3-8 5-6 8-14 1-3 2-4 5-12	eriod 46.2% 37.5% 83.3% 57.1% 33.3% 50% 41.7%
NO 2 5 22 24 32 3 33 13 20	Name Marquesha Davis Snudda Collins Tyia Singleton Madison Scott Rita Igbokwe Kharyssa Richardson Mariyah Noel Ayanna Thompson	F 1 F 1 F 2 F 1 2 2 0	Min 14:45 15:57 14:55 23:17 18:53 19:04 21:46 24:39 09:50	FG M-A 1-6 2-7 2-2 4-4 4-5 1-2 3-8 3-5 0-1	3P M-A 0-1 2-6 0-0 0-0 0-0 0-1 1-2 1-1 0-1	M-A 2-2 0-0 2-2 3-4 0-1 8-9 3-4 0-0 0-0	0 1 2 1 0 2 0 0 1	DR 4 0 2 5 2 0 3 5 1	TOT 5 0 4 6 2 2 3 5 2	PF 1 1 0 0 3 0 2 1 0	FD 2 0 1 2 6 4 0 0	4 6 11 8 10 10 7 0	0 3 2 3 0 2 0 4 0	2 1 3 1 1 2 1 1 0	2 0 1 3 4 4 0 1	BS 0 0 1 0 1 0 0 0 0 0	BA 0 0 0 0 0 0 0 0 0 0 0 0	14 19 11 24 14 30 22 22 14	Dead Shootii 1 st FG% 3PT% FT% 2 nd FG% 3 rd FG% 3PT%	Ball Reb: 6-13 3-8 5-6 8-14 1-3 2-4 5-12 0-2	eriod 46.2% 37.5% 83.3% 57.1% 33.3% 50% 41.7% 0.0%
NO 2 5 22 24 32 33 13 20 12	Name Marquesha Davis Snudda Collins Tyia Singleton Madison Scott Rita Igbokwe Kennedy Todd-Williams Kharyssa Richardson Mariyah Noel Ayanna Thompson Marija Avlijas	F 1 F 1 F 1 F 2 F 1 F 1 F 2 F 1 1 2 2 0 1	Min 14:45 15:57 14:55 23:17 18:53 19:04 21:46 24:39 09:50 12:46	FG M-A 1-6 2-7 2-2 4-4 4-5 1-2 3-8 3-5 0-1 1-1	3P M-A 0-1 2-6 0-0 0-0 0-0 0-1 1-2 1-1 0-1 0-0	M-A 2-2 0-0 2-2 3-4 0-1 8-9 3-4 0-0 0-0 0-0 1-3	08 1 2 1 0 2 0 0 0 1 0 0	DB 4 0 2 5 2 0 3 5 1 0	TOT 5 0 4 6 2 2 3 5	PF 1 0 3 0 2 1 0 0 0	FD 2 0 1 2 6 4 0 0 2	4 6 11 8 10 10 7 0 3	0 3 2 3 0 2 0 4 0 1	2 1 3 1 1 2 1 1 0 0	2 0 1 3 4 4 0 1 1 0	BS 0 0 1 0 1 0 0 0 0 0 0 0	BA 0 0 0 0 0 0 0 0 0 0 0 0 0 0 0	14 19 11 24 14 30 22 22 14 2	Dead Shootin 1 st FG% 3PT% FT% 2 nd FG% 3PT% 3 rd FG% 3PT% FT%	Ball Reb 6-13 3-8 5-6 8-14 1-3 2-4 5-12 0-2 3-4	evinds: 1, 0 46.2% 37.5% 83.3% 57.1% 33.3% 50% 41.7% 0.0% 75%
NO. 2 5 22 24 32 3 33 13 20 12 10	Name Marquesha Davis Snudda Collins Tyla Singleton Madison Scott Rita Igtokwe Kharyssa Richardson Mariyah Noel Ayanna Thompson Marija Avijas JAdore Young	F 1 F 1 F 1 F 2 F 1 F 1 F 2 F 1 1 2 2 0 1 0	Min 14:45 15:57 14:55 23:17 18:53 19:04 21:46 24:39 09:50 12:46 07:25	FG M-A 1-6 2-7 2-2 4-4 4-5 1-2 3-8 3-5 0-1 1-1 1-2	3P M-A 0-1 2-6 0-0 0-0 0-0 0-1 1-2 1-1 0-1 0-0 0-0 0-0 0-0	M-A 2-2 0-0 2-2 3-4 0-1 8-9 3-4 0-0 0-0 0-0 1-3 0-0	0F 1 0 2 1 0 2 0 0 1 0 1 0 0 1 0 0 1 0 0 0 1 0 0 0 0 0 0 0 0 0 0 0 0 0	DR 4 0 2 5 2 0 3 5 1 0 1	TOT 5 0 4 6 2 2 3 5 2 3 5 2 0 1	PF 1 1 0 0 3 0 2 1 0 0 1	FD 2 0 1 2 2 6 4 0 0 2 0	4 6 11 8 10 7 0 3 2	0 3 2 3 0 2 0 4 0 4 0 1 0	2 1 3 1 1 2 1 1 0 0 1	2 0 1 3 4 4 0 1 1 0 1	BS 0 0 1 0 1 0 0 0 0 0 0 1	BA 0 0 0 0 0 0 0 0 0 0 0 0 0 0 0 0 0 0	14 19 11 24 14 30 22 22 14 2 7	Dead Shootin 1 st FG% 3PT% FT% 2 nd FG% 3 rd FG% 3 rd FG% 3 rd FG% 4 th FG%	Ball Reb 6-13 3-8 5-6 8-14 1-3 2-4 5-12 0-2 3-4 5-8	eriod 46.2% 37.5% 83.3% 57.1% 33.3% 50% 41.7% 0.0% 75% 62.5%
NO. 2 5 22 24 32 33 13 20 12 10 23	Name Marquesha Davis Srudda Collins Tyla Singleton Madison Scott Ria Igbokwe Kannedy Todd-Williams Kanyasa Richardson Mariyah Noel Ayaran Thompson Marija Avlijas J'Adore Young Elauna Eaton	F 1 F 1 F 1 F 2 F 1 F 1 2 2 0 1 0 0 0 0	Min 14:45 15:57 14:55 23:17 18:53 19:04 21:46 24:39 09:50 12:46 07:25 07:41	FG M-A 1-6 2-7 2-2 4-4 4-5 1-2 3-8 3-5 0-1 1-1 1-2 2-4	3P M-A 0-1 2-6 0-0 0-0 0-0 0-1 1-2 1-1 0-1 0-1 0-0 0-0 1-3	M-A 2-2 0-0 2-2 3-4 0-1 8-9 3-4 0-0 0-0 1-3 0-0 1-1	0F 0F 0 0 0 0 0 0 0 0 0 0 0 0 0	DR 4 0 2 5 2 0 3 5 1 0 3 5 1 0 1 0	TOT 5 0 4 6 2 2 3 5 2 0 1 0	PF 1 1 0 3 0 2 1 0 0 1 0 1 0	FD 2 0 1 2 2 6 4 0 0 2 0 2 0 1	4 6 6 11 8 10 10 7 0 3 2 6	0 3 2 3 0 2 0 4 0 1 0 0	2 1 3 1 1 2 1 1 0 0 1 0	2 0 1 0 3 4 4 0 1 0 1 0 1 0	BS 0 0 1 0 1 0 0 0 0 0 0 1 0 0 1 0	BA 0 0 0 0 0 0 0 0 0 0 0 0 0 0 0 0 0 0 0	14 19 11 24 14 30 22 22 14 2 7 5	Dead Shootii 1 st FG% 3PT% FT% 2 nd FG% 3PT% 5PT% 4 th FG% 3PT%	Ball Rebs ng By Pr 6-13 3-8 5-6 8-14 1-3 2-4 5-12 0-2 3-4 5-8 1-2	eriod 46.2% 37.5% 83.3% 57.1% 33.3% 50% 41.7% 0.0% 75% 62.5% 50.0%
NO 2 5 22 24 32 3 33 13 20 12 10 23 35	Name Marquesha Davis Srudda Collins Tyla Singlaton Yla Singlaton Kannedy Todd-Williams Konaysaa Richardson Marija Avijas Ayana Thompson Marija Avijas JAdore Young Elauna Eaton Rhema Collins	F 11 F 11 F 12 F 12 F 11 2 2 2 0 0 1 0 0 0 0 0 0 0 0 0 0 0	Min 14:45 15:57 14:55 23:17 18:53 19:04 21:46 24:39 09:50 12:46 07:25 07:25 07:41 06:38	FG M-A 1-6 2-7 2-2 4-4 4-5 1-2 3-8 3-5 0-1 1-1 1-2 2-4 0-0	3P M-A 0-1 2-6 0-0 0-0 0-0 0-1 1-2 1-1 0-1 0-0 0-0 1-3 0-0	M-A 2-2 0-0 2-2 3-4 0-1 8-9 3-4 0-0 0-0 1-3 0-0 1-1 3-4	0R 0 1 0 2 1 0 2 0 0 0 0 1 0 0 0 1 0 0 0 2 2	DR 4 0 2 5 2 0 3 5 1 0 3 5 1 0 1 0 2	TOT 5 0 4 6 2 2 3 5 2 0 1 0 4	PF 1 1 0 3 0 2 1 0 0 1 0 0 1 0 0 0	FD 2 0 1 2 2 6 4 0 0 2 0 1 2 0 1 2	4 6 6 11 8 10 10 7 0 3 2 6 3	0 3 2 3 0 2 0 4 0 1 0 0 0	2 1 3 1 1 2 1 1 1 0 0 1 0 0 0	2 0 1 0 3 4 4 0 1 0 1 0 0 0	BS 0 0 1 0 1 0 0 0 0 0 0 0 0 0 0 0 0 0 0	BA 0 0 0 0 0 0 0 0 0 0 0 0 0 0 0 0 0 0 0	14 19 11 24 14 30 22 22 14 2 7 5 6	Dead Shootlin 1 st FG% 3PT% FT% 2 nd FG% 3PT% 5 rd FG% 3PT% 5PT% 5PT% 5PT%	Ball Rebs ng By Pr 6-13 3-8 5-6 8-14 1-3 2-4 5-12 0-2 3-4 5-8 1-2 13-16	eunds: 1, 0 eriod 46.2% 37.5% 83.3% 57.1% 33.3% 50% 41.7% 0.0% 75% 62.5% 50.0% 81.3%
NO. 2 5 22 24 32 33 13 20 12 10 23	Name Marquesha Davis Srudda Collins Yia Singleton Madison Scott Ria Igbokwe Kennedy Todd-Williams Khanysas Richardson Mariyah Noel Ayanan Thompson Marija Aviljas J Adore Young Elauna Eaton Rhema Collins Zakya Stephenson	F 11 F 11 F 12 F 12 F 11 2 2 2 0 0 1 0 0 0 0 0 0 0 0 0 0 0	Min 14:45 15:57 14:55 23:17 18:53 19:04 21:46 24:39 09:50 12:46 07:25 07:41	FG M-A 1-6 2-7 2-2 4-4 4-5 1-2 3-8 3-5 0-1 1-1 1-2 2-4	3P M-A 0-1 2-6 0-0 0-0 0-0 0-1 1-2 1-1 0-1 0-1 0-0 0-0 1-3	M-A 2-2 0-0 2-2 3-4 0-1 8-9 3-4 0-0 0-0 1-3 0-0 1-1	0F 0F 0 0 0 0 0 0 0 0 0 0 0 0 0	DR 4 0 2 5 2 0 3 5 1 0 3 5 1 0 1 0	TOT 5 0 4 6 2 2 3 5 2 0 1 0	PF 1 1 0 3 0 2 1 0 0 1 0 1 0	FD 2 0 1 2 2 6 4 0 0 2 0 2 0 1	4 6 6 11 8 10 10 7 0 3 2 6	0 3 2 3 0 2 0 4 0 1 0 0	2 1 3 1 1 2 1 1 0 0 1 0	2 0 1 0 3 4 4 0 1 0 1 0 1 0	BS 0 0 1 0 1 0 0 0 0 0 0 1 0 0 1 0	BA 0 0 0 0 0 0 0 0 0 0 0 0 0 0 0 0 0 0 0	14 19 11 24 14 30 22 22 14 2 7 5	Dead Shootii 1 st FG% 3PT% FT% 2 nd FG% 3PT% FT% 4 th FG% 3PT% FT% GM FG%	Ball Rebs ng By P 6-13 3-8 5-6 8-14 1-3 2-4 5-12 0-2 3-4 5-8 1-2 13-16 24-47	eunds: 1, 0 eriod 46.2% 37.5% 83.3% 57.1% 33.3% 50% 41.7% 0.0% 75% 62.5% 62.5% 81.3% 51.1%

		a	oring		erior	hv P	hoi	Por	Λ	UN	ALC		from	oints	- 1	UM	ALC		
E	ONE	s::N	Foul	ical	chn	Te													
	39	0	3	17	16	15	76	22	12	38	29	9	23-30	5-15	24-47			ls	Tota
D	· .				0		0			2	2	0						n	Tear
FT?	5	0	0	1	3	0	0	0	3	2	2	0	0-0	0-0	0-0	04:29	enson	Zakiya Stephe	21
3P1	6	0	0	0	0	0	з	2	0	4	2	2	3-4	0-0	0-0	06:38		Rhema Collin	35
GM FG	5	0	0	0	0	0	6	1	0	0	0	0	1-1	1-3	2-4	07:41		Elauna Eaton	23
FTS	7	0	1	1	1	0	2	0	1	1	1	0	0-0	0-0	1-2	07:25	g	J'Adore Youn	10
3P1	2	0	0	0	0	1	3	2	0	0	0	0	1-3	0-0	1-1	12:46		Marija Avlijas	12

		•	Points from	ALC		Peri					
Biggest lead	0 (451 40.00)	er (all o co)	Turnovers	ALU		Peri	Da D	у ге	rioa	500	oring
Diggest lead	0 (1** 10:00)	41 (4** 0:42)	Turnovers	7	22		1st	2nd	3rd	4th	TOT
Best Scoring Run	5(1 st 1:29)	10(3rd 8:46)	Paint	14	30		-				
Lead Changes		D O	Second Chance	6	11	ALC	9	12	4	12	37
Times Tied		D	Fast Breaks	2	8	UM	20	19	40	~	76
Time with Lead	00:00	39:12	Bench	9	41	UM	20	19	13	24	76

GAME 14 • at ALABAMA (W, 55-45)

//	liss - 55		1	FG	3P	FT	Po	bou	nde	Eo	uls	1	1			Plo	cks			heati	na By Pr	nied
NO	Name		Min	MA	M-A	M-A			TOT		FD	TP	AS	то	ST	BS	RA	+/-	1\$1 F		4-17	23.5
2	Marquesha Davis	F		4-11	0-1	0-0	1	3	4	2	1	8	2	1	3	2	2	6		PT%	0-4	0.0
5	Snudda Collins	F	30:57	1-11	0-1	3-4	0	3	3	5	2	5	0	2	1	1	1	1		T%	3-6	50
22	Tyia Singleton	Ē	27:53	1-4	0-1	2-2	6	3	9	1	2	4	1	1	1	1	0	4	and F	0%	7-14	50.0
24	Madison Scott	Ē	37:23	3-13	0-2	6-6	2	2	4	3	3	12	5	3	1	1	1	13	2 .	PT%	0-0	0.0
32	Rita lobokwe	F	30:46	3-7	0-0	2-4	4	6	10	0	3	8	1	0	2	5	1	4		T%	2.2	100
3	Kennedy Todd-Williams		28:43	2-7	0-1	6-6	3	4	7	3	3	10	0	5	1	0	0	8	and F		2-11	18.2
33	Kharvssa Richardson		12:13	3-4	0-1	0-2	ō	4	4	2	1	6	ō	0	0	2	ō	11		PT%	0-1	0.0
13	Marivah Noel		04:49	1-1	0-0	0-0	0	0	0	0	0	2	0	0	0	0	0	3		T%	6-8	79
20	Ayanna Thompson		01:25	0-0	0-0	0-0	0	0	0	0	0	0	0	0	0	0	0	0	ath F		5-16	31.3
Tear	n						1	2	3		-	0		1						PT%	0-2	0.0
Tota	s			18-58	0-7	19-24	17	27	44	16	15	55	9	13	9	12	5	10		T%	8-8	100
-						-					-		Т	chn	ical	Foul	le…Ni	ONE	GM F	0%	18-58	31.0
															icui			0.42		PT%	0.7	0.0
																				T% Dead	19-24 Ball Reb:	
laba	ma - 45		Rec	ord: 13	I-3 (0-1)																79.2 ounds:1
				cord: 13	-3 (0-1 3P) FT	Rel	bou	nds	Fo	uls	тр	46	то	ет	Blo	cks	.4	s	Dead		ounds:
	Name		Min	FG M-A	3P M-A	FT M-A	Rel	DR	тот	PF	FD	TP	AS		ST	BS	BA	+/-	<u> </u>	Dead	Ball Reb	ounds:
NO. 21	Name Essence Cody	F	Min 16:20	FG M-A 1-3	3P M-A 0-1	FT M-A 4-6	OR 1	DR 3	тот 4	PF 5	FD 4	6	1	2	1	BS 2	ва 0	5	5 1 ^{st F} 31	Dead hootii G% PT%	Ball Reb: ng By Pi 3-17 1-4	eriod 17.6 25.0
NO.	Name Essence Cody Loyal McQueen	G	Min 16:20 40:00	FG M-A 1-3 2-13	3P M-A 0-1 1-3	FT M-A	0R 1 0	DR 3 3	тот 4 3	PF	FD 4	6 5		2	1 0	BS	ва 0 3	5 -10	5 1 ^{st F} 31	Dead hootii G%	Ball Reb ng By Po 3-17	eriod 17.6 25.0
NO. 21 0 3	Name Essence Cody Loyal McQueen Sarah Ashlee Barker	G	Min 16:20 40:00 35:08	FG M-A 1-3 2-13 6-18	3P M-A 0-1 1-3 2-6	FT M-A 4-6 0-0 1-1	0R 1 0 3	DR 3 3 5	тот 4 3 8	PF 5 0 4	FD 4 1 5	6 5 15	1 4 1	2 0 5	1 0 2	85 2 0 1	BA 0 3 3	5	5 1 ^{st F} 31	Dead ihootii G% PT% T%	Ball Reb: ng By Pi 3-17 1-4	eriod 17.6 25.0
NO. 21 0 3 23	Name Essence Cody Loyal McQueen Sarah Ashlee Barker Jessica Timmons	G G	Min 16:20 40:00 35:08 32:21	FG M-A 1-3 2-13 6-18 4-9	3P M-A 0-1 1-3 2-6 2-2	FT M-A 4-6 0-0 1-1 0-0	оя 1 0 3 1	DR 3 3 5 7	тот 4 3 8 8	PF 5 0 4 1	FD 4 1 5 0	6 5 15 10	1 4 1 4	2 0 5 3	1 0 2 0	BS 2 0 1 0	BA 0 3 3	5 -10 -7 4	S 1 st F 3i F 2 nd F	Dead ihootii G% PT% T%	Ball Reb: 3-17 1-4 0-2	eriod 17.6 25.0 (25.0
NO. 21 0 3 23 32	Name Essence Cody Loyal McQueen Sarah Ashlee Barker Jessica Timmons Aaliyah Nye	G	Min 16:20 40:00 35:08 32:21 28:54	FG M-A 1-3 2-13 6-18 4-9 0-4	3P M-A 0-1 1-3 2-6 2-2 0-1	FT M-A 4-6 0-0 1-1 0-0 0-0	OR 1 0 3 1 0	DR 3 3 5 7 2	тот 4 3 8 8 2	PF 5 0 4 1 0	FD 4 1 5 0 0	6 5 15 10 0	1 4 1 4 2	2 0 5 3 3	1 0 2 0 3	BS 2 0 1 0 0	BA 0 3 3 1 3	5 -10 -7 4 -9	S 1 st F 3 F 2 nd F 3 F	Dead hootin G% PT% T% G% PT% T%	Ball Reb: ng By P 3-17 1-4 0-2 3-12	eriod 17.6 25.0 25.0 0.0
NO. 21 0 3 23 32 13	Name Essence Cody Loyal McQueen Sarah Ashlee Barker Jessica Timmons Aaliyah Nye JeAnna Cunningham	G G	Min 16:20 40:00 35:08 32:21 28:54 18:57	FG M-A 1-3 2-13 6-18 4-9 0-4 3-4	3P M-A 0-1 1-3 2-6 2-2 0-1 0-0	FT M-A 4-6 0-0 1-1 0-0 0-0 3-5	OR 1 0 3 1 0 1	DR 3 5 7 2 2	тот 4 3 8 8 2 3	PF 5 0 4 1 0 2	FD 4 1 5 0 0 4	6 5 15 10 9	1 4 1 4 2 0	2 0 5 3 3 0	1 0 2 0 3 0	BS 2 0 1 0 0 2	BA 0 3 3 1 3 1	5 -10 -7 4 -9 -10	S 1 st F 31 2 nd F 3	Dead hootin G% PT% T% G% PT% T%	Ball Reb: 3-17 1-4 0-2 3-12 0-2	eriod 17.6 25.0 0 25.0 0.0 60
NO. 21 0 3 23 32 13 22	Name Essence Cody Loyal McQueen Sarah Ashlee Barker Jessica Timmons Aaliyah Nye JeAnna Cunningham Karly Weathers	G G	Min 16:20 40:00 35:08 32:21 28:54 18:57 12:40	FG M-A 1-3 2-13 6-18 4-9 0-4 3-4 0-2	3P M-A 0-1 1-3 2-6 2-2 0-1 0-0 0-1	FT M-A 4-6 0-0 1-1 0-0 0-0 3-5 0-0	OR 1 0 3 1 0 1 1	DR 3 3 5 7 2 2 1	TOT 4 3 8 8 2 3 2 2	PF 5 0 4 1 0 2 1	FD 4 1 5 0 0 4 1	6 5 15 10 9 0	1 4 1 4 2 0 0	2 0 5 3 3 0 1	1 0 2 0 3 0 1	BS 2 0 1 0 0 2 0	BA 0 3 3 1 3 1 3 1 0	5 -10 -7 4 -9 -10 -1	S 1 st F 31 F 2 nd F 3 F 3 rd F	Dead hootin G% PT% T% G% PT% T%	Ball Rebo 3-17 1-4 0-2 3-12 0-2 3-5	eriod 17.6 25.0 25.0 0.0 60 33.3
NO. 21 0 3 23 32 13 22 51	Name Essence Cody Loyal McQueen Sarah Ashlee Barker Jessica Timmons Aaliyah Nye JeAnna Cunningham Karly Weathers DefJanae Wiliams	G G	Min 16:20 40:00 35:08 32:21 28:54 18:57 12:40 08:14	FG M-A 1-3 2-13 6-18 4-9 0-4 3-4 0-2 0-2	3P M-A 0-1 1-3 2-6 2-2 0-1 0-1 0-0 0-1 0-1	FT M-A 4-6 0-0 1-1 0-0 0-0 3-5 0-0 0-0 0-0	OR 1 0 3 1 0 1 1 1 1	DR 3 3 5 7 2 2 1 1	TOT 4 3 8 2 3 2 2 2	PF 5 0 4 1 0 2 1 1	FD 4 1 5 0 0 4 1 0 1 0 0 0 0 0 0 0 0 0 0 0 0 0 0	6 5 15 10 9 0 0	1 4 1 4 2 0 0 0 0	2 0 5 3 3 0 1 2	1 0 2 0 3 0 1 1	BS 2 0 1 0 0 2 0 0 0 0	BA 0 3 1 3 1 3 1 0 1	5 -10 -7 4 -9 -10 -1 -13	S 1 st F 31 F 2 nd F 3 7 5 3 rd F 3 rd F 3	Dead hootii G% PT% T% G% PT% T% C%	Ball Reb: 3-17 1-4 0-2 3-12 0-2 3-5 5-15	eriod 17.6 25.0 0.0 60 33.3 40.0
NO. 21 0 32 13 22 13 22 51 31	Name Essence Cody Loyal McQueen Sarah Ashlee Barker Jessica Timmons Aaliyah Nye JeAnna Cunningham Karly Weathers Del'Janae Williams Naomi Jones	G G	Min 16:20 40:00 35:08 32:21 28:54 18:57 12:40 08:14 04:42	FG M-A 1-3 2-13 6-18 4-9 0-4 3-4 0-2 0-2 0-2 0-0	3P M-A 0-1 1-3 2-6 2-2 0-1 0-0 0-1 0-1 0-1 0-0	FT M-A 4-6 0-0 1-1 0-0 0-0 3-5 0-0 0-0 0-0 0-2	OR 1 0 3 1 0 1 1 1 1 1	DR 3 5 7 2 2 1 1 0	TOT 4 3 8 2 3 2 2 2 1	PF 5 0 4 1 0 2 1 1 1	FD 4 1 5 0 0 4 1 0 4 1 0 1 0 1 1 0	6 5 15 10 9 0 0	1 4 1 4 2 0 0 0 0 0 0	2 0 5 3 3 0 1 2 1	1 0 2 0 3 0 1 1 0	BS 2 0 1 0 2 0 2 0 0 0 0 0	BA 0 3 1 3 1 3 1 0 1 0	5 -10 -7 4 -9 -10 -1 -13 -5	S 1 st F 31 F 2 nd F 3 7 5 3 rd F 3 rd F 3	Dead hootin G% PT% T% G% PT% T% G% PT% T% T%	Ball Rebs 3-17 1-4 0-2 3-12 0-2 3-5 5-15 2-5	eriod 17.6 25.0 0.0 60 33.3 40.0 100
NO. 21 0 3 23 32 13 22 51 31 42	Name Essence Cody Loyal McQueen Sarah Ashlee Barker Jessica Timmons Aaliyah Nye JeAnna Cunningham Karly Weathers Der Janae Williams Naomi Jones Meg Newman	G G	Min 16:20 40:00 35:08 32:21 28:54 18:57 12:40 08:14	FG M-A 1-3 2-13 6-18 4-9 0-4 3-4 0-2 0-2	3P M-A 0-1 1-3 2-6 2-2 0-1 0-1 0-0 0-1 0-1	FT M-A 4-6 0-0 1-1 0-0 0-0 3-5 0-0 0-0 0-0	OR 1 0 3 1 0 1 1 1 1 1 0	DR 3 5 7 2 2 1 1 0 0	TOT 4 3 8 2 3 2 2 2 1 0	PF 5 0 4 1 0 2 1 1	FD 4 1 5 0 0 4 1 0 1 0 0 0 0 0 0 0 0 0 0 0 0 0 0	6 5 15 10 9 0 0 0	1 4 1 4 2 0 0 0 0	2 0 5 3 0 1 2 1 0	1 0 2 0 3 0 1 1	BS 2 0 1 0 0 2 0 0 0 0	BA 0 3 1 3 1 3 1 0 1	5 -10 -7 4 -9 -10 -1 -13	S 1 st F 3 2 nd F 3 rd F 3 rd F 4 th F	Dead hootin G% PT% T% G% PT% T% G% PT% T% T%	Ball Reb: 3-17 1-4 0-2 3-12 0-2 3-5 5-15 2-5 2-2	eriod 17.6 25.0 0.0 33.3 40.0 100 45.5
NO. 21 0 3 23 32 13 22 51 31 42 Tear	Name Essence Cody Loyal McQueen Sarah Ashlee Barker Jessica Timmons Aaliyah Nye JeAnna Cunningham Karly Weathers DerUanae Williams Naomi Jones Meg Newman n	GG	Min 16:20 40:00 35:08 32:21 28:54 18:57 12:40 08:14 04:42	FG M-A 1-3 2-13 6-18 4-9 0-4 3-4 0-2 0-2 0-2 0-0 0-0 0-0	3P M-A 0-1 1-3 2-6 2-2 0-1 0-0 0-1 0-0 0-1 0-0 0-0	FT M-A 4-6 0-0 1-1 0-0 0-0 3-5 0-0 0-0 0-2 0-0	OR 1 0 3 1 0 1 1 1 1 0 6	DR 3 5 7 2 2 1 1 0 0 2	TOT 4 3 8 2 3 2 2 1 0 8	PF 5 0 4 1 0 2 1 1 1 1 1 0	FD 4 1 5 0 0 4 1 0 1 0 1 0 0	6 5 15 10 9 0 0 0 0 0	1 4 1 4 2 0 0 0 0 0 0 0	2 0 5 3 0 1 2 1 0 1	1 0 2 0 3 0 1 1 0 0 0	BS 2 0 1 0 2 0 0 0 0 0 0 0	BA 0 3 1 3 1 0 1 0 0	5 -10 -7 4 -9 -10 -1 -13 -5 -4	S 1 st F 3 2 nd F 3 rd F 3 4 th F 3	Dead hootii G% PT% T% G% PT% G% PT% T% G% C%	Ball Reb 3-17 1-4 0-2 3-12 0-2 3-5 5-15 2-5 2-2 5-11	eriod 17.6 25.0 0.0 33.3 40.0 100 45.5 50.0
NO. 21 0 3 23 32 13 22 51 31 42	Name Essence Cody Loyal McQueen Sarah Ashlee Barker Jessica Timmons Aaliyah Nye JeAnna Cunningham Karly Weathers DerUanae Williams Naomi Jones Meg Newman n	GG	Min 16:20 40:00 35:08 32:21 28:54 18:57 12:40 08:14 04:42	FG M-A 1-3 2-13 6-18 4-9 0-4 3-4 0-2 0-2 0-2 0-0 0-0 0-0	3P M-A 0-1 1-3 2-6 2-2 0-1 0-0 0-1 0-0 0-1 0-0 0-0	FT M-A 4-6 0-0 1-1 0-0 0-0 3-5 0-0 0-0 0-0 0-2	OR 1 0 3 1 0 1 1 1 1 0 6	DR 3 5 7 2 2 1 1 0 0	TOT 4 3 8 2 3 2 2 2 1 0	PF 5 0 4 1 0 2 1 1 1 1 1 0	FD 4 1 5 0 0 4 1 0 1 0 1 0 0	6 5 15 10 9 0 0 0	1 4 1 4 2 0 0 0 0 0 0	2 0 5 3 0 1 2 1 0	1 0 2 0 3 0 1 1 0	BS 2 0 1 0 2 0 2 0 0 0 0 0	BA 0 3 1 3 1 3 1 0 1 0	5 -10 -7 4 -9 -10 -1 -13 -5	S 1 st F 3 2 nd F 3 rd F 3 4 th F 3	Dead ihootii G% PT% T% G% PT% G% PT% T% C% F%	Ball Reb: 3-17 1-4 0-2 3-12 0-2 3-5 5-15 2-5 2-2 5-11 2-4	eriod 17.6 25.0 0 25.0 0 0 25.0 0 0 0 0 0 0 0 0 0 0 0 0 0 0 0 0 0 0
NO. 21 0 3 23 32 13 22 51 31 42 Tear	Name Essence Cody Loyal McQueen Sarah Ashlee Barker Jessica Timmons Aaliyah Nye JeAnna Cunningham Karly Weathers DerUanae Williams Naomi Jones Meg Newman n	GG	Min 16:20 40:00 35:08 32:21 28:54 18:57 12:40 08:14 04:42	FG M-A 1-3 2-13 6-18 4-9 0-4 3-4 0-2 0-2 0-2 0-0 0-0 0-0	3P M-A 0-1 1-3 2-6 2-2 0-1 0-0 0-1 0-0 0-1 0-0 0-0	FT M-A 4-6 0-0 1-1 0-0 0-0 3-5 0-0 0-0 0-2 0-0	OR 1 0 3 1 0 1 1 1 1 0 6	DR 3 5 7 2 2 1 1 0 0 2	TOT 4 3 8 2 3 2 2 1 0 8	PF 5 0 4 1 0 2 1 1 1 1 1 0	FD 4 1 5 0 0 4 1 0 1 0 1 0 0	6 5 15 10 9 0 0 0 0 0	1 4 1 4 2 0 0 0 0 0 0 0 0 12	2 0 5 3 0 1 2 1 0 1 1 8	1 0 2 0 3 0 1 1 0 0 0 8	BS 2 0 1 0 0 2 0 0 0 0 0 0 0 0 5	BA 0 3 1 3 1 3 1 0 1 0 0 0	5 -10 -7 4 -9 -10 -1 -13 -5 -4	S 1 st F 31 2 nd F 3 rd F 3 rd F 3 rd F 3 F 4 th F 3 F GM F	Dead ihootii G% PT% T% G% PT% G% PT% T% C% F%	Ball Reb: ng By Pi 3-17 1-4 0-2 3-12 0-2 3-5 5-15 2-5 2-5 2-2 5-11 2-4 3-5	eriod 17.6 25.0 0 25.0 0.0 60 33.3 40.0 100 45.5 50.0 60 29.1
NO. 21 0 3 23 32 13 22 51 31 42 Tear	Name Essence Cody Loyal McQueen Sarah Ashlee Barker Jessica Timmons Aaliyah Nye JeAnna Cunningham Karly Weathers DerUanae Williams Naomi Jones Meg Newman n	GG	Min 16:20 40:00 35:08 32:21 28:54 18:57 12:40 08:14 04:42	FG M-A 1-3 2-13 6-18 4-9 0-4 3-4 0-2 0-2 0-2 0-0 0-0 0-0	3P M-A 0-1 1-3 2-6 2-2 0-1 0-0 0-1 0-0 0-1 0-0 0-0	FT M-A 4-6 0-0 1-1 0-0 0-0 3-5 0-0 0-0 0-2 0-0	OR 1 0 3 1 0 1 1 1 1 0 6	DR 3 5 7 2 2 1 1 0 0 2	TOT 4 3 8 2 3 2 2 1 0 8	PF 5 0 4 1 0 2 1 1 1 1 1 0	FD 4 1 5 0 0 4 1 0 1 0 1 0 0	6 5 15 10 9 0 0 0 0 0	1 4 1 4 2 0 0 0 0 0 0 0 0 12	2 0 5 3 0 1 2 1 0 1 1 8	1 0 2 0 3 0 1 1 0 0 0 8	BS 2 0 1 0 0 2 0 0 0 0 0 0 0 0 5	BA 0 3 1 3 1 3 1 0 1 0 0 0	5 -10 -7 4 -9 -10 -1 -13 -5 -4 -10	S 1 st F 3 F 2 nd F 3 F 3 rd F 3 F 4 th F 3 F 3 GM F 3	Dead hootii G% PT% G% PT% G% PT% G% PT% G% PT% G% G% G%	Ball Reb: ag By Pr 3-17 1-4 0-2 3-12 0-2 3-5 5-15 2-5 2-5 2-2 5-11 2-4 3-5 16-55	eriod 17.6 25.0 0.0 25.0 60 33.3 40.0 100 45.5 50.0 60 29.1 33.3
NO. 21 0 3 23 32 13 22 51 31 42 Tear	Name Essence Cody Loyal McQueen Sarah Ashlee Barker Jessica Timmons Aaliyah Nye JeAnna Cunningham Karly Weathers DerUanae Williams Naomi Jones Meg Newman n	GG	Min 16:20 40:00 35:08 32:21 28:54 18:57 12:40 08:14 04:42	FG M-A 1-3 2-13 6-18 4-9 0-4 3-4 0-2 0-2 0-2 0-0 0-0 0-0	3P M-A 0-1 1-3 2-6 2-2 0-1 0-0 0-1 0-0 0-1 0-0 0-0	FT M-A 4-6 0-0 1-1 0-0 0-0 3-5 0-0 0-0 0-2 0-0	OR 1 0 3 1 0 1 1 1 1 0 6	DR 3 5 7 2 2 1 1 0 0 2	TOT 4 3 8 2 3 2 2 1 0 8	PF 5 0 4 1 0 2 1 1 1 1 1 0	FD 4 1 5 0 0 4 1 0 1 0 1 0 0	6 5 15 10 9 0 0 0 0 0	1 4 1 4 2 0 0 0 0 0 0 0 0 12	2 0 5 3 0 1 2 1 0 1 1 8	1 0 2 0 3 0 1 1 0 0 0 8	BS 2 0 1 0 0 2 0 0 0 0 0 0 0 0 5	BA 0 3 1 3 1 3 1 0 1 0 0 0	5 -10 -7 4 -9 -10 -1 -13 -5 -4 -10	S 1 st F 2 nd F 3 rd F 3 rd F 3 F 4 th F 3 F GM F 3 F	Dead ihootii G% PT% G% PT% G% PT% G% PT% G% PT% G% PT% C% PT% T%	Ball Reb: ag By Pr 3-17 1-4 0-2 3-12 0-2 3-5 5-15 2-5 2-5 2-2 5-11 2-4 3-5 16-55 5-15 5-15	eriod 17.6 25.0 0 25.0 60 60 33.3 40.0 100 45.5 50.0 60 29.1 33.3 57.1

Biggest lead 14 (4	4 th 4:02)		Points from	UM							
biggest lead 14 (4							ou u	у ге	nou	SCO	oring
			Turnovers	24	10		1st	2nd	3rd	4th	TOT
Best Scoring Run 11(2	nd 9:37)	8(4th 1:46)	Paint	30	16						
Lead Changes	1		Second Chance	12	3	UM	11	16	10	18	55
Times Tied	0		Fast Breaks	12	14	ALA	7	0	14	15	45
Time with Lead 3	2:59	06:08	Bench	18	9	ALA	1	9	14	15	43

C LIVESTATS

GAME 15 • LSU (L, 84-73)

SU -	84		Re	cord: 15	-1 (2-0)																
				FG	3P	FT	Re	ebou	nds	Fo	uls	TP	AS	то	ет	Blo	cks	+/-		Shootir	ng By P	eriod
NO.	Name		Min	M-A	M-A	M-A	OR	DR	тот	PF	FD		AS	10	31	BS	BA	+/-	15	* FG%	8-14	57.1%
10	Angel Reese	F	38:58	7-17	0-0	7-10	6	3	9	3	7	21	4	1	3	0	4	9		3PT%	4-5	80.0%
24	Aneesah Morrow	F	30:15	5-13	1-2	2-2	1	7	8	4	2	13	2	2	1	1	3	14		FT%	6-8	75%
4	Flau'jae Johnson	G	34:59	7-12	1-2	1-2	3	3	6	4	2	16	0	1	0	2	1	20	2r	d FG%	9-16	56.3%
11	Hailey Van Lith	G	28:09	5-11	2-4	1-2	0	1	1	4	1	13	4	7	1	0	0	7		3PT%	3-3	100.0%
12	Mikaylah Williams	G	40:00	7-12	4-5	2-4	2	5	7	1	5	20	2	3	4	0	0	11		FT%	3-4	75%
	Last-Tear Poa		16:47	0-1	0-0	0-0	0	2	2	3	2	0	3	3	0	0	0	-5	3r	d FG%	6-20	30.0%
23	Aalyah Del Rosario		10:47	0-0	0-0	1-2	1	2	3	1	1	1	0	2	0	0	0	-1	Ē	3PT%	1-4	25.0%
20	Janae Kent		00:06	0-0	0-0	0-0	0	0	0	0	0	0	0	0	0	0	0	0		FT%	4-4	100%
Tean	n						5	3	8			0		0					at	h FG%	8-16	50.0%
Total	ls			31-66	8-13	14-22	18	26	44	20	20	84	15	19	9	3	8	11	Ľ	3PT%	0-1	0.0%
													Te	echn	ical	Foul	s::N	ONE	1	FT%	1-6	16.7%
																			G	M FG%	31-66	47.0%
																				3PT%	8-13	61.5%
																			1	FT%	14-22	63.6%

				FG	3P	FT	Re	bou	inds	Fo	uls	-		то	OT	Blo	cks			Shootin	ng By Pe	eriod
NO.	Name		Min	M-A	M-A	M-A	OR	DR	тот	PF	FD	IP	AS	10	SI	BS	BA	+/-	1 st	FG%	9-16	56.3%
2	Marquesha Davis	F	28:29	10-14	0-1	4-7	3	4	7	1	7	24	0	3	4	0	0	-12		3PT%	2-5	40.0%
5	Snudda Collins	F	29:07	3-12	1-5	5-5	0	1	1	4	2	12	0	3	2	0	2	-14		FT%	3-3	100%
22	Tyia Singleton	F	28:11	3-7	0-1	0-0	2	4	6	1	2	6	2	2	1	3	0	-8	2 nd	FG%	5-15	33.3%
24	Madison Scott	F	35:47	1-8	0-1	11-13	1	3	4	2	7	13	8	3	0	0	0	-9		3PT%	1-2	50.0%
32	Rita Igbokwe	F	29:14	2-6	0-0	0-0	1	2	3	4	0	4	0	1	1	4	1	-20		FT%	3-3	100%
3	Kennedy Todd-Williams		21:37	1-7	0-1	2-2	0	3	3	3	2	4	3	2	1	0	0	6	3rd	FG%	6-14	42.9%
33	Kharyssa Richardson		14:31	3-5	1-1	0-0	2	1	3	4	0	7	0	2	0	0	0	6	Ē.	3PT%	0-2	0.0%
10	J'Adore Young		05:31	0-0	0-0	0-0	0	1	1	0	0	0	0	1	2	1	0	2		FT%	13-17	76.5%
12	Marija Avlijas		03:10	0-0	0-0	0-0	0	0	0	0	0	0	1	1	0	0	0	-4	ath	FG%	4-15	26.7%
21	Zakiya Stephenson		04:17	1-1	1-1	0-0	0	0	0	1	0	3	0	0	0	0	0	-2	·	3PT%	0-2	0.0%
13	Mariyah Noel		00:06	0-0	0-0	0-0	0	0	0	0	0	0	0	0	0	0	0	0		FT%	3-4	75%
Tear	n						4	4	8			0		1					GM	FG%	24-60	40.0%
Tota	ls			24-60	3-11	22-27	13	23	36	20	20	73	14	19	11	8	3	-11		3PT%	3-11	27.3%
													Т	echn	ical	Fou	Is::N	ONE		FT%	22-27	81.5%

	LSU	UM	Points from	LSU	UM	Peri	ad k		alad	Car	
Biggest lead	en celh e ees	st				Peri		у Ре	rioa	500	oring
55	15 (4 th 6:02)		Turnovers	22	18		1st	2nd	3rd	4th	TOT
Best Scoring Run	9(3 rd 2:50)	9(3 rd 4:19)	Paint	28	36						
Lead Changes	4		Second Chance	16	10	LSU	26	24	17	17	84
Times Tied	5		Fast Breaks	11	19	UM			25		73
Time with Lead	35:18	02:04	Bench	1	14	UM	23	14	25		/3

GAME 16 • AUBURN (W, 58-55)

	rn - 55		-	ec	ord: 11 FG	3P	FT	1 c		unds	l re-	ouls		1			Blo	alua	_		Cheeti	na By Pe	alad
NO	Name		м	in	MA	3P M-A	MA			TOT		FD	ΤР	AS	то	ST	BIG	BA	+/-		FG%	3-18	16.7
	Taylen Collins		F 27		2-8	M-A 0-0	M-A 2-2	3		5	1	3	6	0	2	1	2	ВА 1	-9	1-	3PT%	3-18 1-4	25.0
30			C 13		1-3	0-0	1-2	3		4	1	1	3	1	2	0	0	0	-11		JP1%	3-3	25.0
2	JaMva Minoo-		G 31:		2-8	1-3	4-4	1		4	4	2	9	1	5	2	0	3	-4	- 04	¹ FG%	4-15	26.7
4	Kaitlyn Duhon		G 28		1-3	0-1	0-0	0		2	1	1	2	0	0	0	0	1	-4	2	3PT%	4-15	26.7
	Honesty Scott-		G 19:		4-12	1-3	7-9	1		3	4	6	16	1	2	0	1	0	6		SP1%	3-4	75
5	Sydney Shaw	Glayson	09:		1-4	1-3	0-0	0	-	1	0	2	3	1	2	0	0	0	-8		FG%	3-4	25.0
1	Celia Sumbane		23:		3-8	0-1	3-4	2		3	3	2	9	0	2	0	0	0	7	310			
	Mar'shaun Bos		13:		0-5	0-0	2-2	1		2	4		2	2	1	1	0	3	-2		3PT% FT%	2-3 5-6	66.7 83.3
20	Ovindamola Al		22		1-2	0-0	1-1	1		6	0	2	3	1	2	2	1	1	10				
3	McKenna Eddi		05		0-1	0-1	0-0	0		0	0	0	0	1	0	0	0	1	2	4 th	FG%	6-10	60.0
0	Yakiya Milton	ngə	04		1-1	0-0	0-0	0		0	0		2	0	0	0	0	0	-2		3PT%	0-3	0.0
Tear			04.			00	00	4	_	6	ľ	· ·	0	Ŭ	1	Ň	v	-	-		FT%	9-11	81.8
Tota				- 1	16-55	3-12	20-2		_		18	21	55	8	18	6	4	10	-3	GN	IFG% 3PT%	16-55 3-12	29.1 25.0
1018	15				10-55	3-12	20-2	41.0	5 13	35	10	121	30								SP1%	20-24	83.3
														т	echn	ical	Fou	Is::N	ONE	L		20-24 Ball Rebs	
Die N	liss - 58			Rec	ord: 12	-4 (2-	n														Dead	Ball Hebi	ounas: 4
					FG	3P	FT	Re	bou	nds	Fo	uls					Blo	cks			Shooti	ng By Pe	briod
NO.	Name		M	lin	M-A	M-A	M-A	OR		тот		FD	TP	AS	то	ST	BS	BA	+/-	151		6-15	40.0
2	Marquesha Da	ivis	F 27		6-14	0-1	3-7	2	4	6	2	4	15	1	1	2	0	0	3	Ľ.	3PT%	0-1	0.0
22	Tyia Singleton			:37	1-1	0-0	0-0	2	2	4	3	2	2	0	0	0	1	Ő	-3		FT%	2-3	66.7
24	Madison Scott			08	5-10	0-0	0-0	0	5	5	4	3	10	8	7	2	3	1	0	and	FG%	6-16	37.5
32	Rita lobokwe		F 28	:22	1-5	0-0	4-5	6	2	8	3	4	6	0	4	0	3	0	1	-	3PT%	1-2	50.0
3	Kennedy Todd	-Williams	G 30	:02	4-12	0-2	0-0	3	0	3	0	0	8	1	2	2	0	1	0		FT%	0-0	0
5	Snudda Collins			:17	1-6	0-0	0-0	2	1	3	2	1	2	0	0	0	1	1	6	bre	EG%	9-20	45.0
33	Kharyssa Rich	ardson	20	:03	3-6	0-0	2-3	0	3	3	3	2	8	2	2	1	2	0	2	3	3PT%	0-0	0.0
20	Ayanna Thom	oson	07	:17	1-2	1-1	0-0	0	1	1	0	0	3	0	0	0	0	0	0		FT%	4-6	66.7
21	Zakiya Stephe		02	:56	1-2	0-0	0-0	0	0	0	1	0	2	0	1	0	0	1	-1	ath	FG%	3-9	33.3
23	Elauna Eaton		02	:11	0-0	0-0	0-0	0	0	0	0	0	0	0	0	0	0	0	-1	4	3PT%	0-1	0.0
10	J'Adore Young		07	:18	1-1	0-0	0-0	0	2	2	2	0	2	0	2	1	0	0	4		FT%	3-6	50
35	Rhema Collins		02	:02	0-0	0-0	0-0	0	0	0	0	0	0	1	0	0	0	0	0	Ch	IFG%	24-60	40.0
12	Marija Avlijas		01	:13	0-0	0-0	0-0	0	0	0	0	2	0	0	0	0	0	0	0	Giv	3PT%	1-4	25.0
13	Mariyah Noel		04	:17	0-1	0-0	0-0	0	0	0	1	0	0	0	1	0	0	0	4		FT%	9-15	60.0
Tear	n							5	3	8			0		1					_	Dead	Rall Rebr	unds:2
Tota	ls				24-60	1-4	9-15	20	23	43	21	18	58	13	21	8	10	4	3				
														T	echn	ical	Fou	Is::N	ONE				
	Г	AU		ШМ					_		_												
Riac	est lead	D (1 st 10:00)	18 (3				s from	1	A			Pe			erio								
_						Turno	vers		13		5		1st	2nc	l 3rd	4th	TO	Т					
		8(4 th 6:38)	11(3	^{ru} 7:		Paint			24		4	AU	10	11	13	21	55						
	Changes		0				nd Ch				5	1		1	13	121	1 30	1					
Time	es Tied with Lead		1	7:37		ast E Bench	Breaks	3	4		3	UN	14	13	22	9	58						
		00:00																					

EIVESTATS

BY GENELIS SPORTS



GAME 17 • at MISSISSIPPI STATE (L, 69-57)

JIE M	198 - 57																					
				FG	3P	FT		bou		Fo		τр	AS	то	ST		cks	+/-			ng By Pe	
NO.	Name		Min	M-A	M-A	M-A		DR	тот	PF	FD		2	10	31	BS	BA		1	st FG%	6-17	35.3%
2		F	33:15	9-19	1-3	0-0	2	1	3	4	0	19	0	1	1	0	1	5		3PT%	0-4	0.0%
5		F	36:43	4-12	0-4	4-4	0	2	2	2	4	12	2	3	1	3	0	-12		FT%	2-2	100%
22		F	20:44	2-4	0-1	1-1	1	4	5	2	3	5	0	4	1	0	0	-9	1	nd FG%	7-13	53.8%
24	Madison Scott	F	37:02	1-4	0-0	4-6	2	2	4	3	3	6	з	4	0	0	0	-14		3PT%	2-4	50.0%
32	Rita Igbokwe	F	33:56	3-7	0-0	0-4	6	4	10	1	3	6	1	з	0	0	0	-11		FT%	0-2	0%
33	Kharyssa Richardson		06:20	0-3	0-1	0-0	0	2	2	1	0	0	0	0	0	0	2	-2	3	rd FG%	8-15	53.3%
3	Kennedy Todd-Williams		25:52	2-6	1-3	2-2	3	1	4	2	1	7	2	2	0	0	0	-11		3PT%	0-1	0.0%
21	Zakiya Stephenson		03:59	1-2	0-0	0-0	0	1	1	0	0	2	1	1	1	0	0	-2		FT%	5-7	71.4%
12	Marija Avlijas		00:51	0-0	0-0	0-0	0	0	0	1	0	0	0	0	0	0	0	0	2	th FG%	1-12	8.3%
13	Mariyah Noel		01:17	0-0	0-0	0-0	0	0	0	0	0	0	0	0	0	0	0	-4		3PT%	0-3	0.0%
Tean	n						3	3	6			0		0						FT%	4-6	66.7%
	ls			22-57	2-12	11-17	17	20	37	16	14	57	თ	18	4	3	3	-12	0	GM FG%	22-57	38.6%
lota													Te	chn	ical	Foul	ls::N	ONE		3PT%	2-12	16.7%
Tota																						
Tota																		ONL		FT%	11-17	64.7%
																			L	FT%		
	ssippi St 69		Re	cord: 15										1			-			FT% Dead	Ball Reb	64.7% ounds: 3,
Missi				FG	3P	FT		ebou			uls	ТР	AS	то	ST	Blo	ocks	+/-		FT% Dead Shooti	Ball Reb:	ounds: 3, eriod
Missi: NO.	Name		Min	FG M-A	3P M-A	FT M-A	OR	DR	тот	PF	FD		-	-	-	Blo	BA	+/-		FT% Dead Shootin st FG%	Ball Reb ng By Pe 4-13	eriod 30.8%
Missis NO. 5	Name Erynn Barnum	F	Min 28:26	FG M-A 2-4	3P M-A 0-0	FT M-A 3-3	OR 0	DR 8	тот 8	PF 1	FD 2	7	0	1	1	BIC BS	BA 0	*/- 19		FT% Dead Shootii st FG% 3PT%	Ball Reb: ng By Pr 4-13 0-2	eriod 30.8% 0.0%
NO. 5 4	Name Erynn Barnum Jessika Carter	С	Min 28:26 36:54	FG M-A 2-4 11-15	3P M-A 0-0 0-0	FT M-A 3-3 1-1	оя 0 3	DR 8 2	тот 8 5	PF 1 2	FD 2 4	7 23	0	1	1 0	Blc BS 1 2	ocks BA 0 0	+/- 19 10		FT% Dead Shootii st FG% 3PT% FT%	Ball Reb: ng By Pr 4-13 0-2 4-5	eriod 30.8% 0.0% 80%
NO. 5 4 2	Name Erynn Barnum Jessika Carter Jerkaila Jordan	CG	Min 28:26 36:54 26:02	FG M-A 2-4 11-15 2-11	3P M-A 0-0 0-0 0-1	FT M-A 3-3 1-1 4-4	0R 0 3 2	DR 8 2 2	тот 8 5 4	PF 1 2 4	FD 2 4 3	7 23 8	0 1 2	1 3 2	1 0 3	BIC BS 1 2 0	0 0 1	+/- 19 10 10		FT% Dead Shootii st FG% 3PT% FT% ind FG%	Ball Rebs ng By Pr 4-13 0-2 4-5 9-15	eriod 30.8% 0.0% 80% 60.0%
NO. 5 4 2 3	Name Erynn Barnum Jessika Carter Jerkaila Jordan Lauren Park-Lane	G	Min 28:26 36:54 26:02 34:32	FG M-A 2-4 11-15 2-11 4-9	3P M-A 0-0 0-0 0-1 1-4	FT M-A 3-3 1-1 4-4 4-4	0R 0 3 2 1	DR 8 2 2 1	тот 8 5 4 2	PF 1 2 4 1	FD 2 4 3 3	7 23 8 13	0 1 2 8	1 3 2 2	1 0 3 1	Blc BS 1 2 0 0	0 0 0 1 0	+/- 19 10 10		FT% Dead Shootii st FG% 3PT% FT% and FG% 3PT%	Ball Rebs 4-13 0-2 4-5 9-15 0-2	eriod 30.8% 0.0% 80% 60.0% 0.0%
NO. 5 4 2 3 21	Name Erynn Barnum Jessika Carter Jerkaila Jordan Lauren Park-Lane Debreasha Powe	CG	Min 28:26 36:54 26:02 34:32 31:17	FG M-A 2-4 11-15 2-11 4-9 3-7	3P M-A 0-0 0-0 0-1 1-4 2-3	FT M-A 3-3 1-1 4-4 4-4 0-0	0R 0 3 2 1 0	DR 8 2 2 1 3	тот 8 5 4 2 3	PF 1 2 4 1 2	FD 2 4 3 3 0	7 23 8 13 8	0 1 2 8 0	1 3 2 2 2	1 0 3 1 2	Blc BS 1 2 0 0 0	0 BA 0 0 1 0 1 0	+/- 19 10 10 10 10	4	FT% Dead Shootii st FG% 3PT% FT% 3PT% FT%	Ball Rebs 4-13 0-2 4-5 9-15 0-2 1-1	eriod 30.8% 0.0% 80% 60.0% 100%
NO. 5 4 2 3 21 0	Name Erynn Barnum Jessika Carter Jerkaila Jordan Lauren Park-Lane Debreasha Powe Darrione Rogers	G	Min 28:26 36:54 26:02 34:32 31:17 15:27	FG M-A 2-4 11-15 2-11 4-9 3-7 0-1	3P M-A 0-0 0-1 1-4 2-3 0-1	FT M-A 3-3 1-1 4-4 4-4 0-0 0-0	0R 0 3 2 1 0 1	DR 8 2 2 1 3 1	TOT 8 5 4 2 3 2	PF 1 2 4 1 2 0	FD 2 4 3 3 0 0	7 23 8 13 8 0	0 1 2 8 0 1	1 3 2 2	1 0 3 1 2 0	Blc BS 1 2 0 0 0 0	0 0 0 1 0 1 0	+/- 19 10 10 10 17 -3	4	FT% Dead Shootii st FG% 3PT% FT% and FG% 3PT%	Ball Rebs 4-13 0-2 4-5 9-15 0-2	eriod 30.8% 0.0% 80% 60.0% 100%
NO. 5 4 2 3 21 0 14	Name Erynn Barnum Jessika Carter (Jerkala Jordan (Lauren Park-Lane (Debreasha Powe (Darrione Rogers Mjracle Sheppard	GGG	Min 28:26 36:54 26:02 34:32 31:17 15:27 22:54	FG M-A 2-4 11-15 2-11 4-9 3-7 0-1 4-6	3P M-A 0-0 0-1 1-4 2-3 0-1 0-1	FT M-A 3-3 1-1 4-4 4-4 0-0 0-0 0-0 0-3	0R 0 3 2 1 0 1 0	DR 8 2 2 1 3 1 1	TOT 8 5 4 2 3 2 1	PF 1 2 4 1 2 0 3	FD 2 4 3 3 0 0 0 4	7 23 8 13 8 0 8	0 1 2 8 0 1 3	1 3 2 2 2 2 1	1 0 3 1 2 0 0	Blc BS 1 2 0 0 0 0 0 0	0 0 0 1 0 1 0 1 0 1	+/- 19 10 10 10 17 -3 -2	4	FT% Dead Shootii st FG% 3PT% FT% 3PT% FT%	Ball Rebs 4-13 0-2 4-5 9-15 0-2 1-1	eriod 30.8% 0.0% 60.0% 0.0% 100% 50.0%
NO. 5 4 2 3 21 0 14 24	Name Erynn Barnum Jessika Carter Jerkaila Jordan Lauren Park-Lane (Debreasha Powe Darrione Rogers Miracle Sheppard Quanirah Montague	GGG	Min 28:26 36:54 26:02 34:32 31:17 15:27	FG M-A 2-4 11-15 2-11 4-9 3-7 0-1	3P M-A 0-0 0-1 1-4 2-3 0-1	FT M-A 3-3 1-1 4-4 4-4 0-0 0-0	0R 0 3 2 1 0 1 0 1 0	DR 8 2 2 1 3 1 1 1 1	TOT 8 5 4 2 3 2 1 2	PF 1 2 4 1 2 0	FD 2 4 3 3 0 0	7 23 8 13 8 0 8 2	0 1 2 8 0 1	1 3 2 2 2 2 1 1	1 0 3 1 2 0	Blc BS 1 2 0 0 0 0	0 0 0 1 0 1 0	+/- 19 10 10 10 17 -3	4	FT% Dead Shootin st FG% 3PT% FT% and FG% 3PT% FT% FT%	Ball Reb 4-13 0-2 4-5 9-15 0-2 1-1 7-14	eriod 30.8% 0.0% 80% 60.0% 100% 50.0% 40.0%
Missis NO. 5 4 2 3 21 0 14 24 Tean	Name Erynn Barnum Jessika Carter Jerkala Jordan Lauren Park-Lane Obereasha Powe Darrione Rogers Mjracle Sheppard Quanirah Montague h	GGG	Min 28:26 36:54 26:02 34:32 31:17 15:27 22:54	FG M-A 2-4 11-15 2-11 4-9 3-7 0-1 4-6 1-1	3P M-A 0-0 0-1 1-4 2-3 0-1 0-1 0-0	FT M-A 3-3 1-1 4-4 4-4 4-4 0-0 0-0 0-3 0-0 0-3 0-0	0R 0 3 2 1 0 1 0 1 0	DR 8 2 1 3 1 1 1 2	TOT 8 5 4 2 3 2 1 2 2 2	PF 1 2 4 1 2 0 3 1	FD 2 4 3 3 0 0 4 0	7 23 8 13 8 0 8 2 0	0 1 2 8 0 1 3 0	1 3 2 2 2 2 1 1 0	1 3 1 2 0 0 0	Blc BS 1 2 0 0 0 0 0 0 0 0 0	0 BA 0 0 1 0 1 0 1 0 1 0	+/- 19 10 10 10 17 -3 -2 -1	3	FT% Dead Shootin st FG% 3PT% FT% apt% FT% apt% FT% 3PT%	Ball Reb: 4-13 0-2 4-5 9-15 0-2 1-1 7-14 2-5	eriod 30.8% 0.0% 80% 60.0% 100% 50.0% 40.0% 50.0%
Missis NO. 5 4 2 3 21 0 14 24 Tean	Name Erynn Barnum Jessika Carter Jerkala Jordan Lauren Park-Lane Obereasha Powe Darrione Rogers Mjracle Sheppard Quanirah Montague h	GGG	Min 28:26 36:54 26:02 34:32 31:17 15:27 22:54	FG M-A 2-4 11-15 2-11 4-9 3-7 0-1 4-6 1-1	3P M-A 0-0 0-1 1-4 2-3 0-1 0-1 0-0	FT M-A 3-3 1-1 4-4 4-4 0-0 0-0 0-0 0-3	0R 0 3 2 1 0 1 0 1 0	DR 8 2 2 1 3 1 1 1 1	TOT 8 5 4 2 3 2 1 2	PF 1 2 4 1 2 0 3 1	FD 2 4 3 3 0 0 0 4	7 23 8 13 8 0 8 2	0 1 2 8 0 1 3	1 3 2 2 2 2 1 1	1 0 3 1 2 0 0	Blc BS 1 2 0 0 0 0 0 0	0 0 0 1 0 1 0 1 0 1	+/- 19 10 10 10 17 -3 -2	3	FT% Dead Shootli st FG% 3PT% FT% 3PT% FT% 3PT% FT%	Ball Rebs 4-13 0-2 4-5 9-15 0-2 1-1 7-14 2-5 2-4	eriod 30.8% 0.0% 80% 60.0% 100% 50.0% 40.0% 50% 58.3%
Missis NO. 5 4 2 3 21 0 14 24 Tean	Name Erynn Barnum Jessika Carter Jerkala Jordan Lauren Park-Lane Obereasha Powe Darrione Rogers Mjracle Sheppard Quanirah Montague h	GGG	Min 28:26 36:54 26:02 34:32 31:17 15:27 22:54	FG M-A 2-4 11-15 2-11 4-9 3-7 0-1 4-6 1-1	3P M-A 0-0 0-1 1-4 2-3 0-1 0-1 0-0	FT M-A 3-3 1-1 4-4 4-4 4-4 0-0 0-0 0-3 0-0 0-3 0-0	0R 0 3 2 1 0 1 0 1 0	DR 8 2 1 3 1 1 1 2	TOT 8 5 4 2 3 2 1 2 2 2	PF 1 2 4 1 2 0 3 1	FD 2 4 3 3 0 0 4 0	7 23 8 13 8 0 8 2 0	0 1 2 8 0 1 3 0 15	1 3 2 2 2 2 1 1 0 14	1 0 3 1 2 0 0 0 0 7	Blc BS 1 2 0 0 0 0 0 0 0 0 0 3	0 BA 0 0 1 0 1 0 1 0 1 0	+/- 19 10 10 10 17 -3 -2 -1 12	3	FT% Dead Shootli st FG% 3PT% FT% FT% aPT% FT% aPT% FT% FT% FT%	Ball Reb: 4-13 0-2 4-5 9-15 0-2 1-1 7-14 2-5 2-4 7-12	eriod 30.8% 0.0% 80% 60.0% 100% 50.0% 40.0% 50% 58.3% 100.0%
Missis NO. 5 4 2 3 21 0 14 24 Tean	Name Erynn Barnum Jessika Carter Jerkala Jordan Lauren Park-Lane Obereasha Powe Darrione Rogers Mjracle Sheppard Quanirah Montague h	GGG	Min 28:26 36:54 26:02 34:32 31:17 15:27 22:54	FG M-A 2-4 11-15 2-11 4-9 3-7 0-1 4-6 1-1	3P M-A 0-0 0-1 1-4 2-3 0-1 0-1 0-0	FT M-A 3-3 1-1 4-4 4-4 4-4 0-0 0-0 0-3 0-0 0-3 0-0	0R 0 3 2 1 0 1 0 1 0	DR 8 2 1 3 1 1 1 2	TOT 8 5 4 2 3 2 1 2 2 2	PF 1 2 4 1 2 0 3 1	FD 2 4 3 3 0 0 4 0	7 23 8 13 8 0 8 2 0	0 1 2 8 0 1 3 0 15	1 3 2 2 2 2 1 1 0 14	1 0 3 1 2 0 0 0 0 7	Blc BS 1 2 0 0 0 0 0 0 0 0 0 3	BA 0 0 1 0 1 0 1 0 1 0 1 0 3	+/- 19 10 10 10 17 -3 -2 -1 12	3	FT% Dead Shootin at FG% 3PT% FT% ard FG% 3PT% apt% apt% apt% 3PT% bth FG% 3PT%	Ball Reb: 4-13 0-2 4-5 9-15 0-2 1-1 7-14 2-5 2-4 7-12 1-1	eriod 30.8% 0.0% 80% 60.0% 100% 50.0% 40.0% 58.3% 100.0% 100%
NO. 5 4 2 3 21 0 14 24	Name Erynn Barnum Jessika Carter Jerkala Jordan Lauren Park-Lane Obereasha Powe Darrione Rogers Mjracle Sheppard Quanirah Montague h	GGG	Min 28:26 36:54 26:02 34:32 31:17 15:27 22:54	FG M-A 2-4 11-15 2-11 4-9 3-7 0-1 4-6 1-1	3P M-A 0-0 0-1 1-4 2-3 0-1 0-1 0-0	FT M-A 3-3 1-1 4-4 4-4 4-4 0-0 0-0 0-3 0-0 0-3 0-0	0R 0 3 2 1 0 1 0 1 0	DR 8 2 1 3 1 1 1 2	TOT 8 5 4 2 3 2 1 2 2 2	PF 1 2 4 1 2 0 3 1	FD 2 4 3 3 0 0 4 0	7 23 8 13 8 0 8 2 0	0 1 2 8 0 1 3 0 15	1 3 2 2 2 2 1 1 0 14	1 0 3 1 2 0 0 0 0 7	Blc BS 1 2 0 0 0 0 0 0 0 0 0 3	BA 0 0 1 0 1 0 1 0 1 0 1 0 3	+/- 19 10 10 10 17 -3 -2 -1 12	3	FT% FT% Dead Shootli st FG% 3PT% FT% and FG% 3PT% FT% and FG% 3PT% FT% bth FG% 3PT% FT% FT%	Ball Reb 4-13 0-2 4-5 9-15 0-2 1-1 7-14 2-5 2-4 7-12 1-1 5-5	eriod 30.8% 0.0%

	OM	MSU	Points from	OM	MSU	Perio	ad b	De	riad	Car	-
Biggest lead	4 (2 nd 8:36)	12 (4 th 0:32)	Turnovers	13	12						
Best Scoring Run	evend type)	o(ond e.oo)	Paint	18	40		ISt	zna	sra	4tn	TOT
Lead Changes	0(2 1.09)	9(2 0.00)	Second Chance		40	OM	14	16	21	6	57
		9		16	9						
Times Tied	1	10	Fast Breaks	8	4	MSU	10	10	18	20	69
Time with Lead	14:26	18:05	Bench	9	10	10130	12	19	10	20	69

GAME 18 • at GEORGIA (W, 69-59)

				FG	3P	FT			unds	Fo		ΤР	AS	то	ѕт	Blo		+/-	Shootin		
NO.	Name		Min	M-A	M-A	M-A			TOT	PF	FD				-	BS	BA		1 st FG%	7-14	50.0%
2	Marquesha Davis	F	28:56	5-11	0-0	1-2	2	3	5	1	2	11	1	1	0	0	1	12	3PT%	1-2	50.0%
5	Snudda Collins	F	33:17	7-14	3-8	0-0	0	0	0	1	1	17	1	2	0	0	0	9	FT%	1-6	16.7%
24	Madison Scott	F	21:25	0-2	0-0	0-0	1	1	2	3	0	0	7	1	1	1	1	7	2nd FG%	8-16	50.0%
32	Rita Igbokwe	F	28:25	4-6	0-0	0-4	1	4	5	2	2	8	0	1	2	2	0	10	3PT%	2-5	40.0%
3	Kennedy Todd-Williams	G	38:26	10-15	2-3	0-0	4	2	6	1	2	22	5	1	1	0	1	10	FT%	0-2	0%
22	Tyia Singleton		17:10	1-1	0-0	0-0	0	3	3	1	0	2	2	0	0	0	0	1	3 rd FG%	8-14	57.1%
20	Ayanna Thompson		13:46	0-2	0-0	0-0	0	2	2	2	2	0	1	0	1	0	2	0	3PT% FT%	0-0 2-2	0.0%
33			13:11	2-3	0-0	3-6	0	1	1	1	3	7	1	0	0	0	0	2			
10	J'Adore Young		02:19	1-3	0-0	0-0	0	0	0	0	0	2	0	0	0	0	1	-1	4 th FG%	7-14	50.0%
23	Elauna Eaton		03:05	0-1	0-1	0-0	0	0	0	0	0	0	0	0	0	0	0	0	3PT% FT%	2-5 1-2	40.0% 50%
Tear	n						4	1	5			0		0					F1% GMEG%	30-58	51.7%
Tota	ls			30-58	5-12	4-12	12	! 17	29	12	12	69	18	6	5	3	6	10	GMFG% 3PT%	30-58 5-12	51.7% 41.7%
												_	Te	chn	ical	Foul	s: N	ONE	FT%	4-12	33.3%
																					unds: 5 (
Geor	gia - 59		Re	cord: 1	0-9 (1	-5)													00000		Janas. 0,
				FG	3P	FT	Re	bou	nds	Fou	ls	ΤР	AS	то	от	Blo	cks		Shootir	ng By P	eriod
	Name		Min	M-A	M-A	M-A	OR	DR	TOT	PF	FD	IP	AS	10	51	BS	BA	+/-	1st FG%	7-15	46.7%
NO.	INdifie																				
NO. 20	Jordan Cole	F	31:32	2-5	0-0	1-2	0	3	3		3	5	5	1	1	2	0	-16	3PT%	0-0	
		F								2	3	5 10	5 0	1 0	1 0	2 2	0	-16 4	FT%	4-4	100%
20	Jordan Cole		31:32	2-5	0-0	1-2	0	3	3	2 4	3								FT% 2 nd FG%	4-4 3-9	100% 33.3%
20 33	Jordan Cole Destiny Thomas	F	31:32 11:55	2-5 4-6	0-0 0-0	1-2 2-2	0 1	3 2	3 3	2 4 1	3 3	10	0	0	0	2	0	4	FT% 2 nd FG% 3PT%	4-4 3-9 1-1	100% 33.3% 100.0%
20 33 10	Jordan Cole Destiny Thomas De'Mauri Flournoy	F	31:32 11:55 37:24	2-5 4-6 5-7	0-0 0-0 2-3	1-2 2-2 0-0	0 1 0	3 2 1	3 3 1	2 4 1	3 3 0	10 12	0	0	0	2 0	0	4 -9	FT% 2 nd FG% 3PT% FT%	4-4 3-9 1-1 2-2	100% 33.3% 100.0% 100%
20 33 10 11	Jordan Cole Destiny Thomas De'Mauri Flournoy Asia Avinger	FGG	31:32 11:55 37:24 22:07	2-5 4-6 5-7 1-7	0-0 0-0 2-3 0-2	1-2 2-2 0-0 2-2	0 1 0	3 2 1 3	3 3 1 3	2 4 1 3	3 3 0 2	10 12 4	0 1 4	0 2 1	0 0 1	2 0 0	0 1 1	4 -9 -7	FT% 2 nd FG% 3PT% FT% 3 rd FG%	4-4 3-9 1-1 2-2 8-13	100% 33.3% 100.0% 100% 61.5%
20 33 10 11 12	Jordan Cole Destiny Thomas De'Mauri Flournoy Asia Avinger Taniyah Thompson	FGG	31:32 11:55 37:24 22:07 30:58	2-5 4-6 5-7 1-7 4-6	0-0 0-0 2-3 0-2 0-0	1-2 2-2 0-0 2-2 2-2	0 1 0 0 2	3 2 1 3 2	3 3 1 3 4	2 4 1 3	3 3 0 2 1	10 12 4 10	0 1 4 1	0 2 1 0	0 0 1 0	2 0 0	0 1 1 1	4 -9 -7 -4	FT% 2 nd FG% 3PT% FT% 3 rd FG% 3PT%	4-4 3-9 1-1 2-2 8-13 1-2	100% 33.3% 100.0% 100% 61.5% 50.0%
20 33 10 11 12 13	Jordan Cole Destiny Thomas De'Mauri Flournoy Asia Avinger Taniyah Thompson Stefanie Ingram	FGG	31:32 11:55 37:24 22:07 30:58 26:55	2-5 4-6 5-7 1-7 4-6 0-3	0-0 0-0 2-3 0-2 0-0 0-0	1-2 2-2 0-0 2-2 2-2 0-0	0 1 0 2 0	3 2 1 3 2 2	3 3 1 3 4 2	2 4 1 3 1 0 1	3 0 2 1 2	10 12 4 10 0	0 1 4 1 2	0 2 1 0 1	0 0 1 0 2	2 0 0 0 0	0 1 1 1 0	4 -9 -7 -4 -5	FT% 2 nd FG% 3PT% FT% 3 rd FG% 3PT% FT%	4-4 3-9 1-1 2-2 8-13 1-2 2-2	100% 33.3% 100.0% 100% 61.5% 50.0% 100%
20 33 10 11 12 13 35	Jordan Cole Destiny Thomas De'Mauri Flournoy Asia Avinger Taniyah Thompson Stefanie Ingram Javyn Nicholson	FGG	31:32 11:55 37:24 22:07 30:58 26:55 26:06	2-5 4-6 5-7 1-7 4-6 0-3 6-13	0-0 0-0 2-3 0-2 0-0 0-0 0-0	1-2 2-2 0-0 2-2 2-2 0-0 2-2	0 1 0 2 0 1	3 2 1 3 2 2 6	3 3 1 3 4 2 7	2 4 1 3 1 0 1 0	3 0 2 1 2 1	10 12 4 10 0 14	0 1 4 1 2 0	0 2 1 0 1 3	0 0 1 0 2 0	2 0 0 0 0 1	0 1 1 1 0 0	4 -9 -7 -4 -5 -9	FT% 2nd FG% 3PT% FT% 3rd FG% 3PT% FT% 4 th FG%	4-4 3-9 1-1 2-2 8-13 1-2 2-2 6-13	100% 33.3% 100.0% 100% 61.5% 50.0% 100% 46.2%
20 33 10 11 12 13 35 21	Jordan Cole Destiny Thomas De'Mauri Flournoy Asia Avinger Taniyah Thompson Stefanie Ingram Jayny Nicholson Fatima Diakhate	FGG	31:32 11:55 37:24 22:07 30:58 26:55 26:06 10:27	2-5 4-6 5-7 1-7 4-6 0-3 6-13 2-3	0-0 2-3 0-2 0-0 0-0 0-0 0-0	1-2 2-2 0-0 2-2 2-2 0-0 2-2 0-0	0 1 0 2 0 1 0	3 2 1 3 2 2 6 0	3 1 3 4 2 7 0	2 4 1 3 1 0 1 0 0 0	3 0 2 1 2 1 0	10 12 4 10 0 14 4	0 1 4 1 2 0 0	0 2 1 0 1 3 0	0 0 1 0 2 0 0	2 0 0 0 1 1	0 1 1 1 0 0 0	4 -9 -7 -4 -5 -9 1	FT% 2nd FG% 3PT% FT% 3rd FG% 3PT% FT% 4th FG% 3PT%	4-4 3-9 1-1 2-2 8-13 1-2 2-2 6-13 0-2	100% 33.3% 100.0% 100% 61.5% 50.0% 100% 46.2% 0.0%
20 33 10 11 12 13 35 21 1 2	Jordan Cole Destiny Thomas De'Mauri Floumoy Asia Avinger Taniyah Thompson Stefanie Ingram Javyn Nicholson Fatima Diakhate Chiloe Chapman Savannah Henderson	FGG	31:32 11:55 37:24 22:07 30:58 26:55 26:06 10:27 01:09	2-5 4-6 5-7 1-7 4-6 0-3 6-13 2-3 0-0	0-0 0-0 2-3 0-2 0-0 0-0 0-0 0-0 0-0	1-2 2-2 0-0 2-2 2-2 0-0 2-2 0-0 0-0 0-0	0 1 0 2 0 1 0 0	3 2 1 3 2 2 6 0 0	3 1 3 4 2 7 0 0	2 4 1 3 1 0 1 0 0 0	3 0 2 1 2 1 0 0	10 12 4 10 0 14 4 0	0 1 4 1 2 0 0 0 0	0 2 1 0 1 3 0 1	0 0 1 0 2 0 0 0	2 0 0 1 1 0	0 1 1 0 0 0 0	4 -9 -7 -4 -5 -9 1 -1	FT% 2nd FG% 3PT% FT% 3rd FG% 3PT% FT% 4th FG% 3PT% FT%	4-4 3-9 1-1 2-2 8-13 1-2 2-2 6-13 0-2 1-2	100% 33.3% 100.0% 100% 61.5% 50.0% 100% 46.2% 0.0% 50%
20 33 10 11 12 13 35 21 1	Jordan Cole Destiny Thomas De'Mauri Flournoy Asia Avinger Taniyah Thompson Stefanie Ingram Jayyn Nicholson Fatima Diakhate Chioe Chapman Savannah Henderson n	FGG	31:32 11:55 37:24 22:07 30:58 26:55 26:06 10:27 01:09	2-5 4-6 5-7 1-7 4-6 0-3 6-13 2-3 0-0	0-0 2-3 0-2 0-0 0-0 0-0 0-0 0-0 0-0	1-2 2-2 0-0 2-2 2-2 0-0 2-2 0-0 0-0 0-0 0	0 1 0 2 0 1 0 0 0 0 0	3 2 1 3 2 2 6 0 0 0 0 0	3 3 1 3 4 2 7 0 0 0 0 0 4	2 4 1 3 1 0 1 0 0 0	3 0 2 1 2 1 0 0 0	10 12 4 10 0 14 4 0 0	0 1 4 1 2 0 0 0 0	0 2 1 0 1 3 0 1 0	0 0 1 0 2 0 0 0	2 0 0 1 1 0	0 1 1 0 0 0 0	4 -9 -7 -4 -5 -9 1 -1	FT% 2nd FG% 3PT% FT% 3rd FG% 3PT% FT% 4 th FG% 3PT% FT% GMFG%	4-4 3-9 1-1 2-2 8-13 1-2 2-2 6-13 0-2 1-2 24-50	0.0% 100% 33.3% 100% 61.5% 50.0% 100% 46.2% 0.0% 50% 48.0%
20 33 10 11 12 13 35 21 1 2 1 2 Tear	Jordan Cole Destiny Thomas De'Mauri Flournoy Asia Avinger Taniyah Thompson Stefanie Ingram Jayyn Nicholson Fatima Diakhate Chioe Chapman Savannah Henderson n	FGG	31:32 11:55 37:24 22:07 30:58 26:55 26:06 10:27 01:09	2-5 4-6 5-7 1-7 4-6 0-3 6-13 2-3 0-0 0-0	0-0 2-3 0-2 0-0 0-0 0-0 0-0 0-0 0-0	1-2 2-2 0-0 2-2 2-2 0-0 2-2 0-0 0-0 0-0 0	0 1 0 2 0 1 0 0 0 0 0 0 4	3 2 1 3 2 2 6 0 0 0 0 0	3 3 1 3 4 2 7 0 0 0 0 0 4	2 4 3 1 0 1 0 0 0 0	3 0 2 1 2 1 0 0 0	10 12 4 10 0 14 4 0 0 0	0 1 4 1 2 0 0 0 0 0 0 13	0 2 1 0 1 3 0 1 0 4 13	0 0 1 0 2 0 0 0 0 0	2 0 0 1 1 0 0 0	0 1 1 1 0 0 0 0 0 0 3	4 -9 -7 -4 -5 -9 1 -1 -4 -10	FT% 2nd FG% 3PT% FT% 3rd FG% 3PT% FT% 4 th FG% 3PT% GMFG% 3PT%	4-4 3-9 1-1 2-2 8-13 1-2 2-2 6-13 0-2 1-2 24-50 2-5	100% 33.3% 100.0% 100% 61.5% 50.0% 100% 46.2% 0.0% 50% 48.0% 40.0%
20 33 10 11 12 13 35 21 1 2 1 2 Tear	Jordan Cole Destiny Thomas De'Mauri Flournoy Asia Avinger Taniyah Thompson Stefanie Ingram Jayyn Nicholson Fatima Diakhate Chioe Chapman Savannah Henderson n	FGG	31:32 11:55 37:24 22:07 30:58 26:55 26:06 10:27 01:09	2-5 4-6 5-7 1-7 4-6 0-3 6-13 2-3 0-0 0-0	0-0 2-3 0-2 0-0 0-0 0-0 0-0 0-0 0-0	1-2 2-2 0-0 2-2 2-2 0-0 2-2 0-0 0-0 0-0 0	0 1 0 2 0 1 0 0 0 0 0 0 4	3 2 1 3 2 2 6 0 0 0 0 0	3 3 1 3 4 2 7 0 0 0 0 0 4	2 4 3 1 0 1 0 0 0 0	3 0 2 1 2 1 0 0 0	10 12 4 10 0 14 4 0 0 0	0 1 4 1 2 0 0 0 0 0 0 13	0 2 1 0 1 3 0 1 0 4 13	0 0 1 0 2 0 0 0 0 0	2 0 0 1 1 0 0	0 1 1 1 0 0 0 0 0 0 3	4 -9 -7 -4 -5 -9 1 -1 -4 -10	FT% 2nd FG% 3PT% FT% 3rd FG% 3PT% FT% 4th FG% 3PT% FT% GMFG% 3PT% FT%	4-4 3-9 1-1 2-2 8-13 1-2 2-2 6-13 0-2 1-2 24-50 2-5 9-10	100% 33.3% 100.0% 100% 61.5% 50.0% 46.2% 0.0% 50% 48.0% 40.0% 90.0%
20 33 10 11 12 13 35 21 1 2 1 2 Tear	Jordan Cole Destiny Thomas De/Nauri Flournoy Asia Avinger Taniyah Thompson Stefanie Ingram Javyn Nicholson Fatima Diakhate Chioe Chapman Savannah Henderson n	FGG	31:32 11:55 37:24 22:07 30:58 26:55 26:06 10:27 01:09 01:27	2-5 4-6 5-7 1-7 4-6 0-3 6-13 2-3 0-0 0-0 24-50	0-0 0-0 2-3 0-2 0-0 0-0 0-0 0-0 0-0 0-0 0-0 2-5	1-2 2-2 0-0 2-2 0-0 2-2 0-0 0-0 0-0 0-0 9-10	0 1 0 2 0 1 0 0 0 0 4 8	3 2 1 3 2 2 6 0 0 0 0 0 19	3 3 1 3 4 2 7 0 0 0 0 4 27	2 4 1 3 1 0 1 0 0 0 0	3 0 2 1 2 1 0 0 0	10 12 4 10 0 14 4 0 0 0 59	0 1 4 1 2 0 0 0 0 0 0 13	0 2 1 0 1 3 0 1 0 4 13	0 0 1 0 2 0 0 0 0 0	2 0 0 1 1 0 0	0 1 1 1 0 0 0 0 0 0 3	4 -9 -7 -4 -5 -9 1 -1 -4 -10	FT% 2nd FG% 3PT% FT% 3rd FG% 3PT% FT% 4th FG% 3PT% FT% GMFG% 3PT% FT%	4-4 3-9 1-1 2-2 8-13 1-2 2-2 6-13 0-2 1-2 24-50 2-5 9-10	100% 33.3% 100.0% 61.5% 50.0% 100% 46.2% 0.0% 50% 48.0% 40.0% 90.0%
20 33 10 11 12 13 35 21 1 2 Tean Tota	Jordan Cole Destiny Thomas De/Nauri Flournoy Asia Avinger Taniyah Thompson Stefanie Ingram Jayn Nicholson Fattma Diakhate Chibe Chapman Savannah Henderson n Isis	FGGG	31:32 11:55 37:24 22:07 30:58 26:05 26:06 10:27 01:09 01:27	2-5 4-6 5-7 1-7 4-6 0-3 6-13 2-3 0-0 0-0 2-50 24-50	0-0 0-0 2-3 0-2 0-0 0-0 0-0 0-0 0-0 0-0 0-0 0-0 0-0	1-2 2-2 2-2 2-2 0-0 2-2 0-0 0-0 0-0 9-10	0 1 0 2 0 1 0 0 0 4 8	3 2 1 3 2 2 6 0 0 0 0 0 19	3 3 1 3 4 2 7 0 0 0 0 4 27	2 4 1 3 1 0 1 0 0 0 1 2 12	3 0 2 1 2 1 0 0 0	10 12 4 10 0 14 4 0 0 0 59	0 1 4 1 2 0 0 0 0 0 13 Te	0 2 1 0 1 3 0 1 0 4 13 echn	0 0 1 0 2 0 0 0 0 0 0 0 0 0	2 0 0 1 1 0 0 6 Foul	0 1 1 1 0 0 0 0 0 0 5 8	4 -9 -7 -4 -5 -9 1 -1 -4 -10	FT% 2nd FG% 3PT% FT% 3rd FG% 3PT% FT% 4th FG% 3PT% FT% GMFG% 3PT% FT%	4-4 3-9 1-1 2-2 8-13 1-2 2-2 6-13 0-2 1-2 24-50 2-5 9-10	100% 33.3% 100.0% 61.5% 50.0% 100% 46.2% 0.0% 50% 48.0% 40.0% 90.0%
20 33 10 11 12 13 35 21 1 2 Tear Tota Bigg	Jordan Cole Desliny Thomas Def Nauri Roumoy Aeia Avinger Taniyah Thompson Stefanie Ingram Janyn Nicholson Fatima Diakhate Chiloe Chapman Savannah Henderson n Is Savannah Henderson 12 (2 nd 3	F G G G	31:32 11:55 37:24 22:07 30:58 26:55 26:06 10:27 01:09 01:27 U	2-5 4-6 5-7 1-7 4-6 0-3 6-13 2-3 0-0 0-0 24-50 24-50	0-0 0-0 2-3 0-2 0-0 0-0 0-0 0-0 0-0 0-0 0-0	1-2 2-2 0-0 2-2 2-2 0-0 0-0 0-0 0-0 9-10	0 1 0 2 0 1 0 0 0 4 8	3 2 1 3 2 2 6 0 0 0 0 0 19	3 3 1 3 4 2 7 0 0 0 0 4 27	2 4 1 3 1 0 1 0 0 0 1 2 12	3 0 2 1 2 1 0 0 0	10 12 4 10 0 14 4 0 0 0 59	0 1 4 1 2 0 0 0 0 0 13 Te	0 2 1 0 1 3 0 1 3 0 1 0 4 13 0 4 13 0 chn	0 0 1 0 2 0 0 0 0 0 0 0 0 4 ical	2 0 0 1 1 0 0 6 Foul	0 1 1 1 0 0 0 0 0 0 3 s: N	4 -9 -7 -4 -5 -9 1 -1 -1 -4 -10 ONE	FT% 2nd FG% 3PT% FT% 3rd FG% 3PT% FT% 4th FG% 3PT% FT% GMFG% 3PT% FT%	4-4 3-9 1-1 2-2 8-13 1-2 2-2 6-13 0-2 1-2 24-50 2-5 9-10	100% 33.3% 100.0% 61.5% 50.0% 100% 46.2% 0.0% 50% 48.0% 40.0% 90.0%
20 33 10 11 12 13 35 21 1 2 Tear Tota Bigg Bes	Jordan Cole Destiny Thomas Delikari Floumoy Asia Avinger Taniyah Thompson Stefanie Ingram Jayon Nicholson Fatima Diakhate Chibo Chapman Savannah Henderson n s s Sorong Run 12 (21 df 3 Stooring Run 12 (21 df 3	F G G G 34	31:32 11:55 37:24 22:07 30:58 26:55 26:06 10:27 01:09 01:27 01:09 01:27 01:09 01:27	2-5 4-6 5-7 1-7 4-6 0-3 6-13 2-3 0-0 0-0 24-50 24-50	0-0 0-0 2-3 0-2 0-0 0-0 0-0 0-0 0-0 0-0 0-0	1-2 2-2 0-0 2-2 2-2 0-0 0-0 0-0 0-0 9-10	0 1 0 2 0 1 0 0 4 8 from	3 2 1 3 2 6 0 0 0 0 19	3 3 1 3 4 2 7 0 0 0 0 4 27 0 1 4 27	2 4 1 3 1 0 1 0 0 0 0 12 12 12	3 3 0 2 1 2 1 0 0 0 12 12 JGA 13 32	10 12 4 10 0 14 4 0 0 59	0 1 4 1 2 0 0 0 0 0 13 Te	0 2 1 0 1 3 0 1 3 0 1 0 4 13 0 4 13 0 0 1 1 3 0 1 1 0 1 1 3 0 1 1 0 1 1 0 1 1 3 0 1 1 1 0 1	0 0 1 0 2 0 0 0 0 0 0 0 0 0 0 0 0 0 0 0	2 0 0 1 1 0 0 6 Foul 3rd	0 1 1 1 0 0 0 0 0 0 3 s: N Sccc 4th	4 -9 -7 -4 -5 -9 1 -1 -1 -10 ONE	FT% 2nd FG% 3PT% FT% 3rd FG% 3PT% FT% 4th FG% 3PT% FT% GMFG% 3PT% FT%	4-4 3-9 1-1 2-2 8-13 1-2 2-2 6-13 0-2 1-2 24-50 2-5 9-10	100% 33.3% 100.0% 61.5% 50.0% 100% 46.2% 0.0% 50% 48.0% 40.0% 90.0%
20 33 10 11 12 13 35 21 1 2 Teal Tota Bigg Bes	Jordan Cole Destiny Thomas DeMari Poumoy Asia Avinger Tanyah Thompson Stefane Ingram Janyn Nichdson Falima Diakhate Chieo Chapman Savanah Henderson n Is Savanah Henderson It Savanah Henderson It Sav	F G G G 34	31:32 11:55 37:24 22:07 30:58 26:55 26:06 10:27 01:09 01:27 01:09 01:27	2-5 4-6 5-7 1-7 4-6 0-3 6-13 2-3 0-0 0-0 24-50 24-50	0-0 0-0 2-3 0-2 0-0 0-0 0-0 0-0 0-0 0-0 0-0	1-2 2-2 0-0 2-2 2-2 0-0 0-0 0-0 0-0 9-10	0 1 0 2 0 1 0 0 4 8 8	3 2 1 3 2 6 0 0 0 19 n anc	3 3 1 3 4 2 7 0 0 0 0 4 27 0 1 4 27	2 4 1 3 1 0 0 0 0 12 12 12	3 3 0 2 1 2 1 0 0 0 12 12 13 32 12	10 12 4 10 0 14 4 0 0 59	0 1 4 1 2 0 0 0 0 0 13 Te	0 2 1 0 1 3 0 1 3 0 1 0 4 13 0 4 13 0 chn	0 0 1 0 2 0 0 0 0 0 0 0 0 4 ical	2 0 0 1 1 0 6 Foul	0 1 1 1 0 0 0 0 0 0 3 s: N	4 -9 -7 -4 -5 -9 1 -1 -1 -4 -10 ONE	FT% 2nd FG% 3PT% FT% 3rd FG% 3PT% FT% 4th FG% 3PT% FT% GMFG% 3PT% FT%	4-4 3-9 1-1 2-2 8-13 1-2 2-2 6-13 0-2 1-2 24-50 2-5 9-10	100% 33.3% 100.0% 100% 61.5% 50.0% 100% 46.2% 0.0% 50% 48.0% 40.0%
20 33 10 11 12 13 35 21 1 2 Tean Tota Bigg Bess Lean Tim	Jordan Cole Destiny Thomas Delikari Floumoy Asia Avinger Taniyah Thompson Stefanie Ingram Jayon Nicholson Fatima Diakhate Chibo Chapman Savannah Henderson n s s Sorong Run 12 (21 df 3 Stooring Run 12 (21 df 3	F G G G 34	31:32 31:32 31:55 37:24 22:07 30:58 26:56 10:27 01:09 01:27 0	2-5 4-6 5-7 1-7 4-6 0-3 6-13 2-3 0-0 0-0 24-50 24-50	0-0 0-0 2-3 0-0 0-0 0-0 0-0 0-0 0-0 0-0 0	1-2 2-2 0-0 2-2 2-2 0-0 0-0 0-0 0-0 9-10	0 1 0 2 0 1 0 0 4 8 8	3 2 1 3 2 6 0 0 0 19 n anc	3 3 1 3 4 2 7 0 0 0 0 4 27 0 1 4 27	2 4 1 3 1 0 0 0 0 1 1 2 1 2 4 4 5 0	3 3 0 2 1 2 1 0 0 0 12 12 JGA 13 32	10 12 4 10 0 14 4 0 0 59	0 1 4 1 2 0 0 0 0 0 13 Te	0 2 1 0 1 3 0 1 3 0 1 1 3 0 4 13 1 0 4 13 1 13 1	0 0 1 0 2 0 0 0 0 0 0 0 0 0 0 0 0 0 0 0	2 0 0 1 1 0 0 6 Foul 3rd	0 1 1 1 0 0 0 0 0 0 0 3 s: N Sccc 4th	4 -9 -7 -4 -5 -9 1 -1 -1 -10 ONE	FT% 2nd FG% 3PT% FT% 3rd FG% 3PT% FT% 4th FG% 3PT% FT% GMFG% 3PT% FT%	4-4 3-9 1-1 2-2 8-13 1-2 2-2 6-13 0-2 1-2 24-50 2-5 9-10	100% 33.3% 100.0% 61.5% 50.0% 100% 46.2% 0.0% 50% 48.0% 40.0% 90.0%

G Genius

ST LIVESTATS

GAME 19 • FLORIDA (W, 81-70)

				FG	3P	FT	Re	bou	inds	Fo	uls	тр	46	то	ст	Blo	cks	+/-		Shootin	ng By Pe	riod
NO.	Name		Min	M-A	M-A	M-A	OR	DR	тот	PF	FD		~3	10	51	BS	BA	T /-	1 st	FG%	4-13	30.8%
25	Faith Dut	F	25:45	1-6	0-1	0-0	1	2	3	3	0	2	1	1	0	2	1	-7		3PT%	1-3	33.39
4	Zipporah Broughton	G	27:02	3-5	0-0	0-0	0	4	4	3	4	6	2	6	0	0	0	-17		FT%	5-5	1009
5	Alberte Rimdal	G	26:38	2-4	1-3	0-0	1	2	3	4	1	5	5	4	1	0	0	7	2 ^{nc}	FG%	3-13	23.19
13	Laila Reynolds	G	25:08	2-9	0-2	5-6	2	1	3	4	6	9	2	2	2	1	1	-13		3PT%	2-4	50.09
20	Jeriah Warren	G	30:26	3-5	2-4	2-2	1	2	3	2	2	10	2	1	4	1	0	-6		FT%	6-6	100%
21	Eriny Kindred		11:35	1-2	0-0	0-0	3	1	4	4	0	2	0	2	1	0	1	-5	3rd	FG%	6-19	31.69
23	Leilani Correa		29:34	10-25	3-4	10-13	0	2	2	1	8	33	3	2	1	1	3	6	Ē	3PT%	2-7	28.69
6	Kenza Salgues		13:01	1-3	1-3	0-0	0	3	3	1	0	3	0	0	0	0	0	-2		FT%	3-6	50%
9	Alexia Dizeko		07:48	0-1	0-0	0-0	0	0	0	1	0	0	0	1	0	0	0	-17	ath	FG%	10-15	66.79
22	Paige Clausen		03:03	0-0	0-0	0-0	0	0	0	1	0	0	0	0	1	0	0	-1		3PT%	2-3	66.79
Tear	n						2	4	6			0		1						FT%	3-4	759
Tota	ls			23-60	7-17	17.91	10	21	31	24	21	70	15	20	10	5	6					
								21	51		21	10	13				0	-11	GN	IFG%	23-60	38.39
		_				17-21	10	21	51	24	21	70						ONE	GN	IFG% 3PT%	23-60 7-17	38.39 41.29
						17-21	10	21	51	24	21	70						_	GN			41.29
	N 01						10	21	01	24	21	70						_	GN	3PT% FT%	7-17	41.29 81.09
Die M	liss - 81	_	Re	cord: 14					-				т	echr	ical	Fou	s::N	ONE	GN	3PT% FT% Dead	7-17 17-21 Ball Rebo	41.29 81.09 unds: 2,
	liss - 81 Name		Re		-5 (4-2	2) FT	Rel	bou	nds	Fou	ıls		т		ical		s::N	_		3PT% FT% Dead	7-17 17-21	41.29 81.09 unds: 2
		F	Min	cord: 14	-5 (4-2 3P	2) FT	Rel	bou	nds	Fou	ıls		т	echr	ical	Fou	s::N	ONE		3PT% FT% Dead	7-17 17-21 Ball Rebo	41.29 81.09 unds: 2, riod 70.69
NO.	Name	F	Min 24:36	FG M-A	-5 (4-2 3P M-A	2) FT M-A	Rel	boui DR	nds TOT	Fou	IIS	ТР	AS	TO	ST	Fou Blo BS	S::N cks BA	•/-		3PT% FT% Dead Shootin FG%	7-17 17-21 Ball Rebo ng By Pe 12-17	41.2 81.0 unds: 2 riod 70.6 50.0
NO. 2	Name Marquesha Davis		Min 24:36 30:38	FG M-A 10-14	-5 (4-2 3P M-A 0-0	2) FT M-A 3-3	Rel or	bour DR 4	nds TOT 4	Fol PF 3	IIS FD 2	TP 23	AS 0	TO 1	ST 1	Fou Blo BS 0	cks BA 0	+/- 19	151	3PT% FT% Dead Shootin FG% 3PT%	7-17 17-21 Ball Rebo ng By Pe 12-17 2-4	41.29 81.09 unds: 2, riod

3 Kennedy Todd-Williams 20 Ayanna Thompson 22 Tyla Singleton 33 Kharyssa Richardson 21 Zakiya Stephenson
 3-9
 0-0

 0-2
 0-0

 2-5
 0-0

 2-2
 0-0

 2-3
 1-1

 0-0
 0-0
 5-14 0-0 0-0 0-0 0-0 0-0 1-1 32:03 11:50 24:16 13:30 12:48 00:40 0 1 2 5 0 3 1 1 0 0
 FT%
 2-2

 rd
 FG%
 5-11

 3PT%
 0-0

 FT%
 4-6

 th
 FG%
 4-11

 3PT%
 0-2
 FT%

 FT%
 11-18
 M

 M FG%
 30-59
 30-59

 3PT%
 2-7
 FT%

 FT%
 19-31
 19-31
 45.5% 0.0% 66.7% 36.4% 0.0% 61.1% 50.8% 28.6% 61.3% 1 7 3 2 0 0 12 Marija Avlijas Mariyah Noel 06:31 1-3 12 6 30-59 2-7 19-3

	UF	UM									
			Points from	UF	UM	Per	iod	by Pe	eriod	1 Sc	oring
			Turnovers	9	27		1st	2nd	3rd	4th	TOT
Best Scoring Run	6(2 nd 4:22)	14(2 nd 8:21)	Paint	26	40	UF				25	70
Lead Changes		0	Second Chance	0	5	UF	14	14	17	25	70
Times Tied		0	Fast Breaks	9	14	UM	00	20	14	19	81
Time with Lead	00:00	38:49	Bench	38	16	UM	28	20	14	19	81

GAME 20 • TENNESSEE (W, 80-75)

enne				FG	3P	ET.	D -	bou	-	E.e.	ula.								Chooti	ng By Pe	
NO	Name		Min	FG M-A	3P M-A	FT M-A		DOU		Fo		ΤР	AS	то	ST	BIC	RA	+/-	1 st FG%	11-16	68.8
1	Sara Puckett	F	24.42	M-A 2-4	M-A 0-1	M-A 3-3	0	3	3	0	2	7	1	1	0	0	0	-5	3PT%	4-6	66.7
2	Rickea Jackson	F	35:16	7-14	1-1	0-0	1	5	6	2	2	15	1	3	1	0	2	-5	3P1%	4-0	100
11	Karoline Striplin	F	35:16	1-7	1-1	0-0	1	2	2	2	2	15	1	3	1	0	2	-5	2nd EG%	5-16	
0	Jewel Spear	G	35:24	11-17	4-8	4-7	1	2	2	2	6	30	4	3	1	0	1	-5			31.3
15	Jewei Spear Jasmine Powell	G	28:48	3-11	4-8	4-7	1	2	2	1	6	30	4	3	1	0	2	-/	3PT%	0-4	0.0
	Kaiva Wvnn	G	13:02	3-4	0-1	0-0	1	2	2	1		6	2	4	0	0	0		FT%	2-3	66.7
5 20	Kaiya wynn Tamari Kev		13:02	3-4 0-1	0-1	0-0	1	1	2	1	1	0	2	2	0	2	1	1	3rd FG%	8-15	53.3
53	Jillian Hollinoshead		09:12	1-1	0-0	0-0	0	1	2	2	1	2	1	0	0	0	0	1	3PT%	1-3	33.3
21	Tess Darby		21:08	2-3	2-3	0-0	0	1	1	2	0	6	1	0	0	0	1	3	FT%	1-2	50
	Avery Strickland		00:13	0-0	0-0	0-0	0	0	0	0	0	0	0	0	0	0	0	0	4 th FG%	6-15	40.0
			00.13	0-0	0-0	0-0	5	3	8	U	U	0	U	0	U	U	U	U	3PT%	3-5	60.0
Tear						-													FT%	3-4	75
Tota	ls			30-62	8-18	7-10	9	21	30	12	14	75	17	15	2	2	8	-5	GM FG%	30-62	48.4
													Te	echn	ical	Foul	s::N	DNE	3PT%	8-18	44.4
																			FT%	7-10	70.0
le M	liss - 80		Re	cord: 15	-5 (5-2)															
Die M	liss - 80		Re	FG	-5 (5-2 3P) FT	Re	ebou	unds	Fo	uls	-		TO	CT	Blo	cks		Shooti	ng By Pe	eriod
	liss - 80 Name		Re						inds. דסד		uls FD	тр	AS	то	ST	Blo	BA	+/-	Shooti 1 st FG%	ng By Pe 9-21	
		F		FG	3P	FT						TP	AS 3	то 1	ST			*/- 13			42.9
NO.	Name	FF	Min	FG M-A	3P M-A	FT M-A	OR	DR	тот	PF	FD	23 2	-			BS	BA		1 st FG%	9-21	42.9 25.0
NO. 2	Name Marquesha Davis		Min 32:26	FG M-A 11-22	3P M-A 0-3	FT M-A 1-1	0R	DR 2	тот 4	PF 2	FD 2	23	3	1 2 2	2	BS 2	ва 1	13	1 st FG% 3PT%	9-21 1-4	42.9 25.0 100
NO. 2 5 24	Name Marquesha Davis Snudda Collins	F	Min 32:26 27:49	FG M-A 11-22 0-7	3P M-A 0-3 0-4	FT M-A 1-1 2-2	0R 2 0	DR 2 0	тот 4 0	PF 2 4	FD 2 1	23 2	3	1 2	2	85 2 0	ва 1 0	13 2	1 st FG% 3PT% FT%	9-21 1-4 2-2	42.9 25.0 100 50.0
NO. 2 5 24	Name Marquesha Davis Snudda Collins Madison Scott	F	Min 32:26 27:49 36:57 17:28 36:55	FG M-A 11-22 0-7 7-14	3P M-A 0-3 0-4 0-0	FT M-A 1-1 2-2 1-1	0R 2 0	DR 2 0 9	тот 4 0 10	PF 2 4 0	FD 2 1 3	23 2 15	3 2 2	1 2 2	2 0 2	85 2 0 2	BA 1 0 0	13 2 2	1 st FG% 3PT% FT% 2 nd FG%	9-21 1-4 2-2 8-16	42.9 25.0 100 50.0 0.0
NO. 2 5 24 32 3	Name Marquesha Davis Snudda Collins Madison Scott Rita Igbokwe Kennedy Todd-Williams Tyla Singleton	F	Min 32:26 27:49 36:57 17:28 36:55 20:19	FG M-A 11-22 0-7 7-14 0-1 4-8 3-5	3P M-A 0-3 0-4 0-0 0-0 0-0 0-1 0-1	FT M-A 1-1 2-2 1-1 1-2	08 2 0 1 2 1 4	DR 2 0 9 2 2 2 2	тот 4 0 10 4 3 6	PF 2 4 0 2	FD 2 1 3 1 3 0	23 2 15 1 12 6	3 2 2 0	1 2 2 1 1	2 0 2 1	BS 2 0 2 1 2 0	BA 1 0 0 0 0 0	13 2 2 -3 5 10	1 st FG% 3PT% FT% 2 nd FG% 3PT%	9-21 1-4 2-2 8-16 0-2	42.9 25.0 100 50.0 0.0 100
NO. 2 5 24 32 3	Name Marquesha Davis Snudda Collins Madison Scott Rita Igbokwe Kennedy Todd-Williams	F	Min 32:26 27:49 36:57 17:28 36:55	FG M-A 11-22 0-7 7-14 0-1 4-8	3P M-A 0-3 0-4 0-0 0-0 0-0 0-1	FT M-A 1-1 2-2 1-1 1-2 4-4	0R 2 0 1 2 1	DR 2 0 9 2 2	тот 4 0 10 4 3	PF 2 4 0 2 2	FD 2 1 3 1 3 3	23 2 15 1 12 6 0	3 2 2 0 7	1 2 2 2 1	2 0 2 1 2	BS 2 0 2 1 2	BA 1 0 0 0	13 2 2 -3 5	1 st FG% 3PT% FT% 2 nd FG% 3PT% FT%	9-21 1-4 2-2 8-16 0-2 2-2	42.9 25.0 100 50.0 0.0 100 55.6
NO. 2 5 24 32 3 22 21 33	Name Marquesha Davis Soudda Collins Madison Scott Rita Igbokwe Kennedy Todd-Williams Tyla Singleton Zakiya Stephenson Kharyssa Richardson	F	Min 32:26 27:49 36:57 17:28 36:55 20:19 02:12 18:15	FG M-A 11-22 0-7 7-14 0-1 4-8 3-5 0-1 9-10	3P M-A 0-3 0-4 0-0 0-0 0-1 0-1 0-1 0-0 2-2	FT M-A 1-1 2-2 1-1 1-2 4-4 0-0 0-0 1-2	0R 2 0 1 2 1 4 0 1	DR 2 0 9 2 2 2 2 0 3	TOT 4 0 10 4 3 6 0 4 4	PF 2 4 0 2 2 2 2	FD 2 1 3 1 3 0 0 2	23 2 15 1 12 6 0 21	3 2 2 0 7 0	1 2 2 1 1 0 1	2 0 2 1 2 1 1 1 0	BS 2 0 2 1 2 0 0 0 1	BA 1 0 0 0 0 0 0 0 0 0	13 2 2 -3 5 10	1 st FG% 3PT% FT% 2 nd FG% 3PT% FT% 3 rd FG%	9-21 1-4 2-2 8-16 0-2 2-2 10-18	42.9 25.0 100 50.0 0.0 100 55.6 0.0
NO. 2 5 24 32 3 22 21 33	Name Marquesha Davis Snudda Collins Madison Scott Rita Igbokwe Kennedy Todd-Williams Tyla Singleton Zakiya Stephenson	F	Min 32:26 27:49 36:57 17:28 36:55 20:19 02:12	FG M-A 11-22 0-7 7-14 0-1 4-8 3-5 0-1	3P M-A 0-3 0-4 0-0 0-0 0-1 0-1 0-1 0-0	FT M-A 1-1 2-2 1-1 1-2 4-4 0-0 0-0	08 2 0 1 2 1 4 0	DR 2 0 9 2 2 2 2 0	тот 4 0 10 4 3 6 0	PF 2 4 0 2 2 2 0	FD 2 1 3 1 3 0 0	23 2 15 1 12 6 0	3 2 2 0 7 0 1	1 2 2 1 1 0	2 0 2 1 2 1 1 1	BS 2 0 2 1 2 0 0 0	BA 1 0 0 0 0 0 0 0	13 2 -3 5 10 0	1 st FG% 3PT% FT% 2 nd FG% 3PT% FT% 3 rd FG% 3PT%	9-21 1-4 2-2 8-16 0-2 2-2 10-18 0-2	42.9 25.0 100 50.0 0.0 100 55.6 0.0 80
NO. 2 5 24 32 3 22 21 33 13	Name Marquesha Davis Soudda Collins Madison Scott Rita Igbokwe Kennedy Todd-Williams Tyla Singleton Zakiya Stephenson Kharyssa Richardson	F	Min 32:26 27:49 36:57 17:28 36:55 20:19 02:12 18:15	FG M-A 11-22 0-7 7-14 0-1 4-8 3-5 0-1 9-10	3P M-A 0-3 0-4 0-0 0-0 0-1 0-1 0-1 0-0 2-2	FT M-A 1-1 2-2 1-1 1-2 4-4 0-0 0-0 1-2	0R 2 0 1 2 1 4 0 1	DR 2 0 9 2 2 2 2 0 3	TOT 4 0 10 4 3 6 0 4 4	PF 2 4 0 2 2 2 0 1	FD 2 1 3 1 3 0 0 2	23 2 15 1 12 6 0 21	3 2 2 0 7 0 1 1	1 2 2 1 1 0 1	2 0 2 1 2 1 1 1 0	BS 2 0 2 1 2 0 0 0 1	BA 1 0 0 0 0 0 0 0 0 0	13 2 2 -3 5 10 0 -5	1 st FG% 3PT% FT% 2 nd FG% 3PT% FT% 3 rd FG% 3PT% FT% 4 th FG%	9-21 1-4 2-2 8-16 0-2 2-2 10-18 0-2 4-5 7-15	42.9 25.0 100 50.0 100 55.6 0.0 80 46.7
NO. 2 5 24 32 3 22 21 33 13	Name Marquesha Davis Snudda Collins Madison Scott Rita Igbokwe Kennedy Todd-Williams Tyia Singleton Zakiya Stephenson Kharysaa Richardson Mariyah Noel Elauna Eaton	F	Min 32:26 27:49 36:57 17:28 36:55 20:19 02:12 18:15 03:00	FG M-A 11-22 0-7 7-14 0-1 4-8 3-5 0-1 9-10 0-1	3P M-A 0-3 0-4 0-0 0-0 0-1 0-1 0-1 0-1 0-0 2-2 0-0	FT M-A 1-1 2-2 1-1 1-2 4-4 0-0 0-0 0-0 1-2 0-0	08 2 0 1 2 1 4 0 1 4 0 1 0	DR 2 9 2 2 2 0 3 0	TOT 4 0 10 4 3 6 0 4 0 4 0	PF 2 4 0 2 2 2 0 1 1	FD 2 1 3 1 3 0 0 2 0	23 2 15 1 12 6 0 21 0	3 2 2 0 7 0 1 1 1	1 2 2 1 1 0 1 0	2 0 2 1 2 1 1 0 0	BS 2 0 2 1 2 0 0 0 1 0	BA 1 0 0 0 0 0 0 0 0 1	13 2 2 -3 5 10 0 -5 -1	1 st FG% 3PT% FT% 2 nd FG% 3PT% FT% 3 rd FG% 3PT% FT%	9-21 1-4 2-2 8-16 0-2 2-2 10-18 0-2 4-5	42.9 25.0 100 50.0 100 55.6 0.0 80 46.7 25.0
NO. 2 5 24 32 3 22 21 33 13 23	Name Marquesha Davis Snudda Collins Madison Scott Rita Igbokwe Kenredy Todd-Williams Tyia Singleton Zakiya Stephenson Kharysan Richardson Mariyah Noel Elauna Eaton n	F	Min 32:26 27:49 36:57 17:28 36:55 20:19 02:12 18:15 03:00	FG M-A 11-22 0-7 7-14 0-1 4-8 3-5 0-1 9-10 0-1	3P M-A 0-3 0-4 0-0 0-1 0-1 0-1 0-0 2-2 0-0 0-1 0-1	FT M-A 1-1 2-2 1-1 1-2 4-4 0-0 0-0 1-2 0-0 0-0 0-0	0R 2 0 1 2 1 2 1 2 1 4 0 1 0 0 0 3	DR 2 9 2 2 2 0 3 0 1 3	TOT 4 0 10 4 3 6 0 4 0 4 0 1	PF 2 4 0 2 2 2 2 0 1 1 1 0	FD 2 1 3 1 3 0 0 2 0	23 2 15 1 12 6 0 21 0 0	3 2 2 0 7 0 1 1 1	1 2 2 1 1 0 1 0 0	2 0 2 1 2 1 1 0 0	BS 2 0 2 1 2 0 0 0 1 0	BA 1 0 0 0 0 0 0 0 0 1	13 2 2 -3 5 10 0 -5 -1	1 st FG% 3PT% FT% 2 nd FG% 3PT% FT% 3 rd FG% 3PT% 5P% 5P% 5P%	9-21 1-4 2-2 8-16 0-2 2-2 2-2 10-18 0-2 4-5 7-15 1-4	42.9 25.0 100 50.0 0.0 100 55.6 0.0 80 46.7 25.0 66.7
NO. 2 5 24 32 3 22 21 33 13 23 Tear	Name Marquesha Davis Snudda Collins Madison Scott Rita Igbokwe Kennedy Todd-Williams Tyia Singleton Zakiya Stephenson Kharysan Richardson Mariyah Noel Elauna Eaton n	F	Min 32:26 27:49 36:57 17:28 36:55 20:19 02:12 18:15 03:00	FG M-A 11-22 0-7 7-14 0-1 4-8 3-5 0-1 9-10 0-1 0-1 0-1	3P M-A 0-3 0-4 0-0 0-1 0-1 0-1 0-0 2-2 0-0 0-1 0-1	FT M-A 1-1 2-2 1-1 1-2 4-4 0-0 0-0 1-2 0-0 0-0 0-0	0R 2 0 1 2 1 2 1 2 1 4 0 1 0 0 0 3	DR 2 9 2 2 2 0 3 0 1 3	TOT 4 0 10 4 3 6 0 4 0 1 6 1 6	PF 2 4 0 2 2 2 2 0 1 1 1 0	FD 2 1 3 1 3 0 0 2 0 0 0	23 2 15 1 12 6 0 21 0 0 0 0	3 2 2 0 7 0 1 1 1 2 19	1 2 2 1 1 0 1 0 0 1 1 1 1	2 0 2 1 2 1 1 1 0 0 0 9	BS 2 0 2 1 2 0 0 1 0 0 1 0 0 8	BA 1 0 0 0 0 0 0 0 1 0 2	13 2 2 3 5 10 0 -5 -1 2 5	1 st FG% 3PT% FT% 2 nd FG% 3PT% FT% 3 rd FG% 3PT% 4 th FG% 3PT%	9-21 1-4 2-2 8-16 0-2 2-2 2-2 10-18 0-2 4-5 7-15 1-4 2-3	42.9 25.0 100 50.0 0.0 100 55.6 0.0 80 46.7 25.0 66.7 48.6
NO. 2 5 24 32 3 22 21 33 13 23 Tear	Name Marquesha Davis Snudda Collins Madison Scott Rita Igbokwe Kennedy Todd-Williams Tyia Singleton Zakiya Stephenson Kharysan Richardson Mariyah Noel Elauna Eaton n	F	Min 32:26 27:49 36:57 17:28 36:55 20:19 02:12 18:15 03:00	FG M-A 11-22 0-7 7-14 0-1 4-8 3-5 0-1 9-10 0-1 0-1 0-1	3P M-A 0-3 0-4 0-0 0-1 0-1 0-1 0-0 2-2 0-0 0-1 0-1	FT M-A 1-1 2-2 1-1 1-2 4-4 0-0 0-0 1-2 0-0 0-0 0-0	0R 2 0 1 2 1 2 1 2 1 4 0 1 0 0 0 3	DR 2 9 2 2 2 0 3 0 1 3	TOT 4 0 10 4 3 6 0 4 0 1 6 1 6	PF 2 4 0 2 2 2 2 0 1 1 1 0	FD 2 1 3 1 3 0 0 2 0 0 0	23 2 15 1 12 6 0 21 0 0 0 0	3 2 2 0 7 0 1 1 1 2 19	1 2 2 1 1 0 1 0 0 1 1 1 1	2 0 2 1 2 1 1 1 0 0 0 9	BS 2 0 2 1 2 0 0 1 0 0 1 0 0 8	BA 1 0 0 0 0 0 0 1 0	13 2 2 3 5 10 0 -5 -1 2 5	1 st FG% 3PT% FT% 2 nd FG% 3PT% FT% 3 rd FG% 3PT% FT% GM FG% GM FG%	9-21 1-4 2-2 8-16 0-2 2-2 10-18 0-2 4-5 7-15 1-4 2-3 34-70	42.9 25.0 100 50.0 0.0 100 55.6 0.0 80 46.7 25.0 66.7 48.6 16.7
NO. 2 5 24 32 3 22 21 33 13 23 Tear	Name Marquesha Davis Snudda Collins Madison Scott Rita Igbokwe Kennedy Todd-Williams Tyia Singleton Zakiya Stephenson Kharysan Richardson Mariyah Noel Elauna Eaton n	F	Min 32:26 27:49 36:57 17:28 36:55 20:19 02:12 18:15 03:00	FG M-A 11-22 0-7 7-14 0-1 4-8 3-5 0-1 9-10 0-1 0-1 0-1	3P M-A 0-3 0-4 0-0 0-1 0-1 0-1 0-0 2-2 0-0 0-1 0-1	FT M-A 1-1 2-2 1-1 1-2 4-4 0-0 0-0 1-2 0-0 0-0 0-0	0R 2 0 1 2 1 2 1 2 1 4 0 1 0 0 0 3	DR 2 9 2 2 2 0 3 0 1 3	TOT 4 0 10 4 3 6 0 4 0 1 6 1 6	PF 2 4 0 2 2 2 2 0 1 1 1 0	FD 2 1 3 1 3 0 0 2 0 0 0	23 2 15 1 12 6 0 21 0 0 0 0	3 2 2 0 7 0 1 1 1 2 19	1 2 2 1 1 0 1 0 0 1 1 1 1	2 0 2 1 2 1 1 1 0 0 0 9	BS 2 0 2 1 2 0 0 1 0 0 1 0 0 8	BA 1 0 0 0 0 0 0 0 1 0 2	13 2 2 3 5 10 0 -5 -1 2 5	141 FG% 3PT% FT% 2 nd FG% 3PT% FT% 3 rd FG% 3PT% FT% GM FG% 3PT% FT%	9-21 1-4 2-2 8-16 0-2 2-2 10-18 0-2 4-5 7-15 1-4 2-3 34-70 2-12	42.9 25.0 100 50.0 0.0 100 55.6 0.0 80 46.7 25.0 66.7 48.6 16.7 83.3
NO. 2 5 24 32 3 22 21 33 13 23 Tear	Name Marquesha Davis Snudda Collins Madison Scott Rita Igbokwe Kennedy Todd-Williams Tyia Singleton Zakiya Stephenson Kharysan Richardson Mariyah Noel Elauna Eaton n	F	Min 32:26 27:49 36:57 17:28 36:55 20:19 02:12 18:15 03:00	FG M-A 11-22 0-7 7-14 0-1 4-8 3-5 0-1 9-10 0-1 0-1 0-1 34-70	3P M-A 0-3 0-4 0-0 0-1 0-1 0-1 0-0 2-2 0-0 0-1 2-12 2-12	FT M-A 1-1 2-2 1-1 1-2 4-4 0-0 0-0 1-2 0-0 0-0 10-12	08 2 0 1 2 1 2 1 4 0 1 1 4 0 1 0 3 3 14	DR 2 0 9 2 2 2 2 2 0 3 0 1 3 2 4	тот 4 0 10 4 3 6 0 4 0 4 0 1 6 38	PF 2 4 0 2 2 2 0 1 1 1 0 14	FD 2 1 3 1 3 0 0 2 0 0 0 12	23 2 15 1 12 6 0 21 0 0 0 80	3 2 2 0 7 0 1 1 1 2 19	1 2 2 1 1 0 1 0 0 1 1 1 1 1 0 0 1 1 1 1	2 0 2 1 2 1 1 0 0 0 0 9 9	BS 2 0 2 1 2 0 0 1 0 0 1 0 0 8 Foul	BA 1 0 0 0 0 0 0 0 1 0 2	13 2 2 3 5 10 0 -5 -1 2 5	141 FG% 3PT% FT% 2 nd FG% 3PT% FT% 3 rd FG% 3PT% FT% GM FG% 3PT% FT%	9-21 1-4 2-2 8-16 0-2 2-2 10-18 0-2 4-5 7-15 1-4 2-3 34-70 2-12 10-12	42.9 25.0 100 50.0 0.0 100 55.6 0.0 80 46.7 25.0 66.7 48.6 16.7 83.3
NO. 2 5 24 32 21 33 13 23 Tean Tota	Name Marquesha Davis Srudda Coline Madion Scott Ria Igbokwe Kenndy Todd-Williams Tyla Singleton Zakiya Stephenson Kharyasa Richardson Maryah Noel Elauna Eaton n Is Stephenson	FFFG	Min 32:26 27:49 36:57 17:28 36:55 20:19 02:12 18:15 03:00 04:40 UM	FG M-A 11-22 0-7 7-14 0-1 4-8 3-5 0-1 9-10 0-1 0-1 0-1 34-70	3P M-A 0-3 0-4 0-0 0-1 0-1 0-1 0-1 2-12 2-12 nts fr	FT M-A 1-1 2-2 1-1 1-2 4-4 0-0 0-0 0-0 1-2 0-0 0-0 0-0 0-0	08 2 0 1 2 1 2 1 4 0 1 2 1 4 0 0 3 3 1 14	DR 2 0 9 2 2 2 2 2 0 3 0 1 3 2 4	TOT 4 0 10 4 3 6 0 4 0 1 6 38 UM	PF 2 4 0 2 2 2 0 1 1 1 0 14	FD 2 1 3 1 3 0 0 2 0 0 0 12 12	23 2 15 1 12 6 0 21 0 0 0 80 80	3 2 2 0 7 0 1 1 1 2 19 Per	1 2 2 1 1 0 1 1 0 1 1 1 1 1 1 1 1 1 1 1	2 0 2 1 2 1 1 0 0 0 0 9 9 ical	BS 2 0 2 1 2 0 0 1 2 0 0 1 0 0 1 0 0 8 Foul	BA 1 0 0 0 0 0 0 0 1 0 2	13 2 2 3 5 10 0 -5 -1 2 5	141 FG% 3PT% FT% 2 nd FG% 3PT% FT% 3 rd FG% 3PT% FT% GM FG% 3PT% FT%	9-21 1-4 2-2 8-16 0-2 2-2 10-18 0-2 4-5 7-15 1-4 2-3 34-70 2-12 10-12	42.9 25.0 100 50.0 0.0 100 55.6 0.0 80 46.7 25.0 66.7 48.6 16.7 83.3
NO. 2 5 24 32 21 33 13 23 Tean Tota Bigg	Name Marquesha Davis Srudda Coline Madion Scott Ria Igbokwe Kenndy Todd-Williams Tyla Singleton Zakiya Stephenson Kharyasa Richardson Maryah Noel Elauna Eaton n Is Stephenson	F F G G	Min 32:26 27:49 36:57 17:28 36:55 20:19 02:12 18:15 03:00 04:40 UM	FG M-A 11-22 0-7 7-14 0-1 4-8 3-5 0-1 9-10 0-1 0-1 34-70 Poi	3P M-A 0-3 0-4 0-0 0-1 0-1 0-1 0-1 0-1 0-2 2-2 0-0 0-1 2-12 nts fr nover	FT M-A 1-1 2-2 1-1 1-2 4-4 0-0 0-0 0-0 1-2 0-0 0-0 0-0 0-0	08 2 0 1 2 1 2 1 4 0 1 2 1 4 0 1 1 4 0 3 3 1 4	DR 2 0 9 2 2 2 2 2 0 3 0 1 3 2 4	тот 4 0 10 4 3 6 0 4 0 4 0 1 6 38	PF 2 4 0 2 2 2 0 1 1 1 0 14	FD 2 1 3 1 3 0 0 2 0 0 0 12 12	23 2 15 1 12 6 0 21 0 0 0 80 80	3 2 2 0 7 0 1 1 1 2 19 Per	1 2 2 1 1 0 1 0 0 1 1 1 1 1 0 0 1 1 1 1	2 0 2 1 2 1 1 0 0 0 0 9 9 ical	BS 2 0 2 1 2 0 0 1 2 0 0 1 0 0 1 0 0 8 Foul	BA 1 0 0 0 0 0 0 0 1 0 2	13 2 2 3 5 10 0 -5 -1 2 5	141 FG% 3PT% FT% 2 nd FG% 3PT% FT% 3 rd FG% 3PT% FT% GM FG% 3PT% FT%	9-21 1-4 2-2 8-16 0-2 2-2 10-18 0-2 4-5 7-15 1-4 2-3 34-70 2-12 10-12	42.9 25.0 100 50.0 0.0 100 55.6 0.0 80 46.7 25.0 66.7 48.6 16.7 83.3

55	7 (1 4.04)	7 (4 0.41)	Turnovers		15		181	2nd	3rd	4th	TOT
Best Scoring Run	5(1 st 5:36)	7(3 rd 7:59)	Paint	40	44				18		75
Lead Changes	1	9	Second Chance	8	11	101	27	12	18	18	/5
Times Tied		5	Fast Breaks	6	18	UN	0.1	10	24	17	80
Time with Lead	15:30	20:06	Bench	14	27	UN	21	10	24	17	80

LIVESTATS

13

GAME 21 • at VANDERBILT (W, 67-61)

BOX SCORES

				FG	3P	FT	Re	bou	inds	Fo	uls	тр	AS	то	ет	Blo	cks	+/-		Shooti	ng By Pe	eriod
NO.	Name		Min	M-A	M-A	M-A	OR	DR	тот	PF	FD	110	AS	10	31	BS	BA	+/-	151	FG%	2-13	15.4%
2	Marquesha Davis	F	33:50	9-16	1-3	6-6	0	6	6	2	3	25	0	4	1	0	2	4		3PT%	1-4	25.0%
5	Snudda Collins	F	25:54	3-8	2-3	4-4	0	0	0	5	2	12	0	0	0	0	0	12		FT%	4-4	100%
24	Madison Scott	F	33:21	2-6	0-0	5-6	3	0	3	3	4	9	1	5	1	1	0	6	2 ⁿ	FG%	8-14	57.1%
32	Rita Igbokwe	F	16:44	1-1	0-0	0-0	1	4	5	5	1	2	0	1	1	0	0	4		3PT%	0-1	0.0%
3	Kennedy Todd-Williams	G	38:40	4-12	0-3	2-2	2	3	5	2	2	10	2	4	0	2	0	3		FT%	5-8	62.5%
22	Tyia Singleton		23:16	0-1	0-0	0-0	4	7	11	3	3	0	0	2	1	0	1	2	3rc	FG%	10-15	66.7%
33	Kharyssa Richardson		23:34	2-6	0-1	2-2	1	2	3	2	1	6	0	2	1	0	0	0		3PT%	1-2	50.0%
21	Zakiya Stephenson		04:41	1-1	0-0	1-4	0	2	2	0	2	з	0	0	0	0	0	-1		FT%	0-0	0%
Tear	n						2	2	4			0		0					ath	FG%	2-9	22.2%
Tota	ls			22-51	3-10	20-24	13	26	39	22	18	67	3	18	5	3	3	6	1	3PT%	1-3	33.3%
													Te	chn	ical	Foul	s::N	ONE		FT%	11-12	91.7%
																			GN	IFG%	22-51	43.1%
																				3PT%	3-10	30.0%
																				FT%	20-24	83.3%
																				Dead	Ball Rebo	unds: 2, 0

Vand	erbilt - 61	Re	cord: 1	7-5 (4-4	9																
			FG	3P	FT	Re	bou	Inds	Fo	uls	тп	40	то	ст	Blo	cks	+/-	Sho	otir	ng By Pe	eriod
NO.	Name	Min	M-A	M-A	M-A	OR	DR	тот	PF	FD	115	AS	10	31	BS	BA	+/-	1 st FG?	6	4-10	40.0%
35	Sacha Washington F	25:20	3-5	0-0	0-4	0	6	6	5	5	6	0	2	2	1	0	-4	3PT	96	2-5	40.0%
з	Jordyn Cambridge G	35:25	3-12	2-5	3-4	1	5	6	4	4	11	1	2	1	0	0	-3	FT9	b b	2-3	66.7%
11	Jordyn Oliver G	35:32	3-6	0-0	0-1	1	2	3	1	4	6	7	0	3	0	0	-4	2 nd FG	6	7-17	41.2%
13	Justine Pissott G	23:49	2-5	2-3	0-0	1	1	2	0	1	6	1	2	0	1	0	9	3PT	%	3-5	60.0%
23	Iyana Moore G	33:35	5-14	4-8	4-4	0	3	з	3	4	18	1	2	2	0	2	-2	FT9	6	0-2	0%
12	Khamil Pierre	29:05	5-10	0-0	4-6	4	1	5	3	3	14	0	з	0	0	1	-11	3rd FG	6	5-15	33.3%
24	Aga Makurat	11:42	0-1	0-1	0-0	0	0	0	0	0	0	0	1	0	1	0	-13	3PT	%	1-3	33.3%
14	Aiyana Mitchell	02:26	0-0	0-0	0-0	0	0	0	1	0	0	0	1	0	0	0	0	FT9	6	4-6	66.7%
21	Bella LaChance	00:59	0-0	0-0	0-0	0	0	0	0	0	0	0	0	0	0	0	0	4th FG	6	5-11	45.5%
5	Ryanne Allen	01:03	0-0	0-0	0-2	0	0	0	0	1	0	0	1	0	0	0	-2	3PT		2-4	50.0%
2	Jada Brown	01:04	0-0	0-0	0-0	0	0	0	1	0	0	0	0	0	0	0	0	ET?		5-10	50%
Tea	n					4	0	4			0		2					GM FG	6	21-53	39.6%
Tota	lls		21-53	8-17	11-21	11	18	29	18	22	61	10	16	8	3	3	-6	3PT	%	8-17	47.1%
												Te	echn	ical	Fou	ls::N	ONE	FT9	6	11-21	52.4%

	Miss	Vandv									
Biggest lead	a (ath a sa)	5 (1 st 6:28)	Points from	Miss	Vandy	Perio	d by	/ Per	iod !	Scol	ring
Biggest lead	9 (4** 8:20)	5 (1**6:28)	Turnovers	21	11		1st	2nd	3rd	4th	TOT
Best Scoring Run	8(2 nd 6:56)	7(1 st 6:28)	Paint	30	22		-				
Lead Changes	1	4	Second Chance	16	8	Miss	9	21	21	16	67
Times Tied		4	Fast Breaks	12	7	Vandv	10	17	15	17	61
Time with Lead	26:06	11:15	Bench	9	14	validy	12	17	15	17	01

ord: 17-5 (4-4)

GAME 22 • at SOUTH CAROLINA (L, 85-56)

Ne M	liss - 56																					
				FG	3P	FT	Re	bou	nds	Fou	ıls	TP	AS	то	ST	Blo	cks	+/-		Shooti	ng By Pe	eriod
NO.	Name		Min	M-A	M-A	M-A	OR	DR	тот	PF	FD	IP	AS	10	51	BS	BA	+/-	150	FG%	4-13	30.8%
2	Marquesha Davis	F	32:18	4-15	0-1	2-2	1	4	5	4	3	10	0	2	1	0	2	-24		3PT%	1-3	33.3%
5	Snudda Collins	F	29:02	1-9	0-2	0-0	0	0	0	3	0	2	0	1	2	0	1	-16		FT%	6-7	85.7%
22	Tyia Singleton	F	14:21	1-4	0-0	0-0	2	1	3	5	0	2	0	5	0	1	1	-6	2 ⁿⁱ	FG%	6-17	35.3%
24	Madison Scott	F	32:15	6-9	1-1	4-5	0	8	8	3	4	17	2	3	0	0	1	-21		3PT%	0-0	0.0%
3	Kennedy Todd-Williams	G	31:34	2-6	0-1	5-6	1	3	4	3	3	9	2	5	0	0	1	-24		FT%	4-6	66.79
33	Kharyssa Richardson		18:10	3-5	1-1	1-2	0	4	4	2	1	8	0	1	0	1	0	-25	3rd	FG%	6-13	46.2%
32	Rita Igbokwe		15:02	0-1	0-0	1-2	2	4	6	5	1	1	0	1	0	1	0	-6	1	3PT%	0-0	0.0%
21	Zakiya Stephenson		08:05	0-3	0-0	3-4	0	0	0	1	4	3	0	1	1	0	0	-1		FT%	1-2	50%
35	Rhema Collins		05:31	0-0	0-0	0-0	1	1	2	1	0	0	0	1	0	0	0	-7	ath	FG%	3-13	23.1%
	J'Adore Young		04:32	1-2	0-1	0-0	0	0	0	3	0	2	0	0	0	0	0	-3		3PT%	1-4	25.0%
13	Mariyah Noel		00:42	0-0	0-0	0-0	0	0	0	0	0	0	0	1	0	0	0	-4		FT%	5-6	83.3%
20	Ayanna Thompson		08:28	1-2	0-0	0-0	0	0	0	1	1	2	0	0	0	0	1	-8	GN	FG%	19-56	33.9%
	n						3	2	5			0		0					-	3PT%	2-7	28.6%
Fear				19-56		10.01		27	37	31	17	56	4	21	4	3	7	00			16-21	76.2%
rota			Res	19-56 cord: 21		16-21			unds		uls		Te	echn	ical	Foul	s::N	-29 ONE			Ball Rebo	ounds: 2,
outh	ls n Carolina - 85			FG	-0 (9-1 3P) FT	R	eboi	unds	Fo	uls	TP			ical	Foul	cks			Dead Shootin	Ball Rebo	ounds: 2, eriod
outh	lls n Carolina - 85 Name	-	Min	FG M-A	-0 (9-1 3P M-A) FT M-A	R	eboi 8 DR	unds TOT	Fo	uls	тр	Te	TO	ical ST	Foul Blo BS	CKS BA	0NE +/-	150	Dead Shootin FG%	Ball Rebo ng By Pe 5-13	aunds: 2, ariod 38.5%
outh	ls n Carolina - 85 Name Ashlyn Watkins	F	Min 24:44	cord: 21 FG M-A 4-5	-0 (9- 3P M-A 0-0) FT M-A 3-6	R OF 4	eboi a DR 6	unds TOT 10	Fo PF 2	uls FD 4	TP	Te AS 1	TO 1	ical ST	Blo BS	BA 0	•/-	1 st	Dead Shootii FG% 3PT%	Ball Rebo ng By Pe 5-13 0-2	aunds: 2, ariod 38.5% 0.0%
outh NO. 2 10	ls Carolina - 85 Name Ashlyn Watkins Kamilla Cardoso	С	Min 24:44 20:16	FG M-A 4-5 6-10	-0 (9-1 3P M-A 0-0 0-0	FT M-A 3-6 5-8	R 0F 4 0	ebor 8 DR 6 4	unds TOT 10 4	Fo PF 2 3	uls FD 4 7	TP 11 17	Te AS 1 3	TO 1	ical ST	Foul Blo BS 1 4	BA 0 2	+/- 17 10	Ľ	Dead Shootii FG% 3PT% FT%	Ball Rebo ng By Pe 5-13 0-2 7-10	aunds: 2, ariod 38.5% 0.0% 70%
NO. 2 10 0	ls n Carolina - 85 Name Ashlyn Watkins Kamilla Cardoso Te-Hina Paopao	C G	Min 24:44 20:16 25:03	FG M-A 4-5 6-10 4-11	-0 (9- 3P M-A 0-0 0-0 1-4	5-8 2-3	R 0F 4 0	ebor DR 6 4 3	unds тот 10 4 3	F0 PF 2 3 1	uls FD 4 7 3	TP 11 17 11	Te AS 1	TO 1 1 0	ical ST 1 2 0	Foul BIC BS 1 4 0	0 2 0	+/- 17 10 14	Ľ	Dead Shootin FG% 3PT% FT%	Ball Rebo ng By Pe 5-13 0-2 7-10 9-20	eriod 38.5% 0.0% 70% 45.0%
NO. 2 10 23	Is Name Ashlyn Watkins Kamilla Cardoso Te-Hina Paopao Bree Hall	C G G	Min 24:44 20:16 25:03 26:29	FG M-A 4-5 6-10 4-11 3-7	-0 (94 3P M-A 0-0 0-0 1-4 0-2	FT M-A 3-6 5-8 2-3 4-5	R 0F 4 0 3	eboi 8 DR 6 4 3 4	unds ToT 10 4 3 7	Fo PF 2 3 1 2	uls FD 4 7 3 4	TP 11 17 11 10	Te AS 1 3 1	TO 1 1 2	ical 5T 1 2 0 1	Foul BS 1 4 0	0 2 0 0	+/- 17 10 14 18	Ľ	Dead Shootin FG% 3PT% FT% FG% 3PT%	Ball Rebo ng By Pe 5-13 0-2 7-10 9-20 1-4	eriod 38.5% 0.0% 70% 45.0% 25.0%
NO. 2 10 23 25	Is Carolina - 85 Name Ashlyn Watkins Kamilla Cardoso Te-Hina Paopao Bree Hall Raven Johnson	C G	Min 24:44 20:16 25:03 26:29 26:47	FG M-A 4-5 6-10 4-11 3-7 1-4	-0 (9- 3P M-A 0-0 0-0 1-4	0) FT M-A 3-6 5-8 2-3 4-5 3-6	R 0F 4 0 3 0	ebor DR 6 4 3	unds тот 10 4 3	F0 PF 2 3 1	uls FD 4 7 3 4 4	TP 11 17 11 10 5	Te AS 1 3	TO 1 1 0 2 0	ical ST 1 2 0 1 2	Foul BIC BS 1 4 0 1 0	0 2 0 0 1	+/- 17 10 14 18 19	2 ⁿⁱ	Dead FG% 3PT% FT% FG% 3PT% FT%	Ball Rebo 5-13 0-2 7-10 9-20 1-4 4-8	eriod 38.5% 0.0% 70% 45.0% 25.0%
NO. 2 10 23 25 21	Is Name Ashiyn Watkins Kamilla Cardoso Te-Hina Paopao Bree Hall Raven Johnson Chioe Kitts	C G G	Min 24:44 20:16 25:03 26:29 26:47 14:53	FG M-A 4-5 6-10 4-11 3-7	-0 (94 3P M-A 0-0 0-0 1-4 0-2 0-1	FT M-A 3-6 5-8 2-3 4-5	R 0F 4 0 3	ebor 8 DR 6 4 3 4 4	unds <u>тот</u> 10 4 3 7 4	F0 PF 2 3 1 2 2	uls FD 4 7 3 4 4 1	TP 11 17 11 10	Te AS 1 3 1 6	TO 1 1 2	ical ST 1 2 0 1 2 1	Foul BS 1 4 0	0 2 0 0	+/- 17 10 14 18	Ľ	Dead Shootin FG% 3PT% FG% 3PT% FG% FT% FG%	Ball Rebo 5-13 0-2 7-10 9-20 1-4 4-8 9-17	eriod 38.5% 0.0% 70% 45.0% 50% 52.9%
NO. 2 10 23 25 21 12	Is Carolina - 85 Name Ashlyn Watkins Kamilla Cardoso Te-Hina Paopao Bree Hall Raven Johnson	C G G	Min 24:44 20:16 25:03 26:29 26:47	FG M-A 4-5 6-10 4-11 3-7 1-4 1-3	-0 (9- 3P M-A 0-0 1-4 0-2 0-1 0-0	FT M-A 3-6 5-8 2-3 4-5 3-6 0-0	R 0F 4 0 3 0 1	eboi 8 DR 6 4 3 4 4 4 1	unds <u>tot</u> 10 4 3 7 4 2	Fo PF 2 3 1 2 2 1	uls FD 4 7 3 4 4 1 3	TP 11 17 11 10 5 2 14	Te AS 1 3 1 6	TO 1 1 2 0 3	ical ST 1 2 1 2 1 2	Foul BS 1 4 0 1 0 0 1	0 2 0 0 1 0 0	+/- 17 10 14 18 19 6 11	2 ⁿⁱ	Dead FG% 3PT% FT% FG% 3PT% FG% 3PT%	Ball Rebo 5-13 0-2 7-10 9-20 1-4 4-8 9-17 1-3	eriod 38.5% 0.0% 45.0% 25.0% 52.9% 33.3%
2 10 23 25 21	Is Carolina - 85 Name Ashyn Wakins Kamilla Cardoso Te-Hina Paopao Bree Hall Raven Johnson Chioe Kitts MiLaysia Fuwiey	C G G	Min 24:44 20:16 25:03 26:29 26:47 14:53 20:55	FG M-A 4-5 6-10 4-11 3-7 1-4 1-3 5-12	-0 (94 3P M-A 0-0 0-0 1-4 0-2 0-1 0-0 0-1	0) FT M-A 3-6 5-8 2-3 4-5 3-6 0-0 4-6	R 0F 4 0 3 0 1	eboi 8 DR 6 4 3 4 4 1 0	unds <u>TOT</u> 10 4 3 7 4 2 1	Fo PF 2 3 1 2 2 1 3	uls FD 4 7 3 4 4 1	TP 11 17 11 10 5 2	AS 1 3 1 6 0 1	TO 1 1 1 2 0 3 2	ical ST 1 2 0 1 2 1	Bio BS 1 4 0 1 0 0	0 2 0 0 1 0	+/- 17 10 14 18 19 6	2 ⁿⁱ 3 rd	Dead FG% 3PT% FT% FG% 3PT% FG% 3PT% FG% 3PT% FT%	Ball Rebo 5-13 0-2 7-10 9-20 1-4 4-8 9-17 1-3 1-2	eriod 38.5% 0.0% 70% 25.0% 50% 52.9% 33.3% 50%
NO. 2 10 23 25 21 12 5	Is 1 Carolina - 85 Name Ashiyn Watkins Kamilla Cardoso Te-Hina Paopao Bree Hall Raven Johnson Chibe Kitts MiLaysia Fulwiley Tessa Johnson	C G G	Min 24:44 20:16 25:03 26:29 26:47 14:53 20:55 22:31	FG M-A 4-5 6-10 4-11 3-7 1-4 1-3 5-12 1-2	-0 (94 3P M-A 0-0 0-0 1-4 0-2 0-1 0-0 0-1 1-2	FT M-A 3-6 5-8 2-3 4-5 3-6 0-0 4-6 0-0	R 0F 4 0 0 3 0 1 1	ebor 8 DR 6 4 3 4 4 1 0 4	unds <u>TOT</u> 10 4 3 7 4 2 1 5	F0 PF 2 3 1 2 2 1 3 1 3 1	FD 4 7 3 4 4 1 3 0	TP 11 17 11 10 5 2 14 3	Te AS 1 3 1 6 0 1 2	TO 1 1 1 2 0 3 2 0	ical ST 1 2 0 1 2 1 2 0	Bio 85 1 4 0 1 0 0 1 0	Cks BA 0 2 0 0 1 0 0 0 0 0	+/- 17 10 14 18 19 6 11 28	2 ⁿⁱ 3 rd	Dead FG% 3PT% FT% FG% 3PT% FG% 3PT% FT% FG%	Ball Rebo 5-13 0-2 7-10 9-20 1-4 4-8 9-17 1-3 1-2 5-8	eriod 38.5% 0.0% 70% 45.0% 52.9% 33.3% 50% 62.5%
NO. 2 10 23 25 21 12 5 20	Is Carolina - 85 Name Ashiyn Watkins Kamilla Cardoso Te-Hina Paopao Bree Hal Raven Johnson Chibe Kittis MiLaysia Fulwiley Tessa Johnson Sania Feagin Sakima Waker	C G G	Min 24:44 20:16 25:03 26:29 26:47 14:53 20:55 22:31 10:31	Cord: 21 FG M-A 4-5 6-10 4-11 3-7 1-4 1-3 5-12 1-2 3-3	-0 (9+ 3P M-A 0-0 0-0 1-4 0-2 0-1 0-0 0-1 1-2 0-0	FT M-A 3-6 5-8 2-3 4-5 3-6 0-0 4-6 0-0 4-4	R 0F 4 0 3 0 1 1 1 1 0	ebor 8 DR 6 4 3 4 4 1 0 4 1	unds <u>TOT</u> 10 4 3 7 4 2 1 5 1	Fo PF 2 3 1 2 2 2 1 3 1 2 2 1 3 1 2	UIS FD 4 7 3 4 4 1 3 0 3	TP 111 10 5 2 14 3 10	Te AS 1 3 1 6 0 1 2 1	TO 1 1 1 2 0 3 2 0 1	ical ST 1 2 0 1 2 1 2 0 0 0	Blo BS 1 4 0 1 0 1 0 1 0 0 1 0 0 0	Cks BA 0 2 0 0 1 0 0 0 0 0 0 0	+/- 17 10 14 18 19 6 11 28 13	2 ⁿⁱ 3 rd	Dead FG% 3PT% FT% FG% 3PT% FG% 3PT% FG% 3PT%	Ball Rebo 5-13 0-2 7-10 9-20 1-4 4-8 9-17 1-3 1-2 5-8 0-1	eriod 38.5% 0.0% 70% 45.0% 52.9% 33.3% 50% 62.5% 0.0%
rota south NO. 2 10 0 23 25 21 12 5 20 35 24	Is Carolina - 85 Name Ashiyn Walkins Kamilia Cardoso To-Hina Paopao Bree Hall Raven Johnson Chioe Kitts MiLaysia Fuwiley Tessa Johnson Sakima Jah	C G G	Min 24:44 20:16 25:03 26:29 26:47 14:53 20:55 22:31 10:31 04:27	Cord: 21 FG M-A 4-5 6-10 4-11 3-7 1-4 1-3 5-12 1-2 3-3 0-0	-0 (94 3P M-A 0-0 1-4 0-2 0-1 0-0 0-1 1-2 0-0 0-0 0-0 0-0	FT M-A 3-6 5-8 2-3 4-5 3-6 0-0 4-6 0-0 4-6 0-0 4-4 1-2	R 0F 4 0 0 3 0 1 1 1 0 0	eboo 8 DR 6 4 3 4 4 1 0 4 1 0 4 1 0	unds <u>TOT</u> 10 4 3 7 4 2 1 5 1 0	Fo PF 2 3 1 2 2 2 1 3 1 2 0	PD 4 7 3 4 4 1 3 0 3 1	TP 11 17 11 10 5 2 14 3 10 1	Te AS 1 3 1 6 0 1 2 1 0	TO 1 1 1 2 0 3 2 0 1 0	ical ST 1 2 0 1 2 1 2 0 0 2	Bid BS 1 4 0 1 0 0 1 0 0 0 0 0	BA 0 2 0 0 1 0 0 0 0 0 0 0 0 0 0 0 0 0	+/- 17 10 14 18 19 6 11 28 13 6	2 ⁿⁱ 3 rd 4 th	Dead FG% 3PT% FT% FG% 3PT% FG% 3PT% FG% 3PT% FG% 3PT% FT%	Ball Rebo 5-13 0-2 7-10 9-20 1-4 4-8 9-17 1-3 1-2 5-8 0-1 15-22	eriod 38.51 0.01 701 45.01 52.91 33.31 501 62.51 0.01 68.21
NO. 2 10 23 25 21 12 5 20 35 24 Fear	is a Carolina - 85 Name Ashiyn Watkins Kamilla Cardoso Te-Hina Paopao Bree Hall Raven Johnson Chibe Kitts MiLaysia Fulwiley Tessa Johnson Sania Feagin Sakima Waker Sahray Jah n	C G G	Min 24:44 20:16 25:03 26:29 26:47 14:53 20:55 22:31 10:31 04:27	FG M-A 4-5 6-10 4-11 3-7 1-4 1-3 5-12 1-2 3-3 0-0 0-1	-0 (94 3P M-A 0-0 1-4 0-2 0-1 0-0 0-1 1-2 0-0 0-0 0-0 0-0	FT M-A 3-6 5-8 2-3 4-5 3-6 0-0 4-5 3-6 0-0 4-6 0-0 4-4 1-2 1-2	R or 4 0 0 3 0 1 1 1 1 0 0 0 0 0 0 0 0	eboi 8 DR 6 4 3 4 4 1 0 2 1	unds <u>tot</u> 10 4 3 7 4 2 1 5 1 0 2	Fo PF 2 3 1 2 2 2 1 3 1 2 0	PD 4 7 3 4 4 1 3 0 3 1	TP 111 17 111 10 5 2 14 3 10 1 1 1	Te AS 1 3 1 6 0 1 2 1 0	TO 1 1 1 2 0 3 2 0 1 0 0 1 0 0	ical ST 1 2 0 1 2 1 2 0 0 2	Bid BS 1 4 0 1 0 0 1 0 0 0 0 0	BA 0 2 0 0 1 0 0 0 0 0 0 0 0 0 0 0 0 0	+/- 17 10 14 18 19 6 11 28 13 6	2 ⁿⁱ 3 rd 4 th	Dead FG% 3PT% FT% FG% 3PT% FG% 3PT% FG% 3PT%	Ball Rebo 5-13 0-2 7-10 9-20 1-4 4-8 9-17 1-3 1-2 5-8 0-1	eriod 38.51 0.01 701 45.01 52.91 33.31 501 62.51 0.01 68.21 48.31
00000000000000000000000000000000000000	is a Carolina - 85 Name Ashiyn Watkins Kamilla Cardoso Te-Hina Paopao Bree Hall Raven Johnson Chibe Kitts MiLaysia Fulwiley Tessa Johnson Sania Feagin Sakima Waker Sahray Jah n	C G G	Min 24:44 20:16 25:03 26:29 26:47 14:53 20:55 22:31 10:31 04:27	FG M-A 4-5 6-10 4-11 3-7 1-4 1-3 5-12 1-2 3-3 0-0 0-1	-0 (94 3P M-A 0-0 0-0 1-4 0-2 0-1 0-0 0-1 1-2 0-0 0-0 0-0 0-0 0-0 0-0	FT M-A 3-6 5-8 2-3 4-5 3-6 0-0 4-5 3-6 0-0 4-6 0-0 4-4 1-2 1-2	R or 4 0 0 3 0 1 1 1 1 0 0 0 0 0 0 0 0	eboi 8 DR 6 4 3 4 4 1 0 2 1	unds tot 10 4 3 7 4 2 1 5 1 0 2 1	Fo PF 2 3 1 2 2 1 3 1 2 1 3 1 2 0 0	PD 14 7 3 4 4 1 3 0 3 1 1	TP 11 17 11 10 5 2 14 3 10 1 1 1 0	AS 1 3 1 6 0 1 2 1 0 0 1 1 8 1 1 1 1 1 1 1 1 1 1 1 1 1	TO 1 1 1 2 0 3 2 0 1 0 1 0 0 1 0 0 1 0 0	ical ST 1 2 0 1 2 1 2 0 0 2 0 0 2 0	Foul Blc BS 1 4 0 1 0 0 0 0 0 0 0 7	BA 0 2 0 0 0 1 0 0 0 0 0 0 0 0 0 0 3	+/- 17 10 14 18 19 6 11 28 13 6 3	2 ⁿⁱ 3 rd 4 th	Dead FG% 3PT% FG% 3PT% FT% FG% 3PT% FG% 3PT% FG%	Ball Rebo 5-13 0-2 7-10 9-20 1-4 4-8 9-17 1-3 1-2 5-8 0-1 15-22 28-58	eriod 38.51 0.01 701 45.01 52.91 33.31 501 62.51 0.01 68.21

Biggest lead			Points from	MIS	USC	Peri	od b	v Pe	riod	Sco	oring
biggest lead	3 (1=6:04)	29 (4 ^{u1} 0:26)	Turnovers	2	17		1st	2nd	3rd	4th	TOT
Best Scoring Run	6(2 nd 5:14)	8(2 nd 0:02)	Paint	26	50	MIS	-				
Lead Changes		2	Second Chance	6	19	MIS	15	16	13	12	56
Times Tied		4	Fast Breaks	9	18	USC	17	00	200	OF	85
Time with Lead	04:25	33:28	Bench	16	31	USC	17	23	20	25	60

EIVESTATS

SY GENELIS SYGRETS

oilt - 61

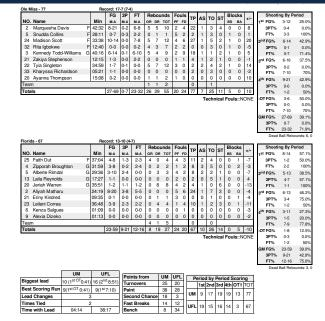
GAME 23 • TEXAS A&M (L, 72-53)

exas	A&M - 72		Re	cord: 16	-6 (4-5)															
				FG	3P	FT	Re	bou	inds	Fo	uls	тп	AS	то	ет	Blo	cks	+/-	Shooti	ng By P	eriod
NO.	Name		Min	M-A	M-A	M-A	OR	DR	тот	PF	FD		AS	10	31	BS	BA	+/-	1 st FG%	7-17	41.2
2	Janiah Barker	F	32:41	9-15	3-5	0-0	3	2	5	1	1	21	3	0	1	1	1	22	3PT%	1-3	33.3
32	Lauren Ware	F	33:55	9-13	0-0	2-2	4	7	11	2	2	20	1	1	1	1	2	16	FT%	0-0	0
1	Endyia Rogers	G	29:16	2-12	2-6	6-6	0	3	3	1	3	12	5	2	2	1	2	22	2nd FG%	7-15	46.7
5	Aicha Coulibaly	G	21:05	3-7	0-0	0-0	2	1	3	2	0	6	1	2	4	1	1	16	3PT%	2-3	66.7
24	Sahara Jones	G	30:17	3-5	1-1	0-0	1	5	6	1	0	7	3	4	1	0	0	5	FT%	4-4	100
3	Tineya Hylton		09:42	0-1	0-1	0-0	0	1	1	0	1	0	3	2	1	0	0	0	3rd FG%	5-14	35.7
14	Maliyah Johnson		13:24	1-5	0-0	4-4	0	1	1	2	4	6	0	0	1	0	1	0	3PT%	3-8	37.5
00	Sydney Bowles		18:16	0-2	0-2	0-0	1	2	3	1	1	0	4	0	1	0	0	17	FT%	8-8	100
4	Kay Kay Green		08:54	0-0	0-0	0-0	0	2	2	1	0	0	0	1	0	0	0	-3	4th FG%	8-14	57.1
15	Solè Williams		02:30	0-0	0-0	0-0	0	0	0	1	0	0	1	0	0	0	0	0	3PT%	0-1	0.0
Tear	n						5	1	6			0		3					FT%	0-0	0
Tota	ls			27-60	6-15	12-12	16	25	41	12	12	72	21	15	12	4	7	19	GM FG%	27-60	45.0
												Tech	nica		ule · D	arke	v 200	¹ 0:01	3PT%	6-15	40.0
												ecn	nica		10.0		12	0.01	FT%	12-12	100.0
)le M	liss - 53		Re	cord: 16	-7 (6-4	.													Dead	Ball Reb	ounds: (
			110	EG	20		D.1		de	E.e.	d a	- 1	-	- 1	- 1	Blo	alea		Shoot	ng By P	and a st

				FG	3P	FT	Re	bou	nds	Fo	uls	тп		то	сT	Blo	cks	+/-		Shootin	ng By Pe	eriod
NO.	Name		Min	M-A	M-A	M-A	OR	DR	тот	PF	FD	"	~5	10	31	BS	BA	+/-	15	FG%	5-15	33.3%
2	Marquesha Davis	F	21:24	1-6	0-0	2-2	1	2	3	0	1	4	0	2	0	0	0	-11		3PT%	1-2	50.0%
5	Snudda Collins	F	36:40	4-12	4-8	2-2	1	1	2	1	2	14	1	1	1	1	1	-13		FT%	5-6	83.3%
22	Tyia Singleton	F	18:41	2-3	0-1	0-3	1	1	2	2	1	4	2	0	0	0	0	-8	2 ⁿ	d FG%	5-15	33.3%
24	Madison Scott	F	36:00	6-18	0-1	3-5	1	2	3	2	4	15	4	3	1	1	1	-14		3PT%	1-1	100.0%
3	Kennedy Todd-Williams	G	17:36	2-5	1-1	1-2	1	2	3	3	2	6	1	1	3	1	0	-8		FT%	2-4	50%
20	Ayanna Thompson		12:24	0-1	0-0	0-0	0	0	0	1	0	0	0	2	1	1	1	-11	31	FG%	3-12	25.0%
32	Rita Igbokwe		27:31	2-4	0-0	0-0	5	5	10	2	1	4	3	3	2	2	1	-17	1	3PT%	0-2	0.0%
33	Kharyssa Richardson		18:11	3-6	0-0	0-0	1	1	2	0	0	6	0	2	0	1	0	-12		FT%	1-2	50%
21	Zakiya Stephenson		08:06	0-0	0-0	0-0	0	0	0	1	0	0	2	1	2	0	0	1	at	FG%	7-13	53.8%
	Elauna Eaton		03:27	0-0	0-0	0-0	0	0	0	1	0	0	0	0	0	0	0	-2	Г	3PT%	3-6	50.0%
Tear	n						1	3	4			0		0	I –					FT%	0-2	0%
Tota	ls			20-55	5-11	8-14	12	17	29	13	11	53	13	15	10	7	4	-19	GI	IFG%	20-55	36.4%
										Tec	hni	cal F	ouls	:Tod	W-b'	illiam	s 2n	^d 0:01		3PT%	5-11	45.5%
																				FT%	8-14	57.1%

	A&M	UM	Points from	A&M	1184			-			
Biggest lead	29 (4 th 4:15)	7 (1 st 3:23)	Turnovers	20	17	Perio					
			Turnovers	-			1st	2nd	3rd	4th	TO
Best Scoring Run	14(310 1:23)	7(1° 6:58)	Paint	32	22	A&M	40	20	21	40	72
Lead Changes	6		Second Chance	18	11	A&M	15	20	21	16	12
Times Tied	5		Fast Breaks	8	8	им	16	13	7	17	53
Time with Lead	29:00	08:12	Bench	6	10	OW	10	13	<i>'</i>	17	55
Game Notes: 20 1.4 Dout	e Technical Foul	on OM #3 & A8	M #2 • 2Q 1.4 After revi	ew OM #	3 intentio	nal foul, d	isqua	lified fr	om co	intest	•

GAME 24 • at FLORIDA (W, 77-67 - OT)



EVENTATS

BY GENILUS SPORTS



GAME 25 • MISSISSIPPI STATE (W, 75-71 - OT)

				FG	3P	FT			inds	Fo		тр	AS	то	ST		ocks	+/-		ting By F	eriod
	. Name		Min	M-A	M-A	M-A		DR	тот	PF			-	-	-	BS	BA		1 st FG%	8-15	53.3%
5	Erynn Barnum	F	34:05	6-9	0-1	4-5	2	4	6	3	3	16	0	3	0	1	1	ģ	3PT%	2-5	40.0%
4	Jessika Carter	С	32:22	6-11	0-0	1-2	2	7	9	5	4	13	1	1	1	1	2	9	FT%	0-0	0%
2		G	39:57	8-19	2-6	0-1	2	4	6	4	2	18	з	4	2	1	2	-3	2 nd FG%	7-16	43.8%
3	Lauren Park-Lane	G	43:39	3-13	0-1	3-4	1	4	5	3	3	9	8	6	2	0	2	-4	3PT%	0-5	0.0%
21		G	21:04	1-3	0-0	0-0	0	2	2	1	0	2	0	0	0	0	0	-19	FT%	0-1	0%
0	Darrione Rogers		34:27	5-13	3-6	0-0	1	6	7	5	1	13	з	2	0	0	2	5	3rd FG%	7-18	38.9%
14	Miracle Sheppard		11:37	0-2	0-1	0-0	1	0	1	1	0	0	2	1	1	0	0	5	3PT%	2-2	100.0%
24	Quanirah Montague		03:33	0-1	0-0	0-0	1	0	1	0	0	0	1	0	0	0	0	-3	FT%	4-6	66.7%
1	Nyayongah Gony		02:43	0-0	0-0	0-0	0	0	0	0	0	0	0	1	0	0	0	-2	4th FG%	4-13	30.8%
22	Jasmine Brown-Hagger		01:33	0-0	0-0	0-0	0	1	1	0	1	0	0	0	2	0	0	0	3PT%	0-1	0.0%
Теа	m						5	0	5			0		1					FT%	3-3	100%
Tota	lls			29-71	5-15	8-12	15	28	43	22	14	71	18	19	8	3	9	-4	:OT FG%	3-9	33.3%
													T	echr	ical	Fou	IIS::N	ONE	3PT%	1-2	50.0%
																			FT%	1-2	50%
																			GM FG%	29-71	40.8%
																			3PT%	5-15	33.3%
																			3PT% FT%	5-15 8-12	33.3% 66.7%
Ole I																			FT%	8-12	
	Aiss - 75		Rec	cord: 18															FT% Dear	8-12 d Ball Ret	66.7% ounds: 2, 0
	liss - 75		Rec	cord: 18 FG	-7 (8-4) 3P) FT	R	ebou	unds		uls	тр	46	TO	ет		ocks	. /-	FT% Dear	8-12	66.7% ounds: 2, 0
NO	. Name		Min	FG M-A	3P M-A	FT M-A	1	DR			FD	ТР	-	то	-	BS	BA	+/-	FT% Dear	8-12 d Ball Ret	66.7% ounds: 2, 0
NO 2	. Name Marquesha Davis	F		FG	3P	FT M-A 4-6	1					TP	AS 3	то 3	2			5	FT% Dear Shoo 1 st FG% 3PT%	8-12 d Ball Ret ting By F 6-16 2-6	66.7% ounds: 2, 0 eriod 37.5% 33.3%
	. Name	F	Min	FG M-A	3P M-A	FT M-A	OR	DR	тот	PF	FD		-	-	-	BS	BA		FT% Dear Shoo 1 st FG%	8-12 d Ball Ret ting By F 6-16	66.7% iounds: 2, 0 eriod 37.5%
2	. Name Marquesha Davis		Min 42:10	FG M-A 6-17	3P M-A 1-4	FT M-A 4-6	оя 1	DR 5	тот 6	PF 1	FD 6	17	3	3	2 1 2	BS 2	ва 1	5	FT% Dear Shoo 1 st FG% 3PT%	8-12 d Ball Ret ting By F 6-16 2-6	66.7% ounds: 2, 0 eriod 37.5% 33.3%
2 24	Name Marquesha Davis Madison Scott Rita Igbokwe	F	Min 42:10 42:40	FG M-A 6-17 6-13	3P M-A 1-4 0-0	FT M-A 4-6 8-13	0R 1 2	DR 5 7	тот 6 9	PF 1 0	FD 6 8	17 20 11 16	3 3	3	2	вs 2 0	ва 1 0	5 7	FT% Dear Shoo 1 st FG% 3PT% FT%	8-12 d Ball Ret ting By F 6-16 2-6 8-8 7-17	66.7% ounds: 2, 0 'eriod 37.5% 33.3% 100%
2 24 32	Name Marquesha Davis Madison Scott Rita Igbokwe Kennedy Todd-Williams	F F G	Min 42:10 42:40 35:57	FG M-A 6-17 6-13 5-9	3P M-A 1-4 0-0 0-0	FT M-A 4-6 8-13 1-4	0R 1 2 7	DR 5 7 7	тот 6 9 14	PF 1 0 2	FD 6 8 2	17 20 11	3 3 1	3 2 3	2 1 2	BS 2 0 3	вА 1 0 2	5 7 7	FT% Dear Shoo 1 st FG% 3PT% FT% 2 nd FG%	8-12 d Ball Ret ting By F 6-16 2-6 8-8 7-17	66.7% ounds: 2, 1 'eriod 37.5% 33.3% 100% 41.2% 33.3%
2 24 32 3	Name Marquesha Davis Madison Scott Rita Igbokwe Kennedy Todd-Williams Zakiya Stephenson Ayanna Thompson	F F G G	Min 42:10 42:40 35:57 41:36 34:32 09:01	FG M-A 6-17 6-13 5-9 4-13	3P M-A 1-4 0-0 0-0 2-4 1-3 0-2	FT M-A 4-6 8-13 1-4 6-6	08 1 2 7 6	DR 5 7 7 5	тот 6 9 14 11 2 0	PF 1 2 2 3 2 2	FD 6 8 2 4	17 20 11 16 5 0	3 3 1 5	3 2 3 1	2 1 2 4	BS 2 0 3 2	BA 1 0 2 0	5 7 7 6 12 -11	FT% Dear Shoo 1 st FG% 3PT% FT% 2 nd FG% 3PT%	8-12 d Ball Ret 6-16 2-6 8-8 7-17 2-6	66.7% ounds: 2, 0 /eriod 37.5% 33.3% 100% 41.2%
2 24 32 3 21	Name Marquesha Davis Madison Scott Rita Igbokwe Kennedy Todd-Williams Zakiya Stephenson Ayanna Thompson Tyia Singleton	F F G G	Min 42:10 42:40 35:57 41:36 34:32 09:01 09:04	FG M-A 6-17 6-13 5-9 4-13 2-7	3P M-A 1-4 0-0 0-0 2-4 1-3 0-2 0-0	FT M-A 4-6 8-13 1-4 6-6 0-0	0R 1 2 7 6 1	DR 5 7 7 5	тот 6 9 14 11 2	PF 1 0 2 3	FD 6 8 2 4 1	17 20 11 16 5	3 3 1 5 5	3 2 3 1 5	2 1 2 4 1	BS 2 0 3 2 1	BA 1 0 2 0 0	5 7 7 6 12 -11 -3	FT% Dear Shoo 1 st FG% 3PT% FT% 2 nd FG% 3PT% FT%	8-12 d Ball Ret 6-16 2-6 8-8 7-17 2-6 0-0 4-15	66.7% ounds: 2, 0 eriod 37.5% 33.3% 100% 41.2% 33.3% 0%
2 24 32 3 21 20	Name Marquesha Davis Madison Scott Rita Igbokwe Kennedy Todd-Williams Zakiya Stephenson Ayanna Thompson	F F G G	Min 42:10 42:40 35:57 41:36 34:32 09:01	FG M-A 6-17 6-13 5-9 4-13 2-7 0-3	3P M-A 1-4 0-0 0-0 2-4 1-3 0-2	FT M-A 4-6 8-13 1-4 6-6 0-0 0-0	0R 1 2 7 6 1 0	DR 5 7 7 5 1 0	тот 6 9 14 11 2 0	PF 1 2 2 3 2 2	FD 6 8 2 4 1 0	17 20 11 16 5 0	3 3 1 5 5 0	3 2 3 1 5 2	2 1 2 4 1 0	BS 2 0 3 2 1 0	BA 1 0 2 0 0 0 0	5 7 7 6 12 -11	FT% Dear Shoo 1 st FG% 3PT% FT% 2 nd FG% 3PT% FT% 3 rd FG%	8-12 d Ball Ret 6-16 2-6 8-8 7-17 2-6 0-0 4-15	66.7% rounds: 2, 0 37.5% 33.3% 100% 41.2% 33.3% 0% 26.7%
2 24 32 3 21 20	Name Marquesha Davis Madison Scott Rita Igbokwe Kennedy Todd-Williams Zakiya Stephenson Ayanna Thompson Tyia Singleton	F G G	Min 42:10 42:40 35:57 41:36 34:32 09:01 09:04	FG M-A 6-17 6-13 5-9 4-13 2-7 0-3 1-1	3P M-A 1-4 0-0 0-0 2-4 1-3 0-2 0-0	FT M-A 4-6 8-13 1-4 6-6 0-0 0-0 0-0 1-1	0R 1 2 7 6 1 0 2	DR 5 7 7 5 1 0 1	тот 6 9 14 11 2 0 3	PF 1 2 2 3 2 3	FD 6 8 2 4 1 0 1	17 20 11 16 5 0 3	3 3 1 5 5 0 0	3 2 3 1 5 2 0	2 1 2 4 1 0 1	BS 2 0 3 2 1 0 1	BA 1 0 2 0 0 0 0 0 0	5 7 7 6 12 -11 -3	FT% Dear Shoo 1 st FG% 3PT% FT% 2 nd FG% 3 ^{pd} FG% 3 ^{pd} FG%	8-12 d Ball Ret 6-16 2-6 8-8 7-17 2-6 0-0 4-15 1-2	66.7% iounds: 2, 0 37.5% 33.3% 100% 41.2% 33.3% 0% 26.7% 50.0%

		3F1/0	0-10	33.375
		FT%	8-12	66.7%
		Dead	i Ball Reb	ounds: 2, 0
cks	+/-		ing By P	eriod
BA	**	1 st FG%	6-16	37.5%
1	5	3PT%	2-6	33.3%
0	7	FT%	8-8	100%
2	7	2 nd FG%	7-17	41.2%
0	6	3PT%	2-6	33.3%
0	12	FT%	0-0	0%
0	-11	3rd FG%	4-15	26.7%
0	-3	3PT%	1-2	50.0%
0	-3	FT%	2-2	100%
0	0	4 th FG%	5-12	41.7%
		3PT%	0-3	0.0%
3	4	FT%	4-11	36.4%
s::N	ONE	:OT FG%	3-8	37.5%
		3PT%	0-0	0.0%
		FT%	6-9	66.7%
		GM FG%	25-68	36.8%
		3PT%	5-17	29.4%
		FT%	20-30	66.7%
		Dead	d Ball Reb	ounds: 5, 0

18 16 11 9

	MSU	UM	-									
		-	Points from	MSU	UM	Pe	erio	d by	Peri	od S	Scori	na
		12 (1 st 6:20)	runnovers	8	11		1st	2nd	3rd	4th	OT1	TOT
Best Scoring Run	8(1 st 0:44)	9(1 ^{st OT} 0:31)	Paint	30	26	MSU	18		20			74
Lead Changes		2	Second Chance	10	18	MSU	18	14	20		8	11
Times Tied		5	Fast Breaks	7	11	UM	22	10	11	14	12	75
Time with Lead	13:42	28:53	Bench	13	6	OW	22	10		14	12	/5
	50.00 S											

GAME 26 • GEORGIA (W, 73-51)

	gia - 51			cord: 1	00		-			F .	1.1					D1.					
				FG	3P	FT		bou		Fo		TP	AS	то	ST		cks	+/-		ng By P	
	Name		Min	M-A	M-A	M-A		DR		PF			-	-	-	BS	BA		1 st FG%	5-11	45.
20	Jordan Cole	F	19:58	0-1	0-0	2-4	0	2	2	3	2	2	1	1	0	1	1	-9	3PT%	1-3	33.
35	Javyn Nicholson		37:43	13-22		0-2	1	3	4	1	3	26	1	3	2	1	2	-17	FT%	1-3	33.
10	De'Mauri Flournoy		20:17	2-10		1-2	0	3	3	2	2	6	0	1	0	0	1	-13	2 nd FG%	1-9	11.
11	Asia Avinger		30:19	3-8	1-3	1-1	1	3	4	3	3	8	4	6	0	0	0	-17	3PT%	0-2	0.
12	Taniyah Thompson	G	11:45	0-2	0-0	0-0	0	0	0	1	0	0	0	0	0	0	0	-10	FT%	1-2	5
1	Chloe Chapman		28:58	1-2	0-1	0-0	1	5	6	1	1	2	6	2	1	0	0	-20	3rd FG%	8-14	57
2	Savannah Henderson		19:55	1-1	1-1	0-0	0	1	1	2	0	3	0	2	0	1	0	-12	3PT%	1-4	25
30	Amiya Evans		04:19	0-0	0-0	0-0	0	0	0	4	0	0	0	1	0	0	0	-9	FT%	4-6	66
33	Destiny Thomas		10:56	0-0	0-0	0-0	1	2	3	2	0	0	0	1	1	0	0	-8	4th FG%	6-13	46
21	Fatima Diakhate		07:04	0-1	0-0	2-2	1	0	1	1	1	2	0	0	0	1	0	-1	3PT%	1-2	50
13	Stefanie Ingram		08:46	0-0	0-0	2-2	0	0	0	0	2	2	1	0	0	0	0	6	FT%	2-2	10
Tear	Π						0	2	2			0		1					GM EG%	20-47	42
Tota	ls			20-47	7 3-11	8-13	5	21	26	20	14	51	13	18	4	4	4	-22	3PT%	3-11	27
													т	oobr	ical	Fou	le :- M	ONE	FT%	8-13	61
				FG	3P	FT		ebou			uls	тр	AS	то	ST		ocks	+/-		ng By P	
	Name		Min	M-A	M-A	M-A		DR		PF	FD					BS	BA		1 st FG%	5-15	33
2	Marquesha Davis	F	27:06	7-12		6-9	0	5	5	0	7	20	4	0	4	0	0	31	3PT%	1-3	33
24	Madison Scott	F	25:45	7-12		2-3	3	1	4	2	4	16	6	3	0	0	0	30	FT%	3-4	
32	Rita Igbokwe	F	22:36					6	7						1	0	1				
3	Kennedy Todd-Williams			3-5	0-0	0-0	1			1	0	6	0	0				19	2 nd FG%	7-17	
		G	33:08	6-11	1-2	2-3	0	3	3	0	2	6 15	4	1	1	2	1	19 23	2 nd FG% 3PT%	7-17 0-2	41
21	Zakiya Stephenson	G	33:08 19:10	6-11 1-3	1-2 1-2	2-3 1-2	0		3	0 4	2	15 4	4 3	1	1 0	2 0	1	23 1			41 0
21 33	Zakiya Stephenson Kharyssa Richardson		33:08 19:10 23:03	6-11 1-3 0-6	1-2 1-2 0-1	2-3 1-2 0-0	0 1 0	3 0 4	3 1 4	0 4 2	2 1 1	15 4 0	4 3 1	1 2 2	1 0 1	2 0 1	1 0 1	23 1 0	3PT%	0-2	41 0 10
	Zakiya Stephenson Kharyssa Richardson Ayanna Thompson		33:08 19:10 23:03 07:07	6-11 1-3 0-6 0-3	1-2 1-2 0-1 0-1	2-3 1-2 0-0 0-0	0	3 0 4 0	3 1 4 0	0 4 2 2	2 1 1 0	15 4 0 0	4 3	1 2 2 1	1 0 1 0	2 0 1 0	1 0 1 0	23 1 0 -2	3PT% FT%	0-2 1-1	41 0 10 69
33	Zakiya Stephenson Kharyssa Richardson Ayanna Thompson Elauna Eaton		33:08 19:10 23:03 07:07 01:48	6-11 1-3 0-6 0-3 0-0	1-2 1-2 0-1 0-1 0-0	2-3 1-2 0-0 0-0 0-0	0 1 0	3 0 4 0 0	3 1 4 0	0 4 2	2 1 1 0 0	15 4 0 0	4 3 1 0 0	1 2 2 1 0	1 0 1 0 0	2 0 1	1 0 1 0 0	23 1 0 -2 -3	3PT% FT% 3 rd FG%	0-2 1-1 9-13	41 0 10 69 100
33 20	Zakiya Stephenson Kharyssa Richardson Ayanna Thompson		33:08 19:10 23:03 07:07 01:48 16:26	6-11 1-3 0-6 0-3 0-0 1-2	1-2 1-2 0-1 0-1 0-0 0-0	2-3 1-2 0-0 0-0	0 1 0 0	3 0 4 0	3 1 4 0	0 4 2 2	2 1 1 0	15 4 0 0	4 3 1 0	1 2 2 1	1 0 1 0	2 0 1 0	1 0 1 0	23 1 0 -2	3PT% FT% 3 rd FG% 3PT%	0-2 1-1 9-13 1-1	41 0 10 69 100 62
33 20 23 22 10	Zakiya Stephenson Kharyssa Richardson Ayanna Thompson Elauna Eaton Tyia Singleton J'Adore Young		33:08 19:10 23:03 07:07 01:48 16:26 09:25	6-11 1-3 0-6 0-3 0-0 1-2 1-2	1-2 1-2 0-1 0-1 0-0 0-0 0-0	2-3 1-2 0-0 0-0 0-0 0-0 3-4	0 1 0 0	3 0 4 0 0 3 0	3 1 4 0 0 3 4	0 4 2 1 1 0	2 1 1 0 0 0 2	15 4 0 0 0 2 5	4 3 1 0 0 0 0	1 2 2 1 0	1 0 1 0 1 1 0	2 0 1 0 0	1 0 1 0 0 0 1	23 1 0 -2 -3 11 1	3PT% FT% 3 rd FG% 3PT% FT%	0-2 1-1 9-13 1-1 5-8	41 0 10 69 100 62 43
33 20 23 22 10 35	Zakiya Štephenson Kharyssa Richardson Ayanna Thompson Elauna Eaton Tyia Singleton J'Adore Young Rhema Collins		33:08 19:10 23:03 07:07 01:48 16:26 09:25 05:48	6-11 1-3 0-6 0-3 0-0 1-2 1-2 1-2 0-2	1-2 1-2 0-1 0-1 0-0 0-0 0-0 0-0 0-0	2-3 1-2 0-0 0-0 0-0 0-0 3-4 0-0	0 1 0 0 0 0 4 0	3 0 4 0 3 0 0 0	3 1 4 0 0 3 4 0	0 4 2 2 1	2 1 1 0 0 0 2 0	15 4 0 0 2 5 0	4 3 1 0 0 0	1 2 1 0 0 0 1	1 0 1 0 1 1 0 0	2 0 1 0 0 1 0 1 0 0	1 0 1 0 0 0 1 0	23 1 0 -2 -3 11 1 -6	3PT% FT% 3 rd FG% 3PT% FT% 4 th FG%	0-2 1-1 9-13 1-1 5-8 7-16	41 0 10 69 100 62 43 0
33 20 23 22 10	Zakiya Stephenson Kharyssa Richardson Ayanna Thompson Elauna Eaton Tyia Singleton J'Adore Young		33:08 19:10 23:03 07:07 01:48 16:26 09:25	6-11 1-3 0-6 0-3 0-0 1-2 1-2	1-2 1-2 0-1 0-1 0-0 0-0 0-0	2-3 1-2 0-0 0-0 0-0 0-0 3-4	0 1 0 0 0 4 0 2	3 0 4 0 3 0 0 0 0	3 1 4 0 0 3 4 0 2	0 4 2 1 1 0	2 1 1 0 0 0 2	15 4 0 0 2 5 0 5	4 3 1 0 0 0 0	1 2 1 0 0 1 0	1 0 1 0 1 1 0	2 0 1 0 0 1 0	1 0 1 0 0 0 1	23 1 0 -2 -3 11 1	3PT% FT% 3 rd FG% 3PT% FT% 4 th FG% 3PT%	0-2 1-1 9-13 1-1 5-8 7-16 0-1	41. 0 69 100 62 43 0 54
33 20 23 22 10 35	Zakiya Stephenson Kharyssa Richardson Ayanna Thompson Elauna Eaton Tyia Singleton J'Adore Young Rhema Collins Mariyah Noel		33:08 19:10 23:03 07:07 01:48 16:26 09:25 05:48	6-11 1-3 0-6 0-3 0-0 1-2 1-2 1-2 0-2	1-2 1-2 0-1 0-1 0-0 0-0 0-0 0-0 0-0	2-3 1-2 0-0 0-0 0-0 0-0 3-4 0-0	0 1 0 0 0 0 4 0	3 0 4 0 3 0 0 0	3 1 4 0 0 3 4 0	0 4 2 1 1 0 0	2 1 1 0 0 0 2 0	15 4 0 0 2 5 0	4 3 1 0 0 0 0 0 0	1 2 1 0 0 0 1	1 0 1 0 1 1 0 0	2 0 1 0 0 1 0 1 0 0	1 0 1 0 0 0 1 0	23 1 0 -2 -3 11 1 -6	3PT% FT% 3 rd FG% 3PT% FT% 4 th FG% 3PT% FT%	0-2 1-1 9-13 1-1 5-8 7-16 0-1 6-11	41 0 69 100 62 43 0 54 45
33 20 23 22 10 35 13	Zakiya Štephenson Kharyssa Richardson Ayanna Thompson Elauna Eaton Tyia Singleton J'Adore Young Rhema Collins Mariyah Noel n		33:08 19:10 23:03 07:07 01:48 16:26 09:25 05:48	6-11 1-3 0-6 0-3 0-0 1-2 1-2 1-2 0-2	1-2 1-2 0-1 0-0 0-0 0-0 0-0 0-0 0-0 0-0	2-3 1-2 0-0 0-0 0-0 0-0 3-4 0-0	0 1 0 0 0 4 0 2	3 0 4 0 3 0 0 0 0	3 1 4 0 0 3 4 0 2	0 4 2 1 1 0 0	2 1 1 0 0 0 2 0	15 4 0 0 2 5 0 5	4 3 1 0 0 0 0 0 0	1 2 1 0 0 1 0	1 0 1 0 1 1 0 0	2 0 1 0 0 1 0 1 0 0	1 0 1 0 0 0 1 0	23 1 0 -2 -3 11 1 -6	3PT% FT% 3rd FG% 3PT% FT% 4th FG% 3PT% FT% GM FG%	0-2 1-1 9-13 1-1 5-8 7-16 0-1 6-11 28-61	41 0 10 69 100 62 43 0 54 45 28
33 20 23 22 10 35 13 Tear	Zakiya Štephenson Kharyssa Richardson Ayanna Thompson Elauna Eaton Tyia Singleton J'Adore Young Rhema Collins Mariyah Noel n		33:08 19:10 23:03 07:07 01:48 16:26 09:25 05:48	6-11 1-3 0-6 0-3 0-0 1-2 1-2 1-2 0-2 2-3	1-2 1-2 0-1 0-0 0-0 0-0 0-0 0-0 0-0 0-0	2-3 1-2 0-0 0-0 0-0 0-0 3-4 0-0 1-3	0 1 0 0 0 4 0 2 3	3 0 4 0 3 0 0 0 0 0 2	3 1 4 0 3 4 0 2 5	0 4 2 1 1 0 0 1	2 1 1 0 0 2 0 3	15 4 0 0 2 5 0 5 0	4 3 1 0 0 0 0 0 1 1 9	1 2 1 0 0 1 0 1 0 1 0 10	1 0 0 1 0 0 0 0 8	2 0 1 0 0 1 0 0 0 0	1 0 1 0 0 1 0 1 0 0	23 1 0 -2 -3 11 1 -6 5	3PT% FT% 3rd FG% 3PT% FT% 4th FG% 3PT% FT% GM FG% 3PT% FT%	0-2 1-1 9-13 1-1 5-8 7-16 0-1 6-11 28-61 2-7	41 0 69 100 62 43 0 54 45 28 62
33 20 23 22 10 35 13 Tear	Zakiya Štephenson Kharyssa Richardson Ayanna Thompson Elauna Eaton Tyia Singleton J'Adore Young Rhema Collins Mariyah Noel n		33:08 19:10 23:03 07:07 01:48 16:26 09:25 05:48	6-11 1-3 0-6 0-3 0-0 1-2 1-2 1-2 0-2 2-3 28-6	1-2 1-2 0-1 0-1 0-0 0-0 0-0 0-0 0-0 0-0 0-0	2-3 1-2 0-0 0-0 0-0 0-0 3-4 0-0 1-3 15-24	0 1 0 0 0 0 4 0 2 3 14	3 0 4 0 3 0 0 0 0 2 24	3 1 4 0 3 4 0 2 5 38	0 4 2 2 1 1 1 0 0 1 1 14	2 1 1 0 0 2 0 3 20	15 4 0 0 2 5 0 5 0 73	4 3 1 0 0 0 0 0 1 1 19	1 2 1 0 0 1 0 0 1 0 0 1 0 0 10	1 0 1 0 1 0 0 0 0 8	2 0 1 0 1 0 0 0 0 4 Fou	1 0 1 0 0 1 0 0 4 Is:: N	23 1 0 -2 -3 11 1 -6 5 22	3PT% FT% 3rd FG% 3PT% FT% 4th FG% 3PT% FT% GM FG% 3PT% FT%	0-2 1-1 9-13 1-1 5-8 7-16 0-1 6-11 28-61 2-7 15-24	7 41 0 69 100 62 43 0 54 45 28 62 0 0 0
33 20 23 22 10 35 13 ear	Zakiya Štephenson Kharyssa Richardson Ayanna Thompson Elauna Eaton Tyia Singleton J'Adore Young Rhema Collins Mariyah Noel m Is	G	33:08 19:10 23:03 07:07 01:48 16:26 09:25 05:48 08:38 08:38	6-11 1-3 0-6 0-3 0-0 1-2 1-2 0-2 2-3 28-6	1-2 1-2 0-1 0-0 0-0 0-0 0-0 0-0 0-0 0-0	2-3 1-2 0-0 0-0 0-0 3-4 0-0 1-3 15-24	0 1 0 0 0 0 4 0 2 3 14	3 0 4 0 3 0 0 0 0 0 2	3 1 4 0 3 4 0 2 5	0 4 2 2 1 1 1 0 0 1 1 14	2 1 1 0 0 2 0 3 20	15 4 0 0 2 5 0 5 0 5 0 73	4 3 1 0 0 0 0 1 1 19 T	1 2 2 1 0 0 1 0 1 0 0 1 0 0 1 0 0 0 1 0 0 0 1 0 0 0 0 1 0	1 0 1 0 0 0 0 8 iical	2 0 1 0 0 1 0 0 0 0	1 0 1 0 0 1 0 0 1 0 4 Is:: N	23 1 0 -2 -3 11 1 -6 5 22	3PT% FT% 3rd FG% 3PT% FT% 4th FG% 3PT% FT% GM FG% 3PT% FT%	0-2 1-1 9-13 1-1 5-8 7-16 0-1 6-11 28-61 2-7 15-24	41 0 10 69 100 62 43 0 54 45 28 62

					UM	Peri					
Biggest lead	4 (1 st 3:14)	26 (4 th 4:43)	Turnovers	6	23	Peri					TOT
Best Scoring Run	9(3 rd 0:46)	16(2 nd 6:11)	Paint	18	34	-					
Lead Changes		2	Second Chance	9	19	UGA	12	3	21	15	51
Times Tied		3	Fast Breaks	9	11	UM	1.4	15	~	200	73
Time with Lead	03:48	32:40	Bench	9	12	OM	14	15	24	20	13

🔜 LIVESTATS

ST LIVESTATS

GAME 27 • at MISSOURI (W, 66-45)

Die N				FG	3P	FT	D	apon	ndo	Ee	uls					Blo	aka	1		Chootie	na By Pe	nind
NO	Name		Min	M-A	M-A	M-A		DR			FD	TP	AS	то	ST	BS	BA	+/-	151		5-15	33.3
2	Marquesha Davis	F	24:18	3-8	1-2	0-0	1	2	3	3	1	7	2	2	1	1	0	27	1	3PT%	1-3	33.3
5	Snudda Collins	E	17:47	5-11	4-7	0-0	0	1	1	3	0	14	1	1	0	0	1	14		FT%	2-4	50
24	Madison Scott	F	31:26	5-12	0-1	0-3	0	3	3	0	4	10	1	1	2	0	0	19	olis	FG%	5-14	35.7
32	Rita Igbokwe		21:51	2-3	0-0	0-0	2	4	6	2	0	4	0	1	1	0	0	11	2	3PT%	0-3	0.0
3	Kennedy Todd-Williams	G	35:09	3-12	0-4	6-6	2	3	5	2	4	12	4	0	1	0	0	21		FT%	3-4	75
13	Mariyah Noel		20:17	0-2	0-0	0-0	3	1	4	5	1	0	1	1	0	1	0	9	ord	FG%	7-17	41.2
22	Tvia Singleton		20:30	3-5	0-0	2-2	4	5	9	3	3	8	0	1	1	0	1	13	3	3PT%	2-4	50.0
21	Zakiya Stephenson		13:44	1-3	0-0	4-5	0	4	4	2	3	6	1	4	2	0	0	-6		FT%	2-4	100
33	Kharyssa Richardson		09:37	1-3	0-0	3-3	2	0	2	3	2	5	0	0	0	0	0	4	.th	FG%	6-14	42.9
20	Ayanna Thompson		02:26	0-0	0-0	0-0	0	0	0	0	0	0	0	1	0	0	0	-1	4	3PT%	2-4	50.0
35	Rhema Collins		01:33	0-0	0-0	0-0	0	1	1	1	0	0	0	0	0	0	0	-4		5P1%	2-4 8-9	88.9
23	Elauna Eaton		01:22	0-1	0-0	0-0	0	0	0	0	0	0	0	0	0	0	0	-2		IFG%	23-60	38.3
Tear	n						2	0	2		-	0		0			-		Gn	3PT%	23-00	36.3
	lls ouri - 45		Re	23-60		15-19	16	24	40	24	18	66	10 Te	12 chn	8 ical	2 Foul	2 s::N	21 ONE		FT%	15-19 Ball Rebo	
			Re					24 bour		24 Fou	ile		Te	chn	ical		s::N	ONE		FT% Dead		ounds:
			Re	cord: 11	-16 (2	-12)	Re		nds		JIS		Te		ical	Foul	s::N			FT% Dead	Ball Rebo	ounds: 2
Aiss	ouri - 45	F		cord: 11 FG	-16 (2 3P	-12) FT	Re	bour	nds	Fou	JIS		Te	chn	ical	Foul	s::N	ONE		FT% Dead Shootin	Ball Rebo	eriod 30.8
liss NO.	ouri - 45 Name	F	Min	FG M-A	-16 (2 3P M-A	-12) FT M-A	Rel	bour DR	nds TOT	Fou	JIS FD	тр	Te AS	сhn TO	ical ST	Foul Bloc BS	S::N cks BA	-/+		FT% Dead Shootii FG%	Ball Rebo ng By Pe 4-13	eriod 30.8
Misse NO. 34	Name Hannah Linthacum Hayley Frank Grace Slaughter	F	Min 15:56 26:38 39:04	FG M-A 0-1 1-12 4-10	-16 (2 3P M-A 0-0 0-3 0-3	-12) FT M-A 0-0 0-0 2-4	Rel or 0	bour DR 2 2 4	nds TOT 2 4	Fol PF 2 3 0	IIS FD 1 4 5	TP	Te AS 1 0	TO 2 0 2	ical ST 0	Foul Bloc BS 0 0 0	s::N bA 0 2 0	+/- -14 -28 -21	1 st	FT% Dead Shootin FG% 3PT%	Ball Rebo ng By Pe 4-13 0-4	eriod 30.8 0.0 66.7
NO. 34 43	Name Hannah Linthacum Hayley Frank Grace Slaughter Mama Dembele	F	Min 15:56 26:38 39:04 34:17	FG M-A 0-1 1-12 4-10 5-9	-16 (2 3P M-A 0-0 0-3	-12) FT M-A 0-0 0-0	Rel or 0	DR 2 2 4 3	nds TOT 2 2	Fol PF 2 3	IIS FD 1 4 5 2	TP 0 2	Te AS 1 1	TO 2 0	ST 0 0	Foul Bloc BS 0 0	s::N bA 0 2	+/- -14 -28 -21 -15	1 st	FT% Dead Shootii FG% 3PT% FT%	Ball Rebo ng By Pe 4-13 0-4 2-3	eriod 30.8 0.0 66.7 37.5
NO. 34 43 0	Name Hannah Linthacum Hayley Frank Grace Slaughter Mama Dembele Ashton Judd	F	Min 15:56 26:38 39:04 34:17 33:42	Cord: 11 FG M-A 0-1 1-12 4-10 5-9 3-4	-16 (2 3P M-A 0-0 0-3 0-3 0-3 0-0 0-0	-12) FT M-A 0-0 0-0 2-4 1-2 4-5	Rel or 0 0	bour DR 2 2 4	nds TOT 2 4	Fol PF 2 3 0	IIS FD 1 4 5 2 7	TP 0 2 10	Te AS 1 0	TO 2 2 2 4	ST 0 0	Foul Bloc BS 0 0 0	s::N bA 0 2 0	+/- -14 -28 -21 -15 -16	1 st	FT% Dead Shootin FG% 3PT% FT% FG%	Ball Rebo ng By Pe 4-13 0-4 2-3 3-8	eriod 30.8 0.0 66.7 37.5 0.0
NO. 34 43 0 4	Name Hannah Linthacum Hayley Frank Grace Slaughter Mama Dembele Ashton Judd Abbey Schreacke	F G G	Min 15:56 26:38 39:04 34:17 33:42 21:20	Cord: 11 FG M-A 0-1 1-12 4-10 5-9 3-4 2-3	-16 (2 3P M-A 0-0 0-3 0-3 0-3 0-0 0-0 0-0 0-1	-12) FT M-A 0-0 0-0 2-4 1-2 4-5 2-2	Rel 0R 0 0 0	DR 2 2 4 3 6	nds TOT 2 4 3	Fol PF 2 3 0 2 4 3	IIS FD 1 4 5 2 7 3	TP 0 2 10 11 10 6	Te AS 1 1 0 3 0 0	TO 2 2 2 2	ST 0 0 4	Foul BS 0 0 0 0	s::N BA 0 2 0 0	+/- -14 -28 -21 -15 -16 -12	1 st 2 ^{nc}	FT% Dead Shootli FG% 3PT% FT% FG% 3PT%	Ball Rebo ng By Pe 4-13 0-4 2-3 3-8 0-1	eriod 30.8 0.0 66.7 37.5 0.0 100
NO. 34 43 0 4 24 24 23 14	Name Hannah Linthacum Hayley Frank Grace Slaughter Mama Dembele Ashton Judd Abbey Schreacke Abb Feit	F G G	Min 15:56 26:38 39:04 34:17 33:42 21:20 15:36	Cord: 11 FG M-A 0-1 1-12 4-10 5-9 3-4 2-3 0-0	-16 (2 3P M-A 0-0 0-3 0-3 0-0 0-0 0-0 0-1 0-0	-12) FT M-A 0-0 0-0 2-4 1-2 4-5 2-2 2-2	Rel 0 0 0 0 0 0 0 0 0	DR 2 2 4 3 6 1	nds TOT 2 4 3 6 1 0	Fol PF 2 3 0 2 4 3 2	IIS FD 1 4 5 2 7 3 1	TP 0 2 10 11 10 6 2	AS 1 1 0 3 0 1 1	TO 2 2 2 4 2 1	ST 0 0 4 0 1 0	Foul BS 0 0 0 0 0 1 0 0 0	s::No BA 0 2 0 0 0 0 0 0 0	+/- -14 -28 -21 -15 -16 -12 3	1 st 2 ^{nc}	FT% Dead FG% 3PT% FT% FG% 3PT% FT%	Ball Rebo ng By Pe 4-13 0-4 2-3 3-8 0-1 1-1	eriod 30.8 0.0 66.7 37.5 0.0 100 55.6
NO. 34 43 0 4 24 23 14 5	Name Hamah Linthacum Hayley Frank Grace Slaughter Mama Dembele Ashton Judd Abbey Schreacke Abby Feit Hilke Feidrappe	F G G	Min 15:56 26:38 39:04 34:17 33:42 21:20 15:36 11:01	Cord: 11 FG M-A 0-1 1-12 4-10 5-9 3-4 2-3 0-0 2-2	-16 (2 3P M-A 0-0 0-3 0-3 0-0 0-0 0-0 0-1 0-0 0-0 0-0	-12) FT M·A 0-0 0-0 2-4 1-2 4-5 2-2 2-2 0-1	Rel 0R 0 0 0 0 0 0 0 0 0 1	DR 2 2 4 3 6 1 0	nds TOT 2 4 3 6 1 0 2	Fot PF 2 3 0 2 4 3 2 1	uls FD 1 4 5 2 7 3 1 1	TP 0 2 10 11 10 6 2 4	AS 1 1 1 3 0 0 1 0 1 0 1 0 1 0 1 0 1 0 1 0	TO 2 0 2 2 4 2 1 2	ST 0 0 0 4 0 1 0 0	Foul Bloc BS 0 0 0 0 1 0 0 1 0 1 1	s::No BA 0 2 0 0 0 0 0 0 0 0 0 0 0 0	+/- -14 -28 -21 -15 -16 -12 3 -3	1 st 2 ^{nc}	FT% Dead Shootin FG% 3PT% FT% FG%	Ball Rebo 4-13 0-4 2-3 3-8 0-1 1-1 5-9	eriod 30.8 0.0 66.7 37.5 0.0 100 55.6 0.0
NO. 34 43 0 4 24 24 23 14	Name Hannah Linthacum Hayley Frank Grace Slaughter Mama Dembele Ashton Judd Abbey Schreacke Abb Feit	F G G	Min 15:56 26:38 39:04 34:17 33:42 21:20 15:36	Cord: 11 FG M-A 0-1 1-12 4-10 5-9 3-4 2-3 0-0	-16 (2 3P M-A 0-0 0-3 0-3 0-0 0-0 0-0 0-1 0-0	-12) FT M-A 0-0 0-0 2-4 1-2 4-5 2-2 2-2	Rel 0 0 0 0 0 0 0 0 0	2 2 4 3 6 1 0 1	nds TOT 2 4 3 6 1 0 2 0	Fol PF 2 3 0 2 4 3 2	IIS FD 1 4 5 2 7 3 1	0 2 10 11 6 2 4 0	AS 1 1 0 3 0 1 1	TO 2 2 4 2 1 2 0	ST 0 0 4 0 1 0	Foul BS 0 0 0 0 0 1 0 0 0	s::No BA 0 2 0 0 0 0 0 0 0	+/- -14 -28 -21 -15 -16 -12 3	1 st 2 nd 3 rd	FT% Dead Shootii FG% 3PT% FT% FG% 3PT%	Ball Rebo 4-13 0-4 2-3 3-8 0-1 1-1 5-9 0-1	eriod 30.8 0.0 66.7 37.5 0.0 100 55.6 0.0 66.7
NO. 34 43 0 4 24 23 14 5 20 Tear	Name Hamah Linthacum Hayley Frank Grace Staughter Mama Dembele Ashton Judd Abbey Schreacke Abby Feit Hilke Feldrappe Sarah Linthacum m	F G G	Min 15:56 26:38 39:04 34:17 33:42 21:20 15:36 11:01	Cord: 11 FG M-A 0-1 1-12 4-10 5-9 3-4 2-3 0-0 2-2 0-0	-16 (2 3P M-A 0-0 0-3 0-3 0-0 0-0 0-0 0-1 0-0 0-0 0-0 0-0	-12) FT M-A 0-0 0-0 2-4 1-2 4-5 2-2 2-2 0-1 0-0 0-0	Rel 0R 0 0 0 0 0 0 0 1 0 1 0 1	bour 2 2 4 3 6 1 0 1 0 3	nds TOT 2 2 4 3 6 1 0 2 0 4 4 3 6 1 0 2 0 4 4 3 6 1 0 2 0 4 4 3 6 1 1 1 1 1 1 1 1 1 1 1 1 1	Fol PF 2 3 0 2 4 3 2 1 1	uls FD 1 4 5 2 7 3 1 1 1 0	TP 0 2 10 11 10 6 2 4 0 0	AS 1 1 0 3 0 0 1 0 0	TO 2 0 2 4 2 1 2 0 3	ical ST 0 0 4 0 1 0 0 0 0 0	Bloo B 0 0 0 0 1 0 0 1 0 1 0 1 0	s::No bases bas bases bases bases ba	+/- -14 -28 -21 -15 -16 -12 3 -3 1	1 st 2 nd 3 rd	FT% Dead Shootli FG% 3PT% FT% FG% 3PT% FG% 3PT% FT%	Ball Rebo 4-13 0-4 2-3 3-8 0-1 1-1 5-9 0-1 6-9	eriod 30.8 0.0 66.7 37.5 0.0 100 55.6 0.0 66.7 45.5
NO. 34 43 0 4 24 23 14 5 20	Name Hamah Linthacum Hayley Frank Grace Staughter Mama Dembele Ashton Judd Abbey Schreacke Abby Feit Hilke Feldrappe Sarah Linthacum m	F G G	Min 15:56 26:38 39:04 34:17 33:42 21:20 15:36 11:01	Cord: 11 FG M-A 0-1 1-12 4-10 5-9 3-4 2-3 0-0 2-2	-16 (2 3P M-A 0-0 0-3 0-3 0-0 0-0 0-0 0-1 0-0 0-0 0-0 0-0	-12) FT M-A 0-0 0-0 2-4 1-2 4-5 2-2 2-2 0-1 0-0 0-0	Rel 0R 0 0 0 0 0 0 0 1 0 1 0 1	bour 2 2 4 3 6 1 0 1 0 3	nds TOT 2 4 3 6 1 0 2 0	Fot PF 2 3 0 2 4 3 2 1	uls FD 1 4 5 2 7 3 1 1 1 0	0 2 10 11 6 2 4 0	AS 1 1 0 3 0 0 1 0 0	TO 2 2 4 2 1 2 0	ST 0 0 0 4 0 1 0 0	Foul Bloc BS 0 0 0 0 1 0 0 1 0 1 1 1	s::No BA 0 2 0 0 0 0 0 0 0 0 0 0 0	+/- -14 -28 -21 -15 -16 -12 3 -3	1 st 2 nd 3 rd	FT% Dead Shooth FG% 3PT% FT% FG% 3PT% FT% FT% FT% FT% FT%	Ball Rebo ng By Pi 4-13 0-4 2-3 3-8 0-1 1-1 5-9 0-1 6-9 5-11	eriod 30.8 0.0 66.7 37.5 0.0 100 55.6 0.0 66.7 45.5 0.0
NO. 34 43 0 4 24 23 14 5 20 Tear	Name Hamah Linthacum Hayley Frank Grace Staughter Mama Dembele Ashton Judd Abbey Schreacke Abby Feit Hilke Feldrappe Sarah Linthacum m	F G G	Min 15:56 26:38 39:04 34:17 33:42 21:20 15:36 11:01	Cord: 11 FG M-A 0-1 1-12 4-10 5-9 3-4 2-3 0-0 2-2 0-0	-16 (2 3P M-A 0-0 0-3 0-3 0-0 0-0 0-0 0-1 0-0 0-0 0-0 0-0	-12) FT M-A 0-0 0-0 2-4 1-2 4-5 2-2 2-2 0-1 0-0 0-0	Rel 0R 0 0 0 0 0 0 0 1 0 1 0 1	bour 2 2 4 3 6 1 0 1 0 3	nds TOT 2 2 4 3 6 1 0 2 0 4 4 3 6 1 0 2 0 4 4 3 6 1 0 2 0 4 4 3 6 1 1 1 1 1 1 1 1 1 1 1 1 1	Fol PF 2 3 0 2 4 3 2 1 1	uls FD 1 4 5 2 7 3 1 1 1 0	TP 0 2 10 11 10 6 2 4 0 0	AS 1 1 0 3 0 0 1 0 0 0 6	TO 2 0 2 2 4 2 1 2 0 3 1 8	ical ST 0 0 0 4 0 1 0 0 0 0 5	Bloo BS 0 0 0 0 1 0 0 1 0 1 0 1 0	s::No BA 0 2 0 0 0 0 0 0 0 0 0 0 0 0 0 2	+/- -14 -28 -21 -15 -16 -12 3 1 -3 1	1 st 2 ^{nc} 3 rd 4 th	FT% Dead FG% 3PT% FT% FG% 3PT% FT% FG% 3PT% FG% 3PT%	Ball Rebo ng By Pi 4-13 0-4 2-3 3-8 0-1 1-1 5-9 0-1 6-9 5-11 0-1	eriod 30.8 0.0 66.7 37.5 0.0 100 55.6 0.0 66.7 45.5 0.0 66.7
NO. 34 43 0 4 24 23 14 5 20 Tear	Name Hamah Linthacum Hayley Frank Grace Staughter Mama Dembele Ashton Judd Abbey Schreacke Abby Feit Hilke Feldrappe Sarah Linthacum m	F G G	Min 15:56 26:38 39:04 34:17 33:42 21:20 15:36 11:01	Cord: 11 FG M-A 0-1 1-12 4-10 5-9 3-4 2-3 0-0 2-2 0-0	-16 (2 3P M-A 0-0 0-3 0-3 0-0 0-0 0-0 0-1 0-0 0-0 0-0 0-0	-12) FT M-A 0-0 0-0 2-4 1-2 4-5 2-2 2-2 0-1 0-0 0-0	Rel 0R 0 0 0 0 0 0 0 1 0 1 0 1	bour 2 2 4 3 6 1 0 1 0 3	nds TOT 2 2 4 3 6 1 0 2 0 4 4 3 6 1 0 2 0 4 4 3 6 1 0 2 0 4 4 3 6 1 1 1 1 1 1 1 1 1 1 1 1 1	Fol PF 2 3 0 2 4 3 2 1 1	uls FD 1 4 5 2 7 3 1 1 1 0	TP 0 2 10 11 10 6 2 4 0 0	AS 1 1 0 3 0 0 1 0 0 0 6	TO 2 0 2 2 4 2 1 2 0 3 1 8	ical ST 0 0 0 4 0 1 0 0 0 0 5	Bloo BS 0 0 0 0 1 0 1 0 1 0 2	s::No BA 0 2 0 0 0 0 0 0 0 0 0 0 0 0 0 2	+/- -14 -28 -21 -15 -16 -12 3 1 -3 1	1 st 2 ^{nc} 3 rd 4 th	FT% Dead FG% 3PT% FT% FG% 3PT% FT% FG% 3PT% FT%	Ball Rebo ng By Pr 4-13 0-4 2-3 3-8 0-1 1-1 5-9 0-1 6-9 5-11 0-1 2-3	

	Miss	Mizzou	-								
Discontinued			Points from	Miss	Mizzou	Perio	d by	Peri	od S	Scor	ing
	25 (4 th 2:16)	- (-)	Turnovers	20	14		1st	2nd	3rd	4th	TOT
Best Scoring Run	13(4th 7:30)	11(3rd 1:10)	Paint	14	32						
Lead Changes	1	2	Second Chance	18	0	Miss	13	13	18	22	66
Times Tied	(0	Fast Breaks	3	11	Mizzou	40	-	40	12	45
Time with Lead	36:21	03:18	Bench	19	12	MIZZOU	10	1	10	12	45

GAME 28 • at KENTUCKY (2/29)

#1 KK DEANS 1 Kk I DEANS Greensboro, N.C. • Connections Academy • Florida



AT FLORIDA

- Spent one season with the Gators, appearing in 34 games
- Led UF in scoring with 14.1 points per game
- Scored a career-high 30 points against LSU

Graduate Student • Guard • 5-8

- Tallied seven games with 20 or more points
- Drained a season-best seven triples against Oklahoma

<u>AT WEST VIRGINIA</u>

- Played three seasons for the Mountaineers
- Two-time All-Big 12 Honorable Mention
- · Averaged a team best in points with 14.5 points per game

as a junior

· Carried WVU in three-point field goal percentage as a

sophomore (41.5%)

HIGH SCHOOL

- Rated as a five-star prospect by ESPN's HoopGurlz
- Ranked as the No. 10 combo guard by the Collegiate Girls

Basketball Report

					SEA	SON G	AME	-BY-	GAN	E										
				Tota	al	3-Point	ers	Free t	hrows		Rebo	und	5							
Opponent	Date	GS	MIN	FG-FGA	РСТ	3FG-3FGA	РСТ	FT-FTA	РСТ	OFF	DEF	тот	AVG	PF	Α	то	BLK	STL	PTS	AVG
Queens (NC)	11/06/2023	*	15:54	2-4	.500	2-4	.500	0-2	.000	0	3	3	3.0	1	6	2	0	2	6	6.0
Oklahoma	11/09/2023	*	32:24	3-11	.273	2-7	.286	4-4	1.000	2	4	6	4.5	2	5	3	1	1	12	9.0
Temple	11/15/2023	*	21:03	5-7	.714	3-4	.750	3-3	1.000	2	5	7	5.3	2	8	4	0	3	16	11.3
vs Howard	11/18/2023	*	25:41	1-8	.125	1-7	.143	4-5	.800	0	4	4	5.0	3	2	1	0	0	7	10.3
vs Arizona	11/19/2023	*	25:43	4-9	.444	0-2	.000	5-7	.714	0	2	2	4.4	1	2	1	0	2	13	10.8
vs Michigan	11/20/2023	*	05:05	1-2	.500	0-0	.000	0-0	.000	0	1	1	3.8	0	0	0	0	0	2	9.3
Totals		6	125:50	16-41	.390	8-24	.333	16-21	.762	4	19	23	3.8	9	23	11	1	8	56	9.3

Player Averages

Games Played	Minutes/ game	Points/ game	FG Pct	3FG Pct	FT Pct	Rebounds/ game	Assists/ game	Turnovers/ game	Assist/Turnover ratio	Steals/ game	Blocks/ game
6	21.0	9.3	39.0	33.3	76.2	3.8	3.8	1.8	2.1	1.3	0.2

THE DEANS FILEBIRTHDAYOCTOBER 27, 2001MAJORINTERCOLLEGIATE ATHETICS ADMINOTHER REBELS TO WEAR #1Sarah Dumitrescu2020-21Bree Glover2017-18Lashonda Monk2022

CAREER HIGHS

Points: 30, 2x, last vs. LSU (02/19/23) Rebounds: 10 at Ole Miss (02/05/23) Assists: 10, 2x, last at Wake Forest (03/20/23) Steals: 7, vs. Saint Francis (PA) (11/16/21) Blocks: 2, 3x, last at Texas (02/06/21) Field Goals: 12, at Texas (02/06/21) Free Throws: 9, at Arkansas (01/05/23) Three Pointers: 7, vs. Oklahoma (12/21/22)

SEASON HIGHS

Points: 16, vs. Temple (11/15/23) Rebounds: 7, vs. Temple (11/15/23) Assists: 8, vs. Temple (11/15/23) Steals: 3, vs. Temple (11/15/23) Blocks: --Field Goals: 5, vs. Temple (11/15/23) Free Throws: 5, vs. Arizona (11/19/23) Three Pointers: 3, vs. Temple (11/15/23)

SEASON SUPERLATIVES

Double-Figure Points: 3x, last vs. Arizona (11/19/23) Double-Figure Rebounds: --Double-Doubles: --5+ Rebounds: 2x, vs. Temple (11/15/23) 5+ Assists: 3x, vs. Temple (11/15/23) Led Team in Rebounds: 1x, vs. Temple (11/15/23) Led Team in Assists: 4x, vs. Howard (11/18/23)

							CARE	ER STA	TS											
				Field Go	als	3-Poir	nt	F-Thro	ws		Rebo	unds	;						Scor	ring
SEASON	TEAM	GP-GS	MIN/AVG	FG-FGA	FG%	3FG-3FGA	3FG%	FT-FTA	FT%	OFF	DEF	тот	AVG	PF-FO	Α	то	BLK	STL	PTS	AVG
2019-20	WVU	29-1	499/17.2	52-156	.333	15-55	.273	37-52	.712	26	54	80	2.8	74-2	46	40	5	23	156	5.4
2020-21	WVU	27-27	929/34.4	126-277	.455	44-106	.415	75-89	.843	19	86	105	3.9	78-1	104	79	4	36	371	13.7
2021-22	WVU	18-18	550/30.6	90-221	.407	27-86	.314	54-60	.900	7	43	50	2.8	54-1	66	48	1	29	261	14.5
2022-23	UF	34-29	1008/29.6	146-382	.382	77-201	.383	109-132	.826	11	123	134	3.9	84-2	126	122	3	62	478	14.1
2023-24	ОМ	6-6	126/21.0	16-41	.390	8-24	.333	16-21	.762	4	19	23	3.8	9-0	23	11	1	8	56	9.3
TOTAL F	OR OM	6-6	126/21.0	16-41	.390	8-24	.333	16-21	.762	4	19	23	3.8	9-0	23	11	1	8	56	9.3
тот	AL	114-81	3112/27.3	430-1077	.399	171-472	.362	291-354	.822	67	325	392	3.4	299-6	365	300	14	158	1322	11.6

PERSONAL

• Daughter of Kim and Greg Deans

• Has two brothers, Jerrell and Keyon

NOTES



2022-23 (SENIOR)*

- Played in all 34 games, making 26 starts in her first season as a Rebel
- Posted a career-high 26 points at Alabama to secure the No.
- 4 seed for Ole Miss in the SEC Tournament
- Dropped double-figures in points in 19 games
- \bullet Top scorer for the Rebels in seven games throughout the season
- Averaged 10.5 points and 4.8 rebounds per game

AT ARKANSAS

- Appeared in seven games as a junior before transferring to Ole Miss
- \bullet Scored a season-high 11 points in 2021-22 against Sam Houston

• Averaged 12.1 minutes per game as a sophomore, adding 4.6 points per game off the bench

NOTES

- Nabbed her lone career double-double as a sophomore against Oral Roberts
- Played in five SEC games as a freshman, and saw action in two SEC Tournament games

<u>HIGH SCHOOL</u>

- Played high school ball at Springdale, breaking the program's single-season scoring and rebounding records
- Rated as a three-star prospect by ESPN and the No. 28 guard in the nation
- A 2017-18 Gatorade Player of the Year nominee
- Honored as a First-Team All-USA Arkansas Girls basketball selection as a senior

PERSONAL

- Daughter of Latonya Davis
- Majoring in multi-disciplinary studies

SEASON GAME-BY-GAME

				Tota		3-Point	ers	Free th	rows		Rebo	ounds	5							
Opponent	Date	GS	MIN	FG-FGA	РСТ	3FG-3FGA	PCT	FT-FTA	РСТ	OFF	DEF	тот	AVG	PF	Α	то	BLK	STL	PTS	AV
Queens (NC)	11/06/2023	*	16:51	4-9	.444	0-2	.000	1-2	.500	1	2	3	3.0	0	3	1	1	1	9	9
Oklahoma	11/09/2023	*	24:44	5-11	.455	0-1	.000	1-2	.500	1	1	2	2.5	2	1	2	1	2	11	10
Temple	11/15/2023	*	22:49	6-9	.667	0-0	.000	1-2	.500	1	3	4	3.0	1	1	1	1	1	13	11
vs Howard	11/18/2023	*	27:00	4-9	.444	0-1	.000	4-4	1.000	3	1	4	3.3	1	2	1	1	0	12	11
vs Arizona	11/19/2023	*	23:47	7-11	.636	1-1	1.000	2-3	.667	2	4	6	3.8	1	0	2	2	2	17	12
vs Michigan	11/20/2023	*	18:55	4-7	.571	1-1	1.000	0-0	.000	0	3	3	3.7	3	1	1	0	0	9	11
Little Rock	11/25/2023	*	25:52	3-7	.429	0-0	.000	5-8	.625	1	5	6	4.0	1	1	2	0	1	11	11
Louisville	11/29/2023	*	27:26	5-13	.385	0-2	.000	2-6	.333	0	6	6	4.3	3	1	1	0	1	12	11
at Southern Miss.	12/02/2023	*	32:39	5-12	.417	3-4	.750	2-2	1.000	3	0	3	4.1	2	2	1	0	1	15	12
Mississippi Val.	12/12/2023	*	21:37	3-6	.500	0-1	.000	4-5	.800	0	2	2	3.9	1	0	1	1	1	10	11
at South Alabama	12/18/2023	*	22:57	4-11	.364	0-1	.000	4-8	.500	5	2	7	4.2	1	2	1	1	1	12	11
at ArkPine Bluff	12/21/2023	*	27:17	4-14	.286	1-4	.250	4-4	1.000	3	6	9	4.6	1	1	2	1	1	13	12
Alcorn	12/30/2023	*	14:45	1-6	.167	0-1	.000	2-2	1.000	1	4	5	4.6	1	0	2	0	2	4	11
at Alabama	01/04/2024	*	25:51	4-11	.364	0-1	.000	0-0	.000	1	3	4	4.6	2	2	1	2	3	8	11
LSU	01/07/2024	*	28:29	10-14	.714	0-1	.000	4-7	.571	3	4	7	4.7	1	0	3	0	4	24	12
Auburn	01/11/2024	*	27:19	6-14	.429	0-1	.000	3-7	.429	2	4	6	4.8	2	1	1	0	2	15	12
at Mississippi St.	01/14/2024	*	33:15	9-19	.474	1-3	.333	0-0	.000	2	1	3	4.7	4	0	1	0	1	19	12
at Georgia	01/21/2024	*	28:56	5-11	.455	0-0	.000	1-2	.500	2	3	5	4.7	1	1	1	0	0	11	12
Florida	01/25/2024	*	24:36	10-14	.714	0-0	.000	3-3	1.000	0	4	4	4.7	3	0	1	0	1	23	13
Tennessee	01/28/2024	*	32:26	11-22	.500	0-3	.000	1-1	1.000	2	2	4	4.7	2	3	1	2	2	23	13
at Vanderbilt	02/01/2024	*	33:50	9-16	.563	1-3	.333	6-6	1.000	0	6	6	4.7	2	0	4	0	1	25	14
at South Carolina	02/04/2024	*	32:18	4-15	.267	0-1	.000	2-2	1.000	1	4	5	4.7	4	0	2	0	1	10	13
Texas A&M	02/08/2024	*	21:24	1-6	.167	0-0	.000	2-2	1.000	1	2	3	4.7	0	0	2	0	0	4	13
at Florida	02/15/2024	*	42:32	8-21	.381	0-2	.000	6-8	.750	5	5	10	4.9	2	1	3	0	4	22	13
Mississippi St.	02/18/2024	*	42:10	6-17	.353	1-4	.250	4-6	.667	1	5	6	4.9	1	3	3	2	2	17	14
Georgia	02/22/2024	*	27:06	7-12	.583	0-1	.000	6-9	.667	0	5	5	4.9	0	4	0	0	4	20	14
at Missouri	02/26/2024	*	24:18	3-8	.375	1-2	.500	0-0	.000	1	2	3	4.9	3	2	2	1	1	7	13
Totals		27	731:10	148-325	.455	10-41	.244	70-101	.693	42	89	131	4.9	45	32	43	16	40	376	13.

Player Averages

Games Played	Minutes/ game	Points/ game	FG Pct	3FG Pct	FT Pct	Rebounds/ game	Assists/ game	Turnovers/ game	Assist/Turnover ratio	Steals/ game	Blocks/ game
27	27.1	13.9	45.5	24.4	69.3	4.9	1.2	1.6	0.7	1.5	0.6

#2 MARQUESHA DAVIS

THE DAVIS FILE
MAY 29, 2001
MULTI-DISCIPLINARY STUDIES
R REBELS TO WEAR #2
2001-04
2018
2004-08
2015

CAREER HIGHS

Points: 26, at Alabama (02/26/23) Rebounds: 11, vs. Oral Roberts (11/25/20) Assists: 4, vs. Georgia (02/22/24) Steals: 5, vs. Oral Roberts (11/25/20) Blocks: 2, 6x, last vs. MSU (02/18/24) Field Goals: 11, vs. Tennessee (01/28/24) Free Throws: 8, at Arkansas (01/29/23) Three Pointers: 3, at Southern Miss (12/02/23)

SEASON HIGHS

Points: 25, at Vanderbilt (02/01/24) Rebounds: 10, at Florida (02/15/24) Assists: 4, vs. Georgia (02/22/24) Steals: 4, 3x, last vs. Georgia (02/22/24) Blocks: 2, 4x, last vs. MSU (02/18/24) Field Goals: 11, vs. Tennessee (01/28/24) Free Throws: 6, 3x, last vs. Georgia (02/22/24) Three Pointers: 3, at Southern Miss (12/02/23)

SEASON SUPERLATIVES

Double-Figure Points: 21x, last vs. Georgia (02/22/24) Double-Figure Rebounds: 1x, at Florida (02/15/24)

Double-Doubles: 1x, at Florida (02/15/24)

5+ Rebounds: 14x, last vs. Georgia (02/22/24) 5+ Assists: --

Led Team in Points: 12x, last vs. Georgia (02/22/24)

Led Team in Rebounds: 2x, vs. LSU (01/07/24) Led Team in Assists: 1x, vs. Howard (11/18/23)

						C	AREE	R STAT	S										ļ	
			Field G	oals	3-Point		F-Throws		Rebounds									Sco	ring	
SEASON	TEAM	GP-GS	MIN/AVG	FG-FGA	FG%	3FG-3FGA	3FG%	FT-FTA	FT%	OFF	DEF	тот	AVG	PF-FO	Α	то	BLK	STL	PTS	AVG
2019-20	Ark	18-0	151/8.4	16-45	.356	2-14	.143	11-24	.458	16	21	37	2.1	11-0	5	15	4	7	45	2.5
2020-21	Ark	26-0	310/11.9	43-95	.453	6-20	.300	27-36	.750	12	43	55	2.1	26-0	10	14	6	22	119	4.6
2021-22	Ark	7-1	86/12.2	14-33	.424	1-6	.167	12-18	.667	4	13	17	2.4	10-0	4	4	1	6	41	5.9
2022-23	ОМ	34-26	772/22.7	137-300	.457	12-44	.273	70-100	.700	47	117	164	4.8	62-1	28	55	7	32	356	10.5
2023-24	ОМ	27-27	731/27.1	148-325	.455	10-41	.244	70-101	.693	42	89	131	4.9	45-0	32	43	16	40	376	13.9
TOTAL FO	OR OM	61-53	1503/24.6	285-625	.456	22-85	.259	140-201	.697	89	206	295	4.8	107-1	60	98	23	72	732	12.0
тоти	AL.	112-54	2049/18.3	358-798	.449	31-125	.248	190-279	.681	121	283	404	3.6	154-1	79	131	34	107	937	8.4

#3 KENNEDY TODD-WILLIAMS

kennedv Jacksonville, N.C. • Jacksonville • North Carolina



NOTES

AT NORTH CAROLINA

season

season

a senior

HIGH SCHOOL

North Carolina

• Played in 89 games for the Tar Heels, making 70 starts · Earned Second-Team All-ACC accolades as a junior

Led Carolina in made three's with 52 in 2022-23

· Ranked second for UNC in scoring (13.4 ppg) in her third

• Notched a career-high 22 points at Pitt this past season

• Averaged double figures as a sophomore, with 10.8 points

per game, doubling her scoring average from her freshman

• Ranked as the No. 1 player in the state by Prep Girls Hoops

· Named district player of the year and first-team all-state as

02/26/2024 *

35:09 3-12 .250 0-4

19 772:04 87-239 .364

• 2020 McDonald's All-American Nominee · Four-star recruit according to ESPN



16 33 259

THE TODD-WILLIAMS FILE **SEPTEMBER 8, 2001** BIRTHDAY MAJOR **GENERAL BUSINESS OTHER REBELS TO WEAR #3** Ashley Awkward 2004-05-06-07 Takela Corbitt 1999-2000-2001 A'Queen Hayes 2014-15-16 Donnetta Johnson 2021-22 Valencia McFarland 2011-12-13-14

CAREER HIGHS

Points: 22, 2x, last at Georgia (01/21/24) Rebounds: 12, vs. App State (11/17/21) Assists: 9, vs. South Carolina State (12/03/20) Steals: 5, vs. Clemson (01/02/22) Blocks: 2, 10x, last vs. Georgia (02/22/24) **Field Goals:** 10, at Georgia (01/21/24) Free Throws: 8, 2x, last vs. Alcorn St. (12/30/23) Three Pointers: 4, 2x, last vs. Wofford (12/11/22)

SEASON HIGHS

Points: 22, at Georgia (01/21/24) Rebounds: 11, vs. MSU (02/18/24) Assists: 8, vs. Florida (01/25/24) Steals: 4, 2x, last vs. MSU (02/18/24) Blocks: 2, 5x, last vs. Georgia (02/22/24) Field Goals: 10, at Georgia (01/21/24) Free Throws: 8, vs. Alcorn St. (12/30/23) Three Pointers: 2, 3x, last vs. MSU (02/18/24)

SEASON SUPERLATIVES

Double-Figure Points: 15x, last at Missouri (02/26/24)Double-Figure Rebounds: 1x, vs. MSU (02/18/24)Double-Doubles: 1x, vs. MSU (02/18/24) 5+ Rebounds: 11x, last at Missouri (02/26/24) 5+ Assists: 4x, last vs. MSU (02/18/24)

Led Team in Points: 1x, at Georgia (01/21/24) Led Team in Rebounds: 2x, last vs. Florida (01/25/24)

Led Team in Assists: 9x, last at Missouri

					лv															
				Tota	al	3-Point	ers	Free th	hrows		Rebo	ounds	;							
Opponent	Date	GS	MIN	FG-FGA	PCT	3FG-3FGA	PCT	FT-FTA	РСТ	OFF	DEF	тот	AVG	PF	Α	то	BLK	STL	PTS	AVG
Queens (NC)	11/06/2023	*	21:21	4-11	.364	0-1	.000	2-4	.500	4	3	7	7.0	2	2	2	0	1	10	10.0
Oklahoma	11/09/2023	*	29:40	4-13	.308	2-5	.400	3-4	.750	3	2	5	6.0	3	0	1	2	1	13	11.5
Temple	11/15/2023	*	21:53	1-4	.250	0-1	.000	1-2	.500	2	1	3	5.0	0	0	1	0	1	3	8.7
vs Howard	11/18/2023	*	28:35	4-15	.267	0-5	.000	0-0	.000	0	4	4	4.8	2	2	0	1	1	8	8.5
vs Arizona	11/19/2023	*	30:25	3-9	.333	0-3	.000	1-1	1.000	1	6	7	5.2	1	1	2	0	2	7	8.2
vs Michigan	11/20/2023	*	26:44	4-7	.571	0-0	.000	0-0	.000	0	4	4	5.0	2	0	2	0	0	8	8.2
Little Rock	11/25/2023	*	22:59	0-5	.000	0-1	.000	2-2	1.000	0	2	2	4.6	2	0	0	0	0	2	7.3
Louisville	11/29/2023	*	23:07	1-7	.143	0-2	.000	2-2	1.000	0	2	2	4.3	1	2	3	0	2	4	6.9
at Southern Miss.	12/02/2023		17:56	1-3	.333	1-1	1.000	0-0	.000	0	0	0	3.8	1	0	2	1	0	3	6.4
Mississippi Val.	12/12/2023		22:39	4-11	.364	0-1	.000	2-2	1.000	1	3	4	3.8	1	2	1	1	0	10	6.8
at South Alabama	12/18/2023		23:52	2-7	.286	1-3	.333	5-6	.833	1	1	2	3.6	0	3	1	0	1	10	7.1
at ArkPine Bluff	12/21/2023		32:12	5-8	.625	0-1	.000	1-2	.500	2	5	7	3.9	4	1	0	0	1	11	7.4
Alcorn	12/30/2023		19:04	1-2	.500	0-1	.000	8-9	.889	2	0	2	3.8	0	2	2	1	4	10	7.6
at Alabama	01/04/2024		28:43	2-7	.286	0-1	.000	6-6	1.000	3	4	7	4.0	3	0	5	0	1	10	7.8
LSU	01/07/2024		21:37	1-7	.143	0-1	.000	2-2	1.000	0	3	3	3.9	3	3	2	0	1	4	7.5
Auburn	01/11/2024	*	30:02	4-12	.333	0-2	.000	0-0	.000	3	0	3	3.9	0	1	2	0	2	8	7.6
at Mississippi St.	01/14/2024		25:52	2-6	.333	1-3	.333	2-2	1.000	3	1	4	3.9	2	2	2	0	0	7	7.5
at Georgia	01/21/2024	*	38:26	10-15	.667	2-3	.667	0-0	.000	4	2	6	4.0	1	5	1	0	1	22	8.3
Florida	01/25/2024	*	32:03	3-9	.333	0-0	.000	5-14	.357	3	6	9	4.3	2	8	2	0	1	11	8.5
Tennessee	01/28/2024	*	36:55	4-8	.500	0-1	.000	4-4	1.000	1	2	3	4.2	2	7	1	2	2	12	8.7
at Vanderbilt	02/01/2024	*	38:40	4-12	.333	0-3	.000	2-2	1.000	2	3	5	4.2	2	2	4	2	0	10	8.7
at South Carolina	02/04/2024	*	31:34	2-6	.333	0-1	.000	5-6	.833	1	3	4	4.2	3	2	5	0	0	9	8.7
Texas A&M	02/08/2024	*	17:36	2-5	.400	1-1	1.000	1-2	.500	1	2	3	4.2	3	1	1	1	3	6	8.6
at Florida	02/15/2024	*	40:16	6-14	.429	0-1	.000	6-10	.600	5	4	9	4.4	2	1	1	1	2	18	9.0
Mississippi St.	02/18/2024	*	41:36	4-13	.308	2-4	.500	6-6	1.000	6	5	11	4.6	2	5	1	2	4	16	9.3
Georgia	02/22/2024	*	33:08	6-11	.545	1-2	.500	2-3	.667	0	3	3	4.6	0	4	1	2	1	15	9.5

11-52

SFASON GAMF-BY-GAMF

Player Averages

Georgia at Missouri

Totals

Games Played	Minutes/ game	Points/ game	FG Pct	3FG Pct	FT Pct	Rebounds/ game	Assists/ game	Turnovers/ game	Assist/Turnover ratio	Steals/ game	Blocks/ game
27	28.6	9.6	36.4	21.2	76.3	4.6	2.2	1.7	1.3	1.2	0.6

.000

.212 74-97

.763

CAREER STATS

 2.3
 .667
 0
 3
 3
 4.6
 0
 4
 1
 2
 1
 1.6
 2
 5
 1
 2.4
 16
 9.3

 2.3
 .667
 0
 3
 3
 4.6
 0
 4
 1
 2
 1
 15
 9.5

 6-6
 1.000
 2
 3
 5
 4.6
 2
 4
 0
 0
 1
 12
 9.6

50 74 124 4.6 46 60 45

				Field Go	als	3-Point		F-Throws		Rebounds									Scoring		
SEASON	TEAM	GP-GS	MIN/AVG	FG-FGA	FG%	3FG-3FGA	3FG%	FT-FTA	FT%	OFF	DEF	тот	AVG	PF-FO	Α	то	BLK	STL	PTS	AVG	
2020-21	UNC	24-5	448/18.7	43-120	.358	14-42	.333	39-55	.709	39	77	116	4.8	37-0	42	37	7	15	139	5.8	
2021-22	UNC	32-32	961/30.0	128-303	.422	25-90	.278	66-84	.786	60	127	187	5.8	76-0	71	57	14	49	347	10.8	
2022-23	UNC	33-33	1057/32.0	158-401	.394	52-161	.323	73-97	.753	53	124	177	5.4	85-2	44	78	10	42	441	13.4	
2023-24	ОМ	27-19	772/28.6	87-239	.364	11-52	.212	74-97	.763	50	74	124	4.6	46-0	60	45	16	33	259	9.6	
TOTAL FO	OR OM	27-19	772/28.6	87-239	.364	11-52	.212	74-97	.763	50	74	124	4.6	46-0	60	45	16	33	259	9.6	
тоти	۹L	116-89	3238/27.9	416-1063	.391	102-345	.296	252-333	.757	202	402	604	5.2	244-2	217	217	47	139	1186	10.2	

PERSONAL

- Daughter of Brenda Williams and Jeff Todd
- Born September 8, 2001



2022-23 (JUNIOR)

- Appeared in all 34 games, starting in 20
- \bullet Led Ole Miss from deep with 97 made shots from beyond the arc
- Reached double-figures in points, 14 times
- $\bullet\,$ Tied her career-high three times in three's with five made triples

2021-22 (SOPHOMORE)

- Played in all 32 games, making 18 starts
- Led the Rebels, draining 44 triples, shooting at a 30.3 percent clip from the field
- Dropped a season-high 20 points at Auburn, including

a career-high tying five three's

2020-21 (FRESHMAN)

- SEC All-Freshman
- Two-time SEC Freshman of the Week
- Set the program record for the most points by any

NOTES

- Rebel in their freshman debut
- Nine games with three or more made three's

<u>HIGH SCHOOL</u>

- Three-star rated recruit by ESPN
- No. 4 ranked recruit in Mississippi
- No. 29 ranked forward nationally by ESPN
- 12.0 points, 4.5 rebounds, 2.2 assists, 1.7 steals and
- 1.3 blocks per game in HS career
- 18.6 points, 7.4 rebounds, 2.7 assists, 2.0 blocks and
- 1.7 steals her senior year
- Led Brookhaven to a 5A state runner-up finish in 2020
 Two-time Brookhaven Daily Leader All-Area MVP
- Named 2020 Clarion Ledger All-State
- Member of Brookhaven's 1,000-point club

<u>PERSONAL</u>

- Full first name is Silentianna
- Daughter of Kadeesha Ellis Gamble

SEASON GAME-BY-GAME

				Tota	al	3-Pointe	ers	Free th	nrows	I	Rebo	unds	5							
Opponent	Date	GS	MIN	FG-FGA	PCT	3FG-3FGA	PCT	FT-FTA	PCT	OFF	DEF	тот	AVG	PF	Α	то	BLK	STL	PTS	AVC
Queens (NC)	11/06/2023		19:48	6-10	.600	2-4	.500	3-4	.750	0	1	1	1.0	1	1	0	0	0	17	17.0
Oklahoma	11/09/2023		26:50	4-14	.286	0-6	.000	7-9	.778	0	2	2	1.5	3	1	4	0	1	15	16.0
Temple	11/15/2023		14:07	3-7	.429	2-3	.667	2-2	1.000	1	1	2	1.7	2	0	2	0	0	10	14.0
vs Howard	11/18/2023		20:48	2-9	.222	1-5	.200	0-0	.000	0	4	4		3	1	1	1	0	5	
vs Arizona	11/19/2023		20:13	1-7	.143	0-2	.000	0-0	.000	1	3	4	2.6	2	0	2	0	0	2	9.1
vs Michigan	11/20/2023		25:46	3-10	.300	1-3	.333	2-2	1.000	2	1	3	2.7	1	1	1	1	0	9	9.
Little Rock	11/25/2023		25:25	4-7	.571	2-4	.500	1-2	.500	0	4	4	2.9	2	1	2	0	0	11	9.
Louisville	11/29/2023	*	35:00	8-13	.615	1-5	.200	5-8	.625	0	2	2		3	0	2	1	0	22	11.
at Southern Miss.	12/02/2023	*	33:12	4-17	.235	1-8	.125	5-7	.714	1	4	5	3.0	2	2	1	1	1	14	11.
Mississippi Val.	12/12/2023	*	25:15	6-8	.750	1-2	.500	1-2	.500	0	2	2	2.9	2	2	2	0	1	14	11.
at South Alabama	12/18/2023	*	25:38	2-13	.154	2-7	.286	2-2	1.000	1	1	2	2.8	2	0	1	1	0	8	11.
at ArkPine Bluff	12/21/2023	*	26:46	3-13	.231	0-3	.000	1-1	1.000	0	3	3	2.8	2	1	2	1	1	7	11.
Alcorn	12/30/2023	*	15:57	2-7	.286	2-6	.333	0-0	.000	0	0	0	2.6	1	3	1	0	0	6	10.
at Alabama	01/04/2024	*	30:57	1-11	.091	0-1	.000	3-4	.750	0	3	3	2.6	5	0	2	1	1	5	10.
LSU	01/07/2024	*	29:07	3-12	.250	1-5	.200	5-5	1.000	0	1	1	2.5	4	0	3	0	2	12	
Auburn	01/11/2024		18:17	1-6	.167	0-0	.000	0-0	.000	2	1	3	2.6	2	0	0	1	0	2	9.
at Mississippi St.	01/14/2024	*	36:43	4-12	.333	0-4	.000	4-4	1.000	0	2	2	2.5	2	2	3	3	1	12	10.
at Georgia	01/21/2024	*	33:17	7-14	.500	3-8	.375	0-0	.000	0	0	0	2.4	1	1	2	0	0	17	10.
Florida	01/25/2024	*	30:38	2-6	.333	1-4	.250	4-5	.800	0	2	2	2.4	3	3	3	3	3	9	10.
Tennessee	01/28/2024	*	27:48	0-7	.000	0-4	.000	2-2	1.000	0	0	0	2.3	4	2	2	0	0	2	
at Vanderbilt	02/01/2024	*	25:54	3-8	.375	2-3	.667	4-4	1.000	0	0	0	2.1	5	0	0	0	0	12	10.
at South Carolina	02/04/2024	*	29:02	1-9	.111	0-2	.000	0-0	.000	0	0	0	2.0	3	0	1	0	2	2	9.
Texas A&M	02/08/2024	*	36:40	4-12	.333	4-8	.500	2-2	1.000	1	1	2	2.0	1	1	1	1	1	14	9.
at Florida	02/15/2024	*	28:11	0-7	.000	0-3	.000	2-2	1.000	0	1	1	2.0	5	1	3	1	0	2	9.
at Missouri	02/26/2024	*	17:47	5-11	.455	4-7	.571	0-0	.000	0	1	1	2.0	3	1	1	0	0	14	9.
Totals		17	659:08	79-250	.316	30-107	.280	55-67	.821	9	40	49	2.0	64	24	42	16	14	243	9.

Player Averages

Games Played	Minutes/ game	Points/ game	FG Pct	3FG Pct	FT Pct	Rebounds/ game	Assists/ game	Turnovers/ game	Assist/Turnover ratio	Steals/ game	Blocks/ game
25	26.4	9.7	31.6	28.0	82.1	2.0	1.0	1.7	0.6	0.6	0.6

THE COLLINS FILE BIRTHDAY DEC. 19, 2001 MAJOR PSYCHOLOGY OTHER REBELS TO WEAR #5 Crystal Allen

CAREER	HIGHS
lasmine Trotter	2010-11-12
Erika Sisk	2014-15-16-17
Elizabeth Cansdale	2002-03-04-05
Lrystal Allen	2019

Points: 23, vs. McNeese State (11/30/20) Rebounds: 7, vs. Auburn (01/07/21) Assists: 4, at Mississippi State (01/01/23) Steals: 4, vs. Rice (03/28/21) Blocks: 3, 6x, last vs. Florida (01/25/24) Field Goals: 8, vs. Louisville (11/29/23)

- Free Throws: 7, 2x, last vs. Oklahoma
- (11/09/23)

#5 SNUDD

Three Pointers: 5, 5x, last vs. Mississippi State (01/26/23)

SEASON HIGHS

Points: 22, vs. Louisville (11/29/23) Rebounds: 5, at Southern Miss (12/02/23) Assists: 3, 2x, last vs. Florida (01/25/24) Steals: 3, vs. Florida (01/25/24) Blocks: 3, 2x, last vs. Florida (01/25/24) Field Goals: 8, vs. Louisville (11/29/23) Free Throws: 7, vs. Oklahoma (11/09/23) Three Pointers: 4, 2x, last at Missouri (02/26/24)

SEASON SUPERLATIVES

Double-Figure Points: 13x, last at Missouri (02/26/24) Double-Figure Rebounds: --Double-Doubles: --5+ Rebounds: 1x, at Southern Miss (12/02/23) 5+ Assists: --Led Team in Points: 6x, last at Missouri (02/26/24) Led Team in Rebounds: --Led Team in Assists: --

							CAF	EER ST	ATS											
				Field G	oals	3-Poi	nt	F-Thro	ws		Rebo	unds							Scor	ring
SEASON	TEAM	GP-GS	MIN/AVG	FG-FGA	FG%	3FG-3FGA	3FG%	FT-FTA	FT%	OFF	DEF	тот	AVG	PF-FO	Α	то	BLK	STL	PTS	AVG
2020-21	ОМ	27-15	606/22.4	62-188	.330	43-114	.377	12-20	.600	12	51	63	2.3	58-0	12	19	10	19	179	6.6
2021-22	ОМ	32-18	715/22.4	64-204	.314	44-145	.303	16-27	.593	8	37	45	1.4	48-0	12	15	12	20	188	5.9
2022-23	ОМ	34-20	935/27.5	97-301	.322	55-197	.279	54-80	.675	29	46	75	2.2	67-1	27	48	19	17	303	8.9
2023-24	ОМ	25-17	659/26.4	79-250	.316	30-107	.280	55-67	.821	9	40	49	2.0	64-3	24	42	16	14	243	9.7
TOTA	AL	118-70	2915/24.7	302-943	.320	172-563	.306	137-194	.706	58	174	232	2.0	237-4	75	124	57	70	913	7.7

Rebel in their • Nine games

#10 J'ADORE YOUNG



NOTES

HIGH SCHOOL

• Standout at Greenville High School, averaging 18.5 points, 13.9 rebounds, 6.7 blocks and 1.7 steals as a junior

• Earned South Carolina All-State accolades in 2021 and 2022

 $\bullet\,$ Ranked as the No. 3 player in South Carolina by Prep Girls Hoops

- Rated as a four-star prospect and the No. 99 player in the country by ESPN's HoopGurlz

PERSONAL

• Born April 9, 2005

- Daughter of Jocelyn Nix and David Young
- Father David played basketball at Clemson

				S	EASC)N GAN	IE-B	SY-GA	ME											
				Tot	al	3-Pointe	ers	Free th	rows	I	Rebo	und	5							
Opponent	Date	GS	MIN	FG-FGA	PCT	3FG-3FGA	PCT	FT-FTA	РСТ	OFF	DEF	тот	AVG	PF	Α	то	BLK	STL	PTS	AVG
Alcorn	12/30/2023		07:25	1-2	.500	0-0	.000	0-0	.000	0	1	1	1.0	1	0	1	1	1	2	2.0
LSU	01/07/2024		05:31	0-0	.000	0-0	.000	0-0	.000	0	1	1	1.0	0	0	1	1	2	0	1.0
Auburn	01/11/2024		07:18	1-1	1.000	0-0	.000	0-0	.000	0	2	2	1.3	2	0	2	0	1	2	1.3
at Georgia	01/21/2024		02:19	1-3	.333	0-0	.000	0-0	.000	0	0	0	1.0	0	0	0	0	0	2	1.5
at South Carolina	02/04/2024		04:32	1-2	.500	0-1	.000	0-0	.000	0	0	0	0.8	3	0	0	0	0	2	1.6
Georgia	02/22/2024		09:25	1-2	.500	0-0	.000	3-4	.750	4	0	4	1.3	0	0	0	0	0	5	2.2
Totals		0	36:30	5-10	.500	0-1	.000	3-4	.750	4	4	8	1.3	6	0	4	2	4	13	2.2

Player Averages

Games Played	Minutes/ game	Points/ game	FG Pct	3FG Pct	FT Pct	Rebounds/ game	Assists/ game	Turnovers/ game	Assist/Turnover ratio	Steals/ game	Blocks/ game
6	6.1	2.2	50.0	0.0	75.0	1.3	0.0	0.7	0.0	0.7	0.3

THE YOUNG FILE BIRTHDAY **APRIL 9, 2005** MAJOR **GENERAL BUSINESS OTHER REBELS TO WEAR #10** Carla Bartee 2005-06-07-08 Joy Eichelberger 1987-88 Jeanie Loyd 1978-79 Diara Moore 2012-13-14 Ceciilia Muhate 2016-17-18-19 Lucy Noble 1982-83 Regan Seybert 1994-95-96-97 Phyllis Stafford 1988-89 Sherika Wright 2001-02 **CAREER HIGHS**

Points: 5, vs. Georgia (02/22/24) Rebounds: 4, vs. Georgia (02/22/24) Assists: --Steals: 2, vs. LSU (01/07/24) Blocks: 1, 2x, last vs. LSU (01/07/24) Field Goals: 1, 5x, last vs. Georgia (02/22/24) Free Throws: 3, vs. Georgia (02/22/24) Three Pointers: --

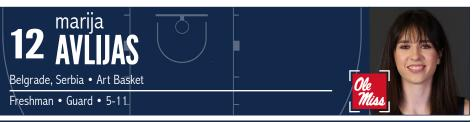
SEASON HIGHS

Points: 5, vs. Georgia (02/22/24) Rebounds: 4, vs. Georgia (02/22/24) Assists: --Steals: 2, vs. LSU (01/07/24) Blocks: 1, 2x, last vs. LSU (01/07/24) Field Goals: 1, 5x, last vs. Georgia (02/22/24) Free Throws: 3, vs. Georgia (02/22/24) Three Pointers: --

SEASON SUPERLATIVES

Double-Figure Points: Double-Figure Rebounds: Double-Doubles: 5+ Rebounds: 5+Assists: Led Team in Points: Led Team in Rebounds: Led Team in Assists:

							CAR	EER S1	TATS												
					Field G	Goals	3-Poir	nt	F-Thr	ows	F	lebo	und	5						Sco	ring
	SEASON	TEAM	GP-GS	MIN/AVG	FG-FGA	FG%	3FG-3FGA	3FG%	FT-FTA	FT%	OFF	DEF	тот	AVG	PF-FO	A	то	BLK	STL	PTS	AVG
	2023-24	ОМ	6-0	37/6.1	5-10	.500	0-1	.000	3-4	.750	4	4	8	1.3	6-0	0	4	2	4	13	2.2
ſ	ΤΟΤΑ	4L	6-0	37/6.1	5-10	.500	0-1	.000	3-4	.750	4	4	8	1.3	6-0	0	4	2	4	13	2.2



NOTES

<u>HIGH SCHOOL</u>

 $\ensuremath{\,\bullet\,}$ Ranked as the third best player coming out of Europe

- by WorldWideHoops in the class of 2023 • Participated in multiple Basketball Without Borderes
- events throughout Europe

• Named the MVP at the 2021 FIBA U16 European Challengers, after averaging 25.2 points per game

<u>PERSONAL</u>

• Born January 6, 2005

• Daugher of Milicia Avlijas

				Tot	al	3-Point	ers	Free ti	nrows		Rebo	unds	5							
Opponent	Date	GS	MIN	FG-FGA	PCT	3FG-3FGA	РСТ	FT-FTA	РСТ	OFF	DEF	тот	AVG	PF	A	то	BLK	STL	PTS	AVO
Queens (NC)	11/06/2023		12:30	0-0	.000	0-0	.000	4-8	.500	1	2	3	3.0	2	0	1	1	0	4	4.0
Oklahoma	11/09/2023		03:50	0-0	.000	0-0	.000	0-0	.000	0	0	0	1.5	1	0	0	0	1	0	2.0
Temple	11/15/2023	*	15:14	2-4	.500	0-0	.000	0-0	.000	1	1	2	1.7	2	0	3	0	0	4	2.7
vs Howard	11/18/2023		04:21	0-0	.000	0-0	.000	0-2	.000	1	0	1	1.5	1	1	1	0	0	0	2.0
vs Arizona	11/19/2023		01:35	0-0	.000	0-0	.000	0-0	.000	0	0	0	1.2	1	0	1	0	0	0	1.6
vs Michigan	11/20/2023		27:37	5-10	.500	0-2	.000	1-2	.500	0	1	1	1.2	0	3	2	1	2	11	3.2
Little Rock	11/25/2023	*	18:08	3-6	.500	0-1	.000	1-1	1.000	2	0	2	1.3	0	0	3	0	1	7	3.
Louisville	11/29/2023		05:51	0-0	.000	0-0	.000	0-0	.000	0	0	0	1.1	3	1	2	0	0	0	3.3
at Southern Miss.	12/02/2023		07:33	0-2	.000	0-1	.000	0-0	.000	0	0	0	1.0	2	0	0	0	0	0	2.9
Mississippi Val.	12/12/2023		11:26	1-2	.500	0-0	.000	0-2	.000	0	0	0	0.9	0	2	0	0	1	2	2.8
at South Alabama	12/18/2023		12:58	0-2	.000	0-2	.000	0-0	.000	0	1	1	0.9	1	0	0	0	0	0	2.5
Alcorn	12/30/2023		12:46	1-1	1.000	0-0	.000	1-3	.333	0	0	0	0.8	0	1	0	0	0	3	2.6
LSU	01/07/2024		03:10	0-0	.000	0-0	.000	0-0	.000	0	0	0	0.8	0	1	1	0	0	0	2.4
Auburn	01/11/2024		01:12	0-0	.000	0-0	.000	0-0	.000	0	0	0	0.7	0	0	0	0	0	0	2.2
at Mississippi St.	01/14/2024		00:51	0-0	.000	0-0	.000	0-0	.000	0	0	0	0.7	1	0	0	0	0	0	2.:
Florida	01/25/2024		00:40	0-0	.000	0-0	.000	0-0	.000	0	0	0	0.6	0	0	0	0	0	0	1.9
Totals		2	139:43	12-27	.444	0-6	.000	7-18	.389	5	5	10	0.6	14	9	14	2	5	31	1.9

Games Played	Minutes/ game	Points/ game	FG Pct	3FG Pct	FT Pct	Rebounds/ game	Assists/ game	Turnovers/ game	Assist/Turnover ratio	Steals/ game	Blocks/ game
16	8.7	1.9	44.4	0.0	38.9	0.6	0.6	0.9	0.6	0.3	0.1

#12 MARIJA AVLIJAS

iail Eaves 1989-92 iracie Frizzell 2011-15 Barbara Johnson 2018												
BIRTHDAY	JANUARY 6, 2005											
MAJOR	FRESHMAN STUDIES											
OTHEF	R REBELS TO WEAR #12											
Nanda Austin 1978-81												
Gail Eaves 1989-92												
Gracie Frizzell	2011-15											
Barbara Johnson	2018											
Erin Newsom	2003											
Lindy Noble	1982-83											
Kelsey Nutt	2011											
Anita Richardson	1986											
	CAREER HIGHS											

Points: 11, vs. Michigan (11/20/23) Rebounds: 3, vs. Queens (11/06/23) Assists: 3, vs. Michigan (11/20/23) Steals: 2, vs. Michigan (11/20/23) Blocks: 1, 2x, last vs. Michigan (11/20/23) Field Goals: 5, vs. Michigan (11/20/23) Free Throws: 4, vs. Queens (11/06/23) Three Pointers: --

SEASON HIGHS

Points: 11, vs. Michigan (11/20/23) Rebounds: 3, vs. Queens (11/06/23) Assists: 3, vs. Michigan (11/20/23) Steals: 2, vs. Michigan (11/20/23) Blocks: 1, 2x, last vs. Michigan (11/20/23) Field Goals: 5, vs. Michigan (11/20/23) Free Throws: 4, vs. Queens (11/06/23) Three Pointers: --

SEASON SUPERLATIVES

Double-Figure Points: 1x, vs. Michigan (11/20/23) Double-Figure Rebounds: --Double-Doubles: --5+ Rebounds: --5+ Assists: --Led Team in Points: 1x, vs. Michigan (11/20/23) Led Team in Assists: 1x, vs. Michigan (11/20/23)

								CARE	ER STAT	S											
					Field G	ioals	3-Poir	nt	F-Thr	ows	l	Rebo	unds	5						Sco	ring
S	EASON	TEAM	GP-GS	MIN/AVG	FG-FGA	FG%	3FG-3FGA	3FG%	FT-FTA	FT%	OFF	DEF	тот	AVG	PF-FO	Α	то	BLK	STL	PTS	AVG
2	2023-24	ОМ	16-2	140/8.7	12-27	.444	0-6	.000	7-18	.389	5	5	10	0.6	14-0	9	14	2	5	31	1.9
	тот	AL	16-2	140/8.7	12-27	.444	0-6	.000	7-18	.389	5	5	10	0.6	14-0	9	14	2	5	31	1.9

#13 MARIYAH NOEL



NOTES

<u>HIGH SCHOOL</u>

• Three-sport athlete out of Bonner Springs, earning letters in volleyball, basketball and track

• Averaged 23 points, eight rebounds, four assists and two steals per game as a junior

• Two-time Kansas 5A Discus State Champion

PERSONAL

- Born October 6, 2005
- Daughter of Glenda Fay and Noel Brown

				SE	ASC	IN GAN	IE-B	Y-G/	AME											
Opponent	Date	GS	MIN	Tot FG-FGA		3-Point 3FG-3FGA		Free t			Rebo DFF			PF	Δ	то	BLK	STI	PTS	AVG
Oueens (NC)	11/06/2023		10:27	1-2	.500	0-1	.000	0-0	.000	0	2	2	2.0	0	0	0	0	1	2	2.0
Temple	11/15/2023		08:17	0-1	.000	0-1	.000	0-0	.000	0	0	0	1.0	0	0	0	0	0	0	1.0
Little Rock	11/25/2023		03:20	0-1	.000	0-1	.000	0-0	.000	0	0	0	0.7	0		1	0	0	0	0.7
Louisville	11/29/2023		01:04	0-0	.000	0-0	.000	0-0	.000	0	0	0	0.5	0	0	0	0	0	0	0.5
Mississippi Val.	12/12/2023		13:36	1-3	.333	0-1	.000	3-4	.750	0	1	1	0.6	2		1	2	2	5	1.4
at South Alabama	12/18/2023		07:18	1-1	1.000	1-1	1.000	0-0	.000	0	0	0	0.5	0	0	1	0	0	3	1.7
Alcorn	12/30/2023		24:39	3-5	.600	1-1	1.000	0-0	.000	0	5	5	1.1	1	4	1	0	0	7	2.4
at Alabama	01/04/2024		04:49	1-1	1.000	0-0	.000	0-0	.000	0	0	0	1.0	0	0	0	0	0	2	2.4
LSU	01/07/2024		00:06	0-0	.000	0-0	.000	0-0	.000	0	0	0	0.9	0	0	0	0	0	0	2.1
Auburn	01/11/2024		04:17	0-1	.000	0-0	.000	0-0	.000	0	0	0	0.8	1	0	1	0	0	0	1.9
at Mississippi St.	01/14/2024		01:17	0-0	.000	0-0	.000	0-0	.000	0	0	0	0.7	0	0	0	0	0	0	1.7
Florida	01/25/2024		06:31	1-3	.333	0-2	.000	1-1	1.000	0	0	0	0.7	0	0	0	0	0	3	1.8
Tennessee	01/28/2024		03:00	0-1	.000	0-0	.000	0-0	.000	0	0	0	0.6	1	1	0	0	0	0	1.7
at South Carolina	02/04/2024		00:42	0-0	.000	0-0	.000	0-0	.000	0	0	0	0.6	0	0	1	0	0	0	1.6
Georgia	02/22/2024		08:38	2-3	.667	0-0	.000	1-3	.333	2	0	2	0.7	1	1	0	0	0	5	1.8
at Missouri	02/26/2024		20:17	0-2	.000	0-0	.000	0-0	.000	3	1	4	0.9	5	1	1	1	0	0	1.7
Totals		0	118:18	10-24	.417	2-8	.250	5-8	.625	5	9	14	0.9	11	7	7	3	3	27	1.7

Player A	verages										
Games Played	Minutes/ game	Points/ game	FG Pct	3FG Pct	FT Pct	Rebounds/ game	Assists/ game	Turnovers/ game	Assist/Turnover ratio	Steals/ game	Blocks/ game
16	7.4	1.7	41.7	25.0	62.5	0.9	0.4	0.4	1.0	0.2	0.2
					·						

	THE NOEL FILE
BIRTHDAY	OCTOBER 6, 2005
MAJOR	JOURNALISM
OTHER	REBELS TO WEAR #13
Dominique Banks	s 2020
Heather Bantz	1998-99-00
Renee Chancellor	1988, 1990-91-92
Daney Dees	1976
Dana Fortenberr	y 1980-81-82-83
Jackie Ivy	1975
Ally Kelly	2002

CAREER HIGHS

Points: 7, vs. Alcorn St. (12/30/23) Rebounds: 5, vs. Alcorn St. (12/30/23) Assists: 4, vs. Alcorn St. (12/30/23) Steals: 2, vs. MVSU (12/12/23) Blocks: 2, vs. MVSU (12/12/23) Field Goals: 3, vs. Alcorn St. (12/30/23) Free Throws: 3, vs. MVSU (12/12/23) Three Pointers: 1, 2x, last vs. Alcorn St. (12/30/23)

SEASON HIGHS

Points: 7, vs. Alcorn St. (12/30/23) Rebounds: 5, vs. Alcorn St. (12/30/23) Assists: 4, vs. Alcorn St. (12/30/23) Steals: 2, vs. MVSU (12/12/23) Blocks: 2, vs. MVSU (12/12/23) Field Goals: 3, vs. Alcorn St. (12/30/23) Free Throws: 3, vs. MVSU (12/12/23) Three Pointers: 1, 2x, last vs. Alcorn St. (12/30/23)

SEASON SUPERLATIVES

Double-Figure Points: --Double-Figure Rebounds: --Double-Doubles: --5+ Rebounds: 1x, vs. Alcorn St. (12/30/23) 5+ Assists: --Led Team in Points: --Led Team in Assists: 1x, vs. Alcorn St. (12/30/23)

						C	AREER	STATS											
				Field G	ioals	3-Poir	nt	F-Thr	ows	Re	ebou	unds						Sco	ring
SEASON	TEAM	GP-GS	MIN/AVG	FG-FGA	FG%	3FG-3FGA	3FG%	FT-FTA	FT%	OFF D	EF 1	ΤΟΤ Αν	PF-FC) A	то	BLK	STL	PTS	AVG
2023-24	ОМ	16-0	118/7.4	10-24	.417	2-8	.250	5-8	.625	5	9	14 0.9	11-1	7	7	3	3	27	1.7
ΤΟΤΑ	۱L	16-0	118/7.4	10-24	.417	2-8	.250	5-8	.625	5	9	14 0.9	11-1	7	7	3	3	27	1.7

#20 AYA

20 THOMPSON	•	
esoto, Texas • Desoto 🦳	<u> </u>	Ole
ophomore • Guard • 6-1		Miss /



2022-23 (FRESHMAN)

• Came off the bench for Ole Miss in 30 games · Scored a season-high 12 points in the win against

Kentucky • Snagged a career-high eight rebounds against Alabama A&M

• Dished out an assist in six games

HIGH SCHOOL

• Member of the No. 11 ranked team nationally at Desoto

- in 2021
- McDonalds All-America honoree

· Member of the 28-2 team in 2021, winning Desoto's

first 6A State Title in program history

· Ranked as a four-star prospect and the No. 8 Texas by ESPN

• Named to the TABC All-State team in 2021

NOTES

PERSONAL • Born June 9, 2004

- Daughter of Tamara and Jeff Thompson
- Nickname is Yanna
- Sister Ash'a is a guard at Houston

T	HE THOMPSON FILE
BIRTHDAY	JUNE 9, 2004
MAJOR	ART
OTHER	REBELS TO WEAR #20
Ashley Johnson	2003-06
Kayla Melson	2007-10
Madinah Muhami	nad 2016-18
Glenda Springfiel	d 1976-79
Nikki Williams	1993-94

CAREER HIGHS

Points: 12, vs Kentucky (02/13/23) Rebounds: 8, vs Alabama A&M (11/29/22) Assists: 2, vs. Queens (11/06/23) Steals: 2, at South Alabama (12/18/23) Blocks: 2, at Stanford (03/19/23) Field Goals: 4, 3x, last vs Kentucky (02/13/23) Free Throws: 3, 3x, last at South Alabama (12/18/23)Three Pointers: 3, at Stanford (03/19/23)

SEASON HIGHS

Points: 5, vs. Queens (11/06/23) Rebounds: 3, 2x, last at South Alabama (12/18/23) Assists: 2, vs. Queens (11/06/23) Steals: 2, at South Alabama (12/18/23) Blocks: 1, 2x, last vs. Texas A&M (02/09/24) Field Goals: 2, vs. Queens (11/06/23) Free Throws: 3, at South Alabama (12/18/23) Three Pointers: 1, 2x, last vs. Auburn (01/11/24)

SEASON SUPERLATIVES

Double-Figure Points: --Double-Figure Rebounds: --Double-Doubles: --5+ Rebounds: --5+ Assists: --Led Team in Points: --Led Team in Rebounds: --Led Team in Assists: --

				SE	ASC)N GAN	IE-E	8Y-G/	ME											
				Tota	ıl	3-Point	ers	Free th	rows	F	Rebo	unds	5							
Opponent	Date	GS	MIN	FG-FGA	РСТ	3FG-3FGA	РСТ	FT-FTA	РСТ	OFF	DEF	тот	AVG	PF	Α	то	BLK	STL	PTS	AVG
Queens (NC)	11/06/2023		17:03	2-3	.667	1-1	1.000	0-0	.000	0	0	0	0.0	2	2	0	0	0	5	5.0
Oklahoma	11/09/2023		07:00	1-2	.500	0-0	.000	0-0	.000	1	0	1	0.5	2	0	0	0	1	2	3.5
Temple	11/15/2023		03:06	0-0	.000	0-0	.000	0-0	.000	0	0	0	0.3	2	0	0	0	0	0	2.3
vs Howard	11/18/2023		04:58	0-0	.000	0-0	.000	0-0	.000	1	0	1	0.5	0	0	0	0	0	0	1.8
vs Arizona	11/19/2023		02:20	0-1	.000	0-0	.000	0-0	.000	0	0	0	0.4	0	0	0	0	0	0	1.4
vs Michigan	11/20/2023		09:38	1-4	.250	0-0	.000	0-0	.000	0	0	0	0.3	1	0	2	0	0	2	1.5
Little Rock	11/25/2023		11:03	1-2	.500	0-0	.000	0-0	.000	0	0	0	0.3	0	0	0	0	0	2	1.6
Louisville	11/29/2023		02:42	0-1	.000	0-1	.000	0-0	.000	0	0	0	0.3	0	0	0	0	0	0	1.4
at Southern Miss.	12/02/2023		01:13	0-0	.000	0-0	.000	0-0	.000	0	0	0	0.2	0	0	0	0	0	0	1.2
Mississippi Val.	12/12/2023	*	11:55	0-3	.000	0-1	.000	0-0	.000	0	3	3	0.5	1	1	1	0	0	0	1.1
at South Alabama	12/18/2023		12:53	0-0	.000	0-0	.000	3-4	.750	1	2	3	0.7	0	1	1	0	2	3	1.3
at ArkPine Bluff	12/21/2023		05:21	0-0	.000	0-0	.000	0-0	.000	0	1	1	0.8	0	0	0	0	1	0	1.2
Alcorn	12/30/2023		09:50	0-1	.000	0-1	.000	0-0	.000	1	1	2	0.8	0	0	0	0	1	0	1.1
at Alabama	01/04/2024		01:25	0-0	.000	0-0	.000	0-0	.000	0	0	0	0.8	0	0	0	0	0	0	1.0
Auburn	01/11/2024		07:17	1-2	.500	1-1	1.000	0-0	.000	0	1	1	0.8	0	0	0	0	0	3	1.1
at Georgia	01/21/2024		13:46	0-2	.000	0-0	.000	0-0	.000	0	2	2	0.9	2	1	0	0	1	0	1.1
Florida	01/25/2024		11:50	0-2	.000	0-0	.000	0-0	.000	0	1	1	0.9	2	1	0	1	0	0	1.0
at South Carolina	02/04/2024		08:28	1-2	.500	0-0	.000	0-0	.000	0	0	0	0.8	1	0	0	0	0	2	1.1
Texas A&M	02/08/2024		12:24	0-1	.000	0-0	.000	0-0	.000	0	0	0	0.8	1	0	2	1	1	0	1.0
at Florida	02/15/2024		15:08	0-2	.000	0-0	.000	0-0	.000	1	1	2	0.9	1	0	0	0	0	0	1.0
Mississippi St.	02/18/2024		09:01	0-3	.000	0-2	.000	0-0	.000	0	0	0	0.8	2	0	2	0	0	0	0.9
Georgia	02/22/2024		07:07	0-3	.000	0-1	.000	0-0	.000	0	0	0	0.8	2	0	1	0	0	0	0.9
at Missouri	02/26/2024		02:26	0-0	.000	0-0	.000	0-0	.000	0	0	0	0.7	0	0	1	0	0	0	0.8
Totals		1	187:55	7-34	.206	2-8	.250	3-4	.750	5	12	17	0.7	19	6	10	2	7	19	0.8

Player Averages

Games Played	Minutes/ game	Points/ game	FG Pct	3FG Pct	FT Pct	Rebounds/ game	Assists/ game	Turnovers/ game	Assist/Turnover ratio	Steals/ game	Blocks/ game
23	8.2	0.8	20.6	25.0	75.0	0.7	0.3	0.4	0.6	0.3	0.1

CAREER STATS

				Field G	oals	3-Poir	nt	F-Thr	ows	F	Rebo	unds	5						Sco	ring
SEASON	TEAM	GP-GS	MIN/AVG	FG-FGA	FG%	3FG-3FGA	3FG%	FT-FTA	FT%	OFF	DEF	тот	AVG	PF-FO	Α	то	BLK	STL	PTS	AVG
2022-23	ОМ	30-0	374/12.5	35-91	.385	15-46	.326	9-11	.818	25	25	50	1.7	54-0	10	27	2	2	94	3.1
2023-24	ОМ	23-1	188/8.2	7-34	.206	2-8	.250	3-4	.750	5	12	17	0.7	19-0	6	10	2	7	19	0.8
тоти	۹L	53-1	562/10.6	42-125	.336	17-54	.315	12-15	.800	30	37	67	1.3	73-0	16	37	4	9	113	2.1

#21 ZAKIYA STEPHENSON



NOTES

HIGH SCHOOL

· Led Princess Anne to back-to-back 5A Virginia State Championships in 2021 and 2022

• Averaged 16.8 points, 7.3 steals, 6.8 assists and 5.1 rebounds per game as a junior

• Ranked as the No. 29 player in Virginia by MaxPreps

zakiya

Freshman • Guard • 5-4

• Rated as a four-star prospect and the No. 88 player in

the nation by ESPN's HoopGurlz

PERSONAL

• Born April 6, 2005

• Daughter of Shemieka Sutton and James Stephenson

· Sister Kishona Sutton played basketball at Virginia

Union

• Has one brother Quinton

				Tot	al	3-Point	ers	Free th	irows		Rebo	unds	5							
Opponent	Date	GS	MIN	FG-FGA	РСТ	3FG-3FGA	PCT	FT-FTA	РСТ	OFF	DEF	тот	AVG	PF	Α	то	BLK	STL	PTS	AV
Queens (NC)	11/06/2023		13:19	2-4	.500	1-1	1.000	1-2	.500	0	2	2	2.0	1	5	1	0	2	6	6.0
Oklahoma	11/09/2023		03:09	0-1	.000	0-0	.000	0-0	.000	0	0	0	1.0	0	0	0	0	0	0	3.(
Temple	11/15/2023		10:23	0-0	.000	0-0	.000	0-0	.000	0	2	2	1.3	2	5	1	0	0	0	2.0
vs Howard	11/18/2023		05:31	0-0	.000	0-0	.000	0-0	.000	1	0	1	1.3	4	0	2	0	0	0	1.
vs Michigan	11/20/2023		06:40	1-2	.500	0-1	.000	0-0	.000	0	0	0	1.0	1	0	1	0	0	2	1.0
Little Rock	11/25/2023		10:38	0-2	.000	0-0	.000	4-4	1.000	0	3	3	1.3	0	4	0	0	0	4	2.0
Louisville	11/29/2023		21:27	2-6	.333	0-1	.000	0-0	.000	0	1	1	1.3	5	6	4	0	3	4	2.3
at Southern Miss.	12/02/2023	*	25:49	1-2	.500	0-1	.000	2-2	1.000	2	1	3	1.5	4	3	1	0	1	4	2.5
Mississippi Val.	12/12/2023	*	19:37	2-3	.667	0-0	.000	0-0	.000	0	3	3	1.7	0	3	2	1	1	4	2.7
at South Alabama	12/18/2023		03:54	0-1	.000	0-0	.000	0-0	.000	0	1	1	1.6	1	0	0	0	0	0	2.4
at ArkPine Bluff	12/21/2023		03:29	0-1	.000	0-0	.000	0-0	.000	0	0	0	1.5	0	0	0	0	1	0	2.2
Alcorn	12/30/2023		04:29	0-0	.000	0-0	.000	0-0	.000	0	2	2	1.5	3	0	3	0	1	0	2.0
LSU	01/07/2024		04:17	1-1	1.000	1-1	1.000	0-0	.000	0	0	0	1.4	1	0	0	0	0	3	2.1
Auburn	01/11/2024		02:56	1-2	.500	0-0	.000	0-0	.000	0	0	0	1.3	1	0	1	0	0	2	2.1
at Mississippi St.	01/14/2024		03:59	1-2	.500	0-0	.000	0-0	.000	0	1	1	1.3	0	1	1	0	1	2	2.1
Florida	01/25/2024		12:48	2-3	.667	1-1	1.000	0-0	.000	1	1	2	1.3	0	1	2	0	4	5	2.3
Tennessee	01/28/2024		02:12	0-1	.000	0-0	.000	0-0	.000	0	0	0	1.2	0	1	0	0	1	0	2.1
at Vanderbilt	02/01/2024		04:41	1-1	1.000	0-0	.000	1-4	.250	0	2	2	1.3	0	0	0	0	0	3	2.2
at South Carolina	02/04/2024		08:05	0-3	.000	0-0	.000	3-4	.750	0	0	0	1.2	1	0	1	0	1	3	2.2
Texas A&M	02/08/2024		08:06	0-0	.000	0-0	.000	0-0	.000	0	0	0	1.2	1	2	1	0	2	0	2.1
at Florida	02/15/2024		12:15	1-3	.333	0-0	.000	2-2	1.000	0	0	0	1.1	1	1	2	0	1	4	2.2
Mississippi St.	02/18/2024	*	34:32	2-7	.286	1-3	.333	0-0	.000	1	1	2	1.1	3	5	5	1	1	5	2.3
Georgia	02/22/2024	*	19:10	1-3	.333	1-2	.500	1-2	.500	1	0	1	1.1	4	3	2	0	0	4	2.4
at Missouri	02/26/2024		13:44	1-3	.333	0-0	.000	4-5	.800	0	4	4	1.3	2	1	4	0	2	6	2.5
Totals		4	255:08	19-51	.373	5-11	.455	18-25	.720	6	24	30	1.3	35	41	34	2	22	61	2.5

Games Played	Minutes/ game	Points/ game	FG Pct	3FG Pct	FT Pct	Rebounds/ game	Assists/ game	Turnovers/ game	Assist/Turnover ratio	Steals/ game	Blocks/ game
24	10.6	2.5	37.3	45.5	72.0	1.3	1.7	1.4	1.2	0.9	0.1

TH	E STEPHENSON FILE
BIRTHDAY	APRIL 6, 2005
MAJOR	MECHANICAL ENGINEERING
OTHER	REBELS TO WEAR #21
LaTeasha Johnso	n 1988-89-90-91
Shequila Joseph	2013-14
Karen King	1974
Kayla Holloway	2009-10
Kayla Madewell	2000-01-02
Martia McWhorte	r 1992-93-94
Tangie Miller	1985

CAREER HIGHS

Points: 6, 2x, last at Missouri (02/26/24) Rebounds: 4, at Missouri (02/26/24) Assists: 6, vs. Louisville (11/29/23) Steals: 4, vs. Florida (01/25/24) Blocks: 1, 2x, last vs. MSU (02/18/24) Field Goals: 2, 5x, last vs. MSU (02/18/24) Free Throws: 4, 2x, last at Missouri (02/26/24) Three Pointers: 1, 5x, last vs. Georgia (02/22/24)

SEASON HIGHS

Points: 6, 2x, last at Missouri (02/26/24) Rebounds: 4, at Missouri (02/26/24) Assists: 6, vs. Louisville (11/29/23) Steals: 4, vs. Florida (01/25/24) Blocks: 1, 2x, last vs. MSU (02/18/24) Field Goals: 2, 5x, last vs. MSU (02/18/24) Free Throws: 4, 2x, last at Missouri (02/26/24) Three Pointers: 1, 5x, last vs. Georgia (02/22/24)

SEASON SUPERLATIVES

Double-Figure Points: --Double-Figure Rebounds: --Double-Doubles: --5+ Rebounds: --5+ Assists: 5x, last vs. MSU (02/18/24) Led Team in Points: --Led Team in Rebounds: --Led Team in Assists: 3x, last vs. MSU (02/18/24)

				÷				CAREE	R STAT	S											
Γ					Field G	ioals	3-Poir	nt	F-Thr	ows	R	ebo	unds	5						Sco	ring
	SEASON	TEAM	GP-GS	MIN/AVG	FG-FGA	FG%	3FG-3FGA	3FG%	FT-FTA	FT%	OFF [DEF	тот	AVG	PF-FO	Α	то	BLK	STL	PTS	AVG
	2023-24	ОМ	24-4	255/10.6	19-51	.373	5-11	.455	18-25	.720	6	24	30	1.3	35-1	41	34	2	22	61	2.5
	тот	AL	24-4	255/10.6	19-51	.373	5-11	.455	18-25	.720	6	24	30	1.3	35-1	41	34	2	22	61	2.5



2022-23 (REDSHIRT SENIOR)

- Appeared in all 34 games, making 26 starts
- · Grabbed a career-high 15 rebounds against Jacksonville
- Totaled a season-high 16 points in the victory at Temple
- Finished in double-figures in rebounding, three times
- · Tallied two double-doubles on the year
- · Totaled career-best seasons in blocked shots and rebounds

AT RUTGERS

- · Played in all 31 games with 28 starts as a redshirt junior
- · Led the Scarlet Knights in blocks the last two seasons
- · Matched a career-best with 13 rebounds against Nebraska in 2021-22
- 2021-22 Academic All-Big Ten
- · Led the Scarlet Knights in blocks the last two seasons

NOTES

· Ranked fourth in the Big Ten as a redshirt sophomore with 1.4 rejections per game

HIGH SCHOOL

- · Rated as the No. 18 post player in the nation according to ESPN Hoopgurlz
- Led the Blue Devils to the Class 7A State Championship as a sophomore
- Played in the Geico High School Basketball Nationals
- Averaged 6.9 points and 13.3 rebounds per game as a senior

PERSONAL

· Multi-disciplinary studies major

T	HE SINGLETON FILE
BIRTHDAY	MARCH 10, 2000
MAJOR	MULTI-DISCIPLINARY STUDIES
OTHER	REBELS TO WEAR #22

Jenniter Gillom	1983-86
Danielle McCray	2012-15

CAREER HIGHS

Points: 18, vs. Ohio State (03/05/21) Rebounds: 15, vs. Jacksonville (12/14/22) Assists: 2, 16x, last at Florida (02/15/24) Steals: 3, 5x, vs. Alabama A&M (11/29/22) Blocks: 7, at Alabama (02/26/23) Field Goals: 8, vs. Ohio State (03/05/21) Free Throws: 6, 2x, last vs. Vanderbilt (01/05/23) Three Pointers: 3, vs. South Carolina (03/04/23)

SEASON HIGHS

Points: 11, vs. MVSU (12/12/23) Rebounds: 12, at Florida (02/15/24) Assists: 2, 8x, last at Florida (02/15/24) Steals: 2, at Florida (02/15/24) Blocks: 4, vs. MVSU (12/12/23) Field Goals: 4, 2x, last at Ark.-Pine Bluff (12/21/23)Free Throws: 3, 2x, last vs. MVSU (12/12/23) Three Pointers: 1, vs. Little Rock (11/25/23) SEASON SUPERLATIVES

Double-Figure Points: 2x, last at Ark.-Pine Bluff (12/21/23)Double-Figure Rebounds: 2x, last at Florida (02/15/24)Double-Doubles: --5+ Rebounds: 14x, last at Missouri (02/26/24) 5+ Assists: --Led Team in Points: --

Led Team in Rebounds: 5x, last at Missouri (02/26/24)

Led Team in Assists: 1x, at Florida (02/15/24)

	,	. y				CA	REER	STATS												
				Field G	oals	3-Point		F-Thro	F-Throws		Rebo	unds							Sco	ring
SEASON	TEAM	GP-GS	MIN/AVG	FG-FGA	FG%	3FG-3FGA	3FG%	FT-FTA	FT%	OFF	DEF	тот	AVG	PF-FO	Α	то	BLK	STL	PTS	AVG
2018-19	RU	6-0	45/7.4	3-4	.750	0-0	.000	0-0	.000	6	8	14	2.3	5-0	1	5	2	0	6	1.0
2019-20	RU	30-0	307/10.2	25-50	.500	0-0	.000	7-12	.583	38	39	77	2.6	56-2	8	22	11	5	57	1.9
2020-21	RU	19-19	487/25.6	56-101	.554	0-0	.000	16-18	.889	57	72	129	6.8	69-3	11	35	27	21	128	6.7
2021-22	RU	31-28	623/20.1	73-162	.451	0-0	.000	29-49	.592	58	106	164	5.3	87-3	11	73	30	16	175	5.6
2022-23	ОМ	34-26	733/21.5	78-184	.424	7-31	.226	31-49	.633	87	98	185	5.4	99-5	19	61	46	22	194	5.7
2023-24	ОМ	26-11	511/19.6	41-99	.414	1-18	.056	22-27	.815	57	89	146	5.6	48-1	19	46	19	15	105	4.0
TOTAL FOR OM		60-37	1243/20.7	119-283	.420	8-49	.163	53-76	.697	144	187	331	5.5	147-6	38	107	65	37	299	5.0
тот	AL	146-84	2706/18.5	276-600	.460	8-49	.163	105-155	.677	303	412	715	4.9	364-14	69	242	135	79	665	4.6

19 NCAA TOURNAMENTS • 11 SWEET SIXTEENS • 5 ELITE EIGHTS 43



Rebounds Total **3-Pointers** Free throws PCT 3FG-3FGA PCT FT-FTA PCT OFF DEF TOT AVG PF A TO BLK STL PTS AVG Date GS MIN FG-FGA Oueens (NC) 11/06/2023 13:29 1-3 0-1 000 3-3 1.000 1 8 8.0 3 1 2 1 Oklahoma 11/09/2023 * 0-1 .000 0-0 0 1 14:06 0-1 .000 .000 1 0 1 4.5 4 1 0 0 2.5 Temple 11/15/2023 19:10 1-4 .250 0-2 .000 0-0 .000 6 7 5.3 0 0 1 1 23 vs Howard 11/18/2023 08:15 0-2 .000 0-0 .000 0-0 .000 1 3 4 5.0 0 0 0 0 0 0 1.8 vs Arizona 11/19/2023 16:31 0-5 .000 0-2 .000 0-0 .000 0 1 1 4.2 1 0 1 1 0 0 1.4 vs Michigar 11/20/2023 16:12 1-1 1.000 .000 1-2 .500 1 2 3 4.0 1 1 0 0 0 3 1.7 0-0 Little Rock 11/25/2023 18:56 .333 1-2 .500 2-2 1.000 6 9 4.7 0 2 2 0 0 2.4 2-6 .500 Louisville 11/29/2023 15:13 1-2 0-0 .000 2-2 1.000 3 4.6 0 0 1 0 2.6 Mississippi Val. 12/12/2023 24:06 4-8 0-1 .000 3-4 .750 3 8 5.0 3 0 4 4 0 11 3.6 at South Alabar 12/18/2023 27:08 3-9 .333 0-3 .000 1-1 1.000 4 4 8 5.3 0 3 1 3.9 at Ark.-Pine Bluff 12/21/2023 32:25 4-6 .667 0-0 .000 2-2 1.000 0 6 6 5.4 2 2 3 0 0 10 4.5 Alcorn 12/30/2023 14:55 2-2 1.000 0-0 .000 2-2 1.000 2 2 4 5.3 0 2 3 0 6 4.6 at Alabama 01/04/2024 27:53 1-4 .250 0-1 .000 2-2 1.000 3 9 5.5 1 1 4 5 1 1 6 5.6 01/07/2024 3-7 .429 .000 0-0 2 LSU 28:11 0-1 .000 4 1 2 2 3 6 4.6 Auburn 01/11/2024 14:37 1.000 0-0 .000 0-0 .000 2 4 5.5 0 0 0 4.5 1-1 3 1 at Mississippi St. 01/14/2024 20:44 2-4 .500 0-1 .000 1-1 1.000 1 4 5 5.4 2 0 0 5 4.5 at Georgia 01/21/2024 17:10 1-1 1.000 0-0 .000 0-0 .000 0 3 3 5.3 1 2 0 0 0 2 4.4 Florida 2-5 .000 0-0 2 7 4 4.3 01/25/2024 24:16 .400 0-0 .000 5 5.4 3 0 4 1 Tennessee 01/28/2024 20:18 3-5 .600 0-1 .000 0-0 .000 4 2 6 5.4 2 0 1 0 1 6 4.4 at Vanderbilt 02/01/2024 23:16 0-1 .000 0-0 .000 0-0 .000 11 5.7 3 0 2 0 1 0 4.2 at South Carolina 02/04/2024 14:21 1-4 0-0 .000 0-0 .000 3 5.6 5 0 1 0 2 4.1 Texas A&M 02/08/2024 18:41 2-3 .667 .000 0-3 .000 1 2 5.4 4 4.1 0-1 1 2 2 0 0 0 at Florida 02/15/2024 34:59 1-7 .143 0-1 .000 0-0 .000 7 12 5.7 3 2 4 1 2 4.0 5 2 Mississippi St 02/18/2024 09:03 1.000 .000 1-1 1.000 2 5.6 3 4.0 1-1 0-0 1 3 3 0 0 1 1 Georgia 02/22/2024 16:26 1-2 .500 0-0 .000 0-0 .000 0 3 3 5.5 1 0 0 1 1 3.9 at Missou 02/26/2024 20:30 .000 1.000 11 510:50 41-99 .414 1-18 .056 22-27 .815 57 89 146 5.6 48 19 46 19 15 105 4.0 Totals **Player Averages**

Games Played	Minutes/ game	Points/ game	FG Pct	3FG Pct	FT Pct	Rebounds/ game	Assists/ game	Turnovers/ game	Assist/Turnover ratio	Steals/ game	Blocks/ game
26	19.6	4.0	41.4	5.6	81.5	5.6	0.7	1.8	0.4	0.6	0.7

SEASON GAME-BY-GAME

#23 **ELAUNA EATON**



2022-23 (REDSHIRT SOPHOMORE)

- Played for Ole Miss in 29 games off the bench
- · Tallied a season-high 11 points twice, including in the SEC Tournament Quarterfinal game against Texas A&M
- · Drained 22 triples and went a perfect 3-of-3 from beyond the arc, twice
- · Averaged 2.8 points and 0.8 rebounds per contest

AT ARKANSAS

· Appeared in 28 games, earning two starts as a redshirt freshman

- · Reached double-figures in three games
- · Scored a career-best 15 points and seven rebounds against UAPB

HIGH SCHOOL

• Named the Arkansas Democrat-Gazzette's Player of the

Year as a senior

Opponent

Oklahoma

vs Howard

vs Michigan

Little Rock

at Southern Miss.

Mississippi Val.

Temple

Alcorn

Auburn

at Georgia

Tennessee

Texas A&M

Georgia

Totals

at Missou

Played

44

16

Mississippi St.

Player Averages Games Minutes/

game

4.4

Queens (NC)

• Earned AAA 5A All-State honors in 2019 and 2018

Date

11/06/2023

11/09/2023

11/15/2023

11/18/2023

11/20/2023

11/25/2023

12/02/2023

12/12/2023

12/30/2023

01/11/2024

01/21/2024

01/28/2024

02/08/2024

02/18/2024

02/22/2024

02/26/2024

NOTES

SEASON GAME-BY-GAME

BFG-3FGA PCT FT-FTA

.000 0-0

.000 0-0

.000 0-0

.000

.000 0-0

.500 0-0

.000 0-0

.000

.333

.000 0-0

.000 0-0

.000 0-0

.000 0-0

.250 0-0

.000 0-0

.000

.150 3-3 1.000 2 3

2-2

0-0

1-1

0-0

Assists/

game

0.3

Free throws

.000 0

.000

.000 0 1 1 1.0

.000 0

.000 0 0

.000

.000 0 0

.000 0 0

.000

.000 0 1

.000 0 0 0 0.4

.000

.000 0 0

.000 0 0

Turnovers/

game

0.1

1.000

1.000

3-Pointers

0-4

0-0

0-1

0-3

0-0

1-2

0-0

0-1

1-3

0-0

0-1

0-1

0-0

1-4

0-0

0-0

3-20

Rebounds/

game

Total

.250

.500

GS MIN FG-FGA PCT

1-4

1-2 .500

0-1 .000

2-4

1-5 .200

6-25 .240

FT Pct

15.0 100.0

09:50 0-4 .000

01:49 0-0 .000

06:13 1-2 .500

05:23

01:28 0-0 .000

08:13

01:40 0-0 .000

04:24

07:41

02:11 0-0 .000

03:05 0-1 .000

04:40 0-1 .000

03:27 0-0 .000

07:41

01:48 0-0 .000

01:22 0-1 .000

0 70:54

Points/ game FG Pct 3FG Pct

1.1

24.0

Rated as the No. 9 guard and the No. 41 overall player in the nation

PERSONAL

- Born March 5, 2002
- Daughter of Michelle and Rudolph Eaton

Rebounds

0

0

0 0 0.4 0 0 0 0 0 0 1.4

0 0

1

0 0

0 0

1 0

PCT OFF DEF TOT AVG PF A TO BLK STL PTS AVG

1 1.0 1 0 0

0 0.7 0 0 0

0 0.5 1 0 0

0 0.4 0 0 0

0 0.4 0 0 0

1 0.4 0 2 0

0 0.4 1 1 0

0 0.3 1 0 0

0 0.3 0 0 0

Assist/Turnover

ratio

1 0 0 0 0 0 1.2

100 0 0 2 0.7

> 1 0

0 0 0 0.0

0 0

0 0

0 0

0 0

0 0

0 0 3 1.3

0 0 6 1.7

0 0 0 1.2

Steals/

game

0.1

5 0.3 6 4 2 0 1 18 1.1

0 0

4 1.5

3 1.5

0 1.1

0 1.5

0 1.3

0 1.1

Blocks/

game

0.0

0

1.3

1 1.0 0 0 0 0 0 0 0.0

1 1.0 0 0

0 0.8 0 0 0 0 0 0 1.2

0 0.6 0 1

	THE EATON FILE
BIRTHDAY	MARCH 5, 2002
MAJOR	MULTI-DISCIPLINARY STUDIES
OTHER	REBELS TO WEAR #23
LaTosha Laws	2009-12
Joyce Meek	1973-75
Kylia Morrison	1987-90
Stephanie Murph	y 1998-01
Sandra Newborn	1982-83
	CAREER HIGHS

Points: 15, vs. UAPB (11/12/21) Rebounds: 7, vs. UAPB (11/12/21) Assists: 2, vs. Tennessee (01/28/24) Steals: 3, vs. Texas A&M (03/03/23) Blocks: 1, 2x, last at Auburn (1/22/23) Field Goals: 4, 4x, last vs. Texas A&M (03/03/23) Free Throws: 5, vs. Tarleton State (11/10/21) Three Pointers: 4, vs. UAPB (11/21/21)

SEASON HIGHS

Points: 6, vs. Alcorn St. (12/30/23) Rebounds: 1, 4x, last vs. Tennessee (01/28/24) Assists: 2, vs. Tennessee (01/28/24) Steals: 1, at Southern Miss (12/02/23) Blocks: --Field Goals: 2, vs. Alcorn St. (12/30/23) Free Throws: 2, vs. Howard (11/18/23) Three Pointers: 1, 3x, last vs. MSU (02/18/24)

SEASON SUPERLATIVES

Double-Figure Points: --Double-Figure Rebounds: --Double-Doubles: --5+ Rebounds: --5+ Assists: --Led Team in Points: --Led Team in Rebounds: --Led Team in Assists: --

						CI	AREER	R STATS)											
				Field G	ioals	3-Poir	nt	F-Th	ows		Rebo	unds	5						Scor	ring
SEASON	TEAM	GP-GS	MIN/AVG	FG-FGA	FG%	3FG-3FGA	3FG%	FT-FTA	FT%	OFF	DEF	тот	AVG	PF-FO	Α	то	BLK	STL	PTS	AVG
2021-22	Ark	28-2	390/13.9	28-95	.295	26-81	.321	15-18	.833	2	33	35	1.3	23-0	5	13	1	6	97	3.5
2022-23	ОМ	29-0	274/9.4	27-78	.346	22-61	.361	5-5	1.000	5	18	23	0.8	19-0	7	13	1	7	81	2.8
2023-24	ОМ	16-0	71/4.4	6-25	.240	3-20	.150	3-3	1.000	2	3	5	0.3	6-0	4	2	0	1	18	1.1
TOTAL F	OR OM	45-0	345/7.7	33-103	.320	25-81	.309	8-8	1.000	7	21	28	0.6	25-0	11	15	1	8	99	2.2





2022-23 (JUNIOR)

- Second Team All-SEC, SEC All-Defensive Team, SEC **Community Service Team**
- Started in all 34 games for the Rebels
- Totaled a team leading 11 double-doubles, reached the
- 20 career mark to rank 10th in program history
- · Ole Miss' most efficient shooter, with a team leading
- .510 field goal percentage
- Led the team with 8.0 boards per game, ranked second

with 11.6 points per game 2021-22 (SOPHOMORE)

· Started in all 32 games

· Had a career-best performance with 21 points against Jackson State

• 15 games with 10 plus points

NOTES

2020-21 (FRESHMAN)

- Named the SEC Freshman of the year, the first for Ole Miss since 2003-04 (Armintie Price)
- · Six-time SEC Freshman of the Week, one of three six time winners ever
- Led SEC freshmen in rebounding, averaging 7.1 boards per game

HIGH SCHOOL

- ESPN 5-star rated recruit (No. 13 overall)
- No. 2 wing player nationally by ESPN
- McDonald's All-American (first in Ole Miss .570 FG her senior season women's basketball history)
- Naismith High School Girls Trophy Watch List
- Jordan Brand All-American

PERSONAL

- Has three siblings: London, Summer and Zion
- · Dean's List throughout entire high school career

SEASON GAME-BY-GAME

				Tota	ıl.	3-Point	ers	Free th	rows		Rebo	unds	5							
Opponent	Date	GS	MIN	FG-FGA	PCT	3FG-3FGA	PCT	FT-FTA	PCT	OFF	DEF	тот	AVG	PF	Α	то	BLK	STL	PTS	AVG
Queens (NC)	11/06/2023	*	20:44	7-10	.700	0-1	.000	1-3	.333	5	5	10	10.0	1	3	0	0	2	15	15.0
Oklahoma	11/09/2023	*	30:45	2-9	.222	0-0	.000	3-4	.750	3	5	8	9.0	4	2	1	0	0	7	11.0
Temple	11/15/2023		20:30	1-3	.333	0-0	.000	2-3	.667	1	4	5	7.7	3	1	2	1	0	4	8.7
vs Howard	11/18/2023	*	34:19	9-10	.900	0-1	.000	3-5	.600	6	8	14	9.3	2	2	2	1	2	21	11.8
vs Arizona	11/19/2023	*	35:35	3-6	.500	0-0	.000	4-6	.667	7	4	11	9.6	4	3	2	1	0	10	11.4
vs Michigan	11/20/2023	*	29:29	4-6	.667	0-0	.000	2-4	.500	1	6	7	9.2	3	1	0	1	1	10	11.2
Little Rock	11/25/2023	*	25:32	3-3	1.000	0-0	.000	3-4	.750	1	1	2	8.1	1	2	4	1	1	9	10.9
Louisville	11/29/2023	*	26:07	2-3	.667	0-0	.000	0-4	.000	2	3	5	7.8	4	1	2	1	0	4	10.0
at Southern Miss.	12/02/2023	*	31:24	3-7	.429	0-0	.000	1-2	.500	3	3	6	7.6	3	4	2	1	0	7	9.7
at South Alabama	12/18/2023	*	23:38	4-7	.571	1-1	1.000	2-2	1.000	1	4	5	7.3	0	2	1	0	0	11	9.8
at ArkPine Bluff	12/21/2023	*	37:33	3-11	.273	0-0	.000	6-8	.750	2	1	3	6.9	1	6	3	1	3	12	10.0
Alcorn	12/30/2023	*	23:17	4-4	1.000	0-0	.000	3-4	.750	1	5	6	6.8	0	3	1	1	0	11	10.1
at Alabama	01/04/2024	*	37:23	3-13	.231	0-2	.000	6-6	1.000	2	2	4	6.6	3	5	3	1	1	12	10.2
LSU	01/07/2024	*	35:47	1-8	.125	0-1	.000	11-13	.846	1	3	4	6.4	2	8	3	0	0	13	10.4
Auburn	01/11/2024	*	34:08	5-10	.500	0-0	.000	0-0	.000	0	5	5	6.3	4	8	7	3	2	10	10.4
at Mississippi St.	01/14/2024	*	37:02	1-4	.250	0-0	.000	4-6	.667	2	2	4	6.2	3	3	4	0	0	6	10.1
at Georgia	01/21/2024	*	21:25	0-2	.000	0-0	.000	0-0	.000	1	1	2	5.9	3	7	1	1	1	0	9.5
Florida	01/25/2024	*	24:24	5-11	.455	0-0	.000	6-8	.750	2	1	3	5.8	3	2	0	0	2	16	9.9
Tennessee	01/28/2024	*	36:57	7-14	.500	0-0	.000	1-1	1.000	1	9	10	6.0	0	2	2	2	2	15	10.2
at Vanderbilt	02/01/2024	*	33:21	2-6	.333	0-0	.000	5-6	.833	3	0	3	5.9	3	1	5	1	1	9	10.1
at South Carolina	02/04/2024	*	32:15	6-9	.667	1-1	1.000	4-5	.800	0	8	8	6.0	3	2	3	0	0	17	10.4
Texas A&M	02/08/2024	*	36:00	6-18	.333	0-1	.000	3-5	.600	1	2	3	5.8	2	4	3	1	1	15	10.6
at Florida	02/15/2024	*	33:38	10-14	.714	0-0	.000	7-8	.875	5	7	12	6.1	4	1	5	1	2	27	11.3
Mississippi St.	02/18/2024	*	42:40	6-13	.462	0-0	.000	8-13	.615	2	7	9	6.2	0	3	2	0	1	20	11.7
Georgia	02/22/2024	*	25:45	7-12	.583	0-0	.000	2-3	.667	3	1	4	6.1	2	6	3	0	0	16	11.9
at Missouri	02/26/2024	*	31:26	5-12	.417	0-1	.000	0-3	.000	0	3	3	6.0	0	1	1	0	2	10	11.8
Totals		25	801:04	109-225	.484	2-9	.222	87-126	.690	56	100	156	6.0	58	83	62	19	24	307	11.8

Player Averages

Games Played	Minutes/ game	Points/ game	FG Pct	3FG Pct	FT Pct	Rebounds/ game	Assists/ game	Turnovers/ game	Assist/Turnover ratio	Steals/ game	Blocks/ game
26	30.8	11.8	48.4	22.2	69.0	6.0	3.2	2.4	1.3	0.9	0.7

THE SCOTT FILE BIRTHDAY DEC. 27. 2001 MAJOR **PSYCHOLOGY OTHER REBELS TO WEAR #24** Chandra Dorsey 1998-01 Shannon Dozier 2019 Bretta Hart 2014-17 1988-89-90, 1992 lackie Martin B.B. Manuel 1993-94 Armintie Price 2004-07 Sheila Sullivan 1974-77 Myra Williams 1984-87 Connie Winstead 1979

#24

CAREER HIGHS

Points: 27, at Florida (02/15/24)

Rebounds: 17, vs. Jacksonville (12/14/22) Assists: 8, 3x, last vs. Auburn (01/11/24) Steals: 6, vs. Belmont (11/11/21) Blocks: 4, 3x, last at Auburn (01/22/23) Field Goals: 10, at Florida (02/15/24) Free Throws: 11, vs. LSU (01/07/24) Three Pointers: 1, 2x, last at South Carolina (02/05/24)

SEASON HIGHS

Points: 27, at Florida (02/15/24) Rebounds: 14, vs. Howard (11/18/23) Assists: 8, 2x, last vs. Auburn (01/11/24) Steals: 3, at Ark.-Pine Bluff (12/21/23) Blocks: 3, vs. Auburn (01/11/24) Field Goals: 10, at Florida (02/15/24) Free Throws: 11, vs. LSU (01/07/24) Three Pointers: 1, 2x, last at South Carolina (02/05/24)

SEASON SUPERLATIVES

Double-Figure Points: 18x, last at Missouri (02/26/24)

Double-Figure Rebounds: 5x, last at Florida (02/15/24)

Double-Doubles: 5x, last at Florida (02/15/24) 5+ Rebounds: 15x, last vs. MSU (02/18/24) 5+Assists: 6x, last vs. Georgia (02/22/24) Led Team in Points: 7x, last vs. MSU (02/18/24) Led Team in Rebounds: 10x, last at Florida

(02/15/24)

Led Team in Assists: 14x, last vs. Georgia (02/22/24)

CARFFR STATS

				Field G	oals	3-Poi	nt	F-Thro	ws		Rebo	unds							Scor	ring
SEASON	TEAM	GP-GS	MIN/AVG	FG-FGA	FG%	3FG-3FGA	3FG%	FT-FTA	FT%	OFF	DEF	тот	AVG	PF-FO	Α	то	BLK	STL	PTS	AVG
2020-21	ОМ	24-20	589/24.6	82-152	.539	0-0	.000	66-98	.673	65	106	171	7.1	61-0	25	33	23	21	230	9.6
2021-22	ОМ	32-32	837/26.2	118-243	.486	0-1	.000	70-107	.654	92	128	220	6.9	80-4	46	68	29	42	306	9.6
2022-23	ОМ	34-34	1006/29.6	148-290	.510	0-1	.000	97-146	.664	85	188	273	8.0	76-0	72	70	31	36	393	11.6
2023-24	ОМ	26-25	801/30.8	109-225	.484	2-9	.222	87-126	.690	56	100	156	6.0	58-0	83	62	19	24	307	11.8
тот	AL	116-111	3233/27.9	457-910	.502	2-11	.182	320-477	.671	298	522	820	7.1	275-4	226	233	102	123	1236	10.7

rita

Jonesboro, Ga. • Mundy's Mill • Pitt Senior • Center • 6-4

2022-23 (SENIOR*)

- \bullet Appeared in 33 games for the Rebels, starting in three
- Scored a season-high 12 points against SEMO
- · Grabbed double-figure rebounds in two games
- Tallied a season-best 11 rebounds against Florida
- Swatted a career-high tying six blocks against No. 1 South Carolina
- Led the Rebels with 49 blocks

<u>AT PITT</u>

- \bullet Started in 36 games during her junior campaign
- Dropped a career-high 23 points against Lafayette
- Blocked 68 shots ranking 20th in the nation in third in the ACC in 2021-22
- Carried the Panthers in field goal percentage as a sophomore, shooting at a 50.6 percent clip
- $\bullet\,$ Her 60 blocks as a freshman were the most ever by a

Pitt freshman

NOTES

<u>HIGH SCHOOL</u>

- Three-star prospect out of Mundy's Mill High School
- \bullet Averaged a double-double as a senior with 10.0 points
- and 11.0 rebounds per contest
- Two-time First-Team All-Region

PERSONAL

- Daughter Casmir and Emmanuela Igbokwe
- $\bullet\,$ Has three brothers Anthony, Emmanuel and Michael and one sister Jane

	THE IGBOKWE FILE
BIRTHDAY	JANUARY 28, 2001
MAJOR	PSYCHOLOGY
OTHER	REBELS TO WEAR #32
Teena Bender	1988-91
Ellen Buchanan	2003-06
Alliesha Easley	2006-10
Tia Faleru	2011-15
Von Kirk	2000-02
	CARFFR HIGHS

Points: 23, vs. Lafayette (11/12/21) Rebounds: 18, vs. Ohio (11/29/19) Assists: 3, vs. Texas A&M (02/09/24) Steals: 3, vs. Alcorn St. (12/30/23) Blocks: 8, at Ark.-Pine Bluff (12/21/23) Field Goals: 11, vs. Lafayette (11/12/21) Free Throws: 6, vs. MVSU (12/12/23) Three Pointers: --

SEASON HIGHS

Points: 12, vs. MVSU (12/12/23) Rebounds: 14, vs. MSU (02/18/24) Assists: 3, vs. Texas A&M (02/09/24) Steals: 3, vs. Alcorn St. (12/30/23) Blocks: 8, at Ark.-Pine Bluff (12/21/23) Field Goals: 5, 2x, last vs. MSU (02/18/24) Free Throws: 6, vs. MVSU (12/12/23) Three Pointers: --

SEASON SUPERLATIVES

Double-Figure Points: 3x, last vs. MSU
(02/18/24)
Double-Figure Rebounds: 6x, last vs. MSU
(02/18/24)
Double-Doubles: 2x, last vs. MSU (02/18/24)
5+ Rebounds: 16x, last at Missouri (02/26/24
5+ Assists:
Led Team in Points:
Led Team in Rebounds: 9x, last vs. Georgia
(02/22/24)
Led Team in Assists:

				STATS																
SEASON	TEAM	GP-GS	MIN/AVG	FG-FGA	FG%	3FG-3FGA	3FG%	FT-FTA	FT%	OFF	DEF	тот	AVG	PF-FO	Α	то	BLK	STL	PTS	AVC
2019-20	UP	31-7	604/19.5	60-130	.462	0-0	.000	20-39	.513	92	118	210	6.8	89-7	9	39	60	19	140	4.5
2020-21	UP	19-16	347/18.3	39-77	.506	0-0	.000	17-33	.515	46	71	117	6.2	57-2	5	22	29	11	95	5.0
2021-22	UP	30-26	659/22.0	75-167	.449	0-0	.000	33-62	.532	87	136	223	7.4	89-2	9	46	68	22	183	6.1
2022-23	ОМ	33-3	476/14.4	39-94	.415	0-0	.000	22-49	.449	66	84	150	4.5	78-0	6	34	49	14	100	3.0
2023-24	ОМ	27-17	555/20.6	57-113	.504	0-0	.000	22-59	.373	75	88	163	6.0	53-2	9	40	48	22	136	5.0
TOTAL FO	OR OM	60-20	1031/17.2	96-207	.464	0-0	.000	44-108	.407	141	172	313	5.2	131-2	15	74	97	36	236	3.9
TOTA	AL.	140-69	2641/18.9	270-581	.465	0-0	.000	114-242	.471	366	497	863	6.2	366-13	38	181	254	88	654	4.7

Assist/Turnover

ratio

Blocks/

Steals/

SEASON GAME-BY-GAME

				Tot	al	3-Point	ers	Free th	irows		Rebo	unds	6							
Opponent	Date	GS	MIN	FG-FGA	PCT	3FG-3FGA	PCT	FT-FTA	PCT	OFF	DEF	тот	AVG	PF	Α	то	BLK	STL	PTS	AVG
Queens (NC)	11/06/2023		13:45	2-4	.500	0-0	.000	2-5	.400	2	1	3	3.0	1	0	2	0	0	6	6.0
Oklahoma	11/09/2023		01:58	0-0	.000	0-0	.000	0-2	.000	1	0	1	2.0	0	0	0	0	0	0	3.0
Temple	11/15/2023		18:15	5-6	.833	0-0	.000	0-2	.000	1	2	3	2.3	1	0	1	4	1	10	5.3
vs Howard	11/18/2023		09:34	1-3	.333	0-0	.000	2-2	1.000	1	1	2	2.3	1	0	2	1	0	4	5.0
vs Arizona	11/19/2023		25:53	1-3	.333	0-0	.000	0-2	.000	3	2	5	2.8	2	0	1	2	1	2	4.4
vs Michigan	11/20/2023		14:54	0-0	.000	0-0	.000	0-0	.000	1	3	4	3.0	2	0	3	2	0	0	3.7
Little Rock	11/25/2023		13:41	1-3	.333	0-0	.000	0-0	.000	2	1	3	3.0	2	0	3	1	0	2	3.4
Louisville	11/29/2023		13:31	1-2	.500	0-0	.000	0-4	.000	2	3	5	3.3	3	0	1	2	0	2	3.3
at Southern Miss.	12/02/2023	*	14:50	3-4	.750	0-0	.000	0-2	.000	1	0	1	3.0	1	1	0	1	0	6	3.6
Mississippi Val.	12/12/2023	*	23:54	3-10	.300	0-0	.000	6-7	.857	5	5	10	3.7	1	0	1	2	2	12	4.4
at South Alabama	12/18/2023	*	19:09	4-9	.444	0-0	.000	0-0	.000	5	4	9	4.2	2	0	1	2	0	8	4.7
at ArkPine Bluff	12/21/2023	*	27:42	3-5	.600	0-0	.000	3-5	.600	6	7	13	4.9	0	1	1	8	2	9	5.1
Alcorn	12/30/2023	*	18:53	4-5	.800	0-0	.000	0-1	.000	0	2	2	4.7	3	0	1	0	3	8	5.3
at Alabama	01/04/2024	*	30:46	3-7	.429	0-0	.000	2-4	.500	4	6	10	5.1	0	1	0	5	2	8	5.5
LSU	01/07/2024	*	29:14	2-6	.333	0-0	.000	0-0	.000	1	2	3	4.9	4	0	1	4	1	4	5.4
Auburn	01/11/2024	*	28:22	1-5	.200	0-0	.000	4-5	.800	6	2	8	5.1	3	0	4	3	0	6	5.4
at Mississippi St.	01/14/2024	*	33:56	3-7	.429	0-0	.000	0-4	.000	6	4	10	5.4	1	1	3	0	0	6	5.5
at Georgia	01/21/2024	*	28:25	4-6	.667	0-0	.000	0-4	.000	1	4	5	5.4	2	0	1	2	2	8	5.6
Florida	01/25/2024	*	18:44	3-4	.750	0-0	.000	0-0	.000	3	4	7	5.5	3	1	0	1	0	6	5.6
Tennessee	01/28/2024	*	17:28	0-1	.000	0-0	.000	1-2	.500	2	2	4	5.4	2	0	2	1	1	1	5.4
at Vanderbilt	02/01/2024	*	16:44	1-1	1.000	0-0	.000	0-0	.000	1	4	5	5.4	5	0	1	0	1	2	5.2
at South Carolina	02/04/2024		15:02	0-1	.000	0-0	.000	1-2	.500	2	4	6	5.4	5	0	1	1	0	1	5.0
Texas A&M	02/08/2024		27:31	2-4	.500	0-0	.000	0-0	.000	5	5	10	5.6	2	3	3	2	2	4	5.0
at Florida	02/15/2024	*	12:39	0-0	.000	0-0	.000	0-2	.000	4	3	7	5.7	2	0	3	1	0	0	4.8
Mississippi St.	02/18/2024	*	35:57	5-9	.556	0-0	.000	1-4	.250	7	7	14	6.0	2	1	3	3	2	11	5.0
Georgia	02/22/2024	*	22:36	3-5	.600	0-0	.000	0-0	.000	1	6	7	6.0	1	0	0	0	1	6	5.1
at Missouri	02/26/2024	*	21:51	2-3	.667	0-0	.000	0-0	.000	2	4	6	6.0	2	0	1	0	1	4	5.0
Totals		17	555:14	57-113	.504	0-0	.000	22-59	.373	75	88	163	6.0	53	9	40	48	22	136	5.0

Rebounds/

Assists/

Turnovers/

Player Averages

Games

Minutes/

Points/

FG Pct 3FG Pct FT Pct

50.4 0.0 37.3

#33 KHARYSSA RICHARDSON



NOTES

AT AUBURN

• Played in 28 games for the Tigers, starting in all but one

- Ranked second on the team off the glass, averaing 4.7 rpg
- · Led AU in rejections with a total of 23 blocks
- Averaged 7.2 points per contest

<u>HIGH SCHOOL</u>

• Averaged 18.3 points and 8.9 rebounds as a senior at New Manchester

• Georgia Class 5A All-State selection as a junior

• Helped team to regional championship and GHSA Elite Eight in 2021

PERSONAL

- Born August 31, 2004
- Daughter of Consweller and Vincent Richardson
- Has three brothers Javier, Jakobe and TJ

				S	EAS	ON GA	ME-	BY-G	AMI											
				Tot	al	3-Point	ers	Free t	hrows		Rebo	und	5							
Opponent	Date	GS	MIN	FG-FGA	PCT	3FG-3FGA	PCT	FT-FTA	РСТ	OFF	DEF	тот	AVG	PF	Α	то	BLK	STL	PTS	AVG
Queens (NC)	11/06/2023		14:60	3-4	.750	0-0	.000	0-2	.000	0	3	3	3.0	1	0	1	0	1	6	6.0
Oklahoma	11/09/2023		23:44	4-9	.444	1-1	1.000	1-4	.250	3	4	7	5.0	3	1	2	2	1	10	8.0
Temple	11/15/2023	*	19:01	4-9	.444	1-1	1.000	7-7	1.000	1	1	2	4.0	0	1	1	0	1	16	10.7
vs Howard	11/18/2023	*	25:35	1-4	.250	0-0	.000	4-5	.800	0	3	3	3.8	1	2	4	1	0	6	9.5
vs Arizona	11/19/2023	*	17:58	2-6	.333	0-1	.000	1-2	.500	0	3	3	3.6	0	1	3	0	0	5	8.6
vs Michigan	11/20/2023	*	17:32	0-3	.000	0-0	.000	4-4	1.000	1	6	7	4.2	1	0	1	0	1	4	7.8
Little Rock	11/25/2023	*	16:13	0-4	.000	0-0	.000	0-0	.000	0	3	3	4.0	2	0	2	2	1	0	6.7
Louisville	11/29/2023	*	24:38	2-4	.500	0-0	.000	2-2	1.000	2	1	3	3.9	4	1	4	1	1	6	6.6
at Southern Miss.	12/02/2023		21:07	3-8	.375	0-0	.000	1-1	1.000	3	0	3	3.8	2	0	2	0	3	7	6.7
Mississippi Val.	12/12/2023		16:25	4-5	.800	0-0	.000	3-4	.750	3	3	6	4.0	0	1	1	1	0	11	7.1
at South Alabama	12/18/2023		18:20	1-3	.333	0-0	.000	0-0	.000	0	6	6	4.2	1	0	2	0	1	2	6.6
at ArkPine Bluff	12/21/2023		07:15	0-3	.000	0-0	.000	0-0	.000	0	0	0	3.8	3	0	1	0	0	0	6.1
Alcorn	12/30/2023		21:46	3-8	.375	1-2	.500	3-4	.750	0	3	3	3.8	2	0	1	0	4	10	6.4
at Alabama	01/04/2024		12:13	3-4	.750	0-1	.000	0-2	.000	0	4	4	3.8	2	0	0	2	0	6	6.4
LSU	01/07/2024		14:31	3-5	.600	1-1	1.000	0-0	.000	2	1	3	3.7	4	0	2	0	0	7	6.4
Auburn	01/11/2024		20:03	3-6	.500	0-0	.000	2-3	.667	0	3	3	3.7	3	2	2	2	1	8	6.5
at Mississippi St.	01/14/2024		06:20	0-3	.000	0-1	.000	0-0	.000	0	2	2	3.6	1	0	0	0	0	0	6.1
at Georgia	01/21/2024		13:11	2-3	.667	0-0	.000	3-6	.500	0	1	1	3.4	1	1	0	0	0	7	6.2
Florida	01/25/2024		13:30	2-2	1.000	0-0	.000	0-0	.000	0	3	3	3.4	2	2	1	0	0	4	6.1
Tennessee	01/28/2024		18:15	9-10	.900	2-2	1.000	1-2	.500	1	3	4	3.5	1	1	1	1	0	21	6.8
at Vanderbilt	02/01/2024		23:34	2-6	.333	0-1	.000	2-2	1.000	1	2	3	3.4	2	0	2	0	1	6	6.8
at South Carolina	02/04/2024		18:10	3-5	.600	1-1	1.000	1-2	.500	0	4	4	3.5	2	0	1	1	0	8	6.8
Texas A&M	02/08/2024		18:11	3-6	.500	0-0	.000	0-0	.000	1	1	2	3.4	0	0	2	1	0	6	6.8
at Florida	02/15/2024		05:21	1-1	1.000	0-0	.000	0-0	.000	0	0	0	3.3	0	0	3	0	0	2	6.6
Mississippi St.	02/18/2024		02:20	0-0	.000	0-0	.000	0-0	.000	0	0	0	3.1	0	0	0	0	0	0	6.3
Georgia	02/22/2024		23:03	0-6	.000	0-1	.000	0-0	.000	0	4	4	3.2	2	1	2	1	1	0	6.1
at Missouri	02/26/2024		09:37	1-3	.333	0-0	.000	3-3	1.000	2	0	2	3.1	3	0	0	0	0	5	6.0
Totals		6	442:53	59-130	.454	7-13	.538	38-55	.691	20	64	84	3.1	43	14	41	15	17	163	6.0

Player Averages

Games Played	Minutes/ game	Points/ game	FG Pct	3FG Pct	FT Pct	Rebounds/ game	Assists/ game	Turnovers/ game	Assist/Turnover ratio	Steals/ game	Blocks/ game
27	16.4	6.0	45.4	53.8	69.1	3.1	0.5	1.5	0.3	0.6	0.6

TH	E RICHARDSON FILE
BIRTHDAY	AUGUST 31, 2004
MAJOR	INTEGRATED MARKETING COMM.
OTHER	REBELS TO WEAR #33
Cynthia Autry	1986-87-88-89
Susan Carpenter	1975
Jennie Gadd	1997-98-99
Sherry King	1981-82
Antrice McGill	1990-91

CAREER HIGHS

Points: 21, vs. Tennessee (01/28/24) Rebounds: 16, vs. Florida (01/30/23) Assists: 2, 4x, last vs. Florida (01/25/24) Steals: 4, vs. Alcorn St. (12/30/23) Blocks: 3, last vs. Oklahoma (11/09/23) Field Goals: 9, vs. Tennessee (01/28/24) Free Throws: 7, vs. Temple (11/15/23) Three Pointers: 2, vs. Tempsee (01/28/24)

SEASON HIGHS

Points: 21, vs. Tennessee (01/28/24) Rebounds: 7, 2x, last vs. Michigan (11/20/23) Assists: 2, 3x, last vs. Florida (01/25/24) Steals: 4, vs. Alcorn St. (12/30/23) Blocks: 2, 4x, last vs. Auburn (01/11/24) Field Goals: 9, vs. Tennessee (01/28/24) Free Throws: 7, vs. Temple (11/15/23) Three Pointers: 2, vs. Tennessee (01/28/24)

SEASON SUPERLATIVES

Double-Figure Points: 5x, last vs. Tennessee (01/28/24) Double-Figure Rebounds: --Double-Doubles: --5+ Rebounds: 4x, last at South Alabama (12/18/23) 5+ Assists: --Led Team in Points: 1x, vs. Temple (11/15/23) Led Team in Rebounds: 1x, vs. Michigan (11/20/23) Led Team in Assists: 1x, vs. Howard (11/18/23)

						CA	REER	STATS												
				Field G	oals	3-Poir	nt	F-Thro	ows		Rebo	unds							Sco	ring
SEASON	I TEAM	GP-GS	MIN/AVG	FG-FGA	FG%	3FG-3FGA	3FG%	FT-FTA	FT%	OFF	DEF	тот	AVG	PF-FO	Α	то	BLK	STL	PTS	AVG
2022-23	AUB	28-27	597/21.3	79-182	.434	0-8	.000	43-55	.782	54	77	131	4.7	73-0	7	37	24	25	201	7.2
2023-24	ОМ	27-6	443/16.4	59-130	.454	7-13	.538	38-55	.691	20	64	84	3.1	43-0	14	41	15	17	163	6.0
TOTAL	OR OM	27-6	443/16.4	59-130	.454	7-13	.538	38-55	.691	20	64	84	3.1	43-0	14	41	15	17	163	6.0
TO	AL	55-33	1040/18.9	138-312	.442	7-21	.333	81-110	.736	74	141	215	3.9	116-0	21	78	39	42	364	6.6

#35 RHEMA COLLINS



NOTES

HIGH SCHOOL

 Integral part in The Webb School winning back-to-back Tennessee Division II-A State Championships in 2021 and 2022

• Represented the Bahamas at the 2019 Centrobasket

U17 Women's Championship

• Second Bahamian to play under McPhee-McCuin at Ole Miss, joining former Rebel Valerie Nesbitt (2020-21)

<u>PERSONAL</u>

- Born January 8, 2005
- Daughter of Angela and Steve Collins

				SE	ASC)N GAI	NE-E	BY-G/	M											
				Tot	al	3-Point	ers	Free th	rows	1	Rebo	unds	;							
Opponent	Date	GS	MIN	FG-FGA	PCT	3FG-3FGA	PCT	FT-FTA	РСТ	OFF	DEF	тот	AVG	PF	Α	то	BLK	STL	PTS	AVG
Louisville	11/29/2023		03:54	0-0	.000	0-0	.000	0-0	.000	0	0	0	0.0	0	0	0	0	0	0	0.0
at Southern Miss.	12/02/2023		12:37	1-3	.333	1-1	1.000	0-0	.000	0	2	2	1.0	2	1	1	0	1	3	1.5
Mississippi Val.	12/12/2023		05:06	1-2	.500	0-0	.000	3-5	.600	2	0	2	1.3	1	0	1	2	0	5	2.7
at South Alabama	12/18/2023		02:15	0-0	.000	0-0	.000	0-0	.000	0	0	0	1.0	1	0	0	0	0	0	2.0
Alcorn	12/30/2023		06:38	0-0	.000	0-0	.000	3-4	.750	2	2	4	1.6	0	0	0	0	0	3	2.2
Auburn	01/11/2024		02:01	0-0	.000	0-0	.000	0-0	.000	0	0	0	1.3	0	1	0	0	0	0	1.8
at South Carolina	02/04/2024		05:31	0-0	.000	0-0	.000	0-0	.000	1	1	2	1.4	1	0	1	0	0	0	1.6
Georgia	02/22/2024		05:48	0-2	.000	0-0	.000	0-0	.000	0	0	0	1.3	0	0	1	0	0	0	1.4
at Missouri	02/26/2024		01:33	0-0	.000	0-0	.000	0-0	.000	0	1	1	1.2	1	0	0	0	0	0	1.2
Totals		0	45:23	2-7	.286	1-1	1.000	6-9	.667	5	6	11	1.2	6	2	4	2	1	11	1.2

I	Player <i>I</i>	Averages										
	Games Played	Minutes/ game	Points/ game	FG Pct	3FG Pct	FT Pct	Rebounds/ game	Assists/ game	Turnovers/ game	Assist/Turnover ratio	Steals/ game	Blocks/ game
ſ	9	5.0	1.2	28.6	100.0	66.7	1.2	0.2	0.4	0.5	0.1	0.2

	THE COLLINS FILE
BIRTHDAY	JANUARY 8, 2005
MAJOR	EXERCISE SCIENCE
OTHER	REBELS TO WEAR #35
Jan Barnett	1977-78-79-80
Tarsha Bethley	1996-97-98-99
Vikki Craig	1983, 1985-86
Shawn Goff	2006-07-08-09
Michelle Hartzog	1987-88-89-90
Dorianne Johnson	n 1993-94
Liz Marable	1980-81

CAREER HIGHS

Points: 5, vs. MVSU (12/12/23) Rebounds: 4, vs. Alcorn St. (12/30/23) Assists: 1, 2x, last vs. Auburn (01/11/24) Steals: 1, at Southern Miss (12/02/23) Blocks: 2, vs. MVSU (12/12/23) Field Goals: 1, 2x, last vs. MVSU (12/12/23) Free Throws: 3, 2x, last vs. Alcorn St. (12/30/23) Three Pointers: 1, at Southern Miss (12/02/23)


SEASON HIGHS

Points: 5, vs. MVSU (12/12/23) Rebounds: 4, vs. Alcorn St. (12/30/23) Assists: 1, 2x, last vs. Auburn (01/11/24) Steals: 1, at Southern Miss (12/02/23) Blocks: 2, vs. MVSU (12/12/23) Field Goals: 1, 2x, last vs. MVSU (12/12/23) Free Throws: 3, 2x, last vs. Alcorn St. (12/30/23) Three Pointers: 1, at Southern Miss (12/02/23)

SEASON SUPERLATIVES

Double-Figure Points: Double-Figure Rebounds: Double-Doubles: 5+ Rebounds: 5+Assists: Led Team in Points: Led Team in Rebounds: Led Team in Assists:

							C	AREER	STATS													
					Field G	ioals	3-Poi	3-Point		F-Throws		Rebounds								Scoring		
SE	ASON	TEAM	GP-GS	MIN/AVG	FG-FGA	FG%	3FG-3FGA	3FG%	FT-FTA	FT%	OFF	DEF	тот	AVG	PF-FO	Α	то	BLK	STL	PTS	AVG	
20)23-24	ОМ	9-0	45/5.0	2-7	.286	1-1	1.000	6-9	.667	5	6	11	1.2	6-0	2	4	2	1	11	1.2	
	TOTA	۱L	9-0	45/5.0	2-7	.286	1-1	1.000	6-9	.667	5	6	11	1.2	6-0	2	4	2	1	11	1.2	





MICHONNÉ GAMBLE-RIVERS CHELSEA WOLF JACOB WHITEHEAD ZACHARY HOPP BRIANNA PATON Asst. Ad-Playerengagement coord. Basketball ops. coord. Video Services coord. of scouting Asst. Director recruting







RADIO/TV ROSTER

0

/