#### #12 Kentucky Wildcats vs. #13 Georgia Bulldogs Wednesday, March 6 at 11 a.m. ET Bon Secours Wellness Arena (16,000) in Greenville, S.C.

31

ANTUC.

TV - SEC Network **PBP: Eric Frede** Analyst: Christy Thomaskutty

Radio - UK Sports Network 630 AM WLAP (Lexington) PBP: Darren Headrick ...

Tickets (home games) UKathletics.com/tickets

**Follow the Wildcats** X: @KentuckyWBB Instagram: @KentuckyWBB Facebook: /KentuckyWBB

	2023-24 KENTU	CKY SCHEDULE		Record: 11-19, 4-12 SEC
Novem	her			Home: 10-7   Away: 1-9   Neutral: 0-3 Rupp: 6-6   Transylvania: 4-0   Georgetown: 0-1
1	KENTUCKY STATE [EXH]		W, 88-71	Ranking: NR (AP) / NR (Coaches)
7	ETSU	SECN+	W, 74-66	Last Game: def. by LSU (A), 77-56
, 11	USCUPSTATE	SECN+	W, 82-54	Head Coach: Kyra Elzy (Tennessee, '99/'01)
14	AUSTIN PEAY	SECN+	L, 68-63	
19	at Florida Gulf Coast	ESPN+	L, 59-48	Overall: 60-59 (.504) (Fourth Season)
23	vs. 10/16 NC State <sup>^</sup>	ESPN+	L, 84-55	R at UK: 60-59 (.504) (Fourth Season)
24	vs. 3/4 Colorado^	ESPN+	L, 96-53	
25	vs. Cincinnati^	ESPN+	L, 65-41	<b>Record:</b> 12-17, 3-13 SEC
30	BOSTON COLLEGE%	SECN	W, 83-81	Home: 8-7   Away: 1-9   Neutral: 3-1
30		SECH	11,05 01	Ranking: NR (AP) / NR (Coaches)
Decem	her			Last Game: def. by Vanderbilt (A), 72-55
3	TENNESSEE TECH	SECN+	W, 73-67	Head Coach: Katie Abrahamson-Henderson
6	MINNESOTA	SECN+	L, 76-57	(Iowa, '90; Duquesne, '92)
10	at 18/18 Louisville	ACCN	L, 73-61	<b>Overall:</b> 406-186 (.686) (19th Season)
17	FURMAN	SECN+	W, 75-45	at UGA: 34-29 (.539) (Second Season)
21	LIPSCOMB	SECN+	W, 87-80	
31	SAMFORD	SECN+	W, 72-59	QUICK FACTS
51	SAMIORD	SECHT	••, 72 33	The Wildcats concluded the Southeastern Conference schedule with the
January	,			third-strongest strength of schedule in the league behind South Carolina
4	ARKANSAS*	SECN+	W, 73-63	<ul> <li>and Tennessee.</li> <li>The Cats concluded the SEC schedule by facing the top three teams</li> </ul>
7	at Tennessee*	SECN	L, 87-69	in the league (vs. USC, vs. Ole Miss. at LSU).
11	RV/24 VANDERBILT*	SECN+	L, 95-73	Saniah Tyler, a sophomore guard from Florissant, Missouri, has made huge
15	at 1/1 South Carolina*	SECN	L, 98-36	leaps, from averaging 2.8 MPG and 0.7 PPG as a freshman to 26.7 MPG and 10.1 PPG as a sophomore in 2023-24.
21	MISSOURI*	SECN+	W, 76-71	<ul> <li>She has made a 3-pointer in 25 of her 30 games this season, includ-</li> </ul>
25	at Arkansas*	SECN+	L, 88-61	ing four-or-more 3-pointers in four of the last 10 games.
28	at Alabama*	SECN	L, 91-74	• Over the last four games, which were all against RV or ranked teams, she leads UK with 15.3 PPG. 14 3FGs and 51.9% from the arc
20	de / lidbama	52011	2, 3 2 7 1	<ul> <li>Over the last four games, which were all against RV or ranked teams, she leads UK with 15.3 PPG, 14 3FGs and 51.9% from the arc</li> <li>Ajae Petty, who is leading UK in both scoring (14.3) and rebounding (10.5), is currently in the league's top three overall this season in:</li> <li>Second in offensive rebounds (4.0) and 18th in the nation</li> </ul>
Februa	°V			is currently in the league's top three overall this season in:
1	, RV/RV MISSISSIPPI ST.*	SECN+	L, 77-74 (OT)	• Second in Fr allempts (177) and 15th in the nation
4	at Georgia*	SECN	L, 72-65	• Third in FG% (52.0) and 57th in the nation
11	TEXAS A&M*	SECN	L, 61-44	<ul> <li>Third in rebounds (314) and 11th in the nation</li> <li>Third in rebounds per game (10.5) and 19th in the nation</li> </ul>
15	at Auburn*	SECN	L, 78-50	<ul> <li>Third in rebounds per game (10.5) and 19th in the nation</li> <li>Third in double-doubles (16) and 12th in the nation</li> </ul>
18	FLORIDA*	SECN	W, 81-77	<ul> <li>Petty, the senior forward from Baltimore, Maryland, needs just two more</li> </ul>
22	at RV/NR Mississippi State*		W, 78-68	rebounds before eclipsing 500 for her career. Eniva Russell, a senior guard from Baltimore, Maryland, has scored in
25	1/1 SOUTH CAROLINA*	SECN	L, 103-55	<ul> <li>Eniya Russell, a senior guard from Baltimore, Maryland, has scored in double digits in six of the last 12 games, including three 20+ point perfor-</li> </ul>
29	<b>RV/NR OLE MISS*</b>	SECN+	L, 75-45	<ul> <li>mances.</li> <li>That 12-game stretch includes a buzzer beater to force Mississippi</li> </ul>
	,		,	State into overtime on Feb. 1 and a career-high 24-point perfor-
March				mance to help defeat Florida on Feb. 18.
3	at 9/7 LSU*	SECN	L, 77-56	<ul> <li>She has come off the bench during that 12-game stretch.</li> <li>The Wildcats are averaging 30.2 bench points over the last five games with</li> </ul>
6	vs. No. 13 Georgia%	SECN	11 a.m.	Saniah Tyler and Eniya Russell helping boast that number.
				<ul> <li>The Cats are ranked third in the SEC in bench points overall this season (21.5).</li> </ul>
				<ul> <li>Kentucky has used 11 starting combinations this season, but have used the</li> </ul>
All time	in ET			same lineup in the last five games to conclude the regular season, earning a
BOLD /	ALL CAPS – Home game			<ul> <li>2-3 record with it.</li> <li>Maddie Scherr, a senior guard from Florence, Kentucky, has scored in dou-</li> </ul>
	dise Jam (U.S. Virgin Islands)	/ University of Virain	Islands Sports	ble-digits in 19 of her 26 games this season.
	ness Cente)	, , , ,	,	<ul> <li>Despite playing four loss games than her follow starters, she loads</li> </ul>
	C / SEC Challenge			the team in assists (89) and in steals (41), while she is narrowly sec- ond on the team in scoring (12,5) and rebounding (4,8)
* - SEC				<ul> <li>Despite playing total ress grant in the relieve that the relieve the relieve that the relieve the relieve that the relieve th</li></ul>
	theastern Conference Womer	n's Basketball Tournai	nent First	injury and two to concussion protocol), and UK went 1-3 in those contests.
<b>D</b>		14/11 4 1		CUITESIS.

.

% – Southeastern Conference Women's Basketball Tournament First Round (Greenville, S.C. / Bon Secours Wellness Arena)

- contests. Bluegrass natives Cassidy Rowe (25) and Emma King (22) are neck-and-neck
- The University of Kentucky women's basketball program is in its 50th season in 2023-24, holding a 905-607 (.599) overall record.
   The program reached 900 program wins with its triumph over Lipscomb, 87-80, on Dec. 21.
   Kentucky had three new home courts in 2023-24, because of the \$82 million renoration beneging a Managerial Collegem.
- lion renovation happening at Memorial Coliseum.

# E

# WOMEN'S BASKETBALL

UK Athletics Communication and Public Relations · UKathletics.com Cami Moore · (859) 396-0368 · camiranmoore@uky.edu

Live Stats

kentucky.statbroadcast.com





# 2023-24 KENTUCKY ROSTER

		NUMERICAL			
No.	Name	Hometown / HS / Previous School	Pos.	Ht.	Yr.
0	Brooklynn Miles	Frankfort, Ky. / Franklin County HS / Tennessee	G	5-5	Jr.
2	Saniah Tyler	Florissant, Mo. / Incarnate Word Academy	G	5-6	So.
3	Jordy Griggs	Moreno Valley, Calif. / Montverde Academy	G	6-2	Fr.
4	Eniya Russell	Baltimore, Md. / Saint Vincent Pallotti HS / S. Carolina	G	6-0	Sr.
5	Cassidy Rowe	Virgie, Ky. / Shelby Valley HS	G	5-5	So.
13	Ajae Petty	Baltimore, Md. / Baltimore Polytechnic Inst. / LSU	F	6-3	Sr.
20	Amiya Jenkins	Lexington, Ky. / Anderson County HS	G	5-10	So.
21	Nyah Leveretter	Blythewood, S.C. / Westwood H	F	6-2	Sr.
22	Maddie Scherr	Florence, Ky. / Ryle HS / Oregon	G	5-10	Sr.
34	Emma King	Stanford, Ky. / Lincoln County HS	G	5-10	Gr.
44	Janae Walker	Tyrone, Ga. / Sandy Creek HS	F	6-3	Fr.

		ALPHABETICAL			
No.	Name	Hometown / HS / Previous School	Pos.	Ht.	Yr.
3	Jordy Griggs	Moreno Valley, Calif. / Montverde Academy	G	6-2	Fr.
20	Amiya Jenkins	Lexington, Ky. / Anderson County HS	G	5-10	So.
34	Emma King	Stanford, Ky. / Lincoln County HS	G	5-10	Gr.
21	Nyah Leveretter	Blythewood, S.C. / Westwood HS	F	6-2	Sr.
0	Brooklynn Miles	Frankfort, Ky. / Franklin County HS / Tennessee	G	5-5	Jr.
13	Ajae Petty	Baltimore, Md. / Baltimore Polytechnic Inst. / LSU	F	6-3	Sr.
5	Cassidy Rowe	Virgie, Ky. / Shelby Valley HS	G	5-5	So.
4	Eniya Russell	Baltimore, Md. / Saint Vincent Pallotti HS / S. Carolina	G	6-0	Sr.
22	Maddie Scherr	Florence, Ky. / Ryle HS / Oregon	G	5-10	Sr.
2	Saniah Tyler	Florissant, Mo. / Incarnate Word Academy	G	5-6	So.
44	Janae Walker	Tyrone, Ga. / Sandy Creek HS	F	6-3	Fr.

# **COACHING STAFF**

Head Coach: Kyra Elzy (Tennessee, 1999, 2001) – 4th season, 12th at Kentucky Assoc. Head Coach: Niya Butts (Tennessee, 2000; Tennessee Tech, 2002) – 3rd season, 13th at UK Assistant Coach: Jen Hoover (Wake Forest, 1991) – 2nd season Assistant Coach: Crystal Kelly (Western Kentucky, 2008) – 1st season Associate Coach of Player Development: Jenny Huth (Colorado, 2002) – 1st season Associate Coach of Player Relations: Jaamal Rhodes (Augusta State, 2005) – 1st season

# PRONUNCIATION

AMIYA JENKINS NYAH LEVERETTER ENIYA RUSSELL MADDIE SCHERR SANIAH TYLER UH-ME-UH NIGH-UH LEV-ER-ETT-ER EH-NIGH-UH SHEER SUH-NIGH-UH

# **BY CLASS**

#### Graduate Students (1)

Emma King

#### Seniors (4)

Nyah Leveretter Ajae Petty Eniya Russell Maddie Scherr

#### Juniors (1)

**Brooklynn Miles** 

### Sophomores (3)

Amiya Jenkins Cassidy Rowe Saniah Tyler

Freshmen (2)

Jordy Griggs Janae Walker

# **BY HEIGHT**

5-5	Brooklynn Miles
	Cassidy Rowe
5-6	Saniah Tyler
5-10	Amiya Jenkins
	Emma King
	Maddie Scherr
6-0	Eniya Russell
6-2	Jordy Griggs
	. Nyah Leveretter
6-3	Ajae Petty
	Janae Walker





# 2023-24 KENTUCKY TV / RADIO CHART



BROOKLYNN Ο MILES

G - 5-5 - Jr. Frankfort, Ky. (Franklin County HS/Tennessee)



G - 5-6 - So. Florissant, Mo. (Incarnate Word Academy)



G - 6-2 - Fr. Moreno Valley, Calif. (Montverde Academy)



G - 6-0 - Sr. Baltimore, Md. (Saint Vincent Pallotti HS/ South Carolina)



G - 5-5 - So. Virgie, Ky. (Shelby Valley HS)







JANAE WALKER 





JENNY HUTH

Associate Coach of Player Development First Season



G - 5-10 - So. Lexington, Ky. (Anderson County HS)



Head Coach Fourth Season (12th Overall at Kentucky)



Associate Coach of Player Relations **First Season** 



F - 6-2 - Sr. Blythewood, S.C. (Westwood HS)



Associate Head Coach Third Season (13th Overall at Kentucky)



Assistant AD / WBB Director of Operations



G - 5-10 - Sr. Florence, Ky. (Ryle HS/Oregon)



Assistant Coach Second Season



G - 5-10 - Gr.

Stanford, Ky. (Lincoln County HS)



Assistant Coach First Season



LEVERETTER

# KENTUCKY women's basketball



# **BY THE BIG BLUE NUMBERS**

Kentucky na<mark>tives</mark> on the team

wins in Kentucky Women's Basketball history

number of wins for Kentucky inside Rupp Arena

former Miss Kentucky Basketballs on the team

percent graduation rate for four-year players under Coach Elzy at Kentucky

seasons of varsity status

wins by Kyra Elzy as h<mark>ead coach of t</mark>he Kentucky Wildcats

straight semesters with a overall team GPA above a 3.0

number of returners on the team

combined years of coaching experience among the four coaches

NCAA Tournament appearances since 2009-10

Kyra Elzy is the eighth head coach in program history

	NATIONAL PULLS (WEEK 18)	
	THE ASSOCIATED PRESS TOP 25	
1	South Carolina (35)	29-0
2	Stanford	26-4
3	lowa	26-4
4	Ohio State	25-4
	USC	23-5
6	Texas	27-4
7	UCLA	24-5
8	LSU	26-4
	UConn	26-5
		25-5
	5	23-6
		24-4
	0	23-6
		23-6
	0	29-2
		24-6
	•	23-6
		21-8
		21-8
		23-6
	0	24-4
		21-9
		26-2
24		23-8
25	Fairfield	26-1
	2 3 4 5 6 7 <b>8</b> 9 <b>10</b> 11 12 13 14 15 16 17 <b>18</b> 9 20 21 22 23 <b>24</b>	1South Carolina (35)2Stanford3Iowa4Ohio State5USC6Texas7UCLA8LSU9UConn10NC State11Virginia Tech12Indiana13Oregon State14Notre Dame15Gonzaga16Kansas State17Baylor18Colorado19Oklahoma20Syracuse21Creighton22Utah23UNLV24Louisville

Others receiving votes: Ole Miss 9

	USA TODAY/COACHES TOP 25	
1	South Carolina (32)	27-0
2	Ohio State	24-3
3	Texas	26-3
4	Virginia Tech	23-4
5	Stanford	24-4
6	Iowa	24-4
7	LSU	24-4
8	UCLA	22-5
9	USC	21-5
10	UConn	24-5
11	NC State	23-5
12	Indiana	22-4
13	Gonzaga	28-2
14	Kansas State	23-5
15	Colorado	20-7
16	Oregon State	22-5
17	Notre Dame	21-6
18	Utah	20-8
19	Syracuse	23-5
20	Creighton	22-4
21	Baylor	21-6
22	Oklahoma	20-7
23	Louisville	22-7
24	UNLV	24-2
25	West Virginia	22-5

Other UK opps receiving votes: Tennessee 1

The USA Today/Coaches Top 25 rankings are from Week 17. The rankings were not updated at the time these game notes were published.





### **GAME NOTES**

### THE KENTUCKY-GEORGIA SERIES

#### INSIDE THE SERIES

- Kentucky trails the all-time meetings with Georgia, 41-22, in a series that began in 1980.
  - Kentucky trails Georgia, 7-2, in neutral-site games / in the Southeastern Conference Women's Basketball Tournament.
- The Wildcats are on a three-game losing streak against the Bulldogs.
  - The last time UK defeated UGA was on Jan. 6, 2022, 84-76 (H).
  - The last time UK defeated UGA on a neutral court / in the SEC Tournament was on March 9, 2013, 60-38.

#### THE LAST 10 MEETINGS: KENTUCKY-GEORGIA

Date	Score	Outcome (Site)	Date	Score	Outcome (Site)
2/4/24	72-65	L (A)	2/25/21	62-58	W (A)
2/16/23	40-50	L (H)	2/27/20	88-77	W (H)
1/5/23	60-64	L (A)	3/3/19	58-53	W (A)
1/6/22	84-76	W (H)	1/7/18	42-56	L (H)
3/5/21	66-78	L (N)	2/9/17	66-56	W (A)

#### SEC TOURNAMENT HISTORY

"Wildcats in the SEC Tournament" history pages found toward the end of the game notes.

#### THE GENERALS

- Kentucky is 43-43 in all-time Southeastern Conference Tournament games.
  - UK is 12-11 in the first round.
- The Wildcats have won six of the last seven games in the SEC Tournament.

#### THE LATEST

- In March 2023, 14th-seed Kentucky became the lowest seeded team to ever reach the Southeastern Conference Tournament Quarterfinals.
  - 14th-seed Kentucky defeated both 11th-seed Florida (first round) and sixth-seed Alabama (second round) to meet third-seed Tennessee in the quarterfinals. It marked UK's 14th straight appearance in the quarterfinals, which is the longest active streak in the SEC (South Carolina is second with 12 as of 2022-23).
  - In Kentucky's win over Alabama in the second round, then-junior guard Maddie Scherr scored 19 points with three rebounds, four assists, six blocks and two steals in nearly 40 minutes. Her six blocks set a new program record for most blocks in an SEC Tournament game.
  - Also after Kentucky defeated Alabama in the second round, Kyra Elzy owned a 7-1 record in the SEC Tournament, which tied with Melanie Balcomb of Vanderbilt for the best eight-game start for a head coach in tournament history.

#### SOPHOMORE SANIAH

- Saniah Tyler, a sophomore from Florissant, Missouri, has made a huge jump from her freshman season to her sophomore season in 2023-24.
- Over the last four games, which were all against RV or ranked teams, she leads UK with 15.3 PPG, 14 3FGs and 51.9% from the arc. Overall this season, she has:
  - 11 games with 3+ 3FGs this season
  - Five games with 4+ 3FGs this season
  - Four SEC games with 4+ 3FGs this season

## SANIAH TYLER: PLAYER DEVELOPMENT

Freshman	Sophomore
0.7 PPG	10.1 PPG
2 3FG	59 3FG
0.2 RBG	1.8 RPG
2.8 MPG	26.7 MPG

# PROBABLE STARTERS

#5   CA	SSIDY RC	WE   G   S	0   5-5		
	PPG	RPG	APG	SPR	MPG
23-24	2.5	1.0	1.2	0.2	17.2
SEC	2.8	0.9	1.1	0.1	17.6

Is in the midst of six straight starts but has started 14 games this season ... Known to empty her tank, give 110 percent and do the scrappy work ... Has taken a teamlead 25 charges this season ... Has earned career-highs this season in asts (6), rbs (5), pts (7) and min (34) ... Played in just 13 games as a freshman in 2022-23.

#13   A	JAE PETT	Y   F   SR	6-3			
	PPG	RPG	APG	SPR	MPG	
23-24	14.3	10.5	0.9	1.3	30.7	
SEC	13.0	11.0	0.9	1.3	31.9	

Needs just two more rebounds before 500 careers rebounds ... Just dipped into UK's single-season leaders list in rebounds in 2023-24 (314) ... Coming off 13 pts, 15 rbs, a career-high tying 3 blks, an asts and a stl in last game at LSU on March 3 ... It marked her 16th double-double this season ... Third in SEC in FG% (52.0) and RPG (10.5) ... Averages 4.0 offensive boards per game ... Huge offseason, improving mind and body, which has had a big affect on the team and its mindset in 2023-24 ... PR'd in all of her strength and conditioning tests prior to fall practice.

#20   A	#20   AMIYA JENKINS   G   SO   5-10						
	PPG	RPG	APG	SPR	MPG		
23-24	7.5	3.1	0.5	0.5	21.9		
SEC	6.3	2.4	0.4	0.5	19.4		

Tied teammate Saniah Tyler as scoring leader in last two games, including 10 against Ole Miss on Feb. 29 and 14 at LSU on March 3 ... Has one 20-point game this season ... Sat out for five games in the nonconference season for a shoulder injury ... Played in 26 games in 2022-23, averaging 3.2 points per game and 1.3 rebounds per game in 8.9 minutes per game.

T					
#22   N	ADDIE SO	CHERR   G	SR   5-10	)	
	PPG	RPG	APG	SPR	MPG
23-24	12.5	4.8	3.4	1.6	33.2
SEC	10.4	5.2	3.1	1.4	34.3

Had 7 pts, 3 rbs, 2 stls, an ast and a blk at LSU on March 3, before exiting the game late in the third quarter with an injury ... Versatile player, does a lot of everything ... Has missed four games this season (Nov. 14 & 19 - ankle injury; Dec. 3 & 6 - concussion protocol) ... Returned this season as Kentucky's leader in rbs, asts and blks in 2022-23 ... Broke school record in FT% in 2022-23 (80-87, 92.0%) ... Led the SEC in FT% in 2022-23, too.

#34   E		G   G   GR			
	PPG	RPG	APG	SPR	MPG
23-24	4.1	2.7	1.1	0.6	21.0
SEC	3.3	2.0	0.8	0.8	17.2

Just played her 100th UK career game in most previous game at LSU on March 3 ... Has started 22 of the last 23 games ... Brings a veteran-leadership to the huddle ... Has earned career-highs this season - her fifth season - in pts (14), FTs made (8), 3FG made (2), rbs (7), asts (6), blks (3), stls (3) and min (39) ... Has taken 22 charges this season ... Coach calls her a "utility" because she will play every position, even has played at the "5."

# KENTUCKY

# KENTUCKY'S RECORD WHEN ...

KENTOCKY S RECORD	WHEN	
Leading or tied at halftime	ALL 9-4	<u>SEC</u> 4-3
Trailing at halftime	2-15	0-9
Shoot 50 percent or higher	3-0	0-0
Shoot 60 percent or higher	0-0	0-0
Shoot less than 50 percent	8-19	4-12
Shoot higher percentage than opp.	6-0	2-0
Shoot lower percentage than opp Opp. shoot 50 percent or higher	5-19 2-7	2-12 0-4
Opp. shoot 60 percent of higher	0-1	0-4
Opp. shoot worse than 50 percent	10-10	5-6
Score less than 60 points	0-11	0-6
Score 60 or more points	11-8	4-6
Score 70 or more points Score 80 or more points	11-3 4-0	4-3 1-0
Score 90 or more points	4-0 0-0	0-0
Score 100 or more points	0-0	0-0
Opp. score less than 50 points	1-0	0-0
Opp. score 50 or more points	10-19	4-12
Opp. score 60 or more points	8-18	4-12
Opp. score 70 or more points Opp. score 80 or more points	4-15 2-8	2-11 0-6
Opp. score 90 or more points	0-5	0-0
Opp. score 100 or more points	0-1	0-1
Outrebound or same as opponent	8-4	4-1
Outrebounded by opponent	3-15	0-11
Commit fewer turnovers than opp.	7-5 2-2	1-4
Commit same turnovers as opp. Commit more turnovers than opp.	2-2 2-12	2-1 1-7
Commit single digit turnovers	2-12	0-0
Force 20 or more turnovers	3-2	0-2
Force 25 or more turnovers	1-0	0-0
Force 30 or more turnovers	0-0	0-0
Make 6 or more 3-pointers	6-8	2-5
Make 5 or fewer 3-pointers	5-11 6-9	2-7 2-5
Opp. make 6 or more 3-pointers Opp. make 5 or fewer 3-pointers	5-10	2-3
Game decided by 10 pts or less:	8-3	4-2
Game decided by 1-5 pts:	3-2	2-1
Game decided by 6-10 pts:	5-1	2-1
Game decided by 11-15 pts:	1-2	0-0
Game decided by 16+ pts:	2-14 0-1	0-10 0-1
Overtime games: Televised games:	11-19	4-12
SEC Network+	9-6	3-4
ACC Network	0-2	0-1
ESPN+	0-4	0-0
ESPNU	0-0	0-0
ESPN2 ESPN	0-0 0-0	0-0 0-0
SEC Network	2-7	1-7
Games vs. ranked op (AP or Coaches):	0-7	0-4
Games vs. Top 10 (AP or Coaches)	0-5	0-3
Games following a loss:	4-14	2-9
Games following a win:	6-5	2-3
More points in the paint than opp.: Fewer points in the paint than opp.:	6-3 4-15	1-1 3-11
Same points in the paint than opp.:	1-1	0-0
More points off turnovers:	10-4	3-2
Fewer points off turnovers:	1-15	1-10
Same points off turnovers:	0-0	0-0
More bench points than opp.: Fewer bench points than opp.:	9-8 1-11	4-7 0-5
Same bench points as opp.:	1-11	0-0
More 2nd-chance points than opp.:	10-8	4-4
Fewer 2nd-chance points than opp.:	1-11	0-8
Same 2nd-chance points as opp.:	0-0	0-0
At least one UK player scores 10+:	11-18	4-12
At least two UK players score 10+: At least three UK players score 10+	11-16 11-8	4-11 4-6
At least four UK players score 10+:	8-3	3-3
At least five UK players score 10+:	2-1	0-1
At least six UK players score 10+:	0-0	0-0
At least seven UK players score 10+:	0-0	0-0
At least eight UK players score 10+:	0-0	0-0
On Monday:	0-1 1-1	0-1 0-0
On Tuesday: On Wednesday:	0-1	0-0
On Thursday:	4-6	2-5
On Friday:	0-1	0-0
On Saturday:	1-1	0-0
On Sunday:	5-8	2-6
In November: In December:	3-5 4-2	0-0 0-0
In January:	4-2 2-5	2-5
In February:	2-5	2-6
In March:	0-1	0-1
In April:	0-0	0-0
L		

#### THE ONES THAT GOT AWAY

- The Wildcats led their opponents in the second half in <u>eight of their 16</u> SEC regular-season games this season.
  - The Cats went 4-4 in those games.
  - The ones that got away are as follows:
    - at Tennessee Had a 17-point lead in the first half and a 10-point lead at halftime
    - vs. Mississippi State Had a six-point lead in the fourth quarter and lost in OT
    - at Georgia Tied at halftime and held a two-point lead in the third quarter
    - vs. Texas A&M Tied at halftime and held a two-point lead in the third quarter

# AJAE PETTY IS SETTING THE TONE

#### THE INVESTMENT

- Ajae Petty, a senior post player, had a huge off-season that has made an impact on both herself and her teammates.
  - She did every workout recommended to her during both summer breaks, which paid dividends when she came back for summer practice.
    - She actually PR'd in every strength and conditioning category from a season ago.
  - She attributes her "new self" to several things:
    - Coach Elzy challenged her before the first summer break.
    - Petty realized she has a lot of support and a lot of resources and she wanted to start taking advantage of all that was given to her.
    - Her renewed mindset... she now embraces every challenge she is met with.
  - As you would expect, Ajae's 180, mentally and physically, has completely influenced the team... they have had a total mindset shift since 2022-23.
    - More than ever before, they are embracing hard work and are receptive to what it takes to win.
    - More than ever before, they have developed a strong player-led culture.
    - They have put the past behind them and have a common goal of being the best versions of themselves.

#### THE RETURN

 Ajae Petty reset her career high in scoring twice, and in rebounding five times, already this season.

#### Career High in Scoring: 33 points; Career High in Rebounding: 21 rebounds

- The Wildcat is currently leading the team in scoring (14.3) and rebounding (10.5).
  - She also ranks high in the Southeastern Conference, including:
    - Second in offensive rebounds (4.0) and 18th in the nation
    - Second in FT attempts (177) and 15th in the nation
    - Third in FG% (52.0) and 57th in the nation
    - Third in rebounds (314) and 11th in the nation
    - Third in rebounds per game (10.5) and 19th in the nation
    - Third in double-doubles (16) and 12th in the nation
- She has put up a double-double in 16 of 30 games in 2023-24.
  - She is <u>one of just three players in the league</u> to have at least 16 double-doubles up to this point in the season.
  - Of her 16 double-doubles, she has a 30-15, a 20-20, a 20-15 and three 20-10s.





### **PETTY IS PERMANENT**

Ajae Petty, a senior forward from Baltimore, Maryland, just dipped into a couple of UK's single-season leaders lists in 2023-24.

#### Rebounds (Single Season)

Rank	Player	Year	G	Avg.	Rbs.	
6.	Valerie Still	1982-83	28	12.0	336	
7.	Valerie Still	1980-81	30	10.9	329	
8.	Ajae Petty	2023-24	30	10.5	314	

#### Rebounds Per Game (Single Season)

Rank	Player	Year	G	Rbs.	Avg.
5.	Evelyn Akhator	2016-17	33	358	10.8
6.	Debra Oden	1977-78	35	371	10.6
7.	Ajae Petty	2023-24	30	314	10.5

## **RAVING OVER RUSSELL**

- Eniya Russell, a senior guard from Baltimore, Maryland, has scored in double digits in six of her last 11 games and in 14 of 30 games in 2023-24.
- She first found her groove in the middle of Southeastern Conference action, averaging 16.5 points per game through a four-game stretch (vs. Missouri on Jan. 21 vs. Mississippi State on Feb. 1).
  - During that four-game stretch, Russell:
    - Led her team with back-to-back, 20-point games.
    - Led her team with an impressive 54.9 FG% (28-48).
    - Scored on a buzzer-beater to go to overtime against Mississippi State.
    - Scored in double digits in all four games.
- The Wildcat again showed glimmers of that dominance in her recent performance in Kentucky's win over Florida on Feb. 18.
  - Russell had a career-high, 24-point performance on 8-of-15 from the field and 7-of-10 at the line in just 24 minutes of action. She added five rebounds, three assists, two steals and a block in that game.
- Her efficiency at the rim makes her a pretty likely candidate for late-game situations, as she has laid in two buzzer-beaters in 2023-24.
  - vs. Boston College on Nov. 30 to win, 83-81
  - vs. Mississippi State on Feb. 1 to force overtime, 66-66

#### WHEN YOUR NAME GETS CALLED...

- Seven of the 10 active Cats have scored in double digits in <u>multiple</u> games in 2023-24.
- Five of the 10 active Cats have led UK in scoring in <u>multiple</u> games in 2023-24.
- Kentucky has produced three games this season where at least five players scored in double digits.
  - In fact, all five <u>starters</u> scored in double digits in the season opener against ETSU on Nov. 7, marking the first time since against Oklahoma on March 21, 2016.
- Five Wildcats have recorded 20-plus points in at least one game this season, while four Cats have recorded 20-plus points in <u>multiple</u> games in 2023-24.
  - In fact, three players scored 20+ points against Lipscomb on Dec. 21, marking the first time since against Morehead on Nov. 18, 2015.

#### **NEXT WOMAN UP**

- The Wildcats have had **11 different** starting combinations in 2023-24.
  - In fact, the Cats had eight different starting combinations within a 10-game stretch in the middle of the nonconference (*in part because of injuries*).
- Kentucky has used the same starting combination in its last five games of the Southeastern Conference regular season.
  - UK is 2-3 using that starting combination.



KENTOCKTONDER COACH EEZ	
(2021-Present) Total	
(2021-Present) Total Home Games	39-24
Memorial Coliseum	27-13
Rupp Arena	8-10
Transylvania	4-0
Georgetown	0-1
Road Games	12-27
Neutral Sites	
SEC Games	
Home	
Road	
Regular season, nonconference	
Home	
Road	2-5
Neutral	
vs. ranked teams in nonconference	
SEC Tournament	
NCAA Tournament	1 2
Leading or tied at halftime	EO 14
Trailing at halftime	
Shoot 50 percent or higher	
Shoot less than 50 percent	
Shoot higher percentage than opp	
Shoot lower percentage than opp	21-54
Shooting same percentage as opp	
Opp. shoots worse than 50 percent	54-45
Opp. shoots 50 percent or higher	5-14
Score fewer than 60 points	0-26
Score 60 or more points	
Score 70 or more points	
Score 80 or more points	
Score 90 or more points	7-0
Score 100 or more points	
Opp. scores 30 or fewer points	
Opp. scores 40 or fewer points	1-0
Opp. scores 50 or fewer points	9-1
Opp. scores 50 or fewer points Opp. scores 60 or fewer points	26-5
Opp. scores 60 or more points	32-53
Opp. scores 70 or more points	
Opp. scores 80 or more points	
Opp. scores 90 or more points	
Outrebounds or same as opponent	40-18
Outrebounded by opponent	20-41
Commits fewer turnovers than opp	
Commits same turnovers as opp	
Commits more turnovers than opp	
Force 30 or more turnovers	4-0
Makes 6 or more 3-pointers	
Makes 5 or fewer 3-pointers	
Game decided by 10 pts or fewer	
Game decided by 1-5 pts	11-9
Game decided by 6-10 pts	15-16
Game decided by 11-15 pts	
Game decided by 16+ pts	24-28
Overtime games	1-2
Televised games (including + games)	59-58
Games vs. ranked opponents (AP or Coaches)	9-26
Games vs. top 10 ranked opponents (AP or Co.).	2-16
Games following a loss	20-35
Games following a win	36-24
More points in the paint than opp	33-7
Fewer points in the paint than opp	
Same points in the paint than opp	4-4
More bench points than opp	44-26
Fewer bench points than opp	13-30
Same bench points as opp	3-2
More 2nd-chance points than opp	40-24
Fewer 2nd-chance points than opp	
Same 2nd-chance points as opp	
On Monday	3-3
On Tuesday	
On Wednesday	
On Thursday	
On Friday	
On Saturday	
On Sunday	
In November	
In December	
In January	
In February	11-18
In March	8-5
In March In April	8-5



# KENTUCKY



COACHING POSITIONS			
POST PLAYERS	JEN HOOVER		
	CRYSTAL KELLY		
WINGS	NIYA BUTTS		
	JAAMAL RHODES		
GUARDS	JENNY HUTH		

SEC STANDINGS (AS OF MARCH 4)				
Team	SEC	All	PCT	
South Carolina	16-0	29-0	1.000	
LSU	13-3	26-4	.867	
Ole Miss	12-4	22-7	.759	
Alabama	10-6	23-8	.742	
Tennessee	10-6	17-11	.607	
Vanderbilt	9-7	22-8	.733	
Auburn	8-8	19-10	.655	
Mississippi State	8-8	21-10	.677	
Texas A&M	6-10	18-11	.621	
Arkansas	6-10	18-13	.581	
Florida	5-11	14-14	.500	
KENTUCKY	4-12	11-19	.367	
Georgia	3-13	12-17	.400	
Missouri	2-14	11-18	.379	

# **CAREER DOUBLE-DOUBLES**

AJAE PETTY (18 CAREER)			
2023-24 (16)			
ETSU	11/07/23	12 pts, 13 rbs	
Austin Peay	11/14/23	19 pts, 14 rbs	
at FGCU	11/19/23	15 pts, 13 rbs	
Tennessee Tech	12/03/23	33 pts, 15 rbs	
Minnesota	12/06/23	20 pts, 12 rbs	
at Louisville	12/10/23	18 pts, 10 rbs	
Samford	12/31/23	22 pts, 13 rbs	
Arkansas	01/04/24	22 pts, 19 rbs	
at Tennessee	01/07/24	14 pts, 14 rbs	
Vanderbilt	01/11/24	23 pts, 21 rbs	
Missouri	01/21/24	12 pts, 10 rbs	
Mississippi State	02/01/24	11 pts, 10 rbs	
at Auburn	02/15/24	13 pts, 13 rbs	
Florida	02/18/24	10 pts, 11 rbs	
at Mississippi State	02/22/24	20 pts, 12 rbs	
at LSU	03/03/24	13 pts, 15 rbs	
2022-23 (2)			
UNC-Greensboro	12/04/22	10 pts, 12 rbs	

12/07/22

at Minnesota

#### **START ME UP**

- Kentucky held at least a 10-point lead at halftime over each of its first two opponents to start Southeastern Conference action:
  - +12 against Arkansas (Jan. 4)
  - +10 at Tennessee (Jan. 7)
- In fact, UK led by as many as 14 points in the first half against Arkansas and as many as 17 points in the first half at Tennessee.
  - Kentucky held Arkansas to a season-low 14 points in the first half, including a season-low eight points in the first quarter and a season-low six points in the second quarter.
  - Kentucky scored 49 points on Tennessee in the first half, which were the most first-half points allowed by UT in a game since Feb. 4, 1997, when Wisconsin scored 50 first half points against Tennessee.

#### **TWO STRAIGHT**

The Wildcats are coming off a two-game winning streak in Southeastern Conference action, which snapped a six-game losing streak before that.

#### VS. FLORIDA (FEB. 18)

.

.

•

•

16 pts, 12 rbs

- Kentucky overcame a third-quarter, eight-point deficit to defeat Florida, 81-77, at home.
  - UK's 81 points marked a season high in SEC games this season.
    - UK moved to 4-0 on the season when it scores at least 80 points.
- UK had four double-digit scorers.
- UK had a season-high tying 42 bench points.
- UK went 22-of-33 from the line, both of which are season highs in the SEC.
- UK took a season-best seven charges.
- UK led UF in rebounds, 43-35.

#### AT MISSISSIPPI STATE (FEB. 22)

- Kentucky overcame a fourth-quarter, 10-point deficit to defeat Mississippi State, 78-68, on the road.
  - The Cats concluded the game on a season-high tying 19-0 run.
  - UK had four double-digit scorers.
  - UK had two 20+ point scorers.
- UK had eight 3-pointers, including six from Saniah Tyler.
  - UK had 39 bench points, its second most on the season.
- UK shot a season-high 81.8 percent from the line on 18-of-22.
- UK led MSU in rebounds, 40-38.





# **OVERCOMING OBSTACLES**

- UK head coach Kyra Elzy is not interested in making excuses or allowing excuses for the loses on the nonconference schedule, however we have taken note of several obstacles that the Cats have had to or are working to overcome.
  - UK has three new home courts this season because of the \$82 million renovation happening at Memorial Coliseum.
    - In fact, UK's first five games of the season were in five different locations, including its first three <u>home</u> games:
      - Clive M. Beck Center (Transylvania University)
      - Rupp Arena at Central Bank Center
      - Davis-Reid Alumni Gym (Georgetown College)
  - Injuries are inevitable -
    - Maddie Scherr missed four games total two games with an ankle injury and two games in concussion protocol.
    - Cassidy Rowe missed one game.
    - Amiya Jenkins missed five games with a shoulder injury.
    - Nyah Leveretter, who started 21 games last season, continues her recovery from an ACL tear at the end of 2022-23.
  - One tough schedule -
    - Kentucky is one of two programs in the Southeastern Conference that has played at least six Power 5 teams in the nonconference season (South Carolina leads with seven such opponents). In fact, UK's six Power 5 opponents came within a seven-game stretch.
    - The Wildcats also met tough mid-majors in the nonconference season, including ETSU and at FGCU, both of whom were picked to win their leagues in 2023-24.

#### **20-20 VISION**

- Ajae Petty led Kentucky with 23 points, a career-high 21 rebounds, two blocks and two steals against Vanderbilt on Jan. 11.
- She is the first player to record a 20-20 double-double since Valerie Still did so against Charleston on Dec. 19, 1982.
  - Ajae Petty and Valerie Still are the only two players in program history to record a 20-20 double-double in program history. In fact, it has only been done three times in program history, twice by Valerie Still and now once by Ajae Petty.

## SEC PLAYER OF THE WEEK: 33 PTS, 15 RBS

- Ajae Petty was crowned the Southeastern Conference Player of the Week, it was announced by the league office Tuesday, Dec. 5.
  - The Wildcat led her team with a career-high 33 points and a career-high 15 rebounds to push Kentucky past Tennessee Tech on Dec. 3. She became just the fourth player in program history to record a 30-15 double-double on points and rebounds, and the first player to do so in over a decade.
  - It didn't just mark her first 30-plus point performance, but it also marked her first 20-plus point performance. It also marked Kentucky's first 30-plus point performance since Rhyne Howard dropped 32 against LSU in March 2022.
  - Furthermore, it also marked the Baltimore, Maryland, native's fourth double-double through nine games in 2023-24. The Wildcat also added a steal, an assist and a career-high tying three blocks.
  - That performance came after putting up 17 points and eight rebounds to help Kentucky defeat Boston College in the ACC / SEC Challenge to snap a five-game losing streak on Nov. 30, which at the time, was her second-best point performance in her career.

CAREEF	20-POINT SCORI	NG GAMES
	HERR (7 CAREER)	
<b>2023-24 (4)</b> 25 22 25 20	vs. Cincinnati at Louisville Lipscomb Vanderbilt	11/25/23 12/10/23 12/21/23 01/11/24
<b>2022-23 (3)</b> 22 25 27	LSU South Carolina Tennessee	01/08/22 01/12/23 02/26/23
	(7 CAREER)	
2023-24 (7) 33 20 22 23 25 20 ENIYA RUS: 2023-24 (4) 21 20 20	Tennessee Tech Minnesota Samford Arkansas Vanderbilt at Georgia at Mississippi State SELL (4 CAREER) Boston College Missouri at Arkansas	12/03/23 12/06/23 12/31/23 01/04/24 01/11/24 02/04/24 02/22/24 11/30/23 01/21/24 01/25/24
20 18	Florida	01/25/24 02/18/24
	LER (2 CAREER)	
<b>2023-24 (2)</b> 22 22	Lipscomb at Mississippi State	12/21/23 02/22/24
	KINS (1 CAREER)	
<b>2023-24 (1)</b> 20	Lipscomb	12/21/23

# KENTUCKY



# UK IN NCAA/SEC STATS

TEAM (AS OF MARCH 4)					
Category	NCAA Rank	SEC Rank	Stat		
Ast/TO Ratio	261	14	0.7		
Asts/game	246	13	11.7		
Bench/game	74	3	21.5		
Blks/game	143	11	3.2		
FG%	226	13	39.5		
FG% defense	347	14	46.5		
Fouls/game	187	11	16.9		
FT Attempts	60	6	19.07		
FT%	340	14	62.9		
FT Made/game	150	10	12		
Reb. margin	298	13	-4.5		
Def. Rebs/game	319	14	22.2		
Off. Rebs/game	150	12	11.8		
Rebs/game	278	14	34		
Scoring Def.	335	14	75.1		
Scoring Margin	316	14	-10.6		
Scoring Off.	191	13	64.5		
Steals/game	264	12	6.6		
3FG Atm./game	265	10	16.4		
3FG%	245	10	29.3		
3FG% defense	207	9	31.3		
3FG/game	265	10	4.8		
TO margin	222	11	-0.7		
TOs Forced	162	8	16.07		
TOs/game	237	14	16.8		
W-L%	262	14	36.7		

#### INDIVIDUAL

NCAA	SEC	NAT'L	VALUE
Assists/Turnover Ratio			
Maddie Scherr	16	240	1.16
Assists Per Game			
Maddie Scherr	13	197	3.4
Blocks Per Game			
Ajae Petty	14	246	0.9
Double Doubles			
Ajae Petty	3	12	16
Field Goal Percentage			
Ajae Petty	3	57	52.0
Field Goals			
Ajae Petty	8	97	172
Free Throw Attempts			
Ajae Petty	2	15	177
Free Throw Percentage			
Maddie Scherr	5	101	81.6
Points			
Ajae Petty	14	154	430
Points Per Game			
Ajae Petty	12	218	14.3
Rebounds			
Ajae Petty	3	11	314
Rebounds Per Game			
Ajae Petty	3	19	10.5
Three Point Attempts			
Saniah Tyler	2	125	166
Three Pointers			
Saniah Tyler	4	119	59
Three Pointers Per Game			
Saniah Tyler	5	156	1.9

### THE FOUR-GAME WIN STREAK

- The Wildcats rode a season-best, four-game win streak heading into their second game of Southeastern Conference action (Dec. 17 through Jan. 4). Though Jan. 4, the Cats also had won six of their previous eight games, too. In fact, their lone pair of loses in that time came with disclaimers:
  - In their loss against Minnesota (76-57) on Dec. 6, they had just seven available players, including their two freshmen, who have played very limited minutes in 2023-24. UK actually led UM, 38-36, at halftime, but ran out of gas in the second half.
  - In their loss at No. 18/18 Louisville (73-61) on Dec. 10, there were eight ties and nine lead changes. Even as late as the third quarter, there were two ties and four lead changes. Previous starter Amiya Jenkins also was unavailable in the game, too.
- Kentucky's four-game win streak revealed a lot of upside about the team going right into SEC action, as it has set season highs in the following categories from those four games:
  - Points 87 vs. Lipscomb on Dec. 21
  - FG% 54.4% vs. Furman on Dec. 17 / Second best (52.5) vs. Lipscomb on Dec. 21
  - 3FG Made 8 vs. Lipscomb on Dec. 21
  - **Rebounds** 45 vs. Arkansas on Jan. 4
  - Assists 20 vs. Furman on Dec. 17
  - Steals 12 vs. Furman on Dec. 17 / Second best 10 vs. Samford on Dec. 31
  - Turnovers forced 25 vs. Furman on Dec. 17 / Second best 22 vs. Samford on Dec. 31

## **POST-PARADISE**

Kentucky earned a couple crucial back-to-back wins when it returned from the Paradise Jam in the U.S. Virgin Islands, snapping a five-game losing streak with two straight triumphs.

#### VS. BOSTON COLLEGE (NOV. 30)

- Kentucky battled to a triumph over Boston College, 83-81, in the ACC / SEC Women's Basketball Challenge at the Clive M. Beck Center on Nov. 30, snapping a five-game losing streak.
  - Meanwhile, UK was shorthanded two players, before star guard Maddie Scherr also went out in the third quarter after a tough fall.
- The Wildcats set season highs in -
  - 51.6% from the field (32-of-62), 50.0% from the arc (7-of-14), 19 assists, 10 steals and five blocks.
    - In fact, five players dished out at least three assists.
  - Kentucky battled through 11 ties and 12 lead changes to secure the triumph.
  - The game was even tied, 81-81, with 10 seconds on the clock. Eniya Russell, however, grabbed a defensive rebound off a Boston College missed free throw. UK called its final timeout of the game, as head coach Kyra Elzy drew up a play for Russell, who went straight to the basket for a layup at the buzzer to win the game.

#### VS. TENNESSEE TECH (DEC. 3)

- The Wildcats came back three days later to defeat the Golden Eagles, 73-67, Sunday in another "give it all you got" performance.
  - Once again, UK was down familiar players in Amiya Jenkins, Maddie Scherr and Zennia Thomas. Just six players played substantial minutes (Janae Walker was the seventh player, but she had just two minutes in the game).
- Kentucky shot 44.6 percent from the field (25-of-56).
  - The Wildcats were 42.9 percent from the arc (6-of-14), their second-best performance from long range this season.
- For the second straight game and for the fourth time through nine games this season, at least four players scored in double digits.
- UK set a season-high six blocks.
- The Wildcats' 18 assists are second most this season, only behind their 19 assists in the most previous game against Boston College on Nov. 30.





## **50TH ANNIVERSARY**

- The Wildcats are celebrating their 50th anniversary of varsity status in 2023-24.
  - Sue Feamster became the first UK women's basketball head coach of the modern era, after the program regained its varsity status in 1974.
- In celebration of the 50th jubilee, Big Blue Nation can expect in-game elements such as:
  - Guest appearances and on-court recognitions
  - Recap videos and feature story videos
  - Trivia games
  - Decade-themed giveaways
- Throughout the season, fans can also enjoy:
  - "Where are they now" updates
  - Interviews and Q&As
  - A printable and digital timeline experience and more
- Kentucky tipped off its jubilee at Big Blue Madness, introducing almost every head coach on stage at the annual event, passing a torch from coach to coach.
  - Sue Feamster (1971-76)
  - Debbie Yow (1976-80) Was unable to attend
  - Terry Hall (1980-87) She lost her long, agonizing fight with ovarian cancer on July 14, 1997. Her youngest sister, Mardee (Hall) McNay, stood in her place
  - Sharon Fanning (1987-95)
  - Bernadette Mattox (1995-2003)
  - Mickie DeMoss (2003-07)
  - Matthew Mitchell (2007-20)
  - Kyra Elzy (2020-Pres.)

#### 900 PROGRAM WINS

• The University of Kentucky women's basketball program reached 900 program wins with its triumph over Lipscomb, 87-80, on Dec. 21. At the time of the win:

- The Cats ranked in the top 50 in program wins among Division I teams.
- The Cats ranked 26th in program wins among Power 5 teams.
- The Cats ranked sixth in program wins among SEC teams.

#### **CATS THAT CARE**

- The Wildcats volunteered more than an hour at The Lantern at Morning Pointe Alzheimer's Center of Excellence on Dec. 19, making crafts with the residents.
- Each player sat next to a resident, as the whole group made reindeer inspired ornaments together.

#### **EMMA KING IS A GRADUATE STUDENT**

- Emma King, a graduate guard, who is in her fifth season with the University of Kentucky women's basketball program, earned her first degree this December, and will play the rest of the season with a Southeastern Conference graduate patch.
  - The Stanford, Kentucky, native earned a Bachelor of Science in Health Sciences on Dec. 15.
- The Wildcat is now currently pursuing her Master of Science in Finance.

#### **OFFSEASON AWARDS**

- Following summer practices, the team issued three awards:
  - The Wildcat Award Cassidy Rowe
    - Someone who exudes "the culture player."
  - Most Improved Award Emma King
    - Someone who has shown great improvement from the season before.
  - MVP Award Ajae Petty
    - Someone who both exudes "the culture player" and has shown a great deal
      of improvement. Someone who has taken on a clear and obvious leadership
      role and who has set the standard on and off the court.

#### **STAT SUPERLATIVES**

UK career statistical superlatives among current players:

Most Games Played for UK: Emma King, 100

Most Games Started for UK: Maddie Scherr, 55

**Consecutive Games Started for UK:** Maddie Scherr, 55

#### Games with Double-Figure Scoring:

	2023-24	Career
Maddie Scherr	19	40
Ajae Petty	23	33
Eniya Russell	14	18
Saniah Tyler	16	16
Amiya Jenkins	8	8
Brooklynn Miles	6	7
Emma King	2	3

#### Current Streak of Consecutive Games Played with Double-Figure Scoring: Amiya Jenkins, 2 Saniah Tyler, 2 Ajae Petty, 1

Current Streak of Consecutive Games with Double-Figure Rebounding: Ajae Petty, 1

Games with a Double-Double:

Ajae Petty <u>2023-24 Career</u> 16 18

Current Streak of Consecutive Games with Double-Double: Ajae Petty, 1

40+ point games:	<u>2023-24</u>	Career
<b>30+ point games:</b>	<u>2023-24</u>	<u>Career</u>
Ajae Petty	1	1
<b>20+ point games:</b>	<u>2023-24</u>	Career
Ajae Petty	7	7
Maddie Scherr	4	7
Eniya Russell	4	4
Saniah Tyler Amiya Jenkins	2	2 1

Current Streak of Consecutive 20+ point games:

**Current Streak of Consecutive Games with a 3-pointer:** Saniah Tyler, 4 Amiya Jenkins, 1 Maddie Scherr, 1

# Current Streak of Consecutive Games with at least one steal:

Emma King, 3 Amiya Jenkins, 1 Brooklynn Miles, 1 Ajae Petty, 1 Eniya Russell, 1 Maddie Scherr, 1 Saniah Tyler, 1

# KENTUCKY.



# **BORN IN THE BLUEGRASS**: PLAY TOGETHER, STAY TOGETHER

- All five Bluegrass natives on the roster have played with each other prior to coming together on the current Kentucky team:
  - Brooklynn Miles and Maddie Scherr played together in sixth and seventh grade for the Kentucky Royals and 11th and 12th grade for Kentucky Premier.
  - Cassidy Rowe and Maddie Scherr played together in Summer 2016 for Kentucky Premier.
  - Emma King and Maddie Scherr played together in Summer 2018 for Kentucky Premier.
  - Amiya Jenkins and Cassidy Rowe played together in Summer 2019 for Kentucky Premier.
  - Amiya Jenkins, Brooklynn Miles and Maddie Scherr played together in Summer 2019 for Kentucky Premier.
  - Amiya Jenkins and Brooklynn Miles played together in Summer 2020 for Kentucky Premier.

# MADDIE SCHERR, JEN HOOVER JERSEYS HON-ORED

- Maddie Scherr, a senior guard, had her jersey retired at Ryle High School on Jan. 31.
  - She held Ryle team records in total points (2,297), rebounds (1,094), assists (679), steals (535) and blocks (233) when she graduated in 2020.
- Jen Hoover, an assistant coach, had a banner raised in her name at LJVM Coliseum at Wake Forest on Feb. 1.
  - The All-America and Wake Forest Hall of Famer remains the program's second all-time leading scorer (1,728 pts) and rebounder (1,006 rbs), while she also still holds career records for FGs (763), FG% (.607) and double-doubles (50).

# "THE CLOSEST TEAM I HAVE EVER BEEN A PART OF"

- The Wildcats speak fondly of their team chemistry ahead of the upcoming season, so much so, many of them describe it as the closest team they have ever been a part of.
- That is evident by their random, fun, team initiatives, including coming to practice one time over the summer all wearing colorful wigs to prank the coaches and them begging head coach Kyra Elzy to have a sleepover (coaches and players) during fall practice.

# ...AND I ROCK KENTUCKY BLUE!

- Drake gifted the University of Kentucky men's and women's basketball teams his brand new NOCTA Glides, embellished with a "UK" logo on them.
- John Calipari surprised the women's team with them a week before the season began.

# **TOP-10 PERFORMANCES & RECORDS IN 2022-23**

Team I	Team Blocks (Single Season)			
Rank	Value	Year		
8.	135	2005-06		
9.	132	2022-23		
10.	131	2015-16		

#### Player Free Throw Percentage (Single Season)

				/	
Rank	Player	Year	FTM	FTA	Pct.
1.	Maddie Scherr	2022-23	80	87	.920
2.	Bria Goss	2013-14	127	141	.901
3.	Jenny Pfeiffer	2005-06	94	106	.887

#### Team Free Throw Percentage (Single Game)

Rank	Pct.	Opponent	Value	Date
1.	100.0	vs. Missouri	12-of-12	01/13/13
	100.0	vs. Furman	11-of-11	12/06/08
	100.0	vs. Chattanooga	11-of-11	03/20/04
	100.0	vs. Morehead		1977
5.	96.2	vs. South Carolina	25-of-26	02/02/23
6.	95.8	vs. Wake Forest	23-of-24	12/30/04

#### **Player Consecutive Free Throws Made**

Rank	Player	Span	Year	Value
1.	Maddie Scherr	Over nine games	2022-23	39
2.	Bria Goss	Over nine games	2014-15	31
3.	Alexis Jennings	Over 11 games	2015-16	27

## **SCHERR EFFORT**

- Just in case you forgot how good Maddie Scherr is...
  - In 2022-23, she played and started in 29 games, averaging 11.6 points per game and 5.1 rebounds in 31.7 minutes per game on the season ... She added 125 assists (4.3 apg), 62 steals (2.1 spg) and 32 blocks (1.1 bpg)
  - Concluded the regular season ranked fourth in the SEC in apg (4.2), fourth in the SEC in steals (55), fifth in the SEC in assists (110) and sixth in the SEC in spg (2.1)
  - She also concluded the regular season as the SEC leader and school-record holder in FT% (80-87, 91.8%)
  - She shot 38.5 percent from the field (110-286) and 33.6 percent from the arc (37-110)
  - She doubled her offensive production from the nonconference schedule to the conference schedule, from 7.3 ppg in the nonconference to 14.9 points per game in the conference
  - Reset her career high in scoring four times this season, all against top-25 teams, including 18 vs. UofL, 22 vs. LSU, 25 vs. USC and 27 vs. Tennessee
  - In late January 2023, she was the only player in the SEC averaging at least 5.0 in three statistical categories on the season (10.2 ppg, 5.6 rpg, 5.0 apg)
  - Scored in double digits 17 times, at least 15 points nine times, at least 20 points three times and at least 25 points two times
  - Led Kentucky in assists in 19 games, in blocks in 12 games and in steals in 11 games
  - Set a new program record for most blocks in an SEC Tournament game when she recorded six in Kentucky's win against Alabama in the 2023 SEC Tournament Second Round, adding 19 points, four assists, three rebounds and two steals





## MEMORIAL COLISEUM UNDERGOING RENOVATIONS

- UK's home court, Memorial Coliseum, is undergoing an \$82 million renovation this season.
  - Kentucky women's basketball, gymnastics and volleyball are "taking over" Rupp Area in 2023-24, as it was named the official home floor for those sports for the upcoming season.
- Kentucky women's basketball is also getting a renovated locker room and team lounge.

## NYAH LEVERETTER IS HEALING FROM ACL TEAR

- Nyah Leveretter, a senior forward, sustained a torn anterior cruciate ligament in her right knee during the Kentucky-Vanderbilt game in Memorial Gymnasium in Nashville, Tennessee, on Feb. 19, 2023.
  - She missed the remainder of last season.
- The Wildcat played in all 26 games and made 21 starts until her accident, including the prior 16 straight.
  - She was averaging 2.5 points per game and 3.9 rebounds per game, while adding 2.8 points and 4.2 rebounds per game in conference action.

## **OUT BUT NOT DOWN**

- The Wildcat had her first surgery in February and second surgery in September. However, she is taking full advantage of her recovery time:
  - NCAA DI Women's Basketball Student-Athlete Engagement Group appointee (2023-24)
  - UK SAAC Vice President (2023-24)
  - Nike, Inc. intern in New York City (Summer 2023)
  - CSC Academic All-District Team (2022-23)
  - SEC Academic Honor Roll (2021, 2022, 2023)
  - SEC Men's and Women's Basketball Leadership Council (2022-23, 2023-24)
  - Frank G. Ham Society of Character (2022-23)
  - National Association of Black Journalists club member
  - She also interned with Susan Lax (Slax), UK football's sports information director, in Fall 2023.

## WHAT YOU DON'T KNOW ABOUT NYAH LEVERETTER

- Nyah Leveretter is never late and lives a very structured life.
   Coming from a military family, the lessons she has learned about organization and discipline directly translate to her life as a student athlete.
  - The Wildcat was born at Fort Campbell, Kentucky, an Army base that sits right on the border of Tennessee and the Bluegrass State. She lived there for a few years and moved to Japan once she turned five.
- Being in a military family, there are some ideals and practices that become so normal you don't realize it.
  - "I'm a very structured person. Like very. And I didn't realize it until I was around other people who weren't as structured," Leveretter said. "I felt like I was a structure maniac, and they weren't and it drives me insane. When people are late to things, it makes me tick so bad. And I didn't realize it was because I was raised this way."
- This shows up for her as a student as well.
  - "Even when I'm turning in assignments, I don't like turning things in late," Leveretter said. "I don't ever do that. If I don't have an A, or at least a B, I'm mad at myself, like really mad."

# **OFFSEASON HIRES**

- UK head coach Kyra Elzy hired several new, good coaching and staff hires in the offseason:
  - Assistant coach Crystal Kelly
  - Associate coach of player development Jenny Huth (will also serve as the program's additional on-court coach granted to them by the NCAA)
  - Associate coach of player relations Jaamal Rhodes (will also serve as the program's additional on-court coach granted to them by the NCAA)
  - NIL director Liz Brown
  - Coaching video coordinator Jerod McCullan
  - Recruiting assistant Jodi Ansert

## ELZY & KELLY GO WAY BACK

- When Kyra Elzy was an assistant coach at Western Kentucky
   (2002-04), she recruited Crystal Kelly, who was a Miss Kentucky
   Basketball and 2x Gatorade Player of the Year out of Sacred Heart in Louisville.
  - Elzy pulled out all the stops to recruit her, including carving dozens and dozens of pumpkins for her and also driving more than an hour to get her food from her favorite restaurant.
- Crystal Kelly ended up signing to WKU, and still to this day holds more than a dozen records there.

# KENTUCKY.



# **BALTIMORE BABIES**

- Ajae Petty, a senior who transfered from LSU before last season, and Eniya Russell, also a senior who transfered from South Carolina prior to last season, were reunited at last in 2022-23.
- The pair of Baltimore natives first met while playing on their middle school basketball team. They played several seasons together until they were separated by high school transfers and college commitments, only to be finally reunited as teammates last season.
  - "Living with Eniya has made this transfer a lot smoother for me, especially with having someone to relate to," Petty said.
  - This duo joined the team with a secret weapon knowing what to expect from one another at all times.
  - "I know when she wants the ball and where she wants it," Russell said. "I know what she's capable of. We've been playing together for so long, I just know her game."
- Fun Fact: If you ask them both the biggest difference between their prior programs and Kentucky, they will simultaneously say, "conditioning!"

# **LEADERSHIP COMMITTEE**

- The coaching staff formed a "leadership committee" in Summer 2022. Emma King, Nyah Leveretter and Maddie Scherr were on the leadership committee last season and returned to it in 2023-24.
  - The team also voted in Ajae Petty and Cassidy Row to join the leadership committee in Summer 2023.

## **MAMBA & MAMBACITA SKILLS ACADEMY**

- The Mamba & Mambacita Sports Foundation partnered with the University of Kentucky men's and women's basketball programs to put on the second annual Mamba & Mambacita Sports Foundation Skills Academy on Oct. 26, 2023.
  - Once again, it was held at the Joe Craft Center, and the event hosted 175 underserved kids – 100 girls and 75 boys – from the Lexington area.
- Mamba & Mambacita Sports Foundation Ambassador Natalia Bryant attended UK's first skills academy in 2022, while Mamba & Mambacita Sports Foundation Executive Director Kat Conlon represented the foundation on site in both 2022 and 2023.
- Each year, the event has begun with a spirited introduction of the Mamba & Mambacita Sports Foundation by Kentucky women's basketball head coach Kyra Elzy. That was followed by a moving speech about the Mamba Mentality Five Pillars by Kentucky men's basketball head coach John Calipari.
- The campers were then divided into teams, led by the Wildcats' men's and women's basketball coaches, staff and players. The teams rotated through almost a dozen stations during the two hours, where the campers learned a Kobe Bryant-inspired principle, and then took part in a practice drill related to that principle, at each stop.
- Printed materials with Kobe Bryant quotes and action photos have complemented each station to serve as a visual representation of the basketball legend.

# **KOBE & GIGI SHOES**

 Kentucky was one of six schools selected to wear Kobe and Gigi NIKE shoes in 2023-24, thanks to its commitment to hosting Mamba & Mambacita Sports Foundation Skills Academies for undeserved children.

## 606 STRONG

- Cassidy Rowe's family and community were directly affected by the Eastern Kentucky floods last summer.
  - The Virgie, Kentucky, native and sophomore guard tells a great story about how her parents had to trudge through knee-deep water to evacuate to their neighbor's house on higher ground.
  - Meanwhile, Rowe texted her father to see if her childhood basketball goal was ok. He told her it wasn't, it had been washed away. He ended up finding it floating down the flood stream.
  - Her home ended up being ok, just some property damage. However, many, many folks around neighborhood were not so fortunate.
  - Rowe and her family were and continue to be very active in their community in the aftermath of the flooding, handing out meals and cleaning.
- Rowe, Emma King and alumnae Blair Green and Maci Morris all natives of Eastern Kentucky or otherwise known as the 606 - hosted a "606 Camp" for 606 residents at North Laurel High School last August.
  - The cost to attend was \$40 per player or \$60 for two in a family, while all proceeds from the camp went directly to the Foundation for Appalachian Kentucky Crisis Fund.

## THE MAGIC "80"

- UK holds a remarkable 383-26 (.936) record since 1974 when scoring 80 points or more.
  - Kentucky is 4-0 when scoring at least 80 points in 2023-24.
- The last loss came vs. DePaul on Dec. 9, 2021 when the Cats fell 94-85.

## **UK IN OVERTIME**

• UK is 31-29 all-time in overtime games, including 1-2 under head coach Kyra Elzy.

## **KENTUCKY ALL-TIME**

 Kentucky is 905-607 (.599) in its 50th season of varsity competition.





# **KENTUCKY ALL-TIME AT HOME**

- Kentucky is 528-199 all-time at home (.726), including:
  - 488-172 (.739) all-time in Memorial Coliseum
  - 36-28 (.563) all-time in Rupp Arena
  - 4-0 (1.000) at the Clive M. Beck Center
  - 0-1 (0.000) at the Davis-Reid Alumni Gym
- If you do the math, you will notice UK's losses in Memorial Coliseum, Rupp Arena, Clive M. Beck Center (Transylvania) and the Davis-Reid Alumni Gym are two more than UK has home losses.
  - That reason is UK's NCAA Tournament Sweet 16 game vs. Washington at Rupp Arena on March 25, 2016 and its NCAA Tournament game vs. Indiana on March 18, 1983 at Memorial Coliseum cannot count towards UK's home record.

# 81 YEARS OF COLLEGIATE COACHING EXPERI-ENCE

- Of the four Kentucky coaches, three have seen time at head coach at major Power Five programs.
  - Kyra Elzy is in her fourth season as the head coach at Kentucky, then associate head coach Niya Butts was the head coach at Arizona from 2008-16, and finally, Jen Hoover was the head coach at High Point in 2011-12, then Wake Forest from 2012-22.
- Between the four of them, including assistant coach Crystal Kelly, they have a combined 81 years of collegiate coaching experience as a full-time assistant coach or head coach.
- **Fun Fact:** Between Elzy and Butts, the two coaches have a combined 23 years of experience as members of the coaching staff at Kentucky, a testament to the culture of the program and the athletic department.

## WILDCATS SHINE IN THE CLASSROOM

- The Wildcats have had a 3.0 team GPA or better each of the last 21 semesters, including seven semesters under Kyra Elzy.
- She has put an emphasis on academics since arriving on campus as an assistant coach several years ago. In more than a decade of seasons with her on staff (2008-12, (2016-pres.), UK has a 100 percent graduation rate among four-year players.

#### Team GPA Under Head Coach Kyra Elzy

Semester	GPA
Fall 2020	3.253
Spring 2021	3.390
Fall 2021	3.179
Spring 2022	3.000
Fall 2022	3.144
Spring 2023	3.315
Fall 2023	3.431

### **18 STRAIGHT YEARS TOP 25 IN ATTENDANCE**

- Kentucky averaged 4,500 or more fans every year from 2003-04 to 2019-20, ranking among the nation's top 25 in attendance for those 18 seasons (excluding the pandemic season in 2020-21).
  - The Wildcats took a hit during the pandemic and after the pandemic, but are gradually seeing a rise in attendance since.
- Kentucky was involved in two of the top-25 most attended games in the nation in 2019-20, including 11,256 fans against Louisville at Rupp Arena, which ranked 23rd.

## **MISS KENTUCKY**

The program currently has three Miss Kentucky Basketball honorees reppin' Blue and White, including Maddie Scherr, Brooklynn Miles and Amiya Jenkins. Something to note about Miss Kentucky Basketball is there is only one! The commonwealth does not name a Miss Kentucky Basketball per class.

#### All-Time Miss Kentucky Basketballs Who Played at Kentucky

Year	Name	High School
1977	Geri Grigsby	McDowell HS
1980	Lisa Collins	Laurel County HS
1986	Kris Miller	Owensboro Catholic
1992	Becky McKinley	Bullitt East HS
2005	Carly Ormerod	Sacred Heart Academy
2006	Arnika Brown	Christian County HS
2007	Rebecca Gray	Scott County HS
2009	A'dia Mathies	Louisville Iroquois
2010	Sarah Beth Barnette	Lexington Christian Academy
2013	Makayla Epps	Marion County HS
2015	Maci Morris	Bell County HS
2020	Maddie Scherr	Ryle HS
2021	Brooklynn Miles	Franklin County HS
2022	Amiya Jenkins	Anderson County HS

# ENTUCKY



Armelie Lumanu (MSU) 3/6/2010

Tamari Key (Tennessee) 3/6/2020

Jordan Horston (Tennessee)

10 Bonita Branch (LSU) 3/1/1986

10 Armelie Lumanu (MSU) 3/6/2010

# WILDCATS IN THE SEC TOURNAMENT

# **KENTUCKY'S SEC TOURNAMENT RECORDS**

#### TEAM RECORDS

Most Points In a Game UK: 106 vs. Mississippi State 1/30/1981 Opp: 100 (Tennessee) 3/5/1988

Fewest Points In a Game UK: 40 vs. Georgia 3/2/2007 Opp: 38 (Georgia) 3/9/2013

Most Rebounds UK: 57 vs. Arkansas 3/6/1992 Opp: 61 (Florida) 3/2/1990

**Fewest Rebounds** UK: 25 vs. LSU 3/4/2006 and 25 vs. Alabama 2/26/1982 Opp: 26 (Mississippi State) 2/28/2002

**Highest Field Goal Percentage** UK: 66.7% vs. Mississippi State 1/30/1981 Opp: 58.0% (LSU) 3/1/2001

Lowest Field Goal Percentage UK: 20.0% vs. Georgia 3/2/2007 Opp: 22.2% (Georgia) 3/9/2013

**Highest Free Throw Percentage** UK: 94.7% vs. Missouri 3/8/19 Opp: 93.3% (Auburn) 3/3/2005

Lowest Free Throw Percentage UK: 30.4% (7-of-23) vs. Florida 3/2/1990 Opp: 40.0% (Mississippi St.) 2/23/1985, (LSU) 3/4/11

**Highest 3-Point Field Goal Percentage** UK: 62.5% vs. Vanderbilt 3/4/1988 Opp: 77.8% (UGA) 3/5/2009

Lowest 3-Point Field Goal Percentage UK: 0.0% vs. LSU 3/1/2001 0.0% vs. Missouri 3/8/19 Opp: 0.0% (Tennessee) 3/4/1995

**Field Goals Made** UK: 37 vs. Alabama 2/26/1982 Opp: 37 (Tennessee) 3/5/1988 37 (South Carolina) 3/5/2016

**Field Goals Attempted** UK: 85 vs. Alabama 3/7/1992 Opp: 82 (Tennessee) 3/5/1988

**3-Point Field Goals Made** UK: 12 vs. Tennessee 3/5/2022 Opp: 16 (Tennessee) 3/6/11

**3-Point Field Goals Attempted** UK: 24, 3x, last vs. Tennessee 3/5/2022 Opp: 33 (South Carolina) 3/4/1994

Free Throws Made UK: 30 vs. LSU 2/26/1999 Opp: 34 (LSU) 3/3/2012

Free Throws Attempted UK: 40 vs. LSU 2/26/1999 40 vs. LSU 3/3/2016 Opp: 43 (LSU) 3/3/2012

#### Assists

UK: 29 vs. LSU 2/27/1982 Opp: 29 (Tennessee) 3/28/1982

#### Steals

UK: 14 vs. Vanderbilt 3/8/2013; LSU 2/26/1999; Auburn 1/31/1981 Opp: 13 (Alabama) 3/7/1992

#### **Blocked Shots**

UK: 9 vs. Alabama 3/2/23 Opp: 10 (Tennessee) 2x 3/6/11 and 3/6/2020

#### Turnovers- High

UK: 25 vs. Mississippi State 2/23/1985 Opp: 28 (Mississippi State) 3/6/2010

#### Turnovers- Low

UK: 5 vs. South Carolina 3/8/2014 Opp: 6 (South Carolina) 3/4/17

Margin of Victory 24 vs. Auburn 3/4/1995 and MSU 1/30/1981

Margin of Defeat 34 (Tennessee) 3/5/1988

# **INDIVIDUAL RECORDS BY KENTUCKY**

Points 34 Valerie Still vs. LSU 2/27/1982

#### Rebounds

19 Jennifer Humphrey vs. Arkansas 3/1/2007

#### Field Goals Made

- 13 Valerie Still vs. Tennessee 2/28/1982
- Valerie Still vs. Mississippi State 13 1/30/1981

#### **Field Goals Attempted**

- 26 Jodie Whitaker vs. Tennessee 3/5/1988
- 26 Makayla Epps vs. So. Carolina 3/4/17
- Rhyne Howard vs Miss. State 26 3/7/2020

#### Free Throws Made

- 11 Stacey Reed vs. South Carolina 3/4/1994
- A'dia Mathies vs. Mississippi St. 11 3/6/2010

#### **Free Throws Attempted**

14 Stacey Reed vs. South Carolina 3/4/1994

#### **3-Point Goals Made**

Rhyne Howard vs. LSU 3/4/2022 6

#### **3-Point Goals Attempted**

- 13 Shaunda Roberts vs. Auburn 3/1/1996
- Keyla Snowden vs. LSU 3/3/2012 13
- Jennifer O'Neill vs. Texas A&M 13 3/10/2013

#### Assists

15 Patty Jo Hedges vs. LSU 2/27/1982

#### Steals

- Jada Walker vs. Alabama 6 3/2/2023
- 6 Taylor Murray vs. Missouri 3/8/2019
- 6 Leslie Nichols vs. LSU 3/1/1986
- Valerie Still vs. Auburn 1/31/1981 6

#### **Blocked Shots**

Maddie Scherr vs. Alabama 6 3/2/2023

#### Turnovers

- Sandy Harding vs. Georgia 8 3/8/1987
- 8 Laurie Hudgens vs. Miss. State 2/23/85

## INDIVIDUAL RECORDS **BY OPPONENTS**

### Points

34 Rickea Jackson (Tennessee) 3/3/2023

#### Rebounds

17 Lori Monroe (Auburn) 3/3/1983 17 Tiffany Clarke (Vanderbilt) 3/5/2011

#### Field Goals Made

- 13 Sonya Meadows (Miss. State) 1/30/1981
- 13 Seimone Augustus (LSU) 3/4/2006

#### **Field Goals Attempted**

26 Daisy Casher (MSU) 2/23/1985 Kayla Pointer (LSU) 3/4/2022

#### Free Throws Made

14 Rickea Jackson (Tennessee) 3/3/2023

#### Free Throws Attempted

17 Shannon Johnson (South Carolina) 3/4/1994

#### **3-Point Goals Made**

- Angie Bjorklund (Tennessee) 7 3/6/2011
- 7 Jasmine Lister (Vanderbilt) 3/8/2013

#### **3-Point Goals Attempted**

- 12 Christi Timmons (USC) 3/4/1994
- 12 Hannah Cook (Alabama) 3/3/17

#### Assists

12 Lea Henry (UT) 2/28/1982

Steals

**Blocked Shots** 

Turnovers

3/3/2023

6

# KENTUCKY. WOMEN'S BASKETBALL



# WILDCATS IN THE SEC TOURNAMENT

# KENTUCKY'S SEC TOURNAMENT HISTORY

10	Team	Format
	I Culli	I OI IIIGU

Year	Location	Sd.	Opponent	Score	Result
1980	Knoxville		Alabama (QF)	77-69	W
			Ole Miss (SF)	62-79	L
1981	Baton Rouge		Miss. State (QF)	106-82	W
			Auburn (SF)	66-70	L
			Georgia (Con.)	62-72	L
1982	Lexington		Florida (1st)	89-87	W
			Alabama (QF)	82-76	W
			LSU (SF)	85-71	W
			Tennessee (F)	80-74	W
1983	Knoxville	E2	Auburn (QF)	70-85	L
1984	Athens	E3	LSU (QF)	81-91	L
1985	Lexington	E4	Miss. State (1st)	55-58	L
1986	Athens	6	LSU (QF)	66-67	L
1987	Albany	7	Florida (1st)	75-53	W
			Georgia (QF)	64-67	L
1988	Albany	10	Vanderbilt (1st)	75-67	W
			Tennessee (QF)	66-100	L
1989	Albany	8	Florida (1st)	64-67	L
1990	Albany	8	Florida (1st)	54-70	L
1991	Albany	5	LSU (QF)	79-96	L

#### **12 Team Format**

Year	Location	Sd.	Opponent	Score	Result
1992	Albany	6	Arkansas (1st)	79-63	W
			Alabama (QF)	95-87	W
			Tennessee (SF)	84-90	L
1993	Chattanooga	6	Miss. State (1st)	84-73	W
			Vanderbilt (QF)	61-68	L
1994	Chattanooga	7	South Carolina (1st)	83-80	W
			Vanderbilt (QF)	67-72	L
1995	Chattanooga	9	Auburn (1st)	75-51	W
			Tennessee (QF)	62-74	L
1996	Chattanooga	12	Auburn (1st)	43-58	L
1997	Chattanooga	10	Arkansas (1st)	60-71	L
1998	Columbus	8	Miss. State (1st)	48-67	L
1999	Chattanooga	7	Ole Miss (1st)	75-59	W
			LSU (QF)	81-71	W
			Georgia (SF)	62-68	L
2000	Chattanooga	9	Alabama (1st)	67-63	W
			Georgia (QF)	45-63	L
2001	Memphis	12	LSU (1st)	57-72	L
2002	Nashville	12	Miss. State (1st)	75-72	W
			LSU (QF)	62-74	L
2003	N. Little Rock	9	Auburn (1st)	62-68	L
2004	Nashville	11	Vanderbilt (1st)	41-60	L
2005	Greenville	10	Auburn (1st)	57-62	L
2006	N. Little Rock	4	Florida (QF)	88-70	W
			LSU(SF)	52-79	L
2007	Duluth, Ga.	7	Arkansas (1st)	72-57	W
			Georgia (QF)	40-72	L
2008	Nashville	4	Georgia (QF)	57-50	W
			LSU (SF)	49-66	L
2009	N. Little Rock	10	Georgia (1st)	64-82	L
2010	Duluth, Ga.	2	Auburn (QF)	65-54	W
			Miss.State (SF)	76-65	W
			Tennessee (F)	62-70	L
2011	Nashville	2	LSU (QF)	60-58	W
			Vanderbilt (SF)	69-56	W
			Tennessee (F)	65-90	L
2012	Nashville	1	Florida (QF)	71-67	W
			LSU (SF)	61-72	L

14 1	еат гогта	dl			
Year	Location	Sd.	Opponent	Score	Result
2013	Duluth, Ga.	2	Vanderbilt (QF)	76-65	W
			Georgia (SF)	60-38	W
			Texas A&M (F)	67-75	L
2014	Duluth, Ga.	4	Florida (QF)	75-70	W

			South Carolina (SF)	68-58	W
			Tennessee (F)	70-71	L
2015	Little Rock, Ark.	6	Vanderbilt (2nd)	67-61	W
			Miss. State (QF)	76-67	W
			Tennessee (SF)	75-64	L
2016	Jacksonville, Fla.	4	LSU (2nd)	79-71	W
			Florida (QF)	92-69	W
			South Carolina (SF)	93-63	L
2017	Greenville, S.C.	4	Alabama (QF)	65-55	W
			South Carolina (SF)	89-77	L
2018	Nashville	9	Alabama (2nd)	71-64	W
			Miss. State (QF)	81-54	L
2019	Greenville, S.C.	4	Missouri (QF)	70-68ot	L
2020	Greenville, S.C.	3	Tennessee (QF)	86-65	W
			Miss. State (SF)	77-59	L
2021	Greenville, S.C.	5	Florida (2nd)	72-64	W
			Georgia (QF)	66-78	L
2022	Nashville, Tenn.	7	Miss. State (2nd)	83-67	W
			LSU (QF)	78-63	W
			Tennessee (SF)	83-74	W
			South Carolina (F)	64-62	W
2023	Greenville, S.C.	14	Florida (1st)	72-57	W
	Greenville, S.C.		Alabama (2nd)	71-58	W
	Greenville, S.C.		Tennessee (QF)	71-80	L
2024	Greenville, S.C.	12	Georgia (1st)		

#### KENTUCKY IN THE SEC TOURNAMENT (1980-PRES.)

#### SEC TOURNAMENT RECORD: 43-43 (.500)

First Round Games: 12-11 (.522) Second Round Games: 6-0 (1.000) Quarterfinal Games: 17-16 (.515) Semifinal Games: 6-11 (.352) Consolation Game: 0-1 (.000) Championship Games: 2-4 (.200) 1982 - W, Tennessee, 80-74 (H) 2010 - L, Tennessee, 70-62 (N) 2011 - L, Tennessee, 90-65 (N) 2013 - L, Texas A&M, 75-67 (N) 2014 - L, Tennessee, 71-70 (N) 2022 - W, South Carolina, 64-62 (N)

#### **SEC TOURNAMENT TITLES: 2**

1982 (UK 80, UT 74) 2022 (UK 64, USC 62)

#### HEAD-TO-HEADS

	UK vs. SEC	Kyra Elzy vs. SEC
vs. Alabama	7-0	1-0
vs. Arkansas	2-1	0-0
vs. Auburn	2-5	0-0
vs. Florida	8-2	2-0
vs. Georgia	2-7*	0-1
vs. LSU	5-8	1-0
vs. Ole Miss	1-1	0-0
vs. Missouri	0-1	0-0
vs. Mississippi State	6-4	1-0
vs. South Carolina	3-2	1-0
vs. Tennessee	3-8	1-1
vs. Texas A&M	0-1	0-0
vs. Vanderbilt	4-3	0-0

\*Includes 1981 consolation game vs. Georgia

# : N T III: K Y



STARTING LINEUP RECORDS						
Team	G	G	G	G	F	Result
KENTUCKY STATE [EXH]	MILES	SCHERR	TYLER	THOMAS	PETTY	W, 88-71
ETSU	MILES	SCHERR	TYLER	JENKINS	PETTY	W, 74-66
USC UPSTATE	MILES	SCHERR	TYLER	JENKINS	PETTY	W, 82-54
AUSTIN PEAY	MILES	TYLER	JENKINS	RUSSELL	PETTY	L, 68-63
at FGCU	MILES	TYLER	JENKINS	KING	PETTY	L, 59-48
vs. 10/16 NC State	MILES	SCHERR	JENKINS	THOMAS	PETTY	L, 84-55
vs. 3/4 Colorado	MILES	SCHERR	TYLER	JENKINS	PETTY	L, 96-53
vs. Cincinnati	MILES	SCHERR	TYLER	JENKINS	PETTY	L, 65-41
BOSTON COLLEGE	MILES	SCHERR	TYLER	KING	PETTY	W, 83-81
TENNESSEE TECH	MILES	ROWE	TYLER	KING	PETTY	W, 73-67
MINNESOTA	MILES	TYLER	RUSSELL	KING	PETTY	L, 76-57
at 18/18 Louisville	MILES	SCHERR	TYLER	KING	PETTY	L, 73-61
FURMAN	MILES	ROWE	SCHERR	KING	PETTY	W, 75-45
LIPSCOMB	MILES	ROWE	SCHERR	KING	PETTY	W, 87-80
SAMFORD	MILES	ROWE	SCHERR	KING	PETTY	W, 72-59
ARKANSAS	MILES	ROWE	SCHERR	KING	PETTY	W, 73-63
at Tennessee	MILES	ROWE	SCHERR	KING	PETTY	L, 87-69
RV/24 VANDERBILT	MILES	ROWE	SCHERR	KING	PETTY	L, 95-73
at 1/1 South Carolina	MILES	ROWE	SCHERR	KING	PETTY	L, 98-36
MISSOURI	MILES	SCHERR	TYLER	KING	PETTY	W, 76-71
at Arkansas	MILES	SCHERR	TYLER	KING	PETTY	L, 88-61
at Alabama	MILES	SCHERR	JENKINS	KING	PETTY	L, 91-74
RV/RV MISSISSIPPI STATE	MILES	SCHERR	JENKINS	KING	PETTY	L, 77-74 (OT)
at Georgia	MILES	SCHERR	JENKINS	KING	PETTY	L, 72-65
TEXAS A&M	MILES	SCHERR	TYLER	KING	PETTY	L, 61-44
at Auburn	MILES	ROWE	SCHERR	WALKER	PETTY	L, 78-50
FLORIDA	ROWE	SCHERR	JENKINS	KING	PETTY	W, 81-77
at RV/NR Mississippi State	ROWE	SCHERR	JENKINS	KING	PETTY	W, 78-68
1/1 SOUTH CAROLINA	ROWE	SCHERR	JENKINS	KING	PETTY	L, 103-55
RV/NR OLE MISS	ROWE	SCHERR	JENKINS	KING	PETTY	L, 75-45
at 9/7 LSU	ROWE	SCHERR	JENKINS	KING	PETTY	L, 77-56
···, ···	-			-		,
Record by Lineups:						
4-3	MILES	ROWE	SCHERR	KING	PETTY	
2-2	MILES	SCHERR	TYLER	JENKINS	PETTY	
2-3	ROWE	SCHERR	JENKINS	KING	PETTY	
2-3	MILES	SCHERR	TYLER	KING	PETTY	
1-0	MILES	ROWE	TYLER	KING	PETTY	
0-1	MILES	ROWE	SCHERR	WALKER	PETTY	
0-1	MILES	SCHERR	JENKINS	THOMAS	PETTY	
0-1	MILES	TYLER	JENKINS	KING	PETTY	
0-1	MILES	RUSSELL	TYLER	JENKINS	PETTY	
0-1	MILES	TYLER	RUSSELL	KING	PETTY	
0-3	MILES	SCHERR	JENKINS	KING	PETTY	

Bold indicates last starting lineup used

7.

12.

#### **COMEBACK CATS** (LARGEST COMEBACKS)

- -19 Miami (Ohio), 53-34, 16:27 in second half, (won, 77-71) 11/21/00 1.
- 2. Miami (Ohio), 14:35 in second half, (won, 108-102, OT) 12/21/02 -18
  - Middle Tenn., 31-13, 3:54 in first half, (won, 68-66) 1/8/89 -18
- 4. -17 Oregon State, 38-21, 2:29 in first half (won 73-70) 11/25/04
  - WKU, 30-47, 17:09 in second half, (won 76-63) 12/22/03 -17 -17
  - Villanova, 19-2, 11:52 in first half (won 63-54) 12/29/96 Florida, 30-14, 8:09 in second quarter (won 81-75) 01/15/23
  - -16 Louisville, 32-16, 6:44 in first half (won 77-68) 12/7/14 -16
  - -16
  - South Carolina, 30-46 in second half, (won, 78-74) 2/14/13 Vanderbilt, 53-37, 11:19 in second half (won, 74-68) 1/6/89 -16
  - -16 Ole Miss, 24-8, 6:51 in first half (won, 69-61) 2/8/07
  - -15 South Carolina, 45-30, 4:45 in third quarter (won, 64-62) 03/06/22
- 11. Mississippi State, 72-57, 7:10 in fourth quarter (won, 81-74) 2/15/22 -15
  - Mississippi State, 54-39, 15:18 in second half (won, 76-67) 3/6/15 -15
  - -14 Baylor, 40-26, 18:31 in the second half (won, 74-64) 11/17/14
  - Louisville, 21-7, 11:16 in first half (won 69-64) 12/1/13 -14
  - Louisville, 35-21, 15:08 in second half (won, 48-47) 2/2/12 -14
  - -14 Florida, 20-6, 12:46 in first half (won, 71-67) 3/2/12
  - Mississippi St., 40-26, 18:52 in second half (won, 76-65) 3/6/10 -14
  - Xavier, 40-26, 18:49 in second half (won, 67-62) 3/24/05 -14
  - -14 Toledo, 32-18, 5:43 in second half (won, 85-76) 3/24/90
  - -14 Auburn, 22-8, 8:36 in first half (won 91-90 2OT) 2/2/86
  - -14 Indiana, 28-14, 6:44 in second guarter (won 72-68) 12/6/2020





# **RUPP ARENA RECORDS**

SINGLE-GAME ATTEN-DANCE RECORDS -RUPP ARENA

Since 1978 -				
1.	23,706	#2/2 Duke	12/22/13	
2.	22,075	#8/9 Baylor	11/17/14	
3.	18,488	DePaul	12/7/12	
4.	17,150	#13 Duke	12/20/15	
5.	14,508	#6/5 Duke	12/8/11	
6.	14,425	Louisville	12/10/15	
7.	13,689	#1 Tennessee	1/26/06	
8.	13,225	Arizona State	12/11/16	
9.	11,256	#7 Louisville	12/15/19	
10	10,390	#7 Rutgers	1/12/80	
11.	10,192	Louisville	12/28/05	
12.	10,031	Florida	02/03/19	
13.	9,120	Alabama	2/26/06	
14.	8,921	#7 Tennessee	12/31/17	
15.	8,335	#9 LSU	1/27/08	
16.	7,297	RV/#24 Louisville	12/11/22	
17.	7,128	Arkansas	2/18/07	
18.	7,126	#11 Georgia	2/15/07	
19.	6,629	Auburn	1/19/06	
20.	6,521	#10 South Carolina	1/21/18	

• Rupp Arena is entering its 48th season in 2023-24.

- Because of the \$82 million renovation going on at Memorial Coliseum throughout the season, the women's basketball program (alongside gymnastics and volleyball) will play majority of its games inside Rupp Arena in 2023-24. That includes 12 games four nonconference games and all eight Southeastern Conference games.
- The Wildcats usually play at least one game inside Rupp Arena each season, giving Big Blue Nation a unique opportunity to see and experience a game inside the stunning arena but at a more affordable cost.
- A center-hung scoreboard, ribbon boards, a new sound system and lighting were installed over 2014-15 and 2015-16. Chair-back seating was installed in the upper-sideline area prior to 2019-20. Two club areas for season ticket holders opened in 2021-22, with a third opening during 2022-23.
- Following renovations in 2019, capacity was lowered to 20,500.
- In 2013-14, UK women's basketball set the new single-game attendance record when 23,706 fans saw Kentucky face No. 2 Duke in Rupp Arena on Dec. 22, 2013. The attendance marked the largest crowd ever to see a college women's basketball game in the Commonwealth — the previous mark was 22,152 for the first Kentucky-Louisville game played in the KFC Yum! Center on Dec. 5, 2010.

# **RUPP ARENA ALL-TIME HOME RECORD - 36-28 (.563)**

#### 1977 (0-1)

19// (0-1	)		
	Northern	83-89	Lost
1979 (1-0	)		
	Detroit-Mercy	80-61	Won
<u>1979-80 (</u>	3-0)		
Dec. 8	Carson-Newman	96-58	Won
Dec. 15	Indiana	102-52	Won
Jan. 12	Carson-Newman Indiana Rutgers	97-78	Won
<u>1980 (1-0</u>	)		
Dec. 13	Carson-Newman	93-54	Won
<u>1981 (1-0</u>	)		
Dec. 8	Indiana	83-68	Won
1004 (1 0	,		
<u>1984 (1-0</u>	) Ohio State	74-61	Won
NOV. 27	Unio State	74-61	won
<u>1986 (0-1</u>	)		
Jan. 8	Ole Miss	69-72	Lost
1989-90 (	1-1)		
Dec. 4	Indiana	76-48	Won
Jan. 27	Indiana Ole Miss	64-71	Lost
	)		
Dec. 15	Dayton	95-68	Won
1995 (1-0	h		
Jan. 4		63-55	Won
		05 55	Woll
<u>2002-03 (</u>	1-0)		
Jan. 2	Marshall	75-42	Won
<u>2003-04 (</u>	1-1)		
Nov. 25	North Carolina Louisville	59-75	Lost
Dec. 3	Louisville	84-80 (OT)	Won
2004-05 (	3-0)		
Dec 21	Nicholls State	106-51	Won
Dec. 30	Wake Forest	66-61	Won
Jan. 13	Georgia	71-63	Won

2005-06	(2-2)		
Dec. 28		55-64	Lost
Jan. 19	Auburn	57-71	Lost
Jan. 26	Tennessee	66-63	Won
Feb. 26	Alabama	80-60	Won
2006-07			
Dec. 17	Ark-Pine Bluff	83-46	Won
Jan. 25	Mississippi State		
Feb. 15		72-82 (OT	
Feb. 18	Arkansas	87-60	Won
2007-08 (	(1-4)		
Nov. 30	WKU	74-78 (OT	) Lost
Dec. 20	Louisville	65-80	Lost
Jan. 27	LSU	46-72	Lost
Feb. 7	Ole Miss	69-54	Won
March 2	South Carolina	57-65	Lost
2011-12			
Dec. 8		72-65	Won
2012-13			
Dec. 7	DePaul	96-64	Won
2013-14 (	(0-1)		
Dec. 22		61-69	Lost
DCC. 22	Duke	01 05	LUST
2014-15			
Nov. 17	Baylor	74-64	Won
2015-16	2-0)		
Dec. 10		72-54	Won
Dec. 10	Duke	71-61	Won
	Washington	72-85	Lost*
11101.23	washington	72-05	LUSI
2016-17			
Dec. 11	Arizona State	73-71ot	Lost
	1		
2017-18		<u> </u>	<u> </u>
	Tennessee	63-49	Lost
Jan. 21	South Carolina	81-64	Lost
Feb. 4	LSU	72-70	Lost

2018-19			
Nov. 15	Virginia	63-51	Won
Feb. 3	Florida	62-51	Won
2019-20	(1-1)		
Dec. 11	Winthrop	91-36	Won
Dec. 15	Louisville	67-66	Lost
2020-21	(2-0)		
Jan. 28	Alabama	81-68	Won
Feb. 11	Tennessee	71-56	Won
2021-22	(0-2)		
Dec. 9	DePaul	94-85	Lost
Jan. 23	Ole Miss	63-54	Lost
2022-23	(0-2)		
Dec. 11	Louisville	86-72	Lost
Jan. 8	LSU	67-48	Lost
2023-24	(6-6)		
Nov. 11	USC Upstate	82-54	Won
Dec. 6	Minnesota	76-57	Lost
Dec. 17	Furman	75-45	Won
Dec. 21	Lipscomb	87-80	Won
Jan. 4	Arkansas	73-62	Won
Jan. 11	Vanderbilt	95-73	Lost
Jan. 21	Missouri	76-71	Won
Feb. 1	Mississippi State	77-74 (OT)	) Lost
Feb. 11	Texas A&M	61-44	Lost
Feb. 18	Florida	81-77	Won
Feb. 25		103-55	Lost
Feb. 29	Ole Miss	75-45	Lost

\*Note: The Washington game in 2015-16 is not allowed to count towards **UK's home record** since it was an NCAA Regional.

# KENTUCKY.



# WHEN WAS THE LAST TIME ...

#### SCORING

- A player scored 40+ points: 43, Rhyne Howard, at Alabama, 1-9-20 A player scored 30+ points: 33, Ajae Petty vs. Tennessee Tech, 12-3-23 A player scored 25+ points: 25, Maddie Scherr vs. Lipscomb, 12-21-23
- A player scored 20+ points: 22, Madule Scherr vs. Lipscomb, 12-21 A player scored 20+ points: 22, Saniah Tyler; 20, Ajae Petty at Mississippi State, 2-22-24
- Player came off the bench to score 20 or more points: 24, Eniya Russell vs. Florida, 2-18-24
- Two players score 20 or more points in a game: 22, Saniah Tyler; 20, Ajae Petty at Mississippi State, 2-22-24
- Three players had 20 or more points in a game: 25, Maddie Scherr; 22, Saniah Tyler; 20, Amiya Jenkins vs. Lipscomb, 12-21-23

Two players score 30 points or more in a game: n/a

- A player record five or more consecutive 20-plus point games: 8 by Rhyne Howard (20 at Arkansas, 2-9-20; 26 vs. MSU, 2-16-20; 21 at Ole Miss, 2-20-20; 24 vs. SC, 2-23-20; 25 vs. UGA, 2-27-20; 26 at VU, 3-1-20; 24 vs. Tennessee, 3-6-20; 26 vs. Miss. St., 3-7-20)
- A player record four or more consecutive 20-plus point games: 4 by Rhyne Howard (24 vs. Ole Miss, 1-23-22; 29 at Auburn, 1-25-22; 25 at Vanderbilt, 1-27-22; 23 at LSU, 1-30-22)
- A player record three or more consecutive 20-plus point games: 3 by Dre'una Edwards (24 at Alabama, 2-13-22; 23 vs. Miss. State, 2-15-22; 20 vs. Vanderbilt, 2-17-22)
- A player record back-to-back 20-plus point games: Eniya Russell (20, vs. Missouri, 1-4-24; 20, at Arkansas 1-25-24)
- A player record four or more consecutive 25-plus point games: 5 by Rhyne Howard (26 vs. UofL, 12-15-19; 29 at Cal, 12-21-19; 28 at South Carolina, 1-2-20; 37 vs. Tennessee, 1-5-20; 43 at Alabama, 1-9-20)
- A player record back-to-back 30-plus point games: Rhyne Howard 37 vs. Tennessee, 1-5-20; 43 at Alabama, 1-9-20
- A player score 20+ points in the 1st half: 24, Rhyne Howard vs. Auburn, 2-27-22
- A player score 20+ points in the 2nd half and OT: 20, Dre'una Edwards at Mizzou, 2-24-22
- A player hit a last-second shot to win the game: Eniya Russell vs. Boston College, 11-30-23 (hit the game-winning layup with 00.05 remaining in the contest to put Kentucky up 83-81)
- A freshman score 25 points or more: 25, Rhyne Howard vs. Missouri, 3-8-19

All five starters in double figures: vs. ETSU, 11-7-23 No player scored in double figures: vs. NC State, 11-23-25

#### DOUBLE-DOUBLES

- A player record a double-double: Ajae Petty (13pts/15rbs) at LSU, 3-3-24
- 10-20 Game: Ajae Petty (23pts/21rbs) vs. Vanderbilt, 1-11-24
- **20-20 Game:** (3rd in school history) Ajae Petty (23pts/21rbs) vs. Vanderbilt, 1-11-24
- 20-10 Game: Ajae Petty (20pts/12rbs) at Mississippi State, 2-22-24
- 20-15 Game: Ajae Petty (23pts/21rbs) vs. Vanderbilt, 1-11-24
- 30-10 Game: Ajae Petty (33pts/15rbs) vs. Tennessee Tech, 12-3-23
- **30-15 Game:** Ajae Petty (33pts/15rbs) vs. Tennessee Tech, 12-3-23
- More than one player with a double-double in the same game: Rhyne Howard (19pts/12rebs) and Dre'una Edwards (30pts/10rebs) at Mizzou, 2-24-22
- Three players with a double-double in the same game: Alexis Jennings (28pts, 13rebs), Evelyn Akhator (12pts, 16rebs), Makayla Epps (21pts, 11rebs, 12asts) vs. Morehead State, 11-18-15

A player record back-to-back double-doubles: Ajae Petty (13pts/13rbs) at Auburn, 1-15-24; (10pts/11rbs) vs. Florida, 2-18-24; (20pts/12rbs) at Mississippi State, 2-22-24

More than one player record back-to-back double-doubles:

Rhyne Howard (29pts/10rebs) and Dre'una Edwards (17pts/13rebs)at Arkansas, 2-20-22; Rhyne Howard (19pts/12rebs)

- and Dre'una Edwards (30pts/10rebs) at Mizzou, 2-24-22 **Double-Double in Points and Rebs:** Ajae Petty (13pts/15rbs) at LSU, 3-3-24
- **Double-Double in Points and Assists:** Jada Walker (21pts/10asts) vs. Coastal Carolina, 11-13-22

Double-Double in Points and Blocks: n/a

- **Double-Double in Points and Steals:** Chasity Patterson (17pts/10stls) vs. Wofford, 12-19-30
- A player record four or more consecutive double-doubles: 4 by Ajae Petty (22pts, 13rbs) vs. Samford, 12-31-23; (22pts/19rbs) vs. Arkansas, 1/4/24; (14pts/14rbs) at Tennessee, 1-7-24; (23pts/21rbs) vs. Vanderbilt, 1-11-24
- A player record five or more consecutive double-doubles: 5 by Dre'una Edwards (11pts/12rebs) vs. SC Upstate, 12-19-21; (14pts/14rebs) vs. UofL, 12-12-21, (17pts/11rebs) vs. Merrimack, 12-5-21, (19pts/10rebs) vs. WVU, 12-1-21, (122pts/11rebs) vs. La Salle, 11-27-21
- A player record a triple-double in a game: (3rd in school history) Rhyne Howard, vs. Winthrop, (22pts, 10ast, 10 rebs) 11-21-21

#### FIELD GOALS

Made 12 FG in a game: 13, Ajae Petty vs. Tennessee Tech, 12-3-23
Made 13 FG in a game: 13, Ajae Petty vs. Tennessee Tech, 12-3-23
Made 14 FG in a game: 14, Dre'una Edwards at Mizzou, 2-24-22
Made 15 FG in a game: 18, Makayla Epps vs. Mississippi State, 1-12-15
Made 16 FG in a game: 18, Makayla Epps vs. Mississippi State, 1-12-15
Made 17 FG in a game: 18, Makayla Epps vs. Mississippi State, 1-12-15
Made 18 FG in a game: 18, Makayla Epps vs. Mississippi State, 1-12-15
A player record a perfect game (at least five FGs made): Makayla
Epps vs. Middle Tennessee, 12-12-14 (6-of-6 FGs)
5 or more players score in double figures: 5 at Alabama - (14) Brooklynn
Miles, (14) Saniah Tyler, (20) Amiya Jenkins, (4) Eniya Russell and (22)
Maddie Scherr.
<b>6 or more players score in double figures:</b> 6 vs. W(CU (12, 19, 19) What

- 6 or more players score in double figures: 6 vs. WCU (12-18-18) Wyatt (16), Morris (13), Howard (18), Murray (11), Paschal (11), Roper (12)
- 7 or more players score in double figures: 8 vs. Lipscomb (11-21-13) - Stallworth (14), Walker (10), Thompson (16), Goss (18), Evans (12), O'Neill (11), Pinkett (15), Harper (12)

#### FIELD GOALS ATTEMPTED

Attempted 29 FG in a game: 30, Makayla Epps vs. Miss. State, 1-12-15 Attempted 28 FG in a game: 30, Makayla Epps vs. Miss. State, 1-12-15 Attempted 27 FG in a game: 27, Rhyne Howard vs. Tennessee, 1-5-20 Attempted 26 FG in a game: 26, Rhyne Howard at Ole Miss, 2-4-21 Attempted 25 FG in a game: 25, Rhyne Howard vs. Ole Miss, 2-28-21 Attempted 24 FG in a game: 24, Rhyne Howard vs. Georgia, 3-5-21 Attempted 23 FG in a game: 23, Rhyne Howard vs. Ole Miss, 1-23-22 Attempted 22 FG in a game: 22, Robyn Benton vs. Ohio, 12-21-22 Attempted 21 FG in a game: 21, Ajae Petty vs. Vanderbilt, 1-11-24 Attempted 20 FG in a game: 21, Ajae Petty vs. Vanderbilt, 1-11-24

#### THREE-POINTERS

A player with 5 in a game: 6, Saniah Tyler at Mississippi State, 2-22-24 A player with 6 in a game: 6, Saniah Tyler at Mississippi State, 2-22-24 A player with 7 in a game: \*8, Rhyne Howard vs. Auburn, 2-27-22 A player with 8 in a game: \*8, Rhyne Howard vs. Auburn, 2-27-22 Attempted 10 or more in a game: 13, Rhyne Howard vs. Auburn, 2-27-22 Made 7+ in back-to-back games: \*7, Rhyne Howard vs. Tennessee, 1-5-20; 7, Rhyne Howard at Alabama, 1-9-20

# KENTUCKY



### WHEN WAS THE LAST TIME ...

FREE THROWS

Made 10 FT in a game: 13, Robyn Benton at South Carolina, 2-2-23 Made 11 FT in a game: 13, Robyn Benton at South Carolina, 2-2-23 Made 12 FT in a game: 13, Robyn Benton at South Carolina, 2-2-23 Made 13+ FT in a game: 13, Robyn Benton at South Carolina, 2-2-23 Attempted 10 FT in a game: 14, Ajae Petty vs. South Carolina, 2-25-24 Attempted 11 FT in a game: 14, Ajae Petty vs. South Carolina, 2-25-24 Attempted 12 FT in a game: 14, Ajae Petty vs. South Carolina, 2-25-24 Attempted 13 FT in a game: 14, Ajae Petty vs. South Carolina, 2-25-24 Attempted 13 FT in a game: 14, Ajae Petty vs. South Carolina, 2-25-24 Attempted 13 FT in a game: 14, Ajae Petty vs. South Carolina, 2-25-24 Attempted 14 FT in a game: 14, Ajae Petty vs. South Carolina, 2-25-24 Attempted 14 FT in a game: 14, Ajae Petty vs. South Carolina, 2-25-24 Attempted 14 FT in a game: 15, Makayla Epps vs. Miami,11-11-16 Hit 100% (10+ attempts): 10-of-10, Robyn Benton at Florida, 1-15-23

#### REBOUNDS

A player with 10+ rebounds: 15, Ajae Petty at LSU, 3-3-24 A player with 11+ rebounds: 15, Ajae Petty at LSU, 3-3-24 A player with 12+ rebounds: 15, Ajae Petty at LSU, 3-3-24 A player with 13+ rebounds: 15, Ajae Petty at LSU, 3-3-24 A player with 14+ rebounds: 15, Ajae Petty at LSU, 3-3-24 A player with 15+ rebounds: 15, Ajae Petty at LSU, 3-3-24 A player with 16+ rebounds: 16, Ajae Petty at Arkansas, 1-25-24 A player with 17+ rebounds: 21, Ajae Petty vs. Vanderbilt, 1-11-24 A player with 18+ rebounds: 21, Ajae Petty vs. Vanderbilt, 1-11-24 A player with 19+ rebounds: 21, Ajae Petty vs. Vanderbilt, 1-11-24 A player with 20+ rebounds: 21, Ajae Petty vs. Vanderbilt, 1-11-24 A player with 21+ rebounds: 21, Ajae Petty vs. Vanderbilt, 1-11-24 A player with 25+ rebounds: \*27, Valerie Still vs. National College, 2-9-82 A player with back-to-back games with 15+ rebounds: Evelyn Akhator 15 rebs at Alabama (1-12-17); 16 rebs vs. Georgia (1-15-17) 10+ Rebs in three consecutive games: 3, Ajae Petty (Feb. 15-22, 2024)

- 10+ Rebs in four consecutive games: 4, Ajae Petty (Dec. 31-Jan. 11, 2024)
- 10+ Rebs in five consecutive games: 5, Dre'una Edwards (Nov. 27-Dec. 19, 2022)

10+ Rebs in six consecutive games: 7, Eleia Roddy (2008)

- Two players grab 10+ rebounds in a game: 12, Rhyne Howard and 10, Dre'una Edwards at Mizzou, 2-24-22
- Three players grab 10+ rebounds in a game: 16, Akhator; 13, Jennings; 11, Epps vs. Morehead State, 11-18-15

#### ASSISTS

#### A player with 8+ assists in a game: 8, Maddie Scherr, 12-17-23

A player with 9+ assists in a game: 11, Maddie Scherr, 11-23-22

A player with 10+ assists in a game: 11, Maddie Scherr, 11-23-22

- A player with 11+ assists in a game: 11, Maddie Scherr, 11-23-22
- A player with 12+ assists in a game: 12, Makayla Epps vs. Morehead State, 11-18-15

#### BLOCKS

- A player with 5 or more blocks in a game: 6, Maddie Scherr vs. Alabama, 3-2-23
- A player with 6 or more blocks in a game: 6, Maddie Scherr vs. Alabama, 3-2-23
- A player with 7 or more blocks in a game: \*7, DeNesha Stallworth vs. Texas A&M, 2-18-13

#### STEALS

A player with 5 steals in a game: 5, Maddie Scherr vs. Furman, 12-17-23 A player with 6 steals in a game: 6, Jada Walker vs. Alabama, 3-2-23 A player with 7 steals in a game: 7, Rhyne Howard vs. Tennessee, 2-11-21 A player with 8 steals in a game: 10, Chasity Patterson vs. Wofford, 12-19-20 A player with 9 steals in a game: 10, Chasity Patterson vs. Wofford, 12-19-20 A player with 10 steals in a game: 10, Chasity Patterson vs. Wofford, 12-19-20 A player with 10 steals in a game: 11, Chasity Patterson vs. Wofford, 12-19-20 A player with 11 or more steals in a game: \*11, Leslie Nichols vs. Louisville, 2-14-86

#### MINUTES

 Played every minute of a game: 40, Maddie Scherr vs. Vanderbilt, 1-11-24
 Played over 40 minutes: 2 vs. Mississippi State, 2-1-24, (41) Brooklynn Miles, (43) Maddie Scherr

Played over 45 minutes: 45, Makayla Epps & Makenzie Cann at Louisville, 12-4-16

Played over 50 minutes: 51, Kastine Evans vs. Baylor - 4OT, 12-6-13

#### FOULS

Four or more UK players foul out in a game: Jennifer Humphrey, Sarah Elliott, Chanté Bowman, Brittany Edelen vs. Louisville, 12-3-06

#### THE LAST TIME KENTUCKY...

Won a game by 20 or more pts: +30 (75-45) vs. Furman, 12-17-23 Won an SEC game by 20 or more pts: +23 (77-54) vs. Missouri, 1-29-23 Won a game by 30 or more pts: +30 (75-45) vs. Furman, 12-17-23 Won an SEC game by 30 or more pts: +42 (94-52) at Ole Miss, 2-20-20 Won a game by 40 or more pts: +45 (92-47) vs. Winthrop, 11-21-21 Won an SEC game by 40 or more pts: +42 (94-52) at Ole Miss, 2-20-20 Won a game by 50 or more pts: +61 (98-37) vs. Wofford, 12/19/20 Won an SEC game by 50 or more pts: +61 (98-37) vs. Wofford, 12/19/20 Won an SEC game by 50 or more pts: +53 (100-47) vs. Miss. St., 1-17-13 Won a game by 60 or more pts: +61 (98-37) vs. Wofford, 12/19/20 Won a game by 70 or more pts: +75 (100-25) vs. Jacksonville St.,11-15-11 Scored 100 pts or more in a game: 100 vs. Evansville, 12-5-17 Scored 100 pts or more in a game: 95 vs. Ohio, 12-21-22

Scored 90 points or more in three straight games: 96 vs. Wagner, 11-10-13; 103 vs. Georgia Southern, 11-13-13; 96 vs. Central Michigan, 11-17-13

Scored 90 points or more in four straight games: 4 - 96 vs. Wagner, 11-10-13; 103 vs. Georgia Southern, 11-13-13; 96 vs. Central Michigan, 11-17-13, 116 vs. Lipscomb 11-12-13

Scored 80 points or more in a game: 81 vs. Florida, 2-18-24 Scored 50 points or more in the first half: 50 vs. Winthrop, 11-21-21 Scored 50 points or more in the second half: 50 vs. Lipscomb, 12-21-23 Scored 60 points or more in first half: 60 vs. Grambling, 12-29-13 Scored 60 points or more in second half: 62 vs. Ohio, 12-21-22 Lost a game by 20 or more points: -21 (77-56) at LSU, 3-3-24 Lost a game by 30 or more points: -30 (75-45) vs. Ole Miss, 2-29-24 Lost a game by 40 or more points: -48 (103-55) vs. S. Carolina, 2-25-24 Lost a game by 40 or more points: -62 (98-36) vs. S. Carolina, 1-15-24 Lost a game by 60 or more points: -72 (38-110) vs. Tennessee, 1-21-01 Allowed 100 points: 103 vs. S. Carolina, 2-25-24

Allowed 90 or more points: 103 vs. S. Carolina, 2-25-24 Scored fewer than 50 points: 44 vs. Texas A&M, 2-11-24 Scored fewer than 40 points: 36 at South Carolina, 1-15-24 Scored fewer than 25 points in a half: 23 (2nd) vs. Ole Miss, 2-29-24 Scored fewer than 20 points in a half: 18 (1st) at Auburn, 2-15-24 Held opponent to 50 points or fewer: 45 vs. Furman, 12-17-23 Held opponent to 40 points or fewer: 24 by Jackson St., 11-29-15 Held opponent to 20 pts or fewer in the 1st half: 24 vs. Texas A&M, 2-11-24

Held opponent to 20 pts or fewer in the 2nd half: 16 vs. Presby., 11-9-21 Held SEC opp. to 20 pts or fewer in the 1st half: 24 vs. Texas A&M, 2-11-24

Held an opponent to 10 points or fewer in the first half: \*9 by Charleston Southern, 12-10-04

Held an opponent to 10 points or fewer in the second half: \*7 by

# KENTUCKY. WOMEN'S BASKETBALL



#### WHEN WAS THE LAST TIME ...

#### Jackson St., 11-29-15

Won a game after trailing at the half: Lipscomb, 12-21-23 (46-37) Won a game after trailing 10+ at the half: Indiana, 12-6-20 (36-23) Won an SEC game after trailing at the half: vs. Alabama, 3-2-23 (32-26) Won after trailing at the half at home: Lipscomb, 12-21-23 (46-37) Won after trailing at the half on the road: at Florida, 1-15-23 (36-30) Scored 100 or more points and lost: n/a Scored 80 points or more and lost: vs. DePaul, 12-9-21 (94-85)

Scored 50 points or fewer and won: 50 at Virginia, 11-16-19 Game decided by one point: at Mississippi State, 1/22/23 (77-76) Game decided by two points: vs. Boston College, 11-30-23 (83-81) Game decided by three points: vs. Mississippi State, 2-1-24 (L, 77-74)

Shot 50 percent or better vs. nonconference opponent: 52.5% (31-of-59) vs. Lipscomb, 12-21-23

- Shot 50 percent or better vs. SEC opponent: 50.0% (27-of-54) vs. Alabama, 3-2-23
- **Shot 50 percent or better in consecutive games:** 52.5% (31-of-59) vs. Lipscomb, 12-21-23; 54.4% (31-of-57) vs. Furman, 12-17-23
- Shot 55 percent or better: 58.2% (32-of-55) vs. UNC-Greensboro, 12-4-22
- Shot 60 percent or better: 64.7 vs. Alabama, 1-25-18
- Shot 70 percent or higher in a half: 71.4 (1st half) vs. Middle Tenn., 12-15-18
- Shot 60 percent or higher from 3: 60.0 vs. Middle Tenn., 12-15-18 Shot 30 percent or lower: 29.3 vs. Ole Miss, 2-29-24
- Shot 20 percent or lower: 20.0 vs. Georgia, (12-of-60), 3-02-07
- Shot 15 percent or lower in a half: 13.6 (1st half) vs. USC (3-of-22), 3-2-08
- Held an opponent to lower than 30 percent: 26.4% (14-of-53) by Dayton, 11-23-22
- Held an opponent to lower than 20 percent: 15.6% (7-of-45) by Jackson State, 11-29-15
- Held an opponent to lower than 15 percent in a half: 8.5% (1st half) vs. Wofford, 12-19-20
- **Opponent shot 50 percent or better:** 64.4% by S. Carolina, 2-25-24 **Opponent shot 60 percent or better:** 64.4% by S. Carolina, 2-25-24
- Opponent shot 50 percent or better in consecutive games: Three

straight - 53.3% by Tennessee, 1-7-24; 58.5% by Vanderbilt, 1-11-24; 58.8% by South Carolina 1-15-24

- Did not hit a 3-pointer: vs. Arkansas, 1-4-24 (0-of-10)
- Held opponent without a 3-pointer: South Carolina, 12-23-20 (0-of-5) Held consecutive opponents without a 3-pointer: Delaware State, 11-10-12 (0-of-0) and Baylor, 11-13-12 (0-3)
- Opponent hit 10 or more 3-pointers: 10 by Arkansas, 1-25-24
- Hit 10 or more 3-pointers: 10 at Missouri, 12-29-22
- Hit 11 or more 3-pointers: 12 vs. Tennessee, 3-5-21
- Hit 12 or more 3-pointers: 12 vs. Tennessee, 3-5-21
- Hit 13 or more 3-pointers: 14 at Miss. State, 1-3-21
- Hit 16 or more 3-pointers: \*16 at Alabama, 1-9-20
- Hit 10+ 3s in three straight games: \*Four straight Charlotte 10
- (12/04), Samford 11 (12/08), Winthrop 13 (12/11), UofL (12/15) **Pulled down 60 or more rebounds:** \*67 vs. Morehead State, 11-18-15
- Pulled down 65 or more rebounds: \*67 vs. Morehead State, 11-18-15
- Had 20 or more Reb. than Opp: 23 vs. UNA, 11-11-21 (50-27)

Had 30 or more assists in a game: 30 vs. Merrimack, 12-5-21

- Had 20 or more assists in a game: 20 vs. Furman, 12-17-22 Had 20 or more assists in three straight games: 3 - 23 vs. Auburn,
- 2-27-2022; 20 vs. Miss. State, 3-3-22; 20 vs. LSU, 3-4-22
- Had 20 or more assists in four straight games: 32 vs. Morehead St., 11-18-15; 24 vs. Colorado 11-22-15; 26 vs. Eastern Michigan 11-25-15; 22 vs. Jackson State 11-29-15
- Had 20 or more assists in five straight games: 26 vs. Louisville (2/23/82); 25 vs. Alabama (2/26/82); 29 vs. LSU (2/27/82), 27 vs.

Tennessee (2/28/82) and 24 vs. Illinois (3/14/82) Had 19 or more blocks in a game: \*19 vs. North Carolina A&T, 12-6-05 Had 10 or more blocks in a game: 10 vs. WVU, 12-1-21 Opponent had 10 or more blocks in a game: 10 by S. Carolina, 2-25-24 Had 15 or more steals in a game: 17 at Florida, 1-15-23 Had 20 or more steals in a game: 23 vs. Alabama State, 11-7-18 Had 25 or more steals in a game: \*28 vs. West Virginia, 12-12-93 Opponent had 15 or more steals in a game: 32 vs. Coastal Carolina, 11-11-22 Forced 30 or more turnovers in a game: 31 vs. Tennessee, 3-3-13 Forced 40 or more turnovers in a game: 43 vs. Alabama State, 11-7-18 Committed 30 or more turnovers in a game: 30 at Florida, 1-31-16 Committed 30 or more turnovers or fewer: 5 vs. NC State, 3-25-19 Committed 10 turnovers or fewer in a noncon game: 8 vs. Samford,

12-31-23

Committed 10 turnovers or fewer in an SEC game: 7 vs. Tennessee, 3-5-21 Opponent committed fewer than 10 turnovers: 9 by Cincinnati, 11-25-23 Attempted 40 FT: 42 vs. Tennessee St., 3-20-15

Attempted fewer than five FT: 4 vs. Murray State, 12-16-22

- Made 30 FT: 31 vs. Tennessee St., 3-20-15
- Made 40 FT: 49\* vs. Baylor, 12-6-13
- Hit 100 percent from the free-throw line (min. 10 made): \*12-of-12 vs. Missouri, 1-13-13

Won an overtime game: at Miss. State, 1-3-21, (92-86) (A) 1OT Lost an overtime game: vs. Mississippi State, 2-1-24 (77-74) (H) 1OT Played a double-overtime game: vs. Miss. State, 2-12-15 (92-90) (H) Played a triple-overtime game: vs. Baylor, 12-6-13 (133-130) (N) 4OT Played a quadruple-overtime game: vs. Baylor, 12-6-13 (133-130) (N) 4OT Started three freshmen in a game: (Evans, Conwright, Drake) vs. UTC, 12-11-10

- Started four freshmen in a game: (Mendeng, Helm, Hawthorne, Stoglin) vs. Tennessee, 1-27-2001
- Defeated a Top-5 opponent: 3-6-22 NR UK 64 #1/1 vs. S. Carolina 62 (N) SEC Tournament Championship
- **Defeated a Top-10 opponent:** 3-6-22 NR UK 64 #1/1 vs. S. Carolina 62 (N) SEC Tournament Championship
- **Defeated a Top-25 opponent:** 3-6-22 NR UK 64 #1/1 vs. S. Carolina 62 (N) SEC Tournament Championship

Defeated a Top-25 non-conference opponent at home: 1-6-22 -#21/20 UK 84 - vs. #15/14 Georgia 76 (H)

- Defeated a Top-25 non-conference opponent on the road: 11-15-15 -#17/18 UK 68 - #15/15 Arizona State 64 (A)
- Defeated a Top-25 opponent at a neutral site: 3-6-22 NR UK 64 -#1/1 vs. S. Carolina 62 (N) - SEC Tournament Championship
- Defeated a Top-10 SEC opponent at home: 2-11-21 #20/18 UK 71 vs. #16/19 Tennessee 64 (H)
- Defeated a Top-25 SEC opponent at home: 1-6-22- #21/20 UK 84 vs. #15/14 Georgia 76 (H)
- Defeated a Top-25 opponent on the road: 2-25-21- #19/17 UK 62 vs. #17/18 Georgia 58 (A)
- Defeated a Top-25 SEC opponent on the road: 1-3-21- #13/11 UK 92 vs. #12/13 Mississippi State 86 (A)

Defeated a Top-10 opponent on the road: 12-7-14 - UK 77 - #7/7 Louisville 68 (A)

- Defeated a Top-10 SEC opponent on the road: 2-16-14 UK 75 #8/8 Tennessee 71 (A)
- Was defeated by an unranked opp. (while ranked) at home: vs. Ole Miss (63-54), 1-23-22 (#23/22)
- Was defeated by an unranked opp. (while ranked) on the road: at Ole Miss (60-72), 2-4-21 (#15/14)
- Was defeated by an unranked opp. (while ranked) at a neutral site: vs. lowa (86-72), 3-23-21 (#18/19)

# WO EN'S BASKETB



# MISCELLANEOUS AND SPECIALTY STATS

LEADING SCORER		UK'S FIRST
Ajae Petty	12	Eniya Russe
Eniya Russell Saniah Tyler	7 7	Saniah Tyle Brooklynn
Amiya Jenkins	4	Amiya Jenk
Maddie Scherr	4	Cassidy Rov
Brooklynn Miles	1	Zennia Tho
		Emma King
LEADING REBOUNDER Ajae Petty	27	Janae Walk
Eniya Russell	2	FIRST TO S
Maddie Scherr	1	Ajae Petty
Amiya Jenkins	1	Maddie Sch
Emma King	1	Emma King Amiya Jenk
LEADER IN ASSISTS		Eniya Russe
Maddie Scherr	14	Brooklynn
Brooklynn Miles	12	Saniah Tyle
Eniya Russell Emma King	3 2	JUMP BAL
Ajae Petty	2	Kentucky
Cassidy Rowe	2	Opponent
CHARGES DRAWN Kentucky	67	RUNS OF 1 Kentucky
Cassidy Rowe	25	Opponent
Emma King	22	
Janae Walker	7	LARGEST I
Saniah Tyler Amiya Jenkins	4 3	USC Upstat
Brooklynn Miles	2	LARGEST I
Eniya Russell	2	Arkansas
Maddie Scherr	1	
Zennia Thomas	28	LARGEST I vs. NC State
Opponent	20	VS. INC Stat
<b>10-SEC. BACKCOURT VIOLATION FC</b>	ORCED	LARGEST I
Kentucky	2	at South Ca
Opponent		LARGEST
5-SEC. OUT-OF-BOUNDS CALLS FC	DRCED	USC Upstat
Kentucky		Furman
Opponent	1	
SHOT CLOCK VIOLATIONS FOR		at Tenness
Kentucky	10	at lenness
Opponent	12	LARGEST U
A DOINT SCORING CAMES		Furman
20-POINT SCORING GAMES Ajae Petty	7	LARGEST U
Maddie Scherr	4	at Mississip
Eniya Russell	4	Arkansas
Saniah Tyler	2 1	
Amiya Jenkins	T	LARGEST L at South Ca
30-POINT SCORING GAMES		
Ajae Petty	1	LARGEST U
AD DOINT SCODING CAMES		at South Ca
40-POINT SCORING GAMES		LARGEST U
		at South Ca
DOUBLE-FIGURE SCORING GA		
Ajae Petty	22	LARGEST U
Maddie Scherr Saniah Tyler	19 16	at South Ca
Eniya Russell	14	MOST CO
Amiya Jenkins	8	at Mississip
Brooklynn Miles	6	USC Upstat
Emma King Zennia Thomas	2 1	мозт со
	T	at Mississip
<b>DOUBLE-FIGURE REBOUND G</b>	AMES	
Ajae Petty	17	MOST COL
20-DUUS REPOUNDING CAME	c	at Arkansa
20-PLUS REBOUNDING GAME Ajae Petty	<u> </u>	MOST COM
Ajaciency	-	at Arkansa
SEASON DOUBLE-DOUBLES		
Ajae Petty	16	LARGEST I
		USC Upstat
TECHNICAL FOULS Kentucky	5	LARGEST I
Zennia Thomas	5 2	vs. NC State
Eniya Russell	2	
Kyra Elzy	1	LARGEST L
Opponent	6	USC Upstat Furman
		i unnan

UK'S FIRST SUBSTITUTION	
Eniya Russell 1	
	9 5
Amiya Jenkins	5 3
Cassidy Rowe	3
	3
	2
Janae Walker	1
FIRST TO SCORE	
	8
	7
5 0	6
	4 2
	2
	1
JUMP BALLS CONTROLLED	
	9
Opponent 1	T
RUNS OF 10 OR BETTER	
Kentucky	7
Opponent 3	3
LARGEST HALFTIME LEAD	
USC Upstate +2	6
	-
LARGEST HALFTIME LEAD (SEC)	
Arkansas +1	2
LARGEST HALFTIME DEFICIT	
vs. NC State -3	1
LARGEST HALFTIME DEFICIT (SEC	
at South Carolina -2	5
LARGEST UK LEAD	
USC Upstate +3	0
Furman +3	
LARGEST UK LEAD (SEC) at Tennessee +1	7
	/
LARGEST UK WIN	
Furman +3	0
LARGEST UK WIN (SEC)	
at Mississippi State +1	0
Arkansas +1	
LARGEST UK DEFICIT at South Carolina -6	2
at South Carolina -0	Z
LARGEST UK DEFICIT (SEC)	
at South Carolina -6	2
LARGEST UK LOSS at South Carolina -6	2
at South Carolina -6	Z
LARGEST UK LOSS (SEC)	
at South Carolina -6	2
MOST CONSECUTIVE DOINTS	
MOST CONSECUTIVE POINTS at Mississippi State 1	9
USC Upstate 1	
MOST CONSECUTIVE POINTS (SE	
at Mississippi State 1	9
MOST CONSECUTIVE OPP. POINT	s
at Arkansas 1	
	-
MOST CONSECUTIVE OPP. PTS (SE	
at Arkansas 1	ō
LARGEST LEAD IN 1ST HALF	
USC Upstate +2	6
LARGEST DEFICIT IN 1ST HALF	1
vs. NC State -3	T
LARGEST LEAD IN 2ND HALF	
USC Upstate +3	
Furman +3	U

	KENT	ЈСКҮ/ОРР	ONENT		
Opponent	PP	POT	2nd	FB	BP
ETSU	36/32	16/11	15/14	11/2	8/8
USC Upstate	<b>58</b> /28	21/4	15/2	11/13	28/11
Austin Peay	34/32	13/10	12/2	5/12	6/13
at FGCU	28/32	14/28	16/7	2-9	8-0
vs. 10/11 NC State	10/42	15/14	10/6	4/14	26/28
vs. 3/4 Colorado	28/56	9/42	5/11	10/23	15/34
vs. Cincinnati	4/28	0/14	5/23	9/0	4/21
Boston College	42/42	17/10	15/14	9/11	24/17
Tennessee Tech	38/18	16/12	15/14	6/0	12/23
Minnesota	28/26	12/17	15/14	4/5	4/6
at 18/18 Louisville	34/34	11/23	0/11	2/8	9/24
Furman	44/30	25/11	6/21	<b>18</b> /4	31/20
Lipscomb	38/48	<b>27</b> /15	10/6	12/4	<b>42</b> /14
Samford	46/28	22/10	16/3	14/4	13/10
Arkansas	46/28	12/10	8/5	4/0	22/10
at Tennessee	34/48	17/10	8/7	9/12	26/18
RV/24 Vanderbilt	40/52	10/25	17/13	7/12	12/25
at 1/1 South Carolina	14/54	0/34	5/17	6/28	19/45
Missouri	28/34	16/15	15/7	7/6	26/10
at Arkansas	34/40	12/24	<b>19</b> /18	8/3	35/9
at Alabama	36/50	15/20	7/12	17/18	32/22
RV/RV Mississippi State	e 42/40	22/9	9/18	4/0	32/14
at Georgia	26/30	13/15	6/12	0/9	29/6
Texas A&M	14/42	13/14	6/13	4/4	13/3
at Auburn	32/46	15/38	11/23	10/22	17/21
Florida	40/44	7/12	15/6	6/4	<b>42</b> /30
at RV/NR Mississippi St		17/15	11/10	12/6	39/3
1/1 South Carolina	24/52	10/32	7/6	4/17	25/42
RV/NR Ole Miss	24/32	10/23	9/14	0/8	23/32
at LSU	24/50	12/26	3/5	10/22	22/2
TOTAL	950/1,038	419/543	310/334	223/261	436/521

SPECIALTY STATS PP - Points in the paint; POT - Points off turnovers; 2nd - Second-chance points; FB - Fast break points; BP - Bench points

#### **CLUTCH FREE THROWS - INDIVIDUAL/SEASON TOTALS**

(final <u>thre</u>	e minutes of regulation a	and overtime)	
Player	FT-FTA	Pct.	
Emma King	8-8	1.000	
Cassidy Rowe	3-3	1.000	
Amiya Jenkins	7-9	.778	
Maddie Scherr	3-4	.750	
Saniah Tyler	7-10	.700	
Ajae Petty	13-19	.684	
Brooklynn Miles	10-15	.667	
Eniya Russell	14-22	.636	
Zennia Thomas	2-4	.500	
Janae Walker	1-2	.500	
TOTAL	68-96	.708	

LARGEST DEFICIT IN 2ND H	ALF	LC
at South Carolina	-62	Fe
LARGEST LEAD IN LOSS		LC
at Tennessee	+17	Ja
LARGEST 1ST HALF DEFICIT	IN WIN	LA
Lipscomb	-13	at
LARGEST 2ND HALF DEFICIT	IN WIN	
Lipscomb	-13	
LARGEST 1ST HALF DEFICIT IN (SEC)	WIN	
Missouri	-9	
LARGEST 2ND HALF DEFICIT IN (SEC)	WIN	
at Mississippi State	-10	
LONGEST WINNING STREAM	<b>(</b>	
Dec. 17-Jan. 4	4	

LONGEST SEC WINNING S	TREAK
Feb. 18-Feb. 22	2
LONGEST LOSING STREAK	(
Jan. 25-Feb. 15	6

ARGEST ROAD CROWD 15,929 South Carolina





# 2023-24 COMBINED STATS



# 2023-24 Kentucky Women's Basketball Combined Team Statistics All games

Page 1/1 as of Mar 03, 2024

Game Records					Score by Periods								
Record	Overall	Home	Away	Neutral	Team	1st	2nd	3rd	4th	ОТ	тот		
ALL GAMES	11-19	10-7	1-9	0-3	Kentucky	441	472	486	527	0	1934		
CONFERENCE	4-12	3-5	1-7	0-0	Kentucky				-	0			
NON-CONFERENCE	7-7	7-2	0-2	0-3	Opponents	546	499	677	521	11	2254		

Теа	m Box Score																					
No	Player				Tota	l	3-Poi	nt	F-Thre	w		Reb	ounds									
NO.	Flayer	GP-GS	MIN	AVG	FG-FGA	FG%	3FG-3FGA	3FG%	FT-FTA	FT%	OFF	DEF	тот	AVG	PF	DQ	Α	то	BLK	STL	PTS	AVG
13	PETTY, Ajae	30-30	920:51	30.7	172-331	.520	0-0	.000	86-177	.486	119	195	314	10.5	78	0	29	90	27	38	430	14.3
22	SCHERR, Maddie	26-26	862:30	33.2	104-310	.335	36-125	.288	80-98	.816	40	84	124	4.8	71	6	89	77	19	41	324	12.5
2	TYLER, Saniah	30-13	801:30	26.7	107-313	.342	59-166	.355	29-43	.674	13	40	53	1.8	66	2	18	39	1	19	302	10.1
4	RUSSELL, Eniya	30-2	613:41	20.5	113-272	.415	7-34	.206	60-87	.690	31	73	104	3.5	68	0	44	69	17	22	293	9.8
20	JENKINS, Amiya	24-15	525:19	21.9	70-168	.417	9-26	.346	32-49	.653	19	55	74	3.1	46	1	11	43	4	13	181	7.5
0	MILES, Brooklynn	30-25	885:24	29.5	63-160	.394	7-36	.194	40-66	.606	19	64	83	2.8	57	0	88	73	4	36	173	5.8
34	KING, Emma	30-23	618:59	20.6	45-130	.346	10-50	.200	18-25	.720	24	54	78	2.6	55	0	33	40	8	19	118	3.9
5	ROWE, Cassidy	29-14	498:04	17.2	25-77	.325	15-52	.288	7-9	.778	1	28	29	1.0	29	0	36	22	4	6	72	2.5
24	THOMAS, Zennia	7-1	79:07	11.3	4-14	.286	0-2	.000	6-10	.600	5	7	12	1.7	9	0	1	11	4	1	14	2.0
44	WALKER, Janae	26-1	205:32	7.9	11-33	.333	0-0	.000	2-8	.250	15	21	36	1.4	27	0	1	16	8	2	24	0.9
3	GRIGGS, Jordy	4-0	14:03	3.5	1-3	.333	1-1	1.000	0-0	.000	0	1	1	0.3	1	0	0	2	0	0	3	0.8
Теа	m										68	44	112					21				
To	tal	30	6025		715-1811	.395	144-492	.293	360-572	.629	354	666	1020	34.0	507	9	350	503	96	197	1934	64.5
Op	ponents	30	6025		859-1846	.465	171-547	.313	363-478	.759	346	809	1155	38.5	557	19	518	482	140	240	2254	75.1

Team Statistics			<b>Team Results</b>	5			
	UK	OPP	Date	Opponent		Score	Att.
Scoring	1934	2254	11/07/2023	ETSU	W	74-66	1139
Points per game	64.5	75.1	11/11/2023	USC Upstate	W	82-54	1465
Scoring margin	-10.7	-	11/14/2023	Austin Peay	L	63-68	936
Field goals-att	715-1811	859-1846	11/19/2023	at FGCU	L	48-59	1863
Field goal pct	.395	.465	11/23/2023	vs NC State	L	55-84	624
3 point fg-att	144-492	171-547	11/24/2023	vs Colorado	L	53-96	524
3-point FG pct	.293	.313	11/25/2023	vs Cincinnati	L	41-65	924
3-pt FG made per game	4.8	5.7	11/30/2023	Boston College	W	83-81	910
Free throws-att	360-572	363-478	12/03/2023	Tennessee Tech	W	73-67	743
Free throw pct	.629	.759	12/06/2023	Minnesota	L	57-76	3386
F-Throws made per game	12.0	12.1	12/10/2023	at Louisville	L	61-73	11291
Rebounds	1020	1155	12/17/2023	Furman	W	75-45	3287
Rebounds per game	34.0	38.5	12/21/2023	Lipscomb	W	87-80	3424
Rebounding margin	-4.5	-	12/31/2023	Samford	W	72-59	1010
Assists	350	518	01/04/2024	Arkansas	W	73-63	2998
Assists per game	11.7	17.3	01/07/2024	at Tennessee	L	69-87	8823
Turnovers	503	482	01/11/2024	Vanderbilt	L	73-95	3339
Turnovers per game	16.8	16.1	01/15/2024	at South Carolina	L	36-98	15929
Turnover margin	-0.7	10.1	01/21/2024	Missouri	W	76-71	3665
Assist/turnover ratio	0.7	1.1	01/25/2024	at Arkansas	L	61-88	3719
Steals	197	240	01/28/2024	at Alabama	L	74-91	2444
	6.6	8.0	02/01/2024	Mississippi St.	Lot	74-77	3743
Steals per game			02/04/2024	at Georgia	L	65-72	3177
Blocks	96	140	02/11/2024	Texas A&M	L	44-61	3632
Blocks per game	3.2	4.7	02/15/2024	at Auburn	L	50-78	2653
Winning streak	0	-	02/18/2024	Florida	W	81-77	4692
Home win streak	0	-	02/22/2024	at Mississippi St.	w	78-68	5975
Attendance	47222	68918	02/25/2024	South Carolina	L	55-103	5626
Home games-Avg/Game	17-2778	10-6892	02/29/2024	Ole Miss	L	45-75	3227
Neutral site-Avg/Game		3-691	03/03/2024	at LSU	L	56-77	13044





## 2023-24 SEC COMBINED STATS



# 2023-24 Kentucky Women's Basketball Combined Team Statistics In Conference games

Page 1/1 as of Mar 03, 2024


Game Records					Score by Periods						
Record	Overall	Home	Away	Neutral	Team	1st	2nd	3rd	4th	ОТ	тот
ALL GAMES	4-12	3-5	1-7	0-0	Kentucky	211	252	264	275	0	1010
CONFERENCE	4-12	3-5	1-7	0-0			232	-	-	0	
NON-CONFERENCE	0-0	0-0	0-0	0-0	Opponents	287	281	395	307	11	1281

Теа	m Box Score																					
No	Player				Tota		3-Poir	nt	F-Thr	ow		Rebo	ounds									
NO.	Flayer	GP-GS	MIN	AVG	FG-FGA	FG%	3FG-3FGA	3FG%	FT-FTA	FT%	OFF	DEF	тот	AVG	PF	DQ	Α	то	BLK	STL	PTS	AVG
13	PETTY, Ajae	16-16	510:04	31.9	85-184	.462	0-0	.000	38-92	.413	71	105	176	11.0	40	0	15	49	13	21	208	13.0
4	RUSSELL, Eniya	16-0	340:20	21.3	68-166	.410	4-20	.200	35-52	.673	21	40	61	3.8	36	0	19	42	13	14	175	10.9
22	SCHERR, Maddie	16-16	549:36	34.3	55-183	.301	18-72	.250	38-44	.864	29	54	83	5.2	45	5	50	54	10	23	166	10.4
2	TYLER, Saniah	16-3	400:31	25.0	58-160	.363	31-83	.373	19-29	.655	8	19	27	1.7	33	1	8	18	1	9	166	10.4
20	JENKINS, Amiya	15-8	290:34	19.4	37-100	.370	5-13	.385	16-24	.667	6	30	36	2.4	27	0	6	27	3	7	95	6.3
0	MILES, Brooklynn	16-11	450:05	28.1	35-88	.398	5-19	.263	18-31	.581	10	34	44	2.8	31	0	39	36	2	21	93	5.8
34	KING, Emma	16-15	275:31	17.2	20-59	.339	4-22	.182	8-12	.667	7	25	32	2.0	33	0	13	18	2	12	52	3.3
5	ROWE, Cassidy	16-10	281:16	17.6	15-47	.319	11-33	.333	3-3	1.000	0	15	15	0.9	18	0	19	14	2	2	44	2.8
44	WALKER, Janae	16-1	125:59	7.9	5-23	.217	0-0	.000	1-4	.250	11	11	22	1.4	17	0	1	12	4	2	11	0.7
3	GRIGGS, Jordy	1-0	01:04	1.1	0-0	.000	0-0	.000	0-0	.000	0	0	0	0.0	0	0	0	0	0	0	0	0.0
Теа	am										45	23	68					9				
Tot	tal	16	3225		378-1010	.374	78-262	.298	176-291	.605	208	356	564	35.3	280	6	170	279	50	111	1010	63.1
Op	ponents	16	3225		488-1024	.477	83-270	.307	222-284	.782	201	463	664	41.5	282	12	295	257	94	145	1281	80.1


#### Team Statistics

	UK	OPP	Date	Opponent		Score	Att
Scoring	1010	1281	01/04/2024	Arkansas	W	73-63	2998
Points per game	63.1	80.1	01/07/2024	at Tennessee	L	69-87	8823
Scoring margin	-16.9	-	01/11/2024	Vanderbilt	L	73-95	3339
Field goals-att	378-1010	488-1024	01/15/2024	at South Carolina	L	36-98	15929
Field goal pct	.374	.477	01/21/2024	Missouri	W	76-71	3665
3 point fg-att	78-262	83-270	01/25/2024	at Arkansas	L	61-88	3719
3-point FG pct	.298	.307	01/28/2024	at Alabama	L	74-91	2444
3-pt FG made per game	4.9	5.2	02/01/2024	Mississippi St.	Lot	74-77	3743
Free throws-att	176-291	222-284	02/04/2024	at Georgia	L	65-72	3177
Free throw pct	.605	.782	02/11/2024	Texas A&M	L	44-61	3632
F-Throws made per game	11.0	13.9	02/15/2024	at Auburn	L	50-78	2653
Rebounds	564	664	02/18/2024	Florida	W	81-77	4692
Rebounds per game	35.3	41.5	02/22/2024	at Mississippi St.	W	78-68	5975
Rebounding margin	-6.3	-	02/25/2024	South Carolina	L	55-103	5626
Assists	170	295	02/29/2024	Ole Miss	L	45-75	3227
Assists per game	10.6	18.4	03/03/2024	at LSU	L	56-77	13044
Turnovers	279	257					
Turnovers per game	17.4	16.1					
Turnover margin	-1.4	-					
Assist/turnover ratio	0.6	1.1					
Steals	111	145					
Steals per game	6.9	9.1					
Blocks	50	94					
Blocks per game	3.1	5.9					
Winning streak	0	-					
Home win streak	0	-					
Attendance	30922	55764					
Home games-Avg/Game	8-3865	8-6971					
Neutral site-Avg/Game		0-0					


# KENTUCKY WOMEN'S BASKETBALL



# KENTUCKY WOMEN'S BASKETBALL



# KENTUCK WOMEN'S BASKETBALL







	2023-24 GAME-BY-GAME BOX SCORES	
27 KENTUCKY 78, RV/NR MISSISSIPPI STATE 68 - FINAL	28 1/1 SOUTH CAROLINA 103, KENTUCKY 55 - FINAL	29 RV/NR OLE MISS 75, KENTUCKY 45 - FINAL
Feb. 22, 2024 • Starkville, Miss. (Humphrey Coliseum)	Feb. 25, 2024 • Lexington, Ky. (Rupp Arena)	Feb. 29, 2024 • Lexington, Ky. (Rupp Arena)
Chicle Basebare Bin Scient - Fraid Method by All Method Scient - Fraid Bene The CET Photometry of Methods Scientific - Control - Contr	Cotical Itaketati Bite Score - Fruit South Carolina at Kentucky E2026 High years, Langua B202 High years, High yea	Official blankstellistic Score, Fraid Official blankstellistic Score, Fraid Official blankstellistic Score, Fraid Official Score Score, Score Score, Score Score, Score Score, Sc
Interview         Total         Form         Total         Form         Total         <	South Carulta - 10         Nerved: 27 6 (140)         Performance         Passibility         Performance         Passibility         Performance         Passibility         Performance         Passibility         Performance         Passibility         Performance         Passibility         Passibil	Distant         Term
Unitary 15 - 61         Period 29 / 61         Period 29 / 61         Period 29 / 61         Period 20 / 61         Period	Normal 1.17 (40)         Colspan="2">Colspan="2"         Colspan="2"           Colspan="2"	Totalet         30 2 4 × 4 0 / 10 1 / 2 / 20 1 3 6 / 6 / 0 / 30           Sential V-41           Recent 1 18 4×11           Recent 1 18 4×11           Monto 1 10 4×11           Non-Normal Networks         Recent 1 10 4×11           Non-Normal Networks         Recent 1 10 4×11           Non-Normal Networks         Recent 1 10 0 1 0 / 0 / 0 / 2 / 10 / 0 / 0 / 0 / 0 / 0 / 0 / 0 / 0 /
UK         MSU         Constraint from tem         UR         MSU         Particid by Period Scoring           Biggest Mod         (pr1 rsc) (pr2 + 2)         (pr1 rsc) (pr2 + 2)         Particid by Period Scoring         Tel Deb Scoring         Tel Deb Scoring           Best Soring Num (pr2 + 120) (pr2 + 2)         Particid by Tel Deb Scoring         Tel Deb Scoring         Tel Deb Scoring         Tel Deb Scoring           Land Change         2         Particid by Tel Deb Scoring         Tel Deb Scoring         Tel Deb Scoring         Tel Deb Scoring           Times Ted         2         Particid by Tel Deb Scoring           Times Ted         2         Partition Scoring         Tel Deb Scoring         Tel Deb Scoring         Tel Deb Scoring         Tel Deb Scoring           Times Ted         2         Partitione         Tel Deb Scoring         Tel Deb Scoring         Tel Deb Scoring         Tel Deb Scoring           Times Tel Law         14.24         2.431         Barch         Tel Deb Scoring         Tel Deb Scoring         Tel Deb Scoring	USC         UKY         Points the         USC UKY         Points the         USC UKY         Points the         USC UKY         Points the         USC UKY         Points the         USC UKY         Points the         Diate         Diate <thdiat< th=""> <thdiat< th=""> <thdiat< th=""></thdiat<></thdiat<></thdiat<>	Image: Index         Image: Index<
30 NO. 9/7 LSU 77, KENTUCKY 56 - FINAL March 3, 2024 • Baton Rouge, La. (Pete Maravich Assembly Center)		

NC	AA					03/03		navich . 023-24	Asset	-bly		r, Bab	on Ro	uçı:								
Contra I	cky - 56		Pa	cord: 11	-10 (4.	120										Off	ficials	Brian	Hall, D	Venise Bros	iks, Micha	el McCo
41102	cky - 50		1.000	FG	3P	FT	Rel	hound	de	For	ile					Blo	cke			Shooti	na By Pe	boing
NO.	Name		Min	M-A	M-A	M-A	OR		TOT		FD	TP	AS	то	ST	BS	BA	+/-	1.0	FG%	3-12	25.
13	Aiae Petty	F	34:45	6-15	0-0	1.7	5	10	15	3	6	13	1	4	1	3	4	-15	Ľ	3PT%	0-2	0.
5	Cassidy Rowe	G	07:32	0-3	0-2	0-0	0	2	2	2	1	0	1	0	0	0	0	-1		FT%	3-5	6
20	Amiya Jenkins	G	29:18	6-12	1-2	1-2	1	1	2	1	2	14	0	5	1	0	1	-27	20	d FG%	7-16	43.
22	Maddie Scherr	G	26:59	2-6	1-3	2.2	0	3	3	0	1	7	1	4	2	1	0	-15	Г	3PT%	3-6	50.
34	Emma King	G	10:52	0-2	0-0	0-0	0	0	0	2	0	0	0	1	1	0	0	-10		FT%	1.2	5
0	Brooklynn Miles		32:28	0-3	0-1	1.2	2	1	3	3	2	1	7	5	2	1	1	-20	310	FG%	8-19	42
	Eniya Russell		20:38	3-10	0-0	1-1	0		3	3		7	1	1	1	1	1	-4	Г	3PT%	1-3	33.
44	Janae Walker		05:15	0-0	0-0	0-0	0	0	0	0	0	0	0	1	0	0	0	-6		ET%	1-3	33
2	Saniah Tyler		32:13	5-11	4-7	0-0	1	2	3	1	0	14	1	1	1	0	1	-7	412	FG%	4-15	26
ean	n						4	2	6			0		1					Ľ	3PT%	2.4	50
												56	12	23								
otal				22-62	6-15	6-14	13	24 3	37	15	13	56			9 ical	6 Foul	8 Is::N	-21 ONE	GI	FT% IFG% 3PT% FT% Dead	1-4 22-62 6-15 6-14 Ball Rebo	35 40 42
otal			Be	cord: 26	i-4 (13-	3)						56				Foul	ls::N		GI	M FG% 3PT% FT% Dead	22-62 6-15 6-14 Ball Rebo	35. 40. 42 ounds
SU -	π			cord: 26	-4 (13- 3P	3) FT	Re	sbour	nds	Fa	uls	TP				Foul	ls::N	ONE		M FG% 3PT% FT% Dead Shooti	22-62 6-15 6-14 Ball Rebo	35. 40. 42 ounds arlod
SU -	77 Name		Min	Cord: 26 FG M-A	-4 (13- 3P M-A	3) FT M-A	Re	bour	nds TOT	Fa	uls FD	тр	AS	TO	ical ST	Blc	DCKS	4/4		IFG% 3PT% FT% Dead Shootil FG%	22-62 6-15 6-14 Ball Rebo 6-18	35. 40. 42 bunds ariod 33.
SU -	77 Name Angel Reese	F	Min 31:13	FG M-A 10-18	4 (13- 3P M-A 0-1	3) FT M-A 2-2	Reon	sbour na 9	nds TOT 14	Fa PF	rD 2	TP 22	AS 1	TO 6	ical ST	Blc 85	DCks BA	eve */* 24		IFG% 3PT% FT% Dead Shootii FG% 3PT%	22-62 6-15 6-14 Ball Rebo 6-18 6-18 0-4	35. 40. 42 bunds ariod 33. 0.
NO. 10 24	77 Name Angel Reese Aneesah Morrow	F	Min 31:13 32:46	FG 8-A 10-18 6-14	4 (13- 3P M-A 0-1 0-0	3) FT M-A 2-2 3-4	Re on 5 2	bour na 9 8	nds TOT 14 10	For Pfr 2 2	PD 2 3	TP 22 15	To AS 1 4	TO 6 0	st 3 2	Blc 85 5 2	DCks BA 2 0	+/- 24 27	181	IFG% 3PT% FT% Dead Shooti FG% 3PT% FT%	22-62 6-15 6-14 Ball Rebo 6-18 0-4 8-10	35. 40. 42 bunds ariod 33. 0. 8
NO. 10 24 4	77 Name Angel Reese Aneesah Morrow Filaujae Johnson	F	Min 31:13 32:46 37:50	FG H-A 10-18 6-14 8-12	4 (13- 3P M-A 0-1 0-0 0-3	3) FT M-A 2-2 3-4 5-5	Re on 5 2	bour pr 9 8 6	nds ToT 14 10 7	Fo PF 2 3	PD 2 3 3	TP 22 15 21	AS 1 4 4	TO 6 0 3	ST 3 2 4	Blc BS 5 2	2 0 0	+/- 24 27 24	181	W FG% 3PT% FT% Dead Shootil FG% 3PT% FT% d FG%	22-62 6-15 6-14 Ball Rebo 6-18 0-4 8-10 6-19	35. 40. 42 bunds ariod 33. 0. 8 31.
NO. 10 24 4 11	77 Name Angel Reese Aneesah Morrow Flau'jae Johnson Haliy Van Lih	F G G	Min 31:13 32:46 37:50 34:57	FG M-A 10-18 6-14 8-12 5-13	4 (13- 3P M-A 0-1 0-0 0-3 1-7	3) FT M-A 2-2 3-4 5-5 4-4	Re on 5 2 1 0	bour pr 9 8 6 1	nds ToT 14 10 7 1	Fo pr 2 2 3 1	UIS FD 2 3 3 4	TP 22 15 21	To AS 1 4 4 1	TO 6 0 3 2	ical ST 3 2 4 2	Blc BS 5 2 1 0	2 0 1	+/- 24 27 24 24	181	M FG% 3PT% FT% Dead Shootil FG% 3PT% FG% 3PT%	22-62 6-15 6-14 Ball Rebo 6-18 0-4 8-10 6-19 0-4	35. 40. 42. bunds ariod 33. 0. 8 31. 0.
NO. 10 24 4 11 13	77 Angel Reese Angesah Morrow Flaujae Johnson Hailey Van Lith Last-Tear Poa	F G G	Min 31:13 32:46 37:50 34:57 30:19	FG M-A 10-18 6-14 8-12 5-13 1-3	4 (13- 3P M-A 0-1 0-0 0-3 1-7 0-0	3) FT 3-4 5-5 4-4 0-0	Re on 5 2 1 0 0	200000 000 9 8 6 1 0	nds ToT 14 10 7 1 0	Fo pr 2 2 3 1 2	2 3 4 2	TP 22 15 21 15 2	AS 1 4 1 6	TO 6 0 3 2 2	<b>ST</b> 3 2 4 2 1	Bic 85 2 1 0	2 0 1	+/- 24 24 24 18	1 <sup>31</sup> 2 <sup>n</sup>	W FG% 3PT% FT% Dead Shootii FG% 3PT% FT% d FG% 3PT% FT%	22:62 6-15 6-14 Ball Rebo 6-18 0-4 8-10 6-19 0-4 1-2	35. 40. 42 bunds 33. 0. 8 31. 5
NO. 10 24 4 11 13 23	77 Name Angel Reese Aneesah Morrow Flaujse Johnson Hailey Van Lith Last-Tear Poa Aalyah Del Rosario	F G G	Min 31:13 32:46 37:50 34:57 30:19 11:38	FG M-A 10-18 6-14 8-12 5-13 1-3 0-3	4 (13- 3P M-A 0-1 0-0 0-3 1-7 0-0 0-0	3) FT M-A 2-2 3-4 5-5 4-4 0-0 0-2	Re on 5 2 1 0 0 1 1	20000 08 6 1 0 3	nds <u>tot</u> 14 10 7 1 0 4	Fo pr 2 2 3 1 2 3	2 3 3 4 2 1	TP 22 15 21 15 2 0	AS 1 4 1 6 0	TO 6 0 3 2 2 0	st 3 2 4 2 1 0	Blc 85 2 1 0 0	2 0 1 1	+/- 24 24 24 18 -1	1 <sup>31</sup> 2 <sup>n</sup>	M FG% 3PT% FT% Dead Shootii FG% 3PT% FT% d FG% 3PT% FT% FT% 4 FG%	22-62 6-15 6-14 Ball Rebo 6-18 0-4 8-10 6-19 0-4 1-2 12-16	35. 40. 42 bunds 33. 0. 8 31. 0. 5 75.
NO. 10 24 4 11 13 23 20	77 Name Angel Reese Aneesah Morrow Flaujse Johnson Hailey Van Lih Last-Tear Poa Asiyah Del Rosario Janae Kent	F G G	Min 31:13 32:46 37:50 34:57 30:19 11:38 14:47	FG H-A 10-18 6-14 8-12 5-13 1-3 0-3 1-5	4 (13- 3P M-A 0-1 0-0 0-3 1-7 0-0 0-0 0-0 0-1	3) FT M-A 2-2 3-4 5-5 4-4 0-0 0-2 0-0	Re on 5 2 1 0 0 1 3	bour pn 9 8 6 1 0 3 0	nds <u>ror</u> 14 10 7 1 0 4 3	Fo 22 3 1 2 3 0	PD 2 3 3 4 2 1 0	TP 222 15 21 15 2 0 2	AS 1 4 1 6 0 0	TO 6 0 2 2 0 2	st 3 2 4 2 1 0 0	Blc 85 2 1 0 0 0 0	BA 2 0 1 1 1 1	+/- 24 24 24 18 -1 -2	1 <sup>31</sup> 2 <sup>n</sup>	H FG% 3PT% FT% Dead Shootii FG% 3PT% FT% d FG% 3PT% FT% 4 FG% 3PT%	22.62 6-15 6-14 Ball Rebo 6-18 0-4 8-10 6-19 0-4 1-2 12-16 0-0	35. 40. 42 bunds 33. 0. 8 31. 0. 5 75. 0.
NO. 10 24 4 11 13 23 20 1	77 Name Angel Reese Aneesah Morrow Faujae Johnson Hailey Van Lith Last-Tear Poa Aalyah Del Rosario Janae Kent Angelica Velez	F G G	Min 31:13 32:46 37:50 34:57 30:19 11:38 14:47 02:10	FG M-A 10-18 6-14 8-12 5-13 1-3 0-3	4 (13- 3P M-A 0-1 0-0 0-3 1-7 0-0 0-0 0-1 0-0	3) FT M-A 2-2 3-4 5-5 4-4 0-0 0-2	Re on 5 2 1 0 0 1 3 0 0	bour 9 8 6 1 0 3 0 0	nds <u>tot</u> 14 10 7 1 0 4	Fo pr 2 2 3 1 2 3 0 0	PD 2 3 3 4 2 1 0 0	TP 22 15 21 15 2 0 2 0	AS 1 4 1 6 0 0 0	TO 6 0 2 2 0 2 0	ST 3 2 4 2 1 0 0 0	Bic 85 2 1 0 0 0 0 0	BA 2 0 1 1 1 0 0 1 1 1 0	+/- 24 27 24 18 -1 -2 -3	1 <sup>20</sup> 2 <sup>n</sup> 3 <sup>rc</sup>	H FG% 3PT% FT% Dead Shootil FG% 3PT% FT% 4 FG% 3PT% FT% 4 FG% 3PT% FT%	22-62 6-15 6-14 Ball Rebo 6-18 0-4 8-10 6-19 0-4 1-2 12-16 0-0 3-3	35. 40. 42 bunds 33. 0. 8 31. 0. 5 75. 0. 10
NO. 10 24 4 11 13 23 20 1 2	77 Name Angel Reese Aneesah Morrow Flaujse Johnson Hailey Yan Lih Last-Tear Poa Asiyah Del Rosario Janae Kent Angelica Velez Amari Bartlett	F G G	Min 31:13 32:46 37:50 34:57 30:19 11:38 14:47 02:10 02:10	FG B-A 10-18 6-14 8-12 5-13 1-3 0-3 1-5 0-1	4 (13- 3P M-A 0-1 0-0 0-3 1-7 0-0 0-0 0-0 0-1	3) FT M-A 2-2 3-4 5-5 4-4 0-0 0-2 0-0 0-0 0-0	Re on 5 2 1 0 0 1 3 0 0 0	bour pn 9 8 6 1 0 3 0	nds <u>tot</u> 14 10 7 1 0 4 3 0	Fo 22 3 1 2 3 0	PD 2 3 3 4 2 1 0	TP 22 15 21 15 2 0 2 0 0	AS 1 4 4 1 6 0 0	TO 6 0 2 2 0 2	st 3 2 4 2 1 0 0	Blc 85 2 1 0 0 0 0	BA 2 0 1 1 1 1	+/- 24 24 24 24 24 18 -1 -2 -3 -3	1 <sup>20</sup> 2 <sup>n</sup> 3 <sup>rc</sup>	H FG% 3PT% FT% Dead Shootil FG% 3PT% FT% 4 FG% 3PT% FT% 4 FG% 3PT% FT% 5 FG%	22-62 6-15 6-14 Ball Rebo 6-18 0-4 8-10 6-19 0-4 1-2 12-16 0-0 3-3 7-16	35. 40. 42 bunds 33. 0. 8 31. 0. 5 75. 0. 10 43.
NO. 10 24 4 11 13 23 20 1 2 14	77 Name Angel Recse Faujos Johnson Haliey Yan Lith Last-Tear Poa Aalyah Del Rosario Janaa Kent Angelica Velez Anan Bartiett Lizy Besseiman	F G G	Min 31:13 32:46 37:50 34:57 30:19 11:38 14:47 02:10	FG 8-A 10-18 6-14 8-12 5-13 1-3 0-3 1-5 0-1 0-0	4 (13- 3P M-A 0-1 0-0 0-3 1-7 0-0 0-0 0-1 0-0 0-1 0-0 0-0	3) FT 3-4 5-5 4-4 0-0 0-2 0-0 0-0 0-0 0-0	Re on 5 2 1 0 0 1 3 0 0	20000 9 8 6 1 0 3 0 0 0 0	nds <u>tot</u> 14 10 7 1 0 4 3 0 0 0	For 22 3 1 2 3 0 0 0	PD 2 3 3 4 2 1 0 0 0	TP 22 15 21 15 2 0 2 0	AS 1 4 4 1 6 0 0 0 0 0	TO 6 0 2 2 0 2 0 0	ST 3 2 4 2 1 0 0 0 2	Blc 85 2 1 0 0 0 0 0 0	BA 2 0 1 1 1 1 0 0	+/- 24 27 24 18 -1 -2 -3	1 <sup>20</sup> 2 <sup>n</sup> 3 <sup>rc</sup>	M FG% 3PT% FT% Dead Shootil FT% FG% 3PT% FT% FT% FT% FG% 3PT% FG% 3PT%	22-62 6-15 6-14 Ball Rebo 6-18 0-4 8-10 6-19 0-4 1-2 12-16 0-0 3-3 7-16 1-4	35. 40. 42 bunds 33. 0. 5 31. 0. 5 75. 0. 10 43. 25.
NO. 10 24 4 11 13 23 20 1 2 14 earr	77 Name Angel Reese Aneesah Morrow Faujae Johnson Hailey Van Lih Last-Tear Poa Aaylah Del Rosario Janas Kent Angelica Velez Anana Bartiett Izzy Besseiman S	F G G	Min 31:13 32:46 37:50 34:57 30:19 11:38 14:47 02:10 02:10	FG M-A 10-18 6-14 8-12 5-13 1-3 0-3 1-5 0-1 0-0 0-0	4 (13- 3P 0-1 0-0 0-3 1-7 0-0 0-1 0-0 0-1 0-0 0-0 0-0 0-0	3) FT M-A 2-2 3-4 5-5 4-4 0-0 0-2 0-0 0-0 0-0 0-0 0-0	Ref ont 5 2 1 0 0 0 1 3 0 0 0 2	9 8 6 1 0 3 0 0 0 0 2	nds <u>tot</u> 14 10 7 1 0 4 3 0 0 0 4 3 0 0 0 4	Fo pr 2 2 3 1 2 3 0 0 0 0 0	PD 2 3 3 4 2 1 0 0 0 0 0	TP 222 15 21 15 2 0 2 0 0 0 0 0	AS 1 4 4 1 6 0 0 0 0 0 0	TO 6 0 2 2 0 2 0 0 0 0 0 0	ST 3 2 4 2 1 0 0 0 2 0	Bic 85 2 1 0 0 0 0 0 0 0 0	bcks BA 2 0 1 1 1 1 0 0 0 0 0 0 0 0 0 0 0 0 0	+/- 24 24 24 24 24 18 -1 -2 -3 -3 -3 -3	1 <sup>20</sup> 2 <sup>rs</sup> 3rc 4 <sup>th</sup>	Bhootil Shootil FT% FT% FT% FT% FT% FT% FT% FT% FT% FT%	22-62 6-15 6-14 Ball Rebo 6-18 0-4 8-10 6-19 0-4 1-2 12-16 0-0 3-3 7-16 1-4 2-2	35. 40. 42 bunds 33. 0. 5 75. 0. 10 43. 25. 10
NO. 10 24 4 11 13 23 20 1 2 14 earr	77 Name Angel Reese Aneesah Morrow Faujae Johnson Hailey Van Lih Last-Tear Poa Aaylah Del Rosario Janas Kent Angelica Velez Anana Bartiett Izzy Besseiman S	F G G	Min 31:13 32:46 37:50 34:57 30:19 11:38 14:47 02:10 02:10	FG 8-A 10-18 6-14 8-12 5-13 1-3 0-3 1-5 0-1 0-0	4 (13- 3P M-A 0-1 0-0 0-3 1-7 0-0 0-0 0-1 0-0 0-1 0-0 0-0	3) FT 3-4 5-5 4-4 0-0 0-2 0-0 0-0 0-0 0-0	Ref ont 5 2 1 0 0 1 3 0 0 0 0 0 0 0	9 8 6 1 0 3 0 0 0 0 2	nds <u>tot</u> 14 10 7 1 0 4 3 0 0 0 0	Fo pr 2 2 3 1 2 3 0 0 0 0 0	PD 2 3 3 4 2 1 0 0 0	TP 22 15 21 15 2 0 2 0 0 0 0	AS 1 4 1 6 0 0 0 0 16	TO 6 0 2 2 0 2 0 0 0 0 0 15	ST 3 2 4 2 1 0 0 2 0 1 4	Blc 85 5 2 1 0 0 0 0 0 0 0 0 8	bcks BA 2 0 0 1 1 1 1 1 0 0 0 0 6	+/- 24 24 24 24 18 -1 -2 -3 -3 -3 -3 -3 21	1 <sup>20</sup> 2 <sup>rs</sup> 3rc 4 <sup>th</sup>	H FG% 3PT% FT% Dead Shootil FT% FT% FT% FT% FT% FT% FT% SPT% FT% SPT% FT% SPT% FT% SPT% FT%	22-62 6-15 6-14 Ball Rebc 6-18 0-4 8-10 6-19 0-4 1-2 12-16 0-0 3-3 7-16 1-4 2-2 31-69	ariod 33. 0. 8 31. 0. 5 75. 0. 10 43. 25. 10 44.
NO. 10 24 4 11 13 23 20 1 2	77 Name Angel Reese Aneesah Morrow Faujae Johnson Hailey Van Lih Last-Tear Poa Aaylah Del Rosario Janas Kent Angelica Velez Anana Bartiett Izzy Besseiman S	F G G	Min 31:13 32:46 37:50 34:57 30:19 11:38 14:47 02:10 02:10	FG M-A 10-18 6-14 8-12 5-13 1-3 0-3 1-5 0-1 0-0 0-0	4 (13- 3P 0-1 0-0 0-3 1-7 0-0 0-1 0-0 0-1 0-0 0-0 0-0 0-0	3) FT M-A 2-2 3-4 5-5 4-4 0-0 0-2 0-0 0-0 0-0 0-0 0-0	Ref ont 5 2 1 0 0 1 3 0 0 0 2	9 8 6 1 0 3 0 0 0 0 2	nds <u>tot</u> 14 10 7 1 0 4 3 0 0 0 4 3 0 0 0 4	Fo pr 2 2 3 1 2 3 0 0 0 0 0	PD 2 3 3 4 2 1 0 0 0 0 0	TP 222 15 21 15 2 0 2 0 0 0 0 0	AS 1 4 1 6 0 0 0 0 16	TO 6 0 2 2 0 2 0 0 0 0 0 15	ST 3 2 4 2 1 0 0 2 0 1 4	Blc 85 5 2 1 0 0 0 0 0 0 0 0 8	bcks BA 2 0 0 1 1 1 1 1 0 0 0 0 6	+/- 24 24 24 24 24 18 -1 -2 -3 -3 -3 -3	1 <sup>20</sup> 2 <sup>20</sup> 3 <sup>20</sup> 4 <sup>11</sup>	Bhootil Shootil FT% FT% FT% FT% FT% FT% FT% FT% FT% FT%	22-62 6-15 6-14 Ball Rebo 6-18 0-4 8-10 6-19 0-4 1-2 12-16 0-0 3-3 7-16 1-4 2-2	35. 40. 42 bunds 33. 0. 5 75. 0. 10 43. 25. 10

00	. (		Turnovers	12	20			1st	2nd	3rd	4th	TOT	L
Best Scoring Run	7(2nd 0:38)	13(4 <sup>th</sup> 2:12)	Paint	24	50	F							1
Lead Changes	1	0	Second Chance	3	5		UK	9	18	18	11	56	
Times Tied	1	0	Fast Breaks	10	22	I.		00	13	07	- 7		1
Time with Lead	00:00	39:50	Bench	22	2	Ľ	LSU	20	13	27	17	"	
	•					1							

# Head Coach **KYRA ELZY**





#### **DID YOU KNOW?**

- Kyra Elzy is in the Kentucky High School Basketball Hall of Fame for her storied career at Oldham County High School. During her high school days, she was a two-time All-American selection by Parade Magazine and Street & Smith and considered by some to be the best high school basketball player in Kentucky history She led her Oldham County team to two KHSAA regional titles and a semifinal appearance in the 1993 KHSAA Sweet 16. Overall, she scored 3,000 points with 1,700 rebounds, 449 assists and 516 steals over a stellar career.
- An all-around athlete, Kyra also saw success in cross country and track and field where she was a state champion in the 400-meter dash as a iunior in high school.
- Elzy holds a bachelor's degree in psychology from Tennessee in 1999 and a master's degree in cultural studies and education with an emphasis in
- sports psychology from UT in 2001.
  As a student-athlete at UT from 1996-2001, Elzy's game excelled under Hall of Famer Pat Summitt. A four-year letterwinner, Elzy was a member of two national championship teams (1997, 1998), a national runner-up squad (2000), four SEC regular-season championships (1998, 1999, 2000, 2001) and three SEC Tournament titles (1998, 1999, 2000).
- During her time in Knoxville, she played in 126 games and earned the Holly Warlick Defensive Player of the Year award in 1997 and the Unsung Hero Award in 1998. Elzy became just the fifth freshman in Tennessee history to start her first game as a Lady Vol when she started at guard in the 1996-97 season opener against Austin Peay. She also earned another distinction during her playing career, becoming the first UT player to earn her master's degree while still playing.

		YEAR-E	<b>BY-YEAR A</b>	S HE	AD COACH
Year	School	Position	Record	SEC	Postseason
2023-24	Kentucky	Head Coach	11-19	4-12	
2022-23	Kentucky	Head Coach	12-19	2-14	SEC Tournament Quarterfinals
2021-22	Kentucky	Head Coach	19-12	8-8	SEC Tournament Champions/NCAA 1st Rd
2020-21	Kentucky	Head Coach	18-9	9-6	SEC Tournament QF/NCAA 2nd Round
Total	at UK	Head Coach	60-59 (.504)		
	vs. SEC	Head Coach	23-40 (.365)		
	Overall	Head Coach	60-59 (.504)		

	٢	YEAR-BY-YEAR	AS AS	SIST	ANT COACH
Year	School	Position	Record	SEC/	Conf. Postseason
2019-20	Kentucky	Associate Head Coach	22-8	10-6	SEC Tournament SF/NCAA canceled
2018-19	Kentucky	Associate Head Coach	25-8	11-5	SEC Tournament QF/NCAA 2nd Rd.
2017-18	Kentucky	Associate Head Coach	15-17	6-10	SEC Tournament QF
2016-17	Kentucky	Associate Head Coach	22-11	11-5	SEC Tournament SF/NCAA 2nd Rd.
2015-16	Tennessee	Associate Head Coach	22-14	8-8	NCAA Elite Eight
2014-15	Tennessee	Assistant Coach	30-6	15-1	SEC Reg. Season Champ./NCAA Elite Eight
2013-14	Tennessee	Assistant Coach	29-6	13-3	SEC Tournament Champ./NCAA Sweet 16
2012-13	Tennessee	Assistant Coach	27-8	14-3	SEC Reg. Season Champ./NCAA Elite Eight
2011-12	Kentucky	Associate Head Coach	28-7	13-3	SEC Reg. Season Champ./NCAA Elite Eight
2010-11	Kentucky	Associate Head Coach	25-9	11-5	SEC Tournament Finals/NCAA 2nd Rd.
2009-10	Kentucky	Assistant Coach	28-8	11-5	SEC Tournament Finals/NCAA Elite Eight
2008-09	Kentucky	Assistant Coach	16-16	5-9	WNIT Second Round
2007-08	Kansas	Assistant Coach	17-16	4-12	WNIT Third Round
2006-07	Kansas	Assistant Coach	11-20	4-12	Big 12 Tournament 2nd Rd.
2005-06	Kansas	Assistant Coach	17-13	5-11	WNIT First Round
2004-05	Kansas	Assistant Coach	12-16	5-11	Big 12 Tournament 1st Rd.
2003-04	WKU	Assistant Coach	20-14	12-2	Sun Belt Tourn. Runner-up/WNIT Third Rd.
2002-03	WKU	Assistant Coach	22-9	12-2	Sun Belt Tourn. Champ./NCAA 1st Rd.
Total	at UK	Assistant Coach	181-94 (.	658)	
	Overall	Assistant Coach	388-206	.653)	

#### **AWARDS & HONORS**

- In 2022-23, under head coach Kyra Elzy, 14-seeded Kentucky became the lowest seeded team to ever reach the Southeastern Conference Tournament Quarterfinals after it defeated 11th-seeded Florida in the first round and sixth-seeded Alabama in the second round.
  - It marked UK's 14th straight appearance in the guarterfinals, which was the longest active streak in the SEC at the time (South Carolina is second with 12).
  - After Kentucky defeated Alabama in the second round, Coach Elzy owned a 7-1 record in the SEC Tournament, which tied with Melanie Balcomb of Vanderbilt for the best eight-game start for a head coach in tournament history.
- Kyra Elzy produced the program's first ever No. 1 WNBA Draft pick in Rhyne Howard, who was taken first
  overall by the Atlanta Dream on April 11, 2022.
- In the process, Elzy helped UK become one of just 16 programs in the nation to produce a No. 1 WNBA Draft Pick.
- Kyra Elzy is the only coach in program history to lead her team to back-to-back NCAA Tournaments in her
- First two years at the helm of the program, doing so in 2020-21 and 2021-22.
  In 2022, Kyra Elzy led the Kentucky women's basketball program to its second SEC Tournament Title in program history, and its first since 1982, when it defeated No. 1 South Carolina, 64-62, at Bridgestone Arena in Nashville, Tenn., on March 6, 2022.
  - Elzy, who holds an impressive 5-1 record in her two-year tenure in the SEC Tournament, guided UK to the championship game for the first time since 2014. Elzy became the fifth coach in league history to win the tournament title in the first two seasons on
  - the job, joining Joe Ciampi (Auburn), Jim Foster (Vanderbilt), Melanie Balcomb (Vanderbilt) and Holly Warlick (Tennessee).
  - Kentucky, who was the seventh seed at the conference tournament, became the second-lowest seed to ever win the SEC Women's Basketball Tournament.
  - Elzy's Wildcats became the only No. 7 seed in any power five conference tournament ever to defeat the No. 1, 2, and 3 seeds to earn the conference tournament title.
  - Moreover, the Wildcats became the fourth team to ever defeat the No. 1 team in the Associated Press Poll in the SEC Tournament championship game. In defeating the top-ranked Gamecocks, Elzy aided UK to just its second win ever against a No. 1 team
  - in the AP Poll.
- In just her second season at the helm of the program (2021-22), Kyra Elzy helped Kentucky to a 10-game win streak, UK's longest win streak in conference action in a decade (2011-12).
- WBCA Rookie Coach of the Year in 2021 after becoming the first UK head coach to lead their team to the NCAA Tournament in their first season at the helm.
- Named espnW National Coach of the Week on January 4, 2021, after back-to-back top-12 wins to start conference action (then-No. 10 Arkansas and then-No. 12 Mississippi State). It marked the first time Kentucky has ever earned back-to-back wins against teams ranked in the top-12 of the AP poll.
  - Became the eighth head coach in UK women's basketball history as UK AD Mitch Barnhart named her head coach on Dec. 14, 2020 following the retirement of Matthew Mitchell. Kyra Elzy married Dexter Lander in August 2012 and the couple have one son Jackson, who was born in
- 2016.



# **BROOKLYNN MILES** #0 • GUARD • JR • 5-5

# FRANKFORT, KY. / FRANKLIN COUNTY HS

#### <u>2023-24 (JUNIOR)</u>



miles\_brooklyn

EXTRA S	TAT	'S
23	3-24	Career
10+ Points	6	7
15+ Points		
20+ Points		
25+ Points		
30+ Points		
35+ Points		
40+ Points		
Made 3+ 3FG		
10+ Rebs		
Double-dbls		
3+ Assists	18	32
2+ Steals	10	18
Led UK in Pts	1	1
Led UK in Rebs		
Led UK in Asts	12	12
Led UK in Stls	10	10

Led UK in Blks

	Opponents	Min.	FG	3P	FT	O-D-T	PF	Pts	Α	то	Stl	Blk
	Kentucky State [EXH]	28:11	2-4	0-0	5-6	1-2-3	1	9	5	3	1	0
	ETSU	30:52	3-6	0-1	4-6	0-3-3	1	10	4	1	1	0
	USC Upstate	26:55	4-6	0-1	2-3	0-3-3	0	10	4	1	1	0
	Austin Peay	31:58	2-6	0-0	4-5	0-4-4	4	8	7	2	0	0
	at FGCU	33:60	1-5	0-2	0-4	0-5-5	1	2	3	2	0	0
	vs. 10/16 NC State	29:36	0-1	0-1	5-6	0-4-4	3	5	1	3	2	0
	vs. 3/4 Colorado	27:11	2-3	0-0	0-0	0-3-3	3	4	1	4	1	0
	vs. Cincinnati	30:31	1-4	0-1	1-1	1-3-4	2	3	2	2	0	0
	Boston College	32:10	4-7	1-2	0-0	1-0-1	3	9	6	2	4	1
	Tennessee Tech	33:04	0-4	0-1	1-2	2-2-4	3	1	3	6	0	0
	Minnesota	39:06	2-6	1-2	0-0	1-0-1	2	5	5	4	1	0
	at 18/18 Louisville	32:41	1-6	0-2	0-0	0-1-1	2	2	3	5	0	0
eer	Furman	26:47	0-2	0-2	0-0	1-0-1	0	0	1	2	1	1
7	Lipscomb	28:07	2-5	0-1	4-7	3-1-4	2	8	3	0	1	0
	Samford	32:22	6-11	0-1	1-1	0-1-1	0	13	6	3	3	0
	Arkansas	30:36	4-9	0-2	4-5	1-2-3	2	12	1	2	1	0
	at Tennessee	28:20	3-7	0-1	0-0	1-1-2	3	6	0	2	2	0
	RV/24 Vanderbilt	31:26	5-6	1-2	0-2	1-1-2	3	11	2	1	1	0
	at 1/1 South Carolina	23:24	1-5	0-0	0-0	0-2-2	0	2	1	3	2	0
	Missouri	29:56	1-5	0-2	2-2	2-2-4	2	4	3	3	1	0
	at Arkansas	21:49	3-7	0-1	2-4	0-0-0	4	8	1	1	0	0
	at Alabama	31:55	6-7	0-1	2-3	0-3-3	2	14	5	2	1	0
	RV/RV Miss. State	40:33	1-7	0-2	4-5	1-6-7	2	6	3	3	2	0
	at Georgia	24:55	1-6	1-2	0-0	0-2-2	1	3	3	0	2	0
	Texas A&M	31:34	2-6	0-2	1-2	0-2-2	1	5	3	1	1	0
32	at Auburn	31:15	2-5	0-0	0-2	0-2-2	1	4	3	4	3	0
	Florida	24:47	2-3	1-1	2-4	0-4-4	4	7	0	2	2	1
18	at RV/NR Miss. State	22:38	1-2	1-1	0-0	1-2-3	0	3	2	2	0	0
1	1/1 South Carolina	22:06	1-5	0-0	0-0	1-2-3	2	2	3	2	1	0
	RV/NR Ole Miss	22:23	2-5	1-1	0-0	0-2-2	1	5	2	3	0	0
12	at 9/7 LSU	32:28	0-3	0-1	1-2	2-1-3	3	1	7	5	2	1
17												

	CAREER HIGHS
POINTS:	14 at Alabama, 01/28/24
FGM:	6 (2x) last at Alabama, 01/28/24
FGA:	11 vs. Samford, 12/31/23
FTM:	5 vs. NC State, 11/23/23
FTA:	7 vs. Lipscomb, 12/21/23
3FGM:	2 (2x) last vs. Chattanooga, 12/27/21
3FGA:	3 (2x) last vs. Chattanooga, 12/27/21
O-REBOUNDS:	3 vs. Lipscomb, 12/21/23
D-REBOUNDS:	6 (2x) last vs. Mississippi State, 02/01/24
TOTAL REBOUNDS:	7 vs. Mississippi State, 02/01/24
Assists:	7 (2x) last at LSU, 03/03/24
BLOCKS:	1 (5x) last at LSU, 03/03/24
STEALS:	4 vs. Boston College 11/30/23
Minutes:	41 vs. Mississippi State, 02/01/24

2

2

	SEASON HIGHS
POINTS:	14 at Alabama, 01/28/24
FGM:	6 (2x) last at Alabama, 01/28/24
FGA:	11 vs. Samford, 12/31/23
FTM:	5 vs. NC State, 11/23/23
FTA:	7 vs. Lipscomb, 12/21/23
3FGM:	1 (7x) last vs. Ole Miss, 02/29/24
3FGA:	2 (11x) last vs. Texas A&M, 02/11/24
O-REBOUNDS:	<u>З vs. Lipscomb, 12/21/23</u>
D-REBOUNDS:	6 vs. Mississippi State, 02/01/24
Total Rebounds:	7 vs. Mississippi State, 02/01/24
Assists:	7 (2x) last at LSU, 03/03/24
BLOCKS:	1 (4x) last at LSU, 03/03/24
STEALS:	4 vs. Boston College, 11/30/23
MINUTES:	41 vs. Mississippi State, 02/01/24

		Field Goals		3-Point		F-Throws		Rebounds								Sco	ring			
SEASON	TEAM	GP-GS	MIN/AVG	FG-FGA	FG%	3FG-3FGA	3FG%	FT-FTA	FT%	OFF	DEF	тот	AVG	PF-FO	Α	то	BLK	STL	PTS	AVG
2021-22	UT	33-0	645/19.5	33-85	.388	7-31	.226	10-24	.417	17	76	93	2.8	41-0	67	59	1	29	83	2.5
2022-23	UT	23-0	165/7.2	7-15	.467	1-6	.167	4-10	.400	1	22	23	1.0	10-0	16	18	0	8	19	0.8
2023-24	UK	30-25	885/29.5	63-160	.394	7-36	.194	40-66	.606	19	64	83	2.8	57-0	88	73	4	36	173	5.8
TOTAL F	OR UK	30-25	885/29.5	63-160	.394	7-36	.194	40-66	.606	19	64	83	2.8	57-0	88	73	4	36	173	5.8
тот	۹L	86-25	1695/19.7	103-260	.396	15-73	.205	54-100	.540	37	162	199	2.3	108-0	171	150	5	73	275	3.2



# **SANIAH TYLER** #2 • GUARD • 50 • 5-6

# FLORISSANT, MO. / INCARNATE WORD ACADEMY

# 2023-24 (SOPHOMORE)



	23-24	Career
10+ Points	16	16
15+ Points	5	5
20+ Points	2	2
25+ Points		
30+ Points		
35+ Points		
40+ Points		
Made 3+ 3FG	11	11
10+ Rebs		
Double-dbls		
3+ Assists	1	1
2+ Steals	4	4
Led UK in Pts	7	7
Led UK in Reb	S	
Led UK in Ast	S	
Led UK in Stls	4	4
Led UK in Blks	5 1	1

			- /									
	Opponents	Min.	FG	3P	FT	O-D-T	PF	Pts	Α	то	Stl	Blk
	Kentucky State [EXH]	24:58	4-9	2-4	2-2	1-1-2	3	12	2	0	0	1
	ETSU	24:53	5-12	2-6	2-3	0-0-0	3	14	0	0	1	0
	USC Upstate	31:06	3-11	1-6	1-1	0-0-0	1	8	0	1	0	0
_	Austin Peay	27:14	4-18	3-13	0-0	0-0-0	2	11	0	1	3	0
	at FGCU	18:56	1-5	1-2	0-0	1-1-2	5	3	0	3	0	0
	vs. 10/16 NC State	28:42	3-14	3-7	0-0	0-1-1	3	9	1	1	0	0
	vs. 3/4 Colorado	27:25	2-7	1-5	0-0	0-2-2	1	5	0	2	0	0
	vs. Cincinnati	34:15	2-11	1-8	0-0	2-1-3	2	5	0	2	0	0
	Boston College	36:27	4-9	3-4	0-0	0-2-2	0	11	3	0	3	0
	Tennessee Tech	32:41	4-11	4-7	1-2	0-4-4	4	13	1	2	0	0
	Minnesota	37:06	3-11	1-5	1-2	1-3-4	0	8	1	1	0	0
	at 18/18 Louisville	25:45	2-9	1-5	0-0	1-3-4	4	5	0	2	0	0
r	Furman	27:40	6-8	3-3	2-2	0-1-1	3	17	2	4	1	0
6	Lipscomb	24:15	8-15	3-8	3-4	0-1-1	3	22	0	2	2	0
5	Samford	24:35	2-12	1-4	0-0	0-2-2	2	5	2	0	0	0
2	Arkansas	20:21	1-7	0-4	3-4	0-2-2	3	5	2	0	0	0
2	at Tennessee	26:03	4-11	2-2	0-0	0-1-1	4	10	0	2	2	1
	RV/24 Vanderbilt	21:49	2-9	1-7	2-2	0-1-1	2	7	0	2	1	0
	at 1/1 South Carolina	23:08	5-15	3-9	0-0	0-3-3	1	13	0	2	0	0
	Missouri	34:38	3-8	2-7	2-2	1-0-1	1	10	2	1	1	0
	at Arkansas	25:51	1-10	0-4	1-3	1-1-2	2	3	0	0	1	0
	at Alabama	23:15	5-10	4-6	0-0	0-1-1	2	14	0	1	1	0
1	RV/RV Miss. State	24:32	5-13	1-7	3-6	2-2-4	2	14	0	2	0	0
	at Georgia	21:12	6-7	4-4	2-2	0-1-1	5	18	0	1	0	0
	Texas A&M	09:28	0-3	0-0	0-0	0-0-0	1	0	0	2	0	0
	at Auburn	26:06	0-7	0-2	2-4	1-1-2	4	2	0	2	0	0
1	Florida	30:28	4-13	0-4	1-2	0-2-2	0	9	0	1	0	0
4	at RV/NR Miss. State	21:20	7-10	6-8	2-2	0-1-1	0	22	0	0	1	0
7	1/1 South Carolina	32:57	6-17	2-8	1-2	2-0-2	4	15	2	0	1	0
	RV/NR Ole Miss	27:11	4-9	2-4	0-0	0-1-1	1	10	1	1	0	0
	at 9/7 LSU	32:13	5-11	4-7	0-0	1-2-3	1	14	1	1	1	0

# **CAREER HIGHS**

POINTS:	22 (2x) last at Mississippi State, 02/22/24
FGM:	8 vs. Lipscomb, 12/21/23
FGA:	18 vs. Austin Peay, 11/14/23
FTM:	3 (3x) last vs. Mississippi State, 02/01/24
FTA:	6 vs. Mississippi State, 02/01/24
3FGM:	6 AT MISSISSIPPI STATE, 02/22/24
3FGA:	13 vs. Austin Peay, 11/14/23
O-REBOUNDS:	2 (3x) last vs. South Carolina, 02/25/24
D-REBOUNDS:	4 vs. Tennessee Tech, 12/03/23
TOTAL REBOUNDS:	4 (4x) last vs. Mississippi State, 02/01/24
Assists:	3 vs. Boston College, 11/30/23
BLOCKS:	1 AT TENNESSEE, 01/07/24
STEALS:	3 (2x) last vs. Boston College, 11/30/23
Minutes:	37 vs. Minnesota, 12/06/23

	SEASON HIGHS
POINTS:	22 (2x) last at Mississippi State, 02/22/24
FGM:	8 vs. Lipscomb, 12/21/23
FGA:	18 vs. Austin Peay, 11/14/23
FTM:	3 (3x) last vs. Mississippi State, 02/01/24
FTA:	6 vs. Mississippi State, 02/01/24
3FGM:	6 AT MISSISSIPPI STATE, 02/22/24
3FGA:	13 vs. Austin Peay, 11/14/23
O-REBOUNDS:	2 (3x) last vs. South Carolina, 02/25/24
D-REBOUNDS:	4 vs. Tennessee Tech, 12/03/23
TOTAL REBOUNDS:	4 (4x) last vs. Mississippi State, 02/01/24
ASSISTS:	3 vs. Boston College, 11/30/23
BLOCKS:	1 at Tennessee, 01/07/24
STEALS:	3 (2x) last vs. Boston College, 11/30/23
MINUTES:	37 vs. Minnesota, 12/06/23

				Field G	oals	3-Point		F-Throws		Rebounds							Scoring		
SEASON	I TEAM	GP-GS	MIN/AVG	FG-FGA	FG%	3FG-3FGA	3FG%	FT-FTA	FT%	OFF	DEF	TOT AVO	F-FO	Α	то	BLK	STL	PTS	AVG
2022-23	UK	9-0	25/2.8	2-11	.182	2-7	.286	0-1	.000	0	2	2 0.2	7-0	0	1	0	2	6	0.7
2023-24	UK	30-13	801/26.7	107-313	.342	59-166	.355	29-43	.674	13	40	53 1.8	66-2	18	39	1	19	302	10.1
тот	AL	39-13	827/21.2	109-324	.336	61-173	.353	29-44	.659	13	42	55 1.4	73-2	18	40	1	21	308	7.9




# **JORDY GRIGGS** #3 • GUARD • FR • 6-2

# **MORENO VALLEY, CALIF. / MONTVERDE ACADEMY HS**

2023-24 (FRESHMAN)

ENTO	CF.	
<b>O</b> jord	dybeballin	



# EXTRA STATS ...

	23-24	Career
10+ Points		
15+ Points		
20+ Points		
25+ Points		
30+ Points		
35+ Points		
40+ Points		
Made 3+ 3FG		
10+ Rebs		
Double-dbls		
3+ Assists		
2+ Steals		
Led UK in Pts		
Led UK in Reb	S	
Led UK in Asts	5	
Led UK in Stls		
Led UK in Blks		

	Opponents	Min.	FG	3P	FT	O-D-T	PF	Pts	Α	то	Stl	Blk
	Kentucky State [EXH]	01:57	0-0	0-0	0-0	0-0-0	0	0	0	0	0	0
	ETSU					DNP						
	USC Upstate	01:51	0-0	0-0	0-0	0-0-0	1	0	0	2	0	0
	Austin Peay					DNP						
	at FGCU					DNP						
	vs. 10/16 NC State					DNP						
	vs. 3/4 Colorado					DNP						
	vs. Cincinnati					DNP						
	Boston College					DNP						
	Tennessee Tech					DNP						
	Minnesota	09:25	1-3	1-1	0-0	0-0-0	0	3	0	0	0	0
	at 18/18 Louisville					DNP						
er	Furman	01:43	0-0	0-0	0-0	0-1-1	0	0	0	0	0	0
	Lipscomb					DNP						
	Samford					DNP						
	Arkansas					DNP						
	at Tennessee					DNP						
	RV/24 Vanderbilt					DNP						
	at 1/1 South Carolina					DNP						
	Missouri					DNP						
	at Arkansas					DNP						
	at Alabama					DNP						
	RV/RV Miss. State					DNP						
	at Georgia					DNP						
	Texas A&M					DNP						
	at Auburn					DNP						
	Florida					DNP						
	at RV/NR Miss. State					DNP						
	1/1 South Carolina	01:04	0-0	0-0	0-0	0-0-0	0	0	0	0	0	0
	RV/NR Ole Miss					DNP						
	at 9/7 LSU					DNP						

CA	REER HIGHS	SEA	SON HIGHS
POINTS:	3 vs. Minnesota, 12/06/23	POINTS:	3 vs. Minnesota, 12/06/23
FGM:	1 vs. Minnesota, 12/06/23	FGM:	1 vs. Minnesota, 12/06/23
FGA:	3 vs. Minnesota, 12/06/23	FGA:	3 vs. Minnesota, 12/06/23
FTM:		FTM:	
FTA:		FTA:	
3FGM:	1 vs. Minnesota, 12/06/23	3FGM:	1 vs. Minnesota, 12/06/23
<u>3FGA:</u>	1 vs. Minnesota, 12/06/23	3FGA:	1 vs. Minnesota, 12/06/23
O-REBOUNDS:		O-REBOUNDS:	
D-REBOUNDS:	1 vs. Furman, 12/17/23	D-REBOUNDS:	1 vs. Furman, 12/17/23
Total Rebounds:	1 vs. Furman, 12/17/23	TOTAL REBOUNDS:	1 vs. Furman, 12/17/23
Assists:		Assists:	
BLOCKS:		BLOCKS:	
STEALS:		STEALS:	
MINUTES:	9 vs. Minnesota, 12/06/23	MINUTES:	9 vs. Minnesota, 12/06/23

				Field 0	Goals	3-Poi	nt	F-Thr	ows	F	Rebo	unds							Sco	oring
SEASON	TEAM	GP-GS	MIN/AVG	FG-FGA	FG%	3FG-3FGA	3FG%	FT-FTA	FT%	OFF	DEF	ΤΟΤ Α\	/G I	PF-FO	A	то	BLK	STL	PTS	AVG
2023-24	UK	4-0	14/3.5	1-3	.333	1-1	1.000	0-0	.000	0	1	1 0	.3	1-0	0	2	0	0	3	0.8
тот	AL	4-0	14/3.5	1-3	.333	1-1	1.000	0-0	.000	0	1	1 0	.3	1-0	0	2	0	0	3	0.8



# **ENIYA RUSSELL** #4 • GUARD • SR • 6-0

# BALTIMORE, MD. / ST. VINCENT PALLOTTI HS / S. CAROLINA

### 2023-24 (SENIOR)



$\times$	eniyarl
----------	---------

# EXTRA STATS ...

	23-24	Career	ļ
10+ Points	14	18	
15+ Points	7	7	
20+ Points	4	4	
25+ Points			ļ
30+ Points			
35+ Points			
40+ Points			
Made 3+ 3FG	i		ļ
10+ Rebs			-
Double-dbls			-
3+ Assists	6	12	
2+ Steals	6	8	ġ
Led UK in Pts	7	7	4
Led UK in Rel	os 2	2	
Led UK in Ast	s 3	4	
Led UK in Stle	5 5	6	
Led UK in Blk	s 9	10	
L			

	Opponents	Min.	FG	3P	FT	O-D-T	PF	Pts	Α	то	Stl	Blk
	Kentucky State [EXH]	12:35	6-8	0-0	0-0	0-1-1	0	12	2	3	1	1
-	ETSU	19:27	2-7	0-1	1-2	0-2-2	2	5	1	0	0	0
	USC Upstate	23:54	6-10	0-2	2-2	2-7-9	2	14	2	3	1	0
	Austin Peay	27:50	3-14	0-1	5-6	4-3-7	2	11	1	3	0	1
	at FGCU	20:59	2-8	0-1	0-0	1-2-3	2	4	1	2	2	0
	vs. 10/16 NC State	16:56	4-9	1-2	0-0	1-0-1	2	9	0	1	0	0
	vs. 3/4 Colorado	28:06	5-8	0-0	4-7	0-1-1	4	14	0	3	1	2
	vs. Cincinnati	05:47	0-0	0-0	1-2	0-1-1	3	1	1	1	0	0
	Boston College	26:34	7-13	0-1	7-9	0-4-4	4	21	4	3	2	0
	Tennessee Tech	24:34	5-12	2-3	0-0	0-3-3	3	12	5	1	1	0
	Minnesota	35:29	6-15	0-2	3-5	1-6-7	2	15	5	5	1	1
••••	at 18/18 Louisville	10:39	0-2	0-1	0-0	0-1-1	1	0	1	2	0	0
areer	Furman	19:37	4-5	0-0	2-2	0-2-2	2	10	3	1	0	0
18	Lipscomb	06:17	0-0	0-0	0-0	0-1-1	0	0	0	1	0	0
-10	Samford	07:14	1-3	0-0	0-0	1-0-1	3	2	1	1	0	0
/	Arkansas	13:53	4-9	0-0	1-2	0-4-4	1	9	0	2	0	1
4	at Tennessee	21:28	7-15	1-2	1-1	1-4-5	1	16	2	2	1	0
	RV/24 Vanderbilt	04:01	0-2	0-1	0-0	0-1-1	0	0	0	1	0	0
	at 1/1 South Carolina	18:39	3-8	0-1	0-0	1-1-2	1	6	1	4	0	1
	Missouri	25:38	8-17	0-2	4-6	5-2-7	4	20	0	2	2	0
	at Arkansas	25:14	8-13	1-2	3-6	4-3-7	3	20	2	4	0	1
	at Alabama	21:56	5-7	0-0	1-3	0-1-1	3	11	0	3	1	0
	RV/RV Miss. State	28:48	7-14	0-1	1-1	1-0-1	4	15	1	2	2	2
	at Georgia	25:11	3-10	0-1	3-6	0-2-2	4	9	1	1	1	1
	Texas A&M	25:59	3-11	1-3	0-0	1-3-4	1	7	2	3	0	2
	at Auburn	23:18	1-5	0-1	3-4	1-3-4	4	5	2	4	0	1
12	Florida	23:58	8-15	1-1	7-10	5-0-5	3	24	3	5	2	1
8	at RV/NR Miss. State	27:53	4-11	0-3	6-8	1-6-7	2	14	3	2	3	1
7	1/1 South Carolina	14:41	2-10	0-1	2-2	0-2-2	2	6	0	4	1	0
,	RV/NR Ole Miss	19:05	2-9	0-1	2-2	1-5-6	0	6	1	2	0	1
2	at 9/7 LSU	20:38	3-10	0-0	1-1	0-3-3	3	7	1	1	1	1
4												

(	CAREER HIGHS
POINTS:	24 vs. Florida, 02/18/24
FGM:	8 (3x) last vs. Florida, 02/18/24
FGA:	17 vs. Missouri, 01/21/24
FTM:	7 (2x) last vs. Florida, 02/18/24
FTA:	10 vs. Florida, 02/18/24
3FGM:	2 (3x) LAST VS. TENNESSEE TECH, 12/03/23
3FGA:	3 (7x) last at Mississippi State, 02/22/24
O-REBOUNDS:	5 (2x) last vs. Florida, 02/18/24
D-REBOUNDS:	7 vs. USC Upstate, 11/11/23
Total Rebounds:	9 vs. USC Upstate, 11/11/23
Assists:	5 (2x) last vs. Minnesota, 12/06/23
BLOCKS:	2 (3x) last vs. Texas A&M, 02/11/24
STEALS:	3 at Mississippi State, 02/22/24
MINUTES:	35 vs. Minnesota, 12/06/23

	SEASON HIGHS
POINTS:	24 vs. Florida, 02/18/24
FGM:	8 (3x) last vs. Florida, 02/18/24
FGA:	17 vs. Missouri, 01/21/24
FTM:	7 (2x) last vs. Florida, 02/18/24
FTA:	10 vs. Florida, 02/18/24
3FGM:	2 vs. Tennessee Tech, 12/03/23
3FGA:	3 (3x) last at Mississippi State, 02/22/24
O-REBOUNDS:	5 (2x) last vs. Florida, 02/18/24
D-REBOUNDS:	7 vs. USC Upstate, 11/11/23
TOTAL REBOUNDS:	9 vs. USC Upstate, 11/11/23
Assists:	5 (2x) last vs. Minnesota, 12/06/23
BLOCKS:	2 (3x) last vs. Texas A&M, 02/11/24
STEALS:	3 AT MISSISSIPPI STATE, 02/22/24
MINUTES:	35 vs. Minnesota, 12/06/23

Field Goals 3-Point						nt	F-Throws Rebounds										Scor	ring		
SEASON	TEAM	GP-GS	MIN/AVG	FG-FGA	FG%	3FG-3FGA	3FG%	FT-FTA	FT%	OFF	DEF	тот	AVG	PF-FO	Α	то	BLK	STL	PTS	AVG
2020-21	USC	26-0	168/6.5	22-66	.333	4-20	.200	21-35	.600	3	21	24	0.9	21-0	7	15	3	8	69	2.7
2021-22	USC	23-0	177/7.7	19-45	.422	5-12	.417	10-17	.588	5	25	30	1.3	18-0	19	16	2	4	53	2.3
2022-23	UK	23-0	256/11.1	30-87	.345	6-22	.273	20-35	.571	12	23	35	1.5	28-1	23	34	6	9	86	3.7
2023-24	UK	30-2	614/20.5	113-272	.415	7-34	.206	60-87	.690	31	73	104	3.5	68-0	44	69	17	22	293	9.8
TOTAL F	OR UK	53-2	870/16.4	143-359	.398	13-56	.232	80-122	.656	43	96	139	2.6	96-1	67	103	23	31	379	7.2
тот	AL	102-2	1216/11.9	184-470	.391	22-88	.250	111-174	.638	51	142	193	1.9	135-1	93	134	28	43	501	4.9



# **CASSIDY ROWE** #5 • GUARD • 50 • 5-5

# VIRGIE, KY. / SHELBY VALLEY HS

## 2023-24 (SOPHOMORE)





# EXTRA STATS ...

	23-24	Career
10+ Points		
15+ Points		
20+ Points		
25+ Points		
30+ Points		
35+ Points		
40+ Points		
Made 3+ 3FG	ì	
10+ Rebs		
Double-dbls		
3+ Assists	1	1
2+ Steals		
Led UK in Pts		
Led UK in Rel	os	
Led UK in Ast	s 2	3
Led UK in Stle	5	
Led UK in Blk	s 2	2

	Opponents	Min.	FG	3P	FT	O-D-T	PF	Pts	Α	то	Stl	Blk
1. 11	Kentucky State [EXH]	17:01	0-4	0-3	0-0	0-2-2	0	0	4	1	0	0
	ETSU	08:27	0-0	0-0	1-2	0-3-3	0	1	0	0	0	0
	USC Upstate	15:28	0-1	0-1	0-0	0-1-1	0	0	2	1	0	1
	Austin Peay	09:36	0-1	0-1	1-2	0-0-0	0	1	2	0	1	0
	at FGCU	15:19	1-1	0-0	2-2	0-0-0	2	4	0	1	1	0
	vs. 10/16 NC State	08:10	0-2	0-2	0-0	0-0-0	0	0	2	0	0	0
	vs. 3/4 Colorado	07:57	0-2	0-1	0-0	0-2-2	0	0	0	2	0	0
	vs. Cincinnati	07:24	0-1	0-1	0-0	0-0-0	0	0	0	0	0	0
	Boston College	20:29	1-2	1-1	0-0	0-0-0	1	3	0	0	1	0
	Tennessee Tech	34:12	0-2	0-2	0-0	0-0-0	2	0	6	1	0	0
5	Minnesota				DN	P (unavailab	le)					
	at 18/18 Louisville	23:23	1-4	1-4	0-0	0-1-1	2	3	1	2	0	0
areer	Furman	30:02	3-7	1-3	0-0	1-4-5	1	7	2	1	1	1
	Lipscomb	21:38	2-4	1-3	0-0	0-2-2	0	5	0	0	0	0
	Samford	14:44	2-3	0-0	0-0	0-0-0	3	4	2	0	0	0
	Arkansas	25:56	1-4	0-3	2-2	0-2-2	2	4	1	0	0	0
	at Tennessee	18:20	2-4	2-3	0-0	0-0-0	2	6	2	0	1	0
	RV/24 Vanderbilt	21:49	1-2	1-2	0-0	0-0-0	1	3	2	0	0	1
	at 1/1 South Carolina	22:54	0-2	0-1	0-0	0-2-2	1	0	1	1	0	1
	Missouri	12:51	1-3	1-3	0-0	0-0-0	1	3	1	0	0	0
	at Arkansas	12:22	1-3	0-1	0-0	0-0-0	0	2	1	2	0	0
	at Alabama	18:47	2-4	2-3	1-1	0-2-2	0	7	2	1	1	0
	RV/RV Miss. State	07:19	1-2	1-2	0-0	0-0-0	0	3	0	0	0	0
	at Georgia	22:52	1-3	0-1	0-0	0-2-2	2	2	2	1	0	0
	Texas A&M	32:10	2-6	2-5	0-0	0-2-2	1	6	1	1	0	0
	at Auburn	20:06	1-2	1-2	0-0	0-0-0	2	3	0	3	0	0
1	Florida	15:54	0-2	0-1	0-0	0-0-0	1	0	0	1	0	0
	at RV/NR Miss. State	16:38	0-3	0-3	0-0	0-2-2	3	0	2	0	0	0
	1/1 South Carolina	14:04	1-3	1-1	0-0	0-1-1	0	3	2	2	0	0
	RV/NR Ole Miss	11:42	1-1	0-0	0-0	0-0-0	0	2	1	2	0	0
	at 9/7 LSU	07:32	0-3	0-2	0-0	0-2-2	2	0	1	0	0	0
3			* *	• -			-	*		*	-	

	CAREER HIGHS
POINTS:	7 (2x) last at Alabama, 01/28/24
FGM:	3 vs. Furman, 12/17/23
FGA:	7 vs. Furman, 12/17/23
FTM:	2 (4x) last vs. Arkansas, 01/04/24
FTA:	2 (7x) last vs. Arkansas, 01/04/24
3FGM:	2 (3x) last vs. Texas A&M, 02/11/24
3FGA:	5 vs. Texas A&M, 02/11/24
O-REBOUNDS:	1 vs. Furman, 12/17/23
D-REBOUNDS:	4 vs. Furman, 12/17/23
TOTAL REBOUNDS:	5 vs. Furman, 12/17/23
ASSISTS:	6 vs. Tennessee Tech, 12/03/23
BLOCKS:	1 (4x) Last at South Carolina, 01/15/24
STEALS:	1 (7x) last at Alabama, 01/28/24
MINUTES:	34 vs. Tennessee Tech, 12/03/23

	SEASON HIGHS
POINTS:	7 (2x) last at Alabama, 01/28/24
FGM:	3 vs. Furman, 12/17/23
FGA:	7 vs. Furman, 12/17/23
FTM:	2 (2x) last vs. Arkansas, 01/04/24
FTA:	2 (4x) last vs. Arkansas, 01/04/24
3FGM:	2 (3x) last vs. Texas A&M, 02/11/24
3FGA:	5 vs. Texas A&M, 02/11/24
O-REBOUNDS:	1 vs. Furman, 12/17/23
D-REBOUNDS:	4 vs. Furman, 12/17/23
TOTAL REBOUNDS:	5 vs. Furman, 12/17/23
ASSISTS:	6 vs. Tennessee Tech, 12/03/23
BLOCKS:	1 (4x) Last at South Carolina, 01/15/24
STEALS:	1 (6x) last at Alabama, 01/28/24
MINUTES:	34 vs. Tennessee Tech, 12/03/23

				Field G	ioals	3-Poir	nt	F-Thr	ows		Rebo	unds	5						Sco	ring
SEASON	TEAM	GP-GS	MIN/AVG	FG-FGA	FG%	3FG-3FGA	3FG%	FT-FTA	FT%	OFF	DEF	тот	AVG	PF-FO	Α	то	BLK	STL	PTS	AVG
2022-23	UK	13-0	54/4.1	1-6	.167	0-3	.000	4-4	1.000	0	2	2	0.2	4-0	4	4	0	1	6	0.5
2023-24	UK	29-14	498/17.2	25-77	.325	15-52	.288	7-9	.778	1	28	29	1.0	29-0	36	22	4	6	72	2.5
тот	AL	42-14	552/13.1	26-83	.313	15-55	.273	11-13	.846	1	30	31	0.7	33-0	40	26	4	7	78	1.9



# **AJAE PETTY** #13 • FORWARD • SR • 6-3

# BALTIMORE, MD. / BALTIMORE POLYTECHNIC INST. / LSU

## <u>2023-24 (SENIOR)</u>



X AjaePetty15

# EXTRA STATS ...

	23-24	Career						
10+ Points	23	33						
15+ Points	14	16						
20+ Points	7	7						
25+ Points	2	2						
30+ Points	1	1						
35+ Points								
40+ Points								
Made 3+ 3FG								
10+ Rebs	17	19						
Double-dbls	16	18						
3+ Assists	2	3						
2+ Steals	14	19						
Led UK in Pts	12	12						
Led UK in Rel	os 27	38						
Led UK in Ast	s 2	2						
Led UK in Stle	5 11	13						
Led UK in Blk	s 12	21						

MINUTES:

	Opponents	Min.	FG	3P	FT	O-D-T	PF	Pts	Α	то	Stl	Blk
	Kentucky State [EXH]	28:15	8-10	0-0	3-8	5-8-13	0	19	2	2	2	1
	ETSU	27:25	4-7	0-0	4-9	4-9-13	4	12	1	1	0	1
	USC Upstate	18:10	9-11	0-0	1-2	2-7-9	3	19	0	2	0	0
	Austin Peay	34:53	7-15	0-0	5-9	8-6-14	2	19	0	2	3	0
	at FGCU	34:40	7-8	0-0	1-5	4-9-13	3	15	1	2	1	2
	vs. 10/16 NC State	21:25	2-5	0-0	5-6	0-2-2	3	9	1	3	0	0
	vs. 3/4 Colorado	27:01	3-5	0-0	5-9	3-4-7	2	11	2	10	2	1
	vs. Cincinnati	25:41	0-4	0-0	4-4	3-4-7	3	4	0	4	0	0
	Boston College	24:54	8-12	0-0	1-1	4-4-8	3	17	0	2	0	1
	Tennessee Tech	35:42	13-20	0-0	7-13	3-12-15	3	33	1	1	1	3
	Minnesota	36:09	7-11	0-0	6-12	4-8-12	4	20	0	3	2	0
	at 18/18 Louisville	31:37	8-12	0-0	2-2	1-9-10	4	18	1	4	2	1
eer	Furman	26:00	7-12	0-0	2-3	3-6-9	1	16	3	3	2	1
33	Lipscomb	34:16	3-8	0-0	1-4	2-4-6	3	7	2	4	2	2
16	Samford	32:54	9-17	0-0	4-6	7-6-13	0	22	2	0	2	2
-	Arkansas	33:38	11-19	0-0	0-1	4-15-19	1	22	3	3	1	0
7	at Tennessee	37:05	7-14	0-0	0-3	6-8-14	3	14	0	2	2	0
2	RV/24 Vanderbilt	35:19	9-21	0-0	5-9	11-10-21	4	23	1	4	2	2
1	at 1/1 South Carolina	26:30	1-5	0-0	0-4	2-3-5	3	2	1	2	2	0
	Missouri	36:19	4-6	0-0	4-4	3-7-10	3	12	0	5	0	2
	at Arkansas	28:42	3-8	0-0	0-2	3-13-16	2	6	2	3	1	0
	at Alabama	25:58	1-4	0-0	0-2	4-3-7	3	2	0	1	1	0
	RV/RV Miss. State	33:50	4-11	0-0	3-6	7-3-10	3	11	1	3	1	2
19	at Georgia	30:49	9-17	0-0	7-10	2-3-5	4	25	1	3	2	1
18	Texas A&M	35:11	4-10	0-0	3-5	2-5-7	1	11	2	3	2	2
-	at Auburn	31:11	6-14	0-0	1-5	9-4-13	2	13	0	7	2	1
3	Florida	33:19	3-6	0-0	4-8	3-8-11	2	10	1	2	0	0
19	at RV/NR Miss. State	34:05	7-14	0-0	6-8	4-8-12	1	20	1	2	1	0
12	1/1 South Carolina	29:50	6-10	0-0	4-14	4-4-8	3	16	0	2	3	0
38	RV/NR Ole Miss	23:34	4-10	0-0	0-4	2-1-3	2	8	1	3	0	0
	at 9/7 LSU	34:45	6-15	0-0	1-7	5-10-15	3	13	1	4	1	3
2												

CAI	REER HIGHS
POINTS:	33 vs. Tennessee Tech, 12/03/23
FGM:	13 vs. Tennessee Tech, 12/03/23
FGA:	21 vs. Vanderbilt, 01/11/24
FTM:	7 (2x) last at Georgia, 02/04/24
FTA:	14 vs. South Carolina, 02/25/24
3FGM:	
3FGA:	
O-REBOUNDS:	11 vs. Vanderbilt, 01/11/24
D-REBOUNDS:	15 vs. Arkansas, 01/04/24
TOTAL REBOUNDS:	21 vs. Vanderbilt, 01/11/24
Assists:	3 (3x) last vs. Arkansas, 01/04/24
BLOCKS:	3 (4x) last at LSU, 03/03/24
STEALS:	4 AT TEXAS A&M, 02/23/23

	SEASON HIGHS
POINTS:	33 vs. Tennessee Tech, 12/03/23
FGM:	13 vs. Tennessee Tech, 12/03/23
FGA:	21 vs. Vanderbilt, 01/11/24
FTM:	7 (2x) last at Georgia, 02/04/24
FTA:	14 vs. South Carolina, 02/25/24
3FGM:	
3FGA:	
O-REBOUNDS:	11 vs. Vanderbilt, 01/11/24
D-REBOUNDS:	15 vs. Arkansas, 01/04/24
Total Rebounds:	21 vs. Vanderbilt, 01/11/24
Assists:	3 (2x) last vs. Arkansas, 01/04/24
BLOCKS:	3 (2x) last at LSU, 03/03/24
STEALS:	3 (2x) last vs. South Carolina, 02/25/24
Minutes:	37 at Tennessee, 01/07/24

				Field G	oals	3-Poir	nt	F-Thro	ws	Rebounds								Scoring		
SEASON	TEAM	GP-GS	MIN/AVG	FG-FGA	FG%	3FG-3FGA	3FG%	FT-FTA	FT%	OFF	DEF	тот	AVG	PF-FO	Α	то	BLK	STL	PTS	AVG
2020-21	LSU	19-0	96/5.1	8-17	.471	0-0	.000	1-3	.333	8	10	18	0.9	11-0	1	7	2	0	17	0.9
2021-22	LSU	12-0	68/5.6	9-16	.563	0-0	.000	11-21	.524	8	21	29	2.4	6-0	1	4	4	2	29	2.4
2022-23	UK	29-0	439/15.1	71-130	.546	0-0	.000	24-54	.444	50	87	137	4.7	56-0	18	54	21	20	166	5.7
2023-24	UK	30-30	921/30.7	172-331	.520	0-0	.000	86-177	.486	119	195	314	10.5	78-0	29	90	27	38	430	14.3
TOTAL F	OR UK	59-30	1359/23.0	243-461	.527	0-0	.000	110-231	.476	169	282	451	7.6	134-0	47	144	48	58	596	10.1
тот	AL	90-30	1523/16.9	260-494	.526	0-0	.000	122-255	.478	185	313	498	5.5	151-0	49	155	54	60	642	7.1

37 AT TENNESSEE, 01/07/24



# AMIYA JENKINS #20 · GUARD · 50 · 5-10

# LEXINGTON, KY. / ANDERSON COUNTY HS

# <u>2023-24 (SOPHOMORE)</u>



X Amiy\_aaa

# EXTRA STATS ...

	23-24	Career	Ī
10+ Points	8	8	ļ
15+ Points	3	3	2
20+ Points	1	1	1
25+ Points			ļ
30+ Points			ġ
35+ Points			ļ
40+ Points			-
Made 3+ 3FG	i 1	1	
10+ Rebs			ġ
Double-dbls			-
3+ Assists		2	<u> </u>
2+ Steals	3	5	i
Led UK in Pts	3	3	-
Led UK in Rel	os 1	1	1
Led UK in Ast	S		ġ
Led UK in Stle	5 2	3	
Led UK in Blk	s 1	1	
L			1

	UPIONE	.,									
Opponents	Min.	FG	3P	FT	O-D-T	PF	Pts	Α	то	Stl	Blk
Kentucky State [EXH]	12:20	3-4	0-0	1-2	2-2-4	0	7	2	3	1	0
ETSU	34:29	5-7	0-2	6-10	1-3-4	4	16	0	1	1	0
USC Upstate	18:50	2-5	0-0	1-3	2-2-4	1	5	0	2	2	0
Austin Peay	25:26	4-10	0-2	0-0	2-3-5	5	8	1	2	1	0
at FGCU	35:58	7-17	1-4	3-4	1-5-6	0	18	1	3	1	0
vs. 10/16 NC State	28:42	2-8	1-1	3-5	4-2-6	0	8	1	1	0	0
vs. 3/4 Colorado	20:20	2-5	0-0	1-1	1-2-3	3	5	1	1	0	0
vs. Cincinnati	22:07	0-1	0-1	0-0	0-2-2	1	0	1	1	0	0
Boston College DNP (shoulder)											
Tennessee Tech DNP (shoulder)											
Minnesota					NP (shoulde						
at 18/18 Louisville				D	NP (shoulde	r)					
Furman				D	NP (shoulde	r)					
Lipscomb	27:51	9-11	2-3	0-0	1-3-4	3	20	0	2	0	1
Samford	21:02	2-4	0-0	2-2	1-3-4	2	6	0	3	1	0
Arkansas	27:40	4-10	0-1	0-0	0-3-3	3	8	0	1	1	1
at Tennessee	05:52	0-2	0-0	0-0	0-1-1	0	0	0	3	1	0
RV/24 Vanderbilt	19:25	2-4	0-0	1-3	0-1-1	1	5	1	2	0	0
at 1/1 South Carolina	a 15:36	0-0	0-0	0-0	0-3-3	4	0	1	2	2	1
Missouri	08:15	1-5	0-0	0-0	0-1-1	0	2	1	0	0	0
at Arkansas	24:32	4-9	1-2	2-2	3-2-5	1	11	0	3	0	0
at Alabama	20:32	5-12	3-4	0-2	1-3-4	3	13	0	4	0	0
RV/RV Miss. State	22:46	3-8	0-1	0-0	1-1-2	1	6	0	1	0	1
at Georgia	07:31	1-1	0-0	0-0	0-0-0	1	2	1	1	0	0
Texas A&M				DNP	(coaches de	cision)					
at Auburn	16:21	3-6	0-1	2-2	0-2-2	2	8	0	0	0	0
Florida	26:08	3-10	0-1	4-5	0-7-7	4	10	1	0	0	0
at RV/NR Miss. State	20:14	2-8	0-0	2-2	0-3-3	0	6	0	2	2	0
1/1 South Carolina	17:05	0-4	0-0	0-0	0-0-0	3	0	1	2	0	0
RV/NR Ole Miss	29:19	3-9	0-1	4-6	0-2-2	3	10	0	1	0	0
at 9/7 LSU	29:18	6-12	1-2	1-2	1-1-2	1	14	0	5	1	0

CAREER HIGHS	
20 vs. Lipsco	)

POINTS:	20 vs. Lipscomb, 12/21/23_
FGM:	9 vs. Lipscomb, 12/21/23_
FGA:	17 AT FGCU, 11/19/23
FTM:	6 vs. East Tennessee State, 11/07/23
FTA:	10 vs. East Tennessee State, 11/07/23
3FGM:	3 at Alabama, 01/28/24
3FGA:	4 (2x) last at Alabama, 01/28/24
O-REBOUNDS:	4 vs. NC State, 11/23/23
D-REBOUNDS:	7 vs. Florida, 02/18/24
TOTAL REBOUNDS:	8 at Vanderbilt, 02/19/23
Assists:	3 (2x) LAST VS. FLORIDA, 03/01/23
BLOCKS:	1 (6x) last vs. Mississippi State, 02/01/24
STEALS:	2 (5x) last at Mississippi State, 02/22/24
MINUTES:	36 AT FGCU, 11/19/23

	SEASON HIGHS
POINTS:	20 vs. Lipscomb, 12/21/23
FGM:	9 vs. Lipscomb, 12/21/23
FGA:	17 AT FGCU, 11/19/23
FTM:	6 vs. East Tennessee State, 11/07/23
FTA:	10 vs. East Tennessee State, 11/07/23
3FGM:	3 at Alabama, 01/28/24
3FGA:	4 (2x) last at Alabama, 01/28/24
O-REBOUNDS:	4 vs. NC State, 11/23/23
D-REBOUNDS:	7 vs. Florida, 02/18/24
TOTAL REBOUNDS:	7 vs. Florida, 02/18/24
Assists:	1 (11x) last vs. South Carolina, 2/25/24
BLOCKS:	1 (4x) last vs. Mississippi State, 02/01/24
STEALS:	2 (3x) last at Mississippi State, 02/22/24
MINUTES:	36 AT FGCU, 11/19/23

Field Goals			3-Point F-Throws			Rebounds								Scoring						
SEASON	TEAM	GP-GS	MIN/AVG	FG-FGA	FG%	3FG-3FGA	3FG%	FT-FTA	FT%	OFF	DEF	тот	AVG	PF-FO	Α	то	BLK	STL	PTS	AVG
2022-23	UK	26-0	231/8.9	30-81	.370	3-18	.167	21-31	.677	12	22	34	1.3	24-0	9	31	1	8	84	3.2
2023-24	UK	24-15	525/21.9	70-168	.417	9-26	.346	32-49	.653	19	55	74	3.1	46-1	11	43	4	13	181	7.5
тот	AL	50-15	757/15.1	100-249	.402	12-44	.273	53-80	.663	31	77	108	2.2	70-1	20	74	5	21	265	5.3



O nyahh.levv

nyahlev02

EXTRA STATS .

 $\mathbb{X}$ 

10+ Points 15+ Points 20+ Points 25+ Points 30+ Points 35+ Points 40+ Points Made 3+ 3FG 10+ Rebs Double-dbls 3+ Assists 2+ Steals Led UK in Pts Led UK in Rebs Led UK in Asts Led UK in Stls Led UK in Blks

# **NYAH LEVERETTER** #21 · FORWARD · SR · 6-2

# BLYTHEWOOD, S.C. / WESTWOOD HS

### 2023-24 (SENIOR)

	<u>2023-24 (32N</u>											
	Opponents	Min.	FG	3P	FT	O-D-T	PF	Pts	Α	то	Stl	Blk
	Kentucky State [EXH	-1]			DNP	(ACL recove	ry)					
, Carlos a	ETSU				DNP	(ACL recove	ry)					
F. (895)	USC Upstate				DNP	(ACL recove	ry)					
	Austin Peay				DNP	(ACL recove	ry)					
h.levv	at FGCU				DNP	(ACL recove	ry)					
11.1200	vs. 10/16 NC State				DNP	(ACL recove	ry)					
	vs. 3/4 Colorado				DNP	(ACL recove	ry)					
lev02	vs. Cincinnati				DNP	(ACL recove	ry)					
	Boston College				DNP	(ACL recove	ry)					
	Tennessee Tech				DNP	(ACL recove	ry)					
STATS	Minnesota				DNP	(ACL recove	ry)					
	at 18/18 Louisville				DNP	(ACL recove	ry)					
23-24 Career	Furman				DNP	(ACL recove	ry)					
	Lipscomb				DNP	(ACL recove	ry)					
	Samford				DNP	(ACL recove	ry)					
	Arkansas				DNP	(ACL recove	ry)					
	at Tennessee				DNP	(ACL recove	ry)					
	RV/24 Vanderbilt				DNP	(ACL recove	ry)					
	at 1/1 South Carolir	าล			DNP	(ACL recove	ry)					
	Missouri				DNP	(ACL recove	ry)					
	at Arkansas				DNP	(ACL recove	ry)					
	at Alabama				DNP	(ACL recove	ry)					
G	RV/RV Miss. State				DNP	(ACL recove	ry)					
1	at Georgia				DNP	(ACL recove	ry)					
	Texas A&M				DNP	(ACL recove	ry)					
4	at Auburn				DNP	(ACL recove	ry)					
1	Florida				DNP	(ACL recove	ry)					
2	at RV/NR Miss. Stat	е			DNP	(ACL recove	ry)					
S	1/1 South Carolina				DNP	(ACL recove	ry)					
ebs 7	RV/NR Ole Miss				DNP	(ACL recove	ry)					
	at 9/7 LSU				DNP	(ACL recove	ry)					
sts												

	CAREER HIGHS
POINTS:	8 (3x) last vs. Missouri, 01/29/23
FGM:	3 (5x) last last vs. Missouri, 01/29/23
FGA:	8 vs. Wofford, 12/19/20
FTM:	4 (2x) last vs. Alabama, 02/09/23
FTA:	6 vs. Arkansas, 01/01/23
3FGM:	
3FGA:	
O-REBOUNDS:	7 vs. Wofford, 12/19/20
D-REBOUNDS:	6 (2x) last vs. Georgia, 02/16/23
TOTAL REBOUNDS:	11 vs. Auburn, 01/26/23
ASSISTS:	3 vs. Georgia, 02/16/23
BLOCKS:	6 at Vanderbilt, 01/27/22
STEALS:	3 at Alabama, 02/13/22
MINUTES:	38 vs. Georgia, 02/16/23

8

SEASON HIGHS	
POINTS:	
FGM:	
FGA:	
FTM:	
FTA:	
<u>3FGM:</u>	
<u>3FGA:</u>	
O-REBOUNDS:	
D-REBOUNDS:	
TOTAL REBOUNDS:	
Assists:	
BLOCKS:	
STEALS:	
MINUTES:	

Field Goals			oals	3-Point F-Throws			Rebounds							Scoring						
SEASON	TEAM	GP-GS	MIN/AVG	FG-FGA	FG%	3FG-3FGA	3FG%	FT-FTA	FT%	OFF	DEF	тот	AVG	PF-FO	Α	то	BLK	STL	PTS	AVG
2020-21	UK	14-0	94/6.7	5-14	.357	0-0	.000	4-9	.444	14	12	26	1.9	14-0	1	5	3	0	14	1.0
2021-22	UK	25-11	444/17.7	16-32	.500	0-0	.000	23-33	.697	23	42	65	2.6	51-0	10	25	17	8	55	2.2
2022-23	UK	26-21	517/19.9	20-57	.351	0-0	.000	26-37	.703	51	51	102	3.9	59-1	6	35	15	10	66	2.5
тот	AL	65-32	1055/16.2	41-103	.398	0-0	.000	53-79	.671	88	105	193	3.0	124-1	17	65	35	18	135	2.1



# **MADDIE SCHERR** #22 • GUARD • SR • 5-10

# FLORENCE, KY. / RYLE HS / OREGON

#### 2023-24 (SENIOR)



🗙 maddlescherr

EXT	RA 9	5TA	TS

	23-24	Career				
10+ Points	19	40				
15+ Points	6	16				
20+ Points	4	7				
25+ Points	2	4				
30+ Points						
35+ Points						
40+ Points						
Made 3+ 3FG	i 5	10				
10+ Rebs		1				
Double-dbls						
3+ Assists	15	60				
2+ Steals	14	54				
Led UK in Pts	4	8				
Led UK in Rel	os 1	6				
Led UK in Ast	s 14	32				
Led UK in Stle	5 13	23				
Led UK in Blk	s 9	20				

POINTS:

	Opponents	Min.	FG	3P	FT	O-D-T	PF	Pts	Α	то	Stl	Blk
	Kentucky State [EXH]	27:43	1-6	1-2	4-4	0-1-1	0	7	5	1	2	1
	ETSU	32:33	5-14	0-4	4-4	3-2-5	5	14	3	1	1	0
	USC Upstate	28:15	3-11	1-5	5-5	1-5-6	1	12	6	0	3	1
	Austin Peay					DNP (ankle)						
	at FGCU					DNP (ankle)						
	vs. 10/16 NC State	21:18	2-10	1-4	2-2	1-0-1	2	7	1	2	2	0
	vs. 3/4 Colorado	28:38	3-9	0-3	7-8	0-1-1	3	13	3	2	0	1
	vs. Cincinnati	36:14	8-19	5-12	4-5	1-2-3	2	25	1	5	0	2
	Boston College	22:12	4-9	1-3	4-6	1-1-2	2	13	3	1	0	2
	Tennessee Tech				DNP	(concussion	protocol)					
	Minnesota				DNP	(concussion	protocol)					
	at 18/18 Louisville	38:11	8-15	4-7	2-5	0-5-5	4	22	2	2	3	1
er	Furman	30:00	5-12	3-7	0-0	1-4-5	2	13	8	5	5	1
0	Lipscomb	38:05	7-16	2-5	9-13	1-4-5	3	25	7	4	3	0
.6	Samford	37:27	4-12	1-3	5-6	2-6-8	2	14	5	1	1	1
-	Arkansas	29:14	0-0	0-0	3-4	3-2-5	5	3	3	6	1	0
7	at Tennessee	34:35	5-15	1-5	2-2	1-3-4	5	13	5	1	0	0
4	RV/24 Vanderbilt	40:00	6-16	2-6	6-6	1-0-1	1	20	3	3	2	0
	at 1/1 South Carolina	34:38	3-19	1-6	2-2	4-0-4	1	9	2	5	2	2
	Missouri	36:54	5-12	3-7	6-8	1-8-9	5	19	6	2	2	2
	at Arkansas	26:43	1-10	0-2	0-0	2-5-7	5	2	1	5	0	0
	at Alabama	36:52	5-18	0-6	1-2	4-5-9	2	11	6	2	3	1
.0	RV/RV Miss. State	43:17	7-17	3-8	2-2	4-4-8	2	19	5	5	3	0
1	at Georgia	39:02	1-6	1-4	1-2	1-3-4	2	4	4	5	1	0
	Texas A&M	39:46	3-11	2-5	2-2	2-3-5	2	10	1	2	2	1
	at Auburn	33:47	4-14	0-3	3-4	1-6-7	4	11	1	2	2	2
60	Florida	27:32	4-8	2-3	4-4	1-2-3	5	14	1	3	1	0
54	at RV/NR Miss. State	37:25	4-14	1-7	2-2	3-3-6	4	11	7	4	2	0
8	1/1 South Carolina	30:23	5-9	1-3	0-0	1-3-4	2	11	2	4	0	0
6	RV/NR Ole Miss	32:29	0-8	0-4	2-2	0-4-4	0	2	2	1	0	1
-	at 9/7 LSU	26:59	2-6	1-3	2-2	0-3-3	0	7	1	4	2	1
32				-								

CAREER HIGHS
27 vs. Tennessee, 02/26/23
10 (2x) last vs. Tennessee, 02/26/23
21 vs. Tennessee, 02/26/23
0.40 10000000 12/21/22

FGM:	10 (2x) last vs. Tennessee, 02/26/23	
FGA:	21 vs. Tennessee, 02/26/23	
FTM:	9 vs. Lipscomb, 12/21/23	
FTA:	13 vs. Lipscomb, 12/21/23	
3FGM:	5 (2x) last vs. Cincinnati, 11/25/23	
3FGA:	12 vs. Cincinnati, 11/25/23	
O-REBOUNDS:	4 (6x) last vs. Mississippi State, 02/01/24	
D-REBOUNDS:	8 vs. Missouri, 01/21/24	
TOTAL REBOUNDS:	10 vs. Arkansas, 01/01/23	
Assists:	11 vs. Dayton, 11/23/22	
BLOCKS:	6 vs. Alabama, 02/03/23	
STEALS:	6 vs. Carroll (MT), 01/02/22	
MINUTES:	43 vs. Mississippi State, 02/01/24	

	SEASON HIGHS
POINTS:	25 (2x) last vs. Lipscomb, 12/21/23
FGM:	8 (2x) last at Louisville, 12/10/23
FGA:	19 (2x) last at South Carolina, 01/15/24
FTM:	9 vs. Lipscomb, 12/21/23
FTA:	13 vs. Lipscomb, 12/21/23
3FGM:	5 vs. Cincinnati, 11/25/23
3FGA:	12 vs. Cincinnati, 11/25/23
O-REBOUNDS:	4 (3x) last vs. Mississippi State, 02/01/24
D-REBOUNDS:	8 vs. Missouri, 01/21/24
TOTAL REBOUNDS:	9 (2x) last at Alabama, 01/28/24
Assists:	8 vs. Furman, 12/17/23
BLOCKS:	2 (5x) last at Auburn, 01/17/24
STEALS:	5 vs. Furman, 12/17/23
MINUTES:	43 vs. Mississippi State, 02/01/24

				Field Goals		3-Poir	nt	F-Thro	ws		Rebo	unds							Scoring	
SEASON	TEAM	GP-GS	MIN/AVG	FG-FGA	FG%	3FG-3FGA	3FG%	FT-FTA	FT%	OFF	DEF	тот	AVG	PF-FO	Α	то	BLK	STL	PTS	AVG
2020-21	Oregon	22-4	336/15.3	17-59	.288	6-19	.316	11-14	.786	16	25	41	1.9	31-0	36	27	2	25	51	2.3
2021-22	Oregon	31-28	848/27.4	55-160	.344	22-67	.328	15-19	.789	33	82	115	3.7	68-3	102	54	10	46	147	4.7
2022-23	UK	29-29	920/31.7	110-286	.385	37-110	.336	80-87	.920	42	105	147	5.1	77-4	125	77	32	62	337	11.6
2023-24	UK	26-26	862/33.2	104-310	.335	36-125	.288	80-98	.816	40	84	124	4.8	71-6	89	77	19	41	324	12.5
TOTAL F	FOR UK	55-55	1783/32.4	214-596	.359	73-235	.311	160-185	.865	82	189	271	4.9	148-10	214	154	51	103	661	12.0
тот	AL	108-87	2967/27.5	286-815	.351	101-321	.315	186-218	.853	131	296	427	4.0	247-13	352	235	63	174	859	8.0



# EMMA KING #34 • GUARD • GR • 5-10

# **STANFORD, KY. / LINCOLN COUNTY HS**

# 2023-24 (GRADUATE)



# Emma\_King34

# EXTRA STATS ..

		-	<u>a</u>
	23-24	Career	<u></u> <u>Fι</u>
10+ Points	2	3	Li
15+ Points			<u>Sa</u>
20+ Points			Ai at
25+ Points			R\
30+ Points			at
35+ Points			M
40+ Points			<u>at</u>
Made 3+ 3FG	ì		<u>at</u> R۱
10+ Rebs			at
Double-dbls			<u>Te</u>
3+ Assists	2	7	<u>at</u> Fl
2+ Steals	4	5	at
Led UK in Pts			<u>1</u> /
Led UK in Rel	os 1	1	<u>R\</u>
Led UK in Ast	s 2	3	<u>at</u>
Led UK in Stle	6 6	7	
Led UK in Blk	s 3	7	
L			

	Opponents	Min.	FG	3P	FT	O-D-T	PF	Pts	Α	то	Stl	Blk
	Kentucky State [EXH]	21:40	4-7	0-2	4-4	1-2-3	1	12	2	1	1	2
	ETSU	09:25	1-3	0-0	0-0	1-1-2	0	2	0	0	0	0
	USC Upstate	16:50	1-5	0-3	0-0	0-1-1	0	2	1	0	0	0
	Austin Peay	26:11	1-5	1-3	0-0	2-1-3	1	3	1	1	0	0
	at FGCU	31:30	0-5	0-4	2-2	1-3-4	2	2	0	1	0	0
	vs. 10/16 NC State	21:14	3-5	2-4	0-0	2-4-6	1	8	1	2	0	0
	vs. 3/4 Colorado	16:10	0-1	0-1	0-0	1-1-2	0	0	1	0	1	0
	vs. Cincinnati	18:29	1-5	0-3	0-0	2-2-4	3	2	1	2	1	0
	Boston College	37:14	4-10	1-3	0-1	1-6-7	3	9	3	4	0	1
	Tennessee Tech	37:23	3-7	0-1	8-8	3-4-7	2	14	2	5	0	3
	Minnesota	38:54	2-6	1-2	0-0	1-1-2	2	5	1	3	0	1
	at 18/18 Louisville	29:23	2-3	1-2	0-0	0-0-0	4	5	6	1	0	0
reer	Furman	24:11	4-9	0-2	0-2	3-2-5	1	8	1	2	2	0
3	Lipscomb	13:58	0-0	0-0	0-0	0-1-1	1	0	2	1	0	0
	Samford	22:36	3-7	0-0	0-0	0-2-2	2	6	0	0	3	1
	Arkansas	16:56	3-5	0-0	4-6	0-3-3	3	10	2	3	2	0
	at Tennessee	25:22	1-7	0-4	2-2	2-2-4	3	4	1	1	2	0
	RV/24 Vanderbilt	21:30	2-5	0-1	0-0	1-1-2	1	4	1	0	1	0
	at 1/1 South Carolina	21:41	2-5	0-1	0-0	1-1-2	2	4	0	2	1	0
	Missouri	12:53	2-4	1-2	0-0	1-1-2	3	5	0	1	1	0
	at Arkansas	26:24	2-4	1-2	2-4	1-2-3	1	7	0	1	1	0
	<u>at Alabama</u>	09:06	1-2	0-1	0-0	0-0-0	3	2	1	0	0	0
	RV/RV Miss. State	12:45	0-2	0-2	0-0	0-1-1	0	0	1	1	0	0
	at Georgia	19:16	1-4	0-1	0-0	0-1-1	3	2	0	1	0	0
	Texas A&M	21:03	2-6	1-4	0-0	1-2-3	1	5	2	1	1	0
7	at Auburn	06:59	1-1	0-0	0-0	0-2-2	0	2	0	0	0	0
	<u>Florida</u>	11:20	2-3	1-1	0-0	0-2-2	3	5	1	2	0	0
5	at RV/NR Miss. State	13:52	1-2	0-1	0-0	0-2-2	2	2	0	0	0	0
	1/1 South Carolina	27:40	0-5	0-1	0-0	0-1-1	4	0	2	2	1	0
1	RV/NR Ole Miss	17:51	0-2	0-1	0-0	0-4-4	2	0	2	2	1	2
3	at 9/7 LSU	10:52	0-2	0-0	0-0	0-0-0	2	0	0	1	1	0

	CAREER HIGHS
POINTS:	14 vs. Tennessee Tech, 12/03/23
FGM:	5 vs. Auburn, 01/25/22
FGA:	13 vs. Auburn, 01/25/22
FTM:	8 vs. Tennessee Tech, 12/03/23
FTA:	8 vs. Tennessee Tech, 12/03/23
3FGM:	2 (2x) LAST VS. NC STATE, 11/23/23
<u>3FGA:</u>	8 at Vanderbilt, 01/27/22
O-REBOUNDS:	3 (2x) LAST VS. FURMAN, 12/17/23
D-REBOUNDS:	6 vs. Boston College, 11/30/23
TOTAL REBOUNDS:	7 (2x) LAST VS. TENNESSEE TECH, 12/03/23
Assists:	6 AT LOUISVILLE, 12/10/23
BLOCKS:	3 vs. Tennessee Tech, 12/03/23
STEALS:	3 vs. Samford, 12/31/23
MINUTES:	39 vs. Minnesota, 12/06/23

	SEASON HIGHS
POINTS:	14 vs. Tennessee Tech, 12/03/23
FGM:	4 (2x) Last vs. Furman, 12/17/23
FGA:	10 vs. Boston College, 11/30/23
FTM:	8 vs. Tennessee Tech, 12/03/23
FTA:	8 vs. Tennessee Tech, 12/03/23
3FGM:	2 vs. NC State, 11/23/23
3FGA:	4 (4x) last vs. Texas A&M, 02/11/24
O-REBOUNDS:	3 (2x) LAST VS. FURMAN, 12/17/23
D-REBOUNDS:	6 vs. Boston College, 11/30/23
TOTAL REBOUNDS:	7 (2x) LAST VS. TENNESSEE TECH, 12/03/23
Assists:	6 AT LOUISVILLE, 12/10/23
BLOCKS:	3 vs. Tennessee Tech, 12/03/23
STEALS:	3 vs. Samford, 12/31/23
Minutes:	39 vs. Minnesota, 12/06/23

				Field G	ioals	3-Poir	nt	F-Thr	ows		Rebo	unds							Scoring		
SEASON	TEAM	GP-GS	MIN/AVG	FG-FGA	FG%	3FG-3FGA	3FG%	FT-FTA	FT%	OFF	DEF	тот	AVG	PF-FO	Α	то	BLK	STL	PTS	AVG	
2019-20	UK	15-0	105/7.0	7-31	.226	4-19	.211	3-5	.600	0	3	3	0.2	11-0	6	4	0	2	21	1.4	
2020-21	UK	5-2	44/8.8	0-12	.000	0-4	.000	2-2	1.000	0	5	5	1.0	5-0	5	4	0	2	2	0.4	
2021-22	UK	26-2	359/13.8	26-78	.333	3-32	.094	3-5	.600	6	26	32	1.2	23-0	31	29	8	9	58	2.2	
2022-23	UK	24-2	204/8.5	12-43	.279	3-21	.143	3-4	.750	0	12	12	0.5	14-0	14	16	5	5	30	1.3	
2023-24	UK	30-23	619/20.6	45-130	.346	10-50	.200	18-25	.720	24	54	78	2.6	55-0	33	40	8	19	118	3.9	
тоти	۹L	100-29	1331/13.3	90-294	.306	20-126	.159	29-41	.707	30	100	130	1.3	108-0	89	93	21	37	229	2.3	



janaewalkerr\_

janaewalkerr\_

4

4

**EXTRA STATS** 

O)

 $\mathbb{X}$ 

10+ Points 15+ Points 20+ Points 25+ Points 30+ Points 35+ Points 40+ Points Made 3+ 3FG 10+ Rebs Double-dbls 3+ Assists 2+ Steals Led UK in Pts Led UK in Rebs Led UK in Asts Led UK in Stls Led UK in Blks

# **JANAE WALKER** #44 • FORWARD • FR • 6-3

# **TYRONE, GA. / SANDY CREEK HS**

#### 2023-24 (FRESHMAN)

		11.17.11.7										
	Opponents	Min.	FG	3P	FT	O-D-T	PF	Pts	Α	то	Stl	Blk
	Kentucky State [EXH]	09:02	0-0	0-0	1-4	0-2-2	0	1	0	0	0	0
	ETSU					DNP						
2	USC Upstate	05:21	1-1	0-0	0-0	1-2-3	0	2	0	1	0	1
	Austin Peay					DNP						
	at FGCU					DNP						
ewalkerr_	vs. 10/16 NC State	17:16	0-1	0-0	0-0	2-2-4	2	0	0	1	0	2
	vs. 3/4 Colorado	12:59	0-1	0-0	0-0	0-0-0	3	0	0	0	0	0
ewalkerr	vs. Cincinnati	02:41	0-0	0-0	0-0	0-1-1	0	0	0	0	0	0
	Boston College					DNP						
	Tennessee Tech	02:25	0-0	0-0	0-0	0-0-0	0	0	0	0	0	0
STATS	Minnesota	03:51	0-1	0-0	1-2	1-2-3	0	1	0	0	0	0
	at 18/18 Louisville	08:21	3-4	0-0	0-0	0-1-1	0	6	0	0	0	0
23-24 Career	Furman	14:00	2-2	0-0	0-0	0-2-2	2	4	0	2	0	1
	Lipscomb	05:33	0-0	0-0	0-0	0-0-0	2	0	0	0	0	0
	Samford	07:06	0-0	0-0	0-2	0-0-0	1	0	0	0	0	0
	Arkansas	01:46	0-0	0-0	0-0	0-0-0	1	0	0	1	1	0
	at Tennessee	02:55	0-1	0-0	0-0	1-2-3	0	0	0	0	0	0
	RV/24 Vanderbilt	04:41	0-2	0-0	0-0	1-0-1	1	0	1	0	0	0
	at 1/1 South Carolina	13:30	0-2	0-0	0-0	1-1-2	2	0	0	2	0	0
	Missouri	02:36	0-0	0-0	1-2	0-0-0	0	1	0	0	0	1
	at Arkansas	08:23	1-1	0-0	0-2	1-1-2	1	2	0	2	0	0
	<u>at Alabama</u>	11:39	0-2	0-0	0-0	0-1-1	4	0	0	1	0	0
G	RV/RV Miss. State	11:11	0-1	0-0	0-0	0-0-0	1	0	0	0	0	0
	at Georgia	09:11	0-2	0-0	0-0	1-1-2	2	0	0	0	0	0
	Texas A&M	04:49	0-0	0-0	0-0	0-0-0	0	0	0	0	0	0
	at Auburn	10:57	1-4	0-0	0-0	3-1-4	1	2	0	1	1	1
	Florida	06:35	1-1	0-0	0-0	0-2-2	1	2	0	1	0	0
	at RV/NR Miss. State	05:55	0-0	0-0	0-0	1-0-1	1	0	0	0	0	0
S	1/1 South Carolina	10:10	1-2	0-0	0-0	0-0-0	2	0	1	0	0	0
ebs	RV/NR Ole Miss	16:26	1-5	0-0	0-0	2-2-4	2	2	0	2	0	2
	at 9/7 LSU	05:15	0-0	0-0	0-0	0-0-0	0	0	0	0	1	0
sts												

	CAREER HIGHS	SEASON HIGHS
POINTS:	6 AT LOUISVILLE, 12/10/23	POINTS: 6 AT LOUISVILLE, 12/10/23
FGM:	3 AT LOUISVILLE, 12/10/23	FGM: 3 AT LOUISVILLE, 12/10/23
FGA:	5 vs. Ole Miss, 02/29/24	FGA: 5 vs. Ole Miss, 02/29/24
FTM:	1 (2x) last vs. Missouri, 01/21/24	FTM: 1 (2x) LAST VS. MISSOURI, 01/21/24
FTA:	2 (4x) last at Arkansas, 01/25/24	FTA: 2 (4x) last at Arkansas, 01/25/24
3FGM:		<u>3FGM:</u>
<u>3FGA:</u>		<u>3FGA:</u>
O-REBOUNDS:	3 at Auburn, 01/15/24	O-REBOUNDS: 3 AT AUBURN, 01/15/24
D-REBOUNDS:	2 (7x) LAST VS. OLE MISS, 02/29/24	D-REBOUNDS: 2 (7x) LAST VS. OLE MISS, 02/29/24
TOTAL REBOUNDS:	4 (3x) last vs. Ole Miss, 02/29/24	TOTAL REBOUNDS: 4 (3x) LAST VS. OLE MISS, 02/29/24
ASSISTS:	1 (2x) last vs. South Carolina, 2/25/24	ASSISTS: 1 (2x) LAST VS. SOUTH CAROLINA, 2/25/24
BLOCKS:	2 (2x) LAST VS. OLE MISS, 02/29/24	BLOCKS: 2 (2X) LAST VS. OLE MISS, 02/29/24
STEALS:	1 (2x) last at Auburn, 01/15/24	Steals: 1 (2x) last at Auburn, 01/15/24
MINUTES:	17 vs. NC State, 11/23/23	MINUTES: 17 VS. NC STATE, 11/23/23

			Field Goals		3-Point		F-Throws		Rebounds								Scoring			
SEASON	ТЕАМ	GP-GS	MIN/AVG	FG-FGA	FG%	3FG-3FGA	3FG%	FT-FTA	FT%	OFF	DEF	тот	AVG	PF-FO	A	то	BLK	STL	PTS	AVG
2023-24	UK	26-1	206/7.9	11-33	.333	0-0	.000	2-8	.250	15	21	36	1.4	27-0	1	16	8	2	24	0.9
TOTAL 26-1 206/7.9		11-33	.333	0-0	.000	2-8	.250	15	21	36	1.4	27-0	1	16	8	2	24	0.9		