

unless otherwise noted; *D1Baseball.com; +SEC Network: &ESPNU; ~ESPN+; ^ACC Network; !FloSports

*Karbach Round Rock Classic (Round Rock, Texas)

2024 KENTUCKY GAME NOTES • WILDCAT BASEBALL • #WEAREUK

• JUNIOR RHP ROBERT HOGAN HAS ALLOWED JUST FOUR HITS IN 17.2 INNINGS PITCHED.

• TEAM SPORTS VIDEOGRAPHER MYLES LOGSDON WILL BE WORKING FOR USA BASEBALL THIS SUMMER.

VS. ALABAMA'S PROLIFIC OFFENSE AS WELL.











2024 QUICK FACTS

University of Kentucky

Location:	Lexington, Ky.
Founded:	
Nickname:	
Colors:	Blue (PMS 286) and White
	Southeastern (Eastern Division)
	Dr. Eli Capilouto (Alabama, 1971)
	Joseph L. Fink
	adelphia College of Pharmacy and Science, 1970)

Coaching Staff

Head Coach:	Nick Mingione (Embry-Riddle, 2000)
Career Record:	
Record at UK:	Same
Best Time to Call:	Contact SID
Assistant Coach: Dar	n Roszel, 5th season (North Florida, 2000)
Assistant Coach: Au	stin Cousino, 1st season (Kentucky, 2016)
Assistant Coach:Nick	Ammirati, 3rd season (Miss. State, 2013)
	Brock Doud
Director of Communications/PR:	
matt.may@uky.edu; (85	9) 806-7463 (cell); (859) 257-8504 (office)

2023 Review

verall Record:	1
Home:	ò
Away:	3
Neutral:	2
onference Record:	1
Home:	1
Away:)
onference Finish:	t

History

All-Time Record:	. 2,055-1,926-25 (.516) through 2023
All-Time Conference Record:	
All-Time Conference Tournament Record	d :
Conference Tournament Titles:	none
Conference Titles:	
NCAA Tournament Appearances:	
NCAA Tournament Record:	
Super Regional Appearances:	
College World Series Appearances:	none



2024 PLAYER HONORS

DEVIN BURKES

- PRESEASON ALL-SEC, SECOND-TEAM (COACHES)
- BOBBY BRAGAN NATIONAL COLLEGIATE SLUGGER WATCH LIST, 2024
- TOP 10 CATCHER (D1BASEBALL)

EVAN BYERS

• FRANK G. HAM SOCIETY OF CHARACTER (UNIV. OF KENTUCKY)

MITCHELL DALY

- ROUND ROCK CLASSIC ALL-TOURNAMENT TEAM
- TOP 30 COLLEGE SENIOR (PERFECT GAME)

RYAN HAGENOW

• TOP 30 COLLEGE SENIOR (PERFECT GAME)

JOHNNY HUMMEL

• STOPPER OF THE YEAR WATCH LIST (NCBWA)

MASON MOORE

- PRESEASON ALL-AMERICA, THIRD TEAM (NCBWA)
- TOP 60 STARTING PITCHER (D1BASEBALL)

RYAN NICHOLSON

- TOP 40 FIRST BASEMAN (D1BASEBALL)
- TOP 100 TRANSFERS (D1BASEBALL)

DOMINIC NIMAN

- SEC PITCHER OF THE WEEK (APRIL 8, 2024, WEEK 8)
- NCAA BASEBALL PITCHER OF THE WEEK (APRIL 10, 2024, WEEK 8)
- D1BASEBALL.COM SEC EXTRA PITCHER OF THE WEEK (APRIL 8, 2024, WEEK 8)
- PRESEASON ALL-AMERICA, FIRST TEAM (NCBWA)
- TOP 100 TRANSFERS (D1BASEBALL)
- TOP 150 STARTING PITCHER (D1BASEBALL)

EMILIEN PITRE

- ROUND ROCK CLASSIC ALL-TOURNAMENT TEAM
- TOP 10 SECOND BASEMAN (D1BASEBALL)

GRANT SMITH

• TOP 40 SHORTSTOPS (D1BASEBALL)

TRAVIS SMITH

- TOP 50 STARTING PITCHER (D1BASEBALL)
- No. 71 2024 MLB DRAFT PROSPECT (MLB.COM)
- TOP 200 2024 MLB DRAFT BOARD (PERFECT GAME)

RYAN WALDSCHMIDT

- No. 98 2024 MLB DRAFT PROSPECT (D1 BASEBALL)
- TOP 200 MLB DRAFT BOARD (PERFECT GAME)

2024 ROSTER

Kentucky

NUMERICAL ROSTER

NCAA SUPER REGIONAL

ALPHABETICAL

20

0 Jake Titus 1 Patrick Herrera	RHP		Ht.	Wt.	CI.	Hometown/Previous School	36 35	Carson Applegate	RHP
		L/R	6-4	200	FR	Ottawa, Kan./Ottawa HS		Blake Bowen Hudson Brown	UTIL IF
	IF	R/R	6-2	190	JR	Mesa, Ariz./Northwestern University		Devin Burkes	IF C
2 Mitchell Daly	IF	R/R	6-1	190	SR	Madison, Ala./Texas	7 41	Evan Byers	LHP
4 Émilien Pitre	IF	L/R	5-11	185	JR	Repentigny, Quebec/Felix-Leclerc HS	42	Griffin Cameron	OF
5 Josh Skowronski	OF	L/R	6-5	210	FR	Frederick, Mary./Catoctin HS	6	Reuben Church	IF
6 Reuben Church	IF	R/R	6-2	225	SR	Maryville, Tenn./Maryville HS	48	Ben Cleaver	" LHP
7 Devin Burkes	С	R/R	6-3	215	R-JR	Bradenton, Fla./Villages Charter HS	8	Ty Crittenberger	OF
8 Ty Crittenberger	OF	R/R	6-0	180	GR	Lighthouse Point, Fla./Western Kentucky	2	Mitchell Daly	IF
9 Nick Lopez	IF	S/R	6-2	205	GR	Santa Ana, Calif./Santa Ana CC/Southern Cal	52	Austin Fawley	 C/INF
10 Cameron O'Brien	RHP	R/R	6-5	220	GR	Wake Forest, N. Car./Campbell	16	Landon Franklin	IF
11 Colby Frieda	RHP	R/R	6-3	240	JR	St. John's, Fla./Creekside HS	11	Colby Frieda	RHP
12 Grant Smith	IF	R/R	6-0	200	SR	Albuquerque, N.M./Univ. of Incarnate Word	47	Kyuss Gargett	IF
13 James McCoy	IF	S/R	6-4	215	R-SO	Port St. Joe, Fla./Wesleyan (Ga.) HS	24	Ryan Hagenow	RHP
14 Ben Higdon	OF	L/R	6-3	205	JR	Paducah, Ky./John A. Logan College	50	Evan Hart	LHP
16 Landon Franklin	IF	R/R	6-2	190	FR	Cleveland, Tenn./Walker Valley HS	1	Patrick Herrera	IF
	IF	R/R	6-1	200	FR	Delafield, Wisc./Arrowhead HS	14	Ben Higdon	OF
19 Nolan McCarthy	OF	R/R	6-0	205	R-JR	Kalamazoo, Mich./Portage Northern HS	17	Ethan Hindle	IF
20 Mason Moore	RHP	R/R	6-4	230	JR	Morehead, Ky./Rowan County Senior HS	40	Zach Hise	RHP
21 Ryan Waldschmidt	OF/IF	R/R	6-2	205	JR	Bradenton, Fla./Charleston Southern	29	Robert Hogan	RHP
	LHP	L/L	6-3	225	GR	West Hartford, Conn/Cen. Connecticut State	49	Johnny Hummel	RHP
	IF	L/R	6-6	215	FR	Olive Branch, Miss./Northpoint Christian HS	26	Drew Lafferty	RHP
24 Ryan Hagenow	RHP	R/R	6-5	215	SR	Knoxville, Tenn./Farragut HS	9	Nick Lopez	IF
25 Ryan Nicholson	IF	L/L	6-4	225	GR	Louisville, Ky./Univ. of Cincinnati	19	Nolan McCarthy	OF
26 Drew Lafferty	RHP	R/R	6-1	200	R-FR		13	James McCoy	IF
28 Hayden Smith	LHP	L/L	6-2	205	R-FR	Nicholasville, Ky./West Jessamine HS	20	Mason Moore	RHP
29 Robert Hogan	RHP	R/R	6-0	190	JR	North Oaks, Minn./Texas A&M	25	Ryan Nicholson	IF
33 Travis Smith	RHP	R/R	6-4	215	R-SO	Walton, Ky./Walton-Verona HS	22	Dominic Niman	LHP
34 Lukas Schramm	OF	R/R	6-3	215	R-FR	Apex, N.C./Pro5 Baseball Academy	43 10	Jackson Nove	LHP
35 Blake Bowen	UTIL	L/R	6-2	195	FR	Wooster, Ohio/Wooster HS		Cameron O'Brien Émilien Pitre	RHP IF
36 Carson Applegate	RHP	R/R	6-0	190	R-FR	Columbus, N.J./The Hun HS		Trey Pooser	RHP
	RHP	R/R	6-0	180	FR	Lexington, Ky./Sayre HS	51 44	Jacob Price	RHP
39 Cooper Robinson	RHP	R/R	6-5	225	JR	Folsom, Calif./Univ. of California-Irvine	39	Cooper Robinson	RHP
40 Zach Hise	RHP	R/R	6-5	215	JR	Joliet, III./Missouri	37	Raymond Saatman	RHP
41 Evan Byers	LHP	L/L	5-11	185	R-JR	Nicholasville, Ky./Lexington Christian Academy	34	Lukas Schramm	OF
42 Griffin Cameron	OF	L/L	6-1	175	FR	Lexington, Ky./Lexington Catholic HS	55	Tommy Skelding	RHP
43 Jackson Nove	LHP	L/L	6-5	225	JR	Fairfax, Iowa/Prairie HS	5	Josh Skowronski	OF
44 Jacob Price	RHP	R/R	6-4	225	SO	Louisville, Ky./Heartland CC	54	Eli Small	C/OF
47 Kyuss Gargett	IF	S/R	6-1	180	FR	Anderson, Ind./Cathedral HS	12	Grant Smith	IF
48 Ben Cleaver	LHP	L/L	6-3	180	FR	Chapel Hill, Tenn./Independence HS	28	Hayden Smith	LHP
49 Johnny Hummel	RHP	R/R	6-0	175	GR	Charlotte, N. Car./Erskine College	33	Travis Smith	RHP
50 Evan Hart	LHP	R/L	6-5	200	FR	Harrodsburg, Ky./Mercer County HS	0	Jake Titus	RHP
51 Trey Pooser	RHP	R/R	6-4	205	GR	Hanahan, S. Car./College of Charleston	21	Ryan Waldschmidt	OF/IF
52 Austin Fawley	C/IF	R/R	6-2	190	R-FR	West Palm Beach, Fla./Park Vista Community School		,	
52 Austin Pawley 54 Eli Small	C/OF	L/R	6-1	190	FR	Elkhorn, Neb./Elkhorn South HS			
54 El Sinali 55 Tommy Skelding	RHP	R/R	6-3	200	FR	Atwater, Ohio/Marlington HS			
	1111	IVIX	0-0	200	111				

COACHING STAFF

Assistant Coach/Pitching: Dan Roszel, #15 (North Florida, 2000) Assistant Coach/Recruiting Coordinator: Austin Cousino, #91 (Kentucky, 2016) Assistant Coach: Nick Ammirati, #45 (Mississippi State, 2013) Director of Operations: Brock Doud Director of Player Development: Trevor Fitts

PRONUNCIATION GUIDE

Ammirati. Cousino Daly Emilien Pitre Frieda Kyuss Gargett Hagenow Mingione Niman Nove Pooser Pooser	Coo-suh-no Day-lee Eh-milly-en Cole-bée Fr KY-us GAR Hey-guh-no Min-G-own NEYE-man No-Vee Poo-zer
Roszel	Poo-zer ROSE-el

ee



NAME



NCA







2024 SOCIAL MEDIA ROSTER Name Name Name

CARSON APPLEGATE BLAKE BOWEN HUDSON BROWN **DEVIN BURKES** EVAN BYERS **GRIFFIN CAMERON REUBEN CHURCH BEN CLEAVER** TY CRITTENBERGER MITCHELL DALY **AUSTIN FAWLEY** LANDON FRANKLIN **COLBY FRIEDA KYUSS GARGETT RYAN HAGENOW** EVAN HART **PATRICK HERRERA BEN HIGDON** ETHAN HINDLE ZACH HISE **ROBERT HOGAN** JOHNNY HUMMEL **DREW LAFFERTY** NICK LOPEZ NOLAN MCCARTHY JAMES MCCOY MASON MOORE RYAN NICHOLSON DOMINIC NIMAN **JACKSON NOVE** CAMERON O'BRIEN ÉMILIEN PITRE TREY POOSER JACOB PRICE **COOPER ROBINSON RAYMOND SAATMAN** LUKAS SCHRAMM TOMMY SKELDING JOSH SKOWRONSKI ELI SMALL **GRANT SMITH** HAYDEN SMITH TRAVIS SMITH JAKE TITUS **RYAN WALDSCHMIDT**

Coach Mingione Coach Cousino Coach Roszel Coach Ammirati

@CAPPLE 5 **@**BLAKEBOWEN**24 @HBrown2318 ODEVIN_BURKES** @evan byers21 **@GRIFCAMERON15 @Reuben church12 @BEN34**CLEAVER **OCRITTENBERGERTY** NA **@Fawley** Austin **C**LANDON FRANKLIN **@**FRIEDA.COLBY @kyussG2 **OHAGENOWRYAN @Evan23**hart **@**PatrickcHerrera **BENHIGDON4** @EHINDLE 27 **@ZACHHISE**24 **@Roberthogan1423 WHUMMELJOHNNY** N/A @NICK34LOPEZ **ON**OLANMCCARTHY *@*ј мссоу**2021 MASONMOORE** 20 @RYNICHOLSON25 **QJACKSON NOVE** @CAMERONOBRIEN_1 @EMILIEN PITRE **@PooserTrey ØJACOBPRICE3219 OCOOP** ROBINSON **RAYMOND SAATMAN @**BATTERINSCHRAMM **O**SKOWRONSKI JOSH **@G**RANTSMITHNM @HAYDENSMITH013 0 Traviss 1109 @JAKETITUS4 **@RYANWALDY21**

@Coach_Mingione @str8ched @roszeld @Coach_Ammo17 NAME **CARSON APPLEGATE BLAKE BOWEN** HUDSON BROWN **DEVIN BURKES** EVAN BYERS **GRIFFIN CAMERON REUBEN CHURCH BEN CLEAVER** TY CRITTENBERGER MITCHELL DALY **AUSTIN FAWLEY** LANDON FRANKLIN COLBY FRIEDA **KYUSS GARGETT RYAN HAGENOW** EVAN HART PATRICK HERRERA **BEN HIGDON** ETHAN HINDLE ZACH HISE **ROBERT HOGAN** JOHNNY HUMMEL **DREW LAFFERTY** NICK LOPEZ NOLAN MCCARTHY JAMES MCCOY MASON MOORE RYAN NICHOLSON DOMINIC NIMAN **JACKSON NOVE CAMERON O'BRIEN** ÉMILIEN PITRE **TREY POOSER** JACOB PRICE **COOPER ROBINSON** RAYMOND SAATMAN LUKAS SCHRAMM TOMMY SKELDING JOSH SKOWRONSKI ELI SMALL **GRANT SMITH** HAYDEN SMITH TRAVIS SMITH **JAKE TITUS RYAN WALDSCHMIDT**

NSTAGRAM **@CARSON APPLEGATE @**BLAKEBOWEN24 @H BROWN 18 **@DB_GO_HARD24** @EVAN_BYERS21 **@**GRIFFIN CAMERON **@Reu6en** @BEN34CLEAVER @T.Y.954 @MITCHDALY19 **@AUSTIN.FAWLEY OLANDON FRANKLIN28 OCOLBY FRIEDA** Q KYUSS **R**YANHAGENOW @Evanhart.23 **OPATRICKHERRERA**2 @BENHIGDON4 @ethan.hindle27 *QZACHHISE* **@**ROBERT HOGAN23 **ØJOHNNY.HUMMEL**49 **ODREW.LAFFERTY @**DIMITRI.LOPEZ **ONOLAN MCCARTHY @**ј.мссоу**13** @Masonmoore20 **ORYAN NICHOLSON**25 **@**JACKSON.NOVE **O**CAMERON.OBRIEN**18** *@*EMILIEN PITRE **OT.POOSER ØJACOB.PRICE**32 **@**COOP.ROBINSON **@RaymondSaatman** QLUKASSCHRAMM **O** SKRONK @ELI.SMALL1313 **@** GRANT.SMITH *QHAYDENBSMITH* **@**TSMITH.9 **@**JAKETITUS**4 O**RYANWALDSCHMIDT









	WEEK 10 SCHEDULE FOR KENTUCKY BASEBALL								
MONDAY - 15	TUESDAY - 16	WEDNESDAY - 17	THURSDAY - 18	FRIDAY - 19	SATURDAY - 20	SUNDAY - 21			
Practice	at Louisville 7 p.m. ET ACCN	Off	Practice	vs. Tennessee 6:30 p.m. ET SECN+	vs. Tennessee 2 p.m. ET SECN+	vs. Tennessee 1 p.m. ET SECN+			

BIGGIE BOX

One of the pillars of UK's offense is working its game goals in search of the big inning - "Biggie Box" - which is defined as any inning where the Cats put three or more runs on the scoreboard. The approach has been incredibly effective during the Mingione era and the Cats have done it 46 times in 2024. The Cats also are 183-36 under Mingione when scoring six or more runs. (See box on page eight for Biggie Box innings)

YOU GET A ROS(ZEL)

Kentucky's pitching staff has bene F greatly from the work of Dan Roszel, who has spent the majority of his coaching career at East Carolina and Kentucky. He also helped develop Atlanta star lefty Chris Sale. Since arriving at UK prior to the 2020 season his pitching staff has struck out 10 batters per nine innings. In 2022, the unit set the school record for strikeouts in a season with 593.

In the 2023 Lexington Regional the Wildcats tossed a pair of shutouts, the first time they've blanked an opponent in the NCAA Tournament in the modern era and overall since 1949. Also, Ro-szel's unit allowed just 13 total runs in five games and sophomore Mason Moore threw 10 shutout innings before adding four more versus eventual national champion LSU in the Baton Rouge Super Regional.

Roszel has a lengthy track record of producing big leaguers and saw three of his former players at Florida Gulf Coast, including Sale and MLBers Richard Bleier and Casey Coleman, inducted into the school's athletics Hall of Fame in the past two years.

PORTAL POWER - THE SEQUEL

Having hit the jackpot in the NCAA transfer portal a season ago, which was a key foundational piece in the team that reached the NCAA Super Regional for the second time in seven seasons, Kentucky is hoping it has mined gems from that fertile resource yet again.

On the position player side, the strong defensive group can also find a barrel. The group of IF Mitchell Daly, IF Ryan Nicholson, IF Nick Lopez, OF Ty Crittenberger and OF Ben Higdon all have Division I experience and have posted the following career numbers at that level: 622 games played with 547 starts, .278 average in over 2,000 at bats, 362 runs, 123 doubles, eight triples, 68 home runs, 329 RBI, 260 base on balls, 66 stolen bases and 41 hit by pitch.

Conversely, the group of LHP Dominic Niman, RHP Trey Pooser, RHP Cooper Robinson, RHP Cameron O'Brien, RHP Robert Hogan and RHP Johnny Hummel have massive experience at the D-I and D-II levels. 258 games pitched, 660.2 innings, 53-27 record, 26 saves, 667 strikeouts and 653 hits allowed.

THE BIG INNING (46)

(*3 or more runs scored; Blue s OPPONENT	RUNS
USC UPSTATE - G1 USC UPSTATE - G1	4
USC UPSTATE - G3	3
MOREHEAD STATE	7
Texas State Texas State	3
KANSAS STATE	3
WESTERN KENTUCKY	3 3
LIPSCOMB - G2	5
LIPSCOMB - G2 LIPSCOMB - G3	1
EASTERN KENTUCKY - G1	5
EASTERN KENTUCKY - G1	3 3
EASTERN KENTUCKY - G2	3
Kennesaw State - G3 Murray State	3
MURRAY STATE	5
Georgia - G1	5
Georgia - G1	5
Georgia - G1 Georgia - G2	5
Georgia - G2 Georgia - G3	5
GEORGIA - G3	4
EVANSVILLE	3
EVANSVILLE Missouri - G1	6
Missouri - G3	3
Missouri - G3	3
	6
Ole Miss - G1 Ole Miss - G2	3 1
OLE MISS - G2	4
OLE MISS - G2	4
Ole Miss - G3 Ole Miss - G3	5
OLE MISS - G3 OLE MISS - G3	4
Alabama - G1	3
Alabama - G2	4
Alabama - G3 Alabama - G3	3
SAMFORD	4 3 7 3 5 3 3 5 5 5 5 5 5 5 5 5 5 5 5 5
AUBURN - G2	3
AUBURN - G2	3
Auburn - G3 Auburn - G3	6
AUBURN - G3	3







entuc



WILDCATS RECORD WHEN...

	<u>2024</u>	MINGIONE
Record	30-5	246-155
Home		
Away	12-2	66-80
Away Neutral		10-9
SEC		
Home	6-0	
Road	8-1	
Non-Conference		
Home	10-2	114-22
Road Neutral Non-Power Five	4-1	
Neutral	2-1	8-2
Non-Power Five	15-3	
Postseason	0-0	
_		
Day games Night games	19-4	
Night games	11-1	
0.000	2.4	20.27
One-run games Two-run games Five+-run games Extra-inning games In shutouts		
Five+ run games	1-2	
Five+-run games	15-2	
Extra-inning games		
Scoring first	4-0 20.2	
Opponent scores first	20-2 10 2	20 102
Opponent scores first Scoring 10 or more runs	10-3 12.0	
Allowing 10 or more runs	12-0	
Allowing 10 or more runs Scoring six runs or more		187-37
Scoring four runs or less		31_112
Allowing four runs or less	18-1	177-20
Hitting home run(s)	22-2	170-85
Scoring four runs or less Allowing four runs or less Hitting home run(s) Allowing home run(s)	16-1	105-115
Out-hitting an opponent	25-0	204-32
Out-hit by opponent	3-4	30-118
Out-hitting an opponent Out-hit by opponent Matching opponents hits		
vs. LHP vs. RHP Leading after seventh inning	14-1	
vs. RHP	16-4	
Leading after seventh inning	27-0	
Trailing after seventh inning	2-5	
Tied after the seventh inning	1-0	
Decided in the last at bat		
Not committing an error	15-1	
Trailing after seventh inning Trailing after seventh inning Decided in the last at bat Not committing an error Committing two or more errors	3-2	
vs. Top 25 vs. Top 10		
On Monday		
On Monday	U-U 6 1	Z-U 57.46
On Monday On Tuesday On Wednesday	0-1 0 0	
On Thursday		6 12
On Friday	7-2	60-42
On Saturday	7.2	54-50
On Wednesday On Friday On Saturday On Saturday In February In March In March In Marc		55-29
In February		46-17
In March	17-3	102-37
In April		
In June		
In 1st Base Dugout	10-1	
In June In 1st Base Dugout In 3rd Base Dugout	20-4	
UNI WATCH		
HOME		

HOME		
White top/White pants/Blue cap	4-1	.47-17
Blue top/White pants/Blue cap	3-0	.32-8
Blue top/Pinstripe pants/Blue cap	0-0	14-5
Blue top/White pants/Black cap	0-0	1_0
Blue top/White pants/Camo cap	4 4	2.2
Black top/White pants/Black cap	3-1	.16-11
Black top/White pants/Blue cap	0-0	.1-1
Black top/White pants/Blue cap	0-0	.1-1
Black top/White pants/Camo cap	0-0	.2-0
Black top/Pinstripe pants/Black cap	2-0	.5-1
Creams/Blue cap		
Pinstripes/Blue cap	2_0	20-13
Pinstripes/Black cap	2_0	2.0
i instripes/black cap	2-0	.2-0
ROAD		
		45 40
Gray top/Gray pants/Blue cap		
Gray top/Gray pants/Black cap	0-0	.5-9
Gray top/Gray pants/Gray cap	5-1	.13-11
Blué top/Gray pants/Blue cap	0-0	.22-26
Blue top/Gray pants/Gray cap	6-0	.8-0
Black top/Gray pants/Black cap	2-1	13-28
Black top/Grav pants/Blue cap	0-0	1.0

ON THE DALY

Mitchell Daly, a transfer infielder from Texas, brings a winning pedigree to UK, having played in a pair of College World Series and a Super Regional in his three seasons with the Longhorns. He was a Freshman All-American and All-Big 12 honoree as a freshman in 2021 and has started 194 career games. He can play second base, shortstop and third base and provides invaluable leadership and winning mentality to the Cats' lineup.

OUI, OUI

Infielder Emilien Pitre was a revelation for the Cats in 2023, batting .318 with more walks than strikeouts, 18 extra-base hits, 51 RBI and 20 stolen bases. Credit the coaching staff for discovering the Canadien and earning his commitment to UK as a 130-pound high schooler who barely spoke English outside of his native French. He has quickly assimilated to the culture and language of college baseball. He was named Second Team All-SEC and SEC All-Defensive Team in his first season as a regular after seeing just four at-bats as a freshman in 2022.

IT JUST MEANS MOORE

Junior pitcher Mason Moore burst onto the scene durng a sensational 2023 season that included 14 shutout innings pitched in the NCAA Tournament. He tossed the final 5.0 innings of UK's wins over both Ball State in its NCAA opener and in the regional championship victory over Indiana, then blanked the high-powered offense of eventual national champion LSU for four innings in the Super Regional. He has had an excellent start to 2024 with a 3-0 record and 2.08 earned run average.



AUSTIN, POWERED!

Former All-American, professional ballplayer, two-time Gold Glove winner and USA Baseball alum Austin Cousino has returned to his alma mater as an assistant coach/recruiting coordinator on Nick Mingione's staff. Cousino already has tapped into his immense professional scouting experience with a pair of organizations to get the Wildcats' recruiting off to a strong start with Cousino as its lead recruiter. The former Wildcat starred at UK from 2012-14 and is considered one of the top all-around players to have suited up for the Blue and White. He also played in both the Angels and Mariners' farm systems and reached Triple-A before a shoulder injury derailed his career.

THE LAW FIRM OF SALOW & FITTS

Austin Cousino wasn't the only former Kentucky great to return to Lexington in the offseason, as former All-American and first team All-SEC pitcher Logan Salow came back to his Bluegrass roots as a graduate manager. Salow was a critical component of the 2017 squad that became the first to reach a Super Regional in school history before being drafted by the Athletics in the sixth round and spending five seasons in professional baseball, where he struck out 11.9 batters per nine innings and reached Triple-A. He appeared 95 times in a UK uniform, pitching to a 3.40 earned run average and leaving as the program's single-season saves leader (12 in 2017, tied with Trevor Gott) and No. 2 on the school's career saves list with 16.

Joining him in providing invaluable experience around the program is former Mississippi State star pitcher Trevor Fitts, now UK's Director of Player Development. Fitts had a 2.63 ERA in 62 games with the Bulldogs.

#EVERYTHINGSCHOOL

Under the direction of athletics director Mitch Barnhart, UK has greatly enhanced its athletic profile across the entire department since his arrival. In recent years, volleyball and rifle each have won a national championship, football has had a pair of 10-win seasons and Citrus Bowl championships, men's tennis finished national runner-up (tennis won the 2023 SEC Tournament as well), men's soccer completed an undefeated regular season and No. 1 overall seed in NCAA Tournament, baseball reached a pair of Super Regionals, softball advanced to the







2024 SPLITS

	G	AVG.	R	Н	2B	3B	HR	RBI	BB	K	SB
OVERALL	35	.291	294	328	75	9	47	269	184	249	77
SEC	15	.319	142	161	35	1	32	129	75	101	30
NON-SEC	20	.269	152	167	40	8	15	140	109	148	47
POSTSEASON											
HOME	18	.314	154	170	44	8	20	142	108	117	34
AWAY	14	.281	117	138	28	0	25	105	61	102	36
NEUTRAL	3	.215	23	20	3	1	2	22	15	30	7
DAY	23	.303	190	222	50	6	30	174	119	148	49
NIGHT	12	.269	104	106	25	3	17	95	65	101	28
WINS	30	.308	279	301	69	9	44	255	168	207	73
LOSSES	5	.180	15	27	6	0	3	14	16	42	4
FEBRUARY	8	.243	60	63	12	2	7	54	38	64	22
MARCH	20	.305	176	193	47	7	22	159	111	132	46
APRIL	7	.306	58	72	16	0	18	56	35	53	9
MAY											
JUNE											

WCWS, women's swimming won the Southeastern Conference title, track and field and gymnastics (2023 NCAA Final Four) each cemeted their status as elite programs on the national scene, and women's basketball won the SEC Tournament for the first time. That's not to mention the continued excellence of men's basketball and cheerleading, all of which culminated in a school-record ninth place finish in the Director's Cup standings for 2021-22.

THE NEW SEC

Beginning with the 2025 season, Oklahoma and Texas will deepen an already incredibly challenging league and the SEC has announced a new scheduling format that features a pair of permanent opponents for each school, including South Carolina and Vanderbilt for Kentucky. As previously announced, teams will play a three-game series against two permanent opponents and eight rotating opponents for a total of 30 conference games. Standings will be kept in a single-division format, eliminating divisional standings.

FUELED BY VETERANS

In contrast to 2023, the 2024 version of UK baseball is much more of a known entity. The Cats will have returning starters at catcher, second base, shortstop, left field and right field, as well as a handful of arms who played large roles a season ago. Add senior Reuben Church and potential transfer starters at first base, third base, centerfield and designated hitter and this is as experienced a team as there is in the Southeastern Conference.

DOM(INANT) NIMAN

KentuckyLHP Dominic Niman has been everything the Cats could have hoped for and more through his first eight starts, posting a 3.59 ERA and 6-2 record as the Saturday starter. Niman recently was named SEC Pitcher of the Week after tossing a three-hit shutout vs. then-No. 11 Alabama, which entered the game with one the nation's prolific offenses. Niman held them to their lowst run and hit totals os the season. He joins MLBers Sean Hjelle and Zack Thompson as the three Cats who have thrown shutouts in the Nick Mingione era.

POWER SOURCE

Kentucky flourished in 2023 with a new take on "small" ball and rode the chaos, as Coach Mingione likes to call the approach, to a Super Regional berth. The Cats weren't devoid of power by any means but have married the two styles quite well in 2024 with the addition of a bit more thump in the lineup. Transfer Ryan Nicholson swatted has swatted 39 career home runs, including six in 2024. He added a pair of bombs in the Cats' two fall exhibition victories as well. Additionally, UK has 14 players with a round tripper in 2024.

MULTI-HIT	GAM	ES AT UK
PLAYER DEVIN BURKES REUBEN CHURCH TY CRITTENBERGER MITCHELL DALY PATRICK HERRERA NICK LOPEZ NOLAN MCCARTHY JAMES MCCOY RYAN NICHOLSON EMILIEN PITRE GRANT SMITH RYAN WALDSCHMIDT	2024 5 0 1 6 2 15 7 5 9 15 5 9	CAREER 25 19 1 6 2 15 15 15 15 11 9 33 18 21

MULTI-RBI	GAME	S AT UK
PLAYER	2024	CAREER
Devin Burkes	6	19
GRIFFIN CAMERON	1	1
REUBEN CHURCH	1	12
Ty Crittenberger	1	1
MITCHELL DALY	5	5
PATRICK HERRERA	1	1
ETHAN HINDLE	1	1
NICK LOPEZ	9	9
Nolan McCarthy	5	13
JAMES MCCOY	6	12
RYAN NICHOLSON	9	9
Emilien Pitre	9	24
LUKAS SCHRAMM	1	1
GRANT SMITH	7	12
RYAN WALDSCHMIDT	5	16

CURRENT HIT/REACH BASE STREAKS

(llisted alphab	etically;*career)		
PLAYER	LONGEST*	CURRENT	REACH SAFE
BURKES	11	4	4
CAMERON	2	1	4
CHURCH	10	-	-
CRITNBRGR	1	-	-
DALY	4	-	11
FAWLEY	1	1	1
GARGETT	1	-	-
HERRERA	3	1	2
HINDLE	-	-	-
LOPEZ	9	5	12
McCarthy	10	3	9
McCoy	8	1	1
NICHOLSON	5	-	5
PITRE	10	2	12
SCHRAMM	2	-	-
SMALL	2	-	-
G. Smith	10	2	2
Waldschmid ⁻	г 9	6	6









THIEVES OF THE INDUSTRY

- In eight years under coach Nick Mingione the Wildcats have swiped 560 bases in 729 attempts, a success rate of 77 percent.
- In 2023, for the first time in school history (for which stats are available, 1969) the Cats had four players with at least 15 stolen bases.
- In 2023, UK stole more than 80 bases for the third time in Mingione's tenure.
- In 2021, the Cats stole 78 bases in 86 attempts. It was the highest success rate (90.7) of any Division I-A team with 50+ stolen bases.
- The Cats return two players in 2024 with at least 17 steals a season ago.
- In total, incoming transfers stole 27 bases last season and true freshman Griffin Cameron ranked third in his collegiate summer league (Prospect League) with 34 swipes.
- UK has five players on the 2024 roster with at least 15 career stolen bases, including three with at least 30.
- Emilien Pitre has 36 stolen bases in a Kentucky uniform, which ranks 15th on the school's career list.

Kentucky has stolen at least 53 bases in each of the six full seasons Mingione has been head coach and had more than 75 four times.

YEAR	SB/ATT
2017	63-95
2018	58-84
2019	85-116
2020	25-34
2021	78-86
2022	81-92
2023	94-123
2024	77-97
Total	560-729











	TRACKIN	G KENTUCKY'S	EXTRA-BASE H	ITS
Player	Doubles 2024 (career)	Triples 2024 (career)	Home Runs 2024 (career)	Totals 2024 (career)
DEVIN BURKES REUBEN CHURCH TY CRITTENBERGER MITCHELL DALY AUSTIN FAWLEY KYUSS GARGETT ETHAN HINDLE PATRICK HERRERA NICK LOPEZ NOLAN MCCARTHY JAMES MCCOY RYAN NICHOLSON EMILIEN PITRE LUKAS SCHRAMM ELI SMALL GRANT SMITH RYAN WALDSCHMIDT	8 (30) 3 (20) 1 (32) 6 (43) 0 (0) 1 (1) 1 (1) 3 (11) 14 (38) 7 (17) 2 (11) 6 (37) 13 (29) 1 (1) 0 (0) 2 (31) 7 (26)	$\begin{array}{c} 0 & (1) \\ 0 & (2) \\ 0 & (3) \\ 1 & (3) \\ 0 & (0) \\ 1 & (1) \\ 0 & (0) \\ 1 & (2) \\ 2 & (2) \\ 1 & (2) \\ 2 & (2) \\ 1 & (2) \\$	$\begin{array}{c} 2 (14) \\ 0 (5) \\ 2 (11) \\ 2 (15) \\ 2 (2) \\ 1 (1) \\ 0 (0) \\ 0 (2) \\ 4 (17) \\ 5 (10) \\ 4 (9) \\ 10 (43) \\ 5 (6) \\ 1 (1) \\ 1 (1) \\ 4 (28) \\ 4 (18) \end{array}$	$ \begin{array}{c} 10 (44) \\ 3 (27) \\ 3 (46) \\ 9 (61) \\ 2 (2) \\ 3 (3) \\ 1 (1) \\ 4 (15) \\ 20 (57) \\ 13 (29) \\ 7 (21) \\ 16 (83) \\ 17 (35) \\ 3 (3) \\ 1 (1) \\ 6 (61) \\ 11 (47) \\ \end{array} $
TOTALS	75 (334)	9 (31)	47 (181)	116 (533)

(*Note: Stats are for entire career at D-I level; ^2024 is first season at Kentucky)

MINGIONE IS SUPER-B

Kentucky coach Nick Mingione is writing his name all over the school's record books. In addition to being on the coaching staff of all three teams that have hosted a regional (assistant in 2006, head coach in 2017 and 2023), he is the only head coach to guide UK to a Super Regional, now having done in twice in the last six NCAA Tournaments. Kentucky captured the heart of the Big Blue Nation in 2023, playing an exciting brand of baseball that led to large crowds, a top RPI rating and one of the 16 NCAA Regional host locations. When the Cats battled back and advanced to face eventual national champion LSU it marked the program's second-ever Super Regional appearance, both of which have been orchestrated during Coach Mingione's tenure.

DESTINATION: LEXINGTON

Kentucky signed another strong recruiting class last November, this time focusing heavily on the high school ranks instead of mining the NCAA transfer portal for immediate, experienced help. UK also kept the Commonwealth's top talent at home, bringing in seven players from inside the state, including four of Prep Baseball Report's top nine prospects. UK also snagged recruits from Georgia, Illinois, Indiana and Missouri.

GRANT-IN-AID

Kentucky shortstop Grant Smith quietly made a massive impact on the program in 2023 and is poised for a breakout senior campaign. Beyong the raw statistics, Smith was one of three finalists nationally for the Rawlings Gold Glove, led the SEC with 11 sacrifice bunts and had eight bunt hits in 11 tries.

POWER OF POSITIVITY

Redshirt junior catcher Devin Burkes has become beloved amongst teammates and fans because of his relentless positivity, pursuit of greatness and willingness to wait his turn and earn his opportunities in an increasingly impatient world. His infectious smile and edgy flair has made him one of college baseball's most likeable student-athletes, but where does it come from? He get it from his momma, Denise.

"It comes from my mom," Burkes said. "My brother and I didn't always have the easiest upbringing. My mom and dad raised us to go around positive every day. Every day you've got something to live for, play for, love on somebody for because we don't know who is going to be there when we wake up the next day. Got it from Momma Burkes."

QUALITY STARTS (8)

(*6 <i>IP, 3</i> DATE	3 or fewer earned PITCHER (#)	RUNS) IP (H, R-ER, BB, K)
3/2 3/10 3/16 3/17 3/22 3/23 4/5 4/6	Niman (1) Moore (1) Niman (2) Pooser (2) Niman (3) Pooser (2) Niman (4)	6 (4, 1-1, 1, 5) 7 (1, 1-0, 1, 3) 6.2 (3, 3-0, 4, 5) 6.0 (3, 2-2, 2, 8) 6.0 (3, 1-1, 2, 7) 7.0 (5, 2-2, 0, 9) 7.0 (6, 2-2, 1, 3) 9.0 (3, 0-0, 0, 7)

SAVES (9)				
DATE 2/17 3/1 3/6 3/10 3/16 3/24 3/29 4/11 4/13	PITCHER (#) HUMMEL (1) Nove (1) Pooser (1) Pooser (2) Nove (2) McCoy (1) HUMMEL (2) HUMMEL (3)	OPPONENT USC Upstate Lipscomb EKU Kennesaw State Georgia Missouri Ole Miss Auburn		
3/24 3/29 4/11	McCoy (1) Hummel (2)	Missouri Ole Miss		








SERIOUSLY STAFFED

Kentucky's baseball staff is full of proven winners with College World Series, USA Baseball experience and more. Head coach Nick Mingione was part of the coaching staff when UK won its first - and only - Southeastern Conference championship in 2006, has been to five College World Series at various levels and been mentored by some of the game's best minds.



Pitcher Trevor Fitts and catcher Nick Ammirati were the starting battery in 2013 College World Series for Miss. State.

Kentucky head Coach Nick Mingione has won 246 career games at the school. He currently ranks third on the all-time wins list and has the highest winning percentage of any coach who spent at least 100 games at the school.

COACH	VICTORIES	PCT.	SEASONS
Keith Madison (1979-2003)	735	.535	25
GARY HENDERSON (2009-16)	258	.564	8
NICK MINGIONE (2017-)	246	.613	8
JOHN COHEN (2004-08)	175	.610	5
Harry Lancaster (1947, 1951-65)	163	.500	16

ON THE CAREER CHARTS

Several players are among active SEC leaders (as of 4/8)

ayer eader	SEC Rank	Total 222
itchell Daly	3rd	214
ant Smith	4th	200
an Nicholson	7th	194
its		
ayer	Rank	Total
eader		247
ant Smith	4th	209
tolen Bases		
ayer	Rank	Total
ader		89
an Waldschmidt	3rd	48
Crittenberger	7th	38
ilien Pitre	9th	36
uns		
ayer	Rank	Total
ader		174
ant Smith	7th	145
ome Runs		
ayer	Rank	Total
ader		62
n Nicholson	9th	39
oubles		
yer	Rank	Total
der		50
hell Daly	T7th	41
t by Pitch		
ayer	Rank	Total
der		43
n Waldschmidt	3nd	38
nt Smith	5th	34
TCHING		
lins		_
ayer	Rank	Total
der		29
minic Niman	2nd	22
y Pooser	5th	20
nings Pitched		
ayer	Rank	Total
ader		275.0
minic Niman	2nd	260.2
y Pooser	3rd	252.0
rikeouts		
ayer	Rank	Total
ader	44	309
minic Niman	4th	232
y Pooser	6th	209



Additionally, pitching coach Dan Roszel has coached multiple conference championship squads and been to three Super Regionals, hitting coach and recruiting coordinator Austin Cousino was part of the 2012 UK team that still owns the school-record for victories and a two-time member of the USA Collegiate National Team, while assistant coach Nick Ammirati and Director of Player Development Trevor Fitts were the starting battery in Game 1 of the 2013 national championship series.

DID YOU KNOW? WILDCATS TRIVIA ...

Ben Cleaver: Pitches left-handed but throws other balls right-handed Ty Crittenberger: Great grandfather was a 2-star Lieutenant General in the United States Army Mitchell Daly: Father, Edward, is a 4-star General in the United States Army Landon Franklin: Family adopted a young boy (Israel) from Africa in 2021 Kyuss Gargett: Held youth world deadlift record when he was 10 Ethan Hindle: Father, David, played cricket and rugby at the University of London Nick Lopez: Hosts a popular podcast called "The Leisure House" Cooper Robinson: Maternal side of family owns the oldest surf shop in Hawaii Lukas Schramm: Type-1 diabetic and active in awareness of the condition Hayden Smith: Hit by a car at age nine

	TRACKING KENTUC	KY CAREER HIGHS (*'	THROUGH 4/10)
PLAYER	HITS (most recent)	RBI (most recent)	RUNS (most recent)
Devin Burkes Griffin Cameron	4 (vs LSU; 5/26/22) 1 (vs Lipscoмв; 3/3/24)	7 (vs. Wright State; 2/26/23) 2 (vs Lipscomb; 3/2/24)	4 (vs. Texas State; 2/24/24) 2 (at Upstate; 2/16/24)

GRIFFIN CAMERON	4 (vs LSU; 5/26/22)	7 (vs. Wright State; 2/26/23)	4 (vs. Texas State; 2/24/24)
GRIFFIN GAWERON	1 (vs Lipscoмв; 3/3/24)	2 (vs Lipscomb; 3/2/24)	2 (AT UPSTATE; 2/16/24)
REUBEN CHURCH	4 (vs Morehead; 2/28/23)	5 (at Auburn; 3/26/21)	3 (vs. Morehéad; 2/28/23)
TY CRITTENBERGER	3 (AT UPSTATE; 2/18/24)	2 (at Upstate; 2/18/24)	2 (AT UPSTATE; 2/18/24)
MITCHELL DALY	3 (vs Texas State; 2/24/24)	6 (vs. Texas Śtate; 2/24/24)	2 (AT UPSTATE; 2/18/24)
Kyuss Gargett	1 (vs Kennesaw State; 3/8/24)	1 (vs Kennesaw State; 3/8/24)	2 (vs Lipscomb; 3/3/24)
AUSTIN FAWLEY	1 (vs EKU; 3/5/24)	1 (vs EKU; 3/5/24)	1 (vs EKU; 3/5/24)
PATRICK HERRERA	3 (vs Lipscomb; 3/2/24)	3 (vs. Kansas; 2/25/24)	2 (vs Miami U; 3/26/24)
ETHAN HINDLE	1 (vs EKU; 3/5/24)	2 (vs EKU; 3/5/24)	1 (vs Lipscomb; 3/3/24)
NICK LOPEZ	5 (vs Murray State; 3/12/24)	3 (AT EKU; 3/6/24)	4 (AT OLE MISS; 3/30/24)
JAMES MCCOY	4 (AT OLE MISS; 3/30/24)	3 (AT OLE MISS; 3/31/24)	3 (vs Georgia; 3/15/24)
NOLAN MCCARTHY	3 (AT OLE MISS; 3/30/24)	6 (AT OLE MISS; 3/30/24)	4 (AT OLE MISS; 3/30/24)
RYAN NICHOLSON	3 (vs. Alabama; 4/7/24)	5 (vs. Alabama; 4/7/24)	3 (vs. Alabama; 4/7/24)
Émilien Pitre	4 (AT LSU; 4/13/23)	4 (VS EVANSVILLE; 3/19/24)	4 (AT SIU; 3/12/23)
LUKAS SCHRAMM	1 (vs EKU; 3/5/24)	2 (vs Texas State; 2/24/24)	2 (AT UPSTATE; 2/18/24)
ELI SMALL	1 (vs Morehead; 2/20/24)	1 (AT UPSTATE; 2/18/24)	1 (vs Kennesaw State; 3/9/24)
GRANT SMITH	3 (vs. Alabama; 4/7/24)	3 (AT OLE MISS; 3/31/24)	3 (AT SOUTHERN ILLINOIS; 3/12/23)
RYAN WALDSCHMIDT	4 (vs Indiana State; 3/5/23)	4 (vs Missouri; 3/31/23)	3 (AT OLE MISS; 3/31/24)
	(- , ,	(
PITCHERS	INNINGS (most recent)	STRIKEOUTS (most recent)	PITCHES (most recent)
CARSON APPLEGATE	1.0 (vs Kennesaw State; 3/9/24)	1 (vs Kennesaw State; 3/9/24)	18 (vs Kennesaw State; 3/9/24)
EVAN BYERS	3.0 (vs. Kansas; 2/25/24)	3 (vs Missouri; 4/1/23)	39 (vs. Kansas; 2/25/24)
	10^{1} 1	2 ha Murphy Crarry 2(12/24)	$21 h = M_{\text{HDD}} + C_{\text{TATE}} - 2(12/24)$
BEN CLEAVER	1.0 (vs Murray State; 3/12/24)	2 (vs Murray State; 3/12/24)	21 (vs Murray State; 3/12/24)
BEN CLEAVER COLBY FRIEDA	2.0 (vs lipscomb; 3/3/24)	2 (VS MURRAY STATE, 3/12/24) 4 (VS LIPSCOMB; 3/3/24)	45 (vs. Vanderbilt; 4/22/22)
COLBY FRIEDA	2.0 (vs Lipscoмв; 3/3/24)	4 (vs Lipscomв; 3/3/24)	45 (vs. Vanderbilt; 4/22/22)
Colby Frieda Ryan Hagenow	2.0 (vs Lipscomb; 3/3/24) 4.2 (vs Indiana; 6/4/23)	4 (vs Lipscomb; 3/3/24) 6 (vs. Нідн Роілт; 3/13/22) 1 (vs. Western Ky; 2/27/24) 3 (ат LSU; 4/13/23)	45 (vs. Vanderbilt; 4/22/22) 82 (at Miss. State; 4/1/21) 10 (vs. Western Ky; 2/27/24) 52 (at LSU; 4/13/23)
Colby Frieda Ryan Hagenow Evan Hart	2.0 (vs Lipscomb; 3/3/24) 4.2 (vs Indiana; 6/4/23) 0.1 (vs Kennesaw State; 3/9/24)	4 (vs Lipscomb; 3/3/24) 6 (vs. Нідн Роілт; 3/13/22) 1 (vs. Western Ky; 2/27/24)	45 (vs. Vanderbilt; 4/22/22) 82 (at Miss. State; 4/1/21) 10 (vs. Western Ky; 2/27/24)
Colby Frieda Ryan Hagenow Evan Hart Zach Hise	2.0 (vs Lipscomb; 3/3/24) 4.2 (vs Indiana; 6/4/23) 0.1 (vs Kennesaw State; 3/9/24) 2.0 (at Alabama; 3/24/23)	4 (vs Lipscomb; 3/3/24) 6 (vs. Нідн Роілт; 3/13/22) 1 (vs. Western Ky; 2/27/24) 3 (ат LSU; 4/13/23)	45 (vs. Vanderbilt; 4/22/22) 82 (at Miss. State; 4/1/21) 10 (vs. Western Ky; 2/27/24) 52 (at LSU; 4/13/23)
COLBY FRIEDA RYAN HAGENOW EVAN HART ZACH HISE ROBERT HOGAN	2.0 (vs Lipscomb; 3/3/24) 4.2 (vs Indiana; 6/4/23) 0.1 (vs Kennesaw State; 3/9/24) 2.0 (at Alabama; 3/24/23) 3.0 (at EKU; 3/6/24) 3.1 (at Missouri; 3/22/24) 5.0 (vs EKU; 3/5/24)	4 (vs Lipscomb; 3/3/24) 6 (vs. High Point; 3/13/22) 1 (vs. Western Ky; 2/27/24) 3 (at LSU; 4/13/23) 2 (at EKU; 3/6/24)	45 (vs. Vanderbilt; 4/22/22) 82 (at Miss. State; 4/1/21) 10 (vs. Western Ky; 2/27/24) 52 (at LSU; 4/13/23) 42 (at EKU; 3/6/24)
COLBY FRIEDA RYAN HAGENOW EVAN HART ZACH HISE ROBERT HOGAN JOHNNY HUMMEL	2.0 (vs Lipscomb; 3/3/24) 4.2 (vs Indiana; 6/4/23) 0.1 (vs Kennesaw State; 3/9/24) 2.0 (at Alabama; 3/24/23) 3.0 (at EKU; 3/6/24) 3.1 (at Missouri; 3/22/24)	4 (vs Lipscomb; 3/3/24) 6 (vs. High Point; 3/13/22) 1 (vs. Western Ky; 2/27/24) 3 (at LSU; 4/13/23) 2 (at EKU; 3/6/24) 6 (at Missouri; 3/22/24)	45 (vs. Vanderbilt; 4/22/22) 82 (at Miss. State; 4/1/21) 10 (vs. Western Ky; 2/27/24) 52 (at LSU; 4/13/23) 42 (at EKU; 3/6/24) 54 (at Missouri; 3/22/24)
COLBY FRIEDA RYAN HAGENOW EVAN HART ZACH HISE ROBERT HOGAN JOHNNY HUMMEL DREW LAFFERTY	2.0 (vs Lipscomb; 3/3/24) 4.2 (vs Indiana; 6/4/23) 0.1 (vs Kennesaw State; 3/9/24) 2.0 (at Alabama; 3/24/23) 3.0 (at EKU; 3/6/24) 3.1 (at Missouri; 3/22/24) 5.0 (vs EKU; 3/5/24)	4 (vs Lipscomb; 3/3/24) 6 (vs. High Point; 3/13/22) 1 (vs. Western Ky; 2/27/24) 3 (at LSU; 4/13/23) 2 (at EKU; 3/6/24) 6 (at Missouri; 3/22/24) 4 (vs Evansville; 3/19/24)	45 (vs. Vanderbilt; 4/22/22) 82 (at Miss. State; 4/1/21) 10 (vs. Western Ky; 2/27/24) 52 (at LSU; 4/13/23) 42 (at EKU; 3/6/24) 54 (at Missouri; 3/22/24) 70 (vs Evansville; 3/19/24)
COLBY FRIEDA RYAN HAGENOW EVAN HART ZACH HISE ROBERT HOGAN JOHNNY HUMMEL DREW LAFFERTY JAMES MCCOY	2.0 (vs Lipscomb; 3/3/24) 4.2 (vs Indiana; 6/4/23) 0.1 (vs Kennesaw State; 3/9/24) 2.0 (at Alabama; 3/24/23) 3.0 (at EKU; 3/6/24) 3.1 (at Missouri; 3/22/24) 5.0 (vs EKU; 3/5/24) 1.2 (vs Kennesaw State; 3/9/24)	4 (vs Lipscomb; 3/3/24) 6 (vs. High Point; 3/13/22) 1 (vs. Western Ky; 2/27/24) 3 (at LSU; 4/13/23) 2 (at EKU; 3/6/24) 6 (at Missouri; 3/22/24) 4 (vs Evansville; 3/19/24) 1 (vs Kennesaw State; 3/9/24) 8 (vs Georgia; 3/17/24) 9 (at Missouri; 3/23/24)	45 (vs. Vanderbilt; 4/22/22) 82 (at Miss. State; 4/1/21) 10 (vs. Western Ky; 2/27/24) 52 (at LSU; 4/13/23) 42 (at EKU; 3/6/24) 54 (at Missouri; 3/22/24) 70 (vs Evansville; 3/19/24) 32 (vs Kennesaw State; 3/9/24) 110 (vs. Alabama; 4/7/24) 114 (vs. Georgia; 3/16/24)
COLBY FRIEDA RYAN HAGENOW EVAN HART ZACH HISE ROBERT HOGAN JOHNNY HUMMEL DREW LAFFERTY JAMES MCCOY MASON MOORE	2.0 (vs Lipscomb; 3/3/24) 4.2 (vs Indiana; 6/4/23) 0.1 (vs Kennesaw State; 3/9/24) 2.0 (at Alabama; 3/24/23) 3.0 (at EKU; 3/6/24) 3.1 (at Missouri; 3/22/24) 5.0 (vs EKU; 3/5/24) 1.2 (vs Kennesaw State; 3/9/24) 7.0 (vs. Alabama; 4/7/24)	4 (vs Lipscomb; 3/3/24) 6 (vs. High Point; 3/13/22) 1 (vs. Western Ky; 2/27/24) 3 (at LSU; 4/13/23) 2 (at EKU; 3/6/24) 6 (at Missouri; 3/22/24) 4 (vs Evansville; 3/19/24) 1 (vs Kennesaw State; 3/9/24) 8 (vs Georgia; 3/17/24) 9 (at Missouri; 3/23/24) 5 (vs Lipscomb; 3/1/24)	45 (vs. Vanderbilt; 4/22/22) 82 (at Miss. State; 4/1/21) 10 (vs. Western Ky; 2/27/24) 52 (at LSU; 4/13/23) 42 (at EKU; 3/6/24) 54 (at Missouri; 3/22/24) 70 (vs Evansville; 3/19/24) 32 (vs Kennesaw State; 3/9/24) 110 (vs. Alabama; 4/7/24) 114 (vs. Georgia; 3/16/24) 43 (vs Lipscomb; 3/1/24)
COLBY FRIEDA RYAN HAGENOW EVAN HART ZACH HISE ROBERT HOGAN JOHNNY HUMMEL DREW LAFFERTY JAMES MCCOY MASON MOORE DOMINIC NIMAN	2.0 (vs Lipscomb; 3/3/24) 4.2 (vs Indiana; 6/4/23) 0.1 (vs Kennesaw State; 3/9/24) 2.0 (at Alabama; 3/24/23) 3.0 (at EKU; 3/6/24) 3.1 (at Missouri; 3/22/24) 5.0 (vs EKU; 3/5/24) 1.2 (vs Kennesaw State; 3/9/24) 7.0 (vs. Alabama; 4/7/24) 9.0 (vs. Alabama; 4/6/24)	4 (vs Lipscomb; 3/3/24) 6 (vs. High Point; 3/13/22) 1 (vs. Western Ky; 2/27/24) 3 (at LSU; 4/13/23) 2 (at EKU; 3/6/24) 6 (at Missouri; 3/22/24) 4 (vs Evansville; 3/19/24) 1 (vs Kennesaw State; 3/9/24) 8 (vs Georgia; 3/17/24) 9 (at Missouri; 3/23/24)	45 (vs. Vanderbilt; 4/22/22) 82 (at Miss. State; 4/1/21) 10 (vs. Western Ky; 2/27/24) 52 (at LSU; 4/13/23) 42 (at EKU; 3/6/24) 54 (at Missouri; 3/22/24) 70 (vs Evansville; 3/19/24) 32 (vs Kennesaw State; 3/9/24) 110 (vs. Alabama; 4/7/24) 114 (vs. Georgia; 3/16/24)
COLBY FRIEDA RYAN HAGENOW EVAN HART ZACH HISE ROBERT HOGAN JOHNNY HUMMEL DREW LAFFERTY JAMES MCCOY MASON MOORE DOMINIC NIMAN JACKSON NOVE	2.0 (vs Lipscomb; 3/3/24) 4.2 (vs Indiana; 6/4/23) 0.1 (vs Kennesaw State; 3/9/24) 2.0 (at Alabama; 3/24/23) 3.0 (at EKU; 3/6/24) 3.1 (at Missouri; 3/22/24) 5.0 (vs EKU; 3/5/24) 1.2 (vs Kennesaw State; 3/9/24) 7.0 (vs. Alabama; 4/7/24) 9.0 (vs. Alabama; 4/6/24) 3.0 (vs Lipscomb; 3/1/24)	4 (vs Lipscomb; 3/3/24) 6 (vs. High Point; 3/13/22) 1 (vs. Western Ky; 2/27/24) 3 (At LSU; 4/13/23) 2 (At EKU; 3/6/24) 6 (At Missouri; 3/22/24) 4 (vs Evansville; 3/19/24) 1 (vs Kennesaw State; 3/9/24) 8 (vs Georgia; 3/17/24) 9 (At Missouri; 3/23/24) 5 (vs Lipscomb; 3/1/24) 3 (vs. Morehead; 2/20/24) 7 (At Missouri; 3/22/24)	45 (vs. Vanderbilt; 4/22/22) 82 (at Miss. State; 4/1/21) 10 (vs. Western Ky; 2/27/24) 52 (at LSU; 4/13/23) 42 (at EKU; 3/6/24) 54 (at Missouri; 3/22/24) 70 (vs Evansville; 3/19/24) 32 (vs Kennesaw State; 3/9/24) 110 (vs. Alabama; 4/7/24) 114 (vs. Georgia; 3/16/24) 43 (vs Lipscomb; 3/1/24) 30 (vs. Morehead; 2/20/24) 94 (at Missouri; 3/22/24)
COLBY FRIEDA RYAN HAGENOW EVAN HART ZACH HISE ROBERT HOGAN JOHNNY HUMMEL DREW LAFFERTY JAMES MCCOY MASON MOORE DOMINIC NIMAN JACKSON NOVE CAMERON O'BRIEN	2.0 (vs Lipscomb; 3/3/24) 4.2 (vs Indiana; 6/4/23) 0.1 (vs Kennesaw State; 3/9/24) 2.0 (at Alabama; 3/24/23) 3.0 (at EKU; 3/6/24) 3.1 (at Missouri; 3/22/24) 5.0 (vs EKU; 3/5/24) 1.2 (vs Kennesaw State; 3/9/24) 7.0 (vs. Alabama; 4/7/24) 9.0 (vs. Alabama; 4/6/24) 3.0 (vs Lipscomb; 3/1/24) 1.2 (at Ole Miss; 3/30/24) 7.0 (vs. Alabama; 4/5/24) 2.0 (at EKU; 3/6/24)	4 (vs Lipscomb; 3/3/24) 6 (vs. High Point; 3/13/22) 1 (vs. Western Ky; 2/27/24) 3 (at LSU; 4/13/23) 2 (at EKU; 3/6/24) 6 (at Missouri; 3/22/24) 4 (vs Evansville; 3/19/24) 1 (vs Kennesaw State; 3/9/24) 8 (vs Georgia; 3/17/24) 9 (at Missouri; 3/23/24) 5 (vs Lipscomb; 3/1/24) 3 (vs. Morehead; 2/20/24)	45 (vs. Vanderbilt; 4/22/22) 82 (at Miss. State; 4/1/21) 10 (vs. Western Ky; 2/27/24) 52 (at LSU; 4/13/23) 42 (at EKU; 3/6/24) 54 (at Missouri; 3/22/24) 70 (vs Evansville; 3/19/24) 32 (vs Kennesaw State; 3/9/24) 110 (vs. Alabama; 4/7/24) 114 (vs. Georgia; 3/16/24) 43 (vs Lipscomb; 3/1/24) 30 (vs. Morehead; 2/20/24) 94 (at Missouri; 3/22/24) 38 (at EKU; 3/6/24)
COLBY FRIEDA RYAN HAGENOW EVAN HART ZACH HISE ROBERT HOGAN JOHNNY HUMMEL DREW LAFFERTY JAMES MCCOY MASON MOORE DOMINIC NIMAN JACKSON NOVE CAMERON O'BRIEN TREY POOSER COOPER ROBINSON HAYDEN SMITH	2.0 (vs Lipscomb; 3/3/24) 4.2 (vs Indiana; 6/4/23) 0.1 (vs Kennesaw State; 3/9/24) 2.0 (at Alabama; 3/24/23) 3.0 (at EKU; 3/6/24) 3.1 (at Missouri; 3/22/24) 5.0 (vs EKU; 3/5/24) 1.2 (vs Kennesaw State; 3/9/24) 7.0 (vs. Alabama; 4/7/24) 9.0 (vs. Alabama; 4/6/24) 3.0 (vs Lipscomb; 3/1/24) 1.2 (at OLE Miss; 3/30/24) 7.0 (vs. Alabama; 4/5/24) 2.0 (at EKU; 3/6/24) 1.2 (vs Morehead; 2/20/24)	4 (vs Lipscomb; 3/3/24) 6 (vs. High Point; 3/13/22) 1 (vs. Western Ky; 2/27/24) 3 (at LSU; 4/13/23) 2 (at EKU; 3/6/24) 6 (at Missouri; 3/22/24) 4 (vs Evansville; 3/19/24) 1 (vs Kennesaw State; 3/9/24) 8 (vs Georgia; 3/17/24) 9 (at Missouri; 3/23/24) 5 (vs Lipscomb; 3/1/24) 3 (vs. Morehead; 2/20/24) 7 (at Missouri; 3/22/24) 4 (at EKU; 3/6/24)	45 (vs. Vanderbilt; 4/22/22) 82 (at Miss. State; 4/1/21) 10 (vs. Western Ky; 2/27/24) 52 (at LSU; 4/13/23) 42 (at EKU; 3/6/24) 54 (at Missouri; 3/22/24) 70 (vs Evansville; 3/19/24) 32 (vs Kennesaw State; 3/9/24) 110 (vs. Alabama; 4/7/24) 114 (vs. Georgia; 3/16/24) 43 (vs Lipscomb; 3/1/24) 30 (vs. Morehead; 2/20/24) 94 (at Missouri; 3/22/24) 38 (at EKU; 3/6/24) 28 (vs. Morehead; 2/20/24)
COLBY FRIEDA RYAN HAGENOW EVAN HART ZACH HISE ROBERT HOGAN JOHNNY HUMMEL DREW LAFFERTY JAMES MCCOY MASON MOORE DOMINIC NIMAN JACKSON NOVE CAMERON O'BRIEN TREY POOSER COOPER ROBINSON	2.0 (vs Lipscomb; 3/3/24) 4.2 (vs Indiana; 6/4/23) 0.1 (vs Kennesaw State; 3/9/24) 2.0 (at Alabama; 3/24/23) 3.0 (at EKU; 3/6/24) 3.1 (at Missouri; 3/22/24) 5.0 (vs EKU; 3/5/24) 1.2 (vs Kennesaw State; 3/9/24) 7.0 (vs. Alabama; 4/7/24) 9.0 (vs. Alabama; 4/6/24) 3.0 (vs Lipscomb; 3/1/24) 1.2 (at Ole Miss; 3/30/24) 7.0 (vs. Alabama; 4/5/24) 2.0 (at EKU; 3/6/24)	4 (vs Lipscomb; 3/3/24) 6 (vs. High Point; 3/13/22) 1 (vs. Western Ky; 2/27/24) 3 (At LSU; 4/13/23) 2 (At EKU; 3/6/24) 6 (At Missouri; 3/22/24) 4 (vs Evansville; 3/19/24) 1 (vs Kennesaw State; 3/9/24) 8 (vs Georgia; 3/17/24) 9 (At Missouri; 3/23/24) 5 (vs Lipscomb; 3/1/24) 3 (vs. Morehead; 2/20/24) 7 (At Missouri; 3/22/24)	45 (vs. Vanderbilt; 4/22/22) 82 (at Miss. State; 4/1/21) 10 (vs. Western Ky; 2/27/24) 52 (at LSU; 4/13/23) 42 (at EKU; 3/6/24) 54 (at Missouri; 3/22/24) 70 (vs Evansville; 3/19/24) 32 (vs Kennesaw State; 3/9/24) 110 (vs. Alabama; 4/7/24) 114 (vs. Georgia; 3/16/24) 43 (vs Lipscomb; 3/1/24) 30 (vs. Morehead; 2/20/24) 94 (at Missouri; 3/22/24) 38 (at EKU; 3/6/24)



Average





HOME RUN BREAKDOWN

2024 HOME RUN TRACKER

AT HOME 20	<u>NO</u>	PLAYER (#) OPPONENT	ON	INN.			RHP/LHP
		D. BURKES (1) USC UPSTATE	1	8	<u>OUT</u> 2	2-2	RHP
ON ROAD 24	2	L. SCHRAMM (1) USC UPSTATE	0	4	0	2-1	LHP
•	3	CRITTENBERGER (1) USC UPSTATE	1	6	Ő	1-2	RHP
NEUTRAL 2	4	E. SMALL (1) USC UPSTATE	0	8	0 0	0-2	RHP
	5	M. DALY (1) TEXAS STATE	3	2	2	0-0	RHP
BY PITCHER	6	E. PITRE (1) KANSAS	2	4	2	0-2	RHP
VS. RIGHT 37	7	A. FAWLEY (1) W. KENTUCKY	0	6	0	0-2	LHP
VS. LEFT 10	8	WALDSCHMIDT (1) LIPSCOMB	1	7	2	2-1	RHP
	9	N. LOPEZ (1) E. KENTUCKY	2	3	1	2-2	LHP
BY CONFERENCE	10	A. FAWLEY (2) E. KENTUCKY	0	5	1	1-2	RHP
vs. SEC 32	11	K. GARGETT (1) KENNESAW STATE	0	5	1	1-0	RHP
VS. NON-SEC 15	12	NICHOLSON (1) MURRAY STATE	1	4	2	0-0	LHP
	13	N. MCCARTHY (1) GEORGIA	0	6	1	2-1	RHP
BY OUTS	14	M. DALY (2) GEORGIA	1	6	2	1-2	RHP
·-	15	N. LOPEZ (2) GEORGIA	1	7	2	0-2	RHP
	16	J. MCCOY (1) GEORGIA	0	8	0	0-0	RHP
WITH ONE OUT 13	17	WALDSCHMIDT (2) GEORGIA	0	8	0	0-0	RHP
with two out 17	18	NICHOLSON (2) GEORGIA	1	3	2	0-0	LHP
	19	PITRE (2) GEORGIA	1	4	2	1-2	LHP
BY RUNNERS ON	20	NICHOLSON (3) GEORGIA	0	6	2	2-0	RHP
solo 21	21	NICHOLSON (4) MISSOURI	0	4	0	1-1	RHP
two-run 18	22	CRITTENBERGER (2) MIAMI (OHIO)	0	8	2	1-1	RHP
THREE-RUN 7	23	E. PITRE (3) OLE MISS	0	8	0	2-2	RHP
GRAND SLAM 1	24	N. MCCARTHY (2) OLE MISS	1	3	2	1-0	LHP
	25	J. MCCOY (2) OLE MISS	1	5	1	1-2	RHP
BY COUNT	26	N. MCCARTHY (3) OLE MISS	2	6	1	0-1	RHP
AHEAD IN COUNT 14	27	E. PITRE (4) OLE MISS	0	9	0	1-1	RHP
10	28	J. MCCOY (3) OLE MISS	0	5	0	1-1	RHP
4 -	29	G. SMITH (1) OLE MISS	2	7	1	0-1	RHP
	30	N. MCCARTHY (4) ALABAMA	1	6	1	1-2	RHP
FULL COUNT 2	31	WALDSCHMIDT (3) ALABAMA	1	3	1	1-0	LHP
FIRST PITCH 8	32	G. SMITH (2) ALABAMA	1	6	2	2-0	RHP
TWO STRIKES 17	33	NICHOLSON (5) ALABAMA	1	3	1	1-0	RHP
	34	NICHOLSON (6) ALABAMA	2	7	1	1-2	LHP
BY TIME OF DAY	35	G. SMITH (3) SAMFORD	1	5	2	3-1	RHP
(First pitch before/after 6 p.m. est)	36	D. BURKES (2) SAMFORD	0	6	1	0-2	RHP
DAY GAMES 31	37	NICHOLSON (7) AUBURN	1	7	2	0-1	LHP
NIGHT GAMES 16	38	NICHOLSON (8) AUBURN	0	2	1	3-1	RHP
	39	G. SMITH (4) AUBURN	0	3	0	0-0	RHP
HR BY POSITION	40	WALDSCHMIDT (4) AUBURN	0	3	0	0-0	RHP
	41	N. MCCARTHY (5) AUBURN	0	4	0	0-1	RHP
C-4 LF-3	42	E. PITRE (5) AUBURN	0	9	0	1-0	RHP
1B - 11 CF - 7	43	NICHOLSON (9) AUBURN	1	9	2	3-2	RHP
2B - 5 RF - 5	44	J. MCCOY (4) AUBURN	2	5	0	0-1	RHP
SS - 6 DH - 4	45	NICHOLSON (10) AUBURN	0	6	0	1-1	RHP
3B - 1 PH - 1	46	N. LOPEZ (3) AUBURN	1	6	2	0-0	LHP
	47	N. LOPEZ (4) AUBURN	2	8	1	3-2	RHP

HR BY INNING

1ѕт - 0	6тн - 11
2nd - 2	7тн - 5
3rd - 7	8тн - 7
4тн - 6	9тн - 3
5тн - 6	10+ - 0

GAMES STARTED AT KENTUCKY

rentuci

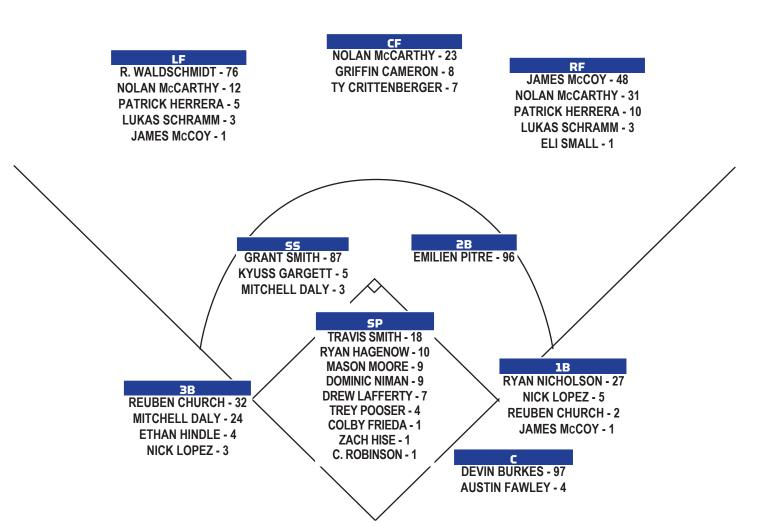
ACLA

NCAA

SUPER REGIONAL NCAS

NCAA

0



	GAMES-GAMES STARTED (POSITION PLAYERS)								
PLAYER	CAREER	2024	2023	2022	2021	2020			
MITCHELL DALY	218-199	29-28	61-53!	67-59!	61-59!	-			
GRANT SMITH	205-203	28-26	61-61	51-51~	49-49~	16-16~			
RYAN NICHOLSON	198-180	32-28	55-54#	52-51#	50-45#	9-2#			
Ty Crittenberger	159-134	16-7	57-56+	45-39+	41-32+	-			
Ryan Waldschmidt	145-133	32-28	59-58	52-48*	-	-			
NICK LOPEZ	141-129	32-32	49-41~	48-47~	-	12-9=			
Devin Burkes	114-105	33-32	61-61	20-12	-	-			
REUBEN CHURCH	108-74	18-7	33-27	27-14	31-26	-			
Emilien Pitre	107-95	35-35	61-61	11-0	-	-			
Nolan McCarthy	95-70	29-29	43-34	21-8	-	-			
PATRICK HERRERA	72-49	18-15	12-1	42-33@	-	-			
JAMES MCCOY	62-53	25-19	36-34	-	-	-			
Ben Higdon	12-0	0-0	-	12-0^	-	-			
Lukas Schramm	8-6	8-6	-	-	-	-			
GRIFFIN CAMERON	9-7	9-7	-	-	-	-			
Kyuss Gargett	9-5	9-5	-	-	-	-			
Eli Small	9-1	9-1	-	-	-	-			
AUSTIN FAWLEY	7-4	7-4	-	-	-	-			
ETHAN HINDLE	7-4	7-4	-	-	-	-			

!AT TEXAS; ~AT INCARNATE WORD; #AT CINCINNATI; +AT WESTERN KENTUCKY; *AT CHARLESTON SOUTHERN; @AT NORTHWESTERN; ~AT SOUTHERN CAL; =AT ILLINOIS-CHICAGO; ^AT MEMPHIS

GET USER CONAL



THE 2024 KENTUCKY WILDCATS HAVE ADOPTED A UNIQUE DUGOUT CULTURE WHERE JUST ABOUT ANYTHING GOES AS LONG AS YOU'RE SUPPORTING YOUR TEAMMATES. GET WEIRD, AS IT'S BEEN COINED BY THE TEAM, WITH DUGOUT CAPTAIN RYAN HAGENOW ENFORCING THE RULES AS HE SEES FIT WITH COACH MINGIONE'S FULL BLESSING. ANTICS HAVE INCLUDED MIMICKING MINGIONE'S STYLE AS 3B COACH, PINK FUZZY HATS, STARING CONTESTS WITH DUGOUT CAMERAS, WATER BOTTLE SHOWERS AND MORE.















2023 MLB DRAFT

Kentucky saw three players selected in the 2023 Major League Baseball Draft and two other players sign a free agent contract with a professional organization. Kentucky has had nine players drafted the past two drafts.

Round	Player	О
8	Austin Strickland (RHP)	Р
11	Magdiel Cotto (LHP)	Р
12	Logan Martin (RHP)	K

Organization Pittsburgh Pittsburgh Kansas City

In addition, right-handed pitchers Seth Chavez (Tampa Bay) and Zack Lee (Detroit) signed free agent contracts.



"THE HOOK"

One of the personal touches to the Wildcats' home, Kentucky Proud Park, is "The Hook," which is the name of the visting bullpen just beyond the right field wall. The name is a tribute to former UK pitcher Jonathan Hooker, who pitched for the Cats from 1998-2001, and died in the plane crash of Comair Flight 5191 on Aug. 27, 2006 in Lexington.

Hooker and his wife, Scarlett Parsley, were married the night before and were on the early-morning flight headed to their honeymoon when the pilots attempted to take off from the wrong runway and crashed into a neighboring field. Forty-nine of the 50 people on board were killed, including both Hooker and Parsley.

The London, Ky. native was a beloved teammate and member of UK Baseball and his family were honored on Mar. 29, 2019 during an in-game ceremony to officially unveil "The Hook," which features a sign and memorial to the former Wildcat.



RANKINGS

OPPONENTS IN THE POLLS								
TEAM	BA	D1	USA	PG	BWA			
Alabama	12	18	14	24	22			
Arkansas	2	2	2	2	3			
AUBURN	-	-	-	-	RV			
Florida	-	-	RV	-	24			
Georgia	-	24	23	-	24			
LOUISVILLE	-	-	-	-	RV			
OLE MISS	-	-	-	-	-			
SAMFORD	-	-	-	-	RV			
SOUTH CAROLINA	19	20	21	-	20			
TENNESSEE	3	4	3	3	2			
VANDERBILT	13	13	12	12	13			
WKU	-	-	-	-	RV			

KENTUCKY WEEK-BY-WEEK IN THE NATIONAL POLLS							
TEAM	BA	D1	USA	PG	BW	Α	
PRESEASON	-	-	RV	-	RV		
Week 1	-	-	-	-	24		
WEEK 2	-	-	RV	-	RV		
Week 3	-	-	RV	25	25		
WEEK 4	-	-	RV	-	RV		
Week 5	-	-	25	24	21		
WEEK 6	23	24	21	15	20		
WEEK 7	18	17	16	12	15		
WEEK 8	10	8	8	9	8		
Week 9	7	3	5	7	4		

⁽BA - Baseball America; D1 - D1Baseball; USA - Coaches Poll; PG - Perfect Game; BWA - Baseball Writers)

2024 VS	. RANKED OPP	ONENTS	
TEAM	RANK	RECORD	
Georgia	25^	3-0	
AT OLE MISS	22*	3-0	
ALABAMA	11*	3-0	
TENNESSEE	2^		
	TOTAL	9-0	
	VS TOP 10	0-0	

([^]NCBWA; *Baseball America; +USA Coaches; %D1 Baseball; !Perfect Game)









WHEN WAS THE LAST TIME...

WON A SERIES VS. A NO. 1 RANKED FOE:	vs. No. 1 Tennessee (2022)
WON A SERIES VS. A TOP 5 FOE:	vs. 100. TTENNESSEE (2022) vs. No. 3 South Carolina, 3-0 (May 5-7, 2023)
Won a Series vs. A for 31 de. Won a Series vs. Team ranked no. 6-10:	vs. No. 7 Georgia, 2-1 (March 25-27, 2022)
WON A CORRES VS. TEAM RANKED NO. 0-10. Won a Road Series vs. Ranked Opponent:	at No. 22 Ole Miss, 3-0 (March 29-21, 2022)
Swept a Home Series (Three or more games):	vs. No. 11 Alabama (April 5-7, 2024)
Swept a Road Series (Three or more games):	at No. 22 Ole Miss (March 29-31, 2024)
DEFEATED A TOP 10 OPPONENT:	vs. No. 3 Florida. 6-4. May 19, 2023
Recorded a Triple Play:	vs. Louisville (April 18, 2017; 7-2-6)
PLAYED AN EXTRA-INNING GAME:	11 INNINGS, AT MISSOURI; W, 9-4 (MARCH 22, 2024)
Scored 20 or more runs in a game:	21, AT Southern Illinois (March 12, 2023)
HIT SIX HOME RUNS IN A GAME (SEE BELOW FOR 7 HR)	AT AUBURN (APRIL 12, 2024)
HIT SIX HOME RUNS IN A GAME:	vs. Alabama (April 25, 2020)
HIT FOUR HOME RUNS IN AN INNING:	8th, vs. Dayton (Feb. 21, 2016)
Drew 10 or more walks in a game:	10, at Ole Miss (March 30, 2024)
GOT HIT BY 10 OR MORE WARRS IN A GAME:	10, vs. Monmouth (March 6, 2010) * TIED NCAA RECORD AT TIME
HIT BY THREE OR MORE PITCHES IN A GAME (PLAYER):	DEVIN BURKES (3, VS. WASINGTON STATE, FEBRUARY 23, 2024)
STOLE EIGHT BASES IN A GAME:	AT AUBURN (April 25, 2010)
STOLE 30 OR MORE CONSECUTIVE BASES AS TEAM:	33, 2021 (OPENED THE SEASON 33-FOR-33)
LED OFF A GAME WITH A HOME RUN:	Jackson Gray (at LSU, Super Regional, June 11, 2023)
LED OFF A GAME WITH A TRIPLE:	Austin Schultz (vs. Eastern Kentucky, March 2, 2021)
HIT A GRAND SLAM:	Mitchell Daly (vs. Texas State, Februarym 24, 2024)
HIT A WALK-OFF HOME RUN:	HUNTER GILLIAM (vs. Xavier, 2-run HR, 8th inning, 0 outs, April 18, 2023)
HIT A WALK-OFF HOME RUN. HIT AN EXTRA-INNING, GAME-WINNING HOME RUN:	Dorian Hairston (vs. South Carolina, May 8, 2016)
HIT AN EXTRA-ININING, GAME-WINNING HOME KON. HIT TWO HOME RUNS IN A GAME:	Nick Lopez (at Auburn, April 13, 2024)
HIT TWO HOME RUNS IN A DAME. HIT TWO HOME RUNS IN AN INNING:	AJ REED (vs. St. JOSEPH's, FEB. 21, 2014)
HIT FIVE HOMERS IN A THREE-GAME SPAN:	AJ REED (FEB. 21-23, 2014)
HIT THREE HOME RUNS IN A GAME:	T.J. Collett (vs. Alabama, April 23, 2021)
HIT A NINTH-INNING, PINCH-HIT HOMER:	RILEY MAHAN (AT LSU, MARCH 29, 2015)
HIT A HOME RUN ON HIS BIRTHDAY:	Chase Stanke (at LSU, April 14, 2023)
HAD A TRADITIONAL WALK-OFF WIN:	vs. Mississippi State, 5-4, 10 inn. (March 17, 2023)
Had a walk-off hit or walk (NoN-HR):	Emilien Pitre, single, vs. Eastern Kentucky, 10-0, 7 innings (March 5, 2024)
HAD A WALK-OFF GRAND SLAM:	Riley Mahan (vs. Alabama, April 9, 2016)
HIT AN INSIDE THE PARK HOMER:	James McCoy (vs. South Carolina, May 5, 2023)
HOMERED IN CONSECUTIVE GAMES:	Ryan Nicholson (at Auburn, April 12-13, 2024)
HOMERED IN THREE CONSECUTIVE GAMES:	Ryan Nicholson (at Auburn, April 11-13, 2024)
HOMERED IN THREE CONSECUTIVE SEC GAMES:	Ryan Nicholson (at Auburn, April 11-13, 2024)
HOMERED IN FOUR CONSECUTIVE GAMES:	Grant Smith (vs. Florida, May 18-20, 2023)
HOMERED IN FOUR CONSECUTIVE SAMES:	Ryan Nicholson (vs Alabama, April 7, at Auburn, April 11-13, 2024)
HOMERED IN FIVE CONSECUTIVE SEC GAMES:	GRANT SMITH (AT TENNESSEE, MAY 13-14, VS. FLORIDA, MAY 18-20, 2023)
HOMERED IN CONSECUTIVE AT BATS:	Nick Lopez (at Auburn, April 13, 2024)
HOMERED IN THREE CONSECUTIVE AT BATS:	T.J. Collett (vs. Alabama, April 25, 2021)
HOMERED IN FIRST AT-BAT OF THE SEASON:	Eli Small (at USC Upstate, Feb. 18, 2024)
HOMERED FOR FIRST CAREER HIT:	AUSTIN FAWLEY (VS. WKU, FEB. 27, 2024) AND LUKAS SCHRAMM AND ELI SMALL (AT USC UPSTATE, FEB. 18, 2024)
HOMERED IN FIRST AT-BAT OF THEIR CAREER:	ELI SMALL (AT USC UPSTATE, FEB. 18, 2024)
HOMERED IN FIRST GAME OF UK CAREER:	TY CRITTENBERGER, LUKAS SCHRAMM AND ELI SMALL (AT UPSTATE, FEB. 18, 2024)
HOMERED IN FIRST HOME AT BAT OF THEIR CAREER (GS):	AJ Reed (vsw. Buffalo, Feb. 24, 2012)
HOMERED IN FINAL HOME AT BAT OF THEIR CAREER (GS):	Marcus Nidiffer (vs. LSU, May 16, 2010)
HIS BACK-TO-BACK HOME RUNS (TEAM):	Grant Smith and Ryan Waldschmidt (at Auburn, April 12, 2024)
HIT THREE CONSECUTIVE HOME RUNS (TEAM):	Lance Ray, Braden Kapteyn and Marcus Nidiffer (at Indiana, May 11, 2010)
SCORED FIVE OR MORE RUNS IN A GAME:	Chase Estep (5, vs. Georgia, March 27, 2022)
SCORED SIX OR MORE RUNS IN A GAME:	Andy Burns (6, vs. Mississippi State, April 19, 2009)
REACHED BASE SAFELY IN 8+ STRAIGHT PLATE APPEARANCES:	Jackson Gray (11), 5 hits, 5 walks, HBP (vs. Texas A&M, vs. Louisville, at Vanderbilt, April 23, 25 and 28, 2023)
HAD A HIT IN SEVEN CONSECUTIVE OFFICIAL AT BATS:	Ryan Shinn (at Austin Peay and at Texas Tech, Feb. 17-23, 2019)
Had five hits in a game:	Nick Lopez (vs. Murray State, March 12, 2024)
HAD SIX OR MORE HITS IN A GAME:	JT Riddle, 6 (vs. Niagara, Feb. 17, 2013)
HAD SIX RBI IN A GAME:	Nolan McCarthy (at Ole Miss, March 30, 2024)
HAD SEVEN RBI IN A GAME:	DEVIN BURKES (VS. WRIGHT STATE, FEB. 26, 2023)
HAD EIGHT RBI IN A GAME:	Luke Becker (vs. Miami, Ohio, March 12, 2017)
HIT HOME RUNS FROM BOTH SIDES OF THE PLATE:	Nick Lopez (at Auburn, April 13, 2024)
STOLE THREE OR MORE BASES IN A GAME:	Emilien Pitre (3, vs. Evansville, March 19, 2024)
STOLE FIVE OR MORE BASES IN A GAME:	JAREN SHELBY (5, VS. EASTERN KENTUCKY, FEB. 26, 2019)
WALKED FOUR OR MORE TIMES IN A GAME:	Patrick Herrera (4, vs. Miami University, March 26, 2024)
STRUCK OUT 10 OR MORE IN A GAME:	Zack Lee (12, vs. No. 3 South Carolina, May 7, 2023)
PITCHED A NINE-INNING COMPLETE GAME:	Dominic Niman (vs Alabama, April 6, 2024)
PITCHED A NINE-INNING SHUTOUT:	Dominic Niman (vs Alabama, April 6, 2024)
PITCHED A NO-HITTER:	Tom Bannon (vs. Georgia State, March 16, 1971; W, 3-1 in 7 innings; season opener)
GOT NO-HIT:	vs. Vanderbilt (April 22, 2022)

KENTUCKY BATTING ORDER

Kentucky

SU

REGIO

NCR

NCAA

SUPER

GAME	1	2	3	4	5	6	7	8	9
UPSTATE	Lopez	NICHOLSON	BURKES	PITRE	CHURCH	McCoy	G. Smith	McCarthy	CAMERON
UPSTATE	Lopez	NICHOLSON	BURKES	PITRE	CHURCH	McCoy		McCarthy	G. SMITH
UPSTATE	Herrera	NICHOLSON	BURKES	PITRE	McCarthy	SCHRAMM	DALY	CRITTENBERGER	G. SMITH
MOREHEAD	Lopez	NICHOLSON	BURKES	PITRE	McCoy	CRITTENBERGER	McCarthy	FAWLEY	G. SMITH
WASHINGTON STATE	Lopez	NICHOLSON	BURKES	PITRE	Herrera	DALY	McCarthy	CRITTENBERGER	
TEXAS STATE	WALDSCHMIDT	Herrera	BURKES	PITRE	DALY	SCHRAMM	CHURCH	McCarthy	G. SMITH
KANSAS	WALDSCHMIDT	Herrera	BURKES	PITRE	DALY	NICHOLSON	McC arthy	ΜϲϹογ	G. SMITH
WESTERN KENTUCKY	WALDSCHMIDT	PITRE	Herrera	LOPEZ	DALY	SCHRAMM	McC arthy	FAWLEY	G. SMITH
LIPSCOMB	WALDSCHMIDT	PITRE	Herrera	LOPEZ	BURKES	DALY		McCarthy	G. SMITH
LIPSCOMB	WALDSCHMIDT	PITRE	Herrera	LOPEZ	BURKES	HINDLE		SCHRAMM	G. SMITH
LIPSCOMB	WALDSCHMIDT	PITRE	Herrera	LOPEZ	BURKES	HINDLE		SCHRAMM	G. SMITH
EASTERN KENTUCKY	WALDSCHMIDT	PITRE	Herrera	LOPEZ	HINDLE	GARGETT	SCHRAMM	FAWLEY	CAMERON
EASTERN KENTUCKY	WALDSCHMIDT	PITRE	Herrera	LOPEZ	BURKES	GARGETT	HINDLE	McCarthy	
KENNESAW STATE	WALDSCHMIDT	PITRE	Herrera	LOPEZ	BURKES	NICHOLSON	DALY	GARGETT	CRITTENBERGER
KENNESAW STATE	WALDSCHMIDT	PITRE	Herrera	LOPEZ	GARGETT	BURKES	DALY	NICHOLSON	CRITTENBERGER
KENNESAW STATE	SMALL	GARGETT	LOPEZ	PITRE	BURKES	Herrera	DALY	NICHOLSON	
MURRAY STATE	WALDSCHMIDT	PITRE	BURKES	LOPEZ	DALY	NICHOLSON	CHURCH	CRITTENBERGER	McCarthy
GEORGIA	WALDSCHMIDT	PITRE	BURKES	LOPEZ	DALY	NICHOLSON	Herrera	CHURCH	McCarthy
GEORGIA	WALDSCHMIDT	PITRE	BURKES	Lopez	DALY	NICHOLSON	CHURCH	McCarthy	McCoy
GEORGIA	WALDSCHMIDT	PITRE	BURKES	LOPEZ	DALY	NICHOLSON	McCarthy	McCoy	G. SMITH
EVANSVILLE	WALDSCHMIDT	PITRE	BURKES	LOPEZ	DALY	NICHOLSON	CHURCH	McCarthy	McCoy
MISSOURI	WALDSCHMIDT	PITRE	BURKES	Lopez	DALY	NICHOLSON	McCarthy	McCoy	G. SMITH
MISSOURI	WALDSCHMIDT	PITRE	BURKES	Lopez	DALY	NICHOLSON	McCarthy	CRITTENBERGER	G. SMITH
MISSOURI	WALDSCHMIDT	PITRE	DALY	LOPEZ	BURKES	NICHOLSON	McCarthy	McCoy	G. SMITH
MIAMI UNIVERSITY	Herrera	PITRE	NICHOLSON	Lopez	DALY	FAWLEY	McCarthy	McCoy	G. SMITH
OLE MISS	WALDSCHMIDT	PITRE	BURKES	LOPEZ	DALY	NICHOLSON	McCarthy	McCoy	G. SMITH
OLE MISS	WALDSCHMIDT	PITRE	BURKES	LOPEZ	DALY	NICHOLSON	McCarthy	Herrera	G. SMITH
OLE MISS	WALDSCHMIDT	PITRE	BURKES	Lopez	DALY	NICHOLSON	McCarthy	McCoy	G. SMITH
ALABAMA	WALDSCHMIDT	PITRE	BURKES	LOPEZ	DALY	NICHOLSON	McCarthy	McCoy	G. SMITH
ALABAMA	WALDSCHMIDT	PITRE	BURKES	LOPEZ	DALY	NICHOLSON	McCarthy	ΜϲϹογ	G. SMITH
ALABAMA	WALDSCHMIDT	PITRE	BURKES	LOPEZ	DALY	NICHOLSON	McCarthy	McCoy	G. SMITH
SAMFORD	WALDSCHMIDT	PITRE	BURKES	LOPEZ	DALY	NICHOLSON	McC arthy	ΜϲϹοϒ	G. SMITH
AUBURN	WALDSCHMIDT	PITRE	BURKES	LOPEZ	DALY	NICHOLSON	McC arthy	McCoy	G. SMITH
AUBURN	WALDSCHMIDT	PITRE	BURKES	Lopez	DALY	NICHOLSON	McC arthy	McCoy	G. SMITH
AUBURN	WALDSCHMIDT	PITRE	BURKES	Lopez	DALY	NICHOLSON	McC arthy	McCoy	G. SMITH

KENTUCKY STARTING LINEUP

Kentucky

REGIONA

2023

ACCES

NCAA Super

REGION

GAME	C	1B	2 B	SS	3B	LF	CF	RF	DH
UPSTATE	BURKES	NICHOLSON	Pitre	G. Smith	Lopez	McCarthy	CAMERON	McCoy	CHURCH
UPSTATE	BURKES	NICHOLSON	PITRE	G. Smith	LOPEZ	McCarthy	CAMERON	McCoy	CHURCH
UPSTATE	BURKES	NICHOLSON	PITRE	G. Smith	DALY	McCarthy	CRITTENBERGE	R S CHRAMM	Herrera
MOREHEAD	FAWLEY	NICHOLSON	PITRE	G. Smith	LOPEZ	McCarthy	CRITTENBERGE	r McC oy	BURKES
WASHINGTON STATE	BURKES	NICHOLSON	PITRE	G. Smith	DALY	McCarthy	CRITTENBERGE	RHERRERA	Lopez
TEXAS STATE	BURKES	CHURCH	PITRE	G. Smith	DALY	Herrera	McCarthy	Schramm	WALDSCHMIDT
KANSAS	BURKES	NICHOLSON	PITRE	G. Smith	DALY	Herrera	McC arthy	McCoy	WALDSCHMIDT
WESTERN KENTUCKY	FAWLEY	LOPEZ	PITRE	G. Smith	DALY	Herrera	McC arthy	SCHRAMM	WALDSCHMIDT
LIPSCOMB	BURKES	LOPEZ	PITRE	G. Smith	DALY	McCarthy		Herrera	WALDSCHMIDT
LIPSCOMB	BURKES	LOPEZ	PITRE	G. Smith	HINDLE	SCHRAMM		Herrera	WALDSCHMIDT
LIPSCOMB	BURKES	LOPEZ	PITRE	G. Smith	HINDLE	SCHRAMM		Herrera	WALDSCHMIDT
EASTERN KENTUCKY	FAWLEY	LOPEZ	PITRE	GARGETT	HINDLE	SCHRAMM		Herrera	WALDSCHMIDT
EASTERN KENTUCKY	BURKES	LOPEZ	PITRE	GARGETT	HINDLE	McCarthy		Herrera	WALDSCHMIDT
KENNESAW STATE	BURKES	NICHOLSON	PITRE	GARGETT	DALY	WALDSCHMID		RHERRERA	LOPEZ
KENNESAW STATE	BURKES	NICHOLSON	PITRE	GARGETT	DALY	WALDSCHMID		RHERRERA	LOPEZ
KENNESAW STATE	BURKES	NICHOLSON	PITRE	GARGETT	DALY	Herrera		SMALL	Lopez
MURRAY STATE	BURKES	NICHOLSON	PITRE	DALY	CHURCH	WALDSCHMID		r McCarthy	Lopez
GEORGIA	BURKES	NICHOLSON	PITRE	DALY	CHURCH	WALDSCHMID	MCCARTHY	Herrera	Lopez
GEORGIA	BURKES	NICHOLSON	PITRE	DALY	CHURCH	WALDSCHMID	MCCARTHY	McCoy	Lopez
GEORGIA	BURKES	NICHOLSON	PITRE	G. Smith	DALY	WALDSCHMID	MCCARTHY	McCoy	Lopez
EVANSVILLE	BURKES	NICHOLSON	PITRE	DALY	CHURCH	WALDSCHMID	MCCARTHY	McCoy	Lopez
MISSOURI	BURKES	NICHOLSON	PITRE	G. Smith	DALY	WALDSCHMID	MCCARTHY	McCoy	Lopez
MISSOURI	BURKES	NICHOLSON	PITRE	G.Smith	DALY	WALDSCHMID		r McCarthy	Lopez
MISSOURI	BURKES	NICHOLSON	PITRE	G.Smith	DALY	WALDSCHMID	MCCARTHY	McCoy	Lopez
MIAMI UNIVERSITY	FAWLEY	NICHOLSON	PITRE	G. SMITH	DALY	Herrera	McCarthy	McCoy	LOPEZ
OLE MISS	BURKES	NICHOLSON	PITRE	G.Smith	DALY	WALDSCHMID	MCCARTHY	McCoy	Lopez
OLE MISS	BURKES	NICHOLSON	PITRE	G.Smith	DALY	WALDSCHMID	MCCARTHY	Herrera	Lopez
OLE MISS	BURKES	NICHOLSON	PITRE	G.Smith	DALY	WALDSCHMID	MCCARTHY	McCoy	Lopez
ALABAMA	BURKES	NICHOLSON	PITRE	G.Smith	DALY	WALDSCHMID	MCCARTHY	McCoy	Lopez
ALABAMA	BURKES	NICHOLSON	PITRE	G.Smith	DALY	WALDSCHMID	MCCARTHY	McCoy	Lopez
ALABAMA	BURKES	NICHOLSON	PITRE	G.Smith	DALY	WALDSCHMID	MCCARTHY	McCoy	Lopez
SAMFORD	BURKES	NICHOLSON	PITRE	G.Smith	DALY	WALDSCHMID	MCCARTHY	McCoy	Lopez
AUBURN	BURKES	NICHOLSON	PITRE	G.Smith	DALY	WALDSCHMID	MCCARTHY	McCoy	LOPEZ
AUBURN	BURKES	NICHOLSON	PITRE	G.Smith	DALY	WALDSCHMID	MCCARTHY	McCoy	Lopez
AUBURN	BURKES	NICHOLSON	PITRE	G.Smith	DALY	WALDSCHMID	MCCARTHY	McCoy	LOPEZ

▝▖▝▖

HERD COACH NICK MINGIONE

entuc

Kentucky fans have quickly created a bond with **Nick Mingione**, whose infectious and unrelenting enthusiasm and down-to-earth personality has earned legions of new fans. Although it is certainly an ingredient in Mingione's on-field success, getting the best out of his players has been the biggest factor in the success he's achieved everywhere he's been. In 19 full seasons of coaching the teams he's been involved with have averaged 38 victories a year and advanced to the postseason 10 times with two national runner-up finishes. He already is the third-winningest coach in Kentucky history.

Mingione had a brilliant playing career at Embry-Riddle - he ranks 10th on its career hits list - where he helped lead the program to 154 victories and three NAIA World Series appearances in three seasons as an assistant. When he arrived at Kentucky in 2006 he was immediately part of what is still the Cats' only SEC championship club, then smelled success at Mississippi State before returning to the one place he had always wanted to be a head coach - UK. First season, first Super Regional appearance for the Cats.

He made it a point to have his team involved in the community, part of his "Student. Person. Player." guiding principle of the program, participating in numerous philanthropic events in Lexington while also taking time for more than 100 local speaking engagements. In his first season his ethos for the program was on full display as UK players earned SEC Pitcher of the Year, SEC Scholar Athlete of the Year and SEC Community Service Team honors. He recently was named the winner of 2022 Fellowship of Christian Athletes Jerry Kindall Character in Coaching Award.

Mingione became the winngest UK coach during the first three seasons of his tenure with 103 total wins and 39 in SEC play. The success has carried over to the Major League Baseball Draft, where Mingione and his staff's ability to groom players for a professional career has led to 33 players being selected in the past six MLB Drafts. The 21 players selected in the 2017 and 2018 drafts were the most of any program in the country and Mignione has helped mentor two top 20 overall picks in first baseman Evan White (17th, 2017) and left-handed pitcher Zack Thompson (19th, 2019).

Mingione has a sterling reputation as a recruiter. Over the 15 seasons at Kentucky and Mississippi State for which recruiting rankings are final, he has helped land classes with an average ranking of 15th, including top-three classes in 2013-15. He also has an unmatched track record of player development, coaching 86 players selected in the MLB Draft, as well as 46 All-Americans and six conference players of the year. His first recruiting class at Kentucky was ranked in the Top 10 of all the major industry outlets.



MINGIONE VS. ALL OPPONENTS

MINGIONE VS. ALL OPPONEN	٢S
OPPONENT RECO	RD
OPPONENT RECO	3-5
Appalachian State	3-0 1-8
Auburn1'	1-3
Austin Peay Ball State	3-0
Bellarmine	
Boston College)-1
Butler	
Cincinnati	2-1
Dayton Delaware	
Eastern Kentucky	3-1
Elon	
Florida	
Georgia11-	10
Georgia State High Point	3-0 3-0
Houston	1-0
Indiana Indiana State	
Jacksonville State	3-0
Kansas	1-0
Kennesaw State	1-2)-1
Lipscomb	4-0
Louisiana	
LSU4-	10
Miami (Ohio) Michigan	5-0
Middle Tennessee	3-0
Milwaukee	3-0
Mississippi State	0-0 3-8
Morehead State	5-0
Murray State	5-1 1-0
North Carolina)-3
North Carolina State	
Oakland	
Ohio	
Old Dominion	3-4
Sam Houston State	1-0
Samford South Carolina10-	
Southeast Missouri	1-0
Southern Illinois	
St. Joseph's	1-0
TCU	2-4
Tennessee	
Tennessee Tech	1-0
Texas A&M	
Texas Tech	2-4
UC-Santa Barbara	
USC Upstate	5-0
Vanderbilt5-	-14
Washington State	1-0
Western Michigan	3-0
Western Kentücky	
Wofford	1-0
Wright State	
TOTALS:	
(*2024 opponents in bold)	

NICK MINGIONE - 2017 NATIONAL AND SEC COACH OF THE YEAR

Kentuck

MINGIONE BY THE NUMBERS

386 - SEC Academic Honor Roll selections 86 - Players coached who have been selected in the Major League Baseball Draft



46 - All-American honors coached



26 - Players who have reached MLB

19 - Seasons as a college baseball coach

- Nationally-ranked recruiting classes (2006-07, 2009-20)

- NCAA Regionals (2003-06, 2011-14, 2016, 2017, 2023)

6 - Conference championships (2003-06, 2012, 2016)

5 - Conference Players of the Year coached (2004-06, 2012, 2016, 2017)

5 - College World Series (1999, 2003-05, 2013)

4 - SEC Scholar Athlete of the Year (2013, 2014, 2015, 2017)


C - National Championship finalists (2005, 2013)

2 - Senior CLASS Award winners (2018, 2021)

L - National and SEC Coach of the Year (2017)

Student. Person. Player.

COACH MINGIONE IS PASSIONATE ABOUT DEVELOPING STUDENT-ATHLETES IN THREE AREAS: STUDENT. PERSON. PLAYER.











2024 COACHING STRFF

15 - DAN ROSZEL



Coaching Career

2000: North Florida, Graduate Assistant 2001-02: Lake City Community College, Assistant Coach 2003-06: Gardner-Webb, Pitching Coach/Recruiting Coordinator 2007-08: Florida Gulf Coast, Assistant Coach/Pitching Coach 2009-10: College of Charleston, Pitching Coach/Recruiting Coordinator 2011-19: East Carolina, Pitching Coach 2020-: Kentucky, Pitching Coach

Roszel has had 39 pitchers sign pro contracts, 18 pitchers reach Major League Baseball, two top 15 overall picks and mentored star left-hander Chris Sale. He also has had 25 all-conference selections, 11 all-americans and two conference pitchers of the year.

91 - AUSTIN COUSINO

Coaching Career 2014-16: Played minor league baseball 2017-18: Graduate Assistant, Mississippi State 2018-19: Assistant Coach, Xavier 2019-22: Area Scout, Detroit Tigers 2022-23: Area Scout, Tampa Bay Rays 2023-: Assistant Coach/Recruiting Coordinator, Kentucky

Cousino, a former all-american, Gold Glover and two-time USA Baseball member while at Kentucky, has already coached 26 players to the professional ranks in his short coaching career.

15 - NICK AMMIRATI



Coaching Career 2015-16: Northwestern State, Assistant Coach 2017-20: Hinds Community College, Assistant Coach 2021: Southern Miss, Assistant Coach

2022-: Kentucky, Assistant Coach

A former starting catcher on a College World Series club, Ammirati's low key approach and vast knowledge of the game already has helped see 22 of his students reach pro ball and three become major leaguers in just six seasons of coaching. In 2023, a UK offense he helped guide shattered the school record for hit by pitch and saw four players steal at least 15 bases for the only time in program history.



TREVOR FITTS - PLAYER DEVELOPMENT

Coaching Career

- 2015-16 : South Alabama, Grad Assistant
- 2017-18 : Mississippi State, Director of Operations
- 2018-19: Jacksonville State, Volunteer Assistant
- 2020-22 : Austin Peay, Assistant Coach/ Pitching Coach/ Interim Head Coach
- 2022-23 : Southwest MS CC, Assistant Coach/ Pitching Coach

2023 : Detroit Tigers (West Michigan Whitecaps), Assistant Pitching Coach

Fitts, who started on the mound in Game 1 of the 2013 College World Series, joined UK's staff in the summer and brings a wealth of pitching knowledge. Counting his year as State's Director of Ops he has had 31 total pro players, including nine who have made it to MLB.







CATS IN THE PROS

MAJOR LEAGUE BASEBALL

CARSON COLEMAN - TEXAS RANGERS (DL) COLLIN COWGILL - CINCINNATI REDS (COACH) TREVOR GOTT - OAKLAND ATHLETICS (DL) ANDY GREEN - NY METS (FRONT OFFICE) SEAN HJELLE - SAN FRANCISCO GIANTS (DL) LUKE MAILE - CINCINNATI REDS JAMES PAXTON - LOS ANGELES DODGERS TAYLOR ROGERS - SAN FRANCISCO GIANTS ZACK THOMPSON - ST. LOUIS CARDINALS

MINOR LEAGUE BASEBALL

SETH CHAVEZ (RAYS-A) MAGDIEL COTTO (PIRATES-A) Tyler Guilfoil (Astros-A) ZACH HAAKE (PHILLIES-AA) SEAN HARNEY (RAYS-A) DANIEL HARPER (PHILLIES-A) VINCE HARRISON - DAYTON DRAGONS (REDS-A, MANAGER) HOLT JONES (MARLINS-A) ZACK LEE (TIGERS-ROOKIE) JUSTIN LEWIS (GUARDIANS-AA) ZACH LOGUE (BRAVES-AA) LOGAN MARTIN (ROYALS-A) ZACH POP (BLUE JAYS - AAA) JOHN RHODES (ORIOLES-AA) RYAN RITTER (ROCKIES-AA) ALONZO RUBALCABA (TIGERS-A) AUSTIN STRICKLAND (GIANTS-ROOKIE) COLE STUPP (TIGERS-A) EVAN WHITE (ANGELS-ÁAA)

WALK IT OFF The Cats' 10 most recent traditional walk-off victories

DATE	OPPONENT	SCORE	FINAL PLAY
3/17/23	Mississippi State	5-4 (10)	Wild pitch
3/5/23	Indiana State	7-6	RBI Single
5/5/22	No. 1 Tennessee	3-2 (13)	RBI Single
3/13/22	High Point	4-3	Error
2/26/22	Western Michigan	13-12 (12	?) Error
2/23/22	Bellarmine	3-2	RBI Double
3/23/21	Butler	6-5	Two-Run Double
3/20/21	Missouri	5-4	Passed Ball
3/4/20	Murray State	9-8	Solo Home Run
2/23/20	Appalachian State	8-7 (15)	RBI Walk
3/10/19	Middle Tennessee	5-4	Two-Run HR

The Cats have walked it off 18 times since Nick Mingione took over as head coach before the 2017 season, including five run rule games.



MLB TRAINING GROUND

Kentucky has made its presence felt in the Major League Baseball Draft in recent years with 36 players selected during the Nick Mingione era, including 21 in 2017 and 2018, which was the most of any college program in the country over that span. In Evan White (2017) and Zack Thompson (2019) the Cats have had two first-round selections under Mingione. In the last seven drafts:

• 19 Wildcats were selected in the first 10 rounds.

• Eight were selected in the first five rounds, including first-rounders Evan White (2017) and Zack Thompson (2019).

• The 13 picks in 2018 are the second-most for any school in a single draft since 2006 and tied for an SEC record with Texas A&M (2016) and national champion Vanderbilt (2019).

• The 23 underclassmen drafted during that span earned \$13.358 million in signing bonus money, an average of \$581,000 per player.

• All but one draftee was selected higher than previously selected.

• 26 of the draftees had not previously been drafted.

• White was named a 2020 AL Gold Glove winner, the first rookie first baseman in either league to win the award since is inception in 1957.



BASEBALL MINDS IN THE PROS

Former Wildcat Vince Harrison has been named the manager of the Dayton Dragons, the class High-A affiliate for the Cincinnati Reds, for the 2024 season. A former football and baseball player at Kentucky, Harrison has remained in the game of baseball and is one of three former players in non-playing roles with a Major League Baseball organization. Collin Cowgill remains an assistant coach with the Reds and former MLB manager and UK all-time hits leader Andy Green has joined the New York Mets' front office.



Kentucky baseball moved into a new home for the 2019 season, opening the \$49 million Kentucky Proud Park, a state-of-the-art facility immediately considered one of the top facilities in all of college baseball. The Wildcats won their first game in their new home, defeating Eastern Kentucky, 7-3, on Feb. 26, 2019.

The stadium features permanent seating for nearly 2,500 fans with additional space on grass berms to accommodate 5,000 fans for regular season games. Beyond the outfield wall, temporary bleachers can be installed for NCAA Tournament games to bring the seating capacity to more than 7,000.


The team areas were a priority and give our players and coaches everything they need to compete at a high level in a single location. The facility features a team lounge, locker room, training area, indoor hitting and pitching areas, and coaching offices, as well as a recruiting room. All spaces are either new to UK baseball or significantly larger than previous ones.

The name is a tribute to farmers and businesses of the Commonwealth of Kentucky and the Big Blue Nation. Kentucky Farm Bureau secured the rights to name the stadium from JMI Sports, UK Athletics' multimedia rights partner. In turn, Kentucky Farm Bureau elected to name the stadium for Kentucky Proud, the state's official agricultural marketing program housed at the Kentucky Department of Agriculture. No state taxpayer dollars were used in funding the agreement. The Kentucky Proud program is funded through the generosity of the Kentucky Agricultural Development Fund. The fund is directed by the Kentucky Agricultural Development Board and administered by the Governor's Office of Agricultural Policy.


New black padding replaced the existing blue look for the 2023 season, including on the outfield fence, dugout railings and behind home plate.

UK'S RECORD AT KPP						
Year	Overall	SEC				
2019	16-15	2-13				
2020^	11-3	0-0				
2021	22-13	6-9				
2022	23-11	8-7				
2023	29-7	11-4				
2024	16-2	6-0				
^Covid-shortened season						
Total	121-51 (.703)	39-33				
Attendance Record	6,796 - vs. Indiana (June 5, 2023)					





BASEBALL IN THE BLUEGRASS





ົ

11

MITCHELL

DALY

COLBY FRIEDA







JAKE TITUS



NICK LOPEZ





20

41

51

EVAN BYERS

TREY POOSER

ROBERT HOGAN

10

CAMERON

O'BRIEN

PATRICK

HERRERA

NOLAN MCCARTHY MASON MOORE

HAYDEN SMITH

ZACH HISE

EVAN HART

28

40



33



ÉMILIEN PITRE

12

GRANT SMITH



JOSH SKOWRONSKI

13



REUBEN CHURCH DEVIN BURKES

16

25

37

RAYMOND

SAATMAN

BEN CLEAVER

NCAA

REGION/

2023



ΤY CRITTENBERGER



ETHAN HINDLE



DREW LAFFERTY

RYAN NICHOLSON



COOPER ROBINSON



JOHNNY HUMMEL

22 Ryan DOMINIC NIMAN WALDSCHMIDT



LUKAS SCHRAMM





JACKSON NOVE







TOMMY SKELDING



GRIFFIN

CAMERON

TRAVIS SMITH

43











48













20

36

Ryan

HAGENOW

14

BEN HIGDON



JAMES MCCOY













WILDCATS BY STATE

ALABAMA (1)

MITCHELL DALY (MADISON)

ARIZONA (1)

PATRICK HERRERA (MESA)

CALIFORNIA (1)

NICK LOPEZ (SANTA ANA)

CONNECTICUT (1)

DOMINIC NIMAN (WEST HARTFORD)

FLORIDA (5)

Devin Burkes (Bradenton) Ty Crittenberger (Lighthouse Point) Austin Fawley (Lantana) Colby Frieda (St. Johns) Ryan Waldschmidt (Bradenton)

GEORGIA (1)

JAMES MCCOY (DUNWOODY)

ILLINOIS (1)

ZACH HISE (JOLIET)

INDIANA (1)

Kyuss Gargett (Anderson)

IOWA (1)

JACKSON NOVE (FAIRFAX)

KANSAS (1)

JAKE TITUS (OTTAWA)

KENTUCKY (10)

Evan Byers (Nicholasville) Griffin Cameron (Lexington) Evan Hart (Harrodsburg) Ben Higdon (Paducah) Mason Moore (Morehead) Ryan Nicholson (Louisville) Jacob Price (Louisville) Raymond Saatman (Lexington) Hayden Smith (Nicholasville) Travis Smith (Walton)

MARYLAND (1)

JOSH SKOWRONSKI (FREDERICK)

MICHIGAN (1) Nolan McCarthy (Kalamazoo)

MINNESOTA (1) Robert Hogan (North Oak)

MISSISSIPPI (1) Hudson Brown (Olive Branch)

NEBRASKA (1) Eli Small (Omaha)

NEW JERSEY (1) Carson Applegate (Columbus)

NEW MEXICO (1) Grant Smith (Albuquerque)

NORTH CAROLINA (3)

JOHNNY HUMMEL (MATTHEWS) CAMERON O'BRIEN (WAKE FOREST) LUKAS SCHRAMM (APEX)

OHIO (2) Blake Bowen (Wooster)

TOMMY SKELDING (ATWATER)

PENNSYLVANIA (1) Drew Lafferty (South Park)

DREW LAITERTI (OOUTITI AR

QUEBEC (1) Emilien Pitre (Repentigny)

SOUTH CAROLINA (1) TREY POOSER (HANAHAN)

TENNESSEE (4)

REUBEN CHURCH (MARYVILLE) BEN CLEAVER (THOMPSONS STATION) LANDON FRANKLIN (CLEVELAND) RYAN HAGENOW (KNOXVILLE)

WISCONSIN (1) Evan Hindle (Delafield)

BLAKE BOWEN (FRESHMAN)

WILDCATS BY POSITION

INFIELDERS

Hudson Brown (freshman) Reuben Church (senior) Mitchell Daly (senior) Austin Fawley (r-freshman) Landon Franklin (freshman) Kyuss Gargett (freshman) Patrick Herrera (junior) Ethan Hindle (freshman) Nick Lopez (graduate) James McCoy (r-sophomore) Ryan Nicholson (graduate) Émilien Pitre (junior) Grant Smith (senior)

OUTFIELDERS

GRIFFIN CAMERON (FRESHMAN) TY CRITTENBERGER (GRADUATE) BEN HIGDON(JUNIOR) NOLAN MCCARTHY (R-JUNIOR) LUKAS SCHRAMM (R-FRESHMAN) JOSH SKOWRONSKI (FRESHMAN) ELI SMALL (FRESHMAN) RYAN WALDSCHMIDT (JUNIOR)

CATCHERS

Devin Burkes (r-junior) Austin Fawley (r-freshman) Eli Small (freshman)

RIGHT-HANDED PITCHERS

Colby Frieda (Junior) Ryan Hagenow (senior) Zach Hise (r-Junior) Robert Hogan (Junior) Johnny Hummel (graduate) Drew Lafferty (r-freshman) James McCoy (r-sophomore) Mason Moore (Junior) Jacob Price (Sophomore) Travis Smith (r-sophomore) Jake Titus (freshman)

LEFT-HANDED PITCHERS Evan Byers (r-junior) Ben Cleaver (freshman) Evan Hart (freshman) Dominic Niman (graduate) Jackson Nove (junior) Cameron O'Brien (graduate) Trey Pooser (graduate) Trey Pooser (graduate) Cooper Robinson (junior) Raymond Saatman (freshman) Tommy Skelding (freshman) Hayden Smith (r-freshman)



NCAA Statistics

Kentucky - 2023-24 Baseball Ranking Summary thru games 04/14/2024

Statistic	National Rank	Conference Rank	Value	National Leader	Value	Conference Leader	Value
Base on Balls (295 ranked)	64		104	South Carolina		South Carolina	
	84			Wofford		Tennessee	0.330
Batting Average (295 ranked)	84	6					
Double Plays (295 ranked)	-	2		Purdue		South Carolina	
Double Plays Per Game (295 ranked)	113			Purdue		South Carolina	0.83
Doubles (295 ranked)	48	5		Virginia		Tennessee	
Doubles Per Game (295 ranked)	50			Kansas		Tennessee	2.69
Earned Run Average (295 ranked)	7	3		Arkansas		Arkansas	2.64
Fielding Percentage (295 ranked)	34	6		Duke		Arkansas	0.981
Hit Batters (295 ranked)	149	3		Saint Peter's		Missouri	65
Hit by Pitch (294 ranked)	29	2		LMU (CA)	-	Florida	74
Hits (295 ranked)	128	8	328	Virginia		Tennessee	393
Hits Allowed Per Nine Innings (295 ranked)	5	2	6.85	Arkansas	6.18	Arkansas	6.18
Home Runs (295 ranked)	70	11	47	Tennessee	95	Tennessee	95
Home Runs Per Game (295 ranked)	70	11	1.34	Tennessee	2.64	Tennessee	2.64
On Base Percentage (295 ranked)	43	5	0.416	Wofford	0.460	Georgia	0.448
Runs (295 ranked)	33	4	294	Virginia	375	Tennessee	370
Sacrifice Bunts (292 ranked)	26	1	24	Western Ky.	54	Kentucky	24
Sacrifice Flies (295 ranked)	61	5	18	Nicholls	35	Ole Miss	26
Scoring (295 ranked)	40	4	8.4	Wofford	11.0	Tennessee	10.3
Shutouts (99 ranked)	8	4	4	Texas A&M	8	Texas A&M	8
Slugging Percentage (295 ranked)	49	7	0.499	Tennessee	0.655	Tennessee	0.655
Stolen Bases (295 ranked)	16	1	77	VMI	128	Kentucky	77
Stolen Bases Per Game (295 ranked)	19	1	2.20	VMI	3.28	Kentucky	2.20
Strikeout-to-Walk Ratio (295 ranked)	48	9	2.37	Arkansas	4.01	Arkansas	4.01
Strikeouts Per Nine Innings (295 ranked)	119	14	8.8	Arkansas	12.6	Arkansas	12.6
Triple Plays (1 ranked)				5 teams tied	1	Tennessee	1
Triples (289 ranked)	64	2	9	Wofford	21	Texas A&M	10
Triples Per Game (293 ranked)	82	2	0.26	Wofford	0.62	Texas A&M	0.28
WHIP (295 ranked)	5	3	1.17	Arkansas	1.03	Arkansas	1.03
WL Pct (295 ranked)	2	2	0.857	Texas A&M	0.889	Texas A&M	0.889
Walks Allowed Per Nine Innings (295 ranked)	32	4	3.71	Arizona	2.48	Texas A&M	3.11



Kentucky

2024 Kentucky Baseball Overall Statistics for Kentucky (as of Apr 13, 2024) (All games Sorted by Batting avg)



Record: 30-5 Home: 16-2 Away: 12-2 Neutral: 2-1 Conference: 14-1

Player	avg	gp-gs	ab	r	h	2b	3b	hr	rbi	tb	slg%	bb	hp	so	gdp	ob%	sf	sh	sb-att	ро	а	е	fld%
9 Nick Lopez	.392	32-32	125	36	49	14	2	4	28	79	.632	12	2	10	3	.444	3	0	2-2	35	7	4	.913
21 Ryan Waldschmidt	.327	32-28	104	34	34	7	0	4	19	53	.510	26	9	19	0	.489	2	0	13-19	48	0	2	.960
4 Emilien Pitre	.317	35-35	139	34	44	13	1	5	35	74	.532	24	2	22	5	.417	3	0	18-23	52	89	2	.986
12 Grant Smith	.302	28-26	86	20	26	2	0	4	23	40	.465	9	6	21	1	.406	0	5	2-3	40	65	1	.991
25 Ryan Nicholson	.295	32-28	105	24	31	6	0	10	34	67	.638	18	3	25	1	.413	0	2	2-2	232	13	3	.988
19 Nolan McCarthy	.290	31-29	107	27	31	7	1	5	24	55	.514	9	3	22	1	.361	0	2	4-6	63	1	0	1.000
2 Mitchell Daly	.278	29-28	90	21	25	6	1	2	27	39	.433	21	8	15	3	.446	2	5	6-9	18	49	2	.971
13 James McCoy	.273	25-19	66	19	18	2	1	4	19	34	.515	11	6	23	1	.412	2	0	5-5	45	1	1	.979
7 Devin Burkes	.237	33-32	118	31	28	8	0	2	23	42	.356	17	10	26	0	.372	3	3	14-16	267	12	1	.996
1 Patrick Herrera	.310	18-16	42	15	13	3	1	0	11	18	.429	13	9	13	0	.538	1	1	1-2	18	2	0	1.000
8 Ty Crittenberger	.250	16-7	24	6	6	1	0	2	3	13	.542	4	0	9	0	.357	0	2	6-6	11	0	1	.917
52 Austin Fawley	.250	7-4	12	2	3	0	0	2	3	9	.750	1	0	3	1	.308	0	1	0-0	32	0	0	1.000
54 Eli Small	.250	9-1	8	3	2	0	0	1	2	5	.625	3	2	3	0	.500	1	0	0-0	3	0	0	1.000
34 Lukas Schramm	.238	9-6	21	5	5	1	1	1	5	11	.524	2	0	10	1	.304	0	1	1-1	10	1	1	.917
6 Reuben Church	.192	18-7	26	6	5	3	0	0	5	8	.308	4	6	10	0	.417	0	0	0-0	11	4	0	1.000
42 Griffin Cameron	.190	9-8	21	5	4	0	0	0	4	4	.190	6	1	8	0	.379	1	1	2-2	15	1	0	1.000
47 Kyuss Gargett	.150	9-5	20	5	3	1	1	1	1	9	.450	2	0	6	1	.227	0	1	0-0	5	17	1	.957
17 Ethan Hindle	.083	7-4	12	1	1	1	0	0	3	2	.167	2	2	4	1	.313	0	0	1-1	1	2	1	.750
Totals	.291	35	1126	294	328	75	9	47	269	562	.499	184	69	249	19	.416	18	24	77-97	918	297	28	.977
Opponents	.210	35	1112	144	233	41	5	24	132	356	.320	126	45	299	23	.311	14	12	19-25	875	349	44	.965

LOB - Team (252), Opp (247). DPs turned - Team (24), Opp (23). IBB - Team (2), N. Lopez 1, R. Nicholson 1, Opp (2). Picked off - E. Pitre 2, D. Burkes 1, R. Nicholson 1, Waldschmidt 1.

(All games Sorted by Earned run avg)

Player	era	w-l	арр	gs	cg	sho	sv	ip	h	r	er	bb	so	2b	3b	hr	b/avg	wp	hp	bk :	sfa	sha
22 Dominic Niman	3.40	7-2	9	9	1	1/1	0	53.0	44	24	20	14	47	7	1	2	.221	0	7	0	2	1
20 Mason Moore	3.45	7-0	9	9	0	0/0	0	47.0	33	20	18	22	43	7	1	5	.199	2	6	1	4	2
51 Trey Pooser	4.11	3-0	10	4	0	0/0	2	35.0	30	17	16	13	33	9	0	4	.229	4	2	0	0	3
 24 Ryan Hagenow	0.00	0-0	4	0	0	0/1	0	7.0	2	0	0	1	5	0	0	0	.083	0	3	0	0	0
13 James McCoy	0.00	0-0	4	0	0	0/1	1	2.2	3	1	0	1	3	1	0	0	.273	0	1	0	0	0
48 Ben Cleaver	0.00	2-0	2	0	0	0/0	0	2.0	1	0	0	1	3	0	0	0	.143	1	1	0	0	0
36 Carson Applegate	0.00	0-0	1	0	0	0/0	0	1.0	0	0	0	1	1	0	0	0	.000	0	0	0	0	0
50 Evan Hart	0.00	0-0	2	0	0	0/1	0	0.2	1	0	0	1	1	0	0	0	.333	0	2	0	0	0
49 Johnny Hummel	1.02	2-0	12	0	0	0/2	4	17.2	6	2	2	5	27	0	1	2	.100	5	0	0	0	0
29 Robert Hogan	2.04	1-0	12	0	0	0/1	0	17.2	4	5	4	9	13	0	0	1	.074	0	3	0	0	0
10 Cameron O'Brien	2.63	1-0	17	0	0	0/1	0	13.2	9	5	4	3	14	2	0	2	.191	5	1	0	1	0
43 Jackson Nove	3.00	1-0	13	0	0	0/0	2	18.0	10	6	6	11	26	1	0	0	.164	2	4	1	1	0
41 Evan Byers	3.18	3-0	14	0	0	0/0	0	17.0	17	8	6	4	15	0	0	2	.270	1	3	0	3	1
39 Cooper Robinson	4.82	0-0	9	1	0	0/0	0	9.1	13	6	5	6	12	2	1	2	.333	1	1	0	0	0
26 Drew Lafferty	5.40	1-1	7	7	0	0/2	0	18.1	15	11	11	8	15	3	0	0	.227	0	2	0	0	3
33 Travis Smith	5.40	2-2	8	5	0	0/0	0	31.2	29	21	19	19	26	5	1	3	.246	3	3	0	2	1
28 Hayden Smith	5.40	0-0	4	0	0	0/2	0	3.1	4	4	2	2	0	1	0	0	.286	0	0	0	1	0
11 Colby Frieda	7.11	0-0	7	0	0	0/0	0	6.1	5	6	5	3	11	1	0	1	.200	1	4	0	0	0
0 Jake Titus	10.80	0-0	2	0	0	0/1	0	1.2	4	3	2	0	2	2	0	0	.444	0	0	0	0	0
40 Zach Hise	12.00	0-0	4	0	0	0/1	0	3.0	3	5	4	2	2	0	0	0	.250	1	2	0	0	1
Totals	3.65	30-5	35	35	1	4/3	9	306.0	233	144	124	126	299	41	5	24	.210	26	45	2	14	12
Opponents	7.78	5-30	35	35	0	0/0	3	291.2	328	294	252	184	249	75	9	47	.291	34	69	7	18	24

PB - Team (5), D. Burkes 5, Opp (8). Pickoffs - Team (0), Opp (5). SBA/ATT - D. Burkes (16-21), T. Smith (6-7), D. Niman (4-4), C. O'Brien (2-4), A. Fawley (3-3), J. Nove (2-3), M. Moore (1-2), B. Cleaver (1-1), C. Robinson (1-1), D. Lafferty





2024 Kentucky Baseball Conference statistics for Kentucky (as of Apr 13, 2024) (Conference games only Sorted by Batting avg)



Record: 14-1 Home: 6-0 Away: 8-1 Conference: 14-1

Player	avg	gp-gs	ab	r	h	2b	3b	hr	rbi	tb	slg%	bb	hp	so	gdp	ob%	sf	sh	sb-att	po	а	е	fld%
21 Ryan Waldschmidt	.386	15-15	57	17	22	4	0	3	11	35	.614	14	3	11	0	.520	1	0	9-13	41	0	1	.976
19 Nolan McCarthy	.383	15-15	60	20	23	5	0	5	16	43	.717	3	1	10	0	.422	0	1	1-3	34	1	0	1.000
9 Nick Lopez	.367	15-15	60	23	22	6	0	3	13	37	.617	6	2	5	1	.435	1	0	0-0	0	0	0	.000
25 Ryan Nicholson	.364	15-15	55	18	20	2	0	9	23	49	.891	9	3	11	1	.478	0	0	1-1	115	6	2	.984
12 Grant Smith	.311	15-13	45	11	14	1	0	3	12	24	.533	4	2	8	1	.392	0	3	0-1	20	29	1	.980
13 James McCoy	.302	14-12	43	13	13	2	0	4	15	27	.628	8	1	14	0	.407	2	0	1-1	29	0	1	.967
4 Emilien Pitre	.300	15-15	60	11	18	5	0	4	15	35	.583	10	0	9	1	.384	3	0	9-12	18	41	2	.967
2 Mitchell Daly	.286	15-15	49	13	14	3	1	1	10	22	.449	12	5	10	1	.470	0	2	3-5	9	25	0	1.000
7 Devin Burkes	.207	15-15	58	11	12	6	0	0	12	18	.310	7	2	14	0	.304	2	3	4-6	121	4	0	1.000
	1																						
6 Reuben Church	.222	6-2	9	3	2	1	0	0	2	3	.333	1	1	4	0	.364	0	0	0-0	0	2	0	1.000
1 Patrick Herrera	.200	3-2	5	1	1	0	0	0	0	1	.200	0	0	3	0	.200	0	0	0-0	1	0	0	1.000
8 Ty Crittenberger	.000	5-1	4	1	0	0	0	0	0	0	.000	0	0	2	0	.000	0	1	2-2	2	0	0	1.000
54 Eli Small	.000	1-0	0	0	0	0	0	0	0	0	.000	1	0	0	0	1.000	0	0	0-0	0	0	0	.000
52 Austin Fawley	.000	1-0	0	0	0	0	0	0	0	0	.000	0	0	0	0	.000	0	0	0-0	1	0	0	1.000
Totals	.319	15	505	142	161	35	1	32	129	294	.582	75	20	101	5	.420	9	10	30-44	396	123	8	.985
Opponents	.196	15	475	57	93	19	1	11	53	147	.309	61	18	124	7	.306	8	5	5-6	381	156	16	.971

LOB - Team (96), Opp (114). DPs turned - Team (7), Opp (7). IBB - Team (2), N. Lopez 1, R. Nicholson 1, Opp (2). Picked off - Waldschmidt 1, E. Pitre 1, D. Burkes 1.

(Conference games only Sorted by Earned run avg)

Player	era	w-l	арр	gs	cg	sho	sv	ip	h	r	er	bb	so	2b	3b	hr	b/avg	wp	hp	bk :	sfa	sha
22 Dominic Niman	2.65	4-1	5	5	1	1/0	0	34.0	23	13	10	8	30	5	1	1	.189	0	5	0	2	1
51 Trey Pooser	3.57	2-0	5	4	0	0/0	0	22.2	19	10	9	8	18	5	0	2	.226	3	1	0	0	3
20 Mason Moore	4.62	4-0	5	5	0	0/0	0	25.1	19	14	13	14	24	5	0	3	.209	0	1	0	2	1
10 Cameron O'Brien	0.00	0-0	6	0	0	0/0	0	5.0	3	1	0	1	5	0	0	0	.176	2	0	0	0	0
24 Ryan Hagenow	0.00	0-0	1	0	0	0/0	0	1.0	0	0	0	0	1	0	0	0	.000	0	0	0	0	0
13 James McCoy	0.00	0-0	1	0	0	0/0	1	0.1	0	0	0	0	0	0	0	0	.000	0	0	0	0	0
49 Johnny Hummel	1.80	1-0	5	0	0	0/0	3	10.0	4	2	2	4	13	0	0	2	.114	5	0	0	0	0
43 Jackson Nove	1.80	0-0	7	0	0	0/0	1	10.0	6	2	2	6	14	0	0	0	.176	2	2	0	1	0
29 Robert Hogan	2.08	1-0	4	0	0	0/0	0	4.1	1	2	1	6	3	0	0	0	.077	0	2	0	0	0
41 Evan Byers	3.00	1-0	6	0	0	0/0	0	6.0	6	4	2	3	5	0	0	1	.273	0	2	0	2	0
33 Travis Smith	4.50	1-0	4	1	0	0/0	0	12.0	9	6	6	7	9	3	0	2	.200	1	2	0	1	0
39 Cooper Robinson	9.00	0-0	2	0	0	0/0	0	1.0	2	1	1	3	2	0	0	0	.400	1	1	0	0	0
11 Colby Frieda	54.00	0-0	1	0	0	0/0	0	0.1	1	2	2	1	0	1	0	0	.500	0	2	0	0	0
Totals	3.27	14-1	15	15	1	1/0	5	132.0	93	57	48	61	124	19	1	11	.196	14	18	0	8	5
Opponents	9.07	1-14	15	15	0	0/0	1	127.0	161	142	128	75	101	35	1	32	.319	14	20	2	9	10









TRACKING KENTUCKY'S RECORD BOOKS

RECORD CHASING / CAREER

MCAU NCAA

0

Several pitchers are making their way onto and up the career charts:

Earned Run Average (Min. 75 inn.)											
1.	Jeff Keener	1980-81	2.01								
2.	Trevor Gott	2011-13	2.30								
3.	AJ Reed	2012-14	2.83								
4.	Joe Georger	1979	2.86								
5.	Mason Moore	2022-24	2.88								
6.	Sean Harney	2021-22	3.06								
7.	Alex Phillips	2011-12	3.08								
8.	Zack Thompson	2017-19	3.20								
9.	Darren Williams	2022-23	3.22								
10.	David Voit	1986-88	3.23								

Fewest Hits/9 innings

(Min	. 75 Innings)			
1.	Jeff Keener	1980-81	5.11	
2.	Zack Thompson	2017-19	6.09	
3.	Mason Moore	2022-24	6.44	
4.	Mason Hazelwood	2018-22	6.91	
5.	Ryan Hagenow	2021-24	6.88	
6.	Tim Brandenburg	1979-80	7.42	
7.	Chris Carroll	1982-85	7.43	
8.	Dustin Beggs	2015-16	7.48	
9.	David Voit	1986-88	7.57	
10.	Justin Lewis	2016-18	7.65	

Strikeouts/9 innings

(Min	. 50 Innings)			
1.	Tyler Guilfoil	2022	14.12	
2.	Carson Coleman	2018-20	13.58	
3.		2010-20	12.26	
-	Zack Thompson			
4.	Trevor Gott	2011-13	11.70	
5.	Braden Kapteyn	2009-11	11.43	
6.	Ryan Hagenow	2021-24	11.22	
7.	Brian Reed	1991-94	11.09	
8.	Austin Strickland	2021-23	10.90	
9.	James Paxton	2007-09	10.88	
10.	Alex Meyer	2009-11	10.76	
	/ liox moyor	2000 11	10.10	

Win-Loss Percentage

		<u> </u>		
1.	Mason Moore	2022-24	.923	
2.	Greg Dombrowski	2005-08	.821	
3.	Jeff Keener	1980-81	.800	
4.	Zack Thompson	2017-19	.762	
5.	Dustin Beggs	2015-16	.727	
6.	Lorhn Frazier	1990-93	.719	
7.	Dylan Dwyer	2013-16	.714	
8.	Sean Hjelle	2016-18	.688	
9.	Chandler Shepherd	2012-14	.684	
10.	Justin Lewis	2016-18	.682	
	Daniel Harper	2018-22	.682	

MILESTONE TRACKER

Kentucky has numerous players bearing down or just reached on personal career milestone markers, including:

200 HITS

GRANT SMITH - 212 RYAN NICHOLSON - 201 MITCHELL DALY - 183

150 HITS NICK LOPEZ - 151 TY CRITTENBERGER - 144

100 HITS EMILIEN PITRE - 115 DEVIN BURKES - 107

200 STRIKEOUTS

Dominic Niman - 232 Trey Pooser - 209

50 STOLEN BASES

RYAN WALDSCHMIDT - 47 TY CRITTENBERGER - 38 EMILIEN PITRE - 38 (ALL IN UK JERSEY, 15TH ALL-TIME AT UK)





SINGLE-GAME RECORDS (2007-)

BATTING

Hits

6	JT Riddle	2/23/2013	Niagara
5	Nick Lopez	3/12/2024	Murray State
5	Jase Felker	3/27/2022	Georgia
5	Riley Mahan	4/21/2017	LSU
5	Zac Zellers	6/1/2012	Kent State
5	Mike Brown	3/4/2007	Milwaukee

Runs Scored

5	Chase Estep	3/27/2022	Georgia
5	Ryan Johnson	4/23/2019	at WKU
5	Evan White	3/20/2016	at Georgia
5	Mike Brown	3/4/2007	Milwaukee

RBI

8	Luke Becker	3/12/2017	Miami (OH)
7	Devin Burkes	2/26/23	Wright State
7	JaVon Shelby	3/20/2016	at Georgia
6	Mitchell Daly	2/24/2024	vs. Texas St.
6	Nolan McCarthy	3/30/2024	at Ole Miss
6	Hunter Gilliam	4/18/2023	Xavier
6	Ryan Ritter	4/6/2021	at Louisville
6	Breydon Daniel	3/10/2020	WKU
6	Micheal Thomas	3/8/2014	Ball State
6	AJ Reed	2/21/2014	St. Joe's
6	AJ Reed	2/24/2012	Buffalo

Doubles

3 Many times

Triples

2	Jackson Gray	3/4/2023	Indiana State
2	Matt McKinney	3/24/2007	LSU

Home Runs

3	T.J. Collett	4/25/2021	Alabama
3	Ryan Johnson	4/23/2019	at WKU

Stolen Bases

5	Jaren Shelby	2/26/2019	EKU*
(*Kei	ntucky Proud Parl	k opening game)	
4	Storm Wilson	2/14/2015	Richmond

Total Bases

13	Ryan Johnson	4/23/2019	at WKU
13	Tristan Pompey	2/21/2016	Dayton
13	Lance Ray	5/11/2010	at Indiana
12	T.J. Collett	4/25/2021	Alabama

PITCHING

Hit By Pitch

3 Eight times

Innings						
9.2	Zack Brown	4/22/2016	Arkansas			

Strikeouts

13	Zack Thompson (L)	3/29/2019	Georgia
13	Sean Hjelle (R)	2/23/2018	Oakland
13	Alex Meyer (R)	3/12/2011	Niagara
13	Alex Meyer (R)	2/20/2011	Miami (OH)
12	Zack Lee (R)	5/7/2023 S	outh Carolina
12	Mason Hazelwood (L)	3/13/2021	Georgia St.
12	Dustin Beggs (R)	5/2/2015	Vanderbilt
12	Corey Littrell (L)	3/31/2013	Georgia
12	Jerad Grundy (L)	3/2/2013	Akron

Walks Issued

9	Zach Haake	3/31/2018	at Alabama

Hits Allowed

15	Jerad Grundy	3/31/2013	Georgia
15	Aaron Tennyson	4/28/2006	Vanderbilt
14	Dustin Beggs	5/13/2016	Ole Miss

Runs Allowed

11	Grant Macciocchi	3/16/2019	at LSU
11	Justin Lewis	3/17/2018	at Arkansas

Most Hit Batters

4 Six times

	vs. Ball State	
24	vs. Ball State	3/7/2014
22	at Mississippi State	4/19/2009
21	Five times	
At-	Bats	
77	vs. Kent State (NCAA)	6/1/2012
Hit	s	
	vs. Dayton	4/4/2012
22	at Missouri	4/14/2022
Do	ubles	
8	vs. Tennessee-Martin	3/10/2007
8	vs. Georgia	5/25/2006
Tri	ples	
3	•	2/17/2007
Но	me Runs	
	Three times	
Wa	lks	
	vs. Tennessee-Martin	3/10/2007
		3/26/2024
	vs. Miami University By Pitch vs. Monmouth	
Hit 10	By Pitch vs. Monmouth	3/6/2010
Hit 10 9	By Pitch vs. Monmouth vs. Indiana	3/6/2010
Hit 10 9 Sto	By Pitch vs. Monmouth vs. Indiana	3/6/2010 6/4/2023
Hit 10 9 Stc 8	By Pitch vs. Monmouth vs. Indiana	3/6/2010 6/4/2023 4/2/2010
Hit 10 9 Stc 8 7	By Pitch vs. Monmouth vs. Indiana Plen Bases at Auburn at USC Upstate	3/6/2010 6/4/2023 4/2/2010 2/17/2024
Hit 10 9 Stc 8	By Pitch vs. Monmouth vs. Indiana	3/6/2010 6/4/2023 4/2/2010 2/17/2024
Hit 10 9 Stc 8 7 7 Rui	By Pitch vs. Monmouth vs. Indiana Dien Bases at Auburn at USC Upstate vs. Mississippi State	3/6/2010 6/4/2023 4/2/2010 2/17/2024 3/18/2023
Hit 10 9 Stc 8 7 7 Rui 20	By Pitch vs. Monmouth vs. Indiana Dien Bases at Auburn at USC Upstate vs. Mississippi State ns Allowed at Indiana	3/6/2010 6/4/2023 4/2/2010 2/17/2024 3/18/2023 3/15/2022
Hit 10 9 Stc 8 7 7 Run 20 19	By Pitch vs. Monmouth vs. Indiana Dien Bases at Auburn at USC Upstate vs. Mississippi State ns Allowed at Indiana at Florida	3/6/2010 6/4/2023 4/2/2010 2/17/2024 3/18/2023 3/15/2022 5/21/2011
Hit 10 9 Stc 8 7 7 Run 20 19	By Pitch vs. Monmouth vs. Indiana Dien Bases at Auburn at USC Upstate vs. Mississippi State ns Allowed at Indiana at Florida at Texas Tech	3/6/2010 6/4/2023 4/2/2010 2/17/2024 3/18/2023 3/15/2022 5/21/2011
Hit 10 9 Stc 8 7 7 Run 20 19 19 5 tr	By Pitch vs. Monmouth vs. Indiana Dien Bases at Auburn at USC Upstate vs. Mississippi State ns Allowed at Indiana at Florida at Texas Tech ikeouts	3/6/2010 6/4/2023 4/2/2010 2/17/2024 3/18/2023 3/15/2022 5/21/2011 4/16/2019
Hit 10 9 Stc 8 7 7 Run 20 19 19 5 tr	By Pitch vs. Monmouth vs. Indiana Dien Bases at Auburn at USC Upstate vs. Mississippi State ns Allowed at Indiana at Florida at Texas Tech	3/6/2010 6/4/2023 4/2/2010 2/17/2024 3/18/2023 3/15/2022 5/21/2011 4/16/2019
Hit 10 9 Stc 8 7 7 8 8 7 7 8 8 8 7 7 8 8 7 7 8 8 9 9 8 5 7 7 9 8 8 7 7 7 8 8 9 8 7 7 7 8 8 8 8 7 7 7 8 8 8 8	By Pitch vs. Monmouth vs. Indiana Plen Bases at Auburn at USC Upstate vs. Mississippi State ns Allowed at Indiana at Florida at Texas Tech ikeouts vs. Kent State (NCAA) ikeouts (9 inning game)	3/6/2010 6/4/2023 4/2/2010 2/17/2024 3/18/2023 3/15/2022 5/21/2011 4/16/2019 6/1/2012
Hit 10 9 Stc 8 7 7 7 Run 20 19 19 19 Str 26	By Pitch vs. Monmouth vs. Indiana Dien Bases at Auburn at USC Upstate vs. Mississippi State ns Allowed at Indiana at Florida at Texas Tech ikeouts vs. Kent State (NCAA)	3/6/2010 6/4/2023 4/2/2010 2/17/2024 3/18/2023 3/15/2022 5/21/2011 4/16/2019 6/1/2012
Hit 10 9 Stc 8 7 7 8 7 7 8 8 7 7 7 8 8 7 7 7 8 8 7 7 7 8 8 7 7 7 8 9 9 9 9	By Pitch vs. Monmouth vs. Indiana Plen Bases at Auburn at USC Upstate vs. Mississippi State ns Allowed at Indiana at Florida at Texas Tech ikeouts vs. Kent State (NCAA) ikeouts (9 inning game) vs. Georgia State Iks Allowed	3/6/2010 6/4/2023 4/2/2010 2/17/2024 3/18/2023 3/15/2022 5/21/2011 4/16/2019 6/1/2012
Hit 10 9 Stc 8 7 7 8 7 7 8 8 7 7 7 8 8 7 7 7 8 8 7 7 7 8 8 7 7 7 8 9 9 9 9	By Pitch vs. Monmouth vs. Indiana Plen Bases at Auburn at USC Upstate vs. Mississippi State ns Allowed at Indiana at Florida at Texas Tech ikeouts vs. Kent State (NCAA) ikeouts (9 inning game) vs. Georgia State	3/6/2010 6/4/2023 4/2/2010 2/17/2024 3/18/2023 3/15/2022 5/21/2011 4/16/2019 6/1/2012
Hit 10 9 Stc 8 7 7 8 7 7 8 7 7 8 7 7 8 7 7 9 9 9 9 9	By Pitch vs. Monmouth vs. Indiana Plen Bases at Auburn at USC Upstate vs. Mississippi State ns Allowed at Indiana at Florida at Texas Tech ikeouts vs. Kent State (NCAA) ikeouts (9 inning game) vs. Georgia State Iks Allowed	3/6/2010 6/4/2023 4/2/2010 2/17/2024 3/18/2023

TEAM

3/10/2007

3/8/2014

Runs Scored

27 vs. UT-Martin

vs. Ball State

26

Errors 6 vs. Murray State 3/15/2010



SINGLE-GAME RECORDS, PLAYER (MINGIONE ERA)

		RUNS SCORED				STOLEN BASES	
		KONS SCORED					
5	Chase Estep Ryan Johnson	vs. Georgia at Western Kentucky	3/27/22 4/23/19	5 3	Jaren Shelby Seven times	vs. Eastern Kentucky	2/26/19
4	11 times				ł	HITS ALLOWED	
5	NICK LOPEZ Jase Felker Riley Mahan	HITS VS. MURRAY STATE vs. Georgia vs. LSU	3/12/24 3/27/22 4/21/17	13 12 11	Justin Lewis Cole Stupp Jimmy Ramsey Sean Hjelle Sean Hjelle	at Arkansas vs. LSU at Florida vs. LSU at North Carolina	3/17/18 4/9/21 4/26/19 5/25/17 2/17/17
		RBI			R	UNS ALLOWED	
8 7 6	Luke Becker Devin Burkes 5 times	vs. Miami (Ohio) vs. Wright State	3/12/17 2/26/23	11 10 9	Grant Macciocchi Justin Lewis Zach Haake Sean Hjelle Sean Hjelle	at LSU at Arkansas vs. South Carolina vs. LSU vs. St. Joseph's	3/16/18 3/17/18 4/7/18 5/25/17 2/24/17
		DOUBLES					
3	Devin Burkes Alex Rodriguez Troy Squires Tristan Pompey	vs. Wright State at Western Carolina vs. Eastern Kentucky vs. Evansville	2/26/23 4/11/18 3/6/18 2/18/18	13 12	Zack Thompson Sean Hjelle Zack Lee Mason Hazelwood	STRIKEOUTS vs. Georgia vs. Oakland vs. South Carolina d vs. Georgia State	3/29/19 2/23/18 5/7/23 3/13/21
		HOME RUNS					
3	T.J. Collett Ryan Johnson	vs. Alabama at Western Kentucky	4/25/21 4/23/19	4	HOM Justin Lewis Zach Logue	at Arkansas at Missouri	3/17/18 4/15/17
		TOTAL BASES		3	Seven times		
13 12 10	Ryan Johnson T.J. Collett Riley Mahan	at Western Kentucky vs. Alabama vs. Vanderbilt	4/23/19 4/25/21 4/2/17	Overall	uns in an Inning: 14, at 3 Winning Streak: 17 (20)	23)	
		НІТ ВҮ РІТСН			Season Winning Streak: /inning Streak: 10 (202		
3	5 times			SEC Lo Home Home I Road V Road L	Losing Streak: Five (20 osing Streak: 11 from 20 Winning Streak: 16 in 20 Losing Streak: 6 in 2019 Vinning Streak: 7 in 2020 osing Streak: 7 in 2019	18-19 23 3	

Largest Comeback; 8 vs. Western Michigan in 2022



SINGLE-SEASON RECORDS, PLAYER (MINGIONE ERA)

*Note: 2020 Covid-shortened season not included; Min. 1 AB/Game; 25 innings pitched

	BATTING AVER	
.373	Evan White	2017
.361 .352	Tristan Pompey Kole Cottam	2017 2018
.002	Zach Reks	2010
.349	Ryan Johnson	2019
	•	
	SLUGGING PERCE	NTAGE
.691	Luke Heyer	2018
.667	Kole Cottam	2018
.637	Evan White	2017
.618	Riley Mahan	2017
.607	T.J. Collett	2021
	ON-BASE PERCEN	
.491	Jackson Gray	2023
.464	Tristan Pompey	2017
.461 .453	Zach Reks Evan White	2017 2017
.433	Tristan Pompey	2017
	RUNS SCORE	
70	Tristan Pompey	2017
70	Jackson Gray	2023
58	Riley Mahan	2017
57	Chase Estep	2022
55	Devin Burkes	2023
53	Jase Felker	2023
	HITS	
96	Tristan Pompey	2017
88 96	Riley Mahan Zach Reks	2017
86 79	Evan White	2017 2017
77	Kole Cottam	2018
74	Jackson Gray	2023
	DOUBLES	
24	Evan White	2017
23	Riley Mahan	2017
20	Tristan Pompey	2018
18	Devin Burkes	2023
17	Tristan Pompey	2017 2022
17	Chase Estep Ryan Shinn	2022 2019
	Luke Heyer	2018
	<i>y</i> -	

	TRIPLES		
6 3	Jackson Gray Jase Felker Marcus Carson Riley Mahan	2023 2023 2017 2017	
	HOME RUNS		
19 18 16 15 13	Kole Cottam Luke Heyer T.J. Collett Riley Mahan Three times	2018 2018 2021 2017	
	RBI		
71 67 57 53	Hunter Gilliam Riley Mahan Luke Heyer Devin Burkes	2023 2017 2018 2023	
	WALKS		
46 42 42 41 40 39	Tristan Pompey Zach Reks Emilien Pitre Jackson Gray Chase Estep Trey Dawson	2017 2017 2023 2023 2022 2018	
	STOLEN BASES		
22 21 20 19 18 17 17	Austin Schultz Jase Felker Emilien Pitre Jackson Gray Emilien Pitre Ryan Waldschmidt Breydon Daniel	2021 2023 2023 2023 2024 2023 2023 2019	
	LOWEST ERA		
0.93 1.59 1.80 1.95 2.13 2.40	Darren Williams (29.0 IP) Tyler Guilfoil (51.0 IP) Mason Moore (55.0 IP) Logan Salow (55.1 IP) Mason Hazelwood (25.1 IP) Zack Thompson (90.0 IP)	2022 2022 2023 2017 2021 2019	

LOWEST OPPONENT AVERAGE		
LU	WEST OPPONENT AVERA	AGE
.156	Tyler Guilfoil (51.0 IP)	2022
.164	Chris Machamer (34.0 IP)	2017
.164	Mason Moore (55.0)	2023
.184	Zack Thompson (90.0 IP)	2019
VICTORIES		
11	Sean Hjelle	2017
8	Zack Thompson	2017
7	Mason Moore	2024
	Dominic Niman 3 others	2024
	5 Others	
SAVES		
12	Logan Salow	2017
10	Chris Machamer	2018
6	Tyler Guilfoil	2022
	Sean Harney	2021
5	Carson Coleman	2019
APPEARANCES		
31	Logan Salow	2017
28	Daniel Harper	2019
00	Cole Daniels	2019
26	Daniel Harper Cole Ayers	2022 2019
	Jimmy Ramsey	2013
	onning reanooy	2010
INNINGS PITCHED		
108.2	Sean Hjelle	2017
99.1	Sean Hjelle	2018
91.0	Justin Lewis	2017
90.0	Zack Thompson	2019
87.0	Zach Logue	2017
STRIKEOUTS		
130	Zack Thompson	2019
102	Sean Hjelle	2017
96	Zack Thompson	2017
92	Justin Lewis	2018
91	Sean Hjelle	2018