





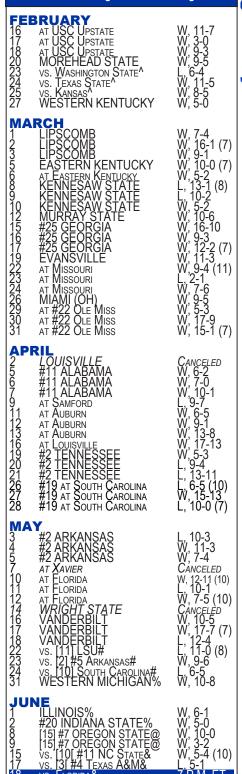








#### 46-15 (22-8 SEC)



^ Karbach Round Rock Classic (Round Rock, Texas) # SEC Tournament (Hoover, Ala.) %NCAA Lexington Regional (Lexington, Ky.)

@NCAA Lexington Super Regional (Lexington, Ky. &NCAA Men's College World Series (Omaha, Neb.)

#### AT THE BALLPARK

#### [2] KENTUCKY VS. FLORIDA

2024 NCAA MEN'S COLLEGE WORLD SERIES - ELIMINATION GAME **JUNE 18 - 7 P.M. ET - ESPN** 

**CHARLES SCHWAB FIELD OMAHA • OMAHA, NEB.** 

#### **#2 KENTUCKY WILDCATS**

2024 RECORD: 46-15 (22-8 SEC) COACH: NICK MINGIONE Overall Record: 262-165 (.614) - 8TH YEAR AT UK:

#### **FLORIDA GATORS**

2024 RECORD: 35-29 (13-17 SEC) COACH: KEVIN O'SULLIVAN 716-348 (.673) - 17th YEAR OVERALL RECORD: AT UF:

DATE/TIME: JUNE 18, 2024 | 7 P.M. ET

LOCATION (FACILITY): OMAHA, NEB. (CHARLES SCHWAB FIELD OMAHA)

RADIO: UK Sports Network; UKathletics.com (630 am-WLAP locally) ESPN (KARL RAVECH, KYLE PETERSON, EDUARDO PÉREZ, KRIS BUDDEN) **TELEVISION:** 

#### [2] KENTUCKY FACES FLORIDA IN MCWS ELIMINATION GAME

- RYAN NICHOLSON HIT HIS 23rd HOME RUN OF THE SEASON ON MONDAY AND IS NOW TIME FOR THE MOST ALL-TIME IN A SINGLE SEASON
- · KENTUCKY SUFFERED ITS FIRST LOSS OF THE 2024 NCAA TOURNAMENT ON MONDAY. TUESDAY'S GAME WILL BE THE FIRST ELIMINATION GAME OF THE SEASON FOR THE CATS.
- KENTUCKY WON ITS FIRST GAME IN MCWS HISTORY ON SATURDAY, DEFEATING NC STATE, 5-4, IN TEN INNINGS.
- · WITH THE MCWS OPENING ROUND WIN, KENTUCKY WON ITS 46TH GAME OF THE SEASON, A PROGRAM SINGLE-SEASON RECORD.
- · MITCHELL DALY HIT A WALK-OFF HOME RUN TO LEFT FIELD TO CLINCH THE VICTORY IN THE PROGRAM'S FIRST-EVER GAME IN OMAHA.
- THE WIN WAS KENTUCKY'S FIRST WALK-OFF OF THE SEASON, AND FIRST SINCE MARCH 17, 2023.
- KENTUCKY IS 6-0 IN THE 2024 NCAA TOURNAMENT. THE SIX WINS ARE A PROGRAM-HIGH FOR A SINGLE TOURNAMENT.
- · Kentucky scored in its first inning of its first-ever MCWS game, becoming the first team since 2013 to do so. · KENTUCKY ADVANCED TO ITS FIRST MEN'S COLLEGE WORLD SERIES WITH A SUPER REGIONAL SWEEP OVER OREGON STATE.
- KENTUCKY CLINCHED ITS TICKET TO OMAHA WITH ITS 45TH VICTORY OF 2024, TYING THE SCHOOL RECORD FOR MOST IN A SINGLE SEASON (2012).
- COACH NICK MINGIONE WAS NAMED NATIONAL COACH OF THE YEAR BY PERFECT GAME AND THE NCBWA.
- · NICK LOPEZ (2ND TEAM, NCBWA), EMILIEN PITRE (3RD TEAM, ABCA/RAWLINGS), AND RYAN WALDSCHMIDT (3RD TEAM, PERFECT GAME) EACH PICKED UP ALL-AMERICAN HONORS.
- EVAN BYERS WON THE 2024 ELITE 90 AWARD FOR BASEBALL.
- KENTUCKY PICKED UP ITS FIRST-EVER SUPER REGIONAL WIN IN SATURDAY'S 10-0 GAME 1 WIN OVER OREGON STATE.
- KENTUCKY HOSTED A SUPER REGIONAL FOR THE FIRST TIME IN PROGRAM HISTORY.
- · KENTUCKY HAS ADVANCED TO A SUPER REGIONAL FOR THE THIRD TIME IN PROGRAM HISTORY AND SECOND CONSECUTIVE SEASON.
- KENTUCKY SWEPT THROUGH THE LEXINGTON REGIONAL, A PROGRAM FIRST, DEFEATING WESTERN MICHIGAN, ILLINOIS, AND INDIANA STATE.
- KENTUCKY STARTED 2-0 IN AN NCAA REGIONAL FOR THE FIRST TIME SINCE 1988 AND THE FIRST TIME EVER IN LEXINGTON.
- KENTUCKY REACHED BACK-TO-BACK NCAA TOURNAMENTS FOR THE SECOND TIME IN PROGRAM HISTORY (1949-50).
- Kentucky was champions of the regular season in the SEC.
- Kentucky won a school-record 22 SEC games and record 11 SEC road games.
- KENTUCKY WAS THE ONLY SEC TEAM TO SWEEP FOUR SERIES IN 2024.
- KENTUCKY IS 18-5 VS. RANKED TEAMS THIS SEASON AND ITS 23 QUAD 1 WINS ARE THE MOST IN DIVISION I.
- KENTUCKY HAS WON 40 GAMES IN BACK-TO-BACK SEASONS FOR THE FIRST TIME IN SCHOOL HISTORY.
- AT 14-1 IN SEC PLAY, KENTUCKY GOT OFF TO THE BEST LEAGUE START IN ITS HISTORY AND WON 11 STRAIGHT SEC GAMES FOR THE FIRST TIME..
- Kentucky got off to at least a 9-1 start for the second straight season. No SEC team has accomplished that feat in THE PAST 32 SEASONS.
- · Coach Nick Mingione has 262 career wins, second on UK's all-time list. He has the highest winning percentage of any COACH WHO HAS SKIPPERED AT LEAST 100 GAMES FOR THE WILDCATS. HE WAS THE 2024 SEC COACH OF THE YEAR.
- KENTUCKY'S No. 2 RANKING IS TIED FOR THE HIGHEST IN ITS HISTORY.
- KENTUCKY'S 16 ROAD WINS ARE THE MOST MOST IN PROGRAM HISTORY.
- KENTUCKY'S 11 SEC ROAD WINS ARE THE MOST IN PROGRAM HISTORY (9, 2017).
- INF NICK LOPEZ HAS 22 DOUBLES TO RANK 2ND IN THE SEC. HE WAS NAMED FIRST-TEAM ALL-SEC.
- RYAN WALDSCHMIDT BATTED .405 IN 30 SEC GAMES WITH A 1.212 OPS AND 19 STEALS. HE WAS NAMED SECOND-TEAM ALL-SEC.
- EMILIEN PITRE, MITCHELL DALY, AND MASON MOORE WERE NAMED TO THE SEC ALL-DEFENSIVE TEAM.
- LHP Dominic Niman was the SEC Pitcher of the Week after throwing a three-hit shutout vs. Alabama.

#### **LAST TIME OUT**

- [2] KENTUCKY SUFFERED ITS FIRST LOSS OF THE NCAA TOURNAMENT, FALLING 5-1 TO [3] TEXAS A&M.
- THE AGGIES SCORED ALL FIVE OF THEIR RUNS IN THE SIXTH INNING.
- RYAN NICHOLSON WENT 2-4 ON THE NIGHT AND HIT HIS 23RD HOME RUN OF THE SEASON. HE IS NOW TIED FOR THE KENTUCKY SINGLE-SEASON RECORD
- $\bullet$  The Wildcats left multiple runners on base in the 2nd, 7th, AND 8TH INNINGS.
- · EVAN BYERS PITCHED THE FINAL THREE INNINGS, NOT ALLOWING A RUN IN HIS MCWS DEBUT.

#### **NCAA BREAKDOWN**

APPEARANCES: 11 28-23 ALL TIME RECORD: MCWS APPEARANCES: ONE (2024) **REGIONAL HOSTS:** FOUR TIMES (2006, 2017, 2023, 2024) REGIONAL CHAMPIONS: THREE (2017, 2023, 2024) SUPER REGIONAL CHAMPIONS: ONE (2024)

BEST FINISH:

MCWS (2024)

















## **SEC CHAMPS!**


With fireworks exploding over a videoboard bearing a championship logo, Kentucky claimed its second Southeastern Conference regular season championship with a 22-8 mark.

The title came in wire-to-wire fashion. UK won eight of 10 league series and was the only team in the conference to record four sweeps. It also set a school record with 11 road SEC wins.

The victory etched the 2024 team in the record books with its 2006 brethren.

Coach Nick Mingione further stamped his mark on the program in his eighth season. He now has been a part of the coaching staff on both title teams and both squads that have advanced to a Super Regional.





















# REGIONAL CHAMPS!
























## SUPER REGIONAL CHAMPS!



















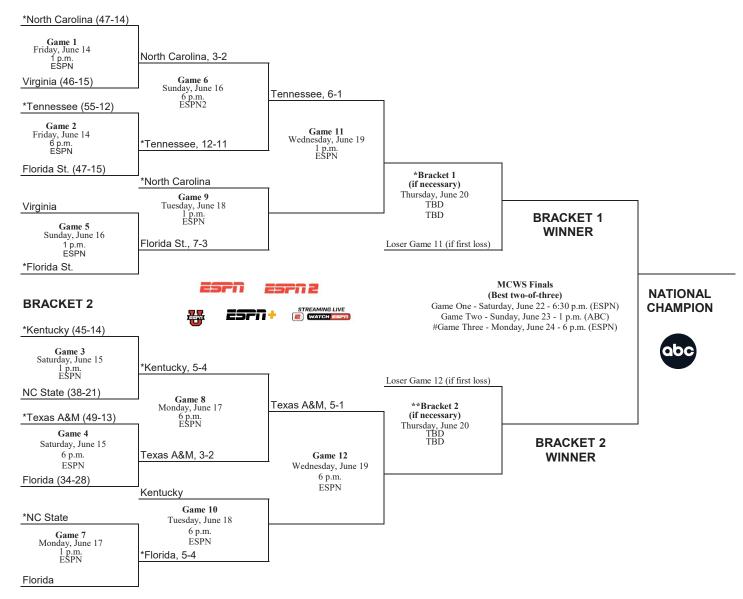






#### 2024 NCAA Men's College World Series Charles Schwab Field Omaha - Omaha, Nebraska June 14-23/24

#### **BRACKET 1**



All times Central and subject to change. \*Home Team

#MCWS Finals Game 3 will be necessary if the winner of MCWS Finals Game 1 loses MCWS Finals Game 2.

 $@ \ 2024 \ National \ Collegiate \ Athletic \ Association. \ No \ commercial \ use \ without \ the \ NCAA's \ written \ permission.$ 



<sup>\*</sup>Bracket 1 will be necessary if the winner of Game 9 also wins Game 11.

<sup>\*\*</sup>Bracket 2 will be necessary if the winner of Game 10 also wins Game 12.















#### **BRACKET TWO BREAKDOWN**



#### [3] TEXAS A&M

Record: 51-13 (19-11 SEC)

College Station Regional: def. Grambling, def. Texas, def. Louisiana

College Station Super Regional: def. Oregon, def. Oregon

CWS History: Eighth Appearance

Series History: Texas A&M leads, 13-8; Last Meeting: 2023 (TAMU won two of three in Lexington)



#### [10] NC STATE

Record: 38-23 (18-11 ACC)

Raleigh Regional: def. Bryant, def. South Carolina, def. James Madison

Athens Super Regional: def. Georgia, I. Georgia, def. Georgia

CWS History: Fourth Appearance

Series History: Tied, 4-4; Last Meeting: 2017 (UK won two of three in Lexington Regional)



#### **FLORIDA**

Record: 35-29 (13-17 SEC)

Stillwater Regional: def. Nebraska, I. [11] Oklahoma St., def. Nebraska, def. [11] Oklahoma State, def. [11] Oklahoma State

Clemson Super Regional: def. [6] Clemson, def. [6] Clemson CWS History: 14th Appearance; 2017 National Champions

Series History: Florida leads, 150-74-1; Last Meeting: 2024 (UK won two of three in Gainesville)

#### **BRACKET ONE BREAKDOWN**



#### [1] TENNESSEE

Record: 57-12 (22-8 SEC); SEC Co-Champions

Knoxville Regional: def. NKU, def. Indiana, def. Southern Miss,

Knoxville Super Regional: def. Evansville, I. Evansville, def. Evansville

CWS History: Seventh Appearance

Series History: Tennessee leads, 167-157; Last Meeting: 2024 (UT won two of three in Lexington)



#### [4] NORTH CAROLINA

Record: 48-15 (22-8 ACC); ACC Champions

Chapel Hill Regional: def. LIU, def. LSU, I. LSU, def. LSU

Chapel Hill Super Regional: def. West Virginia, def. West Virginia

CWS History: 12th Appearance

Series History: North Carolina leads, 4-0; Last Meeting: 2017 (UNC swept series in Chapel Hill)



#### [8] FLORIDA STATE

Record: 48-16 (17-12 ACC)

Tallahassee Regional: def. Stetson, def. UCF, def. UCF Tallahassee Super Regional: def. UConn, def. UConn

CWS History: 24th Appearance

Series History: Florida State leads 2-1; Last Meeting: 1977 (UK/FSU split doubleheader)



#### [12] VIRGINIA

Record: 46-17 (18-12 ACC)

Charlottesville Regional: def. Penn, def. Mississippi State, def. Mississippi State

Charlottesville Super Regional: def. Kansas State; def. Kansas State CWS History: Seventh Appearance; 2015 National Champions

Series History: Tied, 1-1; Last Meeting: 2014 (UK def. No. 1 Virginia, 8-3)

















## UK POSTSEASON HISTORY

#### **NCAA TOURNAMENT**

Appearances: 11

Best finish: MCWS (2024) Overall record: 28-23 (.550)

1949—DISTRICT III

AT CHARLOTTE, N.C.
Wake Forest 5, Kentucky 3
Kentucky 2, Richmond 0
Kentucky 2, Mississippi State 0
Wake Forest 8, Kentucky 0

1950—DISTRICT III

AT KANNAPOLIS, N.C.

Wake Forest 9, Kentucky 4 Kentucky 4, Clemson 2 Wake Forest 9, Kentucky 2

1988—NORTHEAST REGIONAL

AT NEW BRITAIN, CONN.
Kentucky 6, Rutgers 2
Kentucky 12, St. John's 5
Kentucky 8, Clemson 7
Stanford 6, Kentucky 5
Stanford 16, Kentucky 2

1993—CENTRAL REGIONAL II

AT AUSTIN, TEXAS

Southern Cal. 7, Kentucky 1 Texas 8, Kentucky 3

2006—LEXINGTON REGIONAL II

AT LEXINGTON, KY.

Ball State 3, Kentucky 1 Kentucky 10, Notre Dame 4 Kentucky 12, Ball State 9 Coll. of Charleston 7, Kentucky 4

2008—ANN ARBOR REGIONAL

AT ANN ARBOR, MICH. Michigan 7, Kentucky 5 Kentucky 4, E. Michigan 3 Kentucky 12, Michigan 6 Arizona 5, Kentucky 3

2012—GARY REGIONAL

AT GARY, IND. (HOSTED BY PURDUE)
Kent State 7, Kentucky 6 (21 innings)
Kentucky 8, Valparaiso 1
Kentucky 6, Purdue 3
Kent State 3, Kentucky 2

2014—LOUISVILLE REGIONAL

AT LOUISVILLE, KY.

Kansas 10, Kentucky 6 Kentucky 4, Kent State 2 Kentucky 8, Kansas 3 Louisville 4, Kentucky 1

2017—LEXINGTON REGIONAL

AT LEXINGTON, KY.
Kentucky 6, Ohio 4
NC State 5, Kentucky 4
Kentucky 14, Indiana 9
Kentucky 8, NC State 6
Kentucky 10, NC State 5

2017—LOUISVILLE SUPER REGIONAL

AT Louisville, Ky.
Louisville 5, Kentucky 2
Louisville 6, Kentucky 2

2023 - LEXINGTON REGIONAL

AT LEXINGTON, KY.
Kentucky 4, Ball State 0
Indiana 5, Kentucky 3
Kentucky 10, West Virginia 0
Kentucky 16, Indiana 6

Kentucky 4, Indiana 2

2023—BATON ROUGE SUPER REGIONAL

AT BATON ROUGE, LA. LSU 14, Kentucky 0 LSU 8, Kentucky 3

2024 - LEXINGTON REGIONAL

AT LEXINGTON, KY.

Kentucky 10, Western Michigan 8 Kentucky 6, Illinois 1

Kentucky 5, Indiana State 0

2024—LEXINGTON SUPER REGIONAL

AT LEXINGTON, KY.
Kentucky 10, Oregon State 0
Kentucky 3, Oregon State 2

2024—MEN'S COLLEGE WORLD SERIES

ат Омана, Нев.

Kentucky 5, NC State 4 (10 innings)

Texas A&M 5, Kentucky 1


















# SEC AWARDS



NICK MINGIONE Coach of the Year



NICK LOPEZ First Team



Second Team



Daly, Moore, Pitre
Defensive Team

Nick Lopez was named First-Team All-Southeastern Conference on Monday, capping a sensational season that witnessed him flirt with .400 for much of the campaign. Ryan Waldschmidt earned second team honors, while Mitchell Daly, Mason Moore and Emilien Pitre were named to the All-SEC Defensive Team. The league coaches voted on the awards.

Nick Mingione also was named SEC Coach of the Year for the second time in eight seasons.

Lopez, a graduate transfer from Southern Cal, has been scorching all season before finishing with a .380 batting average and 1.053 OPS in 48 games as Kentucky's primary designated hitter. He also saw early-season time at third and first base.

The Santa Ana, California native scored 52 runs, had 70 hits, two triples, six home runs, 22 walks and drove in 47. His 20 doubles are tied for the third-most in a season in the Mingione era. In SEC play he hit .348 with 31 RBI. He has 23 multi-hit games this season.

Waldschmidt was even hotter in conference play, finishing as one of a handful of players with a batting average over .400 (.405). Overall, he hit .370 with a 1.153 OPS, 59 runs, 16 doubles, 11 home runs, 39 RBI, 31 walks, 16 hit by pitch and 23 stolen bases, which are the most in a season for a player in the Mingione era.

Maybe most impressive was the Bradenton, Florida native produced this season after recovering from a torn ACL in summer baseball in 2023. He did not return to the outfield until several weeks into the season.

Pitre, a junior from Quebec, Canada, earned defensive honors for the second consecutive season. He has been nearly flawless with just two errors in 210 chances this season, a fielding percentage of .990. He forms half the duo of one of the best defensive middle infields in the country and was part of 23 double plays turned this season.

Daly, who excelled at shortstop at his previous stop, moved to third base at UK and has been tremendous, ending several games with defensive gems. The Madison, Alabama native had just two errors in 104 chances this season for a .981 fielding percentage and gave the Cats an athletic, fearless presence at third.

Moore, from Morehead, Kentucky, showed off the range and athleticism at pitcher that made him a star basketball player in high school. He was flawless in 14 chances off the mound and helped make sure two of three would-be base stealers were caught stealing against him.

















## **2024 QUICK FACTS**

University of Kentucky
Location: Lexington, Ky.
<b>Founded:</b>
Nickname:
Colors:
Conference: Southeastern (Eastern Division)
President:
Faculty Representative:Joseph L. Fink
(Philadelphia College of Pharmacy and Science, 1970)

Coaching Staff	
Head Coach:	Nick Mingione (Embry-Riddle, 2000)
Career Record:	
Record at UK:	Same
Best Time to Call:	
	Dan Roszel, 5th season (North Florida, 2000)
	Austin Cousino, 1st season (Kentucky, 2016)
Assistant Coach:	Nick Ammirati, 3rd season (Miss. State, 2013)
	Brock Doud
Director of Communications/	PR: Matt May
matt.may@uky.e	du; (859) 806-7463 (cell); (859) 257-8504 (office)

2024 Review
<b>Overall Record:</b>
Home:
Away:
Neutral:
Conference Record:
Home:
Away:
Conference Finish:

History         All-Time Record:       2,084-1,937-25 (.518) through 2024         All-Time Conference Record:       791-1,031-8 (.434)         All-Time Conference Tournament Record:       26-42 (.382)         Conference Tournament Titles:       none         Conference Titles:       two (2006, 2024)         NCAA Tournament Appearances:       11
\
NCAA Tournament Appearances:
NCAA Tournament Record:
Super Regional Appearances:
College World Series Appearances:



#### **2024 HONORS**

COACH NICK MINGIONE

• 2024 NCBWA NATIONAL COACH OF THE YEAR
• 2024 PERFECT GAME NATIONAL COACH OF THE YEAR
• 2024 SEC COACH OF THE YEAR

NICK LOPEZ • 2024 NCBWA ALL-AMERICAN, 2ND TEAM (DH) • 2024 ALL-SEC, 1ST TEAM (DH)

RYAN WALDSCHMIDT

• 2024 PERFECT GAME ALL-AMERICAN, 3RD TEAM (OF)

• 2024 ABCA/RAWLINGS ALL-DISTRICT (MDWEST), 2ND TEAM (OF)

• 2024 LEXINGTON REGIONAL ALL-TOURNAMENT TEAM (OF)

• 2024 ALL-SEC, 2ND TEAM (OF)

• ACADEMIC ALL-DISTRICT (COLLEGE SPORTS COMMUNICATORS)

EMILIEN PITRE

• 2024 ABCA/RAWLINGS ALL-AMERICAN, 3RD TEAM (2B)
• 2024 ABCA/RAWLINGS ALL-DISTRICT (MDWEST), 1ST TEAM (2B)
• 2024 LEXINGTON REGIONAL ALL-TOURNAMENT TEAM (2B)
• 2024 ALL-SEC DEFENSIVE TEAM (2B)
• 2024 ROUND ROCK CLASSIC ALL-TOURNAMENT TEAM (INF)
• ACADEMIC ALL-DISTRICT (COLLEGE SPORTS COMMUNICATORS)

MITCHELL DALY

• 2024 LEXINGTON REGIONAL ALL-TOURNAMENT TEAM (3B)
• 2024 ALL-SEC DEFENSIVE TEAM (3B)
• 2024 ROUND ROCK CLASSIC ALL-TOURNAMENT TEAM (INF)
• ACADEMIC ALL-DISTRICT (COLLEGE SPORTS COMMUNICATORS)

Mason Moore
• ALL-SEC DEFENSIVE TEAM (2024)
• PRESEASON ALL-AMERICA, THIRD TEAM (NCBWA)
• 2024 LEXINGTON REGIONAL ALL-TOURNAMENT TEAM (P)

DOMINIC NIMAN

• SEC PITCHER OF THE WEEK (APRIL 8, 2024, WEEK 8)

• NCAA BASEBALL PITCHER OF THE WEEK (APRIL 10, 2024, WEEK 8)

• D1BASEBALL.COM SEC EXTRA PITCHER OF THE WEEK (APRIL 8, 2024, WEEK 8)

• PRESEASON ALL-AMERICA, FIRST TEAM (NCBWA)

DEVIN BURKES

• MR. WILDCAT (2024)

• 2024 LEXINGTON REGIONAL ALL-TOURNAMENT TEAM (C)

• BUSTER POSEY NATIONAL CATCHER OF THE YEAR WATCH LIST, 2024

• BOBBY BRAGAN NATIONAL COLLEGIATE SLUGGER WATCH LIST, 2024

• ACADEMIC ALL-DISTRICT (COLLEGE SPORTS COMMUNICATORS)

Ryan Nicholson

2024 Lexington Regional Most Outstanding Player
Lexington Regional All-Tournament Team (1B)

Trey Pooser
2024 Lexington Regional All-Tournament Team (P)

Evan Byers

• 2024 NCAA Elite 90 Award

• SEC Community Service Team, 2024

• Frank G. Ham Society of Character (Univ. of Kentucky)

JOHNNY HUMMEL

MIDSEASON STOPPER OF THE YEAR WATCH LIST (NCBWA)

NOLAN McCarthy ACADEMIC ALL-DISTRICT (COLLEGE SPORTS COMMUNICATORS)

















## **2024 ROSTER**

NUMERICAL ROSTER						ALPHABET	ICAL			
No.	Name	Pos.	B/T	Ht.	Wt.	CI.	Hometown/Previous School	36	Carson Applegate	RHP
0	Jake Titus	RHP	L/R	6-4	200	FR	Ottawa, Kan./Ottawa HS	35	Blake Bowen	UTIL
1	Patrick Herrera	IF	R/R	6-2	190	JR	Mesa, Ariz./Northwestern University	7	Devin Burkes	C
2	Mitchell Daly	IF	R/R	6-1	190	SR	Madison, Ala./Texas	41 42	Evan Byers Griffin Cameron	LHP OF
4	Émilien Pitre	IF	L/R	5-11	185	JR	Repentigny, Quebec/Felix-Leclerc HS	6	Reuben Church	IF
6	Reuben Church	IF	R/R	6-2	225	SR	Maryville, Tenn./Maryville HS	48	Ben Cleaver	 LHP
7	Devin Burkes	С	R/R	6-3	215	R-JR	Bradenton, Fla./Villages Charter HS	8	Ty Crittenberger	OF
8	Ty Crittenberger	OF	R/R	6-0	180	GR	Lighthouse Point, Fla./Western Kentucky	2	Mitchell Daly	IF
9	Nick Lopez	IF	S/R	6-2	205	GR	Santa Ana, Calif./Santa Ana CC/Southern Cal	52	Austin Fawley	C/INF
10	Cameron O'Brien	RHP	R/R	6-5	220	GR	Wake Forest, N. Car./Campbell	16 11	Landon Franklin Colby Frieda	IF RHP
11	Colby Frieda	RHP	R/R	6-3	240	JR	St. John's, Fla./Creekside HS	47	Kyuss Gargett	IF
12	Grant Smith	IF	R/R	6-0	200	SR	Albuquerque, N.M./Univ. of Incarnate Word	24	Ryan Hagenow	RHP
13	James McCoy	IF	S/R	6-4	215	R-SO	Port St. Joe, Fla./Wesleyan (Ga.) HS	50	Evan Hart	LHP
14	Ben Higdon	OF	L/R	6-3	205	JR	Paducah, Ky./John A. Logan College	1	Patrick Herrera	IF
16	Landon Franklin	IF	R/R	6-2	190	FR	Cleveland, Tenn./Walker Valley HS	14	Ben Higdon	OF
17	Ethan Hindle	IF	R/R	6-1	200	FR	Delafield, Wisc./Arrowhead HS	17	Ethan Hindle	IF.
19	Nolan McCarthy	OF	R/R	6-0	205	R-JR	Kalamazoo, Mich./Portage Northern HS	40 29	Zach Hise	RHP
20	Mason Moore	RHP	R/R	6-4	230	JR	Morehead, Ky./Rowan County Senior HS	49	Robert Hogan Johnny Hummel	RHP RHP
21	Ryan Waldschmidt	OF/IF	R/R	6-2	205	JR	Bradenton, Fla./Charleston Southern	26	Drew Lafferty	RHP
22	Dominic Niman	LHP	L/L	6-3	225	GR	West Hartford, Conn/Cen. Connecticut State	9	Nick Lopez	IF.
24	Ryan Hagenow	RHP	R/R	6-5	215	SR	Knoxville, Tenn./Farragut HS	19	Nolan McCarthy	OF
25	Ryan Nicholson	IF	L/L	6-4	225	GR	Louisville, Ky./Univ. of Cincinnati	13	James McCoy	IF
26	Drew Lafferty	RHP	R/R	6-1	200		South Park, Pa./South Park HS	20	Mason Moore	RHP
28	Hayden Smith	LHP	L/L	6-2	205		Nicholasville, Ky./West Jessamine HS	25 22	Ryan Nicholson Dominic Niman	IF LHP
29	Robert Hogan	RHP	R/R	6-0	190	JR	North Oaks, Minn./Texas A&M	43	Jackson Nove	LHP
33	Travis Smith	RHP	R/R	6-4	215		Walton, Ky./Walton-Verona HS	10	Cameron O'Brien	RHP
34	Lukas Schramm	OF	R/R	6-3	215		Apex, N.C./Pro5 Baseball Academy	4	Émilien Pitre	IF
35	Blake Bowen	UTIL	L/R	6-2	195	FR	Wooster, Ohio/Wooster HS	51	Trey Pooser	RHP
36	Carson Applegate	RHP	R/R	6-0	190		Columbus, N.J./The Hun HS	39	Cooper Robinson	RHP
39	Cooper Robinson	RHP	R/R	6-5	225	JR	Folsom, Calif./Univ. of California-Irvine	34	Lukas Schramm	OF RHP
40	Zach Hise	RHP	R/R	6-5	215	JR	Joliet, III./Missouri	55 54	Tommy Skelding Eli Small	C/OF
41	Evan Byers	LHP	L/L	5-11	185	R-JR	Nicholasville, Ky./Lexington Christian Academy	12	Grant Smith	IF
42	Griffin Cameron	OF	L/L	6-1	175	FR	Lexington, Ky./Lexington Catholic HS	28	Hayden Smith	 LHP
43	Jackson Nove	LHP	L/L	6-5	225	JR	Fairfax, Iowa/Prairie HS	33	Travis Smith	RHP
47	Kyuss Gargett	IF	S/R	6-1	180	FR	Anderson, Ind./Cathedral HS	0	Jake Titus	RHP
48	Ben Cleaver	LHP	L/L	6-3	180	FR	Chapel Hill, Tenn./Independence HS	21	Ryan Waldschmidt	OF/IF
49	Johnny Hummel	RHP	R/R	6-0	175	GR	Charlotte, N. Car./Erskine College			
50	Evan Hart	LHP	R/L	6-5	200	FR	Harrodsburg, Ky./Mercer County HS			
51	Trey Pooser	RHP	R/R	6-4	205	GR	Hanahan, S. Car./College of Charleston			
52	Austin Fawley	C/IF	R/R	6-2	190	R-FR	West Palm Beach, Fla./Park Vista Community School			
54	Eli Small	C/OF	L/R	6-1	190	FR	Elkhorn, Neb./Elkhorn South HS			
55	Tommy Skelding	RHP	R/R	6-3	200	FR	Atwater, Ohio/Marlington HS			

#### **COACHING STAFF**

Assistant Coach/Pitching: Dan Roszel, #15 (North Florida, 2000)

Assistant Coach/Recruiting Coordinator: Austin Cousino, #91 (Kentucky, 2016)

Assistant Coach: Nick Ammirati, #45 (Mississippi State, 2013)

**Director of Operations:** Brock Doud

**Director of Player Development:** Trevor Fitts

#### **PRONUNCIATION GUIDE**

AmmiratiAm-uh-rah-tee	
Cousino	
Daly Day-lee	
Emilien Pitre En-milly-en Peetree	١,
Frieda. Cole-bée Free-duh	
Kyuss Gargett KY-us GAR-get	
Hagenow Hey-guh-now	
Mingione Min-G-own	
NimanNEYE-man	
Nove. No-Vee	
Poocor Poo zor	
Pooser	
Roszel ROSE-el	

















## **2024 SOCIAL MEDIA ROSTER**

Name	TWITTER
CARSON APPLEGATE	@CAPPLE 5
BLAKE BOWEN	@BLAKEBOWEN24
Hudson Brown	@HBrown2318
DEVIN BURKES	@DEVIN_BURKES
EVAN BYERS	@EVAN_BYERS21
GRIFFIN CAMERON	@GRIFCAMERON
REUBEN CHURCH	@Reuben_chure
BEN CLEAVER	@BEN34CLEAVER
TY CRITTENBERGER	©CRITTENBERGEI
MITCHELL DALY	N/A
Austin Fawley	@Fawley_Austi
LANDON FRANKLIN	@LandonFrank
COLBY FRIEDA	@FRIEDA.COLBY
Kyuss Gargett	©KYUSSG2
RYAN HAGENOW	@HagenowRyan
EVAN HART	@Evan23hart
PATRICK HERRERA	@PatrickcHerr
BEN HIGDON	@BenHigdon4
ETHAN HINDLE	@EHINDLE 27
ZACH HISE	@Zachhise24
ROBERT HOGAN	@Roberthogan
JOHNNY HUMMEL	@HUMMELJOHNN
DREW LAFFERTY	N/A
NICK LOPEZ	@Nick34Lopez
NOLAN McCarthy	@Nolanmccarti
JAMES McCoy	@J_Mccoy2021
MASON MOORE	@Masonmoore_
RYAN NICHOLSON	@RYNICHOLSON2
DOMINIC NIMAN	@Domniman
JACKSON NOVE	@JACKSON_NOVE
CAMERON O'BRIEN	@CAMERONOBRIE
EMILIEN PITRE	@EMILIEN_PITRE
TREY POOSER	@PooserTrey
JACOB PRICE	@JacobPrice32
COOPER ROBINSON	@COOP_ROBINSO
RAYMOND SAATMAN	@RaymondSaat
LUKAS SCHRAMM	@BATTERINSCHRA
TOMMY SKELDING	@TOMMYSKELDING
Josh Skowronski	@skowronski_J
ELI SMALL	@SMALLELI
GRANT SMITH	@GRANTSMITHNM
HAYDEN SMITH	@HAYDENSMITH01
TRAVIS SMITH	@Traviss1109
JAKE TITUS	@JAKETITUS4
RYAN WALDSCHMIDT	@Ryanwaldy21

COACH	MINGIONE
COACH	Cousino
COACH	Roszel
COACH	AMMIRATI

**VEN24** 2318 IRKES **RS21** ERON15 CHURCH12 AVER ERGERTY AUSTIN RANKLIN\_ DLBY RYAN ART HERRERA on4 **27** 24 OGAN1423 **OHNNY** OPEZ CARTHY9 2021 ORE **20** SON25 **NOVE** OBRIEN\_1 ITRE REY ICE3219 BINSON SAATMAN CHRAMM ELDING SKI JOSH ITHNM птн013 109 4

@Coach\_Mingione @STR8CHED @ROSZELD ©Coach Ammo17

ILDIA NO
Name
CARSON APPLEGATE
BLAKE BOWEN
BLAKE BOWEN HUDSON BROWN
LIODZON DKOMN
DEVIN BURKES
EVAN BYERS
EVAN BYERS GRIFFIN CAMERON REUBEN CHURCH
PEUDEN CHURCH
D-v. C v
BEN CLEAVER TY CRITTENBERGER
LY CRITTENBERGER
MITCHELL DALY
Austin Fawley
LANDON FRANKLIN
Carar Fara
COLBY FRIEDA
KYUSS GARGETT
Kyuss Gargett Ryan Hagenow
EVAN HART
PATRICK HERRERA
PAIRICK HERRERA
BEN HIGDON
ETHAN HINDLE
ZACH HISE
ROBERT HOGAN JOHNNY HUMMEL DREW LAFFERTY NICK LOPEZ
IOUNIN HUMAEI
Down I commet
DREW LAFFERTY
NICK LOPEZ
NOLAN McCARTHY
JAMES McCoy
Mason Moore
Day Mississes
RYAN NICHOLSON
DOMINIC NIMAN
JACKSON NOVE
CAMERON O'BRIEN
ÉMILIEN DITE
EMILIEN PITRE TREY POOSER
TREY POOSER
JACOB PRICE
COOPER ROBINSON
RAYMOND SAATMAN
LUKAS SCHRAMM
Towny Cyrri pino
TOMMY SKELDING JOSH SKOWRONSKI
Josh Skowronski
ELI SMALL
GRANT SMITH
HAVDEN SMITH
TRANS CHIT
I KAVIS OMITH
TRAVIS SMITH JAKE TITUS RYAN WALDSCHMIDT
RYAN WALDSCHMIDT

JIEI -
<u>NSTAGRAM</u>
@CARSON_APPLEGATE
ØBLAKEBOWEN24
@H_BROWN_18
@DB_GO_HARD24
@EVAN_BYERS21
@GRIFFIN_CAMERON
@Reu6en
@BEN34CLEAVER
@T.Y.954
@MitchDaly19
@Austin.Fawley
@LANDON_FRANKLIN28
@Colby_FRIEDA
@_KYUSS
@RYANHAGENOW
©Evanhart.23
@PATRICKHERRERA2
@BENHIGDON4
@ETHAN.HINDLE27
@ZACHHISE
@ROBERT_HOGAN23
@JOHNNY.HUMMEL49
@Drew.Lafferty
@DIMITRI.LOPEZ_
<b>®NOLAN_MCCARTHY</b>
@J.MCCOY13
@Masonmoore20
@RYAN_NICHOLSON25
@Domniman
@JACKSON.NOVE
@cameron.obrien18
@EMILIEN PITRE
@T.POOSER
@JACOB.PRICE32
@COOP.ROBINSON
@RaymondSaatman
@LUKASSCHRAMM_
@TOMMYSKELDING
© SKRONK
@ELI.SMALL1313
@ GRANT.SMITH
@HAYDENBSMITH
@TSMITH.9
@JAKETITUS4

**@**RYANWALDSCHMIDT












































DIBASEBALL

He provides the most value is being the prototypical vocal team leader that everyone else on the roster gravitates toward.

He's charismostic without being obnoxious, he's confident without it coming off as overly cocky, and when you ask those around the program what the strong that stirs the dripk is they point to a





MOORE

































#### MCWS SCHEDULE FOR KENTUCKY BASEBALL

THURSDAY - 13	FRIDAY - 14	SATURDAY - 15	SUNDAY - 16	MONDAY - 17	TUESDAY - 18	WEDNESDAY - 19	
NCAA Practice Day	Practice	vs. [10] NCSU W, 5-4 (10)	Practice	vs. [3] Texas A&M L, 5-1	vs. Florida 7 p.m. ET ESPN	vs. TBD 7 p.m. ET ESPN	

#### **RON BOMBS**

In the ninth inning of Kentucky's MCWS game against Texas A&M, Ryan Nicholson hit his 23rd home run of the season, tying him with three other players (AJ Reed (2014), John Wilson (1999), and Jeff Abbott (1994)) for the most in a single season in Kentucky program history. That mark is the most of any player under Coach Nick Mingione in a single season. In the ninth inning of the MCWS Opening Round, he blasted one in one the season's biggest moments, tying the Cats with NC State. Nicholson now has six long balls this postseason and five in the NCAA Tounament. In the Lexington Regional,

the Louisville native, who was named the tournament's Most Outstanding Player, blasted two crucial home runs that helped secure the Cats' second-straight regional championship. He continued his tear into the Super Regional, blasting a home run in a third consecutive game.

#### **RECORD BREAKERS**

Kentucky's MCWS Opening Round victory over NC State was the team's 46th of the 2024 season, setting a new program record for most wins in a single season. The previous high was set at 45 by the 2012 NCAA Tournament squad. In addition to single-season wins, the 2024 squad has set program records for SEC wins, road wins, and SEC road wins on its way to the program's second SEC title and first MCWS appearance.

#### A DEBUT FOR THE AGES

Kentucky won its first-ever game at the Men's College World Series in the most dramatic way possible, as Mitchell Daly hit a walk-off home run to left field. After missing the biggest stage in college baseball for the first 76 editions of the tournament, the Wildcats defeated NC State, 5-4, in ten innings to open its first MCWS campaign with a 1-0 start.

The Cats did not trail until the top of the ninth inning, when NC State score the go-ahead run on a wild pitch. Ryan Nicholson tied the game with a lead-off home run in the bottom of the ninth to force extras, allowing Daly to clinch the historic win for his team.

#### **OMA-FIRSTS**

Game: [10] NC State, 6/15/24 Win: [10] NC State, 5-4 (10), 6/15/24

Hit: Emilien Pitre (2B, 1st Inning, NC State, 6/15/24) Run: Emilien Pitre (1st Inning, NC State, 6/15/24) RBI: Nick Lopez (1st Inning, NC State, 6/15/24) HR: Nolan McCarthy (4th Inning, NC State, 6/15/24) Strikeout: Trey Pooser (6th Inning, NC State, 6/15/24)

Double Play: Ryan Nicholson and Grant Smith (3-6-3, 5th Inning, NC State, 6/15/24)

#### **WALK IT OFF**

Mitchell Daly's walk-off home run in the tenth inning of Kentucky's MCWS opener against NC State was Kentucky's first walk-off win of the 2024 season. The Cats had not walked off a game in a tradition manner (i.e not a run-rule) since March 17, 2023, when the Cats scored the winning run in a 5-4 (10 inning) win over Mississippi State on a wild pitch. Daly, who is in his third career MCWS appearance, blasted Kentucky's first traditional walk-off home run since March 4, 2020.

#### **OMA-CATS**

For the first time in Kentucky baseball history, the Wildcats will play at the Men's College World Series. The number two overall seed, Kentucky swept through the prelimilary rounds of the NCAA Tournament, defeating Western Michigan, Illinois, Indiana State, and Oregon State (x2). The Wildcats have now won five games in a single NCAA Tournament for the first time in program history while picking up their first Super Regional game and series victories along the way.

















#### **WILDCATS RECORD WHEN...**

WILDCATS	RELUI	KD WH	EN
	2024		MINGIONE
Record	46-15		.262-165
Home	26-6		.176-70
Away Neutral	4-4		.12-12
SEC	22-8		100-107
Home Road	11-4. 11-4		.56-46 42-61
Non-Conference	18-4		151-44
Home	11-2. 5-1		.115-22 28-20
Neutral	2-1		.8-2
Road	16-3. 7-3		.131-19 19-16
Day games Night games	27-11. 19-4		.1/3-9/ 90-68
One-run games	5-3. 5-3		.41-29 32-30
One-run games	21-8		.130-69
Extra-inning games	4-1. 6-2		.13-7 .13-11
Scoring first	32-5		.181-59
Opponent scores first	14-10. 20-1		.43-109
Allowing 10 or more runs	3-7		.6-54
Scoring six runs or more	37-2		.199-39
Allowing 10 or more runs Scoring is runs or more Scoring four runs or less Allowing four runs or less Allowing four runs or less Allowing home run(s)	27-3		.186-31
Hitting home run(s)	35-7		.183-90
Out-hitting an opponent	25-9: 36-1:		. 114-123
Out-hitting an opponent Out-hit by opponent Matching opponents hits	8-13		.35-127
vs. LHP	22-7		.94-50
vs. RHP	24-8 1 36-0		.164-117 .217-13
Leading after seventh inning Trailing after seventh inning	, 3 <u>-</u> 13		.23-137
Tied after the seventh inning	j 2-1. 5-1		.14-12 38-19
Decided in the last at bat Not committing an error Committing two or more error	23-8		.125-53
vs. Top 25 vs. Top 10	18-6		.78-98
l vs. Iop 10 I On Monday	6-4. 0-1		.37-59 2-1
On Tuesday	7-1		.58-16
On Wednesday	1-1 3-0		.15-6 8-13
VS. 109 10	11-5		.64-45
On Saturday	12-5. 12-2		.59-53 59-31
In February			.46-17
In March In April	1/-3 9-5		.102-3 <i>/</i> 58-59
In May	8-5		.48-47
In June	5-1. 11 <b>-</b> 2		.13-7 98 <b>-</b> 58
In 1st Base Dugout In 3rd Base Dugout	35-13		.163-106
UNI WATCH			
HOME	7.4		F0 00
White top/White pants/Blue Blue top/White pants/Blue c	cap /-4. an 8-1		.50-20 37-9
Blue top/Pinstripe pants/Blu	e cap 0-0		.14-5
Blue top/White pants/Black	cap 0-0.		.1-0 2-3
Blue top/White pants/Camo Black top/White pants/Black	cap 3-2		.16-12
Black top/White pants/Blue Black top/White pants/Blue	cap 0-0		.1-1
Black top/White pants/Camo o	ap 0-0		.2-0
Black top/Pinstripe pants/Bl Creams/Blue cap	ack can 2.0		5-1
Pinstripes/Blue cap			.ZU-13
Pinstripes/Black cap	2-0		.2-0
ROAD			
Gray top/Gray pants/Blue ca	p 0-0		.15-19
Gray top/Gray pants/Black of Gray top/Gray pants/Gray ca Blue top/Gray pants/Blue ca	ар 1-0. 1р 5-3.		.13-13
Blue top/Gray pants/Blue ca	p2-1		.24-27
Blue top/Gray pants/Gray ca Black top/Gray pants/Black	cap 4-1.		.15-28
Black top/Gray pants/Blue c	ap 0-0		.1-0

#### **SCOUTING THE GATORS**

Florida enters Tuesday's elimination game on the backs of a 5-4 win over NC State on Monday. After dropping their MCWS opener to Texas A&M, 3-2, the Gators survived for another day, improving their record to 4-0 in elimination games this season. After ending the regular season only one game above .500, the Gators made it to Omaha after upsetting a pair of national seeds on the road, defeating (11) Oklahoma State in the Stillwater Regional before taking down (6) Clemson in the Clemson Super Regional. 1B/LHP Jac Caglianone leads the Gators on both sides of the ball, batting .413 with 34 home runs while holding a 5-2 record on the mound with a 4.76 ERA. Florida leads the all-time series 150-74-1, but the Wildcats did take two of three in Gainesville earlier this season. Both Kentucky wins came in extra innings. It was Kentucky's first series win over Florida since 2016, and the first in the Swamp since 2015.

#### **SUPER PITCHING**

Kentucky pitchers put on a historic performance in the Lexington Super Regional, holding a top-ten Oregon State offense to just three hits across the two games. The three hits allowed in the series is the lowest hit total for an opposing team in Super Regional history. The Cats one-hit the Beavers in game one, before allowing a pair in the series finale. From the second inning of game one to the seventh inning of game two, Kentucky pitchers went 14 consecutive innings without allowing a hit. Additionally, the only two runs that Oregon State scored in the series came without a hit in the inning, as OSU scored on four walks and an error in the fourth inning of game two.

#### THE SKIP

Kentucky Head Coach Nick Mingione was named the 2024 National Coach of the Year for the seocnd time in his eight-year tenue with the Wildcats, picking up the laurel from both Perfect Game and the NCBWA. Mingione, the 2024 SEC Coach of the Year, guided the Cats to the program's first-ever Men's College World Series berth, the program's second-ever SEC Regular Season Championship, a program record-tying 45 wins, and a program best 22 SEC victories. Kentucky has also reached a school-record ranking of No. 2 in all five major polls, as well as the program's highest national seed (2). In the NCAA Tournament, the Wildcats swept a regional for the first time, hosted the first-ever Lexington Super Regional, and claimed the first two Super Regional wins in Kentucky history on the way to Omaha. He has coached two All-Americans, two All-District, and five All-SEC players on the 2024 squad. Mingione was also named the National Coach of the Year, as well as SEC Coach of the Year, in 2017 after taking the program to its first Super Regional during his first year at the helm.

#### **ALL-AMERICANS**

The Wildcats had a trio of players named to All-American teams this week, as Nick Lopez, Emilien Pitre, and Ryan Waldschmidt each earned national recognition. Lopez was named the Second Team Designated Hitter by the NCBWA after batting .350 in his first season as a Wildcat, boasting 50 RBI, 57 runs, 22 doubles, and 24 multi-hit games. Pitre was named to the ABCA/Rawlings Third Team at Second Base after a career year, batting .298 on the season, with nine home runs, 56 RBI, and 25 stolen bases. Pitre also boasts an impressive .992 fielding percentage after only committing two errors across all 59 games this season. Waldschimdt earned Third Team Outfield honors from Perfect Game after a breakout 2024 season that saw the Bradenton, Florida native hit .346 with 64 runs, 14 homers, and 24 stolen bases from the leadoff position. He also was top-five in the SEC with a .405 batting average in conference play.

#### **ELITE 90**

LHP Evan Byers was named the 2024 Elite 90 Recipient for Baseball, given to the top student-athlete at each of the NCAA's championship final sites. By having the top GPA among MCWS participants, Byers received the presit

















## SEASON SUPERLATIVES

#### Most Wins in a Season

*46 - 2024	
45 - 2012	
44 - 2008	
44 - 2006	
43 - 2017	
41 - 1991	
40 - 2023	
40 - 1987	

#### Most SEC Wins in a Season

22 - 2024	
20 - 2006	
19 - 2017	
18 - 2012	
18 - 1988	
16 - 2023	
16 - 2008	
16 - 1987	

#### Most Road Wins in a Season

16 - 2024	
11 - 2017	
11 - 2012	
11 - 1996	

#### Most SEC Road Wins in a Season

11 - 2024	
9 - 2017	

### Most Wins vs. Ranked Opponents

20 - 2006	
*18 - 2024	
17 - 2017	
14 - 2012	
13 - 2022	
13 - 2010	

#### Fastest to 30 Wins in a Season

33 - 2012 **35 - 2024** 

#### **Best Starts in Program History**

33-5 - 2012

31-5 - 2024

On-Base Percentage	(Since 1987)
--------------------	--------------

Player, Season		OBP
1.	Jeff Abbott, 1992	.533
2.	Brian Spear, 2007	.527
3.	Blake Feeney, 1990	.516
4.	Jeff Abbott, 1991	.515
5.	Sawyer Carroll, 2008	.514
6.	Mike Harris, 1991	.514
7.	Steve Phillips, 1991	.504
8.	Mike Harris, 1990	.493
9.	Jackson Gray, 2023	.491
10.	Jeff Abbott, 1994	.486
	Mike Brown, 2007	.486

Ryan Waldschmidt,	2024	.465

#### **Home Runs**

Player, Season		HR
1.	Ryan Nicholson, 2024	23
	John Wilson, 1999	23
	Jeff Abbott, 1994	23
	AJ Reed, 2014	23
5.	Chris Gonzalez, 1994	20
	Mike Harris, 1991	20
	Rick Norton, 1991	20
	Randy Clark, 1984	20
	Ryan Strieby, 2006	20

#### Stolen Bases

Player, Season		SB	
	1.	Chad Green, 1996	56
	2.	Chad Green, 1995	54
	3.	Paul Blandford, 1995	36
	4.	Anthony Morrow, 1990	35
		Jimmy Sherrill, 1977	35
	6.	Chris Bisson, 2010	32
		Terry Shumpert, 1987	32
	8.	Jeff Michael, 1993	28
		Terry Shumpert, 1986	28
	10.	Andy Green, 2000	27

Emilien Pitre, 2024	26
Ryan Waldschmidt, 2024	24

#### Wins

Play	er, Season	W
1.	Jeff Keener, 1981	13
2.	Joe Georger, 1979	12
	AJ Reed, 2014	12
4.	Sean Hjelle, 2017	11
5.	Matthew Coleman, 1987	10
	Greg Dombrowski, 2006	10
7.	Mason Moore, 2024	9
	Dustin Beggs, 2016	9
	Corey Littrell, 2012	9
	D'.'. N' 0004	•

#### On-Base Percentage (Team)

١.	.444	1991
2.	.438	1992
3.	.437	2007
4.	.416	2017
5.	.413	2023

#### .401 (2024)


#### Stolen Bases (Team)

	,,,,,,,,,,,,,,,,,,,,,,,,,,,,,,,,,,,,,,,	Duses (Team)
1.	142	1996
2.	135	1995
3.	120	2010
4.	119	2024
5.	97	1999

#### Fielding Percentage (Team)

1.	.984	2023
2.	.978	2021
3.	.977	2022
4.	.976	2012
5.	.974	2008

#### .981 (2024)



















#### **2024 SPLITS**

	G	AVG.	R	Н	2B	3B	HR	RBI	BB	K	SB
OVERALL	61	.284	477	562	130	10	88	441	292	478	119
SEC	30	.307	254	308	67	1	56	237	138	230	55
NON-SEC	21	.275	169	182	44	8	19	157	122	171	49
POSTSEASON	10	.228	54	72	19	1	13	47	35	87	15
HOME	32	.307	260	307	79	8	43	240	163	239	54
AWAY	21	.281	174	206	44	0	36	161	98	163	52
NEUTRAL	8	.198	43	49	7	2	9	40	31	76	13
DAY	37	.294	276	350	82	7	50	257	167	264	65
NIGHT	24	.268	201	212	48	3	38	184	125	214	54
WINS	46	.307	428	465	117	10	76	395	249	341	107
LOSSES	15	.208	49	97	16	0	14	46	43	137	12
FEBRUARY	8	.243	60	63	12	2	7	54	38	64	22
MARCH	20	.305	176	193	47	7	22	159	111	132	46
APRIL	14	.310	115	149	25	0	36	112	62	112	24
MAY	13	.275	96	114	35	1	14	91	58	121	20
JUNE	5	.221	30	43	11	0	9	25	23	49	7

The Nicholasville, Kentucky native recently graduated with a Bachelor's of Science in Animal Science,	
carrying a 4.0 GPA.	

#### **BIG GAME NOLAN**

CF Nolan McCarthy was the hero is Kentucky's MCWS-clinching win over Oregon State in game two of the Lexington Super Regional, going 2-2 with a pair of doubles, two RBI. McCarthy played a part in all three Wildcat runs, driving in the game's first score with a double down the left field line that ricocheted off the corner wall and allowed Ryan Nicholson to cross home. Later, McCarthy would push another run home on a successful squeeze bunt down the first base line. However, his shining moment came in the seventh inning, as he scored from second base on a strikeout-wild pitch to break a 2-2 tie. McCarthy also hit a go-ahead, two-run home run in the fourth inning of Kentucky's MCWS-opening win against NC State, the program's first-ever long ball in Omaha.

#### **WELCOME TO THE SHOW**

A former Division II standout at Erskine College, RHP Johnny Hummel had a bold introduction to the NCAA Division I Baseball Tournament, entering game two of the Lexington Super Regional with runners on the corners and two outs in the bottom of the ninth. With a trip to Omaha on the line, Hummel struck out the only batter he has faced thus far in the tournament on three pitches to send the Cats to Omaha for the first time in program history. Hummel picked up the winning decision in Kentucky's first-ever MCWS game, shutting out NC State over the final 1.2 innings of the game.

#### **POSTSEASON POOS**

Entering the MCWS, Trey Pooser has been electric in his three postseason starts for the Cats, defeating No. 5 Arkansas in the SEC Tournament, knocking off Big Ten Champion Illinois in the Lexington Regional, and shutting down a top-ten Oregon State squad in the first game of the Lexington Super Regional. Pooser has a 3-0 record with a 0.47 ERA across those three starts, allowing only one run and striking out a team-high 17. Pooser was named to the Lexington Regional All-Tournament Team.

#### **BIG 0**

RHP Cameron O'Brien has been nails for Kentucky in the NCAA Tournament, excelling his his fireman role while also emerging as a true long reliever. The Campbell transfer has picked up winning decisions

MULTI-HI1	r GAM	ES AT UK
PLAYER DEVIN BURKES REUBEN CHURCH TY CRITTENBERGER MITCHELL DALY PATRICK HERRERA NICK LOPEZ NOLAN MCCARTHY JAMES MCCOY RYAN NICHOLSON EMILIEN PITRE GRANT SMITH RYAN WALDSCHMIDT	2024 12 0 1 15 3 24 16 8 17 22 7 20	CAREER 32 19 1 15 3 24 24 14 17 40 11 32

MULTI-RB	I GAM	ES AT UK
PLAYER	2024	CAREER
Devin Burkes	9	22
GRIFFIN CAMERON	1	1
REUBEN CHURCH	1	12
TY CRITTENBERGER	1	1
MITCHELL DALY	9	9
AUSTIN FAWLEY	1	1
PATRICK HERRERA	2	2
ETHAN HINDLE	1	1
NICK LOPEZ	15	15
Nolan McCarthy	10	18
JAMES McCoy	7	13
RYAN NICHOLSON	16	16
EMILIEN PITRE	15	30
LUKAS SCHRAMM	1	1
GRANT SMITH	9	14
RYAN WALDSCHMIDT	12	23

CURREN	T HIT/RE	ACH BASE	STREAKS
(llisted alphab	etically; *caree	er)	
<u>Player</u>	LONGEST*	CURRENT	REACH SAFE
Burkes	11	-	2
CAMERON	2	1	-
Church	10	-	-
CRITNBRGR	1	-	-
DALY	7	-	8
FAWLEY	2	2	2
GARGETT	1	-	-
HERRERA	3	-	-
HINDLE	-	-	-
LOPEZ	9	-	-
McCarthy	10	4	15
McCoy	8	-	-
Nicholson	9	9	9
PITRE	10	2	2
SCHRAMM	2	-	-
SMALL	2	1	1
G. Ѕмітн	10	-	-
WALDSCHMID.	т 12	-	2



















#### THIEVES OF THE INDUSTRY

- In eight years under coach Nick Mingione the Wildcats have swiped 597 bases in 773 attempts, a success rate of 77.2 percent.
- In 2023, for the first time in school history (for which stats are available, 1969) the Cats had four players with at least 15 stolen bases.
- In 2023, UK stole more than 80 bases for the third time in Mingione's tenure.
- In 2021, the Cats stole 78 bases in 86 attempts. It was the highest success rate (90.7) of any Division I-A team with 50+ stolen bases.
- The Cats return two players in 2024 with at least 17 steals a season ago.
- In total, incoming transfers stole 27 bases last season and true freshman Griffin Cameron ranked third in his collegiate summer league (Prospect League) with 34 swipes.
- UK has five players on the 2024 roster with at least 15 career stolen bases, including three with at least 30.
- Emilien Pitre has 45 stolen bases in a Kentucky uniform, which ranks 9th on the school's career list. Ryan Waldschmidt has stolen 41 bags in a Kentucky uniform and 59 total.

Kentucky has stolen at least 53 bases in each of the six full seasons Mingione has been head coach and had more than 75 four times.

YEAR	SB/ATT
2017	63-95
2018	58-84
2019	85-116
2020	25-34
2021	78-86
2022	81-92
2023	94-123
2024	119-151
Total	603-781



















TRACKING KENTUCKY'S EXTRA-BASE HITS					
Player	Doubles 2024 (career)	Triples 2024 (career)	Home Runs 2024 (career)	Totals 2024 (career)	
Devin Burkes	14 (36)	1 (2)	3 (15)	18 (53)	
REUBEN CHURCH	3 (20)	0 (2)	0 (5)	3 (27)	
Ty Crittenberger	1 (32)	0 (3)	2 (11)	3 (46)	
MITCHELL DALY	15 (52)	1 (3)	7 (20)	23 (75)	
AUSTIN FAWLEY	1 (1)	0 (0)	2 (2)	3(3)	
Kyuss Gargett	1 (1)	1 (1)	ī (ī)	3 (3)	
ETHAN HINDLE	1 (1)	0 (0)	0 (0)	1 (1)	
Patrick Herrera	4 (12)	1 (2)	0 (2)	5 (16)	
NICK LOPEZ	22 (46)	2 (2)	5 (18)	29 (66)	
Nolan McCarthy	12 (22)	1 (2)	8 (13)	21 (37)	
JAMES McCoy	4 (13) <sup>′</sup>	1 (2)	6 (11)	11 (26)	
RYAN NICHOLSON	10 (41)	0 (3)	23` (56)	33 (100)	
EMILIEN PITRE	20 (36)	1 (2)	9 (10)	30 (48)	
LUKAS SCHRAMM	1 (1)	1 (1)	1 (1)	3 (3)	
ELI SMALL	1 (1)	0 (0)	1 (1)	2 (2)	
GRANT SMITH	3 (32)	0 (4)	5 (29)	8 (65)	
RYAN WALDSCHMIDT	17 (36)	0 (3)	14` (28)	31 (67)	
TOTALS	130 (383)	10 (32)	87 (222)	228 (638)	
(*Note: Stats are for entire career at D-I level; ^2024 is first season at Kentucky)					

in two of Kentucky's five tournament victories, including game two of the Lexington Super Regional against Oregon State. He holds a 0.00 ERA in the NCAA Tournament, striking out 12, while only allowing one walk and three hits over 6.1 innings of work. O'Brien leads the team with 34 appearances on the mound, the most by any pitcher under Head Coach Nick Mingione.

#### **THE SPINS**

RHP Robert Hogan has been a key piece of the Kentukcy bullpen as they have shut down opposing offenses this postseason, as he has yet to surrender a run in two significant appearances in the tournament. Entering the MCWS, Hogan has gone 5.2 innings of shutout ball, only allowing two hits and striking out seven. He picked up the save in Kentucky's opening round win of the Lexington Regional over Western Michigan.

#### **SHOVING WHEN IT MATTERS**

Entering the MCWS, Kentucky pitchers held opponents to just three runs over 39 innings of NCAA Tournament action, dating to the seventh inning of Kentucky's opening round game. The Kentucky bullpen has been stellar over that stretch, not surrendering a run in the last four games. By holding Indiana State and Oregon State without a run in back-to-back games, Kentucky pitchers have tossed back-to-back shutouts in NCAA Tournament play for just the second time in program history and the first since the program's first birth in 1949. This is only the third time the Cats have had multiple shutouts in one tournament (1949, 2023). Kentucky now owns six shutouts in NCAA Tournament play.

#### ONE DOWN. ONE TO GO

With Kentucky's 10-0 win over Oregon State in Game One of the Lexington Super Regional, the Wildcats moved within one victory from the program's first trip to the Men's College World Series. The win was also a program first in the Super Regional round, but it is not the first time that the Cats have been one win away from Omaha. In 1988, prior to the introduction of the Super Regional round, the Cats defeated Rutgers, St. John's, and Clemson to advance to the final of the Northeast Regional, only needing one win in two tries to advance to Omaha, but Kentucky fell twice to eventual national champion Stanford and fell short of the MCWS.

#### **STAR POWER**

Kentucky has had to play series against all three of the Golden Spikes Award finalists, owning a 8-1 record against their teams to this point. The Cats swept Charlie Condon and Georgia to open SEC play,

	SAVES	5 (17)
DATE 2/17 3/1 3/6 3/10 3/16 3/24 3/29 4/11 4/13 4/19 5/5 5/10 5/10 5/31 6/1 6/9	PITCHER (#) HUMMEL (1) NOVE (1) POOSER (1) POOSER (2) NOVE (2) MCCOY (1) HUMMEL (2) HUMMEL (3) HUMMEL (4) HUMMEL (5) HAGENOW (1) HUMMEL (6) HAGENOW (2) CLEAVER (1) HOGAN (1) HAGENOW (3) HUMMEL (7)	OPPONENT  USC UPSTATE LIPSCOMB EKU KENNESAW STATE GEORGIA MISSOURI OLE MISS AUBURN AUBURN TENNESSEE SOUTH CAROLINA ARKANSAS FLORIDA FLORIDA FLORIDA UWSTERN MICHIGAN (NCAAT) ILLINOIS (NCAAT) OREGON ST. (NCAAT)
	( )	, ,















THE BIG INNING (70)





preventing the nation's leader in home runs to leave the yard. Kentucky also took two of three games from Arkansas in the season series before handing Hagen Smith his first losing decision of the year in a SEC Tournament Victory. Kentucky held Travis Bazzana to a 1-7 performance, with three strikeouts, over two games in the Lexington Super Regional.

#### **SWEET SWEEP**

Kentucky baseball swept through a regional for the first time in program history last week, claiming its third regional championship with victories over Western Micigan, Illinois, and Indiana State. In 2017 and 2023, the Cats had to battle through the elimination bracket to advance to Super Regionals; however, this season, Kentucky was able to take care of business and advance in the fewest amount of games possible.

#### **ALL-TOURNAMENT TEAM**

Kentucky dominated the Lexington Regional All-Tournament Team, headlined by Most Outstanding Player, and All-Tournament First Baseman, Ryan Nicholson. Six other Wildcats were honored, including Devin Burkes (C), Emilien Pitre (2B), Mitchell Daly (3B), Ryan Waldschmidt (OF), Trey Pooser (P), and Mason Moore (P). Indiana State had three recepients—Randal Diaz (SS), Dominic Listi (OF), and Brennyn Cutts (P)— while Illinois, Ryan Moerman (OF), and Western Michigan, CH Richmond (DH), each had one player on the team.

#### JUNE BASEBALL

Kentucky has advanced to the Super Regionals in all three NCAA Tournament Appearances under Head Coach Nick Mingione (2017, 2023, 2024). The Wildcats have also not played a regional away from Lexington since Mingione has been at the helm, advancing out of home in all three

KENTUCKY HEAD COACH NICK MINGIONE HAS WON 260 CAREER GAMES AT THE SCHOOL. HE CURRENTLY RANKS SECOND ON THE ALL-TIME WINS LIST AND HAS THE HIGHEST WINNING PERCENTAGE OF ANY COACH WHO SPENT AT LEAST 100 GAMES AT THE SCHOOL.

COACH	VICTORIES	PCT.	<u>SEASONS</u>
Keith Madison (1979-2003)	735	.535	25
NICK MINGIONE (2017-)	262	.614	8
GARY HENDERSON (2009-16)	258	.564	8
JOHN COHEN (2004-08)	175	.610	5
HARRY LANCASTER (1947, 1951-65)	163	.500	16

#### (\*3 or more runs scored; Blue shaded are SEC games) OPPONENT RUNS USC UPSTATE - G1 USC UPSTATE - G1 USC UPSTATE - G3 MOREHEAD STATE TEXAS STATE TEXAS STATE **K**ANSAS Western Kentucky Lipscomb - G2 LIPSCOMB - G2 EASTERN KENTUCKY -Eastern Kentucky - G1 Eastern Kentucky - G2 KENNESAW STATE - G3 MURRAY STATE ∕URRAY Georgia = GEORGIA -EORGIA -FORGIA -Georgia lissouri = Missouri -MIAMI UNUIVERS OLE MISS - G1 OLE MISS - G2 OLE MISS - G2 OLE MISS - G2 **A**LABAMA **A**LABAMA **A**LABAMA ALABAMA -Auburn - G2 AUBURN -AUBURN - G3 Auburn -AUBURN - G3 Louisville \_OUISVILLE .OUISVILLE **ENNESSEE -**CAROLINA -CAROLINA -CAROLINA -CAROLINA RKANSAS -ARKANSAS = ARKANSAS = Arkansas -Florida - G FLORIDA -LORIDA -LORIDA lorida **- G**3 ANDERBILT -ANDERBILT -ANDERBILT -ANDERBILT -ANDERBILT -Arkansas - ŠĒČ WESTERN MICHIGAN - NCAA **OREGON STATE - NCAAT**

















occasions. Kentucky is 11-2 in the regional round under Mingione. After having to travel to Lousiville and LSU for the program's first two Super Regional appearances, the Cats will finally be able to host the first-ever Lexington Super Regional this weekend.

#### **TWO-AND-OH SO GOOD**

For the first time since 1988, and the first time ever in the current regional format, Kentucky has won the first two games of a regional. Despite advancing to Super Regionals in each of its last two tournament appearances, the Cats had dropped the Winners' Bracket game in both 2017 and 2023. Kentucky finally got over that hump this year, defeating Illinois, 6-1, in Game 4 to advance to the regional final without a loss. This is the first time that Kentucky has started 2-0 when it has hosted a regional.

win, going 6.0 innings without allowing a run, scattering four hits and three walks while striking out six. This extended Moore's scoreless inning streak in the NCAA Tournament to 20.1 innings. Last season, Moore went

hump this year, defeating Illinois, 6-1, in Game 4 to advance to the regional final without a loss. This is the first time that Kentucky has started 2-0 when it has hosted a regional.	PATRICK HERRERA NICK LOPEZ NOLAN McCARTHY JAMES McCOY RYAN NICHOLSON
	EMILIEN PITRE
	Lukas Schramm
MAGIC MAMO	GRANT SMITH
Mason Moore continues to save his best stuff for the NCAA Tournament, as he delivered another spectacular	RYAN WALDSCHMIDT
performance in Sunday's regional final win over Indiana State. The Morehead, Kentucky native earned the	

TWO-O	UT RBI	
PLAYER	RBI	
DEVIN BURKES	15	
GRIFFIN CAMERON	1	
REUBEN CHURCH	1	
Ty Crittenberger	1	
MITCHELL DALY	24	
Austin Fawley	3 9	
Patrick Herrera		
NICK LOPEZ	25	
Nolan McCarthy	12	
JAMES McCoy	7	
Ryan Nicholson	19	
EMILIEN PITRE	22	
Lukas Schramm	4	
GRANT SMITH	16	
RYAN WALDSCHMIDT	17	
TEAM	177	

IRACKING KENTUCKY CAREER HIGHS						
PLAYER	HITS (most recent)	RBI (most recent)	RUNS (most recent)			
Devin Burkes	4 (vs LSU; 5/26/22)	7 (vs. Wright State; 2/26/23)	4 (vs. Texas State; 2/24/24)			
GRIFFIN CAMERON	1 (vs Lipscoмв; 3/3/24)	2 (vs Lipscomb; 3/2/24)	2 (AT UPSTATE; 2/16/24)			
Reuben Church	4 (vs Morehead; 2/28/23)	5 (at Auburn; 3/26/21)	3 (vs. Morehead; 2/28/23)			
TY CRITTENBERGER	3 (AT UPSTATE; 2/18/24)	2 (AT UPSTATE; 2/18/24)	2 (AT UPSTATE; 2/18/24)			
MITCHELL DALY	3 (vs Tennessee; 4/21/24)	6 (vs. Texas State; 2/24/24)	3 (vs Vanderbilt; 5/17/24)			
Kyuss Gargett	1 (vs Kennesaw State; 3/8/24)	1 (vs Kennesaw State; 3/8/24)	2 (vs Lipscomb; 3/3/24)			
Austin Fawley	1 (AT LOUISVILLE; 4/16/24)	2 (AT LOUISVILLE; 4/16/24)	1 (AT LOUISVILLE; 4/16/24)			
Patrick Herrera	3 (vs Lipscoмв; 3/2/24)	4 (at Florida, 5/12/24)	2 (vs Miami U; 3/26/24)			
ETHAN HINDLE	1 (vs EKU; 3/5/24)	2 (vs EKU; 3/5/24)	1 (vs Lipscomb; 3/3/24)			
NICK LOPEZ	5 (vs Murray State; 3/12/24)	5 (AT FLORIDA; 5/10/24)	4 (AT OLE MISS; 3/30/24)			
JAMES McCoy	4 (AT OLE MISS; 3/30/24)	3 (vs. WMU (NCAAT); 5/31/24)	3 (AT SOUTH CAROLINA; 4/27/24)			
Nolan McCarthy	3 (AT AUBURN; 4/12/24)	6 (AT OLE MISS; 3/30/24)	4 (AT OLE MISS; 3/30/24)			
RYAN NICHOLSON	3 (VS OREGON STATE (NCAAT); 6/8/24)	5 (AT FLORIDA; 5/10/24)	3 (AT SOUTH CAROLINA; 4/27/24)			
EMILIEN PITRE	4 (AT LSU; 4/13/23)	4 (vs Arkansas; 5/4/24)	4 (AT SIU; 3/12/23)			
Lukas Schramm	1 (vs EKU; 3/5/24)	2 (vs Texas State; 2/24/24)	2 (AT UPSTATE; 2/18/24)			
ELI SMALL	1 (at Florida; 5/10/24)	1 (AT FLORIDA; 5/10/24)	1 (AT FLORIDA; 5/10/24)			
GRANT SMITH	3 (vs. Alabama; 4/7/24)	4 (AT SOUTH CAROLINA; 4/27/24)	3 (vs Arkansas; 5/4/24)			
RYAN WALDSCHMIDT	4 (vs Vanderbilt; 5/17/24)	6 (AT LOUISVILLE; 4/16/24)	4 (vs Vanderbilt; 5/17/24)			
PITCHERS	INNINGS (most recent)	STRIKEOUTS (most recent)	PITCHES (most recent)			
CARSON APPLEGATE	1.0 (vs Kennesaw State; 3/9/24)	1 (vs Kennesaw State; 3/9/24)	18 (vs Kennesaw State; 3/9/24)			
EVAN BYERS	3.0 (vs. Kansas; 2/25/24)	3 (vs Missouri; 4/1/23)	39 (vs. Kansas; 2/25/24)			
Ben Cleaver	2.0 (vs South Carolina; 5/24/24)	3 (vs South Carolina; 5/24/24)	31 (vs South Carolina; 5/24/24)			
COLBY FRIEDA	2.0 (vs Lipscomb; 3/3/24)	4 (vs Lipscomb; 3/3/24)	45 (vs. Vanderbilt; 4/22/22)			
Ryan Hagenow	4.2 (vs Indiana; 6/4/23)	6 (vs. High Point; 3/13/22)	82 (AT MISS. STATE; 4/1/21)			
EVAN HART	0.1 (vs Kennesaw State; 3/9/24)	1 (vs. Western Ky; 2/27/24)	10 (vs. Western Ky; 2/27/24)			
Zach Hise	2.0 (AT ALABAMA; 3/24/23)	3 (AT LSU; 4/13/23)	52 (AT LSU; 4/13/23)			
ROBERT HOGAN	3.2 (vs Tennessee; 4/21/24)	5 (vs LSU; 5/22/24)	66 (vs Tennessee; 4/20/24)			
JOHNNY HUMMEL	3.1 (AT MISSOURI; 3/22/24)	6 (AT MISSOURI; 3/22/24)	54 (AT MISSOURI; 3/22/24)			
Drew Lafferty	5.0 (vs EKU; 3/5/24)	4 (vs Evansville; 3/19/24)	70 (vs Evansville; 3/19/24)			
James McCoy	1.2 (vs Kennesaw State; 3/9/24)	1 (vs Kennesaw State; 3/9/24)	32 (vs Kennesaw State; 3/9/24)			
Mason Moore	7.0 (vs. Alabama; 4/7/24)	8 (vs Georgia, 3/17/24)	110 (AT FLORIDA; 5/12/24)			
DOMINIC NIMAN	9.0 (vs. Alabama; 4/6/24)	9 (AT MISSOURI; 3/23/24)	114 (vs. Georgia; 3/16/24)			
Jackson Nove	3.0 (vs Lipscomb; 3/1/24)	5 (vs Lipscomb; 3/1/24)	54 (AT AUBURN; 4/12/24)			
CAMERON O'BRIEN	2.1 (vs Indiana State (NCAAT); 6/2/24)		42 (vs Indiana State (NCAAT); 6/2/24)			
TREY POOSER	7.0 (vs. Oregon State (NCAAT); 6/1/24)	11 (AT SOUTH CAROLINA; 4/26/24)	114 (AT SOUTH CAROLINA; 4/26/24)			
COOPER ROBINSON	2.0 (AT EKU; 3/6/24)	4 (AT EKU; 3/6/24)	38 (AT EKU; 3/6/24)			
HAYDEN SMITH	1.2 (vs Morehead; 2/20/24)	9 (12   1 2 2 2 2 2 2 2 2 2 2 2 2 2 2 2 2 2	28 (vs. Morehead; 2/20/24)			
TRAVIS SMITH	7.0 (vs Kennesaw State; 3/8/24)	8 (vs. Louisville; 4/25/23)	104 (vs Kennesaw State; 3/8/24)			
JAKE TITUS	1.1 (vs Western Ky; 2/27/24)	1 (vs. Western Ky; 2/27/24)	21 (vs LSU; 5/22/24)			

TDACKING KENTIICKY CADEED HIGHS

















2-0 in the NCAA Tournament with wins over Ball State and Indiana, while also throwing 4.1 scoreless innings against the eventual national champions, LSU, in the super regionals. He has been the winning pitcher in both of Kentucky's regional championship-clinching games in the past two seasons and was also named to the Lexington Regional All-Tournament team in 2023 and 2024.

#SCTOP10

SS Grant Smith found himself at the pinnacle of sports highlights after Kentucky's regional championship victory over Indiana State. Smith took the No. 1 spot on SportsCenter's Top 10 plays for June 2 for his spectacular catch in the fifth inning. Smith, who was shaded towards second base to hold on a runner, sprinted into left field on a flared ball. The Albuquerque native covered an insane amount of ground, lept in the air, and made the catch with left fielder Ryan Waldschmidt giving way. Smith then fired the ball back into the infield to prevent the runner on third from tagging, preserving the shutout.

**BACK 2 BACK** 

Kentucky has qualified for back-to-back NCAA Regionals for the first time in program history, with both being hosted in Lexington. This is only the second time the Wildcats have made consecutive postseason appearances, with the Cats making the 1949 and 1950 NCAA District III Tournaments, but falling short of the Regional round in both tries.

#### **REGIONAL OF CHAMPIONS**

The Lexington Regional is one of two regionals in the country (Oklahoma) where all four teams won a conference championship (regular season or tournament) in 2024. Kentucky won its second SEC Regular Season Championship in program history, Indiana State won the Missouri Valley Regular Season title for the second year in a row, Illinois claimed the Big Ten Regular Season trophy, while Western Michigan won the MAC Tournament to claim the AQ.

#### **LEXINGTON REGIONAL HISTORY**

2024 will mark the fourth time that Kentucky has hosted an NCAA Regional. In 2006, the same year Kentucky won its first SEC Championship, the Wildcats welcomed postseason baseball to Lexington for the first time, eventually losing to College of Charleston in the regional final. In 2017, Nick Mingione's first season, Kentucky hosted its second and final regional at Cliff Hagen Stadium, winning three straight elimination games to advance to the program's first super regional. Last season, Kentucky Proud Park welcomed the NCAA Tournament for the first time, as the Cats once again played out of the loser's bracket to advance to supers. Entereing 2024, he Wildcats are 10-4 (.714) in NCAA Tournament games at home, going 2-2 in 2006, before going 4-1 in both 2017 and 2023.

#### **STAYING AT HOME**

Kentucky has hosted an NCAA Regional in each of its last three tournament appearances, winning the previous two (2017, 2023). For the first time in program history, the Cats are hosting a regional in back-to-back seasons. In fact, 2024 marks just the second time that Kentucky has qualified for back-to-back postseasons (1949,1950). Kentucky is one of five programs (Arkansas, Clemson, Oklahoma State, Virginia) to host in each of the past two seasons.

#### FEELING THE MAC-TION

Kentucky has played a team from the Mid-American Conference in each of its NCAA Tournament appearances in the 21st century, including Friday's opening round game vs. Western Michigan. In all four Lexington Regionals, Kentucky has played the MAC champion in the first round, losing to Ball State in 2006, before defeating Ohio in 2017 and Ball State in 2023. The Wildcats are 5-3 (.625) in the NCAA Tournament against teams from the MAC.

#### **2024 JUST MEANS MORE**

The 2024 SEC season has been a truly historic run for Kentucky, as they have rewritten the record book in terms of wins and success. For just the second time in school history, and the first since 2006, the Wildcats claimed the SEC Regular Season Championship, splitting the title with Tennessee, The Wildcats also set new program-best marks in several team categories including:

- Wins (22)
- Series Wins (8)
- Most series sweeps in SEC (4)
- 11-1 record against SEC West Opponents
- Double-Digit runs in 12 SEC games
- Two-Year SEC Win Total (38)
- Best SEC Start (15-1)
- SEC Road Record (11-4)

#### **40 PIECE**

With Kentucky's 9-6 win over No. 5 Arkansas in the third round of the SEC Tournament, the Cats reached the 40 win milestone for the second straight season. This is the first time that Kentucky has won forty games in back-to-back season in program history. That ranks as the program's sixth highest win total in a single season, matching the 2023 and 1987 squads.

#### **BIGGIE BOX**

One of the pillars of UK's offense is working its game goals in search of the big inning - "Biggie Box" - which is defined as any inning where the Cats put three or more runs on the scoreboard. The approach has been incredibly effective during the Mingione era and the Cats have done it 69 times in 2024. The Cats also are 192-37 under Mingione when scoring six or more runs. (See box on page 18 for Biggie Box innings)

#### S-E-C S-E-C S-E-C

Kentucky earned six honors in the conference's annual postseason awards, headlined by Nick Mingione's second SEC Coach of the Year honor. Mingione won the award for the first time since 2017, his first season at the program's helm. Nick Lopez was honored with first team honors at the UTL/DH position, while Ryan Waldschmidt was named a second team outfielder. A league leading three Wildcats earned all-defensive team honors. Émilien Pitre earned the honor at second base for the second-consecutive year, while Mitch Daly was honored at third base and Mason Moore collected the laurel at pitcher.

#### **BEST OF THE BEST**

Kentucky's rise to the top of the SEC play can be attributed, in part, to the statistical surge in conference games by the Wildcats. Kentucky led the league in SEC-only batting average, was third in SEC-only fielding percentage, and fifth in SEC-only ERA. Only one other school (Texas A&M) was top-five in all three major categories in conference competition this season. The Cats also led the league in OBP, runs scored, hits, RBI, doubles, sac bunts,

















sac flies, and stolen bases. Ryan Waldschmidt led the league in doubles and stolen bases in SEC play, and was also top-five in batting average, on-base percentage, runs scored, and hits. Ryan Nicholson provided major power for the Cats in SEC play, finding himself in the top-five for slugging percentage, home runs, and runs batted in.

#### **BEATING THE BEST**

Kentucky has put together one of the best resumes in the nation this season, highlighted by their sparkling 22-9 record against Q1 foes. The 22 wins against the best competition in the sport is the best in the nation by five games. Among teams who have played at least 20 Q1 games, Kentucky's nine losses are the fewest in the country.

#### **SLAYING THE DRAGON**

Kentucky picked up series wins against Arkansas, Florida, and Vanderbilt in the same season for the first time in program history. Entering the season, Coach Nick Mingione only owned one series win against any of those three schools (Vanderbilt, 2017) in his entire tenure at Kentucky. The Cats also picked up a win over Arkansas in the SEC Tournament, marking three straight wins over the Hogs for the first time in program history.

#### **LINE OF DEFENSE**

Kentucky has featured one of the top defenses in the country for the second straight year, backing up 2023's .984 fielding percentage in a major way. Through the SEC Tournament, the Wildcats are fielding at an impressive .980 clip, have been featured on SportsCenter multiple times, and boasted a league-high three members on the SEC All-Defensive Team. Before 2023, no Wildcat club had fielded at .980 or higher, and now, the Cats are poised to reach that mark for a second consecutive season.

#### YOU GET A ROS(ZEL)

Kentucky's pitching staff has benefitted greatly from the work of Dan Roszel, who has spent the majority of his coaching career at East Carolina and Kentucky. He also helped develop Atlanta star lefty Chris Sale. Since arriving at UK prior to the 2020 season his pitching staff has struck out 10 batters per nine innings. In 2022, the unit set the school record for strikeouts in a season with 593.

In the 2023 Lexington Regional the Wildcats tossed a pair of shutouts, the first time they've blanked an opponent in the NCAA Tournament in the modern era and overall since 1949. Also, Roszel's unit allowed just 13 total runs in five games and sophomore Mason Moore threw 10 shutout innings before adding four more versus eventual national champion LSU in the Baton Rouge Super Regional. This season, UK ranks among the nationally leaders in fewest hits allowed per nine innings, shutouts and WHIP.

Roszel has a lengthy track record of producing big leaguers and saw three of his former players at Florida Gulf Coast, including Sale and MLBers Richard Bleier and Casey Coleman, inducted into the school's athletics Hall of Fame in the past two years.

#### **ROAD WARRIORS**

The Wildcats have hit the road this season, playing away from home for the first two weekends of the year, in addition to its five SEC road series. The Cats racked up an impressive 16-5 record in road games this season, and an 20-8 record in all games away from Kentucky Proud Park. The 24 non-home

games in the regular season is tied for most in the SEC (Alabama). Kentucky also owns the best winning percentage among SEC teams in true road games this season at .762. The next closest team in the league is Tennesse at .600. The Cats have also set program best marks with 16 road wins and 11 SEC road wins.

#### **#PACKKPP**

Against Tennessee, the Big Blue Nation showed up in support of their Wildcats in a major way, shattering single-game and three-game series attendance records. All three games broke the previous Kentucky Baseball attendance record of 6,796 set in Game 7 of the 2023 NCAA Lexington Regional. Game Two of the Tennessee series mark of 7,304 attendance stands as the new attendance record for the program, marking the first time 7,000+people have attended a Kentucky baseball game. Overall, 21,023 people attended the series, smashing the previous record of 12,815 that was set in the final series at Cliff Hagan Stadium in 2018.

#### MIDDLE INNING POP

The Wildcats have done the majority of their damage in the middle of games this season, outscoring opponents 251-153 during innings three through six. The fourth inning has been the most productive inning for the Cats scoring a team high 70 runs and owning a score differential of +41, the best of any inning.

#### **BREAK OUT THE BROOMS**

Kentucky swept four of its first five SEC series this season on its way to a program-best 15-1 start to conference play. With sweeps over Georgia, Ole Miss, Alabama, and Auburn, the Cats were the only school in the SEC to sweep four conference series this season. The Cats also avoided getting swept in all ten series, a feat only accomplished once since 2008 (2017).

#### PITCHING MASTERCLASS

In Kentucky's series sweep over No. 11 Alabama, the Cats only needed to use five arms over the three games. On Friday night, Trey Pooser delivered an electric start of 7.0 innings of two-run baseball, before Travis Smith tossed the final two innings of the 6-2 win. However, Saturday's performance by Dominic Niman proved to be the weekend's showstopper, as the graduate transfer from Central Connecticut State tossed a complete game shutout. Niman allowed three hits, zero walks, seven strikeouts, and three exactly 100 pitches over the nine innings to earn SEC Pitcher of the Week honors. Mason Moore followed his rotation mates on Sunday, throwing seven innings while only allowing one run. Jackson Nove threw the final two innings of the series as Kentucky won all three games.

#### **FREE BASEBALL**

Kentucky is 4-1 in extra-inning games this season, with all five games coming away from home. Kentucky defeated NC State in 10 innings in its MCWS opener, becoming the first school since 1977 (Baylor) to play an extra-inning game in its MCWS debut. Kentucky has scored in extras in all five tries. Despite falling at South Carolina in 10 innings, the Wildcats picked up an 11-inning win at Missouri, and two 10-inning wins at Florida, all thanks to a "Biggie" inning. At Mizzou, Kentucky scored six runs in the 11th. At Florida, Kentucky took game one thanks to three runs in the tenth, before clinching the series in game three after a four run tenth. All three wins in the regular season featured multi-RBI doubles to help seal the deal, as Emilien Pitre (Mizzou G1), Nick Lopez (Florida G1), and Patrick Herrera (Florida G3) each

















picked up clutch hits in the extra frames. Since 2020, Kentucky is 11-2 in extra-inning affairs.

#### **SEC SLUGGERS**

Kentucky has hit 56 of its 75 regular season home runs this season in SEC play, good for 74.7 percent. While the Cats are only ninth in the SEC in total home runs, that ranking jumps to fifth with only including SEC games. Additionally, at nearly 75 percent, Kentucky leads the league in percentage of home runs hit in conference play, displaying the firepower of the Kentucky offense against some of the best pitchers in the nation.

#### **PORTAL POWER - THE SEQUEL**

Having hit the jackpot in the NCAA transfer portal a season ago, which was a key foundational piece in the team that reached the NCAA Super Regional for the second time in seven seasons, Kentucky is has mined gems from that fertile resource yet again.

On the position player side, the strong defensive group can also find a barrel. The group of IF Mitchell Daly, IF Ryan Nicholson, IF Nick Lopez, OF Ty Crittenberger and OF Ben Higdon all have Division I experience and posted the following career numbers at that level entering the season: 622 games played with 547 starts, .278 average in over 2,000 at bats, 362 runs, 123 doubles, eight triples, 68 home runs, 329 RBI, 260 base on balls, 66 stolen bases and 41 hit by pitch. It has received major contributions in 2024 from Daly, Lopez and Nicholson.

Conversely, the group of LHP Dominic Niman, RHP Trey Pooser, RHP Cooper Robinson, RHP Cameron O'Brien, RHP Robert Hogan and RHP Johnny Hummel have massive experience at the D-I and D-II levels. In 258 games pitched entering the season it had pitched 660.2 innings, 53-27 record, 26 saves, 667 strikeouts and 653 hits allowed. Niman is tied for the team lead in wins, Hummel leads the team in saves, Hogan and O'Brien are critical pieces of the bullpen and Pooser has solidified the Friday night starter role.

#### **WALDY'S WORLD**

Kentucky's Ryan Waldschmidt has emerged as one of the best leadoff hitters in the country, leading the team with a blistering .405 batting average in SEC play. Recently named to the All-SEC Second Team, Waldschmidt leads the league in doubles and stolen bases in SEC play, and is also top-five in batting average, on-base percentage, runs scored, and hits. Recovering from a torn ACL suffered in the Cape Cod League in the Summer of 2023, Waldschmidt had to start the season on the bench as he awaited full clearance to return to competition. Since his return, first as a pinch hitter and a designated hitter, then to his normal position in left field, he has excelled at the top of Kentucky's lineup, setting the table with 20 multi-hit, and 12 multi-RBI, games. His 31 extra base hits (17 doubles, 14 home runs) and 24 stolen bases lead the team. Waldschmidt also has a pair of multi-homer games, hitting two against Louisville on April 16 and against Arkansas in the SEC Tournament on May 23. Waldschmidt was also named to the Lexington Regional All-Tournament Team.

#### OUI, OUI

Infielder Emilien Pitre was a revelation for the Cats in 2023, batting .318 with more walks than strikeouts, 18 extra-base hits, 51 RBI and 20 stolen bases. Credit the coaching staff for discovering the Canadien and earning his commitment to UK as a 130-pound high schooler who barely spoke English outside of his native French. He has quickly assimilated to the culture and language of college baseball. He was named Second Team All-SEC and SEC All-Defensive Team in his first season as a regular after seeing just four at-bats as a freshman in 2022. In 2024, Pitre has career-high nine home runs, 56 RBI, and a team-leading 47 walks. He also leads the team with 26 stolen bases. He was also named to the 2024 SEC All-Defensive team at second base, the second consecutive year he has earned that honor. Pitre was also named to the Lexington Regional All-Tournament Team and the ABCA/Rawlings Third-Team All-America.

#### **POWER OF POSITIVITY**

Redshirt junior catcher Devin Burkes has become beloved amongst teammates and fans because of his relentless positivity, pursuit of greatness and willingness to wait his turn and earn his opportunities in an increasingly impatient world. His infectious smile and edgy flair has made him one of college baseball's most likeable student-athletes, but where does it come from? He gets it from his momma, Denise.

"It comes from my mom," Burkes said. "My brother and I didn't always have the easiest upbringing. My mom and dad raised us to go around positive every day. Every day you've got something to live for, play for, love on somebody for because we don't know who is going to be there when we wake up the next day. Got it from Momma Burkes."

#### **MUSTACHE MAGIC**

Nick Lopez, an All-SEC First Team selection as a designated hitter, has emerged as a top bat for Kentucky in his final season of college baseball. Beginning his career at UIC, before making stops at the Junior College level and USC, Lopez arrived in Lexington and has made an immediate impact, leading the team in regular-season batting average at .369. He has excelled at an extremely high level all season, all while rocking the best mustache in college baseball. A switch hitter, Lopez has displayed power from both sides of the plate this season, even homering from each side of the box on April 13 at Auburn. He leads the team with 23 multi-hit games, and owns the team lead with 15 multi-RBI games, including two games with 5 RBI (Game 3 at Auburn and Game 1 at Florida).

#### ON THE DALY

Mitchell Daly, a transfer infielder from Texas, brings a winning pedigree to UK, having played in a pair of College World Series and a Super Regional in his three seasons with the Longhorns. He was a Freshman All-American and All-Big 12 honoree as a freshman in 2021 and has started 209 career games. He

















can play second base, shortstop and third base and provides invaluable leadership and winning mentality to the Cats' lineup. This season, he has held down the third base position, hitting over .300, with six home runs, 45 RBI, and 32 walks. Daly was named to the 2024 All-SEC Defensive Team and also hit the Cats' only grand slam this season in the middle game of the Karbach Round Rock Classic against Texas State. Daly led the team in batting average during the Lexington Regional, hitting .417 on his way to All-Tournament team honors.

#### IN THE NICH (OLSON) OF TIME

Graduate INF Ryan Nicholson, a Cincinnati transfer and Louisville native, has excelled in his only year as a Wildcat, leading the team in home runs (23) and RBI (63). He has provided major power for the Cats in SEC play, finding himself in the top-five for slugging percentage, home runs, and runs batted in. Furthermore, in the regular season, 16 of his 18 home runs and 40 of his 54 RBI have come against SEC pitching. Nicholson also is second on the team with 15 multi-RBI games, with 11 games of at least 3 runs driven in. Nicholson had five multi-homer games this season, all coming in SEC play (3/17-Georgia; 4/7-Alabama; 4/12-Auburn; 4/27-South Carolina; 5/10-Florida). From April 7 to April 16, Nicholson blasted seven home runs in six games, including at least one in all three games at Auburn. Nicholson was named the Most Outstanding Player of the Lexington Regional and was also named to the All-Tournament Team.

#### **GINGER MISSILE**

Redshirt-junior OF Nolan McCarthy has made the most of his first season at an everyday starter, holding down centerfield while also batting .278 with 36 RBI and 7 home runs. A member of the program for four years, McCarthy waited his turn for two years before spending the 2023 season in-and-out of the lineup. However, he has emerged as a key piece of the 2024 SEC Championship squad, hitting .325 in conference play, good for third on the team. He also has hit all seven of his home runs this season against SEC teams.McCarthy also is skilled with the glove, robbing a home run in Kentucky's SEC Tournament win over No. 5 Arkansas.

#### **BIG MAC**

Redshirt-sophomore UTL James McCoy has become the everyday starter in right field this season, while also seeing some time on the mound as a relief pitcher. In the field, he has picked up a pair of outfield assists while also making multiple impressive grabs but has made some serious noise at the plate. In the final two games of the series at Ole Miss, McCoy went 7-8 at the plate, with five RBI, four runs, and two home runs. He has five three-hit performances this season, all in SEC play. McCoy is also a valuable asset to the Kentucky bullpen, often entering in late game situations. He has four innings pitched this season across six appearances. He has not allowed an earned run and even picked up a save in Kentucky's series clinching win at Mizzou on March 24. McCoy was key in Kentucky's opening round NCAA Tournament win over WMU, blasting two extra-base hits and driving in three.

#### **GRANT-IN-AID**

Kentucky shortstop Grant Smith quietly made a massive impact on the program in 2023 and is despite nagging injuries has had an even better senior campaign. Beyond the raw statistics, Smith was one of three finalists nationally for the Rawlings Gold Glove, led the SEC with 11 sacrifice bunts and had eight bunt hits in 11 tries in 2023.

#### P000000005

Senior RHP Trey Pooser, a transfer from College of Charleston, has emerged as Kentucky's Friday Night starter, and has dominated in his role since making his first start on March 22 at Missouri. Used out of the bullpen for the entire non-conference slate, an injury to Travis Smith pushed Pooser into the rotation, a spot he would never relinquish due to his outstanding performance. Pooser ended the regular season with a 4-1 record, with his only losing decision at the hands of Arkansas and Hagen Smith. He led all Wildcat starters with a 4.15 ERA in conference play and went at least five innings in all but one start this season. In his first career SEC Tournament game, Pooser was the winning pitcher in Kentucky's 9-6 win over No. 5 Arkansas. He pitched 5.0 innings, allowing no runs on three hits, one walk, three strikeouts.

#### **DOM(INANT) NIMAN**

Kentucky LHP Dominic Niman has been everything the Cats could have hoped for and more through his first 10 starts, posting 7-3 record as the Saturday starter. Niman was named SEC Pitcher of the Week after tossing a three-hit shutout vs. then-No. 11 Alabama, which entered the game with one the nation's prolific offenses. Niman held them to their lowest run and hit total on the season. He joins MLBers Sean Hjelle and Zack Thompson as the three Cats who have thrown shutouts in the Nick Mingione era.

#### IT JUST MEANS MOORE

Junior pitcher Mason Moore burst onto the scene during a sensational 2023 season that included 14 shutout innings pitched in the NCAA Tournament. He tossed the final 5.0 innings of UK's wins over both Ball State in its NCAA opener and in the regional championship victory over Indiana, then blanked the high-powered offense of eventual national champion LSU for four innings in the Super Regional. He is 9-3 in his role as Sunday starter in 2024, picking up five wins against ranked teams (Georgia, Ole Miss, Alabama, Arkansas, Indiana State), and was named to the 2024 SEC All-Defensive team.

#### **NEXT MAN UP**

Patrick Herrera has been one of the most versatile players for Kentucky this season, filling in for multiple players in multiple positions. A natural infielder, he

















spent most of the non-conference season in the outfield while injuried Wildcats like Ryan Waldschmidt and Nolan McCarthy recovered from injuries. At Florida, he moved over to third base while Grant Smith was battling injuries as well. He has excelled at the plate in his opportunities this season, including a three-RBI performance in the Round Rock Classic Finale against Kansas, a 6-11 weekend against Lipscomb, and an incredible game against Miami (Ohio) where he reached base in all six of his plate appearances, despite not registering an official at bat (4 BB, 2 HBP). However, Herrera's most impactful game came in the series finale at the Swamp, where he went 2-3, with a walk, HBP, 4 RBI, and the game-winning bases clearing double in the top of the tenth inning.

#### **WELCOME BACK. HAGS**

After missing much of the first half of the season due to injury, senior RHP Ryan Hagenow returned to action on April 9 at Samford and has since solidified himself as one of the key members of the Kentucky bullpen. He has seen action in each of the last six SEC series of the season, not surrendering a run until the ninth inning of an 11-3 win over No. 2 Arkansas. He picked up his first save of the season in Kentucky's wild 15-13 win at South Carolina, and has picked up a pair of SEC victories late in the season, taking the win in Game 1 at Florida before becoming the pitcher of record in Kentucky's SEC Championship-clinching victory over Vanderbilt on May 17. Hagenow also pitched the final two innings in Kentucky's NCAA Regional win over Illinois, allowing only one hit and no runs.

#### THE FIREMAN

Senior RHP Cameron O'Brien, a transfer from Campbell, has carved out a unique role in Kentucky's pitching staff this season. Dubbed "The Fireman" by Coach Mingione, O'Brien's main role has been to enter the game with runners on base and finish out innings without any damage. As such, he leads the team with 34 appearances this season, the most by any pitcher in the Mingione era. With only three appearances of two innings or more this season, O'Brien has accepted and excelled in his role of putting out fires on the basepaths. He was exceptional in the middle of the season, going an entire month without allowing an earned run, starting on March 24 at Mizzou before ending on April 26 at South Carolina.

#### **LEAVE IT TO CLEAVER**

Highly touted freshman Ben Cleaver has been limited this season due to injuries, but came up clutch in a major way to clinch Kentucky's series win at Florida on May 12. With two-outs in the bottom of the tenth, and the Cats nursing a two-run lead, Cleaver entered the game with the tying runs in scoring position. He proceeded to strike out the Gator batter in three pitches to pick up the first save of his career in his first appearance since March 19. Cleaver earned his first taste of postseason baseball in Kentucky's SEC Tournament finale vs. South Carolina, pitching the final two innings, allowing no runs or hits. He struck out three of the six batters he faced and also picked off a runner at second base.

#### **BOBBY SPINS**

RHP Robert Hogan, a transfer from Texas A&M, has emerged late in the season as a high-leverage member of the Kentucky bullpen. Hogan has pitched the majority of his innings in SEC action and has acted as a key middle inning reliever. His best performance of the season came in Kentucky's comeback victory in the series finale at Auburn, where he threw 3.0 shutout innings, only allowing one hit while also picking up his first career winning decision in SEC play. Hogan also saw postseason action for the first time as a Wildcat on May 22 against LSU, pitching 3.0 scoreless innings and picking up a career-high five strikeouts. In his NCAA Tournament debut, Hogan picked up his first save as a Wildcat, finishing the final 3.1 innings of the game and holding Western Michigan scoreless, helping Kentucky earn a 10-8 Opening Round win.

#### LIGHTNING STRIKE

Graduate RHP Johnny Hummel has stepped into the closer role for the Cats this season, leading the team with six saves while also picking up a winning decision in three games. After spending the first four years of his career at Division II Erskine College in Due West, South Carolina, Hummel has made the major jump to the Southeastern Conference with some outstanding performances, including earning his first SEC victory after 3.1 scoreless innings at Missouri. He also picked up saves in five SEC games (at Ole Mlss, at Auburn x2, Tennessee, Arkansas). Hummel saw D1 postseason action for the first time on May 22 in thr SEC Tournament against LSU, where he faced the minimum over 2.0 scoreless innings whilst picking up a pair of strikeouts. A big fan of the Cars franchise, Hummel, also known as Lightning, walks out to the mound to Sheryl Crow's Real Gone in homage to Lightning McQueen.

#### **SMALL NAME, BIG GAME**

Freshman Eli Small has provided some big lifts for Kentucky as a pinch hitter. In the first at bat of his career at USC Upstate, Small launched his first career home run. Small was the first Wildcat to launch a home run in their first career-at bat since T.J. Collett in 2017. In the series opener at Florida, Small also delivered, hitting a game-tying RBI double with two outs in the eighth inning. Kentucky would eventually win that game 12-11 in ten innings.

#### **AUSTIN. POWERED!**

Former All-American, professional ballplayer, two-time Gold Glove winner and USA Baseball alum Austin Cousino has returned to his alma mater as an assistant coach/recruiting coordinator on Nick Mingione's staff. Cousino already has tapped into his immense professional scouting experience with a pair of organizations to get the Wildcats' recruiting off to a strong start with Cousino as its lead recruiter. The former Wildcat starred at UK from 2012-14 and is considered one of the top all-around players to have suited up for the Blue and White. He also played in both the Angels and Mariners' farm systems and reached Triple-A before a shoulder injury derailed his career.

















#### HOME RUN BREAKDOWN

HOME KUN BRE	EAKDOWN
BY LOCATION	
AT HOME	44
ON ROAD	35
NEUTRAL	9
BY PITCHER	
VS. RIGHT	61
VS. LEFT	27
BY CONFERENC	E
vs. SEC	60
vs. non-SEC	26
BY OUTS	
WITH NO OUT	34
WITH ONE OUT	32
WITH TWO OUT	24
BY RUNNERS O	
SOLO	49
TWO-RUN	29 10
THREE-RUN GRAND SLAM	10
GRAND SLAW	1
BY COUNT	
AHEAD IN COUNT	31
EVEN IN COUNT	28
BEHIND IN COUNT	26
FULL COUNT	4 14
FIRST PITCH TWO STRIKES	29
I WO STRIKES	20
BY TIME OF DAY	=
(FIRST PITCH BEFORE/AFTER 6 P.M.	. EST)

#### **HR BY POSITION**

DAY GAMES NIGHT GAMES

C - 5	LF - 13
1B - 24	CF - 10
2B - 9	RF - 7
SS - 7	DH - 6
3B - 6	PH - 1

#### **HR BY INNING**

1sт <b>- 5</b>	6тн - 13
2 <sub>ND</sub> - 6	7тн - 9
3RD - 12	8тн <b>- 10</b>
4тн - 12	9тн - 9
5тн - 12	10+ - 1

#### **2024 HOME RUN TRACKER**

		LDLTIIC		NGIN.	INHC	HER	
NO	PLAYER (#)	OPPONENT	ON	INN.	OUT	COUNT	RHP/LHP
1	D. BURKÉS (1)	USC UPSTATE USC UPSTATE	1			2-2	RHP
2	L. SCHRAMM (1)	USC UPSTATE	Ò	4	0	2-1	LHP
3	CRITTENBERGER (1) E. SMALL (1)	USCUPSTATE	1	6	Ŏ	1-2	RHP
4	M. DALY (1)	USC UPSTATE	Ų	Ö	0	0-2	RHP RHP
6	E. PITRE (1)	KANSAS	ž	7	5	0-0 0-2	RHP
ž	Ä. FAWLEY (1)	W. KENTUCKY	0 1 0 3 2	6	Ō	2-1 1-2 0-2 0-0 0-2 0-2	LHP
2 3 4 5 6 7 8	WAI DSCHMIDT (1)	USC UPSTATE USC UPSTATE TEXAS STATE KANSAS W. KENTUCKY LIPSCOMB	Ĭ	Ž	2 0 0 2 2 0 2 1	2-1 2-2 1-2 1-0	RHP
9	N. LOPEZ (1) A. FAWLEY (2) K. GARGETT (1) NICHOLSON (1)	E. NENTUCKT	1 2 0	3	1	2-2	LHP
10	A. FAWLEY (2)	E. KENTUCKY		5	1	1-2	RHP
11	K. GARGETT (1)	KENNESAW STATE MURRAY STATE	0	5	1	1-0	RHP
12 13 14	N MCCAPTHY (1)	GEORGIA	1 0	6	1	0-0 2-1	LHP RHP
14	M DAI Y (2)	GEORGIA	ĭ	6	2	1-2	RHP
15	N. MCCARTHY (1) M. DALY (2) N. LOPEZ (2) J. MCCOY (1)	GFORGIA	1	Ž	2	1-2 0-2	RHP
15 1 <u>6</u>	J. MČCOY (1)	GEORGIA		8	0	0-0	RHP
17 18	WALDSCHMIDT (2)	GEORGIA	0 0 1	8	0	0-0	RHP
18 19	NICHOLSON (2)	GEORGIA	1	3	2	0-0	LHP LHP
20	PITRE (2) NICHOLSON (3)	GEORGIA GEORGIA	1	6	2	1-2 2-0	RHP
21	NICHOLSON (4)	MISSOURI	ŏ	ă	Ō	1-1	RHP
<b>2</b> 2	CDITTENBEDGED (2)	MIAMI (OHIO)	Ŏ	8	1212200222020211	1-1	RHP
23	E. PITRE (3) N. MCCARTHY (2)	OLE MISS OLE MISS	Q	8	0	2-2	RHP
24	N. MCCARTHY (2)	OLE MISS	1	3	2	1-0 1-2	LHP
20	J. MCCOY (2) N. MCCARTHY (3)	OLE MISS OLE MISS	1	5	1	1-2 0-1	RHP RHP
27	F PITRE (4)	OLE WISS	ń	ğ	Ó	1-1	RHP
28	E. PITRE (4) J. MCCOY (3)	OLE MISS OLE MISS	ŏ	5	Ŏ	1-1	RHP
21 22 23 24 25 26 27 28 29 30	G. SMITH (1)	OLE MISS	0 0 0 1 1 2 0 0 2 1	7	0 0 1 1	0-1	RHP
30	N. MCCARTHY (4) WALDSCHMIDT (3) G. SMITH (2)	ALABAMA	1	6		1-2	RHP
31	WALDSCHMIDT (3)	ALABAMA	1	3	1	1-0	LHP
3 <u>Z</u>	NICHOLSON (5)	ALABAMA ALABAMA	1	2	4	2-0 1-0	RHP RHP
32 33 34 35 36 37	NICHOLSON (5) NICHOLSON (6)	ALABAMA	1 1 2 1	7	1 2 1 2 1 2 1	1-2	LHP
35	G. SMITH (3) D. BURKES (2)	SAMFORD	ī	5	Ż	3-1	ŘĤP
36	D. BURKES (2)	SAMFORD	0	6	1	0-2	RHP
37	NICHOLSON (7) NICHOLSON (8)	AUBURN	1	7	2	0-1	LHP
38	NICHOLSON (8)	AUBURN	Ŏ	2	1	3-1	RHP
39 40	G. SMITH (4) WALDSCHMIDT (4)	AUBURN AUBURN	Ŋ	3	Ŭ	0-0 0-0	RHP RHP
41	WALDSCHMIDT (4) N. MCCARTHY (5) E. PITRE (5) NICHOLSON (9) J. MCCOY (4) NICHOLSON (10) N. LOPEZ (3) N. LOPEZ (4) WALDSCHMIDT (5) NICHOL SON (11)	AUBURN	0 0 0 0 0 0 1 2 0 1 2 0 1 2 1 2	84682467355466788346488356957636375672334995668155638134	0 0 0 0 2 0 2 1 0 1 2 1	0-0 0-1	RHP
42	E. PITRE (5)	AUBURN	Ŏ	ġ	Ŏ	1-0	RHP
42 43	NICHOLSON (9)	AUBURN	1	9	2	3-2	RHP
44	J. MCCOY (4)	AUBURN	2	5	0	0-1	RHP
45 46	NICHOLSON (10)	AUBURN	0	b	Ų	1-1	RHP
40 47	N. LOPEZ (3)	AUBURN AUBURN	2	8	1	0-0 3-2	LHP RHP
48	WALDSCHMIDT (5)	LOUISVILLE	Ō	ĭ	Ó	2-0	LHP
49	NICHOLSON (11) WALDSCHMIDT (6)	LOUISVILLE	Ĭ	5	Ĭ	1-1	RHP
50	WALDSCHMIDT (6)	LOUISVILLE	2	5	2	2-2	RHP
51	M.DALY (3)	LOUISVILLE	1	b	1	1-1	LHP
52 53 54	WALDSCHMIDT (7) N. MCCARTHY (6)	TENNESSEE	0 0 0 0	Ş	1 1	2-0 0-1	RHP RHP
54	WALDSCHMIDT (8)	TENNESSEE TENNESSEE	ň	ĭ		0-0	RHP
55	D. BURKES (3) M. DALY (4) G. SMITH (5)	TENNESSEE TENNESSEE TENNESSEE	Ŏ	3	0 1	Ž-1	LHP
55 56	M. DALY (4) ` '	TENNESSEE	0	4	0	0-0	LHP
57	G. SMITH (5)	TENNESSEE	1	6	2	3-2	LHP
58 59	N. MCCARIHY (/)	TENNESSEE	0 0	0	2 1	0-0 2-2	LHP
60	N. MCCARTHY (7) M. DALY (5) NICHOLSON (12)	TENNESSEE TENNESSEE TENNESSEE	ŏ	ğ	1	1-0	ĽHP
61	WALDSCHMIDL(9)	SO. CAROLINA	0	š	1	2-0	RHP
62	M. DALY (6) NICHOLSON (13) NICHOLSON (14)	SO. CAROLINA	0	4	0	2-1	RHP
63	NICHOLSON (13)	SO. CAROLINA	Ó	4	0 1 2 1	1-1	RHP
64	NICHOLSON (14)	SO. CAROLINA	Ŋ.	5	1	0-2	LHP LHP
65 66	J. MCCOY (5) E. PITRE (6)	SO. CAROLINA ARKANSAS	ň	1	1	0-2 0-2 0-2	LHP
67	N. LOPEZ (5)	ARKANSAS	0 0 1 1 1 2 2 0	3	i	2-1	ĽΗ̈́Ρ
68	N. LOPEZ (5) NICHOLSON (15)	FLORIDA	1	Š	1	3-2	RHP
69	NICHOLSON (16)	FLORIDA	2	9	2	2-0	RHP
70	WALDSCHMIDT (10)	VANDERBILT	2	3	2	1-1	RHP RHP
71 72	N. LOPEZ (6) WALDSCHMIDT (11)	VANDERBILT VANDERBILT	Ň	0	1	1-0 0-0	LHP
73	F. PITRF (7)	VANDERBII T	Ŏ	1	Ŏ	2-1	ĽΗ̈́Ρ
72 73 74	E. PITRE (7) NICHOLSON (17)	VANDERBILT	0	2	1 1 2 2 1 0 0 0	1-0	LHP
75	E. PITRE (8)	VANDERRILI	0	5	1	1-1	LHP
75 76 77 78	WALDSCHMIDT (12)	ARKANSAS (SECT)	0	4	1	2-0	RHP
71 78	NICHOLSON (18)	ARKANSAS (SECT) ARKANSAS (SECT)	1	ວ 7	1	1-0 0-2	RHP RHP
79 79	J. MCCOY (6)	WESTERN MICHIGAN (NCAAT)		2	0 1	0-2 1-0	RHP
80	NICHOLSON (19)	ILLINOIS (NCAAT)	'i	2	Ò	0-1	LHP
81	WALDSCHMIDT (13)	ILLINOIS (NCAAT)	1	9	0 0 1	0-0	RHP
82	NICHOLSON (20)	INDIANA ST. (NCAAT)	0	99344551389381125457229277		0-0	RHP
83	E. PITRE (9)	INDIANA ST. (NCAAT)	1	7	1	2-2	RHP
84	NICHOLSON (21)	OREGON ST. (NCAAT	) 1	1	1	2-1	RHP

















#### 2024 HOME RUN TRACKER (cont.)

NO	PLAYER (#)	OPPONENT	ON	INN.	OUT	COUN	
85	N. MCCARTHY (8)	NC STATE (MCWS)	1	4	0	1-2	RHP
86	NICHOLSON (22)	NC STATE (MCWS)	0	9	0	0-1	RHP
87	M. DALY (7) ` '	NC STATE (MCWS)	Ó	10	2	1-2	RHP
88	NICHOLSON (23)	TEXAS A&M (MCWS	) Ŏ	9	1	1-1	RHP

#### THE LAW FIRM OF SALOW & FITTS

Austin Cousino wasn't the only former Kentucky great to return to Lexington in the offseason, as former All-American and first team All-SEC pitcher Logan Salow came back to his Bluegrass roots as a graduate manager. Salow was a critical component of the 2017 squad that became the first to reach a Super Regional in school history before being drafted by the

Athletics in the sixth round and spending five seasons in professional baseball, where he struck out 11.9 batters per nine innings and reached Triple-A. He appeared 95 times in a UK uniform, pitching to a 3.40 earned run average and leaving as the program's single-season saves leader (12 in 2017, tied with Trevor Gott) and No. 2 on the school's career saves list with 16.

Joining him in providing invaluable experience around the program is former Mississippi State star pitcher Trevor Fitts, now UK's Director of Player Development. Fitts had a 2.63 ERA in 62 games with the Bulldogs.

#### #EVERYTHINGSCHOOL

Under the direction of athletics director Mitch Barnhart, UK has greatly enhanced its athletic profile across the entire department since his arrival. In recent years, volleyball and rifle each have national championships, football has had a pair of 10-win seasons and Citrus Bowl championships, men's tennis finished national runners-up (2022), SEC Tournament Champions (2023, 2024), and SEC Regular Season Champions (2024), men's soccer completed an undefeated regular season and No. 1 overall seed in NCAA Tournament (2022), baseball reached a pair of Super Regionals (2017, 2023) and won an SEC Championship (2024), softball advanced to the WCWS (2014), women's swimming won the Southeastern Conference title (2021), track and field and gymnastics (2023 6th Place Finish) each cemented their status as elite programs on the national scene, and women's basketball won the SEC Tournament for the second time in 2022. That's not to mention the continued excellence of men's basketball and cheerleading, all of which culminated in a school-record ninth place finish in the Director's Cup standings for 2021-22.

#### THE NEW SEC

Beginning with the 2025 season, Oklahoma and Texas will deepen an already incredibly challenging league and the SEC has announced a new scheduling format that features a pair of permanent opponents for each school, including South Carolina and Vanderbilt for Kentucky. As previously announced, teams will play a three-game series against two permanent opponents and eight rotating opponents for a total of 30 conference games. Standings will be kept in a single-division format, eliminating divisional standings.

#### **FUELED BY VETERANS**

In contrast to 2023, the 2024 version of UK baseball is much more of a known entity. The Cats will have returning starters at catcher, second base, shortstop, left field and right field, as well as a handful of arms who played large roles a season ago. Add senior Reuben Church and veteran transfer starters at first base, third base, centerfield and designated hitter and this is as experienced a team as there is in the Southeastern Conference.

#### **MINGIONE IS SUPER-B**

Kentucky coach Nick Mingione is writing his name all over the school's record books. In addition to being on the coaching staff of all three teams that have hosted a regional (assistant in 2006, head coach in 2017 and 2023), he is the only head coach to guide UK to a Super Regional, now having done in twice in the last six NCAA Tournaments. Kentucky captured the heart of the Big Blue Nation in 2023, playing an exciting brand of baseball that led to large crowds, a top RPI rating and one of the 16 NCAA Regional host locations. When the Cats battled back and advanced to face eventual national champion LSU it marked the program's second-ever Super Regional appearance, both of which have been orchestrated during Coach Mingione's tenure.

#### **DESTINATION: LEXINGTON**

Kentucky signed another strong recruiting class last November, this time focusing heavily on the high school ranks instead of mining the NCAA transfer portal for immediate, experienced help. UK also kept the Commonwealth's top talent at home, bringing in seven players from inside the state, including four of Prep Baseball Report's top nine prospects. UK also snagged recruits from Georgia, Illinois, Indiana and Missouri.

#### **DID YOU KNOW? WILDCATS TRIVIA...**

Ben Cleaver: Pitches left-handed but throws other balls right-handed

Ty Crittenberger: Great grandfather was a 2-star Lieutenant General in the United States Army

















Mitchell Daly: Father, Edward, is a 4-star General in the United States Army Landon Franklin: Family adopted a young boy (Israel) from Africa in 2021

Kyuss Gargett: Held youth world deadlift record when he was 10

Ethan Hindle: Father, David, played cricket and rugby at the University of London


Nick Lopez: Hosts a popular podcast called "The Leisure House"

Cooper Robinson: Maternal side of family owns the oldest surf shop in Hawaii Lukas Schramm: Type-1 diabetic and active in awareness of the condition

Hayden Smith: Hit by a car at age nine

#### **SERIOUSLY STAFFED**

Kentucky's baseball staff is full of proven winners with College World Series, USA Baseball experience and more. Head coach Nick Mingione was part of the



Pitcher Trevor Fitts and catcher Nick Ammirati were the starting battery in 2013 College World Series for Miss. State.

coaching staff when UK won its first - and only - Southeastern Conference championship in 2006, has been to five College World Series at various levels and been mentored by some of the game's best minds. Additionally, pitching coach Dan Roszel has coached multiple conference championship squads and been to three Super Regionals, hitting coach and recruiting coordinator Austin Cousino was part of the 2012 UK team that still owns the school-record for victories and a two-time member of the USA Collegiate National Team, while assistant coach Nick Ammirati and Director of Player Development Trevor Fitts were the starting battery in Game 1 of the 2013 national championship series.

















#### GAMES STARTED AT KENTUCKY

R. WALDSCHMIDT - 99
NOLAN McCARTHY - 12
PATRICK HERRERA - 5
LUKAS SCHRAMM - 3
JAMES McCOY - 1

NOLAN MCCARTHY - 46 GRIFFIN CAMERON - 8 TY CRITTENBERGER - 7

PATRICK HERRERA - 11
LUKAS SCHRAMM - 3
ELI SMALL - 1

GRANT SMITH - 110 MITCHELL DALY - 6 KYUSS GARGETT - 5

MITCHELL DALY - 47
REUBEN CHURCH - 33
ETHAN HINDLE - 4
NICK LOPEZ - 3
PATRICK HERRERA - 2

TRAVIS SMITH - 19
MASON MOORE - 18
DOMINIC NIMAN - 15
TREY POOSER - 13
RYAN HAGENOW - 10
DREW LAFFERTY - 8
COLBY FRIEDA - 1
ZACH HISE - 1
C. ROBINSON - 1

SP

1B
RYAN NICHOLSON - 53
NICK LOPEZ - 5
REUBEN CHURCH - 2
JAMES McCOY - 1

DEVIN BURKES - 122 AUSTIN FAWLEY - 4

2B EMILIEN PITRE - 122

	GAMES	-GAME	S STARTI	ED (POSIT	ION PLAY	ERS)
PLAYER	CAREER	2024	2023	2022	2021	2020
MITCHELL DALY	244-225	55-54	61-53!	67-59!	61-59!	-
GRANT SMITH	228-226	51-49	61-61	51-51~	49-49~	16-16~
RYAN NICHOLSON	224-206	58-54	55-54#	52-51#	50-45#	9-2#
RYAN WALDSCHMIDT	171-154	58-54	59-58	52-48*	-	-
NICK LOPEZ	167-154	58-57	49-41~	48-47~	-	12-9=
Ty Crittenberger	165-134	22-7	57-56+	45-39+	41-32+	-
Devin Burkes	140-131	59-58	61-61	20-12	-	-
EMILIEN PITRE	133-122	61-61	61-61	11-0	-	-
NOLAN McCARTHY	121-96	57-55	43-34	21-8	-	-
REUBEN CHURCH	111-76	21-9	33-27	27-14	31-26	-
JAMES McCoy	88-78	51-44	36-34	-	-	-
Patrick Herrera	80-52	26-18	12-1	42-33@	-	-
BEN HIGDON	12-0	0-0	-	12-0^	-	-
Kyuss Gargett	11-5	11-5	-	-	-	-
ELI SMALL	11-1	11-1	-	-	-	-
GRIFFIN CAMERON	9-7	9-7	-	-	-	-
LUKAS SCHRAMM	8-6	8-6	-	-	-	-
AUSTIN FAWLEY	9-4	9-4	-	-	-	-
ETHAN HINDLE	7-4	7-4	-	-	-	-

!AT TEXAS; ~AT INCARNATE WORD; #AT CINCINNATI; +AT WESTERN KENTUCKY; \*AT CHARLESTON SOUTHERN; @AT NORTHWESTERN; ~AT SOUTHERN CAL; =AT ILLINOIS-CHICAGO; ^AT MEMPHIS

















## GET WEIRD.



THE 2024 KENTUCKY WILDCATS HAVE ADOPTED A UNIQUE DUGOUT CULTURE WHERE JUST ABOUT ANYTHING GOES AS LONG AS YOU'RE SUPPORTING YOUR TEAMMATES. GET WEIRD, AS IT'S BEEN COINED BY THE TEAM, WITH DUGOUT CAPTAIN RYAN HAGENOW ENFORCING THE RULES AS HE SEES FIT WITH COACH MINGIONE'S FULL BLESSING. ANTICS HAVE INCLUDED MIMICKING MINGIONE'S STYLE AS 3B COACH, PINK FUZZY HATS, STARING CONTESTS WITH DUGOUT CAMERAS, WATER BOTTLE SHOWERS AND MORE.























#### **2023 MLB DRAFT**

Kentucky saw three players selected in the 2023 Major League Baseball Draft and two other players sign a free agent contract with a professional organization. Kentucky has had nine players drafted the past two drafts.

Round	Player	Organization
8	Austin Strickland (RHP)	Pittsburgh
11	Magdiel Cotto (LHP)	Pittsburgh
12	Logan Martin (RHP)	Kansas City

In addition, right-handed pitchers Seth Chavez (Tampa Bay) and Zack Lee (Detroit) signed free agent contracts.











#### "THE HOOK"

One of the personal touches to the Wildcats' home, Kentucky Proud Park, is "The Hook," which is the name of the visting bullpen just beyond the right field wall. The name is a tribute to former UK pitcher Jonathan Hooker, who pitched for the Cats from 1998-2001, and died in the plane crash of Comair Flight 5191 on Aug. 27, 2006 in Lexington.

Hooker and his wife, Scarlett Parsley, were married the night before and were on the early-morning flight headed to their honeymoon when the pilots attempted to take off from the wrong runway and crashed into a neighboring field. Forty-nine of the 50 people on board were killed, including both Hooker and Parsley.

The London, Ky. native was a beloved teammate and member of UK Baseball and his family were honored on Mar. 29, 2019 during an in-game ceremony to officially unveil "The Hook," which features a sign and memorial to the former Wildcat.



### RANKINGS

OPPONENTS IN THE NCAA TOURNAMENT						
TEAM	REGIONAL (SEED)	H2H				
<b>A</b> LABAMA	TALLAHASSEE (2)	3-0				
[5] ARKANSAS	Fayetteville (1)	3-1				
EVANSVILLE	GREENVILLE (4)	1-0				
FLORIDA	Stillwater (3)	2-1				
[7] GEORGIA	Athens (1) `	3-0				
SOUTH CAROLINA	Raleigh (2)	1-3				
[1] TENNESSEE	KNOXVILLE (1)	1-2				
VANDERBILT	CLEMSON (2)	2-1				

#### **KENTUCKY WEEK-BY-WEEK** IN THE NATIONAL POLLS

TEAM	ВА	D1	USA	PG	BWA
Preseason	-	-	RV	-	RV
WEEK 1	-	-	-	-	24
Week 2	-	-	RV	-	RV
WEEK 3	-	-	RV	25	25
Week 4	-	-	RV	-	RV
Week 5	-	-	25	24	21
Week 6	23	24	21	15	20
Week 7	18	17	16	12	15
WEEK 8	10	8	8	9	8
Week 9	7	3	5	7	4
WEEK 10	7	4	5	8	6
WEEK 11	9	8	8	11	8
Week 12	6	4	5	4	5
Week 13	2	2	3	2	3
WEEK 14	2	2	2	2	2
Pre-NCAA	2	2	2	2	2

(BA - Baseball America; D1 - D1Baseball; USA - Coaches Poll; PG - Perfect Game; BWA - Baseball Writers)

#### **2024 VS. RANKED OPPONENTS**

TEAM	RANK	RECORD
GEORGIA	25^	3-0
AT OLE MISS	22*	3-0
ALABAMA	11*	3-0
TENNESSEE	2^	1-2
AT SOUTH CAROLINA	19^	1-2
ARKANSAS	2%	2-1
ARKANSAS (SECT)	5%	1-0
INDIANA STATE	20`%	1-0
OREGON STATE	7%	2-0
NC STATE	11%	1-0
TEXAS A&M	4%	0-1

**TOTAL** 18-6 vs. Top 10 6-4

(^NCBWA; \*Baseball America; +USA Coaches; %D1 Baseball; !Perfect Game)

















#### WHEN WAS THE LAST TIME...

Won a Series vs. a team ranked No. 6-10: WON A ROAD SERIES VS. RANKED OPPONENT: SWEPT A HOME SERIES (THREE OR MORE GAMES): SWEPT A ROAD SERIES (THREE OR MORE GAMES): DEFEATED A TOP 10 OPPONENT: RECORDED A TRIPLE PLAY: PLAYED AN EXTRA-INNING GAME Scored 20 or more runs in a game: HIT SIX HOME RUNS IN A GAME (SEE BELOW FOR 7 HR)

Won a series vs. a  $No.\ 1$  ranked foe:

Won a Series vs. a Top 5 Foe:

HIT SEVEN HOME RUNS IN A GAME: HIT FOUR HOME RUNS IN AN INNING: Drew 10 or more walks in a game GOT HIT BY 10 OR MORE PITCHES IN A GAME: HIT BY THREE OR MORE PITCHES IN A GAME (PLAYER): STOLE EIGHT BASES IN A GAME:

STOLE 30 OR MORE CONSECUTIVE BASES AS TEAM: LED OFF A GAME WITH A HOME RUN: LED OFF A GAME WITH A TRIPLE:

HIT A GRAND SLAM: HIT A WALK-OFF HOME RUN: HIT AN EXTRA-INNING, GAME-WINNING HOME RUN: HIT TWO HOME RUNS IN A GAME: HIT TWO HOME RUNS IN AN INNING: HIT FIVE HOMERS IN A THREE-GAME SPAN: HIT THREE HOME RUNS IN A GAME:

HIT A NINTH-INNING, PINCH-HIT HOMER: HIT A HOME RUN ON HIS BIRTHDAY: HAD A TRADITIONAL WALK-OFF WIN: HAD A WALK-OFF HIT OR WALK (NON-HR):

HAD A WALK-OFF GRAND SLAM: HIT AN INSIDE THE PARK HOMER: HOMERED IN CONSECUTIVE GAMES: HOMERED IN THREE CONSECUTIVE GAMES: HOMERED IN THREE CONSECUTIVE SEC GAMES: HOMERED IN FOUR CONSECUTIVE GAMES: HOMERED IN FOUR CONSECUTIVE SEC GAMES: HOMERED IN FIVE CONSECUTIVE SEC GAMES: HOMERED IN CONSECUTIVE AT BATS

HOMERED IN THREE CONSECUTIVE AT BATS: HOMERED IN FIRST AT-BAT OF THE SEASON: HOMERED FOR FIRST CAREER HIT: HOMERED IN FIRST AT-BAT OF THEIR CAREER: HOMERED IN FIRST GAME OF UK CAREER: HOMERED IN FIRST HOME AT BAT OF THEIR CAREER (GS): HOMERED IN FINAL HOME AT BAT OF THEIR CAREER (GS) HIT BACK-TO-BACK HOME RUNS (TEAM) HIT THREE CONSECUTIVE HOME RUNS (TEAM):

SCORED SIX OR MORE RUNS IN A GAME: REACHED BASE SAFELY IN 8+ STRAIGHT PLATE APPEARANCES: HAD A HIT IN SEVEN CONSECUTIVE OFFICIAL AT BATS:

HAD FIVE HITS IN A GAME: HAD SIX OR MORE HITS IN A GAME: HAD SIX RBI IN A GAME: HAD SEVEN RBI IN A GAME: HAD EIGHT RBI IN A GAME: HIT HOME RUNS FROM BOTH SIDES OF THE PLATE:

SCORED FIVE OR MORE RUNS IN A GAME:

STOLE THREE OR MORE BASES IN A GAME: STOLE FIVE OR MORE BASES IN A GAME: WALKED FOUR OR MORE TIMES IN A GAME: STRUCK OUT 10 OR MORE IN A GAME: PITCHED A NINE-INNING COMPLETE GAME:

PITCHED A NINE-INNING SHUTOUT: PITCHED A NO-HITTER: **G**от NO-HIT:

vs. No. 1 Tennessee (2022) vs. No. 2 Arkansas, 2-1 (May 3-5, 2024) vs. No. 7 Oregon State, 2-0 (June 8-9, 2024) AT No. 22 OLE MISS, 3-0 (MARCH 29-31, 2024) vs. No. 11 ALABAMA (APRIL 5-7, 2024) AT No. 22 OLE MISS (MARCH 29-31, 2024)

vs. No. 7 Oregon State (NCAA Tournament), 3-2, June 9, 2024 vs. Louisville (April 18, 2017; 7-2-6)

10 INNINGS, VS. NC STATE (MCWS); W, 5-4 (JUNE 15, 2024) 21, AT SOUTHERN ILLINOIS (MARCH 12, 2023) VS. TENNESSEE (APRIL 21, 2024)

vs. Alabama (April 25, 2020) 8th, vs. Dayton (Feb. 21, 2016) 10, AT LOUISVILLE (APRIL 16, 2024)

10, vs. Monmouth (March 6, 2010) \* TIED NCAA RECORD AT TIME

DEVIN BURKES (3, vs. WASINGTON STATE, FEBRUARY 23, 2024)

AT AUBURN (APRIL 25, 2010) 33, 2021 (OPENED THE SEASON 33-FOR-33)

RYAN WALDSCHMIDT (VS. VANDERBILT, MAY 17, 2024) Austin Schultz (vs. Eastern Kentucky, March 2, 2021) Mitchell Daly, vs. Texas State, February 24, 2024 MITCHELL DALY, VS. NC STATE (MCWS), JUNE 15, 2024)

MITCHELL DALY, VS. NC STATE (MCWS), JUNE 15, 2024) RYAN WALDSCHMIDT (VS ARKANSAS (SEC TOURNAMENT), MAY 24, 2024)

AJ REED (VS. St. JOSEPH'S, FEB. 21, 2014) AJ REED (FEB. 21-23, 2014) T.J. COLLETT (VS. ALABAMA, APRIL 23, 2021)

RILEY MAHAN (AT LSU, MARCH 29, 2015) CHASE STANKE (AT LSU, APRIL 14, 2023) vs. NC State (MCWS), 5-4, 10 inn. (June 15, 2024)

EMILIEN PITRE, SINGLE, VS. EASTERN KENTUCKY, 10-0, 7 INNINGS (MARCH 5, 2024)

RILEY MAHAN (VS. ALABAMA, APRIL 9, 2016)

JAMES McCoy (vs. South Carolina, May 5, 2023)

RYAN NICHOLSON (vs. NC STATE AND TEXAS A&M, MCWS, June 15 AND 17, 2024) RYAN NICHOLSON (VS. ILLINOIS, INDIANA STATE, AND OREGON STATE, NCAA TOURNAMENT, JUNE 1, 2, 8, 2024)

Ryan Nicholson (at Auburn, April 11-13, 2024) RYAN NICHOLSON (AT AUBURN, APRIL 11-13, AND AT LOUISVILLE, APRIL 16, 2024) RYAN NICHOLSON (VS ALABAMA, APRIL 7, AT AUBURN, APRIL 11-13, 2024)
GRANT SMITH (AT TENNESSEE, MAY 13-14, VS. FLORIDA, MAY 18-20, 2023)
RYAN WALDSCHMIDT (VS ARKANSAS (SEC TOURNAMENT), MAY 24, 2024)

T.J. COLLETT (VS. ALABAMA, APRIL 25, 2021) ELI SMALL (AT USC UPSTATE, FEB. 18, 2024)

AUSTIN FAWLEY (VS. WKU, FEB. 27, 2024) AND LUKAS SCHRAMM AND ELI SMALL (AT USC UPSTATE, FEB. 18, 2024) ELI SMALL (AT USC UPSTATE, FEB. 18, 2024)

Ty Crittenberger, Lukas Schramm and Eli Small (at Upstate, Feb. 18, 2024)
AJ Reed (vsw. Buffalo, Feb. 24, 2012)

Marcus Nidiffer (vs. LSU, May 16, 2010)

Ryan Waldschmidt and Emilien Pitre (vs. Vanderbilt, May 17, 2024)

Lance Ray, Braden Kapteyn and Marcus Nidiffer (at Indiana, May 11, 2010)

Chase Estep (5, vs. Georgia, March 27, 2022) ANDY BURNS (6, VS. MISSISSIPPI STATE, APRIL 19, 2009)

Nick Lopez (9), 6 hits, 3 walks (at Auburn, at Louisville, April 13 and 16, 2024)

RYAN SHINN (AT AUSTIN PEAY AND AT TEXAS TECH, FEB. 17-23, 2019)

NICK LOPEZ (VS. MURRAY STATE, MARCH 12, 2024) JT RIDDLE, 6 (vs. NIAGARA, FEB. 17, 2013) RYAN WALDSCHMIDT (AT LOUISVILLE, APRIL 16, 2024) DEVIN BURKES (VS. WRIGHT STATE, FEB. 26, 2023) LUKE BECKER (VS. MIAMI, OHIO, MARCH 12, 2017) NICK LOPEZ (AT AUBURN, APRIL 13, 2024)

GRANT SMITH (3, AT SOUTH CAROLINA, APRIL 27, 2024) JAREN SHELBY (5, vs. EASTERN KENTUCKY, FEB. 26, 2019) PATRICK HERRERA (4, vs. MIAMI UNIVERSITY, MARCH 26, 2024) TREY POOSER(11, AT SOUTH CAROLINA, APRIL 26, 2024) DOMINIC NIMAN (VS ALABAMA, APRIL 6, 2024)

DOMINIC NIMAN (VS ALABAMA, APRIL 6, 2024) Tom Bannon (vs. Georgia State, March 16, 1971; W, 3-1 in 7 innings; season opener) vs. Vanderbilt (April 22, 2022)

















### **KENTUCKY BATTING ORDER**

GAME		2	3	4	5	6	7	8	9
UPSTATE		NICHOLSON	Burkes	PITRE	CHURCH	Mc <b>C</b> oy	G. Smith	McCarthy	CAMERON
UPSTATE	LOPEZ		Burkes	PITRE	Church	McCoy	CAMERON	McCarthy 1	G. Smith
UPSTATE			Burkes	PITRE	McCarthy	SCHRAMM	DALY	CRITTENBERGER	
MOREHEAD		NICHOLSON	Burkes	PITRE	McCoy	_	McCarthy		G. SMITH
WASHINGTON STATE			Burkes	PITRE	HERRERA	DALY		CRITTENBERGER	
TEXAS STATE	WALDSCHMIDT		BURKES	PITRE	DALY	SCHRAMM	CHURCH	McCarthy	G. SMITH
KANSAS	WALDSCHMIDT		Burkes	PITRE	DALY	NICHOLSON	McCarthy		G. SMITH
WESTERN KENTUCKY	WALDSCHMIDT		HERRERA	LOPEZ	DALY	SCHRAMM	McCarthy		G. SMITH
LIPSCOMB LIPSCOMB	WALDSCHMIDT WALDSCHMIDT		HERRERA	LOPEZ	BURKES	DALY	CAMERON	McCarthy	G. SMITH
LIPSCOMB	WALDSCHMIDT		HERRERA HERRERA	LOPEZ	Burkes Burkes	HINDLE HINDLE	CAMERON CAMERON	SCHRAMM SCHRAMM	G. SMITH
EASTERN KENTUCKY	WALDSCHMIDT		HERRERA	LOPEZ LOPEZ	HINDLE	GARGETT	SCHRAMM	FAWLEY	CAMERON
EASTERN KENTUCKY	WALDSCHMIDT	_	HERRERA	LOPEZ	BURKES	GARGETT	HINDLE	McCarthy	CAMERON
KENNESAW STATE	WALDSCHMIDT		HERRERA	LOPEZ	BURKES	NICHOLSON	DALY	GARGETT	CRITTENBERGER
KENNESAW STATE	WALDSCHMIDT		HERRERA	LOPEZ	GARGETT	Burkes	DALY	NICHOLSON	CRITTENBERGER
KENNESAW STATE		GARGETT	LOPEZ	PITRE	BURKES	HERRERA	DALY	Nicholson	CAMERON
MURRAY STATE	WALDSCHMIDT		Burkes	LOPEZ	DALY	NICHOLSON	CHURCH	CRITTENBERGER	
GEORGIA	WALDSCHMIDT		Burkes	LOPEZ	DALY	NICHOLSON	HERRERA	Church	McCarthy
GEORGIA	WALDSCHMIDT		Burkes	LOPEZ	DALY	NICHOLSON	CHURCH	McCarthy	McCoy
GEORGIA	WALDSCHMIDT	PITRE	Burkes	LOPEZ	DALY	NICHOLSON	<b>McC</b> arthy	McCoy	G. Smith
EVANSVILLE	WALDSCHMIDT	PITRE	Burkes	LOPEZ	DALY	NICHOLSON	CHURCH	McCarthy	McCoy
MISSOURI	WALDSCHMIDT	PITRE	Burkes	LOPEZ	DALY	NICHOLSON	McCarthy		G. Smith
MISSOURI	WALDSCHMIDT		Burkes	LOPEZ	DALY	NICHOLSON			
MISSOURI	WALDSCHMIDT	_	DALY	LOPEZ	Burkes	NICHOLSON	McCarthy		G. SMITH
MIAMI UNIVERSITY		PITRE	NICHOLSON	LOPEZ	DALY	FAWLEY	McCarthy		G. SMITH
OLE MISS	WALDSCHMIDT		Burkes	LOPEZ	DALY	NICHOLSON	McCarthy		G. SMITH
OLE MISS	WALDSCHMIDT	_	BURKES	LOPEZ	DALY	NICHOLSON	McCarthy		G. SMITH
OLE MISS	WALDSCHMIDT		BURKES	LOPEZ	DALY	NICHOLSON	McCarthy		G. SMITH
ALABAMA	WALDSCHMIDT		BURKES	LOPEZ	DALY	NICHOLSON	McCarthy		G. SMITH
ALABAMA	WALDSCHMIDT		BURKES	LOPEZ	DALY	NICHOLSON	McCARTHY		G. SMITH
ALABAMA SAMFORD	WALDSCHMIDT WALDSCHMIDT		Burkes Burkes	LOPEZ	Daly Daly	NICHOLSON NICHOLSON	McCarthy McCarthy		G. SMITH G. SMITH
AUBURN	WALDSCHMIDT		BURKES	LOPEZ LOPEZ	DALY	NICHOLSON	McCarthy		G. SMITH
AUBURN	WALDSCHMIDT		BURKES	LOPEZ	DALY	NICHOLSON	McCarthy		G. SMITH
AUBURN	WALDSCHMIDT		BURKES	LOPEZ	DALY	NICHOLSON	McCarthy		G. SMITH
LOUISVILLE	WALDSCHMIDT		BURKES	LOPEZ	DALY	NICHOLSON	McCarthy		G. SMITH
TENNESSEE	WALDSCHMIDT		G. SMITH	LOPEZ	DALY	NICHOLSON	McCarthy		Burkes
TENNESSEE	WALDSCHMIDT		G. SMITH	LOPEZ	DALY	NICHOLSON	McCarthy		Burkes
TENNESSEE	WALDSCHMIDT		G. SMITH	LOPEZ	DALY	NICHOLSON	<b>McC</b> arthy	McCoy	Burkes
SO. CAROLINA	WALDSCHMIDT		G. Smith	LOPEZ	DALY	NICHOLSON	<b>McC</b> arthy	McCoy	Burkes
SO. CAROLINA	WALDSCHMIDT	PITRE	G. SMITH	LOPEZ	DALY	NICHOLSON	McCarthy		Burkes
SO. CAROLINA	WALDSCHMIDT	_	G. SMITH	LOPEZ	DALY	NICHOLSON	McCarthy		Burkes
ARKANSAS	WALDSCHMIDT		G. SMITH	CHURCH	DALY	NICHOLSON	McCarthy		Burkes
ARKANSAS	WALDSCHMIDT		BURKES	LOPEZ	DALY	NICHOLSON	McCarthy		G. SMITH
ARKANSAS	WALDSCHMIDT		BURKES	LOPEZ	DALY	NICHOLSON	McCarthy		G. Smith
FLORIDA	WALDSCHMIDT		BURKES	LOPEZ	DALY	NICHOLSON	McCarthy		CHURCH
FLORIDA FLORIDA	WALDSCHMIDT		BURKES	LOPEZ	DALY		McCarthy		HERRERA
VANDERBILT	WALDSCHMIDT WALDSCHMIDT		BURKES	LOPEZ	Daly Daly	Nicholson Nicholson	McCarthy McCarthy		HERRERA
VANDERBILT	WALDSCHMIDT		Burkes Burkes	LOPEZ LOPEZ	DALY	NICHOLSON	McCarthy		G. SMITH G. SMITH
VANDERBILT	WALDSCHMIDT		BURKES	LOPEZ	DALY	NICHOLSON	McCarthy		G. SMITH
LSU (SECT)	WALDSCHMIDT		BURKES	LOPEZ	DALY	NICHOLSON	McCarthy		G. SMITH
ARKANSAS (SECT)	WALDSCHMIDT		BURKES	LOPEZ	DALY	NICHOLSON	McCarthy		G. SMITH
SO. CAROLINA (SECT)	WALDSCHMIDT		Burkes	LOPEZ	DALY		McCarthy		G. SMITH
WMU (NCAAT)	WALDSCHMIDT		BURKES	LOPEZ	DALY	NICHOLSON	McCarthy		G. SMITH
ILLINOIS (NCAAT)	WALDSCHMIDT		Burkes	LOPEZ	DALY	NICHOLSON	McCarthy		G. Smith
INDIANA STATE (NCAAT)	WALDSCHMIDT		Burkes	LOPEZ	DALY	NICHOLSON	McCarthy		G. Smith
			Burkes	LOPEZ	DALY	NICHOLSON	<b>McC</b> arthy	McCoy	G. SMITH
NC STATE (MCWS)	WALDSCHMIDT	PITRE	Burkes	LOPEZ	DALY	NICHOLSON	<b>McC</b> arthy	McCoy	G. Smith
TEXAS A&M (MCWS)	WALDSCHMIDT	PITRE	Burkes	LOPEZ	DALY	Nicholson	McCarthy	Mc <b>C</b> oy	G. Smith

















#### KENTUCKY STARTING LINEUP

GAME			<u>2B</u>	<u>SS</u>	3B				<u>DH</u>
UPSTATE	Burkes	Nicholson	PITRE	G. Smith	LOPEZ	McCarthy	CAMERON	McCoy	CHURCH
UPSTATE	Burkes	NICHOLSON	PITRE	G. Smith	LOPEZ	McCarthy	CAMERON I	Mc <b>C</b> oy	CHURCH
UPSTATE	Burkes		PITRE	G. Smith	DALY		CRITTENBERGER	SCHRAMM	HERRERA
MOREHEAD			PITRE	G. Smith	LOPEZ		CRITTENBERGER		Burkes
WASHINGTON STATE	_	NICHOLSON	PITRE	G. Smith	DALY		CRITTENBERGER		LOPEZ
TEXAS STATE		CHURCH	PITRE	G. SMITH	DALY		McCarthy S	SCHRAMM	WALDSCHMIDT
KANSAS			PITRE	G. SMITH	DALY		McCarthy I		WALDSCHMIDT
WESTERN KENTUCKY	FAWLEY	LOPEZ	PITRE	G. SMITH	DALY		McCarthy S		WALDSCHMIDT
LIPSCOMB	Burkes		PITRE	G. SMITH					WALDSCHMIDT
LIPSCOMB			PITRE	G. SMITH	HINDLE				WALDSCHMIDT
LIPSCOMB	Burkes	LOPEZ	PITRE	G. Smith	HINDLE			HERRERA	WALDSCHMIDT
EASTERN KENTUCKY	FAWLEY	LOPEZ	PITRE	GARGETT	HINDLE	SCHRAMM			WALDSCHMIDT
EASTERN KENTUCKY			PITRE	GARGETT	HINDLE				WALDSCHMIDT
KENNESAW STATE	Burkes	Nicholson	PITRE	GARGETT	DALY	WALDSCHMIDT	CRITTENBERGER		LOPEZ
KENNESAW STATE		NICHOLSON	PITRE	GARGETT	DALY	WALDSCHMIDT	CRITTENBERGER	HERRERA	Lopez
KENNESAW STATE		Nicholson	PITRE	GARGETT			CAMERON S		LOPEZ
MURRAY STATE	Burkes	Nicholson	PITRE	DALY	Church	WALDSCHMIDT	CRITTENBERGER	McCarthy	LOPEZ
GEORGIA	Burkes	NICHOLSON	PITRE	DALY	Church	WALDSCHMIDT	McCarthy I	HERRERA	LOPEZ
GEORGIA			PITRE	DALY		WALDSCHMIDT	McCarthy I	McCoy	LOPEZ
GEORGIA	Burkes	Nicholson	PITRE	G. Smith	DALY	WALDSCHMIDT	McCarthy I	McCoy	LOPEZ
EVANSVILLE		NICHOLSON	PITRE	DALY		WALDSCHMIDT			Lopez
MISSOURI			PITRE	G. Smith		WALDSCHMIDT			LOPEZ
MISSOURI	Burkes	NICHOLSON	PITRE	G.Smith	DALY	WALDSCHMIDT	CRITTENBERGER		LOPEZ
MISSOURI		NICHOLSON	PITRE	G.Smith		WALDSCHMIDT			Lopez
MIAMI UNIVERSITY			PITRE	G. SMITH	DALY	HERRERA	McCarthy I		LOPEZ
OLE MISS		NICHOLSON	PITRE	G.Smith	DALY	WALDSCHMIDT			LOPEZ
OLE MISS			PITRE	G.Smith		WALDSCHMIDT			Lopez
OLE MISS			PITRE	G.SMITH		WALDSCHMIDT			LOPEZ
ALABAMA		NICHOLSON	PITRE	G.Smith		WALDSCHMIDT	McCarthy I	McCoy	LOPEZ
ALABAMA		NICHOLSON	PITRE	G.Smith		WALDSCHMIDT	McCarthy I	McCoy	Lopez
ALABAMA			PITRE	G.Smith		WALDSCHMIDT	McCarthy I		LOPEZ
SAMFORD	Burkes	NICHOLSON	PITRE	G.Smith	DALY	WALDSCHMIDT	McCarthy I	McCoy	LOPEZ
AUBURN	Burkes	NICHOLSON	PITRE	G.Smith	DALY	WALDSCHMIDT	McCarthy I	McCoy	LOPEZ
AUBURN	Burkes	NICHOLSON	PITRE	G.Smith	DALY	WALDSCHMIDT	McCarthy I	McCoy	LOPEZ
AUBURN	Burkes	NICHOLSON	PITRE	G.Smith	DALY	WALDSCHMIDT	McCarthy I	McCoy	LOPEZ
LOUISVILLE	Burkes	NICHOLSON	PITRE	G.Smith	DALY	WALDSCHMIDT	McCarthy I	McCoy	LOPEZ
TENNESSEE	Burkes	NICHOLSON	PITRE	G.Smith	DALY	WALDSCHMIDT	McCarthy I	McCoy	LOPEZ
TENNESSEE	Burkes	NICHOLSON	PITRE	G.Smith	DALY	WALDSCHMIDT	McCarthy I	McCoy	LOPEZ
TENNESSEE			PITRE	G.Smith	DALY	WALDSCHMIDT	McCarthy I	McCoy	LOPEZ
SO. CAROLINA	Burkes	NICHOLSON	PITRE	G.Smith		WALDSCHMIDT			LOPEZ
SO. CAROLINA	Burkes	NICHOLSON	PITRE	G.Smith	DALY	WALDSCHMIDT	McCarthy I	McCoy	LOPEZ
SO. CAROLINA		NICHOLSON	PITRE	G.Smith		WALDSCHMIDT			LOPEZ
ARKANSAS			PITRE	G.Smith	DALY	WALDSCHMIDT			Church
ARKANSAS			PITRE	G.Smith	DALY	WALDSCHMIDT			LOPEZ
ARKANSAS			PITRE	G.Smith	DALY	WALDSCHMIDT			LOPEZ
FLORIDA			PITRE	DALY	CHURCH	WALDSCHMIDT			LOPEZ
FLORIDA			PITRE	DALY	HERRERA	WALDSCHMIDT			LOPEZ
FLORIDA			PITRE	DALY	HERRERA	WALDSCHMIDT			LOPEZ
VANDERBILT		NICHOLSON		G.Smith	DALY	WALDSCHMIDT			LOPEZ
VANDERBILT			PITRE	G.Smith	DALY	WALDSCHMIDT			LOPEZ
VANDERBILT		NICHOLSON		G.Smith	DALY	WALDSCHMIDT			LOPEZ
LSU (SECT)		NICHOLSON		G.Smith		WALDSCHMIDT			LOPEZ
ARKANSAS (SECT)			PITRE	G.Smith	DALY	WALDSCHMIDT			LOPEZ
SO. CAROLINA (SECT)			PITRE	G.Sмітн	DALY	WALDSCHMIDT			LOPEZ
WMU (NCAAT) ` ´		NICHOLSON		G.Smith		WALDSCHMIDT			LOPEZ
ILLINOIS (NCÁAT)			PITRE	G.Smith	DALY	WALDSCHMIDT			LOPEZ
INDIANA STATE (NCAAT)		NICHOLSON		G.Smith	DALY	WALDSCHMIDT			LOPEZ
OREGON STATE (NCAAT)		NICHOLSON		G.Smith		WALDSCHMIDT			LOPEZ
OREGON STATE (NCAAT)			PITRE	G.Smith	DALY	WALDSCHMIDT			LOPEZ
NC STATE (MCWS)			PITRE	G.SMITH		WALDSCHMIDT			LOPEZ
TEXAS A&M (MCWS)	Burkes	NICHOLSON	PITRE	G.Smith	DALY	WALDSCHMIDT	MCCARTHY	MCCOY	LOPEZ

















### HEAD COACH NICK MINGIONE

Kentucky fans have quickly created a bond with **Nick Mingione**, whose infectious and unrelenting enthusiasm and down-to-earth personality has earned legions of new fans. Although it is certainly an ingredient in Mingione's on-field success, getting the best out of his players has been the biggest factor in the success he's achieved everywhere he's been. In 19 full seasons of coaching the teams he's been involved with have averaged 38 victories a year and advanced to the postseason 10 times with two national runner-up finishes. He already is the second-winningest coach in Kentucky history.

Mingione had a brilliant playing career at Embry-Riddle - he ranks 10th on its career hits list - where he helped lead the program to 154 victories and three NAIA World Series appearances in three seasons as an assistant. When he arrived at Kentucky in 2006 he was immediately part of what is still the Cats' only SEC championship club, then smelled success at Mississippi State before returning to the one place he had always wanted to be a head coach - UK. First season, first Super Regional appearance for the Cats.

He made it a point to have his team involved in the community, part of his "Student. Person. Player." guiding principle of the program, participating in numerous philanthropic events in Lexington while also taking time for more than 100 local speaking engagements. In his first season his ethos for the program was on full display as UK players earned SEC Pitcher of the Year, SEC Scholar Athlete of the Year and SEC Community Service Team honors. He recently was named the winner of 2022 Fellowship of Christian Athletes Jerry Kindall Character in Coaching Award.

Mingione became the winngest UK coach during the first three seasons of his tenure with 103 total wins and 39 in SEC play. The success has carried over to the Major League Baseball Draft, where Mingione and his staff's ability to groom players for a professional career has led to 33 players being selected in the past six MLB Drafts. The 21 players selected in the 2017 and 2018 drafts were the most of any program in the country and Mignione has helped mentor two top 20 overall picks in first baseman Evan White (17th, 2017) and left-handed pitcher Zack Thompson (19th, 2019).

Mingione has a sterling reputation as a recruiter. Over the 15 seasons at Kentucky and Mississippi State for which recruiting rankings are final, he has helped land classes with an average ranking of 15th, including top-three classes in 2013-15. He also has an unmatched track record of player development, coaching 86 players selected in the MLB Draft, as well as 46 All-Americans and six conference players of the year. His first recruiting class at Kentucky was ranked in the Top 10 of all the major industry outlets.



#### MINGIONE VS. ALL OPPONENTS **OPPONENT** Alabama .... Appalachian State..... Arkansas..... Auburn ...... 11-3 Bellarmine Boston College..... Butler..... 1-0 Canisius Cincinnati Davton..... Delaware Eastern Kentucky Evansville ..... Florida..... Georgia ......11-10 Indiana . Jacksonville State ..... Kansas ..... 1-0 Kennesaw State..... Liberty .. Lipscomb ..... 1-0 Louisiana Louisville Miami (Ohio) ......6-0 Michigan..... Milwaukee Mississippi State ..... Missouri ..... Morehead State ..... Murray State ..... 1-0 Norfolk State ..... North Carolina... North Carolina State ..... Northern Kentucky ..... 5-0 Oakland..... Ohio 1-0 Old Dominion ..... Ole Miss ..... Oregon State..... Sam Houston State..... 11-13 Southeast Missouri..... Southern Illinois ..... Southern Illinois-Edwardsville ...... 1-0 St. Joseph's ..... TCU.... 9-12 Tennessee .. Tennessee Tech Texas A&M Texas State..... Texas Tech ..... UC-Santa Barbara..... UNC Wilmington..... USC Upstate ..... Vanderbilt..... Washington State..... Western Carolina ..... Western Michigan ..... Western Kentucky..... West Virginia..... Wright State .....

(\*2024 opponents in bold)

TOTALS:.















### NICK MINGIONE - 2017 NATIONAL AND SEC COACH OF THE YEAR

### MINGIONE BY THE NUMBERS

**386** - SEC Academic Honor Roll selections

**86** - Players coached who have been selected in the Major League Baseball Draft

48 - All-Conference honors coached

46 - All-American honors coached

**26** - Players who have reached MLB

19 - Seasons as a college baseball coach

- Nationally-ranked recruiting classes (2006-07, 2009-20)

- NCAA Regionals (2003-06, 2011-14, 2016, 2017, 2023, 2024)

7 - Conference championships (2003-06, 2012, 2016, 2024)

**5** - Conference Players of the Year coached (2004-06, 2012, 2016, 2017)

**5** - College World Series (1999, 2003-05, 2013, 2024)

- SEC Scholar Athlete of the Year (2013, 2014, 2015, 2017)

- National Championship finalists (2005, 2013)

- Senior CLASS Award winners (2018, 2021)

2 - SEC Coach of the Year (2017, 2024)

2 - National Coach of the Year (2017, 2024)



# Student. Person. Player.

COACH MINGIONE IS PASSIONATE ABOUT DEVELOPING STUDENT-ATHLETES IN THREE AREAS: STUDENT. PERSON.

PLAYER.

















### **2024 CDACHING STRFF**



### 15 - DAN ROSZEL

#### **Coaching Career**

2000: North Florida, Graduate Assistant

2001-02: Lake City Community College, Assistant Coach 2003-06: Gardner-Webb, Pitching Coach/Recruiting Coordinator 2007-08: Florida Gulf Coast, Assistant Coach/Pitching Coach

2009-10: College of Charleston, Pitching Coach/Recruiting Coordinator

2011-19: East Carolina, Pitching Coach 2020-Current: Kentucky, Pitching Coach

Roszel has had 39 pitchers sign pro contracts, 18 pitchers reach Major League Baseball, two top 15 overall picks and mentored star left-hander Chris Sale. He also has had 25 all-conference selections, 11 all-americans and two conference pitchers of the year.



### 91 - AUSTIN COUSINO

#### Coaching Career

2014-16: Played minor league baseball

2017-18: Graduate Assistant, Mississippi State

2018-19: Assistant Coach, Xavier

2019-22: Area Scout, Detroit Tigers

2022-23: Area Scout, Tampa Bay Rays

2023-Current: Assistant Coach/Recruiting Coordinator, Kentucky

Cousino, a former all-american, Gold Glover and two-time USA Baseball member while at Kentucky, has already coached 26 players to the professional ranks in his short coaching career.



### 15 - NICK RMMIRRTI

#### **Coaching Career**

2015-16: Northwestern State, Assistant Coach

2017-20: Hinds Community College, Assistant Coach

2021: Southern Miss, Assistant Coach

2022-Current: Kentucky, Assistant Coach

A former starting catcher on a College World Series club, Ammirati's low key approach and vast knowledge of the game already has helped see 22 of his students reach pro ball and three become major leaguers in just six seasons of coaching. In 2023, a UK offense he helped guide shattered the school record for hit by pitch and saw four players steal at least 15 bases for the only time in program history.



### TREVOR FITTS - PLAYER DEVELOPMENT

#### **Coaching Career**

2015-16: South Alabama, Grad Assistant

2017-18: Mississippi State, Director of Operations 2018-19: Jacksonville State, Volunteer Assistant

2010 10. Odokoonville State, Volunteer Assistant

2020-22: Austin Peay, Assistant Coach/ Pitching Coach/ Interim Head Coach

2022-23: Southwest MS CC, Assistant Coach/ Pitching Coach

2023: Detroit Tigers (West Michigan Whitecaps), Assistant Pitching Coach

Fitts, who started on the mound in Game 1 of the 2013 College World Series, joined UK's staff in the summer and brings a wealth of pitching knowledge. Counting his year as State's Director of Ops he has had 31 total pro players, including nine who have made it to MLB.















### **CATS IN THE PROS**

#### MAJOR LEAGUE BASEBALL

CARSON COLEMAN - TEXAS RANGERS (DL)
COLLIN COWGILL - CINCINNATI REDS (COACH)
TREVOR GOTT - OAKLAND ATHLETICS (DL)

ANDY GREEN - NY METS (FRONT OFFICE)

SEAN HJELLE - SAN FRANCISCO GIANTS (DL)

LUKE MAILE - CINCINNATI REDS

James Paxton - Los Angeles Dodgers Taylor Rogers - San Francisco Giants

ZACK THOMPSON - St. LOUIS CARDINALS

#### MINOR LEAGUE BASEBALL

SETH CHAVEZ (RAYS-A)

KYLE CODY (GIANTS)

Magdiel Cotto (Pirates-A)

Tyler Guilfoil (Astros-A)

Zach Haake (Phillies-AA)

SEAN HARNEY (RAYS-A)

DANIEL HARPER (PHILLIES-A)

VINCE HARRISON - DAYTON DRAGONS (REDS-A, MANAGER)

HOLT JONES (MARLINS-A)

ZACK LEE (TIGERS-ROOKIE)

JUSTIN LEWIS (GUARDIANS-AA)

Zach Logue (Braves-AAA)

LOGAN MARTIN (ROYALS-A)

ZACH POP (BLUE JAYS -AÁA)

JOHN RHODES (ORIOLES-AA)

RYAN RITTER (ROCKIES-AA)

ALONZO RUBALCABA (TIGERS-A)

AUSTIN STRICKLAND (GIANTS-ROOKIE)

COLE STUPP (TIGERS-A)

EVAN WHITE (ANGELS-ÁAA)

### **WALK IT OFF**

#### The Cats' 10 most recent traditional walk-off victories

DATE	OPPONENT	Score	FINAL PLAY
6/15/24	NC State (MCWS)	5-4 (10)	Home Run
3/17/23	Mississippi State	5-4 (10)	Wild pitch
3/5/23	Indiana State	7-6	RBI Single
5/5/22	No. 1 Tennessee	3-2 (13)	RBI Single
3/13/22	High Point	4-3	Error
2/26/22	Western Michigan	13-12 (12	2)Error
2/23/22	Bellarmine	3-2	RBI Double
3/23/21	Butler	6-5	Two-Run Double
3/20/21	Missouri	5-4	Passed Ball
3/4/20	Murray State	9-8	Solo Home Run
2/23/20	Appalachian State	8-7 (15)	RBI Walk

The Cats have walked it off 19 times since Nick Mingione took over as head coach before the 2017 season, including five run rule games.



#### **MLB TRAINING GROUND**

Kentucky has made its presence felt in the Major League Baseball Draft in recent years with 36 players selected during the Nick Mingione era, including 21 in 2017 and 2018, which was the most of any college program in the country over that span. In Evan White (2017) and Zack Thompson (2019) the Cats have had two first-round selections under Mingione. In the last seven drafts:

- 19 Wildcats were selected in the first 10 rounds.
- Eight were selected in the first five rounds, including first-rounders Evan White (2017) and Zack Thompson (2019).
- The 13 picks in 2018 are the second-most for any school in a single draft since 2006 and tied for an SEC record with Texas A&M (2016) and national champion Vanderbilt (2019).
- The 23 underclassmen drafted during that span earned \$13.358 million in signing bonus money, an average of \$581,000 per player.
  - All but one draftee was selected higher than previously selected.
  - 26 of the draftees had not previously been drafted.
- White was named a 2020 AL Gold Glove winner, the first rookie first baseman in either league to win the award since is inception in 1957.



#### **BASEBALL MINDS IN THE PROS**

Former Wildcat Vince Harrison has been named the manager of the Dayton Dragons, the class High-A affiliate for the Cincinnati Reds, for the 2024 season. A former football and baseball player at Kentucky, Harrison has remained in the game of baseball and is one of three former players in non-playing roles with a Major League Baseball organization. Collin Cowgill remains an assistant coach with the Reds and former MLB manager and UK all-time hits leader Andy Green has joined the New York Mets' front office.

















### KENTUCKY PROUD PARK

Kentucky baseball moved into a new home for the 2019 season, opening the \$49 million Kentucky Proud Park, a state-of-the-art facility immediately considered one of the top facilities in all of college baseball. The Wildcats won their first game in their new home, defeating Eastern Kentucky, 7-3, on Feb. 26, 2019.

The stadium features permanent seating for nearly 2,500 fans with additional space on grass berms to accommodate 5,000 fans for regular season games. Beyond the out-field wall, temporary bleachers can be installed for NCAA Tournament games to bring the seating capacity to more than 7,000.

The team areas were a priority and give our players and coaches everything they need to compete at a high level in a single location. The facility features a team lounge, locker room, training area, indoor hitting and pitching areas, and coaching offices, as well as a recruiting room. All spaces are either new to UK baseball or significantly larger than previous ones.

The name is a tribute to farmers and businesses of the Commonwealth of Kentucky and the Big Blue Nation. Kentucky Farm Bureau secured the rights to name the stadium from JMI Sports, UK Athletics' multimedia rights partner. In turn, Kentucky Farm Bureau elected to name the stadium for Kentucky Proud, the state's official agricultural marketing program housed at the Kentucky Department of Agriculture. No state tax-payer dollars were used in funding the agreement. The Kentucky Proud program is funded through the generosity of the Kentucky Agricultural Development Fund. The fund is directed by the Kentucky Agricultural Development Board and administered by the Governor's Office of Agricultural Policy.

New black padding replaced the existing blue look for the 2023 season, including on the outfield fence, dugout railings and behind home plate.

UK'S RECORD AT KPP												
Year	Overall	SEC										
2019	16-15	2-13										
2020^	11-3	0-0										
2021	22-13	6-9										
2022	23-11	8-7										
2023	29-7	11-4										
2024	26-6	11-4										
^Covid-shortened season												
Total	131-55 (.704)	44-37										
Attendance Record	7,558 vs. Oregon State (June	9, 2024)										
Three-Game Series	21,023 vs. Tennessee (April 19	9-21, 2024)										





### TOP CROWDS IN KPP HISTORY


7,558	Oregon St.*	6/9/24
7,441	Oregon St.*	6/8/24
7,304	Tennessee	4/20/24
6,922	Tennessee	4/19/24
6,797	Tennessee	4/21/24
6,796	Indiana*	6/5/23
6,094	Indiana*	6/3/23
6,066	Illinois*	6/1/24
6,024	Arkansas	5/5/24
*NCAA Toui	rnament	
Series:		

Tennessee

Arkansas

2024

2024

















### 2024 RADIQ/TV SPOT CHART




JAKE TITUS



**PATRICK** HERRERA



MITCHELL DALY



ÉMILIEN PITRE



REUBEN CHURCH



DEVIN BURKES



CRITTENBERGER



NICK LOPEZ



CAMERON O'BRIEN



COLBY FRIEDA



**GRANT SMITH** 



JAMES McCoy



BEN HIGDON



LANDON FRANKLIN



ETHAN HINDLE



NOLAN McCARTHY





RYAN WALDSCHMIDT



DOMINIC NIMAN



HUDSON BROWN



RYAN HAGENOW



RYAN NICHOLSON



**DREW LAFFERTY** 



HAYDEN SMITH



ROBERT HOGAN



TRAVIS SMITH



LUKAS SCHRAMM



BLAKE BOWEN



CARSON **A**PPLEGATE



RAYMOND SAATMAN



ROBINSON



ZACH HISE



EVAN BYERS



CAMERON



JACKSON NOVE



JACOB PRICE



KYUSS GARGETT



BEN CLEAVER



JOHNNY HUMMEL



EVAN HART



TREY POOSER



**AUSTIN FAWLEY** 



ELI SMALL



TOMMY SKELDING

















### WILDCATS BY STATE

ALABAMA (1)

MITCHELL DALY (MADISON)

ARIZONA (1)

PATRICK HERRERA (MESA)

**CALIFORNIA (1)** 

NICK LOPEZ (SANTA ANA)

**CONNECTICUT (1)** 

DOMINIC NIMAN (WEST HARTFORD)

FLORIDA (5)

DEVIN BURKES (BRADENTON)

Ty Crittenberger (Lighthouse Point)

Austin Fawley (Lantana) COLBY FRIEDA (ST. JOHNS)

RYAN WALDSCHMIDT (BRADENTON)

GEORGIA (1)

JAMES McCoy (DUNWOODY)

ILLINOIS (1)

ZACH HISE (JOLIET)

INDIANA (1)

KYUSS GARGETT (ANDERSON)

**IOWA (1)** 

JACKSON NOVE (FAIRFAX)

KANSAS (1)

JAKE TITUS (OTTAWA)

**KENTUCKY (10)** 

EVAN BYERS (NICHOLASVILLE)

GRIFFIN CAMERON (LEXINGTON)

EVAN HART (HARRODSBURG)

BEN HIGDON (PADUCAH) MASON MOORE (MOREHEAD)

RYAN NICHOLSON (LOUISVILLE)

JACOB PRICE (LOUISVILLE)

RAYMOND SAATMAN (LEXINGTON) HAYDEN SMITH (NICHOLASVILLE)

TRAVIS SMITH (WALTON)

MICHIGAN (1)

NOLAN McCarthy (KALAMAZOO)

MINNESOTA (1)

ROBERT HOGAN (NORTH OAK)

MISSISSIPPI (1)

HUDSON BROWN (OLIVE BRANCH)

NEBRASKA (1)

ELI SMALL (OMAHA)

**NEW JERSEY (1)** 

CARSON APPLEGATE (COLUMBUS)

**NEW MEXICO (1)** 

GRANT SMITH (ALBUQUERQUE)

**NORTH CAROLINA (3)** 

JOHNNY HUMMEL (MATTHEWS) CAMERON O'BRIEN (WAKE FOREST)

LUKAS SCHRAMM (APEX)

OHIO (5)

BLAKE BOWEN (WOOSTER) TOMMY SKELDING (ATWATER)

**PENNSYLVANIA (1)** 

DREW LAFFERTY (SOUTH PARK)

QUEBEC (1)

EMILIEN PITRE (REPENTIGNY)

**SOUTH CAROLINA (1)** 

TREY POOSER (HANAHAN)

**TENNESSEE (4)** 

REUBEN CHURCH (MARYVILLE) BEN CLEAVER (THOMPSONS STATION)

LANDON FRANKLIN (CLEVELAND) RYAN HAGENOW (KNOXVILLE)

WISCONSIN (1)

EVAN HINDLE (DELAFIELD)

### WILDCATS BY POSITION

**INFIELDERS** 

HUDSON BROWN (FRESHMAN)

REUBEN CHURCH (SENIOR)

MITCHELL DALY (SENIOR)

Austin Fawley (R-FRESHMAN)

LANDON FRANKLIN (FRESHMAN)

KYUSS GARGETT (FRESHMAN)

PATRICK HERRERA (JUNIOR)

ETHAN HINDLE (FRESHMAN)

NICK LOPEZ (GRADUATE)

JAMES McCoy (R-SOPHOMORE)

RYAN NICHOLSON (GRADUATE)

ÉMILIEN PITRE (JUNIOR)

GRANT SMITH (SENIOR)

**OUTFIELDERS** 

GRIFFIN CAMERON (FRESHMAN)

Ty Crittenberger (Graduate)

BEN HIGDON(JUNIOR)

NOLAN McCarthy (R-JUNIOR)

LUKAS SCHRAMM (R-FRESHMAN)

ELI SMALL (FRESHMAN)

RYAN WALDSCHMIDT (JUNIOR)

DEVIN BURKES (R-JUNIOR)

AUSTIN FAWLEY (R-FRESHMAN)

ELI SMALL (FRESHMAN)

**RIGHT-HANDED PITCHERS** 

COLBY FRIEDA (JUNIOR)

RYAN HAGENOW (SENIOR)

ZACH HISE (R-JUNIOR)

ROBERT HOGAN (JUNIOR)

JOHNNY HUMMEL (GRADUATE)

Drew Lafferty (R-FRESHMAN)

JAMES McCoy (R-SOPHOMORE)

MASON MOORE (JUNIOR)

CAMERON O'BRIEN (GRADUATE)

TREY POOSER (GRADUATE) JACOB PRICE (SOPHOMORE)

COOPER ROBINSON (JUNIOR)

RAYMOND SAATMAN (FRESHMAN)

TOMMY SKELDING (FRESHMAN)

TRAVIS SMITH (R-SOPHOMORE)

JAKE TITUS (FRESHMAN)

BLAKE BOWEN (FRESHMAN)

**LEFT-HANDED PITCHERS** 

EVAN BYERS (R-JUNIOR)

BEN CLEAVER (FRESHMAN)

EVAN HART (FRESHMAN) DOMINIC NIMAN (GRADUATE)

JACKSON NOVE (JUNIOR)

HAYDEN SMITH (R-FRESHMAN)















### **NCAA Statistics**

### Kentucky - 2023-24 Baseball Ranking Summary thru games 06/17/2024

Statistic	National Rank	Conference Rank	Value National Leader	Value Conference Leader	Value
Base on Balls (294 ranked)	63	9	292 Texas A&M	408 Texas A&M	408
Batting Average (295 ranked)	121	7	0.284 Austin Peay	0.359 Tennessee	0.311
Double Plays (295 ranked)	71	2	43 Coastal Carolina	65 South Carolina	45
Double Plays Per Game (295 ranked)	118	2	0.70 Col. of Charleston	1.11 South Carolina	0.73
Doubles (295 ranked)	19	2	130 Evansville	159 Tennessee	153
Doubles Per Game (295 ranked)	35	2	2.13 Columbia	2.98 Tennessee	2.22
Earned Run Average (295 ranked)	51	6	4.93 Hawaii	3.78 Texas A&M	3.86
Fielding Percentage (295 ranked)	10	3	0.981 Notre Dame	0.985 Florida	0.982
Hit Batters (295 ranked)	81	2	84 Saint Peter's	131 Missouri	91
Hit by Pitch (295 ranked)	14	2	116 UC Irvine	175 Georgia	128
Hits (295 ranked)	94	9	562 Virginia	752 Tennessee	722
Hits Allowed Per Nine Innings (295 ranked)	15	5	8.00 Arkansas	7.13 Arkansas	7.13
Home Runs (295 ranked)	54	8	88 Tennessee	177 Tennessee	177
Home Runs Per Game (295 ranked)	72	10	1.44 Austin Peay	2.61 Tennessee	2.57
On Base Percentage (295 ranked)	66	5	0.401 Austin Peay	0.455 Georgia	0.433
Runs (295 ranked)	35	4	477 Tennessee	635 Tennessee	635
Sacrifice Bunts (295 ranked)	19	1	45 Western Ky.	78 Kentucky	45
Sacrifice Flies (295 ranked)	40	2	31 Nicholls	48 Ole Miss	34
Scoring (295 ranked)	55	4	7.8 Austin Peay	10.9 Tennessee	9.2
Shutouts (137 ranked)	5	3	6 Texas A&M	11 Texas A&M	11
Slugging Percentage (295 ranked)	60	7	0.493 Austin Peay	0.661 Tennessee	0.613
Stolen Bases (295 ranked)	14	1	119 VMI	178 Kentucky	119
Stolen Bases Per Game (295 ranked)	22	1	1.95 VMI	3.18 Kentucky	1.95
Strikeout-to-Walk Ratio (295 ranked)	81	14	2.05 Arizona	3.46 Tennessee	3.29
Strikeouts Per Nine Innings (295 ranked)	69	12	9.1 Arkansas	12.1 Arkansas	12.1
Triple Plays (1 ranked)			8 teams tied	1 Tennessee	1
Triples (295 ranked)	146	6	10 Northern Ky. Wofford	33 Texas A&M 33	15
Triples Per Game (295 ranked)	182	6	0.16 Northern Ky.	0.56 Auburn	0.25
WHIP (295 ranked)	25	7	1.38 Arkansas	1.23 Arkansas	1.23
WL Pct (295 ranked)	6	3	0.754 Tennessee	0.826 Tennessee	0.826
Walks Allowed Per Nine Innings (295 ranked)	112	11	4.44 Arizona	2.56 Tennessee	3.07















bb so ab

3

bf

23 19

6

0 10 11

era

5.05

3.97

4.73



### 2024 Men's College World Series - Game 8 Texas A&M vs Kentucky Jun 17, 2024 at Omaha, Neb. (Charles Schwab Field)

### Texas A&M 5 (51-13)

### Kentucky 1 (46-15)

Player	ab	r	h	rbi	bb	so	ро	а	lob	avg	Player	ab	r	h	rbi	bb	so	ро	а	lob	avg
Gavin Grahovac 3b/lf	5	0	0	0	0	1	0	1	2	.300	Ryan Waldschmidt If	3	0	0	0	1	0	2	0	0	.335
Jace LaViolette rf	3	1	1	0	1	1	3	0	2	.311	Emilien Pitre 2b	4	0	1	0	0	1	1	4	0	.298
Jack Bell 2b	1	0	0	0	0	0	0	0	0	.250	Devin Burkes c	3	0	0	0	1	0	6	1	1	.243
Jackson Appel c	5	1	2	0	0	2	7	1	1	.327	Nick Lopez dh	4	0	0	0	0	2	0	0	2	.341
Hayden Schott dh	5	1	3	2	0	1	0	0	0	.336	Mitchell Daly 3b	3	0	0	0	0	1	0	2	0	.299
Ted Burton 1b	2	1	2	0	2	0	8	0	0	.296	Ryan Nicholson 1b	4	1	2	1	0	0	8	1	0	.312
Caden Sorrell If/rf	3	0	0	0	0	1	1	0	1	.265	Nolan McCarthy cf	4	0	1	0	0	1	2	0	0	.291
Ali Camarillo ss	4	1	1	1	0	0	1	4	0	.294	James McCoy rf	2	0	0	0	0	0	0	0	2	.220
Kaeden Kent 2b/3b	4	0	2	2	0	0	1	2	2	.312	Patrick Herrera ph/rf	2	0	0	0	0	2	1	1	2	.298
Travis Chestnut cf	2	0	0	0	2	0	5	0	0	.268	Grant Smith ss	3	0	0	0	0	0	5	3	0	.238
Ryan Prager p	0	0	0	0	0	0	0	0	0	-	Mason Moore p	0	0	0	0	0	0	2	2	0	-
Josh Stewart p	0	0	0	0	0	0	1	0	0		Cameron O'Brien p	0	0	0	0	0	0	0	0	0	-
Totals	34	5	11	5	5	6	27	8	8		Evan Byers p	0	0	0	0	0	0	0	0	0	
											Totals	32	1	4	1	2	7	27	14	7	

Score by Innings E Texas A&M 0 0 0 0 Kentucky 0 0 0 0 0 0 0 0

E - Bell(3); Camarillo(8). DP - Texas A&M 1; Kentucky 2. LOB - Texas A&M 8; Kentucky 7. 2B - Appel(15); Camarillo(13); McCarthy(12). HR - Nicholson(23). HBP - Sorrell; Daly. SB - Chestnut(17). CS - Appel(3).

Texas A&M	ip	h	r	er	bb	so	ab	bf	np	era	Kentucky	ip	h	r	er
Ryan Prager	6.2	2	0	0	1	4	23	25	95	2.88	Mason Moore	5.0	5	4	4
Josh Stewart	2.1	2	1	1	1	3	9	10	37	4.68	Cameron O'Brien	1.0	2	1	1
											Evan Byers	3.0	4	0	0

Win - Prager (9-1). Loss - Moore (9-4). Save - None.

WP - Stewart(3). HBP - by Moore (Sorrell); by Prager (Daly). Pitches/strikes: Prager 95/65; Stewart 37/24; Moore 85/52; O'Brien 28/17; Byers 41/26.

Umpires - HP: David Uyl 1B: Scott Cline 2B: Mike Morris 3B: Adam Dowdy

Start: 6:07 pm Time: 3:05 Attendance: 25327 Weather: 88-Sunny-W: 21 MPH S-H:59%

Moore faced 4 batters in the 6th.

















### 2024 Men's College World Series - Game 3 NC State vs Kentucky Jun 15, 2024 at Omaha, Neb. (Charles Schwab Field)

### NC State 4 (38-22)

### Kentucky 5 (46-14)

Player	ab	r	h	rbi	bb	so	ро	а	lob	avg	<u>rg</u> Player		r	h	rbi	bb	so	ро	а	lob	avg
Eli Serrano III cf	5	0	0	0	1	2	3	0	5	.290	Ryan Waldschmidt If	4	0	0	0	1	2	4	0	1	.340
Garrett Pennington 1b	4	2	2	0	1	1	10	0	0	.350	Emilien Pitre 2b	3	1	1	0	2	0	1	5	2	.299
Alec Makarewicz 3b	5	1	2	2	0	0	0	1	0	.380	Devin Burkes c	3	0	0	0	1	2	7	0	0	.246
Jacob Cozart c	4	0	3	1	1	0	9	1	0	.308	Nick Lopez dh	5	0	1	1	0	1	0	0	0	.347
Brandon Butterworth ss	4	0	0	0	0	1	2	2	4	.245	.245 Mitchell Daly 3b		1	2	1	0	0	0	1	2	.304
Alex Sosa dh	3	0	0	0	2	1	0	0	1	.220	Ryan Nicholson 1b	4	2	3	1	0	1	10	1	2	.308
Luke Nixon If/rf	3	0	0	0	0	0	2	0	2	.241	Nolan McCarthy cf	3	1	2	2	1	0	2	0	0	.292
Matt Heavner 2b	5	0	1	0	0	0	1	2	0	.261	Ty Crittenberger pr/cf	0	0	0	0	0	0	1	0	0	.240
Noah Soles rf	3	1	2	0	0	0	2	0	0	.230	James McCoy rf	3	0	0	0	0	2	4	0	0	.223
Andrew Shaffner rf	0	0	0	0	0	0	0	0	0	.167	Patrick Herrera ph/rf	0	0	0	0	0	0	0	0	0	.309
Chase Nixon ph/lf	1	0	0	0	1	1	0	0	0	.257	Grant Smith ss	4	0	0	0	0	0	1	1	0	.242
Sam Highfill p	0	0	0	0	0	0	0	3	0	-	Trey Pooser p	0	0	0	0	0	0	0	0	0	-
Jacob Dudan p	0	0	0	0	0	0	0	0	0	-	Cameron O'Brien p	0	0	0	0	0	0	0	1	0	-
Derrick Smith p	0	0	0	0	0	0	0	2	0		Jackson Nove p	0	0	0	0	0	0	0	0	0	-
Totals	37	4	10	3	6	6	29	11	12		Robert Hogan p	0	0	0	0	0	0	0	0	0	-
											Johnny Hummel p	0	0	0	0	0	0	0	0	0	
											Totals	34	5	9	5	5	8	30	9	7	

Score by Innings	1	2	3	4	5	6	7	8	9	10	R	Н	E
NC State	0	0	1	0	0	0	2	0	1	0	4	10	1
Kentucky	1	Λ	Λ	2	Ω	Ω	0	Λ	1	1	5	9	n

Note: 2 outs, 0 runners LOB when the game ended.

E - Highfill(1). DP - NC State 1; Kentucky 1. LOB - NC State 12; Kentucky 7. 2B - Pitre(20). HR - Makarewicz(23); Daly(7); Nicholson(22); McCarthy(8). HBP - Nixon, L.. SH - Butterworth(1); Nixon, L.(5); Burkes(7); Herrera(4). SB - Pitre(26). CS - Burkes(3).

NC State	ip	h	r	er	bb	so	ab	bf	np	era
Sam Highfill	7.0	6	3	3	2	7	25	28	116	4.97
Jacob Dudan	1.0	2	1	1	1	1	5	6	18	4.50
Derrick Smith	1.2	1	1	1	2	0	4	7	29	4.55

Kentucky	ip	h	r	er	bb	so	ab	bf	np	era
Trey Pooser	6.2	9	3	3	2	3	27	31	106	3.50
Cameron O'Brien	1.0	0	0	0	1	1	2	4	16	3.82
Jackson Nove	0.1	0	0	0	1	0	1	2	9	5.40
Robert Hogan	0.1	1	1	1	1	0	2	3	12	2.79
Johnny Hummel	1.2	0	0	0	1	2	5	6	30	3.30

Win - Hummel (4-0). Loss - Smith (3-2). Save - None.

WP - Hummel(8). HBP - by Pooser (Nixon, L.). BK - Dudan(1). Pitches/strikes: Highfill 116/75; Dudan 18/11; Smith

29/15; Pooser 106/70; O'Brien 16/9; Nove 9/4; Hogan 12/4; Hummel 30/18.

Umpires - HP: Mike Morris 1B: Kellen Levy 2B: David Uyl 3B: Scott Cline

Start: 1:09 pm Time: 3:40 Attendance: 24488 Weather: 81-Cloudy-W:19 MPH SSW-H:68%

Dudan faced 2 batters in the 9th.



















### 2024 NCAA Lexington Super Regional Kentucky 3 (45-14), Oregon State 2 (45-16) Jun 09, 2024 at Lexington, Ky. (Kentucky Proud Park)



### Kentucky 3 (45-14)

#### **Oregon State 2 (45-16)**

Player	ab	r	h	rbi	bb	so	ро	а	lob	Player	ab	r	h	rbi	bb	so	ро	а	lob
Ryan Waldschmidt If	4	0	0	0	0	2	1	0	0	Bazzana, Travis 2b	4	0	1	0	1	2	1	1	0
Emilien Pitre 2b	4	0	0	0	0	1	0	1	1	McDowell, Micah cf	4	1	0	0	1	2	5	0	4
Devin Burkes c	4	0	0	0	0	1	13	0	0	Turley, Gavin dh	3	1	0	0	1	3	0	0	0
Nick Lopez dh	4	0	0	0	0	3	0	0	0	Macias, Dallas If	3	0	0	0	1	0	1	0	1
Mitchell Daly 3b	4	1	1	0	0	1	0	1	0	Hainline, Elijah ss	4	0	0	0	0	2	0	0	0
Ryan Nicholson 1b	3	1	1	0	1	1	8	3	0	Weber, Wilson c	3	0	0	1	1	1	12	1	1
Nolan McCarthy cf	2	1	2	2	0	0	0	0	0	Kasper, Brady rf	3	0	1	1	1	0	0	0	0
Ty Crittenberger cf	1	0	0	0	0	1	0	0	0	Caraway, Trent 3b	2	0	0	0	0	2	1	0	0
James McCoy rf	3	0	0	0	1	1	1	0	0	Talt, Easton ph	0	0	0	0	0	0	0	0	0
Grant Smith ss	3	0	0	0	0	2	2	2	4	Trosky, Jabin 3b	1	0	0	0	0	0	0	0	0
Mason Moore p	0	0	0	0	0	0	0	0	0	Guerra, Mason 1b	1	0	0	0	3	1	4	2	3
Cameron O'Brien p	0	0	0	0	0	0	1	1	0	Santana, Dawson pr	0	0	0	0	0	0	0	0	0
Robert Hogan p	0	0	0	0	0	0	1	0	0	Kmatz, Jacob p	0	0	0	0	0	0	2	0	0
Ryan Hagenow p	0	0	0	0	0	0	0	0	0	Keljo, Nelson p	0	0	0	0	0	0	1	0	0
Johnny Hummel p	0	0	0	0	0	0	0	0	0	Holmes, Bridger p	0	0	0	0	0	0	0	0	0
Totals	32	3	4	2	2	13	27	8	5	Totals	28	2	2	2	9	13	27	4	9

Score by Innings	1	2	3	4	5	6	7	8	9	R	Н	<u>E</u>
Kentucky	0	1	0	1	0	0	1	0	0	3	4	1
Oregon State	0	Ω	Λ	2	Ω	Λ	Ω	Ω	Λ	2	2	0

E - G. Smith(4). DP - UK 1. LOB - UK 5; OSU 9. 2B - M. Daly(15); N. McCarthy 2(11). SH - N. McCarthy(5); Talt(2). SB - G. Smith(6); Macias(9).

Kentucky	ip	h	r	er	bb	so	ab	bf	np
Mason Moore	3.1	0	2	1	6	4	10	16	82
Cameron O'Brien	3.0	1	0	0	0	5	9	10	47
Robert Hogan	2.1	0	0	0	3	3	7	10	41
Ryan Hagenow	0.0	1	0	0	0	0	1	1	3
Johnny Hummel	0.1	0	0	0	0	1	1	1	3

Oregon State	ip	h	r	er	bb	so	ab	bf	np
Kmatz, Jacob	6.0	4	3	3	2	8	22	25	101
Keljo, Nelson	2.1	0	0	0	0	4	8	8	34
Holmes, Bridger	0.2	0	0	0	0	1	2	2	6

Win - C. O'Brien (3-0). Loss - Kmatz (7-0). Save - J. Hummel (7).

WP - R. Hogan(4); Kmatz(3); Keljo(4). Inherited runners/scored: C. O'Brien 3/0; R. Hogan 1/0; R. Hagenow 1/0; J. Hummel 2/0; Keljo 1/1. Pitches/strikes: M. Moore 82/46; C. O'Brien 47/31; R. Hogan 41/21; R. Hagenow 3/2; J. Hummel 3/3; Kmatz 101/58; Keljo 34/21; Holmes 6/4.

Umpires - HP: Brian Marine 1B: Casey Moser 2B: Jeff Macias 3B: Craig Barron

Start: 9:06 Time: 3:27 Attendance: 7558

Weather: Mid 60s, Clear

Game notes:

2024 NCAA Lexington Super Regional

Game 2 (Best of 3) Kentucky wins, 2-0

Kentucky advances to Men's College World Series

Kmatz faced 1 batter in the 7th. R. Hagenow faced 1 batter in the 9th.



















### 2024 NCAA Lexington Super Regional Kentucky 10 (44-14), Oregon State 0 (45-15) Jun 08, 2024 at Lexington, Ky. (Kentucky Proud Park)



### **Oregon State 0 (45-15)**

Player	ab	r	h	rbi	bb	so	ро	a lob		avg
Bazzana, Travis 2b	3	0	0	0	1	1	3	0	1	.404
McDowell, Micah cf	3	0	0	0	1	2	0	0	0	.385
Turley, Gavin dh	3	0	0	0	1	1	0	0	4	.277
Macias, Dallas If	4	0	0	0	0	2	2	0	1	.313
Hainline, Elijah ss	4	0	1	0	0	1	2	2	0	.285
Kasper, Brady rf	4	0	0	0	0	1	2	0	0	.262
Guerra, Mason 1b	3	0	0	0	0	1	4	1	0	.241
Trosky, Jabin 3b	2	0	0	0	0	1	1	2	1	.284
Caraway, Trent ph	0	0	0	0	1	0	0	0	0	.350
Smith, Tanner c	2	0	0	0	0	1	6	0	0	.217
Talt, Easton ph	1	0	0	0	0	1	0	0	0	.311
Weber, Wilson c	0	0	0	0	0	0	3	1	0	.283
May, Aiden p	0	0	0	0	0	0	1	1	0	-
Mundt, Joey p	0	0	0	0	0	0	0	1	0	-
Hutcheson, AJ p	0	0	0	0	0	0	0	0	0	-
Ferguson, Noah p	0	0	0	0	0	0	0	0	0	-
Palmer, Laif p	0	0	0	0	0	0	0	1	0	
Totals	29	0	1	0	4	12	24	9	7	

#### Kentucky 10 (44-14)

Player	ab	r	h	rbi	bb	so	ро	a l	ob	avg
Ryan Waldschmidt If	3	0	0	0	2	2	2	0	2	.348
Emilien Pitre 2b	3	1	1	2	2	0	2	2	0	.304
Devin Burkes c	5	1	1	0	0	2	11	1	1	.254
Nick Lopez dh	5	1	2	0	0	2	0	0	0	.358
Mitchell Daly 3b	3	1	1	1	0	0	1	2	2	.303
Ryan Nicholson 1b	5	1	3	3	0	1	5	1	0	.306
Nolan McCarthy cf	4	1	1	0	1	1	3	0	2	.277
James McCoy rf	1	2	1	0	1	0	2	0	0	.239
Grant Smith ss	3	2	0	0	0	2	0	1	2	.248
Trey Pooser p	0	0	0	0	0	0	1	0	0	-
Jackson Nove p	0	0	0	0	0	0	0	0	0	
Totals	32	10	10	6	6	10	27	7	9	

 Score by Innings
 1
 2
 3
 4
 5
 6
 7
 8
 9
 R
 H
 E

 Oregon State
 0
 0
 0
 0
 0
 0
 0
 0
 0
 0
 1
 2

 Kentucky
 0
 1
 0
 0
 2
 0
 7
 0
 X
 10
 10
 1

E - Weber 2(4); T. Pooser(4). LOB - OSU 7; UK 9. 2B - E. Pitre(19); N. Lopez(22); M. Daly(14); R. Nicholson(10). HR - R. Nicholson(21). HBP - Guerra; J. McCoy; G. Smith. SH - M. Daly 2(9); J. McCoy(2). SB - E. Pitre(25); D. Burkes(19); N. McCarthy(8); J. McCoy(8). CS - E. Pitre(9).

Oregon State	ip	h	r	er	bb	so	ab	bf	np	era
May, Aiden	5.0	7	3	3	1	5	21	25	85	3.20
Mundt, Joey	1.1	1	2	2	1	2	4	6	29	3.13
Hutcheson, AJ	0.0	1	4	4	2	0	1	4	15	7.36
Ferguson, Noah	0.0	0	1	1	2	1	1	3	14	5.02
Palmer, Laif	1.2	1	0	0	0	2	5	5	11	11.05

Kentucky	ip	h	r	er	bb	so	ab	bf	np	era
Trey Pooser	7.0	1	0	0	4	8	23	28	108	3.19
Jackson Nove	2.0	0	0	0	0	4	6	6	24	5.12

Win - T. Pooser (7-1). Loss - May (7-1). Save - None.

WP - May(4); Ferguson 3(3). HBP - by May (J. McCoy); by T. Pooser (Guerra); by May (G. Smith). Inherited runners/scored: Mundt 2/0; Hutcheson 2/2; Ferguson 2/2; Palmer 2/0. Pitches/strikes: May 85/52; Mundt 29/16; Hutcheson 15/6; Ferguson 14/4; Palmer 11/10; T. Pooser 108/66; J. Nove 24/18.

Umpires - HP: Craig Barron 1B: Brian Marine 2B: Casey Moser 3B: Jeff Macias

Start: 6:06 Time: 2:55 Attendance: 7441

Weather: Mid 70s, partly cloudy

Game notes:

2024 NCAA Lexington Super Regional

Game 1 (Best of 3)



















### 2024 NCAA Lexington Regional Kentucky 5 (43-14), Indiana State 0 (44-15) Jun 02, 2024 at Lexington, Ky. (Kentucky Proud Park)



### Kentucky 5 (43-14)

### Indiana State 0 (44-15)

Player	ab	r	h	rbi	bb	so	ро	а	lob
Ryan Waldschmidt If	5	0	1	0	0	0	2	0	2
Emilien Pitre 2b	4	2	1	2	1	0	2	2	0
Devin Burkes c	3	0	1	1	0	0	11	0	0
Nick Lopez dh	4	1	1	0	0	0	0	0	0
Mitchell Daly 3b	4	0	1	0	0	2	1	3	1
Ryan Nicholson 1b	3	1	1	1	1	0	10	0	0
Nolan McCarthy cf	3	0	0	1	0	0	0	0	0
James McCoy rf	4	0	1	0	0	2	0	0	3
Grant Smith ss	3	1	1	0	1	2	1	4	0
Mason Moore p	0	0	0	0	0	0	0	0	0
Jackson Nove p	0	0	0	0	0	0	0	0	0
Cameron O'Brien p	0	0	0	0	0	0	0	1	0
Totals	33	5	8	5	3	6	27	10	6

Player	ab	r	h	rbi	bb	so	ро	а	lob
Diaz, Randal ss	4	0	2	0	0	1	1	4	1
Stinson, Parker rf	4	0	1	0	0	1	1	0	0
Hernandez, Luis 1b	4	0	0	0	0	1	11	2	4
Sears, Mike 3b	3	0	1	0	1	0	0	2	0
Listi, Dominic If	3	0	0	0	1	2	0	0	0
Magill, Grant c	4	0	0	0	0	3	7	0	2
Pottinger, Adam cf	4	0	0	0	0	1	3	0	2
Iffrig, Riley dh	3	0	1	0	1	1	0	0	0
Urdaneta, Josue 2b	3	0	0	0	1	1	2	5	0
Gilley, Cole p	0	0	0	0	0	0	0	0	0
Pruitt, Jacob p	0	0	0	0	0	0	1	0	0
Gregersen, Simon p	0	0	0	0	0	0	1	0	0
Totals	32	0	5	0	4	11	27	13	9

Score by Innings	1	2	3	4	5	6	7	8	9	R	Н	<u>E</u>
Kentucky	1	1	1	0	0	0	2	0	0	5	8	1
Indiana State	0	0	0	0	0	0	0	0	0	0	5	2

E - M. Daly(3); Gilley,C(1); Gregersen,S(2). DP - UK 1; INS 1. LOB - UK 6; INS 9. 2B - Sears,M(20). HR - E. Pitre(9); R. Nicholson(20). HBP - N. McCarthy. SF - D. Burkes(6). SB - Listi,D(3).

Kentucky	ip	h	r	er	bb	so	ab	bf	np
Mason Moore	6.0	4	0	0	3	6	21	24	106
Jackson Nove	0.2	0	0	0	0	0	3	3	12
Cameron O'Brien	2.1	1	0	0	1	5	8	9	42

Indiana State	ip	h	r	er	bb	so	ab	bf	np
Gilley, Cole	1.2	2	2	1	2	1	6	9	31
Pruitt, Jacob	4.2	6	3	3	1	2	19	21	79
Gregersen, Simon	2.2	0	0	0	0	3	8	8	34

Win - M. Moore (9-3). Loss - Gilley,C (3-1). Save - None.

WP - M. Moore(4). HBP - by Pruitt,J (N. McCarthy). BK - Gregersen,S(1). Inherited runners/scored: C. O'Brien 1/0; Pruitt,J 2/0; Gregersen,S 1/0. Pitches/strikes: M. Moore 106/57; J. Nove 12/8; C. O'Brien 42/27; Gilley,C 31/13; Pruitt,J 79/46; Gregersen,S 34/21.

Umpires - HP: Mike Lusky 1B: Richard Riley 2B: Alex Ziegler 3B: Brian Miller

Start: 7:30 Time: 2:58 Attendance: 5877

Weather: Wet, Mid 60s

Game notes:

2024 NCAA Lexington Regional

Game 6 Regional Final UK 2-0, INS 2-1



















# 2024 NCAA Lexington Regional Kentucky 6 (42-14), Illinois 1 (35-20)

June 1, 2024 at Lexington, Ky. (Kentucky Proud Park)



#### Kentucky 6 (42-14)

Player	ab	r	h	rbi	bb	so	ро	а	lob
Ryan Waldschmidt If	5	1	3	3	0	0	1	0	0
Emilien Pitre 2b	4	0	0	1	1	0	1	5	1
Devin Burkes c	4	0	0	0	0	1	11	0	0
Nick Lopez dh	5	0	0	0	0	0	0	0	1
Mitchell Daly 3b	3	1	2	0	0	0	0	0	0
Ryan Nicholson 1b	3	1	1	2	1	1	8	1	0
Nolan McCarthy cf	2	0	0	0	1	1	0	0	0
James McCoy rf	3	1	1	0	1	2	3	0	5
Grant Smith ss	3	2	1	0	1	0	2	3	0
Trey Pooser p	0	0	0	0	0	0	1	1	0
Ryan Hagenow p	0	0	0	0	0	0	0	0	0
Totals	32	6	8	6	5	5	27	10	7

### Illinois 1 (35-20)

Player	ab	r	h	rbi	bb	so	ро	а	lob
Hejza, Cal ss	3	0	0	0	0	1	2	6	0
Janik, Camden dh	4	0	0	0	0	1	0	0	0
Westcott, Drake 1b	4	0	1	0	0	1	7	1	0
Valincius, Vytas If	3	0	0	0	1	2	3	0	0
Moerman, Ryan rf	4	0	1	0	0	0	2	0	2
Schroeder, Jacob c	3	1	1	0	0	2	4	2	0
Harding, Brody 2b	3	0	2	1	1	0	3	3	0
Quagliano, Coltin 3b	3	0	0	0	1	1	1	0	1
Milton, Connor cf	4	0	1	0	0	2	4	1	5
Hutchings, Payton p	0	0	0	0	0	0	0	0	0
Sanchez, Julius p	0	0	0	0	0	0	0	0	0
Plumley, Ben p	0	0	0	0	0	0	0	0	0
Rons, Jake p	0	0	0	0	0	0	1	0	0
Totals	31	1	6	1	3	10	27	13	8

Score by Innings	1	2	3	4	5	6	7	8	9	R	Н	<u>E</u>
Kentucky	0	2	0	0	1	0	1	0	2	6	8	0
Illinois	0	0	0	1	0	0	0	0	0	1	6	1

E - Quagliano(14). DP - UK 2; ILL 3. LOB - UK 7; ILL 8. 2B - Waldschmidt(17); J. McCoy(4). HR - Waldschmidt(14); R. Nicholson(19). HBP - D. Burkes; M. Daly; N. McCarthy; Hejza; Schroeder, J. SB - M. Daly(10).

Kentucky	ip	h	r	er	bb	so	ab	bf	np
Trey Pooser	7.0	5	1	1	2	7	24	27	102
Ryan Hagenow	2.0	1	0	0	1	3	7	9	31

Illinois	ip	h	r	er	bb	so	ab	bf	np
Hutchings, Payton	5.0	4	3	3	2	2	16	21	78
Sanchez, Julius	1.0	3	1	1	1	2	6	7	27
Plumley, Ben	1.0	0	0	0	0	0	2	2	9
Rons, Jake	2.0	1	2	2	2	1	8	10	36

Win - T. Pooser (6-1). Loss - Hutchings (4-3). Save - R. Hagenow (3).

WP - T. Pooser(8). HBP - by Hutchings (M. Daly); by Hutchings (N. McCarthy); by Hutchings (D. Burkes); by T. Pooser (Schroeder, J); by R. Hagenow (Hejza). Inherited runners/scored: Sanchez, Ju. 1/0; Plumley, B. 2/1. Pitches/strikes: T. Pooser 102/63; R. Hagenow 31/20; Hutchings 78/46; Sanchez, Ju. 27/16; Plumley, B. 9/6; Rons, J.

36/21.

Umpires - HP: Brian Miller 1B: Mike Lusky 2B: Billy van Raaphorst 3B: Richard Riley

Start: 4:15 Time: 2:46 Attendance: 6066

Weather: Rainy, cool

Game notes:

2024 NCAA Lexington Regional

Game 4

UK 1-0, ILL 1-0

Hutchings faced 1 batter in the 6th. Sanchez, Ju. faced 2 batters in the 7th.



















### 2024 NCAA Lexington Regional

Kentucky 10 (41-14), Western Michigan 8 (32-22) May 31, 2024 at Lexington, Ky. (Kentucky Proud Park)



### Western Michigan 8 (32-22)

### Kentucky 10 (41-14)

Player	ab	r	h	rbi	bb	so	ро	а	lob	avg
KITCHEN, Jackson cf	3	1	1	1	2	0	3	0	0	.264
SULLIVAN, Cade 1b	4	1	1	2	1	2	6	0	1	.394
NEVAR, Dylan If	4	0	2	1	0	0	2	0	1	.347
RICHMOND, CJ dh	5	0	1	3	0	2	0	0	1	.380
SWINEHART, Josh rf	5	0	1	0	0	2	2	1	2	.315
MALONEY, Michael ss	4	1	0	0	1	2	1	2	2	.277
BUDIG, Greg c	4	1	1	0	0	1	7	1	0	.281
HARRITY, Brendan 3b	3	2	1	0	1	0	2	0	0	.305
MEE, Grady 2b	4	2	1	1	1	1	1	1	3	.289
MILLER, Brady p	0	0	0	0	0	0	0	0	0	-
SHAPIRO, Joe p	0	0	0	0	0	0	0	0	0	-
DENTLER, Jayden p	0	0	0	0	0	0	0	1	0	-
BERG, Hayden p	0	0	0	0	0	0	0	0	0	-
DORAN, Turner p	0	0	0	0	0	0	0	0	0	
Totals	36	8	9	8	6	10	24	6	10	

Player	ab	r	h	rbi	bb	SO	ро	a	lob	avg
Ryan Waldschmidt If	3	1	1	1	1	2	2	0	1	.356
Emilien Pitre 2b	5	0	2	1	0	0	1	2	1	.310
Devin Burkes c	3	2	2	0	2	0	10	0	0	.261
Nick Lopez dh	4	1	1	1	0	1	0	0	2	.367
Mitchell Daly 3b	5	1	2	2	0	1	2	2	1	.297
Ryan Nicholson 1b	5	0	1	1	0	2	8	0	1	.289
Nolan McCarthy cf	4	3	2	0	0	0	2	0	1	.287
James McCoy rf	3	2	2	3	0	1	1	0	0	.224
Grant Smith ss	1	0	0	1	0	0	1	0	2	.255
Dominic Niman p	0	0	0	0	0	0	0	0	0	-
Cameron O'Brien p	0	0	0	0	0	0	0	0	0	-
Evan Byers p	0	0	0	0	0	0	0	0	0	-
Robert Hogan p	0	0	0	0	0	0	0	1	0	
Totals	33	10	13	10	3	7	27	5	9	

 Score by Innings
 1
 2
 3
 4
 5
 6
 7
 8
 9
 R
 H
 E

 Western Michigan
 0
 0
 0
 5
 3
 0
 0
 0
 8
 9
 3

 Kentucky
 1
 2
 4
 1
 2
 0
 0
 0
 X
 10
 13
 0

E - HARRITY, B.(11); MEE, G.(6); MILLER, B.(2). LOB - WMU 10; UK 9. 2B - NEVAR, D.(7); RICHMOND, C.(17); E. Pitre(18); D. Burkes(14); N. Lopez(21); M. Daly 2(13); J. McCoy(3). HR - J. McCoy(6). HBP - NEVAR, D.; BUDIG, G.; HARRITY, B.; N. McCarthy; J. McCoy; G. Smith. SH - G. Smith(8). SF - Waldschmidt(3); N. Lopez(6); G. Smith(2). SB - Waldschmidt(24); D. Burkes(18); M. Daly(9). CS - E. Pitre(8).

Western Michigan	ip	h	r	er	bb	so	ab	bf	np	era
MILLER, Brady	2.0	5	6	4	2	2	10	14	57	6.75
SHAPIRO, Joe	2.0	5	4	3	0	2	9	12	42	5.06
DENTLER, Jayden	1.0	1	0	0	1	0	2	5	13	5.36
BERG, Hayden	2.0	2	0	0	0	2	8	8	32	6.35
DORAN, Turner	1.0	0	0	0	0	1	4	4	16	3.51

Kentucky	ip	h	r	er	bb	so	ab	bf	np	era
Dominic Niman	4.0	4	5	5	3	4	16	20	73	6.24
Cameron O'Brien	1.0	1	0	0	0	2	4	4	20	4.73
Evan Byers	0.2	2	3	3	1	0	4	6	26	5.32
Robert Hogan	3.1	2	0	0	2	4	12	15	50	2.75

Win - C. O'Brien (2-0). Loss - MILLER, B. (6-6). Save - R. Hogan (1).

HBP - by MILLER, B. (G. Smith); by D. Niman (HARRITY, B.); by SHAPIRO, J. (N. McCarthy); by SHAPIRO, J. (J. McCoy); by E. Byers (NEVAR, D.); by R. Hogan (BUDIG, G.). Inherited runners/scored: SHAPIRO, J. 2/2; DENTLER, J. 2/2; C. O'Brien 3/2; R. Hogan 3/2. Pitches/strikes: MILLER, B. 57/35; SHAPIRO, J. 42/25; DENTLER, J. 13/8; BERG, H. 32/19; DORAN, T. 16/11; D. Niman 73/44; C. O'Brien 20/13; E. Byers 26/13; R. Hogan 50/31.

Umpires - HP: Billy van Raaphorst 1B: Alex Ziegler 2B: Brian Miller 3B: Doug Vines

Start: 12:06 pm Time: 3:20 Attendance: 5861

Weather: Sunny, mid 70s



















#### 2024 Kentucky Baseball Overall Statistics for Kentucky (as of Jun 18, 2024) (All games Sorted by Batting avg)



Record: 46-15 Home: 26-6 Away: 16-5 Neutral: 4-4 Conference: 22-8

Player	avg	gp-gs	ab	r	h	2b	3b	hr	rbi	tb	slg%	bb	hp	so	gdp	ob%	sf	sh	sb-att	ро	а	е	fld%
9 Nick Lopez	.341	58-57	226	57	77	22	2	6	51	121	.535	22	3	32	5	.397	6	0	3-5	35	7	4	.913
21 Ryan Waldschmidt	.335	58-54	212	64	71	17	0	14	46	130	.613	38	16	45	1	.465	3	0	24-31	95	0	3	.969
25 Ryan Nicholson	.312	58-54	202	47	63	10	0	23	63	142	.703	28	7	55	3	.412	1	3	3-3	425	25	7	.985
2 Mitchell Daly	.299	55-54	187	42	56	15	1	7	45	94	.503	32	13	41	5	.430	3	9	10-14	34	90	3	.976
4 Emilien Pitre	.298	61-61	235	55	70	20	1	9	56	119	.506	47	5	36	7	.419	4	0	26-35	98	154	2	.992
19 Nolan McCarthy	.291	57-55	196	43	57	12	1	8	41	95	.485	17	13	44	4	.383	1	5	8-11	122	1	0	1.000
7 Devin Burkes	.243	59-58	202	49	49	14	1	3	35	74	.366	30	17	45	2	.376	6	7	19-22	496	26	2	.996
12 Grant Smith	.238	51-49	164	34	39	3	0	5	34	57	.348	15	11	45	3	.339	2	8	6-8	76	123	4	.980
13 James McCoy	.220	51-44	141	35	31	4	1	6	25	55	.390	24	10	52	2	.367	2	2	8-8	79	2	1	.988
54 Eli Small	.300	11-1	10	3	3	1	0	1	3	7	.700	3	2	4	0	.500	1	0	0-0	3	0	0	1.000
1 Patrick Herrera	.298	27-19	57	15	17	4	1	0	16	23	.404	15	10	21	0	.506	1	4	1-3	24	8	0	1.000
8 Ty Crittenberger	.240	22-7	25	8	6	1	0	2	3	13	.520	4	0	10	0	.345	0	2	7-7	14	0	1	.933
34 Lukas Schramm	.238	9-6	21	5	5	1	1	1	5	11	.524	2	0	10	1	.304	0	1	1-1	10	1	1	.917
52 Austin Fawley	.235	9-4	17	3	4	1	0	2	5	11	.647	1	0	6	1	.278	0	1	0-0	40	0	0	1.000
42 Griffin Cameron	.190	9-8	21	5	4	0	0	0	4	4	.190	6	1	8	0	.379	1	1	2-2	15	1	0	1.000
6 Reuben Church	.182	21-9	33	6	6	3	0	0	5	9	.273	4	6	14	0	.372	0	0	0-0	11	6	1	.944
47 Kyuss Gargett	.150	11-5	20	5	3	1	1	1	1	9	.450	2	0	6	1	.227	0	2	0-0	5	18	1	.958
17 Ethan Hindle	.083	7-4	12	1	1	1	0	0	3	2	.167	2	2	4	1	.313	0	0	1-1	1	2	1	.750
Totals	.284	61	1981	477	562	130	10	88	441	976	.493	292	116	478	36	.401	31	45	119-151	1606	517	42	.981
Opponents	.237	61	2011	321	476	82	5	67	302	769	.382	264	84	540	40	.346	20	20	31-42	1549	562	78	.964

LOB - Team (440), Opp (472). DPs turned - Team (43), Opp (45). CI - Team (0), Opp (1). IBB - Team (4), R. Nicholson 2, N. Lopez 1, E. Pitre 1, Opp (13). Picked off - E. Pitre 2, R. Nicholson 2, G. Smith 1, J. McCoy 1, D. Burkes 1, N. McCarthy 1, M. Daly 1, Waldschmidt 1.

#### (All games Sorted by Earned run avg)

Player	era	w-I	app g	s cg	sho	sv	ip	h	r	er	bb	so	2b	3b	hr	b/avg	wp	hp	bk	sfa	sha
51 Trey Pooser	3.50	7-1	19 13	3 0	0/1	2	90.0	70	37	35	35	82	14	0	10	.211	8	9	0	0	4
20 Mason Moore	5.05	9-4	18 18	3 0	0/1	0	92.2	79	57	52	54	83	15	1	9	.236	4	13	1	5	6
22 Dominic Niman	6.24	8-4	16 15	5 1	1/1	0	70.2	79	54	49	25	66	15	1	9	.274	3	11	0	2	1
13 James McCoy	0.00	0-0	6 (	0	0/1	1	4.0	4	1	0	1	4	2	0	0	.250	0	1	0	0	0
50 Evan Hart	0.00	0-0	2 (	0	0/1	0	0.2	1	0	0	1	1	0	0	0	.333	0	2	0	0	0
24 Ryan Hagenow	1.96	2-0	13 (	0	0/1	3	18.1	14	4	4	8	16	1	0	1	.203	2	6	0	0	0
29 Robert Hogan	2.79	1-0	23 (	0	0/1	1	38.2	21	15	12	20	38	1	0	5	.157	4	5	0	0	0
49 Johnny Hummel	3.30	4-0	23 (	0	0/2	7	30.0	16	11	11	11	40	1	1	8	.151	8	1	0	0	0
10 Cameron O'Brien	3.97	3-0	35 (	0	0/2	0	34.0	27	17	15	13	47	7	0	5	.221	7	3	0	1	2
41 Evan Byers	4.72	3-1	22 (	0	0/0	0	26.2	29	16	14	13	23	2	0	4	.287	1	4	0	3	1
48 Ben Cleaver	5.06	2-0	5 (	0	0/0	1	5.1	4	3	3	3	9	2	0	0	.211	2	1	0	0	0
43 Jackson Nove	5.40	1-0	27 (	0	0/2	2	30.0	24	18	18	21	41	3	0	2	.220	2	7	1	4	1
28 Hayden Smith	5.40	0-0	4 (	0	0/2	0	3.1	4	4	2	2	0	1	0	0	.286	0	0	0	1	0
33 Travis Smith	6.38	3-4	12 6	6 0	0/0	0	36.2	38	28	26	22	31	6	1	6	.268	3	5	0	2	1
26 Drew Lafferty	6.86	1-1	8 8	3 0	0/2	0	21.0	23	16	16	9	17	5	0	2	.280	0	2	0	0	3
39 Cooper Robinson	7.24	2-0	13 1	0	0/0	0	13.2	18	12	11	11	19	2	1	3	.321	2	3	0	1	0
11 Colby Frieda	7.71	0-0	12 (	0	0/0	0	11.2	13	11	10	10	17	2	0	2	.271	3	5	0	1	0
40 Zach Hise	12.46	0-0	6 (	0	0/1	0	4.1	4	7	6	3	3	0	0	0	.235	1	4	0	0	1
0 Jake Titus	20.25	0-0	3 (	0	0/1	0	2.2	6	7	6	1	2	2	0	1	.429	0	1	0	0	0
36 Carson Applegate	27.00	0-0	2 (	0	0/0	0	1.0	2	3	3	1	1	1	0	0	.400	0	1	0	0	0
Totals	4.93	46-15	61 6 <sup>-</sup>	1 1	6/5	17	535.1	476	321	293	264	540	82	5	67	.237	50	84	2	20	20
Opponents	7.11	15-46	61 6 <sup>-</sup>	1 0	2/2	6	516.1	562	477	408	292	478	130	10	88	.284	50	116	10	31	45

PB - Team (9), D. Burkes 9, Opp (10). Pickoffs - Team (1), B. Cleaver 1, Opp (10). SBA/ATT - D. Burkes (26-36), T. Smith (7-8), C. O'Brien (2-5), A. Fawley (5-5), M. Moore (2-5), D. Niman (4-4), C. Robinson (3-3), J. Nove (2-3), R. Hogan (3-3), T. Pooser (2-3), E. Byers (1-2), B. Cleaver (2-2), Z. Hise (1-1), H. Smith (1-1), D. Lafferty (0-1), R. Hagenow (1-1).



















# 2024 Kentucky Baseball Overall Statistics for Kentucky (as of Jun 18, 2024) (NCAAT Sorted by Batting avg)



Record: 6-1 Home: 5-0 Away: 0-0 Neutral: 1-1 Conference: 0-0

Player	avg	gp-gs	ab	r	h	2b	3b	hr	rbi	tb	slg%	bb	hp	so	gdp	ob%	sf	sh	sb-att	ро	а	е	fld%
25 Ryan Nicholson	.444	7-7	27	7	12	1	0	5	9	28	1.037	3	0	6	1	.500	0	0	0-0	57	7	0	1.000
19 Nolan McCarthy	.364	7-7	22	6	8	3	0	1	5	14	.636	3	3	3	1	.500	0	1	1-1	9	0	0	1.000
2 Mitchell Daly	.333	7-7	27	5	9	4	0	1	4	16	.593	0	2	5	0	.379	0	2	2-2	4	11	1	.938
13 James McCoy	.263	7-7	19	5	5	2	0	1	3	10	.526	3	2	8	0	.417	0	1	1-1	11	0	0	1.000
4 Emilien Pitre	.222	7-7	27	4	6	3	0	1	6	12	.444	6	0	2	0	.364	0	0	2-4	8	21	0	1.000
21 Ryan Waldschmidt	.185	7-7	27	2	5	1	0	1	4	9	.333	5	0	8	0	.303	1	0	1-1	14	0	0	1.000
9 Nick Lopez	.161	7-7	31	3	5	2	0	0	2	7	.226	0	0	9	0	.156	1	0	0-0	0	0	0	.000
7 Devin Burkes	.160	7-7	25	3	4	1	0	0	1	5	.200	4	1	6	1	.290	1	1	2-3	69	2	0	1.000
12 Grant Smith	.100	7-7	20	5	2	0	0	0	1	2	.100	2	2	6	1	.240	1	1	1-1	12	14	1	.963
1 Patrick Herrera	.000	2-0	2	0	0	0	0	0	0	0	.000	0	0	2	0	.000	0	1	0-0	1	1	0	1.000
8 Ty Crittenberger	.000	2-0	1	0	0	0	0	0	0	0	.000	0	0	1	0	.000	0	0	0-0	1	0	0	1.000
Totals	.246	7	228	40	56	17	0	10	35	103	.452	26	10	56	4	.343	4	7	10-13	192	63	3	.988
Opponents	.194	7	227	20	44	5	0	1	19	52	.229	37	8	68	6	.327	0	3	3-4	185	64	11	.958

LOB - Team (50), Opp (63). DPs turned - Team (7), Opp (6). Picked off - N. McCarthy 1.

### (NCAAT Sorted by Earned run avg)

Player	era	w-l	арр	gs	cg	sho	sv	ip	h	r	er	bb	so	2b	3b	hr	b/avg	wp	hp	bk	sfa	sha
10 Cameron O'Brien	1.08	2-0	5	0	0	0/1	0	8.1	5	1	1	3	16	1	0	0	.179	0	0	0	0	2
51 Trey Pooser	1.74	2-0	3	3	0	0/1	0	20.2	15	4	4	8	18	0	0	1	.203	1	3	0	0	1
20 Mason Moore	3.14	1-1	3	3	0	0/1	0	14.1	9	6	5	12	13	2	0	0	.180	1	1	0	0	0
43 Jackson Nove	0.00	0-0	3	0	0	0/2	0	3.0	0	0	0	1	4	0	0	0	.000	0	0	0	0	0
24 Ryan Hagenow	0.00	0-0	2	0	0	0/0	1	2.0	2	0	0	1	3	0	0	0	.250	0	1	0	0	0
49 Johnny Hummel	0.00	1-0	2	0	0	0/0	1	2.0	0	0	0	1	3	0	0	0	.000	1	0	0	0	0
29 Robert Hogan	1.50	0-0	3	0	0	0/0	1	6.0	3	1	1	6	7	1	0	0	.143	1	1	0	0	0



















# 2024 Kentucky Baseball Overall Statistics for Kentucky (as of Jun 18, 2024) (CWS Sorted by Batting avg)



Record: 1-1 Home: 0-0 Away: 0-0 Neutral: 1-1 Conference: 0-0

Player	avg	gp-gs	ab	r	h	2b	3b	hr	rbi	tb	slg%	bb	hp	so	gdp	ob%	sf	sh	sb-att	ро	а	е	fld%
25 Ryan Nicholson	.625	2-2	8	3	5	0	0	2	2	11	1.375	0	0	1	0	.625	0	0	0-0	18	2	0	1.000
19 Nolan McCarthy	.429	2-2	7	1	3	1	0	1	2	7	1.000	1	0	1	1	.500	0	0	0-0	4	0	0	1.000
4 Emilien Pitre	.286	2-2	7	1	2	1	0	0	0	3	.429	2	0	1	0	.444	0	0	1-1	2	9	0	1.000
2 Mitchell Daly	.250	2-2	8	1	2	0	0	1	1	5	.625	0	1	1	0	.333	0	0	0-0	0	3	0	1.000
9 Nick Lopez	.111	2-2	9	0	1	0	0	0	1	1	.111	0	0	3	0	.111	0	0	0-0	0	0	0	.000
12 Grant Smith	.000	2-2	7	0	0	0	0	0	0	0	.000	0	0	0	0	.000	0	0	0-0	6	4	0	1.000
21 Ryan Waldschmidt	.000	2-2	7	0	0	0	0	0	0	0	.000	2	0	2	0	.222	0	0	0-0	6	0	0	1.000
7 Devin Burkes	.000	2-2	6	0	0	0	0	0	0	0	.000	2	0	2	1	.250	0	1	0-1	13	1	0	1.000
13 James McCoy	.000	2-2	5	0	0	0	0	0	0	0	.000	0	0	2	0	.000	0	0	0-0	4	0	0	1.000
			_																	_			
1 Patrick Herrera	.000	2-0	2	0	0	0	0	0	0	0	.000	0	0	2	0	.000	0	1	0-0	1	1	0	1.000
8 Ty Crittenberger	.000	1-0	0	0	0	0	0	0	0	0	.000	0	0	0	0	.000	0	0	0-0	1	0	0	1.000
Totals	.197	2	66	6	13	2	0	4	6	27	.409	7	1	15	2	.284	0	2	1-2	57	23	0	1.000
Opponents	.296	2	71	9	21	2	0	1	8	26	.366	11	2	12	3	.405	0	2	1-2	56	19	3	.962

LOB - Team (14), Opp (20). DPs turned - Team (3), Opp (2).

### (CWS Sorted by Earned run avg)

Player	era	w-l	арр	gs	cg	sho	sv	ip	h	r	er	bb	so	2b	3b	hr	b/avg	wp	hp	bk	sfa	sha
41 Evan Byers	0.00	0-0	1	0	0	0/0	0	3.0	4	0	0	1	o	0	0	0	.400	0	0	0	0	0
51 Trey Pooser	4.05	0-0	1	1	0	0/0	0	6.2	9	3	3	2	3	0	0	1	.333	0	1	0	0	1
10 Cameron O'Brien	4.50	0-0	2	0	0	0/0	0	2.0	2	1	1	2	4	1	0	0	.286	0	0	0	0	1
20 Mason Moore	7.20	0-1	1	1	0	0/0	0	5.0	5	4	4	3	3	1	0	0	.263	0	1	0	0	0
49 Johnny Hummel	0.00	1-0	1	0	0	0/0	0	1.2	0	0	0	1	2	0	0	0	.000	1	0	0	0	0
43 Jackson Nove	0.00	0-0	1	0	0	0/0	0	0.1	0	0	0	1	o	0	0	0	.000	0	0	0	0	0
29 Robert Hogan	27.00	0-0	1	0	0	0/0	0	0.1	1	1	1	1	0	0	0	0	.500	0	0	0	0	0
Totals	4.26	1-1	2	2	0	0/0	0	19.0	21	9	9	11	12	2	0	1	.296	1	2	0	0	2
Opponents	2.89	1-1	2	2	0	0/0	0	18.2	13	6	6	7	15	2	0	4	.197	1	1	1	0	2

SBA/ATT - D. Burkes (1-2), E. Byers (1-2).



















# 2024 Kentucky Baseball Conference statistics for Kentucky (as of May 18, 2024) (Conference games only Sorted by Batting avg)



Record: 22-8 Home: 11-4 Away: 11-4 Conference: 22-8

Player	avg	gp-gs	ab	r	h	2b	3b	hr	rbi	tb	slg%	bb	hp	so	gdp	ob%	sf	sh	sb-att	ро	а	е	fld%
21 Ryan Waldschmidt	.405	30-30	121	38	49	12	0	8	25	85	.702	18	9	24	1	.510	1	0	19-24	62	0	1	.984
9 Nick Lopez	.348	30-29	115	36	40	12	0	5	31	67	.583	14	3	15	2	.422	3	0	1-3	0	0	0	.000
19 Nolan McCarthy	.325	30-30	114	28	37	6	0	7	25	64	.561	8	5	24	2	.391	1	2	4-6	74	1	0	1.000
25 Ryan Nicholson	.315	30-30	111	31	35	4	0	15	38	84	.757	14	7	29	2	.421	1	0	1-1	219	9	6	.974
4 Emilien Pitre	.305	30-30	118	24	36	9	0	7	29	66	.559	21	2	18	3	.407	4	0	12-17	47	76	2	.984
2 Mitchell Daly	.298	30-30	104	25	31	7	1	4	19	52	.500	22	8	29	3	.455	0	4	5-8	21	46	0	1.000
12 Grant Smith	.261	27-25	88	18	23	1	0	4	22	36	.409	7	5	22	2	.347	1	4	3-5	39	59	3	.970
7 Devin Burkes	.255	30-30	106	25	27	11	0	1	22	41	.387	16	7	22	0	.376	4	5	5-7	259	15	1	.996
13 James McCoy	.241	29-26	87	22	21	2	0	5	18	38	.437	14	3	28	1	.358	2	1	2-2	48	1	1	.980
	ı																						
54 Eli Small	.500	3-0	2	0	1	1	0	0	1	2	1.000	1	0	1	0	.667	0	0	0-0	0	0	0	.000
1 Patrick Herrera	.294	9-5	17	1	5	1	0	0	5	6	.353	2	1	8	0	.400	0	2	0-1	6	5	0	1.000
6 Reuben Church	.188	9-4	16	3	3	1	0	0	2	4	.250	1	1	8	0	.278	0	0	0-0	0	4	1	.800
8 Ty Crittenberger	.000	8-1	4	3	0	0	0	0	0	0	.000	0	0	2	0	.000	0	1	3-3	3	0	0	1.000
47 Kyuss Gargett	.000	2-0	0	0	0	0	0	0	0	0	.000	0	0	0	0	.000	0	1	0-0	0	1	0	1.000
52 Austin Fawley	.000	2-0	0	0	0	0	0	0	0	0	.000	0	0	0	0	.000	0	0	0-0	4	0	0	1.000
Totals	.307	30	1003	254	308	67	1	56	237	545	.543	138	51	230	16	.411	17	20	55-77	790	242	18	.983
Opponents	.250	30	1010	178	252	48	1	42	169	428	.424	139	43	271	17	.360	13	9	11-15	768	276	28	.974

LOB - Team (208), Opp (246). DPs turned - Team (17), Opp (20). CI - Team (0), Opp (1). IBB - Team (4), R. Nicholson 2, E. Pitre 1, N. Lopez 1, Opp (10). Picked off - D. Burkes 1, M. Daly 1, G. Smith 1, J. McCoy 1, R. Nicholson 1, E. Pitre 1, Waldschmidt 1.

#### (Conference games only Sorted by Earned run avg)

Player	era	w-l	арр	gs	cg	sho	sv	ip	h	r	er	bb	so	2b	3b	hr	b/avg	wp	hp	bk :	sfa	sha
51 Trey Pooser	4.15	3-1	10	9	0	0/0	0	52.0	41	26	24	21	46	10	0	7	.214	6	5	0	0	3
22 Dominic Niman	6.08	5-3	10	10	1	1/0	0	47.1	54	36	32	14	44	12	1	8	.278	3	8	0	2	1
20 Mason Moore	6.23	5-2	10	10	0	0/0	0	52.0	51	39	36	29	48	11	0	5	.263	1	5	0	3	4
13 James McCoy	0.00	0-0	2	0	0	0/0	1	0.2	1	0	0	0	1	1	0	0	.333	0	0	0	0	0
24 Ryan Hagenow	3.24	2-0	7	0	0	0/0	2	8.1	8	3	3	4	9	0	0	0	.242	1	2	0	0	0
29 Robert Hogan	4.41	1-0	11	0	0	0/0	0	16.1	14	11	8	10	16	0	0	4	.226	3	3	0	0	0
10 Cameron O'Brien	4.72	0-0	16	0	0	0/0	0	13.1	12	9	7	5	20	3	0	1	.245	3	1	0	0	0
43 Jackson Nove	4.91	0-0	17	0	0	0/0	1	18.1	17	10	10	13	25	2	0	1	.254	2	5	0	4	1
49 Johnny Hummel	5.71	2-0	12	0	0	0/0	5	17.1	14	11	11	9	20	1	0	8	.212	7	1	0	0	0
41 Evan Byers	5.79	1-1	10	0	0	0/0	0	9.1	10	8	6	10	11	2	0	2	.278	0	2	0	2	0
33 Travis Smith	6.19	2-1	7	1	0	0/0	0	16.0	16	11	11	8	13	3	0	4	.250	1	3	0	1	0
11 Colby Frieda	6.75	0-0	5	0	0	0/0	0	5.1	5	4	4	7	6	1	0	1	.250	1	3	0	1	0
39 Cooper Robinson	10.38	1-0	5	0	0	0/0	0	4.1	5	5	5	7	8	0	0	1	.278	2	3	0	0	0
40 Zach Hise	13.50	0-0	2	0	0	0/0	0	1.1	1	2	2	1	1	0	0	0	.200	0	2	0	0	0
48 Ben Cleaver	20.25	0-0	2	0	0	0/0	1	1.1	3	3	3	1	3	2	0	0	.429	1	0	0	0	0
Totals	5.54	22-8	30	30	1	1/0	10	263.1	252	178	162	139	271	48	1	42	.250	31	43	0	13	9
Opponents	7.95	8-22	30	30	0	1/1	3	256.0	308	254	226	138	230	67	1	56	.307	21	51	3	17	20

PB - Team (6), D. Burkes 6, Opp (6). Pickoffs - Team (0), Opp (7). SBA/ATT - D. Burkes (11-15), T. Pooser (2-3), C. O'Brien (0-2), M. Moore (1-2), R. Hogan (2-2), J. Nove (2-2), Z. Hise (1-1), R. Hagenow (1-1), T. Smith (1-1), D. Niman (1-1).

















### #52 Austin Fawley - 9 games (All games)

Date	Opponent	Pos	AB	R	Н	RBI	2B	3B	HR	BB	SB	CS	HBP	SAC	SF	GDP	K	PO	Α	Ε	Avg
Feb 20	MÖREHEAD STATE	*c	2	0	0	0	0	0	0	0	0	0	0	0	0	0	0	6	0	0	.00Ŏ
Feb 27	WESTERN KENTUCK	*c	4	1	1	1	0	0	1	0	0	0	0	0	0	0	2	8	0	0	.167
Mar 05	EASTERN KENTUCKY	*c	3	1	1	1	0	0	1	1	0	0	0	0	0	0	0	6	0	0	.222
Mar 09	KENNESAW STATE	С	1	0	0	0	0	0	0	0	0	0	0	0	0	0	1	1	0	0	.200
Mar 19	EVANSVILLE	С	0	0	0	0	0	0	0	0	0	0	0	0	0	0	0	4	0	0	.200
Mar 26	MIAMI UNIVERSITY	*c	2	0	1	1	0	0	0	0	0	0	0	1	0	1	0	6	0	0	.250
Mar 31	at Ole Miss	С	0	Q	0	0	0	0	0	0	0	0	0	0	0	0	0	1	0	0	.250
Apr 16	at Louisville	С	5	1	1	2	1	0	0	0	0	0	0	0	0	0	3	5	0	0	.235
Apr 20	TENNESSEE	С	0	0	0	0	0	0	0	0	0	0	0	0	0	0	0	3_	0	0	.235
Totals		4gs	17	3	4	5	1	0	2	1	0	0	0	1	0	1	6	40	0	0	.235

On base pct. .278 • Slugging pct. .647

### #48 Ben Cleaver - 1 game (All games)

Date	Opponent	Pos	AB	R	Н	RBI	2B	3B	HR	ВВ	SB	CS I	HBP	SAC	SF	GDP	K	РО	Α	Ε	Avg
May 24	vs South Carolina	q	0	0	0	0	0	0	0	0	0	0	0	0	0	0	0	0	1	0	.00Ŏ
Totals		0as	0	0	0	0	0	0	0	0	0	0	0	0	0	0	0	0	1	0	.000

On base pct. .000 • Slugging pct. .000

### #48 Ben Cleaver - 5 appearances (All games)

Date	Opponent	GS	IP	н	R	ER	ВВ	so	2B	3B	HR	WP	вк	НВР	IBB	Score	W-L	Sv	ERA	NP
Mar 12	MÜRRAY STATE		1.0	0	0	0	1	2	0	0	0	0	0	0	0	10-6	1-0	0	0.00	21
Mar 19	EVANSVILLE		1.0	1	0	0	0	1	0	0	0	1	0	1	0	11-3	2-0	0	0.00	16
May 12	at Florida		0.1	0	0	0	0	1	0	0	0	0	0	0	0	7-5	2-0	1	0.00	5
May 17	VANDERBILT		1.0	3	3	3	1	2	2	0	0	1	0	0	0	17-7	2-0	1	8.10	25
May 24	vs South Carolina		2.0	0	0	0	1	3	0	0	0	0	0	0	0	5-6	2-0	1	5.06	31
Totals		0	5.1	4	3	3	3	9	2	0	0	2	0	1	0	50-27	2-0	1	5.06	_

#### #36 Carson Applegate - 2 appearances (All games)

Date	Opponent	GS	IΡ	Н	R	ER	BB	SO	2B	3B	HR	WP	BK	HBP	IBB	Score	W-L	Sv	ERA	NP
Mar 09	KËNNESAW STATE		1.0	0	0	0	1	1	0	0	0	0	0	0	0	2-10	0-0	0	0.00	18
Apr 16	at Louisville		0.0	2	3	3	0	0	1	0	0	0	0	1	0	17-13	0-0	0	27.00	11
Totals		0	1.0	2	3	3	1	1	1	0	0	0	0	1	0	19-23	0-0	0	27.00	

### #11 Colby Frieda - 3 games (All games)

Date	Opponent	Pos	AB	R	Н	RBI	2B	3B	HR	BB	SB	CS	HBP	SAC	SF	GDP	K	PO	Α	Ε	Avg
Mar 08	KËNNESAW STATE	р	0	0	0	0	0	0	0	0	0	0	0	0	0	0	0	0	0	1	.00Ŏ
Apr 20	TENNESSEE	þ	0	0	0	0	0	0	0	0	0	0	0	0	0	0	0	0	1	0	.000
<u>May 03</u>	ARKANSAS	p	0	0	0	0	0	0	0	0	0	0	0	0	0	0	0	0	1	0	.000
Totals		0gs	0	0	0	0	0	0	0	0	0	0	0	0	0	0	0	0	2	1	.000

On base pct. .000 • Slugging pct. .000

















### #11 Colby Frieda - 12 appearances (All games)

Date	Opponent	GS	IP	Н	R	ER	BB	SO	2B	3B	HR	WP	BK	HBP	IBB	Score	W-L	Sv	ERA	NP
Feb 18	at USC Upstate		0.1	0	0	0	0	1	0	0	0	0	0	1	0	9-3	0-0	0	0.00	12
Feb 24	vs TEXAS STATE		1.0	1	1	0	1	1	0	0	0	1	0	0	0	11-5	0-0	0	0.00	27
Mar 03	LIPSCOMB		2.0	2	0	0	0	4	0	0	0	0	0	0	0	9-1	0-0	0	0.00	36
Mar 08	KENNESAW STATE		0.2	1	3	3	1	0	0	0	1	0	0	1	0	1-13	0-0	0	6.75	25
Mar 15	GEORGIA		0.1	1	2	2	1	0	1	0	0	0	0	2	0	16-10	0-0	0	10.38	19
Mar 26	MIAMI UNIVERSITY		1.0	0	0	0	0	2	0	0	0	0	0	0	0	9-5	0-0	0	8.44	9
Apr 09	at Samford		1.0	0	0	0	0	3	0	0	0	0	0	0	0	7-9	0-0	0	7.11	17
Apr 16	at Louisville		0.1	4	3	3	1	0	1	0	0	1	0	0	0	17-13	0-0	0	10.80	20
Apr 20	TENNESSEE		1.2	1	0	0	0	2	0	0	0	0	0	0	0	4-9	0-0	0	8.64	24
Apr 28	at South Carolina		0.2	0	1	1	3	1	0	0	0	0	0	1	0	0-10	0-0	0	9.00	23
May 03	ARKANSAS		2.0	2	0	0	1	2	0	0	0	0	0	0	0	3-10	0-0	0	7.36	45
Mav 11	at Florida		0.2	1	1	1	2	1	0	0	1	1	0	0	0	1-10	0-0	0	7.71	25
Totals		0	11.2	13	11	10	10	17	2	0	2	3	0	5	0	87-98	0-0	0	7.71	

### #10 Cameron O'Brien - 6 games (All games)

Date	Opponent	Pos	AB	R	Н	RBI	2B	3B	HR	BB	SB	CS	HBP	SAC	SF	GDP	K	PO	Α	Ε	Avg
Mar 09	KËNNESAW STATE	р	0	0	0	0	0	0	0	0	0	0	0	0	0	0	0	0	1	0	.000
Apr 11	at Auburn	p	0	0	0	0	0	0	0	0	0	0	0	0	0	0	0	0	1	0	.000
Apr 16	at Louisville	þ	0	0	0	0	0	0	0	0	0	0	0	0	0	0	0	0	1	0	.000
Jun 02	INDIANA STATE	p	0	0	0	0	0	0	0	0	0	0	0	0	0	0	0	0	1	0	.000
Jun 09	OREGON STATE	þ	0	0	0	0	0	0	0	0	0	0	0	0	0	0	0	1	1	0	.000
<u>Jun 15</u>	vs NC State	þ	0	0	0	0	0	0	0	0	0	0	0	0	0	0	0	0	1	0	.000
Totals		0gs	0	0	0	0	0	0	0	0	0	0	0	0	0	0	0	1	6	0	.000

On base pct. .000 • Slugging pct. .000

### #10 Cameron O'Brien - 35 appearances (All games)

									• •		•	_	•							
Date Feb 18 Feb 20 Feb 25 Feb 27	Opponent at USC Upstate MOREHEAD STATE vs KANSAS WESTERN KENTUCK	GS	1P 0.2 1.2 0.2 1.0	H 0 2 0	<b>R</b> 0 1 0 0	<b>ER</b> 0 1 0 0	<b>BB</b> 0 0 0 0 0	<b>so</b> 0 3 1 2	2B 0 1 0	3B 0 0 0	HR 0 0 0 0 0 0	<b>WP</b> 0 0 0 1	<b>BK</b> H 0 0 0 0 0	0 0 0 0	0 0 0 0	Score 9-3 9-5 8-5 5-0	W-L 0-0 0-0 0-0 1-0	<b>Sv</b> 0 0 0	ERA 0.00 3.86 3.00 2.25	NP 7 30 9 21
Mar 01 Mar 03	LIPSCOMB LIPSCOMB		0.1 0.2	0	0	0	0	0	0	0	0	0	0	0	0	7-4 9-1 2-10	1-0 1-0	0	2.08 1.80	2 10 17
Mar 09 Mar 12 Mar 15	KENNESAW STATE MURRAY STATE GEORGIA		1.0 0.2 0.2	1	1	1	0	0	0	0	1	0	0	0	0	10-6 16-10	1-0 1-0 1-0	0 0 0	1.50 2.70 2.45	6
Mar 19 Mar 24	EVANSVILLE at Missouri		0.2 0.2	2	2	2	0	0 2	1	0	1	0 1	0	0	0	11-3 7-6	1-0 1-0	0	4.50 4.15	10 12
Mar 26 Mar 30	MIAMI UNIVERSITY at Ole Miss		1.0 1.2	1	0	0	1	1	0	0	0	0	0	0	0	9-5 17-9	1-0 1-0	0	3.72 3.18	13 23
Mar 31 Apr 09 Apr 11	at Ole Miss at Samford at Auburn		1.0 0.1 1.0	0	0	0 0 0	0 1 0	0 1	0	0	0	0 2 0	0 0 0	0	0	15-1 7-9 6-5	1-0 1-0 1-0	0 0 0	2.92 2.84 2.63	18 10 11
Apr 12 Apr 16	at Auburn at Louisville		0.0 1.2	0 1	0	0	1	0	0	0	0	0	0	0	0	9-1 17-13	1-0 1-0 1-0	0	2.63 2.35	7
Apr 20 Apr 21	TENNESSEE TENNESSEE		1.0 0.0	0	0	0	1	1	0	0	0	0	0	0	-	4-9 11-13	1-0 1-0	0	2.20 2.20	27 22 5
Apr 26 Apr 27 May 03	at South Carolina at South Carolina ARKANSAS		1.0 2.1 0.1	0 2 1	1 2 1	1	0	3 6 0	0 1	0	0	0	0 0 0	0	0	5-6 15-13 3-10	1-0 1-0 1-0	0 0 0	2.60 2.75 3.15	25 36 8
May 05 May 10	ARKANSAS at Florida		1.1 0.0	1 2	1 2	1 2	0	1	0 1	0	1	0	0	0	Ŏ	7-4 12-11	1-0 1-0 1-0	0	3.38 4.22	17 6
May 11 May 16	at Florida VANDERBILT		1.1 1.0	2	0	0	0	2	0	0	0	1	0	1	0	1-10 10-5	1-0 1-0	0	3.97 3.80	25 12
May 18 May 22 May 24	VANDERBILT vs LSU vs South Carolina		0.0 0.2 1.1	1 2 1	3	1 3 0	0 1 2	0 0 2	0	0	0 2 0	0 1	0	0	1	4-12 0-11 5-6	1-0 1-0 1-0	0 0 0	4.18 5.18 4.91	3 21 40
May 31 Jun 02	WESTERN MICHIGAN INDIANA STATE		1.0 2.1	1	0	0	0	2 5	0	0	0	0	0	0	0	10-8 5-0	2-0 2-0	0	4.72 4.34	20 42
Jun 09 Jun 15	OREGON STATE vs NC State		3.0 1.0	1	0	0	0	5 1	0	0	0	0	0	0	0	3-2 5-4	3-0 3-0	0	3.94 3.82	47 16
<u>Jun 17</u> Totals	vs Texas A&M	0	1.0 34.0	<u>2</u> 27	1 17	1 15	13	<u>3</u> 47	7	0	5	7	0	3	12	1-5 274-225	3-0 3-0	0	3.97 3.97	<u>28</u> -















### #39 Cooper Robinson - 1 game (All games)

Date	Opponent	Pos	AB	R	Н	RBI	2B	3B	HR	BB	SB	CS	HBP	SAC	SF	GDP	K	PO	Α	Ε	Avg
Mar 19	EŸANSVILLE	р	0	0	0	0	0	0	0	0	0	0	0	0	0	0	0	1	0	0	.00Ŏ
Totals		0gs	0	0	0	0	0	0	0	0	0	0	0	0	0	0	0	1	0	0	.000

On base pct. .000 • Slugging pct. .000

### #39 Cooper Robinson - 13 appearances (All games)

Date Feb 18	Opponent at USC Upstate	GS	IP 1.1	<b>н</b> 3	<b>R</b> 1	ER 1	<b>BB</b> 1	<b>so</b> 0	<b>2B</b> 0	3B 0	HR 1	<b>WP</b> 0	<b>BK</b> 0	<b>HBP</b> 0	IBB 0	<b>Score</b> 9-3	<b>W-L</b> 0-0	<b>Sv</b> 0	<b>ERA</b> 6.75	NP 24
Feb 25	vs KANSÁS		1.0	4	3	3	1	0	1	0	1	0	0	0	0	8-5	0-0	0	15.43	25
Mar 06	at Eastern Kentucky	*	2.0	2	1	0	1	4	1	0	0	0	0	0	0	5-2	0-0	0	8.31	38
Mar 12	MURRAY STATE 1		1.0	0	0	0	0	2	0	0	0	0	0	0	0	10-6	0-0	0	6.75	11
Mar 19	EVANSVILLE		1.0	1	0	0	0	2	0	1	0	0	0	0	0	11-3	0-0	0	5.68	10
Mar 24	at Missouri		0.2	2	1	1	1	1	0	0	0	0	0	0	0	7-6	0-0	0	6.43	22
Mar 26	MIAMI UNIVERSITY		1.0	0	0	0	0	1	0	0	0	0	0	0	0	9-5	0-0	0	5.62	8
Apr 09	at Samford		1.0	1	0	0	0	1	0	0	0	0	0	0	0	7-9	0-0	0	5.00	14
Apr 13	at Auburn		0.1	0	0	0	2	1	0	0	0	1	0	1	0	13-8	0-0	0	4.82	25
Apr 16	at Louisville		1.0	2	2	2	1	1	0	0	0	0	0	0	0	17-13	1-0	0	6.10	37
Apr 27	at South Carolina		2.0	1	0	0	1	3	0	0	0	0	0	1	0	15-13	2-0	0	5.11	33
May 03	ARKANSAS		0.1	1	2	2	3	1	0	0	0	1	0	0	0	3-10	2-0	0	6.39	15
<u>May 18</u>	VANDERBILT		1.0	1_	2	2	0	2	0	0	1_	0	0	1_	0	4-12	2-0	0	7.24	<u> 18</u>
Totals		1	13.2	18	12	11	11	19	2	1	3	2	0	3	0	118-95	2-0	0	7.24	-

### #8 Ty Crittenberger - 22 games (All games)

Date	Opponent	Pos	ΑŖ	R	H	RBI	2B	3B	HŖ	BB	SB	CS	HBP	SAC	SF	GDP	K	PO	A	Ę	Avg
Feb 18	at USC Upstate	*of	4	2	3	2	0	0	1	0	2	0	0	0	0	0	0	2	0	0	.750
Feb 20	MOREHEAD STATE	*of	2	1	0	0	0	0	0	2	0	0	0	Ō	0	0	Ō	1	0	Ō	.500
Feb 23	vs WASHINGTON STA	*of	2	Q	Q	0	0	Q	Q	1	Q	Q	0	1	0	0	1	1	0	1	.375
Mar 01	LIPSCOMB	pr/of	1	0	0	0	0	0	0	0	2	0	0	0	0	0	1	0	0	0	.333
Mar 03	LIPSCOMB	pr/of	Q	0	0	0	0	0	0	0	0	0	0	0	0	0	Q	0	0	0	.333
Mar 06	at Eastern Kentucky	ph *of	1	0	0	0	0	0	0	0	0	0	0	0	0	0	1	0	0	0	.300
Mar 08	KENNESAW STATE		3	0	1	0	0	0	0	Q	0	0	0	0	0	0	0	3	0	0	.308
Mar 09	KENNESAW STATE	*of	2	0	0	0	0	0	0	1	0	0	0	0	0	0	2	1	0	0	.267
Mar 12	MURRAY STATE	*of	4	0	1	0	1	0	0	0	0	0	0	0	0	0	2	1	0	0	.263
Mar 15	GEORGIA	pr	0	1	0	0	0	0	0	0	1	0	0	0	0	0	0	0	0	0	.263
Mar 19	EVANSVILLE	pr	0	0	0	0	0	0	0	0	0	0	0	0	0	0	0	0	0	0	.263
Mar 22	at Missouri	pr	0	0	0	0	0	0	0	0	1	0	0	0	0	0	0	0	0	0	.263
Mar 23	at Missouri	*of	2	0	0	0	0	0	0	0	0	0	0	1	0	0	1	2	0	0	.238
Mar 24	at Missouri	of	1	0	0	0	0	0	0	0	0	0	0	0	0	0	0	0	0	0	.227
Mar 26	MIAMI UNIVERSITY	pr/of	1	2	1	1	0	0	1	0	0	0	0	0	0	0	0	0	0	0	.261
Apr 07	ALABAMA	ph/of	1	0	0	0	0	0	0	0	0	0	0	0	0	0	1	0	0	0	.250
Apr 16	at Louisville	of	0	0	0	0	0	0	0	0	0	0	0	0	0	0	0	1	0	0	.250
Apr 26	at South Carolina	of	0	0	0	0	0	0	0	0	0	0	0	0	0	0	0	Q	0	0	.250
May 10	at Florida	pr/of	0	1	0	0	0	0	0	0	1	0	0	0	0	0	0	1	0	0	.250
May 12	at Florida	pr/of	0	1	0	0	0	0	0	0	0	0	0	0	0	0	0	0	0	0	.250
Jun 09	OREGON STATE	of	1	0	0	0	0	0	0	0	0	0	0	0	0	0	1	0	0	0	.240
<u>Jun 15</u>	vs NC State	pr/of	0	0	0	0	0	0	0	0	0	0	0	0	0	0	0	1_	0	0	.240
Totals		7ġs	25	8	6	3	1	0	2	4	7	0	0	2	0	0	10	14	0	1	.240

On base pct. .345 • Slugging pct. .520

















#7 Devin Burkes - 59 games (All games)

Date	Opponent	Pos	AB	R	Н	RBI	2B	3B	HR	ВВ	SB		HBP SA			DP	K	РО	Α	Е	Avg
Feb 16	at USC Upstate	*c	5	2	2	2	Õ	0	1	Õ	0	0	0	Ŏ	Ŏ	0	Õ	7	Q	Õ	.400
Feb 17 Feb 18	at USC Upstate at USC Upstate	*c *c	4 5	0	0	0	0	0	0	0	2	0	0	0	0	0	0	9	1	0	.222
Feb 20	MOREHEAD STATE	*dh/c		Ó	Ó	ñ	Ö	Ö	0	1	Ó	0	1	Ŏ	Ö	0	Ó	2	Ö	Ö	.176
Feb 23	vs WASHINGTON STA	*C	3 2	ž	Ŏ	Ŏ	Ŏ	Ŏ	Ŏ	Ó	Ŏ	ŏ	3	Ŏ	Ŏ	ŏ	ĭ	10	Ŏ	ĭ	.158
Feb 24	vs TEXAS STATE	*C	2	4	1	1	0	0	0	2	2	0	1	0	0	0	1	7	0	0	.190
Feb 25	vs KANSAS	*c	4	1	1	1	Õ	0	Õ	1	0	0	Õ	Ŏ	Ŏ	Õ	1	.9	Q	Õ	.200
Mar 01 Mar 02	LIPSCOMB LIPSCOMB	*c *c	4 2	2	3	3	0	0	0	2	2	0	0	0	0	0	0	13 5	0	0	.276 .290
Mar 03	LIPSCOMB	*C	4	Ó	0	0	0	0	0	0	0	Ö	1	Ö	Ö	0	2	13	2	0	.257
Mar 06	at Eastern Kentucky	*c	4	1	1	ŏ	ŏ	ŏ	ŏ	ŏ	ŏ	ŏ	1	ŏ	ŏ	ŏ	2	14	ō	Ŏ	.256
Mar 08	KENNESAW STATE	*Č	4	Ó	Ó	Ŏ	Ŏ	Ŏ	Ŏ	Ŏ	Ŏ	Ŏ	Ó	Ŏ	Ŏ	Ŏ	1	7	Ĭ	Ŏ	.233
Mar 09	KENNESAW STATE	*c	2	1	1	0	0	0	0	0	0	0	Q	0	0	0	0	4	0	0	.244
Mar 10	KENNESAW STATE	*c	3	- 1	2	0	1	0	0	0	1	0	1	0	9	0	0	7	2	0	.271
Mar 12	MURRAY STATE	*c	3	1	1 0	2	0	0	0	1	1	0	0	0	1	0	0	10	0	0	.275 .259
Mar 15 Mar 16	GEORGIA GEORGIA	*c *c	3 4	-	1	-	0	0	0	- 1	0	0	0	Ó	0	0	1	6 8	Ó	0	.259
Mar 17	GEORGIA	*C	3	1	1	Ó	1	Ŏ	Ö	Ó	Ó	Ŏ	ĭ	Ŏ	Ö	Ŏ	Ó	7	Ő	Ŏ	.262
Mar 19	EVANSVILLE	*Č	2	1	Ó	Ŏ	Ò	Ŏ	Ŏ	ž	Ŏ	Ŏ	Ó	Ŏ	Ŏ	Ŏ	Ĭ	6	Ŏ	Ŏ	.254
Mar 22	at Missouri	*C	<u> </u>	1	1	1	0	0	0	0	0	0	0	0	0	0	1	14	0	0	.246
Mar 23	at Missouri	*c	4	0	_1_	0	0	0	Õ	9	Õ	0	0	Ŏ	Ŏ	0	2	10	0	Õ	.247
Mar 24	at Missouri MIAMI UNIVERSITY	*C	3 2	1	1	0	1	0	0	0	0	0	0	0	0	0	0	14	0	0	.250 .256
Mar 26 Mar 29	at Ole Miss	ph/c *c	3	Ó	Ó	0	Ó	ő	Ö	Ö	0	Ö	0	1	Ö	0	2	7	ő	Ŏ	.230
Mar 30	at Ole Miss	*c	4	ž	ž	ŏ	ĭ	ŏ	ŏ	ž	ĭ	ĭ	ŏ	Ó	ŏ	ŏ	ō	6	ŏ	ŏ	.259
Mar 31	at Ole Miss	*c	3	1	0	2	0	0	0	1	0	0	Ó	0	1	0	0	2	0	0	.250
Apr 05	ALABAMA	*c	4	0	1	2	0	0	0	Õ	Õ	0	0	Õ	Q	0	2	4	1	Õ	.250
Apr 06	ALABAMA	*C	3	0	0	1	0	0	0	0	0	0	0	0	1	0	2	/	0	0	.242
Apr 07 Apr 09	ALABAMA at Samford	*c *c	5 5	0	0	0	0	0	0	0	0	0	0	0	0	0	0	8 14	1	0	.230 .229
Apr 11	at Auburn	*c	5	2	2	Ó	1	Õ	Ó	Õ	- 1	Õ	ŏ	Ŏ	Ŏ	Õ	1	10	- 1	Ô	.236
Apr 12	at Auburn	*C	4	ō	- Ī	Ŏ	1	Ŏ	Ŏ	Ŏ	1	Ĭ	Ĭ	Ŏ	Ŏ	Ŏ	Ò	9	Ö	Ŏ	.237
Apr 13	at Auburn	*c	4	1	1	3	1	0	0	1	0	0	0	1	0	0	2	9	0	0	.237
Apr 16	at Louisville	*c	1	0	0	0	0	0	0	0	0	0	0	0	0	0	0	0	0	0	.235
Apr 19 Apr 20	TENNESSEE TENNESSEE	*c *c	3 3	0	0	0	0	0	0	0	0	0	0	0	0	0	2	9	0	0	.230 .232
Apr 21	TENNESSEE	*C	3	3	- 1	1	Õ	ő	1	1	Õ	0	1	Ŏ	Ŏ	0	Õ	5	ő	Ö	.234
Apr 26	at South Carolina	*C	3	ŏ	Ó	Ö	Ŏ	ŏ	Ó	1	ŏ	ŏ	Ó	Ŏ	Ŏ	Ŏ	ŏ	15	ĭ	ŏ	.229
Apr 27	at South Carolina	*c	3	2	1	Ž	1	Ŏ	0	1	Ŏ	Õ	1	Ŏ	Ó	Õ	Ŏ	14	Ó	Õ	231
Apr 28	at South Carolina	*c	1	0	0	0	0	0	0	0	0	0	1	0	0	0	0	6	0	1	.230
May 03	ARKANSAS ARKANSAS	*c	3 4	0	2	2	0	0	0	0	0	0	0	0	0	0	1	8 8	2	0	.239
May 04 May 05	ARKANSAS	*c *c	1	1	0	1	Ó	ő	Ö	2	0	0	0	Ó	1	0	0	10	- {	0	.245
May 10	at Florida	*c	3	3	Ŏ	Ó	ŏ	ŏ	ŏ	1	ŏ	ŏ	2	Ŏ	Ó	Ŏ	Ŏ	8	i	ŏ	.240
May 11	at Florida	*c	4	Ŏ	2	Ž	1	Ŏ	Ŏ	Ó	Ŏ	Ŏ	Ō	Ŏ	Ŏ	Õ	2	9	1	Ó	.247
May 12	at Florida	*C	4	1	1	Q	1	0	0	1	0	0	0	0	0	0	0	8	1	0	.247
May 16	VANDERBILT	*C	5	1	2	1	1	0	0	0	0	0	0	0	0	0	0	9	1	0	.252
May 17 May 18	VANDERBILT VANDERBILT	*c *c	4	0	1	2	0	0	0	0	0	0	0	0	Ó	0	1	13 9	0	0	.252 .257
May 22	vs LSU	*C	4	Ó	Ō	Õ	Ö	Ö	Ö	Ö	Ö	0	Ŏ	Ó	Ö	Ö	3		Ó	Ö	.251
May 23	vs Arkansas	*c	ż	ĭ	2	ĭ	ŏ	ĭ	ŏ	ŏ	ž	ŏ	ĭ	ĭ	ŏ	ŏ	ŏ	9 5	ŏ	ŏ	.260
May 24	vs South Carolina	*c	4	0	0	0	0	0	0	0	0	0	0	0	0	1	2	8	1	0	.254
May 31	WESTERN MICHIGAN	*c	3	2	2	0	1	0	0	2	1	0	0	Ŏ	0	0	0	10	0	0	.261
June 1	ILLINOIS	*c	4	0	0	0	0	0	0	0	0	0	1	0	0	0	1	11	0	0	.255
Jun 02 Jun 08	INDIANA STATE OREGON STATE	*C *C	ა 5	1	1	0	0	0	0	0	1	0	0	0	1	0	2	11 11	1	0	.257 .255
Jun 09	OREGON STATE	*C	4	Ó	Ó	ŏ	ŏ	ŏ	ŏ	ŏ	Ó	ŏ	ŏ	ŏ	ŏ	Ŏ	1	13	Ó	ŏ	.250
Jun 15	vs NC State	*c	3	Ŏ	Ŏ	Ō	Ŏ	Ō	Ö	1	Ŏ	1	Ŏ	1	Ō	Õ	2	7	Ŏ	Ō	.246
<u>Jun 17</u>	vs Texas A&M	*C	3	0	0	0	0	0	0	1	0	0	0	0	0	1	0	6	1	0	.243
Totals		58gs	202	49	49	35	14	1	3	30	19	3	17	1	Ь	2	45	496	26	2	.243

On base pct. .376 • Slugging pct. .366

















### #26 Drew Lafferty - 4 games (All games)

Date	Opponent	Pos	AB	R	Н	RBI	2B	3B	HR	BB	SB	CS	HBP	SAC	SF	GDP	K	PO	Α	Ε	Avg
Feb 27	WĖSTERN KENTUCK	*p	0	0	0	0	0	0	0	0	0	0	0	0	0	0	0	0	2	0	.00Ŏ
Mar 05	EASTERN KENTUCKY	*p	0	0	0	0	0	0	0	0	0	0	0	0	0	0	0	1	1	0	.000
Mar 12	MURRAY STATE	*p	0	0	0	0	0	0	0	0	0	0	0	0	0	0	0	1	0	0	.000
Mar 19	EVANSVILLE	*p	0	0	0	0	0	0	0	0	0	0	0	0	0	0	0	0	3	0	.000
Totals		4gs	0	0	0	0	0	0	0	0	0	0	0	0	0	0	0	2	6	0	.000

On base pct. .000 • Slugging pct. .000

### #26 Drew Lafferty - 8 appearances (All games)

Date	Opponent	GS	IP	Н	R	ER	BB	SO	2B	3B	HR	WP	BK	HBP	IBB	Score	W-L	Sv	ERA	NP
Feb 20	MÖREHEAD STATE	*	2.0	0	0	0	0	2	0	0	0	0	0	1	0	9-5	0-0	0	0.00	31
Feb 27	WESTERN KENTUCK	*	3.0	0	0	0	4	0	0	0	0	0	0	0	0	5-0	0-0	0	0.00	48
Mar 05	EASTERN KENTUCKY	*	5.0	2	0	0	0	5	1	0	0	0	0	0	0	10-0	1-0	0	0.00	55
Mar 12	MURRAY STATE	*	2.1	5	5	5	1	2	1	0	0	0	0	0	0	10-6	1-0	0	3.65	51
Mar 19	EVANSVILLE	*	4.1	4	1	1	1	4	0	0	0	0	0	1	0	11-3	1-0	0	3.24	70
Mar 26	MIAMI UNIVERSITY	*	1.0	0	0	0	0	1	0	0	0	0	0	0	0	9-5	1-0	0	3.06	12
Apr 09	at Samford	*	0.2	4	5	5	2	1	1	0	0	0	0	0	0	7-9	1-1	0	5.40	27
<u> Apr 16</u>	at Louisville	*	2.2	8	5	5	1_	2_	2	0	2	0	0	0	0	<u> 17-13</u>	<u>1-1</u>	0	6.86	<u>48</u>
Totals		8	21.0	23	16	16	9	17	5	0	2	0	0	2	0	78-41	1-1	0	6.86	-

#### #22 Dominic Niman - 7 games (All games)

Date	Opponent	Pos	AB	R	H	RBI	2B	3B	HR	BB	SB	CS	HBP	SAC	SF	GDP	K	PO	A	Ė	Avg
Feb 17	at USC Upstate	*p	0	0	0	0	0	0	0	0	0	0	0	0	0	0	0	0	0	1	.000
Feb 24	vs TEXAS STATE	*p	0	0	0	0	0	0	0	0	0	0	0	0	0	0	0	0	1	0	.000
Mar 09	KENNESAW STATE	*p	0	0	0	0	0	0	0	0	0	0	0	0	0	0	0	0	1	0	.000
Mar 16	GEORGIA	*p	0	0	0	0	0	0	0	0	0	0	0	0	0	0	0	0	2	0	.000
Mar 23	at Missouri	*p	0	0	0	0	0	0	0	0	0	0	0	0	0	0	0	0	2	0	.000
Apr 12	at Auburn	*p	0	0	0	0	0	0	0	0	0	0	0	0	0	0	0	1	1	0	.000
May 11	at Florida	*p	0	0	0	0	0	0	0	0	0	0	0	0	0	0	0	1	1	0	.000
Totals		7gs	0	0	0	0	0	0	0	0	0	0	0	0	0	0	0	2	8	1	.000

On base pct. .000 • Slugging pct. .000

### #22 Dominic Niman - 16 appearances (All games)

<b>Date</b> Feb 17	Opponent at USC Upstate	GS *	<b>IP</b> 5.0	Н 4	<b>R</b> 0	ER 0	<b>BB</b> 1	<b>so</b> 6	<b>2B</b> 0	<b>3B</b> 0	<b>HR</b> 0	<b>WP</b> 0	<b>вк</b> 0	<b>HBP</b> 1	<b>IBB</b> 0	Score 3-0	<b>W-L</b> 1-0	<b>Sv</b> 0	<b>ERA</b> 0.00	NP 77
Feb 24	vs TEXAS STATE	*	5.0	6	4	4	2	4	1	0	1	0	0	0	0	11-5	2-0	0	3.60	89
Mar 02	LIPSCOMB	*	6.0	4	1	1	1	5	0	0	0	0	0	1	0	16-1	3-0	0	2.81	70
Mar 09	KENNESAW STATE	*	3.0	7	6	5	2	2	1	0	0	0	0	0	0	2-10	3-1	0	4.74	67
Mar 16	GEORGIA	*	6.2	3	3	0	4	5	1	0	0	0	0	2	0	9-3	4-1	0	3.51	113
Mar 23	at Missouri	*	7.0	5	2	2	0	9	1	1	0	0	0	0	0	1-2	4-2	0	3.31	83
Mar 30	at Ole Miss	*	6.0	8	7	7	1	5	1	0	1	0	0	0	0	17-9	5-2	0	4.42	105
Apr 06	ALABAMA	*	9.0	3	0	0	0	7	1	0	0	0	0	1	0	7-0	6-2	0	3.59	100
Apr 12	at Auburn	*	5.1	4	1	1	3	4	1	0	0	0	0	2	0	9-1	7-2	0	3.40	89
Apr 20	TENNESSEE	*	0.0	5	5	4	0	0	3	0	2	0	0	0	0	4-9	7-3	0	4.08	20
Apr 27	at South Carolina	*	1.0	6	6	6	1	2	0	0	0	1	0	2	0	15-13	7-3	0	5.00	41
May 04	ARKANSAS	*	5.1	5	2	2	2	4	0	0	1	2	0	0	0	11-3	8-3	0	4.85	84
May 11	at Florida	*	4.0	7	6	6	3	3	3	0	2	0	0	1	2	1-10	8-4	0	5.40	92
May 17	VANDERBILT	*	3.0	8	4	4	0	5	1	0	2	0	0	0	0	17-7	8-4	0	5.70	59
May 22	vs LSU		0.1	0	2	2	2	1	0	0	0	0	0	0	0	0-11	8-4	0	5.94	16
May 31	WESTERN MICHIGAN	*	4.0	4	5	5	3	4	1	0	0	0	0	1	0	10-8	8-4	0	6.24	73
Totals		15	70.2	79	54	49	25	66	15	1	9	3	0	11	2	133-92	8-4	0	6.24	-

















### #41 Evan Byers - 3 games (All games)

Date	Opponent	Pos	AB	R	Н	RBI	2B	3B	HR	BB	SB	CS	HBP	SAC	SF	GDP	K	PO	Α	Ε	Avg
Feb 25	vs KANSAS	р	0	0	0	0	0	0	0	0	0	0	0	0	0	0	0	0	1	0	.00Ŏ
Mar 26	MIAMI UNIVERSITY	þ	0	0	0	0	0	0	0	0	0	0	0	0	0	0	0	1	1	0	.000
Mar 30	at Ole Miss	þ	0	0	0	0	0	0	0	0	0	0	0	0	0	0	0	1	0	0	.000
Totals		0gs	0	0	0	0	0	0	0	0	0	0	0	0	0	0	0	2	2	0	.000

On base pct. .000 • Slugging pct. .000

### #41 Evan Byers - 22 appearances (All games)

Date	Opponent	GS	IP	H	R	ER	BB	so	2B	3B	HŖ	WP	BK	HBP	IBB	Score	W-L	Sy	ERA	NP
Feb 16	at USC Upstate		0.1	0	Q	0	Q	1	0	Q	0	Q	0	0	Q	11-7	0-0	Q	0.00	5
Feb 20	MOREHEAD STATE		2.0	2	0	0	0	Q	0	0	0	1	0	0	0	9-5	0-0	0	0.00	21
Feb 24	vs TEXAS STATE		1.0	0	0	0	0	1	0	0	0	0	0	0	0	11-5	0-0	0	0.00	13
Feb 25	vs KANSAS		3.0	3	0	0	0	2	0	0	0	0	0	0	0	8-5	1-0	0	0.00	39
Mar 03	LIPSCOMB		1.1	0	0	0	1	2	0	0	0	0	0	1	0	9-1	1-0	0	0.00	28
Mar 10	KENNESAW STATE		0.2	2	1	1	0	1	0	0	0	0	0	0	0	5-2	1-0	0	1.08	17
Mar 15	GEORGIA		1.0	0	0	0	2	1	0	0	0	0	0	1	1	16-10	2-0	0	0.96	23
Mar 22	at Missouri		1.0	2	1	1	0	1	0	0	0	0	0	0	0	9-4	2-0	0	1.74	18
Mar 24	at Missouri		1.2	1	1	0	1	3	0	0	0	0	0	0	0	7-6	2-0	0	1.50	23
Mar 26	MIAMI UNIVERSITY		2.0	0	0	0	0	2	0	0	0	0	0	0	0	9-5	3-0	0	1.29	20
Mar 30	at Ole Miss		1.0	1	1	1	0	0	0	0	1	0	0	0	0	17-9	3-0	0	1.80	8
Apr 09	at Samford		0.2	4	3	3	0	1	0	0	1	0	0	0	0	7-9	3-0	0	3.45	20
Apr 12	at Auburn		0.2	1	0	0	0	0	0	0	0	0	0	0	0	9-1	3-0	0	3.31	2
Apr 13	at Auburn		0.2	1	1	0	0	0	0	0	0	0	0	1	0	13-8	3-0	0	3.18	19
Apr 16	at Louisville		1.1	1	0	0	0	0	0	0	0	0	0	0	0	17-13	3-0	0	2.95	20
Apr 26	at South Carolina		0.0	1	1	1	0	0	0	0	1	0	0	0	0	5-6	3-1	0	3.44	2
Apr 28	at South Carolina		0.2	0	0	0	0	1	0	0	0	0	0	0	0	0-10	3-1	0	3.32	9
May 11	at Florida		1.2	2	3	3	5	2	1	0	0	0	0	0	2	1-10	3-1	0	4.35	43
May 17	VANDERBILT		1.0	1	0	0	2	3	1	0	0	0	0	0	0	17-7	3-1	0	4.15	23
May 23	vs Arkansas		1.1	1	1	1	0	2	0	0	1	0	0	0	0	9-6	3-1	0	4.30	23
May 31	WESTERN MICHIGAN		0.2	2	3	3	1	0	0	0	0	0	0	1	0	10-8	3-1	0	5.32	26
Jun 17	vs Texas A&M		3.0	4	0	0	1_	0	0	0	0	0	0	0	0	1-5	3-1	0	4.72	41
Totals		0	26.2	29	16	14	13	23	2	0	4	1	0	4	3 2	200-142	3-1	0	4.72	-

### #50 Evan Hart - 2 appearances (All games)

Date	Opponent	GS	IP	Н	R	ER	BB	SO	2B	3B	HR	WP	BK	HBP	IBB	Score	W-L	Sv	ERA	NP
Feb 27	WESTERN KENTUCK		0.1	1	0	0	0	1	0	0	0	0	0	1	0	5-0	0-0	0	0.00	10
Mar 09	KENNESAW STATE		0.1	0	0	0	1	0	0	0	0	0	0	1	0	2-10	0-0	0	0.00	8
Totals		0	0.2	1	0	0	1	1	0	0	0	0	0	2	0	7-10	0-0	0	0.00	_

### #17 Ethan Hindle - 7 games (All games)

Date	Opponent	Pos	AB	R	H	RBI	2B	3B	HŖ	BB	SB	CS	HBP	SAC	SF	GDP	K	PO	A	Ē	Avg
Feb 18	at USC Upstate	ph	0	U	U	U	0	U	0	0	1	0	1	0	0	0	0	U	0	U	.000
Mar 01	LIPSCOMB	ph	1	0	0	0	0	0	0	0	0	0	0	0	0	0	0	0	0	0	.000
Mar 02	LIPSCOMB	*3b	3	0	0	1	0	0	0	0	0	0	0	0	0	0	1	0	0	0	.000
Mar 03	LIPSCOMB	*3b	3	1	0	0	0	0	0	1	0	0	0	0	0	1	1	1	0	0	.000
Mar 05	EASTERN KENTUCKY	*3b	2	0	1	2	1	0	0	1	0	0	1	0	0	0	0	0	1	0	.111
Mar 06	at Eastern Kentucky	*3b	2	0	0	0	0	0	0	0	0	0	0	0	0	0	2	0	1	1	.091
<u>Mar 19</u>	EVANSVILLE	3b	1	0	0	0	0	0	0	0	0	0	0	0	0	0	0	0	0	0	.083
Totals		4gs	12	1	1	3	1	0	0	2	1	0	2	0	0	1	4	1	2	1	.083

On base pct. .312 • Slugging pct. .167

















#4 Emilien Pitre - 61 games (All games)

								·		`		•								
Date	Opponent	Pos	AB	Ŗ	H	RBI	2B	3B	HŖ	BB	SB		IBP SAC			K	PO	A	Ē	Avg
Feb 16	at USC Upstate	*2b	2	3	1	1	0	0	0	3	1	0	0 (			0	2	3	0	.500
Feb 17	at USC Upstate	*2b	4	0	0	Q	0	0	0	0	0	0	0 (			2	3	1	0	.167
Feb 18	at USC Upstate	*2b	5	1	1	1	0	0	0	0	0	0	0 (	0	0		2	4	0	.182
Feb 20	MOREHEAD STATE	*2b	5	2	2	0	1	0	0	0	0	0	0 (	0	1	0	1	2	0	.250
Feb 23	vs WASHINGTON STA	*2b	3	0	1	1	1	0	0	1	0	0	0 (	0	1	0	3	4	0	.263
Feb 24	vs TEXAS STATE	*2b	5	1	2	0	0	0	0	0	0	0	0 (	0	0	3	1	2	0	.292
Feb 25	vs KANSAS	*2b	4	1	2	3	0	0	1	1	0	0	0 (	0	0	0	2	4	0	.321
Feb 27	WESTERN KENTUCK	*2b	2	1	0	Ŏ	Ŏ	Ŏ	Ó	2	Ŏ	Ö	Ŏ Ċ	Ŏ	Ŏ	Ŏ	1	1	Ŏ	.300
Mar 01	LIPSCOMB	*2b	4	Ó	Ŏ	Ŏ	Ŏ	Ŏ	Ŏ	1	Ž	Õ	Ŏ Ó		Ž	Ŏ	1	1	Õ	.265
Mar 02	LIPSCOMB	*2b	4	ž	3	4	Ž	Ŏ	Ŏ	1	1	Ŏ	Ŏ			Ŏ	1	2	Ŏ	.316
Mar 03	LIPSCOMB	*2b	5	1	ž	ż	ō	ĭ	Ŏ	Ò	Ò	ĭ	ŏ			Ŏ	4	2	Ŏ	.349
Mar 05	EASTERN KENTUCKY	*2b	5	ż	2	1	ŏ	Ó	ŏ	ŏ	ŏ	i -	ŏ			ĭ	1	2	ŏ	.354
Mar 06	at Eastern Kentucky	*2b	ă	1	2	Ò	ŏ	ŏ	ŏ	1	ĭ	Ó	ŏŏ			i	Ó	Ō	ŏ	.365
Mar 08	KENNESAW STATE	*2b	3	Ó	Ō	ŏ	ŏ	ŏ	ŏ	- i	Ó	Ŏ	ŏ			i	1	ĭ	ŏ	.345
Mar 09	KENNESAW STATE	*2b	ĭ	ŏ	ŏ	ŏ	ŏ	ŏ	ŏ	Ó	ŏ	Õ	ŏ			1	3	2	ŏ	.322
Mar 10	KENNESAW STATE	*2b	3	2	2	1	1	Ŏ	Ö	1	1	Ö	ŏ			Ó	4	5	Ö	.339
Mar 12	MURRAY STATE	*2b	5	2	1	Ó	1	Ö	Ő	Ó	Ó	0	0 0			Õ	Ō	3	Õ	.328
Mar 15	GEORGIA	*2b	1	1	2	2	Ó	Ö	Ö	0	1	Ö	0 0		0	1	1	1	Ö	.338
Mar 16	GEORGIA	*2b	4	Ó	2	4	Ö	ő	ő	0	Ó	1	0 0			1	1	7	1	.342
		*2b	5		2	1	1		1	1		1				,	ı	2	ı	.359
Mar 17	GEORGIA	*2b	7	2	2	3	1	0	,	1	2	0	0 0		0	0	0	ı	0	
Mar 19	EVANSVILLE	<b>∠</b> D	4	2	ې د	4	-	0	0	- 1		0	0 (			0	1	3	•	.378
Mar 22	at Missouri	*2b	D J	ı	ļ	2	ı	0	0	ı	0	0	0 (			0	ı	3	0	.368
Mar 23	at Missouri	*2b	4	0	0	0	0	0	0	0	0	0	0 (			3	2	0	0	.352
Mar 24	at Missouri	*2b	4	0	0	0	0	0	0	]	0	0	0 (			0	Ţ	3	0	.337
Mar 26	MIAMI UNIVERSITY	*2b	3	1	0	1	Õ	Õ	0	1	1	Ŏ	2 (			1	3	4	Õ	.327
Mar 29	at Ole Miss	*2b	4	1	Ţ	1	0	0	- ]	0	]	0	0 0		0	1	2	1	Õ	.324
Mar 30	at Ole Miss	*2b	4	2	2	2	0	0	1	1	1	0	0 (		1	0	1	3	Õ	.330
Mar 31	at Ole Miss	*2b	2	2	1	1	1	0	0	3	2	1	0 0			Q	0	1	Õ	.333
Apr 05	ALABAMA	*2b	3	0	Q	0	Q	0	0	1	0	Q	0 (			1	2	4	0	.324
Apr 06	ALABAMA	*2b	3	0	1	0	1	0	0	1	0	1	0 (			Q	1	2	0	.325
Apr 07	ALABAMA	*2b	5	Ó	3	2	1	0	0	0	0	0	0 (			1	2	7	0	.336
Apr 09	at Samford	*2b	5	1	1	1	1	0	0	Ō	Ō	0	0 (			1	0	2	0	.331
Apr 11	at Auburn	*2b	4	Ō	0	Ō	0	0	Q	1	1	0	0 (			Ō	2	5	0	.320
Apr 12	at Auburn	*2b	5	1	2	1	0	0	1	0	1	0	0 (			1	1	7	0	.323
Apr 13	at Auburn	*2b	6	1	1	0	0	0	0	0	0	0	0 (	0		0	1	1	1	.317
Apr 16	at Louisville	*2b	3	1	0	0	0	0	0	2	1	0	1 (			2	2	1	0	.310
Apr 19	TENNESSEE	*2b	4	0	1	2	0	0	0	0	0	0	0 (	0	0	0	0	4	0	.308
Apr 20	TENNESSEE	*2b	5	1	1	1	1	0	0	0	0	0	0 (	0	0	1	3	1	0	.305
Apr 21	TENNESSEE	*2b	4	0	2	1	0	0	0	0	0	0	0 (	1	0	0	1	5	0	.310
Apr 26	at South Carolina	*2b	4	0	0	0	0	0	0	1	0	0	0 (	0	0	1	1	0	0	.302
Apr 27	at South Carolina	*2b	5	2	2	2	0	0	0	1	1	0	0 (	0	0	0	0	1	0	.305
Apr 28	at South Carolina	*2b	3	0	1	0	0	0	0	0	0	0	0 (	0	0	0	2	2	0	.305
May 03	ARKANSAS	*2b	3	0	1	0	0	0	0	1	0	0	0 (	0	0	1	2	4	0	.306
May 04	ARKANŠAŠ	*2b	3	3	2	4	2	0	0	1	1	0	1 (	0	Ó	0	2	1	0	.312
May 05	ARKANŠAŠ	*2b	4	1	2	2	1	Ó	1	0	0	Ó	0 (	0	Ó	Ó	2	3	Ó	.316
May 10	at Florida	*2b	4	1	1	0	0	0	0	2	0	2	0 0	0	Ó	Ó	4	3	0	.315
May 11	at Florida	*2b	4	Ò	1	Ŏ	Ŏ	Ŏ	Ŏ	ō	Ŏ	ō	Ŏ			Ž	3	Ŏ	Ŏ	.314
May 12	at Florida	*2b	5	Ŏ	Ó	Ŏ	Ŏ	Ŏ	Ŏ	Ŏ	Ŏ	Ŏ	Ĭ Č			2	2	5	Ŏ	.305
May 16	VANDERBILT	*2b *2b	3	1	1	Ŏ	Ŏ	Ŏ	Ŏ	ž	Ŏ	Ŏ	o d	•		1	1	2	Ŏ	.306
May 17	VANDERBILT	*2b	3	3	1	Ĭ	Ŏ	Ŏ	Ĭ	2	Ĭ	Ŏ	Ŏ			1	2	Ō	Ŏ	.306
May 18	VANDERBILT	*2b	4	1	ż	1	ŏ	ŏ	1	1	Ò	ŏ	ŏ			Ò	4	4	ŏ	.310
May 22	vs LSU	*2b	3	Ó	Ō	Ó	Ŏ	Ŏ	Ó	1	Ŏ	Ŏ	Ŏ			Ŏ	1	1	Ŏ	.305
May 23	vs Arkansas	*2b	3	3	2	ŏ	ŏ	ŏ	ŏ	1	2	ŏ	ŏ			1	2	5	ŏ	.311
May 24	vs South Carolina	*2b	2	Õ	Ō	1	Ö	Ŏ	Ŏ	2	Ō	Ö	ŏ			Ó	4	2	Ŏ	.308
May 31	WESTERN MICHIGAN	*2b	5	ŏ	2	1	1	ŏ	Ő	Ō	Õ	1	ŏ			ŏ	1	2	Ő	.310
June 1	ILLINOIS	*2b	4	Ö	0	1	Ó	Ö	Ö	1	0	Ó	0 0			Ö	1	5	Ö	.304
Jun 02	INDIANA STATE	*2b	1	2	1	2	Ö	ŏ	1	1	Ő	Ö	0 0			Ŏ	2	2	ő	.303
Jun 02 Jun 08	OREGON STATE	*2b	3	1	1	2	1	Ö	Ó	2	1	1	0 (			0	2	2	Ö	.303
Jun 09	OREGON STATE	*2b	4	Ó	Ó	0	Ó	Ö	Ö	0	Ó	Ó	0 0			1	0	1	Ö	.298
Jun 15	vs NC State	*2b	3	1	1	0	1	0	0	2	1	0	0 (			0	1	5	0	.290
Jun 15 Jun 17	vs NC State vs Texas A&M	*2b	3	0	1	0	Ó	0	0	0	Ó	0	0 (			1	1	4	0	208
Totals	VO I GAGO MOIVI		235	55	70	56	20	1	9	47	26	9	5 (			36	98	154	2	.298 .298
TULAIS		61gs	200	JJ	10	50	20	- 1	J	41	20	9	5 (	4	1	50	30	104		.230

On base pct. .419 • Slugging pct. .506

















### #54 Eli Small - 11 games (All games)

Date	Opponent	Pos	AB	R	Н	RBI	2B	3B	HR	BB	SB	CS	HBP	SAC	SF	GDP	K	PO	Α	Ε	Avg
Feb 18	at USC Upstate	ph	1	1	1	1	0	0	1	0	0	0	0	0	0	0	0	0	0	0	1.00Ŏ
Feb 20	MOREHEAD STATE	ph/of	2	1	1	0	0	0	0	0	0	0	0	0	0	0	0	0	0	0	.667
Feb 23	vs WASHINGTON STA	рh	1	0	0	0	0	0	0	0	0	0	0	0	0	0	0	0	0	0	.500
Mar 02	LIPSCOMB	ph/of	0	0	0	0	0	0	0	0	0	0	1	0	0	0	0	0	0	0	.500
Mar 06	at Eastern Kentucky	ph/of	0	0	0	0	0	0	0	1	0	0	1	0	0	0	0	1	0	0	.500
Mar 09	KENNESAW STATÉ	ph/of	1	1	0	0	0	0	0	1	0	0	0	0	0	0	1	2	0	0	.400
Mar 10	KENNESAW STATE	*of	3	0	0	0	0	0	0	0	0	0	0	0	0	0	2	0	0	0	.250
Mar 19	EVANSVILLE	dh/ph	0	0	0	1	0	0	0	0	0	0	0	0	1	0	0	0	0	0	.250
Apr 07	ALABAMA	dh <sup>'</sup>	0	0	0	0	0	0	0	1	0	0	0	0	0	0	0	0	0	0	.250
Apr 20	TENNESSEE	ph	1	0	0	0	0	0	0	0	0	0	0	0	0	0	1	0	0	0	.222
<u>May 10</u>	at Florida	ph	1_	0	1_	1_	1_	0	0	0	0	0	0	0	0	0	0	0	0	0	.300
Totals		1gs	10	3	3	3	1	0	1	3	0	0	2	0	1	0	4	3	0	0	.300

On base pct. .500 • Slugging pct. .700

### #42 Griffin Cameron - 9 games (All games)

Date	Opponent	Pos	AB	R	Н	RBI	2B	3B	HR	BB	SB	CS	HBP	SAC	SF	GDP	K	РО	Α	Ε	Avg
Feb 16	at USC Upstate	*of	3	2	1	1	0	0	0	1	1	0	0	0	0	0	1	1	0	0	.333
Feb 17	at USC Upstate	*of	4	1	1	0	0	0	0	0	1	0	0	0	0	0	3	4	0	0	.286
Feb 27	WESTERN KENTUCK	of	0	0	0	0	0	0	0	0	0	0	0	0	0	0	0	0	0	0	.286
Mar 01	LIPSCOMB	*of	1	0	0	1	0	0	0	1	0	0	0	1	0	0	1	1	1	0	.250
Mar 02	LIPSCOMB	*of	3	0	0	2	0	0	0	0	0	0	0	0	1	0	1	2	0	0	.182
Mar 03	LIPSCOMB	*of	3	1	1	0	0	0	0	1	0	0	1	0	0	0	1	1	0	0	.214
Mar 05	EASTERN KENTUCKY	*of	2	1	0	0	0	0	0	2	0	0	0	0	0	0	0	2	0	0	.188
Mar 06	at Eastern Kentucky	*of	1	0	0	0	0	0	0	1	0	0	0	0	0	0	0	3	0	0	.176
<u>Mar 10</u>	KENNESAW STATÉ	*of	4	0	1	0	0	0	0	0	0	0	0	0	0	0	1_	1	0	0	.190
Totals		8as	21	5	4	4	0	0	0	6	2	0	1	1	1	0	8	15	1	0	.190

On base pct. .379 • Slugging pct. .190

















#12 Grant Smith - 51 games (All games)

		_		_													.,			_	
Date	Opponent	Pos *	ΑB	R	Ä	RBI	2B	3B	HR	BB	SB	CŠ	HBP	SAC		GDP	K	PO 1	A	Ē	Avg
Feb 16	at USC Upstate	*ss	5	0	2	2	0	0	0	0	0	0	0	0	0	0	3		6	0	.400
Feb 17	at USC Upstate	*SS	3	0	Ĭ	1	0	0	0	ı	1	0	0	0	0	0	0	0	1	0	.375
Feb 18	at USC Upstate	*ss	3	0	0	1	0	0	0	0	1	0	Õ		0	Õ	0	3	7	Õ	.273
Feb 20	MOREHEAD STATE	*ss	3	1	1	2	Ŏ	0	0	Ŏ	Õ	0	0	1	0	0	1	1	2 6	0	.286
Feb 23	vs WASHINGTON STA	*ss	2	0	Q	Q	Ò	0	0	0	0	0	2	0	0	0	0	3	6	0	.250
Feb 24	vs TEXAS STATE	*ss	5	0	1	1	1	0	0	0	0	0	0	0	0	0	2	Ō	3	0	.238
Feb 25	vs KANSAS	*ss	4	2	2	0	0	0	0	Q	0	0	0	0	0	0	2	1	3 2 2	0	.280
Feb 27	WESTERN KENTUCK	*ss	3	1	0	0	0	0	0	1	0	0	0	0	0	0	1	5	2	0	.250
Mar 01	LIPSCOMB	*ss	3	0	1	0	0	0	0	1	0	0	0	0	0	0	2	1	1	0	.258
Mar 02	LIPSCOMB	*ss	3	2	2	0	0	0	0	1	0	0	0	0	0	0	0	3	1	0	.294
Mar 03	LIPSCOMB	*ss	1	1	1	1	0	0	0	0	0	0	0	0	0	0	0	0	0	0	.314
Mar 15	GEORGIA	SS	1	0	0	0	0	0	0	0	0	0	0	0	0	1	0	0	0	0	.306
Mar 16	ĞEÖRĞIA	SS	1	Ó	0	Ó	Ó	Ó	Ó	Ó	Ó	0	0	Ó	Ó	0	1	1	2	Ó	.297
Mar 17	GEORGIA	*SS	2	2	1	Ŏ	Ŏ	Ŏ	Ŏ	Ō	Ŏ	Õ	Õ	1	Ō	Ŏ	Ò	1	3	Õ	.308
Mar 22	at Missouri	*ss	$\bar{4}$	ō	1	Ŏ	Ŏ	Ŏ	Ŏ	Ŏ	Ŏ	Ŏ	Ŏ	Ò	Ŏ	Ŏ	Ĭ	3	Ĭ	Ŏ	.302
Mar 23	at Missouri	*SS	1	Ŏ	Ó	ĭ	Ŏ	Ŏ	Ŏ	Ŏ	Ŏ	Ŏ	ĭ	ĭ	Ŏ	Ŏ	Ò	Ŏ	ż	Ŏ	.295
Mar 24	at Missouri	*ss	ά	ň	ž	ż	ŏ	ŏ	ŏ	ŏ	ŏ	ŏ	Ò	Ò	ŏ	ŏ	ŏ	ŏ	2	ŏ	.312
Mar 26	MIAMI UNIVERSITY	*SS	3	1	Ō	1	Õ	ŏ	ŏ	1	ŏ	ŏ	1	ŏ	ŏ	ŏ	1	ŏ	2	ŏ	.294
Mar 29	at Ole Miss	*SS	J	1	1	Ó	Õ	ŏ	ŏ	Ó	ŏ	ŏ	Ó	ŏ	ŏ	ŏ	Ó	ŏ	4	ŏ	.291
Mar 30	at Ole Miss	*SS	5	Ó	- 1	2	0	Ö	0	1	Ö	Ö	Ö	0	0	Õ	2	2	3	Ö	.283
Mar 31	at Ole Miss	*SS	3	9	-	3	Õ	Ő	1	1	Ö	ŏ	Ő	Ő	Õ	Ő	0	2	3	Ŏ	.286
Apr 05	ALABAMA	*SS	3	1	- 1	1	1	0	Ó	1	0	0	0	0	0	0	2	3	2	0	.288
Apr 05			S	1	1	7	Ó		1	1		1				•	4	٠ ١	4	0	.200
Apr 06	ALABAMA	*ss	4	ı	1	2		0	ı	ı	0		0	0	0	0	ļ	1	ļ		
Apr 07	ALABAMA	*SS	4	2	3	0	0	0	0	0	0	0	0	0	0	0	0	2	0	0	.319
Apr 09	at Samford	*ss	3	ı	ı	2	0	0	ı	0	0	0	ı	0	0	0	ļ	2	3	0	.320
Apr 11	at Auburn	*ss	4	0	0	Q	0	0	0	0	0	0	0	0	0	0	0	3	2 2 2 3	0	.304
Apr 12	at Auburn	*ss	3	2	_1_	1	Ŏ	Õ	1	Ŏ	Õ	Õ	1	Q	Ŏ	Ŏ	1	_1_	2	Q	.305
Apr 13	at Auburn	*ss	4	0	- ]	0	0	0	0	0	0	0	0	]	0	0	0	Ţ	2	Ţ	.302
Apr 16	at Louisville	*ss	5	1	1	0	1	0	Õ	Ŏ	0	0	Q	1	Ŏ	Ŏ	2	0		0	.297
Apr 19	TENNESSEE	*ss	2	Ŏ	1	Q	0	0	0	Q	0	0	1	0	0	0	0	2	3	Q	.301
Apr 20	TENNESSEE	*ss	3	Ų	1	1	0	0	Ò	1	0	Ó	0	0	0	0	1	Ō	4	1	.302
Apr 21	TENNESSEE	*ss	5	1	2	2	0	0	1	0	0	1	0	0	0	0	0	4	5 5	0	.307
Apr 26	at South Carolina	*ss	5	1	1	Ō	0	0	0	Ō	0	0	0	0	0	0	3	Ō	5	0	.302
Apr 27	at South Carolina	*ss	5	0	2	4	0	0	0	1	3	0	Q	0	0	0	0	1	1	0	.306
Apr 28	at South Carolina	*ss	3	0	1	0	0	0	0	0	0	0	0	0	0	0	0	0	2	0	.307
May 03	ARKANSAS	*ss	4	0	0	0	0	0	0	0	0	0	0	0	0	0	4	0	2	0	.297
May 04	ARKANSAS	*ss	2	3	1	0	0	0	0	1	0	0	1	0	0	0	1	3	0	1	.300
May 05	ARKANSAS	*ss	3	1	0	1	0	0	0	0	0	0	0	1	0	0	0	1	2	0	.293
May 16	VANDERBILT	*ss	3	0	0	1	0	0	0	0	0	0	0	0	1	0	1	4	2	0	.286
May 17	VANDERBILT	*ss	4	1	0	1	0	0	0	0	0	0	1	0	0	0	2	1	1	0	.277
May 18	VANDERBILT	*ss	4	0	0	0	Ó	Ó	Ó	Ó	Ó	0	0	Ó	Ó	1	2	3	3	Ó	.269
May 22	vs LSU	*SS	3	Ō	Õ	Ŏ	Ŏ	Ŏ	Ŏ	Ŏ	Ŏ	Õ	Ö	Ŏ	Ō	Ò	0	Ĭ.	4	Õ	.263
May 23	vs Arkansas	*ss	Ž	Ĭ	Ĭ	Ŏ	Ŏ	Ŏ	Ŏ	Ŏ	Ŏ	Ŏ	Ŏ	Ŏ	Ŏ	Ŏ	Ŏ	2	4	Ŏ	.262
May 24	vs South Carolina	*SS	3	Ò	Ó	Ŏ	Ŏ	Ŏ	Ŏ	ĭ	Ŏ	Ŏ	Ŏ	Ŏ	Ŏ	Ŏ	2	2	3	Ŏ	.257
May 31	WESTERN MICHIGAN	*ss	ĭ	ŏ	ŏ	ĭ	ŏ	ŏ	ŏ	Ò	ŏ	ŏ	ĭ	ĭ	ĭ	ŏ	ō	1	ŏ	ŏ	.255
June 1	ILLINOIS	*SS	3	2	1	Ó	ŏ	Ŏ	Ŏ	1	Ŏ	ŏ	Ó	Ó	Ó	1	Ŏ	2	3	Ŏ	.257
Jun 02	INDIANA STATE	*SS	3	1	1	Ŏ	ŏ	Ŏ	Ŏ	1	ŏ	ŏ	ŏ	Ŏ	Õ	Ó	2	1	4	Ŏ	.258
Jun 08	OREGON STATE	*SS	3	2	Ó	Ö	0	0	0	Ó	0	Ö	1	0	0	0	2	Ó	1	Ö	.253
Jun 09	OREGON STATE	*SS	2	0	Ő	Ŏ	Ŏ	Ő	Ő	Ő	1	ŏ	Ó	Õ	Õ	Ő	2	2	2	1	.248
Jun 15	vs NC State	*SS	1	0	0	0	0	0	0	0	Ó	0	0	0	0	0	0	1	1	Ó	.242
Jun 15 Jun 17	vs No State vs Texas A&M	*SS	4	0	0	0	0	0	0	0	0	0	0	0	0	0	0	5	3	0	.242
	VO I EXAS MOIVI	40ac	164	34	39	34	3	0	<u> </u>	15	6	2	11	8	2	3	45	76	123	4	. <u>230</u> .238
Totals		49gs	104	54	Jy	54	3	U	3	13	O		11	0		3	40	10	123	4	.230

On base pct. .339 • Slugging pct. .348

#28 Hayden Smith - 1 game (All games)

Date	Opponent	Pos	AB	R	Н	RBI	2B	3B	HR	ВВ	SB	cs	НВР	SAC	SF	GDP	K	РО	A	١ ١	Ε	Avg
Feb 20	MÖREHEAD STATE	р	0	0	0	0	0	0	0	0	0	0	0	0	0	0	0	0	1		1	.00Ŏ
Totals	·	0as	0	0	0	0	0	0	0	0	0	0	0	0	0	0	0	0	1		1	.000

On base pct. .000 • Slugging pct. .000

















### #28 Hayden Smith - 4 appearances (All games)

Date	Opponent	GS	IP	Н	R	ER	BB	SO	2B	3B	HR	WP	BK	HBP	IBB	Score	W-L	Sv	ERA	NP
Feb 20	MÖREHEAD STATE		1.1	2	2	0	0	0	0	0	0	0	0	0	0	9-5	0-0	0	0.00	28
Feb 27	WESTERN KENTUCK		1.0	1	0	0	1	0	0	0	0	0	0	0	0	5-0	0-0	0	0.00	12
Mar 05	EASTERN KENTUCKY		1.0	0	0	0	0	0	0	0	0	0	0	0	0	10-0	0-0	0	0.00	6
Mar 08	KENNESAW STATE		0.0	1	2	2	1	0	1	0	0	0	0	0	0	1-13	0-0	0	5.40	13
Totals		0	3.1	4	4	2	2	0	1	0	0	0	0	0	0	25-18	0-0	0	5.40	

### #49 Johnny Hummel - 2 games (All games)

Date	Opponent	Pos	AB	R	Н	RBI	2B	3B	HR	BB	SB	CS	HBP	SAC	SF	GDP	K	PO	Α	Ε	Avg
Mar 22	at Missouri	р	0	0	0	0	0	0	0	0	0	0	0	0	0	0	0	0	1	0	.00Ŏ
Apr 11	at Auburn	D	0	0	0	0	0	0	0	0	0	0	0	0	0	0	0	0	1	0	.000
Totals		0gs	0	0	0	0	0	0	0	0	0	0	0	0	0	0	0	0	2	0	.000

On base pct. .000 • Slugging pct. .000

### #49 Johnny Hummel - 23 appearances (All games)

Date	Opponent	GS	IP	Н	R	ER	BB	SO	2B	3B	HR	WP	BK H	3P	IBB	Score	W-L	Sv	ERA	NP
Feb 17	at USC Upstate		1.0	0	0	0	0	3	0	0	0	0	0	0	0	3-0	0-0	1	0.00	12
Feb 20	MOREHEAD STATE		1.0	0	0	0	0	1	0	0	0	0	0	0	0	9-5	0-0	1	0.00	15
Feb 27	WESTERN KENTUCK		1.0	1	0	0	1	2	0	1	0	0	0	0	0	5-0	0-0	1	0.00	24
Mar 06	at Eastern Kentucky		1.2	0	Ó	0	0	3	0	0	0	0	0	0	0	5-2	1-0	1	0.00	25
Mar 12	MURRAY STATE		1.0	Ŏ	Õ	Õ	Õ	Ž	Ŏ	Õ	Ŏ	Ŏ	Ŏ	Ŏ	Õ	10-6	1-0	1	0.00	11
Mar 15	GEORGIA		2.0	Ĭ	Ĭ	Ĭ	Ĭ	2	Ŏ	Ŏ	Ĭ	Ĭ	Ŏ	Ŏ	Ŏ	16-10	1-0	1	1.17	31
Mar 19	EVANSVILLE		1.0	Ò	Ò	Ò	Ò	2	Ŏ	Ŏ	Ò	Ò	Ŏ	Ŏ	Ŏ	11-3	1-0	1	1.04	10
Mar 22	at Missouri		3.1	Ŏ	Ŏ	Ŏ	Ĭ	6	Ŏ	Ŏ	Ŏ	3	Ŏ	Ŏ	Ŏ	9-4	2-0	1	0.75	54
Mar 29	at Ole Miss		1.0	ŏ	ŏ	ŏ	ż	Ŏ	Ŏ	ŏ	ŏ	ĭ	Ŏ	ŏ	Ŏ	5-3	2-0	ż	0.69	29
Apr 09	at Samford		1.0	Ĭ	Ŏ	Ŏ	ō	ž	Ŏ	Ŏ	Ŏ	Ó	Ŏ	Ŏ	Ŏ	7-9	2-0	2	0.64	15
Apr 11	at Auburn		2.0	ż	ŏ	ŏ	ŏ	2	ŏ	ŏ	ŏ	ŏ	Ŏ	ň	ŏ	6-5	2-0	3	0.56	29
Apr 13	at Auburn		1.2	1	ĭ	ĭ	ŏ	3	ň	ň	ĭ	ň	ň	ň	ň	13-8	2-0	ă	1.02	23
Apr 16	at Louisville		1.0	Ò	'n	Ó	ŏ	1	ŏ	ŏ	'n	ň	ň	ň	ň	17-13	2-0	À	0.96	- Ğ
Apr 19	TENNESSEE		1.0	ň	ň	ň	1	i	ň	ň	ň	ň	ň	ň	ň	5-3	2-0	5	0.92	14
Apr 21	TENNESSEE		2.0	1	1	1	1	ģ	ň	ň	ĭ	ň	ň	ň	ñ	11-13	2-0	5	1.25	30
Apr 26	at South Carolina		0.1	ง่	۲,	່ ຊ່	'n	1	ň	ň	ง่	ň	ň	ň	ñ	5-6	2-0	5	2.45	13
May 05	ARKANSAS		1.0	ň	ñ	ñ	1	- 1	ň	ň	ň	ň	ň	1	ň	7-4	2-0	6	2.35	17
May 10	at Florida		1.1	5	3	3	'n	- 1	ň	ñ	2	ň	ň	'n	ñ	12-11	3-0	6	3.33	37
May 12	at Florida		0.0	ň	ñ	ñ	1	'n	ň	ň	ń	ň	ň	ň	ň	7-5	3-0	6	3.33	5
May 18	VANDERBILT		1.2	1	2	2	- 1	1	1	0	ň	2	ň	0	0	4-12	3-0	6	3.81	25
May 22	vs LSU			ή.	7	5	Α.	2	ή.	0	Ŏ	7	Ŏ	0	0	0-11	3-0	6	3.54	23
IVIAY ZZ			2.0	Ŏ	0	Ŏ	Ŏ	4	Ŭ	0	Ŏ	Ŭ	0	0	0			7		23
Jun 09	OREGON STATE		0.1	Ŏ	Ŏ	Ŏ	Ų	7	Ŏ	V	Ŏ	Ų	Ŭ	Ŏ	V	3-2	3-0	1	3.49	ာ
Jun 15	vs NC State	^	1.2	16	11	11	11	40	Ų	Ų	U	1	Ų	Ų	0	5-4	4-0		3.30	30
Totals		U	30.0	16	TT	11	TT	40	1	I	8	8	0	ı	U	175-139	4-0	1	3.30	-

















### #13 James McCoy - 51 games (All games)

Date	Opponent	Pos	AB	R	Н	RBI	2B	3B	HR	ВВ	SB	cs	HBP S	AC	SF (	GDP	к	РО	Α	Е	Ava
Feb 16	at USC Upstate	*of	5	Ö	ö	0	0	0	0	0	0	Ő	0	Õ	0	0	2	1	î	ō	.000
Feb 17	at USC Upstate	*of	3	Ĭ	2	Ŏ	Ŏ	Ŏ	Ŏ	Ĭ	Ĭ	Ŏ	Ŏ	Ŏ	Ŏ	Ŏ	1	2	Ò	Ŏ	.250
Feb 18	at USC Upstate	of	Ŏ	Ò	Ō	Ŏ	Ŏ	Ŏ	Ŏ	Ò	Ó	Ŏ	Ŏ	Ŏ	Ŏ	Ŏ	Ó	0	Ŏ	Ŏ	.250
Feb 20	MOREHEAD STATE	*of	2	Ŏ	Ŏ	Ŏ	Ŏ	Ŏ	Ŏ	Ŏ	Ŏ	Ŏ	1	Ŏ	Ŏ	Ŏ	Ŏ	3	Ŏ	Ŏ	.200
Feb 25	vs KANSAS	*of	2	2	Ŏ	Ŏ	Ŏ	Ŏ	Ŏ	Ŏ	Ž	Ŏ	2	Ŏ	Ŏ	Ŏ	2	2	Ŏ	Ŏ	.167
Mar 01	LIPSCOMB	of	1	1	0	0	Ó	Ó	0	Ó	0	Ó	1	Ó	0	Ó	0	2	0	0	.154
Mar 03	LIPSCOMB	of	1	0	0	0	0	0	0	0	0	0	0	0	0	0	1	0	0	0	.143
Mar 10	KENNESAW STATE	of	0	0	0	0	0	0	0	0	0	0	1	0	0	0	0	1	0	0	.143
Mar 15	GEORGIA	of	1	0	0	0	0	0	0	1	0	0	0	0	0	0	1	1	0	0	.133
Mar 16	GEORGIA	*of	4	1	3	2	0	0	1	0	0	0	0	0	0	0	1	5	0	0	.263
Mar 17	GEORGIA	*of	3	1	1	1	0	0	0	0	0	0	0	0	0	0	2	0	0	0	.273
Mar 19	EVANSVILLE	*of	4	1	1	2	0	1	0	0	0	0	0	0	0	1	2	3	0	0	.269
Mar 22	at Missouri	*of	4	0	0	1	0	0	0	0	0	0	0	0	1	0	2	2	0	0	.233
Mar 24	at Missouri	*of/p	3	0	0	1	0	0	0	0	0	0	0	0	1	0	0	2	0	0	.212
Mar 26	MIAMI UNIVERSITY	*of <sup>'</sup>	1	0	0	0	0	0	0	2	2	0	0	0	0	0	0	1	0	0	.206
Mar 29	at Ole Miss	*of	4	0	0	0	0	0	0	0	0	0	0	0	0	0	2	2	0	0	.184
Mar 30	at Ole Miss	pr/of	4	2	4	2	0	0	1	0	1	0	0	0	0	0	0	4	0	1	.262
Mar 31	at Ole Miss	*of	4	2	3	3	1	0	1	0	0	0	0	0	0	0	0	1	0	0	.304
Apr 05	ALABAMA	*of	1	1	0	0	0	0	0	3	0	0	0	0	0	0	0	1	0	0	.298
Apr 06	ALABAMA	*of	2	2	1	1	1	0	0	1	0	0	Q	0	0	0	0	3	0	0	.306
Apr 07	ALABAMA	*of	2	1	0	1	0	0	0	1	0	0	1	0	0	0	1	1	0	0	.294
Apr 09	at Şamford	*of	4	1	2	2	0	0	0	0	0	0	0	0	0	0	1	1	0	0	.309
Apr 11	at Auburn	*of	4	0	0	0	0	0	0	0	0	0	0	0	0	0	0	1	0	0	.288
Apr 12	at Auburn	*of	4	0	Q	0	0	0	Q	0	0	0	0	0	0	0	3	0	0	0	.270
Apr 13	at Auburn	*of	3	3	1	3	0	0	1	2	0	0	0	0	0	0	2	6	0	0	.273
Apr 16	at Louisville	*of/p	4	2	Q	0	0	0	0	2	Ò	0	0	0	0	Ō	2	1	0	0	.257
Apr 19	TENNESSEE	*of	4	Ō	1	0	0	0	0	0	1	0	0	0	0	0	2	2	0	0	.257
Apr 20	TENNESSEE	*of	4	Ų	0	0	Õ	0	0	Ŏ	0	0	0	0	0	Ų	2	2	0	0	.244
Apr 21	TENNESSEE	*of	3	1	Õ	Õ	0	0	0	Õ	Õ	0	0	Ŏ	Õ	1	Õ	2	0	0	.235
Apr 26	at South Carolina	*of	2	Ŏ	0	0	0	0	0	0	0	0	0	Ŏ	0	Ŏ	0	0	0	0	.229
Apr 27	at South Carolina	*of	5	3	2	1	Õ	0	1	0	Ŏ	0	0	Ŏ	Ŏ	0	2	2	Ŏ	Õ	.239
Apr 28	at South Carolina	*of	1	0	0	0	0	0	0	1	0	0	0	Ŏ	0	0	0	1	0	0	.236
May 03	ARKANSAS	ph *af	1	Ų	0	0	0	0	0	0	0	0	0	0	0	Ŭ	0	0	0	0	.233
May 04	ARKANSAS	*of	3	2	1	0	0	0	0	ı	0	0	0	0	0	Ŭ	1	ı	0	0	.237
May 05	ARKANSAS	*of	4	Ų	1	0	0	0	0	0	0	0	0	0	0	0	- 1	3	0	0	.237
May 10	at Florida	*of *of	4	ı	3	0	0	V	0	0	0	0	ļ	0	0	0	ı	ı	0	0	.257 .250
May 11	at Florida		ى 1	0	0	0	0	0	0	0	0	0	0	0	0	0	0	2	0	0	.241
May 12 May 16	at Florida VANDERBILT	*of/p	4	1	0	1	0	0	0	0	0	0	0	0	0	0	0	2	Ó	0	.236
May 17	VANDERBILT	*of *of	2	1	0		0	0	0	4	0	0	1	0	0	0	2	0	0	0	.230
May 18	VANDERBILT	*of	ى 1	0	ő	Ó	0	0	0	1	0	0	0	0	0	0	4	0	0	0	.228
May 22	vs LSU	*of	2	0	0	0	0	0	0	1	0	0	0	0	0	0	1	0	0	0	.224
May 23	vs Arkansas	*of	7	0	Ŏ	Ö	Ŏ	ő	0	Ó	0	0	0	Ö	Ő	0	3	1	Ŏ	Ö	.224
May 24	vs South Carolina	*of	7	ň	Ö	0	0	Õ	0	1	1	0	0	0	0	ň	1	2	Ö	0	.213
May 31	WESTERN MICHIGAN	*of	2	2	2	3	1	Õ	1	Ų	Ó	Ő	1	Õ	Õ	Õ	- 1	1	ŏ	ő	.224
June 1	ILLINOIS	*of	3	1	1	0	1	0	Ó	1	0	Ö	Ó	0	0	0	2	3	0	0	.227
Jun 02	INDIANA STATE	*of	1	Ó	1	Õ	Ó	ő	0	Ó	0	ő	0	Ŏ	Ő	Ő	2	Õ	0	Ö	.227
Jun 08	OREGON STATE	*of	1	2	- 1	0	Ö	0	0	1	1	0	1	1	Ö	0	0	2	0	0	.233
Jun 09	OREGON STATE	*of	3	Ó	Ó	Õ	Õ	Õ	Õ	1	Ó	Õ	Ó	Ó	Õ	Õ	1	1	ő	Õ	.228
Jun 15	vs NC State	*of	3	0	0	0	0	0	0	Ó	Õ	0	Ŏ	Õ	0	Õ	2	4	Õ	0	.223
Jun 17	vs Texas A&M	*of	ž	Õ	Õ	Ŏ	Ŏ	ŏ	ŏ	Õ	ŏ	ŏ	ŏ	Ŏ	Ŏ	Õ	Ō	Õ	ŏ	Ŏ	.220
Totals	VO TONGO / IGIVI	44gs	141	35	31	25	4	1	6	24	Ř	n	10	ž	2	2	52	79	2	1	.220
iolaio		1 190		00	0 1	20	-		U		U	U	. 0	_	_	_	02	, 0	_		0

On base pct. .367 • Slugging pct. .390

### #13 James McCoy - 6 appearances (All games)

Date Feb 27	Opponent WESTERN KENTUCK	GS	I <b>P</b> 0.1	<b>H</b> 0	<b>R</b> 0	ER 0	<b>BB</b> 0	so 1	<b>2B</b> 0	<b>3B</b> 0	HR 0	<b>WP</b> 0	<b>BK</b> 0	<b>HBP</b> 0	IBB 0	Score 5-0	<b>W-L</b> 0-0	<b>Sv</b> 0	<b>ERA</b> 0.00	<b>NP</b> 6
Mar 06	at Eastern Kentucky		0.1	2	1	Ŏ	Ŏ	1	Ö	Ŏ	Ŏ	Ö	Ŏ	1	Ŏ	5-2	0-0	Ö	0.00	12
Mar 09	KENNESAW STATÉ		1.2	1	0	0	1	1	1	0	0	0	0	0	0	2-10	0-0	0	0.00	32
Mar 24	at Missouri		0.1	0	0	0	0	0	0	0	0	0	0	0	0	7-6	0-0	1	0.00	5
Apr 16	at Louisville		1.0	0	0	0	0	0	0	0	0	0	0	0	0	17-13	0-0	1	0.00	9
May 12	at Florida		0.1	1	0	0	0	1_	1_	0	0	0	0	0	0	7-5	0-0	1	0.00	7
Totals		0	4.0	4	1	0	1	4	2	0	0	0	0	1	0	43-36	0-0	1	0.00	-

















### #43 Jackson Nove - 27 appearances (All games)

Date	Opponent	GS	, IP	H	Ŗ	EŖ	BB	SO	2B	3B	HŖ	WP	BK I	HBP	IBB	Score	W-L	Sy	ERA	NP
Feb 18	at USC Upstate		1.1	0	0	0	1	1	0	0	0	0	0	1	0	9-3	0-0	0	0.00	21
Feb 20	MOREHEAD STATE		1.0	1	0	0	0	1	0	0	0	0	0	0	0	9-5	1-0	0	0.00	15
Feb 23	vs WASHINGTON STA		1.2	0	0	0	0	4	0	0	0	0	0	0	0	4-6	1-0	0	0.00	17
Mar 01	LIPSCOMB		3.0	0	0	0	2	5	0	0	0	0	1	0	0	7-4	1-0	1	0.00	43
Mar 09	KENNESAW STATE		0.0	3	4	4	2	0	1	0	0	0	0	1	0	2-10	1-0	1	5.14	25
Mar 12	MURRAY STATE		1.0	Ó	0	0	0	1	0	Ó	Ó	Ó	0	0	Ó	10-6	1-0	1	4.50	11
Mar 16	GEORGIA		2.1	Ó	Ó	Ó	1	3	0	Ó	0	1	Ó	Ó	Ó	9-3	1-0	2	3.48	30
Mar 22	at Missouri		0.2	2	2	2	1	Ž	Ö	Ŏ	Ŏ	Ó	Ŏ	Ŏ	Ŏ	9-4	1-0	2	4.91	24
Mar 24	at Missouri		0.2	Ō	0	0	1	2	Ŏ	Ŏ	Ŏ	Ŏ	Ŏ	Ŏ	Ŏ	7-6	1-0	2	4.63	17
Mar 29	at Ole Miss		0.1	Ŏ	Ŏ	Ŏ	1	1	Ö	Ŏ	Ŏ	Ŏ	Ŏ	1	Ŏ	5-3	1-0	2	4.50	15
Mar 31	at Ole Miss		1.0	2	Ó	Ó	0	1	0	Ó	0	Ó	Ó	0	Ó	15-1	1-0	2	4.15	18
Apr 07	ALABAMA		2.0	1	Ó	0	0	2	0	Ó	Ó	Ó	0	0	Ó	10-1	1-0	2	3.60	27
Apr 12	at Auburn		3.0	1	Ó	Ó	2	4	Ó	Ó	Ó	1	Ó	1	Ó	9-1	1-0	2	3.00	54
Apr 20	TENNESSEE		1.1	2	1	1	0	4	0	0	1	0	0	0	0	4-9	1-0	2	3.26	27
Apr 21	TENNESSEE		1.0	0	0	0	0	0	0	0	0	0	0	0	0	11-13	1-0	2	3.10	9
Apr 26	at South Carolina		1.0	0	0	0	0	1	0	0	0	0	0	0	0	5-6	1-0	2	2.95	9
Apr 27	at South Carolina		1.0	1	2	2	3	1	0	0	0	0	0	1	0	15-13	1-0	2	3.63	29
May 03	ARKANSAS		1.0	3	4	4	1	3	1	0	0	0	0	1	0	3-10	1-0	2	5.01	29
May 05	ARKANSAS		0.2	2	1	1	1	0	1	0	0	0	0	0	0	7-4	1-0	2	5.25	19
May 10	at Florida		1.0	0	0	0	2	1	0	0	0	0	0	0	1	12-11	1-0	2	5.04	16
May 12	at Florida		0.1	0	0	0	0	0	0	0	0	0	0	1	0	7-5	1-0	2	4.97	5
May 16	VANDERBILT		1.0	1	0	0	0	1	0	0	0	0	0	0	0	10-5	1-0	2	4.78	15
May 18	VANDERBILT		0.0	2	0	0	0	0	0	0	0	0	0	0	0	4-12	1-0	2	4.78	2
May 23	vs Arkansas		0.2	3	4	4	2	0	0	0	1	0	0	0	0	9-6	1-0	2	6.00	28
Jun 02	INDIANA STATE		0.2	0	0	0	0	0	0	0	0	0	0	0	0	5-0	1-0	2	5.86	12
Jun 08	OREGON STATE		2.0	0	0	0	0	4	0	0	0	0	0	0	0	10-0	1-0	2	5.46	24
<u>Jun 15</u>	vs NC State		0.1	0	0	0	1_	0	0	0	0	0	0	0	0	5-4	1-0	2	5.40	9
Totals		0	30.0	24	18	18	21	41	3	0	2	2	1	7	12	212-151	1-0	2	5.40	-

### #0 Jake Titus - 3 appearances (All games)

Date Feb 27	Opponent WESTERN KENTUCK	GS	IP 1.1	<b>H</b> 0	<b>R</b> 0	ER 0	<b>BB</b> 0	so 1	<b>2B</b> 0	<b>3B</b> 0	HR 0	<b>WP</b> 0	<b>BK</b> 0	<b>HBP</b> 0	<b>IBB</b> 0	Score 5-0	<b>W-L</b> 0-0	<b>Sv</b> 0	<b>ERA</b> 0.00	<b>NP</b> 15
Mar 08	KENNESAW STATE		0.1	4	3	2	0	1	2	0	0	0	0	0	0	1-13	0-0	0	10.80	19
May 22	vs LSU		1.0	2	4	4	1	0	0	0	1	0	0	1	0	0-11	0-0	0	20.25	21
Totals		0	2.2	6	7	6	1	2	2	0	1	0	0	1	0	6-24	0-0	0	20.25	_

### #47 Kyuss Gargett - 11 games (All games)

Date	Opponent	Pos	AB	R	Н	RBI	2B	3B	HR	BB	SB	CS	HBP	SAC	SF	GDP	K	PO	Α	Ε	Avg
Feb 23	vs WASHINGTON STA	pr	0	0	0	0	0	0	0	0	0	0	0	0	0	0	0	0	0	0	.00Ŏ
Mar 02	LIPSCOMB	pr/ss	0	1	0	0	0	0	0	0	0	0	0	0	0	0	0	1	1	0	.000
Mar 03	LIPSCOMB	ss	3	2	1	0	0	1	0	0	0	0	0	0	0	0	0	0	3	0	.333
Mar 05	EASTERN KENTUCKY	*ss	3	1	1	0	1	0	0	0	0	0	0	1	0	0	1	1	1	0	.333
Mar 06	at Eastern Kentucky	*ss	3	0	0	0	0	0	0	1	0	0	0	0	0	0	1	1	3	0	.222
Mar 08	KENNESAW STATE	*ss	3	1	1	1	0	0	1	0	0	0	0	0	0	0	0	1	3	0	.250
Mar 09	KENNESAW STATE	*ss	3	0	0	0	0	0	0	1	0	0	0	0	0	0	1	1	5	1	.200
Mar 10	KENNESAW STATE	*ss	4	0	0	0	0	0	0	0	0	0	0	0	0	1	2	0	1	0	.158
Mar 19	EVANSVILLE	ph/ss	1	0	0	0	0	0	0	0	0	0	0	0	0	0	1	0	0	0	.150
Apr 20	TENNESSEE	pr	0	0	0	0	0	0	0	0	0	0	0	0	0	0	0	0	0	0	.150
<u>May 10</u>	at Florida	SS	0	0	0	0	0	0	0	0	0	0	0	1_	0	0	0	0	1_	0_	.150
Totals		5gs	20	5	3	1	1	1	1	2	0	0	0	2	0	1	6	5	18	1	.150

On base pct. .227 • Slugging pct. .450

















### #34 Lukas Schramm - 9 games (All games)

Date	Opponent	Pos	AB	R	Н	RBI	2B	3B	HR	BB	SB	CS	HBP	SAC	SF	GDP	K	PO	Α	Ε	Avg
Feb 18	ať USC Upstate	*of	2	2	1	1	0	0	1	1	0	0	0	0	0	0	0	0	0	0	.500
Feb 20	MOREHEAD STATE	of	0	0	0	0	0	0	0	0	0	0	0	0	0	0	0	0	0	0	.500
Feb 23	vs WASHINGTON STA	of	0	0	0	0	0	0	0	0	0	0	0	0	0	0	0	0	0	0	.500
Feb 24	vs TEXAS STATE	*of	5	0	1	2	1	0	0	0	0	0	0	0	0	0	3	2	1	1	.286
Feb 27	WESTERN KENTUCK	*of	4	0	1	1	0	0	0	0	0	0	0	0	0	0	3	2	0	0	.273
Mar 02	LIPSCOMB	*of	3	2	0	0	0	0	0	1	0	0	0	0	0	0	1	3	0	0	.214
Mar 03	LIPSCOMB	*of	3	0	1	0	0	0	0	0	1	0	0	1	0	0	2	0	0	0	.235
Mar 05	EASTERN KENTUCKY	*of	3	1	1	1	0	1	0	0	0	0	0	0	0	0	1	2	0	0	.250
<u>Mar 06</u>	at Eastern Kentucky	of	<u> </u>	0	0	0	0	0	0	0	0	0	0	0	0	1_	0	1	0	0	.238
Totals		6gs	21	5	5	5	1	1	1	2	1	0	0	1	0	1	10	10	1	1	.238

On base pct. .304 • Slugging pct. .524

### 2024 Kentucky Baseball Individual Game-by-Game for Kentucky (as of Jun 18, 2024)

### #40 Zach Hise - 6 appearances (All games)

<b>Date</b> Feb 20	Opponent MOREHEAD STATE	GS	I <b>P</b> 0.0	Н	R	ER	BB	so 0	2B ∩	3B ∩	HR ∩	WP	<b>BK</b> ∩	HBP	IBB	Score 9-5	<b>W-L</b> 0-0	Sv n go	<b>ERA</b> 99.00	NP 3
Mar 05	EASTERN KENTUCKY		1.0	Ö	ō	Ō	1	1	0	Ö	Ö	0	Ŏ	Ō	Ö	10-0	0-0		18.00	15
Mar 09	KENNESAW STATE		1.0	Ŏ	Ŏ	Ŏ	Ó	Ó	Ŏ	Ŏ	Ŏ	Ŏ	Ŏ	Ŏ	Ŏ	2-10	0-0	0	9.00	13
Mar 26	MIAMI UNIVERSITY		1.0	3	3	2	1	1	Q	0	Q	1	0	0	0	9-5	0-0		12.00	28
May 11	at Florida		0.1	Ò	0	0	Ō	1	0	0	0	0	0	1	0	1-10	0-0		10.80	10
<u>May 18</u>	VANDERBILT		1.0	_1_	2	2	1_	0	0	0	0	0	0	1_	0	4-12	0-0	0 1	12.46	29
Totals		0	4.1	4	7	6	3	3	0	0	0	1	0	4	0	35-42	0-0	0 1	12.46	-

















#2 Mitchell Daly - 55 games (All games)

Date	Opponent	Pos	AB	R	н	RBI	2B	3B	HR	ВВ	SB	cs	НВР	SAC	SF	GDP	K	РО	Α	Е	Avg
Feb 18	at USC Upstate	*3b	3	2	Î	1	1	0	0	1	0	0	0	0	0	0	0	Ž	<b>A</b> 2	0	.333
Feb 20	MOREHEAD STATE	3b	2	1	1	1	0	0	0	1	0	0	0	0	0	0	0	0	2	0	.400
Feb 23	vs WASHINGTON STA	*3b	2	1	0	0	0	0	Q	1	0	0	Q	0	0	0	Q	Ō	Ō	0	.286
Feb 24	vs TEXAS STATE	*3b	4	1	3	6	0	0	1	0	2	0	1	0	0	0	1	1	4	Ō	.455
Feb 25	vs KANSAS	*3b	5	0	1	0	0	0	0	0	0	0	Q	0	0	0	1	0	1	1	.375
Feb 27	WESTERN KENTUCK	*3b	3	0	0	Ò	Q	0	0	Q	Ò	0	1	Ò	0	0	0	0	1	0	.316
Mar 01	LIPSCOMB	*3b	3	Õ	2	1	1	0	0	1	1	0	0	1	Õ	Õ	0	2	1	0	.364
Mar 08	KENNESAW STATE	*3b	3	0	0	0	0	0	0	0	0	0	0	0	0	0	2	0	2	0	.320
Mar 09	KENNESAW STATE	*3b	4	0	1	1	1	0	0	0	0	0	0	0	0	0	0	0	3	0	.310
Mar 10	KENNESAW STATE	*3b	2	Ų	0	2	0	0	0	0	0	1	1	1	0	Ţ	0	ı l	4	0	.290
Mar 12	MURRAY STATE	*SS *aa/2h	3	1	1	2	0	0	0	- 1	0	0	0	ı	0	0	0	2	ا د	0	.294
Mar 15 Mar 16	GEORGIA GEORGIA	*ss/3b	4	4	1	4	0	0	Ó	1	0	0	0	0	0	0	2	2	3	0	.289 .310
Mar 17	GEORGIA	*ss/3b *3b	4		2	1	0	1	Ö	Ó	0	0	0	0	0	0		Ö	1	Ö	.304
Mar 19	EVANSVILLE	*SS	4	- 1	0	1	0	Ó	ő	1	0	0	0	0	1	0	Ó	2	2	Ö	.292
Mar 22	at Missouri	*3b/ss	7	- 1	2	3	1	0	Ö	- 1	0	0	0	0	Ó	0	0	0	2	Ö	.308
Mar 23	at Missouri	*3b	3	Ó	1	0	Ó	Ő	Ö	Ó	Ö	ő	1	Ö	Ö	Ő	Ö	1	Ó	Ö	.309
Mar 24	at Missouri	*3b	5	Ö	Ó	0	Ö	Ö	Ö	Ö	0	Ő	Ó	Ö	Ö	1	Ö	- 1	Ö	Ö	.283
Mar 26	MIAMI UNIVERSITY	*3b	ž	1	1	1	Õ	ŏ	ŏ	2	ŏ	ŏ	Õ	ŏ	ŏ	Ó	1	Ó	1	Õ	.286
Mar 29	at Ole Miss	*3b	3	- 1	Ó	Ó	ŏ	ŏ	ŏ	Ō	Õ	ŏ	ĭ	ŏ	ŏ	ŏ	Ó	ŏ	3	ŏ	.273
Mar 30	at Ole Miss	*3b	3	1	ĭ	ŏ	ŏ	ŏ	ŏ	ĭ	ĭ	ŏ	i	ĭ	ŏ	ŏ	ŏ	ŏ	1	ŏ	.275
Mar 31	at Ole Miss	*3b	3	1	Ò	Ŏ	Ŏ	Ŏ	Ŏ	1	Ò	Ŏ	Ó	Ò	Ŏ	Ŏ	Ĭ	Ĭ	1	Ŏ	.264
Apr 05	ALABAMA	*3b	3	1	Ž	Ĭ	Ŏ	Ŏ	Ŏ	1	Ĭ	Ĭ	Ŏ	Ŏ	Ŏ	Ŏ	1	Ò	3	Ŏ	.280
Apr 06	ALABAMA	*3b	Ž	Ó	0	Ò	Ŏ	Ŏ	Ŏ	2	1	1	1	Ŏ	Ŏ	Ŏ	Ó	2	1	Ŏ	.276
Apr 07	ALABAMA	*3b	3	1	1	Ó	Ó	Ó	0	0	0	0	0	1	Ó	Ó	Ó	0	3	Ó	.278
Apr 09	at Samford	*3b	2	0	0	1	0	0	0	1	0	0	0	0	1	1	0	0	0	1	.272
Apr 11	at Auburn	*3b	3	2	2	1	1	0	0	0	0	0	1	0	0	0	1	1	2	0	.286
Apr 12	at Auburn	*3b	3	1	1	1	1	0	0	2	0	0	0	0	0	0	1	1	1	0	.287
Apr 13	at Auburn	*3b	3	0	0	0	Q	0	0	2	0	0	0	0	0	0	2	0	1	0	.278
Apr 16	at Louisville	*3b	5	2	2	4	1	0	1	1	0	0	0	0	0	0	Q	0	2	0	.284
Apr 19	TENNESSEE	*3b	4	0	Ō	Ò	0	0	0	0	0	0	0	0	0	Ò	1	0	1	0	.273
Apr 20	TENNESSEE	*3b	4	0	1	1	0	0	0	0	0	0	0	0	0	1	0	3	2	0	.272
Apr 21	TENNESSEE	*3b	5	2	3	2	Õ	0	2	0	Õ	0	Õ	Q	Õ	0	Q	0	0	0	.287
Apr 26	at South Carolina	*3b	4	1	1	0	0	0	0	0	0	0	0	1	0	0	1	0	2	0	.286
Apr 27	at South Carolina	*3b	4	1	1	1	0	0	1	2	0	0	0	0	0	0	2	1	0	0	.284
Apr 28	at South Carolina	*3b	S	0	2	0	0	0	0	0	ı	0	0	0	0	0	3	0	1	0	.294
May 03	ARKANSAS	*3b *3b	ى 1	0	2	0	0	0	0		0	0	0	0	0	0	ა 1	0	1	0	.287 .294
May 04 May 05	ARKANSAS ARKANSAS	*3b	4	0	0	0	Ó	0	0	- 1	0	0	0	0	0	Ó	- 1	0	2	0	.294
May 10	at Florida	*ss/3b	5	1	1	1	1	0	Ö	- 1	0	0	Ö	Ö	Ö	0	1	2	2	0	.284
May 11	at Florida	*SS	Ĭ	Ó	1	Ó	Ó	Ŏ	Ő	Ó	ŏ	Ŏ	Ŏ	Ŏ	Ŏ	Õ	7	Ō	ō	Ö	.283
May 12	at Florida	*SS	4	2	1	ŏ	ĭ	ŏ	ŏ	ĭ	ŏ	ŏ	ŏ	ŏ	ŏ	ŏ	- i	4	4	ŏ	.282
May 16	VANDERBILT	*3b	ż	1	ż	ĭ	Ó	ŏ	ŏ	i	ŏ	ĭ	ĭ	ĭ	ŏ	ŏ	Ò	i	ż	ŏ	.292
May 17	VANDERBILT	*3b	2	3	1	ż	Ŏ	Ŏ	ŏ	ż	ĭ	Ó	1	Ò	ŏ	ŏ	ĭ	Ó	1	Ŏ	.295
May 18	VANDERBILT	*3b	$\bar{4}$	Ŏ	1	Ō	Ĭ	Ŏ	Ŏ	ō	Ò	Ŏ	1	Ŏ	Ŏ	Ŏ	ż	Ŏ	2	Ŏ	.293
May 22	vs LSU	*3b	3	Ŏ	1	Ŏ	Ò	Ŏ	Ŏ	Ŏ	Ŏ	Ŏ	Ó	Ŏ	Ŏ	Ŏ	0	Ŏ	2 2 3	Ŏ	.294
May 23	vs Arkansas	*3b	3	Ŏ	Ò	Ž	Ŏ	Ŏ	Ŏ	Ŏ	Ŏ	Ŏ	Ŏ	Ŏ	Ž	Ŏ	Ž	Ŏ	3	Ó	.288
May 24	vs South Carolina	*3b	4	2	2	0	0	0	0	0	0	0	0	0	0	0	1	Ó	2	0	.294
May 31	WESTERN MICHIGAN	*3b	5	1	2	2	2	0	0	0	1	0	0	0	0	0	1	2	2	0	.297
June 1	ILLINOIS	*3b	3	1	2	0	0	0	0	0	1	0	1	0	0	0	0	0	0	0	.304
Jun 02	INDIANA STATE	*3b	4	Ō	1	Ō	Ō	0	0	0	0	0	0	0	0	0	2	1	3	1	.302
Jun 08	OREGON STATE	*3b	3	1	1	1	1	0	0	0	0	0	0	2	0	0	Q	1	2	0	.303
Jun 09	OREGON STATE	*3b	4	1	1	Q	1	0	Q	0	0	0	0	0	0	0	1	0	1	0	.302
Jun 15	vs NC State	*3b	5	1	2	1	0	0	1	0	0	0	Q	0	0	0	Q	0	1	0	.304
Jun 17	vs Texas A&M	*3b	107	0	0	0	0	Ŋ	0	20	10	0	1	0	0	0	1	0	2	<u>0</u>	.299
Totals		54gs	187	42	56	45	15	1	- /	32	10	4	13	9	3	5	41	34	90	3	.299

On base pct. .430 • Slugging pct. .503

















### #20 Mason Moore - 12 games (All games)

<b>Date</b> Feb 18	Opponent at USC Upstate	Pos *n	<b>AB</b>	<b>R</b> 0	<b>H</b> 0	<b>RBI</b> ∩	<b>2B</b>	<b>3B</b>	HR ∩	<b>BB</b>	SB O	cs 0	HBP ()	SAC	SF ()	GDP ()	<b>K</b> 0	PO 1	<b>A</b> 0	<b>E</b>	<b>Avg</b> .000
Feb 25	vs KANSÁS	*p	ŏ	Ŏ	Ŏ	ŏ	ŏ	ŏ	ŏ	ŏ	ŏ	ŏ	ŏ	Ŏ	ŏ	ŏ	ŏ	Ö	1	Ŏ	.000
Mar 03	LIPSCOMB	*p	0	0	0	0	0	0	0	0	0	0	0	0	0	0	0	0	2	0	.000
Mar 10	KENNESAW STATE	*p	0	0	0	0	0	0	0	0	0	0	0	0	0	0	0	1	0	0	.000
Mar 24	at Missouri	*p	0	0	0	0	0	0	0	0	0	0	0	0	0	0	0	0	1	0	.000
Mar 31	at Ole Miss	*p	0	0	0	0	0	0	0	0	0	0	0	0	0	0	0	1	3	0	.000
Apr 21	TENNESSEE	*p	0	0	0	0	0	0	0	0	0	0	0	0	0	0	0	0	1	0	.000
Apr 28	at South Carolina	*p	0	0	0	0	0	0	0	0	0	0	0	0	0	0	0	0	1	0	.000
May 05	ARKANSAS	*p	0	0	0	0	0	0	0	0	0	0	0	0	0	0	0	0	1	0	.000
May 18	VANDERBILT	*p	0	0	0	0	0	0	0	0	0	0	0	0	0	0	0	0	1	0	.000
Maý 24	vs South Carolina	*p	0	0	0	0	0	0	0	0	0	0	0	0	0	0	0	0	1	0	.000
<u>Jun 17</u>	vs Texas A&M	*p	0	0	0	0	0	0	0	0	0	0	0	0	0	0	0	2	2	0	.000
Totals		12gs	0	0	0	0	0	0	0	0	0	0	0	0	0	0	0	5	14	0	.000

On base pct. .000 • Slugging pct. .000

### #20 Mason Moore - 18 appearances (All games)

Date Feb 18	Opponent at USC Upstate	GŞ *	<b>IP</b> 5.1	H	R	ER	BB	SO 1	2B ○	3B	HR 1	WP	BK 1	HBP	IBB	Score 9-3	<b>W-L</b> 1-0	Sv	<b>ERA</b> 3.38	NP 84
Feb 16	vs KANSAS	*	4.1	6	2	2	2	5	1	Ų	١	0	Ų	1	0	9-3 8-5	1-0	0	3.72	95
Mar 03	LIPSCOMB	*	5.0	3	1	1	3	7	ή.	ň	1	2	ň	1	ň	9-1	2-0	ň	3.07	85
Mar 10	KENNESAW STATE	*	7.0	1	1		1	3	1	ň	ή.	6	ň	3	ň	5-2	3-0	ň	2.08	88
Mar 17	GEORGIA	*	6.0	٦	2	2	2	g	- 1	ň	1	Ŏ	ň	1	ň	12-2	4-0	ň	2.28	90
Mar 24	at Missouri	*	5.0	6	7	7	2	6	- 1	0	- 1	0	ň	ή.	0	7-6	5-0	Ŏ	3.03	94
Mar 31	at Ole Miss	*	5.0	9	4	4	5	9	7	0	7	0	Ŏ	Ŏ	0	15-1	6-0	Ŏ	2.87	90
		*		4	1	- 1	S	2	0	0	0	0	0	Ŭ	0		7-0	Ŭ	2.62	
Apr 07	ALABAMA	*	7.0	4	ļ	Ļ	2	ò	4	V	0	Ŭ	V	Ŋ,	V	10-1		Ŭ		110
Apr 13	at Auburn	*	۷.۱	4	9	ည	ວ	2	-	Ŭ	-	Ŭ	Ų	Ų	Ų	13-8	7-0	Ŭ	3.45	70
Apr 21	TENNESSEE		5.0	,6	(	5	2	4	Ţ	Ŏ	1	Ŭ	Ŏ		Ų	11-13	7-0	Ŭ	3.98	80
Apr 28_	at South Carolina		4.2	10	9	9	3	4	2	Ũ	Ü	Ũ	Ũ	1	1	0-10	7-1	Ü	5.08	89
May 05	ARKANSAS	*	5.0	3	2	2	4	6	Ų	Q	Q	Q	Ũ	2	Ų	7-4	8-1	Q	4.96	.93
May 12	at Florida	*	6.2	3	2	2	4	6	1	Q	Q	Q	Q	0	1	7-5	8-1	0	4.74	110
May 18	VANDERBILT	*	5.1	10	5	5	2	6	2	0	1	1	0	0	0	4-12	8-2	0	5.01	98
May 24	vs South Carolina	*	4.2	5	6	6	5	3	0	0	2	0	0	2	2	5-6	8-3	0	5.40	82
Jun 02	INDIANA STATE	*	6.0	4	0	0	3	6	1	0	0	1	0	0	0	5-0	9-3	0	5.02	106
Jun 09	OREGON STATE	*	3.1	0	2	1	6	4	0	0	0	0	0	0	0	3-2	9-3	0	4.93	82
Jun 17	vs Texas A&M	*	5.0	5	4	4	3	3	1	0	0	0	0	1	0	1-5	9-4	0	5.05	85
Totals	-	18	92.2	79	57	52	54	83	15	1	9	4	1	13	4	131-86	9-4	0	5.05	-

















#9 Nick Lopez - 58 games (All games)

						•		•	,		,										
Date	Opponent	Pos	AB	R	Н	RBI	2B	3B	HR	BB	SB	CS	HBP	SAC	SF	GDP	K	PO	Α	Ε	Avg
Feb 16	at USC Upstate	*3b	5	2	3	1	2	0	0	0	0	Ō	0	0	0	0	Ô	Ö	2	Ō	.600
Feb 17	at USC Upstate	*3b	4	1	1	Ö	Ō	ŏ	ŏ	ĭ	ŏ	ŏ	ŏ	ŏ	ŏ	ŏ	ŏ	1	2	Ŏ	.444
			7	Α.	1		1			Α.								7	1	3	
Feb 20	MOREHEAD STATE	*3b		0	ı	Ŏ		0	0	Ŏ	Ŏ	0	Ŏ	Õ	Ŏ	0	0	2			.455
Feb 23	vs WASHINGTON STA	*dh	5	Ũ	0	0	0	Ó	0	0	0	0	0	0	0	1	1	0	Q	0	.312
Feb 27	WESTERN KENTUCK	*1b	4	0	2	0	0	1	0	0	0	0	0	0	0	1	0	8	1	0	.350
Mar 01	LIPSCOMB	*1b	3	1	1	0	0	0	0	0	0	0	0	0	0	0	0	2	0	0	.348
Mar 02	LIPSCOMB	*1b	3	3	2	2	2	0	0	2	1	0	0	0	0	0	0	4	0	0	.385
Mar 03	LIPSCOMB	*1Ď	5	Õ	2	0	Ō	Ŏ	Ŏ	Ō	Ò	Ŏ	Ŏ	Ŏ	Ŏ	Ŏ	Ŏ	6	Ŏ	Ŏ	.387
Mar 05	EASTERN KENTUCKY	*1b	ĭ	ĭ	1	š	ŏ	ŏ	ĭ	ŏ	ŏ	ŏ	ŏ	ŏ	ŏ	ŏ	ŏ	7	ŏ	ŏ	.371
Mar 06		*1b	7	- 1		3	Õ	Ö	Α.	~			Ö	Ö		Ö	Ö	5	1	1	.342
	at Eastern Kentucky		ာ	Ĭ	0	ာ	Ų		0	0	0	0			2				Ĭ		
Mar 08	KENNESAW STATE	*dh	Ş	0	2	Q	]	0	0	1	0	0	0	0	0	0	0	0	0	0	.366
Mar 09	KENNESAW STATE	*dh	4	0	2	1	1	0	0	0	Q	0	0	0	0	0	0	0	0	Q	.378
Mar 10	KENNESAW STATE	*dh	4	1	1	0	1	0	0	0	0	0	0	0	0	0	1	0	0	0	.367
Mar 12	MURRAY STATE	*dh	5	2	5	2	0	1	0	0	1	0	0	0	0	0	0	0	0	0	.426
Mar 15	GEORGIA	*dh	5	3	3	2	Ŏ	Ó	Ĭ.	Õ	Ò	Õ	Ŏ	Ŏ	Ŏ	Õ	Ž	Ŏ	Ŏ	Ŏ	.441
Mar 16	GEORGIA	*dh	ž	1	1	1	Ŏ	ŏ	Ó	ĭ	ŏ	ŏ	Ŏ	ŏ	1	ŏ	Ó	Ŏ	ŏ	ŏ	.435
Mar 17	GEORGIA	*dh	3	4	- 1	2	1	Ŏ	Ŏ	- 1	ŏ	ŏ	Õ	Ŏ	Ó	Õ	Õ	Ŏ	ő	Õ	.431
			2	1	-	4	,			- 1						•	0	-			
Mar 19	EVANSVILLE	*dh	ွ	0	ı	ļ	0	0	0	ļ	0	0	0	Õ	0	0	ı	0	0	Õ	.426
Mar 22	at Missouri	*dh	þ	2	2	0	1	0	0	0	0	0	0	0	0	1	Ò	0	0	0	.419
Mar 23	at Missouri	*dh	4	0	0	0	0	0	0	0	0	0	0	0	0	0	1	0	0	0	.397
Mar 24	at Missouri	*dh	4	2	2	0	0	0	0	0	0	0	0	0	0	0	0	0	0	0	.402
Mar 26	MIAMI UNIVERSITY	*dh	4	0	1	2	0	0	0	1	0	0	0	0	0	0	1	0	0	0	.395
Mar 29	at Ole Miss	*dh	3	Ĭ	1	ō	ĭ	Ŏ	Ŏ	1	Ŏ	Ŏ	Ŏ	Ŏ	Ŏ	Ŏ	Ò	Ŏ	Ŏ	Ŏ	.393
Mar 30	at Ole Miss	*dh	ĭ	, i	3	1	- 1	ŏ	ŏ	- i	ŏ	ŏ	1	ŏ	ŏ	ŏ	ŏ	Ŏ	ŏ	Ŏ	.409
Mar 31	at Ole Miss	*dh	7	7	2	2	Ó	Ŏ	Ŏ	Ó	ŏ	ŏ	Ó	Ŏ	ŏ	Õ	Õ	Ŏ	ő	Õ	.412
			4	1			•						Ų			•	Ų	-			
Apr 05	ALABAMA	*dh	2	-	0	0	0	0	0	0	0	0	Ĭ	0	0	0	_	0	0	0	.400
Apr 06	ALABAMA	*dh	3	1	0	0	Q	0	0	1	0	0	0	0	0	0	1	0	0	0	.388
Apr 07	ALABAMA	*dh	4	2	2	0	1	0	0	0	Q	0	0	0	0	0	0	0	0	Q	.393
Apr 09	at Samford	*dh	4	1	2	0	0	0	0	0	0	0	0	0	0	0	1	0	0	0	.396
Apr 11	at Auburn	*dh	5	1	1	0	0	0	0	0	0	0	0	0	0	0	0	0	0	0	.388
Apr 12	at Auburn	*dh	5	1	1	Ŏ	Ž	Ŏ	Ŏ	Õ	Ŏ	Õ	Ŏ	Ŏ	Ŏ	Õ	Ĭ.	Ŏ	Ŏ	Ŏ	.380
Apr 13	at Auburn	*dh	Ă	2	3	5	Ó	Ŏ	Ž	Ĭ	Ŏ	Ŏ	Ŏ	Ŏ	Ŏ	Ŏ	Ó	Ŏ	Ŏ	Ŏ	.392
Apr 16	at Louisville	*dh	Ä	2	ž	1	ŏ	ŏ	ō	2	ŏ	ŏ	ŏ	ŏ	ŏ	ĭ	ŏ	ŏ	ŏ	ŏ	.403
Apr 19	TENNESSEE	*dh	3	ň	Õ	Ó	Ö	Ö	Ö	1	0	ő	Ö	Ö	Ŏ	Ó	1	Ö	0	Ö	.394
Apr 19			3	1	1					Α,							1	-			
Apr 20	TENNESSEE	*dh	4	!		Ŏ	Õ	0	0	Ŏ	Ŏ	0	Õ	Õ	Õ	Ŏ	ļ	Ŏ	0	Õ	.390
Apr 21	TENNESSEE	*dh	4	]	]	0	0	0	0	0	Q	0	0	0	0	0	2	0	0	0	.386
Apr 26	at South Carolina	*dh	3	1	1	1	0	0	0	1	1	Ō	1	0	0	0	1	0	0	0	.385
Apr 27	at South Carolina	*dh	5	0	1	2	0	0	0	1	Q	1	0	0	0	Q	3	0	0	Q	.378
Apr 28	at South Carolina	*dh	3	0	0	0	0	0	0	0	0	0	0	0	0	1	0	0	0	0	.371
May 03	ARKANSAS	ph/dh	1	0	0	0	0	0	0	0	0	0	0	0	0	0	0	0	0	0	.368
May 04	ARKANSAS	*ḋh	5	1	2	4	1	0	0	0	0	0	0	0	0	0	0	0	0	0	.369
May 05	ARKANŠAŠ	*dh	4	2	2	2	0	Ó	1	0	0	0	0	0	0	0	1	0	0	Ó	.373
May 10	at Florida	*dh	ż	2	2	5	Ž	Ŏ	Ò	š	Ŏ	Ŏ	Ŏ	Ŏ	ĭ	Ŏ	Ò	Ŏ	Ŏ	Ŏ	.380
May 11	at Florida	*dh	7	Ō	Ō	ŏ	Ō	ŏ	ŏ	Ŏ	ŏ	ŏ	Ŏ	ŏ	Ó	ŏ	ŏ	Ŏ	ŏ	ŏ	.371
May 12		*dh	7	ŏ	2	ŏ	1	Õ	Õ	Õ	ŏ	ŏ	Õ	Ŏ	ŏ	Õ	Õ	Ŏ	ő	Õ	.372
May 12	at Florida		3	Ų		•	- 1		0	ž					0						
May 16	VANDERBILT	*dh	4	2	2	2	Ĭ	0	Ĭ	0	0	0	0	0	Ĭ	0	0	0	0	Õ	.375
May 17	VANDERBILT	*dh	3	3		- 1	Ó	0	0	2	0	Ō	0	0	0	0	Ò	0	0	0	.380
May 18	VANDERBILT	*dh	5	0	2	1	1	0	0	0	0	1	0	0	0	0	1	Q	0	Q	.380
May 22	vs LSU	*dh	3	0	0	0	0	0	0	0	0	0	0	0	0	0	0	0	0	0	.374
May 23	vs Arkansas	*dh	4	0	1	2	0	0	0	0	0	0	0	0	0	0	2	0	0	0	.372
May 24	vs South Carolina	*dh	4	2	1	0	Ŏ	Ŏ	Ŏ	Ŏ	Ŏ	Õ	Ŏ	Ŏ	Ŏ	Õ	1	Ŏ	Ŏ	Ŏ	.369
May 31	WESTERN MICHIGAN	*dh	À	1	1	1	1	ŏ	ŏ	ŏ	ŏ	ŏ	ŏ	ŏ	ĭ	ŏ	1	ŏ	ŏ	Ŏ	.367
June 1	ILLINOIS	*dh	<u> </u>	Ó	Ó	Ó	Ó	Ő	Ö	Ö	Ö	Ö	Ŏ	Ö	Ó	Ő	Ó	Ö	Ö	Ö	.358
			j 1	Ų	Ų													-			.550
Jun 02	INDIANA STATE	*dh	4		Ī	0	0	0	0	0	0	0	0	0	0	0	0	0	0	0	.356
Jun 08	OREGON STATE	*dh	5	1	2	Õ	1	0	0	Õ	Õ	0	Õ	0	Õ	Õ	2	Õ	0	0	.357
Jun 09	OREGON STATE	*dh	4	0	Q	0	0	0	0	0	0	0	0	0	0	0	3	0	0	Q	.350
Jun 15	vs NC State	*dh	5	0	1	1	0	0	0	0	0	0	0	0	0	0	1	0	0	0	.347
Jun 17	vs Texas A&M	*dh	4	0	0	0	0	0	0	0	0	0	0	0	0	0	2	0	0	0	.341
Totals		57gs	226	57	77	51	22	2	6	22	3	2	3	0	6	5	<u>2</u> 32	35	7	4	.341
		_																			

On base pct. .397 • Slugging pct. .535

















#19 Nolan McCarthy - 57 games (All games)

Date   Oppowert   Pos   AB   R   RB   28   38   HR   BB   28   SE   CS   RBP   AC   SF   GDP   K   PO   A   E   Avg   Avg																						
Feb 17 at USC Upstate		Opponent	Pos	А <u>Б</u>	Ŗ	Ĥ	RBI	2B	3B	HŖ	BB	SB						Ķ	PO		Ĕ	Avg
Feb 18 at USC Upstate					1	1	1					Ų						Ų				
Feb 20 MOREHEAD STATE	Feb 17	at USC Upstate		4		Ų	Ų					1						1				
Feb 23 vs WASHINGTON STA 'of 3 0 1 1 0 0 0 0 0 0 0 0 0 0 0 0 1 0 0 222 Feb 25 vs KANSASI C 0 1 1 1 0 0 0 0 0 0 0 0 0 0 0 0 0 0 1 0 0 2240 Feb 25 vs KANSAS	Feb 18			4	•	1	1				Ų	•		•	Ų			•	-		•	.154
Feb 25 WANSAS TATE FOR 3 1 1 1 0 0 0 1 0 0 0 0 0 3 0 0 238 Feb 25 WANSAS FOR Feb 27 WESTERN KENTUCK Offor 3 0 0 0 0 0 0 1 0 0 0 0 0 0 0 0 0 0 240 Feb 27 WESTERN KENTUCK Offor 2 0 0 0 0 0 0 0 0 0 0 0 0 0 0 0 0 0 0	Feb 20			2	2	]	2				Ţ				1			-	4			.200
Feb 25 vs KANSAS	Feb 23			3	Ų	1	1	•	•		Ų	•		Ų		•			1	•	•	.222
Feb 27 WESTERN KENTUCK 'offord 3 0 0 0 0 0 0 1 0 0 0 0 0 0 0 1 0 0 214 Mar 01 LIPSCOMB 'of 2 0 0 0 0 0 0 0 0 0 0 0 0 0 0 0 2 0 0 0 200 Mar 06 at Eastern Kentucky 'of 2 0 0 0 0 0 0 0 0 0 0 0 0 0 0 0 0 0 0	Feb 24	vs IEXAS STATE		3	1	1	1				1	Q		1				Q				
Mar Ol LIPSCOMB Mar Ol Are Eastern Kentucky Mar Ol Are Eastern Kentucky Mar Ol Are Eastern Kentucky Mar Ol Kennes Aw Starte Mar Ol Mar Ol	Feb 25	vs KANSAS	*of	4	•	1	•		•		Ō	1		•				3	5	•	•	.240
Mar OB RENNESAW STATE phof 1 0 0 0 0 0 0 0 0 0 0 0 0 0 0 0 0 0 0	Feb 27			3	Q						1		Q					0	1	Q		.214
Mar 10 KENNESAW STATE   ph/of   1				2	0		•		0		•	•	0	•				2	•	0	•	.200
Mar 10 KENNESAW STATE	Mar 06	at Eastern Kentucky	*of	2	0	0	0	0	0		0	0	0	0	0	0	0	2	0	0	0	
Mar 12 MURRAY STATE	Mar 09	KENNESAW STATE	ph/of	1	0	0	0	0	0	0	0	0	0	0	0	0	0	0	0	0	0	.182
Mar 12 MURRAY STATE	Mar 10	KENNESAW STATE	of	0	0	0	0	0	0	0	1	0	0	0	0	0	0	0	0	0	0	.182
Mar 15 GEORGIA	Mar 12	MURRAY STATE	*of	4	1	1	0	0	1	0	0	0	0	0	0	0	0	2	1	0	0	.189
Mar 16 GEORGÍA				3	3	2	2	Ž	Ó	Ž	Ť	Ŏ	Ŏ	Ŏ		Õ	Ŏ	1	3	Ŏ	Ŏ	.225
Mar 17 GEORGIA				4	Ť	1		Ò	Õ	Ò	Ó	Ŏ		Ŏ				1			Õ	227
Mar 19				3	1	1	Ŏ		Ŏ		Ĭ	Ŏ		Ŏ		Ŏ		Ò		Ŏ	Õ	234
Mar 22 at Missouri				š	ż	1		Ĭ			1	ĭ					Ĭ	-	1			
Mar 23 at Missouri	Mar 22			ă	1	<u>i</u>	1	Ò	•		Ò	i .	•	ĭ		•	Ó		ż	Ŏ	•	241
Mar 24 at Missouri	Mar 23	at Missouri	*of	ά	- i	ż	Ò	ĭ				Ò		Ò								259
Mar 26 MIAMU UNIVERSITY 'of/of 4 0 0 0 0 0 0 1 0 0 0 0 0 0 1 5 0 0 246 Mar 29 at Ole Miss 'of 6 4 0 0 0 0 0 0 0 0 0 0 0 0 0 0 1 5 0 0 232 Mar 30 at Ole Miss 'of 6 4 2 2 1 0 0 0 0 0 0 0 0 0 0 0 0 1 2 0 0 253 Mar 31 at Ole Miss 'of 6 4 2 2 1 0 0 0 0 0 0 0 0 0 0 0 1 2 0 0 253 Mar 31 at Ole Miss 'of 4 2 2 1 0 0 0 0 0 0 0 0 0 0 0 1 1 2 0 0 256 Apr 05 ALABAMA 'of 4 1 1 2 0 0 0 1 0 0 0 0 0 0 0 0 0 1 1 2 0 0 266 Apr 05 ALABAMA 'of 3 1 1 1 1 0 0 0 0 1 0 0 0 0 0 0 0 0 1 1 2 0 0 266 Apr 05 ALABAMA 'of 3 1 1 1 1 0 0 0 0 1 0 0 0 0 0 0 0 0 1 2 0 0 267 Apr 06 ALABAMA 'of 4 1 2 1 2 0 0 0 0 1 0 0 0 0 0 0 0 0 1 2 0 0 268 Apr 10 4 ALABAMA 'of 3 1 1 1 1 0 0 0 0 1 1 0 0 0 0 0 0 0 0 1 2 0 0 268 Apr 10 4 ALABAMA 'of 4 1 2 1 2 0 0 0 0 1 0 0 0 0 0 0 0 1 2 0 0 269 Apr 10 4 ALABAMA 'of 5 3 0 0 0 0 0 0 0 0 0 0 1 0 0 0 0 1 2 0 0 269 Apr 11 4 ALABAMA 'of 5 3 0 0 0 0 0 0 0 0 0 0 1 0 0 0 0 1 2 0 0 269 Apr 12 4 AUBUMN 'of 5 2 2 0 0 0 0 0 0 0 0 0 0 0 0 0 0 0 0 1 0 0 0 2 20 0 290 Apr 16 at Louisville 'of 5 2 2 0 0 0 0 0 0 0 0 0 0 0 0 0 0 0 0 0	Mar 24		*of/of	3	- 1	1	ĭ	Ó	•		•	•		•	ĭ	•				•	•	262
Mar 30 at Ole Miss			*of/of	ă	'n	Ò	Ò				ĭ				'n			ĭ	5			246
Mar 30 at Ole Miss	Mar 20			1	ň		ň	•			'n	•		•		•		'n		•	•	232
Mar 31 at Ole Miss	Mar 30			6	ĭ	ž				2								1	2			253
Apr 05 ALABAMA				1	2		1					•						- 1	1	·	•	266
Apr 06 ALABAMA *of 3 1 1 1 0 0 0 0 1 0 0 0 0 0 0 3 0 267 Apr 07 ALABAMA *of 4 1 2 1 2 0 0 0 0 1 0 0 0 0 0 1 2 0 0 278 Apr 09 at Samford *of 3 0 0 0 0 0 0 0 0 0 0 0 1 0 0 0 1 2 0 0 278 Apr 09 at Samford *of 4 0 1 0 1 0 0 0 0 0 0 0 0 1 2 0 0 289 Apr 11 at Auburn *of 4 0 1 0 1 0 0 0 0 0 0 0 0 0 0 1 2 0 0 289 Apr 12 at Auburn *of 5 1 3 1 0 0 1 0 0 0 0 0 0 0 0 0 1 2 0 0 289 Apr 13 at Auburn *of 5 2 2 0 0 0 0 0 0 0 0 0 0 0 0 0 0 0 0 1 0 0 2 2 0 0 290 Apr 13 at Auburn *of 6 5 2 2 0 0 0 0 0 0 0 0 0 0 0 0 0 0 2 2 0 0 290 Apr 14 at Auburn *of 6 5 2 2 0 0 0 0 0 0 0 0 0 0 0 0 0 0 2 2 0 0 290 Apr 15 TENNESSEE *of 4 2 2 1 0 0 0 0 0 0 0 0 0 0 0 0 0 2 2 0 0 295 Apr 19 TENNESSEE *of 4 0 1 0 0 0 0 0 0 0 0 0 0 0 0 0 0 0 0 0	Apr 05			7	1	1	2		- :	1		- :	- 1					- 1	2			
Apr 07         ALABAMA         *of         4         1         2         1         2         0	Apr 05	ALADAWA ALADAMA		4	- 1	- 1	4			ı	1	•							2		•	.200
Apr 109 at Samford	Apr 00	ALADAWA ALADAMA	*of	3	-	7	1				ļ		0					0	၁			.207
Apr 11         at Auburn         *of         4         0         1         0	Apr 07		VI *-f	4	ı		\ 				•	•	1	0				-				.270
Apr 12         at Aluburn         *of         5         1         3         1         0         0         1         0         0         0         0         4         1         0         290           Apr 13         at Auburn         *of         5         2         2         0         0         0         0         0         0         0         0         2         2         0         0         2.99           Apr 19         TENNESSEE         *of         4         2         2         1         0	Apr 09	at Samiord	*of	3	Ŭ	0	•							ı				ļ	4			.209
Apr 13         at Auburn         *of         5         2         2         0	April		t	4	Ų	1	Ų			Ų	•	•	Ų	•				•	1	Ų	•	.208
Apr 16         at Louisville         *offof         5         2         2         1         0         0         0         1         0         0         2         6         0         .295           Apr 19         TENNESSEE         *of         4         2         2         1         0	Apr 12		,0I *-t	5	Ţ	3	1			Ţ			Ţ						4	Ţ		.284
Apr 19         TENNESSEE         *of         4         2         2         1         0	Apr 13		"OT	5	2	2	Ų				•	•		Ų				2	2		•	.290
Apr 20         TENNESSEE         *of         4         0         1         0	Apr 16			Ş	2	2	]			Ų				1								.295
Apr 21         TENNESSEE         *of         4         2         2         2         0         0         1         0	Apr 19	TENNESSEE		4	2	2	1	•		1	•	•		Ÿ					3			.302
Apr 26         at South Carolina         *of/of         3         0<	Apr 20	TENNESSEE		4	Ŭ	1				Ų				Ų					1			.300
Apr 27         at South Carolina         *of         5         0         1         0         0         0         1         0 <td>Apr 21</td> <td></td> <td>ĵot,</td> <td>4</td> <td>2</td> <td></td> <td></td> <td></td> <td></td> <td>1</td> <td>•</td> <td>•</td> <td></td> <td>1</td> <td>Ų</td> <td></td> <td>Ų</td> <td>Ų</td> <td>5</td> <td></td> <td></td> <td>.306</td>	Apr 21		ĵot,	4	2					1	•	•		1	Ų		Ų	Ų	5			.306
Apr 28         at South Carolina         *of         3         0         1         0 <td>Apr 26</td> <td></td> <td></td> <td>3</td> <td></td> <td>Ų</td> <td>-</td> <td></td> <td></td> <td></td> <td></td> <td>Ų</td> <td></td> <td></td> <td>1</td> <td></td> <td>1</td> <td>1</td> <td>1</td> <td></td> <td></td> <td>.299</td>	Apr 26			3		Ų	-					Ų			1		1	1	1			.299
May 03         ARKANSAS         *of         2         1         0         0         0         2         1         0	Apr 27			5	•	1			-	-	-	1				-	1	1	-		-	.295
Maý 04         ARKANSAS         *of         3         0	Apr 28			3	Ų	1						Q						Q	2			.296
May 05         ARKANSAS         *of         4         1         2         0         1         0	May 03			2	1						2	1						1	1	_ :		.292
May 10         at Florida         *of/of         5         0	May 04	ARKANSAS		3	Q		-				1	Ō										.286
May 11       at Florida       *of       3       0		ARKANSAS		4	1						•	1		•				Ō		_ :		.292
Maý 12         at Florida         *of/of         4         2         1         1         0		at Florida		5			-				Q	Q	Q					1	6			.282
May 16       VANDERBILT       *of       3       0       0       1       0       0       0       0       0       1       0       1       0	May 11			3		Q	Q				1	0		•				1	4	Q		
Maý 17       VANDERBILT       *of       3       0       2       3       0	May 12			4		1	1				1	0	0	0		0		2	1	0		
May 18         VANDERBILT         *of         4         0         2         1         0	May 16	VANDERBILT		3	0		1	0	0	0	0	0	0	1	0	1	0	1	3	0	0	
Maý 22         vs LSU         *of         2         0         <	May 17	VANDERBILT		3	0		3	0	0	0	0	0	0	2	0	0	0	0	1	0	0	.278
May 23       vs Arkansas       *of       4       0       1       0	May 18	VANDERBILT		4	0	2	1	0	0	0	0	0	0	0	0	0	0		1	0	0	
May 23       vs Arkansas       *of       4       0       1       0	May 22	vs LSU		2	0	0	0	0	0	0	0	0	0	1	0	0	0	2	1	0	0	
May 24       vs South Carolina       *of       2       0       1       2       1       0       0       0       1       1       1       0       0       0       1       0       0       0       1       0 </td <td>May 23</td> <td>vs Arkansas</td> <td>*of</td> <td></td> <td>0</td> <td>1</td> <td></td> <td>0</td> <td>1</td> <td>2</td> <td>0</td> <td>0</td> <td>.279</td>	May 23	vs Arkansas	*of		0	1		0	0	0	0	0	0	0	0	0	0	1	2	0	0	.279
May 31       WESTERN MICHIGAN       *of       4       3       2       0       0       0       0       0       1       0 <td>May 24</td> <td>vs South Carolina</td> <td>*of</td> <td>2</td> <td>0</td> <td>1</td> <td>2</td> <td>1</td> <td>0</td> <td>0</td> <td>0</td> <td>0</td> <td>1</td> <td>1</td> <td>1</td> <td>0</td> <td>0</td> <td>0</td> <td>1</td> <td>0</td> <td>0</td> <td>.282</td>	May 24	vs South Carolina	*of	2	0	1	2	1	0	0	0	0	1	1	1	0	0	0	1	0	0	.282
June 1       ILLINOIS       *of       2       0       0       0       0       0       1       0       0       1       0       0       1       0       0       1       0       0       0       1       0       0       0       0       1       0	May 31	WESTERN MICHIGAN		4		2	Ō	Ó					Ó	1	0				2			.287
Jun 02       INDIANA STATE       *of       3       0       0       1       0	June 1	ILLINOIS	*of			Ō					Ž			1				1		_ :		.283
Jun 08       OREGON STATE       *of       4       1       1       0       0       0       1       1       0	Jun 02	INDIANA STATE		3	Ŏ		Ĭ			Ŏ	Ó			1				Ó		-		.279
Jun 09       OREGON STATE       *of       2       1       2       2       2       0       0       0       0       1       0	Jun 08	OREGON STATE			Ž	-	Ó				Ž	Ĭ		Ó				Ĭ				.278
Jun 15 vs NC State  *of	Jun 09	OREGON STATE			1		2	2			Ò	Ò			1			Ò				.286
Jun 17 vs Texas A&M *of 4 0 1 0 1 0 0 0 0 0 0 0 0 1 2 0 0 .291		vs NC State			1	2	2			Ĭ	Ĭ	•		•	Ò		1					292
Totals 55gs 196 43 57 41 12 1 8 17 8 3 13 5 1 4 44 122 1 0 .291			*of	4	Ò	1		1	•	Ò	Ò					•	Ò	1		- 1	•	291
	Totals			196	43	57		12	1		17					1		44	122	1	<u> </u>	.291

On base pct. .383 • Slugging pct. .485

















### #1 Patrick Herrera - 27 games (All games)

Date	Opponent	Pos * alla	AB	R	H	RBI	2B	3B	HR	BB	SB	CS	HBP	SAC	SF	GDP	K	PO	A	E	Avg
Feb 18	at USC Upstate	*dh	4	Ų	ı	-	Ų	Ŏ	0	Ŏ	0	Ų	Ų	Ŏ	0	0	2	Ŏ	Ŭ	Ŭ	.250
Feb 20	MOREHEAD STATE	ph/dh	Ŏ	]	Ŏ	]	Ŏ	Ŏ	Ŏ	Ŭ	Ŏ	Ų	]	Ŏ	Ų	Ŭ	Ŏ	Ŏ	Ų	Ŏ	.250
Feb 23	vs WASHINGTON STA	*of/of	Ų	1	Ŏ	1	Ŏ	Ŏ	Ŏ	- 2	Ŏ	1	1	Ŏ	1	Ŏ	Ŭ	Ŭ	1	Ŭ	.250
Feb 24	vs TEXAS STATE	*of	4	2	Ų	Ũ	Ŭ	Ų	Ũ	1	Ŭ	Ŏ	Ŭ	Ŭ	Ŏ	Ü	2	2	Ŏ	Ü	.125
Feb 25	vs KANSAS	*of	5	1	1	3	Ũ	1	Ü	Ų	Ų	Ũ	Ü	Ũ	Ŏ	Ü	Ü	1	Ũ	Ü	.154
Feb 27	WESTERN KENTUCK	*of	1	0	Q	1	Q	Q	0	1	1	Q	2	0	Q	0	Q	2	Q	0	.143
Mar 01	LIPSCOMB	*of	5	2	2	0	1	Q	0	0	0	0	Q	0	Q	0	1	3	1	0	.211
Mar 02	LIPSCOMB	*of	3	2	1	0	1	0	0	0	0	0	1	0	0	0	0	2	0	0	.227
Mar 03	LIPSCOMB	*of	3	1	3	1	1	0	0	0	0	0	1	1	0	0	0	1	0	0	.320
Mar 05	EASTERN KENTUCKY	*of	1	1	1	1	0	0	0	3	0	0	0	0	0	0	0	1	0	0	.346
Mar 06	at Eastern Kentucky	*of/of	3	0	0	0	0	0	0	1	0	0	1	0	0	0	2	1	0	0	.310
Mar 08	KENNESAW STATE	*of	4	0	1	0	0	0	0	0	0	0	0	0	0	0	2	1	0	0	.303
Mar 09	KENNESAW STATE	*of	2	0	1	0	0	0	0	0	0	0	0	0	0	0	1	3	0	0	.314
Mar 10	KENNESAW STATE	*of	2	1	1	1	0	0	0	1	0	0	0	0	0	0	0	0	0	0	.324
Mar 15	GEORGIA	*of	3	1	0	0	0	0	0	0	0	0	0	0	0	0	2	0	0	0	.300
Mar 24	at Missouri	of	0	0	0	0	0	0	0	0	0	0	0	0	0	0	0	0	0	0	.300
Mar 26	MIAMI UNIVERSITY	*of	0	2	0	1	0	0	0	4	0	0	2	0	0	0	0	0	0	0	.300
Mar 30	at Ole Miss	*of	2	0	1	0	0	0	0	0	0	0	0	0	0	0	1	1	0	0	.310
Apr 21	TENNESSEE	ph/of	2	0	1	0	0	0	0	0	0	0	0	0	0	0	1	0	0	0	.318
Apr 26	at South Carolina	ph/of	1	0	0	1	0	0	0	0	0	0	0	1	0	0	1	0	0	0	.311
May 03	ARKANSAS	*of	2	0	0	0	0	0	0	0	0	0	0	1	0	0	1	3	0	0	.298
May 11	at Florida	*3b	2	0	0	0	0	0	0	1	0	0	0	0	0	0	0	1	2	0	.286
May 12	at Florida	*3b	3	0	2	4	1	0	0	1	0	1	1	0	0	0	1	0	3	0	.308
May 18	VANDERBILT	ph/of	2	Ó	1	0	0	Ó	0	0	Ó	0	0	Ó	Ó	0	1	1	Ō	0	.315
May 24	vs South Carolina	ph	1	Ó	0	0	Ó	Ó	Ó	Ó	Ó	Ó	Ó	Ó	Ó	Ó	1	0	Ó	0	.309
Jun 15	vs NC State	ph/of	0	0	Ó	0	Ó	Ó	0	0	0	0	0	1	0	0	0	0	0	0	.309
Jun 17	vs Texas A&M	ph/of	2	Ŏ	Ŏ	Ŏ	Ŏ	Ŏ	Ŏ	Ŏ	Ŏ	Ŏ	Ŏ	Ó	Ŏ	Ŏ	2	1	1	Ó	.298
Totals		19gs	57	15	17	16	4	1	0	15	1	2	10	4	1	0	21	24	8	0	.298

On base pct. .506 • Slugging pct. .404

### #6 Reuben Church - 21 games (All games)

Date	Opponent	Pos	AB	Ŗ	H	RBI	2B	3B	HŖ	ВВ	SB	CŞ	HBP S	AC	SF	GDP	K	PO	A	Ē	Avg
Feb 16	at USC Upstate	*dh	5	1	1	1	1	0	0	0	0	0	0	0	Q	0	2	0	Q	Q	.200
Feb 17	at USC Upstate	*dh	3	Q	Q	0	0	0	0	0	Q	0	0	0	Q	0	2	0	Q	Q	.125
Feb 23	vs WASHINGTON STA	3b	0	Q	0	0	Q	0	Q	Q	Q	0	0	0	Q	0	Q	0	0	Q	.125
Feb 24	vs TEXAS STATE	*1b	3	0	0	0	0	0	0	0	0	0	2	0	0	0	2	11	0	0	.091
Mar 01	LIPSCOMB	ph	0	0	0	0	0	0	0	1	0	0	0	0	0	0	0	0	0	0	.091
Mar 02	LIPSCOMB	Зb	0	0	0	0	0	0	0	0	0	0	0	0	0	0	0	0	0	0	.091
Mar 03	LIPSCOMB	3b	0	0	0	0	0	0	0	0	0	0	0	0	0	0	0	0	0	0	.091
Mar 05	EASTERN KENTUCKY	ph	0	1	0	0	0	0	0	0	0	0	1	0	0	0	0	0	0	0	.091
Mar 06	at Eastern Kentucky	Зb	1	0	1	2	1	0	0	0	0	0	0	0	0	0	0	0	0	0	.167
Mar 09	KENNESAW STATÉ	ph	0	0	0	0	0	0	0	1	0	0	0	0	0	0	0	0	0	0	.167
Mar 12	MURRAY STATE	ph *3b	3	0	0	0	0	0	0	0	0	0	1	0	0	0	0	0	1	0	.133
Mar 15	GEORGIA	*3b	3	1	1	1	1	0	0	1	0	0	0	0	0	0	1	0	1	0	.167
Mar 16	ĞEÖRĞIA	*3b	2	1	0	0	0	Ó	Ó	0	Ó	Ó	1	0	Ó	0	1	Ó	0	Ó	.150
Mar 19	EVANSVILLE	*3b	2	1	1	0	Ó	0	Ó	1	Ó	0	1	0	Ó	0	0	Ó	1	Ó	.182
Mar 22	at Missouri	3b	1	1	1	1	Ó	Ó	Ó	0	Ó	Ó	0	Ó	Ó	0	Ó	Ó	1	Ó	.217
Mar 23	at Missouri	ph	1	0	0	0	0	0	0	0	Ó	0	0	0	Ó	0	1	0	0	Ó	.208
Mar 31	at Ole Miss	ph	1	Ŏ	Ŏ	Ŏ	Ŏ	Ŏ	Ŏ	Ŏ	Ŏ	Ŏ	Ŏ	Ŏ	Ŏ	Ŏ	1	Ŏ	Ŏ	Ŏ	.200
Apr 07	ALABAMA	ph/3b	1	Ŏ	Ŏ	Ö	Ŏ	Ŏ	Ŏ	Ŏ	Ō	Ŏ	Ŏ	Õ	Ŏ	Ö	Ó	Ŏ	Ŏ	Ŏ	.192
Apr 21	TENNESSEE	dh	1	Ŏ	Ŏ	Ŏ	Ŏ	Ŏ	Ŏ	Ŏ	Ŏ	Ŏ	Ŏ	Ŏ	Ŏ	Ŏ	Ŏ	Ŏ	Ŏ	Ŏ	.185
May 03	ARKANSAS	*dh	3	Õ	1	Õ	Ŏ	Õ	Õ	Õ	Ō	Õ	Õ	Õ	Ō	Õ	2	Ŏ	Ō	Ō	.200
May 10	at Florida	*3b	3	Õ	Ó	Ŏ	Ŏ	Ŏ	Ŏ	Ŏ	Ŏ	Ŏ	Ŏ	Ó	Ŏ	Ŏ	2	Ŏ	2	1	.182
Totals		9gs	33	6	6	5	3	Ŏ	Ŏ	4	Ö	0	6	Ö	Ö	Ö	14	11	6	1	.182

On base pct. .372 • Slugging pct. .273

### #24 Ryan Hagenow - 2 games (All games)

Date May 17	Opponent VANDERBILT	Pos D	<b>AB</b> 0	<b>R</b> 0	<b>H</b> 0	RBI 0	<b>2B</b> 0	<b>3B</b> 0	<b>HR</b> 0	<b>BB</b> 0	<b>SB</b> 0	<b>cs</b> 0	<b>HBP</b> 0	SAC 0	<b>SF</b> 0	GDP 0	<b>K</b> 0	<b>PO</b> 1	<b>A</b> 1	<b>E</b> 0	<b>Avg</b> .000
May 23	vs Arkansas	p	Ŏ	Ŏ	Ŏ	Ŏ	Ŏ	Ŏ	Ŏ	Ŏ	Ŏ	Ŏ	Ŏ	Ŏ	Ŏ	Ŏ	Ŏ	1	Ó	Ŏ	.000
Totals		0as	0	0	0	0	0	0	0	0	0	0	0	0	0	0	0	2	1	0	.000















### #24 Ryan Hagenow - 13 appearances (All games)

Date	Opponent	GS	IP	Н	R	ER	BB	so	2B	3B	HR	WP	BK	HBP	IBB	Score	W-L	Sv	ERA	NP
Feb 17	at USC Upstate		3.0	1	0	0	1	1	0	0	0	0	0	2	0	3-0	0-0	0	0.00	43
Feb 24	vs TEXAS STATE		2.0	1	0	0	0	1	0	0	0	0	0	1	0	11-5	0-0	0	0.00	27
Apr 09	at Samford		1.0	0	0	0	0	2	0	0	0	0	0	0	0	7-9	0-0	0	0.00	12
Apr 13	at Auburn		1.0	0	0	0	0	1	0	0	0	0	0	0	0	13-8	0-0	0	0.00	11
Apr 20	TENNESSEE		1.1	3	0	0	0	1	0	0	0	0	0	1	0	4-9	0-0	0	0.00	29
Apr 27	at South Carolina		0.2	0	0	0	1	1	0	0	0	0	0	0	0	15-13	0-0	1	0.00	15
May 04	ARKANSAS		2.0	1	1	1	2	3	0	0	0	1	0	0	0	11-3	0-0	1	0.82	43
May 10	at Florida		0.2	1	0	0	0	0	0	0	0	0	0	0	0	12-11	0-0	2	0.77	14
May 12	at Florida		0.2	1	2	2	1	1	0	0	0	0	0	1	0	7-5	1-0	2	2.19	20
May 17	VANDERBILT		2.0	2	0	0	0	2	0	0	0	0	0	0	0	17-7	2-0	2	1.88	33
May 23	vs Arkansas		2.0	2	1	1	2	0	1	0	1	1	0	0	0	9-6	2-0	2	2.20	49
June 1	ILLINOIS		2.0	1	0	0	1	3	0	0	0	0	0	1	0	6-1	2-0	3	1.96	31
Jun 09	OREGON STATE		0.0	1	0	0	0	0	0	0	0	0	0	0	0	3-2	2-0	3	1.96	<u>3</u>
Totals		0	18.1	14	4	4	8	16	1	0	1	2	0	6	0	118-79	2-0	3	1.96	-

### #29 Robert Hogan - 5 games (All games)

Date	Opponent	Pos	AB	R	Н	RBI	2B	3B	HR	BB	SB	CS	HBP	SAC	SF	GDP	K	PO	Α	Ε	Avg
Mar 06	ať Eastern Kentucky	р	0	0	0	0	0	0	0	0	0	0	0	0	0	0	0	1	0	0	.00Ŏ
May 12	at Florida	þ	0	0	0	0	0	0	0	0	0	0	0	0	0	0	0	0	1	0	.000
May 16	VANDERBILT	þ	0	0	0	0	0	0	0	0	0	0	0	0	0	0	0	1	0	0	.000
May 31	WESTERN MICHIGAN	þ	0	0	0	0	0	0	0	0	0	0	0	0	0	0	0	0	1	0	.000
Jun 09	OREGON STATE	þ	0	0	0	0	0	0	0	0	0	0	0	0	0	0	0	1	0	0	.000
Totals		0gs	0	0	0	0	0	0	0	0	0	0	0	0	0	0	0	3	2	0	.000

On base pct. .000 • Slugging pct. .000

### #29 Robert Hogan - 23 appearances (All games)

Date	Opponent	GS	, IP	Ĥ	Ŗ	EŖ	BB	SQ	2B	3B	HŖ	WP	BK	HBP	IBB	Score	W-L	Sv	ERA	NP
Feb 27	WESTERN KENTUCK		1.0	0	Q	0	1	1	0	Q	0	Q	Q	Q	Q	5-0	0-0	0	0.00	12
Mar 02	LIPSCOMB		1.0	0	0	0	0	0	0	0	0	0	0	0	0	16-1	0-0	0	0.00	7
Mar 06	at Eastern Kentucky		3.0	0	0	0	0	2	0	0	0	0	0	0	0	5-2	0-0	0	0.00	42
Mar 09	KENNESAW STATE		1.0	0	0	0	0	0	0	0	0	0	0	0	0	2-10	0-0	0	0.00	8
Mar 12	MURRAY STATE		2.0	1	0	0	1	2	0	0	0	0	0	0	0	10-6	0-0	0	0.00	28
Mar 15	GEORGIA		0.0	0	2	1	1	0	0	0	0	0	0	1	0	16-10	0-0	0	1.12	13
Mar 19	EVANSVILLE		1.0	0	0	0	0	1	0	0	0	0	0	0	0	11-3	0-0	0	1.00	7
Mar 23	at Missouri		1.0	0	0	0	1	1	0	0	0	0	0	0	0	1-2	0-0	0	0.90	18
Mar 26	MIAMI UNIVERSITY		2.0	1	2	2	0	1	0	0	1	0	0	1	0	9-5	0-0	0	2.25	17
Mar 30	at Ole Miss		0.1	0	0	0	2	0	0	0	0	0	0	0	0	17-9	0-0	0	2.19	13
Apr 09	at Samford		2.1	1	1	1	1	3	0	0	0	0	0	0	0	7-9	0-0	0	2.45	33
Apr 13	at Auburn		3.0	1	0	0	2	2	0	0	0	0	0	1	0	13-8	1-0	0	2.04	36
Apr 20	TENNESSEE		3.2	3	3	2	1	4	0	0	2	1	0	1	0	4-9	1-0	0	2.53	66
Apr 27	at South Carolina		2.0	3	3	3	1	1	0	0	1	1	0	0	0	15-13	1-0	0	3.47	38
May 04	ARKANSAS		0.2	0	0	0	0	2	0	0	0	0	0	0	0	11-3	1-0	0	3.38	9
May 05	ARKANSAS		1.0	1	0	0	0	2	0	0	0	0	0	0	0	7-4	1-0	0	3.24	22
May 10	at Florida		1.0	1	1	0	1	1	0	0	0	1	0	0	1	12-11	1-0	0	3.12	17
May 12	at Florida		1.2	3	1	1	0	0	0	0	1	0	0	0	0	7-5	1-0	0	3.25	15
May 16	VANDERBILT		2.0	2	1	1	1	3	0	0	0	0	0	0	0	10-5	1-0	0	3.34	35
May 22	vs LSU		3.0	1	0	0	1	5	0	0	0	0	0	0	0	0-11	1-0	0	3.03	48
May 31	WESTERN MICHIGAN		3.1	2	0	0	2	4	1	0	0	0	0	1	0	10-8	1-0	1	2.75	50
Jun 09	OREGON STATE		2.1	0	0	0	3	3	0	0	0	1	0	0	0	3-2	1-0	1	2.58	41
Jun 15	vs NC State		0.1	1	1	1	1	0	0	0	0	0	0	0	0	5-4	1-0	1	2.79	12
Totals		0	38.2	21	15	12	20	38	1	0	5	4	0	5	1	196-140	1-0	1	2.79	-

















#25 Ryan Nicholson - 58 games (All games)

Date	Opponent	Pos	AB	R	Н	RBI	2B	3B	HR	ВВ	SB	cs	HBP S	AC	SF GD	P	K	РО	Α	Ε	Avg
Feb 16	at USC Upstate	*1b	5	0	2	1	1	0	0	Ō	0	0	0	0	0	0	Õ	12	0	0	.400
Feb 17	at USC Upstate	*1b	4	0	1	0	0	0	0	1	1	0	0	0		0	1	5	0	0	.333
Feb 18 Feb 20	at USC Upstate MOREHEAD STATE	*1b *1b	5 3	0	- 1	0	0	0	0	0 2	0	0	0	0		0	3 0	12	0	0	.286 .294
Feb 23	vs WASHINGTON STA	*1b	5	ŏ	Ó	Õ	Ó	ŏ	Ŏ	0	Ŏ	ő	Ö	ŏ		Ö	3	9	Ŏ	Õ	.227
Feb 25	vs KANSAS	*1b	4	ŏ	ŏ	ŏ	ŏ	ŏ	ŏ	ŏ	ŏ	ŏ	ŏ	Ŏ		Ŏ	ĭ	7	ŏ	Ŏ	.192
Mar 01	LIPSCOMB	1b	Ó	Ť	Ŏ	Ŏ	Ŏ	Ŏ	Ŏ	1	Ŏ	Ŏ	Ŏ	Ŏ		Ō	0	2	Ŏ	Ŏ	.192
Mar 02	LIPSCOMB	ph	1	0	1	2	Q	0	0	0	0	0	0	0		0	0	Ō	0	0	.222
Mar 03	LIPSCOMB	ph/1b	1_	0	1	0	1	0	0	0	0	0	0	Ŏ		Ŏ	Ŏ	1	0	0	.250
Mar 06 Mar 08	at Eastern Kentucky KENNESAW STATE	ph *1b	1	0	0	0	0	0	0	0	0	0	0	0		0	0	0 10	0	0	.241 .219
Mar 09	KENNESAW STATE	*1b	4	0	0	0	0	0	0	0	0	0	0	0		0	0	11	1	0	.194
Mar 10	KENNESAW STATE	*1b	ž	ŏ	ŏ	ĭ	ŏ	ŏ	ŏ	ĭ	ŏ	ŏ	ŏ	ĭ		ŏ	ĭ	12	ż	ĭ	.184
Mar 12	MURRAY STATE	*1Ď	2	Ť	1	3	Ŏ	Ŏ	Ĭ	1	Ŏ	Ŏ	Ŏ	1		Ŏ	Ó	7	1	Ò	.200
Mar 15	GEORGIA	*1b	4	0	2	1	Q	0	0	1	0	0	0	0		0	1	7	0	0	.227
Mar 16	GEORGIA	*1b	4	0	1	2	1	0	0	0	0	0	0	0		0	0	(	0	0	.229
Mar 17 Mar 19	GEORGIA EVANSVILLE	*1b *1b	3 4	3	2	3 0	0	0	2	0	0	0	0	0		0	1	9	0	0	.255 .273
Mar 22	at Missouri	*1b	3	1	ō	ŏ	Ŏ	ŏ	Ŏ	1	ŏ	Ŏ	1	ŏ		Ŏ	i	8	Ó	ŏ	.259
Mar 23	at Missouri	*1b	4	Ö	Ĭ	Ŏ	Ŏ	Ŏ	Ŏ	Ó	Ĭ	Ŏ	Ö	Ŏ	-	Ŏ	1	6	Ŏ	Ŏ	.258
Mar 24	at Missouri	*1b	3	3	2	1	Ó	0	1	Ó	0	0	1	0	0	0	0	5	Ó	Ó	.277
Mar 26	MIAMI UNIVERSITY	*1b	4	1	1	1	1	0	0	1	0	0	0	Ŏ		0	0	8	1	0	.275
Mar 29 Mar 30	at Ole Miss	*1b *1b	4	0	0	0	0	0	0	0	0	0	0	0		0	1	10	0	0	.274 .263
Mar 31	at Ole Miss at Ole Miss	*1b	3	1	1	3	1	0	0	1	0	0	0	0	0	Ó	1	9	Ó	0	.266
Apr 05	ALABAMA	*1b	2	1	Ó	ŏ	Ó	ŏ	ŏ	1	ŏ	ŏ	ĭ	Ŏ		ŏ	1	9	š	ĭ	.259
Apr 06	ALABAMA	*1b	4	Ó	Ó	0	Ó	Ó	Ŏ	Ó	Ó	0	Ó	0	Ó	0	2	6	0	Ó	.247
Apr 07	ALABAMA	*1b	5	3	3	5	0	0	2	0	0	0	Õ	0		0	0	10	0	0	.267
Apr 09	at Samford	*1b *1b	2	1	0	0	0	0	0	2	0	0	0	0	•	0	2	5	0	0	.261 .284
Apr 11 Apr 12	at Auburn at Auburn	*1b	3 5	2	3	3	0	0	2	Ó	0	0	0	0		0	0	9	1	Ó	.204
Apr 13	at Auburn	*1b	5	2	2	ĭ	Ŏ	ŏ	1	Ŏ	ŏ	ŏ	ŏ	Ŏ		Ŏ	1	4	1	ŏ	.295
Apr 16	at Louisville	*1b	4	1	3	3	Ŏ	Ŏ	1	2	Ť	Ŏ	Ö	Ŏ		Ŏ	1	6	Ó	Ŏ	.312
Apr 19	TENNESSEE	*1b	3	1	1	0	0	0	0	Q	0	0	1	Õ		0	1	10	0	Q	.312
Apr 20	TENNESSEE	*1b	3	0	1	0	0	0	0	1	0	0	0	0		0	2	5	0	1	.313
Apr 21 Apr 26	TENNESSEE at South Carolina	*1b *1b	) /	0	3	2	0	0	Ó	0	0	0	0	0		0	2	9	0	0	.325 .323
Apr 27	at South Carolina	*1b	4	3	2	2	Ŏ	Ŏ	2	1	Ŏ	ő	Ö	Ŏ		Ö	0	2	Ŏ	1	.328
Apr 28	at South Carolina	*1Ď	3	Ŏ	ō	0	Ŏ	Ŏ	Ō	Ò	Ŏ	Ŏ	Ŏ	Ŏ	Ŏ	Ĭ	0	7	Ŏ	Ò	.321
May 03	ARKANSAS	*1b	4	0	0	0	0	0	0	0	0	0	Õ	0		0	3	9	0	0	.311
May 04	ARKANSAS	*1b	5	0	0	0	0	0	0	0	0	0	0	0		0	2	7	1	0	.300
May 05 May 10	ARKANSAS at Florida	*1b *1b	4 5	0	2	0 5	0	0	0	0	0	0	0	0		0	0	8	0	0	.299 .302
May 11	at Florida	*1b	4	Ō	1	ŏ	Ŏ	Ŏ	Ō	Ö	Ŏ	ő	Ö	Ŏ		Ŏ	Ó	3	Ŏ	Ŏ	.301
May 12	at Florida	*ĺĎ	ż	ĭ	Ò	ĭ	Ŏ	Ŏ	Ŏ	2	Ŏ	Ŏ	ŏ	Ŏ		Ŏ	Ŏ	13	Ŏ	Ĭ	.297
May 16	VANDERBILT	*1b	4	1	Q	0	Q	0	0	1	0	0	0	0		0	3	6	1	0	.289
May 17	VANDERBILT	*1b	3	2	1	3	1	0	0	0	0	0	2	Ŏ		0	1	1	1	0	.290
May 18 May 22	VANDERBILT vs LSU	*1b *1b	3 3	2	2	0	0	0	0	0	0	0	0	0		0	2	8	0	0	.297
May 23	vs Arkansas	*1b	4	1	1	1	0	0	1	0	0	0	0	0		0	2	13	2	0	.292 .291
May 24	vs South Carolina	*1b	3	1	1	1	ĭ	ŏ	Ò	ŏ	ŏ	ŏ	ŏ	ĭ		ŏ	1	6	Ō	ŏ	.291
May 31	WESTERN MICHIGAN	*1b	5	Ó	1	1	Ó	0	Õ	Õ	Ŏ	0	Ŏ	Ó	Ō	Õ	2	8	Ŏ	Ō	.289
June 1	ILLINOIS	*1b	3	1	1	2	0	0	1	1	0	0	0	0	0	1	1	8	1	0	.290
Jun 02 Jun 08	INDIANA STATE OREGON STATE	*1b *1b	3 5	1	3	3	0	0	1	0	0	0	0	0		0	0	10 5	0	0	.290 .298
Jun 09	OREGON STATE	*1b	3	1	1	0	Ó	0	Ó	1	Ö	0	0	0		0	1	8	3	0	.299
Jun 15	vs NC State	*1b	4	2	3	ĭ	ŏ	ŏ	ĭ	Ö	ŏ	ŏ	ŏ	ŏ		ŏ	1	10	1	ŏ	.308
<u>Jun 17</u>	vs Texas A&M	*1b	4	<u>.1</u>	2	1	0	0	1	0	0	0	0	3	Ō	0	0	8	1	0	.312 .312
Totals		54gs	202	47	63	63	10	0	23	28	3	0	7	3	1	3 5	55 4	125	25	7	.312

On base pct. .412 • Slugging pct. .703

















### #51 Trey Pooser - 8 games (All games)

Date	Opponent	Pos	AB	R	Н	RBI	2B	3B	HR	BB	SB	CS	HBP	SAC	SF	GDP	K	PO	Α	Ε	Avg
Feb 23	vš WASHINGTON STA	р	0	0	0	0	0	0	0	0	0	0	0	0	0	0	0	0	0	1	.000
Mar 29	at Ole Miss	*p	0	0	0	0	0	0	0	0	0	0	0	0	0	0	0	0	1	1	.000
Apr 05	ALABAMA	*p	0	0	0	0	0	0	0	0	0	0	0	0	0	0	0	2	1	0	.000
May 03	ARKANSAS	*p	0	0	0	0	0	0	0	0	0	0	0	0	0	0	0	0	1	0	.000
May 10	at Florida	*p	0	0	0	0	0	0	0	0	0	0	0	0	0	0	0	0	0	1	.000
May 23	vs Arkansas	*p	0	0	0	0	0	0	0	0	0	0	0	0	0	0	0	1	0	0	.000
June 1	ILLINOIS	*p	0	0	0	0	0	0	0	0	0	0	0	0	0	0	0	1	1	0	.000
<u>Jun 08</u>	OREGON STATE	*p	0	0	0	0	0	0	0	0	0	0	0	0	0	0	0	1_	0	1_	.000
Totals		7gs	0	0	0	0	0	0	0	0	0	0	0	0	0	0	0	5	4	4	.000

On base pct. .000 • Slugging pct. .000

### #51 Trey Pooser - 19 appearances (All games)

Date Feb 16	Opponent at USC Upstate	GS	IP 4.2	Н 6	<b>R</b> 5	ER 5	BB 1	so 4	2B 3	3B ()	HR 2	WP ()	<b>BK</b> ()	HBP ()	IBB ()	Score 11-7	<b>W-L</b> 0-0	Sv ()	<b>ERA</b> 9.64	<b>NP</b> 75
Feb 23	vs WASHINGTON STA		2.1	2	Ž	Ž	3	1	Ŏ	Ŏ	Ō	Ŏ	Ŏ	Ĭ	Ŏ	4-6	0-0	Ŏ	9.00	46
Mar 01	LIPSCOMB		2.0	1	0	0	1	3	0	0	0	0	0	0	0	7-4	1-0	0	7.00	37
Mar 06	at Eastern Kentucky		2.0	0	0	0	0	4	0	0	0	0	0	0	0	5-2	1-0	1	5.73	27
Mar 10	KENNESAW STATE		1.1	2	0	0	0	3	1	0	0	1	0	0	0	5-2	1-0	2	5.11	34
Mar 17	GEORGIA		1.0	0	0	0	0	0	0	0	0	0	0	0	0	12-2	1-0	2	4.72	5
Mar 22	at Missouri	*	6.0	3	1	1	2	7	0	0	1	1	0	0	0	9-4	1-0	2	3.72	94
Mar 29	at Ole Miss	*	5.2	6	3	2	1	5	1	0	1	1	0	0	0	5-3	2-0	2	3.60	82
Apr 05	ALABAMA	*	7.0	6	2	2	1	3	2	0	0	0	0	1	0	6-2	3-0	2	3.38	93
Apr 11	at Auburn	*	3.0	4	4	4	4	3	2	0	0	1	0	0	0	6-5	3-0	2	4.11	62
Apr 19	TENNESSEE	*	6.0	5	3	3	1	4	1	0	1	1	0	0	0	5-3	3-0	2	4.17	99
Apr 26	at South Carolina	*	7.0	4	1	1	3	11	1	0	0	0	0	1	0	5-6	3-0	2	3.75	114
May 03	ARKANSAS	*	5.1	4	3	3	4	4	2	0	0	2	0	0	0	3-10	3-1	2	3.88	100
May 10	at Florida	*	6.0	5	5	4	3	5	0	0	2	0	0	1	0	12-11	3-1	2	4.10	91
May 16	VANDERBILT	*	5.0	4	4	4	2	4	1	0	2	0	0	2	0	10-5	4-1	2	4.34	93
May 23	vs Arkansas	*	5.0	3	0	0	1	3	0	0	0	Q	0	Q	0	9-6	5-1	2	4.02	76
June 1	ILLINOIS	*	7.0	5	1	1	2	7	0	0	0	1	0	1	0	6-1	6-1	2	3.77	102
Jun 08	OREGON STATE	*	7.0	1	0	0	4	8	0	0	Ō	0	0	1	0	10-0	7-1	2	3.46	108
<u>Jun 15</u>	vs NC State	*	6.2	9	3	3	2	3	0	0	1	0	0	1_	0	5-4	7-1	2_	3.50	<u> 106</u>
Totals		13	90.0	70	37	35	35	82	14	0	10	8	0	9	0	135-83	7-1	2	3.50	-

### #33 Travis Smith - 6 games (All games)

Date	Opponent	Pos	AB	R	Н	RBI	2B	3B	HR	BB	SB	CS	HBP	SAC	SF	GDP	K	PO	Α	Ε	Avg
Feb 16	at USC Upstate	*p	0	0	0	0	0	0	0	0	0	0	0	0	0	0	0	0	1	0	.00Ŏ
Feb 23	vs WASHINGTON STA	*p	0	0	0	0	0	0	0	0	0	0	0	0	0	0	0	0	1	0	.000
Mar 01	LIPSCOMB	*ˈp	0	0	0	0	0	0	0	0	0	0	0	0	0	0	0	0	0	1	.000
Mar 08	KENNESAW STATE	*ˈp	0	0	0	0	0	0	0	0	0	0	0	0	0	0	0	0	1	1	.000
Mar 29	at Ole Miss	þ	0	0	0	0	0	0	0	0	0	0	0	0	0	0	0	0	1	0	.000
May 04	ARKANSAS	þ	0	0	0	0	0	0	0	0	0	0	0	0	0	0	0	0	0	1	.000
Totals		4gs	0	0	0	0	0	0	0	0	0	0	0	0	0	0	0	0	4	3	.000

On base pct. .000 • Slugging pct. .000

### #33 Travis Smith - 12 appearances (All games)

<b>Date</b> Feb 16	Opponent at USC Upstate	GŞ *	IP 4.0	Н 5	<b>R</b> 2	ER 2	BB 4	so 1	<b>2B</b> 0	<b>3B</b> 0	HR 0	WP 1	<b>BK</b> 0	<b>HBP</b> 0	IBB 0	Score 11-7	<b>W-L</b> 1-0	<b>Sv</b> 0	<b>ERA</b> 4.50	NP 74
Feb 23	vs WASHINGTON STA	*	5.0	6	4	3	3	5	Ŏ	1	Ŏ	Ó	Ŏ	1	Ŏ	4-6	1-1	Ö	5.00	83
Mar 01	LIPSCOMB	*	3.2	5	4	4	3	4	Ó	0	1	Ó	Ó	0	Ó	7-4	1-1	Ó	6.39	73
Mar 08	KENNESAW STATE	*	7.0	4	5	4	2	7	2	0	0	1	0	0	0	1-13	1-2	0	5.95	104
Mar 15	GEORGIA	*	5.0	5	5	5	4	3	1	0	2	1	0	2	1	16-10	1-2	0	6.57	108
Mar 29	at Ole Miss		2.0	1	0	0	2	1	0	0	0	0	0	0	0	5-3	1-2	0	6.08	35
Apr 05	ALABAMA		2.0	1	0	0	0	2	1	0	0	0	0	0	0	6-2	1-2	0	5.65	21
Apr 11	at Auburn		3.0	2	1	1	1	3	1	0	0	0	0	0	0	6-5	2-2	0	5.40	49
Apr 19	TENNESSEE		2.0	1	0	0	0	3	0	0	0	0	0	1	0	5-3	3-2	0	5.08	24
Apr 21	TENNESSEE		1.0	4	5	5	1	1	0	0	2	0	0	0	0	11-13	3-3	0	6.23	40
May 04	ARKANSAS		1.0	2	0	0	0	0	0	0	0	0	0	0	0	11-3	3-3	0	6.06	19
Mav 22	vs LSU	*	1.0	2	2	2	2	1	1	0	1	0	0	1_	0	0-11	3-4	0	6.38	31
Totals		6	36.2	38	28	26	22	31	6	1	6	3	0	5	1	83-80	3-4	0	6.38	_

















#21 Ryan Waldschmidt - 58 games (All games)

	_	_		_										_		,			_	
Date	Opponent	Pos	AB	R	H	RBI	2B	3B	HŖ	BB	SB		HBP SA		SF GD		ΡO	A	Ē	Avg
Feb 17	at USC Upstate	ph/dh	1	0	0	Ŏ	Ŏ	0	0	Ŏ	0	0		0		0 0	0	0	0	.000
Feb 20	MOREHEAD STATE	ph/dh	1	0	0	0	0	0	0	Q	0	Õ		0		0 1	0	0	0	.000
Feb 23	vs WASHINGTON STA	ph	Q	0	0	0	0	0	0	1	Ō	Ō		0	•	0 0	0	0	0	.000
Feb 24	vs TEXAS STATE	*dh	1	2	Q	Q	Q	0	Q	2	1	1		0		0 0	Q	0	Ō	.000
Feb 25	vs KANSAS	*dh	4	1	1	1	0	0	0	1	0	1	0	0	0 (	0 0	0	0	0	.143
Feb 27	WESTERN KENTUCK	*dh	3	2	1	0	0	0	0	1	0	0	0	0	0 (	0 0	0	0	0	.200
Mar 01	LIPSCOMB	*dh	3	0	1	1	1	Ó	Ó	1	1	Ô	1	0	0 (	0 0	Ó	Ó	Ó	.231
Mar 02	LIPSCOMB	*dh	3	3	1	ż	1	Ŏ	Ŏ	Ź	Ò	Ŏ		Ŏ	= -	Ŏ Ŏ	Ŏ	Ŏ	Ŏ	.250
Mar 03	LIPSCOMB	*ďh	5	ž	3	3	i	Ŏ	ĭ	ō	ŏ	Ŏ		Ŏ		Ď 1	Ŏ	Ŏ	Ŏ	.333
Mar 05	EASTERN KENTUCKY	*dh	ž	1	1	ŏ	Ó	ŏ	Ó	1	ŏ	ŏ	7.	Ŏ		Ŏ Ö	Ŏ	ŏ	Ŏ	.333
Mar 06	at Eastern Kentucky	*dh	3	2	Ó	Õ	Ŏ	Ŏ	Ŏ	- 1	Õ	Ŏ		Ŏ		0 1	Õ	Ŏ	Ŏ	.296
			7	0	2	Ô	0	Ö	Ö	Ó	1	0		0		0 1	1	Ő	1	
Mar 08	KENNESAW STATE	*of	4	•		•				•	1						1			.323
Mar 09	KENNESAW STATE	*of	4	0	0	0	0	0	0	0	0	0		0		0 1	Ļ	0	0	.286
Mar 12	MURRAY STATE	*of	4	2	1	1	0	0	0	Q	Õ	0		0		0 1	5	0	0	.282
Mar 15	GEORGIA	*of	4	3	3	2	2	0	Q	1	Q	0		Õ	•	0 1	(	0	0	.326
Mar 16	GEORGIA	*of	4	3	3	1	0	0	1	1	1	0		0	•	0 0	2	0	Q	.362
Mar 17	GEORGIA	*of	3	0	0	1	0	0	0	0	0	0		0		0 2	4	0	0	.340
Mar 19	EVANSVILLE	*of	3	1	0	0	0	0	0	1	1	0	1	0	0 (	0 0	0	0	0	.321
Mar 22	at Missouri	*of	4	1	1	0	0	0	0	1	1	0	1	0	0 (	0 0	3	0	0	.316
Mar 23	at Missouri	*of	3	0	0	0	0	0	0	1	1	0	0	0	0 (	0 0	3	0	0	.300
Mar 24	at Missouri	*of	3	Ó	1	Ó	Ó	Ó	Ó	1	1	Ô	Ò	0	0 (	0 1	2	Ó	1	.302
Mar 26	MIAMI UNIVERSITY	ph	Ō	Ō	Ò	Õ	Ŏ	Ŏ	Õ	1	Ò	Õ		Ŏ		Ŏ Ó	0	Õ	Ó	.302
Mar 29	at Ole Miss	*of	š	ĭ	ĭ	Ŏ	Ŏ	ŏ	Ŏ	i	ŏ	ĭ		Ŏ		Ď Ĭ	ĭ	Ŏ	Ŏ	.303
Mar 30	at Ole Miss	*of	5	1	- 1	ĭ	ŏ	ŏ	Ŏ	- 1	2	1		Ŏ		Ŏ Ö	- 1	ŏ	Ŏ	.296
Mar 31	at Ole Miss	*of	Ĭ	2	2	Ó	1	Õ	Õ	- 1	1	Ó		ŏ		ŏ ŏ	3	ŏ	ŏ	.307
			5	0	0	Õ	Ó	Õ	Ö	Ó		Ô		0	•	0 2	1	Ö	0	.287
Apr 05	ALABAMA	*of	2	Ų	y	•	0	0	Ų 1	·	0	Ų	•	0	-	0 2	4	0	0	.201
Apr 06	ALABAMA	*of	4	2	2	2	•	•	ı	0	1	0	•	•	•		4			.298
Apr 07	ALABAMA	*of	3	Ų	2	ı	0	0	0	2	ı	0		0	•	0 0	2	0	0	.310
Apr 09	at Şamford	*of	5	1	_1_	Ŏ	Õ	0	Ŏ	Q	Ŏ	9		Ŏ	•	0 2	Ŏ	Õ	Õ	.304
Apr 11	at Auburn	*of	4	Ų	1	0	0	0	Q	1	0	1		0	•	0 1	Q	0	0	.302
Apr 12	at Auburn	*of	5	1	3	2	Q	0	1	0	0	Ō		0	= -	0 2	1	0	0	.317
Apr 13	at Auburn	*of	3	2	2	1	1	0	0	3	0	1		0		0 0	4	0	0	.327
Apr 16	at Louisville	*of	5	4	3	6	1	0	2	1	0	0	1	0	0 (	0 1	6	0	1	.339
Apr 19	TENNESSEE	*of	4	1	2	2	1	0	1	0	0	0	0	0	0 (	0 0	3	0	0	.345
Apr 20	TENNESSEE	*of	4	2	3	1	0	0	1	0	0	0	1	0	0 (	0 1	1	0	0	.359
Apr 21	TENNESSEE	*of	5	0	2	2	1	0	0	0	1	0	0	0	0 (	0 1	1	0	0	.361
Apr 26	at South Carolina	*of	4	2	2	1	0	Ó	1	1	2	Ó	Ó	0	0 (	0 2	2	Ó	Ó	.365
Apr 27	at South Carolina	*of	6	4	4	1	Ť	Õ	Ó	Ò	2	Ŏ	Ŏ	Ŏ	0 (	$\bar{0}$	1	Ŏ	Ŏ	.379
Apr 28	at South Carolina	*of	š	Ò	Ò	Ò	Ó	Ŏ	Ŏ	Ŏ	ō	Ŏ		Ŏ		Ď 1	Ò	Ŏ	Ŏ	.370
May 03	ARKANSAS	*of	5	Ŏ	ĭ	ĭ	ĭ	Ŏ	Ŏ	Ŏ	ŏ	Ŏ		Ŏ		0 2	š	ŏ	Ŏ	.364
May 04	ARKANSAS	*of	3	ž	- 1	'n	Ó	ŏ	ŏ	ĭ	ŏ	ŏ		ŏ		ดั ดี	3	ŏ	ŏ	.364
May 05	ARKANSAS	*of	5	1	- 1	ŏ	ĭ	ŏ	ŏ	Ó	ŏ	ŏ		ŏ		Ď 1	2	ŏ	Ŏ	.358
May 10	at Florida	*of	6	1	3	ŏ	i	ŏ	ŏ	Õ	1	1	•	ŏ		0 2	Ō	ŏ	ŏ	.364
May 11	at Florida	*of	3	1	0	0	Ó	Ö	Ö	Ö	Ó	Ó	•	Ö	0	1 1	1	Ő	Ö	.357
			3	Ó	1	1	Ö	0	0	0	1	Ő		0		0 0	1	Ö	0	.354
May 12	at Florida	*of	4	0	1	1	0	•	1	0	- 1						ļ			
May 16	VANDERBILT	*of	4	Ş	3	3	,	0	1	ļ	ļ	0		0		0 0	0	0	0	.364
May 17	VANDERBILT	*of	4	4	4	2	ļ	0	ļ	0	2	0	•	0	•	0 0	4	0	0	.379
May 18	VANDERBILT	*of	4	Ŏ	0	0	0	0	0	]	Õ	Õ		0	•	0 2	1	0	0	.370
May 22	vs LSU	*of	3	Ũ	0	0	0	0	0	1	0	0		Ō	•	0 2	5	0	0	.364
May 23	vs Arkansas	*of	4	3	2	3	0	0	2	1	0	0		0		0 1	Ō	0	0	.367
May 24	vs South Carolina	*of	5	0	0	Q	0	0	0	0	Q	0	•	0	•	0 1	1	0	0	.357
May 31	WESTERN MICHIGAN	*of	3	1	1	1	0	0	0	1	1	0		0		0 2	2	0	0	.356
June 1	ILLINOIS	*of	5	1	3	3	1	Ó	1	0	0	Ó	Ó	0	0 (	0 0	1	Ó	0	.363
Jun 02	INDIANA STATE	*of	5	Ó	1	Ŏ	Ó	Ŏ	0	Ŏ	Ŏ	Ŏ	Ŏ	Ŏ	0 (	Ö Ö	2	Ŏ	Ŏ	.359
Jun 08	ÖREĞÖN STATE	*of	3	Ŏ	Ó	Ŏ	Ŏ	Ŏ	Ŏ	Ž	Ŏ	Ŏ	Ŏ	Ŏ		Ď Ž	2	Ŏ	Ŏ	.353
Jun 09	OREGON STATE	*of	4	Ŏ	Ŏ	Ŏ	Ŏ	Ŏ	Ŏ	Ō	Ŏ	Ŏ		Ŏ	•	0 2	1	Ŏ	Ŏ	.346
Jun 15	vs NC State	*of	4	ŏ	ŏ	ŏ	ŏ	ŏ	ŏ	1	ŏ	ŏ		ŏ		0 2	4	ŏ	ŏ	.340
Jun 17	vs Texas A&M	*of	3	Õ	Õ	ñ	ŏ	ŏ	ŏ	1	ŏ	Õ		Õ	= -	o o	ż	ŏ	Õ	335
Totals	VO TONGO / IGIVI	54qs	212	64	71	46	17	Ö	14	38	24	7	16	<del>0</del>	3	1 45	95	0	3	.33 <u>5</u> .335
iotaio		0.90	- 14	<b>∪</b> ¬	, ,		1.1	•	17	50	_¬	,		-	J	. +0	50	•	J	.000

On base pct. .465 • Slugging pct. .613

















### TRACKING KENTUCKY'S RECORD BOOKS

### **RECORD CHASING / CAREER**

Several players are making their way onto and up the career charts:

#### Fewest Hits/9 innings

		<b>,</b> –		
(Min.	75 Innings)			
1.	Jeff Keener	1980-81	5.11	
2.	Zack Thompson	2017-19	6.09	
3.	Mason Hazelwood	2018-22	6.91	
4.	Ryan Hagenow	2021-24	7.08	
5.	<b>Mason Moore</b>	2022-24	7.36	
	Tim Brandenburg	1979-80	7.42	
7.	Chris Carroll	1982-85	7.43	
8.	Dustin Beggs	2015-16	7.48	
9.	David Voit	1986-88	7.57	
10.	Justin Lewis	2016-18	7.65	

#### Strikeouts/9 innings

		_		
(Min.	50 Innings)			
1.	Tyler Guilfoil	2022	14.12	
2.	Carson Coleman	2018-20	13.58	
3.	Jackson Nove	2022-24	12.34	
4.	Zack Thompson	2017-19	12.26	
5.	Trevor Gott	2011-13	11.70	
6.	Braden Kapteyn	2009-11	11.43	
7.	Brian Reed	1991-94	11.09	
8.	Austin Strickland	2021-23	10.90	
10.	Ryan Hagenow	2021-24	10.88	
	James Paxton	2007-09	10.88	

### Win-Loss Percentage 1. Greg Dombrowski 2005-08

Terry Shumpert

Beau Moore

Chris Bisson

Jeff Michael

John Shelby

Austin Cousino

Anthony Morrow

**Emilien Pitre** 

12. Ryan Waldschmidt 2023-24

5. 6.

9.

2.	Jeff Keener	1980-81	.800	
3.	Mason Moore	2022-24	.778	
4.	Zack Thompson	2017-19	.762	
5.	Dustin Beggs	2015-16	.727	
6.	Lorhn Frazier	1990-93	.719	
7.	Dylan Dwyer	2013-16	.714	
8.	Sean Hjelle	2016-18	.688	
9.	Chandler Shepherd	2012-14	.684	
10.	Justin Lewis	2016-18	.682	
	Daniel Harper	2018-22	.682	
Sto	len Bases			
1.	Chad Green	1994-96	126	
2.	Andy Green	1997-2000	81	
3.	Paul Blandford	1995-96	66	

1985-87

1998-01

2008-10

2012-14

1989-90

1990-93

2004-06

2022-24

.821

66

56

48 48

47

46

42

42

41

#### **MILESTONE TRACKER**

Kentucky has numerous players bearing down or just reached on personal career milestone markers, including:

200 HITS GRANT SMITH - 224 RYAN NICHOLSON - 222 MITCHELL DALY - 208

150 HITS NICK LOPEZ - 176 TY CRITTENBERGER - 144

100 HITS EMILIEN PITRE - 138 DEVIN BURKES - 127 NOLAN McCARTHY - 100

200 STRIKEOUTS Dominic Niman - 251 Trey Pooser - 240

50 STOLEN BASES RYAN WALDSCHMIDT - 59 (41 AT UK) EMILIEN PITRE - 46 (ALL IN UK JERSEY, 9TH ALL-TIME AT UK) TY CRITTENBERGER - 38



















# **SINGLE-GAME RECORDS (2007-)**

Hit	_	2/23/2013	Niaman
5	JT Riddle		Niagara Murray State
5	Nick Lopez Jase Felker	3/12/2024 3/27/2022	Georgia
5	Riley Mahan	4/21/2017	LSU
5	Zac Zellers	6/1/2012	Kent State
5	Mike Brown	3/4/2007	Milwaukee
	WING BIOWII	3/4/2001	Willwaukee
Rui	ns Scored		
5	Chase Estep	3/27/2022	Georgia
5	Ryan Johnson	4/23/2019	at WKL
5	Evan White	3/20/2016	at Georgia
5	Mike Brown	3/4/2007	Milwaukee
RB			
8	Luke Becker	3/12/2017	Miami (OH
7	Devin Burkes	2/26/23	Wright State
7	JaVon Shelby	3/20/2016	at Georgia
6	Mitchell Daly	2/24/2024	vs. Texas St
		2/2 1/202 1	
	Nolan McCarthy	3/30/2024	at Ole Miss
6	Nolan McCarthy Ryan Waldschmidt 6 others	3/30/2024 4/16/2024	at Ole Miss at Louisville
6	Ryan Waldschmidt 6 others		
6 6	Ryan Waldschmidt 6 others ubles		
6 6 Doi 3	Ryan Waldschmidt 6 others  ubles Many times	4/16/2024	at Louisville
6 6 3	Ryan Waldschmidt 6 others  ubles Many times  ples Jackson Gray	4/16/2024 3/4/2023	at Louisville
6 6 Doi 3	Ryan Waldschmidt 6 others  ubles Many times	4/16/2024	at Louisville
6 6 3 <b>Fri</b> <sub>2</sub> 2	Ryan Waldschmidt 6 others  ubles Many times  ples Jackson Gray	4/16/2024 3/4/2023	at Louisville
6 6 3 <b>Fri</b> <sub>2</sub> 2	Ryan Waldschmidt 6 others  ubles Many times  ples Jackson Gray Matt McKinney	4/16/2024 3/4/2023	at Louisville
6 6 3 <b>Fri</b> <sub>2</sub> 2	Ryan Waldschmidt 6 others  ubles Many times  ples Jackson Gray Matt McKinney  me Runs	3/4/2023 3/24/2007	at Louisville Indiana State LSU
6 6 3 7 7 7 1 2 2 2 3 3 3	Ryan Waldschmidt 6 others  ubles Many times  ples Jackson Gray Matt McKinney  me Runs T.J. Collett Ryan Johnson	3/4/2023 3/24/2007 4/25/2021	at Louisville Indiana State LSU
6 6 3 7 7 1 2 2 2 3 3 3	Ryan Waldschmidt 6 others  ubles Many times  ples Jackson Gray Matt McKinney  me Runs T.J. Collett Ryan Johnson	3/4/2023 3/24/2007 4/25/2021 4/23/2019	at Louisville Indiana State LSU Alabama at WKU
6 6 3 7 7 1 2 2 2 3 3 3	Ryan Waldschmidt 6 others  ubles Many times  ples Jackson Gray Matt McKinney  me Runs T.J. Collett Ryan Johnson  plen Bases Jaren Shelby	3/4/2023 3/24/2007 4/25/2021 4/23/2019 2/26/2019	at Louisville Indiana State LSU Alabama at WKU
6 6 3 7 7 1 2 2 2 3 3 3 3	Ryan Waldschmidt 6 others  ubles Many times  ples Jackson Gray Matt McKinney  me Runs T.J. Collett Ryan Johnson  plen Bases Jaren Shelby Intucky Proud Park open	3/4/2023 3/24/2007 4/25/2021 4/23/2019 2/26/2019 ning game)	at Louisville Indiana State LSU Alabama at WKU
6 6 3 7 7 1 2 2 2 3 3 3	Ryan Waldschmidt 6 others  ubles Many times  ples Jackson Gray Matt McKinney  me Runs T.J. Collett Ryan Johnson  plen Bases Jaren Shelby	3/4/2023 3/24/2007 4/25/2021 4/23/2019 2/26/2019	at Louisville Indiana State LSU Alabama at WKU
6 6 3 7 7 1 2 2 2 3 3 3 5 5 7 *Ke, 4	Ryan Waldschmidt 6 others  ubles Many times  ples Jackson Gray Matt McKinney  me Runs T.J. Collett Ryan Johnson  plen Bases Jaren Shelby Intucky Proud Park open	3/4/2023 3/24/2007 4/25/2021 4/23/2019 2/26/2019 ning game)	at Louisville Indiana State LSU Alabama at WKU
6 6 3 7 7 1 2 2 2 3 3 3 5 5 7 *Ke, 4	Ryan Waldschmidt 6 others  ubles Many times  Ples Jackson Gray Matt McKinney  MERUNS T.J. Collett Ryan Johnson  Plen Bases Jaren Shelby Intucky Proud Park open Storm Wilson	3/4/2023 3/24/2007 4/25/2021 4/23/2019 2/26/2019 ning game)	Indiana State LSU  Alabama at WKU
6 6 3 7 Fri   2 2 2 4 Hora 3 3 3	Ryan Waldschmidt 6 others  ubles Many times  Many times  ples Jackson Gray Matt McKinney  me Runs T.J. Collett Ryan Johnson  plen Bases Jaren Shelby Intucky Proud Park open Storm Wilson  tal Bases Ryan Johnson	3/4/2023 3/24/2007 4/25/2021 4/23/2019 2/26/2019 ning game) 2/14/2015	
6 6 3 7 7 1 2 2 2 8 1 3 3 3 5 5 7 7 7 7 7 7 7 7 7 7 7 7 7 7 7	Ryan Waldschmidt 6 others  ubles Many times  Many times  ples Jackson Gray Matt McKinney  me Runs T.J. Collett Ryan Johnson  plen Bases Jaren Shelby Intucky Proud Park open Storm Wilson	3/4/2023 3/24/2007 4/25/2021 4/23/2019 2/26/2019 ning game) 2/14/2015	Indiana State LSU  Alabama at WKU  Richmond

	PITCHING			
nn	ings			
9.2	Zack Brown	4/22/2016	Arkansa	
5tr	ikeouts			
13	Zack Thompson (L)	3/29/2019	Georgi	
13	Sean Hjelle (R)	2/23/2018	Oaklan	
13	Alex Meyer (R)	3/12/2011	Niagar	
13	Alex Meyer (R)	2/20/2011	Miami (OF	
12	Zack Lee (R)	5/7/2023 S	South Carolin	
12	Mason Hazelwood (L)	3/13/2021	Georgia S	
12	Dustin Beggs (R)	5/2/2015	Vanderb	
12	Corey Littrell (L)	3/31/2013	Georg	
12	Jerad Grundy (L)	3/2/2013	Akro	
Na	ilks Issued			
<b>N</b> a	i <b>lks Issued</b> Zach Haake	3/31/2018	at Alabam	
9	Zach Haake	3/31/2018	at Alabam	
9 Hit	Zach Haake  s Allowed			
9 <b>Hit</b> 15	Zach Haake <b>S Allowed</b> Jerad Grundy	3/31/2013	Georg	
9 <b>Hit</b> 15	Zach Haake  S Allowed Jerad Grundy Aaron Tennyson	3/31/2013 4/28/2006	Georg Vanderb	
9 Hit	Zach Haake <b>S Allowed</b> Jerad Grundy	3/31/2013	Georgi Vanderb	
9 15 15 14	Zach Haake  S Allowed Jerad Grundy Aaron Tennyson	3/31/2013 4/28/2006	Georgi Vanderb	
9 15 15 14	Zach Haake  S Allowed Jerad Grundy Aaron Tennyson Dustin Beggs	3/31/2013 4/28/2006	Georgi Vanderb Ole Mis	
9 Hit 15 15 14	Zach Haake  S Allowed Jerad Grundy Aaron Tennyson Dustin Beggs	3/31/2013 4/28/2006 5/13/2016	at Alabam  Georgi Vanderb Ole Mis  at LS at Arkansa	
9 Hit 15 15 14 Ru	Zach Haake  S Allowed Jerad Grundy Aaron Tennyson Dustin Beggs  PARTICIPATION AND ALLOWED  Grant Macciocchi	3/31/2013 4/28/2006 5/13/2016 3/16/2019	Georgi Vanderb Ole Mis	
9 15 15 14 Rui 11	Zach Haake  S Allowed Jerad Grundy Aaron Tennyson Dustin Beggs  PARTICIPATION AND ALLOWED  Grant Macciocchi	3/31/2013 4/28/2006 5/13/2016 3/16/2019	Georgi Vanderb Ole Mis	

	[2007-]	
	TEAM	
Du	ns Scored	
27	vs. UT-Martin	3/10/2007
26	vs. Ball State	3/8/2014
24	vs. Ball State	3/7/2014
22	at Mississippi State	4/19/2009
21	Five times	
At-	Bats	
77	vs. Kent State (NCAA)	6/1/2012
Hit	S	
24	vs. Dayton	4/4/2012
22	at Missouri	4/14/2022
Do	ubles	
8	vs. Tennessee-Martin	3/10/2007
8	vs. Georgia	5/25/2006
Tri	ples	
3	at Furman	2/17/2007
Ша	me Runs	
7	Three times	
	THICC UNICS	
	lks	
	vs. Tennessee-Martin	3/10/2007 3/26/2024
14	vs. Miami University	3/20/2024
	By Pitch	
10	vs. Monmouth	3/6/2010
9	vs. Indiana	6/4/2023
Sto	olen Bases	
8	at Auburn	4/2/2010
7	at South Carolina	4/27/2024
7	at USC Upstate vs. Mississippi State	2/17/2024 3/18/2023
	vs. Mississippi State	3/10/2023
	ns Allowed	
20	at Indiana	3/15/2022
19	at Florida	5/21/2011
19	at Texas Tech	4/16/2019
Str	ikeouts	
26	vs. Kent State (NCAA)	6/1/2012
Str	ikeouts (9 inning game)	
19	vs. Georgia State	3/13/2021
MA	lks Allowed	
13	Three times	
	D All	
Ho:	me Runs Allowed vs. Tennessee Tech	4/22/2014
	70. 10.11100000 100.11	4/22/2014
Err	ors vs. Murray State	3/15/2010



Hit By Pitch 3 Eight times















### **SINGLE-GAME RECORDS, PLAYER (MINGIONE ERA)**

		RUNS SCORED	
5 4	Chase Estep Ryan Johnson 13 times	vs. Georgia at Western Kentucky	3/27/22 4/23/19
HITS			
5	NICK LOPEZ Jase Felker Riley Mahan	VS. MURRAY STATE vs. Georgia vs. LSU	<b>3/12/24</b> 3/27/22 4/21/17
		RBI	
8 7 6	Luke Becker Devin Burkes 6 times	vs. Miami (Ohio) vs. Wright State	3/12/17 2/26/23
		DOUBLES	
3	Devin Burkes Alex Rodriguez Troy Squires Tristan Pompey	vs. Wright State at Western Carolina vs. Eastern Kentucky vs. Evansville	2/26/23 4/11/18 3/6/18 2/18/18
		HOME RUNS	
3	T.J. Collett Ryan Johnson	vs. Alabama at Western Kentucky	4/25/21 4/23/19
TOTAL BASES			
13 12	Ryan Johnson T.J. Collett	at Western Kentucky vs. Alabama	4/23/19 4/25/21
		НІТ ВУ РІТСН	

PLAYER (MINGIONE ERA)			
	S	TOLEN BASES	
5 3	Jaren Shelby Eight times	vs. Eastern Kentucky	2/26/19
	Н	ITS ALLOWED	
13 12 11	Justin Lewis Cole Stupp Jimmy Ramsey Sean Hjelle Sean Hjelle	at Arkansas vs. LSU at Florida vs. LSU at North Carolina	3/17/18 4/9/21 4/26/19 5/25/17 2/17/17
	R	UNS ALLOWED	
11 10 9	Grant Macciocchi Justin Lewis Zach Haake Sean Hjelle Sean Hjelle	at LSU at Arkansas vs. South Carolina vs. LSU vs. St. Joseph's	3/16/18 3/17/18 4/7/18 5/25/17 2/24/17
		STRIKEOUTS	
13 12	Zack Thompson Sean Hjelle Zack Lee Mason Hazelwood	vs. Georgia vs. Oakland vs. South Carolina vs. Georgia State	3/29/19 2/23/18 5/7/23 3/13/21
	ном	E RUNS ALLOWED	
4 3	Justin Lewis Zach Logue Seven times	at Arkansas at Missouri	3/17/18 4/15/17
	MISC.	RECORD/STREAKS	
Most Runs in an Inning: 14, at Southern Illinois, 2023 Overall Winning Streak: 17 (2023) Single-Season Winning Streak: 17 (2023) SEC Winning Streak: 11 (2024)			

# Most Runs in an Inning: 14, at Southern Illinois, 2023 Overall Winning Streak: 17 (2023) Single-Season Winning Streak: 17 (2023) SEC Winning Streak: 11 (2024) Overall Losing Streak: Five (2021) SEC Losing Streak: 11 from 2018-19 Home Winning Streak: 16 in 2023 Home Losing Streak: 6 in 2019 Road Winning Streak: 7 in 2023 Road Losing Streak: 7 in 2019 Largest Comeback; 8 vs. Western Michigan in 2022



5 times















### **SINGLE-SEASON**

\*Note: 2020 Covid-shortened season not included; Min. 1 AB/Game; 25 innings pitched

	BATTING AVERAGE	
.373	Evan White	2017
.361	Tristan Pompey	2017
.352	Kole Cottam	2018
	Zach Reks	2017
.349	Ryan Johnson	2019
.341	Nick Lopez	2024
.335	Ryan Waldschmidt	2024
	SLUGGING PERCENTA	<b>IGE</b>
.691	Luke Heyer	2018
.667	Kole Cottam	2018
.637	Evan White	2017
.618	Riley Mahan	2017
.607	T.J. Collett	2021
.613	Ryan Waldschmidt	2024
	ON-BASE PERCENTAG	GE
.491	Jackson Gray	2023
.464	Tristan Pompey	2017
.461	Zach Reks	2017
.453	Evan White	2017
.448	Tristan Pompey	2018
.465	Ryan Waldschmidt	2024
	RUNS SCORED	
70	Tristan Pompey	2017
70	Jackson Gray	2023
64	Ryan Waldschmidt	2024
58	Riley Mahan	2017
57	Nick Lopez	2024
57	Chase Estep	2022
55	Devin Burkes	2023
53	Jase Felker	2023
	HITS	
96	Tristan Pompey	2017
88	Riley Mahan	2017
86	Zach Reks	2017
79	Evan White	2017
77	Nick Lopez	2024
77	Kole Cottam	2018
74	Jackson Gray	2023
	DOUBLES	

REC	ORDS, PLAY	<b>ER</b>
	TRIPLES	
6 3	Jackson Gray Jase Felker Marcus Carson Riley Mahan	2023 2023 2017 2017
	HOME RUNS	
19 18 16 15	Ryan Nicholson Kole Cottam Luke Heyer T.J. Collett Riley Mahan	2024 2018 2018 2021 2017
	RBI	
71 67 <b>63</b> <b>57</b> <b>56</b> 53 <b>51</b>	Hunter Gilliam Riley Mahan Ryan Nicholson Luke Heyer Emilien Pitre Devin Burkes Nick Lopez	2023 2017 2024 2018 2024 2023 2024
	WALKS	
46 <b>44</b> 42 42 41 40	Tristan Pompey  Emilien Pitre  Zach Reks  Emilien Pitre  Jackson Gray  Chase Estep	2017 2024 2017 2023 2023 2022
	STOLEN BASES	
<b>25 24</b> 22 21 20 19	Emilien Pitre Ryan Waldschmidt Austin Schultz Jase Felker Emilien Pitre Jackson Gray	2024 2024 2021 2023 2023 2023
	LOWEST ERA	
0.93 1.59 1.80 1.95 2.13 2.40	Darren Williams (29.0 IP) Tyler Guilfoil (51.0 IP) Mason Moore (55.0 IP) Logan Salow (55.1 IP) Mason Hazelwood (25.1 IP) Zack Thompson (90.0 IP)	2022 2022 2023 2017 2021 2019

MIN	GIONE ERA)	
LO	WEST OPPONENT AVERA	AGE
.156 .164 .164 .184	Tyer Guilfoil (51.0 IP) Chris Machamer (34.0 IP) Mason Moore (55.0) Zack Thompson (90.0 IP)	2022 2017 2023 2019
	VICTORIES	
11 <b>9</b> 8	Sean Hjelle  Mason Moore  Zack Thompson  Dominic Niman  3 others	2017 2024 2017 2024
	SAVES	
12 10 <b>6</b>	Logan Salow Chris Machamer Johnny Hummel Tyler Guilfoil Sean Harney Carson Coleman	2017 2018 <b>2024</b> 2022 2021 2019
	APPEARANCES	
<b>35</b> 31 28 26	Cameron O'Brien Logan Salow Daniel Harper Cole Daniels Daniel Harper Cole Ayers Jimmy Ramsey	2024 2017 2019 2019 2022 2019 2018
	INNINGS PITCHED	
108.2 99.1 91.0 90.0 <b>87.2</b> 87.0	Sean Hjelle Sean Hjelle Justin Lewis Zack Thompson Mason Moore Zach Logue	2017 2018 2017 2019 <b>2024</b> 2017
	STRIKEOUTS	
130 102 96 92 91	Zack Thompson Sean Hjelle Zack Thompson Justin Lewis Sean Hjelle	2019 2017 2017 2018 2018

24

23

22

20

Evan White

Riley Mahan

Nick Lopez

Tristan Pompey

2017

2017

2018

2024