

## 2016-17 Schedule/Results

Nov. 11	MIDDLE TENN	W, 63-51
Nov. 13	COPPIN STATE	W, 103-40
Nov. 16	at Richmond	W, 63-56
Nov. 20	RUTGERS	W, 62-54
Nov. 25	vs. St. John's^	L, 63-56
Nov. 26	vs. Nebraska^	W, 73-51
Dec. 1	at Northwestern#	L, 69-60
Dec. 4	at Bowling Green	W, 67-47
Dec. 16	UICACCNE	W, 76-39
Dec. 19	at Georgia	W, 66-43
Dec. 21	MD EASTERN SHORE A	CCNE W 60-50
Dec. 28	Dayton 82, Liberty	53
	UMBC% ACCNE	W, 56-30
Dec. 29	UMBC 62, Liberty	51
	DAYTON% ACCNE	W, 66-56
Jan. 2	at RV Syracuse*	L, 54-49
Jan. 5	No. 8 LOUISVILLE* AC	CINE LOT, 86-81
Jan. 8	at North Carolina*A	<sup>CCNE</sup> L, 67-58
Jan. 15	BOSTON COLLEGE*ACCT	NE W, 62-55
Jan. 19	at Clemson* ACCNE	W, 69-37
Jan. 22	at Pittsburgh* RSN	L, 62-54
Jan. 26	No. 19 VIRGINIA TECH* A	CCNE W, 76-27
Jan. 29	at No. 8 Notre Dame* ES	<sup>PNU</sup> L, 82-74
Feb. 2	GEORGIA TECH* RSN	WOT, 65-64
Feb. 5	No. 15 DUKE* RSN	L, 70-51
Feb. 9	at No. 16 Miami*ACCN	⊧ L, 63-52
Feb. 12	WAKE FOREST* ACC	NE WOT, 60-57
Feb. 16	No. 4 FLORIDA STATE*	<sup>RSN</sup> W, 60-51
Feb. 19	at Virginia Tech* RSN	
Feb. 23	at No. 14 Louisville	
Feb. 26	No. 18 NC STATE*	
ACC Tou		

## HTC Center, Conway, S.C.

HIC Cen	iter, Conway, S.C.	
Mar. 2	Wake Forest	2 p.m.
Mar. 3	Quarterfinal vs UND	2 p.m.
Mar. 4	Semifinals	12 p.m.
Mar. 5	Championship	1 p.m.
% Cavalier	ie int Shootout (Las Vegas, Nev Classic Tournament iual ACC/Big Ten Challenge	ada)

[RSN] - ACC Regional Sports Networks [ESPNU] -ESNPU [ACCNE] -ACC Network Extra Streaming

All Times Eastern Rankings are Associated Press

## Game #30 • March 2, 2017 • 2:00 p.m.

HTC Center • Conway, S.C. • ACC Tournament Second Round

(9)Wake Forest Demon Deaons (15-14, 6-10 ACC) vs. (8)Virginia Cavaliers (18-11, 7-9 ACC)

Radio: WINA 1070-AM and 98.9 FM: Luke Neer

TV: ACC Regional Sports Network

• Both Dominique Toussaint and Jocelyn Willoughby were named to the ACC All-Freshman team. It was the first time Virginia has ever had two players earn All-Freshman honors in the same season and only the eighth time that any team has had two freshmen on the team. Neither player was named to the ACC Preseason Newcomer Watch List.

• This game features some of the top newcomers in the conference. Wake's Alex Sharp, also named to the ACC All-Freshman team, is the top rebounding freshman at 7.6 per game, followed by Willoughby at 6.3 per game. Toussaint (9.7) Willoughby (9.2) are second and third in the ACC in scoring with ACC Freshman of the Year Francesca Pan of Georgia Tech leading the rookies at 11.0 per game. Willoughby leads the ACC freshmen in steals at 1.69 per game while Toussaint is fourth at 1.32. Wake's Ona Udoh is second among freshmen in field goal shooting percentage at 55.6 percent while Felicia Aiyeotan is fifth at 53.3 percent

Willoughby, who had three steals at Louisville, did not have a steal against NC State, snapping a streak of 24-consecutive games with a steal
Junior guard Aliyah Huland El scored 10 points against NC State, with seven of those points coming in the fourth quarter. It was her first double-digit points since scoring 12 against BC on January 15

• Junior guard J'Kyra Brown averaged 7.1 points per game against nonconference opponents and raised her average to 9.7 ppg in ACC games

• Senior guard Breyana Mason took over the team lead in scoring last week. She is the only Cavalier currently averaging double-digit points at 10.1 per game. Mason averaged 9.0 points per game through the end of the non-conference schedule, ranking fourth on the team in scoring. She averaged a team-best 11.0 points per game against ACC opponents

• Mason's 10.1 ppg is the lowest total to pace the Cavaliers since Ariana Moorer averaged 9.7 ppg in 2011. The only other time that a player finished the year as the team's leading scorer while averaging fewer than 11 ppg was a 10.2 ppg average by Paula Shorten in 1978 and 10.1 ppg from Chris Dawson in 1974

• Mason, who scored her 1,000th career point at Virginia Tech two weeks ago, is second in the ACC in three-point shooting percentage, making 44.6 percent of her attempts. In the last three games, Mason is 7-of-9 from three-point range

## **Projected Starting Lineup**

	Dominique Toussaint shman Team; 2nd among AC			70 assts/37 stls
	Breyana Mason r on the team; 2x ACC All-Ac			
	Jocelyn Willoughby shman Team; 2nd among AC			
	Lisa Jablonowski rst career start against Wake	110	10	· ·
21 last yea	Lauren Moses r's team in rebounding; caree			32 assts/37 stls/22 blk

## QUICK FACTS THE UNIVERSITY OF VIRGINIA

NameThe University of Virginia
Founded by Thomas Jefferson in 1819
Nicknames Cavaliers, Wahoos, 'Hoos
LocationCharlottesville, Va.
Enrollment
President Teresa A. Sullivan (Michigan State '70)
Athletics Director Craig Littlepage (Pennsylvania '73)
Conference Atlantic Coast Conference (ACC)
ColorsOrange and Blue
Official Athletics Websites VirginiaSports.com
VirginiaSportsTV.com
University Websitevirginia.edu

## WOMEN'S BASKETBALL INFORMATION

First Season of Basketball	
All-Time Record	
All-Time Home Record	
John Paul Jones Arena	
University Hall	
All-Time ACC Record	
Home FacilityJohn F	Paul Jones Arena (14,593)
Press Row Phone Number	
NCAA Tournament Appearance	es/Last
NCAA Tournament Record	
WNIT Tournament Appearance	s/Last5/2012
WNIT Tournament Record	
2015-16 Record	
ACC Record/Finish	
Letterwinners Returning/Lost	
Starters Returning/Lost	
Newcomers	5

## COACHING & SUPPORT STAFF

Head Coach	Joanne Boyle
Career Record	
Virginia Record	
Assistant CoachL	a'Keshia Frett Meredith
Assistant Coach	Katherine Graham
Assistant Coach	Tim Taylor
Asst AD WBB Operations	Sarah Holsinger
Assistant Director of Operations.	Kate Martin
Video Coordinator	Andrew Landers
Athletic Trainer	Craig Oates
Strength & Conditioning	Robb Hornett
Equipment Manager	
* as of 2/27/17	

## INTERVIEW POLICY

All interview requests for Virginia women's basketball must be made through Melissa Dudek in the Virginia Athletics Media Relations Office. Players' individual phone numbers will not be given to the media at any time. Game day interviews will not be granted until the postgame press conference opportunity. Please give a minimum of 24 hours notice for all interivew requests.

## **TEAM NOTES**

• Virginia is coming off back-to-back losses at No. 14 Louisville and to No. 18 NC State to close out the regular season. Wake Forest also closed out its season with back-to-back losses at No. 20 Syracuse and against No. 14 Louisville. The Demon Deacons have lost five of its last six games. Virginia has won three of its last five including a 60-51 victory over No. 4 Florida State

• Virginia leads the ACC and is second in the country in three-point shooting defense with opponents making just 25.8 percent of their attempts from long range. St. John's leads the nation by limiting opponents to 24.2 percent three-point shooting

• Virginia is second in the ACC and 18th in the nation in scoring defense, limiting opponents to 55.4 points per game

• UVA is second in the ACC and 25th in the nation in field goal shooting defense with opponents making 36.0 percent of their attempts

• Virginia has limited its opponents to scoring fewer than 60 points 19 times this season, including in four of the last five games (which also included an overtime win over Wake Forest)

• Notre Dame is the only team this season to score 80 or more points in regulation against UVA. Louisville scored 86 in the first meeting of the year between the two, but 15 of those came in overtime

The Cavaliers are No. 53 in the RPI (as of Monday)

• Virginia is trying to earn its first NCAA Tournament bid since 2010 and its first under head coach Joanne Boyle

• The Cavaliers have a balanced scoring attack with four players averaging 9.2 points per game or higher. UVA is also the only team to not have an individual ranked in the top-30 in scoring in the conference

• Virginia has only had four players score 20 or more points in a game this season and no Cavalier has more than one 20-point game

• Virginia shot a season-low 28.6 percent on Sunday against NC State

## WAKE FOREST DEMON DEACONS

• Virginia is 67-5 all-time against the Demon Deacons and has won six of the last seven meetings

• The Cavaliers edged the Demon Deacons 60-57 in overtime in their regular-season meeting this year

• Dominique Toussaint scored 12 of Virginia's 16 points in overtime, including hitting a pair of threes and making two free throws with 12 seconds remaining that sealed the victory for the Cavaliers.

• Virginia outscored Wake 26-13 in the first half, but the Demon Deacons came out strong after the break, outscoring UVA 18-7 in the third quarter and tying up the game, 41-41, with 4:05 remaining in the fourth. The game was tied at 46 with 53 seconds remaining. Both teams had a chance to win in regulation, but both teams missed a pair of field goal attempts down the stretch that sent the game into overtime

• Wake Forest is second in the ACC in rebounding, averaging 41.5 per game. Virginia finished +1 on the boards in the first meeting (43-42)

• Wake Forest head coach Jen Hoover was a member of Joanne Boyle's staff for three years at Cal (2008-11), including the 2009 season when they led the Bears to the program's first-ever Sweet 16

• Hoover spent one season working on Debbie Ryan's staff at Virginia, serving as the Director of Operations in 2003-04

## ACC TOURNEY NOTES

• Virginia is the No. 8 seed in the tournament, its highest seeding since earning the No. 6 seed in 2013

• UVA has been eliminated from the ACC Tournament in the second round in each of the last three years, including falling in the 8/9 game in the last two seasons

• Last season, UVA and Wake Forest finished the regular-season tied for ninth place in the ACC, but the Cavaliers earned the No. 9 seed in the tournament by virtue of a tiebreaker with Wake Forest (having defeated the Demon Deacons in the regular season)

• Virginia has won the ACC Tournament three times, its last title coming in 1993. UVA's last appearance in the title game was in 1994

• Virginia's last trip to the semifinals came in 2008

• Winner of today's game advances to play top-seed Notre Dame on Friday at 2 p.m.

## 2016-17 VIRGINIA WOMEN'S BASKETBALL ROSTER

NU	M	EI	RI	C/	٩L

NAME	POS.	HT.	CLASS	HOMETOWN / PREVIOUS SCHOOL
Jae'Lisa Allen	Forward	6-2	Jr.	Pine Bluff, Ark./White Hall
Dominique Toussaint	Guard	5-9	Fr.	Staten Island, N.Y./Christ the King
J'Kyra Brown	Guard	5-11	Jr. Roo	cky Mount, N.C./Rocky Mount HS/East Carolina
Breyana Mason	Guard	5-8	Sr.	Woodbridge, Va./Forest Park
Jocelyn Willoughby	Guard	6-0	Fr.	East Orange, N.J./Newark Academy
Lisa Jablonowski	Forward	6-3	Fr.	Ernster, Luxembourg/Lycee des Garcons
Lauren Moses	Forward	6-2	Jr.	Mount Holly, N.J./Rancocas
Aliyah Huland El	Guard	6-1	Jr.	Randolph, N.J./Randolph
Felicia Aiyeotan	Center	6-9	Fr.	Lagos, Nigeria/Blair Academy (N.J.)
Moné Jones	Forward	6-3	So.	Durham, N.C./Riverside
Shakyna Payne	Forward	6-3	R-Fr.	Acworth, Ga./SW Atlanta Christian Academy
	Jae'Lisa Allen Dominique Toussaint J'Kyra Brown Breyana Mason Jocelyn Willoughby Lisa Jablonowski Lauren Moses Aliyah Huland El Felicia Aiyeotan Moné Jones	Jae'Lisa AllenForwardDominique ToussaintGuardJ'Kyra BrownGuardBreyana MasonGuardJocelyn WilloughbyGuardLisa JablonowskiForwardLauren MosesForwardAliyah Huland ElGuardFelicia AiyeotanCenterMoné JonesForward	Jae'Lisa AllenForward6-2Dominique ToussaintGuard5-9J'Kyra BrownGuard5-11Breyana MasonGuard5-8Jocelyn WilloughbyGuard6-0Lisa JablonowskiForward6-3Lauren MosesForward6-2Aliyah Huland ElGuard6-1Felicia AiyeotanCenter6-9Moné JonesForward6-3	Jae'Lisa AllenForward6-2Jr.Dominique ToussaintGuard5-9Fr.J'Kyra BrownGuard5-11Jr.RodBreyana MasonGuard5-8Sr.Jocelyn WilloughbyGuard6-0Fr.Lisa JablonowskiForward6-3Fr.Lauren MosesForward6-2Jr.Aliyah Huland ElGuard6-1Jr.Felicia AiyeotanCenter6-9Fr.Moné JonesForward6-3So.

## ALPHABETICAL

NAME	POS.	HT.	CLASS HOMETOWN / PREVIOUS SCHOOL
Felicia Aiyeotan	Center	6-9	Fr. Lagos, Nigeria/Blair Academy (N.J.)
Jae'Lisa Allen	Forward	6-2	Jr. Pine Bluff, Ark./White Hall
J'Kyra Brown	Guard	5-11	Jr. Rocky Mount, N.C./Rocky Mount HS/East Carolina
Aliyah Huland El	Guard	6-1	Jr. Randolph, N.J./Randolph
Lisa Jablonowski	Forward	6-3	Fr. Ernster, Luxembourg/Lycee des Garcons
Moné Jones	Forward	6-3	So. Durham, N.C./Riverside
Breyana Mason	Guard	5-8	Sr. Woodbridge, Va./Forest Park
Lauren Moses	Forward	6-2	Jr. Mount Holly, N.J./Rancocas
Shakyna Payne	Forward	6-3	R-Fr. Acworth, Ga./SW Atlanta Christian Academy
Dominique Toussaint	Guard	5-9	Fr. Staten Island, N.Y./Christ the King
Jocelyn Willoughby	Guard	6-0	Fr. East Orange, N.J./Newark Academy
	Felicia Aiyeotan Jae'Lisa Allen J'Kyra Brown Aliyah Huland El Lisa Jablonowski Moné Jones Breyana Mason Lauren Moses Shakyna Payne Dominique Toussaint	Felicia AiyeotanCenterJae'Lisa AllenForwardJ'Kyra BrownGuardAliyah Huland ElGuardLisa JablonowskiForwardMoné JonesForwardBreyana MasonGuardLauren MosesForwardShakyna PayneForwardDominique ToussaintGuard	Felicia AiyeotanCenter6-9Jae'Lisa AllenForward6-2J'Kyra BrownGuard5-11Aliyah Huland ElGuard6-1Lisa JablonowskiForward6-3Moné JonesForward6-3Breyana MasonGuard5-8Lauren MosesForward6-2Shakyna PayneForward6-3Dominique ToussaintGuard5-9

**HEAD COACH:** Joanne Boyle (Duke '85), 6th Year at Virginia **ASSISTANT COACH:** La'Keshia Frett Meredith (Georgia '97), 4th year at Virginia **ASSISTANT COACH:** Katherine Graham (LSU, '11), 1st year at Virginia **ASSISTANT COACH:** Tim Taylor (James Madison, '89), 1st/8th year at Virginia

## **PRONUNCIATION GUIDE**

Felicia Aiyeotan Jae'Lisa Allen J'Kyra Brown Aliyah Huland El Lisa Jablonowski Shakyna Payne La'Keshia Frett Meredith EYE-oh-Ten JAY-lisa Juh-KYE-rah ahh-LEE-uh HEW-land-ELLE LEE-zuh shuh-KYE-nuh Lah-KEE-shah

## 6-9 • Freshman • Center • Lagos, Nigeria • Blair Academy (N.J.)

## 2016-17

Ranks third in the ACC in blocked shots

Her 46 blocked shots this season is tied for eighth place in the Virginia record book for blocked shots in a single season with Schuye LaRue who had 46 in the 2000 season. The Virginia freshman record is held by DeMva Walker who blocked 68 in her rookie campaign in 1996. Aiyeotan already has more blocked shots this season than the entire team did in 2013-14

Made her collegiate debut in season-opener against Middle Tennessee, scoring four points with four blocks in four minutes (11/11)

Came off the bench to log a double-double with 23 points and 12 rebounds in 22 minutes against Coppin State (11/13)

Made her first seven field goal attempts against UIC, going 8-of-9 overall for 16 points in 16 minutes (12/16)

Scored 10 points in 11 minutes at Syracuse (1/2)

## **HIGH SCHOOL/CLUB**

Is 6-9 with a wing span of 7-3

Played her senior season at Blair Academy (N.J.), averaging 14.0 points per game

- Mid-Atlantic Prep League First-Team All-League NJISAA First-Team All-Prep

As a junior at Nuemann Goretti High in Philadelphia, Pa., won the national title with the team going 30-0 and finishing as the top-ranked high school team in the country

Rated as the No. 87 overall prospect and No. 14 at her position by

ProspectNation and No. 15 among all 2016-17 centers by ESPN HoopGurlz

Played on the Nigerian U16 National Team

## 2016-17 GAME-BY-GAME:

Opponent GS	FG-FGA	3FG-3FGA	FT-FTA	Off-Def	Total Reb	PF	Points	А	TO	Blk	Stl	Min
MIDD TENN	1-3	0-0	2-2	2-0	2	1	4	2	0	4	0	9
COPPIN	10-12	0-0	3-4	5-7	12	3	23	0	2	6	0	22
at Richmond	0-1	0-0	0-0	0-0	Q	0	0	0	0	3	0	7
RUTGERS	1-1	0-0	0-0	0-3	3	2	2	1	1	2	0	12
vs. St. Johns vs. Nebraska	2-2 2-5	0-0 0-0	0-0 0-0	0-2 1-5	2 6	1 2	4 4	0	1 4	2 2	1 2	14 21
at Nortwestern	2-5 0-1	0-0	0-0	0-1	1	2	0	1	4	2	0	6
at Bowling Green	4-7	0-0	1-1	0-2	2	ò	9	ò	1	2	ŏ	13
UIC	8-9	0-0	0-0	3-3	6	2	16	2	i	4	ŏ	16
at Georgia	4-7	0-0	0-0	2-7	9	1	8	1	2	2	Õ	15
MDES	1-5	0-0	0-0	2-2	4	2	2	0	2	0	0	11
UMBC	2-5	0-0	0-0	2-4	6	0	4	0	3	0	0	12
DAYTON	3-4	0-0	0-0	0-1	1	0	6	1	1	0	0	11
at Syracuse	5-6	0-0	0-0	0-2	2	0	10	0	0	0	0	11
LOUISVILLE at UNC	0-2 0-0	0-0 0-0	1-2 0-0	1-4 0-2	5 2	1 0	1 0	0	0	0	0	16 6
BC	1-4	0-0	0-0	2-1	23	3	2	ő	2	2	0	9
at Clemson	3-3	0-0	0-0	0-3	3	1	6	1	1	4	ŏ	16
at Pitt	1-1	0-0	0-0	1-1	2	ò	2	ò	i	2	ŏ	16
VT	1-3	0-0	2-3	0-7	7	2	4	1	1	4	Ō	15
at UND	1-1	0-0	0-0	1-5	6	0	2	0	1	0	0	11
GT	1-3	0-0	2-3	3-1	4	2	4	0	3	4	0	13
DUKE	1-4	0-0	0-0	0-0	0	0	2	2	0	0	0	14
at Miami	1-1	0-0	0-0	0-0	õ	0	2	0	4	0	0	7
WAKE	1-6	0-0	1-2	3-2	5	0	3	0	0	2	0	10
FSU at VT	1-4 1-3	0-0 0-0	2-4 1-2	2-4 2-3	6 5	1 0	4 3	0 1	0	0	0	17 11
at Louisville	0-1	0-0	1-2	2-3	4	ő	1	ò	1	ő	ő	8
NC STATE	1-3	0-0	1-2	4-0	4	õ	3	õ	0	1	õ	9
vs Wake	. 0	0.0		. 0	,	5	5	5	5		5	-

## SINGLE GAME BESTS

POINTS Season: 23 vs Coppin State (11/13)

REBOUNDS Season: 12 vs Coppin State (11/13)

FG MADE Season: 10 vs Coppin State (11/13)

**FG ATTEMPTS** Season: 12 vs Coppin State (11/13)

FG PERCENTAGE Season: 8-of-9 (.889) vs UIC (12/16)

3 PT FG MADE Season:

**3 PT FG ATTEMPTS** Season:

FT MADE Season: 3

**FT ATTEMPTS** Season: 4

ASSISTS Season: 2 vs Coppin State (11/13)

BLOCKS Season: 6 vs Coppin State (11/13)

STEALS Season: 2, Nebraska (11/26)

Double Doubles: Season: 1, last vs Coppin State (11/13)

VIRGIN	VIRGINIA CAREER STATISTICS																	
Year 2016-17	G-GS 29-0	Min/Avg 358/12.3					FT-FTA 17-27											Avg 4.5



## **2 JAE'LISA ALLEN**

## 6-2 • Junior • Forward • Pine Bluff, Ark. • White Hall

## AT VIRGINIA

2016-17

• Played a career-high 20 minutes against Coppin State, scoring 5 points with three rebounds

## 2015-16

- Appeared in nine games, scoring four points
- Went 2-of-2 against NJIT, scoring four points in three minutes
- Played seven minutes against Norfolk State
- Played three minutes against Longwood (11/22)

• Appeared in the second quarter at both Georgia Tech (1/17) and Florida State (1/21)

## 2014-15

Appeared in four games

• Made her collegiate debut against Radford (11/16), playing the final four minutes of the game

- Scored her first collegiate points in the final 30 seconds of the Delaware State game, giving the Cavaliers the basket that pushed them to the century mark

## SINGLE GAME BESTS

POINTS Season: 5 vs Coppin State (11/13) Career: 5 vs Coppin State (11/13/16)

## REBOUNDS

Season: 3 vs Coppin State (11/13) Career: 3 (2x)

## FG MADE

Season: 2 Career: 2

FG ATTEMPTS Season: 4 Career: 4

3 PT FG MADE Season: Career:

<u>3 PT FG ATTEMPTS</u> Season:

Career:

## 2016-17 GAME-BY-GAME

Opponent	GS	FG-FGA	3FG-3FGA	FT-FTA	Off-Def	Total Reb	PF	Points	А	TO	Blk	Stl	Min
MIDD TENN		0-1	0-0	0-0	0-0	0	0	0	0	0	0	0	1
COPPIN		2-4	0-0	1-1	0-3	3	4	5	0	1	0	0	20
at Richmond		0-0	0-0	0-0	0-0	0	0	0	0	0	0	0	3
RUTGERS vs. St. Johns		DNP DNP											
vs. Nebraska		0-0	0-0	0-0	1-0	1	0	0	0	0	0	1	11
at Nortwestern		DNP	00	00	10		0	0	0	0	0		
at Bowling Gree	n	0-0	0-0	0-0	1-0	1	1	0	0	0	0	0	5
UIC		1-1	0-0	1-2	0-1	1	2 0	3	0	2	1	1	11
at Georgia		0-0	0-0	0-0	1-0	1	0	0	0	0	0	0	1
MDES		DNP				-	_		_			-	_
UMBC		0-6	0-0	1-2	1-1	2	1	1	0	0	0	0	7
DAYTON		DNP											
at Syracuse LOUISVILLE		DNP DNP											
at UNC		0-0	0-0	1-2	1-0	1	2	1	1	0	0	0	8
BC		0-0	0-0	0-0	0-0	ò	ō	ò	ò	ŏ	ŏ	ŏ	8 2 4
at Clemson		0-0	0-0	0-0	0-0	ŏ	ĩ	ŏ	ĩ	Õ	Õ	Õ	4
at Pitt		DNP											
VT		0-0	0-0	0-0	0-0	0	0	0	0	2	0	0	7
at UND		DNP											
GT		DNP											
DUKE		DNP											
at Miami WAKE		DNP 0-1	0-0	0-0	1-0	1	2	0	0	1	0	0	7
FSU		DNP	0-0	0-0	1-0	I	Z	0	0	I	0	0	/
at VT		DNP											
at Louisville		0-0	0-0	0-0	0-0	0	0	0	0	0	0	0	4
NC STATE		0-0	0-0	0-0	0-0	õ	1	ŏ	ŏ	ŏ	ŏ	ŏ	2
vs Wake													

### FT MADE Season: 1

Career:

## FT ATTEMPTS Season: 1

Career:

#### ASSISTS Season:

Career:

#### BLOCKS Season: Career:

<u>STEALS</u> Season:

Career:

VIRGI		REER S	TATIST	ICS														
Year	G-GS	Min/Avg	FG-FGA	Pct.	3FG-A	Pct.	FT-FTA	Pct.	O-D	Т	Avg.	Pf-DQ	Ast	TO	Blk	St	Pts	Avg
2014-15	4-0	13/3.3	1-3	.333	0-0	.000	0-0	.000	0-2	2	0.5	3-0	0	0	0	0	2	0.5
2015-16	9-0	24/2.7	2-9	.222	0-0	.000	0-0	.000	4-1	5	0.6	3-0	0	2	0	0	4	0.4
<u>2016-17</u>	15-0	93/6.2	3-13	.231	0-0	.000	4-7	.571	6-5	11	0.7	14-0	2	6	1	2	10	0.7
TOTAL	28-0	130/4.6	6-25	.240	0-0	.000	4-7	571	10-8	18	0.6	20-0	2	8	1	2	16	0.6



## 5-11 • Junior • Guard • Rocky Mount, N.C. • Rocky Mount High School

## **AT VIRGINIA**

2016-17

Scored a UVA career high 18 points against Coppin State (11/13)

Started the season with a 9-1 assist-to-turnover ratio in the first 3 games Made her first start of the season against UIC, scoring seven points with five assists (12/16)

Scored 14 points on 6-of-8 shooting against Md. Eastern Shore (12/21) Scored nine points with a team-high 10 rebounds against UMBC (12/28)

Let the team in scoring (10 pts) and reounding (6 reb) at Pitt (1/22)

Made her second start of the season at Notre Dame, scoring 11 points in the first half and 14 overall, also dishing five assists and grabbing five steals (1/29)

Recorded first career double-double (12 pts/10 rebs) in win over Georgia Tech (2/2)

Scored 16 points in the first half against Wake Forest (2/12)

## 2015-16

Appeared in 33 games with six starts, averaging 5.0 points per game

Scored 10 points, all in third quarter, in her Cavalier debut at MT (11/13)

Started Cavalier career with back-to-back 10-point games, scoring 11 in 21 minutes against Norfolk State

## 2014-15

Sat out the season under NCAA transfer rules

## AT EAST CAROLINA

2013-14

Averaged 5.9 points per game while twice earning Conference USA Freshman of the Week honors

Scored a season-high 29 points against Louisiana Tech, going 11-of-14 from the field and 6-of-8 from three-point range against the Lady Techsters

## 2016-17 GAME-BY-GAME

Opponent	GS	FG-FGA	3FG-3FGA	FT-FTA	Off-Def	Total Reb		Points	А	ТО	Blk	Stl	Min
MIDD TENN COPPIN		0-3 5-8	0-2 4-5	1-2 4-4	1-4 0-4	5 4	1 2	1 18	4 3	0 1	0 0	1 1	19 25
at Richmond		2-6	2-5	0-0	1-0	1	3	6	2	Ó	0	Ó	24
RUTGERS vs. St. Johns		0-1 1-3	0-1 0-2	0-0 0-0	0-0 3-2	0 5	0 4	0 2	2 2	2 3	0 0	0 1	8 19
vs. Nebraska		3-7	2-4	3-5	4-5	9	Ó	11	6	3	1	2	25
at Nortwestern at Bowling Greer	h	0-4 3-7	0-1 1-4	0-2 3-5	0-1 2-1	1 3	3 1	0 10	2 3	2 4	0 0	1 2	16 31
UIC	*	2-5	0-3	3-4	0-2	2	3	7	5	6	Ō	1	30
at Georgia MDES		2-5 6-8	1-1 2-4	0-0 0-1	0-3 2-7	3 9	2 3	5 14	1 2	1 3	0 0	0 1	22 23
UMBC		2-5	2-5	3-4	1-9	10	1	9	3	3 3	0	2	30
DAYTON at Syracuse		3-6 2-4	1-3 2-3	2-4 0-0	0-1 0-5	1 5	1 3	9 6	0 6	1 1	0 1	0 1	24 30
LOUISVILLE		1-3	1-3	2-4	1-2	3	0	5	2	2	0	Ó	27
at UNC BC		3-10 1-2	2-6 0-0	4-4 0-0	1-2 1-1	3 2	2 1	12 2	0 1	1 0	0 0	1 0	27 16
at Clemson		3-5	1-2	0-0	1-2	3	Ó	7	2	Õ	1	1	18
at Pitt VT		3-7 4-8	3-5 1-3	1-2 0-0	2-4 1-3	6 4	2 1	10 9	2 1	3 3	0 0	1 3	20 24
at UND	*	5-14	1-6	3-4	1-2	3	4	14	5	3	0	5	32
GT DUKE		4-8 3-11	0-3 2-6	4-7 0-0	4-6 2-1	10 3	1	12 8	0	5 4	0 0	1 1	28 25
at Miami		5-12	4-9	1-2	2-2	4	4	15	1	3	0	2	29
WAKE FSU		4-10 1-7	4-8 0-3	5-6 8-10	2-2 1-5	4 6	2 2	17 10	1 3	2 1	0 0	2 1	31 28
at VT		3-6	1-3	4-4	3-3	6	2	11	0	0	0	2	27
at Louisville NC STATE		2-6 3-9	2-5 2-6	2-2 1-2	0-1 1-4	5	3 4	8 9	1 3	3 4	0 0	0 1	20 29
vs Wake			-	_		-	-		-		-		

AT EAST CAROLINA Min/Avg G-GS FG-FGA 3FG-A FT-FTA Pf-DQ Avg 5.9 Year Pct. Pct Pct 0-D Avg. Ast TO Blk St 21-31 2013-14 31-1 341/11.0 63-155 .406 27-81 .333 31-42 .738 52 1.7 45-0 25 41 9 16 184 AT VIRGINIA G-GS Min/Avg FG-FGA 3FG-A Pct. FT-FTA 0-D Pf-DQ Year Pct. Pct Т Avg. Ast TO Blk St Pts Avg 2015-16 33-6 545/16.5 51-168 .304 27-85 .318 37-52 .712 31-61 92 2.8 60-0 30 50 3 23 166 5.Õ 2016-17 TOTAL 707/24.4 76-190 .400 41-111 54-78 121 <u>8.5</u> 6.7 29-2 369 692 37-84 4.2 56-0 63 64 34 247 62-8 127-358 355 347 700 213 97 114 1252/20.2 68-196 91-130 68-145 3.4 116-0 413

## SINGLE GAME BESTS

## POINTS

Season: 18 vs Coppin State (11/13) Career: 18 vs Coppin State (11/13/16)

## **REBOUNDS**

Season: 10 (2x) last vs. Georgia Tech (2/2) Career: 10 (3x) last vs. Georgia Tech (2/2)

## FG MADE

Season: 6 vs MDES (12/21) Career: 6 vs MDES (12/21/16)

## **FG ATTEMPTS**

Season: 14 at Notre Dame (1/29) Career: 14 at Notre Dame (1/29/16)

## **3 PT FG MADE**

Season: 4 vs Coppin State (11/13) Career: 4 vs Coppin State (11/13/16)

## **3 PT FG ATTEMPTS**

Season: 9 at Miami (2/9) Career: 9 at Miami (2/9/17)

## FT MADE

Season: 8 vs Florida State (2/16) Career: 8 vs Florida State (2/16/17)

## **FT ATTEMPTS**

Season: 10 vs Florida State (2/16) Career: 10 vs Florida State (2/16/17)

### ASSISTS

Season: 6 (2x) last at Syracuse (1/2 Career: 6 (2x) last at Syracuse (1/2/17)

## BLOCKS

Season: 1 Career: 1

## STEALS

Season: 5 at Notre Dame (1/29) Career: 5 at Notre Dame (1/29/17)

## DOUBLE DOUBLES

Season: 1 vs Georgia Tech (2/2) Career: 1 vs Georgia Tech (2/2)



## 23 ALIYAH HULAND EL

## 6-1 • Junior • Guard • Randolph, N.J. • Randolph High School

#### AT VIRGINIA 2016-17

 Had the first double-double of her career with 12 points and 10 assists against Coppin State, the first UVA player to have double-digit assists in a game since Sharneé Zoll had 11 in 2008

Scored 11 points in the first guarter in the win over Rutgers (11/20)

Back-to-back 16-point games against Rutgers and St. John's (11/20, 25) Made her first five field goal attempts against BC, scoring 12 points in the first 16 minutes (1/15)

Scored 10 points against NC State, with seven coming in the final guarter (2/26)

## 2015-16

- Appeared in all 34 games with 10 starts, averaging 9.6 points per game
- Opened the season with a 10-pt performance at MT (11/13) ٠
- Scored a career-high 20 points at Auburn (Nov. 19) followed by a
- 20-point performance vs. Longwood

## 2014-15

- Played in all 31 games with one start
- Made her collegiate debut against Ohio State, scoring five points with an assist and two blocked shots in 13 minutes

Had her first career start against Florida State, scoring a season-high 14 points

## 2016-17 GAME-BY-GAME:

VIDGINIA CADEED STATISTICS

Opponent	GS	FG-FGA	3FG-3FGA	FT-FTA	Off-Def	Total Reb	PF	Points	А	ТО	Blk	Stl	Min
MIDD TENN	*	3-3	1-1	2-4	1-2	3	3	9	0	4	0	0	22
COPPIN	*	4-13	1-5	3-4	3 -1	4	2	12	10	5	0	3	31
at Richmond	*	3-6	1-3	0-0	1-0	1	1	7	2	1	1	1	22
RUTGERS	*	6-10	4-7	0-0	4-2	6	3	16	3	4	2	1	38
vs. St. Johns	*	6-11	3-5	1-1	1-2	3	3	16	2	1	0	2	32
vs. Nebraska	*	5-12	2-9	2-4	0-5	5	1	14	0	1	0	1	27
at Nortwestern		2-4	0-2	0-0	0-2	2	3	4	0	2	0	1	29
at Bowling Greer	۳ *	3-7	0-2	1-3	1-2	3	4	7	1	2	1	0	21
UIC	*	5-9	4-6	0-0	1-6 0-5	7 5	1	14	0	0	0 0	2 1	23 24
at Georgia MDES	*	1-6 1-9	0-4 0-5	2-2 2-2	0-5 3-1	5 4	3	4 4	4 0	1	1	1	24 24
UMBC	*	2-5	0-3	2-2 1-2	0-4	4	1	4 5	2	2	0	2	24 24
DAYTON	*	0-2	0-3	0-0	1-2	3	2	0	1	2	1	õ	14
at Syracuse	*	4-5	0-1	0-1	1-1	2	1	8	2	6	2	1	25
LOUISVILLE	*	8-14	3-7	4-4	3-5	8	3	23	1	2	ō	i	35
at UNC	*	4-9	2-4	3-4	0-5	5	2	13	ò	4	ŏ	ò	31
BC	*	5-6	1-2	1-1	0-0	õ	4	12	ŏ	1	1	2	18
at Clemson	*	2-6	1-4	0-0	0-1	1	0	5	1	Ó	Ó	ō	23
at Pitt	*	2-6	1-4	4-4	1-1	2	4	9	Ó	2	Ō	1	26
VT	*	1-5	1-3	2-2	0-6	6	1	5	3	0	0	0	26
at UND		0-4	0-1	0-0	0-0	0	2	0	0	0	0	0	9
GT	*	2-7	2-6	0-0	0-1	1	2	6	3	2	0	0	20
DUKE	*	2-4	2-3	0-0	1-1	2	1	6	1	0	1	0	18
at Miami	*	0-6	0-2	0-0	0-2	2	2	0	0	1	0	0	24
WAKE		0-2	0-0	0-0	1-1	2	0	0	0	0	1	0	9
FSU		3-8	1-2	0-2	1-1	2	3	7	0	1	1	1	23
at VT		2-5	1-2	0-0	0-0	0	1	5	1	1	0	1	18
at Louisville		3-7	2-4	1-2	0-0	0	2	9	1	1	2	1	18
NC STATE		3-8	1-4	3-5	1-2	3	1	10	1	0	0	1	17
vs Wake													

## SINGLE GAME BESTS

## POINTS

Season: 23 vs Louisville (1/5) Career: 23 vs Louisville (1/5/17)

## REBOUNDS

Season: 8 vs Louisville (1/5) Career: 10 vs Tulane (11/28/15)

## FG MADE

Season: 8 vs Louisville (1/5) Career: 9 vs Longwood (11/22/15)

## **FG ATTEMPTS**

Season: 14 vs Louisville Career: 15 at Auburn (11/19/15)

## FG SHOOTING

Season: 5-6 vs Boston College (1/15) 3-3 vs Middle Tennessee (11/11) Career: 7-10 (.700) vs NJIT (12/5/15)

## **3 PT FG MADE**

Season: 4 (2x) last vs UIC (12/16) Career: 4 (2x) last vs UIC (12/16/16)

## **3 PT FG ATTEMPTS**

Season: 9 vs Nebraska (11/26) Career: 9 vs Nebraska (11/26/16)

<u>3 PT FG PERCENTAGE</u> Season: 4-of-6 (.667) vs UIC (12/16) Career: 3-of-3 vs Miami (1/3/16)

## FT MADE

Season: 4 vs Louisville (1/5) Career: 7 at Auburn (11/19/15)

## **FT ATTEMPTS**

Season: 4 Career: 8 at Auburn (11/19/15)

ASSISTS Season: 10 vs Coppin State (11/13) Career: 10 vs Coppin State (11/13/16)

## BLOCKS

Season: 2 Career: 3 (2x) last vs Miami (1/3/16)

## STEALS

Season: 3 vs Coppin State (11/13) Career: 4 vs Longwood (12/16/14)

## DOUBLE DOUBLES

Season: 1 vs Coppin State (11/13) Career: 1 vs Coppin State (11/13/16)

VIRON																		
Year	G-GS	Min/Avg	FG-FGA	Pct.	3FG-A	Pct.	FT-FTA	Pct.	O-D	Т	Avg.	Pf-DQ	Ast	TO	Blk	St	Pts	Avg
2014-15	31-1	552/17.8	63-189	.333	23-93	.247	24-32	.750	19-34	53	1.7	59-0	29	43	10	24	173	5.6
2015-16	34-10	853/25.1	120-281	.427	35-107	.327	51-63	.810	40-74	114	3.4	90-4	46	94	21	35	326	9.6
2016-17	29-23	671/23.1	82-199	.412	34-102	.333	32-47	.681	25-61	86	3.0	57-0	39	46	14	24	230	7.9
TOTAL	94-34	2076/22.1	265-669	.396	92-302	.305	107-142	.754	84-169	253	2.7	206-4	114	183	45	83	729	7.8



## 6-3 • Freshman • Wing/Forward • Ernster, Luxembourg • Lycee des Garcons

## **AT VIRGINIA**

2016-17

Made her collegiate debut in the season-opener against Middle Tennessee, scoring four points with four rebounds in 11 minutes

- Had a game-high six rebounds in 13 minutes against Rutgers (11/20)
- Made her first career start against Wake Forest (2/12)
- Had a team-high eight rebounds in the upset win over No. 4 FSU (2/16)

## **HIGH SCHOOL/CLUB**

Named Sportswoman of the Year, the most prestigious award in Luxembourg, for her performance in the 2014-15 season

Helped lead her Amicale Steinsel team to the 2016 National Championship of Luxembourg

- Voted to the 2016 Luxembourgish League All-Star Game roster
- Was named the Eurobasket.com Player of the Week (Nov. 9, 2015) after scoring 21 points with nine rebounds and four assists in a victory over Sparta A three-time MVP of the U16 and U18 divisions, she helped her team win

the Luxembourg Cup in 2014 and guided them to second place finishes in the U14, U16 and U18 championships.

## SINGLE GAME BESTS

POINTS Season: 9 vs Nebraska (11/26)

REBOUNDS Season: 8 vs Florida State (2/16)

FG MADE Season: 4 vs Nebraska (11/26)

**FG ATTEMPTS** 

Season: 5 (2x)

3 PT FG MADE Season: 1

**3 PT FG ATTEMPTS** Season: 2

#### **FT MADE** Season: 0

FT ATTEMPTS Season: 0

ASSISTS Season: 1

BLOCKS Season: 0

STEALS Season: 3 (2x) last at Syracuse (01/02)

## 2016-17 GAME-BY-GAME:

Opponent	GS	FG-FGA	3FG-3FGA	FT-FTA		Total Reb	PF	Points	A	TO	Blk	Stl	Min
MIDD TENN COPPIN		2-3 DNP	0-0	0-0	2-2	4	0	4	0	2	0	1	11
at Richmond RUTGERS		1-2 1-5	0-1 0-1	0-0 0-0	1-0 4-2	1 6	0	2 2	0	0	0	0	10 13
vs. St. Johns		0-1	0-0	1-2	0-2	2	1	1	ò	1	ŏ	ŏ	11
vs. Nebraska		4-5	1-2	0-0	2-1	3	0	9	1	1	0	0	23
at Nortwestern at Bowling Greer	,	1-3 1-2	0-1 0-0	2-2 0-0	2-0 0-1	2 1	0 3	4 2	0	0	0	2 3	15 18
UIC	1	2-3	1-1	0-0	2-3	5	1	5	2	1	ŏ	1	20
at Georgia		3-4	1-1	0-0	1-0	1	2	7	2	2	0	0	14
MDES UMBC		2-4 1-1	0-1 0-0	0-1 1-4	1-0 6-1	7	1	4 3	0	0 1	1	1 2	18 18
DAYTON		1-3	0-1	0-0	3-2	5	2	2	1	3	ò	1	24
at Syracuse		2-5	0-0	0-0	1-1	2	1	4	2	0	1	3	19
LOUISVILLE at UNC		0-3 1-2	0-1 0-0	0-0 0-0	1-0 2-1	1 3	1	0 2	0 2	1	0	1 0	16 12
BC		1-2	0-0	0-0	1-1	2	1	2	1	1	ŏ	2	20
at Clemson		2-3	0-0	1-2	3-3	6	1	5	1	0	0	1	18
at Pitt VT		1-2 1-1	0-0 0-0	0-0 0-0	0-2 0-2	2 2	1 0	2 2	0	1	0	0 2	20 16
at UND		0-0	0-0	0-0	0-2	Ő	ő	õ	Ó	Ó	ò	õ	3
GT		1-1	0-0	0-2	1-0	1	0	2	0	0	0	1	9
DUKE at Miami		0-2 0-1	0-1 0-0	0-0 0-0	0-1 1-0	1	0	0	1	1	0	0	17 10
WAKE	*	1-3	1-1	0-0	2-3	5	2	3	2	1	0	1	27
FSU	*	1-4	0-1	0-0	3-5	8	0	2	0	1	1	1	21
at VT at Louisville	*	2-4 0-2	0-0 0-1	0-0 0-0	0-1 1-0	1	2	4	0	1 2	1	0 3	24
NC STATE	*	0-2	0-0	0-0	0-0	0	0 1	0	0	Ő	0	0	16 12
vs Wake						-	-	-	-	-	-	-	

VIRGI		REER S	TATIST	ICS														
Year	G-GS	Min/Avg	FG-FGA	Pct.	3FG-A	Pct.	FT-FTA	Pct.	O-D	Т	Avg.	Pf-DQ	Ast	TO	Blk	St	Pts	Avg
2016-17	28-5	455/16.3	32-75	.427	4-15	.267	5-15	.333	40-34	74	2.6	24-0	19	25	7	26	73	2.6



## **32 MONÉ JONES**

## 6-3 • Sophomore • Forward • Durham, N.C. • Riverside High School

## AT VIRGINIA

- 2016-17
- Missed the first eight games of the season with a leg injury .
- Made her season debut against UIC, scoring 3 ptts in 12 minutes (12/16
- Scored nine points in 18 minutes against MDES (12/21)

## 2015-16

- Appeared in 33 games with one start, scoring 98 points
- Made her collegiate debut at Middle Tennessee, scoring six points with five rebounds in 24 minutes
- Had her first double-digit scoring effort against Norfolk State with 10 points on 3-of-3 shooting
- Pulled in seven rebounds against NJIT (12/5)
- Scored eight points at Florida State (1/21)
- Made her first collegiate start against Virginia Tech

## **HIGH SCHOOL**

Opponent MIDD TENN

COPPIN

vs Wake

Averaged 11.7 points, 6.5 rebounds, 1.3 assists, 1.1 steals and 3.1 blocks per game in four years at Riverside High School

- PAC 6 All-Conference and All-State team honors
- Named to the North Carolina/South Carolina All-Star Game roster
- McDonald's High School All-America nominee

2016-17 GAME-BY-GAME:

INJ

INJ

Was also a middle hitter for three years for the RHS volleyball team, earning PAC 6 All-Conference honors

FG-FGA 3FG-3FGA FT-FTA Off-Def Total Reb PF Points A TO Blk

## SINGLE GAME BESTS

POINTS Season: 9 vs MDES (12/21) Career: 10 vs Norfolk State (11/16/15)

## REBOUNDS

Season: 6 vs Virginia Tech (1/26/17) Career: 7 vs NJIT (12/5/15)

FG MADE Season:

Career: 3 at MT (11/13/15)

## FG ATTEMPTS

Season: Career: 8 at MT (11/13/15)

#### 3 PT FG MADE Season:

Career:

#### **3 PT FG ATTEMPTS** Season: Career:

FT MADE Season: 3

Career: 4 vs Norfolk State (11/16/15)

## **FT ATTEMPTS**

Season: 4 Career: 4, 2x last vs Tulane (11/28/15)

## ASSISTS

Stl Min

Season: Career: 1

**BLOCKS** Season: Career: 2

STEALS Season:

Career: 3

at Richmond RUTGERS vs. St. Johns vs. Nebraska at Nortwestern at Bowling Green UIC	INJ INJ INJ INJ INJ INJ 0-3	0-2	3-4	1-0	1	3	3	0	0	0	0	12	
at Georgia MDES	0-2 3-4	0-0 1-1	0-0 2-2	0-0 1-0	0 1	0 2	0 9	0 0	0 0	0 0	0 0	8 18	
UMBC	0-2	0-1	0-0	0-0	0	0	0	0	1	0 0	0 0	10	
DAYTON at Syracuse	0-2 0-1	0-0 0-0	0-0 0-0	0-0 0-0	0 0	0	0	0	1	0	0	3 6	
LOUISVILLE	1-2	0-0	0-1	0-0	0	Ō	2	1	1	0	0	7	
at UNC BC	0-1 0-1	0-0 0-0	2-2 0-0	0-0 0-1	0 1	0	2 0	0 0	0 0	0 0	1 0	6 11	
at Clemson	0-0	0-0	0-0	1-1	2	0	0	0	1	0	0	12	
at Pitt VT	1-1 1-2	1-1 0-1	0-0 2-2	0-1 2-4	1 6	0	3 4	0 0	0	0 0	0 0	7 20	
at UND	2-3	2-2	1-2	2-4 1-1	2	5	7	ő	1	ő	ő	16	
GT	1-3	0-1	0-0	0-0	0	0	2	0	0	0	0	19	
DUKE at Miami	0-0 0-0	0-0 0-0	0-0 0-0	0-1 0-1	1	0 1	0 0	0 1	2 0	0 0	0 0	7 10	
WAKE	0-0	0-0	0-0	0-1	1	Ó	0	Ó	0	0	0	8	
FSU at VT	1-1 0-1	0-0 0-1	0-0 0-0	0-0 0-0	0	0	2 0	1 0	0 0	0 0	0 0	3 6	
at Louisville	0-0	0-0	0-0	0-0	ŏ	Ó	ŏ	ŏ	ŏ	ŏ	ŏ	2	
NC STATE	1-5	0-1	2-2	2-0	2	1	4	0	1	0	1	19	

VIRGII	NIA CA	REER S	TATIST	ICS														
Year	G-GS	Min/Avg	FG-FGA	Pct.	3FG-A	Pct.	FT-FTA	Pct.	O-D	Т	Avg.	Pf-DQ	Ast	TO	Blk	St	Pts	Avg
2015-16	33-1	572/17.3	37-101	.366	0-3	.000	24-32	.750	30-57	87	2.6	69-2	21	43	19	18	98	3.Õ
2016-17	21-0	210/10.0	11-34	.324	4-11	.364	12-15	.800	8-11	19	0.9	15-1	3	10	0	2	38	1.8
TOTAL	54-1	782/14.5	48-135	.356	4-14	.286	36-47	.766	38-68	106	2.0	84-3	24	53	19	20	136	2.5

## 12 BREYANA MASON

## 5-8 • Senior • Guard • Woodbridge, Va. • Forest Park High School

#### **AT VIRGINIA** 2016-17

Became the 32nd member of UVA's 1,000-career point club by hitting a shot right before halftime at Virginia Tech (2/19)

Currently ranks 29th on the Virginia career points list with 1032 (2/27)

One of three Virginia student-athletes to earn the 2017 Weaver-James-Corrigan ACC Postgraduate Scholarship. Mason is the fourth Cavalier women's basketball player to earn this prestigious honor, joining Cathy Grimes (9185), Katie Tracy (2001) and Simone Egwu (2013). She is also one of only 28 ACC women's basketball players to have earned this honor.

Scored 18 points in the win over Rutgers, including making five free throws in the final 30 seconds to seal the win

Followed up a 16-point, 7-of-9 shooting performance at Bowling Green by scoring 16 points and going 6-of-9 against UIC (12/16)

Scored a team-high 19 points in the win over BC, including 14 points in the second half, going 7-of-8 from the freethrow line in the 4th guarter

Scored 19 points, including going 5 of 6 from three-point range, at Louisville (2/23)

## 2015-16

ACC All-Academic Team

Third on the team in scoring, averaging 10.0 points per game, third in rebounding (3.8 per game) and second in assists (78)

## 2014-15

- ACC All-Academic Team
- Fourth in the ACC in assist-turnover ratio with 1.80 per game; sev-

## 2016-17 GAME-BY-GAME

Opponent	GS	FG-FGA	3FG-3FGA	FT-FTA	Off-Def	Total Reb	PF	Points	А	TO	Blk	Stl	Min
MIDD TENN	*	5-16	1-3	1-1	0-2	2	1	12	2	3	0	2	38
COPPIN	*	2-8	0-2	0-0	0-7	7	1	4	2	0	0	1	26
at Richmond	*	3-9	2-4	0-0	0-2	2	2	8	4	2	0	2	37
RUTGERS	*	5-9	3-5	5-6	0-3	3	2	18	2	2	0	4	35
vs. St. Johns	*	2-12	1-4	0-0	1-3	4	1	5	3 5	2	0	1	35
vs. Nebraska	*	1-6	0-2	0-3	0-1	1	2	2		1	0	1	27
at Nortwestern	*	4-9	3-3	0-2	0-3	3	3	11	6	1	0	1	38
at Bowling Greer		7-9	2-2	0-2	0-3	3	2	16	0	1	0	4	34
UIC	*	6-9	2-5	2-4	0-4	4	2	16	5	0	0	1	30
at Georgia	*	6-13	0-1	0-0	1-0	1	2	12	2	1	0	3	35
MDES	*	3-9	0-3	1-1	0-4	4	0	7	3	3	0	1	35
UMBC	*	0-2	0-0	0-0	0-1	1	1	0	2	3	0	1	24
DAYTON	*	2-9	0-2	2-2	0-2	2	0	6	1	2	0	2	37
at Syracuse	*	2-11	1-2	1-2	0-8	8	3	6 17	2	6 2	0	2 1	39
LOUISVILLE	*	6-14	4-5	1-2 0-0	1-2	3 7	5 2		1 2	2	0	2	40
at UNC BC	*	5-14 5-13	0-3 1-1	0-0 8-9	3-4 3-1	4	0	10 19	2	1	0	2	36 38
at Clemson	*	2-7	0-0	8-9 0-0	0-1	4	1	4	2 5	0	0	1	38 28
at Pitt	*	2-7 3-6	1-1	0-0	1-3	4	1	7	3	0	ő	Ó	20 35
VT	*	5-10	1-3	6-6	1-5	6	1	17	1	2	ő	0	26
at UND	*	5-10	1-3	1-2	4-3	7	3	12	6	2	ő	1	20 40
GT	*	7-13	1-3	0-0	1-3	4	1	12	1	1	ŏ	2	40
DUKE	*	4-11	1-3	0-0	2-0	2	Ó	9	3	Ó	ŏ	Ő	31
at Miami	*	5-15	1-5	0-0	0-0	ō	2	11	7	2	ŏ	1	39
WAKE	*	1-5	0-1	0-0	0-4	4	1	2	3	õ	ŏ	1	42
FSU	*	4-5	0-0	0-0	1-2	3	1	8	2	ŏ	ŏ	ò	34
at VT	*	6-14	1-1	0-0	0-3	3	i	13	3	1	ŏ	1	37
at Louisville	*	7-11	5-6	0-0	1-2	3	2	19	1	2	ŏ	1	38
NC STATE	*	3-9	1-2	0-0	3-2	5	4	7	2	2	ŏ	1	37
vs Wake			• =			-		·	-	_	-		

## **VIRGINIA CAREER STATISTICS**

Year 2013-14	G-GS 30-14	Min/Avg 553/18.4	FG-FGA 39-118	Pct. .331	3FG-A 9-19	Pct. .474	FT-FTA 17-22	Pct. .773	0-D 10-32	T 42	Avg. 1.4	Pf-DQ 32-0	Ast 37	TO 43	Blk 0	St 20	Pts 104	Avg 3.5
2014-15	31-31	1016/32.8	109-265	.411	27-62	.435	51-62	.823	10-69	79	2.5	42-0	112	60	2	41	296	9.5
2015-16	34-34	1133/33.3	137-328	.418	22-68	.324	43-57	.754	29-99	128	3.8	54-0	78	65	2	52	339	10.0
2016-17	29-29	1015/35.0	116-292	.397	33-74	.446	28-42	.667	23-78	101	3.5	47-1	81	42	0	38	293	10.1
TOTAL	124-108	3717/30.0	401-1003	.400	91-223	.408	139-183	.760	72-278	350	2.8	175-1	308	210	4	151	1032	8.3



## SINGLE GAME BESTS

POINTS Season: 19 (2x) last at Louisville (2/23) Career: 22 vs Ohio State (11/14/14)

## REBOUNDS

Season: 8 at Syracuse (1/5) Career: 8 (2x) last at Syracuse (1/5/17)

FG MADE Season: 7 (2x) last vs. Georgia Tech (2/2) Career: 10 at Georgia Tech (1/17/16)

**FG ATTEMPTS** Season: 16 vs Middle Tennessee (11/13) Career: 17 vs ODU (3/19/15)

## FG Percentage

Season: 7-9 (.778) at BGSU (12/4) Career:

## 3 PT FG MADE

Season: 5 at Louisville (2/23) **Career:** 2x last at Louisville (2/23)

## **3 PT FG ATTEMPTS**

Season: 5 Career: 7 vs Ohio State (11/14/14)

## **3 PT FG PERCENTAGE**

Season: 4-5 vs Louisville (1/5) 5-6 at Louisville (2/23) 3-3 at Northwestern (12/1)

## FT MADE

Season: 8 vs Boston College (1/15) Career: 8 vs Boston College (1/15/17)

### **FT ATTEMPTS**

Season: 9 vs Boston College (1/15) Career: 9 vs Boston College (1/15/17)

## **FT PERCENTAGE**

Season: 8-9 vs Boston College (1/15) Career: 6-6 (2x) last vs Green Bay (11/26/15)

## ASSISTS

Season: 7 at Miami (02/09) Career: 8 at UNC (02/26/15)

**BLOCKS** Season: Career: 2 vs Davidson (12/28/14)

## STEALS

Season: 4 (2x) last at BGSU (12/4) Career: 5 vs Green Bay (11/26/15)

#### DOUBLE DOUBLES Season:

Career:

## 6-2 • Junior • Forward • Mount Holly, N.J. • Rancocas High School

## **AT VIRGINIA**

2016-17 SEASON

• Had a double-double with 15 points and 10 rebounds in 23 minutes against Coppin State (11/13)

Scored a career-high 27 points at Richmond, including 11 pts in the 1st half; made four freethrows in final 21 seconds to put the game away (11/16) Named to the South Point Shootout All-Tournament Team after scoring 19 points in the win over Nebraska (11/26)

Double-double with 10 points and 12 rebounds vs MDES (12/21)

## 2015-16 SEASON

Started all 34 games

13th in the ACČ in rebounding, averaging 6.9 per game

Four double-doubles, eight double-digit rebounding games and 16 double-digit scoring efforts

Named to the Paradise Jam All-Tournament Team

Was named the MVP of the Cavalier Classic Tournament after scoring 17 points on 7-of-8 shooting (starting the game 7-of-7) against Coppin, followed by a double-double with 13 points and a career-high 14 rebounds against Richmond

### 2014-15

- Appeared in all 31 games with 30 starts
- 13th in the ACC in blocked shots with 1.10 per game

## 2016-17 GAME-BY-GAME

Opponent GS FG-FGA 3FG-3FGA FT-F	TA Off-Def Total Reb	PF Points	А	TO Blk	Stl	Min
MIDD TENN * 2-6 0-0 0-0		4 4	4	5 0	3	31
COPPIN * 7-10 0-0 1-2		3 15	2	1 1	1	23
at Richmond * 9-14 0-0 9-9		2 27	4	0 0	2	31
RUTGERS * 5-12 0-0 3-4		1 13	0	3 0	1	35
vs. St. Johns * 3-7 0-0 0-0		4 6	1	2 1	1	24
vs. Nebraska * 8-12 0-0 3-4		4 19	0	0 0	1	22
at Nortwestern * 7-14 0-0 2-2		2 16	0	3 0	1	35
at Bowling Green * 3-6 0-0 3-6		0 9	2	0 0	1	26
UIC * 3-6 0-0 2-4		1 8	0	4 1	2	29
at Georgia * 2-5 0-0 0-0		2 4	1	3 0	1	23
MDES 5-12 0-0 4-		2 10	0	4 1	2	27
UMBC * 7-12 0-0 1-2		0 15	2	0 0	2	23
DATION 5-11 0-0 0-0		2 10	0	1 0	5	29
al Syracuse 4-0 0-0 0-1		4 8	0	2 2	1	29
LOUISVILLE 9-15 0-0 1-		5 19	3	0 1	1	30
		3 2	1	1 1	0	19
BC 3-9 0-0 0-1		4 6	1	0 0	1	22
		1 16	1	1 0	0	24
al Pill 1-5 0-0 1-4		33 16	0 2	2 2 3 0	1	23
VI 5-4 0-0 0-1					1	21
at UND * 5-12 0-0 4-0 GT * 3-6 0-0 0-0		4 14 4 6	0 1	2 1 2 2	1	29 34
DUKE * 4-9 0-0 0-	,	4 6 2 8	3	2 2 1	0	34 30
at Miami * 6-17 0-0 0-1			1	4 3	2	28
WAKE * 4-8 0-0 1-4		3 12 3 9	0	4 0	2	20 24
FSU * 2-2 0-0 1-2		2 5	Ő	0 1	õ	24
at VT * 3-8 0-0 0-		5 6	1	2 3	1	23
at Louisville * 2-4 0-0 2-2		5 6	2	1 0	0	24
NC STATE * 1-5 0-0 1-2		5 6 3 3	0	2 1	2	23
vs Wake Forest		5 5	0	<u>د</u> ۱	2	20

## **VIRGINIA CAREER STATISTICS**

Year	G-GS	Min/Avg	FG-FGA	Pct.	3FG-A	Pct.	FT-FTA	Pct.	O-D	Т	Avg.	Pf-DQ	Ast	TO	Blk	St	Pts	Avg
2014-15	31-30	731/23.6	77-183	.421	0-1	.000	35-66	.530	66-111	177	5.7	95-5	26	64	34	26	189	6.1
2015-16	34-34	969/28.5	128-293	.437	0-1	.000	65-115	.565	101-135	236	6.9	104-5	33	72	24	52	321	9.4
2016-17	29-29	769/26.5	122-254	.480	0-0	.000	41-65	.631	62-104	166	5.7	79-3	32	54	22	37	285	9.8
TOTAL	94-93	2469/26.3	327-730	.448	0-2	.000	141-246	.573	229-350	579	6.2	278-13	91	190	80	115	795	8.5



## **SINGLE GAME BESTS**

POINTS

Season: 27 at Richmond (11/16) Career: 27 at Richmond (11/16/16)

## REBOUNDS

Season: 12 vs. MDES (12/21) Career: 15 at Boston College (02/14/16)

### FG MADE

Season: 9 (2x) last vs Louisville (1/5) Career: 9 (2x) last vs Louisville (1/5/17)

## **FG ATTEMPTS**

Season: 17 at Miami (2/9) Career: 17 at Miami (2/9/17)

### **FG SHOOTING** Season: 7-of-10 (2x) last vs Clemson (1/19) Career: 7-of-8 vs Coppin St (12/28/15)

**FT MADE** Season:

Career: 8 at Wake Forest (1/10/16)

## FT ATTEMPTS

Season: Career: 13 at Wake Forest (1/10/16)

## **FT PERCENTAGE**

Season: 9-9 at Richmond (11/16) Career: 9-9 at Richmond (11/16)

ASSISTS

Season: 4 (2x) Career: 4 (2x) last at Richmond (11/16/16)

BLOCKS Season: 3 at Miami (02/09) Career: 3 (4x)

STEALS Season: 5 vs Dayton (12/29) Career: 6 at Duke (2/4/16)

## **DOUBLE DOUBLES**

Season: 3, last at Miami (2/9) Career: 8, last at Miami (2/9)

## **35 SHAKYNA PAYNE**

## 6-3 • Redshirt Freshman • Forward • Acworth, Ga. • SW Atlanta Christian Academy

#### **AT VIRGINIA** 2016-17

Made her collegiate debut in the South Point Shootout game against Nebraska, playing seven minutes

## 2015-16

Missed the entire season with a leg injury ٠

## **HIGH SCHOOL**

Played four years of varsity basketball, playing three years at Etowah before finishing her senior year at Southwest Atlanta Christian Academy Was an honorable mention All-County player in 2011 before earning ٠

second-team honors in 2012 and then being named to the first-team in 2013

2014 Atlanta Journal Constitution All-State Class A Second Team

• Scored over 1,100 points in her prep career, averaging 12.6 points per game as a junior and 14.2 points with 7.3 rebounds per game her senior season

Also played two years of varsity volleyball at Etowah as a middle blocker •

## SINGLE GAME BESTS

POINTS Season:

> REBOUNDS Season:

FG MADE Season:

**FG ATTEMPTS** Season:

3 PT FG MADE Season:

<u>3 PT FG ATTEMPTS</u> Season:

FT MADE Season:

FT ATTEMPTS Season:

ASSISTS Season:

**BLOCKS** Season:

> STEALS Season:

## 2016-17 GAME-BY-GAME

		•/ • • •										
Opponent GS	FG-FGA	3FG-3FGA	FT-FTA	Off-Def	Total Reb	PF	Points	А	TO	Blk	Stl	Min
MIDD TENN	DNP											
COPPIN at Richmond	DNP DNP											
RUTGERS	DNP											
vs. St. Johns	DNP				_	_	-	-	_			_
vs. Nebraska at Nortwestern	0-3 DNP	0-0	0-0	0-0	0	1	0	0	0	0	0	7
at Bowling Green	0-0	0-0	0-0	0-1	1	0	0	0	1	0	0	2
UIC	0-0	0-0	0-2	0-1	1	0	0	0	0	1	0	2 5 2
at Georgia	0-1	0-0	0-0	0-0	0	0	0	0	0	0	0	2
MDES UMBC	DNP 0-0	0-0	0-0	0-0	0	0	0	0	0	0	0	3
DAYTON	DNP	00	00	00	Ũ	Ũ	Ũ	Ũ	Ŭ	Ũ	Ũ	Ũ
at Syracuse	DNP											
LOUISVILLE at UNC	DNP DNP											
BC	DNP											
at Clemson	DNP											
at Pitt VT	DNP DNP											
at UND	DNP											
GT	DNP											
DUKE	DNP											
at Miami WAKE	DNP DNP											
FSU	DNP											
at VT	DNP											
at Louisville NC STATE	DNP DNP											
vs Wake Forest	DINF											

VIRG		REER S	TATIST	ICS														
Year 2015-16	G-GS INJURED	Min/Avg	FG-FGA	Pct.	3FG-A	Pct.	FT-FTA	Pct.	O-D	Т	Avg.	Pf-DQ	Ast	TO	Blk	St	Pts	Avg
2015-10	5-0	19/3.8	0-4	.000	0-0	.000	0-2	.000	0-2	2	0.4	1-0	0	1	1	0	0	0.0



## 5-9 • Freshman • Guard • Staten Island, N.Y. • Christ the King

## **AT VIRGINIA**

- 2016-17
- ACC All-Freshman Team
- Second among ACC freshmen in points per game (9.7)

Was in the starting lineup for her collegiate debut, scoring 16 points with five rebounds against Middle Tennessee (11/11)
Was named to the Cavalier Classic All-Tournament Team after scoring a

team-high 17 points in the finale against Dayton (12/29)

Named the ACC Rookie of the Week (Feb. 6) after scoring a team-high 16 points in the Cavaliers' overtime win against Georgia Tech, scoring UVA's final eight points of the first quarter, keying the Cavaliers to a 19-14 lead at the first break. Toussaint added another 10 points against Duke, leading the Cavaliers in scoring for the second-straight game

Hit the game-tying three-pointer at the buzzer to send the Syracuse game into overtime (1/5)

Scored 16 points in the victory at Clemson (1/19)

Scored a career-high 19 points, including 12 in overtime, in the win over Wake Forest (2/12)

Led the team in scoring in the upset of No. 4 FSU with 14 points, eight coming in the fourth quarter

## **HIGH SCHOOL/CLUB**

2016 Miss New York Basketball

2016 Gatorade New York State Girls' Basketball Player of the Year

2015 Queens Player of the Year, MSG Tri-State Second Team and CHSAA Sportsmanship Player of the Year

Competed at the 2016 USA Basketball Women's U18 National Team Trials in May of 2016 as well as the 2013 U16 and 2014 U17 trials

ESPN-W's No. 48 overall recruit and No. 12 at her position and ranked at No. 25 by Prospect Nation in the 2016 class

## 2016-17 GAME-BY-GAME

Opponent	GS	FG-FGA	3FG-3FGA	FT-FTA	Off-Def	Total Reb	PF	Points	А	TO	Blk	Stl	Min
MIDD TENN	*	5-12	2-4	4-8	1-4	5	2	16	2	3	0	2	33
COPPIN	*	2-7	0-1	1-2	2-1	3	4	5	5	2	1	3	24
at Richmond	*	4-10	2-4	0-0	3-6	9	5	10	4	3	0	1	30
RUTGERS	*	1-4	0-2	0-0	1-1	2	2	2	2	3	0	0	21
vs. St. Johns	*	5-12	0-2	1-2	0-1	1	3	11	2	1	0	3	35
vs. Nebraska		1-4	0-2	0-0	1-2	3	4	2	2	2	0	0	20
at Nortwestern	*	4-13	2-6	4-6	2-4	6	3	14	4	8	0	3	30
at Bowling Greer	1 1	4-7	0-2	2-2	0-2	2	3	10	3	1	0	4	25
UIC	*	DNP	1 7	2.7	1 0	7	2	17	2	3	0	1	25
at Georgia MDES	*	5-10 1-3	1-3 0-1	2-3 0-0	1-2 0-1	3 1	2 4	13 2	2 3	3 1	0	1 2	25 19
UMBC	*	3-6	2-3	0-0	0-1	2	4 3	2	5	6	2	2	24
DAYTON	*	6-11	2-3	3-4	0-2	4	1	17	5	Ő	õ	1	31
at Syracuse	*	0-3	0-2	2-2	0-5	5	3	2	3	6	ŏ	ò	12
LOUISVILLE	*	4-13	1-2	2-2	0-2	2	1	11	4	4	ŏ	1	26
at UNC	*	4-11	0-2	0-0	1-1	2	Ó	8	2	3	Õ	2	27
BC	*	3-13	1-2	3-4	0-2	2	ĩ	10	1	3	Õ	1	35
at Clemson	*	6-13	0-3	4-4	2-2	4	2	16	2	3	0	2	28
at Pitt	*	4-15	1-4	0-0	0-3	3	1	9	2	4	0	0	29
VT	*	5-11	1-1	0-0	0-4	4	3	11	3	2	0	3	21
at UND	*	4-12	1-3	0-0	0-1	1	3	9	1	3	0	0	24
GT	*	7-15	2-8	0-0	1-0	1	3	16	3	2	0	1	32
DUKE	*	3-8	3-5	1-2	2-2	4	1	10	1	3	0	0	24
at Miami	*	2-5	0-2	1-2	0-5	5	4	5	1	4	1	1	24
WAKE	*	6-13	2-2	5-5	0-4	4	1	19	1	4	0	1	28
FSU	*	6-11	2-3	0-0	0-4	4	2	14	1	4	0	0	22
at VT	*	3-5	0-2	5-5	0-3	3	4	11	1	4	0	0	23
at Louisville	*	3-11	0-5	0-0	1-2	3 3	3 5	6	5 0	2	0	3 1	34
NC STATE vs Wake		2-7	0-0	1-2	1-2	3	5	5	0	5	0	I	26

## SINGLE GAME BESTS

POINTS Season: 19 vs Wake Forest (2/12)

REBOUNDS Season: 9 at Richmond (11/16)

FG MADE Season: 7 vs. Georgia Tech (2/2)

**FG ATTEMPTS** Season: 15 (2x) last vs. Georgia Tech (2/2)

**3 PT FG MADE** Season: 2

**3 PT FG ATTEMPTS** Season: 8 vs. Georgia Tech (2/2)

#### FT MADE Season: 5 vs Wake Forest (2/12)

## **FT ATTEMPTS**

Season: 8 vs Middle Tennessee (11/11)

## ASSISTS

Season: 5 (multiple)

**BLOCKS** Season: 2

STEALS Season: 4 at BGSU (12/4)

VIRGI	ΝΙΑ CΑ	REER S	IATIST	ICS								
Year 2016-17						FT-FTA 41-55						



## 6-0 • Freshman • Guard • East Orange, N.J. • Newark Academy

## AT VIRGINIA

2016-17

ACC All-Freshman Team

• Second among ACC freshmen in rebounding (6.3 per game) and leads the conference rookies in steals per game (1.7 per game, 49 overall)

- Leads the Cavaliers in rebounding
- Third among ACC freshmen in scoring at 9.2 points per game

• Vying to become the first freshman to lead UVA in rebounding since Brandi Teamer in 2002 and the first freshman guard to do so since Chrissy Reese in 1980

• Was in the starting lineup for her collegiate debut against Middle Tennessee, scoring 13 points with a game-high nine rebounds (11/11)

• Started the Coppin State game going 8-of-8, scoring all 21 of her points in the first half (11/13)

• Had her first career double-double with 10 points and 10 rebounds against St. John's (11/25)

• Had her second double-double of the season at Georgia, with 13 points and 10 rebounds while also grabbing a season-high six steals (12/19)

MVP of the Cavalier Classic Tournament with a combined 27 points, 10 rebounds, five assists, three blocks and two steals in the two games (12/29)
 Named the ACC Rookie of the Week (Jan. 30) Willoughby helped lead the Cavaliers on both the offensive and defensive ends of the floor against No. 19/21 Virginia Tech and No. 8/9 Notre Dame. Willoughby led the team in scoring in both games, including scoring 18 points in the 76-27 win over Virginia Tech, going 6-of-8 from the floor and 6-of-7 from the stripe against the Hokies

## HIGH SCHOOL/CLUB

· 2016 Gatorade New Jersey Girl's Basketball Player of the Year

2016 MaxPreps All-America Fourth Team

## 2016-17 GAME-BY-GAME:

Opponent	GS	FG-FGA	3FG-3FGA	FT-FTA	Off-Def	Total Reb	PF	Points	А	TO	Blk	Stl	Min
MIDD TENN	*	3-11	0-2	7-8	5-4	9	3	13	0	6	0	1	36
COPPIN	*	8-10	2-2	3-4	1-3	4	2	21	3	3	2	1	29
at Richmond	*	1-9	0-0	1-3	3-4	7	3	3	2	3	2	0	36
RUTGERS	*	2-9	2-5	3-3	1-3	4	2	9	3	3	0	0	38
vs. St. Johns vs. Nebraska	*	1-9 6-9	0-2 0-2	8-10 0-0	5-5 1-1	10 2	3 3	10 12	2	3 3	1 0	1 1	30 17
at Nortwestern	*	6-9 3-10	0-2 1-4	0-0 4-8	3-2	2 5	5 5	12	23	0	0	1	31
at Bowling Greer	*	1-5	0-1	2-2	1-1	2	3	4	2	3	ŏ	1	25
UIC	*	0-6	0-1	4-4	2-6	8	2	4	3	3	1	2	24
at Georgia	*	4-9	0-0	5-6	4-6	10	3	13	ŏ	4	ò	6	31
MDES	*	3-9	0-2	2-4	3-4	7	Õ	8	2	4	Ō	3	25
UMBC	*	4-8	1-1	2-2	0-3	3	2	11	2	1	3	1	25
DAYTON	*	2-5	0-1	12-14	4-3	7	4	16	3	1	0	1	27
at Syracuse	*	2-10	0-2	1-2	1-10	11	5	5	1	4	0	1	29
LOUISVILLE	*	1-5	0-0	1-2	2-1	3	5	3	0	4	1	2	28
at UNC BC	*	3-12 3-8	0-0 1-2	2-2 2-5	5-4 5-4	9 9	4 3	8 9	0 1	5 1	0	4 1	28
at Clemson	*	5-8 5-10	0-0	2-5 0-0	5-4 3-3	9	2	9 10	3	0	0	1	29 29
at Pitt	*	3-7	0-0	3-4	0-3	3	5	9	3	2	ŏ	1	29
VT	*	6-8	0-0	6-7	2-3	5	4	18	2	1	ŏ	1	24
at UND	*	7-11	1-1	1-1	3-6	9	3	16	4	Ó	ŏ	4	36
GT	*	1-5	0-1	0-0	0-6	6	4	2	Ó	1	Ō	1	26
DUKE	*	3-6	0-2	2-2	2-5	7	2	8	3	4	0	1	34
at Miami	*	3-7	0-0	1-3	3-4	7	5	7	1	4	0	2	29
WAKE	*	3-14	0-0	1-2	2-4	6	5	7	0	3	0	4	39
FSU	*	2-8	0-2	4-4	1-3	4	2	8	0	7	0	2	29
at VT	*	3-13	0-2	4-4	1-4	5	3	10	1	1	0	2	30
at Louisville NC STATE	*	2-6 2-8	0-1 0-1	2-4 3-4	2-8 1-3	10 4	5 4	6 7	1	3 2	1 0	3 0	32 26
at Wake		2-0	0-1	5-4	1-2	4	4	/	I	2	0	0	20



## SINGLE GAME BESTS

## POINTS

Season: 21 vs. Coppin State (11/13)

REBOUNDS

Season: 11 at Syracuse (01/02)

## FG MADE

Season: 8 vs Coppin State (11/11)

## FG ATTEMPTS

Season: 12 at North Carolina (1/8)

## 3 PT FG MADE

Season: 2

3 PT FG ATTEMPTS Season: 2

FT MADE Season: 12 vs Dayton (12/29)

FT ATTEMPTS Season: 14 vs Dayton (12/29)

FT PERCENTAGE Season: 12-of-14 (.857) vs Dayton (12/29)

ASSISTS Season: 4 at Notre Dame (1/29)

BLOCKS Season: 3 vs UMBC (12/28)

STEALS Season: 6 at Georgia (12/19)

DOUBLE DOUBLES Season: 2 last vs. Georgia (12/19)

VIRGI	NIA CA	REER S	TATIST	ICS														
Year	G-GS	Min/Avg	FG-FGA	Pct.	3FG-A	Pct.	FT-FTA	Pct.	O-D	T	Avg.	Pf-DQ	Ast	TO	Blk	St	Pts	Avg
2016-17	29-29	846/29.2	87-247	.352	8-37	.216	86-114	.754	66-116	182	6.3	96-7	47	79	11	49	268	9.2



## 2016-17 Virginia Women's Basketball Virginia Combined Team Statistics (as of Feb 26, 2017) All games

	RECO					'ERA			ОМЕ			WAY	,		NEU		۹L	_				
	ALL GA	-			1	8-11			12-3			5-7				-1						
	CONFE					7-9			5-3			2-6				-0						
	NON-C	CONFE	RENC	Έ		11-2			7-0			3-1			1	-1						
					Total		3-Poi	nt	F-Thro	w		Rebou	inds									
##	Player	gp-gs	min	avg	fg-fga	fg%	3fg-fga	3fg%	ft-fta	ft%	off	def	tot	avg	pf	dq	а	to	blk	stl	pts	avg
12	Breyana Mason	29-29	1015	35.0	116-292	.397	33-74	.446	28-42	.667	23	78	101	3.5	47	1	81	42	0	38	293	10.1
!1	Lauren Moses	29-29	769	26.5	122-254	.480	0-0	.000	41-65	.631	62	104	166	5.7	79	3	32	54	22	37	285	9.8
)4	Dominique Toussaint	28-28	732	26.1	103-265	.389	25-80	.313	41-55	.745	19	72	91	3.3	73	2	70	89	4	37	272	9.7
3	Jocelyn Willoughby	29-29	846	29.2	87-247	.352	8-37	.216	86-114	.754	66	116	182	6.3	96	7	47	79	11	49	268	9.2
0	J'Kyra Brown	29-2	707	24.4	76-190	.400	41-111	.369	54-78	.692	37	84	121	4.2	56	0	63	64	3	34	247	8.5
3	Aliyah Huland El	29-23	671	23.1	82-199	.412	34-102	.333	32-47	.681	25	61	86	3.0	57	0	39	46	14	24	230	7.9
30	Felicia Aiyeotan	29-0	358	12.3	57-107	.533	0-0	.000	17-27	.630	38	74	112	3.9	25	0	13	34	47	3	131	4.5
4	Lisa Jablonowski	28-5	455	16.3	32-75	.427	4-15	.267	5-15	.333	40	34	74	2.6	24	0	19	25	7	26	73	2.6
32	Mone Jones	21-0	210	10.0	11-34	.324	4-11	.364	12-15	.800	8	11	19	0.9	15	1	3	10	0	2	38	1.8
)2	Jae'Lisa Allen	15-0	93	6.2	3-13	.231	0-0	.000	4-7	.571	6	5	11	0.7	14	0	2	6	1	2	10	0.7
35	Shakyna Payne	5-0	19	3.8	0-4	.000	0-0	.000	0-2	.000	0	2	2	0.4	1	0	0	1	1	0	0	0.0
	Team										67	80	147					11				
	Total	29	5875		689-1680	.410	149-430	.347	320-467	.685	391	721	1112	38.3	487	14	369	461	110	252	1847	63.7
	Opponents	29	5875		583-1619	.360	149-577	.258	292-459	.636	383	673	1056	36.4	486	-	328	514	86	230	1607	55.4
ТЕ	AM STATISTICS			VA	OF	Р			Date	0	ppone	ent							Scoi	re		Att.
	CORING			847	160				11/11/16			TEN	NESS	FF			W		63-5			837
Ρ	oints per game			63.7	55	.4			11/13/16			N STA					W		103-4	-		590
	coring margin			-8.3		-			11/16/16	at	Richr	nond					W		63-5	6		653
	ELD GOALS-ATT		689-1		583-16				11/20/16		UTGE	RS					W		62-5		2	621
	ield goal pct			410	.36				11/25/16		s SJU						L		55-6			0
	POINT FG-ATT		149-	430 347	149-57 2!				11/26/16		NEB	TI 11 A /F	· • • • • •				W		73-5			0
	-point FG pct -pt FG made per game			5.1		.1			12/1/16 12/4/16			THWE		KIN			L		60-6 67-4	-		694 823
	REE THROWS-ATT		320-		292-45				12/4/16	at U		ng Gr	een				W W		67-4 76-3	-		823 060
	ree throw pct			685	.63				12/10/10	-	Georg	nia					W		66-4	-		631
	-Throws made per game		1	11.0	10				12/21/16					ERN S	HOR	F	w		60-5	-		689

TEAM STATISTICS	VA		Date	Opponent		Score	Att.
SCORING	1847	1607	11/11/16	MIDDLE TENNESSEE	W	63-51	2837
Points per game	63.7	55.4	11/13/16	COPPIN STATE	W	103-40	3590
Scoring margin	+8.3	-	11/16/16	at Richmond	W	63-56	653
FIELD GOALS-ATT	689-1680	583-1619	11/20/16	RUTGERS	W	62-54	2621
Field goal pct	.410	.360	11/25/16	vs SJU	L	55-66	0
3 POINT FG-ATT	149-430	149-577	11/26/16	vs NEB	W	73-51	0
3-point FG pct	.347	.258	12/1/16	at NORTHWESTERN	L	60-69	694
3-pt FG made per game	5.1	5.1	12/4/16	at Bowling Green	W	67-47	1823
FREE THROWS-ATT	320-467	292-459	12/16/16	UIC	W	76-39	3060
Free throw pct	.685	.636	12/19/16	at Georgia	W	66-43	2631
F-Throws made per game	11.0	10.1	12/21/16	MARYLAND EASTERN SHORE	W	60-50	2689
REBOUNDS	1112	1056	12/28/16	UMBC	W	56-30	2883
Rebounds per game	38.3	36.4	12/29/16	DAYTON	W	66-56	2740
Rebounding margin	+1.9	-	* 01/02/17	at Syracuse	L	49-54	938
ASSISTS	369	328	* 01/05/17	LOUISVILLE	Lot	81-86	2490
Assists per game	12.7	11.3	* 01/08/17	at North Carolina	L	58-67	505
TURNOVERS	461	514	* 01/15/17	BOSTON COLLEGE	W	62-55	3208
Turnovers per game	15.9	17.7	* 01/19/17	at Clemson	W	69-37	319
Turnover margin	+1.8	-	* 01/22/17	at Pitt	L	54-62	2224
Assist/turnover ratio	0.8	0.6	* 01/26/17	VIRGINIA TECH	W	76-27	3725
STEALS	252	230	* 1/29/17	at Notre Dame	L	74-82	9149
Steals per game	8.7	7.9	* 02/02/17	GEORGIA TECH	Wot	65-64	3187
BLOCKS	110	86	* 02/05/16	DUKE	L	51-70	4361
Blocks per game	3.8	3.0	* 02/09/17	at MIAMI	L	52-63	1008
ATTENDANCE	48749	31704	* 02/12/17	WAKE FOREST	Wot	60-57	4378
Home games-Avg/Game	15-3250	12-2642	* 02/16/17	FLORIDA STATE	W	60-51	3161
Neutral site-Avg/Game	-	2-0	* 02/19/17	at Virginia Tech	W	63-55	3779
			* 2/23/17	at LOUISVILLE	L	55-66	7981
Score by Periods 1st	2nd 3rd 4t	h OT Totals	* 02/26/17	NC STATE	L	48-59	3819
Virginia 466	443 437 47	1 30 1847					
Opponents 393	341 415 42	7 31 1607	* - Conference	game			



## 2016-17 Virginia Women's Basketball Virginia Combined Team Statistics (as of Feb 26, 2017) Conference games

	RECO	RD:			٥١	/ERA			ΟΜΕ			WAY	,		NEU	TR/	AL.					
	ALL G	-				7-9			5-3			2-6				-0						
		ERENC				7-9			5-3			2-6				-0						
	NON-0	CONFE	RENC	Έ		0-0			0-0			0-0			0	-0						
					Tota	I	3-Poi	nt	F-Thro	w		Rebou	nds									
##	Player	gp-gs	min	avg	fg-fga	fg%	3fg-fga	3fg%	ft-fta	ft%	off	def	tot	avg	pf	dq	а	to	blk	stl	pts	avg
12	Breyana Mason	16-16	584	36.5	70-172	.407	19-38	.500	17-21	.810	21	43	64	4.0	28	1	44	21	0	14	176	11.0
04	Dominique Toussaint	16-16	415	25.9	62-166	.373	14-46	.304	24-28	.857	8	42	50	3.1	37	1	31	56	1	16	162	10.1
10	J'Kyra Brown	16-1			47-122	.385	26-71	.366	35-47	.745	23	45	68	4.3	32	0	28	35		22	155	9.7
13	Jocelyn Willoughby	16-16			49-138	.355	2-14	.143	33-46	.717	33	71	104	6.5	61	6	21	42		30	133	8.3
21	Lauren Moses	16-16			58-127	.457	0-0	.000	13-27	.481	31	61	92	5.8	52	3	16	28		14	129	8.1
23	Aliyah Huland El	16-10			41-102	.402	18-49	.367	18-25	.720	9	27	36	2.3	29	0	14	21	8	9	118	7.4
30	Felicia Aiyeotan	16-0		11.8	19-45	.422	0-0	.000	11-20	.550	21	37	58	3.6	10	0	5	15	19	0	49	3.1
	Lisa Jablonowski	16-5		16.3	13-39	.333	1-6	.167	1-6	.167	16	20	36	2.3	12	0	11	13	5	15	28	1.8
14																						
32	Mone Jones	16-0	159	9.9	8-21	.381	3-7	.429	7-9	.778	6	11	17	1.1	9	1	3	8	0	2	26	1.6
02	Jae'Lisa Allen	7-0	34	4.9	0-1	.000	0-0	.000	1-2	.500	2	0	2	0.3	6	0	2	3	0	0	1	0.1
_	Team						/				39	40	79					9				
	Total	16	3275		367-933		83-231		160-231	.693	209	397	606		276	12	175				977	61.1
	Opponents	16	3275		348-941	.370	81-334	.243	178-275	.647	233	387	620	38.8	245	-	191	244	58	125	955	59.7
	AM STATISTICS			VA	O				Date	0	opone	ent							Scol	re		Att.
	ORING			977		55		*	01/02/17	at	Syrac	use					L		49-5		1	938
	oints per game			51.1	59	).7			01/05/17		DUISV						Lo		81-8			490
	coring margin			+1.4	0.40.0	-			01/08/17			Carol		_			L		58-6			505
	ELD GOALS-ATT		367-	933 393	348-9 .3				01/15/17			N COI	LLEG	Ξ			W		62-5			208
	ield goal pct POINT FG-ATT		83-		.3 81-3				01/19/17		Clem	son					W		69-3			319
	-point FG pct			359		43			01/22/17 01/26/17		Pitt	IA TEO	പ				L W		54-6 76-2			224 725
	pt FG made per game			5.2		5.1			1/29/17			Dame					VV L		74-8			149
	EE THROWS-ATT		160-		178-2				02/02/17			IA TE					Wo		65-6			187
	ree throw pct			693		47			02/05/16		JKE		011				L		51-7			361
F	Throws made per game	)	1	0.0	11				02/09/17		MIAM						L		52-6			008
RE	BOUNDS			606		20			02/12/17	W	AKE F	ORE	ST				Wo	ot	60-5	7		378
	ebounds per game			37.9	38	8.8			02/16/17	FL	.ORID	A STA	<b>ATE</b>				W		60-5	1	3	161
	ebounding margin			-0.9		-			02/19/17			ia Teo					W		63-5			779
	SISTS			175		91			2/23/17			SVILL	E				L		55-6			981
	ssists per game RNOVERS			10.9 251	11 2	.9 44		*	02/26/17	N	C STA	IE					L		48-5	9	3	819
	urnovers per game			15.7	15			*	<b>C</b> = = <b>f</b> = = = = =		_											
	urnover margin			-0.4		-		· -	Conference	ce gam	е											
	ssist/turnover ratio			0.7	(	.8																
	EALS			122		25																
	teals per game			7.6		.8																
BL	OCKS			55		58																
	locks per game			3.4		.6																
	TENDANCE			329	259																	
	ome games-Avg/Game		8-3	541	8-32																	
N	eutral site-Avg/Game			-	C	-0																
Sco	ore by Periods	1st 2nd	d 3ro	d 4t	h OT	Totals	6															
Virg	ginia 2	34 23	5 21	0 26	8 30	97	7															
		11 22	1 23	6 25	6 31	955	5															

Total 3-Ptr

Middle Tennessee 51 • 0-1



#### Official Basketball Box Score -- Game Totals -- Final Statistics Coppin State vs Virginia

11/13/16 2 p.m. at Charlottesville, Va.

Co	ppin State 40 • 0-2														
			Total	3-Ptr	i.		boun		ı						
##	Player		FG-FGA	FG-FGA	FT-FTA	Off	Def	Tot	PF	TP	A	TO	Blk		Mir
02	LUCAS, Genesis	*	3-17	1-3	3-4	0	6	6	4	10	2	4	0	3	40
14	GOODE, Tiara	*	1-6	0-2	0-0	1	2	3	3	2	0	2	0	1	30
20	NEAL, Vanessa	*	1-9	0-4	0-2	0	1	1	5	2	2	3	0	3	24
21	SAMUELS, Keena	*	3-10	1-3	0-0	0	2	2	5	7	2	8	0	1	29
24	TAYLOR, Alexis	*	0-0	0-0	0-0	1	1	2	2	0	0	2	1	0	7
01	CROOMS,Mia		0-1	0-1	2-4	0	0	0	1	2	0	0	0	0	9
12	OLOYEDE, Oluwadamilol		0-2	0-0	4-6	2	1	3	2	4	1	2	0	0	13
23	GRAHAM, Chance		4-11	0-0	5-8	5	4	9	0	13	1	3	1	2	38
25	PICKETT, Jordan Meaur		0-0	0-0	0-2	1	1	2	3	0	0	0	0	0	10
	Team					4	3	7							
	Totals		12-56	2-13	14-26	14	21	35	25	40	8	24	2	10	200
1st	- FG %: 4-15 26.7% 2nd: 5-1 3FG %: 1-6 16.7% 0-4 FT %: 1-2 50.0% 1-2		33.3% 0.0% 50.0%	3rd: 2-11 1-2 9-14	18.2% 50.0% 64.3%	4th	1-1 0-1 3-8		6.7% 0.0% 7.5%	Game		13	21.4% 15.4% 53.8%	R	Deadb
			50.0%	9-14	64.3%		5-0	5	7.3%		14	-20	33.870		7
VIr	ginia 103 • 2-0		Total	3-Ptr		Pol	boun	de							
	Diaman	Ì		FG-FGA	CT CTA		Def		DE	тр		то	Blk	CHI	
##	Player								PF	TP	A				Mir
04		*	2-7	0-1	1-2	2	1	3	4	5	5	2	1	3	24
12	Dicyana nason	*	2-8	0-2	0-0	0	7	7	1	4	2	0	0	1	26
13	Jocci, in moughby	*	8-10	2-2	3-4	1	3	4	2	21	3	3	2	1	29
21	Laaren 1100eo	*	7-10	0-0	1-2	5	5	10	3	15	2	1	1	1	23
23	Anyan nulanu Li	*	4-13	1-5	3-4	-	1	4	2	12	10	5	0	3	31
02	Jae'Lisa Allen		2-4	0-0	1-1	0	3	3	4	5	0	1	0	0	20
10	J'Kyra Brown		5-8	4-5	4-4	0	4	4	2	18	3	1	0	1	25
30	Felicia Aiyeotan		10-12	0-0	3-4	5	7	12	3	23	0	2	6	0	22
	Team	_				0	3	3							
	Totals		40-72	7-15	16-21	16	34	50	21	103	25	15	10	10	200
1st	- FG %: 12-22 54.5% 2nd: 10-1 3FG %: 2-5 40.0% 1-3 FT %: 5-7 71.4% 1-2		55.6% 33.3% 50.0%	3rd: 9-19 2-4 1-1	47.4% 50.0% 100.0%	4th	9-1 2-3 9-1	6	9.2% 6.7% 1.8%	Game		15	55.6% 46.7% 76.2%	R	Deadb ebour 1
Fech Atte	tials: Luis Gonzalez, Shannon Fe nnical fouls: Coppin State-None. ndance: 3590 20 fouled out at 3:33 (III)														-
	21 fouled out at 6;59 (IV)														
Sco	re by periods 1st		2nd 3rd		Total				In	01		2nd		ast	
Сор	pin State 10		11 14		40		Poin		Paint 12	/T/		Chano 7	e Br	eak 2	Bench 19
Virg	inia 31		22 21	29	103		VA	**	50	3		15		2	46
Last Large	FG - CSUW 4th-03:54, VA 4th-01:3 est lead - CSUW None, VA by 63 4th N led for 00:00, VA led for 39:55, G	n-C					¥A		s	core ti ead ch	ed -	0 tim	es.		40

#### FG-FGA FG-FGA FT-FTA Off Def Tot PF TP A TO Blk Stl Min ## Player Off Def Tot 2 3 5 3 3 6 1 1 2 1 2 3 0 2 2 0 1 1 2 1 3 1 2 3 3 2 5 0 0 0 3 2 5 0 0 0 3 6 9 JOHNSON, Alex 6-13 2-3 2-9 2-6 13 7 5 5 00 23 0-0 1-3 3-4 0-0 0-0 3-3 0-0 0-0 0-0 0-0 0-0 0-0 1 2 2 3 5 1 3 1 4 0 0 1 7 $\begin{array}{cccc} 1 & 1 \\ 0 & 2 \\ 0 & 2 \\ 0 & 0 \\ 0 & 0 \\ 0 & 0 \\ 0 & 1 \\ 1 & 0 \\ 0 & 0 \\ 0 & 0 \\ 0 & 0 \\ \end{array}$ 30 24 33 18 40 3 19 7 0 4 3 5 2 0 4 1 4 2 LYON, Gabby SISSOM, Abbey COLLIER, Katie 0-0 1-5 1-3 2-9 0-0 0-4 0-0 05 g g 14 2-6 3-12 0-1 0-4 2-3 2-5 1-2 5 11 0 4 4 2 PETTY, Ty ALLISON, Kyla 1 0 20 03 g LOURO, Jess MAJORS, Jordan REUTER, Rebecca SAVAGE, Charity 1 0 2 1 12 13 0-0 0-1 19 7 24 35 2 Team Totals 20-58 4-22 7-10 16 23 39 25 6 200 51 13 24 2 Deadball Rebounds 2 1st - FG %: 6-16 37.5% 3FG %: 0-5 0.0% FT %: 2-2 100.0% 2nd: 3-12 25.0% 0-5 0.0% 1-1 100.0% 3rd: 6-12 50.0% 3-4 75.0% 1-3 33.3% Game: 20-58 34.5% 4-22 18.2% 7-10 70.0% 4th: 5-18 27.8% 1-8 12.5% 3-4 75.0% Virginia 63 • 1-0 Total 3-Ptr Rebounds |FG-FGA|FG-FGA|FT-FTA|Off Def Tot| PF TP ## Player A TO Blk Stl Min IO Bik Stil 5 0 3 3 0 2 3 0 2 6 0 1 4 0 0 0 0 1 2 0 1 0 4 0 Lauren Moses Dominique Toussaint Breyana Mason 4 2 1 4 0 2 5 4 1 2 0 0 2-6 5-12 5-16 3-11 0-0 2-4 1-3 0-2 4 1 0 5 4 2 2 0 21 04 0-0 4-8 4 2 4 16 6 4 5 2 2 1 9 3 3 3 0 0 5 1 4 0 2 1 7 7 43 15 31 33 38 36 22 1 19 g 1-1 7-8 2-4 0-0 1 12 3 13 3 9 12 g g 13 Jocelyn Willoughby Aliyah Huland El Jae'Lisa Allen 3-3 0-1 1-1 0-0 9 23 02 0 4 0 2 g 0 0-3 2-3 1-3 1-2 0-0 2-2 4 2 0 1 2 2 1 0 1 1 4 4 10 J'Kyra Brown Lisa Jablonowski 0-2 0-0 14 30 11 9 Felicia Aiyeotan 0-0 Team Totals 21-58 4-12 17-25 20 23 4 10 200 63 14 23 1st - FG %: 2-11 18.2% 2nd: 7-19 36.8% 3FG %: 0-4 0.0% 1-2 50.0% FT %: 7-10 70.0% 7-8 87.5% 3rd: 7-18 38.9% 3-6 50.0% 1-1 100.0% Deadball Rebounds 2 5-10 50.0% 0-0 0.0% 2-6 33.3% 21-58 36.2% 4-12 33.3% 17-25 68.0% Officials: Dee Kantner, Pualani Spurlock, Keith Miller Technical fouls: Middle Tennessee-None. Virginia-None. Attendance: 2837 MTSU: 14 Collier fouled outat 1:44 (IV) 1st 2nd 3rd 4th Total 14 7 16 14 51 11 22 18 12 63 In Paint 32 26 Off 2nd Fast T/O Chance Break 20 11 2 16 15 6 Score by periods Points MT VA Bench Middle Tennessee Virginia Last FG - MT 4th-00:07, VA 4th-01:11. Largest lead - MT by 3 1st-00:15, VA by 20 3rd-04:01. MT led for 06:07. VA led for 28:43. Game was tied for 05:10. Score tied - 6 times. Lead changed - 6 times.

Official Basketball Box Score -- Game Totals -- Final Statistics Middle Tennessee vs Virginia 11/11/16 7 p.m. at Charlotesville, Va.

Rehounds

#### Official Basketball Box Score -- Game Totals -- Final Statistics Virginia vs Richmond

11/16/16 7:00 pm at Richmond, Va. (Robins Center)

Vir	ginia 63 • 3-0														
			Total	3-Ptr		Reb	oun	ds							
##	Player		FG-FGA	FG-FGA	FT-FTA	Off	Def	Tot	PF	TP	А	то	Blk	Stl	Min
21	Lauren Moses	f	9-14	0-0	9-9	2	2	4	2	27	4	0	0	2	31
04	Dominique Toussaint	q	4-10	2-4	0-0	3	6	9	5	10	4	3	0	1	30
12	Breyana Mason	q	3-9	2-4	0-0	0	2	2	2	8	4	2	0	2	37
13	Jocelyn Willoughby	q	1-9	0-0	1-3	3	4	7	3	3	2	3	2	0	36
23	Aliyah Huland El	g	3-6	1-3	0-0	1	0	1	1	7	2	1	1	1	22
02	Jae'Lisa Allen		0-0	0-0	0-0	0	0	0	0	0	0	0	0	0	3
10	J'Kyra Brown		2-6	2-5	0-0	1	0	1	3	6	2	0	0	0	24
14	Lisa Jablonowski		1-2	0-1	0-0	1	0	1	0	2	0	0	0	0	10
30	Felicia Aiyeotan		0-1	0-0	0-0	0	0	0	0	0	0	0	3	0	7
	Team					3	4	7				1			
	Totals		23-57	7-17	10-12	14	18	32	16	63	18	10	6	6	200
1st		-13 3-5 2-2	61.5% 60.0% 100.0%	3rd: 5-16 1-5 4-6	31.3% 20.0% 66.7%	4th:	4-11 1-2 4-4	5	6.4% 0.0% 0.0%	Gam	e: 23- 7-: 10-	17 4	40.4% 41.2% 33.3%		Deadball ebounds 1
Ric	chmond 56 • 0-2														
			Total	3-Ptr			oun								
##	Player		FG-FGA	FG-FGA	ET ETA	044	Def	Tot	PF	TP	Δ	TO	Blk	C+1	Min
		_						-						-	
14	HUDALLA, Alicia	f	3-5	0-0	0-0	3	3	6	4	6	1	3	0	0	29
14 24	HUDALLA, Alicia MENNA, Tuuli	f f	3-5 2-7	0-0 1-4	0-0 0-0	3 4	3 4	6 8	4	6 5	1	3 2	0	0 1	29 33
	HUDALLA, Alicia MENNA, Tuuli MURPHREE, Kylie		3-5 2-7 0-0	0-0 1-4 0-0	0-0 0-0 0-0	3 4 0	3 4 0	6 8 0	4 1 4	6 5 0	1 1 4	3 2 3	0 1 0	0 1 0	29 33 22
24	HUDALLA, Alicia MENNA, Tuuli MURPHREE, Kylie HUBBARD, Janelle	f	3-5 2-7 0-0 4-14	0-0 1-4 0-0 1-3	0-0 0-0 0-0 2-3	3 4 0 2	3 4 0 2	6 8 0 4	4 1 4 0	6 5 0 11	1 1 4 0	3 2 3 0	0 1 0 0	0 1 0 1	29 33 22 31
24 00	HUDALLA, Alicia MENNA, Tuuli MURPHREE, Kylie HUBBARD, Janelle PARSON, Micaela	f g	3-5 2-7 0-0 4-14 6-14	0-0 1-4 0-0 1-3 2-3	0-0 0-0 2-3 4-4	3 4 0 2 2	3 4 0 2 4	6 8 0 4 6	4 1 4 0 1	6 5 0 11 18	1 1 4 0 6	3 2 3 0 5	0 1 0 0	0 1 0 1 1	29 33 22 31 35
24 00 04	HUDALLA, Alicia MENNA, Tuuli MURPHREE, Kylie HUBBARD, Janelle PARSON, Micaela HINDS-CLARKE, Jaide	f g g	3-5 2-7 0-0 4-14 6-14 1-3	0-0 1-4 0-0 1-3 2-3 0-0	0-0 0-0 2-3 4-4 3-4	3 4 0 2 2 3	3 4 0 2 4 1	6 8 0 4 6 4	4 1 4 0 1 4	6 5 0 11 18 5	1 4 0 6 0	3 2 3 0 5 1	0 1 0 0 0	0 1 0 1 1 0	29 33 22 31 35 11
24 00 04 11	HUDALLA, Alicia MENNA, Tuuli MURPHREE, Kylie HUBBARD, Janelle PARSON, Micaela HINDS-CLARKE, Jaide HATCHER, Dee	f g g	3-5 2-7 0-0 4-14 6-14 1-3 0-0	0-0 1-4 0-0 1-3 2-3 0-0 0-0	0-0 0-0 2-3 4-4 3-4 0-0	3 4 0 2 2 3 0	3 4 0 2 4 1 0	6 8 0 4 6 4 0	4 1 4 0 1 4 0	6 5 11 18 5 0	1 4 0 6 0 0	3 2 3 0 5 1	0 1 0 0 0 1	0 1 0 1 1 0 0	29 33 22 31 35 11 2
24 00 04 11 01	HUDALLA, Alicia MENNA, Tuuli MURPHREE, Kylie HUBBARD, Janelle PARSON, Micaela HINDS-CLARKE, Jaide HATCHER, Dee WISEMAN, Ragan	f g g	3-5 2-7 0-0 4-14 6-14 1-3 0-0 0-1	0-0 1-4 0-0 1-3 2-3 0-0 0-0 0-1	0-0 0-0 2-3 4-4 3-4 0-0 0-0	3 4 0 2 2 3 0 0	3 4 0 2 4 1 0 0	6 8 0 4 6 4 0 0	4 1 4 0 1 4 0 1	6 5 0 11 18 5 0 0	1 4 0 6 0 0 0	3 2 3 0 5 1 0 2	0 1 0 0 1 0 0	0 1 1 1 0 0 0	29 33 22 31 35 11 2 7
24 00 04 11 01 03	HUDALLA, Alicia MENNA, Tuuli MURPHRE, Kylie HUBBARD, Janelle PARSON, Micaela HINDS-CLARKE, Jaide HATCHER, Dee WISEMAN, Ragan TOLSON, Lauren	f g g	3-5 2-7 0-0 4-14 6-14 1-3 0-0	0-0 1-4 0-0 1-3 2-3 0-0 0-0	0-0 0-0 2-3 4-4 3-4 0-0	3 4 0 2 2 3 0 0 2	3 4 0 2 4 1 0 0 5	6 8 0 4 6 4 0 7	4 1 4 0 1 4 0	6 5 11 18 5 0	1 4 0 6 0 0	3 2 3 0 5 1	0 1 0 0 0 1	0 1 0 1 1 0 0	29 33 22 31 35 11 2
24 00 04 11 01 03 05	HUDALLA, Alicia MENNA, Tuuli MURPHREE, Kylie HUBBARD, Janelle PARSON, Micaela HINDS-CLARKE, Jaide HATCHER, Dee WISEMAN, Ragan TOLSON, Lauren Team	f g g	3-5 2-7 0-0 4-14 6-14 1-3 0-0 0-1 3-9	0-0 1-4 0-0 1-3 2-3 0-0 0-0 0-0 0-1 3-7	0-0 0-0 2-3 4-4 3-4 0-0 0-0 2-2	3 4 0 2 2 3 0 0 2 1	3 4 0 2 4 1 0 0 5 2	6 8 0 4 6 4 0 7 3	4 1 4 0 1 4 0 1 2	6 5 11 18 5 0 0 11	1 4 0 6 0 0 0 0	3 2 3 0 5 1 0 2 0	0 1 0 0 1 0 0 1	0 1 1 1 0 0 0 0 0	29 33 22 31 35 11 2 7 30
24 00 04 11 01 03 05	HUDALLA, Alicia MENNA, Tuuli MURPHRE, Kylie HUBBARD, Janelle PARSON, Micaela HINDS-CLARKE, Jaide HATCHER, Dee WISEMAN, Ragan TOLSON, Lauren	f g g	3-5 2-7 0-0 4-14 6-14 1-3 0-0 0-1	0-0 1-4 0-0 1-3 2-3 0-0 0-0 0-1	0-0 0-0 2-3 4-4 3-4 0-0 0-0	3 4 0 2 2 3 0 0 2	3 4 0 2 4 1 0 0 5 2	6 8 0 4 6 4 0 7 3	4 1 4 0 1 4 0 1	6 5 0 11 18 5 0 0	1 4 0 6 0 0 0	3 2 3 0 5 1 0 2 0	0 1 0 0 1 0 0	0 1 1 1 0 0 0	29 33 22 31 35 11 2 7 30
24 00 04 11 01 03 05 23	HUDALLA, Alicia MENNA, Tuuli MURPIREE, Kylie HUBBARD, Janelle PARSON, Micaela HINDS-CLARKE, Jaide HATCHER, Dee WISEMAN, Ragan TOLSON, Lauren Team Totals Totals -FG %: 3-12 25.0% 2mt: 4	f g g	3-5 2-7 0-0 4-14 6-14 1-3 0-0 0-1 3-9	0-0 1-4 0-0 1-3 2-3 0-0 0-0 0-0 0-1 3-7	0-0 0-0 2-3 4-4 3-4 0-0 0-0 2-2	3 4 0 2 2 3 0 0 2 1 17	3 4 0 2 4 1 0 0 5 2	6 8 0 4 6 4 0 0 7 3 38 38	4 1 4 0 1 4 0 1 2	6 5 0 11 18 5 0 0 11	1 4 0 6 0 0 0 0 12 e: 19- 7-:	3 2 3 0 5 1 0 2 0 16	0 1 0 0 1 0 0 1	0 1 1 1 0 0 0 0 3	29 33 22 31 35 11 2 7 30

core by periods	1st	2nd	3rd	4th	Total		In	Off	2nd	Fast
Virginia	14	21	15	13	63	Points	Paint	T/O	Chance	Break
Richmond	9	11	21	15	56	VA RICHMO	18 14	11	14 16	6

Largest lead - VA by 17 2nd-01:41, RICHMOND by 3 1st-09:48. VA led for 35:41. RICHMOND led for 01:54. Game was tied for 02:25.

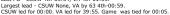
Official Basketball Box Score -- Game Totals -- Final Statistics Rutgers vs Virginia 11/20/16 6 p.m. at JPJ Arena, Charlottesville, Va.

Rutgers 54 • 0-4															
			Total	3-Ptr		Reb	ounc	ls							
##	Player		FG-FGA	FG-FGA	FT-FTA	Off	Def 1	Гot	PF	TP	А	то	Blk	Stl	Min
32	Desiree Keeling	f	1-2	0-0	0-0	1	3	4	2	2	0	1	1	0	24
01	Jazlynd Rollins	g	0-3	0-2	0-0	0	2	2	1	0	2	3	0	0	19
05	Shrita Parker	g	5-8	2-4	2-2	0	0	0	3	14	2	5	0	1	38
11	Aliyah Jeune	g	5-13	4-8	0-1	0	2	2	3	14	2	4	1	2	37
12	Khadaizha Sanders	g	4-7	2-2	2-2	0	2	2	3	12	1	1	0	4	34
22	Kandiss Barber		4-9	0-0	0-0	2	1	3	2	8	2	3	0	1	32
40	Victoria Harris		2-4	0-0	0-0	2	4	6	5	4	0	2	2	1	16
	Team					2	4	6				1			
	Totals		21-46	8-16	4-5	7	18	25	19	54	9	20	4	9	200
1st		5-11	45.5%	3rd: 4-11		4th:	5-12		1.7%	Game	: 21-		45.7%		Deadball
	3FG %: 3-4 75.0% FT %: 0-1 0.0%	0-1 0-0	0.0%	3-6 2-2	50.0% 100.0%		2-5 2-2		0.0% 0.0%		8-1 4-		50.0% 30.0%	R	ebounds 0
Vi.,	ginia 62 • 4-0														-
VII	gilla 02 • 4-0		Total	3-Ptr		Det	ounc	le.							
	Player			FG-FGA			Def 1		PF	тр	А	то	Blk	CHI	Min
##	Lauren Moses	f	5-12	0-0	3-4	2	3	5	1	13	0	3	0	1	35
21	Dominique Toussaint		1-4	0-0	0-0	1	1	2	2	2	2	3	0	0	21
04 12	Breyana Mason	g	5-9	3-5	5-6	0	3	2	2	18	2	2	0	4	35
12	Jocelyn Willoughby	g	2-9	2-5	3-3	1	3	4	2	9	2	3	0	0	38
23	Aliyah Huland El	g	6-10	4-7	0-0	4	2	6	3	16	3	4	2	1	38
10	J'Kyra Brown	g	0-1	0-1	0-0	0	0	0	0	0	2	2	0	0	8
14	Lisa Jablonowski		1-5	0-1	0-0	4	2	6	1	2	1	0	ŏ	0	13
30	Felicia Aiyeotan		1-1	0-0	0-0	0	3	3	2	2	1	1	2	0	12
	Team					1	2	3						-	
	Totals		21-51	9-21	11-13	13	19	32	13	62	14	18	4	6	200
1	- FG %: 8-16 50.0% 2nd:	2-12	16.7%	3rd: 6-13	46.2%		5-10		0.0%	· ·	: 21-	E4 .	41.2%		Deadball
150	3FG %: 4-8 50.0%	0-4	0.0%	3-6	50.0%	401:	2-3	66	5.7%	Game	9-2	1 4	42.9%		ebounds
	FT %: 2-2 100.0%	2-3	66.7%	2-2	100.0%		5-6	83	3.3%		11-	13 4	84.6%		1
	ials: Bruce Morris, Mark Ha				Camarota										
	nical fouls: Rutgers-None. ndance: 2621	Virgini	a-Aliyah H	luland El.											
	ed out: 40 Rutgers 3:02 (IV	0													
	· · ·				<b>T</b> - 4 - 1								-		
	re by periods	1st 17	2nd 3rc 10 13		Total 54		Points		In Paint	Of T/0		2nd hanc	Fa e Bre	ist Pak	Bench
	gers	22	6 17		54 62		RU	-	14	15		5		1	12
Virg	IIIId	22	0 1/	11/	02		VA		14	16	i i	7	(	)	4

Last FG - RU 4th-01:31, VA 4th-01:54. Largest lead - RU by 1 1st-07:12, VA by 10 4th-06:26. RU led for 03:35. VA led for 35:42. Game was tied for 00:43.

16 7 14 ō Score tied - 2 times. Lead changed - 4 times.

**2016-17 BOX SCORES** 



## Official Basketball Box Score -- Game Totals -- Final Statistics SJU vs VA 11/25/16 3:30 PM at SOUTH POINT THANKSGIVING SHOOTOUT

## SJU 66 • 2-2

SJU	J 66 • 2-2														
			Total	3-Ptr			oun								
##	Player				FT-FTA		-		PF	TP			Blk		Min
24	WALKER, Jade	f	4-11	0-0	0-0	2	4	6	3	8	1	3	0	0	21
35	LITTLETON, Imani	f	2-3	0-0	0-2	3	2	5	4	4	0	1	0	1	23
00	KEBBE, Alisha	g	3-7	0-3	1-2	1	2	3	2	7	0	1	1	1	30
04	LEWIS, Aaliyah	g	2-9	1-4	9-12	0	3	3	0	14	9	4	0	1	40
20	WELLERE, Akina	g	7-9	4-6	2-2	0	3	3	2	20	2	2	0	2	31
02	NUNN, Kendyl		0-0	0-0	0-0	0	0	0	0	0	1	1	0	0	2
13	SIMMONS, Crystal		0-2	0-2	0-0	0	2	2	0	0	2	2	0	1	14
15	ADAMS, Andrayah		0-3	0-2	0-0	0	2	2	0	0	0	0	0	0	3
23	AGUSTUS, Jordan		1-1	0-0	0-0	0	0	0	0	2	0	1	0	0	5
33	UDOBI, Sandra		0-0	0-0	0-0	0	1	1	1	0	0	0	0	0	6
34	SINGLETON, Maya		4-7	0-0	3-3	1	5	6	1	11	0	1	0	2	25
	Team					4	3	7							
	Totals		23-52	5-17	15-21	11	27	38	13	66	15	16	1	8	200
1st	- FG %: 8-18 44.4% 2nd: 3FG %: 2-6 33.3% FT %: 0-0 0.0%	3-13 0-3 2-3	23.1% 0.0% 66.7%	3rd: 7-12 3-5 2-4	58.3% 60.0% 50.0%	4th:	5-9 0-3 11-1	- 1	5.6% 0.0% 8.6%	Game	5-	17 3	44.2% 29.4% 71.4%		Deadba ebound 3
VA	55 • 4-1		Total	3-Ptr		Reb	ooun	ds							
##	Plaver		FG-FGA	FG-FGA	FT-FTA	Off	Def	Tot	PF	тр	А	то	Blk	Stl	Min
21	Lauren Moses	f	3-7	0-0	0-0	0	3	3	4	6	1	2	1	1	24
04	Dominique Toussaint	q	5-12	0-2	1-2	Ő	1	1	3	11	2	1	Ô	3	35
12	Breyana Mason	a	2-12	1-4	0-0	1	3	4	1	5	3	2	0	1	35
13	Jocelyn Willoughby	q	1-9	0-2	8-10	5	5	10	3	10	1	3	1	1	30
23	Aliyah Huland El	q	6-11	3-5	1-1	1	2	3	3	16	2	1	0	2	32
10	J'Kyra Brown		1-3	0-2	0-0	3	2	5	4	2	2	3	0	1	19
14	Lisa Jablonowski		0-1	0-0	1-2	0	2	2	1	1	0	1	0	0	11
30	Felicia Aiyeotan		2-2	0-0	0-0	0	2	2	1	4	0	1	2	1	14
	Team					1	1	2							
	Totals		20-57	4-15	11-15	11	21	32	20	55	11	14	4	10	200
1st	- FG %: 9-14 64.3% 2nd: 3FG %: 1-1 100.0% FT %: 2-4 50.0%	3-12 1-4 1-2	25.0% 25.0% 50.0%	3rd: 2-14 1-5 4-4	14.3% 20.0% 100.0%	4th:	6-12 1-5 4-5	2	5.3% 0.0% 0.0%	Game	4-	15 3	35.1% 26.7% 73.3%	R	Deadba ebound 3
Tech	ials: Scotty Herman, Dough Inical fouls: SJU-None. VA-No Indance:		ht, Charlie	Hust											
Sco	re by periods	1st	2nd 3rd		Total				In	Of		2nd		st	
SJU		18	8 19		66		Point SJU	ts	Paint 22	T/0 16		Chanc 16	e Bri	eak 2	Bench 13
VA		21	8 9	17	55		VA		22	16		16		2 8	13
Large	FG - SJU 4th-03:40, VA 4th-00: est lead - SJU by 13 4th-07:59, ed for 20:51. VA led for 17:32.	VA by								ore ti ad ch					

## Official Basketball Box Score -- Game Totals -- Final Statistics VIRGINIA vs NORTHWESTERN 12/1/16 8 P.M. at WELSH-RYAN ARENA (EVANSTON, ILL.)

VIRGINIA	60	٠	5-2
----------	----	---	-----

			Total	3-Ptr		Reb	ooun	ds							
##	Player		FG-FGA	FG-FGA	FT-FTA	Off	Def	Tot	PF	TP	А	то	Blk	Stl	Min
21	Lauren Moses	f	7-14	0-0	2-2	2	4	6	2	16	0	3	0	1	35
12	Breyana Mason	q	4-9	3-3	0-2	0	3	3	3	11	6	1	0	1	38
13	Jocelyn Willoughby	q	3-10	1-4	4-8	3	2	5	5	11	3	0	0	1	31
23	Aliyah Huland El	q	2-4	0-2	0-0	0	2	2	3	4	0	2	0	1	29
4	Dominique Toussaint	9	4-13	2-6	4-6	2	4	6	3	14	4	8	0	3	30
10	J'Kyra Brown		0-4	0-1	0-2	0	1	1	3	0	2	2	0	1	16
14	Lisa Jablonowski		1-3	0-1	2-2	2	0	2	0	4	0	1	0	2	15
30	Felicia Aiyeotan		0-1	0-0	0-0	0	1	1	1	0	1	1	1	0	6
	Team					8	1	9							
	Totals		21-58	6-17	12-22	17	18	35	20	60	16	18	1	10	200
1st	- FG %: 6-11 54.5% 2nd: 9		52.9%	3rd: 4-15	26.7%	4th:	2-15		3.3%	Game	e: 21-		6.2%		Deadball
		0-4 4-4	0.0% 100.0%	2-5 0-2	40.0% 0.0%		7-12		0.0% 8.3%		6-: 12-		15.3% i4.5%	R	ebounds 5
NO	RTHWESTERN 69 • 6-	1													-
NO	KINWESTERN 09 • 0-		Total	3-Ptr		Deb	ooun								
														ايرم	
##	Player			FG-FGA						TP		TO			Min
10	Coffey, Nia	f	9-15	1-3	10-12	1	13	14	3	29	4	4	2	3	38
34	Hamilton, Oceana	С	1-2	0-0	0-0	0	1	1	1	2	0	0	1	0	12
12	Rohde, Lydia	g	2-6	2-6	0-0	0	1	1	2	6	1	2	1	0	36
24	Inman, Christen	g	5-9	2-4	0-0	0	2	2	2	12		4	2	1	38
3	Deary, Ashley	g	4-8	0-3	3-6	0	3 2	3	2	11	7	6	0	5	40
11	Douglas, Lauren		2-4	0-0	0-0	0	2		4		1	1	1	1	10
32	Jamison, Amber		0-1	0-0	0-0	1		1		0					6
44	Scheid, Abi		1-2	0-0	3-4	4	2	6	2	5	2	2	0	0	20
	Team Totals		24-47	5-16	16-22	1	1 25	2	16	69	17	19	7	10	200
	Totals		24-47	5-10	16-22	/	25	32	10	691	17	19	/	101	200
1st	- FG %: 8-13 61.5% 2nd: 4		30.8%	3rd: 6-13	46.2%	4th:			5.0%	Game	e: 24-		1.1%		Deadball
		0-5 0-0	0.0%	2-4 9-12	50.0% 75.0%		1-2 7-10		0.0% 0.0%		5-: 16-	22 7	1.3% 2.7%	R	ebounds 4
Offic	ials: BRYAN ENTERLINE, ROY	GUI			IONES										
	inical fouls: VIRGINIA-None. N				JOINES										
Atte	ndance: 694														
Sco	re by periods 1	st	2nd 3rd	4th	Total				In	0	ff	2nd	F	st	
		7	22 10		60		Point	ts	Paint	T/		hance			Bench
<u> </u>		8	8 23		69		VA		16	2		10 5		1	4
	1		5 25	1 - 0			NU		28	19	3	2	1	3	э

Last FG - VA 4th-00:28, NU 4th-00:00. Largest lead - VA by 18 3rd-08:02, NU by 9 4th-00:00. VA led for 19:12. NU led for 17:23. Game was tied for 03:24.

Official Basketball Box Score -- Game Totals -- Final Statistics VA vs NEB 11/26/16 6:00 PM at Southpoint Arena, Las Vegas, NV

VA 73 4 F 1

VA	73 • 5-1														
			Total	3-Ptr		Reb	ooun	ds							
##	Player		FG-FGA	FG-FGA	FT-FTA	Off	Def	Tot	PF	TP	Α	то	Blk	Stl	Min
04	Dominique Toussaint	*	1-4	0-2	0-0	1	2	3	4	2	2	2	0	0	20
12	Breyana Mason	*	1-6	0-2	0-3	0	1	1	2	2	5	1	0	1	27
13	Jocelyn Willoughby	*	6-9	0-2	0-0	1	1	2	3	12	2	3	0	1	17
21	Lauren Moses	*	8-12	0-0	3-4	3	2	5	4	19	0	0	0	1	22
23	Aliyah Huland El	*	5-12	2-9	2-4	0	5	5	1	14	0	1	0	1	27
02	Jae'Lisa Allen		0-0	0-0	0-0	1	0	1	0	0	0	0	0	1	11
10	J'Kyra Brown		3-7	2-4	3-5	4	5	9	0	11	6	3	1	2	25
14	Lisa Jablonowski		4-5	1-2	0-0	2	1	3	0	9	1	1	0	0	23
30	Felicia Aiyeotan		2-5	0-0	0-0	1	5	6	2	4	0	4	2	2	21
35	Shakyna Payne		0-3	0-0	0-0	0	0	0	1	0	0	0	0	0	7
	Team					4	4	8							
	Totals		30-63	5-21	8-16	17	26	43	17	73	16	15	3	9	200
1st		7-13	53.8%	3rd: 8-16	50.0%	4th:	4-15	2	6.7%	Game	: 30		47.6%	1	Deadball
	3FG %: 0-5 0.0% FT %: 1-4 25.0%	1-5 2-4	20.0% 50.0%	3-8 4-6	37.5% 66.7%		1-3 1-2		3.3% 0.0%		5- 8-		23.8% 50.0%	F	tebounds
		2.4	50.0 %	40	00.7 10			2	0.070		0	10	50.070		3
NE	B 51 • 3-3														
			Total	3-Ptr			ooun								
##	Player			FG-FGA			Def			TP			Blk		Min
05	Nicea Eliely	*	2-3	0-0	0-0	1	0	1	1	4	1	3	0	1	15
11	Esther Ramacieri	*	1-3	0-1	1-1	1	0	1	3	3	1	2	0	2	17
22	Allie Havers	*	2-4	0-0	1-2	1	2	3	1	5	1	0	1	1	24
32	Jessica Shepard	*	4-14	1-3	3-4	0	4	4	0	12	3	0	0	0	26
34	Jasmine Cincore	*	3-8	0-2	0-0	0	5	5	2	6	1	3	0	0	21
02	Rylie Cascio Jensen		1-3	1-3	0-0	0	2	2	0	3	3	2	0	0	19
03	Hannah Whitish		1-5	1-4	0-0	0	2	2	3	3	1	0	0	0	20
12	Emily Wood		1-4	1-4	0-0	2	1	3	2	3	1	0	0	0	14
14	Grace Mitchell		1-2	0-1	0-0	1	0	1	0	2	0	2	0	0	7
24	Maddie Simon		2-6	1-3	3-4 0-0	2	2	2	2	2	0	4	0	3	18 19
50	Darrien Washington		1-3	0-0	0-0	2	3	3	2	2	0	3	0	1	19
_	Team Totals		19-55	5-21	8-11	10	22	32	17	51	12	19	1	8	200
	10(813		19-55	5-21	0-11	110	22	52	1/	51	12	19	1	0	200
1st	- FG %: 6-12 50.0% 2nd: 3FG %: 2-5 40.0%	4-13 0-3	30.8% 0.0%	3rd: 3-15 0-4	20.0%	4th:	6-15 3-9		0.0% 3.3%	Game			34.5% 23.8%		Deadball
	FT %: 2-4 50.0%	2-3	66.7%	2-2	100.0%		2-2		0.0%				23.8% 72.7%	F	tebounds 2
Offic	ials.														
	nnical fouls: VA-None. NEB-I	lone.													
Atte	ndance:														
Sco	re by periods	1st	2nd 3rd	i 4th	Total				In	Of	¥	2nd	E-	st	
VA	ie by perious	23	17 23		73		Point	s	Paint	Т/0	o c	Chanc	e Bre	ak	Bench
NEB		16	10 8	17	51		VA NEB		24 16	16		12 12		1	24 21
Linet		10	_0 0	1 - 1			NED		10	15	,	12		-	21
	FG - VA 4th-01:45, NEB 4th-00									core ti					
Larges lead - VA by 35 4th-06:18, NEB by 3 1st-09:18. Lead changed - 3 times.															

Largest lead - VA by 35 4th-06:18, NEB by 3 1st-09:18. VA led for 38:13. NEB led for 01:35. Game was tied for 00:12.

## Official Basketball Box Score -- Game Totals -- Final Statistics Virginia vs Bowling Green 12/4/16 2:00 pm at Bowling Green, Ohio (Stroh Center)

#### Virginia 67 • 6-2

	-		Total	3-Ptr		Re	boun	ds							
##	Player			FG-FGA	FT-FTA	Off	Def	Tot	PF	TP	A	то	Blk	Stl	Min
21	Lauren Moses	f	3-6	0-0	3-6	2	6	8	0	9	2	0	0	1	26
04	Dominique Toussaint	g	4-7	0-2	2-2	0	2	2	3	10	3	1	0	4	25
12	Breyana Mason	g	7-9	2-2	0-2	0	3	3	2	16	0	1	0	4	34
13	Jocelyn Willoughby	g	1-5	0-1	2-2	1	1	2	3	4	2	3	0	1	25
23	Aliyah Huland El	g	3-7	0-2	1-3	1	2	3	4	7	1	2	1	0	21
02	Jae'Lisa Allen		0-0	0-0	0-0	1	0	1	1	0	0	0	0	0	5
10	J'Kyra Brown		3-7	1-4	3-5	2	1	3	1	10	3	4	0	2	31
14	Lisa Jablonowski		1-2	0-0	0-0	0	1	1	3	2	0	0	0	3	18
30	Felicia Aiyeotan		4-7	0-0	1-1	0	2	2	0	9	0	1	2	0	13
35	Shakyna Payne		0-0	0-0	0-0	0	1	1	0	0	0	1	0	0	2
	Team					0	4	4							
	Totals		26-50	3-11	12-21	7	23	30	17	67	11	13	3	15	200
1st	- FG %: 6-12 50.0% 2nd: 3FG %: 1-3 33.3% FT %: 0-0 0.0%	7-15 1-3 3-6	46.7% 33.3% 50.0%	3rd: 7-11 1-3 6-10	33.3%	4th	: 6-1 0-2 3-5	: 1	0.0% 0.0% 0.0%	Gam	e: 26- 3- 12-	11 3	52.0% 27.3% 57.1%	R	eadbal ebound 6
_															

### Bowling Green 47 • 3-5

Bo	wling Green 47 • 3-5														
			Total	3-Ptr		Reb	oun	ds							
##	Player		FG-FGA	FG-FGA	FT-FTA	Off	Def	Tot	PF	TP	Α	то	Blk	Stl	Min
34	TUNSTALL, Ashley	f	0-1	0-0	0-0	1	0	1	3	0	1	6	0	2	24
43	SIEFKER, Abby	с	0-3	0-1	3-4	0	2	2	4	3	2	4	0	1	30
13	LAMBERT, Sydney	g	1-8	1-6	2-2	1	4	5	0	5	1	6	0	0	34
14	SANTORO, Carly	g	3-9	2-6	0-0	0	2	2	2	8	0	3	0	1	24
33	PUK, Haley	g	3-5	2-4	2-4	0	2	2	1	10	1	1	0	0	25
03	CECIL, Andrea		0-3	0-3	0-0	0	0	0	2	0	0	0	0	0	3
11	MYERS, Rachel		3-6	2-2	0-0	1	2	3	0	8	0	1	0	1	16
12	KONIECZKI, Rachel		0-0	0-0	0-0	0	0	0	2	0	1	1	0	0	6
23	THOMPSON, Caterrion		1-3	0-1	1-2	0	2	2	1	3	1	1	0	1	12
24	UECKER, Jane		0-0	0-0	0-0	0	0	0	0	0	0	0	0	0	2
40	GLOWNIAK, Clare		2-5	0-1	2-2	3	0	3	2	6	0	1	0	0	10
44	COLE, Maddie		1-1	0-0	2-2	0	5	5	3	4	1	0	0	0	14
	Team					3	1	4							
	Totals		14-44	7-24	12-16	9	20	29	20	47	8	24	0	6	200
1st	3FG %: 4-8 50.0%	2-8 1-3 2-2	25.0% 33.3% 100.0%	3rd: 4-12 1-6 0-0	33.3% 16.7% 0.0%	4th:	2-13 1-7 8-10	14	5.4% 4.3% 0.0%	Game	: 14 7- 12-	24	31.8% 29.2% 75.0%		Deadball ebounds 2

Officials: Brad Maxey, Marla Gearhart, Tony Capasso Technical fouls: Virginia-None Bowling Green-None

Attendance: 1823	None.	Downing	oreen	None.	

1st	2nd	3rd	4th	Total		In	Off	2nd	Fast	
13	18	21	15	67	Points	Paint	T/0			Bend
18	7	9	13	47	VA BGSU	36 10	21 9	10 4	20 7	21 21
	13	13 18	13 18 21	13 18 21 15	13 18 21 15 <b>67</b>	13 18 21 15 67 Points VA	13 18 21 15 67 Points Paint VA 36	13         18         21         15         67         Points         Paint         T/O           18         7         0         12         47         VA         36         21	13         18         21         15         67         Points         Paint         T/O         Chance           18         7         0         12         47         VA         36         21         10	13         18         21         15         67         Points         Paint         T/O         Chance         Break           18         7         0         13         47         VA         36         21         10         20

Last FG - VA 4th-00:46, BGSU 4th-00:32. Largest lead - VA by 22 4th-03:48, BGSU by 6 1st-07:11. VA led for 26:20. BGSU led for 11:37. Game was tied for 02:03.

ints	Paint	T/O	Chance	Break	Bench
	36	21	10	20	21
SU	10	9	4	7	21
			- 1 time. ged - 1 ti	me.	

Score tied - 3 times. Lead changed - 6 times.

## Official Basketball Box Score -- Game Totals -- Final Statistics UIC vs Virginia 12/16/16 7:03 p.m. at JPJ Arena, Charlottesville, Va.

UIC 39 • 2-7

		<b>T</b>	2.01											
		Total	3-Ptr	I		oun			1					
##	Player		FG-FGA			Def			TP			Blk		Min
14	CARLSTEN-HANDBERG, f	2-5	1-3	0-0	2	2	4	4	5	0	0	0	2	22
30	JOHNSON, Gabryelle f	0-5	0-0	0-2	3	3	6	2	0	0	2	0	0	27
01	EMANUEL-CARR, Melita g	2-8	2-4	1-3	0	4	4	2	7	2	5	0	3	28
05	TONEY, Taylor g	2-6	0-0	0-0	2	2	4	5	4	0	5	0	1	25
10	BENDER, Terri g	1-7	0-1	2-4	1	1	2	1	4	3	5	0	0	25
03	BYRD, Brittany	6-17	3-11	2-8	3	1	4	4	17	0	2	0	4	28
04	LITCHFIELD, Laura	0-1	0-0	0-0	1	1	2	0	0	1	0	0	1	11
13	BYNES, KiKi	1-1	0-0	0-0	0	1	1	0	2	0	2	0	0	4
20	ETHERIDGE, Catera	0-1	0-0	0-0	0	1	1	1	0	1	0	0	0	15
23	JACKSON, Desiree	0-0	0-0	0-0	0	0	0	0	0	0	0	0	0	1
35	LAMPLEY, Tylah	0-4	0-0	0-0	0	2	2	2	0	0	1	0	0	14
	Team				4	1	5				1			
	Totals	14-55	6-19	5-17	16	19	35	21	39	7	23	0	11	200
1st	- FG %: 5-12 41.7% 2nd: 4-12	33.3%	3rd: 2-16	12.5%	4th:	3-1	5 2	0.0%	Game	: 14	55	25.5%	r	Deadball
	3FG %: 4-7 57.1% 2-4	50.0%	0-4	0.0%		0-4		0.0%		6-	19	31.6%		ebounds
	FT %: 1-1 100.0% 2-8	25.0%	0-2	0.0%		2-6	3	3.3%		5-	17	29.4%		6
Vir	ginia 76 • 7-2													
		Total	3-Ptr		Reb	ooun	ds							
##	Player	FG-FGA	FG-FGA	FT-FTA	Off	Def	Tot	PF	TP	А	то	Blk	Stl	Min
21	Lauren Moses f	3-6	0-0	2-4	1	1	2	1	8	0	4	1	2	29
10	J'Kyra Brown g	2-5	0-3	3-4	0	2	2	3	7	5	6	0	1	30
12	Breyana Mason g	6-9	2-5	2-4	0	4	4	2	16	5	0	0	1	30
13	Jocelyn Willoughby	0-6	0-1	4-4	2	6	8	2	4	3	3	1	2	24
23	Aliyah Huland El	5-9	4-6	0-0	1	6	7	1	14	0	0	0	2	23
02	Jae'Lisa Allen	1-1	0-0	1-2	0	1	1	2	3	0	2	1	1	11
14	Lisa Jablonowski	2-3	1-1	0-0	2	3	5	1	5	2	1	0	1	20
30	Felicia Aiyeotan	8-9	0-0	0-0	3	3	6	2	16	2	1	4	0	16
32	Mone Jones	0-3	0-2	3-4	1	0	1	3	3	0	0	0	0	12
35	Shakyna Payne	0-0	0-0	0-2	0	1	1	0	0	0	0	1	0	- 5
	Team				1	4	5	-	-	-	-	_	-	-
	Totals	27-51	7-18	15-24	11	31	42	17	76	17	17	8	10	200
						-								
1st	- FG %: 7-16 43.8% 2nd: 6-12 3FG %: 0-4 0.0% 4-7	50.0% 57.1%	3rd: 7-14 3-6	50.0% 50.0%	4th:	7-9 0-1		7.8%	Game			52.9% 38.9%		Deadball ebounds
	FT %: 5-6 83.3% 7-10	70.0%	0-0	0.0%		3-8		7.5%				62.5%		3
Offic	:ials: Maj Forsberg, Gina Cross, M	arc Merrit	t											
Tech	nnical fouls: UIC-None. Virginia-N													
	ndance: 3060													
Foul	ed out: UIC 5 0:30.5 (IV)													
Sco	re by periods 1st	2nd 3rd	i 4th	Total				In	Of		2nd		st	
UIC		12 4	8	39		Poin UIC	ts	Paint 12	T/0 17		hanc 7	e Bre	eak 5	Bench 19
Virg	inia 19	23 17	17	76		VA		36	30		16	6		19 27
	FG - UIC 4th-00:39, VA 4th-01:25. est lead - UIC None, VA by 40 4th-01	.25							core ti ead chi					
	led for 00:00. VA led for 39:32. Gam		for 00:28.						au Ch	ange	u - U	unles		

## Official Basketball Box Score -- Game Totals -- Final Statistics Maryland Eastern Shore vs Virginia 12/21/16 7 p.m. at JPJ Arena, Charlottesville, Va.

Maryland	Eastern	Shore	50	٠	6-4

12     MORRIS, Tori     c     C       02     BYROM, Ciani     g     7       24     SUBRITZKY, Moengaroa     g     7       32     EATON, Keyera     g     3       15     SYE, Briana     C     C       21     MARTIN, Ra'Jean     C     C	FGA         FG-FGA           0-3         0-0           '-17         1-6           0-8         0-3           '-14         4-7           3-6         1-2	FT-FTA 0-0 1-1 0-0 2-2	Off D 1 0 0	Def To 1 2 2 2	2 2 2 3	TP 0 16	A 0 4	2 4	Blk 1 0	Stl 1 3	Min 24
02     BYROM, Ciani     g     7       22     MCCOY, Mariah     g     0       24     SUBRITZKY, Moengaroa     g     7       32     EATON, Keyera     g     3       15     SYE, Brina     0     0       1     MARTIN, Ra'Jean     0     0	-17 1-6 0-8 0-3 -14 4-7 3-6 1-2	1-1 0-0	0	2 2	2 3	16	4	4	0		24
22 MCCOY,Mariah g ( 24 SUBRITZKY,Moengaroa g 7 32 EATON,Keyera g 3 15 SYE,Briana ( 1 MARTIN,Ra'Jean (	0-8 0-3 -14 4-7 3-6 1-2	0-0		2 2	2 3					3	
24     SUBRITZKY,Moengaroa     7       32     EATON,Keyera     9       15     SYE,Briana     0       21     MARTIN,Ra'Jean     0	-14 4-7 3-6 1-2		0	2 1							38
32 EATON,Keyera g 3 15 SYE,Briana (2 21 MARTIN,Ra'Jean (2)	3-6 1-2	22		3 3	3 2	0	3	3	1	0	25
15 SYE,Briana 0 21 MARTIN,Ra'Jean 0		2-2	2	3 5	5 3	20	0	3	0	0	38
21 MARTIN,Ra'Jean		1-3	2	4 6	5 3	8	1	2	0	1	36
	0-0 0-0	0-0	0	1 1	0	0	0	0	0	0	2
	0-2 0-0	0-0	0	0 0		0	0	2	0	1	6
33 MACK,Briana	1-1 0-0	0-0	1	4 5	5 3	2	0	0	0	0	16
44 BRYANT, Shauntesha 2	2-5 0-2	0-0	1	4 5	5 2	4	0	2	0	1	15
Team			1	2 3	3						
Totals 20	0-56 6-20	4-6	8 3	24 32	2 19	50	8	18	2	7	200
3FG %: 2-8 25.0% 1-4 25 FT %: 0-0 0.0% 1-2 50	0.0% 3rd: 5-13 0.0% 2-5 0.0% 0-1	38.5% 40.0% 0.0%	4th:	1-3	58.3% 33.3% 00.0%	Game	: 20 6- 4-	20 3	35.7% 30.0% 56.7%		eadba eboun 1
Virginia 60 • 9-2											
	otal 3-Ptr			ounds							
	-FGA FG-FGA			Def To		TP	Α		Blk	Stl	Min
	-12 0-0	4-5	6	6 12		10	0	4	1	2	27
	1-3 0-1	0-0	0	1 1		2	3	1	0	2	19
	3-9 0-3	1-1	0	4 4	1 0	7				1	35
							3	3	0		
	3-9 0-2	2-4	3	4 7	0	8	2	4	0	3	25
23 Aliyah Huland El g 1	1-9 0-5	2-2	3	1 4	7 0	8 4	2	4	0	3 1	25 24
23 Aliyah Huland El g 1 10 J'Kyra Brown 6	1-9 0-5 5-8 2-4	2-2 0-1	3 2	1 4	7 0 4 3 9 3	8 4 14	2 0 2	4 1 3	0 1 0	3 1 1	25 24 23
23 Aliyah Huland El g 1 10 J'Kyra Brown 6 14 Lisa Jablonowski 2	1-9 0-5 5-8 2-4 2-4 0-1	2-2 0-1 0-1	3 2 1	1 4 7 9 0 1	7 0 4 3 9 3	8 4 14 4	2 0 2 1	4 1 3 0	0 1 0 1	3 1 1 1	25 24 23 18
23Aliyah Huland Elg110J'Kyra Brown614Lisa Jablonowski230Felicia Aiyeotan1	1-9         0-5           5-8         2-4           2-4         0-1           1-5         0-0	2-2 0-1 0-1 0-0	3 2 1 2	1 4 7 9 0 1 2 4	7 0 4 3 9 3 1 1 4 2	8 4 14 4 2	2 0 2 1 0	4 1 3 0 2	0 1 0 1 0	3 1 1 1 0	25 24 23 18 11
23     Aliyah Huland El     g     1       10     J'Kyra Brown     6       14     Lisa Jablonowski     2       30     Felicia Aiyeotan     1       32     Mone Jones     3	1-9 0-5 5-8 2-4 2-4 0-1	2-2 0-1 0-1	3 2 1 2 1	1 4 7 9 0 1 2 4 0 1	7 0 4 3 9 3 1 1 4 2 1 2	8 4 14 4	2 0 2 1	4 1 3 0	0 1 0 1	3 1 1 1	25 24 23 18
23     Aliyah Huland El     9     1       10     J'Kyra Brown     6       14     Lisa Jablonowski     2       30     Felicia Aiyeotan     1       32     Mone Jones     3       Team     3	1-9         0-5           5-8         2-4           2-4         0-1           1-5         0-0           3-4         1-1	2-2 0-1 0-1 0-0 2-2	3 2 1 2 1 1	1 4 7 9 0 1 2 4 0 1 4 9	7 0 4 3 9 3 1 1 4 2 1 2 5	8 4 14 4 2 9	2 0 2 1 0 0	4 1 3 0 2 0	0 1 0 1 0 0	3 1 1 1 0 0	25 24 23 18 11 18
23     Aliyah Huland El     9     1       10     J'Kyra Brown     6       14     Lisa Jablonowski     2       30     Felicia Aiyeotan     1       32     Mone Jones     3       Team     3	1-9         0-5           5-8         2-4           2-4         0-1           1-5         0-0	2-2 0-1 0-1 0-0	3 2 1 2 1 1	1 4 7 9 0 1 2 4 0 1	7 0 4 3 9 3 1 1 4 2 1 2 5	8 4 14 4 2	2 0 2 1 0	4 1 3 0 2	0 1 0 1 0	3 1 1 1 0	25 24 23 18 11

Score by periods	1st	2nd	3rd	4th	Total		In	Off	2nd	Fast	
Maryland Eastern Shore	12	8	12	18	50	Points	Paint	T/O	Chance	Break	Bench
Virginia	13	12	22	13	60	MDESW VA	28 26	18 15	20	8 2	29
Last FG - MDESW 4th-00:57, VA 4t Largest lead - MDESW by 3 1st-09:	23, VA	by 17			00.07				- 0 times ged - 7 ti		

Last FG - MDESW 4th-00:57, VA 4th-01:21. Largest lead - MDESW by 3 1st-09:23, VA by 17 4th-09:19. MDESW led for 06:04. VA led for 32:23. Game was tied for 00:37.

Official Basketball Box Score -- Game Totals -- Final Statistics Virginia vs Georgia 12/19/16 7 p.m. ET at Athens, Ga. (Stegeman Coliseum)

Virginia 66 • 8-2

	ginia 66 • 8-2														
			Total	3-Ptr		Reb	oun	ds							
##	Player		FG-FGA	FG-FGA	FT-FTA	Off	Def	Tot	PF	TP	Α	то	Blk	Stl	Min
21	Lauren Moses	f	2-5	0-0	0-0	2	4	6	2	4	1	3	0	1	23
04	Dominique Toussaint	g	5-10	1-3	2-3	1	2	3	2	13	2	3	0	1	25
12	Breyana Mason	g	6-13	0-1	0-0	1	0	1	2	12	2	1	0	3	35
13	Jocelyn Willoughby	g	4-9	0-0	5-6	4	6	10	3	13	0	4	0	6	31
23	Aliyah Huland El	g	1-6	0-4	2-2	0	5	5	1	4	4	0	0	1	24
02	Jae'Lisa Allen		0-0	0-0	0-0	1	0	1	0	0	0	0	0	0	1
10	J'Kyra Brown		2-5	1-1	0-0	0	3	3	2	5	1	1	0	0	22
14	Lisa Jablonowski		3-4	1-1	0-0	1	0	1	2	7	2	2	0	0	14
30	Felicia Aiyeotan		4-7	0-0	0-0	2	7	9	1	8	1	2	2	0	15
32	Mone Jones		0-2	0-0	0-0	0	0	0	0	0	0	0	0	0	8
35	Shakyna Payne		0-1	0-0	0-0	0	0	0	0	0	0	0	0	0	2
	Team					2	1	3							
	Totals		27-62	3-10	9-11	14	28	42	15	66	13	16	2	12	200
1st		5-19	26.3%	3rd: 8-16	50.0%	4th:	6-14		2.9%	Game	27-		43.5%	[	Deadball
	3FG %: 1-3 33.3% FT %: 2-2 100.0%	1-1 2-3	100.0% 66.7%	0-2 3-4	0.0% 75.0%		1-4 2-2		5.0% ).0%		3-: 9-:		30.0% 81.8%	R	ebounds 0
-		2.5	00.7 /0	54	/ 5.0 /0			100					01.070		U
Ge	orgia 43 • 7-4														
			Total	3-Ptr			oun								
##	Player		FG-FGA	EG-EGA	FT-FTA		Def	Tot	PF	TP	A	TO	Blk	C+1	Min
04	Caliya Robinson	f	4-7	0-0	2-5	1	8	9	2	10	2	3	1	2	28
04 23	Halle Washington	f f	4-7 2-4	0-0 0-0	2-5 2-6	1 0	8 2	9 2	2 2	10 6	2 0	3 0	1 1	2 0	28 13
	Halle Washington Pachis Roberts		4-7 2-4 0-5	0-0 0-0 0-1	2-5 2-6 0-0	1 0 3	8 2 3	9 2 6	2 2 2	10 6 0	2 0 3	3 0 3	1 1 0	2 0 1	28 13 30
23 11 12	Halle Washington Pachis Roberts Haley Clark	f	4-7 2-4 0-5 0-2	0-0 0-0 0-1 0-0	2-5 2-6 0-0 0-0	1 0 3 1	8 2 3	9 2 6 2	2 2 2 4	10 6 0 0	2 0 3 3	3 0 3 3	1 1 0	2 0 1	28 13 30 19
23 11 12 24	Halle Washington Pachis Roberts Haley Clark Simone Costa	f g	4-7 2-4 0-5 0-2 1-7	0-0 0-0 0-1 0-0 1-4	2-5 2-6 0-0 0-0 3-4	1 0 3 1 0	8 2 3 1	9 2 6 2 1	2 2 2 4 0	10 6 0 0 6	2 0 3 3 1	3 0 3 3 3	1 1 0 0 0	2 0 1 1 0	28 13 30 19 34
23 11 12 24 01	Halle Washington Pachis Roberts Haley Clark Simone Costa Shanea Armbrister	f g g	4-7 2-4 0-5 0-2 1-7 0-3	0-0 0-0 0-1 0-0 1-4 0-2	2-5 2-6 0-0 0-0 3-4 1-2	1 0 3 1 0 2	8 2 3 1 1 5	9 2 6 2 1 7	2 2 4 0	10 6 0 6 1	2 0 3 1 1	3 0 3 3 3 2	1 0 0 0 0	2 0 1 1 0 1	28 13 30 19 34 14
23 11 12 24 01 03	Halle Washington Pachis Roberts Haley Clark Simone Costa Shanea Armbrister Stephanie Paul	f g g	4-7 2-4 0-5 0-2 1-7 0-3 1-8	0-0 0-0 0-1 0-0 1-4 0-2 0-2	2-5 2-6 0-0 3-4 1-2 0-0	1 0 3 1 0 2 1	8 2 3 1 1 5 0	9 2 6 2 1 7 1	2 2 4 0 0 1	10 6 0 6 1 2	2 0 3 1 1 1	3 0 3 3 3 2 5	1 1 0 0 0 0 0	2 0 1 1 0 1 1	28 13 30 19 34 14 24
23 11 12 24 01	Halle Washington Pachis Roberts Haley Clark Simone Costa Shanea Armbrister Stephanie Paul Mackenzie Engram	f g g	4-7 2-4 0-5 0-2 1-7 0-3	0-0 0-0 0-1 0-0 1-4 0-2	2-5 2-6 0-0 0-0 3-4 1-2	1 0 3 1 0 2 1 2	8 2 3 1 1 5 0 2	9 2 6 2 1 7 1 4	2 2 4 0	10 6 0 6 1	2 0 3 1 1	3 0 3 3 3 2	1 0 0 0 0	2 0 1 1 0 1	28 13 30 19 34 14
23 11 12 24 01 03	Halle Washington Pachis Roberts Haley Clark Simone Costa Shanea Armbrister Stephanie Paul Mackenzie Engram Team	f g g	4-7 2-4 0-5 0-2 1-7 0-3 1-8 8-15	0-0 0-0 0-1 0-0 1-4 0-2 0-2 2-4	2-5 2-6 0-0 0-0 3-4 1-2 0-0 0-2	1 0 3 1 0 2 1 2 2	8 2 3 1 1 5 0 2 1	9 2 6 2 1 7 1 4 3	2 2 4 0 1 1	10 6 0 6 1 2 18	2 0 3 1 1 1 1	3 0 3 3 2 5 1	1 1 0 0 0 0 0 0	2 0 1 1 0 1 1 2	28 13 30 19 34 14 24 38
23 11 12 24 01 03	Halle Washington Pachis Roberts Haley Clark Simone Costa Shanea Armbrister Stephanie Paul Mackenzie Engram	f g g	4-7 2-4 0-5 0-2 1-7 0-3 1-8	0-0 0-0 0-1 0-0 1-4 0-2 0-2	2-5 2-6 0-0 3-4 1-2 0-0	1 0 3 1 0 2 1 2	8 2 3 1 1 5 0 2 1	9 2 6 2 1 7 1 4	2 2 4 0 0 1	10 6 0 6 1 2	2 0 3 1 1 1	3 0 3 3 3 2 5	1 1 0 0 0 0 0	2 0 1 1 0 1 1	28 13 30 19 34 14 24 38
23 11 12 24 01 03 33	Halle Washington Pachis Roberts Haley Clark Simone Costa Shanea Armbrister Stephanie Paul Mackenzie Engram Team Totals	f g g g	4-7 2-4 0-5 0-2 1-7 0-3 1-8 8-15 16-51	0-0 0-0 0-1 0-0 1-4 0-2 0-2 2-4 3-13 3rd: 5-13	2-5 2-6 0-0 3-4 1-2 0-0 0-2 8-19 38.5%	1 0 3 1 0 2 1 2 2 12	8 2 3 1 1 5 0 2 1 23 1-11	9 6 2 1 7 1 4 3 5	2 2 4 0 1 1 1 2 .1%	10 6 0 6 1 2 18 43	2 0 3 1 1 1 1 1 2 : 16-	3 3 3 2 5 1 20 51	1 1 0 0 0 0 0 0 2 31.4%	2 0 1 1 1 2 8	28 13 30 19 34 14 24 38 200 Deadball
23 11 12 24 01 03 33	Hallé Washington Pachis Roberts Haley Clark Simone Costa Shanea Armbrister Stephanie Paul Mackenzie Engram Team Totals	f 9 9	4-7 2-4 0-5 0-2 1-7 0-3 1-8 8-15 16-51	0-0 0-0 0-1 0-0 1-4 0-2 0-2 2-4 3-13	2-5 2-6 0-0 0-0 3-4 1-2 0-0 0-2 8-19 38.5% 33.3%	1 0 3 1 0 2 1 2 2 12	8 2 3 1 1 5 0 2 1 23	9 2 6 2 1 7 1 4 3 5	2 2 4 0 1 1 12	10 6 0 6 1 2 18 43	2 0 3 1 1 1 1 1 2	3 3 3 2 5 1 20 51 3	1 1 0 0 0 0 0 0 2	2 0 1 1 1 2 8	28 13 30 19 34 14 24 38 200 Deedball eebounds
23 11 12 24 01 03 33	Halle Washington Pachis Roberts Haley Clark Simone Costa Shanea Armbrister Stephanie Paul Mackenzie Engram Team Totals -RG %: 4-15 26.7% 20de 20de 20de	f g g g 6-12 0-1 2-8	4-7 2-4 0-5 0-2 1-7 0-3 1-8 8-15 16-51 50.0% 25.0%	0-0 0-0 0-1 0-0 1-4 0-2 0-2 2-4 3-13 3rd: 5-13 1-3 3-7	2-5 2-6 0-0 0-0 3-4 1-2 0-0 0-2 8-19 38.5% 33.3% 42.9%	1 0 3 1 0 2 1 2 2 12	8 2 3 1 1 5 0 2 1 23 1-111 1-5	9 2 6 2 1 7 1 4 3 5	2 2 4 0 1 1 1 2 .1%	10 6 0 6 1 2 18 43	2 0 3 1 1 1 1 1 2 2 3-::	3 3 3 2 5 1 20 51 3	1 1 0 0 0 0 0 0 0 2 31.4%	2 0 1 1 1 2 8	28 13 30 19 34 14 24 38 200 Deadball
23 11 12 24 01 03 33 1st	Halle Washington Pachis Roberts Haley Clark Simone Costa Shanea Armbrister Stephanie Paul Mackenzie Engram Totals -FG %: 4-15 26.7% 2nd: 7FG %: 1-2 50.0% 21.0% 2000 2000 2000 2000 2000 2000 2000 2	f g g g 6-12 0-1 2-8	4-7 2-4 0-5 0-2 1-7 0-3 1-8 8-15 16-51 50.0% 25.0% ch and Eri	0-0 0-0 0-1 0-0 1-4 0-2 0-2 2-4 3-13 3rd: 5-13 1-3 3-7	2-5 2-6 0-0 0-0 3-4 1-2 0-0 0-2 8-19 38.5% 33.3% 42.9%	1 0 3 1 0 2 1 2 2 12	8 2 3 1 1 5 0 2 1 23 1-111 1-5	9 2 6 2 1 7 1 4 3 5	2 2 4 0 1 1 1 2 .1%	10 6 0 6 1 2 18 43	2 0 3 1 1 1 1 1 2 2 3-::	3 3 3 2 5 1 20 51 3	1 1 0 0 0 0 0 0 0 2 31.4%	2 0 1 1 1 2 8	28 13 30 19 34 14 24 38 200 Deedball eebounds
23 11 12 24 01 03 33 1st Offfic Tech	Halle Washington Pachis Roberts Haley Clark Simone Costa Shanea Armbrister Stephanie Paul Mackenzie Engram Team Totals -RG %: 4-15 26.7% 20de 20de 20de	f g g g 6-12 0-1 2-8	4-7 2-4 0-5 0-2 1-7 0-3 1-8 8-15 16-51 50.0% 25.0% ch and Eri	0-0 0-0 0-1 0-0 1-4 0-2 0-2 2-4 3-13 3rd: 5-13 1-3 3-7	2-5 2-6 0-0 0-0 3-4 1-2 0-0 0-2 8-19 38.5% 33.3% 42.9%	1 0 3 1 0 2 1 2 2 12	8 2 3 1 1 5 0 2 1 23 1-111 1-5	9 2 6 2 1 7 1 4 3 5	2 2 4 0 1 1 1 2 .1%	10 6 0 6 1 2 18 43	2 0 3 1 1 1 1 1 2 2 3-::	3 3 3 2 5 1 20 51 3	1 1 0 0 0 0 0 0 0 2 31.4%	2 0 1 1 1 2 8	28 13 30 19 34 14 24 38 200 Deedball eebounds
23 11 12 24 01 03 33 1st Offic Tech Atte	Halle Washington Pachis Roberts Haley Clark Simone Costa Shanea Armbrister Stephanie Paul Mackenzie Engram Team Totals -r6 %: 4-15 26 7% 2016 r7 %: 1-2 50.0% ials: Beverly Roberts, Susar inical fouls: Virginia-None, Co	f g g g 6-12 0-1 2-8	4-7 2-4 0-5 0-2 1-7 0-3 1-8 8-15 16-51 50.0% 25.0% ch and Eri	0-0 0-0 0-1 0-0 1-4 0-2 0-2 2-4 3-13 3-7 3-7 ic J. Brewl	2-5 2-6 0-0 0-0 3-4 1-2 0-0 0-2 8-19 38.5% 33.3% 42.9%	1 0 3 1 0 2 1 2 2 12	8 2 3 1 1 5 0 2 1 23 1-111 1-5	9 2 6 2 1 7 1 4 3 5	2 2 4 0 1 1 1 2 .1%	10 6 0 6 1 2 18 43	2 0 3 1 1 1 1 1 2 :: 16- 3-: 8-:	3 3 3 2 5 1 20 51 3	1 1 0 0 0 0 0 0 0 2 31.4% 23.1% 42.1%	2 0 1 1 1 2 8	28 13 30 19 34 14 24 38 200 Deedball eebounds
23 11 12 24 01 03 33 1st Offic Tech Atte	Halle Washington Pachis Roberts Haley Clark Simone Costa Shanea Armbrister Stephanie Paul Mackenzie Engram Totals - RG %: 4-15 25.7% 27%: 1-2 55.0% ials: Bevery Roberts, Susar nical fouls: Virginia-None. C ndance: 2631	6-12 0-1 2-8 Blau Seorgi	4-7 2-4 0-5 0-2 1-7 0-3 1-8 8-15 16-51 50.0% 25.0% ch and Eri a-None.	0-0 0-0 0-1 0-0 1-4 0-2 0-2 2-4 3rd: 5-13 1-3 3-7 ic J. Brewl	2-5 2-6 0-0 3-4 1-2 0-0 0-2 8-19 38.5% 33.3% 42.9% ton	1 0 3 1 0 2 1 2 2 12	8 2 3 1 1 5 0 2 1 2 3 1-111 1-5 2-2 Point	9 2 6 2 1 7 7 1 4 3 35	2 2 4 0 1 1 1 2 .1% 0.0% 0.0%	10 6 0 6 1 2 18 43 Game	2 0 3 1 1 1 1 1 1 2 :: 16- 3-: 8-: 7 0 0 0 0	3 0 3 3 2 5 1 20 51 13 19 20 21d	1 1 0 0 0 0 0 0 0 0 0 0 0 0 0 0 0 0 0 0	2 0 1 1 0 1 1 2 8 8 8 8 8	28 13 30 19 34 14 24 38 200 Deadball ebounds 6
23 11 12 24 01 03 33 1st Offic Tech Atte	Halle Washington Pachis Roberts Haley Clark Simone Costa Shanea Armbrister Stephanie Paul Mackenzie Engram Team Totals -r6 %: 4-15 26 7% 2016 r7 %: 1-2 50.0% ials: Beverly Roberts, Susar inical fouls: Virginia-None, Co	f 9 9 9 6-12 0-1 2-8 Blau Georgi <b>1st</b>	4-7 2-4 0-5 0-2 1-7 0-3 1-8 8-15 16-51 50.0% 25.0% ch and Eri a-None. 23.0%	0-0 0-0 0-1 0-0 1-4 0-2 0-2 2-4 3-13 3-7 ic J. Brewl	2-5 2-6 0-0 3-4 1-2 0-0 0-2 8-19 38.5% 33.3% 42.9% ton	1 0 3 1 0 2 1 2 2 12	8 2 3 1 1 5 0 2 1 23	9 2 6 2 1 7 7 1 4 3 35	2 2 4 0 1 1 1 2 2.1% 0.0%	10 6 0 6 1 2 18 43 Game	2 0 3 1 1 1 1 1 1 2 :: 16- 3-: 3-: 8-: 0 0 0 0	3 0 3 3 3 2 5 1 20 51 13 19 2nd	1 1 0 0 0 0 0 0 0 0 0 0 0 0 0 0 0 0 0 0	2 0 1 1 0 1 1 2 8 8	28 13 30 19 34 14 24 38 200 Deadball ebounds 6

Last FG - VA 4th-00:03, UGA 4th-08:55. Largest lead - VA by 23 4th-01:51, UGA None. VA led for 38:25. UGA led for 00:00. Game was tied for 01:35.



Score tied - 0 times. Lead changed - 0 times.

Official Basketball Box Score - Game Totals -- Final Statistics UMBC vs Virginia 12/28/16 7 p.m. at JPJ Arena, Charlottesville, Va.

IMBC	30	٠	3-8	

V

7

U	MBC 30 • 3-8														
			Total	3-Ptr		Reb	ooun	ds							
##	Player		FG-FGA	FG-FGA	FT-FTA	Off	Def	Tot	PF	TP	А	TO	Blk	Stl	Min
45	Sims,Lakiah	f	1-4	0-0	0-0	0	6	6	3	2	0	4	0	0	23
03	Oliver,Te'yjah	g	2-8	1-6	0-0	1	1	2	2	5	3	3	0	1	27
04	McCarley, Taylor	g	3-7	0-2	1-4	1	3	4	2	7	3	3	1	5	37
25	Castaldo,Laura	g	1-6	1-3	0-0	0	2	2	2	3	0	3	0	0	34
42	Moore,Tyler	g	3-19	2-9	0-0	3	2	5	3	8	0	5	0	3	38
21	Harris,Carly		0-0	0-0	0-0	0	0	0	0	0	0	1	0	0	2
23	Russo,Emily		0-2	0-0	0-0	0	3	3	1	0	0	1	0	2	13
24	Costa,Lucrezia		1-2	0-0	0-0	1	1	2	2	2	0	2	0	0	16
35	McGrath, Allison		1-5	1-4	0-0	0	0	0	0	3	0	1	0	2	9
44	Hinderlie,Kayla		0-1	0-0	0-0	0	0	0	0	0	0	0	0	0	1
_	Team					5	2	7				2			
	Totals		12-54	5-24	1-4	11	20	31	15	30	6	25	1	13	200
15	t - FG %: 3-12 25.0% 3FG %: 2-5 40.0% FT %: 0-0 0.0%	2nd: 1-11 0-7 0-0	9.1% 0.0% 0.0%	3rd: 4-15 1-7 1-4	26.7% 14.3% 25.0%	4th:	4-16 2-5 0-0	4	5.0% 0.0% 0.0%	Game:		24	22.2% 20.8% 25.0%	R	Deadball tebounds 1

Virginia 56 • 10-2

			Total	3-Ptr		Reb	oun	ds							
##	Player		FG-FGA	FG-FGA	FT-FTA	Off	Def	Tot	PF	TP	Α	то	Blk	Stl	Min
21	Lauren Moses	f	7-12	0-0	1-2	1	3	4	0	15	2	0	0	2	23
04	Dominique Toussaint	g	3-6	2-3	0-0	0	2	2	3	8	5	6	2	1	24
12	Breyana Mason	g	0-2	0-0	0-0	0	1	1	1	0	2	3	0	1	24
13	Jocelyn Willoughby	g	4-8	1-1	2-2	0	3	3	2	11	2	1	3	1	25
23	Aliyah Huland El	g	2-5	0-3	1-2	0	4	4	1	5	2	2	0	2	24
02	Jae'Lisa Allen		0-6	0-0	1-2	1	1	2	1	1	0	0	0	0	7
10	J'Kyra Brown		2-5	2-5	3-4	1	9	10	1	9	3	3	0	2	30
14	Lisa Jablonowski		1-1	0-0	1-4	6	1	7	1	3	0	1	1	2	18
30	Felicia Aiyeotan		2-5	0-0	0-0	2	4	6	0	4	0	3	0	0	12
32	Mone Jones		0-2	0-1	0-0	0	0	0	0	0	0	1	0	0	10
35	Shakyna Payne		0-0	0-0	0-0	0	0	0	0	0	0	0	0	0	3
	Team					2	5	7							
	Totals		21-52	5-13	9-16	13	33	46	10	56	16	20	6	11	200
1st	- FG %: 7-15 46.7% 2nd: 3FG %: 1-4 25.0% FT %: 2-4 50.0%	2-8 0-2 2-4	25.0% 0.0% 50.0%	3rd: 6-13 2-3 0-0	46.2% 66.7% 0.0%	4th:	6-1 2-4 5-8	5	7.5% 0.0% 2.5%	Gam	e: 21- 5- 9-	13	40.4% 38.5% 56.3%	R	Deadball ebounds 5

Officials: Kathleen Lynch, Linda Miles, Elizabeth Kuzmeski Technical fouls: UMBC-None. Virginia-None. Attendance: 2883 Cavalier Classic

Score by periods	1st	2nd	3rd	4th	Total
UMBC	8	2	10	10	30
Virginia	17	6	14	19	56

Last FG - UMBC-W 4th-02:24, VA 4th-00:41. Largest lead - UMBC-W by 1 1st-09:32, VA by 26 4th-00:41. UMBC-W led for 00:17. VA led for 39:28. Game was tied for 00:15.

oints MBC-W A	In Paint 10 24	Off T/O 8 24	2nd Chance 2 13	Fast Break 2 6	Bench 5 17
			- 0 times ged - 2 tii		

Total 3-Ptr

3-3 4-5

5-12

4-13

2-4 0-0 0-2 0-0

0-2 1-3

0-1 0-1

0-0 2-7

21-51 5-20 9-14

Total 3-Ptr

5-11

2-9

2-5 0-2 0-1 0-1 12-14 0-0 4 3 2 1

3-6

1-3 3-4 0-2

22-53

2nd: 5-18 27.8% 1-4 25.0% 7-8 87.5%

2nd: 5-14 35.7% 0-2 0.0% 2-3 66.7%

0-0 0-0 0-2 4-6

1-5 3-8 2-2 0-0

0-0 1-1 0-0 0-1

0-0 0-3

3rd: 6-11 3-6 1-4 54.5% 50.0% 25.0% 4th:

0-0

2-4 0-2 6-11

1-3 0-1

0-0 0-0

3-12 19-24 10 21 31 13

3rd: 7-11 63.6% 1-2 50.0% 6-8 75.0%



## Player

11 00

14

22

34

02

10

23

Dayton 56 • 6-7

HARRIS, Alex

AUSTRIA Kelley

GIACONE, Jenna DENNIS, Maddy

24 CANNATELLI, Lauren
 30 PARKINSON, Ashleigh
 42 SCAIFE, Jayla

Team Totals

## Player

21 04

12

13 23

10

14

30

32

1st - FG %: 6-14 42.9% 3FG %: 2-7 28.6% FT %: 3-3 100.0%

Virginia 66 • 11-2

Lauren Moses Dominique Toussaint Breyana Mason

Jocelyn Willoughby Aliyah Huland El

J'Kvra Brown

Mone Jones

Team

Totals 1st - FG %: 5-14 35.7% 3FG %: 1-3 33.3% FT %: 1-2 50.0%

Lisa Jablonowski Felicia Aiyeotan

LAYFIELD, JaVonna WILMOTH, Jordan

CVITKOVIC, Andrijana

GRANT-ALLEN, Saicha BURDETTE, Jenna

## Official Basketball Box Score -- Game Totals -- Final Statistics Dayton vs Virginia 12/29/16 7 p.m. at JPJ Arena, Charlottesville, Va.

FG-FGA FG-FGA FT-FTA Off Def Tot PF TP

2-2 0-0

0-0 0-0

0-0 0-0

0-0 1-2

FG-FGA FG-FGA FT-FTA Off Def Tot

0-0 3-4 2-2

Rebounds

5 2

1 1 3

4

0

2 0

0

1

4-12 0-5 3-4

Rebounds

4

2

1 0

4th: 5-10 0-3 5-6 50.0% 0.0% 83.3% Game:

1 0 2

0

3 1 2

4 0

0 0 2

0 12

2

0

0 0 0

1

2 35 22 23

> 33.3% 0.0% 75.0% Game

> > PF TP

2 1 10

0

1 2 9

0

1

4 16 2 0 3 1 0



 A
 TO
 Blk
 Stl
 Min

 2
 3
 1
 1
 31

 1
 2
 0
 1
 25

 4
 9
 0
 0
 36

 2
 3
 0
 2
 38

 1
 4
 0
 1
 27

4 0 0 0

0 0 0

A TO Blk Stl Min

2

1 0 27 14

0

0 3

1 10 200

37

24

11

Deadball Rebounds

21-51 41.2% 5-20 25.0% 9-14 64.3%

2

1

1

: 22-53 41.5% 3-12 25.0% 19-24 79.2%

0

1 0

56 10 22

0 5 1 1 0 0
0
0 5 1 29 31

1 3 õ 1 0 24

1

66 12 13

17

6

2 6 0

0 0 0 1 0 0

0

0

6 200 3

Deadball Rebounds 2

1 1

0 0

### **Official Basketball Box Score -- Game Totals -- Final Statistics** Virginia vs Syracuse 01/02/17 7:00 p.m. at Syracuse, N.Y. (Carrier Dome)

## Virginia 49 e 11-3 0-1

Vir	ginia 49 • 11-3, 0-1														
			Total	3-Ptr			oun	ds							
##	Player		FG-FGA	FG-FGA	FT-FTA	Off	Def	Tot	PF	TP	Α	то	Blk	Stl	Min
21	Lauren Moses	f	4-8	0-0	0-0	1	4	5	4	8	0	2	2	1	29
23	Aliyah Huland El	f	4-5	0-1	0-1	1	1	2	1	8	2	6	2	1	25
04	Dominique Toussaint	g	0-3	0-2	2-2	0	5	5	3	2	3	6	0	0	12
12	Breyana Mason	g	2-11	1-2	1-2	0	8	8	3	6	2	6	0	2	39
13	Jocelyn Willoughby	g	2-10	0-2	1-2	1	10	11	5	5	1	4	0	1	29
10	J'Kyra Brown		2-4	2-3	0-0	0	5	5	3	6	6	1	1	1	30
14	Lisa Jablonowski		2-5	0-0	0-0	1	1	2	1	4	2	0	1	3	19
30	Felicia Aiyeotan		5-6	0-0	0-0	0	2	2	0	10	0	0	0	0	11
32	Mone Jones		0-1	0-0	0-0	0	0	0	0	0	0	1	0	0	6
_	Team					2	3	5				1			
	Totals		21-53	3-10	4-7	6	39	45	20	49	16	27	6	9	200
1st	- FG %: 7-14 50.0% 2nd:	6-13	46.2%	3rd: 6-16	37.5%	4th:	2-10	) 2	0.0%	Game	e: 21	-53	39.6%		Deadball
	3FG %: 1-3 33.3% FT %: 1-2 50.0%	1-2	50.0% 0.0%	0-3 1-3	0.0%		1-2 2-2	5	0.0%		3-	10	30.0% 57.1%		Rebounds
	F1 %: 1-2 50.0%	0-0	0.0%	1-3	33.370		2-2	10	0.0%		4	-7	57.1%		1
Sy	racuse 54 • 10-5, 1-:	1													
			Total	3-Ptr		Reb	oun	ds							
##	Player		FG-FGA	FG-FGA	FT-FTA	Off	Def	Tot	PF	TP	Α	то	Blk	Stl	Min
10	Isabella Slim	f	0-6	0-4	0-0	2	2	4	2	0	1	0	1	0	23
50	Briana Day	с	4-10	0-0	1-2	8	5	13	3	9	0	1	1	6	30
01	Alexis Peterson	g	7-22	3-8	4-4	0	1	1	1	21	8	4	0	5	39
11	Gabby Cooper	g	2-16	1-12	0-0	2	3	5	1	5	1	1	0	3	29
20	Brittney Sykes	g	2-13	0-5	5-6	3	7	10	4	9	2	4		5	32
02	Chelayne Bailey		0-1	0-1	0-0	0	0	0	0	0	0	0	0	0	2
03	Julia Chandler		1-5	1-4	2-2	2	0	2	1	5	0	2	0	0	10
21	Desiree Elmore		0-0	0-0	0-0	1	2	3	0	0	0	1	0	0	8
34	Abby Grant		1-5	1-5	0-0	1	1	2	0	3	0	0	0	0	12
55	Bria Day		0-3	0-0	2-2	2	2	4	0	2	2	0	1	1	15
	Team					5	5	10				1			
	Totals		17-81	6-39	14-16	26	28	54	12	54	14	14	4	20	200
1st		3-20	15.0%	3rd: 7-22	31.8%	4th:	6-15		0.0%	Game	e: 17		21.0%		Deadball
	3FG %: 1-13 7.7% FT %: 2-2 100.0%	2-13 5-6	15.4% 83.3%	3-9 5-6	33.3% 83.3%		0-4 2-2		).0% ).0%				15.4% 87.5%	F	Rebounds
					03.370		~ ~	10			14	10	07.570		1
	ials: Joseph Vaszily, Karen Inical fouls: Virginia-None. S			erline											
	ndance: 938	Syracu	ise-none.												
	re by periods	1st	2nd 3rd		Total		Point		In Paint	01 T/		2nd	Fa te Bro	ist	Bench
Virg		16	13 13		49		VA	.5	36	0		.nano 8		зак .5	20
Syra	acuse	5	13 22	14	54		SU		18	2		13		6	10
Lact	FG - VA 4th-02:51, SU 4th-01:	10							c/	ore ti	ied -	2 tim	06		
	est lead - VA by 17 2nd-06:05,		5 4th-00:	21.									times		

Largest lead - VA by 17 2nd-06:05, SU by 5 4th-00:21. VA led for 30:49. SU led for 07:45. Game was tied for 00:57.

#### **Official Basketball Box Score -- Game Totals -- Final Statistics** Virginia vs North Carolina 01/08/17 2:00 PM at Carmichael Arena, Chapel Hill

T-t-1 2 Dt-

#### Virginia 58 • 11-5, 0-3 ACC

			Iotai	3-Ptr		. ке	ooun	as .							
##	Player		FG-FGA	FG-FGA	FT-FTA	Off	Def	Tot	PF	TP	Α	то	Blk	Stl	Min
21	Lauren Moses	f	1-5	0-0	0-0	0	3	3	3	2	1	1	1	0	19
04	Dominique Toussaint	g	4-11	0-2	0-0	1	1	2	0	8	2	3	0	2	27
12	Breyana Mason	g	5-14	0-3	0-0	3	4	7	2	10	2	0	0	2	36
13	Jocelyn Willoughby	g	3-12	0-0	2-2	5	4	9	4	8	0	5	0	4	28
23	Aliyah Huland El	g	4-9	2-4	3-4	0	5	5	2	13	0	4	0	0	31
02	Jae'Lisa Allen		0-0	0-0	1-2	1	0	1	2	1	1	0	0	0	8
10	J'Kyra Brown		3-10	2-6	4-4	1	2	3	2	12	0	1	0	1	27
14	Lisa Jablonowski		1-2	0-0	0-0	2	1	3	2	2	2	3	0	0	12
30	Felicia Aiyeotan		0-0	0-0	0-0	0	2	2	0	0	0	0	0	0	6
32	Mone Jones		0-1	0-0	2-2	0	0	0	1	2	0	0	0	1	6
	Team					3	2	5							
	Totals		21-64	4-15	12-14	16	24	40	18	58	8	17	1	10	200
	FT %: 0-0 0.0%	1-4 7-8	16.7% 25.0% 87.5%	3rd: 5-21 0-3 5-6	23.8% 0.0% 83.3%	4th:	7-1 1-5 0-0	2	1.2% 0.0% 0.0%	Game	21- 4- 12-	15 3	32.8% 26.7% 35.7%	R	Deadball ebounds 2,2
	3FG %: 2-3 66.7%	1-4 7-8	25.0% 87.5% -2 ACC	0-3 5-6	0.0%		1-5 0-0	2	0.0%	Game	4-	15 3	26.7%	R	ebounds
No	3FG %: 2-3 66.7% FT %: 0-0 0.0% rth Carolina 67 ● 12-4	1-4 7-8	<sup>25.0%</sup> 87.5% -2 ACC Total	0-3 5-6 <b>3-Ptr</b>	0.0% 83.3%	Rel	1-5 0-0	2 ds	D.0% D.0%		4- 12-	15 : 14 :	26.7% 35.7%	R	ebounds 2,2
No ##	3FG %: 2-3 66.7% FT %: 0-0 0.0% rth Carolina 67 • 12-4 Player	<sup>1-4</sup> 7-8	25.0% 87.5% -2 ACC Total FG-FGA	0-3 5-6 3-Ptr FG-FGA	0.0% 83.3%	Rel	1-5 0-0 Doun Def	ds Tot	0.0% 0.0%	ТР	4- 12-	15 14 TO	26.7% 35.7% Blk	R Stl	ebounds 2,2 Min
No ## 13	3FG %: 2-3 66.7% FT %: 0-0 0.0% rth Carolina 67 ● 12-4 Player Fuller, Hillary	1-4 7-8	25.0% 87.5% -2 ACC Total FG-FGA 2-5	0-3 5-6 3-Ptr FG-FGA 0-0	0.0% 83.3% FT-FTA 0-0	Rel Off	1-5 0-0 00un <u>Def</u> 4	ds Tot 5	0.0% 0.0% PF 2	TP 4	4- 12- A	15 14 TO 1	26.7% 35.7% Blk 1	R Stl	Min 2,2
<b>No</b>	3FG %:         2-3         66.7%           FT %:         0-0         0.0%           rth Carolina 67 • 12-4           Player           Fuller, Hillary           Watts, Stephanie	<sup>1-4</sup> 7-8	25.0% 87.5% -2 ACC Total FG-FGA 2-5 4-15	0-3 5-6 3-Ptr FG-FGA 0-0 2-9	0.0% 83.3% FT-FTA 0-0 5-6	Rel Off 1 5	1-5 0-0 0-0 0-0 0-0 0-0 0-0 0-0 0-0 0-0 0	2 ds Tot 5 10	0.0% 0.0% PF 2 4	TP 4 15	4- 12- A 1 2	TO 14 14 14 10 1	Blk 0	R Stl 1 3	Min 24 29
No ## 13	<sup>3FG</sup> %: 2-3 66.7% FT%: 0-0 0.0% <b>rth Carolina 67 ● 12-4</b> <u>Player</u> Fuller, Hillary Watts, Stephanie Cherry, Jamie	1-4 7-8 <b>4, 1</b>	25.0% 87.5% <b>-2 ACC</b> Total FG-FGA 2-5 4-15 3-10	0-3 5-6 3-Ptr FG-FGA 0-0 2-9 1-4	0.0% 83.3% FT-FTA 0-0 5-6 2-2	Rel Off 1 5 0	1-5 0-0 Doun Def 4 5 1	2 ds Tot 5 10 1	PF 2 4 2	TP 4 15 9	4 12- A 1 2 1	TO 14 14 14 10 1 4 5	Blk 1 0	R Stl 1 3 0	Min 24 29 32
<b>No</b>	3FG %:         2-3         66.7%           FTW         0-0.0%           rth Carolina 67 • 12-4           Player           Fuller, Hillary           Watts, Stephanie           Cherry, Jamie           Kea, Paris	1-4 7-8 <b>4, 1</b> f g	25.0% 87.5% -2 ACC Total FG-FGA 2-5 4-15 3-10 3-12	0-3 5-6 3-Ptr FG-FGA 0-0 2-9 1-4 0-4	0.0% 83.3% FT-FTA 0-0 5-6 2-2 3-4	Rel Off 1 5 0 3	1-5 0-0 0-0 0-0 0-0 0-0 0-0 0-0 0-0 0-0 0	ds Tot 5 10 1 10	PF 2 4 2 1	TP 4 15 9	4-: 12- 1 1 2 1 10	TO 14 14 14 10 1 4 5 3	Blk 1 0 0	R Stl 1 3 0 1	Min 2,2 Min 24 29 32 37
## 13 05 10 22 24	946 %: 2-3 66.7% FT %: 0-0 0.00% FT Carolina 67 • 12-4 Player Fuller, Hillary Watts, Stephanie Cherry, Jamie Kea, Paris Walker, Destinee	1-4 7-8 <b>4, 1</b> f g g	25.0% 87.5% <b>-2 ACC</b> Total FG-FGA 2-5 4-15 3-10 3-12 7-14	0-3 5-6 FG-FGA 0-0 2-9 1-4 0-4 3-9	0.0% 83.3% FT-FTA 0-0 5-6 2-2 3-4 0-0	Rel Off 1 5 0 3 1	1-5 0-0 Doun Def 4 5 1 7 3	ds Tot 5 10 1 10 4	PF 2 4 2 1 3	TP 4 15 9 9	4-: 12- 1 1 1 10 1	TO 14 14 1 1 1 4 5 3 0	Blk 1 0 0 0	R Stl 1 3 0 1 1	Min 24 29 32 37 36
<b>No</b> ## 13 05 10 22	sra %: 2-3 66.7% rth Carolina 67 • 12-4 Player Fuller, Hillary Watts, Stephanie Cherry, Jamie Kea, Paris Walker, Destinee Koenen, Taylor	1-4 7-8 <b>4, 1</b> f g g g	25.0% 87.5% <b>-2 ACC</b> Total FG-FGA 2-5 4-15 3-10 3-12 7-14 3-4	0-3 5-6 FG-FGA 0-0 2-9 1-4 0-4 3-9 0-1	0.0% 83.3% FT-FTA 0-0 5-6 2-2 3-4 0-0 5-6	Rel Off 1 5 0 3 1 3	1-5 0-0 Def 4 5 1 7 3 3	2 ds Tot 10 10 10 4 6	PF 2 4 2 1 3 1	TP 4 15 9 9 17 11	4-: 12- 1 1 1 10 1 2 1 2	TO 14 14 14 1 1 4 5 3 0 1	Blk 1 0 0 0 0 0	R Stl 1 3 0 1 1 1	Min 24 29 32 37 36 27
## 13 05 10 22 24	sra هو: 2-3 66.7% ۲۴ هو: 0-0 ۵.0% ۲ <b>th Carolina 67 • 12-</b> 4 Player Fuller, Hillary Watts, Stephanie Cherry, Jamie Kea, Paris Walker, Destinee Koenen, Taylor Okcene, Alyssa	1-4 7-8 <b>4, 1</b> f g g g	25.0% 87.5% <b>-2 ACC</b> Total FG-FGA 2-5 4-15 3-10 3-12 7-14	0-3 5-6 FG-FGA 0-0 2-9 1-4 0-4 3-9	0.0% 83.3% FT-FTA 0-0 5-6 2-2 3-4 0-0	Ref Off 1 5 0 3 1 3 1 3	1-5 0-0 Doun Def 4 5 1 7 3	ds Tot 5 10 1 10 4	PF 2 4 2 1 3	TP 4 15 9 9	4-: 12- 1 1 1 10 1	TO 14 14 1 1 1 4 5 3 0	Blk 1 0 0 0	R Stl 1 3 0 1 1	Min 24 29 32 37 36
## 13 05 10 22 24 01	sra %s: 2-3 66.7% rth Carolina 67 • 12-4 Player Fuller, Hillary Watts, Stephanie Cherry, Jamie Kea, Paris Walker, Destinee Koenen, Taylor Okoene, Alyssa Team	1-4 7-8 <b>4, 1</b> f g g g	25.0% 87.5% <b>-2 ACC</b> Total FG-FGA 2-5 4-15 3-10 3-12 7-14 3-4 1-1	0-3 5-6 FG-FGA 0-0 2-9 1-4 0-4 3-9 0-1 0-0	0.0% 83.3% FT-FTA 0-0 5-6 2-2 3-4 0-0 5-6 0-0	Rel Off 1 5 0 3 1 3 1 3 0	1-5 0-0 Def 4 5 1 7 3 3 3 1	2 ds Tot 10 10 4 6 4 1	PF 2 4 2 1 3 1 2	TP 4 15 9 9 17 11 2	4-: 12- 1 1 10 1 2 1 10 1 2 1	TO 14 14 14 1 1 1 1 1 1 1	Blk 1 0 0 0 0 2	R Stl 1 3 0 1 1 1 0	Min 2,2 2,2 2,2 2,2 2,2 2,2 2,2 2,2 2,2 2,
<b>No</b> ## 13 05 10 22 24 01	sra هو: 2-3 66.7% ۲۴ هو: 0-0 ۵.0% ۲ <b>th Carolina 67 • 12-</b> 4 Player Fuller, Hillary Watts, Stephanie Cherry, Jamie Kea, Paris Walker, Destinee Koenen, Taylor Okcene, Alyssa	1-4 7-8 <b>4, 1</b> f g g g	25.0% 87.5% <b>-2 ACC</b> Total FG-FGA 2-5 4-15 3-10 3-12 7-14 3-4	0-3 5-6 FG-FGA 0-0 2-9 1-4 0-4 3-9 0-1	0.0% 83.3% FT-FTA 0-0 5-6 2-2 3-4 0-0 5-6	Rel Off 1 5 0 3 1 3 1 3 0	1-5 0-0 Def 4 5 1 7 3 3	2 ds Tot 10 10 10 4 6	PF 2 4 2 1 3 1 2	TP 4 15 9 9 17 11	4-: 12- 1 1 1 10 1 2 1 2	TO 14 14 14 1 1 1 1 1 1 1	Blk 1 0 0 0 0 0	R Stl 1 3 0 1 1 1	Min 24 29 32 37 36 27

Pobounde

1st - FG %:         8-20         40.0%         2nd:         7-15         46.7           3FG %:         1-8         12.5%         2-7         28.6           FT %:         0-0         0.0%         1-2         50.0	% 1-6 16.7%

Officials: Edward Sidlasky, Jeffrey Smith, Tiara Cruse Technical fouls: Virginia-None. North Carolina-None. Attendance: 505

Bench 12 8

Score tied - 4 times. Lead changed - 4 times

Score by periods	1st	2nd	3rd	4th	Total		In	Off	2nd	Fast	
Virginia	16	12	15	15	58	Points	Paint	T/O	Chance		Ben
North Carolina	17	17	13	20	67	VA NC	28 34	14 18	15	8 10	1/

4th:

4-9 44.4% 2-6 33.3% 10-12 83.3%

Largest lead - VA by 6 1st-07:02, NC by 9 2nd-02:46. VA led for 09:57. NC led for 27:47. Game was tied for 02:05.

Paint	T/O	Chance	Break	Ber
28	14	7	8	1
34	18	15	10	13
		- 4 times ged - 8 ti		

Game: 23-61 37.7% 6-27 22.2% 15-18 83.3%

Deadball Rebounds

Officials: Billy Smith, Rachelle Jones, Angelica Suffren Technical fouls: Louisville-None. Virginia-None. Attendance: 2490 UVA: 13 fouled out at 16.1 (IV) Uvfa: 4 fouled out at 145 (OT) Uvfa: 2 fouled out at 145 (OT) UVA: 21 fouled out at 1:24 (OT), 12 fouled out at 0.01 (OT) Score by periods 1st 2nd 3rd 4th OT Total

In Paint 38 36 2nd Fast Chance Break 26 0 17 6 Off T/O 19 17 
 11
 14
 23
 23
 15
 86

 17
 21
 14
 19
 10
 81
 Louisville Virginia LOU VA

Last FG - LOU OT-02:50, VA OT-00:03. Largest lead - LOU by 6 4th-01:52, VA by 15 3rd-03:51. LOU led for 14:37. VA led for 26:57. Game was tied for 03:22.

Officials: Dennis DeMayo, Roy Gulbeyan, Elizabeth Kuzmeski Technical fouls: Dayton-None. Virginia-None. Attendance: 2740 Cavalier Classic Tournament UD: 34 fouled out at :18.1 (IV) Score by periods 1st 2nd 3rd 4th Total In Points Paint DAYTON 26 VA 24 2nd Fast Chance Break Bench 14 6 8 7 6 17 Off T/O 8 20 
 17
 12
 16
 11
 56

 12
 18
 21
 15
 66
 Dayton Virginia Last FG - DAYTON 4th-03:20, VA 4th-01:38. Largest lead - DAYTON by 8 1st-03:10, VA by 12 4th-07:54. DAYTON led for 17:40. VA led for 19:09. Game was tied for 02:58. Score tied - 8 times. Lead changed - 7 times Official Basketball Box Score -- Game Totals -- Final Statistics Louisville vs Virginia 01/05/17 7 p.m. at JPJ Arena, Charlottesville, Va. Louisville 86 • 14-3, 2-1 ACC Total 3-Ptr Rebounds 
 IO(a)
 3-Ptr
 Recounds

 FG-FGA
 FG-FGA
 FF-FTA
 Off Def Tot
 PF

 12-24
 0-0
 7-8
 7
 10
 17
 5

 8-17
 4-10
 3-6
 6
 0
 6
 5

 2-4
 0-0
 0-0
 3
 3
 6
 1

 TP
 A TO Blk
 Stl
 Min

 31
 3
 3
 1
 2
 38

 23
 3
 2
 0
 2
 39

 4
 2
 0
 0
 2
 37
 ## Player 02 HINES-ALLEN, Myisha 2 2 2 0 5 5 1 2 1 MOORE, Mariya WALTON, Cortnee JACKSON, Briahanna 3-6 0-0 0-0 04 6 6 4 3 0 0-0 0-0 2-11 4 13 0-1 0 4 3 0 18 43 3 00 16 25 DURR, Asia 4-18 6-6 1 3 2 1 2 FUEHRING, Sam ZAMBROTTA, Sydney JOHNSON, Taylor 0-0 0-0 1-5 0-0 0-0 0-0 0-0 0-0 5-8 3 4 21 0 0 0 3 0000 0 0 0 0 0 1 0 03 10 1 0 1 1 3 4 0 0 15 1 1 0-1 1-3 0-0 0-3 0-0 3-4 SHOOK, Kylee JONES, Jazmine 0-0 0-1 0 1 0 2 21 0 0 0 1 0 2 0 0 0 0 3 12 0 1 0 0 23 0 0 0-0 24 LAEMMLE, Jessica 0-0 0 0 0 0 1 1 0 0 0 0 1 JOHNSON, Ciera 0-0 0 40 Team 6 4 10 24 27 51 19 28-76 6-22 24-32 86 17 14 3 12 225 Totals 3rd: 8-20 40.0% 1-5 20.0% 6-7 85.7% Game: 28-76 36.8% 6-22 27.3% 24-32 75.0% 
 1st - FG %:
 5-18
 27.8%
 2nd:
 6-13

 3FG %:
 1-5
 20.0%
 1-2

 FT %:
 0-0
 0.0%
 1-2
 46.2% 50.0% 50.0% 4th: 7-18 38.9% 3-8 37.5% 6-11 54.5% Deadball Rebounds Virginia 81 • 11-4, 0-2 ACC Total 3-Ptr Rebounds TP A TO Blk Stl Min FG-FGA FG-FGA FT-FTA Off Def Tot PF ## Player 0-0 1-2 4-5 4 0 1 2 4 2 2 1 0 1 4 0 2 0 4 1 Lauren Moses 9-15 4-13 1-1 2-2 1-2 8 2 3 5 1 5 5 19 11 17 3 4 1 1 1 1 2 30 26 21 04 Dominique Toussaint a 12 Brevana Mason 6-14 40 colun Willoughbu 1 5 0.0

15 Jocelyn willoughby	y	1-5	0.0	1 2	~	-	5	5	5	0	-	+	- 4	20
23 Aliyah Huland El	g	8-14	3-7	4-4	3	5	8	3	23	1	2	0	1	35
10 J'Kyra Brown		1-3	1-3	2-4	1	2	3	0	5	2	2	0	0	27
14 Lisa Jablonowski		0-3	0-1	0-0	1	0	1	1	0	0	1	0	1	16
30 Felicia Aiyeotan		0-2	0-0	1-2	1	4	5	1	1	0	0	0	0	16
32 Mone Jones		1-2	0-0	0-1	0	0	0	0	2	1	1	0	0	7
Team					3	6	9							
Totals		30-71	9-18	12-18	16	26	42	21	81	12	16	2	7	225
1st - FG %: 7-20 35.0% 2nd 3FG %: 3-5 60.0% FT %: 0-0 0.0%	7-17 1-5 6-7	41.2% 20.0% 85.7%	3rd: 6-12 2-2 0-1	50.0% 100.0% 0.0%	4th:	8-14 2-3 1-2	66	.1% .7% .0%	Game	2: 30- 9-1 12-	18	42.3% 50.0% 66.7%		Deadball ebounds 4



## Official Basketball Box Score – Game Totals – Final Statistics Boston College vs Virginia 01/15/17 2 p.m. at JPJ Arena, Charlottesville, Va.



### Boston College 55 • 8-10, 1-4 ACC

Во	ston College 55 • 8-:	10, 1	-4 ACC												
			Total	3-Ptr		Rel	boun	ds							
##	Player		FG-FGA	FG-FGA	FT-FTA	Off	Def	Tot	PF	TP	А	то	Blk	Stl	Min
02	Pineau, Georgia	f	2-4	0-0	1-2	3	4	7	2	5	4	3	1	0	30
34	Fasoula, Mariella	с	9-14	0-0	2-4	3	8	11	3	20	1	7	2	0	33
14	Edwards, Kailey	q	3-5	1-1	0-0	2	1	3	1	7	2	3	1	1	35
21	Mosetti, Martina	q	0-1	0-0	0-0	0	0	0	1	0	1	2	0	0	15
23	Hughes, Kelly	q	3-10	2-8	0-0	0	4	4	4	8	2	1	1	0	39
04	Ortlepp, Taylor		3-9	1-4	2-3	0	1	1	3	9	2	4	0	0	25
11	Guy,Emma		1-2	0-0	0-0	0	2	2	2	2	0	1	0	0	13
22	Daley, Emilee		0-3	0-2	0-0	1	1	2	1	0	0	1	0	1	7
42	Quandt,Katie		2-2	0-0	0-1	1	0	1	1	4	0	0	0	0	3
	Team					2	4	6							
	Totals		23-50	4-15	5-10	12	25	37	18	55	12	22	5	2	200
1st	- FG %: 5-15 33.3% 2nd:	7-11	63.6%	3rd: 5-14	35.7%	4th	6-1	0 6	0.0%	Game	: 23	-50	46.0%	г	eadbal
	3FG %: 2-4 50.0%	1-4	25.0%	0-3	0.0%		1-4	2	5.0%		4-	15	26.7%		ebound
	FT %: 0-0 0.0%	1-4		2-4	50.0%		2-2	10	0.0%		5-	10	50.0%		1
Vir	ginia 62 • 12-5, 1-3	ACC													
			Total	3-Ptr		Rel	boun	ds							
##	Player		FG-FGA	FG-FGA	FT-FTA	Off	Def	Tot	PF	TP	Α	TO	Blk	Stl	Min
21	Lauren Moses	f	3-9	0-0	0-0	2	6	8	4	6	1	0	0	1	22
04	Dominique Toussaint	g	3-13	1-2	3-4	0	2	2	1	10	1	3	0	1	35
12	Breyana Mason	g	5-13	1-1	8-9	3	1	4	0	19	2	1	0	0	38
13	Jocelyn Willoughby	g	3-8	1-2	2-5	5	4	9	3	9	1	1	0	1	29
23	Aliyah Huland El	g	5-6	1-2	1-1	0	0	0	4	12	0	1	1	2	18
02	Jae'Lisa Allen		0-0	0-0	0-0	0	0	0	0	0	0	0	0	0	2
10	J'Kyra Brown		1-2	0-0	0-0	1	1	2	1	2	1	0	0	0	16
14	Lisa Jablonowski		1-4	0-1	0-0	1	1	2	1	2	1	1	0	2	20
30	Felicia Aiyeotan		1-4	0-0	0-0	2	1	3	3	2	0	2	2	0	9
32	Mone Jones		0-1	0-0	0-0	0	1	1	0	0	0	0	0	0	11
	Team					2	2	4							
	Totals		22-60	4-8	14-19	16	19	35	17	62	7	9	3	7	200
1st	- FG %: 5-17 29.4% 2nd:	6-15	40.0%	3rd: 5-16	31.3%	4th	6-1	2 5	0.0%	Game	. 22	-60	36.7%	г	eadbal
	3FG %: 2-2 100.0%	2-5	40.0%	0-1	0.0%		0-0	i - 1	0.0%		4	8	50.0%		ebound
	FT %: 0-0 0.0%	3-5	60.0%	1-1	100.0%		10-1	3 7	6.9%		14	-19	73.7%		2
	ials: Carloa Fountain, Daryl														
	nical fouls: Boston College- ndance:	None.	Virginia-I	None.											
Sco	re by periods	1st	2nd 3rd	1 4th	Total				In	Of	Ŧ	2nd	F	st	
	ton College	12	16 12		55		Poin	ts	Paint	T/	0 0	hanc	e Br	eak	Bench
	inia	12	17 11		62		BC VA		34 28	10		13 17		) 4	15 6
ast	FG - BC 4th-00:15, VA 4th-01: est lead - BC by 3 1st-05:40, V	A by 1	1 2nd-02:1				•		S	core ti ead ch	ed -	6 tim	es.		J

Largest lead - BC by 3 1st-05:40, VA by 11 2nd-02:13. BC led for 07:03. VA led for 25:44. Game was tied for 07:13.

## Official Basketball Box Score -- Game Totals -- Final Statistics Virginia vs Pitt 01/22/17 12:30 PM at Petersen Events Center (Pittsburgh, Pa.)

## Virginia 54 • (13-6, 2-4 ACC)

Vir	ginia 54 • (13-6, 2-4	I AC	C)												
			Total	3-Ptr		Reb	ound	ds .							
##	Player		FG-FGA	FG-FGA	FT-FTA	Off [	Def '	Tot	PF	TP	Α	то	Blk	Stl	Min
21	Lauren Moses	f	1-5	0-0	1-4	1	4	5	3	3	0	2	2	1	23
04	Dominique Toussaint	g	4-15	1-4	0-0	0	3	3	1	9	2	4	0	0	29
12	Breyana Mason	g	3-6	1-1	0-0	1	3	4	1	7	3	0	0	0	35
13	Jocelyn Willoughby	q	3-7	0-0	3-4	0	3	3	5	9	3	2	0	1	24
23	Aliyah Huland El	q	2-6	1-4	4-4	1	1	2	4	9	0	2	0	1	26
10	J'Kyra Brown	-	3-7	3-5	1-2	2	4	6	2	10	2	3	0	1	20
14	Lisa Jablonowski		1-2	0-0	0-0	0	2	2	1	2	0	1	0	0	20
30	Felicia Aiyeotan		1-1	0-0	0-0	1	1	2	0	2	0	1	2	0	16
32	Mone Jones		1-1	1-1	0-0	0	1	1	0	3	0	0	0	0	7
	Team					3	1	4							
	Totals		19-50	7-15	9-14	9	23	32	17	54	10	15	4	4	200
1st	- FG %: 5-13 38.5% 2nd: 3FG %: 2-4 50.0% FT %: 0-0 0.0%	3-11 3-3 1-2	27.3% 100.0% 50.0%	3rd: 5-13 1-4 5-6	38.5% 25.0% 83.3%	4th:	6-13 1-4 3-6	25	5.2% 5.0% 0.0%	Gam	e: 19- 7-: 9-	15 4	38.0% 16.7%		Deadba ebound
Pit	t 62 • (12-7, 3-3 AC	C)													4
			Total	3-Ptr			ound								
##	Player			FG-FGA						TP	A		Blk		Min
22	Destinie Gibbs	f	0-0	0-0	0-0	0	0	0	0	0	1	0	0	0	14
50	Brenna Wise	f	6-11	3-5	11-11	2	4	6	1	26	0	0	0	0	31
44	Brandi Harvey-Carr	с	3-7	0-1	0-0	0	1	1	2	6	3	0	1	0	18
03	Jasmine Whitney	g	2-9	0-4	1-2	1	3	4	2	5	3	4	1	1	34
05	Kauai Bradley	g	4-9	2-6	0-0	1	6	7	2	10	4	3	0	2	38
10	Cassidy Walsh		0-2	0-1	0-0	0	1	1	0	0	1	0	0	0	6
23	Alayna Gribble		3-7	3-7	0-0	0	3	3	2	9	0	2	0	2	29
32	Kalista Walters		2-4	0-0	2-2	0	0	0	2	6	2	1	0	2	30
	Team					2	5	7				1			
	Totals		20-49	8-24	14-15	6	23	29	11	62	14	11	2	7	200
1st	3FG %: 2-8 25.0%	8-14 1-5	57.1% 20.0%	3rd: 2-10 1-6	16.7%	4th:	6-11 4-5	80	4.5% 0.0%	Gam	e: 20- 8-3	24 3	10.8% 33.3%	R	Deadba ebound
~~~	FT %: 2-2 100.0%	0-0	0.0%	5-6	83.3%		7-7	100	0.0%		14-	15 9	93.3%		1
Гecł	cials: Wesley Dean (R), Marl nnical fouls: Virginia-None. F ndance: 2224			iisa Greer	1										
-	re by periods	1st	2nd 3rd	4th	Total				In	0	ff	2nd	Es	st	
Sco	Te by periods														
	inia	12	10 16 17 10	16	54 62		Point: VA	s	Paint 12	T/ 1	ο c		e Bri		Bench 17

Last FG - VA 4th-00:51, UP 4th-01:17. Largest lead - VA by 6 4th-05:30, UP by 8 2nd-00:48. VA led for 13:19. UP led for 23:01. Game was tied for 03:17.

## Official Basketball Box Score -- Game Totals -- Final Statistics Virginia vs Clemson 01/19/17 7 PM at Clemson, S.C. (Littlejohn Coliseum)

Virginia 69 • 13-5, 2-3 ACC

Vir	ginia 69 • 13-5, 2-3 /	٩CC													
			Total	3-Ptr			ooun	ds							
##	Player		FG-FGA	FG-FGA	FT-FTA	Off	Def	Tot	PF	TP	Α	то	Blk	Stl	Min
21	Lauren Moses	f	7-10	0-0	2-2	2	3	5	1	16	1	1	0	0	24
04	Dominique Toussaint	g	6-13	0-3	4-4	2	2	4	2	16	2	3	0	2	28
12	Breyana Mason	g	2-7	0-0	0-0	0	1	1	1	4	5	0	0	1	28
13	Jocelyn Willoughby	g	5-10	0-0	0-0	3	3	6	2	10	3	0	0	1	29
23	Aliyah Huland El	g	2-6	1-4	0-0	0	1	1	0	5	1	0	0	0	23
02	Jae'Lisa Allen		0-0	0-0	0-0	0	0	0	1	0	1	0	0	0	4
10	J'Kyra Brown		3-5	1-2	0-0	1	2	3	0	7	2	0	1	1	18
14	Lisa Jablonowski		2-3	0-0	1-2	3	3	6	1	5	1	0	0	1	18
30	Felicia Aiyeotan		3-3	0-0	0-0	0	3	3	1	6	1	1	4	0	16
32	Mone Jones		0-0	0-0	0-0	1	1	2	0	0	0	1	0	0	12
	Team					1	2	3				1			
	Totals		30-57	2-9	7-8	13	21	34	9	69	17	7	5	6	200
	- FG %: 7-14 50.0% 2nd: 3FG %: 0-1 0.0% FT %: 2-2 100.0% emson 37 • 11-8, 0-6	0-2 1-1	40.0% 0.0% 100.0%	3rd: 7-13 0-2 4-5	53.8% 0.0% 80.0%	4th:	10-1 2-4 0-0	5	5.7% 0.0% 0.0%	Game	2- 2- 7-	9	52.6% 22.2% 87.5%	B	Deadba teboun 1
0.0			Total	3-Ptr		Ret	ooun	ds							
##	Player			FG-FGA	ET-ETA				PF	тр	А	то	Blk	C+I	Min
12	Aliyah Collier	f	0-2	0-0	0-0	3	3	6	2	0	0	3	0	0	14
24	Ivy Atkism	f	2-4	0-0	0-2	1	1	2	1	4	0	1	0	0	26
24	Victoria Cardaci		1-6	1-5	0-2	0	2	2	0	3	0	1	0	0	20
05	Danielle Edwards	g	2-7	0-2	0-0	0	1	1	2	4	3	3	0	0	35
33	Alexis Carter	q	1-6	0-2	0-0	2	0	2	0	2	0	1	0	2	19
15	Jaia Alexander	g	4-11	1-2	2-2	1	3	4	2	11	3	3	0	0	29
20	Sirah Diarra		1-1	0-0	1-2	3	0	3	0	3	0	0	Ő	0	14
22	Keniece Purvis		0-1	0-0	0-0	0	0	0	0	0	1	1	0	0	9
32	Chyna Cotton		0-0	0-0	0-0	0	0	0	0	0	0	0	0	0	1
44	Kobi Thornton		5-12	0-0	0-2	4	2	6	2	10	Ő	3	1	Ő	25
	Team					2	2	4				2			
	Totals		16-50	2-11	3-8	16	14	30	9	37	7	18	1	2	200
	- FG %: 3-13 23.1% 2nd: 3FG %: 1-4 25.0% FT %: 0-0 0.0%	1-2 1-2	50.0% 50.0% 50.0%	3rd: 6-15 0-3 0-2	40.0% 0.0% 0.0%	4th:	0-8 0-2 2-4	i	0.0% 0.0% 0.0%	Game	: 16- 2-1 3-	11	32.0% 18.2% 37.5%	F	Deadba teboun 2
Tech Atte	ials: Tom Danaher, Dennis D Inical fouls: Virginia-None. Cl ndance: 319	lems	on-None.												
		1st	2nd 3rd		Total		Point	he	In Paint	Of T/0		2nd	Fa e Bro	ast	Bench
Virg		16	13 18		69		VA	15	Paint 34	24		nanc 16		eak 4	Bench 18
Cler	nson	7	16 12	2	37		CU		20	4		11		Ď	24
Large	FG - VA 4th-01:13, CU 3rd-02:4 est lead - VA by 32 4th-01:13, C rd for 39:24, CU led for 00:00, G	CU No		00.05						core ti ad ch					

VA led for 39:24. CU led for 00:00. Game was tied for 00:05.



## Official Basketball Box Score -- Game Totals -- Final Statistics Virginia Tech vs Virginia 01/26/17 7 p.m. at JPJ Arena, Charlottesville, Va.

## Virginia Tech 27 • 16-4, 3-4 ACC

V

	-	-	Total	3-Ptr		Reb	ound	ds							
##	Player		FG-FGA	FG-FGA	FT-FTA	Off D	)ef '	Tot	PF	TP	А	то	Blk	Stl	Min
02	Sidney Cook	f	2-8	0-1	0-0	0	4	4	5	4	0	1	0	0	28
11	Regan Magarity	f	3-9	2-4	0-0	6	4	10	1	8	0	4	3	1	39
05	Vanessa Panousis	g	0-11	0-9	0-0	0	1	1	3	0	0	2	0	0	28
12	Chanette Hicks	g	3-9	0-0	1-5	3	2	5	5	7	2	5	0	2	34
25	Samantha Hill	g	2-12	0-7	0-0	2	1	3	2	4	1	3	0	2	28
03	Diandra DaRosa		1-3	0-0	0-0	0	0	0	0	2	0	0	1	0	10
10	Kendyl Brooks		0-10	0-8	0-0	1	2	3	1	0	0	0	0	0	22
14	Kaela Kinder		0-1	0-0	0-0	0	0	0	0	0	0	0	0	0	1
35	Tara Nahodil		0-0	0-0	0-2	2	0	2	1	0	0	1	0	0	9
40	Erinn Brooks		1-1	0-0	0-0	0	0	0	0	2	0	0	0	0	1
	Team					2	3	5							
	Totals		12-64	2-29	1-7	16	17	33	18	27	3	16	4	5	200
1st	- FG %: 5-19 26.3% 2 3FG %: 1-11 9.1% FT %: 0-0 0.0%	2nd: 2-13 1-6 0-0	15.4% 16.7% 0.0%	3rd: 1-15 0-8 0-4	6.7% 0.0% 0.0%	4th:	4-17 0-4 1-3	(	3.5% 0.0% 3.3%	Game	: 12- 2-2 1-	29	18.8% 6.9% 14.3%		Deadball ebounds 3
Vir	rginia 76 • 14-6, 3	-4 ACC	Total	3-Ptr	1	Reb	ouno	ds ,		1					

			Total	3-Ptr		Reb	ooun	ds							
##	Player		FG-FGA	FG-FGA	FT-FTA	Off	Def	Tot	PF	TP	Α	то	Blk	Stl	Min
21	Lauren Moses	f	3-4	0-0	0-0	2	1	3	1	6	2	3	0	1	21
04	Dominique Toussaint	g	5-11	1-1	0-0	0	4	4	3	11	3	2	0	3	21
12	Breyana Mason	g	5-10	1-3	6-6	1	5	6	1	17	1	2	0	0	26
13	Jocelyn Willoughby	g	6-8	0-0	6-7	2	3	5	4	18	2	1	0	1	24
23	Aliyah Huland El	g	1-5	1-3	2-2	0	6	6	1	5	3	0	0	0	26
02	Jae'Lisa Allen		0-0	0-0	0-0	0	0	0	0	0	0	2	0	0	7
10	J'Kyra Brown		4-8	1-3	0-0	1	3	4	1	9	1	3	0	3	24
14	Lisa Jablonowski		1-1	0-0	0-0	0	2	2	0	2	1	1	1	2	16
30	Felicia Aiyeotan		1-3	0-0	2-3	0	7	7	2	4	1	1	4	0	15
32	Mone Jones		1-2	0-1	2-2	2	4	6	0	4	0	1	0	0	20
	Team					2	4	6				1			
	Totals		27-52	4-11	18-20	10	39	49	13	76	14	17	5	10	200
1st		8-15 3-5 4-5	53.3% 60.0% 80.0%	3rd: 7-12 0-1 7-8	58.3% 0.0% 87.5%	4th:	6-1: 0-2 2-2		4.5% 0.0% 0.0%	Gam	e: 27- 4-: 18-	11 3	51.9% 36.4% 90.0%		Deadball ebounds 0

Officials: Karen Preato, Bob Enterline, Metta Roberts Technical fouls: Virginia Tech-None. Virginia-None. Attendance: 3725 F0: VT 12@ 4:14 (IV) F0: VT 02@ 2:01 (IV)

Score tied - 4 times. Lead changed - 7 times.

Score by periods	1st	2nd	3rd	4th	Total	1	In	Off	2nd	Fast	
Virginia Tech	11	5	2	9	27	Points VT	Paint	T/0	Chance	Break	Bench
Virginia	18	23	21	14	76	VA VA	34	15	9 14	6	19
							5.	15		0	

Last FG - VT 4th-00:09, VA 4th-01:08. Largest lead - VT None, VA by 51 4th-01:08. VT led for 00:00. VA led for 39:20. Game was tied for 00:25.

	In	Off	2nd	Fast		
ints	Paint	T/O	Chance	Break	Bench	
	16	7	9	4	4	
	34	15	14	6	19	
			- 0 times ged - 0 tii			

# RGINIA

## Official Basketball Box Score -- Game Totals -- Final Statistics Virginia vs Notre Dame 1/29/17 12:02 p.m. at Purcell Pavilion at the Joyce Center

	Virginia 74 • 14-7, 3-5 ACC Total 3-Ptr Rebounds														
##	Player		FG-FGA	FG-FGA	FT-FTA	Off	Def	Tot	PF	TP	Α	TO	Blk	Stl	Mir
21	Lauren Moses	f	5-12	0-0	4-6	4	4	8	4	14	0	2	1	1	29
04	Dominique Toussaint	g	4-12	1-3	0-0	0	1	1	3	9	1	3	0	0	24
10	J'Kyra Brown	g	5-14	1-6	3-4	1	2	3	4	14	5	3	0	5	32
12	Breyana Mason	g	5-14	1-3	1-2	4	3	7	3	12	6	2	0	1	40
13	Jocelyn Willoughby	g	7-11	1-1	1-1	3	6	9	3	16	4	0	0	4	36
14	Lisa Jablonowski		0-0	0-0	0-0	0	0	0	0	0	0	0	0	0	3
23	Aliyah Huland El		0-4	0-1	0-0	0	0	0	2	0	0	0	0	0	9
30	Felicia Aiyeotan		1-1	0-0	0-0	1	5	6	0	2	0	1	0	0	11
32	Mone Jones		2-3	2-2	1-2	1	1	2	5	7	0	1	0	0	16
	Team					0	1	1				1			
	Totals		29-71	6-16	10-15	14	23	37	24	74	16	13	1	11	200
1st		-16 -3 -7	43.8% 33.3% 57.1%	3rd: 7-16 2-3 0-1	43.8% 66.7% 0.0%	4th:	7-23 2-7 6-6	2	).4% 3.6% ).0%	Game	29- 6-3	16	40.8% 37.5% 66.7%	R	Deadb tebour 2
				0-1	0.0%		0-0	10	1.0 %		10-	15	00.7 %		2
10	tre Dame 82 • 20-3, 8	-1	Total	3-Ptr		Rol	oun	de							
	Player			FG-FGA			Def		PF	тр	А	то	Blk	Stl	Mir
##	Brianna Turner		4-7	0-0	1-3	4	4		3	9	1			<u> </u>	26
11 22	Erin Boley	f	3-4	1-1	0-0	4	2	8 2	0	7	1	2	3	1	20
	Marina Mabrey		6-13	4-11	10-12	0	2	2	1	26	2	1	0	1	36
03	Lindsav Allen	g	2-6	0-1	1-3	1	10	11	2	20	10	4	0	4	4
15 24	Arike Ogunbowale	g	6-10	4-4	5-8		7	7	2	21	2	4	0	4	3
	Jackie Young	g	2-5	0-0	3-4	0	1	1	2	7	2	2	0	2	10
25			0-0	0-0	0-0	1	2	3	2	0	2	2	0	2	1:
								- 31							
20	Ali Patberg						-	2	-			-			
20 21	Kristina Nelson		1-4	0-0	1-2	1	1	2	1	3	1	0	1	0	11
20 21	Kristina Nelson Kathryn Westbeld					1	1	2	1			0			11
20 21	Kristina Nelson Kathryn Westbeld Team		1-4 2-3	0-0 0-0	1-2 0-0	1 1 1	1	2 2	1	3	1 2	0	1	0	11
20 21 33	Kristina Nelson Kathryn Westbeld Team Totals	_	1-4 2-3 26-52	0-0 0-0 9-17	1-2 0-0 21-32	1 1 1 9	1 1 31	2 2 40	1 15	3 4 82	1 2 22	0	1 0 4	0 0 9	11 9 200
20 21 33	Kristina Nelson Kathryn Westbeld Team Totals - FG %: 8-13 61.5% 2nd: 6	-13	1-4 2-3	0-0 0-0	1-2 0-0	1 1 1 9	1	2 2 40	1	3 4 82	1 2	0 15 52	1	0	11

## y, 7

## Official Basketball Box Score -- Game Totals -- Final Statistics Georgia Tech vs Virginia 02/02/17 7 p.m. at JPJ Arena, Charlottesville, Va.

#### Georgia Tech 64 • 13-9, 2-7 ACC

Ge	orgia Tech 64 • 13-9	, 2-,													
			Total	3-Ptr			boun								
##	Player		FG-FGA		FT-FTA	Off	Def			TP		TO	Blk	Stl	Min
10	Katarina Vuckovic	f	4-12	1-5	2-2	2	3	5	3	11	2	1	1	0	40
11	Elo Edeferioka	f	0-1	0-0	1-2	1	1	2	0	1	1	1	0	1	11
21	Zaire O'Neil	f	12-20	0-0	0-2	6	8	14	4	24	2	4	0	1	43
00	Imani Tilford	g	7-11	0-0	1-3	4	3	7	3	15	5	1	0	4	40
33	Francesca Pan	g	0-8	0-5	0-0	2	1	3	1	0	0	1	1	0	18
01	Kaylan Pugh		1-8	0-0	0-0	3	2	5	0	2	1	3	0	1	25
13	Cha'Ron Sweeney		0-0	0-0	0-0	0	0	0	0	0	0	0	0	0	2
15	Chelsea Guimaraes		0-0	0-0	0-0	0	0	0	0	0	0	1	0	0	2
24	Chanin Scott		1-3	0-0	2-2	1	3	4	4	4	0	1	0	0	25
55	Antonia Peresson		3-9	1-7	0-0	0	2	2	0	7	0	0	0	1	19
	Team					2	2	4							
	Totals		28-72	2-17	6-11	21	25	46	15	64	11	13	2	8	225
1st	- FG %: 6-17 35.3% 2nd:	5-19	26.3%	3rd: 7-15	46.7%	4th	: 8-1	5 5	3.3%	Game	: 28-	72	38.9%		Deadball
	3FG %: 0-3 0.0% FT %: 2-3 66.7%	1-6	16.7% 100.0%	0-2 2-3	0.0%		0-2		0.0%		2- 6-	17	11.8% 54.5%		ebounds
	F1 %: 2-3 66.7%	2-2	100.0%	2-3	66.7%		0-1		0.0%		6-	11	54.5%		2
Vir	ginia 65 • 15-7, 4-5	ACC													
			Total	3-Ptr		Re	boun	ds							
##	Player		FG-FGA	FG-FGA	FT-FTA	Off	Def	Tot	PF	TP	А	то	Blk	Stl	Min
21	Lauren Moses	f	3-6	0-0	0-0	1	6	7	4	6	1	2	2	1	34
04	Dominique Toussaint	q	7-15	2-8	0-0	1	0	1	3	16	3	2	0	1	32
12	Breyana Mason	q	7-13	1-2	0-0	1	3	4	1	15	1	1	0	2	44
13	Jocelyn Willoughby	q	1-5	0-1	0-0	0	6	6	4	2	0	1	0	1	26
23	Aliyah Huland El	g	2-7	2-6	0-0	0	1	1	2	6	3	2	0	0	20
10	J'Kyra Brown		4-8	0-3	4-7	4	6	10	1	12	0	5	0	1	28
14	Lisa Jablonowski		1-1	0-0	0-2	1	0	1	0	2	0	0	0	1	9
30	Felicia Aiyeotan		1-3	0-0	2-3	3	1	4	2	4	0	3	4	0	13
32	Mone Jones		1-3	0-1	0-0	0	0	0	0	2	0	0	0	0	19
	Team					2	3	5				1			
	Totals		27-61	5-21	6-12	13	26	39	17	65	8	17	6	7	225
1 ct	- FG %: 9-15 60.0% 2nd:	9-19	47.4%	3rd: 3-14	21.4%	4th	: 3-8	3	7.5%	Game	. 27.	61	44.3%		Deadball
	3FG %: 1-2 50.0%	3-9	33.3%	1-6	16.7%	-101	0-4	-	0.0%	Guine	5-	21	23.8%		ebounds
	FT %: 0-0 0.0%	4-8	50.0%	1-2	50.0%		1-2	5	0.0%		6-	12	50.0%		2
	ials: Eric Brewton, Carla Fou														
	nical fouls: Georgia Tech-No	one. \	/irginia-No	one.											
Atte	ndance: 3187														
Sco	re by periods	1st	2nd 3rd	i 4th (	OT Tot	al			In	Of		2nd		st	
Geo	rgia Tech	14	13 16	16	5 64	1	Poin GT	ts	Paint 38	T/0 17		Chanc 19	e Br	eak 2	Bench 13
Virg	inia	19	25 8	7	6 <b>6</b> 5	5	VA		28	12		9		5	20
	FG - GT OT-00:31, VA OT-00: est lead - GT by 1 OT-00:31, V		22 3rd-09-1	15						ore ti			es. times		
	d for 00:00. VA led for 42:43.								Le		unge	- 2	cirile a	•	

## Statistics

### Fla.)

n	ke 70 • 20-4, 8-3 ACC										VIRGINIA 52 • 15-9, 4-2
Du	Re 70 • 20-4, 0-5 ACC	Total	3-Ptr		Rebounds						## Player
##	Player	FG-FGA	FG-FGA FT	FTA	Off Def Tot	PF	TP	Α ΤΟ	Blk :	Stl Min	21 Lauren Moses
05	Leaonna Odom f	2-5	0-0 0	-0	1 4 5	4	4	0 0	3	0 25	04 Dominique Toussaint
21	Kendall Cooper f	2-4	0-0 1	-2	0 2 2	0	5	2 2	3	2 21	12 Breyana Mason
04	Lexie Brown g	7-11		-0	0 3 3	1	17	2 3	0	1 35	13 Jocelyn Willoughby
15	Kyra Lambert	4-10	1-4 0	-0	1 2 3	1	9	5 1	0	3 36	23 Aliyah Huland El
23	Rebecca Greenwell	7-10		-4	2 4 6	2	21	2 3	ŏ	3 29	10 J'Kyra Brown
13	Crystal Primm	0-1	0-0 0	-0	0 1 1	1		1 1	0	0 9	14 Lisa Jablonowski
14	Faith Suggs	0-3	0-2 0	-0	0 0 0	0		1 0	0	0 8	30 Felicia Aiyeotan
22	Oderah Chidom	4-5		-0	1 4 5	1		0 1	1	0 15	32 Mone Jones
35	Erin Mathias	2-2		-2	0 0 0	2	6	2 0	Ô	0 22	Team
	Team			-	0 3 3	-	Ŭ	- 0	Ŭ	0 22	Totals
-	Totals	28-51	8-17 6	-8	5 23 28	12	70 1	5 11	7	9 200	1 ottalio
	Totals			-	5 25 20	1 12	,011		,		1st - FG %: 5-13 38.5% 2nd: 3FG %: 2-3 66.7%
1st	- FG %: 8-13 61.5% 2nd: 6-14	42.9% 20.0%		5.7%		4.4%	Game:		54.9%	Deadball	FT %: 0-0 0.0%
	3FG %: 5-7 71.4% 1-5 FT %: 2-2 100.0% 0-0	20.0%		).0% ).0%		0.0% 5.0%		8-17 6-8	47.1% 75.0%	Rebounds 2	
										-	MIAMI 63 • 18-6, 7-4 A
/11	ginia 51 • 15-8, 4-6 ACC										
		Total	3-Ptr		Rebounds	1					## Player
##	Player		FG-FGA FT-	_					Blk :		00 HARRIS, KEYANNA
21	Lauren Moses f	4-9		-1	2 6 8	2	8	3 2	1	0 30	20 HAYES, KEYONA
04	Dominique Toussaint g	3-8		-2	2 2 4			1 3	0	0 24	30 DAVENPORT, ERYKAH
12	Breyana Mason g	4-11		-0	2 0 2	0	9	3 0	0	0 31	03 THOMAS, JESSICA
13	Jocelyn Willoughby g	3-6	0-2 2	-2	2 5 7	2	8	3 4	0	1 34	23 MOTLEY, ADRIENNE
23	Aliyah Huland El g	2-4	2-3 0	-0	1 1 2	1	6	1 0	1	0 18	01 CORNELIUS, LAURA
10	J'Kyra Brown	3-11	2-6 0	-0	2 1 3	1	8	0 4	0	1 25	04 BAILEY, SHANEESE
14	Lisa Jablonowski	0-2	0-1 0	-0	0 1 1	0	0	1 1	0	0 17	12 MORTENSEN, SARAH
30	Felicia Aiyeotan	1-4	0-0 0	-0	0 0 0	0	2	2 0	0	0 14	21 HOF, EMESE
32	Mone Jones	0-0	0-0 0	-0	0 1 1	0	0	0 2	0	0 7	25 PRATHER, KHAILA
	Team				2 1 3			1			Team
_	Totals	20-55	8-20 3	-5	13 18 31	7	51 1	4 17	2	2 200	Totals
1st	- FG %: 5-14 35.7% 2nd: 6-12	50.0%	3rd: 3-13 23	3.1%	4th: 6-16 3	7.5%	Game:	20-55	36.4%	Deadball	1st - FG %: 10-19 52.6% 2nd:
	3FG %: 3-7 42.9% 3-4 FT %: 0-0 0.0% 0-0	75.0%		).0% ).0%		0.0%			40.0% 60.0%	Rebounds	3FG %: 1-6 16.7% FT %: 0-1 0.0%
	P1 %: 0-0 0.0% 0-0	0.0%	0-0 (	1.0%	5-5 0	0.0%		3-3	60.0%	1	
	ials: Luis Gonzalez, Jules Gallien,		ise								Officials: Billy Smith, Bruce Morris
	nical fouls: Duke-None. Virginia- ndance: 4361	None.									Technical fouls: VIRGINIA-None. Attendance: 1008
ALLE	Indance: 4361										Attendance: 1008
Sco	re by periods 1st	2nd 3rd	d 4th Tota	al		In	Off	2nd	Fas	t	Score by periods
Duk		13 23			Points	Paint	T/O	Chanc	e Brea	k Bench	VIRGINIA
-	inia 13	15 6			DU VA	30 12	26 7	3	12	14 10	MIAMI
	10	0			vA	12		9	U	10	
	FG - DU 4th-01:24, VA 4th-00:13.						core tied				Last FG - VA 4th-00:32, UM 4th-02:0
	est lead - DU by 27 4th-08:37, VA by					L	ead char	nged - 3	times.		Largest lead - VA None, UM by 15 4ti VA led for 00:00. UM led for 39:46. 0
ו טע	ed for 33:28. VA led for 05:17. Game	was tied i	ror 01:15.								VA led for 00.00. UM led for 39:46. 0

Largest lead - VA None, UM by 15 4th-03:18. VA led for 00:00. UM led for 39:46. Game was tied for 00:11.

		Total	3-Ptr		Rel	oour	ds							
		FG-FGA	FG-FGA	FT-FTA	Off	Def	Tot	PF	TP	А	то	Blk	Stl	Min
	f	3-7	0-2	2-2	2	3	5	0	8	1	3	0	5	22
	f	7-11	0-0	0-0	5	8	13	4	14	2	4	0	3	31
ίAΗ	с	3-5	0-0	0-1	0	1	1	2	6	0	3	2	1	25
	g	5-13	1-6	4-8	0	5	5	0	15	3	3	0	1	38
E	g	6-12	2-5	1-5	2	4	6	5	15	1	3	1	2	32
A		0-5	0-2	0-2	0	2	2	0	0	2	2	0	2	22
Ξ		1-2	0-0	3-4	0	1	1	0	5	0	0	0	0	9
AH		0-0	0-0	0-0	0	0	0	0	0	0	0	0	0	3
		0-1	0-0	0-0	0	1	1	1	0	0	0	0	2	9
		0-2	0-0	0-0	1	1	2	1	0	0	0	1	0	9
					3	2	5				3			
		25-58	3-15	10-22	13	28	41	13	63	9	21	4	16	200
2nd:	2-10 0-1 1-2	20.0% 0.0% 50.0%	3rd: 7-17 1-6 0-0	41.2% 16.7% 0.0%	4th:	6-1 1-2 9-1	5	0.0% 0.0% 7.4%	Game	25- 3- 10-	15 3	43.1% 20.0% 45.5%		Deadball ebounds

core by periods	1st	2	3rd	4th	Total	1	In	Off	2nd	Fast	
	150	2nd	12		10tai	Points	Paint	T/0	Chance		Bench
IRGINIA	12	6	12	21	52	VA	24	12	0	0	17
IAMI	21	5	15	22	63	UM	34	23	10	12	5
st FG - VA 4th-00:32, UM 4th-02 rgest lead - VA None, UM by 15 4	4th-03	:18.							- 0 times ged - 0 ti		

ACC

8 200 4

Deadball Rebounds 5,1

Deadball Rebounds 7

52 12 23

Game: 22-64 34.4% 5-18 27.8% 3-9 33.3%

	29-71 0-10	10-15   1	.4 23 37 2	24 74	16 13 1	11 200	55	Team	son	3-9	1-/	0-0		2 4	0
% 2nd: 7-16 % 1-3 % 4-7	43.8% 3rd: 7-16 33.3% 2-3 57.1% 0-1	43.8% 66.7% 0.0%	4th: 7-23 30.4 2-7 28.6	5%	29-71 40.8 6-16 37.5	% Rehounds		Totals		28-72	2-17	6-11		25 46	15
% 4-7 ● 20-3, 8-1		0.0%	6-6 100.0	0%	10-15 66.7	% 2	1st	- FG %: 6-17 35.3% 3FG %: 0-3 0.0% FT %: 2-3 66.7%		26.3% 16.7% 100.0%	3rd: 7-15 0-2 2-3	46.7% 0.0% 66.7%		8-15 5: 0-2 0 0-1 0	3.3% 0.0% 0.0%
	Total 3-Ptr FG-FGA FG-FGA		Rebounds	PF TP	A TO BI	Stl Min	Vir	ginia 65 • 15-		100.0%	2-5	00.7%		0-1 1	0.0%
r f	4-7 0-0	1-3	4 4 8	3 9	1 2 3			g	.,	Total	3-Ptr		Rebo	ounds	
f	3-4 1-1	0-0		0 7	1 1 0		##	Player		FG-FGA	FG-FGA	FT-FTA		ef Tot	PF
/ g		10-12	0 2 2	1 26	2 1 0		21	Lauren Moses	f	3-6	0-0	0-0		6 7	4
g	2-6 0-1	1-3		2 5	10 4 0		04	Dominique Tou		7-15	2-8	0-0		0 1	3
wale g	6-10 4-4 2-5 0-0	5-8 3-4	0 1 1	2 21 3 7	2 4 0		12 13	Breyana Masor		7-13	1-2 0-1	0-0		3 4 6 6	1
	0-0 0-0	0-0	1 2 3	2 0	1 1 (		23	Jocelyn Willoug Aliyah Huland	ghby g El g	2-7	2-6	0-0	-	1 1	2
n	1-4 0-0			1 3	1 0 1		10	J'Kyra Brown	Li g	4-8	0-3	4-7		6 10	1
beld	2-3 0-0	0-0	1 1 2	1 4	2 0 0	0 9	14	Lisa Jablonows	ski	1-1	0-0	0-2	1	0 1	0
	26 52 0 17	24.22	1 1 2	15 00	22.45		30	Felicia Aiyeota	n	1-3	0-0	2-3		1 4	2
					22 15 4		32	Mone Jones Team		1-3	0-1	0-0	0	0 0 3 5	0
% 2nd: 6-13 % 2-3 % 8-10	46.2% 3rd: 7-17 66.7% 0-4 80.0% 3-4	41.2% 0.0% 75.0%	4th: 5-9 55.6 1-3 33.3 10-15 66.7	5% Game 3% 7%	e: 26-52 50.0 9-17 52.9 21-32 65.6	% Deadball % Rebounds % 5		Totals		27-61	5-21	6-12	13 2	26 39	
	Kevin Sparrock						1st	- FG %: 9-15 60.0% 3FG %: 1-2 50.0% FT %: 0-0 0.0%	6 3-9	47.4% 33.3% 50.0%	3rd: 3-14 1-6	21.4% 16.7% 50.0%	4th:	0-4 (	7.5% 0.0%
ia-None. Notre [	Dame-None.							FT %: 0-0 0.0% tials: Eric Brewton,			1-2 Imphrev	50.0%		1-2 50	0.0%
1st	2nd 3rd 4th T	otal		In Of		Fast	Tech	nnical fouls: Georgi							
17	19 16 22	74	Points F VA	Paint T/0 16 18	O Chance E	ireak Bench	Atte	ndance: 3187							
22	22 17 21	82	ND	30 15	5 3	10 14		re by periods	1st	2nd 3rd	l 4th C	Tot Tot			In
ND 4th-02:53.				Score ti	ed - 4 times.			rgia Tech		13 16		5 64	- G		Paint 38
ND 4th-02:53. t-09:40, ND by 1	1 3rd-01:02.				anged - 1 time	2.	Virg	inia	19	25 8	7	5 <b>6</b> !		Α	28
for 38:39. Game	was tied for 01:08.						Last	FG - GT OT-00:31, \	VA OT-00:17.						Sco
							Large GT le	est lead - GT by 1 O ed for 00:00. VA led f	T-00:31, VA by 2 for 42:43. Game	2 3rd-08:1 was tied f	15. or 02:17.				Lea
Official E	Basketball Box Score	Game To	tals Final Sta	itistics		100		icial Basketba		e Gai	me Tota	ıls Fi	nal St	tatisti	ics
	Duke ve	s Virgini	а			100	VI	RGINIA vs MI/	AMI						ics
		s Virgini	а			100	VI		AMI						ics
	Duke ve	s Virgini	а			100	VII 02,	RGINIA vs MI/ /09/17 7:02 p	AMI o.m. at Wat	sco Cer					ics
	Duke vs 5 1 p.m. at JPJ /	s Virgini Arena, C	a Charlottesv			<u>1CC</u>	VII 02,	RGINIA vs MI/	AMI o.m. at Wat	sco Cer			oles, F	Fla.)	
02/05/16 8-3 ACC	Duke vs 5 1 p.m. at JPJ	s Virgini Arena, C	a Charlottesv Rebounds	ville, Va			VI 02, VI	RGINIA vs MIA /09/17 7:02 p RGINIA 52 • 1 Player	AMI p.m. at Wat 15-9, 4-7 A	sco Cen CC Total  FG-FGA	3-Ptr FG-FGA	FT-FTA	Rebo	Fla.) ounds ef Tot	PF
02/05/16 8-3 ACC	Duke vs 5 1 p.m. at JPJ 5 Total 3-Ptr FG-FGA FG-FGA	s Virgini Arena, C FT-FTA 0	a Charlottesv Rebounds Iff Def Tot I	<b>ville, Va</b> PF TP	А ТО ВІ	stl Min	VII 02, VI	RGINIA vs MI/ /09/17 7:02 p RGINIA 52 • 1 Player Lauren Moses	AMI p.m. at Wat 15-9, 4-7 A	SCO Cen CC Total FG-FGA 6-17	3-Ptr FG-FGA 0-0	FT-FTA 0-2	Rebo	Fla.) ounds ef Tot 7 10	PF 3
02/05/16 8-3 ACC	Duke vs 5 1 p.m. at JPJ Total 3-Ptr FG-FGA FG-FGA 2-5 0-0	s Virgini Arena, C F FT-FTA 0 0-0	a Charlottesv Rebounds <u>ff Def Tot 1</u> 1 4 5	ville, Va	A TO BI	<u> Stl Min</u> 3 0 25	VII 02, VI <sup>##</sup> 21 04	RGINIA vs MI/ /09/17 7:02 p RGINIA 52 • 1 Player Lauren Moses Dominique Tou	AMI 5.m. at Wat: 15-9, 4-7 A f ussaint g	sco Cen Total FG-FGA 6-17 2-5	3-Ptr FG-FGA 0-0 0-2	FT-FTA 0-2 1-2	Rebo Off D 3 0	Fla.) ounds ef Tot 7 10 5 5	PF 3 4
02/05/16 8-3 ACC	Duke vs           5 1 p.m. at JPJ           Total         3-Ptr           FG-FGA         FG-FGA           2-5         0-0           2-4         0-0	FT-FTA O 0-0 1-2	a Charlottesv Rebounds If Def Tot I 1 4 5 0 2 2	<b>ville, Va</b> PF TP	А ТО ВІ	<u>x Stl Min</u> 3 0 25 3 2 21	VII 02, VI	RGINIA vs MI/ /09/17 7:02 p RGINIA 52 • 1 Player Lauren Moses Dominique Tou Breyana Mason	AMI 5.m. at Wat: 15-9, 4-7 A ussaint n g	sco Cer Total FG-FGA 6-17 2-5 5-15	3-Ptr FG-FGA 0-0 0-2 1-5	FT-FTA 0-2 1-2 0-0	Rebo Off D 3 0 0	Fla.) ounds ounds ounds ounds ounds 7 10 5 5 0 0	PF 3 4 2
02/05/16 8-3 ACC n f r g g	Total         3-Ptr           FG-FGA         FG-FGA         FG-FGA           2-5         0-0         2-4         0-0           7-11         3-5         4-10         1-4	FT-FTA O 0-0 1-2 0-0 0-0	a           Charlottesv           Rebounds           ff Def Tot I           1         4         5           0         2         2           0         3         3           1         2         3	PF TP 4 4 0 5 1 17 1 9	A TO BIL 0 0 3 2 2 3 2 3 0 5 1 0	<u>x Stl Min</u> 3 0 25 3 2 21 0 1 35 0 3 36	VIF 02, VI ## 21 04 12	RGINIA vs MI/ /09/17 7:02 p RGINIA 52 • 1 Player Lauren Moses Dominique Tot Breyana Masoo Jocelyn Willoug Aliyah Huland	AMI at Wat: 15-9, 4-7 A f ussaint g n g hby g	sco Cen Total FG-FGA 6-17 2-5 5-15 3-7 0-6	3-Ptr FG-FGA 0-0 0-2 1-5 0-0 0-2	FT-FTA 0-2 1-2	Rebo Off D 3 0 0 3 0 3 0 0	Fla.)	PF 3 4 2 5 2
02/05/16 8-3 ACC	Total         3-Ptr           FG-FGA         FG-FGA           2-5         0-0           2-4         0-0           7-11         3-5           4-10         1-4           7-10         4-6	FT-FTA C 0-0 1-2 0-0 0-0 3-4	a           Charlottesy           Bebounds           Iff Def Tot         I           1         4         5           0         2         2           0         3         3           1         2         3         3           2         4         6         1	PF TP 4 4 0 5 1 17 1 9 2 21	A TO BIL 0 0 3 2 2 3 2 3 0 5 1 0 2 3 0	<ul> <li>Stl Min</li> <li>3 0 25</li> <li>3 2 21</li> <li>1 35</li> <li>3 36</li> <li>3 29</li> </ul>	VII 02, VI 21 04 12 13 23 10	RGINIA vs MI/ /09/17 7:02 p RGINIA 52 • 1 Player Lauren Moses Dominique Tou Breyana Masou Jocelyn Willouu Aliyah Huland J'Kyra Brown	AMI 	sco Cen Total FG-FGA 6-17 2-5 5-15 3-7 0-6 5-12	3-Ptr FG-FGA 0-0 0-2 1-5 0-0 0-2 4-9	FT-FTA 0-2 1-2 0-0 1-3 0-0 1-2	Rebo Off D 3 0 0 3 0 2	Fla.)	PF 3 4 2 5 2 4
02/05/16 8-3 ACC n f r g g	Duke vs           5 1 p.m. at JPJ           Total         3-Ptr           FG-FGA         FG-FGA           2-5         0-0           2-4         0-0           7-11         3-5           4-10         1-4           7-10         4-6           0-1         0-0	FT-FTA C 0-0 1-2 0-0 0-0 3-4 0-0	a Charlottesv Rebounds ff Def Tot   1 4 5 0 2 2 0 3 3 1 2 3 2 4 6 0 1 1	PF TP 4 4 0 5 1 17 1 9 2 21 1 0	A TO BI 0 0 3 2 2 3 2 3 0 5 1 0 2 3 0 1 1 0	<ul> <li>Stl Min</li> <li>3 0 25</li> <li>3 2 21</li> <li>1 35</li> <li>3 36</li> <li>3 29</li> <li>0 9</li> </ul>	VIF 02, VI 21 04 12 13 23 10 14	RGINIA vs MIA /09/17 7:02 p RGINIA 52 • 1 Player Lauren Moses Dorminique Too Breyana Masou Jocelyn Willou Aliyah Huland J'Kyra Brown Lisa Jablonows	AMI 	sco Cen Total FG-FGA 6-17 2-5 5-15 3-7 0-6 5-12 0-1	3-Ptr FG-FGA 0-0 0-2 1-5 0-0 0-2 4-9 0-0	FT-FTA 0-2 1-2 0-0 1-3 0-0 1-2 0-0	Rebo Off D 3 0 0 3 0 3 0 2 1	Fla.) ef Tot 7 10 5 5 0 0 4 7 2 2 2 4 0 1	PF 3 4 2 5 2 4 0
02/05/16 8-3 ACC n f r g g	Duke vs           5 1 p.m. at JPJ           FG-FGA         FG-FGA           2-5         0-0           2-4         0-0           7-11         3-5           4-10         1-4           7-10         4-6           0-1         0-0           0-3         0-2	FT-FTA C 0-0 1-2 0-0 0-0 3-4 0-0 0-0 0-0 0-0	a           Charlottesy           Rebounds           Iff Def Tot         I           1         4         5           0         2         2           0         3         3           1         2         3           2         4         6           0         1         1           0         0         0	PF TP 4 4 0 5 1 17 1 9 2 21 1 0 0 0	A TO BI 0 0 3 2 2 3 2 3 0 5 1 0 2 3 0 1 1 0 0	<ul> <li>Stl Min</li> <li>O 25</li> <li>2 21</li> <li>1 35</li> <li>3 36</li> <li>3 29</li> <li>0 9</li> <li>0 9</li> <li>0 8</li> </ul>	VIF 02, VI ** 21 04 12 13 23 10 14 30	RGINIA vs MI/ /09/17 7:02 p RGINIA 52 • 1 Player Lauren Moses Dominique Tou Breyana Masou Jocelyn Willou Aliyah Huland J'Kyra Brown Lisa Jablonows Felicia Aiyeota	AMI 	sco Cen Total FG-FGA 6-17 2-5 5-15 3-7 0-6 5-12 0-1 1-1	3-Ptr FG-FGA 0-0 0-2 1-5 0-0 0-2 4-9 0-0 0-0 0-0	FT-FTA 0-2 1-2 0-0 1-3 0-0 1-3 0-0 1-2 0-0 0-0	Rebo Off D 3 0 0 3 0 2 1 0	Fla.)	PF 3 4 2 5 2 4 0 0
02/05/16 8-3 ACC n f r g g	Duke vs           5 1 p.m. at JPJ           76-FGA           76-FGA           76-FGA           76-FGA           76-FGA           76-FGA           711           3.5           4-10           1-4           7-10           6-6           0-1           0-2           4-5           0-0	s Virgini Arena, C FT-FTA C 0-0 1-2 0-0 0-0 3-4 0-0 0-0 0-0 0-0 0-0 0-0	a charlottesv (ff Def Tot 1 1 4 5 0 2 2 0 3 3 2 4 6 0 1 1 2 3 2 4 6 0 1 0 1 4 5 1 4 5	PF TP 4 4 0 5 1 17 1 9 2 21 1 0 0 0 1 8	A TO BIK 0 0 0 3 2 2 3 0 5 1 0 2 3 0 1 1 0 1 0 0 0 1 1	K         Stl         Min           8         0         25           8         2         21           0         1         35           0         3         36           0         3         29           0         0         9           0         0         8           0         0         15	VIF 02, VI 21 04 12 13 23 10 14	RGINIA vs MI/ /09/17 7:02 p RGINIA 52 • 1 Player Lauren Moses Dominique Toŭ Breyana Maso Jocelyn Willou, Aliyah Huland J'Kyra Brown Lisa Jablonows Felicia Aiyeota Mone Jones	AMI 	sco Cen Total FG-FGA 6-17 2-5 5-15 3-7 0-6 5-12 0-1	3-Ptr FG-FGA 0-0 0-2 1-5 0-0 0-2 4-9 0-0	FT-FTA 0-2 1-2 0-0 1-3 0-0 1-2 0-0	Rebo Off D 3 0 0 3 0 2 1 0 0 0	Fla.)	PF 3 4 2 5 2 4 0
02/05/16 8-3 ACC n f r g g	Duke vs           5 1 p.m. at JPJ           FG-FGA         FG-FGA           2-5         0-0           2-4         0-0           7-11         3-5           4-10         1-4           7-10         4-6           0-1         0-0           0-3         0-2	S Virgini           Arena, C           0-0           1-2           0-0           0-0           3-4           0-0           0-0           3-4           0-0           0-0           2-2	a           Charlottesy           Rebounds           Iff Def Tot         I           1         4         5           0         2         2           0         3         3           1         2         3           2         4         6           0         1         1           0         0         0	PF TP 4 4 0 5 1 17 1 9 2 21 1 0 0 0	A TO BI 0 0 3 2 2 3 2 3 0 5 1 0 2 3 0 1 1 0 0	K         Stl         Min           8         0         25           8         2         21           0         1         35           0         3         36           0         3         29           0         0         9           0         0         8           0         0         15	VIF 02, VI ** 21 04 12 13 23 10 14 30	RGINIA vs MI/ /09/17 7:02 p RGINIA 52 • 1 Player Lauren Moses Dominique Tou Breyana Masou Jocelyn Willou Aliyah Huland J'Kyra Brown Lisa Jablonows Felicia Aiyeota	AMI 	sco Cen Total FG-FGA 6-17 2-5 5-15 3-7 0-6 5-12 0-1 1-1	3-Ptr FG-FGA 0-0 0-2 1-5 0-0 0-2 4-9 0-0 0-0 0-0	FT-FTA 0-2 1-2 0-0 1-3 0-0 1-3 0-0 1-2 0-0 0-0	Rebo Off D 3 0 0 3 0 2 1 0 0 6	Fla.) ounds ref Tot 7 10 5 5 0 0 4 7 2 2 4 7 2 4 0 1 0 0 1 1 3 9	PF 3 4 2 5 2 4 0 0
02/05/16 8-3 ACC n f r f g hwell g n	Duke vs           5 1 p.m. at JPJ           76-FGA           76-FGA           76-FGA           76-FGA           76-FGA           76-FGA           711           3.5           4-10           1-4           7-10           6-6           0-1           0-2           4-5           0-0	S Virgini           Arena, C           F           F           O           O-0           1-2           O-0           3-4           O-0	a           Contract           Image: Contract         Image: Contract           Image: Contract         Image: Contract         Image: Contract           Image: Contract         Image: Contract         Image: Contract         Image: Contract         Image: Contract         Image: Contract         Image: Contract         Image: Contract         Image: Contract         Image: Contract         Image: Contract         Image: Contract         Image: Contract         Image: Contract         Image: Contract         Image: Contract         Image: Contract         Image: Contract         Image: Contract         Image: Contract         Image: Contract         Image: Contract         Image: Contract         Image: Contract         Image: Contract         Image: Contract         Image: Contract         Image: Contract         Image: Contract         Image: Contract         Image: Contract         Image: Contract         Image: Contract         Image: Contract         Image: Contract         Image: Contract         Image: Contract         Image: Contract         Image: Contract         Image: Contract         Image: Contract         Image: Contract         Image: Contract         Image: Contract         Image: Contract         Image: Contract         Image: Contract         Image: Contract         Image: Contract         Image: Contract         Image: Contract         Image: Contract         Image: Contract	PF TP 4 4 0 5 1 17 1 9 2 21 1 0 0 0 0 1 8 2 6	A TO BIK 0 0 0 3 2 2 3 0 5 1 0 2 3 0 1 1 0 1 0 0 0 1 1	Stl         Min           3         0         25           3         2         21           1         35         3         36           3         3         29         0         9           0         0         8         0         15           0         0         22         22         22	##         21           04         12           13         23           10         14           30         32	RGINIA vs MI/ /09/17 7:02 p RGINIA 52 • 1 Player Lauren Moses Dominique Tot Breyana Masou Jocelyn Willouw Aliyah Huland J'Kyra Brown Lisa Jablonows Felicia Aiyeota Mone Jones Team Totals	AMI 	sco Cen Total FG-FGA 6-17 2-5 5-15 3-7 0-6 5-12 0-1 1-1 0-0 22-64	3-Ptr FG-FGA 0-0 0-2 1-5 0-0 0-2 4-9 0-0 0-0 0-0 0-0 5-18	FT-FTA 0-2 1-2 0-0 1-3 0-0 1-2 0-0 0-0 0-0 0-0 0-0 3-9	Rebo Off D 3 0 0 3 0 2 1 0 0 2 1 0 0 0 5 2 1 0 0 0 1 5 2	Fla.) punds ref Tot 7 100 5 5 5 0 0 4 7 2 2 2 4 0 1 0 0 1 1 3 9 24 39 24 39	PF 3 4 2 5 2 4 0 0 1 1 21
02/05/16 8-3 ACC	Duke v3           5 1 p.m. at JPJ           5 1 p.m. at JPJ           FG-FGA           Z-5           0-0           2-4           0-0           7-11           3-5           4-10           1-4           7-10           4-6           0-1           0-3           0-2           4-5           0-0           2-5           2-7           2-8-51           8-17           42 9%           3ct: 10-15	S Virgini           Arena, C           FT-FTA         O           0-0         1-2           0-0         3-4           0-0         0-0           3-4         0-0           0-0         2-2           6         8	a           Rebounds           ff Def Tot         1           4         5           0         2         2           0         3         3           1         2         3           2         4         6           0         1         1         5           1         2         3         2         4         6           0         1         1         4         5         0         0         0         1           0         0         0         0         0         0         1         4         5         5         23         28         1           10         4         5         23         28         1	PF TP 4 4 0 5 1 17 1 9 2 21 1 0 0 0 0 1 8 2 6 12 70	A TO BIL 0 0 3 2 2 3 2 3 0 5 1 0 1 0 0 1 0	Stl         Min           3         0         25           3         2         21           0         1         35           3         3         36           0         3         36           0         0         9           0         0         9           0         0         8           0         15         0           0         0         22           7         9         200	##         21           04         12           13         23           10         14           30         32	RGINIA vs MI/ /09/17 7:02 p RGINIA 52 • 1 Player Lauren Moses Dominique Tot Breyana Masou Jocelyn Willouw Aliyah Huland J'Kyra Brown Lisa Jablonows Felicia Aiyeota Mone Jones Team Totals	AMI m. at Wat: 15-9, 4-7 A ussaint 9 n 9 ghby 9 El 9 ski n	sco Cen Total FG-FGA 6-17 2-5 5-15 3-7 0-6 5-12 0-1 1-1 0-0 22-64	3-Ptr FG-FGA 0-0 0-2 1-5 0-0 0-2 4-9 0-0 0-0 0-0 0-0 5-18	FT-FTA 0-2 1-2 0-0 1-3 0-0 1-2 0-0 0-0 0-0 0-0 0-0 3-9	Rebo Off D 3 0 0 3 0 2 1 0 0 2 1 0 0 0 5 2 1 0 0 0 1 5 2	Fla.) punds ref Tot 7 100 5 5 5 0 0 4 7 2 2 2 4 0 1 0 0 1 1 3 9 24 39 24 39	PF 3 4 2 5 2 4 0 0 1 1 21
02/05/16 8-3 ACC	Duke v3           5 1 p.m. at JPJ           5 1 p.m. at JPJ           FG-FGA           Z-5           0-0           2-4           0-0           7-11           3-5           4-10           1-4           7-10           4-6           0-1           0-3           0-2           4-5           0-0           2-5           2-7           2-8-51           8-17           42 9%           3ct: 10-15	S Virgini           Arena, C           FT-FTA         O           0-0         1-2           0-0         3-4           0-0         0-0           3-4         0-0           0-0         2-2           6         8	a           Rebounds           ff Def Tot         1           4         5           0         2         2           0         3         3           1         2         3           2         4         6           0         1         1         5           1         2         3         2         4         6           0         1         1         4         5         0         0         0         1           0         0         0         0         0         0         1         4         5         5         23         28         1           10         4         5         23         28         1	PF TP 4 4 0 5 1 17 1 9 2 21 1 0 0 0 0 1 8 2 6 12 70	A TO BIL 0 0 3 2 2 3 2 3 0 5 1 0 1 0 0 1 0	Stl         Min           3         0         25           2         21         1         35           3         36         3         29           0         3         29         0         9           0         8         0         15         0         22           7         9         200         %         Deadball         Rebounds	VII 02, VII ## 21 04 12 13 13 10 14 4 30 32 1st	RGINIA vs MIJ           /09/17 7:02 p           RGINIA 52 • 1           Player           Lauren Moses           Dominique Tot           Breyana Masoi           Jocelyn Willouw           Aliyah Huland           J'Kyra Brown           Lisa Jablonows           Felicia Aiyeota           Mone Jones           Team           Totals           - "F6 %: 513           - 16 %: 513           - 17 %: 514           - 17 %: 514           - 17 %: 514	AMI D.m. at Wat: 15-9, 4-7 Au f ussaint g ghby g El g ski n 2nd: 3-12 0-3 0-0	sco Cen Total FG-FGA 6-17 2-5 5-15 3-7 0-6 5-12 0-1 1-1 0-0 22-64	3-Ptr FG-FGA 0-0 0-2 1-5 0-0 0-2 4-9 0-0 0-2 4-9 0-0 0-0 0-0 0-0 0-0	FT-FTA 0-2 1-2 0-0 1-3 0-0 1-2 0-0 0-0 0-0 0-0 0-0 3-9	Rebo Off D 3 0 0 3 0 2 1 0 0 2 1 0 0 0 5 2 1 0 0 0 1 5 2	Fla.) punds ref Tot 7 100 5 5 5 0 0 4 7 2 2 2 4 0 1 0 0 1 1 3 9 24 39 24 39	PF 3 4 2 5 2 4 0 0 1 1 21
02/05/16 8-3 ACC r f r f nwell g m 6 2nd: 6-14 5 0-0	Duke vs           5 1 p.m. at JPJ           FG-FGA         FG-FGA           2-5         0.0           2-4         0.0           7-11         3-5           4-10         1-4           7-10         4-6           0-1         0-0           0-3         0-2           4-5         0-0           2-2         0-0           28-51         8-17	S Virgini           Arena, C           F           FT-FTA         O           0-0         1-2           0-0         3-4           0-0         0-0           0-0         2-2           6-8	a           Charlottesy           ff Def Tot         1           1         4         5           0         2         2           0         3         3           2         4         6           0         1         1         2         3           2         4         6         0         0         0           0         0         0         0         0         1         4         5           0         0         0         0         0         0         0         0         0         0         0         0         0         0         0         0         0         0         0         0         0         0         0         0         0         0         3         3         5         2         3         2         1         1         1         1         1         1         1         1         1         1         1         1         1         1         1         1         1         1         1         1         1         1         1         1         1         1         1         1         1	PF TP 4 4 0 5 1 17 1 9 2 21 1 0 0 0 0 1 8 2 6 12 70	A TO BIN 0 0 3 2 2 3 2 3 0 5 1 0 2 3 0 1 1 0 0 1 0 0 1 1 2 0 0 1 1 1 0 1 0 0 1 1 1 2 0 0 1 1 1 7 1 5 11 7	Stl         Min           3         0         25           3         2         21           0         1         35           3         3         36           0         3         36           0         0         9           0         0         9           0         0         8           0         15         0           0         0         22           7         9         200	VII 02, VII ## 21 04 12 13 13 10 14 4 30 32 1st	RGINIA vs MI/ /09/17 7:02 p RGINIA 52 • 1 Player Lauren Moses Dominique Tot Breyana Masou Jocelyn Willouw Aliyah Huland J'Kyra Brown Lisa Jablonows Felicia Aiyeota Mone Jones Team Totals	AMI D.m. at Wat: 15-9, 4-7 Au f ussaint g ghby g El g ski n 2nd: 3-12 0-3 0-0	sco Cen Total FG-FGA 6-17 2-5 5-15 3-7 0-6 5-12 0-1 1-1 0-0 22-64 25.0% 0.0%	3-Ptr FG-FGA 0-0 0-2 1-5 0-0 0-2 4-9 0-0 0-0 0-0 5-18 3rd: 6-14 0-2 1-3	FT-FTA 0-2 1-2 0-0 1-3 0-0 1-2 0-0 0-0 0-0 0-0 0-0 3-9	Rebo Off D 3 0 0 3 0 2 1 0 0 2 1 1 0 0 6 5 2 4th:	Fla.) bunds tef Tot 7 10 5 5 0 0 4 7 2 2 4 0 1 0 0 1 1 3 9 24 39 8-25 3 2-6 3	PF 3 4 2 5 2 4 0 0 1 1 21
02/05/16 8-3 ACC	Duke vs           5 1 p.m. at JPJ           5 1 p.m. at JPJ           FG-FGA           FG-FGA           7-5           0-0           2-4           0-0           7-11           3-5           4-10           1-4           7-10           0-1           0-3           0-2           4-5           0-0           2-2           0-0           2-2           0-0           2-2           0-1           2-5           0-1           0-2           0-1           0-2           0-1           0-2           0-0           2-2           0-0           2-2           0-0           2-2           0-1           2-1	s Virgini           Arena, C           FF-FTA         O           0-0         1-2           0-0         0-0           3-4         0-0           0-0         0-0           0-0         0-0           0-0         0-0           6-8         66.7%           50.0%         50.0%	a           tharlottess           tharlottess           Rebounds           ff         1         4         5           0         2         2         0         3         3           1         2         3         2         4         6         0         1         1         2         3         2         4         6         0         1         1         4         5         0         0         0         1         1         4         5         0         0         0         1         4         5         0         0         0         0         0         1         4         5         5         2         3         2         3         3         1         2         3         3         1         3         4         0         3         3         3         1         3         4         1         4         4         4         4         4         4         4         4         4         4         4         4         4         4         4         4         4         4         4         4         4         4         4         4	PF TP 4 4 0 5 1 17 1 9 2 21 1 0 0 0 0 1 8 2 6 12 70	A TO BIL 0 0 3 2 2 3 2 3 0 5 1 0 1 0 0 1 0	Stl         Min           3         0         25           2         21         1         35           3         36         3         29           0         3         29         0         9           0         8         0         15         0         22           7         9         200         %         Deadball         Rebounds	VII 02, VI 21 04 12 23 10 14 30 32 2	RGINIA vs MI/ (09/17 7:02 p           RGINIA 52 • 1           Player           Lauren Moses           Dominique Tot           Breyana Masou           Jocelyn Willoug           Jocelyn Willoug           Jocelyn Willoug           Lisa Jablonows           Felicia Alyeota           Mone Jones           Team           Totals           - FG%: 513           - FG%: 513           - AMI 63 • 18-67	AMI D.m. at Wat: 15-9, 4-7 Au f ussaint g ghby g El g ski n 2nd: 3-12 0-3 0-0	CC Total FG-FGA 6-17 2-5 5-15 3-7 0-6 5-12 0-1 1-1 0-0 22-64 25.0% 0.0% 0.0%	3-Ptr FG-FGA 0-0 0-2 1-5 0-0 0-2 4-9 0-0 0-0 0-0 0-0 5-18 3rd: 6-14 0-2 1-3 3-Ptr	FT-FTA 0-2 1-2 0-0 1-3 0-0 1-2 0-0 0-0 0-0 0-0 3-9 42.9% 0.0% 33.3%	Rebo 0ff D 3 0 0 3 0 2 1 0 0 0 6 15 2 4th: Rebo	Fla.) punds ref Tot 7 10 5 5 0 0 4 7 2 2 2 4 0 1 0 1 1 1 3 9 24 39 8-25 3-10 3 2-6 3 punds 2-6 3 2-6 3 2-6 3 2-6 3 2-6 3 2-6 3 3 2-6 3 3 2-6 3 3 2-6 3 3 2-6 3 3 2-6 3 3 2-6 3 3 2-6 3 3 2-6 3 3 2-6 3 3 2-6 3 3 2-6 3 3 2-6 3 3 3 2-6 3 3 3 2-6 3 3 3 2-6 3 3 3 2-6 3 3 3 2-6 3 3 3 3 3 2-6 3 3 3 3 3 3 3 2-6 3 3 3 3 3 3 3 3 3 3 3 3 3	PF 3 4 2 5 2 4 0 0 1 1 2 2 1 2.0% 6 3.3%
02/05/16 8-3 ACC n f r f 0 wwell g n wwell g n % 2nd: 6-14 0-5 0-5 8, 4-6 ACC	Duke vs           5 1 p.m. at JPJ           75 1 p.m. at JPJ           76-FGA           711           35           4-10           1-4           7-10           4-6           0-1           0-1           0-2           4-5           0-0           2-2           0-0           2-2           0-0           22-2           0-0           28-51           8-17           22.00%           2-4           0.0%           2-4           1-2           Total           3-Ptr	s Virgini Arena, C FFT-FTA 0 0-0 1-2 0-0 0-0 3-4 0-0 0-0 0-0 0-0 0-0 0-0 0-0 0-0 0-0 0	a           tharlottesu           the local set           tff Def Tot           1         4           2           0         2           0         3           1         2           2         0           3         3           2         4           0         0           1         4           5         23           5         23           3-4           0-1           0-3           3-4           0-1           0-1           0-1           0-1           0-1           0-1           0-1           0-1           0-1           0-1           0-1           0-1           0-1           0-1           0-1           0-1           0-1           0-1           0-1           0-1           0-1           0-1           0-1           0-1           0-1      0-1      <	PF TP 4 4 4 0 5 1 17 1 9 2 21 1 0 0 0 1 8 2 6 12 70 1 3% 5 6 6 6 7 7 0 19%	A TO BIL 0 0 0 2 2 2 3 2 3 0 5 1 0 2 3 0 1 0	Stl         Min           3         0         25           2         21         1         35           3         36         3         29           0         3         29         0         9           0         8         0         15         0         22           7         9         200         20         2           %         Deadball         Rebounds         2	VII 02, VI 21 04 12 13 23 10 14 30 32 1st MI	RGINIA vs MIJ           /09/17 7:02 p           RGINIA 52 • 1           Player           Lauren Moses           Dominique Tot           Breyana Maso           Jocelyn Willouw           Aliyah Huland           J'Kyra Brown           Lisa Jablonows           Felicia Aiyeota           Totals           -r6 % 5-13         3855           Pf %: 0-0         0.09           AMI 63 • 18-6C           Player	AMI D.m. at Wat: 15-9, 4-7 Au f ussaint g ghby g El g ski n 2nd: 3-12 0-3 5, 7-4 ACC	CC Total FG-FGA 6-17 2-5 5-15 3-7 0-6 5-15 0-1 1-1 0-0 22-64 25.0% 0.0% 0.0% Total FG-FGA	3-Ptr FG-FGA 0-0 0-2 1-5 0-0 0-2 4-9 0-0 0-0 0-0 0-0 0-0 5-18 3rd: 6-14 1-2 1-3 3-Ptr FG-FGA	FT-FTA 0-2 1-2 0-0 1-2 0-0 1-2 0-0 0-0 0-0 0-0 3-39 42.9% 0.0% 33.3%	Reboo Off D 3 0 0 3 0 0 2 1 1 0 0 0 6 15 2 4th: Reboo	Fla.) bunds lef Tot 7 10 5 5 2 4 0 0 4 7 2 2 2 4 0 1 0 0 1 1 3 9 2 4 3 9 2 4 3 9 2 4 3 9 3 - 10 5 5 5 2 4 39 9 	PF 3 4 2 5 2 4 0 0 0 1 2 2 1 2 2 4 0 0 0 1 2 1 2 2 4 9 0 0 0 1 2 1 2 2 4 9 0 0 0 0 1 1 9 9 9 9 9 9 9 9 9 9 9 9 9
02/05/16 8-3 ACC r f n f nwell g m 6 2nd: 6-14 15 6 - 0-0 8, 4-6 ACC	Duke vs           5 1 p.m. at JPJ           5 1 p.m. at JPJ           75 1 p.m. at JPJ           2-5 0-0           2-5 0-0           2-4 0-0           7-11 3-5           4-10 1-4           0-1 0-0           0-3 0-2           4-5 0-0           2-2 0-0           28-51 8-17           42.9%           20.9%           3.9%           10-15           2.9%           3.9%           1-2           Total 3-Ptr           FG-FGA FG-FGA FG-FGA FG-FGA	s Virgini           Arena, C           FFT-FTA           0-0           1-2           0-0           1-2           0-0           0-0           0-0           0-0           0-0           0-0           0-0           0-0           0-0           0-0           0-0           0-0           0-0           0-0           0-0           0-0           0-0           0-0           0-0           0-0           0-0           0-0           0-0           0-0           0-0           0-0           0-0           0-0           0-0           0-0           0-0           0-0           0-0           0-0           0-0           0-0           0-0           0-0           0-0           0-0           0-0           0-0           0-0           0-0	a karbounds ff Def Tot   1 4 5 0 2 2 0 3 3 1 2 3 2 4 6 0 1 1 0 0 0 1 4 5 0 0 1 1 4 5 0 0 3 3 2 4 6 0 0 1 1 4 5 0 0 0 1 4 5 0 0 0 1 4 5 0 0 0 1 4 6 0 0 1 1 4 6 0 0 0 1 4 5 0 0 0 1 4 6 0 0 1 1 4 6 0 1 4 0 0 0 1 4 6 0 0 1 1 4 6 0 0 0 1 4 5 0 0 0 0 1 4 5 0 2 2 2 0 0 0 1 1 4 5 0 0 0 0 3 3 3 1 4 5 0 0 0 0 1 4 5 0 3 4 6 0 0 0 1 4 5 0 0 0 0 3 3 3 1 4 5 0 0 0 0 1 4 5 0 0 0 0 3 3 3 1 4 5 0 0 0 0 3 3 3 1 4 5 0 0 0 0 1 1 4 5 0 0 0 0 3 0 3 0 3 0 3 0 3 0 3 0	PF         TP           4         4           0         5           1         17           1         9           2         21           1         0           0         0           1         8           2         6           12         70           1%         Game           PF         TP	A TO BIL 0 0 2 2 3 0 5 1 0 2 3 0 1 1 0 0 1 1 2 0 0 15 11 7 	Stl         Min           3         0         25           3         2         21           0         1         35           0         3         36           0         3         29           0         9         0         8           0         15         0         22           7         9         200         8           %         Deadball         Rebounds         2           x         Stl         Min	VII 02, VI 21 04 12 13 32 10 14 430 32 1st Ist MI <i>##</i> 900	RGINIA vs MI/           /09/17 7:02 p           RGINIA 52 • 1           Player           Lauren Moses           Dominique Tot           Breyana Masos           Jocelyn Willour           Aliyah Huland           J'Kyra Brown           Lisa Jablonows           Felicia Aiyeota           Mone Jones           Totals           - 17 %: 5-3           95 %: 5-3           96 %: 5-3           96 %: 5-3           96 %: 5-3           96 %: 5-3           96 %: 5-3           96 %: 5-3           96 %: 5-3           96 %: 5-3           96 %: 5-3           96 %: 5-3           96 %: 5-3           96 %: 5-3           96 %: 5-3           96 %: 5-3           96 %: 5-3           96 %: 5-3           96 %: 5-3           100 HANDIS           101 HANDIS	AMI Dom. at Wat: 15-9, 4-7 Au f ussaint g n g ghby g El g ski in 5, 7-4 ACC NNA f	CC Total FG-FGA 6-17 2-5 5-15 3-7 0-6 5-12 0-1 1-1 0-0 22-64 25.0% 0.0% 0.0% 0.0% Total FG-FGA 3-7	3-Ptr FG-FGA 0-0 0-2 1-5 0-0 0-2 4-9 0-0 0-0 0-0 0-0 5-18 3rd: 6-14 0-2 1-3 3-Ptr FG-FGA 0-2	FT-FTA 0-2 1-2 0-0 1-2 0-0 1-2 0-0 0-0 0-0 3-9 42.9% 33.3%	Reboo 0ff D 3 0 0 3 0 0 2 1 1 0 0 0 0 0 1 5 2 4th: 	Fla.) bunds ref Tot 7 10 5 5 7 2 2 4 7 2 2 4 7 2 2 4 7 2 2 4 9 9 8 22 4 39 9 8 22 4 39 9 9 9 9 9 9 9 9 9 9 9 9 9	PF 3 4 2 5 2 4 0 0 1 1 2 2 1 2.0% 6 3.3%
02/05/16 8-3 ACC n f r f g nwell g n 6 2nd: 6-14 6 2nd: 6-14 6 - 2nd: 6-14 7	Duke vs           5 1 p.m. at JPJ           75 1 p.m. at JPJ           76-FGA           711           35           4-10           1-4           7-10           4-6           0-1           0-1           0-2           4-5           0-0           2-2           0-0           2-2           0-0           22-2           0-0           28-51           8-17           22.00%           2-4           0.0%           2-4           1-2           Total           3-Ptr	s Virgini           Arena, C           0-0           1-2           0-0           3-4           0-0           0-0           2-2           6-8           50.0%           50.0%           FFT-FTA C           0-1	a           Rebounds           ff Def Tot           f1         4           5         2           0         2           0         3           1         2           2         4           0         0           1         2           2         4           0         0           1         4           5         23           2         4           0         0           3         3           5         23           4         4           0         1           4         4           3         3           5         23           4         4           3         3           3         3           3         3           4         4           4         4           5         3           4         4           5         3           4         4           5         3           4         4           6	PF TP 4 4 4 0 5 1 17 1 9 2 21 1 0 0 0 1 8 2 6 12 70 1 3% 5 6 6 6 7 7 0 19%	A TO BIL 0 0 0 2 2 2 3 2 3 0 5 1 0 2 3 0 1 0	Stl         Min           3         0         25           3         2         21           0         1         35           3         36         3           0         3         36           0         3         29           0         0         9           0         8         0           0         15         0           0         22         7           7         9         200           %         Deadball         Rebounds           2         2         2	VII 02, VI 21 04 12 13 23 10 14 30 32 1st MI	RGINIA vs MI/ /09/17 7:02 p RGINIA 52 • 1 Player Lauren Moses Dominique Tot Brevana Masou Jocelyn Willouw Aliyah Huland J'Kyra Brown Lisa Jablonows Felicia Aiyeota Mone Jones Team Totals - FG %: 5-13 857 %: 0-0 CAMI 63 • 18-6 Player HARRIS,KEYAI	AMI D.m. at Wat: 15-9, 4-7 A 15-9, 4-7 A f ussaint g n g ghby g El g ski n % 2nd: 3-12 0-3 6, 7-4 ACC NNA f	CC Total FG-FGA 6-17 2-5 5-15 3-7 0-6 5-15 0-1 1-1 0-0 22-64 25.0% 0.0% 0.0% Total FG-FGA	3-Ptr FG-FGA 0-0 0-2 1-5 0-0 0-2 4-9 0-0 0-0 0-0 0-0 0-0 5-18 3rd: 6-14 1-2 1-3 3-Ptr FG-FGA	FT-FTA 0-2 1-2 0-0 1-3 0-0 1-2 0-0 0-0 0-0 3-9 42.9% 0.0% 33.3% FT-FTA 2-2 0-0	Reboo 0ff D 3 0 0 3 0 2 1 0 0 0 2 1 1 0 0 0 6 15 2 4th: 2 5	Fla.) bunds lef Tot 7 10 5 5 2 4 0 0 4 7 2 2 2 4 0 1 0 0 1 1 3 9 2 4 3 9 2 4 3 9 2 4 3 9 3 - 10 5 5 5 2 4 39 9 	PF 3 4 2 5 2 4 0 0 1 1 21 2.0% 6 0.0% 5 3.3%
02/05/16 8-3 ACC n f r f g nwell g m 6 2nd: 6-14 6 2nd: 6-14 5 0-0 -8, 4-6 ACC	Duke v:           5 1 p.m. at JPJ           FG-FGA           FG-FGA           2-5           0-0           2-4           0-0           2-4           0-1           0-1           0-3           0-2           0-3           0-2           0-3           0-2           0-0           2-5           0-1           0-3           0-2           0-0           2-2           0-0           2-2           0-0           2-2           0-0           2-2           0-0           2-2           0-0           2-2           0-0           2-2           0-0           2-2           0-1           2-2           0-1           2-2           0-1           2-2           0-1           2-2           2-3           2-4           0.0%           1-2	s Virgini           Arena, C           0-0           1-2           0-0           0-1           0-0           0-0           0-0           0-0           0-0           0-0           0-0           0-0           0-0           0-0           0-0           0-0           0-0           0-0           0-0           0-0           0-0           0-0           0-1           50.0%           FFT-FTA           0           0-1           1-2	a           tharlottes           the local set of	PF         TP           4         4           0         5           1         17           1         2           1         1           2         21           1         0           0         0           1         8           2         2           12         70           18         6           12         70           19%         Game           PF         TP           2         8	A TO BIL 0 0 3 2 2 3 2 3 0 5 1 0 1 1 0 0 1 1 2 0 0 15 11 7 ************************************	Stl         Min           3         0         25           3         2         21           0         1         35           0         3         36           0         3         29           0         0         8           0         15         0         22           7         9         200           %         Deadball         Rebounds           %         Rebounds         2            Stl         Min           0         30         0           0         2         4	VII 02, VI 21 04 4 12 13 23 10 14 30 32 1st MI <i>##</i> 00 20 0	RGINIA vs MI/           /09/17 7:02 p           RGINIA 52 • 1           Player           Lauren Moses           Dominique Tot           Breyana Masos           Jocelyn Willour           Aliyah Huland           J'Kyra Brown           Lisa Jablonows           Felicia Aiyeota           Mone Jones           Totals           - 17 %: 5-3           95 %: 5-3           96 %: 5-3           96 %: 5-3           96 %: 5-3           96 %: 5-3           96 %: 5-3           96 %: 5-3           96 %: 5-3           96 %: 5-3           96 %: 5-3           96 %: 5-3           96 %: 5-3           96 %: 5-3           96 %: 5-3           96 %: 5-3           96 %: 5-3           96 %: 5-3           96 %: 5-3           100 HANDIS           101 HANDIS	AMI Dom. at Wat: 15-9, 4-7 Au f ussaint g n g ghby g El g ski n 5, 7-4 ACC NNA f A f A f KYKAH c	CC Total FG-FGA 6-17 2-5 5-15 3-7 0-6 5-12 0-1 1-1 0-0 22-64 25.0% 0.0% 0.0% 0.0% Total FG-FGA 3-7 7-11	3-Ptr FG-FGA 0-0 0-2 1-5 0-0 0-2 4-9 0-0 0-0 0-0 5-18 3rd: 6-14 0-2 1-3 3-Ptr FG-FGA 0-2 0-0 0-0 0-0 0-0 0-2 1-5 0-0 0-2 1-5 0-0 0-2 1-5 0-0 0-2 1-5 0-0 0-2 1-5 0-0 0-2 1-5 0-0 0-2 1-5 0-0 0-2 1-5 0-0 0-2 1-5 0-0 0-0 0-2 1-5 0-0 0-0 0-2 1-5 1-5 0-0 0-0 0-2 1-5 1-5 1-5 0-0 0-0 0-0 0-0 0-0 0-0 0-0 0	FT-FTA 0-2 1-2 0-0 1-2 0-0 1-2 0-0 0-0 0-0 3-9 42.9% 33.3%	Reboo Off D 3 0 0 3 3 0 0 2 1 1 0 0 0 2 1 1 0 0 0 4 th: 2 5 0	Fla.) punds ref Tot 7 100 7 5 5 0 0 0 4 7 2 2 4 0 1 1 1 3 9 24 39 24 39 24 39 24 39 26 3 26 3 26 3 27 5 8 13	PF 3 4 2 5 2 4 0 0 1 1 21 2.0% 3.3% PF 0 4
02/05/16 8-3 ACC n f r f g hwell g m 6 2nd: 6-14 6 2nd: 6-14 1-5 0-0 	Duke vs           5 1 p.m. at JPJ           FG-FGA           Z-5           0-0           2-4           0-0           2-4           0-1           0-1           0-3           0-2           4-5           0-1           0-3           0-2           4-5           0-1           2-5           4-5           0-0           2-2           0-3           0-2           0-6           2-7           0-7           12           7010           4-5           0-0           2-2           0-0           2-2           0-0           2-2           0-0           3-6           1-2           Total           3-6           0-7           3-8           3-5           4-11           3-6           0-2	s Virgini           Arena, C           FFT-FTA         O           0-0         1-2           0-0         0-0           0-0         2-2           6-8         50.0%           50.0%         50.0%           FFT-FTA         O           0-1         1-2           0-1         1-2           0-1         2-2           2-2         2-2	a           Rebounds           ff Def Tot 1           1         4           0         2           0         3           1         2           2         4           0         1           2         4           0         0           1         2           3         1           0         0           1         4           5         23           4         5           0         3           5         23           4         -0           -0         -3           -1         4           -2         -4           -3         -4           -2         -4           -2         -4           2         2           2         2           2         2           2         2	PF TP 4 4 0 5 1 17 1 9 2 21 1 0 0 0 1 8 2 6 1 12 70 19% 6 6 6 7 7 9 7 8 2 8 1 10 0 0 1 18 2 6 7 19 19 2 10 10 10 10 10 10 10 10 10 10	A TO BIL 0 0 0 2 2 2 3 2 3 0 5 1 0 2 3 0 1 0	Stl         Min           3         0         25           2         21         1         35           3         36         3         29           0         3         29         0         9           0         0         8         0         15           0         0         22         9         200           %         Deadball Rebounds         2         2           x         Stl         Min         0         30           0         30         0         24         0           0         30         0         24         0         31           0         34         0         31         0         34	VII 02, VI 21 04 12 13 23 10 14 13 30 32 1st MI ## 00 20 0 20 03 20 30 22 32	RGINIA vs MIJ           /09/17 7:02 p           RGINIA 52 • 1           Player           Lauren Moses           Dominique Tot           Brevana Masoi           Jocelyn Willouw           Aliyah Huland           J'Kyra Brown           Lisa Jablonows           Felicia Alyeota           Mone Jones           Feam           Totals           * 76 %: 5-13           * 76 %: 5-13           * 76 %: 5-13           * 76 %: 5-13           * 76 %: 5-13           * 76 %: 5-13           * 76 %: 5-13           * 76 %: 5-13           * 76 %: 5-13           * 76 %: 5-13           * 76 %: 5-13           * 76 %: 5-13           * 76 %: 5-13           * 76 %: 5-13           * 76 %: 5-13           * 76 %: 5-13           * 76 %: 5-13           * 76 %: 5-13           * 76 %: 5-13           * 76 %: 5-13           * 76 %: 5-13           * 76 %: 5-13           * 76 %: 5-13           * 76 %: 5-13           * 76 %: 5-13           * 76 %: 5-13           * 76 %: 5-13	AMI Dom. at Wat: 15-9, 4-7 Au f ussaint 9 g hby 9 El 9 ski n 5, 7-4 ACC NNA f KA f RYKAH c GICA g ENNE 9	CC Total FG-FGA 6-17 2-5 5-15 3-7 0-6 5-12 0-1 1-1 0-0 22-64 25.0% 0.0% 0.0% 0.0% 0.0% 0.0% 0.0% 0.0% 0.0% 0.0% 0.0% 0.0% 0.0% 0.0% 0.0% 0.0% 0.0% 0.0% 0.0% 0.0% 0.0% 0.0% 0.0% 0.0% 0.0% 0.0% 0.0% 0.0% 0.0% 0.0% 0.0% 0.0% 0.0% 0.0% 0.0% 0.0% 0.0% 0.0% 0.0% 0.0% 0.0% 0.0% 0.0% 0.0% 0.0% 0.0% 0.0% 0.0% 0.0% 0.0% 0.0% 0.0% 0.0% 0.0% 0.0% 0.0% 0.0% 0.0% 0.0% 0.0% 0.0% 0.0% 0.0% 0.0% 0.0% 0.0% 0.0% 0.0% 0.0% 0.0% 0.0% 0.0% 0.0% 0.0% 0.0% 0.0% 0.0% 0.0% 0.0% 0.0% 0.0% 0.0% 0.0% 0.0% 0.0% 0.0% 0.0% 0.0% 0.0% 0.0% 0.0% 0.0% 0.0% 0.0% 0.0% 0.0% 0.0% 0.0% 0.0% 0.0% 0.0% 0.0% 0.0% 0.0% 0.0% 0.0% 0.0% 0.0% 0.0% 0.0% 0.0% 0.0% 0.0% 0.0% 0.0% 0.0% 0.0% 0.0% 0.0% 0.0% 0.0% 0.0% 0.0% 0.0% 0.0% 0.0% 0.0% 0.0% 0.0% 0.0% 0.0% 0.0% 0.0% 0.0% 0.0% 0.0% 0.0% 0.0% 0.0% 0.0% 0.0% 0.0% 0.0% 0.0% 0.0% 0.0% 0.0% 0.0% 0.0% 0.0% 0.0% 0.0% 0.0% 0.0% 0.0% 0.0% 0.0% 0.0% 0.0% 0.0% 0.0% 0.0% 0.0% 0.0% 0.0% 0.0% 0.0% 0.0% 0.0% 0.0% 0.0% 0.0% 0.0% 0.0% 0.0% 0.0% 0.0% 0.0% 0.0% 0.0% 0.0% 0.0% 0.0% 0.0% 0.0% 0.0% 0.0% 0.0% 0.0% 0.0% 0.0% 0.0% 0.0% 0.0% 0.0% 0.0% 0.0% 0.0% 0.0% 0.0% 0.0% 0.0% 0.0% 0.0% 0.0% 0.0% 0.0% 0.0% 0.0% 0.0% 0.0% 0.0% 0.0% 0.0% 0.0% 0.0% 0.0% 0.0% 0.0% 0.0% 0.0% 0.0% 0.0% 0.0% 0.0% 0.0% 0.0% 0.0% 0.0% 0.0% 0.0% 0.0% 0.0% 0.0% 0.0% 0.0% 0.0% 0.0% 0.0% 0.0% 0.0% 0.0% 0.0% 0.0% 0.0% 0.0% 0.0% 0.0% 0.0% 0.0% 0.0% 0.0% 0.0% 0.0% 0.0% 0.0% 0.0% 0.0% 0.0% 0.0% 0.0% 0.0% 0.0% 0.0% 0.0% 0.0% 0.0% 0.0% 0.0% 0.0% 0.0% 0.0% 0.0% 0.0% 0.0% 0.0% 0.0% 0.0% 0.0% 0.0% 0.0% 0.0% 0.0% 0.0% 0.0% 0.0% 0.0% 0.0% 0.0% 0.0% 0.0% 0.0% 0.0% 0.0% 0.0% 0.0% 0.0% 0.0% 0.0% 0.0% 0.0% 0.0% 0.0% 0.0% 0.0% 0.0% 0.0% 0.0% 0.0% 0.0% 0.0% 0.0% 0.0% 0.0% 0.0% 0.0% 0.0% 0.0% 0.0% 0.0% 0.0% 0.0% 0.0% 0.0% 0.0% 0.0% 0.0% 0.0% 0.0	3-Ptr FG-FGA 0-0 0-2 1-5 0-0 0-2 4-9 0-0 0-0 0-0 5-18 3rdt: 6-14 0-2 1-3 3-Ptr FG-FGA 0-2 0-2 1-3 0-2 1-5 0-0 0-2 1-5 0-0 0-2 1-5 0-0 0-2 1-5 0-0 0-2 1-5 0-0 0-2 1-5 0-0 0-2 1-5 0-0 0-2 1-5 0-0 0-2 1-5 0-0 0-2 1-5 0-0 0-2 1-5 0-0 0-2 1-5 0-0 0-2 1-5 0-0 0-2 1-5 0-0 0-2 1-5 0-0 0-0 0-0 0-0 0-0 0-0 0-0 0	FT-FTA 0-2 1-2 0-0 1-3 0-0 0-0 0-0 0-0 0-0 3-9 4 0.0% 0-0% 0-0% 0-0% 0-0% 0-0% 0-0% 0-0%	Reboo 0ff D 3 0 0 2 1 0 0 2 1 1 0 0 6 6 15 2 4th: 8 Reboo 0 6 2 5 0 0 2 2 5 0 0 2 2	Fla.)           bunds           cef Tot           7           10           5           0           0           1           2           2           4           7           2           4           7           2           2           4           7           2           2           4           7           2           4           7           9           2           4           7           9           4           7           9           4           9           4           6           5           4           6	PF 3 4 2 5 2 4 0 0 1 21 2.0% 3.3% PF 0 4 2 0 5 5 5 5 5 6 7 7 7 7 7 7 7 7 7 7 7 7 7
02/05/16 8-3 ACC n f r f ywell g n n 6 2nd: 6-14 1-5 0-0 8, 4-6 ACC	Duke vs           5 1 p.m. at JPJ           5 1 p.m. at JPJ           2-5         0-0           2-4         0-0           7-11         3-5           4-10         1-4           7-10         4-6           0-1         0-0           2-3         0-0           2-4.5         0-0           2-2         0-0           2-5         0-0           2-2         0-0           28-51         8-17           42.9%         3-dt: 10-15           0.0%         3-2           70tal         3-Ptr           FG-FGA         FG-FGA           4-9         0-0           3-8         3-5           4-11         1-3           3-6         0-2           2-4         2-3	s Virgini           Arena, C           0-0           1-2           0-0           3-4           0-0           0-0           3-4           0-0           0-0           6-8           667%           50.0%           50.0%           50.0%           FFT-FTA C           0-1           1-2           0-0           2-2           0-1           1-2           0-0           2-2           0-0           2-2           0-0           2-2           0-0           2-2           0-0           2-2           0-0	a kalon kalon kalon kalon kalon kalon kalon kalon kalon kalon kalon kalon kalon kalon kalon kalon kalon kalon kalon kalon kalon kalon kalon kalon kalon kalon kalon kalon kalon kalon kalon kalon kalon kalon kalon kalon kalon kalon kalon kalon kalon kalon kalon kalon kalon kalon kalon kalon kalon kalon kalon kalon kalon kalon kalon kalon kalon kalon kalon kalon kalon kalon kalon kalon kalon kalon kalon kalon kalon kalon kalon kalon kalon kalon kalon kalon kalon kalon kalon kalon kalon kalon kalon kalon kalon kalon kalon kalon kalon kalon kalon kalon kalon kalon kalon kalon kalon kalon kalon kalon kalon kalon kalon kalon kalon kalon kalon kalon kalon kalon kalon kalon kalon kalon kalon kalon kalon kalon kalon kalon kalon kalon kalon kalon kalon kalon kalon kalon kalon kalon kalon kalon kalon kalon kalon kalon kalon kalon kalon kalon kalon kalon kalon kalon kalon kalon kalon kalon kalon kalon kalon kalon kalon kalon kalon kalon kalon kalon kalon kalon kalon kalon kalon kalon kalon kalon kalon kalon kalon kalon kalon kalon kalon kalon kalon kalon kalon kalon kalon kalon kalon kalon kalon kalon kalon kalon kalon kalon kalon kalon kalon kalon kalon kalon kalon kalon kalon kalon kalon kalon kalon kalon kalon kalon kalon kalon kalon kalon kalon kalon kalon kalon kalon kalon kalon kalon kalon kalon kalon kalon kalon kalon kalon kalon kalon kalon kalon kalon kalon kalon kalon kalon kalon kalon kalon kalon kalon kalon kalon kalon kalon kalon kalon kalon kalon kalon kalon kalon kalon kalon kalon kalon kalon kalon kalon kalon kalon kalon kalon kalon kalon kalon kalon kalon kalon kalon kalon kalon kalon kalon kalon kalon kalon kalon kalon kalon kalon kalon kalon kalon kalon kalon kalon kalon kalon kalon kalon kalon kalon kalon kalon kalon	PF TP 4 4 0 5 1 17 1 9 2 21 1 0 0 0 0 1 8 2 6 12 70 18 5 6 6 12 70 19 2 8 1 0 9 2 8 1 0 9 2 8 1 0 9 2 8 1 10 9 2 8 1 10 9 2 21 1 0 1 0 1 0 1 0 1 0 1 0 1 0 1	A TO BI 0 0 2 2 3 2 3 0 5 1 0 2 3 0 5 1 0 2 3 0 1 1 0 1 0 0 2 0 0 5 11 7 2 3 0 1 1 0 1 0 0 1 1 0 1 3 0 3 4 0 1 0 0 1 0 1 1 3 0 1 3 0 1 3 0 1 0 1 0 0 1 3 4 0 1 0 0 1 1 0 0 0 1 1 0 0 0 1 1 0 0 0 1 1 1 0 0 0 0	Stl         Min           8         0         25           9         2         21           0         1         35           0         3         36           0         3         29           0         9         0         8           0         15         0         22           7         9         200         8           %         Deadball         Rebounds           %         Deadball         1           0         0         31           0         0         24           0         1         34           0         18         0	VII 02, VI 21 04 12 13 3 32 10 14 4 30 32 15t 1st <b>MII</b> <i>##</i> 00 20 30 03 30 30 10	RGINIA vs MIJ           /09/17 7:02 p           RGINIA 52 • 1           Player           Lauren Moses           Dominique Tot           Breyana Masos           Jocelyn Willour           Aliyah Huland           J'Kyra Brown           Lisa Jablonows           Felicia Aiyeota           Mone Jones           Totals           *FG %: 5:3           *FG %: 5:4           HARRIS, KEYAH           HARRIS, KEYAH           HARRIS, KEYAH           HAYES, KEYAH           HAYES, KEYAH           HOMAS, JESS           MOTLEY, ADRLI           CORNELUS, JU	AMI Dom. at Wat: 15-9, 4-7 Au f ussaint g n g ghby g El g ski in 5, 7-4 ACC NNA f A f RYKAH c FRYKAH c FICA g AURA g AURA g	CC Total FG-FGA 6-17 2-5 5-15 3-7 0-6 5-12 0-0 1-1 1-1 0-0 22-64 25.0% 0.0% 0.0% 0.0% Total FG-FGA 3-7 7-11 3-7 7-11 3-7 5-13 6-12 0-5 5-13 0-6 1-7 1-1 0-0 0-0 0-0 1-1 0-0 0-0 0-0	3-Ptr FG-FGA 0-0 0-2 1-5 0-0 0-2 4-9 0-0 0-0 0-0 0-0 5-18 3-Ptr FG-FGA 0-2 1-3 3-Ptr FG-FGA 0-2 0-0 1-5 0-2 1-5 0-2 1-5 0-2 1-5 0-2 1-5 0-2 1-5 0-2 1-5 0-2 1-5 0-2 1-5 0-2 1-5 0-2 1-5 0-2 1-5 0-2 1-5 0-2 1-5 0-2 1-5 0-2 1-5 0-2 1-5 0-2 1-5 0-2 1-5 0-2 1-5 0-2 1-5 0-2 1-3 1-3 1-3 1-3 1-3 1-3 1-3 1-3	FT-FTA           0-2           1-2           0-00           1-30           0-00           1-2           0-00           3-37           42.9%           0.0%           33.3%           FT-FTA           2-2           0-0           0-1           4-8           1-5           0-2	Reboo           Off D           3           0           2           1           0           6           15           2           4th:           Reboo           Off D           2           1           0           0           0           0           0           0           0           0           0           0           0           0           0           0           0           0           0           0           0           0           0           0	Fla.)           sunds           ef Tot           0           5           0           0           2           2           4           7           2           2           4           7           2           2           4           7           2           2           4           7           2           2           4           9           9           8           3           3           2           4           9           9           8           1           5           4           6           2           2	PF 3 4 2 5 5 2 4 0 0 1 1 21 2.0% 0.0% 3.3% PF 0 4 2 0 5 0
02/05/16 8-3 ACC n f f r f g nwell g n 6 2nd: 6-14 1-5 0-0 -8, 4-6 ACC ussaint g phby g El g	Duke vs           5 1 p.m. at JPJ           Greg FGA           Z-5         0-0           2-4         0-0           7-11         3-5           4-10         1-4           7-10         4-6           0-1         0-0           0-3         0-2           4-5         0-0           2-2         0-0           28-51         8-17           42.9%         3rd: 10-15           2.0.0%         3rd: 11-3           7003         3-5           4-9         0-0           3-8         3-5           4-11         1-3           3-6         0-2           2-4         2-3           3-11         2-6	s         Virgini           Arena, C         F           0-0         0-0           1-2         0-0           0-0         0-0           0-0         0-0           0-0         0-0           0-0         0-0           0-0         0-0           0-0         0-0           0-0         0-0           0-0         0-0           0-0         0-0           0-0         0-0           0-0         0-0           0-0         0-0           0-0         0-0           0-0         0-0           0-1         1-2           0-0         0-2           0-0         0-0           2-2         0-0	a           Rebounds           ff Def Tot           1         4         5           0         2         2           0         3         3           1         2         3           1         2         3           1         2         3           0         0         1         4         5           0         2         3         28         1           0         0         1         4         5           0         2         3         28         1           4         4         4         4         4           0         3         3         2         4           0         3         3         3         3           5         2         3         28         3           0         3         3         3         3           1         4         4         4         4           2         6         8         2         2         4           2         2         2         2         2         2         2         2         2	PF TP 4 4 0 5 1 17 1 9 2 21 1 0 0 0 0 1 8 2 6 12 70 14% Game PF TP 2 8 1 10 0 9 2 8 1 10 0 10 0 1 0 1 0 1 0 1 0 1 0	A TO BIL 0 0 2 3 2 2 3 5 1 0 2 3 0 1 1 0 0 1 1 1 0 0 1 1 1 0 0 0 1 1 1 0 0 1 1 1 0 0 0 1 1 0 0 0 1 1 1 0 0 0 0 0 0 1 1 1 0 0 0 0 0 0 0 1 1 0 0 0 0 0 0 0 0 0 0 0 0 0 0 0 0 0 0	Stl         Min           3         0         25           3         2         21           0         1         35           3         36         329           0         0         9           0         8         015           0         0         22           7         9         200           %         Deatball Rebounds 2            Stl         Min           0         0         31           0         0         31           0         1         34           0         18         0           0         125	VII 02, VI 21 04 04 12 13 23 10 14 30 32 32 1st <b>MI</b> 00 20 20 30 00 30 30 30 30 30 30 30 30 30 30 30	RGINIA vs MIJ /09/17 7:02 p RGINIA 52 • 1 Player Lauren Moses Dominique Tot Breyana Masou Jocelyn Willoug Jiocelyn Willoug Jiocelyn Willoug Jiocelyn Willoug Jiocelyn Willoug Lisa Jablonows Felicia Aiyeota Mone Jones Team Totals - F6 %: 5-13 38.57 FT %: 0-0 0.07 AMI 63 • 18-6 Player HARRIS, KEYAH HAYES, KEYAH HAYES, KEYAH HAYES, KEYAH MAYES, JESS MOTLEY, JAPALI	AMI Dom. at Wat: 15-9, 4-7 Au f ussaint g n g ghby g El g ski n % 2nd: 3-12 0-3 6, 7-4 ACC NNA f AJ A KIXAH c ICA g ENNE g AURA ESSE	CC Total FG-FGA 5-12- 5-55-55- 5-15- 0-6 5-12- 0-0 0.0% 0.0% 0.0% Total FG-FGA 0.0% 0.0% 7-7 7-7 1-3-5 5-13- 5-13- 0.0% 0.0% 0.0% 0.0% 0.0% 0.0% 0.0% 0.0% 0.0% 0.0% 0.0% 0.0% 0.0% 0.0% 0.0% 0.0% 0.0% 0.0% 0.0% 0.0% 0.0% 0.0% 0.0% 0.0% 0.0% 0.0% 0.0% 0.0% 0.0% 0.0% 0.0% 0.0% 0.0% 0.0% 0.0% 0.0% 0.0% 0.0% 0.0% 0.0% 0.0% 0.0% 0.0% 0.0% 0.0% 0.0% 0.0% 0.0% 0.0% 0.0% 0.0% 0.0% 0.0% 0.0% 0.0% 0.0% 0.0% 0.0% 0.0% 0.0% 0.0% 0.0% 0.0% 0.0% 0.0% 0.0% 0.0% 0.0% 0.0% 0.0% 0.0% 0.0% 0.0% 0.0% 0.0% 0.0% 0.0% 0.0% 0.0% 0.0% 0.0% 0.0% 0.0% 0.0% 0.0% 0.0% 0.0% 0.0% 0.0% 0.0% 0.0% 0.0% 0.0% 0.0% 0.0% 0.0% 0.0% 0.0% 0.0% 0.0% 0.0% 0.0% 0.0% 0.0% 0.0% 0.0% 0.0% 0.0% 0.0% 0.0% 0.0% 0.0% 0.0% 0.0% 0.0% 0.0% 0.0% 0.0% 0.0% 0.0% 0.0% 0.0% 0.0% 0.0% 0.0% 0.0% 0.0% 0.0% 0.0% 0.0% 0.0% 0.0% 0.0% 0.0% 0.0% 0.0% 0.0% 0.0% 0.0% 0.0% 0.0% 0.0% 0.0% 0.0% 0.0% 0.0% 0.0% 0.0% 0.0% 0.0% 0.0% 0.0% 0.0% 0.0% 0.0% 0.0% 0.0% 0.0% 0.0% 0.0% 0.0% 0.0% 0.0% 0.0% 0.0% 0.0% 0.0% 0.0% 0.0% 0.0% 0.0% 0.0% 0.0% 0.0% 0.0% 0.0% 0.0% 0.0% 0.0% 0.0% 0.0% 0.0% 0.0% 0.0% 0.0% 0.0% 0.0% 0.0% 0.0% 0.0% 0.0% 0.0% 0.0% 0.0% 0.0% 0.0% 0.0% 0.0% 0.0% 0.0% 0.0% 0.0% 0.0% 0.0% 0.0% 0.0% 0.0% 0.0% 0.0% 0.0% 0.0% 0.0% 0.0% 0.0% 0.0% 0.0% 0.0% 0.0% 0.0% 0.0% 0.0% 0.0% 0.0% 0.0% 0.0% 0.0% 0.0% 0.0% 0.0% 0.0% 0.0% 0.0% 0.0% 0.0% 0.0% 0.0% 0.0% 0.0% 0.0% 0.0% 0.0% 0.0% 0.0% 0.0% 0.0% 0.0% 0.0% 0.0% 0.0% 0.0% 0.0% 0.0% 0.0% 0.0% 0.0% 0.0% 0.0% 0.0% 0.0% 0.0% 0.0% 0.0% 0.0% 0.0% 0.0% 0.0% 0.0% 0.0% 0.0% 0.0% 0.0% 0.0% 0.0% 0.0% 0.0% 0.0% 0.0% 0.0% 0.0% 0.0% 0.0% 0.0% 0.0% 0.0% 0.0% 0.0% 0.0% 0.0% 0.0% 0.0% 0.0% 0.0% 0.0% 0.0% 0.0% 0.0% 0.0% 0.0% 0.0% 0.0% 0.0% 0.0% 0.0% 0.0% 0.0% 0.0% 0.0% 0.0% 0.0% 0.0% 0.0% 0.0% 0.0% 0.0% 0.0% 0.0% 0.0% 0.0% 0.	3-Ptr           FG-FGA           0-0           0-2           1-5           0-0           0-2           4-9           0-0           0-0           5-18           3-Ptr           FG-FGA           0-2           1-3           3-Ptr           FG-FGA           0-0           0-0           0-16           2-5           0-0	FT-FTA 0-2 1-2 0-0 0-1-3 0-0 0-1-2 0-0 0-0 0-0 0-0 33.3% FT-FTA 2-2 0-0 0-1 33.3%	Reboo Off D 3 0 0 3 0 0 2 1 0 0 6 6 15 2 4th:	Fla.) unds ref Tot 5 5 0 0 7 2 2 2 4 7 10 5 5 0 0 7 2 2 2 4 7 10 0 0 1 1 1 9 2 4 3 9 2 4 3 5 5 5 0 0 1 1 0 0 1 1 9 2 4 3 9 3 2 4 7 3 5 5 5 5 5 5 5 5 5 6 0 0 1 1 0 1 0 1 0 1 0 1 0 1 0 1	PF 3 4 2 5 2 4 0 0 1 2 1 2.0% 0.0% 6 3.3% PF 0 4 2 0 5 5 0 0
02/05/16 8-3 ACC n fr f 0 0 0 0 0 0 0 0 0 0 0 0 0	Duke vs           5 1 p.m. at JPJ           2-5         0-0           2-4         0-0           7-11         3-5           4-10         1-4           7-10         4-6           0-1         0-0           2-5         0-0           2-4         0-0           7-11         3-5           4-10         1-4           0-1         0-0           2-2         0-0           24-5         0-0           2-2         0-0           28-51         8-17           20.0%         2-4           20.0%         2-4           0.0%         2-4           704al         3-Ptr           FG-FGA         FG-FGA           4-9         0-0           3-8         3-5           4-11         1-3           3-6         0-2           2-4         2-3           3-11         2-6           0-2         0-1	s Virgini Arena, C 0-0 0-0 0-0 0-0 0-0 0-0 0-0 0-	a           tharlottes           tharlottes           the Def Tot I           1         4           5           0         2           0         3           1         4           5         2           6         1           4         5           0         0           1         4           5         23           8         0           0         0           3         3           5         23           8         0           1         4           0         0           3         3           5         23           8         0           9         44.0           9         2           1         2           2         2           4         0           2         2           1         1           2         5           1         1           2         1           1         3	PF         TP           4         4           0         5           1         17           2         21           1         0           0         0           1         17           1         17           2         21           1         0           0         0           1         8           12         70           18         6           12         70           18         6           10         9           2         8           1         10           0         9           2         8           1         6           1         8           0         0	A TO BIL 0 0 2 2 3 2 2 3 2 3 0 1 1 0 1 0 1 2 0 0 1 1 0 1 0 0 1 1 0 2 0 0 1 1 0 0 1 0 1 0 0 1 0 1	Stl         Min           3         0         25           3         2         21           1         35         3         36           3         36         3         29           0         3         29         0         8           0         15         0         22           7         9         200         Beadball           Rebounds         2         2           4         0         30         0           0         0         24         0         34           0         1         34         1         25           0         1         25         0         17	VII 02, VI 4 4 12 13 13 10 14 30 32 1st MI \$ \$ 9 00 20 30 30 30 30 30 30 30 30 30 30 30 30 30	RGINIA vs MIJ           /09/17 7:02 p           RGINIA 52 • 1           Player           Lauren Moses           Dominique Toi           Breyana Maso           Jocelyn Willour           Aliyah Huland           J'Kyra Brown           Lisa Jablonows           Felicia Aiyeota           Mone Jones           Totals           : Fofw. 5-3           : Frw. 6-0           AMI 63 • 18-60           Player           HARRIS,KEYAH           HAYES,KEYON           MOTLEY,ADRII           CORNELIUS,L/           BAILEY,SHANK           MORTENSEN,S	AMI Dom. at Wat: 15-9, 4-7 Au f ussaint g n g ghby g El g ski n % 2nd: 3-12 0-3 6, 7-4 ACC NNA f AJ A KIXAH c ICA g ENNE g AURA ESSE	CC Total FG-FCA 5-15 5-15 5-12 0-1 1-1 0-0 0.0% Total FG-FCA 0.0% Total FG-FCA 0.0% 0.0% 0.0%	3-Ptr           FG-FGA           0-0           0-2           1-5           0-0           0-2           4-9           0-0           0-0           0-1           3-Ptr           FG-FGA           0-2           0-3           3rd:           6-14           3-Ptr           FG-FGA           0-2           0-0           0-1           0-2           0-2           0-1           0-2           0-2           0-1           0-2           0-2           0-2           0-1           0-2           0-2           0-2           0-2           0-2           0-2           0-2           0-2           0-2           0-2           0-2           0-2           0-2	FT-FTA           0-2           1-2           0-00           1-2           0-00           1-2           0-00           3-3           8-9           42.9%           90.0%           33.3%           FT-FTA           2-2           0-0           0-1           4-8           0-2           3-4           0-1           4-8           0-2           3-4           0-2           3-4           0-2           3-4           0-2           3-4           0-0	Rebco 0ff D 3 0 0 2 1 0 0 0 2 1 1 0 0 0 6 115 2 4th: 0 0 2 1 0 0 0 2 4 th: 0 0 0 0 2 2 4 0 0 0 0 0 0 0 0 0 0 0 0 0	Fla.)           punds           off Tot           7           0           0           4           7           0           4           7           10           0           1           3           9           24           25           3           3           1           1           3           9           24           26           3           3           1           1           3           3           5           5           2           1           1           5           2           1           1           5           6           2           1           1           5           2           2           2           2           2           2	PF 3 4 2 5 2 4 0 0 0 1 2 2 4 0 0 1 2 2 4 0 0 1 2 2 4 0 0 1 2 2 4 0 0 1 2 2 4 0 0 1 2 2 4 0 0 0 1 2 2 4 0 0 0 1 2 2 2 4 0 0 0 1 2 2 2 2 4 2 5 5 2 2 4 9 5 5 5 2 2 4 9 5 5 5 5 5 5 5 5 7 6 9 6 9 7 5 7 5 7 7 9 7 9 7 9 7 9 7 9 7 9 7 9
02/05/16 8-3 ACC n f f r f g nwell g n e 2nd: 6-14 5-0 r-8, 4-6 ACC ssaint g ghby g	Duke vs           5 1 p.m. at JPJ           5 1 p.m. at JPJ           2-5 0-0           2-4 0-0           7-11 3-5           4-10 1-4           0-1 0-0           0-3 0-2           4-5 0-0           2-25 0-0           2-8-51 8-17           42.9% 20.0%           3rd: 10-15 2.4           0.0%           7-10           4-6           0-1           0-2           0-3           2-2           0-0           28-51 8-17           42.9% 20.0%           3rd: 10-15 2.4           0-0           3-8 3-5           4-11 1-3           3-6 0-2           2-4 2-3           3-11 2-6           0-2           0-1           1-4	s Virgini           Arena, C           FFT-FTA           O-O           0-0           0-0           0-0           0-0           0-0           0-0           0-0           0-0           0-0           0-0           0-0           0-0           0-0           0-0           0-0           0-0           0-0           0-0           0-0           0-0           0-1           1-2           0-0           0-1           1-2           0-0           0-1           1-2           0-0           0-0           0-0           0-0           0-0           0-0           0-0           0-0           0-0           0-0           0-0           0-0           0-0	a karbounds ff Def Tot 1 4 5 0 2 2 0 3 3 1 2 4 6 0 1 1 4 5 2 4 6 0 1 1 4 5 2 3 2 4 6 0 0 1 1 4 5 2 3 3 3 1 4 5 2 3 2 4 6 0 0 1 1 4 5 2 3 3 3 3 3 1 2 2 4 6 0 0 1 1 4 5 2 3 2 4 6 0 0 1 1 4 5 2 3 2 4 6 0 0 1 1 4 5 2 3 3 3 1 2 4 6 0 0 1 1 4 5 2 3 2 3 3 3 1 2 4 6 0 0 1 1 4 5 2 2 2 2 4 4 0 0 1 4 5 2 2 2 3 3 3 1 2 2 4 6 0 0 1 4 5 2 3 2 3 3 3 1 2 2 4 4 0 0 1 4 5 2 3 2 3 2 4 6 0 0 1 4 5 2 3 2 3 3 4 7 4 4 0 0 1 1 0 0 2 3 3 4 7 7 1 2 2 4 2 4 2 2 2 2 4 4 2 2 4 4 0 0 1 1 0 0 0 1 1 4 5 7 1 2 2 4 2 4 2 2 4 4 2 2 4 2 2 4 2 2 4 2 2 4 2 2 4 2 2 4 2 2 4 2 2 5 7 1 1 2 2 2 1 3 3 0 0 1 1 1 1 2 0 0 0 0 0 0 0 0 0 0 0 0 0 0 0	PF TP 4 4 0 5 1 17 1 9 2 21 1 0 0 0 0 1 8 2 6 12 70 18 2 8 1 10 0 9 2 8 1 0 0 9 2 8 1 0 8 1 0 8 1 0 1 0 1 0 1 0 1 0 1 0 1 0 1 0	A TO BIL 0 0 3 2 2 3 2 3 0 1 1 0 1 0 1 2 0 0 1 1 0 1 1 0 0 1 1 2 0 0 1 1 0 1 1 0 0 1 1 1 3 2 1 1 3 2 1 1 3 0 3 4 0 1 0 4 0 1 0 4 0 2 0 0 1 0 1 0 1 0 1 1 0 0 0 1 0 0 0 0 0 0 0 0 0 0 0 0 0 0 0 0 0 0 0 0 0 0	Stl         Min           3         0         25           3         2         21           0         1         35           0         3         36           0         3         29           0         0         8           0         15         0         22           7         9         200         8           0         15         0         22           7         9         200         30           %         Deadball         Rebounds         2           X         Stl         Min         1         34           0         1         34         0         14           0         1         24         0         14	VII           ##           21           04           12           13           10           14           30           32           1st           ##           00           20           30           23           00           03           01           04           12           21	RGINIA vs MIJ /09/17 7:02 p RGINIA 52 • 1 Player Lauren Moses Dominique Toi Breyana Masos Jocelyn Willoug Aliyah Huland J'Kyra Brown Lisa Jablonows Felicia Aiyeota Mone Jones Team Totals - FG %: 5:13 38.5% AMI 63 • 18-6C Player HARRIS, KEYAN HARRIS, KEYAN HARRIS, KEYAN HARRIS, KEYAN HARRIS, KEYAN HARRIS, KEYAN CORNETUS, JESS MOTLEY, JARNI BAILEY, SHANE MORTENSEN, JESS	AMI Dom. at Wat: 15-9, 4-7 Au f ussaint 9 ghby 9 El 9 ski in 6 2nd: 3-12 0-3 0-3 0-3 0-3 6, 7-4 ACC NNA f IA f RYKAH c EN C EN C SARAH 2 2 2 2 2 2 2 2 2 2 2 2 2 2 2 2 2 2 2	CC Total FG-FGA 0-6 5-12 0-6 5-12 0-6 5-12 0-7 0-7 1-1 0-0 22-64 0.0% Total FG-FGA 0.0% Total 7-7 7-11 3-5 5-13 6-12 0-0 0-7 0-7 0-7 0-7 0-7 0-7 0-7	3-Ptr           FG-FGA           0-0           0-2           1-5           0-0           0-1           5-18           3-Ptr           FG-FGA           0-2           0-3           0-1           0-2           0-3           0-16           2-2           0-2           0-3           0-16           0-2           0-2           0-3           0-16           0-2           0-3	FT-FTA           0-2           1-2           0-0           1-3           0-0           0-0           0-0           0-0           0-0           0-0           0-0           0-0           0-0           0-0           0-0           0-0           0-0           0-0           0-0           0-0           0-0           0-1           2-2           0-0           0-1           2-2           0-2           0-3           0-4-8           1-5           0-2           3-4           0-0	Rebo Off D 3 0 0 3 0 0 2 1 0 0 0 6 15 2 4 th:	Fla.) punds perf Tot 7 10 5 5 7 10 7 10 5 5 0 0 4 7 2 2 2 4 7 10 0 0 4 7 2 2 2 4 3 9 2 4 3 9 2 4 3 9 2 4 3 5 5 8 13 5 5 5 5 4 2 2 2 2 10 1 1 1 1 1 1 1 1 1 5 5 5 5 5 5 5	PF 3 4 2 5 5 2 4 0 0 0 1 1 21 2.0% 0.0% 6 3.3% PF 0 4 4 2 0 0 5 5 0 0 0 1
02/05/16 8-3 ACC n r r r r 0 0 0 0 0 0 0 0 0 0 0 0 0	Duke vs           5 1 p.m. at JPJ           2-5         0-0           2-4         0-0           7-11         3-5           4-10         1-4           7-10         4-6           0-1         0-0           2-5         0-0           2-4         0-0           7-11         3-5           4-10         1-4           0-1         0-0           2-2         0-0           24-5         0-0           2-2         0-0           28-51         8-17           20.0%         2-4           20.0%         2-4           0.0%         2-4           704al         3-Ptr           FG-FGA         FG-FGA           4-9         0-0           3-8         3-5           4-11         1-3           3-6         0-2           2-4         2-3           3-11         2-6           0-2         0-1	s Virgini           Arena, C           0           0           0           0           0           0           0           0           0           0           0           0           0           0           0           0           0           0           0           0           0           0           0           0           0           0           0           0           0           0           0           0           0           0           0           0           0           0           0           0           0           0           0           0           0           0           0           0           0           0           0	a           tharlottes view           the bounds           ff Def Tot           1           4           5           2           4           0           2           3           1           2           3           1           2           3           1           2           3           1           2           3           5           3           5           3           4           0           0           1           4           4           5           3           4           5           3           4           5           3           4           5           5           6           6           7           1           2           2      1           2      1 </td <td>PF         TP           4         4           0         5           1         17           2         21           1         0           0         0           1         17           1         17           2         21           1         0           0         0           1         8           12         70           18         6           12         70           18         6           10         9           2         8           1         10           0         9           2         8           1         6           1         8           0         0</td> <td>A TO BIL 0 0 0 3 2 2 3 5 1 0 1 1 0 0 1 1 1 0 0 1 1 1 0 3 0 0 1 1 1 0 0 3 4 0 1 0 0 1 1 1 0 0 0 3 4 0 1 0 0 0 0 3 4 0 0 4 0 0 0 0 0 0 0 0 1 0 0 0 0 0</td> <td>Stl         Min           3         0         25           3         2         21           0         1         35           0         3         36           0         3         29           0         0         8           0         15         0         22           7         9         200         8           0         15         0         22           7         9         200         30           %         Deadball         Rebounds         2           X         Stl         Min         1         34           0         1         34         0         14           0         1         24         0         14</td> <td>VII 02, VI 4 4 12 13 13 10 14 30 32 1st MI \$ \$ 9 00 20 30 30 30 30 30 30 30 30 30 30 30 30 30</td> <td>RGINIA vs MIJ /09/17 7:02 p RGINIA 52 • 1 Player Lauren Moses Dominique Tot Breyana Masou Jocelyn Willouw Aliyah Huland J'Kyra Brown Lisa Jablonows Felicia Aiyeota Mone Jones Team Totals - FG %: 5-13 857 G %: 2-3 67 %: 0-0 MIG 3 • 18-6 Player HARRIS, KEYAI HAYES, KEYAN DAVENPORT, JESS MOTLEY, ADRIJ CORNELUS, JL HOMPAS, SHANE MORTENSEN, S HOF, EMESE</td> <td>AMI Dom. at Wat: 15-9, 4-7 Au f ussaint 9 ghby 9 El 9 ski in 6 2nd: 3-12 0-3 0-3 0-3 0-3 6, 7-4 ACC NNA f IA f RYKAH c EN C EN C SARAH 2 2 2 2 2 2 2 2 2 2 2 2 2 2 2 2 2 2 2</td> <td>CC Total FG-FCA 5-15 5-15 5-12 0-1 1-1 0-0 0.0% Total FG-FCA 0.0% Total FG-FCA 0.0% 0.0% 0.0%</td> <td>3-Ptr           FG-FGA           0-0           0-2           1-5           0-0           0-2           4-9           0-0           0-0           0-1           3-Ptr           FG-FGA           0-2           0-3           3rd:           6-14           3-Ptr           FG-FGA           0-2           0-0           0-1           0-2           0-2           0-1           0-2           0-2           0-1           0-2           0-2           0-2           0-1           0-2           0-2           0-2           0-2           0-2           0-2           0-2           0-2           0-2           0-2           0-2           0-2           0-2</td> <td>FT-FTA           0-2           1-2           0-00           1-2           0-00           1-2           0-00           3-3           8-9           42.9%           90.0%           33.3%           FT-FTA           2-2           0-0           0-1           4-8           0-2           3-4           0-1           4-8           0-2           3-4           0-2           3-4           0-2           3-4           0-2           3-4           0-0</td> <td>Reboo           0ff D           3           0           3           0           2           1           0           6           0ff D           2           4th:           Reboo           0ff D           2           0           0           0           0           0           0           0           0           0           0           0           0           0           0           0           0           0           0           0           0           0           0           0           0           0           0           0           0           0           0           1</td> <td>Fla.)           bunds           eff Tot           7           0           0           4           7           2           4           7           2           4           1           3           2           4           3           2           4           3           2           4           3           2           4           5           5           5           5           5           5           5           5           5           1           1           2           2           4           6           2           1           1           1           1           2</td> <td>PF 3 4 2 5 5 2 4 0 0 0 1 1 21 2.0% 0.0% 6 3.3% PF 0 4 4 2 0 0 5 5 0 0 0 1</td>	PF         TP           4         4           0         5           1         17           2         21           1         0           0         0           1         17           1         17           2         21           1         0           0         0           1         8           12         70           18         6           12         70           18         6           10         9           2         8           1         10           0         9           2         8           1         6           1         8           0         0	A TO BIL 0 0 0 3 2 2 3 5 1 0 1 1 0 0 1 1 1 0 0 1 1 1 0 3 0 0 1 1 1 0 0 3 4 0 1 0 0 1 1 1 0 0 0 3 4 0 1 0 0 0 0 3 4 0 0 4 0 0 0 0 0 0 0 0 1 0 0 0 0 0	Stl         Min           3         0         25           3         2         21           0         1         35           0         3         36           0         3         29           0         0         8           0         15         0         22           7         9         200         8           0         15         0         22           7         9         200         30           %         Deadball         Rebounds         2           X         Stl         Min         1         34           0         1         34         0         14           0         1         24         0         14	VII 02, VI 4 4 12 13 13 10 14 30 32 1st MI \$ \$ 9 00 20 30 30 30 30 30 30 30 30 30 30 30 30 30	RGINIA vs MIJ /09/17 7:02 p RGINIA 52 • 1 Player Lauren Moses Dominique Tot Breyana Masou Jocelyn Willouw Aliyah Huland J'Kyra Brown Lisa Jablonows Felicia Aiyeota Mone Jones Team Totals - FG %: 5-13 857 G %: 2-3 67 %: 0-0 MIG 3 • 18-6 Player HARRIS, KEYAI HAYES, KEYAN DAVENPORT, JESS MOTLEY, ADRIJ CORNELUS, JL HOMPAS, SHANE MORTENSEN, S HOF, EMESE	AMI Dom. at Wat: 15-9, 4-7 Au f ussaint 9 ghby 9 El 9 ski in 6 2nd: 3-12 0-3 0-3 0-3 0-3 6, 7-4 ACC NNA f IA f RYKAH c EN C EN C SARAH 2 2 2 2 2 2 2 2 2 2 2 2 2 2 2 2 2 2 2	CC Total FG-FCA 5-15 5-15 5-12 0-1 1-1 0-0 0.0% Total FG-FCA 0.0% Total FG-FCA 0.0% 0.0% 0.0%	3-Ptr           FG-FGA           0-0           0-2           1-5           0-0           0-2           4-9           0-0           0-0           0-1           3-Ptr           FG-FGA           0-2           0-3           3rd:           6-14           3-Ptr           FG-FGA           0-2           0-0           0-1           0-2           0-2           0-1           0-2           0-2           0-1           0-2           0-2           0-2           0-1           0-2           0-2           0-2           0-2           0-2           0-2           0-2           0-2           0-2           0-2           0-2           0-2           0-2	FT-FTA           0-2           1-2           0-00           1-2           0-00           1-2           0-00           3-3           8-9           42.9%           90.0%           33.3%           FT-FTA           2-2           0-0           0-1           4-8           0-2           3-4           0-1           4-8           0-2           3-4           0-2           3-4           0-2           3-4           0-2           3-4           0-0	Reboo           0ff D           3           0           3           0           2           1           0           6           0ff D           2           4th:           Reboo           0ff D           2           0           0           0           0           0           0           0           0           0           0           0           0           0           0           0           0           0           0           0           0           0           0           0           0           0           0           0           0           0           0           1	Fla.)           bunds           eff Tot           7           0           0           4           7           2           4           7           2           4           1           3           2           4           3           2           4           3           2           4           3           2           4           5           5           5           5           5           5           5           5           5           1           1           2           2           4           6           2           1           1           1           1           2	PF 3 4 2 5 5 2 4 0 0 0 1 1 21 2.0% 0.0% 6 3.3% PF 0 4 4 2 0 0 5 5 0 0 0 1
02/05/16 8-3 ACC n fr f 0 0 0 0 0 0 0 0 0 0 0 0 0	Duke vs           5 1 p.m. at JPJ           5 1 p.m. at JPJ           2-5         0-0           2-4         0-0           7-11         3-5           4.10         1-4           7-10         4-6           0-1         0-0           2-3         0-0           2-4.5         0-0           2-2         0-0           28-51         8-17           42.9%         3d: 10-15           24.5         0.0           28-51         8-17           42.9%         3d: 10-15           2.49         0-0           3-8         3-5           4-11         1-3           3-6         0-2           2-4         2-3           3-11         2-6           0-2         0-1           1-4         0-0           0-0         0-0	s Virgini           Arena, C           0-0           1-2           0-0           3-4           0-0           0-0           3-4           0-0           0-0           3-4           0-0           0-0           6-8           66 7%           50.0%           50.0%           50.0%           50.0%           6-7           0-0           0-1           1-2           0-0           0-1           1-2           0-0           0-1           0-2-2           0-0           0-1           1-2           0-0           0-0           0-0           0-0           0-0           0-0           0-0           0-0           0-0           0-0           0-0           0-0           0-0           0-0           0-0           0-0           0-0	a kharlottesv kebounds ff Def Tot 1 1 4 5 0 2 2 0 3 3 1 2 3 2 4 6 0 1 1 4 5 0 0 0 1 4 5 0 0 0 1 2 3 2 4 6 0 0 0 1 4 5 0 0 0 1 2 3 2 4 6 0 1 1 4 4 5 0 0 0 0 1 2 3 2 4 6 0 0 0 0 3 3 3 3 4 4 6 1 0 0 1 1 4 5 0 0 0 1 4 5 0 0 0 0 3 3 3 4 4 6 1 0 0 3 3 3 4 4 6 1 0 0 1 1 2 2 8 2 3 2 4 6 0 0 0 0 3 3 3 4 4 6 1 0 0 1 1 4 5 0 0 0 0 3 3 4 2 2 2 5 7 2 2 8 1 1 2 2 2 4 4 4 6 1 0 0 1 2 2 3 2 4 1 1 2 2 4 6 8 2 2 2 4 1 1 2 2 2 4 1 1 2 2 2 4 1 1 2 2 2 4 2 2 4 1 1 2 2 2 4 2 2 4 1 1 2 2 2 4 2 2 4 2 2 4 1 1 2 2 2 4 2 7 2 2 4 1 1 2 2 1 3 0 0 1 1 1 0 0 0 1 1 1 0 0 0 0 1 1 1 0 0 0 0 1 1 1 0 0 0 0 1 1 1 0 0 1 1 1 1	PF TP 4 4 0 5 1 17 1 9 2 21 1 0 0 0 1 8 2 6 12 70 18 3% 6 6 12 70 19 2 8 1 10 0 9 2 8 1 10 0 0 0 0 1 8 8 0 0 0 0 0 0 1 8 8 0 0 0 0 0 0 1 8 8 0 0 0 0 0 0 0 1 1 8 8 0 0 0 0 0 0 1 8 8 0 0 0 0 0 0 1 8 8 0 0 0 0 0 0 0 1 1 8 0 0 0 0 0 1 8 0 0 0 0 1 8 0 0 0 0 0 1 1 8 0 0 0 0 0 1 8 0 0 0 0 0 0 0 1 8 0 0 0 0 0 0 0 0 0 0 0 9 2 8 1 6 0 0 0 0 0 9 0 0 0 0 0 0 0 0 0 0	A TO BIL 0 0 2 2 2 2 2 3 0 0 5 1 0 2 2 3 0 0 5 1 0 0 2 3 0 0 1 1 0 0 3 2 0 0 A TO BIL 3 2 0 1 3 4 0 1 0 1 1 0 3 4 0 1 0 1 1 0 3 4 0 1 0 1 1 0 2 0 0 2 0 0 1 0 0 1 0 0 1 0 0 2 0 0 0 0 0 0 0 0 0 0 0 0 0 0 0 0 0 0 0 0 0 0 0	Stl         Min           3         0         25           3         2         21           0         1         35           0         3         29           0         0         29           0         0         8           0         15         0         22           7         9         200           %         Deadball         Rebounds           %         Cstl         Min           0         31         1           1         34         0         18           0         17         0         14           0         7         7	VII           ##           21           04           12           13           10           14           30           32           1st           ##           00           20           30           23           00           03           01           04           12           21	RGINIA vs MIJ /09/17 7:02 p RGINIA 52 • 1 Player Lauren Moses Dominique Tot Breyana Masos Jocelyn Willour Aliyah Huland J'Kyra Brown Lisa Jablonows Felicia Aiyeota Mone Jones Team Totals · r6 %. 5-13 85 % - 2-3 86 % -	AMI Dom. at Wat: 15-9, 4-7 Au f ussaint 9 ghby 9 El 9 ski in 6 2nd: 3-12 0-3 0-3 0-3 0-3 6, 7-4 ACC NNA f IA f RYKAH c EN C EN C SARAH 2 2 2 2 2 2 2 2 2 2 2 2 2 2 2 2 2 2 2	CC Total FG-FGA 5-15 5-15 5-15 5-15 0-1 1-1 0-0 22-64 22-64 7 7 7 7 7 7 7 7 7 7 7 7 7	3-Ptr           FG-FGA           0-0           0-2           1-5           0-2           4-9           0-0           0-0           5-18           3-Ptr           FG-FGA           0-2           0-3           3-6           1-3           3-7           0-2           0-3           0-1           0-2           0-3           0-1           0-2           0-3           0-1           0-2           0-3           0-4           0-2           0-0           0-1           0-2           0-3           0-4           0-5           0-6           0-7           0-8           0-9           0-9           0-0           0-0           0-0           0-0           0-0	FT-FTA           0-2           1-2           0-0           1-3           0-0           1-3           0-0           0-0           0-0           0-0           0-0           0-0           0-0           0-0           0-0           0-0           0-0           0-0           0-0           0-1           4-8           1-5           0-1           4-8           1-5           0-1           0-2           3-4           0-2           3-4           0-2           3-4           0-0           0-0           0-0           0-0           0-0	Rebo Off D 3 0 0 3 0 2 1 1 0 0 6 15 2 4 th: 7 8 Rebo 0 0 6 0 1 5 5 0 0 0 2 2 0 0 0 2 1 1 0 0 5 1 2 4 th: 1 0 0 1 3 0 0 0 3 0 0 0 3 0 0 2 1 1 0 0 0 3 0 0 0 3 0 0 2 1 1 0 0 0 3 0 0 0 3 0 0 0 3 0 0 0 3 0 0 0 3 0 0 0 3 0 0 0 0 3 0 0 0 0 3 0 0 0 0 3 0 0 0 0 3 0 0 0 0 3 0 0 0 0 0 3 0 0 0 0 0 3 0 0 0 0 0 0 0 0 0 0 0 0 0 0 0 0 0 0 0 0	Fla.) ef Tot' 7 10 5 5 0 2 2 4 0 1 1 1 2 2 4 0 0 1 1 1 2 2 4 0 0 1 1 1 5 5 5 8 13 5 8 8 13 5 8 1 15 5 5 8 13 1 5 5 8 1 1 5 5 5 8 13 1 5 5 8 1 1 5 5 5 8 13 1 5 5 8 1 1 5 5 5 8 13 1 5 5 8 1 1 1 5 5 5 8 13 1 1 5 5 8 13 1 1 5 5 8 13 1 1 5 5 8 13 1 1 5 5 8 13 1 1 5 5 8 13 1 1 5 5 8 13 1 1 5 5 8 13 1 1 5 5 8 13 1 1 5 5 8 13 1 1 5 5 8 13 1 1 5 5 8 13 1 1 5 5 8 13 1 1 5 5 8 13 1 1 5 5 8 13 1 1 5 5 8 13 1 1 5 5 8 13 1 1 5 5 8 13 1 1 5 5 8 13 1 1 5 5 8 2 2 2 1 1 1 1 5 5 5 8 13 1 1 1 5 5 5 8 13 1 1 1 5 5 5 8 13 1 1 1 5 5 5 8 13 1 1 1 5 5 5 8 13 1 1 1 5 5 5 8 13 1 1 1 5 5 5 8 13 1 1 1 5 5 5 8 13 1 1 1 5 5 5 8 13 1 1 1 5 5 5 8 13 1 1 1 5 5 5 8 13 1 1 1 5 5 5 8 13 1 1 1 1 2 2 5 1 1 1 1 2 2 5 1 1 1 1 1 2 2 5 1 1 1 1 1 2 2 5 1 1 1 1 1 2 2 5 1 1 1 1 1 2 2 5 1 1 1 1 1 2 2 5 1 1 1 1 1 2 2 5 1 1 1 1 1 2 2 5 1 1 1 1 1 2 2 5 1 1 1 1 1 2 2 5 1 1 1 1 1 2 2 5 1 1 1 1 1 2 2 5 1 1 1 1 1 2 2 5 1 1 1 1 1 2 2 5 1 1 1 1 1 2 2 5 1 1 1 1 1 2 2 5 1 1 1 1 1 2 2 5 1 1 1 1 1 2 2 5 1 1 1 1 1 2 2 5 1 1 1 1 1 2 2 5 1 1 1 1 1 2 2 5 1 1 1 1 1 2 2 5 1 1 1 1 1 2 2 5 1 1 1 1 1 2 2 5 1 1 1 1 1 2 2 5 1 1 1 1 1 2 2 5 1 1 1 1 1 2 2 5 1 1 1 1 1 2 2 5 1 1 1 1 1 2 2 5 1 1 1 1 1 2 2 5 1 1 1 1 1 2 2 5 1 1 1 1 1 2 2 5 1 1 1 1 1 2 2 5 1 1 1 1 1 2 2 5 1 1 1 1 1 2 2 5 1 1 1 1 1 1 1 1 1 1 1 1 1 1 1 1 1 1 1 1	PF 3 4 2 5 5 4 0 0 0 1 1 21 2 2.0% 5 0.0% 5 0 4 2 2 0 0 4 2 0 0 1 1 1
02/05/16 8-3 ACC n f f 9 1000 10 1000 1000	Duke vs           5 1 p.m. at JPJ           5 1 p.m. at JPJ           2-5         0-0           2-4         0-0           7-11         3-5           4.10         1-4           7-10         4-6           0-1         0-0           2-3         0-0           2-4.5         0-0           2-2         0-0           28-51         8-17           42.9%         3d: 10-15           24.5         0.0%           28-51         8-17           42.9%         3d: 10-15           2.49         0-0           3-8         3-5           4-11         1-3           3-6         0-2           2-4         2-3           3-11         2-6           0-2         0-1           1-4         0-0           0-0         0-0           20-55         8-20	s Virgini           Arena, C           0-0           1-2           0-0           3-4           0-0           0-0           3-4           0-0           0-0           3-4           0-0           0-0           6-8           66 7%           50.0%           50.0%           50.0%           50.0%           6-7           0-0           2-2           0-0           2-2           0-0           2-2           0-0           2-2           0-0           2-2           0-0           0-1           2-2           0-0           0-0           0-0           0-0           0-0           0-0           0-0           0-0           0-0           0-0           0-0           0-0           0-0           0-0           0-0           0-0           0-	a kharlottesv kebounds ff Def Tot 1 1 4 5 0 2 2 0 3 3 1 2 3 2 4 6 0 1 1 4 5 0 0 0 1 4 5 0 3 3 2 4 6 0 1 1 4 4 0 3 3 2 4 6 0 3 3 2 4 6 0 1 4 0 0 0 1 4 5 0 0 0 1 4 5 0 0 0 1 4 5 0 3 3 2 4 6 0 1 1 4 4 0 3 3 2 4 6 0 3 3 3 4 4 4 4 4 2 2 0 2 2 4 4 0 1 1 0 0 0 1 4 2 3 2 4 6 0 3 3 3 4 4 4 4 4 2 2 0 2 2 4 1 4 2 3 4 4 6 1 1 4 2 3 4 4 4 4 2 2 0 2 2 4 4 0 2 2 2 4 4 0 2 2 2 4 4 1 1 0 0 0 1 1 2 6 8 2 2 2 4 1 1 2 6 8 2 2 2 4 1 1 2 2 4 1 1 2 6 8 2 2 2 4 1 1 2 7 2 2 4 1 1 2 2 4 2 2 4 1 1 2 2 4 2 2 4 2 2 4 1 1 2 2 4 2 2 4 2 7 2 2 4 1 1 2 2 1 3 0 0 1 1 1 1 0 0 0 1 1 1 0 0 1 1 1 0 0 1 1 1 0 0 1 1 1 0 1 1 1 1	PF TP 4 4 0 5 1 17 1 9 2 21 1 0 0 0 0 1 8 2 6 12 70 18 3% Game PF TP 2 8 1 0 0 9 2 8 1 10 0 9 2 8 1 10 0 9 2 8 1 0 0 9 2 8 1 0 0 9 2 8 1 0 0 9 2 7 1 8 0 0 0 0 1 8 8 0 0 0 0 0 1 8 0 0 0 0 1 8 8 0 0 0 0 0 1 8 0 0 0 0 0 1 8 0 0 0 0 0 1 8 0 0 0 0 0 0 0 1 8 0 0 0 0 0 0 0 1 8 0 0 0 0 0 0 0 0 0 0 0 0 0 0	A TO BI 0 0 2 2 3 2 3 0 5 1 0 2 3 0 5 1 0 2 3 0 1 1 0 1 0 0 1 1 0 1 3 0 3 4 0 3 4 0 1 0 1 1 3 0 3 4 0 1 0 1 1 3 0 2 0 0 1 1 1 0 0 1 3 0 1 3 4 0 1 1 1 0 2 0 1 0 1 1 3 0 1 1 2 0 1 3 0 1 3 0 1 3 4 0 1 1 1 0 1 3 0 1 1 1 2 0 1 3 0 1 3 0 1 1 1 0 1 3 0 1 1 1 2 0 1 3 0 1 3 0 1 3 0 1 1 1 2 0 1 3 0 1 3 0 1 1 1 2 0 1 3 0 1 3 0 1 1 1 2 0 1 3 0 1 1 1 2 0 1 1 1 0 1 3 0 0 3 4 0 1 1 1 0 1 1 3 0 0 3 4 0 1 1 1 0 1 1 1 2 0 1 1 1 2 0 1 1 1 0 1 3 0 0 3 4 0 1 1 1 0 1 1 1 2 0 1 1 1 2 0 1 1 1 2 0 1 1 1 0 1 3 0 0 3 4 0 1 1 1 0 1 1 1 2 0 1 1 1 2 0 1 1 1 1 0 1 1 3 0 0 3 0 0 1 1 1 2 0 1 1 1 2 0 1 1 1 2 0 1 1 1 1 1 1 1 3 0 0 1 1 1 1 1 0 3 4 0 1 1 1 0 0 1 1 1 0 0 1 1 1 0 0 1 1 1 0 0 1 1 1 1 0 0 1 1 1 0 0 1 1 1 0 0 1 1 1 1 0 0 1 1 0 0 0 1 1 1 0 0 1 1 0 0 0 1 1 0 0 1 0 0 1 1 0 0 1 0 0	Stl         Min           3         0         25           3         2         21           0         1         35           0         3         26           0         3         29           0         9         0         8           0         15         0         22           7         9         200         %           C         Stl         Min         No           0         0         31         1           1         34         0         18         1           0         14         7         2         2000	VII         VII           ##         21           04         42           12         13           30         32           1st         ##           ##         00           20         33           21         14           ##         00           20         30           01         04           12         21           21         25	RGINIA vs MIJ /09/17 7:02 p RGINIA 52 • 1 Player Lauren Moses Dominique Tot Breyana Masos Jocelyn Willour Aliyah Huland J'Kyra Brown Lisa Jablonows Felicia Aiyeota Mone Jones Team Totals *FG %: 513 857 FF %: 00 807 Player HARRIS,KEYAH HARRIS,KEYAH HARRIS,KEYAH HARRIS,KEYAH HARRIS,KEYAH HARRIS,KEYAH HARRIS,KEYAH HARRIS,KEYAH HARRIS,KEYAH HARRIS,KEYAH HARRIS,KEYAH HARRIS,KEYAH HARRIS,KEYAH HARRIS,KEYAH HARRIS,KEYAH HARRIS,KEYAH HARRIS,KEYAH HARRIS,KEYAH HARRIS,KEYAH HARRIS,KEYAH HARRIS,KEYAH HARRIS,KEYAH HARRIS,KEYAH HARRIS,KEYAH HARRIS,KEYAH HARRIS,KEYAH HARRIS,KEYAH HARRIS,KEYAH HARRIS,KEYAH HARRIS,KEYAH HARRIS,KEYAH HARRIS,KEYAH HARRIS,KEYAH HARRIS,KEYAH HARRIS,KEYAH HARRIS,KEYAH HARRIS,KEYAH HARRIS,KEYAH HARRIS,KEYAH HARRIS,KEYAH HARRIS,KEYAH HARRIS,KEYAH HARRIS,KEYAH HARRIS,KEYAH HARRIS,KEYAH HARRIS,KEYAH HARRIS,KEYAH HARRIS,KEYAH HARRIS,KEYAH HARRIS,KEYAH HARRIS,KEYAH HARRIS,KEYAH HARRIS,KEYAH HARRIS,KEYAH HARRIS,KEYAH HARRIS,KEYAH HARRIS,KEYAH HARRIS,KEYAH HARRIS,KEYAH HARRIS,KEYAH HARRIS,KEYAH HARRIS,KEYAH HARRIS,KEYAH HARRIS,KEYAH HARRIS,KEYAH HARRIS,KEYAH HARRIS,KEYAH HARRIS,KEYAH HARRIS,KEYAH HARRIS,KEYAH HARRIS,KEYAH HARRIS,KEYAH HARRIS,KEYAH HARRIS,KEYAH HARRIS,KEYAH HARRIS,KEYAH HARRIS,KEYAH HARRIS,KEYAH HARRIS,KEYAH HARRIS,KEYAH HARRIS,KEYAH HARRIS,KEYAH HARRIS,KEYAH HARRIS,KEYAH HARRIS,KEYAH HARRIS,KEYAH HARRIS,KEYAH HARRIS,KEYAH HARRIS,KEYAH HARRIS,KEYAH HARRIS,KEYAH HARRIS,KEYAH HARRIS,KEYAH HARRIS,KEYAH HARRIS,KEYAH HARRIS,KEYAH HARRIS,KEYAH HARRIS,KEYAH HARRIS,KEYAH HARRIS,KEYAH HARRIS,KEYAH HARRIS,KEYAH HARRIS,KEYAH HARRIS,KEYAH HARRIS,KEYAH HARRIS,KEYAH HARRIS,KEYAH HARRIS,KEYAH HARRIS,KEYAH HARRIS,KEYAH HARRIS,KEYAH HARRIS,KEYAH HARRIS,KEYAH HARRIS,KEYAH HARRIS,KEYAH HARRIS,KEYAH HARRIS,KEYAH HARRIS,KEYAH HARRIS,KEYAH HARRIS,KEYAH HARRIS,KEYAH HARRIS,KEYAH HARRIS,KEYAH HARRIS,KEYAH HARRIS,KEYAH HARRIS,KEYAH HARRIS,KEYAH HARRIS,KEYAH HARRIS,KEYAH HARRIS,KEYAH HARRIS,KEYAH HARRIS,KEYAH HARRIS,KEYAH HARRIS,KEYAH HARRIS,KEYAH HARRIS,KEYAH HARRIS,KEYAH HARRIS,KEYAH HARRIS,KEYAH HARRIS,KEYAH HARR	AMI Dom. at Wat: 15-9, 4-7 Au f ussaint g n g ghby g El g ski in 5, 7-4 ACC NNA f A f RYKAH c EICA g ENNE g AURA f ESSE SARAH ILA	CC Total FG-FGA 5-15 5-15 5-15 5-15 0-6 5-12 0-1 1-1 0-0 22-64 1-1 0-0 22-64 5-12 0-7 7-11 3-7 7-11 3-7 7-11 0-5 5-13 6-17 7-11 0-7 1-1 0-7 1-1 0-7 1-1 0-7 1-1 0-7 1-1 0-7 1-1 0-7 1-1 0-7 1-1 0-7 1-1 0-7 1-1 0-7 1-1 0-7 1-1 0-7 1-1 0-7 1-1 0-7 1-1 0-7 1-1 0-7 1-1 0-7 1-1 0-7 1-1 0-7 1-1 0-7 1-1 0-7 1-1 0-7 1-1 0-7 1-1 0-7 1-1 0-7 1-1 0-7 1-1 0-7 1-1 0-7 1-1 0-7 1-1 0-7 1-1 0-7 1-1 0-7 1-1 0-7 1-1 0-7 1-1 0-7 1-1 0-7 1-1 0-7 1-1 0-7 1-1 0-7 1-1 0-7 1-1 0-7 1-1 0-7 1-1 0-7 1-1 0-7 1-1 0-7 1-1 0-7 1-1 0-7 1-1 0-7 1-1 0-7 1-1 0-7 1-1 0-7 1-1 0-7 1-1 0-7 1-1 0-7 1-1 0-7 1-1 0-7 1-1 0-7 1-1 0-5 1-2 0-5 1-2 0-5 1-2 0-5 1-2 0-5 1-2 0-5 1-2 0-5 1-2 0-5 1-2 0-5 1-2 0-5 1-2 0-5 1-2 0-5 1-2 0-5 1-2 0-5 1-2 0-5 1-2 0-5 1-2 0-5 1-2 0-5 1-2 0-5 1-2 0-5 1-2 0-5 1-2 0-5 1-2 0-5 1-2 0-5 1-2 0-5 1-2 0-5 1-2 0-5 1-2 0-5 1-2 0-5 1-2 0-5 1-2 0-5 1-2 0-5 1-2 0-5 1-2 0-5 1-2 0-5 1-2 0-5 1-2 0-5 1-2 1-2 0-5 1-2 1-2 0-5 1-2 1-2 1-2 1-2 1-2 1-2 1-2 1-2	3-Ptr           FG-FGA           0-0           0-2           1-5           0-0           0-2           4-9           0-0           0-0           0-1           5-18           3-Ptr           FG-FGA           0-2           0-0           1-3           3-Ptr           FG-FGA           0-2           0-0           1-6           2-5           0-0           0-0           0-0           0-0           0-0           1-6           2-5           0-0           0-0           0-0           0-0           0-0           0-0           0-0           0-0           0-0           0-0           0-0           0-0           0-0           0-0           0-0           0-0           0-0           0-0           0-0           0-0           0-0 <td>FT-FTA           0-2           1-2           0-0           1-3           0-0           1-3           0-0           0-0           0-0           0-0           0-0           0-0           0-0           0-0           0-0           0-0           0-0           0-0           0-0           0-1           4-8           1-5           0-0           0-0           0-0           0-0           0-0           0-0           0-1           4-8           1-5           0-0           0-0           0-0           0-0           0-0           0-0           0-0           10-22</td> <td>Reboles, F           Off D           3           0           3           0           3           0           3           0           3           0           3           0           3           0           3           0           0           0           0           0           0           0           0           0           0           0           0           0           0           0           0           0           0           0           0           0           0           0           0           0           0           0           0           0           0           0           0           0           0           0           0</td> <td>Fla.) punds lef Tot 7 10 5 5 0 2 2 4 0 1 1 9 2 4 3 5 5 4 3 5 8 13 5 5 5 8 13 1 5 5 5 8 13 5 5 5 2 2 2 1 1 0 1 1 2 2 2 2 4 1 0 1 1 1 9 2 4 3 9 2 4 1 0 1 1 1 1 1 9 2 4 1 0 1 1 1 1 1 5 5 5 5 5 6 2 2 2 1 1 1 1 1 2 2 2 2 2 2 4 1 1 1 1 2 5 5 5 5 5 5 5 5 5 6 2 2 2 1 1 1 1 1 2 2 2 2 2 1 1 1 1</td> <td>PF 3 4 2 5 2 4 0 0 1 2 2 4 0 0 1 2 2 4 0 0 1 2 2 4 0 0 1 2 2 4 0 0 1 2 2 4 0 0 0 1 2 2 4 0 0 0 1 2 2 2 4 0 0 0 1 2 2 2 4 0 0 0 1 2 2 2 4 0 0 0 1 2 2 2 4 0 0 0 1 2 2 2 4 0 0 0 0 1 2 2 4 0 0 0 0 1 2 2 1 2 2 1 2 2 1 2 1 2 1 2 1 2 1 2 1 2 1 2 1 2 1 2 1 2 1 2 1 2 1 2 1 2 1 2 1 2 1 2 1 2 1 2 1 2 1 2 1 2 1 2 1 2 1 2 1 2 1 2 1 2 1 2 1 2 1 2 1 2 1 2 1 2 1 2 1 2 1 2 1 2 1 2 1 2 1 2 1 2 1 2 1 2 1 2 1 2 1 2 1 2 1 2 1 2 1 2 1 2 1 1 1 1 1 1 1 1 1 1 1 1 1</td>	FT-FTA           0-2           1-2           0-0           1-3           0-0           1-3           0-0           0-0           0-0           0-0           0-0           0-0           0-0           0-0           0-0           0-0           0-0           0-0           0-0           0-1           4-8           1-5           0-0           0-0           0-0           0-0           0-0           0-0           0-1           4-8           1-5           0-0           0-0           0-0           0-0           0-0           0-0           0-0           10-22	Reboles, F           Off D           3           0           3           0           3           0           3           0           3           0           3           0           3           0           3           0           0           0           0           0           0           0           0           0           0           0           0           0           0           0           0           0           0           0           0           0           0           0           0           0           0           0           0           0           0           0           0           0           0           0           0	Fla.) punds lef Tot 7 10 5 5 0 2 2 4 0 1 1 9 2 4 3 5 5 4 3 5 8 13 5 5 5 8 13 1 5 5 5 8 13 5 5 5 2 2 2 1 1 0 1 1 2 2 2 2 4 1 0 1 1 1 9 2 4 3 9 2 4 1 0 1 1 1 1 1 9 2 4 1 0 1 1 1 1 1 5 5 5 5 5 6 2 2 2 1 1 1 1 1 2 2 2 2 2 2 4 1 1 1 1 2 5 5 5 5 5 5 5 5 5 6 2 2 2 1 1 1 1 1 2 2 2 2 2 1 1 1 1	PF 3 4 2 5 2 4 0 0 1 2 2 4 0 0 1 2 2 4 0 0 1 2 2 4 0 0 1 2 2 4 0 0 1 2 2 4 0 0 0 1 2 2 4 0 0 0 1 2 2 2 4 0 0 0 1 2 2 2 4 0 0 0 1 2 2 2 4 0 0 0 1 2 2 2 4 0 0 0 1 2 2 2 4 0 0 0 0 1 2 2 4 0 0 0 0 1 2 2 1 2 2 1 2 2 1 2 1 2 1 2 1 2 1 2 1 2 1 2 1 2 1 2 1 2 1 2 1 2 1 2 1 2 1 2 1 2 1 2 1 2 1 2 1 2 1 2 1 2 1 2 1 2 1 2 1 2 1 2 1 2 1 2 1 2 1 2 1 2 1 2 1 2 1 2 1 2 1 2 1 2 1 2 1 2 1 2 1 2 1 2 1 2 1 2 1 2 1 2 1 2 1 2 1 2 1 2 1 2 1 1 1 1 1 1 1 1 1 1 1 1 1
02/05/16 8-3 ACC n fr f 0 0 0 0 0 0 0 0 0 0 0 0 0	Duke vs           5 1 p.m. at JPJ           5 1 p.m. at JPJ           2-5         0-0           2-4         0-0           7-11         3-5           4.10         1-4           7-10         4-6           0-1         0-0           2-3         0-0           2-4.5         0-0           2-2         0-0           28-51         8-17           42.9%         3d: 10-15           24.5         0.0           28-51         8-17           42.9%         3d: 10-15           2.49         0-0           3-8         3-5           4-11         1-3           3-6         0-2           2-4         2-3           3-11         2-6           0-2         0-1           1-4         0-0           0-0         0-0	s Virgini           Arena, C           0-0           1-2           0-0           3-4           0-0           0-0           3-4           0-0           0-0           3-4           0-0           0-0           6-8           66 7%           50.0%           50.0%           50.0%           50.0%           6-7           0-0           2-2           0-0           2-2           0-0           2-2           0-0           2-2           0-0           2-2           0-0           0-1           2-2           0-0           0-0           0-0           0-0           0-0           0-0           0-0           0-0           0-0           0-0           0-0           0-0           0-0           0-0           0-0           0-0           0-	a kharlottesv kebounds ff Def Tot 1 1 4 5 0 2 2 0 3 3 1 2 3 2 4 6 0 1 1 4 5 0 0 0 1 4 5 0 0 0 1 2 3 2 4 6 0 0 0 1 4 5 0 0 0 1 2 3 2 4 6 0 1 1 4 4 5 0 0 0 0 1 2 3 2 4 6 0 0 0 0 3 3 3 3 4 4 6 1 0 0 1 1 4 5 0 0 0 1 4 5 0 0 0 0 3 3 3 4 4 6 1 0 0 3 3 3 4 4 6 1 0 0 1 1 2 2 8 2 3 2 4 6 0 0 0 0 3 3 3 4 4 6 1 0 0 1 1 4 5 0 0 0 0 3 3 4 2 2 2 5 7 2 2 8 1 1 2 2 2 4 4 4 6 1 0 0 1 2 2 3 2 4 1 1 2 2 4 6 8 2 2 2 4 1 1 2 2 2 4 1 1 2 2 2 4 1 1 2 2 2 4 2 2 4 1 1 2 2 2 4 2 2 4 1 1 2 2 2 4 2 2 4 2 2 4 1 1 2 2 2 4 2 7 2 2 4 1 1 2 2 1 3 0 0 1 1 1 0 0 0 1 1 1 0 0 0 0 1 1 1 0 0 0 0 1 1 1 0 0 0 0 1 1 1 0 0 1 1 1 1	PF         TP           4         4           0         5           1         17           9         2           1         17           1         9           2         2           1         0           0         0           1         2           6         1           12         70           1%         Game           9         2           1         10           0         2           1         8           0         0           2         8           1         6           1         8           0         0           0         2           1         8           0         0           0         2           1         8           0         0           0         2           7         51           5%         Game	A TO BIL 0 0 2 2 2 2 2 3 0 5 1 0 2 3 0 5 1 0 2 3 0 1 1 0 1 0 0 2 0 0 1 1 0 1 1 0 2 0 0 1 1 0 1 3 0 3 4 0 1 0 1 1 3 0 2 1 3 0 0 1 1 0 1 3 0 1 3 0 0 3 4 0 1 1 1 0 2 0 0 1 1 1 0 2 0 0 1 1 0 1 3 0 1 0 0 1 3 0 0 3 4 0 1 1 1 0 2 0 0 1 1 1 0 1 0 0 1 1 0 1 0 0 1 1 0 1 0 0 1 1 0 1 1 0 1 0 0 1 1 0 1 1 0 1 0 0 1 1 0 1 1 0 0 0 1 1 1 0 1 1 0 0 0 1 1 1 0 0 0 0	Stl         Min           8         0         25           8         2         21           1         1         35           3         36         3           0         3         29           0         9         0         8           0         15         0         22           7         9         200         %           0         15         0         22           7         9         200         %           0         15         0         2           0         30         0         2           0         31         0         31           0         1         25         0         17           0         1         2         200         %           0         1         25         0         17           0         1         2         2         200           %         Deadball         Rebounds         %         Deadball           %         Deadball         8         %         No         14	VII         VII           ##         21           04         42           12         13           30         32           1st         ##           ##         00           20         33           21         14           ##         00           20         30           01         04           12         21           21         25	RGINIA vs MIJ /09/17 7:02 p RGINIA 52 • 1 Player Lauren Moses Dominique Tot Breyana Masos Jocelyn Willour Aliyah Huland J'Kyra Brown Lisa Jablonows Felicia Aiyeota Mone Jones Team Totals · r6 %. 5-13 85 % - 2-3 86 % -	AMI Dom. at Wat: 15-9, 4-7 Au f ussaint g n g ghby g El g ski in 6 2nd: 3-12 0-3 0-3 0-3 6, 7-4 ACC NNA f A f RYKAH c 56, 7-4 ACC NNA f IA f RYKAH c IA f IA f RYKAH c IA f RYKAH c IA f SARA SARA SARA SARA SARA SARA SARA SARA SARA SARA SARA SARA SARA SARA SARA SARA SARA SARA SARA SARA SARA SARA SARA SARA SARA SARA SARA SARA SARA SARA SARA SARA SARA SARA SARA SARA SARA SARA SARA SARA SARA SARA SARA SARA SARA SARA SARA SARA SARA SARA SARA SARA SARA SARA SARA SARA SARA SARA SARA SARA SARA SARA SARA SARA SARA SARA SARA SARA SARA SARA SARA SARA SARA SARA SARA SARA SARA SARA SARA SARA SARA SARA SARA SARA SARA SARA SARA SARA SARA SARA SARA SARA SARA SARA SARA SARA SARA SARA SARA SARA SARA SARA SARA SARA SARA SARA SARA SARA SARA SARA SARA SARA SARA SARA SARA SARA SARA SARA SARA SARA SARA SARA SARA SARA SARA SARA SARA SARA SARA SARA SARA SARA SARA SARA SARA SARA SARA SARA SARA SARA SARA SARA SARA SARA SARA SARA SARA SARA SARA SARA SARA SARA SARA SARA SARA SARA SARA SARA SARA SARA SARA SARA SARA SARA SARA SARA SARA SARA SARA SARA SARA SARA SARA SARA SARA SARA SARA SARA SARA SARA SARA SARA SARA SARA SARA SARA SARA SARA SARA SARA SARA SARA SARA SARA SARA SARA SARA SARA SARA SARA SARA SARA SARA SARA SARA SARA SARA SARA SARA SARA SARA SARA SARA SARA SARA SARA SARA SARA SARA SARA SARA SARA SARA SARA SARA SARA SARA SARA SARA SARA SARA SARA SARA SARA SARA SARA SARA SARA SARA SARA SARA SARA SARA SARA SARA SARA SARA SARA SARA SARA SARA SARA SARA SARA SARA SARA SARA SARA SARA SARA SARA SARA SARA SARA SARA SARA SARA SARA SARA SARA SARA SARA SARA SARA SARA SARA SARA SARA SARA SARA SAR	CC Total FG-FGA 5-15 5-15 5-15 5-15 0-1 1-1 0-0 22-64 22-64 7 7 7 7 7 7 7 7 7 7 7 7 7	3-Ptr           FG-FGA           0-0           0-2           1-5           0-2           4-9           0-0           0-0           5-18           3-Ptr           FG-FGA           0-2           0-3           3-6           1-3           3-7           0-2           0-3           0-1           0-2           0-3           0-1           0-2           0-3           0-1           0-2           0-3           0-4           0-2           0-0           0-1           0-2           0-3           0-4           0-5           0-6           0-7           0-8           0-9           0-9           0-0           0-0           0-0           0-0           0-0	FT-FTA           0-2           1-2           0-0           1-3           0-0           1-3           0-0           0-0           0-0           0-0           0-0           0-0           0-0           0-0           0-0           0-0           0-0           0-0           0-0           0-1           4-8           1-5           0-1           4-8           1-5           0-1           0-2           3-4           0-2           3-4           0-2           3-4           0-0           0-0           0-0           0-0           0-0	Reboles, F           Off D           3           0           3           0           3           0           3           0           3           0           3           0           3           0           3           0           0           0           0           0           0           0           0           0           0           0           0           0           0           0           0           0           0           0           0           0           0           0           0           0           0           0           0           0           0           0           0           0           0           0           0	Fla.)           punds           lef Tot           7           10           2           2           4           0           1           2           2           4           3           9           24           3           9           24           3           9           24           3           9           24           3           9           24           3           9           24           3           9           9           24           3           9           9           9           9           9           9           9           9           9           9           9           9           9           1           1           1           1	PF 3 4 2 5 5 4 0 0 0 1 1 21 2 2.0% 5 0.0% 5 0 4 2 2 0 0 4 2 0 0 1 1 1
02/05/16 8-3 ACC n r f r f y nwell g n 6 2nd: 6-14 5 3-3 -0 -0 -0 -0 -0 -0 -0 -0 -0 -0	Duke vs           5 1 p.m. at JPJ           5 1 p.m. at JPJ           2-5         0-0           2-4         0-0           7-11         3-5           4-10         1-4           7-10         4-6           0-1         0-0           2-5         0-0           2-7         0-0           2-8         0-0           2-9         0-0           2-2         0-0           28-51         8-17           42.9%         3d: 10-15           20.0%         3d: 10-15           24.9         0-0           3-8         3-5           4-11         1-3           3-6         0-2           2-2-4         2-3           3-11         2-6           0-2         0-1           1-4         0-0           0-0         0-0           0-55         8-20	s Virgini           Arena, C           FFT-FTA           O-O           0-0           0-0           0-0           0-0           0-0           0-0           0-0           0-0           0-0           0-0           0-0           0-0           0-0           0-0           0-0           0-0           0-0           0-0           0-0           0-1           1-2           0-0           0-1           1-2           0-0           0-0           0-0           0-0           0-0           0-0           0-0           0-0           0-0           0-0           0-0           0-0           0-0           0-0           0-0           0-0           0-0           0-0           0-0           0-0           0-0           0-0           0-0	a           tharlottesu	PF         TP           4         4           0         5           1         17           9         2           1         17           1         9           2         2           1         0           0         0           1         2           6         1           12         70           1%         Game           9         2           1         10           0         2           1         8           0         0           2         8           1         6           1         8           0         0           0         2           1         8           0         0           0         2           1         8           0         0           0         2           7         51           5%         Game	A TO BIL 0 0 3 2 2 3 2 3 0 1 1 0 1 0 1 2 0 0 1 1 0 0 1 1 1 1 3 2 1 1 1 3 0 3 0 0 1 0 1 0 1 1 1 0 0 3 4 0 1 1 1 0 0 3 4 0 1 0 1 0 1 1 1 0 0 3 4 0 1 0 1 0 1 1 1 0 0 3 4 0 1 0 1 0 1 1 0 0 2 0 0 1 1 1 0 0 3 0 0 0 4 0 1 1 0 0 4 0 1 0 1 0 1 1 0 0 3 0 0 0 4 0 1 0 1 0 1 0 0 1 0 1 0 1 1 0 0 2 0 0 1 0 1 1 0 0 4 0 1 0 1 0 1 0 0 1 0 1 0 1 0 0 1 0 0 1 0 1 0 1 0 0	Stl         Min           3         0         25           2         21         1         35           3         36         3         29           0         3         29         0         9           0         3         29         0         9           0         0         22         7         9         200           %         Deadball         Rebounds         2         2           0         0         24         0         31         1         34           0         1         34         0         18         1         25         1         2         200           %         2         2000         7         9         200         31         1         34         0         18         1         1         24         0         14         0         7         2         2         2000         14         14         14         14         14         14         14         14         14         15         14         14         14         14         14         14         14         14         14         14         14	VII 02, VI 21 04 44 12 13 23 10 14 30 32 32 1st MI 8# 00 20 00 20 00 20 30 00 20 30 01 04 42 21 1st	RGINIA vs MIJ           /09/17 7:02 p           RGINIA 52 • 1           Player           Lauren Moses           Dominique Tot           Breyana Masou           Jocelyn Willoug           Jocelyn Willoug           Lisa Jablonows           Felicia Aiyeota           Mone Jones           Team           Totals           - F6%: 513           - 86%: 513           AMI 63 • 18-6           Player           HARRIS,KEYAH           HAYES,KEYAN           DAVENPORT, E           MOTLEY,ADRII           CORNELUS,L)           HOF,EMESE           PRATHER,KHA           Team           Totals	AMI Dom. at Wat: 15-9, 4-7 Au f ussaint g n g ghby g El g ski n % 2nd: 3-12 0-3 6, 7-4 ACC NNA f AA f RYKAH c 56, 7-4 ACC NNA f AA f RYKAH c ILA % 2nd: 2-10 % 2nd: 2-10 % 2nd: 2-10 % 2nd: 2-10	CC Total FG-FGA 5-12- 5-55- 5-15 0-6 5-12- 0-7 0-7 1-1 0-0 22-64 0.0% 0.0% 0.0% 0.0% 7-11 3-5 5-13 0-10 1-1 0-0 0.0% 0.0% 0.0% 0.0% 0.0% 0.0% 0.0% 0.0% 0.0% 0.0% 0.0% 0.0% 0.0% 0.0% 0.0% 0.0% 0.0% 0.0% 0.0% 0.0% 0.0% 0.0% 0.0% 0.0% 0.0% 0.0% 0.0% 0.0% 0.0% 0.0% 0.0% 0.0% 0.0% 0.0% 0.0% 0.0% 0.0% 0.0% 0.0% 0.0% 0.0% 0.0% 0.0% 0.0% 0.0% 0.0% 0.0% 0.0% 0.0% 0.0% 0.0% 0.0% 0.0% 0.0% 0.0% 0.0% 0.0% 0.0% 0.0% 0.0% 0.0% 0.0% 0.0% 0.0% 0.0% 0.0% 0.0% 0.0% 0.0% 0.0% 0.0% 0.0% 0.0% 0.0% 0.0% 0.0% 0.0% 0.0% 0.0% 0.0% 0.0% 0.0% 0.0% 0.0% 0.0% 0.0% 0.0% 0.0% 0.0% 0.0% 0.0% 0.0% 0.0% 0.0% 0.0% 0.0% 0.0% 0.0% 0.0% 0.0% 0.0% 0.0% 0.0% 0.0% 0.0% 0.0% 0.0% 0.0% 0.0% 0.0% 0.0% 0.0% 0.0% 0.0% 0.0% 0.0% 0.0% 0.0% 0.0% 0.0% 0.0% 0.0% 0.0% 0.0% 0.0% 0.0% 0.0% 0.0% 0.0% 0.0% 0.0% 0.0% 0.0% 0.0% 0.0% 0.0% 0.0% 0.0% 0.0% 0.0% 0.0% 0.0% 0.0% 0.0% 0.0% 0.0% 0.0% 0.0% 0.0% 0.0% 0.0% 0.0% 0.0% 0.0% 0.0% 0.0% 0.0% 0.0% 0.0% 0.0% 0.0% 0.0% 0.0% 0.0% 0.0% 0.0% 0.0% 0.0% 0.0% 0.0% 0.0% 0.0% 0.0% 0.0% 0.0% 0.0% 0.0% 0.0% 0.0% 0.0% 0.0% 0.0% 0.0% 0.0% 0.0% 0.0% 0.0% 0.0% 0.0% 0.0% 0.0% 0.0% 0.0% 0.0% 0.0% 0.0% 0.0% 0.0% 0.0% 0.0% 0.0% 0.0% 0.0% 0.0% 0.0% 0.0% 0.0% 0.0% 0.0% 0.0% 0.0% 0.0% 0.0% 0.0% 0.0% 0.0% 0.0% 0.0% 0.0% 0.0% 0.0% 0.0% 0.0% 0.0% 0.0% 0.0% 0.0% 0.0% 0.0% 0.0% 0.0% 0.0% 0.0% 0.0% 0.0% 0.0% 0.0% 0.0% 0.0% 0.0% 0.0% 0.0% 0.0% 0.0% 0.0% 0.0% 0.0% 0.0% 0.0% 0.0% 0.0% 0.0% 0.0% 0.0% 0.0% 0.0% 0.0% 0.0% 0.0% 0.0% 0.0% 0.0% 0.0% 0.0% 0.0% 0.0% 0.0% 0.0% 0.0% 0.0% 0.0% 0.0% 0.0% 0.0% 0.0% 0.0% 0.0% 0.0% 0.0% 0.0% 0.0% 0.0% 0.0% 0.0% 0.0% 0.0% 0.0% 0.0% 0.0% 0.0% 0.0% 0.0% 0.0% 0.0% 0.0% 0.0% 0.0% 0.0% 0.0% 0.0% 0.0% 0.0% 0.0% 0.0% 0.0% 0.0% 0.0% 0.0% 0.0% 0.0% 0.0% 0.0% 0.0% 0.0% 0.0% 0.0% 0.0% 0.0% 0.0	3-Ptr           FG-FGA           0-0           0-2           1-5           0-0           0-2           4-9           0-0           0-0           5-16           3-76           FG-FGA           0-2           1-3           3-Ptr           FG-FGA           0-2           0-0           0-16           2-5           0-0           0-0           0-0           0-16           2-5           0-2           0-0           0-0           0-0           0-0           0-16           2-5           0-2           0-0           0-0           0-0           0-0           0-0           3-15           3-16	FT-FTA           0-2           1-2           0-0           1-3           0-0           0-0           0-0           0-0           0-0           0-0           0-0           0-0           0-0           0-0           0-0           0-0           0-0           0-0           0-0           0-0           0-122           0-0           0-0           0-0           0-0           0-0           0-0           0-122           10-222	Reboles, F           Off D           3           0           3           0           3           0           3           0           3           0           3           0           3           0           3           0           0           0           0           0           0           0           0           0           0           0           0           0           0           0           0           0           0           0           0           0           0           0           0           0           0           0           0           0           0           0           0           0           0           0           0	Fla.) punds lef Tot 7 10 5 5 0 2 2 4 0 1 1 9 2 4 3 5 5 4 3 5 8 13 5 5 5 8 13 1 5 5 5 8 13 5 5 5 2 2 2 1 1 0 1 1 2 2 2 2 4 1 0 1 1 1 9 2 4 3 9 2 4 1 0 1 1 1 1 1 9 2 4 1 0 1 1 1 1 1 5 5 5 5 5 6 2 2 2 1 1 1 1 1 2 2 2 2 2 2 4 1 1 1 1 2 5 5 5 5 5 5 5 5 5 6 2 2 2 1 1 1 1 1 2 2 2 2 2 1 1 1 1	PF 3 4 2 5 2 4 0 0 1 1 21 2.0% 0 0 4 2 0 0 4 2 0 0 1 1 1 1 1 3.3%
02/05/16 8-3 ACC n f f r f 9 9 10 10 10 10 10 10 10 10 10 10	Duke vs           5 1 p.m. at JPJ           5 1 p.m. at JPJ           2-5         0-0           2-4         0-0           7-11         3-5           4-10         1-4           7-10         4-6           0-1         0-0           2-5         0-0           2-7         0-0           2-8         0-0           2-9         0-0           2-2         0-0           28-51         8-17           42.9%         3d: 10-15           20.0%         3d: 10-15           24.9         0-0           3-8         3-5           4-11         1-3           3-6         0-2           2-2-4         2-3           3-11         2-6           0-2         0-1           1-4         0-0           0-0         0-0           0-55         8-20	s Virgini           Arena, C           FFT-FTA           O-O           0-0           0-0           0-0           0-0           0-0           0-0           0-0           0-0           0-0           0-0           0-0           0-0           0-0           0-0           0-0           0-0           0-0           0-0           0-0           0-1           1-2           0-0           0-1           1-2           0-0           0-0           0-0           0-0           0-0           0-0           0-0           0-0           0-0           0-0           0-0           0-0           0-0           0-0           0-0           0-0           0-0           0-0           0-0           0-0           0-0           0-0           0-0	a           tharlottesu	PF         TP           4         4           0         5           1         17           9         2           1         17           1         9           2         2           1         0           0         0           1         2           6         1           12         70           1%         Game           9         2           1         10           0         2           1         8           0         0           2         8           1         6           1         8           0         0           0         2           1         8           0         0           0         2           1         8           0         0           0         2           7         51           5%         Game	A TO BIL 0 0 3 2 2 3 2 3 0 1 1 0 1 0 1 2 0 0 1 1 0 0 1 1 1 1 3 2 1 1 1 3 0 3 0 0 1 0 1 0 1 1 1 0 0 3 4 0 1 1 1 0 0 3 4 0 1 0 1 0 1 1 1 0 0 3 4 0 1 0 1 0 1 1 1 0 0 3 4 0 1 0 1 0 1 1 0 0 2 0 0 1 1 1 0 0 3 0 0 0 4 0 1 1 0 0 4 0 1 0 1 0 1 1 0 0 3 0 0 0 4 0 1 0 1 0 1 0 0 1 0 1 0 1 1 0 0 2 0 0 1 0 1 1 0 0 4 0 1 0 1 0 1 0 0 1 0 1 0 1 0 0 1 0 0 1 0 1 0 1 0 0	Stl         Min           3         0         25           2         21         1         35           3         36         3         29           0         3         29         0         9           0         3         29         0         9           0         0         22         7         9         200           %         Deadball         Rebounds         2         2           0         0         24         0         31         1         34           0         1         34         0         18         1         25         1         2         200           %         0         17         0         14         0         7         2         2000         14         14         14         14         14         14         14         14         14         14         14         14         14         14         14         14         14         14         14         14         14         15         14         14         14         14         14         14         14         14         14         14         14	VII 02, VI 21 04 04 04 12 13 23 10 14 14 30 32 32  NI 01 04 20 30 020 30 03 32 32  1st  55  1st  12  13 13 23 10 14 12 13 23 10 14 12 13 23 10 14 14 12 13 23 10 14 14 12 13 23 10 14 14 12 13 23 10 14 14 12 13 23 10 14 14 14 12 13 23 10 14 14 14 14 14 14 14 14 14 14 14 14 14	RGINIA vs MIJ /09/17 7:02 p RGINIA 52 • 1 Player Lauren Moses Dominique Tot Brevana Masou Jocelyn Willouw Lisa Jablonows Felicia Aiyeota Mone Jones Team Totals - FG %: 513 3859 AMI 63 • 18-6 Player HARRIS,KEYAI HAYES,KEYAN DAVENPORT, E MARENS,KEYAN MOTLEY,ADRIJ CORNELIUS, J. HOF,EMESE PRATHER,KHAA Totals - FG %: 10-19 5269	AMI Dom. at Wat: 15-9, 4-7 Au f ussaint g n g ghby g El g ski n % 2nd: 3-12 0-3 6, 7-4 ACC NNA f AA f RYKAH c 56, 7-4 ACC NNA f AA f RYKAH c ILA % 2nd: 2-10 % 2nd: 2-10 % 2nd: 2-10 % 2nd: 2-10	CC Total FG-FGA 5-12- 5-55- 5-15 0-6 5-12- 0-7 0-7 1-1 0-0 22-64 0.0% 0.0% 0.0% 0.0% 7-11 3-5 5-13 0-10 1-1 0-0 0.0% 0.0% 0.0% 0.0% 0.0% 0.0% 0.0% 0.0% 0.0% 0.0% 0.0% 0.0% 0.0% 0.0% 0.0% 0.0% 0.0% 0.0% 0.0% 0.0% 0.0% 0.0% 0.0% 0.0% 0.0% 0.0% 0.0% 0.0% 0.0% 0.0% 0.0% 0.0% 0.0% 0.0% 0.0% 0.0% 0.0% 0.0% 0.0% 0.0% 0.0% 0.0% 0.0% 0.0% 0.0% 0.0% 0.0% 0.0% 0.0% 0.0% 0.0% 0.0% 0.0% 0.0% 0.0% 0.0% 0.0% 0.0% 0.0% 0.0% 0.0% 0.0% 0.0% 0.0% 0.0% 0.0% 0.0% 0.0% 0.0% 0.0% 0.0% 0.0% 0.0% 0.0% 0.0% 0.0% 0.0% 0.0% 0.0% 0.0% 0.0% 0.0% 0.0% 0.0% 0.0% 0.0% 0.0% 0.0% 0.0% 0.0% 0.0% 0.0% 0.0% 0.0% 0.0% 0.0% 0.0% 0.0% 0.0% 0.0% 0.0% 0.0% 0.0% 0.0% 0.0% 0.0% 0.0% 0.0% 0.0% 0.0% 0.0% 0.0% 0.0% 0.0% 0.0% 0.0% 0.0% 0.0% 0.0% 0.0% 0.0% 0.0% 0.0% 0.0% 0.0% 0.0% 0.0% 0.0% 0.0% 0.0% 0.0% 0.0% 0.0% 0.0% 0.0% 0.0% 0.0% 0.0% 0.0% 0.0% 0.0% 0.0% 0.0% 0.0% 0.0% 0.0% 0.0% 0.0% 0.0% 0.0% 0.0% 0.0% 0.0% 0.0% 0.0% 0.0% 0.0% 0.0% 0.0% 0.0% 0.0% 0.0% 0.0% 0.0% 0.0% 0.0% 0.0% 0.0% 0.0% 0.0% 0.0% 0.0% 0.0% 0.0% 0.0% 0.0% 0.0% 0.0% 0.0% 0.0% 0.0% 0.0% 0.0% 0.0% 0.0% 0.0% 0.0% 0.0% 0.0% 0.0% 0.0% 0.0% 0.0% 0.0% 0.0% 0.0% 0.0% 0.0% 0.0% 0.0% 0.0% 0.0% 0.0% 0.0% 0.0% 0.0% 0.0% 0.0% 0.0% 0.0% 0.0% 0.0% 0.0% 0.0% 0.0% 0.0% 0.0% 0.0% 0.0% 0.0% 0.0% 0.0% 0.0% 0.0% 0.0% 0.0% 0.0% 0.0% 0.0% 0.0% 0.0% 0.0% 0.0% 0.0% 0.0% 0.0% 0.0% 0.0% 0.0% 0.0% 0.0% 0.0% 0.0% 0.0% 0.0% 0.0% 0.0% 0.0% 0.0% 0.0% 0.0% 0.0% 0.0% 0.0% 0.0% 0.0% 0.0% 0.0% 0.0% 0.0% 0.0% 0.0% 0.0% 0.0% 0.0% 0.0% 0.0% 0.0% 0.0% 0.0% 0.0% 0.0% 0.0% 0.0% 0.0% 0.0% 0.0% 0.0% 0.0% 0.0% 0.0% 0.0% 0.0% 0.0% 0.0% 0.0% 0.0% 0.0% 0.0% 0.0% 0.0% 0.0% 0.0% 0.0% 0.0% 0.0% 0.0% 0.0% 0.0% 0.0% 0.0% 0.0% 0.0% 0.0% 0.0% 0.0% 0.0% 0.0% 0.0% 0.0% 0.0% 0.0% 0.0% 0.0% 0.0% 0.0% 0.0% 0.0% 0.0	3-Ptr           FG-FGA           0-0           0-2           1-5           0-0           0-2           4-9           0-0           0-0           5-16           3-76           FG-FGA           0-2           1-3           3-Ptr           FG-FGA           0-2           0-0           0-16           2-5           0-0           0-0           0-0           0-16           2-5           0-2           0-0           0-0           0-0           0-0           0-16           2-5           0-2           0-0           0-0           0-0           0-0           0-0           3-15           3-16	FT-FTA           0-2           1-2           0-0           1-3           0-0           0-0           0-0           0-0           0-0           0-0           0-0           0-0           0-0           0-0           0-0           0-0           0-0           0-0           0-0           0-0           0-122           0-0           0-0           0-0           0-0           0-0           0-0           0-122           10-222	Reboles, F           Off D           3           0           3           0           3           0           3           0           3           0           3           0           3           0           3           0           0           0           0           0           0           0           0           0           0           0           0           0           0           0           0           0           0           0           0           0           0           0           0           0           0           0           0           0           0           0           0           0           0           0           0	Fla.) punds lef Tot 7 10 5 5 0 2 2 4 0 1 1 9 2 4 3 5 5 4 3 5 8 13 5 5 5 8 13 1 5 5 5 8 13 5 5 5 2 2 2 1 1 0 1 1 2 2 2 2 4 1 0 1 1 1 9 2 4 3 9 2 4 1 0 1 1 1 1 1 9 2 4 1 0 1 1 1 1 1 5 5 5 5 5 6 2 2 2 1 1 1 1 1 2 2 2 2 2 2 4 1 1 1 1 2 5 5 5 5 5 5 5 5 5 6 2 2 2 1 1 1 1 1 2 2 2 2 2 1 1 1 1	PF 3 4 2 5 2 4 0 0 1 1 21 2.0% 0 0 4 2 0 0 4 2 0 0 1 1 1 1 1 3.3%



## Player

25 15

24

42

44 Ona Udoh

32 Milan Quinn
41 Elisa Penna
02 Amber Campbell

Ariel Stephenson Kortni Simmons

Kelila Atkinson

1st - FG %: 3-12 25.0% 3FG %: 0-5 0.0% FT %: 1-4 25.0%

Virginia 60 • 16-9, 5-7 ACC

Lisa Jablonowski

Dominique Toussaint Breyana Mason

Jocelyn Willoughby

Lauren Moses

Jae'Lisa Allen J'Kyra Brown

23 Aliyah Huland El 30 Felicia Aiyeotan

1st - FG %: 3-12 25.0% 3FG %: 1-2 50.0% FT %: 5-7 71.4%

32 Mone Jones

Team Totals

Score by periods

Wake Forest Virginia

Tyra Whitehead

14 Alex Sharp

Team Totals

## Player

14

21

04

12

13

10

Wake Forest 57 • 14-11, 5-7 ACC

## Official Basketball Box Score -- Game Totals -- Final Statistics Wake Forest vs Virginia 02/12/17 2 p.m. at JPJ Arena, Charlottesville, Va.

Rebounds

42 21 57 8 19 4

4th: 5-11 45.5% 2-5 40.0% 3-4 75.0%

Rebounds

3 3

4

4

0

26 43 16

4th: 5-14 35.7% 0-2 0.0% 3-8 37.5%

0 4

2 1 2

1 3 0

17

FG-FGA FT-FTA Off Def Tot PF

3-4 2-2 0-0

1-2 6-8 0-0

0-0 0-2

0-0

12-18 15 27

FG-FGA FG-FGA FT-FTA Off Def Tot PF

0-2 1-4 5-5 0-0 2 4 0

1-2

0-0 5-6

0-0

1-2 0-0

7-12 13-21

3rd: 3-13 23.1% 1-2 50.0% 0-0 0.0%

 1st
 2nd
 3rd
 4th
 OT
 Total

 7
 6
 18
 15
 11
 57

 12
 14
 7
 13
 14
 60
 WA

3-Ptr

0-0 0-4

0-2

2-4

3-10 0-0

0-0

0-0

0-0

5-20

3-Ptr

0-0

2-2 0-1

0-0

0-0 4-8

0-0

0-0

0-0

3rd: 6-19 31.6% 2-7 28.6%

Total

FG-FGA

3-9 4-14

3-6

3-6

6-17 0-2

0-1

1-4

0-0

20-59

25.0% 0.0%

Total

1-3 4-8

6-13 1-5

3-14

0-1 4-10

0-2

1-6 0-0

20-62

2nd: 5-16 31.3% 3-4 75.0% 1-2 50.0%

2nd: 3-12 0-1 0-0

a



225

Deadball Rebounds

27 24 28

42

39

31

9

10

8

Deadball Rebounds 6

3 11 225

A TO Blk Stl Min

2 1 0 0 4 0 1 4 0 3 0 0

Game: 20-59 33.9% 5-20 25.0% 12-18 66.7%

TP

030

60 7 15

Game:

Off T/O 13 20 In

Paint 20 24

0 1

0 0

0 0

0 0

20-62 32.3% 7-12 58.3% 13-21 61.9%

2nd Fast

Score tied - 7 times. Lead changed - 5 times.

Chance Break Bench 5 4 2 14 4 20

ΤР



## Official Basketball Box Score -- Game Totals -- Final Statistics Florida State vs Virginia 02/16/17 7 p.m. at JPJ Arena, Charlottesville, Va.

ACC

			Total	3-Ptr		Rel	boun	ds							
##	Player		FG-FGA	FG-FGA	FT-FTA	Off	Def	Tot	PF	TP	Α	то	Blk	Stl	Mi
20	Shakayla Thomas	f	5-7	0-0	1-3	2	3	5	0	11	0	2	2	1	1
23	Ivey Slaughter	f	6-10	0-0	0-0	2	7	9	2	12	1	2	1	2	3
10	Leticia Romero	g	1-8	1-5	0-0	2	3	5	2	3	3	2	0	0	3
12	Brittany Brown	g	4-12	1-5	1-2	2	0	2	2	10	2	2	0	3	3
32	Imani Wright	g	1-11	1-10	1-2	0	1	1	4	4	2	1	0	1	3
11	Maria Conde		0-1	0-1	0-0	0	0	0	1	0	0	0	0	2	
24	Nicole Ekhomu		1-3	1-2	0-2	2	0	2	0	3	0	2	0	0	
25	Ama Degbeon		3-4	0-0	2-2	2	1	3	5	8	0	0	0	0	2
50	Chatrice White		0-4	0-0	0-0	0	1	1	3	0	0	1	1	0	1
	Team					1	3	4							
	Totals		21-60	4-23	5-11	13	19	32	19	51	8	12	4	9	20
1st	- FG %: 4-17 23.5% 2nd: 7-	-16	43.8%	3rd: 8-16	50.0%	4th	2-11	18	.2%	Game	: 21	60	35.0%	[	Deadl
		)-4 L-2	0.0%	1-5 3-8	20.0% 37.5%		1-7		1.3%		4- 5-		17.4% 15.5%	R	ebou 3
14 21	Lisa Jablonowski Lauren Moses	f	1-4 2-2	0-1	0-0	3	5 0	8	0 2 2	2	0	1	1	1	2
04	Dominique Toussaint	q	6-11	2-3	0-0	Ő	4	4	2	14	1	4	Ō	ŏ	2
12	Breyana Mason	g	4-5	0-0	0-0	1	2	3	1	8	2	0	0	0	3
13	Jocelyn Willoughby	g	2-8	0-2	4-4	1	3	4	2	8	0	7	0	2	2
10	J'Kyra Brown		1-7	0-3	8-10	1	5	6	2	10	3	1	0	1	2
23	Aliyah Huland El		3-8	1-2	0-2	1	1	2	3	7	0	1	1	1	2
30	Felicia Aiyeotan		1-4	0-0	2-4	2	4	6	1	4	0	0	0	0	1
32	Mone Jones		1-1	0-0	0-0	0	0	0	0	2	1	0	0	0	
	Team					4	5	9							
	Totals		21-50	3-11	15-22	13	29	42	13	60	7	14	3	5	20
1st		-11 L-2 L-2	36.4% 50.0% 50.0%	3rd: 4-11 0-3 7-10	36.4% 0.0% 70.0%	4th	6-12 2-3 5-6	66	1.0% 5.7% 1.3%	Game	21 3- 15-	11 :	\$2.0% 27.3% 58.2%		Dead ebou 4
Tech	cials: Joseph Vaszily, Jennifer F hnical fouls: Florida State-None Indance: 3161				tephens										
Sco		st	2nd 3rd		Total				In	Of		2nd		ist	
Flor	ida State 1	.1	15 20	5	51		Point	s	Paint	T/(			e Bre		Bend 11
Virg	jinia 1	.6	10 15	19	60		VA		20	7		12		+ )	23
Virg					FS		30 20	8		15 12	(	4			

Last FG - WF OT-00:09, VA OT-00:23. Largest lead - WF by 3 1st-07:22, VA by 16 3rd-09:09. WF led for 03:13. VA led for 36:26. Game was tied for 05:21

Officials: Edward Sidlasky, Pualani Spurlock, Kevin Sparrock Technical fouls: Wake Forest-None. Virginia-None. Attendance: 4378 FO: UVA 13 @ 0:47 (OT)

## **Official Basketball Box Score -- Game Totals -- Final Statistics** Virginia vs Virginia Tech 02/19/17 3:00 PM at Cassell Coliseum, Blacksburg, Va.

#### Virginia 63 • 18-9, 7-7

VII	ginia 05 • 16-9, 7-7													
		Total	3-Ptr		Reb	ound	ds .							
##	Player	FG-FGA	FG-FGA	FT-FTA	Off	Def <sup>·</sup>	Tot	PF	TP	А	то	Blk	Stl	Min
04	Dominique Toussaint *	3-5	0-2	5-5	0	3	3	4	11	1	4	0	0	23
12	Breyana Mason *	6-14	1-1	0-0	0	3	3	1	13	3	1	0	1	37
13	Jocelyn Willoughby *	3-13	0-2	4-4	1	4	5	3	10	1	1	0	2	30
14	Lisa Jablonowski *	2-4	0-0	0-0	0	1	1	2	4	0	1	1	0	24
1	Lauren Moses *	3-8	0-0	0-1	3	5	8	5	6	1	2	3	1	24
LO	J'Kyra Brown	3-6	1-3	4-4	3	3	6	2	11	0	0	0	2	27
23	Aliyah Huland El	2-5	1-2	0-0	0	0	0	1	5	1	1	0	1	18
30	Felicia Aiyeotan	1-3	0-0	1-2	2	3	5	0	3	1	1	0	0	11
32	Mone Jones	0-1	0-1	0-0	0	0	0	1	0	0	0	0	0	6
	Team				5	2	7							
	Totals	23-59	3-11	14-16	14	24	38	19	63	8	11	4	7	200
1st	- FG %: 7-13 53.8% 2nd: 8-18	44.4%	3rd: 4-18	22.2%	4th:	4-10		0.0%	Game	e: 23-		39.0%		Deadball
	3FG %: 2-4 50.0% 0-2 FT %: 3-5 60.0% 2-2	0.0%	0-2	0.0%		1-3		3.3% ).0%		3- 14-		27.3% 87.5%	F	ebounds 0
vir	ginia Tech 55 • 16-11, 3													
		Total	3-Ptr			oun								
¥#	Player		FG-FGA			Def '			TP			Blk		Min
2	Sidney Cook *	1 - 10	0-1	7-11	5		11	2	15	1	2	1	0	35
1	Regan Magarity *	1 0 10	0-4	2-2	2	5	7	4	8	1	2	2	1	34
.2	Chanette Hicks *	5-11	0-2	2-4	0	3	3	3	12	6	3	0	2	33
25	Samantha Hill *	1 - /	0-6	2-2	1	1	2	3	4	3	2	1	0	29
5	Tara Nahodil *	1 0 1	0-0	0-0	1	0	1	2	0	0	1	0	0	9
5	Vanessa Panousis	3-8	2-7	0-0	0	3	3	0	8	1	0	0	0	28
0	Kendyl Brooks	2-9	2-9	0-0	2	1	3	1	6	0	2	0	1	25
.4	Kaela Kinder	1-2	0-0	0-0	1	2	3	0	2	0	0	1	0	7
	Team				3	0	3							
	Totals	19-58	4-29	13-19	15	21	36	15	55	12	12	5	4	200
1st	- FG %: 3-14 21.4% 2nd: 8-19	42.1%	3rd: 3-14	21.4%	4th:	5-11		5.5%	Game	e: 19-		32.8%		Deadball
	3FG %: 1-6 16.7% 1-10 FT %: 1-4 25.0% 2-3	10.0% 66.7%	0-6 4-6	0.0% 66.7%		2-7 6-6		3.6% ).0%		4- 13-		13.8% 68.4%	F	ebounds 6,3
See.	cials: Tom Danaher, Mark Resch,	Down Mor	ch											.,-
	nnical fouls: Virginia-None. Virgin													
	ndance: 3779													
600	re by periode 1et	2nd 3rd	4 4th	Total				In	Of	FF .	2nd	Ea	et	

Score by periods	1st	2nd	3rd	4th	Total		In	Off	2nd	Fast	
Virginia	19	18	8	18	63	Points	Paint 34	T/O	Chance	Break	Bench
Virginia Tech	8	19	10	18	55	VA VT	18	10 8	9	4	19 16
Last FG - VA 4th-00:52, VT 4th-00 Largest lead - VA by 13 2nd-09:46		one.							- 0 times ged - 0 ti		

Largest lead - VA by 13 2nd-09:46, VT None. VA led for 38:23. VT led for 00:00. Game was tied for 01:37.

## Official Basketball Box Score -- Game Totals -- Final Statistics VIRGINIA vs LOUISVILLE 2/23/17 7:02PM at KFC Yum! Center, Louisville, KY

#### VIRGINIA 55 • 18-10,7-8

			Total	3-Ptr		Reb	oun	ds							
##	Player		FG-FGA	FG-FGA	FT-FTA	Off	Def	Tot	PF	TP	Α	то	Blk	Stl	Min
14	Lisa Jablonowski	f	0-2	0-1	0-0	1	0	1	0	0	1	2	1	3	16
21	Lauren Moses	f	2-4	0-0	2-2	0	2	2	5	6	2	1	0	0	28
04	Dominique Toussaint	g	3-11	0-5	0-0	1	2	3	3	6	5	2	0	3	34
12	Breyana Mason	g	7-11	5-6	0-0	1	2	3	2	19	1	2	0	1	38
13	Jocelyn Willoughby	g	2-6	0-1	2-4	2	8	10	5	6	1	3	1	3	32
02	Jae'Lisa Allen		0-0	0-0	0-0	0	0	0	0	0	0	0	0	0	4
10	J'Kyra Brown		2-6	2-5	2-2	0	1	1	3	8	1	3	0	0	20
23	Aliyah Huland El		3-7	2-4	1-2	0	0	0	2	9	1	1	2	1	18
30	Felicia Aiyeotan		0-1	0-0	1-2	2	2	4	0	1	0	1	0	0	8
32	Mone Jones		0-0	0-0	0-0	0	0	0	0	0	0	0	0	0	2
	Team					0	0	0				2			
	Totals		19-48	9-22	8-12	7	17	24	20	55	12	17	4	11	200
1st	- FG %: 3-11 27.3% 2nd 3FG %: 1-6 16.7% FT %: 1-2 50.0%	: 4-10 2-6 0-0	40.0% 33.3% 0.0%	3rd: 7-14 2-5 1-2	50.0% 40.0% 50.0%	4th:	5-13 4-5 6-8	8	8.5% 0.0% 5.0%	Gam	e: 19- 9-: 8-	22	39.6% 40.9% 66.7%	B	Deadball ebounds 0,1
															0,1

#### LOUISVILLE 66 • 24-6,11-4

	Total 3-Ptr Rebounds														
##	Player		FG-FGA	FG-FGA	FT-FTA	Off	Def	Tot	PF	TP	А	то	Blk	Stl	Min
02	HINES-ALLEN, Myisha	f	7-14	0-0	7-8	4	5	9	1	21	1	2	0	1	34
13	WALTON, Cortnee	f	0-0	0-0	0-0	0	2	2	1	0	0	0	0	0	17
21	SHOOK, Kylee	f	0-4	0-1	0-0	2	4	6	2	0	0	1	1	0	13
23	JONES, Jazmine	g	4-7	0-0	0-1	1	3	4	2	8	2	7	1	2	29
25	DURR, Asia	g	9-20	4-10	2-2	2	5	7	1	24	3	3	0	2	40
03	FUEHRING, Sam		1-3	0-0	1-2	4	2	6	1	3	1	0	0	1	31
10	ZAMBROTTA, Sydney		2-5	2-4	0-0	0	0	0	4	6	1	1	0	0	11
15	JOHNSON, Taylor		0-1	0-0	4-6	0	3	3	1	4	1	1	0	1	15
33	DUNHAM, Bionca		0-0	0-0	0-2	0	0	0	0	0	0	0	1	0	0+
40	JOHNSON, Ciera		0-1	0-0	0-0	1	1	2	1	0	0	0	1	0	10
	Team					3	1	4				1			
	Totals		23-55	6-15	14-21	17	26	43	14	66	9	16	4	7	200
1st	- FG %: 5-15 33.3% 2nd: 3FG %: 1-7 14.3% FT %: 0-0 0.0%	7-18 2-3 2-2	38.9% 66.7% 100.0%	3rd: 5-11 1-3 2-4	45.5% 33.3% 50.0%	4th:	6-11 2-2 10-1	100	4.5% 0.0% 5.7%	Game	23- 6-3 14-	15 4	\$1.8% \$0.0% 56.7%		Deadball ebounds 4
Tech	tials: Bryan Brunette, Metta I Inical fouls: VIRGINIA-None. ndance: 7981														

 
 1st
 2nd
 3rd
 4th
 Total

 8
 10
 17
 20
 55

 11
 18
 13
 24
 66
 Score by periods VIRGINIA

Points VA LOU	In Paint 16 24	Off T/O 11 17	2nd Chance 6 24	Fast Break 2 4	Bench 18 13
			- 2 times ged - 4 ti		

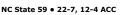
Last FG - VA 4th-00:28, LOU 4th-02:57. Largest lead - VA by 1 1st-03:13, LOU by 14 4th-05:35. VA led for 01:56. LOU led for 33:39. Game was tied for was tied for 04:21





## Official Basketball Box Score -- Game Totals -- Final Statistics NC State vs Virginia 02/26/17 2 p.m. at JPJ Arena, Charlottesville, Va.

ACC



NC	State 59 • 22-7, 12	-4 A0	Total	3-Ptr		Pol	ooun	de							
	Plaver			FG-FGA	ET ETA		Def		PF	тр	^	то	Blk	CHI	Min
##	Chelsea Nelson		3-7	0-0	2-4	4	0	4	PF 4	8	0	5	0	2	18
05	Jennifer Mathurin	f	1-4	1-3	2-4	0	5	5	2	5	2	0	1	2	28
11	Miah Spencer	f	2-8	0-1	3-8	0	6	6	2	7	6	4	0	1	36
03	Ashley Williams	g	4-6	4-6	0-0	0	3	3	4	12	1	4	0	0	37
	Dominique Wilson	g	5-12	1-4	6-11	0	1	1	2	17	2	2	0	0	39
22 02	Kaila Ealey	g	0-0	0-0	2-2	0	1	1	1	2	2	1	0	0	8
02 21	DD Rogers		1-3	0-0	0-0	3	4	7	1	2	0	0	0	1	13
32	Akela Maize		3-4	0-0	0-0	2	1	3	3	6	1	2	1	0	16
	Nae Nae Cole		0-1	0-0	0-0	1	0	1	1	0	0	2	0	0	5
44			0-1	0-0	0-0		5	6	1	0	0	0	0	0	5
	Team Totals		19-45	6-14	15-27	11	26	37	19	59	12	15	2	5	200
	3FG %: 3-6 50.0% FT %: 4-4 100.0%	4-12 2-4 2-2	33.3% 50.0% 100.0%	3rd: 4-12 1-3 1-2	33.3% 33.3% 50.0%	4th:	5-9 0-1 8-19		5.6% 0.0% 2.1%	Game	6-	14 .	42.2% 42.9% 55.6%	R	Deadba eboun 8
VII	ginia 48 • 18-11, 7-9	9 AC	Total	3-Ptr		Dol	ooun	de							
	Discourse			FG-FGA		1	Def		PF	тр	•	то	ы.	Stl	M
##	Player									0	A 0		Blk		Min
14	Lisa Jablonowski	f	0-2	0-0	0-0	0	0	0	1		-	0	0	0	12
21	Lauren Moses	f	1-5	0-0	1-2	2		5		3	0	2	1	2	23
)4	Dominique Toussaint	g	2-7	0-0	1-2	1	2	3	5	5	0	5	0	1	26
12	Breyana Mason	g	3-9	1-2	0-0	3	2	5	4	7	2	2	0	1	37
13	Jocelyn Willoughby	g	2-8	0-1	3-4	1	3	4	4	7	1	2	0	0	26
02	Jae'Lisa Allen		0-0	0-0	0-0	0	0	0	1	0	0	0	0	0	2
10	J'Kyra Brown		3-9	2-6	1-2	1	4	5	4	9	3	4	0	1	29
23	Aliyah Huland El		3-8	1-4	3-5	1	2	3	1	10	1	0	0	1	17
30	Felicia Aiyeotan		1-3	0-0	1-2	4	0	4	0	3	0	0	1	0	9
32	Mone Jones		1-5	0-1	2-2	2	0	2	1	4	0	1	0	1	19
	Team					2	3	5						_	
	Totals		16-56	4-14	12-19	17	19	36	24	48	7	16	2	7	200
1st	- FG %: 4-12 33.3% 2nd: 3FG %: 1-1 100.0% FT %: 2-4 50.0%	2-12 1-3 4-6	16.7% 33.3% 66.7%	3rd: 4-13 0-1 4-6	30.8% 0.0% 66.7%	4th:	6-19 2-9 2-3	2	1.6% 2.2% 6.7%	Game	4-	14	28.6% 28.6% 63.2%	R	Deadba ebound 4
ech tte JVA	cials: Kathleen Lynch, Lawsonnical fouls: NC State-None. Indance: 3819 I: 4 fouled out at 46.1 (IV)	Virgir	nia-None.												
	ore by periods	1st	2nd 3rd		Total		Point	_	In Paint	Of T/C		2nd Chanc		est eak	Bench
_	State	19	12 10		59		ST	3	24	14		4	· .	2	10
Virg	jinia	11	9 12	16	48		VA		18	11		9		D	26
arg	FG - ST 4th-04:38, VA 4th-01: est lead - ST by 13 3rd-04:09, ed for 38:41. VA led for 00:12.	VA by								core tie ad cha					



## 2016-17 SEASON RESULTS AND LEADERS

RECORD:	OVERALL	HOME	AWAY	NEUTRAL
ALL GAMES CONFERENCE	18-11 7-9	12-3 5-3	5-6 2-5	1-1 0-0
NON-CONFERENCE	11-2	7-0	3-1	1-1
Post Season				

	UVA.									
Date	Rank	Opponent	Score	W/L	Rec.	ACC	Attend.	High Scorer	High Reb.	Opp. High Scr
11/11		MIDDLE TENN	63-51	W	1-0	0-0	2837	Toussaint 16	Willoughby 9	Johnson 13
11/13		COPPIN ST	103-40	W	2-0	0-0	3590	Aiyeotan 23	Aiyeotan 12	Graham 13
11/16		at Richmond	63-56	W	3-0	0-0	653	Moses 27	Toussaint 9	Parson 18
11/20		RUTGERS	62-54	W	4-0	0-0	2621	Mason 18	LJ/AHE 6	Parker/Jeune 14
11/25		vs St. John's	66-55	L	4-1	0-0	-	Huland El 16	Willoughby 10	Wellere 20
11/26		vs Nebraska	73-51	W	5-1	0-0	-	Moses 19	Brown 9	Shepard 12
12/01	NR/RV	at RV/NR Northwesterr	n 69-60	L	5-2	0-0	694	Moses 16	LM/DT 6	Coffey 29
12/04	NR/RV	at Bowling Green	67-47	W	6-2	0-0	1823	Mason 16	Moses 8	Puk 10
12/16		ILLINOIS-CHICAGO	76-39	W	7-2	0-0	3060	FA/BM 16	Willoughby 8	Byrd 17
12/19		at Georgia	66-43	W	8-2	0-0	2631	JW/DT 13	Willoughby 10	Engram 18
12/21		MDES	60-50	W	9-2	0-0	2689	Brown 14	Moses 12	Subritzky 20
12/28		UMBC	56-30	W	10-2	0-0	2883	Moses 15	Brown 10	Moore 8
12/29		DAYTON	66-56	W	11-2	0-0	2740	Toussaint 17	Willoughby 7	Burdette 13
01/02		at Syracuse	54-49	L	11-3	0-1	938	Aiyeotan 10	Willoughby 11	Peterson 21
01/05		No. 8 LOUISVILLE	86-81	LOT	11-4	0-2	2490	Huland El 23	LM/AHE 8	Hines-Allen 31
01/08		at UNC	67-58	L	11-5	0-3	505	Huland El 13	Willoughby 9	Walker 17
01/15		BC	62-55	W	12-5	1-3	3208	Mason 19	Willoughby 9	Fasoula 20
01/19		at Clemson	69-37	W	13-5	2-3	319	LM/DT 16	JW/LJ 6	Alexander 11
01/22		at Pitt	62-54	L	13-6	2-4	2224	Brown 10	Brown 6	Wise 26
01/26		No. 19 VIRGINIA TECH	76-27	W	14-6	3-4	3725	Willoughby 18	Aiyeotan 7	Magarity 8
01/29		at No. 8 Notre Dame	82-74	L	14-7	3-5	9149	Willoughby 16	Willoughby 9	Mabrey 26
02/02		GEORGIA TECH	65-64	WOT	15-7	4-5	3187	Toussaint 16	Brown 10	O'Neil 24
02/05		DUKE	70-51	L	15-8	4-6	4361	Toussaint 10	Moses 8	Greenwell 21
02/09		at No. 16 Miami	63-52	L	15-9	4-7	1008	Brown 15	Moses 10	Thomas/Motley 15
02/12		WAKE FOREST	60-57	WOT	16-9	5-7	4378	Toussaint 19	Moses 7	Stephenson 21
02/16		No. 4 FLORIDA ST	60-51	W	17-9	6-7	3161	Toussaint 14	Jablonowski 8	Slaughter 12
02/19		at Virginia Tech	63-55	W	18-9	7-7	3779	Mason 13	Moses 8	Cook 15
02/23		at No. 14 Louisville	66-55	L	18-10	7-8	7981	Mason 19	Willoughby 10	Durr 24
02/26		No. 18 NC STATE	59-48	L	18-11	7-9	3819	Huland El 10	several 5	Wilson 17



## 2016-17 POINTS-REBOUNDS-ASSISTS

MIDD TENN         4-2-2         0-0-0         1-5-4         9-3-0         4-4-0           COPPIN         23-12-0         5-3-0         18-4-3         12-4-10         DNP           at Richmond         0-0-0         0-0-0         6-1-2         7-1-2         2-1-0	INJ INJ INJ INJ INJ INJ
at Richmond 0-0-0 0-0-0 6-1-2 <b>7-1-2</b> 2-1-0	INJ INJ INJ INJ
	INJ INJ INJ
	INJ INJ
RUTGERS 2-3-1 DNP 0-0-2 <b>16-6-3</b> 2-6-1	INJ
vs. St. Johns 4-2-0 DNP 2-5-2 <b>16-3-2</b> 1-2-0	
vs. Nebraska 4-6-0 0-1-0 11-9-6 <b>14-5-0</b> 9-3-1	
at Nortwestern 0-1-1 DNP 0-1-2 <b>4-2-0</b> 4-2-0	INJ
at Bowling Green 9-2-0 0-1-0 10-3-3 <b>7-3-1</b> 2-1-0	INJ
UIC 16-6-2 3-1-0 <b>7-2-5 14-7-3</b> 5-5-2	3-1-0
at Georgia 8-9-1 0-1-0 5-3-1 <b>4-5-4</b> 7-1-2	0-0-0
MDES 2-4-0 DNP 14-9-2 <b>4-4-0</b> 4-1-1	9-1-0
UMBC 4-6-0 1-2-0 9-10-3 <b>5-4-2</b> 3-7-0	0-0-0
DAYTON 6-1-1 DNP 9-1-0 <b>0-3-1</b> 2-5-1	0-0-0
at Syracuse 10-2-0 DNP 6-5-6 <b>8-2-2</b> 4-2-2	0-0-0
LOUISVILLE 1-5-0 DNP 5-3-2 <b>23-8-1</b> 0-1-0	2-0-1
	2-0-0
	0-1-0
	0-2-0
at Pitt 2-2-0 DNP 10-6-2 <b>9-2-0</b> 2-2-0	3-1-0
	4-6-0
at UND 2-6-0 DNP <b>14-3-5</b> 0-0-0 0-0-0	7-2-0
	2-0-0
	0-1-0
at Miami 2-0-0 DNP 15-4-1 <b>0-2-0</b> 0-1-0	0-1-1
	0-1-0
FSU 4-6-0 DNP 10-6-3 7-2-0 <b>2-8-0</b>	2-0-1
	0-0-0
	0-0-0
NC STATE 3-4-0 0-0-0 9-5-3 10-3-1 <b>0-0-0</b> vs Wake	4-2-0

OPPONENT	MASON	MOSES	PAYNE	TOUSSAINT	WILLOUGHBY
MIDD TENN	12-2-2	4-6-4	DNP	16-5-2	13-9-0
COPPIN	4-7-2	15-10-2	DNP	5-3-5	21-4-3
at Richmond	8-2-4	27-4-4	DNP	10-9-4	3-7-2
RUTGERS	18-3-2	13-5-0	DNP	2-2-2	9-4-3
vs. St. Johns	5-4-3	6-3-1	DNP	11-1-2	10-10-1
vs. Nebraska	2-1-5	19-5-0	0-0-0	2-3-2	12-2-2
at Nortwestern	11-3-6	16-6-0	DNP	14-6-4	11-5-3
at Bowling Green	16-3-0	9-8-2	0-1-0	10-2-3	4-2-2
UIC	16-4-5	8-2-0	0-1-0	DNP	4-8-3
at Georgia	12-1-2	4-6-1	0-0-0	13-3-2	13-10-0
MDES	4-7-3	10-12-0	DNP	2-1-3	8-7-2
UMBC	0-1-2	15-4-2	0-0-0	8-2-5	11-3-2
DAYTON	6-2-1	10-3-0	DNP	17-4-5	16-7-3
at Syracuse	6-8-2	8-5-0	DNP	2-5-3	5-11-1
LOUISVILLE	17-3-1	19-8-3	DNP	11-2-4	3-3-0
at UNC	10-7-2	2-3-1	DNP	8-2-2	8-9-0
BC	19-4-2	6-8-1	DNP	10-2-1	9-9-1
at Clemson	4-1-5	16-5-1	DNP	16-4-2	10-6-3
at Pitt	7-4-3	3-5-0	DNP	9-3-2	9-3-3
VT	17-6-1	6-3-2	DNP	11-4-3	18-5-2
at UND	12-7-6	14-8-0	DNP	9-1-1	16-9-4
GT	15-4-1	6-7-1	DNP	16-1-3	2-6-0
DUKE	9-2-3	8-8-3	DNP	10-4-1	8-7-3
at Miami	11-0-7	12-10-1	DNP	5-5-1	7-7-1
WAKE	2-4-3	9-7-0	DNP	19-4-1	7-6-0
FSU	8-3-2	5-0-0	DNP	1 <b>4-4-1</b>	8-4-0
at VT	13-3-3	6-8-1	DNP	11-3-1	10-5-1
at Louisville	19-3-1	6-2-2	DNP	6-3-5	6-10-1
NC STATE	7-5-2	3-5-0	DNP	5-3-0	7-4-1



## **GAME-BY-GAME STAT COMPARISONS**

	Field Goal %		3-Point FG	i %	Free Throw Po	t.	Rebounds	Turnovers
	Virginia	Opponent	Virginia	Opponent	Virginia	Opponent	UVA-Opp	UVA-Opp
MIDD TENN	21-58 (.362)	20-58 (.345)	4-12 (.333)	4-22 (.182)	17-25 (.680)	7-10 (.700)	43-49 (+4)	23-24 (-1)
COPPIN	40-72 (.556)	12-56 (.214)	7-15 (.467)	2-13 (.154)	16-21 (.762)	14-26 (.538)	50-35 (+15)	15-24 (-9)
at Richmond	23-57 (.404)	19-53 (.358)	7-17 (.412)	7-18 (.389)	10-12 (.833)	11-13 (.846)	32-38 (-6)	10-16 (-6)
RUTGERS	21-51 (.412)	21-46 (.457)	9-21 (.429)	8-16 (.500)	11-13 (.846)	4-5 (.800)	32-25 (+7)	18-20 (-2)
vs. St. Johns	20-57 (.351)	23-52 (.442)	4-15 (.267)	5-17 (.294)	11-15 (.733)	15-21 (.714)	32-38 (-6)	14-16 (-2)
vs. Nebraska	30-63 (.476)	19-55 (.345)	5-21 (.238)	5-21 (.238)	8-16 (.500)	8-11 (.727)	43-32 (+11)	15-19 (-4)
at Nortwestern	21-58 (.362)	24-47 (.511)	6-17 (.353)	5-16 (.313)	12-22 (.545)	16-22 (.727)	35-32 (+3)	18-19 (-1)
at Bowling Gree	en 26-50 (.520)	14-44 (.318)	3-11 (.273)	7-24 (.292)	12-21 (.571)	12-16 (.750)	30-29 (+1)	13-24 (-11)
UIC	27-51 (.529)	14-55 (.255)	7-18 (.389)	6-19 (.316)	15-24 (.625)	5-17 (.294)	42-35 (+7)	17-23 (-6)
at Georgia	27-62 (.435)	16-51 (.314)	3-10 (.300)	3-13 (,231)	9-11 (.818)	8-19 (.421)	42-35 (+7)	16-20 (-4)
MDES	23-63 (.365)	20-56 (.357)	3-17 (.176)	6-20 (.300)	11-16 (.688)	4-6 (.667)	48-32 (+16)	18-18 (E)
UMBC	21-52 (.404)	12-54 (.222)	5-13 (.385)	5-24 (.208)	9-16 (.563)	1-4 (.250)	46-31 (+15)	20-25 (-5)
DAYTON	22-53 (.415)	21-51 (.412)	3-12 (.250)	5-20 (.250)	19-24 (.792)	9-14 (.643)	31-35 (-4)	13-22 (-9)
at Syracuse	21-53 (.396)	17-81 (.210)	3-10 (.300)	6-39 (.154)	4-7 (.571)	14-16 (.875)	45-54 (-9)	27-14 (+13)
LOUISVILLE	30-71 (.423)	28-76 (.368)	9-18 (.500)	6-22 (.273)	12-18 (.667)	24-32 (.750)	42-51 (-9)	16-14 (+2)
at UNC	21-64 (.328)	23-61 (.377)	4-15 (.267)	6-27 (.222)	12-14 (.857)	15-18 (.833)	40-41 (-1)	17-15 (+2)
BC	22-60 (.367)	23-50 (.460)	4-8 (.500)	4-15 (.267)	14-19 (.737)	5-10 (.500)	35-37 (-2)	9-22 (-13)
at Clemson	30-57 (.526)	16-50 (.320)	2-9 (.222)	2-11 (.182)	7-8 (.875)	3-8 (.375)	34-30 (+4)	7-18 (-11)
at Pitt	19-50 (.380)	20-49 (.408)	7-15 (.467)	8-24 (.333)	9-14 (.643)	14-15 (.933)	32-29 (+3)	15-11 (+4)
VT	27-52 (.519)	12-64 (.188)	4-11 (.364)	2-29 (.069)	18-20 (.900)	1-7 (.143)	49-33 (+16)	17-16 (+1)
at UND	29-71 (.408)	26-52 (.500)	6-16 (.375)	9-17 (.529)	10-15 (.667)	21-32 (.656)	37-40 (-3)	13-15 (-2)
GT	27-61 (.443)	28-72 (.389)	5-21 (.238)	2-17 (.118)	6-12 (.500)	6-11 (.545)	39-46 (-7)	17-13 (+4)
DUKE	20-55 (.364)	28-51 (.549)	8-20 (.400)	8-17 (.471)	3-5 (.600)	6-8 (.750)	31-28 (+3)	17-11 (+6)
at Miami	22-64 (.344)	25-58 (.431)	5-18 (.278)	3-15 (.200)	3-9 (.333)	10-22 (.455)	39-41 (-2)	23-21 (+2)
WAKE	20-62 (.323)	20-59 (.339)	7-12 (.583)	5-20 (.250)	13-21 (.619)	12-18 (.667)	43-42 (+1)	15-19 (-4)
FSU	21-50 (.420)	21-60 (.350)	3-11 (.273)	4-23 (.174)	15-22 (.682)	5-11 (.455)	42-32 (+10)	14-12 (+2)
at VT	23-59 (.390)	19-58 (.328)	3-11 (.273)	4-29 (.138)	14-16 (.875)	13-19 (.684)	38-36 (+2)	11-12 (-1)
at Louisville	19-48 (.396)	23-55 (.418)	9-22 (.409)	6-15 (.400)	8-12 (.667)	14-21 (.667)	24-43 (-19)	17-16 (+1)
NC STATE	16-56 (.286)	19-45 (.422)	4-14 (.286)	6-14 (.429)	12-19 (.632)	15-27 (.556)	36-37 (-1)	16-15 (+1)
vs Wake								



VIRGINIA	OPPONENT
Bench Points	
FG Percentage- Home	
FG Percentage- Road	
FG Percentage- Neutral 50-120 (.417)	
Most Points - Quarter	
Fewest Points- Quarter6 (3x) last vs Georgia Tech	2 (3x) last (3rd) vs Virginia Tech
Fewest Combined Points - Quarter8 (2nd) vs UMBC	
Most Points- Half	
Fewest Points- Half15 (2nd) vs Georgia Tech	10 (1st) vs UMBC
Largest Halftime Lead	
Largest Halftime Deficit	

## VIRGINIA'S RECORD WHEN

Game decided by 10 pts or less	9-6
Leading at halftime	17-4
Trailing at halftime	0-7
Tied at halftime	1-0
Went into overtime	2-0
Leading by 10 or more points	16-3
Shot FG 50% or better.	
Shot FG less than 50%	13-10
Shot FG less than 40%	6-8
Shot FG 40% or better	11-2
Holding opponent under 60 pts	17-2
Scoring 30-39 points	0-0
Scoring 40-49 points	0-1
Scoring 50-59 points	1-7
Scoring 60-69 points	
Scoring 70-79 points	3-1
Scoring 80-89 points	
Scoring 90-100 points	0-0
Scoring over 100 points	
Outrebounding opponent	
Being outrebounded	
Tied in rebounding	1-0
Have fewer TOs than opponent	14-3
Tied in turnovers	1-0
Committing 15 or less TOs	9-3

## **SCORING BENCHMARKS**

GAMES WITH 20 OR MORE POINTS IN 16-17			
Jocelyn Willoughby 1			
Felicia Aiyeotan			
Lauren Moses1			
Aliyah Huland El 1			

## GAMES WITH 10 OR MORE POINTS IN 16-17

Dominique Toussaint	15
Breyana Mason 1	14
Lauren Moses	12
Jocelyn Willoughby	12
J'Kyra Brown	11
Aliyah Huland El	9
Felicia Aiyeotan.	3

## GAMES WITH 10 OR MORE REBOUNDS IN 16-17

Jocelyn Willoughby4	
_auren Moses	
J'Kyra Brown	
=elicia Aiyeotan	

## GAMES WITH 10 OR MORE ASSISTS IN 16-17

Aliyah Huland El .			1
--------------------	--	--	---

## **DOUBLE DOUBLES IN 16-17**

_auren Moses	
Jocelyn Willoughby	
-elicia Aiyeotan 1	
Aliyah Huland El	

**OPPONENT LOWS** 



	VIRGINIA HIGHS	OPPONENT HIGHS
Points	103 vs Coppin State 11/13	
FG Made	40 vs Coppin State 11/13	
FG Attempts	72 vs Coppin State 11/13	81 at Syracuse 01/02
FG %40-	-72 (.556) vs Coppin State 11/13	
3FG Made	. 9 (2x) last vs Louisville 01/05	
3FG Attempts		
Free Throws Made	19 vs Dayton 12/29	
Free Throw Attempts	25 vs M Tenn 11/11	
Free Throw %	0 (.900) vs Virginia Tech 01/26	
Rebounds	50 vs Coppin State 11/13	
Assists	25 vs Coppin State 11/13	22 at Notre Dame 01/29
Steals	15 at Bowling Green 12/04	
Blocked Shots	10 vs Coppin State 11/13	
Turnovers		
Fouls	24 at Notre Dame 01/29	

## VIRGINIA LOWS

Points		
FG Made		12 (3x) last vs Virginia Tech 01/26
FG Attempts	50 (2x) last at Pitt 01/22	44 at Bowling Green 12/04
FG % 1	6-56 (.286) vs NC State 02/26	12-64 (.188) vs Virginia Tech 01/26
3FG Made		
3FG Attempts		11 at Clemson 01/19
3FG %		069 (2-29) vs Virginia Tech 01/26
Free Throws Made		1 (2x) last vs Virginia Tech 01/26
Free Throw Atttempts		
Free Throw %		
Rebounds	30 at Bowling Green 12/04	
Assists		
Steals		
Blocked Shots		0(2x)

VIRGINIA INDIVIDUAL HIGHS	OPPONENT INDIVIDUAL HIGHS
Points	31 Hines-Allen vs Louisville 01/05
FG Made 10 Aiyeotan vs Coppin St 11/13	12 Hines-Allen vs Louisville 01/05
FG Attempts	. 24 Hines-Allen vs Louisville 01/05
FG %	8 (7-9) Wellere vs Saint Johns 11/25
3FG Made5 Mason at Louisville 02/23	
3FG Attempts	11 (2x) last Mabrey at ND 01/29
3FG Percentage	Ogunbowale at Notre Dame 01/29
FT Made12 Willoughby vs Dayton 12/29	11 Wise at Pitt 01/22
FT Attempts14 Willoughby vs Dayton 12/29	
FT Percentage	11-11 Wise at Pitt 01/22
Rebounds 12 Aiyeotan vs Coppin St 11/13	
Assists	10 Kea at UNC 01/08
Steals	
Blocked Shots	
Turnovers    8 Toussaint at Northwestern 12/01	8 Samuels vs Coppin St 11/13



## THE LAST TIME...

## VIRGINIA INDIVIDUALS

• Two UVA players with double-doubles in the same game: vs Coppin State 11/13/16 (Moses 15-10r, Huland El 12-10a, Aiyeotan 23-12r)

• Four players in double figures: at Notre Dame 1/29/17 (Willoughby 16, Moses 14, Brown 14, Mason 12)

• Five players in double figures: vs Coppin State 11/13/16 (Willoughby 21, Moses 15, Huland El 12, Brown 18, Aiyeotan 23)

• Six players in double figures: vs Norfolk State 11/16/15 (Randolph 17, Moses 12, Brown 11, Venson 10, Mason 10, Huland El 10, Jones 10)

• Seven players in double figures: vs Norfolk State 11/16/15 (Randolph 17, Moses 12, Brown 11, Venson 10, Mason 10, Huland El 10, Jones 10)

• Scored 20 points: 23, Aliyah Huland El vs Syracuse, 1/5/17

• Scored 25 points: 27, Lauren Moses at Richmond, 11/16/16

• Scored 30 points: 34, Monica Wright vs. Green Bay, 03/21/10

• Scored 40 points: \*\*48, Mimi Kennedy at North Carolina, 01/15/98

• A non-starter scored 20 or more points: 23, Felicia Aiyeotan vs Coppin State 11/13/16

• Two or more Hoos scored 20 or more points in the same game: vs Coppin State (Willoughby 21, Aiyeotan 23)

• **Perfect from the field (5 attempts):** 7-7, Imovbioh vs Louisville 03/01/15

• Perfect at FT line (10 attempts): 11-11, Monica Wright vs North Carolina, 02/15/10

Perfect at FT line (9 attempts): 9-9,

- Lauren Moses at Richmond 11/16/16
- Perfect at FT line (8 attempts): 9-9,
- Lauren Moses at Richmond 11/16/16
- Had 20 Free throw attempts: \*\*20,

Brandi Teamer at Wake Forest, 01/6/05 • Had 15 rebounds: 15, Lauren Moses at Boston College 02/14/16

• Had 20 rebounds: 24, Sarah Imovbioh vs Ohio State 11/14/14

• Had 10 assists: 10, Aliyah Huland El vs Coppin State 11/13/16

• **Had 6 steals:** 6, Jocelyn Willoughby at Georgia 12/19/16

• Blocked 5 shots: 6, Felicia Aiyeotan vs Coppin State 11/13/16

## VIRGINIA TEAM

• UVA ranked in AP Top 25: #22, 11/21/12 • UVA ranked USA Today Top 25: #22,

3/8/10

• Played AP No. 1 team: #1 Duke, L 79-58, 3/2/07

• Defeated AP No. 1 team: #1 Maryland, 75-74, 2/11/92

• Defeated AP Top 10 team: #4 Florida State 60-51, 2/16/17

• **Defeated AP Top 25 team:** #4 Florida State 60-51, 2/16/17

## FIELD GOAL SHOOTING

• Shot 50 percent: .519 (27-52) vs Virginia Tech, 01/26/17

• Shot 60 percent: .623 (33-53) vs Georgia Tech, 3/02/08

• Shot 70 percent: \*\*.700 (42-60) at Wake Forest, 1/07/87

• Made 40-49 field goals: 40 vs. Coppin State, 11/13/16

• Made 50 field goals: \*\*54 vs Cleveland State, 11/29/95

• Attempted 60-69 FG: 63 vs vs Nebraska, 11/26/16

• Attempted 70-79 FG: 72 vs Coppin State, 11/13/16

• Attempted 80 FG: 85 at NC State, 2/10/11

## THREE-POINT SHOOTING

• Shot 50 percent: .500 (9-18) vs Louisville 01/05/17

• Shot 60 percent: .667 (6-9) vs Miami 01/03/16

• Shot 70 percent: .750 (6-8) vs Louisville 03/01/15

• Shot 80 percent: .857 (6-7) vs St. John's, 03/19/88

• Made 10 three-pt. field goals: 10 at Clemson 2/01/15

• Attempted 20 three-pt. FG: 21 (made 5) vs Nebraska (11/26/16)

## FREE THROW SHOOTING

• Shot 80 percent: .875 (14-16) at Virginia Tech, 2/19/17

• Shot 90 percent: .900 (18-20) vs Virginia Tech, 01/26/17

• Shot 100 percent: 2-2 at Duke, 2/4/16

• Made 20 free throws: 21 vs Pitt 01/24/16

• Made 30 free throws: 30 vs. North Carolina, 02/20/14

• Attempted 30 FT: 33 vs Louisville 03/01/15

• Attempted 40 FT: 44 vs. Indiana, 11/26/09

• Attempted 50 FT: \*\*54 at Wake Forest, 01/6/05

## SCORING

• Scored 80 points: 81 vs Louisville, 01/05/17

• **Scored 90 points:** 103 vs Coppin State, 11/13/16

• **Scored 100 points:** 103 vs Coppin State, 11/13/16

## REBOUNDING

• Had 50 rebounds: 50 vs Coppin State 11/13/16

• Had 60 rebounds: 63 at Alabama, 12/21/12

• Had 70 rebounds: \*\*77 vs. Rider, 12/19/96

## ASSISTS

• Had 20 assists: 25 vs Coppin State, 11/13/16

• Had 30 assists: \*\*37 vs. Cleveland State, 11/29/95

## STEALS

• Had 15 steals: 15 at BGSU, 12/04/16

- Had 20 steals: 22 vs UMES, 12/17/13
- Had 25 steals: 26 vs. Clemson, 02/12/12

• UVA forced 30 turnovers: 31 at Wake, 01/10/16

• UVA committed 30 turnovers: 32 at Alabama, 12/21/12

## **MISCELLANEOUS**

• UVA in OT: W, 60-57 vs Wake Forest, 2/12/17

UVA in 20T: L, 73-70 at Alabama, 12/21/12
 UVA in 30T: W, 105-100 at North Carolina, 01/15/98

• UVA shot 60% from the floor in first half: .621 (18-29) at Clemson 2/01/15

• UVA shot 60% from the floor in second half: .608 (14-23) vs UIC 12/16/16

• UVA shot less than 20% from floor first half: .192 (5-26) at Maryland, 12/06/12

• UVA shot less than 30% from floor first half: .267 (8-30) vs Notre Dame 01/07/15

• UVA shot less than 30% from floor 2nd

half: .200 (6-30) at Northwestern, 12/1/16

• UVA scored less than 15 points in first

half: 13 at Florida State, 01/8/06

• UVA held opp to less than 15 points first half: 10 vs UMBC, 12/28/16

- UVA held opp to less than 15 points sec-
- ond half: 11 vs Virginia Tech, 01/26/17
  UVA held opp to less than 10 points first
- **half:** 6 vs. Norfolk State, 12/28/12
- UVA held opponent to less than 30

points: 23 vs. Norfolk State, 12/28/12UVA failed to make at least one three-

pointer: 0-10 vs. Kansas State, 11/29/13
Opponent failed to make at least one three-pointer: 0-9 at Louisville, 01/18/15

\*\*school record



Since 1990, the Cavaliers have been the No. 1 seed in the ACC tournament seven times and the No. 2 seed three times. In 2003 and 2010, Virginia captured the No. 3 seed. In 2002 and 2008, UVA was the No. 4 seed after tying for third in the regular-season standings. In 1998, 2001, and 2005, the Cavaliers were the No. 5 seed.

Virginia has won 11 regular-season titles and three tournament championships. The Cavaliers claimed their first ACC tournament championship in 1990 after finishing in second place in the regular season. That year, the Cavaliers defeated NC State, 67-64, in overtime to bring the title to Charlottesville. Virginia won back-to-back regular season and tournament championships in 1992 and 1993. The Cavaliers defeated Georgia Tech, 70-69, in the finals in 1992 and outlasted Maryland, 106-103, in triple overtime in 1993. From 1991-1996, Virginia entered the tournament as the No. 1 seed.

## **RECORD BY ROUND**

First Round		6-3
Second Round (begun i	n 2014)	0-3
Quarterfinal		20-12
Semifinal		6-15
Final		3-3
Total: 70 games	35-35 (	.500)

## **APPEARANCES**

ACC Championship Game, 3-3 1987, 1988, 1990, 1992, 1993, 1994

ACC Semifinal Game, 6-15 1981, 1984, 1985, 1986, 1987, 1988, 1989, 1990, 1991, 1992, 1993, 1994, 1995, 1996, 1997, 1999, 2000, 2002, 2003, 2005, 2008

ACC Quarterfinal Game, 20-12 1978, 1979, 1980, 1981, 1982, 1983, 1984, 1985, 1986, 1987, 1988, 1989, 1990, 1991, 1992, 1993, 1994, 1995, 1996, 1997, 1998, 1999, 2002, 2003,2004, 2005, 2006, 2007, 2008, 2009, 2010, 2012

Second Round, 0-3 2014, 2015, 2016

First Round, 6-3 2000, 2001, 2006, 2007, 2009, 2011, 2012, 2013, 2014

## **11 ACC REGULAR-SEASON TITLES**

1984, 1986, 1987, 1988, 1991, 1992, 1993, 1994, 1995, 1996, 2000

## **3 ACC TOURNAMENT CHAMPIONSHIPS**

1990, 1992, 1993

# 

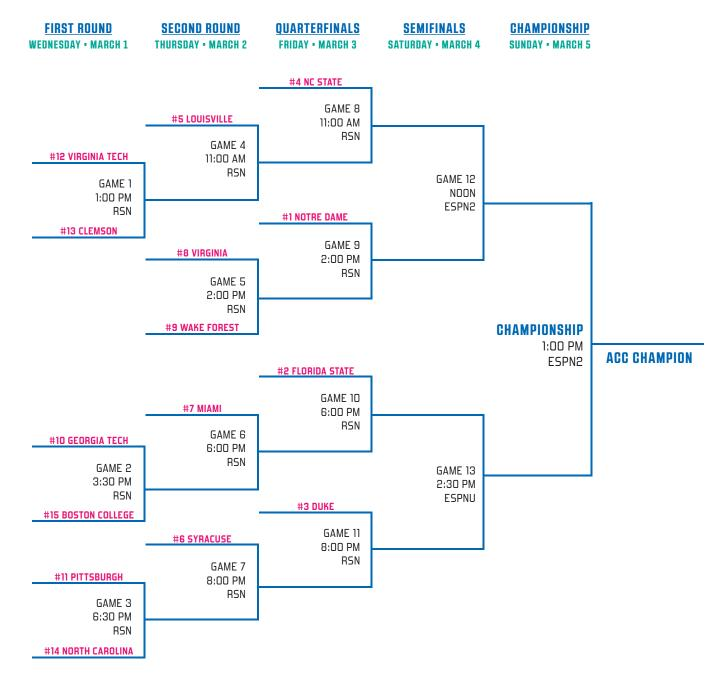
<b>Year</b> 9 1978	eed RoundSeedOpponentResuUniversity Hall, Charlottesville, Va.6Quarterfinal3ClemsonL, 73-5	
1979	Reynolds Coliseum, Raleigh, N.C. 5 Quarterfinal 4 North Carolina L, 86-5	51
1980	Cole Field House, College Park, Md. 6 Quarterfinal 3 Clemson L, 78-7	6
1981	Littlejohn Coliseum, Clemson, S.C. 2 Quarterfinal 7 Georgia Tech W, 61-4 Semifinal 3 Maryland L, 50-4	
1982	Reynolds Coliseum, Raleigh, N.C.6Quarterfinal3MarylandL, 72-6	53
1983	Cumberland Memorial Auditorium, Fayetteville, N.C. 6 Quarterfinal 3 Maryland L, 70-6	53
1984	Cumberland Memorial Auditorium, Fayetteville, N.C. 1 Quarterfinal 8 Georgia Tech W, 75-5 Semifinal 5 North Carolina L, 96-6	58 58
1985	Cumberland Memorial Auditorium, Fayetteville, N.C. 3 Quarterfinal 6 Maryland W, 64-5 Semifinal 2 North Carolina L, 76-5	53 55
1986	Cumberland Memorial Auditorium, Fayetteville, N.C. 1 Quarterfinal 8 Georgia Tech W, 90-6 Semifinal 5 Maryland L, 92-6	4 8
1987	Cumberland Memorial Auditorium, Fayetteville, N.C. 1 Quarterfinal 8 Wake Forest W, 70-5 Semifinal 5 Maryland W, 76-5 Final 2 NC State L, 57-5	59
1988	Cumberland Memorial Auditorium, Fayetteville, N.C. 1 Quarterfinal 8 NC State W, 82-6 Semifinal 5 Clemson W, 66-5 Final 2 Maryland L, 76-7	57
1989	Cumberland Memorial Auditorium, Fayetteville, N.C. 4 Quarterfinal 5 Wake Forest W, 68-67 (or Semifinal 1 Maryland L, 89-6	t) 6
1990	Cumberland Memorial Auditorium, Fayetteville, N.C. 2 Quarterfinal 7 Georgia Tech W, 73-65 (s Semifinal 3 Clemson W, 84-6 Final 1 NC State W, 67-64 (or	6
1991	Cumberland Memorial Auditorium, Fayetteville, N.C. 1 Quarterfinal 8 North Carolina W, 90-6 Semifinal 4 Clemson L, 65-6	
1992	Winthrop Coliseum, Rock Hill, S.C.1Quarterfinal8Duke9W, 81-59Semifinal4North Carolina9W, 74-59Final7Georgia Tech0W, 70-6	55
1993	Winthrop Coliseum, Rock Hill, S.C.1Quarterfinal8Wake ForestW, 74-4Semifinal5ClemsonW, 79-71 (orFinal2MarylandW, 106-103 (3or	t)
1994	Winthrop Coliseum, Rock Hill, S.C.1Quarterfinal8Wake ForestW, 73-5Semifinal5MarylandW, 63-45Final2North CarolinaL, 77-6	5)
1995	Winthrop Coliseum, Rock Hill, S.C. 1 Quarterfinal 9 Maryland W, 68-4 Semifinal 4 Duke L, 83-82(or	

## **VIRGINIA IN THE ACC TOURNAMENT**

<b>Year 9</b> 1996	Seed Round Seed Opponent Winthrop Coliseum, Rock Hill, S.C.	Result
1000	1 Quarterfinal 9 Florida State Semifinal 4 Clemson	W, 83-50 L, 75-67
1997	Independence Arena, Charlotte, N.C. 2 Quarterfinal 7 Georgia Tech Semifinal 6 Clemson	W, 77-63 L, 77-75
1998	Independence Arena, Charlotte, N.C. 5 Quarterfinal 4 North Carolina	L, 76-56
1999	Independence Arena, Charlotte, N.C. 2 Quarterfinal 8 Wake Forest Semifinal 3 North Carolina	W, 71-67 L, 83-70
2000	Greensboro Coliseum, Greensboro, N.C. First Round 9 Wake Forest Semifinal 5 North Carolina	W, 72-47 L, 67-63
2001	Greensboro Coliseum, Greensboro, N.C. 5 Quarterfinal 4 Florida State	L, 83-77
2002	Greensboro Coliseum, Greensboro, N.C. 4 Quarterfinal 5 Georgia Tech Semifinal 1 Duke	W, 60-58 L, 71-67
2003	Greensboro Coliseum, Greensboro, N.C. 3 Quarterfinal 6 NC State Semifinal 2 North Carolina	W, 66-56 L, 88-78
2004	Greensboro Coliseum, Greensboro, N.C. 7 Quarterfinal 2 North Carolina	L, 64-45
2005	Greensboro Coliseum, Greensboro, N.C. 5 Quarterfinal 4 Florida State Semifinal 1 North Carolina	W, 71-67 L, 78-72
2006	Greensboro Coliseum, Greensboro, N.C. 9 First Round 8 Boston College Quarterfinal 1 North Carolina	W, 83-72 L, 82-56
2007	Greensboro Coliseum, Greensboro, N.C. 7 First Round 9 Clemson Quarterfinal 1 Duke	W, 89-82 L, 79-58
2008	Greensboro Coliseum, Greensboro, N.C. 4 Quarterfinal 5 Georgia Tech Semifinal 1 North Carolina	W, 52-43 L, 80-65
2009	Greensboro Coliseum, Greensboro, N.C. 6 First Round 11 Virginia Tech Quarterfinal 3 Duke	W, 66-57 L, 76-53
2010	Greensboro Coliseum, Greensboro, N.C. 3 Quarterfinal 6 NC State	L, 66-59
2011	Greensboro Coliseum, Greensboro, N.C. 8 First Round 9 Wake Forest	L, 74-68
2012	Greensboro Coliseum, Greensboro, N.C. 6 First Round 11 Boston College Quarterfinal 3 Maryland	W, 72-41 L, 70-58
2013	Greensboro Coliseum, Greensboro, N.C. 6 First Round 11 Boston College	L, 66-57
2014	Greensboro Coliseum, Greensboro, N.C. 10 First Round 15 Boston College Second Round 7 Georgia Tech	W, 74-59 L, 77-76
2015	Greensboro Coliseum, Greensboro, N.C. 9 Second Round 8 Miami	L, 62-52
2016	Greensboro Coliseum, Greensboro, N.C. 9 Second Round 8 Duke	L, 57-53

# 2017 ACC WOMEN'S BASKETBALL TOURNAMENT





RSN, which reaches in excess of 51.4 million homes and includes FOX Sports South, FOX Sports Carolinas, FOX Sports Florida, FOX Sports Sun, FOX Sports Indiana, FOX Sports Midwest, Comcast Sports Net Mid-Atlantic, New England Sports Network (NESN), the YES Network in New York and Root Sports in Pennsylvania. All ACC games produced as part of the RSN package will be available via WatchESPN and FOX Sports Go, but are subject to regional blackout.

## HTC CENTER | MARCH 1-5 | THEACC.COM | @ACCWBB | #ACCWBB40

## 2016-17 BROADCAST ROSTER



JAE'LISA ALLEN Forward • Junior 6-2 White Hall High Pine Bluff, Ark.



DOMINIQUE TOUSSAINT Guard • Freshman 5-9 Christ the King Staten Island, N.Y.



J'KYRA BROWN Guard • Junior 5-11 Rocky Mount High East Carolina Univ.

Rocky Mount, N.C.



BREYANA MASON Guard • Senior 5-8 Forest Park High Woodbridge, Va.



JOCELYN WILLOUGHBY Guard • Freshman 6-0

Newark Academy East Orange, N.J.



LISA JABLONOWSKI Forward • Freshman 6-3 Lycee des Garcons Ernster, Luxembourg



LAUREN MOSES Forward • Junior

6-2 Rancocas High Mount Holly, N.J.



ALIYAH HULAND EL Guard • Junior 6-1 Randolph High

Randolph, N.J.



FELICIA AIYEOTAN Center • Freshman 6-9 Blair Academy (N.J.) Lagos, Nigeria



MONÉ JONES Forward • Sophomore 6-2 Riverside High Durham, N.C.



SHAKYNA PAYNE Forward • R-Freshman 6-1 SW Atlanta Christian Academy Acworth, Ga.



JOANNE BOYLE Head Coach Sixth Season



TIM TAYLOR Assistant Coach First Season



LA'KESHIA FRETT MEREDITH Assistant Coach Fourth Season



KATHERINE GRAHAM Assistant Coach First Season



SARAH HOLSINGER Asst. AD/Operations Sixth Season