2019-20 UNIVERSITY OF VIRGINIA MEN'S BASKETBALL • GAME 13 VS. VIRGINIA TECH, CHARLOTTESVILLE, VA. (JOHN PAUL JONES ARENA)



VIRGINIA ATHLETICS MEDIA RELATIONS 295 Massie Road, Room 154 Charlottesville, VA 22904 Men's Basketball Contact: Erich Bacher OFFICE: (434) 982-5530 · CELL: (720) 318-5538 E-mail: bacher@virginia.edu **ON THE WEB:** VirginiaSports.com ON TWITTER: @UVAMensHoops, @ErichJBacher

23 NCAA TOURNAMENT APPEARANCES • 2019 NCAA CHAMPIONS • 3 NCAA FINAL FOUR BERTHS • 11 ALL-AMERICANS • 26 ALL-ACC FIRST TEAM SELECTIONS

GAME INFORMATION

Date / Time: Saturday, Jan. 4, 2020 / 2 p.m. ET Site: Charlottesville, Va. / John Paul Jones Arena (14,623) TV: RSN; Online: FoxSportsGo.com & Fox Sports Go App Tom Werme & Mike Gminski

Radio: Virginia Sports Radio Network

Dave Koehn & Jimmy Miller Satellite Radio: Sirius (136), XM (193), Internet (955)

Live Stats/Twitter: VirginiaSports.com/@UVAMensHoops

Virginia All-Time vs. Virginia Tech: 93-56

Charlottesville: 39-13 (8-4 at John Paul Jones Arena)

Blacksburg: 22-30 (9-16 at Cassell Coliseum)

Neutral: 32-13

First Meeting: Feb. 20, 1915 (@Virginia 39, VT 21) Last Meeting: Feb. 19, 2019 (Virginia 64, @VT 58) Winning Streak: Virginia, 2 games

2019-20 SCHEDULE/RESULTS - 10-2, 2-0 ACC

2017 20	SCHEDOLL/ RESOLIS	10 2, 2 0 ACC		
Date	Opponent	TV	Time/Result	
Nov. 6	[11] at Syracuse [RV]*	ACCN	W, 48-34	
Nov. 10	[9] JMU	ESPNU	W, 65-34	
Nov. 16	[9] COLUMBIA ^	ACCN	W, 60-42	
Nov. 19	[7] VERMONT ^	RSN	W, 61-55	
Nov. 23	[7] vs. UMass ^	ESPNews	W, 58-46	
Nov. 24	[7] vs. Arizona State ^	ESPN	W, 48-45	
Nov. 27	[7] MAINE	ACCN	W, 46-26	
Dec. 4	[5] at Purdue % [RV]	ESPN2	L, 69-40	
Dec. 8	[5] NO. CAROLINA * [7]	ACCN	W, 56-47	
Dec. 18	[9] STONY BROOK	ACCN	W, 56-44	
Dec. 22	[9] SOUTH CAROLINA	ABC	L, 70-59	
Dec. 29	[16] NAVY	ESPN2	W, 65-56	
Jan. 4	[19] VA. TECH * [RV]	RSN	2 p.m.	
Jan. 7	at Boston College *	ACCN	7 p.m.	
Jan. 11	SYRACUSE *	ESPN/2	4 p.m.	
Jan. 15	at Florida State *	ESPN2/U	7 p.m.	
Jan. 18	at Georgia Tech *	ACCN	8 p.m.	
Jan. 20	NC STATE *	ESPN	7 p.m.	
Jan. 26	at Wake Forest *	ACCN	Noon	
Jan. 28	FLORIDA STATE *	ESPN/2/U	7 p.m.	
Feb. 5	CLEMSON *	RSN	7 p.m.	
Feb. 8	at Louisville *	ESPN2/U	4 p.m.	
Feb. 11	NOTRE DAME *	ESPN/2/U	9 p.m.	
Feb. 15	at North Carolina *	ESPN/2	6/8 p.m.	
Feb. 19	BOSTON COLLEGE *	ACCN	8 p.m.	
Feb. 22	at Pitt *	ESPN/2	Noon	
Feb. 26	at Virginia Tech *	ESPN/2/U/	ACCN 7 p.m.	
Feb. 29	DUKE *	ESPN/2	4/6/8 p.m.	
Mar. 4	at Miami *	ACCN	9 p.m.	
Mar. 7	LOUISVILLE *	ESPN/2	4 p.m.	
Mar. 10-14	at ACC Tournament	TBA	TBA	

HOME GAMES IN BOLD CAPS

∧ - Air Force Reserve Tip-Off Tournament % - B1G/ACC Challenge • * - ACC game • All Times Eastern

PRONUNCIATION GUIDE

Kihei Clark	Key-Hey
Mamadi Diakite	Mama-DEE Dee-ah-KEE-tay
Francisco Caffaro	Cuh-FAR-oh
Sam Hauser	How-Zer
Casey Morsell	More-SELL
Tomas Woldetensae	Thomas Wohl-duh-TEN-sigh

[19/19] VIRGINIA CAVALIERS (10-2, 2-0 ACC) Head Coach: Tony Bennett (Green Bay, 1992) Record at UVA: 264-91 (11th season), Career Record: 333-124 (14th season)

[RV/--] VIRGINIA TECH HOKIES (10-3, 1-1 ACC)

Head Coach: Mike Young (Emory & Henry College, 1986) Record at Virginia Tech: 10-3 (1st season), Career Record: 309-247 (18th season)

FOR OPENERS

 No. 19 Virginia returns to ACC action against its in-state rival Virginia Tech.

• The Virginia-Virginia Tech game is part of the Commonwealth Clash presented by Virginia529, which is a head-to-head, points-based competition between the athletic teams of the Cavaliers and Hokies. The Cavaliers have held a Division I leading eight opponents to fewer than 50 points and three foes to fewer than 40 points. • UVA's No. 19 ranking is its lowest since receiving votes in the Nov. 20, 2017 AP poll.

ALL-TIME VS. VIRGINIA TECH

 Virginia is 93-56 all-time vs. Virginia Tech, including a 39-13 mark in Charlottesville, in the series that dates back to 1914-15.

• The Cavaliers are 3-2 in their last five games against the Hokies and 7-3 in the last 10.

• Two of the last five meetings have been decided in overtime,

including a double overtime thriller on Feb. 12, 2017 in Blacksburg.

• Head coach Tony Bennett is 14-6 all-time vs. Virginia Tech.

LAST TIME VS. THE HOKIES

 Kyle Guy scored 23 points and Ty Jerome added 16 points and six assists as then-No. 3 Virginia posted a 64-58 win at then-No. 20 Virginia Tech on Feb. 18, 2019.

• Guy tallied 17 points as the Cavaliers led 32-29 after 20 minutes.

De'Andre Hunter added 10 points and helped limit Virginia Tech's

Nickeil Alexander-Walker to 11 points on 4 of 14 shooting.

• Braxton Key added a pair of 3-pointers in the second half as Virginia swept its series against the Hokies.

• Guy bagged six long balls as UVA went 11 of 27 from 3-point range. • Virginia limited Virginia Tech to 3 of 28 (10.7%) from distance.

THERE'S NO PLACE LIKE HOME

• Virginia is 188-43 (.814), including a 7-1 mark in 2019-20, in 14 seasons at John Paul Jones Arena.

 South Carolina recently ended UVA's 22-game home nonconference winning streak.

• UVA was 15-1 at JPJ last season and is 150-27 (.848), including

a 115-12 (.906) mark the past eight seasons, at home under head coach Tony Bennett.

• Virginia is an ACC-leading 58-6 (.906) in league home games over the past seven seasons. Duke is second at 55-8 (.873).

• UVA has won 11 or more home games for 10 straight seasons.

VIRGINIA'S STARTING LINEUP VS. NAVY (12/29/19)

Pos. No. Player (Hometown) Yr. Ht. Wt. PPG RPG NOTES 0 Kihei Clark (Woodland Hills, Calif.) G 5-9 16 So. G 2 Braxton Key (Charlotte, N.C.) 6-8 23 Sr. G 23 Kody Stattmann (Bentley Park, Qld.) So. 6-7 20 G 53 Tomas Woldetensae (Bologna, Italy) Jr. 6-5 19 F 25 Mamadi Diakite (Conakry, Guinea) R-Sr. 6-9 22 **OFF THE BENCH** 30 Jay Huff (Durham, N.C.) R-Jr. 7-1 F 24 13 Casey Morsell (Fort Washington, Md.) Fr. 6-3 19. G 4 Justin McKoy (Cary, N.C.) F 6-8 22 Fr. 12 Chase Coleman (Norfolk, Va.) Fr. 5-9 15-G C 22 Francisco Caffaro (Sante Fe, Argentina) R-Fr. 7-0 24

MORE ON THE COMMONWEALTH CLASH

• The Commonwealth Clash encourages a friendly, statewide rivalry between the two schools across all school-sponsored sports with 21 individual event points on the line.

• The school that accumulates 11 points or more will be crowned the winner and take home the Virginia529 Commonwealth Clash trophy. • The UVA-VT game is worth a half point in the Clash and the Cavaliers lead this year's Clash 4-2.

• UVA captured the Clash in 2015, 2016 and 2019, while Virginia Tech has won the Clash in 2017 and 2018.

UVA RANKED NO. 19 IN LATEST AP POLL

• UVA is ranked No. 19 in the latest Associated Press poll and USA Today Coaches' polls.

• UVA has been ranked in the AP poll for 43 straight weeks and has been ranked in the top 10 in 37 of the last 40 polls.

UVA IN THE NATIONAL RANKINGS

• As of Jan. 2, Virginia ranks first in the nation in scoring defense (47.3) and field goal percentage defense (34.6), third in personal fouls per game (12.1) and fewest fouls (145) and 26th in 3-point field goal percentage defense (27.6).

LAST TIME OUT

 Kihei Clark collected his second career double-double with 10 points and career-high 13 assists as then-No. 16 Virginia defeated Navy 65-56 on Dec. 29 at John Paul Jones Arena.

 Braxton Key led Virginia with 15 points and Mamadi Diakite added 13 points and Casey Morsell had 10 points.

• UVA shot a season-high 53.2 percent from the field and season-best

42.1 percent from 3-point range (8 of 19) in the win.

 Jay Huff added nine points, four rebounds and game-high four blocks as UVA held a 19-4 advantage in bench points.

HOLDING FOES UNDER 50

- UVA is 8-0 when limiting opponents to fewer than 50 points.
- UVA is 95-2 when achieving the mark in the Tony Bennett era.
- Bennett-coached teams are 120-3 when holding opponents to
- fewer than 50 points (25-1 in three years at Washington State).
- UVA is 3-0 when limiting opponents to fewer than 40 points (26-0 all-time under Bennett).

• UVA has three wins when scoring fewer than 50 points for the first time since 1981-82 (Maryland and NC State twice).

53	9.1	5.9(a)	Floor general is shooting 88.5% FTs (23-26); 2 double-doubles
80	9.4	7.0	UVA's top rebounder had 15 points & 3 steals vs. Navy
00	4.8	2.5	7 blocks & 5-5 FTs in 2019-20
96	4.5	2.2	Started 8 games; 8-15 3FGs last 4 games; 30.6% season 3FG%
24	13.8	6.5	UVA's top scorer in 7 games; 42.3% 3FG; 14 blocks & 13 steals
13	9.2	6.3	Scored 10+ points in 7 games; 9 pts, 4 reb, 4 blks vs. Navy
95	5.4	2.2	19 points vs. Arizona State; 10 points vs. Navy
21	1.4	1.3	Season highs in rebounds (5) and minutes (17) vs. UNC
54	1.0	0.3	Walk-on has played 9 games; 2 points in 12 minutes at Purdue
14	1.9	1.9	Started 2 games; 10 pts & 7 rebs vs. UNC



VIRGINIA HEAD COACH TONY BENNETT

 Three-time National and four-time ACC Coach of the Year Tony Bennett has a 264-91 (.744) mark in 11 seasons at Virginia and 333-124 (.729) career mark in 14 seasons.

• In 2018-19, Bennett led the Cavaliers to their first NCAA national championship, a share of their ninth ACC regular-season title and school-record 35 wins.

 Bennett became the 80th active Division I head coach to win his 300th career game against Marshall on Dec. 31, 2018.

 Bennett was named the USBWA Henry Iba National Coach of the Year for the third time in 2018 to rank second all-time behind legendary John Wooden, who captured the award six times.

• He has led UVA to outright ACC regular-season and tournament championships in the same season two times (2014 and 2018). Bennett has guided UVA to six straight NCAA Tournament appearances for the first time in school history and has led UVA to 29 or

more wins for the fifth time in the past six seasons. Bennett is the sixth coach in ACC history to win at least three outright ACC regular-season titles (Frank McGuire, Vic Bubas, Dean

Smith, Mike Krzyzewski and Roy Williams). Bennett has led UVA to a school-best 16 or more ACC wins in four of the last six seasons and a school-record seven straight seasons with 11 or more ACC wins.

• He has led UVA to a school-best eight straight 20-win seasons. Bennett has guided UVA to a school-record 89 wins over three seasons two times (2014-16 and 2017-19).

 Bennett has led UVA to seven consecutive postseason tournaments (NCAA in 2012, 2014, 2015, 2016, 2017 and 2018 and NIT in 2013). Bennett has led the Cavaliers to 30 wins in back-to-back seasons two times (2014-2015 and 2018-19).

• UVA is 141-38 (.788) in non-conference action (79-7 at JPJ), 123-53 (.699) in ACC play and 150-27 (.848) at home under Tony Bennett. Bennett ranks fifth all-time in winning percentage at .699, among ACC head coaches with 100 or more ACC regular-season wins.

HOO ARE THESE CAVALIERS?

• The guartet of Mamadi Diakite, Kihei Clark, Braxton Key and Jay Huff lead Virginia into action this season.

• Diakite leads UVA in scoring (13.8 ppg) and is second in rebounding (6.5), while Clark is averaging 9.1 points, 4.6 rebounds and a teamhigh 5.9 assists.

• Key is averaging 9.4 points and a team-high 7.0 rebounds.

• Huff has tallied 9.2 points and 6.3 rebounds and a team-high 17 blocks.

 Kody Stattmann and newcomers Casey Morsell and Tomas Woldetensae have absorbed the minutes left by Ty Jerome, Kyle Guy and De'Andre Hunter on the perimeter.

 Morsell, who scored a career-high 19 points against Arizona State en route to all-tournament honors, is averaging 5.4 points.

• Stattmann is averaging 4.8 points, including seven points against North Carolina and Stony Brook.

 Woldetensae has started eight games and has 11 of 36 3-pointers, including a three against North Carolina.

• Justin McKoy chipped in six points on 3 of 3 shooting off the bench at Purdue and four points and five rebounds vs. North Carolina. Francisco Caffaro started two contests after contributing 10 points

and seven rebounds against North Carolina. • Walk-on Chase Coleman has averaged 5.8 minutes backing up

point guard Kihei Clark, while Jayden Nixon has played in four games.

• Forward Kadin Shedrick is redshirting this season, while Sam Hauser will sit out the season after transferring from Marguette.

OUR DEFENSE NEVER RESTS

• UVA has limited eight opponents to fewer than 50 points. • The Cavaliers held Maine to 26 points, matching the fewest Virginia has allowed in the shot clock era (since 1985-86).

• UVA held both Syracuse and JMU to 34 points, marking the first time UVA has limited its first two opponents to fewer than 40 points in the shot clock era and since 1943-44.

• Syracuse's 34 points in the season-opener on Nov. 6, marked UVA's fewest points allowed to an ACC foe since holding Wake Forest to 34 on Feb. 25, 2015.

• The 34 points by Syracuse and JMU are tied for the fifth fewest for UVA in the shot clock era.

• UVA limited Maine to 18.6 percent shooting, second lowest for a

NATIONAL DEFENSIVE POINTS PER GAME
RANKINGS UNDER TONY BENNETT

RANKINGJ UNDER TONT DENNETT						
Year	School	Pts/Gm	Rank			
2006-07	Washington State	59.5	17th			
2007-08	Washington State	56.4	3rd			
2008-09	Washington State	55.4	1st			
2009-10	Virginia	63.6	54th			
2010-11	Virginia	62.4	36th			
2011-12	Virginia	54.2	2nd			
2012-13	Virginia	55.6	5th			
2013-14	Virginia	55.7	1st			
2014-15	Virginia	51.5	1st			
2015-16	Virginia	60.1	2nd			
2016-17	Virginia	56.4	1st			
2017-18	Virginia	54.0	1st			
2018-19	Virginia	56.1	1st			
2019-20	Virginia	47.3	1st			

Cavalier opponent.

• UVA limited JMU to 22.6 percent shooting, tied for fifth lowest for a Cavalier opponent.

• UVA ranks first in the NCAA in scoring defense (47.3 ppg) after capturing its fifth NCAA scoring defense title in 2018-19 (56.1 ppg). • The Cavaliers have limited four opponents (Syracuse, JMU, Columbia and Maine) to fewer than 50 points, 29 percent or less field goal shooting and 29 percent or less 3-point shooting.

• UVA has held 10 opponents below 41 percent from the field.

• The Cavaliers have forced 13 shot clock violations in 2019-20.

• UVA has out-rebounded 10 opponents.

 Bennett-coached teams have led the nation in scoring defense six times and finished in the top-five nationally in 10 of 13 seasons.

WATCH ME NOW

 Mamadi Diakite was named to the Oscar Robertson Trophy Player of the Year watch list from the U.S Basketball Writers Association.

• Kihei Clark (Bob Cousy Award) and Diakite (Karl Malone Award) were named to Naismith Memorial Basketball Hall of Fame preseason award top-20 watch lists.

• The Cousy Award honors the nation's top point guard, while the Malone Award honors the top power forward.

Diakite was also one of 50 players named to the Naismith Trophy

Player of the Year watch list and one of 20 players named to the NABC Division I Player of the Year preseason watch list. Diakite was also named to the Wooden Award Preseason Top 50

List.

UVA VS. THE COMMONWEALTH OF VIRGINIA

• UVA is 69-15 against teams from Virginia since 1999-00.

• UVA has won 22 of its last 25 games against teams from Virginia.

• UVA defeated JMU (65-34) earlier this season and finished 4-0

against teams from the Commonwealth in 2018-19.

RECORDS WATCH

 Mamadi Diakite ranks fourth on UVA's career blocks list with 132. Diakite needs 10 blocks to pass Isaiah Wilkins (141 blocks from 2015-18) for third on the list.

• Diakite's 63 blocked shots in 2018-19 rank sixth on UVA's singleseason list.

<u>UVA VS. RANKED OPPONENTS</u>

• UVA is 43-34 against ranked opponents in the Tony Bennett era, including a 1-0 mark in 2019-20.

• UVA went 11-3 vs. ranked foes and the 11 ranked wins marked a school record.

• The Cavaliers posted an ACC-record five ranked wins on the road in 2018-19, which tied UConn (1998-99) for the most all-time in poll history since 1948-49.

• UVA posted back-to-back wins vs. ranked opponents two times (Wisconsin and Maryland and Virginia Tech and Louisville) for the first time in the regular season since 1982.

• The Cavaliers are 157-329 vs. ranked opponents since 1953-54.

• UVA is 1-30 all-time vs. No. 1-ranked opponents (86-73 win vs. No. 1 North Carolina on Jan. 30, 1986).



TONY BENNET 11TH SEASON PERSONAL

HEAD COACH

Birthdate: June 1, 1969 Birthplace: Clintonville, Wis.

Family: wife, Laurel; daughter, Anna; son, Eli

College: Green Bay, 1992

COACHING EXPERIENCE

- 1999-00 Wisconsin (staff volunteer) 2000-01
- Wisconsin (assistant coach) 2003-04
- Washington State (assistant coach) 2004-06
- Washington State (associate head coach) 2006-09 Washington State (head coach)
- 2009-Virginia (head coach)

THE BENNETT RECORD

Year	School	Record (Conf)	Postseason
2006-07	Washington St.	26-8 (13-5)	NCAA 2nd Round
2007-08	Washington St.	26-9 (11-7)	NCAA Sweet 16
2008-09	Washington St.	17-16 (8-10)	NIT 1st Round
2009-10	Virginia	15-16 (5-11)	
2010-11	Virginia	16-15 (7-9)	
2011-12	Virginia	22-10 (9-7)	NCAA 2nd Round
2012-13	Virginia	23-12 (11-7)	NIT Quarterfinals
2013-14	Virginia	30-7 (16-2)	NCAA Sweet 16
2014-15	Virginia	30-4 (16-2)	NCAA Third Round
2015-16	Virginia	29-8 (13-5)	NCAA Elite Eight
2016-17	Virginia	23-11 (11-7)	NCAA 2nd Round
2017-18	Virginia	31-3 (17-1)	NCAA 1st Round
2018-19	Virginia	35-3 (16-2)	NCAA Champions
2019-20	Virginia	10-2 (2-0)	
Total	14 seasons	333-124	
Virginia	11 seasons	264-91	

RENNETT VS 2019-20 OPPONENTS

BENNETT VS. 2019-20 UPPONENTS						
Opponent	Career	Virginia				
Arizona State	7-0	1-0				
Boston Colleg	e 9-4	9-4				
Clemson	11-3	11-3				
Columbia	1-0	1-0				
Duke	3-11	3-11				
Florida State	8-8	8-8				
Georgia Tech	12-2	12-2				
JMU	3-0	3-0				
Louisville	10-1	10-1				
Maine	1-0	1-0				
UMass	0-0	0-0				
Miami	8-6	8-6				
Navy	2-0	2-0				
North Carolina	a 10-8	10-7				
NC State	13-2	13-2				
Notre Dame	9-1	8-1				
Pitt	8-2	8-1				
Purdue	1-1	1-1				
St. John's	2-0	2-0				
South Carolin	a 1-1	1-1				
Stony Brook	1-0	1-0				
Syracuse	7-2	7-2				
Vermont	1-0	1-0				
Virginia Tech	14-6	14-6				
Wake Forest	8-4	8-4				

EDUCATION

NATIONAL RANKINGS

ASSOCIATED PRESS (Monday, Dec. 30)

ASSOCI	ATED PRESS (MOND	ay, Dec. 30)	
1	Gonzaga (63)	13-1	1621
2	Duke (1)	11-1	1516
3	Kansas (1)	10-2	1497
4	Oregon	11-2	1361
5	Ohio State	11-2	1277
6	Baylor	9-1	1267
7	Louisville	11-2	1196
8	Auburn	12-0	1159
9	Memphis	11-1	1055
10	Villanova	9-2	970
11	Butler	12-1	883
12	Michigan	10-3	880
13	San Diego State	13-0	780
14	Michigan State	10-3	747
15	Maryland	11-2	720
16	West Virginia	11-1	719
17	Kentucky	9-3	674
18	Florida State	11-2	531
19	Virginia	10-2	506
20	Dayton	10-2	483
21	Penn State	11-2	312
22	Texas Tech	9-3	175
23	lowa	10-3	137
24	Wichita State	11-1	135
25	Arizona	10-3	113
Others r	acaiving votes Color	ado 71 Vavior	58 DoPaul

Others receiving votes: Colorado 74, Xavier 58, DePaul 47, Washington 40, Northern Iowa 32, Utah State 30, Saint Mary's 28, Marquette 27, Arkansas 19, **Purdue 12**, Georgetown 10, Creighton 10, Indiana 5, Houston 4, **Virginia Tech 3**, St. John's 3, Seton Hall 2, East Tennessee State 2, BYU 2, Florida 1, Stanford 1, Yale 1

USA TODAY COACHES (Monday, Dec. 30)

USA TUDAT COACILS (Multudy, Dec. 30)						
1	Gonzaga (30)	13-1	798			
2	Duke (1)	11-1	753			
3	Kansas (1)	10-2	730			
4	Baylor	9-1	639			
5	Ohio State	11-2	621			
6	Oregon	11-2	619			
7	Auburn	12-0	578			
8	Louisville	11-2	570			
9	Villanova	9-2	507			
10	Butler	12-1	489			
11	Memphis	11-1	461			
12	San Diego State	13-0	382			
13	Michigan	10-3	357			
14	Kentucky	9-3	348			
15	Maryland	11-2	341			
16	Michigan State	10-3	316			
17	West Virginia	11-1	311			
18	Dayton	10-2	291			
19	Virginia	10-2	280			
20	Florida State	11-2	244			
21	Penn State	11-2	125			
22	Texas Tech	9-3	112			
23	Wichita State	11-1	82			
24	Arizona	10-3	74			
25	lowa	10-3	62			

25 IOWA ID-3 62 Others receiving votes: Washington 38, Utah State 38, Xavier 34, Northern Iowa 28, Marquette 27, Colorado 27, Saint Mary's 21, **Purdue 20**, Creighton 15, DePaul 14, Arkansas 14, Seton Hall 13, **North Carolina 7**, Houston 6, Florida 3, VCU 3, Liberty 2

2019-20 Opponents in Bold

ABOUT THE 2019-20 SCHEDULE

• Three of Virginia's opponents are ranked in the AP Top-25 poll (Duke, Louisville and Florida State), while two (Purdue and Virginia Tech) received votes.

• The Cavaliers will play 13 games against 2019 NCAA Tournament teams: home games against Duke, Florida State, Louisville, North Carolina, Syracuse, Vermont and Virginia Tech; road contests at Florida State, Louisville, North Carolina, Purdue, Syracuse and Virginia Tech.

• UVA defeated First Four NCAA Tournament team Arizona State in

the Air Force Reserve Tip-Off Tournament championship on Nov. 24. • Two opponents (Clemson and NC State) participated in the 2019 National Invitation Tournament.

VIRGINIA PICKED FOURTH IN THE ACC

Virginia was picked to finish fourth in the ACC preseason poll.
The Cavaliers, who were picked second and finished first last season, have finished at or higher than their predicted finish in 10 of the last 11 seasons.

• Duke is the preseason favorite, followed by North Carolina, Louisville, Virginia, Florida State, NC State, Notre Dame, Syracuse, Miami, Pitt, Clemson, Georgia Tech, Boston College, Virginia Tech and Wake Forest.

DIAKITE EARNS PRESEASON ALL-ACC HONORS

• Mamadi Diakite was named the preseason All-ACC first team.

Diakite was joined on the All-ACC first team by preseason ACC Player of the Year Jordan Nwora (Louisville), Tre Jones (Duke), Cole Anthony (North Carolina) and John Mooney (Notre Dame).

2018-19 IN REVIEW

• Virginia claimed its first NCAA National Championship.

• The Cavaliers had a school-record 35 wins.

• UVA captured a share of its ninth ACC regular-season title.

The Cavaliers earned their fifth No. 1 seed for the ACC Tournament.
The Cavaliers advanced to their third NCAA Final Four (1981, 1984, 2019), seventh Elite Eight (first since 2016) and 10th Sweet 16.

• Virginia has 29 or more wins in five of the last six seasons.

• UVA is 64-6 in past two seasons (31-3 & 35-3) becoming second ACC program with no more than three losses in consecutive seasons (NC State 73-74).

• UVA won 25 or more games for the ninth time with five of the nine under 10th year head coach Tony Bennett.

UVA won 23 or more games for a school-best seventh straight year.
UVA won 16 or more ACC games for the fourth time (2014, 2015,

2018, 2019).

• The Cavaliers have won 11 or more ACC games for a school-record seven consecutive seasons.

• UVA has won 15 or more home games in six of the last seven years.

• UVA has captured an ACC-record five ranked road wins, tied for

most all-time with UConn (1998-99).

• UVA set a school record with 11 wins vs. ranked opponents.

THE ELECTRIC 70s AND AWESOME 80s

Virginia scored 70 or more points in 21 games (19-2) last season and is 125-8 when scoring at least 70 points under Tony Bennett.
UVA scored 80 or more points in nine games (9-0) and is 35-1 when scoring 80 or more points under Bennett with its lone loss a 93-81 decision at North Carolina in 2012-13.

- Bennett was 4-0 when scoring 80+ points at Washington State.
- UVA scored 100 points against Marshall for the first time under Tony
- Bennett and added 97 points against Coppin State.

• UVA is 4-0 all-time when scoring 90 or more points under Bennett.

MORE THAN MANAGERS

• Virginia men's basketball managers and Charlottesville natives Grant Kersey and Matt Palumbo saw two minutes of action for the Cavaliers against JMU.

• Palumbo made his collegiate debut, while Kersey saw action in 10 games in a similar role last season.

• Coach Tony Bennett calls his team managers the "ultimate servants" of the Virginia men's basketball program.

CAVALIERS IN THE NBA

 Malcolm Brogdon (Indiana), Joe Harris (Brooklyn), De'Andre Hunter (Atlanta), Ty Jerome (Phoenix), Mike Scott (Philadelphia) and Devon Hall (Oklahoma City) are former Cavaliers who played or are playing in the NBA this season.

• Brodgon, who earned NBA Rookie of the Year honors for Milwaukee in 2016-17, is in his fourth season and first with Indiana.

Harris is in his fifth NBA season (fourth with Brooklyn) and was the 2019 NBA All-Star Three-Point champion.

• Scott is in his eighth NBA season and second season with the Sixers.

- Hunter and Jerome were NBA first-round picks.
- Kyle Guy (Sacramento) is signed to a two-way contract.

 In addition, Dallas head coach Rick Carlisle is a Virginia alum who helped the Cavaliers to their last NCAA Final Four in 1984.

ABDUR-RAHIM, BEEKMAN AND MCCORKLE SIGN NLIS

 Virginia announced the signings of guards Jabri Abdur-Rahim (Short Hills, N.J./Blair Academy), Reece Beekman (Baton Rouge, La./ Scotlandville High School) and Carson McCorkle (Greensboro, N.C./ Greensboro Day School) on Nov. 14.

The 6-7, 205-pound Abdur-Rahim averaged 16.7 points and 8.7 rebounds during his junior season at Blair Academy in 2018-19. Abdur-Rahim was named New Jersey Gatorade Player of the Year after leading Blair Academy to the Prep A state championship.
Beekman, a 6-2, 165-pound point guard, averaged 21.9 points, 10.2 rebounds and 10.2 assists as a junior for Scotlandville in 2018-19. He was named first-team all-state from USA Today and the Louisiana Sports Writers Association.

• The 6-3, 173-pound McCorkle tallied 15.9 points per game en route to AP and NCISAA 4A All-State honors at Greensboro Day School.

ON THE HORIZON

• No. 19 Virginia continues ACC action at Boston College on Tuesday, Jan. 7. Tipoff at Conte Forum is set for 7 p.m. on ACC Network.

2019	2019-20 UNIVERSITY OF VIRGINIA CAVALIERS							
No.	Name	Pos.	Ht.	Wt.	Yr.	Hometown/High School [Previous College]		
0	Kihei Clark *	So.	G	5-9	163	Woodland Hills, Calif./Taft Charter		
2	Braxton Key *	Sr.	G	6-8	230	Charlotte, N.C./Oak Hill Academy/Alabama		
4	Justin McKoy	Fr.	F	6-8	221	Cary, N.C./Panther Creek		
5	Jayden Nixon *	So.	G	6-3	192	Charlottesville, Va./Choate Rosemary Hall (Conn.)		
10	Sam Hauser %	Sr.	F	6-8	225	Stevens Point, Wis./SPASH/Marquette		
12	Chase Coleman	Fr.	G	5-9	154	Norfolk, Va./Maury		
13	Casey Morsell	Fr.	G	6-3	195	Fort Washington, Md./St. John's College		
21	Kadin Shedrick	Fr.	F	6-11	214	Raleigh, N.C./Holly Springs		
22	Francisco Caffaro	R-Fr.	C	7-0	244	El Trebo, Sante Fe, Argentina/NBA Global Academy		
23	Kody Stattmann *	So.	G	6-7	200	Bentley Park, Queensland, Australia/St. Augustine's College		
24	Austin Katstra **	Jr.	F	6-6	227	Charlottesville, Va./Albemarle		
25	Mamadi Diakite ***	R-Sr.	F	6-9	224	Conakry, Guinea, Africa/Blue Ridge School (Va.)		
30	Jay Huff **	R-Jr.	F	7-1	243	Durham, N.C./Voyager Academy		
53	Tomas Woldentensae	Jr.	G	6-5	196	Bologna, Italy/Indian Hills Community College (Iowa)		
* da	* denotes letters earned: 0/ will sit of 2010, 20 season due to NCAA transfer rules							

* - denotes letters earned; % - will sit of 2019-20 season due to NCAA transfer rules

Head Coach: Tony Bennett (Green Bay '92/11th season); Associate Head Coach: Jason Williford (Virginia '95/11th season) Assistant Coaches: Brad Soderberg (UW-Stevens Point '85/5th season), Orlando Vandross (AIC '92/5th season) Director of Recruiting/Player Development: Kyle Getter (Hanover College '01/2nd season) Director of Scouting/Recruiting: Larry Mangino (Montclair State '83/4th season)

Director of Player Development/Coaching Staff Consultant: Kirk Penney (Wisconsin '15/1st season)

Director of Player Personnel: Johnny Carpenter (Virginia '13/5th season)

Associate AD for Men's Basketball: Ronnie Wideman (Washington State '06/11th season)

Strength and Conditioning Coach: Mike Curtis (Virginia '98/10th season); Athletic Trainer: Ethan Saliba (Kansas '79/36th season)

MEDIA INFORMATION

VIRGINIA MEDIA RELATIONS OFFICE

The UVA athletics media relations office is located in John Paul Jones Arena. Regular business hours are 9 a.m. to 5 p.m., Monday through Friday.

PRESS CREDENTIALS

Media members interested in obtaining season or game credentials should apply online at www.sportssystems.com/virginiahoops. Credential requests should be submitted no later than seven (7) days prior to the game. Credentials that can't be mailed will be held for pickup at the will call window at John Paul Jones Arena. You must have a press pass to be admitted to the media area and the press room.

PHOTO CREDENTIALS

All photographers and camera operators must wear a visible credential issued by the Virginia athletics media relations office. Photographers work from the baselines at both ends of the court at John Paul Jones Arena. Live television is given top priority for courtside space.

PRESS PARKING

Press parking passes are provided upon request on a limited basis. Please request your parking pass during the online credential application process.

INTERVIEWS

All requests for interviews with Virginia basketball coaches and players should be made through Erich Bacher in the athletics media relations office. It is requested you allow the athletics media relations staff at least one day to arrange an interview.

POSTGAME INTERVIEWS

Virginia head coach Tony Bennett, two Virginia student-athletes and the visiting head coach will meet with media representatives in the press room after each game at John Paul Jones Arena. Coach Bennett will be available in the press room approximately 10 minutes after the conclusion of the game, followed by two Virginia student-athletes or the visiting coach. Other Virginia players will be available upon request near the JPJ press room.

UVA SPORTS APP

The Virginia Sports mobile app is available for download by searching for "Virginia Athletics" or "UVA sports." The App features features news, live stats, schedules, results and news information for each of UVA sports programs, articles from Jeff White, audio and video content and more.

RADIO

Each visiting school is allowed one radio broadcast from John Paul Jones Arena. The Virginia athletics media relations office provides two ISDN lines and three business touchtone lines for use by the visiting broadcast crew. Radio network crews work from a courtside location at the scorer's table. Three seats are available at the table for visiting radio crews.

GAME SERVICES

Information packets are available before each game at John Paul Jones Arena, and a full statistical summary and play-byplay sheets are distributed at halftime and after the game. Head coach and player quotes will be available after postgame interviews. A pregame meal is served for working members of the media in the press room on the event level of John Paul Jones Arena.

TELEPHONES/WIRELESS

Should you require your own telephone for game coverage, please contact Erich Bacher in the Virginia athletics media relations office. A wireless network is available at John Paul Jones Arena for media. A UVA media relations representative will provide login directions.

ACC COACHES TELECONFERENCE

The 2020 ACC Men's Basketball Weekly Teleconference begins Monday, Jan. 6, 2020, and continues each Monday through March 2. Each coach will have 10 minutes to make an opening statement and answer questions. There will be an instant replay of each teleconference on the Conference's internet site TheACC. com each Monday afternoon. Coaches whose teams play on Monday evening will not participate in that day's teleconference.

Here is head coach Tony Bennett's (and Virginia's ACC weekly opposing coach) 2020 ACC Teleconference schedule:

<u>Monday, Jan. 6</u> 11:30 a.m. (Christian 10:30 a.m., Boeheim 11:50 a.m.)

<u>Monday, Jan. 13</u> 11:30 a.m. (Pastner 10:50 a.m., Hamilton 12:20 p.m.)

Monday, Jan. 27 11:30 a.m. (Hamilton Noon)

<u>Monday, Feb. 3</u> 11:30 a.m. (Brownell 10:40 a.m., Mack Noon)

<u>Monday, Feb. 10</u> 11:30 a.m. (Williams 11:40 a.m., Brey 12:20 p.m.)

<u>Monday, Feb. 17</u> 11:30 a.m. (Christian 10:30 a.m., Capel 11:10 a.m.)

<u>Monday, Feb. 24</u> 11:30 a.m. (Krzyzewski 12:10 p.m., Young 12:30 p.m.)

<u>Monday, March 2</u> 11:30 a.m. (Larrañaga 11 a.m., Mack Noon)

VIRGINIA RECORD BOOK CAREER BLOCKS

<u>NO.</u>	NAME	CAREER BLOCKS
1.	Ralph Sampson (1980-83)	462
2.	Chris Alexander (1993-96)	148
3.	lsaiah Wilkins (2015-18)	141
4.	Mamadi Diakite (2017-)	132
5.	Travis Watson (2000-03)	130
6.	Kris Hunter (1997-99)	126
7.	Jason Clark (2002-05)	112
8.	Steve Castellan (1976-79)	108
	Assane Sene (2009-12)	108
10.	Darion Atkins (2012-15)	102

UVA'S RECORD UNDER TONY BENNETT WHEN..

	All	2019-20
Leading at the half	211-25	10-0
Trailing at the half	46-61	0-2
Tied at the half	7-5	0-0
Playing Overtime	5-9	0-0
Shooting 50% or better	106-8	1-0
Shooting between 40-49.9%	123-33	5-1
Shooting less than 40%	35-50	4-1
Opponents shoot 50% or better	18-25	0-1
Opponents shoot less than 50%	246-66	10-1
UVA outrebounds its opponent	189-28	9-1
Opponent outrebounds UVA	68-60	1-1
Teams are tied in rebounds	7-3	0-0
UVA has 10 or more steals	22-3	0-0
UVA shoots 70% FT or better	158-46	6-1
UVA shoots less than 70% FT	106-45	4-1
Scoring less than 50 points	9-16	3-1
Scoring 50-59 points	35-35	3-1
Scoring 60-69 points	95-31	4-0
Scoring 70-79 points	90-7	0-0
Scoring 80-89 points	31-1	0-0
Scoring more than 90 points	4-0	0-0
Allowing fewer than 50 points	95-2	8-0
Allowing fewer than 40 points	26-0	3-0
Playing in John Paul Jones Arena	150-27	7-1
Playing on the road	66-45	1-1
Playing on a neutral court	47-19	2-0
Game decided by 1-4 points	31-36	1-0
Game decided by 5-10 points	58-23	3-0
Game decided by 11+ points	173-32	6-2
Playing at night	180-61	4-1
Playing in the afternoon	84-29	6-1
Playing on Monday	26-11	0-0
Playing on Tuesday	44-7	1-0
Playing on Wednesday	40-12	3-1
Playing on Thursday	20-9	0-0
Playing on Friday	28-10	0-0
Playing on Saturday	71-32	2-0
Playing on Sunday	35-10	4-1
Playing in November	66-11	6-0
Playing in December	48-12	3-2
Playing in January	61-19	0-0
Playing in February	48-27	0-0
Playing in March	40-22	0-0
Playing in April	2-0	0-0

VIRGINIA IN THE POLLS

Date	AP	USA Today
Preseason	11	9
Nov. 11	9	9
Nov. 18	7	6
Nov. 25	7	6
Dec. 2	5	2
Dec. 9	9	8
Dec. 16	9	7
Dec. 23	16	13
Dec. 30	19	19



Official Basketball Box Score -- Game Totals -- Final Statistics Virginia vs Syracuse 11/06/19 9:00 pm at

Virginia 48 • 1-0,1-0 ACC

			Total	3-Ptr		Rel	ooun	ds							
##	Player		FG-FGA	FG-FGA	FT-FTA	Off	Def	Tot	PF	TP	Α	TO	Blk	Stl	Min
25	Mamadi Diakite	f	6-10	0-0	0-0	4	2	6	1	12	1	2	2	1	35
00	Kihei Clark	g	3-9	2-8	2-2	0	11	11	0	10	7	3	0	1	40
02	Braxton Key	g	3-10	0-5	1-2	1	9	10	2	7	2	2	0	2	33
13	Casey Morsell	g	1-6	1-6	0-0	1	1	2	2	3	1	2	1	0	26
53	Tomas Woldetensae	g	0-4	0-3	0-0	0	0	0	1	0	0	2	0	0	13
04	Justin McKoy		0-0	0-0	0-0	0	0	0	0	0	0	1	0	0	3
23	Kody Stattmann		2-4	1-3	0-0	1	2	3	0	5	2	1	1	0	21
30	Jay Huff		5-6	0-0	1-2	2	10	12	1	11	1	2	0	0	29
	Team					1	2	3				1			
	Totals		20-49	4-25	4-6	10	37	47	7	48	14	16	4	4	200
3FC	6 % 1st Half: 2-12 16.7%	2nd	d half: 2-	-25 36.0 -13 15.4 -4 75.0	% Gan		20-49 4-25 4-6	16	.8% .0% .7%						Deadball ebounds 1

Syracuse 34 • 0-1,0-1 ACC

			Total	3-Ptr		Reb	oun	ds							
##	Player		FG-FGA	FG-FGA	FT-FTA	Off I	Def	Tot	PF	TP	Α	TO	Blk	Stl	Min
21	Marek Dolezaj	f	2-8	0-2	0-0	3	6	9	3	4	2	2	0	0	40
33	Elijah Hughes	f	4-14	3-10	3-5	0	5	5	2	14	1	1	1	1	40
34	Bourama Sidibe	f	1-2	0-0	0-0	0	2	2	4	2	0	1	0	1	22
05	Jalen Carey	g	1-6	0-0	0-2	2	3	5	0	2	1	1	0	1	18
35	Buddy Boeheim	g	3-12	1-8	0-0	0	2	2	1	7	1	1	1	1	32
00	Bryce Goodine		0-2	0-2	0-0	0	0	0	0	0	0	0	0	0	8
01	Quincy Guerrier		0-4	0-3	0-0	0	0	0	1	0	0	0	0	1	13
11	Joseph Girard III		1-6	1-4	0-0	0	0	0	1	3	2	2	0	0	22
14	Jesse Edwards		1-1	0-0	0-0	0	1	1	0	2	0	0	1	0	5
	Team					3	1	4				1			
	Totals		13-55	5-29	3-7	8	20	28	12	34	7	9	3	5	200
3FG	% 1st Half: 7-27 25.94 % 1st Half: 3-14 21.44 % 1st Half: 2-5 40.04	% 2nd	d half: 2	-28 21.4 -15 13.3 -2 50.0	3% Gan		3-55 5-29 3-7	17	.6% .2% .9%						Deadball ebounds 1
Offic	ials: Clarence Armstrong,	oug Si	mons,Jam	nie Luckie											

Technical fouls: Virginia-None. Syracuse-None. Attendance: 22518

2019-20 Men's Basketball. Round: 0. Syracuse vs Virginia. Played at Carrier Do

Score by periods	1st	2nd	Total
Virginia	25	23	48
Syracuse	19	15	34

Official Basketball Box Score - Game Totals - Final Statistics Columbia vs Virginia 11/16/19 12:00 pm at

Columbia 42 • 1-3.0-0 Ivy Leag

 \mathbb{V}

			Total	3-Ptr		Ret	oun	ds							
##	Player		FG-FGA	FG-FGA	FT-FTA	Off	Def	Tot	PF	TP	А	то	Blk	Stl	Min
13	Randy Brumant	f	3-7	3-6	0-0	0	4	4	4	9	1	1	2	1	30
24	Ike Nweke	f	3-9	0-0	1-2	6	3	9	0	7	0	1	1	0	22
20	Jake Killingsworth	g	1-5	0-4	0-0	0	2	2	1	2	2	0	0	1	18
21	Mike Smith	g	6-14	2-4	2-2	0	3	3	1	16	2	6	0	1	37
33	Tai Bibbs	g	0-3	0-1	0-0	0	2	2	2	0	0	0	0	0	16
01	Luke Bolster		0-1	0-0	0-0	1	0	1	0	0	0	0	0	0	4
04	Jack Forrest		0-3	0-2	0-0	0	2	2	0	0	1	1	0	0	19
12	Cameron Shockley-Oke		0-3	0-1	0-0	1	4	5	2	0	0	2	0	0	20
32	Maka Ellis		2-9	1-3	1-2	0	2	2	0	6	1	1	0	1	26
50	Joseph Smoyer		1-2	0-0	0-0	2	0	2	3	2	0	1	1	0	8
_	Team					2	2	4				1			
	Totals		16-56	6-21	4-6	12	24	36	13	42	7	14	4	4	200
3FC	6 % 1st Half: 2-10 20.0%	2nd	half: 4	28 32.1 11 36.4 -4 75.0	% Gan	ne:	6-56 5-21 4-6	28	.6% .6% .7%						Deadball ebounds 2

Virginia 60 • 3-0,1-0 ACC

VII	ginia 60 • 3-0,1-0 AC	5													
			Total	3-Ptr		Ret	ooun	ds							
##	Player		FG-FGA	FG-FGA	FT-FTA	Off	Def	Tot	PF	TP	Α	то	Blk	Stl	Min
25	Mamadi Diakite	f	4-10	1-3	4-6	3	5	8	1	13	0	2	0	1	20
00	Kihei Clark	g	4-9	2-3	0-0	0	3	3	1	10	5	1	1	0	30
02	Braxton Key	g	4-7	0-1	1-3	4	5	9	0	9	0	0	0	1	21
23	Kody Stattmann	g	1-6	0-2	1-1	0	2	2	1	3	1	1	3	0	29
53	Tomas Woldetensae	g	2-7	1-2	0-0	0	6	6	3	5	0	0	0	1	33
04	Justin McKoy		0-2	0-0	0-0	0	0	0	0	0	0	1	0	0	12
05	Jayden Nixon		0-0	0-0	0-0	0	0	0	0	0	0	0	0	0	1
12	Chase Coleman		1-1	0-0	0-0	0	0	0	0	2	1	0	0	1	4
13	Casey Morsell		1-6	0-3	0-2	0	3	3	1	2	1	1	0	1	24
22	Francisco Caffaro		1-1	0-0	1-2	0	0	0	2	3	0	2	0	1	7
30	Jay Huff		6-10	1-1	0-0	4	2	6	0	13	2	1	5	2	19
	Team					3	2	5							
	Totals		24-59	5-15	7-14	14	28	42	9	60	10	9	9	8	200
3FG	6 % 1st Half: 13-28 46.4% 6 % 1st Half: 3-8 37.5% 6 % 1st Half: 2-5 40.0%	2nd		-31 35.5 -7 28.6 -9 55.6	5% Gan		24-59 5-15 7-14	33	.7% .3% .0%						Deadball ebounds 4

Officials: Anthony Burris,AJ Desai,Lee Cassell Technical fouls: Columbia-None. Virginia-None. Attendance: 13736 2019-20 Men's Basketball. Round: 0. Columbia vs Virginia. Played at John Paul

Score by periods	1st	2nd	Total
Columbia	17	25	42
Virginia	31	29	60



James Madison 34 • 1-1,0-0 CAA

Total

3-Ptr

4CC

ACC

Official Basketball Box Score -- Game Totals -- Final Statistics James Madison vs Virginia 11/10/19 6:00 pm at

Rebounds

## Player	FG-FGA	FG-FGA	FT-FTA	Off Def Tot	PF TF	A	то	Blk	Stl Min
11 Zach Jacobs		2-5	1-2	4 3 7	2 9		4	1	0 36
23 Michael Christmas	1-5	0-2	1-2	1 7 8	1 3		1	0	0 24
01 Matt Lewis		4-9	0-0	0 10 10	2 14		2	0	1 35
03 Deshon Parker		0-2	0-0	0 2 2	0 0		3	0	1 29
05 Darius Banks		2-7	0-2	0 3 3	4 6		2	0	1 35
04 Zyon Dobbs	0-0	0-0	0-0 0-0	$ \begin{array}{cccc} 0 & 0 & 0 \\ 1 & 0 & 1 \end{array} $	0 0		1 0	0 0	0 4
13 Quinn Richey14 Jayvis Harvey	1-4	0-0	0-0	0 2 2	1 2		2	0	0 16
22 Julien Wooden	0-3	0-2	0-0	0 2 2	1 0		4	0	0 15
35 Devon Flowers	0-1	0-1	0-0	0 0 0	0 0		0	0	0 2
Team				1 0 1					
Totals	12-53	8-31	2-6	7 29 36	11 34	6	19	1	3 200
3FG % 1st Half: 5-15 33.3% 2r	id half: 3	-28 14.3 -16 18.8	3% Gan	ne: 8-31 25	.6%				Deadball Rebounds 3
FT % 1st Half: 2-6 33.3% 2r Virginia 65 • 2-0,1-0 ACC	ıd half: C	-0 0.0)% Gan	ne: 2-6 33	.3%				5
	Total	3-Ptr	I	Rebounds					.1
## Player	-	FG-FGA			PF TF	-	TO		Stl Min
25 Mamadi Diakite	0.7	1-3	2-4	3 10 13	1 19		0	2	1 29
00 Kihei Clark		1-5	0-0 2-2	1 2 3 3 7 10	0 5		3	0 0	2 28 1 29
02 Braxton Key 03 13 Casey Morsell 03		2-3 0-5	0-0	0 3 3	0 14 3 0		1 2	1	0 26
13 Casey Morsell g	2.0	0-6	4-4	1 1 2	2 8		2	1	2 31
01 Matt Palumbo	0-1	0-1	0-0	0 0 0	0 0		0	Ō	0 2
04 Justin McKoy	2-4	0-0	0-0	0 2 2	2 4		1	0	0 12
05 Jayden Nixon	1-2	0-1	0-0	1 0 1	1 2	0	0	0	0 4
11 Grant Kersey	1-1	0-0	0-0	1 0 1	0 2		0	0	0 2
12 Chase Coleman	0-3	0-1	0-0	0 0 0	0 0		0	0	0 7
24 Austin Katstra	0-2	0-0	0-0	0 5 5	0 0		0	0	0 3
30 Jay Huff Team	5-6	0-0	1-4	3 4 7 2 1 3	1 11	2	1	2	2 27
Totals	26-68	4-25	9-14	15 35 50	10 65	11	10	6	8 200
		-				1		Ũ	
	id half: 13 id half: 1	-33 39.4 -11 9.1			.2%				Deadball Rebounds
		-10 70.0			.3%				3
Officials: Keith Kimble, Nathan Farrel	Tod Valor	tino							
Technical fouls: James Madison-Non									
Attendance: 13524									
		diam'r a da b	for the D	In the last sectors					
2019-20 Men's Basketball. Round: 0	James Ma	dison vs \	/irginia. P	layed at John					
Score by periods 1st	2nd To	otal	/irginia. P	layed at John					
Score by periods1stJames Madison23	2nd To 11	otal 34	/irginia. P	layed at John					
Score by periods 1st	2nd To 11	otal	/irginia. P	layed at John					
Score by periods1stJames Madison23	2nd To 11	otal 34	/irginia. P	layed at John					
Score by periods 1st James Madison 23 Virginia 31	2nd To 11 3 34 0	otal 34 55		layed at John Totals Final S	tatistics			A	
Score by periods 1st James Madison 23 Virginia 31	2nd To 11 3 34 0 Basketball	otal 34 55 Box Scor Yermon	e Game t vs Vir	Totals Final S ginia	tatistics		_	A	
Score by periods 1st James Madison 23 Virginia 31	2nd To 11 3 34 0 Basketball	otal 34 55 Box Scor	e Game t vs Vir	Totals Final S ginia	tatistics		_	A	
Score by periods 1st James Madison 23 Virginia 31	2nd To 11 3 34 0 Basketball V 11 1	otal 34 55 Box Scor Yermon	e Game t vs Vir	Totals Final S ginia	tatistics			A	
Score by periods 1st James Madison 23 Virginia 31	2nd Total 11 3 34 0 Basketball V 11 1 rica	btal 34 55 Box Scor Vermon L/19/1	e Game t vs Vir	Totals Final S ginia pm at	tatistics		_	4	
Score by periods 1st James Madison 23 Virginia 31 Officia Vermont 55 • 4-1,0-0 Ame	2nd To 11 3 34 0 Basketball V 12 rica	Box Scor /ermon L/19/1	e Game t vs Vir 9 7:00	Totals Final S ginia pm at Rebounds					
Score by periods 1st James Madison 23 Virginia 31 Officia Vermont 55 • 4-1,0-0 Ame ## Player	2nd To 11 3 34 0 Basketball V 13 rica Total FG-FGA	Box Scor /ermon L/19/1	e Game t vs Vir 9 7:00	Totals Final S ginia pm at Rebounds	itatistics PF TF 3 30	-	<u>T0</u> 6		Stl Min 0 37
Score by periods 1st James Madison 23 Virginia 31 Officia Vermont 55 • 4-1,0-0 Ame ## Player	2nd To 11 2 34 0 Basketball V 11 rica FG-FGA 10-21	Box Scor /ermon L/19/1 3-Ptr FG-FGA	e Game t vs Vir 9 7:00 FT-FTA	Totals Final S ginia pm at Rebounds Off Def Tot	PF TF	2	то	Blk	Stl Min
Score by periods 1st James Madison 23 Virginia 31 Virginia 31 Vermont 55 • 4-1,0-0 Ame ## Player 03 Anthony Lamb	2nd Total 11 2 34 0 Basketball V 13 rica Total FG-FGA 10-21 1-1 1-1	Box Scor /ermon L/19/1 3-Ptr FG-FGA 7-14	e Game t vs Vir 9 7:00 FT-FTA 3-3	Totals Final S ginia pm at Rebounds Off Def Tot 2 2 4 1 6 7 0 5 5	PF TF 3 30 1 2 4 13	2	TO 6 1 3	Blk 0	Stl Min 0 37 1 21 1 33
Score by periods 1st James Madison 23 Virginia 31 Virginia 31 Vermont 55 • 4-1,0-0 Ame ## Player 02 Daniel Giddens 00 Stef Smith 00 Stef Smith 04 Robin Duncan	2nd To 11 3 34 0 Basketball V 12 rica FG-FGA 10-21 1-1 5-15 0-2	Box Scor Box Scor rermon: L/19/1 3-Ptr FG-FGA 7-14 0-0 3-10 0-2	e Game t vs Vir 9 7:00 FT-FTA 3-3 0-0	Totals Final S ginia pm at Off Def Tot 2 2 4 1 6 7 0 5 5 1 1 2	PF TF 3 30 1 2 4 13 5 0	2 2 6	TO 6 1 3 2	Blk 0 1 0	Stl Min 0 37 1 21 1 33 0 30
Score by periods 1st James Madison 23 Virginia 31 Vermont 55 • 4-1,0-0 Ame ## Player 03 Anthony Lamb 00 Stef Smith 00 Stef Smith 04 Robin Duncan 21 Everett Duncan	2nd Total 11 33 34 0 Basketball 12 rica Total FG-FGA 10-21 1-1 5-15 0-2 2-6	btal btal 34 55 Box Scorr Fermon' Vermon' Image: Scorr J-Ptr FG-FGA 7-14 0-0 3-10 0-2 1-4 Image: Scorr	e Game t vs Vir 9 7:00 FT-FTA 3-3 0-0 0-0 0-0 0-0 0-0	Totals Final S ginia pm at Off Def Tot 2 2 4 1 6 7 0 5 5 1 1 2 1 4 5	PF TF 3 30 1 2 4 13 5 0 1 5	2 2 6 1 0	TO 6 1 3 2 0	Blk 0 1 0 0	Stl Min 0 37 1 21 1 33 0 30 2 38
Score by periods 1st James Madison 23 Virginia 31 Virginia 31 Vermont 55 • 4-1,0-0 Amee ## Player 03 Anthony Lamb 02 Daniel Giddens 03 Robin Duncan 04 Robin Duncan 02 Everett Duncan 03 Aaron Deloney	2nd Tot 11 3 34 0 Basketball V 13 13 Frica Total FG-FGA 10-21 1-1 5-15 0-2 2-6 0-2 0-2	Box Scorr /ermoni //19/1 3-Ptr FG-FGA 7-14 0-0 3-10 0-2 1-4 0-1	e Game t vs Vir 9 7:00 FT-FTA 3-3 0-0 0-0 0-0 0-0 0-0	Totals Final S ginia pm at Off Def Tot 2 2 4 1 6 7 0 5 5 1 1 2 1 4 2 0 0 0	PF TF 3 30 1 2 4 13 5 0 1 5 1 0	2 2 6 1 0 0	TO 6 1 3 2 0 0	Blk 0 1 0 0 0	Stl Min 0 37 1 21 1 33 0 30 2 38 1 7
Score by periods 1st James Madison 23 Virginia 31 Virginia 31 Officia Vermont 55 • 4-1,0-0 Ame ## Player 03 Anthony Lamb 02 Daniel Giddens 03 Stef Smith 04 Robin Duncan 01 Aaron Deloney 05 Duncan Demuth	Image: 2nd Trice Basketball V Total FG-FGA FG-FGA 10-21 1-1 5-15 0-2 2-6 0-2 0-0	Box Scor 'ermon' J-Ptr FG-FGA 7-14 0-0 3-10 0-2 1-4 0-1 0-0	e Game t vs Vir 9 7:00 FT-FTA 3-3 0-0 0-0 0-0 0-0 0-0 0-0 0-0	Totals Final S ginia pm at Off Def Tot 2 2 4 1 6 7 0 5 5 1 1 2 1 4 5 0 0 0 0	PF TF 3 30 1 2 4 13 5 0 1 5 1 0 0 0	2 2 6 1 0 0 0	TO 6 1 3 2 0 0 0	Blk 0 1 0 0 0 0	Stl Min 0 37 1 21 1 33 0 30 2 38 1 7 0 3
Score by periods 1st James Madison 23 Virginia 31 Virginia 31 Vermont 55 • 4-1,0-0 Ame ## Player 03 Anthony Lamb 02 Daniel Giddens 03 Stef Smith 04 Robin Duncan 01 Aaron Deloney 02 Duncan Demuth 12 Bailey Patella	2nd Tot 11 3 34 0 Basketball V 11 11 Sasketball V rica Total FG-FGA 10-21 1-1 5-15 0-2 2-6 0-2 0-0 0-0 0-0	Box Scorr rermon L/19/1 3-Ptr FG-FGA 7-14 0-0 3-10 0-2 1-4 0-1 0-0 0-0 0-0	e Game t vs Vir 9 7:00 FT-FTA 3-3 0-0 0-0 0-0 0-0 0-0 0-0 0-0 0-0 0-0	Totals Final S ginia pm at Off Def Tot 2 2 4 1 6 7 0 5 5 1 1 2 1 4 5 0 0 0 0 0 0 0 0 0	PF TF 3 30 1 2 4 13 5 0 1 5 1 0 0 0 0 0	2 2 6 1 0 0 0 0	TO 6 1 3 2 0 0 0 1	Blk 0 1 0 0 0 0 0 0 0	Stl Min 0 37 1 21 1 33 0 30 2 38 1 7 0 3 0 12
Score by periods 1st James Madison 23 Virginia 31 Virginia 31 Vermont 55 • 4-1,0-0 Ame ## Player 03 Anthony Lamb 02 Daniel Giddens 03 Kebin Duncan 04 Robin Duncan 02 Everett Duncan 03 Aaron Deloney 05 Duncan Demuth 12 Bailey Patella 35 Ryan Davis	Image: 2nd Trice Basketball V Total FG-FGA FG-FGA 10-21 1-1 5-15 0-2 2-6 0-2 0-0	Box Scor 'ermon' J-Ptr FG-FGA 7-14 0-0 3-10 0-2 1-4 0-1 0-0	e Game t vs Vir 9 7:00 FT-FTA 3-3 0-0 0-0 0-0 0-0 0-0 0-0 0-0	Totals Final S ginia m pm at m Off Def Tot 2 2 2 1 6 0 5 1 1 2 4 0 0 0 0 0 2 2 2	PF TF 3 30 1 2 4 13 5 0 1 5 1 0 0 0	2 2 6 1 0 0 0 0	TO 6 1 3 2 0 0 0	Blk 0 1 0 0 0 0	Stl Min 0 37 1 21 1 33 0 30 2 38 1 7 0 3
Score by periods 1st James Madison 23 Virginia 31 Vermont 31 Officia Vermont 55 • 4-1,0-0 Ame ## Player 03 Anthony Lamb 02 Daniel Giddens 03 Stef Smith 04 Robin Duncan 05 Stef Smith 06 Stef Smith 07 Everett Duncan 08 Duncan Deloney 09 Sano Deloney 03 Sayan Davis Team Team	Znd Triangle 11 3 34 0 Basketball V 11 11 FG-FGA 10-21 1-1 5-15 0-2 2-6 0-2 0-0 0-0 2-5	btal 34 35 Box Scor rermoni L/19/1 3-Ptr FG-FGA 7-14 0-0 3-10 0-2 1-4 0-1 0-0 1-3	e Game t vs Vir 9 7:00 FT-FTA 3-3 0-0 0-0 0-0 0-0 0-0 0-0 0-0 0-0 0-0	Totals Final S ginia pm at Off Def Tot 2 2 4 1 6 7 0 5 5 1 1 2 1 4 5 0 0 0 0 0 0 0 0 0 0 2 2 2 2 4 0 0 0 0	PF TF 3 30 1 2 4 13 5 0 1 5 1 0 0 0 0 0 0 1 5	2 2 6 1 0 0 0 0 1	TO 6 1 3 2 0 0 0 0 1 0	Blk 0 1 0 0 0 0 0 0 0 0	Stl Min 0 37 1 21 1 33 0 30 2 38 1 7 0 3 0 12 0 19
Score by periods 1st James Madison 23 Virginia 31 Officia 31 Vermont 55 • 4-1,0-0 Ame ## Player 03 03 Anthony Lamb 06 02 Daniel Giddens 06 03 Kein Duncan 07 04 Robin Duncan 07 05 Duncan Deloney 08 06 Rayon Devis 12 12 Bailey Patella 12 135 Ryan Davis 12 Team Totals 14	Znd Tr 11 2 34 0 Basketball V 11 11 State Total FG-FGA 10-21 1-1 5-15 0-2 2-6 0-0 0-2 0-0 2-5 20-52 20-52	Box Scor Fermonic J-Ptr FG-FGA 7-14 0-0 3-10 0-2 1-4 0-1 0-0 1-3 12-34	e Game t vs Vir 9 7:00 FT-FTA 3-3 0-0 0-0 0-0 0-0 0-0 0-0 0-0 0-0 0-0	Totals Final S ginia pm at Off Def Tot 2 2 4 1 6 7 0 5 5 1 1 2 1 4 5 0 0 0 0 0 0 0 0 0 0 2 2 2 2 4 0 0 0 7 22 29	PF TF 3 30 1 2 4 13 5 0 1 5 1 0 0 0 0 0 0 1 5 1 5 1 5 1 5 1 5 1 5 1 5 5 7 1 5 1 5 1 5 1 5 1 5 1 5 1 5 1 5 1 5 1 5	2 2 6 1 0 0 0 0	TO 6 1 3 2 0 0 0 0 1 0	Blk 0 1 0 0 0 0 0 0 0	Stl Min 0 37 1 21 1 33 0 30 2 38 1 7 0 3 0 12 1 7 0 3 0 12 5 200
Score by periods 1st James Madison 23 Virginia 31 Virginia 31 Vermont 55 • 4-1,0-0 Ame ## Player 02 Anthony Lamb 02 Daniel Giddens 03 Stef Smith 04 Robin Duncan 05 Duncan Deloney 06 Duncan Demuth 12 Bailey Patella 35 Ryan Davis Team Totals FG % 1st Half: 7-23 30.4% 21	Znd Tri 11 3 34 0 Basketball V 11 11 34 0 FG-FGA 10-21 1-1 5-15 5-2 2-6 0-0 0-0 2-5 20-52 20 half: 13	Box Score 3-Ptr FG-FGA 7-14 0-0 3-10 0-2 1-4 0-0 1-3 12-34 -29 -29	e Game t vs Vir 9 7:00 FT-FTA 3-3 0-0 0-0 0-0 0-0 0-0 0-0 0-0 0-0 0-0	Totals Final S ginia pm at Off Def Tot 2 2 1 6 1 1 2 1 4 5 1 1 0 0 0 0 0 2 2 2 4 5 0 0 0 2 2 2 4 5 0 0 0 2 2 2 4 5 0 0 0 2 2 2 4 0 0 7 22 2 me: 20-52	PF TF 3 3C 1 2 4 13 5 C 1 5 1 C 0 C 0 C 0 C 1 5 5 16 55 5%	2 2 6 1 0 0 0 0 1	TO 6 1 3 2 0 0 0 0 1 0	Blk 0 1 0 0 0 0 0 0 0 0	Stl Min 0 37 1 21 1 33 0 30 2 38 1 7 0 3 0 12 0 19 5 200
Score by periods 1st James Madison 23 Virginia 31 Officia 31 Vermont 55 • 4-1,0-0 Ame ## Player 02 Daniel Giddens 02 Daniel Giddens 04 Robin Duncan 05 Everett Duncan 06 Duncan Deloney 07 Duncan Demuth 12 Bailey Patella 35 Ryan Davis Team Totals	Znd Tr 11 2 34 0 Basketball V 11 11 State Total FG-FGA 10-21 1-1 5-15 0-2 2-6 0-2 0-0 0-2 2-5 20-02 0-0 0-1 11 11 5-15 0-2 2-6 0-2 0-0 0-0 2-5 20-522 dhalf: 13 dhalf: 13 dhalf: 13	Box Score 3-Ptr FG-FGA 7-14 0-0 3-10 0-2 1-4 0-0 1-3 12-34 -29 -29	e Game t vs Vir 9 7:00 FT-FTA 3-3 0-0 0-0 0-0 0-0 0-0 0-0 0-0 0-0 0-0	Totals Final S ginia pm at	PF TF 3 30 1 2 4 13 5 0 1 5 1 0 0 0 0 0 0 1 5 1 5 1 5 1 5 1 5 1 5 1 5 5 7 1 5 1 5 1 5 1 5 1 5 1 5 1 5 1 5 1 5 1 5	2 2 6 1 0 0 0 0 1	TO 6 1 3 2 0 0 0 0 1 0	Blk 0 1 0 0 0 0 0 0 0 0	Stl Min 0 37 1 21 1 33 0 30 2 38 1 7 0 3 0 12 1 7 0 3 0 12 5 200
Score by periods 1st James Madison 23 Virginia 31 Vermont 55 • 4-1,0-0 Ame ## Player 03 Anthony Lamb 02 Daniel Giddens 03 Anthony Lamb 04 Robin Duncan 05 Stef Smith 06 Quarter Duncan 07 Aaron Deloney 08 Ryan Davis Team Totals FG % 1st Half: 7-23 30.4% 22 FT % 1st Half: 0-0 0.0% 21	Znd Tr 11 2 34 0 Basketball V 11 11 State Total FG-FGA 10-21 1-1 5-15 0-2 2-6 0-2 0-0 0-2 2-5 20-02 0-0 0-1 11 11 5-15 0-2 2-6 0-2 0-0 0-0 2-5 20-522 dhalf: 13 dhalf: 13 dhalf: 13	Box Score 3-Ptr FG-FGA 7-14 0-0 3-10 0-2 1-4 0-1 0-0 1-3 12-34 -29 44.8 -20 -20	e Game t vs Vir 9 7:00 FT-FTA 3-3 0-0 0-0 0-0 0-0 0-0 0-0 0-0 0-0 0-0	Totals Final S ginia pm at Cff Def Tot 2 2 4 1 6 7 0 5 5 1 1 2 1 4 5 0 0 0 0 0 0 0 2 2 2 2 4 0 0 0 7 22 29 4 0 0 0 7 22 29 8	PF TF 3 3C 1 2 4 13 5 C 1 5 1 C 0 C 0 C 0 C 1 5 1 5 5 5 5 5 5 3.3%	2 2 6 1 0 0 0 0 1	TO 6 1 3 2 0 0 0 0 1 0	Blk 0 1 0 0 0 0 0 0 0 0	Stl Min 0 37 1 21 1 33 0 30 2 38 1 7 0 3 0 12 0 30 0 12 5 200 Deadball Rebounds
Score by periods 1st James Madison 23 Virginia 31 Vermont 31 Officia Vermont 55 • 4-1,0-0 Ame ## Player 03 Anthony Lamb 02 Daniel Giddens 03 Robin Duncan 04 Robin Duncan 05 Duncan Deloney 06 Duncan Demuth 12 Bailey Patella 35 Ryan Davis Team Totals FG % 1st Half: 7-23 30.4% 2r	Znd Tr 11 34 0 334 0 0 Basketball V 1: rica Total FG-FGA 10-21 1-1 5-15 0-2 2-6 0-2 0-0 0-0 2-5 20-52 0d half: 13 dd half: 3 3	Box Score 3-Ptr FG-FGA 7-14 0-0 3-10 0-2 1-4 0-1 0-0 1-3 12-34 -29 44.6 -20 40.6 -3 100	e Game t vs Vir 9 7:00 FT-FTA 3-3 0-0 0-0 0-0 0-0 0-0 0-0 0-0 0-0 0-0	Totals Final S ginia pm at Cff Def Tot 2 2 4 1 6 7 0 5 5 1 1 2 1 4 5 0 0 0 0 0 0 0 2 2 2 2 4 0 0 0 7 22 29 4 0 0 0 7 22 29 8	PF TF 3 30 1 2 4 13 5 0 1 5 1 0 0 0 0 0 0 0 1 5 16 55 .5%	2 2 6 1 0 0 0 0 1	TO 6 1 3 2 0 0 0 0 1 0	Blk 0 1 0 0 0 0 0 0 0 0	Stl Min 0 37 1 21 1 33 0 30 2 38 1 7 0 3 0 12 0 30 0 12 5 200 Deadball Rebounds
Score by periods 1st James Madison 23 Virginia 31 Officia 31 Vermont 55 • 4-1,0-0 Ame ## Player 03 Anthony Lamb 02 Daniel Giddens 03 Stef Smith 04 Robin Duncan 05 Duncan Deloney 05 Duncan Demuth 12 Bailey Patella 13 Ryan Davis Team Totals FG % 1st Half: 7-23 30.4% 27 3FG % 1st Half: 7-23 30.4% 27 Virginia 61 • 4-0,1-0 ACCC 28 29	Znd Tri 11 3 34 0 Basketball V rica Total FG-FGA 10-21 1-1 5-15 0-2 2-6 0-0 2-5 0-0 0-0 2-52 0-10 dhalf: 13 dhalf: 3 dhalf: 3 Total Total	Box Scor rermon J-Ptr FG-FGA 7-14 0-0 3-10 0-2 1-4 0-1 0-0 1-3 100 3-Ptr	e Game t vs Vir 9 7:00 FT-FTA 3-3 0-0 0-0 0-0 0-0 0-0 0-0 0-0 0-0 0-0	Totals Final S ginia pm at Off Def Tot 2 2 4 5 1 1 2 2 0 5 1 1 2 2 0 0 0 0 0 0 2 2 0 0 0 0 7 2 2 2 0 0 7 2 2 2 0 0 7 2 2 2 0 0 7 2 2 2 0 0 7 2 8 12 9 3 11 2 12 2 12 2 13 1 14	PF TF 3 3C 1 2 4 13 5 0 1 5 1 0 0 0 0 0 0 0 1 5 .5% .3% 00.0	2 2 6 1 0 0 0 0 0 1 12	TO 6 1 3 2 0 0 0 1 0 1 3 13	Blk 0 1 0 0 0 0 0 0 0	Stl Min 0 37 1 21 1 33 0 30 2 38 0 3 0 12 0 19 5 200 Deadball Rebounds 0,1
Score by periods 1st James Madison 23 Virginia 31 Vermont 55 • 4-1,0-0 Ame ## Player 03 Anthony Lamb 02 Daniel Giddens 03 Stef Smith 04 Robin Duncan 05 Duncan Deloney 05 Duncan Demuth 12 Bailey Patella 35 Ryan Davis Team Totals FG % 1st Half: 7-23 30.4% 2r 7F % 1st Half: 0-0 0.0% 2r Virginia 61 • 4-0,1-0 ACCC ## Player	Znd Tri 11 3 34 0 Basketball V 11 1 Sasketball V rica Total FG-FGA 10-21 1-1 5-15 0-2 0-0 2-5 0-0 0-0 2-5 20-52 od half: 13 od half: 8 od half: 3 Total FG-FGA	Box Scor rermon J-Ptr FG-FGA 7-14 0-0 3-10 0-2 1-4 0-1 0-0 1-3 100 3-Ptr	e Game t vs Vir 9 7:00 FT-FTA 3-3 0-0 0-0 0-0 0-0 0-0 0-0 0-0 0-0 0-0	Totals Final S ginia mm pm at mm Off Def Tot 2 2 2 1 6 0 5 1 1 2 2 1 4 0 0 0 0 2 2 4 5 0 0 0 2 2 2 0 0 7 22 4 0 0 2 2 2 4 0 7 20 2 2 0 0 7 20 8 7 9 7 9 7 9 7 9 7 9 7 9 7 9 7	PF TF 3 30 1 2 4 13 5 0 1 5 1 0 0 0 0 0 0 0 1 5 16 55 .5%	2 2 6 1 0 0 0 0 1 1 12	TO 6 1 3 2 0 0 0 0 1 0	Blk 0 1 0 0 0 0 0 0 0	Stl Min 0 37 1 21 1 33 0 30 2 38 1 7 0 3 0 12 0 30 0 12 5 200 Deadball Rebounds
Score by periods 1st James Madison 23 Virginia 31 Vermont 31 Officia ## Player 03 Anthony Lamb 02 Daniel Giddens 03 Stef Smith 04 Robin Duncan 05 Duncan Deloney 05 Duncan Demuth 12 Bailey Patella 25 Ryan Davis Team Totals FG % 1st Half: 7-23 30.4% 2r FG % 1st Half: 7-23 30.4% 2r Yrginia 61 • 4-0,1-0 ACCC ## ## Player	Znd Tr 11 3 34 0 Basketball V Total FG-FGA FG-FGA 0-2 0-0 2-5 20-52 20-52 20-52 20-52 dhalf: 13 dhalf: 3 Total FG-FGA FG-FGA 8-15	Box Scor g4 35 Box Scor ermonic L/19/1 3-Ptr FG-FGA 7-14 0-1 0-2 1-4 0-1 0-0 1-3 12-34 -29 -244.6 -3 3-Ptr FG-FGA	e Game t vs Vir 9 7:00 FT-FTA 3-3 0-0 0-0 0-0 0-0 0-0 0-0 0-0 0-0 0-0	Totals Final S ginia pm at Off Def Tot 2 2 1 6 5 1 1 2 1 4 0 0 0 0 0 0 0 0 0 0 0 0 0 0 0 0 0 0 7 22 2 4 0 0 0 2 12 2 4 5 0 7 2 2 4 0 0 0 7 22 9 3 10 2 12 3 12 3 13 1 Rebounds 0ff Def Tot <td>PF TF 3 3C 1 2 4 13 5 C 1 5 1 C 0 C 0 C 1 5 .5% .3% 00.0 PF TF</td> <td>2 2 6 1 0 0 0 0 1 1 12 A 0</td> <td>TO 6 1 3 2 0 0 0 0 1 0 0 1 1 3 1 3</td> <td>BIK 0 0 0 0 0 0 0 0 0 0 0 0 0 0 0 0 0 0 0</td> <td>Stl Min 0 37 1 21 1 33 0 30 2 38 1 73 0 3 0 12 0 19 5 200 Deadball Rebounds 0,1 Stl</td>	PF TF 3 3C 1 2 4 13 5 C 1 5 1 C 0 C 0 C 1 5 .5% .3% 00.0 PF TF	2 2 6 1 0 0 0 0 1 1 12 A 0	TO 6 1 3 2 0 0 0 0 1 0 0 1 1 3 1 3	BIK 0 0 0 0 0 0 0 0 0 0 0 0 0 0 0 0 0 0 0	Stl Min 0 37 1 21 1 33 0 30 2 38 1 73 0 3 0 12 0 19 5 200 Deadball Rebounds 0,1 Stl
Score by periods 1st James Madison 23 Virginia 31 Vermont 55 • 4-1,0-0 Ame ## Player 03 Anthony Lamb 02 Daniel Giddens 03 Kermont 04 Robin Duncan 05 Stef Smith 06 Robin Duncan 07 Duncan Demuth 12 Bailey Patella 35 Ryan Davis Team Totals FG % 1st Half: 7-23 30.4% 22 Yirginia 61 4-0,1-0 ACC ## Player 25 Mamadi Diakite	Znd Tr 11 2 34 0 Basketball V rica Total FG-FGA 1-1 5-15 0-2 0-0 0-2 0-2 0-0 0-2 0-0 dhalf: 13 dhalf: 13 dhalf: 13 rotal FG-FGA 8-15 4-7	Box Scor 3-Ptr FG-FGA 7-14 0-0 3-10 0-2 1-4 0-1 0-0 1-3 12-34 -20 40.0 -3-10 0-7 0-8 1-3 12-34 -29 44.8 -20 40.0 -3-100	e Game t vs Vir 9 7:00 	Totals Final S ginia pm at Off Def Tot 2 2 1 6 0 5 1 1 2 2 1 4 0 0 0 0 0 0 0 0 0 0 0 0 0 0 7 22 4 0 0 0 7 22 9 0 7 22 9 1 9 3 0 3	PF TF 3 30 1 2 4 13 5 0 0 0 0 0 0 0 0 0 16 55 .5% .3% 00.0 PF TF 1 19	2 2 2 6 1 1 0 0 0 0 0 1 1 1 2 1 2 1 2 1 2 1 2 1	TO 6 1 3 2 0 0 0 0 1 0 0 1 1 3 1 3	BIK 0 0 0 0 0 0 0 0 0 0 0 0 0 0 0 0 0 0 0	Stl Min 0 37 1 21 1 33 0 30 2 38 1 7 0 3 0 12 0 12 0 3 5 200 Deadball Rebounds 0,1 Stl Min 1 35
Score by periods 1st James Madison 23 Virginia 31 Vermont 31 Officia Vermont 55 • 4-1,0-0 Ame ## Player 03 Anthony Lamb 02 Daniel Giddens 03 Anthony Lamb 04 Robin Duncan 05 Duncan Demuth 12 Bailey Patella 35 Ryan Davis Team Totals FG % 1st Half: 7-23 30.4% 22 FT % 1st Half: 0-0 0.0% 22 Virginia 61 • 4-0,1-0 ACC ## Player 25 Mamadi Diakite 1 30 Jay Huff 1 10 00 Kihei Clark 6 02 Baraton Key 6	Image: 2nd matrix Total Basketball V 11 3 34 C Basketball V rica Total FG-FGA 10-21 1-1 5-15 0-2 0-0 0-0 2-5 20-52 0-0 dhalf: 13 dhalf: 8 dhalf: 3 Total FG-FGA 8-15 4-7 5-7 4-7	Box Scor 3-Ptr FG-FGA 7-14 0-0 3-10 0-2 1-4 0-0 1-3 12-34 -29 -29 -20 -3 3-Ptr FG-FGA 3-7tr 0-2 3-40.2 -3 -20 44.8 -20 3-Ptr FG-FGA 3-3 0-2 3-44	e Game t vs Vir 9 7:00 FT-FTA 3-3 0-0 0-0 0-0 0-0 0-0 0-0 0-0 0-0 0-0	Totals Final S ginia m gm at m Off Def Tot 2 4 1 6 7 0 5 5 1 1 2 1 4 5 0 0 0 0 0 0 0 2 2 2 2 4 0 0 0 0 2 2 2 2 4 0 0 0 0 2 2 2 2 4 0 0 0 7 2 2 ne: 12-34 35 ne: 3-3 1 Rebounds 0 6 3 4 7 0 3 4 0 5 6	PF TF 3 30 1 2 4 13 5 0 1 5 1 0 0 0 0 0 0 0 1 5 .5% .3% 00.0 PF TF 1 19 1 9 4 15 3 14	2 2 2 6 1 1 0 0 0 0 0 1 1 1 2 1 2 1 2 1 2 1 2 1	TO 6 1 3 2 0 0 0 1 0 1 1 3 1 3 1 3	Blk 0 0 0 0 0 0 0 0 0 0 0 0 0 0 0 0 0 0 0	Stl Min 0 37 1 21 1 33 0 30 2 38 1 77 0 3 0 12 0 19 5 200 Deadball Rebounds 0,1 35 1 35 1 35 1 32 0 39
Score by periods 1st James Madison 23 Virginia 31 Vermont 31 Officia Vermont 55 • 4-1,0-0 Ame ## Player 03 Anthony Lamb 02 Daniel Giddens 03 Anthony Lamb 04 Robin Duncan 21 Everett Duncan 21 Everett Duncan 22 Everett Duncan 23 Ryan Davis Team Totals FG % 1st Half: 7-23 7FG % 1st Half: 7-23 Yirginia 61 • 4-0,1-0 ACC ## Player 25 Mamadi Diakite 30 Jay Huff 00 Kihei Clark 02 Braxton Key	Znd Tr 11 2 34 0 Basketball V rica Total FG-FGA 1-1 5-15 0-2 0-0 2-5 20-6 0-2 0-0 2-5 20-52 dhalf: 13 idhalf: 34 idhalf: 7 1-7	Box Scor 3-Ptr FG-FGA 7-14 0-0 3-10 0-2 1-4 0-1 0-2 1-3 12-34 -29 -244.8 -29 -3 100 3-Ptr FG-FGA 3-3 0-2 3-4 2-5 0-6	e Game t vs Vir 9 7:00 FT-FTA 3-3 0-0 0-0 0-0 0-0 0-0 0-0 0-0 0-0 0-0	Totals Final S ginia pm at Off Def Tot 2 2 1 6 0 5 1 1 2 2 1 4 0 5 1 1 2 2 4 5 0 0 0 2 2 2 4 0 0 2 2 2 0 0 0 2 2 2 4 0 0 2 2 2 4 0 0 3 1 5 1 5	PF TF 3 30 1 2 4 13 5 0 0 0 0 0 0 0 0 0 0 0 16 55 .5% .3% 00.0 PF TF 1 19 1 9 4 15 3 14 1 2 1 2 1 2 1 2 1 2 1 2 1 2 1 2	22 26 1 0 0 0 0 1 1 12 12	TO 6 1 3 2 0 0 0 0 1 0 0 1 1 3 1 3	Blk 0 0 0 0 0 0 0 0 0 0 0 0 0 0 0 0 0 0 0	Stl Min 0 37 1 21 1 33 0 30 2 38 1 7 0 3 0 12 0 12 0 12 0 2 Z 200 Deadball Rebounds 0,1 1 35 1 1 35 1 32 0 32 0 32 0 32 0 32 1 32
Score by periods 1st James Madison 23 Virginia 31 Vermont 31 Officia Vermont 55 • 4-1,0-0 Ame ## Player 03 Anthony Lamb 02 Daniel Giddens 03 Anthony Lamb 04 Robin Duncan 05 Duncan Deloney 05 Duncan Demuth 12 Bailey Patella 13 S Ryan Davis Team Totals FG % 1st Half: 7-23 30.4% 76 % 1st Half: 7-23 30.4% 71 Bailey Patella 25 71 Gw 1st Half: 7-23 30.4% 71 Gals FG % 1st Half: 7-23 71 Gw 1st Half: 0-0 0.0% 2r Virginia 61 • 4-0,1-0 ACC 2r ## Player 25 Mamadi Diakite 20 Jay Huff 10 20 Kihei Clark 20 21 Braxton Key 23 22 31 Omas Woldetensae <td>Znd Tr 11 3 34 0 Basketball V rica Total FG-FGA 10-21 1-1 5-15 0-2 2-6 2-6 0-2 0-0 2-5 0-0 0-0 20-52 dhalf: 13 Half: 14 FG-FGA 70tal FG-FGA 8-15 4-7 5-7 4-7 1-7 0-0</td> <td>Box Scor FG-FGA 7-14 0-0 3-Ptr FG-FGA 7-14 0-1 0-2 1-4 0-1 0-1 0-1 0-2 1-4 0-1 0-2 1-3 12-34 -29 40.6 3-Ptr FG-FGA 3-Ptr 3-Ptr FG-FGA 3-20 40.6 3-Ptr FG-FGA 3-2 3-4 2-5 0-0</td> <td>e Game t vs Vir 9 7:00 FT-FTA 3-3 0-0 0-0 0-0 0-0 0-0 0-0 0-0 0-0 0-0</td> <td>Totals Final S ginia pm at Off Def Tot 2 2 1 6 7 0 5 1 1 2 1 4 5 1 1 2 2 2 0 0 0 0 2 2 4 0 0 0 7 2 2 4 0 0 7 2 8 6 1 5 1 5 3 4 0 3 1 5 1 5 1 5</td> <td>PF TF 3 3C 1 2 4 13 5 0 1 5 1 0 0 0 0 0 0 0 1 5 .5% .3% 00.0 PF TF 1 19 4 15 3 14 1 2 0 0</td> <td>2 2 2 6 1 0 0 0 0 1 1 1 1 2 1 2 1 2 1 2 1 2 1 2</td> <td>TO 6 1 3 2 0 0 0 0 0 1 0 1 1 1 1 1 2 4 1 0</td> <td>Blk 0 0 0 0 0 0 0 0 1 1 0 0 1 1 0 1</td> <td>Stl Min 0 37 1 23 0 30 2 38 1 73 0 12 0 19 5 2000 Deadball Rebounds 0,1 1 1 32 0 32 0 32 0 32 0 32 0 32 0 32 0 32 0 32 0 32 0 32</td>	Znd Tr 11 3 34 0 Basketball V rica Total FG-FGA 10-21 1-1 5-15 0-2 2-6 2-6 0-2 0-0 2-5 0-0 0-0 20-52 dhalf: 13 Half: 14 FG-FGA 70tal FG-FGA 8-15 4-7 5-7 4-7 1-7 0-0	Box Scor FG-FGA 7-14 0-0 3-Ptr FG-FGA 7-14 0-1 0-2 1-4 0-1 0-1 0-1 0-2 1-4 0-1 0-2 1-3 12-34 -29 40.6 3-Ptr FG-FGA 3-Ptr 3-Ptr FG-FGA 3-20 40.6 3-Ptr FG-FGA 3-2 3-4 2-5 0-0	e Game t vs Vir 9 7:00 FT-FTA 3-3 0-0 0-0 0-0 0-0 0-0 0-0 0-0 0-0 0-0	Totals Final S ginia pm at Off Def Tot 2 2 1 6 7 0 5 1 1 2 1 4 5 1 1 2 2 2 0 0 0 0 2 2 4 0 0 0 7 2 2 4 0 0 7 2 8 6 1 5 1 5 3 4 0 3 1 5 1 5 1 5	PF TF 3 3C 1 2 4 13 5 0 1 5 1 0 0 0 0 0 0 0 1 5 .5% .3% 00.0 PF TF 1 19 4 15 3 14 1 2 0 0	2 2 2 6 1 0 0 0 0 1 1 1 1 2 1 2 1 2 1 2 1 2 1 2	TO 6 1 3 2 0 0 0 0 0 1 0 1 1 1 1 1 2 4 1 0	Blk 0 0 0 0 0 0 0 0 1 1 0 0 1 1 0 1	Stl Min 0 37 1 23 0 30 2 38 1 73 0 12 0 19 5 2000 Deadball Rebounds 0,1 1 1 32 0 32 0 32 0 32 0 32 0 32 0 32 0 32 0 32 0 32 0 32
Score by periods 1st James Madison 23 Virginia 31 Vermont 55 • 4-1,0-0 Ame ## Player 03 Anthony Lamb 02 Daniel Giddens 03 Stef Smith 04 Robin Duncan 05 Duncan Deloney 06 Stef Smith 07 Bailey Patella 08 Ryan Davis Team Totals FG % 1st Half: 7-23 30.4% 2r 7FT % 1st Half: 7-23 30.4% 2r 7F % 1st Half: 0-0 0.0% 2r Virginia 61 • 4-0,1-0 ACC ## ## Player 25 Mamadi Diakite 03 Jay Huff 0 00 Kihei Clark 0 02 Braxton Key 0 23 Tomas Woldetensae 0 24 Just McKoy 12	Image: 2nd Triangle intermediate i	Box Scor 3-Ptr FG-FGA 7-14 0-2 1-4 0-1 0-2 1-4 0-1 0-2 1-3 12-34 -20 -3-100 3-Ptr FG-FGA 3-3 0-2 3-4 2-5 0-6 0-0 0-0	e Game t vs Vir 9 7:00 FT-FTA 3-3 0-0 0-0 0-0 0-0 0-0 0-0 0-0 0-0 0-0	Totals Final S ginia pm at Off Def Tot 2 2 1 6 5 1 1 2 1 4 0 5 1 1 2 2 4 5 0 0 0 2 4 5 1 1 2 2 4 0 0 0 7 2 2 2 4 0 0 2 4 0 7 2 9 3 1 5 6 1 1 5 6 1 1 5 1 1 0 0	PF TF 3 30 1 2 4 13 5 0 1 5 1 0 0 0 0 0 1 5 .5% .3% 00.0 PF TF 1 19 1 9 4 15 3 14 1 2 0 0 0 0 0 0 0 1 0 0 0 0 0 1 0 0 0 0	2 2 2 6 1 0 0 0 0 1 1 1 1 2 1 2 2 1 2 2 6 1 1 0 0 0 1 1 1 1 2 1 2 1 2 1 2 1 2 1 2	TO 6 1 3 2 0 0 0 0 1 0 0 1 1 3 7 0 0 1 1 1 2 4 1 1 2 4 1 0 0 0	BIK 0 0 0 0 0 0 0 0 0 0 0 1 1 1 0 0 1 1 0	Stl Min 0 37 1 21 1 33 0 30 2 38 1 73 0 3 0 12 0 19 5 200 Deadball Rebounds 0,1 35 1 32 0 32 0 32 0 39 2 277 0 4 0 3
Score by periods 1st James Madison 23 Virginia 31 Vermont 31 Officia Vermont 55 • 4-1,0-0 Ame ## Player 03 03 Anthony Lamb 04 02 Daniel Giddens 05 03 Anthony Lamb 06 04 Robin Duncan 07 05 Duncan Deloney 05 06 Ryan Davis Team Totals FG % 1st Half: 7-23 30.4% 27 FG % 1st Half: 0-0 0.0% 27 Virginia 61 • 4-0,1-0 ACC ## Player 25 Mamadi Diakite 07 25 Mamadi Diakite 07 03 00 Kihei Clark 07 03 02 Bay Huff 07 03 03 Jay Huff 03 03 10 13 Casey Morsell 07 13 Casey Morsell	Znd Tr 11 3 34 0 Basketball V rica Total FG-FGA 10-21 1-1 5-15 0-2 2-6 2-6 0-2 0-0 2-5 0-0 0-0 20-52 dhalf: 13 Half: 14 FG-FGA 70tal FG-FGA 8-15 4-7 5-7 4-7 1-7 0-0	Box Scor FG-FGA 7-14 0-0 3-Ptr FG-FGA 7-14 0-1 0-2 1-4 0-1 0-1 0-1 0-2 1-4 0-1 0-2 1-3 12-34 -29 40.6. 3-Ptr FG-FGA 3-2 40.6. 3-Ptr FG-FGA 3-2 40.6. 3-Ptr FG-FGA 3-2 3-4 2-5 0-0	E Game t vs Vir 9 7:00 FT-FTA 3-3 0-0 0-0 0-0 0-0 0-0 0-0 0-0 0-0 0-0	Totals Final S ginia pm at Off Def Tot 2 2 4 1 6 7 0 5 5 1 1 2 1 4 5 0 0 0 0 0 2 2 4 0 0 0 0 2 2 2 4 0 0 0 1 7 22 2 4 0 0 0 1 7 22 2 4 0 0 0 1 1 5 6 1 7 22 2 4 0 0 0 0 1 1 0 1 1 5 6 1 1 1 0 0 1 1 1 1 1 1 1 1 1 1 1 1 1 1	PF TF 3 3C 1 2 4 13 5 0 1 5 1 0 0 0 0 0 0 0 1 5 .5% .3% 00.0 PF TF 1 19 4 15 3 14 1 2 0 0	2 2 2 6 1 0 0 0 0 1 1 1 1 2 1 2 2 1 2 2 6 1 1 0 0 0 1 1 1 1 2 1 2 1 2 1 2 1 2 1 2	TO 6 1 3 2 0 0 0 0 1 0 0 1 1 3 1 3 1 3 1 1 1 2 4 1 0 0 0 0 0 0 0 0 0 0 0 0 0 0 0 0 0 0	Blk 0 0 0 0 0 0 0 0 1 1 0 0 1 1 0 1	Stl Min 0 37 1 23 0 30 2 38 1 73 0 12 0 19 5 2000 Deadball Rebounds 0,1 1 1 32 0 32 0 32 0 32 0 32 0 32 0 32 0 32 0 32 0 32 0 32
Score by periods 1st James Madison 23 Virginia 31 Vermont 55 • 4-1,0-0 Ame ## Player 03 Anthony Lamb 02 Daniel Giddens 03 Stef Smith 04 Robin Duncan 05 Duncan Deloney 06 Stef Smith 07 Bailey Patella 08 Ryan Davis Team Totals FG % 1st Half: 7-23 30.4% 2r 7FT % 1st Half: 7-23 30.4% 2r 7F % 1st Half: 0-0 0.0% 2r Virginia 61 • 4-0,1-0 ACC ## ## Player 25 Mamadi Diakite 03 Jay Huff 0 00 Kihei Clark 0 02 Braxton Key 0 23 Tomas Woldetensae 0 24 Just McKoy 12	Image: 2nd Triangle intermediate i	Box Scor 3-Ptr FG-FGA 7-14 0-2 1-4 0-1 0-2 1-4 0-1 0-2 1-3 12-34 -20 -24 -3 3-Ptr FG-FGA 3-3 0-2 3-4 2-5 0-6 0-0 0-0	e Game t vs Vir 9 7:00 FT-FTA 3-3 0-0 0-0 0-0 0-0 0-0 0-0 0-0 0-0 0-0	Totals Final S ginia pm at Off Def Tot 2 2 1 6 5 1 1 2 1 4 0 5 1 1 2 2 4 5 0 0 0 2 4 5 1 1 2 2 4 0 0 0 7 2 2 2 4 0 0 2 4 0 7 2 9 3 1 5 6 1 1 5 6 1 1 5 3 1 5 6 1 1 0 0	PF TF 3 3C 1 2 4 13 5 0 1 5 1 0 0 0 1 5 .5% .3% .00.0 .3% 00.0 .0 1 1.9 1 1.9 3 1.4 1 2.2 0 0 1 2.0 1 2.2 0 .0 1 2.2 0 .0 1 2.2	2 2 2 6 1 0 0 0 0 1 1 1 1 2 1 2 2 1 2 2 6 1 1 0 0 0 1 1 1 1 2 1 2 1 2 1 2 1 2 1 2	TO 6 1 3 2 0 0 0 1 0 0 1 1 3 1 3 1 3 1 3 1 3	BIK 0 0 0 0 0 0 0 0 0 0 0 1 1 1 0 0 1 1 0	Stl Min 0 37 1 21 1 33 0 30 2 38 1 73 0 3 0 12 0 19 5 200 Deadball Rebounds 0,1 35 1 32 0 32 0 32 0 39 2 277 0 4 0 3

Totals 23-49 8-23 7-11 5 25 30 12 61 11 10 4 200
 FG % 1st Half:
 9-22
 40.9%
 2nd half:
 14-27
 51.9%
 Game:
 23-49
 46.9%

 3FG % 1st Half:
 3-12
 25.0%
 2nd half:
 5-11
 45.5%
 Game:
 8-23
 34.8%

 FT % 1st Half:
 3-3
 100.0
 2nd half:
 4-8
 50.0%
 Game:
 7-11
 63.6%
 Deadball Rebounds 2

Officials: Tim Comer, Tommy Morrissey, Bill Covington Jr.

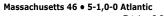
Technical fouls: Vermont-None. Virginia-None. Attendance: 13913 2019-20 Men's Basketball. Round: 0. Vermont vs Virginia. Played at John Paul J

Score by periods	1st	2nd	Total
Vermont	18	37	55
Virginia	24	37	61





Official Basketball Box Score -- Game Totals -- Final Statistics Massachusetts vs Virginia 11/23/19 12:00 pm at



ria	issaciiusells 40	• 5-1,0	0-0	Auanu	ic i											
				Total	3-Ptr		Ret	ooun	ds							
##	Player			FG-FGA	FG-FGA	FT-FTA	Off	Def	Tot	PF	TP	Α	T0	Blk	Stl	Min
05	Samba Diallo		f	1-3	0-0	4-4	3	5	8	1	6	0	1	0	0	31
33	Tre Mitchell		с	5-12	0-4	0-1	0	2	2	1	10	0	4	0	3	36
04	Keon Clergeot		g	0-6	0-4	2-2	0	4	4	4	2	3	2	0	0	32
10	Sean East		g	1-3	0-0	0-0	0	3	3	1	2	1	1	0	0	26
12	Carl Pierre		g	5-14	2-10	2-2	0	1	1	4	14	0	0	0	2	36
01	Sy Chatman			0-2	0-1	0-0	1	2	3	1	0	0	3	0	0	12
02	Preston Santos			0-0	0-0	0-0	0	1	1	0	0	0	0	0	0	1
11	Djery Baptiste			0-1	0-0	0-0	0	0	0	1	0	0	0	0	0	4
13	Kolton Mitchell			0-0	0-0	0-0	0	0	0	0	0	0	0	0	0	2
23	T.J. Weeks			3-9	3-7	3-4	0	3	3	1	12	0	0	0	0	20
	Team						0	1	1							
	Totals			15-50	5-26	11-13	4	22	26	14	46	4	11	0	5	200
3FG	6 % 1st Half: 10-28 6 % 1st Half: 2-10 7 % 1st Half: 2-3	35.7% 20.0% 66.7%	2nc	half: 3-	22 22.7 16 18.8 10 90.0	3% Gan	ne: 1 ne: ne: 1	5-26	19	.0% .2% .6%						Deadball ebounds 2

Virginia 58 • 5-0,1-0 ACC

			Total	3-Ptr		Reb	oun	ds							
##	Player		FG-FGA	FG-FGA	FT-FTA	Off	Def	Tot	PF	TP	Α	TO	Blk	Stl	Min
25	Mamadi Diakite	f	2-5	0-1	0-1	2	6	8	2	4	0	1	0	1	21
00	Kihei Clark	g	3-10	0-2	8-8	0	5	5	4	14	6	3	0	0	35
02	Braxton Key	g	7-11	0-2	2-3	2	5	7	2	16	0	1	0	3	38
13	Casey Morsell	g	2-9	1-4	0-0	2	4	6	0	5	3	2	0	1	38
53	Tomas Woldetensae	g	3-7	1-3	2-2	0	3	3	2	9	0	1	0	1	32
04	Justin McKoy		0-2	0-0	0-0	0	0	0	0	0	0	0	0	0	3
12	Chase Coleman		0-0	0-0	0-0	0	2	2	1	0	0	1	0	1	5
22	Francisco Caffaro		0-0	0-0	0-0	0	0	0	1	0	0	0	0	0	2
30	Jay Huff		5-8	0-2	0-0	3	5	8	2	10	0	1	1	0	26
	Team					0	1	1				1			
	Totals		22-52	2-14	12-14	9	31	40	14	58	9	11	1	7	200
3FG	6 % 1st Half: 2-9 22.2% 2	nd		-24 37.5 -5 0.0 -13 84.6	% Gan	ne: 2 ne: 2 ne: 1	2-14	14	.3% .3% .7%						Deadball Lebounds 1

Officials: Rob Riley, Ron Tyburski, Bo Boroski

Technical fouls: Massachusetts-TEAM. Virginia-None.

Attendance: 2019-20 Men's Basketball. Round: 0. Massachusetts vs Virginia. Played at Moheg

Score by periods	1st	2nd	Total
Massachusetts	24	22	46
Virginia	29	29	58

Official Basketball Box Score – Game Totals – Final Statistics Maine vs Virginia 11/27/19 4:00 pm at

Maine 26 • 2-4,0-0 America

			Total 3-Ptr Rebounds												
##	Player		FG-FGA	FG-FGA	FT-FTA	Off	Def	Tot	PF	TP	Α	то	Blk	Stl	Min
00	Andrew Fleming	f	3-13	1-5	0-0	2	4	6	4	7	1	2	0	2	35
03	Vilgot Larsson	f	2-5	2-4	3-3	0	1	1	2	9	0	4	0	0	28
05	Nedeljko Prijovic	f	1-9	1-8	0-0	1	3	4	0	3	2	2	0	2	34
13	Miks Antoms	f	0-4	0-1	2-2	4	1	5	4	2	4	3	1	0	36
25	Sergio El Darwich	g	2-5	1-3	0-0	0	4	4	0	5	0	3	0	0	19
01	Mykhailo Yagodin		0-2	0-2	0-0	0	2	2	1	0	0	1	1	0	15
02	Ja'Shonte Wright-Mcl		0-0	0-0	0-0	0	0	0	0	0	0	0	0	1	2
10	Stephane Ingo		0-1	0-0	0-0	1	0	1	1	0	0	0	0	0	4
11	Agah Kizilkaya		0-1	0-1	0-0	0	0	0	0	0	0	1	0	0	14
15	Taylor Schildroth		0-1	0-1	0-0	0	0	0	0	0	0	1	0	0	3
21	Precious Okoh		0-1	0-0	0-0	0	0	0	1	0	0	1	0	0	5
44	Peter Stumer		0-1	0-1	0-0	0	1	1	0	0	0	0	0	0	5
	Team					3	5	8				3			
	Totals		8-43	5-26	5-5	11	21	32	13	26	7	21	2	5	200
3FC	5 % 1st Half: 4-21 19.0% 5 % 1st Half: 3-16 18.8% 7 % 1st Half: 3-3 100.0	2nd	half: 2	22 18.2 10 20.0 -2 100	0% Gan	ne:	8-43 5-26 5-5	19	.6% .2% 00.0						Deadball ebounds 2

Virginia 46 • 7-0,1-0 ACC

			Total	3-Ptr		Rel	bour	ds							
##	Player		FG-FGA	FG-FGA	FT-FTA	Off	Def	Tot	PF	TP	А	то	Blk	Stl	Min
25	Mamadi Diakite	f	6-13	1-2	2-2	0	7	7	1	15	0	3	1	2	33
30	Jay Huff	f	5-8	1-4	2-3	2	3	5	1	13	0	1	1	0	24
00	Kihei Clark	g	3-7	3-4	0-0	0	3	3	1	9	5	1	0	3	33
13	Casey Morsell	g	1-8	0-4	2-2	0	2	2	2	4	0	2	0	1	35
53	Tomas Woldetensae	g	1-5	1-4	0-0	0	3	3	0	3	2	1	0	2	31
04	Justin McKoy		0-1	0-0	0-0	0	3	3	2	0	0	0	0	0	15
05	Jayden Nixon		0-0	0-0	0-0	0	1	1	0	0	0	1	0	0	10
12	Chase Coleman		1-2	0-0	0-0	0	0	0	2	2	0	0	0	0	11
22	Francisco Caffaro		0-0	0-0	0-0	0	0	0	1	0	0	2	1	1	8
	Team					3	0	3				2			
	Totals		17-44	6-18	6-7	5	22	27	10	46	7	13	3	9	200
3FC	6 % 1st Half: 2-11 18.2%	2nd	half: 4	-21 38.1 -7 57.1 -3 66.7	% Gan		17-44 6-18 6-7	33	.6% .3% .7%						Deadball ebounds 2

Officials: Jemel Spearman,Doug Sirmons,Jerry Heater Technical fouls: Maine-None. Virginia-None. Attendance: 14109 2019-20 Men's Basketball. Round: 0. Maine vs Virginia. Played at John Paul Jon

Score by periods	1st	2nd	Total
Maine	14	12	26
Virginia	24	22	46



ACC

Official Basketball Box Score -- Game Totals -- Final Statistics Arizona St. vs Virginia 11/24/19 1:00 pm at Uncasville, Conn. (Mohegan Sun Arena)

Arizona St. 45 • 3-2,0-0 Pac-12

Arizona St. 45 • 3-2,0-0 Pac-12 Total 3-Ptr Rebounds															
			Total	3-Ptr		Reb	oun	ds							
##	Player		FG-FGA	FG-FGA	FT-FTA	Off	Def	Tot	PF	TP	Α	TO	Blk	Stl	Min
04	Kimani Lawrence	f	0-1	0-1	0-0	1	2	3	1	0	0	1	0	1	20
23	Romello White	f	3-4	0-0	4-6	1	2	3	1	10	0	3	1	0	35
01	Remy Martin	g	8-16	3-7	2-4	0	1	1	3	21	3	4	0	2	38
02	Rob Edwards	g	4-9	2-5	0-0	0	6	6	2	10	0	2	0	1	33
05	Elias Valtonen	g	0-2	0-0	0-0	0	3	3	2	0	0	2	0	0	25
10	Jaelen House		0-2	0-1	0-0	0	4	4	2	0	3	0	0	1	25
20	Khalid Thomas		0-0	0-0	0-0	0	0	0	0	0	1	0	0	2	2
24	Jalen Graham		1-1	0-0	0-0	0	0	0	0	2	0	0	0	0	5
35	Taeshon Cherry		1-7	0-5	0-0	1	0	1	2	2	0	1	1	1	17
	Team					1	4	5				2			Í
	Totals		17-42	5-19	6-10	4	22	26	13	45	7	15	2	8	200
3FG FT	FG % 1st Half: 7-22 31.8% 2nd half: 10-20 50.0% Game: 17-42 40.5% Deadball 3FG % 1st Half: 3-9 33.3% 2nd half: 2-10 20.0% Game: 5-19 26.3% Rebounds FT % 1st Half: 4-5 80.0% 2nd half: 2-5 40.0% Game: 6-10 60.0% 3														
Vi.	ainia 48 a 6-0 1-0 ACC	•													

Virginia 48 • 6-0,1-0 ACC

			Total	3-Ptr		Rel	ooun	ds							
##	Player		FG-FGA	FG-FGA	FT-FTA	Off	Def	Tot	PF	TP	Α	TO	Blk	Stl	Min
25	Mamadi Diakite	f	5-13	2-4	3-3	2	1	3	2	15	1	1	2	1	36
00	Kihei Clark	g	2-10	0-2	0-0	1	4	5	2	4	2	3	0	0	38
02	Braxton Key	g	1-7	0-1	0-0	1	7	8	2	2	2	3	1	1	38
13	Casey Morsell	g	7-12	1-5	4-4	1	1	2	3	19	1	2	0	2	38
53	Tomas Woldetensae	g	0-2	0-1	0-0	0	0	0	1	0	0	2	0	0	16
04	Justin McKoy		0-0	0-0	0-0	0	1	1	0	0	0	0	0	0	4
12	Chase Coleman		1-3	1-2	0-0	0	1	1	1	3	0	0	0	0	5
30	Jay Huff		2-2	1-1	0-0	2	5	7	2	5	0	2	2	0	25
	Team					2	2	4							
	Totals		18-49	5-16	7-7	9	22	31	13	48	6	13	5	4	200
FG % 1st Half: 11-24 45.8% 2nd half: 7-25 28.0% Game: 18-49 36.7% 3FG % 1st Half: 4-9 44.4% 2nd half: 1-7 14.3% Game: 5-16 31.3% FT % 1st Half: 0-0 0.0% 2nd half: 7-7 100.0 Game: 7-7 100.0									Deadball ebounds 0						

Officials: Larry Scriotto, Bo Boroski, DJ Cartenson

Technical fouls: Arizona St.-None. Virginia-None. Attendance:

2019-20 Men's Basketball. Round: 0. Arizona St. vs Virginia. Played at Mohegan

Score by periods	1st	2nd	Total
Arizona St.	21	24	45
Virginia	26	22	48

∇
V
20

ACC

Official Basketball Box Score -- Game Totals -- Final Statistics Virginia vs Purdue 12/04/19 7:15 pm at West Lafayette, Ind. (Mackey Arena)

Virginia 40 • 7-1,1-0 ACC

Total 3-Ptr Rebounds															
			Total	3-Ptr		Rel	boun	ds							
##	Player		FG-FGA	FG-FGA	FT-FTA	Off	Def	Tot	PF	TP	Α	то	Blk	Stl	Min
25	Mamadi Diakite	f	4-10	1-5	1-4	0	5	5	1	10	0	4	1	1	36
30	Jay Huff	f	3-8	2-6	3-4	1	3	4	4	11	1	1	1	0	24
00	Kihei Clark	g	1-6	0-2	0-0	0	5	5	1	2	4	3	1	1	37
13	Casey Morsell	g	3-8	1-6	0-0	0	4	4	3	7	2	3	0	0	36
53	Tomas Woldetensae	g	0-2	0-2	0-0	0	2	2	0	0	1	0	0	0	11
04	Justin McKoy		3-3	0-0	0-0	1	0	1	1	6	0	0	0	0	12
05	Jayden Nixon		0-0	0-0	0-0	0	0	0	0	0	0	1	0	0	1
12	Chase Coleman		1-1	0-0	0-0	0	0	0	0	2	0	1	0	1	12
22	Francisco Caffaro		0-0	0-0	0-0	1	1	2	2	0	0	0	0	0	7
23	Kody Stattmann		1-5	0-3	0-0	1	1	2	2	2	0	2	1	0	24
	Team					0	1	1				1			
	Totals		16-43	4-24	4-8	4	22	26	14	40	8	16	4	3	200
3FG	6 % 1st Half: 2-15 13.3%	2nc	half: 2	21 42.9 -9 22.2 -6 50.0	% Gan		16-43 4-24 4-8	16	.2% .7% .0%						Deadball ebounds 2,1

Purdue 69 • 5-3,0-0 Big Ten

	Total 3-Ptr Rebounds														
			Total	3-Ptr		Reb	oun	ds .							
##	Player		FG-FGA	FG-FGA	FT-FTA	Off I	Def	Tot	PF	TP	Α	то	Blk	Stl	Min
32	Matt Haarms	f	4-10	2-2	1-2	1	4	5	3	11	3	0	1	0	29
50	Trevion Williams	f	3-5	0-0	0-2	3	4	7	1	6	1	3	0	0	29
02	Eric Hunter Jr.	g	3-5	2-3	2-2	2	3	5	1	10	4	1	0	2	28
03	Jahaad Proctor	g	6-12	2-5	2-2	0	4	4	0	16	1	1	0	4	35
55	Sasha Stefanovic	g	6-11	6-10	2-2	0	3	3	2	20	1	1	0	4	33
01	Aaron Wheeler		1-4	1-2	1-2	1	2	3	1	4	1	1	0	1	18
04	Emmanuel Dowuona		0-0	0-0	0-0	0	0	0	0	0	0	0	0	0	0+
11	Isaiah Thompson		0-1	0-1	0-0	1	0	1	1	0	0	0	0	0	8
12	Evan Boudreaux		0-2	0-2	0-0	1	0	1	0	0	0	0	0	0	4
14	Jared Wulbrun		0-0	0-0	0-0	0	0	0	0	0	0	0	0	0	0+
15	Tommy Luce		0-0	0-0	0-0	0	0	0	0	0	0	0	0	0	0+
20	Nojel Eastern		1-3	0-0	0-0	0	1	1	1	2	2	0	0	1	16
21	Matt Frost		0-0	0-0	0-0	0	0	0	0	0	0	0	0	0	0+
	Team					0	1	1							
	Totals		24-53	13-25	8-12	9	22	31	10	69	13	7	1	12	200
3FC	6 % 1st Half: 12-24 50.0% 6 % 1st Half: 6-13 46.2% 7 % 1st Half: 2-4 50.0%	2nc	half: 7	-29 41.4 12 58.3 -8 75.0	% Gan	ne: 2 ne: 1 ne: 8		5 52	.3% .0% .7%						Deadball ebounds 1,3

Officials: Larry Scirotto,Terry Wymer,Terry Oglesby Technical fouls: Virginia-None. Purdue-None. Attendance: 14804 2019-20 Men's Basketball. Round: 0. Purdue vs Virginia. Played at Mackey Arena

Score by periods	1st	2nd	Total
Virginia	17	23	40
Purdue	32	37	69



ACC



Official Basketball Box Score -- Game Totals -- Final Statistics North Carolina vs Virginia 12/08/19 1:00 pm at

North Carolina 47 • 6-3,1	-1 ACC											
	Total	3-Ptr			ounds	1						
# Player		FG-FGA					TP	Α	TO			Min
5 Armando Bacot	f 5-8	0-0	1-6	0		2 3	11	0	0	2	1	25
5 Garrison Brooks	f 2-5	0-0	2-2	3		8 3		2	0	0	0	33
Leaky Black	g 2-4	0-1	2-2	1		4 1	6	2	2	1	2	22
2 Cole Anthony	g 4-15	1-6	3-6	0		4 3	12	0	6	0	2	35
Brandon Robinson	g 1-4	0-3	0-0	0		3 1	2	1	2	0	0	26
Anthony Harris	2-2	0-0	0-0	0		0 0	4	0	0	0	0	6
Andrew Platek	1-3	0-1	0-0	2		2 0	2	0	0	0	0	11
3 Jeremiah Francis	0-0	0-0	1-2	0		1 2		0	1	0	0	3
Walker Miller	0-0	0-0	0-0	0		0 0	0	0	0	0	0	1
Caleb Ellis	0-1	0-1	0-0	0		0 0	0	0	0	0	0	1
K.J. Smith	0-0	0-0	0-0	0		0 0	0	0	0	0	0	2
Justin Pierce	0-4	0-2	0-0	0		3 0	0	1	1	0	1	17
Ryan McAdoo	0-0	0-0	1-2	1		1 0	1	0	0	0	0	1
Brandon Huffman	0-0	0-0	2-2	0		0 1	2	0	0	0	0	2
Christian Keeling	0-0	0-0	0-0	0		3 0	0	0	0	0	0	15
Team	17.40	1.1.4	12.22	1		1	47	~	12	2	<u> </u>	000
Totals	17-46	1-14	12-22	8	24 3	2 14	47	6	12	3	6	200
FG % 1st Half: 0-8 0.0% 2 FT % 1st Half: 4-9 44.4% 2)-23 43. L-6 16. -13 61.	7% Gar	ne: 1 ne: 1 ne: 1	1-14	37.0% 7.1% 54.5%					Reb	adball oounds 5,2
irginia 56 • 8-1,2-0 ACC	Total	3-Ptr		Ret	ounds							
Player		FG-FGA	FT-FTA		Def To	1	тр	А	то	Blk	Stl	Min
⊧ Player 5 Mamadi Diakite	f 3-7	1-1	5-5	2		3 5	12	1	6	1	1	28
Jay Huff	f 0-4	0-1	0-0	2		5 2		0	0	0	0	14
Kihei Clark	g 1-8	0-1	5-7			3 0	7	6	3	0	3	38
Casey Morsell	g 2-9	1-5	0-0	0		2 2	5	1	1	0	1	24
Kody Stattmann	g 3-9	1-3	0-0	0		2 2	7	0	0	1	0	27
Justin McKoy	0-0	0-0	4-6	3		5 3		0	0	0	1	17
Chase Coleman	0-0	0-0	0-0	0			0	0	1	0	0	1
Francisco Caffaro	4-5	0-0	2-5	2		7 1	10	0	Ō	1	0	21
Tomas Woldetensae	3-7	3-4	2-2	0		3 3	11	1	1	Ō	2	30
Team		5.		2		7		-	1	Ŭ	-	50
Totals	16-49	6-17	18-25	11		7 18	56	9	13	3	8 2	200
	nd halfs 9	-24 33.3		, 	C 40 7	, 32.7%					, D-	
G % 1st Half: 4-9 44.4% 2		2-8 25.0	0% Gar	ne: 1 ne: (ne: 1	5-17 3	32.7% 35.3% 72.0%						adball ounds 3
ficials: Bill Covington Jr,Jamie Lu echnical fouls: North Carolina-Non tendance: 14629 J19-20 Men's Basketball. Round:	e. Virginia-	None.	/irginia. P	layed	at John							
core by periods 1s		otal				In			2nd	Fa		
orth Carolina 18		47			Points NC	Pai 24			Chance 10	e Bre		ench 10
rginia 24	32	56			VA	16			9	2		25
st FG - NC 2nd-00:57, VA 2nd-04:40 rgest lead - NC by 2 1st-17:33, VA b led for 02:55. VA led for 32:42. Gar	/ 17 2nd-03:	13. for 04:23.					Score ti Lead ch					
V	al Basketbal Sou 2/19 3:0	th Caro	lina vs	Virg	inia				4	4		C
	, 10 010	- p u)					
outh Carolina 70 • 8-4,0		2 Di		Deb	- 10 cm							
# Player	Total FG-FGA	3-Ptr FG-FGA	FT-FTA	1	ounds Def To	1	TP	A	то	Blk	Stl	Min
Justin Minaya	f 5-9	1-5	1-1	0		4 1	12	4	0	1	1	36
Maik Kotsar	f 2-4	0-0	0-0	2		4 3		3	2	1	3	31
Keyshawn Bryant	f 4-6	1-2	1-1	1		3 4		0	0	0	2	12
A.J. Lawson	q 5-12	0-3	4-6	1		3 3		1	4	0	2	34
Jair Bolden	g 8-13	4-6	2-4	0		2 2		0	0	0	1	37
T.J. Moss	0-0	0-0	0-0	0				0	1	0	0	3
Jermaine Couisnard	1-2	0-0	2-2	1		4 2	4	1	2	0	0	23
	2-2	0-0	0-0	0		0 1	4	0	1	0	3	7
2 Trae Hannibal	0 1	0-0	0-0	1	1		4	1	1	0	0	6

##	Player		FG-FGA	FG-FGA	FT-FTA	Off	Def	Tot	PF	TP	Α	то	Blk	Stl	Min
10	Justin Minaya	f	5-9	1-5	1-1	0	4	4	1	12	4	0	1	1	36
21	Maik Kotsar	f	2-4	0-0	0-0	2	2	4	3	4	3	2	1	3	31
24	Keyshawn Bryant	f	4-6	1-2	1-1	1	2	3	4	10	0	0	0	2	12
00	A.J. Lawson	g	5-12	0-3	4-6	1	2	3	3	14	1	4	0	2	34
52	Jair Bolden	g	8-13	4-6	2-4	0	2	2	2	22	0	0	0	1	37
01	T.J. Moss		0-0	0-0	0-0	0	0	0	0	0	0	1	0	0	3
05	Jermaine Couisnard		1-2	0-1	2-2	1	3	4	2	4	1	2	0	0	23
12	Trae Hannibal		2-2	0-0	0-0	0	0	0	1	4	0	1	0	3	7
15	Wildens Leveque		0-1	0-0	0-0	1	1	2	1	0	1	1	0	0	6
20	Alanzo Frink		0-0	0-0	0-0	0	1	1	3	0	0	1	0	2	11
	Team					0	1	1				1			
	Totals		27-49	6-17	10-14	6	18	24	20	70	10	13	2	14	200
										Deadball ebounds 1					

Virginia 59 • 9-2,2-0 ACC

			Total	3-Ptr		Reb	oun	ds							
##	Player		FG-FGA	FG-FGA	FT-FTA	Off	Def	Tot	PF	TP	Α	то	Blk	Stl	Min
25	Mamadi Diakite	f	6-13	0-3	9-11	1	4	5	2	21	0	3	2	2	38
22	Francisco Caffaro	с	0-0	0-0	0-0	0	1	1	1	0	0	0	0	0	9
00	Kihei Clark	g	2-7	1-3	4-4	2	3	5	2	9	7	7	0	1	39
13	Casey Morsell	g	2-6	1-4	1-1	0	1	1	3	6	2	2	0	0	19
23	Kody Stattmann	g	2-3	2-3	0-0	1	3	4	3	6	0	2	0	1	22
02	Braxton Key		2-4	1-1	3-5	2	3	5	3	8	2	3	2	2	29
30	Jay Huff		3-3	0-0	0-1	1	3	4	0	6	1	1	0	0	21
53	Tomas Woldetensae		1-5	1-4	0-0	0	0	0	2	3	1	1	0	0	23
	Team					0	1	1							
	Totals		18-41	6-18	17-22	7	19	26	16	59	13	19	4	6	200
3F(F	G % 1st Half: 2-8 25.0% T % 1st Half: 8-11 72.7%	2nd 2nd		-24 45.8 10 40.0	% Gan	ne: 1 ne: (ne: 1	5-18	33	.9% .3% .3%						Deadball Lebounds 3

Officials: Doug Sirmons, Pat Adams, Bill Covington Jr. Technical fouls: South Carolina-None. Virginia-None.

Attendance: 14409

2019-20 Men's Basketball, Round: 0. South Carolina vs Virginia, Plaved at John

e by periods	1st	2nd	Total		In	Off	2nd	Fast	
uth Carolina	33	37	70	Points	Paint	T/0	Chance		
rginia	24	35	59	SC VA	28 20	23 13	9	16 6	
st FG - SC 2nd-01:42, VA 2nd-0 rgest lead - SC by 13 1st-03:39 C led for 37:30. VA led for 01:50	, VA by						- 1 time. ged - 1 ti		



ACC

Official Basketball Box Score -- Game Totals -- Final Statistics Stony Brook vs Virginia 12/18/19 6:30 pm at Charlottesville, Va. (JPJ)

Stony Brook 44 • 7-6,0-0 America Total 3-Ptr Rebounds ## Player FG-FGA FG-FGA FT-FTA Off Def Tot PF TP A TO Blk Stl Min Mouhamadou Gueye 9 1 6 1 0 0-0 0 33 4-6 4 2 05 1-2 1 5 2 1 04 Jeff Otchere 0-1 0-0 0-0 0 2 4 0 0 17 01 Makale Foreman 3-10 2-8 0-0 2 4 3 7 1 0 8 1 2 2 6 0 2 1 2 34 35 1 4-14 3 11 03 Elijah Olaniyi 1-6 2-4 1 Ō 2 2 31 Andrew Garcia 3-5 0-1 2-2 0 3 8 0 4 23 02 Miles Latimer 0 3 0 0 0 2-4 1-2 1-2 6 0 0 21 3 10 Jordan McKenzie 0-0 0-0 0-0 0 3 3 0 0 0 0 0 0 9 14 Tyler Stephenson-Moo 0-0 0-0 0-0 0 0 0 3 0 0 0 0 0 0 0 0 1 Tavin Pierre Philipp 15 1-5 0-2 0-0 1 2 2 1 0 1 14 0-0 0 0 0 0 0 0 0 21 Alex Christie 0-0 0-0 0 0 1 35 Anthony Ochefu 0-0 0-0 0-0 0 1 1 0 0 1 0 0 0 4 Team 0 0 0 8 200 44 5 17 17-45 5-21 5-8 8 21 9 7 Totals 29
 FG % 1st Half:
 9-21
 42.9%
 2nd half:
 8-24
 33.3%

 3FG % 1st Half:
 2-10
 20.0%
 2nd half:
 3-11
 27.3%

 FT % 1st Half:
 1-4
 25.0%
 2nd half:
 4-4
 100.0
 Game: 17-45 37.8% Game: 5-21 23.8% Game: 5-8 62.5% Deadhall Rebounds Virginia 56 • 9-1,2-0 ACC Total 3-Ptr Rebounds ## Player FG-FGA FG-FGA FT-FTA Off Def Tot PF TP A TO Blk Stl Min $\begin{array}{cccc} 1 & 0 & 2 \\ 0 & 1 & 0 \\ 6 & 6 & 0 \end{array}$ Mamadi Diakite 4-9 0-0 0 13 37 25 5-6 5 6 0 1 3 0 0 0 22 Francisco Caffaro 0-2 0-0 0-0 3 0 0 14 Kihei Clark 5-10 2-4 2-2 5 14 6 1 39 00 1 0 2 13 Casey Morsell 1-7 0-3 0-0 0 0 0 1 Ő 0 2 20 q Kody Stattmann 3-9 1-4 0-0 0 4 4 2 2 0 1 34 23 1 g 1 7 0 02 Braxton Key 0-1 0-1 0-2 1 0 0 0 0 0 0 0 7 2-2 23 30 Jay Huff 5-10 0-1 3 4 1 12 0 2 1 1 3-4 0 0 3 0 0 53 Tomas Woldetensae 2-3 0-0 8 26 1 1

Team 56 11 10 4 200 21-52 5-16 9-12 11 20 31 8 Totals 4 Game: 21-52 40.4% Game: 5-16 31.3% Game: 9-12 75.0%
 FG % 1st Half:
 11-28
 39.3%
 2nd half:
 10-24

 3FG % 1st Half:
 2-10
 20.0%
 2nd half:
 3-6

 FT % 1st Half:
 4-6
 66.7%
 2nd half:
 5-6
 2nd half: 10-24 41.7% Deadball Rebounds 50.0% 83.3%

Officials: Raymie Styons,Leslie Jones,Lee Cassell Technical fouls: Stony Brook-None. Virginia-None. Attendance: 13665

2019-20 Men's Basketball. Round: 0. Stony Brook vs Virginia. Played at John Pa

ore by periods	1st	2nd	Total		In	Off	2nd	Fast	
tony Brook	21	23	44	Points	Paint	T/0	Chance	Break	E
/irginia	28	28	56	SB VA	24 22	12 13	5 10	9 4	
ast FG - SB 2nd-04:03, VA argest lead - SB None, VA		:13.					l - 0 times aed - 0 ti		

SB led for 00:00. VA led for 39:35. Game was tied for 00:25.

Official Basketball Box Score – Game Totals – Final Statistics Navy vs Virginia 12/29/19 4:00 pm at Charlottesville, Va. (JPJ)

Navy 56 • 6-5.0-0 Patriot

			Total	3-Ptr		Del	oour	de								
			Total			1										
##	Player		FG-FG	A FG-FGA	FT-FTA	Off	Def	Tot	PF	TP	Α	TO	Blk	Stl	Min	
33	Luke Loehr		f 2-5	2-4	0-0	0	0	0	2	6	1	1	0	0	27	
40	Evan Wieck		5-8	0-0	3-4	5	3	8	3	13	2	2	0	0	31	
01	John Carter Jr.		1-11	1-5	2-2	0	7	7	1	5	1	2	0	0	33	
20	Greg Summers		3-7	0-0	3-4	0	4	4	2	9	1	1	0	3	31	
22	Cam Davis		7-12	4-8	1-2	0	1	1	2	19	3	1	0	1	39	
03	Sean Yoder		0-1	0-0	0-0	0	1	1	0	0	1	0	0	0	9	
05	Tyler Nelson		0-0	0-0	0-0	1	0	1	0	0	0	0	0	1	8	
25	Alec Loehr		1-4	0-3	2-2	0	1	1	0	4	1	0	0	1	20	
55	Richard Njoku		0-1	0-0	0-0	0	0	0	2	0	0	0	0	0	2	
	Team					2	1	3				2			1	
	Totals		19-49	7-20	11-14	8	18	26	12	56	10	9	0	6	200	
3FG	5 % 1st Half: 10-24 5 % 1st Half: 3-9 7 % 1st Half: 6-8		9-25 36.0 4-11 36.4 5-6 83.3	4% Gan	ne: 1 ne: ne: 1	7-20	35	.8% .0% .6%						Deadbal Rebound 2,1		

Virginia 65 • 10-2,2-0 ACC

			Total	3-Ptr		Re	bour	ds .							
##	Player		FG-FGA	FG-FGA	FT-FTA	Off	Def	Tot	PF	TP	Α	то	Blk	Stl	Min
25	Mamadi Diakite	f	4-8	1-1	4-5	2	6	8	2	13	1	3	1	1	28
00	Kihei Clark	g	4-8	2-4	0-0	0	4	4	2	10	13	2	0	0	39
02	Braxton Key	g	7-11	0-3	1-1	2	5	7	2	15	2	2	1	3	37
23	Kody Stattmann	g	0-0	0-0	0-2	0	1	1	0	0	0	0	0	0	15
53	Tomas Woldetensae	g	3-5	2-4	0-0	0	1	1	2	8	1	1	1	0	28
04	Justin McKoy		0-0	0-0	0-0	0	0	0	0	0	0	0	0	0	2
12	Chase Coleman		0-0	0-0	0-0	0	0	0	0	0	0	0	0	0	4
13	Casey Morsell		3-9	2-6	2-2	0	0	0	3	10	0	0	0	0	24
30	Jay Huff		4-6	1-1	0-0	1	3	4	3	9	1	0	4	0	23
	Team					0	3	3							
	Totals		25-47	8-19	7-10	5	23	28	14	65	18	8	7	4	200
3FC	FG % 1st Half: 15-26 57.7% 2nd half: 10-12 47.6% Game: 25-47 53.2% Deadball 3FG % 1st Half: 5-10 50.0% 2nd half: 33.3% Game: 8-19 42.1% Rebounds FT % 1st Half: 2-5 40.0% 2nd half: 5-5 100.0 Game: 7-10 70.0% 1														

Officials: Jerry Heater, Justin Porterfield, Mike Eades Technical fouls: Navy-None. Virginia-None.

Attendance: 14399 2019-20 Men's Basketball. Round: 0. Navy vs Virginia. Played at John Paul Jone

Dointo		
		Points Paint T/O Chance Break
NAVY VA		

Last FG Largest lead - NAVY by 2 1st-19:39, VA by 11 1st-00:23. NAVY led for 02:23. VA led for 37:16. Game was tied for 00:21.

Lead changed - 5 times.



ACO

THE LAST TIME

VIRGINIA INDIVIDUALS

- Scored 30 points: Kyle Guy vs. Marshall (12/31/18)
- Scored 40 points: Sean Singletary (41) at Miami (3/1/08)
- Two players with 20 points: De'Andre Hunter (27) and Kyle Guy vs. Texas Tech (4/8/19)
- Three players with 20 points: Chris Williams (27), Roger Mason, Jr. (22) and Donald Hand (20) vs. Duke (1/5/00)
- Four players with 20 points: Chris Williams (23), Donald Hand (22), Adam Hall (21) and Travis Watson (20) vs. Georgetown (3/15/00)
- A player with back-to-back 25-point games: Joe Harris, 26 vs. Virginia Tech (2/12/13), 27 at North Carolina (2/16/13)
- One player scored in double figures: Mamadi Diakite (21) vs. South Carolina (12/22/19)
- No players scored in double figures: vs. Florida (3/18/17)
- Five players scored in double figures: De'Andre Hunter (19), Kyle Guy (15), Ty Jerome (13), Kihei Clark (12), Mamadi Diakite (10) at Notre Dame (1/26/19)
- Six players scored in double figures: Sean Singletary (27), Adrian Joseph (13), Jamil Tucker (13), Mamadi Diane (12), Calvin Baker (11), Laurynas Mikalauskas (11), vs. Maryland (3/9/08)
- Seven players scored in double figures: Cornel Parker (20), Junior Burrough (15), Ted Jeffries (14), Cory Alexander (13), Jason Williford (12), Yuri Barnes (11) and Doug Smith (11) vs. Clemson (1/13/93)
- Had 15 rebounds: Mike Tobey (16) vs. Tenn. State (11/25/14)
- Had 20 rebounds: Mike Tobey (20) vs. Louisville (3/5/16)
- Had 25 rebounds: Bob Mortell (25) vs. Washington & Lee (2/27/60)
- Two players with 10 rebounds: Mamadi Diakite (13) and Braxton Key (10) vs. JMU (11/10/19)
- Three players with 10 rebounds: Jay Huff (12), Kihei Clark (11) and Braxton Key (10) at Syracuse (11/6/19)
- Double-Double: Mamadi Diakite (19 pts, 13 rebs) and Braxton Key (14 pts, 10 rebs) vs. JMU (11/10/19)
- Two players had a double-double: Mmadi Diakite (19 pts, 13 rebs) and Braxton Key (14 pts, 10 rebs) vs. JMU (11/10/19)
- Three players had a double-double: Jason Williford (10 pts, 15 rebs), Ted Jeffries (23 pts, 10 rebs), and Cornel Parker (11 pts, 11 rebs) at William & Mary (1/25/93)
- Double-Double with points and assists: Ty Jerome (15 points, 11 assists) at North Carolina (2/11/19)
- **Triple-Double:** Ralph Sampson (15 pts, 22 rebs, 10 blks) vs. Old Dominion (12/29/79)
- Four Double-Doubles in a row: Mike Scott [5] (27 pts, 15 rebs) vs. Oklahoma (11/23/10), (16 pts, 10 rebs) vs. Wichita State (11/24/10), (17 pts, 12 rebs) at Minnesota (11/29/10), (21 pts, 13 rebs) at Virginia Tech (12/5/10), (10 pts, 13 rebs) vs. Radford (12/7/10)
- 20 points and 20 rebounds: Travis Watson (21 points, 20 rebounds) vs. Wofford (1/2/03)
- 20 points and 10 rebounds: Kyle Guy (25 points, 10 rebounds) vs. Purdue (3/30/19)
- 10 assists: Kihei Clark (13) vs. Navy (12/29/19)
- 5 blocked Shots: Jay Huff (5) vs. Columbia (11/16/19)
- 5 steals: Ty Jerome (5) vs. Morgan State (12/3/18)
- Led UVA in points, rebounds and assists: Ty Jerome
 (21 points, 9 rebounds, 6 assists) vs. Auburn (4/6/19)
- Hit a last second shot to win a game: De'Andre Hunter at Louisville (3/1/18) [3-pointer at the buzzer]
- Played every minute: Kihei Clark (40) at Syracuse (11/6/19)
- Played more than 40 minutes: Kyle Guy (45), De'Andre Hunter (45) and Ty Jerome (42) vs. Texas Tech (4/8/19)

VIRGINIA TEAM

- Won in Overtime: vs. Texas Tech (4/8/19)
- Lost in Overtime: vs. Virginia Tech, 61-60 (2/10/18)
- Played Two Overtimes: at Virginia Tech, 80-78 2 OT (2/12/17)
- Played Three Overtimes: vs. Georgetown, L 115-111 (3/15/00)
 Scored 5
- Shot 70 percent for a half: 70.4% (19-27) vs. Austin Peay 1st Half (11/13/17)
- Shot 60 percent in a game: 60% (33-55) at Boston College (1/9/19)
- Shot less than 30 percent in a game: 29.5% (13-44) vs. VCU (12/9/18)
- Shot 100 percent from the free throw line: 100% (10-10) at Louisville (2/23/19)
- Shot 90 percent from the free throw line: 100% (6-6) vs. Virginia Tech (1/15/19)
- Shot 70 percent from 3-point line: 72% (18-25) at Syracuse (3/4/19)
- Shot less than 30 percent in a half: 28% (7-25) in 2nd Half vs. Arizona State (11/24/19)
- Shot less than 20 percent in a half: 18.2% (4-22) in 1st Half vs. California (12/22/15)
- Shot 55 percent or better and lost: 58.5% (31-53) at North Carolina (2/16/13)
- Shot 50 percent or better and lost: 52.8% (28-53) at Duke (1/19/19)
- Attempted 50 FTs: 52 (made 34) vs. Howard (12/12/94)
- Attempted 35 3-pointers: 38 (11-38) vs. Va. Tech (2/10/18)
- Did Not Attempt a FT: 0 vs. Wisconsin (11/27/17)
- Made 30 FTs: 31 (31 of 36) vs. Tennessee (3/18/07)
- Made 15 3-pt FGs: 18 at Syracuse (3/4/19)
- Failed to make a 3-pt FG: vs. St. Francis Brooklyn (11/15/16)
- Had 50 rebounds: 50 vs. JMU (11/10/19)
- Had 25 assists: 26 vs. Iowa State (3/25/16)
- Had 15 steals: 16 vs. NC State (2/24/08)
- Had 10 blocks: 11 vs. Norfolk State (11/16/14)
- Scored 50 pts in a half: 50 vs. Marshall, 2nd half (12/31/18)
- Scored 60 pts in a half: 60 vs. Gonzaga, 1st half (1/3/07)
- Scored 70 pts in a half: 70 vs. Coastal Carolina, 2nd half (11/20/00)
- Scored 100 pts (ACC): 103 vs. Maryland (1/16/07)
- Scored 100 pts (non-conf): 100 vs. Marshall (12/31/18)
- Scored under 20 pts in 1st half: 17 at Purdue (12/4/19)
- Scored under 20 pts in 2nd half: 19 at No. Carolina (2/18/17)
- Scored under 50 pts in a game: 48 vs. Arizona St. (11/24/19)
- Defeated top-5 opponent: 65-63 at #4 Duke (1/27/18)
- Defeated top-5 opponent on the road: 65-63 at #4 Duke (1/27/18)
- Defeated top-ranked opponent: 86-73 vs. #1 North Carolina (1/30/86)
- Won when trailing by 16 points: Trailed 32-16 during 63-61 vs. Ohio State (11/30/16)
- Won when trailing by 17 points: Trailed 31-14 during 61-58 overtime win vs. Maryland (3/10/13)

2019-20 UVA MISCELLANEOUS STATISTICS

Largest halftime lead: 14 vs. Columbia (11/10/19) Largest halftime deficit: 15 at Purdue (12/4/19) Largest halftime deficit overcome in a win: N/A Largest halftime lead surrendered in a loss: N/A Largest deficit overcome in a win: 9 vs. Arizona State (11/24/19) Largest lead surrendered in a loss: 3 at Purdue (12/4/19) & SC (12/22/19) Largest lead at any time: 31 at Purdue (12/4/19) Largest lead at any time: 31 vs. JMU (11/10/19) Most consecutive points allowed: 19, vs. Arizona State (11/24/19) Longest scoring drought: 9:43 vs. Arizona State (11/6/19) Longest opponent scoring drought: 9:04 at Syracuse (11/6/19) & 8:43 vs. Vermont (11/19/19)

OPPONENT INDIVIDUALS

Scored 30 points: Anthony Lamb (30), Vermont (11/19/19)

PAGE 8

- Scored 35 points: Carsen Edwards (42), Purdue (3/30/19)
- Scored 40 points: Carsen Edwards (42), Purdue (3/30/19)
- Scored 50 points: Len Chappell (50), Wake (2/12/62)
- Two players with 20 points: Andrew White (23) and Tyus Battle (23) at Syracuse (2/4/17)
- Two players with 25 points: RJ Barrett (30) and Zion Williamson (27) at Duke (1/19/19)
- Three players with 20 points: Jordan McRae (21), Jarnell Stokes (20), Josh Richardson (20), at Tennessee (12/30/13)
- Two players with 30 points: Trevor Powell (31) and Tony Smith (31), at Marquette (2/3/90)
- No players scored in double figures: Maine (11/27/19)
- Five players scored in double figures: Brandone Francis (17), Davide Moretti (15), Jarrett Culver (15), Kyler Edwards (12) and Matt Mooney (10) vs. Texas Tech (4/8/19)
- Six players scored in double figures: C.J. Harris (15), Ari Stewart (12), Travis McKie (12), J.T. Terrell (11), Ty Walker (11), Gary Clark (10), at Wake Forest (1/29/11)
- Seven players scored in double figures: Stanley Burrell (15), Drew Lavender (13), C.J. Anderson (12), B.J. Raymond (12), Josh Duncan (11), Charles Bronson (11), and Jason Love (10), at Xavier (1/3/08)
- Double-Double: Matt Lewis (14 points, 10 rebounds), JMU (11/10/19)
- Double-Double with points and assists: Keifer Sykes (21 pts, 10 assts), at Green Bay (12/7/13)
- Two players had a double-double: Marvin Bagley III (30 pts, 14 rebs) & Wendell Carter Jr. (14 pts, 15 rebs), Duke (1/27/18)
- Had 15 rebounds: John Mooney (15), Notre Dame (2/16/19)
- Had 20 rebounds: Tim Duncan (23), Wake Forest (2/22/97)
- Had 10 assists: Keifer Sykes (10), at Green Bay (12/7/13)
- 5 Blocked Shots: Gueye Mouhamadou (6), Stony Brook (12/18/19)
- 5 Steals: Briante Weber (5), VCU (12/6/14)
- Hit a last second shot to win a game: Donte DiVincenzo, Villanova (12/31/16), tip-in at the end of regulation

OPPONENT TEAM

 Shot less than 30 percent in a game: 18.6% (8-43), Maine (11/27/19)

Shot 55 percent or better and lost: 55.3% (26-47),

• Scored 100 pts: 106, Washington (11/22/10)

Cleveland State (11/25/09)

• Had 25 assists: 27, at Xavier (1/3/08)

• Had 10 blocks: 10 at Maryland (3/5/11)

• Failed to make a 3-pt FG: Georgia Tech (1/22/15)

Had 15 steals: 15, VMI (11/16/08)

- Shot less than 30 percent in a game (ACC): 23.6% (13-55), at Syracuse (11/6/19)
- Shot 60 percent in a game: 63.8% (37-58), at Xavier (1/3/08)

• Scored 90 pts in an ACC game: 93, North Carolina (2/16/13)

• Scored 60 pts in a half: 60, at Miami, 2nd half (3/1/08)

Scored under 10 pts in 1st half: 7, at Pitt (2/24/18)
Scored under 20 pts in 1st half: 18, vs. UNC (12/8/19)

• Scored 50 pts in a half: 53, vs. UMBC, 2nd half (3/16/18)

• Scored under 20 pts in 2nd half: 12, vs. Maine (11/27/19)

• Scored under 40 pts in a game: 26, vs. Maine (11/27/19)

JOHN PAUL JONES ARENA RECORDS

VIRGINIA PLAYERS

	23, Sean Singletary vs. Virginia Tech, 1/16/08
Most 2nd Half Points:	
Rebounds:	
Field Goals:	
Field Goal Attempts:	
Field Goal Pct.:	
3-Point Field Goals:	
3-Point FG Attempts:	
	12, Sean Singletary vs. Georgia Tech, 2/24/07
3-Point FG Pct.:	1.000 (5-5), Malcolm Brogdon vs. Boston College, 2/3/16
	1.000 (5-5), Justin Anderson vs. Tennessee State, 11/25/14
	1.000 (4-4), De'Andre Hunter vs. Coppin State, 11/16/18
	1.000 (4-4), London Perrantes vs. Miami, 2/26/14
	1.000 (4-4), Joe Harris vs. Hampton, 11/26/13
Free Throws Made:	
	14, Sylven Landesberg vs. Florida State, 1/24/09
Free Throw Attempts:	
FT Pct.:	1.000 (14-14), Sylven Landesberg vs. Florida State, 1/24/09
	1.000 (12-12), Malcolm Brogdon vs. Villanova, 12/19/15
Assists:	12 by Ty Jerome vs. Virginia Tech, 1/15/19

VIRGINIA TEAM

Most Points:	108 vs. Gonzaga, 1/3/07
Fewest Points:	
Most 1st Half:	60 vs. Gonzaga, 1/3/07
Fewest 1st Half:	
Most 2nd Half:	57 vs. Arizona, 11/12/06
Fewest 2nd Half:	15 vs. Duke, 2/16/11
Rebounds:	
Field Goals:	
Field Goal Attempts:	
Field Goal Pct.:	
3-Pt. FG:	
3-Pt. FG Attempts:	
3-Point FG Pct.:	
Free Throws:	
FT Attempted:	
Fewest FT Attempted:	0 vs. Wisconsin, 11/27/17
Free Throw Pct.:	1.000 (19-19) vs. Winthrop, 11/15/11
Assists:	
	24 vs. VMI, 11/16/08
Steals:	16 vs. NC State, 2/24/08
Blocks:	12 vs. Longwood, 2/13/07
Most Turnovers:	21 vs. Longwood, 12/7/07
	21 vs. Hampton, 12/19/07
Fewest Turnovers:	

MISCELLANEOUS

Biggest Comeback:	′06
Biggest Lead Given up in a Loss:	′08
Largest Lead:	/18
57 points vs. Grambling State, 11/22/	′16
Biggest Deficit:	′08
Largest Margin of Victory:	/18
56 points vs. Grambling State, 11/22/	′16
Largest Margin of Defeat:	′08
Overtime Games (Record):	/17

OPPONENT PLAYERS

32, 3x last by DeWayne Jackson, Morgan State, 12/19/12
16, 2x last by Jamelle Hagins, Delaware, 11/13/12
24, Malcolm Delaney, Virginia Tech, 1/28/10
1.000 (5-5), Tony Dukes, USC Upstate, 11/15/10
1.000 (8-8), Tyrese Rice, Boston College, 2/4/09
1.000 (8-8), Sean Mosley, Maryland, 3/6/10
1.000 (7-7), Roy Devyn Marble, Iowa, 3/27/13
11, Cliff Hammonds, Clemson, 2/7/08
. 6, 2x last by Gueye Mouhamadou, Stony Brook, 12/18/19

OPPONENT TEAM

Most Points:	
Fewest Points:	
Most 1st Half:	
Fewest 1st Half:	
Most 2nd Half:	61, Gonzaga, 1/3/07
Fewest 2nd Half:	
Rebounds:	48, North Carolina, 2/25/12
Field Goals:	
Field Goal Attempts:	
Field Goal Pct.:	
3-Pt. FG:	
3-Pt. FG Attempts:	
3-Point FG Pct.:	619 (13-21) Duke, 2/9/19
Free Throws:	26, Boston College, 2/4/09
FT Attempted:	31, Boston College, 2/4/09
Free Throw Pct.:	1.000 (15-15) Iowa, 3/27/13
Assists:	
Steals:	15, VMI, 11/16/08
Blocks:	10, Radford, 11/21/08
	10, North Carolina, 1/15/09
Most Turnovers:	
Fewest Turnovers:	

RECORD AT JOHN PAUL JONES ARENA

LONGEST WINNING STREAKS

24 games from 2/7/15 vs. Louisville through 11/30/16 vs. Ohio State 21 games from 12/21/13 vs. Northern Iowa through 1/22/15 vs. Georgia Tech

LONGEST ACC WINNING STREAK

21 games from 1/6/13 vs. North Carolina through 1/22/15 vs. Georgia Tech

LONGEST LOSING STREAK

4 games from 2/6/10 vs. Wake Forest through 3/6/10 vs. Maryland



O KIHEI CLARK

Guard • 5-9 • 163 Sophomore Woodland Hills, Calif. • Taft Charter

2019-20 HIGHLIGHTS

Bob Cousy Award Watch List

- Recorded first career double-double with 10 points and career-high 11 rebounds, and added seven assists in a career-high 40 minutes at Syracuse (11/6/19)
- Dished out six assists against JMU (11/10/19)
- Scored 10 points with five assists and a block against Columbia (11/16/19)
- Scored career-high 15 points with a career-high five field goals against Vermont (11/19/19)

• Went 8-for-8 from the free throw line to finish with 14 points and had six assists and five rebounds against UMass (11/23/19)

• Finished with nine points, with a career-high three 3-pointers, and added five assists and a season-high three steals vs. Maine (11/27/19)

Scored seven points, had six assists and matched career-

high with three steals in a win vs. UNC (12/8/19)

- Scored 14 points with six assists and matched a career-high with five field goals vs. Stony Brook (12/18/19)
- Recorded a career-high 13 assists with 10 points for a double-double vs. Navy (12/29/19)

2019-2	0 G	A	ИE	-B	Y-(GΑ	N	1E					
Opponent	GP-GS	FG	3FG	FT	0-D	Reb	A	T0	Blk	Stl	PF	Min	Pts
Syracuse	1-1	3-9	2-8	2-2	0-11	11	7	3	0	1	0	40	10
JMU	2-2	2-7	1-5	0-0	1-2	3	6	3	0	2	0	28	5
Columbia	3-3	4-9	2-3	0-0	0-3	3	5	1	1	0	1	30	10
Vermont	4-4	5-7	3-4	2-3	0-3	3	4	2	1	0	4	32	15
UMass	5-5	3-10	0-2	8-8	0-5	5	6	3	0	0	4	35	14
Arizona State	6-6	2-10	0-2	0-0	1-4	5	2	3	0	0	2	38	4
Maine	7-7	3-7	3-4	0-0	0-3	3	5	1	0	3	1	33	9
Purdue	8-8	1-6	0-2	0-0	0-5	5	4	3	1	1	1	37	2
North Carolina	9-9	1-8	0-2	5-7	0-3	3	6	3	0	3	0	38	7
Stony Brook	10-10	5-10	2-4	2-2	0-5	5	6	6	0	0	1	39	14
South Carolina	11-11	2-7	1-3	4-4	2-3	5	7	7	0	1	2	39	9
Navy	12-12	4-8	2-4	0-0	0-4	4	13	2	0	0	2	39	10

CAREER HIGHS Points 15 vs. Verm

Points	15 vs. Vermont (11/19/19)
FGs	5, 2x - last vs. Stony Brook (12/18/19)
3FGs	3, 4x - last vs. Maine (11/27/19)
FTs	8 vs. UMass (11/23/19)
Rebounds	11 at Syracuse (11/6/19)
Assists	13 vs. Navy (12/29/19)
Turnovers	7 vs. South Carolina (12/22/19)
Blocks	1, 3x - last at Purdue (12/4/19)
Steals	3, 4x - last vs. North Carolina (12/8/19)
Minutes	40 at Syracuse (11/6/19)

Points	15 vs. Vermont (11/19/19)
FGs	5, 2x - last vs. Stony Brook (12/18/19)
3FGs	3, 2x - last vs. Maine (11/27/19)
FTs	8 vs. UMass (11/23/19)
Rebounds	11 at Syracuse (11/6/19)
Assists	13 vs. Navy (12/29/19)
Turnovers	7 vs. South Carolina (12/22/19)
Blocks	1, 3x - last at Purdue (12/4/19)
Steals	3, 2x - last vs. North Carolina (12/8/19)
Minutes	40 at Syracuse (11/6/19)

CAREE	CAREER STATISTICS Year G-GS Min-Avg. FG-FGA Pct. 3FG-3FGA Pct. FT-FTA Pct. Off-Def. Reb-Avg. PF-DQ Ast TO Blk Stl Pts-Avg															
Year	G-GS	Min-Avg.	FG-FGA	Pct.	3FG-3FGA	Pct.	FT-FTA	Pct.	Off-Def.	Reb-Avg.	PF-DQ	Ast	то	Blk	Stl	Pts-Avg
2018-19	38-20	1018-26.8	55-157	.350	29-85	.341	33-40	.825	16-73	89-2.3	52-0	97	39	0	28	172-4.5
2019-20	12-12	428-35.7	35-98	.357	16-43	.372	23-26	.885	4-51	55-4.6	18-0	71	37	3	11	109-9.1
TOTAL	50-32	1446-28.9	90-255	.353	45-128	.352	56-66	.848	20-124	144-2.9	70-0	168	76	3	39	281-5.6

CAREE	CAREER ACC STATISTICS															
Year	G-GS	Min-Avg.	FG-FGA	Pct.	3FG-3FGA	Pct.	FT-FTA	Pct.	Off-Def.	Reb-Avg.	PF-DQ	Ast	то	Blk	Stl	Pts-Avg
2018-19	18-8	433-24.1	21-62	.339	13-35	.371	7-9	.778	7-30	37-2.1	19-0	38	16	0	11	62-3.4
2019-20	2-2	78-39.0	4-17	.235	2-10	.200	7-9	.778	0-14	14-7.0	0-0	13	6	0	4	17-8.5
TOTAL	20-10	511-25.6	25-79	.316	15-45	.333	14-18	.778	7-44	51-2.6	19-0	51	22	0	15	79-4.0



2 BRAXTON KEY

Guard • 6-8 • 230 Senior

Charlotte, N.C. • Oak Hill Academy [Alabama]

2019-20 HIGHLIGHTS

• Grabbed 10 rebounds and had seven points at Syracuse (11/6/19)

- Recorded first career double-double with 14 points and 10 rebounds against JMU (11/10/19)
- Scored nine points with team-high nine rebounds against Columbia (11/16/19)
- Scored 14 points in a career-high 38 minutes vs. Vermont (11/19/19)
- Led the team with 16 points along with seven rebounds
- and season-high three steals against UMass (11/23/19) • Had a team-high eight rebounds against Arizona State (11/24/19)
- Missed three games due to wrist injury
- Returned to action vs. Stony Brook (12/18/19)
- Scored 15 points against Navy (12/29/19)

2019-2	0 G	iAľ	ИE	- B `	Y-(GΑ	N	1E					
Opponent	GP-GS	FG	3FG	FT	0-D	Reb	A	T0	Blk	Stl	PF	Min	Pts
Syracuse	1-1	3-10	0-5	1-2	1-9	10	2	2	0	2	2	33	7
JMU	2-2	5-8	2-3	2-2	3-7	10	2	1	0	1	0	29	14
Columbia	3-3	4-7	0-1	1-3	4-5	9	0	0	0	1	0	21	9
Vermont	4-4	4-7	2-5	4-5	1-5	6	4	4	1	0	3	38	14
UMass	5-5	7-11	0-2	2-3	2-5	7	0	1	0	3	2	38	16
Arizona State	6-6	1-7	0-1	0-0	1-7	8	2	3	1	1	2	38	2
Maine	DNP												
Purdue	DNP												
North Carolina	DNP												
Stony Brook	7-6	0-1	0-1	0-2	1-0	1	0	0	0	0	0	7	0
South Carolina	8-6	2-4	1-1	3-5	2-3	5	2	3	2	2	3	29	8
Navy	9-7	7-11	0-3	1-1	0-4	4	2	2	1	3	2	36	15

CAREER HIGHS

Points	26 at Georgia (1/26/17) *
FGs	8 vs. Florida (1/10/17) *
3FGs	3, 3x - last at Georgia (1/26/17) *
FTs	10 vs. Mississippi State (1/28/17) *
Rebounds	11 vs. Vanderbilt (1/7/17) *
Assists	7 vs. LSU (2/8/17) *
Turnovers	5, 7x - last vs. Richmond (3/14/17) *
Blocks	2, 14x - last vs. South Carolina (12/22/19)
Steals	4, 2x - last vs. Dayton (11/22/18)
Minutes	38 vs. Vermont (11/19/19)
*-at Alabama	

Points	16 vs. UMass (11/23/19)
FGs	7 , 2x - last vs. Navy (12/29/19)
3FGs	2, 2x - last vs. Vermont (11/19/19)
FTs	4 vs. Vermont (11/19/19)
Rebounds	10, 2x - last vs. JMU (11/10/19)
Assists	4 vs. Vermont (11/19/19)
Turnovers	4 vs. Vermont (11/19/19)
Blocks	2 vs. South Carolina (12/22/19)
Steals	3, 2x - last vs. Navy (12/29/19)
Minutes	38 vs. Vermont (11/19/19)

CAREE	CAREER STATISTICS															
Year	G-GS	Min-Avg.	FG-FGA	Pct.	3FG-3FGA	Pct.	FT-FTA	Pct.	Off-Def.	Reb-Avg.	PF-DQ	Ast	то	Blk	Stl	Pts-Avg
2016-17	34-30	1012-29.8	139-321	.433	32-97	.330	97-153	.634	54-139	193-5.7	86-0	86	106	21	21	407-12.0
2017-18	26-17	656-25.2	65-159	.409	16-64	.250	36-54	.667	37-101	138-5.3	51-0	48	46	11	27	182-7.0
2018-19	38-6	753-19.8	74-171	.433	18-59	.305	49-67	.731	50-150	200-5.3	66-0	38	28	21	36	215-5.7
2019-20	9-7	271-30.1	33-66	.500	5-22	.227	14-23	.609	17-46	63-7.0	14-0	14	16	5	13	85-9.4
TOTAL	106-60	2663-25.1	309-713	.433	70-241	.291	193-292	.661	156-433	589-5.6	214-0	184	193	56	95	881-8.3

CAREE	CAREER ACC STATISTICS															
Year	G-GS	Min-Avg.	FG-FGA	Pct.	3FG-3FGA	Pct.	FT-FTA	Pct.	Off-Def.	Reb-Avg.	PF-DQ	Ast	то	Blk	Stl	Pts-Avg
2018-19	18-1	385-21.4	38-96	.396	10-34	.294	27-36	.750	23-77	100-5.6	28-0	22	15	15	15	113-6.3
2018-19	1-1	33-33.0	3-10	.300	0-5	.000	1-2	.500	1-9	10-10.0	2-0	2	2	0	2	7-7.0
TOTAL	19-2	418-22.0	41-106	.386	10-39	.256	28-38	.737	24-86	110-5.8	30-0	24	17	15	17	120-6.3



4 JUSTIN MCKOY

Forward • 6-8 • 221 Freshman Cary, N.C. • Panther Creek

2019-20 HIGHLIGHTS

Made colliegate debut at Syracuse (11/6/19)

• Scored first collegiate basket and finished with four points vs. JMU (11/10/19)


• Went 3-for-3 from the field for career-high six points at Purdue (12/4/19)

• Played a career-high 17 minutes and finished with four points and a career-high five rebounds against North Carolina (12/8/19)

2019-2	0 G	A٨	ΛE·	- B `	Y-(GΑ	N	1E					
Opponent	GP-GS	FG	3FG	FT	0-D	Reb	A	T0	Blk	Stl	PF	Min	Pts
Syracuse	1-0	0-0	0-0	0-0	0-0	0	0	1	0	0	0	3	0
JMU	2-0	2-4	0-0	0-0	0-2	2	0	1	0	0	2	12	4
Columbia	3-0	0-2	0-0	0-0	0-0	0	0	1	0	0	0	12	0
Vermont	4-0	0-0	0-0	0-0	0-1	1	0	0	1	0	0	4	0
UMass	5-0	0-2	0-0	0-0	0-0	0	0	0	0	0	0	3	0
Arizona State	6-0	0-0	0-0	0-0	0-1	1	0	0	0	0	0	4	0
Maine	7-0	0-1	0-0	0-0	0-3	3	0	0	0	0	2	15	0
Purdue	8-0	3-3	0-0	0-0	1-0	1	0	0	0	0	1	12	6
North Carolina	9-0	0-0	0-0	4-6	3-2	5	0	0	0	1	3	17	4
Stony Brook	DNP												
South Carolina	DNP												
Navy	10-0	0-0	0-0	0-0	0-0	0	0	0	0	0	0	2	0

CAREER/SEASON HIGHS Points 6 at Purdue (12/4/19)

Points	6 at Purdue (12/4/19)
FGs	3 at Purdue (12/4/19)
3FGs	-
FTs	4 vs. North Carolina (12/8/19)
Rebounds	5 vs. North Carolina (12/8/19)
Assists	-
Turnovers	1, 2x - last vs. JMU (11/10/19)
Blocks	1 vs. Vermont (11/19/19)
Steals	1 vs. North Carolina(12/8/19)
Minutes	17 vs. North Carolina (12/8/19)



CAREE	R STAT	ISTICS														
Year	G-GS	Min-Avg.	FG-FGA	Pct.	3FG-3FGA	Pct.	FT-FTA	Pct.	Off-Def.	Reb-Avg.	PF-DQ	Ast	то	Blk	Stl	Pts-Avg
2019-20	10-0	84-8.4	5-12	.417	0-0	.000	4-6	.667	4-9	13-1.3	8-0	0	3	1	1	14.1.4
TOTAL	10-0	84-8.4	5-12	.417	0-0	.000	4-6	.667	4-9	13-1.3	8-0	0	3	1	1	14.1.4
CAREE	CAREER ACC STATISTICS															
Year	G-GS	Min-Avg.	FG-FGA	Pct.	3FG-3FGA	Pct.	FT-FTA	Pct.	Off-Def.	Reb-Avg.	PF-DQ	Ast	то	Blk	Stl	Pts-Avg
2019-20	2-0	20-10.0	0-0	.000	0-0	.000	4-6	.667	3-2	5-2.5	3-0	0	1	0	1	4-2.0
TOTAL	2-0	20-10.0	0-0	.000	0-0	.000	4-6	.667	3-2	5-2.5	3-0	0	1	0	1	4-2.0



13 CASEY MORSELL

Guard • 6-3 • 195 Freshman Fort Washington, Md. • St. John's College

Navy

2019-20 HIGHLIGHTS

Made collegiate debut at Syracuse (11/6/19)

• First true freshman to start season-opener at UVA since Taylor Barnette, Justin Anderson and Mike Tobey at George Mason (Nov. 9, 2012)

• Played a career-high 28 minutes against Vermont (11/19/19)

• Had career-high six rebounds and three assists against UMass (11/23/19)

• Named to Air Force Reserve All-Tournament Team after scoring career-high 19 points in title game against Arizona State (11/24/19)

• Scored 10 points vs. Navy (12/29/19)

2019-2	<u>.</u> U G	AI	VIE	-D	1-4	<u> </u>	١V	4					
Opponent	GP-GS	FG	3FG	FT	0-D	Reb	A	T0	Blk	Stl	PF	Min	Pts
Syracuse	1-1	1-6	1-6	0-0	1-1	2	1	2	1	0	2	26	3
JMU	2-2	0-9	0-5	0-0	0-3	3	1	2	1	0	3	26	0
Columbia	3-2	1-6	0-3	0-2	0-3	3	1	1	0	1	1	24	2
Vermont	4-2	1-6	0-3	0-0	0-1	1	1	0	0	0	1	28	2
UMass	5-3	2-9	1-4	0-0	2-4	6	3	2	0	1	0	38	5
Arizona State	6-4	7-12	1-5	4-4	1-1	2	1	2	0	2	3	38	19
Maine	7-5	1-8	0-4	2-2	0-2	2	0	2	0	1	2	35	4
Purdue	8-6	3-8	1-6	0-0	0-4	4	2	3	0	0	3	36	7
North Carolina	9-7	2-9	1-5	0-0	0-2	2	1	1	0	1	2	24	5
Stony Brook	10-8	1-7	0-3	0-0	0-0	0	1	0	0	2	1	20	2
South Carolina	11-9	2-6	1-4	1-1	0-1	1	2	2	0	0	3	18	6

12-9 3-9 2-6 2-2 0-0 0 0 0 0 0 3 24 10

2010 20 CAME BY CAME

CAREER/SEASON HIGHS

Points	19 vs. Arizona St. (11/24/19)
FGs	7 vs. Arizona St. (11/24/19)
3FGs	1, 6x - last vs. South Carolina (12/22/19)
FTs	4 vs. Arizona St. (11/24/19)
Rebounds	6 vs. UMass (11/23/19)
Assists	3 vs. UMass (11/23/19)
Turnovers	3 at Purdue (12/4/19)
Blocks	1, 2x - last vs. JMU (11/10/19)
Steals	2, 2x - last vs. Stony Brook (12/18/19)
Minutes	38, 2x - last vs. Arizona St. (11/24/19)

STATIS	STICS														
i-GS	Min-Avg.	FG-FGA	Pct.	3FG-3FGA	Pct.	FT-FTA	Pct.	Off-Def.	Reb-Avg.	PF-DQ	Ast	то	Blk	Stl	Pts-Avg
2-9	338-28.2	24-95	.253	8-54	.148	9-11	.818	4-22	26-2.2	24-0	14	17	2	8	65-5.4
2-9	338-28.2	24-95	.253	8-54	.148	9-11	.818	4-22	26-2.2	24-0	14	17	2	8	65-5.4
ACC S	TATISTICS														
i-GS	Min-Avg.	FG-FGA	Pct.	3FG-3FGA	Pct.	FT-FTA	Pct.	Off-Def.	Reb-Avg.	PF-DQ	Ast	то	Blk	Stl	Pts-Avg
2-2	50-25.0	3-15	.200	2-11	.182	0-0	.000	1-3	4-2.0	4-0	2	3	1	1	8-4.0
2-2	50-25.0	3-15	.200	2-11	.182	0-0	.000	1-3	4-2.0	4-0	2	3	1	1	8-4.0
i- 12	-GS 2-9 2-9 2-9 CC S -GS	2-9 338-28.2 2-9 338-28.2 CC STATISTICS GS Min-Avg. 2-2 50-25.0	GS Min-Avg. FG-FGA 2-9 338-28.2 24-95 2-9 338-28.2 24-95 2-9 338-28.2 24-95 CC STATISTICS	GS Min-Avg. FG-FGA Pct. 2-9 338-28.2 24-95 .253 2-9 338-28.2 24-95 .253 2-9 338-28.2 24-95 .253 CC STATISTICS	GS Min-Avg. FG-FGA Pct. 3FG-3FGA 2-9 338-28.2 24-95 .253 8-54 2-9 338-28.2 24-95 .253 8-54 CC STATISTICS	GS Min-Avg. FG-FGA Pct. 3FG-3FGA Pct. 2-9 338-28.2 24-95 .253 8-54 .148 2-9 338-28.2 24-95 .253 8-54 .148 CC STATISTICS	GS Min-Avg. FG-FGA Pct. 3FG-3FGA Pct. FT-FTA 2-9 338-28.2 24-95 .253 8-54 .148 9-11 2-9 338-28.2 24-95 .253 8-54 .148 9-11 2-9 338-28.2 24-95 .253 8-54 .148 9-11 CC STATISTICS	GS Min-Avg. FG-FGA Pct. 3FG-3FGA Pct. FT-FTA Pct. 2-9 338-28.2 24-95 .253 8-54 .148 9-11 .818 2-9 338-28.2 24-95 .253 8-54 .148 9-11 .818 2-9 338-28.2 24-95 .253 8-54 .148 9-11 .818 CC STATISTICS	GS Min-Avg. FG-FGA Pct. 3FG-3FGA Pct. FT-FTA Pct. Off-Def. 2-9 338-28.2 24-95 .253 8-54 .148 9-11 .818 4-22 2-9 338-28.2 24-95 .253 8-54 .148 9-11 .818 4-22 2-9 338-28.2 24-95 .253 8-54 .148 9-11 .818 4-22 CC STATISTICS	GS Min-Avg. FG-FGA Pct. 3FG-3FGA Pct. FT-FTA Pct. Off-Def. Reb-Avg. 2-9 338-28.2 24-95 .253 8-54 .148 9-11 .818 4-22 26-2.2 2-9 338-28.2 24-95 .253 8-54 .148 9-11 .818 4-22 26-2.2 2-9 338-28.2 24-95 .253 8-54 .148 9-11 .818 4-22 26-2.2 2-9 338-28.2 24-95 .253 8-54 .148 9-11 .818 4-22 26-2.2 CC STATISTICS	GS Min-Avg. FG-FGA Pct. 3FG-3FGA Pct. FT-FTA Pct. Off-Def. Reb-Avg. PF-DQ 2-9 338-28.2 24-95 .253 8-54 .148 9-11 .818 4-22 26-2.2 24-0 2-9 338-28.2 24-95 .253 8-54 .148 9-11 .818 4-22 26-2.2 24-0 2-9 338-28.2 24-95 .253 8-54 .148 9-11 .818 4-22 26-2.2 24-0 2-9 338-28.2 24-95 .253 8-54 .148 9-11 .818 4-22 26-2.2 24-0 CC STATISTICS	GS Min-Avg. FG-FGA Pct. 3FG-3FGA Pct. FT-FTA Pct. Off-Def. Reb-Avg. PF-DQ Ast 2-9 338-28.2 24-95 .253 8-54 .148 9-11 .818 4-22 26-2.2 24-0 14 2-9 338-28.2 24-95 .253 8-54 .148 9-11 .818 4-22 26-2.2 24-0 14 2-9 338-28.2 24-95 .253 8-54 .148 9-11 .818 4-22 26-2.2 24-0 14 2-9 338-28.2 24-95 .253 8-54 .148 9-11 .818 4-22 26-2.2 24-0 14 CC STATISTICS	GS Min-Avg. FG-FGA Pct. 3FG-3FGA Pct. FT-FTA Pct. Off-Def. Reb-Avg. PF-DQ Ast TO 2-9 338-28.2 24-95 .253 8-54 .148 9-11 .818 4-22 26-2.2 24-0 14 17 2-9 338-28.2 24-95 .253 8-54 .148 9-11 .818 4-22 26-2.2 24-0 14 17 2-9 338-28.2 24-95 .253 8-54 .148 9-11 .818 4-22 26-2.2 24-0 14 17 CC STATISTICS	GS Min-Avg. FG-FGA Pct. 3FG-3FGA Pct. FT-FTA Pct. Off-Def. Reb-Avg. PF-DQ Ast TO Blk 2-9 338-28.2 24-95 .253 8-54 .148 9-11 .818 4-22 26-2.2 24-0 14 17 2 2-9 338-28.2 24-95 .253 8-54 .148 9-11 .818 4-22 26-2.2 24-0 14 17 2 2-9 338-28.2 24-95 .253 8-54 .148 9-11 .818 4-22 26-2.2 24-0 14 17 2 CC STATISTICS Statis Statistics Stat	GS Min-Avg. FG-FGA Pct. 3FG-3FGA Pct. FT-FTA Pct. Off-Def. Reb-Avg. PF-DQ Ast TO Blk Stl 2-9 338-28.2 24-95 .253 8-54 .148 9-11 .818 4-22 26-2.2 24-0 14 17 2 8 2-9 338-28.2 24-95 .253 8-54 .148 9-11 .818 4-22 26-2.2 24-0 14 17 2 8 2-9 338-28.2 24-95 .253 8-54 .148 9-11 .818 4-22 26-2.2 24-0 14 17 2 8 CC STATISTICS Stima Stima



22 FRANCISCO CAFFARO

Center • 7-0 • 244 Redshirt Freshman El Trebo, Santa Fe, Argentina • NBA Global Academy

2019-20 HIGHLIGHTS

Missed first part of season due to injury

• Scored three points in collegiate debut vs. Columbia (11/16/19)

• Had career-high two rebounds at Purdue (12/4/19)

• Scored a career-high 10 points with a career-high seven rebounds and one block in a career-high 21 minutes vs. North Carolina (12/8/19)

• Recorded first career start vs. Stony Brook (12/18/19)

2019-20 GAME-BY-GAME

Opponent	GP-GS	FG	3FG	FT	0-D	Reb	A	TO	Blk	Stl	PF	Min	Pts
Syracuse	DNP												
JMU	DNP												
Columbia	1-0	1-1	0-0	1-2	0-0	0	0	2	0	1	2	7	3
Vermont	DNP												
UMass	2-0	0-0	0-0	0-0	0-0	0	0	0	0	0	1	2	0
Arizona State	DNP												
Maine	3-0	0-0	0-0	0-0	0-0	0	0	2	1	1	1	8	0
Purdue	4-0	0-0	0-0	0-0	1-1	2	0	0	0	0	2	7	0
North Carolina	5-0	4-5	0-0	2-5	2-5	7	0	0	1	0	1	21	10
Stony Brook	6-1	0-2	0-0	0-0	3-0	3	0	1	0	0	0	14	0
South Carolina	7-2	0-0	0-0	0-0	1-0	1	0	0	0	0	1	9	0
Navy	DNP												

CAREER/SEASON HIGHS

Points	10 vs. North Carolina (12/8/19)
FGs	4 vs. North Carolina (12/8/19)
3FGs	-
FTs	2 vs. North Carolina (12/8/19)
Rebounds	7 vs. North Carolina (12/8/19)
Assists	-
Turnovers	2, 2x - last vs. Maine (11/27/19)
Blocks	1, 2x - last vs. North Carolina (12/8/19)
Steals	1, 2x - last vs. Maine (11/27/19)
Minutes	21 vs. North Carolina (12/8/19)

CAREE	R STAT	ISTICS														
Year	G-GS	Min-Avg.	FG-FGA	Pct.	3FG-3FGA	Pct.	FT-FTA	Pct.	Off-Def.	Reb-Avg.	PF-DQ	Ast	то	Blk	Stl	Pts-Avg
2019-20	7-2	68-9.7	5-8	.625	0-0	.000	3-7	.429	6-7	13-1.9	8-0	0	5	2	2	13-1.9
TOTAL	7-2	68-9.7	5-8	.625	0-0	.000	3-7	.429	6-7	13-1.9	8-0	0	5	2	2	13-1.9
CAREE	RACC	STATISTIC	5													
Year	G-GS	Min-Avg.	FG-FGA	Pct.	3FG-3FGA	Pct.	FT-FTA	Pct.	Off-Def.	Reb-Avg.	PF-DQ	Ast	то	Blk	Stl	Pts-Avg
	1.0	21-21.0	4-5	.800	0-0	.000	2-5	.400	2-5	7-7.0	1-0	0	0	1	0	10-10.0
2019-20	1-0	21-21.0	4-5	.000	0.0	.000	2 5	.100	2 5	/ /.0	10	0	0		0	10 10.0



23 KODY STATTMANN

Guard • 6-7 • 200

Sophomore

Bentley Park, Queensland, Australia • St. Augustine's College

2019-20 HIGHLIGHTS

- Scored five points in 21 minutes at Syracuse (11/6/19)
 Finished with eight points and made first career start against JMU (11/10/19)
- Blocked career-high three shots against Columbia (11/16/19)
- Missed four games due to illness
- Returned to action at Purdue (12/4/19)
- Made a career-high three field goals with one threepointer against North Carolina (12/8/19)
- Played career-high 34 minutes and matched career-highs in field goals, three-point field goals, and rebounds vs. Stony Brook (12/18/19)

2019-20 GAME-BY-GAME

Opponent	GP-GS	FG	3FG	FT	0-D	Reb	A	T0	Blk	Stl	PF	Min	Pts
Syracuse	1-0	2-4	1-3	0-0	1-2	3	2	1	1	0	0	21	5
JMU	2-1	2-9	0-6	4-4	1-1	2	0	2	1	2	2	31	8
Columbia	3-2	1-6	0-2	1-1	0-2	2	1	1	3	0	1	29	3
Vermont	DNP												
UMass	DNP												
Arizona State	DNP												
Maine	DNP												
Purdue	4-2	1-5	0-3	0-0	1-1	2	0	2	1	0	2	24	2
North Carolina	5-3	3-9	1-4	0-0	0-2	2	0	0	1	0	2	27	7
Stony Brook	6-4	3-9	1-4	0-0	0-4	4	2	1	0	1	2	34	7
South Carolina	7-5	2-3	2-3	0-0	1-3	4	2	0	0	1	3	22	6
Navy	8-6	0-0	0-0	0-2	0-1	1	0	0	0	0	0	16	0

CAREER HIGHS

Points	9 vs. Morgan State (12/3/18)
FGs	3, 2x - last vs. Stony Brook (12/18/19)
3FGs	1, 6x - last vs. Stony Brook (12/18/19)
FTs	4, 3x - last vs. JMU (11/10/19)
Rebounds	4 vs. Stony Brook (12/18/19)
Assists	2, 2x - last vs. Stony Brook (12/18/19)
Turnovers	2, 3x - last at Purdue (12/4/19)
Blocks	3 vs. Columbia (11/16/19)
Steals	2 vs. JMU (11/10/19)
Minutes	34 vs. Stony Brook (12/18/19)

Points	8 vs. JMU (11/10/19)
FGs	3, 2x - last vs. Stony Brook (12/18/19)
3FGs	1, 3x - last vs. Stony Brook (12/18/19)
FTs	4 vs. JMU (11/10/19)
Rebounds	4 vs. Stony Brook (12/18/19)
Assists	2, 2x - last vs. Stony Brook (12/18/19)
Turnovers	2, 2x - last at Purdue (12/4/19)
Blocks	3 vs. Columbia (11/16/19)
Steals	2 vs. JMU (11/10/19)
Minutes	34 vs. Stony Brook (12/18/19)

CAREEI	R STAT	ISTICS														
Year	G-GS	Min-Avg.	FG-FGA	Pct.	3FG-3FGA	Pct.	FT-FTA	Pct.	Off-Def.	Reb-Avg.	PF-DQ	Ast	то	Blk	Stl	Pts-Avg
2018-19	18-0	73-4.1	9-21	.429	4-15	.267	8-9	.889	2-9	11-0.6	8-0	2	5	0	1	30-1.7
2019-20	8-6	203-25.4	14-45	.311	5-25	.200	5-7	.714	4-16	20-2.5	12-0	5	9	7	4	38-4.8
TOTAL	26-6	276-10.6	23-66	.348	9-40	.225	13-16	.813	6-25	31-1.2	20-0	7	14	7	5	68-2.6
CAREE	R ACC S	STATISTICS	5													
CAREEI Year	R ACC S G-GS	STATISTICS Min-Avg.	5 FG-FGA	Pct.	3FG-3FGA	Pct.	FT-FTA	Pct.	Off-Def.	Reb-Avg.	PF-DQ	Ast	то	Blk	Stl	Pts-Avg
			-	Pct. .400	3FG-3FGA 2-4	Pct. .500	FT-FTA 0-1	Pct. .000	Off-Def. 0-5	Reb-Avg. 5-0.6	PF-DQ 4-0	Ast 0	TO 3	Bik 0	Stl 0	Pts-Avg 6-0.7
Year	G-GS	Min-Avg.	FG-FGA									Ast 0 2	TO 3 1			



25 MAMADI DIAKITE

Forward • 6-9 • 224 Redshirt Senior Conakry, Guinea, Africa • Blue Ridge School (Va.)

2019-20 HIGHLIGHTS

- Karl Malone Award Watch List
- Naismith Trophy Player of the Year watch list
- NABC Division I Player of the Year preseason watch list
- Wooden Award Preseason Top 50 List
- Oscar Robertson Award watch list
- Preseason All-ACC
- Scored team-high 12 points and had six rebounds and two blocks at Syracuse (11/6/19)
- Had career-highs with 19 points and 13 rebounds for first career double-double against JMU (11/10/19)
- Finished with 13 points and eight rebounds in 20 minutes against Columbia (11/16/19)

Made career-high three three-pointers and matched his career high with 19 points against Vermont (11/19/19)
 Air Force Reserve All-Tournament Team

Matched team-high with eight rebounds against UMass

(11/23/19) • Scored 15 points against Arizona State in Air Force Reserve

• Scored 15 points against Arizona State in Air Force Reserve title game

• Scored 15 points with 7 rebounds against Maine (11/27/19)

Went 5-5 from the free throw line and scored 12 points with one three-pointer vs. North Carolina (12/8/19)
Played a season-high 37 minutes and matched a season high with two blocks against Stony Brook (12/18/19)

• Recorded a career-high in points (21) and free throws (9) vs. South Carolina (12/22/19)

Opponent	GP-GS	FG	3FG	FT	0-D	Reb	A	T0	Blk	Stl	PF	Min	Pts
Syracuse	1-1	6-10	0-0	0-0	4-2	6	1	2	2	1	1	34	12
JMU	2-2	8-16	1-3	2-4	3-10	13	0	0	2	1	1	29	19
Columbia	3-3	4-10	1-3	4-6	3-5	8	0	2	0	1	1	20	13
Vermont	4-4	8-15	3-3	0-0	0-6	6	0	1	1	1	1	35	19
UMass	5-5	2-5	0-1	0-1	2-6	8	0	1	0	1	2	21	4
Arizona State	6-6	5-13	2-4	3-3	2-1	3	1	1	2	1	2	36	15
Maine	7-7	6-13	1-2	2-2	0-7	7	0	3	1	2	1	33	15
Purdue	8-8	4-10	1-5	1-4	0-5	5	0	4	1	1	1	36	10
North Carolina	9-9	3-7	1-1	5-5	2-1	3	1	6	1	1	5	28	12
Stony Brook	10-10	4-9	0-0	5-6	1-5	6	1	0	2	0	0	37	13
South Carolina	11-11	6-13	0-3	9-11	1-4	5	0	3	2	2	2	38	21
Navy	12-12	4-8	1-1	4-5	2-6	8	1	3	1	1	2	28	13

CAREER HIGHS Points 21 vs. Sout

Points	21 vs. South Carolina (12/22/19)
FGs	9 at Boston College (1/9/19)
3FGs	3 vs. Vermont (11/19/19)
FTs	9 vs. South Carolina (12/22/19)
Rebounds	13 vs. JMU (11/10/19)
Assists	2 vs. William & Mary (12/22/18)
Turnovers	6 vs. North Carolina (12/8/19)
Blocks	5 vs. Auburn (4/6/19)
Steals	3 vs. Marshall (12/31/18)
Minutes	42 vs. Purdue (3/30/19)

Points	21 vs. South Carolina (12/22/19)
FGs	8, 2x - last vs. Vermont (11/19/19)
3FGs	3 vs. Vermont (11/19/19)
FTs	9 vs. South Carolina (12/22/19)
Rebounds	13 vs. JMU (11/10/19)
Assists	1, 4x - last vs. Stony Brook (12/18/19)
Turnovers	6 vs. North Carolina (12/8/19)
Blocks	2, 5x - last vs. South Carolina (12/22/19)
Steals	2, 2x - last vs. South Carolina (12/22/19)
Minutes	38 vs. South Carolina (12/22/19)

CAREE	R STAT	ISTICS														
Year	G-GS	Min-Avg.	FG-FGA	Pct.	3FG-3FGA	Pct.	FT-FTA	Pct.	Off-Def.	Reb-Avg.	PF-DQ	Ast	то	Blk	Stl	Pts-Avg
2016-17	32-1	449-14.0	50-92	.543	3-11	.273	18-33	.545	28-54	82-2.6	75-2	6	13	39	8	121-3.8
2017-18	34-0	532-15.6	75-130	.577	0-0	.000	32-41	.780	31-70	101-3.0	74-1	5	26	16	15	182-5.4
2018-19	38-22	829-21.8	121-220	.550	5-17	.294	35-50	.700	56-112	168-4.4	81-0	12	34	63	17	282-7.4
2019-20	12-12	376-31.3	60-129	.465	11-26	.423	35-47	.745	20-58	78-6.5	19-1	5	26	14	13	166-13.8
TOTAL	116-35	2186-18.8	306-571	.536	19-54	.352	120-171	.702	135-294	429-3.7	249-4	28	99	132	53	751-6.5

CAREE	R ACC S	STATISTICS	5													
Year	G-GS	Min-Avg.	FG-FGA	Pct.	3FG-3FGA	Pct.	FT-FTA	Pct.	Off-Def.	Reb-Avg.	PF-DQ	Ast	то	Blk	Stl	Pts-Avg
2016-17	18-0	242-13.4	19-34	.559	0-4	.000	12-21	.571	12-27	39-2.2	42-1	5	8	18	5	50-2.8
2017-18	18-0	231-12.8	30-54	.556	0-0	.000	17-21	.810	7-32	39-2.2	34-0	4	13	8	8	77-4.3
2018-19	18-11	405-22.5	58-111	.523	2-6	.333	18-26	.692	31-51	82-4.6	39-0	5	17	37	6	136-7.6
2019-20	2-2	63-31.5	9-17	.529	1-1	1.000	5-5	1.000	6-3	9-4.5	6-1	2	8	3	2	24-12.0
TOTAL	56-13	941-16.8	116-216	.537	3-11	.273	52-73	.712	56-113	169-3.0	121-2	16	46	66	21	287-5.1



30 JAY HUFF

Forward • 7-1 • 243 Redshirt Junior Durham, N.C. • Voyager Academy

2019-20 HIGHLIGHTS

Recorded first career double-double wth 11 points and career-high 12 rebounds at Syracuse (11/6/19)
 Scored 11 points with seven rebounds, two blocks and two

- steals vs. JMU (11/10/19)
- Had 13 points, six rebounds and matched career-high with five blocks against Columbia (11/16/19)
- Recorded first career start and played career-high 32
- minutes against Vermont (11/19/19)
- Scored 10 points with eight rebounds against UMass (11/23/19)
- Led team with 11 points with season-high two 3-pointers at Purdue (12/4/19)

• Matched season-high with 13 points and one three-pointer against Maine (11/27/19)

• Recorded four blocks vs. Navy (12/29/19)

2019-2	0 G	iAN	ЛE	-B	Y-(GΑ	N	1E					
Opponent	GP-GS	FG	3FG	FT	0-D	Reb	A	T0	Blk	Stl	PF	Min	Pts
Syracuse	1-0	5-6	0-0	1-2	2-10	12	1	2	0	0	1	29	11
JMU	2-0	5-6	0-0	1-4	3-4	7	2	1	2	2	1	27	11
Columbia	3-0	6-10	1-1	0-0	4-2	6	2	1	5	2	0	19	13
Vermont	4-1	4-7	0-2	1-3	3-4	7	1	1	0	1	1	32	9
UMass	5-1	5-8	0-2	0-0	3-5	8	0	1	1	0	2	26	10
Arizona State	6-1	2-2	1-1	0-0	2-5	7	0	2	2	0	2	25	5
Maine	7-1	5-8	1-4	2-3	2-3	5	0	1	1	0	1	24	13
Purdue	8-2	3-8	2-6	3-4	1-3	4	1	1	1	0	4	24	11
North Carolina	9-3	0-4	0-1	0-0	2-3	5	0	0	0	0	2	14	0
Stony Brook	10-3	5-10	0-1	2-2	3-4	7	0	2	1	1	1	23	12
South Carolina	11-4	3-3	0-0	0-1	1-4	5	1	1	0	0	0	21	6
Navy	12-3	4-6	1-1	0-0	1-3	4	1	0	4	0	3	23	9

CAREER HIGHS

Points	16 vs. Austin Peay (11/13/17)
FGs	7 vs. Austin Peay (11/13/17)
3FGs	3 vs. Louisville (3/9/19)
FTs	6 vs. Marshall (12/31/18)
Rebounds	12 at Syracuse (11/6/19)
Assists	2, 4x - last vs. Columbia (11/16/19)
Turnovers	2, 4x - last vs. Stony Brook (12/18/19)
Blocks	5, 2x - last vs. Columbia (11/16/19)
Steals	3 vs. Pittsburgh (3/2/19)
Minutes	32 vs. Vermont (11/19/19)

Points	13, 2x - last vs. Maine (11/27/19)
FGs	6 vs. Columbia (11/16/19)
3FGs	2 at Purdue (12/4/19)
FTs	3 at Purdue (12/4/19)
Rebounds	12 at Syracuse (11/6/19)
Assists	2, 2x - last vs. Columbia (11/16/19)
Turnovers	2, 3x - last vs. Stony Brook (12/18/19)
Blocks	5 vs. Columbia (11/16/19)
Steals	2, 2x - last vs. Columbia (11/16/19)
Minutes	32 vs. Vermont (11/19/19)

CAREE	R STAT	ISTICS														
Year	G-GS	Min-Avg.	FG-FGA	Pct.	3FG-3FGA	Pct.	FT-FTA	Pct.	Off-Def.	Reb-Avg.	PF-DQ	Ast	то	Blk	Stl	Pts-Avg
2017-18	12-0	106-8.8	17-25	.680	2-7	.286	5-8	.625	6-17	23-1.92	14-1	4	4	14	1	41-3.4
2018-19	34-0	318-9.4	58-96	.604	14-31	.452	20-30	.667	19-54	73-2.1	50-0	8	17	25	8	150-4.4
2019-20	12-4	287-23.9	47-78	.603	6-19	.316	10-19	.526	27-49	76-6.3	18-0	9	13	17	6	110-9.2
TOTAL	58-4	711-12.3	122-199	.613	22-57	.386	35-57	.614	52-120	172-3.0	82-1	21	34	56	15	301-5.2
CAREE	R ACC S	STATISTIC	S													

Year	G-GS	Min-Avg.	FG-FGA	Pct.	3FG-3FGA	Pct.	FT-FTA	Pct.	Off-Def.	Reb-Avg.	PF-DQ	Ast	то	Blk	Stl	Pts-Avg
2017-18	4-0	13-3.3	1-2	.500	0-0	.000	2-3	.667	1-1	2-0.5	3-0	1	0	3	0	4-1.0
2018-19	18-0	199-11.1	39-61	.639	9-17	.529	10-15	.667	9-37	46-2.6	31-0	5	11	16	6	97-5.4
2019-20	2-1	43-21.5	5-10	.500	0-1	.000	1-2	.500	4-13	17-8.5	3-0	1	2	0	0	11-5.5
TOTAL	24-1	256-10.7	45-73	.616	9-18	.500	13-20	.650	14-51	65-2.7	37-0	7	13	19	6	112-4.7



53 TOMAS WOLDETENSAE

Guard • 6-5 • 196 Junior

Bologna, Italy • Indian Hills Community College

2019-20 GAME-BY-GAME

2019-20 HIGHLIGHTS

- Made UVA debut at Syracuse (11/6/19)
- Scored first career points at UVA, finishing with five, and
- had six rebounds against Columbia (11/16/19)
- Co-led the team with six rebounds and recorded his first assist against Vermont (11/19/19)
- Scored career-high nine points against UMass (11/23/19)
- Scored career-high 11 points with three three-pointers
- against North Carolina (12/8/19)
- Scored eight points and shot 2-3 from three against Stony Brook (12/18/19)

Opponent	GP-GS	FG	3FG	FT	0-D	Reb	A	T0	Blk	Stl	PF	Min	Pts
Syracuse	1-1	0-4	0-3	0-0	0-0	0	0	2	0	0	1	13	0
JMU	DNP												
Columbia	2-2	2-7	1-2	0-0	0-6	6	0	0	0	1	3	33	5
Vermont	3-3	1-7	0-6	0-0	1-5	6	1	1	0	2	1	27	2
UMass	4-4	3-7	1-3	2-2	0-3	3	0	1	0	1	2	32	9
Arizona State	5-5	0-2	0-1	0-0	0-0	0	0	2	0	0	1	16	0
Maine	6-6	1-5	1-4	0-0	0-3	3	2	1	0	2	0	31	3
Purdue	7-7	0-2	0-2	0-0	0-2	2	1	0	0	0	0	11	0
North Carolina	8-7	3-7	3-4	2-2	0-3	3	1	1	0	2	3	30	11
Stony Brook	9-7	3-4	2-3	0-0	0-0	0	1	0	1	0	3	26	8
South Carolina	10-7	1-5	1-4	0-0	0-0	0	1	1	0	0	2	23	3
Navy	11-8	3-5	2-4	0-0	0-1	1	1	1	1	0	2	28	8

CAREER/SEASON HIGHS

Points	11 vs. North Carolina (12/8/19)
FGs	3, 3x - last vs. Stony Brook (12/18/19)
3FGs	3 vs. North Carolina(12/8/19)
FTs	2, 2x - last vs. North Carolina (12/8/19)
Rebounds	6, 2x - last vs. Vermont (11/19/19)
Assists	2 vs. Maine (11/27/19)
Turnovers	2, 2x - last vs. Arizona State (11/24/19)
Blocks	1 vs. Stony Brook (12/18/19)
Steals	2, 3x - last vs. North Carolina (12/8/19)
Minutes	33 vs. Columbia (11/16/19)

CAREE	R STAT	ISTICS														
Year	G-GS	Min-Avg.	FG-FGA	Pct.	3FG-3FGA	Pct.	FT-FTA	Pct.	Off-Def.	Reb-Avg.	PF-DQ	Ast	то	Blk	Stl	Pts-Avg
2019-20	11-8	270-24.5	17-55	.309	11-36	.306	4-4	1.000	1-23	24-2.2	18-0	8	10	2	8	49-4.5
TOTAL	11-8	270-24.5	17-55	.309	11-36	.306	4-4	1.000	1-23	24-2.2	18-0	8	10	2	8	49-4.5
CAREER ACC STATISTICS																
Year	G-GS	Min-Avg.	FG-FGA	Pct.	3FG-3FGA	Pct.	FT-FTA	Pct.	Off-Def.	Reb-Avg.	PF-DQ	Ast	то	Blk	Stl	Pts-Avg
2019-20	2-1	43-21.5	3-11	.273	3-7	.429	2-2	1.000	0-3	3-1.5	4-0	1	3	0	2	11-5.5



5 JAYDEN NIXON

Guard • 6-3 • 192 Sophomore Charlottesville, Va. • Choate Rosemary Hall (Conn.)

2019-20 GAME-BY-GAME

2019-20 HIGHLIGHTS

Scored two points vs. JMU (11/10/19)

Played career-high 10 minutes against Maine (11/27/19)

Opponent	GP-GS	FG	3FG	FT	0-D	Reb	A	T0	Blk	Stl	PF	Min	Pts
Syracuse	DNP												
JMU	1-0	1-2	0-1	0-0	1-0	1	0	0	0	0	1	4	2
Columbia	2-0	0-0	0-0	0-0	0-0	0	0	0	0	0	0	1	0
Vermont	DNP												
UMass	DNP												
Arizona Stato	DND												

Arizona State	DNP												
Maine	3-0	0-0	0-0	0-0	0-1	1	0	1	0	0	0	10	0
Purdue	4-0	0-0	0-0	0-0	0-1	1	0	1	0	0	0	1	0
North Carolina	DNP												
Stony Brook	DNP												
South Carolina	DNP												
Navy	DNP												

CAREER HIGH

Points	2, 3x - last at Syracuse (3/4/19)
FGs	1, 3x - last at Syracuse (3/4/19)
3FGs	-
FTs	1, 2x - last vs. Morgan State (12/3/18)
Rebounds	3, 2x - last vs. William and Mary
(12/22/18)	
Assists	1 vs. Pittsburgh (3/2/19)
Turnovers	2 vs. Marshall (1/31/18)
Blocks	1, 2x - last at Syracuse (3/4/19)
Steals	1, 2x - last vs. Pittsburgh (3/2/19)
Minutes	10 vs. Maine (11/27/19)

SEASON HIGHS

Points	2 vs. JMU (11/10/19)
FGs	1 vs. JMU (11/10/19)
3FGs	-
FTs	-
Rebounds	1, 3x - last at Purdue (12/4/19)
Assists	-
Turnovers	1, 2x - last at Purdue (12/4/19)
Blocks	-
Steals	-
Minutes	10 vs. Maine (11/27/19)



2 CHASE COLEMAN

Guard • 5-9 • 154 Freshman Norfolk, Va. • Maury

2019-20 HIGHLIGHTS

• Made collegiate debut vs. JMU (11/10/19)

• Scored first career points, finishing with two and one steal against Columbia (11/16/19)

• Grabbed career-high two rebounds with a steal against UMass (11/23/19)

• Hit first collegiate 3-pointer for a career-high three points against Arizona State (11/24/19)

• Played career-high 11 minutes and scored two points against Maine (11/27/19)

• Played career-high 12 minutes and scored two points at Purdue (12/4/19)

2019-20 GAME-BY-GAME

Opponent	GP-GS	FG	3FG	FT	0-D	Reb	A	T0	Blk	Stl	PF	Min	Pts
Syracuse	DNP												
JMU	1-0	0-3	0-1	0-0	0-0	0	0	0	0	0	0	7	0
Columbia	2-0	1-1	0-0	0-0	0-0	0	1	0	0	1	0	4	2
Vermont	3-0	0-0	0-0	0-0	0-0	0	0	0	0	0	1	2	0
UMass	4-0	0-0	0-0	0-0	0-2	2	0	1	0	1	1	5	0
Arizona State	5-0	1-3	1-2	0-0	0-1	1	0	0	0	0	1	5	3
Maine	6-0	1-2	0-0	0-0	0-0	0	0	0	0	0	2	11	2
Purdue	7-0	1-1	0-0	0-0	0-0	0	0	1	0	1	0	12	2
North Carolina	8-0	0-0	0-0	0-0	0-0	0	0	1	0	0	0	1	0
Stony Brook	DNP												
South Carolina	DNP												
Navy	9-0	0-0	0-0	0-0	0-0	0	0	0	0	0	0	4	0

CAREER HIGHS/SEASON HIGHS

Points	3 vs. Arizona State (11/24/19)
FGs	1, 4x - last at Purdue (12/4/19)
3FGs	1 vs. Arizona State (11/24/19)
FTs	-
Rebounds	2 vs. UMass (11/23/19)
Assists	1 vs. Columbia (11/16/19)
Turnovers	1, 3x - last vs. UNC (12/8/19)
Blocks	-
Steals	1, 3x - last at Purdue (12/4/19)
Minutes	12 at Purdue (12/4/19)



1 KADIN SHEDRICK

Forward • 6-11 • 214 Freshman Raleigh, N.C. • Holly Springs

2019-20 HIGHLIGHTS

2019-20 GAME-BY-GAME

Opponent	GP-GS FG	3FG F	T O-D Rel	A	TO Blk Stl PF Min Pts	5
Syracuse	DNP					
JMU	DNP					
Columbia	DNP					
Vermont	DNP					
UMass	DNP					
Arizona State	DNP					
Maine	DNP					
Purdue	DNP					
North Carolina	DNP					
Stony Brook	DNP					
South Carolina	DNP					
Navy	DNP					

CAREER/SEASON HIGHS

- Points FGs
- 3FGs
- FTs
- Rebounds
- Assists
- Turnovers Blocks
- Steals
- Minutes



24 AUSTIN KATSTRA

Forward • 6-6 • 227 Junior Charlottesville, Va. • Albemarle

2019-20 HIGHLIGHTS

Had career-high five rebounds vs. JMU (11/10/19)

2019-20 GAME-BY-GAME

Opponent	GP-GS	FG	3FG	FT	0-D	Reb	A	T0	Blk	Stl	PF	Min	Pts
Syracuse	DNP												
JMU	1-0	0-2	0-0	0-0	0-5	5	0	0	0	0	0	3	0
Columbia	DNP												
Vermont	DNP												
UMass	DNP												
Arizona State	DNP												
Maine	DNP												
Purdue	DNP												
North Carolina	DNP												
Stony Brook	DNP												
South Carolina	DNP												
Navy	DNP												

CAREER

Points	3 vs. UNCG (11/10/17)
FGs	1, 4x last vs. Clemson (1/23/18)
3FGs	1 vs. Austin Peay (11/13/17)
FTs	1 vs. Hampton (12/22/17)
Rebounds	5 vs. JMU (11/10/19)
Assists	
Turnovers	1 vs. Savannah State (12/19/17)
Blocks	-
Steals	1 vs. Austin Peay (11/13/17)
Minutes	4, 2x last vs. Savannah State (12/19/17)

3 vs. UNCG (11/10/17)
1, 4x last vs. Clemson (1/23/18)
1 vs. Austin Peay (11/13/17)
1 vs. Hampton (12/22/17)
5 vs. JMU (11/10/19)
1 vs. Savannah State (12/19/17)
-
1 vs. Austin Peay (11/13/17)
4, 2x last vs. Savannah State (12/19/17)



Assist/turnover ratio

Steals per game

Blocks per game

Home games-Avg/Game

Neutral site-Avg/Game

ATTENDANČE

Score by Periods Virginia

Opponents

STEALS

BLOCKS

0.9

69

5.8

53

4.4

.

662

568

112384

8-14048

1st 2nd Totals

320 342

269 299

0.6

81

6.8

26

2.2

51006

2-18661

2-6842

2019-20 Virginia Basketball Virginia Combined Team Statistics (as of Dec 29, 2019) All games



RECORD:	OVERALL	HOME	AWAY	NEUTRAL
ALL GAMES	10-2	7-1	1-1	2-0
CONFERENCE	2-0	1-0	1-0	0-0
NON-CONFERENCE	8-2	6-1	0-1	2-0

					Total		3-Poir	3-Point F-Throw		Rebounds												
##	Player	gp-gs	min	avg	fg-fga	fg%	3fg-fga	3fg%	ft-fta	ft%	off	def	tot	avg	pf	dq	а	to	blk	stl	pts	avg
25	Mamadi Diakite	12-12	376	31.3	60-129	.465	11-26	.423	35-47	.745	20	58	78	6.5	19	1	5	26	14	13	166	13.8
02	Braxton Key	9-7	271	30.1	33-66	.500	5-22	.227	14-23	.609	17	46	63	7.0	14	0	14	16	5	13	85	9.4
30	Jay Huff	12-4	287	23.9	47-78	.603	6-19	.316	10-19	.526	27	49	76	6.3	18	0	9	13	17	6	110	9.2
00	Kihei Clark	12-12	428	35.7	35-98	.357	16-43	.372	23-26	.885	4	51	55	4.6	18	0	71	37	3	11	109	9.1
13	Casey Morsell	12-9	338	28.2	24-95	.253	8-54	.148	9-11	.818	4	22	26	2.2	24	0	14	17	2	8	65	5.4
23	Kody Stattmann	8-6	203	25.4	14-45	.311	5-25	.200	5-7	.714	4	16	20	2.5	12	0	5	9	7	4	38	4.8
53	Tomas Woldetensae	11-8	270	24.5	17-55	.309	11-36	.306	4-4	1.000	1	23	24	2.2	18	0	8	10	2	8	49	4.5
11	Grant Kersey	1-0	2	2.0	1-1	1.000	0-0	.000	0-0	.000	1	0	1	1.0	0	0	0	0	0	0	2	2.0
22	Francisco Caffaro	7-2	68	9.7	5-8	.625	0-0	.000	3-7	.429	6	7	13	1.9	8	0	0	5	2	2	13	1.9
04	Justin McKoy	10-0	84	8.4	5-12	.417	0-0	.000	4-6	.667	4	9	13	1.3	8	0	0	3	1	1	14	1.4
12	Chase Coleman	9-0	52	5.8	4-10	.400	1-3	.333	0-0	.000	0	3	3	0.3	5	0	1	3	0	3	9	1.0
05	Jayden Nixon	4-0	16	4.0	1-2	.500	0-1	.000	0-0	.000	1	1	2	0.5	1	0	0	2	0	0	2	0.5
24	Austin Katstra	1-0	3	3.0	0-2	.000	0-0	.000	0-0	.000	0	5	5	5.0	0	0	0	0	0	0	0	0.0
01	Matt Palumbo	1-0	2	2.0	0-1	.000	0-1	.000	0-0	.000	0	0	0	0.0	0	0	0	0	0	0	0	0.0
	Team										16	20	36					7				
	Total	12	2400		246-602	.409	63-230	.274	107-150	.713	105	310	415	34.6	145	1	127	148	53	69	662	55.2
	Opponents	12	2400		205-593	.346	78-283	.276	80-120	.667	92	263	355	29.6	157	-	94	160	26	81	568	47.3

TEAM STATISTICS	VA	OPP	_	Date	Opponent		Score	Att.
SCORING	662	568	*	11/06/19	at Syracuse	W	48-34	22518
Points per game	55.2	47.3		11/10/19	JAMES MADISON	W	65-34	13524
Scoring margin	+7.8	-		11/16/19	COLUMBIA	W	60-42	13736
FIELD GOALS-ATT	246-602	205-593		11/19/19	VERMONT	W	61-55	13913
Field goal pct	.409	.346	8	11/23/19	vs Massachusetts	W	58-46	7862
3 POINT FG-ATT	63-230	78-283	8	11/24/19	vs Arizona St.	W	48-45	5822
3-point FG pct	.274	.276		11/27/19	MAINE	W	46-26	14109
3-pt FG made per game	5.3	6.5		12/04/19	at Purdue	L	40-69	14804
FREE THROWS-ATT	107-150	80-120	*	12/08/19	NORTH CAROLINA	W	56-47	14629
Free throw pct	.713	.667		12/18/19	STONY BROOK	W	56-44	13665
F-Throws made per game	8.9	6.7		12/22/19	SOUTH CAROLINA	L	59-70	14409
REBOUNDS	415	355		12/29/19	NAVY	W	65-56	14399
Rebounds per game	34.6	29.6						
Rebounding margin	+5.0	-	*	= Conference	ame			
ASSISTS	127	94			Reserve Tip-Off Tournament			
Assists per game	10.6	7.8			1			
TURNOVERS	148	160						
Turnovers per game	12.3	13.3						
Turnover margin	+1.0	-						
· · · · · · · · · · · · · · · · · · ·								



2019-20 Virginia Basketball Virginia Combined Team Statistics (as of Dec 08, 2019) Conference games



RECORD:	OVERALL	HOME	AWAY	NEUTRAL
ALL GAMES	2-0	1-0	1-0	0-0
CONFERENCE	2-0	1-0	1-0	0-0
NON-CONFERENCE	0-0	0-0	0-0	0-0

					Tota	l	3-Poi	nt	F-Throw		Rebounds											
##	Player	gp-gs	min	avg	fg-fga	fg%	3fg-fga	3fg%	ft-fta	ft%	off	def	tot	avg	pf	dq	а	to	blk	stl	pts	avg
25	Mamadi Diakite	2-2	63	31.5	9-17	.529	1-1	1.000	5-5	1.000	6	3	9	4.5	6	1	2	8	3	2	24	12.0
22	Francisco Caffaro	1-0	21	21.0	4-5	.800	0-0	.000	2-5	.400	2	5	7	7.0	1	0	0	0	1	0	10	10.0
00	Kihei Clark	2-2	78	39.0	4-17	.235	2-10	.200	7-9	.778	0	14	14	7.0	0	0	13	6	0	4	17	8.5
02	Braxton Key	1-1	33	33.0	3-10	.300	0-5	.000	1-2	.500	1	9	10	10.0	2	0	2	2	0	2	7	7.0
23	Kody Stattmann	2-1	48	24.0	5-13	.385	2-7	.286	0-0	.000	1	4	5	2.5	2	0	2	1	2	0	12	6.0
53	Tomas Woldetensae	2-1	43	21.5	3-11	.273	3-7	.429	2-2	1.000	0	3	3	1.5	4	0	1	3	0	2	11	5.5
30	Jay Huff	2-1	43	21.5	5-10	.500	0-1	.000	1-2	.500	4	13	17	8.5	3	0	1	2	0	0	11	5.5
13	Casey Morsell	2-2	50	25.0	3-15	.200	2-11	.182	0-0	.000	1	3	4	2.0	4	0	2	3	1	1	8	4.0
04	Justin McKoy	2-0	20	10.0	0-0	.000	0-0	.000	4-6	.667	3	2	5	2.5	3	0	0	1	0	1	4	2.0
12	Chase Coleman	1-0	1	1.0	0-0	.000	0-0	.000	0-0	.000	0	0	0	0.0	0	0	0	1	0	0	0	0.0
	Team										3	7	10					2				
	Total	2	400		36-98	.367	10-42	.238	22-31	.710	21	63	84	42.0	25	1	23	29	7	12	104	52.0
	Opponents	2	400		30-101	.297	6-43	.140	15-29	.517	16	44	60	30.0	26	-	13	21	6	11	81	40.5

TEAM STATISTICS	VA	OPP
SCORING	104	81
Points per game	52.0	40.5
Scoring margin	+11.5	-
FIELD ĞOALŠ-ATT	36-98	30-101
Field goal pct	.367	.297
3 POINT FG-ATT	10-42	6-43
3-point FG pct	.238	.140
3-pt FG made per game	5.0	3.0
FREE THROWS-ATT	22-31	15-29
Free throw pct	.710	.517
F-Throws made per game	11.0	7.5
REBOUNDS	84	60
Rebounds per game	42.0	30.0
Rebounding margin	+12.0	-
ASSISTS	23	13
Assists per game	11.5	6.5
TURNOVERS	29	21
Turnovers per game	14.5	10.5
Turnover margin	-4.0	-
Assist/turnover ratio	0.8	0.6
STEALS	12	11
Steals per game	6.0	5.5
BLOCKS	7	6
Blocks per game	3.5	3.0
ATTENDANCE	14629	22518
Home games-Avg/Game	1-14629	1-22518
Neutral site-Avg/Game	-	0-0
Score by Periods 1st	2nd Totals	
Virginia 49	55 104	
Opponents 37	44 81	

	Date	Opponent		Score	Att.
*	11/06/19	at Syracuse	W	48-34	22518
*	12/08/19	NORTH CAROLINA	W	56-47	14629

* = Conference game & = Air Force Reserve Tip-Off Tournament



2019-20 Virginia Basketball Virginia Team Game-by-Game Comparison (as of Dec 29, 2019) All games



Opponent	1st 2	nd	Score	Mar	Total FG	FG Pct	3-Pointers	3FG Pct	Free Throws	FT Pct	Rebou	unds	Assist	T/Over	Block	Steal	Fouls
Syracuse	25/19 23	8/15	48-34	+14	20-49/13-55	.408/.236	4-25/5-29	.160/.172	4-6/3-7	.667/.429	47/28	+19	14/7	16/9	4/3	4/5	7/12
JAMES MADISON	31/23 34	/11	65-34	+31	26-68/12-53	.382/.226	4-25/8-31	.160/.258	9-14/2-6	.643/.333	50/36	+14	11/6	10/19	6/1	8/3	10/11
COLUMBIA	31/17 29	9/25	60-42	+18	24-59/16-56	.407/.286	5-15/6-21	.333/.286	7-14/4-6	.500/.667	42/36	+6	10/7	9/14	9/4	8/4	9/13
VERMONT	24/18 37	/37	61-55	+6	23-49/20-52	.469/.385	8-23/12-34	.348/.353	7-11/3-3	.636/1000	30/29	+1	11/12	10/13	3/1	4/5	12/16
Massachusetts	29/24 29	9/22	58-46	+12	22-52/15-50	.423/.300	2-14/5-26	.143/.192	12-14/11-13	.857/.846	40/26	+14	9/4	11/11	1/0	7/5	14/14
Arizona St.	26/21 22	2/24	48-45	+3	18-49/17-42	.367/.405	5-16/5-19	.313/.263	7-7/6-10	1000/.600	31/26	+5	6/7	13/15	5/2	4/8	13/13
MAINE	24/14 22	2/12	46-26	+20	17-44/8-43	.386/.186	6-18/5-26	.333/.192	6-7/5-5	.857/1000	27/32	(5)	7/7	13/21	3/2	9/5	10/13
Purdue	17/32 23	8/37	40-69	(29)	16-43/24-53	.372/.453	4-24/13-25	.167/.520	4-8/8-12	.500/.667	26/31	(5)	8/13	16/7	4/1	3/12	14/10
NORTH CAROLINA	24/18 32	2/29	56-47	+9	16-49/17-46	.327/.370	6-17/1-14	.353/.071	18-25/12-22	.720/.545	37/32	+5	9/6	13/12	3/3	8/6	18/14
STONY BROOK	28/21 28	3/23	56-44	+12	21-52/17-45	.404/.378	5-16/5-21	.313/.238	9-12/5-8	.750/.625	31/29	+2	11/5	10/17	4/7	4/8	8/9
SOUTH CAROLINA	24/33 35	5/37	59-70	(11)	18-41/27-49	.439/.551	6-18/6-17	.333/.353	17-22/10-14	.773/.714	26/24	+2	13/10	19/13	4/2	6/14	16/20
NAVY	37/29 28	8/27	65-56	+9	25-47/19-49	.532/.388	8-19/7-20	.421/.350	7-10/11-14	.700/.786	28/26	+2	18/10	8/9	7/0	4/6	14/12

Note: Game totals are displayed in the format TEAM/OPPONENT for each category



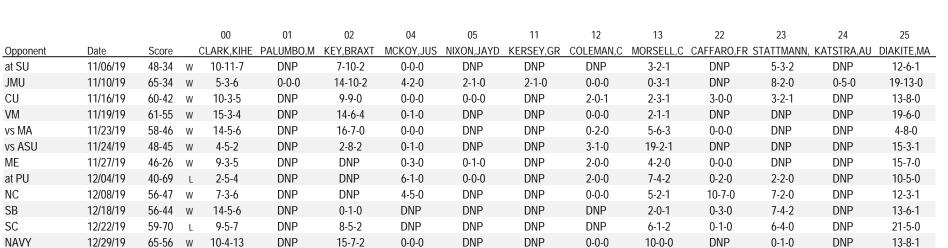
2019-20 Virginia Basketball Virginia Game-by-Game Highs (as of Dec 29, 2019) All games



Opponent	Date	Score	Points	Rebounds	Assists	Steals	Blocked shots
at Syracuse	11/06/19	48-34	12-Mamadi Diakite	12-Jay Huff	7-Kihei Clark	2-Braxton Key	2-Mamadi Diakite
JAMES MADISON	11/10/19	65-34	19-Mamadi Diakite	13-Mamadi Diakite	6-Kihei Clark	2-Jay Huff Kihei Clark Kody Stattmann	2-Mamadi Diakite Jay Huff
COLUMBIA	11/16/19	60-42	13-Mamadi Diakite Jay Huff	9-Braxton Key	5-Kihei Clark	2-Jay Huff	5-Jay Huff
VERMONT	11/19/19	61-55	19-Mamadi Diakite	7-Jay Huff	4-Braxton Key Kihei Clark	2-Tomas Woldetensa	1-Justin McKoy Kihei Clark Braxton Key
vs Massachusetts	11/23/19	58-46	16-Braxton Key	8-Mamadi Diakite Jay Huff	6-Kihei Clark	3-Braxton Key	1-Jay Huff
vs Arizona St.	11/24/19	48-45	19-Casey Morsell	8-Braxton Key	2-Braxton Key Kihei Clark	2-Casey Morsell	2-Mamadi Diakite Jay Huff
MAINE	11/27/19	46-26	15-Mamadi Diakite	7-Mamadi Diakite	5-Kihei Clark	3-Kihei Clark	1-Mamadi Diakite Jay Huff Francisco Caffaro
at Purdue	12/04/19	40-69	11-Jay Huff	5-Mamadi Diakite Kihei Clark	4-Kihei Clark	1-Kihei Clark Chase Coleman Mamadi Diakite	1-Mamadi Diakite Jay Huff Kody Stattmann Kihei Clark
NORTH CAROLINA	12/08/19	56-47	12-Mamadi Diakite	7-Francisco Caffaro	6-Kihei Clark	3-Kihei Clark	1-Francisco Caffaro Mamadi Diakite Kody Stattmann
STONY BROOK	12/18/19	56-44	14-Kihei Clark	7-Jay Huff	6-Kihei Clark	2-Casey Morsell	2-Mamadi Diakite
SOUTH CAROLINA	12/22/19	59-70	21-Mamadi Diakite	5-Mamadi Diakite Braxton Key Kihei Clark	7-Kihei Clark	2-Braxton Key Mamadi Diakite	2-Braxton Key Mamadi Diakite
NAVY	12/29/19	65-56	15-Braxton Key	8-Mamadi Diakite	13-Kihei Clark	3-Braxton Key	4-Jay Huff



2019-20 Virginia Basketball Virginia Points-Rebounds-Assists (as of Dec 29, 2019) All games



				30	53
Opponent	Date	Score		HUFF, JAY	WOLDETENS
at SU	11/06/19	48-34	W	11-12-1	0-0-0
JMU	11/10/19	65-34	W	11-7-2	DNP
CU	11/16/19	60-42	W	13-6-2	5-6-0
VM	11/19/19	61-55	W	9-7-1	2-6-1
vs MA	11/23/19	58-46	W	10-8-0	9-3-0
vs ASU	11/24/19	48-45	W	5-7-0	0-0-0
ME	11/27/19	46-26	W	13-5-0	3-3-2
at PU	12/04/19	40-69	L	11-4-1	0-2-1
NC	12/08/19	56-47	W	0-5-0	11-3-1
SB	12/18/19	56-44	W	12-7-0	8-0-1
SC	12/22/19	59-70	L	6-4-1	3-0-1
NAVY	12/29/19	65-56	W	9-4-1	8-1-1









Season gp-gs min/avg fg-fga pct fg-fga pct ft-fta pct off def tot avg pf fo ast to blk stl pts avg 2019-20 7-2 68/9.7 5-8 .625 0-0 .000 3-7 .429 6 7 13 1.9 8 0 0 5 2 2 13 1.9 TOTAL 7-2 68/9.7 5-8 .625 0-0 .000 3-7 .429 6 7 13 1.9 8 0 0 5 2 2 13 1.9 TOTAL 7-2 68/9.7 5-8 .625 0-0 .000 3-7 .429 6 7 13 1.9 8 0 0 5 2 2 13 1.9 Kihei Clark Kihei Clark Kihei Clark Rebounds pf fo ast to bl
2019-20 7-2 68/9.7 5-8 .625 0-0 .000 3-7 .429 6 7 13 1.9 8 0 0 5 2 2 13 1.9 TOTAL 7-2 68/9.7 5-8 .625 0-0 .000 3-7 .429 6 7 13 1.9 8 0 0 5 2 2 13 1.9 TOTAL 7-2 68/9.7 5-8 .625 0-0 .000 3-7 .429 6 7 13 1.9 8 0 0 5 2 2 13 1.9 Kihei Clark Total 3-Point F-Throws Rebounds
TOTAL 7-2 68/9.7 5-8 .625 0-0 .000 3-7 .429 6 7 13 1.9 8 0 0 5 2 2 13 1.9 Kihei Clark Total 3-Point F-Throws Rebounds Scoring
Kihei Clark Total 3-Point F-Throws Rebounds Scoring
Total 3-Point F-Throws Rebounds Scoring
Season anas min/aval fafaa not fafaa not ft.fta not off def tot aval nf fo ast to blk still not ava
2018-19 38-20 1018/26.8 55-157 .350 29-85 .341 33-40 .825 16 73 89 2.3 52 0 97 39 0 28 172 4.5 2019-20 12-12 428/35.7 35-98 .357 16-43 .372 23-26 .885 4 51 55 4.6 18 0 71 37 3 11 109 9.1
TOTAL 50-32 1446/28.9 90-255 .353 45-128 .352 56-66 .848 20 124 144 2.9 70 0 168 76 3 39 281 5.6
Chase Coleman
Total 3-Point F-Throws Rebounds Scoring
Season gp-gs min/avg fg-fga pct fg-fga pct ft-fta pct off def tot avg pf fo ast to blk stl pts avg
2019-20 9-0 52/5.8 4-10 .400 1-3 .333 0-0 .000 0 3 3 0.3 5 0 1 3 0 3 9 1.0
TOTAL 9-0 52/5.8 4-10 .400 1-3 .333 0-0 .000 0 3 3 0.3 5 0 1 3 0 3 9 1.0
Mamadi Diakite
Total 3-Point F-Throws Rebounds Scoring
Season gp-gs min/avg fg-fga pct fg-fga pct ft-fta pct off def tot avg pf fo ast to blk stl pts avg
2016-17 32-1 449/14.0 50-92 .543 3-11 .273 18-33 .545 28 54 82 2.6 75 2 6 13 39 8 121 3.8 2017-18 34-0 532/15.6 75-130 .577 0-0 .000 32-41 .780 31 70 101 3.0 74 1 5 26 16 15 182 5.4
2018-19 38-22 829/21.8 121-220 .550 5-17 .294 35-50 .700 56 112 168 4.4 81 0 12 34 63 17 282 7.4
2019-20 12-12 376/31.3 60-129 .465 11-26 .423 35-47 .745 20 58 78 6.5 19 1 5 26 14 13 166 13.8 TOTAL 116-35 2186/18.8 306-571 .536 19-54 .352 120-171 .702 135 294 429 3.7 249 4 28 99 132 53 751 6.5
Jay Huff
Total 3-Point F-Throws Rebounds Scoring Season gp-gs min/avg fg-fga pct ft-fta pct off def tot avg pf fo ast to blk stl pts avg
2017-18 12-0 106/8.8 17-25 .680 2-7 .286 5-8 .625 6 17 23 1.9 14 1 4 4 14 1 41 3.4
2018-19 34-0 318/9.4 58-96 .604 14-31 .452 20-30 .667 19 54 73 2.1 50 0 8 17 25 8 150 4.4 2019-20 12-4 287/23.9 47-78 .603 6-19 .316 10-19 .526 27 49 76 6.3 18 0 9 13 17 6 110 9.2
TOTAL 58-4 711/12.3 122-199 .613 22-57 .386 35-57 .614 52 120 172 3.0 82 1 21 34 56 15 301 5.2
Austin Katstra
Total 3-Point F-Throws Rebounds Scoring
Season gp-gs min/avg fg-fga pct fg-fga pct ft-fta pct off def tot avg pf fo ast to blk stl pts avg
2017-18 10-0 19/1.9 4-7 .571 1-4 .250 1-2 .500 0 5 5 0.5 1 0 0 1 0 1 10 1.0
2018-19 11-0 29/2.6 4-10 .400 2-8 .250 0-0 .000 1 5 6 0.5 4 0 3 1 0 10 0.9 2019-20 1-0 3/3.0 0-2 .000 0-0 .000 0 5 5 5.0 0
TOTAL 22-0 51/2.3 8-19 421 3-12 250 1-2 500 1 15 16 0.7 5 0 3 2 1 1 20 0.9
Braxton Key
Total 3-Point F-Throws Rebounds Scoring
Season gp-gs min/avg fg-fga pct fg-fga pct ft-fta pct off def tot avg pf fo ast to blk stl pts avg
2018-19 38-6 753/19.8 74-171 .433 18-59 .305 49-67 .731 50 150 200 5.3 66 0 38 28 21 36 215 5.7 2019-20 9-7 271/30.1 33-66 .500 5-22 .227 14-23 .609 17 46 63 7.0 14 0 14 16 5 13 85 9.4
2019-20 9-7 271/30.1 33-66 .500 5-22 .227 14-23 .609 17 46 63 7.0 14 0 14 16 5 13 85 9.4 TOTAL 47-13 1024/21.8 107-237 .451 23-81 .284 63-90 .700 67 196 263 5.6 80 0 52 44 26 49 300 6.4





							Justin M												
<u> </u>		.,	Total		3-Point		F-Throw	-		Rebo			c	c					Scoring
Season	gp-gs	min/avg	fg-fga	pct	fg-fga	pct	ft-fta	pct	off	def	tot	avg	pf	fo	ast	to	blk	stl	pts avg
2019-20	10-0	84/8.4	5-12	.417	0-0	.000	4-6	.667	4	9 9	13	1.3 1.3	8 8	0	0	3	1 1	1	14 1.4
TOTAL	10-0	84/8.4	5-12	.417	0-0	.000	4-6	.667	4	9	13	1.3	ð	0	0	3	I	1	14 1.4
							Casey M	orsell											
		1	Total	I	3-Point	I	F-Throw			Rebo	undo	1						1	Scoring
Cassar	~~~~~								off				f	60		4.0	h.I.		0
Season	gp-gs	min/avg	fg-fga	pct	fg-fga	pct	ft-fta	pct	off	def	tot	avg	pf	fo	ast	to	blk	stl	pts avg
2019-20 TOTAL	12-9 12-9	338/28.2 338/28.2	24-95 24-95	.253 .253	8-54 8-54	.148 .148	9-11 9-11	.818 .818	4 4	22 22	26 26	2.2 2.2	24 24	0 0	14 14	17 17	2 2	8 8	65 5.4 65 5.4
TOTAL	12-9	330/20.2J	24-90	.205	0-04	.140	9-11	.010	4	22	20	2.2	24	0	14	17	Z	ol	00 0.4
							Jayden I	Vixon											
			Total		3-Point		F-Throw	s		Rebo	unds								Scoring
Season	gp-gs	min/avg	fg-fga	pct	fg-fga	pct	ft-fta	pct	off	def	tot	avg	pf	fo	ast	to	blk	stl	pts avg
2018-19	14-0	43/3.1	3-10	.300	0-3	.000	2-4	.500	3	5	8	0.6	10	0	1	4	2	2	8 0.6
2019-20	4-0	16/4.0	1-2	.500	0-1	.000	0-0	.000	1	1	2	0.5	1	0	0	2	0	0	2 0.5
TOTAL	18-0	59/3.3	4-12	.333	0-4	.000	2-4	.500	4	6	10	0.6	11	0	1	6	2	2	10 0.6
							Kody Stat	tmanr	1										
							riouy olu		•										
			Total		3-Point		F-Throw	s		Rebo	unds								Scoring
Season	gp-gs	min/avg	fg-fga	pct	fg-fga	pct	ft-fta	pct	off	def	tot	avg	pf	fo	ast	to	blk	stl	pts avg
2018-19	18-0	73/4.1	9-21	.429	4-15	.267	8-9	.889	2	9	11	0.6	8	0	2	5	0	1	30 1.7
2019-20	8-6	203/25.4	14-45	.311	5-25	.200	5-7	.714	4	16	20	2.5	12	0	5	9	7	4	38 4.8
TOTAL	26-6	276/10.6	23-66	.348	9-40	.225	13-16	.813	6	25	31	1.2	20	0	7	14	7	5	68 2.6
						Т	omas Wold	hatang	30										
								uetens	ae										
			Total		3-Point		F-Throw	s		Rebo	unds								Scoring
Season	gp-gs	min/avg	fg-fga	pct	fg-fga	pct	ft-fta	pct	off	def	tot	avg	pf	fo	ast	to	blk	stl	pts avg
2019-20	11-8	270/24.5	17-55	.309	11-36	.306		1.000	1	23	24	2.2	18	0	8	10	2	8	49 4.5
TOTAL	11-8	270/24.5	17-55	.309	11-36	.306	4-4	1.000	1	23	24	2.2	18	0	8	10	2	8	49 4.5

