⁷ 2018 VIRGINIA TECIH *Football*

LONGEST ACTIVE BOWL STREAK - 25 STRAIGHT • LONGEST ACTIVE RIVALRY STREAK - 14 STRAIGHT VS. UVA = 11 CONFERENCE TITLES - 4 ACC TITLES • HOME OF THE #LPD - 835.0 SACKS & 378 INTS LEAD FBS SINCE 1996

M N

VIRGINIA TECH (4-6, 3-4) **vs. VIRGINIA** (7-4, 4-3)

NOVEMBER 23 • 3:30 PM	• BLACKSBURG, VA • LANE	STADIUM (65,632) • ABC
Justin Fuente	Coach	Bronco Mendenhall
Murray State (1999)	Alma Mater	Oregon State (1988)
23-14 (3rd Season)	Record at School	15-21 (Third Season)
49-37 (7th Season)	Overall Record	114-64 (14th Season)
2-0	Record vs. Opponent	

100TH COMMONWEALTH CLASH SET

- square off for the 100th time when Virginia Tech hosts Virginia on Friday at Lane Stadium.
- A Virginia Tech is seeking its 15th consecutive victory in the annual Commonwealth Cup Clash against UVA after posting a 10-0 decision last year at UVA (11/24/07).
- Tech owns the longest active FBS winning streak against its biggest rival, owning 14 straight wins over Virginia.
- The Hokies are 18-1 in their last 19 games vs. Virginia. The next-closest teams in terms of in-state dominance over an in-state rival over that span is Oklahoma (15-4 vs. Oklahoma State) and USC (15-5 vs. UCLA).
- Tech is coming off a 38-14 loss vs. Miami (11/17), while UVA suffered a 30-27 OT loss at Georgia Tech (11/17).
- Tech's last loss to the Cavaliers was a 35-21 decision at UVA (11/29/03), meaning the Hokies are undefeated against Virginia since joining the ACC in 2004.

TALE OF THE TAPE ON #14STRAIGHT

Tech owns a 14-0 mark vs. UVA in ACC play. Here's a look at per game VT-UVA stats dating back to 2004.

Stat	Tech	UVA	VT Advantage
Points	402	149	+ 18.1 (28.7-11.5 ppg)
Turnovers	17	27	+ 10 takeaways
Total Off.	398.4	262.1	+136.4 ypg
TD/INT	20/9	6/15	+14 TDs -6 INTs
Fum Lost	8	12	-4
Rushing	194.4	103.1	+92.2 ypg
Rush TDs	26	9	+17
Sacks By	40.0	29.0	+11.0
3rd Down	41.0	29.2	+11.8%

- The Hokies have never thrown more than one INT during their 14-game winning streak vs. Virginia. UVA has thrown two or more INTs in 10 of those 14 contests.
- The Hokies have won 23 straight contests when holding foes to 21 points or fewer dating back to 2015.
- VT has held UVA to 21 points or fewer in all 17 of the Hokies' victories in the series dating back to 1999.
- The Hokies are 32-4 all-time in ACC home games when allowing 17 points or fewer, including a streak of seven straight wins dating back to 2015.
- UVA has lost 10 consecutive games dating back to 2012 when scoring 17 points or fewer.
- Tech has held UVA to 10 points or fewer seven times during its 14-game winning streak. The Hokies are 39-1 in ACC play when holding foes to 10 points or fewer.
- Virginia Tech is 20-1 under Fuente when leading at halftime, including a 3-1 mark in 2018.
- The last time UVA led VT at the half was by a 13-10 margin when Tech came back for a 24-20 win (11/28/14).
- Since Fuente's arrival in 2016, Tech owns 12 ACC wins, holding 11 of those 12 foes to 21 points or fewer. The lone outlier was a 39-36 win at Pitt (10/27/16).

HEAD-TO-HEAD STATISTICAL COMPARISON

A pair of rivals separated by approximately 150 miles will VT-UVA in key categories (ACC rankings in parentheses).

	VIRGINIA TECH	VIRGINIA
PPG	27.3 (11)	28.3 (10)
PPG Allowed	31.7 (11)	20.6 (3)
Turnovers	+1 (8)	+2 (7)
Total Offense	421.6 (7)	378.8 (11)
Total Defense	436.6 (11)	326.6 (3)
Rush Offense	164.6 (11)	171.2 (8)
Rush Defense	208.2 (11)	148.3 (6)
Pass Offense	257.0 (5)	207.6 (11)
Pass Defense	228.4 (7)	178.4 (3)
3rd Down Off.	37.8 (10)	48.2 (2)
3rd Down Def.	38.8 (8)	42.7 (9)
Red Zone Off.	90.0 (2)	77.8 (13)
Red Zone Def.	82.9 (8)	85.7 (T11)

MORE KEY STATS ON HOKIES. CAVALIERS

- Virginia Tech is 42-3 all-time in ACC games when scoring 30+ points, including a 6-0 mark vs. Virginia.
- UVA is 3-16 under Bronco Mendenhall when allowing 30+ points. UVA has permitted 20.8 ppg in its last six games following a 35-21 loss at NC State (9/29).
- Virginia is 3-8 in ACC road games under Mendenhall, owning wins at Duke (2016, 2018) and at North Carolina (2017).
- The Cavaliers are seeking to win multiple ACC road games for the first time since 2011.
- Tech will be playing on a Friday at Lane Stadium for the first time since registering a 28-13 win vs. NC State (10/9/15).
- Friday's contest will mark Senior Day for the Hokies. Since joining the ACC, Tech is 12-2 in Senior Day contests.

HOKIES, CAVALIERS VS. COMMON OPPONENTS

• Here's a look at VT and UVA against common foes in 2018.

	VIRGIN	IIA TEC	Ж	VIRGI	NIA	
Duke	Won 3	1-14	9/29	Won	28-14	10/20
UNC	Won 2	2-19	10/6	Won	31-21	10/27
GT	Lost 4	9-28	10/25	Lost	30-27 OT	11/17
PITT	Lost 5	2-22	11/10	Lost	23-13	11/2
MIA	Lost 3	8-14	11/17	Won	16-13	10/13

IN FO Series Virginia Tech leads 57-37-5 ERIES Away......23-17-3 Current Streak VT 14 consecutive wins Last Meeting. . . VT won 10-0 at Scott Stadium (11/24/17)

HAZELTON TIED FOR ACC LEAD W EIGHT TD CATCHES

- WR Damon Hazleton is tied for the ACC lead with eight TD receptions. He ranks fifth in the conference, averaging 74.5 receiving ypg. He's eighth in the ACC, averaging 4.5 catches
- Hazelton's eight TD catches are tied with WR Ricky Hall (8 in 1998) for the most-ever by a first-year Tech player.
- Hazelton has caught a TD pass in eight of Tech's 10 games.
- He owns three 100-yard receiving games for VT in 2018.

RUSHING NUMBERS OF NOTE ON VT. UVA

- Virginia Tech has limited its foes to 108.5 net rushing ypg in its four wins, holding three of those opponents to under 100 team net rushing yards and allowing only two rushing TDs.
- Senior RB Steven Peoples is Tech's leading rusher with 116 carries for 586 yards (5.1 avg.) and a team-high five TDs. Peoples has returned four kickoffs for 98 yards with a long of 45 yards.
- UVA has lost back-to-back ACC games, averaging 87.0 ypg and 2.9 yards per carry with one rushing TD in contests vs. Pitt (11/2) and at GT (11/17). Meanwhile, UVA has allowed 261.0 ypg and 5.6 yards per carry with four rushing TDs in those games.

TIDBITS FROM THE TURNOVER TABLE

- In six ACC home wins during the Fuente era, Virginia Tech is +9 (13 takes/4 gives). The Hokies are -9 (2 takes/11 gives) in four conference home losses.
- Virginia Tech is +1 (13 takes/12 gives) in 2018, while Virginia is +2 (17 takes/15 gives).

POTENTIAL 12TH GAME FOR VIRGINIA TECH

- If Virginia Tech secures a victory vs. Virginia, the Hokies would host Marshall at Lane Stadium for a noon ET kickoff on Dec. 1.
- Virginia Tech was originally slated to host East Carolina on Sept. 15, while Marshall was scheduled to play at South Carolina on
- The Hokies own a 10-2 all-time record against Marshall, including wins in the last eight meetings dating back to 1951.

WHAT TO WATCH ON TECH QB RYAN WILLIS

- Tech QB Rvan Willis has started Tech's last six ACC contests in 2018, completing 59.4 percent of his passes with 16 TDs and only six INTs with a 136.2 rating.
- Willis is Tech's second-leading rusher on the season with 295 yards and three rushing TDs.
- He ranks fourth in the ACC in passing ypg (220.7), fifth in passer rating (135.7), while ranking sixth in total offense (253.4 ypg).
- Among ACC passers, only Trevor Lawrence (5.25) and Ryan Finley (3.00) own better TD-to-INT ratios than Willis (2.83).

2018 ACC PASSING LEADERS - TD-INT RATIO

SCHOOL	Ralio	שו	IIII	Rate
Clemson	5.25	21	4	154.2
NC State	3.00	21	7	153.0
Virginia Tech	2.83	17	6	135.7
Duke	2.67	16	6	129.4
BC	2.43	17	7	137.2
֡	Clemson NC State Virginia Tech Duke	Clemson 5.25 NC State 3.00 Virginia Tech 2.83 Duke 2.67	Clemson 5.25 21 NC State 3.00 21 Virginia Tech 2.83 17 Duke 2.67 16	Clemson 5.25 21 4 NC State 3.00 21 7 Virginia Tech 2.83 17 6 Duke 2.67 16 6

VT SEEKS TO START FAST. FINISH STRONG

- · Virginia Tech has outscored its foes by a 25-point margin in the first half (165-140) this season, but has been outscored by a 60-point margin in the second half (117-177).
- The Hokies have outscored their foes in the second half of all four of Tech's wins, owning a 60-27 scoring edge.
- In Tech's last five losses, the Hokies have been outscored 115-36 in the second half of those games.
- The second quarter has been Tech's most productive scoring period in 2018 with 90 points.
- UVA has outscored its opponents in every quarter, owning a team-best 107 points in the first quarter this season.
- UVA has outscored its opponents by a 56-point margin in the first half (187-131) in 2018.

FUENTE SUPERLATIVES

Justin Fuente	2018	At Tech	Career
At home	1-4	11-6	26-16
vs. ACC	3-4	14-9	14-12
At home vs. ACC	0-3	6-5	6-5
Leading at halftime	3-1	20-1	40-5
In the state of Virginia	1-5	12-7	12-7

VIRGINIA TECH VS. VIRGINIA: INSIDE THE SERIES

- Saturday will be the 100th game between Virginia Tech and Virginia in a series that dates back to 1895.
- At 99 meetings, UVA is Virginia Tech's most commonly played opponent.
- The Hokies are 7-3 over their last 10 games played on a Friday. Their last loss on a Friday was came on 12/26/03, a 52-49 defeat to California in the Insight Bowl.
- The last time Virginia Tech entered UVA week with a record under .500 was 2015 when the Hokies clinched bowl eligibility in Charlottesville with a 23-20 victory (11/28/15).

Games Played - in this series: 99 Series Started: 1895

 Overall Record: 57-37-5
 Home: 23-9-1
 Away: 23-17-3

 Last 19 meetings: 18-1 (below)
 Neutral: 11-11-1
 *ACC: 14-0

Date	Ranked VT/Opp	Location	Score
Sat., Nov 24, 2017	24 / -	Charlottesville, Va. *	W, 10-0
Sat., Nov 26, 2016	-/-	Blacksburg, Va. *	W, 52-10
Sat., Nov 28, 2015	-/-	Charlottesville, Va. *	W, 23-20
Fri., Nov 28, 2014	-/-	Blacksburg, Va. *	W, 24-20
Sat., Nov 30, 2013	-/-	Charlottesville, Va. *	W, 16-6
Sat., Nov 24, 2012	-/-	Blacksburg, Va. *	W, 17-14
Sat., Nov 26, 2011	6 / 24	Charlottesville, Va. *	W, 38-0
Sat., Nov 27, 2010	13 / -	Blacksburg, Va. *	W, 37-7
Sat., Nov 28, 2009	14/-	Charlottesville, Va. *	W, 42-13
Sat., Nov 29, 2008	- / -	Blacksburg, Va. *	W, 17-14
Sat., Nov 24, 2007	8 / 16	Charlottesville, Va. *	W, 33-21
Sat., Nov 25, 2006	17 / -	Blacksburg, Va. *	W, 17-0
Sat., Nov 19, 2005	7 / -	Charlottesville, Va. *	W, 52-14
Sat., Nov 27, 2004	11 / 16	Blacksburg, Va. *	W, 24-10
Sat., Nov 29, 2003	21 / -	Charlottesville, Va.	L, 21-35
Sat., Nov 30, 2002	22 / -	Blacksburg, Va.	W, 21-9
Sat., Nov 17, 2001	18 / -	Charlottesville, Va.	W, 31-17
Sat., Nov 25, 2000	6 / -	Blacksburg, Va.	W, 42-21
Sat., Oct 2, 1999	8 / 24	Charlottesville, Va.	W, 31-7

All Meetings

	<u>Tech</u>	<u>Opponent</u>
Total Points (Average)	1,742 (18)	1,507 (15)
Most Points Scored	52 (2016)	45 (1950)
Fewest Points Scored	0 (1991)	0 (2017)
Shutouts By	17 (2017)	19 (1991)

VIRGINIA TECH-VIRGINIA CONNECTIONS

- DT **Ricky Walker's** older brother, Rijo, was a four-year letterwinner at UVA and now serves as Team Operations Coordinator on the College Football Playoff committee.
- Virginia Tech offensive lineman **Matt Christ's** brother, Tommy, is a sophomore defensive lineman for the 'Hoos.
- This season, the Hokies hold a slight 3-2 lead in the annual Commonwealth Clash. Women's cross country and women's soccer both earned one full point each for the Hokies.
- The Hokies have won the Clash the last two seasons; winning via tiebreaker in 2016-17 and by a 12.5 to 8.5 margin in 2017-18.



WHAT'S INSIDE

- Virginia Tech Depth Chart Page 9
- Virginia Tech-UVA vs. Other Rivalry Games Page 13
- Position Notes Page 17
- Virginia Tech Stats Page 25
- Virginia Tech Ranks in FBS Page 38
- The Last Time... Page 40
- 2018 Game Recaps Page 42

BROADCAST INFORMATION

Television	Adam Amin Rod Gilmore
National Radio	
Sirius. XM. Internet	
Local Radio Virgin	ia Tech IMG Sports
Play-by-Play	Jon Laaser
Analyst	Mike Burnop
Sideline	. Andrew Allegretta
Flagship	105.3 FM
Digital	· .

2018 SCHEDULE

DATE	OPP. TIME/I	RESULT	TV
Sept. 3	at Florida State*	W, 24-3	ESPN
Sept. 8	William & Mary	W, 62-17	ACCNE
Sept. 15	East Carolina	Canceled	ACCN
Sept. 22	at Old Dominion	L, 49-35	CBSSN
Sept. 29	at Duke*	W, 31-14	ESPN2
Oct. 6	Notre Dame	L, 45-23	ABC
Oct. 13	at North Carolina*	W, 22-19	ESPNU
Oct. 25	Georgia Tech* (Thurs.)	L, 49-28	ESPN
Nov. 3	Boston College*	L, 31-21	ACCN
Nov. 10	at Pitt*	L, 52-22	ESPNU
Nov. 17	Miami*	L, 38-14	ESPN
Nov. 23	Virginia* (Fri.)	3:30 p.m.	ABC

^{*}ACC Games

2018 ACC STANDINGS

COASTAL	Conf.	Overall
Pitt	6-1	7-4
Georgia Tech	5-3	7-4
Virginia	4-3	7-4
Duke	3-4	7-4
Miami	3-4	6-5
Virginia Tech	3-4	4-6
North Carolina	1-6	2-8

ATLANTIC	Conf.	Overall
Clemson	8-0	11-0
Syracuse	5-3	8-3
NC State	4-3	7-3
Boston College	4-3	7-4
Florida State	3-5	5-6
Wake Forest	2-5	5-6
Louisville	0-8	2-9

Justin Fuente

HEAD COACH - 3RD SEASON



THE **fuente** file

Coaching Experience: 18th season, 3rd at Virginia Tech Head Coach: 7th season. 3rd at Virginia Tech

Record at Tech: 23-14 Record at Memphis: 26-23 Overall Record: 49-37

Tulsa, Oklahoma Hometown: **High School:** Union (1995) Murray State (1999) College: Oklahoma (1995-96) Playing Exp: Murray State (1997-98)

Wife - Jenny Family:

Daughters - Cecilia, Caroline

and Charlotte

COACHING HISTORY Year School Position

2016-18	Virginia Tech	Head Coach
2012-15	Memphis	Head Coach
2009-11	TCU	Co-Offensive Coordinator/
		Quarterbacks
2007-08	TCU	Running Backs
2004-06	Illinois State	Offensive Coordinator/
		Quarterbacks
2001-03	Illinois State	Quarterbacks

BOWL GAMES/ **PLAYOFFS COACHED (10)**

2017	Camping World	Virginia Tech
2016	Belk	Virginia Tech
2015	Birmingham*	Memphis
2014	Miami Beach	Memphis
2011	Poinsettia*	TCU
2010	Rose	TCU
2009	Fiesta	TCU
2008	Poinsettia	TCU
2007	Texas	TCU
2006	FCS Playoffs	Illinois St.

*Joined new team prior to bowl game

MOST TECH COACHING WINS

OVER FIRST TWO SEASONS

Coach	Wins	Seasons
1. Justin Fuente	19	2016-17
2. B.C. Cubbage	15	1921-22
3. C.P. Miles	14	1905-06
4. Charles Bernier	13	1917-18
5. Jimmy Sharpe	12	1974-75
Henry B. Redd	12	1932-33
Branch Bocock	12	1909-10
8. A.F. Gustafson	10	1926-27

2016 ACC COACH OF THE YEAR

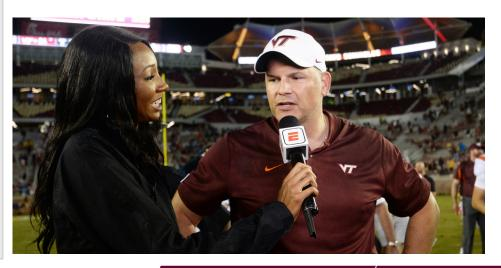
- The consensus 2016 ACC Coach of the Year, Fuente was also named the top first-year FBS head coach in the nation by the Football Writers Association of America, sharing that honor with USC's Clay Helton.
- Tech finished the 2016 season ranked No. 16 in both the AP Poll and the Coaches Poll, marking the highest final mark for the Hokies since 2010 (No. 16 AP, No. 15 Coaches).
- Virginia Tech, Penn State, Colorado, West Virginia and Western Michigan all finished in the AP Top 25 after getting zero votes in the AP Preseason Poll.
- Tech's 10 wins were the team's most since 2011 and the most ever by a first-year Virginia Tech head coach, surpassing the previous mark of nine wins by C.P. Miles in

- Named Virginia Tech's head coach on Nov. 29, 2015 after orchestrating one of the more dramatic program resurrections in recent college football history at
- The Hokies are in their third season under Fuente in 2018, who has compiled a 23-14 record in Blacksburg, the most wins by any Tech coach in his first two campaigns.
- Georgia Tech's Paul Johnson is the only other active ACC head coach who can boast as many victories in his first two seasons at a conference school than Fuente (19).
- With 19 wins in his first two seasons at Tech. Fuente owns more victories than every Tech coach has accumulated in his first three seasons with the exception of B.C. Cubbage, who guided the program to 21 victories from 1921-23.
- The Hokies have finished back-to-back seasons in the final AP Poll for the first time since 2010-11. The Hokies will be seeking to conclude three straight seasons in the AP Top 25 for the first time since doing it eight consecutive years under Frank Beamer (2004-11).
- Fuente is one of only six FBS head coaches to register nine or more wins each of the past four seasons.
- Tech concluded the 2017 season with a 9-4 mark, finishing the year No. 24 in the AP Top 25 and No. 25 in the Amway USA Today Coaches Poll.
- Tech extended its streak of consecutive bowl appearances to 25 straight seasons in 2017 under Fuente, the longest active streak recognized by the NCAA. Should Tech earn its 26th straight bowl berth in 2018, that mark that would give VT sole possession of the third-longest streak in
- The Hokies have won 14 consecutive Commonwealth Cup games over Virginia, including both matchups under
- Tech has won 19 consecutive games during Fuente's tenure when leading at halftime.
- VT owns a 7-2 mark under Fuente in games immediately following a loss.
- Fuente's well-deserved reputation for his work with quarterbacks became apparent once again in 2017 as QB Josh Jackson orchestrated the most prolific season of any freshman in Tech history.
- Jackson's 2,991 passing yards were a VT freshman record and the most of any FBS freshman in 2017, while his 20 TDs and 135.2 rating were second among FBS



freshmen behind Georgia QB Jake Fromm (24 TDs, 160.1 ranking).

- Tech's traditionally stout Lunch Pail Defense also lived up to its reputation in 2017, pitching three shutouts.
- The #LPD finished the 2017 season fourth in the FBS in scoring defense (14.8 ppg) and posted an FBS-best three shutouts, while only Michigan (26.1%) held foes to a lower third-down conversion rate than VT (25.2).
- · Virginia Tech continued its special teams success under Fuente as the Hokies tied for second in the FBS with six blocked kicks, finished second with 413 punt return yards and the led the nation in fewest return yards allowed with
- In total, the Hokies registered five return scores in 2017 (two punt return TDs, two INT return TDs and one fumble return TD).



Bud Foster & The Lunch Pail D



VIRGINIA TECH AMONG FBS DEFENSIVE LEADERS

1996 - PRESENT

Rank	Category	No.
1st	Sacks	835.0
1st	Sack Yards	-5,699
1st	Interceptions	378
2nd	INT Pct.	4.3
1st	Third-Down Pct.	31.4
1st	Completion Pct.	50.8
4th	Pass Defense	190.4 ypg
T-1st	INT Return TDs	47
3rd	Passer Rating	107.8
2nd	Takeaways	609
3rd	Scoring	17.9 ppg
4th	TD/INT Ratio	0.81
3rd	Total Defense	310.1 ypg
7th	Rush Defense	119.7 ypg

THE LUNCH PAIL D

BY THE NUMBERS UNDER FOSTER

- 100-1 when holding foes to 10 points or fewer since 1996.
- 71 defensive TDs since 1996.
- 50 different Hokies have scored defensive TDs
- 45 players selected in NFL Draft since 1987.
- 11 players drafted in first or second rounds.
- 44 games with three or more INTs since 1987
- 34 shutouts since 1987.
- 3 players earned Super Bowl rings LB Cornell Brown, S Pierson Prioleau, S Kam Chancellor.
- 3 Pro Bowlers S Kam Chancellor, CB Brandon Flowers, CB DeAngelo Hall.



THE **FOSTER** FILE

Experience: 38th season/32nd at Virginia Tech **Hometown:** Nokomis, III.

 High School:
 Nokomis (1977)

 College:
 Murray State (1981)

 Playing Exp:
 Murray State (1977-80)

COACHING HISTORY

JUNUIII		X I
′ ear	School	Position
2016-18	Virginia Tech	Assoc. HC/DC/LBs
996-15	Virginia Tech	Def. Coord./Inside LBs
995	Virginia Tech	Co-Defensive Coordinator/
		Inside Linebackers
994	Virginia Tech	Inside Linebackers/
		Special Teams
993	Virginia Tech	Linebackers/Special Teams
988-92	Virginia Tech	Outside Linebackers
987	Virginia Tech	Inside Linebackers
986	Murray State	Linebackers/Special Teams
983-85	Murray State	Outside Linebackers
981-82	Murray State	Graduate Assistant

#LPD = TOUCHDOWNS 1987 - PRESENT

93 Total TDs scored by the defense

- 60 pass interceptions last Greg Stroman (24 yds) at Georgia Tech (11/11/17)
- 31 fumble returns last Ricky Walker (12 yds) vs. North Carolina (10/21/17)
- 2 fumble recoveries last Carl Bradley (in End Zone) at Rutgers (8/30/97)
- 11 total safeties by the defense last vs. East Carolina (9/24/16)

FBS SHUTOUT LEADERS

2000 - PRESENT

1.	Alabama	27
2.	Virginia Tech	22
3.	Ohio State	15
	TCU	15
	LSU	15
6.	Boise State	13
	Oklahoma	13
8.	Florida State	12
	USC	12
	Texas	12
	Michigan	12
	Penn State	12

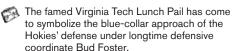
BUD AND CHARLEY BACK FOR ANOTHER SEASON

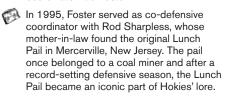
• Virginia Tech's Bud Foster and Charley Wiles are two of the longest tenured active FBS assistants that have served in consecutive years at the same institution.

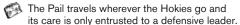
LONGEST TENURED FBS ASSISTANTS

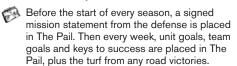
- 1. *Bud Foster (1987), Virginia Tech
- 2. Odell Haggins (1994), Florida State Mo Latimore (1994), Kansas State
- 4. Charley Wiles (1996), Virginia Tech Andy Hill (1996), Missouri Dale Pehrson (1996), Navy
- * Foster, who became the Hokies' co-defensive coordinator in 1995, is also the nation's longest-tenured DC.











Since 2007, The Pail has also contained the names of the 32 fallen Hokies taken in the April 16 tragedy.

Darryl Tapp is the only player who has ever earned lifetime possession of an incarnation of The Pail from Foster.

SHUTOUTS DURING THE FOSTER ERA (34)

Date	Score	Opponent
9/23/89	23-0	Temple
11/4/89	18-0	Vanderbilt
10/7/95	14-0	at Navy
10/28/95	27-0	at West Virginia
10/12/96	38-0	Temple
9/27/97	50-0	Arkansas State
11/1/97	37-0	UAB
9/12/98	37-0	at Clemson
10/8/98	17-0	at Boston College
10/24/98	41-0	at UAB
9/4/99	47-0	James Madison
10/16/99	62-0	Syracuse
9/16/00	49-0	Rutgers
9/8/01	31-0	Western Michigan
9/22/01	50-0	at Rutgers
10/6/01	35-0	at West Virginia
11/10/01	35-0	at Temple
9/28/02	30-0	at Western Michigan
9/6/03	43-0	James Madison
9/11/04	63-0	Western Michigan
10/16/04	62-0	Florida A&M
9/10/05	45-0	at Duke
9/17/05	45-0	Ohio
9/2/06	38-0	Northeastern
9/16/06	36-0	Duke
11/11/06	23-0	Kent State
11/25/06	17-0	Virginia
9/25/10	19-0	at Boston College
11/26/11	38-0	at Virginia
9/22/12	37-0	Bowling Green
9/17/16	49-0	Boston College
9/9/17	27-0	Delaware
9/23/17	38-0	Old Dominion
11/24/17	10-0	at Virginia

*BeamerBall By The Numbers

- Even though the namesake is no longer the big whistle in Blacksburg, Virginia Tech's BeamerBall philosophy has not waned under third-year head coach Justin Fuente.
- There have been 149 non-offensive touchdowns and 144 blocked kicks by Virginia Tech since Frank Beamer's first season as head coach in 1987.
- Under Fuente, the Hokies have scored nine non-offensive touchdowns three punt return touchdowns, two fumble return touchdowns, two interception return touchdowns, one blocked punt return and one blocked field goal return.
- Since Fuente's hiring, the Hokies are tied for eighth in Power Five with seven combined punt return, interception return and fumble return touchdowns.
- The Hokies have blocked more kicks over the last three seasons under Fuente (11) than the previous five seasons combined (9).



BEAMER NAMED TO COLLEGE FOOTBALL HALL OF FAME

- Former Virginia Tech head coach Frank Beamer was named College Football Hall of Fame's Class of 2018 in his initial year of eligibility.
- The induction is set for Dec. 4 in New York City.
- The winningest coach in Virginia Tech history, Beamer's 280 victories rank sixth overall in FBS history and are the 13th most by a college football coach at any NCAA division.
- He led the Hokies to their first ever national title game appearance as part of an impressive streak of 23 consecutive bowl berths in his final 23 seasons.
- Under Beamer, the Hokies posted five top-10 finishes and became one of only six programs in college football history to go to a bowl game in at least 20-straight seasons.
- A five-time conference Coach of the Year, Beamer won three BIG EAST titles and added four ACC titles in five conference championship game appearances.
- A monument of Beamer was unveiled at Moody Plaza prior to the Notre Dame game on Oct. 6. The naming of the Beamer-Lawson Indoor Practice Facility was also approved on Oct. 6.

THE 25 JERSEY

- Head coach Justin Fuente and the Hokies pay homage to Frank Beamer and Virginia Tech's legacy of excellence on special teams by selecting a special teams player of the week who will wear No. 25.
- With Coach Beamer's blessing, his retired No. 25 was worn by a player who exemplified the role special teams played during Virginia Tech's rise to national prominence.

2018 NO. 25 GAME BY GAME

Opponent Honoree
at Florida State Ricky Walker
William & Mary Eric Kumah
at Old Dominion Jovonn Quillen
at DukeOscar Bradburn
Notre Dame Khalil Ladler
at North Carolina
Georgia Tech
Boston College
at PittDivine Deablo
Miami Steven Peoples
Virginia

NON-OFFENSIVE TOUCHDOWNS SINCE 1987

1987: Jon Jeffries, 92-yd. kickoff return vs. Clemson; Don Stokes, recovered blocked punt in end zone vs. Syracuse; Randy Cockrell , 90-yd. interception return vs. Navy.

1988: Don Stokes, recovered blocked punt in end zone vs. Southern Miss; Jock Jones, recovered blocked punt in end zone vs. West Virginia; Roger Brown, 55-yd. interception returnvs. South Carolina; Leslie Bailey, 19-yd. interception return vs. South Carolina.

1989: Marcus Mickel, 90-yd. kickoff return vs. Clemson; Jock Jones, 55-yd. interception return vs. Tulane; Roger Brown, 55-yd. interception return vs. North Carolina State.

1990: The '90 season marked the first and only season to date during Beamer's tenure that Tech failed to score at least one TD on either defense or special teams.

1991: P.J. Preston, recovered fumble in end zone vs. Oklahoma; Ken Landrum, 18-yd. blocked punt return vs. Cincinnati; Kirk Alexander, 95-yd. interception return vs. Cincinnati.

1992: Tyronne Drakeford, 40-yd. interception return vs. East Carolina; Tony Kennedy, 91-yd. kickoff return vs. Louisville; Ken Brown, 18-yd. interception return vs. Rutgers.

1993: William Ferrell, 7-yd. blocked punt return vs. Rutgers; DeWayne Knight, 23-yd. fumble return vs. Syracuse; Jeff Holland, 8-yd. fumble return vs. Virginia; Lawrence Lewis, 20-yd. fumble return vs. Indiana; Antonio Banks, 80-yd. blocked field goal return vs. Indiana.

1994: Torrian Gray, 66-yd. interception return vs. Boston College; Stacy Henley, 25-yd. blocked punt return vs. Temple; Lawrence Lewis, 60-yd. fumble return vs. East Carolina; Antonio Freeman, 80-yd. punt return vs. Pittsburgh.

1995: Jermaine Holmes, recovered blocked punt in end zone vs. Akron; Hank Coleman, 51-yd. fumble return vs. Rutgers; Myron Newsome, 71-yd. interception return vs. Rutgers; Larry Green, 37-yd. interception return vs. West Virginia; Jim Baron, 46-yd. fumble return vs. Temple; J.C. Price, 19-yd. interception return vs. Temple; Antonio Banks, 65-yd. interception return vs. Virginia; Bryan Still, 60-yd. punt return vs. Texas; Jim Baron, 20-yd. fumble return vs. Texas.

1996: Cornelius White, 60-yd. blocked punt return vs. Syracuse; Keion Carpenter, 100-yd. interception return vs. Miami.

1997: Carl Bradley, recovered fumble in end zone vs. Rutgers; Pierson Prioleau, 43-yd. fumble return vs. Rutgers; Lorenzo Ferguson, 84-yd. interception return vs. Arkansas St.; Anthony Midget, 22-yd. fumble return vs. Pittsburgh.

1998: Keion Carpenter, 16-yd. interception return vs. Pittsburgh; Pierson Prioleau, 85-yd. interception return vs. Boston College; Marcus Gildersleeve, recovered blocked punt in end zone vs. UAB; Ricky Hall, 17-yd. blocked punt return vs. West Virginia; Ricky Hall, recovered blocked punt in end zone vs. Syracuse; Loren Johnson, 78-yd. fumble return vs. Syracuse; Ike Charlton, 26-yd. interception return vs.

Rutgers; Jamel Smith, 98-yd. interception return vs. Rutgers; Anthony Midget, 27-yd. interception return vs. Alabama.

1999: Ike Charlton, 34-yd. interception return vs. Clemson; Corey Moore, 32-yd. fumble return vs. Clemson; Cory Bird, 26-yd. fumble return vs. Syracuse; Phillip Summers, 43-yd. interception return vs. Syracuse; Tee Butler, recovered fumble by punter in end zone vs. Syracuse; Ricky Hall, 64-yd. punt return vs. Miami; Ike Charlton, 51-yd. fumble return vs. Miami; Larry Austin, 31-yd. interception return vs. Temple.

2000: Willie Pile, 11-yd. interception return vs. Akron; Cory Bird, 9-yd. blocked punt return vs. East Carolina; André Davis, 87-yd. punt return vs. East Carolina; André Davis, 71-yd. punt return vs. Boston College; André Davis, 76-yd. punt return vs. WVU; Nathaniel Adibi, 36-yd. fumble return vs. UCF.

2001: Channing Reed, 8-yd. fumble return vs. Rutgers; Kevin McCadam, 69-yd. interception return vs. UCF; André Davis, 55-yd. punt return vs. UCF; Jim Davis (de), 27 yd. interception return vs. West Virginia; Kevin McCadam, 9-yd. fumble return vs. Boston College; Ronyell Whitaker, 71-yd. blocked field goal return vs. Pittsburgh; Brandon Manning, 22-yd. blocked punt return vs. Miami.

2002: DeAngelo Hall, 69-yd. punt return vs. Arkansas State; DeAngelo Hall, 49-yd. interception return vs. Arkansas State; Jason Lallis, 59-yd. fumble return vs. Arkansas State; Alex Markogiannakis , 25-yd. fumble return vs. Western Michigan; DeAngelo Hall, 51-yd. punt return vs. Rutgers; Darryl Tapp, 11-yd. blocked punt return vs. Virginia; Willie Pile, 96-yd. interception return vs. Miami.

2003: Jason Lallis, 45-yd. interception return vs. UCF; Eric Green, 84-yd. interception return vs. UConn; Mike Imoh, 91-yd. kickoff return vs. UConn; Chris Clifton, 16-yd. blocked punt return vs. UConn; Jimmy Williams, 55-yd. interception return vs. Rutgers; DeAngelo Hall, 58-yd. punt return vs. Syracuse; DeAngelo Hall, 60-yd. punt return vs. Syracuse; Vincent Fuller, 50-yd. fumble return vs. WU; DeAngelo Hall, 28-yd. fumble return vs. Miami; Eric Green, 51-yd. interception return vs. Miami; DeAngelo Hall, 52-yd. punt return vs. Cal.

2004: Jason Lallis, 28-yd. fumble return vs. Western Michigan; Brandon Flowers, 38-yd. interception return vs. Western Michigan; Vincent Fuller, 74-yd. blocked field goal return vs. West Virginia; Bl. Warren , 46-yd. interception return vs. Florida A&M; Roland Minor, 64-yd. interception return vs. Georgia Tech; Jimmy Williams, 34-yd. interception return vs. Maryland.

2005: Roland Minor, 23-yd. interception return vs. Duke; D.J. Parker, 78-yd. blocked field goal return vs. Georgia Tech; Xavier Adibi 25-yd. interception return vs. Georgia Tech; Chris Ellis, 29-yd. interception return vs. Georgia Tech; Vince Hall 15-yd. fumble return vs. Marshall; Vince Hall 13-yd. interception return vs. Boston College; James Anderson 39-yd. interception return vs. Louisville.

2006: Brenden Hill, 69-yd. interception return vs. North Carolina; Eddie Royal, 58-yd. punt return vs. Duke; Victor "Macho" Harris, 72-yd.

* Nour

1. The foundational coaching philosophy of legendary Virginia Tech head coach Frank Beamer; the belief that scoring points is a team effort that can be done in all three phases of the game – offense, defense and special teams.

⁷2018**VIRGINIA TECH** *FOOTBAL***I**

interception return vs. Cincinnati; Noland Burchette, 15-yd. fumble return vs. Kent State; Xavier Adibi , 35-yd. fumble return vs. Wake Forest.

2007: Victor "Macho" Harris, 17-yd. interception return vs. East Carolina; Brandon Flowers, 49-yd. interception vs. East Carolina; Brandon Flowers, 49-yd. Interception return vs. William & Mary; Eddie Royal, 60-yd. punt return vs. William & Mary; D.J. Parker, 32-yd. interception return vs. Clemson; Eddie Royal, 82-yd. punt return vs. Clemson; Victor "Macho" Harris, 100-yd. kickoff return vs. Clemson; Chris Ellis, 5-yd. interception return vs. Florida State; Xavier Adibi, 40-yd. interception return vs. Boston College; Justin Harper, 84-punt return vs. Kansas.

2008: Stephan Virgil, 30-yd. fumble return vs. East Carolina; Brett Warren, 36-yd. interception return vs. Boston College; Victor "Macno" Harris, 55-yd. interception return vs. Boston College; Victor "Macho" Harris, 23-yd. interception return vs. Duke; Orion Martin, 17-yd. fumble return vs. Boston College.

2009: Dyrell Roberts, 98-yd. kickoff return vs. Alabama; Jayron Hosley, 64-yd. punt return vs. Marshall; Matt Reidy, 1-yd. blocked punt return vs. Miami; Rashad Carmichael 22-yd. interception return vs. Boston College. 2010: Rashad Carmichael, 68-yd. interception return vs. East Carolina; David Wilson, 92-yd. kickoff return vs. NC State; Jayron Hosley, 80-yd. punt return vs. Central Michigan; David Wilson, 90-yd. kickoff return vs. Georgia Tech; Jeron Gouveia-Winslow, 24-yd. interception return vs. Florida State.

2011: Kyle Fuller, recovered blocked punt in end zone vs.

2012: Kyshoen Jarrett, 94-yd. punt return vs. Pittsburgh; Demitri Knowles, 93-yd. kickoff return vs. North Carolina.

2013: Detrick Bonner, 37-yd. interception return vs. Western Carolina; Derek Di Nardo 11-yd. blocked punt return vs. Marshall.

2014: Donovan Riley, 63-yd. interception return vs. Ohio State; Andrew Motuapuaka 11-yd. fumble return on kickoff vs. Western Michigan; Kendall Fuller, 47-yd. interception return vs. North Carolina; Bucky Hodges recovered blocked punt in end zone vs. Virginia; Greg Stroman, 12-yd. fumble return vs. Cincinnati.

2015: Andrew Motuapuaka 18-yd. interception return vs. Furman; Chuck Clark 20-yd. fumble return vs. Purdue; Anthony Shegog 15-yd blocked punt return vs. Purdue; Andrew Motuapuaka 34-yd. fumble return vs. Boston College.

2016: Johnathan Galante and Terrell Edmunds, special teams safety vs. Liberty; Ken Ekanem and Tremaine Edmunds, defensive safety vs. East Carolina; Greg Stroman 87-yd. punt return vs. East Carolina; Adonis Alexander 75-yd. blocked FG return at Duke; Andrew Motuapuaka 70-yd. fumble return vs. Virginia.

2017: Greg Stroman 61-yd. punt return vs. Delaware; Ricky Walker 12-yd. fumble return vs. North Carolina, Reggie Floyd 69-yd. interception return vs. North Carolina, Greg Stroman 91-yd. punt return vs. North Carolina; Greg Stroman 24-yd. INT return at Georgia Tech.

2018: Eric Kumah 3-yd. blocked punt return at Florida State

BLOCKED KICKS SINCE 1987

1987 (1 punt, 1 PAT, 1 FG)

Syracuse – punt* (Jimmy Whitten) L East Carolina – PAT (na) L Cincinnati – FG (Roger Brown) W

1988 (4 punts, 3 FGs)

1988 (4 punts, 3 FGs)
at Clemson – punt (Jock Jones) L
at Southern Miss – punt* (Archie Hopkins) L
West Virginia – punt* (Archie Hopkins) L
at Cincinnati – punt+ (Jock Jones) W
at Louisville – FG (Jimmy Whitten) L
at Florida State – FG (Roger Brown);
FG+ (Roger Brown) L

1989 (1 punt, 1 FG) Tulane – punt+ (Archie Hopkins) W at NC State – FG (Jock Jones) W

1990 (2 punts, 4 PATs, 1 FG) at East Carolina – PAT (John Rivers) W South Carolina - PAT (John Rivers) L at Florida State – punt+ (Scott Jones) L West Virginia – FG+ (Bernard Basham) W vveta Viginia – Punt (Archie Hopkins) L NC State – PAT (Bernard Basham) W Virginia – PAT (Bernard Basham) W

1991 (3 punts, 3 FGs)

James Madison – FG (Bernard Basham) W at Oklahoma – FG (Bernard Basham) L Cincinnati – punt+ (PJ. Preston); punt* (Kirk Alexander) W Louisville – FG (John Rivers) W East Carolina – punt (Marcus McClung) L

1992 (5 PATs, 1 FG) James Madison – PAT (John Rivers); FG+ (Kirk Alexander) W at East Carolina – PAT (Bernard Basham) L West Virginia – PAT (David Wimmer) L Miami – PAT (Bernard Basham) L Virginia - PAT (David Wimmer) L

1993 (4 punts, 2 FGs)

1993 (4 punts, 2 ress)
at Miami – punt@ (Willie Wilkins) L
Maryland – FG (George DelRicco) W
Rutgers – punt* (Marcus McClung) W
Syracuse – punt* (William Ferrell) W
at Virginia – punt# (Brandon Semones) W
vs. Indiana – FG* (Jeff Holland) W

1994 (2 punts, 2 FGs)

Arkansas St. – FG (Cornell Brown) W
Temple – punt* (William Ferrell) W
at Miami – punt# (Michael Williams) L
Rutgers – FG (Michael Williams) W

1995 (4 punts, 3 PATs, 1 FG) BC – PAT (Waverly Jackson) L Cincinnati – FG (Jim Baron); PAT (Lawrence Lewis) L Miami – punt# (Angelo Harrison) W at Pittsburgh – punt+ (Angelo Harrison); punt# (Angelo Harrison) W Akron -- punt* (Okesa Smith); PAT (Lawrence Lewis) W

1996 (5 punts, 1 PAT) at Akron – PAT (John Engelberger) W at BC – punt+ (Keion Carpenter) W at Syracuse – punit* (Cornelius White) L
Temple – punt (Keion Carpenter) W
SW Louisiana – punt (Michael Stuewe);
punt+ (Keion Carpenter) W

1997 (2 punts, 3 PATs, 2 FGs) Arkansas St. – FG+ (Carl Bradley) W at WVU punt# (Phillip Summers) L Miami - PAT (Carl Bradley) W at Pittsburgh – PAT (Corey Moore); PAT (John Engelberger) L at Virginia – punt (Keion Carpenter); FG (John Engelberger) L

1998 (8 punts, 2 PATs, 2 FGs)
East Carolina – FG+ (Corey Moore) W
at Miami – PAT (John Engelberger) W
Pittsburgh – FG (Corey Moore);
punt# (Larry Austin) W
at Boston College – punt (Keion Carpenter);
punt+ (André Davis) W
at UAB – punt* (Marcus Gildersleeve);
PAT (John Engelberger) W
at Syracuse – punt* (Anthony Midget) L
vs. Alabama – punt (Keion Carpenter);
punt+ (Corey Moore) W

1999 (1 punt, 1 PAT) at Rutgers – PAT^ (Carl Bradley) W at Pittsburgh – punt+ (André Davis) W

2000 (4 punts, 2 FGs, 2 PATs)

Akron - FG+ (Cory Bird) W at East Carolina - punt* (Wayne Ward); FG (Larry Austin) W Rutgers – punt+ (Eric Green) W Temple – punt+ (Wayne Ward) W West Virginia – punt (Lee Suggs) PAT (Lamar Cobb) W Pittsburgh – PAT (David Pugh) W

2001 (5 punts, 2 FGs) W. Michigan – punt+ (Wayne Ward) W at Rutgers – punt@ (Eric Green) W UCF – punt@ (Brandon Manning) W at Pittsburgh – FG* (Lamar Cobb) L at Virginia – punt (Wayne Ward) W Miami – FG# (David Pugh); punt* (Eric Green) L

2002 (5 punts, 2 FGs) LSU – punt+ (Justin Hamilton); punt@ (Jason Lallis) W Marshall – FG+ (Team) W at Western Michigan – FG (Jeff King) W Pittsburgh - punt+ (Nathaniel Adibi) L West Virginia – punt# (Ernest Wilford) L Virginia – punt* (Justin Hamilton) W

2003 (1 punt, 3 FGs) UConn – punt* (Nathaniel Adibi) W at Rutgers – FG (Jeff King) W Syracuse – FG (Vincent Fuller) W Miami - FG (Eric Green) W

2004 (1 punt, 3 FGs)W. Michigan – FG+ (Jim Davis); punt+ (Darryl Tapp) W West Virginia – FG* (Jim Davis) W Virginia – FG (Jim Davis) W

2005 (2 FGs, 1 punt) Georgia Tech – FG* (Jeff King) W North Carolina – FG+ (Darryl Tapp); punt+ (Macho Harris) W

2006 (3 punts, 2 FGs)

Vortheastern – punt+ (Cary Wade);
FG (Kory Robertson) W
at North Carolina – punt+ (Josh Morgan) W
Cincinnati – punt@ (Josh Morgan) W
at Miami – FG (Duane Brown) W

2007 (2 punts, 1 FG, 1 PAT)

at Duke – punt+ (Stephan Virgil) W at Virginia – punt# (Davon Morgan) W vs. Boston College (ACC) – FG (Duane Brown) PAT ^ (Duane Brown) W

2008 (2 PAT, 2 FGs, 1 punt) vs. East Carolina – PAT^ (John Graves) L Furman – FG (John Graves) W Georgia Tech - PAT (John Graves) W at Nebraska – punt@ (Stephan Virgil) W at BC – FG# (Jason Worilds) L

2009 (1 punt) Miami – punt* (Jacob Sykes) W

2010 (2 PAT, 1 punt)

vs. Boise State – punt (Davon Morgan) PAT (Andre Smith) L vs. Stanford - PAT (Andre Smith) L

2011 (1 punt)

Appalachian State - punt* (Tony Gregory) W

2012 (1 punt)

Austin Peay - punt+ (Tony Gregory) W

2013 (1 punt, 1 FG)

Marshall – punt+ (Kyle Fuller) FG (Derrick Hopkins) W

2014 (1 FG, 1 PAT, 1 punt) at Pitt - FG+ (Dadi Nicolas) L Miami - PAT (Dadi Nicolas) L Virginia - punt * (C.J. Reavis) W

2015 (1 FG, 1 punt)

at Purdue – punt * (Terrell Edmunds) W Pitt – FG (Vinny Mihota) L

2016 (2 FG, 2 punts) ECU – FG+ (Tim Settle)

punt+ (Cam Phillips) W at Syracuse – FG (Vinny Mihota) L at Duke – punt* (Greg Stroman) W

2017 (1 FG, 5 punts) at ECU – FG+ (Tim Settle) W at Boston College - punt# (Khalil Ladler) W UNC – punt# (Deon Newsome) W Pitt – punt (Anthony Shegog) W Pitt – punt (Jovonn Quillen) W at Virginia – punt# (Jovonn Quillen) W

2018 (1 punt) at FSU – punt* (Chris Cunningham) W

- * recovered or returned for TD;
- + led to TD:
- @ led to safety; # - led to field goal;
- ^ led to a two-point defensive extra point

NON-OFFENSIVE TD LEADERS

1. DeAngelo Hall 7 (5 PR/1 FR/1 IR)

2. Greg Stroman... 6 (4 PR/1 FR/1 INT)

3. Macho Harris 5 (4 IR/1 KOR)

4. Andrew Motuapuaka . . 4 (1 IR/3 FR)

Ike Charlton......3 (2 IR/1 FR) Ricky Hall ...3 (1 PR/1 BPR/1 RBP)

Eddie Royal3 (3 PR)

BLOCKED KICK LEADERS

1. Bernard Basham. . . . 7 (3 FG/4 PAT)

3. John Engelberger ... 5 (1 FG/4 PAT)

4. Eric Green...... 4 (3 Punts/1 FG)

Archie Hopkins4 (4 punts) Corey Moore....4 (2 FG, PAT, punt)

John Rivers 4 (3 PAT, FG)

Wayne Ward4 (4 punts)

SPECIAL TEAMS SCORES

■ 1987 - PRESENT

60 Total TDs scored by special teams

23 punt returns

last Greg Stroman (91 yds) vs. North Carolina (10/21/17)

21 blocked punts

last Eric Kumah (3 yds) at Florida State (9/3/18)

9 kickoff returns

last Demitri Knowles (93 yds) at North Carolina (10/6/12)

5 blocked field goals

last Adonis Alexander (75 yds) at Duke (11/5/16)

1 fumble recovery

last Tee Butler (in End Zone) vs. Syracuse (10/16/99)

1 fumble return

last Andrew Motuapuaka (on KO) vs. Western Michigan (9/27/14)

 11 total safeties on special teams last vs. Liberty (9/3/16)

2018 VIRGINIA TECH ROSTERS

<u>ALPI</u>	<u> IABETICAL</u>		NUN	MERICAL							
No.	Name F	os.	No.	Name	vl	Pos.	Ht.	Wt.	CI.	Hometown	High School/Last School
46	Eli Adams	DL	2	Hendon Hooker	-	QB	6' 4"	225	r-Fr.	Greensboro, N.C.	Dudley
49	Keshon Artis	LB	2	Jeremy Webb	-	DB	6' 4"	202	Jr.	East Mims Fla.	Stevenson/ASA College
23	Rayshard Ashby	LB	3	Caleb Farley	-	DB	6' 2"	202	r-Fr.	Hickory, N.C.	Maiden
63	Daniel Bailey	OL	4	Dax Hollifield	-	LB	6' 1"	243	Fr.	Shelby, N.C.	Shelby
43	Cole Beck	RB	4	Quincy Patterson II	-	QB	6' 4"	236	Fr.	Chicago, III.	Solorio Academy
90	Jaevon Becton	DL	5	Bryce Watts	1	DB	6' 0"	177	So.	Toms River, N.J.	Toms River North
46	Malik Bell	TE	5	Ryan Willis	-	QB	6' 4"	223	r-Jr.	Overland Park, Kan.	Bishop Miege
40	Emmanuel Belmar	DL	6	Hezekiah Grimsley	1	WR	6' 0"	185	So.	Williamsburg, Va.	Lafayette
42	Cole Blaker	TE	7	Devon Hunter	1	DB	6' 0"	225	So.	Chesapeake, Va.	Indian River
34	Tink Boyd	WR	8	Phil Patterson	1	WR	6' 2"	202	r-So.	Virginia Beach, Va.	Bayside
91	Oscar Bradburn	Р	8	Ricky Walker	3	DL	6' 2"	300	r-Sr.	Hampton, Va.	Bethel
53	Aiden Brown	OL	9	Khalil Ladler	1	DB	5'11"	192	r-So.	Stone Mountain, Ga.	•
43	Xavier Burke	DL	11	Houshun Gaines	2	DL	6' 3"	235	r-Jr.	Rocky Mount, N.C.	Nash Central
52	Austin Cannon	OL	11	Tre Turner		WR	6' 2"	187	Fr.	Greensboro, N.C.	Northwest Guilford
27	Armani Chatman	DB	12	Nadir Thompson	-	DB	5'10"	177	Fr.	Rocky Mount, N.C.	Southern Nash
65	Matt Christ	OL	13	Jalen Holston	1	RB	5'11"	219	So.	Stockbridge, Ga.	Stockbridge
61	Kyle Chung	OL	14	Damon Hazelton	-	WR	6' 2"	222	r-So.	Baltimore, Md.	Franklin/Ball State
	Tre Coghill III	WR	16	Coleman Fox	1 -	WR	5'11"	195	r-Jr.	Salem, Va.	Salem
38	Nicolas Conforti	WR	16	Hunter Green Divine Deablo		DB DB	6' 1" 6' 3"	182	Fr. r-So.	Knoxville, Tenn. Winston-Salem. N.C.	Webb School
22	Chamarri Conner	DB	17		2	QВ	6'1"	220	r-So. r-So.		Saline
20	D.J. Crossen	DB	17	Josh Jackson	1	DB	6'1"	215 187	r-So. r-So.	Ann Arbor, Mich.	Camden Catholic
58	Walker Culver	OL	18 19	Tyree Rodgers DeJuan Ellis	<u>'</u>	WR	5'11"	171	1-30. Fr.	Camden, N.J. Accokeek, Md.	
	Chris Cunningham	TE	20	D.J. Crossen	_	DB	6'1"	191	Fr.	Greensboro, N.C.	McDonogh School Dudley
39	Sean Daniel	WR	21	Reggie Floyd	2	DB	6' 0"	222	Jr.	Manassas, Va.	Stonewall Jackson
77	Christian Darrisaw	OL	22	Chamarri Conner	-	DB	6' 0"	206	Fr.	Jacksonville, Fla.	Trinity Christian Academy
17	Divine Deablo	DB	23	Rayshard Ashby	_	LB	5'10"	230	r-Fr.	Chesterfield, Va.	L.C. Bird
	Clay Dean	DL	24	Terius Wheatley	_	RB	6' 0"	197	r-Fr.	Ann Arbor, Mich.	Pioneer
35	Zion Debose	DL TE	26	Jovonn Quillen	2	DB	6' 0"	187	Jr.	Hampton, Va.	Hampton
89 64	Drake Deluliis Sam DeLuke	LS	27	Armani Chatman	-	DB	5'11"	183	Fr.	Virginia Beach, Va.	Bishop Sullivan Catholic
88	Samuel Denmark	WR	28	Jermaine Waller	_	DB	6' 1"	182	Fr.	Washington, D.C.	Avalon School
44	Devin Dews	WR	29	Dalton Keene	1	TE	6' 4"	246	So.	Littleton, Colo.	Chatfield
67	Gideon Driscoll	DL	29	Ishmiel Seisay	_	DB	5' 9"	190	r-Jr.	Springfield, Va.	St. Stephen's & St. Agnes
60	Silas Dzansi	OL	30	Tyler Matheny	_	DB	6'1"	196	Fr.	Fairfax, Va.	Lake Braddock
19	DeJuan Ellis	WR	30	Caleb Steward	_	RB	5'11"	215	Fr.	Jacksonville, Fla.	Ed White
3	Caleb Farley	DB	31	Nasir Peoples	-	DB	6'0''	190	Fr.	Abington, Pa.	Archbishop Wood
21	Reggie Floyd	DB	32	Steven Peoples	3	RB	5' 9"	222	Sr.	Galax, Va.	Galax
16	Coleman Fox	WR	33	Deshawn McClease	1	RB	5' 9"	197	r-Jr.	Chesapeake, Va.	Oscar Smith
47	Darius Fullwood	DL	34	Tink Boyd	_	WR	5'10"	172	Fr.	Chesterfield, Va.	Trinity
11	Houshun Gaines	DL	34	Alan Tisdale	_	LB	6' 3"	214	Fr.	Greensboro, N.C.	Page
45	TyJuan Garbutt	DL	35	Zion Debose	-	DL	6' 1"	250	r-Fr.	Salisbury, N.C.	North Rowan
72	Brennon Garrison	OL	36	Bradley Parcell	-	DB	5'11"	198	r-Jr.	Rocky Mount, Va.	Franklin County
16	Hunter Green	DB	37	Nicolas Conforti	-	WR	5'11"	195	r-Fr.	Vienna, Va.	James Madison
	Jaylen Griffin	LB	37	Devante Smith	-	DB	6' 1"	211	r-Fr.	Manassas, Va.	Stonewall Jackson
	Daniel Griffith	LB	38	Tre Coghill III	-	WR	5'10"	173	r-Fr.	Fredericksburg, Va.	Mountain View
6	Hezekiah Grimsley	WR	39	Sean Daniel	-	WR	5' 9"	180	r-Jr.	Chesapeake, Va.	Oscar Smith
47	Justin Hairston	WR	39	Adam Lytle	-	DB	6'1"	203	Fr.	Yorktown, Va.	York
57	John Harris	OL	40	Emmanuel Belmar	1	DL	6' 2"	250	r-So.	Suwanee, Ga.	Collins Hill
14	Damon Hazelton	WR	40	Travis Williams	-	WR	6' 3"	204	Fr.	Lorton, Va.	Hayfield
55	Jarrod Hewitt	DL	41	Jaylen Griffin	-	LB	6' 1"	247	r-Fr.	Rome, Ga.	Rome
4	Dax Hollifield	LB	42	Cole Blaker	-	TE	6' 3"	245	r-Fr.	Narrows, Va.	Narrows
13	Jalen Holston	RB	43	Cole Beck	-	RB	6' 1"	194	Fr.	Blacksburg, Va.	Blacksburg
2	Hendon Hooker	QB	43	Xavier Burke	1	DL	6' 3"	285	r-Jr.	Lawrenceville, Va.	Brunswick
7 5	Zachariah Hoyt	OL	44	Devin Dews	-	WR	6' 1"	169	Fr.	Appomattox, Va.	Appomattox
7	Devon Hunter	DB	44	Dylan Rivers	1	LB	6' 1"	232	So.	Sherando, Va.	Sherando
17	Josh Jackson	QB	45	TyJuan Garbutt	-	DL	6' 1"	245	r-Fr.	Fredericksburg, Va.	Riverbend
71	T.J. Jackson	OL	45	Jacob Van Landingham	-	WR	5'11"	194	Fr.	Franklin, Tenn.	Page
93	Brian Johnson	K	46	Eli Adams	-	DL	5'11"	240	Fr.	Rock Hill, S.C.	South Pointe
56	Joe Kane	OL	46	Malik Bell	-	TE	6' 0"	249	Fr.	Mineral, Va.	Louisa
	Gene Kastleburg	OL	47	Darius Fullwood	1	DL	6' 3"	274	r-Jr.	College Park, Md.	Our Lady of Good Counsel
51		OL	47	Justin Hairston	-	WR	6' 0'	177	r-Fr.	Manassas, Va.	Osborn Park
51 50	Patrick Kearns								_	01 1 1/	
50			48	Daniel Griffith	1	LB	6' 0"	233	r-So.	Chesapeake, Va.	Nansemond-Suffolk Academ
	Dalton Keene Kenneth King	TE LS	48 49	Daniel Griffith Keshon Artis	1	LB LB	6' 0" 6' 0"	233 227	r-So. Fr.	Chesapeake, Va. Chesapeake, Va.	Nansemond-Suffolk Academ Oscar Smith

VV 2018 VIRGINIA TECH FOOTBALL

70	Kevin Kish	OL	51	Gene Kastleburg	-	OL	6' 0"	301	r-Fr.	Richmond, Va.	Benedictine College Prep
83	Eric Kumah	WR	52	Austin Cannon	1	OL	6' 2"	317	r-So.	Mechanicsville, Va.	Atlee/Fork Union
9	Khalil Ladler	DB	53	Aiden Brown	-	OL	6' 2"	300	r-Fr.	Silver Spring, Md.	Bullis School
39	Adam Lytle	DB	54	Lecitus Smith	-	OL	6' 3"	313	r-Fr.	Fitzgerald, Ga.	Fitzgerald
30	Tyler Matheny	DB	55	Jarrod Hewitt	1	DL	6' 1"	282	r-So.	Venice, Fla.	Venice
33		RB	55	Luke Tenuta	-	OL	6' 7"	285	Fr.	Crozet, Va.	Western Albemarle
66	Louis Mihota	OL	56	Clay Dean	-	DL	6' 3"	280	r-So.	Waterford, Va.	Woodgrove
99	Vinny Mihota	DL	56	Joe Kane	-	OL	6' 2"	281	Fr.	Wake Forest, N.C.	Heritage
82	James Mitchell	TE	57	John Harris	-	OL	6' 3"	282	Fr.	Hoschton, Ga.	Mill Creek
69	Yosuah Nijman	OL	57	Zack Treser	-	LB	6' 5"	225	r-Jr.	Blacksburg, Va.	Blacksburg
36	Bradley Parcell	DB	58	Walker Culver	-	OL	6' 4"	277	Fr.	Soddy-Daisy, Tenn.	Baylor School
8	Phil Patterson	WR	58	Nathan Proctor	-	DL	6' 2"	240	r-Fr.	Indian Head, Md.	Lackey
4	Quincy Patterson II		59	Kenneth King	-	LS	6' 3"	207	Fr.	Roanoke, Va.	Patrick Henry
31	Nasir Peoples	DB	60	Silas Dzansi	-	OL	6' 5"	315	r-Fr.	Woodbridge, Va.	C.D. Hylton
32	Steven Peoples	RB	61	Kyle Chung	3	OL	6' 3"	310	r-Sr.	Ponte Vedra Beach,	
74	Braxton Pfaff	OL	63	Daniel Bailey	-	OL	6' 3"	303	r-Jr.	Abingdon, Va.	Abingdon
98	Robert Porcher	DL	64	Sam DeLuke	-	LS	5' 10"	235	Fr.	Wake Forest, N.C.	Wake Forest
58	Nathan Proctor	DL	65	Matt Christ	-	OL	6' 3"	280	r-Jr.	Sterling, Va.	Dominion
98	Caleb Quick	K	66	Louis Mihota	-	OL	6' 2"	278	Fr.	Fredericksburg, Va.	Massaponax
26	Jovonn Quillen	DB	67	Gideon Driscoll	-	DL	6' 5"	269	Fr.	Blacksburg, Va.	Blacksburg
87	Nick Reisenweaver	WR	68	Connor Kish	-	OL	6' 2"	305	r-Jr.	Oceanside, Calif.	El Camino
44	Dylan Rivers	LB	69	Yosuah Nijman	3	OL	6' 7"	314	Sr.	Maplewood, N.J.	Columbia
18	Tyree Rodgers	DB	70	Kevin Kish	-	OL	6' 2"	290	r-Jr.	Oceanside, Calif.	El Camino
29	Ishmiel Seisay	DB	71	T.J. Jackson	-	OL	6' 6"	333	r-So.	Cumberland, Va.	Cumberland County
97	Oscar Shadley	LS	72	Brennon Garrison	-	OL	6' 1"	296	r-Fr.	Orange, Va.	Fork Union
81	Darryle Simmons	WR	74	Braxton Pfaff	2	OL	6' 5"	315	r-Sr.	Lynchburg, Va.	Liberty Christian Academy
95	Nigel Simmons	DL	75	Zachariah Hoyt	1	OL	6' 5"	308	r-So.	Salem, Va.	Salem
37	Devante Smith	DB	77	Christian Darrisaw	-	OL	6' 5"	295	Fr.	Upper Marlboro, Md.	Riverdale Baptist/Fork Union
80	Kaleb Smith	WR	79	Tyrell Smith	2	OL	6' 3"	300	r-Jr.	N. Brunswick, N.J.	Don Bosco Prep
54	Lecitus Smith	OL	80	Kaleb Smith	-	WR	6' 2"	206	Fr.	Bumpass, Va.	Louisa County
79	Tyrell Smith	OL	81	Darryle Simmons	-	WR	6' 2"	212	Fr.	Philadelphia, Pa.	St. Joe's Prep
30	Caleb Steward	RB	82	James Mitchell	-	TE	6' 3"	239	Fr.	Big Stone Gap, Va.	Union
92	Jordan Stout	P/K	83	Eric Kumah	2	WR	6' 2"	225	Jr.	Woodbridge, Va.	Forest Park
96	Jimmie Taylor	DL	85	Chris Cunningham	2	TE	6' 2"	245	r-Jr.	Jacksonville, Fla.	Atlantic Coast
55	Luke Tenuta	OL	87	Nick Reisenweaver	-	WR	6' 1"	195	r-So.	Mechanicsville, Va.	Lee-Davis
90	Corey Thomas	WR	88	Samuel Denmark	-	WR	6' 0"	182	r-So.	Huger, S.C.	Hanahan
12	Nadir Thompson	DB	89	Drake Deluliis	-	TE	6' 5"	242	r-Fr.	Charlotte, N.C.	Providence
34	Alan Tisdale	LB	90	Jaevon Becton	-	DL	6' 4"	250	Fr.	Virginia Beach, Va.	Ocean Lakes
57	Zack Treser	LB	90	Corey Thomas	-	WR	6' 4"	223	So.	Chantilly, Va.	Chantilly
11	Tre Turner	WR	91	Oscar Bradburn	1	Р	6' 1"	211	So.	Sydney, Australia	Sydney Secondary College
45	Jacob Van Landingham	ı WR	92	Jordan Stout	-	P/K	6' 2"	197	r-Fr.	Honaker, Va.	Honaker
8	Ricky Walker	DL	93	Brian Johnson	-	K	6' 1"	185	r-So.	Washington, D.C.	Gonzaga
28	Jermaine Waller	DB	95	Nigel Simmons	-	DL	6' 2"	209	Fr.	Newport News, Va.	Heritage
5	Bryce Watts	DB	96	Jimmie Taylor	-	DL	6' 2"	265	r-So.	Jacksonville, N.C.	Southwest-Onslow
2	Jeremy Webb	DB	97	Oscar Shadley	-	LS	6' 0"	235	Fr.	Naples, Fla,	Golden Gate
24	Terius Wheatley	RB	98	Robert Porcher	-	DL	6'1"	272	r-Fr.	Orlando, Fla.	Dr. Phillips
40	Travis Williams	WR	98	Caleb Quick	-	K	6' 1"	159	Fr.	Westfield, Ind.	Guerin Catholic
5	Ryan Willis	QB	99	Vinny Mihota	3	DL	6' 5"	297	r-Sr.	Fredericksburg, Va.	Massaponax

PRONUNCIATIONS

Robert PORCHER poor-SHAY	HEZEKIAH Grimsley hez-uh-KY-uh	RAYSHARD Ashby RAY-shard
JOVONN Quillenjoe-VAHN	JARROD Hewitt Jared	JAEVON Becton JAY-vahn
Ishmiel SEISAY SEE-say	Dax HOLLIFIELD HOLLY-field	Matt CHRISTCRIST
LECITUS Smithleh-SEE-tis	DEVON Hunter DEVIN	CHAMARRI Conner
Luke TENUTA	KHALIL Ladler kuh-LEEL	Zion DEBOSE duh-BOZE
TERIUS Wheatley TEH-ree-is	Vinny MIHOTA muh-HOE-ta	Drake DEIULIIS DUEL-ee-is
	YOSUAH NIJMANYOSH-u-ah NYJ-man	Silas DZANSI JAN-zee
	Braxton PFAFF FAFF	HOUSHUN GainesHOW-shun

UNOFFICIAL DEPTH CHART (AS OF 11/19/18)



			NI	~	Ь
ш		L	W		L

Pos.	No.	Player	Yr., Ht., Wt., Hometown
WR	14	DAMON HAZELTON	r-So., 6-2, 222, Baltimore, Md.
	8	Phil Patterson	r-So., 6-2, 202, Virginia Beach, Va.
LT	77	CHRISTIAN DARRISAW	Fr., 6-5, 295, Upper Marlboro, Md.
	60	Silas Dzansi	r-Fr., 6-5, 315, Woodbridge, Va.
LG	61	KYLE CHUNG	r-Sr., 6-3, 310, Ponte Vedra Beach, Fla.
	54	Lecitus Smith	r-Fr., 6-3, 313, Fitzgerald, Ga.
С	75	ZACHARIAH HOYT	r-So., 6-5, 308, Salem, Va.
	79	Tyrell Smith	r-Jr., 6-3, 305, North Brunswick, N.J.
RG	74	BRAXTON PFAFF	r-Sr., 6-5, 315, Lynchburg, Va.
	52	Austin Cannon	r-So., 6-2, 317, Mechanicsville, Va.
RT	69	YOSUAH NIJMAN	Sr., 6-7, 314, Maplewood, N.J.
	71	T.J. Jackson	r-So., 6-6, 333, Cumberland, Va.
TE	29	Dalton Keene	So., 6-4, 246, Littleton, Colo.
OR	85	Chris Cunningham	r-Jr., 6-2, 245, Jacksonville, Fla.
QB	5	RYAN WILLIS	r-Jr., 6-4, 223, Overland Park, Kan.
	2	Hendon Hooker	r-Fr., 6-4, 225, Greensboro, N.C.
RB	33	Deshawn McClease	r-So., 5-9, 197, Chesapeake, Va.
OR	32	Steven Peoples	Sr., 5-9, 222, Galax, Va.
WR	6	HEZEKIAH GRIMSLEY	So., 6-0, 185, Williamsburg, Va.
	16	Coleman Fox	r-Jr., 5-11, 195, Salem, Va.
WR	83	ERIC KUMAH	Jr., 6-2, 225, Woodbridge, Va.
	11	Tré Turner	Fr., 6-2, 187, Greensboro, N.C.

DEFENSE

Pos.	No.	Player	Yr., Ht., Wt., Hometown
LDE	35	ZION DEBOSE	r-Fr., 6-1, 250, Salisbury, N.C.
	58	Nathan Proctor	r-Fr., 6-2, 240, Indian Head, Md.
NT	55	JARROD HEWITT	r-So., 6-1, 282, Venice, Fla.
	98	Robert Porcher	r-Fr., 6-1, 260, Orlando, Fla.
DT	8	RICKY WALKER	r-Sr., 6-2, 300, Hampton, Va.
	99	Vinny Mihota	r-Sr., 6-5, 297, Fredericksburg, Va.
RDE	40	EMMANUEL BELMAR	r-So., 6-2, 250, Suwanee, Ga.
	45	TyJuan Garbutt	r-Fr., 6-1, 245, Fredericksburg, Va.
OLB	44	DYLAN RIVERS	So., 6-1, 232, Sherando, Va.
	4	Dax Hollifield	Fr., 6-1, 243, Shelby, N.C.
MLB	23	RAYSHARD ASHBY	So., 5-10, 230, Chesterfield, Va.
	49	Keshon Artis	Fr., 6-0, 233, Chesapeake, Va.
WHIP	9	KHALIL LADLER	r-So., 5-11, 192, Stone Mountain, Ga.
	31	Nasir Peoples	Fr., 6-0, 190, Abington Pa.
FS	17	DIVINE DEABLO	r-So., 6-3, 220, Winston-Salem, N.C.
	18	Tyree Rodgers	r-So., 6-1, 187, Camden, N.J.
ROVER	21	REGGIE FLOYD	Jr., 6-0, 222, Manassas, Va.
	22	Chamarri Conner	Fr., 6-0, 206, Jacksonville, Fla.
LCB	5	BRYCE WATTS	So., 6-0, 177, Toms River, N.J.
	28	Jermaine Waller	Fr., 6-1, 182, Washington, D.C.
RCB	3	CALEB FARLEY	r-Fr., 6-2, 202, Hickory, N.C.
KCD	3 26	Jovonn Quillen	Jr., 6-0, 187, Hampton, Va.
	20	Jovoini Quillen	Ji., 0-0, 107, Hampton, va.

SPECIALISTS

OSCAR BRADBURN

Pos.	No.	Player	Yr., Ht., Wt., Hometown	LS	97	OSCAR SHADLEY	Fr., 6-0, 235, Naples, Fla.
K	93	Brian Johnson	r-So., 6-1, 185, Washington, D.C.		64	Sam DeLuke	Fr., 5-10, 235, Wake Forest, N.C.
OR	92	Jordan Stout	r-Fr., 6-2, 197, Honaker, Va.				
				KR	3	Caleb Farley	r-Fr., 6-2, 202, Hickory, N.C.
P	91	OSCAR BRADBURN	So., 6-1, 211, Sydney, Australia	OR	24	Terius Wheatley	r-Fr., 6-0, 197, Ann Arbor, Mich.
	92	Jordan Stout	r-Fr., 6-2, 197, Honaker, Va.	OR	33	Deshawn McClease	r-So., 5-9, 197, Chesapeake, Va.
ко	92	JORDAN STOUT	r-Fr., 6-2, 197, Honaker, Va.	PR	14	Damon Hazelton	r-So., 6-2, 222, Baltimore, Md.
	93	Brian Johnson	r-So., 6-1, 185, Washington, D.C.				

So., 6-1, 211, Sydney, Australia

QB RECORDS SINCE 1987

Sorted by winning percentage, minimum 13 starts.

Name	Years	Record	Pct.
Vick, Michael	1999-00	20-1	.952
Druckenmiller, Jim	1995-96	20-4	.833
Taylor, Tyrod	2007-10	34-8	.810
Noel, Grant	2001-02	10-4	.714
Evans, Jerod	2016	10-4	.714
Glennon, Sean	2006-08	18-8	.692
Jackson, Josh	2017-	11-5	.688
Randall, Bryan	2002-04	26-12	.684
Thomas, Logan	2011-13	26-14	.650
Clark, Al	1997-98	12-7	.632
DeShazo, Maurice	1992-94	19-14-1	.586
Brewer, Michael	2014-15	11-9	.550
Furrer, Will	1988-91	16-18-1	.486

CAREER 300-YARD PASSING GAMES

Player	Years	Gms
1. Logan Thomas	2011-13	4
2. Jerod Evans	2016	3
Bryan Randall	2001-04	3
4. Michael Brewer	2014-15	2
Sean Glennon	2004-08	2
Josh Jackson	2017-	2
Ryan Willis	2018-	2
8. Maurice DeShazo	1990-94	1
Jim Druckenmiller	1993-96	1
Will Furrer	1988-91	1
Tyrod Taylor	2007-10	1
Marcus Vick	2003-05	1

POWER FIVE WIN LEADERS

MOST WINS 1996-Present

1.	Ohio State	241
2.	Oklahoma	224
3.	Florida State	220
	Alabama	220
5.	Georgia	217
6.	Wisconsin	214
7.	LSU	212
8.	Virginia Tech	210
9.	Florida	209
10.	USC	206

MOST 10-WIN SEASONS

1999-Present	
1. Oklahoma	16
2. Ohio State	14
Alabama	13
4. Virginia Tech	12
TCU	12

HOKIES WINNING IN FIELD POSITION

- Joey Slye's big leg was a weapon for Virginia Tech the past four seasons but redshirt freshman Jordan Stout has seamlessly carried on the Hokies' success in winning the hidden yardage battle.
- 49 of the Honaker, Virginia native's 53 kickoffs have gone for touchbacks, a percentage that leads the FBS.
- Between Stout and punter Oscar Bradburn, Tech's opponents have only 277 return yards this season.

FBS Leaders - Touchback Percentage

Pct.
92.4
90.7
87.6
85.1
84.9

P5 Leaders - Total Opp. Return Yards

School	Yds
1. Stanford	86
2. LSU	185
3. Georgia	241
4. Auburn	252
5. Virginia Te	ech 277

HAZELTON MAKING AN IMPACT

- Ball State transfer Damon Hazelton has lived up to the hype IN 2018
- His eight TD catches are tied for the most in the ACC and his 76.3 receiving yards per game ranks fifth in the conference.
- •His eight receiving touchdowns are tied for sixth on Virginia Tech's single season TD chart.
- He has three 100-yard receiving games, tied for the second most in the conference.
- Hazelton put up 100-yard receiving games in back-to-back weeks (vs. W&M, at ODU) and scored a touchdown in his first five games as a Hokie.
- Against Notre Dame (10/6), Hazelton tied WR Isaiah Ford's program record of five consecutive games with a receiving TD (list below).
- He registered his first 100-yard receiving game as a Hokie vs. William & Mary (9/8) and his first catch in a VT uniform was a 10-yard TD catch vs. Florida State (9/3).
- The Baltimore native racked up 51 catches for 505 yards in 11 games for Ball State as a true freshman
- He transferred from Ball State and was recommended to Tech wide receivers coach Holmon Wiggins by Texas A&M wide receivers coach Aaron Moorehead, who coached wide receivers for the Hokies from 2013-14.
- He sat out last season due to NCAA transfer rules, redshirted, and made friends with New York Giants wide receiver Odell Beckham, Jr. while working out with trainer Jamal Liggin.
- Hazelton is also on verge of setting Virginia Tech's single season for receiving TDs by a first year player

Virginia Tech Record Book Receiving TDs, First-Year Player

Player	TDs	Year
 Ricky Hall 	8	1998
Damon Hazelton	8	2018
Bucky Hodges	7	2014
4. Isaiah Ford	6	2014
5. Josh Hyman	5	2004
6. Chris Cunningham	4	2016
Sean Savoy	4	2017

TRE TURNER = MONEY PLAYS

- Freshman WR Tre Turner has turned into a key target when the Hokies need a "money play", a play resulting in a first down or a touchdown.
- Of Turner's 18 career receptions, 12 have gone for a first down and two have been touchdowns.
- Turner's first eight catches of his career went for first downs.
- The Greensboro, N.C., native has caught 18 passes this season for 327 yards, an average of 18.1 yards per catch.

11 PLAYERS MAKE FIRST STARTS FOR THE #LPD

- Virginia Tech's defense has had 11 different players make their first career start this season, the most in the FBS.
- With only three starters back on defense, it's been a while since defensive coordinator Bud Foster has had a defensive unit this inexperienced when looking at career starts.
- The Hokies' 55 career returning starts are the fewest since the 2000 squad brought back 42 starts.
- Foster's fewest defensive starters since becoming defensive coordinator in 1996 was three following the National Championship game season in 1999.

YEAR 2018	# STARTERS	CAREER STARTS 55
2017	8	160
2016	6	104
2015	8	145
2014	5	106
2013	9	205
2012	9	148
2011	6	72
2010	5	64
2009	6	108
2008	4	69
2007	8	161
2006	5	74
2005	6	110
2004	5	100
2003	9	139
2002	4	84
2001	9	105
2000	3	42
1999	7	112
1998	8	94
1997	5	51
1996	6	122

HOKIES SET TO HONOR 12 SENIORS

- Of Virginia Tech's 12 seniors, Kyle Chung, Vinny Mihota, Braxton Pfaff and Yosuah Nijman have all registered 20 or more starts in their careers.
- Chung, Carroll and Walker have already earned their degrees from Virginia Tech

68	Connor Kish	OL
70	Kevin Kish	OL
36	Bradley Parcell	DB
57	Zack Treser	LB
29	Ishmiel Seisay	DB
86	C.J. Carroll	WR
74	Braxton Pfaff	OL
69	Yosuah Nijman	OL
99	Vinny Mihota	DL
32	Steven Peoples	RB
61	Kyle Chung	OL
8	Ricky Walker	DL

WILLIS ALREADY SETTING RECORDS

- Redshirt junior Ryan Willis is already etching his name in the Virginia Tech record book through his first three starts as a Hokie.
- Willis is the first Tech QB since Logan Thomas in 2013 to throw for more than 300 yards in back-to-back games.
- He's also the first Hokie signal caller to throw for 300+ yards in his first two starts.
- In his first start since Nov. 11 2016 at Baylor as a Kansas Jayhawk, Willis threw for 332 yards on 17 of 27 passing with a career high three touchdown passes in Virginia Tech's 31-14 win at No. 22 Duke (9/29).
- Willis' 332 passing yards were the most for a QB making his first start at Virginia Tech.
- The win marked Willis' first career win as a starter and his third career 300-yard passing game.
- Willis was only the second Virginia Tech quarterback to make his first two starts with the Hokies against ranked teams; joining Bryan Randall in 2002 vs. No. 14 LSU and No. 16 Marshall.

HOKIES HAVE NFL BLOODLINES

• Virginia Tech has multiple players on its roster this season that grew up in NFL households:

C Kyle Chung: father, Eugene, was an All-American offensive lineman at Virginia Tech and a first round pick of the New England Patriots. He's currently on the Philadelphia Eagles' coaching staff.

DL Robert Porcher: father, Robert, was a first round pick of the Detroit Lions where he was a three-time Pro Bowler. He finished his career with 95.5 sacks in 12 seasons.

RB Terius Wheatley: father, Tyrone, was a three-time first-team All-Big Ten selection at Michigan, a first round pick of the New York Giants and went on to play 10 seasons in the NFL.

LB Keshon Artis: family cousin, Kenny Easley, was the fourth overall pick taken in 1981 by Seattle where he went to five Pro Bowls and had his No. 45 retired. He was inducted into the Pro Football Hall of Fame in 2017.

HOKIES STOP ANOTHER STREAK

- In its history, Virginia Tech has been known to stop some of their ranked opponents' significant streaks.
- This season, the Hokies halted yet another streak:

<u>Significant Streaks Stopped by the Hokies</u> <u>Texas</u> (12/31/95): 28-10 win in the 1995 Sugar Bowl snapped a nine-game win streak.

Texas A&M (9/21/02): 13-3 win broke the Aggies' 29-game non-conference win streak.

Miami (11/1/03): 31-7 victory snapped their 39-game regular season win streak.

Ohio State (9/6/14): 35-21 upset in broke its 25-game regular season win streak.

North Carolina (10/8/16): 34-3 drubbing over the Tar Heels broke their nine-game home win streak.

Duke (9/29/18): 31-14 win broke the Blue Devils' seven-game win streak dating back to 2017.

GAME-WINNING DRIVE LIFTS VT

- The Hokies' 18 play, 98-yard game-winning touchdown drive at North Carolina (10/13) is tied for the fourth-longest drive in program history and stands as the longest game-winning drive in program history.
- North Carolina was ready to put the game away, driving to the Tech one-yard line midway through the fourth quarter. But then Tyree Rodgers forced a fumble from UNC tailback Michael Carter that Jovonn Quillen recovered at the Tech 2 with 6:13 remaining in the game.
- The drive took 18 plays, tied for the third most in a TD drive in Tech history, in 5:54 that ended with a one-yard TD grab by TE Dalton Keene.

Longest TD Drives since 1987

Opponent	Yds.	Score
1. Virginia (11/26/16)	99	W, 52-10
Duke (10/26/13)	99	L, 13-10
at Maryland (10/20/05)	99	W, 28-9
4. at North Carolina (10/13/18)	98	W, 22-19
at Duke (11/15/14)	98	W, 17-16
Western Michigan (9/8/01)	98	W, 31-0
at Tulane (10/24/87)	98	L, 57-38
Duke (10/26/13) at Maryland (10/20/05) 4. at North Carolina (10/13/18) at Duke (11/15/14) Western Michigan (9/8/01)	99 99 98 98	L, 13-10 W, 28-9 W, 22-19 W, 17-16 W, 31-0

FARLEY FIGHTS THROUGH ADVERSITY

- It's been a long and tumultuous road for redshirt freshman DB Caleb Farley, who has two interceptions in three starts at cornerback for Virginia tech.
- After racking up 78 yards of total offense (61 receiving yards, 17 rushing yards) in the 2017 spring game, Farley tore his ACL on the first day of fall camp that kept him out the remainder of the season.
- Off the field, Farley dealt with another major blow personally in January 2018 when his mother succumbed to nearly a decade-long battle with cancer.
- Farley, who cornerbacks coach Brian Mitchell called a "borrowed wide receiver", moved from wideout to cornerback in the spring and is listed as a second-string corner and is expected to return punts and kicks.

ECU VS. VT: THE GAME THAT WASN'T

- The Hokies' week three contest vs. East Carolina was the first canceled game for Virginia Tech since its season opener vs. Georgia Tech in 2000.
- Tech went on to go 11-1 that season with a victory over Clemson in the 2001 Gator Bowl.
- Ironically enough, the Hokies' week three opponent that season was also East Carolina.

LPD LEADS TECH IN WIN AT FSU

- Virginia Tech's dominating 24-3 victory at Florida State was the Hokies' first win in Tallahassee since Nov. 16, 1974.
- The Hokies improved to 100-1 under Bud Foster at defensive coordinator when they hold opponents to 10 points or fewer.
- It was only the fifth time since 1996 under Foster and the third time on the road that the Hokies held a ranked opponent to three points or less
- It marked the first time in program history that Virginia Tech opened with ranked opponents in back-to-back seasons and won both games after dropping its previous 10 matchups.
- The Hokies held the Seminoles to their lowest point total at home since 2008 when FSU also put up three points against Wake Forest.
- Justin Fuente moved to 4-0 all-time against Willie Taggart as a head coach.

ACTIVE STARTS CHART

	2018	Streak	Career
Ashby, R. (LB)	8	1	8
Belmar, E. (DE)	7	1	8
Bradburn (P/H)	10	22	22
Chung, K. (OL)	10	23	26
Cunningham, C. (TE)	1	-	5
Darrisaw, C. (OL)	9	7	9
Deablo, D. (DB)	8	5	8
Dzansi, S. (OL)	1	-	1
Farley, C. (DB)	10	10	10
Floyd, R. (DB)	9	1	21
Gaines, H. (DL)	9	-	11
Garbutt, T. (DL)	2	2	2
Grimsley, H. (WR)	4	-	5
Hazelton, D. (WR)	9	1	9
Hewitt, J. (DL)	7	-	7
Hollifield, D. (LB)	3	-	3
Holston, J. (RB)	1	1	2
Hoyt, Z. (OL)	7	2	7
Jackson, J. (QB)	3	-	16
Johnson, B. (K)	10	10	12
Keene, D. (TE)	10	22	22
Kumah, E. (WR)	9	_	17
Ladler, K. (DB)	8	1	10
McClease, D. (RB)	2	_	3
Mihota, V. (DL)	3	3	28
Nijman, Y. (OL)	10	10	32
Peoples, S. (RB)	7	_	16
Pfaff, B. (OL)	10	23	23
Quillen, J. (DB)	1	-	1
Rivers, D. (LB)	7	_	7
Rodgers, T. (DB)	3	_	3
Shadley, O. (LS)	10	10	10
Smith, L. (OL)	3	-	3
Stout, J. (K)	10	10	10
Turner, T. (WR)	2	2	2
Walker, R. (DL)	10	23	27
Watts, B. (DB)	9	1	9
Wheatley, T. (RB)			2
Willis, R. (QB)	2 7	2 7	7
vviiio, it. (QD)	,	,	,

LONGEST ACTIVE STREAKS

- Chung 23
- Pfaff 23
- Walker 23
- Bradburn 23
- Keene 22

HOKIES' SCORING STREAK

• Virginia Tech has scored in **306** straight games dating back to the 1995 season.

Rk.	School	Years	Games
1.	Florida	1988-	383
2.	Michigan	1984-14	365
3.	BYU	1975-03	361
4.	TCU	1992-	331
5.	Air Force	1992-17	306
	Virginia Tech	1995-	306
7.	Georgia	1995-	300
8.	Nebraska	1996-	294
9.	Tennessee	1994-17	289
10.	Ohio State^	1993-16	283
11.	Texas	1980-04	282
12.	Washington State	1984-08	280
13.	Boise State	1997-	274
14.	Washington	1981-04	271
	Georgia Tech	1997-	271
16.	Texas Tech	1997-	270
17.	Oregon	1985-07	267
18.	Oklahoma	1998-	264
19.	Colorado	1988-08	242
20.	Kansas State	1996-15	234

Bold = active streak ^ = 13 games vacated by NCAA

Y7 2018 **VIRGINIA TECH** *F00TBALL*

KUMAH BREAKS OUT VS. FSU

- Junior WR Eric Kumah registered his first career multi-touchdown game in unique fashion at Florida State by becoming only the third Hokie since 1987 to have a return and receiving score in the same game.
- Kumah's TD off of a blocked punt by r-junior TE Chris Cunningham was Virginia Tech's 149th non-offensive touchdown scored since Frank Beamer's first season as head coach.
- His game-sealing TD catch in the 4th quarter went for 49 yards, a career-long reception.

SINGLE GAMES SINCE 1987 - RETURN TD AND RECEIVING TD Eric Kumah at Florida State (9/3/18)

Bucky Hodges vs. Virginia (11/28/14) Ricky Hall vs. West Virginia (10/31/98)

DARRISAW JOINS EXCLUSIVE CO.

- True freshman Christian Darrisaw was one of only nine true freshmen in the FBS to start in his team's season opener.
- He was named to ESPN's Midseason Freshman All-America team.

Player	Team	Pos.	Opponent
Spencer Burford	UTSA	LG	at Arizona State
Trace Clopton	So. Miss	C	vs. Jackson St.
Christian Darrisaw	VT	LT	at FSU
Zuri Henry	UTEP	LT	vs. No. Arizona
Donovan Laie	Arizona	LT	vs. BYU
Ilm Manning	Hawaii	LT	vs. CSU
Christaphany Murray	UCLA	С	vs. Cincinnati
Penei Sewell	Oregon	LT	vs. BGSU
Solo Vaipulu	Hawaii	RG	vs. CSU

THE BELL COW LEADS THE LPD

- With all of the talent on last year's Lunch Pail Defense that finished fourth in the nation in scoring defense and featured seven players currently on NFL rosters, defensive coordinator Bud Foster still called senior defensive tackle Ricky Walker the "Bell Cow" of his unit.
- After playing in 11 games as a true freshman, Walker took a redshirt year and came in 2016 as a redshirt sophomore where he racked up 28 tackles, 6.5 TFLs and four pass breakups.
- Last year was a career year for Walker who posted 41 tackles, 12.5 TFLs and 4.5 sacks in 13 starts.
- His performance helped him earn All-ACC Honorable Mention honors.
- Walker earned his degree in sociology in May and became a father over the summer.
- Walker's brother, Rijo, was a four-year letterwinner at UVA and is currently works on the staff with the College Football Playoff as its team operations coordinator.

HOKIES MAKE HISTORY AT 2018 DRAFT

- The 2018 NFL Draft was a historic one for the Hokies as the program saw Terrell and Tremaine Edmunds become the 12th and 13th first round draft picks in school history.
- The Edmunds brothers were the first set of brothers to be drafted in the first round of the draft.
- Virginia Tech had two players picked in the first for only the second time in program history and the first time since 2004.
- Tech's five draft picks overall were its most selections since five Hokies came off the board in 2010.
- When including Adonis Alexander's selection by Washington in the NFL's Supplemental Draft, the Hokies had six draftees, their most since 2008 (8).

Player	Pos.	Rd.	Pick	Team
Tremaine Edmunds	LB	1	16	Buffalo
Terrell Edmunds	S	1	28	Pittsburgh
Tim Settle	DT	5	26	Washington
Wyatt Teller	G	5	29	Buffalo
Greg Stroman	CB	7	23	Washington

2018 TURNOVER SUMMARY

Date	Opponent	Takes	Points Off	Gives	Points Off	TO Margin	Points Off Margin
			_			•	•
9/3	at Florida State	5	10	0	0	+5	+10
9/8	William & Mary	2	14	1	0	+1	+14
9/15	East Carolina	-	-	-	-	-	-
9/22	at Old Dominion	0	0	1	7	-1	-7
9/29	at Duke	1	3	0	0	+1	+3
10/6	Notre Dame	1	3	2	7	-1	-4
10/13	at North Carolina	a 2	14	2	3	0	+11
10/25	Georgia Tech	0	0	1	7	-1	-7
11/3	Boston College	1	0	2	7	-1	-7
11/10	at Pitt	1	7	0	0	+1	+7
11/17	Miami	0	0	3	7	-3	-7
11/23	Virginia	-	-	-	-	-	-
	Totals	13	51	12	38	+1	+13

I	Teams Under Fuente	2018	<u>Tech</u>	Career
ı	Home			
ı	Road			
ı	Neutral			
ı	Grass			
ı	Won Coin Toss			
ı	Lost Coin Toss			
ı	Fuente Teams' Record When			
ı	Leading after the 1st quarter	4-1	16-3	32-12
ı	Trailing after the 1st quarter	0-2	3-7	12-20
ı	Tied after the 1st quarter	0-3	4-4	5-5
ı	Leading at halftime	3-1	20-1	40-5
ı	Trailing at halftime			
ı	Leading after 3rd quarter			
ı	Trailing after 3rd quarter			
ı	Tied after 3rd quarter			
ı	Leading with less than 2:00 to play .			
ı	Trailing with less than 2:00 to play	1-6	1-14	2-34
ı	Tied with less than 2:00 to play	0-0	0-0	2-1
ı	Scores first			
ı	Opponent scores first			
ı	Scores 20+ points Opponent scores 20+ points	2-5	. 18-10	142-21
ı	Holds opponent to 20 points or less			
ı	Game is decided by 3 points or less	1-0	4-0	6-3
ı	Game is decided by 10 points or les			
ı	Fuente Teams' Record When			
ı	Less than 150 yards rushing			
ı	150+ yards rushing	2-3	19-7	40-13
ı	200+ yards passing			
ı	300+ yards passing	2-1	6-3	17-8
ı	300+ yards total offense			
ı	400+ yards total offense	1-1	6-2	17-3
ı	70+ total plays			
ı	80+ total plays	. 0-3	6-5	17-5
ı	Fuente Teams' Record When			
ı	Allowing less than 150 yards rushing			
ı	150+ yards rushing	1-5	5-10	10-21
ı	200+ yards passing			
ı	300+ yards passing	U-I	11_11	04-21
ı	400+ yards total offense			
ı	500+ yards total offense	1-2	3-3	7-8
ı	70+ total plays			
ı	80+ total plays			
ı	Fuente Teams' Record When			
ı	Committing fewer turnovers	3-1	16-2	31-9
ı	Committing more turnovers	0-5	2-12	6-25
ı	Turnovers are the same			
ı	Having fewer penalty yards			
ı	Penalty yards are even			
ı	Leading time of possession			
ı	Trailing time of possession			
J	Fuente Teams' High & Low Wate	r Marks	·	
ı	Largest halftime lead			
ı	Largest halftime deficit			
ı	Highest number of plays			
ı	Lowest number of plays Opponent highest number of plays			
ı	Opponent lowest number of plays			
ı	Warmest Game Temperature	85°	85°	94°
ı	Coldest Game Temperature	32°	37°	37°
ı	Fuente Teams' For			
l	Day Games	1-4	13-7	25-18
J	Night Games (5 p.m. kickoff or later)	. 3-2	10-7	24-19
J	Games with temperature 49 or below	v 0-3	3-4	6-7
l	Games with temperatures in 50s			
J	Games with temperatures in 60s Games with temperatures in 70s			
J	Games with temperatures in 70s Games with temperatures in 80s			
J	Games with temperatures in 90s			
J				
l				
J				
1				

JACKSON IN RARE COMPANY AS SOPHOMORE TEAM CAPTAIN

- Kyle Chung, Ricky Walker, Reggie Floyd and Josh Jackson were named the Hokies' team captains on 8/30.
- Jackson is one of only seven sophomores in the FBS to be named team captain:

Sophomore	Pos.	School
Paddy Fisher	LB	Northwestern
Armani Rogers	QB	UNLV
Jawon Pass	QB	Louisville
Adam Prentice	FB	Colorado State
Josh Jackson	QB	Virginia Tech
Collin Hill	QB	Colorado State
Tuf Borland	LB	Ohio State

3 HOKIES EARN DEGREES IN SPRING 2018

• Three Hokies, all key contributors, have already earned their degrees from Virginia Tech:

Player	Pos.	Major
C.J. Carroll	WR	Public Relations
Kyle Chung	OL	Sociology
Ricky Walker	DL	Sociology

HOKIES TOP TEAM OVER PAST 19 YEARS IN RIVALRY GAMES

- Over the past 19 seasons, Virginia Tech has dominated its in-state FBS rival like no other major program.
- While not an exhaustive list, here is a look at how the Hokies 19-1 record vs. UVA stacks up over the past 18 years against some of the other national in-state rivalries.
- Asterisk denotes the inclusion of a game played this season.

1.	RECORD 18-1 (.947)	TEAM Virginia Tech	RIVAL Virginia	RIVALRY/TROPHY Commonwealth Cup	CURRENT WIN STREAK 14 Games	TEAM Virginia Tech
2.	16-4 (.800)*	Oklahoma	Oklahoma St.	Bedlam	4 Games	Oklahoma
3.	15-5 (.789)*	USC	UCLA	Victory Bell	1 Games	UCLA
4.	14-5 (.737)	Washington	Washington St.	Apple Cup	5 Games	Washington
5.	13-6 (.684)	Oregon	Oregon State	Civil War	1 Game	Oregon
6.	12-7 (.632)	Stanford	California	Big Game	8 Games	Stanford
	12-7 (.632)	Clemson	South Carolina	The Palmetto Bowl	5 Games	Clemson
8.	10-9 (.526)	Auburn	Alabama	Iron Bowl	1 Game	Auburn
	10-9 (.526)	Ole Miss	Miss. State	Egg Bowl	1 Game	Ole Miss
10.	11-10 (.523)*	Florida State	Miami	(includes a bowl game)	2 Games	Miami
11.	10-10 (.500)*	Michigan St.	Michigan	Paul Bunyan	1 Game	Michigan
12.	9-10 (.473)	Florida	Florida State	Sunshine Showdown	5 Games	Florida State

2018 HONORS

Rayshard Ashby

ACC Linebacker of the Week (9/4)

Oscar Bradburn

Preseason Athlon Second-Team All-ACC Ray Guy Award Watch List Ray's 8, Week 4 (9/26) Ray's 8, Week 5 (10/1)

Kvle Chung

Rimington Award Watch List

Chris Cunningham

Pro Football Focus ACC Team of the Week (9/5)

Christian Darrisaw

ESPN Midseason Freshman All-American (10/15) 24/7 Midseason True Freshman All-America Team (10/17)

Caleb Farley

ACC Defensive Back of the Week (9/4) Athlon Defensive Freshman of the Week (9/5) Mayo Clinic Comeback Award Nominee Disney Spirit Award Nominee

Reggie Floyd

Preseason Athlon Third-Team All-ACC ACC Defensive Back of the Week (10/1)

Damon Hazelton

ACC Co-Wide Receiver of the Week (10/8)
Pro Football Focus All-ACC Midseason Second Team (10/18)

Dax Hollifield

Pro Football Focus ACC Team of the Week (10/18)

Josh Jackson

Preseason Athlon Second-Team All-ACC Maxwell Award Watch List Manning Award Watch List

Eric Kumah

Pro Football Focus ACC Team of the Week (10/18)

Yosuah Nijman

Preseason Athlon Third-Team All-ACC Reese's Senior Bowl Watch List

Ricky Walker

Preseason Athlon First-Team All-ACC Preseason Athlon Third-Team All-American Bednarik Award Watch List Outland Trophy Watch List Nagurski Trophy Watch List Wuerffel Trophy Watch List Reese's Senior Bowl Watch List

Ryan Willis

ACC Quarterback of the Week (10/1) Manning Award Star of the Week (10/1)

Justin Fuente

Dodd Trophy Watch List

HOKIES ON **CURRENT NFL ROSTERS**

(as of Nov. 19; PS denotes practice squad)

(40 0, ,	ion io, i o donotoo pidono	o oquau)
34	CB Adonis Alexander	Washington
76	T Duane Brown	Seattle
36	S Chuck Clark	Baltimore
49	LB Tremaine Edmunds	Buffalo
33	RB Trey Edmunds (PS)	Pittsburgh
34	S Terrell Edmunds	Pittsburgh
36	CB Brandon Facyson	L.A. Chargers
84	WR Isaiah Ford (PS)	Miami
23	CB Kendall Fuller	Kansas City
23	CB Kyle Fuller	Chicago
84	TE Bucky Hodges (PS)	Pittsburgh
97	DT Tim Settle	Washington
37	CB Greg Stroman	Washington
5	QB Tyrod Taylor	Cleveland
75	G Wyatt Teller	Buffalo
82	TE Logan Thomas	Buffalo

NO.1 OVERALL PICKS



MICHAEL **VICK**

#1 Overall Pick - 2001 NFL Draft

- Four-time Pro Bowl selection
- Most career rushing yards by a QB in NFL history (6,109)
- #7 jersey retired by Virginia Tech

RRIICF SMITH

#1 Overall Pick

- Pro Football Hall of Fame Class of 2009
- NFL's all-time sack leader 200.0 career
- #78 retired by both Virginia Tech & Buffalo Bills
- Four Super Bowls, 11 Pro Bowls and 9-time All-Pro selection

Hokies in the NFL

NFL DRAFT HISTORY

Tremaine (left) and Terrell Edmunds (right) made history in the 2018 NFL Draft by becoming the only pair of brothers to ever be selected in the first round of the same NFL Draft. Tremaine was the 16th overall selection by Buffalo, while Terrell was introduced by Ryan Shazier as the 28th overall pick by Pittsburgh. Eldest brother, Trey, is a running back for the New Orleans Saints. Draft photos courtesy of the NFL.







HOKIE GREATS **HANG IT UP**

- Two Virginia Tech legends who went on to have great careers in the NFL hung up their cleats over the summer as DeAngelo Hall confirmed his retirement and Kam Chancellor announced that he was stepping away from the game.
- Hall was a three-time Pro Bowl selection, the 2011 Pro Bowl game MVP and tied an NFL single game record with four interceptions.
- Chancellor, who suffered a career-ending neck injury, was a two-time second-team All-Pro, a four-time Pro Bowler and a Super Bowl champion in his eight-year career with Seattle.

OTHER HOKIES IN NFL ROLES

Malcolm Blacken Washington Director of Player Development Eugene Chung Philadelphia Assistant O-Line/Tight Ends/Run Game Nathan DiGregorio Arizona Scouting Assistant Keith Gray Philadelphia Assistant Strength & Conditioning Torrian Gray Washington Defensive Backs Chad Grimm Washington Outside Linebackers Pro Scout Jeff King Chicago **Anthony Midget** Houston Secondary Sam Nichols Washington Assistant Equipment Manager Johnny Shelton **Baltimore** Team Chaplain Nick Sorensen Seattle Secondary



LAST MEETING

24 VIRGINIA TECH

10

VIRGINIA

N

SCOTT STADIUM - CHARLOTTESVILLE, VA. - NOV. 24, 2017 - ATT: 48,609

Virginia Tech quarterback Josh Jackson threw a third-quarter touchdown pass to Chris Cunningham, and the Hokies' defense made it stand, as Tech shut out in-state rival Virginia 10-0 in the annual Commonwealth Clash game played Friday night at Scott Stadium.

With the win, the Hokies beat their rivals for the 14th consecutive time. Tech moved to 9-3 overall on the season, 5-3 in the ACC, while Virginia fell to 6-6, 3-5.

Virginia Tech's defense played arguably its best game of the year, as the Hokies recorded their third shutout of the season and shut out the Cavaliers for the 15th time in the 99 meetings. The shutout also marked the third time in this 14-game winning streak.

The Hokies held the Cavaliers to just 191 yards and sacked UVA quarterback Kurt Benkert four times. UVA averaged just 3.5 yards per play and converted just 4 of 15 attempts on third down.

The biggest play in the game came on the opening drive of the second half. On the second play of the half, Virginia's Chris Sharp fumbled after taking a big hit from Tech's Reggie Floyd. The Hokies' Houshun Gaines recovered at the UVA 40.

Tech wasted little time in capitalizing, going 40 yards in four plays. On third-and-3 from the UVA 8 Jackson found Cunningham in the end zone for a touchdown that gave the Hokies a 10-0 lead.

That was all that they needed on this evening. Virginia's four remaining second-half drives ended in three punts and a turnover on downs.

The Hokies' only other score came on a 30-yard field goal by Brian Johnson in the second quarter.

Tech finished with 345 yards of offense. Jackson completed 14 of 21 for 143 yards, with the touchdown and an interception. Steven Peoples, who had missed the previous three games, and Deshawn McClease each rushed for 71 yards.

SCORING	1	2	3	4
Virginia Tech	0	3	7	0

10 Virgnia 0

VT (11:50 - 2nd) -Johnson 30 yd Field Goal

VT (12:44 - 3rd) -Cunningham 8 yd Pass From Jackson (Johnson Kick)

TEAM STAT	S VT	VA
First downs	20	9
Rushing yds.	53-202	20-5
Passing yds.	143	186
Return yds.	1	0
Passes	14-21-1	17-34-0
Punts-avg.	6-40.7	8-43.0
Fumbles-lost	1-0	2-1
Penalties-yds	s. 4-20	4-50
Time of poss	. 37:16	22:44

INDIVIDUAL STATS

Rushing — VT: Peoples 22-71, McClease 13-71, Jackson 8-38, Holston 3-17, Phillips 1-10, McMillian 2-5, Clark 1-4, Grimsley 1-4, Team 2(-18); VA: Ellis 10-9, Sharp 1-4, Reed 2 (-4),

Passing — VT: Jackson 14-21-1 143 VA: Benkert 17-34-1 186.

Receiving — VT: Grimsley 5-56, Phillips 3-46, Carroll 2-12, Kumah 1-9, McClease 1-9, Cunningham 1-8, McMillian 1-3; VA: Zaccheaus 4-39, Butts 3-9, Levrone 2-59, Dowling 2-18, Reed 1-23, Hamm 1-10, Jana 1-9, Cowley 1-9, Dubois 1-6, Ellis 1-4.

QUICK FACTS

Location:Blacksburg, Va.
Founded:
Enrollment: 31,000+
President: Dr. Tim Sands
Director of Athletics: Whit Babcock
Nickname: Hokies
Colors: Chicago Maroon & Burnt Orange
Stadium:Lane Stadium/Worsham Field
Head Coach: Justin Fuente – 3rd season
2017 Record:9-4 (Camping World Bowl)

FOOTBALL HISTORY

All-Time Tech Record (1892- ; 124 seasons)
Overall 742*-471-46
Conference
In Blacksburg
Behind Lane Hall (1892)1-0-0
Sheib Field (1894-1901)
Gibboney Field (1902-08)
Miles Field (1909-25)60-3-3
Miles Stadium (1926-64) 67-25-4
Lane Stadium (1965-; 53rd season) 221-86-6
On the road
Neutral sites
Televised games
Overtime games6-6
When ranked
Opponent ranked
Both teams ranked 36-30
VT ranked higher 23-11

Opponent ranked higher 13-19 * - includes forfeit by Temple during 1986 season

	ICCII	<u> </u>
Total points scored (Avg.)	26,062 (21)	18,256 (14)
Most Points Scored	99 (1919)	77 (1973)
Shutouts By (last)	249 (2017)	144 (1995)
Largest Margin of Victory	99 (1919)	71 (1973)
Smallest Margin of Victory	1 (2014)	1 (2004)

TECH IN OVERTIME (6-6)

Date	Opp.	<u>Tech</u>	Opp	Resul	t <u>In</u>
9/19/98	at Miami	27	20	W	OT
11/9/02	at Syracuse	42	50	L	3OT
11/15/03	at Temple	24	23	W	OT
1/3/12	vs. Michigan	20	23	L	OT
9/3/12	Ga. Tech	20	17	W	OT
11/17/12	at BC	30	23	W	OT
12/28/12	vs. Rutgers	13	10	W	OT
9/21/13	Marshall	29	21	W	3OT
11/16/13	Maryland	24	27	L	OT
11/22/14	at WF	3	6	L	2OT
10/24/15	Duke	43	45	L	4OT
11/21/15	UNC	27	30	L	OT

Lane Stadium A TRUE HOMEFIELD ADVANTAGE



No. 1

Best Homefield Advantage in College Football (Rivals.com)

Lane Stadium doesn't blow people away by the brute strength of a massive stadium, but with knowledgeable fans that always reach a frenzied pitch at the right time, the Hokies make the most of their numbers.

Every good stadium has at least one end designed for deafening noise levels, and the enclosed South End Zone at Lane Stadium fits the bill perfectly. Holding more than 11,000 screaming Virginia Tech fans, the section amplifies noise and renders audibles useless. That's not to mention the isolation factor. With the nearest major airport nearly 45 minutes away, opponents' fans are never out in force at Lane Stadium.

No. 2

Best College Football Town in America (USA Today Survey)

No. 2

Scariest Venue for Opposing Teams (ESPN the Magazine)

The two loudest places I've ever seen a game are Lane Stadium and the Orange Bowl, but the Hokies' home crowd is a lot more consistent. The whole place rocks when they crank up "Enter Sandman." I remember watching a decent BC team go there on a Thursday night and completely melt down.

No. 2

Best Entrances in College Football (Sports Illustrated)

This entrance is one of the purest slices of Americana you will ever experience.

LANE STADIUM

LANE STADIUM - HOME OF THE HOKIES

Rising high into the mountainous sky of the New River Valley, Virginia Tech's Lane Stadium enters its 53rd year of football competition in 2017. The Tech football team has enjoyed over two decades of success, going to 24 straight bowl games and winning 10 or more games eight straight seasons from 2004-11. A big part of that success is the home-field advantage the Hokies enjoy at Lane Stadium/Worsham Field.

Sitting at roughly 2,057 feet above sea level, the stadium is the second-highest among all FBS schools in the eastern United States, trailing only Appalachian State (3,300). Completed in 1965, Lane Stadium/Worsham Field has gone through numerous changes, renovations and additions. But through it all, it has always been regarded as one of the finest places to watch – and toughest places for opponents to play – a college football game.

THE HOKIE STONE

Before each home football game, Virginia Tech football players and coaching staff enter Lane Stadium through a tunnel. On the stadium-side entrance to Worsham Field, they pass beneath a Hokie Stone, which they touch for good luck and is flanked by these words: "For those who have passed. For those to come ... Reach for Excellence.

ENTER SANDMAN

The history behind Virginia Tech's use of Metallica's "Enter Sandman" started during the 2000 season. That summer, Tech added a new scoreboard to Lane Stadium and the athletics marketing team decided to use the song for an entrance video. The group considered "Welcome to the Jungle" by Guns N' Roses and "Sirius" by the Alan Parsons Project before settling on "Enter Sandman." As the song played on one chilly evening prior to the team's entrance, members of the Marching Virginians began to jump up and down in rhythm in an effort to stay warm. The Lane Stadium crowd followed suit and the jumping hasn't stopped since.

MILESTONE GAMES

DATE	OPPONEN	NT	RESULT
Inaugural Game & Win	10/2/65	William & Mary	W 9-7
First Televised Game	10/29/66	Florida State	W 23-21
First Night Game	11/25/82	Virginia	W 21-14
First Win Under Beamer	10/3/87	Navy	W 31-11
First ESPN Game	11/24/90	Virginia	W 38-13
Worsham Field Dedicated	9/5/92	James Madison	W 49-10
First BIG EAST Game	9/26/92	West Virginia	L 16-7
First BIG EAST Win	10/16/93	Temple	W 55-7
100th Win	9/22/94	West Virginia	W 34-6
First Thursday Night Game	9/22/94	West Virginia	W 34-6
Program's 1,000th Game	9/4/99	James Madison	W 47-0
First College Gameday			
Appearance	10/16/99	Syracuse	W 62-0
First ACC Game & Win	9/18/04	Duke	W 41-17
200th Win	10/13/12	Duke	W 41-20
Beamer's Final Home Win	10/9/15	N.C. State	W 28-13
Beamer's Final Home Game	11/21/15	North Carolina	L 30-27 OT
Fuente's First Game	9/3/16	Liberty	W 36-13
300th Game	10/20/16	Miami	W 37-16

POSITION NOTES

QUARTERBACKS

17 JOSH JACKSON

- QB | 6-1 | 215 | R-So.
 Ann Arbor, Mich. (Saline)
- •Has not played following an injury at ODU (9/22).
- *Underwent surgery on his fractured left fibula on Sept. 25.
- •Ran for 58 yards and threw for 151 yards with two touchdown passes before leaving the game with a fractured left fibula in the second half at Old Dominion (9/22)
- •Went 12 of 16 passing with 217 yards and a 39-yard TD pass vs. William & Mary (9/8).
- •Threw for 207 yards on 16 of 26 passing with two touchdowns at Florida State (9/3).
- Has registered 11 200-yard passing games and two 300+ yard games.
- •Led all Power Five freshmen QBs in 2017 with 2,991 passing yards, 236 completions and ranked second with 20 TD passes.
- -Set Virginia Tech freshman records in TD passes (20), passing yards (2,991) and 200-yard passing games (9).
- •Threw 99 consecutive passes without an interception to start his career, the longest since Grant Noel's 108 straight pass attempts in starts between 1999-01.
- •His five TD passes at ECU tied Bryan Randall (vs. Syracuse, 11/9/02) and Jerod Evans (vs. Boston College, 9/17/16) for the most in a single game in program history.
- •ACC Freshman of the Week (9/18/17).
- •ACC Freshman of the Week (9/5/17).
- •The first true or redshirt freshman QB to start a game for the Hokies since Tyrod Taylor vs. Ohio (9/15/07).
- •The first true or redshirt freshman QB to start a season opener for the Hokies since Michael Vick vs. James Madison.
- •Older brother, Jeremy, played WR at Michigan.
- •Son of longtime college coach Fred Jackson, whose career included a stint at Michigan (1992-2014).

PASSING STATS

YEAR	GP/GS	EFFIC.	CMP	ATT	PCT.	YDS	TD	LNG	INT
2017	13/13	135.16	236	396	59.6	2,991	20	70	9
2018	3/3	170.34	36	58	62.1	575	5	72	0
TOTALS	16/16	138.99	264	438	60.3	3415	23	72	1

RUSHING STATS

YEAR	ATT	YDS	YPC	LNG	TD
2017	124	324	2.6	46	6
2018	20	61	3.1	24	1
TOTALS	133	327	2.5	46	7

CAREER HIGHS

Completions	29 vs. Clemson, 9/30/17
Attempts	44 vs. Clemson, 9/30/17
Passing TDs	5 at East Carolina, 9/16/17
Passing Yards	372 at East Carolina, 9/16/17
Rushing Attempts	16 vs. Oklahoma State, 12/28/17
Rushing Yards	101 vs. West Virginia, 9/3/17
Rushing TDs	2 vs. Oklahoma State, 12/28/17

5 RYAN WILLIS

■ QB | 6-4 | 225 | R-Jr.

Overland Park, Kan. (Bishop Miege/Kansas)

- •Has started the last seven games in place of injured QB Josh Jackson.
- •Ranks fourth in the ACC with 220.7 passing yards per game, third with a 2.83 TD-to-INT ratio, fifth with a 135.7 passer rating and is sixth in total offense (253.4 vpg).
- •Tech's second leading rusher with 295 yards and three TDs.
- •Threw for 216 yards and completed a 15-yard TD pass vs. Miami (11/17).
- Registered three touchdown passes on 22-of-34 passing for 231 yards at Pitt (11/10).
- •Threw for 281 yards and matched his career high with three TD passes and led the squad with 49 rushing yards vs. Boston College (11/3).
- •Completed 15 of 22 passes, threw touchdowns of 46 and 41 yards and had a one-yard TD run vs. Georgia Tech (10/25).
- •Racked up 309 yards of total offense with a 33-yard rushing touchdown and two passing TDs on 20-of-36 passing at North Carolina (10/13).
- •Engineered a game-winning 98-yard scoring drive, the longest in program history since 1987, against the Heels. •Threw for 309 yards with two touchdowns on 31-of-52 passing vs. Notre Dame (10/6).
- •Has two 300-yard passing games this season and four in his career.
- •Has seven 200-yard passing games this season and 12 in his career.

-ACC Quarterback of the Week (10/1).

- •Completed 17 of 27 passes for 332 yards with three TD passes in his first career win as a starter at Duke (9/29).
- •His 332 passing yards are the most for a QB in his initial start at Virginia Tech.
- •Came on for an injured Jackson to throw for 131 yards on 9-of-18 passing with a 13-yard touchdown pass at Old Dominion (9/22).
- •Threw for 64 yards in the air on 4-of-7 passing and scored a seven-yard rushing TD vs. William & Mary (9/8).
- Sat out the 2017 season due to NCAA transfer rules.
- •Started the final eight games of his freshman season.
- •Threw for a Kansas freshman-record 1,719 yards with nine touchdowns.
- •Played in seven games as a sophomore with two starts. Threw for 811 yards and three touchdowns.
- •Rated as a three-star prospect by Rivals and 247Sports. com coming out of Bishop Miege HS.
- •Father, Steve, played football at Kansas State.
- •Mother, Lois, was an All-American performer in track and field at Iowa State.
- ${\ensuremath{}^{\bullet}} Sister,$ Lauren, played basketball at Oklahoma.
- •Sister, Abby, played basketball at Saint Louis University.

PASSING STATS

YEAR	GP/GS	EFFIC.	CMP	ATT	PCT.	YDS	TD	LNG	INT
2015	10/8	101.0	164	315	52.1	1,719	9	53	10
2016	6/2	116.3	72	117	61.5	811	3	71	7
2018	9/7	135.74	161	274	58.8	1,986	17	67	6
TOTALS	25/17	117.00	397	706	55.3	4,516	29	71	23

RUSHING STATS

YEAR	ATT	YDS	YPC	LNG	TD
2015	59	-79	-1.3	23	0
2016	38	-8	-0.2	21	1
2018	84	295	3.5	39	3
TOTALS	181	208	0.9	39	4

CAREER HIGHS

CARLER IIIGIIS	
Completions	35 vs. Texas Tech, 10/17/15
Attempts	52 vs. Notre Dame, 10/6/18
Passing TDs	3, 3x; last at Pittsburgh, 11/10/18
Passing Yards	348 at TCU, 10/8/16
Rushing Attempts	16 at Pittsburgh, 11/10/18
Rushing Yards	88 at North Carolina, 10/14/18
Rushing TDs	1, 4x; last vs. Boston College, 11/3/18

2 HENDON HOOKER

QB | 6-4 | 225 | R-Fr.
 Greensboro, N.C. (Dudley)

- •Took one snap vs. Boston College (11/3).
- *Tallied two carries at Duke (9/29).
- Had a 69-yard TD run, his first score as a Hokie, vs.
 William & Mary (9/8).
- Redshirted in 2017.
- •Passed for 6,027 yards and 55 touchdowns and rushed for 2,975 yards with 48 touchdowns at Dudley HS.
- *Two-time Associated Press All-State team.
- All-State Player of the Year by NC Preps.
- •Two-time state champion.
- •Finished his career as Dudley's all-time leading passer.

PASSING STATS

YEAR	GP/GS	EFFIC.	CMP	ATT	PCT.	YDS	TD	LNG	INT
2018	5/0	0	0	0	0	0	0	0	0

RUSHING STATS

YEAR	ATT	YDS	YPC LNG	TD
2018	4	57	14.3 69	1

CAREER HIGHS

 Rushing Attempts
 2 at Duke, 9/29/18

 Rushing Yards
 69 vs. William & Mary, 9/8/18

 Rushing TDs
 1 vs. William & Mary, 9/8/18

4 QUINCY PATTERSON II

■ QB | 6-4 | 236 | Fr.

Chicago, III. (Solorio Academy)

appearance at North Carolina (10/13).

- •Has seen action in three games
- •Registered five carries and completed a nine-yard pass at Pitt (11/10).
- Had two carries for 10 yards vs. Boston College (11/3).
 Rushed for 11 yards on two carries in his first career
- •Quarterback MVP at Nike's The Opening Regional.
- Earned an invitation to participate in Elite 11, the nation's premier quarterback competition, in Beaverton, Oregon.
- Winner of the 2018 Watkins Award, given to the nation's top African-American high school senior male studentathlete.
- •Selected to play in the 2018 Blue-Grey All-American Bowl and International Bowl IX.
- •Majoring in general engineering.

PASSING STATS

YEAR	GP/GS	EFFIC.	CMP	ATT	PCT.	YDS	TD	LNG	INT
2018	3/0	0	1	5	20	9	9	0	0

RUSHING STATS

YEAR	ATT	YDS	YPC LNG	TD
2018	9	25	2.8 7	0

CAREER HIGHS

Rushing Attempts 5 at Pittsburgh, 11/10/18
Rushing Yards 11 at North Carolina, 10/13/18
Rushing TDs

RUNNING BACKS

32 STEVEN PEOPLES

RB | 5-9 | 222 | Sr. Galax, Va. (Galax)

- •Has started in seven games and is Tech's leading rusher with 586 yards and five TDs.
- •Returned four kickoffs for 98 yards, including a 45-yard return, and had 10 carries for 49 yards at Pitt (11/10).
- •Had 12 carries for 39 yards vs. Boston College (11/3). •Rushed six times for 51 yards (8.5 ypc) vs. Georgia Tech (10/25).
- •Had nine carries for 64 yards, including a long run of 41 yards, vs. Notre Dame (10/6).
- •Ran for 47 yards and scored on a six-yard touchdown run at Duke (9/29).
- •Scored a touchdown in three straight games between William & Mary (9/8) and Duke (9/29).
- •Rushed for a career-high 156 yards, his first career 100-yard rushing performance, and ran for two scores at Old Dominion (9/22).
- •His 87-yard TD run vs. Old Dominion is tied for the fourth-longest in program history and is the longest since Kevin Jones' 87-yard run at Temple (11/10/01).
- •Ran for two touchdowns on six carries and 55 yards on the ground vs. William & Mary (9/8).
- •Rushed for 44 yards on 13 carries at Florida State (9/3).
 •Played in only seven games with two starts due to a foot injury in 2017.
- •DNP vs. Clemson (9/30), Boston College (10/7/17), at Miami (11/4/17), at GT (11/11/17) and vs. Pitt (11/18/17) due to a foot injury.
- *Caught three passes for 73 yards with two receiving TDs and rushed 13 times for 62 yards with a rushing TD vs. Old Dominion (9/23/17).

CAREER STATS

YEAR	GP/GS	ATT	YDS	YPC	LNG	TD	REC	YDS	YPC	TD
2015	13/0	0	0	0	0	0	0	0	0	0
2016	14/6	16	60	3.8	7	1	2	40	20.0	1
2017	7/2	70	267	3.8	13	2	4	79	19.8	2
2018	10/7	116	586	5.1	87	5	19	169	8.9	0
TOTALS	44/15	202	913	4.5	87	8	25	288	11.5	3

CAREER HIGHS

Rushes 22 at Virginia, 11/24/17 **Rushing Yards** 156 vs. Old Dominion, 9/22/18 **Rushing TDs** 2, 2x; last vs. Old Dominion, 9/22/18 Receptions 4, 2x; last Boston College, 11/3/18 Receiving Yards 73 vs. Old Dominion, 9/23/17 Long Rush 87 vs. Old Dominion, 9/22/18 **Kickoff returns** 4 at Pitt 11/10/18 Kickoff return vards 98 at Pitt. 11/10/18 Long kickoff return 45 at Pitt, 11/10/18

33 DESHAWN MCCLEASE

■ RB | 5-9 | 197 | R-So.

Chesapeake, Va. (Oscar Smith)

- •DNP at Pitt (11/10) and vs. Miami (11/17). •Returned two kickoffs for 36 yards at North Carolina (10/13).
- •Had a one-yard TD run vs. William & Mary (9/8).
- •Led the Hokies with 77 rushing yards on 13 carries at Florida State (9/3).
- Set career-highs with 18 carries and 124 rushing yards vs. Oklahoma State (12/28/17).
- •Carried the ball 13 times for 71 yards (5.5 avg.) at Virginia (11/24/17).

CAREER STATS

YEAR	GP/GS	ATT	YDS	YPC	LNG	TD	REC	YDS	YPC	TD
2016	1/0	8	27	3.4	7	0	0	0	0	0
2017	12/1	108	530	4.9	23	3	9	66	7.3	0
2018	8/2	68	277	4.1	27	1	4	25	6.3	0
TOTALS	21/3	184	834	4.5	27	4	13	64	7.0	0

CAREER HIGHS

 Rushes
 18 vs. Oklahoma State, 12/28/17

 Rushing Yards
 124 vs. Oklahoma State, 12/28/17

 Rushing TDs
 1, 4x; last vs. William & Mary, 10/28/17

 Receptions
 2 vs. Old Dominion, 9/23/17

 Receiving Yards
 27 vs. Boston College, 11/3/18

 Long Rush
 27 vs. Old Dominion, 9/22/18

13 JALEN HOLSTON

■ RB | 5-11 | 219 | So.

Stockbridge, Ga. (Stockbridge)

Carried the ball six times for 33 yards vs. Miami (11/17).
 Registered 41 rushing yards on eight carries at Pitt (11/10).

•Had five carries for 29 yards with a one-yard TD run vs. Georgia Tech (10/25).

- Ran 10 times for 47 yards vs. William & Mary (9/8).
- •Played in 12 games with one start in 2017.
- •Registered 70 carries for 226 yards and three touchdowns.
- •Had 10 carries for 39 yards and one touchdown at East Carolina (9/16/17).
- Recorded 11 carries for 15 yards and one touchdown vs. North Carolina (10/21/17).
- •Had 10 carries for 32 yards and one touchdown at Georgia Tech (11/11/17).
- •Had a season-high 12 carries for 52 yards vs. Pitt (11/18/17)
- •Recorded four carries for 12 yards against Oklahoma State in the Camping World Bowl (12/28/17).

CAREER STATS

YEAR	GP/GS	ATT	YDS	YPC	LNG	TD	REC	YDS	YPC	TD
2017	12/1	70	226	3.2	14	3	1	-1	-1.0	0
2018	9/1	38	174	4.6	26	1	2	-1	-0.5	0
TOTALS	21/2	108	400	3.7	26	4	3	-2	-0.7	0

CAREER HIGHS

 Rushes
 12 vs. Pitt, 11/18/17

 Rushing Yards
 52 vs. Pitt, 11/18/17

Rushing TDs 1, 4x; last vs. Georgia Tech, 11/25/18
Receptions 1, 3x; last vs. Notre Dame, 10/6/18

Receiving Yards

Long Rush 26 vs. Miami, 11/17/18

24 TERIUS WHEATLEY

■ RB | 6-0 | 197 | R-Fr.

Ann Arbor, Mich. (Pioneer/Fork Union)

 Lined up in the slow to start the game vs. Miami (11/17).
 Posted six carries for 33 yards in his first career start at Pitt (11/10).

•DNP at Old Dominion (9/22) and at North Carolina (10/13) due to injury.

•Rushed for 58 yards on seven carries and scored his first career TD vs. William & Mary (9/8).

•Had two carries for 22 yards in his first career game at Florida State (9/3).

Son of Tyrone Wheatley, a former running back at Michigan and 10-year NFL veteran who currently serves as RBs coach with the Jacksonville Jaguars.

CAREER STATS

YEAR										
2018	7/2	21	126	6.0	18	1	0	0	0.0	(

CAREER HIGHS

 Rushes
 7 vs. William & Mary, 9/8/18

 Rushing Yards
 58 vs. William & Mary, 9/8/18

 Rushing TDs
 1 vs. William & Mary, 9/8/18

WIDE RECEIVERS

83 ERIC KUMAH

■ WR | 6-2 | 225 | Jr.

Woodbridge, Va. (Forest Park)

- •DNP vs. Miami (11/17) due to injury.
- •Had two TD catches, his first career multi-receiving TD performance, and posted six catches for 80 yards at Pitt (11/10).
- •Caught a four-yard TD pass and had six receptions for 35 yards vs. Boston College (11/3).
- •Tallied five receptions for 58 yards at North Carolina (10/13).
- •Pro Football Focus ACC Team of the Week (10/18)
- •Had a 24-yard TD catch vs. Notre Dame (10/6).
- •Hauled in three passes for 67 yards at Duke (9/29).
- •Caught four passes for 86 yards, scored on a 49-yard TD catch and a three-yard blocked punt return at Florida State (9/3).
- •One of only three Hokies since 1987 to have scored a return TD and a receiving TD in the same game Bucky Hodges vs. Virginia (11/28/14), Ricky Hall vs. West Virginia (10/31/98).
- •Appeared in 13 games as a true freshman.

CAREER STATS

YEAR	GP/GS	REC	YDS	YPC	LNG	TD
2016	13/0	0	0	0	0	0
2017	13/8	28	324	11.6	31	2
2018	9/9	34	437	12.9	49	5
TOTAL	S 36/17	62	761	12.3	49	7

CAREER HIGHS

 Receptions
 6, 3x; at Pittsburgh, 11/10/18

 Receiving Yards
 86 at Florida State, 9/3/18

 Receiving TDs
 2 at Pittsburgh, 11/10/18

14 DAMON HAZELTON

• WR | 6-2 | 222 | R-So.

Baltimore, Md. (Franklin/Ball State)

- •Owns a TD catch in eight of Tech's 10 games in 2018.
- Caught five passes for 58 yards vs. Miami (11/17).
- •Registered a 24-yard TD grab and racked up 51 receiving yards on three catches at Pitt (11/10).
- •Had a 26-yard TD catch vs. Boston College (11/3).
- •Tied for the ACC lead with eight receiving TDs and ranks eighth in the ACC averaging 76.3 receiving vards per game.
- •Racked up 81 receiving yards on six catches and hauled in a 41-yard TD pass vs. Georgia Tech (10/25).
- Caught a touchdown pass in five consecutive games to begin his career at Virginia Tech, tying WR Isaiah Ford's program record.
- Caught 12 passes, matching a career high, for 131 yards and had a TD reception vs. Notre Dame (10/6).
- •His 12 receptions is tied for third in a single game in program history.

- •Had four catches for 65 yards and a 27-yard receiving TD at Duke (9/29).
- Racked up 100+ receiving yards for the second straight week as part of a five-catch, one-TD and 154-yard receiving performance at Old Dominion (9/22).
- •Had four catches for 107 yards, his second career 100-yard receiving game, and caught a 39-yard TD pass vs. William & Mary (9/8).
- First catch as a Hokie was a 10-yard TD grab at Florida State (9/3).
- Sat out last season due to NCAA transfer rules. redshirted, and made friends with New York Giants wide receiver Odell Beckham, Jr. while working out with trainer Jamal Liggin in Los Angeles.
- •Appeared in 11 games with seven starts as a wideout at Ball State in 2016.
- *Led the team with four touchdown receptions.
- Finished second on the team with 51 receptions and 505 receiving yards.
- •Notched season highs in both receptions (12) and receiving yards (102) at Toledo on 11/16/16.

CAPEED STATS

YEAR	GP/GS	REC	YDS	YPC	LNG	TD
2016	11/5	51	505	9.9	28	4
2018	10/9	45	745	16.6	72	8
TOTAL	S 21/14	96	1,250	13.0	72	12

CAREER HIGHS

Receptions	12, 2x; last vs. Notre Dame, 10/6/18
Receiving Yards	154 vs. Old Dominion, 9/22/18
Receiving TDs	1, 11x; last vs. Boston College, 11/3/18

8 PHIL PATTERSON

■ WR | 6-2 | 202 | R-So.

Virginia Beach, Va. (Bayside)

- •Had three catches for 25 yards vs. Miami (11/17).
- Caught two passes for 28 yards and hauled in his first career touchdown at Duke (9/29), a 10-yard score in the fourth quarter.
- Recorded two catches for 29 yards vs. Pitt (11/18/17). Caught seven passes for 59 yards against Oklahoma State in the Camping World Bowl (12/28/17).

CAREER STATS

YEAR	GP/GS	REC	YDS	YPC	LNG	TD
2017	5/0	9	88	9.8	22	0
2018	8/0	11	103	9.4	18	1
TOTALS	3 13/0	20	191	9.6	22	1

CAREER HIGHS

6 at Georgia Tech, 11/11/17 Receptions Receiving Yards 82 at Georgia Tech, 11/11/17 Receiving TDs 1 at Duke, 9/29/18

6 HEZEKIAH GRIMSLEY

■ WR | 6-0 | 185 | So.

Williamsburg, Va. (Lafayette)

- DNP vs. Miami (11/17) due to injury.
- *Led the team with six receptions for 53 yards vs. Boston College (11/3).
- •Tallied two catches for 40 yards at Duke (9/29).
- Caught three passes for 68 yards vs. William & Mary (9/8).
- •Had 63 receiving yards on five catches vs. Oklahoma State (12/28/17).

CAREER STATS

YEAR	GP/GS	REC	YDS	YPC	LNG	TD
2017	12/1	12	139	11.6	26	0
2018	8/4	25	279	11.2	29	0
TOTALS	20/5	37	418	11.3	29	0

CAREER HIGHS

Receptions 6 vs. Boston College, 11/3/18 Receiving Yards 68 vs. William & Mary, 9/8/18

11 TRE TURNER

• WR | 6-2 | 187 | Fr.

Greensboro, N.C. (Northwest Guilford)

Caught four passes for a career-high 80 yards and registered his first career rushing TD on a 20-yard run vs. Miami (11/17).

- Posted four receptions at Pitt (11/10), registering 38 receiving yards on the day
- Caught a 14-yard TD pass vs. Boston College (11/3).
- ·Had 62 receiving yards on two catches including a 46-yard TD grab, the first of his career, vs. Georgia Tech (10/25).
- The first eight catches of his career went for first downs. Posted two catches for 38 yards at North Carolina (10/13).
- •Hauled in a 33-yard reception at Duke (9/29).
- Caught his first pass, a 26-yard reception, at Florida State (9/3).
- Amassed 123 receptions, 2,614 receiving yards and 31 total touchdowns at Northwest Guilford High School.
- •Missed the second half of the season due to a shoulder iniurv.
- Also played basketball at Northwest Guilford and was the 2016 HSXTRA Player of the Year.
- Brother, P.J. Hairston, played basketball at North Carolina and was a first-round draft pick of the Charlotte Hornets.

CAREER STATS

YEAR	GP/GS	REC	YDS	YPC	LNG	TD
2018	9/2	18	327	18.2	46	2

CAREER HIGHS

Receptions 4. 2x: last vs. Miami, 11/17/18 Receiving Yards 80 vs. Miami, 11/17/18

Receiving TDs 1, 2x; last vs. Boston College, 11/3/18

TIGHT ENDS

85 CHRIS CUNNINGHAM

■ TE | 6-2 | 245 | R-Jr.

Jacksonville, Fla. (Atlantic Coast)

Caught a 13-yard TD pass from QB Ryan Willis at Old Dominion (9/22).

Blocked his first career kick on a punt that was scooped up and scored by Eric Kumah at Florida State (9/3).

Registered an eight-yard TD catch at Virginia (11/24/17).

•Had four catches for 48 yards vs. Duke (10/28/17).

CAREER STATS

YEAR	GP/GS	REC	YDS	YPC	LNG	TD
2016	12/2	6	48	8.0	13	4
2017	13/3	9	175	19.4	39	1
2018	9/1	3	31	10.3	13	1
TOTALS	34/6	18	254	14.1	39	6

CAREER HIGHS

Receptions 3, vs. Duke, 10/28/17 **Receiving Yards** 48 vs. Duke. 10/28/17

Receiving TDs 1, 6x; last vs. Old Dominion, 9/22/18 Long Catch 39 vs. West Virginia, 9/3/17

29 DALTON KEENE

■ TE | 6-4 | 246 | So.

Littleton, Colo. (Chatfield)

Registered three receptions for 33 yards and caught a 15-yard TD pass vs. Miami (11/17).

- •Tied a career high with four catches at Pitt (11/10).
- Posted three receptions for 65 yards vs. Boston College
- *Had three catches and 27 receiving yards vs. Georgia Tech (10/25).
- •Had a game-winning, one-yard touchdown grab at North Carolina (10/13).
- *Led the team with a career high 82 receiving yards and caught a 67-yard TD pass at Duke (9/29).
- Father, Wesley, was college roommates at Murray State with VT defensive line coach and Keene's coprimary recruiter, Charley Wiles.

CAREER STATS

YEAR	GP/GS	REC	YDS	YPC	LNG	TD	
2017	13/12	10	167	16.7	40	0	
2018	10/10	18	257	14.3	67	3	
TOTAL	S 23/22	28	424	15.1	67	3	
CAREER HIGHS							
Recep	tions		4, 2x la	ast at Pit	tsburgh,	11/10/1	8
Receiv	ing Yards	6	82 at Duke, 9/29/18				

1, 3x; vs. Miami, 11/17/18

OFFENSIVE LINE

Receiving TDs

69 YOSUAH NIJMAN

OL | 6-7 | 314 | Sr.

Maplewood, N.J. (Columbia/Fork Union)

- •Has started all 10 games at RT in 2018.
- •Made his first career start at right tackle at Florida State (9/3).
- •Made the move from left tackle to right tackle for his
- •Entered the season with 22 career starts, the most on the offensive line and the second-most on the team.
- •DNP the final five games of the season with an injury.
- •DNP at Miami (11/4/17) due to injury, snapping a 22game start streak at left tackle.
- •Appeared in all 14 games at left tackle in 2016, making 14 starts.
- Majoring in consumer studies.
- Studied abroad in the summer of 2017 in Rwanda as part of the class UAP 3984: Sport, Policy and Society.

CAREER STATS

YEAR	GP/GS
2015	12/0
2016	14/14
2017	9/8
2018	10/10
TOTALS	45/32

74 BRAXTON PFAFF

OL | 6-5 | 315 | R-Sr.

Lynchburg, Va. (Liberty Christian Academy)

- •Started his 23rd consecutive game at right guard vs. Miami (11/17).
- •Started in all 13 games in 2017 at right guard.
- •Played in a career-high nine games in 2016.
- •Signed with the Hokies in 2013, but deferred his enrollment.
- •He later enrolled at Tech in January 2014.

CAREER STATS

YEAR	GP/GS
2014	1/0
2015	2/0
2016	9/0
2017	13/13
2018	10/10
TOTALS	35/23

60 SILAS DZANSI

OL | 6-5 | 315 | R-Fr.

Woodbridge, Va. (C.D. Hylton/Fork Union)

- Saw extended playing time at right tackles at Pitt (11/10).
- •Registered his first career start at left tackle at Old Dominion (9/22).
- •Made first appearance of the 2018 season vs. William & Mary (9/8).
- •Slotted to see a majority of playing time at left tackle.
- Redshirted in 2017.
- •Spent the 2016 season at Fork Union Military Academy playing for head coach John Shuman.

CAREER STATS

YEAR GP/GS 2018 7/1

61 KYLE CHUNG

OL | 6-3 | 310 | Sr.

Ponte Vedra Beach, Fla. | Ponte Vedra

- *Started at center vs. North Carolina (10/13), Georgia Tech (10/25) and Boston College (11/4).
- •Played three different positions on the line (left guard, center, right tackle) vs. William & Mary (9/8).
- Started at left guard at Florida State (9/3).
- Versatile lineman returns to an interior position after previously working at center in 2016.
- •Started in all 13 games at right tackle in 2017.
- •Played in six games in 2016, making two starts.
- Started against Tennessee and Boston College.
- •Has battled injuries most of his career.
- •Father, Eugene, was an All-American offensive lineman at Virginia Tech and a first round NFL draft pick who now coaches with the Philadelphia Eagles.

CAREER STATS

YEAR	GP/GS
2014	1/0
2015	4/1
2016	6/2
2017	13/13
2018	10/10
TOTALS	34/26

77 CHRISTIAN DARRISAW

OL | 6-5 | 295 | Fr.

Upper Marlboro, Md. (Riverdale Baptist/Fork Union)

•Named to ESPN's Freshman Midseason All-America team.

- •Returned to start his third game at left tackle at Duke
- DNP at Old Dominion (9/22) due to injury.
- *Started in his first collegiate game at left tackle at Florida State (9/3).
- •One of only nine true freshmen offensive linemen to start week one in the FBS.
- •Played for head coach John Shuman in 2017 at Fork Union Military Academy.
- *Senior season at Riverdale Baptist earned him a spot on Team Baltimore in the 2016 Maryland Crab Bowl All-Star Game.
- •Born in Petersburg, Virginia.

CAREER STATS

YEAR GP/GS

54 LECITUS SMITH

OL | 6-3 | 313 | R-Fr.

Fitzgerald, Ga. (Fitzgerald)

•Registered his first career start at left guard at North Carolina (10/13).

- Carolina (10/13).Saw extended time at left guard vs. Notre Dame (10/6).
- Redshirted as a true freshman in 2017.
- •Came to Blacksburg as a tight end weighing 280 pounds.
- 2015 2A first-team all-state by the Atlanta Journal-Constitution.

CAREER STATS

YEAR GP/GS 2018 9/3

75 ZACHARIAH HOYT

OL | 6-5 | 308 | R-So. Salem, Va. (Salem)

- •Has started six games at center in 2018.
- Started at left guard at Old Dominion (9/22).
- •Made his first career start at center at Florida State (9/3).
- •Saw playing time in three games in 2017.
- •Played at East Carolina (9/16/17), vs. Old Dominion (9/23/17) and vs. North Carolina (10/21/17).
- •Has owned two 1993 Subaru Imprezas.
- •Majoring in accounting.

CAREER STATS

YEAR	GP/GS
2017	3/0
2018	10/7
TOTALS	13/7

52 AUSTIN CANNON

■ OL | 6-2 | 317 | R-Sr.

Mechanicsville, Va. (Atlee/Fork Union)

- •Prepped at Fork Union Military Academy.
- First-team All-Metro and all-conference as a senior.
- •Won three state titles in track and field in the discus and indoor and outdoor shotput.

CAREER STATS

CARLLE STATS				
YEAR	GP/GS			
2017	3/0			
2018	9/0			
TOTALS	12/0			

79 TYRELL SMITH

OL | 6-3 | 300 | R-Jr.

North Brunswick, N.J. (Don Bosco Prep/Cushing Academy)

•Has appeared in 33 career games.

•Was the second-string right tackle for most of the 2017 season.

CAREER STATS

YEAR	GP/GS
2016	14/0
2017	13/0
2018	10/0
TOTALS	37/0

DEFENSIVE LINE

8 RICKY WALKER

DL | 6-2 | 300 | R-Sr.
 Hampton, Va. (Bethel)

- Has started in all 10 games at DT.
 Had five tackles 2.5 TFL and a half sa
- *Had five tackles, 2.5 TFL and a half sack vs. Miami (11/17).
- •Posted 1.5 TFL at Pitt (11/10).
- •Had three tackles, 0.5 TFL and a PBU vs. Boston College (11/3).
- *Racked up a career-high eight tackles vs. Georgia Tech (10/25).
- •Posted three solo tackles and 1.0 TFL vs. Notre Dame (10/6).
- *Registered five tackles, 0.5 TFL and one sack at Duke (9/29).
- •Had two tackles and 1.0 TFL at Florida State (9/3).
- •2017 All-ACC Honorable Mention
- •2017 Third-Team All-ACC, Phil Steele
- •Tallied four tackles, 2.0 TFL and 1.0 sack vs. Oklahoma State (12/28/17).
- •ACC Defensive Lineman of the Week (10/23/17)
- •Had a 12-yard fumble return TD and set a careerhigh with 1.5 sacks vs. North Carolina (10/21/17).
- •Older brother, Rijo, was a four-year letterwinner at UVA and now serves as Team Operations Coordinator
- with the College Football Playoff.

 Graduated in the May 2018 with a degree in
- sociology and became a proud father over the summer.

CAREER STATS

YEAR	GP/GS	UA	Α	TTL	TFL-YDS	SCK-YDS	PD	QBH
2014	11/0	1	8	9	1.0-5	0.0-0	0	0
2016	14/4	10	18	28	6.5-25	1.5-14	4	4
2017	13/13	19	22	41	12.5-49	4.5-28	1	6
2018	10/10	19	17	36	7.5-23	1.0-8	1	2
TOTALS	48/27	49	65	114	27.5-102	7.0-50	6	12

CAREER HIGHS

 Tackles
 8 at Geirgia Tech, 10/25/18

 Sacks
 1.5 vs. North Carolina, 10/21/17

 Tackles for Loss
 2.5, 3x; last vs. Miami, 11/17/18

99 VINNY MIHOTA

- DL | 6-5 | 297 | R-Sr.
- Fredericksburg, Va. (Massaponax)
- *Started at DT at Pitt (11/10).
- •Had four tackles vs. Georgia Tech (10/25).
- Posted his first career interception at Florida State (9/3).
- •Moved back to defensive tackle from defensive end during the offseason.
- •Missed the remainder of the season after suffering a knee injury vs. Pitt (11/18/17).
- Brother, Louis, is a true freshman offensive lineman with the Hokies. Oldest brother, Anthony, was an All-ACC center at UVA.

CAREER STATS

YEAR	GP/GS	UA	Α	TTL	TFL-YDS	SCK-YDS	PD	QBH
2015	12/1	4	8	12	2.5-9	1.0-5	0	0
2016	13/13	20	23	43	7.0-23	2.0-16	3	3
2017	11/11	10	14	24	3.5-16	1.5-10	0	2
2018	10/3	2	3	5	0.0-0	0.0-0	1	0
TOTALS	46/28	36	48	84	13.0-48	4.5-31	4	5

CAREER HIGHS

 Tackles
 10 vs. Georgia Tech, 11/12/16

 Sacks
 2.0 vs. Miami, 10/20/16

 Tackles for Loss
 2.5 vs. Miami, 10/20/16

 Forced Fumble
 1 vs. North Carolina, 11/21/16

11 HOUSHUN GAINES

- DL | 6-3 | 235 | R-Jr.
- Rocky Mount, N.C. (Nash Central)
- *Suffered a season-ending knee injury at Pitt (11/10).
- *Tallied a sack at North Carolina (10/13).
- •Posted 2.5 sacks and four tackles at Duke (9/29).
- *Had three QB hurries and three tackles at Old Dominion (9/22).
- •His two forced fumbles are tied for fifth in the ACC and his two fumble recoveries are tied for fourth in the conference.
- •Posted a sack, forced two fumbles and had a fumble recovery vs. William & Mary (9/8).
- •Had four tackles, one fumble recovery and a PBU at Florida State (9/3).
- Posted a sack, 2.0 TFL and four tackles vs. Oklahoma State (12/28/17).
- •Had a career day at Virginia (11/24/17), posting four tackles, 2.0 TFL, 1.0 sack and recovered a fumble.

CAREER STATS

YEAR	GP/GS	UA	Α	TTL	TFL-YDS	SCK-YDS	PD	QBH	
2016	12/0	0	5	5	0.5-1	0.5-1	0	0	
2017	12/2	17	7	24	7.0-26	3.0-19	1	2	
2018	9/9	14	8	22	5.0-38	4.5-30	1	6	
TOTALS	33/11	31	20	51	12.5-65	8.0-50	2	8	

CAREER HIGHS

 Tackles
 4, 5x; last at Duke, 9/29/18

 Sacks
 2.5 at Duke, 9/29/18

 Tackles for Loss
 2.5 at Duke, 9/29/18

35 ZION DEBOSE

- DL | 6-1 | 250 | R-Fr.
- Salisbury, N.C. (North Rowan)
- •Racked up five tackles and 0.5 TFL vs. William & Mary
- Redshirted in 2017.
- •No. 2 defensive end in the state of North Carolina as rated by Scout.
- Ranked as the No. 14 player in the state by ESPN.

CAREER STATS

YEAR GP/GS UA A TTL TFL-YDS SCK-YDS PD QBH 2018 10/0 2 5 7 0.5-1 0.0-0 0 0

CAREER HIGHS

Tackles 5 vs. William & Mary, 9/8/18

Sacks

Tackles for Loss 0.5 vs. William & Mary, 9/8/18

45 TYJUAN GARBUTT

- DL | 6-1 | 245 | R-Fr.
- Fredericksburg, Va. (Brunswick/Riverbend)
- *Tallied four tackles and 1.0 TFL vs. Miami (11/17).
- •Had 3.0 TFL in his first career start at Pitt (11/10).
- Posted two tackles and 0.5 TFL vs. Notre Dame (10/6).
- •Had two tackles and 1.0 TFL at Duke (9/29).
- •Registered his first career sack and racked up three
- tackles at Florida State (9/3).
- Redshirted in 2017.
- •Consensus four-star recruit as rated by ESPN, Scout and 247Sports.
- •No. 8 player in the state by 247Sports.com and No. 9 in the state by ESPN.

CAREER STATS

 YEAR
 GP/GS
 UA
 A
 TTL
 TFL-YDS
 SCK-YDS
 PD
 QBH

 2018
 10/2
 12
 5
 17
 6.5-29
 1.0-8
 0
 1

CAREER HIGHS

 Tackles
 4 vs. Miami, 11/17/18

 Sacks
 1.0 at Florida State, 9/3/18

 Tackles for Loss
 3.0 at Pittsburgh, 11/10/18

55 JARROD HEWITT

- DL | 6-1 | 282 | R-So.
 - Venice, Fla. (Venice)
- •Returned vs. Miami (11/17) and had two tackles and 0.5 TFL.
- •DNP vs. Boston College (11/4) and at Pitt (11/10) due to injury.
- •Has started six games at DT in 2018.
- •Had 0.5 TFL vs. Duke (10/28/17).
- Posted two tackles vs. North Carolina (10/21/17).
- Was a member of Venice High School's weightlifting team and qualified for the state tournament as a junior and senior.

CAREER STATS

YEAR	GP/GS	UA	Α	TTL	TFL-YDS	SCK-YDS	PD	QBH
2017	10/0	6	7	13	2.0-4	0.0-0	0	1
2018	8/7	5	6	11	0.5-2	0.0-0	0	1
TOTALS	18/7	11	13	24	2.0-4	0.0-0	0	2

CAREER HIGHS

Tackles 3, 2x last vs Old Dominion, 9/23/17 **Tackles for Loss** 1.0 at East Carolina, 9/16/17

98 ROBERT PORCHER

- DL | 6-1 | 272 | R-Fr.
- Orlando, Fla. (Dr. Phillips)
- •Racked up three tackles at Duke (9/29).
- •Had his first career TFL vs. William & Mary (9/8).
- Redshirted in 2017.
- •Totaled 104 tackles, 40 tackles for a loss, 17 sacks two fumble recoveries and an interception as a senior at Dr.
- •Orlando Sentinel's 2016 Defensive Player of the Year.
- •Left with the school record with 28 career sacks.
- Born in Detroit.
- •Father, Robert III, played 12 seasons for the Detroit Lions and was a three-time Pro Bowl selection.

CAREER STATS

YEAR GP/GS UA A TTL TFL-YDS SCK-YDS PD QBH 2018 9/0 3 8 11 1.0-2 0.0-0 0 0

CAREER HIGHS

Tackles 3 at Duke, 9/29/18

Tackles for Loss 1.0 vs. William & Mary, 9/8/18

40 EMMANUEL BELMAR

- DL | 6-2 | 250 | R-So.
 - Suwanee, Ga. (Collins Hill)
- •DNP at Pitt (11/10) due to injury.
- •Racked up four tackles and one sack vs. Boston College (11/3).
- *Had three tackles, a sack and a forced fumble at North Carolina (10/13).
- Posted three solo tackles at Duke (9/29).
- •Tallied two tackles at Florida State (9/3).
- •Had his first career TFL vs. North Carolina (10/21/17).
- •Was in on tackles vs. Clemson (9/30/17) and Boston College (10/7/17).

CAREER STATS

A TTL TFL-YDS SCK-YDS PD QBH YEAR GP/GS UA 2017 10/1 2 2 4 1.0-1 0.0-0 0 2 2018 9/7 10 10 20 3.5-19 2.0-15 0 3 TOTALS 19/8 12 12 24 4.5-20 2.0-15 0

CAREER HIGHS

 Tackles
 4 vs. Boston College, 11/3/18

 Tackles for Loss
 1.0, 3x; last vs. Boston College, 11/3/18

 Sacks
 1.0 2x; last vs. Boston College, 11/3/18

LINEBACKERS

44 DYLAN RIVERS

- LB | 6-1 | 232 | So.
- Sherando, Va. (Sherando)
- •DNP vs. Boston College (11/3) and at Pitt (11/10) due to injury.
- Posted a sack and three tackles at North Carolina (10/13).
- •Had two QB hurries, seven tackles and 0.5 TFL at Duke (9/29).
- •Led the team with nine tackles and had a half sack at Old Dominion (9/22).
- Racked up seven tackles in his first career start at Florida State (9/3).
- •Appeared in seven games on special teams in 2017.
- •Had one tackle vs. North Carolina (10/21/17).
- Recorded two tackles against Oklahoma State in the Camping World Bowl (12/28/17).

A consensus four-star recruit as rated by ESPN, Scout and 247Sports.

•No. 1 linebacker in Virginia by Scout, the No. 7 player in the state by 247Sports and the No. 14 player in the state by ESPN.

CAREER STATS

YEAR	GP/GS	UA	Α	TTL	TFL-YDS	SCK-YDS	INT	BU	PD
2017	7/0	2	1	3	0.0-0	0.0-0	0	0	0
2018	8/7	16	16	32	2.0-8	1.5-8	0	1	1
TOTALS	15/7	18	17	35	2.0-8	1.5-8	0	1	1

CAREER HIGHS

 Tackles
 9 vs. Old Dominion, 9/22/18

 Tackles for Loss
 1.0 at North Carolina, 10/13/18

 Sacks
 1.0 at North Carolina, 10/13/18

23 RAYSHARD ASBHY

• LB | 5-10 | 230 | So.

Chesterfield, Va. (L.C. Bird)

- Posted 14 tackles and 1.0 TFL vs. Miami (11/17).
- Dressed but DNP vs. Boston College (11/3).
- •Racked up 11 tackles and had his first career sack vs. Georgia Tech (10/25).
- •Had 11 tackles to lead the team including 1.0 TFL at North Carolina (10/13).
- *Leads VT and all ACC underclassmen with 77 tackles.
- •Ranks fourth in the ACC with 8.6 tackles per game.
- •Registered 2.0 TFL for the second time this season vs. Notre Dame (10/6).
- •Racked up a career-high 15 tackles and had a PBU at Duke (9/29).
- •Posted nine tackles, a PBU and 1.0 TFL at Old Dominion (9/22).
- •ACC Linebacker of the Week (9/4).
- Posted seven tackles, 2.0 TFL and forced a fumble in his first career start at Florida State (9/3).
- •Appeared in all 13 games last season on special teams.
- Two-time All-Metro pick
- •Richmond Times-Dispatch Defensive Player of the Year as a senior.
- •2016 5A all-state first-team player and 5A state defensive player of the year.

CAREER STATS

YEAR	GP/GS	UA	Α	TTL	TFL-YDS	SCK-YDS	INT	BU	PD
2017	13/0	0	0	0	0.0-0	0.0-0	0	0	0
2018	9/8	38	39	77	8.5-28	1.0-5	0	2	2
TOTALS	22/8	38	39	77	8.5-28	1.0-5	0	2	2

CAREER HIGHS

Tackles 15 at Duke, 9/29/18

Tackles for Loss 2.0, 2x; last vs. Notre Dame, 10/6/18 **Sacks** 1.0 vs. Georgia Tech, 10/25/18

4 DAX HOLLIFIELD

■ LB | 6-1 | 243 | Fr.

Shelby, N.C. (Shelby)

- •Racked up six tackles, 1.0 sack and 3.0 TFL vs. Miami (11/17).
- Recorded his first career sack in a start at Pitt (11/10).
- •Started in place of an injured LB Dylan Rivers and posted had 10 tackles vs. Boston College (11/3).
- •Posted six tackles vs. Georgia Tech (10/25).
- •Racked up seven tackles and 1.0 TFL at North Carolina (10/13).
- Pro Football Focus ACC Team of the Week (10/18)

- •Tallied two tackles and 0.5 TFL at Duke (9/29).
- •Had five tackles and 1.5 TFL vs. William & Mary (9/8).
- •Turned in 150 tackles, 32 tackles for loss, eight sacks, two forced fumbles and one fumble recovery as a senior.
- •2018 U.S. Army All-American.
- •2017 MaxPreps.com All-American.
- •His 629 career tackles and 139 tackles for loss were both school and county records.
- •Four-time NC Preps All-State selection and the Charlotte Observer's All-Region Defensive Player of the Year.

CAREER STATS

YEAR GP/GS UA A TTL TFL-YDS SCK-YDS INT BU PD 2018 10/3 20 24 44 7.0-34 2.0-15 0 0 0

CAREER HIGHS

 Tackles
 10 vs. Boston College, 11/3/18

 Tackles for Loss
 3.0 vs. Miami, 11/17/18

 Sacks
 1.0, 2x; last vs. Miami, 11/17/18

DEFENSIVE BACKS

21 REGGIE FLOYD

■ DB | 6-0 | 222 | Jr.

Manassas, Va. (Stonewall Jackson)

- •Finished second on the team with 11 tackles vs. Miami (11/17).
- Posted a team-high six tackles and 1.5 TFL at Pitt (11/10).
- •Had six tackles and 0.5 TFL vs. Boston College (11/3).
- •Ranked second on the team with nine tackles at North Carolina (10/13).
- •Racked up seven tackles and picked off his second pass of the season vs. Notre Dame (10/6).
- ACC Defensive Back of the Week (10/1).
- •Had eight tackles, 2.5 TFL, an interception and a PBU at Duke (9/29).
- •Tallied seven tackles and 2.0 TFL vs. William & Mary (9/8).
- *Led the Hokies with nine tackles to go along with 2.0 TFL at Florida State (9/3).
- •ACC Co-Defensive Back of the Week (10/23/17)
- •Had seven tackles, 1.0 TFL and a 69-yard INT return for a TD, his first career score, vs. North Carolina (10/21/17).

CAREER STATS

YEAR	GP/GS	UA	Α	TTL	TFL-YDS	SCK-YDS	INT	BU	PD
2016	12/0	0	1	1	0.5-7	0.5-7	0	0	0
2017	13/12	44	28	72	3.0-9	0.0-0	3	1	4
2018	10/10	45	25	70	9.0-16	0.0-0	2	1	3
TOTALS	35/22	89	54	143	12.5-32	0.5-7	5	2	7

CAREER HIGHS

 Tackles
 11 vs. Miami, 11/17/18

 Tackles for Loss
 2.5 at Duke, 9/29/18

 Sacks
 0.5 vs. East Carolina, 9/24/16

 Interceptions
 1, 5x; last vs. Notre Dame, 10/6/18

 Pass Breakups
 1, 2x last at Duke, 9/29/18

17 DIVINE DEABLO

■ DB | 6-3 | 220 | R-So.

Winston-Salem, N.C. (Mount Tabor)

•Posted four tackles and 1.0 TFL wearing the Beamer No. 25 jersey at Pitt (11/10).

•Registered a career-high 14 tackles, 1.0 TFL, one pass breakup and a fumble recovery vs. Boston College (11/3).

•Racked up eight tackles and 0.5 TFL vs Georgia Tech (10/25).

- •DNP vs. Notre Dame (10/6) due to injury.
- •DNP at Old Dominion (9/22) due to injury.
- •Had four tackles and 2.0 TFL at Florida State (9/3).
- •Played in four games at safety last season.
- •Suffered an injury vs. Old Dominion (9/23/17) and received a medical hardship waiver.
- •Tallied eight tackles, three pass breakups and one interception vs. the Monarchs.
- •Made six stops and had one pass breakup in his first game as a DB vs. West Virginia (9/3/17).
- Played in all 14 games as a true freshman, making four tackles and forcing a fumble on special teams while working at wide receiver.
- •Named after his great-grandfather, an American Indian.
- •First name was intended to "even out" his last name, pronounced like the Spanish word for devil.

CAREER STATS

YEAR	GP/GS	UA	Α	TTL	TFL-YDS	SCK-YDS	INT	BU	PD
2016	14/0	2	2	4	0.0-0	0.0-0	0	0	0
2017	4/0	6	2	8	1.5-6	0.5-5	1	3	4
2018	8/8	30	15	45	4.5-21	0.0-0	0	2	2
TOTALS	26/8	38	19	57	6 0-27	0.5-5	1	5	6

CAREER HIGHS

 Tackles
 14 vs. Boston College, 11/3/18

 Tackles for Loss
 2.0 at Florida State, 9/3/18

 Sacks
 0.5 at East Carolina, 9/16/17

 Interceptions
 1, vs. Old Dominion, 9/23/17

 Pass Breakups
 2 at East Carolina, 9/16/17

31 NASIR PEOPLES

■ DB | 6-0 | 190 | Fr.

Abington, Pa. (Archbishop Wood)

•Won three 5A state championships in four seasons at Archbishop Wood.

•2017 Philadelphia Catholic League Red Division MVP.

- •Accumulated 1,834 career rushing yards and 30 touchdowns on the ground as a running back.
- Picked off two passes as a junior
- Born in Philadelphia, Pennsylvania
- *Brother, Brandon Peoples, played wide receiver at Wagner College.

CAREER STATS

YEAR GP/GS UA A TTL TFL-YDS SCK-YDS INT BU PD
2018 3/0 1 1 2 0.5-5 0.5-5 0 0 0

CAREER HIGHS

 Tackles
 1, 2x last vs. Miami, 11/17/18

 Tackles for Loss
 0.5 vs. Miami, 11/17/18

 Sacks
 0.5 vs. Miami, 11/17/18

22 CHAMARRI CONNER

■ DB | 6-0 | 206 | Fr.

Jacksonville, Fla. (Trinity Christian Academy)

•Wore Frank Beamer's No. 25 at North Carolina (10/13).

•Racked up five tackles - including three solo stops - vs. William & Mary (9/8).

•Led Trinity Christian Academy to a 9-4 record as at the 5A level as a senior, following four-straight 3A titles.

•A ballhawk safety who tallied 107 tackles, including 58 solo stops, 1.5 sacks, one forced fumble and one fumble recovery.

CAREER STATS

YEAR GP/GS UA A TTL TFL-YDS SCK-YDS INT BU PD 2018 10/0 4 4 8 0.0-0 0.0-0 0 0 0

CAREER HIGHS

Tackles 5 vs. William & Mary, 9/8/18

9 KHALIL LADER

■ DB | 5-11 | 192 | R-So.

Stone Mountain, Ga. (IMG Academy)

- *Tied for fifth in the ACC with two fumble recoveries.
- *Had three tackles and 1.0 TFL vs. Miami (11/17).
- •Had a career-high 12 tackles vs. Georgia Tech (10/25).
- Had eight tackles and a fumble recovery at North Carolina (10/13).
- *Led the team with nine tackles and had his first career sack vs. Notre Dame (10/6).
- •Had six tackles and a pass breakup at Duke (9/29).
- •Registered four tackles and 1.5 TFL vs. William & Mary (9/8).
- •Had two tackles, 1.0 TFL, a fumble recovery and a pass breakup at Florida State (9/3).
- •Tallied four tackles and a pass breakup vs. Oklahoma State (12/28/17).

CAREER STATS

YEAR	GP/GS	UA	Α	TTL	TFL-YDS	SCK-YDS	INT	BU	PD
2017	13/2	4	8	12	2.0-2	0.0-0	0	1	1
2018	10/8	31	21	52	4.5-16	1.0-8	0	2	2
TOTALS	23/10	35	29	64	6.5-18	1.0-8	0	3	3

CAREER HIGHS

 Tackles
 12 vs. Georgia Tech, 10/25/18

 Tackles for Loss
 1.5, 2x; last vs William & Mary, 9/8/18

 Pass Breakups
 1, 3x; last vs. Notre Dame, 10/6/18

28 JERMAINE WALLER

■ DB | 6-1 | 182 | Fr.

Washington, D.C. (Avalon School)

- •Forced a fumble at Pitt (11/10).
- •Had two tackles at Old Dominion (9/22).
- •Registered his first career tackle at Florida State (9/3).
- •Spent his first two seasons at Archbishop Carroll.
- •Threw for more than 2,600 yards and 24 touchdowns as a quarterback before at Archbishop Carroll.
- •Tallied six interceptions as a junior and was on The Washington Post's All-Met preseason watch list in 2017.

CAREER STATS

YEAR GP/GS UA A TTL TFL-YDS SCK-YDS INT BU PD 2018 9/0 7 0 7 0.0-0 0.0-0 0 0 0

CAREER HIGHS

Tackles 2, 2x; last at Pittsburgh, 11/10/18

26 JOVONN QUILLEN

■ DB | 6-0 | 187 | Jr.

Hampton, Va. (Hampton)

- •Had a career-high eight tackles, 0.5 TFL and a pass breakup vs. Boston College (11/3).
- •Recovered a fumble in the fourth quarter that set up the game-winning TD drive at North Carolina (10/13). Also made a TD-saving tackle after an 80-yard catch earlier in that possession.
- •Had six tackles and his first career sack vs. Notre Dame (10/6).

- Set a career high with seven tackles at Duke (9/29).
- •Wore the No. 25 for the second time in his career at Old Dominion (9/22).
- •Partially blocked a punt wearing Frank Beamer's No. 25 at Virginia (11/24/17).
- •Made three tackles on special teams and blocked a punt vs. Pitt (11/18/17).
- Appeared in 11 games as a true freshman.

CAREER STATS

YEAR	GP/GS	UA	Α	TTL	TFL-YDS	SCK-YDS	INT	BU	PD			
2016	11/0	1	2	3	0.0-0	0.0-0	0	0	0			
2017	11/0	3	2	5	0.0-0	0.0-0	0	1	1			
2018	10/1	23	8	31	1.5-4	1.0-3	0	2	2			
TOTALS	32/1	27	12	39	1.5-4	1.0-3	0	3	3			
CAREER HIGHS												

Tackles8 vs. Boston College, 11/3/18Pass Breakups1, 3x; last vs. Boston College, 11/3/18

3 CALEB FARLEY

■ DB | 6-2 | 202 | R-Fr.

Hickory, N.C. (Maiden)

- •Had four tackles at Pitt (11/10).
- •Racked up four tackles and two PBUs vs. Boston College (11/4).
- *Had three tackles, a pass breakup and a 32-yard kick off return at North Carolina (10/13).
- •Tied for eighth in the ACC with two INTs.
- •Had four tackles and two pass breakups at Old Dominion (9/22).
- •ACC Defensive Back of the Week (9/4).
- •Had a sack and two interceptions in his first collegiate game at Florida State (9/3).
- •Redshirted in 2017 after suffering a knee injury during fall camp.
- •Racked up 78 yards of total offense (61 receiving yards, 17 rushing yards) in the 2017 spring game at wide receiver.
- •Southern District 7 Player of the Year as a high school senior.
- •Second team all-state quarterback behind teammate Hendon Hooker.
- •His 58 total touchdowns in a single season ranks third in North Carolina history.
- •Was a 100-meter state champion in North Carolina.

CAREER STATS

YEAR	GP/GS	UA	Α	TTL	TFL-YDS	SCK-YDS	INT	BU	PD
2018	10/10	24	3	27	1.0-2	1.0-2	2	5	7

CAREER HIGHS

 Tackles
 4, 3x; last at Pittsburgh, 11/10/18

 Tackles for Loss
 1.0 at Florida State, 9/3/18

 Sacks
 1.0 at Florida State, 9/3/18

 Interceptions
 2 at Florida State, 9/3/18

 Pass Breakups
 2, 2x; last vs. Boston College, 11/3/18

12 NADIR THOMPSON

■ DB | 5-10 | 177 | Fr.

Rocky Mount, N.C. (Southern Nash)

Do-it-all athlete at Southern Nash High School.

- *Rushed for 115 yards on 21 carries, caught two passes for 78 yards and was 5 for 14 passing for 117 yards for a Southern Nash squad that went 12-2 in 2017.
- •Ran track at Southern Nash and was a two-time state champion in the 200 and 300-meter events.

CAREER STATS

YEAR GP/GS UA A TTL TFL-YDS SCK-YDS INT BU PD 2018 3/0 0 0 0 0.0-0 0.0-0 0 0 0 0

5 BRYCE WATTS

■ DB | 6-0 | 177 | So.

Toms River, N.J. (Toms River North)

•Returned to the starting lineup vs. Miami (11/17).

•DNP at Pitt (11/10) due to a fractured arm suffered vs. Boston College (11/3).

- Broke up three passes at Duke (9/29).
- •Posted six tackles and two PBUs at Old Dominion (9/22).
- Racked up six tackles in his first career start at Florida State (9/3).
- •Had a tackle vs. Duke (10/28/17) and at Georgia Tech (11/11/17).
- •Mother and stepfather ran track at Rutgers.
- •Won the 100-meter state championship in New Jersey.

CAREER STATS

YEAR	GP/GS	UA	Α	TTL	TFL-YDS	SCK-YDS	INT	BU	PD
2017	13/0	4	1	5	0.0-0	0.0-0	0	1	1
2018	9/9	19	0	19	0.0-0	0.0-0	0	5	5
TOTALS	22/9	23	1	24	0.0-0	0.0-0	٥	6	6

CAREER HIGHS

Tackles 6, 2x; last vs. Old Dominion, 9/22/18
Pass Breakups 3 at Duke, 9/29/18

18 TYREE RODGERS

■ DB | 6-1 | 187 | R-So.

Camden, N.J. (Camden Catholic)

•Had three solo tackles at Pitt (11/10).

- •Posted three tackles and forced a fumble in the fourth quarter at the goal line that set up the game-winning TD drive at North Carolina (10/13).
- •Had a career-high six tackles in his first career start vs. Notre Dame (10/6).
- •Played in seven games as a redshirt freshman, primarily on special teams.

CAREER STATS

YEAR	GP/GS	UA	Α	TTL	TFL-YDS	SCK-YDS	INT	BU	PD
2017	7/7	0	0	0	0.0-0	0.0-0	0	0	0
2018	9/3	10	6	16	0.0-0	0.0-0	0	0	0
TOTALS	16/3	10	6	16	0.0-0	0.0-0	0	0	0

CAREER HIGHS

Tackles 6 vs. Notre Dame, 10/6/18

SPECIALISTS

91 OSCAR BRADBURN

■ P | 6-1 | 202 | So.

Sydney, Australia | Sydney Secondary

•Ranks third in the ACC with a 42.8-yard gross punting average.

Booted a career-long 72-yard punt and averaged 45.0 yards per punt vs. Boston College (11/3).

- •Racked up 301 punting yards, averaged 43.0 yards per punt and placed two punts inside the 20 at North Carolina (10/13).
- Averaged 42.0 yards per punt vs. Notre Dame (10/6).

VT 2018 VIRGINIA TECH FOOTBALL

- •Wore Frank Beamer's No. 25 for the second time in his career at Duke (9/29).
- •Booted a 63-yard punt and placed three punts inside the 20 at Old Dominion (9/22).
- •Placed four punts inside the 20 and didn't allow a return at Florida State (9/3).
- •Allowed only 42 punt return yards in 2017, a total that ranked seventh in the Power Five.
- •Placed three punts inside the 20-yard line and averaged 46.5 yards per punt playing in his first American rules football game vs. West Virginia (9/3).
- •Played Australian Rules Football for Sydney Swans Academy.
- •Trained at Pro Kick Australia, a training facility in Melbourne that produced two of the three finalists for the 2016 Ray Guy Award.

CAREER STATS

YEAR	GP	NO.	YDS	AVG	LNG	ТВ	FC	120	50+
2017	10	66	2,798	42.4	57	6	32	24	12
2018	9	53	2,252	42.5	72	3	28	15	4
TOTALS	23	119	5,050	42.4	72	9	60	39	16

CAREER HIGHS

Punts9 vs. Old Dominion, 9/22/18Punting Yards372 vs. West Virginia, 9/3/17Punting Average46.5 vs. West Virginia, 9/3/17

93 BRIAN JOHNSON

■ K | 6-1 | 180 | R-So.

Washington, D.C. (Gonzaga)

- •Made a career-high three FGs vs. Notre Dame (10/3).
- Ranks eighth in the ACC in scoring (8.2 ppg).
- •Had a career long 45-yard field goal and was 2 for 2 on field goals for the day vs. William & Mary (9/8).
- •Made a 29-yard field goal and was 3 for 3 on PATs at Florida State (9/3)
- •Scored his first collegiate points on a point after attempt at East Carolina (9/16).
- •Made his first career field goal as part of a 2 for 2 day kicking vs. Pitt (11/18).

FIELD GOALS

YEAR	GP	M-A	PCT.	20-29	30-39	40-49	50+	LNG	BLKD
2017	5	3-4	75.0	1-1	2-3	0-0	0-0	30	0
2018	10	7-12	58.3	3-3	2-2	2-6	0-1	45	0
TOTALS	15	10-16	62 5	4-4	4-5	2-6	0-1	45	0

EXTRA POINTS

YEAR M-A POINTS 2017 5-5 14 2018 31-31 52 TOTALS 36-36 66

92 JORDAN STOUT

- P/K | 6-2 | 197 | R-Fr.
- Honaker, Va. (Honaker)
- •Had three touchbacks and kicked two PATs at Pitt (11/10).
- •Leads the FBS with a 92.0 percent touchback percentage.
- •49 of his 53 kickoffs have gone for touchbacks this season
- •Made two extra points vs. William & Mary (9/8).
- Booted four touchbacks on kickoffs in his first career start at Florida State (9/3).
- Redshirted in 2017.
- •Earned three letters at Honaker High under coach Douglas Hubbard.

•First Team All-Conference, All-Region and All-State.
•Also competed in track and soccer in high school.

KICKOFFS

YEAR GP NO. YDS. AVG. TB OB 2018 10 53 3,437 64.8 49 0

EXTRA POINTS

YEAR M-A POINTS

2018 4-4 4

97 OSCAR SHADLEY

LS | 6-0 | 235 | Fr.

Naples, Fla. (Golden Gate)

- •Had a tackle on punt coverage vs. Miami (11/17).
- Saw his first collegiate action at Florida State (9/3).
- •Earned first-team all-state, first-team, all-region and U.S. Army All-American honors in 2017.
- •Was listed as the top long snapper in the nation,
- according to Rubio Long Snapping.
- •Didn't have a single bad snap on 120 punts, 44 point after attempts and 11 field goals as a senior at Golden
- •Registered five tackles, recovered five fumbles and downed 16 punts.

GAMEDAY LOCATIONS

SIDFLINE

Justin Fuente; Head Coach

Bud Foster; Defensive Coordinator, Linebackers

Tyrone Nix; Safeties

James Shibest; Special Teams, Tight Ends

Vance Vice; Offensive Line Holmon Wiggins; Wide Receivers Charley Wiles; Defensive Line

PRESS BOX

Zohn Burden; Running Backs

Brad Cornelsen; Offensive Coordinator, QBs Adam Lechtenberg; Assistant Head Coach

Brian Mitchell; Cornerbacks

2018 STATISTICS ACC: 3-4 HOME: 1-4 AWAY: 3-2 NEUTRAL: 0-0

DATE	VT (RANK)	OPPONENT (RANK)	TV	LOCATION	TIME/RESULT	ATTEND.	TOP RUSHER	TOP PASSER	TOP RECEIVER	TOP TACKLER
Sept. 3	20/17	at (19/19) Florida State*	ESPN	Tallahassee, Fla.	W, 24-3	75,237		Josh Jackson (16-26-207-2)		Reggie Floyd (9)
Sept. 8	12/14	William & Mary	ACC NETWORK EXTRA	Blacksburg, Va.	W, 62-17	65,632	Hendon Hooker (1-69-1)	Josh Jackson (12-16-217-1)	Damon Hazelton (4-107-1)	Reggie Floyd (7)
Sept. 15	13/11	East Carolina	RAYCOM SPORTS	Blacksburg, Va.	CANCELED - HUI	RRICANE FLO	DRENCE			
Sept. 22	13/10	at Old Dominion	CBS SN	Norfolk, Va.	L, 35-49	20,532	Steven Peoples (20-156-2)	Josh Jackson (8-16-151-2)	Damon Hazelton (5-154-1)	Dylan Rivers/Rayshard Ashby (9
Sept. 29	RV/24	at (22/23) Duke*	ESPN2	Durham, N.C.	W, 31-14	32,177	Steven Peoples (16-47-1)	Ryan Willis (17-27-332-3)	Damon Hazelton (4-65-1)	Rayshard Ashby (15)
Oct. 6	24/23	(6/7) Notre Dame	ABC	Blacksburg, Va.	L, 23-45	65,632	Steven Peoples (9-64-0)	Ryan Willis (31-52-309-2)	Damon Hazelton (12-131-1)	Khalil Ladler (9)
Oct. 13	NR/RV	at North Carolina*	ESPNU	Chapel Hill, N.C.	W, 22-19	50,500	Ryan Willis (15-88-1)	Ryan Willis (20-36-221-2)	Sean Savoy (6-58-1)	Rayshard Ashby (11)
Oct. 25	NR/RV	Georgia Tech*	ESPN	Blacksburg, Va.	L, 28-49	65,632	Steven Peoples (6-51-0)	Ryan Willis (15-22-201-2)	Damon Hazelton (6-81-1)	Khalil Ladler (12)
Nov. 3	NR/RV/NR	(24/25/22) Boston College* (HC)	RAYCOM SPORTS	Blacksburg, Va.	L, 21-31	65,632	Ryan Willis (9-51-0)	Ryan Willis (25-42-281-3)	Eric Kumah (6-35-1)	Rico Kearney (18)
Nov. 10		at (NR/RV/NR) Pitt*	ESPNU	Pittsburgh, Pa.	L, 22-52	44,398	Ryan Willis (16-65-0)	Ryan Willis (22-34-231-3)	Eric Kumah (6-80-2)	Reggie Floyd (6)
Nov. 17		Miami*	ESPN	Blacksburg, Va.	L, 14-38	62,379	Steven Peoples (10-40-0)	Ryan Willis (18-36-216-1)	Damon Hazelton (5-58-0)	Rayshard Ashby (14)
Nov. 23		(NR/RV) Virginia*	ABC	Blacksburg, Va.	3:30 PM					
Dec. 1		Marshall	ACC NETWORK EXTRA	Blacksburg, Va.	NOON					

Rankings listed (AP/USA Today/CFP Ranking) HC - Homecoming *- ACC Game

TEAM STATISTICS	HOKIES	OPPONENT
SCORING	282	317
Points Per Game	28.2	31.7
Points Off Turnovers	52	38
FIRST DOWNS	224	200
Rushing	94	91
Passing	120	92
Penalty	10	17
RUSHING YARDAGE	1646	2082
Yards gained rushing	1947	2377
Yards lost rushing	301	295
Rushing Attempts	392	392
Average Per Rush	4.2	5.3
Average Per Game	164.6	208.2
TDs Rushing	14	26
PASSING YARDAGE	2570	2283
Comp-Att-Int	198-338-7	185-296-5
Average Per Pass	7.6	7.7
Average Per Catch	13.0	12.3
Average Per Game	257.0	228.3
TDs Passing	22	13
TOTAL OFFENSE	4216	4365
Total Plays	730	688
Average Per Play	5.8	6.3
Average Per Game	421.6	436.5
KICK RETURNS: #-Yards	34-746	4-100
PUNT RETURNS: #-Yards	22-123	13-177
INT RETURNS: #-Yards	5-9	7-51
KICK RETURN AVERAGE	21.9	25.0
PUNT RETURN AVERAGE	5.6	13.6
INT RETURN AVERAGE	1.8	7.3
FUMBLES-LOST	16-5	14-8
PENALTIES-Yards	55-512	54-362
Average Per Game	51.2	36.2
PUNTS-Yards	53-2252	46-1862
Average Per Punt	42.5	40.5
Net punt average	38.0	37.8
KICKOFFS-Yards	53-3437	61-3777
Average Per Kick	64.8	61.9
Net kick average	39.8	39.9
TIME OF POSSESSION/Game	30:02	29:58
3RD-DOWN Conversions	56/148	54/139
3rd-Down Pct	38%	39%
ATH-DOWN Conversions	13/24	7/15
4TH-DOWN Conversions		
4th-Down Pct	54%	47%
4th-Down Pct SACKS BY-Yards	54% 22-142	23-155
4th-Down Pct SACKS BY-Yards MISC YARDS	22-142 0	23-155 0
4th-Down Pct SACKS BY-Yards MISC YARDS TOUCHDOWNS SCORED	22-142 0 37	23-155 0 41
4th-Down Pct SACKS BY-Yards MISC YARDS TOUCHDOWNS SCORED FIELD GOALS-ATTEMPTS	22-142 0 37 7-12	23-155 0 41 10-15
4th-Down Pct SACKS BY-Yards MISC YARDS TOUCHDOWNS SCORED FIELD GOALS-ATTEMPTS ON-SIDE KICKS	22-142 0 37 7-12 0-1	23-155 0 41 10-15 0-0
4th-Down Pct SACKS BY-Yards MISC YARDS TOUCHDOWNS SCORED FIELD GOALS-ATTEMPTS ON-SIDE KICKS RED-ZONE SCORES	22-142 0 37 7-12 0-1 (27-30) 90%	23-155 0 41 10-15 0-0 (34-41) 83%
4th-Down Pct SACKS BY-Yards MISC YARDS TOUCHDOWNS SCORED FIELD GOALS-ATTEMPTS ON-SIDE KICKS RED-ZONE SCORES RED-ZONE TOUCHDOWNS	22-142 0 37 7-12 0-1 (27-30) 90% (22-30) 73%	23-155 0 41 10-15 0-0 (34-41) 83% (25-41) 61%
4th-Down Pct SACKS BY-Yards MISC YARDS TOUCHDOWNS SCORED FIELD GOALS-ATTEMPTS ON-SIDE KICKS RED-ZONE SCORES RED-ZONE TOUCHDOWNS PAT-ATTEMPTS	22-142 0 37 7-12 0-1 (27-30) 90% (22-30) 73% (35-35) 100%	23-155 0 41 10-15 0-0 (34-41) 83% (25-41) 61% (41-41) 100%
4th-Down Pct SACKS BY-Yards MISC YARDS TOUCHDOWNS SCORED FIELD GOALS-ATTEMPTS ON-SIDE KICKS RED-ZONE SCORES RED-ZONE TOUCHDOWNS PAT-ATTEMPTS ATTENDANCE	22-142 0 37 7-12 0-1 (27-30) 90% (22-30) 73% (35-35) 100% 324907	23-155 0 41 10-15 0-0 (34-41) 83% (25-41) 61% (41-41) 100% 222844
4th-Down Pct SACKS BY-Yards MISC YARDS TOUCHDOWNS SCORED FIELD GOALS-ATTEMPTS ON-SIDE KICKS RED-ZONE SCORES RED-ZONE TOUCHDOWNS PAT-ATTEMPTS ATTENDANCE Games/Avg Per Game	22-142 0 37 7-12 0-1 (27-30) 90% (22-30) 73% (35-35) 100%	23-155 0 41 10-15 0-0 (34-41) 83% (25-41) 61% (41-41) 100% 222844 5/44569
4th-Down Pct SACKS BY-Yards MISC YARDS TOUCHDOWNS SCORED FIELD GOALS-ATTEMPTS ON-SIDE KICKS RED-ZONE SCORES RED-ZONE TOUCHDOWNS PAT-ATTEMPTS ATTENDANCE	22-142 0 37 7-12 0-1 (27-30) 90% (22-30) 73% (35-35) 100% 324907	23-155 0 41 10-15 0-0 (34-41) 83% (25-41) 61% (41-41) 100% 222844

SCORE BY QUARTERS	1ST	2ND	3RD	4TH	TOTAL
Virginia Tech	75	90	53	64	282
Opponents	64	76	91	86	317

RUSHING									
NAME	GP	ATT	GAIN	LOSS	NET	AVG	TD	LONG	AVG/G
Steven Peoples	10	116	607	21	586	5.1	5	87	58.6
Ryan Willis	9	84	437	142	295	3.5	3	39	32.8
Deshawn McClease	8	68	297	20	277	4.1	1	27	34.6
Jalen Holston	9	38	177	3	174	4.6	1	26	19.3
Terius Wheatley	7	21	128	2	126	6.0	1	18	18.0
Josh Jackson	3	20	102	41	61	3.0	1	24	20.3
Hendon Hooker	5	4	70	13	57	14.2	1	69	11.4
Hezekiah Grimsley	9	10	49	0	49	4.9	0	8	5.4
Tre Turner	9	3	29	4	25	8.3	1	20	2.8
Quincy Patterson II	3	9	25	0	25	2.8	0	7	8.3
Sean Savoy	9	8	20	15	5	0.6	0	10	0.6
Damon Hazelton	10	1	4	0	4	4.0	0	4	0.4
Caleb Farley	10	1	2	0	2	2.0	0	2	0.2
Eric Kumah	9	1	0	0	0	0.0	0	0	0.0
Coleman Fox	9	1	0	2	-2	-2.0	0	0	-0.2
TEAM	10	7	0	38	-38	-5.4	0	0	-3.8
TOTAL	10	392	1947	301	1646	4.2	14	87	164.6
OPPONENTS	10	392	2377	295	2082	5.3	26	97	208.2

OPPONENTS	10	138.40	185-296-5	62.5	2283	13	80	228.3
TOTAL	10	139.79	198-338-7	58.6	2570	22	72	257.0
Sean Savoy	9	0.00	0-1-0	0.0	0	0	0	0.0
Quincy Patterson II	3	35.12	1-5-0	20.0	9	0	9	3.0
Josh Jackson	3	170.34	36-58-1	62.1	575	5	72	191.7
Ryan Willis	9	135.74	161-274-6	58.8	1986	17	67	220.7
PASSING NAME	GP	EFFIC	ATT-CMP-INT	PCT	YDS	TD	LONG	AVG/G

RECEIVING							
NAME	GP	NO.	YDS	AVG	TD	LONG	AVG/G
Damon Hazelton	10	45	745	16.6	8	72	74.5
Eric Kumah	9	34	437	12.9	5	49	48.6
Hezekiah Grimsley	9	25	279	11.2	0	29	31.0
Steven Peoples	10	19	169	8.9	0	27	16.9
Tre Turner	9	18	327	18.2	2	46	36.3
Dalton Keene	10	18	257	14.3	3	67	25.7
Sean Savoy	9	18	188	10.4	2	28	20.9
Phil Patterson	8	11	103	9.4	1	18	12.9
Deshawn McClease	8	4	25	6.2	0	27	3.1
Chris Cunningham	9	3	31	10.3	1	13	3.4
Jalen Holston	9	2	-1	-0.5	0	2	-0.1
Coleman Fox	9	1	10	10.0	0	10	1.1
TOTAL	10	198	2570	13.0	22	72	257.0
OPPONENTS	10	185	2283	12.3	13	80	228.3

⁷2018**VIRGINIA TECH** *F00TBALL*

Jordan Stout 53 3437 64.8 49 0 100	LONG											TICTICC	OO4O CTAT
Damon Hazelton		-	TD		vc	Α.	-	VD		NO			PUNT RETUR
C.J. Carroll	10											ton	
Hezekiah Grimsley	20											ion	
Chris Cunningham	20											nelev	
Sean Savoy	0												
Fric Kumah	3											gnam	
TOTAL 22	3												
NO. YDS AVG TD	20												
NO. YDS AVG TD	51											S	
NAME												ETUDNE	KICKOFF DE
Terius Wheatley	LONG	D	TD		VG	Δ	S	ΥD		NO		EIURNS	
Deshawn McClease	51						_					lev	
Caleb Farley	28												
Steven Peoples 7	32											Olease	
Coleman Fox 3	45												
T.J. Jackson	23											es	
Total													
TOTAL 34	5												
NO	10												
NO. YDS	51											•	
NAME	33	0	0		5.0	2	0	10		4		5	OPPONENTS
Reggie Floyd	LONG	D	TD		VG	Δ	s	ΥD		NO		TIONS	
Caleb Farley 2	5												
Vinny Mihota	0												
TOTAL 5	0												
PUMBLE RETURNS NAME													
FUMBLE RETURNS NO. YDS AVG TD	5 20						_						
Khalil Ladler	LONG	D	TD		vc	Δ.	2	VD		NO		ETURNS	
TOTAL	0												
PUNTING NAME	0												
NAME NO. YDS AVG LONG TB FC 120 Oscar Bradburn 53 2252 42.5 72 3 28 15 TOTAL 53 2252 42.5 72 3 28 15 OPPONENTS 46 1862 40.5 62 0 10 18 KICKOFFS NAME NO. YDS AVG TB OB RETN 1 Jordan Stout 53 3437 64.8 49 0 100 3 TOTAL 53 3437 64.8 49 0 100 3 OPPONENTS 61 3777 61.9 24 3 746 3 FIELD GOALS FIELD GOALS FIELD GOALS PCT 01-19 20-29 30-39 40-49 50-99 Brian Johnson 7-12 58.3 0-0 3-3 2-2 2-6 0-1	42											S	
Oscar Bradburn 53 2252 42.5 72 3 28 15													PUNTING
TOTAL 53 2252 42.5 72 3 28 15 OPPONENTS 46 1862 40.5 62 0 10 18 KICKOFFS NAME NO. YDS AVG TB OB RETN 1 Jordan Stout 53 3437 64.8 49 0 100 3 TOTAL 53 3437 64.8 49 0 100 3 OPPONENTS 61 3777 61.9 24 3 746 3 FIELD GOALS FIELD GOALS FIELD GOALS FIELD GOAL SEQUENCE BY PLAYER NAME PCT 01-19 20-29 30-39 40-49 50-99 Brian Johnson 7-12 58.3 0-0 3-3 2-2 2-6 0-1	50+ BLKD) 5	120	FC	;	TB	ONG	/G L	6 A	YDS	NO.		NAME
COPPONENTS 46 1862 40.5 62 0 10 18 KICKOFFS NAME NO. YDS AVG TB OB RETN D Jordan Stout 53 3437 64.8 49 0 100 3 TOTAL 53 3437 64.8 49 0 100 3 OPPONENTS 61 3777 61.9 24 3 746 3 FIELD GOALS FIELD GOAL SEQUENCE BY PLAYER PCT 01-19 20-29 30-39 40-49 50-99 Brian Johnson 7-12 58.3 0-0 3-3 2-2 2-6 0-1	4 0	,	15	28	1	3	72	2.5	2 4	2252	53	urn	Oscar Bradburn
KICKOFFS NAME NO. YDS AVG TB OB RETN ID Jordan Stout 53 3437 64.8 49 0 100 3 TOTAL 53 3437 64.8 49 0 100 3 OPPONENTS 61 3777 61.9 24 3 746 3 FIELD GOALS FIELD GOAL SEQUENCE BY PLAYER NAME FGM-FGA PCT 01-19 20-29 30-39 40-49 50-99 Brian Johnson 7-12 58.3 0-0 3-3 2-2 2-6 0-1	4 0	;	15	28	3	3	72	2.5	2 4	2252	53		TOTAL
NAME NO. YDS AVG TB OB RETN Jordan Stout 53 3437 64.8 49 0 100 3 TOTAL 53 3437 64.8 49 0 100 3 OPPONENTS 61 3777 61.9 24 3 746 3 FIELD GOALS FIELD GOALS FIELD GOALS PCT 01-19 20-29 30-39 40-49 50-99 Brian Johnson 7-12 58.3 0-0 3-3 2-2 2-6 0-1	9 1		18	10		0	62).5	2 4	1862	46	S	OPPONENTS
Jordan Stout 53 3437 64.8 49 0 100 0 TOTAL 53 3437 64.8 49 0 100 0 OPPONENTS 61 3777 61.9 24 3 746 0 FIELD GOALS FIELD GOAL SEQUENCE BY PLAYER PCT 01-19 20-29 30-39 40-49 50-99 Brian Johnson 7-12 58.3 0-0 3-3 2-2 2-6 0-1	ET YDLN	N	PFTN	R I	OF	ΓR		ΔVG	าร	ΥI	NO		
TOTAL 53 3437 64.8 49 0 100 100 OPPONENTS 61 3777 61.9 24 3 746 3 FIELD GOALS FIELD GOAL SEQUENCE BY PLAYER NAME PCT 01-19 20-29 30-39 40-49 50-99 Brian Johnson 7-12 58.3 0-0 3-3 2-2 2-6 0-1	9.8 25				_								
OPPONENTS 61 3777 61.9 24 3 746 3 FIELD GOALS FIELD GOAL SEQUENCE BY PLAYER NAME PCT 01-19 20-29 30-39 40-49 50-99 Brian Johnson 7-12 58.3 0-0 3-3 2-2 2-6 0-1	9.8 25												
FIELD GOALS FIELD GOAL SEQUENCE BY PLAYER NAME PCT 01-19 20-29 30-39 40-49 50-99 Brian Johnson 7-12 58.3 0-0 3-3 2-2 2-6 0-1	9.9 25											S	
Brian Johnson 7-12 58.3 0-0 3-3 2-2 2-6 0-1	LG BLK		50-99	-49	40-	30-39	-29	9 20	01-1	РСТ		QUENCE BY PL	FIELD GOAL SEQU
	45 0						-3	3	0-0	58.3			Brian Johnson
FIELD GOAL SEQUENCE BY GAME FG SEQUENCE VIRGINIA TECH O	PONENTS	OP				1	TEC	AINIA	VIR		ME		
Florida State (29)	32,(22))	(2						
William & Mary (31),(45)	(35)							(3					William & Mary
East Carolina													
Old Dominion -	37					-						1	
Duke (28)									-> ′				
Notre Dame (39),(43),(22),47,52	43					2	,47,5),(22)	9),(43	(3			Notre Dame
	43 (31)												
Georgia Tech -	43 (31)	,43,(3),(30) <u>,</u> 4	(3									North Carolina
Boston College 46	43 (31) 22),32,(35) -	,43,(3),(30),4	(3		-							Georgia Tech
Pitt 40	43 (31)	,43,(3),(30),4	(3			4						Georgia Tech
	43 (31) 22),32,(35) -	,43,(3),(30),4	(3		3							Georgia Tech Boston College
Miami 46	43 (31) 22),32,(35) - (28)	,43,(3),(30),4	(3		3	4						Georgia Tech Boston College

SCORING					PAT				
NAME	TD	FGS	KICK	RUSH	RCV	PASS	DXP	SAF	POINTS
Brian Johnson	0	7-12	31-31	0-0	0	0-0	0	0	52
Damon Hazelton	8	0-0	0-0	0-0	1	0-0	0	0	50
Eric Kumah	6	0-0	0-0	0-0	1	0-0	0	0	38
Steven Peoples	5	0-0	0-0	0-0	0	0-0	0	0	30
Tre Turner	3	0-0	0-0	0-0	0	0-0	0	0	18
Dalton Keene	3	0-0	0-0	0-0	0	0-0	0	0	18
Ryan Willis	3	0-0	0-0	0-0	0	2-2	0	0	18
Sean Savoy	2	0-0	0-0	0-0	0	0-0	0	0	12
Jalen Holston	1	0-0	0-0	0-0	0	0-0	0	0	(
Phil Patterson	1	0-0	0-0	0-0	0	0-0	0	0	(
Terius Wheatley	1	0-0	0-0	0-0	0	0-0	0	0	(
Chris Cunningham	1	0-0	0-0	0-0	0	0-0	0	0	
Hendon Hooker	1	0-0	0-0	0-0	0	0-0	0	0	
Deshawn McClease	1	0-0	0-0	0-0	0	0-0	0	0	-
Josh Jackson	1	0-0	0-0	0-0	0	0-0	0	0	
Jordan Stout	0	0-0	4-4	0-0	0	0-0	0	0	
TOTAL	37	7-12	35-35	0-0	2	2-2	0	0	28
OPPONENTS	41	10-15	41-41	0-0	0	0-0	0	0	317
NAME Ryan Willis		G 9	PLAYS 358		USH 295	1986	TOT		253.4
Josh Jackson		3	78		61	575		36	212.0
Steven Peoples		10	116		586	0,0		86	58.6
Deshawn McClease		8	68		277	0		77	34.0
Jalen Holston		9	38		174	0		74	19.
Terius Wheatley		7	21		126	0		26	18.0
Hendon Hooker		5			57	0		57	11.4
Hezekiah Grimsley		9	10		49	0		49	5.4
Quincy Patterson II		3	14		25	9		34	11.3
Tre Turner		9		3	25	0		25	2.8
Sean Savoy									0.6
		9		a		0		5	
		10			5	0		5	
Damon Hazelton		10	1		5	0		4	0.4
Damon Hazelton Caleb Farley		10	1	l 	5 4 2	0		2	0.4
Damon Hazelton Caleb Farley Coleman Fox		10 10 9	1	 	5 4 2 -2	0 0 0		4 2 -2	0.2 0.2 -0.2
Damon Hazelton Caleb Farley Coleman Fox TEAM		10 10 9 10	1 1	l 	5 4 2 -2 -38	0 0 0		4 2 -2 38	0.4 0.2 -0.2 -3.8
Damon Hazelton Caleb Farley Coleman Fox TEAM TOTAL		10 10 9 10 10	1 1 1 7 730	 	5 4 2 -2 -38 1646	0 0 0 0 2570	42	4 2 -2 38 16	0.4 0.2 -0.2 -3.8 421. 0
Damon Hazelton Caleb Farley Coleman Fox TEAM TOTAL OPPONENTS		10 10 9 10	1 1	 	5 4 2 -2 -38	0 0 0	42	4 2 -2 38	0.4 0.5 -0.5 -3.8 421.
Damon Hazelton Caleb Farley Coleman Fox TEAM TOTAL OPPONENTS ALL-PURPOSE		10 10 9 10 10	730 688	1 1 7)	5 4 2 -2 -38 1646 2082	0 0 0 0 2570 2283	42 43	4 2 -2 38 16 65	0.4 0.2 -0.2 -3.8 421.0 436. 9
Damon Hazelton Caleb Farley Coleman Fox TEAM TOTAL OPPONENTS ALL-PURPOSE NAME		10 10 9 10 10 10	730 688 JSH F	1 1 7 0 3	5 4 2 -2 -38 1646 2082	0 0 0 2570 2283	42 43 IR	4 2 -2 38 16 65	0.4 0.5 -0.5 -3.8 421.6 436. 9
Damon Hazelton Caleb Farley Coleman Fox TEAM TOTAL OPPONENTS ALL-PURPOSE NAME Steven Peoples		10 10 9 10 10 10	730 688 USH F	77) 3 REC	5 4 2 -2 -38 1646 2082 PR	0 0 0 2 570 2283 KOR	42 43 IR 0	4 2 -2 38 16 65 TOT	0.4 0.2 -0.2 -3.8 421.6 436.5 AVG/0
Damon Hazelton Caleb Farley Coleman Fox TEAM TOTAL OPPONENTS ALL-PURPOSE NAME Steven Peoples Damon Hazelton		10 10 9 10 10 10 10	730 688 9SH F 586	REC 169	5 4 2 -2 -38 1646 2082 PR 0 50	0 0 0 2570 2283 KOR 159	42 43 IR 0 0	4 2 -2 38 16 65 TOT 914 799	0.2 -0.2 -3.8 421.6 436.8 AVG/0 91.4
Damon Hazelton Caleb Farley Coleman Fox TEAM TOTAL OPPONENTS ALL-PURPOSE NAME Steven Peoples		10 10 9 10 10 10 10	730 688 9SH R 586 4	77) 3 REC	5 4 2 -2 -38 1646 2082 PR	0 0 0 2 570 2283 KOR	42 43 IR 0	4 2 -2 38 16 65 TOT	0.4 0.5 -0.5 -3.8 421. 436. 436.

ALL-PURPOSE								
NAME	G	RUSH	REC	PR	KOR	IR	TOT	AVG/G
Steven Peoples	10	586	169	0	159	0	914	91.4
Damon Hazelton	10	4	745	50	0	0	799	79.9
Deshawn McClease	8	277	25	0	152	0	454	56.8
Eric Kumah	9	0	437	3	0	0	440	48.9
Tre Turner	9	25	327	0	0	0	352	39.1
Terius Wheatley	7	126	0	0	204	0	330	47.1
Hezekiah Grimsley	9	49	279	2	0	0	330	36.7
Ryan Willis	9	295	0	0	0	0	295	32.8
Dalton Keene	10	0	257	0	0	0	257	25.7
Sean Savoy	9	5	188	3	0	0	196	21.8
Jalen Holston	9	174	-1	0	0	0	173	19.2
Caleb Farley	10	2	0	0	152	0	154	15.4
Phil Patterson	8	0	103	0	0	0	103	12.9
Coleman Fox	9	-2	10	0	64	0	72	8.0
Josh Jackson	3	61	0	0	0	0	61	20.3
Hendon Hooker	5	57	0	0	0	0	57	11.4
C.J. Carroll	4	0	0	54	0	0	54	13.5
Chris Cunningham	9	0	31	11	0	0	42	4.7
Quincy Patterson II	3	25	0	0	0	0	25	8.3
Zion Debose	10	0	0	0	10	0	10	1.0
Reggie Floyd	10	0	0	0	0	9	9	0.9
T.J. Jackson	8	0	0	0	5	0	5	0.6
TEAM	10	-38	0	0	0	0	-38	-3.8
TOTAL	10	1646	2570	123	746	9	5094	509.4
OPPONENTS	10	2082	2283	177	100	51	4693	469.3

Numbers in (parentheses) indicate field goal was made. Numbers in [brackets] indicate field goal was blocked.

2018 DEFENSIVE STATISTICS

			T/	ACKLES			SACKS		PASS DEF				BLKD	
NO.	NAME	GP-GS	SOLO	AST	TOTAL	TFL/YDS	NO-YARDS	INT-YDS	BRUP	QBH	FR-YDS	FF	KICK	SAFETY
23	Rayshard Ashby	9-8	38	39	77	8.5-28	1.0-5		2	3		1		
21	Reggie Floyd	10-10	45	25	70	9.0-16		2-9	1	2				
9	Khalil Ladler	10-8	31	21	52	4.5-16	1.0-8		2		210			
17	Divine Deablo	8-8	30	15	45	4.5-21			2		1-0			
4	Dax Hollifield	10-3	20	24	44	7.0-34	2.0-15			1				
8	Ricky Walker	10-10	19	17	36	7.5-23	1.0-8		1	2				
38	Rico Kearney	10-2	15	20	35	2.0-4				1	1-0			
44	Dylan Rivers	8-7	16	16	32	2.0-8	1.5-8		1	2				
26	Jovonn Quillen	10-1	23	8	31	1.5-4	1.0-3		2		1-0			
3	Caleb Farley	10-10	24	3	27	1.0-2	1.0-2	2-0	5	1				
11	Houshun Gaines	9-9	14	8	22	5.0-38	4.5-30		1	6	2-0	2		
40	Emmanuel Belmar	9-7	10	10	20	3.5-19	2.0-15			3		1		
5	Bryce Watts	9-9	19		19				5					
45	TyJuan Garbutt	10-2	12	5	17	6.5-29	1.0-8		1	1				
18	Tyree Rodgers	9-3	10	6	16							1		
55	Jarrod Hewitt	8-7	5	6	11	0.5-2				1	1-0			
98	Robert Porcher IV	9-0	3	8	11	1.0-2								
94	Trevon Hill	3-2	6	5	11	4.5-35	3.5-33		1	3				
7	Devon Hunter	4-1	4	4	8	1.0-1	1.0-1							
22	Chamarri Conner	10-0	4	4	8				•	1				
28	Jermaine Waller	9-0	7		7							1		
43	Xavier Burke	6-0	2	5	7	0.5-0								
35	Zion Debose	10-0	2	5	7	0.5-1								
99	Vinny Mihota	10-3	2	3	5			1-0						
96	Jimmie Taylor	5-0	1	2	3									
29	Ishmiel Seisay	4-0	1	1	2									
16	Coleman Fox	9-0		2	2									
58	Nathan Proctor	6-0		2	2				1					
31	Nasir Peoples	3-0	1	1	2	0.5-5	0.5-5							
61	Kyle Chung	10-10		1	1									
97	Oscar Shadley	10-0	1		1									
14	Damon Hazelton	10-9	1		1									
83	Eric Kumah	9-9		1	1									
6	Hezekiah Grimsley	9-4		1	1									
52	Austin Cannon	9-0	1		1									
75	Zachariah Hoyt	10-7	1		1									
41	Jaylen Griffin	7-0		1	1									
5Q	Ryan Willis	9-7		1	1									
TM	TEAM	10-0	1		1	1.0-1	1.0-1							
85	Chris Cunningham	9-1											1	
15	Sean Savoy	9-3								1				
	TOTAL	10-0	369	270	639	72-289	22-142	5-9	25	28	810	6	1	
	OPPONENTS	10-0	399	336	735	63.0-258	23-155	7-51	38	33	5-49	7		

OFF UNENTS	10-0
RUSHING TACKLES NAME	TOTAL
Rayshard Ashby	59
Reggie Floyd	40
Khalil Ladler	34
Dax Hollifield	34
Ricky Walker	32
Rico Kearney	30
Divine Deablo	28
Dylan Rivers	18
Caleb Farley	14
Jovonn Quillen	13
Houshun Gaines	13
Emmanuel Belmar	13
TyJuan Garbutt	12
Robert Porcher IV	11
Tyree Rodgers	9
Jarrod Hewitt	9
Xavier Burke	7
Trevon Hill	6
Chamarri Conner	5
Bryce Watts	5
Vinny Mihota	5
Zion Debose	4
Devon Hunter	4
Ishmiel Seisay	2
Nathan Proctor	2
Jimmie Taylor	2
Jermaine Waller	2 2 2 2
Jaylen Griffin	
TOTALS	414

PASSING TACKLES	
NAME	TOTAL
Reggie Floyd	30
Khalil Ladler	16
Jovonn Quillen	15
Divine Deablo	14
Bryce Watts	14
Rayshard Ashby	14
Caleb Farley	12
Dylan Rivers	12
Dax Hollifield	8
Tyree Rodgers	6
Emmanuel Belmar	4
TyJuan Garbutt	4
Rico Kearney	4
Jermaine Waller	4
Zion Debose	3
Houshun Gaines	3
Chamarri Conner	3 3 3 2 2
Jarrod Hewitt	2
Devon Hunter	2
Ricky Walker	1
Nasir Peoples	1
Jimmie Taylor	1
Trevon Hill	1
TOTALS	174

HOKIES ON COIN FLIPS Virginia Tech is 4-6 in coin tosses this season.

GAME	FLIP	SCORE
Florida State	LOST	W, 24-7
William & Mary	LOST	W, 62-17
East Carolina		
Old Dominion	LOST	L, 35-49
Duke	WON	W, 31-14
Notre Dame	WON	L, 23-45
North Carolina	WON	W, 22-19
Georgia Tech	LOST	L, 28-49
Boston College	WON	L, 21-31
Pitt	LOST	L, 22-52
Miami	LOST	L, 14-38
Virginia		

SPECIAL TEAM NAME	IS TA		S PUNT
Jovonn Quillen	2	0	2
Rayshard Ashby	2	0	2
Coleman Fox	2	0	2
Divine Deablo	2	1	1
Austin Cannon	1	0	1
Khalil Ladler	1	0	1
Devon Hunter	1	1	0
Rico Kearney	1	1	0
Oscar Shadley	1	0	1
TOTALS	13	3	10

	PENING OFFENS	
GAME	1ST HALF	2ND HALF
Florida State	TOUCHDOWN	Punt
William & Mary	Fumble	TOUCHDOWN
East Carolina		
Old Dominion	Punt	TOUCHDOWN
Duke	Downs	Punt
Notre Dame	Punt	Punt
North Carolina	TOUCHDOWN	Punt
Georgia Tech	TOUCHDOWN	Punt
Boston College	Punt	Punt
Pitt	Punt	TOUCHDOWN
Miami	TOUCHDOWN	Field Goal Attempt
Virginia		

HOWIEC ON OR	ENING BEEFNON	E CEDIEC
GAME	ENING DEFENSIV 1ST HALF	2ND HALF
Florida State	Fumble	Punt
William & Mary	Fumble	Fumble
East Carolina		
Old Dominion	Punt	Punt
Duke	Punt	Downs
Notre Dame	TOUCHDOWN	TOUCHDOWN
North Carolina	Fumble	TOUCHDOWN
Georgia Tech	TOUCHDOWN	TOUCHDOWN
Boston College	Punt	Fumble
Pitt	FIELD GOAL	Punt
Miami	FIELD GOAL	Punt
Virginia		

BIG PLAYS (MORE THAN 20 YARDS)

20-1	(ARD	PLUS PLAYS	
YDS	TYPE	PLAYER(S)	OPPONENT
*87	Rush	Steven Peoples	Old Dominion
*72	Pass	Damon Hazelton from Josh Jackson	Old Dominion
*69	Rush	Hendon Hooker	William & Mary
*67	Pass	Dalton Keene from Ryan Willis	Duke
51	KR	Terius Wheatley	William & Mary
*49	Pass	Eric Kumah from Josh Jackson	Florida State
*46	Pass	Tre Turner from Ryan Willis	Georgia Tech
45	Pass	Tre Turner from Ryan Willis	Miami
45	KR	Steven Peoples	Pitt
*41	Pass	Damon Hazelton from Ryan Willis	Georgia Tech
41	Rush	Steven Peoples	Notre Dame
*39	Pass	Damon Hazelton from Josh Jackson	William & Mary
39	Rush	Ryan Willis	Pitt
37	Pass	Damon Hazelton from Ryan Willis	William & Mary
36	Pass	Eric Kumah from Ryan Willis	Duke
34	KR	Steven Peoples	Pitt
*33	Rush	Ryan Willis	North Carolina
33	Pass	Tre Turner from Ryan Willis	Duke
33	Pass	Eric Kumah from Ryan Willis	North Carolina
32	Pass	Damon Hazelton from Ryan Willis	Old Dominion
32	KR	· · · · · · · · · · · · · · · · · · ·	North Carolina
30	KR	Caleb Farley	
		Terius Wheatley	Duke
29	Pass	Hezekiah Grimsley from Josh Jackson	William & Mary
*29	Pass	Eric Kumah from Ryan Willis	Pitt Neath Constitute
29	Pass	Damon Hazelton from Ryan Willis	North Carolina
28	Pass	Tre Turner from Ryan Willis	North Carolina
28	KR	Deshawn McClease	Georgia Tech
*28	Pass	Sean Savoy from Josh Jackson	Old Dominion
27	KR	Caleb Farley	William & Mary
*27	Pass	Damon Hazelton from Ryan Willis	Duke
27	Pass	Steven Peoples from Ryan Willis	Boston College
27	Rush	Deshawn McClease	Old Dominion
27	Pass	Deshawn McClease from Ryan Willis	Boston College
26	KR	Deshawn McClease	Georgia Tech
26	Rush	Jalen Holston	Miami
*26	Pass	Damon Hazelton from Ryan Willis	Boston College
26	Pass	Tre Turner from Josh Jackson	Florida State
25	Pass	Damon Hazelton from Josh Jackson	William & Mary
25	KR	Terius Wheatley	Notre Dame
24	Pass	Eric Kumah from Ryan Willis	Notre Dame
*24	Pass	Damon Hazelton from Ryan Willis	Pitt
24	KR	Caleb Farley	Boston College
24	KR	Steven Peoples	Georgia Tech
24	Pass	Dalton Keene from Ryan Willis	Boston College
24	Rush	Josh Jackson	Old Dominion
24	Pass	Hezekiah Grimsley from Ryan Willis	Duke
24	KR	Terius Wheatley	Duke
24	Rush	Steven Peoples	Georgia Tech
24	KR	Deshawn McClease	Georgia Tech
23	Rush	Ryan Willis	Old Dominion
23	Rush	Ryan Willis	Miami
23	Rush	Deshawn McClease	Florida State
23	KR	Coleman Fox	Pitt
22	Pass	Tre Turner from Ryan Willis	Miami
	. 400		HIGHT

YDS	TYPE	PLAYER(S)	OPPONENT
22	Pass	Sean Savoy from Ryan Willis	Pitt
22	Pass	Sean Savoy from Ryan Willis	Notre Dame
21	KR	Terius Wheatley	Notre Dame
21	Rush	Deshawn McClease	Florida State
21	Pass	Dalton Keene from Ryan Willis	Boston College
21	Rush	Ryan Willis	North Carolina
21	Pass	Eric Kumah from Ryan Willis	Pitt
21	KR	Coleman Fox	Pitt
21	Pass	Steven Peoples from Josh Jackson	William & Mary
21	Pass	Damon Hazelton from Ryan Willis	Pitt
21	Pass	Hezekiah Grimsley from Josh Jackson	William & Mary
20	Rush	Steven Peoples	Pitt
20	KR	Deshawn McClease	Boston College
20	KR	Terius Wheatley	Notre Dame
20	KR	Coleman Fox	Boston College
20	KR	Steven Peoples	Miami
*20	Rush	Tre Turner	Miami
20	KR	Caleb Farley	Old Dominion
20	KR	Terius Wheatley	Notre Dame
20	Rush	Steven Peoples	Old Dominion
20	PR	C.J. Carroll	Notre Dame
* touc	hdown si	cored on play	

* touchdown scored on play

VT LONG PLAYS BY THE NUMBERS

LONG PLAYS BY YARDS	NO.	TD
100+	0	0
90-99	0	0
80-89	1	1
70-79	1	1
60-69	2	2
50-59	1	0
40-49	6	3
30-39	11	2
20-29	55	6

NO.	TD
17	4
37	11
1	0
22	0
0	0
0	0
0	0
77	15
	17 37 1 22 0 0

20-YARD PLUS BY PLAYER

PLAYER	NO.	TD	R	P	KR	PR	IR	FR
Steven Peoples	12	1	5	3	4	0	0	0
Damon Hazelton	11	6	0	11	0	0	0	0
Deshawn McClease	8	0	3	1	4	0	0	0
Tre Turner	7	2	1	6	0	0	0	0
Terius Wheatley	7	0	0	0	7	0	0	0
Eric Kumah	6	2	0	6	0	0	0	0
Ryan Willis	5	1	5	0	0	0	0	0
Dalton Keene	4	1	0	4	0	0	0	0
Caleb Farley	4	0	0	0	4	0	0	0
Sean Savoy	3	1	0	3	0	0	0	0
Coleman Fox	3	0	0	0	3	0	0	0
Hezekiah Grimsley	3	0	0	3	0	0	0	0
Hendon Hooker	1	1	1	0	0	0	0	0
C.J. Carroll	1	0	0	0	0	1	0	0
Josh Jackson	1	0	1	0	0	0	0	0
Jalen Holston	1	0	1	0	0	0	0	0
TOTAL	77	15	17	37	22	1	0	0

VIRGINIA TECH'S LONGEST PLAYS OF THE YEAR

87	Steven Peoples vs Old Dominion (9/22/2018)
87	Steven Peoples vs Old Dominion (9/22/2018)
72	Damon Hazelton from Josh Jackson vs Old Dominion (9/22/2018)
72	Damon Hazelton from Josh Jackson vs Old Dominion (9/22/2018)
20	C.J. Carroll vs Notre Dame (10/6/2018)
51	Terius Wheatley vs William & Mary (9/8/2018)
5	Reggie Floyd vs Notre Dame (10/6/2018)
-10	Khalil Ladler vs North Carolina (10/13/2018)
72	Oscar Bradburn vs Boston College (11/3/2018)
45	Brian Johnson vs William & Mary (9/8/2018)
	87 72 72 20 51 5 -10 72

MONEY PLAYS (PLAYS RESULTING IN A 1ST DOWN OR TD)

RUSHERS	1ST	TD	NO.	ATT
Steven Peoples	27	5	31	116
Ryan Willis	27	3	28	66
Deshawn McClease	11	1	12	68
Terius Wheatley	8	1	9	21
Jalen Holston	7	1	8	38
Josh Jackson	5	1	5	14
Hezekiah Grimsley	4	0	4	10
Quincy Patterson II	2	0	2	9
Hendon Hooker	1	1	1	4
Tre Turner	1	1	1	3
Sean Savoy	1	0	1	8
TOTALS	94	14	102	369
1st DOWN TOTALS	25	8	30	184
2nd DOWN TOTALS	37	3	39	124
3rd DOWN TOTALS	23	3	24	49
4th DOWN TOTALS	9	0	9	12

101 201111 011				
RECEIVERS	1ST	TD	NO.	ATT
Damon Hazelton	33	8	34	45
Eric Kumah	19	5	21	34
Tre Turner	14	2	14	18
Dalton Keene	13	3	14	18
Hezekiah Grimsley	14	0	14	25
Steven Peoples	10	0	10	19
Sean Savoy	9	2	9	18
Phil Patterson	5	1	6	11
Chris Cunningham	2	1	2	3
Deshawn McClease	1	0	1	4
TOTALS	120	22	125	198
1st DOWN TOTALS	49	12	52	82
2nd DOWN TOTALS	37	5	37	59
3rd DOWN TOTALS	31	3	32	53
4th DOWN TOTALS	3	2	4	4

DRIVE START AVERAGES									
	но	KIES	ОРРО	NENTS					
OBTAINED	#	AVG	#	AVG					
Kickoff	61	26.1	54	26.0					
Punt	46	27.9	53	27.3					
Field goal	5	22.2	5	29.0					
Fumble	8	39.2	5	56.8					
Interception	5	52.0	7	47.6					
Downs	8	44.0	10	34.2					
All drives	133	29.4	134	29.5					

SUPERLATIVES

MOST BY A HO	KIE	
Rushes	20	Steven Peoples at Old Dominion (Sep 22, 2018)
Yards Rushing	156	Steven Peoples at Old Dominion (Sep 22, 2018)
TD Rushes	2	Steven Peoples vs William & Mary (Sep 08, 2018)
		Steven Peoples at Old Dominion (Sep 22, 2018)
Long Rush	87	Steven Peoples at Old Dominion (Sep 22, 2018)
Pass attempts	52	Ryan Willis vs Notre Dame (Oct 06, 2018)
Pass completions	31	Ryan Willis vs Notre Dame (Oct 06, 2018)
Yards Passing	332	Ryan Willis at Duke (Sep 29, 2018)
TD Passes	3	Ryan Willis at Duke (Sep 29, 2018)
		Ryan Willis vs Boston College (Nov 03, 2018)
		Ryan Willis at Pitt (11/10/18)
Long Pass	72	Josh Jackson at Old Dominion (Sep 22, 2018)
Receptions	12	Damon Hazelton vs Notre Dame (Oct 06, 2018)
Yards Receiving	154	Damon Hazelton at Old Dominion (Sep 22, 2018)
TD Receptions	2	Eric Kumah at Pitt (11/10/18)
Long Reception	72	Damon Hazelton at Old Dominion (Sep 22, 2018)
Field Goals	3	Brian Johnson vs Notre Dame (Oct 06, 2018)
Long Field Goal	45	Brian Johnson vs William & Mary (Sep 08, 2018)
Punts Punting Avg	9 45.0	Oscar Bradburn at Florida State (Sep 03, 2018) Oscar Bradburn vs Boston College (Nov 03, 2018)
	72	Oscar Bradburn vs Boston College (Nov 03, 2018) Oscar Bradburn vs Boston College (Nov 03, 2018)
Long Punt Punts inside 20	4	Oscar Bradburn at Florida State (Sep 03, 2018)
Long Punt Return	20	C.J. Carroll vs Notre Dame (Oct 06, 2018)
Long Kickoff Return	51	Terius Wheatley vs William & Mary (Sep 08, 2018)
Tackles	18	Rico Kearney vs Boston College (Nov 03, 2018)
Sacks	2.5	Houshun Gaines at Duke (Sep 29, 2018)
Tackles For Loss	3.0	Trevon Hill at Florida State (Sep 03, 2018)
TROUGHT OF EGGS	0.0	TyJuan Garbutt at Pitt (11/10/18)
		Dax Hollifield vs Miami (Nov 17, 2018)
Interceptions	2	Caleb Farley at Florida State (Sep 03, 2018)
VIRGINIA TECH		
	49	at Old Dominion (Sep 22, 2018)
Rushes	49	at Old Dominion (Sep 22, 2018) at Old Dominion (Sep 22, 2018)
Rushes	49	at Old Dominion (Sep 22, 2018)
Rushes Yards Rushing	49 318	at Old Dominion (Sep 22, 2018) at Old Dominion (Sep 22, 2018)
Rushes	49	at Old Dominion (Sep 22, 2018) at Old Dominion (Sep 22, 2018) vs William & Mary (Sep 08, 2018)
Rushes Yards Rushing Yards Per Rush	49 318 6.6	at Old Dominion (Sep 22, 2018) at Old Dominion (Sep 22, 2018)
Rushes Yards Rushing Yards Per Rush TD Rushes	49 318 6.6 7	at Old Dominion (Sep 22, 2018) at Old Dominion (Sep 22, 2018) vs William & Mary (Sep 08, 2018) vs William & Mary (Sep 08, 2018)
Rushes Yards Rushing Yards Per Rush TD Rushes Pass attempts	49 318 6.6 7 52	at Old Dominion (Sep 22, 2018) at Old Dominion (Sep 22, 2018) vs William & Mary (Sep 08, 2018) vs William & Mary (Sep 08, 2018) vs Notre Dame (Oct 06, 2018)
Rushes Yards Rushing Yards Per Rush TD Rushes Pass attempts Pass completions	49 318 6.6 7 52 31	at Old Dominion (Sep 22, 2018) at Old Dominion (Sep 22, 2018) vs William & Mary (Sep 08, 2018) vs William & Mary (Sep 08, 2018) vs Notre Dame (Oct 06, 2018) vs Notre Dame (Oct 06, 2018)
Rushes Yards Rushing Yards Per Rush TD Rushes Pass attempts Pass completions Yards Passing	49 318 6.6 7 52 31 332	at Old Dominion (Sep 22, 2018) at Old Dominion (Sep 22, 2018) vs William & Mary (Sep 08, 2018) vs William & Mary (Sep 08, 2018) vs Notre Dame (Oct 06, 2018) vs Notre Dame (Oct 06, 2018) at Duke (Sep 29, 2018)
Rushes Yards Rushing Yards Per Rush TD Rushes Pass attempts Pass completions Yards Passing Yards Per Pass	49 318 6.6 7 52 31 332 12.2	at Old Dominion (Sep 22, 2018) at Old Dominion (Sep 22, 2018) vs William & Mary (Sep 08, 2018) vs William & Mary (Sep 08, 2018) vs Notre Dame (Oct 06, 2018) vs Notre Dame (Oct 06, 2018) at Duke (Sep 29, 2018) vs William & Mary (Sep 08, 2018)
Rushes Yards Rushing Yards Per Rush TD Rushes Pass attempts Pass completions Yards Passing Yards Per Pass	49 318 6.6 7 52 31 332 12.2	at Old Dominion (Sep 22, 2018) at Old Dominion (Sep 22, 2018) vs William & Mary (Sep 08, 2018) vs William & Mary (Sep 08, 2018) vs Notre Dame (Oct 06, 2018) vs Notre Dame (Oct 06, 2018) at Duke (Sep 29, 2018) vs William & Mary (Sep 08, 2018) at Old Dominion (Sep 22, 2018)
Rushes Yards Rushing Yards Per Rush TD Rushes Pass attempts Pass completions Yards Passing Yards Per Pass	49 318 6.6 7 52 31 332 12.2	at Old Dominion (Sep 22, 2018) at Old Dominion (Sep 22, 2018) vs William & Mary (Sep 08, 2018) vs William & Mary (Sep 08, 2018) vs Notre Dame (Oct 06, 2018) vs Notre Dame (Oct 06, 2018) at Duke (Sep 29, 2018) vs William & Mary (Sep 08, 2018) vs William & Mary (Sep 08, 2018) at Old Dominion (Sep 22, 2018) at Duke (Sep 29, 2018)
Rushes Yards Rushing Yards Per Rush TD Rushes Pass attempts Pass completions Yards Passing Yards Per Pass	49 318 6.6 7 52 31 332 12.2	at Old Dominion (Sep 22, 2018) at Old Dominion (Sep 22, 2018) vs William & Mary (Sep 08, 2018) vs Notre Dame (Oct 06, 2018) vs Notre Dame (Oct 06, 2018) vs Notre Dame (Oct 06, 2018) at Duke (Sep 29, 2018) vs William & Mary (Sep 08, 2018) at Duke (Sep 29, 2018) vs William & Mary (Sep 08, 2018) at Old Dominion (Sep 22, 2018) at Duke (Sep 29, 2018)
Rushes Yards Rushing Yards Per Rush TD Rushes Pass attempts Pass completions Yards Passing Yards Per Pass TD Passes	49 318 6.6 7 52 31 332 12.2 3	at Old Dominion (Sep 22, 2018) at Old Dominion (Sep 22, 2018) vs William & Mary (Sep 08, 2018) vs William & Mary (Sep 08, 2018) vs Notre Dame (Oct 06, 2018) vs Notre Dame (Oct 06, 2018) at Duke (Sep 29, 2018) vs William & Mary (Sep 08, 2018) vs William & Mary (Sep 08, 2018) at Duke (Sep 29, 2018) at Old Dominion (Sep 22, 2018) at Duke (Sep 29, 2018) vs Boston College (Nov 03, 2018) at Pitt (11/10/18)
Rushes Yards Rushing Yards Per Rush TD Rushes Pass attempts Pass completions Yards Passing Yards Per Pass TD Passes	49 318 6.6 7 52 31 332 12.2 3	at Old Dominion (Sep 22, 2018) at Old Dominion (Sep 22, 2018) vs William & Mary (Sep 08, 2018) vs William & Mary (Sep 08, 2018) vs Notre Dame (Oct 06, 2018) vs Notre Dame (Oct 06, 2018) vs Notre Dame (Oct 06, 2018) at Duke (Sep 29, 2018) vs William & Mary (Sep 08, 2018) at Old Dominion (Sep 22, 2018) at Old Dominion (Sep 22, 2018) vs Boston College (Nov 03, 2018) at Pitt (11/10/18)
Rushes Yards Rushing Yards Per Rush TD Rushes Pass attempts Pass completions Yards Passing Yards Per Pass TD Passes Total Plays Total Offense	49 318 6.6 7 52 31 332 12.2 3	at Old Dominion (Sep 22, 2018) at Old Dominion (Sep 22, 2018) vs William & Mary (Sep 08, 2018) vs William & Mary (Sep 08, 2018) vs Notre Dame (Oct 06, 2018) vs Notre Dame (Oct 06, 2018) at Duke (Sep 29, 2018) vs William & Mary (Sep 08, 2018) at Old Dominion (Sep 22, 2018) at Old Dominion (Sep 22, 2018) at Pitt (11/10/18) at Pitt (11/10/18) at Old Dominion (Sep 22, 2018)
Rushes Yards Rushing Yards Per Rush TD Rushes Pass attempts Pass completions Yards Passing Yards Per Pass TD Passes Total Plays Total Offense Yards Per Play	49 318 6.6 7 52 31 332 12.2 3 86 600 8.5	at Old Dominion (Sep 22, 2018) at Old Dominion (Sep 22, 2018) vs William & Mary (Sep 08, 2018) vs William & Mary (Sep 08, 2018) vs Notre Dame (Oct 06, 2018) vs Notre Dame (Oct 06, 2018) at Duke (Sep 29, 2018) vs William & Mary (Sep 08, 2018) at Old Dominion (Sep 22, 2018) at Old Dominion (Sep 22, 2018) vs Boston College (Nov 03, 2018) at Pitt (11/10/18) at Old Dominion (Sep 22, 2018) vs William & Mary (Sep 08, 2018)
Rushes Yards Rushing Yards Per Rush TD Rushes Pass attempts Pass completions Yards Passing Yards Per Pass TD Passes Total Plays Total Offense Yards Per Play Points	49 318 6.6 7 52 31 332 12.2 3 86 600 8.5 62	at Old Dominion (Sep 22, 2018) at Old Dominion (Sep 22, 2018) vs William & Mary (Sep 08, 2018) vs Notre Dame (Oct 06, 2018) vs Notre Dame (Oct 06, 2018) vs Notre Dame (Oct 06, 2018) at Duke (Sep 29, 2018) vs William & Mary (Sep 08, 2018) at Duke (Sep 29, 2018) vs William & Mary (Sep 08, 2018) at Old Dominion (Sep 22, 2018) vs Boston College (Nov 03, 2018) at Pitt (11/10/18) at Pitt (11/10/18) at Old Dominion (Sep 22, 2018) vs William & Mary (Sep 08, 2018) vs William & Mary (Sep 08, 2018)
Rushes Yards Rushing Yards Per Rush TD Rushes Pass attempts Pass completions Yards Per Pass TD Passes Total Plays Total Offense Yards Per Play Points Sacks By	49 318 6.6 7 52 31 332 12.2 3 86 600 8.5 62 5	at Old Dominion (Sep 22, 2018) at Old Dominion (Sep 22, 2018) vs William & Mary (Sep 08, 2018) vs William & Mary (Sep 08, 2018) vs Notre Dame (Oct 06, 2018) vs Notre Dame (Oct 06, 2018) at Duke (Sep 29, 2018) vs William & Mary (Sep 08, 2018) vs William & Mary (Sep 08, 2018) at Duke (Sep 29, 2018) vs William & Mary (Sep 08, 2018) at Duke (Sep 29, 2018) vs Boston College (Nov 03, 2018) at Pitt (11/10/18) at Pitt (11/10/18) at Old Dominion (Sep 22, 2018) vs William & Mary (Sep 08, 2018) vs William & Mary (Sep 08, 2018) at Florida State (Sep 03, 2018)
Rushes Yards Rushing Yards Per Rush TD Rushes Pass attempts Pass completions Yards Per Pass TD Passes Total Plays Total Offense Yards Per Play Points Sacks By First Downs	49 318 6.6 7 52 31 332 12.2 3 86 600 8.5 62 5	at Old Dominion (Sep 22, 2018) at Old Dominion (Sep 22, 2018) vs William & Mary (Sep 08, 2018) vs William & Mary (Sep 08, 2018) vs Notre Dame (Oct 06, 2018) vs Notre Dame (Oct 06, 2018) at Duke (Sep 29, 2018) vs William & Mary (Sep 08, 2018) at Duke (Sep 29, 2018) vs William & Mary (Sep 08, 2018) at Old Dominion (Sep 22, 2018) vs Boston College (Nov 03, 2018) at Pitt (11/10/18) at Pitt (11/10/18) at Old Dominion (Sep 22, 2018) vs William & Mary (Sep 08, 2018)
Rushes Yards Rushing Yards Per Rush TD Rushes Pass attempts Pass completions Yards Per Pass TD Passes Total Plays Total Offense Yards Per Play Points Sacks By First Downs	49 318 6.6 7 52 31 332 12.2 3 86 600 8.5 62 5	at Old Dominion (Sep 22, 2018) at Old Dominion (Sep 22, 2018) vs William & Mary (Sep 08, 2018) vs William & Mary (Sep 08, 2018) vs Notre Dame (Oct 06, 2018) vs Notre Dame (Oct 06, 2018) vs William & Mary (Sep 08, 2018) at Duke (Sep 29, 2018) vs William & Mary (Sep 08, 2018) at Old Dominion (Sep 22, 2018) at Old Dominion (Sep 22, 2018) vs Boston College (Nov 03, 2018) at Pitt (11/10/18) at Pitt (11/10/18) at Old Dominion (Sep 22, 2018) vs William & Mary (Sep 08, 2018) at Old Dominion (Sep 22, 2018)
Rushes Yards Rushing Yards Per Rush TD Rushes Pass attempts Pass completions Yards Per Pass TD Passes Total Plays Total Offense Yards Per Play Points Sacks By First Downs	49 318 6.6 7 52 31 332 12.2 3 86 600 8.5 62 5	at Old Dominion (Sep 22, 2018) at Old Dominion (Sep 22, 2018) vs William & Mary (Sep 08, 2018) vs Notre Dame (Oct 06, 2018) vs Notre Dame (Oct 06, 2018) vs Notre Dame (Oct 06, 2018) at Duke (Sep 29, 2018) vs William & Mary (Sep 08, 2018) at Old Dominion (Sep 22, 2018) at Old Dominion (Sep 22, 2018) at Pitt (11/10/18) at Pitt (11/10/18) at Pitt (11/10/18) at Old Dominion (Sep 22, 2018) vs William & Mary (Sep 08, 2018) at Old Dominion (Sep 22, 2018) at North Carolina (Oct 13, 2018) vs Georgia Tech (Oct 25, 2018)
Rushes Yards Rushing Yards Per Rush TD Rushes Pass attempts Pass completions Yards Passing Yards Per Pass TD Passes Total Plays Total Offense Yards Per Play Points Sacks By First Downs Penalties	49 318 6.6 7 52 31 332 12.2 3 86 600 8.5 62 5	at Old Dominion (Sep 22, 2018) at Old Dominion (Sep 22, 2018) vs William & Mary (Sep 08, 2018) vs William & Mary (Sep 08, 2018) vs Notre Dame (Oct 06, 2018) vs Notre Dame (Oct 06, 2018) at Duke (Sep 29, 2018) vs William & Mary (Sep 08, 2018) at Old Dominion (Sep 22, 2018) at Old Dominion (Sep 22, 2018) at Pitt (11/10/18) at Pitt (11/10/18) at Pitt (11/10/18) at Old Dominion (Sep 22, 2018) vs William & Mary (Sep 08, 2018) at Old Dominion (Sep 22, 2018)
Rushes Yards Rushing Yards Per Rush TD Rushes Pass attempts Pass completions Yards Per Pass TD Passes Total Plays Total Offense Yards Per Play Points Sacks By First Downs	86 600 8.5 62 8 8 8 8 8 8 8 8 8 8 8 8 8 8 8 8 8 8	at Old Dominion (Sep 22, 2018) at Old Dominion (Sep 22, 2018) vs William & Mary (Sep 08, 2018) vs Notre Dame (Oct 06, 2018) vs Notre Dame (Oct 06, 2018) vs Notre Dame (Oct 06, 2018) at Duke (Sep 29, 2018) vs William & Mary (Sep 08, 2018) at Old Dominion (Sep 22, 2018) at Old Dominion (Sep 22, 2018) at Pitt (11/10/18) at Pitt (11/10/18) at Pitt (11/10/18) at Old Dominion (Sep 22, 2018) vs William & Mary (Sep 08, 2018) at Old Dominion (Sep 22, 2018) vs Word Old Dominion (Sep 22, 2018) vs Word Old Dominion (Sep 22, 2018) vs Georgia Tech (Oct 25, 2018) vs Boston College (Nov 03, 2018)
Rushes Yards Rushing Yards Per Rush TD Rushes Pass attempts Pass completions Yards Per Pass TD Passes Total Plays Total Offense Yards Per Play Points Sacks By First Downs Penalties	86 600 8.5 62 88 86 89 89 89	at Old Dominion (Sep 22, 2018) at Old Dominion (Sep 22, 2018) vs William & Mary (Sep 08, 2018) vs Notre Dame (Oct 06, 2018) vs Notre Dame (Oct 06, 2018) vs Notre Dame (Oct 06, 2018) at Duke (Sep 29, 2018) vs William & Mary (Sep 08, 2018) at Old Dominion (Sep 22, 2018) at Duke (Sep 29, 2018) vs William & Mary (Sep 08, 2018) at Duke (Sep 29, 2018) vs Boston College (Nov 03, 2018) at Pitt (11/10/18) at Pitt (11/10/18) at Old Dominion (Sep 22, 2018) vs William & Mary (Sep 08, 2018) vs William & Mary (Sep 08, 2018) vs William & Mary (Sep 08, 2018) at Florida State (Sep 03, 2018) vs William & Mary (Sep 08, 2018) at Old Dominion (Sep 22, 2018) at Old Dominion (Sep 22, 2018) vs William & Mary (Sep 08, 2018) at Old Dominion (Sep 22, 2018) vs William & Mary (Sep 08, 2018) at Old Dominion (Sep 22, 2018) vs Georgia Tech (Oct 25, 2018) vs Boston College (Nov 03, 2018) at Old Dominion (Sep 22, 2018)
Rushes Yards Rushing Yards Per Rush TD Rushes Pass attempts Pass completions Yards Per Pass TD Passes Total Plays Total Offense Yards Per Play Points Sacks By First Downs Penalties Penalty Yards Turnovers	86 600 85 86 600 85 82 88 86 86 86 85 86 86 86 86 86 86 86 86 86 86 86 86 86	at Old Dominion (Sep 22, 2018) at Old Dominion (Sep 22, 2018) vs William & Mary (Sep 08, 2018) vs Notre Dame (Oct 06, 2018) at Duke (Sep 29, 2018) vs William & Mary (Sep 08, 2018) at Old Dominion (Sep 22, 2018) vs Boston College (Nov 03, 2018) at Pitt (11/10/18) sus William & Mary (Sep 08, 2018) vs William & Mary (Sep 08, 2018) at North Carolina (Oct 13, 2018) vs Georgia Tech (Oct 25, 2018) vs Boston College (Nov 03, 2018) vs Miami (Nov 17, 2018)
Rushes Yards Rushing Yards Per Rush TD Rushes Pass attempts Pass completions Yards Per Pass TD Passes Total Plays Total Offense Yards Per Play Points Sacks By First Downs Penalties Penalty Yards Turnovers Interceptions By	86 600 85 600 85 82 88 86 83 33 88	at Old Dominion (Sep 22, 2018) at Old Dominion (Sep 22, 2018) vs William & Mary (Sep 08, 2018) vs William & Mary (Sep 08, 2018) vs Notre Dame (Oct 06, 2018) vs Notre Dame (Oct 06, 2018) vs Notre Dame (Oct 06, 2018) at Duke (Sep 29, 2018) vs William & Mary (Sep 08, 2018) at Old Dominion (Sep 22, 2018) at Old Dominion (Sep 22, 2018) vs Boston College (Nov 03, 2018) at Pitt (11/10/18) at Pitt (11/10/18) at Pitt (11/10/18) at Old Dominion (Sep 22, 2018) vs William & Mary (Sep 08, 2018) at Old Dominion (Sep 22, 2018) vs William & Mary (Sep 08, 2018) vs William & Mary (Sep 08, 2018) vs William & Mary (Sep 08, 2018) at Old Dominion (Sep 22, 2018) at Old Dominion (Sep 22, 2018) vs Georgia Tech (Oct 25, 2018) vs Boston College (Nov 03, 2018) vs Miami (Nov 17, 2018) at Florida State (Sep 03, 2018)
Rushes Yards Rushing Yards Per Rush TD Rushes Pass attempts Pass completions Yards Per Pass TD Passes Total Plays Total Offense Yards Per Play Points Sacks By First Downs Penalties Penalty Yards Turnovers Interceptions By Punts	86 600 8.5 62 31 86 600 8.5 62 5 32 8	at Old Dominion (Sep 22, 2018) at Old Dominion (Sep 22, 2018) vs William & Mary (Sep 08, 2018) vs William & Mary (Sep 08, 2018) vs Notre Dame (Oct 06, 2018) vs Notre Dame (Oct 06, 2018) vs Notre Dame (Oct 06, 2018) at Duke (Sep 29, 2018) vs William & Mary (Sep 08, 2018) at Old Dominion (Sep 22, 2018) at Old Dominion (Sep 22, 2018) vs Boston College (Nov 03, 2018) at Pitt (11/10/18) at Pitt (11/10/18) at Pitt (11/10/18) at Old Dominion (Sep 22, 2018) vs William & Mary (Sep 08, 2018) at Florida State (Sep 03, 2018) at North Carolina (Oct 13, 2018) vs Georgia Tech (Oct 25, 2018) vs Boston College (Nov 03, 2018) at Old Dominion (Sep 22, 2018) vs Georgia Tech (Oct 25, 2018) vs Boston College (Nov 03, 2018) at Old Dominion (Sep 22, 2018) at Old Dominion (Sep 22, 2018)
Rushes Yards Rushing Yards Per Rush TD Rushes Pass attempts Pass completions Yards Passing Yards Per Pass TD Passes Total Plays Total Offense Yards Per Play Points Sacks By First Downs Penalties Penalty Yards Turnovers Interceptions By Punts Punting Avg	86 600 85 62 31 332 12.2 3 86 600 8.5 5 32 8	at Old Dominion (Sep 22, 2018) at Old Dominion (Sep 22, 2018) vs William & Mary (Sep 08, 2018) vs William & Mary (Sep 08, 2018) vs Notre Dame (Oct 06, 2018) vs Notre Dame (Oct 06, 2018) vs Notre Dame (Oct 06, 2018) at Duke (Sep 29, 2018) vs William & Mary (Sep 08, 2018) at Old Dominion (Sep 22, 2018) vs Boston College (Nov 03, 2018) at Pitt (11/10/18) at Pitt (11/10/18) at Pitt (11/10/18) at Pitt (11/10/18) vs William & Mary (Sep 08, 2018) at Old Dominion (Sep 22, 2018) at North Carolina (Oct 13, 2018) vs Georgia Tech (Oct 25, 2018) at Old Dominion (Sep 22, 2018) vs Boston College (Nov 03, 2018) vs Miami (Nov 17, 2018) at Florida State (Sep 03, 2018) vs Boston College (Nov 03, 2018) vs Boston College (Nov 03, 2018) vs Boston College (Nov 03, 2018)
Rushes Yards Rushing Yards Per Rush TD Rushes Pass attempts Pass completions Yards Per Pass TD Passes Total Plays Total Offense Yards Per Play Points Sacks By First Downs Penalties Penalty Yards Turnovers Interceptions By Punting Avg Long Punt	86 60 86 60 85 86 80 85 86 80 85 86 87 88 88 88 88 88 88 88 80 87 87 88 88 88 88 88 88 88 88 88 88 88	at Old Dominion (Sep 22, 2018) at Old Dominion (Sep 22, 2018) vs William & Mary (Sep 08, 2018) vs Notre Dame (Oct 06, 2018) vs Notre Dame (Oct 06, 2018) vs Notre Dame (Oct 06, 2018) at Duke (Sep 29, 2018) vs William & Mary (Sep 08, 2018) at Duke (Sep 29, 2018) vs William & Mary (Sep 08, 2018) at Duke (Sep 29, 2018) vs Boston College (Nov 03, 2018) at Pitt (11/10/18) at Pitt (11/10/18) at Pitt (11/10/18) at Old Dominion (Sep 22, 2018) vs William & Mary (Sep 08, 2018) at Old Dominion (Sep 22, 2018) vs William & Mary (Sep 08, 2018) at Old Dominion (Sep 22, 2018) at Old Dominion (Sep 22, 2018) vs Worth Carolina (Oct 13, 2018) vs Georgia Tech (Oct 25, 2018) vs Boston College (Nov 03, 2018) at Florida State (Sep 03, 2018) at Florida State (Sep 03, 2018) vs Miami (Nov 17, 2018) at Florida State (Sep 03, 2018) vs Boston College (Nov 03, 2018) vs Boston College (Nov 03, 2018)

MOST BY AN C	PPO	NENT
Rushes	40	Oliver, T., vs Georgia Tech (Oct 25, 2018)
Yards Rushing	235	Ollison, Q., at Pitt (11/10/18)
TD Rushes	3	D. WILLIAMS, vs Notre Dame (Oct 06, 2018)
-		Mason, J., vs Georgia Tech (Oct 25, 2018)
		Oliver, T., vs Georgia Tech (Oct 25, 2018)
		Ollison, Q., at Pitt (11/10/18)
Long Rush	97	D. WILLIAMS, vs Notre Dame (Oct 06, 2018)
		Ollison, Q., at Pitt (11/10/18)
Pass attempts	49	LARUSSA, Blake, at Old Dominion (Sep 22, 2018)
Pass completions	30	LARUSSA, Blake, at Old Dominion (Sep 22, 2018)
Yards Passing	494	LARUSSA, Blake, at Old Dominion (Sep 22, 2018)
TD Passes	4	LARUSSA, Blake, at Old Dominion (Sep 22, 2018)
Long Pass	80	Elliott, N, at North Carolina (Oct 13, 2018)
Receptions	9	DUHART, J., at Old Dominion (Sep 22, 2018)
		FULGHAM, Travis, at Old Dominion (Sep 22, 2018)
Yards Receiving	188	FULGHAM, Travis, at Old Dominion (Sep 22, 2018)
TD Receptions	3	DUHART, J., at Old Dominion (Sep 22, 2018)
Long Reception	80	Tucker, C, at North Carolina (Oct 13, 2018)
Field Goals	4	Jones, F, at North Carolina (Oct 13, 2018)
Long Field Goal	48	Kessman, A., at Pitt (11/10/18)
Punts	7	CATE, Bailey, at Old Dominion (Sep 22, 2018)
		Carlson,G, vs Boston College (Nov 03, 2018)
Punting Avg	50.0	Christodoulou, at Pitt (11/10/18)
Long Punt	62	CATE, Bailey, at Old Dominion (Sep 22, 2018)
Punts inside 20	3	CATE, Bailey, at Old Dominion (Sep 22, 2018)
		Parker, A, at Duke (Sep 29, 2018)
		Carlson,G, vs Boston College (Nov 03, 2018)
-		Spicer, J, vs Miami (Nov 17, 2018)
Long Punt Return	51	Thomas, J, vs Miami (Nov 17, 2018)
Long Kickoff Return	33	Ffrench, M., at Pitt (11/10/18)
Tackles	13	McDuffie,I, vs Boston College (Nov 03, 2018)
Sacks	2.0	XIMINES, Oshane, at Old Dominion (Sep 22, 2018)
· · · · · · · · · · · · · · · · · · ·		HAYNES, Marcus, at Old Dominion (Sep 22, 2018)
		Carney, M, at North Carolina (Oct 13, 2018)
		Strowbridge, J, at North Carolina (Oct 13, 2018)
Tackles For Loss	2.5	XIMINES, Oshane, at Old Dominion (Sep 22, 2018)
Tackies I UI LUSS	2.0	K. KAREEM, vs Notre Dame (Oct 06, 2018)
		Strowbridge, J, at North Carolina (Oct 13, 2018)
		Karafa,T, vs Boston College (Nov 03, 2018)
		Jackson, J, vs Miami (Nov 17, 2018)
Interceptions	1	HALL, Geronda, at Old Dominion (Sep 22, 2018)
·		J. LOVE, vs Notre Dame (Oct 06, 2018)
		Britt, J, at North Carolina (Oct 13, 2018)
		Rene, P, at North Carolina (Oct 13, 2018)
		Sebastian,B, vs Boston College (Nov 03, 2018)
·		Quarterman, S, vs Miami (Nov 17, 2018)
		Dean, J, vs Miami (Nov 17, 2018)
0000UEUE 0		
OPPONENT GA Rushes	ME H 78	
Yards Rushing	492	vs Georgia Tech (Oct 25, 2018) at Pitt (11/10/18)
Varda Day Duah	10.7	at Fitt (11/10/10)

Rushes	78	vs Georgia Tech (Oct 25, 2018)
Yards Rushing	492	at Pitt (11/10/18)
Yards Per Rush	13.7	at Pitt (11/10/18)
TD Rushes	7	vs Georgia Tech (Oct 25, 2018)
Pass attempts	50	at Old Dominion (Sep 22, 2018)
Pass completions	30	at Old Dominion (Sep 22, 2018)
Yards Passing	494	at Old Dominion (Sep 22, 2018)
Yards Per Pass	14.7	at Pitt (11/10/18)
TD Passes	4	at Old Dominion (Sep 22, 2018)
Total Plays	84	at Old Dominion (Sep 22, 2018)
Total Offense	654	at Pitt (11/10/18)
Yards Per Play	13.9	at Pitt (11/10/18)
Points	52	at Pitt (11/10/18)
Sacks By	4	at Old Dominion (Sep 22, 2018)
		at North Carolina (Oct 13, 2018)
		at Pitt (11/10/18)
-		vs Miami (Nov 17, 2018)
First Downs	35	vs Georgia Tech (Oct 25, 2018)
Penalties	11	vs Miami (Nov 17, 2018)
Penalty Yards	71	vs Miami (Nov 17, 2018)
Turnovers	5	at Florida State (Sep 03, 2018)
Interceptions By	2	at North Carolina (Oct 13, 2018)
		vs Miami (Nov 17, 2018)
Punts	7	at Old Dominion (Sep 22, 2018)
		vs Boston College (Nov 03, 2018)
		vs Miami (Nov 17, 2018)
Punting Avg	50.0	at Pitt (11/10/18)
Long Punt	62	at Old Dominion (Sep 22, 2018)
Punts inside 20	4	vs Miami (Nov 17, 2018)
Long Punt Return	51	vs Miami (Nov 17, 2018)

2018 STATISTICS VIRGINIA TECH MISCELLANEOUS STATS

			SCELLANEOU	SIAIS			
SKD-DO DATE	WN CONVERSIO	SCORE	OVERALL	1ST QTR	2ND QTR	3RD QTR	4TH QTR
Sept. 3	at Florida State	W 24-3	3-14 21.4%	1-3 33.3%	0-4 0.0%	1-4 25.0%	1-3 33.3%
Sept. 8	William & Mary	W 62-17	9-11 81.8%	1-2 50.0%	3-3 100.0%	3-4 75.0%	2-2 100.0%
ept. 15	East Carolina						
Sept. 22	at Old Dominion	L 35-49	4-14 28.6%	0-3 0.0%	1-2 50.0%	2-4 50.0%	1-5 20.0%
Sept. 29	at Duke	W 31-14	6-16 37.5%	3-5 60.0%	1-3 33.3%	1-4 25.0%	1-4 25.0%
Oct. 6	Notre Dame	L 23-45	10-21 47.6%	2-4 50.0%	3-6 50.0%	2-5 40.0%	3-6 50.0%
Oct. 13	at North Carolina	W 22-19	8-17 47.1%	2-5 40.0%	0-3 0.0%	3-4 75.0%	3-5 60.0%
Oct. 25	Georgia Tech	L 28-49	2-8 25.0%	1-1 100.0%	1-3 33.3%	0-2 0.0%	0-2 0.0%
lov. 3	Boston College	L 21-31	5-16 31.2%	2-4 50.0%	1-3 33.3%	0-5 0.0%	2-4 50.0%
lov. 10	at Pitt	L 22-52	7-19 36.8%	1-3 33.3%	2-6 33.3%	1-5 20.0%	3-5 60.0%
lov. 17	Miami	L 14-38	2-12 16.7%	1-3 33.3%	1-3 33.3%	0-3 0.0%	0-3 0.0%
lov. 23	Virginia	,					
	Virginia Tech		56-148 37.8%	14-33 42.4%	13-36 36.1%	13-40 32.5%	16-39 41.0%
	Opponents		54-139 38.8%	16-38 42.1%	11-38 28.9%	12-31 38.7%	15-32 46.9%
ITH DO	WN CONVERSIO	NC					
DATE	OPPONENT	SCORE	OVERALL	1ST QTR	2ND QTR	3RD QTR	4TH QTR
Sept. 3	at Florida State	W 24-3	0-1 0.0%	0-0 0.0%	0-0 0.0%	0-1 0.0%	0-0 0.0%
Sept. 8	William & Mary	W 62-17	0-0 0.0%	0-0 0.0%	0-0 0.0%	0-0 0.0%	0-0 0.0%
Sept. 15	East Carolina						
Sept. 22	at Old Dominion	L 35-49	1-2 50.0%	0-0 0.0%	0-0 0.0%	0-0 0.0%	1-2 50.0%
Sept. 29	at Duke	W 31-14	2-3 66.7%	0-1 0.0%	0-0 0.0%	0-0 0.0%	2-2 100.0%
Oct. 6	Notre Dame	L 23-45	1-1 100.0%	0-0 0.0%	0-0 0.0%	0-0 0.0%	1-1 100.0%
Oct. 13	at North Carolina	W 22-19	1-1 100.0%	0-0 0.0%	0-0 0.0%	0-0 0.0%	1-1 100.0%
Oct. 25	Georgia Tech	L 28-49	1-2 50.0%	0-0 0.0%	0-0 0.0%	0-0 0.0%	1-2 50.0%
Nov. 3	Boston College	L 21-31	1-4 25.0%	0-0 0.0%	1-2 50.0%	0-0 0.0%	0-2 0.0%
Nov. 10	at Pitt	L 21-31	1-4 25.0%	0-0 0.0%	1-2 50.0%	0-0 0.0%	0-2 0.0%
Nov. 17	Miami	L 14-38	1-3 33.3%	0-0 0.0%	0-0 0.0%	0-0 0.0%	1-3 33.3%
lov. 23	Virginia						
	Virginia Tech		13-24 54.2%	0-1 0.0%	2-3 66.7%	4-5 80.0%	7-15 46.7%
	Opponents		7-15 46.7%	2-2 100.0%	2-5 40.0%	0-3 0.0%	3-5 60.0%
IME OF	F POSSESSION OPPONENT	SCORE	OVERALL	1ST QTR	2ND QTR	3RD QTR	4TH QTI
Sept. 3	at Florida State	W 24-3	33:52	8:43	5:20	9:36	10:1:
Sept. 8	William & Mary	W 62-17	30:46	7:25	12:04	7:31	3:4
Sept. 15	East Carolina						
Sept. 22	at Old Dominion	L 35-49	30:31	6:39	7:13	7:57	8:4
Sept. 29	at Duke	W 31-14	30:52	8:17	5:37	7:37	9:2
Oct. 6	Notre Dame	L 23-45	32:42	7:22	8:58	9:15	7:0
Oct. 13	at North Carolina	W 22-19	29:25	6:46	5:57	9:53	6:4
Oct. 25	Georgia Tech	L 28-49	17:42	2:53	6:33	4:15	4:0
lov. 3	Boston College	L 21-31	30:58	7:49	9:50	6:27	6:5
lov. 10	at Pitt	L 22-52	34:52	6:28	6:55	11:42	9:4
Nov. 17	Miami	L 14-38	28:41	5:54	7:55	7:53	6:5
lov. 23	Virginia						
	Virginia Tech	Total	300:21	68:16	76:22	82:06	73:3
		Avg.	30:02	6:49	7:38	8:12	7:2
	Opponents	Total	299:39	81:44	73:38	67:54	76:2
		Avg.	29:57	8:10	7:21	6:47	7:3

VIRGINIA	TECH INSIDE OPPON	IENT R	ED-ZONE	TIMES	TIMES	TOTAL		RUSH	PASS	FGS		F	AILED TO	SCORE INS	IDE RZ	
DATE	OPPONENT	SC	ORE	IN RZ	SCORED	PTS	TDS	TDS	TDS	MADE	FGA	DOWNS	INT	FUMB	HALF	GAME
Sept. 3	at Florida State	W	24-3	3	2	10	1	0	1	1	0	1	0	0	0	0
Sept. 8	William & Mary	W	62-17	8	8	48	6	6	0	2	0	0	0	0	0	0
Sept. 15	East Carolina															
Sept. 22	at Old Dominion	L	35-49	2	2	14	2	1	1	0	0	0	0	0	0	0
Sept. 29	at Duke	W	31-14	3	3	17	2	1	1	1	0	0	0	0	0	0
Oct. 6	Notre Dame	L	23-45	3	3	17	2	0	2	1	0	0	0	0	0	0
Oct. 13	at North Carolina	W	22-19	2	2	15	2	0	2	0	0	0	0	0	0	0
Oct. 25	Georgia Tech	L	28-49	2	2	14	2	2	0	0	0	0	0	0	0	0
Nov. 3	Boston College	L	21-31	2	2	14	2	0	2	0	0	0	0	0	0	0
Nov. 10	at Pitt	L	22-52	2	1	8	1	0	1	0	0	1	0	0	0	0
Nov. 17	Miami	L	14-38	3	2	14	2	1	1	0	0	1	0	0	0	0
Nov. 23	Virginia										•					
	Totals 27 of 30 (9	0.0%)		30	27	171	22	11	11	5	0	3	0	0	0	0

I INSIDE VIRGINIA I	ECH K	ED-ZONE	HIVIES	HIMES	IOIAL		RUSH	PASS	FGS		FAILED TO SCORE INSIDE RZ					
OPPONENT	SC	ORE	IN RZ	SCORED	PTS	TDS	TDS	TDS	MADE	FGA	DOWNS	INT	FUMB	HALF	GAME	
at Florida State	W	24-3	4	1	3	0	0	0	1	1	1	0	1	0	0	
William & Mary	W	62-17	2	2	10	1	1	0	1	0	0	0	0	0	0	
East Carolina																
at Old Dominion	L	35-49	5	4	28	4	2	2	0	1	0	0	0	0	0	
at Duke	W	31-14	1	1	7	1	1	0	0	0	0	0	0	0	0	
Notre Dame	L	23-45	3	3	17	2	1	1	1	0	0	0	0	0	0	
at North Carolina	W	22-19	7	5	19	1	0	1	4	1	0	0	1	0	0	
Georgia Tech	L	28-49	7	7	49	7	7	0	0	0	0	0	0	0	0	
Boston College	L	21-31	4	4	24	3	2	1	1	0	0	0	0	0	0	
at Pitt	L	22-52	4	3	21	3	3	0	0	0	0	0	1	0	0	
Miami	L	14-38	4	4	24	3	1	2	1	0	0	0	0	0	0	
Virginia																
Totals 34 of 41 (82	2.9%)		41	34	202	25	18	7	9	3	1	0	3	0	0	
	at Florida State William & Mary East Carolina at Old Dominion at Duke Notre Dame at North Carolina Georgia Tech Boston College at Pitt Miami Virginia	OPPONENT SC at Florida State W William & Mary W East Carolina W at Old Dominion L at Duke W Notre Dame L at North Carolina W Georgia Tech L Boston College L Miami L	at Florida State W 24-3 William & Mary W 62-17 East Carolina at Old Dominion L 35-49 at Duke W 31-14 Notre Dame L 23-45 at North Carolina W 22-19 Georgia Tech L 28-49 Boston College L 21-31 at Pitt L 22-52 Miami L 14-38 Virginia	OPPONENT SCORE IN RZ at Florida State W 24-3 4 William & Mary W 62-17 2 East Carolina at Old Dominion L 35-49 5 at Duke W 31-14 1 Notre Dame L 23-45 3 at North Carolina W 22-19 7 Georgia Tech L 28-49 7 Boston College L 21-31 4 at Pitt L 22-52 4 Miami L 14-38 4 Virginia Virginia	OPPONENT SCORE IN RZ SCORED at Florida State W 24-3 4 1 William & Mary W 62-17 2 2 East Carolina Transparent Transparent 4 at Old Dominion L 35-49 5 4 at Duke W 31-14 1 1 Notre Dame L 23-45 3 3 at North Carolina W 22-19 7 5 Georgia Tech L 28-49 7 7 Boston College L 21-31 4 4 at Pitt L 22-52 4 3 Miami L 14-38 4 4 Virginia Virginia Virginia Virginia	OPPONENT SCORE IN RZ SCORED PTS at Florida State W 24-3 4 1 3 William & Mary W 62-17 2 2 10 East Carolina Transport of the properties	OPPONENT SCORE IN RZ SCORED PTS TDS at Florida State W 24-3 4 1 3 0 William & Mary W 62-17 2 2 10 1 East Carolina Transport of the colspan="2">Transport	OPPONENT SCORE IN RZ SCORED PTS TDS TDS at Florida State W 24-3 4 1 3 0 0 William & Mary W 62-17 2 2 10 1 1 East Carolina Transport of the colspan="6">Transport of the colspan="6">Transpor	OPPONENT SCORE IN RZ SCORED PTS TDS TDS TDS at Florida State W 24-3 4 1 3 0 0 0 William & Mary W 62-17 2 2 10 1 1 0 East Carolina Transport of the colspan="6">Transport of the colspan="6">Transpo	OPPONENT SCORE IN RZ SCORED PTS TDS TDS MADE at Florida State W 24-3 4 1 3 0 0 0 1 William & Mary W 62-17 2 2 10 1 1 0 1 East Carolina W V 2 2 0 0 0 0 0 0 0 1 0 0 0 0 0 0 0 0 1 0	OPPONENT SCORE IN RZ SCORED PTS TDS TDS MADE FGA at Florida State W 24-3 4 1 3 0 0 0 1 1 W 62-17 2 2 10 1 1 0 1 0 Cast Carolina at Old Dominion L 35-49 5 4 28 4 2 2 0 1 at Duke W 31-14 1 1 7 1 1 0 0 0 Notre Dame L 23-45 3 3 17 2 1 1 1 0 0 0 Notre Dame L 23-45 3 3 17 2 1 1 1 0 0 0 At North Carolina W 22-19 7 5 19 1 0 1 4 1 1 0 0 0 0 0 <td>OPPONENT SCORE IN RZ SCORED PTS TDS TDS TDS MADE FGA DOWNS at Florida State W 24-3 4 1 3 0 0 0 1 1 1 William & Mary W 62-17 2 2 10 1 1 0 0 1 1 1 East Carolina Transport of the color of the</td> <td>OPPONENT SCORE IN RZ SCORED PTS TDS TDS TDS MADE FGA DOWNS INT at Florida State W 24-3 4 1 3 0 0 0 1 1 1 0 William & Mary W 62-17 2 2 10 1 1 0</td> <td>OPPONENT SCORE IN RZ SCORED PTS TDS TDS TDS MADE FGA DOWNS INT FUMB at Florida State W 24-3 4 1 3 0 0 0 1 1 1 0 1 William & Mary W 62-17 2 2 10 1 1 0</td> <td>OPPONENT SCORE IN RZ SCORED PTS TDS TDS TDS MADE FGA DOWNS INT FUMB HALF at Florida State W 24-3 4 1 3 0 0 0 1 1 1 0 1 0 William & Mary W 62-17 2 2 10 1 1 0</td>	OPPONENT SCORE IN RZ SCORED PTS TDS TDS TDS MADE FGA DOWNS at Florida State W 24-3 4 1 3 0 0 0 1 1 1 William & Mary W 62-17 2 2 10 1 1 0 0 1 1 1 East Carolina Transport of the color of the	OPPONENT SCORE IN RZ SCORED PTS TDS TDS TDS MADE FGA DOWNS INT at Florida State W 24-3 4 1 3 0 0 0 1 1 1 0 William & Mary W 62-17 2 2 10 1 1 0	OPPONENT SCORE IN RZ SCORED PTS TDS TDS TDS MADE FGA DOWNS INT FUMB at Florida State W 24-3 4 1 3 0 0 0 1 1 1 0 1 William & Mary W 62-17 2 2 10 1 1 0	OPPONENT SCORE IN RZ SCORED PTS TDS TDS TDS MADE FGA DOWNS INT FUMB HALF at Florida State W 24-3 4 1 3 0 0 0 1 1 1 0 1 0 William & Mary W 62-17 2 2 10 1 1 0	

SCORING DRIVES

	GINIA TECH : OPPONENT	SCORING SCORING PLAY	PLAYS-YDSTOP
1	Florida State	Hazelton, D 10 Pass From Jackson, J (Johnson, B)	10-75-4:26
1	Florida State	FG Johnson, B 29	6-23-1:01
2	Florida State	Kumah, E 3 Punt Return (Johnson, B)	-
4	Florida State	Kumah, E 49 Pass From Jackson, J (Johnson, B)	7-85-4:38
1	William & Mary	Peoples, S 6 Rush (Johnson, B)	2-27-0:41
1	William & Mary	FG Johnson, B 31	9-76-2:44
1	William & Mary	Hazelton, D 39 Pass From Jackson, J (Johnson, B)	6-66-2:49
2	William & Mary		7-64-3:56
2	William & Mary	Peoples, S 4 Rush (Johnson, B)	11-81-5:50
2	William & Mary	McClease, D 1 Rush (Johnson, B)	6-59-2:12
3	William & Mary	Wheatley, T 1 Rush (Johnson, B)	7-51-2:38
3	William & Mary	FG Johnson, B 45	9-21-3:23
3	William & Mary	Willis, R 7 Rush (Stout, J)	4-32-1:21
4	William & Mary	Hooker, H 69 Rush (Stout, J)	3-75-1:28
1	Old Dominion	Peoples, S 87 Rush (Johnson, B)	1-87-0:13
2	Old Dominion	Savoy, S 28 Pass From Jackson, J (Johnson, B)	5-55-1:32
3	Old Dominion	Peoples, S 1 Rush (Johnson, B)	11-84-5:17
3	Old Dominion	Hazelton, D 72 Pass From Jackson, J (Johnson, B)	1-72-0:11
4	Old Dominion	Cunningham, C 13 Pass From Willis, R (Johnson, B)	7-75-2:42
1	Duke	FG Johnson, B 28	9-38-2:29
2	Duke	Hazelton, D 27 Pass From Willis, R (Johnson, B)	9-76-3:24
2	Duke	Keene, D 67 Pass From Willis, R (Johnson, B)	4-87-1:46
3	Duke	Peoples, S 6 Rush (Johnson, B)	5-50-1:14
4	Duke	Patterson, P 10 Pass From Willis, R (Johnson, B)	10-75-4:39
1	Notre Dame	FG Johnson, B 39	13-53-6:05
2	Notre Dame	FG Johnson, B 43	7-17-3:09
2	Notre Dame	FG Johnson, B 22	6-37-2:31
2	Notre Dame	Hazelton, D 3 Pass From Willis, R (Johnson, B)	8-75-0:56
4	Notre Dame	Kumah, E 15 Pass From Willis, R (Johnson, B)	13-80-3:19
1	North Carolina	Willis, R 33 Rush (Johnson, B)	4-45-1:45
3	North Carolina	Savoy, S 13 Pass From Willis, R (Johnson, B)	11-75-4:45
4	North Carolina	Keene, D 1 Pass From Willis, R (Hazelton, D pass)	18-98-5:54
1	Georgia Tech	Turner, T 46 Pass From Willis, R (Johnson, B)	5-73-1:34
1	Georgia Tech	Hazelton, D 41 Pass From Willis, R (Johnson, B)	3-70-0:58
2	Georgia Tech	Willis, R 1 Rush (Johnson, B)	11-73-4:40
4	Georgia Tech	Holston, J 1 Rush (Johnson, B)	10-65-2:35
1	Boston College	Hazelton, D 26 Pass From Willis, R (Johnson, B)	6-65-2:29
2	Boston College	Kumah, E 4 Pass From Willis, R (Johnson, B)	7-61-3:23
4	Boston College	Turner, T 14 Pass From Willis, R (Johnson, B)	10-75-3:44
2	Pitt	Kumah, E 29 Pass From Willis, R (Stout, J)	4-80-1:11
3	Pitt	Kumah, E 5 Pass From Willis, R (Kumah, E pass)	17-80-7:38
4	Pitt	Hazelton, D 24 Pass From Willis, R (Stout, J)	13-95-6:30
1	Miami	Keene, D 15 Pass From Willis, R (Johnson, B)	5-76-2:01
2	Miami	Turner, T 20 Rush (Johnson, B)	10-75-4:22
Tota	als		330-2802-130:03

44 Total Scores (14 Run, 22 Pass, 7 FG, 1 S.T., 0 Safety, 0 Defense) 13 First Quarter Scores (3 Run, 6 Pass, 4 FG, 0 S.T., 0 Safety, 0 Defense) 14 Second Quarter Scores (5 Run, 6 Pass, 2 FG, 1 S.T., 0 Safety, 0 Defense) 8 Third Quarter Scores (4 Run, 3 Pass, 1 FG, 0 S.T., 0 Safety, 0 Defense) 9 Fourth Quarter Scores (2 Run, 7 Pass, 0 FG, 0 S.T., 0 Safety, 0 Defense) 0 Overtime Scores (0 Run, 0 Pass, 0 FG, 0 S.T., 0 Safety, 0 Defense)

Most plays in a scoring drive:	18 plays - vs. North Carolina (18-98-5:54 TD)
Longest scoring drive:	98 yards - vs. North Carolina (18-98-5:54 TD)
Longest TOP scoring drive:	7:38 - vs. Pitt (17-80-7:38 TD)
Average TOP on offensive scoring drives:	3:00

	PONENT SCO	DRING SCORING PLAY	PLAYS-YDSTOP
2	Florida State	FG Aguayo, R 22	12-65-3:33
2	William & Mary	Nate Evans 4 Rush (Kris Hooper)	2-75-0:49
3	William & Mary		3-75-1:27
4	William & Mary	FG Kris Hooper 35	17-57-9:50
1	Old Dominion	DUHART, J. 14 Pass From LARUSSA, Blake (RICE, Nick)	6-75-2:36
2	Old Dominion	DUHART, J. 4 Pass From LARUSSA, Blake (RICE, Nick)	9-79-1:32
3	Old Dominion	LARUSSA, Blake 1 Rush (RICE, Nick)	9-65-3:38
4	Old Dominion	FULGHAM, Travis 25 Pass From LARUSSA, Blake (RICE, Nick)	7-75-2:37
4	Old Dominion	COX, Jeremy 15 Rush (RICE, Nick)	5-67-1:10
4	Old Dominion	DUHART, J. 29 Pass From LARUSSA, Blake (RICE, Nick)	8-75-2:04
4	Old Dominion	COX, Jeremy 40 Rush (RICE, Nick)	6-79-0:59
1	Duke	Gray, N 23 Pass From Jones, D (Wareham, C)	9-75-3:09
4	Duke	Jackson, D 1 Rush (Wareham, C)	9-49-2:48
1	Notre Dame	D. WILLIAMS 1 Rush (J. YOON)	12-75-5:36
1	Notre Dame	FG J. YOON 31	5-59-1:09
2	Notre Dame	J. LOVE 42 Fumble Return (J. YOON)	-
3	Notre Dame	D. WILLIAMS 97 Rush (J. YOON)	2-95-0:42
3	Notre Dame	M. BOYKIN 40 Pass From I. BOOK (J. YOON)	9-70-3:32
4	Notre Dame	M. BOYKIN 5 Pass From I. BOOK (J. YOON)	11-64-4:43
4	Notre Dame	D. WILLIAMS 31 Rush (J. YOON)	2-44-0:48
1	North Carolina	FG Jones, F 33	7-59-3:18
1		FG Jones, F 30	8-34-2:34
2		FG Jones, F 22	8-62-3:08
3	North Carolina	Ratliff, A 3 Pass From Elliott, N (Jones, F)	5-68-1:30
4		FG Jones, F 35	12-62-5:28
1	Georgia Tech	Howard, J. 8 Rush (Wells, W.)	12-75-6:30
1	Georgia Tech	Oliver, T. 1 Rush (Wells, W.)	11-75-5:37
2	Georgia Tech	Mason, J. 5 Rush (Wells, W.)	2-12-0:18
2	Georgia Tech	Oliver, T. 5 Rush (Wells, W.)	9-72-4:08
3	Georgia Tech	Oliver, T. 11 Rush (Wells, W.)	10-75-5:46
3	Georgia Tech	Mason, J. 14 Rush (Wells, W.)	8-64-4:42
4	Georgia Tech	Mason, J. 1 Rush (Wells, W.)	6-28-3:40
1		Dillon,A 3 Rush (Lichtenberg,C)	13-75-3:53
3		Levy,T 29 Rush (Lichtenberg,C)	5-70-1:44
3		Idrizi,K 22 Pass From Brown,A (Lichtenberg,C)	2-19-0:17
4		Levy,T 1 Rush (Lichtenberg,C)	5-49-1:56
4		FG Lichtenberg,C 28	7-64-2:27
1	Pitt	FG Kessman, A. 48	11-57-6:10
1	Pitt	Ollison, Q. 8 Rush (Kessman, A.)	4-80-2:22
2	Pitt	Ffrench, M. 78 Pass From Pickett, K. (Kessman, A.)	1-78-0:12
2	Pitt	Ffrench, M. 12 Rush (Kessman, A.)	6-75-3:44
2	Pitt	Aston, G. 1 Rush (Kessman, A.)	6-52-1:03
3	Pitt	Hall, D. 73 Rush (Kessman, A.)	2-75-0:56
4	Pitt	Ollison, Q. 31 Rush (Kessman, A.)	7-50-3:46
4	Pitt	Ollison, Q. 97 Rush (Kessman, A.)	1-97-0:17
1	Miami	FG Baxa, B 33	13-60-6:30
2	Miami	Langham, D 3 Pass From Perry, N (Baxa, B)	1-3-0:05
2	Miami	Perry, N 1 Rush (Baxa, B)	10-71-2:36
3	Miami	Davis, C 42 Rush (Baxa, B)	8-71-2:18
3	Miami	Thomas, J 51 Punt Return (Baxa, B)	0-71-2:18
3	Miami	Davis, C 16 Pass From Perry, N (Baxa, B)	5-39-2:38
Tota		Davis, O TO LASS FIUIT FEITY, IN (Daxa, D)	348-3089-142:15
	age Scoring Drive	-	7.1 plays-63.0 yds.
Avera	age acoming Drive		. i piays-os.v yds.

51 Total Scores (26 Run, 13 Pass, 10 FG, 1 S.T., 0 Safety, 1 Defense) 12 First Quarter Scores (5 Run, 2 Pass, 5 FG, 0 S.T., 0 Safety, 0 Defense) 12 Second Quarter Scores (6 Run, 3 Pass, 2 FG, 1 S.T., 0 Safety, 1 Defense) 13 Third Quarter Scores (7 Run, 5 Pass, 0 FG, 1 S.T., 0 Safety, 0 Defense) 14 Fourth Quarter Scores (8 Run, 3 Pass, 3 FG, 0 S.T., 0 Safety, 0 Defense) 0 Overtime Scores (0 Run, 0 Pass, 0 FG, 0 S.T., 0 Safety, 0 Defense)

Most plays in a scoring drive:	17 plays - vs. William & Mary (17-57-9:50 FG)
Longest scoring drive:	97 yards - vs. Pitt (1-97-0:17 TD)
Longest TOP scoring drive:	9:50 - vs. William & Mary (17-57-9:50 FG)
Average TOP on offensive scoring drives:	2:54

OFFENSIVE GAME-BY-GAME

OFFENSI	VE GA	MIE-I	BY-GA	WE									
PASSING #5 WILLIS, R		TT.	СОМР	INT	PC	T V	ARDS	TD	LONG	64	ск	YDS	EFFIC
William & Mary		7	4	0	57.		64	0	37	34	0	0	133.9
Old Dominion		18	9	0	50.		131	1	32		1	3	129.5
Duke		27	17	0	63.		332	3	67		1	10	202.9
Notre Dame		52	31	1	59.		309	2	24		2	21	118.4
North Carolina		36	20	2	55.		221	2	33		4	22	114.3
Georgia Tech		22	15	0	68.		201	2	46		1	9	174.9
Boston College		42	25	1	59.		281	3	27		0	0	134.5
Pitt		34	22	0	64.	7	231	3	29		4	18	150.9
Miami		36	18	2	50.	0	216	1	45		4	32	98.5
TOTALS	2	74	161	6	58.	8	1986	17	67		17	115	135.7
#17 JACKSON, J	Δ	ιΤΤ	СОМР	INT	PC	T YA	ARDS	TD	LONG	SA	СК	YDS	EFFIC
Florida State		26	16	0	61.	5	207	2	49		3	20	153.8
William & Mary		16	12	0	75.		217	1	39		0	0	209.5
Old Dominion		16	8	1	50.	0	151	2	72		3	20	158.0
TOTALS		58	36	1	62.	1	575	5	72		6	40	170.3
#4 DATTEDCON II O			СОМР	INIT	PC		ARDS	TD	LONG	SA	CV	YDS	FFFIC
#4 PATTERSON II, O	L A	1 1	0	INT 0	0.		0	0	0	SA	0	0	0.0
Pitt		4	1	0	25.		9	0	9		0	0	43.9
TOTALS		5	1	0	20.		9	0	9		0	0	35.1
IOIALS		J	I	U	20.	U	9	<u> </u>	9		<u> </u>		33.1
#15 SAVOY, S	Α	TT	СОМР	INT	PC	Т Ү/	ARDS	TD	LONG	SA	ск	YDS	EFFIC
Duke		1	0	0	0.		0	0	0		0	0	0.0
TOTALS		1	0	0	0.	0	0	0	0		0	0	0.0
RUSHING	NO VDC/TD	FCII	14/8/	ECU	OPII	DU	ND	LING	CT	D.C.	DITT		11374
PLAYER Peoples, S RB	NO-YDS/TD 116-586/5	FSU 13-44/0	WM 6-55/2	ECU	ODU 20-156/2	16-47/1	9-64/0	14-41/0	GT 6-51/0	12-39/0	10-49/0	MIA 10-40/0	UVA
Willis, R QB	84-295/3	DNP	1-7/1		4-30/0	9-5/0	11-16/0	15-88/1	8-22/1	9-49/0	16-65/0	11-13/0	
McClease, D RB	68-277/1	13-77/0	10-35/1		12-75/0	10-27/0	6-33/0	7-14/0	3-3/0	7-13/0	DNP	DNP	
Holston, J RB	38-174/1	2-8/0	10-33/1		1-1/0	DNP	3-9/0	2-4/0	5-29/1	1-2/0	8-41/0	6-33/0	
Wheatley, T RB	21-126/1	2-22/0	7-58/1		DNP	2-5/0	12/0	DNP	DNP	1-0/0	6-33/0	2-10/0	
Jackson, J QB	20-61/1	618/0	3-21/1		11-58/0	DNP	DNP	DNP	DNP	DNP	DNP	DNP	
Hooker, H QB	4-57/1	DNP	1-69/1		-	2-0/0	-	DNP	DNP	112/0	DNP	DNP	
Grimsley, H WR	10-49/0	-	3-18/0				1-8/0	-	2-13/0	3-10/0	1-0/0	DNP	
Turner, T WR	3-25/1				DNP				-	-		3-25/1	
Patterson II, Q QB	9-25/0	DNP	DNP		DNP	DNP	DNP	2-11/0	DNP	2-10/0	5-4/0	DNP	
Savoy, S WR	8-5/0	15/0	2-15/0		-	15/0	1-4/0	14/0	-	-	2-0/0	DNP	
Hazelton, D WR	1-4/0	-	-		-	-	-	-	1-4/0	-	-	-	
Farley, C	1-2/0	-	-		-	1-2/0	-	-	-	-	-	-	
Kumah, E WR	1-0/0	_	-		-	-	1-0/0	-	-	-	-	DNP	
Fox, C RB	12/0	DNP	-		-	-	-	-	-	-	-	12/0	
TEAM	738/0	316/0	320/0		12/0	-	-	-	-	-	-	-	
RECEIVING PLAYER	NO-YDS/TD	FSU	WM	ECU	ODU	DU	ND	UNC	СТ	вс	DITT	MIA	111/4
Hazelton, D WR	45-745/8	2-22/1	4-107/1	ECU	5-154/1	4-65/1	12-131/1	2-36/0	GT 6-81/1	2-40/1	PITT 3-51/1	5-58/0	UVA
Kumah, E WR	34-437/5	4-86/1	2-23/0		3-35/0	3-67/0	4-48/1	5-58/0	1-5/0	6-35/1	6-80/2	DNP	
Turner, T WR	18-327/2	1-26/0	1-15/0		DNP	1-33/0	2-21/0	2-38/0	2-62/1	1-14/1	4-38/0	4-80/0	
Grimsley, H WR	25-279/0	4-28/0	3-68/0		3-31/0	2-40/0	4-37/0	2-30/0	1-11/0	6-53/0	2-11/0	DNP	
Keene, D TE	18-257/3	- -20/0	1-7/0		1-16/0	2-82/1	+-3 <i>11</i> 0	1-1/1	3-27/0	3-65/0	4-26/0	3-33/1	
Savoy, S WR	18-188/2	1-7/0	1-14/0		2-28/1	- 2 02/1	4-46/0	6-58/1	1-2/0	1-3/0	2-30/0	DNP	
Peoples, S RB	19-169/0	- 1 770	2-34/0		2 20/1	1-11/0	3-28/0	4-30/0	1-13/0	4-39/0	2-4/0	2-10/0	
Patterson, P WR	11-103/1	3-26/0	1-16/0		1-3/0	2-28/1			DNP	1-5/0	DNP	3-25/0	
Cunningham, C TE	3-31/1	1-12/0	DNP		1-13/1	1-6/0	_	_	-		-		
McClease, D RB	4-25/0	. 12/0	-		1-2/0	1-0/0	14/0	_	_	1-27/0	DNP	DNP	
Fox, C RB	1-10/0	DNP	-		270		, .	-	_	-	-	1-10/0	
Holston, J RB	21/0	-	13/0		_	DNP	1-2/0	-	_		_	-	

DEFENSIVE GAME-BY-GAME

TOTAL TACKLES PLAYER	UA-A	тот	FSU	WM	ECU	ODU	DU	ND	UNC	GT	вс	PITT	MIA	UVA
Ashby, R LB	38-39	77	3-4	2-1		2-7	5-10	6-0	6-5	6-5	DNP	1-0	7-7	
Floyd, R DB	45-25	70	9-0	4-3		1-2	6-2	4-3	6-3	3-1	2-4	4-2	6-5	
Ladler, K DB	31-21	52	2-0	3-1		6-2	2-4	4-5	1-7	11-1	-	-	2-1	
Deablo, D DB	30-15	45	4-0	2-0		DNP	4-2	DNP	1-2	4-4	10-4	3-1	2-2	
Hollifield, D LB	20-24	44	-	3-2		0-2	0-2	0-3	5-2	3-3	4-6	2-1	3-3	
Walker, R DL	19-17	36	1-1	-		1-1	2-3	3-0	3-1	4-4	1-2	3-1	1-4	
Kearney, R LB	15-20	35	-	0-3		0-2	1-0	2-1	1-0	4-2	6-12 DNP	1-0	- 0.1	
Rivers, D LB Quillen, J DB	16-16 23-8	32 31	5-2	0-1 3-0		4-5	2-5 7-0	2-2 3-3	3-0 1-0	3-1	5-3	DNP 1-1	0-1	
Farley, C DB	24-3	27	2-0	-		4-0	3-0	2-1	2-1	1-0	3-1	4-0	3-0	
Gaines, H DL	14-8	22	3-1	2-0		1-2	2-2	1-1	1-1	2-1	1-0	1-0	DNP	
Belmar, E DL	10-10	20	1-1	0-1		0-2	3-0		2-1	0-2	2-2	DNP	2-1	
Watts, B DB	19-0	19	6-0	-		6-0	-	2-0	2-0	1-0	-	DNP	2-0	
Garbutt, T DL	12-5	17	1-2	-		-	1-1	0-2	2-0	-	1-0	3-0	4-0	
Rodgers, T DB	10-6	16	-	1-0		-	-	4-2	2-1	-	0-3	3-0	DNP	
Hewitt, J DL	5-6	11	-	-		1-1	1-1	-	1-1	1-2	DNP	DNP	1-1	
Hill, T DL	6-5	11	3-1	0-1		3-3	DNP	DNP	DNP	DNP	DNP	DNP	DNP	
Porcher IV, R DL	3-8	11	-	1-0		-	0-3	0-1	0-2	2-2	-	DNP	-	
Conner, C DB	4-4	8	- 1.0	3-2		-	-	- DND	- DND	1-2	- DND	- DND	- DND	
Hunter, D DB Waller, J DB	7-0	7	1-0 1-0	0-2 1-0		3-2 2-0	- DNP	DNP -	1-0	DNP -	DNP -	DNP 2-0	DNP -	
Debose, Z DL	2-5	7	-	1-4		-	DINF -	1-1	1-0			2-0		
Burke, X DL	2-5	7	_	DNP		0-1	0-1	1-2	DNP	1-0	0-1	DNP	DNP	
Mihota, V DL	2-3	5	-	-		-	-	0-1		2-2	-	-	-	
Taylor, J DL	1-2	3	DNP	1-1		DNP	DNP	DNP	DNP		0-1		-	
Seisay, I DB	1-1	2	-	DNP		-	DNP	DNP	DNP	1-1	DNP	DNP	-	
Peoples, N DB	1-1	2	DNP	1-0		DNP	DNP	DNP	-	DNP	DNP	DNP	0-1	
Fox, C	0-2	2	DNP	-		-	-	-	0-1	-	0-1	-	-	
Proctor, N DL	0-2	2	-	0-1		DNP	DNP	DNP	DNP	0-1	-	-	-	
Hoyt, Z Kumah, E	1-0 0-1	1	-	-		0-1	-	-	-			-	1-0 DNP	
Grimsley, H	0-1	1				0-1							DNP	
Shadley, O	1-0	1				-							1-0	
Hazelton, D	1-0	1	_					1-0					-	
Griffin, J LB	0-1	1	DNP	0-1		DNP	DNP	-	-	-	-	-	-	
Willis, R	0-1	1	DNP	-		-	-	-	-	-	-	-	0-1	
Cannon, A	1-0	1	DNP	-		-	-	-	-	-	1-0	-	-	
TEAM	1-0	1	1-0	-		-	-	-	-	-	-	-	-	
Chung, K	0-1	11	-	-		-	-	-	-	-	-	-	0-1	
SACKS														
PLAYER	UA-A	TOT	FSU	WM	ECU	ODU	DU	ND	UNC	GT	ВС	PITT	MIA	UVA
Gaines, H DL	4-1	4.5	-	1.0-7		-	2.5-18	-	1.0-5	-	-	-	DNP	
Hill, T DL	3-1	4.5 3.5	2.0-18	1.0-7		1.5-15	2.5-18 DNP	- DNP	1.0-5 DNP	- DNP	- DNP	- DNP	DNP DNP	
Hill, T DL Hollifield, D LB	3-1 2-0	3.5 2.0	2.0-18	-		1.5-15	DNP -	DNP -	DNP -	DNP -	DNP -	DNP 1.0-8	DNP 1.0-7	
Hill, T DL Hollifield, D LB Belmar, E DL	3-1 2-0 2-0	3.5 2.0 2.0	2.0-18	- - -		1.5-15 - -	DNP - -	DNP - -	DNP - 1.0-8	DNP - -	DNP - 1.0-7	DNP 1.0-8 DNP	DNP 1.0-7	
Hill, T DL Hollifield, D LB Belmar, E DL Rivers, D LB	3-1 2-0 2-0 1-1	3.5 2.0 2.0 1.5	2.0-18	- - -		1.5-15 - - 0.5-3	DNP - -	DNP - -	DNP - 1.0-8 1.0-5	DNP - -	DNP - 1.0-7 DNP	DNP 1.0-8 DNP DNP	DNP 1.0-7 -	
Hill, T DL Hollifield, D LB Belmar, E DL Rivers, D LB Garbutt, T DL	3-1 2-0 2-0 1-1 1-0	3.5 2.0 2.0 1.5 1.0	2.0-18 - - - - 1.0-8	- - - -		1.5-15 - - 0.5-3 -	DNP - - - -	DNP - - -	DNP - 1.0-8 1.0-5	DNP - - -	DNP - 1.0-7 DNP	DNP 1.0-8 DNP DNP	DNP 1.0-7 - -	
Hill, T DL Hollifield, D LB Belmar, E DL Rivers, D LB Garbutt, T DL Ladler, K DB	3-1 2-0 2-0 1-1 1-0 1-0	3.5 2.0 2.0 1.5 1.0	2.0-18	- - -		1.5-15 - - - 0.5-3 -	DNP - -	DNP - -	DNP - 1.0-8 1.0-5	DNP - -	DNP - 1.0-7 DNP	DNP 1.0-8 DNP DNP	DNP 1.0-7 -	
Hill, T DL Hollifield, D LB Belmar, E DL Rivers, D LB Garbutt, T DL Ladler, K DB Farley, C DB	3-1 2-0 2-0 1-1 1-0 1-0	3.5 2.0 2.0 1.5 1.0 1.0	2.0-18 - - - - 1.0-8	- - - -		1.5-15 - - 0.5-3 -	DNP	DNP 1.0-8	DNP - 1.0-8 1.0-5 -	DNP	DNP - 1.0-7 DNP -	DNP 1.0-8 DNP DNP	DNP 1.0-7 - - -	
Hill, T DL Hollifield, D LB Belmar, E DL Rivers, D LB Garbutt, T DL Ladler, K DB Farley, C DB Walker, R DL	3-1 2-0 2-0 1-1 1-0 1-0	3.5 2.0 2.0 1.5 1.0	2.0-18 - - - 1.0-8 - 1.0-2	- - - - -		1.5-15 - - 0.5-3 - -	DNP	DNP 1.0-8	DNP - 1.0-8 1.0-5	DNP	DNP - 1.0-7 DNP - - -	DNP 1.0-8 DNP DNP -	DNP 1.0-7 - - -	
Hill, T DL Hollifield, D LB Belmar, E DL Rivers, D LB Garbutt, T DL Ladler, K DB Farley, C DB	3-1 2-0 2-0 1-1 1-0 1-0 1-0	3.5 2.0 2.0 1.5 1.0 1.0	2.0-18 - - - 1.0-8 - 1.0-2	- - - - -		1.5-15 - - 0.5-3 - - -	DNP 0.5-4	DNP 1.0-8 -	DNP - 1.0-8 1.0-5	DNP	DNP - 1.0-7 DNP - -	DNP 1.0-8 DNP DNP - -	DNP 1.0-7 - - - - - 0.5-4	
Hill, T DL Hollifield, D LB Belmar, E DL Rivers, D LB Garbutt, T DL Ladler, K DB Farley, C DB Walker, R DL Ashby, R LB Quillen, J DB TEAM	3-1 2-0 2-0 1-1 1-0 1-0 0-2 1-0 1-0	3.5 2.0 2.0 1.5 1.0 1.0 1.0 1.0	2.0-18 - - - 1.0-8 - 1.0-2	- - - - -		1.5-15 - 0.5-3 - - - - -	DNP 0.5-4	DNP 1.0-8 1.0-3	DNP - 1.0-8 1.0-5	DNP 1.0-5	DNP - 1.0-7 DNP	DNP 1.0-8 DNP DNP - - - - -	DNP 1.0-7 0.5-4	
Hill, T DL Hollifield, D LB Belmar, E DL Rivers, D LB Garbutt, T DL Ladler, K DB Farley, C DB Walker, R DL Ashby, R LB Quillen, J DB TEAM Hunter, D DB	3-1 2-0 2-0 1-1 1-0 1-0 0-2 1-0 1-0 1-0	3.5 2.0 2.0 1.5 1.0 1.0 1.0 1.0 1.0 1.0	2.0-18 - - 1.0-8 - 1.0-2 - - 1.0-1			1.5-15 - 0.5-3 - - - - - - - 1.0-1	DNP 0.5-4	DNP 1.0-8 1.0-3 DNP	DNP - 1.0-8 1.0-5 DNP	DNP 1.0-5 DNP	DNP	DNP 1.0-8 DNP DNP DNP	DNP 1.0-7 0.5-4 - DNP	
Hill, T DL Hollifield, D LB Belmar, E DL Rivers, D LB Garbutt, T DL Ladler, K DB Farley, C DB Walker, R DL Ashby, R LB Quillen, J DB TEAM	3-1 2-0 2-0 1-1 1-0 1-0 0-2 1-0 1-0	3.5 2.0 2.0 1.5 1.0 1.0 1.0 1.0 1.0	2.0-18 - 1.0-8 - 1.0-2 - 1.0-1			1.5-15 - 0.5-3 - - - - -	DNP 0.5-4	DNP 1.0-8 1.0-3	DNP - 1.0-8 1.0-5	DNP 1.0-5	DNP - 1.0-7 DNP	DNP 1.0-8 DNP DNP - - - - -	DNP 1.0-7 0.5-4	
Hill, T DL Hollifield, D LB Belmar, E DL Rivers, D LB Garbutt, T DL Ladler, K DB Farley, C DB Walker, R DL Ashby, R LB Quillen, J DB TEAM Hunter, D DB Peoples, N DB	3-1 2-0 2-0 1-1 1-0 1-0 0-2 1-0 1-0 1-0 1-0 0-1	3.5 2.0 2.0 1.5 1.0 1.0 1.0 1.0 1.0 1.0	2.0-18 - - 1.0-8 - 1.0-2 - - 1.0-1			1.5-15 - 0.5-3 - - - - - - - 1.0-1	DNP 0.5-4	DNP 1.0-8 1.0-3 DNP	DNP - 1.0-8 1.0-5 DNP	DNP 1.0-5 DNP	DNP	DNP 1.0-8 DNP DNP DNP	DNP 1.0-7 0.5-4 - DNP	
Hill, T DL Hollifield, D LB Belmar, E DL Rivers, D LB Garbutt, T DL Ladler, K DB Farley, C DB Walker, R DL Ashby, R LB Quillen, J DB TEAM Hunter, D DB	3-1 2-0 2-0 1-1 1-0 1-0 0-2 1-0 1-0 1-0 1-0 0-1	3.5 2.0 2.0 1.5 1.0 1.0 1.0 1.0 1.0 1.0	2.0-18 - - 1.0-8 - 1.0-2 - - 1.0-1		ECU	1.5-15 - 0.5-3 - - - - - - - 1.0-1	DNP 0.5-4	DNP 1.0-8 1.0-3 DNP	DNP - 1.0-8 1.0-5 DNP	DNP 1.0-5 DNP	DNP	DNP 1.0-8 DNP DNP DNP	DNP 1.0-7 0.5-4 - DNP	UVA
Hill, T DL Hollifield, D LB Belmar, E DL Rivers, D LB Garbutt, T DL Ladler, K DB Farley, C DB Walker, R DL Ashby, R LB Quillen, J DB TEAM Hunter, D DB Peoples, N DB	3-1 2-0 2-0 1-1 1-0 1-0 0-2 1-0 1-0 1-0 1-0 0-1	3.5 2.0 2.0 1.5 1.0 1.0 1.0 1.0 1.0 1.0 1.0	2.0-18 1.0-8 - 1.0-2 1.0-1 - DNP	-	ECU	1.5-15 - - 0.5-3 - - - - - - - 1.0-1 DNP	DNP 0.5-4 DNP	DNP	DNP - 1.0-8 1.0-5 DNP -	DNP	DNP	DNP 1.0-8 DNP DNP DNP DNP DNP DNP	DNP 1.0-7 - - - - 0.5-4 - - DNP 0.5-5	UVA
Hill, T DL Hollifield, D LB Belmar, E DL Rivers, D LB Garbutt, T DL Ladler, K DB Farley, C DB Walker, R DL Ashby, R LB Quillen, J DB TEAM Hunter, D DB Peoples, N DB TACKLES FOR LOS PLAYER ROB	3-1 2-0 2-0 1-1 1-0 1-0 1-0 0-2 1-0 1-0 1-0 0-1 5S UA-A 7-4 7-3	3.5 2.0 2.0 1.5 1.0 1.0 1.0 1.0 1.0 5 5 TOT 9.0 8.5	2.0-18 1.0-8 - 1.0-2 1.0-1 - DNP	- - - - - - - - - - - - - - - - - - -	ECU	1.5-15 - - 0.5-3 - - - - - 1.0-1 DNP	DNP	DNP 1.0-8 1.0-3 DNP DNP DNP 2.0-5	DNP - 1.0-8 1.0-5 DNP - UNC	DNP	DNP	DNP 1.0-8 DNP DNP DNP DNP DNP DNP DNP DNP	DNP 1.0-7 0.5-4 DNP 0.5-5	UVA
Hill, T DL Hollifield, D LB Belmar, E DL Rivers, D LB Garbutt, T DL Ladler, K DB Farley, C DB Walker, R DL Ashby, R LB Quillen, J DB TEAM Hunter, D DB TACKLES FOR LOS PLAYER Floyd, R DB Ashby, R LB Walker, R DL	3-1 2-0 2-0 1-1 1-0 1-0 1-0 1-0 1-0 1-0 1-0 1-0 1	3.5 2.0 2.0 1.5 1.0 1.0 1.0 1.0 1.0 1.0 5 TOT 9.0 8.5 7.5	2.0-18 1.0-8 - 1.0-2 1.0-1 - DNP FSU 2.0-5		ECU	1.5-15 0.5-3 1.0-1 DNP	DNP	DNP 1.0-8 1.0-3 DNP DNP DNP	DNP - 1.0-8 1.0-5 DNP - UNC - 1.0-1	DNP	DNP	DNP 1.0-8 DNP DNP DNP DNP DNP	DNP 1.0-7 0.5-4 - DNP 0.5-5 MIA 0.5-2 1.0-1 2.5-6	UVA
Hill, T DL Hollifield, D LB Belmar, E DL Rivers, D LB Garbutt, T DL Ladler, K DB Farley, C DB Walker, R DL Ashby, R LB Quillen, J DB TEAM Hunter, D DB Peoples, N DB TACKLES FOR LOS PLAYER Floyd, R DB Ashby, R LB Walker, R DL Hollifield, D LB	3-1 2-0 2-0 1-1 1-0 1-0 1-0 1-0 1-0 1-0 1-0 1-0 1	3.5 2.0 2.0 1.5 1.0 1.0 1.0 1.0 1.0 1.0 0.5 TOT 9.0 8.5 7.5	2.0-18		ECU	1.5-15 0.5-3 1.0-1 DNP ODU - 1.0-4	DNP	DNP	DNP - 1.0-8 1.0-5 DNP - UNC - 1.0-1	DNP	DNP	DNP 1.0-8 DNP DNP DNP DNP DNP	DNP 1.0-7 0.5-4 DNP 0.5-5 MIA 0.5-2 1.0-1 2.5-6 3.0-23	UVA
Hill, T DL Hollifield, D LB Belmar, E DL Rivers, D LB Garbutt, T DL Ladler, K DB Farley, C DB Walker, R DL Ashby, R LB Quillen, J DB TEAM Hunter, D DB Peoples, N DB TACKLES FOR LOS PLAYER Floyd, R DB Ashby, R LB Walker, R DL Hollifield, D LB Garbutt, T DL	3-1 2-0 2-0 1-1 1-0 1-0 1-0 1-0 1-0 1-0 1-0 1-0 7-0 1-0 1-0 1-0 5S UA-A 7-4 7-3 4-7 5-4 6-1	3.5 2.0 2.0 1.5 1.0 1.0 1.0 1.0 1.0 0.5 TOT 9.0 8.5 7.5 7.0 6.5	2.0-18		ECU	1.5-15 0.5-3 1.0-1 DNP ODU - 1.0-4	DNP	DNP	DNP - 1.0-8 1.0-5 DNP - UNC - 1.0-1 1.0-1	DNP	DNP	DNP 1.0-8 DNP DNP DNP DNP DNP	DNP 1.0-7	UVA
Hill, T DL Hollifield, D LB Belmar, E DL Rivers, D LB Garbutt, T DL Ladler, K DB Farley, C DB Walker, R DL Ashby, R LB Quillen, J DB TEAM Hunter, D DB Peoples, N DB TACKLES FOR LOS PLAYER Floyd, R DB Ashby, R LB Walker, R DL Hollifield, D LB Garbutt, T DL Gaines, H DL	3-1 2-0 2-0 1-1 1-0 1-0 1-0 1-0 1-0 1-0 1-0 1-0 1	3.5 2.0 2.0 1.5 1.0 1.0 1.0 1.0 1.0 0.5 TOT 9.0 8.5 7.5 7.0 6.5 5.0	2.0-18 1.0-8 - 1.0-2 1.0-1 - DNP FSU 2.0-5 2.0-11 1.0-5 - 1.0-8		ECU	1.5-15 - 0.5-3 1.0-1 DNP ODU - 1.0-4	DNP	DNP	DNP - 1.0-8 1.0-5 DNP - UNC - 1.0-1 - 1.0-5	DNP	DNP	DNP 1.0-8 DNP DNP DNP DNP DNP PITT 1.5-2 - 1.5-6 1.0-8 3.0-8	DNP 1.0-7	UVA
Hill, T DL Hollifield, D LB Belmar, E DL Rivers, D LB Garbutt, T DL Ladler, K DB Farley, C DB Walker, R DL Ashby, R LB Quillen, J DB TEAM Hunter, D DB TACKLES FOR LOS PLAYER Floyd, R DB Ashby, R LB Walker, R DL Hollifield, D LB Garbutt, T DL Gaines, H DL Hill, T DL	3-1 2-0 2-0 1-1 1-0 1-0 1-0 1-0 1-0 1-0 1-0 1-0 1	3.5 2.0 2.0 1.5 1.0 1.0 1.0 1.0 1.0 1.0 5 7 7 7 7 7 9 0 6.5 5 0 0 0 0 0 0 0 0 0 0 0 0 0 0 0 0 0 0	2.0-18 1.0-8 - 1.0-2 1.0-1 - DNP FSU 2.0-5 2.0-11 1.0-5 - 1.0-8 - 3.0-20		ECU	1.5-15 0.5-3 1.0-1 DNP ODU - 1.0-4 1.5-15	DNP	DNP	DNP - 1.0-8 1.0-5	DNP	DNP	DNP 1.0-8 DNP DNP DNP DNP DNP DNP DNP DNP 1.5-2 - 1.5-6 1.0-8 3.0-8 - DNP	DNP 1.0-7	UVA
Hill, T DL Hollifield, D LB Belmar, E DL Rivers, D LB Garbutt, T DL Ladler, K DB Farley, C DB Walker, R DL Ashby, R LB Quillen, J DB TEAM Hunter, D DB Peoples, N DB TACKLES FOR LOS PLAYER Floyd, R DB Ashby, R LB Walker, R DL Hollifield, D LB Garbutt, T DL Gaines, H DL Hill, T DL Deablo, D DB	3-1 2-0 2-0 1-1 1-0 1-0 1-0 1-0 1-0 1-0 1-0 1-0 1	3.5 2.0 2.0 1.5 1.0 1.0 1.0 1.0 1.0 1.0 0.5 TOT 9.0 8.5 7.5 7.0 6.5 5.0 4.5	2.0-18		ECU	1.5-15 - 0.5-3 1.0-1 DNP ODU - 1.0-4 1.5-15 DNP	DNP	DNP	DNP - 1.0-8 1.0-5 DNP - UNC - 1.0-1 - 1.0-1 - 1.0-5 DNP -	DNP	DNP	DNP 1.0-8 DNP DNP	DNP 1.0-7	UVA
Hill, T DL Hollifield, D LB Belmar, E DL Rivers, D LB Garbutt, T DL Ladler, K DB Farley, C DB Walker, R DL Ashby, R LB Quillen, J DB TEAM Hunter, D DB Peoples, N DB TACKLES FOR LOS PLAYER Floyd, R DB Ashby, R LB Walker, R DL Hollifield, D LB Garbutt, T DL Gaines, H DL Hill, T DL Deablo, D DB Ladler, K DB	3-1 2-0 2-0 1-1 1-0 1-0 1-0 1-0 1-0 1-0 1-0 1-0 1	3.5 2.0 2.0 1.5 1.0 1.0 1.0 1.0 1.0 1.0 0.5 TOT 9.0 8.5 7.5 7.0 6.5 5.0 4.5	2.0-18		ECU	1.5-15 0.5-3 1.0-1 DNP ODU - 1.0-4 1.5-15 DNP	DNP	DNP	DNP - 1.0-8 1.0-5	DNP	DNP	DNP 1.0-8 DNP DNP DNP DNP DNP PITT 1.5-2 1.5-6 1.0-8 3.0-8 DNP DNP	DNP 1.0-7 0.5-4 DNP 0.5-5 MIA 0.5-2 1.0-1 2.5-6 3.0-23 1.0-3 DNP DNP - 1.0-3	UVA
Hill, T DL Hollifield, D LB Belmar, E DL Rivers, D LB Garbutt, T DL Ladler, K DB Farley, C DB Walker, R DL Ashby, R LB Quillen, J DB TEAM Hunter, D DB Peoples, N DB TACKLES FOR LOS PLAYER Floyd, R DB Ashby, R LB Walker, R DL Hollifield, D LB Garbutt, T DL Gaines, H DL Hill, T DL Deablo, D DB Ladler, K DB Belmar, E DL	3-1 2-0 2-0 1-1 1-0 1-0 1-0 1-0 1-0 1-0 1-0 1-0 1	3.5 2.0 2.0 1.5 1.0 1.0 1.0 1.0 1.0 1.0 0.5 TOT 9.0 8.5 7.5 7.0 6.5 5.0 4.5	2.0-18		ECU	1.5-15 - 0.5-3 1.0-1 DNP ODU - 1.0-4 1.5-15 DNP	DNP	DNP	DNP - 1.0-8 1.0-5 DNP - UNC - 1.0-1 - 1.0-1 - 1.0-5 DNP -	DNP	DNP	DNP 1.0-8 DNP DNP	DNP 1.0-7	UVA
Hill, T DL Hollifield, D LB Belmar, E DL Rivers, D LB Garbutt, T DL Ladler, K DB Farley, C DB Walker, R DL Ashby, R LB Quillen, J DB TEAM Hunter, D DB Peoples, N DB TACKLES FOR LOS PLAYER Floyd, R DB Ashby, R LB Walker, R DL Hollifield, D LB Garbutt, T DL Gaines, H DL Hill, T DL Deablo, D DB Ladler, K DB	3-1 2-0 2-0 1-1 1-0 1-0 1-0 1-0 1-0 1-0 1-0 1-0 1	3.5 2.0 2.0 1.5 1.0 1.0 1.0 1.0 1.0 1.0 0.5 TOT 9.0 8.5 7.5 7.0 6.5 5.0 4.5 4.5 3.5	2.0-18		ECU	1.5-15 0.5-3	DNP	DNP	DNP - 1.0-8 1.0-5	DNP	DNP	DNP 1.0-8 DNP DNP DNP DNP DNP PITT 1.5-2 1.5-6 1.0-8 3.0-8 DNP DNP	DNP 1.0-7	UVA
Hill, T DL Hollifield, D LB Belmar, E DL Rivers, D LB Garbutt, T DL Ladler, K DB Farley, C DB Walker, R DL Ashby, R LB Quillen, J DB TEAM Hunter, D DB Peoples, N DB TACKLES FOR LOS PLAYER Floyd, R DB Ashby, R LB Walker, R DL Hollifield, D LB Garbutt, T DL Gaines, H DL Hill, T DL Deablo, D DB Ladler, K DB Belmar, E DL Kearney, R LB	3-1 2-0 2-0 1-1 1-0 1-0 1-0 1-0 1-0 1-0 1-0 1-0 1	3.5 2.0 2.0 1.5 1.0 1.0 1.0 1.0 1.0 0.5 TOT 9.0 8.5 7.5 7.0 6.5 5.0 4.5 4.5 4.5 3.5 2.0	2.0-18		ECU	1.5-15 - 0.5-3	DNP	DNP	DNP - 1.0-8 1.0-5	DNP	DNP	DNP 1.0-8 DNP DNP DNP DNP DNP PITT 1.5-2 1.5-6 1.0-8 3.0-8 DNP 1.0-1	DNP 1.0-7	UVA
Hill, T DL Hollifield, D LB Belmar, E DL Rivers, D LB Garbutt, T DL Ladler, K DB Farley, C DB Walker, R DL Ashby, R LB Quillen, J DB TEAM Hunter, D DB TACKLES FOR LOS PLAYER Floyd, R DB Ashby, R LB Walker, R DL Hollifield, D LB Garbutt, T DL Gaines, H DL Hill, T DL Deablo, D DB Ladler, K DB Belmar, E DL Kearney, R LB Rivers, D LB	3-1 2-0 2-0 1-1 1-0 1-0 1-0 1-0 1-0 1-0 1-0 1-0 1	3.5 2.0 2.0 1.5 1.0 1.0 1.0 1.0 1.0 1.0 0.5 TOT 9.0 8.5 7.5 7.0 6.5 4.5 4.5 4.5 4.5 2.0	2.0-18		ECU	1.5-15 - 0.5-3 1.0-1 DNP ODU - 1.0-4 1.5-15 DNP - 0.5-3	DNP	DNP	DNP - 1.0-8 1.0-5	DNP	DNP	DNP 1.0-8 DNP DNP DNP DNP DNP PITT 1.5-2 1.5-6 1.0-8 3.0-8 DNP 1.0-1	DNP 1.0-7 0.5-4 DNP 0.5-5 MIA 0.5-2 1.0-1 2.5-6 3.0-23 1.0-3 DNP DNP - 1.0-3	UVA
Hill, T DL Hollifield, D LB Belmar, E DL Rivers, D LB Garbutt, T DL Ladler, K DB Farley, C DB Walker, R DL Ashby, R LB Quillen, J DB TEAM Hunter, D DB Peoples, N DB TACKLES FOR LOS PLAYER Floyd, R DB Ashby, R LB Walker, R DL Hollifield, D LB Garbutt, T DL Gaines, H DL Hill, T DL Deablo, D DB Ladler, K DB Belmar, E DL Kearney, R LB Rivers, D LB Quillen, J DB Farley, C DB Hunter, D DB	3-1 2-0 2-0 1-1 1-0 1-0 1-0 1-0 1-0 1-0 1-0 1-0 1	3.5 2.0 2.0 1.5 1.0 1.0 1.0 1.0 1.0 1.0 0.5 TOT 9.0 6.5 5.0 4.5 4.5 4.5 2.0 2.0 1.0	2.0-18		ECU	1.5-15 0.5-3	DNP	DNP	DNP - 1.0-8 1.0-5	DNP	DNP	DNP 1.0-8 DNP DNP	DNP 1.0-7	UVA
Hill, T DL Hollifield, D LB Belmar, E DL Rivers, D LB Garbutt, T DL Ladler, K DB Farley, C DB Walker, R DL Ashby, R LB Quillen, J DB TEAM Hunter, D DB Pobles, N DB TACKLES FOR LOS PLAYER Hollifield, D LB Garbutt, T DL Gaines, H DL Hill, T DL Deablo, D DB Ladler, K DB Belmar, E DL Kearney, R LB Rivers, D LB Quillen, J DB Farley, C DB Hunter, D DB Porcher IV, R DL	3-1 2-0 2-0 1-1 1-0 1-0 1-0 1-0 1-0 1-0 1-0 1-0 3S UA-A 7-4 7-3 4-7 5-4 6-1 4-2 4-1 4-1 2-3 1-2 1-1 1-0 1-0 1-0 1-0 1-0 1-0 1-0 1-0 1-0	3.5 2.0 2.0 1.5 1.0 1.0 1.0 1.0 1.0 1.0 0.5 TOT 9.0 8.5 7.5 7.0 6.5 4.5 4.5 4.5 4.5 4.5 1.0 1.0 1.0 1.0 1.0 1.0 1.0 1.0 1.0 1.0	2.0-18		ECU	1.5-15 0.5-3	DNP	DNP	DNP - 1.0-8 1.0-5	DNP	DNP	DNP 1.0-8 DNP DNP	DNP 1.0-7	UVA
Hill, T DL Hollifield, D LB Belmar, E DL Rivers, D LB Garbutt, T DL Ladler, K DB Farley, C DB Walker, R DL Ashby, R LB Quillen, J DB TEAM Hunter, D DB Peoples, N DB TACKLES FOR LOS PLAYER Floyd, R DB Ashby, R LB Walker, R DL Hollifield, D LB Garbutt, T DL Gaines, H DL Hill, T DL Deablo, D DB Ladler, K DB Belmar, E DL Kearney, R LB Rivers, D LB Quillen, J DB Farley, C DB Hunter, D DB Farley, C DB Hunter, D DB Porcher IV, R DL TEAM	3-1 2-0 2-0 1-1 1-0 1-0 1-0 1-0 1-0 1-0 1-0 1-0 1	3.5 2.0 2.0 1.5 1.0 1.0 1.0 1.0 1.0 1.0 0.5 TOT 9.0 8.5 7.5 7.0 6.5 4.5 4.5 4.5 4.5 2.0 2.0 1.0 1.0 1.0 1.0 1.0 1.0 1.0 1.0 1.0 1	2.0-18		ECU	1.5-15 0.5-3 1.0-1 DNP ODU - 1.0-4 1.5-15 DNP - 0.5-3 1.0-1	DNP	DNP	DNP	DNP	DNP	DNP 1.0-8 DNP DNP	DNP 1.0-7 0.5-4 DNP 0.5-5 MIA 0.5-2 1.0-1 2.5-6 3.0-23 1.0-3 DNP DNP DNP - 1.0-3 DNP	UVA
Hill, T DL Hollifield, D LB Belmar, E DL Rivers, D LB Garbutt, T DL Ladler, K DB Farley, C DB Walker, R DL Ashby, R LB Quillen, J DB TEAM Hunter, D DB Peoples, N DB TACKLES FOR LOS PLAYER Floyd, R DB Ashby, R LB Walker, R DL Hollifield, D LB Garbutt, T DL Gaines, H DL Hill, T DL Deablo, D DB Ladler, K DB Belmar, E DL Kearney, R LB Rivers, D LB Quillen, J DB Farley, C DB Hunter, D DB Porcher IV, R DL TEAM	3-1 2-0 2-0 1-1 1-0 1-0 1-0 1-0 1-0 1-0 1-0 1-0 1	3.5 2.0 2.0 1.0 1.0 1.0 1.0 1.0 1.0 0.5 TOT 9.0 8.5 7.5 7.0 6.5 5.0 4.5 4.5 4.5 4.5 4.5 1.0 1.0 1.0 1.0 1.0 1.0 1.0 1.0 1.0 1.0	2.0-18		ECU	1.5-15	DNP	DNP	DNP - 1.0-8 1.0-5	DNP	DNP	DNP 1.0-8 DNP DNP	DNP 1.0-7	UVA
Hill, T DL Hollifield, D LB Belmar, E DL Rivers, D LB Garbutt, T DL Ladler, K DB Farley, C DB Walker, R DL Ashby, R LB Quillen, J DB TEAM Hunter, D DB Peoples, N DB TACKLES FOR LOS PLAYER Floyd, R DB Ashby, R LB Walker, R DL Hollifield, D LB Garbutt, T DL Gaines, H DL Hill, T DL Deablo, D DB Ladler, K DB Belmar, E DL Kearney, R LB Quillen, J DB Farley, C DB Hunter, D DB Porcher IV, R DL TEAM Debose, Z DL Peoples, N DB	3-1 2-0 2-0 1-1 1-0 1-0 1-0 1-0 1-0 1-0 1-0 1-0 1	3.5 2.0 2.0 1.0 1.0 1.0 1.0 1.0 1.0 1.0 1	2.0-18		ECU	1.5-15	DNP	DNP	DNP - 1.0-8 1.0-5	DNP	DNP	DNP 1.0-8 DNP DNP DNP DNP DNP DNP DNP 1.5-6 1.0-8 3.0-8 - DNP 1.0-1 - DNP DNP - DNP	DNP 1.0-7 0.5-4 DNP 0.5-5 MIA 0.5-2 1.0-1 2.5-6 3.0-23 1.0-3 DNP DNP 1.0-3 DNP	UVA
Hill, T DL Hollifield, D LB Belmar, E DL Rivers, D LB Garbutt, T DL Ladler, K DB Farley, C DB Walker, R DL Ashby, R LB Quillen, J DB TEAM Hunter, D DB Peoples, N DB TACKLES FOR LOS PLAYER Floyd, R DB Ashby, R LB Walker, R DL Hollifield, D LB Garbutt, T DL Gaines, H DL Hill, T DL Deablo, D DB Ladler, K DB Belmar, E DL Kearney, R LB Rivers, D LB Quillen, J DB Farley, C DB Hunter, D DB Porcher IV, R DL TEAM	3-1 2-0 2-0 1-1 1-0 1-0 1-0 1-0 1-0 1-0 1-0 1-0 1	3.5 2.0 2.0 1.0 1.0 1.0 1.0 1.0 1.0 0.5 TOT 9.0 8.5 7.5 7.0 6.5 5.0 4.5 4.5 4.5 4.5 4.5 1.0 1.0 1.0 1.0 1.0 1.0 1.0 1.0 1.0 1.0	2.0-18		ECU	1.5-15	DNP	DNP	DNP - 1.0-8 1.0-5	DNP	DNP	DNP 1.0-8 DNP DNP	DNP 1.0-7	UVA

33

DEFENSIVE GAME-BY-GAME

JRNS												
NO-YDS	FSU	WM	ECU	ODU	DU	ND	UNC	GT	BC	PITT	MIA	UVA
2-9	-	-		-	1-4	1-5	-	-	-	-	-	
2-0	2-0	-		-	-	-	-	-	-	-	-	
1-0	1-0	-		-				-		-	-	
NO-YDS	FSU	WM	ECU	ODU	DU	ND	UNC	GT	BC	PITT	MIA	UVA
2	-	2		-	-	-	-	-	-	-	DNP	
1	1	-		-	-	-	-	-	DNP	-	-	
1	-	-		-	-	-	1	-	-	DNP	-	
1	-	-		-	DNP	-	-	-	-	1	-	
1	-	-		-			1	-		-	DNP	
ED												
NO-YDS	FSU	WM	ECU	ODU	DU	ND	UNC	GT	BC	PITT	MIA	UVA
2	1	-		-	-	-	1	-	-	-	-	
2	1	1		-	-	-	-	-	-	-	DNP	
1	-	-		DNP	-	DNP	-	-	1	-	-	
1	-	1		-	-	-	-	-	DNP	DNP	-	
1	-	-		-	-	-	-	-	-	1	-	
1	-	-		-	-	-	1	-	-	-	-	
•	•			•			•		•		•	
NO-YDS	FSU	WM	ECU	ODU	DU	ND	UNC	GT	вс	PITT	MIA	UVA
	NO-YDS 2-9 2-0 1-0 NO-YDS 2 1 1 1 1 2ED NO-YDS 2 2 1 1 1 1 1 1 1 1 1 1 1 1 1 1 1 1 1	NO-YDS FSU 2-9 - 2-0 2-0 1-0 1-0 NO-YDS FSU 2 - 1 1 1 1 - 1 - ED NO-YDS FSU 2 1 1 - 1 - 1 - 1 - 1 - 1 - 1 - 1 - 1 - 1	NO-YDS	NO-YDS	NO-YDS FSU WM ECU ODU 2-9 - - - 2-0 2-0 - - 1-0 1-0 - - 1-0 1-0 - - NO-YDS FSU WM ECU ODU 2 - - - 1 - - - 1 - - - 1 - - - 2 1 - - 2 1 1 - 2 1 1 - 2 1 1 - 1 - - DNP 1 - - - 1 - - - 2 1 1 - 3 1 - - 4 1 - - 5 1 -	NO-YDS FSU WM ECU ODU DU 2-9 - - - 1-4 2-0 2-0 - - - 1-0 1-0 - - - 1-0 1-0 - - - NO-YDS FSU WM ECU ODU DU 1 - - - - 1 - - - - 1 - - - - 1 - - - - 2 1 - - - 2 1 1 - - 2 1 1 - - 1 - - - - 2 1 1 - - 1 - - - - 2 1 1 - - 3 <td>NO-YDS FSU WM ECU ODU DU ND 2-9 - - - 1-4 1-5 2-0 2-0 - - - - 1-0 1-0 - - - - 1-0 1-0 - - - - NO-YDS FSU WM ECU ODU DU ND 1 - - - - - 1 - - - - - EED NO-YDS FSU WM ECU ODU DU ND 2 1 - - - - - 2 1 1 - - - - 2 1 1 - - - - 1 - - - - - - 1 - - - -<td> NO-YDS</td><td> NO-YDS</td><td> NO-YDS</td><td> NO-YDS</td><td> NO-YDS</td></td>	NO-YDS FSU WM ECU ODU DU ND 2-9 - - - 1-4 1-5 2-0 2-0 - - - - 1-0 1-0 - - - - 1-0 1-0 - - - - NO-YDS FSU WM ECU ODU DU ND 1 - - - - - 1 - - - - - EED NO-YDS FSU WM ECU ODU DU ND 2 1 - - - - - 2 1 1 - - - - 2 1 1 - - - - 1 - - - - - - 1 - - - - <td> NO-YDS</td> <td> NO-YDS</td> <td> NO-YDS</td> <td> NO-YDS</td> <td> NO-YDS</td>	NO-YDS	NO-YDS	NO-YDS	NO-YDS	NO-YDS

SPECIAL TEAMS GAME-BY-GAME

PUNT RETURNS PLAYER	NO-YDS	FSU	WM	ECU	ODU	DU	ND	UNC	GT	ВС	PITT	MIA	UVA
Carroll, C.J.	8-54	2-18	1-0		DNP	2-9	3-27	DNP	DNP	DNP	DNP	DNP	
Hazelton, D	11-50	-	2-28		3-8	12	-	1-0	1-0	3-16	-	-	
Cunningham, C	1-11	1-11	DNP		-	-	-	-	-	-	-	-	
Savoy, S	1-3	-	-		-	-	-	-	1-3	-	-	DNP	
Grimsley, H	1-2	-	-		-	-	-	-	-	-	1-2	DNP	
KICK RETURNS PLAYER	NO-YDS	FSU	WM	ECU	ODU	DU	ND	UNC	GT	вс	PITT	MIA	UVA
Wheatley, T	8-204	-	1-51		DNP	2-54	5-99	DNP	DNP	-	_	-	
Peoples, S	7-159	-	-		-	-	-	-	2-41	-	4-98	1-20	
McClease, D	7-152	-	-		-	-	-	2-36	4-96	1-20	DNP	DNP	
Farley, C	7-152	-	2-46	-	3-50	-	-	1-32	-	1-24	-	-	
Fox, C	3-64	DNP	-	-	-	-	-	-	-	1-20	2-44	-	
Debose, Z	1-10	-	-		-	-	-	-	-	-	-	1-10	
Jackson, T.J.	1-5	-	DNP		-	-	-	-	DNP	-	1-5	-	
FIELD GOALS PLAYER	FG-FGA (LG)	FSU	WM	ECU	ODU	DU	ND	UNC	GT	вс	PITT	MIA	UVA
Johnson, B	7-12 (45)	1-1 (29)	2-2 (45)		_	1-1 (28)	3-5 (43)		-	0-1	0-1	0-1	

PUNTING

STARTING LINEUPS

			•											
OFFENSE	QB	TE	WR	WR	RB	LT	LG	RT	RG	С	WR	TE	PK	P
at Florida State	J. Jackson	D. Keene	H. Grimsley	D. Hazelton	D. McClease	C. Darrisaw	K. Chung	Y. Nijman	B. Pfaff	Z. Hoyt	E. Kumah	-	J. Stout	O. Bradburn
William & Mary	J. Jackson	D. Keene	H. Grimsley	D. Hazelton	D. McClease	C. Darrisaw	K. Chung	Y. Nijman	B. Pfaff	Z. Hoyt	E. Kumah	-	J. Stout	-
East Carolina			-	-										
at Old Dominion	J. Jackson	D. Keene	H. Grimsley	D. Hazelton	S. Peoples	S. Dzansi	Z. Hoyt	Y. Nijman	B. Pfaff	K. Chung	E. Kumah	-	J. Stout	O. Bradburn
at Duke	R. Willis	D. Keene	H. Grimsley	D. Hazelton	S. Peoples	C. Darrisaw	K. Chung	Y. Nijman	B. Pfaff	Z. Hoyt	E. Kumah	-	J. Stout	O. Bradburn
Notre Dame	R. Willis	D. Keene	S. Savoy	D. Hazelton	S. Peoples	C. Darrisaw	K. Chung	Y. Nijman	B. Pfaff	Z. Hoyt	E. Kumah	-	J. Stout	O. Bradburn
at North Carolina	R. Willis	D. Keene	S. Savoy	D. Hazelton	S. Peoples	C. Darrisaw	L. Smith	Y. Nijman	B. Pfaff	K. Chung	E. Kumah	-	J. Stout	O. Bradburn
Georgia Tech	R. Willis	D. Keene	-	D. Hazelton	S. Peoples	C. Darrisaw	L. Smith	Y. Nijman	B. Pfaff	K. Chung	E. Kumah	C. Cunninghan	n J. Stout	O. Bradburn
Boston College	R. Willis	D. Keene	S. Savoy	D. Hazelton	S. Peoples	C. Darrisaw	L. Smith	Y. Nijman	B. Pfaff	K. Chung	E. Kumah	-	J. Stout	O. Bradburn
at Pitt	R. Willis	D. Keene	T. Turner	T. Wheatley	S. Peoples	C. Darrisaw	K. Chung	Y. Nijman	B. Pfaff	Z. Hoyt	E. Kumah	-	J. Stout	O. Bradburn
Miami	R. Willis	D. Keene	T. Turner	D. Hazelton	J. Holston	C. Darrisaw	K. Chung	Y. Nijman	B. Pfaff	Z. Hoyt	T. Wheatley	, -	J. Stout	O. Bradburn
Virginia														

DEFENSE	LCB	RCB	WHIP	LDE	FS	ROV	MIKE	NT	RDE	LB	DT
at Florida State	C. Farley	B. Watts	K. Ladler	H. Gaines	D. Deablo	R. Floyd	R. Ashby	R. Walker	E. Belmar	D. Rivers	J. Hewitt
William & Mary	C. Farley	B. Watts	K. Ladler	H. Gaines	D. Deablo	R. Floyd	R. Ashby	R. Walker	T. Hill	D. Rivers	J. Hewitt
East Carolina											
at Old Dominion	C. Farley	B. Watts	D. Hunter	H. Gaines	K. Ladler	R. Floyd	R. Ashby	J. Hewitt	T. Hill	D. Rivers	R. Walker
at Duke	C. Farley	B. Watts	K. Ladler	H. Gaines	D. Deablo	R. Floyd	R. Ashby	J. Hewitt	E. Belmar	D. Rivers	R. Walker
Notre Dame	C. Farley	B. Watts	K. Ladler	H. Gaines	T. Rodgers	R. Floyd	R. Ashby	J. Hewitt	E. Belmar	D. Rivers	R. Walker
at North Carolina	C. Farley	B. Watts	K. Ladler	H. Gaines	D. Deablo	R. Floyd	R. Ashby	J. Hewitt	E. Belmar	D. Rivers	R. Walker
Georgia Tech	C. Farley	B. Watts	K. Ladler	H. Gaines	D. Deablo	R. Floyd	R. Ashby	J. Hewitt	E. Belmar	D. Rivers	R. Walker
Boston College	C. Farley	B. Watts	T. Rodgers	H. Gaines	D. Deablo	R. Floyd	R. Kearney	V. Mihota	E. Belmar	D. Hollifield	R. Walker
at Pitt	J. Quillen	C. Farley	D. Deablo	T. Garbutt	T. Rodgers	R. Floyd	R. Kearney	R. Walker	H. Gaines	D. Hollifield	V. Mihota
Miami	B. Watts	C. Farley	K. Ladler	T. Garbutt	D. Deablo	R. Floyd	R. Ashby	V. Mihota	E. Belmar	D. Hollifield	R. Walker
Virginia											

PARTICIPATION GAME-BY-GAME

PARTICIPATION NO. PLAYER 46 Adams, E	GP/GS	FSU	WM	ECU ODU	DU	ND	UNC	GT	BC XXX	PITT	MIA	UVA
49 Artis, K	8/-		XXX	XXX	XXX	XXX	XXX	XXX	XXX	XXX		
23 Ashby, R	9/8	START	START	START	START	START	START	START		XXX	START	
40 Belmar, E	9/7	START	XXX	XXX	START	START	START	START	START		START	
91 Bradburn, O	10/-	XXX	XXX	XXX	XXX	XXX	XXX	XXX	XXX	XXX	XXX	
43 Burke, X 52 Cannon, A	6/- 9/-	XXX	XXX	XXX	XXX	XXX	XXX	XXX	XXX	XXX	XXX	
86 Carroll, C.J.	4/-	XXX	XXX		XXX	XXX					^^^	
27 Chatman, A	1/-										XXX	
61 Chung, K	10/10	START	START	START	START	START	START	START	START	START	START	
22 Conner, C	10/-	XXX	XXX	XXX	XXX	XXX	XXX	XXX	XXX	XXX	XXX	
20 Crossen, D.J.	2/-	XXX	XXX									
85 Cunningham, C 39 Daniel, S	9/1 5/-	XXX	XXX	XXX	XXX	XXX	XXX	START	XXX	XXX	XXX	
77 Darrisaw, C	9/9	START	START		START	START	START	START	START	START	START	
17 Deablo, D	8/8	START	START		START		START	START	START	START	START	
56 Dean, C	6/-	XXX	XXX			XXX		XXX	XXX		XXX	
35 Debose, Z	10/-	XXX	XXX	XXX	XXX	XXX	XXX	XXX	XXX	XXX	XXX	
89 Deluliis, D	3/-		XXX							XXX	XXX	
88 Denmark, S	3/-		XXX	CTADT		XXX		 VVV	XXX			
60 Dzansi, S 3 Farley, C	7/1 10/10	START	XXX START	START START	START	START	START	START	START	XXX START	START	
21 Floyd, R	10/10	START	START	START	START	START	START	START	START	START	START	
16 Fox, C	9/-		XXX	XXX	XXX	XXX	XXX	XXX	XXX	XXX	XXX	
47 Fullwood, D	8/-	XXX	XXX	XXX	XXX	XXX	XXX	XXX	XXX			
11 Gaines, H	9/9	START	START	START	START	START	START	START	START	START		
45 Garbutt, T	10/2	XXX	XXX	XXX	XXX	XXX	XXX	XXX	XXX	START	START	
41 Griffin, J	7/-		XXX			XXX	XXX	XXX	XXX	XXX	XXX	
48 Griffith, D	10/- 9/4	START	XXX START	XXX	XXX START	XXX	XXX	XXX	XXX	XXX	XXX	
6 Grimsley, H 5H Harris, J	2/-		XXX	START	SIARI	XXX			XXX			
14 Hazelton, D	10/9	START	START	START	START	START	START	START	START	XXX	START	
55 Hewitt, J	8/7	START	START	START	START	START	START	START			XXX	
94 Hill, T	3/2	XXX	START	START								
4 Hollifield, D	10/3	XXX	XXX	XXX	XXX	XXX	XXX	XXX	START	START	START	
13 Holston, J	9/1	XXX	XXX	XXX		XXX	XXX	XXX	XXX	XXX	START	
2 Hooker, H	5/-	 OTA DT	XXX	XXX	XXX	XXX			XXX			
75 Hoyt, Z 7 Hunter, D	10/7 4/1	START XXX	START XXX	START START	START XXX	START	XXX	XXX	XXX	START 	START 	
1Q Jackson, J	3/3	START	START	START								
71 Jackson, T.J.	8/-	XXX		XXX	XXX	XXX	XXX		XXX	XXX	XXX	
93 Johnson, B	10/-	XXX	XXX	XXX	XXX	XXX	XXX	XXX	XXX	XXX	XXX	
38 Kearney, R	10/2	XXX	XXX	XXX	XXX	XXX	XXX	XXX	START	START	XXX	
2K Keene, D	10/10	START	START	START	START	START	START	START	START	START	START	
70 Kish, K	1/-	CTA DT	 CTADT	 CTADT	CTA DT	CTA DT	CTADT	CTADT	XXX	CTADT		
83 Kumah, E 9 Ladler, K	9/9	START START	START START	START START	START START	START START	START START	START START	START XXX	START	START	
33 McClease, D	8/2	START	START	XXX	XXX	XXX	XXX	XXX	XXX			
99 Mihota, V	10/3	XXX	XXX	XXX	XXX	XXX	XXX	XXX	START	START	START	
82 Mitchell, J	10/-	XXX	XXX	XXX	XXX	XXX	XXX	XXX	XXX	XXX	XXX	
69 Nijman, Y	10/10	START	START	START	START	START	START	START	START	START	START	
4Q Patterson II, Q	3/-						XXX		XXX	XXX		
8P Patterson, P	8/-	XXX	XXX	XXX	XXX	XXX	XXX		XXX		XXX	
31 Peoples, N 32 Peoples, S	3/- 10/7	XXX	XXX	START	START	START	XXX START	START	START	START	XXX	
74 Pfaff, B	10/7	START	START	START	START	START	START	START	START	START	START	
62 Plantin, D	2/-		XXX	XXX								
98 Porcher IV, R	9/-	XXX	XXX	XXX	XXX	XXX	XXX	XXX	XXX		XXX	
58 Proctor, N	6/-	XXX	XXX					XXX	XXX	XXX	XXX	
26 Quillen, J	10/1	XXX	XXX	XXX	XXX	XXX	XXX	XXX	XXX	START	XXX	
44 Rivers, D	8/7	START	START	START	START	START	START	START	CTADT	 CTADT	XXX	
18 Rodgers, T 15 Savoy, S	9/3 9/3	XXX	XXX	XXX	XXX	START START	START	XXX	START START	START		
29 Seisay, I	4/-	XXX		XXX		JIAKI	JIARI 	XXX	JIARI		XXX	
97 Shadley, O	10/-	XXX	XXX	XXX	XXX	XXX	XXX	XXX	XXX	XXX	XXX	
81 Simmons, D	1/-		XXX									
54 Smith, L	9/3		XXX	XXX	XXX	XXX	START	START	START	XXX	XXX	
79 Smith, T	10/-	XXX	XXX	XXX	XXX	XXX	XXX	XXX	XXX	XXX	XXX	
92 Stout, J	10/-	XXX	XXX	XXX	XXX	XXX	XXX	XXX	XXX	XXX	XXX	
96 Taylor, J 12 Thompson, N	5/- 3/-	XXX	XXX	XXX				XXX	XXX	XXX	XXX	
1T Turner, T	9/2	XXX	XXX		XXX	XXX	XXX	XXX	XXX	START	START	
25 Walker, R	10/10	START	START	START	START	START	START	START	START	START	START	
28 Waller, J	9/-	XXX	XXX	XXX		XXX	XXX	XXX	XXX	XXX	XXX	
5 Watts, B	9/9	START	START	START	START	START	START	START	START		START	
24 Wheatley, T	7/2	XXX	XXX		XXX	XXX			XXX	START	START	
5Q Willis, R	9/7		XXX	XXX	START	START	START	START	START	START	START	

Starts indicated by START; XXX - Played; ... - Did Not Play

VV 2018 VIRGINIA TECH FOOTBALL

2018 STATISTICS

VIRGINIA TECH TEAM STATISTICS RUSHING REVEIVING PASSING KICK RETURN PUNT RETURN TOT OPPONENT TD LG NO. YDS TD LG CMP-ATT-INT YDS TD LG NO YDS TD LG DATE NO. YDS NO YDS TD LG OFF Sept. 3 at Florida State 23 16 207 16-26-0 207 2 49 0 Sept. 8 William & Mary 16-23-0 Sept. 15 East Carolina Sept. 22 at Old Dominion 17-34-1 Sept. 29 at Duke 14 17 17-28-0 3 67 2 Oct. 6 Notre Dame 31-52-1 Oct. 13 at North Carolina 20-36-2 33 3 Oct. 25 15-22-0 Georgia Tech Nov. 3 Boston College 25-43-1 Nov. 10 at Pitt 23-38-0 3 29 Nov. 17 Miami 18-36-2 Nov. 23 Virginia 14 87 198 2570 22 72 198-338-7 2570 22 72 34 746 Totals Opponent 26 97 185 2283 13 80 185-296-5 2283 13 80 4

Games: 10 Avg/rush: 4.2 Avg/catch: 13.0 Pass effic: 139.79 KR avg: 21.9 PR avg: 5.6

All purpose avg/game: 509.4 Total offense avg/gm: 421.6

		TACKLES				SACKS	FU	MBLE	PAS	SS DEFEN	ISE	BLKD	PA	T ATTEMP	TS		
DATE	OPPONENT	SOLO	AST	TOTAL	TFL-YDS	NO-YDS	FF	FR-YDS	INT-YDS	QBH	BRK	KICK	KICK	RUN	RCV	SAF	PTS
Sept. 3	at Florida State	43	12	55	14.0-61	5.0-29	1	2-0	3-0	1	3	1	3-3	0	0	0	24
Sept. 8	William & Mary	28	24	52	9.0-20	1.0-7	2	2-0	0-0	6	1	0	8-8	0	0	0	62
Sept. 15	East Carolina																
Sept. 22	at Old Dominion	34	34	68	5.0-24	3.0-19	0	0-0	0-0	8	7	0	5-5	0	0	0	35
Sept. 29	at Duke	39	36	75	8.0-29	3.0-22	0	0-0	1-4	2	8	0	4-4	0	0	0	31
Oct. 6	Notre Dame	36	28	64	6.0-34	2.0-11	0	0-0	1-5	2	0	0	2-2	0	0	0	23
Oct. 13	at North Carolina	40	28	68	5.0-20	3.0-18	2	210	0-0	1	1	0	2-2	0	1	0	22
Oct. 25	Georgia Tech	50	34	84	2.0-6	1.0-5	0	0-0	0-0	0	0	0	4-4	0	0	0	28
Nov. 3	Boston College	36	40	76	5.0-25	1.0-7	0	1-0	0-0	4	5	0	3-3	0	0	0	21
Nov. 10	at Pitt	28	6	34	8.0-25	1.0-8	1	1-0	0-0	1	0	0	2-2	0	1	0	22
Nov. 17	Miami	35	28	63	10.0-45	2.0-16	0	0-0	0-0	3	0	0	2-2	0	0	0	14
Nov. 23	Virginia																
	Totals	369	270	639	72.0-289	22.0-142	6	810	5-9	28	25	1	35-35	0	2	0	282
	Opponent	399	336	735	63.0-258	23.0-155	7	5-49	7-51	33	38	0	41-41	0	0	0	317

						PUNTING					FIEL	D GOALS	i		K	CICKOFFS		
DATE	OPPONENT	NO	YDS	AVG	LG	BLKD	TB	FC	50÷	120	ATT-MADE	LG	BLKD	NO	YDS	AVG	TB	ОВ
Sept. 3	at Florida State	9	359	39.9	49	0	0	8	0	4	1-1	29	0	5	325	65.0	4	0
Sept. 8	William & Mary	0	0	0.0	0	0	0	0	0	0	2-2	45	0	11	715	65.0	11	0
Sept. 15	East Carolina																	
Sept. 22	at Old Dominion	7	314	44.9	63	0	1	4	2	3	0-0	0	0	6	390	65.0	6	0
Sept. 29	at Duke	6	269	44.8	49	0	0	2	0	1	1-1	28	0	6	388	64.7	5	0
Oct. 6	Notre Dame	4	168	42.0	45	0	1	2	0	1	5-3	43	0	5	325	65.0	5	0
Oct. 13	at North Carolina	7	301	43.0	49	0	0	1	0	2	0-0	0	0	4	260	65.0	4	0
Oct. 25	Georgia Tech	4	166	41.5	47	0	0	4	0	1	0-0	0	0	5	325	65.0	5	0
Nov. 3	Boston College	6	270	45.0	72	0	0	3	2	1	1-0	0	0	4	256	64.0	3	0
Nov. 10	at Pitt	4	163	40.8	47	0	1	2	0	1	1-0	0	0	4	258	64.5	3	0
Nov. 17	Miami	6	242	40.3	49	0	0	2	0	1	1-0	0	0	3	195	65.0	3	0
Nov. 23	Virginia																	
	Totals	53	2252	42.5	72	0	3	28	4	15	12-7	45	0	53	3437	64.8	49	0
	Opponent	46	1862	40.5	62	1	0	10	9	18	15-10	48	0	61	3777	61.9	24	3

OPPONENT TEAM STATISTICS RUSHING PASSING KICK RETURN PUNT RETURN TOT REVEIVING TD LG NO. YDS TD LG CMP-ATT-INT YDS TD LG NO YDS TD LG DATE OPPONENT NO. YDS NO YDS TD LG OFF Sept. 3 at Florida State 0 85 22 0 37 22-35-3 233 0 37 1 Sept. 8 William & Mary 18-30-0 Sept. 15 East Carolina Sept. 22 at Old Dominion 30-50-0 4 45 0 Sept. 29 10 25 at Duke 25-39-1 31 1 Oct. 6 Notre Dame 25-35-1 Oct. 13 at North Carolina 22-35-0 80 0 Oct. 25 0-1-0 Georgia Tech Nov. 3 Boston College 15-26-0 Nov. 10 at Pitt 7-11-0 Nov. 17 Miami 21-34-0 Nov. 23 Virginia Opponent totals 26 97 185 2283 13 80 185-296-5 2283 13 80 4 14 87 198 2570 22 72 198-338-7 2570 22 72 34 746 Virginia Tech

Games: 10 Avg/rush: 5.3 Avg/catch: 12.3 Pass effic: 138.40 KR avg: 25.0 PR avg: 13.6

All purpose avg/game: 469.3 Total offense avg/gm: 436.5

			1	TACKLES		SACKS	FU	MBLE	PA:	SS DEFEN	SE	BLKD	PA	T ATTEMP	TS		
DATE	OPPONENT	SOLO	AST	TOTAL	TFL-YDS	NO-YDS	FF	FR-YDS	INT-YDS	QBH	BRK	KICK	KICK	RUN	RCV	SAF	PTS
Sept. 3	at Florida State	35	30	65	7.0-29	3.0-20	2	0-0	0-0	2	2	0	0-0	0	0	0	3
Sept. 8	William & Mary	35	42	77	2.0-5	0.0-0	2	1-0	0-0	1	4	0	2-2	0	0	0	17
Sept. 15	East Carolina																
Sept. 22	at Old Dominion	42	36	78	6.0-28	4.0-23	0	0-0	11	2	4	0	7-7	0	0	0	49
Sept. 29	at Duke	38	36	74	6.0-25	1.0-10	1	0-0	0-0	2	2	0	2-2	0	0	0	14
Oct. 6	Notre Dame	47	38	85	6.0-33	2.0-21	1	1-42	1-4	3	5	0	6-6	0	0	0	45
Oct. 13	at North Carolina	42	30	72	9.0-39	4.0-22	0	0-0	2-17	3	5	0	1-1	0	0	0	19
Oct. 25	Georgia Tech	34	16	50	4.0-16	1.0-9	0	1-0	0-0	2	0	0	7-7	0	0	0	49
Nov. 3	Boston College	39	40	79	3.0-6	0.0-0	0	1-0	1-1	9	5	0	4-4	0	0	0	31
Nov. 10	at Pitt	56	34	90	9.0-33	4.0-18	0	0-0	0-0	6	3	0	7-7	0	0	0	52
Nov. 17	Miami	31	34	65	11.0-44	4.0-32	1	1-7	2-30	3	8	0	5-5	0	0	0	38
Nov. 23	Virginia																
	Opponent totals	399	336	735	63.0-258	23.0-155	7	5-49	7-51	33	38	0	41-41	0	0	0	317
	Virginia Tech	369	270	639	72.0-289	22.0-142	6	810	5-9	28	25	1	35-35	0	2	0	282

						PUNTING				FIEL	D GOALS			K	ICKOFFS			
DATE	OPPONENT	NO	YDS	AVG	LG	BLKD	TB	FC	50+	120	ATT-MADE	LG	BLKD	NO	YDS	AVG	TB	OB
Sept. 3	at Florida State	6	199	33.2	54	1	0	0	1	1	2-1	22	0	2	130	65.0	2	0
Sept. 8	William & Mary	5	201	40.2	44	0	0	2	0	1	1-1	35	0	4	259	64.8	1	0
Sept. 15	East Carolina																	
Sept. 22	at Old Dominion	7	275	39.3	62	0	0	2	1	3	1-0	0	0	8	480	60.0	4	1
Sept. 29	at Duke	6	283	47.2	55	0	0	2	3	3	1-0	0	0	3	195	65.0	1	0
Oct. 6	Notre Dame	3	143	47.7	58	0	0	0	1	1	1-1	31	0	8	503	62.9	3	0
Oct. 13	at North Carolina	2	73	36.5	38	0	0	0	0	1	6-4	35	0	6	382	63.7	3	0
Oct. 25	Georgia Tech	2	85	42.5	43	0	0	0	0	1	0-0	0	0	8	500	62.5	1	1
Nov. 3	Boston College	7	289	41.3	52	0	0	3	1	3	1-1	28	0	6	372	62.0	2	1
Nov. 10	at Pitt	1	50	50.0	50	0	0	0	1	0	1-1	48	0	9	525	58.3	2	0
Nov. 17	Miami	7	264	37.7	50	0	0	1	1	4	1-1	33	0	7	431	61.6	5	0
Nov. 23	Virginia																	
	Opponent totals	46	1862	40.5	62	1	0	10	9	18	15-10	48	0	61	3777	61.9	24	3
-	Virginia Tech	53	2252	42.5	72	0	3	28	4	15	12-7	45	0	53	3437	64.8	49	0

Statistic	National Rank	Conference Rank	Value	National Leader	Value Leader	Value
3rd Down Conversion Pct (129 ranked)	85	10	0.378	Army West Point	0.571 NC State	0.504
3rd Down Conversion Pct Defense (129 ranked)	64	8	0.388	-	0.250 Miami (FL)	0.253
4th Down Conversion Pct (129 ranked)	60	5		Army West Point	0.909 Virginia	0.583
, , ,					NC State	0.583
4th Down Conversion Pct Defense (128 ranked)	48	5	0.467	UAB	0.214 Clemson	0.267
Blocked Kicks (73 ranked)	73	10	1	Toledo	7 Boston College	5
				Baylor	7	
Blocked Kicks Allowed (129 ranked)	1	1	0	30 teams tied	0 6 teams tied	C
Blocked Punts (23 ranked)	23	2	1	Toledo	6 Boston College	2
Blocked Punts Allowed (125 ranked)	1	1	0	64 teams tied	0 8 teams tied	C
Completion Percentage (129 ranked)	83	7	0.586	Washington St.	0.703 NC State	0.682
Defensive TDs (28 ranked)				Utah St. Temple	6 Georgia Tech 6 Miami (FL) Wake Forest	3 3
Fewest Penalties (129 ranked)	23	7	54	Northwestern	33 Georgia Tech Wake Forest	44
Fewest Penalties Per Game (129 ranked)	39	7	5.40	Northwestern	3.00 Wake Forest Georgia Tech	4.00 4.00
Fewest Penalty Yards (129 ranked)	34	7	511	Northwestern	305 Duke	397
Fewest Penalty Yards Per Game (129 ranked)	51	8	51.10	Northwestern	27.73 Duke	36.09
First Downs Defense (129 ranked)	28	4	200	Southern Miss.	149 Clemson	155
First Downs Offense (129 ranked)	75	8	224	Ohio St.	322 Wake Forest	265
Fumbles Lost (128 ranked)	21	1	5	Mississippi St.	2 NC State	5
				Northwestern	2 Virginia Tech	5
Fumbles Recovered (128 ranked)	46	5	8	Ohio	15 Georgia Tech	12
Kickoff Return Defense (129 ranked)	124	12	25.00	Eastern Mich.	14.83 Syracuse	15.31
Kickoff Returns (129 ranked)	40	7	21.94	Utah St.	29.96 Pittsburgh	26.05
Net Punting (129 ranked)	53	5	38.02	Cincinnati	44.08 Georgia Tech	42.70
Passes Had Intercepted (129 ranked)	42	4	7	Ga. Southern	0 Georgia Tech	4
Passes Intercepted (126 ranked)	109	11	5	Maryland Utah St.	18 Boston College 18	17
Passing Offense (129 ranked)	40	4	257.0	Washington St.	400.5 NC State	331.1
Passing Yards Allowed (129 ranked)	64	7	228.4	Michigan	123.2 Miami (FL)	141.7
Passing Yards per Completion (129 ranked)	41	3	12.98	Army West Point	20.34 Georgia Tech	20.02
Punt Return Defense (129 ranked)	118	14	13.62	Alabama	-2.50 Virginia	1.83
Punt Returns (129 ranked)	106	13	5.59	Western Mich.	21.44 Miami (FL)	19.35
Red Zone Defense (129 ranked)	65	8	0.829	Utah	0.594 NC State	0.730
Red Zone Offense (129 ranked)	20	2	0.900	Navy	1.000 Clemson	0.923
Rushing Defense (129 ranked)	107	11	208.2	Michigan St.	78.9 Clemson	84.3
Rushing Offense (129 ranked)	71	11	164.6	Georgia Tech	353.7 Georgia Tech	353.7
Sacks Allowed (129 ranked)	79	9	2.30	Army West Point	0.18 NC State	0.60
Scoring Defense (129 ranked)	91	11	31.7	Clemson	12.1 Clemson	12.1
Scoring Offense (129 ranked)	72	11	28.2	Oklahoma	49.5 Clemson	44.7
Tackles for Loss Allowed (129 ranked)	79	9	6.20	Army West Point	3.00 Clemson	3.55
Team Passing Efficiency (129 ranked)	52	5	139.79	Alabama	205.69 NC State	153.70
Team Passing Efficiency Defense (129 ranked)	85	10	138.43	Michigan	88.74 Miami (FL)	99.98
Team Sacks (129 ranked)	60	9	2.20	Clemson Northern III.	3.64 Clemson 3.64	3.64
Team Tackles for Loss (129 ranked)	36	5	6.9	Miami (FL)	10.2 Miami (FL)	10.2
Time of Possession (129 ranked)	64	6	30:02	Army West Point	39:15 Georgia Tech	34:12
Total Defense (129 ranked)	99	11	436.6	Michigan	234.8 Clemson	254.4
Total Offense (129 ranked)	53	7	421.6	Oklahoma		
Turnover Margin (128 ranked)	60	8	0.10	Ga. Southern	57.91 Syrasose	5206
Turnovers Gained (128 ranked)	98	11	13	Ohio	29 Syracuse	26
Turnovers Lost (128 ranked)	20	1	12	Ga. Southern	5 Pittsburgh Virginia Tech NC State	12 12 12
Winning Percentage (129 ranked)	95	12	0.400	4 teams tied	1.000 Clemson	1.000

Blocked Kicks (5 ranked)					Reggie Gilliam, Toledo	4	Zach Allen, Boston College	2
Combined Kick Returns (200 ranked)	Steven Peoples Caleb Farley	164 170	21 23	152	Michael Walker, Boston College	1,132	Michael Walker, Boston College	1,132
	Deshawn McClease	170	23	152				
Completion Percentage (109 ranked)	Ryan Willis	71	8	0.588	Jack Abraham, Southern Miss.	0.733	Ryan Finley, NC State	0.682
Completions Per Game (100 ranked)	Ryan Willis	48	5	17.89	Gardner Minshew II, Washington St.	37.00	Ryan Finley, NC State	25.90
Field Goal Percentage (104 ranked)	Brian Johnson	100	11	0.583	Clayton Hatfield, Texas Tech	0.941	Andre Szmyt, Syracuse	0.903
Field Goals Per Game (127 ranked)	Brian Johnson	103	11	0.70	Andre Szmyt, Syracuse	2.55	Andre Szmyt, Syracuse	2.55
Forced Fumbles (46 ranked)					Sean Williams, Navy	0.50	Cole Holcomb, North Carolina Dane Jackson, Pittsburgh	0.40
Fumbles Recovered (17 ranked)	Houshun Gaines Khalil Ladler	17 17	3		Tyler Horton, Boise St. Chapelle Russell, Temple		Charlie Thomas, Georgia Tech Rashad Weaver, Pittsburgh	3
Interceptions Per Game (146 ranked)	Caleb Farley Reggie Floyd	104 104	10 10		Hamp Cheevers, Boston College	0.6	Hamp Cheevers, Boston College	0.6
Kickoff Return TDs (5 ranked)					4 players tied	2	Maurice Ffrench, Pittsburgh	2
Kickoff Returns (71 ranked)					Savon Scarver, Utah St.	35.1	Maurice Ffrench, Pittsburgh	29.7
Passes Defended (22 ranked)					Bryce Hall, Virginia	1.9	Bryce Hall, Virginia	1.9
Passing Efficiency (109 ranked)	Ryan Willis	57	5	135.7	Tua Tagovailoa, Alabama	212.2	Trevor Lawrence, Clemson	154.2
Passing TDs (156 ranked)	Ryan Willis	43	4	_	Dwayne Haskins, Ohio St.	36	Ryan Finley, NC State	2
	Josh Jackson	141	16	5	D'Eriq King, Houston Gardner Minshew II, Washington St.	36 36	Trevor Lawrence, Clemson	21
Passing Yards (130 ranked)	Ryan Willis	70	8	1,986	Gardner Minshew II, Washington St.	4,325	Ryan Finley, NC State	3,180
Passing Yards Per Game (130 ranked)	Ryan Willis	50	4	220.7	Gardner Minshew II, Washington St.	393.2	Ryan Finley, NC State	318.0
Passing Yards per Completion (109 ranked)	Ryan Willis	54	2	12.34	Tua Tagovailoa, Alabama	17.47	Anthony Brown, Boston College	13.26
Points Responsible For (198 ranked)	Ryan Willis	52	6	124	D'Eriq King, Houston	302	Bryce Perkins, Virginia	170
Points Responsible For Per Game (192 ranked)	Ryan Willis	35	3	13.8	D'Eriq King, Houston	27.5	Bryce Perkins, Virginia	15.5
Punt Return TDs (5 ranked)	Eric Kumah	5	3	1	4 players tied	2	Travis Levy, Boston College Greg Dortch, Wake Forest	2
Punt Returns (53 ranked)					Marcus Hayes, New Mexico	19.9	Sean Riley, Syracuse	16.8
Punting (96 ranked)	Oscar Bradburn	39	2	42.5	Braden Mann, Texas A&M		Sterling Hofrichter, Syracuse	43.3
Receiving TDs (157 ranked)	Damon Hazelton Eric Kumah	28 108	1 12		John Ursua, Hawaii	16	Damon Hazelton, Virginia Tech Tamorrion Terry, Florida St.	8
Receiving Yards (200 ranked)	Damon Hazelton	59	6	745	Andy Isabella, Massachusetts	1,698	Kelvin Harmon, NC State	1,065
Receiving Yards Per Game (200 ranked)	Damon Hazelton	46	5	74.5	Andy Isabella, Massachusetts	141.5	Kelvin Harmon, NC State	106.5
3 ,	Eric Kumah	163	20				,	
Receptions Per Game (200 ranked)	Damon Hazelton Eric Kumah	91 155	8 17	4.5 3.8	Andy Isabella, Massachusetts	8.5	Jakobi Meyers, NC State	7.7
Rush Yards Per Carry (156 ranked)	Steven Peoples	77	9	5.05	Reggie Corbin, Illinois	8.76	Travis Etienne, Clemson	8.51
Rushing TDs (167 ranked)	Steven Peoples	167	18	5	Devin Singletary, Fla. Atlantic	22	Travis Etienne, Clemson	17
Rushing Yards (200 ranked)	Steven Peoples	132	19	586	Jonathan Taylor, Wisconsin	1,869	Travis Etienne, Clemson	1,157
Rushing Yards Per Game (200 ranked)	Steven Peoples	119	18	58.6	Jonathan Taylor, Wisconsin	169.9	AJ Dillon, Boston College	116.9
Sacks (146 ranked)	Houshun Gaines	79	12	0.50	Nate Harvey, East Carolina	1.35	Clelin Ferrell, Clemson	0.95
Scoring (200 ranked)	Brian Johnson	197	18	5.2	Andre Szmyt, Syracus e	12.3	Andre Szmyt, Syracuse	12.3
Solo Tackles (44 ranked)					Joe Dineen Jr., Kansas	8.8	Cameron Glenn, Wake Forest	5.8
Tackles For Loss (39 ranked)					Nate Harvey, East Carolina	2.4	Gerald Willis III, Miami (FL)	1.5
Total Interceptions (93 ranked)	Caleb Farley Reggie Floyd	93 93	9		Hamp Cheevers, Boston College	7	Hamp Cheevers, Boston College	7
Total Offense (200 ranked)	Ryan Willis	40	6	253.4	Gardner Minshew II, Washington St.	401.5	Ryan Finley, NC State	321.1
Total Points Scored (150 ranked)					Andre Szmyt, Syracuse	135	Andre Szmyt, Syracuse	135
Total Tackles (496 ranked)	Rayshard Ashby Reggie Floyd	63 139	4	7.0	Javahn Fergurson, New Mexico St.		Cole Holcomb, North Carolina	9.9
	Divine Deablo Khalil Ladler	323 396	33 42					
Total Touchdowns (123 ranked)	Damon Hazelton	123	12	_	Devin Singletary, Fla. Atlantic	22	Travis Etienne, Clemson	18
Yards per Pass Attempt (109 ranked)	Ryan Willis	67	5	_	Tua Tagovailoa, Alabama	12.09	Ryan Finley, NC State	8.37
Yards per Reception (200 ranked)	Tre Turner Damon Hazelton	26 56	4 8	_	Xavier Ubosi, UAB		Taysir Mack, Pittsburgh	24.16
	Dalton Keene	142	18					

39

The Last Time

TEAM

IEAW	
Scored 90+ points	99, vs. Emory & Henry (11/22/19)
Scored 80-89 points	86, vs. Roanoke College (9/30/1905)
Scored 70-79 points	77, vs. Akron (10/14/95)
Scored 60-69 points	62, vs. William & Mary (9/08/18)
Scored 50-59 points	59, vs North Carolina (10/21/17)
Scored 40-49 points	49, vs. Boston College (9/17/16)
Back-to-back 40+ games	vs. BC (49), vs. ECU (54), 2016
	(41), vs. CMU (45), vs. WF (52), 2010
	, CMU (45), WF (52), Duke (44), 2010
Rushed for 500+ yards	500, at Pittsburgh (9/11/93)
Rushed for 400-499 yards	444, vs. Marshall (9/12/09)
Rushed for 300-399 yards	318, at Old Dominion (9/22/18)
Rushed for 200-299 yards	248, vs Oklahoma State (12/28/17)
Passed for 500+ yards	504, at Syracuse (11/09/02)
Passed for 400-499 yards	406, at Pittsburgh (10/27/16)
Passed for 300-399 yards	309, vs Notre Dame (10/06/18)
Passed for 200-299 yards	240, at Pittsburgh (11/10/18)
Rushed/Passed for 200+ yards	600, at Old Dominion (9/22/18)
	318 rush, 282 pass
Had 600+ yards in total offense	600, at Old Dominion (9/22/18)
Had 500-599 yards in total offense	582, vs. ODU (9/23/17)
Scored on first offensive play	vs. Appalachian State, 2011
	David Wilson, 20-yard run
Won on final offensive play	vs. Virginia (11/24/12)
	Cody Journell 29 yd FG
Lost on final offensive play	North Carolina (11/21/15)
	5-yd pass from Marquise Williams (OT)
Won in overtime	29-21, vs. Marshall (11/21/13)
	-27 (OT), vs. North Carolina (11/21/15)
Recorded a safety	vs. East Carolina (9/24/16)
Recorded two defensive TDs	vs North Carolina (10/21/17)
Zero punts in a game	vs. William & Mary (9/08/18)
Zero sacks allowed in a game	vs. Boston College (11/03/18)
Recorded a shutout	at Virginia (11/24/17)
Held opp. to 0 yards or less rushing	-15, vs. Florida State (11/08/12)
Blocked two kicks in a game	vs. Pitt (11/18/17)
Scored special teams TD	at Florida State (9/03/18)
Scored defensive & special teams TI	
Played an overtime game	vs. Duke [4 OT] (10/14/15)

INDIVIDUAL

	
Rushed for 200+ yards	253, Darren Evans, vs. Maryland (11/06/08)
Rushed for 150-199 yards	156, Steven Peoples, at ODU (9/22/18)
Two players rushed for 100	yards NC State (10/02/10)
(Darren Evans, 160 yds. & Tyrod Taylor, 121 yds.)
Three players rushed for 10	0 yards at South Carolina (10/12/74)
Phil Rogers (1)	20), Roscoe Coles (111) & George Heath (104)
Had 40+ carries 4	12, Cyrus Lawrence, vs. Memphis St. (10/03/81)
Had 30-39 carries 33,	Travon McMillian, at Boston College (10/31/15)
Had 20-29 carries 20, 9	Steven Peoples, at Old Dominion (9/22/18)
Had two players with 20+ c	carries Logan Thomas (23) &
	Trey Edmunds (22) vs. Marshall (9/21/13)
Rushed for 6 TDs	Tommy Francisco, vs. VMI (11/24/66)
Rushed for 5 TDs	Lee Suggs, at UCF (11/11/00)
Rushed for 4 TDs	Trey Edmunds, at Miami (11/09/13)
Rushed for 3 TDs	David Wilson, vs. Appalachian State (9/03/11)
Rushed for 2 TDs	Steven Peoples at Old Dominion (9/22/18)
Passed for 500+ yards	504, Bryan Randall, at Syracuse (11/09/02)
Passed for 300-499 yards	309, Ryan Willis vs Notre Dame (10/06/18)
Passed for 200-299 yards	231, Ryan Willis at Pittsburgh (11/10/18)
Two QBs each pass for 100	0+ yards at Old Dominion (9/22/18)
(Jos	h Jackson, 151 yds. & Ryan Willis, 131 yds.)

D 16 5 TD	
Passed for 5 TDs	Josh Jackson, at ECU (9/16/17)
Passed for 4 TDs	Jerod Evans, vs. Liberty (9/03/16)
Passed for 3 TDs	Ryan Willis, at Pittsburgh (11/10/18)
Passed for 2 TDs	Ryan Willis, vs. Georgia Tech (10/25/18)
Two QBs with 2 TD passes	
	vs. Appalachian State (9/03/11)
Had 50+ pass attempts	52, Ryan Willis, vs Notre Dame (10/06/18)
Had 40-49 pass attempts	42, vs. Boston College (11/03/18)
Had 30-39 pass attempts	36, Ryan Willis, vs Miami (11/17/18)
Had 20-29 pass attempts	26, Josh Jackson at Florida State (9/03/18)
Had 30+ pass completions	
Had 20-29 pass completio	, , , , , , , , , , , , , , , , , , , ,
QB rush/pass for 100 yard	
	(101 rush, 214 pass)
	Damon Hazelton, vs Notre Dame (10/06/18)
Had 250+ yards receiving	279, Ernest Wilford, at Syracuse (11/09/02)
Had 200-249 yards receivi	
Had 100+ yards receiving	131, Damon Hazelton at ODU (9/22/18)
Three players with 100+ re	
Isaiah Ford	(143), Bucky Hodges (145), Cam Phillips (109)
Had 4 TD receptions	Ernest Wilford at Syracuse (11/09/02)
Had 3 TD receptions	Eric Kumah at Pittsburgh (11/10/18)
Had 2 TD receptions	Steven Peoples, vs. ODU (9/23/17)
Intercepted 3 passes	Kendall Fuller, vs. Duke (10/26/13)
Intercepted 2 passes	Caleb Farley at Florida State (9/03/18)
Returned a KO for TD	Demitri Knowles, at North Carolina (10/06/12)
Returned punt for TD	Greg Stroman, vs North Carolina (10/21/17)
Returned an INT for TD	Greg Stroman, at Georgia Tech (11/11/17)
Returned a fumble for TD	Ricky Walker, vs North Carolina (10/21/17)
Returned blocked punt for	FD Eric Kumah at Florida State (9/03/18)
Returned blocked FG for TI	Adonis Alexander vs. Duke (11/05/16)
Returned blocked PAT for 2	pts Stephan Virgil, vs. East Carolina (8/30/08)
Blocked an extra point	Dadi Nicolas, vs. Miami (10/23/14)
Blocked a FG	Tim Settle at Virginia (11/24/17)
Blocked a punt C	hris Cunningham at Florida State (9/03/18)
Scored a def. and special to	
VS.	Arkansas St. (8/25/02) (49-yd. INT & 69-yd. PR)
Returned two punts for TDs	DeAngelo Hall
	vs. Syracuse (10/11/03) (58 & 60 yds.)
Successful 2-point convers	ion vs. Duke (4 OT) (10/24/15)
	Travon McMillian, rush
Made 6 FGs	Joey Slye, at Pittsburgh (10/27/16)
Made 5 FGs	Chris Kinzer, vs. Vanderbilt (11/15/86)
Made 4 FGs	Joey Slye, at Boston College (10/31/15)
Made 3 FGs	Brian Johnson, vs Notre Dame (10/06/18)
Kicked a 60+ FG 6	I, Wayne Latimer, vs. Florida State (10/11/1975)
Kicked a 50-59 FG	50, Joey Slye, at Miami (11/04/17)
Kicked a 40-49 FG 4	3, Brian Johnson, vs Notre Dame (10/06/18)
	in one game Joey Slye, at Virginia (11/28/15)
	car Bradburn vs. Boston College (11/03/18)
Kicked a 60-69 punt 63,	Oscar Bradburn, at Old Dominion (9/22/18)

The Last Time - Opponent

TEAM

Scored 70+ points	77, Alabama (10/27/73)
Scored 60-69 points	66, Washington & Lee (11/03/51)
Scored 50-59 points	52, at Pittsburgh (11/10/18)
Scored 40-49 points	49, vs. Georgia Tech (10/25/18)
Rushed for 500+ yards	748, Alabama (10/27/73)
Rushed for 400-499 yards	492, at Pittsburgh (11/10/18)
Rushed for 300-399 yards	309, vs. Georgia Tech (11/12/16)
Rushed for 200-299 yards	281, vs. Boston College (11/03/18)
Had 50-99 yards rushing	94, at Florida State (9/03/18)
Had FEWER than 50 yards rushing	34 vs. William & Mary (9/08/18)
-	

Passed for 500+ yards	NEVER
Passed for 400-499 yards	494, at Old Dominion (9/22/18)
Had 50-99 yards passing	85, vs. ODU (9/23/17)
Had FEWER than 50 yards passing	0, vs. Georgia Tech (10/25/18)
Had 800+ yards in total offense	833, Alabama (10/27/73)
Had 700-799 yards in total offense	NEVER
Had 600-699 yards in total offense	654, at Pittsburgh (11/10/18)
Had 500-599 yards in total offense	522, at North Carolina (10/13/18)

Recorded a safety	Boston College [2] (10/18/08)
Recorded a defensive TD	vs. Clemson (9/30/17)
Shut out Tech	Cincinnati (9/16/95)
Blocked two kicks in a game	Duke (9/16/06)
Scored a special teams TD	vs Miami (11/17/18)
Scored defensive & special teams TD	Alabama (8/31/13)

INDIVIDUAL

Had 11+ receptions

Rushed for 200+ yards 235, Qadree Ollison, at Pittsburgh (11/10/18)
Rushed for 150-199 yards 186, Darrin Hall at Pittsburgh (11/10/18)
Rushed for 100-149 yards 178, Dexter Williams, vs Notre Dame (10/06/18)

(10,00,10)	
Two players rushed for 100 y	rards at Pittsburgh (11/10/18)
	Qadree Ollison (235), Darrin Hall (186)
Three players rushed for 100	yards NEVER
Had 40+ carries 40,	Tobias Oliver vs. Georgia Tech (10/25/18)
Had 35-39 carries	38, Derrick Knight, Boston College (11/22/03)
Rushed for 6 TDs	Willis McGahee, Miami (12/07/02)
Rushed for 5 TDs	NEVER
Rushed for 4 TDs	Chris Brantley, Rutgers (10/31/92)
Rushed for 3 TDs	Qadree Ollison, at Pittsburgh (11/10/18)
Rushed for 2 TDs	Travis Levy, vs. Boston College (11/03/18)
Passed for 500+ yards	NEVER
Passed for 400-499 yards	494, Blake LaRussa, at ODU (9/22/18)
Passed for 300-399 yards	371, Will Grier vs. West Virginia (9/03/17)
Passed for 5 TDs	NEVER
Passed for 4 TDs	Blake LaRussa, at ODU (9/22/18)
Passed for 3 TDs	Will Grier vs. West Virginia (9/03/17)
Had 50+ pass attempts	53, Will Grier vs. West Virginia (9/03/17)
Had 40-49 pass attempts	49, Blake LaRussa, at ODU (9/22/18) Had
30-39 pass attempts	34, N'Kosi Perry, vs Miami (11/17/18)
Had 30+ pass completions	30, Blake LaRussa, at ODU (9/22/18)
Had 20-29 pass comps	21, N'Kosi Perry, vs Miami (11/17/18)
QB rush/pass for 100 yards	Eric Dungey, at Syracuse (10/15/16)
	311 yds passing, 109 yds rushing

13, Gary Jennings Jr., vs. West Virginia (9/03/17)

Had 250+ yards receiving	ng NEVER
Had 200-249 yards rece	eiving 224, Cam Worthy, East Carolina (9/13/14)
Had 100+ yards receiving	
Two players w/100+ yard	ds receiving at Old Dominion (9/22/18)
	Travis Fulgham, 188, Jonathan Duhart, 142
Had 4 TD receptions	Chris Brantley, Rutgers (10/31/92)
Had 3 TD receptions	Coby Fleener, Stanford (1/03/11)
Had 2 TD receptions	Miles Boykin, vs Notre Dame (10/06/18)
Intercepted 3 passes	Aaron Beasley, West Virginia (9/22/94)
Intercepted 2 passes	Cordrea Tankersley, vs. Clemson, 2016 (12/03/16)
Returned a KO for TD	Christion Jones, Alabama (8/31/13)
Returned punt for TD	Jeff Thomas, vs Miami (11/17/18)
Returned an INT for TD	Dorian O'Daniel, vs. Clemson (9/30/17)
Returned/recovered a fur	mble for TD Julian Love, vs Notre Dame
(10/06/18)	
Returned blocked punt for	, , , , , , , , , , , , , , , , , , , ,
Returned blocked FG for	
Returned blocked PAT for	1 9 ,
Blocked an extra point	Richard Ash, Western Michigan (9/27/14)
Blocked a FG	Nasir Adderley, vs. Delaware (9/09/17)
Blocked a punt	Gabriel Terry, Miami (11/1/2012)
2-point conversion	at Pittsburgh (10/27/16)
	Nathan Peterman pass to James Conner
Made 6 FGs	NEVER
Made 5 FGs	Alex Henery, Nebraska (9/19/09)
Made 4 FGs	Freeman Jones, at North Carolina (10/13/18)
Made 3 FGs	Matt Amendola vs. Okla. State (12/28/17)
Kicked a 60+ FG	NEVER
Kicked a 50-59 FG	51, Cole Murphy, at Syracuse (10/15/16)
Kicked two 50+ FGs	51 & 53, Ross Martin, Duke (10/26/13)
Kicked a 40-49 FG	40, Harrison Butker, vs. Georgia Tech (11/12/16)
Kicked a 70+ punt	76, Alex Henery, Nebraska (9/19/09)
Kicked a 60-69 punt	67, Nicholas Conte, vs. Virginia (11/26/16)

TURNOVERS

THE LAST TIME TECH

Lost two fumbles	at Miami (11/04/17)
Lost three fumbles	vs. Miami (10/23/14)
Lost four fumbles	vs. Liberty (9/03/16)
Lost five or more fumbles	5, vs. Tennessee (9/10/16)
Threw three interceptions	at Miami Brenden Motley (10/17/15)

Threw three interceptions	at Miami, Brenden Motley (10/17/15)
Threw four interceptions	Logan Thomas vs. Duke (10/26/13)
Threw five interceptions	Maurice DeShazo vs. Virginia (11/19/94)
Threw six or more interceptions	7, vs. Florida St. (10/10/59)

THE LAST TIME AN OPPONENT...

Lost two fumbles	at North Carolina (10/13/18)
Lost three fumbles	North Carolina (OT) (11/21/15)
Lost four fumbles	Arkansas St. (8/25/02)
Lost five or more fumbles	5, Clemson (9/14/85)
Threw three interceptions	at Florida State (9/03/18)
Threw four interceptions	Duke (10/26/13)
Threw five interceptions	Georgia Tech (11/1/07)
Threw six or more interceptions	6, Rutgers (11/21/98)



#20 VIRGINIA TECH 24 #19 FLORIDA STATE 3

DOAK CAMPBELL • TALLAHASSEE, FLA. • SEPT. 3, 2018 • ATT: 75,237

Virginia Tech jumped out to a quick lead and never relinquished it, rolling to a 24-3 victory over Florida State at Doak Campbell Stadium on Monday night in an ACC game that marked the season opener for both squads.

With the victory, Virginia Tech, ranked No. 20 in the Associated Press poll, snapped a six-game losing streak to the Seminoles in Tallahassee. Florida State came in ranked No. 19.

The Hokies played a strong first half, taking a 17-3 lead into the locker room. A Josh Jackson touchdown pass to Damon Hazelton and a field goal by Brian Johnson on the Hokies' first two possessions gave them a 10-0 lead.

Tech's special teams made the biggest play of the first half when tight end Chris Cunningham blocked the punt of FSU punter Logan Tyler. Tech's Eric Kumah caught the deflection and ran it three yards into the end zone for a touchdown, which gave the Hokies the 17-3 cushion.

Tech then put the game away late in the fourth quarter when Jackson threw a 49-yard touchdown pass to Kuman with 5: 11 remaining.

Jackson threw for 207 yards and two touchdowns. Tech's defense forced five turnovers, recorded four sacks and held Florida State to just 94 yards rushing.

GAME NOTES

- Kumah's blocked punt return for a score marked the Hokies' first since Anthony Shegog returned one for a touchdown in Tech's win at Purdue in 2015.
- Cunningham's blocked punt marked the Hokies' 11th blocked kick under Justin Fuente and the ninth non-offensive touchdown.
- Tech brought 14 true freshmen on the trip and two of them started left tackle Christian Darrisaw and long snapper Oscar Shadley.
- Caleb Farley intercepted two passes and had a sack in his collegiate debut.
- Tech's defense recorded 14 tackles for a loss. Trevon Hill had three tackles for a loss and two sacks.

SCORING	1	2	3	4		F
Virginia Tech	10	7	0	7	-	24
Florida State	0	3	0	0	-	3

VT (10:34 - 1st) - Hazelton 10 yd pass from Jackson (Johnson kick)

VT (7:52 - 1st) - Johnson 29 yd field goal **FS (7:26 - 2nd)** - Aguayo 22 yd field goal

 VT (3:57 - 2nd)
 Kumah 3 yd punt return (Johnson kick)

 VT (5:11 - 4th)
 Kumah 49 pass from Jackson (Johnson Kick)

TEAM STATS	VT	FS
First downs	15	12
Rushing yds.	40-112	28-94
Passing yds.	207	233
Punt return yds.	32	0
Passes	16-26-0	22-35-3
Punts-avg.	9-39.9	6-33.2
Fumbles-lost	4-0	2-2
Penalties-yds.	5-55	7-36
Time of poss.	31:52	26:08

INDIVIDUAL STATS

Rushing — VT: McClease 13-77, Peoples 13-44, Wheatley 2-22, Holston 2-8, Savoy 1(-5), TEAM 3 (-16), Jackson 6 (-18); FS: Akers 14-82, Patrick 7-40, Francois 7 (-28).

Passing — VT: Jackson 16-26-0 207; FS: Francois 22-35-3 233.

Receiving — VT: Kumah 4-86, Grimsely 4-28, Turner 1-26, Patterson 3-26, Hazelton 2-22, Cunningham 1-12, Savoy 1-7; FS: Gavin 3-54, Murray 5-52, Terry 2-39, Laborn 1-37, McKitty 5-25, Patrick 5-14, Wilson 1-12.



WILLIAM & MARY

17

GAME

#12 VIRGINIA TECH 62

LANE STADIUM • BLACKSBURG, VA. • SEPT. 8, 2018 • ATT: 65,632

Josh Jackson threw a touchdown pass and ran for a touchdown and Steven Peoples rushed for two touchdowns, as No. 12 Virginia Tech blasted in-state foe William & Mary 62-17 in a non-conference game at Lane Stadium on Saturday in a game that marked the Hokies' home opener.

The Hokies (2-0) showed no hangover coming off their huge win over Florida State on Monday night, scoring on 10 straight possessions during one stretch of the game and never punting. They racked up more than 400 yards offense in the first 30 minutes alone, and not to be outdone, Tech's defense held William & Mary to 100 first-half yards and just three first downs.

Peoples scored on runs of 6 and 4 yards and Jackson scored on an 8-yard run. Jackson, who played the entire first half and one series in the second, completed 12 of 16 for 217 yards and threw a 39-yard touchdown pass to Damon Hazelton.

The Hokies finished with 586 yards of total offense. William & Mary had 266, led by quarterback Shon Mitchell's 208 yards passing.

Hazelton caught four passes for a career-high 107 yards for the Hokies.

GAME NOTES

- The Hokies now have beaten William & Mary 12 consecutive times.
- The 62 points are tied for the seventh-most points in a single game in program history.
- Tech defensive tackle Ricky Walker injured his left foot in the first quarter and did not return to the game.
- The Hokies' 401 yards in the first half were there most in a half since amassing 434 against Wake Forest in 2010.
- Nine different players caught a pass, as well as nine players ran the ball, and six different players scored rushing touchdowns.

 SCORING
 1
 2
 3
 4
 F

 William & Mary
 0
 7
 7
 3
 17

 Virginia Tech
 17
 21
 17
 7
 62

VT (11:47 - 1st) - Peoples 6 yd run (Johnson kick)

VT (6:54 - 1st) - Johnson 31 yd field goal

VT (2:15 - 1st) - Hazelton 39 yd pass from Jackson (Johnson kick)

 VT (11:04 - 2nd)
 Jackson 8 yd run (Johnson kick)

 WM (10:15 - 2nd)
 Evans 4 yd run (Hooper Kick)

 VT (4:19 - 2nd)
 Peoples 4 yd run (Johnson kick)

 VT (0:39 - 2nd)
 McClease 1 yd run (Johnson kick)

 VT (9:50 - 3rd)
 Wheatley 1 yd run (Johnson kick)

 VM (8:23 - 3rd)
 Dedmon 59 yd pass (Hooper kick)

 VT (4:51 - 3rd)
 Johnson 45 yd field goal

VT (2:28 - 3rd) - Willis 7 yd run (Johnson kick)
WM (7:38 - 4th) - Hooper 35 yd field goal
VT (6:10 - 4th) - Hooker 69 yd run (Johnson kick)

TEAM STATS wM VT First downs 12 32 Rushing yds. 29-34 46-305 Passing yds. 232 281 Punt return yds. 0 28 18-30-0 16-23-0 **Passes** Punts-avg. 5-40.2 0-00.0 Fumbles-lost 2-2 3-1 2-22 Penalties-yds. 4-22 Time of poss. 30:46

INDIVIDUAL STATS

Rushing — VT: Hooker 1-69, Wheatley 7-58, Peoples 6-55, Holston 10-47, McClease 10-35, Jackson 3-21, Grimsley 3-18, Savoy 2-15, Willis 1-7, TEAM 3 (-20); WM: Wright 10-19, Funderburke 8-19, Evans 7-9, Anderson 1-0, TEAM 1 (-5), Mitchell2 (-8).

Passing — VT: Jackson 12-16-0 217; Willis 4-7-0 64; WM: Mitchell 14-24-0 208, Hefter 4-5-0 24.

Receiving — VT: Hazelton 4-107, Grimsley 3-68, Peoples 2-34, Kumah 2-23, Patterson 1-16, Turner 1-15, Savoy 1-14, Keene 1-7, Holston 1 (-3); WM: Dedmon 6-96, Muse 4-92, Klaus 3-22, Armstrong 3-18, Anderson 1-6, Evans 1 (-2).



#13 VIRGINIA TECH 35

BALLARD STADIUM • NORFOLK, VA. • SEPT. 22, 2018 • ATT: 20,532

Despite Steven Peoples' career-best rushing performance, Virginia Tech struggled for much of the afternoon against in-state foe Old Dominion, and the No. 13 Hokies fell 49-35 to the Monarchs in a nonconference game at Ballard Stadium.

Peoples rushed for 156 yards on 20 carries and scored on runs of 87 yards and 1 yard. Quarterback Josh Jackson threw two touchdown passes.

But the Hokies struggled against ODU's offense, led by backup quarterback Blake LaRussa. The 5-foot-11 LaRussa completed 30 of 49 for 495 yards and threw touchdown passes of 14, 4, 25 and 29 yards. He also rushed for a touchdown on a day in which ODU's offense finished with 632 yards.

The Hokies led 28-21 with 32 seconds left in the third quarter, but ODU scored on its next two possessions, taking a 35-28 lead – its first lead of the game.

Things got worse for Tech, as Jackson went down with a lower leg injury on the first play of the ensuing drive. Backup quarterback Ryan Willis led the Hokies on a 75-yard march that ended with a touchdown pass, tying the game at 35.

But the Hokies simply had no answer for ODU. LaRussa polished off a 75-yard drive with 5:11 left and Jeremy Cox's 40-yard touchdown run sealed the win.

GAME NOTES

- Peoples' rushing performance marked the fourth 100-yard rushing performance by a player in head coach Justin Fuente's tenure.
- Peoples' 87-yard touchdown run tied for the fourth-longest touchdown run in program history.
- Jackson's 72-yard touchdown pass to Hazelton was the longest completion of his career.
- Hazelton has caught a touchdown pass in each off the Hokies' three games and is averaging 25.7 yards per catch this season.
- Cunningham has caught 17 passes in his career six for touchdowns.

SCORING	1	2	3	4		F
Virginia Tech	7	7	14	7	-	35
Old Dominion	7	7	7	28	-	49
VE (40.44.4.1)	D 00		(1.1			

VI (10:14 - 15t)	-	Peoples 87 ya run (Johnson Kick)
OD (7:38 - 1st)	-	Duhart 14 yd pass from LaRussa (Rice kick)
VT (7:42 - 2nd)	-	Savoy 28 yd pass from Jackson (Johnson kick)
OD (0:07 - 2nd)	-	Duhart 8 yd pass from LaRussa (Rice kick)
VT (9:38 - 3rd)	-	Peoples 1 yd run (Johnson Kick)
OD (3:40 - 3rd)	-	LaRussa 1 yd run (Rice kick)
VT (0:32 - 3rd)	-	Hazelton 72 yd pass from Jackson (Johnson kick)
OD (12:55 - 4th)	-	Fulgham 25 yd pass from LaRussa (Rice kick)

OD (9:57 - 4th) - Cox 15 yd run (Rice kick)
VT (7:15 - 4th) - Cox 15 yd run (Rice kick)
Cunningham 13 yd pass from Willis (Johnson kick)

OD (5:11 - 4th) - Duhart 29 yd pass from LaRussa (Rice kick)

OD (1:34 - 4th) - Cox 40 yd run (Rice kick)

TEAM STATS	VT	OD
First downs	26	30
Rushing yds.	49-318	34-137
Passing yds.	282	494
Punt return yds.	8	0
Passes	17-34-1	30-50-0
Punts-avg.	7-44.9	7-39.3
Fumbles-lost	0-0	0-0
Penalties-yds.	8-96	2-10
Time of poss.	30:31	29:29

INDIVIDUAL STATS

Rushing — VT: Peoples 20-156, McClease 12-75, Jackson 11-58, Willis 4-30, Holston 1-1, TEAM 1 (-2); OD: Cox 20-130, LaRussa 8-19, Jackson 1-2, Williams 1-1, Davis 4 (-2). **Passing** — VT: Jackson 8-16-1 151, Willis 9-18-0 131; OD: LaRussa 30-49-0 494, Williams 0-1-0 0.

Receiving — VT: Hazelton 5-154, Kumah 3-35, Grimsley 3-31, Savoy 2-28, Keene 1-16, Cunningham 1-13, Patterson 1-3, McClease 1-2; OD: Fulgham 9-188, Duhart 9-142, Patterson 1-37, Harper 3-37, Brown 2-34, Spencer 2-31, Cox 4-25.

GAME FOUR



VIRGINIA TECH

31

#22 DUKE

1 4

BROOKS FIELD • DURHAM, N.C. • SEPT. 29, 2018 • ATT: 32,177

Making his first start as a Hokie, quarterback Ryan Willis threw for 332 yards and three touchdowns to lead Virginia Tech to a 31-14 bounce-back victory over No. 22 Duke in an ACC game played Saturday night at Wallace Wade Stadium.

Playing in place of injured starter Josh Jackson, Willis looked like a veteran, throwing the ball accurately and making good decisions, as the Hokies rebounded from a loss to ODU last Saturday. He completed 17 of 27 in the game.

Willis, who transferred from Kansas in 2017, made a beautiful throw over Damon Hazelton's outside shoulder for a 27-yard touchdown pass on the first play of the second quarter to give the Hokies a 10-7 lead, and Tech never trailed again. The Hokies padded their score on their next possession when tight end Dalton Keene hauled in a short pass from Willis and broke several tackles en route to a 67-yard touchdown. Those two scores in a three-minute span enabled the Hokies to take control of the game.

Duke cut the lead to 24-14 on a 1-yard run by Deon Jackson with 13:47 left in the game, but Willis and the Hokies answered. A 75-yard drive ended with a 10-yard touchdown pass from Willis to Phil Jackson.

Tech finished with 413 yards of offense. The Hokies' defense held Duke to 327 yards and sacked Duke's Daniel Jones three times.

GAME NOTES

- Tech beat a ranked team for the fourth time in Justin Fuente's tenure as the head coach (UNC in 2016, West Virginia in 2017, FSU 2018).
- The 300-yard passing game marked the third of Willis' career. He twice went over 300 yards during his two years at Kansas.
- Hazelton's touchdown reception in the second quarter gave him a touchdown reception in all four games this season.
- After missing the ODU game with injuries, both left tackle Christian Darrisaw and safety Divine Deablo returned to their starting roles.
- Patterson's 10-vard touchdown catch was the first receiving TD of his career.
- Steven Peoples scored on a 6-yard run in the third quarter and now has scored a touchdown in three straight games.

SCORING	1	2	3	4		F
Virginia Tech	3	14	7	7	-	31
Duke	7	0	0	7	-	14

VT (6:34 - 1st) - Johnson 28 yd field goal

DU (3:25 - 1st) - Gray 23 yd pass from Jones (Wareham kick)
VT (14:55 - 2nd) - Hazelton 27 yd pass from Willis (Johnson kick)
VT (11:34 - 2nd) - Keene 67 yd pass from Willis (Johnson kick)

VT (9:35 - 3rd) - Peoples 6 yd run (Johnson Kick) **DU (13:47 - 4th)** - Jackson 1 yd run (Wareham kick)

VT (9:38 - 4th) - Patterson 10 yd pass from Willis (Johnson kick)

TEAM STATS	VT	DU
First downs	17	18
Rushing yds.	41-81	36-71
Passing yds.	332	256
Punt return yds.	7	0
Passes	17-28-0	25-39-1
Punts-avg.	6-44.8	6-47.2
Fumbles-lost	2-0	0-0
Penalties-yds.	4-26	3-15
Time of poss.	30:52	29:08

INDIVIDUAL STATS

Rushing — VT: Peoples 16-47, McClease 10-31, Willis 9-5, Wheatley 2-5, Farley 1-2, Hooker, 2-0, Savoy 1 (-5); DU: Brown 12-35, Jackson 15-34, Harris 1-4, Jones 6-1, TEAM 1 (-1), Hubbard III 1 (-2).

Passing — VT: Willis 17-27-0 332, Savoy 0-1-0 0; DU: Jones 23-35-1 226, Harris 2-4-0 30. Receiving — VT: Keene 2-82, Kumah 3-67, Hazelton 4-65, Grimsley 2-40, Turner 1-33, Patterson 2-28, Peoples 1-11, Cunningham 1-6; McClease 1-0; DU: Taylor 5-58, Lloyd 8-44, Gray 2-38, Jackson 3-34, Bobo 1-31, Rahming 3-30, Helm 1-15, Koppenhaver 1-7, Hubbard III 1 (-1).

GAME FIVE

#6 NOTRE DAME 45 #24 VIRGINIA TECH 22

LANE STADIUM - BLACKSBURG, VA. - OCT. 6, 2018 - ATT: 65,632

Despite another solid performance from quarterback Ryan Willis and a big game from receiver Damon Hazelton, Virginia Tech struggled to stop Notre Dame's offense in the second half, falling to the No. 6 Irish 45-23 in a non-conference game played Saturday night at Lane Stadium.

The Hokies trailed by just a point at halftime, 17-16, after Willis connected with Hazelton for a 3-yard touchdown with 12 seconds left in the first half. But Notre Dame made several big plays in the second half to pull away.

The Irish scored touchdowns on four of their first five possessions of the second half, including on their first two possessions the third quarter (a 97-yard touchdown run by Dexter Williams and a 40-yard touchdown pass from quarterback lan Book to Miles Boykin). The latter score gave the Irish a 31-16 lead with 4:59 left in the third quarter.

Notre Dame all but sealed the game early in the fourth quarter when an 11-play, 64-yard drive ended with a 5-yard touchdown pass from Book to Boykin that gave the Irish a 38-16 lead with 9:08 remaining.

Tech cut into that lead when Willis threw a 15-yard touchdown pass to Eric Kuman with 5:40 remaining, but Notre Dame answered with a 31-yard touchdown run by Williams to account for the final margin.

GAME NOTES

ND (0:04 1-4)

- Hazelton recorded his third 100-yard receiving game of the season and now has caught at least one touchdown pass in all five of the Hokies' games this season, tying Isaiah Ford's program record.
- Hazelton's 12 receptions tied a career high. He caught 12 in a game while playing at Ball State before transferring to Tech.
- Willis became the first Tech quarterback since Logan Thomas in 2013 to throw for at least 300 yards in back-to-back games.
- Willis' 52 pass attempts were the most by a Tech quarterback since Michael Brewer threw the ball 56 times in a 28-21 loss to East Carolina in 2014.

\A(:II:---- 1 ... (V--- 1::-1.)

SCORING	1	2	3	4		F
Notre Dame	10	7	14	14	-	45
Virginia Tech	3	13	0	7	-	23

ND (9:24 - 1St)	-	vviiliams i ya run (Yoon Kick)
ND (6:58 - 1st)	-	Yoon 31 yd field goal
VT (0:53 - 1st)	-	Johnson 39 yd field goal
VT (10:06 - 2nd)	-	Johnson 43 yd field goal
VT (3:21 - 2nd)	-	Johnson 22 yd field goal
ND (1:08 - 2nd)	-	Love 42 yd fumble recovery (Yoon kick)
VT (0:12 - 2nd)	-	Hazelton 3 yd pass from Willis (Johnson kick)
ND (11:49 - 3rd)	-	Williams 97 yd run (Yoon kick)
ND (4:59 - 3rd)	_	Boykin 40 vd pass from Book (Yoon kick)

 ND (4:59 - 3rd)
 Boykin 40 yd pass from Book (Yoon kick)

 ND (9:08 - 4th)
 Boykin 5 yd pass from Book (Yoon kick)

 VT (5:40 - 4th)
 Kumha 15 yd pass from Willis (Johnson Kick)

ND (4:50 - 4th) - Williams 31 yd run (Yoon kick)

TEAM STATS	ND	VT
First downs	19	25
Rushing yds.	32-167	33-132
Passing yds.	271	309
Punt return yds.	0	27
Passes	25-35-1	31-52-1
Punts-avg.	3-47.7	4-42.0
Fumbles-lost	0-0	2-1
Penalties-yds.	5-19	6-41
Time of poss.	27:18	32:42

INDIVIDUAL STATS

Rushing — VT: Peoples 9-64, McClease 6-33, Willis 11-16, Holston 3-9, Grimsley 1-8, Savoy, 1-4, Kumah 1-0, Wheatley 1 (-2); ND: Williams 17-178, Wimbush 3-8, Davis 1-5, Flemister 1-0, Jones 2 (-1), Book 6 (-17), TEAM 2 (-17).

Passing - VT: Willis 31-52-1 309; ND: Book 25-35-1 271.

Receiving — VT: Hazelton 12-131, Kumah 4-48, Savoy 4-46, Grimsley 4-37, Peoples 3-28, Turner 2-21, Holston 1-2, McClease 1 (-4); ND: Boykin 8-117, Finke 3-71, Mack 6-39, Claypool 4-26, Kmet 3-18, Young 1-0.

GAME SIX



VIRGINIA TECH 22 North Carolina 19

KENAN STADIUM - CHAPEL HILL, N.C. - OCT. 13, 2018 - ATT: 50,500

Virginia Tech quarterback Ryan Willis threw a touchdown pass to Dalton Keene with 19 seconds left to lift the Hokies to a 22-19 victory over North Carolina in an ACC game played Saturday night at Kenan Stadium.

North Carolina was ready to put the game away, driving to the Tech 1 midway through the fourth quarter. But the Hokies' Tyree Rodgers forced a fumble from North Carolina tailback Michael Carter that Jovonn Quillen recovered at the Tech 2 with 6:13 remaining in the game.

Willis then led Tech on a 98-yard march, with the Hokies converting on third down on four occasions and on fourth down once. The drive ended with Willis connecting with Keene on a 1-yard touchdown with 19 seconds left. The Hokies went for two points and Willis hit Hazelton, giving the Hokies a 22-19 lead.

North Carolina had one final chance, but couldn't advance the ball past midfield.

Willis paced the Tech offense with 309 total yards. He completed 20 of 36 for 221 yards, with two touchdowns and two interceptions. He also rushed for 88 yards on 15 carries.

The Tar Heels finished with 522 yards. Carter led the way, rushing for 165 yards.

GAME NOTES

- All three of the Hokies' conference wins this season have come on the road.
- The Hokies have beaten the Tar Heels three straight times and in five of the past six meetings.
- Keene now has caught touchdown passes in two of the Hokies' past three games.
- Sean Savoy's 13-yard touchdown reception marked his first of the season and the third of his career. His last TD reception came against Georgia Tech last year.
- Savoy's six receptions are the most for him this season and the second-most for him in his career. He caught nine passes in the Hokies' win over BC last year.
- Willis' 33-yard touchdown run was the longest rush of his career.
- The forced fumble by Emmanuel Belmar in the first quarter was the first of his career. Khalil Ladler notched his second fumble recovery on the season.

SCORING	1	2	3	4		F
Virginia Tech	7	0	7	8	-	22
North Carolina	6	3	7	3	_	19

VT (13:05 - 1st) - Willis 33 yd run (Johnson kick)

NC (9:47 - 1st) - Jones 33 yd field goal NC (1:11 - 1st) - Jones 30 yd field goal NC (0:49 - 2nd) - Jones 22 yd field goal

NC (12:02 - 3rd) - Ratliff 3 yd pass from Elliott (Jones kick)
VT (7:17 - 3rd) - Savoy 13 pass from Willis (Johnson kick)

NC (9:59 - 4th) - Jones 35 yd field goal

VT (0:19 - 4th) - Keene 1 yd pass from Willis (Hazelton pass)

TEAM STATS	VT	NC
First downs	20	21
Rushing yds.	41-154	38-235
Passing yds.	221	287
Punt return yds.	0	51
Passes	20-36-2	22-35-0
Punts-avg.	7-43.0	2-36.5
Fumbles-lost	1-0	4-2
Penalties-yds.	8-59	7-35
Time of poss.	29:25	30:35

INDIVIDUAL STATS

Rushing — VT: Willis 15-88, Peoples 14-41, McClease 7-14, Patterson II 2-11, Holston 2-4, Savoy, 1 (-4); NC: Carter 18-165, Fortin 6-44, Williams 7-27, Brown 2-6, Elliott 4 (-1), TEAM 1 (-6).

Passing — VT: Willis 20-36-2 221; NC: Elliott 11-15-0 147, Fortin 10-18-0 97, Newsome 1-1-0 43, Ratliff 0-1-0 0.

Receiving — VT: Savoy 6-58, Kumah 5-58, Turner 2-38, Hazelton 2-36, Peoples 4-30, Keene 1-1; NC: Tucker 2-123, Newsome 5-53, Williams 3-21, Carer 2-19, Groves 1-18, Jackson 2-16, Ratliff 3-12, Brown 2-12, Corrales 1-7, Brown 1-6.



GEORGIA TECH VIRGINIA TECH

49

28

LANE STADIUM • BLACKSBURG, VA. • OCT. 25, 2018 • ATT: 65,632

Despite two passing touchdowns and one rushing score from quarterback Ryan Willis, Virginia Tech struggled to slow down Georgia Tech's rushing attack and fell 49-28 to the Yellow Jackets in an ACC game played Thursday night at Lane Stadium.

With the loss, the Hokies dropped to 4-3 overall, 3-1 in the ACC. Georgia Tech moved to 4-4, 2-3.

The key play in the game came midway through the second quarter when the Hokies, leading 21-14, forced Georgia Tech to punt. But Virginia Tech punt returner Sean Savoy muffed the punt, and Georgia Tech recovered at the Virginia Tech 12. Two plays later, Jordan Mason scored on a 5-yard run to tie the game at 21 with 6:57 left in the first half.

That touchdown was the first of four consecutive touchdowns scored by the Yellow Jackets, as Georgia Tech's ground game was in full throttle. Behind quarterback Tobias Oliver – starting in place of injured Taquon Marshall – the Yellow Jackets rushed for 465 yards and registered 35 first downs. Oliver finished with 40 carries for 215 yards and three touchdowns.

The Hokies finished with 323 yards of offense. Willis completed 15 of 22 for 201 yards and two touchdowns, and he also rushed for 22 yards and a score.

GAME NOTES

- Willis now has thrown at least two touchdown passes in each of his four starts. He has 10 touchdown passes and just three interceptions on the season.
- Damon Hazleton's 41-yard touchdown reception in the first quarter marked his team-best sixth touchdown catch of the season.
- Hazelton's 81 yards receiving marked the fifth time in seven games this season that he has recorded at least 50 yards in receiving.
- Tre Turner's 46-yard touchdown reception in the first quarter marked the first touchdown catch of his career. It also marked the longest reception of his career.
- Jalen Holston's touchdown run in the fourth quarter was the fourth of his career.

SCORING				3	4			
Georgia Tech		14	14	14	7	-	49	
Virginia Tech		14	7	0	7	-	28	
VT (13:26 - 1st)	-	Turner 46				ohns	on kick))
GT (6:56 - 1st)	-	Howard 8	yd run	(Wells I	(ick)			
VT (5:52 - 1st)	-	Hazelton 4	11 yd p	ass fron	n Willis	s (Joh	nnson ki	ck)
GT (0:15 - 1st)	-	Oliver 1 yo	d run (V	Vells kic	k)			
VT (10:30 - 2nd)	-	Willis 1 yd run (Johnson kick)						
GT (6:57 - 2nd)	-	Mason 5 y	d run (Wells ki	ck)			
GT (1:27 - 2nd)	-	Oliver 5 yo	d run (V	Vells kic	k)			
GT (9:14 - 3rd)	-	Oliver 11	yd run (Wells k	ck)			
GT (3:02 - 3rd)	-	Mason 14	yd run	(Wells I	kick)			
GT (6:23 - 4th)	-	Mason 1 y	'd run (Wells ki	ck)			
VT (3:48 - 4th)	-	Holston 1	yd run	(Johnso	n Kick)		

TEAM STATS	GT	VT
First downs	35	16
Rushing yds.	78-465	25-122
Passing yds.	0	201
Punt return yds.	0	3
Passes	0-1-0	15-22-0
Punts-avg.	2-42.5	4-41.5
Fumbles-lost	1-0	2-1
Penalties-yds.	6-50	8-87
Time of poss.	42:18	17:42

INDIVIDUAL STATS

Rushing — VT: Peoples 6-51, Holston 5-29, Willis 8-22, Grimsley 2-13, Hazelton 1-4, McClease, 3-3; GT: Oliver 40-215, Mason 12-82, Howard 12-76, Malloy 4-27, Graham 2-25, Cottrell 3-21, Searcy 2-15, Lynch 2-3, Gantt 1-1.

Passing - VT: Willis 12-22-0 201; GT: Oliver 0-1-0 0.

Receiving — VT: Hazelton 6-81, Turner 2-62, Keene 3-27, Peoples 1-13, Grimsely 1-11, Kumah 1-5, Savoy 1-2; GT: None caught a pass.

SA

GAME EIGHT

#24 BOSTON COLLEGE 3° VIRGINIA TECH 2°

LANE STADIUM • BLACKSBURG, VA. • NOV. 3, 2018 • ATT: 65,632

Despite leading at halftime, Virginia Tech saw No. 24 Boston College score 21 unanswered points in the second half and pull away for a 31-21 victory over the Hokies in an ACC game played Saturday at Lane Stadium.

The Hokies trailed 7-0 after BC tailback AJ Dillon scored on a 3-yard run in the first quarter, but Tech answered, scoring on a 26-yard touchdown pass from quarterback Ryan Willis to Damon Hazelton on the ensuing possession to tie the game at 7. Then the Hokies took a 14-7 lead early in the second quarter when Willis connected with Eric Kumah for a 4-yard touchdown.

BC, though, dominated most of the second half, scoring 21 unanswered points to take a 28-14 lead. The Hokies cut into the lead on a Willis touchdown pass to Tre Turner with 4:58 remaining, but the Eagles answered with a field goal with 2:31 remaining to seal the game.

Willis led the Hokies' offense, completing 25 of 42 for 281 yards, with three touchdowns and an interception. He also rushed for 49 yards.

BC finished with 396 yards of offense, including 219 on the ground. Dillon led the way with 96 yards on the ground.

GAME NOTES

- Willis' three touchdown passes give him 13 on the season. He's thrown just four interceptions none in the past two games.
- Hazelton finished with two receptions for 40 yards and a touchdown. Hazelton's touchdown reception was his seventh of the season, moving him to within four of Isaiah Ford's single-season school record of 11 set in 2015.
- Rico Kearney and Dax Hollifield received the starts because of injuries to linebackers Rayshard Ashby and Dylan Rivers. Both Kearney and Hollifield made their first career starts.
- Also, Tyree Rodgers received the start in place of Khalil Ladler, who had to sit out
 the first half after being called for targeting in the Georgia Tech game. The start
 marked the second of Rodgers' career he also started in the Notre Dame game.

SCORING Boston College Virginia Tech		1 2 3 4 7 0 14 10 7 7 0 7	-	F 31 21
BC (6:40 - 1st) VT (4:11 - 1st) VT (10:44 - 2nd) BC (7:37 - 3rd) BC (3:58 - 3rd) BC (8:51 - 4th) VT (4:48 - 4th) BC (2:31 - 4th)	-	Dillon 3 yd run (Lichtenberg kic Hazelton 26 yd pass from Willis Kumah 4 yd pass from Willis (Ju Levy 29 yd run (Lichtenberg kic Idrizi 22 yd pass from Brown (L Levy 1 yd run (Lichtenberg kick Turner 14 yd pass from Willis (J Lichtenberg 28 yd field goal	s (Jolohns k) ichte	on kick) enberg kick)

TEAM STATS	BC	VT
First downs	19	23
Rushing yds.	49-219	36-111
Passing yds.	177	218
Punt return yds.	33	16
Passes	15-26-0	25-43-1
Punts-avg.	7-41.3	6-45.0
Fumbles-lost	2-1	1-1
Penalties-yds.	4-39	8-59
Time of poss.	29:02	30:58

INDIVIDUAL STATS

Rushing — VT: Willis 9-49, Peoples 12-39, McClease 7-13, Patterson II 2-10, Grimsley 3-10, Holston, 1-2, Wheatley 1-0, Hooker 1 (-12); BC: Dillon 24-96, Levy 11-75, Brown 7-37, Smith 1-17, Walker 1-9, Glines 1-4, TEAM 4 (-19).

Passing — VT: Willis 25-42-1 281, BC: Patterson II 0-1-0 0; BC: Brown 15-26-0 177. Receiving — VT: Keene 3-65, Grimsley 6-53, Hazelton 2-40, Peoples 4-39, Kumah 6-35, McClease 1-27, Turmer 1-14, Patterson 1-5, Savoy 1-3; BC: Sweeney 4-61, Idrizi 2-49, Levy 3-28, Glines 2-17, White 1-11, Garrison 1-8, Burt, 1-2, Smith 1-1.

Put

VIRGINIA TECH

22

52

HEINZ FIELD • PITTSBURGH, PA. • NOV. 10, 2018 • ATT: 44,398

Virginia Tech fell behind early and couldn't get back in the game, falling 52-22 to Pitt in an ACC game played Saturday night at Heinz Field.

Pitt jumped out to a 17-0 lead and never looked back. The Panthers got an early field goal from Alex Kessman and then used a 53-yard run from Darrin Hall to set up an 8-yard touchdown run by Quadree Ellison toward the end of the first quarter. A 78-yard touchdown pass from Kenny Pickett to Maurice Ffrench early in the second quarter gave the Panthers the 17-point advantage.

The Hokies got on the board when quarterback Ryan Willis threw a 29-yard touchdown pass to receiver Eric Kumah. The play capped an 80-yard drive and cut the Panthers' lead to 17-7.

But Pitt scored touchdowns on its final two possessions to end the first half and ultimately pulled away.

Willis threw two more touchdown passes in the second half. He completed 22 of 34 for 231 yards, with three touchdown passes, and he also rushed for 65 yards. The Hokies amassed 432 yards of offense, while Pitt finished with 654 yards of offense.

GAME NOTES

- Willis' three touchdown passes give him 16 on the season against just four interceptions. He has thrown at least two touchdown passes in all six of his starts since entering the starting lineup for injured starter Josh Jackson.
- Kumah's touchdown receptions were his fourth and fifth of the season. He now has seven in his career. His six receptions tied a career high, and his 80 yards receiving were the third-most in his career.
- Damon Hazelton hauled in a 24-yard touchdown pass in the fourth quarter and now has at least one touchdown reception in eight of nine games this season.
- The Hokies' second scoring drive of the game the one that ended with the 5-yard touchdown pass from Willis to Kumah took 7:38 off the clock. That is the Hokies' longest scoring drive this season (previous 6:05 vs. Notre Dame).

SCORING	1	2	3	4		F
Virginia Tech	0	7	8	7	-	22
Pitt	10	21	7	14	-	52

UP (6:35 - 1st)	-	Kessman 48 yd field goal	
/		-··· - · · /· /	

UP (1:59 - 1st) - Ollison 8 yd run (Kessman kick)
 UP (14:01 - 2nd) - Ffrench 78 yd pass from Pickett (Kessman kick)

VT (6:38 - 2nd) - Kumah 29 yd pass fron Willis (Stout kick)
UP (2:54 - 2nd) - Ffrench 12 yd run (Kessman kick)
UP (0:35 - 2nd) - Aston 1 yd run (Kessman kick)

VT (5:00 - 3rd) - Kumah 5 yd pass from Willis (Kumah pass)

UP (4:04 - 3rd) - Hall 73 yd run (Kessman kick)

VT (12:34 - 4th) - Hazelton 24 yd pass from Willis (Stout kick)

 UP (8:48 - 4th)
 Ollison 31 yd run (Kessman kick)

 UP (4:43 - 4th)
 Ollison 97 yd run (Kessman kick)

TEAM STATS	VT	UP
First downs	25	17
Rushing yds.	48-192	36-492
Passing yds.	240	162
Punt return yds.	2	16
Passes	23-38-0	7-11-0
Punts-avg.	4-40.8	1-50.0
Fumbles-lost	0-0	2-1
Penalties-yds.	3-34	5-65
Time of poss.	34:52	25:08

INDIVIDUAL STATS

Rushing — VT: Willis 16-65, Peoples 10-49, Holston 8-41, Wheatley 6-33, Patterson II 5-4, Grimsley, 1-0, Savoy 2-0; UP: Ollison 16-235, Hall 7=186, Pickett 9-58, Ffrench 1-12, Davis 1-2, Aston 1-1, TEAM 1(-2).

Passing — VT: Willis 22-34-0 231; UP: Pickett 1-11-0 162.

Receiving — VT: Kumah 6-80, Hazelton 3-51, Turner 4-38, Savoy 2-30, Keene 4-26, Grimsley 2-11, Peoples 2-4; UP: Ffrench 2-83, Mack 3-78, Araujo-Lopes, 2-1.

GAME 10



MIAMI

VIRGINIA TECH

LANE STADIUM - BLACKSBURG, VA. - NOV. 17, 2018 - ATT: 62,379

Miami scored 28 unanswered points midway through the game, and the 'Canes went on to a 38-14 victory over Virginia Tech in an ACC game played Saturday at Lane Stadium.

The Hokies took a 14-10 lead in the second quarter when receiver Tre Turner scored on a 20-yard jet sweep with 10:06 remaining in the first half. But the wheels fell off after that, as Miami scored on a 1-yard run by quarterback N'Kosi Perry with 33 seconds left in the half to retake the lead, 17-14.

That touchdown marked the first of four unanswered scores for the 'Canes. Miami scored three touchdowns in the third quarter, including two on its final two possessions of the period. Jeff Thomas returned a punt 51 yards for a touchdown, and Cam'Ron Davis scored on a 16-yard pass from Perry.

The Hokies' only other score in the game came on a 15-yard touchdown pass from Ryan Willis to tight end Dalton Keene on Tech's first possession of the game. Willis completed just 18 of 36 passes for 216 yards, with a touchdown and two interceptions, to lead a Tech offense that amassed 335 yards.

Perry threw for 171 yards and two touchdowns for Miami, which finished with 339 yards.

GAME NOTES

- Keene's touchdown reception marked his third of the season and the third of his career. The sophomore has caught 18 passes this season after catching just 10 a year ago.
- Turner's rushing touchdown marked his first rushing attempt of his career.
- Willis now has thrown 17 touchdown passes, with just five interceptions on the season.
- Rayshard Ashby led the Hokies with 14 tackles, including one for a loss, in his return from an injury. The sophomore linebacker leads the Hokies with 77 tackles this season, including 38 solo.

SCORING	1	2	3	4		F
Miami	3	14	21	0	-	38
Virginia Tech	7	7	0	0	-	14

VT (12:59 - 1st) - Keene 15 yd pass from Willis (Johnson kick)

UM (6:29 - 1st) - Baxa 33 yd field goal

UM (14:28 - 2nd) - Langham 3 yd pass from Perry (Baxa kick)
VT (10:06 - 2nd) - Turner 29 yd pass fron Willis (Johnson kick)

UM (0:33 - 2nd) - Perry 1 yd run (Baxa kick) **UM (9:40 - 3rd)** - Davis 42 yd run (Baxa kick)

 UM (5:47 - 3rd)
 Thomas 51 yd punt return (Baxa kick)

 UM (1:17 - 3rd)
 Davis 16 yd pass from Perry (Baxa kick)

TEAM STATS	UM	VT
First downs	17	22
Rushing yds.	32-168	33-119
Passing yds.	171	216
Punt return yds.	77	0
Passes	21-34-0	18-36-2
Punts-avg.	7-37.7	6-40.3
Fumbles-lost	1-0	1-1
Penalties-yds.	11-71	3-35
Time of poss.	31:19	28:41

INDIVIDUAL STATS

Rushing — VT: Peoples 10-40, Holston 6-36, Turner 3-29, Willis 11-13, Wheatley 2-10, Fox, 1 (-2); UM: Davis 7-77, Homer 12-69, Perry 9-20, Dallas 2 (-2).

Passing — VT: Willis 18-36-2 216; UM: Perry 21-34-0 171.

Receiving — VT: Turner 4-80, Hazelton 5-58, Keene 3-33, Patterson 3-25, Fox 1-10, Peoples 2-10; UM: Cager 1-33, Thomas 4-32, Mallory 3-28, Dallas 3-24, Homer 2-21, Davis 1-16, Pope 1-11, Wiggins 1-9, Jordan 1-5, Harley 2-4, Langham 1-3, Perry 1 (-15).