2019-20 UNIVERSITY OF VIRGINIA MEN'S BASKETBALL • GAME 12 VS. NAVY, CHARLOTTESVILLE, VA. (JOHN PAUL JONES ARENA)



VIRGINIA ATHLETICS MEDIA RELATIONS 295 Massie Road, Room 154 Charlottesville, VA 22904 Men's Basketball Contact: Erich Bacher OFFICE: (434) 982-5530 · CELL: (720) 318-5538 E-mail: bacher@virginia.edu **ON THE WEB:** VirginiaSports.com ON TWITTER: @UVAMensHoops, @ErichJBacher

23 NCAA TOURNAMENT APPEARANCES • 2019 NCAA CHAMPIONS • 3 NCAA FINAL FOUR BERTHS • 11 ALL-AMERICANS • 26 ALL-ACC FIRST TEAM SELECTIONS

GAME INFORMATION

Date / Time: Sunday, Dec. 29, 2019 / 4 p.m. ET Site: Charlottesville, Va. / John Paul Jones Arena (14,623) TV: ESPN2; Online: WatchESPN.com & ESPN App Mike Couzens & Jordan Cornette Radio: Virginia Sports Radio Network

Channing Poole & Jimmy Miller Satellite Radio: Sirius (84), XM (84), Internet (84) Live Stats/Twitter: VirginiaSports.com/@UVAMensHoops Virginia vs. Patriot League: 36-34

Series vs. Navy: 14-31

Charlottesville: 6-1 (1-0 at JPJ) Annapolis: 8-30; Neutral: 0-0 First Meeting: Feb. 5, 1910 (Navy 55, UVA 6) Last Meeting: Nov. 19, 2013 (UVA 67, Navy 42) Winning Streak: Virginia, 7 games

2019-20 SCHEDULE/RESULTS - 9-2, 2-0 ACC

	JCHEDOLL/ MEJOLIJ	7 4, 4 0 7	
Date	Opponent	TV	Time/Result
Nov. 6	[11] at Syracuse [RV]*	ACCN	W, 48-34
Nov. 10	[9] JMU	ESPNU	W, 65-34
Nov. 16	[9] COLUMBIA ^	ACCN	W, 60-42
Nov. 19	[7] VERMONT ^	RSN	W, 61-55
Nov. 23	[7] vs. UMass ^	ESPNews	W, 58-46
Nov. 24	[7] vs. Arizona State ^	ESPN	W, 48-45
Nov. 27	[7] MAINE	ACCN	W, 46-26
Dec. 4	[5] at Purdue % (RV)	ESPN2	L, 69-40
Dec. 8	[5] NO. CAROLINA * (7)	ACCN	W, 56-47
Dec. 18	[9] STONY BROOK	ACCN	W, 56-44
Dec. 22	[9] SOUTH CAROLINA	ABC	L, 70-59
Dec. 29	[16] NAVY	ESPN2	4 p.m.
Jan. 4	VIRGINIA TECH *	RSN	2 p.m.
Jan. 7	at Boston College *	ESPN/2/U/	ACCN 7 p.m.
Jan. 11	SYRACUSE *	ESPN/2	4 p.m.
Jan. 15	at Florida State *	ESPN2/U	7 p.m.
Jan. 18	at Georgia Tech *	ACCN	8 p.m.
Jan. 20	NC STATE *	ESPN	7 p.m.
Jan. 26	at Wake Forest *	ACCN	Noon
Jan. 28	FLORIDA STATE *	ESPN/2/U	7 p.m.
Feb. 5	CLEMSON *	RSN	7 p.m.
Feb. 8	at Louisville *	ESPN2/U	4 p.m.
Feb. 11	NOTRE DAME *	ESPN/2/U	9 p.m.
Feb. 15	at North Carolina *	ESPN/2	6/8 p.m.
Feb. 19	BOSTON COLLEGE *	ACCN	8 p.m.
Feb. 22	at Pitt *	ESPN/2	Noon
Feb. 26	at Virginia Tech *	ESPN/2/U/	ACCN 7 p.m.
Feb. 29	DUKE *	ESPN/2	4/6/8 p.m.
Mar. 4	at Miami *	ACCN	9 p.m.
Mar. 7	LOUISVILLE *	ESPN/2	4 p.m.
Mar. 10-14	4 at ACC Tournament	TBA	TBA

HOME GAMES IN BOLD CAPS

∧ - Air Force Reserve Tip-Off Tournament % - B1G/ACC Challenge • * - ACC game • All Times Eastern

PRONUNCIATION GUIDE

Kihei Clark	Key-Hey
Kihei Clark Mamadi Diakite	Mama-DEE Dee-ah-KEE-tay
Francisco Caffaro Sam Hauser	Cuh-FAR-oh
Sam Hauser	How-Zer
Casey Morsell	More-SELL
Casey Morsell Tomas Woldetensae	Thomas Wohl-duh-TEN-sigh

VS.

[16/13] VIRGINIA CAVALIERS (9-2, 2-0 ACC) Head Coach: Tony Bennett (Green Bay, 1992) Record at UVA: 263-91 (11th season), Career Record: 332-124 (14th season)

NAVY MIDSHIPMEN (6-4)

Head Coach: Ed DeChellis (Penn State, 1982) Record at Navy: 106-154 (9th season), Career Record: 325-385 (24th season)

FOR OPENERS

• No. 16 Virginia concludes its nonconference schedule with its 46th meeting against Navy.

• The Cavaliers have not lost back-to-back games since dropping a home game vs. Duke (65-55) and road game at North Carolina (65-41) in the 2016-17 season.

• The Cavaliers have held a Division I leading eight opponents to fewer than 50 points and three foes to fewer than 40 points. • UVA's No. 16 ranking is its lowest since a No. 16 ranking on Dec. 11, 2017.

ALL-TIME VS. THE MIDSHIPMEN

• Virginia is 14-31 all-time against Navy, including a 6-1 mark in Charlottesville, in the series that dates back to the 1909-10 season.

• The Cavaliers have a seven-game winning streak against the Midshipmen, including a 67-42 win in the last meeting between the teams on Nov. 19, 2013 at John Paul Jones Arena.

• UVA lost the first 14 games in the series and didn't post its first win against Navy until a 25-24 win in 1935.

• UVA has scored 67 or more points in each of the last four meetings.

LAST TIME VS. NAVY

• Virginia defeated Navy, 67-42, on Nov. 19, 2013 at JPJ.

• Anthony Gill led UVA with a career-high 18 points on 8-of-9 shooting from the floor as four Cavaliers landed in double figures in scoring.

• Joe Harris added 16 points on 7-of-8 shooting, including a pair of 3-pointers, and Mike Tobey and Malcolm Brogdon added 13 points aniece.

• UVA shot a season-high 56.6 percent (30-of-53) from the floor, but struggled at 20 percent (3-of-15) from 3-point land and 36.4 percent (4-of-11) from the charity stripe.

• Virginia dominated the glass for the fourth straight game, outrebounding the Midshipmen 40-19.

AGAINST THE PATRIOT LEAGUE

• Virginia has a 36-34 all-time record vs. current Patriot League members (14-31 vs. Navy, 7-0 vs. Loyola (Md.), 5-1 vs. American, 3-0 vs. Army, 3-0 vs. Lehigh, 2-1 vs. Lafayette and 2-1 vs. Bucknell). • The Cavaliers are 3-0 vs. Patriot League opponents under head coach Tony Bennett, defeating Navy (67-42) and Lehigh (80-54 and 75-54).

VIRGINIA'S STARTING LINEUP VS. SOUTH CAROLINA (12/22/19)

Ht.	Wt.	PP
5-9	163	9.0
б-3	195	5.0
7-0	244	1.9
6-7	200	5.4
6-9 i	224	13.
7-1	243	9.2
6-5	196	4.1
6-8	230	8.8
6-8	221	1.6
5-9	154	1.1
	5-9 5-3 7-0 5-7 5-9 7-1 5-5 5-8 5-8	5-3 195 7-0 244 5-7 200 5-9 224 7-1 243 5-5 196 5-8 230 5-8 221

UVA RANKED NO. 16 IN LATEST AP POLL

- UVA is ranked No. 16 in the latest Associated Press poll and No. 13 in the USA Today Coaches' poll.
- UVA has been ranked in the AP poll for 42 straight weeks and has been ranked in the top 10 in 37 of the last 39 polls.

UVA IN THE NATIONAL RANKINGS

• As of Dec. 28, Virginia ranks first in the nation in scoring defense (46.5), field goal percentage defense (34.2) and personal fouls per game (11.9), second in fewest fouls (131) and 18th in 3-point field goal percentage defense (27.0).

THERE'S NO PLACE LIKE HOME

- Virginia is 187-43 (.813), including a 6-1 mark in 2019-20, in 14 seasons at John Paul Jones Arena.
- South Carolina recently ended UVA's 22-game home nonconference winning streak.
- UVA was 15-1 at JPJ last season and is 149-27 (.847), including
- a 114-12 (.905) mark the past eight seasons, at home under head coach Tony Bennett.
- Virginia is an ACC-leading 58-6 (.906) in league home games over
- the past seven seasons. Duke is second at 55-8 (.873).
- UVA has won 11 or more home games for 10 straight seasons.

LAST TIME OUT

- Jair Bolden scored a game-high 22 points to lead South Carolina to a 70-59 win over then-No. 9 Virginia on Dec. 22 at JPJ.
- The Gamecocks led 33-24 at halftime and overcame a 16-3 secondhalf run by the Cavaliers to improve to 8-4.
- A.J. Lawson added 14 points, Justin Minaya tallied 12 points and
- Keyshawn Bryant chipped in 10 points for South Carolina.
- Mamadi Diakite led Virginia with a career-high 21 points.
- UVA committed a season-high 19 turnovers.

HOLDING FOES UNDER 50

- UVA is 8-0 when limiting opponents to fewer than 50 points.
- UVA is 95-2 when achieving the mark in the Tony Bennett era.
- Bennett-coached teams are 120-3 when holding opponents to
- fewer than 50 points (25-1 in three years at Washington State).
- UVA is 3-0 when limiting opponents to fewer than 40 points (26-0 all-time under Bennett).
- UVA has three wins when scoring fewer than 50 points for the first time since 1981-82 (Maryland and NC State twice).

PG RPG NOTES

)	5.3(a)	Floor general is shooting 88.5% FTs (23-26); 4.6 rpg
)	2.4	19 points vs. Arizona State; 2 steals vs. Stony Brook
)	1.9	Started last 2 games; 10 pts & 7 rebs vs. UNC
1	2.7	6.3 ppg last 3 games; 7 blocks & 5-5 FTs in 2019-20
.9	6.4	UVA's top scorer in 7 games; 40% 3FG; 13 blocks & 12 steals
2	6.5	Scored 10+ points in 7 games; Career-high 24 mpg
	2.3	Started 7 games; 11 points vs. UNC; 28.1% 3FG
3	7.0	UVA's top rebounder missed 3 games w/wrist injury
5	1.5	Season highs in rebounds (5) and minutes (17) vs. UNC
	0.4	Walk-on has played 8 games; 2 points in 12 minutes at Purdue

VIRGINIA HEAD COACH TONY BENNETT

• Three-time National and four-time ACC Coach of the Year Tony Bennett has a 263-91 (.743) mark in 11 seasons at Virginia and 332-124 (.728) career mark in 14 seasons.

• In 2018-19, Bennett led the Cavaliers to their first NCAA national championship, a share of their ninth ACC regular-season title and school-record 35 wins.

• Bennett became the 80th active Division I head coach to win his 300th career game against Marshall on Dec. 31, 2018.

 Bennett was named the USBWA Henry Iba National Coach of the Year for the third time in 2018 to rank second all-time behind legendary John Wooden, who captured the award six times.

He has led UVA to outright ACC regular-season and tournament championships in the same season two times (2014 and 2018).
Bennett has guided UVA to six straight NCAA Tournament appearances for the first time in school history and has led UVA to 29 or

more wins for the fifth time in the past six seasons. • Bennett is the sixth coach in ACC history to win at least three outright ACC regular-season titles (Frank McGuire, Vic Bubas, Dean

Smith, Mike Krzyzewski and Roy Williams). • Bennett has led UVA to a school-best 16 or more ACC wins in four of the last six seasons and a school-record seven straight seasons with 11 or more ACC wins.

He has led UVA to a school-best eight straight 20-win seasons.
Bennett has guided UVA to a school-record 89 wins over three seasons two times (2014-16 and 2017-19).

Bennett has led UVA to seven consecutive postseason tournaments (NCAA in 2012, 2014, 2015, 2016, 2017 and 2018 and NIT in 2013).
Bennett has led the Cavaliers to 30 wins in back-to-back seasons two times (2014-2015 and 2018-19).

UVA is 140-38 (.787) in non-conference action (78-7 at JPJ), 123-53 (.699) in ACC play and 149-27 (.847) at home under Tony Bennett.
Bennett ranks fifth all-time in winning percentage at .699, among ACC head coaches with 100 or more ACC regular-season wins.

HOO ARE THESE CAVALIERS?

• The quartet of Mamadi Diakite, Kihei Clark, Braxton Key and Jay Huff lead Virginia into action this season.

• Diakite leads UVA in scoring (13.9 ppg) and is third in rebounding (6.4), while Clark is averaging 9.0 points, 4.6 rebounds and a teamhigh 5.3 assists.

• Key is averaging 8.8 points and a team-high 7.0 rebounds.

• Huff has tallied 9.2 points and 6.5 rebounds and is tied with Diakite with a team-high 13 blocks.

• Kody Stattmann and newcomers Casey Morsell and Tomas Woldetensae have absorbed the minutes left by Ty Jerome, Kyle Guy and De'Andre Hunter on the perimeter.

• Morsell, who scored a career-high 19 points against Arizona State en route to all-tournament honors, is averaging 4.9 points.

 Stattmann is averaging 5.4 points, including seven points against North Carolina and Stony Brook.

 Woldetensae has started seven games and drilled a trio of 3-pointers against North Carolina.

• Justin McKoy chipped in six points on 3 of 3 shooting off the bench at Purdue and four points and five rebounds vs. North Carolina.

• Francisco Caffaro has started the last two contests after contributing 10 points and seven rebounds against North Carolina.

• Walk-on Chase Coleman has averaged 6.0 minutes backing up point guard Kihei Clark, while Jayden Nixon has played in four games.

• Forward Kadin Shedrick is redshirting this season, while Sam Hauser will sit out the season after transferring from Marquette.

OUR DEFENSE NEVER RESTS

UVA has limited eight opponents to fewer than 50 points.
The Cavaliers held Maine to 26 points, matching the fewest Virginia has allowed in the shot clock era (since 1985-86).

• UVA held both Syracuse and JMU to 34 points, marking the first time UVA has limited its first two opponents to fewer than 40 points in the shot clock era and since 1943-44.

 Syracuse's 34 points in the season-opener on Nov. 6, marked UVA's fewest points allowed to an ACC foe since holding Wake Forest to 34 on Feb. 25, 2015.

• The 34 points by Syracuse and JMU are tied for the fifth fewest for UVA in the shot clock era.

NATIONAL DEFENSIVE POINTS PER GAME
RANKINGS UNDER TONY BENNETT

Year	School	Pts/Gm	Rank
2006-07	Washington State	59.5	17th
2007-08	Washington State	56.4	3rd
2008-09	Washington State	55.4	1st
2009-10	Virginia	63.6	54th
2010-11	Virginia	62.4	36th
2011-12	Virginia	54.2	2nd
2012-13	Virginia	55.6	5th
2013-14	Virginia	55.7	1st
2014-15	Virginia	51.5	1st
2015-16	Virginia	60.1	2nd
2016-17	Virginia	56.4	1st
2017-18	Virginia	54.0	1st
2018-19	Virginia	56.1	1st
2019-20	Virginia	46.5	1st

UVA limited Maine to 18.6 percent shooting, second lowest for a Cavalier opponent.

• UVA limited JMU to 22.6 percent shooting, tied for fifth lowest for a Cavalier opponent.

• UVA ranks first in the NCAA in scoring defense (46.5 ppg) after

capturing its fifth NCAA scoring defense title in 2018-19 (56.1 ppg).
The Cavaliers have limited four opponents (Syracuse, JMU, Columbia and Maine) to fewer than 50 points, 29 percent or less field goal shooting and 29 percent or less 3-point shooting.

• UVA has held eight opponents below 41 percent from the field.

• The Cavaliers have forced 11 shot clock violations in 2019-20.

• UVA has out-rebounded eight opponents.

• Bennett-coached teams have led the nation in scoring defense six times and finished in the top-five nationally in 10 of 13 seasons.

WATCH ME NOW

Mamadi Diakite was named to the Oscar Robertson Trophy Player of the Year watch list from the U.S Basketball Writers Association.
Kihei Clark (Bob Cousy Award) and Diakite (Karl Malone Award) were named to Naismith Memorial Basketball Hall of Fame preseason award top-20 watch lists.

• The Cousy Award honors the nation's top point guard, while the Malone Award honors the top power forward.

Diakite was also one of 50 players named to the Naismith Trophy
Player of the Year watch list and one of 20 players named to the
NABC Division I Player of the Year preseason watch list.

• Diakite was also named to the Wooden Award Preseason Top 50 List.

RECORDS WATCH

Mamadi Diakite ranks fourth on UVA's career blocks list with 131.
Diakite needs 11 blocks to pass Isaiah Wilkins (141 blocks from 2015-18) for third on the list.

 Diakite's 63 blocked shots in 2018-19 rank sixth on UVA's singleseason list.

UVA VS. RANKED OPPONENTS

• UVA is 43-34 against ranked opponents in the Tony Bennett era, including a 1-0 mark in 2019-20.

• UVA went 11-3 vs. ranked foes and the 11 ranked wins marked a school record.

• The Cavaliers posted an ACC-record five ranked wins on the road in 2018-19, which tied UConn (1998-99) for the most all-time in poll history since 1948-49.

• UVA posted back-to-back wins vs. ranked opponents two times (Wisconsin and Maryland and Virginia Tech and Louisville) for the first time in the regular season since 1982.

• The Cavaliers are 157-329 vs. ranked opponents since 1953-54.

 UVA is 1-30 all-time vs. No. 1-ranked opponents (86-73 win vs. No. 1 North Carolina on Jan. 30, 1986).



TONY BENNETT 11TH SEASON PERSONAL

HEAD COACH

Birthdate: June 1, 1969 Birthplace: Clintonville, Wis.

Family: wife, Laurel; daughter, Anna; son, Eli

EDUCATION

College: Green Bay, 1992

COACHING EXPERIENCE

- 1999-00 Wisconsin (staff volunteer)
- 2000-01 Wisconsin (assistant coach)
- 2003-04 Washington State (assistant coach)
- 2004-06Washington State (associate head coach)2006-09Washington State (head coach)
- 2009- Virginia (head coach)

THE BENNETT RECORD

Year	School	Record (Conf)	Postseason
2006-07	Washington St.	26-8 (13-5)	NCAA 2nd Round
2007-08	Washington St.	26-9 (11-7)	NCAA Sweet 16
2008-09	Washington St.	17-16 (8-10)	NIT 1st Round
2009-10	Virginia	15-16 (5-11)	
2010-11	Virginia	16-15 (7-9)	
2011-12	Virginia	22-10 (9-7)	NCAA 2nd Round
2012-13	Virginia	23-12 (11-7)	NIT Quarterfinals
2013-14	Virginia	30-7 (16-2)	NCAA Sweet 16
2014-15	Virginia	30-4 (16-2)	NCAA Third Round
2015-16	Virginia	29-8 (13-5)	NCAA Elite Eight
2016-17	Virginia	23-11 (11-7)	NCAA 2nd Round
2017-18	Virginia	31-3 (17-1)	NCAA 1st Round
2018-19	Virginia	35-3 (16-2)	NCAA Champions
2019-20	Virginia	9-2 (2-0)	
Total	14 seasons	332-124	
Virginia	11 seasons	263-91	

BENNETT VS. 2019-20 OPPONENTS

DEMMETT V3.2019 20	OFFONLINIS	
Opponent	Career	Virginia
Arizona State	7-0	1-0
Boston College	9-4	9-4
Clemson	11-3	11-3
Columbia	1-0	1-0
Duke	3-11	3-11
Florida State	8-8	8-8
Georgia Tech	12-2	12-2
JMU	3-0	3-0
Louisville	10-1	10-1
Maine	1-0	1-0
UMass	0-0	0-0
Miami	8-6	8-6
Navy	1-0	1-0
North Carolina	10-8	10-7
NC State	13-2	13-2
Notre Dame	9-1	8-1
Pitt	8-2	8-1
Purdue	1-1	1-1
St. John's	2-0	2-0
South Carolina	1-1	1-1
Stony Brook	1-0	1-0
Syracuse	7-2	7-2
Vermont	1-0	1-0
Virginia Tech	14-6	14-6
Wake Forest	8-4	8-4
1		

NATIONAL RANKINGS

ASSOCIATED PRESS (Monday, Dec. 23)

ASSOCIATED FILESS (Motiluay, Dec. 25)					
1	Gonzaga (54)	13-1	1608		
2	Ohio State (9)	11-1	1520		
3	Louisville (1)	11-1	1460		
4	Duke (1)	10-1	1429		
5	Kansas	9-2	1388		
6	Oregon	10-2	1286		
7	Baylor	9-1	1207		
8	Auburn	11-0	1107		
9	Memphis	10-1	1040		
10	Villanova	9-2	950		
11	Michigan	9-3	889		
12	Butler	11-1	853		
]13	Maryland	10-2	785		
14	Michigan State	9-3	775		
15	San Diego State	12-0	763		
16	Virginia	9-2	595		
17	Florida State	10-2	583		
18	Dayton	9-2	541		
19	Kentucky	8-3	411		
20	Penn State	10-2	332		
21	Washington	9-2	326		
22	West Virginia	10-1	229		
23	Texas Tech	8-3	178		
24	Arizona	10-3	153		
25	lowa	9-3	125		
Othors ro	Athers receiving votes: Wichita State 112 Colorado 70				

Others receiving votes: Wichita State 112, Colorado 79, Xavier 68, DePaul 54, Indiana 45, Liberty 40, Utah State 36, Saint Mary's 29, Marquette 28, Tennessee 24, Northern Iowa 23, Creighton 12, **Purdue 11**, Georgetown 9, Stanford 7, BYU 4, St. John's 4, **Virginia Tech 3**, Seton Hall 2, East Tennessee State 1, Yale 1

USA TODAY COACHES (Monday, Dec. 23)

USAIC		uay, Dec. 23	/
1	Gonzaga (23)	13-1	785
2	Ohio State (7)	11-1	754
3	Duke	10-1	717
4	Louisville (2)	11-1	707
5	Kansas	9-2	676
6	Baylor	9-1	594
7	Oregon	10-2	588
8	Auburn	11-0	579
9	Villanova	9-2	502
10	Memphis	10-1	462
11	Butler	11-1	432
12	Maryland	10-2	386
13	Virginia	9-2	362
14	San Diego State	12-0	356
15	Michigan	9-3	338
16	Michigan State	9-3	311
17	Florida State	10-2	298
18	Dayton	9-2	281
19	Kentucky	8-3	220
20	Washington	9-2	158
21	Penn State	10-2	146
22	Texas Tech	8-3	105
23	West Virginia	10-1	88
24	Arizona	10-3	85
25	Wichita State	10-1	70

Others receiving votes: Iowa 54, Colorado 42, Seton Hall 37, Xavier 36, Tennessee 34, Utah State 30, **Purdue 26**, Northern Iowa 24, Marquette 24, Stanford 17, Creighton 15, Indiana 14, Saint Mary's 12, **North Carolina 11**, DePaul 9, VCU 7, Liberty 5, Arkansas 2, Oklahoma 1

2019-20 Opponents in Bold

ABOUT THE 2019-20 SCHEDULE

 Three of Virginia's opponents are ranked in the AP Top-25 poll (Louisville, Duke and Florida State), while two (Purdue and Virginia Tech) received votes.

• The Cavaliers will play 13 games against 2019 NCAA Tournament teams: home games against Duke, Florida State, Louisville, North Carolina, Syracuse, Vermont and Virginia Tech; road contests at Florida State, Louisville, North Carolina, Purdue, Syracuse and Virginia Tech.

• UVA defeated First Four NCAA Tournament team Arizona State in

the Air Force Reserve Tip-Off Tournament championship on Nov. 24. • Two opponents (Clemson and NC State) participated in the 2019 National Invitation Tournament.

VIRGINIA PICKED FOURTH IN THE ACC

Virginia was picked to finish fourth in the ACC preseason poll.
The Cavaliers, who were picked second and finished first last season, have finished at or higher than their predicted finish in 10 of the last 11 seasons.

 Duke is the preseason favorite, followed by North Carolina, Louisville, Virginia, Florida State, NC State, Notre Dame, Syracuse, Miami, Pitt, Clemson, Georgia Tech, Boston College, Virginia Tech and Wake Forest.

DIAKITE EARNS PRESEASON ALL-ACC HONORS

• Mamadi Diakite was named the preseason All-ACC first team.

• Diakite was joined on the All-ACC first team by preseason ACC Player of the Year Jordan Nwora (Louisville), Tre Jones (Duke), Cole Anthony (North Carolina) and John Mooney (Notre Dame).

2018-19 IN REVIEW

• Virginia claimed its first NCAA National Championship.

• The Cavaliers had a school-record 35 wins.

• UVA captured a share of its ninth ACC regular-season title.

The Cavaliers earned their fifth No. 1 seed for the ACC Tournament.
The Cavaliers advanced to their third NCAA Final Four (1981, 1984, 2019), seventh Elite Eight (first since 2016) and 10th Sweet 16.
Virginia has 29 or more wins in five of the last six seasons.

• UVÅ is 64-6 in past two seasons (31-3 & 35-3) becoming second ACC program with no more than three losses in consecutive seasons (NC State 73-74).

• UVA won 25 or more games for the ninth time with five of the nine under 10th year head coach Tony Bennett.

• UVA won 23 or more games for a school-best seventh straight year.
• UVA won 16 or more ACC games for the fourth time (2014, 2015,

2018, 2019).

• The Cavaliers have won 11 or more ACC games for a school-record seven consecutive seasons.

• UVA has won 15 or more home games in six of the last seven years.

• UVA has captured an ACC-record five ranked road wins, tied for

most all-time with UConn (1998-99).

• UVA set a school record with 11 wins vs. ranked opponents.

THE ELECTRIC 70s AND AWESOME 80s

Virginia scored 70 or more points in 21 games (19-2) last season and is 125-8 when scoring at least 70 points under Tony Bennett.
UVA scored 80 or more points in nine games (9-0) and is 35-1 when scoring 80 or more points under Bennett with its lone loss a 93-81 decision at North Carolina in 2012-13.

- Bennett was 4-0 when scoring 80+ points at Washington State.
- UVA scored 100 points against Marshall for the first time under Tony
- Bennett and added 97 points against Coppin State.

• UVA is 4-0 all-time when scoring 90 or more points under Bennett.

MORE THAN MANAGERS

• Virginia men's basketball managers and Charlottesville natives Grant Kersey and Matt Palumbo saw two minutes of action for the Cavaliers against JMU.

• Palumbo made his collegiate debut, while Kersey saw action in 10 games in a similar role last season.

• Coach Tony Bennett calls his team managers the "ultimate servants" of the Virginia men's basketball program.

CAVALIERS IN THE NBA

 Malcolm Brogdon (Indiana), Joe Harris (Brooklyn), De'Andre Hunter (Atlanta), Ty Jerome (Phoenix), Mike Scott (Philadelphia) and Devon Hall (Oklahoma City) are former Cavaliers who played or are playing in the NBA this season.

• Brodgon, who earned NBA Rookie of the Year honors for Milwaukee in 2016-17, is in his fourth season and first with Indiana.

Harris is in his fifth NBA season (fourth with Brooklyn) and was the 2019 NBA All-Star Three-Point champion.

• Scott is in his eighth NBA season and second season with the Sixers.

- Hunter and Jerome were NBA first-round picks.
- Kyle Guy (Sacramento) is signed to a two-way contract.

• In addition, Dallas head coach Rick Carlisle is a Virginia alum who helped the Cavaliers to their last NCAA Final Four in 1984.

ABDUR-RAHIM, BEEKMAN AND MCCORKLE SIGN NLIS

 Virginia announced the signings of guards Jabri Abdur-Rahim (Short Hills, N.J./Blair Academy), Reece Beekman (Baton Rouge, La./ Scotlandville High School) and Carson McCorkle (Greensboro, N.C./ Greensboro Day School) on Nov. 14.

The 6-7, 205-pound Abdur-Rahim averaged 16.7 points and 8.7 rebounds during his junior season at Blair Academy in 2018-19. Abdur-Rahim was named New Jersey Gatorade Player of the Year after leading Blair Academy to the Prep A state championship.
Beekman, a 6-2, 165-pound point guard, averaged 21.9 points, 10.2 rebounds and 10.2 assists as a junior for Scotlandville in 2018-19. He was named first-team all-state from USA Today and the Louisiana Sports Writers Association.

• The 6-3, 173-pound McCorkle tallied 15.9 points per game en route to AP and NCISAA 4A All-State honors at Greensboro Day School.

ON THE HORIZON

 No. 16 Virginia returns to ACC action against Virginia Tech on Saturday, Jan 4. Tipoff at John Paul Jones Arena is set for 2 p.m. on Regional Sports Networks.

-20 UNIVERSITY OF VI	RGINIA C	AVALIERS			
Name	Pos.	Ht.	Wt.	Yr.	Hometown/High School [Previous College]
Kihei Clark *	So.	G	5-9	163	Woodland Hills, Calif./Taft Charter
Braxton Key *	Sr.	G	6-8	230	Charlotte, N.C./Oak Hill Academy/Alabama
Justin McKoy	Fr.	F	6-8	221	Cary, N.C./Panther Creek
Jayden Nixon *	So.	G	6-3	192	Charlottesville, Va./Choate Rosemary Hall (Conn.)
Sam Hauser %	Sr.	F	6-8	225	Stevens Point, Wis./SPASH/Marquette
Chase Coleman	Fr.	G	5-9	154	Norfolk, Va./Maury
Casey Morsell	Fr.	G	6-3	195	Fort Washington, Md./St. John's College
Kadin Shedrick	Fr.	F	6-11	214	Raleigh, N.C./Holly Springs
Francisco Caffaro	R-Fr.	C	7-0	244	El Trebo, Sante Fe, Argentina/NBA Global Academy
Kody Stattmann *	So.	G	6-7	200	Bentley Park, Queensland, Australia/St. Augustine's College
Austin Katstra **	Jr.	F	6-6	227	Charlottesville, Va./Albemarle
Mamadi Diakite ***	R-Sr.	F	6-9	224	Conakry, Guinea, Africa/Blue Ridge School (Va.)
Jay Huff **	R-Jr.	F	7-1	243	Durham, N.C./Voyager Academy
Tomas Woldentensae	Jr.	G	6-5	196	Bologna, Italy/Indian Hills Community College (Iowa)
	Name Kihei Clark * Braxton Key * Justin McKoy Jayden Nixon * Sam Hauser % Chase Coleman Casey Morsell Kadin Shedrick Francisco Caffaro Kody Stattmann * Austin Katstra ** Mamadi Diakite *** Jay Huff **	NamePos.Kihei Clark *So.Braxton Key *Sr.Justin McKoyFr.Jayden Nixon *So.Sam Hauser %Sr.Chase ColemanFr.Casey MorsellFr.Francisco CaffaroR-Fr.Kody Stattmann *So.Austin Katstra **Jr.Mamadi Diakite ****R-Sr.Jay Huff **R-Jr.Tomas WoldentensaeJr.	NamePos.Ht.Kihei Clark *So.GBraxton Key *Sr.GJustin McKoyFr.FJayden Nixon *So.GSam Hauser %Sr.FChase ColemanFr.GCasey MorsellFr.GKadin ShedrickFr.FFrancisco CaffaroR-Fr.CKody Stattmann *So.GAustin Katstra **Jr.FMamadi Diakite ***R-Sr.FJay Huff **R-Jr.F	Kihei Clark * So. G 5-9 Braxton Key * Sr. G 6-8 Justin McKoy Fr. F 6-8 Jayden Nixon * So. G 6-3 Sam Hauser % Sr. F 6-8 Chase Coleman Fr. G 5-9 Casey Morsell Fr. G 6-3 Kadin Shedrick Fr. F 6-11 Francisco Caffaro R-Fr. C 7-0 Kody Stattmann * So. G 6-7 Austin Katstra *** Jr. F 6-6 Mamadi Diakite **** R-Sr. F 6-9 Jay Huff ** R-Jr. F 7-1 Tomas Woldentensae Jr. G 6-5	Name Pos. Ht. Wt. Yr. Kihei Clark * So. G 5-9 163 Braxton Key * Sr. G 6-8 230 Justin McKoy Fr. F 6-8 221 Jayden Nixon * So. G 6-3 192 Sam Hauser % Sr. F 6-8 225 Chase Coleman Fr. G 6-3 195 Kadin Shedrick Fr. F 6-11 214 Francisco Caffaro R-Fr. C 7-0 244 Kody Stattmann * So. G 6-7 207 Austin Katstra *** Jr. F 6-6 227 Mamadi Diakite **** R-Sr. F 6-9 224 Jay Huff ** R-Jr. F 7-1 243

* - denotes letters earned; % - will sit of 2019-20 season due to NCAA transfer rules

Head Coach: Tony Bennett (Green Bay'92/11th season); Associate Head Coach: Jason Williford (Virginia '95/11th season) Assistant Coaches: Brad Soderberg (UW-Stevens Point'85/5th season), Orlando Vandross (AIC '92/5th season) Director of Recruiting/Player Development: Kyle Getter (Hanover College '01/2nd season) Director of Scouting/Recruiting: Larry Mangino (Montclair State '83/4th season)

Director of Player Development/Coaching Staff Consultant: Kirk Penney (Wisconsin '15/1st season)

Director of Player Personnel: Johnny Carpenter (Virginia '13/5th season)

Associate AD for Men's Basketball: Ronnie Wideman (Washington State '06/11th season)

Strength and Conditioning Coach: Mike Curtis (Virginia '98/10th season); Athletic Trainer: Ethan Saliba (Kansas '79/36th season)

MEDIA INFORMATION

VIRGINIA MEDIA RELATIONS OFFICE

The UVA athletics media relations office is located in John Paul Jones Arena. Regular business hours are 9 a.m. to 5 p.m., Monday through Friday.

PRESS CREDENTIALS

Media members interested in obtaining season or game credentials should apply online at www.sportssystems.com/virginiahoops. Credential requests should be submitted no later than seven (7) days prior to the game. Credentials that can't be mailed will be held for pickup at the will call window at John Paul Jones Arena. You must have a press pass to be admitted to the media area and the press room.

PHOTO CREDENTIALS

All photographers and camera operators must wear a visible credential issued by the Virginia athletics media relations office. Photographers work from the baselines at both ends of the court at John Paul Jones Arena. Live television is given top priority for courtside space.

PRESS PARKING

Press parking passes are provided upon request on a limited basis. Please request your parking pass during the online credential application process.

INTERVIEWS

All requests for interviews with Virginia basketball coaches and players should be made through Erich Bacher in the athletics media relations office. It is requested you allow the athletics media relations staff at least one day to arrange an interview.

POSTGAME INTERVIEWS

Virginia head coach Tony Bennett, two Virginia student-athletes and the visiting head coach will meet with media representatives in the press room after each game at John Paul Jones Arena. Coach Bennett will be available in the press room approximately 10 minutes after the conclusion of the game, followed by two Virginia student-athletes or the visiting coach. Other Virginia players will be available upon request near the JPJ press room.

UVA SPORTS APP

The Virginia Sports mobile app is available for download by searching for "Virginia Athletics" or "UVA sports." The App features features news, live stats, schedules, results and news information for each of UVA sports programs, articles from Jeff White, audio and video content and more.

RADIO

Each visiting school is allowed one radio broadcast from John Paul Jones Arena. The Virginia athletics media relations office provides two ISDN lines and three business touchtone lines for use by the visiting broadcast crew. Radio network crews work from a courtside location at the scorer's table. Three seats are available at the table for visiting radio crews.

GAME SERVICES

Information packets are available before each game at John Paul Jones Arena, and a full statistical summary and play-byplay sheets are distributed at halftime and after the game. Head coach and player quotes will be available after postgame interviews. A pregame meal is served for working members of the media in the press room on the event level of John Paul Jones Arena.

TELEPHONES/WIRELESS

Should you require your own telephone for game coverage, please contact Erich Bacher in the Virginia athletics media relations office. A wireless network is available at John Paul Jones Arena for media. A UVA media relations representative will provide login directions.

ACC COACHES TELECONFERENCE

The 2020 ACC Men's Basketball Weekly Teleconference begins Monday, Jan. 6, 2020, and continues each Monday through March 2. Each coach will have 10 minutes to make an opening statement and answer questions. There will be an instant replay of each teleconference on the Conference's internet site TheACC. com each Monday afternoon. Coaches whose teams play on Monday evening will not participate in that day's teleconference.

Here is head coach Tony Bennett's (and Virginia's ACC weekly opposing coach) 2020 ACC Teleconference schedule:

<u>Monday, Jan. 6</u> 11:30 a.m. (Christian 10:30 a.m., Boeheim 11:50 a.m.)

<u>Monday, Jan. 13</u> 11:30 a.m. (Pastner 10:50 a.m., Hamilton 12:20 p.m.)

Monday, Jan. 27 11:30 a.m. (Hamilton Noon)

<u>Monday, Feb. 3</u> 11:30 a.m. (Brownell 10:40 a.m., Mack Noon)

<u>Monday, Feb. 10</u> 11:30 a.m. (Williams 11:40 a.m., Brey 12:20 p.m.)

<u>Monday, Feb. 17</u> 11:30 a.m. (Christian 10:30 a.m., Capel 11:10 a.m.)

<u>Monday, Feb. 24</u> 11:30 a.m. (Krzyzewski 12:10 p.m., Young 12:30 p.m.)

Monday, March 2 11:30 a.m. (Larrañaga 11 a.m., Mack Noon)

VIRGINIA RECORD BOOK CAREER BLOCKS

<u>NO.</u>	NAME	CAREER BLOCKS
1.	Ralph Sampson (1980-83)	462
2.	Chris Alexander (1993-96)	148
3.	Isaiah Wilkins (2015-18)	141
4.	Mamadi Diakite (2017-)	131
5.	Travis Watson (2000-03)	130
6.	Kris Hunter (1997-99)	126
7.	Jason Clark (2002-05)	112
8.	Steve Castellan (1976-79)	108
	Assane Sene (2009-12)	108
10.	Darion Atkins (2012-15)	102

UVA'S RECORD UNDER TONY BENNETT WHEN..

	All	2019-20
Leading at the half	210-25	9-0
Trailing at the half	46-61	0-2
Tied at the half	7-5	0-0
Playing Overtime	5-9	0-0
Shooting 50% or better	105-8	0-0
Shooting between 40-49.9%	123-33	5-1
Shooting less than 40%	35-50	4-1
Opponents shoot 50% or better	18-25	0-1
Opponents shoot less than 50%	245-66	9-1
UVA outrebounds its opponent	188-28	8-1
Opponent outrebounds UVA	68-60	1-1
Teams are tied in rebounds	7-3	0-0
UVA has 10 or more steals	22-3	0-0
UVA shoots 70% FT or better	157-46	5-1
UVA shoots less than 70% FT	106-45	4-1
Scoring less than 50 points	9-16	3-1
Scoring 50-59 points	35-35	3-1
Scoring 60-69 points	94-31	3-0
Scoring 70-79 points	90-7	0-0
Scoring 80-89 points	31-1	0-0
Scoring more than 90 points	4-0	0-0
Allowing fewer than 50 points	95-2	8-0
Allowing fewer than 40 points	26-0	3-0
Playing in John Paul Jones Arena	149-27	6-1
Playing on the road	66-45	1-1
Playing on a neutral court	47-19	2-0
Game decided by 1-4 points	31-36	1-0
Game decided by 5-10 points	57-23	2-0
Game decided by 11+ points	173-32	6-2
Playing at night	180-61	4-1
Playing in the afternoon	83-29	5-1
Playing on Monday	26-11	0-0
Playing on Tuesday	44-7	1-0
Playing on Wednesday	40-12	3-1
Playing on Thursday	20-9	0-0
Playing on Friday	28-10	0-0
Playing on Saturday	71-32	2-0
Playing on Sunday	34-10	3-1
Playing in November	66-11	6-0
Playing in December	47-12	2-2
Playing in January	61-19	0-0
Playing in February	48-27	0-0
Playing in March	40-22	0-0
Playing in April	2-0	0-0
· · · · · · · · · · · · · · · · · · ·		

VIRGINIA IN THE POLLS

Date	AP	USA Today
Preseason	11	9
Nov. 11	9	9
Nov. 18	7	6
Nov. 25	7	6
Dec. 2	5	2
Dec. 9	9	8
Dec. 16	9	7
Dec. 23	16	13



Official Basketball Box Score -- Game Totals -- Final Statistics Virginia vs Syracuse 11/06/19 9:00 pm at

Virginia 48 • 1-0,1-0 ACC

			Total	3-Ptr		Rel	ooun	ds							
##	Player		FG-FGA	FG-FGA	FT-FTA	Off	Def	Tot	PF	TP	Α	TO	Blk	Stl	Min
25	Mamadi Diakite	f	6-10	0-0	0-0	4	2	6	1	12	1	2	2	1	35
00	Kihei Clark	g	3-9	2-8	2-2	0	11	11	0	10	7	3	0	1	40
02	Braxton Key	g	3-10	0-5	1-2	1	9	10	2	7	2	2	0	2	33
13	Casey Morsell	g	1-6	1-6	0-0	1	1	2	2	3	1	2	1	0	26
53	Tomas Woldetensae	g	0-4	0-3	0-0	0	0	0	1	0	0	2	0	0	13
04	Justin McKoy		0-0	0-0	0-0	0	0	0	0	0	0	1	0	0	3
23	Kody Stattmann		2-4	1-3	0-0	1	2	3	0	5	2	1	1	0	21
30	Jay Huff		5-6	0-0	1-2	2	10	12	1	11	1	2	0	0	29
	Team					1	2	3				1			
	Totals		20-49	4-25	4-6	10	37	47	7	48	14	16	4	4	200
3FC	6 % 1st Half: 2-12 16.7%	2nd	d half: 2-	-25 36.0 -13 15.4 -4 75.0	% Gan		20-49 4-25 4-6	16	.8% .0% .7%						Deadball ebounds 1

Syracuse 34 • 0-1,0-1 ACC

			Total	3-Ptr		Reb	oun	ds							
##	Player		FG-FGA	FG-FGA	FT-FTA	Off I	Def	Tot	PF	TP	Α	TO	Blk	Stl	Min
21	Marek Dolezaj	f	2-8	0-2	0-0	3	6	9	3	4	2	2	0	0	40
33	Elijah Hughes	f	4-14	3-10	3-5	0	5	5	2	14	1	1	1	1	40
34	Bourama Sidibe	f	1-2	0-0	0-0	0	2	2	4	2	0	1	0	1	22
05	Jalen Carey	g	1-6	0-0	0-2	2	3	5	0	2	1	1	0	1	18
35	Buddy Boeheim	g	3-12	1-8	0-0	0	2	2	1	7	1	1	1	1	32
00	Bryce Goodine		0-2	0-2	0-0	0	0	0	0	0	0	0	0	0	8
01	Quincy Guerrier		0-4	0-3	0-0	0	0	0	1	0	0	0	0	1	13
11	Joseph Girard III		1-6	1-4	0-0	0	0	0	1	3	2	2	0	0	22
14	Jesse Edwards		1-1	0-0	0-0	0	1	1	0	2	0	0	1	0	5
	Team					3	1	4				1			
	Totals		13-55	5-29	3-7	8	20	28	12	34	7	9	3	5	200
3FG	% 1st Half: 7-27 25.94 % 1st Half: 3-14 21.44 % 1st Half: 2-5 40.04	% 2nd	d half: 2	-28 21.4 -15 13.3 -2 50.0	3% Gan		3-55 5-29 3-7	17	.6% .2% .9%						Deadball ebounds 1
Offic	ials: Clarence Armstrong,	oug Si	mons,Jam	nie Luckie											

Technical fouls: Virginia-None. Syracuse-None. Attendance: 22518

2019-20 Men's Basketball. Round: 0. Syracuse vs Virginia. Played at Carrier Do

Score by periods	1st	2nd	Total
Virginia	25	23	48
Syracuse	19	15	34

Official Basketball Box Score - Game Totals - Final Statistics Columbia vs Virginia 11/16/19 12:00 pm at

Columbia 42 • 1-3.0-0 Ivy Leag

 \mathbb{V}

			Total	3-Ptr		Ret	oun	ds							
##	Player		FG-FGA	FG-FGA	FT-FTA	Off	Def	Tot	PF	TP	А	то	Blk	Stl	Min
13	Randy Brumant	f	3-7	3-6	0-0	0	4	4	4	9	1	1	2	1	30
24	Ike Nweke	f	3-9	0-0	1-2	6	3	9	0	7	0	1	1	0	22
20	Jake Killingsworth	g	1-5	0-4	0-0	0	2	2	1	2	2	0	0	1	18
21	Mike Smith	g	6-14	2-4	2-2	0	3	3	1	16	2	6	0	1	37
33	Tai Bibbs	g	0-3	0-1	0-0	0	2	2	2	0	0	0	0	0	16
01	Luke Bolster		0-1	0-0	0-0	1	0	1	0	0	0	0	0	0	4
04	Jack Forrest		0-3	0-2	0-0	0	2	2	0	0	1	1	0	0	19
12	Cameron Shockley-Oke		0-3	0-1	0-0	1	4	5	2	0	0	2	0	0	20
32	Maka Ellis		2-9	1-3	1-2	0	2	2	0	6	1	1	0	1	26
50	Joseph Smoyer		1-2	0-0	0-0	2	0	2	3	2	0	1	1	0	8
_	Team					2	2	4				1			
	Totals		16-56	6-21	4-6	12	24	36	13	42	7	14	4	4	200
3FC	6 % 1st Half: 2-10 20.0%	2nd	half: 4	28 32.1 11 36.4 -4 75.0	% Gan	ne:	6-56 5-21 4-6	28	.6% .6% .7%						Deadball ebounds 2

Virginia 60 • 3-0,1-0 ACC

VII	ginia 60 • 3-0,1-0 AC	5													
			Total	3-Ptr		Ret	ooun	ds							
##	Player		FG-FGA	FG-FGA	FT-FTA	Off	Def	Tot	PF	TP	Α	то	Blk	Stl	Min
25	Mamadi Diakite	f	4-10	1-3	4-6	3	5	8	1	13	0	2	0	1	20
00	Kihei Clark	g	4-9	2-3	0-0	0	3	3	1	10	5	1	1	0	30
02	Braxton Key	g	4-7	0-1	1-3	4	5	9	0	9	0	0	0	1	21
23	Kody Stattmann	g	1-6	0-2	1-1	0	2	2	1	3	1	1	3	0	29
53	Tomas Woldetensae	g	2-7	1-2	0-0	0	6	6	3	5	0	0	0	1	33
04	Justin McKoy		0-2	0-0	0-0	0	0	0	0	0	0	1	0	0	12
05	Jayden Nixon		0-0	0-0	0-0	0	0	0	0	0	0	0	0	0	1
12	Chase Coleman		1-1	0-0	0-0	0	0	0	0	2	1	0	0	1	4
13	Casey Morsell		1-6	0-3	0-2	0	3	3	1	2	1	1	0	1	24
22	Francisco Caffaro		1-1	0-0	1-2	0	0	0	2	3	0	2	0	1	7
30	Jay Huff		6-10	1-1	0-0	4	2	6	0	13	2	1	5	2	19
	Team					3	2	5							
	Totals		24-59	5-15	7-14	14	28	42	9	60	10	9	9	8	200
3FG	6 % 1st Half: 13-28 46.4% 6 % 1st Half: 3-8 37.5% 6 % 1st Half: 2-5 40.0%	2nd		-31 35.5 -7 28.6 -9 55.6	5% Gan		24-59 5-15 7-14	33	.7% .3% .0%						Deadball ebounds 4

Officials: Anthony Burris,AJ Desai,Lee Cassell Technical fouls: Columbia-None. Virginia-None. Attendance: 13736 2019-20 Men's Basketball. Round: 0. Columbia vs Virginia. Played at John Paul

Score by periods	1st	2nd	Total
Columbia	17	25	42
Virginia	31	29	60



James Madison 34 • 1-1,0-0 CAA

Total

3-Ptr

4CC

ACC

Official Basketball Box Score -- Game Totals -- Final Statistics James Madison vs Virginia 11/10/19 6:00 pm at

Rebounds

## Player	FG-FGA	FG-FGA	FT-FTA	Off Def Tot	PF TF	A	то	Blk	Stl Min
11 Zach Jacobs		2-5	1-2	4 3 7	2 9		4	1	0 36
23 Michael Christmas	1-5	0-2	1-2	1 7 8	1 3		1	0	0 24
01 Matt Lewis		4-9	0-0	0 10 10	2 14		2	0	1 35
03 Deshon Parker		0-2	0-0	0 2 2	0 0		3	0	1 29
05 Darius Banks		2-7	0-2	0 3 3	4 6		2	0	1 35
04 Zyon Dobbs	0-0	0-0	0-0 0-0	$ \begin{array}{cccc} 0 & 0 & 0 \\ 1 & 0 & 1 \end{array} $	0 0		1 0	0 0	0 4
13 Quinn Richey14 Jayvis Harvey	1-4	0-0	0-0	0 2 2	1 2		2	0	0 16
22 Julien Wooden	0-3	0-2	0-0	0 2 2	1 0		4	0	0 15
35 Devon Flowers	0-1	0-1	0-0	0 0 0	0 0		0	0	0 2
Team				1 0 1					
Totals	12-53	8-31	2-6	7 29 36	11 34	6	19	1	3 200
3FG % 1st Half: 5-15 33.3% 2r	id half: 3	-28 14.3 -16 18.8	3% Gan	ne: 8-31 25	.6%				Deadball Rebounds 3
FT % 1st Half: 2-6 33.3% 2r Virginia 65 • 2-0,1-0 ACC	ıd half: C	-0 0.0)% Gan	ne: 2-6 33	.3%				5
	Total	3-Ptr	I	Rebounds					.1
## Player	-	FG-FGA			PF TF	-	TO		Stl Min
25 Mamadi Diakite	0.7	1-3	2-4	3 10 13	1 19		0	2	1 29
00 Kihei Clark		1-5	0-0 2-2	1 2 3 3 7 10	0 5		3	0 0	2 28 1 29
02 Braxton Key 03 13 Casey Morsell 03		2-3 0-5	0-0	0 3 3	0 14 3 C		1 2	1	0 26
13 Casey Morsell g	2.0	0-6	4-4	1 1 2	2 8		2	1	2 31
01 Matt Palumbo	0-1	0-1	0-0	0 0 0	0 0		0	Ō	0 2
04 Justin McKoy	2-4	0-0	0-0	0 2 2	2 4		1	0	0 12
05 Jayden Nixon	1-2	0-1	0-0	1 0 1	1 2	0	0	0	0 4
11 Grant Kersey	1-1	0-0	0-0	1 0 1	0 2		0	0	0 2
12 Chase Coleman	0-3	0-1	0-0	0 0 0	0 0		0	0	0 7
24 Austin Katstra	0-2	0-0	0-0	0 5 5	0 0		0	0	0 3
30 Jay Huff Team	5-6	0-0	1-4	3 4 7 2 1 3	1 11	2	1	2	2 27
Totals	26-68	4-25	9-14	15 35 50	10 65	11	10	6	8 200
		-				1		Ũ	
	id half: 13 id half: 1	-33 39.4 -11 9.1			.2%				Deadball Rebounds
		-10 70.0			.3%				3
Officials: Keith Kimble, Nathan Farrel	Tod Valor	tino							
Technical fouls: James Madison-Non									
Attendance: 13524									
		diam'r a a b	for the D	In the last sectors					
2019-20 Men's Basketball. Round: 0	James Ma	dison vs \	/irginia. P	layed at John					
Score by periods 1st	2nd To	otal	/irginia. P	layed at John					
Score by periods1stJames Madison23	2nd To 11	otal 34	/irginia. P	layed at John					
Score by periods 1st	2nd To 11	otal	/irginia. P	layed at John					
Score by periods1stJames Madison23	2nd To 11	otal 34	/irginia. P	layed at John					
Score by periods 1st James Madison 23 Virginia 31	2nd To 11 3 34 0	otal 34 55		layed at John Totals Final S	tatistics			A	
Score by periods 1st James Madison 23 Virginia 31	2nd To 11 3 34 0 Basketball	otal 34 55 Box Scor Yermon	e Game t vs Vir	Totals Final S ginia	tatistics		_	A	
Score by periods 1st James Madison 23 Virginia 31	2nd To 11 3 34 0 Basketball	btal 34 55 Box Scor	e Game t vs Vir	Totals Final S ginia	tatistics		_	A	
Score by periods 1st James Madison 23 Virginia 31	2nd To 11 3 34 0 Basketball V 11 1	otal 34 55 Box Scor Yermon	e Game t vs Vir	Totals Final S ginia	tatistics			A	
Score by periods 1st James Madison 23 Virginia 31	2nd Total 11 3 34 0 Basketball V 11 1 rica	btal 34 55 Box Scor Vermon L/19/1	e Game t vs Vir	Totals Final S ginia pm at	tatistics		_	4	
Score by periods 1st James Madison 23 Virginia 31 Officia Vermont 55 • 4-1,0-0 Ame	2nd To 11 3 34 0 Basketball V 12 rica	Box Scor /ermon L/19/1	e Game t vs Vir 9 7:00	Totals Final S ginia pm at Rebounds					
Score by periods 1st James Madison 23 Virginia 31 Officia Vermont 55 • 4-1,0-0 Ame ## Player	2nd To 11 3 34 0 Basketball V 13 rica Total FG-FGA	Box Scor /ermon L/19/1	e Game t vs Vir 9 7:00	Totals Final S ginia pm at Rebounds	itatistics PF TF 3 30	-	<u>T0</u> 6		Stl Min 0 37
Score by periods 1st James Madison 23 Virginia 31 Officia Vermont 55 • 4-1,0-0 Ame ## Player	2nd To 11 2 34 0 Basketball V 13 rica FG-FGA 10-21	Box Scor /ermon L/19/1 3-Ptr FG-FGA	e Game t vs Vir 9 7:00 FT-FTA	Totals Final S ginia pm at Rebounds Off Def Tot	PF TF	2	то	Blk	Stl Min
Score by periods 1st James Madison 23 Virginia 31 Virginia 31 Vermont 55 • 4-1,0-0 Ame ## Player 03 Anthony Lamb	2nd Total 11 2 34 0 Basketball V 11 11 V 11 rica Total FG-FGA 10-21 1-1 1-1	Box Scor /ermon L/19/1 3-Ptr FG-FGA 7-14	e Game t vs Vir 9 7:00 FT-FTA 3-3	Totals Final S ginia pm at Rebounds Off Def Tot 2 2 4 1 6 7 0 5 5	PF TF 3 30 1 2 4 13	2	TO 6 1 3	Blk 0	Stl Min 0 37 1 21 1 33
Score by periods 1st James Madison 23 Virginia 31 Virginia 31 Vermont 55 • 4-1,0-0 Ame ## Player 02 Daniel Giddens 00 Stef Smith 04 Robin Duncan	2nd To 11 3 34 0 Basketball V 12 rica FG-FGA 10-21 1-1 5-15 0-2	Box Scor Box Scor rermon: L/19/1 3-Ptr FG-FGA 7-14 0-0 3-10 0-2	e Game t vs Vir 9 7:00 FT-FTA 3-3 0-0	Totals Final S ginia pm at Off Def Tot 2 2 4 1 6 7 0 5 5 1 1 2	PF TF 3 30 1 2 4 13 5 0	2 2 6	TO 6 1 3 2	Blk 0 1 0	Stl Min 0 37 1 21 1 33 0 30
Score by periods 1st James Madison 23 Virginia 31 Vermont 55 • 4-1,0-0 Ame ## Player 03 Anthony Lamb 00 Stef Smith 00 Stef Smith 04 Robin Duncan 21 Everett Duncan	2nd To 11 3 34 0 Basketball 12 rica Total FG-FGA 10-21 1-1 5-15 0-2 2-6	btal btal 34 55 Box Scorr Fermon' Vermon' Image: Scorr J-Ptr FG-FGA 7-14 0-0 3-10 0-2 1-4 Image: Scorr	e Game t vs Vir 9 7:00 FT-FTA 3-3 0-0 0-0 0-0 0-0 0-0	Totals Final S ginia pm at Off Def Tot 2 2 4 1 6 7 0 5 5 1 1 2 1 4 5	PF TF 3 30 1 2 4 13 5 0 1 5	2 2 6 1 0	TO 6 1 3 2 0	Blk 0 1 0 0	Stl Min 0 37 1 21 1 33 0 30 2 38
Score by periods 1st James Madison 23 Virginia 31 Virginia 31 Vermont 55 • 4-1,0-0 Amee ## Player 03 Anthony Lamb 02 Daniel Giddens 03 Ket Smith 04 Robin Duncan 02 Leverett Duncan 03 Aaron Deloney	2nd Tot 11 3 34 0 Basketball V 13 13 Frica Total FG-FGA 10-21 1-1 5-15 0-2 2-6 0-2 0-2	Box Scorr /ermoni //19/1 3-Ptr FG-FGA 7-14 0-0 3-10 0-2 1-4 0-1	e Game t vs Vir 9 7:00 FT-FTA 3-3 0-0 0-0 0-0 0-0 0-0	Totals Final S ginia pm at Off Def Tot 2 2 4 1 6 7 0 5 5 1 1 2 1 4 2 0 0 0	PF TF 3 30 1 2 4 13 5 0 1 5 1 0	2 2 6 1 0 0	TO 6 1 3 2 0 0	Blk 0 1 0 0 0	Stl Min 0 37 1 21 1 33 0 30 2 38 1 7
Score by periods 1st James Madison 23 Virginia 31 Vermont 55 • 4-1,0-0 Ame ## Player 03 Anthony Lamb 02 Daniel Giddens 03 Stef Smith 04 Robin Duncan 01 Aaron Deloney 05 Duncan Demuth	Image: 2nd Trice Basketball V Total FG-FGA FG-FGA 10-21 1-1 5-15 0-2 0-0	Box Scor 'ermon' J-Ptr FG-FGA 7-14 0-0 3-10 0-2 1-4 0-1 0-0	e Game t vs Vir 9 7:00 FT-FTA 3-3 0-0 0-0 0-0 0-0 0-0 0-0 0-0	Totals Final S ginia pm at Off Def Tot 2 2 4 1 6 7 0 5 5 1 1 2 1 4 5 0 0 0 0	PF TF 3 30 1 2 4 13 5 0 1 5 1 0 0 0	2 2 6 1 0 0 0	TO 6 1 3 2 0 0 0	Blk 0 1 0 0 0 0	Stl Min 0 37 1 21 1 33 0 30 2 38 1 7 0 3
Score by periods 1st James Madison 23 Virginia 31 Virginia 31 Vermont 55 • 4-1,0-0 Ame ## Player 03 Anthony Lamb 02 Daniel Giddens 03 Stef Smith 04 Robin Duncan 01 Aaron Deloney 02 Duncan Demuth 12 Bailey Patella	2nd Tot 11 3 34 0 Basketball V 11 11 Sasketball V rica Total FG-FGA 10-21 1-1 5-15 0-2 2-6 0-2 0-0 0-0 0-0	Box Scorr rermon L/19/1 3-Ptr FG-FGA 7-14 0-0 3-10 0-2 1-4 0-1 0-0 0-0 0-0	e Game t vs Vir 9 7:00 FT-FTA 3-3 0-0 0-0 0-0 0-0 0-0 0-0 0-0 0-0 0-0	Totals Final S ginia pm at Off Def Tot 2 2 4 1 6 7 0 5 5 1 1 2 1 4 5 0 0 0 0 0 0 0 0 0	PF TF 3 30 1 2 4 13 5 0 1 5 1 0 0 0 0 0	2 2 6 1 0 0 0 0	TO 6 1 3 2 0 0 0 1	Blk 0 1 0 0 0 0 0 0 0	Stl Min 0 37 1 21 1 33 0 30 2 38 1 7 0 3 0 12
Score by periods 1st James Madison 23 Virginia 31 Virginia 31 Vermont 55 • 4-1,0-0 Ame ## Player 03 Anthony Lamb 02 Daniel Giddens 03 Kebin Duncan 04 Robin Duncan 02 Everett Duncan 03 Aaron Deloney 05 Duncan Demuth 12 Bailey Patella 35 Ryan Davis	Image: 2nd Trice Basketball V Total FG-FGA FG-FGA 10-21 1-1 5-15 0-2 0-0	Box Scor 'ermon' J-Ptr FG-FGA 7-14 0-0 3-10 0-2 1-4 0-1 0-0	e Game t vs Vir 9 7:00 FT-FTA 3-3 0-0 0-0 0-0 0-0 0-0 0-0 0-0	Totals Final S ginia mat pm at	PF TF 3 30 1 2 4 13 5 0 1 5 1 0 0 0	2 2 6 1 0 0 0 0	TO 6 1 3 2 0 0 0	Blk 0 1 0 0 0 0	Stl Min 0 37 1 21 1 33 0 30 2 38 1 7 0 3
Score by periods 1st James Madison 23 Virginia 31 Vermont 31 Officia Vermont 55 • 4-1,0-0 Ame ## Player 03 Anthony Lamb 02 Daniel Giddens 03 Stef Smith 04 Robin Duncan 05 Stef Smith 06 Stef Smith 07 Everett Duncan 08 Duncan Deloney 09 Sano Deloney 12 Bailey Patella 125 Ryan Davis Team Team	Znd Triangle 11 3 34 0 Basketball V 11 11 FG-FGA 10-21 1-1 5-15 0-2 2-6 0-2 0-0 0-2 2-5	btal 34 35 Box Scor rermoni L/19/1 3-Ptr FG-FGA 7-14 0-0 3-10 0-2 1-4 0-1 0-0 1-3	e Game t vs Vir 9 7:00 FT-FTA 3-3 0-0 0-0 0-0 0-0 0-0 0-0 0-0 0-0 0-0	Totals Final S ginia pm at Off Def Tot 2 2 4 1 6 7 0 5 5 1 1 2 1 4 5 0 0 0 0 0 0 0 0 0 0 2 2 2 2 4 0 0 0 0	PF TF 3 30 1 2 4 13 5 0 1 5 1 0 0 0 0 0 0 1 5	2 2 6 1 0 0 0 0 1	TO 6 1 3 2 0 0 0 0 1 0	Blk 0 1 0 0 0 0 0 0 0 0	Stl Min 0 37 1 21 1 33 0 30 2 38 1 7 0 3 0 12 0 19
Score by periods 1st James Madison 23 Virginia 31 Officia 31 Vermont 55 • 4-1,0-0 Ame ## Player 03 03 Anthony Lamb 06 02 Daniel Giddens 06 03 Kein Duncan 07 04 Robin Duncan 07 05 Duncan Deloney 08 06 Rayan Davis 12 12 Bailey Patella 12 135 Ryan Davis 12 Team Totals 14	Znd Tr 11 2 34 0 Basketball V 11 11 State Total FG-FGA 10-21 1-1 5-15 0-2 2-6 0-0 0-2 0-0 2-5 20-52 20-52	Box Scor Fermonic J-Ptr FG-FGA 7-14 0-0 3-10 0-2 1-4 0-1 0-0 1-3 12-34	e Game t vs Vir 9 7:00 FT-FTA 3-3 0-0 0-0 0-0 0-0 0-0 0-0 0-0 0-0 0-0	Totals Final S ginia pm at Off Def Tot 2 2 4 1 6 7 0 5 5 1 1 2 1 4 5 0 0 0 0 0 0 0 0 0 0 2 2 2 2 4 0 0 0 7 22 29	PF TF 3 30 1 2 4 13 5 0 1 5 1 0 0 0 0 0 0 1 5 1 5 1 5 1 5 1 5 1 5 1 5 5 7 1 5 1 5 1 5 1 5 1 5 1 5 1 5 1 5 1 5 1 5	2 2 6 1 0 0 0 0	TO 6 1 3 2 0 0 0 0 1 0	Blk 0 1 0 0 0 0 0 0 0	Stl Min 0 37 1 21 1 33 0 30 2 38 1 7 0 3 0 12 1 7 0 3 0 12 0 19 5 200
Score by periods 1st James Madison 23 Virginia 31 Virginia 31 Vermont 55 • 4-1,0-0 Ame ## Player 02 Anthony Lamb 02 Daniel Giddens 03 Stef Smith 04 Robin Duncan 05 Duncan Deloney 06 Duncan Demuth 12 Bailey Patella 35 Ryan Davis Team Totals FG % 1st Half: 7-23 30.4% 21	Znd Tri 11 3 34 0 Basketball V 11 11 34 0 FG-FGA 10-21 1-1 5-15 5-2 2-6 0-0 0-0 2-5 20-52 20 half: 13	Box Score 3-Ptr FG-FGA 7-14 0-0 3-10 0-2 1-4 0-0 1-3 12-34 -29 -29	e Game t vs Vir 9 7:00 FT-FTA 3-3 0-0 0-0 0-0 0-0 0-0 0-0 0-0 0-0 0-0	Totals Final S ginia pm at Off Def Tot 2 2 4 1 6 7 0 5 5 1 1 2 1 4 5 0 0 0 0 0 0 0 0 0 0 0 2 2 2 4 1 4 5 0 0 0 0 0 0 0 0 0 0 0 0 0 0 0 0 0 0 0	PF TF 3 3C 1 2 4 13 5 C 1 5 1 C 0 C 0 C 0 C 1 5 5 16 55 5%	2 2 6 1 0 0 0 0 1	TO 6 1 3 2 0 0 0 0 1 0	Blk 0 1 0 0 0 0 0 0 0 0	Stl Min 0 37 1 21 1 33 0 30 2 38 1 7 0 3 0 12 0 19 5 200
Score by periods 1st James Madison 23 Virginia 31 Officia 31 Vermont 55 • 4-1,0-0 Ame ## Player 02 Daniel Giddens 02 Daniel Giddens 04 Robin Duncan 05 Everett Duncan 06 Duncan Deloney 07 Duncan Demuth 12 Bailey Patella 35 Ryan Davis Team Totals	Znd Tr 11 2 34 0 Basketball V 11 11 State Total FG-FGA 10-21 1-1 5-15 0-2 2-6 0-2 0-0 0-2 2-5 20-02 0-0 0-1 11 11 5-15 0-2 2-6 0-2 0-0 0-0 2-5 20-522 dhalf: 13 dhalf: 13 dhalf: 13	Box Score 3-Ptr FG-FGA 7-14 0-0 3-10 0-2 1-4 0-0 1-3 12-34 -29 -29	e Game t vs Vir 9 7:00 FT-FTA 3-3 0-0 0-0 0-0 0-0 0-0 0-0 0-0 0-0 0-0	Totals Final S ginia pm at	PF TF 3 30 1 2 4 13 5 0 1 5 1 0 0 0 0 0 0 1 5 1 5 1 5 1 5 1 5 1 5 1 5 5 7 1 5 1 5 1 5 1 5 1 5 1 5 1 5 1 5 1 5 1 5	2 2 6 1 0 0 0 0 1	TO 6 1 3 2 0 0 0 0 1 0	Blk 0 1 0 0 0 0 0 0 0 0	Stl Min 0 37 1 21 1 33 0 30 2 38 1 7 0 3 0 12 1 7 0 3 0 12 0 19 5 200
Score by periods 1st James Madison 23 Virginia 31 Virginia 31 Vermont 55 • 4-1,0-0 Ame ## Player 03 Anthony Lamb 02 Daniel Giddens 03 Anthony Lamb 04 Robin Duncan 05 Stef Smith 06 Querett Duncan 07 Aaron Deloney 08 Ryan Davis Team Totals FG % 1st Half: 7-23 30.4% 22 FT % 1st Half: 0-0 0.0% 21	Znd Tr 11 2 34 0 Basketball V 11 11 State Total FG-FGA 10-21 1-1 5-15 0-2 2-6 0-2 0-0 0-2 2-5 20-02 0-0 0-1 11 11 5-15 0-2 2-6 0-2 0-0 0-0 2-5 20-522 dhalf: 13 dhalf: 13 dhalf: 13	Box Score 3-Ptr FG-FGA 7-14 0-0 3-10 0-2 1-4 0-1 0-0 1-3 12-34 -29 44.8 -20 -20	e Game t vs Vir 9 7:00 FT-FTA 3-3 0-0 0-0 0-0 0-0 0-0 0-0 0-0 0-0 0-0	Totals Final S ginia pm at Cff Def Tot 2 2 4 1 6 7 0 5 5 1 1 2 1 4 5 0 0 0 0 0 0 0 2 2 2 2 4 0 0 0 7 22 29 4 0 0 0 7 22 29 8	PF TF 3 30 1 2 4 13 5 0 1 5 1 0 0 0 0 0 0 0 1 5 16 55 .5%	2 2 6 1 0 0 0 0 1	TO 6 1 3 2 0 0 0 0 1 0	Blk 0 1 0 0 0 0 0 0 0 0	Stl Min 0 37 1 21 1 33 0 30 2 38 1 7 0 3 0 12 0 30 0 12 5 200 Deadball Rebounds
Score by periods 1st James Madison 23 Virginia 31 Vermont 31 Officia Vermont 55 • 4-1,0-0 Ame ## Player 03 Anthony Lamb 02 Daniel Giddens 03 Robin Duncan 04 Robin Duncan 05 Duncan Deloney 06 Duncan Demuth 12 Bailey Patella 35 Ryan Davis Team Totals FG % 1st Half: 7-23 30.4% 2r	Znd Tr 11 34 0 334 0 0 Basketball V 1: rica Total FG-FGA 10-21 1-1 5-15 0-2 2-6 0-2 0-0 0-0 2-5 20-52 0d half: 13 dd half: 3 3	Box Score 3-Ptr FG-FGA 7-14 0-0 3-10 0-2 1-4 0-1 0-0 1-3 12-34 -29 44.6 -20 40.6 -3 100	e Game t vs Vir 9 7:00 FT-FTA 3-3 0-0 0-0 0-0 0-0 0-0 0-0 0-0 0-0 0-0	Totals Final S ginia pm at Cff Def Tot 2 2 4 1 6 7 0 5 5 1 1 2 1 4 5 0 0 0 0 0 0 0 2 2 2 2 4 0 0 0 7 22 29 4 0 0 0 7 22 29 8	PF TF 3 30 1 2 4 13 5 0 1 5 1 0 0 0 0 0 0 0 1 5 16 55 .5%	2 2 6 1 0 0 0 0 1	TO 6 1 3 2 0 0 0 0 1 0	Blk 0 1 0 0 0 0 0 0 0 0	Stl Min 0 37 1 21 1 33 0 30 2 38 1 7 0 3 0 12 0 30 0 12 5 200 Deadball Rebounds
Score by periods 1st James Madison 23 Virginia 31 Officia 31 Vermont 55 • 4-1,0-0 Ame ## Player 03 Anthony Lamb 02 Daniel Giddens 03 Stef Smith 04 Robin Duncan 05 Duncan Deloney 05 Duncan Demuth 12 Bailey Patella 13 Ryan Davis Team Totals FG % 1st Half: 7-23 30.4% 27 3FG % 1st Half: 7-23 30.4% 27 Virginia 61 • 4-0,1-0 ACCC 28 29	Znd Tri 11 3 34 0 Basketball V 11 11 State Total FG-FGA 10-21 1-1 5-15 0-2 2-6 0-0 0-2 0-0 2-05 0-10 2-52 010 Half: 13 0117 3 0118 Half: 3 020-52 10 020-52 10 01 16 020-52 10 018 13 020-52 10 018 13 020-52 10 018 13 019 16 02 13 02 14	Box Scor rermon J-Ptr FG-FGA 7-14 0-0 3-10 0-2 1-4 0-1 0-0 1-3 100 3-Ptr	e Game t vs Vir 9 7:00 FT-FTA 3-3 0-0 0-0 0-0 0-0 0-0 0-0 0-0 0-0 0-0	Totals Final S ginia pm at Off Def Tot 2 2 4 5 1 1 2 2 0 5 1 1 2 2 0 0 0 0 0 0 2 2 0 0 0 0 7 22 0 0 7 22 0 0 7 22 0 0 7 22 0 0 7 22 12 3 12 3 12 3 12 3 12 3 14 3 15 3 16 3	PF TF 3 3C 1 2 4 13 5 0 1 5 1 0 0 0 0 0 0 0 1 5 .5% .3% 00.0	2 2 6 1 0 0 0 0 0 1 12	TO 6 1 3 2 0 0 0 1 0 1 3 13	Blk 0 1 0 0 0 0 0 0 0	Stl Min 0 37 1 21 1 33 0 30 2 38 0 3 0 12 0 19 5 200 Deadball Rebounds 0,1
Score by periods 1st James Madison 23 Virginia 31 Vermont 55 • 4-1,0-0 Ame ## Player 03 Anthony Lamb 02 Daniel Giddens 03 Stef Smith 04 Robin Duncan 05 Duncan Deloney 05 Duncan Demuth 12 Bailey Patella 35 Ryan Davis Team Totals FG % 1st Half: 7-23 30.4% 2r 7F % 1st Half: 0-0 0.0% 2r Virginia 61 • 4-0,1-0 ACCC ## Player	Znd Tri 11 3 34 0 Basketball V 11 1 Sasketball V rica Total FG-FGA 10-21 1-1 5-15 0-2 0-0 2-5 0-0 0-0 2-5 20-52 od half: 13 od half: 8 od half: 3 Total FG-FGA	Box Scor rermon J-Ptr FG-FGA 7-14 0-0 3-10 0-2 1-4 0-1 0-0 1-3 100 3-Ptr	e Game t vs Vir 9 7:00 FT-FTA 3-3 0-0 0-0 0-0 0-0 0-0 0-0 0-0 0-0 0-0	Totals Final S ginia mm pm at mm Off Def Tot 2 2 2 1 6 0 5 1 1 2 2 1 4 0 0 0 0 2 2 4 5 0 0 0 2 2 2 0 0 7 22 4 0 0 2 2 2 4 0 0 2 2 2 0 0 7 20-52 10 3-3 10 3-3	PF TF 3 30 1 2 4 13 5 0 1 5 1 0 0 0 0 0 0 0 1 5 16 55 .5%	2 2 6 1 0 0 0 0 1 1 12	TO 6 1 3 2 0 0 0 0 1 0	Blk 0 1 0 0 0 0 0 0 0	Stl Min 0 37 1 21 1 33 0 30 2 38 1 7 0 3 0 12 0 30 0 12 5 200 Deadball Rebounds
Score by periods 1st James Madison 23 Virginia 31 Vermont 55 • 4-1,0-0 Ame ## Player 03 Anthony Lamb 02 Daniel Giddens 03 Stef Smith 04 Robin Duncan 05 Duncan Deloney 05 Duncan Demuth 12 Bailey Patella 35 Ryan Davis Team Totals FG % 1st Half: 7-23 30.4% 2r FT % 1st Half: 0-0 0.0% 2r Virginia 61 • 4-0,1-0 ACCC ## Player	Znd Tr 11 3 34 0 Basketball V Total FG-FGA FG-FGA 0-2 0-0 2-5 20-52 20-52 20-52 20-52 dhalf: 13 dhalf: 3 Total FG-FGA FG-FGA 8-15	Box Scor g4 35 Box Scor ermonic L/19/1 3-Ptr FG-FGA 7-14 0-1 0-2 1-4 0-1 0-0 1-3 12-34 -29 -244.6 -3 3-Ptr FG-FGA	e Game t vs Vir 9 7:00 FT-FTA 3-3 0-0 0-0 0-0 0-0 0-0 0-0 0-0 0-0 0-0	Totals Final S ginia pm at Off Def Tot 2 2 1 6 5 1 1 2 1 4 0 0 0 0 0 0 0 0 0 0 0 0 0 0 0 0 0 0 7 22 2 4 0 0 0 2 12 2 4 5 0 7 2 2 4 0 0 0 7 22 9 3 10 2 12 3 12 3 13 1 Rebounds 0ff Def Tot <td>PF TF 3 3C 1 2 4 13 5 C 1 5 1 C 0 C 0 C 1 5 .5% .3% 00.0 PF TF</td> <td>2 2 6 1 0 0 0 0 1 1 12 A 0</td> <td>TO 6 1 3 2 0 0 0 0 1 0 1 1 3 1 3</td> <td>BIK 0 0 0 0 0 0 0 0 0 0 0 0 0 0 0 0 0 0 0</td> <td>Stl Min 0 37 1 21 1 33 0 30 2 38 1 73 0 3 0 12 0 19 5 200 Deadball Rebounds 0,1 Stl</td>	PF TF 3 3C 1 2 4 13 5 C 1 5 1 C 0 C 0 C 1 5 .5% .3% 00.0 PF TF	2 2 6 1 0 0 0 0 1 1 12 A 0	TO 6 1 3 2 0 0 0 0 1 0 1 1 3 1 3	BIK 0 0 0 0 0 0 0 0 0 0 0 0 0 0 0 0 0 0 0	Stl Min 0 37 1 21 1 33 0 30 2 38 1 73 0 3 0 12 0 19 5 200 Deadball Rebounds 0,1 Stl
Score by periods 1st James Madison 23 Virginia 31 Vermont 55 • 4-1,0-0 Ame ## Player 03 Anthony Lamb 02 Daniel Giddens 03 Kermont 04 Robin Duncan 05 Stef Smith 06 Robin Duncan 07 Duncan Demuth 12 Bailey Patella 35 Ryan Davis Team Totals FG % 1st Half: 7-23 30.4% 22 Yirginia 61 4-0,1-0 ACC ## Player 25 Mamadi Diakite	Znd Tr 11 2 34 0 Basketball V rica Total FG-FGA 1-1 5-15 0-2 0-0 0-2 0-2 0-0 0-2 0-0 dhalf: 13 dhalf: 13 dhalf: 13 rotal FG-FGA 8-15 4-7	Box Scor 3-Ptr FG-FGA 7-14 0-0 3-10 0-2 1-4 0-1 0-0 1-3 12-34 -20 40.0 -3-10 0-7 0-8 1-3 12-34 -20 40.0 -3-10 3-Ptr FG-FGA 3-3	e Game t vs Vir 9 7:00 	Totals Final S ginia pm at Off Def Tot 2 2 1 6 0 5 1 1 2 2 1 4 0 0 0 0 0 0 0 0 0 0 0 0 0 0 7 22 4 0 0 0 7 22 9 0 7 22 9 1 9 3 0 3	PF TF 3 30 1 2 4 13 5 0 0 0 0 0 0 0 16 55 .5% .3% 00.0 PF TF 1 19	2 2 2 6 1 1 0 0 0 0 0 1 1 1 2 1 2 1 2 1 2 1 2 1	TO 6 1 3 2 0 0 0 0 1 0 0 1 1 3 1 3	BIK 0 0 0 0 0 0 0 0 0 0 0 0 0 0 0 0 0 0 0	Stl Min 0 37 1 21 1 33 0 30 2 38 1 7 0 3 0 12 0 12 0 3 5 200 Deadball Rebounds 0,1 Stl Min 1 35
Score by periods 1st James Madison 23 Virginia 31 Vermont 31 Officia Vermont 55 • 4-1,0-0 Ame ## Player 03 Anthony Lamb 02 Daniel Giddens 03 Anthony Lamb 04 Robin Duncan 05 Duncan Demuth 12 Bailey Patella 35 Ryan Davis Team Totals FG % 1st Half: 7-23 30.4% 22 FT % 1st Half: 0-0 0.0% 22 Virginia 61 • 4-0,1-0 ACC ## Player 25 Mamadi Diakite 1 30 Jay Huff 1 10 00 Kihei Clark 6 02 Baraton Key 6	Image: 2nd matrix Total Basketball V 11 3 34 C Basketball V rica Total FG-FGA 10-21 1-1 5-15 0-2 0-0 0-0 2-5 20-52 0-0 dhalf: 13 dhalf: 8 dhalf: 3 Total FG-FGA 8-15 4-7 5-7 4-7	Box Scor 3-Ptr FG-FGA 7-14 0-0 3-10 0-2 1-4 0-0 1-3 12-34 -29 -29 -20 -3 3-Ptr FG-FGA 3-7tr 0-2 3-40.2 -3 -20 44.8 -20 3-Ptr FG-FGA 3-3 0-2 3-44	e Game t vs Vir 9 7:00 FT-FTA 3-3 0-0 0-0 0-0 0-0 0-0 0-0 0-0 0-0 0-0	Totals Final S ginia m gm at m Off Def Tot 2 4 1 6 7 0 5 5 1 1 2 1 4 5 0 0 0 0 0 0 0 2 2 2 2 4 0 0 0 0 2 2 2 2 4 0 0 0 0 2 2 2 2 4 0 0 0 7 2 2 ne: 12-34 35 ne: 3-3 1 Rebounds 0 6 3 4 7 0 3 4 0 5 6	PF TF 3 30 1 2 4 13 5 0 1 5 1 0 0 0 0 0 0 0 1 5 .5% .3% 00.0 PF TF 1 19 1 9 4 15 3 14	2 2 2 6 1 1 0 0 0 0 0 1 1 1 2 1 2 1 2 1 2 1 2 1	TO 6 1 3 2 0 0 0 1 0 1 1 3 1 3 1 3	Blk 0 0 0 0 0 0 0 0 0 0 0 0 0 0 0 0 0 0 0	Stl Min 0 37 1 21 1 33 0 30 2 38 1 77 0 3 0 12 0 19 5 200 Deadball Rebounds 0,1 35 1 35 1 35 1 32 0 39
Score by periods 1st James Madison 23 Virginia 31 Vermont 31 Officia Vermont 55 • 4-1,0-0 Ame ## Player 03 Anthony Lamb 02 Daniel Giddens 03 Anthony Lamb 04 Robin Duncan 21 Everett Duncan 21 Everett Duncan 22 Everett Duncan 23 Ryan Davis Team Totals FG % 1st Half: 7-23 7FG % 1st Half: 7-23 7FG % 1st Half: 7-23 7FG % 1st Half: 7-24 Yirginia 61 • 4-0,1-0 ACC ## Player 25 Mamadi Diakite 30 Jay Huff 00 Kihei Clark 02 Braxton Key	Znd Tr 11 2 34 0 Basketball V rica Total FG-FGA 10-21 1-1 5-15 0-2 2-6 0-2 0-0 0-2 0-0 dhalf: 13 dhalf: 13 idhalf: 3 Total FG-FGA 8-15: 4-7 5-7: 4-7 1-7 1-7	Box Scor 3-Ptr FG-FGA 7-14 0-0 3-10 0-2 1-4 0-1 0-2 1-3 12-34 -29 -244.8 -20 -3-100 3-Ptr FG-FGA 3-3 0-2 3-4 2-5 0-6	e Game t vs Vir 9 7:00 FT-FTA 3-3 0-0 0-0 0-0 0-0 0-0 0-0 0-0 0-0 0-0	Totals Final S ginia m pm at m Off Def Tot 2 2 2 2 4 1 6 7 0 5 5 1 1 1 4 5 0 0 0 0 0 0 0 0 0 0 0 0 2 2 2 4 0	PF TF 3 30 1 2 4 13 5 0 0 0 0 0 0 0 0 0 0 0 16 55 .5% .3% 00.0 PF TF 1 19 1 9 4 15 3 14 1 2 1 2 1 2 1 2 1 2 1 2 1 2 1 2	22 26 1 0 0 0 0 1 1 12 12	TO 6 1 3 2 0 0 0 0 1 0 0 1 1 3 1 3	Blk 0 0 0 0 0 0 0 0 0 0 0 0 0 0 0 0 0 0 0	Stl Min 0 37 1 21 1 33 0 30 2 38 1 7 0 3 0 12 0 12 0 12 0 2 Z 200 Deadball Rebounds 0,1 1 35 1 1 35 1 32 0 32 0 32 0 32 0 32 1 32
Score by periods 1st James Madison 23 Virginia 31 Vermont 31 Officia Vermont 55 • 4-1,0-0 Ame ## Player 03 Anthony Lamb 02 Daniel Giddens 03 Anthony Lamb 04 Robin Duncan 05 Duncan Deloney 05 Duncan Demuth 12 Bailey Patella 13 S Ryan Davis Team Totals FG % 1st Half: 7-23 30.4% 76 % 1st Half: 7-23 30.4% 71 Bailey Patella 25 71 Gw 1st Half: 7-23 30.4% 71 Gatas FF % 1st Half: 7-23 71 Gatas FF % 1st Half: 0-0 72 Mamadi Diakite 10 10 Jay Huff 10 10 Jay Huff 10 10 Kihei Clark 10 10 Kihei Clark 10 10 Jay Huff 10 10 Jay Huff 10 10 Jaytin McKoy <t< td=""><td>Znd Tr 11 3 34 0 Basketball V rica Total FG-FGA 10-21 1-1 5-15 0-2 2-6 2-6 0-2 0-0 2-5 0-0 0-0 20-52 dhalf: 13 Half: 14 FG-FGA 70tal FG-FGA 8-15 4-7 5-7 4-7 1-7 0-0</td><td>Box Scor FG-FGA 7-14 0-0 3-Ptr FG-FGA 7-14 0-1 0-2 1-4 0-1 0-1 0-1 0-2 1-4 0-1 0-2 1-3 12-34 -29 40.6 3-Ptr FG-FGA 3-Ptr 3-Ptr FG-FGA 3-20 40.6 3-Ptr FG-FGA 3-2 3-4 2-5 0-0</td><td>e Game t vs Vir 9 7:00 FT-FTA 3-3 0-0 0-0 0-0 0-0 0-0 0-0 0-0 0-0 0-0</td><td>Totals Final S ginia pm at Off Def Tot 2 2 1 6 7 0 5 1 1 2 1 4 5 1 1 2 2 2 0 0 0 0 2 2 4 0 0 0 7 2 2 4 0 0 7 2 8 6 1 5 1 5 3 4 0 3 1 5 1 5 1 5</td><td>PF TF 3 3C 1 2 4 13 5 0 1 5 1 0 0 0 0 0 0 0 1 5 .5% .3% 00.0 PF TF 1 19 4 15 3 14 1 2 0 0</td><td>2 2 2 6 1 0 0 0 0 1 1 1 1 2 1 2 1 2 1 2 1 2 1 2</td><td>TO 6 1 3 2 0 0 0 0 0 1 0 1 1 1 1 1 2 4 1 0</td><td>Blk 0 0 0 0 0 0 0 0 1 1 0 0 1 1 0 1</td><td>Stl Min 0 37 1 23 0 30 2 38 1 73 0 12 0 19 5 2000 Deadball Rebounds 0,1 1 1 32 0 32 0 32 0 32 0 32 0 32 0 32 0 32 0 32 0 32 0 32</td></t<>	Znd Tr 11 3 34 0 Basketball V rica Total FG-FGA 10-21 1-1 5-15 0-2 2-6 2-6 0-2 0-0 2-5 0-0 0-0 20-52 dhalf: 13 Half: 14 FG-FGA 70tal FG-FGA 8-15 4-7 5-7 4-7 1-7 0-0	Box Scor FG-FGA 7-14 0-0 3-Ptr FG-FGA 7-14 0-1 0-2 1-4 0-1 0-1 0-1 0-2 1-4 0-1 0-2 1-3 12-34 -29 40.6 3-Ptr FG-FGA 3-Ptr 3-Ptr FG-FGA 3-20 40.6 3-Ptr FG-FGA 3-2 3-4 2-5 0-0	e Game t vs Vir 9 7:00 FT-FTA 3-3 0-0 0-0 0-0 0-0 0-0 0-0 0-0 0-0 0-0	Totals Final S ginia pm at Off Def Tot 2 2 1 6 7 0 5 1 1 2 1 4 5 1 1 2 2 2 0 0 0 0 2 2 4 0 0 0 7 2 2 4 0 0 7 2 8 6 1 5 1 5 3 4 0 3 1 5 1 5 1 5	PF TF 3 3C 1 2 4 13 5 0 1 5 1 0 0 0 0 0 0 0 1 5 .5% .3% 00.0 PF TF 1 19 4 15 3 14 1 2 0 0	2 2 2 6 1 0 0 0 0 1 1 1 1 2 1 2 1 2 1 2 1 2 1 2	TO 6 1 3 2 0 0 0 0 0 1 0 1 1 1 1 1 2 4 1 0	Blk 0 0 0 0 0 0 0 0 1 1 0 0 1 1 0 1	Stl Min 0 37 1 23 0 30 2 38 1 73 0 12 0 19 5 2000 Deadball Rebounds 0,1 1 1 32 0 32 0 32 0 32 0 32 0 32 0 32 0 32 0 32 0 32 0 32
Score by periods 1st James Madison 23 Virginia 31 Vermont 55 • 4-1,0-0 Ame ## Player 03 Anthony Lamb 02 Daniel Giddens 03 Stef Smith 04 Robin Duncan 05 Duncan Deloney 06 Stef Smith 07 Bailey Patella 08 Ryan Davis Team Totals FG % 1st Half: 7-23 30.4% 2r 7FT % 1st Half: 7-23 30.4% 2r 7F % 1st Half: 0-0 0.0% 2r Virginia 61 • 4-0,1-0 ACC ## ## Player 25 Mamadi Diakite 03 Jay Huff 0 00 Kihei Clark 0 02 Braxton Key 0 23 Tomas Woldetensae 0 24 Just McKoy 12	Image: 2nd Triangle in the second s	Box Scor 3-Ptr FG-FGA 7-14 0-2 1-4 0-1 0-2 1-4 0-1 0-2 1-3 12-34 -20 -3-100 3-Ptr FG-FGA 3-3 0-2 3-4 2-5 0-6 0-0 0-0	e Game t vs Vir 9 7:00 FT-FTA 3-3 0-0 0-0 0-0 0-0 0-0 0-0 0-0 0-0 0-0	Totals Final S ginia pm at Off Def Tot 2 2 1 6 5 1 1 2 1 4 0 5 1 1 2 2 4 5 0 0 0 2 4 5 1 1 2 2 4 0 0 0 7 2 2 2 4 0 0 2 4 0 7 2 9 3 1 5 6 1 1 5 6 1 1 5 1 1 0 0	PF TF 3 30 1 2 4 13 5 0 1 5 1 0 0 0 0 0 1 5 .5% .3% 00.0 PF TF 1 19 1 9 4 15 3 14 1 2 0 0 0 0 0 0 0 1 0 0 0 0 0 1 0 0 0 0	2 2 2 6 1 0 0 0 0 1 1 1 1 2 1 2 2 1 2 2 6 1 1 0 0 0 1 1 1 1 2 1 2 1 2 1 2 1 2 1 2	TO 6 1 3 2 0 0 0 0 1 0 0 1 1 3 7 0 0 1 1 1 2 4 1 1 2 4 1 0 0 0	BIK 0 0 0 0 0 0 0 0 0 0 0 1 1 1 0 0 1 1 0	Stl Min 0 37 1 21 1 33 0 30 2 38 1 73 0 3 0 12 0 19 5 200 Deadball Rebounds 0,1 35 1 32 0 32 0 32 0 39 2 277 0 4 0 3
Score by periods 1st James Madison 23 Virginia 31 Vermont 31 Officia Vermont 55 • 4-1,0-0 Ame ## Player 03 03 Anthony Lamb 04 02 Daniel Giddens 05 03 Anthony Lamb 06 04 Robin Duncan 07 05 Duncan Deloney 05 06 Ryan Davis Team Totals FG % 1st Half: 7-23 30.4% 27 FG % 1st Half: 0-0 0.0% 27 Virginia 61 • 4-0,1-0 ACC ## Player 25 Mamadi Diakite 07 25 Mamadi Diakite 07 03 00 Kihei Clark 07 03 02 Bay Huff 00 03 03 Jay Huff 03 03 10 13 Casey Morsell 07 07	Znd Tr 11 2 34 0 Basketball V rica Total FG-FGA 10-21 1-1 5-15 0-2 2-6 2-6 0-2 0-0 2-5 0-0 0-0 20-52 dhalf: 13 Half: 14 FG-FGA 70tal FG-FGA 8-15 4-7 5-7 4-7 1-7 0-0	Box Scor FG-FGA 7-14 0-0 3-Ptr FG-FGA 7-14 0-1 0-2 1-4 0-1 0-1 0-1 0-2 1-4 0-1 0-2 1-3 12-34 -29 40.6 3-Ptr FG-FGA 3-Ptr 3-Ptr FG-FGA 3-20 40.6 3-Ptr FG-FGA 3-2 3-4 2-5 0-0	e Game t vs Vir 9 7:00 FT-FTA 3-3 0-0 0-0 0-0 0-0 0-0 0-0 0-0 0-0 0-0	Totals Final S ginia pm at Off Def Tot 2 2 4 1 6 7 0 5 5 1 1 2 1 4 5 0 0 0 0 0 2 2 4 0 0 0 0 2 2 2 4 0 0 0 0 1 7 22 2 4 0 0 0 0 1 7 22 2 4 0 1 0 0 0 0 0 0 0 0 1 0 0 0 0 0 0 0 0 0 0 0	PF TF 3 3C 1 2 4 13 5 0 1 5 1 0 0 0 0 0 0 0 1 5 .5% .3% 00.0 PF TF 1 19 4 15 3 14 1 2 0 0	2 2 2 6 1 0 0 0 0 1 1 1 1 2 1 2 2 1 2 2 6 1 1 0 0 0 1 1 1 1 2 1 2 1 2 1 2 1 2 1 2	TO 6 1 3 2 0 0 0 0 1 0 0 1 1 3 1 3 1 3 1 1 1 2 4 1 0 0 0 0 0 0 0 0 0 0 0 0 0 0 0 0 0 0	Blk 0 0 0 0 0 0 0 0 1 1 0 0 1 1 0 1	Stl Min 0 37 1 23 0 30 2 38 1 73 0 12 0 19 5 2000 Deadball Rebounds 0,1 1 1 32 0 32 0 32 0 32 0 32 0 32 0 32 0 32 0 32 0 32 0 32
Score by periods 1st James Madison 23 Virginia 31 Vermont 55 • 4-1,0-0 Ame ## Player 03 Anthony Lamb 02 Daniel Giddens 03 Stef Smith 04 Robin Duncan 05 Duncan Deloney 06 Stef Smith 07 Bailey Patella 08 Ryan Davis Team Totals FG % 1st Half: 7-23 30.4% 2r 7FT % 1st Half: 7-23 30.4% 2r 7F % 1st Half: 0-0 0.0% 2r Virginia 61 • 4-0,1-0 ACC ## ## Player 25 Mamadi Diakite 03 Jay Huff 0 00 Kihei Clark 0 02 Braxton Key 0 23 Tomas Woldetensae 0 24 Just McKoy 12	Image: 2nd Triangle in the second s	Box Scor 3-Ptr FG-FGA 7-14 0-2 1-4 0-1 0-2 1-4 0-1 0-2 1-3 12-34 -20 -3-100 3-Ptr FG-FGA 3-3 0-2 3-4 2-5 0-6 0-0 0-0	e Game t vs Vir 9 7:00 FT-FTA 3-3 0-0 0-0 0-0 0-0 0-0 0-0 0-0 0-0 0-0	Totals Final S ginia pm at Off Def Tot 2 2 1 6 5 1 1 2 1 4 0 5 1 1 2 2 4 5 0 0 0 2 4 5 1 1 2 2 4 0 0 0 7 2 2 2 4 0 0 2 4 0 7 2 9 3 1 5 6 1 1 5 6 1 1 5 1 1 0 0	PF TF 3 3C 1 2 4 13 5 0 1 5 1 0 0 0 1 5 .5% .3% .00.0 .3% 00.0 .0 1 1.9 1 1.9 3 1.4 1 2.2 0 0 1 2.0 1 2.2 0 .0 1 2.2 0 .0 1 2.2	2 2 2 6 1 0 0 0 0 1 1 1 1 2 1 2 2 1 2 2 6 1 1 0 0 0 1 1 1 1 2 1 2 1 2 1 2 1 2 1 2	TO 6 1 3 2 0 0 0 1 0 0 1 1 3 1 3 1 3 1 3 1 3	BIK 0 0 0 0 0 0 0 0 0 0 0 1 1 1 0 0 1 1 0	Stl Min 0 37 1 21 1 33 0 30 2 38 1 73 0 3 0 12 0 19 5 200 Deadball Rebounds 0,1 35 1 32 0 32 0 32 0 39 2 277 0 4 0 3

Totals 23-49 8-23 7-11 5 25 30 12 61 11 10 4 200
 FG % 1st Half:
 9-22
 40.9%
 2nd half:
 14-27
 51.9%
 Game:
 23-49
 46.9%

 3FG % 1st Half:
 3-12
 25.0%
 2nd half:
 5-11
 45.5%
 Game:
 8-23
 34.8%

 FT % 1st Half:
 3-3
 100.0
 2nd half:
 4-8
 50.0%
 Game:
 7-11
 63.6%
 Deadball Rebounds 2

Officials: Tim Comer, Tommy Morrissey, Bill Covington Jr.

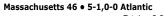
Technical fouls: Vermont-None. Virginia-None. Attendance: 13913 2019-20 Men's Basketball. Round: 0. Vermont vs Virginia. Played at John Paul J

Score by periods	1st	2nd	Total
Vermont	18	37	55
Virginia	24	37	61





Official Basketball Box Score -- Game Totals -- Final Statistics Massachusetts vs Virginia 11/23/19 12:00 pm at



ria	Massachusetts 40 V 5-1,0-0 Atlantic															
				Total	3-Ptr		Ret	ooun	ds							
##	Player			FG-FGA	FG-FGA	FT-FTA	Off	Def	Tot	PF	TP	Α	T0	Blk	Stl	Min
05	Samba Diallo		f	1-3	0-0	4-4	3	5	8	1	6	0	1	0	0	31
33	Tre Mitchell		с	5-12	0-4	0-1	0	2	2	1	10	0	4	0	3	36
04	Keon Clergeot		g	0-6	0-4	2-2	0	4	4	4	2	3	2	0	0	32
10	Sean East		g	1-3	0-0	0-0	0	3	3	1	2	1	1	0	0	26
12	Carl Pierre		g	5-14	2-10	2-2	0	1	1	4	14	0	0	0	2	36
01	Sy Chatman			0-2	0-1	0-0	1	2	3	1	0	0	3	0	0	12
02	Preston Santos			0-0	0-0	0-0	0	1	1	0	0	0	0	0	0	1
11	Djery Baptiste			0-1	0-0	0-0	0	0	0	1	0	0	0	0	0	4
13	Kolton Mitchell			0-0	0-0	0-0	0	0	0	0	0	0	0	0	0	2
23	T.J. Weeks			3-9	3-7	3-4	0	3	3	1	12	0	0	0	0	20
	Team						0	1	1							
	Totals			15-50	5-26	11-13	4	22	26	14	46	4	11	0	5	200
3FG	6 % 1st Half: 10-28 6 % 1st Half: 2-10 7 % 1st Half: 2-3	35.7% 20.0% 66.7%	2nc	half: 3-	22 22.7 16 18.8 10 90.0	3% Gan	ne: 1 ne: ne: 1	5-26	19	.0% .2% .6%						Deadball ebounds 2

Virginia 58 • 5-0,1-0 ACC

			Total	3-Ptr		Reb	oun	ds							
##	Player		FG-FGA	FG-FGA	FT-FTA	Off	Def	Tot	PF	TP	Α	TO	Blk	Stl	Min
25	Mamadi Diakite	f	2-5	0-1	0-1	2	6	8	2	4	0	1	0	1	21
00	Kihei Clark	g	3-10	0-2	8-8	0	5	5	4	14	6	3	0	0	35
02	Braxton Key	g	7-11	0-2	2-3	2	5	7	2	16	0	1	0	3	38
13	Casey Morsell	g	2-9	1-4	0-0	2	4	6	0	5	3	2	0	1	38
53	Tomas Woldetensae	g	3-7	1-3	2-2	0	3	3	2	9	0	1	0	1	32
04	Justin McKoy		0-2	0-0	0-0	0	0	0	0	0	0	0	0	0	3
12	Chase Coleman		0-0	0-0	0-0	0	2	2	1	0	0	1	0	1	5
22	Francisco Caffaro		0-0	0-0	0-0	0	0	0	1	0	0	0	0	0	2
30	Jay Huff		5-8	0-2	0-0	3	5	8	2	10	0	1	1	0	26
	Team					0	1	1				1			
	Totals		22-52	2-14	12-14	9	31	40	14	58	9	11	1	7	200
3FG	6 % 1st Half: 2-9 22.2% 2	nd		-24 37.5 -5 0.0 -13 84.6	% Gan	ne: 2 ne: 2 ne: 1	2-14	14	.3% .3% .7%						Deadball Lebounds 1

Officials: Rob Riley, Ron Tyburski, Bo Boroski

Technical fouls: Massachusetts-TEAM. Virginia-None.

Attendance: 2019-20 Men's Basketball. Round: 0. Massachusetts vs Virginia. Played at Moheg

Score by periods	1st	2nd	Total
Massachusetts	24	22	46
Virginia	29	29	58

Official Basketball Box Score – Game Totals – Final Statistics Maine vs Virginia 11/27/19 4:00 pm at

Maine 26 • 2-4,0-0 America

			Total	3-Ptr		Rel	boun	ds							
##	Player		FG-FGA	FG-FGA	FT-FTA	Off	Def	Tot	PF	TP	Α	то	Blk	Stl	Min
00	Andrew Fleming	f	3-13	1-5	0-0	2	4	6	4	7	1	2	0	2	35
03	Vilgot Larsson	f	2-5	2-4	3-3	0	1	1	2	9	0	4	0	0	28
05	Nedeljko Prijovic	f	1-9	1-8	0-0	1	3	4	0	3	2	2	0	2	34
13	Miks Antoms	f	0-4	0-1	2-2	4	1	5	4	2	4	3	1	0	36
25	Sergio El Darwich	g	2-5	1-3	0-0	0	4	4	0	5	0	3	0	0	19
01	Mykhailo Yagodin		0-2	0-2	0-0	0	2	2	1	0	0	1	1	0	15
02	Ja'Shonte Wright-Mcl		0-0	0-0	0-0	0	0	0	0	0	0	0	0	1	2
10	Stephane Ingo		0-1	0-0	0-0	1	0	1	1	0	0	0	0	0	4
11	Agah Kizilkaya		0-1	0-1	0-0	0	0	0	0	0	0	1	0	0	14
15	Taylor Schildroth		0-1	0-1	0-0	0	0	0	0	0	0	1	0	0	3
21	Precious Okoh		0-1	0-0	0-0	0	0	0	1	0	0	1	0	0	5
44	Peter Stumer		0-1	0-1	0-0	0	1	1	0	0	0	0	0	0	5
	Team					3	5	8				3			
	Totals		8-43	5-26	5-5	11	21	32	13	26	7	21	2	5	200
3FC	5 % 1st Half: 4-21 19.0% 5 % 1st Half: 3-16 18.8% 7 % 1st Half: 3-3 100.0	2nd	half: 2	22 18.2 10 20.0 -2 100	0% Gan	ne:	8-43 5-26 5-5	19	.6% .2% 00.0						Deadball ebounds 2

Virginia 46 • 7-0,1-0 ACC

			Total	3-Ptr		Rel	bour	ds							
##	Player		FG-FGA	FG-FGA	FT-FTA	Off	Def	Tot	PF	TP	А	то	Blk	Stl	Min
25	Mamadi Diakite	f	6-13	1-2	2-2	0	7	7	1	15	0	3	1	2	33
30	Jay Huff	f	5-8	1-4	2-3	2	3	5	1	13	0	1	1	0	24
00	Kihei Clark	g	3-7	3-4	0-0	0	3	3	1	9	5	1	0	3	33
13	Casey Morsell	g	1-8	0-4	2-2	0	2	2	2	4	0	2	0	1	35
53	Tomas Woldetensae	g	1-5	1-4	0-0	0	3	3	0	3	2	1	0	2	31
04	Justin McKoy		0-1	0-0	0-0	0	3	3	2	0	0	0	0	0	15
05	Jayden Nixon		0-0	0-0	0-0	0	1	1	0	0	0	1	0	0	10
12	Chase Coleman		1-2	0-0	0-0	0	0	0	2	2	0	0	0	0	11
22	Francisco Caffaro		0-0	0-0	0-0	0	0	0	1	0	0	2	1	1	8
	Team					3	0	3				2			
	Totals		17-44	6-18	6-7	5	22	27	10	46	7	13	3	9	200
3FC	6 % 1st Half: 2-11 18.2%	2nd	half: 4	-21 38.1 -7 57.1 -3 66.7	% Gan		17-44 6-18 6-7	33	.6% .3% .7%						Deadball ebounds 2

Officials: Jemel Spearman,Doug Sirmons,Jerry Heater Technical fouls: Maine-None. Virginia-None. Attendance: 14109 2019-20 Men's Basketball. Round: 0. Maine vs Virginia. Played at John Paul Jon

Score by periods	1st	2nd	Total
Maine	14	12	26
Virginia	24	22	46



ACC

Official Basketball Box Score -- Game Totals -- Final Statistics Arizona St. vs Virginia 11/24/19 1:00 pm at Uncasville, Conn. (Mohegan Sun Arena)

Arizona St. 45 • 3-2,0-0 Pac-12

Ari	izona St. 45 • 3-2,0-0 i	'a	C-12												
			Total	3-Ptr		Reb	oun	ds							
##	Player		FG-FGA	FG-FGA	FT-FTA	Off	Def	Tot	PF	TP	Α	TO	Blk	Stl	Min
04	Kimani Lawrence	f	0-1	0-1	0-0	1	2	3	1	0	0	1	0	1	20
23	Romello White	f	3-4	0-0	4-6	1	2	3	1	10	0	3	1	0	35
01	Remy Martin	g	8-16	3-7	2-4	0	1	1	3	21	3	4	0	2	38
02	Rob Edwards	g	4-9	2-5	0-0	0	6	6	2	10	0	2	0	1	33
05	Elias Valtonen	g	0-2	0-0	0-0	0	3	3	2	0	0	2	0	0	25
10	Jaelen House		0-2	0-1	0-0	0	4	4	2	0	3	0	0	1	25
20	Khalid Thomas		0-0	0-0	0-0	0	0	0	0	0	1	0	0	2	2
24	Jalen Graham		1-1	0-0	0-0	0	0	0	0	2	0	0	0	0	5
35	Taeshon Cherry		1-7	0-5	0-0	1	0	1	2	2	0	1	1	1	17
	Team					1	4	5				2			
	Totals		17-42	5-19	6-10	4	22	26	13	45	7	15	2	8	200
3FG FT	6 % 1st Half: 3-9 33.3% 7 % 1st Half: 4-5 80.0%	2nc 2nc		-20 50.0 -10 20.0 -5 40.0	0% Gan		7-42 5-19 5-10	26	.5% .3% .0%						Deadball Rebounds 3
Vi.	ainia 48 a 6-0 1-0 ACC	•													

Virginia 48 • 6-0,1-0 ACC

			Total	3-Ptr		Rel	ooun	ds							
##	Player		FG-FGA	FG-FGA	FT-FTA	Off	Def	Tot	PF	TP	Α	TO	Blk	Stl	Min
25	Mamadi Diakite	f	5-13	2-4	3-3	2	1	3	2	15	1	1	2	1	36
00	Kihei Clark	g	2-10	0-2	0-0	1	4	5	2	4	2	3	0	0	38
02	Braxton Key	g	1-7	0-1	0-0	1	7	8	2	2	2	3	1	1	38
13	Casey Morsell	g	7-12	1-5	4-4	1	1	2	3	19	1	2	0	2	38
53	Tomas Woldetensae	g	0-2	0-1	0-0	0	0	0	1	0	0	2	0	0	16
04	Justin McKoy		0-0	0-0	0-0	0	1	1	0	0	0	0	0	0	4
12	Chase Coleman		1-3	1-2	0-0	0	1	1	1	3	0	0	0	0	5
30	Jay Huff		2-2	1-1	0-0	2	5	7	2	5	0	2	2	0	25
	Team					2	2	4							
	Totals		18-49	5-16	7-7	9	22	31	13	48	6	13	5	4	200
3FC	6 % 1st Half: 11-24 45.8% 6 % 1st Half: 4-9 44.4% 7 % 1st Half: 0-0 0.0%	2nd	i half: 1	25 28.0 -7 14.3 -7 100	% Gan		8-49 5-16 7-7	31	.7% .3% 00.0						Deadball ebounds 0

Officials: Larry Scriotto, Bo Boroski, DJ Cartenson

Technical fouls: Arizona St.-None. Virginia-None. Attendance:

2019-20 Men's Basketball. Round: 0. Arizona St. vs Virginia. Played at Mohegan

Score by periods	1st	2nd	Total
Arizona St.	21	24	45
Virginia	26	22	48

∇
V
20

ACC

Official Basketball Box Score -- Game Totals -- Final Statistics Virginia vs Purdue 12/04/19 7:15 pm at West Lafayette, Ind. (Mackey Arena)

Virginia 40 • 7-1,1-0 ACC

V II	ginia 40 • 7-1,1-0 ACC	•													
			Total	3-Ptr		Rel	boun	ds							
##	Player		FG-FGA	FG-FGA	FT-FTA	Off	Def	Tot	PF	TP	Α	то	Blk	Stl	Min
25	Mamadi Diakite	f	4-10	1-5	1-4	0	5	5	1	10	0	4	1	1	36
30	Jay Huff	f	3-8	2-6	3-4	1	3	4	4	11	1	1	1	0	24
00	Kihei Clark	g	1-6	0-2	0-0	0	5	5	1	2	4	3	1	1	37
13	Casey Morsell	g	3-8	1-6	0-0	0	4	4	3	7	2	3	0	0	36
53	Tomas Woldetensae	g	0-2	0-2	0-0	0	2	2	0	0	1	0	0	0	11
04	Justin McKoy		3-3	0-0	0-0	1	0	1	1	6	0	0	0	0	12
05	Jayden Nixon		0-0	0-0	0-0	0	0	0	0	0	0	1	0	0	1
12	Chase Coleman		1-1	0-0	0-0	0	0	0	0	2	0	1	0	1	12
22	Francisco Caffaro		0-0	0-0	0-0	1	1	2	2	0	0	0	0	0	7
23	Kody Stattmann		1-5	0-3	0-0	1	1	2	2	2	0	2	1	0	24
	Team					0	1	1				1			
	Totals		16-43	4-24	4-8	4	22	26	14	40	8	16	4	3	200
3FG	6 % 1st Half: 2-15 13.3%	2nc	half: 2	21 42.9 -9 22.2 -6 50.0	% Gan		16-43 4-24 4-8	16	.2% .7% .0%						Deadball ebounds 2,1

Purdue 69 • 5-3,0-0 Big Ten

			•												
			Total	3-Ptr		Reb	oun	ds .							
##	Player		FG-FGA	FG-FGA	FT-FTA	Off I	Def	Tot	PF	TP	Α	то	Blk	Stl	Min
32	Matt Haarms	f	4-10	2-2	1-2	1	4	5	3	11	3	0	1	0	29
50	Trevion Williams	f	3-5	0-0	0-2	3	4	7	1	6	1	3	0	0	29
02	Eric Hunter Jr.	g	3-5	2-3	2-2	2	3	5	1	10	4	1	0	2	28
03	Jahaad Proctor	g	6-12	2-5	2-2	0	4	4	0	16	1	1	0	4	35
55	Sasha Stefanovic	g	6-11	6-10	2-2	0	3	3	2	20	1	1	0	4	33
01	Aaron Wheeler		1-4	1-2	1-2	1	2	3	1	4	1	1	0	1	18
04	Emmanuel Dowuona		0-0	0-0	0-0	0	0	0	0	0	0	0	0	0	0+
11	Isaiah Thompson		0-1	0-1	0-0	1	0	1	1	0	0	0	0	0	8
12	Evan Boudreaux		0-2	0-2	0-0	1	0	1	0	0	0	0	0	0	4
14	Jared Wulbrun		0-0	0-0	0-0	0	0	0	0	0	0	0	0	0	0+
15	Tommy Luce		0-0	0-0	0-0	0	0	0	0	0	0	0	0	0	0+
20	Nojel Eastern		1-3	0-0	0-0	0	1	1	1	2	2	0	0	1	16
21	Matt Frost		0-0	0-0	0-0	0	0	0	0	0	0	0	0	0	0+
	Team					0	1	1							
	Totals		24-53	13-25	8-12	9	22	31	10	69	13	7	1	12	200
3FC	6 % 1st Half: 12-24 50.0% 6 % 1st Half: 6-13 46.2% 7 % 1st Half: 2-4 50.0%	2nc	half: 7	-29 41.4 12 58.3 -8 75.0	% Gan	ne: 2 ne: 1 ne: 8		5 52	.3% .0% .7%						Deadball ebounds 1,3

Officials: Larry Scirotto,Terry Wymer,Terry Oglesby Technical fouls: Virginia-None. Purdue-None. Attendance: 14804 2019-20 Men's Basketball. Round: 0. Purdue vs Virginia. Played at Mackey Arena

Score by periods	1st	2nd	Total
Virginia	17	23	40
Purdue	32	37	69



ACC

2019-20 VIRGINIA BOX SCORES



Official Basketball Box Score -- Game Totals -- Final Statistics North Carolina vs Virginia 12/08/19 1:00 pm at

				•								
North Carolina 47 • 6-3,1-:	ACC											
· · · · · · · · · · · · · · · · · · ·	Total	3-Ptr		Rebo	ounds							
## Player			FT-FTA	Off D	ef Tot	PF	TP		TO	Blk	Stl	Min
05 Armando Bacot f	5-8	0-0	1-6	0	2 2	3	11	0	0	2	1	25
15 Garrison Brooks f	2-5	0-0 0-1	2-2	3	5 8 3 4	3	6	2	0 2	0	0	33 22
01 Leaky Black g 02 Cole Anthony g	2-4	1-6	2-2 3-6	0	3 4 4	1	6 12	2	6	1	2 2	35
04 Brandon Robinson	1-4	0-3	0-0	0	3 3	1	2	1	2	0	0	26
00 Anthony Harris	2-2	0-0	0-0	0	0 0	0	4	0	0	0	0	6
03 Andrew Platek	1-3	0-1	0-0	2	0 2	0	2	0	0	0	0	11
13 Jeremiah Francis	0-0	0-0	1-2	0	1 1	2	1	0	1	0	0	3
22 Walker Miller 25 Caleb Ellis	0-0	0-0 0-1	0-0	0	0 0	0	0	0	0	0	0	1
30 K.J. Smith	0-0	0-0	0-0	0	0 0	0	0	0	0	0	0	2
32 Justin Pierce	0-4	0-2	0-0	Ő	3 3	Ő	0	1	1	0	1	17
35 Ryan McAdoo	0-0	0-0	1-2	1	0 1	0	1	0	0	0	0	1
42 Brandon Huffman	0-0	0-0	2-2	0	0 0	1	2	0	0	0	0	2
55 Christian Keeling	0-0	0-0	0-0	0	3 3	0	0	0	0	0	0	15
Team Totals	17-46	1-14	12-22	1 8 2	0 1 24 32	14	47	6	12	3	6	200
							1/1	0	12	5		
	d half: 10 d half: 1	-23 43.5 -6 16.7		ne: 17		7.0% 7.1%						eadball ebounds
		13 61.5		ne: 12		.5%						5,2
Virginia 56 • 8-1,2-0 ACC	Total	3-Ptr		Dobe	ounde							
## Player	Total	3-Ptr FG-FGA	FT-FTA	1	ounds Def Tot	PF	TP	А	то	BIL	Stl	Min
## Player 25 Mamadi Diakite f	3-7	1-1	5-5	2	1 3	5	12	 1	6	<u>ык</u> 1	1	28
30 Jay Huff f	0-4	0-1	0-0	2	3 5	2	0	0	0	0	0	14
00 Kihei Clark g	1-8	0-2	5-7	0	3 3	0	7	6	3	Õ	3	38
13 Casey Morsell g	2-9	1-5	0-0	0	2 2	2	5	1	1	0	1	24
23 Kody Stattmann g	3-9	1-4	0-0	0	2 2	2	7	0	0	1	0	27
04 Justin McKoy	0-0	0-0 0-0	4-6 0-0	3	2 5 0 0	3	4	0	0	0	1	17
12 Chase Coleman 22 Francisco Caffaro	4-5	0-0	2-5	2	5 7	1	10	0	0	1	0	21
53 Tomas Woldetensae	3-7	3-4	2-2	Ō	3 3	3	11	1	1	Ō	2	30
Team				2	5 7		_		1			
Totals	16-49	6-17	18-25	11 2	26 37	18	56	9	13	3	8	200
FG % 1st Half: 8-25 32.0% 2n	d half: 8-	24 33.3	8% Gan	ne: 16	-49 32	.7%						eadball
3FG % 1st Half: 4-9 44.4% 2n		-8 25.0	0% Gan	ne: 6 ne: 18		5.3% 2.0%					Re	ebounds 3
F1 % ISCHAIL 4-0 00.7% 21	u IIdii. 14	-19 /3./	70 Gdi	ne. 10	-23 /2	.0%						5
Officials: Bill Covington Jr, Jamie Luck Technical fouls: North Carolina-None Attendance: 14629 2019-20 Men's Basketball. Round: 0.	-		'irginia. Pl	ayed a	t John							
Technical fouls: North Carolina-None Attendance: 14629 2019-20 Men's Basketball. Round: 0. Score by periods 1st North Carolina 18	North Car 2nd To 29 4	olina vs V otal 17	'irginia. Pl	F	Points	In Paint 24	Of T/0 11	c c	2nd hance 10	2	ak I	Bench
Technical fouls: North Carolina-None Attendance: 14629 2019-20 Men's Basketball. Round: 0. Score by periods 1st	North Car 2nd To 29 4	olina vs V otal	'irginia. Pl	F	Points	Paint	Т/С	c c	hance	e Bre	ak I	
Technical fouls: North Carolina-None Attendance: 14629 2019-20 Men's Basketball. Round: 0. Score by periods North Carolina 18 Virginia 24 Last FG - NC 2nd-00:57, VA 2nd-04:40.	North Car 2nd To 29 4 32 5	olina vs V otal 17 56	'irginia. Pl	F	Points	Paint 24 16 S	T/0 11 14 core tie	0 C	hance 10 9 time	e Bre 2 2 s.	ak I	10
Technical fouls: North Carolina-None Attendance: 14629 2019-20 Men's Basketball. Round: 0. Score by periods 1st North Carolina 18 Virginia 24	North Car 2nd To 29 4 32 5 17 2nd-03:1	olina vs V otal 17 56	'irginia. Pl	F	Points	Paint 24 16 S	T/0 11 14	0 C	hance 10 9 time	e Bre 2 2 s.	ak I	10
Sorth Carolina-None Attendance: 14629 2019-20 Men's Basketball. Round: 0. Score by periods 1st North Carolina 18 Virginia Last FG - NC 2nd-00:57, VA 2nd-04:40. Largest lead - NC by 2 1st-17:33, VA by	North Car 2nd To 29 4 32 5 17 2nd-03:1	olina vs V otal 17 56	'irginia. Pl	F	Points	Paint 24 16 S	T/0 11 14 core tie	0 C	hance 10 9 time	e Bre 2 2 es. time.	eak I	10 25
Technical fouls: North Carolina-None Attendance: 14629 2019-20 Men's Basketball. Round: 0. Score by periods 1et North Carolina 18 Virginia 24 Last FG - NC 2nd-00:57, VA 2nd-04:40. Largest lead - NC by 2 1st-17:33, VA by NC led for 02:55. VA led for 32:42. Game	North Car 2nd To 29 4 32 5 17 2nd-03:1	olina vs V btal 17 56 13. or 04:23.		F	Points NC /A	Paint 24 16 S	T/C 11 14 core tie ead cha	0 C	hance 10 9 time	e Bre 2 2 es. time.	eak I	10
Technical fouls: North Carolina-None Attendance: 14629 2019-20 Men's Basketball. Round: 0. Score by periods 1st North Carolina 18 Virginia 24 Last FG - NC 2nd-00:57, VA 2nd-04:40. Largest lead - NC by 2 1st-17:33, VA by NC led for 02:55. VA led for 32:42. Game	North Car 2nd To 29 4 32 5 17 2nd-03:1 was tied f Basketball South	olina vs V btal 17 56 13. or 04:23. Box Scor th Caro	e Game lina vs	Totals - Virgi	Points NC /A Final S nia	Paint 24 16 Statisti	T/C 11 14 core tie ead cha	0 C	hance 10 9 time	e Bre 2 2 es. time.	eak I	10 25
Technical fouls: North Carolina-None Attendance: 14629 2019-20 Men's Basketball. Round: 0. Score by periods 1st North Carolina 18 Virginia 24 Last FG - NC 2nd-00:57, VA 2nd-04:40. Largest lead - NC by 2 1st-17:33, VA by NC led for 02:55. VA led for 32:42. Game	North Car 2nd To 29 4 32 5 17 2nd-03:1 was tied f Basketball	olina vs V btal 17 56 13. or 04:23. Box Scor th Caro	e Game lina vs	Totals - Virgi	Points NC /A Final S nia	Paint 24 16 Statisti	T/C 11 14 core tie ead cha	0 C	hance 10 9 time	e Bre 2 2 es. time.	eak I	10 25
Technical fouls: North Carolina-None Attendance: 14629 2019-20 Men's Basketball. Round: 0. Score by periods 1st North Carolina 18 Virginia 24 Last FG - NC 2nd-00:57, VA 2nd-04:40. Largest lead - NC by 2 1st-17:33, VA by NC led for 02:55. VA led for 32:42. Game Official 12/22,	North Car 2nd Tc 29 4 32 5 17 2nd-03:1 was tied f Basketball Sout '19 3:00	olina vs V btal 17 56 13. or 04:23. Box Scor th Caro	e Game lina vs	Totals - Virgi	Points NC /A Final S nia	Paint 24 16 Statisti	T/C 11 14 core tie ead cha	0 C	hance 10 9 time	e Bre 2 2 es. time.	eak I	10 25
Technical fouls: North Carolina-None Attendance: 14629 2019-20 Men's Basketball. Round: 0. Score by periods 1st North Carolina 18 Virginia 24 Last FG - NC 2nd-00:57, VA 2nd-04:40. Largest lead - NC by 2 1st-17:33, VA by NC led for 02:55. VA led for 32:42. Game	North Car 29 4 32 5 17 2nd-03:11 was tied f Basketball Sout 19 3:00 D SEC	olina vs V btal 7 56 3. 3. or 04:23. Box Scor th Caro) pm at	e Game lina vs	Totals - Virgi ttesv	Points NC /A - Final S nia ille, V	Paint 24 16 Statisti	T/C 11 14 core tie ead cha	0 C	hance 10 9 time	e Bre 2 2 es. time.	eak I	10 25
Technical fouls: North Carolina-None Attendance: 14629 2019-20 Men's Basketball. Round: 0. Score by periods 1st North Carolina 18 Virginia 24 Last FG - NC 2nd-00:57, VA 2nd-04:40. Largest lead - NC by 2 1st-17:33, VA by NC led for 02:55. VA led for 32:42. Game Official 12/222 South Carolina 70 • 8-4,0-4	North Car 29 4 32 5 17 2nd-03:1 was tied f Basketball Sout 19 3:00 D SEC Total	olina vs V tal 7 56 13. or 04:23. Box Scor th Caro 0 pm at 3-Ptr	e Game lina vs Charlo	Totals - Virgi ttesv	Points NC /A Final S nia ille, V	Paint 24 16 Statistic	T/C 11 14 core til ad chi cs PJ)	D C	hance 10 9 2 time 1 - 1 t	e Bre 2 2 es. time.		10 25
Technical fouls: North Carolina-None Attendance: 14629 2019-20 Men's Basketball. Round: 0. Score by periods 1st North Carolina 18 Virginia 24 Last FG - NC 2nd-00:57, VA 2nd-04:40. Largest lead - NC by 2 1st-17:33, VA by NC led for 02:55. VA led for 32:42. Gam Official 12/222, South Carolina 70 • 8-4,0-1 ## Player	North Car 2nd Tc 29 4 32 5 17 2nd-03:: was tied f Basketball Sout 19 3:00 D SEC Total FG-FGA	olina vs V tal 17 16 13. or 04:23. Box Scorr th Caro 0 pm at 3-Ptr FG-FGA	e Game lina vs Charlo FT-FTA	Totals - Virgi ttesv	- Final S nia ille, V	Paint 24 16 Statistic	T/C 11 14 core tid and chi cs PJ)	O C	hance 10 9 ! time 1 - 1 t	e Bre 2 2 2 2 2 2 2 2 2 2 2 2 2 2 2 2 2 2 2	22 2 Stl	10 25
Technical fouls: North Carolina-None Attendance: 14629 2019-20 Men's Basketball. Round: 0. Score by periods 1st North Carolina 18 Virginia 24 Last FG - NC 2nd-00:57, VA 2nd-04:40. Largest lead - NC by 2 1st-17:33, VA by NC led for 02:55. VA led for 32:42. Game Official 12/22, South Carolina 70 • 8-4,0-1 ## Player 10 Justin Minaya	North Car 2nd Tc 29 4 32 5 47 2nd-03:1 47 2nd-03:1 8 was tied f Basketball South Y19 3:00 O SEC Total FG-FGA 5-9 5-9	olina vs V btal 17 56 13. or 04:23. Box Scor th Caro D pm at 3-Ptr FG-FGA 1-5	e Game lina vs Charlo FT-FTA 1-1	Totals - Virgi ttesv Off D 0	Points VC /A Final S nia ille, V Dunds Def Tot 4 4	Paint 24 16 Statistic	T/C 11 14 core tid ead chi core tid ead chi core tid pad chi core tid pad chi core tid ead chi core tid core tid core tid ead chi core tid ead chi core tid tid tid tid core tid core tid core tid core tid core tid core tid core tid core tid core tid core tid core tid tid tid tid tid tid tid tid tid tid	A A	hance 10 9 ! time 1 - 1 t TO 0	BIK BIK BIK	Stl 1	¹⁰ 25 <u>Min</u> 36
Technical fouls: North Carolina-None Attendance: 14629 2019-20 Men's Basketball. Round: 0. Score by periods 1st North Carolina 18 Virginia 24 Last FG - NC 2nd-00:57, VA 2nd-04:40. Largest lead - NC by 2 1st-17:33, VA by NC led for 02:55. VA led for 32:42. Game Official 12/222 South Carolina 70 • 8-4,0-4 ## Player 10 10 Justin Minaya f 21 Maik Kotsar f	North Car 2nd Tc 29 4 32 5 17 2nd-03:: was tied f Basketball Sout 19 3:00 D SEC Total FG-FGA	olina vs V tal 17 16 13. or 04:23. Box Scorr th Caro 0 pm at 3-Ptr FG-FGA	e Game lina vs Charlo FT-FTA	Totals - Virgi ttesv	- Final S nia ille, V	Paint 24 16 Statistic	T/C 11 14 core tid and chi cs PJ)	O C	hance 10 9 ! time 1 - 1 t	e Bre 2 2 2 2 2 2 2 2 2 2 2 2 2 2 2 2 2 2 2	22 2 Stl	10 25
Technical fouls: North Carolina-None Attendance: 14629 2019-20 Men's Basketball. Round: 0. Score by periods 1st North Carolina 18 Virginia 24 Last FG - NC 2nd-00:57, VA 2nd-04:40. Largest lead - NC by 2 1st-17:33, VA by NC led for 02:55. VA led for 32:42. Game Official 12/22/ South Carolina 70 • 8-4,0-4 ## Player 10 10. Justin Minaya f 21 Maik Kotsar f	North Car 2nd Te 29 4 32 E 32 E Basketball Sout Y 2nd-03: 3 E Basketball Sout Y 19 3: 00 SEC Total FG-FGA FG-FGA 5-9 2-4 2-4	olina vs V btal 17 56 13 . or 04:23. Box Scor th Caro) pm at 3 -Ptr FG-FGA 1 -5 0 -0	e Game lina vs Charlo FT-FTA 1-1 0-0	Totals - Virgi ttesv Off D 0 2	Points VC /A Final S nia ille, V Dunds Def Tot 4 4 2 4	Paint 24 16 Statistic	T/C 11 14 core the ad chi cs PJ) TP 12 4	ed - 2 angeo	hance 10 9 ! time 1 - 1 t TO 0 2	Blk Blk 1	Stl 1 3	10 25 Min 36 31
Technical fouls: North Carolina-None Attendance: 14629 2019-20 Men's Basketball. Round: 0. Score by periods 1st North Carolina 18 Virginia 24 Last FG - NC 2nd-00:57, VA 2nd-04:40. Largest lead - NC by 2 1st-17:33, VA by NC led for 02:55. VA led for 32:42. Game Official 12/22, South Carolina 70 • 8-4,0-4 ## Player 10 Justin Minaya 21 Maik Kotsar 21 Maik Kotsar 60 A.J. Lawson 9 20 Jair Bolden 9	North Car 29 4 32 5 17 2nd-03:1 17 2nd-03:1 19 2:0 Basketball Sout 19 3:0 0 SEC Total FG-FGA 5-9 2-4 4-6 5-12 8-13	Stal Y 17 16 13. 00 04:23. Box Score 100 0000000000000000000000000000000000	e Game lina vs Charlo FT-FTA 1-1 0-0 1-1 4-6 2-4	Totals - Virgi ttesv Off D 0 2 1 1 0	- Final S nia iille, V bunds bef Tot 4 4 2 4 2 3 2 3 2 2	Paint 24 16 Statistic a. (J PF 1 3 4 3 2	T/(11 14 core tike sad chained core tike core tike c	A 4 3 0 1 0	hance 10 9 1 time 1 - 1 t 1 - 1 t TO 0 2 0 4 0	Blk 1 0 0 0	Stl 2 1 3 2 1	Min 36 31 12 34 37
Technical fouls: North Carolina-None Attendance: 14629 2019-20 Men's Basketball. Round: 0. Score by periods 1st North Carolina 18 Virginia 24 Last FG - NC 2nd-00:57, VA 2nd-04:40. Largest lead - NC by 2 1st-17:33, VA by NC led for 02:55. VA led for 32:42. Game Official 12/22, South Carolina 70 • 8-4,0-1 ## Player 10 Justin Minaya f2 Keyshawn Bryant f0 A.J. Lawson g 52 Jair Bolden g 01 T.J. Moss 9	North Car 29 4 32 5 47 2nd-03:: 4 was tied f Basketball Sout 19 3:00 5 SEC Total FG-FGA 5-9 2-9 4-6 5-12 8-13 0-0	olina vs V btal 17 56 13. or 04:23. Box Scort Ch Caro D pm at 3-Ptr FG-FGA 1-2 0-3 4-6 0-0	e Game lina vs Charlo FT-FTA 1-1 0-0 1-1 4-6 2-4 0-0	Totals - Virgi ttesv Off D 0 2 1 1 0 0 0	Points NC /A Final S nia iille, V bef Tot 4 4 2 4 2 3 2 3 2 3 2 0 0	Paint 24 16 Statistic a. (J PF 1 3 4 3 2 0	T/(11 14 core tiking core	A 4 3 0 1 0 0	hance 10 9 2 time 1 - 1 t TO 0 2 0 4 0 1	Blk 1 0 0 0	Stl 2 1 3 2 2 1 0	Min 36 31 12 34 37 3
Technical fouls: North Carolina-None Attendance: 14629 2019-20 Men's Basketball. Round: 0. Score by periods 1st North Carolina 18 Virginia 24 Last FG - NC 2nd-00:57, VA 2nd-04:40. Largest lead - NC by 2 1st-17:33, VA by NC led for 02:55. VA led for 32:42. Game Official 12/22, South Carolina 70 • 8-4,0-1 ## Player 10 Justin Minaya ff 21 Maik Kotsar ff 24 Keyshawn Bryant ff 00 A.J. Lawson gg 52 Jair Bolden g 01 T.J. Moss 05 55 Jermaine Couisnard	North Car 29 4 32 5 Was tied f Basketball Sout 19 3:00 D SEC Total FG-FGA 5-9 2-4 4-6 5-12 8-13 0 1-2	Solution	e Game lina vs Charlo FT-FTA 1-1 0-0 1-1 4-6 2-4 0-0 2-2	Totals - Virgi ttesv Off D 0 2 1 1 0 0 0 1	Final S nia Final S nia Final S nia Final S Final S	Paint 24 16 Statistic Statistic Fa. (J PF 1 3 4 3 2 0 2	T/(11 14 core tiking core	A 4 3 0 1 0 0 1	hance 10 9 2 time 1 - 1 t TO 0 2 0 4 0 1 2	Blk 1 0 0 0 0 0 0	Stl 1 3 2 1 0 0	Min 36 31 12 34 37 3 23
Technical fouls: North Carolina-None Attendance: 14629 2019-20 Men's Basketball. Round: 0. Score by periods 1st North Carolina 18 Virginia 24 Last FG - NC 2nd-00:57, VA 2nd-04:40. Largest lead - NC by 2 1st-17:33, VA by NC led for 02:55. VA led for 32:42. Game Official 12/222 South Carolina 70 • 8-4,0-4 ## Player 10 10 Justin Minaya f 21 Maik Kotsar f 04 A.J. Lawson g 20 Jermaine Couisnard g 11 Justin Birgan g	North Car 29 4 32 2 47 2nd-03:: was tied f Basketball Sout 19 3:00 SEC Total FG-FGA 5-9 2-4 4-6 5-12 8-13 0-0 1-2 2-2	olina vs V btal 17 56 13. or 04:23. Box Score th Careo) pm at FG-FGA 1-5 0-0 1-2 0-3 4-6 0-1 0-0 0-1 0-1 0-1 0-1 0-1 0-1 0-1 0-1 0-1 0-1 0-1 0-1 0-1 0-1 0-1 0-1 0-1 0-1 0-1 0-1 0-1 0-1 0-1 0-1 0-1 0-1 0-1 0-1 0-1 0-1 0-1 0-1 0-1 0-1 0-1 0-1 0-1 0-1 0-1 0-1 0-1 0-1 0-1 0-1 0-1 0-1 0-1 0-1 0-1 0-1 0-1 0-1 0-1 0-1 0-1 0-1 0-1 0-1 0-1 0-1 0-1 0-1 0-1 0-1 0-1 0-1 0-1 0-1 0-1 0-1 0-1 0-1 0-1 0-1 0-1 0-1 0-1 0-1 0-1 0-1 0-1 0-1 0-1 0-1 0-1 0-1 0-1 0-1 0-1 0-1 0-1 0-1 0-1 0-1 0-1 0-1 0-1 0-1 0-1 0-1 0-1 0-1 0-1 0-1 0-1 0-1 0-1 0-1 0-1 0-1 0-1 0-1 0-1 0-1 0-1 0-1 0-1 0-1 0-1 0-1 0-1 0-1 0-1 0-1 0-1 0-1 0-1 0-1 0-1 0-1 0-1 0-1 0-1 0-1 0-1 0-1 0-1 0-1 0-1 0-1 0-1 0-1 0-1 0-1 0-1 0-1 0-1 0-1 0-1 0-1 0-1 0-1 0-1 0-1 0-1 0-1 0-1 0-1 0-1 0-1 0-1 0-1 0-1 0-1 0-1 0-1 0-1 0-1 0-1 0-1 0-1 0-1 0-1 0-1 0-1 0-1 0-1 0-1 0-1 0-1 0-1 0-1 0-1 0-1 0-1 0-1 0-1 0-1 0-1 0-1 0-1 0-1 0-1 0-1 0-1 0-1 0-1 0-1 0 0-1 0-1 0-1 0-1 0-1 0-1 0-1 0-1 0-1 0-1 0-1 0-1 0-1 0-1 0-1 0-1 0-1 0-1 0-1 0-1 0-1 0-1 0-1 0-1 0-1 0-1 0-1 0-1 0-1 0-1 0-1 0-1 0-1 0-1 0-1 0-1 0-1 0-1 0-1 0-1 0-1 0-1 0-1 0-1 0-1 0-1 0-1 0-1 0-1 0-1 0-1 0-1 0-1 0-1 0-1 0-1 0-1 0-1 0-1 0-1 0-1 0-1 0-1 0-1 0-1 0-1 0-1 0-1 0-1 0-1 0-1 0-1 0-1	e Game lina vs Charlo FT-FTA 1-1 0-0 1-1 4-6 2-4 0-0 2-2 0-0	Totals Virgi ttesv Off D 0 2 1 1 0 0 0 1 0 0	Points VC A r Final S nia nile, V Dounds vert Tot 4 4 2 3 2 3 2 3 2 2 0 0 3 4 0 0	Paint 24 16 Statistic Statistic FF 1 3 4 3 2 0 2 1	T/(11 14 core tii core tii co	A A 4 3 0 1 0 0 1 0 0	hance 10 9 2 time 1 - 1 t TO 0 2 0 4 0 1 2 1 1 2	Blk 1 0 0 0 0 0 0	Stl 1 3 2 1 0 0 3	10 25 Min 36 31 12 34 37 37 3 23 7
Technical fouls: North Carolina-None Attendance: 14629 2019-20 Men's Basketball. Round: 0. Score by periods 1st North Carolina 18 Virginia 24 Last FG - NC 2nd-00:57, VA 2nd-04:40. Largest lead - NC by 2 1st-17:33, VA by NC led for 02:55. VA led for 32:42. Game Official 12/22, South Carolina 70 • 8-4,0-1 ## Player 10 Justin Minaya f 21 Maik Kotsar f 21 Maik Kotsar f 21 Keyshawn Bryant f 08 A.J. Lawson g 52 Jair Bolden g 01 T.J. Moss 05 Jermaine Couisnard 12 Trae Hannibal 15 Wildens Leveque	North Car 29 4 32 5 4 32 5 4 32 5 4 32 5 4 32 5 4 32 5 4 32 5 5 4 5 4 5 -9 2 4 6 5 -12 8 -13 0 -0 1 -2 2 -2 0 -1	Solution Solution 13. 1000000000000000000000000000000000000	e Game lina vs Charlo FT-FTA 1-1 0-0 1-1 4-6 2-4 0-0 2-2 0-0 0-0	Totals - Virgi Uttesv Rebo Off D 0 2 1 1 0 0 1 0 1 0 1	- Final S nia nia iille, V 2 4 4 2 3 2 2 3 2 2 3 3 4 2 3 2 2 3 0 0 0 3 1 2 2 3 1 2 2 3 3 1 2 2 3 3 1 2 2 3 3 1 2 2 3 3 1 2 3 1 2 3 1 2 3 1 2 3 1 2 3 1 2 3 1 2 3 1 2 3 1 2 3 1 2 3 1 2 3 1 2 3 1 2 3 1 2 3 1 3 1	Paint 24 16 Statistic a. (J PF 1 3 4 3 2 0 0 2 1 1	T/(11 14 core tii core tii co	A A A A A A A A A A A A A A A A A A A	hance 10 9 2 time 1 - 1 t - 1 t 1 t - 1 t 1 t - 1 t 1 t 	Blk 1 0 0 0 0 0 0 0 0	Stl 1 3 2 1 0 0 3 0	10 25 Min 36 31 12 34 37 3 23 7 6
Technical fouls: North Carolina-None Attendance: 14629 2019-20 Men's Basketball. Round: 0. Score by periods 1st North Carolina 18 Virginia 24 Last FG - NC 2nd-00:57, VA 2nd-04:40. Largest lead - NC by 2 1st-17:33, VA by NC led for 02:55. VA led for 32:42. Game Official 12/22, South Carolina 70 • 8-4,0-1 ## Player 10 Justin Minaya ff 21 Maik Kotsar ff 24 Keyshawn Bryant ff 00 A.J. Lawson gg 52 Jair Bolden g 01 T.J. Moss 05 Jermaine Couisnard 12 Trae Hannibal 15 Wildens Leveque 20 Alanzo Frink	North Car 29 4 32 2 47 2nd-03:: was tied f Basketball Sout 19 3:00 SEC Total FG-FGA 5-9 2-4 4-6 5-12 8-13 0-0 1-2 2-2	olina vs V btal 17 56 13. or 04:23. Box Score th Careo) pm at FG-FGA 1-5 0-0 1-2 0-3 4-6 0-1 0-0 0-1 0-1 0-1 0-1 0-1 0-1 0-1 0-1 0-1 0-1 0-1 0-1 0-1 0-1 0-1 0-1 0-1 0-1 0-1 0-1 0-1 0-1 0-1 0-1 0-1 0-1 0-1 0-1 0-1 0-1 0-1 0-1 0-1 0-1 0-1 0-1 0-1 0-1 0-1 0-1 0-1 0-1 0-1 0-1 0-1 0-1 0-1 0-1 0-1 0-1 0-1 0-1 0-1 0-1 0-1 0-1 0-1 0-1 0-1 0-1 0-1 0-1 0-1 0-1 0-1 0-1 0-1 0-1 0-1 0-1 0-1 0-1 0-1 0-1 0-1 0-1 0-1 0-1 0-1 0-1 0-1 0-1 0-1 0-1 0-1 0-1 0-1 0-1 0-1 0-1 0-1 0-1 0-1 0-1 0-1 0-1 0-1 0-1 0-1 0-1 0-1 0-1 0-1 0-1 0-1 0-1 0-1 0-1 0-1 0-1 0-1 0-1 0-1 0-1 0-1 0-1 0-1 0-1 0-1 0-1 0-1 0-1 0-1 0-1 0-1 0-1 0-1 0-1 0-1 0-1 0-1 0-1 0-1 0-1 0-1 0-1 0-1 0-1 0-1 0-1 0-1 0-1 0-1 0-1 0-1 0-1 0-1 0-1 0-1 0-1 0-1 0-1 0-1 0-1 0-1 0-1 0-1 0-1 0-1 0-1 0-1 0-1 0-1 0-1 0-1 0-1 0-1 0-1 0-1 0-1 0-1 0-1 0-1 0-1 0-1 0-1 0-1 0-1 0-1 0-1 0-1 0-1 0-1 0-1 0-1 0-1 0-1 0-1 0-1 0-1 0-1 0-1 0-1 0-1 0-1 0-1 0-1 0-1 0 0-1 0-1 0-1 0-1 0-1 0-1 0-1 0-1 0-1 0-1 0-1 0-1 0-1 0-1 0-1 0-1 0-1 0-1 0-1 0-1 0-1 0-1 0-1 0-1 0-1 0-1 0-1 0-1 0-1 0-1 0-1 0-1 0-1 0-1 0-1 0-1 0-1 0-1 0-1 0-1 0-1 0-1 0-1 0-1 0-1 0-1 0-1 0-1 0-1 0-1 0-1 0-1 0-1 0-1 0-1 0-1 0-1 0-1 0-1 0-1 0-1 0-1 0-1 0-1 0-1 0-1 0-1 0-1 0-1 0-1 0-1 0-1 0-1	e Game lina vs Charlo FT-FTA 1-1 0-0 1-1 4-6 2-4 0-0 2-2 0-0	Totals Virgi ttesv Off D 0 2 1 1 0 0 0 1 0 0	Points VC A r Final S nia nile, V Dounds vert Tot 4 4 2 3 2 3 2 3 2 2 0 0 3 4 0 0	Paint 24 16 Statistic Statistic FF 1 3 4 3 2 0 2 1	T/(11 14 core tii core tii co	A A 4 3 0 1 0 0 1 0 0	hance 10 9 2 time 1 - 1 t TO 0 2 0 4 0 1 2 1 1 2	Blk 1 0 0 0 0 0 0	Stl 1 3 2 1 0 0 3	10 25 Min 36 31 12 34 37 37 3 23 7
Technical fouls: North Carolina-None Attendance: 14629 2019-20 Men's Basketball. Round: 0. Score by periods 1st North Carolina 18 Virginia 24 Last FG - NC 2nd-00:57, VA 2nd-04:40. Largest lead - NC by 2 1st-17:33, VA by NC led for 02:55. VA led for 32:42. Game Official 12/22, South Carolina 70 • 8-4,0-1 ## Player 10 Justin Minaya f 21 Maik Kotsar f 21 Maik Kotsar f 21 Keyshawn Bryant f 08 A.J. Lawson g 52 Jair Bolden g 01 T.J. Moss 05 Jermaine Couisnard 12 Trae Hannibal 15 Wildens Leveque	North Car 29 4 32 5 4 32 5 4 32 5 4 32 5 4 32 5 4 32 5 4 32 5 5 4 5 4 5 -9 2 4 6 5 -12 8 -13 0 -0 1 -2 2 -2 0 -1	Joina vs V Jain J7 J6 J3. or 04:23. Box Score Charles Jain	e Game lina vs Charlo FT-FTA 1-1 0-0 1-1 4-6 2-4 0-0 2-2 0-0 0-0	Totals. Virgi tttesv Off D 0 2 1 1 0 0 0 1 0 0 1 0 0 1 0 0 0	- Final S nia nia iille, V bunds bef Tot 2 4 2 3 2 3 2 2 2 0 0 3 4 0 0 0 3 4 0 1 2 1 1	Paint 24 16 Statistic a. (J PF 1 3 4 3 2 0 2 1 1 3 3	T/(11 14 core tii core tii co	A 4 3 0 1 0 1 0 1 0	TO 0 2 0 4 0 1 1 1 1 1	Blk 1 0 0 0 0 0 0 0 0	Stl 1 3 2 1 0 0 3 0 2	10 25 Min 36 31 12 34 37 3 23 7 6
Technical fouls: North Carolina-None Attendance: 14629 2019-20 Men's Basketball. Round: 0. Score by periods 1st North Carolina 18 Virginia 24 Last FG - NC 2nd-00:57, VA 2nd-04:40. Largest lead - NC by 2 1st-17:33, VA by NC led for 02:55. VA led for 32:42. Game Official 12/22, South Carolina 70 • 8-4,0-1 ## Player 10 Justin Minaya ff 21 Maik Kotsar ff 21 Maik Kotsar ff 24 Keyshawn Bryant ff 00 A.J. Lawson gg 23 Jair Bolden gg 01 T.J. Moss 05 Jermaine Couisnard 12 Trae Hannibal 15 Wildens Leveque 20 Alanzo Frink Team Totals	North Car 29 4 32 5 32 5 32 6 32 6 32 7 32 7 3 37 7 37 7	Joina vs V Jain J7 J6 3. or 04:23. Box Score Caroo Dpm at 3-Ptr FG-FGA 1-5 0-0 1-2 0-3 4-6 0-0 0-1 0-2 0-3 4-6 0-0 0-10 0-20 6-17	e Game lina vs Charlo FT-FTA 1-1 0-0 1-1 4-6 2-4 0-0 2-2 0-0 0-0 0-0 0-0 10-14	Totals . Virgi tttesv Off D 0 2 1 1 0 0 1 0 0 1 0 0 1 0 0 1 0 0 0 1 0 0 0 1	- Final S nia iile, V bunds bunds bunds 2 4 2 4 2 3 2 2 0 0 3 4 3 2 2 2 0 0 0 0 1 1 1 1 1 1 1 8 24	Paint 24 16 Statistic a. (J PF 1 3 4 3 2 0 2 1 1 3 2 0 2 1 1 3	T/(11 14 core tik ead chi cs PJ) TP 12 4 10 14 22 0 14 22 0 14 4 4 0 0	A 4 3 0 1 0 1 0 1 0	hance 10 9 1 time 1 - 1 t 1 1 1 1 1 1 1 1	Blk 1 0 0 0 0 0 0 0 0 0 0 0 0 0 0 0 0 0 0	Stl 1 3 2 1 0 0 3 0 2 1 4	Min 36 31 12 34 37 3 7 6 11 200
Technical fouls: North Carolina-None Attendance: 14629 2019-20 Men's Basketball. Round: 0. Score by periods 1st North Carolina 18 Virginia 24 Last FG - NC 2nd-00:57, VA 2nd-04:40. Largest lead - NC by 2 1st-17:33, VA by NC led for 02:55. VA led for 32:42. Game Virginia 0fficial 12/222 South Carolina 70 • 8-4,0-1 ## Player 10 10 Justin Minaya 62 Hayson 93 Jair Bolden 90 T.J. Moss 91 Tae Hannibal 15 Wildens Leveque 20 Alanzo Frink Team Totals FG % 1st Half: 14-25 56.0% 2n	North Car 2nd Tr 29 4 32 5 32 5 32 6 32 6 32 7 32 7 30 7 32 7 30 7	Joina vs V Jain Jain <td>e Game lina vs Charlo FT-FTA 1-1 0-0 1-1 4-6 2-4 0-0 2-2 0-0 0-0 0-0 0-0 10-14 2% Gan</td> <td>Totals - Virgi Uttesv Off D 0 2 1 1 0 0 1 0 0 1 0 0 1 0 0 1 0 0 0 1 0 0 0 1 0 0 0 1 0 0 0 1 0 0 0 1 0 0 1 0 0 0 1 0 0 0 0 1 0</td> <td>- Final S mia iille, V bunds bef Tot 4 4 2 3 2 3 2 2 2 3 4 0 0 0 1 1 1 1 1 1 1 1 8 24 5 </td> <td>Paint 24 16 Statistic a. (J PF 1 3 4 3 2 0 2 1 1 3 2 0 2 1 1 3 2 0 2 1 1 3 3 2 0 2 1 1 3 3 2 3 3 3</td> <td>T/(11 14 core tik ead chi cs PJ) TP 12 4 10 14 22 0 14 22 0 14 4 4 0 0</td> <td>A 4 3 0 1 0 1 0 1 0</td> <td>hance 10 9 1 time 1 - 1 t 1 1 1 1 1 1 1 1</td> <td>Blk 1 0 0 0 0 0 0 0 0 0 0 0 0 0 0 0 0 0 0</td> <td>Stl 1 3 2 1 0 0 3 0 2 1 1 4</td> <td>Min 36 31 12 34 37 3 7 6 11 200 eeedball beounds</td>	e Game lina vs Charlo FT-FTA 1-1 0-0 1-1 4-6 2-4 0-0 2-2 0-0 0-0 0-0 0-0 10-14 2% Gan	Totals - Virgi Uttesv Off D 0 2 1 1 0 0 1 0 0 1 0 0 1 0 0 1 0 0 0 1 0 0 0 1 0 0 0 1 0 0 0 1 0 0 0 1 0 0 1 0 0 0 1 0 0 0 0 1 0	- Final S mia iille, V bunds bef Tot 4 4 2 3 2 3 2 2 2 3 4 0 0 0 1 1 1 1 1 1 1 1 8 24 5 	Paint 24 16 Statistic a. (J PF 1 3 4 3 2 0 2 1 1 3 2 0 2 1 1 3 2 0 2 1 1 3 3 2 0 2 1 1 3 3 2 3 3 3	T/(11 14 core tik ead chi cs PJ) TP 12 4 10 14 22 0 14 22 0 14 4 4 0 0	A 4 3 0 1 0 1 0 1 0	hance 10 9 1 time 1 - 1 t 1 1 1 1 1 1 1 1	Blk 1 0 0 0 0 0 0 0 0 0 0 0 0 0 0 0 0 0 0	Stl 1 3 2 1 0 0 3 0 2 1 1 4	Min 36 31 12 34 37 3 7 6 11 200 eeedball beounds
Technical fouls: North Carolina-None Attendance: 14629 2019-20 Men's Basketball. Round: 0. Score by periods 1st North Carolina 18 Virginia 24 Last FG - NC 2nd-00:57, VA 2nd-04:40. Largest lead - NC by 2 1st-17:33, VA by NC led for 02:55. VA led for 32:42. Game Official 12/22, South Carolina 70 • 8-4,0-1 ## Player 10 Justin Minaya f 21 Maik Kotsar f 21 Maik Kotsar f 21 Maik Kotsar f 21 Maik Kotsar f 24 Keyshawn Bryant f 00 A.J. Lawson g 52 Jair Bolden g 01 T.J. Moss 05 Jermaine Couisnard 12 Trae Hannibal 15 Wildens Leveque 20 Alanzo Frink Team Totals FG % 1st Half: 14-25 56.0% 2n	North Car 2nd Tr 29 4 32 5 32 5 32 6 32 6 32 7 32 7 30 7 32 7 30 7	Joina vs V Jain Jain <td>e Game lina vs Charlo FT-FTA 1-1 0-0 1-1 4-6 2-4 0-0 2-2 0-0 0-0 0-0 0-0 10-14 2% Gan</td> <td>Totals - Virgi Uttesv Off D 0 2 1 1 0 0 1 0 0 1 0 0 1 0 0 1 0 0 0 1 0 0 0 1 0 0 0 1 0 0 0 1 0 0 0 1 0 0 1 0 0 0 1 0 0 0 0 1 0</td> <td>- Final S nia iille, V bounds Seef Tot 4 4 2 4 2 3 2 3 2 3 2 2 2 2 0 0 0 3 4 4 2 2 4 1 1 1 1 1 8 24</td> <td>Paint 24 16 Statistic a. (J PF 1 3 4 3 2 0 2 1 1 3 2 0 2 1 1 3 2 0 2 1 1 3 3 2 0 2 1 1 3 3 2 3 3 3</td> <td>T/(11 14 core tik ead chi cs PJ) TP 12 4 10 14 22 0 14 22 0 14 4 4 0 0</td> <td>A 4 3 0 1 0 1 0 1 0</td> <td>hance 10 9 1 time 1 - 1 t 1 1 1 1 1 1 1 1</td> <td>Blk 1 0 0 0 0 0 0 0 0 0 0 0 0 0 0 0 0 0 0</td> <td>Stl 1 3 2 1 0 0 3 0 2 1 1 4</td> <td>10 25 Min 36 31 12 34 37 6 11 200 weedball</td>	e Game lina vs Charlo FT-FTA 1-1 0-0 1-1 4-6 2-4 0-0 2-2 0-0 0-0 0-0 0-0 10-14 2% Gan	Totals - Virgi Uttesv Off D 0 2 1 1 0 0 1 0 0 1 0 0 1 0 0 1 0 0 0 1 0 0 0 1 0 0 0 1 0 0 0 1 0 0 0 1 0 0 1 0 0 0 1 0 0 0 0 1 0	- Final S nia iille, V bounds Seef Tot 4 4 2 4 2 3 2 3 2 3 2 2 2 2 0 0 0 3 4 4 2 2 4 1 1 1 1 1 8 24	Paint 24 16 Statistic a. (J PF 1 3 4 3 2 0 2 1 1 3 2 0 2 1 1 3 2 0 2 1 1 3 3 2 0 2 1 1 3 3 2 3 3 3	T/(11 14 core tik ead chi cs PJ) TP 12 4 10 14 22 0 14 22 0 14 4 4 0 0	A 4 3 0 1 0 1 0 1 0	hance 10 9 1 time 1 - 1 t 1 1 1 1 1 1 1 1	Blk 1 0 0 0 0 0 0 0 0 0 0 0 0 0 0 0 0 0 0	Stl 1 3 2 1 0 0 3 0 2 1 1 4	10 25 Min 36 31 12 34 37 6 11 200 weedball
Technical fouls: North Carolina-None Attendance: 14629 2019-20 Men's Basketball. Round: 0. Score by periods 1st North Carolina 18 Virginia 24 Last FG - NC 2nd-00:57, VA 2nd-04:40. Largest lead - NC by 2 1st-17:33, VA by NC led for 02:55. VA led for 32:42. Game Official 12/222, South Carolina 70 • 8-4,0-1 ## Player 0 10 Justin Minaya f 21 Maik Kotsar f 24 Lawson g 52 Jair Bolden g 90 A.J. Lawson g 91 Jair Bolden g 92 Jair Bolden g 93 Jara Frank Team 7 Malazo Frink Team 7 Totals F FG % 1st Half: 14-25 56.0% 2n 2n FG % 1st Half: 1-1 100.0 2n	North Car 2nd Tr 29 4 32 5 32 5 32 6 32 6 32 7 32 7 30 7 32 7 30 7	Joina vs V Jain Jain <td>e Game lina vs Charlo FT-FTA 1-1 0-0 1-1 4-6 2-4 0-0 2-2 0-0 0-0 0-0 0-0 10-14 2% Gan</td> <td>Totals - Virgi Uttesv Off D 0 2 1 1 0 0 1 0 0 1 0 0 1 0 0 1 0 0 0 1 0 0 0 1 0 0 0 1 0 0 0 1 0 0 0 1 0 0 1 0 0 0 1 0 0 0 0 1 0</td> <td>- Final S mia iille, V bunds bef Tot 4 4 2 3 2 2 2 3 4 0 0 0 1 1 1 1 1 1 1 1 1 1 8 24 5 </td> <td>Paint 24 16 Statistic a. (J PF 1 3 4 3 2 0 2 1 1 3 2 0 2 1 1 3 2 0 2 1 1 3 3 2 0 2 1 1 3 3 2 3 3 3</td> <td>T/(11 14 core tik ead chi cs PJ) TP 12 4 10 14 22 0 14 22 0 14 4 4 0 0</td> <td>A 4 3 0 1 0 1 0 1 0</td> <td>hance 10 9 1 time 1 - 1 t 1 1 1 1 1 1 1 1</td> <td>Blk 1 0 0 0 0 0 0 0 0 0 0 0 0 0 0 0 0 0 0</td> <td>Stl 1 3 2 1 0 0 3 0 2 1 1 4</td> <td>Min 36 31 12 34 37 3 7 6 11 200 eeedball beounds</td>	e Game lina vs Charlo FT-FTA 1-1 0-0 1-1 4-6 2-4 0-0 2-2 0-0 0-0 0-0 0-0 10-14 2% Gan	Totals - Virgi Uttesv Off D 0 2 1 1 0 0 1 0 0 1 0 0 1 0 0 1 0 0 0 1 0 0 0 1 0 0 0 1 0 0 0 1 0 0 0 1 0 0 1 0 0 0 1 0 0 0 0 1 0	- Final S mia iille, V bunds bef Tot 4 4 2 3 2 2 2 3 4 0 0 0 1 1 1 1 1 1 1 1 1 1 8 24 5 	Paint 24 16 Statistic a. (J PF 1 3 4 3 2 0 2 1 1 3 2 0 2 1 1 3 2 0 2 1 1 3 3 2 0 2 1 1 3 3 2 3 3 3	T/(11 14 core tik ead chi cs PJ) TP 12 4 10 14 22 0 14 22 0 14 4 4 0 0	A 4 3 0 1 0 1 0 1 0	hance 10 9 1 time 1 - 1 t 1 1 1 1 1 1 1 1	Blk 1 0 0 0 0 0 0 0 0 0 0 0 0 0 0 0 0 0 0	Stl 1 3 2 1 0 0 3 0 2 1 1 4	Min 36 31 12 34 37 3 7 6 11 200 eeedball beounds
Technical fouls: North Carolina-None Attendance: 14629 2019-20 Men's Basketball. Round: 0. Score by periods 1st North Carolina 18 Virginia 24 Last FG - NC 2nd-00:57, VA 2nd-04:40. Largest lead - NC by 2 1st-17:33, VA by NC led for 02:55. VA led for 32:42. Game Virginia 0fficial 12/222 South Carolina 70 • 8-4,0-1 ## Player 10 10 Justin Minaya 62 Hayson 93 Jair Bolden 90 T.J. Moss 91 Tae Hannibal 15 Wildens Leveque 20 Alanzo Frink Team Totals FG % 1st Half: 14-25 56.0% 2n	North Car 2nd Tr 29 4 32 5 32 5 32 6 32 6 32 7 32 7 30 7 32 7 30 7	Joina vs V Jain Jain <td>e Game lina vs Charlo FT-FTA 1-1 0-0 1-1 4-6 2-4 0-0 2-2 0-0 0-0 0-0 0-0 10-14 2% Gan</td> <td>Rebo Off D 0 1 0 1 0 1 0 1 0 1 0 1 0 1 0 1 0 0 1 0 0 1 0 0 1 0 0 1 0<</td> <td>- Final S mia iille, V bunds bef Tot 4 4 2 3 2 2 2 3 4 0 0 0 1 1 1 1 1 1 1 1 1 1 8 24 5 </td> <td>Paint 24 16 Statistic a. (J PF 1 3 4 3 2 0 2 1 1 3 2 0 2 1 1 3 2 0 2 1 1 3 3 2 0 2 1 1 3 3 2 3 3 3</td> <td>T/(11 14 core tik ead chi cs PJ) TP 12 4 10 14 22 0 14 22 0 14 4 4 0 0</td> <td>A 4 3 0 1 0 1 0 1 0</td> <td>hance 10 9 1 time 1 - 1 t 1 1 1 1 1 1 1 1</td> <td>Blk 1 0 0 0 0 0 0 0 0 0 0 0 0 0 0 0 0 0 0</td> <td>Stl 1 3 2 1 0 0 3 0 2 1 1 4</td> <td>Min 36 31 12 34 37 3 7 6 11 200 eeedball beounds</td>	e Game lina vs Charlo FT-FTA 1-1 0-0 1-1 4-6 2-4 0-0 2-2 0-0 0-0 0-0 0-0 10-14 2% Gan	Rebo Off D 0 1 0 1 0 1 0 1 0 1 0 1 0 1 0 1 0 0 1 0 0 1 0 0 1 0 0 1 0<	- Final S mia iille, V bunds bef Tot 4 4 2 3 2 2 2 3 4 0 0 0 1 1 1 1 1 1 1 1 1 1 8 24 5 	Paint 24 16 Statistic a. (J PF 1 3 4 3 2 0 2 1 1 3 2 0 2 1 1 3 2 0 2 1 1 3 3 2 0 2 1 1 3 3 2 3 3 3	T/(11 14 core tik ead chi cs PJ) TP 12 4 10 14 22 0 14 22 0 14 4 4 0 0	A 4 3 0 1 0 1 0 1 0	hance 10 9 1 time 1 - 1 t 1 1 1 1 1 1 1 1	Blk 1 0 0 0 0 0 0 0 0 0 0 0 0 0 0 0 0 0 0	Stl 1 3 2 1 0 0 3 0 2 1 1 4	Min 36 31 12 34 37 3 7 6 11 200 eeedball beounds
Technical fouls: North Carolina-None Attendance: 14629 2019-20 Men's Basketball. Round: 0. Score by periods 1st North Carolina 18 Virginia 24 Last FG - NC 2nd-00:57, VA 2nd-04:40. Largest lead - NC by 2 1st-17:33, VA by NC led for 02:55. VA led for 32:42. Gam Official 12/22, South Carolina 70 • 8-4,0-1 ## Player 10 Justin Minaya f 21 Maik Kotsar f 21 Maik Kotsar f 21 Maik Kotsar f 21 Maik Kotsar f 24 Keyshawn Bryant f 00 A.J. Lawson g 52 Jair Bolden g 01 T.J. Moss 05 Jermaine Couisnard 12 Trae Hannibal 15 Wildens Leveque 20 Alanzo Frink Team Totals FG % 1st Half: 14-25 56.0% 2n FT % 1st Half: 1-1 100.0 2n Virginia 59 • 9-2,2-0 ACC	North Car 29 4 32 5 32 5 3	Solution Solution 3. or 04:23. Box Score Score Score bh Caroo pm at Score 3-Ptr FG-FGA 1-5 0-0 1-2 0-3 4-6 0-0 0-1 0-0 0-1 0-10 0-0 0-0 0-1 0-17 -24 54.2 -7 28.6 -13 69.2 3-Ptr -7 -7	e Game lina vs Charlo FT-FTA 1-1 0-0 1-1 4-6 2-4 0-0 2-2 0-0 0-0 0-0 0-0 10-14 2% Gan	Rebo Off D 0 1 0 1 0 1 0 1 0 1 0 1 0 0 1 0 0 1 0 0 1 0 0 1 0 0 1 0<	- Final S nia iille, V bunds bef Tot 4 4 2 3 2 3 2 3 2 3 2 3 2 3 0 0 0 3 4 0 0 1 2 1 1 1 18 24 -49 55 -117 35 -117 35	Paint 24 24 16 Statistic a. (J PF 1 3 4 4 3 2 0 2 1 1 3 2 0 2 1 1 3 3 2 0 2 1 1 3 3 2 0	T/(11 14 core tik ead chi cs PJ) TP 12 4 10 14 22 0 14 22 0 14 4 4 0 0	A 4 3 0 1 0 1 0 1 0	TO 0 10 9 1 1 1 1 1 1 1 1 1 1 1 1 1	Blk 1 0 0 0 0 0 0 0 0 0 0 0 0 0 0 0 0 0 0	Stl 1 3 2 2 1 1 0 0 3 0 2 1 1 4	Min 36 31 12 34 37 3 7 6 11 200 eeedball beounds
Technical fouls: North Carolina-None Attendance: 14629 2019-20 Men's Basketball. Round: 0. Score by periods 1st North Carolina 18 Virginia 24 Last FG - NC 2nd-00:57, VA 2nd-04:40. Last FG - NC 2nd-00:57, VA 2nd-04:40. Largest lead - NC by 2 1st-17:33, VA by NC led for 02:55. VA led for 32:42. Game Vice Idf or 02:55. VA led for 32:42. Game Official 12/22, South Carolina 70 • 8-4,0-0 ## Player 0 10 Justin Minaya f 24< Keyshawn Bryant	North Car 29 4 32 5 32 5 3	Solution Solution 3. or 04:23. Box Score Score Score bh Caroo pm at Score 3-Ptr FG-FGA 1-5 0-0 1-2 0-3 4-6 0-0 0-1 0-0 0-1 0-10 0-0 0-0 0-1 0-17 -24 54.2 -7 28.6 -13 69.2 3-Ptr -7 -7	e Game lina vs Charlo FT-FTA 1-1 4-6 2-4 0-0 2-2 0-0 0-0 0-0 0-0 10-14 2% Gan 2% Gan	Rebo Off D 0 1 0 1 0 1 0 1 0 1 0 1 0 0 1 0 0 1 0 0 1 0 0 1 0 0 1 0<	- Final S nia iille, V bunds bef Tot 4 4 2 4 2 3 2 3 2 3 2 3 2 3 2 0 0 0 0 3 4 4 2 4 2 4 2 3 2 3 2 3 2 0 0 0 0 0 0 1 2 1 1 1 1 8 24 2 4 2 4 2 4 2 4 2 4 2 4 2 4 2 4 2 4	Paint 24 24 16 Statistic a. (J PF 1 3 4 4 3 2 0 2 1 1 3 2 0 2 1 1 3 3 2 0 2 1 1 3 3 2 0	T/(/ 11 14 core tik sad cha ss PJ) TP 12 4 10 14 22 0 14 4 4 0 0 0 70	A 4 3 0 1 0 0 1 0 0 1 0 0 1 0 0	TO 10 9 1 1 1 1 1 1 1 1 1 1 1 1 1	Blk Blk 1 0 0 0 0 0 0 0 0 0 0 0 0 0	Stl 1 1 3 2 1 0 0 2 1 0 0 2 1 14 Re Sttl 2 14 2	10 25 Min 36 31 12 34 37 6 11 200 readball bounds 1
Technical fouls: North Carolina-None Attendance: 14629 2019-20 Men's Basketball. Round: 0. Score by periods 1st North Carolina 18 Wirginia 24 Last FG - NC 2nd-00:57, VA 2nd-04:40. Largest lead - NC by 2 1st-17:33, VA by NC led for 02:55. VA led for 32:42. Game Official 12/22, South Carolina 70 • 8-4,0-1 ## Player 0 10 Justin Minaya f 24 Keyshawn Bryant f 00 A.J. Lawson g 12 Trae Hannibal 1 13 Wildens Leveque 20 20 Alanzo Frink Team Totals FG % 1st Half: 14-25 56.0% 2n FG % 1st Half: 4-10 40.0% 2n F FG % 1st Half: 1-1 100.0 2n Yirginia 59 • 9-2,2-0 ACCC ## Player 25 Mamadi Dlakite f	North Car 29 4 32 5 32 5 32 5 32 6 32 6 32 7 32 7 3	olina vs V btal 17 56 3. or 04:23. Box Score bh Caroo 0 pm at 3-Ptr FG-FGA 1-5 0-0 0-1 0-0 0-10 0-0 6-17 -24 -72 3-Ptr FG-FGA 0-3 3-Ptr FG-FGA 0-0	e Game lina vs Charlo FT-FTA 1-1 0-0 1-1 4-6 2-4 0-0 2-2 0-0 0-0 0-0 0-0 0-0 10-14 10-1	Rebc Off D 0 1 0 1 0 1 0 1 0 1 0 1 0 1 0 1 0 1 0 1 0 1 0	- Final S nia iille, V bunds bef Tot 4 4 2 3 2 3 2 2 2 2 3 2 2 2 0 0 0 3 4 4 2 4 2 3 2 3 2 2 2 3 2 2 2 0 0 0 0 0 1 2 1 1 1 18 24 4 4 4 5 5 5-14 7 1 1 1 8 24 4 4 2 3 2 3 2 4 2 4 2 4 2 4 2 4 2 4 2 4 2 4 2 4 2 4	Paint 24 16 Statistid a. (J PF 1 3 4 3 2 0 2 1 1 3 2 0 2 1 1 3 3 2 0 2 1 1 3 3 2 0 2 1 1 3 2 0 2 1 1 3 2 2 0 2 1 1 5 1	T/(111 14 corre tike and char core tike core tike and char core tike core tike cor	A 4 3 0 1 0 0 1 1 0 0 1 1 0 0 1 1 0 0 1 0 0 0 0 0	hance 10 9 2 time 1 - 1 t 1 - 1 t	Blk 2 0	Stl 1 3 2 1 3 2 2 1 1 3 0 2 1 1 3 2 2 1 1 3 0 2 1 0 3 0 2 14 D Ref 2 0 0	Min 36 36 31 12 34 37 6 11 200 readball 1 200 readball 9 9
Technical fouls: North Carolina-None Attendance: 14629 2019-20 Men's Basketball. Round: 0. Score by periods 1st North Carolina 18 Virginia 24 Last FG - NC 2nd-00:57, VA 2nd-04:40. Largest lead - NC by 2 1st-17:33, VA by NC led for 02:55. VA led for 32:42. Game Official 12/22, South Carolina 70 • 8-4,0-1 ## Player 0 10 Justin Minaya f 21 Maik Kotsar f 24 Maik Kotsar f 25 Jair Bolden g 901 T.J. Hoss 05 91 T.J. Moss 05 92 Alanzo Frink Team Totals FG % 1st Half: 14-25 56.0% 2n FG % 1st Half: 14-25 56.0% 2n 3FG % 1st Half: 1-1 100.0 2n Virginia 59 • 9-2,2-0 ACCC ## Player 25 Mamadi Diakite f 26 Manadi Diakite f 27 Francisco Caffaro c 08 Kiel Clark g	North Car 29 4 32 5 32 5 30 5 50 5 50 5 50 5 50 5 50 5 50 5 50 5 50 5 5	Box Score 3. or 04:23. Box Score Box Score Dpm at 3-Ptr FG-FGA 1-5 0-0 1-2 0-3 4-6 0-0 0-1 24 4-6 0-0 0-1 24 54.6 0-0 0-1 0-2 3-Ptr FG-FGA 0-3 0-3 0-3 1-3	e Game lina vs Charlo FT-FTA 1-1 0-0 1-1 4-6 2-4 0-0 2-2 0-0 0-0 0-0 0-0 10-14 2% Gan 9-11 0-0 4-4	Rebo Off D 0 2 1 0 0 1 0 0 1 0 0 1 0 0 1 0 0 1 0 0 1 0 0 1 0 0 1 0 0 0 0 1 0 1 0 0 1 0 0 0 0 0 0 0 1 0 1 0 1 0 0 0<	- Final S nia nia iile, V bunds bef Tot 4 4 2 3 2 2 2 3 2 2 2 0 0 0 1 2 1 1 1 1 1 1 1 1 1 1 1 1 2 4 2 3 2 2 2 3 3 4 0 0 0 1 1 2 1 1 1 1 1 1 1 1 1 1 1 1 2 4 3 2 3 4 0 0 0 1 1 1 1 1 2 4 1 1 1 1 1 1 1 1 1 1 1 1 1 1 1 1 1 1 1	Paint 24 24 16 Statistid a. (J PF 1 3 4 4 3 2 0 0 2 1 1 3 20 5.1% 5.3% .4% PF 2 1 2	T/(111 14 core tike and characteristic and charact	A 4 3 0 1 0 0 1 0 1 0 1 0 7 7	hance 10 9 9 1 - 1 t 1 1 1 1 1 1 1 1 1 1 1 1 1	Blk 2 0 0	Stl 1 1 3 2 1 3 0 2 14 Ref Stl 2 14 D Ref 1	Min 36 31 12 34 37 3 23 7 6 11 200 weadball ebounds 1 1 200 weadball 9 39 39 39 39 39 39 39 30
Technical fouls: North Carolina-None Attendance: 14629 2019-20 Men's Basketball. Round: 0. Score by periods 1st North Carolina 18 Virginia 24 Last FG - NC 2nd-00:57, VA 2nd-04:40. Largest lead - NC by 2 1st-17:33, VA by NC led for 02:55. VA led for 32:42. Game Official 12/222, South Carolina 70 • 8-4,0-1 ## Player 0 10 Justin Minaya f 11 Auston Minaya f 21 Maik Kotsar f 24 Haik Kotsar f 25 Jair Bolden g 20 Alanzo Frink g Team Totals FG % 1st Half: 14-25 56.0% 2n FT FG % 1st Half: 14-10 40.0% 2n FT FT % 1st Half: 1-1 100.0 2n Virginia 59 • 9-2,2-0 ACCC ## Player 25 25 Mamadi Diakite f 26 Kine Clark g 31 Casey Morsell g	North Car 29 4 32 5 32 5 32 6 32 6 32 7 32 7 30 7 3	Joina vs V Jain Jain <td>E Game lina vs Charlo FT-FTA 1-1 0-0 1-1 4-6 2-4 0-0 0-0 0-0 0-0 10-14 2% Gan 2% Ga</td> <td>Rebo Off D 0 2 1 0 1 0 1 0 1 0 1 0 1 0 6 ne: 26 0 0 1 0 2 1 0</td> <td>- Final S nia iille, V bunds bef Tot 2 4 2 3 2 3 2 3 2 3 2 2 0 0 0 3 4 4 2 3 2 3 2 3 2 3 0 0 0 3 4 4 0 0 1 1 1 1 1 1 8 24 5 1 1 1 1 1 1 1 1 3 5 1 1 1 1 1 3 5 1 1 1 1 1 3 1 1 2 1 1 1 1 1 1 1 1 1 1 1 1 1 1 1 1 1</td> <td>Paint 24 24 16 Statisti a. (J PF 1 3 4 3 2 0 2 1 1 3 2 0 2 1 1 3 3 2 2 0 2 1 1 3 3 2 2 0 2 1 1 1 3 3 4 4 9 2 1 5 1 2 1 5 1 5 1 5 1 5 1 5 1 5 1 5 1</td> <td>T/C 111 14 corre tick corre tick core tick corre tick corre</td> <td>A A 4 4 3 0 1 0 0 1 0 1 0 0 1 0 0 1 0 0 1 0 7 7 2</td> <td>hance 10 9 2 time 1 - 1 t - 1 t 1 t - 1 t 1 t 1 t 1 t </td> <td>Blk Blk 2 Blk 2 0 0 0 0 0 0 0 0 0 0 0 0 0</td> <td>Stl 1 3 2 1 1 3 2 2 1 1 0 0 2 1 4 1 2 0 1 1 0 0 1 0</td> <td>Min 36 31 12 34 37 3 23 7 6 11 200 beadball bebounds 1 38 9 39 19</td>	E Game lina vs Charlo FT-FTA 1-1 0-0 1-1 4-6 2-4 0-0 0-0 0-0 0-0 10-14 2% Gan 2% Ga	Rebo Off D 0 2 1 0 1 0 1 0 1 0 1 0 1 0 6 ne: 26 0 0 1 0 2 1 0	- Final S nia iille, V bunds bef Tot 2 4 2 3 2 3 2 3 2 3 2 2 0 0 0 3 4 4 2 3 2 3 2 3 2 3 0 0 0 3 4 4 0 0 1 1 1 1 1 1 8 24 5 1 1 1 1 1 1 1 1 3 5 1 1 1 1 1 3 5 1 1 1 1 1 3 1 1 2 1 1 1 1 1 1 1 1 1 1 1 1 1 1 1 1 1	Paint 24 24 16 Statisti a. (J PF 1 3 4 3 2 0 2 1 1 3 2 0 2 1 1 3 3 2 2 0 2 1 1 3 3 2 2 0 2 1 1 1 3 3 4 4 9 2 1 5 1 2 1 5 1 5 1 5 1 5 1 5 1 5 1 5 1	T/C 111 14 corre tick corre tick core tick corre tick corre	A A 4 4 3 0 1 0 0 1 0 1 0 0 1 0 0 1 0 0 1 0 7 7 2	hance 10 9 2 time 1 - 1 t - 1 t 1 t - 1 t 1 t 1 t 1 t 	Blk Blk 2 Blk 2 0 0 0 0 0 0 0 0 0 0 0 0 0	Stl 1 3 2 1 1 3 2 2 1 1 0 0 2 1 4 1 2 0 1 1 0 0 1 0	Min 36 31 12 34 37 3 23 7 6 11 200 beadball bebounds 1 38 9 39 19
Technical fouls: North Carolina-None Attendance: 14629 2019-20 Men's Basketball. Round: 0. Score by periods 1st North Carolina 18 Wirginia 24 Last FG - NC 2nd-00:57, VA 2nd-04:40. Largest lead - NC by 2 1st-17:33, VA by NC led for 02:55. VA led for 32:42. Game Vice for 02:55. VA led for 32:42. Game Official 12/22, South Carolina 70 • 8-4,0-1 ## Player 10 10 Justin Minaya f 14 Acks Kotsar f 24< Keyshawn Bryant	North Car 29 4 32 5 32 5 32 5 32 6 32 6 32 7 32 7 3 3 3 3 3 3 3 3 3 3 3 3 3	olina vs V btal 17 56 3. or 04:23. Box Score bh Caroo pm at 3-Ptr FG-FGA 1-5 0-0 0-1 0-0 0-1 0-0 0-1 0-0 0-1 0-0 0-1 0-2 0-3 4-6 0-0 0-1 0-0 0-1 0-2 3-Ptr FG-FGA 0-3 1-4 0-3 1-4 2-3	e Game lina vs Charlo FT-FTA 1-1 1-0 0-1-1 4-6 2-2 0-0 2-2 0-0 0-0 0-0 0-0 0-0 10-14 10-14 10-14 10-14 10-0 4-4 1-1 0-0	Rebo Off D 0 1 0 1 0 1 0 1 0 1 0 1 0 1 0 1 0 1 0 1 0 2 0 1 0 2 0 1 0 2 0 1 0 1 0 1	- Final S nia bunds bef Tot 4 4 2 4 2 3 2 3 2 3 2 3 2 3 2 3 2 3 2 3 2 3 2 3	Paint 24 24 16 Statistic a. (J PF 1 3 4 4 3 2 0 2 1 1 3 2 0 2 1 1 3 3 2 0 2 1 1 3 3 2 0 2 1 1 3 2 0 2 1 1 3 3 2 0 2 1 1 3 3 2 0 2 1 1 3 3 3	T/(111 14 core tic sad chi core tic sad	A 44 3 0 1 0 1 0 1 0 1 0 7 2 0	TO 0 1 1 1 1 1 1 1 1 1 1 1 1 1	Blk 2 0 0 0 0 0 0 0 0 0 0 0 0 0 0 0 0 0 0 0	Stl 1 3 2 2 1 1 3 2 2 1 0 0 3 0 2 1 4 Stl 2 0 1 3 0 2 1 1 3 2 2 1 0 0 0 3 0 2 1 1 0 0 1 1 1 1 3 2 2 1 1 0 0 0 1 1 1 1 1 1 1 1 1 1 1 1 1	Min 36 36 31 12 34 37 6 11 200 readball 1 200 readball 9 9 39 19 22 22
Technical fouls: North Carolina-None Attendance: 14629 2019-20 Men's Basketball. Round: 0. Score by periods 1st North Carolina 18 Virginia 24 Last FG - NC 2nd-00:57, VA 2nd-04:40. Largest lead - NC by 2 1st-17:33, VA by NC led for 02:55. VA led for 32:42. Game Official 12/222, South Carolina 70 • 8-4,0-1 ## Player 0 10 Justin Minaya ft 21 Maik Kotsar ft 22 Maix Boyam Bryant ft 00 A.J. Lawson gt 20 Jair Bolden gt 20 Alanzo Frink Team Totals FG % 1st Half: 14-25 56.0% 2n FG % 1st Half: 14-25 56.0% 2n SFG % 1st Half: 1-1 100.0 2n Virginia 59 • 9-2,2-0 ACCC ## Player 25 Mamadi Diakite ft 26 Trancisco Caffaro ct 02 Francisco Caffaro ct 03 Casey Morsell gt 23 Kody Stattmann gt 23 Kody Stattmann gt 24 Kattmann gt	North Car 29 4 32 5 32 5 3	Joina vs V Jain Box Score Jain FG-FGA Jain	e Game lina vs Charlo FT-FTA 1-1 0-0 1-1 4-6 2-4 0-0 2-2 0-0 0-0 0-0 0-0 0-0 10-14 2% Gan 9-11 0-0 4-4 1-1 0-0 4-4 1-1 0-3-5	Rebo Off D 0 2 1 0 0 1 0 0 1 0 0 1 0 0 1 0 0 1 0 0 1 0 0 1 0 0 1 0 0 1 0 1 0 1 0 1 0 1 0 1 2 0 1 2 1 2	- Final S nia iile, V bunds bef Tot 4 4 2 3 2 2 2 4 2 3 2 2 2 0 0 0 1 1 1 1 1 1 1 1 1 1 1 1 2 4 2 4 2 3 2 2 2 0 0 0 0 0 1 1 1 1 1 1 1 1 1 1 2 4 4 4 5 5 5 5 5 1 1 1 1 3 5 1 1 3 5 5 1 1 1 1 3 5 5 5 5 1 1 1 1 5 5 5 5 5 5 5 5 5 5 5 5	Paint 24 16 Statistic a. (J PF 1 3 4 3 2 0 2 1 1 3 3 20 5.1% 5.3% .4% PF 2 1 2 3 3 3 3 3	T/(11 14 core tick and char core tick core tick and char core tick core tic	A 4 3 0 1 1 0 1 0 1 0 1 0 1 0 7 2 0 2	hance 10 9 9 1 - 1 t 10 9 1 - 1 t 10 10 10 10 10 10 10 10 10 10	Blk 1 0 0 0 0 0 0 0 0 0 0 0 0 0 0 0 0 0 0 0	Stl 1 3 2 1 1 3 2 2 1 0 0 3 0 2 1 1 4 1 4 5 5 1 2 0 1 1 0 1 2 0 1 1 2 2 1 1 2 2 1 1 1 3 2 2 1 1 1 3 1 2 2 1 1 1 1	Min 36 31 12 34 37 323 7 6 11 200 beadball bebounds 1 Min 38 39 39 19 22 209 29
Technical fouls: North Carolina-None Attendance: 14629 2019-20 Men's Basketball. Round: 0. Score by periods 1st North Carolina 18 Wirginia 24 Last FG - NC 2nd-00:57, VA 2nd-04:40. Largest lead - NC by 2 1st-17:33, VA by NC led for 02:55. VA led for 32:42. Game Vice for 02:55. VA led for 32:42. Game Official 12/22, South Carolina 70 • 8-4,0-1 ## Player 10 10 Justin Minaya f 14 Acks Kotsar f 24< Keyshawn Bryant	North Car 29 4 32 5 32 5 32 5 32 5 32 5 32 6 32 6 32 7 43 7 43 7 50 7 10 3 100 70 7 10 4 100 10	olina vs V btal 17 56 3. or 04:23. Box Score bh Caroo pm at 3-Ptr FG-FGA 1-5 0-0 0-1 0-0 0-1 0-0 0-1 0-0 0-1 0-0 0-1 0-2 0-3 4-6 0-0 0-1 0-0 0-1 0-2 3-Ptr FG-FGA 0-3 1-4 0-3 1-4 2-3	e Game lina vs Charlo FT-FTA 1-1 1-0 0-1-1 4-6 2-2 0-0 2-2 0-0 0-0 0-0 0-0 0-0 10-14 10-14 10-14 10-14 10-0 4-4 1-1 0-0	Rebo Off D 0 1 0 1 0 1 0 1 0 1 0 1 0 1 0 1 0 1 0 1 0 2 0 1 0 2 0 1 0 2 0 1 0 1 0 1	- Final S nia bunds bef Tot 4 4 2 4 2 3 2 3 2 3 2 3 2 3 2 3 2 3 2 3 2 3 2 3	Paint 24 24 16 Statistic a. (J PF 1 3 4 4 3 2 0 2 1 1 3 2 0 2 1 1 3 3 2 0 2 1 1 3 3 2 0 2 1 1 3 2 0 2 1 1 3 3 2 0 2 1 1 3 3 2 0 2 1 1 3 3 3	T/(111 14 core tic sad chi core tic sad	A 44 3 0 1 0 1 0 1 0 1 0 7 2 0	TO 0 1 1 1 1 1 1 1 1 1 1 1 1 1	Blk 2 0 0 0 0 0 0 0 0 0 0 0 0 0 0 0 0 0 0 0	Stl 1 3 2 2 1 1 3 2 2 1 0 0 3 0 2 1 4 Stl 2 0 1 3 0 2 1 1 3 2 2 1 0 0 0 3 0 2 1 1 0 0 1 1 1 1 3 2 2 1 1 0 0 0 1 1 1 1 1 1 1 1 1 1 1 1 1	Min 36 36 31 12 34 37 6 11 200 readball 1 200 readball 9 9 39 19 22 22

18-41

Attendance: 14409 2019-20 Men's Basketball. Round: 0. South Carolina vs Virginia. Played at John

 1st
 2nd
 Total

 33
 37
 70

 24
 35
 59

 FG % 1st Half:
 7-17
 41.2%
 2nd half:
 11-24
 45.8%

 3FG % 1st Half:
 2-8
 25.0%
 2nd half:
 4-10
 40.0%

 FT % 1st Half:
 8-11
 72.7%
 2nd half:
 9-11
 81.8%

Officials: Doug Sirmons, Pat Adams, Bill Covington Jr. Technical fouls: South Carolina-None. Virginia-None.

Last FG - SC 2nd-01:42, VA 2nd-02:15. Largest lead - SC by 13 1st-03:39, VA by 3 1st-19:46. SC led for 37:30. VA led for 01:50. Game was tied for 00:40.

Totals

Score by periods

South Carolina

Virginia

6-18

17-22

0

19 26 16

Game: 18-41 43.9%

Game: 6-18 33.3% Game: 17-22 77.3%

Points

SC VA

59 13 19

2nd 0ff T/O 23 13 Paint 28 20

Score tied - 1 time. Lead changed - 1 time

Chance Break 11 16 9 6

4 6 200

Deadball Rebounds 3

Bench

8 17

3 3 0-0 0 3 0 0 0 0 0 0 9 0 3 0 Tyler Stephenson-Moo 0-0 0-0 0-0 0 0 0 0 0 0 0 0 0 0 1 Tavin Pierre Philipp 1-5 0-2 0-0 1 2 2 1 0 1 14 0-0 0 0 0 0 0 0 0 0-0 0-0 0 1 Anthony Ochefu 0-0 0-0 0-0 0 1 1 0 0 1 0 0 0 4 Team 0 0 0 8 200 44 5 17 17-45 5-21 5-8 8 21 9 7 Totals 29
 FG % 1st Half:
 9-21
 42.9%
 2nd half:
 8-24
 33.3%

 3FG % 1st Half:
 2-10
 20.0%
 2nd half:
 3-11
 27.3%

 FT % 1st Half:
 1-4
 25.0%
 2nd half:
 4-4
 100.0
 Game: 17-45 37.8% Game: 5-21 23.8% Game: 5-8 62.5% Deadhall Rebounds Total 3-Ptr Rebounds FG-FGA FG-FGA FT-FTA Off Def Tot PF TP A TO Blk Stl Min
 1
 0
 2

 0
 1
 0

 6
 6
 0

 1
 0
 0
 Mamadi Diakite 4-9 0-0 5-6 0 13 0 14 2 7 37 5 6 3 5 0 0 1 0 0 0-2 0-0 0-0 3 0 14 Kihei Clark 2-4 2-2 5 39 5-10 1 0 1-7 0-3 0-0 0 0 1 2 20 q Kody Stattmann 3-9 1-4 0-0 0 4 4 2 2 0 1 34 1 g 1 7 0 0-1 0-1 0-2 1 0 0 0 0 0 0 0 7 2-2 3 4 0 0 23 Jay Huff 5-10 0-1 1 3 12 0 2 1 1 0 3-4 2-3 0 0-0 8 1 26 1 Team 56 11 10 21-52 5-16 9-12 11 20 31 4 200 Totals 8 4 21-52 5-16 9-12 40.4% Game: Deadball Rebounds Game: 31.3% 75.0%

ore by periods	1st	2nd	Total		In	Off	2nd	Fast	
ony Brook	21	23	44	Points	Paint	T/0	Chance	Break	
Virginia	28	28	56	SB VA	24 22	12 13	5 10	9 4	
Last FG - SB 2nd-04:03, VA 2nd Largest lead - SB None, VA by 1		:13.					l - 0 times iged - 0 ti		

Game:



33

17

31

21

A TO Blk Stl Min

6 0

0

2

Official Basketball Box Score -- Game Totals -- Final Statistics Stony Brook vs Virginia 12/18/19 6:30 pm at Charlottesville, Va. (JPJ)

FG-FGA FG-FGA FT-FTA Off Def Tot PF

0-0

0-0 0 2

0-0 1 2 4

2-4 3 2

2-2

1-2

Rebounds

4

0

3

5 2 1

3 7 2

4

1 0 8 1 2 2 6 0 1 2 1 2 34 35

3 8

0

1

0

TP

9 0

11

6

0

0

0

0 0 0 0

1 1

4

Stony Brook 44 • 7-6,0-0 America

Player

Total

3-Ptr

Mouhamadou Gueye 4-6 1-2 05 04 Jeff Otchere 0-1 0-0 01 Makale Foreman 3-10 2-8 4-14 03 Elijah Olaniyi 1-6 23 Andrew Garcia 3-5 0-1 02 Miles Latimer 2-4 1-2 10 Jordan McKenzie 0-0 0-0 14 15 21 Alex Christie 35 Virginia 56 • 9-1,2-0 ACC ## Player 25 22 Francisco Caffaro 00 13 Casey Morsell 23 02 Braxton Key 30 53 Tomas Woldetensae 2nd half: 10-24 41.7% 2nd half: 3-6 50.0% 2nd half: 5-6 83.3%
 FG % 1st Half:
 11-28
 39.3%
 2nd half:

 3FG % 1st Half:
 2-10
 20.0%
 2nd half:

 FT % 1st Half:
 4-6
 66.7%
 2nd half:
 Officials: Raymie Styons,Leslie Jones,Lee Cassell Technical fouls: Stony Brook-None. Virginia-None. Attendance: 13665 2019-20 Men's Basketball. Round: 0. Stony Brook vs Virginia. Played at John Pa B led for 00:00. VA led for 39:35. Game was tied for 00:25

ACC

THE LAST TIME

VIRGINIA INDIVIDUALS

- Scored 30 points: Kyle Guy vs. Marshall (12/31/18)
- Scored 40 points: Sean Singletary (41) at Miami (3/1/08)
- Two players with 20 points: De'Andre Hunter (27) and Kyle Guy vs. Texas Tech (4/8/19)
- Three players with 20 points: Chris Williams (27), Roger Mason, Jr. (22) and Donald Hand (20) vs. Duke (1/5/00)
- Four players with 20 points: Chris Williams (23), Donald Hand (22), Adam Hall (21) and Travis Watson (20) vs. Georgetown (3/15/00)
- A player with back-to-back 25-point games: Joe Harris, 26 vs. Virginia Tech (2/12/13), 27 at North Carolina (2/16/13)
- One player scored in double figures: Mamadi Diakite (21) vs. South Carolina (12/22/19)
- No players scored in double figures: vs. Florida (3/18/17)
- Five players scored in double figures: De'Andre Hunter (19), Kyle Guy (15), Ty Jerome (13), Kihei Clark (12), Mamadi Diakite (10) at Notre Dame (1/26/19)
- Six players scored in double figures: Sean Singletary (27), Adrian Joseph (13), Jamil Tucker (13), Mamadi Diane (12), Calvin Baker (11), Laurynas Mikalauskas (11), vs. Maryland (3/9/08)
- Seven players scored in double figures: Cornel Parker (20), Junior Burrough (15), Ted Jeffries (14), Cory Alexander (13), Jason Williford (12), Yuri Barnes (11) and Doug Smith (11) vs. Clemson (1/13/93)
- Had 15 rebounds: Mike Tobey (16) vs. Tenn. State (11/25/14)
- Had 20 rebounds: Mike Tobey (20) vs. Louisville (3/5/16)
- Had 25 rebounds: Bob Mortell (25) vs. Washington & Lee (2/27/60)
- Two players with 10 rebounds: Mamadi Diakite (13) and Braxton Key (10) vs. JMU (11/10/19)
- Three players with 10 rebounds: Jay Huff (12), Kihei Clark (11) and Braxton Key (10) at Syracuse (11/6/19)
- Double-Double: Mamadi Diakite (19 pts, 13 rebs) and Braxton Key (14 pts, 10 rebs) vs. JMU (11/10/19)
- Two players had a double-double: Mmadi Diakite (19 pts, 13 rebs) and Braxton Key (14 pts, 10 rebs) vs. JMU (11/10/19)
- Three players had a double-double: Jason Williford (10 pts, 15 rebs), Ted Jeffries (23 pts, 10 rebs), and Cornel Parker (11 pts, 11 rebs) at William & Mary (1/25/93)
- Double-Double with points and assists: Ty Jerome (15 points, 11 assists) at North Carolina (2/11/19)
- **Triple-Double:** Ralph Sampson (15 pts, 22 rebs, 10 blks) vs. Old Dominion (12/29/79)
- Four Double-Doubles in a row: Mike Scott [5] (27 pts, 15 rebs) vs. Oklahoma (11/23/10), (16 pts, 10 rebs) vs. Wichita State (11/24/10), (17 pts, 12 rebs) at Minnesota (11/29/10), (21 pts, 13 rebs) at Virginia Tech (12/5/10), (10 pts, 13 rebs) vs. Radford (12/7/10)
- 20 points and 20 rebounds: Travis Watson (21 points, 20 rebounds) vs. Wofford (1/2/03)
- 20 points and 10 rebounds: Kyle Guy (25 points, 10 rebounds) vs. Purdue (3/30/19)
- 10 assists: Ty Jerome (10) vs. NC State (3/14/19)
- 5 blocked Shots: Jay Huff (5) vs. Columbia (11/16/19)
- 5 steals: Ty Jerome (5) vs. Morgan State (12/3/18)
- Led UVA in points, rebounds and assists: Ty Jerome
 (21 points, 9 rebounds, 6 assists) vs. Auburn (4/6/19)
- Hit a last second shot to win a game: De'Andre Hunter at Louisville (3/1/18) [3-pointer at the buzzer]
- Played every minute: Kihei Clark (40) at Syracuse (11/6/19)
- Played more than 40 minutes: Kyle Guy (45), De'Andre Hunter (45) and Ty Jerome (42) vs. Texas Tech (4/8/19)

VIRGINIA TEAM

- Won in Overtime: vs. Texas Tech (4/8/19)
- Lost in Overtime: vs. Virginia Tech, 61-60 (2/10/18)
- Played Two Overtimes: at Virginia Tech, 80-78 2 OT (2/12/17)
- Played Three Overtimes: vs. Georgetown, L 115-111 (3/15/00)
 Scored 5
- Shot 70 percent for a half: 70.4% (19-27) vs. Austin Peay 1st Half (11/13/17)
- Shot 60 percent in a game: 60% (33-55) at Boston College (1/9/19)
- Shot less than 30 percent in a game: 29.5% (13-44) vs. VCU (12/9/18)
- Shot 100 percent from the free throw line: 100% (10-10) at Louisville (2/23/19)
- Shot 90 percent from the free throw line: 100% (6-6) vs. Virginia Tech (1/15/19)
- Shot 70 percent from 3-point line: 72% (18-25) at Syracuse (3/4/19)
- Shot less than 30 percent in a half: 28% (7-25) in 2nd Half vs. Arizona State (11/24/19)
- Shot less than 20 percent in a half: 18.2% (4-22) in 1st Half vs. California (12/22/15)
- Shot 55 percent or better and lost: 58.5% (31-53) at North Carolina (2/16/13)
- Shot 50 percent or better and lost: 52.8% (28-53) at Duke (1/19/19)
- Attempted 50 FTs: 52 (made 34) vs. Howard (12/12/94)
- Attempted 35 3-pointers: 38 (11-38) vs. Va. Tech (2/10/18)
- Did Not Attempt a FT: 0 vs. Wisconsin (11/27/17)
- Made 30 FTs: 31 (31 of 36) vs. Tennessee (3/18/07)
- Made 15 3-pt FGs: 18 at Syracuse (3/4/19)
- Failed to make a 3-pt FG: vs. St. Francis Brooklyn (11/15/16)
- Had 50 rebounds: 50 vs. JMU (11/10/19)
- Had 25 assists: 26 vs. Iowa State (3/25/16)
- Had 15 steals: 16 vs. NC State (2/24/08)
- Had 10 blocks: 11 vs. Norfolk State (11/16/14)
- Scored 50 pts in a half: 50 vs. Marshall, 2nd half (12/31/18)
- Scored 60 pts in a half: 60 vs. Gonzaga, 1st half (1/3/07)
- Scored 70 pts in a half: 70 vs. Coastal Carolina, 2nd half (11/20/00)
- Scored 100 pts (ACC): 103 vs. Maryland (1/16/07)
- Scored 100 pts (non-conf): 100 vs. Marshall (12/31/18)
- Scored under 20 pts in 1st half: 17 at Purdue (12/4/19)
- Scored under 20 pts in 2nd half: 19 at No. Carolina (2/18/17)
- Scored under 50 pts in a game: 48 vs. Arizona St. (11/24/19)
- Defeated top-5 opponent: 65-63 at #4 Duke (1/27/18)
- Defeated top-5 opponent on the road: 65-63 at #4 Duke (1/27/18)
- Defeated top-ranked opponent: 86-73 vs. #1 North Carolina (1/30/86)
- Won when trailing by 16 points: Trailed 32-16 during 63-61 vs. Ohio State (11/30/16)
- Won when trailing by 17 points: Trailed 31-14 during 61-58 overtime win vs. Maryland (3/10/13)

2019-20 UVA MISCELLANEOUS STATISTICS

Largest halftime lead: 14 vs. Columbia (11/10/19) Largest halftime deficit: 15 at Purdue (12/4/19) Largest halftime deficit overcome in a win: N/A Largest halftime lead surrendered in a loss: N/A Largest deficit overcome in a win: 9 vs. Arizona State (11/24/19) Largest lead surrendered in a loss: 3 at Purdue (12/4/19) & SC (12/22/19) Largest deficit at any time: 31 at Purdue (12/4/19) Largest lead at any time: 31 vs. JMU (11/10/19) Most consecutive points allowed: 19, vs. Arizona State (11/24/19) Longest scoring drought: 9:43 vs. Arizona State (11/24/19) Longest opponent scoring drought: 9:04 at Syracuse (11/6/19) & 8:43 vs. Vermont (11/19/19)

OPPONENT INDIVIDUALS

Scored 30 points: Anthony Lamb (30), Vermont (11/19/19)

PAGE 8

- Scored 35 points: Carsen Edwards (42), Purdue (3/30/19)
- Scored 40 points: Carsen Edwards (42), Purdue (3/30/19)
- Scored 50 points: Len Chappell (50), Wake (2/12/62)
- Two players with 20 points: Andrew White (23) and Tyus Battle (23) at Syracuse (2/4/17)
- Two players with 25 points: RJ Barrett (30) and Zion Williamson (27) at Duke (1/19/19)
- Three players with 20 points: Jordan McRae (21), Jarnell Stokes (20), Josh Richardson (20), at Tennessee (12/30/13)
- Two players with 30 points: Trevor Powell (31) and Tony Smith (31), at Marquette (2/3/90)
- No players scored in double figures: Maine (11/27/19)
- Five players scored in double figures: Brandone Francis (17), Davide Moretti (15), Jarrett Culver (15), Kyler Edwards (12) and Matt Mooney (10) vs. Texas Tech (4/8/19)
- Six players scored in double figures: C.J. Harris (15), Ari Stewart (12), Travis McKie (12), J.T. Terrell (11), Ty Walker (11), Gary Clark (10), at Wake Forest (1/29/11)
- Seven players scored in double figures: Stanley Burrell (15), Drew Lavender (13), C.J. Anderson (12), B.J. Raymond (12), Josh Duncan (11), Charles Bronson (11), and Jason Love (10), at Xavier (1/3/08)
- Double-Double: Matt Lewis (14 points, 10 rebounds), JMU (11/10/19)
- Double-Double with points and assists: Keifer Sykes (21 pts, 10 assts), at Green Bay (12/7/13)
- Two players had a double-double: Marvin Bagley III (30 pts, 14 rebs) & Wendell Carter Jr. (14 pts, 15 rebs), Duke (1/27/18)
- Had 15 rebounds: John Mooney (15), Notre Dame (2/16/19)
- Had 20 rebounds: Tim Duncan (23), Wake Forest (2/22/97)
- Had 10 assists: Keifer Sykes (10), at Green Bay (12/7/13)
- 5 Blocked Shots: Gueye Mouhamadou (6), Stony Brook (12/18/19)
- 5 Steals: Briante Weber (5), VCU (12/6/14)
- Hit a last second shot to win a game: Donte DiVincenzo, Villanova (12/31/16), tip-in at the end of regulation

OPPONENT TEAM

 Shot less than 30 percent in a game: 18.6% (8-43), Maine (11/27/19)

Shot 55 percent or better and lost: 55.3% (26-47),

• Scored 100 pts: 106, Washington (11/22/10)

Cleveland State (11/25/09)

• Had 25 assists: 27, at Xavier (1/3/08)

• Had 10 blocks: 10 at Maryland (3/5/11)

• Failed to make a 3-pt FG: Georgia Tech (1/22/15)

Had 15 steals: 15, VMI (11/16/08)

- Shot less than 30 percent in a game (ACC): 23.6% (13-55), at Syracuse (11/6/19)
- Shot 60 percent in a game: 63.8% (37-58), at Xavier (1/3/08)

• Scored 90 pts in an ACC game: 93, North Carolina (2/16/13)

• Scored 60 pts in a half: 60, at Miami, 2nd half (3/1/08)

Scored under 10 pts in 1st half: 7, at Pitt (2/24/18)
Scored under 20 pts in 1st half: 18, vs. UNC (12/8/19)

• Scored 50 pts in a half: 53, vs. UMBC, 2nd half (3/16/18)

• Scored under 20 pts in 2nd half: 12, vs. Maine (11/27/19)

• Scored under 40 pts in a game: 26, vs. Maine (11/27/19)

JOHN PAUL JONES ARENA RECORDS

VIRGINIA PLAYERS

	23, Sean Singletary vs. Virginia Tech, 1/16/08
Most 2nd Half Points:	
Rebounds:	
Field Goals:	
Field Goal Attempts:	
Field Goal Pct.:	
3-Point Field Goals:	
3-Point FG Attempts:	
	12, Sean Singletary vs. Georgia Tech, 2/24/07
3-Point FG Pct.:	1.000 (5-5), Malcolm Brogdon vs. Boston College, 2/3/16
	1.000 (5-5), Justin Anderson vs. Tennessee State, 11/25/14
	1.000 (4-4), De'Andre Hunter vs. Coppin State, 11/16/18
	1.000 (4-4), London Perrantes vs. Miami, 2/26/14
	1.000 (4-4), Joe Harris vs. Hampton, 11/26/13
Free Throws Made:	
	14, Sylven Landesberg vs. Florida State, 1/24/09
Free Throw Attempts:	
FT Pct.:	1.000 (14-14), Sylven Landesberg vs. Florida State, 1/24/09
	1.000 (12-12), Malcolm Brogdon vs. Villanova, 12/19/15
Assists:	12 by Ty Jerome vs. Virginia Tech, 1/15/19

VIRGINIA TEAM

Most Points:	108 vs. Gonzaga, 1/3/07
Fewest Points:	
Most 1st Half:	60 vs. Gonzaga, 1/3/07
Fewest 1st Half:	
Most 2nd Half:	57 vs. Arizona, 11/12/06
Fewest 2nd Half:	15 vs. Duke, 2/16/11
Rebounds:	
Field Goals:	
Field Goal Attempts:	
Field Goal Pct.:	
3-Pt. FG:	
3-Pt. FG Attempts:	
3-Point FG Pct.:	
Free Throws:	
FT Attempted:	
Fewest FT Attempted:	0 vs. Wisconsin, 11/27/17
Free Throw Pct.:	1.000 (19-19) vs. Winthrop, 11/15/11
Assists:	
	24 vs. VMI, 11/16/08
Steals:	16 vs. NC State, 2/24/08
Blocks:	12 vs. Longwood, 2/13/07
Most Turnovers:	21 vs. Longwood, 12/7/07
	21 vs. Hampton, 12/19/07
Fewest Turnovers:	

MISCELLANEOUS

Biggest Comeback:	′06
Biggest Lead Given up in a Loss:	′08
Largest Lead:	/18
57 points vs. Grambling State, 11/22/	′16
Biggest Deficit:	′08
Largest Margin of Victory:	/18
56 points vs. Grambling State, 11/22/	′16
Largest Margin of Defeat:	′08
Overtime Games (Record):	/17

OPPONENT PLAYERS

32, 3x last by DeWayne Jackson, Morgan State, 12/19/12
16, 2x last by Jamelle Hagins, Delaware, 11/13/12
24, Malcolm Delaney, Virginia Tech, 1/28/10
1.000 (5-5), Tony Dukes, USC Upstate, 11/15/10
1.000 (8-8), Tyrese Rice, Boston College, 2/4/09
1.000 (8-8), Sean Mosley, Maryland, 3/6/10
1.000 (7-7), Roy Devyn Marble, Iowa, 3/27/13
11, Cliff Hammonds, Clemson, 2/7/08
. 6, 2x last by Gueye Mouhamadou, Stony Brook, 12/18/19

OPPONENT TEAM

Most Points:	
Fewest Points:	
Most 1st Half:	
Fewest 1st Half:	
Most 2nd Half:	61, Gonzaga, 1/3/07
Fewest 2nd Half:	
Rebounds:	48, North Carolina, 2/25/12
Field Goals:	
Field Goal Attempts:	
Field Goal Pct.:	
3-Pt. FG:	
3-Pt. FG Attempts:	
3-Point FG Pct.:	619 (13-21) Duke, 2/9/19
Free Throws:	26, Boston College, 2/4/09
FT Attempted:	31, Boston College, 2/4/09
Free Throw Pct.:	1.000 (15-15) Iowa, 3/27/13
Assists:	
Steals:	15, VMI, 11/16/08
Blocks:	10, Radford, 11/21/08
	10, North Carolina, 1/15/09
Most Turnovers:	
Fewest Turnovers:	

RECORD AT JOHN PAUL JONES ARENA

LONGEST WINNING STREAKS

24 games from 2/7/15 vs. Louisville through 11/30/16 vs. Ohio State 21 games from 12/21/13 vs. Northern Iowa through 1/22/15 vs. Georgia Tech

LONGEST ACC WINNING STREAK

21 games from 1/6/13 vs. North Carolina through 1/22/15 vs. Georgia Tech

LONGEST LOSING STREAK

4 games from 2/6/10 vs. Wake Forest through 3/6/10 vs. Maryland



KIHEI CLARK

Guard • 5-9 • 163 Sophomore Woodland Hills, Calif. • Taft Charter

2019-20 HIGHLIGHTS

Bob Cousy Award Watch List

- Recorded first career double-double with 10 points and career-high 11 rebounds, and added seven assists in a career-high 40 minutes at Syracuse (11/6/19)
- Dished out six assists against JMU (11/10/19)
- Scored 10 points with five assists and a block against Columbia (11/16/19)
- Scored career-high 15 points with a career-high five field goals against Vermont (11/19/19)
- Went 8-for-8 from the free throw line to finish with 14 points and had six assists and five rebounds against UMass (11/23/19)

• Finished with nine points, with a career-high three 3-pointers, and added five assists and a season-high three steals vs. Maine (11/27/19)

• Scored seven points, had six assists and matched careerhigh with three steals in a win vs. UNC (12/8/19)

• Scored 14 points with six assists and matched a career-high with five field goals vs. Stony Brook (12/18/19)

2019-2	0 G	A٨	٨E	- B `	Y-(GΑ	N	1E					
Opponent	GP-GS	FG	3FG	FT	0-D	Reb	A	T0	Blk	Stl	PF	Min	Pts
Syracuse	1-1	3-9	2-8	2-2	0-11	11	7	3	0	1	0	40	10
JMU	2-2	2-7	1-5	0-0	1-2	3	6	3	0	2	0	28	5
Columbia	3-3	4-9	2-3	0-0	0-3	3	5	1	1	0	1	30	10
Vermont	4-4	5-7	3-4	2-3	0-3	3	4	2	1	0	4	32	15
UMass	5-5	3-10	0-2	8-8	0-5	5	6	3	0	0	4	35	14
Arizona State	6-6	2-10	0-2	0-0	1-4	5	2	3	0	0	2	38	4
Maine	7-7	3-7	3-4	0-0	0-3	3	5	1	0	3	1	33	9
Purdue	8-8	1-6	0-2	0-0	0-5	5	4	3	1	1	1	37	2
North Carolina	9-9	1-8	0-2	5-7	0-3	3	6	3	0	3	0	38	7
Stony Brook	10-10	5-10	2-4	2-2	0-5	5	6	6	0	0	1	39	14
South Carolina	11-11	2-7	1-3	4-4	2-3	5	7	7	0	1	2	39	9

CAREER HIGHS

Points	15 vs. Vermont (11/19/19)
FGs	5, 2x - last vs. Stony Brook (12/18/19)
3FGs	3, 4x - last vs. Maine (11/27/19)
FTs	8 vs. UMass (11/23/19)
Rebounds	11 at Syracuse (11/6/19)
Assists	7 at Syracuse (11/6/19)
Turnovers	7 vs. South Carolina (12/22/19)
Blocks	1, 3x - last at Purdue (12/4/19)
Steals	3, 4x - last vs. North Carolina (12/8/19)
Minutes	40 at Syracuse (11/6/19)

SEASON HIGHS

Points	15 vs. Vermont (11/19/19)
FGs	5, 2x - last vs. Stony Brook (12/18/19)
3FGs	3, 2x - last vs. Maine (11/27/19)
FTs	8 vs. UMass (11/23/19)
Rebounds	11 at Syracuse (11/6/19)
Assists	7 at Syracuse (11/6/19)
Turnovers	7 vs. South Carolina (12/22/19)
Blocks	1, 3x - last at Purdue (12/4/19)
Steals	3, 2x - last vs. North Carolina (12/8/19)
Minutes	40 at Syracuse (11/6/19)

то

16

6

22

Blk

0

0

0

Stl

11

4

15

Pts-Avg

62-3.4

17-8.5

79-4.0

CAREE	R STAT	ISTICS														
Year	G-GS	Min-Avg.	FG-FGA	Pct.	3FG-3FGA	Pct.	FT-FTA	Pct.	Off-Def.	Reb-Avg.	PF-DQ	Ast	то	Blk	Stl	Pts-Avg
2018-19	38-20	1018-26.8	55-157	.350	29-85	.341	33-40	.825	16-73	89-2.3	52-0	97	39	0	28	172-4.5
2019-20	11-11	389-35.4	31-90	.344	14-39	.359	23-26	.885	4-47	51-4.6	16-0	58	35	3	11	99-9.0
TOTAL	49-31	1407-28.7	86-247	.348	43-124	.347	56-66	.848	20-120	140-2.9	68-0	155	74	3	39	271-5.5

CAREE	R ACC S	STATISTICS	5									
Year	G-GS	Min-Avg.	FG-FGA	Pct.	3FG-3FGA	Pct.	FT-FTA	Pct.	Off-Def.	Reb-Avg.	PF-DQ	Ast
2018-19	18-8	433-24.1	21-62	.339	13-35	.371	7-9	.778	7-30	37-2.1	19-0	38
2019-20	2-2	78-39.0	4-17	.235	2-10	.200	7-9	.778	0-14	14-7.0	0-0	13
TOTAL	20-10	511-25.6	25-79	.316	15-45	.333	14-18	.778	7-44	51-2.6	19-0	51



2 BRAXTON KEY

Guard • 6-8 • 230 Senior

Charlotte, N.C. • Oak Hill Academy [Alabama]

2019-20 HIGHLIGHTS

• Grabbed 10 rebounds and had seven points at Syracuse (11/6/19)

- Recorded first career double-double with 14 points and 10 rebounds against JMU (11/10/19)
- Scored nine points with team-high nine rebounds against Columbia (11/16/19)
- Scored 14 points in a career-high 38 minutes vs. Vermont (11/19/19)
- Led the team with 16 points along with seven rebounds
- and season-high three steals against UMass (11/23/19) • Had a team-high eight rebounds against Arizona State
- (11/24/19)

Missed three games due to wrist injury

CAREER ACC CTATICTICS

• Returned to action vs. Stony Brook (12/18/19)

2019-2	20 G	iΑľ	NE	-B	Y-(GA	N	ΛE					
Opponent	GP-GS	FG	3FG	FT	0-D	Reb	A	T0	Blk	Stl	PF	Min	Pts
Syracuse	1-1	3-10	0-5	1-2	1-9	10	2	2	0	2	2	33	7
JMU	2-2	5-8	2-3	2-2	3-7	10	2	1	0	1	0	29	14
Columbia	3-3	4-7	0-1	1-3	4-5	9	0	0	0	1	0	21	9
Vermont	4-4	4-7	2-5	4-5	1-5	6	4	4	1	0	3	38	14
UMass	5-5	7-11	0-2	2-3	2-5	7	0	1	0	3	2	38	16
Arizona State	6-6	1-7	0-1	0-0	1-7	8	2	3	1	1	2	38	2
Maine	DNP												
Purdue	DNP												
North Carolina	DNP												
Stony Brook	7-6	0-1	0-1	0-2	1-0	1	0	0	0	0	0	7	0
South Carolina	8-6	2-4	1-1	3-5	2-3	7	2	3	2	2	3	29	8

CAREER HIGHS

Points	26 at Georgia (1/26/17) *
FGs	8 vs. Florida (1/10/17) *
3FGs	3, 3x - last at Georgia (1/26/17) *
FTs	10 vs. Mississippi State (1/28/17) *
Rebounds	11 vs. Vanderbilt (1/7/17) *
Assists	7 vs. LSU (2/8/17) *
Turnovers	5, 7x - last vs. Richmond (3/14/17) *
Blocks	2, 14x - last vs. South Carolina (12/22/19)
Steals	4, 2x - last vs. Dayton (11/22/18)
Minutes	38 vs. Vermont (11/19/19)
* - at Alabama	
* - at Alabama	

Points	16 vs. UMass (11/23/19)
FGs	7 vs. UMass (11/23/19)
3FGs	2, 2x - last vs. Vermont (11/19/19)
FTs	4 vs. Vermont (11/19/19)
Rebounds	10, 2x - last vs. JMU (11/10/19)
Assists	4 vs. Vermont (11/19/19)
Turnovers	4 vs. Vermont (11/19/19)
Blocks	2 vs. South Carolina (12/22/19)
Steals	3 vs. UMass (11/23/19)
Minutes	38 vs. Vermont (11/19/19)

CAREE	R STAT	ISTICS														
Year	G-GS	Min-Avg.	FG-FGA	Pct.	3FG-3FGA	Pct.	FT-FTA	Pct.	Off-Def.	Reb-Avg.	PF-DQ	Ast	то	Blk	Stl	Pts-Avg
2016-17	34-30	1012-29.8	139-321	.433	32-97	.330	97-153	.634	54-139	193-5.7	86-0	86	106	21	21	407-12.0
2017-18	26-17	656-25.2	65-159	.409	16-64	.250	36-54	.667	37-101	138-5.3	51-0	48	46	11	27	182-7.0
2018-19	38-6	753-19.8	74-171	.433	18-59	.305	49-67	.731	50-150	200-5.3	66-0	38	28	21	36	215-5.7
2019-20	8-6	234-29.3	26-55	.473	5-19	.263	13-22	.591	15-41	56-7.0	12-0	12	14	4	10	70-8.8
TOTAL	105-59	2648-25.2	304-705	.431	71-238	.298	195-294	.663	155-431	586-5.6	215-0	184	194	57	94	874-8.3

CAREER ACC STATISTICS																
Year	G-GS	Min-Avg.	FG-FGA	Pct.	3FG-3FGA	Pct.	FT-FTA	Pct.	Off-Def.	Reb-Avg.	PF-DQ	Ast	то	Blk	Stl	Pts-Avg
2018-19	18-1	385-21.4	38-96	.396	10-34	.294	27-36	.750	23-77	100-5.6	28-0	22	15	15	15	113-6.3
2018-19	1-1	33-33.0	3-10	.300	0-5	.000	1-2	.500	1-9	10-10.0	2-0	2	2	0	2	7-7.0
TOTAL	19-2	418-22.0	41-106	.386	10-39	.256	28-38	.737	24-86	110-5.8	30-0	24	17	15	17	120-6.3



4 JUSTIN MCKOY

Forward • 6-8 • 221 Freshman Cary, N.C. • Panther Creek

2019-20 HIGHLIGHTS

Made colliegate debut at Syracuse (11/6/19)

 \bullet Scored first collegiate basket and finished with four points vs. JMU (11/10/19)


• Went 3-for-3 from the field for career-high six points at Purdue (12/4/19)

• Played a career-high 17 minutes and finished with four points and a career-high five rebounds against North Carolina (12/8/19)

2019-2	0 G	A٨	ΛE	-B'	Y-(GΑ	N	1E					
Opponent	GP-GS	FG	3FG	FT	0-D	Reb	A	T0	Blk	Stl	PF	Min	Pts
Syracuse	1-0	0-0	0-0	0-0	0-0	0	0	1	0	0	0	3	0
JMU	2-0	2-4	0-0	0-0	0-2	2	0	1	0	0	2	12	4
Columbia	3-0	0-2	0-0	0-0	0-0	0	0	1	0	0	0	12	0
Vermont	4-0	0-0	0-0	0-0	0-1	1	0	0	1	0	0	4	0
UMass	5-0	0-2	0-0	0-0	0-0	0	0	0	0	0	0	3	0
Arizona State	6-0	0-0	0-0	0-0	0-1	1	0	0	0	0	0	4	0
Maine	7-0	0-1	0-0	0-0	0-3	3	0	0	0	0	2	15	0
Purdue	8-0	3-3	0-0	0-0	1-0	1	0	0	0	0	1	12	6
North Carolina	9-0	0-0	0-0	4-6	3-2	5	0	0	0	1	3	17	4
Stony Brook	DNP												
South Carolina	DNP												

CAREER/SEASON HIGHS

Points	6 at Purdue (12/4/19)
FGs	3 at Purdue (12/4/19)
3FGs	-
FTs	4 vs. North Carolina (12/8/19)
Rebounds	5 vs. North Carolina (12/8/19)
Assists	-
Turnovers	1, 2x - last vs. JMU (11/10/19)
Blocks	1 vs. Vermont (11/19/19)
Steals	1 vs. North Carolina(12/8/19)
Minutes	17 vs. North Carolina (12/8/19)



CAREE	R STAT	ISTICS														
Year	G-GS	Min-Avg.	FG-FGA	Pct.	3FG-3FGA	Pct.	FT-FTA	Pct.	Off-Def.	Reb-Avg.	PF-DQ	Ast	TO	Blk	Stl	Pts-Avg
2019-20	9-0	82-9.1	5-12	.417	0-0	.000	4-6	.667	4-9	13-1.4	8-0	0	3	1	1	14-1.6
TOTAL	9-0	82-9.1	5-12	.417	0-0	.000	4-6	.667	4-9	13-1.4	8-0	0	3	1	1	14-1.6
CAREE	R ACC S	STATISTICS	5													
Year	G-GS	Min-Avg.	FG-FGA	Pct.	3FG-3FGA	Pct.	FT-FTA	Pct.	Off-Def.	Reb-Avg.	PF-DQ	Ast	то	Blk	Stl	Pts-Avg
2019-20	2-0	20-10.0	0-0	.000	0-0	.000	4-6	.667	3-2	5-2.5	3-0	0	1	0	1	4-2.0
TOTAL	2-0	20-10.0	0-0	.000	0-0	.000	4-6	.667	3-2	5-2.5	3-0	0	1	0	1	4-2.0



13 CASEY MORSELL

Guard • 6-3 • 195 Freshman Fort Washington, Md. • St. John's College

2019-20 HIGHLIGHTS

Made collegiate debut at Syracuse (11/6/19)

• First true freshman to start season-opener at UVA since Taylor Barnette, Justin Anderson and Mike Tobey at George Mason (Nov. 9, 2012)

- Played a career-high 28 minutes against Vermont (11/19/19)
- Had career-high six rebounds and three assists against UMass (11/23/19)


• Named to Air Force Reserve All-Tournament Team after scoring career-high 19 points in title game against Arizona State (11/24/19)

2019-2	00	AI	VIE	-D	1-4	JA	١V	4					
Opponent	GP-GS	FG	3FG	FT	0-D	Reb	A	T0	Blk	Stl	PF	Min	Pts
Syracuse	1-1	1-6	1-6	0-0	1-1	2	1	2	1	0	2	26	3
JMU	2-2	0-9	0-5	0-0	0-3	3	1	2	1	0	3	26	0
Columbia	3-2	1-6	0-3	0-2	0-3	3	1	1	0	1	1	24	2
Vermont	4-2	1-6	0-3	0-0	0-1	1	1	0	0	0	1	28	2
UMass	5-3	2-9	1-4	0-0	2-4	6	3	2	0	1	0	38	5
Arizona State	6-4	7-12	1-5	4-4	1-1	2	1	2	0	2	3	38	19
Maine	7-5	1-8	0-4	2-2	0-2	2	0	2	0	1	2	35	4
Purdue	8-6	3-8	1-6	0-0	0-4	4	2	3	0	0	3	36	7
North Carolina	9-7	2-9	1-5	0-0	0-2	2	1	1	0	1	2	24	5
Stony Brook	10-8	1-7	0-3	0-0	0-0	0	1	0	0	2	1	20	2
South Carolina	11-9	2-6	1-4	1-1	0-1	1	2	2	0	0	3	18	6

2010 20 CAME BY CAME

CAREER/SEASON HIGHS Points 19 vs. Arizona St. (11/24/19

Points	19 vs. Arizona St. (11/24/19)
FGs	7 vs. Arizona St. (11/24/19)
3FGs	1, 6x - last vs. South Carolina (12/22/19)
FTs	4 vs. Arizona St. (11/24/19)
Rebounds	6 vs. UMass (11/23/19)
Assists	3 vs. UMass (11/23/19)
Turnovers	3 at Purdue (12/4/19)
Blocks	1, 2x - last vs. JMU (11/10/19)
Steals	2, 2x - last vs. Stony Brook (12/18/19)
Minutes	38, 2x - last vs. Arizona St. (11/24/19)



CAREE	R STAT	ISTICS														
Year	G-GS	Min-Avg.	FG-FGA	Pct.	3FG-3FGA	Pct.	FT-FTA	Pct.	Off-Def.	Reb-Avg.	PF-DQ	Ast	то	Blk	Stl	Pts-Avg
2019-20	11-9	314-28.5	21-86	.244	6-48	.125	7-9	.778	4-22	26-2.4	21-0	14	17	2	8	55-5.0
TOTAL	11-9	314-28.5	21-86	.244	6-48	.125	7-9	.778	4-22	26-2.4	21-0	14	17	2	8	55-5.0
CAREE	R ACC S	STATISTICS	-													
CAREEI <u>Year</u>	R ACC S	STATISTICS Min-Avg.	-	Pct.	3FG-3FGA	Pct.	FT-FTA	Pct.	Off-Def.	Reb-Avg.	PF-DQ	Ast	то	Blk	Stl	Pts-Avg
			-	Pct. .200	3FG-3FGA 2-11	Pct. .182	FT-FTA 0-0	Pct. .000	Off-Def. 1-3	Reb-Avg. 4-2.0	PF-DQ 4-0	Ast 2	TO 3	Blk	Stl	Pts-Avg 8-4.0



22 FRANCISCO CAFFARO

Center • 7-0 • 244 Redshirt Freshman El Trebo, Santa Fe, Argentina • NBA Global Academy

2019-20 HIGHLIGHTS

Missed first part of season due to injury

• Scored three points in collegiate debut vs. Columbia (11/16/19)

- Had career-high two rebounds at Purdue (12/4/19)
- Scored a career-high 10 points with a career-high seven rebounds and one block in a career-high 21 minutes vs. North Carolina (12/8/19)

• Recorded first career start vs. Stony Brook (12/18/19)

2019-20 GAME-BY-GAME

Opponent	GP-GS	FG	3FG	FT	0-D	Reb	A	T0	Blk	Stl	PF	Min	Pts
Syracuse	DNP												
JMU	DNP												
Columbia	1-0	1-1	0-0	1-2	0-0	0	0	2	0	1	2	7	3
Vermont	DNP												
UMass	2-0	0-0	0-0	0-0	0-0	0	0	0	0	0	1	2	0
Arizona State	DNP												
Maine	3-0	0-0	0-0	0-0	0-0	0	0	2	1	1	1	8	0
Purdue	4-0	0-0	0-0	0-0	1-1	2	0	0	0	0	2	7	0
North Carolina	5-0	4-5	0-0	2-5	2-5	7	0	0	1	0	1	21	10
Stony Brook	6-1	0-2	0-0	0-0	3-0	3	0	1	0	0	0	14	0
South Carolina	7-2	0-0	0-0	0-0	1-0	1	0	0	0	0	1	9	0

CAREER/SEASON HIGHS

Points	10 vs. North Carolina (12/8/19)
FGs	4 vs. North Carolina (12/8/19)
3FGs	-
FTs	2 vs. North Carolina (12/8/19)
Rebounds	7 vs. North Carolina (12/8/19)
Assists	-
Turnovers	2, 2x - last vs. Maine (11/27/19)
Blocks	1, 2x - last vs. North Carolina (12/8/19)
Steals	1, 2x - last vs. Maine (11/27/19)
Minutes	21 vs. North Carolina (12/8/19)

CAREE	R STAT	ISTICS														
Year	G-GS	Min-Avg.	FG-FGA	Pct.	3FG-3FGA	Pct.	FT-FTA	Pct.	Off-Def.	Reb-Avg.	PF-DQ	Ast	то	Blk	Stl	Pts-Avg
2019-20	7-2	68-9.7	5-8	.625	0-0	.000	3-7	.429	6-7	13-1.9	8-0	0	5	2	2	13-1.9
TOTAL	7-2	68-9.7	5-8	.625	0-0	.000	3-7	.429	6-7	13-1.9	8-0	0	5	2	2	13-1.9
CAREE	CAREER ACC STATISTICS															
Year	G-GS	Min-Avg.	FG-FGA	Pct.	3FG-3FGA	Pct.	FT-FTA	Pct.	Off-Def.	Reb-Avg.	PF-DQ	Ast	то	Blk	Stl	Pts-Avg
2019-20	1-0	21-21.0	4-5	.800	0-0	.000	2-5	.400	2-5	7-7.0	1-0	0	0	1	0	10-10.0
TOTAL	1-0	21-21.0	4-5	.800	0-0	.000	2-5	.400	2-5	7-7.0	1-0	0	0	1	0	10-10.0



23 KODY STATTMANN

Guard • 6-7 • 200

Sophomore

Bentley Park, Queensland, Australia • St. Augustine's College

2019-20 HIGHLIGHTS

- Scored five points in 21 minutes at Syracuse (11/6/19)
 Finished with eight points and made first career start against JMU (11/10/19)
- Blocked career-high three shots against Columbia (11/16/19)
- Missed four games due to illness
- Returned to action at Purdue (12/4/19)
- Made a career-high three field goals with one threepointer against North Carolina (12/8/19)
- Played career-high 34 minutes and matched career-highs

in field goals, three-point field goals, and rebounds vs. Stony Brook (12/18/19)

2019-20 GAME-BY-GAME

Opponent	GP-GS	FG	3FG	FT	0-D	Reb	A	T0	Blk	Stl	PF	Min	Pts
Syracuse	1-0	2-4	1-3	0-0	1-2	3	2	1	1	0	0	21	5
JMU	2-1	2-9	0-6	4-4	1-1	2	0	2	1	2	2	31	8
Columbia	3-2	1-6	0-2	1-1	0-2	2	1	1	3	0	1	29	3
Vermont	DNP												
UMass	DNP												
Arizona State	DNP												
Maine	DNP												
Purdue	4-2	1-5	0-3	0-0	1-1	2	0	2	1	0	2	24	2
North Carolina	5-3	3-9	1-4	0-0	0-2	2	0	0	1	0	2	27	7
Stony Brook	6-4	3-9	1-4	0-0	0-4	4	2	1	0	1	2	34	7
South Carolina	7-5	2-3	2-3	0-0	1-3	4	2	0	0	1	3	22	6
Maine Purdue North Carolina Stony Brook	DNP 4-2 5-3 6-4	3-9 3-9	1-4 1-4	0-0 0-0	0-2 0-4	2	0	0		-	2	27 34	7 7

CAREER HIGHS

Points	9 vs. Morgan State (12/3/18)
FGs	3, 2x - last vs. Stony Brook (12/18/19)
3FGs	1, 6x - last vs. Stony Brook (12/18/19)
FTs	4, 3x - last vs. JMU (11/10/19)
Rebounds	4 vs. Stony Brook (12/18/19)
Assists	2, 2x - last vs. Stony Brook (12/18/19)
Turnovers	2, 3x - last at Purdue (12/4/19)
Blocks	3 vs. Columbia (11/16/19)
Steals	2 vs. JMU (11/10/19)
Minutes	34 vs. Stony Brook (12/18/19)

Points	8 vs. JMU (11/10/19)
FGs	3, 2x - last vs. Stony Brook (12/18/19)
3FGs	1, 3x - last vs. Stony Brook (12/18/19)
FTs	4 vs. JMU (11/10/19)
Rebounds	4 vs. Stony Brook (12/18/19)
Assists	2, 2x - last vs. Stony Brook (12/18/19)
Turnovers	2, 2x - last at Purdue (12/4/19)
Blocks	3 vs. Columbia (11/16/19)
Steals	2 vs. JMU (11/10/19)
Minutes	34 vs. Stony Brook (12/18/19)

CAREE	R STAT	ISTICS														
Year	G-GS	Min-Avg.	FG-FGA	Pct.	3FG-3FGA	Pct.	FT-FTA	Pct.	Off-Def.	Reb-Avg.	PF-DQ	Ast	TO	Blk	Stl	Pts-Avg
2018-19	18-0	73-4.1	9-21	.429	4-15	.267	8-9	.889	2-9	11-0.6	8-0	2	5	0	1	30-1.7
2019-20	7-5	188-26.9	14-45	.311	5-25	.200	5-5	1.000	4-15	19-2.7	12-0	5	9	7	4	38-5.4
TOTAL	25-5	261-10.4	23-66	.348	9-40	.225	13-14	.929	6-24	30-1.2	20-0	7	14	7	5	68-2.7
CAREER ACC STATISTICS																
CAREE	R ACC S	STATISTICS	5													
CAREEI Year	R ACC S	STATISTICS Min-Avg.	FG-FGA	Pct.	3FG-3FGA	Pct.	FT-FTA	Pct.	Off-Def.	Reb-Avg.	PF-DQ	Ast	то	Blk	Stl	Pts-Avg
				Pct. .400	3FG-3FGA 2-4	Pct. .500	FT-FTA 0-1	Pct. .000	Off-Def. 0-5	Reb-Avg. 5-0.6	PF-DQ 4-0	Ast 0	TO 3	Blk 0	Stl 0	Pts-Avg 6-0.7
Year	G-GS	Min-Avg.	FG-FGA										TO 3 1			



25 MAMADI DIAKITE

Forward • 6-9 • 224 Redshirt Senior Conakry, Guinea, Africa • Blue Ridge School (Va.)

2019-20 HIGHLIGHTS

- Karl Malone Award Watch List
- Naismith Trophy Player of the Year watch list
- NABC Division I Player of the Year preseason watch list
- Wooden Award Preseason Top 50 List
- Oscar Robertson Award watch list
- Preseason All-ACC
- Scored team-high 12 points and had six rebounds and two blocks at Syracuse (11/6/19)
- Had career-highs with 19 points and 13 rebounds for first career double-double against JMU (11/10/19)
- Finished with 13 points and eight rebounds in 20 minutes against Columbia (11/16/19)

• Made career-high three three-pointers and matched his career high with 19 points against Vermont (11/19/19)

Air Force Reserve All-Tournament Team

• Matched team-high with eight rebounds against UMass (11/23/19)

Scored 15 points against Arizona State in Air Force Reserve title game

• Scored 15 points with 7 rebounds against Maine (11/27/19)

Went 5-5 from the free throw line and scored 12 points with one three-pointer vs. North Carolina (12/8/19)
Played a season-high 37 minutes and matched a season high with two blocks against Stony Brook (12/18/19)

• Recorded a career-high in points (21) and free throws (9) vs. South Carolina (12/22/19)

Opponent	GP-GS	FG	3FG	FT	0-D	Reb	A	T0	Blk	Stl	PF	Min	Pts
Syracuse	1-1	6-10	0-0	0-0	4-2	6	1	2	2	1	1	34	12
JMU	2-2	8-16	1-3	2-4	3-10	13	0	0	2	1	1	29	19
Columbia	3-3	4-10	1-3	4-6	3-5	8	0	2	0	1	1	20	13
Vermont	4-4	8-15	3-3	0-0	0-6	6	0	1	1	1	1	35	19
UMass	5-5	2-5	0-1	0-1	2-6	8	0	1	0	1	2	21	4
Arizona State	6-6	5-13	2-4	3-3	2-1	3	1	1	2	1	2	36	15
Maine	7-7	6-13	1-2	2-2	0-7	7	0	3	1	2	1	33	15
Purdue	8-8	4-10	1-5	1-4	0-5	5	0	4	1	1	1	36	10
North Carolina	9-9	3-7	1-1	5-5	2-1	3	1	6	1	1	5	28	12
Stony Brook	10-10	4-9	0-0	5-6	1-5	6	1	0	2	0	0	37	13
South Carolina	11-11	6-13	0-3	9-11	1-4	5	0	3	2	2	2	38	21

CAREER HIGHS Points 21 vs. Sout

21 vs. South Carolina (12/22/19)
9 at Boston College (1/9/19)
3 vs. Vermont (11/19/19)
9 vs. South Carolina (12/22/19)
13 vs. JMU (11/10/19)
2 vs. William & Mary (12/22/18)
6 vs. North Carolina (12/8/19)
5 vs. Auburn (4/6/19)
3 vs. Marshall (12/31/18)
42 vs. Purdue (3/30/19)

Points	21 vs. South Carolina (12/22/19)
FGs	8, 2x - last vs. Vermont (11/19/19)
3FGs	3 vs. Vermont (11/19/19)
FTs	9 vs. South Carolina (12/22/19)
Rebounds	13 vs. JMU (11/10/19)
Assists	1, 4x - last vs. Stony Brook (12/18/19)
Turnovers	6 vs. North Carolina (12/8/19)
Blocks	2, 5x - last vs. South Carolina (12/22/19)
Steals	2, 2x - last vs. South Carolina (12/22/19)
Minutes	38 vs. South Carolina (12/22/19)

CAREER STATISTICS																
Year	G-GS	Min-Avg.	FG-FGA	Pct.	3FG-3FGA	Pct.	FT-FTA	Pct.	Off-Def.	Reb-Avg.	PF-DQ	Ast	то	Blk	Stl	Pts-Avg
2016-17	32-1	449-14.0	50-92	.543	3-11	.273	18-33	.545	28-54	82-2.6	75-2	6	13	39	8	121-3.8
2017-18	34-0	532-15.6	75-130	.577	0-0	.000	32-41	.780	31-70	101-3.0	74-1	5	26	16	15	182-5.4
2018-19	38-22	829-21.8	121-220	.550	5-17	.294	35-50	.700	56-112	168-4.4	81-0	12	34	63	17	282-7.4
2019-20	11-11	348-31.6	56-121	.463	10-25	.400	31-42	.738	18-52	70-6.4	17-1	4	23	13	12	153-13.9
TOTAL	115-34	2158-18.8	302-563	.536	18-53	.340	116-166	.699	133-288	421-3.7	247-4	27	96	131	52	738-6.4

CAREE	R ACC S	STATISTICS	5													
Year	G-GS	Min-Avg.	FG-FGA	Pct.	3FG-3FGA	Pct.	FT-FTA	Pct.	Off-Def.	Reb-Avg.	PF-DQ	Ast	то	Blk	Stl	Pts-Avg
2016-17	18-0	242-13.4	19-34	.559	0-4	.000	12-21	.571	12-27	39-2.2	42-1	5	8	18	5	50-2.8
2017-18	18-0	231-12.8	30-54	.556	0-0	.000	17-21	.810	7-32	39-2.2	34-0	4	13	8	8	77-4.3
2018-19	18-11	405-22.5	58-111	.523	2-6	.333	18-26	.692	31-51	82-4.6	39-0	5	17	37	6	136-7.6
2019-20	2-2	63-31.5	9-17	.529	1-1	1.000	5-5	1.000	6-3	9-4.5	6-1	2	8	3	2	24-12.0
TOTAL	56-13	941-16.8	116-216	.537	3-11	.273	52-73	.712	56-113	169-3.0	121-2	16	46	66	21	287-5.1



30 JAY HUFF

Forward • 7-1 • 243 Redshirt Junior Durham, N.C. • Voyager Academy

2019-20 HIGHLIGHTS

Recorded first career double-double wth 11 points and career-high 12 rebounds at Syracuse (11/6/19)
 Scored 11 points with seven rebounds, two blocks and two

steals vs. JMU (11/10/19)

 \bullet Had 13 points, six rebounds and matched career-high with five blocks against Columbia (11/16/19)

Recorded first career start and played career-high 32

minutes against Vermont (11/19/19)

• Scored 10 points with eight rebounds against UMass (11/23/19)

• Led team with 11 points with season-high two 3-pointers at Purdue (12/4/19)

• Matched season-high with 13 points and one three-pointer against Maine (11/27/19)

0 G	A	ЛE	-B	Y-(GΑ	N	۱E					
GP-GS	FG	3FG	FT	0-D	Reb	A	T0	Blk	Stl	PF	Min	Pts
1-0	5-6	0-0	1-2	2-10	12	1	2	0	0	1	29	11
2-0	5-6	0-0	1-4	3-4	7	2	1	2	2	1	27	11
3-0	6-10	1-1	0-0	4-2	6	2	1	5	2	0	19	13
4-1	4-7	0-2	1-3	3-4	7	1	1	0	1	1	32	9
5-1	5-8	0-2	0-0	3-5	8	0	1	1	0	2	26	10
6-1	2-2	1-1	0-0	2-5	7	0	2	2	0	2	25	5
7-2	5-8	1-4	2-3	2-3	5	0	1	1	0	1	24	13
8-3	3-8	2-6	3-4	1-3	4	1	1	1	0	4	24	11
9-4	0-4	0-1	0-0	2-3	5	0	0	0	0	2	14	0
10-4	5-10	0-1	2-2	3-4	7	0	2	1	1	1	23	12
11-4	3-3	0-0	0-1	1-4	5	1	1	0	0	0	21	6
	GP-GS 1-0 2-0 3-0 4-1 5-1 6-1 7-2 8-3 9-4 10-4	GP-GS FG 1-0 5-6 2-0 5-6 3-0 6-10 4-1 4-7 5-1 5-8 6-1 2-2 7-2 5-8 8-3 3-8 9-4 0-4 10-4 5-10	GP-GS FG 3FG 1-0 5-6 0-0 2-0 5-6 0-0 3-0 6-10 1-1 4-1 4-7 0-2 5-1 5-8 0-2 6-1 2-2 1-1 7-2 5-8 1-4 8-3 3-8 2-6 9-4 0-4 0-1 10-4 5-10 0-1	GP-GS FG SHG FI 1-0 5-6 0-0 1-2 2-0 5-6 0-0 1-4 3-0 6-10 1-1 0-0 4-1 4-7 0-2 1-3 5-1 5-8 0-2 0-0 6-1 2-2 1-1 0-0 7-2 5-8 1-4 2-3 8-3 3-8 2-6 3-4 9-4 0-4 0-1 0-0 10-4 5-10 0-1 2-2	GP-GS FG 3FG FT 0-D 1-0 5-6 0-0 1-2 2-10 2-0 5-6 0-0 1-4 3-4 3-0 6-10 1-1 0-0 4-2 4-1 4-7 0-2 1-3 3-4 5-1 5-8 0-2 0-0 3-5 6-1 2-2 1-1 0-0 2-3 7-2 5-8 1-4 2-3 2-3 8-3 3-8 2-6 3-4 1-3 9-4 0-4 0-1 0-0 2-3 10-4 5-10 0-1 2-3 3-4	GP-GS FG 3FG FT 0-D Reb 1-0 5-6 0-0 1-2 2-10 12 2-0 5-6 0-0 1-4 3-4 7 3-0 6-10 1-1 0-0 4-2 6 4-1 4-7 0-2 1-3 3-4 7 5-1 5-8 0-2 0-0 3-5 8 6-1 2-2 1-1 0-0 2-5 7 7-2 5-8 1-4 2-3 2-5 7 7-2 5-8 1-4 2-3 2-5 7 7-2 5-8 1-4 2-3 2-5 7 7-2 5-8 1-4 2-3 2-5 1 8-3 3-8 2-6 3-4 1-3 4 9-4 0-4 0-1 0-0 2-3 5 10-4 5-10 0-1 2-2 3-4 7	GP-GS FG 3FG FT 0-D Reb A 1-0 5-6 0-0 1-2 2-10 12 1 2-0 5-6 0-0 1-4 3-4 7 2 3-0 6-10 1-1 0-0 4-2 6 2 4-1 4-7 0-2 1-3 3-4 7 1 5-1 5-8 0-2 0-0 3-5 8 0 6-1 2-2 1-1 0-0 2-5 7 0 7-2 5-8 1-4 2-3 2-3 5 0 6-3 3-8 2-6 3-4 1-3 4 1 9-4 0-4 0-1 0-0 2-3 5 0 10-4 5-10 0-1 2-3 3-4 7 0	GP-GS FG J FG F J J-D Reb A TO 1-0 5-6 0-0 1-2 2-10 12 1 2 2-0 5-6 0-0 1-4 3-4 7 2 1 3-0 6-10 1-1 0-0 4-2 6 2 1 4-1 4-7 0-2 1-3 3-4 7 1 1 5-1 5-8 0-2 10-0 3-5 8 0 1 6-11 5-8 0-1 0-0 3-5 7 0 2 6-12 5-8 1-4 2-3 2-3 5 0 1 6-13 3-8 2-6 3-4 1-3 4 1 1 9-4 0-4 0-1 0-0 2-3 5 0 0 10-4 5-10 0-1 2-2 3-4 7 0 2	$ \begin{array}{cccccccccccccccccccccccccccccccccccc$	GP-GS GF 3 FG F 0-D Reb A TO Bk StI 1-0 5-6 0-0 1-2 2-10 12 1 2 0 0 2-0 5-6 0-0 1-4 3-4 7 2 1 2 2 3-0 6-10 1-1 0-0 4-2 6 2 1 5 2 4-1 4-7 0-2 1-3 3-4 7 1 1 0 1 5-1 5-8 0-2 1-3 3-4 7 1 1 0 1 5-1 5-8 0-2 1-3 3-4 7 0 2 2 0 6-1 2-2 1-1 0-0 2-5 7 0 2 2 0 7-2 5-8 1-4 2-3 2-3 5 0 1 1 0 8-3 3-8 2	GP-GS FG 3FG FT 0-D Reb A TO Bik St PF 1-0 5-6 0-0 1-2 2-10 12 1 2 0 0 1 2-0 5-6 0-0 1-4 3-4 7 2 1 2 2 1 3-0 6-10 1-1 0-0 4-2 6 2 1 5 2 0 4-1 4-7 0-2 1-3 3-4 7 1 1 0 1 1 5-1 5-8 0-2 1-3 3-4 7 1 1 0 1 1 5-1 5-8 0-2 1-3 3-4 7 1 1 0 1 1 0 2 2 0 2 2 0 2 2 0 2 2 0 2 2 0 1 1 0 2 2 </td <td>GP-GS FG 3FG F 0-D Reb A TO BIK SH PF Min 1-0 5-6 0-0 1-2 2-10 12 1 2 0 0 1 29 2-0 5-6 0-0 1-4 3-4 7 2 1 2 2 1 2 3-0 6-10 1-1 0-0 4-2 6 2 1 5 2 0 19 4-1 4-7 0-2 1-3 3-4 7 1 1 0 1 1 32 5-1 5-8 0-2 0-0 3-5 8 0 1 1 0 1 32 26 6-1 2-2 1-1 0-0 2-5 7 0 2 2 2 2 2 2 6-1 2-2 8-4 3-3 2 2-5 7 0 2</td>	GP-GS FG 3FG F 0-D Reb A TO BIK SH PF Min 1-0 5-6 0-0 1-2 2-10 12 1 2 0 0 1 29 2-0 5-6 0-0 1-4 3-4 7 2 1 2 2 1 2 3-0 6-10 1-1 0-0 4-2 6 2 1 5 2 0 19 4-1 4-7 0-2 1-3 3-4 7 1 1 0 1 1 32 5-1 5-8 0-2 0-0 3-5 8 0 1 1 0 1 32 26 6-1 2-2 1-1 0-0 2-5 7 0 2 2 2 2 2 2 6-1 2-2 8-4 3-3 2 2-5 7 0 2

CAREER HIGHS

Points	16 vs. Austin Peay (11/13/17)
FGs	7 vs. Austin Peay (11/13/17)
3FGs	3 vs. Louisville (3/9/19)
FTs	6 vs. Marshall (12/31/18)
Rebounds	12 at Syracuse (11/6/19)
Assists	2, 4x - last vs. Columbia (11/16/19)
Turnovers	2, 4x - last vs. Stony Brook (12/18/19)
Blocks	5, 2x - last vs. Columbia (11/16/19)
Steals	3 vs. Pittsburgh (3/2/19)
Minutes	32 vs. Vermont (11/19/19)

Points FGs 3FGs	13, 2x - last vs. Maine (11/27/19) 6 vs. Columbia (11/16/19) 2 at Purdue (12/4/19)
FTs	3 at Purdue (12/4/19)
Rebounds	12 at Syracuse (11/6/19)
Assists	2, 2x - last vs. Columbia (11/16/19)
Turnovers	2, 3x - last vs. Stony Brook (12/18/19)
Blocks	5 vs. Columbia (11/16/19)
Steals	2, 2x - last vs. Columbia (11/16/19)
Minutes	32 vs. Vermont (11/19/19)

CAREE	R STAT	ISTICS														
Year	G-GS	Min-Avg.	FG-FGA	Pct.	3FG-3FGA	Pct.	FT-FTA	Pct.	Off-Def.	Reb-Avg.	PF-DQ	Ast	то	Blk	Stl	Pts-Avg
2017-18	12-0	106-8.8	17-25	.680	2-7	.286	5-8	.625	6-17	23-1.92	14-1	4	4	14	1	41-3.4
2018-19	34-0	318-9.4	58-96	.604	14-31	.452	20-30	.667	19-54	73-2.1	50-0	8	17	25	8	150-4.4
2019-20	11-4	264-24.0	43-72	.597	5-18	.278	10-19	.526	26-46	72-6.5	15-0	8	13	13	6	101-9.2
TOTAL	57-4	688-12.1	118-193	.611	21-56	.375	35-57	.614	51-117	168-2.0	79-1	20	34	52	15	292-5.1
CAREE	CAREER ACC STATISTICS															

Year	G-GS	Min-Avg.	FG-FGA	Pct.	3FG-3FGA	Pct.	FT-FTA	Pct.	Off-Def.	Reb-Avg.	PF-DQ	Ast	то	Blk	Stl	Pts-Avg
2017-18	4-0	13-3.3	1-2	.500	0-0	.000	2-3	.667	1-1	2-0.5	3-0	1	0	3	0	4-1.0
2018-19	18-0	199-11.1	39-61	.639	9-17	.529	10-15	.667	9-37	46-2.6	31-0	5	11	16	6	97-5.4
2019-20	2-1	43-21.5	5-10	.500	0-1	.000	1-2	.500	4-13	17-8.5	3-0	1	2	0	0	11-5.5
TOTAL	24-1	256-10.7	45-73	.616	9-18	.500	13-20	.650	14-51	65-2.7	37-0	7	13	19	6	112-4.7



53 TOMAS WOLDETENSAE

Guard • 6-5 • 196 Junior

Bologna, Italy • Indian Hills Community College

2019-20 GAME-BY-GAME

2019-20 HIGHLIGHTS

- Made UVA debut at Syracuse (11/6/19)
- Scored first career points at UVA, finishing with five, and
- had six rebounds against Columbia (11/16/19)
- Co-led the team with six rebounds and recorded his first assist against Vermont (11/19/19)
- Scored career-high nine points against UMass (11/23/19)
- Scored career-high 11 points with three three-pointers
- against North Carolina (12/8/19)
- Scored eight points and shot 2-3 from three against Stony Brook (12/18/19)

		3FG	FT	0-D	Reb	A	TO	Blk	วน	P F	Min	PTS
1-1	0-4	0-3	0-0	0-0	0	0	2	0	0	1	13	0
ONP												
2-2	2-7	1-2	0-0	0-6	6	0	0	0	1	3	33	5
3-3	1-7	0-6	0-0	1-5	6	1	1	0	2	1	27	2
4-4	3-7	1-3	2-2	0-3	3	0	1	0	1	2	32	9
5-5	0-2	0-1	0-0	0-0	0	0	2	0	0	1	16	0
6-6	1-5	1-4	0-0	0-3	3	2	1	0	2	0	31	3
7-7	0-2	0-2	0-0	0-2	2	1	0	0	0	0	11	0
8-7	3-7	3-4	2-2	0-3	3	1	1	0	2	3	30	11
9-7	3-4	2-3	0-0	0-0	0	1	0	1	0	3	26	8
0-7	1-5	1-4	0-0	0-0	0	1	1	0	0	2	23	3
	NP 2-2 3-3 4-4 5-5 5-6 7-7 8-7 9-7	DNP 2-2 2-7 3-3 1-7 4-4 3-7 5-5 0-2 5-6 1-5 7-7 0-2 3-7 3-7 3-7 3-7 9-7 3-4	NP 2-2 2-7 1-2 3-3 1-7 0-6 4-4 3-7 1-3 5-5 0-2 0-1 5-6 1-5 1-4 7-7 0-2 0-2 3-7 3-4 3-4	NP 2-2 2-7 1-2 0-0 3-3 1-7 0-6 0-0 4-4 3-7 1-3 2-2 5-5 0-2 0-1 0-0 5-6 1-5 1-4 0-0 7-7 0-2 0-2 0-0 3-7 3-4 2-2 9-7 3-4 2-3 0-0	NP 2-2 2-7 1-2 0-0 0-6 3-3 1-7 0-6 0-0 1-5 4-4 3-7 1-3 2-2 0-3 5-5 0-2 0-1 0-0 0-0 5-6 1-5 1-4 0-0 0-3 7-7 0-2 0-2 0-0 0-2 3-7 3-7 3-4 2-2 0-3 9-7 3-4 2-3 0-0 0-0	k k	NP 2-2 2-7 1-2 0-0 0-6 6 0 3-3 1-7 0-6 0-0 1-5 6 1 4-4 3-7 1-3 2-2 0-3 3 0 5-5 0-2 0-1 0-0 0-0 0 0 5-6 1-5 1-4 0-0 0-3 3 2 7-7 0-2 0-2 0-0 0-2 2 1 3-7 3-4 2-2 0-3 3 1 9-7 3-4 2-2 0-3 3 1	NP 2-2 2-7 1-2 0-0 0-6 6 0 0 3-3 1-7 0-6 0-0 1-5 6 1 1 4-4 3-7 1-3 2-2 0-3 3 0 1 5-5 0-2 0-1 0-0 0-0 0 0 2 5-6 1-5 1-4 0-0 0-3 3 2 1 7-7 0-2 0-2 0-0 0-2 2 1 0 3-7 3-4 2-2 0-3 3 1 1 9-7 3-4 2-3 0-0 0-0 0 1 0	NP 2-2 2-7 1-2 0-0 0-6 6 0 0 0 3-3 1-7 0-6 0-0 1-5 6 1 1 0 4-4 3-7 1-3 2-2 0-3 3 0 1 0 5-5 0-2 0-1 0-0 0-0 0 0 2 0 5-5 0-2 0-1 0-0 0-3 3 2 1 0 5-5 0-2 0-1 0-0 0-3 3 2 1 0 5-6 1-5 1-4 0-0 0-3 3 2 1 0 5-7 0-2 0-2 0-0 0-2 2 1 0 0 7-7 0-2 0-2 0-3 3 1 1 0 3-7 3-4 2-3 0-0 0-0 0 1 0 1	2-2 2-7 1-2 0-0 0-6 6 0 0 0 1 3-3 1-7 0-6 0-0 1-5 6 1 1 0 2 4-4 3-7 1-3 2-2 0-3 3 0 1 0 1 5-5 0-2 0-1 0-0 0 0 2 0 0 5-6 1-5 1-4 0-0 0-3 3 2 1 0 2 6-6 1-5 1-4 0-0 0-3 3 2 1 0 2 7-7 0-2 0-2 0-0 0-2 2 1 0 0 0 3-7 3-4 2-2 0-3 3 1 1 0 2 9-7 3-4 2-3 0-0 0-0 0 1 0 1 0	$\begin{array}{c ccccccccccccccccccccccccccccccccccc$	2-2 2-7 1-2 0-0 0-6 6 0 0 0 1 3 33 3-3 1-7 0-6 0-0 1-5 6 1 1 0 2 1 2 4-4 3-7 1-3 2-2 0-3 3 0 1 0 1 2 3 5-5 0-2 0-1 0-0 0 0 2 0 0 1 16 5-6 1-5 1-4 0-0 0-3 3 2 1 0 2 0 3 11 6-6 1-5 1-4 0-0 0-3 3 2 1 0 2 0 3 11 7-7 0-2 0-2 0-0 0-2 2 1 0 0 0 1 1 1 1 0 2 3 30 7-7 0-2 0-2 0-0 0 3 1 1 0 2 3 30 9-7 3-4

CAREER/SEASON HIGHS

Points	11 vs. North Carolina (12/8/19)
FGs	3, 3x - last vs. Stony Brook (12/18/19)
3FGs	3 vs. North Carolina(12/8/19)
FTs	2, 2x - last vs. North Carolina (12/8/19)
Rebounds	6, 2x - last vs. Vermont (11/19/19)
Assists	2 vs. Maine (11/27/19)
Turnovers	2, 2x - last vs. Arizona State (11/24/19)
Blocks	1 vs. Stony Brook (12/18/19)
Steals	2, 3x - last vs. North Carolina (12/8/19)
Minutes	33 vs. Columbia (11/16/19)

CAREE	R STAT	ISTICS														
Year	G-GS	Min-Avg.	FG-FGA	Pct.	3FG-3FGA	Pct.	FT-FTA	Pct.	Off-Def.	Reb-Avg.	PF-DQ	Ast	то	Blk	Stl	Pts-Avg
2019-20	10-7	242-24.2	14-50	.280	9-32	.281	4-4	1.000	1-22	23-2.3	16-0	7	9	1	8	41-4.1
TOTAL	10-7	242-24.2	14-50	.280	9-32	.281	4-4	1.000	1-22	23-2.3	16-0	7	9	1	8	41-4.1
CAREER ACC STATISTICS																
Year	G-GS	Min-Avg.	FG-FGA	Pct.	3FG-3FGA	Pct.	FT-FTA	Pct.	Off-Def.	Reb-Avg.	PF-DQ	Ast	то	Blk	Stl	Pts-Avg
2019-20	2-1	43-21.5	3-11	.273	3-7	.429	2-2	1.000	0-3	3-1.5	4-0	1	3	0	2	11-5.5
TOTAL	2-1	43-21.5	3-11	.273	3-7	.429	2-2	1.000	0-3	3-1.5	4-0	1	2	0	2	11-5.5



5 JAYDEN NIXON

Guard • 6-3 • 192 Sophomore Charlottesville, Va. • Choate Rosemary Hall (Conn.)

2019-20 HIGHLIGHTS

Scored two points vs. JMU (11/10/19)

Played career-high 10 minutes against Maine (11/27/19)

2019-2	20 GAI	ME-B	Y-GAN	ΛE
Opponent	GP-GS FG	3FG FT	O-D Reb A	TO Blk Stl PF Min Pts

Syracuse	DNP												
JMU	1-0	1-2	0-1	0-0	1-0	1	0	0	0	0	1	4	2
Columbia	2-0	0-0	0-0	0-0	0-0	0	0	0	0	0	0	1	0
Vermont	DNP												
UMass	DNP												
Arizona State	DNP												
Maine	3-0	0-0	0-0	0-0	0-1	1	0	1	0	0	0	10	0
Purdue	4-0	0-0	0-0	0-0	0-1	1	0	1	0	0	0	1	0
North Carolina	DNP												
Stony Brook	DNP												
South Carolina	DNP												

CAREER HIGH

Points	2, 3x - last at Syracuse (3/4/19)
FGs	1, 3x - last at Syracuse (3/4/19)
3FGs	-
FTs	1, 2x - last vs. Morgan State (12/3/18)
Rebounds	3, 2x - last vs. William and Mary
(12/22/18)	
Assists	1 vs. Pittsburgh (3/2/19)
Turnovers	2 vs. Marshall (1/31/18)
Blocks	1, 2x - last at Syracuse (3/4/19)
Steals	1, 2x - last vs. Pittsburgh (3/2/19)
Minutes	10 vs. Maine (11/27/19)

SEASON HIGHS

Points	2 vs. JMU (11/10/19)
FGs	1 vs. JMU (11/10/19)
3FGs	-
FTs	-
Rebounds	1, 3x - last at Purdue (12/4/19)
Assists	-
Turnovers	1, 2x - last at Purdue (12/4/19)
Blocks	-
Steals	-
Minutes	10 vs. Maine (11/27/19)



2 CHASE COLEMAN

Guard • 5-9 • 154 Freshman Norfolk, Va. • Maury

2019-20 HIGHLIGHTS

• Made collegiate debut vs. JMU (11/10/19)

• Scored first career points, finishing with two and one steal against Columbia (11/16/19)

• Grabbed career-high two rebounds with a steal against UMass (11/23/19)

• Hit first collegiate 3-pointer for a career-high three points against Arizona State (11/24/19)

• Played career-high 11 minutes and scored two points against Maine (11/27/19)

• Played career-high 12 minutes and scored two points at Purdue (12/4/19)

2019-20 GAME-BY-GAME

2019-2	.0 0	וה		-D	- ·	ЧЛ	11						
Opponent	GP-GS	FG	3FG	FT	0-D	Reb	A	T0	Blk	Stl	PF	Min	Pts
Syracuse	DNP												
JMU	1-0	0-3	0-1	0-0	0-0	0	0	0	0	0	0	7	0
Columbia	2-0	1-1	0-0	0-0	0-0	0	1	0	0	1	0	4	2
Vermont	3-0	0-0	0-0	0-0	0-0	0	0	0	0	0	1	2	0
UMass	4-0	0-0	0-0	0-0	0-2	2	0	1	0	1	1	5	0
Arizona State	5-0	1-3	1-2	0-0	0-1	1	0	0	0	0	1	5	3
Maine	6-0	1-2	0-0	0-0	0-0	0	0	0	0	0	2	11	2
Purdue	7-0	1-1	0-0	0-0	0-0	0	0	1	0	1	0	12	2
North Carolina	8-0	0-0	0-0	0-0	0-0	0	0	1	0	0	0	1	0
Stony Brook	DNP												
South Carolina	DNP												

CAREER HIGHS/SEASON HIGHS

Points	3 vs. Arizona State (11/24/19)
FGs	1, 4x - last at Purdue (12/4/19)
3FGs	1 vs. Arizona State (11/24/19)
FTs	-
Rebounds	2 vs. UMass (11/23/19)
Assists	1 vs. Columbia (11/16/19)
Turnovers	1, 3x - last vs. UNC (12/8/19)
Blocks	-
Steals	1, 3x - last at Purdue (12/4/19)
Minutes	12 at Purdue (12/4/19)



1 KADIN SHEDRICK

Forward • 6-11 • 214 Freshman Raleigh, N.C. • Holly Springs

2019-20 HIGHLIGHTS

2019-20 GAME-BY-GAME

Opponent	GP-GS FG	3FG FT	O-D Reb A	TO Blk Stl PF Min Pts	F
Syracuse	DNP				F
JMU	DNP				
Columbia	DNP				- 1
Vermont	DNP				F
UMass	DNP				I
Arizona State	DNP				
Maine	DNP				•
Purdue	DNP				E
North Carolina	DNP				- 1
Stony Brook	DNP				-
South Carolina	DNP				

CAREER/SEASON HIGHS

- Points FGs
- 3FGs
- FTs
- Rebounds
- Assists Turnovers
- Blocks
- Steals
- Minutes



24 AUSTIN KATSTRA

Forward • 6-6 • 227 Junior Charlottesville, Va. • Albemarle

2019-20 HIGHLIGHTS

• Had career-high five rebounds vs. JMU (11/10/19)

2019-20 GAME-BY-GAME

Opponent	GP-GS	FG	3FG	FT	0-D	Reb	A	T0	Blk	Stl	PF	Min	Pts
Syracuse	DNP												
JMU	1-0	0-2	0-0	0-0	0-5	5	0	0	0	0	0	3	0
Columbia	DNP												
Vermont	DNP												
UMass	DNP												
Arizona State	DNP												
Maine	DNP												
Purdue	DNP												
North Carolina	DNP												
Stony Brook	DNP												
South Carolina	DNP												

CAREER

Points	3 vs. UNCG (11/10/17)
FGs	1, 4x last vs. Clemson (1/23/18)
3FGs	1 vs. Austin Peay (11/13/17)
FTs	1 vs. Hampton (12/22/17)
Rebounds	5 vs. JMU (11/10/19)
Assists	
Turnovers	1 vs. Savannah State (12/19/17)
Blocks	-
Steals	1 vs. Austin Peay (11/13/17)
Minutes	4, 2x last vs. Savannah State (12/19/17)

Points	3 vs. UNCG (11/10/17)
FGs	1, 4x last vs. Clemson (1/23/18)
3FGs	1 vs. Austin Peay (11/13/17)
FTs	1 vs. Hampton (12/22/17)
Rebounds	5 vs. JMU (11/10/19)
Assists	
Turnovers	1 vs. Savannah State (12/19/17)
Blocks	-
Steals	1 vs. Austin Peay (11/13/17)
Minutes	4, 2x last vs. Savannah State (12/19/17)



2019-20 Virginia Basketball Virginia Combined Team Statistics (as of Dec 22, 2019) All games



RECORD:	OVERALL	HOME	AWAY	NEUTRAL
ALL GAMES	9-2	6-1	1-1	2-0
CONFERENCE	2-0	1-0	1-0	0-0
NON-CONFERENCE	7-2	5-1	0-1	2-0

					Total		3-Poir	nt	F-Thro	W		Rebou	nds									
##	Player	gp-gs	min	avg	fg-fga	fg%	3fg-fga	3fg%	ft-fta	ft%	off	def	tot	avg	pf	dq	а	to	blk	stl	pts	avg
25	Mamadi Diakite	11-11	348	31.6	56-121	.463	10-25	.400	31-42	.738	18	52	70	6.4	17	1	4	23	13	12	153	13.9
30	Jay Huff	11-4	264	24.0	43-72	.597	5-18	.278	10-19	.526	26	46	72	6.5	15	0	8	13	13	6	101	9.2
00	Kihei Clark	11-11	389	35.4	31-90	.344	14-39	.359	23-26	.885	4	47	51	4.6	16	0	58	35	3	11	99	9.0
02	Braxton Key	8-6	234	29.3	26-55	.473	5-19	.263	13-22	.591	15	41	56	7.0	12	0	12	14	4	10	70	8.8
23	Kody Stattmann	7-5	188	26.9	14-45	.311	5-25	.200	5-5	1.000	4	15	19	2.7	12	0	5	9	7	4	38	5.4
13	Casey Morsell	11-9	314	28.5	21-86	.244	6-48	.125	7-9	.778	4	22	26	2.4	21	0	14	17	2	8	55	5.0
53	Tomas Woldetensae	10-7	242	24.2	14-50	.280	9-32	.281	4-4	1.000	1	22	23	2.3	16	0	7	9	1	8	41	4.1
11	Grant Kersey	1-0	2	2.0	1-1	1.000	0-0	.000	0-0	.000	1	0	1	1.0	0	0	0	0	0	0	2	2.0
22	Francisco Caffaro	7-2	68	9.7	5-8	.625	0-0	.000	3-7	.429	6	7	13	1.9	8	0	0	5	2	2	13	1.9
04	Justin McKoy	9-0	82	9.1	5-12	.417	0-0	.000	4-6	.667	4	9	13	1.4	8	0	0	3	1	1	14	1.6
12	Chase Coleman	8-0	48	6.0	4-10	.400	1-3	.333	0-0	.000	0	3	3	0.4	5	0	1	3	0	3	9	1.1
05	Jayden Nixon	4-0	16	4.0	1-2	.500	0-1	.000	0-0	.000	1	1	2	0.5	1	0	0	2	0	0	2	0.5
24	Austin Katstra	1-0	3	3.0	0-2	.000	0-0	.000	0-0	.000	0	5	5	5.0	0	0	0	0	0	0	0	0.0
01	Matt Palumbo	1-0	2	2.0	0-1	.000	0-1	.000	0-0	.000	0	0	0	0.0	0	0	0	0	0	0	0	0.0
	Team										16	17	33					7				
	Total	11	2200		221-555	.398	55-211	.261	100-140	.714	100	287	387	35.2	131	1	109	140	46	65	597	54.3
	Opponents	11	2200		186-544	.342	71-263	.270	69-106	.651	84	245	329	29.9	145	-	84	151	26	75	512	46.5

TEAM STATISTICS	VA	OPP	Date	Opponent		Score	Att.
SCORING	597	512	* 11/06/19	at Syracuse	W	48-34	22518
Points per game	54.3	46.5	11/10/19	JAMES MADISON	W	65-34	13524
Scoring margin	+7.7	-	11/16/19	COLUMBIA	W	60-42	13736
FIELD GOALS-ATT	221-555	186-544	11/19/19	VERMONT	W	61-55	13913
Field goal pct	.398	.342	& 11/23/19	vs Massachusetts	W	58-46	7862
3 POINT FG-ATT	55-211	71-263	& 11/24/19	vs Arizona St.	W	48-45	5822
3-point FG pct	.261	.270	11/27/19	MAINE	W	46-26	14109
3-pt FG made per game	5.0	6.5	12/04/19	at Purdue	L	40-69	14804
FREE THROWS-ATT	100-140	69-106	* 12/08/19	NORTH CAROLINA	W	56-47	14629
Free throw pct	.714	.651	12/18/19	STONY BROOK	W	56-44	13665
F-Throws made per game	9.1	6.3	12/22/19	SOUTH CAROLINA	L	59-70	14409
REBOUNDS	387	329					
Rebounds per game	35.2	29.9	* = Conference	e game			
Rebounding margin	+5.3	-		Reserve Tip-Off Tournament			
ASSISTS	109	84					
Assists per game	9.9	7.6					
TURNOVERS	140	151					
Turnovers per game	12.7	13.7					
Turnover margin	+1.0	-					
Assist/turnover ratio	0.8	0.6					
STEALS	65	75					
Steals per game	5.9	6.8					
BLOCKS	46	26					
Blocks per game	4.2	2.4					
ATTENDANČE	97985	51006					
11 1 10	7 10000	0.10//1					

DECONO			10
Blocks per game			4.2
ATTENDANČE			97985
Home games-Avg/Gan	ne	7	7-13998
Neutral site-Avg/Game			-
Score by Periods	1st	2nd	Totals
Virginia	283	314	597
Opponents	240	272	512

2.4 51006 2-18661 2-6842



2019-20 Virginia Basketball Virginia Combined Team Statistics (as of Dec 08, 2019) Conference games



RECORD:	OVERALL	HOME	AWAY	NEUTRAL
ALL GAMES	2-0	1-0	1-0	0-0
CONFERENCE	2-0	1-0	1-0	0-0
NON-CONFERENCE	0-0	0-0	0-0	0-0

					Tota	l	3-Poi	nt	F-Thr	OW	I	Rebou	nds									
##	Player	gp-gs	min	avg	fg-fga	fg%	3fg-fga	3fg%	ft-fta	ft%	off	def	tot	avg	pf	dq	а	to	blk	stl	pts	avg
25	Mamadi Diakite	2-2	63	31.5	9-17	.529	1-1	1.000	5-5	1.000	6	3	9	4.5	6	1	2	8	3	2	24	12.0
22	Francisco Caffaro	1-0	21	21.0	4-5	.800	0-0	.000	2-5	.400	2	5	7	7.0	1	0	0	0	1	0	10	10.0
00	Kihei Clark	2-2	78	39.0	4-17	.235	2-10	.200	7-9	.778	0	14	14	7.0	0	0	13	6	0	4	17	8.5
02	Braxton Key	1-1	33	33.0	3-10	.300	0-5	.000	1-2	.500	1	9	10	10.0	2	0	2	2	0	2	7	7.0
23	Kody Stattmann	2-1	48	24.0	5-13	.385	2-7	.286	0-0	.000	1	4	5	2.5	2	0	2	1	2	0	12	6.0
53	Tomas Woldetensae	2-1	43	21.5	3-11	.273	3-7	.429	2-2	1.000	0	3	3	1.5	4	0	1	3	0	2	11	5.5
30	Jay Huff	2-1	43	21.5	5-10	.500	0-1	.000	1-2	.500	4	13	17	8.5	3	0	1	2	0	0	11	5.5
13	Casey Morsell	2-2	50	25.0	3-15	.200	2-11	.182	0-0	.000	1	3	4	2.0	4	0	2	3	1	1	8	4.0
04	Justin McKoy	2-0	20	10.0	0-0	.000	0-0	.000	4-6	.667	3	2	5	2.5	3	0	0	1	0	1	4	2.0
12	Chase Coleman	1-0	1	1.0	0-0	.000	0-0	.000	0-0	.000	0	0	0	0.0	0	0	0	1	0	0	0	0.0
	Team										3	7	10					2				
	Total	2	400		36-98	.367	10-42	.238	22-31	.710	21	63	84	42.0	25	1	23	29	7	12	104	52.0
	Opponents	2	400		30-101	.297	6-43	.140	15-29	.517	16	44	60	30.0	26	-	13	21	6	11	81	40.5

TEAM STATISTICS	VA	OPP
SCORING	104	81
Points per game	52.0	40.5
Scoring margin	+11.5	-
FIELD ĞOALŠ-ATT	36-98	30-101
Field goal pct	.367	.297
3 POINT FG-ATT	10-42	6-43
3-point FG pct	.238	.140
3-pt FG made per game	5.0	3.0
FREE THROWS-ATT	22-31	15-29
Free throw pct	.710	.517
F-Throws made per game	11.0	7.5
REBOUNDS	84	60
Rebounds per game	42.0	30.0
Rebounding margin	+12.0	-
ASSISTS	23	13
Assists per game	11.5	6.5
TURNOVERS	29	21
Turnovers per game	14.5	10.5
Turnover margin	-4.0	-
Assist/turnover ratio	0.8	0.6
STEALS	12	11
Steals per game	6.0	5.5
BLOCKS	7	6
Blocks per game	3.5	3.0
ATTENDANCE	14629	22518
Home games-Avg/Game	1-14629	1-22518
Neutral site-Avg/Game	-	0-0
Score by Periods 1st	2nd Totals	
Virginia 49	55 104	
Opponents 37	44 81	

	Date	Opponent		Score	Att.
*	11/06/19	at Syracuse	W	48-34	22518
*	12/08/19	NORTH CAROLINA	W	56-47	14629

* = Conference game & = Air Force Reserve Tip-Off Tournament



2019-20 Virginia Basketball Virginia Team Game-by-Game Comparison (as of Dec 22, 2019) All games



Opponent	1st 2n	I Score	Mar	Total FG	FG Pct	3-Pointers	3FG Pct	Free Throws	FT Pct	Rebo	unds	Assist	T/Over	Block	Steal	Fouls
Syracuse	25/19 23/	5 48-34	+14	20-49/13-55	.408/.236	4-25/5-29	.160/.172	4-6/3-7	.667/.429	47/28	+19	14/7	16/9	4/3	4/5	7/12
JAMES MADISON	31/23 34/	1 65-34	+31	26-68/12-53	.382/.226	4-25/8-31	.160/.258	9-14/2-6	.643/.333	50/36	+14	11/6	10/19	6/1	8/3	10/11
COLUMBIA	31/17 29/2	5 60-42	+18	24-59/16-56	.407/.286	5-15/6-21	.333/.286	7-14/4-6	.500/.667	42/36	+6	10/7	9/14	9/4	8/4	9/13
VERMONT	24/18 37/3	7 61-55	+6	23-49/20-52	.469/.385	8-23/12-34	.348/.353	7-11/3-3	.636/1000	30/29	+1	11/12	10/13	3/1	4/5	12/16
Massachusetts	29/24 29/2	2 58-46	+12	22-52/15-50	.423/.300	2-14/5-26	.143/.192	12-14/11-13	.857/.846	40/26	+14	9/4	11/11	1/0	7/5	14/14
Arizona St.	26/21 22/2	4 48-45	+3	18-49/17-42	.367/.405	5-16/5-19	.313/.263	7-7/6-10	1000/.600	31/26	+5	6/7	13/15	5/2	4/8	13/13
MAINE	24/14 22/	2 46-26	+20	17-44/8-43	.386/.186	6-18/5-26	.333/.192	6-7/5-5	.857/1000	27/32	(5)	7/7	13/21	3/2	9/5	10/13
Purdue	17/32 23/3	7 40-69	(29)	16-43/24-53	.372/.453	4-24/13-25	.167/.520	4-8/8-12	.500/.667	26/31	(5)	8/13	16/7	4/1	3/12	14/10
NORTH CAROLINA	24/18 32/2	9 56-47	+9	16-49/17-46	.327/.370	6-17/1-14	.353/.071	18-25/12-22	.720/.545	37/32	+5	9/6	13/12	3/3	8/6	18/14
STONY BROOK	28/21 28/2	3 56-44	+12	21-52/17-45	.404/.378	5-16/5-21	.313/.238	9-12/5-8	.750/.625	31/29	+2	11/5	10/17	4/7	4/8	8/9
SOUTH CAROLINA	24/33 35/3	7 59-70	(11)	18-41/27-49	.439/.551	6-18/6-17	.333/.353	17-22/10-14	.773/.714	26/24	+2	13/10	19/13	4/2	6/14	16/20

Note: Game totals are displayed in the format TEAM/OPPONENT for each category



2019-20 Virginia Basketball Virginia Game-by-Game Highs (as of Dec 22, 2019) All games



Opponent	Date	Score	Points	Rebounds	Assists	Steals	Blocked shots
at Syracuse	11/06/19	48-34	12-Mamadi Diakite	12-Jay Huff	7-Kihei Clark	2-Braxton Key	2-Mamadi Diakite
JAMES MADISON	11/10/19	65-34	19-Mamadi Diakite	13-Mamadi Diakite	6-Kihei Clark	2-Jay Huff Kihei Clark Kody Stattmann	2-Mamadi Diakite Jay Huff
COLUMBIA	11/16/19	60-42	13-Mamadi Diakite Jay Huff	9-Braxton Key	5-Kihei Clark	2-Jay Huff	5-Jay Huff
VERMONT	11/19/19	61-55	19-Mamadi Diakite	7-Jay Huff	4-Braxton Key Kihei Clark	2-Tomas Woldetensa	1-Justin McKoy Kihei Clark Braxton Key
vs Massachusetts	11/23/19	58-46	16-Braxton Key	8-Mamadi Diakite Jay Huff	6-Kihei Clark	3-Braxton Key	1-Jay Huff
vs Arizona St.	11/24/19	48-45	19-Casey Morsell	8-Braxton Key	2-Braxton Key Kihei Clark	2-Casey Morsell	2-Mamadi Diakite Jay Huff
MAINE	11/27/19	46-26	15-Mamadi Diakite	7-Mamadi Diakite	5-Kihei Clark	3-Kihei Clark	1-Mamadi Diakite Jay Huff Francisco Caffaro
at Purdue	12/04/19	40-69	11-Jay Huff	5-Mamadi Diakite Kihei Clark	4-Kihei Clark	1-Kihei Clark Chase Coleman Mamadi Diakite	1-Mamadi Diakite Jay Huff Kody Stattmann Kihei Clark
NORTH CAROLINA	12/08/19	56-47	12-Mamadi Diakite	7-Francisco Caffaro	6-Kihei Clark	3-Kihei Clark	1-Francisco Caffaro Mamadi Diakite Kody Stattmann
STONY BROOK	12/18/19	56-44	14-Kihei Clark	7-Jay Huff	6-Kihei Clark	2-Casey Morsell	2-Mamadi Diakite
SOUTH CAROLINA	12/22/19	59-70	21-Mamadi Diakite	5-Mamadi Diakite Braxton Key Kihei Clark	7-Kihei Clark	2-Braxton Key Mamadi Diakite	2-Braxton Key Mamadi Diakite



2019-20 Virginia Basketball Virginia Points-Rebounds-Assists (as of Dec 22, 2019) All games

				00	01	02	04	05	11	12	13	22	23	24	25
Opponent	Date	Score		CLARK,KIHE	PALUMBO,M	KEY,BRAXT	MCKOY, JUS	NIXON, JAYD	KERSEY,GR	COLEMAN,C	MORSELL,C	CAFFARO,FR	STATTMANN,	KATSTRA,AU	DIAKITE,MA
at SU	11/06/19	48-34	W	10-11-7	DNP	7-10-2	0-0-0	DNP	DNP	DNP	3-2-1	DNP	5-3-2	DNP	12-6-1
JMU	11/10/19	65-34	W	5-3-6	0-0-0	14-10-2	4-2-0	2-1-0	2-1-0	0-0-0	0-3-1	DNP	8-2-0	0-5-0	19-13-0
CU	11/16/19	60-42	W	10-3-5	DNP	9-9-0	0-0-0	0-0-0	DNP	2-0-1	2-3-1	3-0-0	3-2-1	DNP	13-8-0
VM	11/19/19	61-55	W	15-3-4	DNP	14-6-4	0-1-0	DNP	DNP	0-0-0	2-1-1	DNP	DNP	DNP	19-6-0
vs MA	11/23/19	58-46	W	14-5-6	DNP	16-7-0	0-0-0	DNP	DNP	0-2-0	5-6-3	0-0-0	DNP	DNP	4-8-0
vs ASU	11/24/19	48-45	W	4-5-2	DNP	2-8-2	0-1-0	DNP	DNP	3-1-0	19-2-1	DNP	DNP	DNP	15-3-1
ME	11/27/19	46-26	W	9-3-5	DNP	DNP	0-3-0	0-1-0	DNP	2-0-0	4-2-0	0-0-0	DNP	DNP	15-7-0
at PU	12/04/19	40-69	L	2-5-4	DNP	DNP	6-1-0	0-0-0	DNP	2-0-0	7-4-2	0-2-0	2-2-0	DNP	10-5-0
NC	12/08/19	56-47	W	7-3-6	DNP	DNP	4-5-0	DNP	DNP	0-0-0	5-2-1	10-7-0	7-2-0	DNP	12-3-1
SB	12/18/19	56-44	W	14-5-6	DNP	0-1-0	DNP	DNP	DNP	DNP	2-0-1	0-3-0	7-4-2	DNP	13-6-1
SC	12/22/19	59-70	L	9-5-7	DNP	8-5-2	DNP	DNP	DNP	DNP	6-1-2	0-1-0	6-4-0	DNP	21-5-0

				30	53
Opponent	Date	Score		HUFF, JAY	WOLDETENS
at SU	11/06/19	48-34	W	11-12-1	0-0-0
JMU	11/10/19	65-34	W	11-7-2	DNP
CU	11/16/19	60-42	W	13-6-2	5-6-0
VM	11/19/19	61-55	W	9-7-1	2-6-1
vs MA	11/23/19	58-46	W	10-8-0	9-3-0
vs ASU	11/24/19	48-45	W	5-7-0	0-0-0
ME	11/27/19	46-26	W	13-5-0	3-3-2
at PU	12/04/19	40-69	L	11-4-1	0-2-1
NC	12/08/19	56-47	W	0-5-0	11-3-1
SB	12/18/19	56-44	W	12-7-0	8-0-1
SC	12/22/19	59-70	L	6-4-1	3-0-1









2019-20 7-2 68/9.7 5-8 .625 0-0 .000 3-7 .429 6 7 13 1.9 8 0 0 5 2 2 13	J
2019-20 7-2 68/9.7 5-8 .625 0-0 .000 3-7 .429 6 7 13 1.9 8 0 0 5 2 2 13	
$\begin{array}{cccccccccccccccccccccccccccccccccccc$	av <u>g</u> 1.9
101AL [7-2 00/9.7] 5-0 0.023 0-0 0.000 5-7 0.429 0 7 15 1.7 0 0 0 5 2 2 15	1.9 1.9
Kihei Clark	
Total 3-Point F-Throws Rebounds Scoring	1
Season gp-gs min/avg fg-fga pct fg-fga pct ft-fta pct off def tot avg pf fo ast to blk stl pts a	avg_
	4.5 9.0
	5.5
Chase Coleman	
Total 3-Point F-Throws Rebounds Scoring	ļ
	avg
	1.1 1.1
Mamadi Diakite	
Total 3-Point F-Throws Rebounds Scoring	J
Season gp-gs min/avg fg-fga pct fg-fga pct ft-fta pct off def tot avg pf fo ast to blk stl pts a	avg
	3.8 5.4
2018-19 38-22 829/21.8 121-220 .550 5-17 .294 35-50 .700 56 112 168 4.4 81 0 12 34 63 17 282	7.4
	3.9 6.4
Jay Huff	
Total 3-Point F-Throws Rebounds Scoring	1
Season gp-gs min/avg fg-fga pct fg-fga pct ft-fta pct off def tot avg pf fo ast to blk stl pts a	, avg_
	3.4 4.4
2019-20 11-4 264/24.0 43-72 .597 5-18 .278 10-19 .526 26 46 72 6.5 15 0 8 13 13 6 101	9.2
TOTAL 57-4 688/12.1 118-193 .611 21-56 .375 35-57 .614 51 117 168 2.9 79 1 20 34 52 15 292	5.1
Austin Katstra	
Total 3-Point F-Throws Rebounds Scoring	,
	<u>avg</u> 1.0
2018-19 11-0 29/2.6 4-10 .400 2-8 .250 0-0 .000 1 5 6 0.5 4 0 3 1 1 0 10	0.9
	0.0 0.9
Braxton Key	
Total 3-Point F-Throws Rebounds Scoring	1
	av <u>g</u>
2018-19 38-6 753/19.8 74-171 .433 18-59 .305 49-67 .731 50 150 200 5.3 66 0 38 28 21 36 215	5.7
	8.8 6.2



Individual Career History



					Justin McKoy															
		1	Total		3-Point		F-Throws	s		Rebou	unds								Scorin	ıg
Season	gp-gs	min/avg	fg-fga	pct	fg-fga	pct	ft-fta	pct	off	def	tot	avg	pf	fo	ast	to	blk	stl	pts	avg
2019-20	9-0	82/9.1	5-12	.417	0-0	.000	4-6	.667	4	9	13	1.4	8	0	0	3	1	1	14	1.6
TOTAL	9-0	82/9.1	5-12	.417	0-0	.000	4-6	.667	4	9	13	1.4	8	0	0	3	1	1	14	1.6
							Casey Mo	orsell												
		1		1		1		1				1						I		
2			Total		3-Point		F-Throws			Rebou									Scorin	-
Season	gp-gs	min/avg	fg-fga	pct	fg-fga	pct	ft-fta	pct	off	def	tot	avg	pf	fo	ast	to	blk	stl		avg
2019-20 TOTAL	11-9 11-9	314/28.5 314/28.5	21-86 21-86	.244 .244	6-48 6-48	.125 .125	7-9 7-9	.778 .778	4 4	22 22	26 26	2.4 2.4	21 21	0 0	14 14	17 17	2 2	8 8	55 55	5.0 5.0
·		·		•			1 N					•						•		
							Jayden N	lixon												
			Total		3-Point		F-Throws	s		Rebou	unds								Scorin	ıg
Season	gp-gs	min/avg	fg-fga	pct	fg-fga	pct	ft-fta	pct	off	def	tot	avg	pf	fo	ast	to	blk	stl	pts	avg
2018-19	14-0	43/3.1	3-10	.300	0-3	.000	2-4	.500	3	5	8	0.6	10	0	1	4	2	2 0	8	0.6
2019-20	4-0	16/4.0	1-2	.500	0-1	.000	0-0	.000	1	1	2	0.5	1	0	0	2	0	0	2	0.5
TOTAL	18-0	59/3.3	4-12	.333	0-4	.000	2-4	.500	4	6	10	0.6	11	0	1	6	2	2	10	0.6
							Kody Stat	tmann												
		1	Total	1	3-Point	1	F-Throws	_		Rebou	unde	1						I	Scorin	
Season	ap-as	min/avg	fg-fga	pct	fq-fqa	pct	ft-fta	pct	off	def	tot	avg	pf	fo	ast	to	blk	stl	Scorin pts	avg
2018-19	<u>99-93</u> 18-0	73/4.1	9-21	.429	4-15	.267	8-9	.889	2	9	11	0.6	8	0	2	5	0	1	30	1.7
2019-20	7-5	188/26.9	14-45	.311	5-25	.200		1.000	4	15	19	2.7	12	0	5	9	7	4	38	5.4
TOTAL	25-5	261/10.4	23-66	.348	9-40	.225	13-14	.929	6	24	30	1.2	20	0	7	14	7	5	68	2.7
						To	omas Wold	letens	2 0											
						<u> </u>			ac											
			Total		3-Point		F-Throws	s		Rebou	unds								Scorin	ıg
Season	gp-gs	min/avg	fg-fga	pct	fg-fga	pct	ft-fta	pct	off	def	tot	avg	pf	fo	ast	to	blk	stl	pts	avg
2019-20	10-7	242/24.2	14-50	.280	9-32	.281		1.000	1	22	23	2.3	16	0	7	9	1	8	41	4.1
TOTAL	10-7	242/24.2	14-50	.280	9-32	.281	4-4	1.000	1	22	23	2.3	16	0	7	9	1	8	41	4.1