2017 VIRGINIA MEN'S SOCCER

TABLE OF CONTENTS
2017 Virginia Roster2
Klöckner Stadium page3
Head Coach George Gelnovatch . 4-5
Coaching Staff6
Player Biographies7-21
2016 Season in Review
2016 Results
2016 Statistics
2016 ACC Review24
All-Time Records25
Single-Season Records26
Career Records27
Scoring Records By Year 28
Honors and Awards29-30
MLS/International Soccer31
MLS Draft/Allocations32
Coaching Records By Year33
All-Time Records vs. Opponents 34
ACC Tournament History
NCAA Tournament History
NCAA Championship Teams 37-39
All-Time Results40-45
All-Time Letterwinners46-47
Covering the Cavaliers48

ABOUT THE FACT BOOK

The fact book serves as the file for historical reference information on Virginia men's soccer.

Information that previously appeared in the printed men's soccer media guide is available on the men's soccer page at VirginiaSports. com under the "History" link at the top of the page. Please bookmark that page in your browser for quick reference.

Complete bios and statistics on Cavalier coaches and players are available at VirginiaSports.com/ menssoccer. Access player bios by clicking on the player's name on the roster page.

UNIVERSITY OF VIRGINIA QUICK FACTS

401011171010
LocationCharlottesville, Va. 22904
Founded 1819 by Thomas Jefferson
Enrollment 23,464
(16,087 undergraduate)
PresidentTeresa A. Sullivan
Athletics DirectorCraig Littlepage
Faculty Athletics Rep.
Carolyn M. Callahan
Nicknames . Cavaliers, Wahoos, 'Hoos
ColorsOrange and Blue
Song"Good Old Song"
Home Field (Cap.) Klöckner Stadium
(8,000)
AffiliationsNCAA Division I /
Atlantic Coast Conference
Official Athletics Web Site
VirginiaSports.com
University Web Site Virginia.edu

MEN'S SOCCER INFORMATION

First Year	1941
All-Time Record	749-343-118
All-Time ACC Record	185-135-46
NCAA Appearances/Last	38/2016
2016 Record	11-4-5
ACC Record/Finish	3-2-3
	T2nd Coastal
PostseasonNCA	A 3rd Round
Letterwinners Returning/I	_ost 21/11
Newcomers 15 (11 freshme	en, 4 transfer)

STAFF INFORMATION

Head Coach	George Gelnovatch
	Virginia '87
Record at UVA	295-121-49, 22nd season
Career Record	Same
Associate Head C	Coach Matt Chulis
Assistant Coach	Terry Boss
Operations Assist	tant A.J. Barnold

MEDIA RELATIONS INFORMATION

Asst. Director/MSOC Contact
Scott Fitzgerald
Office Phone434-924-9878
Mobile Phone908-246-6818
Press Box Phone908-246-6818
E-Mail Addresss.fitzgerald@virginia.edu
Mailing Address295 Massie Road
Room 154, John Paul Jones Arena
Charlottesville VA 22903

2017 SCHEDULE

Fri. 8/25	VILLANOVA		p.m.
Thu. 8/31	HOFSTRA		p.m.
Mon. 9/4	UNC WILMINGTON	7	p.m.
Fri. 9/8	SYRACUSE*	7	p.m.
Tue. 9/12	MARQUETTE	7	p.m.
Fri. 9/15	at Virginia Tech*	7	p.m.
Fri. 9/22	NORTH CAROLINA*	7	p.m.
Mon. 9/25	DAVIDSON	7	p.m.
Fri. 9/29	at Notre Dame* 7:3	0	p.m.
Mon. 10/2	PORTLAND	7	p.m.
Fri. 10/6	BOSTON COLLEGE*	7	p.m.
Tue. 10/10	LEHIGH	7	p.m.
Fri. 10/13	at N.C. State*	7	p.m.
Tue. 10/17	RADFORD	7	p.m.
Tue. 10/17 Fri. 10/20	RADFORD PITTSBURGH*		p.m. p.m.
		7	•
Fri. 10/20	PITTSBURGH*	7	p.m.
Fri. 10/20 Fri. 10/27	PITTSBURGH* at Duke*	7 7	p.m.
Fri. 10/20 Fri. 10/27 Wed. 11/1	PITTSBURGH* at Duke* ACC First Round ¹	7 7	p.m. p.m. TBA
Fri. 10/20 Fri. 10/27 Wed. 11/1 Sun. 11/5	PITTSBURGH* at Duke* ACC First Round ¹ ACC Quarterfinals ²	7 7	p.m. p.m. TBA TBA
Fri. 10/20 Fri. 10/27 Wed. 11/1 Sun. 11/5 Wed. 11/8	PITTSBURGH* at Duke* ACC First Round ¹ ACC Quarterfinals ² ACC Semifinals ³	7 7	p.m. p.m. TBA TBA TBA
Fri. 10/20 Fri. 10/27 Wed. 11/1 Sun. 11/5 Wed. 11/8 Sun. 11/12	PITTSBURGH* at Duke* ACC First Round ¹ ACC Quarterfinals ² ACC Semifinals ³ ACC Final ⁴	7 7	p.m. p.m. TBA TBA TBA TBA
Fri. 10/20 Fri. 10/27 Wed. 11/1 Sun. 11/5 Wed. 11/8 Sun. 11/12 Thu. 11/16	PITTSBURGH* at Duke* ACC First Round¹ ACC Quarterfinals² ACC Semifinals³ ACC Final⁴ NCAA 1st Round⁵	7 7	p.m. p.m. TBA TBA TBA TBA TBA
Fri. 10/20 Fri. 10/27 Wed. 11/1 Sun. 11/5 Wed. 11/8 Sun. 11/12 Thu. 11/16 Sun. 11/19	PITTSBURGH* at Duke* ACC First Round¹ ACC Quarterfinals² ACC Semifinals³ ACC Final⁴ NCAA 1st Round⁵ NCAA 2nd Round⁵	7	p.m. p.m. TBA TBA TBA TBA TBA TBA
Fri. 10/20 Fri. 10/27 Wed. 11/1 Sun. 11/5 Wed. 11/8 Sun. 11/12 Thu. 11/16 Sun. 11/19 Sat. 11/25-26	PITTSBURGH* at Duke* ACC First Round¹ ACC Quarterfinals² ACC Semifinals³ ACC Final⁴ NCAA 1st Round⁵ NCAA 2nd Round⁵ NCAA 3rd Round⁵	7 7	p.m. p.m. TBA TBA TBA TBA TBA TBA TBA
Fri. 10/20 Fri. 10/27 Wed. 11/1 Sun. 11/5 Wed. 11/8 Sun. 11/12 Thu. 11/16 Sun. 11/19 Sat. 11/25-26 Fri. 12/1-2	PITTSBURGH* at Duke* ACC First Round¹ ACC Quarterfinals² ACC Semifinals³ ACC Final⁴ NCAA 1st Round⁵ NCAA 2nd Round⁵ NCAA 3rd Round⁵ NCAA Quarterfinal	7 7	p.m. p.m. TBA TBA TBA TBA TBA TBA TBA

Home matches in **BOLD CAPS**

All times Eastern *denotes ACC matches ¹Seeds No. 5-12 (at sites of higher seeds) ²at Seeds No. 1-4 ³at campus sites (top remaining seeds) ⁴Charleston, S.C. (MUSC Health Stadium) ⁵Sites TBA ⁶Chester, Pa. (Talen Energy Stadium)

V 2017 ROSTER

No.	Name	Pos.	CI.	Ht.	Wt.	Hometown	Previous School	Club	
0	Connor Jones	GK	Fr.	6-0	195	Clifton, Va.	Montverde Academy	SIMA	
1	Jeff Caldwell	GK	Sr.	6-3	187	Todd, N.C.	Watauga	NC Fusion	
2	Sergi Nus	D	Jr.	6-2	180	Barcelona, Spain	Fresno Pacific Univ.	Fresno Fuego FC	
3	Fabrice Shema		R-Jr.		151	Louisville, Ky.	Waggener	River City Rovers	
4	Nate Odusote	D/F	Sr.	6-4	189	North Haledon, N.J.	Hawthorne Christian	NY Red Bulls Academy	
5	Henry Kessler	Ď	Fr.	6-4	180	New York, N.Y.	Bard High School Early College	Beachside	
6	Hayes Fountain	M/D	R-Sr.	5-11	181	Charlottesville, Va.	Western Albemarle		
7	Bay Kurtz	M/D	Sr.	5-11	171	Crown Point, Ind.	Liberty University	Chicago Fire Academy	
8	Pablo Aguilar	М	R-Sr.	5-7	150	Guatemala City, Guatemala	IMG Academy	IMG Academy	
9	Kennedy Nwabia	F	Jr.	6-2	210	Owerri, Nigeria	University of Dayton	-	
10	Cameron Harr	F	Jr.	5-11	174	Sparta, N.J.	Seton Hall Prep	-	
11	Edward Opoku	F	Jr.	5-7	148	Millbrook, N.Y.	Millbrook School	-	
12	Joe Bell	Μ	Fr.	6-0	178	Wanaka, New Zealand	Scot's College (New Zealand)	Wellington Phoenix	
13	Prosper Figbe	D	Jr.	6-2	190	llorin, Nigeria	USF	Black Rock FC	
15	Daniel Barir	Μ	Jr.	5-9	140	Copenhagen, Denmark	FC Copenhagen Sch. of Excellence	B93 U19	
16	Liam Jenkins	M/D	R-Jr.		188	Henrico, Va.	Mills Godwin	Richmond Strikers	
17	Simeon Okoro	F		5-10	160	Weston, Conn.	Weston	Everton FC Westchester	
18	Colin Shutler	GK	R-Fr.		180	Broadlands, Va.	Briar Woods	Loudoun FC	
19	Nathaniel Crofts Jr.	F	Fr.	5-6	137	Sheffield, England	Chaucer School	Sheffield United FC	
20	Ryan Peterson	Μ		6-0	162	Sydney, Australia	Macquarie University (Australia)	Central Coast Mariners	
21	Aaron James	Μ	R-Fr.	6-0	150	Amherst, Mass.	Williston Northampton	New England Revolution Acad.	
22	Jean-Christophe Koffi	Μ	Jr.	5-9	175	Potomac, Md.	Walt Whitman	DC United Academy	
23	Justin Ingram	Μ	Fr.	5-7	155	Indianapolis, Ind.	Pike	Indiana Fire Academy	
24	Jerren Nixon Jr.	F	So.	6-5	195	Atlanta, Ga.	YSC Academy	Philadelphia Union Acad.	
25	Max Diamond				180	Hopedale, Mass.	Advanced Math and Science Acad.	New England Revolution Acad.	
26	Raheem Taylor-Parkes	-	So.	5-8	160	Tampa, Fla.	YSC Academy	Philadelphia Union Acad.	
27	Leon Maric	F	So.		195	Gilbertsville, Pa.	Boyertown	FC Delco	
28	Faris Abdi	Μ	Fr.	5-11	164	Dhahran, Saudi Arabia	IMG Academy		
30	Robin Afamefuna	D/M		5-10	180	Wuerselen, Germany	Wuerselen Gymnasium	Borussia Mönchengladbach	
31	Sheldon Sullivan	D	R-Sr.		170	Stafford, Va.	North Stafford	-	
32	Julian Cummings	М	R-Jr.		165	Fredericksburg, Va.	Stafford	DC United Academy	
33	Ahdan Tait	F	Fr.	5-8	154	Bridgeport, Conn.	Fairchild Wheeler	Beachside SC	
34	Irakoze Donasiyano	F	Fr.	5-9	153	Roanoke, Va.	Patrick Henry	Roanoke Star SC	
35	Brad Kurtz	М	Fr.	5-8	155	Crown Point, Ind.	Crown Point	Indiana Fire Academy	
36	Spencer Patton	D		5-10	165	Morrisville, Pa.	La Salle College High School	Match Fit Academy	
37	Beau Bradley	М	Fr.	5-9	160	Manasquan, N.J.	Manasquan	Black Rock FC	
Hea	Head Coach: George Gelnovatch (Virginia '87), 22nd season Operations Assistant: A.J. Barnold (Muhlenberg, '09), third season								

Associate Head Coach: Matt Chulis (Virginia '05), 12th season Athletic Trainer: Jeff Boyer Associate Head Coach: Terry Boss (Tulsa '04), fourth season

Coaches

ALPHABETICAL					
No.	Name	Pos.			
28	Abdi, Faris	M			
30	Afamefuna, Robin	.D/M			
8	Aguilar, Pablo	M			
15	Barir Jensen, Daniel	M			
12	Bell, Joe	M			
37	Bradley, Beau	M			
1	Caldwell, Jeff	GK			
19	Crofts Jr., Nathaniel				
32	Cummings, Julian				
25	Diamond, Max	M			
34	Donasiyano, Irakoze				
13	Figbe, Prosper				
6	Fountain, Hayes				
10	Harr, Cameron				
23	Ingram, Justin				
21	James, Aaron				
16	Jenkins, Liam	,			
0	Jones, Connor				
5	Kessler, Henry				
22	Koffi, Jean-Christophe				
_7	Kurtz, Bay				
35	Kurtz, Brad				
27	Maric, Leon				
24	Nixon Jr., Jerren				
2	Nus, Sergi				
9	Nwabia, Kennedy				
4	Odusote, Nate				
17	Okoro, Simeon	F			

ii Opoka, Lawara
36 Patton, SpencerD
20 Peterson, RyanM/F
3 Shema, FabriceD
18 Shutler, ColinGK
31 Sullivan, SheldonD
33 Tait, AhdanF
26 Taylor-Parkes, Raheem F/M
,
PRONUNCIATIONS
Players
Afamefuna
uh-FAH-may-FOO-nuh
AguilarAG-yuh-lar
BarirBuh-REER
Jean-Christophe Koffi
zhaun CHRIS-toff KOE-fee
Donasiyano Do-nas-ee-ah-no
MaricMARE-itch
NusNooss
Odusote Oh-duh-SOE-tay
Okorooh-KORE-oh
Opokuoh-POE-koo
ShemaSHE-muh
ShutlerSHUT-ler

11 Opoku, Edward.....F

iK	· · · · · · · · · · · · · · · · · · ·
D	BREAKDOWN BY CLASS
.F	True Freshman11
′M	Sophomore8
	Junior11
	Senior6
	BREAKDOWN BY STATE
Jh	Connecticut2
ar	Georgia1
ER.	Florida1
	Indiana3
ee	Kentucky1
10	New Jersey3
ch	New York2
SS	North Carolina1
ay	Maryland1
oh	Massachusetts2
00	Pennsylvania2
uh	Virginia7
er	

Chulis CHOO-liss Gelnovatch.......GELL-no-vatch (hard G, rhymes with bell)

BREAKDOWN BY COUNTRY Australia1
Bosnia & Herzegovina1
Canada1
Denmark1
England2
Germany1
Ghana1
Guatemala1
Ivory Coast1
New Zealand1
Nigeria2 Rwanda1
Saudi Arabia1
Spain1
Tanzania1
Trinidad & Tobago1
United States18
*List compiled of players'

birthplaces

V KLÖCKNER STADIUM



Klockner Stadium remains one of the nation's premier college soccer facilities as it heads into its 26th season of play in 2017. The facility was tabbed as college soccer's 2015 Field of the Year by the Sports Turf Managers Association (STMA).

The Virginia men's soccer team has won over 80 percent of its matches during its 24 seasons at Klöckner Stadium, sporting a 257-52-20 (.812) all-time mark on the Klöckner pitch, including an 8-1-2 mark at home last year.

The venerable stadium has played host to 48 men's soccer NCAA tournament games, including nine NCAA quarterfinal matches. Virginia is 35-11-2 (.740) in NCAA Tournament games held at Klöckner Stadium.

In addition to serving as the home of the Cavaliers' men's soccer program, Klöckner Stadium also plays host to Virginia's women's soccer and the UVA men's and women's lacrosse teams.

The state-of-the-art facility was unveiled on Aug. 30, 1992, when 6,142 fans gathered for a dedication exhibition match between Santa Clara and Virginia. The rematch between the two finalists from the 1991 NCAA championship game was a fitting matchup to officially dedicate a facility where UVA would prove virtually unbeatable in the coming years.

Built at a cost of \$3.4 million, Klöckner Stadium was made possible through the generosity of the Klöckner Group donating \$1.2 million to the construction the stadium.

Klöckner, with headquarters in Germany, is an established and well-known industrial conglomerate specializing in steel, machinery, equipment and packaging materials. Its subsidiary, Klöckner-Pentaplast, is one of the nation's leading plastic film manufacturers. Klöckner operates numerous manufacturing plants throughout the United States, including one in Gordonsville, Va., outside Charlottesville.

The \$1.2 million gift from Klöckner went toward completion of the first phase of the Klöckner Stadium project. The project's first phase included permanent seating in the grandstand for 3,600 (with additional hillside seating for approximately 3,500 people), a regulation-size natural grass field, a full-size practice field adjacent to the stadium, team locker rooms, a press box, an indoor VIP box, scoreboard, concession stands and restrooms.

The second phase of the stadium project, the installation of a lighting system, was completed during the summer of 1995. The Klöckner Group renewed its commitment to the University as the largest donor to this project. The lighting system provides lighting on the playing field as well as on the walkways leading to the stadium from surrounding streets and parking

UVA played its first night game at Klöckner Stadium on September 13, 1995, against Virginia Tech as 3,358 fans braved a threatening thunderstorm to attend the historic game. Despite a 30-minute first-half rain delay, many fans remained to cheer the Cavaliers on to a 7-1 victory.

KLÖCKNER STADIUM INFORMATION

Capacity: 8,000

First Year of Operation: 1992

Largest Attendance: 7,906, Sept. 28, 2007, vs. Virginia Tech

UVA Record: 266-52-24 (.813)

NCAA Tournament Record: 36-11-2 (.755) First Match (exh.): Aug. 30, 1992, vs. Santa Clara

Record

First Regulation Match: Sept. 5, 1992 vs. Penn State (W, 4-0) First Night Match: Sept. 13, 1995 vs. Virginia Tech (W, 7-1)

ı c aı	Record	
1992	13-1-0	
1993	14-2-0	
1994	13-2-0	
1995	15-0-0	
1996	13-2-2	
1997	12-0-2	
1998	12-2-0	
1999	10-4-1	
2000	12-2-1	
2001	10-1-1	
2002	12-1-0	
2003	8-5-0	
2004	12-2-1	•

Year	Record
2005	8-1-2
2006	14-1-0
2007	10-2-1
2008	6-5-1
2009	12-2-1
2010	9-4-1
2011	8-5-0
2012	8-3-1
2013	10-2-2
2014	8-2-1
2015	8-1-2
2016	9-0-4
Total	266-52-24

V HEAD COACH GEORGE GELNOVATCH



George Gelnovatch is in the midst of his 22nd season as the head coach of the Virginia men's soccer program. The longest tenured head coach in program history, Gelnovatch has led the Cavaliers to a pair of national championships in 2009 and 2014 as well as five NCAA College Cup appearances and 21-consecutive berths in the NCAA tourna-

Gelnovatch enters the 2017 season tied with his former UVA mentor and current U.S. Men's National Team Head Coach Bruce Arena for

the program record in wins with 295.

A former Cavalier soccer All-American and assistant coach, Gelnovatch has guided Virginia to four ACC tournament titles, two regular-season ACC championships and a record of 295-121-49 (.687) during his tenure as UVA head coach. Over the course of his 28 years as an assistant and head coach at Virginia, he has been a part of all seven of the Cavaliers' national championships.

Gelnovatch is the first coach in NCAA Division I men's soccer history to lead 20 straight teams to the NCAA tournament. He is one of just eight coaches in the Division I men's soccer annals to take 20 teams to the tournament and one of only four active

coaches to do so.

Gelnovatch ranks as the 10th-winningest active head coach in Division I college soccer, with a .687 career winning percentage. He stands 20th in career wins among current head coaches. Among Division I coaches all-time, he ranks 37th in career winning percentage and 50th in wins. These figures are even more striking when considering Gelnovatch's teams play one of the nation's toughest schedules on a yearly basis.

Virginia has won at least 15 games in a season nine times under Gelnovatch, including 2009 when the team recorded 19 victories en route to the conference and national championships.

Gelnovatch has developed a number of Major League Soccer players during his UVA tenure, with 23 players going in MLS drafts and nine in the MLS Supplemental Draft, while five signed Project-40/Generation Adidas contracts and Jordan Allen (2014), Derrick Etienne (2015) and Scott Thomsen (2015) each signed MLS Homegrown contracts. Jason Moore (1999) and Alecko Eskandarian (2003) were selected No. 1 in the MLS Draft, as 10 Cavaliers have been picked in the first round of the various

Gelnovatch was named the 10th coach of the Virginia program on Jan. 3, 1996, after Bruce Arena announced he would end his 18-year career at the helm of UVA soccer to become head coach and assistant general manager of Major League Soccer's D.C. United.

YEAR-BY-YEAR

Gelnovatch led Virginia to the NCAA tournament for the 21st straight time in his head coaching tenure in 2016, with his young Virginia side going 11-4-5, including a 3-2-3 record in the ACC, and reaching the Sweet 16 in the NCAA tournament. Seven Cavaliers were named to the All-ACC teams, with all of the players set to return for the 2017 campaign.

Gelnovatch guided Virginia to the program's seventh national championship in 2014 as part of a 14-6-3 campaign. Once it reached the NCAA tournament, UVA caught fire. The Cavaliers advanced through road matches at top-seeded Notre Dame and eighth-seeded Georgetown to reach the NCAA College Cup, where UVA topped UMBC, 1-0, before ousting second-seeded UCLA in a penalty-kick shootout for the championship.

UVA used a stifling defense to make its run to the title. The Cavaliers surrendered just two goals in the postseason, and none in the College Cup. Senior midfielder Eric Bird was named an All-American for the second straight season and was selected by the Philadelphia Union in the MLS SuperDraft following the season.

The year prior, he mentored Virginia to the program's fourth NCAA College Cup appearance during his tenure when he brought a young team into the final four. UVA posted a 13-6-5 record, recording wins over St. John's, Marquette and Connecticut to punch its ticket to the College Cup. UVA also handed eventual national champion Notre Dame its lone loss of the 2013 season (2-0 in South Bend) and also bounced them from the ACC tournament in a penalty-kick shootout.

GELNOVATCH'S UVA COACHING YEARS

- 2009 and 2014 National Championships
- Five NCAA College Cup appearances (1997, 2006, 2009, 2013, 2014)
- Seven NCAA quarterfinal appearances
- 21 consecutive NCAA tournament appearances (a first in NCAA men's soccer history)
- 36 consecutive program NCAA tournament appearances (longest active streak in the country)
- Four ACC tournament titles
- Two ACC regular-season titles
- 11 ACC tournament championship appearances
- Twice named ACC Coach of the Year (1996, 2001)
- Two National Players of the Year
- 45 players that have gone on to play professional soccer

GELNOVATCH'S INTERNATIONAL COACHING YEARS

- 1999-2003: Head Coach USA Under-18 National Team
- 1999-2002: Assistant Coach full USA National Team
- 2002: World Cup (South Korea) Quarterfinalists
- Assistant Coach USA Full National Team at Confederation Cup
- · Assistant Coach USA Full National Team at Gold Cup

GELNOVATCH AS HIGH SCHOOL AND COLLEGE PLAYER

- First Team All-American out of Wall High School (N.J.) 1983
- Under-20 US National Team 1983
- First Team All-American at the University of Virginia
- 1987: Finished 3rd in voting for National Player of the year
- Full National Team Spring of 1987

GELNOVATCH AS PROFESSIONAL PLAYER

- MISL Minnesota Strikers, 1987-88
- American Soccer League (ASL) NJ Eagles
- American Professional Soccer League (APSL) Penn Jersey Spirit
- American Professional Soccer League (APSL) Baltimore Bay
- A League appearance, 1996
- MLS appearance, 1996

GELNOVATCH CAREER COACHING RECORD

Year	Overall	ACC	ACC Finish	NCAA Tournament
1996	16-3-3	4-0-2	Runner-Up	1st Round
1997	19-4-3	3-1-2	Champions	NCAA Runner-Up
1998	16-4-3	4-1-1	Semifinals	Quarterfinals
1999	14-9-1	1-4-1	Runner-Up	2nd Round
2000	17-6-1	5-1-0	Runner-Up	Quarterfinals
2001	17-2-1	6-0-0	Runner-Up	2nd Round
2002	15-7-0	3-3-0	Runner-Up	2nd Round
2003	11-10-2	3-3-0	Champions	3rd Round
2004	18-5-1	4-3-0	Champions	Quarterfinals
2005	12-5-3	6-2-0	Quarterfinals	3rd Round
2006	17-4-1	5-3-0	Semifinals	NCAA Semifinals
2007	12-8-2	1-5-2	Quarterfinals	2nd Round
2008	11-9-1	4-4-0	Runner-Up	2nd Round
2009	19-3-3	4-3-1	Champions	NCAA Champions
2010	11-6-3	2-4-2	Semifinals	1st Round
2011	12-8-1	4-3-1	Semifinals	1st Round
2012	10-7-4	3-4-1	Semifinals	2nd Round
2013	13-6-5	4-3-4	Runner-Up	NCAA Semifinals
2014	14-6-3	3-3-2	Quarterfinals	NCAA Champions
2015	10-5-3	4-2-2	Quarterfinals	2nd Round
2016	11-4-5	3-2-3	Quarterfinals	3rd Round

Career 295-121-48 76-54-24

In 2009 Gelnovatch guided the Cavaliers to the ACC championship before taking the team on a classic run through the NCAA tournament, culminating with a thrilling shootout win over Akron in the NCAA Championship Game for UVA's sixth

Midfielder Tony Tchani and goalkeeper Diego Restrepo were named First-Team All-Americans in 2009, while Will Bates was named the National Freshman of the Year. Gelnovatch, meanwhile, earned National Coach of the Year honors at the conclusion of the season.

V HEAD COACH GEORGE GELNOVATCH

Tchani was selected in the first round of the 2009 MLS Super-Draft to continue a strong pipeline of prominent soccer talent from Charlottesville to the professional ranks under Gelnovatch.

In 2006, Gelnovatch led the Cavaliers to their eighth College Cup appearance. UVA finished with a 17-4-1 overall record and a third-place showing in the ACC. Junior midfielder Nico Colaluca earned First-Team All-America honors from College Soccer

Gelnovatch had another successful season in 2005 as he guided the Cavaliers to a second-place finish in the ACC. Three Cavaliers earned All-ACC honors in 2005 as freshman forward Yannick Reyering was named First-Team All-ACC and an ACC All-Freshman team selection, while forward Adam Cristman and midfielder Nico Colaluca earned All-ACC Second Team honors.

In 2004, he led UVA to its sixth consecutive appearance in the ACC Championship Finals, where the Cavaliers were crowned conference champions for the third time during his tenure. Virginia made another deep run in NCAA Tournament, advancing to the quarterfinal round. Following the season, Gelnovatch was honored as the 2004 NSCAA/adidas South Atlantic Region Coach of the Year.

In 2003, the Cavaliers turned in a record of 11-10-2 overall and saved their best performances for last. Gelnovatch led Virginia to its first ACC Championship since 1997 and kept alive its consecutive streak of NCAA Tournament appearance by advancing to the NCAA Third Round.

In 2002 after his team finished the season 15-7-0, Gelnovatch watched four of his players step into the professional ranks to pursue playing careers in Major League Soccer, including the Missouri Athletic Club's Hermann Trophy Award winner and National Player of the Year nominee - Alecko Eskandarian. Eskandarian became the eventual No. 1 pick in the 2003 MLS Super-Draft and was joined in the draft by teammates David Comfort, Kenny Arena and Jacob LeBlanc.

In 2001, Gelnovatch guided UVA through a fantastic regular season. He led Virginia to its first undefeated regular season since 1986 after going 16-0-1 overall, 6-0-0 in the ACC. More impressive than going undefeated in the conference, the Cavaliers became the first ACC team to ever go undefeated in the league after winning all of its games by shutout. Gelnovatch was named the ACC Coach of the Year after his Cavaliers finished the season 17-2-1.

In 2000, Gelnovatch led the Cavaliers to a 17-6-1 mark and a spot in the NCAA Quarterfinals. Virginia entered the tournament as the fifth-seeded team after playing one of the toughest schedules in the nation.

In 1999, UVA went 14-9-1 and advanced to the NCAA Tournament quarterfinals and the ACC Finals. In 1998, Virginia finished 16-4-3 overall, advanced to the NCAA quarterfinals and Gelnovatch had two players named as finalists for the MAC Award and two players named finalists for the Hermann Trophy.

In 1997, the Cavaliers recorded the most wins ever under Gelnovatch (19), which ranks as the third highest win total in a single season at UVA, after the Cavaliers posted an overall record of 19-4-3. Virginia finished as the NCAA runner-up after falling in the championship game. UVA won the ACC Tournament title, outscoring its opponents by the count of 8-1 in three games. The Cavaliers also earned a share of the ACC regular-season title, finishing with a 3-1-2 mark in conference games.

In his first season at the helm of the UVA program in 1996, Gelnovatch guided his team to an overall record of 16-3-3 and an ACC regular season title. His 16 victories were the most ever by a first-year coach at Virginia with his .795 winning percentage also being the best by a UVA coach in his first season. Gelnovatch also became the first-ever Cavalier men's soccer coach to lead his squad to the NCAA Tournament during his first year on the job. He was honored as the 1996 ACC Coach of the Year thanks to that feat.



ASSISTANT COACHING CAREER

Gelnovatch's first coaching position at Virginia began in 1989 when he became a part-time assistant and he helped guide the Cavaliers to a share of the NCAA title and then an outright national championship in 1991. He was promoted to Arena's top assistant in June 1992 and helped the program complete its unprecedented four-year run of national championships (1991-94) and a record-setting campaign in 1995, which included just the second unbeaten regular season (16-0-2) by any ACC team in 14 years. Virginia finished with a 21-1-2 record in 1995 after losing to Duke 3-2 in the NCAA semifinals.

During Gelnovatch's years as an assistant, the UVA program compiled a record of 25-2-2 in the NCAA Tournament and a mark of 37-4-4 in the entire postseason (including the ACC Tournament). Virginia compiled an overall record of 138-18-14 (.853 winning percentage) during Gelnovatch's tenure as an assistant coach.

After becoming a part of the UVA coaching staff, Gelnovatch helped recruit some of the greatest players to ever wear a Cavalier uniform. Virginia welcomed numerous high school All-Americans who went on to post All-America seasons on the collegiate level. Among the players that Gelnovatch helped recruit as a UVA assistant coach are National Players of the Year Mike Fisher and Ben Olsen and five players who competed for the U.S. in the 1996 Olympic games: Clint Peay, A.J. Wood, Brandon Pollard, Damian Silvera and Billy Walsh.

PLAYING CAREER

Gelnovatch graduated from Virginia in 1987 after playing a vital role on Cavalier teams that went 67-14-4 (.812) from 1983-86. He still ranks fifth on UVA's career scoring list (118 points) and fifth on the school's career goals list (49). From 1983-85, he teamed with UVA's second all-time leading scorer Jeff Gaffney to form one of the most potent forward tandems in Cavalier history. As a senior in 1986, Gelnovatch became UVA's third first-team All-American, while earning first-team All-ACC honors after being selected to the conference second-team his first three seasons. UVA made four NCAA Tournament appearances and captured three ACC championships during Gelnovatch's collegiate years.

Following his collegiate career, Gelnovatch was drafted by the Minnesota Strikers of the Major Indoor Soccer League (MISL). His playing career also included three years in the American Professional Soccer League (APSL) from 1990-92, and a stint as a starting defender for Arena's D.C. United team in 1996.

Gelnovatch has rejoined Arena on several occasions, including as an assistant coach with the United States National Team in the 2002 World Cup. The U.S. team made a valiant run into the quarterfinal round of the World Cup and finished 2-2-1 in the event. In 1999, he was appointed to coach the Under-18 United States National Team.

PERSONAL

A native of Wall, N.J., Gelnovatch earned prep All-America honors while playing for Wall High School. He is married to the former Melissa Sanders. The couple has two children, Jake and Sunny.

COACHING STAFF

CHULIS

Associate Head Coach 12th Season

Virginia alumnus and three-time All-American Matt Chulis is in his 12th season on the coaching staff of the Virginia men's soccer program in 2016, including his eighth as an associate head

Chulis was instrumental in Virginia's runs to the 2009 and 2014 NCAA Championships. During Chulis's time on the UVA coaching staff, the Cavaliers have reached 11 straight NCAA tournaments and made four NCAA College Cup appearances (2006, 2009, 2013, 2014).

Following the 2009 season, Chulis was elevated from assistant coach to associate head coach.

Prior to joining the UVA staff, Chulis spent several years playing professionally. He played for the Long Island Rough Riders in 2005 after spending three seasons (2002-04) in the United Soccer League (USL) playing for the Pittsburgh Riverhounds and Portland Timbers (2001).

Chulis spent time in Major League Soccer (MLS) playing for the Columbus Crew (1999-00) and the Chicago Fire (2001). Off the field, he served as the Super Y League Director for the Rough Riders. Chulis was a student assistant coach at Virginia while finishing up his bachelor's degree in sociology during the 2004-05 academic year. He holds his USSF "A" coaching license and USSF national youth license.

One of the most decorated Cavalier defenders in school history, Chulis played four seasons for Virginia (1995-98). He was a three-time NSCAA All-American and three-time All-ACC firstteam selection. Chulis was named NSCAA National Defender of the Year and was a finalist for the Hermann Trophy in 1998. He led the Cavaliers to 32 shutouts in four seasons. Chulis started 93 games (fifth in school history) and played 8,483 career min-

utes (second in program history). Chulis earned his bachelor's degree in sociology from Virginia

He is married to Colleen Minnock Chulis. The couple has two sons, Luke and Declan, and a daughter, Adelle.

BARNOLD



Operations Assistant 3rd Season

A.J. Barnold is serving in his third season as the operations assistant for the Virginia men's soccer program. Barnold's responsibilities include all aspects of video editing and analysis, overseeing the general welfare of the Virginia men's soccer student-athletes and assisting the coaching staff with day-to-day operations.

Prior to his move to Charlottesville, Barnold spent two seasons as an assistant coach at Lafayette. In 2014 he was elevated to first assistant coach and recruiting coordinator for the Leopards. Barnold was involved in all areas of the Lafayette program, including coaching, scheduling, recruiting and video and scouting analysis.

Barnold was an assistant coach at his alma mater, Muhlenberg College, from 2011-13 and began his coaching career by spending two years as an assistant at Arcadia University from 2009-11. Barnold also served as the head coach of FC Lehigh Valley United's 1999 Boys Gold team from 2011-14.

Barnold also worked as an adjunct lecturer in the psychology department at Muhlenberg from 2011-14, teaching sport psychol-

TERRY



Associate Head Coach 4th Season

Terry Boss is serving in his fourth season on the Virginia men's soccer staff and his second as an associate head coach after spending the first two years as an assistant coach. He primarily works with Virginia's goalkeepers after playing eight years of professional soccer as a goalkeeper. As part of his last two seasons at Virginia, Boss has mentored

goalkeeper Jeff Caldwell, who has twice earned All-ACC laurels, becoming just the third keeper in program history to earn all-conference honors on multiple occasions.

Boss's first season at Virginia was a memorable one as the Cavaliers went 14-6-3 and rolled to the national championship. Goalkeeper Calle Brown was named the Most Valuable Defensive Player of the NCAA College Cup as UVA recorded clean sheets in wins over UMBC and UCLA.

Boss spent the 2013 season as an assistant coach at Oregon State after working as his alma mater, Tulsa. While an assistant at TU in 2012, Boss helped the Golden Hurricane to a 14-6-1 overall record and a Conference USA Tournament championship as the team advanced to the NCAA round of 16. Tulsa recorded eight shutouts and faced five opponents ranked among the nation's top-25.

Boss played professionally for eight seasons before retiring in 2012. His last three seasons were spent playing for the Seattle Sounders of Major League Soccer. During his time in Seattle, he played with Kasey Keller, one of the premier American goal-keepers of all time. As a Sounder, Boss won three consecutive US Open Cup titles and played against some of the best clubs in the world, including Chelsea, Barcelona, Manchester United, Celtic, Chivas de Guadalajara and Boca Juniors.

Boss played for three years with Major League Soccer's Seattle Sounders (2009-12). Prior to that, he was with the New York Red Bulls (2008-09), as well as the United Soccer League's Charlotte Eagles (2005, 2008) and Puerto Rico Islanders (2006-07). He was also a member of the Puerto Rico National Team from 2009-12. Boss recorded 10 caps for his national team and helped Puerto Rico compete in the 2010 and 2014 preliminary World Cup Qualifying Rounds.

During his tenure with the Sounders, Boss started eight games, logging 765 minutes in goal. He picked up 28 saves and three shutouts, and posted a 6-2-1 record. Before his MLS career, Boss earned USL-2 Goalkeeper of the Year honors while helping the Charlotte Eagles reach the USL-2 Championship match in 2008. During that season, Boss had a league-leading 11 wins and nine shutouts, and was ranked second with a 0.69 goals-against average.

Boss earned his bachelor's degree in finance in 2004 from Tulsa. He has a USSF B License and USSF Goalkeeping License. A Philomath, Oregon, native, Boss is married to Hannah. His brother, Kevin, won a Super Bowl championship and played tight end with the New York Giants.

Barnold was a three-year starter at center back and part of a pair of NCAA tournament teams during his playing career at Muhlenberg. Barnold was a First-Team All-Centennial Conference honoree and a Centennial Conference Academic Honor Roll selection during his senior year in 2008. In 40 career starts on defense, he led the Mules to 19 shutouts.

He graduated Cum Laude from Muhlenberg with a bachelor's degree in psychology in 2009. During his time at Arcadia, Barnold earned a master's degree in exercise and sport psychology from Temple University.



28 FARIS **ABDI**



M • 5-11 • 164 • Freshman Dhahran, Saudi Arabia **IMG Academy**

PREP

- Played the 2016-17 season at IMG Academy under head coach Drew Hoffman
- Named the program's Most Valuable Player after the 2016-17 season
- Member of the U-18 U.S. National Team

PERSONAL

- · Son of Rifat Abdi and Saulafa Al Nassar
- Has two brothers, Fayik and Tarik

30 ROBIN **AFAMEFUNA**



D/M • 5-10 • 180 • Sophomore Wuerselen, Germany Borussia Mönchengladbach

2016

- Named to ACC All-Freshman Team
- Started 17 of the Cavaliers' 20 matches at left back; missed both NCAA tournament matches with injury

PREP

- Played in UEFA Youth League with Borussia Mönchengladbach club team from 2013-16
- Primarily played left and center back
- Named 2013 Best Player of the Tournament in Bruges,
- Played club ball from 2008 to 2013 for Alemannia Aachen

PERSONAL

- Parents are Henry and Barbara Afamefuna
- Has 10 siblings: four brothers and six sisters

AFAMEFUNA'S CAREER STATS

Year	GP-GS	G	Α	Pts	Sh	SOG	GW
2016	17-17	0	0	0	3	1	0
Total	17-17	0	0	0	3	1	0

CAREER HIGHS

Shots: 1 (3x, last vs. Clemson, 9/17/16)

8 PABLO AGUILAR



Midfielder • 5-7 • 150 • R-Senior Guatemala City. Guatemala **IMG Academy**

2016

- Second-Team All-ACC honoree
- Appeared in all 20 matches, including 14 starts
 Led team and ranked eighth in ACC with seven goals, including the late game winners in each of UVA's last three victories
- Made incredible individual play to score golden goal in double
- OT in NCAA 2nd Round vs. Vermont (11/20)

 Scored in the 82nd minute in UVA's 1-0 ACC tournament win over NC State (11/2)
- Scored UVA's goal in 87th minute against Duke (10/28) to se-• Also recorded goals against JMU, VCU, UNC and Radford

- Started 17 of 18 matches in Cavaliers' midfield
 Scored UVA's second goal in draw at Duke (9/11)
- Missed UVA's ACC tournament match at Notre Dame with injury (11/8)

- Played in 17 matches, with eight starts
- · Started in midfield in last four NCAA tournament matches in place of injured All-American Eric Bird
- Named to NCAA College Cup All-Tournament Team
- Played ball to Darius Madison for lone goal in NCAA College Cup semis win over UMBC (12/12)
- Assisted on Nicko Corriveau's game-winning goal in NCAA tournament against Notre Dame (11/30)
- Scored first college goal in win over Radford (10/21)
- · Started UVA's first three games in central midfield

• Redshirt season

- Attended the Pendleton School in Bradenton, Fla., and played soccer at the IMG Academy
- No. 34-ranked player in U.S. and No. 2-ranked in Florida by Top Drawer Soccer
- Member of 2010-11 U15 U.S. Men's National Team
 Named IMG Academy's MVP and Best Attacking Player in 2012 and 2013
- Named 2011 IMG Player of Year
- Member of IMG Academy's U16 and U18 and Academy teams
- Was 2010 U16 IMG Academy USSL Most Improved Player Captained U15 IMG Academy Team which won state champi-
- · Coached by Scott Dean at IMG Academy

PERSONAL

onship

- Parents are Juan de Dios and Coralia Aguilar
- Has two brothers, Juan de Dios and Julian, and one sister, Marcela; Juan de Dios played one season with UVA men's soccer team and graduated in 2011, while Marcela graduated from UVA
- Majoring in foreign affairs

AGUILAR'S CAREER STATS

Year	GP-GS	G	Α	Pts	Sh	SOG	GW
2013*	DNP						
2014	17-8	1	2	4	14	3	0
2015	17-16	1	0	2	20	8	0
2016	20-14	7	2	16	37	15	3
Total	54-38	9	4	22	71	26	3

*redshirt season

CAREER HIGHS Goals: 1 (9x, last vs. Vermont, 11/20/16) **Assists:** 1 (4x, last vs. Cornell, 9/27/16) **Points:** 2 (9x, last vs. Vermont, 11/20/16)

Shots: 3 (Radford, 10/21/14)



15 DANIEL **BARIR**



M • 5-9 • 140 • Junior Copenhagen, Denmark FC Copenhagen Sch. of Excellence/ **B93 U19**

2016

- Appeared in 16 of 20 games for the Cavaliers this season, starting nine matches
- Led the team in assists with four
- Recorded first point of his career against Xavier (9/2), assisting on the Cavaliers' lone goal
- Tallied his first multi-point game against VCU (9/14), assisting on two of the Cavaliers' three goals that night

2015

- Played in one match during freshman season, coming off bench and playing 13 minutes in UVA midfield against Portland (10/5)
- Named to ACC Academic Honor Roll

PREP

- Played for B93 U-19, one of top youth academies in Copenhagen
- Earned full scholarship at FC Copenhagen School of Excellence from 2009-12 and was member of the academy squad from U-14 to U-17
- Part of Israel's National Youth Team setup for U-16 and U-17 teams
- Played in international tournaments and won against academies from Bayern Munich, Lyon, Blackburn, New York Red Bulls, Malmö and Qatar

PERSONAL

- Parents are Lars Lüthjohan Jensen and Sharon Barir Jensen
- Born in Petah Tikva, Israel
- Has one sister, Dominique

BARIR'S CAREER STATS

Year	GP-GS	G	٨	Pts	Sh	SOG	GW
ı c aı	GF-G3	G	_	FLS	311	300	GVV
2015	1-0	0	0	0	0	0	0
2016	17-9	0	4	4	7	3	0
Total	18-9	0	4	4	7	3	0

CAREER HIGHS

Assists: 2 (vs. VCU, 9/14/16) **Points:** 2 (vs. VCU, 9/14/1

12 JOE

M • 6-0 • 178 • Freshman Wanaka, New Zealand Scot's College (New Zealand)

PREP

- Picked up four caps on the New Zealand U20 Team
- Member of the New Zealand team that competed in the FIFA U17 World Cup in Chile in 2015
- College Sport Wellington Soccer Player of the Year in

• Finalist for the College Sport Wellington Sportsman of the Year

PERSONAL

- Parents are Richard and Caroline Bell
- · Has one sister. Romana

37 BEAU **BRADLEY**



M • 5-9 • 160 • Freshman Manasquan, N.J. The Taft School

PREP

- Named the 2015 Monmouth County Offensive Player of the Year (7g, 8a)
- An All-County and All-State selection as a senior
- Served as the Varsity team captain in 2015
- Won CT State Championship in 2017 at the club level playing for Black Rock FC

PERSONAL

- Son of Jeff and Linda Bradley
- Brother Tyler attends the Naval Academy
- Uncle Bob Bradley was the former U.S. Men's National Team Coach
- Cousin Michael Bradley is the current captain of the U.S. Men's National Team



1 JEFF **ALDWELL**



GK • 6-3 • 187 • Senior Todd, N.C. Watuaga/NC Fusion

2016

- Second-Team All-ACC honoree
- Just the third UVA goalkeeper to earn back-to-back All-ACC honors
- Started and played every minute in goal for the second straight season
- Recorded nine shutouts, 0.84 GAA and 75 saves each was a career best
- · Ranked third in ACC in saves, fifth in shutouts and seventh in GAA
- Named ACC Defensive Player of Week on Oct. 18 after seven-save performance in clean sheet against then-No. 2 Notre Dame

- Named Third-Team All-ACC (UVA's first goalkeeper to earn All-ACC honors since Brock Yetso in 1998)
- Named to ACC All-Academic Men's Soccer Téam and ACC Academic Honor Roll
- Started and played every minute of all 18 matches
- Recorded 0.91 goals-against average and 61 saves
- Earned seven clean sheets (10th in single-season UVA program history)
- Recorded career-high seven saves in ACC tournament match at Notre Dame (11/8); credited with at least five saves in each of UVA's three postseason matches
- Allowed just two goals over UVA's final five matches of season

2014

- Made two appearances in freshman season with starts against Old Dominion (8/29) and Davidson (9/24)
- Started UVA's season opener against ODU and recorded clean sheet
- Member of United States roster at 2015 FIFA U-20 World Cup (did not see game action)
- Made one U-20 cap in 2015 (March 29 in a 1-0 loss to England)
- Called into U.S. U-20 National Team for training camp Sept. 1-10 in Argentina

- Played with United States U-17 and U-18 national teams
- Member of USA's 2013 CONCACAF U-17 Championship team
- Was named an NSCAA All-American
- Member of US Soccer Development Academy Southeast Region's Starting XI in 2012
- Member of NC Fusion club team that placed third in the Academy Finals Week
- Ranked the No. 1 goalkeeper by Top Drawer Soccer
- Ranked 20th overall recruit by Top Drawer Soccer
 Ranked ninth overall recruit by College Soccer News
- Also played his freshman and sophomore seasons with his high school team

PERSONAL

- Parents are Paul and Lynn Caldwell
- Father played basketball and soccer (goalkeeper) at Davidson from 1969-73; mother played volleyball at Lenoir-Rhyne

- Has one sister, Sarah, who was goalkeeper at Furman from 2009-10
- Majoring in history
- Enrolled early at UVA for spring semester in 2014 after graduating with 4.25 GPA

CALDWELL'S CAREER STATS

Year	GP-GS	MIN	GΑ	G-AVG	S	S-PCT	SO
2014	2-2	181:46	2	0.99	4	.667	1/0
2015	18-18	1680:00	17	0.91	61	.782	7/0
2016	20-20	1930:37	18	0.84	75	.806	9/0
TOTAL	40-40	3790:30	37	0.88	140	.791	17/0

CAREER HIGHS

Goals Allowed: 6 (at Louisville, 9/24/16) **Saves:** 7 (vs Notre Dame, 10/14/16)

19 NATHANIEL CROFTS JR.



GK • 5-6 • 137 • Senior Sheffield, England **Chaucer School**

PREP

Played club soccer for Sheffield United FC

PERSONAL

 Has three siblings, a brother Bobby Lee and two sisters Tiami and Milania



32 JULIAN **CUMMINGS**



M/D • 5-9 • 165 • R-Junior Fredericksburg, Va. Stafford/DC United Academy

2016

- Appeared in every match for the Cavaliers
- Starting 10 of the team's last 11 matches on the right side of the midfield

2015

- Played in three matches
- Started at right back against George Mason and assisted on Nicko Corriveau's game-winning goal (9/8)
- Also saw time off bench against Tulsa (9/4) and Maryland (11/22)

2014

· Redshirt season

PREP

- Member of the U16 and U18 DC United Academy teams from 2011-2013
- Played soccer for Stafford High School team his freshman and sophomore seasons
- Member of Virginia ODP State Team from 2008-2011
- Member of the U17 Grenada National Team in 2012
- Also played one year of basketball

PERSONAL

- Parents are Dexter and Kim Cummings
- Has one sister, Taylor
- Uncle, Josh Jagues, played football at Morehouse College for two years

CUMMINGS' CAREER STATS

Year	GP-GS	G	Α	Pts	Sh	SOG	GW
2014*	DNP						
2015	3-1	0	1	1	2	0	0
2016	20-11	0	0	0	7	4	0
Total	23-12	0	1	1	9	4	0

^{*}redshirt seaon

Career Highs

Assists: 1 (vs. George Mason, 9/8/16) Points: 1 (vs. George Mason, 9/8/16)

Shots: 3 (vs. Xavier, 9/2/16)

25 MAX DIAMOND

D/M • 6-3 • 180 • R-Freshman Hopedale, Mass. Advanced Math & Science Acad./ **N.E. Revolution Academy**

• Redshirt Season

PREP

- Four-year starter with New England Revolution Academy
- Key member of Revolution defense that allowed fewest goals during 2014-15 academy season
- Captained team to USSDA national guarterfinals in 2014-15 season
- Participated in 10 National Training Center events
- Represented Region 1 ODP team in Italy's 19th Torneo Internazionale, finishing fifth out of 32 teams
- Attended high school at Advanced Math and Science Academy

PERSONAL

• Parents are Jim Diamond and Valerie Turk

34 IRAKOZE DONASIYANO



F • 5-9 • 153 • Freshman Roanoke, Va. **Patrick Henry**

PREP

- A three-time First Team All-Conference selection at Patrick Henry High School
- Earned back-to-back All-Region and All-State honors in 2016 and 2017
- Named the 2017 Conference 16 and 5A North Region Player of the Year
- Earned All-America honors as a senior and was a 2017 Gatorade Player of the Year finalist
- Scored 65 goals and recorded 30 assists in 69 games played at the high school level
- Played club soccer for the Roanoke Star Soccer Club

PERSONAL

- The fourth oldest in a family of 10
- Immigrated to the United States from Tanzania in 2007
- Has five brothers and two sisters
- Brother Stephano played soccer at Roanoke College



13 PROSPER FIGBE



D • 6-2 • 190 • Junior Ilorin, Nigeria **USF/Loomis Chaffee School**

PRIOR TO VIRGINIA

- Spent first two collegiate seasons at the University of South Florida
- Started all but one games as a freshman and all 20 games as a sophomore
- Became the first underclassman ever to win American Athletic Conference Defensive Player in 2016
- A Second Team NSCAA All-Region selection
- Received a First Team All-AAC nod in 2016 and was listed on All-Rookie Team in 2015
- Was a four-time AAC Defensive Player of the Week Award winner his sophomore season
- Recorded one goal and two assists in two seasons including an equalizer in an overtime loss to Boston College in the NCAA Second Round
- An All-AAC Academic Team member in 2016

PREP

- Played at the Loomis Chaffee School in Windsor, Connecticut
- A High School All-American his senior year
- Helped lead his team to its first undefeated team in school history in 2014
- Named to the 2014 WNEPSSA Select All-Star team
- A 2014 NSCAA All-State selection for Prep L schools
- Led his club team, Connecticut Football Club, to a state cup championship in 2013

PERSONAL

- Comes from a family of seven with two brothers and
- Came to the U.S. after being identified by the MTN Football Scholars program which uses soccer to promote social change and gives opportunities for the top student-athletes in Nigeria to earn an education at American prep schools and universities

FIGBE'S CAREER STATS

Year	GP-GS	G	Α	Pts	Sh	SOG	GW
2015*	19-19	1	0	2	9	4	0
2016*	20-20	0	2	2	10	4	0
Total	39-39	1	2	4	19	8	0
*Played	d at USF						

6 HAYES





2016

- Appeared in one game, playing 19 minutes against Cornell (9/27)
- Team leader and vocal presence

2014-15

- Not part of team during 2014 and 2015 seasons but remained enrolled at UVA; rejoined program for 2016 spring season
- Named to ACC Academic Honor Roll

2013

- Redshirt season
- Named to ACC Academic Honor Roll

PREP

- Played locally for Western Albemarle High School
- Also played for Richmond Strikers club team
- Played on ODP Virginia State national championship team in 2011 and runner-up side in 2012
- Scored 14 goals and added 12 assists in 45 career games with ODP Virginia State team
- Played on ODP Virginia State team from 2008-12, scoring 14 goals and recording 12 assists in 45 career matches
- Led Western Albemarle to Jefferson District championship in 2011
- Scored 13 goals and added 15 assists during three years on Western Albemarle varsity side

PERSONAL

- Parents are Nathan and Linda Fountain
- Has one sister, Nell
- Majoring in biology

FOUNTAIN'S CAREER STATS

	., • •,	,,	•				
Year	GP-GS	G	Α	Pts	Sh	SOG	GW
2013*	DNP						
2016	1-0	0	0	0	0	0	0
Total	1-0	0	0	0	0	0	0

*redshirt seaon



10 CAMERON HARR



F • 5-11 • 164 • Junior Sparta, N.J. Marist/Seton Hall Prep

PRIOR TO VIRGINIA

- Played two seasons (37 games) at Marist College
- Named the Metro Atlantic Athletic Conference Player of the Year as a sophomore
- A First Team All-MAAC and First Team NSCAA All-Region selection in 2016
- Ranked in the top-five nationally in goals (2nd 17), points per game (4th 1.84), goals per game (2nd .89) and shots on goal per game (5th 2.05) in 2016
- Was named the 2015 MAAC Co-Rookie of the Year in 2015 after scoring a team-best eight goals

PREP

• One of the top scorers for the top-ranked New York Red Bulls U.S. Development Team in 2014

PERSONAL

- Son of Michael and Kari Harr
- Has two siblings, a brother Hayden and a sister Morgan

HARR'S CAREER STATS

Year	GP-GS	G	Α	Pts	Sh	SOG	GW
2015*	18-18	8	0	16	43	21	2
2016*	19-16	17	1	35	80	39	4
Total	39-39	25	1	51	123	60	6

*Played at Marist

23 JUSTIN



F • 5-7 • 155 • Freshman Indianapolis Pike


PREP

- Ranked No. 37 nationally by TopDrawerSoccer.com and 39th by College Soccer News
- Member of the 2017 U-19 U.S. National Team
- · Played for the Indiana Fire Academy
- Played three consecutive U-17 Generation Adidas Cups from 2013-2015
- Won three Indiana State Championships at the club level playing for Carmel United

PERSONAL

- Parents are Gartha and Sheila Ingram
- Has two siblings, a sister Gabrielle and a brother Matthew
- Brother Matthew played soccer at N.C. State (2011-15) and his sister Gabrielle played at Kent State (2008-2012)

<mark>21</mark> AARON JAMES



2016

• Redshirt Season

PREI

- Ranked No. 44 recruit nationally by Top Drawer Soccer
- Played for four years with New England Revolution Academy
- Appeared in 85 matches with Revolution academy teams, scoring 16 goals
- Made 25 appearances, including 23 starts, in 2015-16 academy season, primarily at right back
- Also played freshman and sophomore seasons with his high school team at Williston Northampton School and was named to Western New England Prep School Soccer Association's all-star team as sophomore

PERSONAL

- Parents are David and Lara James
- Has one older brother, Davis, and one younger brother, Sam
- Was born in Boston but moved to Washington, D.C., at age of five and moved back to Massachusetts nine years later



16 LIAM **JENKINS**



D • 6-3 • 188 • R-Junior Richmond, Va. Mills Godwin/Richmond Strikers

2016

• Did not see game action

• Did not see game action

2014

• Redshirt season

- Played for Richmond Strikers Academy from 2011-14 and was team captain in 2013-14
- Was Richmond Strikers' top scorer in 2012
- Played center midfield in 2013, then center back in 2014
- Did not play high school soccer
- Member of Henrico High School's Honor Roll from 2010-14
- Earned AP Scholar Award and Henrico County Principal's Scholar Award

PERSONAL

- Parents are Bob and Cindy Jenkins
- · Has one brother, Zach
- Father played soccer at Duke from 1980-84
- Uncle, Tom Jenkins, played soccer at UVA from 1977-78
- Uncle, Chris Jenkins, played soccer at Guilford College from 1985-89

O CONNOR JONES



GK • 6-0 • 195 • Freshman Clifton, Va. Montverde Academy/SIMA

PREP

- Played soccer and lacrosse at Montverde Academy
- A two-time National Champion at the Soccer Institute of Montverde (SIMA)
- Winter season High School All-American in 2016-17
- Part of the nation's longest active win streak (182) games) at SIMA
- Named the Top Goalkeeper at the Winter High School **National Championships**

PERSONAL

- Son of Kristia Jones, has one brother Karlie
- His uncle, Kevin England was a member of the 1987 National Championship Team at Clemson

5 HENRY



PREP

- Played for Beachside SC from under the U.S. Soccer **Development Academy**
- Member of the Red Bull Academy reserves in 2014-15
- Graduated high school in 2016 and earned his associates degree from Bard College

PERSONAL

- Parents are Rose and Fred Kessler
- His father, Fred, was a two-sport athlete playing lacrosse and football at Harvard and his mother played lacrosse at Villanova
- Has three siblings, a brother Reed and two sisters, Zoë
- His sister, Zoë, who was on the sailing team at Harvard from 2015-17



22 JEAN-CHRISTOPHE **KOFFI**



M • 5-9 • 175 • Junior Potomac, Md. Walt Whitman/DC United Academy

2016

- Third-Team All-ACC honoree
- One of Virginia's most improved players in 2016
- Played in all 20 games in the midfield, starting 19
- Scored goal in UVA's win over William & Mary (10/18)
- Assisted on the Cavaliers' lone goals against Hofstra (10/4) and Duke to secure the victories

- Played in 16 matches and made first start in NCAA tournament opener against Rider (11/19)
- Physical, but quick rookie who provided spark of energy off bench
- Recorded goals in matches vs. James Madison (9/15) and Boston College (10/9)
- · Assisted on Jake Rozhansky's goal in NCAA tournament match against Rider

PREP

- Ranked No. 54 prospect in 2015 class by College Soccer News and No. 86 by Top Drawer Soccer
- Plaved four years with DC United Academy

PERSONAL

- Parents are Adrin Daniel Koffi and Monique Ezoua Koffi
- · Born in Abidjan, Irory Coast
- · Has one sister, Stephany, and one brother, Oliver

KOFFI'S CAREER STATS

Year	GP-GS	G	Α	Pts	Sh	SOG	GW
2015	16-1	2	1	5	11	6	0
2016	20-19	1	2	4	16	6	0
Total	36-20	3	3	9	27	12	0

CAREER HIGHS

Goals: 1 (3x, last vs. William & Mary, 10/18/16)

Assists: 1 (3x, last vs. Duke, 10/28/16)

Points: 2 (3x, last vs. William & Mary, 10/18/16)

Shots: 1 (3x, last vs. Clemson, 9/17/16)

7 BAY

M/D • 5-11 • 171 • Senior Crown Point, Ind. **Crown Point/Chicago Fire Acad.**

2016

- Played in 18 matches, starting 16
- · Saw most of his playing time at right back

PRIOR TO VIRGINIA

- Spent his first two seasons at Liberty before joining UVA in time for 2016 spring season
- Played in 31 matches at Liberty with 22 starts
- Scored two goals and collected seven assists; both goals came in freshman season
- Led Liberty with four assists in 2014
- Scored first collegiate goal in 2-2 draw at Marshall (9/9/14)
- Assisted on game-winning goal in overtime in 2-1 win over Robert Morris (9/12/14)
- Netted goal against No. 25 Davidson (9/19/14)
- Named to Big South Presidential Honor Roll his freshman year

PREP

- 2013 National Soccer Coaches Association (NSCA) All-American
- Named First-Team All-State, Chicago Post-Tribune Player of the Year and The Times of Northwest Player of the Year in 2013
- Attended Crown Point High School and led team to 2A state championships in 2011 and 2013
- Recorded 52 points in 2013, scoring 19 goals and assisting on 14 others
- Named school's 2013-14 Male Athlete of the Year
- Named The Times of Northwest Player of the Year, all-state honorable mention and team's Most Valuable Attacker in 2011
- Member of Chicago Fire Academy U16 team in 2010-11 and U18 team in 2012-13
- Played with Real Salt Lake Academy in 2011-12
- Named to U15 National Team roster and selected for ODP Region II Interregional and International trips
- Graduated cum laude from Crown Point

PERSONAL

- Parents are Dave and Shari Kurtz
- Father played college soccer at Lamar
- Oldest of six children; has three brothers, Brad, Brayden and Brody, and two sisters, Kammi and Georgia
- Majoring in kinesiology

BAY KURTZ'S CAREER STATS

*at Libe	erty						
Total	49-38	2	7	11	45	18	0
2016	18-16	0	0	0	3	1	0
2015*	16-11	0	3	3	13	4	0
2014*	15-11	2	4	8	29	13	0
Year	GP-GS	G	Α	Pts	Sh	SOG	GW

CAREER HIGHS

Goals: 1 (2x, last vs. Davidson, 9/19/14) **Assists:** 1 (7x, last vs. Longwood, 10/27/15) **Points:** 2 (2x, last vs. Davidson, 9/19/14)

Shots: 3 (vs. Radford, 10/21/14)



35 BRAD **KURTZ**



PREP

- A First Team All-Conference, All-District and All-State selection in 2015
- Holds the school single season record for assists after recording 14 as a freshman
- Scored 25 goals in three years of varsity soccer
- Member of the 2013 Crown Point High School State Championship team
- Helped Bulldogs to three Sectional Championships
- Also served as the kicker on his high school's football team as a junior
- Played club soccer for FW United West and the Indiana Fire Academy
- Served as captain for FW United West that won fivestraight Indiana State Cups

PERSONAL

- Son of Dave and Shari Kurtz
- Has three brothers, Bay, Brayden and Brody and two sisters, Kammi and Georgia
- His brother Bay is a current member of the UVA men's soccer team
- Sister Kammi runs cross country and track at Liberty
- Father played college soccer at Lamar University and his Mom ran track at Olivet Nazarene University

27 LEON



2016

- · Played in five matches at forward
- Started two games at forward against Coastal Carolina (8/26) and James Madison (9/5)
- Entered as a sub in three more contests, last appearing vs. Cornell (9/27)
- Scored his first career goal against Xavier (9/2)

- Played with FC Continental Academy
- Led team with 18 goals in 2015-16
- Attended high school at Boyertown Senior High School

PERSONAL

- · Born in Ljubuski, Bosnia and Herzegovina
- Parents are Zeliko and Almira Maric

MARIC'S CAREER STATS

Year	GP-GS	G	Α	Pts	Sh	SOG	GW
2016	5-2	1	0	2	2	1	0
Total	5-2	1	0	2	2	1	0

CAREER HIGHS

Goals: 1 (vs. Xavier, 9/2/16) **Points:** 2 (vs. Xavier, 9/2/16)

Shots: 1 (2x, last vs. Xavier, 9/2/16)



24 JERREN NIXON JR.



F • 6-5 • 195 • Sophomore Atlanta, Ga. YSC Academy/ **Philadelphia Union Academy**

2016

- Appeared in eight games for the Cavaliers
- Earned his first career start at Wake Forest (9/10)

PREP

- Played with Philadelphia Union Academy
- Scored eight goals with Union's U-15/16 team in 2014-15 season and six goals with U-17/18 side in 2015-16
- Called in to training camp for Trinidad & Tobago's U-20 National Team in April 2016
- Graduated from YSC Academy
- Also played his freshman and sophomore seasons at Campbell High School

PERSONAL

- Parents are Jerren and Kathy-Ann Nixon
- Both parents played soccer for the Trinidad and Tobago senior national teams
- Father played for senior national team from 1993-2005 and also played professionally in Scotland and Switzer-
- Jerren Jr. was born in Zurich, Switzerland, while father was playing there

NIXON JR.'S CAREER STATS

Year	GP-GS	G	Α	Pts	Sh	SOG	GW
2016	8-1	0	0	0	1	0	0
Total	8-1	0	0	0	1	0	0

CAREER HIGHS

Shots: 1 (vs. James Madison, 9/5/16)

2 SERGI NUS





2016

- Named Third-Team All-Region by NSCAA
- Third-Team All-ACC honoree
- Started every game at center back and played all but 10 minutes over the course of the season
- · Scored his first career goal, a game winner, on penalty kick at James Madison (9/5)
- Also scored on PK against Clemson and off set piece against Cornell

PRIOR TO VIRGINIA

- Named to PDL Top 50 Prospects list (played with Fresno Fuego FC during spring/summer 2016)
- Played soccer at Fresno Pacific University during his freshman season (2015)
- Played in 19 matches, starting 18, as freshman
- Named All-PacWest Conference Second Team
- Fresno Pacific won PacWest Conference championship in 2015 (first in program history)
- Scored one goal and added one assist as Fresno Pacific went 14-3-2 and reached first-ever NCAA Division II Tournament
- Played club soccer with Gimnastic de Tarragona and Reus Deportiu CF
- · Attended high school at IIES LLuís Domènech i Montaner

PERSONAL

- Parents are Manel and Montse Nus
- · Has one brother, Gerard

NUS'S CAREER STATS

Year	GP-GS	G	Α	Pts	Sh	SOG	GW
2015*	19-18	1	1	3	3	1	1
2016	20-20	3	0	6	12	5	1
Total	39-38	4	1	9	15	6	2

*at Fresno Pacific (Division II)

CAREER HIGHS

Goals: 1 (4x, last vs. Cornell, 9/27/16) **Assists:** 1 (vs. UH Hilo. 9/28/15) **Points:** 2 (4x, last vs. Cornell, 9/27/16) **Shots:** 2 (2x, last vs. Clemson, 9/17/16)



9 KENNEDY NWABIA



F • 6-2 • 210 • Junior Owerri, Nigeria **Dayton/Northcross**

PRIOR TO VIRGINIA

- Appeared in 36 games in two seasons at the University of Dayton
- Was a Third Team NSCAA Midwest All-Region and First Team All-Atlantic 10 selection as a sophomore
- Led the team with six goals (9th most in A-10) in 2016
- Started all 20 games his sophomore season
- · As a true freshman, scored twice and was named to A-10 All-Rookie Team
- Scored a goal in the NCAA Tournament First Round win over Oakland on Nov. 19, 2015

PREP

- Played at North Cross High School in Roanoke, Virginia
- Named the VISAA Division II Player of the Year as a
- A NSCAA All-State and All-Region selection as a senior
- Holds school record for goals in a season (33)
- · Also an accomplished basketball player earning First Team All-Conference honors
- Won back-to-back VIC Conference Championships in basketball

PERSONAL

- Son of Nancy and Christopher Nwabia
- Has four siblings, Kelechi, Obinna, Amarachi and Ujun-

NWABIA'S CAREER STATS

Year	GP-GS	G	Α	Pts	Sh	SOG	GW
2015*	16-0	2	0	4	9	6	Ο
2016	20-20	6	2	14	51	21	2
Total	36-20	8	2	18	60	27	2

*at Dayton

4 NATE ODUSOTE





- Played in three matches
- Started at center forward for UVA's NCAA tournament match at Stanford (11/27)
- Came off the bench to play in two games at defender: Coastal Carolina (8/26) and at Louisville (9/24)

2015

- Played in five matches at defender, including starts at center back in each of UVA's last three matches (each postseason match)
- Started at Notre Dame in ACC tournament and vs. Rider and Maryland in NCAA tournament
- Also saw playing time off the bench in ACC matches against Louisville and North Carolina
- Played final 90 minutes (70 in regulation, 20 in extra time) off bench at center back in place of Sheldon Sullivan ágainst UNC (10/30)
 • Named to ACC Academic Honor Roll

2014

- Played in six matches off bench during his freshman season
- Saw time against Syracuse, James Madison, Pitt, George Mason, Duke and Wake Forest

- Played for New York Red Bulls Academy
- Earned three Northeast Division championships with academy team
- Team gave up fewest goals in country in 2012-13
- Played high school soccer his freshman and sophomore seasons
- Totaled 30 goals and 15 assists during his two seasons of high school soccer
- · Was North Jersey Sophomore of the Year and an allstate honoree
- Also played basketball for two years; his team won league championship his sophomore year
- Graduated with honors

PERSONAL

- Parents are Victor and Folu Odusote
- Uncle, Victor Ikpeba, played professional soccer with AS Monaco (1993-99) and Borussia Dortmund (1999-2002)
- Has two brothers, Timothy and Samuel, and one sister, Suzanna
- · Born in London, England
- Majoring in foreign affairs

ODUSOTE'S CAREER STATS

0000		LLK J	1713				
Year	GP-GS	G	Α	Pts	Sh	SOG	GW
2014	6-0	0	0	0	3	0	0
2015	5-3	0	0	0	0	0	0
2016	3-1	0	0	0	3	1	0
Total	14-4				- 6	1	$\overline{}$

CAREER HIGHS

Shots: 2 (2x, last vs. Stanford 11/27/16)



17 SIMEON OKORO



F • 5-9 • 160 • Junior Weston. Conn. Weston/DC United Academy

- Played in three matches, getting his first career start against Cornell (9/27)
- Played 35 minutes in Cavaliers' midfield in NCAA 2nd Round against Vermont

- Played in pair of matches during freshman season
- Made UVA debut against Portland and scored game-winning goal with 50 seconds remaining in match
- Also came off bench and played season-high 32 minutes against American (10/13)

PREP

- Member of Everton FC Westchester and Beachside
- Was Everton FC Westchester's leading scorer his senior year with 11 goals and four assists
- Played for Beachside USSDA Academy in 2013-14
- Was leading scorer for Beachside SC in 2012 with 21 goals and three assists
- Also spent time on track and football teams; was football team's kicker his senior year (kicked a long of 42 yards in a game and 57 yards in practice)
- Was three-time All-American in track his senior year (4x200m indoors, 4x400m outdoors and 800 sprint medley relay outdoors) as well as a four-time all-state and all-conference honoree
- Holds eight school records in track, including 200, 300 and 400 meters and as part of five relays
- Was 2014 Connecticut state and New England region champion in 400 meters (outdoors)

PERSONAL

- Parents are Stanley and Toyin Okoro
- Born in Houston, Texas
- Has two brothers, Cameron and Zane

OKORO'S CAREER STATS

Year	GP-GS	G	Α	Pts	Sh	SOG	GW
2015	3-0	1	0	2	2	1	1
2016	3-1	0	0	0	1	1	0
Total	6-1	1	0	2	3	2	0

CAREER HIGHS

Goals: 1 (vs. Portland, 10/5/16) **Points:** 2 (vs. Portland, 10/5/16) **Shots:** 1 (3x, last vs. Cornell, 9/27/16)

11 EDWARD **OPOKU**



F • 5-7 • 140 • Junior Millbrook, N.Y. Millbrook School

- Named Second-Team All-American and First-Team All-Region by NSCAA
- Second-Team All-ACC honoree for second straight season
- Played and started in 18 matches at forward
- Missed two matches in September with ankle injury, including Louisville match
- Second on team and 14th in ACC with six goals, including five game-winning goals (second in the ACC)
- Ranked 13th nationally in game-winning goals
- Earned career-high three points against James Madison
- Scored game-winning goals against Coastal Carolina,
- VCU, Hofstra, Notre Dame and William & Mary 2015
- Named Third-Team All-ACC and to ACC All-Freshman
- Named to ACC Academic Honor Roll
- Played in all 18 matches, starting 15 at forward (with most coming atop UVA's 4-2-3-1 formation)
- Scored UVA's first goal and assisted on Wesley Wade's game winner against Pitt (10/16)
- Scored his first college goal in win over Portland (10/5)

- Set Millbrook School records with 85 goals and 115 points
- Rated No. 34 prospect in 2015 class by College Soccer News and No. 147 by Top Drawer Soccer
- Named Co-MVP at 2014 High School All-America Soccer Game after scoring game-winning goal
- Was Western New England Prep School All-Select honoree each of his four years
- Came to United States from Ghana at age 15 through Right to Dream program

PERSONAL

- Full name is Edward Opoku Yeboah Alexander
- Born in Ghana
- Parents are Regina Nkansah and Christina Lang; guardian is John Powers
- Has two siblings, sister Sophia Lang and brother Robert Lang

OPOKU'S CAREER STATS

Year	GP-GS	G	Α	Pts	Sh	SOG	GW
2015	18-15	2	3	7	32	15	0
2016	18-18	6	2	14	42	23	5
Total	36-33	8	5	21	74	38	5

CAREER HIGHS

Goals: 1 (8x, last vs. William & Mary, 10/18/16) **Assists:** 1 (5x, last vs. Clemson, 9/17/16) Points: 3 (2x, last vs. James Madison, 9/5/16)

Shots: 5 (2x, last vs. Xavier, 9/2/16)



36 SPENCER PATTON



D • 5-10 • 165 • Freshman Morrisville, Pa. La Salle College High School

PREP

- Named 2016 Pennsylvania Player of the Year and Philadelphia Catholic League MVP
- Listed on the 2016 Pennsylvania All-State Team
- A 2016 Mid-Atlantic First Team All-American
- A three-time All-Philadelphia Catholic League First Team selection
- Served as the team captain at La Salle which won the 2016 Philadelphia Catholic League and the 2016 District 12 State Championship

PERSONAL

- Parents are Mary Ann and Richard Patton
- His brother Christian serves in the Army Special Forces and studies at Fox School of Business at Temple

20 RYAN **PETERSON**



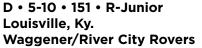
PRIOR TO VIRGINIA

- Played club soccer for the Central Coast Mariners (Foxtail National Youth League)
- Attended Macquarie University in Australia as a freshman

PERSONAL

- Son of Jono and Caet Peterson
- Has three siblings, two brothers Nic and Sam and a sister. Mia

3 FABRICE SHEMA



2016

• Did not see game action

• Did not see game action

· Redshirt season

PREP

- Named to Kentucky West All-State Second Team in 2013 while playing for Waggener HS
- Won Kentucky State Cup championship with United 1996 FC in 2012
- Named honorable mention all-state while playing for Louisville Collegiate in 2011
- Named to Land Rover Kentucky Cup first team in 2011
- Also ran track and was member of 800m and 1600m relay teams that each took fifth place at 2013 state meet
- Member of French National Honor Society

PERSONAL

- Parents are Faustin and Immaculee Ndagijimana
- Has three brothers, Pacifique Hirwa, Patrick Ndagijimana and Jesse Jones
- Born in Kigali, Rwanda





18 COLIN SHUTLER



GK • 6-1 • 170 • R-Freshman Broadlands, Va. **Briar Woods/Loudoun FC**

2016

• Redshirt Season

- Played club soccer with Loudoun FC's 98B Red side
- Team earned USYS National Championship in 2014, was semifinalist in 2015 and finalist in 2016
- Champion at Virginia State Cup in 2013, 2014 and 2016 and Region I Premier League in 2014 and 2015
- Part of 2013-14 team that was first to maintain clean sheet in National League
- Competed in several Region I ODP team events from 2012-15
- Three-year letterwinner at Briar Woods High School and was team captain in 2016
- Named First-Team All-State (Region 5A), First-Team All-Region and First-Team All-Met in 2016
- Earned 2016 Conference 14 Player of the Year honors
- Member of National Honor Society

PERSONAL

- Parents are Brian and Elizabeth Shutler
- Both of his parents are UVA alums
- Has one brother, Christopher, who is a sophomore goalkeeper at Binghamton University

31 SHELDON **SULLIVAN**



D • 5-9 • 170 • R-Senior Stafford, Va. **North Stafford**

- Appeared in 19 of UVA's 20 matches, including 11 starts
 Recorded two assists off the bench against William & Mary (10/18) and NC State (11/2)
- Spent most of his playing time on the left side of the midfield, but started both NCAA tournament matches at left back

2015

- Started first 15 matches at center back
 Played full game in first 37 matches of his career over past two seasons (3,274 minutes)
- Prior to leaving North Carolina match with season-ending injury after 20 minutes, he was lone Cavalier to play every minute of every game in 2015
 • Missed UVA's final three matches with injury

- Starting left back for most of season
- Named to College Soccer News 2014 All-Freshman Team (second team)
- Lone Cavalier to start all 23 matches; did not come off the field at any point during the season (team-leading 2.174 minutes)
- Named to NCAA College Cup All-Tournament Team Sent long ball into box and credited with assist on Todd Wharton's equalizer in final minute at Georgetown in NCAA quarters (12/6)

2013

Redshirt season

PREP

- Three-year starter at North Stafford High School
 Helped team to AAA state championship in 2011
- Two-time all-district honoree
- All-area honoree in 2012
- Was four-year starter on Virginia Youth Soccer Association State ODP team
- Starter on 2011 Virginia ODP national championship squad
- Four-year starter on Region 1 Olympic Development
- Selected for adidas Super Group All-Star Team at Disney Showcase Inter-Regional Tournament in 2010

PERSONAL

- Parents are Hugh and Audrey Sullivan
- Has one brother, Kyler, who played for UVA soccer team from 2011-14
- Maioring in psychology

SULLIVAN'S CAREER STATS

SOLLIV	AII 3 CAR	LLR 3	1713				
Year	GP-GS	G	Α	Pts	Sh	SOG	GW
2013*	DNP						
2014	23-23	0	1	1	0	0	0
2015	15-15	0	0	0	0	0	0
2016	19-11	0	2	2	5	2	0
Total	57-49	0	3	3	5	2	0

*redshirt season

CAREER HIGHS

Assists: 1 (3x, last vs. NC State, 11/2/16) **Points:** 1 (3x, last vs. NC State, 11/2/16) Shots: 2 (last vs. Clemson, 9/17/16)



33 AHDAN



F • 5-8 • 154 • Freshman Bridgeport, Conn. Fairchild Wheeler

PREP

- Started for Beachside SC Academy team that made it to the guarterfinal of USSDA Championship
- Selected to Generation Adidas to travel Spain, squaring off against Real Madrid and Real Vallecano youth teams
- Selected for U.S. Training Center squad to play El Salvador U-20 National Team

PERSONAL

• Son of Tamaya Tait and Daniel Cherubin

26 RAHEEM

F/M • 5-7 • 160 • Sophomore Tampa, Fla. YSC Academy/ Philadelphia Union Academy

- Played in 15 matches; made his first start in Vermont match in NCAA tournament after seeing action in 14 games off bench
- Was second on the team in assists with three (Coastal Carolina, Radford, William & Mary)
- Speedy and tough to knock off the ball

PREP

- Member of Philadelphia Union Academy
- Was top join goal scorer in 2014-15 and 2015-16 from Union Academy
- Played for Canadian U-15 and U-17 national teams
- Member of US Soccer residency in 2014
- Graduated from YSC Academy
- Won national championship with Montverde Academy in 2012-13 season

PERSONAL

- Parents are Arnold Parkes and Jennifer Taylor
- Mother prepared for Olympics with Jamaica in track and field in 1974
- Has two older sisters. Tania and Roxanne
- Born in Toronto, Ontario

TAYLOR-PARKES' CAREER STATS

Year	GP-GS	G	Α	Pts	Sh	SOG	GW
2016	15-1	0	3	3	4	1	0
Total	15-1	0	3	3	4	1	0

CAREER HIGHS

Assists: 1 (3x, last vs. William & Mary, 10/18/16) **Points:** 1 (3x, last vs. William & Mary, 10/18/16)

Shots: 2 (vs. Coastal Carolina, 8/26/16)

V 2016 SEASON IN REVIEW

- Virginia played in its 36th-consecutive NCAA tournament, dating to 1981 - the longest streak in Division I men's soccer history.
- UVA also reached double figures in wins for the 36th straight year.
- UVA earned a No. 12 seed in the NCAA Tournament
- Unbeaten in 10-straight matches from Sept. 27 Nov. 4 (Lost to Louisville in ACC Tourney)
- Earned a preseason rank of No. 17 from NSCAA
- Jeff Caldwell became just the third goalkeeper in program history to earn All-ACC honors twice.
- Virginia was unbeaten at home (9-0-4) and owns a 15game home unbeaten streak dating to 2015.
- UVA went unbeaten at home for the first time since 1997 and for only the third time in 25 seasons at Klöckner Stadium.
- Pablo Aguilar's golden goal vs. Vermont in the second round of the NCAA Tournament was UVA's first in the NCAA Tournament since the 2009 College Cup semifinals vs. Wake Forest (Brian Ownby).
- Wesley Wade scored five goals off the bench, most by a UVA bench player since Nate Friends recorded six in 1992.



Jeff Caldwell

2016 SEASON RESULTS 11-4-5 OVERALL · 3-2-3 ACC

s)
phe Koffi)
ell Lowe)
ylor-Parkes)
r

^{* =} ACC matches; 1 = ACC Tournament; 2 = NCAA Tournament



V 2016 SEASON STATISTICS

11-4-5 OVERALL • 3-2-3 ACC • 9-0-4 HOME • 2-4-1 AWAY • 0-0-0 NEUTRAL

													С	AREE	R STAT	TISTICS		
##	Name	GP-GS	G	Α	Pts	Sh	Shot%	GW	PK-A	TT	GP-GS	G	Α	Pts	Sh	Shot%	GW	PK-ATT
8	Pablo Aguilar	20-14	7	2	16	37	.189	3	0-0	0	54-38	9	4	22	71	.127	3	0-0
11	Edward Opoku	18-18	6	2	14	42	.143	5	0-0	0	36-33	8	5	21	74	.108	5	0-0
9	Wesley Wade	20-2	5	0	10	15	.333	1	0-0	0	25-3	7	0	14	17	.412	2	0-0
20	Paddy Foss	17-5	3	2	8	12	.250	1	2-2	2	70-37	8	10	26	48	.167	2	2-2
2	Sergi Nus	20-20	3	0	6	12	.250	1	2-2	2	20-20	3	0	6	12	.250	1	2-2
13	M. Salandy-Defou	ır 15-14	2	1	5	23	.087	0	0-0	0	67-64	10	9	29	77	.130	1	1-1
22	JChristophe Kof	fi 20-19	1	2	4	16	.062	0	0-0	0	36-20	3	3	9	27	.111	0	0-0
15	Daniel Barir	17-9	0	4	4	7	.000	0	0-0	0	18-9	0	4	4	7	.000	0	0-0
26	R. Taylor-Parkes	15-1	0	3	3	4	.000	0	0-0	0	15-1	0	3	3	4	.000	0	0-0
27	Leon Maric	5-2	1	0	2	2	.500	0	0-0	0	5-2	1	0	2	2	.500	0	0-0
31	Sheldon Sullivan	19-11	0	2	2	5	.000	0	0-0	0	57-49	0	3	3	5	.000	0	0-0
10	Nicko Corriveau	20-16	0	1	1	7	.000	0	0-0	0	76-50	7	4	18	62	.113	3	0-0
6	Victor Falck	3-2	0	1	1	2	.000	0	0-0	0	3-2	0	1	1	2	.000	0	0-0
23	Terrell Lowe	20-19	0	1	1	1	.000	0	0-0	0	20-19	0	1	1	1	.000	0	0-0
32	Julian Cummings	20-11	0	0	0	7	.000	0	0-0	0	23-12	0	1	1	9	.000	0	0-0
30	Robin Afamefuna	17-17	0	0	0	3	.000	0	0-0	0	17-17	0	0	0	3	.000	0	0-0
19	Lucas Mendes	8-1	0	0	0	3	.000	0	0-0	0	8-1	0	0	0	3	.000	0	0-0
7	Bay Kurtz	18-16	0	0	0	3	.000	0	0-0	0	49-38	2	7	11	45	.044	0	0-0
4	Nate Odusote	3-1	0	0	0	3	.000	0	0-0	0	14-4	0	0	0	6	.000	0	0-0
24	Jerren Nixon Jr.	8-1	0	0	0	1	.000	0	0-0	0	8-1	0	0	0	1	.000	0	0-0
17	Simeon Okoro	3-1	0	0	0	1	.000	0	0-0	-	6-1	1	0	2	3	.333	1	0-0
28	Hayes Fountain	1-0	0	0	0	0	.000	0	0-0	0	1-0	0	0	0	0	.000	0	0-0
12	Peter Pearson	1-0	0	0	0	0	.000	0	0-0	-	4-1	0	0	0	1	.000	0	0-0
5	Wesley Suggs	1-0	0	0	0	О	.000	0	0-0	0	33-32	1	2	4	5	.200	1	0-0
То	tal	20	29	21	79	206	.141	11	4-	-								
Op	ponents	20	18	18	54	238	.076	4	2-:	2								
##	Name GP	-GS M	ins	GA	Avg S	Saves	Pct V	V L	. т	Sho	GP-GS	Mins	GA	Avg	Saves	Pct W	L	T Sho
1	Jeff Caldwell 20	-20 193	0:37	18	0.84	75	.806 1	11 4	1 5	9	40-40	3790:30	37	0.88	140	.791 22	10	8 17
	Total 2	0 193	0:37	18	0.84	75	.806 1	1 4	5	9								
	Opponents 2	0 193	0:37	29	1.35	65	.691	4 1	1 5	5								

TEAM STATISTICS

	VA	OPP
SHOT STATISTICS		
Goals-Shot attempts	29-206	18-238
Goals scored per game	1.45	0.90
Shot pct.	.141	.076
Shots on goal-Attempts	94-206	93-238
SOG pct.	.456	.391
Shots/Game	10.3	11.9
Assists	21	18
CORNER KICKS	102	88
PENALTY KICKS	4-4	2-2
PENALTIES		
Yellow cards	19	28
Red cards	0	3
ATTENDANCE	Home	Road
Total	22216	10012
Dates/Avg Per Date	13/1709	7/1430
Neutral Site #/Avg	0/0	

GOALS BY PER	RIOD 1st	2nd	ОТ	ОТ2	Total
Virginia Opponents	10 9	18 7	0	1	29 18
SHOTS BY PER					
Virginia Opponents	1st 71 101	2nd 122 120	от 6 8	OT2 7 9	Total 206 238
SAVES BY PER	IOD				
Virginia Opponents	1st 34 22	2nd 36 39	OT 2 1	OT2 3 3	Total 75 65
CORNER KICK					
Virginia Opponents	1st 37 35	2nd 56 46	OT 2 3	OT2 7 4	Total 102 88
FOULS BY PER					
Virginia Opponents	1st 112 115	2nd 94 129	OT 11 10	OT2 7 11	Total 224 265

2016 ACC REVIEW

FINAL ACC STANDINGS

ATI	ΔΝΊ	-10		1101	\sim NI
\mathbf{A}	AIN I		DIV	151	CJIN

			AC	C MAT	CHES					OV	ERALL		
School	W	L	Т	Pts.	Pct.	GF	GA	W	L	Т	Pct.	GF	GΑ
Wake Forest*	5	1	2	17	.750	10	5	19	2	4	.840	36	12
Louisville	5	2	1	16	.688	15	5	14	6	2	.682	38	16
Clemson	4	1	3	15	.688	9	5	14	4	5	.717	32	17
Syracuse	3	2	3	12	.562	7	4	12	4	4	.700	33	12
Boston College	3	3	2	11	.500	8	13	9	9	3	.500	27	32
NC State	1	7	0	3	.125	8	18	5	12	0	.294	25	34
COASTAL DIV	ISIO	N											
			AC	C MAT	CHES					OV	ERALL		
School	W	L	Т	Pts	Pct.	GF	GA	W	L	Т	Pct.	GF	GΑ
North Carolina	5	1	2	17	.750	12	3	14	3	4	.762	38	10
Virginia	3	2	3	12	.562	8	11	11	4	5	.675	29	18
Notre Dame	3	3	2	11	.500	11	8	12	7	2	.619	36	18
Virginia Tech	3	4	1	10	.438	10	11	13	5	4	.682	38	21
Duke	2	5	1	7	.312	7	12	7	8	2	.471	24	25

.125

ACC LEADERS

0

*ACC Tournament champion

Pitt

Goals Scored	GP	Goals	GPG
1. Jon Gallagher-ND	21	14	0.67
2. Mohamed Thiaw-UL	22	12	0.55
3. Marcelo Acuna-VT	22	11	0.50
4. Julius Duchscherer-ST	17	9	0.53
Brandon Aubrey-ND	21	9	0.43
6. Nils Bruening-NC	21	8	0.38
Jacori Hayes-WF	25	8	0.32
8. Pablo Aguilar-VA	20	7	0.37
Four others with seven g	oals		

Assists	GΡ	Assists	APG		
1. Tim Kubel-UL	22	11	0.50		
2. Nico Melo-NC	21	8	0.38		
3. Max Moser-DU	17	7	0.41		
Zach Wright-NC	21	7	0.33		
Cam Lindley-NC	21	7	0.33		
Jon Gallagher-ND	21	7	0.33		
7. Evan Panken-ND	21	6	0.29		
Oliver Shannon-CU	23	6	0.26		
9. Simon Blotko-ST	17	5	0.29		
Suniel Veerakone-DU	17	5	0.29		
Five others with five assists					

Sho	ots	GΡ	Shots	SPG
1.	Marcelo Acuna-VT	22	94	4.27
2.	Jon Gallagher-ND	21	85	4.05
3.	Diego Campos-CU	21	60	2.86
	Ema Twumasi-WF	24	60	2.50
5.	lan Harkes-WF	23	59	2.57
	Jacori Hayes-WF	25	59	2.36
7.	Chris Nanco-SU	20	54	2.70
8.	Tucker Hume-NC	21	53	2.52
9.	Jon Bakero-WF	25	51	2.04
10.	Julius Duchscherer-ST	17	50	2.94

Poi	ints	GΡ	G	Α	Pts	PPG
1.	Jon Gallagher-ND	21	14	7	35	1.67
2.	Mohamed Thiaw-UL	22	12	2	26	1.18
3.	Marcelo Acuna-VT	22	11	1	23	1.05
4.	Julius Duchscherer-ST	17	9	4	22	1.29
5.	Brandon Aubrey-ND	21	9	1	19	0.90
	Zeiko Lewis-BC	21	7	5	19	0.90
7.	Tucker Hume-NC	21	7	4	18	0.86
	Jacori Hayes-WF	25	8	2	18	0.72
9.	Nils Bruening-NC	21	8	1	17	0.81
	Zach Wright-NC	21	5	7	17	0.81
	Tim Kubel-UL	22	3	11	17	0.77
	Jon Bakero-WF	25	7	3	17	0.68

Ga	me-Winning Goals	GP	GWG	Avg
1.	Mohamed Thiaw-UL	22	7	0.32
2.	Edward Opoku-VA	18	5	0.28
	Chris Nanco-SU	20	5	0.25
	Jon Gallagher-ND	21	5	0.24
	Marcelo Acuna-VT	22	5	0.23
	Jacori Hayes-WF	25	5	0.20

.194

10

27

Sh	utouts	GΡ	ShO	AVG/G
1.	James Pyle-NC	21	13	0.62
2.	Hendrik Hilpert-SU	20	11	0.55
3.	Stefan Cleveland-UL	22	10	0.45
	Ximo Miralles-CU	21	10	0.48
5.	Jeff Caldwell-VA	20	9	0.45
	Chris Hubbard-ND	21	9	0.43
7.	Alec Ferrell-WF	16	8	0.50
	Ben Lundgaard-VT	22	8	0.36
9.	Cedric Saladin-BC	21	7	0.33
10.	Andreu Cases Mundet-WF	8	5	0.62

Sa	ves	GP	Saves	SPG
1.	Mikal Outcalt-UP	16	88	5.50
2.	Ben Lundgaard-VT	22	87	3.95
3.	Jeff Caldwell-VA	20	75	3.75
4.	Cedric Saladin-BC	21	71	3.38
5.	Robert Moewes-DU	17	67	3.94
6.	Ximo Miralles-CU	21	63	3.00
7.	Alec Ferrell-WF	16	56	3.50
	Chris Hubbard-ND	21	56	2.67
9.	Stefan Cleveland-UL	22	54	2.45
10.	Hendrik Hilpert-SU	20	50	2.50

Go	als Against Avg.	GΡ	GΑ	Mins GAA
1.	James Pyle-NC	21	10	1995:07 0.45
2.	Alec Ferrell-WF	16	9	1513:02 0.54
3.	Hendrik Hilpert-SU	20	12	1905:14 0.57
4.	Stefan Cleveland-UL	22	16	2028:13 0.71
5.	Ximo Miralles-CU	21	16	2002:11 0.72
6.	Chris Hubbard-ND	21	17	1954:58 0.78
7.	Jeff Caldwell-VA	20	18	1930:37 0.84
8.	Ben Lundgaard-VT	22	21	2026:49 0.93
9.	Mikal Outcalt-UP	16	20	1496:33 1.20
10.	Robert Moewes-DU	17	24	1591:57 1.36

ACC HONORS

All-ACC First Team

Zeiko Lewis, Sr., F, Boston College Tim Kubel, Jr., D, Louisville Mohamed Thiaw, Jr., F, Louisville Cam Lindley, Fr., M, North Carolina Brandon Aubrey, Sr., D, Notre Dame Jon Gallagher, Jr., F, Notre Dame Chris Nanco, Sr., F, Syracuse Miles Robinson, So., D, Syracuse Alec Ferrell, Sr., GK, Wake Forrest lan Harkes, Sr., M, Wake Forrest Jacori Hayes, Sr., M, Wake Forrest

Second Team

Diego Campos, Jr., F, Clemson Oliver Shannon, Jr., M, Clemson Brian White, Jr., F, Duke Colton Storm, Sr., D, North Carolina Alan Winn, Jr., F, North Carolina Zach Wright, Jr., F, North Carolina Julius Duchscherer, So., M, NC State Pablo Aguilar, Jr., M, Virginia Jeff Caldwell, Jr., G, Virginia Edward Opoku, So., F, Virginia Marcelo Acuna, Jr., F, Virginia Tech

Third Team

Patrick Bunk-Andersen, So., D, Clemson Geoffrey Dee, Jr., M. Louisville Daniel Johnson, Sr., M, Louisville Walker Hume, Sr., D, North Carolina James Pyle, So., GK, North Carolina Evan Panken, Gr., M, Notre Dame Mo Adams, Fr., M, Syracuse Jean-Christophe Koffi, So., M, Virginia Sergi Nus, So., D, Virginia Brad Dunwell, So., M, Wake Forrest Kevin Politz, Jr., D, Wake Forrest

All-Freshman Team

Lasse Lehmann, Fr., M, Boston College Malick Mbaye, Fr., D, Clemson Tanner Dieterich, Fr., D, Clemson Suniel Veerakone, Fr., M, Duke Max Mosser, Fr., M, Duke Cam Lindley, Fr., M, North Carolina Mauricio Pineda, Fr., M, North Carolina Tommy McCabe, Fr., M, Notre Dame Mo Adams, Fr., M, Syracuse Robin Afamefuna, Fr., D, Virginia Terrell Lowe, Fr., M, Virginia Ema Twumasi, Fr., M, Wake Forrest

Offensive Player of the Year Jon Gallagher, Jr., F, Notre Dame

Midfielder of the Year Ian Harkes, Sr., M, Wake Forrest

Defensive Player of the Year Miles Robinson, So., D, Syracuse

Freshman of the Year Cam Lindley, Fr., M, North Carolina

Coach of the Year Bobby Muuss, Wake Forest

PROGRAM RECORDS

TEAM

Game	
Goals	11 vs. Old Dominion, 10/1/71
	11 vs. Richmond, 10/20/81
Assists	11 vs. Virginia Tech, 9/14/94
Points	30 vs. VCU, 9/13/89
Goals Allowed	12 vs. Maryland, 10/8/41
Margin of Victory	11-0 vs. Old Dominion, 10/1/71
	11-0 vs. Richmond, 10/20/81
Margin of Defeat	12-0 vs. Maryland, 10/8/41
Largest Crowd (Scott)	7,311 vs. Duke, 10/8/88
Largest Crowd (Klöckner)7	7,906 vs. Virginia Tech, 9/28/07

Spason

Season	
Games Played	26 (1994, 1997)
Wins	
Losses	
Ties	
Winning Percentage	
ACC Record	6-0 (1984, 1986, 2001)
Unbeaten Streak	33 (1994-95)
Winning Streak	17 (1992-93)
Regular-Season ACC Unbeaten Streak	25 (1985-89)
Regular-Season ACC Winning Streak	11 (1985-87)
Goals	86 (1994)
Goals Per Game	4.00 (1961)
Assists	91 (1996)
Points	258 (1994)
Saves	
Shutouts	17 (1988, 2009)
Consecutive Shutouts	11 (2009)
Fewest Goals Allowed	
Lowest GAA	0.30 (2009)

VIRGINIA'S RETIRED NUMBER No. 14 - JEFF GAFFNEY

The University of Virginia retired former All-America soccer player Jeff Gaffney's number—14—in April of 1987. The 1984 and 1985 All-America selection is the only Virginia soccer player to have his number retired.

A graduate of Walt Whitman High School in Bethesda, Md., Gaffney finished his collegiate career as UVA's all-time leader in goals and scoring, totaling 69 goals and 17 assists for 155 points. His career scoring record has since been broken by Mike Fisher, who had 167 points from 1993-96. In his

final season in 1985, Gaffney had 18 goals and three assists. He earned second-team All-America honors and led the Cavaliers to a 15-4-1 record and their fifth

consecutive NCAA playoff appearance.
In 1984, Gaffney had 16 goals and seven assists. He was named the Atlantic Coast Conference Player of the Year and a first-team All-American. During his four years at Virginia, the Cavaliers compiled a 66-14-4 record (.810), won two ACC titles and earned four NCAA playoff berths. He finished his career 3rd on the ACC career goals list and fifth on the ACC points list.

After notching 14 goals and five assists as a first-year player in 1982, Gaffney set Virginia records with 21 goals and 44 points during the 1983 season as the Cavaliers advanced to the NCAA semifinals. Following his outstanding soccer career, Gaffney participated on the 1986 UVA football team as a place-kicker. He later tried out as a place-kicker with several teams in the National Football League.

Gaffney received his bachelor's degree in economics from UVA in the spring of 1987. He is currently a sales manager and the principle broker for the Forest Lakes residential community in Charlottesville.

INDIVIDUAL

Game	
Goals	5, Bill Hodill vs. Davidson, 10/17/42
Assists	4, Damian Silvera vs. UNC, 9/27/92
	4, Richie Williams vs. VCU, 9/13/89
	4, Kris Kelderman vs. Charleston, 9/10/89
	4, Chick Cudlip vs. Wash. & Lee, 11/13/62
Points	10, Bill Hodill vs. Davidson, 10/17/42
Fastest Goal to Start Ma	tch
:09, AI	ecko Eskandarian vs. American, 10/26/02

Season	
Games Played	26, 11 times
(five	e players in 1997, six players in 1994)
Games Started	26, six times
(two	players in 1997, four players in 1994)
Goals	25, Alecko Eskandarian (2002)
Assists	21, Hunter Freeman (2004)
Points	57, Mike Fisher (1995)
Consecutive Games Scoring a	a Goal8, A.J. Wood (1992)
Goals by a Freshman	16, Alecko Eskandarian (2000)
	16, George Gelnovatch (1983)
Assists by a Freshman	12, Brian West (1996)
Points by a Freshman	38, Alecko Eskandarian (2000)

Career	
Games Played	98, Damian Silvera (1992-95)
Games Started	97, Damian Silvera (1992-95)
Consecutive Games Played	95, Erik Imler (1989-92)
Goals	69, Jeff Gaffney (1982-85)
Assists	55, Mike Fisher (1993-96)
Points	167, Mike Fisher (1993-96)

GOALKEEPER

Game

Saves......14, Mark Aronson vs. Baltimore, 10/29/80

Season

Games Played	25, Diego Restrepo (2009)
Games Started	24, Ryan Burke (2004)
	24, Brock Yetso (1997)
	24, Diego Restrepo (2009)
Minutes Played	2348, Diego Restrepo (2009)
Saves	88, Jeff Causey (1990)
Shutouts	16, Diego Restrepo (2009)
Shutouts in ACC play	6, Bob Willen (1987)
	6, Tony Meola (1988)
	6, David Comfort (2001)
Consecutive Scoreless Minutes	. 1176:51, Diego Restrepo (2009)
Lowest GAA	0.31, Tony Meola (1988)
	0.31. Diego Restrepo (2009)

Career (Minimum 2 Seasons)

Saves	256, Ryan Burke (2003-06)
Shutouts	28, Ryan Burke (2003-06)
Lowest GAA	0.34, Tony Meola (1988-89)
Save Percentage	899, Tony Meola (1988-89)
Minutes Played	7,356, Ryan Burke (2003-06)
Games Played	80, Ryan Burke (2003-06)

V SINGLE-SEASON RECORDS

1. Mike Fisher (1995)	Points	Game-Winning Goals	GOALKEEPER RECORDS	
2. Alecko Eskandarian (2002). 54	1. Mike Fisher (1995)57		Solo Shutouts	Saves
Ben Olsen (1997)	2. Alecko Eskandarian (2002) 54			
A.J. Wood (1994) 54 6. Chris Albright (1998) 43 Nate Friends (1999) 43 Ben Crawley (1992) 43 Ben Crawley (1992) 43 Ben Crawley (1992) 43 Ben Crawley (1992) 52 C. A.J. Wood (1994) 23 S. Mike Fisher (1994) 23 S. Mike Fisher (1994) 23 S. Mike Fisher (1994) 25 C. A.J. Wood (1994) 23 S. Mike Fisher (1995) 20 Ben Olsen (1997) 19 Rocky Prockiw (1988) 17 Rocky Prockiw (1988) 17 Rocky Prockiw (1998) 17 Rocky Prockiw (1998) 17 Rocky Prockiw (1998) 17 S. Ben Olsen (1997) 17 S. Ben Olsen (1997) 17 S. Ben Olsen (1997) 17 S. Ben Olsen (1999) 18 S. Ben Olsen (Ben Olsen (1997)54	3. Ben Olsen (1997)7		
5. Jeff Gaffney (1983)	A.J. Wood (1994)54	Nate Friends (1993)7		
6. Chris Albright (1998)	5. Jeff Gaffney (1983)44	Jeff Gaffney (1983)7	, ,	
Alecko Eskandarian (2002)	6. Chris Albright (1998) 43	6. Yannick Reyering (2006)6	1 7	· · · · · · · · · · · · · · · · · · ·
Nate Friends (1994)	7. Mike Fisher (1994) 43	Alecko Eskandarian (2002).6	, ,	1 7
Ben Crawley (1992)	Nate Friends (1994)43	Matt Leonard (1996)6		1
Mike Fisher (1996)	Ben Crawley (1992)43	Billy Walsh (1995)6		
Ben Crawley (1991)	10. Mike Fisher (1996) 42	Mike Fisher (1994)6		
John Harkes (1987)		Ben Crawley (1991)6		
1. Alecko Eskandarian (2002)25 2. A.J. Wood (1994)	Goals	John Harkes (1987)6	DIOCK 16130 (1330)	7 7
2. A.J. Wood (1994) 23 3. Mike Fisher (1995) 21 Jeff Gaffney (1983) 21 5. Chris Albright (1998) 20 6. Ben Olsen (1997) 19 7. Jeff Gaffney (1985) 18 Brian Vernon (1984) 18 9. Ben Crawley (1992) 17 Rocky Prockiw (1958) 17 Rocky Prockiw (1958) 17 Brad Agoos (1992) 17 Brad Agoos (1992) 17 Brad Agoos (1992) 17 Brad Agoos (1992) 17 Ben Olsen (1996) 17 Brad Agoos (1992) 17 Brad Agoos (1997) 16 Mike Fisher (1996) 20 Ben Olsen (1997) 15 Damian Silvera (1995) 15 Damian Silvera (1994) 2414 Dilumtes Played 2413 Diego Rest		Jeff Gaffney (1985)6	Caala Amaimat Assaura	Steve Baer (1302)07
3. Mike Fisher (1995)				Minutes Blaus d. Cool
Mike Fisher (1996)		Game-Winning Assists		
5. Chris Albright (1998) 20 6. Ben Olsen (1997) 19 7. Jeff Gaffney (1985) 18 Brian Vernon (1984) 18 9. Ben Crawley (1992) 17 Rocky Prockiw (1958) 17 Rocky Prockiw (1958) 20 3. Ben Olsen (1997) 6 Ben Olsen (1996) 6 Count Thomsen (2012) 5 Brian West (1996) 20 3. Ben Olsen (1996) 17 Brad Agoos (1992) 17 5. Ben Olsen (1997) 16 6. Mike Fisher (1995) 15 Damian Silvera (1995) 22 Brian West (1997) 12 Brian West (1997) 12 Brian West (1997) 12 Brian West (1996) 12 Damian Silvera (1993) 12 Shots 2. Hunter Freeman (2004) 7 3. Yannick Reyering (2006) 6 Ben Olsen (1997) 6 Ben Olsen (1997) 6 Ben Olsen (1998) 0.37 Addity Shapowal (1997) 6 Ben Olsen (1996) 0.6 Ben Olsen (1997) 0.5 Ben Olsen (1997) 0.6 Ben Olsen (1997) 0.5 Ben Olsen (1998) 0.5 Ben Crawley (1991) 0.5 Ben Olsen (1998) 0.60 Keith Lenert (1984) 0.60 Keith Lenert (1984) 0.60 Neith Lenert (1989) 0.5 No Damian Silvera (1995) 0	, ,	_		
6. Ben Olsen (1997)				
7. Jeff Gaffney (1985)			3. Tony Meola (1989) 0.37	
Brian Vernon (1984)	* *		4. Bob Willen (1987) 0.45	1
9. Ben Crawley (1992)	3 1 7	, ,	, ,	
Assists 1. Hunter Freeman (2004) 21 2. Mike Fisher (1996) 20 3. Ben Olsen (1997) 17 5. Ben Olsen (1997) 15 Damian Silvera (1995) 15 Ben Olsen (1996) 12 Damian Silvera (1995) 15 Ben Olsen (1997) 12 Brian West (1999) 12 Damian Silvera (1993) 12 Brian West (1999) 12 Damian Silvera (1993) 12 Damian Silvera (1993) 12 Damian Silvera (1993) 12 Damian Silvera (1994) 22 Brian West (1999) 12 Damian Silvera (1993) 12 Damian Silvera (1993) 12 Damian Silvera (1994) 22 Brian West (1999) 12 Damian Silvera (1994) 22 Brian West (1999) 12 Damian Silvera (1994) 22 Brian West (1999) 12 Brian West (1999) 13 Brian West (1999) 15 Brian West (1997) 16 Brian West (1999) 15 Ben Crawley (1991) 15 Ben Crawley (1993) 15 Ben Crawley (1991) 15 Ben Crawley (1993) 15 Ben Crawley (1993) 15 Ben Crawley (1994) 15 Ben Crawley (1995) 15 Ben Crawley	· · · · · · · · · · · · · · · · · · ·	, , , ,	6. Tom Henske (1992) 0.54	T 1 1 1 1 1 1 1 1 1 1 1 1 1 1 1 1 1 1 1
Assists 1. Hunter Freeman (2004) 21 2. Mike Fisher (1996) 20 3. Ben Olsen (1996) 17 Brad Agoos (1992) 17 5. Ben Olsen (1997) 16 6. Mike Fisher (1995) 15 Damian Silvera (1998) 2, 241 Damian Silvera (1993) 12 Brian West (1997) 12 Brian West (1998) 12 Damian Silvera (1993) 12 Shots Reint Lettert (1994) 0.64 10. Jeff Causey (1990) 0.64 11. Diego Restrepo (2009) 0.89 12. Diego Restrepo (2009) 0.89 13. Diego Restrepo (2009) 0.89 14. Jeff Causey (1990) 0.89 15. Jeff Causey (199	ž , , ,	1 7	7. Mark Wayland (1989) 0.60	7. Spencer LaCivita (2011) .1,944
Assists 1. Hunter Freeman (2004) 21 2. Mike Fisher (1996) 20 3. Ben Olsen (1997) 16 6. Mike Fisher (1995) 15 Damian Silvera (1997) 15 Ben Olsen (1995) 15 Damian Silvera (1998) 2,413 Damian Silvera (1995) 15 Damian Silvera (1993) 5 Ben Crawley (1991) 5 5 Ben Crawley (1993) 5 Ben Crawley (199	ROCKY Prockiw (1956)17		Keith Lenert (1984) 0.60	8. Jeff Caldwell (2016)1,931
Damian Silvera (1994)			9. David Comfort (2001) 0.64	9. Spencer LaCivita (2012) 1,885
Damian Silvera (1993)			10. Jeff Causey (1990) 0.65	10. Ryan Burke (2005) 1,883
Save Percentage Save Percentage	1. Hunter Freeman (2004) 21			
3. Ben Olsen (1996)	2. Mike Fisher (1996)20		Save Percentage	Games Plaved — Goal
Brad Agoos (1992)	3. Ben Olsen (1996)17	Ben Crawley (1991)5	_	_
5. Ben Olsen (1997)	Brad Agoos (1992)17			, , ,
6. Mike Fisher (1995)	5. Ben Olsen (1997)16		, ,	, ,
Damian Silvera (1995)	6. Mike Fisher (1995)15	1. Erik Imler (1989)2,413	, ,	, ,
8. Mike Fisher (1994)	Damian Silvera (1995) 15	2. Michael Green (1997)2,337	. , ,	
9. Brian West (1997)	8. Mike Fisher (1994)13	3. Curt Onalfo (1989)2,320	, ,	T 1 1
Brian West (1996)	9. Brian West (1997)12	4. Erik Imler (1990)2,304	, ,	
Damian Silvera (1993)	Brian West (1996) 12	5. Jeff Agoos (1989)2,287	, ,	
Shots 7. A.J. Wood (1994)	Damian Silvera (1993)12	6. Matt Chulis (1997)2,267		
Shots 8. Brandon Pollard (1995). 2,250 10. Bob Willen (1986)		7. A.J. Wood (1994)2,252		
1. A.J. Wood (1994)	Shots	8. Brandon Pollard (1995).2,250	, ,	
		9. Damien Silvera (1994) 2,244	10. Bob Willen (1986)	1
	2. Chris Albright (1998)105	Matt Chulis (1998)2,244		Mark Peters (1994)20
3. George Gelnovatch (1986)	-			
4. Alecko Eskandarian (2000)102 Games Played	, ,	Games Played		Steve Daer (1902)20
5. Alecko Eskandarian (2002)101 1. Chris Albright (1997)26	, , ,			
6. Jeff Gaffney (1983)100 Michael Green (1997)26		, ,		
7. Ben Olsen (1997)		, ,		
8. Claudio Revna (1993)		1 1		

Ryan Trout (1997)......26

Sean Feary (1994)......26


Tain Nix (1994)26 Damien Silvera (1994) 26 Billy Walsh (1994) 26 A.J. Wood (1994)26

Jeff Gaffney (1982).......93

Jeff Gaffney (1985).....90

10. John Harkes (1987).....90

CAREER RECORDS



Mike Fisher

P	oints	
1.	Mike Fisher (1993-96)	167
2.	Jeff Gaffney (1982-85)	155
3.	A.J. Wood (1991-94)	128
4.	Ben Crawley (1989-92)	127
5.	George Gelnovatch (1983-86)	118
6.	Alecko Eskandarian (2000-02)	113
7.	Ben Olsen (1995-97)	109
8.	Brian Vernon (1981-84)	105
9.	Will Bates (2009-12)	102
10.	Matt Leonard (1994-97)	101
G	oals	
1.	Jeff Gaffney (1982-85)	69
2.	Mike Fisher (1993-96)	56
	A.J. Wood (1991-94)	
4.	Alecko Eskandarian (2000-02)	
5.	George Gelnovatch (1983-86)	49

6. Ben Crawley (1989-92)......47 7. Will Bates (2009-12)......46 8. Matt Leonard (1994-97)......42 9. Brian Vernon (1981-84)41 10. Yannick Reyering (2005-07)39

Assists

1.	Mike Fisher (1993-96)	5
2.	Damian Silvera (1992-95)	4
3.	Ben Olsen (1995-97)	4
4.	Ryan Trout (1997-00)	3
5.	Brad Agoos (1989-92)	3
	Ben Crawley (1989-92)	3
7.	Hunter Freeman (2002-04)	2
8.	Brian West (1996-97)	2
9.	Brian Vernon (1981-84)	2
10	. Billy Walsh (1994-96)	2
	Claudio Reyna (1991-93)	2
	Kris Kelderman (1987-90)	2
	Todd Hitt (1983-86)	2
	Voga Wallace (1980-83)	2

311013	
1. Jeff Gaffney (1982-85)	357
2. George Gelnovatch (1983-86)	307
3. Alecko Eskandarian (2000-02)	272
4. A.J. Wood (1991-94)	266
5. Mike Fisher (1993-96)	247
6. Brian Vernon (1981-84)	232
7. Will Bates (2009-12)	230
8. Adam Cristman (2003-06)	227
9. Ben Crawley (1989-92)	223
10 John Harkes (1985-87)	22

Game-Winning Goals

١.	Jeff Gaffney (1982-85)	27
2.	Ben Crawley (1989-92)	2
3.	Will Bates (2009-12)	15
	Yannick Reyering (2005-07)	15
	Alecko Eskandarian (2000-02)	15
	Ryan Gibbs (1999-02)	15
7.	Adam Cristman (2003-06)	14
	Mike Fisher (1993-96)	14
	Nate Friends (1991-94)	14
10.	. Ben Olsen (1995-97)	12
	Matt Leonard (1994-97)	12
	Billy Walsh (1994-96)	12
	A.J. Wood (1991-94)	12
	George Gelnovatch (1983-86)	12

Game-Winning Assists

1.	Damian Silvera (1992-95)	18
2.	Mike Fisher (1993-96)	16
3.	Ben Olsen (1995-97)	13
	Ben Crawley (1989-92)	13
5.	Brad Agoos (1989-92)	10
6.	Ryan Trout (1997-00)	8
7.	Hunter Freeman (2002-04)	7
	Sheldon Barnes (1998-01)	
	Jason Moore (1997-98)	
	Brian West (1996-97)	
	Clint Peay (1991-94)	
	Andriy Shapowal (1994-97)	
	Neil Barlow (2006-09)	

Games Played

•	ailies i layea	
1.	Damian Silvera (1992-95)	98
2.	Sean Feary (1993-96)	96
3.	Erik Imler (1989-92)	95
4.	Mike Fisher (1993-96)	94
5.	Matt Chulis (1995-98)	93
	Lyle Yorks (1988-91)	
7.	Marshall Leonard (1998-01)	89
8.	Jonathan Cole (1999-02)	88
	Steve Totten (1998-01)	88
	Brian Bates (1990-93)	88
	Brad Agoos (1989-92)	88
	Kris Kelderman (1987-90)	88
	Curt Onalfo (1987-90)	88
	Jeff Agoos (1986-90)	
	Jonathan Villanueva (2006-09)	88

Minutes Played

١.	Erik irriler (1969-92)	9,09
2.	Matt Chulis (1995-98)	. 8,53
3.	Mike Fisher (1993-96)	.8,43
4.	Jeff Agoos (1986-90)	. 8,27
5.	Marshall Leonard (1998-01)	.8,22
6.	Damian Silvera (1992-95)	8,17
7.	Curt Onalfo (1987-90)	. 7,698
8.	Jonathan Cole (1999-02)	. 7,48
9.	Brandon Pollard (1992-95)	.7,46
10.	. Brian Bates (1990-93)	.7,44

GOALKEEPER RECORDS Goals Against Average

(minimum 2,800 minutes)		
1. Tony Meola (1988-89)	0.34	
2. Bob Willen (1984-87)	0.40	
3. Keith Lenert (1982-85)	0.72	
4. Steve Baer (1981-84)	0.72	
5. Jeff Causey (1990-93)	0.78	
6. Brock Yetso (1995-98)	0.86	
7. David Comfort (1999-02)	0.98	
8. Ryan Burke (2003-06)	1.06	
9. Bill Wallace (1979-81)	1.1C	
10. Yuri Sagatov (1994-97)	1.14	

Save Percentage

(m	ninimum 2,800 minutes)	
1.	Tony Meola (1988-89)	.889
2.	Bob Willen (1984-87)	.872
3.	Steve Baer (1981-84)	.842
4.	Bill Wallace (1978-81)	.831
5.	Keith Lenert (1982-85)	.812
6.	Jeff Causey (1990-93)	.803
7.	Brock Yetso (1995-98)	.778
8.	David Comfort (1999-02)	.766
9.	Spencer LaCivita (2011-14)	.746
	Ryan Burke (2003-06)	.746

Saves

"	4463	
١.	Ryan Burke (2003-06)	256
2.	Jeff Causey (1990-93)	249
3.	Bill Wallace (1978-81)	.222
4.	David Comfort (1999-02)	. 193
5.	Brock Yetso (1995-98)	15
ŝ.	Spencer LaCivita (2011-14)	144
7.	Steve Baer (1981-84)	. 139
3.	Yuri Sagatov (1994-97)	128
9.	Bob Willen (1984-87)	123
0	. Keith Lenert (1982-85)	112

Solo Shutouts

1.	Ryan Burke (2003-06)	.28
2.	Jeff Causey (1990-93)	. 27
3.	Bob Willen (1984-87)	. 23
4.	David Comfort (1999-02)	19
5.	Tony Meola (1988-89)	17
6.	Diego Restrepo (2009)	16
7.	Brock Yetso (1995-98)	15
8.	Calle Brown (2013-14)	13
	Spencer LaCivita (2011-14)	13
10.	. Keith Lenert (1982-85)	11
	Michael Giallombardo (2006-08)	11

Minutes Played - Goal

1.	Ryan Burke (2003-06)	7,357
2.	Jeff Causey (1990-93)	7,050
3.	David Comfort (1999-02)	5,442
4.	Brock Yetso (1995-98)	4,492
5.	Bob Willen (1984-87)	4,045
6.	Yuri Sagatov (1994-97)	3,948
7.	Spencer LaCivita (2011-14)	3,828
8.	Jeff Caldwell (2014-present)	3,790
9.	Bill Wallace (1979-81)	3,513
10	. Keith Lenert (1982-85)	3,243

Games Played - Goal

1.	Ryan Burke (2003-06)	. 80
2.	Jeff Causey (1990-93)	77
3.	David Comfort (1999-02)	. 60
4.	Brock Yetso (1995-98)	53
	Bob Willen (1984-87)	53
6.	Keith Lenert (1982-85)	50
7.	Yuri Sagatov (1994-97)	47
8.	Steve Baer (1981-84)	46
9.	Bill Wallace (1978-81)	45
10.	. Spencer LaCivita (2011-14)	4



Y SCORING BY YEAR

	POINTS
1954	Pedro Benavides10
1955	Dan Rojas14
1956	Rocky Prockiw18
1957	Sherry Snyder9
1958	Rocky Prockiw34
1959	John Marsellus, Houston Sadler 6
1960	Gael deTigny8
1961	Brian Fisher30
1962	Chan Moore14
1963	Chan Moore14
1964	Dave Harrison7
1965	Bill Davidson9
1966	Robert Aronson14
1967	Steve Kleinman13
1968	Jay Connor14
1969	Jay Connor17
1970	Sam Crosby16
1971	Phil Crane17
1972	Jay Meaney24
1973	Jay Meaney22
1974	Jay Meaney
1975 1976	Rick Sanders12 José Bauza, Pete Wylie13
1976	Mark Reynolds19
1977	José Bauza19
1979	Pepe Llontop11
1980	Pepe Llontop11
1981	Pete Polonsky24
1982	Jeff Gaffney33
1983	Jeff Gaffney44
1984	Jeff Gaffney, Brian Vernon39
1985	Jeff Gaffney39
1986	George Gelnovatch32
1987	John Harkes34
1988	Drew Fallon29
1989	Kris Kelderman30
1990	Ben Crawley25
1991	Ben Crawley40
1992	Ben Crawley43
1993	Claudio Reyna28
1994	A.J. Wood54
1995	Mike Fisher57
1996	Mike Fisher42
1997	Ben Olsen54
1998	Chris Albright43 Ryan Trout28
1999 2000	Alecko Eskandarian38
2000	Ryan Gibbs23
2002	Alecko Eskandarian54
2003	Adam Cristman17
2004	Hunter Freeman27
2005	Yannick Reyering30
2006	Yannick Reyering32
2007	Yannick Reyering26
2008	Tony Tchani21
2009	Will Bates25
2010	Will Bates20
2011	Will Bates32
2012	Will Bates25
2013	Eric Bird19
2014	Eric Bird12
2015	Patrick Foss, Jake Rozhansky9
2016	Pablo Aguilar16

GOALS
Pedro Benavides5
Dan Rojas
Rocky Prockiw9
Three tied with4
Rocky Prockiw17
John Marsellus, Houston Sadler 3
Gael deTigny4
Brian Fisher15
Chan Moore6
Chan Moore 7
Dave Harrison3
Bill Davidson4
Robert Aronson6
Steve Kleinman6
Jay Connor, John Mehrtens5
Fred McGlynn7
Sam Crosby8
Phil Crane7
Jay Meaney11
Jay Meaney11
Jay Meaney11
Rick Sanders6
José Bauza, Pete Wylie6
Mark Reynolds6
José Bauza8
Pepe Llontop, Peter MacKeith4
Pepe Llontop
Pete Polonsky11
Jeff Gaffney14 Jeff Gaffney21
Brian Vernon18
Jeff Gaffney18
George Gelnovatch14
John Harkes15
Drew Fallon11
Kris Kelderman10
Ben Crawley. Jeff Agoos8
Ben Crawley16
Ben Crawley17
Nate Friends12
A.J. Wood23
Mike Fisher21
Matt Leonard12
Ben Olsen19
Chris Albright20
Sheldon Barnes, Ryan Trout9
Alecko Eskandarian16
Alecko Eskandarian, Ryan Gibbs 9
Alecko Eskandarian25
Adam Cristman8
Adam Cristman
Yannick Reyering14
Yannick Reyering
Yannick Reyering13
Tony Tchani9 Will Bates
Will Bates
Will Bates
Will Bates12
Eric Bird
Eric Bird5
Jake Rozhansky4

ASSISTS	
Tuck White	1
Four tied with	1
not available	
Walter Klingman, Joel Silverberg	2
Houston Sadler, Warren Smith	2
not available	
not available	
Three tied with	3
Chick Cudlip	
Ed Funk, Tom Maxwell	
Kent Worthington	
Five tied with	
Robert Aronson	
Barclay Mason	
Jay Connor	
Jay Connor	
Three tied with	
Three tied with	
Sam Crosby	
Chuck Lecraw	
Roderigo Escobar	
Seven players with	
Mike Rogers	
José Bauza, Mark Reynolds	
Mark Woolley	
José Bauza	
Chris Tolomeo	
Mark Brcic, Voga Wallace	
Voga Wallace	
Brian Vernon	
Jeff Gaffney	
Todd Hitt	
John Harkes, Todd Hitt	
Jay DelCarmen, Scott Platenburg Drew Fallon	
	1
Ben Crawley	1 9
Ben CrawleyBrad Agoos	1 9 .10
Ben Crawley Brad Agoos Brad Agoos	1 9 .10 .17
Ben Crawley Brad Agoos Brad Agoos Damian Silvera	1 9 .10 .17 .12
Ben Crawley Brad Agoos Brad Agoos Damian Silvera Mike Fisher	1 9 .10 .17 .12
Ben CrawleyBrad AgoosBrad AgoosDamian SilveraMike FisherMike Fisher, Damian Silvera	1 9 .10 .17 .12 .13
Kris Kelderman	1 9 .10 .17 .12 .13
Ben Crawley	1 9 .10 .17 .13 .15 20
Ben Crawley	1 9 .10 .17 .13 .15 20 .16 11
Ben Crawley	1 9 .10 .12 .13 .15 20 .16 11
Ben Crawley	1 9 .10 .17 .13 .15 20 .16 11
Ben Crawley Brad Agoos Brad Agoos Damian Silvera Mike Fisher Mike Fisher, Damian Silvera Ben Olsen Ryan Trout Three tied with Kyle Martino	1 9 .10 .12 .13 .15 20 .16 11 .10
Ben Crawley	1 9 .10 .17 .13 .15 20 .16 11 6 8
Ben Crawley Brad Agoos Brad Agoos Damian Silvera Mike Fisher Mike Fisher Ben Olsen Ryan Trout Three tied with Kyle Martino Jacob LeBlanc Mike Littlefield	1 9 .17 .13 .15 .20 .16 11 8 8
Ben Crawley Brad Agoos Brad Agoos Damian Silvera Mike Fisher Mike Fisher Ben Olsen Ryan Trout Three tied with Myle Martino Jacob LeBlanc Mike Littlefield Hunter Freeman	1 9 .10 .13 .15 .15 11 6 8 8
Ben Crawley Brad Agoos Brad Agoos Damian Silvera Mike Fisher Mike Fisher Mike Fisher Mike Fisher Mike Fisher Ben Olsen Ryan Trout Three tied with Kyle Martino Jacob LeBlanc Mike Littlefield Hunter Freeman Jeremy Barlow	1 9 .10 .17 .12 .13 .15 20 .16 11 6 8 8 8 6
Ben Crawley Brad Agoos Brad Agoos Damian Silvera Mike Fisher Mike Fisher, Damian Silvera Mike Fisher Ben Olsen Ryan Trout Three tied with Kyle Martino Jacob LeBlanc Mike Littlefield Hunter Freeman Jeremy Barlow Nico Colaluca	1 9 .10 .13 .15 .16 11 6 8 8 8
Ben Crawley	1 9 .10 .17 .13 .15 .16 11 8 8 6 11 9
Ben Crawley	1 9 .10 .13 .15 .16 11 6 8 6 10 9 10
Ben Crawley	1 9 .17 .13 .15 20 .16 11 6 8 6 10 7 5
Ben Crawley	1 9 .17 .13 .15 .16 11 6 8 6 10 7 6 10 7
Ben Crawley	1 9 .10 .13 .15 .16 11 6 10
Ben Crawley Brad Agoos Brad Agoos Damian Silvera Mike Fisher Mike Fisher Ben Olsen Ryan Trout Three tied with Kyle Martino Jacob LeBlanc Mike Littlefield	1 9 .10 .17 .15 .15 .16 11 10 1
Ben Crawley	1 9 .10 .13 .15 .15 .16 10 8 10 9 10 9 10 .
Ben Crawley	1 9 .10 12 15 10


V HONORS & AWARDS



Claudio Reyna



Tony Meola



Alecko Eskandarian

MAC Hermann Trophy

1989 Tony Meola 1993 Claudio Reyna 1995 Mike Fisher 1996 Mike Fisher 2002 Alecko Eskandarian

Missouri Athletic Club Player of the Year

1987 John Harkes 1989 Tony Meola 1992 Claudio Revna 1993 Claudio Reyna 1996 Mike Fisher

adidas Goalkeeper of the Year

1987 Bob Willen

NSCAA Player of the Year

1996 Mike Fisher 2002 Alecko Eskandarian

Soccer America Player of the Year

1992 Claudio Revna 1993 Claudio Reyna 1994 A.J. Wood 1995 Mike Fisher 1997 Ben Olsen 2002 Alecko Eskandarian

Soccer America Freshman of the Year

2009 Will Bates

Soccer News Player of the Year

1993 Claudio Reyna 1997 Ben Olsen

National Coach of the Year

1993 Bruce Arena 2009 George Gelnovatch

Soccer America Coach of the Year

2009 George Gelnovatch

NSCAA All-Americans

1978 José Bauza, F (honorable mention) 1979 José Bauza, M (honorable mention) 1984 Jeff Gaffney, F (1st team) 1985 Jeff Gaffney, F (2nd team) 1986 John Harkes, M (1st team) George Gelnovatch, F (1st team) Jeff Agoos, D (3rd team)

John Harkes, M (1st team) Bob Willen, G (1st team)

1988 Jeff Agoos, D (1st team) Tony Meola, G (1st team) 1989 Tony Meola, G (1st team)

Jeff Agoos, D (2nd team) 1990 Jeff Agoos, D (1st team) 1991 Claudio Reyna, M (1st team)

Erik Imler, D (2nd team) 1992 Ben Crawley, F (1st team) Claudio Reyna, M (1st team) Erik Imler, M (2nd team)

Clint Peay, D (2nd team) 1993 Claudio Reyna, F (1st team) Brandon Pollard, D (2nd team) Jeff Causey, G (3rd team)

1994 Brandon Pollard, D (1st team) Mike Fisher, M (2nd team) A.J. Wood, F (3rd team)

1995 Mike Fisher, F (1st team) Brandon Pollard, D (1st team) Damian Silvera, M (2nd team)

Mike Fisher, M (1st team) Matt Chulis, D (2nd team)

Ben Olsen, M (1st team) Matt Chulis, D (2nd team) Scott Vermillion, D (3rd team)

1998 Chris Albright, F (1st team) Matt Chulis, D (1st team) Jason Moore, M (2nd team)

1999 Ryan Trout, M/F (3rd team) 2000 Kyle Martino, M (3rd team) 2001 Kyle Martino, M (1st team) Alecko Eskandarian, F (2nd team)

2002 Alecko Eskandarian, F (1st team) 2004 Hunter Freeman, D (1st team)

Matt Oliver, D (1st team) Nico Colaluca, M (3rd team)

2006 Nico Colaluca, M (2nd team) 2009 Tony Tchani, M (1st team)

2013 Eric Bird, M (3rd team) 2014 Eric Bird, M (2nd team)

2016 Edward Opoku, F (2nd team)

ACC Player of the Year

1984 Jeff Gaffney 1987 John Harkes Jeff Agoos 1988 1989 Tony Meola 1995 Mike Fisher 1996 Mike Fisher 2001 Kyle Martino 2002 Alecko Eskandarian

ACC Tournament MVP

1988 Jeff Agoos 1991 Claudio Reyna 1992 Brad Agoos 1994 Mark Peters 1995 Mike Fisher 1997 Ben Olsen 2003 Ryan Burke 2004 Jeremy Barlow 2009 Diego Restrepo

ACC Rookie of the Year

1991 Claudio Reyna 1997 Jason Moore 1999 Kyle Martino 2000 Alecko Eskandarian 2008 Tony Tchani

ACC Coach of the Year 1979 Bruce Arena 1984 Bruce Arena 1986 Bruce Arena 1988 Bruce Arena 1989 Bruce Arena 1991 Bruce Arena 1995 Bruce Arena 1996 George Gelnovatch 2001 George Gelnovatch

V HONORS & AWARDS

All-ACC Teams

- 1968 John Taylor, M (2nd team) 1969 Dan Abramson, G (1st team) David Bowman, D (2nd team) Jay Connor, F (2nd team)
- 1970 Jay Connor, F (2nd team) Ed Marks, D (2nd team) Jay Ziehl, D (2nd team)
- 1971 Ed Marks, D (1st team) Jay Connor, F (2nd team) Phil Crane, F (2nd team) Scott Peyton, G (2nd team) Jay Ziehl, D (2nd team)
- 1972 Jay Ziehl, D (1st team) Sam Crosby, D (2nd team)
- 1973 Jay Meaney, F (2nd team) Jay Meaney, F (1st team) Paul Corbin, D (2nd team)
- Andy Dupont, D (2nd team) 1975 Mike Kriegh, G (2nd team)
- 1976 Randy Kerr, D (1st team) José Bauza, F (2nd team)
- Mark Woolley, D (1st team) José Bauza, F (2nd team)
- 1978 José Bauza, F (1st team) Mark Woolley, F (2nd team)
- 1979 José Bauza, M (1st team) Dave Dickey, D (1st team) Scott Smith, D (1st team) Bill Wallace, G (1st team) Pepe Llontop, F (2nd team)
- 1980 Pepe Llontop, F (1st team) David Brillhart, M (2nd team) Dave Dickey, D (2nd team) Scott Smith, D (2nd team)
- 1981 Dave Dickey, D (1st team) Voga Wallace, D (2nd team)
- 1982 Jeff Gaffney, F (2nd team) 1983 George Gelnovatch, F (2nd team) Rob Steward, D (2nd team)
- 1984 Doug Davies, M (1st team) Jeff Gaffney, F (1st team) Rob Steward, D (1st team) George Gelnovatch, M (2nd team) Mike Schnabel, D (2nd team)

Voga Wallace, D (2nd team)

- 1985 Jeff Gaffney, F (1st team) Rob Steward, D (1st team) Doug Davies, M (2nd team) George Gelnovatch, F (2nd team) Keith Lenert, G (2nd team) Mike Schnabel, D (2nd team)
- 1986 Jeff Agoos, D (1st team) John Harkes, M (1st team) George Gelnovatch, F (1st team) Bob Willen, G (1st team)
- 1987 John Harkes, M (1st team) Jay Del Carmen, F (2nd team) John Maessner, F (2nd team) Bob Willen, G (2nd team)
- 1988 Jeff Agoos, D (1st team) John Maessner, F (1st team) Tony Meola, G (1st team) Drew Fallon, F (2nd team) Kris Kelderman, M (2nd team) Jay Lodge, D (2nd team)
- 1989 Jeff Agoos, D (1st team) John Maessner, F (1st team) Tony Meola, G (1st team) Curt Onalfo, M (1st team) Drew Fallon, F (2nd team)

- 1990 Jeff Agoos, D (1st team) Curt Onalfo, M (1st team) Erik Imler, D (2nd team)
- 1991 Erik Imler, D (1st team) Claudio Reyna, M (1st team) Ben Crawley, F (2nd team) Richie Williams, M (2nd team) Lyle Yorks, M (2nd team)
- 1992 Brian Bates, D (1st team) Ben Crawley, F (1st team) Erik Imler, M (1st team) Clint Peay, D (1st team) Claudio Reyna, M (1st team) A.J. Wood, F (2nd team)
- 1993 Brandon Pollard, D (1st team) Claudio Reyna, F (1st team) Damian Silvera, M (1st team) Jeff Causey, G (2nd team)
- 1994 Clint Peay, D (1st team) Brandon Pollard, D (1st team) A.J. Wood, F (1st team) Mike Fisher, M (2nd team) Nate Friends, F (2nd team) Damian Silvera, M (2nd team)
- 1995 Mike Fisher, F (1st team) Brandon Pollard, D (1st team) Damian Silvera, M (1st team) Billy Walsh, M (2nd team)
- Matt Chulis, D (1st team) Mike Fisher, M (1st team) Ben Olsen, M (1st team) Scott Vermillion, D (1st team) Matt Leonard, F (2nd team)
- 1997 Matt Chulis, D (1st team) Ben Olsen, M (1st team) Scott Vermillion, D (1st team) Brian West, F (1st team)
- 1998 Chris Albright, F (1st team) Matt Chulis, D (1st team) Jason Moore, M (1st team) Sam Franklin, M (2nd team) Brock Yetso, G (2nd team)
- Kyle Martino, F (1st team) Rvan Trout, F/M (2nd team) Steve Totten, M (2nd team)
- 2000 Alecko Eskandarian, F (1st team) Kyle Martino, MF (1st team) Steve Totten, MF (2nd team)
- 2001 Jonathan Cole, D (1st team) Alecko Eskandarian, F (1st team) Ryan Gibbs, F (1st team) Kyle Martino, MF (1st team) Matt Oliver, D (2nd team)
- 2002 Alecko Eskandarian, F (1st team) Kenny Arena, M (2nd team) Matt Oliver, D (2nd team)
- 2003 Matt Oliver, D (1st team) Mike Littlefield, F (2nd team) Adam Cristman, F (all-freshman) Will Hall, M (all-freshman)
- 2004 Hunter Freeman, D (1st team) Matt Oliver, D (1st team) Nico Colaluca, M (2nd team/ all-freshman) Jeremy Barlow, M (all-freshman)
- 2005 Yannick Reyering, F (1st team/ all-freshman) Adam Cristman, F (2nd team) Nico Colaluca, M (2nd team)
- 2006 Nico Colaluca, M (1st team) Adam Cristman, F (2nd team) Yannick Reyering, F (2nd team) Bakary Soumare, D (2nd team) Jonathan Villanueva, M

- 2007 Jeremy Barlow, M (2nd team) Yannick Revering, F (1st team)
- 2008 Tony Tchani, M (2nd team/ all-freshman) Shawn Barry, D (all-freshman)
- Brian Ownby, F (all-fresh) 2009 Will Bates, F (2nd team/all-fresh.)
- Neil Barlow, M (2nd team) Ross LaBauex, M (2nd team) Tony Tchani, M (2nd team)
- 2010 Brian Ownby, F (1st team) Brian Span, M (all-freshman)
- 2011 Will Bates, F (1st team) Brian Ownby, M (2nd team) Brian Span, M (2nd team) Ryan Zinkhan, F (all-freshman)
- Will Bates, F (1st team) Darius Madison, F (all-freshman) Marcus Salandy-Defour, M (all-freshman) Todd Wharton, M (all-freshman)
- 2013 Eric Bird, M (2nd team) Darius Madison, F (2nd team) Jordan Allen, M (3rd team, all-freshman)
- 2014 Eric Bird, M (1st team) Todd Wharton, M (3rd team) Jake Rozhansky, M (all-freshman)
- Jake Rozhansky, M (2nd team) Todd Wharton, M (2nd team) Jeff Caldwell, G (3rd team) Edward Opoku, F (3rd team, all-freshman) Derrick Etienne, F (all-freshman)
- 2016 Pablo Aguilar, M (2nd team) Jeff Caldwell, GK (2nd team) Edward Opoku, F (2nd team) Jean-Christophe Koffi, M (3rd team) Sergi Nus, D (3rd team) Robin Afamefuna (all-freshman) Terrell Lowe (all-freshman)

All-ACC Academic Team

2006 Ryan Burke 2007 Zola Short 2008 Hunter Jumper 2009 Hunter Jumper 2010 Hunter Jumper 2011 Ari Dimas

2005 Ryan Burke

- Greg Monaco Ryan Zinkhan
- 2012 Eric Bird Matt Brown Scott Thomsen Todd Wharton
- 2013 Riggs Lennon Todd Wharton Ryan Zinkhan
- 2014 Eric Bird Nicko Corriveau Scott Thomsen Ryan Zinkhan
- Jeff Caldwell Todd Wharton
- 2016 Jeff Caldwell Terrrell Lowe

NCAA TOURNAMENT **HONORS**

NCAA Tournament/ College Cup MVPs

- 1989 Tony Meola (Defense) Jeff Causey (Defense)
- Claudio Reyna (Offense) 1992 Claudio Reyna (Offense)
- 1993 Brian Bates (Defense) Nate Friends (Offense)
- 1994 Mark Peters (Defense) Damian Silvera (Offense)
- 2009 Jonathan Villanueva (Offense) Diego Restrepo (Defense)
- 2014 Calle Brown (Defense)

NCAA College Cup All-Tournament Team

- 1997 Ben Olsen Scott Vermillion
- Brian West 2010 Brian Ownby Mike Volk
- Tony Tchani 2013 Jordan Allen
- Darius Madison 2014 Pablo Aguilar Calle Brown Darius Madison Jake Rozhansky Kyler Sullivan Sheldon Sullivan

NCAA Tournament Records

Nate Friends (1992-94)

6 career goals in College Cup (5 in 1993)

Damian Silvera (1992-95)

10 career assists

A.J. Wood (1991-94)

13 career goals, 29 career points (tied record)

MLS/INTERNATIONAL SOCCER

UVA's U.S. World Cup Players

Year Name 1990 John Harkes Tony Meola 1994 John Harkes Tony Meola Claudio Reyna 1998 Jeff Agoos Claudio Reyna 2002 Jeff Agoos Tony Meola

UVA's U.S. Olympians

Claudio Reyna

Year	Name
1988	John Harkes
	Tony Meola
1992	Mike Huwiler
	Erik Imler
	Curt Onalfo
	Claudio Reyna
1996	Clint Peay
	Brandon Pollard
	Claudio Reyna
	Damian Silvera
	Billy Walsh
	A.J. Wood
2000	Jeff Agoos
	Chris Albright
	Ben Olsen

Virginia Players in Major League Soccer

Name	Team (years)
------	--------------

D.C. United (1996-2000); San Jose Earthquakes (2001-2004); Jeff Agoos

New York/ New Jersey MetroStars (2005)

Chris Agorsor Real Salt Lake (2011)

Chris Albright D.C. United (1999-2001); Los Angeles Galaxy (2002-2007);

New England Revolution (2008-2009); New York Red Bulls (2010-2011);

Philadelphia Union (2012-2013)

Jordan Allen Real Salt Lake (2014-present)

New York/New Jersey MetroStars (2003-2004); D.C. United (2005) Kenny Arena **Brian Bates** Colorado Rapids (1996-1997); Chicago Fire (1998); Dallas Burn (1998)

Eric Bird Philadelphia Union (2015) **Calle Brown** Houston Dynamo (2016-present)

D.C. United (1996-1997); New England Revolution (1997-2001) Jeff Causey

Matt Chulis Columbus Crew (1999-2000)

Ben Crawley D.C. United (1996)

Adam Cristman New England Revolution (2007-2008), Kansas City Wizards (2009),

D.C. United (2010), L.A. Galaxy (2011-2012)

Alecko Eskandarian D.C. United (2003-2006); Toronto FC (2007); Real Salt Lake (2007);

Chivas USA (2008-2009); Los Angeles Galaxy (2009-2010)

Derrick Etienne New York Red Bulls (2016-present)

Hunter Freeman Colorado Rapids (2005-2006); New York Red Bulls (2007-2008);

Toronto FC (2008); IK Start (2009-2010); Houston Dynamo (2011)

Colorado Rapids (2012) George Gelnovatch D.C. United (1996)

Michael Green Kansas City Wizards (1999-2001)

John Harkes D.C. United (1996-1998); New England Revolution (1999-2000);

Columbus Crew (2001-2002)

Mike Huwiler D.C. United (1996)

Frik Imler D.C. United (1996); New England Revolution (1997)

Hunter Jumper Chicago Fire (2012-14)

Kris Kelderman D.C. United (1996-1997); Miami Fusion (1998);

New England Revolution (1999-2000)

Ryan Kelly Columbus Crew (2005) Ross LaBeaux Colorado Rapids (2011-20112)

Jacob LeBlanc New York/New Jersey MetroStars (2003) New England Revolution (2002-2007) Marshall Leonard

John Maessner D.C. United (1996-1997); Miami Fusion (1998-1999)

D.C. United (1999-2000); Tampa Bay Mutiny (2000-2001)

Kyle Martino Columbus Crew (2002-2006); Los Angeles Galaxy (2006-2007)

New York/New Jersey MetoStars (1996-1998); Tony Meola

Kansas City Wizards (1999-2004); New York Red Bulls (2005-2006)

Jason Moore D.C. United (1999-2000); Colorado Rapids (2001); Chicago Fire (2002)

New England Revolution (2003)

Ben Olsen D.C United (1998-2009)

Los Angeles Galaxy (1996); San Jose Clash (1997); Curt Onalfo

D.C. United (1998-2000) D.C. United (1996-2000)

Clint Peay Brandon Pollard Dallas Burn (1996-2000)

Damian Silvera New York/ New Jersey MetroStars (1996); Kansas City Wizards (1997)

Kyle Singer New England Revolution (2003-2005)

Mike Silvinski D.C. United (1998)

Chicago Fire (2007-09); Philadelphia Union (2012-13); **Bakary Soumare**

Chicago Fire (2013-present)

New York Red Bulls (2010-11), Toronto FC (2011), **Tony Tchani**

Columbus Crew (2011-present)

Chris Tierney New England Revolution (2008-present)

Scott Vermillion Kansas City Wizards (1998-2000); D.C. United (2001)

Brian West Columbus Crew (1998-2003) Richie Williams D.C. United (1996-1998, 2002);

New York/New Jersey MetroStars (2001, 2003);

New York/New Jersey MetroStars (1996-1997); Columbus Crew (1997); A.J. Wood

D.C. United (1998-2001)

Lyle Yorks D.C. United (1998)

Bold denotes currently active in MLS

V MLS DRAFT/ALLOCATIONS

							_
м	LS	С.	-	~ "	ъ.	-	6+
ITI	ட	3 u	ш	er	u	a	IL

Name	Pos.	Year	Rd., Pick	Team
Eric Bird (2011-14)	Μ	2014	2, 41st	PHI
Hunter Jumper (2008-11)	D	2012	2, 28th	CHI
Ross LaBauex (2006-09)	Μ	2010	2, 23rd	COL
Tony Tchani (2008-09)	Μ	2010	1, 2nd	NY
Jeremy Barlow (2004-07)	Μ	2008	4, 56th	HOU
Bakary Soumare (2006)	D	2007	1, 2nd	CHI
Nico Colaluca (2004-06)	Μ	2007	1, 6th	COL
Adam Cristman (2003-06)	F	2007	4, 48th	NE
Hunter Freeman (2002-04)	D	2005	1, 7th	COL
Alecko Eskandarian (2000-02)	F	2003	1, 1st	DC
David Comfort (1999-2002)	GK	2003	3, 21st	DAL
Kenny Arena (1999-2002)	D	2003	4, 32nd	NY
Jacob LeBlanc (2000-02)	Μ	2003	5 42nd	NY
Kyle Martino (2000-01)	Μ	2002	1, 8th	CLB
Steve Totten (1998-2001)	Μ	2002	3, 26th	CHI
Marshall Leonard (1998-2001)	D	2002	4, 45th	NE
Ryan Trout (1997-2000)	Μ	2001	4, 41st	COL
Michael Feller (1998-2000)	D	2001	6, 66th	NE

MLS Supplemental Draft

Name	Pos.	Year	Rd., Pick	Team
Will Bates (2009-11)	F	2013	1, 5th	SEA
Brian Ownby (2008-11)	F	2012	1, 7th	HOU
Mike Volk (2009-11)	D	2012	2, 31st	NY
Chris Tierney (2004-07)	D	2008	1, 13th	NE
Yannick Reyering (2005-07)	F	2008	2, 22nd	DAL
Zola Short (2004-07)	D	2008	3, 38th	COL
Joe Vide (2002-04)	Μ	2006	1, 5th	NY
Matt Oliver (2001-04)	D	2005	1, 8th	CLB
Curt Onalfo (1987-90)*	D	1997	2, 16th	LA

MLS Homegrown Contracts

Name	Team	Year
Derrick Etienne (2015)	NY Red Bulls	2015
Scott Thomsen (2012-15)	NY Red Bulls	2015
Jordan Allen (2013)	Real Salt Lake	2014

MLS College Draft

Name	Pos.	Year	Rd., Pick	Team
Jason Moore (1997-98)	Μ	1999	1, 1st	DC
Matt Chulis (1995-98)	D	1999	1, 9th	CLB
Sam Franklin (1994-98)	Μ	1999	2, 22nd	LA
Mike Fisher (1993-96)	Μ	1997	1, 2nd	TB
Brandon Pollard (1992-95)	D	1996	1, 3rd	DAL

Project-40/Generation Adidas

Name	Pos.	Year
Chris Albright (1997-98)	F	1999
Michael Green (1996-98)	D	1999
Ben Olson (1995-97)	M/F	1998
Scott Vermillion (1995-97)	D	1998
Brian West (1996-97)	F	1998

Allocated Players

Allocated Flayers					
Name	Pos.	Year	Rd	Pick	Team
Jeff Agoos (1986, 88-90)	D	1996	##	-	DC
John Harkes (1985-87)	Μ	1996	##	-	DC
Tony Meola (1988-89)	GK	1996	##	-	NY
Damian Silvera (1992-95)	Μ	1996	##	-	NY
Erik Imler (1989-92)	D	1996	3	30	DC
Brian Bates (1990-93)	D	1996	4	32	COL
Richie Williams (1988-91)	Μ	1996	4	40	DC
Jeff Causey (1990-93)	GK	1996	5	46	SKC
A.J. Wood (1991-94)	F	1996	5	49	NY
Curt Onalfo (1987-90)	D	1996	8	74	LA
Kris Kelderman (1987-90)	D	1996	8	80	DC
Clint Peay (1991-94)	D	1996	9	90	DC
Ben Crawley (1989-92)	F	1996	10	100	DC
Claudio Reyna (1991-93)**	Μ	signed	in 2007	7	

Total: 50 players

^{**}Not part of a draft. Signed with NY Red Bulls after leaving Manchester City. ## Inaugural Allocation

V COACHING HISTORY

	Overall	ACC				I	Overall	ACC			
Year	W-L-T	W-L-T	GF	GA	Coach	Year	W-L-T	W-L-T	GF	GA	Coach
1941	0-9-0	** = .	10	57	Lawrence Ludwig	1980	8-9-1	2-3-1	30	30	Bruce Arena
1942	4-2-1		15	9	Lawrence Ludwig	1981	10-6-2	2-4-0	48	20	Bruce Arena
1943-4		No Team	.0	•		1982	16-2-2	3-1-2	57	12	Bruce Arena
1946	1-3-1		4	15	Lawrence Ludwig	1983	16-5-0	5-1-0	61	20	Bruce Arena
1947	2-7-2		14	21	Lawrence Ludwig	1984	19-3-1	6-0-0	76	13	Bruce Arena
1948	3-7-1		13	22	Lawrence Ludwig	1985	15-4-1	4-1-1	50	13	Bruce Arena
1949	5-5-0		19	18	Lawrence Ludwig	1986	17-2-2	6-0-0	51	10	Bruce Arena
1950	4-5-1		26	23	Lawrence Ludwig	1987	17-3-2	5-0-1	40	10	Bruce Arena
1951	1-5-2		16	21	Hugh Moomaw	1988	18-1-3	5-0-1	42	9	Bruce Arena
1952	5-2-2		23	14	Hugh Moomaw	1989	21-2-2	5-0-1	65	13	Bruce Arena
1953	4-4-1		22	13	Hugh Moomaw	1990	12-6-6	3-2-1	43	18	Bruce Arena
1954	2-4-2	1-1-2	12	19	Wilson Fewster	1991	19-1-2	5-1-0	55	21	Bruce Arena
1955	3-5-2	1-2-1	14	18	Robert Sandell	1992	21-2-1	5-1-0	70	20	Bruce Arena
1956	6-3-0	3-1-0	27	13	Robert Sandell	1993	22-3-0	4-2-0	66	18	Bruce Arena
1957	5-2-1	2-1-1	21	11	Robert Sandell	1994	22-3-1	4-2-0	86	35	Bruce Arena
1958	5-4-0	1-3-0	36	23	Eugene Corrigan	1995	21-1-2	4-0-2	83	29	Bruce Arena
1959	3-4-2	2-2-0	16	18	Eugene Corrigan	1996	16-3-3	4-0-2	65	20	George Gelnovatch
1960	3-7-0	1-3-0	13	29	Eugene Corrigan	1997	19-4-3	3-1-2	61	24	George Gelnovatch
1961	9-3-0	1-3-0	48	22	Eugene Corrigan	1998	16-4-3	4-1-1	50	21	George Gelnovatch
1962	5-4-1	1-3-0	31	20	Eugene Corrigan	1999	14-9-1	1-4-1	44	29	George Gelnovatch
1963	7-2-1	2-1-1	25	22	Eugene Corrigan	2000	17-6-1	5-1-0	62	29	George Gelnovatch
1964	4-5-2	0-4-0	18	19	Eugene Corrigan	2001	17-2-1	6-0-0	42	12	George Gelnovatch
1965	3-6-1	2-2-0	13	13	Eugene Corrigan	2002	15-7-0	3-3-0	55	27	George Gelnovatch
1966	0-10-0	0-4-0	11	39	Gordon Burris	2003	11-10-2	3-3-0	29	29	George Gelnovatch
1967	3-9-0	0-4-0	22	32	Gordon Burris	2004	18-5-1	4-3-0	50	24	George Gelnovatch
1968	4-5-1	1-3-1	22	22	Gordon Burris	2005	12-5-3	6-2-0	37	25	George Gelnovatch
1969	9-1-2	4-0-1	24	10	Gordon Burris	2006	17-4-1	5-3-0	40	21	George Gelnovatch
1970	8-2-1	3-1-0	33	11	Gordon Burris	2007	12-8-2	1-5-2	44	29	George Gelnovatch
1971	7-5-1	1-3-1	36	14	Jim Stephens	2008	11-9-1	4-4-0	39	29	George Gelnovatch
1972	8-3-3	1-2-2	30	13	Jim Stephens	2009	19-3-3	4-3-1	37	8	George Gelnovatch
1973	6-7-0	1-4-0	24	27	Jim Stephens	2010	11-6-3	2-4-2	36	16	George Gelnovatch
1974	5-4-3	3-2-0	23	19	Larry Gross	2011	12-8-1	4-3-1	40	27	George Gelnovatch
1975	5-8-0	0-5-0	21	26	Larry Gross	2012	10-7-4	3-4-1	29	25	George Gelnovatch
1976	8-6-2	2-2-1	40	23	Larry Gross	2013	13-6-5	4-3-4	45	25	George Gelnovatch
1977	12-6-1	2-3-0	45	19	Larry Gross	2014	14-6-3	3-3-2	27	17	George Gelnovatch
1978	9-2-2	3-2-0	29	10	Bruce Arena	2015	10-5-3	4-2-2	24	17	George Gelnovatch
1979	12-4-1	3-1-1	26	12	Bruce Arena	2016	11-4-5	3-2-3	29	18	George Gelnovatch
						Total	749-343-118	185-134-46	2630	1480	10 Coaches

THE VIRGINIA COACHING LINE







EUGENE CORRIGAN



GORDON BURRIS



JIM STEPHENS



LARRY GROSS



BRUCE ARENA

			OVERA	LL			ACC	3	
Coach	Years	W	L	T	Pct.	W	L	Т	Pct.
Lawrence Ludwig (1941-50)	7	19	38	6	.349	0	0	0	_
Hugh Moomaw (1951-53)	3	10	11	5	.481	0	0	0	_
Wilson Fewster (1954)	1	2	4	2	.375	1	1	2	.500
Robert Sandell (1955-57)	3	14	10	3	.574	6	4	2	.583
Eugene Corrigan (1958-65)	8	39	35	7	.525	10	21	1	.328
Gordon Burris (1966-70)	5	24	27	4	.473	8	12	2	.409
Jim Stephens (1971-73)	3	21	15	4	.575	3	9	3	.300
Larry Gross (1974-77)	4	30	24	6	.550	7	12	1	.375
Bruce Arena (1978-95)	18	295	59	31	.806	74	21	11	.750
George Gelnovatch (1996-present)	21	295	121	49	.687	76	54	24	.571

V SERIES RECORDS

ACC Opponent Boston College Clemson Duke Louisville North Carolina North Carolina State Notre Dame Pittsburgh Syracuse Virginia Tech Wake Forest	W-L-T 5-5-2 27-24-6 41-36-10 1-3-0 35-39-10 48-17-8 6-3-2 5-0-1 1-1-0 39-4-4 36-12-7	Pct. .500 .526 .529 .250 .476 .712 .636 .917 .500 .872	UVA 17 75 159 5 122 174 18 16 2 140 94	Opp 16 89 142 11 116 88 13 1 1 36	First Last Match 1995 2015 1968 2016 1946 2016 1949 2016 1982 2016 1982 2016 1980 2016 1980 2016 1980 2016
Opponent Adelphi Akron Alabama A&M Alumni American Appalachian State Army Averett Baltimore Boston University Bridgewater Brown Bucknell Buffalo California UCLA UC Riverside UC Santa Barbara Cal State Fullerton Campbell Catawba Central Connecticut Charlotte Cherry Point Marines Cincinnati Coastal Carolina Columbia Connecticut Cornell Creighton Davidson Davis & Elkins Delaware Drexel East Carolina Eastern Mennonite Elon Fairfield Fairleigh Dickinson Florida Atlantic Florida International Fort Lee Frostburg State George Mason Georgetown Gonzaga Guilford Hampden-Sydney Hartford Hartwick High Point Hofstra Howard Illinois State Indiana Jacksonville James Madison Johns Hopkins Kentucky Lafayette Lehigh Liberty	1-0-0 3-1-0 0-0-1 2-0-0 2-0-0 1-0-0 2-2-0 5-0-0 1-2-1 2-0-0 8-3-0 2-0-0 1-0-0 1-0-0 1-0-0 1-0-0 1-0-0 1-0-0 1-0-0 1-0-0 1-0-1 1-0-0 1-0-1 1-0-0 1-0-1 1-0-0 1-0-0 1-0-1 1-0-0 1-0-0 1-0-1 1-0-0 1-0-0 1-0-0 1-0-0 1-0-1 1-0-0 1-	Pct667 .500 1.000 1.000 1.000 1.000 1.000 1.000 1.000 1.000 .667 1.000	UV 36189811437307954723566866225571675 36 5022123264436100183234296 5 726750231 7 51	Opp 0411920012324015900420002203080110 17 110013123221417332133071018 2 309117420 1 15	First Last Match 1976 1986 1980 2009 1982 2010 1977 1978 1999 1990 1983 1983 1947 1980 1987 1994 1942 1942 1993 1999 2006 1998 1983 2012 1994 1942 1942 1942 1993 1999 2006 1998 1988 1983 2012 2005 1985 2006 1996 1999 2007 2001 1987 2008 1989 1989 1989 1989 1989 1989 1989 1989 1989 2015 1987 2016 2007 1980 1991 2003 1992 1994

0	\4/ L T	Dat	1111/4	0	First	Last
Opponent Long Island	W-L-T 2-1-0	Pct. .667	UVA 5	Opp 4	Match 1983	Matcn 2004
Longwood	6-0-1	.929	18	3	1984	2010
Loyola (Md.)	3-4-0	.429	10	17	1941	1993
Lynchburg	10-11-3	.479	38	40	1955	1982
Manhattan	1-0-0	1.000	4	1	2004	2004
Marist	1-0-0	1.000	2	0	2010	2010
Marquette	2-0-0	1.000	5	1	1981	2013
Marshall Maryland	5-0-0 29-41-9	1.000 .424	16 104	1 163	1996 1941	2004
Mercer	2-0-0	1.000	6	1	2001	2007
Monmouth	0-0-1	.000	2	2	2005	2005
Mount St. Mary's	8-0-0	1.000	24	1	1991	2012
Navy	4-10-0	.286	20	42	1941	2011
Nevada-Las Vegas	1-1-1	.500	6	4	1986	1995
New Mexico Northeastern	0-1-1 1-0-0	.250 1.000	2 4	4 1	2004 2000	2012
UNC Greensboro	4-1-0	.800	13	3	1984	2013
UNC Wilmington	2-0-0	1.000	7	ĭ	1983	2014
Ohio State	3-0-0	1.000	6	ĺ	1984	1999
Old Dominion	16-6-2	.708	58	23	1971	2014
Oneonta State	1-0-0	1.000	1	0	1987	1987
Penn State	2-1-0	.750	10	5	1992	2002
Pennsylvania Pfeiffer	2-0-0 0-1-0	1.000	5 2	0 3	1989 1977	1992 1977
Philadelphia Textile	1-0-0	1.000	4	1	1989	1989
Portland	3-0-0	1.000	7	2	2009	2015
Princeton	6-1-0	.857	14	4	1986	1999
Providence	2-0-0	1.000	6	0	2000	2013
Radford	11-0-1	.958	46	6	1982	2016
Randolph-Macon	11-7-2 2-0-0	.600	44	30	1958	1983
Rhode Island Richmond	2-0-0 15-1-1	1.000 .912	4 68	2 9	1995 1976	2002
Rider	2-0-0	1.000	5	Ö	1998	2015
Roanoke	12-5-2	.684	50	20	1947	1971
Robert Morris	1-0-0	1.000	3	0	1995	1995
Rollins	0-1-0	.000	2	3	1976	1976
Rutgers	5-0-0	1.000	12	3	1986	1994
Saint Louis Saint Peter's	3-2-2 1-0-0	.571 1.000	13 3	11 1	1987 2007	2004 2007
St. Francis (Pa.)	1-0-0	1.000	2	1	2007	2007
St. Francis (N.Y.)	2-0-0	1.000	5	2	2004	2005
St. John's	6-1-0	.857	14	2	1994	2013
St. Mary's (Calif.)	1-0-0	1.000	3	2	1995	1995
St. Mary's (Md.)	1-0-0	1.000	3	1	1978	1978
San Diego San Francisco	2-0-0 3-1-0	1.000 .750	3 9	0 5	1992 1983	1998 1995
Santa Clara	0-0-2	.500	1	1	1989	1991
Seton Hall	4-2-0	.667	13	8	1992	2003
South Carolina	3-1-1	.700	6	3	1989	2000
South Florida	2-0-1	1.000	10	8	1985	2005
SMU	0-3-0	.000	2	9	1987	2008
Stanford	1-2-0 1-0-0	.333	2	5	1989	2016
Tampa Temple	2-0-0	1.000 1.000	1 10	0	1985 2001	1985 2002
Towson	5-4-1	.550	14	10	1941	1992
Tulsa	1-1-1	.500	3	2	2007	2015
UAB	2-0-0	1.000	4	2	2010	2014
UMBC	5-0-0	1.000	12	3	1988	2014
Vermont	1-0-0	1.000	2	1	2016	2016
Villanova VCU	0-0-0 25-2-1	.911	102	<u>-</u> 14	<u>-</u> 1948	2016
VMI	18-0-0	1.000	101	8	1957	1996
Virginia Wesleyan	2-0-1	.833	11	1	1972	1974
Washington	1-0-0	1.000	2	1	2009	2009
Washington College		.500	3	3	1953	1953
Washington & Lee	20-13-5	.592	97 15	57 7	1947	1981
West Virginia William & Mary	5-3-0 15-8-4	.625 .630	15 44	7 28	1980 1968	2011 2016
Wisconsin	2-0-0	1.000	7	28	1968	2010
Wright State	1-0-0	1.000	3	2	2012	2012
Xavier	0-0-2	.500	2	2	2012	2016
Yale	1-0-0	1.000	2	0	1991	1991
OVERALL	749-343-11	8 .668	2630	1480		

ACC RECORD: 185-134-44 (.570)
ALL GAMES vs. ACC SCHOOLS: 233-181-58 (.555)
ALL GAMES vs. IN-STATE: 267-74-33 (.758)
HISTORY BREAKDOWN: 73 seasons: 53 winning, 18 losing, 2 even.
* Includes games against Richmond Professional Institute prior to 1968.

Bold denotes 2017 regular-season opponents

V ACC TOURNAMENT HISTORY

15 ACC CHAMPIONSHIPS						
1969	1988	1995				
1970	1991	1997				
1983	1992	2003				
1984	1993	2004				
1986	1994	2009				



Ben Olsen 1997 ACC Tournament MVP



Jeremy Barlow 2004 ACC Tournament MVP



Diego Restrepo 2009 ACC Tournament MVP

	_				
	Opponent	Score		Rd	UVA Scorers
1987 1988	North Carolina N.C. State	L, 0-3 T, 0-0 (2ot)	N1 N2	SF SF	none none 1
1500	North Carolina	W, 2-1	N2		Fallon, Yorks
1989	Duke	L, O-1	Α	SF	none
1990	North Carolina	W, 3-0	N1	QF	Brannan, Crawley, Kelderman
	Wake Forest	T, 0-0 (2ot)	N1	SF	none 1
1991	N.C. State	L, 1-2	N1 A	F SF	Crawley Bates
1991	North Carolina Wake Forest	W, 1-0 W, 3-1	N3	F	Reyna, Champ, Crawley
1992	North Carolina	W, 2-0	A	SF	Silvera, Friends
	Clemson	W, 4-2	N3	F	own goal, Bates, Imler, Friends
1993	Wake Forest	W, 4-0	N3	QF	Friends 2, Fisher, Wood
	Duke	W, 1-0	N3	SF	Bates
1004	Clemson Wake Forest	W, 2-1 W, 2-0	N3 N2	F QF	Reyna, Friends Friends, Wood
1994	Clemson	T, 2-2 (2ot)	A	SF	Friends, Wood Friends, Silvera No.
	Duke	W, 1-0	N2	F	Fisher
1995	Duke	W, 4-1	Α	SF	Feary, Shapowal, Walsh, Prisco
	Clemson	W, 1-0	N1	F_	Walsh
1996	Duke	W, 3-2 (2ot)		SF	Walsh 2, Leonard
1997	Maryland North Carolina	L, 0-2 W. 4-0	Н	F QF	none Leonard, Olsen, West, Albright
1337	Wake Forest	W, 2-1	N4		Albright, Olsen
	Maryland	W, 2-0	N4		Olsen 2
1998	N.C. State	W, 4-0 (ot)	N5	QF	Green, Albright, Trout, Bush
1000	Duke	L, 1-3 (ot)	N5	SF	Bush
1999	Maryland Wake Forest	W, 2-0 W, 2-1	N5 N5	QF SF	Trout, Barnes Trout 2
	Duke	L, 1-2 (3ot)	N5	F	Martino
2000	N.C. State	W, 1-0	N5	QF	own goal
	Duke	W, 3-0	N5	SF	Cole, Gibbs 2
	North Carolina	L, 0-1 (ot)	N5		none
2001	Wake Forest	W, 1-0 (ot)	N2		Martino
2002	Clemson Duke	L, 0-1 W, 4-1	N2 N6	QF	none Kelly, Gibbs, Eskandarian 2
2002	Wake Forest	W, 1-0	N6	SF	own goal
	Maryland	L, 0-3	N6		none
2003	Clemson	T, O-O		QF	none ²
	Wake Forest	W, 1-0	N6		own goal
2004	Maryland Duke	T, 1-1	N6	F QF	Hartman ³
2004	Wake Forest	W, 3-1 W, 2-1	N6		Hartman, Freeman, Littlefield Cristman, Littlefield
	Maryland	W, 2-1	N6		Cristman, Barlow
2005	Clemson	L, 1-4	N6	QF	Reyering
2006	Clemson	W, 2-0	N7	QF	Reyering, Cristman
2007	Wake Forest	T, 0-0 (2ot)	N7	SF 10t	none ⁴
2007	NC State Boston College	W, 4-1	N6 N6	QF	Tierney 2, Villanueva, Mitchell none
2008	Duke	W, 4-2		QF	Poole 2, Ownby 2
	Wake Forest	W, 3-2	N6		Villanueva, Neinken, Poole
	Maryland	L, O-1	N6		none
2009	Maryland	W, 1-0		QF	Tchani
	Wake Forest NC State	T, O-O	N6 N6	SF F	none ⁵
2010	Wake Forest	W, 1-0 W, 1-0	N6	QF	Bates Jumper
2010	Maryland	L, O-2	N6	SF	none
2011	Wake Forest	W, 4-3 (2ot)	Н	QF	Jumper, Ownby, Span 2
	North Carolina	L, 0-1 (ot)	N6	SF	none
2012	Wake Forest	T, 2-2 (2ot)	A	QF	Carroll, Bird
2013	North Carolina Wake Forest	T, 0-0 (2ot) W, 1-0 (ot)	N7 A	SF QF	none ⁶ Wharton
2013	Notre Dame	T, 3-3 (2ot)	N7	SF	Wharton, Salandy-Defour, Corriveau 7
	Maryland	L, O-1	N7	F	none
2014	Virginia Tech	W, 1-0	Н	1st	Wharton
001-	Notre Dame	L, 0-3	Α	QF	none
2015	Notre Dame	L, O-1	А	QF 1ct	none
2016	NC State Louisville	W, 1-0 L, 0-1	H A	1st QF	Aguilar none
		_, \ .	, ,	∽ 1	

All-Time ACC Tournament Record: 40-18-10

¹Virginia advanced with a 4-2 margin in the penalty kick shootout. ²Virginia advanced with a 3-1 margin in the penalty kick shootout ³Virginia claimed the ACC title after nine rounds in the penalty kick shootout.

⁴Wake Forest advanced with a 4-3 margin in the penalty kick shootout.

⁵Virginia advanced with a 5-4 margin in the penalty kick shootout.

⁶UNC advanced with a 4-3 margin in the penalty kick shootout

⁷Virginia advanced with a 4-3 margin in the penalty kick shootout Key to neutral sites: N1—Durham, N.C.; N2—Clemson, S.C.; N3—Chapel Hill, N.C..; N4—Kissimmee, Fla.; N5—Winston-Salem, N.C.; N6—Cary, N.C; N7—Germantown, Md.

NCAA TOURNAMENT HISTORY

7 NCAA **CHAMPIONSHIPS** 1989 1994

1991 2009 1992 2014 1993

NCAA CHAMPIONSHIPS

1. Saint Louis, 10 2. Indiana, 8

3. VIRGINIA, 7 4. UCLA, 4 San Francisco, 4

NCAA TOURNAMENT APPEARANCES

1. Saint Louis, 48 2. UCLA, 44 3. Indiana, 41

4. VIRGINIA, 38 5. Connecticut, 35 **NCAA COLLEGE CUP APPEARANCES**

1. Indiana, 18 2. Saint Louis, 16 3. UCLA, 14 4. Maryland, 13

5. VIRGINIA, 12

NCAA COLLEGE CUP **APPEARANCES**

1983 1993 2006 1989 1994 2009 1991 1995 2013 1992 1997 2014

		Opponent (seed)		Site		UVA Scorers
1969	-	Maryland	L, 0-5	Α	1st	none
1979 1981	-	American West Virginia	L, 0-1	H H	2nd	none Brillhart
1982	-	George Mason	L, 1-2 L, 0-1	Н	2nd 2nd	none
1983	_	William & Mary	W, 2-1	H	2nd	Gaffney, Gelnovatch
1500		San Francisco	W, 3-2	Η	QF	Gaffney 2, Salladin
		Indiana	L, 1-3	Α	SF	Gaffney
1984	-	American	W, 1-0 (2ot)	Н	2nd	none *
		Clemson	L, O-1	Н	QF	none
1985	-	George Mason	L, 0-1	Н	1st	none
1986	-	Loyola (Md.)	L, 0-1	Н	1st	none
1987	-	George Mason	W, 2-0	Н	1st	Del Carmen, Platenberg
		Loyola (Md.)	L, O-1	Α	2nd	none
1988	_	FDU	W, 1-0	H	2nd	Fallon
		Howard	L, 2-3 (2ot)	Н	QF	Fallon, J. Agoos
1989	-	Phila. Textile	W, 4-1	Н	2nd	Yorks 3, Kelderman
		South Carolina	W, 1-0 (2ot)		QF	Kelderman
		Rutgers	W, 3-0	A	SF	Maessner 2, Kunihiro
1000		Santa Clara	T, 1-1 (4ot)	N1	F 1ot	Fallon ~
1990	-	Richmond North Carolina	W, 1-0 W, 3-1	H H	1st 2nd	Crawley Kunihiro, Yorks,
		North Carolina	vv, 5-1		2110	Kelderman
		N.C. State	L, 1-2 (2ot)	Α	QF	J. Agoos %
1991	-	Hartford	W, 2-1 (4ot)		2nd	Reyna, Wood
		Yale	W, 2-0	Н	QF	Crawley, Reyna
		Saint Louis	W, 3-2 (3ot)		SF	Crawley 2, Wood
		Santa Clara	T, 0-0 (4ot)		F	none \$
1992	-	Penn State	W, 4-1	Н	2nd	Reyna 2, Bates,
		Dartmouth	W, 3-0	Н	QF	own goal Wood 2, Brannan
		Duke	W, 3-0	N3	SF	Crawley, Wood,
		Dake	VV, 5 O	145	51	Bates
		San Diego	W, 2-0	N3	F	Friends, Imler
1993	-	William & Mary	W, 2-1	Н	1st	Fisher, Reid
		Loyola (Md.)	W, 2-1	Н	2nd	Wood, Reyna
		Wisconsin	W, 3-0	Н	QF	Wood 2, Peay
		Princeton	W, 3-1	N3	SF	Friends 3
1994	3	South Carolina UNC Greensboro	W, 2-0 W, 3-0	N3 H	F 1st	Friends 2 Fitzmaurice, Nix,
1334	3	ONC Greensboro	vv, 3-0	П	151	Fisher
		Maryland	W, 2-1	Н	2nd	Wood, Friends
		James Madison	W, 4-1	Н	QF	Wood 3, Friends
		Rutgers	W, 2-1	N3	SF	Silvera, Walsh
		Indiana (1)	W, 1-0	N3	F	Wood
1995	1	Rhode Island	W, 2-1	Н	1st	Walsh, Fisher
		Hartwick	W, 4-0 W, 4-1	Н	2nd	Shapowal 2, Fisher 2
		Brown	VV, 4-1	Н	QF	Fisher 2, Feary, Walsh
		Duke	L, 2-3	N4	SF	Feary, Leonard
1996	_	George Mason	L, O-1	Н	1st	none
1997	2	Howard	W, 3-0	Н	1st	Olsen, Albright,
						Leonard
		Georgetown	W, 5-1	Н	2nd	Olsen 2, Leonard,
		American (7)	W 2 1 (2a+)	ш	OF	Trout, O'Donnel
		American (7) Saint Louis	W, 2-1 (2ot) W, 3-1	H N4	QF SF	West, Albright Olsen 2, West
		UCLA (5)	L, 0-2	N4	F	none
1998	2	Rider	W, 3-0	Н	1st	Trout, Barnes,
			,			Albright
		South Carolina	W, 1-0	Н	2nd	Barnes
		Stanford	L, 0-3	Н	QF	none
1999	6	Princeton	W, 2-1 (3ot)	Н	1st	Martino, O'Donnell
		Brown	W, 3-1	Н	2nd	Gibbs, Martino,
		UCLA	L, 0-2	Н	QF	Barnes none
2000	5	Lehigh	L, 0-2 W, 5-0	Н	1st	Kelly 2,
_555	~		,	• •		Eskandarian,
						Totten, Solomon
		St. John's	W, 2-1	Н	2nd	Gibbs, Totten
		Creighton	L, 0-3	Н	QF	none

1	Year	Seed	Opponent (seed)	Score	Site	Rd	UVA Scorers
1	2001	2	Seton Hall	L, 0-1	Н	2nd	none
1	2002	6	William & Marv	L, 1-1 (2ot)	Н	2nd	Eskandarian∞
1	2003	-	Seton Hall	W, 2-0	H	1st	Cristman, Holder
	2003		Wake Forest (3)	W, 2-0 W, 2-0	A	2nd	Cristman, Littlefield
			, ,				
			Creighton	L, 1-3	Н	3rd	Cristman
	2004	4	American	W, 2-1	Н	2nd	Freeman, Hall
			New Mexico (13) +	T, 1-1	Н	3rd	Barlow
			Duke	L, 0-3	Н	QF	none
	2005	13	USF ^	T, 4-4	Н	2nd	Murphy 2, Vide,
							Reyering
			North Carolina (4)	I 1-2	Α	3rd	Revering
	2006	4	Bucknell	W, 4-0	H	2nd	Cristman, Colaluca,
	2000	4	Buckrieli	VV, 4-0	П	ZHU	Holder,Villanueva
			0 116 1 (17)	144 0 1		7 .	
			California (13)	W, 2-1	Н	3rd	Reyering 2
			Notre Dame (12)	W, 3-2	Н	QF	Cristman 2, Reyering
			UCLA (8)	L, 0-4	N5	SF	none
	2007	-	St. Peter's	W, 3-1	Н	1st	Tierney, LaBauex,
							J. Barlow
			West Virginia (15)	L, O-1	Α	2nd	none
	2008	10	Connecticut	L. 0-2	Н	2nd	none
	2009	2	Bucknell	W, 5-0	H	2nd	Bates 3, Jumper,
	2009	2	Ducknell	vv, 3-0	П	ZHU	Tchani
			5				
			Portland	W, 1-0	Н	3rd	Dimas
			Maryland	W, 3-0	Н	QF	Barlow, Bates, Evans
			Wake Forest (3)	W, 2-1 (ot)	N6	SF	Tchani, Ownby
			Akron (1)	W, 0-0 (2ot)	N6	F	none ()
	2010	_	Old Dominion	L, 0-1	Н	1st	none
	2011	_	Delaware	L, 0-1 (2ot)	Н	1st	none
	2012	_	Lafavette	W, 1-0	Н	1st	Bates
	2012		New Mexico (13)	L, 1-3	A	2nd	Brown
	2017	_					
	2013	8	St. John's	W, 2-0	Н	2nd	Zinkhan, Bird
			Marquette (9)	W, 3-1	Н	3rd	Thomsen, Madison,
							Wharton
			Connecticut	W, 2-1	Н	QF	Zinkhan, Allen
			Maryland (5)	L, 1-2	N7	SF	Wharton
	2014	16	UNC Wilmington	W, 3-1	Н	2nd	Hayward,
			· ·				Rozhansky, McCord
			Notre Dame (1)	W, 1-0	Α	3rd	Corriveau
			Georgetown (8)	T, 1-1 (2ot)	A	QF	Wharton
			UMBC	W, 1-0	N6	SF	Madison
	0015		UCLA (2)	W, 0-0 (2ot)		F	none!
	2015	-	Rider	W, 2-0	Н	1st	Salandy-Defour,
							Rozhansky
			Maryland (10)	L, 0-1	Α	2nd	none
	2016	12	Vermont	W, 2-1 (2ot)	Н	2nd	Foss, Aguilar
			Stanford (5)	L, 0-1 (2ot)	Α	3rd	none

ALL-TIME NCAA TOURNAMENT RECORD

62-31-5 (H: 47-18-2: A: 3-9-1: N: 12-4-2)

* Game was a 0-0 draw, but Virginia was awarded a 1-0 victory after winning 4-2 in the penalty kick shootout.

Virginia and Santa Clara declared co-national champions.

% Game was a 1-1 draw, but N.C. State was awarded a 2-1 victory after winning 7-6 in the penalty kick shootout.

\$ UVA declared national champion after winning 3-1 in the penalty kick shootout.

∞ Game resulted in a loss for Virginia because in 2002, a draw in the NCAA Tournament resulted in a loss for the team that did not advance after penalty kicks.

+ UVA advanced to the quarterfinals after winning the penalty kick shootout 6-5

UVA advanced to the 3rd round after winning the penalty kick shootout, () Game was a 0-0 draw, but Virginia was awarded the victory after win-

ning 3-2 in the penalty kick shootout.

! Game was a 0-0 draw, but Virginia was awarded the victory after winning 4-2 in the penalty kick shootout

Key to neutral sites: N1-New Brunswick, N.J.; N2-Tampa, Fla.; N3-Davidson, N.C.; N4-Richmond, Va.; N5-St. Louis, Mo.; N6-Cary, N.C.; N7-Chester, Pa.

V NCAA CHAMPIONSHIP TEAMS

1989

Virginia 1, Santa Clara 1 (OT)

Teams declared co-champions

December 4, 1989 • New Brunswick, N.J. Santa Clara 0 1 0 0 0 0 - 10 0 0 0 0 - 1 Virginia 1 Scoring: UVA—Fallon (Williams, Yorks) 26:48; SC-Baicher (Smith) 83:37.

Shots: SC 12 (Holocher 4, Bravo 2, Baicher 2, Broughton, Rast, Robertson, Barreras), UVA 10 (Fallon 4, Williams 2, Onalfo, J. Agoos, Kelderman, Yorks); Saves: SC 4 (Yamamoto 4), UVA 5 (Meola 5); Corner Kicks: SC 5, UVA 4; Fouls: SC 30, UVA 27; Offsides: SC 3, UVA 7; Attendance: 3,889; Records: SC 20-0-3, UVA 21-2-2.

The 1989 season opened with promise, as the Cavaliers won their first 11 games of the year. Despite losing to Duke in the ACC Tournament. UVA advanced in the NCAAs with a 4-1 win over Philadelphia Textile and a 1-0 triumph against South Carolina.

The Cavaliers moved on to the national semifinals, where they would play at Rutgers. UVa dispatched the Scarlet Knights 3-0 before 7,836 fans as John Maessner scored two goals, while Tim Kunihiro added a goal and freshman Brad Agoos equaled his season total with two timely assists.

The championship game was played two days later in sub-zero wind chill at Rutgers Stadium. Virginia would share the title with Santa Clara after a 1-1 draw at the end of regulation and 60 minutes of scoreless overtime. The coaches association had decided against a shootout in the NCAA title game and thus the Cavaliers and Broncos were declared co-champs.

UVA struck first in the title game, when Lyle Yorks sent a corner kick to Richie Williams, who headed the ball to Drew Fallon five yards from the goal. Fallon then beat Santa Clara goalkeeper Eric Yamamoto to give the Cavaliers a 1-0 lead at 26:48. UVA maintained the edge until late in the second half, when a pass intended for Tony Meola was intercepted. Jeff Baicher caught Meola going the wrong way for the equalizer, with just 6:23 remaining in regulation.

Neither team was able to score again in the worsening conditions, as the game went through the two regulation 15 minute overtime periods and then two 15 minute sudden-death overtimes. The game ended as the second-longest in NCAA Tournament history and yielded the first co-champions since 1968, when Maryland and Michigan State tied. Meola was named the tournament's Most Valuable Defensive Player, as he guarded against 12 shots, seven coming in the four overtimes.

1991

Virginia O, Santa Clara O (OT)

UVA won 3-1 on penalty kicks December 8, 1991 • Tampa, Fla. 0 0

Santa Clara 0 0 Virginia $0 \ 0 \ 0 \ 0 \ -0 \ (3)$

Shots: SC 10 (Broughton 2, Schmidt 2, Cochran, Hampton, Rast, Arya, Cruz, Stiles), UVA 16 (Wood 5, Reyna 4, Crawley 3, Williams, Imler, Bates, Champ); Saves: SC 6 (Rueda 6), UVA 5 (Causey 5); Corner Kicks: SC 8, UVA 9; Fouls: SC 34, UVA 30; Attendance: 3,912; Records: SC 20-1-2, UVA 19-1-2.

Combining a blend of youthful rookies and veterans, Virginia capped off another successful season in 1991 by capturing the NCAA title for the second time in three

The Cavaliers suffered a 2-0 loss to Wake Forest early in the season, despite outshooting the Demon Deacons 15-2, but would not lose another game the rest of the year while posting a 19-1-2 record.

After gaining revenge against Wake Forest with a 3-1 victory in the ACC title game, the Cavaliers moved on to the NCAA Tournament. UVA defeated Hartford 2-1 in overtime on a goal by A.J. Wood, then downed Yale 2-0 to make it back to the semifinals.

With the final four taking place at the University of South Florida, UVA trailed Saint Louis 2-1 late in the game and the Cavaliers' title hopes were in jeopardy. Virginia applied intense offensive pressure toward the end of regulation and it paid off when Ben Crawley headed in a pass from Mike Huwiler to send the game into overtime. After no one scored in the first two extra sessions, Crawley headed in a cross from Lyle Yorks at 121:50 to put UVA into the title game.

The opponent in the final was a familiar one, as UVA once again faced Santa Clara. As was the case two years earlier, the game was a close one, and neither team scored during regulation. The match would not go to overtime without some controversy however, as Scott Champ headed in a cross from Richie Williams just as the final second ticked away, but the goal was not allowed.

The teams played for 60 more minutes, but both sides remained unable to find the net. Unlike two years earlier, the game now moved on to a penalty-kick shootout, and Bruce Arena opted to use rested backup goalkeeper Tom Henske in the net. Henske would stop two of Santa Clara's first three shots, while Huwiler, Crawley and Erik Imler all converted to put the Cavaliers up 3-1. Henske then clinched the title by swatting away a low shot from Bruce Broughton.

1992

Virginia 2, San Diego 0 December 6, 1992 • Davidson, N.C.

0 2 Virginia San Diego 0 0 0

Scoring: UVA-Friends 69:31; UVA-Imler (B. Agoos, Reyna) 77:33.

Shots: UVA 17 (Wood 8, Bates 2, Reyna 2, B. Agoos, Peay, Imler, Crawley, Friends), USD 5 (Lindquist, Arthur, Streicek, Beall, Jara); Saves: UVA 3 (Causey 3), USD 6 (Garlick 6); Corner Kicks: UVA 5, USD 6; Fouls: UVA 16, USD 25; Offsides: UVA 4, USD 3; Attendance: 8,150; Records: UVA 21-2-1, USD 19-5-0.

The Cavaliers began the 1992 season by unveiling the premier facility in collegiate soccer, Klöckner Stadium. In the inaugural game, an exhibition contest against Santa Clara, Virginia posted a 1-0 win in front of 6,142 fans. Playing two-3rds of its games at home, UVA went on to win its first 14 contests of the season and push its unbeaten streak to an ACC record 32

Despite two losses late in the regular season, the Cavaliers went on to win the ACC title and defeat both Penn State (4-1) and Dartmouth (3-0) to move on to the NCAA semifinals. Virginia went to Davidson, N.C., looking to become the first team to repeat as NCAA champions since Indiana took the title in 1982 and 1983.

ACC rival Duke was waiting in the semifinals but goalkeeper Jeff Causey and the UVA defense posted a shutout, with midfielder Tain Nix providing a clear off the goal line early in the second half. Ben Crawley, who had dedicated the postseason to the memory of his mother, Linda, scored the game winner against the Blue Devils, knocking home a one-hop pass from Nix at 59:53. The Cavaliers then broke the game open, as A.J. Wood and Brian Bates both scored to give UVA a

The Cavaliers' opponent in the title game was the University of San Diego, who had beaten perennial powers UCLA and Indiana, and downed local favorite Davidson in the semifinals (3-2 in OT). The championship game was scoreless until Nate Friends broke the tie at the 69:31 mark. Brad Agoos sent the ball into the box and Friends knocked an off-balance shot off goalkeeper Scott Garlick, but claimed the rebound and lofted the ball into the goal to give Virginia a 1-0 lead.

Claudio Reyna controlled the action for the majority of the time remaining. Reyna's pass down the right wing in the 77th minute found Agoos, who crossed the ball into a crowded box. Erik Imler came flying in near the left post for an easy header and the clinching 2-0 lead. Reyna was named the tournament's Offensive MVP for the second straight season.

V NCAA CHAMPIONSHIP TEAMS

1993

Virginia 2, South Carolina 0 December 5, 1993 • Davidson, N.C.

1 1 -Virginia South Carolina Scoring: UVA-Friends (Fisher) 39:54; UVA-Friends (Fisher) 85:59.

Shots: UVA 7 (Reyna 2, Friends 2, Fisher, Silvera, Slivinski), USC 6 (Baumhoff 2, Smith, Faklaris, Pier, Scheving); Saves: UVA 6 (Causey 6), USC 3 (Turner 3); Corner Kicks: UVA 6, USC 4: Fouls: UVA 12. USC 8: Offsides: UVA 1. USC 3: Attendance: 10.549: Records: UVA 22-3-0. USC 16-4-4.

Riding the momentum of the 1992 championship, UVa won its first 11 games and extended its winning streak to a record 17. Clemson would bring the streak to end, as the Cavaliers dropped a tough 2-1 game with the Tigers scoring in the final seconds. UVa later gained revenge against Clemson with a 2-1 win in the ACC title game.

In the NCAAs, the Cavaliers defeated both William & Mary and Loyola by scores of 2-1, then dominated Wisconsin in a 3-0 game which placed UVa in the semifinals for the 3rd year in a row. It also put the Cavaliers in position to win an unprecedented 3rd consecutive NCAA title.

Returning to Davidson for the semifinals, UVa faced Princeton and former UVa assistant Bob Bradley. The Tigers' zone gave Claudio Reyna room to control the ball and time to set up Nate Friends, who would go on a two-game tear. Friends opened the scoring at 3:14 off a long feed from A.J. Wood, then added another goal in the 34th minute when he put in a deflection off a shot by Wood. Three minutes prior to halftime, Friends would complete the hat trick, knocking home a rebound off a shot by Damian Silvera.

South Carolina outlasted Cal State Fullerton 1-0 in the other semifinal to extend its winning streak to 14 games and advance to its first-ever title game. But UVa had postseason experience in its favor . . . and it also had Friends.

UVa managed only seven shots in the title game, but Friends scored twice to give the Cavaliers a 2-0 win. Friends broke a scoreless tie at 39:54 when he headed home a corner kick from Mike Fisher. Later, at 85:59, Friends volleyed in a Fisher free kick to conclude the scoring. The Gamecocks had a chance to score midway through the second half, when Steve Pier broke free for a one-on-one chance against Jeff Causey, who saved the both the initial shot and a rebound try. Minutes later, Brandon Pollard knocked away a ball at the goal line to preserve the shutout.

Friends was named Offensive MVP after scoring all five of UVa's goals in the final two games, while Brian Bates was chosen as the tournament's Defensive MVP. In addition, Causey concluded his career with a 3rd straight shutout in the NCAA finals

1994

Virginia 1, Indiana 0 December 11, 1994 • Davidson, N.C.

0 0 - 0 Indiana Virginia 1

Scoring: UVA-Wood (Pollard, Nix) 20:06. Shots: IU 11 (Keller 3, Clark 2, Maisonneuve 2, Yeagley, Ward, Ginsberg, Weiss), UVA 9 (Wood 4, Friends 2, Silvera, Fitzmaurice, Nix); Saves: IU 4 (Coufal 4), UVA 3 (Peters 3); Corner Kicks: IU 8, UVa 6; Fouls: IU 18, UVA 28: Offsides: IU 2. UVA 1: Attendance: 12.035: Records: IU 23-3-0. UVA 22-3-1.

Heading into the 1994 season, the UVa senior class knew it could become the first in NCAA history to graduate with a championship in every year. But things would not come easy. The season opened with a 3-2 loss to Boston University, and also included a 5-1 loss at North Carolina, UVa's largest margin of defeat since 1975.

Two weeks later, in what may have been the turning point of the season, the Cavaliers rallied from a 4-1 halftime deficit to post a 6-4 win at Clemson, Virginia would go on to win the ACC Tournament for the fourth straight season, but had to battle through a 2-2 tie with Clemson in the semifinals for a victory on penalty kicks. UVa then opened NCAA Tournament play with wins over UNC Greensboro (3-0) and Maryland (2-1). Against James Madison in the quarterfinals. A.J. Wood recorded a hat trick in a 4-1 Cavalier victory as UVa advanced to the final four once again.

The semifinal opponent was Rutgers, which had lost at home to UVa in the memorably cold 1989 semifinals. The Knights' Kevin O'Connell scored in the ninth minute, but the lead would be short-lived as Damian Silvera hit the net off an assist from Tain Nix. Billy Walsh would knock home the game winner at 53:42, when he put in a cross from Brandon Pollard to seal the victory.

A crowd of over 12,000 turned out for the title game, which saw the Cavaliers face Indiana, a 4-1 victor over UCLA in the other semifinal. UVa jumped ahead in the 21st minute, on a play where Nix started the run up the left flank, crossed midfield and slid a pass to Pollard on the left flank. Pollard beat his man and used his speed to gain room down the side before sending a cross into the box. A.J. Wood knocked the ball off his chest and to his left foot before slipping it past goalkeeper Scott Coufal for the score.

Late in the first half, Indiana's Brian Maisonneuve blasted a direct kick toward the right corner, but Walsh was at the post and headed it away. Goalkeeper Mark Peters—the tournament's Defensive MVP made two big saves in the final 10 minutes. Silvera took Offensive MVP honors and the senior class of Wood, Nix, Clint Peay and Nate Friends stood at midfield holding their fourth NCAA trophy, their names forever a part of NCAA history.



NCAA CHAMPIONSHIP TEAMS

2009

Virginia O, Akron O UVa won 3-2 on Penalty Kicks December 13, 2009 • Cary, N.C.

Akron 0 0 0 0 - 0 (2)
Virginia 0 0 0 0 - 0 (3)

Shootout Summary

UVA. Tony Tchani (goal); Akron. Zarek Valentin (save); UVA. Ari Dimas (goal); Akron. Ben Zemanski (goal); UVA. Sean Hiller (goal); Akron. Kofi Sarkodie (post); UVA. Jonathan Villanueva (save); Akron. Scott Caldwell (goal); UVA. Greg Monaco (save); Akron. Blair Gavin (high)

Shots: Akron 12 (Bunbury 4, Speas 3, Sarkodie, Gavin, Ampaipitakwong, Zemanski, Korb), UVA 10 (Tchani 4, Bates 2, Ownby 2, Barry, Villanueva); **Saves:** Akron 3 (Meves 3), UVA 3 (Restrepo 3); **Corner Kicks:** Akron 6, UVA 4; Fouls: Akron 10, UVA 22; **Offsides:** Akron 2, UVA 1; **Attendance:** 5,679; **Records:** Akron 23-1-1. UVA 19-3-3

The 2009 NCAA title was the sixth for the Cavaliers in program history, having won the championship in 1989 and from 1991-94. The victory also gave the Virginia its 19th team National Championship in school history, the first since men's lacrosse in 2006.

Early in the game, the Cavaliers had a golden chance to take an early lead in the fifth minute, but Will Bates' point-blank header rattled off the post. In the 14th minute. Akron had its first scoring chance, but Diego Restrepo made a save on a shot by Anthony Ampaipitakwong. Virginia had another chance in the 27th minute as Tony Tchani headed a cross just over the bar. The Cavaliers had a 6-5 shot advantage over the first 45 minutes, but the teams remained scoreless at the half.

Akron (23-1-1) had the first scoring chance of the second half when Teal Bunbury headed a cross wide in the 54th minute. Later in the half, both teams had crosses go through the area, but neither side could get on the end of those passes and the game went to overtime scoreless.

In the overtime periods, neither side could find a game-winning goal, so the champion would be determined by a shootout. In round four with UVA leading 3-1, Jonathan Villanueva had a chance to clinch the title, but Akron keeper David Meves made a save and the Zips' Scott Caldwell converted the ensuing attempt to keep Akron alive.

Greg Monaco had Virginia's second attempt for a championship, but Meves once again made a save. Blair Gavin had the fifth attempt for Akron and needed to convert to force extra kicks, but his shot sailed over the bar to give Virginia the national championship.

Villanueva, who had two assists in the Cavaliers' semifinal win over Wake Forest was named the College Cup's Most Outstanding Offensive Player, while Restrepo, who posted his school record extending 16th shutout of the season in the final, was named the College Cup's Most Outstanding Defensive Player. Joining those players on the All-Tournament team were Brian Ownby, Mike Volk and Tchani.

2014

Virginia O, UCLA O

UVA won 4-2 on Penalty Kicks

December 14, 2014 • Cary, N.C.

Virginia 0 0 0 0 — 0 (4) UCLA 0 0 0 0 — 0 (3)

Shootout Summary

UVA. Todd Wharton (goal); UCLA. Brian Iloski (goal); UVA. Scott Thomsen (save); UCLA. Gage Zerboni (crossbar); UVA. Sam Hayward (goal); UCLA. Willie Raygoza (crossbar); UVA. Patrick Foss (goal); UCLA. Larry Ndjock (goal); UVA. Riggs Lennon (goal)

Shots: UCLA 15 (Stolz 5, Danladi 3, Ndjock 2, Gasper 2, Tusaazemajja, Contreras, Simmons), UVA 9 (Bird 2, Thomsen 2, Wharton 2, Madison, Corriveau, Rozhansky); Saves: UCLA 3 (Edwards Jr. 3), UVA 3 (Brown 3); Corner Kicks: UCLA 7, UVA 5; Fouls: UCLA 19, UVA 16; Offsides: UCLA 1, UVA 0; Attendance: 8,015;

Records: UCLA 14-5-5, UVA 14-6-3

Virginia earned its seventh NCAA championship following a penalty-kick shootout against UCLA in front of 8,015 fans at WakeMed Soccer Park in Cary, N.C. After the teams played 110 scoreless minutes, Virginia won the shootout, 4-2, to earn the program's seventh national championship.

Virginia was the No. 16 seed in the field, while UCLA (14-5-5) was seeded No. 2. The Cavaliers also ousted top-seeded Notre Dame (round of 16) and eighth-seeded Georgetown (quarterfinals) on the road on their road to the championship. UVa matches the second-lowest seed to ever win a championship since the NCAA started seeding 16 teams in 2003, joining No. 16 seed Indiana in 2012. Unseeded UC Santa Barbara won the title in 2006.

Virginia converted on four of its five penalty-kick opportunities in winning the title

Patrick Foss converted his kick, but Larry Ndjock scored on the ensuing kick to pull the Bruins within 3-2. Riggs Lennon then went right down the middle to bury the Cavaliers' fifth attempt and clinch the championship.

The teams played through a scoreless first half that was devoid of many scoring opportunities, with each side putting one shot on target.

UCLA created a pair of quality scoring chances early in the second half. Ndjock was on the receiving end of both; his short shot from just outside the six was stopped by Brown, and minutes later his header to the near post sailed just wide. UVA absorbed the UCLA pressure throughout the match and particularly in the second half when the Cavaliers were out-shot, 10-3.

Virginia earned a free kick just outside the box in the 84th minute when Pablo Aguilar was tackled just prior to entering the box. Thomsen put the left-footed free kick on target, but it was stopped by Edwards Jr.

Following a set piece from 35 yards out in the 96th minute, UCLA's Abu Danladi had a point-blank shot from eight yards but Brown made a splendid save to keep the Cavaliers in it.



Ι.	1941 (0-9)				1952 (5-2-2				1960 (3-7, 1-3		
Sept. 27		Α	L, 1-3	Oct. 3	Roanoke	A	W, 7-0	Oct. 1	Lynchburg	A	L, 1-2
Oct. 4	Navy	A	L, O-11	Oct. 7	Washington & Lee	H H	W, 2-0	Oct. 7	Maryland	H	L, 1-4 (ot)
Oct. 8 Oct. 18	Maryland Loyola, Md.	A H	L, 0-12 L, 3-7	Oct. 17 Oct. 22	Duke North Carolina	A	L, 0-4 L, 2-3	Oct. 14 Oct. 20	North Carolina Fort Lee	A A	L, 0-3 W, 6-4
Oct. 18	High Point	А	L, 0-9	Oct. 22	Towson State	H	T, O-O	Oct. 28	Duke	H	L, 0-4
Oct. 24	Davidson	Ā	L, 4-6	Oct. 29	Roanoke	A	W, 2-1 (ot)	Nov. 5	N.C. State	A	W, 2-1
Oct. 31	Davidson	Н	L, 1-3	Nov. 7	N.C. State	H	W, 3-1	Nov. 9	Washington & Lee	A	L, 0-4
Nov. 4	High Point	Н	L, 1-3	Nov. 14	Washington & Lee	Α	W, 5-3	Nov. 11	Georgetown	Н	L, 1-2
Nov. 7	Johns Hopkins	Α	L, 0-3	Nov. 19	Cherry Point Marines	Н	T, 2-2	Nov. 18	Virginia Tech	N2	W, 2-1
1								Nov. 19	Lynchburg	A2	L, 0-4
0.1.17	1942 (4-2-1)		\A/ F 1	0.1.0	1953 (4-4-1		1		1061 (0 7 1 7		
Oct. 17 Oct. 23	Davidson Bridgewater	H A	W, 5-1 L, 0-1	Oct. 2 Oct. 9	Roanoke Washington College	H H	L, 0-1 T, 3-3 (2ot)	Oct. 3	1961 (9-3, 1-3 Lynchburg	H	W, 3-0
Oct. 23	Davidson	A	W, 2-0	Oct. 9	Washington & Lee	A	W, 5-0	Oct. 6	Maryland	A	L, 0-3
Oct. 30	High Point	A	T, 3-3	Oct. 13	North Carolina	Ĥ	L, 2-3	Oct. 10	N.C. State	Ĥ	W, 7-2
Nov. 7	Loyola, Md.	Α	W, 3-2	Oct. 27	Roanoke	Н	L, 1-2	Oct. 13	Virginia Tech	Н	W, 9-0
Nov. 13	Bridgewater	Н	L, O-1	Oct. 29	Towson State	Α	W, 2-1	Oct. 20	Georgetown	Α	W, 7-2
Nov. 20	Johns Hopkins	Α	W, 2-1 (ot)	Nov. 6	N.C. State	Α	L, 1-2	Oct. 28	Fort Bragg	Н	W, 3-1
				Nov. 11	Washington & Lee	Н	W, 6-1	Nov. 6	Duke	A	L, 1-3
0-+ 10	1946 (1-3-1)		1 0 7	Nov. 18	Duke	A	W, 2-0	Nov. 9	North Carolina	H	L, 1-2
Oct. 19 Oct. 25	North Carolina Duke	A A	L, 0-3 L, 0-6	Oct. 1	1954 (2-4-2, 1-1-2 Roanoke	H	W, 2-0	Nov. 10 Nov. 14	Randolph-Macon Washington & Lee	A H	W, 3-0 W, 5-4
Nov. 1	Loyola, Md.	Ā	L, 0-4	Oct. 1	Duke	H	W, 4-0	Nov. 17	Virginia Tech @	N3	W, 7-4
Nov. 8	North Carolina	Ĥ	W, 3-1	Oct. 3	Towson State	H	L, 2-3	Nov. 17	Lynchburg @	A	W, 2-1
Nov. 13	Duke	H	T, 1-1	Oct. 15	Washington & Lee	A	L, 1-3		J	, ,	, = .
			-	Nov. 8	N.C. State	Α	T, 1-1 (2ot)		1962 (5-4-1, 1-3	ACC)	
	1947 (2-7-2)			Nov. 9	North Carolina	Α	T, 1-1 (2ot)	Sept. 28		Α	L, 1-4
Oct. 10	Duke	A	T, 3-3	Nov. 12	Washington & Lee	Н	L, 1-4	Oct. 8	N.C. State	A	W, 6-2
Oct. 17	Roanoke	N1	W, 5-1	Nov. 19	Maryland	Н	L, 0-7	Oct. 12	Georgetown	Н	W, 4-1
Oct. 23 Oct. 25	Washington & Lee	H H	T, 1-1 (2ot) L, 0-3		1055 / 7-5 2 1 2 3	1 400		Oct. 17 Oct. 22	Duke	H A	L, 1-4 L, 1-2
Oct. 25 Oct. 31	Maryland North Carolina	H	L, 0-3 L, 0-1	Sept 28	1955 (3-5-2, 1-2- Lynchburg	H	W, 3-1	Oct. 22	North Carolina Maryland	H	L, 1-2 L, 2-3 (2ot)
Nov. 5	Washington & Lee	Α	L, 0-2	Oct. 4	Roanoke	A	W, 2-0	Nov. 2	Lynchburg	A	T, 0-0 (ot)
Nov. 8	Frostburg Teachers	Н	L, 2-3	Oct. 17	North Carolina	Н	T, 1-1 (2ot)	Nov. 13	Washington & Lee	Α	W, 8-2
Nov. 13	Duke	Н	L, 1-2	Oct. 25	Washington & Lee	Н	T, 3-3 (2ot)	Nov. 16	Randolph-Macon @	Н	W, 5-0
Nov. 17	Baltimore	Α	L, 0-2	Oct. 28	Duke	Α	L, 1-3	Nov. 17	Lynchburg @	Н	W, 3-2
Nov. 21	North Carolina	Α	L, 0-2	Nov. 4	Baltimore	Α	L, 0-3				
Nov. 26	Loyola, Md.	Н	W, 2-1	Nov. 9	Towson State	A H	L, O-1	C 27	1963 (7-2-1, 2-1-		
	1948 (3-7-1)			Nov. 12 Nov. 18	N.C. State Maryland	A	W, 3-1 L, 0-3	Sept. 27 Oct. 8	Lynchburg	A A	L, 0-5 W, 3-2
Oct. 1	Washington & Lee	Н	L, O-1	Nov. 22	Washington & Lee	Ā	L, 1-2	Oct. 11	Randolph-Macon	Ĥ	W, 5-1
Oct. 8	Roanoke	Α	W, 4-1				_,	Oct. 15	N.C. State	Н	W, 3-2
Oct. 11	Washington & Lee	^	L, 1-2		1056 /6 7 7 1			Oct. 23	Maryland	_	L, 2-7
		Α	∟, 1-∠		1956 (6-3, 3-1 /	ACC)		OCt. 23	itiai yiai iu	Α	L, Z-/
Oct. 16	Baltimore	Н	T, 0-0 (2ot)	Oct. 2	Lynchburg	Α	W, 7-1	Oct. 29	North Carolina	Н	T, 2-2 (ot)
Oct. 16 Oct. 22	Baltimore North Carolina	H A	T, 0-0 (2ot) L, 0-3	Oct. 9	Lynchburg Washington & Lee	A	W, 4-1	Oct. 29 Nov. 6	North Carolina Duke	H A	T, 2-2 (ot) W, 3-2
Oct. 16 Oct. 22 Oct. 27	Baltimore North Carolina High Point	H A H	T, 0-0 (2ot) L, 0-3 L, 0-2	Oct. 9 Oct. 20	Lynchburg Washington & Lee Navy	A A H	W, 4-1 L, 1-3	Oct. 29 Nov. 6 Nov. 12	North Carolina Duke Washington & Lee	H A H	T, 2-2 (ot) W, 3-2 W, 3-1
Oct. 16 Oct. 22 Oct. 27 Nov. 8	Baltimore North Carolina High Point Frostburg Teachers	H A H A	T, 0-0 (2ot) L, 0-3 L, 0-2 L, 0-5	Oct. 9 Oct. 20 Oct. 26	Lynchburg Washington & Lee Navy Duke	A A H H	W, 4-1 L, 1-3 W, 2-0	Oct. 29 Nov. 6 Nov. 12 Nov. 15	North Carolina Duke Washington & Lee Roanoke @	H A H H	T, 2-2 (ot) W, 3-2 W, 3-1 W, 3-0
Oct. 16 Oct. 22 Oct. 27 Nov. 8 Nov. 10	Baltimore North Carolina High Point Frostburg Teachers Roanoke	H A H A H	T, O-O (2ot) L, O-3 L, O-2 L, O-5 W, 1-O	Oct. 9 Oct. 20 Oct. 26 Oct. 30	Lynchburg Washington & Lee Navy Duke Frostburg Teachers	A A H H	W, 4-1 L, 1-3 W, 2-0 W, 4-1	Oct. 29 Nov. 6 Nov. 12	North Carolina Duke Washington & Lee	H A H	T, 2-2 (ot) W, 3-2 W, 3-1
Oct. 16 Oct. 22 Oct. 27 Nov. 8	Baltimore North Carolina High Point Frostburg Teachers	H A H A	T, 0-0 (2ot) L, 0-3 L, 0-2 L, 0-5	Oct. 9 Oct. 20 Oct. 26	Lynchburg Washington & Lee Navy Duke	A A H H	W, 4-1 L, 1-3 W, 2-0	Oct. 29 Nov. 6 Nov. 12 Nov. 15	North Carolina Duke Washington & Lee Roanoke @	H A H H	T, 2-2 (ot) W, 3-2 W, 3-1 W, 3-0
Oct. 16 Oct. 22 Oct. 27 Nov. 8 Nov. 10 Nov. 12	Baltimore North Carolina High Point Frostburg Teachers Roanoke Duke	H A H A H	T, 0-0 (20t) L, 0-3 L, 0-2 L, 0-5 W, 1-0 L, 1-3	Oct. 9 Oct. 20 Oct. 26 Oct. 30 Nov. 2	Lynchburg Washington & Lee Navy Duke Frostburg Teachers Baltimore	A H H H	W, 4-1 L, 1-3 W, 2-0 W, 4-1 L, 3-4	Oct. 29 Nov. 6 Nov. 12 Nov. 15 Nov. 16	North Carolina Duke Washington & Lee Roanoke @ Lynchburg @	H A H H	T, 2-2 (ot) W, 3-2 W, 3-1 W, 3-0 W, 1-0
Oct. 16 Oct. 22 Oct. 27 Nov. 8 Nov. 10 Nov. 12 Nov. 17	Baltimore North Carolina High Point Frostburg Teachers Roanoke Duke Maryland Richmond Profes. Inst.	H A H A H A	T, O-O (2ot) L, O-3 L, O-2 L, O-5 W, 1-O L, 1-3 L, O-5	Oct. 9 Oct. 20 Oct. 26 Oct. 30 Nov. 2 Nov. 7	Lynchburg Washington & Lee Navy Duke Frostburg Teachers Baltimore N.C. State	A A H H A A	W, 4-1 L, 1-3 W, 2-0 W, 4-1 L, 3-4 W, 4-1	Oct. 29 Nov. 6 Nov. 12 Nov. 15 Nov. 16 Sept. 20 Oct. 2	North Carolina Duke Washington & Lee Roanoke @ Lynchburg @ 1964 (4-5-2, 0- Virginia Tech Roanoke	4 ACC)	T, 2-2 (ot) W, 3-2 W, 3-1 W, 3-0 W, 1-0 W, 5-0 W, 3-2
Oct. 16 Oct. 22 Oct. 27 Nov. 8 Nov. 10 Nov. 12 Nov. 17 Nov. 22	Baltimore North Carolina High Point Frostburg Teachers Roanoke Duke Maryland Richmond Profes. Inst.	H	T, O-O (20t) L, O-3 L, O-2 L, O-5 W, 1-0 L, 1-3 L, O-5 W, 6-0	Oct. 9 Oct. 20 Oct. 26 Oct. 30 Nov. 2 Nov. 7 Nov. 8	Lynchburg Washington & Lee Navy Duke Frostburg Teachers Baltimore N.C. State North Carolina Maryland	A A H H H A A A H	W, 4-1 L, 1-3 W, 2-0 W, 4-1 L, 3-4 W, 4-1 W, 2-0	Oct. 29 Nov. 6 Nov. 12 Nov. 15 Nov. 16 Sept. 20 Oct. 2 Oct. 7	North Carolina Duke Washington & Lee Roanoke @ Lynchburg @ 1964 (4-5-2, O-Virginia Tech Roanoke Lynchburg	H A H H H H H A A A A A A A A A A A A A	T, 2-2 (ot) W, 3-2 W, 3-1 W, 3-0 W, 1-0 W, 5-0 W, 3-2 L, 0-2
Oct. 16 Oct. 22 Oct. 27 Nov. 8 Nov. 10 Nov. 12 Nov. 17 Nov. 22	Baltimore North Carolina High Point Frostburg Teachers Roanoke Duke Maryland Richmond Profes. Inst. 1949 (5-5) Duke	H A H A A A A	T, O-O (2ot) L, O-3 L, O-2 L, O-5 W, 1-O L, 1-3 L, O-5 W, 6-O	Oct. 9 Oct. 20 Oct. 26 Oct. 30 Nov. 2 Nov. 7 Nov. 8 Nov. 13	Lynchburg Washington & Lee Navy Duke Frostburg Teachers Baltimore N.C. State North Carolina Maryland	A A H H A A A H H	W, 4-1 L, 1-3 W, 2-0 W, 4-1 L, 3-4 W, 4-1 W, 2-0 L, 0-2	Oct. 29 Nov. 6 Nov. 12 Nov. 15 Nov. 16 Sept. 20 Oct. 2 Oct. 7 Oct. 13	North Carolina Duke Washington & Lee Roanoke @ Lynchburg @ 1964 (4-5-2, 0- Virginia Tech Roanoke Lynchburg Randolph-Macon	H A H H H H A A A A A	T, 2-2 (ot) W, 3-2 W, 3-1 W, 3-0 W, 1-0 W, 5-0 W, 3-2 L, 0-2 W, 2-1
Oct. 16 Oct. 22 Oct. 27 Nov. 8 Nov. 10 Nov. 12 Nov. 17 Nov. 22 Sept. 30 Oct. 6	Baltimore North Carolina High Point Frostburg Teachers Roanoke Duke Maryland Richmond Profes. Inst. 1949 (5-5) Duke Washington & Lee	H A H A A A A H	T, O-O (2ot) L, O-3 L, O-2 L, O-5 W, 1-O L, 1-3 L, O-5 W, 6-O L, O-2 W, 3-1	Oct. 9 Oct. 20 Oct. 26 Oct. 30 Nov. 2 Nov. 7 Nov. 8 Nov. 13	Lynchburg Washington & Lee Navy Duke Frostburg Teachers Baltimore N.C. State North Carolina Maryland 1957 (5-2-1, 2-1-1) Lynchburg	A A H H A A A H H A CC) H	W, 4-1 L, 1-3 W, 2-0 W, 4-1 L, 3-4 W, 4-1 W, 2-0 L, 0-2	Oct. 29 Nov. 6 Nov. 12 Nov. 15 Nov. 16 Sept. 20 Oct. 2 Oct. 7 Oct. 13 Oct. 19	North Carolina Duke Washington & Lee Roanoke @ Lynchburg @ 1964 (4-5-2, 0- Virginia Tech Roanoke Lynchburg Randolph-Macon N.C. State	4 ACC) A A A A A	T, 2-2 (ot) W, 3-2 W, 3-1 W, 3-0 W, 1-0 W, 5-0 W, 3-2 L, 0-2 W, 2-1 L, 1-4
Oct. 16 Oct. 22 Oct. 27 Nov. 8 Nov. 10 Nov. 12 Nov. 17 Nov. 22	Baltimore North Carolina High Point Frostburg Teachers Roanoke Duke Maryland Richmond Profes. Inst. 1949 (5-5) Duke	H A H A A A A	T, O-O (2ot) L, O-3 L, O-2 L, O-5 W, 1-O L, 1-3 L, O-5 W, 6-O	Oct. 9 Oct. 20 Oct. 26 Oct. 30 Nov. 2 Nov. 7 Nov. 8 Nov. 13	Lynchburg Washington & Lee Navy Duke Frostburg Teachers Baltimore N.C. State North Carolina Maryland	A A H H A A A H H	W, 4-1 L, 1-3 W, 2-0 W, 4-1 L, 3-4 W, 4-1 W, 2-0 L, 0-2	Oct. 29 Nov. 6 Nov. 12 Nov. 15 Nov. 16 Sept. 20 Oct. 2 Oct. 7 Oct. 13	North Carolina Duke Washington & Lee Roanoke @ Lynchburg @ 1964 (4-5-2, 0- Virginia Tech Roanoke Lynchburg Randolph-Macon	H A H H H H A A A A A	T, 2-2 (ot) W, 3-2 W, 3-1 W, 3-0 W, 1-0 W, 5-0 W, 3-2 L, 0-2 W, 2-1
Oct. 16 Oct. 22 Oct. 27 Nov. 8 Nov. 10 Nov. 12 Nov. 17 Nov. 22 Sept. 30 Oct. 6 Oct. 10	Baltimore North Carolina High Point Frostburg Teachers Roanoke Duke Maryland Richmond Profes. Inst. 1949 (5-5) Duke Washington & Lee Richmond Profes. Inst.	H A H A A A H A	T, O-O (2ot) L, O-3 L, O-2 L, O-5 W, 1-0 L, 1-3 L, O-5 W, 6-O L, O-2 W, 3-1 W, 9-O	Oct. 9 Oct. 20 Oct. 26 Oct. 30 Nov. 2 Nov. 7 Nov. 8 Nov. 13	Lynchburg Washington & Lee Navy Duke Frostburg Teachers Baltimore N.C. State North Carolina Maryland 1957 (5-2-1, 2-1-1) Lynchburg VMI	A A H H A A A H H A CC) H H	W, 4-1 L, 1-3 W, 2-0 W, 4-1 L, 3-4 W, 4-1 W, 2-0 L, 0-2 L, 1-3 W, 8-2	Oct. 29 Nov. 6 Nov. 12 Nov. 15 Nov. 16 Sept. 20 Oct. 2 Oct. 7 Oct. 13 Oct. 19 Oct. 22	North Carolina Duke Washington & Lee Roanoke @ Lynchburg @ 1964 (4-5-2, 0-Virginia Tech Roanoke Lynchburg Randolph-Macon N.C. State Maryland	4 ACC) 4 ACC) 4 ACC)	T, 2-2 (ot) W, 3-2 W, 3-1 W, 3-0 W, 1-0 W, 5-0 W, 3-2 L, 0-2 W, 2-1 L, 1-4 L, 0-2
Oct. 16 Oct. 22 Oct. 27 Nov. 8 Nov. 10 Nov. 12 Nov. 17 Nov. 22 Sept. 30 Oct. 6 Oct. 10 Oct. 14 Oct. 22 Oct. 24	Baltimore North Carolina High Point Frostburg Teachers Roanoke Duke Maryland Richmond Profes. Inst. 1949 (5-5) Duke Washington & Lee Richmond Profes. Inst. Maryland Richmond Profes. Inst. Maryland Richmond Profes. Inst. Roanoke	H A H A H A A H A H H A	T, O-0 (20t) L, O-3 L, O-2 L, O-5 W, 1-0 L, 1-3 L, O-5 W, 6-0 L, O-2 W, 3-1 W, 9-0 L, 1-10 W, 3-1 L, O-1	Oct. 9 Oct. 20 Oct. 26 Oct. 30 Nov. 2 Nov. 7 Nov. 8 Nov. 13 Oct. 1 Oct. 9 Oct. 18 Oct. 25 Nov. 2	Lynchburg Washington & Lee Navy Duke Frostburg Teachers Baltimore N.C. State North Carolina Maryland 1957 (5-2-1, 2-1-1) Lynchburg VMI Duke Maryland N.C. State	A A H H H A A A H H A A H	W, 4-1 L, 1-3 W, 2-0 W, 4-1 L, 3-4 W, 4-1 W, 2-0 L, 0-2 L, 1-3 W, 8-2 W, 1-0 L, 0-2 W, 2-0	Oct. 29 Nov. 6 Nov. 12 Nov. 15 Nov. 16 Sept. 20 Oct. 2 Oct. 7 Oct. 13 Oct. 19 Oct. 22 Oct. 29 Nov. 4 Nov. 10	North Carolina Duke Washington & Lee Roanoke @ Lynchburg @ 1964 (4-5-2, 0-Virginia Tech Roanoke Lynchburg Randolph-Macon N.C. State Maryland North Carolina Duke Washington & Lee	H A H H H H H A A A A H A A A H A A A A	T, 2-2 (ot) W, 3-2 W, 3-1 W, 3-0 W, 1-0 W, 5-0 W, 3-2 L, 0-2 W, 2-1 L, 1-4 L, 0-2 L, 1-2 L, 0-2 W, 3-1
Oct. 16 Oct. 22 Oct. 27 Nov. 8 Nov. 10 Nov. 12 Nov. 17 Nov. 22 Sept. 30 Oct. 6 Oct. 10 Oct. 14 Oct. 22 Oct. 24 Oct. 28	Baltimore North Carolina High Point Frostburg Teachers Roanoke Duke Maryland Richmond Profes. Inst. 1949 (5-5) Duke Washington & Lee Richmond Profes. Inst. Maryland Richmond Profes. Inst. Roanoke North Carolina	H A H A H A H A H H A H	T, O-0 (2ot) L, O-3 L, O-2 L, O-5 W, 1-0 L, 1-3 L, O-5 W, 6-0 L, O-2 W, 3-1 W, 9-0 L, 1-10 W, 3-1 L, O-1 L, O-1	Oct. 9 Oct. 20 Oct. 26 Oct. 30 Nov. 2 Nov. 7 Nov. 8 Nov. 13 Oct. 1 Oct. 9 Oct. 18 Oct. 25 Nov. 2 Nov. 9	Lynchburg Washington & Lee Navy Duke Frostburg Teachers Baltimore N.C. State North Carolina Maryland 1957 (5-2-1, 2-1-1) Lynchburg VMI Duke Maryland N.C. State Georgetown	A A H H H A A A H H A A H H	W, 4-1 L, 1-3 W, 2-0 W, 4-1 L, 3-4 W, 4-1 W, 2-0 L, 0-2 L, 1-3 W, 8-2 W, 1-0 L, 0-2 W, 2-0 W, 3-0	Oct. 29 Nov. 6 Nov. 12 Nov. 15 Nov. 16 Sept. 20 Oct. 2 Oct. 7 Oct. 13 Oct. 19 Oct. 22 Oct. 29 Nov. 4 Nov. 10 Nov. 14	North Carolina Duke Washington & Lee Roanoke @ Lynchburg @ 1964 (4-5-2, 0-Virginia Tech Roanoke Lynchburg Randolph-Macon N.C. State Maryland North Carolina Duke Washington & Lee Lynchburg @	H A H H H H A A A A A A A A A A A A A A	T, 2-2 (ot) W, 3-2 W, 3-1 W, 3-0 W, 1-0 W, 5-0 W, 3-2 L, 0-2 W, 2-1 L, 1-4 L, 0-2 L, 1-2 L, 0-2 W, 3-1 T, 1-1 (ot)
Oct. 16 Oct. 22 Oct. 27 Nov. 8 Nov. 10 Nov. 12 Nov. 17 Nov. 22 Sept. 30 Oct. 6 Oct. 10 Oct. 14 Oct. 22 Oct. 24 Nov. 3	Baltimore North Carolina High Point Frostburg Teachers Roanoke Duke Maryland Richmond Profes. Inst. 1949 (5-5) Duke Washington & Lee Richmond Profes. Inst. Maryland Richmond Profes. Inst. Roanoke North Carolina Washington & Lee	НАННАА АНАННАНА	T, O-O (2ot) L, O-3 L, O-2 L, O-5 W, 1-O L, 1-3 L, O-5 W, 6-O L, O-2 W, 3-1 W, 9-O L, 1-10 W, 3-1 L, O-1 L, O-1 W, 1-O	Oct. 9 Oct. 20 Oct. 26 Oct. 30 Nov. 2 Nov. 7 Nov. 8 Nov. 13 Oct. 1 Oct. 9 Oct. 18 Oct. 25 Nov. 2 Nov. 2 Nov. 2 Nov. 2 Nov. 3	Lynchburg Washington & Lee Navy Duke Frostburg Teachers Baltimore N.C. State North Carolina Maryland 1957 (5-2-1, 2-1-1) Lynchburg VMI Duke Maryland N.C. State Georgetown North Carolina	А А Н Н А А А Н Н А А Н Н Н Н Н Н Н Н А А Н	W, 4-1 L, 1-3 W, 2-0 W, 4-1 L, 3-4 W, 4-1 W, 2-0 L, 0-2 L, 1-3 W, 8-2 W, 1-0 L, 0-2 W, 2-0 W, 3-0 T, 4-4 (ot)	Oct. 29 Nov. 6 Nov. 12 Nov. 15 Nov. 16 Sept. 20 Oct. 2 Oct. 7 Oct. 13 Oct. 19 Oct. 22 Oct. 29 Nov. 4 Nov. 10	North Carolina Duke Washington & Lee Roanoke @ Lynchburg @ 1964 (4-5-2, 0-Virginia Tech Roanoke Lynchburg Randolph-Macon N.C. State Maryland North Carolina Duke Washington & Lee	H A H H H H A A A A A A A A A A A A A A	T, 2-2 (ot) W, 3-2 W, 3-1 W, 3-0 W, 1-0 W, 5-0 W, 3-2 L, 0-2 W, 2-1 L, 1-4 L, 0-2 L, 1-2 L, 0-2 W, 3-1
Oct. 16 Oct. 22 Oct. 27 Nov. 8 Nov. 10 Nov. 12 Nov. 17 Nov. 22 Sept. 30 Oct. 6 Oct. 10 Oct. 14 Oct. 22 Oct. 24 Oct. 28 Nov. 3 Nov. 12	Baltimore North Carolina High Point Frostburg Teachers Roanoke Duke Maryland Richmond Profes. Inst. 1949 (5-5) Duke Washington & Lee Richmond Profes. Inst. Maryland Richmond Profes. Inst. Roanoke North Carolina Washington & Lee Frostburg Teachers	H A H A H A H A H A H A H	T, O-0 (2ot) L, O-3 L, O-2 L, O-5 W, 1-0 L, 1-3 L, O-5 W, 6-0 L, O-2 W, 3-1 W, 9-0 L, 1-10 W, 3-1 L, O-1 L, O-1 W, 1-0 W, 1-0	Oct. 9 Oct. 20 Oct. 26 Oct. 30 Nov. 2 Nov. 7 Nov. 8 Nov. 13 Oct. 1 Oct. 9 Oct. 18 Oct. 25 Nov. 2 Nov. 9	Lynchburg Washington & Lee Navy Duke Frostburg Teachers Baltimore N.C. State North Carolina Maryland 1957 (5-2-1, 2-1-1) Lynchburg VMI Duke Maryland N.C. State Georgetown	A A H H H A A A H H A A H H	W, 4-1 L, 1-3 W, 2-0 W, 4-1 L, 3-4 W, 4-1 W, 2-0 L, 0-2 L, 1-3 W, 8-2 W, 1-0 L, 0-2 W, 2-0 W, 3-0	Oct. 29 Nov. 6 Nov. 12 Nov. 15 Nov. 16 Sept. 20 Oct. 2 Oct. 7 Oct. 13 Oct. 19 Oct. 22 Oct. 29 Nov. 4 Nov. 10 Nov. 14	North Carolina Duke Washington & Lee Roanoke @ Lynchburg @ 1964 (4-5-2, 0-Virginia Tech Roanoke Lynchburg Randolph-Macon N.C. State Maryland North Carolina Duke Washington & Lee Lynchburg @ Washington & Lee @	H A H H H H A A A A A A A A A A A A A A	T, 2-2 (ot) W, 3-2 W, 3-1 W, 3-0 W, 1-0 W, 5-0 W, 3-2 L, 0-2 W, 2-1 L, 1-4 L, 0-2 L, 1-2 L, 0-2 W, 3-1 T, 1-1 (ot)
Oct. 16 Oct. 22 Oct. 27 Nov. 8 Nov. 10 Nov. 12 Nov. 17 Nov. 22 Sept. 30 Oct. 6 Oct. 10 Oct. 14 Oct. 22 Oct. 24 Nov. 3	Baltimore North Carolina High Point Frostburg Teachers Roanoke Duke Maryland Richmond Profes. Inst. 1949 (5-5) Duke Washington & Lee Richmond Profes. Inst. Maryland Richmond Profes. Inst. Roanoke North Carolina Washington & Lee	НАННАА АНАННАНА	T, O-O (2ot) L, O-3 L, O-2 L, O-5 W, 1-O L, 1-3 L, O-5 W, 6-O L, O-2 W, 3-1 W, 9-O L, 1-10 W, 3-1 L, O-1 L, O-1 W, 1-O	Oct. 9 Oct. 20 Oct. 26 Oct. 30 Nov. 2 Nov. 7 Nov. 8 Nov. 13 Oct. 1 Oct. 9 Oct. 18 Oct. 25 Nov. 2 Nov. 2 Nov. 2 Nov. 2 Nov. 3	Lynchburg Washington & Lee Navy Duke Frostburg Teachers Baltimore N.C. State North Carolina Maryland 1957 (5-2-1, 2-1-1) Lynchburg VMI Duke Maryland N.C. State Georgetown North Carolina Washington & Lee	A A H H H A A A H H H H H H H H H H H H	W, 4-1 L, 1-3 W, 2-0 W, 4-1 L, 3-4 W, 4-1 W, 2-0 L, 0-2 L, 1-3 W, 8-2 W, 1-0 L, 0-2 W, 2-0 W, 3-0 T, 4-4 (ot)	Oct. 29 Nov. 6 Nov. 12 Nov. 15 Nov. 16 Sept. 20 Oct. 2 Oct. 7 Oct. 13 Oct. 19 Oct. 22 Oct. 22 Oct. 29 Nov. 4 Nov. 10 Nov. 14 Nov. 14	North Carolina Duke Washington & Lee Roanoke @ Lynchburg @ 1964 (4-5-2, 0-Virginia Tech Roanoke Lynchburg Randolph-Macon N.C. State Maryland North Carolina Duke Washington & Lee Lynchburg @	H A H H H H A A A A A A A A A A A A A A	T, 2-2 (ot) W, 3-2 W, 3-1 W, 3-0 W, 1-0 W, 5-0 W, 3-2 L, 0-2 W, 2-1 L, 1-4 L, 0-2 L, 1-2 L, 0-2 W, 3-1 T, 1-1 (ot) T, 2-2 (ot)
Oct. 16 Oct. 22 Oct. 27 Nov. 8 Nov. 10 Nov. 12 Nov. 17 Nov. 22 Sept. 30 Oct. 6 Oct. 10 Oct. 14 Oct. 22 Oct. 24 Oct. 28 Nov. 3 Nov. 12	Baltimore North Carolina High Point Frostburg Teachers Roanoke Duke Maryland Richmond Profes. Inst. 1949 (5-5) Duke Washington & Lee Richmond Profes. Inst. Maryland Richmond Profes. Inst. Roanoke North Carolina Washington & Lee Frostburg Teachers	H A H A H A H A H A H A H	T, O-0 (2ot) L, O-3 L, O-2 L, O-5 W, 1-0 L, 1-3 L, O-5 W, 6-0 L, O-2 W, 3-1 W, 9-0 L, 1-10 W, 3-1 L, O-1 L, O-1 W, 1-0 W, 1-0	Oct. 9 Oct. 20 Oct. 26 Oct. 30 Nov. 2 Nov. 7 Nov. 8 Nov. 13 Oct. 1 Oct. 9 Oct. 18 Oct. 25 Nov. 2 Nov. 2 Nov. 2 Nov. 2 Nov. 3	Lynchburg Washington & Lee Navy Duke Frostburg Teachers Baltimore N.C. State North Carolina Maryland 1957 (5-2-1, 2-1-1) Lynchburg VMI Duke Maryland N.C. State Georgetown North Carolina	A A H H H A A A H H H H H H H H H H H H	W, 4-1 L, 1-3 W, 2-0 W, 4-1 L, 3-4 W, 4-1 W, 2-0 L, 0-2 L, 1-3 W, 8-2 W, 1-0 L, 0-2 W, 2-0 W, 3-0 T, 4-4 (ot)	Oct. 29 Nov. 6 Nov. 12 Nov. 15 Nov. 16 Sept. 20 Oct. 2 Oct. 7 Oct. 13 Oct. 19 Oct. 22 Oct. 29 Nov. 4 Nov. 10 Nov. 14	North Carolina Duke Washington & Lee Roanoke @ Lynchburg @ 1964 (4-5-2, 0-4) Virginia Tech Roanoke Lynchburg Randolph-Macon N.C. State Maryland North Carolina Duke Washington & Lee Lynchburg @ Washington & Lee @ 1965 (3-6-1, 2-2)	4 ACC) A A A A A A A A A A A A A A A A A A A	T, 2-2 (ot) W, 3-2 W, 3-1 W, 3-0 W, 1-0 W, 5-0 W, 3-2 L, 0-2 W, 2-1 L, 1-4 L, 0-2 L, 1-2 L, 0-2 W, 3-1 T, 1-1 (ot)
Oct. 16 Oct. 22 Oct. 27 Nov. 8 Nov. 10 Nov. 12 Nov. 17 Nov. 22 Sept. 30 Oct. 6 Oct. 10 Oct. 14 Oct. 22 Oct. 24 Oct. 28 Nov. 3 Nov. 12	Baltimore North Carolina High Point Frostburg Teachers Roanoke Duke Maryland Richmond Profes. Inst. 1949 (5-5) Duke Washington & Lee Richmond Profes. Inst. Maryland Richmond Profes. Inst. Roanoke North Carolina Washington & Lee Frostburg Teachers N.C. State	H A H A H A H A H A H A H	T, O-0 (2ot) L, O-3 L, O-2 L, O-5 W, 1-0 L, 1-3 L, O-5 W, 6-0 L, O-2 W, 3-1 W, 9-0 L, 1-10 W, 3-1 L, O-1 L, O-1 W, 1-0 W, 1-0	Oct. 9 Oct. 20 Oct. 26 Oct. 30 Nov. 2 Nov. 7 Nov. 8 Nov. 13 Oct. 1 Oct. 9 Oct. 18 Oct. 25 Nov. 2 Nov. 9 Nov. 13 Nov. 18	Lynchburg Washington & Lee Navy Duke Frostburg Teachers Baltimore N.C. State North Carolina Maryland 1957 (5-2-1, 2-1-1) Lynchburg VMI Duke Maryland N.C. State Georgetown North Carolina Washington & Lee	A A H H A A A H H H H H H H H A A A H H H H H H A A A H H H H H H A A A H H H H H H A A A A H H H H H H A A A H H H H H H A A A H H H H H H A A A H H H H H H H A A A H H H H H H H A A A H H H H H H H H H H H H A A A H H H H H H H H H H H A A A H	W, 4-1 L, 1-3 W, 2-0 W, 4-1 L, 3-4 W, 4-1 W, 2-0 L, 0-2 L, 1-3 W, 8-2 W, 1-0 L, 0-2 W, 2-0 W, 3-0 T, 4-4 (ot) W, 2-0 L, 3-4 (ot) W, 5-4	Oct. 29 Nov. 6 Nov. 16 Nov. 15 Nov. 16 Sept. 20 Oct. 2 Oct. 7 Oct. 13 Oct. 19 Oct. 22 Oct. 29 Nov. 4 Nov. 10 Nov. 14 Nov. 14	North Carolina Duke Washington & Lee Roanoke @ Lynchburg @ 1964 (4-5-2, 0-Virginia Tech Roanoke Lynchburg Randolph-Macon N.C. State Maryland North Carolina Duke Washington & Lee Lynchburg @ Washington & Lee @ 1965 (3-6-1, 2-2) Virginia Tech	H A H H H H A A A A A A A A A A A A A A	T, 2-2 (ot) W, 3-2 W, 3-1 W, 3-0 W, 1-0 W, 5-0 W, 3-2 L, 0-2 W, 2-1 L, 1-4 L, 0-2 L, 1-2 L, 0-2 W, 3-1 T, 1-1 (ot) T, 2-2 (ot) L, 0-2
Oct. 16 Oct. 22 Oct. 27 Nov. 8 Nov. 10 Nov. 12 Nov. 17 Nov. 22 Sept. 30 Oct. 6 Oct. 10 Oct. 14 Oct. 22 Oct. 24 Oct. 28 Nov. 3 Nov. 12 Nov. 21	Baltimore North Carolina High Point Frostburg Teachers Roanoke Duke Maryland Richmond Profes. Inst. 1949 (5-5) Duke Washington & Lee Richmond Profes. Inst. Maryland Richmond Profes. Inst. Roanoke North Carolina Washington & Lee Frostburg Teachers N.C. State 1950 (4-5-1) Frostburg Teachers Roanoke	H A H A H H A A A H A H A H A H A H A H	T, 0-0 (20t) L, 0-3 L, 0-2 L, 0-5 W, 1-0 L, 1-3 L, 0-5 W, 6-0 L, 0-2 W, 3-1 W, 9-0 L, 1-10 W, 3-1 L, 0-1 L, 0-1 U, 1-0 U, 1-0 L, 1-2 L, 1-6 W, 3-0	Oct. 9 Oct. 20 Oct. 26 Oct. 30 Nov. 2 Nov. 7 Nov. 8 Nov. 13 Oct. 1 Oct. 9 Oct. 18 Oct. 25 Nov. 2 Nov. 9 Nov. 13 Nov. 18 Oct. 1	Lynchburg Washington & Lee Navy Duke Frostburg Teachers Baltimore N.C. State North Carolina Maryland 1957 (5-2-1, 2-1-1) Lynchburg VMI Duke Maryland N.C. State Georgetown North Carolina Washington & Lee 1958 (5-4, 1-3 A Lynchburg VMI Randolph-Macon	А А Н Н Н А А А Н Н Н Н Н А А С С) А Н Н Н Н Н Н Н Н Н Н Н Н Н Н Н Н Н Н	W, 4-1 L, 1-3 W, 2-0 W, 4-1 L, 3-4 W, 4-1 W, 2-0 L, 0-2 L, 1-3 W, 8-2 W, 1-0 L, 0-2 W, 2-0 W, 3-0 T, 4-4 (ot) W, 2-0 L, 3-4 W, 8-1	Oct. 29 Nov. 6 Nov. 12 Nov. 15 Nov. 16 Sept. 20 Oct. 2 Oct. 7 Oct. 13 Oct. 19 Oct. 22 Oct. 29 Nov. 4 Nov. 10 Nov. 14 Nov. 14	North Carolina Duke Washington & Lee Roanoke @ Lynchburg @ 1964 (4-5-2, 0-Virginia Tech Roanoke Lynchburg Randolph-Macon N.C. State Maryland North Carolina Duke Washington & Lee Lynchburg @ Washington & Lee @ 1965 (3-6-1, 2-2 Virginia Tech Randolph-Macon Roanoke Lynchburg	4 ACC) A H A A A A A A A A A A A A A A A A A A	T, 2-2 (ot) W, 3-2 W, 3-1 W, 3-0 W, 1-0 W, 5-0 W, 3-2 L, 0-2 W, 2-1 L, 1-4 L, 0-2 L, 1-2 L, 0-2 W, 3-1 T, 1-1 (ot) T, 2-2 (ot) L, 0-2 W, 2-1 T, 1-1 (ot) T, 2-2 (ot)
Oct. 16 Oct. 22 Oct. 27 Nov. 8 Nov. 10 Nov. 12 Nov. 17 Nov. 22 Sept. 30 Oct. 6 Oct. 10 Oct. 14 Oct. 22 Oct. 24 Oct. 28 Nov. 3 Nov. 12 Nov. 21	Baltimore North Carolina High Point Frostburg Teachers Roanoke Duke Maryland Richmond Profes. Inst. 1949 (5-5) Duke Washington & Lee Richmond Profes. Inst. Maryland Richmond Profes. Inst. Roanoke North Carolina Washington & Lee Frostburg Teachers N.C. State 1950 (4-5-1) Frostburg Teachers Roanoke Washington & Lee	H A H A H H A H A H A H A H A H H H	T, O-O (2ot) L, O-3 L, O-2 L, O-5 W, 1-O L, 1-3 L, O-5 W, 6-O L, O-2 W, 3-1 W, 9-O L, 1-10 W, 3-1 L, O-1 L, O-1 W, 1-O L, 1-2 L, 1-6 W, 3-O T, 1-1	Oct. 9 Oct. 20 Oct. 26 Oct. 30 Nov. 2 Nov. 7 Nov. 8 Nov. 13 Oct. 1 Oct. 9 Oct. 18 Oct. 25 Nov. 2 Nov. 9 Nov. 13 Nov. 18 Oct. 1 Oct. 1 Oct. 10 Oct. 14 Oct. 17	Lynchburg Washington & Lee Navy Duke Frostburg Teachers Baltimore N.C. State North Carolina Maryland 1957 (5-2-1, 2-1-1) Lynchburg VMI Duke Maryland N.C. State Georgetown North Carolina Washington & Lee 1958 (5-4, 1-3 A Lynchburg VMI Randolph-Macon North Carolina	A A H H H A A A H H H H H H H A A C C C A H H A A	W, 4-1 L, 1-3 W, 2-0 W, 4-1 L, 3-4 W, 4-1 W, 2-0 L, 0-2 L, 1-3 W, 8-2 W, 1-0 L, 0-2 W, 2-0 W, 3-0 T, 4-4 (ot) W, 2-0 L, 3-4 (ot) W, 5-4 W, 8-1 L, 2-3	Oct. 29 Nov. 6 Nov. 12 Nov. 15 Nov. 16 Sept. 20 Oct. 2 Oct. 7 Oct. 13 Oct. 19 Oct. 22 Oct. 29 Nov. 4 Nov. 10 Nov. 14 Nov. 14 Oct. 5 Oct. 12 Oct. 14 Oct. 20 Oct. 22	North Carolina Duke Washington & Lee Roanoke @ Lynchburg @ 1964 (4-5-2, 0-Virginia Tech Roanoke Lynchburg Randolph-Macon N.C. State Maryland North Carolina Duke Washington & Lee Lynchburg @ Washington & Lee @ 1965 (3-6-1, 2-2 Virginia Tech Randolph-Macon Roanoke Lynchburg Duke	4 ACC) 4 ACC) 4 ACC) 4 ACC) H A A A A A A A A A A A A A A A A A A A	T, 2-2 (ot) W, 3-2 W, 3-1 W, 3-0 W, 1-0 W, 5-0 W, 3-2 L, 0-2 W, 2-1 L, 1-4 L, 0-2 L, 1-2 L, 0-2 W, 3-1 T, 1-1 (ot) T, 2-2 (ot) L, 0-2 W, 2-1 T, 0-0 L, 1-2 W, 4-3
Oct. 16 Oct. 22 Oct. 27 Nov. 8 Nov. 10 Nov. 12 Nov. 17 Nov. 22 Sept. 30 Oct. 6 Oct. 10 Oct. 14 Oct. 22 Oct. 24 Nov. 3 Nov. 12 Nov. 21 Oct. 6 Oct. 9 Oct. 12 Oct. 20	Baltimore North Carolina High Point Frostburg Teachers Roanoke Duke Maryland Richmond Profes. Inst. 1949 (5-5) Duke Washington & Lee Richmond Profes. Inst. Maryland Richmond Profes. Inst. Roanoke North Carolina Washington & Lee Frostburg Teachers N.C. State 1950 (4-5-1) Frostburg Teachers Roanoke Washington & Lee Maryland Kichen & Lee Maryland	НАНАННАА АНАННАНАН НННА	T, O-O (2ot) L, O-3 L, O-2 L, O-5 W, 1-0 L, 1-3 L, O-5 W, 6-O L, O-2 W, 3-1 W, 9-O L, 1-10 W, 3-1 L, O-1 L, O-1 L, O-1 W, 1-O W, 1-O L, 1-2 L, 1-6 W, 3-O T, 1-1 L, 1-3	Oct. 9 Oct. 20 Oct. 26 Oct. 30 Nov. 2 Nov. 7 Nov. 8 Nov. 13 Oct. 1 Oct. 9 Oct. 18 Oct. 25 Nov. 2 Nov. 13 Nov. 18 Oct. 1 Oct. 10 Oct. 10 Oct. 14 Oct. 17 Oct. 18	Lynchburg Washington & Lee Navy Duke Frostburg Teachers Baltimore N.C. State North Carolina Maryland 1957 (5-2-1, 2-1-1) Lynchburg VMI Duke Maryland N.C. State Georgetown North Carolina Washington & Lee 1958 (5-4, 1-3 A Lynchburg VMI Randolph-Macon North Carolina N.C. State	А А Н Н Н А А А Н Н Н Н Н А А А А Н Н А	W, 4-1 L, 1-3 W, 2-0 W, 4-1 L, 3-4 W, 4-1 W, 2-0 L, 0-2 L, 1-3 W, 8-2 W, 1-0 L, 0-2 W, 2-0 W, 3-0 T, 4-4 (ot) W, 2-0 L, 3-4 (ot) W, 5-4 W, 8-1 L, 2-3 L, 3-4	Oct. 29 Nov. 6 Nov. 12 Nov. 15 Nov. 16 Sept. 20 Oct. 2 Oct. 7 Oct. 13 Oct. 19 Oct. 22 Oct. 29 Nov. 4 Nov. 10 Nov. 14 Nov. 14 Oct. 5 Oct. 12 Oct. 20 Oct. 20 Oct. 20 Oct. 22 Oct. 20	North Carolina Duke Washington & Lee Roanoke @ Lynchburg @ 1964 (4-5-2, 0-Virginia Tech Roanoke Lynchburg Randolph-Macon N.C. State Maryland North Carolina Duke Washington & Lee Lynchburg @ Washington & Lee @ 1965 (3-6-1, 2-2 Virginia Tech Randolph-Macon Roanoke Lynchburg Duke North Carolina	4 ACC) 4 ACC) 4 ACC) 4 ACC) 4 H A A A A H A A A N 3 2 ACC) H H A A A A A A A A A A A A A A A A A A A A	T, 2-2 (ot) W, 3-2 W, 3-1 W, 3-0 W, 1-0 W, 5-0 W, 3-2 L, 0-2 W, 2-1 L, 1-4 L, 0-2 L, 1-2 L, 0-2 W, 3-1 T, 1-1 (ot) T, 2-2 (ot) L, 0-2 W, 2-1 T, 0-0 L, 1-2 W, 4-3 L, 0-1
Oct. 16 Oct. 22 Oct. 27 Nov. 8 Nov. 10 Nov. 12 Nov. 17 Nov. 22 Sept. 30 Oct. 6 Oct. 10 Oct. 14 Oct. 22 Oct. 24 Nov. 3 Nov. 12 Nov. 21 Oct. 6 Oct. 9 Oct. 12 Oct. 25 Oct. 20 Oct. 25	Baltimore North Carolina High Point Frostburg Teachers Roanoke Duke Maryland Richmond Profes. Inst. 1949 (5-5) Duke Washington & Lee Richmond Profes. Inst. Maryland Richmond Profes. Inst. Roanoke North Carolina Washington & Lee Frostburg Teachers N.C. State 1950 (4-5-1) Frostburg Teachers Roanoke Washington & Lee Maryland N.C. State	HAHAHHAA AHAHHAHAH HHHAH	T, O-O (2ot) L, O-3 L, O-2 L, O-5 W, 1-O L, 1-3 L, O-5 W, 6-O L, O-2 W, 3-1 W, 9-O L, 1-10 W, 3-1 L, O-1 W, 1-O L, 1-2 L, 1-6 W, 3-O T, 1-1 L, 1-1 L, 1-3 W, 5-4	Oct. 9 Oct. 20 Oct. 26 Oct. 30 Nov. 2 Nov. 7 Nov. 8 Nov. 13 Oct. 1 Oct. 9 Oct. 18 Oct. 25 Nov. 2 Nov. 13 Nov. 18 Oct. 1 Oct. 1 Oct. 10 Oct. 14 Oct. 17 Oct. 18 Oct. 17 Oct. 18 Oct. 24	Lynchburg Washington & Lee Navy Duke Frostburg Teachers Baltimore N.C. State North Carolina Maryland 1957 (5-2-1, 2-1-1) Lynchburg VMI Duke Maryland N.C. State Georgetown North Carolina Washington & Lee 1958 (5-4, 1-3 A Lynchburg VMI Randolph-Macon North Carolina N.C. State Duke	А А Н Н Н А А А Н Н Н Н Н Н А А Н Н Н А А Н Н Н А А Н Н Н А А Н Н Н А А Н	W, 4-1 L, 1-3 W, 2-0 W, 4-1 L, 3-4 W, 4-1 W, 2-0 L, 0-2 L, 1-3 W, 8-2 W, 1-0 L, 0-2 W, 2-0 W, 3-0 T, 4-4 (ot) W, 2-0 L, 3-4 (ot) W, 5-4 W, 8-1 L, 2-3 L, 3-4 W, 7-3	Oct. 29 Nov. 6 Nov. 12 Nov. 15 Nov. 16 Sept. 20 Oct. 2 Oct. 7 Oct. 13 Oct. 19 Oct. 22 Oct. 29 Nov. 4 Nov. 10 Nov. 14 Nov. 14 Oct. 5 Oct. 12 Oct. 20 Oct. 22 Oct. 27 Nov. 2	North Carolina Duke Washington & Lee Roanoke @ Lynchburg @ 1964 (4-5-2, 0-Virginia Tech Roanoke Lynchburg Randolph-Macon N.C. State Maryland North Carolina Duke Washington & Lee Lynchburg @ Washington & Lee @ 1965 (3-6-1, 2-2 Virginia Tech Randolph-Macon Roanoke Lynchburg Duke North Carolina N.C. State	4 ACC) A H A A A A A A A A A A A A A A A A A A	T, 2-2 (ot) W, 3-2 W, 3-1 W, 3-0 W, 1-0 W, 5-0 W, 3-2 L, 0-2 W, 2-1 L, 1-4 L, 0-2 L, 1-2 L, 0-2 W, 3-1 T, 1-1 (ot) T, 2-2 (ot) L, 0-2 W, 2-1 T, 0-0 L, 1-2 W, 4-3 L, 0-1 W, 6-0
Oct. 16 Oct. 22 Oct. 27 Nov. 8 Nov. 10 Nov. 12 Nov. 17 Nov. 22 Sept. 30 Oct. 6 Oct. 10 Oct. 14 Oct. 22 Oct. 24 Oct. 28 Nov. 12 Nov. 21 Oct. 6 Oct. 10 Oct. 14 Oct. 25 Oct. 20 Oct. 27	Baltimore North Carolina High Point Frostburg Teachers Roanoke Duke Maryland Richmond Profes. Inst. 1949 (5-5) Duke Washington & Lee Richmond Profes. Inst. Maryland Richmond Profes. Inst. Karyland Richmond Profes. Inst. Roanoke North Carolina Washington & Lee Frostburg Teachers N.C. State 1950 (4-5-1) Frostburg Teachers Roanoke Washington & Lee Maryland N.C. State N.C. State North Carolina	НАНАННАА АНАННАНА НННАНА	T, 0-0 (2ot) L, 0-3 L, 0-2 L, 0-5 W, 1-0 L, 1-3 L, 0-5 W, 6-0 L, 0-2 W, 3-1 W, 9-0 L, 1-10 W, 3-1 L, 0-1 L, 0-1 W, 1-0 L, 1-2 L, 1-6 W, 3-0 T, 1-1 L, 1-3 W, 5-4 L, 1-2	Oct. 9 Oct. 20 Oct. 26 Oct. 30 Nov. 2 Nov. 7 Nov. 8 Nov. 13 Oct. 1 Oct. 9 Oct. 18 Oct. 25 Nov. 2 Nov. 9 Nov. 13 Nov. 18 Oct. 1 Oct. 1 Oct. 10 Oct. 14 Oct. 17 Oct. 18 Oct. 17 Oct. 18 Oct. 10 Oct. 14 Oct. 17 Oct. 18 Oct. 24 Oct. 28	Lynchburg Washington & Lee Navy Duke Frostburg Teachers Baltimore N.C. State North Carolina Maryland 1957 (5-2-1, 2-1-1) Lynchburg VMI Duke Maryland N.C. State Georgetown North Carolina Washington & Lee 1958 (5-4, 1-3 A Lynchburg VMI Randolph-Macon North Carolina N.C. State Uynchburg VMI Randolph-Macon North Carolina N.C. State Duke Maryland	A A H H H A A A H H H H A A H H H A A H H H A A H H H H A A H H H A A H H H A A H H H A A H H H A A H H H A A H H H A A H H H H A A H H H A A H H H A A H H H A A H H H A A H H H A A H H H A A H H H A A H H H A A H H H A A H H H A A H H H A A H H H A A H H H A A H H H A A H H H A A H H H A A H H H A A H H H A A H H H H A A A A A A A A A A A A A A A A A A A A	W, 4-1 L, 1-3 W, 2-0 W, 4-1 L, 3-4 W, 4-1 W, 2-0 L, 0-2 L, 1-3 W, 8-2 W, 1-0 L, 0-2 W, 2-0 W, 3-0 T, 4-4 (ot) W, 2-0 L, 3-4 W, 8-1 L, 2-3 L, 3-4 W, 7-3 L, 1-2	Oct. 29 Nov. 6 Nov. 12 Nov. 15 Nov. 16 Sept. 20 Oct. 2 Oct. 7 Oct. 13 Oct. 19 Oct. 22 Oct. 29 Nov. 4 Nov. 10 Nov. 14 Nov. 14 Oct. 5 Oct. 12 Oct. 12 Oct. 12 Oct. 29 Nov. 2 Nov. 10 Nov. 14 Nov. 14	North Carolina Duke Washington & Lee Roanoke @ Lynchburg @ 1964 (4-5-2, 0-Virginia Tech Roanoke Lynchburg Randolph-Macon N.C. State Maryland North Carolina Duke Washington & Lee Lynchburg @ Washington & Lee Lynchburg @ Virginia Tech Randolph-Macon Roanoke Lynchburg Duke North Carolina North Carolina North Carolina Company (1) Company (2) Company (2) Company (3) Company (4) C	4 ACC) 4 ACC) 4 ACC) 4 ACC) H A A A A A A A A A A A A A A A A A A A	T, 2-2 (ot) W, 3-2 W, 3-1 W, 3-0 W, 1-0 W, 5-0 W, 3-2 L, 0-2 W, 2-1 L, 1-4 L, 0-2 L, 1-2 L, 0-2 W, 3-1 T, 1-1 (ot) T, 2-2 (ot) L, 0-2 W, 2-1 L, 0-2 W, 2-1 L, 0-2 W, 3-1 T, 1-1 (ot) T, 2-2 (ot)
Oct. 16 Oct. 22 Oct. 27 Nov. 8 Nov. 10 Nov. 12 Nov. 17 Nov. 22 Sept. 30 Oct. 6 Oct. 10 Oct. 14 Oct. 22 Oct. 24 Nov. 3 Nov. 12 Nov. 21 Oct. 6 Oct. 9 Oct. 12 Oct. 25 Oct. 20 Oct. 25	Baltimore North Carolina High Point Frostburg Teachers Roanoke Duke Maryland Richmond Profes. Inst. 1949 (5-5) Duke Washington & Lee Richmond Profes. Inst. Maryland Richmond Profes. Inst. Roanoke North Carolina Washington & Lee Frostburg Teachers N.C. State 1950 (4-5-1) Frostburg Teachers Roanoke Washington & Lee Maryland N.C. State	HAHAHHAA AHAHHAHAH HHHAH	T, O-O (2ot) L, O-3 L, O-2 L, O-5 W, 1-O L, 1-3 L, O-5 W, 6-O L, O-2 W, 3-1 W, 9-O L, 1-10 W, 3-1 L, O-1 W, 1-O L, 1-2 L, 1-6 W, 3-O T, 1-1 L, 1-1 L, 1-3 W, 5-4	Oct. 9 Oct. 20 Oct. 26 Oct. 30 Nov. 2 Nov. 7 Nov. 8 Nov. 13 Oct. 1 Oct. 9 Oct. 18 Oct. 25 Nov. 2 Nov. 13 Nov. 18 Oct. 1 Oct. 1 Oct. 10 Oct. 14 Oct. 17 Oct. 18 Oct. 17 Oct. 18 Oct. 24	Lynchburg Washington & Lee Navy Duke Frostburg Teachers Baltimore N.C. State North Carolina Maryland 1957 (5-2-1, 2-1-1) Lynchburg VMI Duke Maryland N.C. State Georgetown North Carolina Washington & Lee 1958 (5-4, 1-3 A Lynchburg VMI Randolph-Macon North Carolina N.C. State Duke	А А Н Н Н А А А Н Н Н Н Н Н А А Н Н Н А А Н Н Н А А Н Н Н А А Н Н Н А А Н	W, 4-1 L, 1-3 W, 2-0 W, 4-1 L, 3-4 W, 4-1 W, 2-0 L, 0-2 L, 1-3 W, 8-2 W, 1-0 L, 0-2 W, 2-0 W, 3-0 T, 4-4 (ot) W, 2-0 L, 3-4 (ot) W, 5-4 W, 8-1 L, 2-3 L, 3-4 W, 7-3	Oct. 29 Nov. 6 Nov. 12 Nov. 15 Nov. 16 Sept. 20 Oct. 2 Oct. 7 Oct. 13 Oct. 19 Oct. 22 Oct. 29 Nov. 4 Nov. 10 Nov. 14 Nov. 14 Oct. 5 Oct. 12 Oct. 20 Oct. 22 Oct. 27 Nov. 2	North Carolina Duke Washington & Lee Roanoke @ Lynchburg @ 1964 (4-5-2, 0-Virginia Tech Roanoke Lynchburg Randolph-Macon N.C. State Maryland North Carolina Duke Washington & Lee Lynchburg @ Washington & Lee @ 1965 (3-6-1, 2-2 Virginia Tech Randolph-Macon Roanoke Lynchburg Duke North Carolina N.C. State	4 ACC) A H A A A A A A A A A A A A A A A A A A	T, 2-2 (ot) W, 3-2 W, 3-1 W, 3-0 W, 1-0 W, 5-0 W, 3-2 L, 0-2 W, 2-1 L, 1-4 L, 0-2 L, 1-2 L, 0-2 W, 3-1 T, 1-1 (ot) T, 2-2 (ot) L, 0-2 W, 2-1 T, 0-0 L, 1-2 W, 4-3 L, 0-1 W, 6-0
Oct. 16 Oct. 22 Oct. 27 Nov. 8 Nov. 10 Nov. 12 Nov. 17 Nov. 22 Sept. 30 Oct. 6 Oct. 10 Oct. 14 Oct. 22 Oct. 24 Oct. 28 Nov. 3 Nov. 12 Nov. 21 Oct. 6 Oct. 10 Oct. 14 Oct. 29 Oct. 24 Oct. 25 Oct. 27 Nov. 2	Baltimore North Carolina High Point Frostburg Teachers Roanoke Duke Maryland Richmond Profes. Inst. 1949 (5-5) Duke Washington & Lee Richmond Profes. Inst. Maryland Richmond Profes. Inst. Maryland Richmond Profes. Inst. Roanoke North Carolina Washington & Lee Frostburg Teachers N.C. State 1950 (4-5-1) Frostburg Teachers Roanoke Washington & Lee Maryland N.C. State North Carolina Richmond Profes. Inst. Duke Washington & Lee Washington & Lee Maryland N.C. State North Carolina Richmond Profes. Inst. Duke Washington & Lee	НАНАННАА АНАННАНАН НІНАНАН	T, O-O (2ot) L, O-3 L, O-2 L, O-5 W, 1-0 L, 1-3 L, O-5 W, 6-O L, O-2 W, 3-1 W, 9-O L, 1-10 W, 3-1 L, O-1 L, O-1 W, 1-O W, 1-O T, 1-1 L, 1-3 W, 5-4 L, 1-2 W, 7-O	Oct. 9 Oct. 20 Oct. 26 Oct. 30 Nov. 2 Nov. 7 Nov. 8 Nov. 13 Oct. 1 Oct. 9 Oct. 18 Oct. 25 Nov. 2 Nov. 9 Nov. 13 Nov. 18 Oct. 1 Oct. 10 Oct. 14 Oct. 17 Oct. 18 Oct. 28 Oct. 24 Oct. 24 Oct. 28 Oct. 31	Lynchburg Washington & Lee Navy Duke Frostburg Teachers Baltimore N.C. State North Carolina Maryland 1957 (5-2-1, 2-1-1) Lynchburg VMI Duke Maryland N.C. State Georgetown North Carolina Washington & Lee 1958 (5-4, 1-3 A Lynchburg VMI Randolph-Macon North Carolina N.C. State Duke Maryland Georgetown	А А Н Н А А А Н Н Н А А Н Н Н Н А А Н Н Н Н Н Н А А Н	W, 4-1 L, 1-3 W, 2-0 W, 4-1 L, 3-4 W, 4-1 W, 2-0 L, 0-2 L, 1-3 W, 8-2 W, 1-0 L, 0-2 W, 2-0 W, 2-0 W, 2-0 L, 3-4 (ot) W, 2-0 L, 3-4 (ot) W, 5-4 W, 8-1 L, 2-3 L, 3-4 W, 7-3 L, 1-2 W, 5-2	Oct. 29 Nov. 6 Nov. 12 Nov. 15 Nov. 16 Sept. 20 Oct. 2 Oct. 3 Oct. 13 Oct. 29 Oct. 29 Nov. 4 Nov. 10 Nov. 14 Nov. 14 Oct. 5 Oct. 12 Oct. 14 Oct. 20 Oct. 22 Oct. 27 Nov. 2 Nov. 2 Nov. 2 Nov. 2 Nov. 3	North Carolina Duke Washington & Lee Roanoke @ Lynchburg @ 1964 (4-5-2, 0-Virginia Tech Roanoke Lynchburg Randolph-Macon N.C. State Maryland North Carolina Duke Washington & Lee Lynchburg @ Washington & Lee @ 1965 (3-6-1, 2-2 Virginia Tech Randolph-Macon Roanoke Lynchburg Duke North Carolina N.C. State Maryland Nacon Roanoke Lynchburg Duke North Carolina N.C. State Maryland Washington & Lee	4 ACC) 4 ACC) 4 ACC) 4 ACC) H A A A A H A A A A A A A A A A A A A A	T, 2-2 (ot) W, 3-2 W, 3-1 W, 3-0 W, 1-0 W, 5-0 W, 3-2 L, 0-2 W, 2-1 L, 1-4 L, 0-2 L, 1-2 L, 0-2 W, 3-1 T, 1-1 (ot) T, 2-2 (ot) L, 0-2 W, 2-1 T, 0-0 L, 1-2 W, 4-3 L, 0-1 W, 6-0 L, 0-2 L, 0-1
Oct. 16 Oct. 22 Oct. 27 Nov. 8 Nov. 10 Nov. 12 Nov. 17 Nov. 22 Sept. 30 Oct. 6 Oct. 10 Oct. 14 Oct. 22 Oct. 24 Nov. 3 Nov. 12 Nov. 21 Oct. 6 Oct. 9 Oct. 12 Oct. 25 Oct. 27 Nov. 2 Nov. 10	Baltimore North Carolina High Point Frostburg Teachers Roanoke Duke Maryland Richmond Profes. Inst. 1949 (5-5) Duke Washington & Lee Richmond Profes. Inst. Maryland Richmond Profes. Inst. Roanoke North Carolina Washington & Lee Frostburg Teachers N.C. State 1950 (4-5-1) Frostburg Teachers Roanoke Washington & Lee Maryland N.C. State North Carolina Richmond Profes. Inst. Roanoke	НАНАННАА АНАННАНА НННАНАНН	T, 0-0 (2ot) L, 0-3 L, 0-2 L, 0-5 W, 1-0 L, 1-3 L, 0-5 W, 6-0 L, 0-2 W, 3-1 W, 9-0 L, 1-10 W, 3-1 L, 0-1 L, 0-1 W, 1-0 W, 1-0 L, 1-2 L, 1-6 W, 3-0 T, 1-1 L, 1-3 W, 5-4 L, 1-2 W, 7-0 L, 2-3	Oct. 9 Oct. 20 Oct. 26 Oct. 30 Nov. 2 Nov. 7 Nov. 8 Nov. 13 Oct. 1 Oct. 9 Oct. 18 Oct. 25 Nov. 2 Nov. 9 Nov. 13 Nov. 18 Oct. 1 Oct. 10 Oct. 14 Oct. 17 Oct. 18 Oct. 24 Oct. 28 Oct. 31 Nov. 13	Lynchburg Washington & Lee Navy Duke Frostburg Teachers Baltimore N.C. State North Carolina Maryland 1957 (5-2-1, 2-1-1) Lynchburg VMI Duke Maryland N.C. State Georgetown North Carolina Washington & Lee 1958 (5-4, 1-3 A Lynchburg VMI Randolph-Macon North Carolina N.C. State Uynchburg VMI Randolph-Macon North Carolina N.C. State Duke Maryland Georgetown Washington & Lee	A A H H H A A A H H H A A H H H A A H H H A A A H H H A A A H H H A A A H H H A A A H H H A A A A A A A C C)	W, 4-1 L, 1-3 W, 2-0 W, 4-1 L, 3-4 W, 4-1 W, 2-0 L, 0-2 L, 1-3 W, 8-2 W, 1-0 L, 0-2 W, 2-0 W, 3-0 T, 4-4 (ot) W, 2-0 L, 3-4 W, 8-1 L, 2-3 L, 3-4 W, 7-3 L, 1-2 W, 5-2 W, 2-0	Oct. 29 Nov. 6 Nov. 12 Nov. 15 Nov. 16 Sept. 20 Oct. 2 Oct. 7 Oct. 13 Oct. 19 Oct. 22 Oct. 29 Nov. 4 Nov. 10 Nov. 14 Nov. 14 Oct. 5 Oct. 12 Oct. 12 Oct. 14 Oct. 20 Oct. 22 Oct. 27 Nov. 2 Nov. 5 Nov. 9 Nov. 12	North Carolina Duke Washington & Lee Roanoke @ Lynchburg @ 1964 (4-5-2, 0-Virginia Tech Roanoke Lynchburg Randolph-Macon N.C. State Maryland North Carolina Duke Washington & Lee Lynchburg @ Washington & Lee Lynchburg @ Washington & Lee @ 1965 (3-6-1, 2-2 Virginia Tech Randolph-Macon Roanoke Lynchburg Duke North Carolina N.C. State Maryland Washington & Lee Randolph-Macon @ 1966 (0-10, 0-4	4 ACC) A H A A A A H A A A A H A A A A H A A A A H A A A A H A A A A A H A	T, 2-2 (ot) W, 3-2 W, 3-1 W, 3-0 W, 1-0 W, 5-0 W, 3-2 L, 0-2 W, 2-1 L, 1-4 L, 0-2 L, 1-2 L, 0-2 W, 3-1 T, 1-1 (ot) T, 2-2 (ot) L, 0-2 W, 2-1 T, 0-0 L, 1-2 W, 4-3 L, 0-1 W, 6-0 L, 0-2 L, 0-1 L, 0-1
Oct. 16 Oct. 22 Oct. 27 Nov. 8 Nov. 10 Nov. 12 Nov. 17 Nov. 22 Sept. 30 Oct. 6 Oct. 10 Oct. 14 Oct. 22 Oct. 24 Nov. 3 Nov. 12 Nov. 21 Oct. 6 Oct. 10 Oct. 12 Oct. 26 Oct. 27 Nov. 2 Nov. 15	Baltimore North Carolina High Point Frostburg Teachers Roanoke Duke Maryland Richmond Profes. Inst. 1949 (5-5) Duke Washington & Lee Richmond Profes. Inst. Maryland Richmond Profes. Inst. Roanoke North Carolina Washington & Lee Frostburg Teachers N.C. State 1950 (4-5-1) Frostburg Teachers Roanoke Washington & Lee Maryland N.C. State North Carolina Richmond Profes. Inst. Duke Washington & Lee Richmond Profes. Inst. Duke Washington & Lee Richmond Profes. Inst.	НАНАННАА АНАННАНАН НННАНАННА	T, O-O (2ot) L, O-3 L, O-2 L, O-5 W, 1-O L, 1-3 L, O-5 W, 6-O L, O-2 W, 3-1 W, 9-O L, 1-10 W, 3-1 L, O-1 L, O-1 W, 1-O L, 1-2 L, 1-6 W, 3-O T, 1-1 L, 1-3 W, 5-4 L, 1-2 W, 7-O L, 2-3 L, 2-3 L, 2-3	Oct. 9 Oct. 20 Oct. 26 Oct. 30 Nov. 2 Nov. 7 Nov. 8 Nov. 13 Oct. 1 Oct. 9 Oct. 18 Oct. 25 Nov. 2 Nov. 9 Nov. 13 Nov. 18 Oct. 1 Oct. 10 Oct. 14 Oct. 14 Oct. 17 Oct. 18 Oct. 24 Oct. 28 Oct. 21 Nov. 13 Nov. 13	Lynchburg Washington & Lee Navy Duke Frostburg Teachers Baltimore N.C. State North Carolina Maryland 1957 (5-2-1, 2-1-1) Lynchburg VMI Duke Maryland N.C. State Georgetown North Carolina Washington & Lee 1958 (5-4, 1-3 A Lynchburg VMI Randolph-Macon North Carolina N.C. State Duke Maryland Georgetown North Carolina N.C. State Duke Maryland Georgetown Washington & Lee	А А Н Н Н А А А Н Н Н А А Н Н Н А А Н Н Н А А А Н Н Н А А Н Н Н А А Н Н Н А А А Н Н Н А А А СС) Н	W, 4-1 L, 1-3 W, 2-0 W, 4-1 L, 3-4 W, 4-1 W, 2-0 L, 0-2 L, 1-3 W, 8-2 W, 1-0 L, 0-2 W, 2-0 W, 2-0 W, 2-0 L, 3-4 (ot) W, 5-4 W, 8-1 L, 2-3 L, 3-4 W, 7-3 L, 1-2 W, 2-0 L, 2-4	Oct. 29 Nov. 6 Nov. 12 Nov. 15 Nov. 16 Sept. 20 Oct. 2 Oct. 7 Oct. 13 Oct. 19 Oct. 22 Oct. 29 Nov. 4 Nov. 10 Nov. 14 Nov. 14 Oct. 5 Oct. 12 Oct. 14 Oct. 20 Oct. 27 Nov. 2 Nov. 2 Nov. 2 Nov. 5 Nov. 9 Nov. 12	North Carolina Duke Washington & Lee Roanoke @ Lynchburg @ 1964 (4-5-2, 0-Virginia Tech Roanoke Lynchburg Randolph-Macon N.C. State Maryland North Carolina Duke Washington & Lee Lynchburg @ Washington & Lee Lynchburg @ Washington & Lee @ 1965 (3-6-1, 2-2 Virginia Tech Randolph-Macon Roanoke Lynchburg Duke North Carolina N.C. State Maryland Washington & Lee Randolph-Macon @ 1966 (0-10, 0-2 Virginia Tech	4 ACC) 4 ACC) 4 ACC) H A A A A H A A A H A A A	T, 2-2 (ot) W, 3-2 W, 3-1 W, 3-0 W, 1-0 W, 5-0 W, 3-2 L, 0-2 W, 2-1 L, 1-4 L, 0-2 L, 1-2 L, 0-2 W, 3-1 T, 1-1 (ot) T, 2-2 (ot) L, 0-2 W, 2-1 T, 0-0 L, 1-2 W, 4-3 L, 0-1 W, 6-0 L, 0-2 L, 0-1 L, 0-1 L, 0-1
Oct. 16 Oct. 22 Oct. 27 Nov. 8 Nov. 10 Nov. 12 Nov. 17 Nov. 22 Sept. 30 Oct. 6 Oct. 10 Oct. 14 Oct. 22 Oct. 24 Oct. 28 Nov. 3 Nov. 12 Nov. 21 Oct. 6 Oct. 9 Oct. 12 Oct. 25 Oct. 27 Nov. 2 Nov. 10 Nov. 15 Nov. 20	Baltimore North Carolina High Point Frostburg Teachers Roanoke Duke Maryland Richmond Profes. Inst. 1949 (5-5) Duke Washington & Lee Richmond Profes. Inst. Maryland Richmond Profes. Inst. Roanoke North Carolina Washington & Lee Frostburg Teachers N.C. State 1950 (4-5-1) Frostburg Teachers Roanoke Washington & Lee Maryland N.C. State North Carolina Richmond Profes. Inst. Duke Washington & Lee Maryland N.C. State North Carolina Richmond Profes. Inst. Duke Washington & Lee Richmond Profes. Inst.	НАНАННАА АНАННАНА НННАНАННАА	T, 0-0 (2ot) L, 0-3 L, 0-2 L, 0-5 W, 1-0 L, 1-3 L, 0-5 W, 6-0 L, 0-2 W, 3-1 W, 9-0 L, 1-10 W, 3-1 L, 0-1 L, 0-1 W, 1-0 W, 1-0 L, 1-2 L, 1-6 W, 3-0 T, 1-1 L, 1-3 W, 5-4 L, 1-2 W, 7-0 L, 2-3 L, 2-3 W, 3-1	Oct. 9 Oct. 20 Oct. 26 Oct. 30 Nov. 2 Nov. 7 Nov. 8 Nov. 13 Oct. 1 Oct. 9 Oct. 18 Oct. 25 Nov. 2 Nov. 13 Nov. 18 Oct. 1 Oct. 10 Oct. 14 Oct. 14 Oct. 14 Oct. 24 Oct. 28 Oct. 23 Nov. 13 Oct. 24 Oct. 28 Oct. 31 Nov. 13	Lynchburg Washington & Lee Navy Duke Frostburg Teachers Baltimore N.C. State North Carolina Maryland 1957 (5-2-1, 2-1-1) Lynchburg VMI Duke Maryland N.C. State Georgetown North Carolina Washington & Lee 1958 (5-4, 1-3 A Lynchburg VMI Randolph-Macon North Carolina N.C. State Duke Maryland Georgetown Washington & Lee 1959 (3-4-2, 2-2 Lynchburg North Carolina	А А Н Н Н А А А Н Н Н А А Н Н Н А А Н Н Н А А Н Н Н А А Н Н Н А А Н Н Н А А Н Н Н А А Н Н Н А А С С) Н Н	W, 4-1 L, 1-3 W, 2-0 W, 4-1 L, 3-4 W, 4-1 W, 2-0 L, 0-2 L, 1-3 W, 8-2 W, 1-0 L, 0-2 W, 2-0 W, 3-0 T, 4-4 (ot) W, 2-0 L, 3-4 (ot) W, 5-4 W, 8-1 L, 2-3 L, 3-4 W, 7-3 L, 1-2 W, 2-0 L, 2-4 L, 2-4 L, 2-3	Oct. 29 Nov. 6 Nov. 12 Nov. 15 Nov. 16 Sept. 20 Oct. 2 Oct. 7 Oct. 13 Oct. 19 Oct. 22 Oct. 29 Nov. 14 Nov. 14 Oct. 5 Oct. 12 Oct. 14 Oct. 20 Oct. 22 Nov. 2 Nov. 5 Nov. 5 Nov. 9 Nov. 12	North Carolina Duke Washington & Lee Roanoke @ Lynchburg @ 1964 (4-5-2, 0-Virginia Tech Roanoke Lynchburg Randolph-Macon N.C. State Maryland North Carolina Duke Washington & Lee Lynchburg @ Washington & Lee Lynchburg @ Washington & Lee @ 1965 (3-6-1, 2-2 Virginia Tech Randolph-Macon Roanoke Lynchburg Duke North Carolina N.C. State Maryland Washington & Lee Randolph-Macon @ 1966 (0-10, 0-4 Virginia Tech Eastern Mennonite	4 ACC) 6 A H H A H H A H H A H H A H H A H H A H H A H H A H H A H H A H H A H H H H A H H H H A H H H H A H H H H A H H H H A H	T, 2-2 (ot) W, 3-2 W, 3-1 W, 3-0 W, 1-0 W, 5-0 W, 3-2 L, 0-2 W, 2-1 L, 1-4 L, 0-2 L, 0-2 W, 3-1 T, 1-1 (ot) T, 2-2 (ot) L, 0-2 W, 2-1 T, 0-0 L, 1-2 L, 0-2 L, 0-2 L, 0-1 L, 1-3
Oct. 16 Oct. 22 Oct. 27 Nov. 8 Nov. 10 Nov. 12 Nov. 17 Nov. 22 Sept. 30 Oct. 6 Oct. 10 Oct. 14 Oct. 22 Oct. 24 Nov. 3 Nov. 12 Nov. 21 Oct. 6 Oct. 9 Oct. 25 Oct. 27 Nov. 2 Nov. 15 Nov. 20 Oct. 9	Baltimore North Carolina High Point Frostburg Teachers Roanoke Duke Maryland Richmond Profes. Inst. 1949 (5-5) Duke Washington & Lee Richmond Profes. Inst. Maryland Richmond Profes. Inst. Roanoke North Carolina Washington & Lee Frostburg Teachers N.C. State 1950 (4-5-1) Frostburg Teachers Roanoke Washington & Lee Maryland N.C. State North Carolina Richmond Profes. Inst. Duke Washington & Lee Maryland N.C. State North Carolina Richmond Profes. Inst. Duke Washington & Lee Richmond Profes. Inst.	НАНАННАА АНАННАНАН НННАНАННАА А	T, O-0 (2ot) L, O-3 L, O-2 L, O-5 W, 1-0 L, 1-3 L, O-5 W, 6-0 L, O-2 W, 3-1 W, 9-0 L, 1-10 W, 3-1 L, O-1 L, O-1 L, O-1 L, 1-6 W, 3-0 T, 1-1 L, 1-3 W, 5-4 L, 1-2 W, 7-0 L, 2-3 L, 2-3 W, 3-1	Oct. 9 Oct. 20 Oct. 26 Oct. 30 Nov. 2 Nov. 7 Nov. 8 Nov. 13 Oct. 1 Oct. 9 Oct. 18 Oct. 25 Nov. 2 Nov. 13 Nov. 18 Oct. 1 Oct. 10 Oct. 14 Oct. 17 Oct. 18 Oct. 24 Oct. 28 Oct. 31 Nov. 13	Lynchburg Washington & Lee Navy Duke Frostburg Teachers Baltimore N.C. State North Carolina Maryland 1957 (5-2-1, 2-1-1) Lynchburg VMI Duke Maryland N.C. State Georgetown North Carolina Washington & Lee 1958 (5-4, 1-3 A Lynchburg VMI Randolph-Macon North Carolina N.C. State Duke Maryland Georgetown Washington & Lee 1959 (3-4-2, 2-2 Lynchburg VMI Randolph-Macon North Carolina N.C. State Duke Maryland Georgetown Washington & Lee	ААНННАААН НААНННА АСС) Н Н Н АСС) Н Н Н АСС) Н Н Н	W, 4-1 L, 1-3 W, 2-0 W, 4-1 L, 3-4 W, 4-1 W, 2-0 L, 0-2 L, 1-3 W, 8-2 W, 1-0 L, 0-2 W, 2-0 W, 3-0 T, 4-4 (ot) W, 2-0 L, 3-4 W, 8-1 L, 2-3 L, 1-2 W, 5-2 W, 2-0 L, 2-3 L, 1-2 W, 2-0	Oct. 29 Nov. 6 Nov. 12 Nov. 15 Nov. 16 Sept. 20 Oct. 2 Oct. 7 Oct. 13 Oct. 19 Oct. 22 Oct. 29 Nov. 4 Nov. 10 Nov. 14 Nov. 14 Oct. 5 Oct. 12 Oct. 14 Oct. 20 Oct. 22 Nov. 5 Nov. 9 Nov. 12	North Carolina Duke Washington & Lee Roanoke @ Lynchburg @ 1964 (4-5-2, 0-Virginia Tech Roanoke Lynchburg Randolph-Macon N.C. State Maryland North Carolina Duke Washington & Lee Lynchburg @ Washington & Lee @ 1965 (3-6-1, 2-2 Virginia Tech Randolph-Macon Roanoke Lynchburg Duke North Carolina N.C. State Maryland Washington & Lee Randolph-Macon Roanoke Lynchburg Uke North Carolina N.C. State Maryland Washington & Lee Randolph-Macon @ 1966 (0-10, 0-2 Virginia Tech Eastern Mennonite Randolph-Macon	4 ACC) A H A A A A H A A A A H A A A A H A A A H A A A H A A H A A H A A H A	T, 2-2 (ot) W, 3-2 W, 3-1 W, 3-0 W, 1-0 W, 5-0 W, 3-2 L, 0-2 W, 2-1 L, 1-4 L, 0-2 L, 1-2 L, 0-2 W, 3-1 T, 1-1 (ot) T, 2-2 (ot) L, 0-2 W, 2-1 T, 0-0 L, 1-2 W, 4-3 L, 0-1 W, 6-0 L, 0-2 L, 0-1
Oct. 16 Oct. 22 Oct. 27 Nov. 8 Nov. 10 Nov. 12 Nov. 17 Nov. 22 Sept. 30 Oct. 6 Oct. 10 Oct. 14 Oct. 22 Oct. 24 Oct. 28 Nov. 3 Nov. 12 Nov. 21 Oct. 6 Oct. 10 Oct. 12 Oct. 20 Oct. 2	Baltimore North Carolina High Point Frostburg Teachers Roanoke Duke Maryland Richmond Profes. Inst. 1949 (5-5) Duke Washington & Lee Richmond Profes. Inst. Maryland Richmond Profes. Inst. Karyland Richmond Profes. Inst. Roanoke North Carolina Washington & Lee Frostburg Teachers N.C. State 1950 (4-5-1) Frostburg Teachers Roanoke Washington & Lee Maryland N.C. State North Carolina Richmond Profes. Inst. Duke Washington & Lee Richmond Profes. Inst. Duke Washington & Lee Richmond Profes. Inst. Duke Roanoke	НАНАННАА АНАННАНАН НННАНАННАА АА	T, 0-0 (2ot) L, 0-3 L, 0-2 L, 0-5 W, 1-0 L, 1-3 L, 0-5 W, 6-0 L, 0-2 W, 3-1 W, 9-0 L, 1-10 W, 3-1 L, 0-1 L, 0-1 W, 1-0 L, 1-2 L, 1-6 W, 3-0 T, 1-1 L, 1-3 W, 5-4 L, 1-2 W, 7-0 L, 2-3 L, 2-3 W, 3-1 L, 2-5 W, 8-3	Oct. 9 Oct. 20 Oct. 26 Oct. 30 Nov. 2 Nov. 7 Nov. 8 Nov. 13 Oct. 1 Oct. 9 Oct. 18 Oct. 25 Nov. 2 Nov. 9 Nov. 13 Nov. 18 Oct. 1 Oct. 10 Oct. 14 Oct. 17 Oct. 18 Oct. 24 Oct. 28 Oct. 31 Nov. 13 Oct. 2 Oct. 10 Oct. 19 Oct. 2 Oct. 21	Lynchburg Washington & Lee Navy Duke Frostburg Teachers Baltimore N.C. State North Carolina Maryland 1957 (5-2-1, 2-1-1) Lynchburg VMI Duke Maryland N.C. State Georgetown North Carolina Washington & Lee 1958 (5-4, 1-3 A Lynchburg VMI Randolph-Macon North Carolina N.C. State Duke Maryland Georgetown Vorth Carolina N.C. State Duke Maryland Georgetown Washington & Lee 1959 (3-4-2, 2-2 Lynchburg North Carolina N.C. State Novy	А А Н Н А А А Н Н Н А А Н Н Н А А А А А А А Н Н Н А А А Н Н Н А А А Н Н Н А А А Н Н Н А А А Н Н Н А А А Н Н Н А А А Н Н Н А А А Н Н Н А А А А Н Н Н А А А Н Н Н А А А Н Н Н А А А Н Н Н А А А Н Н Н А А А Н Н Н А А А Н Н Н А А А Н Н Н А А А А Н Н Н А А А А Н Н Н А А А А Н Н Н А А А А Н Н Н А А А А Н Н Н А А А А Н Н Н А А А А Н Н Н А	W, 4-1 L, 1-3 W, 2-0 W, 4-1 L, 3-4 W, 4-1 W, 2-0 L, 0-2 L, 1-3 W, 8-2 W, 1-0 L, 0-2 W, 2-0 W, 3-0 T, 4-4 (ot) W, 5-4 W, 8-1 L, 2-3 L, 3-4 W, 7-3 L, 1-2 W, 2-0 L, 2-4 L, 2-3 W, 2-1 L, 1-2 (ot)	Oct. 29 Nov. 6 Nov. 12 Nov. 15 Nov. 16 Sept. 20 Oct. 2 Oct. 7 Oct. 13 Oct. 19 Oct. 22 Oct. 29 Nov. 4 Nov. 10 Nov. 14 Nov. 14 Oct. 5 Oct. 12 Oct. 14 Oct. 20 Oct. 22 Oct. 27 Nov. 2 Nov. 2 Nov. 2 Nov. 5 Nov. 9 Nov. 12 Oct. 4 Oct. 7 Oct. 11 Oct. 18	North Carolina Duke Washington & Lee Roanoke @ Lynchburg @ 1964 (4-5-2, 0-Virginia Tech Roanoke Lynchburg Randolph-Macon N.C. State Maryland North Carolina Duke Washington & Lee Lynchburg @ Washington & Lee Lynchburg @ Washington & Lee @ 1965 (3-6-1, 2-2 Virginia Tech Randolph-Macon Roanoke Lynchburg Duke North Carolina N.C. State Maryland Washington & Lee Randolph-Macon @ 1966 (0-10, 0-4 Virginia Tech Eastern Mennonite Randolph-Macon Lynchburg	4 ACC) 5 ACC) 6 A A A A A A A A A A A A A A A A A A A	T, 2-2 (ot) W, 3-2 W, 3-1 W, 3-0 W, 1-0 W, 5-0 W, 3-2 L, 0-2 W, 2-1 L, 1-4 L, 0-2 L, 1-2 L, 0-2 W, 3-1 T, 1-1 (ot) T, 2-2 (ot) L, 0-2 W, 2-1 T, 0-0 L, 1-2 W, 4-3 L, 0-1 W, 6-0 L, 0-2 L, 0-1 L, 0-1 L, 0-1 L, 0-1 L, 0-1 L, 0-3
Oct. 16 Oct. 22 Oct. 27 Nov. 8 Nov. 10 Nov. 12 Nov. 17 Nov. 22 Sept. 30 Oct. 6 Oct. 10 Oct. 14 Oct. 22 Oct. 24 Nov. 3 Nov. 12 Nov. 21 Oct. 6 Oct. 9 Oct. 25 Oct. 27 Nov. 2 Nov. 15 Nov. 20 Oct. 9	Baltimore North Carolina High Point Frostburg Teachers Roanoke Duke Maryland Richmond Profes. Inst. 1949 (5-5) Duke Washington & Lee Richmond Profes. Inst. Maryland Richmond Profes. Inst. Roanoke North Carolina Washington & Lee Frostburg Teachers N.C. State 1950 (4-5-1) Frostburg Teachers Roanoke Washington & Lee Maryland N.C. State North Carolina Richmond Profes. Inst. Duke Washington & Lee Maryland N.C. State North Carolina Richmond Profes. Inst. Duke Washington & Lee Richmond Profes. Inst.	НАНАННАА АНАННАНАН НННАНАННАА А	T, O-0 (2ot) L, O-3 L, O-2 L, O-5 W, 1-0 L, 1-3 L, O-5 W, 6-0 L, O-2 W, 3-1 W, 9-0 L, 1-10 W, 3-1 L, O-1 L, O-1 L, O-1 L, 1-6 W, 3-0 T, 1-1 L, 1-3 W, 5-4 L, 1-2 W, 7-0 L, 2-3 L, 2-3 W, 3-1	Oct. 9 Oct. 20 Oct. 26 Oct. 30 Nov. 2 Nov. 7 Nov. 8 Nov. 13 Oct. 1 Oct. 9 Oct. 18 Oct. 25 Nov. 2 Nov. 13 Nov. 18 Oct. 1 Oct. 10 Oct. 14 Oct. 17 Oct. 18 Oct. 24 Oct. 28 Oct. 31 Nov. 13	Lynchburg Washington & Lee Navy Duke Frostburg Teachers Baltimore N.C. State North Carolina Maryland 1957 (5-2-1, 2-1-1) Lynchburg VMI Duke Maryland N.C. State Georgetown North Carolina Washington & Lee 1958 (5-4, 1-3 A Lynchburg VMI Randolph-Macon North Carolina N.C. State Duke Maryland Georgetown Washington & Lee 1959 (3-4-2, 2-2 Lynchburg VMI Randolph-Macon North Carolina N.C. State Duke Maryland Georgetown Washington & Lee	ААНННАААН НААНННА АСС) Н Н Н АСС) Н Н Н АСС) Н Н Н	W, 4-1 L, 1-3 W, 2-0 W, 4-1 L, 3-4 W, 4-1 W, 2-0 L, 0-2 L, 1-3 W, 8-2 W, 1-0 L, 0-2 W, 2-0 W, 3-0 T, 4-4 (ot) W, 2-0 L, 3-4 W, 8-1 L, 2-3 L, 1-2 W, 5-2 W, 2-0 L, 2-3 L, 1-2 W, 2-0	Oct. 29 Nov. 6 Nov. 12 Nov. 15 Nov. 16 Sept. 20 Oct. 2 Oct. 7 Oct. 13 Oct. 19 Oct. 22 Oct. 29 Nov. 4 Nov. 10 Nov. 14 Nov. 14 Oct. 5 Oct. 12 Oct. 14 Oct. 20 Oct. 22 Nov. 5 Nov. 9 Nov. 12	North Carolina Duke Washington & Lee Roanoke @ Lynchburg @ 1964 (4-5-2, 0-Virginia Tech Roanoke Lynchburg Randolph-Macon N.C. State Maryland North Carolina Duke Washington & Lee Lynchburg @ Washington & Lee @ 1965 (3-6-1, 2-2 Virginia Tech Randolph-Macon Roanoke Lynchburg Duke North Carolina N.C. State Maryland Washington & Lee Randolph-Macon Roanoke Lynchburg Uke North Carolina N.C. State Maryland Washington & Lee Randolph-Macon @ 1966 (0-10, 0-2 Virginia Tech Eastern Mennonite Randolph-Macon	4 ACC) A H A A A A H A A A A H A A A A H A A A H A A A H A A H A A H A A H A	T, 2-2 (ot) W, 3-2 W, 3-1 W, 3-0 W, 1-0 W, 5-0 W, 3-2 L, 0-2 W, 2-1 L, 1-4 L, 0-2 L, 1-2 L, 0-2 W, 3-1 T, 1-1 (ot) T, 2-2 (ot) L, 0-2 W, 2-1 T, 0-0 L, 1-2 W, 4-3 L, 0-1 W, 6-0 L, 0-2 L, 0-1
Oct. 16 Oct. 22 Oct. 27 Nov. 8 Nov. 10 Nov. 12 Nov. 17 Nov. 22 Sept. 30 Oct. 6 Oct. 10 Oct. 14 Oct. 22 Oct. 24 Nov. 3 Nov. 12 Nov. 21 Oct. 6 Oct. 9 Oct. 12 Oct. 25 Oct. 27 Nov. 2 Nov. 10 Nov. 15 Nov. 20 Oct. 18 Oct. 18 Oct. 18 Oct. 25 Oct. 27 Nov. 10 Nov. 10 Nov. 15 Nov. 20	Baltimore North Carolina High Point Frostburg Teachers Roanoke Duke Maryland Richmond Profes. Inst. 1949 (5-5) Duke Washington & Lee Richmond Profes. Inst. Maryland Richmond Profes. Inst. Roanoke North Carolina Washington & Lee Frostburg Teachers N.C. State 1950 (4-5-1) Frostburg Teachers Roanoke Washington & Lee Maryland N.C. State North Carolina Richmond Profes. Inst. Duke Washington & Lee Richmond Profes. Inst. Duke Roanoke Washington & Lee Richmond Profes. Inst. Duke Roanoke Washington & Lee Richmond Profes. Inst. Lee Richmond Profes. Inst. Lee Roanoke Washington & Lee Roanoke Washington & Lee North Carolina Towson State	НАНАННАА АНАННАНАНА НННАНАННАА АААНА	T, O-0 (2ot) L, O-3 L, O-2 L, O-5 W, 1-0 L, 1-3 L, O-5 W, 6-0 L, O-2 W, 3-1 W, 9-0 L, 1-10 W, 3-1 L, O-1 L, O-1 L, O-1 L, O-1 L, O-1 L, 1-6 W, 3-0 T, 1-1 L, 1-3 W, 5-4 L, 1-2 W, 7-0 L, 2-3 L, 2-3 W, 3-1 L, 2-5 W, 8-3 L, 1-2 L, 1-2 (ot) L, O-2	Oct. 9 Oct. 20 Oct. 26 Oct. 30 Nov. 2 Nov. 7 Nov. 8 Nov. 13 Oct. 1 Oct. 9 Oct. 18 Oct. 25 Nov. 2 Nov. 13 Nov. 18 Oct. 1 Oct. 10 Oct. 14 Oct. 10 Oct. 14 Oct. 24 Oct. 28 Oct. 31 Nov. 13 Oct. 21 Oct. 31 Nov. 6	Lynchburg Washington & Lee Navy Duke Frostburg Teachers Baltimore N.C. State North Carolina Maryland 1957 (5-2-1, 2-1-1) Lynchburg VMI Duke Maryland N.C. State Georgetown North Carolina Washington & Lee 1958 (5-4, 1-3 A Lynchburg VMI Randolph-Macon North Carolina N.C. State Duke Maryland Georgetown Washington & Lee 1959 (3-4-2, 2-2 Lynchburg North Carolina N.C. State Duke Maryland Georgetown Washington & Lee 1959 (3-4-2, 2-2 Lynchburg North Carolina N.C. State Navy Maryland Georgetown VMI	А А Н Н Н А А А Н Н Н А А Н Н Н А А А С С) Н Н А А А С С) Н Н Н А А А С С) Н Н А А А С С) Н Н А А А С С) Н Н Н А А А С С) Н Н А А А С С) Н Н Н А А А С С) Н Н Н А А А С С) Н Н А А А С С) Н Н Н А А А А С С) Н Н Н А А А А А А А А А А А А А А А А	W, 4-1 L, 1-3 W, 2-0 W, 4-1 L, 3-4 W, 4-1 W, 2-0 L, 0-2 L, 1-3 W, 8-2 W, 1-0 L, 0-2 W, 2-0 W, 3-0 T, 4-4 (ot) W, 5-4 W, 8-1 L, 2-3 L, 1-2 W, 5-2 W, 2-0 L, 2-4 L, 2-3 W, 2-1 L, 1-5 T, 1-1 (2ot) W, 4-0	Oct. 29 Nov. 6 Nov. 12 Nov. 15 Nov. 16 Sept. 20 Oct. 2 Oct. 7 Oct. 13 Oct. 19 Oct. 22 Oct. 29 Nov. 4 Nov. 10 Nov. 14 Nov. 14 Oct. 5 Oct. 12 Oct. 14 Oct. 20 Oct. 27 Nov. 2 Nov. 5 Nov. 9 Nov. 12 Oct. 4 Oct. 7 Oct. 11 Oct. 18 Oct. 24 Oct. 27 Oct. 21	North Carolina Duke Washington & Lee Roanoke @ Lynchburg @ 1964 (4-5-2, 0-Virginia Tech Roanoke Lynchburg Randolph-Macon N.C. State Maryland North Carolina Duke Washington & Lee Lynchburg @ Washington & Lee @ 1965 (3-6-1, 2-2 Virginia Tech Randolph-Macon Roanoke Lynchburg Duke North Carolina N.C. State Maryland Washington & Lee @ 1966 (0-10, 0-4 Virginia Tech Eastern Mennonite Randolph-Macon Lynchburg Roanoke N.C. State Lee Randolph-Macon Lynchburg Roanoke N.C. State Rorth Carolina N.C. State Lee Rorth Carolina Roanoke N.C. State N.C. State North Carolina	4 ACC) A H A A A A H A A A A A A A A A A A A A	T, 2-2 (ot) W, 3-2 W, 3-1 W, 3-0 W, 1-0 W, 5-0 W, 3-2 L, 0-2 W, 2-1 L, 1-4 L, 0-2 L, 1-2 L, 0-2 W, 3-1 T, 1-1 (ot) T, 2-2 (ot) L, 0-2 W, 2-1 T, 0-0 L, 1-2 W, 4-3 L, 0-1 W, 6-0 L, 0-2 L, 0-1 L, 0-1 L, 0-1 L, 0-1 L, 0-1 L, 0-1 L, 0-3 L, 4-6 L, 2-5 L, 0-4
Oct. 16 Oct. 22 Oct. 27 Nov. 8 Nov. 10 Nov. 12 Nov. 17 Nov. 22 Sept. 30 Oct. 6 Oct. 10 Oct. 14 Oct. 22 Oct. 24 Oct. 22 Nov. 21 Oct. 6 Oct. 12 Oct. 20 Oct. 30 Oct. 12 Oct. 18 Oct. 25 Nov. 1	Baltimore North Carolina High Point Frostburg Teachers Roanoke Duke Maryland Richmond Profes. Inst. 1949 (5-5) Duke Washington & Lee Richmond Profes. Inst. Maryland Richmond Profes. Inst. Koanoke North Carolina Washington & Lee Frostburg Teachers N.C. State 1950 (4-5-1) Frostburg Teachers Roanoke Washington & Lee Maryland N.C. State North Carolina Richmond Profes. Inst. Duke Washington & Lee Maryland Richmond Profes. Inst. Duke Washington & Lee Roanoke Washington & Lee Roanoke Washington & Lee Roanoke Washington & Lee North Carolina Towson State Frostburg Teachers	НАНАННАА АНАННАНАНА НННАНАННАА АААНАН	T, O-0 (2ot) L, O-3 L, O-2 L, O-5 W, 1-0 L, 1-3 L, O-5 W, 6-0 L, O-2 W, 3-1 W, 9-0 L, 1-10 W, 3-1 L, O-1 L, O-1 W, 1-0 L, 1-2 L, 1-6 W, 3-0 T, 1-1 L, 1-3 W, 5-4 L, 1-2 W, 7-0 L, 2-3 L, 2-3 W, 3-1 L, 2-5 W, 8-3 L, 1-2 L, 1-2 (ot) L, O-2 T, 2-2 T, 2-2	Oct. 9 Oct. 20 Oct. 26 Oct. 30 Nov. 2 Nov. 7 Nov. 8 Nov. 13 Oct. 1 Oct. 9 Oct. 18 Oct. 25 Nov. 9 Nov. 13 Nov. 18 Oct. 10 Oct. 14 Oct. 17 Oct. 18 Oct. 24 Oct. 28 Oct. 31 Nov. 13 Oct. 2 Oct. 31 Nov. 13	Lynchburg Washington & Lee Navy Duke Frostburg Teachers Baltimore N.C. State North Carolina Maryland 1957 (5-2-1, 2-1-1) Lynchburg VMI Duke Maryland N.C. State Georgetown North Carolina Washington & Lee 1958 (5-4, 1-3 A Lynchburg VMI Randolph-Macon North Carolina N.C. State Duke Maryland Georgetown Washington & Lee 1959 (3-4-2, 2-2 Lynchburg North Carolina N.C. State Duke Maryland Georgetown Washington & Lee 1959 (3-4-2, 2-2 Lynchburg North Carolina N.C. State Navy Maryland Georgetown VMI Duke	А А Н Н Н А А А Н Н Н А А А Н Н Н А А А Н Н Н А А А Н А А А Н А А А Н А А А В А СО В В В В В В В В В В В В В В В В В В	W, 4-1 L, 1-3 W, 2-0 W, 4-1 L, 3-4 W, 4-1 W, 2-0 L, 0-2 L, 1-3 W, 8-2 W, 1-0 L, 0-2 W, 2-0 W, 3-0 T, 4-4 (ot) W, 5-4 W, 8-1 L, 2-3 L, 3-4 W, 7-3 L, 1-2 W, 5-2 W, 2-0 L, 2-4 L, 2-3 W, 2-1 L, 1-2 (ot) L, 1-5 T, 1-1 (2ot) W, 3-2	Oct. 29 Nov. 6 Nov. 12 Nov. 15 Nov. 16 Sept. 20 Oct. 2 Oct. 7 Oct. 13 Oct. 19 Oct. 22 Oct. 29 Nov. 4 Nov. 10 Nov. 14 Nov. 14 Oct. 5 Oct. 12 Oct. 14 Oct. 20 Oct. 22 Oct. 27 Nov. 2 Nov. 5 Nov. 9 Nov. 12 Oct. 4 Oct. 7 Oct. 11 Oct. 18 Oct. 24 Oct. 27 Oct. 18 Oct. 24 Oct. 27 Oct. 18 Oct. 24 Oct. 27 Oct. 37 Oct. 18 Oct. 24 Oct. 27 Oct. 28 Nov. 3	North Carolina Duke Washington & Lee Roanoke @ Lynchburg @ 1964 (4-5-2, 0-Virginia Tech Roanoke Lynchburg Randolph-Macon N.C. State Maryland North Carolina Duke Washington & Lee Lynchburg @ Washington & Lee Lynchburg @ Washington & Lee @ 1965 (3-6-1, 2-2 Virginia Tech Randolph-Macon Roanoke Lynchburg Duke North Carolina N.C. State Maryland Washington & Lee Randolph-Macon @ 1966 (0-10, 0-4 Virginia Tech Eastern Mennonite Randolph-Macon Lynchburg Roanoke N.C. State North Carolina Lock State North Carolina Lock State North Carolina Duke	4 ACC) 6 A A A A A A A A A A A A A A A A A A A	T, 2-2 (ot) W, 3-2 W, 3-1 W, 3-0 W, 1-0 W, 5-0 W, 3-2 L, 0-2 W, 2-1 L, 1-4 L, 0-2 L, 1-2 L, 0-2 W, 3-1 T, 1-1 (ot) T, 2-2 (ot) L, 0-2 W, 2-1 T, 0-0 L, 1-2 W, 4-3 L, 0-1 W, 6-0 L, 0-2 L, 0-1 L, 0-1 L, 0-1 L, 0-1 L, 0-1 L, 1-3 L, 0-3 L, 4-6 L, 2-5 L, 0-4 L, 1-3
Oct. 16 Oct. 22 Oct. 27 Nov. 8 Nov. 10 Nov. 12 Nov. 17 Nov. 22 Sept. 30 Oct. 6 Oct. 10 Oct. 14 Oct. 22 Oct. 24 Nov. 3 Nov. 12 Nov. 21 Oct. 6 Oct. 9 Oct. 12 Oct. 25 Oct. 27 Nov. 2 Nov. 10 Nov. 15 Nov. 20 Oct. 18 Oct. 18 Oct. 18 Oct. 25 Oct. 27 Nov. 10 Nov. 10 Nov. 15 Nov. 20	Baltimore North Carolina High Point Frostburg Teachers Roanoke Duke Maryland Richmond Profes. Inst. 1949 (5-5) Duke Washington & Lee Richmond Profes. Inst. Maryland Richmond Profes. Inst. Roanoke North Carolina Washington & Lee Frostburg Teachers N.C. State 1950 (4-5-1) Frostburg Teachers Roanoke Washington & Lee Maryland N.C. State North Carolina Richmond Profes. Inst. Duke Washington & Lee Richmond Profes. Inst. Duke Roanoke Washington & Lee Richmond Profes. Inst. Duke Roanoke Washington & Lee Richmond Profes. Inst. Lee Richmond Profes. Inst. Lee Roanoke Washington & Lee Roanoke Washington & Lee North Carolina Towson State	НАНАННАА АНАННАНАНА НННАНАННАА АААНА	T, O-0 (2ot) L, O-3 L, O-2 L, O-5 W, 1-0 L, 1-3 L, O-5 W, 6-0 L, O-2 W, 3-1 W, 9-0 L, 1-10 W, 3-1 L, O-1 L, O-1 L, O-1 L, O-1 L, O-1 L, 1-6 W, 3-0 T, 1-1 L, 1-3 W, 5-4 L, 1-2 W, 7-0 L, 2-3 L, 2-3 W, 3-1 L, 2-5 W, 8-3 L, 1-2 L, 1-2 (ot) L, O-2	Oct. 9 Oct. 20 Oct. 26 Oct. 30 Nov. 2 Nov. 7 Nov. 8 Nov. 13 Oct. 1 Oct. 9 Oct. 18 Oct. 25 Nov. 2 Nov. 13 Nov. 18 Oct. 1 Oct. 10 Oct. 14 Oct. 10 Oct. 14 Oct. 24 Oct. 28 Oct. 31 Nov. 13 Oct. 21 Oct. 31 Nov. 6	Lynchburg Washington & Lee Navy Duke Frostburg Teachers Baltimore N.C. State North Carolina Maryland 1957 (5-2-1, 2-1-1) Lynchburg VMI Duke Maryland N.C. State Georgetown North Carolina Washington & Lee 1958 (5-4, 1-3 A Lynchburg VMI Randolph-Macon North Carolina N.C. State Duke Maryland Georgetown Washington & Lee 1959 (3-4-2, 2-2 Lynchburg North Carolina N.C. State Duke Maryland Georgetown Washington & Lee 1959 (3-4-2, 2-2 Lynchburg North Carolina N.C. State Navy Maryland Georgetown VMI	AAHHHAAAHHHH ACCHHHAAAHAAAAAACCAAAAAAAAA	W, 4-1 L, 1-3 W, 2-0 W, 4-1 L, 3-4 W, 4-1 W, 2-0 L, 0-2 L, 1-3 W, 8-2 W, 1-0 L, 0-2 W, 2-0 W, 3-0 T, 4-4 (ot) W, 5-4 W, 8-1 L, 2-3 L, 1-2 W, 5-2 W, 2-0 L, 2-4 L, 2-3 W, 2-1 L, 1-5 T, 1-1 (2ot) W, 4-0	Oct. 29 Nov. 6 Nov. 12 Nov. 15 Nov. 16 Sept. 20 Oct. 2 Oct. 7 Oct. 13 Oct. 19 Oct. 22 Oct. 29 Nov. 4 Nov. 10 Nov. 14 Nov. 14 Oct. 5 Oct. 12 Oct. 14 Oct. 20 Oct. 27 Nov. 2 Nov. 5 Nov. 9 Nov. 12 Oct. 4 Oct. 7 Oct. 11 Oct. 18 Oct. 24 Oct. 27 Oct. 21	North Carolina Duke Washington & Lee Roanoke @ Lynchburg @ 1964 (4-5-2, 0-Virginia Tech Roanoke Lynchburg Randolph-Macon N.C. State Maryland North Carolina Duke Washington & Lee Lynchburg @ Washington & Lee @ 1965 (3-6-1, 2-2 Virginia Tech Randolph-Macon Roanoke Lynchburg Duke North Carolina N.C. State Maryland Washington & Lee @ 1966 (0-10, 0-4 Virginia Tech Eastern Mennonite Randolph-Macon Lynchburg Roanoke N.C. State Lee Randolph-Macon Lynchburg Roanoke N.C. State Rorth Carolina N.C. State Lee Rorth Carolina Roanoke N.C. State N.C. State North Carolina	4 ACC) A H A A A A H A A A A A A A A A A A A A	T, 2-2 (ot) W, 3-2 W, 3-1 W, 3-0 W, 1-0 W, 5-0 W, 3-2 L, 0-2 W, 2-1 L, 1-4 L, 0-2 L, 1-2 L, 0-2 W, 3-1 T, 1-1 (ot) T, 2-2 (ot) L, 0-2 W, 2-1 T, 0-0 L, 1-2 W, 4-3 L, 0-1 W, 6-0 L, 0-2 L, 0-1 L, 0-1 L, 0-1 L, 0-1 L, 0-1 L, 0-1 L, 0-3 L, 4-6 L, 2-5 L, 0-4



	1967 (3-9, 0-4	ACC)		I	1973 (6-7, 1-4	ACC)		I	1978 (9-2-2, 3	-2 ACC)	
Sent 26	Eastern Mennonite	A	W, 5-1	Sent 26	George Mason	Н	W, 3-2	Sept. 16		Н	W, 4-0
Oct. 2	Virginia Tech	Ĥ	W, 2-1	Sept. 28	Old Dominion	H	W, 4-1	Sept. 10		A	W, 6-0
Oct. 2	Lynchburg	H	L, 0-4	Oct. 5	Maryland	A	L, 1-3		St. Mary's, Md.	Ĥ	W, 3-1
Oct. 9	Maryland	A	L, 0-4	Oct. 9	Randolph-Macon	Ä	L, 0-2		Hampden-Sydney	Н	W, 3-1
Oct. 12	Randolph-Macon	Ĥ	L, 0-3	Oct. 14	N.C. State	Ā	L, 1-3		North Carolina	A	L, O-1
Oct. 12	Duke	A	L, 1-2	Oct. 14	Duke	A	W, 2-0	Oct. 7	Lynchburg	Ā	T, 1-1 (ot)
Oct. 20	Roanoke	N1	L, 0-1	Oct. 10	North Carolina	Ĥ	L, O-1	Oct. 7	Duke	Ĥ	W, 4-2 (ot)
Oct. 27	N.C. State	H	L, 2-4	Oct. 25	Hampden-Sydney	A	W, 4-3	Oct. 13	Virginia Tech	H	W, 1-0
Oct. 27	North Carolina	H	L, 2-3	Oct. 23	William & Mary	Ĥ	W, 4-1	Oct. 21	James Madison	Н.	T , 1-1 (ot)
Nov. 7	Washington & Lee	H	L, 2-4	Nov. 3	Navy	A	L, 1-3	Oct. 29	N.C. State	Н	W, 1-0
Nov. 10	Eastern Mennonite @	N5	L, 2-4 L, 4-5	Nov. 6	Virginia Wesleyan	Н	L, 1-3 W, 3-0	Nov. 3	Clemson	A	L, 0-2
Nov. 10	VMI @	A	U, 4-0	Nov. 9	Clemson	H	L, O-5	Nov. 4	Davidson	Ā	W, 2-0
1400. 11	V1.11 @	^	vv, 4-0	Nov. 13	George Mason @	N6	L, 1-3	Nov. 11	Maryland	Ĥ	W, 3-1
	1968 (4-5-1, 1-3-1	ACC)		1101.15	ocorge riason @	110	L, 1 3	1101.11	i idi yidi id		**, 5 1
Oct. 2	Virginia Tech	A	W, 2-1		1974 (5-4-3, 3-	2 ACC)			1979 (12-4-1, 3-	-1-1 ACC)	
Oct. 4	Eastern Mennonite	Н	L, 2-4	Oct. 1	George Mason	Α Α	L, 0-2	Sept. 9	Guilford	Н	W, 3-0
Oct. 7	Randolph-Macon	H	W, 4-1	Oct. 4	Maryland	Н	L, O-1	Sept. 12	Hampden-Sydney	A	W, 2-0
Oct. 9	VMI	A	W, 2-0	Oct. 7	Randolph-Macon	H	T, 3-3	Sept. 15	Maryland	A	W, 1-0
Oct. 15	William & Mary	Α	L, 1-2	Oct. 13	Clemson	Α	L, 0-4	Sept. 19	Baltimore	Н	W, 2-1 (ot)
Oct. 18	Duke	Н	W, 8-2	Oct. 15	North Carolina	Α	W, 2-0	Sept. 24		Н	W, 3-0
Oct. 22	Clemson	Н	T, 2-2 (ot)	Oct. 18	Duke	Н	W, 2-0	Sept. 28			W, 1-0
Oct. 24	N.C. State	Α	L, 1-2	Oct. 23	Old Dominion	Α	W, 4-3		Old Dominion		L, O-1
Oct. 25	North Carolina	Α	L, 0-3	Oct. 24	Virginia Wesleyan	Α	T, 1-1	Oct. 6	Duke	Α	W, 2-1
Oct. 29	Maryland	Н	L, 0-5	Oct. 30	William & Mary	Α	T, 1-1	Oct. 13	William & Mary	Н	W, 2-1
				Nov. 2	Navy	Н	L, 2-3	Oct. 17	North Carolina	Н	T, 1-1 (ot)
	1969 (9-1-2, 4-	0-1)		Nov. 5	Hampden-Sydney	Н	W, 4-1	Oct. 20	Towson State	Н	W, 1-0
	ACC CHAMPIC			Nov. 8	N.C. State	Н	W, 4-0	Oct. 24	James Madison	Α	L, 1-2
Oct. 1	VMI	Н	W, 5-0					Oct. 27	N.C. State	Α	W, 2-1
Oct. 5	Clemson	Н	W, 1-0 (ot)		1975 (5-8, 0-5	ACC)		Oct. 30	Virginia Tech	Α	W, 3-1
Oct. 10	Washington & Lee	Α	W, 2-1 (ot)	Sept. 19	Davidson	Н	W, 3-1	Nov. 2	Clemson	Н	L, 0-2
Oct. 15	William & Mary	Н	W, 2-0	Sept. 25	Washington & Lee	Н	W, 5-0	Nov. 7	Lynchburg	Н	W, 2-0
Oct. 17	Duke	Α	W, 2-0	Oct. 3	Baltimore	Н	L, O-1	Nov. 20	American \$	Н	L, O-1
Oct. 20	Randolph-Macon	Н	W, 2-1	Oct. 7	George Mason	Н	W, 1-0				
Oct. 23	N.C. State	Н	W, 5-1	(forf.)					1980 (8-9-1, 2-		
Oct. 24	North Carolina	Н	W, 1-0	Oct. 12	Virginia Tech	Н	W, 2-1	Sept. 3	Hampden-Sydney	Н	W, 5-1
Oct. 28	Maryland	A	T, 2-2	Oct. 17	Duke	Α	L, 2-3	Sept. 7	Davis & Elkins	Н	W, 3-0
Oct. 30	Virginia Tech	Н	W, 2-0	Oct. 21	North Carolina	A	L, 2-4	Sept. 12	Maryland	H	W, 2-1
Nov. 17	Maryland \$	A H	L, 0-5 T, 0-0	Oct. 25	Maryland Randolph-Macon	A A	L, 1-6 L, 0-4	Sept. 14	Lynchburg VMI	A A	L, 1-2
Nov. 19	Roanoke @	н	1, 0-0	Oct. 29 Nov. 2	N.C. State	A				A	W, 6-1
	1970 (8-2-1, 3-1	۸۵۵۱		Nov. 2	Hampden-Sydney	A	L, 1-2 W, 3-0		Wake Forest West Virginia	N9	W, 3-1 W, 2-1
	ACC CHAMPIC			Nov. 7	Clemson	Н	L, 0-2		William & Mary	A9	L, O-3
Oct. 1	VMI	A	W, 4-0	Nov. 14	Navy	A	L, 1-2	Oct. 4	James Madison	H	L, 0-3 L, 0-1
Oct. 7	Hampden-Sydney	Ĥ	W, 8-0	1100.14	INAVY	^	L, I-Z	Oct. 4	Akron	Н	L, O-1
Oct. 7	William & Mary	A	T, 2-2 (ot)		1976 (8-6-2, 2-2	2-1 ACC)		Oct. 12	North Carolina	A	L, 0-2
Oct. 11	Washington & Lee	H	W. 7-0	Sept. 11	Adelphi	N7	L, 1-3	Oct. 18	Connecticut (1)	A	L, 0-4
Oct. 13	North Carolina	A	W, 1-0	Sept. 12	Old Dominion	N7	W, 2-1	Oct. 21	Virginia Tech	Ĥ	W, 3-0
Oct. 18	Maryland	Н	L, 2-3	Sept. 17	James Madison	N8	L, 2-5	Oct. 25	N.C. State	Н	L, 1-3
Oct. 20	Randolph-Macon	Α	L, 0-1	Sept. 18	Rollins	N8	L, 2-3 (ot)	Oct. 29	Baltimore	Α	W, 2-1
Oct. 23	Duke	Н	W, 2-1		Hampden-Sydney	Н	W, 2-0	Nov. 1	Duke (14)	Н	T, 2-2 (ot)
Oct. 26	Virginia Tech	Α	W, 3-2	Oct. 2	Richmond	Н	W, 10-0	Nov. 9	Clemson		L, 0-4
Nov. 1	Clemson							1	Old Dominion @	A	
Nov. 14	William & Mary @	Α	W, 2-1	Oct. 6	Washington & Lee	Α	W, 4-0	Nov. 16		A A	L, 0-2
		A H	W, 2-1 W, 2-1	Oct. 6 Oct. 9	Washington & Lee Randolph-Macon	A H	W, 4-0 L, 0-1	Nov. 16			L, 0-2
	Trimari a riary e							Nov. 16	1981 (10-6-2, 2	А	L, 0-2
	1971 (7-5-1, 1-3-1	Н		Oct. 9	Randolph-Macon	Н	L, O-1	Nov. 16 Sept. 9	Ü	А	L, 0-2 W, 5-0
Sept. 26		Н		Oct. 9 Oct. 12	Randolph-Macon North Carolina	H A	L, O-1 L, 1-2	Sept. 9	1981 (10-6-2, 2	A 2-4 ACC)	W, 5-0 W, 1-0
Oct. 1	1971 (7-5-1, 1-3-1 Roanoke Old Dominion	Н АСС) Н Н	W, 2-1 W, 5-1 W, 11-0	Oct. 9 Oct. 12 Oct. 15 Oct. 19 Oct. 23	Randolph-Macon North Carolina Duke George Mason Maryland	H A H A H	L, 0-1 L, 1-2 W, 3-1 T, 0-0 T, 2-2	Sept. 9 Sept. 12 Sept. 17	1981 (10-6-2, 2 VMI Maryland VCU	A 2-4 ACC) H A H	W, 5-0 W, 1-0 T, 1-1 (ot)
Oct. 1 Oct. 5	1971 (7-5-1, 1-3-1 Roanoke Old Dominion VMI	H ACC) H H H	W, 2-1 W, 5-1 W, 11-0 W, 3-0	Oct. 9 Oct. 12 Oct. 15 Oct. 19 Oct. 23 Oct. 30	Randolph-Macon North Carolina Duke George Mason Maryland N.C. State	H A H A H	L, 0-1 L, 1-2 W, 3-1 T, 0-0 T, 2-2 W, 3-0	Sept. 9 Sept. 12 Sept. 17 Sept. 20	1981 (10-6-2, 2 VMI Maryland VCU Wake Forest	A ACC) H A H H	W, 5-0 W, 1-0 T, 1-1 (ot) L, 1-2
Oct. 1 Oct. 5 Oct. 10	1971 (7-5-1, 1-3-1 Roanoke Old Dominion VMI Clemson	H ACC) H H H H	W, 2-1 W, 5-1 W, 11-0 W, 3-0 L, 1-5	Oct. 9 Oct. 12 Oct. 15 Oct. 19 Oct. 23 Oct. 30 Nov. 5	Randolph-Macon North Carolina Duke George Mason Maryland N.C. State Clemson	H A H A H H A	L, 0-1 L, 1-2 W, 3-1 T, 0-0 T, 2-2 W, 3-0 L, 0-3	Sept. 9 Sept. 12 Sept. 17 Sept. 20 Sept. 27	1981 (10-6-2, 2 VMI Maryland VCU Wake Forest North Carolina	A ACC) H A H H H	W, 5-0 W, 1-0 T, 1-1 (ot) L, 1-2 W, 3-2 (ot)
Oct. 1 Oct. 5 Oct. 10 Oct. 13	1971 (7-5-1, 1-3-1 Roanoke Old Dominion VMI Clemson Maryland	H ACC) H H H H	W, 2-1 W, 5-1 W, 11-0 W, 3-0 L, 1-5 W, 2-1	Oct. 9 Oct. 12 Oct. 15 Oct. 19 Oct. 23 Oct. 30 Nov. 5 Nov. 6	Randolph-Macon North Carolina Duke George Mason Maryland N.C. State Clemson Davidson	H	L, 0-1 L, 1-2 W, 3-1 T, 0-0 T, 2-2 W, 3-0 L, 0-3 W, 6-1	Sept. 9 Sept. 12 Sept. 17 Sept. 20 Sept. 27 Oct. 3	1981 (10-6-2, 2 VMI Maryland VCU Wake Forest North Carolina Marquette	A P-4 ACC) H A H H H N11	W, 5-0 W, 1-0 T, 1-1 (ot) L, 1-2 W, 3-2 (ot) W, 2-0
Oct. 1 Oct. 5 Oct. 10 Oct. 13 Oct. 18	1971 (7-5-1, 1-3-1) Roanoke Old Dominion VMI Clemson Maryland North Carolina	H H H H H A H	W, 2-1 W, 5-1 W, 11-0 W, 3-0 L, 1-5 W, 2-1 L, 0-1	Oct. 9 Oct. 12 Oct. 15 Oct. 19 Oct. 23 Oct. 30 Nov. 5	Randolph-Macon North Carolina Duke George Mason Maryland N.C. State Clemson	H A H A H H A	L, 0-1 L, 1-2 W, 3-1 T, 0-0 T, 2-2 W, 3-0 L, 0-3	Sept. 9 Sept. 12 Sept. 17 Sept. 20 Sept. 27 Oct. 3 Oct. 4	1981 (10-6-2, 2 VMI Maryland VCU Wake Forest North Carolina Marquette Akron	A P-4 ACC) H A H H H N111	W, 5-0 W, 1-0 T, 1-1 (ot) L, 1-2 W, 3-2 (ot) W, 2-0 L, 1-2
Oct. 1 Oct. 5 Oct. 10 Oct. 13 Oct. 18 Oct. 22	1971 (7-5-1, 1-3-1 Roanoke Old Dominion VMI Clemson Maryland North Carolina Duke	H H H H A H A	W, 2-1 W, 11-0 W, 3-0 L, 1-5 W, 2-1 L, 0-1 L, 1-2	Oct. 9 Oct. 12 Oct. 15 Oct. 19 Oct. 23 Oct. 30 Nov. 5 Nov. 6	Randolph-Macon North Carolina Duke George Mason Maryland N.C. State Clemson Davidson Navy	H A H A H	L, 0-1 L, 1-2 W, 3-1 T, 0-0 T, 2-2 W, 3-0 L, 0-3 W, 6-1	Sept. 9 Sept. 12 Sept. 17 Sept. 20 Sept. 27 Oct. 3 Oct. 4 Oct. 7	1981 (10-6-2, 2 VMI Maryland VCU Wake Forest North Carolina Marquette Akron James Madison	A P-4 ACC) H A H H H N11 A11	W, 5-0 W, 1-0 T, 1-1 (ot) L, 1-2 W, 3-2 (ot) W, 2-0 L, 1-2 W, 4-0
Oct. 1 Oct. 5 Oct. 10 Oct. 13 Oct. 18 Oct. 22 Oct. 27	1971 (7-5-1, 1-3-1 Roanoke Old Dominion VMI Clemson Maryland North Carolina Duke William & Mary	H H H H A H A H	W, 2-1 W, 5-1 W, 11-0 W, 3-0 L, 1-5 W, 2-1 L, 0-1 L, 1-2 W, 6-1	Oct. 9 Oct. 12 Oct. 15 Oct. 19 Oct. 23 Oct. 30 Nov. 5 Nov. 6 Nov. 13	Randolph-Macon North Carolina Duke George Mason Maryland N.C. State Clemson Davidson Navy	H A H A H H A A H H H A A H H	L, 0-1 L, 1-2 W, 3-1 T, 0-0 T, 2-2 W, 3-0 L, 0-3 W, 6-1 W, 2-1	Sept. 9 Sept. 12 Sept. 17 Sept. 20 Sept. 27 Oct. 3 Oct. 4 Oct. 7 Oct. 13	1981 (10-6-2, 2 VMI Maryland VCU Wake Forest North Carolina Marquette Akron James Madison Old Dominion	A P-4 ACC) H A H H H A11 A11 A H	W, 5-0 W, 1-0 T, 1-1 (ot) L, 1-2 W, 3-2 (ot) W, 2-0 L, 1-2 W, 4-0 W, 2-0
Oct. 1 Oct. 5 Oct. 10 Oct. 13 Oct. 18 Oct. 22 Oct. 27 Oct. 30	1971 (7-5-1, 1-3-1) Roanoke Old Dominion VMI Clemson Maryland North Carolina Duke William & Mary Virginia Tech	H H H H H A H A H	W, 2-1 W, 5-1 W, 11-0 W, 3-0 L, 1-5 W, 2-1 L, 0-1 L, 1-2 W, 6-1 W, 4-1	Oct. 9 Oct. 12 Oct. 15 Oct. 19 Oct. 23 Oct. 30 Nov. 5 Nov. 6 Nov. 13	Randolph-Macon North Carolina Duke George Mason Maryland N.C. State Clemson Davidson Navy 1977 (12-6-1, 2-Old Dominion	H A H A H H A A H H H A A H H N N N N N	L, 0-1 L, 1-2 W, 3-1 T, 0-0 T, 2-2 W, 3-0 L, 0-3 W, 6-1 W, 2-1	Sept. 9 Sept. 12 Sept. 17 Sept. 20 Sept. 27 Oct. 3 Oct. 4 Oct. 7 Oct. 13 Oct. 16	1981 (10-6-2, 2 VMI Maryland VCU Wake Forest North Carolina Marquette Akron James Madison Old Dominion Virginia Tech	A P-4 ACC) H A H H H N111 A H A	W, 5-0 W, 1-0 T, 1-1 (ot) L, 1-2 W, 3-2 (ot) W, 2-0 L, 1-2 W, 4-0 W, 2-0 W, 4-0
Oct. 1 Oct. 5 Oct. 10 Oct. 13 Oct. 18 Oct. 22 Oct. 27 Oct. 30 Nov. 2	1971 (7-5-1, 1-3-1) Roanoke Old Dominion VMI Clemson Maryland North Carolina Duke William & Mary Virginia Tech Hampden-Sydney	H ACC) H H H H A H H A H H A H A H A H A H A H	W, 2-1 W, 5-1 W, 11-0 W, 3-0 L, 1-5 W, 2-1 L, 0-1 L, 1-2 W, 6-1 W, 4-1 W, 3-0	Oct. 9 Oct. 12 Oct. 15 Oct. 19 Oct. 23 Oct. 30 Nov. 5 Nov. 6 Nov. 13 Sept. 17 Sept. 18	Randolph-Macon North Carolina Duke George Mason Maryland N.C. State Clemson Davidson Navy 1977 (12-6-1, 2-0) Old Dominion William & Mary	H A H A A A H H A A A H M A A A H A A A A	L, 0-1 L, 1-2 W, 3-1 T, 0-0 T, 2-2 W, 3-0 L, 0-3 W, 6-1 W, 2-1 T, 2-2 L, 0-1	Sept. 9 Sept. 12 Sept. 17 Sept. 20 Sept. 27 Oct. 3 Oct. 4 Oct. 7 Oct. 13 Oct. 16 Oct. 20	1981 (10-6-2, 2 VMI Maryland VCU Wake Forest North Carolina Marquette Akron James Madison Old Dominion Virginia Tech Richmond	A P4 ACC) H A H H H H N11 A11 A H H H H H H H H H H H H H H H H	W, 5-0 W, 1-0 T, 1-1 (ot) L, 1-2 W, 3-2 (ot) W, 2-0 L, 1-2 W, 4-0 W, 2-0 W, 4-0 W, 11-0
Oct. 1 Oct. 5 Oct. 10 Oct. 13 Oct. 18 Oct. 22 Oct. 27 Oct. 30 Nov. 2 Nov. 6	1971 (7-5-1, 1-3-1 Roanoke Old Dominion VMI Clemson Maryland North Carolina Duke William & Mary Virginia Tech Hampden-Sydney Navy	H H H H A H A A A	W, 2-1 W, 5-1 W, 11-0 W, 3-0 L, 1-5 W, 2-1 L, 0-1 L, 1-2 W, 6-1 W, 4-1 W, 3-0 L, 0-1 (ot)	Oct. 9 Oct. 12 Oct. 15 Oct. 19 Oct. 23 Oct. 30 Nov. 5 Nov. 6 Nov. 13 Sept. 17 Sept. 18 Sept. 21	Randolph-Macon North Carolina Duke George Mason Maryland N.C. State Clemson Davidson Navy 1977 (12-6-1, 2- Old Dominion William & Mary VMI	H A H A A H H A A H H A A H H A A H A A H A A H A A A H A	L, 0-1 L, 1-2 W, 3-1 T, 0-0 T, 2-2 W, 3-0 L, 0-3 W, 6-1 W, 2-1 T, 2-2 L, 0-1 W, 6-0	Sept. 9 Sept. 12 Sept. 17 Sept. 20 Sept. 27 Oct. 3 Oct. 4 Oct. 7 Oct. 13 Oct. 16 Oct. 20 Oct. 24	1981 (10-6-2, 2 VMI Maryland VCU Wake Forest North Carolina Marquette Akron James Madison Old Dominion Virginia Tech Richmond N.C. State (9)	A	W, 5-0 W, 1-0 T, 1-1 (ot) L, 1-2 W, 3-2 (ot) W, 2-0 L, 1-2 W, 4-0 W, 2-0 W, 4-0 W, 11-0 L, 0-3
Oct. 1 Oct. 5 Oct. 10 Oct. 13 Oct. 18 Oct. 22 Oct. 27 Oct. 30 Nov. 2 Nov. 6 Nov. 10	1971 (7-5-1, 1-3-1 Roanoke Old Dominion VMI Clemson Maryland North Carolina Duke William & Mary Virginia Tech Hampden-Sydney Navy N.C. State	H H H A H H A A H H H A A H H	W, 2-1 W, 5-1 W, 11-0 W, 3-0 L, 1-5 W, 2-1 L, 0-1 L, 1-2 W, 6-1 W, 4-1 W, 3-0 L, 0-1 (ot) T, 0-0 (ot)	Oct. 9 Oct. 12 Oct. 15 Oct. 19 Oct. 23 Oct. 30 Nov. 5 Nov. 6 Nov. 13 Sept. 17 Sept. 18 Sept. 21 Sept. 27	Randolph-Macon North Carolina Duke George Mason Maryland N.C. State Clemson Davidson Navy 1977 (12-6-1, 2- Old Dominion William & Mary VMI Hampden-Sydney	H A H A A H H A A H H A A H H A A A H A A A H A	L, 0-1 L, 1-2 W, 3-1 T, 0-0 T, 2-2 W, 3-0 L, 0-3 W, 6-1 W, 2-1 T, 2-2 L, 0-1 W, 6-0 W, 5-1	Sept. 9 Sept. 12 Sept. 17 Sept. 20 Sept. 27 Oct. 3 Oct. 4 Oct. 7 Oct. 13 Oct. 16 Oct. 20 Oct. 24 Oct. 31	1981 (10-6-2, 2 VMI Maryland VCU Wake Forest North Carolina Marquette Akron James Madison Old Dominion Virginia Tech Richmond N.C. State (9) Duke (3)	A P-4 ACC) H A H H H N111 A III A H A A	W, 5-0 W, 1-0 T, 1-1 (ot) L, 1-2 W, 3-2 (ot) W, 2-0 L, 1-2 W, 4-0 W, 2-0 W, 4-0 W, 11-0 L, 0-3 L, 2-3
Oct. 1 Oct. 5 Oct. 10 Oct. 13 Oct. 18 Oct. 22 Oct. 27 Oct. 30 Nov. 2 Nov. 6	1971 (7-5-1, 1-3-1 Roanoke Old Dominion VMI Clemson Maryland North Carolina Duke William & Mary Virginia Tech Hampden-Sydney Navy	H H H H A H A A A	W, 2-1 W, 5-1 W, 11-0 W, 3-0 L, 1-5 W, 2-1 L, 0-1 L, 1-2 W, 6-1 W, 4-1 W, 3-0 L, 0-1 (ot)	Oct. 9 Oct. 12 Oct. 15 Oct. 19 Oct. 23 Oct. 30 Nov. 5 Nov. 6 Nov. 13 Sept. 17 Sept. 18 Sept. 21 Sept. 27 Oct. 1	Randolph-Macon North Carolina Duke George Mason Maryland N.C. State Clemson Davidson Navy 1977 (12-6-1, 2- Old Dominion William & Mary VMI Hampden-Sydney Alumni	H A H A A H H A A A H H A A A H A A A H A	L, 0-1 L, 1-2 W, 3-1 T, 0-0 T, 2-2 W, 3-0 L, 0-3 W, 6-1 W, 2-1 T, 2-2 L, 0-1 W, 5-1 W, 5-1	Sept. 9 Sept. 12 Sept. 17 Sept. 20 Sept. 27 Oct. 3 Oct. 4 Oct. 7 Oct. 13 Oct. 16 Oct. 20 Oct. 24 Oct. 31 Nov. 6	1981 (10-6-2, 2 VMI Maryland VCU Wake Forest North Carolina Marquette Akron James Madison Old Dominion Virginia Tech Richmond N.C. State (9) Duke (3) Clemson (2)	A P4 ACC) H A H H N111 A11 A H A H A H A H A H A H A H A H	W, 5-0 W, 1-0 T, 1-1 (ot) L, 1-2 W, 3-2 (ot) W, 2-0 L, 1-2 W, 4-0 W, 2-0 W, 4-0 W, 11-0 L, 0-3 L, 2-3 L, 0-2 (ot)
Oct. 1 Oct. 5 Oct. 10 Oct. 13 Oct. 18 Oct. 22 Oct. 27 Oct. 30 Nov. 2 Nov. 6 Nov. 10	1971 (7-5-1, 1-3-1) Roanoke Old Dominion VMI Clemson Maryland North Carolina Duke William & Mary Virginia Tech Hampden-Sydney Navy N.C. State Lynchburg @	H H H A H H A A H A	W, 2-1 W, 5-1 W, 11-0 W, 3-0 L, 1-5 W, 2-1 L, 0-1 L, 1-2 W, 6-1 W, 4-1 W, 3-0 L, 0-1 (ot) T, 0-0 (ot)	Oct. 9 Oct. 12 Oct. 15 Oct. 19 Oct. 23 Oct. 30 Nov. 5 Nov. 6 Nov. 13 Sept. 17 Sept. 18 Sept. 21 Sept. 21 Oct. 1 Oct. 5	Randolph-Macon North Carolina Duke George Mason Maryland N.C. State Clemson Davidson Navy 1977 (12-6-1, 2-0) Old Dominion William & Mary VMI Hampden-Sydney Alumni Lynchburg	H A H H A A H H A A H A A H A A H A A A H A	L, 0-1 L, 1-2 W, 3-1 T, 0-0 T, 2-2 W, 3-0 L, 0-3 W, 6-1 W, 2-1 T, 2-2 L, 0-1 W, 6-0 W, 5-1 W, 5-1 W, 1-0	Sept. 9 Sept. 12 Sept. 17 Sept. 20 Sept. 27 Oct. 3 Oct. 4 Oct. 7 Oct. 13 Oct. 16 Oct. 20 Oct. 24 Oct. 31 Nov. 6 Nov. 9	1981 (10-6-2, 2) VMI Maryland VCU Wake Forest North Carolina Marquette Akron James Madison Old Dominion Virginia Tech Richmond N.C. State (9) Duke (3) Clemson (2) Washington & Lee	A P4 ACC) H A H H H N111 A11 A H A H H A H H H H H H H H H H	W, 5-0 W, 1-0 T, 1-1 (ot) L, 1-2 W, 3-2 (ot) W, 2-0 L, 1-2 W, 4-0 W, 2-0 W, 4-0 W, 11-0 L, 0-3 L, 2-3 L, 0-2 (ot) W, 6-0
Oct. 1 Oct. 5 Oct. 10 Oct. 13 Oct. 18 Oct. 22 Oct. 27 Oct. 30 Nov. 2 Nov. 6 Nov. 10 Nov. 13	1971 (7-5-1, 1-3-1 Roanoke Old Dominion VMI Clemson Maryland North Carolina Duke William & Mary Virginia Tech Hampden-Sydney Navy N.C. State Lynchburg @	H H H A A H A A H A A H A A A H A A A H A A A H A A A H A	W, 2-1 W, 5-1 W, 11-0 W, 3-0 L, 1-5 W, 2-1 L, 0-1 L, 1-2 W, 6-1 W, 4-1 W, 3-0 L, 0-1 (ot) T, 0-0 (ot) L, 0-1 (ot)	Oct. 9 Oct. 12 Oct. 15 Oct. 19 Oct. 23 Oct. 30 Nov. 5 Nov. 6 Nov. 13 Sept. 17 Sept. 18 Sept. 21 Sept. 27 Oct. 1 Oct. 5 Oct. 8	Randolph-Macon North Carolina Duke George Mason Maryland N.C. State Clemson Davidson Navy 1977 (12-6-1, 2-0ld Dominion William & Mary VMI Hampden-Sydney Alumni Lynchburg Virginia Tech	H A H A A H H A A H H A A H A A H A A H A A H A A H A A H A A H A A H A A H A A H A A A H A	L, 0-1 L, 1-2 W, 3-1 T, 0-0 T, 2-2 W, 3-0 L, 0-3 W, 6-1 W, 2-1 T, 2-2 L, 0-1 W, 6-0 W, 5-1 W, 1-0 W, 3-0	Sept. 9 Sept. 12 Sept. 17 Sept. 20 Sept. 27 Oct. 3 Oct. 4 Oct. 7 Oct. 13 Oct. 16 Oct. 20 Oct. 24 Oct. 31 Nov. 6 Nov. 9 Nov. 13	1981 (10-6-2, 2) VMI Maryland VCU Wake Forest North Carolina Marquette Akron James Madison Old Dominion Virginia Tech Richmond N.C. State (9) Duke (3) Clemson (2) Washington & Lee George Mason @!	A P4 ACC) H A H H H N111 A11 A H A H H H H H H H H H H H H H	W, 5-0 W, 1-0 T, 1-1 (ot) L, 1-2 W, 3-2 (ot) W, 2-0 L, 1-2 W, 4-0 W, 2-0 W, 4-0 W, 11-0 L, 0-3 L, 2-3 L, 0-2 (ot) W, 6-0 T, 1-1 (ot)
Oct. 1 Oct. 5 Oct. 10 Oct. 13 Oct. 18 Oct. 22 Oct. 27 Oct. 30 Nov. 2 Nov. 6 Nov. 10 Nov. 13	1971 (7-5-1, 1-3-1 Roanoke Old Dominion VMI Clemson Maryland North Carolina Duke William & Mary Virginia Tech Hampden-Sydney Navy N.C. State Lynchburg @ 1972 (8-3-3, 1-2-2 George Mason	H H H H A H H A A H H A A H A A H A A H A A A H A	W, 2-1 W, 5-1 W, 11-0 W, 3-0 L, 1-5 W, 2-1 L, 0-1 L, 1-2 W, 6-1 W, 4-1 W, 3-0 L, 0-1 (ot) T, 0-0 (ot) L, 0-1 (ot) W, 2-1	Oct. 9 Oct. 12 Oct. 15 Oct. 19 Oct. 23 Oct. 30 Nov. 5 Nov. 6 Nov. 13 Sept. 17 Sept. 18 Sept. 21 Sept. 27 Oct. 1 Oct. 5 Oct. 8 Oct. 11	Randolph-Macon North Carolina Duke George Mason Maryland N.C. State Clemson Davidson Navy 1977 (12-6-1, 2- Old Dominion William & Mary VMI Hampden-Sydney Alumni Lynchburg Virginia Tech North Carolina	H A H A A H H A A A H A A H A A H A A H A A H A A H A A H A A H A H	L, 0-1 L, 1-2 W, 3-1 T, 0-0 T, 2-2 W, 3-0 L, 0-3 W, 6-1 W, 2-1 T, 2-2 L, 0-1 W, 6-0 W, 5-1 W, 1-0 W, 3-0 L, 0-1	Sept. 9 Sept. 12 Sept. 17 Sept. 20 Sept. 27 Oct. 3 Oct. 4 Oct. 7 Oct. 13 Oct. 16 Oct. 20 Oct. 24 Oct. 31 Nov. 6 Nov. 9 Nov. 13 Nov. 15	1981 (10-6-2, 2 VMI Maryland VCU Wake Forest North Carolina Marquette Akron James Madison Old Dominion Virginia Tech Richmond N.C. State (9) Duke (3) Clemson (2) Washington & Lee George Mason @! William & Mary @	A CC) H A H H H H N111 A H A A H H H H H H H H H H H H H H	W, 5-0 W, 1-0 T, 1-1 (ot) L, 1-2 W, 3-2 (ot) W, 2-0 L, 1-2 W, 4-0 W, 2-0 W, 4-0 W, 11-0 L, 0-3 L, 2-3 L, 0-2 (ot) W, 6-0 T, 1-1 (ot) W, 3-2
Oct. 1 Oct. 5 Oct. 10 Oct. 13 Oct. 18 Oct. 22 Oct. 27 Oct. 30 Nov. 2 Nov. 6 Nov. 10 Nov. 13	1971 (7-5-1, 1-3-1 Roanoke Old Dominion VMI Clemson Maryland North Carolina Duke William & Mary Virginia Tech Hampden-Sydney Navy N.C. State Lynchburg @ 1972 (8-3-3, 1-2-2 George Mason North Carolina	H H H H A A H H A A A A A A A A A A A A	W, 2-1 W, 5-1 W, 11-0 W, 3-0 L, 1-5 W, 2-1 L, 0-1 L, 1-2 W, 6-1 W, 4-1 W, 3-0 L, 0-1 (ot) T, 0-0 (ot) L, 0-1 (ot) W, 2-1 W, 2-0	Oct. 9 Oct. 12 Oct. 15 Oct. 15 Oct. 19 Oct. 23 Oct. 30 Nov. 5 Nov. 6 Nov. 13 Sept. 17 Sept. 18 Sept. 21 Sept. 21 Sept. 27 Oct. 1 Oct. 5 Oct. 8 Oct. 11 Oct. 15	Randolph-Macon North Carolina Duke George Mason Maryland N.C. State Clemson Davidson Navy 1977 (12-6-1, 2- Old Dominion William & Mary VMI Hampden-Sydney Alumni Lynchburg Virginia Tech North Carolina Pfeiffer	H A H A A H H A A A H H A A H H A A H H H A H H H	L, 0-1 L, 1-2 W, 3-1 T, 0-0 T, 2-2 W, 3-0 L, 0-3 W, 6-1 W, 2-1 T, 2-2 L, 0-1 W, 5-1 W, 5-1 W, 1-0 W, 3-0 L, 0-1 L, 0-1 L, 0-1	Sept. 9 Sept. 12 Sept. 17 Sept. 20 Sept. 27 Oct. 3 Oct. 4 Oct. 7 Oct. 13 Oct. 16 Oct. 20 Oct. 24 Oct. 31 Nov. 6 Nov. 9 Nov. 13	1981 (10-6-2, 2) VMI Maryland VCU Wake Forest North Carolina Marquette Akron James Madison Old Dominion Virginia Tech Richmond N.C. State (9) Duke (3) Clemson (2) Washington & Lee George Mason @!	A P4 ACC) H A H H H N111 A11 A H A H H H H H H H H H H H H H	W, 5-0 W, 1-0 T, 1-1 (ot) L, 1-2 W, 3-2 (ot) W, 2-0 L, 1-2 W, 4-0 W, 2-0 W, 4-0 W, 11-0 L, 0-3 L, 2-3 L, 0-2 (ot) W, 6-0 T, 1-1 (ot)
Oct. 1 Oct. 5 Oct. 10 Oct. 13 Oct. 18 Oct. 22 Oct. 27 Oct. 30 Nov. 2 Nov. 6 Nov. 13 Sept. 27 Oct. 3 Oct. 3	1971 (7-5-1, 1-3-1 Roanoke Old Dominion VMI Clemson Maryland North Carolina Duke William & Mary Virginia Tech Hampden-Sydney Navy N.C. State Lynchburg @ 1972 (8-3-3, 1-2-2 George Mason North Carolina Randolph-Macon	H H H H A H H A A H H A A A H A A A A A	W, 2-1 W, 5-1 W, 11-0 W, 3-0 L, 1-5 W, 2-1 L, 0-1 L, 1-2 W, 6-1 W, 4-1 W, 3-0 L, 0-1 (ot) T, 0-0 (ot) L, 0-1 (ot) W, 2-1 W, 2-0 T, 2-2	Oct. 9 Oct. 12 Oct. 15 Oct. 19 Oct. 23 Oct. 30 Nov. 5 Nov. 6 Nov. 13 Sept. 17 Sept. 18 Sept. 21 Sept. 21 Sept. 27 Oct. 1 Oct. 5 Oct. 8 Oct. 11 Oct. 15 Oct. 18	Randolph-Macon North Carolina Duke George Mason Maryland N.C. State Clemson Davidson Navy 1977 (12-6-1, 2-0) Old Dominion William & Mary VMI Hampden-Sydney Alumni Lynchburg Virginia Tech North Carolina Pfeiffer James Madison	H A H H A A H H A A H H A A H H A A H H A A H H A A H H A A H H A A A H A A A H A A A H A A A H A A A H A	L, 0-1 L, 1-2 W, 3-1 T, 0-0 T, 2-2 W, 3-0 L, 0-3 W, 6-1 W, 2-1 T, 2-2 L, 0-1 W, 6-0 W, 5-1 W, 1-0 W, 3-0 L, 0-3 W, 1-0 W, 3-0 L, 0-3 W, 1-0 W, 3-0 L, 0-1 L, 0-3 W, 1-0 W,	Sept. 9 Sept. 12 Sept. 17 Sept. 20 Sept. 27 Oct. 3 Oct. 4 Oct. 7 Oct. 13 Oct. 16 Oct. 20 Oct. 24 Oct. 31 Nov. 6 Nov. 9 Nov. 13 Nov. 15	1981 (10-6-2, 2 VMI Maryland VCU Wake Forest North Carolina Marquette Akron James Madison Old Dominion Virginia Tech Richmond N.C. State (9) Duke (3) Clemson (2) Washington & Lee George Mason @! William & Mary @	A CC) H A H H H H N111 A H A A H H H H H H H H H H H H H H	W, 5-0 W, 1-0 T, 1-1 (ot) L, 1-2 W, 3-2 (ot) W, 2-0 L, 1-2 W, 4-0 W, 2-0 W, 4-0 W, 11-0 L, 0-3 L, 2-3 L, 0-2 (ot) W, 6-0 T, 1-1 (ot) W, 3-2
Oct. 1 Oct. 5 Oct. 10 Oct. 13 Oct. 18 Oct. 22 Oct. 27 Oct. 30 Nov. 2 Nov. 6 Nov. 10 Nov. 13	1971 (7-5-1, 1-3-1 Roanoke Old Dominion VMI Clemson Maryland North Carolina Duke William & Mary Virginia Tech Hampden-Sydney Navy N.C. State Lynchburg @ 1972 (8-3-3, 1-2-2 George Mason North Carolina Randolph-Macon Maryland	H H H H A H H A A H A A H A A A A A A H H	W, 2-1 W, 5-1 W, 11-0 W, 3-0 L, 1-5 W, 2-1 L, 0-1 L, 1-2 W, 6-1 W, 4-1 W, 3-0 L, 0-1 (ot) T, 0-0 (ot) L, 0-1 (ot) W, 2-1 W, 2-0 T, 2-2 T, 1-1	Oct. 9 Oct. 12 Oct. 15 Oct. 19 Oct. 23 Oct. 30 Nov. 5 Nov. 6 Nov. 13 Sept. 17 Sept. 18 Sept. 21 Sept. 27 Oct. 1 Oct. 5 Oct. 8 Oct. 11 Oct. 15 Oct. 18 Oct. 22	Randolph-Macon North Carolina Duke George Mason Maryland N.C. State Clemson Davidson Navy 1977 (12-6-1, 2-01) Old Dominion William & Mary VMI Hampden-Sydney Alumni Lynchburg Virginia Tech North Carolina Pfeiffer James Madison Maryland	H A H H A A H H A A H H A A H H A A A H A A H A A H A	L, 0-1 L, 1-2 W, 3-1 T, 0-0 T, 2-2 W, 3-0 L, 0-3 W, 6-1 W, 2-1 T, 2-2 L, 0-1 W, 6-0 W, 5-1 W, 1-0 W, 3-0 L, 0-3 C, 0-3 C, 0-3 C, 0-3 C, 0-3 C, 0-3 C, 0-3 C, 0-3 C, 0-1 C, 0-1	Sept. 9 Sept. 12 Sept. 17 Sept. 20 Sept. 27 Oct. 3 Oct. 4 Oct. 7 Oct. 13 Oct. 16 Oct. 20 Oct. 24 Oct. 31 Nov. 6 Nov. 9 Nov. 13 Nov. 15	1981 (10-6-2, 2 VMI Maryland VCU Wake Forest North Carolina Marquette Akron James Madison Old Dominion Virginia Tech Richmond N.C. State (9) Duke (3) Clemson (2) Washington & Lee George Mason @! William & Mary @	A CC) H A H H H H N111 A H A A H H H H H H H H H H H H H H	W, 5-0 W, 1-0 T, 1-1 (ot) L, 1-2 W, 3-2 (ot) W, 2-0 L, 1-2 W, 4-0 W, 2-0 W, 4-0 W, 11-0 L, 0-3 L, 2-3 L, 0-2 (ot) W, 6-0 T, 1-1 (ot) W, 3-2
Oct. 1 Oct. 5 Oct. 10 Oct. 13 Oct. 18 Oct. 22 Oct. 27 Oct. 30 Nov. 2 Nov. 6 Nov. 10 Nov. 13 Sept. 27 Oct. 3 Oct. 10 Oct. 15 Oct. 25	1971 (7-5-1, 1-3-1 Roanoke Old Dominion VMI Clemson Maryland North Carolina Duke William & Mary Virginia Tech Hampden-Sydney Navy N.C. State Lynchburg @ 1972 (8-3-3, 1-2-2 George Mason North Carolina Randolph-Macon Maryland Duke	H H H H A H H A A H A A A A A A H H	W, 2-1 W, 5-1 W, 11-0 W, 3-0 L, 1-5 W, 2-1 L, 0-1 L, 1-2 W, 6-1 W, 4-1 W, 3-0 L, 0-1 (ot) T, 0-0 (ot) L, 0-1 (ot) W, 2-1 W, 2-0 T, 2-2 T, 1-1 L, 0-1	Oct. 9 Oct. 12 Oct. 15 Oct. 19 Oct. 23 Oct. 30 Nov. 5 Nov. 6 Nov. 13 Sept. 17 Sept. 18 Sept. 21 Sept. 27 Oct. 1 Oct. 5 Oct. 8 Oct. 11 Oct. 15 Oct. 18 Oct. 18 Oct. 22 Oct. 25	Randolph-Macon North Carolina Duke George Mason Maryland N.C. State Clemson Davidson Navy 1977 (12-6-1, 2-0) Old Dominion William & Mary VMI Hampden-Sydney Alumni Lynchburg Virginia Tech North Carolina Pfeiffer James Madison Maryland Duke	H A H A A H H A A A H H A A A	L, 0-1 L, 1-2 W, 3-1 T, 0-0 T, 2-2 W, 3-0 L, 0-3 W, 6-1 W, 2-1 T, 2-2 L, 0-1 W, 6-0 W, 5-1 W, 1-0 W, 3-0 L, 0-1 L, 2-3 (ot) W, 1-0 L, 2-4 W, 1-0	Sept. 9 Sept. 12 Sept. 17 Sept. 20 Sept. 27 Oct. 3 Oct. 4 Oct. 7 Oct. 13 Oct. 16 Oct. 20 Oct. 24 Oct. 31 Nov. 6 Nov. 9 Nov. 13 Nov. 15	1981 (10-6-2, 2 VMI Maryland VCU Wake Forest North Carolina Marquette Akron James Madison Old Dominion Virginia Tech Richmond N.C. State (9) Duke (3) Clemson (2) Washington & Lee George Mason @! William & Mary @	A CC) H A H H H H N111 A H A A H H H H H H H H H H H H H H	W, 5-0 W, 1-0 T, 1-1 (ot) L, 1-2 W, 3-2 (ot) W, 2-0 L, 1-2 W, 4-0 W, 2-0 W, 4-0 W, 11-0 L, 0-3 L, 2-3 L, 0-2 (ot) W, 6-0 T, 1-1 (ot) W, 3-2
Oct. 1 Oct. 5 Oct. 10 Oct. 13 Oct. 18 Oct. 22 Oct. 27 Oct. 30 Nov. 2 Nov. 6 Nov. 10 Nov. 13 Sept. 27 Oct. 3 Oct. 10 Oct. 15 Oct. 25 Oct. 29	1971 (7-5-1, 1-3-1 Roanoke Old Dominion VMI Clemson Maryland North Carolina Duke William & Mary Virginia Tech Hampden-Sydney Navy N.C. State Lynchburg @ 1972 (8-3-3, 1-2-2 George Mason North Carolina Randolph-Macon Maryland Duke Clemson	H H H H A A H A A H A A A A A H H A A A A A A A H H A	W, 2-1 W, 5-1 W, 11-0 W, 3-0 L, 1-5 W, 2-1 L, 0-1 L, 1-2 W, 6-1 W, 4-1 W, 3-0 L, 0-1 (ot) T, 0-0 (ot) L, 0-1 (ot) W, 2-1 W, 2-0 T, 2-2 T, 1-1 L, 0-1 L, 1-4	Oct. 9 Oct. 12 Oct. 15 Oct. 19 Oct. 23 Oct. 30 Nov. 5 Nov. 6 Nov. 13 Sept. 17 Sept. 18 Sept. 21 Sept. 27 Oct. 1 Oct. 5 Oct. 8 Oct. 11 Oct. 15 Oct. 18 Oct. 22 Oct. 25 Oct. 28	Randolph-Macon North Carolina Duke George Mason Maryland N.C. State Clemson Davidson Navy 1977 (12-6-1, 2-0) Old Dominion William & Mary VMI Hampden-Sydney Alumni Lynchburg Virginia Tech North Carolina Pfeiffer James Madison Maryland Duke Washington & Lee	H A H A A H H A A A H H A A A H	L, 0-1 L, 1-2 W, 3-1 T, 0-0 T, 2-2 W, 3-0 L, 0-3 W, 6-1 W, 2-1 T, 2-2 L, 0-1 W, 6-0 W, 5-1 W, 5-1 W, 1-0 W, 3-0 L, 0-3 W, 1-0 W, 1-0	Sept. 9 Sept. 12 Sept. 17 Sept. 20 Sept. 27 Oct. 3 Oct. 4 Oct. 7 Oct. 13 Oct. 16 Oct. 20 Oct. 24 Oct. 31 Nov. 6 Nov. 9 Nov. 13 Nov. 15	1981 (10-6-2, 2 VMI Maryland VCU Wake Forest North Carolina Marquette Akron James Madison Old Dominion Virginia Tech Richmond N.C. State (9) Duke (3) Clemson (2) Washington & Lee George Mason @! William & Mary @	A CC) H A H H H H N111 A H A A H H H H H H H H H H H H H H	W, 5-0 W, 1-0 T, 1-1 (ot) L, 1-2 W, 3-2 (ot) W, 2-0 L, 1-2 W, 4-0 W, 2-0 W, 4-0 W, 11-0 L, 0-3 L, 2-3 L, 0-2 (ot) W, 6-0 T, 1-1 (ot) W, 3-2
Oct. 1 Oct. 5 Oct. 10 Oct. 13 Oct. 18 Oct. 22 Oct. 27 Oct. 30 Nov. 2 Nov. 6 Nov. 10 Nov. 13 Sept. 27 Oct. 3 Oct. 10 Oct. 15 Oct. 25	1971 (7-5-1, 1-3-1 Roanoke Old Dominion VMI Clemson Maryland North Carolina Duke William & Mary Virginia Tech Hampden-Sydney Navy N.C. State Lynchburg @ 1972 (8-3-3, 1-2-2 George Mason North Carolina Randolph-Macon Maryland Duke	H H H H A H H A A H A A A A A A H H	W, 2-1 W, 5-1 W, 11-0 W, 3-0 L, 1-5 W, 2-1 L, 0-1 L, 1-2 W, 6-1 W, 4-1 W, 3-0 L, 0-1 (ot) T, 0-0 (ot) L, 0-1 (ot) W, 2-1 W, 2-0 T, 2-2 T, 1-1 L, 0-1	Oct. 9 Oct. 12 Oct. 15 Oct. 19 Oct. 23 Oct. 30 Nov. 5 Nov. 6 Nov. 13 Sept. 17 Sept. 18 Sept. 21 Sept. 27 Oct. 1 Oct. 5 Oct. 8 Oct. 11 Oct. 15 Oct. 18 Oct. 18 Oct. 22 Oct. 25	Randolph-Macon North Carolina Duke George Mason Maryland N.C. State Clemson Davidson Navy 1977 (12-6-1, 2-0) Old Dominion William & Mary VMI Hampden-Sydney Alumni Lynchburg Virginia Tech North Carolina Pfeiffer James Madison Maryland Duke	H A H A A H H A A A H H A A A	L, 0-1 L, 1-2 W, 3-1 T, 0-0 T, 2-2 W, 3-0 L, 0-3 W, 6-1 W, 2-1 T, 2-2 L, 0-1 W, 6-0 W, 5-1 W, 1-0 W, 3-0 L, 0-1 L, 2-3 (ot) W, 1-0 L, 2-4 W, 1-0	Sept. 9 Sept. 12 Sept. 17 Sept. 20 Sept. 27 Oct. 3 Oct. 4 Oct. 7 Oct. 13 Oct. 16 Oct. 20 Oct. 24 Oct. 31 Nov. 6 Nov. 9 Nov. 13 Nov. 15	1981 (10-6-2, 2 VMI Maryland VCU Wake Forest North Carolina Marquette Akron James Madison Old Dominion Virginia Tech Richmond N.C. State (9) Duke (3) Clemson (2) Washington & Lee George Mason @! William & Mary @	A CC) H A H H H H N111 A H A A H H H H H H H H H H H H H H	W, 5-0 W, 1-0 T, 1-1 (ot) L, 1-2 W, 3-2 (ot) W, 2-0 L, 1-2 W, 4-0 W, 2-0 W, 4-0 W, 11-0 L, 0-3 L, 2-3 L, 0-2 (ot) W, 6-0 T, 1-1 (ot) W, 3-2
Oct. 1 Oct. 5 Oct. 10 Oct. 13 Oct. 18 Oct. 22 Oct. 27 Oct. 30 Nov. 2 Nov. 6 Nov. 13 Sept. 27 Oct. 3 Oct. 10 Oct. 15 Oct. 25 Oct. 25 Nov. 1	1971 (7-5-1, 1-3-1 Roanoke Old Dominion VMI Clemson Maryland North Carolina Duke William & Mary Virginia Tech Hampden-Sydney Navy N.C. State Lynchburg @ 1972 (8-3-3, 1-2-2 George Mason North Carolina Randolph-Macon Maryland Duke Clemson William & Mary	H H H H A H A H A A H A A A A A H H A A A A A A A H H A	W, 2-1 W, 5-1 W, 11-0 W, 3-0 L, 1-5 W, 2-1 L, 0-1 L, 1-2 W, 6-1 W, 4-1 W, 3-0 L, 0-1 (ot) T, 0-0 (ot) L, 0-1 (ot) W, 2-1 W, 2-0 T, 2-2 T, 1-1 L, 0-1 L, 1-4 W, 2-0	Oct. 9 Oct. 12 Oct. 15 Oct. 19 Oct. 23 Oct. 30 Nov. 5 Nov. 6 Nov. 13 Sept. 17 Sept. 18 Sept. 21 Sept. 21 Sept. 27 Oct. 1 Oct. 5 Oct. 8 Oct. 11 Oct. 15 Oct. 18 Oct. 22 Oct. 25 Oct. 28 Oct. 30	Randolph-Macon North Carolina Duke George Mason Maryland N.C. State Clemson Davidson Navy 1977 (12-6-1, 2-0) Old Dominion William & Mary VMI Hampden-Sydney Alumni Lynchburg Virginia Tech North Carolina Pfeiffer James Madison Maryland Duke Washington & Lee N.C. State	H A H A A H H A A A H A A A H A A A H A A A H A A A H A	L, 0-1 L, 1-2 W, 3-1 T, 0-0 T, 2-2 W, 3-0 L, 0-3 W, 6-1 W, 2-1 T, 2-2 L, 0-1 W, 6-0 W, 5-1 W, 1-0 W, 3-0 L, 0-3 C, 0-1 L, 2-3 (ot) W, 1-0 W, 1-0 W, 1-0 W, 1-0 W, 1-0 W, 1-0	Sept. 9 Sept. 12 Sept. 17 Sept. 20 Sept. 27 Oct. 3 Oct. 4 Oct. 7 Oct. 13 Oct. 16 Oct. 20 Oct. 24 Oct. 31 Nov. 6 Nov. 9 Nov. 13 Nov. 15	1981 (10-6-2, 2 VMI Maryland VCU Wake Forest North Carolina Marquette Akron James Madison Old Dominion Virginia Tech Richmond N.C. State (9) Duke (3) Clemson (2) Washington & Lee George Mason @! William & Mary @	A CC) H A H H H H N111 A H A A H H H H H H H H H H H H H H	W, 5-0 W, 1-0 T, 1-1 (ot) L, 1-2 W, 3-2 (ot) W, 2-0 L, 1-2 W, 4-0 W, 2-0 W, 4-0 W, 11-0 L, 0-3 L, 2-3 L, 0-2 (ot) W, 6-0 T, 1-1 (ot) W, 3-2
Oct. 1 Oct. 5 Oct. 10 Oct. 13 Oct. 18 Oct. 22 Oct. 27 Oct. 30 Nov. 2 Nov. 6 Nov. 10 Nov. 13 Sept. 27 Oct. 3 Oct. 10 Oct. 15 Oct. 25 Oct. 29 Nov. 1	1971 (7-5-1, 1-3-1 Roanoke Old Dominion VMI Clemson Maryland North Carolina Duke William & Mary Virginia Tech Hampden-Sydney Navy N.C. State Lynchburg @ 1972 (8-3-3, 1-2-2 George Mason North Carolina Randolph-Macon Maryland Duke Clemson William & Mary Hampden-Sydney	H H H H A H H A A H A A A A A A H H A A A H A A A A A A A H H A A A H A A A A A A H H A A A H A	W, 2-1 W, 5-1 W, 11-0 W, 3-0 L, 1-5 W, 2-1 L, 0-1 L, 1-2 W, 6-1 W, 4-1 W, 3-0 L, 0-1 (ot) T, 0-0 (ot) L, 0-1 (ot) W, 2-1 W, 2-0 T, 2-2 T, 1-1 L, 0-1 L, 1-4 W, 2-0 W, 3-0	Oct. 9 Oct. 12 Oct. 15 Oct. 19 Oct. 23 Oct. 30 Nov. 5 Nov. 6 Nov. 13 Sept. 17 Sept. 18 Sept. 21 Sept. 21 Sept. 27 Oct. 1 Oct. 5 Oct. 8 Oct. 11 Oct. 15 Oct. 18 Oct. 22 Oct. 25 Oct. 28 Oct. 30 Nov. 4	Randolph-Macon North Carolina Duke George Mason Maryland N.C. State Clemson Davidson Navy 1977 (12-6-1, 2-0) Old Dominion William & Mary VMI Hampden-Sydney Alumni Lynchburg Virginia Tech North Carolina Pfeiffer James Madison Maryland Duke Washington & Lee N.C. State Clemson	H A H A A H H A A A H A H H A A A H A H	L, 0-1 L, 1-2 W, 3-1 T, 0-0 T, 2-2 W, 3-0 L, 0-3 W, 6-1 W, 2-1 T, 2-2 L, 0-1 W, 6-0 W, 5-1 W, 1-0 W, 3-0 L, 0-3 (ot) W, 1-0 W, 1-0 W, 1-0 W, 1-0 W, 1-0 W, 1-0 W, 1-0 W, 1-0 L, 0-2	Sept. 9 Sept. 12 Sept. 17 Sept. 20 Sept. 27 Oct. 3 Oct. 4 Oct. 7 Oct. 13 Oct. 16 Oct. 20 Oct. 24 Oct. 31 Nov. 6 Nov. 9 Nov. 13 Nov. 15	1981 (10-6-2, 2 VMI Maryland VCU Wake Forest North Carolina Marquette Akron James Madison Old Dominion Virginia Tech Richmond N.C. State (9) Duke (3) Clemson (2) Washington & Lee George Mason @! William & Mary @	A CC) H A H H H H N111 A H A A H H H H H H H H H H H H H H	W, 5-0 W, 1-0 T, 1-1 (ot) L, 1-2 W, 3-2 (ot) W, 2-0 L, 1-2 W, 4-0 W, 2-0 W, 4-0 W, 11-0 L, 0-3 L, 2-3 L, 0-2 (ot) W, 6-0 T, 1-1 (ot) W, 3-2
Oct. 1 Oct. 5 Oct. 10 Oct. 13 Oct. 18 Oct. 22 Oct. 27 Oct. 30 Nov. 2 Nov. 6 Nov. 10 Nov. 13 Sept. 27 Oct. 3 Oct. 15 Oct. 25 Oct. 29 Nov. 1 Nov. 4 Nov. 6	1971 (7-5-1, 1-3-1 Roanoke Old Dominion VMI Clemson Maryland North Carolina Duke William & Mary Virginia Tech Hampden-Sydney Navy N.C. State Lynchburg @ 1972 (8-3-3, 1-2-2 George Mason North Carolina Randolph-Macon Maryland Duke Clemson William & Mary Hampden-Sydney Virginia Wesleyan	H H H H A H A H A A H A A A A A A H H A A H A	W, 2-1 W, 5-1 W, 11-0 W, 3-0 L, 1-5 W, 2-1 L, 0-1 L, 1-2 W, 6-1 W, 4-1 W, 3-0 L, 0-1 (ot) T, 0-0 (ot) L, 0-1 (ot) W, 2-1 W, 2-0 T, 1-4 W, 2-0 W, 3-0 W, 7-0	Oct. 9 Oct. 12 Oct. 15 Oct. 19 Oct. 23 Oct. 30 Nov. 5 Nov. 6 Nov. 13 Sept. 17 Sept. 18 Sept. 21 Sept. 27 Oct. 1 Oct. 5 Oct. 8 Oct. 11 Oct. 15 Oct. 18 Oct. 22 Oct. 25 Oct. 28 Oct. 28 Oct. 30 Nov. 4 Nov. 6	Randolph-Macon North Carolina Duke George Mason Maryland N.C. State Clemson Davidson Navy 1977 (12-6-1, 2-0) Old Dominion William & Mary VMI Hampden-Sydney Alumni Lynchburg Virginia Tech North Carolina Pfeiffer James Madison Maryland Duke Washington & Lee N.C. State Clemson Davidson	H A H A A H H A A A H A H H A A A H A H	L, 0-1 L, 1-2 W, 3-1 T, 0-0 T, 2-2 W, 3-0 L, 0-3 W, 6-1 W, 2-1 T, 2-2 L, 0-1 W, 6-0 W, 5-1 W, 5-1 W, 1-0 L, 0-1 L, 2-3 (ot) W, 1-0 W, 1-0 W, 4-0 W, 1-0 L, 0-2 W, 7-2	Sept. 9 Sept. 12 Sept. 17 Sept. 20 Sept. 27 Oct. 3 Oct. 4 Oct. 7 Oct. 13 Oct. 16 Oct. 20 Oct. 24 Oct. 31 Nov. 6 Nov. 9 Nov. 13 Nov. 15	1981 (10-6-2, 2 VMI Maryland VCU Wake Forest North Carolina Marquette Akron James Madison Old Dominion Virginia Tech Richmond N.C. State (9) Duke (3) Clemson (2) Washington & Lee George Mason @! William & Mary @	A CC) H A H H H H N111 A H A A H H H H H H H H H H H H H H	W, 5-0 W, 1-0 T, 1-1 (ot) L, 1-2 W, 3-2 (ot) W, 2-0 L, 1-2 W, 4-0 W, 2-0 W, 4-0 W, 11-0 L, 0-3 L, 2-3 L, 0-2 (ot) W, 6-0 T, 1-1 (ot) W, 3-2
Oct. 1 Oct. 5 Oct. 10 Oct. 13 Oct. 18 Oct. 22 Oct. 27 Oct. 30 Nov. 2 Nov. 6 Nov. 10 Nov. 13 Sept. 27 Oct. 3 Oct. 15 Oct. 25 Oct. 29 Nov. 1 Nov. 4 Nov. 6 Nov. 7 Nov. 1 Nov. 13	1971 (7-5-1, 1-3-1 Roanoke Old Dominion VMI Clemson Maryland North Carolina Duke William & Mary Virginia Tech Hampden-Sydney Navy N.C. State Lynchburg @ 1972 (8-3-3, 1-2-2 George Mason North Carolina Randolph-Macon Maryland Duke Clemson William & Mary Hampden-Sydney Virginia Wesleyan Old Dominion N.C. State Randolph-Macon @	H H H H A H A A H A A A A A H H A A A H H A A H H A A H H A A H H A A H H A A H H H A A H H A A H H H H A A H H A A H H H A A H H H A A H H H H A A H H H H H A A H	W, 2-1 W, 5-1 W, 11-0 W, 3-0 L, 1-5 W, 2-1 L, 0-1 L, 1-2 W, 6-1 W, 4-1 W, 3-0 L, 0-1 (ot) T, 0-0 (ot) L, 0-1 (ot) W, 2-1 W, 2-0 T, 2-2 T, 1-1 L, 0-1 L, 1-4 W, 2-0 W, 3-0 W, 7-0 W, 4-0 T, 1-1 W, 3-1	Oct. 9 Oct. 12 Oct. 15 Oct. 19 Oct. 23 Oct. 30 Nov. 5 Nov. 6 Nov. 13 Sept. 17 Sept. 18 Sept. 21 Sept. 27 Oct. 1 Oct. 5 Oct. 8 Oct. 11 Oct. 15 Oct. 18 Oct. 15 Oct. 18 Oct. 22 Oct. 22 Oct. 25 Oct. 28 Oct. 30 Nov. 4 Nov. 6 Nov. 8	Randolph-Macon North Carolina Duke George Mason Maryland N.C. State Clemson Davidson Navy 1977 (12-6-1, 2-0) Old Dominion William & Mary VMI Hampden-Sydney Alumni Lynchburg Virginia Tech North Carolina Pfeiffer James Madison Maryland Duke Washington & Lee N.C. State Clemson Davidson Washington & Lee	H A H A A H H A A A H A H A A A H A H A	L, 0-1 L, 1-2 W, 3-1 T, 0-0 T, 2-2 W, 3-0 L, 0-3 W, 6-1 W, 2-1 T, 2-2 L, 0-1 W, 6-0 W, 5-1 W, 5-1 W, 1-0 W, 3-0 L, 0-3 W, 1-0 L, 2-3 (ot) W, 1-0 L, 2-4 W, 1-0 W, 1-0 W, 1-0 W, 1-0 W, 1-0 W, 1-0 W, 3-0 L, 0-1 L, 0-2 W, 1-0 W, 1-0 W, 3-0 W, 3-0 W	Sept. 9 Sept. 12 Sept. 17 Sept. 20 Sept. 27 Oct. 3 Oct. 4 Oct. 7 Oct. 13 Oct. 16 Oct. 20 Oct. 24 Oct. 31 Nov. 6 Nov. 9 Nov. 13 Nov. 15	1981 (10-6-2, 2 VMI Maryland VCU Wake Forest North Carolina Marquette Akron James Madison Old Dominion Virginia Tech Richmond N.C. State (9) Duke (3) Clemson (2) Washington & Lee George Mason @! William & Mary @	A CC) H A H H H H N111 A H A A H H H H H H H H H H H H H H	W, 5-0 W, 1-0 T, 1-1 (ot) L, 1-2 W, 3-2 (ot) W, 2-0 L, 1-2 W, 4-0 W, 2-0 W, 4-0 W, 11-0 L, 0-3 L, 2-3 L, 0-2 (ot) W, 6-0 T, 1-1 (ot) W, 3-2
Oct. 1 Oct. 5 Oct. 10 Oct. 13 Oct. 18 Oct. 22 Oct. 27 Oct. 30 Nov. 2 Nov. 6 Nov. 10 Nov. 13 Sept. 27 Oct. 30 Oct. 15 Oct. 25 Oct. 29 Nov. 1 Nov. 15	1971 (7-5-1, 1-3-1 Roanoke Old Dominion VMI Clemson Maryland North Carolina Duke William & Mary Virginia Tech Hampden-Sydney Navy N.C. State Lynchburg @ 1972 (8-3-3, 1-2-2 George Mason North Carolina Randolph-Macon Maryland Duke Clemson William & Mary Hampden-Sydney Virginia Wesleyan Old Dominion N.C. State	H H H H A H A H A	W, 2-1 W, 5-1 W, 11-0 W, 3-0 L, 1-5 W, 2-1 L, 0-1 L, 1-2 W, 6-1 W, 4-1 W, 3-0 L, 0-1 (ot) T, 0-0 (ot) L, 0-1 (ot) W, 2-1 L, 0-1 L, 1-4 W, 2-0 W, 3-0 W, 7-0 W, 4-0 T, 1-1 W, 3-1 L, 0-1	Oct. 9 Oct. 12 Oct. 15 Oct. 19 Oct. 23 Oct. 30 Nov. 5 Nov. 6 Nov. 13 Sept. 17 Sept. 18 Sept. 21 Sept. 21 Sept. 27 Oct. 1 Oct. 5 Oct. 8 Oct. 11 Oct. 15 Oct. 18 Oct. 22 Oct. 25 Oct. 28 Oct. 30 Nov. 4 Nov. 6 Nov. 8 Nov. 12	Randolph-Macon North Carolina Duke George Mason Maryland N.C. State Clemson Davidson Navy 1977 (12-6-1, 2-0) Old Dominion William & Mary VMI Hampden-Sydney Alumni Lynchburg Virginia Tech North Carolina Pfeiffer James Madison Maryland Duke Washington & Lee N.C. State Clemson Davidson Washington & Lee Navy	H A H A A H A A A H A H A A A H A H H A A A H A H H A A A H A H H A A A H A H H A A A H A H H H A A A H H A H H H A A A H H A H H H A A A H H H H A A A H H A H H H A A A H H A H H H A A A H H A H H H A A A H H A H H H A A A H H A H H H A A A H H A H H H A A A H H A H H H A A A H H A H H H A A A H H A H H H A A A H H A H H H A A A H H A H H H A A A H H A H H H A A A H H A H H H A A A H H A H H H A A A H H A H H H A A A H H A H H H A A A H H A H H H A A A H H H H A A A H H A H H H A A A H H A H H H A A A H H A H H H A A A H H A H H H A A A H H A H H H A A A H H A H H H A A A H H A H H H A A A H H A H H H A A A H H A H H H A A A H H A H H H A A A H H A H H H A A A H H A H H H A A A H H A H H H A A A H H H H A A A H H A H H H A A A H H H H A A A H H A H H H A A A H H H H A A A H H H H A A A H H H H A A A H H H H A A A H H H H A A A H H H H A A A H H H H H A A A H H H H H A A A H H H H H A A A H H H H H A A A H H H H H A A A H H H H H A A A H H H H H A A A H H H H H A A A H H H H H A A A H H H H H A A A H	L, 0-1 L, 1-2 W, 3-1 T, 0-0 T, 2-2 W, 3-0 L, 0-3 W, 6-1 W, 2-1 T, 2-2 L, 0-1 W, 6-0 W, 5-1 W, 1-0 W, 3-0 L, 0-2 W, 1-0 W, 1-0 U, 0-1 L, 0-2 W, 7-2 W, 3-0 L, 0-1	Sept. 9 Sept. 12 Sept. 17 Sept. 20 Sept. 27 Oct. 3 Oct. 4 Oct. 7 Oct. 13 Oct. 16 Oct. 20 Oct. 24 Oct. 31 Nov. 6 Nov. 9 Nov. 13 Nov. 15	1981 (10-6-2, 2 VMI Maryland VCU Wake Forest North Carolina Marquette Akron James Madison Old Dominion Virginia Tech Richmond N.C. State (9) Duke (3) Clemson (2) Washington & Lee George Mason @! William & Mary @	A CC) H A H H H H N111 A H A A H H H H H H H H H H H H H H	W, 5-0 W, 1-0 T, 1-1 (ot) L, 1-2 W, 3-2 (ot) W, 2-0 L, 1-2 W, 4-0 W, 2-0 W, 4-0 W, 11-0 L, 0-3 L, 2-3 L, 0-2 (ot) W, 6-0 T, 1-1 (ot) W, 3-2
Oct. 1 Oct. 5 Oct. 10 Oct. 13 Oct. 18 Oct. 22 Oct. 27 Oct. 30 Nov. 2 Nov. 6 Nov. 10 Nov. 13 Sept. 27 Oct. 3 Oct. 15 Oct. 25 Oct. 29 Nov. 1 Nov. 4 Nov. 6 Nov. 7 Nov. 1 Nov. 13	1971 (7-5-1, 1-3-1 Roanoke Old Dominion VMI Clemson Maryland North Carolina Duke William & Mary Virginia Tech Hampden-Sydney Navy N.C. State Lynchburg @ 1972 (8-3-3, 1-2-2 George Mason North Carolina Randolph-Macon Maryland Duke Clemson William & Mary Hampden-Sydney Virginia Wesleyan Old Dominion N.C. State Randolph-Macon @	H H H H A H A A H A A A A A H H A A A H H A A H H A A H H A A H H A A H H A A H H H A A H H A A H H H H A A H H A A H H H A A H H H A A H H H H A A H H H H H A A H	W, 2-1 W, 5-1 W, 11-0 W, 3-0 L, 1-5 W, 2-1 L, 0-1 L, 1-2 W, 6-1 W, 4-1 W, 3-0 L, 0-1 (ot) T, 0-0 (ot) L, 0-1 (ot) W, 2-1 W, 2-0 T, 2-2 T, 1-1 L, 0-1 L, 1-4 W, 2-0 W, 3-0 W, 7-0 W, 4-0 T, 1-1 W, 3-1	Oct. 9 Oct. 12 Oct. 15 Oct. 19 Oct. 23 Oct. 30 Nov. 5 Nov. 6 Nov. 13 Sept. 17 Sept. 18 Sept. 21 Sept. 21 Sept. 27 Oct. 1 Oct. 5 Oct. 8 Oct. 11 Oct. 15 Oct. 18 Oct. 22 Oct. 25 Oct. 28 Oct. 30 Nov. 4 Nov. 6 Nov. 8 Nov. 12	Randolph-Macon North Carolina Duke George Mason Maryland N.C. State Clemson Davidson Navy 1977 (12-6-1, 2-0) Old Dominion William & Mary VMI Hampden-Sydney Alumni Lynchburg Virginia Tech North Carolina Pfeiffer James Madison Maryland Duke Washington & Lee N.C. State Clemson Davidson Washington & Lee Navy	H A H A A H A A A H A H A A A H A H H A A A H A H H A A A H A H H A A A H A H H A A A H A H H H A A A H H A H H H A A A H H A H H H A A A H H H H A A A H H A H H H A A A H H A H H H A A A H H A H H H A A A H H A H H H A A A H H A H H H A A A H H A H H H A A A H H A H H H A A A H H A H H H A A A H H A H H H A A A H H A H H H A A A H H A H H H A A A H H A H H H A A A H H A H H H A A A H H A H H H A A A H H A H H H A A A H H A H H H A A A H H A H H H A A A H H H H A A A H H A H H H A A A H H A H H H A A A H H A H H H A A A H H A H H H A A A H H A H H H A A A H H A H H H A A A H H A H H H A A A H H A H H H A A A H H A H H H A A A H H A H H H A A A H H A H H H A A A H H A H H H A A A H H A H H H A A A H H H H A A A H H A H H H A A A H H H H A A A H H A H H H A A A H H H H A A A H H H H A A A H H H H A A A H H H H A A A H H H H A A A H H H H A A A H H H H H A A A H H H H H A A A H H H H H A A A H H H H H A A A H H H H H A A A H H H H H A A A H H H H H A A A H H H H H A A A H H H H H A A A H H H H H A A A H	L, 0-1 L, 1-2 W, 3-1 T, 0-0 T, 2-2 W, 3-0 L, 0-3 W, 6-1 W, 2-1 T, 2-2 L, 0-1 W, 6-0 W, 5-1 W, 1-0 W, 3-0 L, 0-2 W, 1-0 W, 1-0 U, 0-1 L, 0-2 W, 7-2 W, 3-0 L, 0-1	Sept. 9 Sept. 12 Sept. 17 Sept. 20 Sept. 27 Oct. 3 Oct. 4 Oct. 7 Oct. 13 Oct. 16 Oct. 20 Oct. 24 Oct. 31 Nov. 6 Nov. 9 Nov. 13 Nov. 15	1981 (10-6-2, 2 VMI Maryland VCU Wake Forest North Carolina Marquette Akron James Madison Old Dominion Virginia Tech Richmond N.C. State (9) Duke (3) Clemson (2) Washington & Lee George Mason @! William & Mary @	A CC) H A H H H H N111 A H A A H H H H H H H H H H H H H H	W, 5-0 W, 1-0 T, 1-1 (ot) L, 1-2 W, 3-2 (ot) W, 2-0 L, 1-2 W, 4-0 W, 2-0 W, 4-0 W, 11-0 L, 0-3 L, 2-3 L, 0-2 (ot) W, 6-0 T, 1-1 (ot) W, 3-2



1000 45 0 0 71 0 100	N. In control Marillana		W 4.0		1000 (01 0 0 5 0 1		
	3) James Madison 3) Duke (16)	A A	W, 4-0 L, 0-1		1989 (21-2-2, 5-0-1 A NCAA CO-CHAMPI		
	7) Clemson (1)	Н	W, 2-0	Sept. 2	(1) Indiana (2)	A14	W, 1-0
	6) George Mason (17)	A	L, 2-3	Sept. 3	(1) Notre Dame		W, 3-0
Sept. 15 (3) VCU H W, 8-0 Nov. 17 (10 Sept. 19 (3) Wake Forest A W, 2-0	0) Geo. Mason (14) \$	Н	L, 0-1	Sept. 5 Sept. 8	(1) Longwood (1) UNC Charlotte	H H15	W, 3-1 W, 2-0
Sept. 19 (3) Wake Forest A W, 2-0 Sept. 22 (4) Lynchburg H W, 2-0	1986 (17-2-2, 6-0 AC	C()		Sept. 10	(1) Charleston	H15	W, 6-0
Sept. 25 (4) Maryland H W, 2-1	ACC CHAMPIONS			Sept. 13	(1) VCU	Α	W, 10-0
	1) Davis & Elkins	H	W, 2-1	Sept. 17	(1) Maryland	Α	W, 4-1
	1) UNLV (12) 1) Indiana (8)		L, 1-2 T, 1-1 (ot)		(1) Pennsylvania (1) Wake Forest (13)	H H	W, 2-0 W, 1-0
	3) Old Dominion	Α	T, 1-1 (ot)		(1) James Madison	Α	W, 2-1 (ot)
	3) Wake Forest	Α	W, 3-1	Oct. 1	(1) North Carolina (11)	Н	W, 3-0
	1) Appalachian State 1) Maryland (16)	H H	W, 3-1 W, 1-0	Oct. 4 Oct. 8	(1) Richmond (1) N.C. State	A A	L, 0-1 W, 4-0
Oct. 24 (4) N.C. State H W, 2-1 Sept. 21 (1) Oct. 31 (4) Duke (2) H T, 2-2 (ot) Sept. 24 (9)		А	W, 1-0 W, 1-0	Oct. 8	(1) Towson State	Н	W, 2-0
Nov. 5 (4) Clemson (6) A L, 0-1 Sept. 28 (9) North Carolina	Α	W, 4-1	Oct. 14	(1) San Francisco		W, 1-0
	·		W, 3-0	Oct. 15	(1) Stanford		W, 2-1 (ot)
	6) Cornell 6) James Madison	Н	W, 2-0 W, 4-0	Oct. 18 Oct. 21	(1) George Mason (1) Duke (16)	H A	W, 1-0 T, 2-2 (ot)
	5) N.C. State (6)	Н	W, 4-0	Oct. 25	(1) Virginia Tech	Н	W, 3-1 (ot)
· · · · · · · · · · · · · · · · · · ·	•	N17		Oct. 29	(1) Clemson (18)	Н	W, 4-2 (ot)
	5) Rutgers 3) Liberty	A17 H	W, 4-1 W, 2-0	Nov. 3 Nov. 19	(1) Duke (14) # (2) Phila. Textile (13)\$	A H	L, 0-1 W, 4-1
		Н	w, 2-0 W, 4-0	Nov. 19	(2) South Carolina (4)\$	Н	W, 1-0 (ot)
	3) Clemson	Α	W, 1-0	Dec. 2	(2) Rutgers (7) \$	Α	W, 3-0
	2) Virginia Tech	Н	W, 5-0	Dec. 3	(2) Santa Clara (1) \$	N24	T, 1-1 (ot)
	2) George Mason (20) 2) Loyola, Md. (13) \$	H H	W, 3-0 L, 0-1		1990 (12-6-6, 3-2-1 A	יככי	
Sept. 14 (6) Viril 11 W, 7-0 140V. 10 (2) Sept. 18 (8) Wake Forest H W, 3-1	L) Loyola, Ma. (15) \$	"	L, O-1	Aug. 28	(2) Radford	Н	W, 3-1
Sept. 21 VCU A W, 5-0	1987 (17-3-2, 5-0-1 A			Aug. 31	(2) Army	H15	W, 4-0
	S) Coastal Carolina	Н	W, 3-2	Sept. 2	(2) South Carolina (5)		T, 1-1 (ot)
	6) Wake Forest 6) Adelphi	H15 H15	W, 3-0 W, 1-0	Sept. 7 Sept. 8	(3) Saint Louis (16) (3) Indiana (18)		T, 1-1 (ot) L, 1-2
Oct. 5 (16) Randolph-Macon H W, 2-0 Sept. 8 (6	6) Old Dominion	Н	W, 1-0	Sept. 12		Н	W, 8-0
	6) Oneonta State	A18	W, 1-0		(7) Maryland	Н	L, 0-1
Oct. 14 (18) James Madison A W, 2-1 Sept. 12 (6 Oct. 19 (16) Virginia Tech A W, 6-0 Sept. 16 (4		N18 H	W, 1-0 W, 6-0		(15) Wake Forest (13) James Madison	A H	W, 1-0 W, 2-0
	1) Maryland (20)	A	W, 1-0		(13) North Carolina (7)	A	W, 2-0 W, 2-0
Oct. 30 (14) Duke (1) A L, 0-1 Sept. 23 (2	2) Radford	Н	W, 7-0	Oct. 3	(9) Richmond	Н	T, 0-0 (ot)
	2) North Carolina (3)	H	W, 2-0	Oct. 6	(9) N.C. State (3)	H	W, 3-2 (ot)
) James Madison) Long Island	A H	W, 1-0 W, 2-1	Oct. 13 Oct. 14	(6) Rutgers (11) (6) Princeton		W, 1-0 L, 1-2
) Richmond	Α	W, 4-1	Oct. 17	(7) George Mason (18)	A	T, 1-1 (ot)
) N.C. State (14)	Α	W, 2-0	Oct. 21	(7) Duke (17)	Н	L, 0-2 (ot)
) So. Methodist (19)	A19 N19	L, 0-1 T, 1-1 (ot)	Oct. 24 Oct. 28	(15) Virginia Tech (15) Clemson (1)	A A	W, 4-0 T, 1-1 (ot)
) Saint Louis 3) Duke (4)	A	T, 0-0 (ot)	Nov. 1	(14) # Carolina (11) #		W, 3-0
Sept. 1 (6) Ohio State H W, 4-1 Oct. 27 (3	3) Liberty	Н	W, 1-0	Nov. 2	(14) Wake Forest #!	N20	T, 0-0 (ot)
	S) Clemson (10)	Н	W, 1-0	Nov. 3	(14) N.C. State (13) #	N20 H	L, 1-2 W, 1-0
	3) North Carolina (13) # 3) George Mason (13) \$		L, 0-3 W, 2-0	Nov. 11 Nov. 18	(8) Richmond \$ (8) North Carolina (13) \$		W, 3-1
	3) Loyola, Md. (12) \$	Α	L, O-1	Nov. 25	(8) N.C. State (2) \$ &	Α	L, 1-2 (ot)
Sept. 16 Wake Forest A W, 2-0	1000 (10 1 7 5 0 1 4	cc\			1001 (10 1 2 5 1 4 6		
Sept. 19 (11) VCU H W, 8-1 Sept. 22 (11) Maryland H W, 8-1	1988 (18-1-3, 5-0-1 ACC CHAMPIONS				1991 (19-1-2, 5-1 AC NCAA CHAMPION		
	6) Illinois State	H15	W, 2-0		ACC CHAMPION		
	6) William & Mary	H15	W, 1-0	Sept. 7	(3) Creighton		T, 3-3 (ot)
Oct. 2 (11) Longwood H W, 4-0 Sept. 9 (6 Oct. 5 (11) Old Dominion A W, 1-0 (ot) Sept. 10 (6	6) UCLA (18)	N21 A21	W, 3-0 T, 2-2 (ot)	Sept. 8 Sept. 15	(3) Rutgers (3) Maryland	H15 A	W, 2-1 (ot) W, 3-0
Oct. 10 (11) Virginia Tech H W, 7-0 Sept. 10 (0		H	W, 2-0		(1) Virginia Tech	Ĥ	W, 3-1
	2) Maryland	Н	W, 2-1		(1) Wake Forest (14)	Н	L, 0-2
	2) Radford	H	W, 3-0		(6) James Madison	A	W, 2-0
	?) Wake Forest (14) ?) James Madison	A H	T, 0-0 (ot) W, 2-0	Oct. 5	(6) North Carolina (4) (4) N.C. State (8)	H A	W, 1-0 W, 4-3
	2) North Carolina	Α	W, 2-0	Oct. 9	(4) William & Mary (20)	Н	W, 2-1
) Richmond	Н	W, 4-0	Oct. 12	(4) American	A	W, 2-0
) N.C. State (4)) Towson State	H H	W, 2-0 W, 3-0	Oct. 15 Oct. 20	(3) Richmond (3) Duke (10)	A A	W, 3-2 W, 5-2 (ot)
) George Mason (12)	A	W, 3-0	Oct. 23	(1) Liberty	Ĥ	W, 4-0
) UMBC	Н	W, 3-2 (ot)	Oct. 27	(1) Clemson (18)	Н	W, 2-1
) Duke (6)	H	W, 1-0 W, 1-0 (ot)	Oct. 30	(1) Mount St. Mary's	Н	W, 6-0
) Liberty) Clemson (19)	A A	W, 1-0 (01)	Nov. 3 Nov. 8	(1) George Mason (1) North Carolina (13)#	H A	W, 2-1 W, 1-0
Sept. 6 (2) West Virginia H15 W, 3-0 Nov. 4 (1)) N.C. State (14) #	N22	T, 0-0 (ot)	Nov. 10	(1) Wake Forest (8) #	N25	W, 3-1
			W, 2-1	Nov. 24	(1) Hartford \$	Н	W, 2-1 (ot)
) Fairleigh Dickinson \$) Howard (6) \$	H H	W, 1-0 L, 2-3 (ot)	Dec. 1 Dec. 6	(1) Yale \$ (1) Saint Louis (3) \$	H N26	W, 2-0 W, 3-2 (ot)
Sept. 18 (1) Cal Santa Barbara H W, 2-0 Nov. 27 (1)	, 1 ιονναια (U) φ		_, ∠⁻IJ (UL)	Dec. 8	(1) Santa Clara (2) \$!		T, 0-0 (ot)
Sept. 22 (1) Maryland A W, 2-0					. , ,	-	
Sept. 29 (1) North Carolina H W, 3-1							
Oct. 1 (1) Radford H W, 5-0 Oct. 4 (1) Tampa A16 W, 1-0							
Oct. 5 (1) South Florida N16 W, 3-2							
Oct. 9 (1) Virginia Tech A W, 3-0							



1992 (21-2-1, 5-1 ACC)
NCAA CHAMPIONS
ACC CHAMDIONS

	ACC CHAMPIONS	5	
Sept. 5	(1) Penn State	H15	W, 4-0
Sept. 7	(1) Seton Hall (15)	H15	W, 4-1
Sept. 9	(1) UMBC	Н	W, 2-0
Sept. 13	(1) Maryland	Н	W, 5-1
Sept. 16	(1) Virginia Tech	Α	W, 3-0
Sept. 20	(1) Wake Forest (16)	Α	W, 3-2 (ot)
Sept. 23	(1) James Madison (8)	Н	W, 3-0
Sept. 27	(1) North Carolina	Α	W, 6-3
Sept. 30	(1) Richmond	Н	W, 4-1
Oct. 4	(1) N.C. State (10)	Н	W, 3-2 (ot)
Oct. 7	(1) Towson State	Н	W, 3-0
Oct. 11	(1) Clemson (4)	Α	W, 3-2 (ot)
Oct. 16	(1) Pennsylvania	H27	W, 3-0
Oct. 18	(1) Princeton	H27	W, 2-0
Oct. 21	(1) William & Mary (16)	Α	T, 0-0 (ot)
Oct. 25	(1) Duke (2)	Н	L, 1-2
Oct. 28	(2) Liberty	Н	W, 3-1
Oct. 31	(2) George Mason	Α	L, 0-2
Nov. 6	(4) North Carolina #	Α	W, 2-0
Nov. 8	(4) Clemson #	N25	W, 4-2
Nov. 22	(1) Penn State \$	Н	W, 4-1
Nov. 29	(1) Dartmouth \$	Н	W, 3-0
Dec. 4	(1) Duke (3) \$	N28	W, 3-0
Dec. 6	(1) San Diego (16) \$	N28	W, 2-0

1993 (22-3, 4-2 ACC) NCAA CHAMPIONS

	ACC CHAMPIONS	3	
Sept. 4	(1) Florida Int'l	H15	W, 3-1 (ot)
Sept. 5	(1) Connecticut	H15	W, 5-1
Sept. 8	(1) American	Н	W, 4-1
Sept. 12	(1) Maryland	Α	W, 1-0
Sept. 15	(1) Virginia Tech	Н	W, 6-1
Sept. 19	(1) Wake Forest (10)	Н	W, 1-0
Sept. 22	(1) Georgetown	Н	W, 4-1
Sept. 26	(1) North Carolina (19)	Н	W, 3-2
Sept. 29	(1) Richmond	Α	W, 2-0
Oct. 3	(1) N.C. State	Α	W, 3-1
Oct. 6	(1) West Virginia	Н	W, 5-0
Oct. 10	(1) Clemson (14)	Н	L, 1-2
Oct. 15	(3) Cornell	H27	W, 4-0
Oct. 17	(3) Brown	H27	L, 0-2
Oct. 20	(7) Radford	Н	W, 2-0
Oct. 24	(7) Duke (6)	Α	L, O-1
Oct. 30	(8) George Mason	Н	W, 3-1
Nov. 4	(7) Wake Forest #		W, 4-0
Nov. 5	(7) Duke (3) #		W, 1-0
Nov. 7	(7) Clemson (6) #	N25	
Nov. 14	(3) William & Mary \$	Н	W, 2-1
Nov. 21	(3) Loyola, Md. (16) \$	Н	W, 2-1
Nov. 28	(3) Wisconsin (19) \$	Н	W, 3-0
Dec. 3	(3) Princeton (17) \$	N28	
Dec. 5	(3) South Carolina (13) \$	N28	W, 2-0

1994 (22-3-1, 4-2 ACC) NCAA CHAMPIONS

	ACC CHAMPIONS		
Sept. 3	(1) Boston University	H15	L, 2-3
Sept. 4	(1) St. John's (11)	H15	W, 2-0
Sept. 7	(1) American	Α	W, 4-1
Sept. 11	(1) Maryland	Н	W, 4-2
Sept. 14	(1) Virginia Tech	Α	W, 8-2
Sept. 18	(1) Wake Forest	Α	W, 3-2
Sept. 21	(1) George Washington	Н	W, 7-0
Sept. 25	(1) North Carolina (7)	Α	L, 1-5
Sept. 28	(6) Richmond	Н	W, 6-2
Oct. 2	(6) N.C. State (15)	Н	W, 2-1
Oct. 5	(6) Liberty	Н	W, 6-2
Oct. 9	(6) Clemson	Α	W, 6-4
Oct. 14	(5) Dartmouth	H27	W, 2-0
Oct. 16	(5) Princeton	H27	W, 1-0
Oct. 19	(5) VCU	Н	W, 6-0
Oct. 23	(5) Duke (20)	Н	L, 1-2 (ot)
Oct. 29	(9) Old Dominion	Н	W, 4-1
Nov. 5	(6) George Mason	Α	W, 4-3
Nov. 10	(4) Wake Forest #	N22	W, 2-0
Nov. 11	(4) Clemson #!	Α	T, 2-2 (ot)
Nov. 13	(4) Duke (7) #		W, 1-0
Nov. 20	(4) UNC Greensboro \$	Н	W, 3-0
Nov. 27	(4) Maryland \$	Н	W, 2-1
Dec. 4	(4) James Madison (10) \$		W, 4-1
Dec. 9	(4) Rutgers \$		W, 2-1
Dec. 11	(4) Indiana (1) \$	N28	W, 1-0

1995 (21-1-2, 4-0-2 ACC) ACC CHAMPIONS

Sept. 3	(1) UNLV	H15	W, 3-0
Sept. 4	(1) Boston College	H15	W, 3-2
Sept. 10	(1) Maryland (5)	Α	T, 2-2 (ot)
Sept. 13	(1) Virginia Tech	Н	W, 7-1
Sept. 17	(1) Wake Forest	Н	W, 4-1
Sept. 20	(1) Liberty	Н	W, 2-1
Sept. 24	(1) North Carolina (6)	Н	W, 7-1
Sept. 27	(1) Richmond	Α	W, 2-1
Oct. 1	(1) N.C. State	Α	W, 4-0
Oct. 6	(1) San Francisco	Α	W, 4-1
Oct. 8	(1) St. Mary's, Calif.	Α	W, 3-2 (ot)
Oct. 11	(1) Navy	Н	W, 7-5
Oct. 15	(1) Clemson (4)	Н	W, 2-1 (ot)
Oct. 18	(1) UMBC	Н	W, 3-0
Oct. 22	(1) Duke (9)	Α	T, 3-3 (ot)
Oct. 25	(1) Robert Morris	Н	W, 3-0
Oct. 29	(1) American	Н	W, 5-1
Nov. 4	(1) George Mason	Н	W, 2-1
Nov. 10	(1) Duke (11) #	Α	W, 4-1
Nov. 12	(1) Clemson (6) #	N20	W, 1-0
Nov. 19	(1) Rhode Island (10) \$	Н	W, 2-1
Nov. 26	(1) Hartwick \$	Н	W, 4-0
Dec. 3	(1) Brown (18) \$	Н	W, 4-1
Dec. 8	(1) Duke (11) \$	N29	L, 2-3

1996 (16-3-3 4-0-2 ACC)

1996 (16-3-3, 4-0-2 ACC)						
Aug. 31	(1) Old Dominion	Н	W, 4-0			
Sept. 6	(1) Cal St. Fullerton (17)	H15	T, 2-2 (ot)			
Sept. 8	(1) Saint Louis (5)	H15	W, 2-1 (ot)			
Sept. 11	(2) VMI	Н	W ,7-0			
Sept. 15	(2) Maryland	Н	T, 1-1 (ot)			
Sept. 18	(3) Virginia Tech	Α	W, 3-0			
Sept. 22	(3) Wake Forest	Α	W, 2-0			
Sept. 25	(2) Richmond	Н	W, 3-0			
Sept. 29	(2) North Carolina	Α	T, 3-3 (ot)			
Oct. 2	(1) Liberty	Н	W, 2-1			
Oct. 6	(1) N.C. State	Н	W, 5-0			
Oct. 11	(1) Cornell (19)	H30	W, 5-0			
Oct. 13	(1) Princeton	H30	W, 3-0			
Oct. 16	(1) Marshall	Н	W, 3-1			
Oct. 20	(1) Clemson	Α	W, 3-2 (ot)			
Oct. 26	(1) Duke (9)	Н	W, 6-1			
Oct. 30	(1) Georgetown	Н	W, 6-0			
Nov. 2	(1) VCU	Н	W, 2-0			
Nov. 9	(1) George Mason	Α	L, 0-3			
Nov. 15	(1) Duke #	Н	W, 3-2 (ot)			
Nov. 17	(1) Maryland #	Н	L, 0-2			
Nov. 24	(3) George Mason (15) \$	Н	L, O-1			

1997 (19-4-3, 3-1-2 ACC) ACC CHAMPIONS

Aug. 30	(4) American	Α	L, 1-3
Sept. 5	(15) Akron	H15	W, 5-1
Sept. 7	(15) Fla. International (3)	H15	T, 1-1 (ot)
Sept. 10	(11) Central Connecticut	Н	W, 4-0
Sept. 13	(11) Maryland (2)	Α	T, 0-0 (ot)
Sept. 17	(8) Virginia Tech (14)	Н	W, 3-1
Sept. 21	(8) Wake Forest	Н	W, 3-1
Sept. 24	(6) VCU (18)	Н	W, 2-1
Sept. 28	(6) North Carolina	Н	W, 2-1 (ot)
Oct. 1	(4) Liberty	Н	W, 5-2
Oct. 5	(4) N.C. State (6)	Α	L, 1-2 (ot)
Oct. 8	(11) Georgetown	Α	W, 1-0
Oct. 11	(11) Seton Hall	Α	W, 3-2
Oct. 19	(6) Clemson (20)	Н	T, 1-1 (ot)
Oct. 25	(6) Duke (3)	Α	W, 2-0
Oct. 29	(4) Mount St. Mary's	Н	W, 3-0
Nov. 1	(4) Old Dominion	Α	L, 0-1
Nov. 7	(8) George Mason	Н	W, 3-1
Nov. 13	(8) North Carolina #	N31	W, 4-0
Nov. 14	(8) Wake Forest #	N31	W, 2-1
Nov. 16	(8) Maryland (11) #	N31	W, 2-0
Nov. 23	(6) Howard \$	Н	W, 3-0
Nov. 30	(6) Georgetown \$	Н	W, 5-1
Dec. 6	(6) American (8) \$	Н	W, 2-1 (ot)
Dec. 12	(6) Saint Louis (12) \$	N29	W, 3-1
Dec. 14	(6) UCLA (2) \$	N29	L, 0-2

1998 (16-4-3, 4-1-1 ACC)

Sept. 4	(4) San Diego	N32	W, 1-0
Sept. 6	(4) Cal State Fullerton	N32	T, 1-1 (ot)
Sept. 9	(7) Lehigh	Н	W, 2-1 (ot)
Sept. 12	(7) Maryland (17)	Н	W, 4-1
Sept. 16	(6) Virginia Tech	Α	W, 3-0
Sept. 19	(6) Wake Forest	Α	T, 2-2 (ot)
Sept. 23	(6) Marshall	Н	W, 4-0
Sept. 27	(6) North Carolina	Α	W, 2-0
Sept. 30	(6) Buffalo	Н	W, 5-1
Oct. 3	(6) N.C. State	Н	W, 4-0
Oct. 9	(5) American	H15	L, 1-2
Oct. 11	(5) Adelphi	H15	W, 3-0
Oct. 18	(10) Clemson (4)	Α	L, 0-2
Oct. 25	(11) Duke (3)	Н	W, 3-2
Oct. 28	(5) Fairleigh Dickinson	Н	W, 2-1 (ot)
Oct. 31	(5) VCU (20)	Н	W, 3-2
Nov. 3	(4) William & Mary	N33	T, 0-0 (ot)
Nov. 7	(4) Ohio State	Н	W, 1-0
Nov. 12	(5) N.C. State #	N34	W, 4-0 (ot)
Nov. 13	(5) Duke (4) #	N34	L, 1-3 (ot)
Nov. 22	(5) Rider \$	Н	W, 3-0
Nov. 29	(5) South Carolina (6) \$	Н	W, 1-0
Dec. 6	(5) Stanford (9) \$	Н	L, 0-3

1999 (14-9-1, 1-4-1 ACC)

Sept. 3	(6) Seton Hall	N36	W, 4-3 (ot)
Sept. 5	(6) Gonzaga	N36	L, 2-3
Sept. 8	(17) Appalachian State	Н	W, 8-1
Sept. 12	(17) Maryland (4)	Α	L, 0-1
Sept. 15	(17) Mount St. Mary's	Н	W, 3-0
Sept. 19	(17) Wake Forest	Н	T, 1-1
Sept. 22	(17) Virginia Tech	Н	W, 2-1
Sept. 25	(17) North Carolina (18)	Н	W, 2-1
Sept. 29	(13) American	Н	W, 2-0
Oct. 3	(13) N.C. State	Α	L, 1-2
Oct. 6	William & Mary	Н	L, 0-1
Oct. 9	VCU (7)	Α	W, 2-0
Oct. 16	(18) Clemson	Н	L, 1-2
Oct. 20	Marshall	Н	W, 3-0
Oct. 24	Duke (7)	Α	L, 0-3
Oct. 29	Cal-State Fullerton	N35	W, 2-1
Oct. 31	UCLA (2)	N35	L, 0-2
Nov. 5	Ohio State	Н	W, 1-0
Nov. 11	Maryland (5) #	N34	W, 2-0
Nov. 12	Wake Forest (9) #	N34	W, 2-1
Nov. 14	Duke (2) #	N34	L, 1-2 (ot)
Nov. 21	Princeton \$	Н	W, 2-1 (ot)
Nov. 28	Brown (17) \$	Н	W, 3-1
Dec. 4	UCLA (4) \$	Н	L, 0-2

2000 (17-6-1, 5-1-0 ACC)

	2000 (17-0-1, 3-1-0 7	100)	
Sept. 1	(3) South Florida	N36	W, 3-2
Sept. 3	(3) Jacksonville	N36	W, 7-1
Sept. 8	(1) South Carolina	N37	L, 1-2
Sept. 10	(1) Indiana	N37	L, 1-2
Sept. 13	(11) Northeastern	Н	W, 4-1
Sept. 16	(11) Wake Forest (5)	Α	W, 2-0
Sept. 20	(8) VCU	Н	W, 1-0 (ot)
Sept. 24	(8) North Carolina (10)	Α	W, 3-1
Sept. 27	(7) William & Mary	N33	L, 2-3 (ot)
Oct. 1	(7) N.C. State	Н	W, 6-1
Oct. 4	(13) James Madison (17)	Н	W, 3-2 (2ot)
Oct. 6	(13) Fairfield	Н	T, 2-2 (2ot)
Oct. 15	(15) Clemson (9)	Α	W, 3-2
Oct. 18	(10) Elon	Н	W, 3-1
Oct. 21	(10) Duke	Н	L, 2-3
Oct. 25	(12) American	Н	W, 4-1
Oct. 29	(12) Providence	Н	W, 2-0
Nov. 3	(10) Maryland	Н	W, 2-0
Nov. 9	(9) N.C. State #	N34	W, 1-0
Nov. 10	(9) Duke (6) #	N34	W, 3-0
Nov. 12	(9) North Carolina (2) #	N34	L, 0-1 (ot)
Nov. 19	(6) Lehigh \$	Н	W, 5-0
Nov. 26	(6) St. John's (16) \$	Н	W, 2-1
Dec. 2	(6) Creighton (7) \$	Н	L, 0-3



					0000000						
	2-1, 6-0-0 ACC)		Oct. 23		Duke (13)	Н	W, 3-2 (ot)		2008 (11-9-1, 4-4-0 ACC		
Aug. 31 (3) Liberty Sept. 2 (3) UCLA (7)		W, 2-1 T, 2-2 (ot)	Oct. 27 Oct. 30		Old Dominion (24) Virginia Tech	H A	W, 4-1 L, 1-2	-	(18) St. John's (18) SMU (14)	H H	L, 0-1 L, 1-3
Sept. 7 (3) American		W, 4-2	Nov. 5		Maryland (12)	Ĥ	L, 1-2	Sept. 5	George Mason	Α	W, 3-2 (2ot)
Sept. 9 (3) Creighton		W, 3-2	Nov. 10		Duke (14) #		W, 3-1	Sept. 7	Hofstra	Н	W, 4-2
Sept. 17 (2) Wake Fore		W, 1-0 W, 2-0	Nov. 12 Nov. 14		Wake Forest (8) #		W, 2-1 W, 2-1	Sept. 13 Sept. 19	VCU NC State	A H	L, 1-3 W, 5-0
Sept. 22 (2) North Card Sept. 26 (2) William & I		w, 2-0 W, 1-0	Nov. 14		Maryland (5) # American \$	Н	w, 2-1 W, 2-1	Sept. 19 Sept. 23		Н	W, 4-0
Sept. 30 (2) N.C. State	A	W, 2-0	Nov. 27		New Mexico (1) \$!	Н	T, 1-1 (ot)		Virginia Tech	Α	W, 2-1
Oct. 2 (2) Temple	H	W, 4-0	Dec. 4	(4)	Duke (17) \$	Н	L, 0-3	Oct. 3	North Carolina (12)	A	W, 1-0
Oct. 6 (2) VCU Oct. 13 (2) Clemson (A 1) H	W, 1-0 W, 2-0			2005 (12-5-3, 6-2-0	ACC)		Oct. 7 Oct. 10	(18) Liberty (18) Clemson	H H	W, 3-0 W, 1-0
Oct. 17 (2) Mercer	., H	W, 2-1	Sept. 2	(11)	UC Riverside		W, 2-0	Oct. 17	(14) Boston College	Α	L, O-1
Oct. 20 (2) Duke	A	W, 1-0 (ot)	Sept. 4		UC Santa Barbara(9)		T, 0-0(ot)	Oct. 21	(19) Longwood	Н	T, 2-2 (2ot)
Oct. 24 (2) East Carol Oct. 30 (2) UNC-Gree		W, 2-0 W, 7-1			Charlotte Longwood	H H	W, 2-0 W, 4-0	Oct. 25 Oct. 28	(19) Duke American	A H	L, 0-1 (ot) W, 4-2
Nov. 4 (2) Maryland	A	W, 3-0	Sept. 14) NC State	Н	W, 2-0	Oct. 28	Maryland (4)	Н	L, 1-2
Nov. 9 (2) James Mad		W, 2-1			Old Dominion(18)	Α	L, 0-3	Nov. 7	Wake Forest (1)	Н	L, 0-2
Nov. 16 (2) Wake Fore Nov. 18 (2) Clemson (3		W, 1-0 (ot) L, 0-1			Boston College Mount St. Mary's	A H	W, 4-3 W, 4-0	Nov. 12 Nov. 14	Duke (23)# Wake Forest (1)#		W, 4-2 W, 3-2
Nov. 25 (2) Seton Hall		L, 0-1	Oct. 1		North Carolina (2)	Н	w, 4-0 W, 2-0	Nov. 14 Nov. 16	Maryland (4)#		vv, 3-2 L, 0-1
(=)	•	_,	Oct. 5		Monmouth	Н	T, 2-2 (ot)	Nov. 25	(19) Connecticut (22)\$	Н	L, 0-2
	7-0, 3-3-0 ACC)		Oct. 7		Clemson	A	W, 1-0 (2ot)		2000 40 7 7 4 7 1		
Aug. 30 (2) Kentucky (Sept. 1 (2) Rhode Isla		W, 3-2 W, 2-1	Oct. 12 Oct. 16		Saint Francis (NY) Duke(10)	H H	W, 2-1 W, 1-0		2009 (19-3-3, 4-3-1 / NCAA CHAMPION		
Sept. 6 (1) VCU		W, 4-1	Oct. 19		Maryland (8)	A	L, 0-3		ACC CHAMPION		
Sept. 8 (1) Penn State		L, 2-4	Oct. 22	(8)	Liberty	Н	W, 2-0	Sept. 4	(22) Portland	Α	W, 3-0
Sept. 14 (6) Wake Fore Sept. 21 (9) North Card		L, 1-2 L, 1-2	Oct. 29 Nov. 4		Virginia Tech(12) Wake Forest	H A	L, 1-2(ot) W, 2-1(ot)	Sept. 6 Sept. 11	(22) Washington (16) Duke (19)	N44 H	W, 2-1 (ot) L, 0-1 (2ot)
Sept. 25 (18) William &		L, 1-2 L, 0-1	Nov. 4		Clemson #		vv, 2-1(0t) L, 1-4		(20) Mount St. Mary's	Н	L, 0-1 (201) W, 1-0
Sept. 28 (18) N.C. State	Н	W, 4-0	Nov. 22	(11)	South Florida \$!H	T, 4-4 (ot)	Sept. 18	(20) Wake Forest (2)	Α	W, 1-0
Oct. 2 Marshall	H	W, 3-0	Nov. 27	(11)	North Carolina (2) \$	Α	L, 1-2		(11) George Washington		W, 2-1 (ot)
Oct. 4 Hartwick Oct. 13 Clemson (4)	H A	W, 5-0 L, 2-3 (ot)			2006 (17-4-1, 6-2-0	ACC)			(11) Clemson (12) VCU	H H	L, 0-1 W, 1-0 (2ot)
Oct. 16 Liberty	H	W, 5-2	Aug. 25	(3)	Davidson		W, 2-0	Oct. 2	(12) North Carolina (5)	Α	L, 0-1 (2ot)
Oct. 20 Duke (18)	Н	W, 3-1	Aug. 27		UC Santa Barbara (21)			Oct. 7	(13) Longwood	Н	W, 2-0
Oct. 23 (21) Old Domi Oct. 26 (21) American	nion H H	W, 3-2 W, 2-1	Sept. 2 Sept. 4		George Mason UCLA (10)	H H	W, 2-0 W, 1-0	Oct. 13 Oct. 17	(11) Liberty (11) Virginia Tech	H A	T, 1-1 (2ot) W, 3-1
Nov. 1 (20) Maryland		W, 1-0	Sept. 9		NC State	Α	W, 2-1	Oct. 20	(12) Howard	Н	W, 2-0
Nov. 5 (11) Pittsburgh		W, 2-0			St. Francis (Pa.)	Н	W, 2-1 (ot)		(12) Boston College	Н	W, 2-0
Nov. 8 (11) Temple Nov. 14 (11) Duke #	H	W, 6-0 W, 4-1	Sept. 15 Sept. 19		Boston College West Virginia (8)	H H	W, 3-2 (ot) W, 2-1 (ot)	Oct. 31 Nov. 3	(10) Maryland (6) (7) American	A H	T, 0-0 (2ot) W, 3-0
Nov. 15 (11) Wake Fore		W, 1-0			North Carolina (8)	A	L, 1-2	Nov. 7	(7) NC State (18)	H	W, 1-0
Nov. 17 (11) Maryland	10) # N39	L, 0-3	Sept. 27	(5)	American	Н	W, 2-1	Nov. 11	(6) Maryland (5) #		W, 1-0
Nov. 27 (9) William &	4ary\$& H	L, 1-1 (ot)			Clemson (2)	H H	W, 1-0	Nov. 13	(6) Wake Forest (3) #!		T, 0-0 (2ot)
2003 (11-1	0-2, 3-3-0 ACC))	Oct. 3 Oct. 6		Liberty Duke (6)	А	W, 1-0 L, 1-2	Nov. 15 Nov. 22	(6) NC State (20) # (2) Bucknell \$	Н	W, 1-0 W, 5-0
ACC C	HAMPIONS		Oct. 11	(4)	Maryland (2)	Н	W, 3-0	Nov. 29	(2) Portland \$	Н	W, 1-0
Aug. 29 (19) Seton Hal		L, 0-1 L, 2-3 (ot)	Oct. 20		Virginia Tech (19)	A	W, 3-1	Dec. 4	(2) Maryland (13) \$	H	W, 3-0
Aug. 31 (19) Saint Lou Sept. 5 American		W, 1-0	Oct. 27 Nov. 1		Wake Forest (3) Clemson (6) #	H N42	L, 1-2 W. 2-0	Dec. 11 Dec. 13	(2) Wake Forest (3) \$ (2) Akron (1) \$!		W, 2-1 (ot) W, 0-0
Sept. 7 UCLA (1)	N37	L, 0-4	Nov. 3		Wake Forest (2) #&		T, 1-1 (3ot)		(-) (.)		(2ot)
Sept. 13 Wake Forest (W, 2-1	Nov. 15		Bucknell \$	Н	W, 4-0		2010 (11 6 7 2 4 2)		
Sept. 17 (17) Mount St. Sept. 21 (17) North Car	•	W, 1-0 W. 1-0	Nov. 18 Nov. 24		California (11) \$ Notre Dame (12) \$	H H	W, 2-1 W, 3-2	Sept. 3	2010 (11-6-3, 2-4-2 A	H	W, 2-1
Sept. 24 (7) William & I	1ary H	L, 2-3 (ot)	1		UCLA (22) \$		L, 0-4		(2) St. John's (17)	Н	W, 5-0
Sept. 28 N.C. State	A	L, O-1			2007 (12 0 2 1 5 2)				(2) Duke (7)	Α	T, 2-2 (2ot)
Oct. 4 Alabama A&M Oct. 11 Clemson	H H	W, 4-1 W, 3-2	Aug. 31	(5)	2007 (12-8-2, 1-5-2 / Columbia	H	W, 5-0		(2) Marist (2) Wake Forest (12)	H H	W, 2-0 L, 0-1
Oct. 15 (25) West Virg		W, 2-1	Sept. 2		Richmond	Н	W, 2-0		(5) American	Н	W, 2-0
Oct. 17 (25) Duke	A	L, 1-3	Sept. 7		SMU (9)		L, 1-5		(5) Clemson	A	W, 1-0
Oct. 24 Liberty Oct. 28 UNC-Greensb	oro A	W, 2-1 L, 0-1	Sept. 9 Sept. 16		Tulsa St. John's	H H	W, 2-0 W, 1-0 (ot)	Sept. 28 Oct. 1	(3) Longwood (3) North Carolina (2)	H H	W, 2-0 L, 0-1
Oct. 31 Maryland (3)	A	L, O-1			Campbell	Н	W, 2-1	Oct. 5	(4) Liberty	Н	W, 2-1
Nov. 7 VCU (12)	H	L, 1-2	Sept. 22			Α	T, 2-2 (2ot)	Oct. 9	(4) Alabama A&M	Н	W, 10-0
Nov. 12 Clemson #! Nov. 14 Wake Forest (T, 0-0 (ot) W, 1-0			Mount St. Mary's Virginia Tech (16)	H H	W, 3-0 T, 1-1 (2ot)	Oct. 12 Oct. 15	(3) James Madison (3) Virginia Tech	H H	T, 0-0 (2ot) W, 2-1 (ot)
Nov. 16 Maryland (2) #		T, 1-1 (ot)	Oct. 6		North Carolina	Н	W, 2-1	Oct. 13	(3) Boston College (15)	A	T, 1-1 (2ot)
Nov. 21 (22) Seton Ha		W, 2-0	Oct. 12		Clemson	Α	L, 1-2	Oct. 29	(5) Maryland (3)	Н	L, 0-2
Nov. 26 (22) Wake For Nov. 30 (22) Creightor		W, 2-0 L, 1-3	Oct. 16 Oct. 20		Florida Atlantic Boston College (9)	H H	W, 4-2 L, 1-2	Nov. 2 Nov. 6	(10) Campbell (10) NC State	H A	W, 4-1 L. 0-2
Nov. 50 (22) Creightor	ιφ 11	L, 1-3	Oct. 23		Liberty	H	W, 3-0	Nov. 10	(13) Wake Forest #		W, 1-0
	5-1, 4-3-0 ACC)		Oct. 26	(13)	Duke (23)	Н	L, 1-2	Nov. 12	(13) Maryland (3) #	N39	L, 0-2
ACC C Sept. 3 (11) Marshall	HAMPIONS	W, 3-0	Oct. 30 Nov. 3		Mercer Maryland (25)	H A	W, 4-0 L, 1-4	Nov. 18	(18) Old Dominion \$	Н	L, 0-1
Sept. 5 (11) Long Islan		W, 2-0	Nov. 9		Wake Forest (2)	A	L, 1-4 L, 1-3				
Sept. 10 (11) Cincinnati	N40) W, 1-0	Nov. 13	(25)	NC State#	N39	W, 4-1				
Sept. 12 (11) Saint Louis Sept. 17 (20) Wake Fo) L, 1-2 W, 2-1	Nov. 14 Nov. 23		Boston College (6) # St. Peter's \$	# N39 H	L, O-1 W, 3-1				
Sept. 21 (12) Manhatta		w, 2-1 W, 4-1	Nov. 28		West Virginia (18) \$		vv, 3-1 L, 0-1				
Sept. 26 (12) North Car	olina A	L, 1-2		·							
Sept. 29 (22) UMBC Oct. 2 (22) N.C. State	H H	W, 3-1 W, 2-1									
Oct. 6 (17) Liberty	Н	w, 2-1 W, 3-0									
Oct. 9 (17) Davidson	Н	W, 4-1									
Oct. 12 (15) Saint Fran Oct. 17 (15) Clemson	cis (N.Y.) H A	W, 3-1 W, 2-0									
Oct. 20 (8) Longwood		w, 2-0 W, 1-0 (ot)									
=											



9	~							
ı	2011 (12-8-1, 4-3-1 A	CC)			2014 (14-6-3, 3-3-2	ACC)		Legend
Aug. 26	(17) West Virginia (11)	N42	L, 0-1		NCAA CHAMPIOI			1 — at Salem, Va.
Aug. 29	Richmond (11)	Н	W, 7-1		(3) Old Dominion(20)	Н	W, 1-0 (ot)	2 — at Lynchburg Tournament, Lynchburg, Va.
Sept. 2	Cincinnati (16)		W, 1-0	Sept. 5	(3) Tulsa	A	L, 0-1 (2ot)	3 — at Lynchburg, Va.
Sept. 4	Wisconsin (16)		W, 4-2	Sept. 7	(3) UAB (18)	N	W, 2-1	4 — at Roanoke, Va.
Sept. 9	(25) Duke (12)	A	W, 1-0		(15) Virginia Tech	Н	W, 1-0	5 — at Lexington, Va.
Sept. 13		Н	L, 0-2		(15) VCU	Н	W, 1-0	6 — at Harrisonburg, Va.
	(19) Charlotte (10)	Н	L, 1-2 (ot)		(7) Notre Dame (5)	Н	T, 1-1 (2ot)	7 — at Loyola Tournament, Towson, Md.
Sept. 20		Н	W, 4-3		(7) Davidson	H	L, 1-2	8 — at UMBC Tournament, Catonsville, Md.
	North Carolina (4)	Н	L, 0-3		(2) Syracuse (18) (19) James Madison	A	L, 0-1	9 — at William & Mary Classic, Williamsburg, Va.
Oct. 7	Clemson (2) Maryland (23)	A H	W, 2-0 W, 2-1	Oct. 4	(19) Pittsburgh	H A	W, 2-1 (ot) W, 3-0	10 — at Old Dominion Classic, Norfolk, Va. 11 — at Akron Tournament, Akron, Ohio
Oct. 7	Navy (18)	Н	w, 2-1 W, 2-0	Oct. 7	(14) George Mason	A	W, 1-0	12 — at Fairfax, Va.
Oct. 11	Wake Forest (18)	A	L, 3-4	Oct. 11	(14) Duke	Ĥ	W, 1-0	13 — at USF Tournament, San Francisco, Calif.
Oct. 14	Howard (21)	Ĥ	W. 2-0	Oct. 17	(10) Clemson	A	L, 1-2	14 — at adidas/Met Life Classic, Bloomington, Ind.
Oct. 21	Virginia Tech (21)	A	T, O-O	Oct. 21	(22) Radford	Н	W, 3-0	15 — Coca-Cola Classic, Charlottesville, Va.
Oct. 25	American (25)	Н	W, 2-0	Oct. 24	(22) Wake Forest	Н	L, 1-2	16 — at McDonald's Classic, Tampa, Fla.
Oct. 29	(13) Boston College (25)		L, 1-2	Nov. 1	(21) North Carolina (3)	Α	T, 1-1 (2ot)	17 — at Met Life Classic, New Brunswick, N.J.
Nov. 3	NC State	Н	W, 4-1	Nov. 5	Virginia Tech #	Н	W, 1-0	18 — at Mayor's Cup XII, Oneonta, N.Y.
Nov. 8	Wake Forest (24) #	Н	W, 4-3 (2ot)	Nov. 9	Notre Dame (4) #	Α	L, 0-3	19 — at SMU Soccer Classic, Dallas, Texas
Nov. 11	(2) North Carolina (24) #	N39	L, 0-1 (ot)	Nov. 23	(16) UNC Wilmington \$	Н	W, 3-1	20 — at Durham, N.C.
Nov. 17	(23) Delaware (22) \$	Н	L, 0-1 (2ot)	Nov. 30	(16) Notre Dame (1) \$	Α	W, 1-0	21 — at adidas Ethel M Classic, Las Vegas, Nev.
				Dec. 6	(16) Georgetown (8) \$	Α	T, 1-1 (2ot)	22 — at Clemson, S.C.
	2012 (10-7-4, 3-4-1 A	(CC)		Dec. 12	(16) UMBC \$	N39	W, 1-0	23 — at Pacific West Classic, Stanford, Calif.
Aug. 24	Georgetown	N42	L, 1-2 (ot)	Dec. 14	(16) UCLA (2) \$	N39	W, 0-0 (2ot)	24 — at New Brunswick, N.J.
Aug. 31	California (22)	Н	W, 2-1					25 — at Chapel Hill, N.C.
Sept. 2	UCLA (11)	Н	L, 0-1 (ot)		2015 (10-5-3, 4-2-2			26 — at Tampa, Fla.
Sept. 7	Duke	Н	W, 1-0	Aug. 29	(2) Charlotte (17)	Н	W, 1-0	27 — Lanzera/Sheraton Classic, Charlottesville, Va.
Sept. 11	Mount St. Mary's	Н	W, 6-1	Sept. 4	(2) Tulsa	Н	T, 1-1 (2ot)	28 — at Davidson, N.C.
Sept. 14	Xavier (19)	Н	T, 1-1 (2ot)	Sept. 8	(5) George Mason	H	W, 2-1	29 — at Richmond, Va.
Sept. 18	Drexel	H	W, 2-0	Sept. 11	(5) Duke	A	T, 2-2 (2ot)	30 — adidas Invitational, Charlottesville, Va.
Sept. 21		A	L, 0-1		(6) James Madison (6) NC State (20)	Н	W, 2-0	31 — at Kissimmee, Fla.
Sept. 25	Clemson	A H	W, 1-0 (2ot) L, 0-2	Sept. 18 Sept. 21	(4) VCU	H A	W, 1-0 W, 1-0	32 — at Fila Invitational, Fullerton, Calif. 33 — at Virginia Beach, Va.
Oct. 5	Maryland (1)	А	L, 0-2 L, 0-1		(4) Notre Dame (14)	A	vv, 1-0 L, 1-3	34 — at Winston-Salem, N.C.
Oct. 9	High Point (23)	Ĥ	W, 2-1	Oct. 2	(11) Louisville	Ĥ	W, 3-2	35 — at Pacific Soccer Classic, Westwood, Calif.
Oct. 12	Wake Forest (15)	H	L, 1-4	Oct. 5	(10) Portland	н	W, 3-2	36 — Virginia Soccer Classic, Charlottesville, Va.
Oct. 16	Wright State	Н	W, 3-2	Oct. 9	(10) Boston College	Α	L, 1-2	37 — Fila/Maryland Classic, College Park, Md.
Oct. 19	Virginia Tech	Н	W, 3-2 (ot)	Oct. 13	(12) American	Н	L, O-1	38 — at Christopher Newport, Newport News, Va.
Oct. 26	Boston College (22)	A	T, 0-0 (2ot)		(12) Pitt	Н	W, 3-1	39 — at Cary, N.C. at SAS Soccer Stadium.
Nov. 1	NC State	Α	W, 2-1 (2ot)	Oct. 23	(16) Virginia Tech	Α	W, 1-0	40 — Saint Louis Nike Classic, Saint Louis, Mo.
Nov. 6	Wake Forest (13) #	Α	T, 2-2 (2ot)	Oct. 30	(13) North Carolina (5)	Н	T, 0-0 (2ot)	41 — UCSB Adidas Classic, Santa Barbara, Calif.
Nov. 9	North Carolina (3) #&	N42	T, 0-0 (2ot)	Nov. 8	(13) Notre Dame (9) #	Α	L, O-1	42 — Germantown, Md.
Nov. 15	Lafayette \$	Н	W, 1-0	Nov. 19	Rider \$	Н	W, 2-0	43 — College Cup, St. Louis, Mo.
Nov. 18	New Mexico (9) \$	Α	L, 1-3	Nov. 22	Maryland (10) \$	Α	L, 0-1	44 — Hilton Garden Hokie Invitational, Blacksburg,
								Va.
	2013 (13-6-5, 4-3-4				2016 (11-4-5, 3-2-3 /			45 — College Cup, Chester, Pa.
Aug. 30		Н	L, 1-2		(17) Coastal Carolina (21)		W, 2-1	@ — Virginia State Tournament
Sept. 2	(20) St. John's (19)	H	W, 2-0	Sept. 2	(12) Xavier	H	T, 1-1 (2ot)	# — Atlantic Coast Conference Tournament
Sept. 6	(21) Clemson	A	L, 0-2	Sept. 5	(12) James Madison	A	W, 3-1	\$ — NCAA Tournament
	Wake Forest (15) George Mason (23)	A	L, 2-3		(13) Wake Forest (16) (17) VCU	A	L, 0-1 (ot) W, 3-0	! — advanced or won because of penalty kicks & — did not advance or lost because of penalty
	NC State	H H	W, 3-0 T, 3-3 (2ot)		(17) VCO (17) Clemson (6)	H H	vv, 3-0 T, 3-3 (2ot)	kicks
	Providence	Н	W, 4-0		(16) Louisville (13)	А	L, 1-6	KICKS
	Syracuse (24)	А	w, 4-0 W, 2-0	Sept. 24 Sept. 27		Н	L, 1-6 W. 3-0	Beginning in 1980, the number in front of the
Oct. 1	VCU (23)	Ĥ	W, 2-1 (2ot)		Virginia Tech (18)	Н	T, 0-0 (2ot)	opponent name indicates Virginia's ranking in
Oct. 4	Pittsburgh	Н	W, 5-0	Oct. 4	Hofstra	н	W, 1-0	the Soccer America poll coming into the game.
Oct. 8	(23) Duke	Α	T, 0-0 (2ot)	Oct. 7	North Carolina (4)	Α	W, 2-1	The number following the opponent name indicates
Oct. 11	(23) Maryland (5)	Н	T, 3-3 (2ot)	Oct. 11	(21) Radford	Н	T, 1-1 (2ot)	its ranking.
Oct. 18	(19) Virginia Tech	A	T, 1-1 (2ot)	Oct. 14	(21) Notre Dame (2)	Н	W, 1-0	
Oct. 26	(23) Notre Dame (2)	Α	W, 2-0	Oct. 18	(16) William & Mary	Н	W, 3-0	
Oct. 29	(11) UNC Greensboro	Н	W, 2-1 (ot)	Oct. 21	(16) Pitt	Α	T, 0-0 (2ot)	
Nov. 1	(11) North Carolina (23)	Н	L, 0-1	Oct. 28	(17) Duke	Н	W, 1-0	
Nov. 8	(12) Boston College	Н	W, 1-0 (ot)	Nov. 2	(17) NC State #	Н	W, 1-0	
Nov. 12	(12) Wake Forest (9) #	Α	W, 1-0 (ot)	Nov. 6	(17) Louisville (10) #	Α	L, 0-1	
Nov. 15	(12) Notre Dame (1) #!	N42	T, 3-3 (2ot)	Nov. 20	(12) Vermont \$	Н	W, 2-1 (2ot)	

A H A

L, 0-1 W, 2-1 (2ot) L, 0-1 (2ot)

(12) Notre Dame (1) #!

(12) Maryland (4) #

(8) St. John's \$ Dec. 1 (8) Marquette (9) \$
Dec. 6 (8) Connecticut (6) \$
Dec. 13 (8) Maryland (4) \$ N42 T, 3-3 (2ot)

N42 L, 0-1 H W, 2-0 H W, 3-1 H W, 2-0 N45 L, 1-2 Nov. 20

Nov. 20 (12) Vermont \$ Nov. 27 (12) Stanford (5) \$

Nov. 15

Nov. 17

Nov. 24

V LETTERWINNERS

A
Daniel R. Abramson 1967-68-6 Robin Afameufna

Steve Baer1982-83-84 Tom Baker1993-94-95-96 John T. Bakhaus1967-68 Phillip D. Barksdale.....1954-55-56 Thomas Ball......1947-48-49 Taylor Barada......1993 Daniel Barir...... 2015-16 Jeremy Barlow.... 2004-05-06-07 Neil Barlow 2006-07-08-09 Robert H. Barnard...... 1949-51 Sheldon Barnes.....1998-99-00-01 Peter Barres1956-57 Jon S. Barrett......1953 Shawn Barry.....2008-09 Brian Bates.....1990-91-92-93 Will Bates......2009-10-11-12 José Bauza 1976-77-78-79 Allston P. Bayless.....1961 Geoffrey B. Beardall......1948-49 Noel G. Belli.....1972-73 P.J. Benavides1953-54 Harry K. Benham 1959-60-61 Scott D. Benjamin.....1973 Matt Beran 1998, 2001 Ryan Best......2003 Jan Beyan1950 Bernard D. Bialzak.....1977 Neil Bianco.....1998, 2000 Fred H. Billups.....1958-59 Eric Bird......2011-12-13-14 Robert Blanchard......1951-52-53 Sam Bloom 1989 Dr. Frederick Bode.....1941 Olin P. Boone.....1946-47 Kenneth D. Bornstein.....1946 Ryan Borst 1994-95-96 S. Davis Bowman .. 1967-68-69-70 Samuel Bradbury1962-63-64 Craig Brannan..... 1990-91-92 N.E. Brassert.....1953-54-55 Harry A. Braswell Mark E. Brcic.....1980-81-82-83 John Bretherton ... 1947-48-49-50 David L. Brillhart.....1979-80-81-82 Calle Brown......2013-14 Matt Brown......2011-12-13-14 U.T. Brown, Jr.....1955-57 Douglas S. Bruce.. 1946-47-48-49 Stephen K. Brunett......1980-81 Francis L. Buck.....1964 Maunder Burant.....1950 Ryan Burke.....2003-04-05-06 Benjamin Bush 1973-74-75-76 Curtis Bush1998-99-00-01 Warner L. Butler...... 1959

Jeff Caldwell2014-15-16 Jorge F. Camacho 1976 Harry W. Campbell..... 1960-61-62 Thomas H. Campbell1966 W.A. Campbell1957-58 A.M. Caputo.....1961-62 Brian L. Carney1976-77-78 Zach Carroll......2012-13 Hill Carter.....1964-66 Robert Caskey.....1950-51-52 Jeff Causey.....1990-91-92-93 James Chamberlin......1954 Robert Chamberlin.....1956-57 Michael Chamowitz.....1966 Scott Champ......1989-90-91 Duncan D. Chaplin.....1949 Cameron Chavira2010-11-12 Matt Chulis.....1995-96-97-98 Joseph W. Chorlton... 1946-47-48 David Cockley 1963-64-65 William A. Cohen1966 Sheldon L. Cohn.....1974-75-76 Nico Colaluca.....2004-05-06 Jonathan Cole1999-00-01-02 David Comfort......1999-00-01-02 Jay D. Connor.....1968-69-70-71 Shane Cooke.....2010-11-12 Paul D. Corbin1972-73-74 Nicko Corriveau...... 2013-14-15-16 Dalton Couig......1947-48-49 David Cox1992-93 Philip D. Crane......1968-69-70-71 Ben Crawley.....1989-90-91-92 Adam Cristman... 2003-04-05-06 Blake Cronin......1991 Samuel Crosby......1969-70-71-72 Steve Crosby1973 William Cross......1952 Charles T. Cudlip......1962

T.J. Cyrus......2007-08-09-10

Julian Cummings...... 2015-16

Geoffrey Curme.....1970-71-72

David Damiani......1988-89 C. Peyton Daniel...... 1947-48-49 William A. Davidson... 1964-65-66 Doug Davies.....1984-85-86 Bruce B. Davis.....1973 Robert Davis1948 Thomas K. Dawes1970 Barry P. Day1981-82 William C. DeBrun.....1966 Jay Del Carmen1984-85-86-87 Kenneth Denbroeder. 1963-64-65 George Denison..... 1941-42 Gael deTigny......1962 David M. Dickey.....1978-79-80-81 Roger Dierman.....1956 Nino DiMaggio 2005-06-07-08 Ari Dimas......2009-10-11 Kirk Dinnall2001-02-03-04 Malcolm Dixon......2015 Marcus Douglas2010-11-12 Daniel J. Doyle1981-82-84 George N. Dreybus.....1978-79 Steven L. Driever.....1966 Lee P. Dudley1953-54 Josh Dunn.....1995 Andra P. DuPont 1970-71-73-74 Kent Durivage 1968

Roderigo Escobar.....1974

Jeff Bynum1987-88-89 Keith N. Eshleman............1976-77 Alecko Eskandarian... 2000-01-02 Derrick Etienne 2015 Jordan Evans.....2008-09

Victor Falck......2016 Drew Fallon.....1986-88-89 Bruce C. Farrell 1960-61-62 Luke Fatton......2014 Sean Feary.....1993-94-95-96 Chris Fehrle2001 Mike Feller..... 1998-99-2000 Dudley P. Felt..... 1958-59-60 Sean Feeney2001-02 John C. Ferguson.....1958-59 John Fernald.....1951 Fred Fischel.....1951 Brian D. Fisher.....1961-62 Mike Fisher1993-94-95-96 Jeffrey P. Fishwick 1965 David Fitzmaurice...... 1993-94-95 Scott Ford......1992 Mike Forensich.....1998 William R. Forrester...... 1963-64 Patrick Foss......2013-14-15-16 Hayes Fountain.....2016 Sam Franklin......1994-95-97-98 Nate Friends1992-93-94 Hunter Freeman 2002-03-04 Edward L. Funk...... 1962

Jeff Gaffney.....1982-83-84-85 Jeff Gal.....2013 Jay Gardiner......1965 Alfredo P. Gaudry 1978-79-81 John R. Gaughen.... 1969-70-71-72 James W. Geissal1951 Butch Gelnovatch.....1986-87 George Gelnovatch 1983-84-85-86 Frank George......1964-65 William Gerstmyer...... 1976-77-78 Michael Giallombardo..... Ryan Gibbs1999-00-01-02 Colin Givens2007 James O. Glaser......1969-70 James S. Golden......1941 Michael Green.....1996-97-98

William Greenhalgh.... 1946-48-49

Carter T. Gunn.....1968

Will Hall......2003-04-05-07 Charles G. Hallowell 1976 Robert C. Hammett......1966 Will Hare.....2014 John Harkes1985-86-87 Victor Harper.....1960 David Harrison1964 Drew Harrison 2003-04-05-06 John Hartman...... 2001-02-03-04 Kenneth Harvey......1964-65 Aaron Hass..... Sam Hayward 2014-15 William Hazelgrove.....1954-55-56 lan N. Hemming......1947-48 John G. Hendrickson 1949 R. Page Henley.....1955-56-57 Tom Henske1991-92-93 Randolph L. Herring......1965 Zane Hill......2001-02-03-04 Sean Hiller.....2009-10-11 Colson H. Hillier1953-54-55

Sean Hinkle......2003-04-06

Todd Elliott Hitt.....1983-84-85-86 Jay Alan Hobbs 1965-66 Harry Hobson1956-57 William Hochstetler..... 1976-77-78 Scott Hodge.....1996 John H. Hodges 1968 William Hodill 1941-42 William D. Hodson.....1979-80 Thomas Hofheimer.....1954-55 lan Holder.....2003-04-05-06 Douglas Holladay.....1966 J.T. Holland.....1952 Robert K. Hopkins..... 1953 Daniel Horton 1982-83-84-85 Thomas O. Hunter1952-53-54 Robert L. Hurley1948 P. Hutchinson......1951-52-53 Mike Huwiler.....1990-91

Erik Imler.....1989-90-91-92 Jamie T. Irvine......1960-61 Timothy R. Ives.....1948-49 Edward L. Ivy.....1949

Brian James......2012-13 Mark H. Jander..... 1953 Mike Jarosi.....1987-89 Henry E. Jenkins.....1946 Tom Jenkins.....1987 Howard B. Johnson.....1949-50 Paul Johnson 2002-03-04 Allan G. Johnston.....1966 C. Jones1952-53 Page Jones 1982 Charles W. Joseph...... 1955-56-57 George A. Julius 1946-47 Hunter Jumper......2008-09-10-11

Robert W. Kaiser.....1958-59 Kris Kelderman......1987-88-89-90 E. Polk Kellam.....1962-63-64 Thomas Kelley.....2002 Ryan Kelly 2000-01-02 Steve Kennelly1969-70-71 Randall A. Kerr...... 1973-74-75-76 Russell D. Ketcham1966-67-68 Jeffrey Kersch 1968 Jason Kim.....2007 Stephen C. Kleinman .. 1965-66-67 Walter Klingman1957-59-60 Edwin L. Knetzger......1970-71-72 John (Jack) Koester1970 Jean-Christophe Koffi...... 2015-16 Andrew Kress......1986 James M. Kriegh....1973-74-75-76 Gordon M. Krusen......1950-51-52 Tim Kunihiro.....1989-90-91-92

Ross LaBauex 2006-07-08-09 Luis R. Lacau.....1949 Spencer LaCivita.....2011-12 Chris Lake 1993 Floyd Lankford 1958-59-60 Bill Lanza.....1996 J. Henry Latcham...... 1941-42 Matt Laughlin......1997 Jacob LeBlanc......2000-01-02 Charles V. Lecraw 1973-74-75

Frederick W. Kunkle1966

Bay Kurtz2016

James K. Kuser1950-51-52



V LETTERWINNERS

LYI .
Peter B. MacKeith1977-78-79-80
Robert MacKenzie 1947-48
Barclay Macon 1967
Darius Madison2012-13-14
John Maessner1987-88-89-90
David Mancuso 1987
David Mancuso
Edwin H. Marks1969-70-71
John D. Marsellus1957-58-59
Robert P. Martin 1953
Kyle Martino1999-00-01
Edward Mattews1946
Neil F. Maune1951
Thomas F. Maxwell1963-64
Brett Mayer-Aschhoff2001-02
Kevin McBride2010-11-12-13
John T. McCann1981-82-83-84
Richard McConnell1949
Kyle McCord 2011-12-13-14
T.W. McGinley1952-53
T.W. McGinley1952-53 Fred J. McGlynn1968-69-70-71
Sean McGlvnn1985-86-87-88
John B. McKinney1951 P.F. McNamee1975-76-77-78
P.F. McNamee1975-76-77-78
C. Wilson McNeely 1961
Thomas McSpiritt 1984-85
Mike McQuatters 1998
Martin J. Meaney 1971-72-73-74
Samuel Meeks1941
Chris Megaloudis2001
John P. Mehrtens 1968-69
Lucas Mendes2016
Tony Meola1988-89 David Meriwether1963-64-65
David Meriwether 1963-64-65
Robert Mettler1960
Keith D. Meyer1981-82-83-84 Leigh B. Middleditch1948-49-50
Leigh B. Middleditch 1948-49-50
Brian R. Miller1975
Carl Miller1946
William Miller1942
Matt Mills2011-13-14
Robert Milward1958
Raleigh C. Minor1957
Matt Miscione 2010-12
Matt Mitchell 2006-07-08
Chris Moke2013
Greg Monaco2008-09-10-11
Channing Moore1961-62-63
Jason Moore1997-98
Nathaniel H. Morison1955-56-57
M. Moutinho1952
Pat Mugler1987-88
C. Roy Mundee1950-51-52
Sean Murnane2009-10-12
Dane Murphy 2004-05-06-07

Ken Najder	1981
Chase Neinken	
Richard A. Nelson	1965
Robert E. Nevett	1950-51
David Newman	2007-08
Tain Nix	1992-93-94
Jerren Nixon Jr	2016
Philip Norris	1946
Bernard Norton	1946
Sergi Nus	2016

Paul L. O'Brien	1950-51-52
Drew O'Donnell	1996-97-98-99
Nate Odusote	2014-15-16
Gifford Okatah-B	oi 2004-05
Simeon Okoro	2015-16
Ben Olsen	1995-96-97
Matt Oliver	. 2001-02-03-04
Curt Onalfo	1987-88-89-90
Edward Opoku	2015-16
Matt Owen	2009
Brian Ownby	2008-09-10-1

Kim Partenheimer	1973-74
Kenneth Patton	1961
Peter Pearson	2014-15-16
Clint Peay	
Bill Peters	
Mark Peters	
David Y. Peyton	
Scott B. Peyton	
Scott Platenberg	
E. Bronson Platt	
Jordan Poarch	
Brandon Pollard	
Peter B. Polonsky.	
Matt Poole2	
David I. Powell	
Jack Powell	
Thomas C. Praktis	
M. Prey	
Theodore W. Price	
Chad Prince199	
Tim Prisco	
Orest (Rocky) Pro	
Robert B. Purcell	106E 66
John Putnam	1950

Jack Ray	1953
William A. Ray	1962-63-64
Robert Reed	. 1958-59-60
Key Reid	. 1993-94-95
Diego Restrepo	
Yannick Reyering	
Claudio Reyna	
Herbert Y. Reynolds	
Mark Reynolds	
Calvin Rezende	
Connor Rezende	
Alkus I. Riesenburger	
Manuel Rionda	
Mark Riehl19	
Benito B. Rish	
A.E. Robertson	
Xavier Rock	
Ahkeel Rodney	
Jose (Dan) Rojas	
Mike Rogers19	
Robby Rogers	
Bruce Rollinson	
Larry Rose	
David Rosenbaum	
Alan H. Rosenthal	1903-64

Michael C. Ross	1967
Barret J. Rossie	1975-76
Peyton Rowan, Jr.	1958-59
Lionel L. Rowe	1954-55
Jake Rozhansky	2014-15
Kyle Rudzinski	2004-05-07
Alexander H. Ruhl	1948
Philip M. Russell	. 1970-71-72-73

Houston M. Sadler	1958-50
Yuri Sagatov	1005 06 07
Turi Sagatov	.1995-90-97
Marcus Salandy-Defour	2012-13-15-16
Adam H. Salladin	1981-82-83
Adam H. SalladinRichard Sanders197	72-73-74-75
Lee Sandwina	2005-06
Miles Complete	1000
Mike Sanchez	1988
Paul H. Saylor	1961-62-63
Manny Scere	2014-15
Tom Schildwachter	1968-69-70
Michael Schnabel 198	2-83-84-85
Andriy Shapowal199	4-95-96-97
John R. Sheffield	1946-47-48
John R. Sherry	1969-70
William Shmiedeiser	1950
Characa D. Chara	1000 0
Steven D. Shor	1980-8
Zola Short 2004	4-05-06-07
Damian Silvera199	2-93-94-95
Joel Silverberg	1956-57
Crant Cilvestor	0011 10 17 14
Grant Silvester2	2011-12-13-14
Jimmy Simpson	2008-09-10
Chefik Simo	2003-04
Robert Simonton	1984
Kevin M. Sims197	75-76-77-79
Keviii M. Siiiis	1000 00 0
Kyle Singer	1999-00-0
Brian Siracusa	1991-92
Mike Slivinski	1993-96
Karter Smith197	2007-08
V Scott Smith 197	7-78-79-80
Warran Listor Cmith	1050 50
Warren Lister Smith Sheridan G. Snyder	1958-59
Sheridan G. Snyder	. 1956-57-58
William C. Snyder	1955
Eric Solomon199	9-00-01-02
Chris Somerville	2011-12
VA/:III:a ma Camana a ufi a lal	1050 60 6
William Sommerfield	. 1959-60-6
Randy Soules	1969
Bakary Soumare	2006
R. Michael Sorensen	1967-68-69
Brian Span	2010-1
Englander Comment	100
Frederick L. Spencer	195
Michael E. Stack197	
Richard A. Steeneck	1961-62-63
Steven Steinberg	1974-77
Steven Steinberg James R. Stephens	1064-65
Clabadas Chardtariah	1004-00
Slobodan Sterdtevich.	
Robert Stevens	1982-83
Robert I. Steward 198	2-83-84-85
James V. Stout	1975-77
James V. Stout Wesley Suggs	2014 15 16
Wesley Suggs	2014-13-16
Kyler Sullivan2	(011-12-13-14
Sheldon Sullivan	2014-15-16
John Sylvester	.1986-87-88
Barna Szabo	1961-62-63
Darria 32000	

Joaquin Targhetta	
Bradley A. Taylor	
John S. Taylor	1967-68-69
Raheem Taylor-Parke	s2016
Tony Tchani	2008-09
Jack Tcherkezian	1958
Henry Tembon	2007
Frank Teng	1941
Gentry W. Thatcher	1960-62
Randy Thomas	1974-75-76
Scott Thomsen2	012-13-14-15
Chris Tierney 200	4-05-06-07
Jon Titchener	1989
Chris Tolomeo19	80-81-82-83

Steve Totten	1998-99-00-01
Ryan Trout	1997-98-99-2000
Nils C. Trulsson	1952-53-56
Jeff Tuman	2001-02-03-04
Howard Turk	2008-09
Ulysses G. Turne	er, III1957-58

Ernest C. Vaughan
Brantley P. Vitek 1982-83-84-85
Paul K. Voigt1976
Mike Volk2009-10-11
Michael Volpe1982-83-84-85
Arthur B. Voorhees1941

Rudy Wachsman	5-16 966 -49 -83 -60)-81 -96 973 965 -89
Ross Weber1	
Matt Weiler20	
Brian West 1996	
Todd Wharton 2012-13-14	4-15
Ben G. Whipple1973	-74
B.T. White1952-53	-54
Charlie White1972	-73
Peter White 1947-49	-50
Will Whorton20	009
Roger Wilkenoh19	954
Bob Willen1984-85-86	-87
Matt Williams 2004-05-06	
Richie Williams 1988-89-90)-91
Richard L. Williams1946	-47
Julien H. Williams19	
Judson T. Williams1969	
William Williams1973	
Robert Wilson19	959
Lloyd M. Witkind1941	-42
Robert A. Woithe1954-55	-5/
George Wong19 A.J. Wood1991-92-93	946
Richard Wood1991-92-93	-94 057
James P. Woodard1955	93/
Mark S. Woodard1955	
Kent H. Worthington1963 Peter Wright1965	-66
Rob Wright1998-99-00	-00
Peter J. Wylie 1975-76-77	-80
1 6661 6. 11 3 16 157 5 7 6 7 7	50

Brian Yi 20	03-04
Lyle Yorks1988-89	-90-91
Ronald F. Young19	959-61

ay Ziehl	1969-70-71-7
im Zimmerman	1972-73-7
Ryan Zinkhan	2011-12-13-1
acques S. Zinmar	า 1941-4:

V COVERING THE CAVALIERS

The 2017 Virginia men's soccer fact | PHOTO CREDENTIALS book was prepared by the Athletics Media Relations office to assist the news media in its coverage of the Cavaliers this spring. Requests for additional information, feature materials and photographs should be made to AMR.

ATHLETICS MEDIA RELATIONS

University of Virginia P.O. Box 400853 Charlottesville, VA 22904-4853 (434) 982-5500 VirginiaSports.com

The UVA Athletics Media Relations Office is located on the first floor of John Paul Jones Arena. Regular business hours are 8 a.m. to 5 p.m., Monday through Friday.

PRESS CREDENTIALS/PARKING

Admission to the Klöckner Stadium press box is by official credential only and is strictly limited to members of the working press. Credentials are not intended for fans, friends or spouses.

Requests for credentials should be directed to Fitzgerald in the Athletics Media Relations Office no later than 24 hours before game time. Credentials will be left at the ticket window at the main entrance to Klöckner Stadium and can be picked up at media will call one hour before the start of the game.

Parking passes are not required and space is available on a firstcome, first-served basis in the University Hall West lot, across Copeley Road from Klöckner Stadium.

All photographers and camera operators must wear a visible credential issued by the Athletics Media Relations Office. No tripod equipment may be used on the field level, for the safety of the players and photographers. Photographers may shoot from anywhere on the far sideline (across from the grandstand) and on the near sideline beyond the ends of the team benches. On the endlines, photographers are permitted only between the edges of the penalty box and the sideline.

INTERVIEWS

All interviews with coaches and players must be arranged through the Athletics Media Relations Office. It is requested that you allow the media relations staff at least one day, preferably longer, to arrange the interview. Coaches and players are not available for interviews on game day, prior to the game.

Head coach George Gelnovatch is usually available immediately after morning practices or mid-afternoon.

Postgame interviews are conducted at Klöckner Stadium following a cooling off period.

TELEPHONES

Should you require your own telephone line for game coverage, please make the necessary arrangements at least three business days in advance through the Athletics Media Relations Office.

ATHLETICS MEDIA RELATIONS



JIM DAVES **Assistant AD for Media Relations** Office 243-2467 Mobile......962-7668 jimdaves@virginia.edu



SCOTT FITZGERALD Assistant Director/ **Men's Soccer Contact** Office924-9878 Mobile..908-246-6818 s.fitzgerald@virginia.edu

PHONE NUMBERS TO NOTE (434)

Athletics Media Relations 982-5500 Athletics Director.....982-5100 Athletics Ticket Office 924-UVA1 (800) 542-UVA1 Sports Promotions.....982-5600 Stadium Press Box..... 908-246-6818

WIRELESS INTERNET

A press-only wireless internet network, Press Box, is available for working media. See an Athletics Media Relations contact for the password.

UVA ON THE INTERNET

Up-to-date information on the UVA men's soccer team is available on the internet at VirginiaSports. com. The site includes the Cavaliers' roster, schedule, results, player profiles, statistics, releases, game stories and historical information. Game stories and statistics will be updated on a timely basis following the completion of each contest.

DIRECTIONS TO KLÖCKNER STADIUM

From the East/West: Take I-64 to exit 118B (Culpeper-Charlottesville). Take second exit (sign will say University of Virginia Information Center and Business 250 East) and bear right onto Ivy Road. At second light, turn left on to Copeley Road. The stadium is on the left.

From the North: Take Route 29 south into Charlottesville (Emmet Street). Turn right at Massie Road. Go to the next light and turn left onto Copeley Road. The stadium is on the left.

From the South: Take Route 29 to Business Route 250 East (sign will say University of Virginia Information Center) and bear right onto Ivy Road. At second stoplight, turn left onto Copeley Road. The stadium is on the left.

