

VIRGINIA

VIRGINIA ATHLETICS MEDIA RELATIONS 295 Massie Road, Room 154 Charlottesville, VA 22904

Men's Basketball Contact: Erich Bacher OFFICE: (434) 982-5530 • CELL: (720) 318-5538

E-mail: bacher@virginia.edu
ON THE WEB: VirginiaSports.com
ON TWITTER: @UVAMensHoops, @ErichJBacher

23 NCAA TOURNAMENT APPEARANCES • 2019 NCAA CHAMPIONS • 3 NCAA FINAL FOUR BERTHS • 11 ALL-AMERICANS • 26 ALL-ACC FIRST TEAM SELECTIONS

GAME INFORMATION

Date / Time: Thursday, March 12, 2020 / 7 p.m. ET

Site: Greensboro, N.C. / Greensboro Coliseum (23,500)

TV: ESPN; Online: WatchESPN.com & ESPN App

Sean McDonough, Dan Dakich & Katie George

Radio: Virginia Sports Radio Network Dave Koehn & Jimmy Miller

Satellite Radio: Sirius (80), XM (80), Internet (80) **Live Stats/Twitter:** VirginiaSports.com/@UVAMensHoops

Virginia All-Time vs. Notre Dame: 14-2

2019-20: 1-0 (W, 50-49 in Charlottesville on Feb. 11, 2020)

ACC Tournament: 0-1 (0-1 in Brooklyn)
Virginia All-Time vs. Boston College: 16-8

2019-20: 1-1 (L, 60-53 in Chestnut Hill on Jan. 7, 2020 & W. 78-65 in Charlottesville on Feb. 19, 2020

ACC Tournament: 1-1 (0-1 in Atlanta & 1-0 in Greensboro)

2019-20 SCHEDIJI F/RESULTS - 23-7 15-5 ACC

2019-20	SCHEDOFE/KESOFIS -		
Date	Opponent	TV	Time/Result
Nov. 6	[11] at Syracuse [RV]*	ACCN	W, 48-34
Nov. 10	[9] JMU	ESPNU	W, 65-34
Nov. 16	[9] COLUMBIA ^	ACCN	W, 60-42
Nov. 19	[7] VERMONT ^	RSN	W, 61-55
Nov. 23	[7] vs. UMass ^	ESPNews	W, 58-46
Nov. 24	[7] vs. Arizona State ^	ESPN	W, 48-45
Nov. 27	[7] MAINE	ACCN	W, 46-26
Dec. 4	[5] at Purdue % [RV]	ESPN2	L, 69-40
Dec. 8	[5] NO. CAROLINA * [7]	ACCN	W, 56-47
Dec. 18	[9] STONY BROOK	ACCN	W, 56-44
Dec. 22	[9] SOUTH CAROLINA	ABC	L, 70-59
Dec. 29	[16] NAVY	ESPN2	W, 65-56
Jan. 4	[19] VA. TECH * [RV]	RSN	W, 65-39
Jan. 7	[18] at Boston College *	ACCN	L, 60-53
Jan. 11	[18] SYRACUSE *	ESPN	L, 63-55 OT
Jan. 15	[RV] at Florida State * [9]	ESPN2	L, 54-50
Jan. 18	[RV] at Georgia Tech *	ACCN	W, 63-58
Jan. 20	[RV] NC STATE *	ESPN	L, 53-51
Jan. 26	[RV] at Wake Forest *	ACCN	W, 65-63 OT
Jan. 28	FLORIDA STATE * [5]	ESPN	W, 61-56
Feb. 5	[RV] CLEMSON *	RSN	W, 51-44
Feb. 8	[RV] at Louisville * [5]	ESPN	L, 80-73
Feb. 11	[RV] NOTRE DAME *	ESPN2	W, 50-49
Feb. 15	[RV] at North Carolina *	ESPN	W, 64-62
Feb. 19	[RV] BOSTON COLLEGE *	ACCN	W, 78-65
Feb. 22	[RV] at Pitt *	ESPN2	W, 59-56
Feb. 26	[RV] at Virginia Tech *	ESPN2	W, 56-53
Feb. 29	[RV] DUKE * [7]	ESPN	W, 52-50
Mar. 4	[22] at Miami *	ACCN	W, 46-44
Mar. 7	[22] LOUISVILLE * [10]	ESPN	W, 57-54
Mar. 12	[17] vs. Notre Dame/BC **	ESPN	7 p.m.

HOME GAMES IN BOLD CAPS

^ - Air Force Reserve Tip-Off Tournament * % - B1G/ACC Challenge

• * - ACC • ** - ACC Tournament * All Times Eastern

PRONUNCIATION GUIDE

Kihei Clark	Key-Hey
	Mama-DEE Dee-ah-KÉE-tay
Francisco Caffaro	Cuh-FAR-oh
Sam Hauser	How-Zer
Casey Morsell	More-SELL
Tomas Woldetensae	Thomas Wohl-duh-TEN-sigh



[17/18] VIRGINIA CAVALIERS (23-7, 15-5 ACC)

Head Coach: Tony Bennett (Green Bay, 1992)

Record at UVA: 277-96 (11th season), Career Record: 346-129 (14th season)

#7 SEED NOTRE DAME (19-12) OR #10 SEED BOSTON COLLEGE (13-18)

FOR OPENERS

- No. 2 seed Virginia plays the winner of No. 9 seed Notre Dame (19-12) and No. 10 seed Boston College (13-18) in the quarterfinals of the 67th annual ACC Tournament on Thursday, March 12 at 7 p.m.
 Virginia went 1-0 vs. Notre Dame and 1-1 vs. Boston College in 2019-20.
- No. 2 seed Virginia (15-5 ACC) was predicted to finish fourth in the ACC regular season, has finished at or higher than its predicted finish in 11 of the last 12 seasons.
- Mamadi Diakite (All-ACC Second Team & All-ACC Defensive Team) and Kihei Clark (All-ACC Third Team) earned ACC postseason honors on March 9, while Braxton Key earned All-ACC honorable mention.
- Diakite earned his second ACC player of the week honor on March 9.

UVA ALL-TIME IN THE ACC TOURNAMENT

• Virginia will be the No. 2 seed for the ACC Tournament for the fifth time in school history and second under head coach Tony Bennett.

• The Cavaliers are 42-63 all-time in the ACC Tournament and 17-24 mark in Greensboro including the 2014 tournament title.

- UVA has posted a 6-4 mark as the No. 2 seed in the ACC Tournament (2-1 in 1982, 2-1 in 1983, 0-1 in 2007 and 2-1 in 2016).
- UVA captured ACC Tournament titles as the No. 6 seed in 1976, No. 1 seed in 2014 and No. 1 seed in 2018.
- UVA has advanced to the ACC Tournament semifinals in five of the last six seasons
- UVA went 1-1 in last year's ACC Tournament, defeating No. 8 seed NC State (76-56) and losing to No. 4 seed Florida State (69-59).
- Bennett is 11-8 all-time in the ACC Tournament.

A WIN VS. NOTRE DAME OR BOSTON COLLEGE WOULD:

- Send UVA to the ACC semifinals for the sixth time in seven years.
- Give UVA 24 or more wins for the 11th time in school history.
- Give UVA a nine-game winning streak.
- Give UVA a five-game winning streak vs. Notre Dame or two-game winning streak vs. Boston College.
- Give UVA a program-best one win in each of the last seven ACC tournaments.
- Give UVA its 26th win in the ACC Tournament quarterfinals.

UVA RANKED NO. 17 IN LATEST AP POLL

- UVA is ranked No. 17 in the latest AP poll and No. 18 in the USA Today Coaches' poll.
- The No. 17 ranking is UVA's highest ranking since a No. 16 ranking on Dec. 23. 2019.
- UVA was ranked 46 straight weeks from Nov. 20, 2017 through Jan. 6, 2017.
- The Cavaliers are 12-4 as a ranked team in 2019-20.

12 Chase Coleman (Norfolk, Va.)

4 Justin McKoy (Cary, N.C.)

UVA IN THE NATIONAL RANKINGS

• As of March 10, Virginia ranks first in the nation in scoring defense (52.4), second in field goal percentage defense (36.9), fewest fouls (397) and personal fouls per game (13.2), 17th in 3-point field goal percentage defense (29.3), 20th in blocks per game (4.9) and 26th in total blocks (147).

FIVE CAVALIERS AMONG ACC LEADERS

- Kihei Clark ranks first in the ACC in minutes (37.1), second in free throw percentage (87.6), third in assists (5.9) and ninth in assist-to-turnover ratio (1.7).
- Braxton Key ranks sixth in defensive rebounds (5.7) and 11th in rebounding (7.4).
- Mamadi Diakite ranks eighth in blocks (1.3), 11th in defensive rebounds (5.2), 13th in scoring (13.7) and 15th in free throw percentage (75.4) and rebounding (6.8).
- Jay Huff ranks fourth in blocks (2.0) and Tomas Woldetensae ranks 15th in 3-pointers (1.8).

LAST TIME OUT

- Mamadi Diakite had 17 points and eight rebounds to lead then-No.
 22 Virginia to a 57-54 win over then-No. 10 Louisville on March 7.
- Kihei Clark added 18 points, five rebounds and five assists as UVA earned its 15th league win and No. 2 seed in the ACC Tournament.
- Virginia led 31-24 at the half, but needed a Clark 3-pointer with 28 seconds left and a pair of free throws from Diakite with three seconds left to seal the win.
- Jordan Nwora led the Cardinals (24-7, 15-5) with 18 points.

AWAY FROM JPJ

- The Cavaliers are 9-4 away from home, including a pair of neutral site wins at the Air Force Reserve Tip-Off Tournament.
- Virginia was 7-4 in true road games in 2019-20, defeating Syracuse (48-34), Georgia Tech (63-58), Wake Forest (65-63 0T), North Carolina (64-62), Pitt (59-56), Virginia Tech (56-53) and Miami (46-44).
- UVA has won seven or more road contests in four straight seasons.
- UVA went 8-1 in ACC road action last season and 10-1 overall.

VIRGINIA PICKED FOURTH FINISHES SECOND IN THE ACC

- Virginia was picked to finish fourth in the ACC preseason poll and finished tied for second.
- The Cavaliers have finished at or higher than their predicted finish in 12 of the last 13 seasons.
- Duke was the preseason favorite, followed by UNC, Louisville, UVA, FSU, NC State, Notre Dame, Syracuse, Miami, Pitt, Clemson, Georgia Tech, Boston College, Virginia Tech and Wake Forest.

11 pts at BC & 2 3's vs. BC; Missed 6 games with injuries

Walk-on has played 17 games; Has scored in five games

Played 20 games w/2 starts; 10 pts & 7 rebs vs. UNC

Played 14 games; 6 pts, 5 rebs in 17 minutes vs. UNC

VIRGINIA'S STARTING LINEUP VS. LOUISVILLE (3/7/20)

23 Kody Stattmann (Bentley Park, Qld.) So. 6-7 200 3.6 2.4

22 Francisco Caffaro (Sante Fe, Argentina) R-Fr. 7-0 244 1.4

	Pos	. No.	Player (Hometown)	Yr.	Ht.	Wt.	PPG	RPG	NOTES
	G	0	Kihei Clark (Woodland Hills, Calif.)	So.	5-9	163	10.8	5.9(a)	87.6% FTs; 10p, 5r, 5a in 9 games; 10+ assists in 3 games
	G	2	Braxton Key (Charlotte, N.C.)	Sr.	6-8	230	9.9	7.4	Career-high 13 rebs vs. ND; 3 double-doubles
	F	25	Mamadi Diakite (Conakry, Guinea)	R-Sr.	6-9	224	13.7	6.9	Double-doubles vs. JMU, Pitt & Miami; 3 pts shy of 1,000
	F	30	Jay Huff (Durham, N.C.)	R-Jr.	7-1	243	8.5	6.2	10+ pts in 14 games; 4 double-doubles; Team-high 61 blocks
	G	53	Tomas Woldetensae (Bologna, Italy)	Jr.	6-5	196	6.6	2.2	35.8% 3FG; 6+ 3's 3x; Career-high 27 pts at LOU
OFF THE BENCH									
	G	13	Casey Morsell (Fort Washington, Md.)	Fr.	6-3	195	4.0	1.7	19 pts vs. ASU; 10 pts & 3 steals at UNC; 7 pts, 3 rebs at VT

1.2

1.1

Fr. 5-9 154 0.7

Fr. 6-8 221 1.0

VIRGINIA HEAD COACH TONY BENNETT

- Three-time National and four-time ACC Coach of the Year Tony Bennett has a 277-96 (.743) mark in 11 seasons at Virginia and 346-129 (.728) career mark in 14 seasons.
- In 2018-19, Bennett led the Cavaliers to their first NCAA national championship, a share of their ninth ACC regular-season title and school-record 35 wins.
- Bennett became the 80th active Division I head coach to win his 300th career game against Marshall on Dec. 31, 2018.
- Bennett was named the USBWA Henry Iba National Coach of the Year for the third time in 2018 to rank second all-time behind legendary John Wooden, who captured the award six times.
- He has led UVA to outright ACC regular-season and tournament championships in the same season two times (2014 and 2018).
- Bennett has guided UVA to six straight NCAA Tournament appearances for the first time in school history and has led UVA to 29 or more wins in five of the past six seasons.
- Bennett is the sixth coach in ACC history to win at least three outright ACC regular-season titles (Frank McGuire, Vic Bubas, Dean Smith, Mike Krzyzewski and Roy Williams).
- Bennett has led UVA to a school-best 16 or more ACC wins in four of the last six seasons and a school-record eight straight seasons with 11 or more ACC wins.
- He has led UVA to a school-best nine straight 20-win seasons.
- Bennett guided UVA to a school-record 89 wins over three seasons two times (2014-16, 2017-19 & 2018-20).
- Bennett has led UVA to nine consecutive postseason appearances and seven seven consecutive NCAA tournaments.
- Bennett led the Cavaliers to 30 wins in back-to-back seasons two times (2014-2015 and 2018-19).
- UVA is 136-58 (.701) in ACC play (77-20 at home & 59-38 away), 157-29 (.844) at home and 141-38 (.788) in non-conference action (79-7 at JPJ) under Bennett.
- Bennett ranks fifth all-time in winning percentage at .701, among ACC head coaches with 100 or more ACC regular-season wins.

ALL-TIME AGAINST NOTRE DAME

- Virginia is 14-2 all-time vs. Notre Dame, including a 9-0 ACC regular-season record, in the series that dates back to 1980-81.
- ŪVA is 0-1 against the Fighting Irish in the ACC Tournament, dropping a 71-58 decision in the ACC quarterfinals in 2017.
- The Cavaliers posted a 50-49 win against Notre Dame this season.
- UVA has limited Notre Dame to 58 or fewer points in eight of the last 10 meetings.
- Head coach Tony Bennett is 10-1 all-time against Notre Dame, including a 61-41 win over the Fighting Irish as head coach at Washington State in the 2008 NCAA Tournament in Denver, Colo.

LAST TIME VS. THE FIGHTING IRISH

- Mamadi Diakite scored a game-high 20 points to lead Virginia to a 50-49 overtime win against Notre Dame on Tuesday, Feb. 11.
- Diakite buried a game-tying jump shot with 25.3 seconds to tie the game at 47-47, and UVA outscored Notre Dame 3-2 in overtime to gain its fourth win when scoring 50 or fewer points.
- Jay Huff chipped in eight points and nine rebounds, and Kihei Clark scored nine points.
- Braxton Key snared a career-high 13 rebounds.
- Prentiss Hubb led three Fighting Irish in double figures with 12 points.
- UVA shot 37.3 percent from the field, outrebounded the Irish 42-34 and scored 24 of its 50 points in the paint.

ALL-TIME AGAINST BOSTON COLLEGE

- Virginia is 16-8 all-time vs. Boston College, including an 11-8 ACC mark, in the series that dates back to 1971-72.
- The Cavaliers are 1-1 against the Eagles in the ACC Tournament, posting a first-round win in Greensboro (2010) and first-round loss in Atlanta (2009)
- UVA went 1-1 against the Eagles in 2019-20, losing 60-53 in Chestnut Hill before winning 78-65 in Charlottesville.
- UVA has limited BC to 58 or fewer points in five of the last seven meetings.
- Head coach Tony Bennett is 10-5 all-time against Boston College.

LAST TIME VS. THE EAGLES

- Kihei Clark and Braxton Key each tallied 17 points to lead Virginia to a 78-65 win over Boston College on Feb. 19.
- Tomas Woldetensae and Jay Huff each had 14 points and Mamadi Diakite added 10 as five UVA players landed in double figures for the

NATIONAL DEFENSIVE PPG RANKINGS UNDER BENNETT						
Year	School	Pts/Gm	Rank			
2006-07	Washington State	59.5	17th			
2007-08	Washington State	56.4	3rd			
2008-09	Washington State	55.4	1st			
2009-10	Virginia	63.6	54th			
2010-11	Virginia	62.4	36th			
2011-12	Virginia	54.2	2nd			
2012-13	Virginia	55.6	5th			
2013-14	Virginia	55.7	1st			
2014-15	Virginia	51.5	1st			
2015-16	Virginia	60.1	2nd			
2016-17	Virginia	56.4	1st			
2017-18	Virginia	54.0	1st			
2018-19 2019-20	Virginia Virginia	56.1 52.4	1st			
2019-20	Virginia	32.4	1st			

first time since at Notre Dame on Jan. 26, 2019.

- UVA shot a season-high 58.8 percent, including a blistering 68.4 percent (13 of 19) in the second half.
- Clark dished out a game-high eight assists and Key added a career-high four blocks as the Cavaliers tied a season high with nine rejections.
- Nik Popovic tallied 22 points and Jay Heath had 18 for the Eagles.
- The 78 points and 58.8 percent 3-point shooting (10 of 17) were also season bests for the Cavaliers.

THIS DEFENSE NEVER RESTS

- UVA has limited 12 opponents to fewer than 50 points, one opponent (Duke) to 50 points and four foes to fewer than 40 points.
- UVA held Virginia Tech to 39 points, marking its largest home win against the Hokies since a 48-point win on Feb. 18, 1955.
- The Cavaliers held Maine to 26 points, matching the fewest Virginia has allowed in the shot clock era (since 1985-86).
- UVA held both Syracuse and JMU to 34 points, marking the first time UVA has limited its first two opponents to fewer than 40 points in the shot clock era and since 1943-44.
- Syracuse's 34 points in the season-opener on Nov. 6, marked UVA's fewest points allowed to an ACC foe since holding Wake Forest to 34 on Feb. 25, 2015.
- \bullet The 34 points by Syracuse and JMU are tied for the fifth fewest for UVA in the shot clock era.
- UVA limited Maine to 18.6 percent shooting, second lowest for a Cavalier opponent.
- UVA limited JMU to 22.6 percent shooting, tied for fifth lowest for a Cavalier opponent.
- The Cavaliers have limited five opponents (Syracuse, JMU, Columbia, Maine and Virginia Tech) to fewer than 50 points, 29 percent or less field goal shooting and 29 percent or less 3-point shooting.
- UVA has held 23 opponents below 41 percent from the field.
- The Cavaliers have forced 27 shot clock violations in 2019-20.
- UVA has outrebounded 22 opponents.
- Bennett-coached teams have led the nation in scoring defense six times and finished in the top-five nationally in 10 of 13 seasons.

UVA VS. RANKED OPPONENTS

- UVA is 4-2 against ranked opponents in 2019-20 (1-2 vs top-5 foes and all six are top-10 foes).
- UVA is 46-36 against ranked opponents in the Tony Bennett era. • Virginia's 61-56 win over No. 5 Florida State marked its first top-five win since a 65-63 win at then-No. 4 Duke on Jan. 27, 2018
- The top-5 win was also UVA's first as an unranked team since a 73-68 win over then-No. 3 Duke on Feb. 28, 2013.
- The Cavaliers posted a 52-50 win over then-No. 7 Duke on Feb. 29 and 56-47 win over then-No. 7 North Carolina on Dec. 8 and 57-54 win over then-No. 10 Louisyille on March 7.
- \bullet UVA dropped a 54-50 decision at then-No. 9 Florida State Jan. 15 and 80-73 loss at then-No. 5 Louisville Feb. 8.
- UVA's 11 ranked wins in 2018-19 marked a school record.
- UVA posted an ACC-record five ranked wins on the road in 2018-19, which tied UConn (1998-99) for the most all-time since 1948-49.
- The Cavaliers are 159-331 vs. ranked opponents since 1953-54.
- UVA is 1-30 all-time vs. No. 1-ranked opponents (86-73 win vs. No. 1 North Carolina on Jan. 30, 1986).



HEAD COACH TONY BENNETT

11TH SEASON PERSONAL

Birthdate: June 1, 1969 Birthplace: Clintonville, Wis.

Family: wife, Laurel; daughter, Anna; son, Eli

EDUCATION

College: Green Bay, 1992

COACHING EXPERIENCE

1999-00	Wisconsin (staff volunteer)
2000-01	Wisconsin (assistant coach)
2003-04	Washington State (assistant coach)
2004-06	Washington State (associate head coach)
2006-09	Washington State (head coach)
2009-	Virginia (head coach)

THE BENNETT RECORD

Year	School	Record (Conf)	Postseason
2006-07	Washington St.	26-8 (13-5)	NCAA 2nd Round
2007-08	Washington St.	26-9 (11-7)	NCAA Sweet 16
2008-09	Washington St.	17-16 (8-10)	NIT 1st Round
2009-10	Virginia	15-16 (5-11)	
2010-11	Virginia	16-15 (7-9)	
2011-12	Virginia	22-10 (9-7)	NCAA 2nd Round
2012-13	Virginia	23-12 (11-7)	NIT Quarterfinals
2013-14	Virginia	30-7 (16-2)	NCAA Sweet 16
2014-15	Virginia	30-4 (16-2)	NCAA Third Round
2015-16	Virginia	29-8 (13-5)	NCAA Elite Eight
2016-17	Virginia	23-11 (11-7)	NCAA 2nd Round
2017-18	Virginia	31-3 (17-1)	NCAA 1st Round
2018-19	Virginia	35-3 (16-2)	NCAA Champions
2019-20	Virginia	23-7 (15-5)	
Total	14 seasons	346-129	
Virginia	11 seasons	277-96	

BENNETT VS. 2019-20 OPPONENTS

Opponent	Career	Virginia
Arizona State	7-0	1-0
Boston College	9-4	9-4
Clemson	11-3	11-3
Columbia	1-0	1-0
Duke	4-11	4-11
Florida State	9-9	9-9
Georgia Tech	13-2	13-2
JMU	3-0	3-0
Louisville	11-2	11-2
Maine	1-0	1-0
UMass	0-0	0-0
Miami	9-6	9-6
Navy	2-0	2-0
North Carolina	11-8	11-7
NC State	13-3	13-3
Notre Dame	10-1	9-1
Pitt	9-2	9-1
Purdue	1-1	1-1
St. John's	2-0	2-0
South Carolina	1-1	1-1
Stony Brook	1-0	1-0
Syracuse	7-3	7-3
Vermont	1-0	1-0
Virginia Tech	16-6	16-6
Wake Forest	9-4	9-4

NATIONAL RANKINGS

ASSOCIATED PRESS (Monday, March 9)

	/	-,,,	
1	Kansas (65)	28-3	1625
2	Gonzaga	29-2	1546
3	Dayton	29-2	1507
4	Florida State	26-5	1384
5	Baylor	26-4	1322
6	San Diego State	30-2	1261
7	Creighton	24-7	1157
8	Kentucky	25-6	1118
9	Michigan State	22-9	995
10	Duke	25-6	990
11	Villanova	24-7	989
12	Maryland	24-7	912
13	Oregon	24-7	904
14	BYU	24-7	762
15	Louisville	24-7	755
16	Seton Hall	21-9	722
17	Virginia	23-7	560
18	Wisconsin	21-10	495
19	Ohio State	21-10	443
20	Auburn	25-6	436
21	Illinois	21-10	241
22	West Virginia	21-10	167
	Houston	23-8	167
24	Butler	22-9	161
25	lowa	20-11	111
Oth and in	: : C+	от Г Aetin 7Г	Dunidana

Others receiving votes: Stephen F. Austin 75, Providence 66, East Tennessee State 59, Michigan 53, Penn State 42, Utah State 40, Saint Mary's 9, Arizona 7, USC 6, Liberty 6, Richmond 5, Rutgers 4, New Mexico State 4, UCLA 4, Northern Iowa 4, Texas Tech 3, LSU 2, Vermont 2, Florida 1, Purdue 1, Mississippi State 1, Belmont 1

USA TODAY COACHES (Monday, March 9)

1	Kansas (32)	28-3	800
2	Gonzaga	29-2	755
3	Dayton	29-2	743
4	Florida State	26-5	659
5	Baylor	26-4	656
6	San Diego State	30-2	584
7	Kentucky	25-6	570
8	Villanova	24-7	524
9	Creighton	24-7	513
10	Duke	25-6	508
11	Maryland	24-7	487
12	Michigan State	22-9	431
13	Oregon	24-7	425
14	Louisville	24-7	421
15	Seton Hall	21-9	383
16	BYU	24-7	340
17	Auburn	25-6	228
18	Virginia	23-7	227
19	Wisconsin	21-10	225
20	Ohio State	21-10	193
21	Butler	22-9	145
22	Illinois	21-10	131
23	West Virginia	21-10	105
24	Houston	23-8	92
25	lowa	20-11	79

Others receiving votes: Penn State 33, East Tennessee State 26, Michigan 25, Stephen F. Austin 16, Saint Mary's 12, Providence 11, Utah State 8, Texas Tech 8, Colorado 7, UCLA 6, LSU 5, Rutgers 5, Arizona 4, USC 3, Stanford 2, Northern Iowa 2, Richmond 2, Oklahoma 1

2019-20 Opponents in Bold

HOO ARE THESE CAVALIERS?

- The quartet of Mamadi Diakite, Kihei Clark, Braxton Key and Jay Huff lead Virginia into action this season.
- Diakite leads UVA in scoring (13.7 ppg) and is second in rebounding (6.8), while Clark is averaging 10.8 points, 4.2 rebounds and a teamhigh 5.9 assists.
- Ďiakite has 997 points and 554 rebounds in 134 career games at LIVA.
- Key is averaging 9.9 points and a team-high 7.4 rebounds.
- Key has totaled 1,070 career points (589 at Alabama and 481 at Virginia) and 730 career rebounds (331 at Alabama and 399 at Virginia).
 Huff has tallied 8.5 points and 6.2 rebounds and a team-high 61
- Huff nas tallied 8.5 points and 6.2 rebounds and a team-nigh 61 blocks. Huff recorded a career-high 17 points at Georgia Tech and Miami, and has 16 multi-block games.
- Tomas Woldetensae has started the past 14 games and has made a team-high 52 3-pointers, including seven at Wake Forest and Louisville, and six at North Carolina.
- Woldetensae is the 3rd Virginia player in the last 20 seasons to have multiple games with at least seven made 3-pt FG, joining Curtis Staples (8 such games) and Kyle Guy (3).
- Casey Morsell scored a career-high 19 points against Arizona State en route to all-tournament honors at the Air Force Reserve Tip-Off Tournament. Morsell added 10 points and three steals at UNC.
- Kody Stattmann is averaging 3.6 points, including career highs in points (11) at Boston College and rebounds (8) against Virginia Tech.
- Francisco Caffaro contributed 10 points and seven rebounds against North Carolina, six points vs. NC State and four points and one block at North Carolina.
- Justin McKoy chipped in six points on 3 of 3 shooting off the bench at Purdue and four points and five rebounds vs. North Carolina.
- Walk-on Chase Coleman has averaged 5.1 minutes backing up point guard Kihei Clark, while Jayden Nixon has played in five games.
- Forward Kadin Shedrick is redshirting this season, while Sam Hauser is sitting out the season after transferring from Marquette.

RECORDS WATCH

- Mamadi Diakite is second on UVA's career blocks list with 156.
- Diakite ranks second among active ACC players in career blocks.
- Ralph Sampson is UVA's career blocked shots leader with 462.
- Diakite's 63 blocked shots in 2018-19 rank sixth on UVA's singleseason list.
- Kihei Clark ranks seventh on UVA's season assist list with 176.
- Clark needs 19 assists to pass John Johnson (1986-87) for sixth.
- Jay Huff ranks seventh on UVA's single-season blocks list with 61.
- Huff needs three blocks to pass Diakite (2018-19) for sixth.

ABOUT THE 2019-20 SCHEDULE

- Three of Virginia's opponents are ranked in the latest AP Top-25 poll (Florida State, Louisville and Duke), while Arizona State and Vermont received votes.
- The Cavaliers have posted a 9-4 record against 2019 NCAA Tournament teams (2-0 vs. Virginia Tech, 2-0 vs. North Carolina, 1-1 vs. Syracuse, 1-1 vs. Florida State, 1-1 vs. Louisville, 1-0 vs.Duke, 1-0 vs. Vermont and 0-1 vs. Purdue.
- UVA defeated First Four NCAA Tournament team Arizona State in the Air Force Reserve Tip-Off Tournament championship on Nov. 24.

HOLDING FOES UNDER 50

- UVA is 12-0 when limiting opponents to fewer than 50 points.
- UVA has four wins when scoring fewer than 50 points for the first time since accomplishing the feat seven times in 1944-45.
- UVA is 99-2 when achieving the mark in the Tony Bennett era.
- Bennett-coached teams are 124-3 when holding opponents to fewer than 50 points (25-1 in three years at Washington State).
- UVA is 4-0 when limiting opponents to fewer than 40 points (27-0 all-time under Bennett).

WATCH ME NOW

- Mamadi Diakite was named a semifinalist for the Naismith Defensive Player of the Year award on Feb. 27.
- Diakite was also named to the Oscar Robertson Trophy Player of the Year watch list from the U.S Basketball Writers Association.
- Kihei Clark (Bob Cousy Award) and Diakite (Karl Malone Award) were named to Naismith Memorial Basketball Hall of Fame preseason award top-20 watch lists.
- Diakite was also one of 50 players named to the Naismith Trophy Player of the Year watch list and one of 20 players named to the NABC Division I Player of the Year preseason watch list.
- Diakite was also named to the Wooden Award Preseason Top 50.

DIAKITE EARNS PRESEASON ALL-ACC HONORS

• Mamadi Diakite was named the preseason All-ACC first team.

 Diakite was joined on the All-ACC first team by preseason ACC Player of the Year Jordan Nwora (Louisville), Tre Jones (Duke), Cole Anthony (North Carolina) and John Mooney (Notre Dame).

MORE THAN MANAGERS

- Virginia men's basketball managers and Charlottesville natives Grant Kersey and Matt Palumbo saw two minutes of action vs. JMU.
- Palumbo made his collegiate debut, while Kersey saw action in 10 games in a similar role last season.
- Coach Tony Bennett calls his team managers the "ultimate servants."

2019-20 UNIVERSITY OF VIRGINIA CAVALIERS

No.	Name	Pos.	Ht.	Wt.	Yr.	Hometown/High School [Previous College]
0	Kihei Clark *	So.	G	5-9	163	Woodland Hills, Calif./Taft Charter
2	Braxton Key *	Sr.	G	6-8	230	Charlotte, N.C./Oak Hill Academy/Alabama
4	Justin McKoy	Fr.	F	6-8	221	Cary, N.C./Panther Creek
5	Jayden Nixon *	So.	G	6-3	192	Charlottesville, Va./Choate Rosemary Hall (Conn.)
10	Sam Hauser %	Sr.	F	6-8	225	Stevens Point, Wis./SPASH/Marquette
12	Chase Coleman	Fr.	G	5-9	154	Norfolk, Va./Maury
13	Casey Morsell	Fr.	G	6-3	195	Fort Washington, Md./St. John's College
21	Kadin Shedrick	Fr.	F	6-11	214	Raleigh, N.C./Holly Springs
22	Francisco Caffaro	R-Fr.	C	7-0	244	El Trebo, Sante Fe, Argentina/NBA Global Academy
23	Kody Stattmann *	So.	G	6-7	200	Bentley Park, Queensland, Australia/St. Augustine's College
24	Austin Katstra **	Jr.	F	6-6	227	Charlottesville, Va./Albemarle
25	Mamadi Diakite ***	R-Sr.	F	6-9	224	Conakry, Guinea, Africa/Blue Ridge School (Va.)
30	Jay Huff **	R-Jr.	F	7-1	243	Durham, N.C./Voyager Academy
53	Tomas Woldentensae	Jr.	G	6-5	196	Bologna, Italy/Indian Hills Community College (Iowa)

^{* -} denotes letters earned; % - sitting out 2019-20 due to NCAA transfer rules

Head Coach: Tony Bennett (Green Bay '92/11th season)

Associate Head Coach: Jason Williford (Virginia '95/11th season)

Assistant Coaches: Brad Soderberg (UW-Stevens Point '85/5th season), Orlando Vandross (AIC '92/5th season)

Director of Recruiting/Player Development: Kyle Getter (Hanover College '01/2nd season)

Director of Scouting/Recruiting: Larry Mangino (Montclair State '83/4th season)

Director of Player Development/Coaching Staff Consultant: Kirk Penney (Wisconsin '15/1st season)

Director of Player Personnel: Johnny Carpenter (Virginia '13/5th season)

Associate AD for Men's Basketball: Ronnie Wideman (Washington State '06/11th season)

Strength and Conditioning Coach: Mike Curtis (Virginia '98/10th season)

Athletic Trainer: Ethan Saliba (Kansas '79/36th season)

HUFF'S BLOCK PARTY

- Jay Huff's career-high 10 blocks against Duke (2/29/20) were the most at UVA since Ralph Sampson blocked 10 vs. Old Dominion on Dec. 29, 1979.
- The 10 blocks tied for second in UVA single-game history.
- Huff's 10 blocks were the most by an ACC player since NC State's Beejay Anya also had 10 on Nov. 20, 2014.
- Huff join's Tyrelle Blair (Boston College) and Shelden Williams (Duke) as the only players with 10 blocks in an ACC conference game over the last 20 seasons.
- Huff is the first player in the last 20 seasons with 10 blocks in a game against an AP Top-10 team.
- Huff's 10 blocks are tied for the most by any Division I player in a game this season.
- Huff is the second player to ever have 10 blocks in a game against Duke, joining Tree Rollins (10, Clemson) on Feb. 3, 1977.

THERE'S NO PLACE LIKE HOME

- Virginia is 195-45 (.813), including a 14-3 mark in 2019-20, in 14 seasons at John Paul Jones Arena.
- South Carolina ended UVA's 22-game home nonconference winning streak, while Syracuse ended the Cavaliers' six-game home ACC winning streak.
- UVA was 15-1 at JPJ last season and is 156-29 (.843), including a 122-14 (.897) mark the past eight seasons, under Tony Bennett.
- Virginia is an ACC-leading 65-8 (.890) in league home games over the past eight seasons. Duke is second at 64-9 (.877).
- UVA has won 11 or more home games for 11 straight seasons.

UVA VS. THE COMMONWEALTH OF VIRGINIA

- UVA is 71-15 against teams from Virginia since 1999-00.
- UVA has won 24 of its last 27 games against teams from Virginia, including wins vs. JMU (65-34) and Virginia Tech (65-39 & 56-53) in 2019-20.

THE ELECTRIC 70s AND AWESOME 80s

- Virginia is 1-1 when scoring 70 or more points in 2019-20.
- UVA scored 70 or more points in 21 games (19-2) last season and is 126-9 when scoring at least 70 points under Tony Bennett.
- UVA scored 80 or more points in nine games last season and is 35-1 when scoring 80 or more points under Bennett with its lone loss a 93-81 decision at North Carolina in 2012-13.
- Bennett was 4-0 when scoring 80+ points at Washington State.

 Washington State.

 Washington State.
- UVA scored 100 points against Marshall for the first time under Tony

Bennett and added 97 points against Coppin State.

• UVA is 4-0 all-time when scoring 90 or more points under Bennett.

ABDUR-RAHIM, BEEKMAN AND MCCORKLE SIGN NLIS

- Guards Jabri Abdur-Rahim (Short Hills, N.J.), Reece Beekman (Baton Rouge, La.) and Carson McCorkle (Greensboro, N.C./Greensboro Day School) signed NLIs with UVA Nov. 14.
- The 6-7, 205-pound Abdur-Rahim averaged 16.7 points and 8.7 rebounds during his junior season at Blair Academy in 2018-19.
- Beekman, a 6-2, 165-pound point guard, averaged 21.9 points, 10.2 rebounds and 10.2 assists as a junior for Scotlandville in 2018-19. He was named first-team all-state.
- The 6-3, 173-pound McCorkle tallied 15.9 points per game en route to AP and NCISAA 4A All-State honors at Greensboro Day School.

2018-19 CHAMPIONSHIP SEASON IN REVIEW

- Virginia claimed its first NCAA National Championship.
- The Cavaliers had a school-record 35 wins.
- UVA captured a share of its ninth ACC regular-season title.
- The Cavaliers earned their fifth No. 1 seed for the ACC Tournament
- UVA advanced to its third NCAA Final Four (1981, 1984, 2019), seventh Elite Eight (first since 2016) and 10th Sweet 16.
- Virginia has 29 or more wins in five of the last six seasons.
- UVA won 25 or more games for the ninth time (five under Bennett).
- UVA won 16 or more ACC games for the fourth time.
- UVA won 11 or more ACC games for the seventh straight season.
- UVA captured an ACC-record five ranked road wins, tied for most all-time with UConn (1998-99).
- UVA set a school record with 11 wins vs. ranked opponents.

CAVALIERS IN THE NBA

- Malcolm Brogdon (Indiana), Joe Harris (Brooklyn), De'Andre Hunter (Atlanta), Ty Jerome (Phoenix), Mike Scott (Philadelphia), Justin Anderson (Brooklyn), Devon Hall (Oklahoma City) and Kyle Guy (Sacramento) are former Cavaliers who played or are playing in the NBA this season.
- In addition, Dallas head coach Rick Carlisle is a Virginia alum who helped the Cavaliers to an NCAA Final Four in 1984.

ON THE HORIZON

• The winner of the Virginia/Notre Dame or Boston College ACC quarterfinal advances to the ACC semifinals on Friday, March 13. Tipoff at Greensboro Coliseum is set for 9 p.m.

2019-20 HONORS

Casey MorsellAi	r Force Reserve Tip-Off Tournament Team
Mamadi DiakiteAir Fo	rce Reserve Tip-Off All-Tournament Team
Mamadi Diakite	ACC Player of the Week (Feb. 17)
Tomas Woldetensae	All-ACC Academic Team
Mamadi Diakite	All-ACC Defensive Team
Mamadi Diakite	All-ACC Second Team
Kihei Clark	All-ACC Third Team
Mamadi Diakite	ACC Player of the Week (March 9)
Tony Bennett	USBWA District 3 Coach of the Year
	USBWA All-District 3 Team

VIRGINIA RECORD BOOK

CAREER BLOCKS

<u>NO.</u>	NAME	CAREER BLOCKS
1.	Ralph Sampson (1980-83)	462
2.	Mamadi Diakite (2017-)	156
3.	Chris Alexander (1993-96)	148
4.	Isaiah Wilkins (2015-18)	141
5.	Travis Watson (2000-03)	130

SEASON ASSISTS

NU.	NAME	<u> </u>
1.	John Crotty (1989-90)	214
2.	John Crotty (1988-89)	208
3.	Ty Jerome (2018-19)	202
	Sean Singletary (2007-08)	202
5.	Jeff Jones (1979-80)	200
6.	John Johnson (1986-87)	194
7.	Kihei Clark (2019-20)	176
8.	Donald Hand (2000-01)	174

SEASON BLOCKS

<u>NO.</u>	NAME	BLOCKS
1.	Ralph Sampson (1979-80)	157
2.	Ralph Sampson (1980-81)	103
	Ralph Sampson (1982-83)	103
4.	Ralph Sampson (1981-82)	99
5.	Kris Hunter (1998-99)	88
6.	Mamadi Diakite (2018-19)	63
7.	Jay Huff (2019-20)	61

UVA'S RECORD UNDER TONY BENNETT WHEN...

	All	2019-20
Leading at the half	219-25	18-0
Trailing at the half	49-66	3-7
Tied at the half	9-5	2-0
Playing Overtime	5-9	0-0
Shooting 50% or better	107-9	2-1
Shooting between 40-49.9%	131-34	13-2
Shooting less than 40%	39-53	8-4
Opponents shoot 50% or better	20-26	2-2
Opponents shoot less than 50%	257-70	21-5
UVA outrebounds its opponent	198-31	18-4
Opponent outrebounds UVA	72-62	5-3
Teams are tied in rebounds	7-3	0-0
UVA has 10 or more steals	22-3	0-0
UVA shoots 70% FT or better	167-49	15-4
UVA shoots less than 70% FT	110-47	8-3
Scoring less than 50 points	10-16	4-1
Scoring 50-59 points	41-39	9-5
Scoring 60-69 points	100-31	9-0
Scoring 70-79 points	91-8	1-1
Scoring 80-89 points	31-1	0-0
Scoring more than 90 points	4-0	0-0
Allowing fewer than 50 points	99-2	12-0
Allowing fewer than 40 points	27-0	4-0
Playing in John Paul Jones Arena	157-29	14-3
Playing on the road	72-48	7-4
Playing on a neutral court	47-19	2-0
Game decided by 1-4 points	39-38	9-2
Game decided by 5-10 points	61-26	6-3
Game decided by 11+ points	175-32	8-2
Playing at night	189-65	13-5
Playing in the afternoon	88-30	10-2
Playing on Monday	26-12	0-1
Playing on Tuesday	46-8	3-1
Playing on Wednesday	44-13	7-2
Playing on Thursday	20-9	0-0
Playing on Friday	28-10	0-0
Playing on Saturday	77-34	8-2
Playing on Sunday	36-10	5-1
Playing in November	66-11	6-0
Playing in December	48-12	3-2
Playing in January	65-23	4-4
Playing in February	55-28	7-1
Playing in March	41-22	2-0
Playing in April	2-0	0-0

VIRGINIA IN THE POLLS

Date	AP	USA Today	Date	AP	USA Today
Preseason	11	9	Jan. 27	NR	NR
Nov. 11	9	9	Feb. 3	RV	RV
Nov. 18	7	6	Feb. 10	RV	
Nov. 25	7	6	Feb. 17	RV	RV
Dec. 2	5	2	Feb. 24	RV	RV
Dec. 9	9	8	March 2	22	22
Dec. 16	9	7	March 9	17	18
Dec. 23	16	13			
Dec. 30	19	19			
Jan. 6	18	18			
Jan. 13	RV	RV			
Jan. 20	RV	RV			

VIR		JRNAMENT HISTORY									PAGE 5
Year		Tournament - Round	Seed	Opp. (Seed)	Score	Year	. ,		Seed	Opp. (Seed)	Score
<u>1954</u>	1-4 (7th)	Raleigh, N.C Quarterfinal	8	Duke (1)	L 96-68	<u>1988</u>	5-9 (6th)	Greensboro, N.C Quarterfinal		Duke (3)	L 60-48
1955	5-9 (6th)	Raleigh, N.C Quarterfinal	6	Maryland (3)	W 68-67 (ot)	1989	9-5 (T-2nd)	Atlanta, Ga Quarterfinal	3	Clemson (6)	W 90-73
1056	2 44 /T (II)	Raleigh, N.C Semifinal		Duke (2)	L 90-77 (ot)	1000	6 0 (T 5:11)	Atlanta, Ga Semifinal	_	Duke (2)	L 69-58
1956	3-11 (T-6th)	Raleigh, N.C Quarterfinal	7	North Carolina (2)	L 81-77	1990	6-8 (T-5th)	Charlotte, N.C Quarterfinal	5	North Carolina (4)	W 92-85 (ot)
1957	3-11 (T-7th)	Raleigh, N.C Quarterfinal	7	Maryland (2)	L 72-69			Charlotte, N.C Semifinal		Clemson (1)	W 69-66
1958	6-8 (5th)	Raleigh, N.C Quarterfinal	5	Maryland (4)	L 70-66	1001	(0 /T [H-)	Charlotte, N.C Final		Georgia Tech (2)	L 70-61
1959	6-8 (5th)	Raleigh, N.C Quarterfinal	5	Maryland (4)	W 66-65	1991	6-8 (T-5th)	Charlotte, N.C Quarterfinal	6	Wake Forest (3)	W 70-66
1060	1 12 (011)	Raleigh, N.C Semifinal		N.C. State (1)	L 66-63	1002	0.0/T.441	Charlotte, N.C Semifinal	-	North Carolina (2)	L 76-71
<u>1960</u>	1-13 (8th)	Raleigh, N.C Quarterfinal	8	North Carolina (1)	L 84-63	<u>1992</u>	8-8 (T-4th)	Charlotte, N.C Quarterfinal	5	Georgia Tech (4)	L 68-56
<u>1961</u>	2-12 (T-7th)	Raleigh, N.C Quarterfinal	7	Duke (2)	L 89-54	1993	9-7 (5th)	Charlotte, N.C Quarterfinal	5	Wake Forest (4)	W 61-57
<u>1962</u>	2-12 (8th)	Raleigh, N.C Quarterfinal	8	Wake Forest (1)	L 81-58	1004	0 0 (T 4+L)	Charlotte, N.C Semifinal	4	North Carolina (1)	L 74-56
1963	3-11 (8th)	Raleigh, N.C Quarterfinal	8	Duke (1)	L 89-70	1994	8-8 (T-4th)	Charlotte, N.C Quarterfinal	4	Maryland (5)	W 69-63
<u>1964</u>	4-10 (T-7th)	Raleigh, N.C Quarterfinal	7	Wake Forest (2)	L 79-60			Charlotte, N.C Semifinal		Duke (1)	W 66-61
<u>1965</u>	3-11 (7th)	Raleigh, N.C Quarterfinal		N.C. State (2)	L 106-69	1005	12 4 /T 1a+\	Charlotte, N.C Final	4	North Carolina (2)	L 73-66
<u>1966</u>	4-10 (T-6th) 4-10 (7th)	Raleigh, N.C Quarterfinal		N.C. State (2) Duke (2)	L 86-77	1995	12-4 (T-1st)	Greensboro, N.C Quarterfinal	4	Georgia Tech (5)	W 77-67
1967 1968	5-9 (5th)	Charlotte, N.C Quarterfinal	5	South Carolina (4)	L 99-78	1996	6-10 (7th)	Greensboro, N.C Semifinal	7	Wake Forest (1) Wake Forest (2)	L 77-68
1969	5-9 (5th)	Charlotte, N.C Quarterfinal Charlotte, N.C Ouarterfinal	6	Duke (3)	L 101-78	1996	7-9 (6th)	Greensboro, N.C Quarterfinal Greensboro, N.C Quarterfinal	6	North Carolina (3)	L 70-60 L 78-68
1970	3-9 (6(11) 3-11 (7th)	Charlotte, N.C Quarterfinal	<u>0</u> 7	North Carolina (2)	<u>L 99-86</u> W 95-93	1997 1998	3-13 (9th)	Greensboro, N.C 1st Round	9	Duke (1)	L 63-41
1970	3-11 (/til)	Charlotte, N.C Semifinal	,	N.C. State (3)	W 93-93 L 67-66	1999	4-12 (9th)	Charlotte, N.C 1st Round	9	Duke (1)	L 104-67
1071	6-8 (5th)	Greensboro, N.C Quarterfina	1 5	Wake Forest (4)	W 85-84	2000	9-7 (T-3rd)	Charlotte, N.C Ouarterfinal	3	N.C. State (6)	L 76-65
19/1	0-6 (3(11)	Greensboro, N.C Semifinal	1)	North Carolina (1)	L 78-68	2000	9-7 (1-31u) 9-7 (4th)	Atlanta, Ga Quarterfinal	<u> </u>	Georgia Tech (5)	L 74-69
1972	8-4 (T-2nd)	Greensboro, N.C Quarterfina	l 2	Wake Forest (6)	W 74-65	2001	7-9 (T-5th)	Charlotte, N.C Quarterfinal	5	N.C. State (4)	L 92-72
17/2	0- 4 (1-2114)	Greensboro, N.C Semifinal	1 3	Maryland (2)	L 62-57	2002	6-10 (T-6th)	Greensboro, N.C Quarterfinal	6	Duke (3)	L 83-76
1973	4-8 (T-4th)	Greensboro, N.C Quarterfina	1 5	Duke (4)	W 59-55	2003	6-10 (T-7th)	Greensboro, N.C First Round	8	Clemson (9)	W 83-79 (ot
1773	4 0 (1 401)	Greensboro, N.C Semifinal		N.C. State (1)	L 63-51	2004	0 10 (1 7111)	Greensboro, N.C Quarterfinal	U	Duke (1)	L 84-74
1974	4-8 (4th)	Greensboro, N.C Quarterfina	Ι 4	Clemson (5)	W 68-63	2005	4-12 (T-10th)	Washington, D.C First Round	11	Miami (6)	W 66-65
127 1	10(101)	Greensboro, N.C Semifinal		N.C. State (1)	L 87-66	2003	1 12 (1 1011)	Washington, D.C Quarterfinal		Duke (3)	L 76-64
1975	4-8 (5th)	Greensboro, N.C Quarterfina	l 5	N.C State (4)	L 91-85	2006	7-9 (T-7th)	Greensboro, N.C First Round	7	Virginia Tech (10)	W 60-56
1976		Landover, Md Quarterfinal	6	N.C. State (3)	W 75-63	2000	, , (1 , (1)	Greensboro, N.C Quarterfinal	,	North Carolina (2)	L 79-67
1770	1 0 (0111)	Landover, Md Semifinal	Ü	Maryland (2)	W 73-65	2007	11-5 (T-1st)	Tampa, Fla Quarterfinal	2	N.C. State (10)	L 79-71
		Landover, Md Final		North Carolina (1)	W 67-62	2008	5-11 (10th)	Charlotte, N.C First Round	10	Georgia Tech (7)	L 94-76
1977	2-10 (T-6th)	Greensboro, N.C Quarterfina	l 7	Wake Forest (2)	W 59-57	2009	4-12 (11th)	Atlanta, Ga First Round	11	Boston College (6)	L 76-63
	2 10 (1 0 1)	Greensboro, N.C Semifinal		Clemson (3)	W 72-60		5-11 (T-9th)	Greensboro, N.C First Round	9	Boston College (8)	W 68-62
		Greensboro, N.C Final		North Carolina (1)	L 75-69		(,	Greensboro, N.C Quarterfinal		Duke (1)	L 57-46
1978	6-6 (T-4th)	Greensboro, N.C Quarterfina	l 4	Wake Forest (5)	L 72-61	2011	7-9 (T-7th)	Greensboro, N.C First Round	8	Miami (9)	L 69-62 (ot)
1979	7-5 (3rd)	Greensboro, N.C Quarterfina		N.C. State (6)	L 78-82	2012	9-7 (T-4th)	Atlanta, Ga Quarterfinal	4	N.C. State (5)	L 67-64
1980	7-7 (T-5th)	Greensboro, N.C Quarterfina		Clemson (4)	L 57-49	2013	11-7 (T-4th)	Greensboro, N.C Quarterfinal	4	N.C. State (5)	L 75-56
1981	13-1 (1st)	Landover, Md Quarterfinal	1	Georgia Tech (8)	W 76-47	2014		Greensboro, N.C Quarterfinal	1	Florida State (9)	W 64-51
	, ,	Landover, Md Semifinal		Maryland (4)	L 85-62		` ,	Greensboro, N.C Semifinal		Pittsburgh (5)	W 51-48
1982	12-2 (T-1st)	Greensboro, N.C Quarterfina	l 2	Clemson (7)	W 56-54			Greensboro, N.C Final		Duke (3)	W 72-63
		Greensboro, N.C Semifinal		Wake Forest (3)	W 51-49 (ot)	2015	16-2 (1st)	Greensboro, N.C Quarterfinal	1	Florida State (9)	W 58-44
		Greensboro, N.C Final		North Carolina (1)	L 47-45			Greensboro, N.C Semifinal		North Carolina (5)	L 71-67
1983	12-2 (T-1st)	Atlanta, Ga Quarterfinal	2	Duke (7)	W 109-66	2016	13-5 (T-2nd)	Washington, D.C Quarterfinal	2	Georgia Tech (10)	W 72-52
		Atlanta, Ga Semifinal		Georgia Tech (3)	W 96-67			Washington, D.C Semifinal		Miami (3)	W 73-68
		Atlanta, Ga Final		N.C. State (5)	L 81-78			Washington, D.C Final		North Carolina (1)	L 61-57
1984	6-8 (T-5th)	Greensboro, N.C Quarterfina	l 6	Wake Forest (3)	L 63-51	2017	11-7 (T-6th)	Brooklyn, N.Y Second Round	6	Pittsburgh (14)	W 75-63
1985	3-11 (8th)	Atlanta, Ga Quarterfinal	8	Georgia Tech (1)	L 55-48		, ,	Brooklyn, N.Y Second Round		Notre Dame (3)	L 71-58
	7-7 (T-4th)	Greensboro, N.C Quarterfina		N.C. State (4)	W 64-62	2018	17-1 (1st)	Brooklyn, N.Y Quarterfinal	1	Louisville (9)	W 75-58
		Greensboro, N.C Semifinal		Duke (1)	L 75-70		•	Brooklyn, N.Y Semifinal		Clemson (4)	W 64-58
1987	8-6 (4th)	Landover, Md Quarterfinal	4	Georgia Tech (5)	W 55-54			Brooklyn, N.Y Final		North Carolina (6)	W 71-63
		Landover, Md Semifinal		North Carolina (1)	L 84-82 (2ot)	2019	16-2 (T-1st)	Charlotte, N.C Quarterfinal	1	NC State (8)	W 76-56
								Charlotte, N.C Semifinal		Florida State (4)	L 69-59
						Total	- 42-63				

Opponent	Overall	1st	2nd	Quarter	Semi	Final	Atlanta	Brooklyn	Charlotte	Greensboro	Landover	Raleigh	Tampa	Wash. D
Boston College	1-1	1-1	-	-	-	-	0-1	-	-	1-0	-	-	- '	-
Clemson	7-1	1-0	-	3-1	3-0	-	1-0	1-0	1-0	4-1	-	-	-	-
Duke	4-15	0-2	-	2-10	1-3	1-0	1-1	-	1-3	2-6	-	0-4	-	0-1
Florida State	2-1	-	-	2-0	0-1	-	-	-	0-1	2-0	-	-	-	-
Georgia Tech	5-5	0-1	-	4-3	1-0	0-1	1-2	-	0-3	1-0	2-0	-	-	1-0
Louisville	1-0	-	-	1-0	-	-	-	1-0	-	-	-	-	-	-
Miami	2-1	1-1	-	-	1-0	-	-	-	_	0-1	-	-	-	2-0
North Carolina	4-13	-	-	2-4	0-5	2-4	-	1-0	2-3	0-6	1-1	0-2	-	0-1
Notre Dame	0-1			0-1				0-1						
N.C. State	3-14	-	-	3-9	0-4	0-1	0-2	-	1-3	1-5	1-0	0-3	0-1	-
Pittsburgh	2-0	-	1-0	-	1-0	-	-	1-0	_	1-0				-
Virginia Tech	1-0	1-0	-	-	-	-	-	-	_	1-0	-	-	-	-
Wake Forest	6-6	-	-	5-5	1-1	-	-	-	2-0	4-4	-	0-2	-	-
Maryland	4-4	-	-	3-2	1-2	-	-	-	1-0	0-1	1-1	2-2	-	-
South Carolina	0-1	-	-	0-1	-	-	-	-	0-1	-	-	-	-	-
TOTALS	42-63	4-5	1-0	25-36	9-16	3-6	3-6	4-1	8-14	17-24	5-2	2-13	0-1	3-2



Official Basketball Box Score -- Game Totals -- Final Statistics Virginia vs Syracuse 11/06/19 9:00 pm at



Virginia 48 • 1-0,1-0 ACC

			Total	3-Ptr		Rel	bour	ıds							
##	Player		FG-FGA	FG-FGA	FT-FTA	Off	Def	Tot	PF	TP	Α	TO	Blk	Stl	Min
25	Mamadi Diakite	f	6-10	0-0	0-0	4	2	6	1	12	1	2	2	1	35
00	Kihei Clark	g	3-9	2-8	2-2	0	11	11	0	10	7	3	0	1	40
02	Braxton Key	g	3-10	0-5	1-2	1	9	10	2	7	2	2	0	2	33
13	Casey Morsell	g	1-6	1-6	0-0	1	1	2	2	3	1	2	1	0	26
53	Tomas Woldetensae	g	0-4	0-3	0-0	0	0	0	1	0	0	2	0	0	13
04	Justin McKoy		0-0	0-0	0-0	0	0	0	0	0	0	1	0	0	3
23	Kody Stattmann		2-4	1-3	0-0	1	2	3	0	5	2	1	1	0	21
30	Jay Huff		5-6	0-0	1-2	2	10	12	1	11	1	2	0	0	29
	Team					1	2	3				1			
	Totals		20-49	4-25	4-6	10	37	47	7	48	14	16	4	4	200

FG % 1st Half: 11-24 45.8% 2nd half: 9-25 36.0% Game: 20-49 40.8% 3FG % 1st Half: 2-12 16.7% 2nd half: 2-13 15.4% Game: 4-25 16.0% FT % 1st Half: 1-2 50.0% 2nd half: 3-4 75.0% Game: 4-6 66.7% Deadball Rebounds

Syracuse 34 • 0-1,0-1 ACC

Jy.	acuse 34 • 0-1,0-1 Act	_													
			Total	3-Ptr		Rel	ooun	ıds							
##	Player		FG-FGA	FG-FGA	FT-FTA	Off	Def	Tot	PF	TP	Α	TO	Blk	Stl	Min
21	Marek Dolezaj	f	2-8	0-2	0-0	3	6	9	3	4	2	2	0	0	40
33	Elijah Hughes	f	4-14	3-10	3-5	0	5	5	2	14	1	1	1	1	40
34	Bourama Sidibe	f	1-2	0-0	0-0	0	2	2	4	2	0	1	0	1	22
05	Jalen Carey	g	1-6	0-0	0-2	2	3	5	0	2	1	1	0	1	18
35	Buddy Boeheim	g	3-12	1-8	0-0	0	2	2	1	7	1	1	1	1	32
00	Bryce Goodine		0-2	0-2	0-0	0	0	0	0	0	0	0	0	0	8
01	Quincy Guerrier		0-4	0-3	0-0	0	0	0	1	0	0	0	0	1	13
11	Joseph Girard III		1-6	1-4	0-0	0	0	0	1	3	2	2	0	0	22
14	Jesse Edwards		1-1	0-0	0-0	0	1	1	0	2	0	0	1	0	5
	Team					3	1	4				1			
	Totals		13-55	5-29	3-7	8	20	28	12	34	7	9	3	5	200

FG % 1st Half: 7-27 25.9% 2nd half: 6-28 21.4% Game: 13-55 23.6% Deadhall 3FG % 1st Half: 3-14 21.4% 2nd half: 2-15 13.3% Game: 5-29 17.2% FT % 1st Half: 2-5 40.0% 2nd half: 1-2 50.0% Game: 3-7 42.9% Rebounds

Officials: Clarence Armstrong, Doug Simons, Jamie Luckie

Technical fouls: Virginia-None. Syracuse-None.

Attendance: 22518

2019-20 Men's Basketball. Round: 0. Syracuse vs Virginia. Played at Carrier Do

Score by periods	1st	2nd	Total
Virginia	25	23	48
Syracuse	19	15	34



Official Basketball Box Score -- Game Totals -- Final Statistics Columbia vs Virginia 11/16/19 12:00 pm at

Dalada



Columbia 42 • 1-3,0-0 Ivy Leag

			Total	3-Ptr		Rel	ooun	ids _							
##	Player		FG-FGA	FG-FGA	FT-FTA	Off	Def	Tot	PF	TP	Α	TO	Blk	Stl	Min
13	Randy Brumant	f	3-7	3-6	0-0	0	4	4	4	9	1	1	2	1	30
24	Ike Nweke	f	3-9	0-0	1-2	6	3	9	0	7	0	1	1	0	22
20	Jake Killingsworth	g	1-5	0-4	0-0	0	2	2	1	2	2	0	0	1	18
21	Mike Smith	g	6-14	2-4	2-2	0	3	3	1	16	2	6	0	1	37
33	Tai Bibbs	g	0-3	0-1	0-0	0	2	2	2	0	0	0	0	0	16
01	Luke Bolster		0-1	0-0	0-0	1	0	1	0	0	0	0	0	0	4
04	Jack Forrest		0-3	0-2	0-0	0	2	2	0	0	1	1	0	0	19
12	Cameron Shockley-Oke		0-3	0-1	0-0	1	4	5	2	0	0	2	0	0	20
32	Maka Ellis		2-9	1-3	1-2	0	2	2	0	6	1	1	0	1	26
50	Joseph Smoyer		1-2	0-0	0-0	2	0	2	3	2	0	1	1	0	8
	Team					2	2	4				1			
	Totals		16-56	6-21	4-6	12	24	36	13	42	7	14	4	4	200

FG % 1st Half: 7-28 25.0% 2nd half: 9-28 32.1% Game: 16-56 28.6% 3FG % 1st Half: 2-10 20.0% 2nd half: 4-11 36.4% Game: 6-21 28.6% FT % 1st Half: 1-2 50.0% 2nd half: 3-4 75.0% Game: 4-6 66.7%

Virginia 60 • 3-0,1-0 ACC

		Total	3-Ptr		Re	bour	ıds							
##	Player	FG-FGA	FG-FGA	FT-FTA	Off	Def	Tot	PF	TP	Α	TO	Blk	Stl	Min
25	Mamadi Diakite	4-10	1-3	4-6	3	5	8	1	13	0	2	0	1	20
00	Kihei Clark	4-9	2-3	0-0	0	3	3	1	10	5	1	1	0	30
02	Braxton Key	4-7	0-1	1-3	4	5	9	0	9	0	0	0	1	21
23	Kody Stattmann	1-6	0-2	1-1	0	2	2	1	3	1	1	3	0	29
53	Tomas Woldetensae	2-7	1-2	0-0	0	6	6	3	5	0	0	0	1	33
04	Justin McKoy	0-2	0-0	0-0	0	0	0	0	0	0	1	0	0	12
05	Jayden Nixon	0-0	0-0	0-0	0	0	0	0	0	0	0	0	0	1
12	Chase Coleman	1-1	0-0	0-0	0	0	0	0	2	1	0	0	1	4
13	Casey Morsell	1-6	0-3	0-2	0	3	3	1	2	1	1	0	1	24
22	Francisco Caffaro	1-1	0-0	1-2	0	0	0	2	3	0	2	0	1	7
30	Jay Huff	6-10	1-1	0-0	4	2	6	0	13	2	1	5	2	19
	Team				3	2	5							
	Totals	24-59	5-15	7-14	14	28	42	9	60	10	9	9	8	200

Deadball Rebounds 4

Officials: Anthony Burris,AJ Desai,Lee Cassell Technical fouls: Columbia-None. Virginia-None. Attendance: 13736 2019-20 Men's Basketball. Round: 0. Columbia vs Virginia. Played at John Paul

Score by periods	1st	2nd	Total
Columbia	17	25	42
Virginia	31	29	60



Official Basketball Box Score -- Game Totals -- Final Statistics James Madison vs Virginia 11/10/19 6:00 pm at



James Madison 34 ● 1-1,0-0 CAA

		Tota	3-Ptr		Re	bour	ıds							
##	Player	FG-FG	A FG-FGA	FT-FTA	Off	Def	Tot	PF	TP	Α	TO	Blk	Stl	Min
11	Zach Jacobs	3-9	2-5	1-2	4	3	7	2	9	0	4	1	0	36
23	Michael Christmas	1-5	0-2	1-2	1	7	8	1	3	0	1	0	0	24
01	Matt Lewis	5-15	4-9	0-0	0	10	10	2	14	2	2	0	1	35
03	Deshon Parker	0-7	0-2	0-0	0	2	2	0	0	2	3	0	1	29
05	Darius Banks	2-8	2-7	0-2	0	3	3	4	6	1	2	0	1	35
04	Zyon Dobbs	0-0	0-0	0-0	0	0	0	0	0	0	1	0	0	4
13	Quinn Richey	0-1	0-0	0-0	1	0	1	0	0	0	0	0	0	4
14	Jayvis Harvey	1-4	0-3	0-0	0	2	2	1	2	0	2	0	0	16
22	Julien Wooden	0-3	0-2	0-0	0	2	2	1	0	1	4	0	0	15
35	Devon Flowers	0-1	0-1	0-0	0	0	0	0	0	0	0	0	0	2
	Team				1	0	1							
	Totals	12-5	8-31	2-6	7	29	36	11	34	6	19	1	3	200

FG % 1st Half: 8-25 32.0% 2nd half: 4-28 14.3% 3FG % 1st Half: 5-15 33.3% 2nd half: 3-16 18.8% FT % 1st Half: 2-6 33.3% 2nd half: 0-0 0.0% Game: 12-53 22.6% Game: 8-31 25.8% 0.0% Game: 2-6 33.3%

Total 3-Dtr

Virginia 65 • 2-0,1-0 ACC

		TOLAI	3-PU		Rei	Journ	ius .							
##	Player	FG-FGA	FG-FGA	FT-FTA	Off	Def	Tot	PF	TP	Α	TO	Blk	Stl	Min
25	Mamadi Diakite f	8-16	1-3	2-4	3	10	13	1	19	0	0	2	1	29
00	Kihei Clark g	2-7	1-5	0-0	1	2	3	0	5	6	3	0	2	28
02	Braxton Key g	5-8	2-3	2-2	3	7	10	0	14	2	1	0	1	29
13	Casey Morsell g	0-9	0-5	0-0	0	3	3	3	0	1	2	1	0	26
23	Kody Stattmann g	2-9	0-6	4-4	1	1	2	2	8	0	2	1	2	31
01	Matt Palumbo	0-1	0-1	0-0	0	0	0	0	0	0	0	0	0	2
04	Justin McKoy	2-4	0-0	0-0	0	2	2	2	4	0	1	0	0	12
05	Jayden Nixon	1-2	0-1	0-0	1	0	1	1	2	0	0	0	0	4
11	Grant Kersey	1-1	0-0	0-0	1	0	1	0	2	0	0	0	0	2
12	Chase Coleman	0-3	0-1	0-0	0	0	0	0	0	0	0	0	0	7
24	Austin Katstra	0-2	0-0	0-0	0	5	5	0	0	0	0	0	0	3
30	Jay Huff	5-6	0-0	1-4	3	4	7	1	11	2	1	2	2	27
	Team				2	1	3							
	Totals	26-68	4-25	9-14	15	35	50	10	65	11	10	6	8	200

FG % 1st Half: 13-35 37.1% 2nd half: 13-33 39.4% Game: 26-68 38.2% 3FG % 1st Half: 3-14 21.4% 2nd half: 1-11 9.1% Game: 4-25 16.0% FT % 1st Half: 2-4 50.0% 2nd half: 7-10 70.0% Game: 9-14 64.3% Rebounds

Officials: Keith Kimble,Nathan Farrell,Ted Valentine Technical fouls: James Madison-None. Virginia-None.

Attendance: 13524

2019-20 Men's Basketball. Round: O. James Madison vs Virginia. Played at John

Score by periods	1st	2nd	Total
James Madison	23	11	34
Virginia	31	34	65



Official Basketball Box Score -- Game Totals -- Final Statistics Vermont vs Virginia 11/19/19 7:00 pm at



Vermont 55 ● 4-1,0-0 America

		lotal	3-Ptr		. Kei	oour	ıas							
##	Player	FG-FGA	FG-FGA	FT-FTA	Off	Def	Tot	PF	TP	Α	TO	Blk	Stl	Min
03	Anthony Lamb f	10-21	7-14	3-3	2	2	4	3	30	2	6	0	0	37
02	Daniel Giddens c	1-1	0-0	0-0	1	6	7	1	2	2	1	1	1	21
00	Stef Smith g	5-15	3-10	0-0	0	5	5	4	13	6	3	0	1	33
04	Robin Duncan g	0-2	0-2	0-0	1	1	2	5	0	1	2	0	0	30
21	Everett Duncan g	2-6	1-4	0-0	1	4	5	1	5	0	0	0	2	38
01	Aaron Deloney	0-2	0-1	0-0	0	0	0	1	0	0	0	0	1	7
05	Duncan Demuth	0-0	0-0	0-0	0	0	0	0	0	0	0	0	0	3
12	Bailey Patella	0-0	0-0	0-0	0	2	2	0	0	0	1	0	0	12
35	Ryan Davis	2-5	1-3	0-0	2	2	4	1	5	1	0	0	0	19
	Team				0	0	0							
	Totals	20-52	12-34	3-3	7	22	29	16	55	12	13	1	5	200

FG % 1st Half: 7-23 30.4% 2nd half: 13-29 44.8% 3FG % 1st Half: 4-14 28.6% 2nd half: 8-20 40.0% FT % 1st Half: 0-0 0.0% 2nd half: 3-3 100.0

Virginia 61 • 4-0,1-0 ACC

			Total	3-Ptr		Rel	ooun	ds .							
##	Player		FG-FGA	FG-FGA	FT-FTA	Off	Def	Tot	PF	TP	Α	TO	Blk	Stl	Min
25	Mamadi Diakite	f	8-15	3-3	0-0	0	6	6	1	19	0	1	0	1	35
30	Jay Huff	f	4-7	0-2	1-3	3	4	7	1	9	1	1	0	1	32
00	Kihei Clark	g	5-7	3-4	2-3	0	3	3	4	15	4	2	1	0	32
02	Braxton Key	g	4-7	2-5	4-5	1	5	6	3	14	4	4	1	0	39
53	Tomas Woldetensae	g	1-7	0-6	0-0	1	5	6	1	2	1	1	0	2	27
04	Justin McKoy		0-0	0-0	0-0	0	1	1	0	0	0	0	1	0	4
12	Chase Coleman		0-0	0-0	0-0	0	0	0	1	0	0	0	0	0	3
13	Casey Morsell		1-6	0-3	0-0	0	1	1	1	2	1	0	0	0	28
	Team					0	0	0				1			
	Totals		23-49	8-23	7-11	5	25	30	12	61	11	10	3	4	200

FG % 1st Half: 9-22 40.9% 2nd half: 14-27 51.9% Game: 23-49 46.9% 3FG % 1st Half: 3-12 25.0% 2nd half: 5-11 45.5% Game: 8-23 34.8% FT % 1st Half: 3-3 100.0 2nd half: 4-8 50.0% Game: 7-11 63.6% Deadhall

Officials: Tim Comer, Tommy Morrissey, Bill Covington Jr.

Technical fouls: Vermont-None. Virginia-None.
Attendance: 13913
2019-20 Men's Basketball. Round: 0. Vermont vs Virginia. Played at John Paul J

Score by periods	1st	2nd	Total
Vermont	18	37	55
Virginia	24	37	61



Official Basketball Box Score -- Game Totals -- Final Statistics Massachusetts vs Virginia 11/23/19 12:00 pm at



Massachusetts 46 ● 5-1,0-0 Atlantic

		Total	3-Ptr		Rel	ooun	ds							
##	Player	FG-FGA	FG-FGA	FT-FTA	Off	Def	Tot	PF	TP	Α	TO	Blk	Stl	Min
05	Samba Diallo f	1-3	0-0	4-4	3	5	8	1	6	0	1	0	0	31
33	Tre Mitchell	5-12	0-4	0-1	0	2	2	1	10	0	4	0	3	36
04	Keon Clergeot g	0-6	0-4	2-2	0	4	4	4	2	3	2	0	0	32
10	Sean East g	1-3	0-0	0-0	0	3	3	1	2	1	1	0	0	26
12	Carl Pierre	5-14	2-10	2-2	0	1	1	4	14	0	0	0	2	36
01	Sy Chatman	0-2	0-1	0-0	1	2	3	1	0	0	3	0	0	12
02	Preston Santos	0-0	0-0	0-0	0	1	1	0	0	0	0	0	0	1
11	Djery Baptiste	0-1	0-0	0-0	0	0	0	1	0	0	0	0	0	4
13	Kolton Mitchell	0-0	0-0	0-0	0	0	0	0	0	0	0	0	0	2
23	T.J. Weeks	3-9	3-7	3-4	0	3	3	1	12	0	0	0	0	20
	Team				0	1	1							
	Totals	15-50	5-26	11-13	4	22	26	14	46	4	11	0	5	200

 FG % 1st Half:
 10-28
 35.7%
 2nd half:
 5-22
 22.7%
 Game:
 15-50
 30.0%

 3FG % 1st Half:
 2-10
 20.0%
 2nd half:
 3-16
 18.8%
 Game:
 5-26
 19.2%

 FT % 1st Half:
 2-3
 66.7%
 2nd half:
 9-10
 90.0%
 Game:
 11-13
 84.6%

 Deadhall

Virginia 58 • 5-0,1-0 ACC

		Total	3-Ptr		Rel	ooun	ıds							
##	Player	FG-FGA	FG-FGA	FT-FTA	Off	Def	Tot	PF	TP	Α	TO	Blk	Stl	Min
25	Mamadi Diakite f	2-5	0-1	0-1	2	6	8	2	4	0	1	0	1	21
00	Kihei Clark g	3-10	0-2	8-8	0	5	5	4	14	6	3	0	0	35
02	Braxton Key g	7-11	0-2	2-3	2	5	7	2	16	0	1	0	3	38
13	Casey Morsell g	2-9	1-4	0-0	2	4	6	0	5	3	2	0	1	38
53	Tomas Woldetensae g	3-7	1-3	2-2	0	3	3	2	9	0	1	0	1	32
04	Justin McKoy	0-2	0-0	0-0	0	0	0	0	0	0	0	0	0	3
12	Chase Coleman	0-0	0-0	0-0	0	2	2	1	0	0	1	0	1	5
22	Francisco Caffaro	0-0	0-0	0-0	0	0	0	1	0	0	0	0	0	2
30	Jay Huff	5-8	0-2	0-0	3	5	8	2	10	0	1	1	0	26
	Team				0	1	1				1			
	Totals	22-52	2-14	12-14	9	31	40	14	58	9	11	1	7	200

 FG % 1st Half:
 13-28
 46.4%
 2nd half:
 9-24
 37.5%
 Game:
 22-52
 42.3%

 3FG % 1st Half:
 2-9
 22.2%
 2nd half:
 0-5
 0.0%
 Game:
 2-14
 14.3%

 FT % 1st Half:
 1-1
 100.0
 2nd half:
 1:1-13
 84.6%
 Game:
 12-14
 85.7%

 Deadball Rebounds

Officials: Rob Riley,Ron Tyburski,Bo Boroski Technical fouls: Massachusetts-TEAM. Virginia-None.

2019-20 Men's Basketball. Round: 0. Massachusetts vs Virginia. Played at Moheg

Score by periods	1st	2nd	Total
Massachusetts	24	22	46
Virginia	29	29	58



Official Basketball Box Score -- Game Totals -- Final Statistics Maine vs Virginia 11/27/19 4:00 pm at



Maine 26 ● 2-4,0-0 America Total 3-Ptr

			Total	3-Ptr		Rel	boun	ıds							
##	Player		FG-FGA	FG-FGA	FT-FTA	Off	Def	Tot	PF	TP	Α	TO	Blk	Stl	Min
00	Andrew Fleming	f	3-13	1-5	0-0	2	4	6	4	7	1	2	0	2	35
03	Vilgot Larsson	f	2-5	2-4	3-3	0	1	1	2	9	0	4	0	0	28
05	Nedeljko Prijovic	f	1-9	1-8	0-0	1	3	4	0	3	2	2	0	2	34
13	Miks Antoms	f	0-4	0-1	2-2	4	1	5	4	2	4	3	1	0	36
25	Sergio El Darwich	g	2-5	1-3	0-0	0	4	4	0	5	0	3	0	0	19
01	Mykhailo Yagodin		0-2	0-2	0-0	0	2	2	1	0	0	1	1	0	15
02	Ja'Shonte Wright-Mcl		0-0	0-0	0-0	0	0	0	0	0	0	0	0	1	2
10	Stephane Ingo		0-1	0-0	0-0	1	0	1	1	0	0	0	0	0	4
11	Agah Kizilkaya		0-1	0-1	0-0	0	0	0	0	0	0	1	0	0	14
15	Taylor Schildroth		0-1	0-1	0-0	0	0	0	0	0	0	1	0	0	3
21	Precious Okoh		0-1	0-0	0-0	0	0	0	1	0	0	1	0	0	5
44	Peter Stumer		0-1	0-1	0-0	0	1	1	0	0	0	0	0	0	5
	Team					3	5	8				3			
	Totals		8-43	5-26	5-5	11	21	32	13	26	7	21	2	5	200

FG % 1st Half: 4-21 19.0% 2nd half: 4-22 18.2% Game: 8-43 18.6% 3FG % 1st Half: 3-16 18.8% 2nd half: 2-10 20.0% Game: 5-26 19.2% FT % 1st Half: 3-3 100.0 2nd half: 2-2 100.0 Game: 5-5 100.0

Virginia 46 • 7-0,1-0 ACC

		Total	3-Ptr		Rel	bour	ds							
##	Player	FG-FGA	FG-FGA	FT-FTA	Off	Def	Tot	PF	TP	Α	TO	Blk	Stl	Min
25	Mamadi Diakite	6-13	1-2	2-2	0	7	7	1	15	0	3	1	2	33
30	Jay Huff	5-8	1-4	2-3	2	3	5	1	13	0	1	1	0	24
00	Kihei Clark	3-7	3-4	0-0	0	3	3	1	9	5	1	0	3	33
13	Casey Morsell	1-8	0-4	2-2	0	2	2	2	4	0	2	0	1	35
53	Tomas Woldetensae	1-5	1-4	0-0	0	3	3	0	3	2	1	0	2	31
04	Justin McKoy	0-1	0-0	0-0	0	3	3	2	0	0	0	0	0	15
05	Jayden Nixon	0-0	0-0	0-0	0	1	1	0	0	0	1	0	0	10
12	Chase Coleman	1-2	0-0	0-0	0	0	0	2	2	0	0	0	0	11
22	Francisco Caffaro	0-0	0-0	0-0	0	0	0	1	0	0	2	1	1	8
	Team				3	0	3				2			
	Totals	17-44	6-18	6-7	5	22	27	10	46	7	13	3	9	200

FG % 1st Half: 9-23 39.1% 2nd half: 8-21 38.1% Game: 17-44 38.6% 3FG % 1st Half: 2-11 18.2% 2nd half: 4-7 57.1% Game: 6-18 33.3% FT % 1st Half: 4-4 100.0 2nd half: 2-3 66.7% Game: 6-7 85.7%

Officials: Jemel Spearman,Doug Sirmons,Jerry Heater Technical fouls: Maine-None. Virginia-None. Attendance: 14109 2019-20 Men's Basketball. Round: 0. Maine vs Virginia. Played at John Paul Jon

Score by periods	1st	2nd	Total
Maine	14	12	26
Virginia	24	22	46



Official Basketball Box Score -- Game Totals -- Final Statistics Arizona St. vs Virginia 11/24/19 1:00 pm at Uncasville, Conn. (Mohegan Sun Arena)



Arizona St. 45 • 3-2,0-0 Pac-12

		Total	3-Ptr		Rel	ooun	ds .							
##	Player	FG-FGA	FG-FGA	FT-FTA	Off	Def	Tot	PF	TP	Α	TO	Blk	Stl	Min
04	Kimani Lawrence f	0-1	0-1	0-0	1	2	3	1	0	0	1	0	1	20
23	Romello White f	3-4	0-0	4-6	1	2	3	1	10	0	3	1	0	35
01	Remy Martin g	8-16	3-7	2-4	0	1	1	3	21	3	4	0	2	38
02	Rob Edwards g	4-9	2-5	0-0	0	6	6	2	10	0	2	0	1	33
05	Elias Valtonen g	0-2	0-0	0-0	0	3	3	2	0	0	2	0	0	25
10	Jaelen House	0-2	0-1	0-0	0	4	4	2	0	3	0	0	1	25
20	Khalid Thomas	0-0	0-0	0-0	0	0	0	0	0	1	0	0	2	2
24	Jalen Graham	1-1	0-0	0-0	0	0	0	0	2	0	0	0	0	5
35	Taeshon Cherry	1-7	0-5	0-0	1	0	1	2	2	0	1	1	1	17
	Team				1	4	5				2			
	Totals	17-42	5-19	6-10	4	22	26	13	45	7	15	2	8	200

FG % 1st Half: 7-22 31.8% 2nd half: 10-20 50.0% Game: 17-42 40.5% Deadball 3FG % 1st Half: 3-9 33.3% 2nd half: 2-10 20.0% Game: 5-19 26.3% FT % 1st Half: 4-5 80.0% 2nd half: 2-5 40.0% Game: 6-10 60.0% Rebounds

Virginia 48 • 6-0,1-0 ACC

	g														
			Total	3-Ptr		Rel	boun	ds							
##	Player		FG-FGA	FG-FGA	FT-FTA	Off	Def	Tot	PF	TP	Α	TO	Blk	Stl	Min
25	Mamadi Diakite	f	5-13	2-4	3-3	2	1	3	2	15	1	1	2	1	36
00	Kihei Clark	g	2-10	0-2	0-0	1	4	5	2	4	2	3	0	0	38
02	Braxton Key	g	1-7	0-1	0-0	1	7	8	2	2	2	3	1	1	38
13	Casey Morsell	g	7-12	1-5	4-4	1	1	2	3	19	1	2	0	2	38
53	Tomas Woldetensae	g	0-2	0-1	0-0	0	0	0	1	0	0	2	0	0	16
04	Justin McKoy		0-0	0-0	0-0	0	1	1	0	0	0	0	0	0	4
12	Chase Coleman		1-3	1-2	0-0	0	1	1	1	3	0	0	0	0	5
30	Jay Huff		2-2	1-1	0-0	2	5	7	2	5	0	2	2	0	25
	Team					2	2	4							
	Totals		18-49	5-16	7-7	9	22	31	13	48	6	13	5	4	200

FG % 1st Half: 11-24 45.8% 2nd half: 7-25 28.0% Game: 18-49 36.7% 3FG % 1st Half: 4-9 44.4% 2nd half: 1-7 14.3% Game: 5-16 31.3% FT % 1st Half: 0-0 0.0% 2nd half: 7-7 100.0 Game: 7-7 100.0

Deadball Rebounds

Officials: Larry Scriotto, Bo Boroski, DJ Cartenson Technical fouls: Arizona St.-None. Virginia-None.

2019-20 Men's Basketball, Round: O. Arizona St. vs Virginia, Played at Mohegan

Score by periods	1st	2nd	Total
Arizona St.	21	24	45
Virginia	26	22	48



Official Basketball Box Score -- Game Totals -- Final Statistics Virginia vs Purdue 12/04/19 7:15 pm at West Lafayette, Ind. (Mackey Arena)



Virginia 40 • 7-1,1-0 ACC

			Total	3-Ptr		Rel	ooun	ds							
##	Player		FG-FGA	FG-FGA	FT-FTA	Off	Def	Tot	PF	TP	Α	TO	Blk	Stl	Min
25	Mamadi Diakite	f	4-10	1-5	1-4	0	5	5	1	10	0	4	1	1	36
30	Jay Huff	f	3-8	2-6	3-4	1	3	4	4	11	1	1	1	0	24
00	Kihei Clark	g	1-6	0-2	0-0	0	5	5	1	2	4	3	1	1	37
13	Casey Morsell	g	3-8	1-6	0-0	0	4	4	3	7	2	3	0	0	36
53	Tomas Woldetensae	g	0-2	0-2	0-0	0	2	2	0	0	1	0	0	0	11
04	Justin McKoy		3-3	0-0	0-0	1	0	1	1	6	0	0	0	0	12
05	Jayden Nixon		0-0	0-0	0-0	0	0	0	0	0	0	1	0	0	1
12	Chase Coleman		1-1	0-0	0-0	0	0	0	0	2	0	1	0	1	12
22	Francisco Caffaro		0-0	0-0	0-0	1	1	2	2	0	0	0	0	0	7
23	Kody Stattmann		1-5	0-3	0-0	1	1	2	2	2	0	2	1	0	24
	Team					0	1	1				1			
	Totals		16-43	4-24	4-8	4	22	26	14	40	8	16	4	3	200

Purdue 69 • 5-3,0-0 Big Ten

		lotai	3-Ptr		. Kei	ooun	ias į							
##	Player	FG-FGA	FG-FGA	FT-FTA	Off	Def	Tot	PF	TP	Α	TO	Blk	Stl	Min
32	Matt Haarms f	4-10	2-2	1-2	1	4	5	3	11	3	0	1	0	29
50	Trevion Williams f	3-5	0-0	0-2	3	4	7	1	6	1	3	0	0	29
02	Eric Hunter Jr. g	3-5	2-3	2-2	2	3	5	1	10	4	1	0	2	28
03	Jahaad Proctor g	6-12	2-5	2-2	0	4	4	0	16	1	1	0	4	35
55	Sasha Stefanovic g	6-11	6-10	2-2	0	3	3	2	20	1	1	0	4	33
01	Aaron Wheeler	1-4	1-2	1-2	1	2	3	1	4	1	1	0	1	18
04	Emmanuel Dowuona	0-0	0-0	0-0	0	0	0	0	0	0	0	0	0	0+
11	Isaiah Thompson	0-1	0-1	0-0	1	0	1	1	0	0	0	0	0	8
12	Evan Boudreaux	0-2	0-2	0-0	1	0	1	0	0	0	0	0	0	4
14	Jared Wulbrun	0-0	0-0	0-0	0	0	0	0	0	0	0	0	0	0+
15	Tommy Luce	0-0	0-0	0-0	0	0	0	0	0	0	0	0	0	0+
20	Nojel Eastern	1-3	0-0	0-0	0	1	1	1	2	2	0	0	1	16
21	Matt Frost	0-0	0-0	0-0	0	0	0	0	0	0	0	0	0	0+
	Team				0	1	1							
	Totals	24-53	13-25	8-12	9	22	31	10	69	13	7	1	12	200

FG % 1st Half: 12-24 50.0% 2nd half: 12-29 41.4% Game: 24-53 45.3% 3FG % 1st Half: 6-13 46.2% 2nd half: 7-12 58.3% Game: 13-25 52.0% FT % 1st Half: 2-4 50.0% 2nd half: 6-8 75.0% Game: 8-12 66.7%

Rebounds 1,3

Officials: Larry Scirotto,Terry Wymer,Terry Oglesby Technical fouls: Virginia-None. Purdue-None.

Attendance: 14804 2019-20 Men's Basketball. Round: 0. Purdue vs Virginia. Played at Mackey Arena

Score by periods	1st	2nd	Total
Virginia	17	23	40
Purdue	32	37	69



Official Baskethall Box Score -- Game Totals -- Final Statistics North Carolina vs Virginia 12/08/19 1:00 pm at



Deadball Rebounds 5,2

Deadball Rebounds

North Carolina 47 • 6-3,1-1 ACC

		_													
			Total	3-Ptr		Ret	our	ıds							
##	Player		FG-FGA	FG-FGA	FT-FTA	Off	Def	Tot	PF	TP	Α	TO	Blk	Stl	Min
05	Armando Bacot	f	5-8	0-0	1-6	0	2	2	3	11	0	0	2	1	25
15	Garrison Brooks	f	2-5	0-0	2-2	3	5	8	3	6	2	0	0	0	33
01	Leaky Black	g	2-4	0-1	2-2	1	3	4	1	6	2	2	1	2	22
02		g	4-15	1-6	3-6	0	4	4	3	12	0	6	0	2	35
04	Brandon Robinson	g	1-4	0-3	0-0	0	3	3	1	2	1	2	0	0	26
00	Anthony Harris		2-2	0-0	0-0	0	0	0	0	4	0	0	0	0	6
03	Andrew Platek		1-3	0-1	0-0	2	0	2	0	2	0	0	0	0	11
13	Jeremiah Francis		0-0	0-0	1-2	0	1	1	2	1	0	1	0	0	3
22	Walker Miller		0-0	0-0	0-0	0	0	0	0	0	0	0	0	0	1
25	Caleb Ellis		0-1	0-1	0-0	0	0	0	0	0	0	0	0	0	1
30	K.J. Smith		0-0	0-0	0-0	0	0	0	0	0	0	0	0	0	2
32	Justin Pierce		0-4	0-2	0-0	0	3	3	0	0	1	1	0	1	17
35	Ryan McAdoo		0-0	0-0	1-2	1	0	1	0	1	0	0	0	0	1
42	Brandon Huffman		0-0	0-0	2-2	0	0	0	1	2	0	0	0	0	2
55	Christian Keeling		0-0	0-0	0-0	0	3	3	0	0	0	0	0	0	15
	Team					1	0	1							
	Totals		17-46	1-14	12-22	8	24	32	14	47	6	12	3	6	200

Virginia 56 • 8-1,2-0 ACC

	ga o o - /- o //o	•													
			Total	3-Ptr		Rel	ooun	ds							
##	Player		FG-FGA	FG-FGA	FT-FTA	Off	Def	Tot	PF	TP	Α	TO	Blk	Stl	Min
25	Mamadi Diakite	f	3-7	1-1	5-5	2	1	3	5	12	1	6	1	1	28
30	Jay Huff	f	0-4	0-1	0-0	2	3	5	2	0	0	0	0	0	14
00	Kihei Clark	g	1-8	0-2	5-7	0	3	3	0	7	6	3	0	3	38
13	Casey Morsell	g	2-9	1-5	0-0	0	2	2	2	5	1	1	0	1	24
23	Kody Stattmann	g	3-9	1-4	0-0	0	2	2	2	7	0	0	1	0	27
04	Justin McKoy		0-0	0-0	4-6	3	2	5	3	4	0	0	0	1	17
12	Chase Coleman		0-0	0-0	0-0	0	0	0	0	0	0	1	0	0	1
22	Francisco Caffaro		4-5	0-0	2-5	2	5	7	1	10	0	0	1	0	21
53	Tomas Woldetensae		3-7	3-4	2-2	0	3	3	3	11	1	1	0	2	30
	Team					2	5	7				1			
	Totals		16-49	6-17	18-25	11	26	37	18	56	9	13	3	8	200

FG % 1st Half: 8-25 32.0% 2nd half: 8-24 33.3% Game: 16-49 32.7% 3FG % 1st Half: 4-9 44.4% 2nd half: 2-8 25.0% Game: 6-17 35.3% FT % 1st Half: 4-6 66.7% 2nd half: 14-19 73.7% Game: 18-25 72.0%

FG % 1st Half: 7-23 30.4% 2nd half: 10-23 43.5% Game: 17-46 37.0% 3FG % 1st Half: 0-8 0.0% 2nd half: 1-6 16.7% Game: 1-14 7.1% FT % 1st Half: 4-9 44.4% 2nd half: 8-13 61.5% Game: 12-22 54.5%

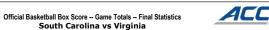
Officials: Bill Covington Jr, Jamie Luckie, Ron Groover Technical fouls: North Carolina-None. Virginia-None.

Attendance: 14629 2019-20 Men's Basketball. Round: 0. North Carolina vs Virginia. Played at John

Score by periods	1st	2nd	Total
North Carolina	18	29	47
Virginia	24	32	56

Last FG - NC 2nd-00:57, VA 2nd-04:40. Largest lead - NC by 2 1st-17:33, VA by 17 2nd-03:13. NC led for 02:55. VA led for 32:42. Game was tied for 04:23.

T/O Chance Break 11 10 2 14 9 2 Score tied - 2 times. Lead changed - 1 time.



South Carolina 70 ● 8-4.0-0 SEC

		· IOCai	. 5-10		. 1761	Jour	ius .							
##	Player	FG-FGA	FG-FGA	FT-FTA	Off	Def	Tot	PF	TP	Α	TO	Blk	Stl	Min
10	Justin Minaya f	5-9	1-5	1-1	0	4	4	1	12	4	0	1	1	36
21	Maik Kotsar f	2-4	0-0	0-0	2	2	4	3	4	3	2	1	3	31
24	Keyshawn Bryant f	4-6	1-2	1-1	1	2	3	4	10	0	0	0	2	12
00	A.J. Lawson	5-12	0-3	4-6	1	2	3	3	14	1	4	0	2	34
52	Jair Bolden g	8-13	4-6	2-4	0	2	2	2	22	0	0	0	1	37
01	T.J. Moss	0-0	0-0	0-0	0	0	0	0	0	0	1	0	0	3
05	Jermaine Couisnard	1-2	0-1	2-2	1	3	4	2	4	1	2	0	0	23
12	Trae Hannibal	2-2	0-0	0-0	0	0	0	1	4	0	1	0	3	7
15	Wildens Leveque	0-1	0-0	0-0	1	1	2	1	0	1	1	0	0	6
20	Alanzo Frink	0-0	0-0	0-0	0	1	1	3	0	0	1	0	2	11
	Team				0	1	1				1			
	Totals	27-49	6-17	10-14	6	18	24	20	70	10	13	2	14	200

12/22/19 3:00 pm at Charlottesville, Va. (JPJ)

FG % 1st Half: 14-25 56.0% 2nd half: 13-24 54.2% Game: 27-49 55.1% 3FG % 1st Half: 4-10 40.0% 2nd half: 2-7 28.6% Game: 6-17 35.3% FT % 1st Half: 1-1 100.0 2nd half: 9-13 69.2% Game: 10-14 71.4%

Virginia 59 • 9-2,2-0 ACC

	•		Total	3-Ptr		Rel	ooun	ds							
##	Player		FG-FGA	FG-FGA	FT-FTA	Off	Def	Tot	PF	TP	Α	TO	Blk	Stl	Min
25	Mamadi Diakite	f	6-13	0-3	9-11	1	4	5	2	21	0	3	2	2	38
22	Francisco Caffaro	С	0-0	0-0	0-0	0	1	1	1	0	0	0	0	0	9
00	Kihei Clark	g	2-7	1-3	4-4	2	3	5	2	9	7	7	0	1	39
13	Casey Morsell	g	2-6	1-4	1-1	0	1	1	3	6	2	2	0	0	19
23	Kody Stattmann	g	2-3	2-3	0-0	1	3	4	3	6	0	2	0	1	22
02	Braxton Key		2-4	1-1	3-5	2	3	5	3	8	2	3	2	2	29
30	Jay Huff		3-3	0-0	0-1	1	3	4	0	6	1	1	0	0	21
53	Tomas Woldetensae		1-5	1-4	0-0	0	0	0	2	3	1	1	0	0	23
	Team					0	1	1							
	Totals		18-41	6-18	17-22	7	19	26	16	59	13	19	4	6	200

FG % 1st Half: 7-17 41.2% 2nd half: 11-24 45.8% Game: 18-41 43.9% 3FG % 1st Half: 2-8 25.0% 2nd half: 4-10 40.0% Game: 6-18 33.3% FT % 1st Half: 8-11 72.7% 2nd half: 9-11 81.8% Game: 17-22 77.3%

Officials: Doug Sirmons,Pat Adams,Bill Covington Jr. Technical fouls: South Carolina-None. Virginia-None.

Attendance: 14409

2019-20 Men's Basketball, Round: 0. South Carolina vs Virginia, Played at John

Score by periods	1st	2nd	Total
South Carolina	33	37	70
Virginia	24	35	59

Last FG - SC 2nd-01:42, VA 2nd-02:15. Largest lead - SC by 13 1st-03:39, VA by 3 1st-19:46. SC led for 37:30. VA led for 01:50. Game was tied for 00:40.

Score tied - 1 time. Lead changed - 1 time.



Official Basketball Box Score -- Game Totals -- Final Statistics Stony Brook vs Virginia 12/18/19 6:30 pm at Charlottesville, Va. (JPJ)



Stony Brook 44 • 7-6,0-0 America

			Total	3-Ptr		Reb	oun	ds							
##	Player		FG-FGA	FG-FGA	FT-FTA	Off	Def	Tot	PF	TP	Α	TO	Blk	Stl	Min
05	Mouhamadou Gueye	f	4-6	1-2	0-0	1	4	5	1	9	0	1	6	2	33
04	Jeff Otchere	С	0-1	0-0	0-0	0	2	2	4	0	0	1	0	0	17
01	Makale Foreman	g	3-10	2-8	0-0	1	2	3	1	8	1	2	0	2	34
03	Elijah Olaniyi	g	4-14	1-6	2-4	3	4	7	0	11	2	6	1	1	35
23	Andrew Garcia	g	3-5	0-1	2-2	2	0	2	3	8	0	4	0	2	31
02	Miles Latimer		2-4	1-2	1-2	0	3	3	0	6	0	0	0	0	21
10	Jordan McKenzie		0-0	0-0	0-0	0	3	3	0	0	0	0	0	0	9
14	Tyler Stephenson-Moo		0-0	0-0	0-0	0	0	0	0	0	0	0	0	0	1
15	Tavin Pierre Philipp		1-5	0-2	0-0	1	2	3	0	2	1	0	0	1	14
21	Alex Christie		0-0	0-0	0-0	0	0	0	0	0	0	0	0	0	1
35	Anthony Ochefu		0-0	0-0	0-0	0	1	1	0	0	1	0	0	0	4
	Team					0	0	0				3			
	Totals		17-45	5-21	5-8	8	21	29	9	44	- 5	17	7	8	200

 FG % 1st Half:
 9-21
 42.9%
 2nd half:
 8-24
 33.3%
 Game:
 17-45
 37.8%

 3FG % 1st Half:
 2-10
 20.0%
 2nd half:
 3-11
 27.3%
 Game:
 5-21
 23.8%

 FT % 1st Half:
 1-4
 25.0%
 2nd half:
 4-4
 100.0
 Game:
 5-8
 62.5%

 Deadhall

Virginia 56 • 9-1,2-0 ACC

			Total	3-Ptr		Rel	ooun	ıds ˌ							
##	Player		FG-FGA	FG-FGA	FT-FTA	Off	Def	Tot	PF	TP	Α	TO	Blk	Stl	Min
25	Mamadi Diakite	f	4-9	0-0	5-6	1	5	6	0	13	1	0	2	0	37
22	Francisco Caffaro	С	0-2	0-0	0-0	3	0	3	0	0	0	1	0	0	14
00	Kihei Clark	g	5-10	2-4	2-2	0	5	5	1	14	6	6	0	0	39
13	Casey Morsell	g	1-7	0-3	0-0	0	0	0	1	2	1	0	0	2	20
23	Kody Stattmann	g	3-9	1-4	0-0	0	4	4	2	7	2	1	0	1	34
02	Braxton Key		0-1	0-1	0-2	1	0	1	0	0	0	0	0	0	7
30	Jay Huff		5-10	0-1	2-2	3	4	7	1	12	0	2	1	1	23
53	Tomas Woldetensae		3-4	2-3	0-0	0	0	0	3	8	1	0	1	0	26
	Team					3	2	5							
	Totals		21-52	5-16	9-12	11	20	31	8	56	11	10	4	4	200

FG % 1st Half: 11-28 39.3% 2nd half: 10-24 41.7% 3FG % 1st Half: 2-10 20.0% 2nd half: 3-6 50.0% FT % 1st Half: 4-6 66.7% 2nd half: 5-6 83.3% Deadball Rebounds Game: 5-16 31.3% Game: 9-12 75.0%

Officials: Raymie Styons,Leslie Jones,Lee Cassell Technical fouls: Stony Brook-None. Virginia-None. Attendance: 13665

2019-20 Men's Basketball, Round: O. Stony Brook vs Virginia, Played at John Pa

Score by periods	1st	2nd	Total
Stony Brook	21	23	44
Virginia	28	28	56

Last FG - SB 2nd-04:03, VA 2nd-01:26. Largest lead - SB None, VA by 14 2nd-03:13. SB led for 00:00. VA led for 39:35. Game was tied for 00:25.

Score tied - 0 times

Lead changed - 0 times.



Official Basketball Box Score -- Game Totals -- Final Statistics
Navy vs Virginia 12/29/19 4:00 pm at Charlottesville, Va. (JPJ)

D - l- - - - - - - -

Navy 56 ● 6-5.0-0 Patriot

			TOLAT	3-PU		Rei	Jour	ius .							
##	Player		FG-FGA	FG-FGA	FT-FTA	Off	Def	Tot	PF	TP	Α	TO	Blk	Stl	Min
33	Luke Loehr	f	2-5	2-4	0-0	0	0	0	2	6	1	1	0	0	27
40	Evan Wieck	:	5-8	0-0	3-4	5	3	8	3	13	2	2	0	0	31
01	John Carter Jr.	,	1-11	1-5	2-2	0	7	7	1	5	1	2	0	0	33
20	Greg Summers	,	3-7	0-0	3-4	0	4	4	2	9	1	1	0	3	31
22	Cam Davis	,	7-12	4-8	1-2	0	1	1	2	19	3	1	0	1	39
03	Sean Yoder		0-1	0-0	0-0	0	1	1	0	0	1	0	0	0	9
05	Tyler Nelson		0-0	0-0	0-0	1	0	1	0	0	0	0	0	1	8
25	Alec Loehr		1-4	0-3	2-2	0	1	1	0	4	1	0	0	1	20
55	Richard Njoku		0-1	0-0	0-0	0	0	0	2	0	0	0	0	0	2
	Team					2	1	3				2			
	Totals		19-49	7-20	11-14	8	18	26	12	56	10	9	0	6	200

FG % 1st Half: 10-24 41.7% 2nd half: 9-25 36.0% Game: 19-49 38.8% 3FG % 1st Half: 3-9 33.3% 2nd half: 4-11 36.4% Game: 7-20 35.0% FT % 1st Half: 6-8 75.0% 2nd half: 5-6 83.3% Game: 11-14 78.6%

T-4-1 2 Dt...

Rebounds 2,1

Virginia 65 • 10-2,2-0 ACC

	•		Total	3-Ptr		Rel	ooun	ds							
##	Player		FG-FGA	FG-FGA	FT-FTA	Off	Def	Tot	PF	TP	Α	TO	Blk	Stl	Min
25	Mamadi Diakite	f	4-8	1-1	4-5	2	6	8	2	13	1	3	1	1	28
00	Kihei Clark	g	4-8	2-4	0-0	0	4	4	2	10	13	2	0	0	39
02	Braxton Key	g	7-11	0-3	1-1	2	5	7	2	15	2	2	1	3	37
23	Kody Stattmann	g	0-0	0-0	0-2	0	1	1	0	0	0	0	0	0	15
53	Tomas Woldetensae	g	3-5	2-4	0-0	0	1	1	2	8	1	1	1	0	28
04	Justin McKoy		0-0	0-0	0-0	0	0	0	0	0	0	0	0	0	2
12	Chase Coleman		0-0	0-0	0-0	0	0	0	0	0	0	0	0	0	4
13	Casey Morsell		3-9	2-6	2-2	0	0	0	3	10	0	0	0	0	24
30	Jay Huff		4-6	1-1	0-0	1	3	4	3	9	1	0	4	0	23
	Team					0	3	3							
	Totals		25-47	8-19	7-10	5	23	28	14	65	18	8	7	4	200

FG % 1st Half: 15-26 57.7% 2nd half: 10-21 47.6% Game: 25-47 53.2% 3FG % 1st Half: 5-10 50.0% 2nd half: 3-9 33.3% Game: 8-19 42.1% FT % 1st Half: 2-5 40.0% 2nd half: 5-5 100.0 Game: 7-10 70.0%

Officials: Jerry Heater, Justin Porterfield, Mike Eades Technical fouls: Navy-None. Virginia-None.

Attendance: 14399

2019-20 Men's Basketball. Round: O. Navy vs Virginia. Played at John Paul Jone

Score by periods	1st	2nd	Total
Navy	29	27	56
Virginia	37	28	65

Last FG - NAVY 2nd-00:06, VA 2nd-00:10. Largest lead - NAVY by 2 1st-19:39, VA by 11 1st-00:23. NAVY led for 02:23. VA led for 37:16. Game was tied for 00:21.

Score tied - 0 times. Lead changed - 5 times.

Official Basketball Box Score -- Game Totals -- Final Statistics Virginia Tech vs Virginia 01/04/20 2:00 pm at Charlottesville, Va. (JPJ)



Virginia Tech 39 • 10-4.1-2 ACC

2019-20 VIRGINIA BOX SCORES

		Total	3-Ptr		Reb	oun	ds							
##	Player	FG-FGA	FG-FGA	FT-FTA	Off	Def	Tot	PF	TP	Α	TO	Blk	Stl	Min
02	Landers Nolley II f	7-16	3-8	1-1	1	4	5	2	18	2	5	0	0	33
14	P.J. Horne f	2-12	0-9	0-0	1	4	5	3	4	0	1	0	0	32
03	Wabissa Bede g	0-2	0-1	0-0	0	4	4	3	0	2	2	0	2	30
04	Nahiem Alleyne g	1-9	0-1	0-0	0	2	2	2	2	0	0	0	1	22
23	Tyrece Radford g	2-2	0-0	4-6	1	2	3	0	8	0	1	0	2	26
00	Hunter Cattoor	0-1	0-1	4-4	0	1	1	0	4	1	0	0	2	23
01	Isaiah Wilkins	1-3	1-3	0-0	0	0	0	0	3	1	0	0	0	16
15	Jalen Cone	0-3	0-2	0-0	0	1	1	2	0	0	2	0	0	10
21	John Ojiako	0-0	0-0	0-0	0	1	1	0	0	0	0	0	0	8
	Team				2	1	3				2			
	Totals	13-48	4-25	9-11	5	20	25	12	39	6	13	0	7	200

FG % 1st Half: 7-24 29.2% 2nd half: 6-24 25.0% Game: 13-48 27.1% 3FG % 1st Half: 2-12 16.7% 2nd half: 2-13 15.4% Game: 4-25 16.0% FT % 1st Half: 1-1 100.0 2nd half: 8-10 80.0% Game: 9-11 81.8%

Deadball Rebounds 0.1

Virginia 65 • 11-2,3-0 ACC

			Total	3-Ptr		Ret	oun	ıds ˌ							
##	Player		FG-FGA	FG-FGA	FT-FTA	Off	Def	Tot	PF	TP	Α	TO	Blk	Stl	Min
25	Mamadi Diakite	f	3-9	0-2	0-0	1	9	10	0	6	3	0	0	0	34
00	Kihei Clark	g	5-9	1-2	7-8	0	2	2	0	18	6	4	0	1	34
02	Braxton Key	g	8-12	2-4	0-0	1	9	10	2	18	0	0	1	2	32
13	Casey Morsell	g	2-7	1-4	0-0	0	1	1	3	5	0	1	0	1	32
23	Kody Stattmann	g	4-10	1-4	1-2	3	5	8	2	10	2	1	0	1	33
04	Justin McKoy		0-1	0-0	0-0	0	0	0	0	0	0	0	0	0	2
05	Jayden Nixon		0-0	0-0	0-0	0	0	0	0	0	0	0	0	0	2
12	Chase Coleman		1-1	1-1	0-0	0	1	1	0	3	1	0	0	1	8
30	Jay Huff		1-2	0-1	0-0	1	2	3	3	2	2	2	1	0	12
53	Tomas Woldetensae		1-3	1-3	0-0	0	1	1	1	3	0	1	0	0	11
	Team					0	2	2				2			
	Totals		25-54	7-21	8-10	6	32	38	11	65	14	11	2	6	200

FG % 1st Half: 12-26 46.2% 2nd half: 13-28 46.4% Game: 25-54 46.3% 3FG % 1st Half: 3-10 30.0% 2nd half: 4-11 36.4% Game: 7-21 33.3% FT % 1st Half: 3-4 75.0% 2nd half: 5-6 83.3% Game: 8-10 80.0%

Deadball Rebounds

Officials: Nathan Farrell, Bert Smith, Ted Valentine Technical fouls: Virginia Tech-None. Virginia-None.

Attendance: 14629

2019-20 Men's Basketball. Round: 0. Virginia vs Virginia Tech. Played at John

Score by periods	1st	2nd	Total		In	Off	
Virginia Tech	17	22	39	Points	Paint	T/O	С
Virginia	30	35	65	VA VA	34	14	

Last FG - VT 2nd-03:50, VA 2nd-00:43. Largest lead - VT None, VA by 26 2nd-00:43. VT led for 00:00. VA led for 39:27. Game was tied for 00:33.

Score tied - 0 times. Lead changed - 0 times.

•	racuse 63 • 9-7,2-3 A	-	Total	3-Ptr		Reh	ooun	ds							
#	Player		FG-FGA	FG-FGA	FT-FTA	Off	Def	Tot	PF	TP	Α	то	Blk	Stl	Min
1	Marek Dolezaj	f	1-4	0-0	5-7	6	5	11	4	7	5	1	2	2	41
3	Elijah Hughes	f	7-20	4-9	0-0	0	9	9	0	18	2	6	0	2	45
4	Bourama Sidibe	f	2-6	0-0	0-0	5	4	9	5	4	0	1	0	1	27
1	Joseph Girard III	g	5-14	5-11	4-4	0	6	6	4	19	3	3	0	2	40
5	Buddy Boeheim	g	5-17	3-10	1-2	0	1	1	0	14	0	0	0	0	43
1	Quincy Guerrier		0-0	0-0	1-2	0	2	2	4	1	0	1	0	0	18
0	Howard Washington		0-0	0-0	0-0	0	1	1	0	0	1	0	0	0	8
4	Jesse Edwards		0-0	0-0	0-0	0	0	0	0	0	0	0	0	0	3
	Team					0	5	5							
Т	Totals		20-61	12-30	11-15	11	33	44	17	63	11	12	2	7	225

Official Basketball Box Score -- Game Totals -- Final Statistics Syracuse vs Virginia 01/11/20 4:00 pm at Charlottesville, Va. (JPJ)

FG % 1st Half: 8-32 25.0% 2nd half: 6-22 27.3% OT: 6-7 85.7% Game: 20-61 32.8% Deadball 3FG % 1st Half: 4-13 30.8% 2nd half: 3-11 27.3% OT: 5-6 83.3% Game: 12-30 40.0% Rebounds FT % 1st Half: 4-4 100.0 2nd half: 4-7 57.1% OT: 3-4 75.0% Game: 11-15 73.3% 2

Virginia 55 • 11-4,3-2 ACC

			TOLAT	3-PU		Rei	Jour	ius .							
##	Player		FG-FGA	FG-FGA	FT-FTA	Off	Def	Tot	PF	TP	Α	TO	Blk	Stl	Min
25	Mamadi Diakite	f	5-13	1-3	2-2	2	6	8	4	13	0	2	1	0	37
30	Jay Huff	f	7-12	0-0	2-7	8	2	10	4	16	0	4	2	0	41
00	Kihei Clark	g	4-14	3-9	2-2	0	6	6	3	13	9	4	0	1	45
02	Braxton Key	g	3-11	1-5	0-0	2	9	11	3	7	1	1	0	4	39
23	Kody Stattmann	g	0-4	0-4	0-0	0	4	4	0	0	4	4	0	0	24
04	Justin McKoy		0-0	0-0	0-0	0	1	1	1	0	0	0	0	0	2
13	Casey Morsell		0-3	0-1	0-0	0	1	1	2	0	1	0	0	0	9
22	Francisco Caffaro		0-1	0-0	0-0	0	0	0	0	0	0	0	0	0	2
53	Tomas Woldetensae		2-9	2-9	0-0	2	1	3	1	6	0	0	0	1	26
	Team					2	1	3							
	Totals	T	21-67	7-31	6-11	16	31	47	18	55	15	15	3	6	225

FG % 1st Half: 8-26 30.8% 2nd half: 9-33 27.3% OT: 4-8 50.0% Game: 21-67 31.3% Deadball 3FG % 1st Half: 2-11 18.2% 2nd half: 3-17 17.6% OT: 2-3 66.7% Game: 7-31 22.6% Rebounds FT % 1st Half: 2-5 40.0% 2nd half: 2-4 50.0% OT: 2-2 100.0 Game: 6-11 54.5% 2,1

Officials: Raymie Styons,Tony Henderson,Ron Groover Technical fouls: Syracuse-None. Virginia-None. Attendance: 14133 2019-20 Men's Basketball. Round: 0. Syracuse vs Virginia. Played at John Paul

Score by periods	1st	2nd	ОТ	Total		In	Off	2nd	Fast	
Syracuse	24	19	20	63	Points	Paint	T/O	Chance	Break	Bend
Virginia	20	23	12	55	50	12	11	4	15	1

Last FG - SU OT-00:46, VA OT-00:29. Largest lead - SU by 11 OT-00:46, VA by 5 2nd-12:03. SU led for 25:34. VA led for 07:59. Game was tied for 11:27.

Score tied - 8 times. Lead changed - 11 times.



Official Basketball Box Score -- Game Totals -- Final Statistics Virginia vs Boston College 01/07/20 7:00 pm at Chestnut Hill, Mass. (Conte Forum)



Virginia 53 • 11-3.3-1 ACC

			Total	3-Ptr		Rel	oun	ıds ˌ							
##	Player		FG-FGA	FG-FGA	FT-FTA	Off	Def	Tot	PF	TP	Α	TO	Blk	Stl	Min
25	Mamadi Diakite	f	3-6	0-1	3-5	4	3	7	3	9	1	3	2	0	24
00	Kihei Clark	g	2-11	2-2	6-6	1	3	4	3	12	3	2	0	3	39
02	Braxton Key	g	5-12	0-3	6-7	0	8	8	1	16	2	2	0	2	39
13	Casey Morsell	g	0-4	0-1	0-0	1	0	1	1	0	0	0	0	1	12
23	Kody Stattmann	g	5-9	1-4	0-0	0	7	7	2	11	2	1	0	0	39
04	Justin McKoy		0-0	0-0	0-0	1	0	1	2	0	1	0	0	0	11
12	Chase Coleman		0-2	0-2	0-0	0	0	0	0	0	1	1	0	0	6
22	Francisco Caffaro		0-0	0-0	0-0	0	0	0	1	0	0	0	0	0	4
30	Jay Huff		2-6	0-1	1-2	1	1	2	5	5	0	0	0	1	18
53	Tomas Woldetensae		0-2	0-2	0-0	0	0	0	0	0	0	1	1	0	8
	Team					1	2	3							
	Totals		17-52	3-16	16-20	9	24	33	18	53	10	10	3	7	200

 FG % 1st Half:
 9-26
 34.6%
 2nd half:
 8-26
 30.8%
 Game:
 17-52
 32.7%

 3FG % 1st Half:
 2-10
 20.0%
 2nd half:
 1-6
 16.7%
 Game:
 3-16
 18.8%

 FT % 1st Half:
 6-7
 85.7%
 2nd half:
 10-13
 76.9%
 Game:
 16-20
 80.0%

Rebounds

Boston College 60 • 9-6,3-1 ACC

			Total	3-Ptr	1 1 1			ds .							
##	Player		FG-FGA	FG-FGA	FT-FTA	Off	Def	Tot	PF	TP	Α	TO	Blk	Stl	Min
00	CJ Felder	f	2-11	0-4	1-1	0	3	3	2	5	0	1	0	0	29
01	Jairus Hamilton	f	5-8	0-3	0-0	1	6	7	1	10	0	1	0	2	34
41	Steffon Mitchell	f	2-5	0-0	6-11	1	6	7	4	10	1	2	3	2	30
02	Julian Rishwain	g	1-5	0-2	0-0	1	3	4	1	2	2	2	0	1	20
05	Jay Heath	g	6-8	3-5	2-3	0	1	1	3	17	2	1	0	2	39
03	Jared Hamilton		5-8	1-2	5-8	1	1	2	2	16	1	1	0	1	31
13	Luka Kraljevic		0-1	0-0	0-0	0	0	0	1	0	1	0	0	0	10
24	Chris Herren Jr.		0-1	0-1	0-0	0	1	1	3	0	0	2	0	0	7
	Team					1	5	6							
	Totals		21-47	4-17	14-23	5	26	31	17	60	7	10	3	8	200

FG % 1st Half: 11-26 42.3% 2nd half: 10-21 47.6% Game: 21-47 44.7% 3FG % 1st Half: 2-9 22.2% 2nd half: 2-8 25.0% Game: 4-17 23.5% FT % 1st Half: 6-10 60.0% 2nd half: 8-13 61.5% Game: 14-23 60.9% Deadball

Rebounds

Officials: Pat Adams, Jeffrey Anderson, Mike Eades Technical fouls: Virginia-None. Boston College-None.

Attendance: 5781
2019-20 Men's Basketball. Round: 0. Boston College vs Virginia. Played at Silv

Score by periods	1st	2nd	Total
Virginia	26	27	53
Boston College	30	30	60

Last FG - VA 2nd-01:38, BC 2nd-00:38. Largest lead - VA by 5 2nd-05:25, BC by 12 2nd-13:52. VA led for 05:21. BC led for 30:30. Game was tied for 04:09.

Score tied - 4 times. Lead changed - 3 times.



Official Basketball Box Score -- Game Totals -- Final Statistics Virginia vs Florida St. 01/15/20 7:00 pm at Tallahassee, Fla. (Donald Tucker Center)



Virginia 50 • 11-5.3-3 ACC

			Total 3-Ptr Rebound				ds								
##	Player		FG-FGA	FG-FGA	FT-FTA	Off	Def	Tot	PF	TP	Α	TO	Blk	Stl	Min
25	Mamadi Diakite	f	6-8	0-1	4-6	2	4	6	5	16	1	3	2	2	32
00	Kihei Clark	g	4-12	0-2	0-0	0	1	1	2	8	5	9	0	2	38
02	Braxton Key	g	4-10	0-4	1-2	0	2	2	3	9	1	1	0	1	36
13	Casey Morsell	g	2-6	0-2	0-0	1	0	1	1	4	0	1	0	1	19
23	Kody Stattmann	g	0-2	0-1	0-0	0	1	1	0	0	0	2	0	0	17
12	Chase Coleman		0-1	0-1	0-0	0	1	1	0	0	0	0	0	0	2
30	Jay Huff		2-2	0-0	0-0	0	7	7	0	4	0	1	0	0	24
53	Tomas Woldetensae		3-5	3-4	0-0	0	4	4	1	9	3	1	0	0	32
	Team					2	4	6							
	Totals		21-46	3-15	5-8	5	24	29	12	50	10	18	2	6	200

FG % 1st Half: 12-25 48.0% 2nd half: 9-21 42.9% Game: 21-46 45.7% 3FG % 1st Half: 0-8 0.0% 2nd half: 3-7 42.9% Game: 3-15 20.0% FT % 1st Half: 0-0 0.0% 2nd half: 5-8 62.5% Game: 5-8 62.5%

Florida St. 54 • 15-2,5-1 ACC

FIC	orida St. 54 • 15-2,5-1	AC	.C												
			Total	3-Ptr		Rel	ooun	ds							
##	Player		FG-FGA	FG-FGA	FT-FTA	Off	Def	Tot	PF	TP	Α	TO	Blk	Stl	Min
01	RaiQuan Gray	f	1-5	0-1	1-2	1	3	4	0	3	1	1	0	0	23
10	Malik Osborne	f	2-5	1-3	0-0	3	1	4	0	5	0	0	1	0	26
03	Trent Forrest	g	1-6	0-2	3-4	1	6	7	2	5	7	5	2	4	34
23	M.J. Walker	g	2-9	1-6	0-0	0	1	1	2	5	0	3	0	1	28
24	Devin Vassell	g	7-15	2-4	2-2	1	4	5	1	18	3	0	0	1	34
00	RayQuan Evans		0-0	0-0	0-0	0	1	1	0	0	0	2	0	0	6
02	Anthony Polite		5-6	4-4	0-0	0	1	1	2	14	0	2	0	3	20
04	Patrick Williams		2-6	0-1	0-0	3	0	3	3	4	0	2	1	0	12
15	Dominik Olejniczak		0-1	0-0	0-0	1	1	2	0	0	0	0	1	1	9
31	Wyatt Wilkes		0-1	0-1	0-0	0	0	0	0	0	0	1	0	0	8
	Team					2	1	3							
	Totals		20-54	8-22	6-8	12	19	31	10	54	11	16	5	10	200

FG % 1st Half: 12-28 42.9% 2nd half: 8-26 30.8% Game: 20-54 37.0% 3FG % 1st Half: 5-12 41.7% 2nd half: 3-10 30.0% Game: 8-22 36.4% FT % 1st Half: 2-3 66.7% 2nd half: 4-5 80.0% Game: 6-8 75.0%

Officials: Jerry Heater, John Gaffney, Lee Cassell Technical fouls: Virginia-None. Florida St.-None.

Attendance: 10725

2019-20 Men's Basketball, Round: 0, Florida St. vs Virginia, Played at Donald

Score by periods	1st	2nd	Total
Virginia	24	26	50
Florida St.	31	23	54

Score tied - 8 times. Lead changed - 6 times.

Points

Last FG - VA 2nd-00:05, FS 2nd-00:14. Largest lead - VA by 4 1st-07:36, FS by 9 1st-17:32. VA led for 08:12. FS led for 23:38. Game was tied for 08:10.



Official Basketball Box Score -- Game Totals -- Final Statistics Virginia vs Georgia Tech 01/18/20 8:00 pm at Atlanta, GA



Deadball

Rebounds

Deadball

Rebounds

Virginia 63 • 12-5,4-3 ACC

VII	ginia 65 • 12-5,4-5 AC	·C													
			Total	3-Ptr		Rel	boun	ds							
##	Player		FG-FGA	FG-FGA	FT-FTA	Off	Def	Tot	PF	TP	Α	TO	Blk	Stl	Min
25	Mamadi Diakite	f	6-14	0-1	5-6	2	4	6	3	17	0	5	2	0	32
30	Jay Huff	f	7-10	1-1	2-2	5	3	8	3	17	2	1	6	0	34
00	Kihei Clark	g	3-7	0-2	1-4	0	3	3	1	7	7	2	0	3	40
02	Braxton Key	g	5-10	0-2	0-4	3	3	6	1	10	6	2	0	2	39
53	Tomas Woldetensae	g	3-8	3-7	0-0	0	2	2	3	9	2	1	1	3	32
13	Casey Morsell		0-0	0-0	0-0	0	1	1	1	0	0	0	0	0	4
23	Kody Stattmann		1-4	1-3	0-0	0	0	0	1	3	0	0	0	0	19
	Team					1	3	4				1			
	Totals		25-53	5-16	8-16	11	19	30	13	63	17	12	9	8	200

FG % 1st Half: 13-27 48.1% 2nd half: 12-26 46.2% Game: 25-53 47.2% 3FG % 1st Half: 3-6 50.0% 2nd half: 2-10 20.0% Game: 5-16 31.3% FT % 1st Half: 4-7 57.1% 2nd half: 4-9 44.4% Game: 8-16 50.0%

Georgia Tech 58 • 8-10,3-5 ACC

			Total	3-Ptr		Rel	ooun	ds							
##	Player		FG-FGA	FG-FGA	FT-FTA	Off	Def	Tot	PF	TP	Α	TO	Blk	Stl	Min
04	Jordan Usher	f	2-4	1-1	1-4	0	1	1	2	6	1	3	0	0	20
05	Moses Wright	f	3-10	1-2	0-0	0	5	5	3	7	1	3	0	2	32
01	James Banks III	С	5-9	0-0	0-0	3	6	9	4	10	5	3	1	3	36
00	Michael Devoe	g	3-3	0-0	0-0	1	4	5	1	6	4	5	0	0	34
10	Jose Alvarado	g	8-14	2-7	2-3	1	1	2	4	20	2	2	0	1	35
03	Evan Cole		3-6	0-1	0-2	1	3	4	1	6	1	0	0	1	15
11	Bubba Parham		1-4	1-3	0-0	1	3	4	4	3	2	2	0	2	28
	Team					1	0	1							
	Totals		25-50	5-14	3-9	8	23	31	19	58	16	18	1	9	200

FG % 1st Half: 11-18 61.1% 2nd half: 14-32 43.8% Game: 25-50 50.0% 3FG % 1st Half: 2-4 50.0% 2nd half: 3-10 30.0% Game: 5-14 35.7% FT % 1st Half: 1-2 50.0% 2nd half: 2-7 28.6% Game: 3-9 33.3%

Officials: Nathan Farrell, Mark Schnur, Bert Smith Technical fouls: Virginia-None. Georgia Tech-None.

Attendance: 7314

2019-20 Men's Basketball. Round: 0. Georgia Tech vs Virginia. Played at McCami

1st	2nd	Total		In	Off	2nd	Fast	
33	30	63	Points	Paint	T/0	Chance	Break	В
25	33	58	VA GT	32	14	10	8	
	33	33 30	33 30 63	33 30 63 Points VA	33 30 63 Points Paint VA 32	33 30 63 Points Paint T/O VA 32 14	33 30 63 Points Paint T/O Chance VA 32 14 10	33 30 63 Points Paint T/O Chance Break VA 32 14 10 8

Last FG - VA 2nd-00:52, GT 2nd-00:06. Largest lead - VA by 14 2nd-14:47, GT by 3 1st-17:17. VA led for 35:52. GT led for 01:13. Game was tied for 02:55.

Score tied - 3 times. Lead changed - 2 times.



Official Basketball Box Score -- Game Totals -- Final Statistics Virginia vs Wake Forest 01/26/20 12:00 pm at Winston-Salem, NC



Vir	ginia 65 • 13-6,5-4 A	сс													
			Total	3-Ptr		Rel	boun	ds							
##	Player		FG-FGA	FG-FGA	FT-FTA	Off	Def	Tot	PF	TP	Α	TO	Blk	Stl	Min
25	Mamadi Diakite	f	7-10	0-1	2-4	5	2	7	1	16	1	1	0	0	37
30	Jay Huff	f	1-1	1-1	0-0	2	2	4	5	3	0	2	1	0	13
00	Kihei Clark	g	4-11	0-4	5-5	2	6	8	1	13	7	4	0	2	42
02	Braxton Key	g	2-16	0-4	3-9	4	4	8	0	7	1	2	0	3	42
53	Tomas Woldetensae	g	7-15	7-14	0-0	0	6	6	2	21	1	1	1	1	43
04	Justin McKoy		0-0	0-0	0-0	0	0	0	0	0	0	0	0	0	4
12	Chase Coleman		0-2	0-1	0-0	0	1	1	2	0	1	0	0	1	8
13	Casey Morsell		1-7	0-5	0-0	1	1	2	4	2	1	1	0	1	27
22	Francisco Caffaro		1-1	0-0	1-1	2	2	4	4	3	0	2	1	0	9
	Team					2	0	2				1			
	Totals		23-63	8-30	11-19	18	24	42	19	65	12	14	3	8	225

FG % 1st Half: 11-24 45.8% 2nd half: 9-30 30.0% OT: 3-9 33.3% Game: 23-63 36.5% Deadball 3FG % 1st Half: 4-11 36.4% 2nd half: 3-15 20.0% OT: 1-4 25.0% Game: 8-30 26.7% Rebounds FT % 1st Half: 2-3 66.7% 2nd half: 7-12 58.3% OT: 2-4 50.0% Game: 11-19 57.9% 4

Wake Forest 63 ● 9-10,2-7 ACC

			Total	3-Ptr				ıds ˌ							
##	Player		FG-FGA	FG-FGA	FT-FTA	Off	Def	Tot	PF	TP	Α	TO	Blk	Stl	Min
33	Ody Oguama	f	0-2	0-0	0-0	2	3	5	4	0	0	0	0	0	19
30	Olivier Sarr	c	2-9	0-0	7-8	4	6	10	2	11	3	2	2	1	37
04	Jahcobi Neath	g	2-10	1-3	0-0	2	1	3	2	5	1	2	0	1	25
11	Torry Johnson	g	2-5	0-0	3-3	0	3	3	1	7	1	6	0	0	44
13	Andrien White	g	4-13	3-7	10-11	1	4	5	2	21	2	3	0	3	45
01	Isaiah Mucius		6-9	3-5	1-2	3	7	10	3	16	0	1	0	2	29
20	Michael Wynn		0-1	0-0	0-0	1	0	1	0	0	0	0	0	0	3
25	Ismael Massoud		1-5	1-4	0-0	0	2	2	3	3	1	1	0	1	23
	Team					0	0	0							
	Totals	T	17-54	8-19	21-24	13	26	39	17	63	8	15	2	8	225

FG % 1st Half: 9-24 37.5% 2nd half: 6-27 22.2% 0T: 2-3 66.7% Game: 17-54 31.5% Deadball 3FG % 1st Half: 6-9 66.7% 2nd half: 1-9 11.1% 0T: 1-1 100.0 Game: 8-19 42.1% Rebounds FT % 1st Half: 11-12 91.7% 2nd half: 8-8 100.0 0T: 2-4 50.0% Game: 21-24 87.5% 3

Officials: Matt Potter Brian O'Connell Jeff Clark

Officials: Mate Potter, brian O Conneil, Jen Clark Technical folius: Virginia-None. Wake Forest-None. Attendance: 7752 2019-20 Men's Basketball. Round: 0. Virginia vs Wake Forest. Played at LIVM Co

Score by periods	1st	2nd	ОТ	Total		
Virginia	28	28	9	65	Points	P
Wake Forest	35	21	7	63	VA WF	

Last FG - VA OT-01:05, WF OT-01:49. Largest lead - VA by 8 1st-09:00, WF by 12 2nd-17:36. VA led for 20:45. WF led for 17:33. Game was tied for 06:41.

Lead changed - 7 times.



Official Basketball Box Score -- Game Totals -- Final Statistics NC State vs Virginia 01/20/20 7:00 pm at Charlottesville, VA



NC State 53 • 14-5,5-3 ACC

		Total	3-Ptr		Reb	oun	ds							
##	Player	FG-FGA	FG-FGA	FT-FTA	Off	Def	Tot	PF	TP	Α	TO	Blk	Stl	Min
00	DJ Funderburk	6-8	0-0	2-3	0	5	5	5	14	0	0	1	1	28
04	Jericole Hellems	3-9	1-5	0-0	2	2	4	4	7	0	2	1	2	24
11	Markell Johnson	3-8	1-4	0-2	0	0	0	3	7	5	0	0	0	38
13	C.J. Bryce	5-13	2-5	1-3	0	2	2	2	13	1	0	0	2	38
24	Devon Daniels	2-9	1-1	2-3	0	5	5	1	7	2	3	0	0	33
10	Braxton Beverly	0-1	0-1	3-3	0	2	2	0	3	1	0	0	1	24
21	Danny Dixon	1-3	0-0	0-0	2	3	5	2	2	0	0	0	1	15
	Team				3	4	7				1			
	Totals	20-51	5-16	8-14	7	23	30	17	53	9	6	2	7	200

Deadhall

Virginia 51 • 12-6,4-4 ACC

		Total	3-Ptr		Rel	ooun	ids							
##	Player	FG-FGA	FG-FGA	FT-FTA	Off	Def	Tot	PF	TP	Α	TO	Blk	Stl	Min
25	Mamadi Diakite f	2-5	1-2	3-4	0	7	7	2	8	0	2	3	1	31
30	Jay Huff f	3-6	1-4	1-2	2	2	4	3	8	0	1	2	0	22
00	Kihei Clark g	3-9	0-1	4-4	2	5	7	3	10	5	3	0	0	37
02	Braxton Key g	3-11	0-1	2-2	3	5	8	2	8	0	1	0	1	27
53	Tomas Woldetensae g	0-3	0-1	0-0	0	2	2	3	0	2	1	0	0	18
12	Chase Coleman	0-1	0-0	0-0	0	1	1	1	0	0	0	0	0	3
13	Casey Morsell	4-9	1-3	0-0	0	5	5	2	9	1	1	1	1	32
22	Francisco Caffaro	2-2	0-0	2-3	0	0	0	1	6	0	0	0	0	10
23	Kody Stattmann	1-4	0-0	0-0	2	2	4	0	2	0	0	0	0	20
	Team				2	0	2				1			
	Totals	18-50	3-12	12-15	11	29	40	17	51	8	10	6	3	200

FG % 1st Half: 11-26 42.3% 2nd half: 7-24 29.2% Game: 18-50 36.0% 3FG % 1st Half: 1-4 25.0% 2nd half: 2-8 25.0% Game: 3-12 25.0% FT % 1st Half: 3-4 75.0% 2nd half: 9-11 81.8% Game: 12-15 80.0%

Officials: Pat Driscoll, James Breeding, Mike Stephens

Technical fouls: NC State-DJ Funderburk. Virginia-Francisco Caffaro.

2019-20 Men's Basketball, Round: 0. NC State vs Virginia, Played at John Paul

Score by periods	1st	2nd	Total
NC State	28	25	53
Virginia	26	25	51

Last FG - ST 2nd-00:26, VA 2nd-04:37. Largest lead - ST by 11 2nd-13:51, VA by 4 2nd-04:37. ST led for 27:46. VA led for 05:33. Game was tied for 06:41.

10 Score tied - 7 times. Lead changed - 9 times.

10

2nd Paint T/O Chance Break Bench 26 12 4 8 5



Official Basketball Box Score -- Game Totals -- Final Statistics Florida St. vs Virginia 01/28/20 7:00 pm at Charlottesville, VA



Rebounds

Florida St. 56 • 17-3.7-2 ACC

FIC	niua 3t. 30 • 17-3,7-2	AC													
			Total	3-Ptr		Reb	oun	ds .							
##	Player		FG-FGA	FG-FGA	FT-FTA	Off	Def	Tot	PF	TP	Α	TO	Blk	Stl	Min
01	RaiQuan Gray	f	3-4	2-2	0-0	0	3	3	4	8	1	2	0	0	16
10	Malik Osborne	f	2-7	0-2	1-1	1	3	4	2	5	0	0	2	1	25
03	Trent Forrest	g	1-4	0-1	2-2	2	1	3	3	4	3	1	1	3	31
23	M.J. Walker	g	3-10	1-2	0-0	0	0	0	1	7	2	0	1	1	31
24	Devin Vassell	g	7-15	3-8	0-0	0	6	6	2	17	2	0	0	2	34
00	RayQuan Evans		0-0	0-0	2-2	0	2	2	0	2	0	0	1	0	9
02	Anthony Polite		1-4	0-2	2-4	2	1	3	3	4	1	0	0	1	22
05	Balsa Koprivica		1-3	0-0	0-2	0	1	1	2	2	0	1	0	1	14
15	Dominik Olejniczak		1-3	0-0	0-0	0	0	0	0	2	0	1	0	0	6
31	Wyatt Wilkes		2-4	1-3	0-0	0	0	0	3	5	0	2	0	0	12
	Team					0	1	1							
	Totals		21-54	7-20	7-11	5	18	23	20	56	9	7	5	9	200

FG % 1st Half: 10-24 41.7% 2nd half: 11-30 36.7% Game: 21-54 38.9% 3FG % 1st Half: 4-11 36.4% 2nd half: 3-9 33.3% Game: 7-20 35.0% FT % 1st Half: 4-6 66.7% 2nd half: 3-5 60.0% Game: 7-11 63.6%

Virginia 61 • 14-6,6-4 ACC Total 3-Ptr

		Total	. 3-Ptr		. Rel	ooun	ıds ˌ							
##	Player	FG-FGA	FG-FGA	FT-FTA	Off	Def	Tot	PF	TP	Α	TO	Blk	Stl	Min
25	Mamadi Diakite f	6-10	3-3	4-4	2	7	9	3	19	1	2	1	0	37
00	Kihei Clark g	4-12	0-4	7-7	1	3	4	1	15	4	4	0	1	38
02	Braxton Key	4-9	0-0	5-7	0	9	9	1	13	1	3	1	0	37
13	Casey Morsell g	1-2	0-0	1-1	0	1	1	2	3	0	1	0	0	21
53	Tomas Woldetensae	2-4	2-4	2-2	0	1	1	3	8	3	4	0	0	29
12	Chase Coleman	0-1	0-0	0-0	0	1	1	1	0	0	2	0	0	4
22	Francisco Caffaro	0-1	0-0	0-0	0	2	2	0	0	0	0	0	0	8
30	Jay Huff	1-2	0-1	1-2	1	5	6	4	3	2	0	2	0	26
	Team				2	1	3				1			
	Totals	18-41	5-12	20-23	6	30	36	15	61	11	17	4	- 1	200

FG % 1st Half: 9-22 40.9% 2nd half: 9-19 47.4% Game: 18-41 43.9% 3FG % 1st Half: 3-7 42.9% 2nd half: 2-5 40.0% Game: 5-12 41.7% FT % 1st Half: 6-7 85.7% 2nd half: 14-16 87.5% Game: 20-23 87.0%

Officials: James Breeding,Kipp Kissinger,Bill Covington, Jr. Technical fouls: Florida St.-Balsa Koprivica. Virginia-None. Attendance: 13869

2019-20 Men's Basketball, Round: 0, Florida St. vs Virginia, Played at John Pa

Score by periods	1st	2nd	Total
Florida St.	28	28	56
Virginia	27	34	61

Score tied - 11 times. Lead changed - 7 times

Last FG - FS 2nd-02:13, VA 2nd-01:00. Largest lead - FS by 8 1st-17:56, VA by 5 2nd-16:33. FS led for 26:29. VA led for 07:14. Game was tied for 06:17.



Official Basketball Box Score -- Game Totals -- Final Statistics Clemson vs Virginia 02/05/20 7:00 pm at Charlottesville, VA



Deadhall

Rebounds 0

Clemson 44 • 11-11,5-7 ACC

			Total	3-Ptr		Rel	oun	ds							
##	Player		FG-FGA	FG-FGA	FT-FTA	Off	Def	Tot	PF	TP	Α	TO	Blk	Stl	Min
25	Aamir Simms	f	6-16	2-5	2-4	1	2	3	2	16	2	2	2	2	40
00	Clyde Trapp	g	0-4	0-4	0-0	0	5	5	1	0	2	2	0	0	33
02	Al-Amir Dawes	g	5-12	1-6	0-1	0	8	8	4	11	0	1	0	1	31
13	Tevin Mack	g	3-10	2-9	2-2	2	5	7	4	10	1	3	0	1	32
15	John Newman III	g	3-5	1-2	0-0	1	3	4	2	7	3	0	0	0	33
05	Hunter Tyson		0-1	0-0	0-0	0	0	0	2	0	0	0	0	0	6
10	Curran Scott		0-3	0-1	0-0	1	0	1	1	0	0	0	0	1	13
12	Alex Hemenway		0-1	0-1	0-0	0	1	1	0	0	0	1	0	0	6
21	Khavon Moore		0-0	0-0	0-0	0	0	0	0	0	0	0	0	0	6
	Team					3	2	5							
	Totals		17-52	6-28	4-7	8	26	34	16	44	8	9	2	5	200

Game: 6-28 Game: 4-7

Virginia 51 • 15-6,7-4 ACC

3FG % 1st Half: 2-8 25.0% 2nd half: 4-20 20.0% FT % 1st Half: 0-0 0.0% 2nd half: 4-7 57.1%

	•		+	0.00											
			Total	3-Ptr		. Kei	boun	as .							
##	Player		FG-FGA	FG-FGA	FT-FTA	Off	Def	Tot	PF	TP	Α	TO	Blk	Stl	Min
25	Mamadi Diakite	f	4-10	1-3	4-6	1	7	8	1	13	1	2	2	1	35
30	Jay Huff	f	4-8	0-2	2-4	2	8	10	3	10	0	0	4	0	35
00	Kihei Clark	g	0-3	0-1	1-3	0	2	2	2	1	10	4	0	1	37
02	Braxton Key	g	6-13	4-6	3-4	2	6	8	1	19	2	0	0	1	36
53	Tomas Woldetensae	g	1-6	1-6	0-0	0	1	1	3	3	0	1	0	2	20
12	Chase Coleman		0-0	0-0	0-0	0	0	0	0	0	0	0	0	0	3
13	Casey Morsell		0-2	0-1	0-0	0	1	1	0	0	0	0	1	0	11
23	Kody Stattmann		2-4	1-1	0-0	0	4	4	1	5	0	1	0	0	23
	Team					0	1	1							
	Totals		17-46	7-20	10-17	5	30	35	11	51	13	8	7	5	200

Deadball Rebounds 5

Officials: Clarence Armstrong, Bill Covington, Jr., Mike Eades Technical fouls: Clemson-None. Virginia-None.

Attendance: 13580

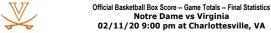
2019-20 Men's Basketball. Round: 0. Clemson vs Virginia. Played at John Paul J

FG % 1st Half: 6-21 28.6% 2nd half: 11-31 35.5% Game: 17-52 32.7%

Score by periods	1st	2nd	Total		In	Off	
Clemson	14	30	44	Points CLEM	Paint	T/0	C
Virginia	26	25	51	LLEM VA	18 18	13	

Last FG - CLEM 2nd-00:18, VA 2nd-01:28. Largest lead - CLEM None, VA by 12 1st-12:55. CLEM led for 00:00. VA led for 38:22. Game was tied for 01:38.

Score tied - 0 times. Lead changed - 0 times





Notre Dame 49 • 15-9,6-7 ACC

110	tie Daille 45 • 15-5,0-	, ,	100												
			Total	3-Ptr		Re	boun	ds							
##	Player		FG-FGA	FG-FGA	FT-FTA	Off	Def	Tot	PF	TP	Α	TO	Blk	Stl	Min
11	Juwan Durham	f	3-4	0-0	0-1	1	2	3	3	6	1	1	1	0	18
33	John Mooney	f	4-14	0-5	3-6	2	12	14	4	11	0	1	1	1	38
00	Rex Pflueger	g	0-5	0-2	0-0	0	1	1	1	0	5	0	1	2	39
03	Prentiss Hubb	g	5-12	2-7	0-0	0	2	2	3	12	4	3	0	3	43
10	T.J. Gibbs	g	2-10	2-4	0-0	0	1	1	1	6	1	2	0	2	39
13	Nikola Djogo		0-0	0-0	0-0	0	0	0	0	0	0	0	0	0	1
14	Nate Laszewski		5-11	1-6	0-0	0	4	4	1	11	0	0	0	0	26
23	Dane Goodwin		1-4	1-2	0-0	1	3	4	1	3	0	0	0	0	21
	Team					2	3	5				1			
	Totals		20-60	6-26	3-7	6	28	34	14	49	11	8	3	8	225

 FG % 1st Half:
 9-27
 33.3%
 2nd half:
 10-28
 35.7%
 OT:
 1-5
 20.0%

 3FG % 1st Half:
 5-12
 41.7%
 2nd half:
 1-11
 9.1%
 OT:
 0-3
 0.0%

 FT % 1st Half:
 3-5
 60.0%
 2nd half:
 0-0
 0.0%
 OT:
 0-2
 0.0%

 Game: 20-60 33.3% Game: 6-26 23.1% Game: 3-7 42.9%

Virginia 50 • 16-7,8-5 ACC

			Total	3-Ptr		Rel	ooun	ıds ˌ							
##	Player		FG-FGA	FG-FGA	FT-FTA	Off	Def	Tot	PF	TP	Α	TO	Blk	Stl	Min
25	Mamadi Diakite	f	7-15	0-1	6-8	0	5	5	2	20	0	2	1	1	41
30	Jay Huff	f	3-5	2-3	0-1	1	8	9	3	8	0	1	2	1	30
00	Kihei Clark	g	4-9	1-2	0-0	0	4	4	3	9	3	2	0	1	45
02	Braxton Key	g	1-7	0-3	1-2	2	10	12	2	3	2	3	0	0	35
53	Tomas Woldetensae	g	2-9	1-8	0-0	1	4	5	1	5	3	3	0	1	41
13	Casey Morsell		2-5	1-3	0-0	0	1	1	0	5	0	1	0	0	19
22	Francisco Caffaro		0-0	0-0	0-0	0	0	0	1	0	0	1	1	0	4
23	Kody Stattmann		0-1	0-0	0-0	0	0	0	0	0	0	0	1	0	10
	Team					2	3	5							
	Totals		19-51	5-20	7-11	6	35	41	12	50	8	13	5	4	225

FG % 1st Half: 10-26 38.5% 2nd half: 9-21 42.9% OT: 0-4 0.0% Game: 19-51 37.3% Deadball 3FG % 1st Half: 1-8 12.5% 2nd half: 4-10 40.0% OT: 0-2 0.0% FT % 1st Half: 1-1 100.0 2nd half: 3-5 60.0% OT: 3-5 60.0% Game: 5-20 25.0% Rebounds Game: 7-11 63.6% 2

Officials: Jeffery Clark,Ron Groover,Doug Shows Technical fouls: Notre Dame-None, Virginia-None, Attendance: 13696

2019-20 Men's Basketball. Round: 0. Notre Dame vs Virginia. Played at John Pau

Score by periods	1st	2nd	ОТ	Total
Notre Dame	26	21	2	49
Virginia	22	25	3	50

Last FG - ND OT-03:31, VA 2nd-00:25. Largest lead - ND by 5 2nd-13:26, VA by 5 2nd-08:02. ND led for 24:15. VA led for 10:31. Game was tied for 10:14.

Score tied - 7 times. Lead changed - 7 times.



Official Basketball Box Score -- Game Totals -- Final Statistics Virginia vs Louisville 02/08/20 4:00 pm at Louisville, KY



Virginia 73 • 15-7,7-5 ACC

			Total	3-Ptr		Reb	oun	ds							
##	Player		FG-FGA	FG-FGA	FT-FTA	Off	Def	Tot	PF	TP	Α	TO	Blk	Stl	Min
25	Mamadi Diakite	f	3-11	0-3	4-6	0	2	2	1	10	0	0	1	0	40
30	Jay Huff	f	2-5	0-2	0-0	0	5	5	4	4	4	0	3	0	30
00	Kihei Clark	g	8-13	4-6	3-4	0	5	5	3	23	7	4	0	2	40
02	Braxton Key	g	3-7	0-1	1-2	2	2	4	3	7	2	1	0	1	36
53	Tomas Woldetensae	g	10-13	7-10	0-0	0	0	0	3	27	1	1	0	0	38
13	Casey Morsell		0-0	0-0	0-0	0	1	1	2	0	0	0	0	0	6
22	Francisco Caffaro		0-0	0-0	2-2	1	1	2	2	2	0	0	0	0	8
23	Kody Stattmann		0-0	0-0	0-0	0	0	0	2	0	0	1	1	0	2
	Team					0	0	0							
	Totals		26-49	11-22	10-14	3	16	19	20	73	14	7	5	3	200

FG % 1st Half: 13-25 52.0% 2nd half: 13-24 54.2% Game: 26-49 53.1% 3FG % 1st Half: 3-7 42.9% 2nd half: 8-15 53.3% Game: 11-22 50.0% FT % 1st Half: 1-3 33.3% 2nd half: 9-11 81.8% Game: 10-14 71.4% Deadball Rebounds

Louisville 80 • 21-3,12-1 ACC

			Total	3-Ptr		Rel	ooun	ds							
##	Player		FG-FGA	FG-FGA	FT-FTA	Off	Def	Tot	PF	TP	Α	TO	Blk	Stl	Min
24	Dwayne Sutton	f	1-4	0-3	0-0	1	5	6	2	2	1	0	1	1	32
33	Jordan Nwora	f	7-14	4-8	4-4	0	7	7	1	22	0	0	0	1	37
23	Steven Enoch	С	5-7	0-1	3-4	0	2	2	1	13	0	0	0	0	21
00	Lamarr Kimble	g	2-4	1-2	0-0	0	1	1	0	5	2	1	0	0	30
02	Darius Perry	g	3-4	3-4	0-0	0	1	1	1	9	1	1	0	0	19
05	Malik Williams		3-7	0-0	7-8	5	1	6	0	13	0	0	0	0	20
10	Samuell Williamson		1-3	0-1	0-0	1	1	2	2	2	0	1	0	0	10
13	David Johnson		2-4	0-1	3-4	0	3	3	3	7	5	2	0	1	17
30	Ryan McMahon		1-2	1-2	4-4	0	1	1	1	7	0	0	0	0	14
	Team					1	1	2							
	Totals		25-49	9-22	21-24	8	23	31	11	80	9	5	1	3	200

FG % 1st Half: 18-30 60.0% 2nd half: 7-19 36.8% Game: 25-49 51.0% 3FG % 1st Half: 8-15 53.3% 2nd half: 1-7 14.3% Game: 9-22 40.9% FT % 1st Half: 0-0 0.0% 2nd half: 21-24 87.5% Game: 21-24 87.5%

Officials: Keith Kimble, John Gaffney, Bert Smith Technical fouls: Virginia-None. Louisville-TEAM.

Attendance: 19250

2019-20 Men's Basketball. Round: 0. Louisville vs Virginia. Played at KFC Yum!

Score by periods	1st	2nd	Total	
Virginia	30	43	73	Poin
Louisville	44	36	80	VA LOU

Total 3-Dtr

Last FG - VA 2nd-01:01, LOU 2nd-03:10. Largest lead - VA by 2 2nd-03:25, LOU by 16 1st-00:38. VA led for 00:40. LOU led for 38:23. Game was tied for 00:57. Score tied - 2 times. Lead changed - 4 times.

2nd



Official Basketball Box Score -- Game Totals -- Final Statistics Virginia vs North Carolina 02/15/20 8:00 pm at Chapel Hill, NC



Deadhall

Virginia 64 • 17-7,9-5 ACC

		TOLAI	. 3-PU		. Rei	Jour	ius							
##	Player	FG-FGA	FG-FGA	FT-FTA	Off	Def	Tot	PF	TP	Α	TO	Blk	Stl	Min
25	Mamadi Diakite f	6-10	0-2	3-3	1	3	4	3	15	1	2	1	1	32
30	Jay Huff f	1-4	0-0	0-0	2	2	4	4	2	2	1	1	0	20
00	Kihei Clark g	4-13	0-4	2-3	0	2	2	1	10	9	5	0	1	37
02	Braxton Key g	1-5	0-1	0-0	0	3	3	0	2	0	2	0	0	24
53	Tomas Woldetensae g	6-12	6-10	0-0	0	2	2	3	18	0	0	1	0	30
12	Chase Coleman	0-0	0-0	0-0	0	0	0	0	0	0	1	0	0	1
13	Casey Morsell	4-6	2-2	0-0	0	3	3	2	10	1	0	0	3	20
22	Francisco Caffaro	1-1	0-0	2-2	1	0	1	1	4	0	0	1	0	18
23	Kody Stattmann	1-3	1-2	0-0	1	3	4	1	3	1	0	0	3	18
	Team				2	1	3				1			
	Totals	24-54	9-21	7-8	7	19	26	15	64	14	12	4	8	200

FG % 1st Half: 11-26 42.3% 2nd half: 13-28 46.4% Game: 24-54 44.4% 3FG % 1st Half: 3-10 30.0% 2nd half: 6-11 54.5% FT % 1st Half: 3-3 100.0 2nd half: 4-5 80.0%

North Carolina 62 • 10-15,3-11 ACC

		Total	3-Ptr		. ĸe	Dour	ias į							
##	Player	FG-FGA	FG-FGA	FT-FTA	Off	Def	Tot	PF	TP	Α	TO	Blk	Stl	Min
05	Armando Bacot f	3-6	0-0	2-2	2	14	16	1	8	0	5	1	1	35
15	Garrison Brooks f	9-14	1-1	1-4	3	2	5	3	20	4	2	0	1	36
01	Leaky Black g	2-4	0-1	2-4	1	2	3	0	6	1	1	2	3	33
02	Cole Anthony g	7-16	2-5	1-1	0	3	3	4	17	5	3	0	0	35
55	Christian Keeling g	4-6	0-0	3-3	0	0	0	2	11	0	0	0	1	33
03	Andrew Platek	0-2	0-1	0-0	0	1	1	0	0	3	1	0	0	19
32	Justin Pierce	0-2	0-2	0-0	0	1	1	1	0	1	1	1	0	9
	Team				2	1	3				2			
	Totals	25-50	3-10	9-14	8	24	32	11	62	14	15	4	6	200

FG % 1st Half: 13-23 56.5% 2nd half: 12-27 44.4% Game: 25-50 50.0% 3FG % 1st Half: 1-4 25.0% 2nd half: 2-6 33.3% FT % 1st Half: 1-1 100.0 2nd half: 8-13 61.5%

Rebounds

Deadhall

Officials: Kipp Kissinger, Brent Hampton, Michael Roberts Technical fouls: Virginia-None, North Carolina-None,

Attendance: 21308

2019-20 Men's Basketball. Round: 0. North Carolina vs Virginia. Played at Smit

Score by periods	1st	2nd	Total
Virginia	28	36	64
North Carolina	28	34	62

Last FG - VA 2nd-00:00, NC 2nd-00:27. Largest lead - VA by 6 1st-03:28, NC by 3 2nd-13:16. VA led for 29:27. NC led for 05:58. Game was tied for 04:35.

Score tied - 7 times. Lead changed - 16 times.



Official Basketball Box Score -- Game Totals -- Final Statistics Boston College vs Virginia 02/19/20 8:00 pm at Charlottesville, VA



Boston College 65 • 13-14,7-9 ACC

		Total	3-Ptr		Rel	ooun	ıds							
##	Player	FG-FGA	FG-FGA	FT-FTA	Off	Def	Tot	PF	TP	Α	TO	Blk	Stl	Min
01	Jairus Hamilton	5-8	1-3	0-0	1	2	3	3	11	0	1	0	0	32
21	Nik Popovic f	9-16	3-5	1-2	3	4	7	4	22	1	0	0	1	33
41	Steffon Mitchell	1-5	1-3	0-0	2	6	8	1	3	2	2	0	0	33
03	Jared Hamilton	2-8	1-4	0-0	0	1	1	0	5	1	1	1	1	29
05	Jay Heath	8-17	2-4	0-0	1	2	3	3	18	4	2	0	1	40
00	CJ Felder	2-3	0-0	0-0	2	0	2	2	4	0	1	0	0	9
02	Julian Rishwain	0-2	0-2	0-0	0	1	1	1	0	1	1	0	0	11
13	Luka Kraljevic	0-0	0-0	0-0	0	0	0	0	0	0	0	0	0	1
14	Kamari Williams	1-2	0-1	0-0	1	0	1	0	2	1	0	0	0	12
	Team				1	0	1							
	Totals	28-61	8-22	1-2	11	16	27	14	65	10	8	1	3	200

FG % 1st Half: 10-29 34 5% 2nd half: 18-32 56 3% Game: 28-61 45 9% 3FG % 1st Half: 3-10 30.0% 2nd half: 5-12 41.7% FT % 1st Half: 0-0 0.0% 2nd half: 1-2 50.0% Game: 8-22 Game: 1-2

Deadhall Rebounds 1

Virginia 78 • 18-7,10-5 ACC

			Total	3-Ptr		Rel	ooun	ds							
##	Player		FG-FGA	FG-FGA	FT-FTA	Off	Def	Tot	PF	TP	Α	TO	Blk	Stl	Min
25	Mamadi Diakite	f	2-4	0-0	6-8	0	7	7	2	10	0	3	2	2	29
30	Jay Huff	f	5-7	3-5	1-2	2	6	8	2	14	1	0	3	0	28
00	Kihei Clark	g	6-12	1-1	4-4	0	2	2	3	17	8	2	0	0	31
02	Braxton Key	g	6-7	0-0	5-8	2	4	6	3	17	3	2	4	0	37
53	Tomas Woldetensae	g	5-10	4-8	0-0	0	3	3	0	14	2	1	0	1	36
13	Casey Morsell		0-1	0-0	0-0	0	0	0	0	0	2	0	0	1	15
22	Francisco Caffaro		0-0	0-0	0-0	0	0	0	0	0	0	0	0	0	3
23	Kody Stattmann		2-4	2-3	0-0	0	0	0	1	6	1	0	0	0	21
	Team					0	0	0				1			
	Totals		26-45	10-17	16-22	4	22	26	11	78	17	9	9	4	200

FG % 1st Half: 13-26 50.0% 2nd half: 13-19 68.4% Game: 26-45 57.8% 3FG % 1st Half: 7-12 58.3% 2nd half: 3-5 60.0% Game: 10-17 58.8% FT % 1st Half: 2-2 100.0 2nd half: 14-20 70.0% Game: 16-22 72.7% Deadball Rebounds

Officials: Mark Schnur,A.J. Desai,Bert Smith Technical fouls: Boston College-None. Virginia-None.

Attendance: 13819

2019-20 Men's Basketball. Round: 0. Boston College vs Virginia. Played at John

Score by periods	1st	2nd	Total		In	Off	2nd	Fast	
Boston College	23	42	65	Points	Paint	T/O	Chance	Break	Е
inginin	25	12	70	BC	30	ь	18	2	
/irginia	33	40	70	VA	30	4	7	6	

Last FG - BC 2nd-00:00, VA 2nd-00:46. Largest lead - BC by 1 1st-12:08, VA by 20 2nd-05:22. BC led for 00:14. VA led for 38:44. Game was tied for 01:02.

Score tied - 1 time Lead changed - 2 times.

Official Basketball Box Score -- Game Totals -- Final Statistics Virginia vs Virginia Tech 02/26/20 7:00 pm at Blacksburg, VA

Rebounds



Virginia 56 • 20-7,12-5 ACC

		· IOCUI				Jour	us.							
##	Player	FG-FGA	FG-FGA	FT-FTA	Off	Def	Tot	PF	TP	Α	TO	Blk	Stl	Min
25	Mamadi Diakite f	8-12	1-1	2-2	1	5	6	2	19	0	2	2	0	35
30	Jay Huff f	1-2	0-0	0-0	0	2	2	1	2	0	2	2	0	13
00	Kihei Clark g	4-7	2-4	0-0	0	6	6	0	10	6	3	0	1	39
02	Braxton Key g	3-7	0-2	4-6	3	8	11	3	10	2	1	1	1	34
53	Tomas Woldetensae g	1-8	1-6	2-2	0	3	3	4	5	4	3	0	0	27
13	Casey Morsell	3-10	1-5	0-0	1	2	3	1	7	1	0	0	0	34
22	Francisco Caffaro	0-0	0-0	0-0	0	0	0	1	0	0	0	0	0	1
23	Kody Stattmann	1-3	1-3	0-0	0	1	1	0	3	1	0	0	0	17
	Team				2	0	2							
	Totals	21-49	6-21	8-10	7	27	34	12	56	14	11	5	2	200

FG % 1st Half: 11-24 45.8% 2nd half: 10-25 40.0% 3FG % 1st Half: 3-10 30.0% 2nd half: 3-11 27.3% FT % 1st Half: 1-2 50.0% 2nd half: 7-8 87.5% Game: 21-49 42.9% Game: 6-21 28.6% Game: 8-10 80.0%

Total 3-Ptr

Deadball Rebounds 2,2

Deadball

Virginia Tech 53 • 15-13,6-11 ACC

		Total	3-Ptr		Rel	oun	ıds							
##	Player	FG-FGA	FG-FGA	FT-FTA	Off	Def	Tot	PF	TP	Α	TO	Blk	Stl	Min
21	John Ojiako	1-1	0-0	0-0	0	3	3	0	2	0	0	1	0	9
01	Isaiah Wilkins	0-3	0-2	0-0	0	2	2	1	0	1	0	1	0	10
03	Wabissa Bede	2-4	1-2	0-0	0	2	2	0	5	3	2	0	1	22
04	Nahiem Alleyne	1-5	0-1	0-0	0	1	1	2	2	1	0	1	0	24
23	Tyrece Radford	4-8	0-0	0-1	1	3	4	0	8	2	1	0	1	35
00	Hunter Cattoor	2-6	2-4	0-0	0	2	2	1	6	1	0	0	1	20
02	Landers Nolley II	3-10	1-5	6-6	1	4	5	3	13	2	3	1	1	32
14	P.J. Horne	3-8	3-8	0-0	0	2	2	3	9	0	0	1	0	30
15	Jalen Cone	3-6	2-5	0-0	1	0	1	0	8	0	1	0	0	18
	Team				1	0	1							
	Totals	19-51	9-27	6-7	4	19	23	10	53	10	7	5	4	200
	P.J. Horne Jalen Cone Team	3-6	2-5	0-0	1	0	2 1 1 23	Ö	8	Ō	0 1 7	0	0	18

FG % 1st Half: 5-24 20.8% 2nd half: 14-27 51.9% Game: 19-51 37.3% 3FG % 1st Half: 1-13 7.7% 2nd half: 8-14 57.1% Game: 9-27 33.3% FT % 1st Half: 0-0 0.0% 2nd half: 6-7 85.7% Game: 6-7 85.7%

Officials: Clarence Armstrong,Mike Roberts,Lee Cassell Technical fouls: Virginia-None. Virginia Tech-None. Attendance: 9275 2019-20 Men's Basketball. Round: 0. Virginia vs Virginia Tech. Played at Casse

e by periods	1st	2nd	Total		In	Off	2nd	Fast
inia	26	30	56	Points	Paint	T/O	Chance	Break
ech	11	42	53	VA	14	5	6	2

Last FG - VA 2nd-00:03, VT 2nd-00:11. Largest lead - VA by 15 1st-01:28, VT by 3 2nd-03:31. VA led for 34:59. VT led for 02:50. Game was tied for 02:11.

Score tied - 3 times. Lead changed - 4 times.



Official Basketball Box Score -- Game Totals -- Final Statistics Virginia vs Pittsburgh 02/22/20 12:00 pm at Pittsburgh, PA



Virginia 59 • 19-7,11-5 ACC

			Total	3-Ptr		Reb	oun	ds							
##	Player		FG-FGA	FG-FGA	FT-FTA	Off	Def	Tot	PF	TP	Α	TO	Blk	Stl	Min
25	Mamadi Diakite	f	4-8	0-0	2-2	3	7	10	2	10	2	2	0	0	28
30	Jay Huff	f	1-4	1-3	2-2	0	5	5	3	5	1	2	3	0	17
00	Kihei Clark	g	6-11	2-3	3-3	0	5	5	3	17	3	6	0	1	38
02	Braxton Key	g	4-6	0-1	2-4	1	6	7	2	10	4	3	1	0	36
53	Tomas Woldetensae	g	4-10	2-7	0-0	0	0	0	2	10	0	0	1	1	33
13	Casey Morsell		2-5	1-3	2-2	0	2	2	1	7	1	0	0	0	25
22	Francisco Caffaro		0-3	0-0	0-0	0	2	2	1	0	0	0	0	0	8
23	Kody Stattmann		0-1	0-1	0-0	0	1	1	0	0	0	0	1	0	15
	Team					1	0	1				3			
	Totals	1	21-48	6-18	11-13	5	28	33	14	59	11	16	6	2	200

 FG % 1st Half:
 13-25
 52.0%
 2nd half:
 8-23
 34.8%
 Game:
 21-48
 43.8%

 3FG % 1st Half:
 4-11
 36.4%
 2nd half:
 2-7
 28.6%
 Game:
 6-18
 33.3%

 FT % 1st Half:
 1-1
 100.0
 2nd half:
 10-12
 83.3%
 Game:
 11-13
 84.6%

Deadball Rebounds 2

Pittsburgh 56 • 15-13,6-11 ACC

			Total	3-Ptr		Rel	ooun	ds							
##	Player		FG-FGA	FG-FGA	FT-FTA	Off	Def	Tot	PF	TP	Α	TO	Blk	Stl	Min
11	Justin Champagnie	f	4-12	1-4	0-0	1	4	5	3	9	4	1	1	0	40
21	Terrell Brown	С	3-9	0-0	3-3	5	4	9	1	9	1	2	1	0	31
01	Xavier Johnson	g	6-10	1-2	3-4	1	2	3	3	16	4	2	1	6	27
02	Trey McGowens	g	3-9	1-3	1-2	0	2	2	2	8	3	3	0	1	37
05	Au'Diese Toney	g	6-8	0-2	1-3	0	4	4	3	13	2	0	1	1	40
00	Eric Hamilton		0-2	0-0	0-0	1	0	1	0	0	0	1	0	0	2
04	Gerald Drumgoole Jr.		0-0	0-0	0-0	1	0	1	0	0	0	0	0	0	3
12	Abdoul Karim Couliba		0-1	0-0	1-2	1	1	2	0	1	0	1	1	0	7
24	Ryan Murphy		0-6	0-4	0-0	0	1	1	1	0	0	0	0	0	13
	Team					0	4	4							
	Totals		22-57	3-15	9-14	10	22	32	13	56	14	10	5	8	200

Deadhall

Officials: Terry Wymer, Mike Stephens, Jamie Luckie Technical fouls: Virginia-None. Pittsburgh-None.

Attendance: 10133

2019-20 Men's Basketball. Round: 0. Pittsburgh vs Virginia. Played at Petersen

Score by periods	1st	2nd	Total
Virginia	31	28	59
Pittshurgh	29	27	56

Last FG - VA 2nd-03:06, UP 2nd-00:52. Largest lead - VA by 14 2nd-06:24, UP by 3 1st-13:15. VA led for 35:33. UP led for 00:50. Game was tied for 03:37.

Score tied - 4 times. Lead changed - 4 times.



Official Basketball Box Score -- Game Totals -- Final Statistics Duke vs Virginia 02/29/20 6:00 pm at Charlottesville, VA

Points VA UP



Duke 50 • 23-6.13-5 ACC

		· IULai	, J-FU		. Rei	Jour	ius							
##	Player	FG-FGA	FG-FGA	FT-FTA	Off	Def	Tot	PF	TP	Α	TO	Blk	Stl	Min
00	Wendell Moore f	1-5	0-1	0-0	1	1	2	3	2	0	1	0	1	20
21	Matthew Hurt f	0-2	0-1	0-0	0	0	0	0	0	0	0	0	1	9
01	Vernon Carey	6-11	1-1	4-5	3	7	10	5	17	0	3	3	1	28
02	Cassius Stanley g	1-9	0-3	2-4	1	3	4	2	4	1	1	1	2	29
03	Tre Jones	6-14	3-5	2-3	0	5	5	0	17	2	0	0	1	40
12	Javin DeLaurier	2-5	0-1	2-3	1	1	2	2	6	0	1	3	0	23
13	Joey Baker	1-5	0-2	0-0	0	1	1	1	2	0	1	0	0	9
14	Jordan Goldwire	1-3	0-1	0-0	2	1	3	2	2	1	0	0	2	25
15	Alex O'Connell	0-1	0-0	0-0	0	0	0	1	0	0	0	0	0	3
41	Jack White	0-4	0-2	0-0	2	1	3	2	0	0	1	0	0	14
	Team				2	1	3				2			
	Totals	18-59	4-17	10-15	12	21	33	18	50	4	10	7	8	200

FG % 1st Half: 9-30 30.0% 2nd half: 9-29 31.0% Game: 18-59 30.5% 3FG % 1st Half: 2-8 25.0% 2nd half: 2-9 22.2% Game: 4-17 23.5% FT % 1st Half: 5-7 71.4% 2nd half: 5-8 62.5% Game: 10-15 66.7%

Virginia 52 • 21-7,13-5 ACC

			lotai	3-Ptr		Rei	oour	ias ,							
##	Player		FG-FGA	FG-FGA	FT-FTA	Off	Def	Tot	PF	TP	Α	TO	Blk	Stl	Min
25	Mamadi Diakite	f	5-13	2-4	2-2	1	4	5	2	14	0	3	1	1	38
30	Jay Huff	f	7-9	0-1	1-2	1	8	9	4	15	0	0	10	2	29
00	Kihei Clark	g	2-9	1-1	2-2	1	2	3	2	7	5	4	0	3	39
02	Braxton Key	g	6-11	0-2	2-3	2	6	8	1	14	2	6	2	0	33
53	Tomas Woldetensae	g	0-5	0-2	0-1	0	3	3	2	0	2	0	0	0	23
13	Casey Morsell		0-1	0-0	0-0	0	1	1	2	0	0	0	0	0	8
22	Francisco Caffaro		0-0	0-0	0-0	0	0	0	3	0	0	0	0	0	6
23	Kody Stattmann		1-2	0-0	0-0	0	2	2	0	2	0	1	0	0	24
	Team					3	4	7				1			
	Totals		21-50	3-10	7-10	8	30	38	16	52	9	15	13	6	200

Officials: James Breeding, Jeffrey Anderson, Brian Dorsey Technical fouls: Duke-None. Virginia-None.

Attendance: 14629

2019-20 Men's Basketball. Round: 0. Duke vs Virginia. Played at John Paul Jone

Score by periods	1st	2nd	Total
Duke	25	25	50
Virginia	25	27	52

Last FG - DU 2nd-01:01, VA 2nd-00:37. Largest lead - DU by 7 2nd-14:53, VA by 6 1st-15:59. DU led for 18:59. VA led for 14:52. Game was tied for 06:09.

Score tied - 5 times. Lead changed - 14 times

Points

2019-20 VIRGINIA BOX SCORES



Official Basketball Box Score -- Game Totals -- Final Statistics Virginia vs Miami (FL) 03/04/20 9:00 pm at Coral Gables, FL



Virginia 46 • 22-7,14-5 ACC

			Total	3-Ptr		Reb	oun	ds							
##	Player		FG-FGA	FG-FGA	FT-FTA	Off	Def	Tot	PF	TP	Α	TO	Blk	Stl	Min
25	Mamadi Diakite	f	6-13	0-1	2-2	1	9	10	1	14	2	3	1	0	34
30	Jay Huff	f	7-16	3-7	0-0	2	7	9	2	17	1	1	0	1	37
00	Kihei Clark	g	2-8	1-2	2-2	0	1	1	4	7	4	4	0	1	29
02	Braxton Key	g	2-7	0-2	1-2	1	7	8	0	5	1	0	1	0	37
53	Tomas Woldetensae	g	0-3	0-2	0-0	1	1	2	0	0	2	0	1	1	36
13	Casey Morsell		0-1	0-0	0-0	0	0	0	1	0	0	2	0	1	11
22	Francisco Caffaro		0-0	0-0	0-0	0	0	0	1	0	0	1	0	0	3
23	Kody Stattmann		1-1	1-1	0-0	0	1	1	2	3	0	1	0	1	13
	Team					2	0	2				1			
	Totals		18-49	5-15	5-6	7	26	33	11	46	10	13	3	5	200

 FG % 1st Half:
 10-23
 43.5%
 2nd half:
 8-26
 30.8%
 Game:
 18-49
 36.7%

 3FG % 1st Half:
 4-7
 57.1%
 2nd half:
 1-8
 12.5%
 Game:
 5-15
 33.3%

 FT % 1st Half:
 0-0
 0.0%
 2nd half:
 5-6
 83.3%
 Game:
 5-6
 83.3%

 Deadball Rebounds 1,1

Miami (FL) 44 • 14-15,6-13 ACC

			Total	3-Ptr		Ret	oun	ıds							
##	Player		FG-FGA	FG-FGA	FT-FTA	Off	Def	Tot	PF	TP	Α	TO	Blk	Stl	Min
04	Keith Stone	f	3-6	2-4	0-0	1	6	7	0	8	1	1	2	4	31
14	Rodney Miller	c	2-4	0-0	2-2	1	3	4	1	6	1	0	1	0	22
00	Chris Lykes	g	7-12	2-7	0-0	0	2	2	1	16	1	3	0	1	25
01	DJ Vasiljevic	g	2-10	2-8	0-0	0	4	4	1	6	1	0	0	0	32
02	Isaiah Wong	g	0-5	0-1	0-0	1	2	3	2	0	0	4	1	0	28
05	Harlond Beverly		3-7	0-3	0-0	1	1	2	1	6	1	0	0	0	18
21	Sam Waardenburg		1-4	0-2	0-0	1	4	5	2	2	1	1	1	0	27
23	Kameron McGusty		0-3	0-0	0-0	0	2	2	1	0	0	2	0	0	17
	Team					1	0	1				1			
	Totals	T	18-51	6-25	2-2	6	24	30	9	44	6	12	5	5	200

FG % 1st Half: 10-25 40.0% 2nd half: 8-26 30.8% Game: 18-51 3FG % 1st Half: 3-10 30.0% 2nd half: 3-15 20.0% Game: 6-25 FT % 1st Half: 0-0 0.0% 2nd half: 2-2 100.0 Game: 2-2 Game: 6-25 24.0% Rebounds 100.0

Officials: John Gaffney,Kipp Kissinger,Ted Valentine Technical fouls: Virginia-None. Miami (FL)-None. Attendance: 5318

2019-20 Men's Basketball. Round: O. Miami (FL) vs Virginia. Played at Watsco C

Score by periods	1st	2nd	Total		In	Off	2nd	Fast	
Virginia	24	22	46	Points	Paint	T/O	Chance	Break	В
Miami (FL)	23	21	44	VA MTA	20 16	10	0	3	

Last FG - VA 2nd-04:46, MIA 2nd-02:17. Largest lead - VA by 6 1st-05:36, MIA by 2 2nd-17:40. VA led for 28:13. MIA led for 02:42. Game was tied for 09:05.

Score tied - 4 times. Lead changed - 6 times.



Official Basketball Box Score -- Game Totals -- Final Statistics Louisville vs Virginia 03/07/20 4:00 pm at Charlottesville, VA



Louisville 54 • 24-7,15-5 ACC

	·		Total	3-Ptr		Rel	boun	ds							
##	Player		FG-FGA	FG-FGA	FT-FTA	Off	Def	Tot	PF	TP	Α	TO	Blk	Stl	Min
24	Dwayne Sutton	f	1-2	0-1	1-2	0	5	5	2	3	0	0	1	1	24
33	Jordan Nwora	f	6-17	4-9	2-2	1	10	11	4	18	1	2	0	0	40
23	Steven Enoch	С	5-9	1-2	0-0	2	2	4	1	11	1	4	0	0	24
00	Lamarr Kimble	g	1-8	0-4	1-2	0	1	1	0	3	6	1	0	0	27
13	David Johnson	g	1-2	0-0	0-0	0	4	4	3	2	1	3	1	0	20
02	Darius Perry		1-3	1-3	0-0	0	1	1	2	3	2	0	0	0	17
05	Malik Williams		0-2	0-0	0-0	1	0	1	0	0	0	1	0	0	7
10	Samuell Williamson		2-4	1-3	0-0	2	2	4	0	5	0	0	1	1	18
30	Ryan McMahon		2-4	2-3	3-3	0	0	0	3	9	3	0	0	1	23
	Team					0	0	0				1			
	Totals		19-51	9-25	7-9	6	25	31	15	54	14	12	3	3	200

 FG % 1st Half:
 10-26
 38.5%
 2nd half:
 9-25
 36.0%
 Game:
 19-51
 37.3%

 3FG % 1st Half:
 4-13
 30.8%
 2nd half:
 5-12
 41.7%
 Game:
 9-25
 36.0%

 FT % 1st Half:
 0-0
 0.0%
 2nd half:
 7-9
 77.8%
 Game:
 7-9
 77.8%

Virginia 57 • 23-7,15-5 ACC

			lotal	3-Ptr		Rel	boun	ıds ˌ							
##	Player		FG-FGA	FG-FGA	FT-FTA	Off	Def	Tot	PF	TP	Α	TO	Blk	Stl	Min
25	Mamadi Diakite	f	7-14	0-1	3-5	2	6	8	3	17	0	1	2	1	34
30	Jay Huff	f	3-5	1-2	4-5	0	5	5	1	11	0	1	2	0	32
00	Kihei Clark	,	5-12	2-3	6-6	0	5	5	1	18	5	2	0	2	38
02	Braxton Key	,	2-5	0-2	2-4	0	7	7	0	6	4	2	0	0	37
53	Tomas Woldetensae	,	1-7	1-5	0-0	0	1	1	2	3	0	1	0	4	32
13	Casey Morsell		1-2	0-1	0-0	0	0	0	0	2	0	1	1	0	11
23	Kody Stattmann		0-1	0-0	0-0	0	1	1	0	0	0	0	0	0	16
	Team					2	1	3				1			
	Totals	T	19-46	4-14	15-20	4	26	30	7	57	9	9	5	7	200

 FG % 1st Half:
 11-26
 42.3%
 2nd half:
 8-20
 40.0%
 Game:
 19-46
 41.3%

 3FG % 1st Half:
 2-8
 25.0%
 2nd half:
 2-6
 33.3%
 Game:
 4-14
 28.6%

 FT % 1st Half:
 7-7
 100.0
 2nd half:
 8-13
 61.5%
 Game:
 15-20
 75.0%

Deadball Rebounds

Officials: Clarence Armstrong, Tony Henderson, Ron Groover Technical fouls: Louisville-TEAM. Virginia-None.

2019-20 Men's Basketball. Round: 0. Louisville vs Virginia. Played at John Pau

Score by periods	1st	2nd	Total
Louisville	24	30	54
Virginia	31	26	57

Last FG - LOU 2nd-00:01, VA 2nd-00:28. Largest lead - LOU by 8 1st-11:11, VA by 14 2nd-13:20. LOU led for 09:01. VA led for 25:22. Game was tied for 05:37.

Score tied - 3 times. Lead changed - 2 times.

Points LOU VA

Paint 18 18

2nd T/O Chance Break Bench 5 5 6 17 16 2 5 2

THE LAST TIME

VIRGINIA INDIVIDUALS

- Scored 30 points: Kyle Guy vs. Marshall (12/31/18)
- Scored 40 points: Sean Singletary (41) at Miami (3/1/08)
- Two players with 20 points: Tomas Woldetensae (27) and Kihei Clark (23) at Louisville (2/8/20)
- Three players with 20 points: Chris Williams (27), Roger Mason, Jr. (22) and Donald Hand (20) vs. Duke (1/5/00)
- Four players with 20 points: Chris Williams (23), Donald Hand (22), Adam Hall (21) and Travis Watson (20) vs. Georgetown (3/15/00)
- A player with back-to-back 25-point games: Joe Harris, 26 vs. Virginia Tech (2/12/13), 27 at North Carolina (2/16/13)
- One player scored in double figures: Mamadi Diakite (20)
 vs. Notre Dame (2/11/20)
- No players scored in double figures: vs. Florida (3/18/17)
- Five players scored in double figures: Kihei Clark (17), Braxton Key (17), Tomas Woldetensae (14), Jay Huff (14) and Mamadi Diakite (10) vs. Boston College (2/19/20)
- Six players scored in double figures: Sean Singletary (27), Adrian Joseph (13), Jamil Tucker (13), Mamadi Diane (12), Calvin Baker (11), Laurynas Mikalauskas (11), vs. Maryland (3/9/08)
- Seven players scored in double figures: Cornel Parker (20), Junior Burrough (15), Ted Jeffries (14), Cory Alexander (13), Jason Williford (12), Yuri Barnes (11) and Doug Smith (11) vs. Clemson (1/13/93)
- Had 15 rebounds: Mike Tobey (16) vs. Tenn. State (11/25/14)
- Had 20 rebounds: Mike Tobey (20) vs. Louisville (3/5/16)
- Had 25 rebounds: Bob Mortell (25) vs. Washington & Lee (2/27/60)
- Two players with 10 rebounds: Mamadi Diakite (10) and Braxton Key (10) vs. Virginia Tech (1/4/20)
- Three players with 10 rebounds: Jay Huff (12), Kihei Clark (11) and Braxton Key (10) at Syracuse (11/6/19)
- Double-Double: Mamadi Diakite (14 points, 10 rebounds) at Miami (3/4/20)
- Two players had a double-double: Mamadi Diakite (19 pts, 13 rebs) and Braxton Key (14 pts, 10 rebs) vs. JMU (11/10/19)
- Three players had a double-double: Jason Williford (10 pts, 15 rebs), Ted Jeffries (23 pts, 10 rebs), and Cornel Parker (11 pts, 11 rebs) at William & Mary (1/25/93)
- **Double-Double with points and assists:** Ty Jerome (15 points, 11 assists) at North Carolina (2/11/19)
- **Triple-Double:** Ralph Sampson (15 pts, 22 rebs, 10 blks) vs. Old Dominion (12/29/79)
- Four Double-Doubles in a row: Mike Scott [5] (27 pts, 15 rebs) vs. Oklahoma (11/23/10), (16 pts, 10 rebs) vs. Wichita State (11/24/10), (17 pts, 12 rebs) at Minnesota (11/29/10), (21 pts, 13 rebs) at Virginia Tech (12/5/10), (10 pts, 13 rebs) vs. Radford (12/7/10)
- 20 points and 20 rebounds: Travis Watson (21 points, 20 rebounds) vs. Wofford (1/2/03)
- 20 points and 10 rebounds: Kyle Guy (25 points, 10 rebounds) vs. Purdue (3/30/19)
- 10 assists: Kihei Clark (13) vs. Navy (12/29/19)
- 5 blocked Shots: Jay Huff (10) vs. Duke (2/29/20)
- 5 steals: Ty Jerome (5) vs. Morgan State (12/3/18)
- Led UVA in points, rebounds and assists: Ty Jerome (21 points, 9 rebounds, 6 assists) vs. Auburn (4/6/19)
- Hit a last second shot to win a game: Kihei Clark at
 Virginia Tech (2/26/20) [3-pointer with 2.6 seconds left]
 Played more than 40 minutes: Kihei Clark (45) vs. Notro D.
- Played more than 40 minutes: Kihei Clark (45) vs. Notre Dame (2/11/20)
- Played 40 minutes: Kihei Clark (45), Tomas Woldetensae (41) & Mamadi Diakite (40) vs. Notre Dame (2/11/20)

VIRGINIA TEAM

- **Won in Overtime:** 50-49 vs. Notre Dame (2/11/20)
- **Lost in Overtime:** 63-55 vs. Syracuse (1/11/20)
- Played Two Overtimes: at Virginia Tech, 80-78 2 OT (2/12/17)
- Played Three Overtimes: vs. Georgetown, L 115-111 (3/15/00)
- Shot 70 percent for a half: 70.4% (19-27) vs. Austin Peay 1st Half (11/13/17)
- **Shot 60 percent in a game:** 60% (33-55) at Boston College (1/9/19)
- Shot less than 30 percent in a game: 29.5% (13-44) vs. VCU (12/9/18)
- Shot 100 percent from the free throw line: 100% (10-10) at Louisville (2/23/19)
- Shot 90 percent from the free throw line: 100% (6-6) vs. Virginia Tech (1/15/19)
- Shot 70 percent from 3-point line: 72% (18-25) at Syracuse (3/4/19)
- Shot less than 30 percent in a half: 27.3% (9-33) in 2nd Half vs. Syracuse (1/11/20)
- Shot less than 20 percent in a half: 18.2% (4-22) in 1st Half vs. California (12/22/15)
- Shot 55 percent or better and lost: 58.5% (31-53) at North Carolina (2/16/13)
- Shot 50 percent or better and lost: 52.8% (28-53) at Duke (1/19/19)
- Attempted 50 FTs: 52 (made 34) vs. Howard (12/12/94)
- Attempted 35 3-pointers: 38 (11-38) vs. Va. Tech (2/10/18)
- Did Not Attempt a FT: 0 vs. Wisconsin (11/27/17)
- Made 30 FTs: 31 (31 of 36) vs. Tennessee (3/18/07)
- **Made 15 3-pt FGs:** 18 at Syracuse (3/4/19)
- Failed to make a 3-pt FG: vs. St. Francis Brooklyn (11/15/16)
- Had 50 rebounds: 50 vs. JMU (11/10/19)
- Had 25 assists: 26 vs. lowa State (3/25/16)
- Had 15 steals: 16 vs. NC State (2/24/08)
- Had 10 blocks: 11 vs. Norfolk State (11/16/14)
- Scored 50 pts in a half: 50 vs. Marshall, 2nd half (12/31/18)
- Scored 60 pts in a half: 60 vs. Gonzaga, 1st half (1/3/07)
- Scored 70 pts in a half: 70 vs. Coastal Carolina, 2nd half (11/20/00)
- Scored 100 pts (ACC): 103 vs. Maryland (1/16/07)
- Scored 100 pts (non-conf): 100 vs. Marshall (12/31/18)
- Scored under 20 pts in 1st half: 17 at Purdue (12/4/19)
- Scored under 20 pts in 2nd half: 19 at No. Carolina (2/18/17)
- Scored under 50 pts in a game: 40 at Purdue (12/4/20)
- **Defeated top-5 opponent:** 61-56 vs. #5 Florida State (1/28/20)
- Defeated top-5 opponent on the road: 65-63 at #4 Duke
- (1/27/18)
 Defeated top-ranked opponent: 86-73 vs. #1 North
- Carolina (1/30/86)
- Won when trailing by 16 points: Trailed 32-16 during 63-61 vs. Ohio State (11/30/16)
- Won when trailing by 17 points: Trailed 31-14 during 61-58 overtime win vs. Maryland (3/10/13)

2019-20 UVA MISCELLANEOUS STATISTICS

Largest halftime lead: 14 vs. Columbia (11/10/19)
Largest halftime deficit: 15 at Purdue (12/4/19)
Largest halftime deficit overcome in a win: 7 at Wake Forest (1/26/20)
Largest halftime lead surrendered in a loss: N/A
Largest deficit overcome in a win: 12 vs. Arizona State (11/24/19)
Largest lead surrendered in a loss: 5, 2x last vs. Syracuse (1/11/20)
Largest lead at any time: 31 at Purdue (12/4/19)
Largest lead at any time: 31 vs. JMU (11/10/19)
Most consecutive points scored: 15 vs. NC State (1/20/20)
Most consecutive points allowed: 19, vs. Arizona State (11/6/19)
Longest scoring drought: 9:43 vs. Arizona State (11/6/19)
Longest opponent scoring drought: 10:13 vs. NC State (1/20/20)

OPPONENT INDIVIDUALS

- Scored 30 points: Anthony Lamb (30), Vermont (11/19/19)
- Scored 35 points: Carsen Edwards (42), Purdue (3/30/19)
- Scored 40 points: Carsen Edwards (42), Purdue (3/30/19)
- Scored 50 points: Len Chappell (50), Wake (2/12/62)
- **Two players with 20 points:** Andrew White (23) and Tyus Battle (23) at Syracuse (2/4/17)
- Two players with 25 points: RJ Barrett (30) and Zion Williamson (27) at Duke (1/19/19)
- Three players with 20 points: Jordan McRae (21), Jarnell Stokes (20), Josh Richardson (20), at Tennessee (12/30/13)
- **Two players with 30 points:** Trevor Powell (31) and Tony Smith (31), at Marquette (2/3/90)
- No players scored in double figures: Maine (11/27/19)
- Five players scored in double figures: Brandone Francis (17), Davide Moretti (15), Jarrett Culver (15), Kyler Edwards (12) and Matt Mooney (10) vs. Texas Tech (4/8/19)
- Six players scored in double figures: C.J. Harris (15), Ari Stewart (12), Travis McKie (12), J.T. Terrell (11), Ty Walker (11), Gary Clark (10), at Wake Forest (1/29/11)
- Seven players scored in double figures: Stanley Burrell (15), Drew Lavender (13), C.J. Anderson (12), B.J. Raymond (12), Josh Duncan (11), Charles Bronson (11), and Jason Love (10), at Xavier (1/3/08)
- **Double-Double:** Jordan Nwora (18 points, 11 rebounds), Louisville (3/7/20)
- **Double-Double with points and assists:** Keifer Sykes (21 pts, 10 assts), at Green Bay (12/7/13)
- Two players had a double-double: Marvin Bagley III (30 pts, 14 rebs) & Wendell Carter Jr. (14 pts, 15 rebs), Duke (1/27/18)
- Had 15 rebounds: Amando Bacot (16), No. Carolina (2/20/20)
- Had 20 rebounds: Tim Duncan (23), Wake Forest (2/22/97)
- Had 10 assists: Keifer Sykes (10), at Green Bay (12/7/13)
- **5 Blocked Shots:** Gueye Mouhamadou (6), Stony Brook (12/18/19)
- 5 Steals: Briante Weber (5), VCU (12/6/14)
- Hit a last second shot to win a game: Donte DiVincenzo, Villanova (12/31/16), tip-in at the end of regulation

OPPONENT TEAM

- Shot less than 30 percent in a game: 27.1% (13-48), Virginia Tech (1/4/20)
- Shot less than 30 percent in a game (ACC): 27.1% (13-48),
 Virginia Tech (1/4/20)
- Shot 60 percent in a game: 63.8% (37-58), at Xavier (1/3/08)
- Shot 55 percent or better and lost: 55.3% (26-47), Cleveland State (11/25/09)
- Scored 100 pts: 106, Washington (11/22/10)
- Scored 90 pts in an ACC game: 93, North Carolina (2/16/13)
- Scored 60 pts in a half: 60, at Miami, 2nd half (3/1/08)
- Scored 50 pts in a half: 53, vs. UMBC, 2nd half (3/16/18)
- Scored 45 pts in the first half: 48, Tennessee (12/30/13)
- Scored under 10 pts in 1st half: 7, at Pitt (2/24/18)
- Scored under 20 pts in 1st half: 11, at Virginia Tech (2/26/20)
- Scored under 20 pts in 2nd half: 19, vs. Syracuse (1/11/20)
- Scored under 40 pts in a game: 39, vs. Virginia Tech (1/4/20)
- Had 25 assists: 27, at Xavier (1/3/08)
- Had 15 steals: 15, VMI (11/16/08)
- Had 10 blocks: 10 at Maryland (3/5/11)
- Failed to make a 3-pt FG: Georgia Tech (1/22/15)



O KIHEI CLARK

Guard • 5-9 • 163
Sophomore
Woodland Hills, Calif. • Taft Charter

2019-20 HIGHLIGHTS

- All-ACC Third Team
- Bob Cousy Award Watch List
- · Started all 30 games
- Averaging 10.8 points per game and 5.9 assists per game
- Shooting 37.5 percent FG, 37.5 percent 3FG and 87.6 percent FT
- Leads the ACC in minutes (37.1), second in free throw percentage (.876), third in assists (5.9) and ninth in assist-to-turnover ratio (1.7)
- Has six or more assists in 16 games and two games with 10 or more
- Recorded first career double-double with 10 points and career-high 11 rebounds, and added seven assists in a career-high 40 minutes at Syracuse (11/6/19)
- Went 8-for-8 from the free throw line to finish with 14 points and had six assists and five rebounds against UMass (11/23/19)
- Recorded a career-high 13 assists vs. Navy (12/29/19)
- Scored 18 points and added six assists vs. Virginia Tech (1/4/20)
- Scored 13 points, including 3 3-pointers, with six rebounds and nine assists vs. Syracuse (1/11/20)
- Dished out seven assists and had three steals in 40 minutes at Georgia Tech (1/18/20)
- Scored 13 points with eight rebounds and seven assists at Wake Forest (1/26/20)
- Scored 15 points, added four assists, and was a perfect 7-7 from the free throw line against Florida State (1/28/20)
- DIshed out 10 assists against Clemson (2/5/20)
- Scored a career-high 23 points with a career-best four
- 3-pointers, and added seven assists at Louisville (2/8/20)
- Matched team-high with 17 points and had eight assists vs. Boston College (2/19/20)
- Hit the tiebreaking three with 2.6 seconds left in the win at Virginia Tech (2/26/20)
- Made 3-pointer that sealed the win over then-No. 10 Louisville and had team-high 18 points (3/7/20)

Min-Avg.

54-27.0

54-27.0

FG-FGA

4-10

4-10

Pct.

.400

.400

3FG-3FGA

1-5

1-5

Pct.

.200

.200

FT-FTA

2-2

2-2

G-GS

2-2

2-2

Year

2018-19

TOTAL

2019-2	20 G	iA۱	ИE	-B	Y-(GΑ	N	ΙE					
Opponent	GP-GS	FG	3FG	FT	0-D	Reb	Α	TO	Blk	Stl	PF	Min	Pts
Syracuse	1-1	3-9	2-8	2-2	0-11	11	7	3	0	1	0	40	10
JMU	2-2	2-7	1-5	0-0	1-2	3	6	3	0	2	0	28	5
Columbia	3-3	4-9	2-3	0-0	0-3	3	5	1	1	0	1	30	10
Vermont	4-4	5-7	3-4	2-3	0-3	3	4	2	1	0	4	32	15
UMass	5-5	3-10	0-2	8-8	0-5	5	6	3	0	0	4	35	14
Arizona State	6-6	2-10	0-2	0-0	1-4	5	2	3	0	0	2	38	4
Maine	7-7	3-7	3-4	0-0	0-3	3	5	1	0	3	1	33	9
Purdue	8-8	1-6	0-2	0-0	0-5	5	4	3	1	1	1	37	2
North Carolina	9-9	1-8	0-2	5-7	0-3	3	6	3	0	3	0	38	7
Stony Brook	10-10	5-10	2-4	2-2	0-5	5	6	6	0	0	1	39	14
South Carolina	11-11	2-7	1-3	4-4	2-3	5	7	7	0	1	2	39	9
Navy	12-12	4-8	2-4	0-0	0-4	4	13	2	0	0	2	39	10
Virginia Tech	13-13	5-9	1-2	7-8	0-2	2	6	4	0	1	0	34	18
Boston College	14-14	2-11	2-2	6-6	1-3	4	3	2	0	3	3	39	12
Syracuse	15-15	4-14	3-9	2-2	0-6	6	9	4	0	1	3	45	13
Florida State	16-16	4-12	0-2	0-0	0-1	1	5	9	0	2	2	38	8
Georgia Tech	17-17	3-7	0-2	1-4	0-3	3	7	2	0	3	1	40	7
NC State	18-18	3-9	0-1	4-4	2-5	7	5	3	0	0	3	37	10
Wake Forest	19-19	4-11	0-4	5-5	2-6	8	7	4	0	2	1	42	13
Florida State	20-20	4-12	0-4	7-7	1-3	4	4	4	0	1	1	38	15
Clemson	21-21	0-3	0-1	1-3	0-2	2	10	4	0	1	2	37	1
Louisville	22-22	8-13	4-6	3-4	0-5	5	7	4	0	2	3	40	23
Notre Dame	23-23	4-9	1-2	0-0	0-4	4	3	2	0	1	3	45	9
North Carolina	24-24	4-13	0-4	2-3	0-2	2	9	5	0	1	1	37	10
Boston College	25-25	6-12	1-1	4-4	0-2	2	8	2	0	0	3	31	17
Pitt	26-26	6-11	2-3	3-3	0-5	5	3	6	0	1	3	38	17
Virginia Tech	27-27	4-7	2-4	0-0	0-6	6	6	3	0	1	0	39	10
Duke	28-28	2-9	1-1	2-2	1-2	3	5	4	0	3	2	39	7
Miami	29-29	2-8	1-2	2-2	0-1	1	4	4	0	1	4	29	7
Louisville	30-30	5-12	2-3	6-6	0-5	5	5	2	0	2	1	38	18

CAREER HIGHS

Points 23 at Louisville (2/8/20) FGs 8 at Louisville (2/8/20) 3FGs 4 at Louisville (2/8/20) FTs 8 vs. UMass (11/23/19) Rebounds 11 at Syracuse (11/6/19) **Assists** 13 vs. Navy (12/29/19) 9 at Florida State (1/15/20) Turnovers **Blocks** 1, 3x - last at Purdue (12/4/19) Steals 3, 6x - last at Georgia Tech (1/18/20) Minutes 45, 2x - last vs. Notre Dame (2/11/20)

SEASON HIGHS

Points 23 at Louisville (2/8/20) FGs 8 at Louisville (2/8/20) 3FGs 4 at Louisville (2/8/20) 8 vs. UMass (11/23/19) FTs Rebounds 11 at Syracuse (11/6/19) **Assists** 13 vs. Navy (12/29/19) Turnovers 9 at Florida State (1/15/20) Blocks 1, 3x - last at Purdue (12/4/19) Steals 3, 4x - last at Georgia Tech (1/18/20) Minutes 45, 2x - last vs. Notre Dame (2/11/20)

CAREE	R STAT	ISTICS														
Year	G-GS	Min-Avg.	FG-FGA	Pct.	3FG-3FGA	Pct.	FT-FTA	Pct.	Off-Def.	Reb-Avg.	PF-DQ	Ast	TO	Blk	Stl	Pts-Avg
2018-19	38-20	1018-26.8	55-157	.350	29-85	.341	33-40	.825	16-73	89-2.3	52-0	97	39	0	28	172-4.5
2019-20	30-30	114-37.1	105-280	.375	36-96	.375	78-89	.876	11-114	125-4.2	54-0	177	105	3	37	324-10.8
TOTAL	68-50	2132-31.4	160-437	.366	65-181	.359	111-129	.860	27-187	214-3.1	106-0	274	144	3	65	496-7.3
CAREE	R ACC	STATISTICS	5													
Year	G-GS	Min-Avg.	FG-FGA	Pct.	3FG-3FGA	Pct.	FT-FTA	Pct.	Off-Def.	Reb-Avg.	PF-DQ	Ast	TO	Blk	Stl	Pts-Avg
2018-19	18-8	433-24.1	21-62	.339	13-35	.371	7-9	.778	7-30	37-2.1	19-0	38	16	0	11	62-3.4
2019-20	20-20	764-38.2	74-199	.372	22-63	.349	62-72	.861	7-77	84-4.2	36-0	119	74	0	30	232-11.6
TOTAL	38-28	1197-31.5	95-261	.364	35-98	.357	69-81	.852	14-107	121-3.2	55-0	157	90	0	41	294-7.7
CAREE	R ACC	TOURNAM	ENT STA	TISTI	CS											

Pct.

1.000

1.000

Off-Def.

1-7

1-7

Reb-Avg.

8-4.0

8-4.0

PF-DO

5-0

5-0

Ast

1

Blk

0

Stl

Pts-Avg

11-5.5

11-5.5



2 BRAXTON KEY

Guard • 6-8 • 230 Senior Charlotte, N.C. • Oak Hill Academy [Alabama]

2019-20 HIGHLIGHTS

- All-ACC Honorable Mention
- Averaging 9.9 points per game and team-high 7.4 rebounds per game
- Shooting 43.5 percent FG, 18.5 percent 3FG, 58.4 percent FT
- Ranks 11th in the ACC in rebounds (7.4) and 12th in minutes (33.6)
- Recorded first career double-double with 14 points and 10 rebounds against JMU (11/10/19)
- Scored 14 points in a career-high 38 minutes vs. Vermont (11/19/19)
- Led the team with 16 points along with seven rebounds and three steals against UMass (11/23/19)
- · Missed three games due to wrist injury
- Returned to action vs. Stony Brook (12/18/19)
- Scored 18 points and added 10 rebounds against Virginia Tech (1/4/20)
- Had team-high 16 points and eight rebounds at Boston College (1/7/20)
- Scored 10 points with a season-high six assists at Georgia Tech (1/18/20)
- Scored 13 points and added nine rebounds against Florida State (1/28/20)
- Had season-high 19 points, going 4-of-6 beyond the arc, and added eight rebounds vs. Clemson (2/5/20)
- \bullet Hit the game-winning free throw in overtime and had a career-high 12 rebounds vs. Notre Dame (2/11/20)
- Scored 17 points and had a career-high four blocks vs. Boston College (2/19/20)
- Had a double-double with 10 points and 11 rebounds at Virginia Tech (2/26/20)
- Scored 14 points with eight rebounds vs. Duke (2/29/20)

2019-2	0 G	A	ИE	-B	Y-(GΑ	N	1E					
Opponent	GP-GS	FG	3FG	FT	0-D	Reb	Α	T0	Blk	Stl	PF	Min	Pt
Syracuse	1-1	3-10	0-5	1-2	1-9	10	2	2	0	2	2	33	7
JMU	2-2	5-8	2-3	2-2	3-7	10	2	1	0	1	0	29	14
Columbia	3-3	4-7	0-1	1-3	4-5	9	0	0	0	1	0	21	9
Vermont	4-4	4-7	2-5	4-5	1-5	6	4	4	1	0	3	38	14
UMass	5-5	7-11	0-2	2-3	2-5	7	0	1	0	3	2	38	16
Arizona State	6-6	1-7	0-1	0-0	1-7	8	2	3	1	1	2	38	2
Maine	DNP												
Purdue	DNP												
North Carolina	DNP												
Stony Brook	7-6	0-1	0-1	0-2	1-0	1	0	0	0	0	0	7	0
South Carolina	8-6	2-4	1-1	3-5	2-3	5	2	3	2	2	3	29	8
Navy	9-7	7-11	0-3	1-1	0-4	4	2	2	1	3	2	36	15
Virginia Tech	10-8	8-12	2-4	0-0	1-9	10	0	0	1	2	2	32	18
Boston College	11-9	5-12	0-3	6-7	0-8	8	2	2	0	2	1	39	16
Syracuse	12-10	3-11	1-5	0-0	2-9	11	1	1	0	4	3	39	7
Florida State	13-11	4-10	0-4	1-2	0-2	2	1	1	0	1	3	36	9
Georgia Tech	14-12	5-10	0-2	0-4	3-3	6	6	2	0	2	1	39	1(
NC State	15-13	3-11	0-1	2-2	3-5	8	0	1	0	1	2	27	8
Wake Forest	16-14	2-16	0-4	3-9	4-4	8	1	2	0	3	0	42	7
Florida State	17-15	4-9	0-0	5-7	0-9	9	1	3	1	0	1	37	13
Clemson	18-16	6-13	4-6	3-4	2-6	8	2	0	0	1	1	36	19
Louisville	19-17	3-7	0-1	1-2	2-2	4	2	1	0	1	3	36	7
Notre Dame	20-18	1-7	0-3	1-2	2-10	12	2	3	0	0	2	35	3
North Carolina	21-19	1-5	0-1	0-0	0-3	3	0	2	0	0	0	24	2
Boston College	22-20	6-7	0-0	5-8	2-4	6	3	2	4	0	3	37	17
Pitt	23-21	4-6	0-1	2-4	1-6	7	4	3	1	0	2	36	10
Virginia Tech	24-22	3-7	0-2	4-6	3-8	11	2	1	1	1	3	34	10
Duke	25-23	6-11	0-2	2-3	2-6	8	2	6	2	0	1	33	14
Miami	26-24	2-7	0-2	1-2	1-7	8	1	0	1	0	0	37	5
Louisville	27-25	2-5	0-2	2-4	0-7	7	4	2	0	0	0	37	6

CAREER HIGHS

Points 26 at Georgia (1/26/17) *
FGs 8, 2x - last vs. Virginia Tech (1/4/20)
3FGs 4 vs. Clemson (2/5/20)

FTs 10 vs. Mississippi State (1/28/17) * Rebounds 12 vs. Notre Dame (2/11/20)

Assists 7 vs. LSU (2/8/17) *

Turnovers 5, 7x - last vs. Richmond (3/14/17) *
Blocks 2, 14x - last vs. South Carolina (12/22/19)
Steals 4, 3x - last vs. Syracuse (1/11/20)
Minutes 42 at Wake Forest (1/26/20)

* - at Alabama

SEASON HIGHS

Points 19 vs. Clemson (2/5/20) 8 vs. Virgunia Tech (1/4/20) FGs 3FGs 4 vs. Clemson (2/5/20) 6 at Boston College (1/7/20) FTs Rebounds 12 vs. Notre Dame (2/11/20) Assists 6 at Georgia Tech (1/18/20) 4 vs. Vermont (11/19/19) Turnovers 4 vs. Boston College (2/19/20) Blocks Steals 4, 3x - last vs. Syracuse (1/11/20) Minutes 42 at Wake Forest (1/26/20)

CAREE	R STAT	ISTICS														
Year	G-GS	Min-Avg.	FG-FGA	Pct.	3FG-3FGA	Pct.	FT-FTA	Pct.	Off-Def.	Reb-Avg.	PF-DQ	Ast	TO	Blk	Stl	Pts-Avg
2016-17	34-30	1012-29.8	139-321	.433	32-97	.330	97-153	.634	54-139	193-5.7	86-0	86	106	21	21	407-12.0
2017-18	26-17	656-25.2	65-159	.409	16-64	.250	36-54	.667	37-101	138-5.3	51-0	48	46	11	27	182-7.0
2018-19	38-6	753-19.8	74-171	.433	18-59	.305	49-67	.731	50-150	200-5.3	66-0	38	28	21	36	215-5.7
2019-20	27-25	907-33.6	101-232	.435	12-65	.185	52-89	.584	45-154	199-7.4	42-0	48	48	16	31	266-9.9
TOTAL	125-78	3328-26.6	379-883	.429	78-285	.274	234-360	.650	186-544	730-5.8	245-0	220	228	69	115	1070-8.6
CAREE	R ACC S	STATISTICS	S													
Year	G-GS	Min-Avg.	FG-FGA	Pct.	3FG-3FGA	Pct.	FT-FTA	Pct.	Off-Def.	Reb-Avg.	PF-DQ	Ast	то	Blk	Stl	Pts-Avg
2018-19	18-1	385-21.4	38-96	.396	10-34	.294	27-36	.750	23-77	100-5.6	28-0	22	15	15	15	113-6.3
2018-19	19-19	669-35.2	71-176	.403	7-48	.146	39-68	.574	29-117	146-7.7	30-0	36	34	11	20	188-9.9
TOTAL	37-20	1054-28.5	109-272	.401	17-82	.207	66-104	.635	52-194	246-6.6	58-0	58	49	26	35	301-8.1
CADEE	D ACC 1	TOURNAM	ENIT CTA	FICTI	cc											
						_		_								
Year	G-GS	Min-Avg.	FG-FGA	Pct.	3FG-3FGA	Pct.	FT-FTA	Pct.	Off-Def.	Reb-Avg.	PF-DQ	Ast	TO	Blk	Stl	Pts-Avg
2018-19	2-0	37-18.5	2-4	.500	0-1	.000	1-2	.500	4-7	11-5.5	3-0	1	1	0	1	5-2.5
TOTAL	2-0	37-18.5	2-4	.500	0-1	.000	1-2	.500	4-7	11-5.5	3-0	1	1	0	1	5-2.5



4 JUSTIN MCKOY

Forward • 6-8 • 221 **Freshman** Cary, N.C. • Panther Creek

2019-20 HIGHLIGHTS

- Made colliegate debut at Syracuse (11/6/19)
- Scored first collegiate basket and finished with four points vs. JMU (11/10/19)
- Went 3-for-3 from the field for career-high six points at Purdue (12/4/19)
- Played a career-high 17 minutes and finished with four points and a career-high five rebounds against North Carolina (12/8/19)

2019-2 Opponent	GP-GS				-	Reb		_		Stl	PF	Min	Pt
Syracuse	1-0	0-0	0-0		0-0	0	0	1	0	0	0	3	0
JMU	2-0	2-4	0-0	0-0	0-2	2	0	1	0	0	2	12	4
Columbia	3-0	0-2	0-0	0-0		0	0	1	0	0	0	12	0
Vermont	4-0	0-0	0-0	0-0	0-1	1	0	0	1	0	0	4	0
UMass	5-0	0-2	0-0	0-0	0-0	0	0	0	0	0	0	3	0
Arizona State	6-0	0-0	0-0	0-0	0-1	1	0	0	0	0	0	4	0
Maine	7-0	0-1	0-0	0-0	0-3	3	0	0	0	0	2	15	0
Purdue	8-0	3-3	0-0	0-0	1-0	1	0	0	0	0	1	12	6
North Carolina	9-0	0-0	0-0	4-6	3-2	5	0	0	0	1	3	17	4
Stony Brook	DNP												
South Carolina	DNP												
Navy	DNP												
Virginia Tech	10-0	0-1	0-0	0-0	0-0	0	0	0	0	0	0	2	0
Boston College	12-0	0-0	0-0	0-0	1-0	1	1	0	0	0	2	11	0
Syracuse	13-0	0-0	0-0	0-0	0-1	1	0	0	0	0	1	2	0
Florida State	DNP												
Georgia Tech	DNP												
NC State	DNP												
Wake Forest	14-0	0-0	0-0	0-0	0-0	0	0	0	0	0	0	4	0
Florida State	DNP												
Clemson	DNP												
Louisville	DNP												
Notre Dame	DNP												
North Carolina	DNP												
Boston College	DNP												
Pitt	DNP												
Virginia Tech	DNP												
Duke	DNP												
Miami	DNP												
Louisville	DNP												

CAREER/SEASON HIGHS

Points 6 at Purdue (12/4/19) FGs 3 at Purdue (12/4/19) 3FGs

FTs 4 vs. North Carolina (12/8/19) Rebounds 5 vs. North Carolina (12/8/19)

Assists

Turnovers 1, 2x - last vs. JMU (11/10/19) Blocks 1 vs. Vermont (11/19/19) Steals 1 vs. North Carolina(12/8/19) Minutes 17 vs. North Carolina (12/8/19)

CAREE	R STAT	ISTICS														
Year	G-GS	Min-Avg.	FG-FGA	Pct.	3FG-3FGA	Pct.	FT-FTA	Pct.	Off-Def.	Reb-Avg.	PF-DQ	Ast	TO	Blk	Stl	Pts-Avg
2019-20	14-0	103-7.4	5-13	.385	0-0	.000	4-6	.667	5-10	15-1.1	11-0	1	3	1	1	14-1.0
TOTAL	14-0	103-7.4	5-13	.385	0-0	.000	4-6	.667	5-10	15-1.1	11-0	1	3	1	1	14-1.0
CAREE	R ACC	STATISTICS	5													
Year	G-GS	Min-Avg.	FG-FGA	Pct.	3FG-3FGA	Pct.	FT-FTA	Pct.	Off-Def.	Reb-Avg.	PF-DQ	Ast	TO	Blk	Stl	Pts-Avg
2019-20	6-0	39-6.5	0-1	.000	0-0	.000	4-6	.667	4-3	7-1.2	6-0	1	1	0	1	4-0.7
TOTAL	6-0	39-6.5	0-1	.000	0-0	.000	4-6	.667	4-3	7-1.2	6-0	1	1	0	1	4-0.7



13 CASEY MORSELL

Guard • 6-3 • 195 Freshman Fort Washington, Md. • St. John's College

2010 20 CAME BY CAME

2019-20 HIGHLIGHTS

- Played in all 30 games, starting 13
- Shooting 27.7 percent FG, 17.6 percent 3FG, 85.7 percent FT
- Made collegiate debut at Syracuse (11/6/19)
- First true freshman to start season-opener at UVA since Taylor Barnette, Justin Anderson and Mike Tobey at George Mason (Nov. 9, 2012)
- Played a career-high 28 minutes against Vermont (11/19/19)
- Had career-high six rebounds and three assists against UMass (11/23/19)
- Named to Air Force Reserve All-Tournament Team after scoring career-high 19 points in title game against Arizona State (11/24/19)
- Scored 10 points vs. Navy (12/29/19)
- Had nine points against NC State (1/20/20)
- Scored 10 points, going 2-for-2 from 3-point range, with three steals at North Carolina (2/15/20)

2019-2					_	GA							
Opponent	GP-GS	FG	3FG	FT	0-D	Reb	Α	T0	Blk	Stl	PF	Min	Pts
Syracuse	1-1	1-6	1-6	0-0	1-1	2	1	2	1	0	2	26	3
JMU	2-2	0-9	0-5	0-0	0-3	3	1	2	1	0	3	26	0
Columbia	3-2	1-6	0-3	0-2	0-3	3	1	1	0	1	1	24	2
Vermont	4-2	1-6	0-3	0-0	0-1	1	1	0	0	0	1	28	2
UMass	5-3	2-9	1-4	0-0	2-4	6	3	2	0	1	0	38	5
Arizona State	6-4	7-12	1-5	4-4	1-1	2	1	2	0	2	3	38	19
Maine	7-5	1-8	0-4	2-2	0-2	2	0	2	0	1	2	35	4
Purdue	8-6	3-8	1-6	0-0	0-4	4	2	3	0	0	3	36	7
North Carolina	9-7	2-9	1-5	0-0	0-2	2	1	1	0	1	2	24	5
Stony Brook	10-8	1-7	0-3	0-0	0-0	0	1	0	0	2	1	20	2
Souh Carolina	11-9	2-6	1-4	1-1	0-1	1	2	2	0	0	3	18	6
Navy	12-9	3-9	2-6	2-2	0-0	0	0	0	0	0	3	24	10
Virginia Tech	13-10	2-7	1-4	0-0	0-1	1	0	1	0	1	3	32	5
Boston College	14-11	0-4	0-1	0-0	1-0	1	0	0	0	1	1	12	0
Syracuse	15-11	0-3	0-1	0-0	0-1	1	1	0	0	0	2	9	0
Florida State	16-12	2-6	0-2	0-0	1-0	1	0	1	0	1	1	19	4
Georgia Tech	17-12	0-0	0-0	0-0	0-1	1	0	0	0	0	1	4	0
NC State	18-12	4-9	1-3	0-0	0-5	5	1	1	1	1	2	32	9
Wake Forest	19-12	1-7	0-5	0-0	1-1	2	1	1	0	1	4	27	2
Florida State	20-13	1-2	0-0	1-1	0-1	1	0	1	0	0	2	21	3
Clemson	21-13	0-2	0-1	0-0	0-1	1	0	0	1	0	0	11	0
Louisville	22-13	0-0	0-0	0-0	0-1	1	0	0	0	0	2	6	0
Notre Dame	23-13	2-5	1-3	0-0	0-1	1	0	1	0	0	0	19	5
North Carolina	24-13	4-6	2-2	0-0	0-3	3	1	0	0	3	2	20	10
Boston College	25-13	0-1	0-0	0-0	0-0	0	2	0	0	1	0	15	0
Pitt	26-13	2-5	1-3	2-2	0-2	2	1	0	0	0	1	25	7
Virginia Tech	27-13	3-10	1-5	0-0	1-2	3	1	0	0	0	1	34	7
Duke	28-13	0-1	0-0	0-0	0-1	1	0	0	0	0	2	8	0
Miami	29-13	0-1	0-0	0-0	0-0	0	0	2	0	1	1	11	0
Louisville	30-13	1-2	0-1	0-0	0-0	0	0	1	1	0	0	11	2

CAREER/SEASON HIGHS

Points 19 vs. Arizona St. (11/24/19) FGs 7 vs. Arizona St. (11/24/19) 3FGs 2 at North Carolina (2/15/20) FTs 4 vs. Arizona St. (11/24/19) Rebounds 6 vs. UMass (11/23/19) Assists 3 vs. UMass (11/23/19) Turnovers 3 at Purdue (12/4/19) Blocks 1, 3x - last vs. NC State (1/20/20) 3 at North Carolina (2/15/20) Steals

38, 2x - last vs. Arizona St. (11/24/19)

Minutes

CAREE	R STAT	ISTICS														
Year	G-GS	Min-Avg.	FG-FGA	Pct.	3FG-3FGA	Pct.	FT-FTA	Pct.	Off-Def.	Reb-Avg.	PF-DQ	Ast	TO	Blk	Stl	Pts-Avg
2019-20	30-13	654-21.8	46-166	.277	15-85	.176	12-14	.857	8-43	51-1.7	49-0	22	26	5	18	119-4.0
TOTAL	30-13	654-21.8	46-166	.277	15-85	.176	12-14	.857	8-43	51-1.7	49-0	22	26	5	18	119-4.0
CAREE	R ACC S	STATISTICS	5													
Year	G-GS	Min-Avg.	FG-FGA	Pct.	3FG-3FGA	Pct.	FT-FTA	Pct.	Off-Def.	Reb-Avg.	PF-DQ	Ast	TO	Blk	Stl	Pts-Avg
2019-20	20-6	366-18.3	25-86	.291	9-42	.214	3-3	1.000	5-24	29-1.5	29-0	10	12	4	11	62-3.1
TOTAL	20-6	366-18.3	25-86	.291	9-42	.214	3-3	1.000	5-24	29-1.5	29-0	10	12	4	11	62-3.1



22 FRANCISCO CAFFARO

Center • 7-0 • 244
Redshirt Freshman
El Trebo, Santa Fe, Argentina • NBA Global Academy

2019-20 HIGHLIGHTS

- Missed first part of season due to injury
- Has appeared in 20 games, making two starts
- Shooting 52.9 percent FG and 66.7 percent FT
- Scored three points in collegiate debut vs. Columbia (11/16/19)
- Had career-high two rebounds at Purdue (12/4/19)
- Scored a career-high 10 points with a career-high seven rebounds and one block in a career-high 21 minutes vs. North Carolina (12/8/19)
- Recorded first career start vs. Stony Brook (12/18/19)
- Scored six points in 10 minutes against NC State (1/20/20)

2019-2	GP-GS			_	-			-		CAI	DE	M:	Dan
Opponent Syracuse	DNP	ru	oru	rı	ע-ט	KeD	A	10	DIK	วน	rr	MIII	PUS
JMU	DNP												
Columbia	1-0	1-1	0-0	1-2	0-0	0	0	2	0	1	2	7	3
Vermont	DNP	1-1	0-0	1-2	0-0	- 0	- 0		- 0				
UMass	2-0	0-0	0-0	0-0	0-0	0	0	0	0	0	1	2	0
Arizona State	DNP	0-0	0-0	0-0	0-0	- 0	-	0	0	-			0
Maine	3-0	0-0	0-0	0-0	0-0	0	0	2	1	1	1	8	0
Purdue	4-0	0-0	0-0	0-0	1-1	2	0	0	0	0	2	7	0
North Carolina	5-0	4-5	0-0	2-5	2-5	7	0	0	1	0	1	21	10
Stony Brook	6-1	0-2	0-0	0-0	3-0	3	0	1	0	0	0	14	0
South Carolina	7-2	0-2	0-0	0-0	1-0	1	0	0	0	0	1	9	0
Navy	DNP	0-0	0-0	0-0	1-0		- 0	- 0	- 0	- 0			- 0
Virginia Tech	DNP												
Boston College	8-2	0-0	0-0	0-0	0-0	0	0	0	0	0	1	4	0
Syracuse	9-2	0-0	0-0	0-0	0-0	0	0	0	0	0	0	2	0
Florida State	DNP	0-1	0-0	0-0	0-0	- 0	- 0	- 0	- 0	- 0	0		- 0
Georgia Tech	DNP												
NC State	10-2	2-2	0-0	2-3	0-0	0	0	0	0	0	1	10	6
Wake Forest	11-2	1-1	0-0	1-1	2-2	4	0	2	1	0	4	9	3
Florida State	12-2	0-1	0-0	0-0	0-2	2	0	0	0	0	0	8	0
Clemson	DNP	0-1	0-0	0-0	0-2		-	0	0	-	0	0	U
Louisville	13-2	0-0	0-0	2-2	1-1	2	0	0	0	0	2	8	2
Notre Dame	14-2	0-0	0-0	0-0	0-0	0	0	1	1	0	1	4	0
North Carolina	15-2	1-1	0-0	2-2	1-0	1	0	0	1	0	1	18	4
Boston College	16-2	0-0	0-0	0-0	0-0	0	0	0	0	0	0	3	0
Pitt	17-2	0-3	0-0	0-0	0-2	2	0	0	0	0	1	8	0
Virginia Tech	18-2	0-0	0-0	0-0	0-0	0	0	0	0	0	1	1	0
Duke	19-2	0-0	0-0	0-0	0-0	0	0	0	0	0	3	6	0
Miami	20-2	0-0	0-0	0-0	0-0	0	0	1	0	0	1	3	0
Louisville	DNP	, ,	0 0	0 0	0.0							,	
Louistine	DI11												

CAREER/SEASON HIGHS

10 vs. North Carolina (12/8/19) FGs 4 vs. North Carolina (12/8/19) 3FGs FTs 2, 3x - last at North Carolina (2/15/20) Rebounds 7 vs. North Carolina (12/8/19) Assists Turnovers 2, 2x - last vs. Maine (11/27/19) Blocks 1, 3x - last at North Carolina (2/15/20) Steals 1, 2x - last vs. Maine (11/27/19) 21 vs. North Carolina (12/8/19) Minutes

CAREE	R STAT	ISTICS														
Year	G-GS	Min-Avg.	FG-FGA	Pct.	3FG-3FGA	Pct.	FT-FTA	Pct.	Off-Def.	Reb-Avg.	PF-DQ	Ast	TO	Blk	Stl	Pts-Avg
2019-20	20-2	152-7.6	9-17	.529	0-0	.000	10-15	.667	10-14	24-1.2	24-0	0	9	5	2	28-1.4
TOTAL	20-2	152-7.6	9-17	.529	0-0	.000	10-15	.667	10-14	24-1.2	24-0	0	9	5	2	28-1.4
CAREE	R ACC S	STATISTICS	5													
Year	G-GS	Min-Avg.	FG-FGA	Pct.	3FG-3FGA	Pct.	FT-FTA	Pct.	Off-Def.	Reb-Avg.	PF-DQ	Ast	TO	Blk	Stl	Pts-Avg
2019-20	14-0	105-7.5	8-14	.571	0-0	.000	9-13	.692	6-12	18-1.3	17-0	0	4	4	0	25-1.8
TOTAL	14-0	105-7.5	8-14	.571	0-0	.000	9-13	.692	6-12	18-1.3	17-0	0	4	4	Λ	25-1.8



23 KODY STATTMANN

Guard • 6-7 • 200 Sophomore Bentley Park, Queensland, Australia • St. Augustine's College

2019-20 HIGHLIGHTS

- Played in 24 games, starting 10
- Averaging 3.6 points per game and 2.4 rebounds per game
- Shooting 33.7 percent FG, 26.9 percent 3FG, 66.7 percent FT
- Missed four games due to illness and two games for a concussion
- Finished with eight points and made first career start against JMU (11/10/19)
- Blocked career-high three shots against Columbia (11/16/19)
- Scored 10 points and grabbed a career-high eight rebounds against Virginia Tech (1/4/20)
- Scored career-high 11 points with seven rebounds at Boston College (1/7/20)
- Had career-high four assists vs. Syracuse (1/11/20)
- Returned after missing two games with a concussion, scoring five points vs. Clemson (2/5/20)
- Made career-high two 3-pointers vs. Boston College (2/19/20)

2019-2	0 G	A۱	ИE	-B	Υ-(GΑ	Ν	1E					
Opponent	GP-GS	FG	3FG	FT	0-D	Reb	Α	TO	Blk	Stl	PF	Min	Pts
Syracuse	1-0	2-4	1-3	0-0	1-2	3	2	1	1	0	0	21	5
JMU	2-1	2-9	0-6	4-4	1-1	2	0	2	1	2	2	31	8
Columbia	3-2	1-6	0-2	1-1	0-2	2	1	1	3	0	1	29	3
Vermont	DNP												
UMass	DNP												
Arizona State	DNP												
Maine	DNP												
Purdue	4-2	1-5	0-3	0-0	1-1	2	0	2	1	0	2	24	2
North Carolina	5-3	3-9	1-4	0-0	0-2	2	0	0	1	0	2	27	7
Stony Brook	6-4	3-9	1-4	0-0	0-4	4	2	1	0	1	2	34	7
South Carolina	7-5	2-3	2-3	0-0	1-3	4	2	0	0	1	3	22	6
Navy	8-6	0-0	0-0	0-2	0-1	1	0	0	0	0	0	16	0
Virginia Tech	9-7	4-10	1-4	1-2	3-5	8	2	1	0	1	2	33	10
Boston College	10-8	5-9	1-4	0-0	0-7	7	2	1	0	0	2	39	11
Syracuse	11-9	0-4	0-4	0-0	0-4	4	4	4	0	0	0	24	0
Florida State	12-10	0-2	0-1	0-0	0-1	1	0	2	0	0	0	17	0
Georgia Tech	13-10	1-4	1-3	0-0	0-0	0	0	0	0	0	1	19	3
NC State	14-10	1-4	0-0	0-0	2-2	4	0	0	0	0	0	20	2
Wake Forest	DNP												
Florida State	DNP												
Clemson	15-10	2-4	1-1	0-0	0-4	4	0	1	0	0	1	23	5
Louisville	16-10	0-0	0-0	0-0	0-0	0	0	1	1	0	2	2	0
Notre Dame	17-10	0-1	0-0	0-0	0-0	0	0	0	1	0	0	10	0
North Carolina	18-10	1-3	1-2	0-0	1-3	4	1	0	0	3	1	18	3
Boston College	19-10	2-4	2-3	0-0	0-0	0	1	0	0	0	1	21	6
Pitt	20-10	0-1	0-1	0-0	0-1	1	0	0	1	0	0	15	0
Virginia Tech	21-10	1-3	1-3	0-0	0-1	1	1	0	0	0	0	17	3
Duke	22-10	1-2	0-0	0-0	0-2	2	0	1	0	0	0	24	2
Miami	23-10	1-1	1-1	0-0	0-1	1	0	1	0	1	2	13	3
Louisville	24-10	0-1	0-0	0-0	0-1	0	0	0	0	0	0	16	0

CAREER HIGHS

Points 11 at Boston College (1/7/20) 5 at Boston College (1/7/20) FGs 3FGs 2 vs. Boston College (2/19/20) FTs 4, 3x - last vs. JMU (11/10/19) Rebounds 8 vs. Virginia Tech (1/4/20) 4 vs. Syracuse (1/11/20) Assists Turnovers 2, 3x - last at Purdue (12/4/19) 3 vs. Columbia (11/16/19) Blocks Steals 3 at North Carolina (2/15/20) Minutes 39 at Boston College (1/7/20)

SEASON HIGHS

11 at Boston College (1/7/20) **Points** FGs 5 at Boston College (1/7/20) 3FGs 2 vs. Boston College (2/19/20) FTs 4 vs. JMU (11/10/19) Rebounds 8 vs. Virginia Tech (1/4/20) Assists 4 vs. Syracuse (1/11/20) Turnovers 2, 2x - last at Purdue (12/4/19) **Blocks** 3 vs. Columbia (11/16/19) Steals 3 at North Carolina (2/15/20) Minutes 39 at Boston College (1/7/20)

CAREE	R STAT	ISTICS														
Year	G-GS	Min-Avg.	FG-FGA	Pct.	3FG-3FGA	Pct.	FT-FTA	Pct.	Off-Def.	Reb-Avg.	PF-DQ	Ast	то	Blk	Stl	Pts-Avg
2018-19	18-0	73-4.1	9-21	.429	4-15	.267	8-9	.889	2-9	11-0.6	8-0	2	5	0	1	30-1.7
2019-20	24-10	514-21.4	33-98	.337	14-52	.269	6-9	.667	10-48	58-2.4	24-0	16	21	10	9	86-3.6
TOTAL	42-10	587-14.0	42-119	.353	18-67	.269	14-18	.778	12-57	69-1.6	32-0	18	26	10	10	116-2.8
CAREE	R ACC :	STATISTICS	5													
Year	G-GS	Min-Avg.	FG-FGA	Pct.	3FG-3FGA	Pct.	FT-FTA	Pct.	Off-Def.	Reb-Avg.	PF-DQ	Ast	TO	Blk	Stl	Pts-Avg
2018-19	9-0	28-3.1	2-5	.400	2-4	.500	0-1	.000	0-5	5-0.6	4-0	0	3	0	0	6-0.7
2019-20	18-5	359-19.9	24-66	.364	11-34	.324	1-2	.500	7-36	43-2.4	14-0	13	13	5	5	60-3.3
TOTAL	27-5	387-14.3	26-71	.366	13-38	.342	1-3	.333	7-41	48-1.8	18-0	13	16	5	5	66-2.4
CAREE	R ACC	TOURNAM	ENT STA	TISTI	cs											
Year	G-GS	Min-Avg.	FG-FGA	Pct.	3FG-3FGA	Pct.	FT-FTA	Pct.	Off-Def.	Reb-Avg.	PF-DQ	Ast	TO	Blk	Stl	Pts-Avg
2018-19	1-0	2-2.0	1-1	1.000	0-0	.000	0-0	.000	0-0	0-0.0	0-0	0	0	0	0	2-2.0
TOTAL	1-0	2-2.0	1-1	1.000	0-0	.000	0-0	.000	0-0	0-0.0	0-0	0	0	0	0	2-2.0



25 MAMADI DIAKITE

Forward • 6-9 • 224
Redshirt Senior
Conakry, Guinea, Africa • Blue Ridge School (Va.)

2010 20 CAME DV CAME

2019-20 HIGHLIGHTS

- USBWA All-District 3
- All-ACC Second Team
- All-ACC Defensive Team
- Two-time ACC Player of the Week (2/7/20 & 3/9/20)
- Air Force Reserve All-Tournament Team
- Karl Malone Award Watch List
- Naismith Defensive Player of the Year Semifinalist
- NABC Division I Player of the Year preseason watch list
- Wooden Award Preseason Top 50 List
- Oscar Robertson Award watch list
- Started all 30 games
- Averaging career-highs in points (13.7) and rebounds (6.8)
- Shooting 47.8 percent FG, 35.7 percent 3FG and 75.4 percent FT
- Ranks fifth in ACC in FG percentage (.478), eighth in blocks (1.3), 13th in scoring (13.7) and 15th in rebounding (6.8)
- Had 19 points and 13 rebounds for first career double-double against JMU (11/10/19)
- Scored 15 points against Arizona State in Air Force Reserve title game
- Recorded a career-high in points (21) and free throws (9) vs. South Carolina (12/22/19)
- Matched a career-high with three 3-point field goals and scored 19 points with nine rebounds against Florida State (1/28/20)
- Scored 20 points and went 6-for-8 from the free throw line vs. Notre Dame (2/11/20)
- Had a double-double with 10 points and 10 rebounds at Pitt (2/22/20)
- Scored game-high 19 points with six rebounds at Virginia Tech (2/26/20)
- Had third career double-double with 14 points and 10 rebounds at Miami (3/4/20)

2019-20 GAME-BY-GAME Opponent GP-GS FG 3FG FT 0-D Reb A TO Blk Stl PF Min Pt													
Opponent .	GP-GS I	FG	3FG	FT	0-D	Reb	Α	TO	Blk	Stl	PF	Min	Pts
Syracuse	1-1 6	-10	0-0	0-0	4-2	6	1	2	2	1	1	34	12
JMU	2-2 8	-16	1-3	2-4	3-10	13	0	0	2	1	1	29	19
Columbia	3-3 4	-10	1-3	4-6	3-5	8	0	2	0	1	1	20	13
Vermont	4-4 8	-15	3-3	0-0	0-6	6	0	1	1	1	1	35	19
UMass	5-5 2	2-5	0-1	0-1	2-6	8	0	1	0	1	2	21	4
Arizona State	6-6 5	-13	2-4	3-3	2-1	3	1	1	2	1	2	36	15
Maine	7-7 6	-13	1-2	2-2	0-7	7	0	3	1	2	1	33	15
Purdue	8-8 4	-10	1-5	1-4	0-5	5	0	4	1	1	1	36	10
North Carolina	9-9 3	3-7	1-1	5-5	2-1	3	1	6	1	1	5	28	12
Stony Brook	10-10 4	1-9	0-0	5-6	1-5	6	1	0	2	0	0	37	13
South Carolina	11-11 6	-13	0-3	9-11	1-4	5	0	3	2	2	2	38	21
Navy	12-12 4	1-8	1-1	4-5	2-6	8	1	3	1	1	2	28	13
Virginia Tech	13-13 3	3-9	0-2	0-0	1-9	10	3	0	0	0	0	34	6
Boston College	14-14 3	3-6	0-1	3-5	4-3	7	1	3	2	0	3	24	9
Syracuse	15-15 5	-13	1-3	2-2	2-6	8	0	2	1	0	4	37	13
Florida State	16-16 6	5-8	0-1	4-6	2-4	6	1	3	2	2	5	32	16
Georgia Tech	17-17 6	-14	0-1	5-6	2-4	6	0	5	2	0	3	32	17
NC State	18-18 2	2-5	1-2	3-4	0-7	7	0	2	3	1	2	31	8
Wake Forest	19-19 7	-10	0-1	2-4	5-2	7	1	1	0	0	1	37	16
Florida State	20-20 6	-10	3-3	4-4	2-7	9	1	2	1	0	3	37	19
Clemson	21-21 4	-10	1-3	4-6	1-7	8	1	2	2	1	1	35	13
Louisville	22-22 3	-11	0-3	4-6	0-2	2	0	0	1	0	1	40	10
Notre Dame	23-23 7	-15	0-1	6-8	0-5	5	0	2	1	1	2	41	20
North Carolina	24-24 6	-10	0-2	3-3	1-3	4	1	2	1	1	3	32	15
Boston College	25-25 2	2-4	0-0	6-8	0-7	7	0	3	2	2	2	29	10
Pitt	26-26 4	1-8	0-0	2-2	3-7	10	2	2	0	0	2	28	10
Virginia Tech	27-27 8	-12	1-1	2-2	1-5	6	0	2	2	0	2	35	19
Duke	28-28 5	-13	2-4	2-2	1-4	5	0	3	1	1	2	38	14
Miami	29-29 6	-13	0-1	2-2	1-9	10	2	3	1	0	1	34	14
Louisville	30-30 7	-14	0-1	3-5	2-6	8	0	1	2	1	3	34	17

CAREER HIGHS

Points 21 vs. South Carolina (12/22/19) FGs 9 at Boston College (1/9/19) 3FGs 3, 2x - last vs. Florida State (1/28/20) FTs 9 vs. South Carolina (12/22/19) Rebounds 13 vs. JMU (11/10/19) 3 vs. Virginia Tech (1/4/20) Assists 6 vs. North Carolina (12/8/19) Turnovers Blocks 5 vs. Auburn (4/6/19) Steals 3 vs. Marshall (12/31/18) Minutes 42 vs. Purdue (3/30/19)

SEASON HIGHS

Points

FGs

3FGs

Rebounds

Turnovers

Assists

Blocks

Steals

Minutes

FTs

21 vs. South Carolina (12/22/19) 8, 3x - last at Virginia Tech (2/26/20) 3, 2x - last vs. Florida State (1/28/20) 9 vs. South Carolina (12/22/19) 13 vs. JMU (11/10/19) 3 vs. Virginia Tech (1/4/20) 6 vs. North Carolina (12/8/19) 3 vs. NC State (1/20/20) 2, 3x - last at Florida State (1/15/20)

41 vs. Notre Dame (2/11/20)

CAREE	R STAT	ISTICS														
Year	G-GS	Min-Avg.	FG-FGA	Pct.	3FG-3FGA	Pct.	FT-FTA	Pct.	Off-Def.	Reb-Avg.	PF-DQ	Ast	TO	Blk	Stl	Pts-Avg
2016-17	32-1	449-14.0	50-92	.543	3-11	.273	18-33	.545	28-54	82-2.6	75-2	6	13	39	8	121-3.8
2017-18	34-0	532-15.6	75-130	.577	0-0	.000	32-41	.780	31-70	101-3.0	74-1	5	26	16	15	182-5.4
2018-19	38-22	829-21.8	121-220	.550	5-17	.294	35-50	.700	56-112	168-4.4	81-0	12	34	63	17	282-7.4
2019-20	30-30	986-32.9	150-314	.478	20-56	.357	92-122	.754	48-155	203-6.8	59-2	18	64	38	23	412-13.7
TOTAL	134-53	2796-20.9	396-756	.524	28-84	.333	177-246	.720	163-391	554-4.1	289-5	41	137	156	63	997-7.4
CAREE	AREER ACC STATISTICS															
Year	G-GS	Min-Avg.	FG-FGA	Pct.	3FG-3FGA	Pct.	FT-FTA	Pct.	Off-Def.	Reb-Avg.	PF-DQ	Ast	то	Blk	Stl	Pts-Avg
2016-17	18-0	242-13.4	19-34	.559	0-4	.000	12-21	.571	12-27	39-2.2	42-1	5	8	18	5	50-2.8
2017-18	18-0	231-12.8	30-54	.556	0-0	.000	17-21	.810	7-32	39-2.2	34-0	4	13	8	8	77-4.3
2018-19	18-11	405-22.5	58-111	.523	2-6	.333	18-26	.692	31-51	82-4.6	39-0	5	17	37	6	136-7.6
2019-20	20-20	673-33.7	99-202	.490	10-31	.323	62-80	.775	34-100	134-6.7	46-2	15	46	27	12	270-13.5
TOTAL	74-31	1551-21.0	206-401	.514	12-41	.293	109-148	.736	84-210	294-4.0	161-3	29	84	90	31	533-7.2
CAREE	R ACC 1	TOURNAM	ENT STA	TISTI	CS											
Year	G-GS	Min-Avg.	FG-FGA	Pct.	3FG-3FGA	Pct.	FT-FTA	Pct.	Off-Def.	Reb-Avg.	PF-DQ	Ast	TO	Blk	Stl	Pts-Avg
2016-17	2-0	22-11.0	1-6	.167	0-0	.000	0-0	.000	1-1	2-1.0	5-0	0	0	1	0	2-1.0
2017-18	3-0	42-14.0	10-18	.556	0-0	.000	0-0	.000	5-6	11-3.7	9-0	0	1	0	1	20-6.7
2018-19	2-0	20-10.0	2-7	.286	0-0	.000	1-1	1.000	0-0	0-0.0	5-0	0	1	0	1	5-2.5
TOTAL	7-0	84-12.0	13-31	.419	0-0	.000	1-1	1.000	6-7	13-1.9	19-0	0	2	1	2	27-3.9



30 JAY HUFF

Forward • 7-1 • 243
Redshirt Junior
Durham, N.C. • Voyager Academy

Miami

2019-20 HIGHLIGHTS

- Has appeared in all 30 games, making 18 starts
- Averaging career-highs in points (8.5), rebounds (6.2) and blocks (2.0)
- Ranks fourth in the ACC in blocks per game (2.0)
- Has team-high four double-doubles
- Recorded multiple blocks in 16 contests
- Recorded first career double-double wth 11 points and career-high 12 rebounds at Syracuse (11/6/19)
- Scored 11 points with seven rebounds, two blocks and two steals vs. JMU (11/10/19)
- Had 13 points, six rebounds and matched career-high with five blocks against Columbia (11/16/19)
- Recorded first career start and played 32 minutes against Vermont (11/19/19)
- Had 16 points and added 10 rebounds for second career double-double vs. Syracuse (1/11/20)
- Scored 17 points with six blocks at Georgia Tech (1/18/20)
- Had a double-double with 10 points and 10 rebounds and four blocks vs. Clemson (2/5/20)
- Scored 14 points on a career-high three 3-pointers, had three blocks and eight rebounds vs. Boston College (2/19/20)
- Had a career-high 10 blocks vs. Duke (2/29/20), most at UVA since Ralph Sampson blocked 10 vs. Old Dominion on Dec. 29, 1979 and most by any player in ACC this season
- Scored the first 17 points of the game for UVA, matching a career-high, at Miami (3/4/20)

2019-2	n G	ΔΛ	ΛF	-R	V_(3Δ	N	1 F					
Opponent	GP-GS		3FG	FT	0-D		A		Blk	Stl	PF	Min	Pts
Syracuse	1-0	5-6	0-0	1-2	2-10	12	1	2	0	0	1	29	11
JMU	2-0	5-6	0-0	1-4	3-4	7	2	1	2	2	1	27	11
Columbia	3-0	6-10	1-1	0-0	4-2	6	2	1	5	2	0	19	13
Vermont	4-1	4-7	0-2	1-3	3-4	7	1	1	0	1	1	32	9
UMass	5-1	5-8	0-2	0-0	3-5	8	0	1	1	0	2	26	10
Arizona State	6-1	2-2	1-1	0-0	2-5	7	0	2	2	0	2	25	5
Maine	7-1	5-8	1-4	2-3	2-3	5	0	1	1	0	1	24	13
Purdue	8-2	3-8	2-6	3-4	1-3	4	1	1	1	0	4	24	11
North Carolina	9-3	0-4	0-1	0-0	2-3	5	0	0	0	0	2	14	0
Stony Brook	10-3	5-10	0-1	2-2	3-4	7	0	2	1	1	1	23	12
South Carolina	11-4	3-3	0-0	0-1	1-4	5	1	1	0	0	0	21	6
Navy	12-4	4-6	1-1	0-0	1-3	4	1	0	4	0	3	23	9
Virginia Tech	13-4	1-2	0-1	0-0	1-2	3	2	2	1	0	3	12	2
Boston College	14-4	2-6	0-1	1-2	1-1	2	0	0	0	1	5	18	5
Syracuse	15-5	7-12	0-0	2-7	8-2	10	0	4	2	0	4	41	16
Florida State	16-5	2-2	0-0	0-0	0-7	7	0	1	0	0	0	24	4
Georgia Tech	17-6	7-10	1-1	2-2	5-3	8	2	1	6	0	3	34	17
NC State	18-7	3-6	1-4	1-2	2-2	4	0	1	2	0	3	22	8
Wake Forest	19-8	1-1	1-1	0-0	2-2	4	0	2	1	0	5	13	3
Florida State	20-8	1-2	0-1	1-2	1-5	6	2	0	2	0	4	26	3
Clemson	21-9	4-8	0-2	2-4	2-8	10	0	0	4	0	3	35	10
Louisville	22-10	2-5	0-2	0-0	0-5	5	4	0	3	0	4	30	4
Notre Dame	23-11	3-5	2-3	0-1	1-8	9	0	1	2	1	3	30	8
North Carolina	24-12	1-4	0-0	0-0	2-2	4	2	1	1	0	4	20	2
Boston College	25-13	5-7	3-5	1-2	2-6	8	1	0	3	0	2	28	14
Pitt	26-14	1-4	1-3	2-2	0-5	5	1	2	3	0	3	17	5
Virginia Tech	27-15	1-2	0-0	0-0	0-2	2	0	2	2	0	1	13	2
Duke	28-16	7-9	0-1	1-2	1-8	9	0	0	10	2	4	29	15

29-17 7-16 3-7 0-0 2-7 9 1 1 0 1 2 37 17

30-18 3-5 1-2 4-5 0-5 5 0 1

CAREER HIGHS

Points 17, 2x - last at Miami (3/4/20) FGs 7, 4x - last at Miami (3/4/20) 3, 3x - last at Miami (3/4/20) 3FGs FTs 6 vs. Marshall (12/31/18) Rebounds 12 at Syracuse (11/6/19) **Assists** 4 at Louisville (2/8/20) 4 vs. Syracuse (1/11/20) Turnovers 10 vs. Duke (2/29/20) **Blocks** 3 vs. Pittsburgh (3/2/19) Steals Minutes 41 vs. Syracuse (1/11/20)

SEASON HIGHS

Points 17, 2x - last at Miami (3/4/20) FGs 7, 4x - last at Miami (3/4/20) 3, 3x - last at Miami (3/4/20) 3FGs FTs 4 vs. Louisville (3/7/20) Rebounds 12 at Syracuse (11/6/19) **Assists** 4 at Louisville (2/8/20) Turnovers 4 vs. Svracuse (1/11/20) 10 vs. Duke (2/29/20) **Blocks** Steals 2, 3x - last vs. Duke (2/29/20) Minutes 41 vs. Syracuse (1/11/20)

CAREE	R STAT	ISTICS														
Year	G-GS	Min-Avg.	FG-FGA	Pct.	3FG-3FGA	Pct.	FT-FTA	Pct.	Off-Def.	Reb-Avg.	PF-DQ	Ast	TO	Blk	Stl	Pts-Avg
2017-18	12-0	106-8.8	17-25	.680	2-7	.286	5-8	.625	6-17	23-1.92	14-1	4	4	14	1	41-3.4
2018-19	34-0	318-9.4	58-96	.604	14-31	.452	20-30	.667	19-54	73-2.1	50-0	8	17	25	8	150-4.4
2019-20	30-18	748-24.9	105-184	.571	19-53	.358	27-50	.540	57-129	186-6.2	72-2	24	32	61	11	256-8.5
TOTAL	76-18	1172-15.4	180-305	.590	35-91	.385	52-88	.591	82-200	282-3.7	136-3	36	53	100	20	447-5.9
CAREE	CAREER ACC STATISTICS															
Year	G-GS	Min-Avg.	FG-FGA	Pct.	3FG-3FGA	Pct.	FT-FTA	Pct.	Off-Def.	Reb-Avg.	PF-DQ	Ast	то	Blk	Stl	Pts-Avg
2017-18	4-0	13-3.3	1-2	.500	0-0	.000	2-3	.667	1-1	2-0.5	3-0	1	0	3	0	4-1.0
2018-19	18-0	199-11.1	39-61	.639	9-17	.529	10-15	.667	9-37	46-2.6	31-0	5	11	16	6	97-5.4
2019-20	20-15	504-25.2	63-116	.543	13-35	.371	18-33	.545	34-93	127-6.4	57-2	16	21	44	5	157-7.9
TOTAL	42-15	717-17.1	103-179	.575	22-52	.423	30-51	.588	44-131	175-4.2	91-2	22	32	63	11	258-6.1
CAREEI	CAREER ACC TOURNAMENT STATISTICS															
Year	G-GS	Min-Avg.	FG-FGA	Pct.	3FG-3FGA	Pct.	FT-FTA	Pct.	Off-Def.	Reb-Avg.	PF-DQ	Ast	TO	Blk	Stl	Pts-Avg
2018-19	2-0	15-7.5	1-4	.250	1-3	.333	1-2	.500	0-0	0-0.0	4-0	0	1	0	0	4-2.0
TOTAL	2-0	15-7.5	1-4	.250	1-3	.333	1-2	.500	0-0	0-0.0	4-0	0	1	0	0	4-2.0



53 TOMAS WOLDETENSAE

Guard • 6-5 • 196
Junior
Bologna, Italy • Indian Hills Community College

2019-20 HIGHLIGHTS

- Appeared in 29 games with 22 starts, missing one game with an injury
- Averaging 6.6 points per game
- Leads team with 52 3-pointers
- The 3rd Virginia player in the last 20 seasons to have multiple games with at least seven made 3-pt FG, joining Curtis Staples (8 such games) and Kyle Guy (3)
- Made UVA debut at Syracuse (11/6/19)
- Scored first career points at UVA, finishing with five, and had six rebounds against Columbia (11/16/19)
- Co-led the team with six rebounds and recorded his first assist against Vermont (11/19/19)
- Scored 11 points with three 3-pointers against North Carolina (12/8/19)
- Had nine points, going 3-for-4 beyond the arc, and had season-high three assists at Florida State (1/15/20)
- Scored nine points after hitting 3 3-pointers and had three steals at Georgia Tech (1/18/20)
- Hit seven 3-pointers en route to 21 points to lead team at Wake Forest (1/26/20)
- Went 10-for-13 from the field with seven 3-pointers for a career-high 27 points at Louisville (2/8/20)
- Led team with 18 points and hit the game-winning 3-pointer at North Carolina (2/15/20)
- Scored 14 points, going 4-for-8 beyond the arc, vs. Boston College (2/19/20)
- Recorded career-high four steals vs. Louisville (3/7/20)

558-27.9

51-143

.357

TOTAL

2019-20 GAME-BY-GAME GP-GS FG 3FG FT O-D Reb A TO Blk Stl PF Min Pts **Opponent** Syracuse 1-1 0-4 0-3 0-0 0-0 0 0 2 0 0 1 13 0 JMU Columbia 2-2 2-7 1-2 0-0 0-6 6 0 0 0 1 3 33 Vermont 1-7 0-6 0-0 1-5 6 3 **UMass** 4-4 3-7 1-3 2-2 0-3 0 1 Arizona State 5-5 0-2 0-1 0-0 0-0 0 0 2 Maine 6-6 1-5 1-4 0-0 0-3 Purdue 0-2 0-2 0-0 0-2 0 North Carolina 8-7 3-7 3-4 2-2 0-3 3 1 1 Stony Brook 9-7 3-4 2-3 0-0 0-0 0 1 0 1 0 3 South Carolina 1-4 0-0 0-0 0 11-8 3-5 2-4 0-0 0-1 1 1 1 Navy Virginia Tech 12-8 1-3 1-3 0-0 0-1 1 0 1 Boston College 13-8 0-2 0-2 0-0 0-0 0 0 1 Syracuse 14-8 2-9 2-9 0-0 2-1 3 0 0 Florida State 15-8 3-5 3-4 0-0 0-4 4 3 1 16-9 3-8 3-7 0-0 0-2 Georgia Tech 17-10 0-3 0-1 0-0 0-2 2 NC State Wake Forest 18-11 7-15 7-14 0-0 0-6 6 1 1 Florida State 19-12 2-4 2-4 2-2 0-1 1 3 4 0 0 3 Clemson 20-13 1-6 1-6 0-0 0-1 21-1410-137-10 0-0 0-0 0 1 Louisville Notre Dame 22-15 2-9 1-8 0-0 1-4 5 3 3 23-16 6-12 6-10 0-0 0-2 North Carolina 0 0 Boston College 24-17 5-10 4-8 0-0 0-3 3 2 1 Pitt 25-18 4-10 2-7 0-0 0-0 0 0 0 Virginia Tech 26-19 1-8 1-6 2-2 0-3 3 4 3 0 0 4 Duke 27-20 0-5 0-2 0-1 0-3 28-21 0-3 0-2 0-0 1-1 2 2 0 1 1 0 36 0 Miami Louisville 29-22 1-7 1-5 0-0 0-1 1 0 1 0 4 2 32 3

CAREER/SEASON HIGHS

Points 27 at Louisville (2/8/20) FGs 10 at Louisville (2/8/20) 3FGs 7, 2x - last at Louisville (2/8/20) FTs 2, 3x - last vs. Florida State (1/28/20) 6, 3x - last at Wake Forest (1/26/20) Rebounds Assists 3, 3x - last vs. Notre Dame (2/11/20) Turnovers 4 vs. Florida State (1/28/20) **Blocks** 1, 5x - last at Pitt (2/22/20) 4 vs. Louisville (3/7/20) Steals Minutes 43 at Wake Forest (1/26/20)

152-7.6

CAREE	CAREER STATISTICS															
Year	G-GS	Min-Avg.	FG-FGA	Pct.	3FG-3FGA	Pct.	FT-FTA	Pct.	Off-Def.	Reb-Avg.	PF-DQ	Ast	TO	Blk	Stl	Pts-Avg
2019-20	29-22	785-27.1	65-187	.348	52-144	.361	8-9	.889	5-58	63-2.2	52-0	33	30	8	23	190-6.6
TOTAL	29-22	785-27.1	65-187	.348	52-144	.361	8-9	.889	5-58	63-2.2	52-0	33	30	8	23	190-6.6
CAREE	R ACC S	STATISTICS	5													
Year	G-GS	Min-Avg.	FG-FGA	Pct.	3FG-3FGA	Pct.	FT-FTA	Pct.	Off-Def.	Reb-Avg.	PF-DQ	Ast	TO	Blk	Stl	Pts-Avg
2019-20	20-15	558-27.9	51-143	.357	44-115	.383	6-7	.857	4-38	42-2.1	38-0	26	23	6	17	152-7.6

.857

4-38

42-2.1



JAYDEN NIXON

Guard • 6-3 • 192 **Sophomore** Charlottesville, Va. • Choate Rosemary Hall (Conn.)

2019-20 HIGHLIGHTS

- Scored two points vs. JMU (11/10/19)
- Played career-high 10 minutes against Maine (11/27/19)

Opponent	GP-GS	FG	3FG	FT	0-D	Reb	A	TO	Blk	Stl	PF	Min	Pt
Syracuse	DNP												
JMU	1-0	1-2	0-1	0-0	1-0	1	0	0	0	0	1	4	2
Columbia	2-0	0-0	0-0	0-0	0-0	0	0	0	0	0	0	1	0
Vermont	DNP												
UMass	DNP												
Arizona State	DNP												
Maine	3-0	0-0	0-0	0-0	0-1	1	0	1	0	0	0	10	0
Purdue	4-0	0-0	0-0	0-0	0-1	1	0	1	0	0	0	1	0
North Carolina	DNP												
Stony Brook	DNP												
South Carolina	DNP												
Navy	DNP												
Virginia Tech	5-0	0-0	0-0	0-0	0-0	0	0	0	0	0	0	2	0
Boston College	DNP												
Syracuse	DNP												
Florida State	DNP												
Georgia Tech	DNP												
NC State	DNP												
Wake Forest	DNP												
Florida State	DNP												
Clemson	DNP												
Louisville	DNP												
Notre Dame	DNP												
North Carolina	DNP												
Boston College	DNP												
Pitt	DNP												
Virginia Tech	DNP												
Duke	DNP												
Miami	DNP												
Louisville	DNP												

CAREER HIGH

Points 2, 3x - last at Syracuse (3/4/19) FGs 1, 3x - last at Syracuse (3/4/19)

3FGs

FTs 1, 2x - last vs. Morgan State (12/3/18) 3, 2x - last vs. William and Marv Rebounds

(12/22/18)

1 vs. Pittsburgh (3/2/19) Assists 2 vs. Marshall (1/31/18) Turnovers 1, 2x - last at Syracuse (3/4/19) Blocks 1, 2x - last vs. Pittsburgh (3/2/19) Steals

10 vs. Maine (11/27/19) Minutes

SEASON HIGHS

Points 2 vs. JMU (11/10/19) FGs 1 vs. JMU (11/10/19)

3FGs FTs

Rebounds 1, 3x - last at Purdue (12/4/19)

Assists

Turnovers 1, 2x - last at Purdue (12/4/19)

Blocks Steals

Minutes 10 vs. Maine (11/27/19)



CHASE COLEMAN

Guard • 5-9 • 154 **Freshman** Norfolk, Va. • Maury

2019-20 HIGHLIGHTS

- Made collegiate debut vs. JMU (11/10/19)
- Scored first career points, finishing with two and one steal against Columbia (11/16/19)
- Grabbed career-high two rebounds with a steal against UMass (11/23/19)
- Hit first collegiate 3-pointer for a career-high three points against Arizona State (11/24/19)
- Played career-high 11 minutes and scored two points against Maine (11/27/19)
- Played career-high 12 minutes and scored two points at Purdue (12/4/19)
- · Matched career-high in points, field goals, three-point field goals, assists, and steals against Virginia Tech (1/4/20)

2019-20 GAME-BY-GAME GP-GS FG 3FG FT O-D Reb A TO Blk Stl PF Min Pts **Opponent** Syracuse JMU Columbia 3-0 0-0 0-0 0-0 0-0 Vermont 0-0 0-0 0-0 0-2 **UMass** Arizona State 1-3 1-2 0-0 0-1 Maine 1-2 0-0 0-0 0-0 North Carolina South Carolina DNP 0-0 0-0 0-0 0-0 0 Virginia Tech Boston College Syracuse Florida State 12-0 0-1 0-1 0-0 0-1 Georgia Tech NC State Wake Forest 13-0 0-1 0-0 0-0 0-1 14-0 0-2 0-1 0-0 0-1 15-0 0-1 0-0 0-0 0-1 Florida State Clemson 12-0 0-0 0-0 0-0 0-0 Notre Dame 13-0 0-0 0-0 0-0 0-0 0 0 1 0 0 0 North Carolina **Boston College** Virginia Tech DNP Miami DNP Louisville DNP

CAREER HIGHS/SEASON HIGHS

Points 3, 2x - last vs. Virginia Tech (1/4/20) FGs 1, 5x - last vs. Virginia Tech (1/4/20) 3FGs 1, 2x - last vs. Virginia Tech (1/4/20)

FTs

Rebounds 2 vs. UMass (11/23/19)

Assists 1, 2x - last vs. Virginia Tech (1/4/20) Turnovers 2 vs. Florida State (1/28/20)

Blocks

1, 4x - last vs. Virginia Tech (1/4/20) Steals

Minutes 12 at Purdue (12/4/19)



21 KADIN SHEDRICK

Forward • 6-11 • 214 Freshman Raleigh, N.C. • Holly Springs

2019-20 HIGHLIGHTS

2019-20 GAME-BY-GAME Opponent GP-GS FG 3FG FT O-D Reb A TO Blk Stl PF Min Pts Syracuse DNP Columbia DNP Vermont UMass DNP Arizona State DNP DNP North Carolina DNP Stony Brook DNP South Carolina Virginia Tech DNP Boston College DNP Syracuse Florida State DNP DNP DNP Georgia Tech Wake Forest DNP Florida State DNP DNP Louisville DNP Notre Dame North Carolina Boston College DNP Virginia Tech DNP Duke DNP DNP Miami DNP Louisville

CAREER/SEASON HIGHS

FGs	-
3FGs	-
FTs	-
Rebounds	-
Assists	-
Turnovers	-
Blocks	-
Steals	-
Minutes	-

Points



24 AUSTIN KATSTRA

Forward • 6-6 • 227 Junior Charlottesville, Va. • Albemarle

2019-20 HIGHLIGHTS

 \bullet Had career-high five rebounds vs. JMU (11/10/19)

2019-2	0	G	ΑI	NE:	-B	Y-GA	N	1E				
Onnonont	CD.	cc.	EG	356	ET	O-D Dob	Λ	TΛ	DIP C+I	DE	Min	Dŧ

Opponent	GP-GS	FG	3FG	Н	O-D	Keb	Α	10	RIK	Sti	Ρŀ	Min	Pt
Syracuse	DNP												
JMU	1-0	0-2	0-0	0-0	0-5	5	0	0	0	0	0	3	0
Columbia	DNP												
Vermont	DNP												
UMass	DNP												
Arizona State	DNP												
Maine	DNP												
Purdue	DNP												
North Carolina	DNP												
Stony Brook	DNP												
South Carolina	DNP												
Navy	DNP												
Virginia Tech	DNP												
Boston College	DNP												
Syracuse	DNP												
Florida State	DNP												
Georgia Tech	DNP												
NC State	DNP												
Wake Forest	DNP												
Florida State	DNP												
Clemson	DNP												
Louisville	DNP												
Notre Dame	DNP												
North Carolina	DNP												
Boston College	DNP												
Pitt	DNP												
Virginia Tech	DNP												
Duke	DNP												
Miami	DNP												
Louisville	DNP												

CAREER

Points	3 vs. UNCG (11/10/17)
FGs	1, 4x last vs. Clemson (1/23/18)
3FGs	1 vs. Austin Peay (11/13/17)
FTs	1 vs. Hampton (12/22/17)
Rebounds	5 vs. JMU (11/10/19)
A	

Assists -

Turnovers 1 vs. Savannah State (12/19/17)

Blocks

Steals 1 vs. Austin Peay (11/13/17)

Minutes 4, 2x last vs. Savannah State (12/19/17)

SEASON HIGHS

Points	3 vs. UNCG (11/10/17)
FGs	1, 4x last vs. Clemson (1/23/18)
3FGs	1 vs. Austin Peay (11/13/17)
FTs	1 vs. Hampton (12/22/17)
Rebounds	5 vs. JMU (11/10/19)

Assists -

Turnovers 1 vs. Savannah State (12/19/17)

Blocks -

Steals 1 vs. Austin Peay (11/13/17)

Minutes 4, 2x last vs. Savannah State (12/19/17)



2019-20 Virginia Basketball Virginia Combined Team Statistics (as of Mar 09, 2020) All games



RECORD: ALL GAMES							ERA	LL		OME			WAY	,		NEU		۸L	_				
							23-7			14-3			7-4				-0						
		NFERE					15-5			8-2			7-3				-0						
	NON	N-CON	FEREI	NCE			8-2			6-1			0-1			2	-0						
						Total		3-Poir	nt	F-Thro	W		Rebou	ınds									
##	Player	gp-			avg	fg-fga	fg%	3fg-fga	3fg%	ft-fta	ft%	off	def	tot	avg	pf	dq	а	to	blk		pts	avg
25	Mamadi Diakite	30-	30 9	36 3	32.9	150-314	.478	20-56	.357	92-122	.754	48	155	203	6.8	59	2	18	64	38	23	412	13.7
00	Kihei Clark	30-	30 11	14 3	37.1	105-280	.375	36-96	.375	78-89	.876	11	114	125	4.2	54	0	176	105	3	37	324	10.8
02	Braxton Key	27-	25 90	07 3	3.6	101-232	.435	12-65	.185	52-89	.584	45	154	199	7.4	42	0	49	48	16	31	266	9.9
30	Jay Huff	30-	18 7	48 2	24.9	105-184	.571	19-53	.358	27-50	.540	57	129	186	6.2	72	2	24	32	61	11	256	8.5
53	Tomas Woldetensae	29-	22 7	35 2	27.1	65-187	.348	52-144	.361	8-9	.889	5	58	63	2.2	52	0	33	30	8	23	190	6.6
13	Casey Morsell	30-	13 6	54 2	21.8	46-166	.277	15-85	.176	12-14	.857	8	43	51	1.7	49	0	22	26	5	18	119	4.0
23	Kody Stattmann	24-	10 5	14 2	21.4	33-98	.337	14-52	.269	6-9	.667	10	48	58	2.4	24	0	16	21	10	9	86	3.6
11	Grant Kersey	1-	0	2	2.0	1-1	1.000	0-0	.000	0-0	.000	1	0	1	1.0	0	0	0	0	0	0	2	2.0
22	Francisco Caffaro	20-	-2 1	52	7.6	9-17	.529	0-0	.000	10-15	.667	10	14	24	1.2	24	0	0	9	5	2	28	1.4
04	Justin McKoy	14-	-0 10	03	7.4	5-13	.385	0-0	.000	4-6	.667	5	10	15	1.1	11	0	1	3	1	1	14	1.0
12	Chase Coleman	17-	-0	37	5.1	5-18	.278	2-8	.250	0-0	.000	0	8	8	0.5	9	0	4	7	0	5	12	0.7
05	Jayden Nixon	5-	0	18	3.6	1-2	.500	0-1	.000	0-0	.000	1	1	2	0.4	1	0	0	2	0	0	2	0.4
24	Austin Katstra	1-	0	3	3.0	0-2	.000	0-0	.000	0-0	.000	0	5	5	5.0	0	0	0	0	0	0	0	0.0
01	Matt Palumbo	1-	0	2	2.0	0-1	.000	0-1	.000	0-0	.000	0	0	0	0.0	0	0	0	0	0	0	0	0.0
	Team											42	43	85					21				
	Total	30) 60	75		626-1515	.413	170-561	.303	289-403	.717	243			34.2	397	4	343	368	147	160	1711	57.0
	Opponents	30		75		573-1553		194-663		231-336	.688				30.5		-		353				52.4
	TEAM STATISTICS			V		OP			_	Date	0	ppone	ent							Scor	e_		Att.
	CORING			171		157				11/06/19		Syrac						W		48-3			518
	oints per game			57. +4.		52.	.4			11/10/19		AMES		SON				W		65-3			524
	Scoring margin ELD GOALS-ATT		626	.+4. 151-		573-155	-			11/16/19		OLUN ERMC						W		60-4 61-5			736 913
	ield goal pct		020	.41		.36				11/19/19 11/23/19		ERIVIC Mass		eatte				W		58-4			913 862
	POINT FG-ATT		17	0-56		194-66				11/24/19		Arizo						W		48-4			822
3	-point FG pct			.30)3	.29	3			11/27/19		AINE	01					W		46-2			109
	-pt FG made per gam	е		5.		6.				12/04/19		Purdu	ue					L		40-6			804
	REE THROWS-ATT		28	9-40		231-33				12/08/19	N	ORTH	I CAR	OLINA	4			W		56-4		14	629
	ree throw pct			.71		.68				12/18/19		TONY						W		56-4			665
	-Throws made per ga EBOUNDS	me		9. 102		7. 91				12/22/19		HTUC	CAR	OLINA	١			L		59-7			409
	Rebounds per game			34.		30.				12/29/19 01/04/20		AVY RGIN	IA TE	СП				W		65-5 65-3			399 629
	Rebounding margin			+3.		30.	-			01/04/20		Bosto						W L		53-6			781
	SSISTS			34		27	1			01/01/20		YRAC		icyc				Lo		55-6			133
	ssists per game			11.		9.				01/15/20		Floric						L		50-5			725
	JRNOVERS			36		35			*	01/18/20	at	Geor	gia Te	ch				W		63-5	8	7	314
	urnovers per game			12.		11.	.8			01/20/20		C STA						L		51-5			163
	urnover margin			-0.		0	-			01/26/20		Wake						Wo		65-6			752
	ssist/turnover ratio EALS			0. 16		0. 19				01/28/20		ORIC						W		61-5			869
	Steals per game			5.		6.				02/05/20 02/08/20		LEMS Louis						W		51-4 73-8			580 250
	OCKS			14			32			02/06/20		OTRE		F				L Wo		50-4			230 696
	Blocks per game			4.		2.				02/11/20		North						W		64-6			308
	TENDANČE		2	3953		14786				02/19/20		OTC			E			W		78-6			819
H	Home games-Avg/Game 17-14090 11-12198			02/22/20		Pittsb						W		59-5			133						
Ν	Neutral site-Avg/Game - 2-6842				02/26/20	at	Virgir		ch				W		56-5			275					
Coord by Davieda 1st 2nd OT Tatala						02/29/20		UKE						W		52-5			629				
	Score by Periods 1st 2nd OT Totals Virginia 812 875 24 1711					03/04/20		Miam						W		46-4			318				
	ponents		808	29		571			*	03/07/20	L(DUISV	/ILLE					W		57-5	4	14	629

^{* =} Conference game & = Air Force Reserve Tip-Off Tournament



2019-20 Virginia Basketball Virginia Combined Team Statistics (as of Mar 09, 2020) Conference games



RECORD:	OVERALL	HOME	AWAY	NEUTRAL
ALL GAMES	15-5	8-2	7-3	0-0
CONFERENCE	15-5	8-2	7-3	0-0
NON-CONFERENCE	0-0	0-0	0-0	0-0

					Total		3-Poir	nt	F-Thro	w		Rebou	ınds									
##	Player	gp-gs	min	avg	fg-fga	fg%	3fg-fga	3fg%	ft-fta	ft%	off	def	tot	avg	pf	dq	а	to	blk	stl	pts	avg
25	Mamadi Diakite	20-20	673	33.7	99-202	.490	10-31	.323	62-80	.775	34	100	134	6.7	46	2	15	46	27	12	270	13.5
00	Kihei Clark	20-20	764	38.2	74-199	.372	22-63	.349	62-72	.861	7	77	84	4.2	36	0	118	74	0	30	232	11.6
02	Braxton Key	19-19	669	35.2	71-176	.403	7-48	.146	39-68	.574	29	117	146	7.7	30	0	37	34	11	20	188	9.9
30	Jay Huff	20-15	504	25.2	63-116	.543	13-35	.371	18-33	.545	34	93	127	6.4	57	2	16	21	44	5	157	7.9
53	Tomas Woldetensae	20-15	558	27.9	51-143	.357	44-115	.383	6-7	.857	4	38	42	2.1	38	0	26	23	6	17	152	7.6
23	Kody Stattmann	18-5	359	19.9	24-66	.364	11-34	.324	1-2	.500	7	36	43	2.4	14	0	13	13	5	5	60	3.3
13	Casey Morsell	20-6	366	18.3	25-86	.291	9-42	.214	3-3	1.000	5	24	29	1.5	29	0	10	12	4	11	62	3.1
22	Francisco Caffaro	14-0	105	7.5	8-14	.571	0-0	.000	9-13	.692	6	12	18	1.3	17	0	0	4	4	0	25	1.8
04	Justin McKoy	6-0	39	6.5	0-1	.000	0-0	.000	4-6	.667	4	3	7	1.2	6	0	1	1	0	1	4	0.7
12	Chase Coleman	9-0	36	4.0	1-8	.125	1-5	.200	0-0	.000	0	5	5	0.6	4	0	3	5	0	2	3	0.3
05	Jayden Nixon	1-0	2	2.0	0-0	.000	0-0	.000	0-0	.000	0	0	0	0.0	0	0	0	0	0	0	0	0.0
	Team										29	30	59					16				
	Total	20	4075		416-1011	.411	117-373	.314	204-284	.718	159	535	694	34.7	277	4	239	249	101	103	1153	57.7
	Opponents	20	4075		398-1061	.375	122-423	.288	166-245	.678	161	460	621	31.1	286	-	190	214	62	129	1084	54.2

TEAM STATISTICS	VA	OPP
SCORING	1153	1084
Points per game	57.7	54.2
Scoring margin	+3.5	-
FIELD GOALS-ATT	416-1011	398-1061
Field goal pct	.411	.375
3 POINT FG-ATT	117-373	122-423
3-point FG pct	.314	.288
3-pt FG made per game	5.9	6.1
FREE THROWS-ATT	204-284	166-245
Free throw pct	.718	.678
F-Throws made per game	10.2	8.3
REBOUNDS	694	621
Rebounds per game	34.7	31.1
Rebounding margin	+3.7	-
ASSISTS	239	190
Assists per game	12.0	9.5
TURNOVERS	249	214
Turnovers per game	12.5	10.7
Turnover margin	-1.7	-
Assist/turnover ratio	1.0	0.9
STEALS	103	129
Steals per game	5.2	6.5
BLOCKS	101	62
Blocks per game	5.1	3.1
ATTENDANČE	141776	119374
Home games-Avg/Game	10-14178	10-11937
Neutral site-Avg/Game	-	0-0
•		

Score by Periods	1st	2nd	OT	Totals
Virginia	541	588	24	1153
Opponents	502	553	29	1084

	Date	Opponent		Score	Att.
*	11/06/19	at Syracuse	W	48-34	22518
*	12/08/19	NORTH CAROLINA	W	56-47	14629
*	01/04/20	VIRGINIA TECH	W	65-39	14629
*	01/07/20	at Boston College	L	53-60	5781
*	01/11/20	SYRACUSE	Lot	55-63	14133
*	01/15/20	at Florida St.	L	50-54	10725
*	01/18/20	at Georgia Tech	W	63-58	7314
*	01/20/20	NC STATE	L	51-53	14163
*	01/26/20	at Wake Forest	Wot	65-63	7752
*	01/28/20	FLORIDA ST.	W	61-56	13869
*	02/05/20	CLEMSON	W	51-44	13580
*	02/08/20	at Louisville	L	73-80	19250
*	02/11/20	NOTRE DAME	Wot	50-49	13696
*	02/15/20	at North Carolina	W	64-62	21308
*	02/19/20	BOSTON COLLEGE	W	78-65	13819
*	02/22/20	at Pittsburgh	W	59-56	10133
*	02/26/20	at Virginia Tech	W	56-53	9275
*	02/29/20	DUKE	W	52-50	14629
*	03/04/20	at Miami	W	46-44	5318
*	03/07/20	LOUISVILLE	W	57-54	14629

^{* =} Conference game & = Air Force Reserve Tip-Off Tournament



2019-20 Virginia Basketball Virginia Team Game-by-Game Comparison (as of Mar 09, 2020) All games



Opponent	1st	2nd	Score	Mar	Total FG	FG Pct	3-Pointers	3FG Pct	Free Throws	FT Pct	Rebo	unds	Assist	T/Over	Block	Steal	Fouls
Syracuse	25/19	23/15	48-34	+14	20-49/13-55	.408/.236	4-25/5-29	.160/.172	4-6/3-7	.667/.429	47/28	+19	14/7	16/9	4/3	4/5	7/12
JAMES MADISON	31/23	34/11	65-34	+31	26-68/12-53	.382/.226	4-25/8-31	.160/.258	9-14/2-6	.643/.333	50/36	+14	11/6	10/19	6/1	8/3	10/11
COLUMBIA	31/17	29/25	60-42	+18	24-59/16-56	.407/.286	5-15/6-21	.333/.286	7-14/4-6	.500/.667	42/36	+6	10/7	9/14	9/4	8/4	9/13
VERMONT	24/18	37/37	61-55	+6	23-49/20-52	.469/.385	8-23/12-34	.348/.353	7-11/3-3	.636/1000	30/29	+1	11/12	10/13	3/1	4/5	12/16
Massachusetts	29/24	29/22	58-46	+12	22-52/15-50	.423/.300	2-14/5-26	.143/.192	12-14/11-13	.857/.846	40/26	+14	9/4	11/11	1/0	7/5	14/14
Arizona St.	26/21	22/24	48-45	+3	18-49/17-42	.367/.405	5-16/5-19	.313/.263	7-7/6-10	1000/.600	31/26	+5	6/7	13/15	5/2	4/8	13/13
MAINE	24/14	22/12	46-26	+20	17-44/8-43	.386/.186	6-18/5-26	.333/.192	6-7/5-5	.857/1000	27/32	(5)	7/7	13/21	3/2	9/5	10/13
Purdue	17/32	23/37	40-69	(29)	16-43/24-53	.372/.453	4-24/13-25	.167/.520	4-8/8-12	.500/.667	26/31	(5)	8/13	16/7	4/1	3/12	14/10
NORTH CAROLINA	24/18	32/29	56-47	+9	16-49/17-46	.327/.370	6-17/1-14	.353/.071	18-25/12-22	.720/.545	37/32	+5	9/6	13/12	3/3	8/6	18/14
STONY BROOK	28/21	28/23	56-44	+12	21-52/17-45	.404/.378	5-16/5-21	.313/.238	9-12/5-8	.750/.625	31/29	+2	11/5	10/17	4/7	4/8	8/9
SOUTH CAROLINA	24/33	35/37	59-70	(11)	18-41/27-49	.439/.551	6-18/6-17	.333/.353	17-22/10-14	.773/.714	26/24	+2	13/10	19/13	4/2	6/14	16/20
NAVY	37/29	28/27	65-56	+9	25-47/19-49	.532/.388	8-19/7-20	.421/.350	7-10/11-14	.700/.786	28/26	+2	18/10	8/9	7/0	4/6	14/12
VIRGINIA TECH	30/17	35/22	65-39	+26	25-54/13-48	.463/.271	7-21/4-25	.333/.160	8-10/9-11	.800/.818	38/25	+13	14/6	11/13	2/0	6/7	11/12
Boston College	26/30	27/30	53-60	(7)	17-52/21-47	.327/.447	3-16/4-17	.188/.235	16-20/14-23	.800/.609	33/31	+2	10/7	10/10	3/3	7/8	18/17
SYRACUSE	20/24	23/19	55-63	(8)	21-67/20-61	.313/.328	7-31/12-30	.226/.400	6-11/11-15	.545/.733	47/44	+3	15/11	15/12	3/2	6/7	18/17
Florida St.	24/31	26/23	50-54	(4)	21-46/20-54	.457/.370	3-15/8-22	.200/.364	5-8/6-8	.625/.750	29/31	(2)	10/11	18/16	2/5	6/10	12/10
Georgia Tech	33/25	30/33	63-58	+5	25-53/25-50	.472/.500	5-16/5-14	.313/.357	8-16/3-9	.500/.333	30/31	(1)	17/16	12/18	9/1	8/9	13/19
NC STATE	26/28	25/25	51-53	(2)	18-50/20-51	.360/.392	3-12/5-16	.250/.313	12-15/8-14	.800/.571	40/30	+10	8/9	10/6	6/2	3/7	17/17
Wake Forest	28/35	28/21	65-63	+2	23-63/17-54	.365/.315	8-30/8-19	.267/.421	11-19/21-24	.579/.875	42/39	+3	12/8	14/15	3/2	8/8	19/17
FLORIDA ST.	27/28	34/28	61-56	+5	18-41/21-54	.439/.389	5-12/7-20	.417/.350	20-23/7-11	.870/.636	36/23	+13	11/9	17/7	4/5	1/9	15/20
CLEMSON	26/14	25/30	51-44	+7	17-46/17-52	.370/.327	7-20/6-28	.350/.214	10-17/4-7	.588/.571	35/34	+1	13/8	8/9	7/2	5/5	11/16
Louisville	30/44	43/36	73-80	(7)	26-49/25-49	.531/.510	11-22/9-22	.500/.409	10-14/21-24	.714/.875	19/31	(12)	14/9	7/5	5/1	3/3	20/11
NOTRE DAME	22/26	25/21	50-49	+1	19-51/20-60	.373/.333	5-20/6-26	.250/.231	7-11/3-7	.636/.429	41/34	+7	8/11	13/8	5/3	4/8	12/14
North Carolina	28/28	36/34	64-62	+2	24-54/25-50	.444/.500	9-21/3-10	.429/.300	7-8/9-14	.875/.643	26/32	(6)	14/14	12/15	4/4	8/6	15/11
BOSTON COLLEGE	35/23	43/42	78-65	+13	26-45/28-61	.578/.459	10-17/8-22	.588/.364	16-22/1-2	.727/.500	26/27	(1)	17/10	9/8	9/1	4/3	11/14
Pittsburgh	31/29	28/27	59-56	+3	21-48/22-57	.438/.386	6-18/3-15	.333/.200	11-13/9-14	.846/.643	33/32	+1	11/14	16/10	6/5	2/8	14/13
Virginia Tech	26/11	30/42	56-53	+3	21-49/19-51	.429/.373	6-21/9-27	.286/.333	8-10/6-7	.800/.857	34/23	+11	14/10	11/7	5/5	2/4	12/10
DUKE	25/25	27/25	52-50	+2	21-50/18-59	.420/.305	3-10/4-17	.300/.235	7-10/10-15	.700/.667	38/33	+5	9/4	15/10	13/7	6/8	16/18
Miami	24/23	22/21	46-44	+2	18-49/18-51	.367/.353	5-15/6-25	.333/.240	5-6/2-2	.833/1000	33/30	+3	10/6	13/12	3/5	5/5	11/9
LOUISVILLE	31/24	26/30	57-54	+3	19-46/19-51	.413/.373	4-14/9-25	.286/.360	15-20/7-9	.750/.778	30/31	(1)	9/14	9/12	5/3	7/3	7/15

Note: Game totals are displayed in the format TEAM/OPPONENT for each category

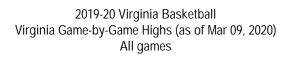


2019-20 Virginia Basketball Virginia Game-by-Game Highs (as of Mar 09, 2020) All games



Opponent	Date	Score	Points	Rebounds	Assists	Steals	Blocked shots
at Syracuse	11/06/19	48-34	12-Mamadi Diakite	12-Jay Huff	7-Kihei Clark	2-Braxton Key	2-Mamadi Diakite
JAMES MADISON	11/10/19	65-34	19-Mamadi Diakite	13-Mamadi Diakite	6-Kihei Clark	2-Jay Huff Kihei Clark Kody Stattmann	2-Mamadi Diakite Jay Huff
COLUMBIA	11/16/19	60-42	13-Mamadi Diakite Jay Huff	9-Braxton Key	5-Kihei Clark	2-Jay Huff	5-Jay Huff
VERMONT	11/19/19	61-55	19-Mamadi Diakite	7-Jay Huff	4-Braxton Key Kihei Clark	2-Tomas Woldetensa	1-Justin McKoy Kihei Clark Braxton Key
vs Massachusetts	11/23/19	58-46	16-Braxton Key	8-Mamadi Diakite Jay Huff	6-Kihei Clark	3-Braxton Key	1-Jay Huff
vs Arizona St.	11/24/19	48-45	19-Casey Morsell	8-Braxton Key	2-Braxton Key Kihei Clark	2-Casey Morsell	2-Mamadi Diakite Jay Huff
MAINE	11/27/19	46-26	15-Mamadi Diakite	7-Mamadi Diakite	5-Kihei Clark	3-Kihei Clark	1-Mamadi Diakite Jay Huff Francisco Caffaro
at Purdue	12/04/19	40-69	11-Jay Huff	5-Mamadi Diakite Kihei Clark	4-Kihei Clark	1-Kihei Clark Chase Coleman Mamadi Diakite	1-Mamadi Diakite Jay Huff Kody Stattmann Kihei Clark
NORTH CAROLINA	12/08/19	56-47	12-Mamadi Diakite	7-Francisco Caffaro	6-Kihei Clark	3-Kihei Clark	1-Francisco Caffaro Mamadi Diakite Kody Stattmann
STONY BROOK	12/18/19	56-44	14-Kihei Clark	7-Jay Huff	6-Kihei Clark	2-Casey Morsell	2-Mamadi Diakite
SOUTH CAROLINA	12/22/19	59-70	21-Mamadi Diakite	5-Mamadi Diakite Braxton Key Kihei Clark	7-Kihei Clark	2-Braxton Key Mamadi Diakite	2-Braxton Key Mamadi Diakite
NAVY	12/29/19	65-56	15-Braxton Key	8-Mamadi Diakite	13-Kihei Clark	3-Braxton Key	4-Jay Huff
VIRGINIA TECH	01/04/20	65-39	18-Braxton Key Kihei Clark	10-Mamadi Diakite Braxton Key	6-Kihei Clark	2-Braxton Key	1-Jay Huff Braxton Key
at Boston College	01/07/20	53-60	16-Braxton Key	8-Braxton Key	3-Kihei Clark	3-Kihei Clark	2-Mamadi Diakite
SYRACUSE	01/11/20	55-63	16-Jay Huff	11-Braxton Key	9-Kihei Clark	4-Braxton Key	2-Jay Huff
at Florida St.	01/15/20	50-54	16-Mamadi Diakite	7-Jay Huff	5-Kihei Clark	2-Mamadi Diakite Kihei Clark	2-Mamadi Diakite
at Georgia Tech	01/18/20	63-58	17-Jay Huff Mamadi Diakite	8-Jay Huff	7-Kihei Clark	3-Kihei Clark Tomas Woldetensae	6-Jay Huff
NC STATE	01/20/20	51-53	10-Kihei Clark	8-Braxton Key	5-Kihei Clark	1-Braxton Key Casey Morsell Mamadi Diakite	3-Mamadi Diakite
at Wake Forest	01/26/20	65-63	21-Tomas Woldetensa	8-Kihei Clark Braxton Key	7-Kihei Clark	3-Braxton Key	1-Tomas Woldetensa Jay Huff Francisco Caffaro
FLORIDA ST.	01/28/20	61-56	19-Mamadi Diakite	9-Braxton Key Mamadi Diakite	4-Kihei Clark	1-Kihei Clark	2-Jay Huff
CLEMSON	02/05/20	51-44	19-Braxton Key	10-Jay Huff	10-Kihei Clark	2-Tomas Woldetensa	4-Jay Huff
at Louisville	02/08/20	73-80	27-Tomas Woldetensa	5-Kihei Clark Jay Huff	7-Kihei Clark	2-Kihei Clark	3-Jay Huff
NOTRE DAME	02/11/20	50-49	20-Mamadi Diakite	12-Braxton Key	3-Kihei Clark Tomas Woldetensae	1-Kihei Clark Mamadi Diakite Jay Huff Tomas Woldetensae	2-Jay Huff
at North Carolina	02/15/20	64-62	18-Tomas Woldetensa	4-Mamadi Diakite Jay Huff	9-Kihei Clark	3-Casey Morsell Kody Stattmann	1-Tomas Woldetensa Mamadi Diakite







Opponent	Date	Score	Points	Rebounds	Assists	Steals	Blocked shots
				Kody Stattmann			Jay Huff
							Francisco Caffaro
BOSTON COLLEGE	02/19/20	78-65	17-Kihei Clark Braxton Key	8-Jay Huff	8-Kihei Clark	2-Mamadi Diakite	4-Braxton Key
at Pittsburgh	02/22/20	59-56	17-Kihei Clark	10-Mamadi Diakite	4-Braxton Key	1-Kihei Clark Tomas Woldetensae	3-Jay Huff
at Virginia Tech	02/26/20	56-53	19-Mamadi Diakite	11-Braxton Key	6-Kihei Clark	1-Braxton Key Kihei Clark	2-Mamadi Diakite Jay Huff
DUKE	02/29/20	52-50	15-Jay Huff	9-Jay Huff	5-Kihei Clark	3-Kihei Clark	10-Jay Huff
at Miami	03/04/20	46-44	17-Jay Huff	10-Mamadi Diakite	3-Kihei Clark	1-Casey Morsell Jay Huff Kihei Clark Kody Stattmann Tomas Woldetensae	1-Braxton Key Tomas Woldetensae Mamadi Diakite
LOUISVILLE	03/07/20	57-54	18-Kihei Clark	8-Mamadi Diakite	5-Kihei Clark	4-Tomas Woldetensa	2-Mamadi Diakite Jay Huff

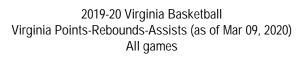


2019-20 Virginia Basketball Virginia Points-Rebounds-Assists (as of Mar 09, 2020) All games



				00	01	02	04	05	11	12	13	22	23	24	25
Opponent	Date	Score		CLARK,KIHE	PALUMBO,M	KEY,BRAXT	MCKOY,JUS	NIXON,JAYD	KERSEY,GR	COLEMAN,C	MORSELL,C	CAFFARO,FR	STATTMANN,	KATSTRA,AU	DIAKITE,MA
at SU	11/06/19	48-34	W	10-11-7	DNP	7-10-2	0-0-0	DNP	DNP	DNP	3-2-1	DNP	5-3-2	DNP	12-6-1
JMU	11/10/19	65-34	W	5-3-6	0-0-0	14-10-2	4-2-0	2-1-0	2-1-0	0-0-0	0-3-1	DNP	8-2-0	0-5-0	19-13-0
CU	11/16/19	60-42	W	10-3-5	DNP	9-9-0	0-0-0	0-0-0	DNP	2-0-1	2-3-1	3-0-0	3-2-1	DNP	13-8-0
VM	11/19/19	61-55	W	15-3-4	DNP	14-6-4	0-1-0	DNP	DNP	0-0-0	2-1-1	DNP	DNP	DNP	19-6-0
vs MA	11/23/19	58-46	W	14-5-6	DNP	16-7-0	0-0-0	DNP	DNP	0-2-0	5-6-3	0-0-0	DNP	DNP	4-8-0
vs ASU	11/24/19	48-45	W	4-5-2	DNP	2-8-2	0-1-0	DNP	DNP	3-1-0	19-2-1	DNP	DNP	DNP	15-3-1
ME	11/27/19	46-26	W	9-3-5	DNP	DNP	0-3-0	0-1-0	DNP	2-0-0	4-2-0	0-0-0	DNP	DNP	15-7-0
at PU	12/04/19	40-69	L	2-5-4	DNP	DNP	6-1-0	0-0-0	DNP	2-0-0	7-4-2	0-2-0	2-2-0	DNP	10-5-0
NC	12/08/19	56-47	W	7-3-6	DNP	DNP	4-5-0	DNP	DNP	0-0-0	5-2-1	10-7-0	7-2-0	DNP	12-3-1
SB	12/18/19	56-44	W	14-5-6	DNP	0-1-0	DNP	DNP	DNP	DNP	2-0-1	0-3-0	7-4-2	DNP	13-6-1
SC	12/22/19	59-70	L	9-5-7	DNP	8-5-2	DNP	DNP	DNP	DNP	6-1-2	0-1-0	6-4-0	DNP	21-5-0
NAVY	12/29/19	65-56	W	10-4-13	DNP	15-7-2	0-0-0	DNP	DNP	0-0-0	10-0-0	DNP	0-1-0	DNP	13-8-1
VT	01/04/20	65-39	W	18-2-6	DNP	18-10-0	0-0-0	0-0-0	DNP	3-1-1	5-1-0	DNP	10-8-2	DNP	6-10-3
at BC	01/07/20	53-60	L	12-4-3	DNP	16-8-2	0-1-1	DNP	DNP	0-0-1	0-1-0	0-0-0	11-7-2	DNP	9-7-1
SU	01/11/20	55-63	L	13-6-9	DNP	7-11-1	0-1-0	DNP	DNP	DNP	0-1-1	0-0-0	0-4-4	DNP	13-8-0
at FS	01/15/20	50-54	L	8-1-5	DNP	9-2-1	DNP	DNP	DNP	0-1-0	4-1-0	DNP	0-1-0	DNP	16-6-1
at GT	01/18/20	63-58	W	7-3-7	DNP	10-6-6	DNP	DNP	DNP	DNP	0-1-0	DNP	3-0-0	DNP	17-6-0
ST	01/20/20	51-53	L	10-7-5	DNP	8-8-0	DNP	DNP	DNP	0-1-0	9-5-1	6-0-0	2-4-0	DNP	8-7-0
at WF	01/26/20	65-63	W	13-8-7	DNP	7-8-1	0-0-0	DNP	DNP	0-1-1	2-2-1	3-4-0	DNP	DNP	16-7-1
FS	01/28/20	61-56	W	15-4-4	DNP	13-9-1	DNP	DNP	DNP	0-1-0	3-1-0	0-2-0	DNP	DNP	19-9-1
CLEM	02/05/20	51-44	W	1-2-10	DNP	19-8-2	DNP	DNP	DNP	0-0-0	0-1-0	DNP	5-4-0	DNP	13-8-1
at LOU	02/08/20	73-80	L	23-5-7	DNP	7-4-2	DNP	DNP	DNP	DNP	0-1-0	2-2-0	0-0-0	DNP	10-2-0
ND	02/11/20	50-49	W	9-4-3	DNP	3-12-2	DNP	DNP	DNP	DNP	5-1-0	0-0-0	0-0-0	DNP	20-5-0
at NC	02/15/20	64-62	W	10-2-9	DNP	2-3-0	DNP	DNP	DNP	0-0-0	10-3-1	4-1-0	3-4-1	DNP	15-4-1
BC	02/19/20	78-65	W	17-2-8	DNP	17-6-3	DNP	DNP	DNP	DNP	0-0-2	0-0-0	6-0-1	DNP	10-7-0
at UP	02/22/20	59-56	W	17-5-3	DNP	10-7-4	DNP	DNP	DNP	DNP	7-2-1	0-2-0	0-1-0	DNP	10-10-2
at VT	02/26/20	56-53	W	10-6-6	DNP	10-11-2	DNP	DNP	DNP	DNP	7-3-1	0-0-0	3-1-1	DNP	19-6-0
DU	02/29/20	52-50	W	7-3-5	DNP	14-8-2	DNP	DNP	DNP	DNP	0-1-0	0-0-0	2-2-0	DNP	14-5-0
at UM	03/04/20	46-44	W	7-1-3	DNP	5-8-2	DNP	DNP	DNP	DNP	0-0-0	0-0-0	3-1-0	DNP	14-10-2
LOU	03/07/20	57-54	W	18-5-5	DNP	6-7-4	DNP	DNP	DNP	DNP	2-0-0	DNP	0-1-0	DNP	17-8-0







				30	53
Opponent	Date	Score		HUFF,JAY	WOLDETENS
at SU	11/06/19	48-34	W	11-12-1	0-0-0
JMU	11/10/19	65-34	W	11-7-2	DNP
CU	11/16/19	60-42	W	13-6-2	5-6-0
VM	11/19/19	61-55	W	9-7-1	2-6-1
vs MA	11/23/19	58-46	W	10-8-0	9-3-0
vs ASU	11/24/19	48-45	W	5-7-0	0-0-0
ME	11/27/19	46-26	W	13-5-0	3-3-2
at PU	12/04/19	40-69	L	11-4-1	0-2-1
NC	12/08/19	56-47	W	0-5-0	11-3-1
SB	12/18/19	56-44	W	12-7-0	8-0-1
SC	12/22/19	59-70	L	6-4-1	3-0-1
NAVY	12/29/19	65-56	W	9-4-1	8-1-1
VT	01/04/20	65-39	W	2-3-2	3-1-0
at BC	01/07/20	53-60	L	5-2-0	0-0-0
SU	01/11/20	55-63	L	16-10-0	6-3-0
at FS	01/15/20	50-54	L	4-7-0	9-4-3
at GT	01/18/20	63-58	W	17-8-2	9-2-2
ST	01/20/20	51-53	L	8-4-0	0-2-2
at WF	01/26/20	65-63	W	3-4-0	21-6-1
FS	01/28/20	61-56	W	3-6-2	8-1-3
CLEM	02/05/20	51-44	W	10-10-0	3-1-0
at LOU	02/08/20	73-80	L	4-5-4	27-0-1
ND	02/11/20	50-49	W	8-9-0	5-5-3
at NC	02/15/20	64-62	W	2-4-2	18-2-0
BC	02/19/20	78-65	W	14-8-1	14-3-2
at UP	02/22/20	59-56	W	5-5-1	10-0-0
at VT	02/26/20	56-53	W	2-2-0	5-3-4
DU	02/29/20	52-50	W	15-9-0	0-3-2
at UM	03/04/20	46-44	W	17-9-1	0-2-2
LOU	03/07/20	57-54	W	11-5-0	3-1-0



Individual Career History



	Francisco Caffaro							0											
		ı	Total	1	3-Point	1	F-Throw	s		Reho	ounds	- 1						1	Scoring
Season	gp-gs	min/avg	fg-fga	pct	fg-fga	pct	ft-fta	pct	off	def	tot	avg	pf	fo	ast	to	blk	stl	pts avg
2019-20	20-2	152/7.6	9-17	.529	0-0	.000	10-15	.667	10	14	24	1.2	24	0	0	9	5	2	28 1.4
TOTAL	20-2	152/7.6	9-17	.529	0-0	.000	10-15	.667	10	14	24	1.2	24	0	0	9	5	2	28 1.4
							Kihei C	lark											
		1	Total	1	2 Doint	1	C Throw	_		Dobo	undo	1						ı	Cooring
Season	qp-qs	min/avg	Total fg-fga	pct	3-Point fg-fga	pct	F-Throw ft-fta	s pct	off	def	ounds tot	avg	pf	fo	ast	to	blk	stl	Scoring pts avg
2018-19	38-20	1018/26.8	55-157	.350	29-85	.341	33-40	.825	16	73	89	2.3	52	0	97	39	0	28	172 4.5
2019-20		1114/37.1	105-280	.375	36-96	.375	78-89	.876	11	114	125	4.2	54	0	176	105	3	37	324 10.8
TOTAL	68-50	2132/31.4	160-437	.366	65-181	.359	111-129	.860	27	187	214	3.1	106	0	273	144	3	65	496 7.3
							Chase Co	lemar	1										
			Total		3-Point		F-Throw	s		Rebo	ounds								Scoring
Season	gp-gs	min/avg	fg-fga	pct	fg-fga	pct	ft-fta	pct	off	def	tot	avg	pf	fo	ast	to	blk	stl	pts avg
2019-20	17-0	87/5.1	5-18	.278	2-8	.250	0-0	.000	0	8	8	0.5	9	0	4	7	0	5	12 0.7
TOTAL	17-0	87/5.1	5-18	.278	2-8	.250	0-0	.000	0	8	8	0.5	9	0	4	7	0	5	12 0.7
							Mamadi E	Diakite)										
		1	Total	1	3-Point	- 1	F-Throw	s		Rebo	ounds	- 1							Scoring
Season	gp-gs	min/avg	fg-fga	pct	fg-fga	pct	ft-fta	pct	off	def	tot	avg	pf	fo	ast	to	blk	stl	pts avg
2016-17	32-1	449/14.0	50-92	.543	3-11	.273	18-33	.545	28	54	82	2.6	75	2	6	13	39	8	121 3.8
2017-18 2018-19	34-0 38-22	532/15.6 829/21.8	75-130 121-220	.577 .550	0-0 5-17	.000 .294	32-41 35-50	.780 .700	31 56	70 112	101 168	3.0 4.4	74 81	1 0	5 12	26 34	16 63	15 17	182 5.4 282 7.4
2019-20	30-22	986/32.9	150-314	.478	20-56	.357	92-122	.754	48	155	203	6.8	59	2	18	64	38	23	412 13.7
TOTAL	134-53	2796/20.9	396-756	.524	28-84	.333	177-246	.720	163	391	554	4.1	289	5	41	137	156	63	997 7.4
							Jay H	uff											
		1	Total	1	3-Point	- 1	F-Throw	s		Rebo	ounds	1						1	Scoring
Season	gp-gs	min/avg	fg-fga	pct	fg-fga	pct	ft-fta	pct	off	def	tot	avg	pf	fo	ast	to	blk	stl	pts avg
2017-18	12-0	106/8.8	17-25	.680	2-7	.286	5-8	.625	6	17	23	1.9	14	1	4	4	14	1	41 3.4
2018-19	34-0	318/9.4	58-96	.604	14-31	.452 .358	20-30	.667	19 57	54 129	73 186	2.1	50	0	8	17 32	25	8	150 4.4
2019-20 TOTAL	30-18 76-18	748/24.9 1172/15.4	105-184 180-305	.571 .590	19-53 35-91	.385	27-50 52-88	.540 .591	82	200	282	6.2 3.7	72 136	2	24 36	53	61 100	11 20	256 8.5 447 5.9
·		·		•			Austin K	•				,						·	
		ı		1		ı						ı						ı	
		. ,	Total		3-Point		F-Throw				ounds								Scoring
Season 2017-18	gp-gs 10-0	min/avg 19/1.9	fg-fga 4-7	pct .571	fg-fga 1-4	.250	ft-fta 1-2	.500	off 0	<u>def</u> 5	<u>tot</u> 5	avg 0.5	<u>pf</u> 1	<u>fo</u> 0	<u>ast</u> 0	<u>to</u>	blk 0	stl 1	pts avg 10 1.0
2017-18	11-0	29/2.6	4-7 4-10	.400	2-8	.250	0-0	.000	1	5	6	0.5	4	0	3	1	1	ó	10 1.0
2019-20	1-0	3/3.0	0-2	.000	0-0	.000	0-0	.000	0	5	5	5.0	0	0	0	0	0	0	0.0
TOTAL	22-0	51/2.3	8-19	.421	3-12	.250	1-2	.500	1	15	16	0.7	5	0	3	2	1	1	20 0.9
							Braxton	Key											
			Total		3-Point		F-Throw	s		Rebo	ounds								Scoring
Season	gp-gs	min/avg	fg-fga	pct	fg-fga	pct	ft-fta	pct	off	def	tot	avg	pf	fo	ast	to	blk	stl	pts avg
2018-19	38-6	753/19.8	74-171	.433	18-59	.305	49-67	.731		150	200	5.3	66	0	38	28	21	36	215 5.7
2019-20 TOTAL	27-25 65-31	907/33.6 1660/25.5	101-232 175-403	.435 .434	12-65 30-124	.185 .242	52-89 101-156	.584 .647	45 95	154 304	199 399	7.4 6.1	42 108	0	49 87	48 76	16 37	31 67	266 9.9 481 7.4
- 1		=.=[1			. = =		-			1		-		-		- 1	





Individual Career History

Justin McKoy																			
Season 2019-20 TOTAL	gp-gs 14-0 14-0	min/avg 103/7.4 103/7.4	Total fg-fga 5-13 5-13	pct .385 .385	3-Point fg-fga 0-0 0-0	pct .000 .000	F-Throws ft-fta 4-6 4-6	s pct .667 .667	off 5 5	Reboo	unds tot 15 15	avg 1.1 1.1	pf 11 11	fo 0 0	ast 1 1	to 3 3	blk 1 1	stl 1	Scoring pts avg 14 1.0 14 1.0
							Casey Mo	orsell											
Season 2019-20 TOTAL	gp-gs 30-13 30-13	min/avg 654/21.8 654/21.8	Total fg-fga 46-166 46-166	pct .277 .277	3-Point fg-fga 15-85 15-85	pct .176 .176	F-Throw: ft-fta 12-14 12-14	1	off 8 8	Reborder 43 43	unds tot 51 51	avg 1.7 1.7	pf 49 49	fo 0 0	ast 22 22	to 26 26	blk 5 5	stl 18 18	Scoring pts avg 119 4.0 119 4.0
							Jayden N	lixon											
Season 2018-19 2019-20 TOTAL	gp-gs 14-0 5-0 19-0	min/avg 43/3.1 18/3.6 61/3.2	Total fg-fga 3-10 1-2 4-12	pct .300 .500 .333	3-Point fg-fga 0-3 0-1 0-4	pct .000 .000	F-Throws ft-fta 2-4 0-0 2-4	.500 .000 .500	off 3 1 4	Reboo def 5 1 6	unds tot 8 2 10	0.6 0.4 0.5	pf 10 1 11	fo 0 0 0	ast 1 0 1	to 4 2 6	blk 2 0 2	stl 2 0 2	Scoring pts avg 8 0.6 2 0.4 10 0.5
							Kody Stat	tmann											
Season 2018-19 2019-20 TOTAL	gp-gs 18-0 24-10 42-10	min/avg 73/4.1 514/21.4 587/14.0	Total fg-fga 9-21 33-98 42-119	pct .429 .337 .353	3-Point fg-fga 4-15 14-52 18-67	pct .267 .269 .269	F-Throws ft-fta 8-9 6-9 14-18	.889 .667	off 2 10 12	Reborder 9 48 57	tot 11 58 69	avg 0.6 2.4 1.6	pf 8 24 32	fo 0 0 0	ast 2 16 18	to 5 21 26	0 10 10	stl 1 9 10	Scoring pts avg 30 1.7 86 3.6 116 2.8
						To	mas Wold	detens	ae										
Season 2019-20 TOTAL	gp-gs 29-22 29-22	min/avg 785/27.1 785/27.1	Total fg-fga 65-187 65-187	pct .348 .348	3-Point fg-fga 52-144 52-144	pct .361 .361	F-Throws ft-fta 8-9 8-9	.889 .889	off 5 5	Reborder def 58 58	tot 63 63	avg 2.2 2.2	pf 52 52	fo 0 0	33 33	to 30 30	blk 8 8	stl 23 23	Scoring pts avg 190 6.6 190 6.6