2019-20 UNIVERSITY OF VIRGINIA MEN'S BASKETBALL • GAME 14 AT BOSTON COLLEGE, CHESTNUT HILL, MASS. (CONTE FORUM)



VIRGINIA ATHLETICS MEDIA RELATIONS 295 Massie Road, Room 154 Charlottesville, VA 22904 Men's Basketball Contact: Erich Bacher OFFICE: (434) 982-5530 · CELL: (720) 318-5538 E-mail: bacher@virginia.edu **ON THE WEB:** VirginiaSports.com ON TWITTER: @UVAMensHoops, @ErichJBacher

23 NCAA TOURNAMENT APPEARANCES • 2019 NCAA CHAMPIONS • 3 NCAA FINAL FOUR BERTHS • 11 ALL-AMERICANS • 26 ALL-ACC FIRST TEAM SELECTIONS

GAME INFORMATION

Date / Time: Tuesday, Jan. 7, 2020 / 7 p.m. ET Site: Chestnut Hill, Mass. / Conte Forum (8,606) TV: ACC Network; Online: WatchESPN.com & ESPN App Jay Alter & Malcolm Huckaby Radio: Virginia Sports Radio Network

Dave Koehn & Jimmy Miller

Satellite Radio: Sirius (121), XM (194), Internet (956) Live Stats/Twitter: VirginiaSports.com/@UVAMensHoops

Virginia vs. Boston College: 15-7

Charlottesville: 8-2 (6-2 John Paul Jones Arena) Chestnut Hill: 4-4 (4-4 Conte Forum)

Neutral: 3-1

First Meeting: Dec. 11, 1971 (W, 79-69 in Morgantown) Last Meeting: Jan. 9, 2019 (W, 83-56 in Chestnut Hill) Winning Streak: Virginia, 6 games

2019-20 SCHEDULE/RESULTS - 11-2, 3-0 ACC

2019 20	JCIILDOLL/ KLJOLIJ	11 Z, J V ACC		
Date	Opponent	TV	Time/Result	
Nov. 6	[11] at Syracuse [RV]*	ACCN	W, 48-34	
Nov. 10	[9] JMU	ESPNU	W, 65-34	
Nov. 16	[9] COLUMBIA ^	ACCN	W, 60-42	
Nov. 19	[7] VERMONT ^	RSN	W, 61-55	
Nov. 23	[7] vs. UMass ^	ESPNews	W, 58-46	
Nov. 24	[7] vs. Arizona State ^	ESPN	W, 48-45	
Nov. 27	[7] MAINE	ACCN	W, 46-26	
Dec. 4	[5] at Purdue % [RV]	ESPN2	L, 69-40	
Dec. 8	[5] NO. CAROLINA * [7]	ACCN	W, 56-47	
Dec. 18	[9] STONY BROOK	ACCN	W, 56-44	
Dec. 22	[9] SOUTH CAROLINA	ABC	L, 70-59	
Dec. 29	[16] NAVY	ESPN2	W, 65-56	
Jan. 4	[19] VA. TECH * [RV]	RSN	W, 65-39	
Jan. 7	[18] at Boston College *	ACCN	7 p.m.	
Jan. 11	[18] SYRACUSE *	ESPN	4 p.m.	
Jan. 15	at Florida State *	ESPN2/U	7 p.m.	
Jan. 18	at Georgia Tech *	ACCN	8 p.m.	
Jan. 20	NC STATE *	ESPN	7 p.m.	
Jan. 26	at Wake Forest *	ACCN	Noon	
Jan. 28	FLORIDA STATE *	ESPN/2/U	7 p.m.	
Feb. 5	CLEMSON *	RSN	7 p.m.	
Feb. 8	at Louisville *	ESPN2/U	4 p.m.	
Feb. 11	NOTRE DAME *	ESPN/2/U	9 p.m.	
Feb. 15	at North Carolina *	ESPN/2	6/8 p.m.	
Feb. 19	BOSTON COLLEGE *	ACCN	8 p.m.	
Feb. 22	at Pitt *	ESPN/2	Noon	
Feb. 26	at Virginia Tech *	ESPN/2/U/	ACCN 7 p.m.	
Feb. 29	DUKE *	ESPN/2	4/6/8 p.m.	
Mar. 4	at Miami *	ACCN	9 p.m.	
Mar. 7	LOUISVILLE *	ESPN/2	4 p.m.	
Mar. 10-14	at ACC Tournament	TBA	TBA	

HOME GAMES IN BOLD CAPS

∧ - Air Force Reserve Tip-Off Tournament % - B1G/ACC Challenge • * - ACC game • All Times Eastern

PRONUNCIATION GUIDE

Kihei Clark	Кеу-Неу
Mamadi Diakite	Mama-DEE Dee-ah-KEE-tay
Francisco Caffaro	Cuh-FAR-oh
Sam Hauser	How-Zer
Casey Morsell	More-SELL
Tomas Woldetensae	Thomas Wohl-duh-TEN-sigh

[18/18] VIRGINIA CAVALIERS (11-2, 3-0 ACC) Head Coach: Tony Bennett (Green Bay, 1992) Record at UVA: 265-91 (11th season), Career Record: 334-124 (14th season)



BOSTON COLLEGE EAGLES (8-6, 2-1 ACC) Head Coach: Jim Christian (Rhode

Record at Boston College: 70-106

FOR OPENERS

• No. 18 Virginia is tied for first in the ACC at 3-0, while Boston College is tied fourth at 2-1.

- Virginia has a six-game winning streak vs. Boston College.
- The Cavaliers have held a Division I leading nine opponents to fewer
- than 50 points and four foes to fewer than 40 points.
- UVA has started 3-0 in the ACC for third straight season.

ALL-TIME VS. BOSTON COLLEGE

 Virginia is 15-7 all-time vs. Boston College, including an 11-7 ACC mark, in the series that dates back to 1971-72.

• The Cavaliers have a six-game winning streak against the Eagles and have won eight of the last nine games in the series.

• UVA is 4-4 against Boston College in Chestnut Hill, including an 83-56 win in its last visit to Chestnut Hill in 2018-19.

• UVA has limited BC to 58 or fewer points in each of the last five

meetings.

• Head coach Tony Bennett is 9-4 all-time against Boston College.

LAST TIME VS. THE EAGLES

• Mamadi Diakite and De'Andre Hunter scored 18 points apiece to guide then-No. 4 UVA to an 83-56 win at Boston College on Jan. 9, 2019.

• Ty Jerome added 13 points and Kyle Guy chipped in 10.

• UVA shot 60 percent and out-rebounded the Eagles 41-21.

 The Cavaliers went on a 16-0 run and held Boston College scoreless for 7:21 of the second half.

UVA IN THE NATIONAL RANKINGS

 As of Jan. 6, Virginia ranks first in the nation in scoring defense (46.7), field goal percentage defense (34.0) and fewest fouls (156), third in personal fouls per game (12.0) and 13th in 3-point field goal percentage defense (26.6).

HOLDING FOES UNDER 50

• UVA is 9-0 when limiting opponents to fewer than 50 points.

• UVA is 96-2 when achieving the mark in the Tony Bennett era. • Bennett-coached teams are 121-3 when holding opponents to fewer than 50 points (25-1 in three years at Washington State).

• UVA is 4-0 when limiting opponents to fewer than 40 points (27-0 all-time under Bennett).

• UVA has three wins when scoring fewer than 50 points for the first time since 1981-82 (Maryland and NC State twice).

VIRGINIA'S STARTING LINEUP VS. VIRGINIA TECH (1/4/20)

Ht. Wt. PPG RPG NOTES Pos. No. Player (Hometown) Yr. G 0 Kihei Clark (Woodland Hills, Calif.) So. Braxton Key (Charlotte, N.C.) 6-8 230 10.3 7.3 G 2 Sr. 13 Casey Morsell (Fort Washington, Md.) Fr. 6-3 195 5.4 G G 23 Kody Stattmann (Bentley Park, Qld.) So. 6-7 200 5.3 F 25 Mamadi Diakite (Conakry, Guinea) R-Sr. 6-9 224 13.2 6.8 **OFF THE BENCH** 30 Jay Huff (Durham, N.C.) R-Jr. 7-1 243 8.6 F G 53 Tomas Woldetensae (Bologna, Italy) 6-5 196 4.3 Jr. Justin McKoy (Cary, N.C.) 6-8 221 1.3 F 4 Fr. G 12 Chase Coleman (Norfolk, Va.) Fr. 5-9 154 22 Francisco Caffaro (Sante Fe, Argentina) R-Fr. 7-0 244 1.9 (

Island, 1988)	
(6th season), Career Record: 312-259 (18th season)	
LAST TIME OUT	

- Braxton Key collected 18 points and 10 rebounds for his second career double-double as No. 19 Virginia routed Virginia Tech 65-39 on Jan. 7 at John Paul Jones Arena.
- Kihei Clark added a career-high 18 points and game-high six assists, and Mamadi Diakite chipped in six points and 10 rebounds.
- UVA held the Hokies to 27.1 percent shooting (13 of 48) and owned
- a 38-25 rebounding advantage.
- UVA outscored Virginia Tech 34-16 in the paint and forced 13 turnovers.
- Landers Nolley II led the Hokies with 18 points.

UVA RANKED NO. 18 IN LATEST POLLS

- UVA is ranked No. 18 in the latest Associated Press poll and USA Today Coaches' polls.
- UVÁ has been ranked in the AP poll for 44 straight weeks and has been ranked in the top 10 in 37 of the last 41 polls.

OUR DEFENSE NEVER RESTS

• UVA has limited nine opponents to fewer than 50 points.

- UVA held Virginia Tech to 39 points, marking its largest home win against the Hokies since a 48-point win on Feb. 18, 1955.
- The Cavaliers held Maine to 26 points, matching the fewest Virginia has allowed in the shot clock era (since 1985-86).
- UVA held both Syracuse and JMU to 34 points, marking the first time UVA has limited its first two opponents to fewer than 40 points in the shot clock era and since 1943-44.
- Syracuse's 34 points in the season-opener on Nov. 6, marked UVA's fewest points allowed to an ACC foe since holding Wake Forest to 34 on Feb. 25, 2015.
- The 34 points by Syracuse and JMU are tied for the fifth fewest for UVA in the shot clock era.
- UVA limited Maine to 18.6 percent shooting, second lowest for a Cavalier opponent.

• UVA limited JMU to 22.6 percent shooting, tied for fifth lowest for a Cavalier opponent.

- The Cavaliers have limited five opponents (Syracuse, JMU, Columbia, Maine and Virginia Tech) to fewer than 50 points, 29 percent or
- less field goal shooting and 29 percent or less 3-point shooting.
- UVA has held 11 opponents below 41 percent from the field.
- The Cavaliers have forced 14 shot clock violations in 2019-20. • UVA has out-rebounded 11 opponents.

 Bennett-coached teams have led the nation in scoring defense six times and finished in the top-five nationally in 10 of 13 seasons.

5-9 163 9.8 5.9(a) 88.2% FTs ; 2 double-doubles; Career-high 18 points vs. VT UVA's top rebounder: 16.5 pppg & 8.5 rpg past 2 games 19 points vs. Arizona State; 10 points vs. Navy 2.1 3.1

- Career highs points (10) and rebounds (8) vs. VT
- UVA's top scorer in 7 games; 39.3% 3FG; 14 blocks & 13 steals
- Scored 10+ points in 7 games; 9 pts, 4 reb, 4 blks vs. Navy
- Started 8 games; 9-18 3FGs last 5 games; 30.8% season 3FG%
- 2.1 1.2 Season highs in rebounds (5) and minutes (17) vs. UNC
 - Walk-on has played 10 games; 3 points & 1 steal vs. VT
 - Started 2 games; 10 pts & 7 rebs vs. UNC
- 1.2 0.4 1.9

6.1

VIRGINIA HEAD COACH TONY BENNETT

 Three-time National and four-time ACC Coach of the Year Tony Bennett has a 265-91 (.744) mark in 11 seasons at Virginia and 334-124 (.729) career mark in 14 seasons.

• In 2018-19, Bennett led the Cavaliers to their first NCAA national championship, a share of their ninth ACC regular-season title and school-record 35 wins.

 Bennett became the 80th active Division I head coach to win his 300th career game against Marshall on Dec. 31, 2018.

 Bennett was named the USBWA Henry Iba National Coach of the Year for the third time in 2018 to rank second all-time behind legendary John Wooden, who captured the award six times.

 He has led UVA to outright ACC regular-season and tournament championships in the same season two times (2014 and 2018). Bennett has guided UVA to six straight NCAA Tournament appearances for the first time in school history and has led UVA to 29 or

more wins for the fifth time in the past six seasons. Bennett is the sixth coach in ACC history to win at least three outright ACC regular-season titles (Frank McGuire, Vic Bubas, Dean Smith, Mike Krzyzewski and Roy Williams).

 Bennett has led UVA to a school-best 16 or more ACC wins in four of the last six seasons and a school-record seven straight seasons with 11 or more ACC wins.

• He has led UVA to a school-best eight straight 20-win seasons. Bennett has guided UVA to a school-record 89 wins over three seasons two times (2014-16 and 2017-19).

· Bennett has led UVA to seven consecutive postseason tournaments (NCAA in 2012, 2014, 2015, 2016, 2017 and 2018 and NIT in 2013). Bennett has led the Cavaliers to 30 wins in back-to-back seasons two times (2014-2015 and 2018-19).

• UVA is 141-38 (.788) in non-conference action (79-7 at JPJ), 124-53 (.700) in ACC play and 151-27 (.848) at home under Tony Bennett. Bennett ranks fifth all-time in winning percentage at .700, among ACC head coaches with 100 or more ACC regular-season wins.

HOO ARE THESE CAVALIERS?

• The guartet of Mamadi Diakite, Kihei Clark, Braxton Key and Jay Huff lead Virginia into action this season.

• Diakite leads UVA in scoring (13.2 ppg) and is second in rebounding (6.8), while Clark is averaging 9.8 points, 4.4 rebounds and a teamhigh 5.9 assists.

• Key is averaging 10.3 points and a team-high 7.3 rebounds.

• Huff has tallied 8.6 points and 6.1 rebounds and a team-high 18 blocks.

· Kody Stattmann and newcomers Casey Morsell and Tomas Woldetensae have absorbed the minutes left by Ty Jerome, Kyle Guy and De'Andre Hunter on the perimeter.

• Morsell, who scored a career-high 19 points against Arizona State en route to all-tournament honors, is averaging 5.4 points.

Stattmann is averaging 5.3 points, including career highs in points

(10) and rebounds (8) against Virginia Tech.

 Woldetensae has started eight games and has made 12 of 39 3-pointers, including three against North Carolina.

 Justin McKov chipped in six points on 3 of 3 shooting off the bench at Purdue and four points and five rebounds vs. North Carolina.

 Francisco Caffaro started two contests after contributing 10 points and seven rebounds against North Carolina.

• Walk-on Chase Coleman has averaged 6.0 minutes backing up point guard Kihei Clark, while Jayden Nixon has played in five games.

• Forward Kadin Shedrick is redshirting this season, while Sam Hauser will sit out the season after transferring from Marquette.

WATCH ME NOW

 Mamadi Diakite was named to the Oscar Robertson Trophy Player of the Year watch list from the U.S Basketball Writers Association. • Kihei Clark (Bob Cousy Award) and Diakite (Karl Malone Award) were named to Naismith Memorial Basketball Hall of Fame preseason award top-20 watch lists.

• The Cousy Award honors the nation's top point guard, while the Malone Award honors the top power forward.

 Diakite was also one of 50 players named to the Naismith Trophy Player of the Year watch list and one of 20 players named to the NABC Division I Player of the Year preseason watch list.

 Diakite was also named to the Wooden Award Preseason Top 50 List.

NATIONAL DEFENSIVE POINTS PER GAME RANKINGS UNDER TONY BENNETT					
Year	School	Pts/Gm			
2006-07	Washington State	59.5			
2007-08	Washington State	56.4			

2007-08	Washington State	56.4	3rd
2008-09	Washington State	55.4	1st
2009-10	Virginia	63.6	54th
2010-11	Virginia	62.4	36th
2011-12	Virginia	54.2	2nd
2012-13	Virginia	55.6	5th
2013-14	Virginia	55.7	1st
2014-15	Virginia	51.5	1st
2015-16	Virginia	60.1	2nd
2016-17	Virginia	56.4	1st
2017-18	Virginia	54.0	1st
2018-19	Virginia	56.1	1st
2019-20	Virginia	46.7	1st

THERE'S NO PLACE LIKE HOME

• Virginia is 189-43 (.815), including an 8-1 mark in 2019-20, in 14 seasons at John Paul Jones Arena.

 South Carolina recently ended UVA's 22-game home nonconference winning streak.

• UVA was 15-1 at JPJ last season and is 151-27 (.848), including a 116-12 (.906) mark the past eight seasons, at home under head coach Tony Bennett.

• Virginia is an ACC-leading 59-6 (.908) in league home games over the past seven seasons. Duke is second at 56-8 (.875).

• UVA has won 11 or more home games for 10 straight seasons.

UVA VS. THE COMMONWEALTH OF VIRGINIA

• UVA is 70-15 against teams from Virginia since 1999-00.

• UVA has won 23 of its last 26 games against teams from Virginia. • UVA defeated JMU (65-34) and Virginia Tech (65-39) earlier this season and finished 4-0 against teams from the Commonwealth in 2018-19.

RECORDS WATCH

Mamadi Diakite ranks fourth on UVA's career blocks list with 132.

 Diakite needs 10 blocks to pass Isaiah Wilkins (141 blocks from 2015-18) for third on the list.

 Diakite's 63 blocked shots in 2018-19 rank sixth on UVA's singleseason list.

UVA VS. RANKED OPPONENTS

• UVA is 43-34 against ranked opponents in the Tony Bennett era, including a 1-0 mark in 2019-20.

 UVA went 11-3 vs. ranked foes and the 11 ranked wins marked a school record.

• The Cavaliers posted an ACC-record five ranked wins on the road in 2018-19, which tied UConn (1998-99) for the most all-time in poll history since 1948-49.

• UVA posted back-to-back wins vs. ranked opponents two times (Wisconsin and Maryland and Virginia Tech and Louisville) for the first time in the regular season since 1982.

• The Cavaliers are 157-329 vs. ranked opponents since 1953-54. • UVA is 1-30 all-time vs. No. 1-ranked opponents (86-73 win vs. No.

1 North Carolina on Jan. 30, 1986).

ABOUT THE 2019-20 SCHEDULE

• Three of Virginia's opponents are ranked in the AP Top-25 poll (Duke, Florida State and Louisville), while Purdue received votes. The Cavaliers will play 13 games against 2019 NCAA Tournament teams: home games against Duke, Florida State, Louisville, North Carolina, Syracuse, Vermont and Virginia Tech; road contests at Florida State, Louisville, North Carolina, Purdue, Syracuse and Virginia Tech.

• UVA defeated First Four NCAA Tournament team Arizona State in the Air Force Reserve Tip-Off Tournament championship on Nov. 24. • Two opponents (Clemson and NC State) participated in the 2019 National Invitation Tournament.



11TH SEASON PERSONAL Birthdate: June 1, 1969

HEAD COACH

TONY BENNET

Birthplace: Clintonville, Wis.

Family: wife, Laurel; daughter, Anna; son, Eli

EDUCATION

Rank

17th

College: Green Bay, 1992

COACHING EXPERIENCE

- 1999-00 Wisconsin (staff volunteer) 2000-01 Wisconsin (assistant coach) 2003-04 Washington State (assistant coach)
- 2004-06 Washington State (associate head coach)
- 2006-09 Washington State (head coach)
- 2009-Virginia (head coach)

THE BENNETT RECORD

Year	School	Record (Conf)	Postseason
2006-07	Washington St.	26-8 (13-5)	NCAA 2nd Round
2007-08	Washington St.	26-9 (11-7)	NCAA Sweet 16
2008-09	Washington St.	17-16 (8-10)	NIT 1st Round
2009-10	Virginia	15-16 (5-11)	
2010-11	Virginia	16-15 (7-9)	
2011-12	Virginia	22-10 (9-7)	NCAA 2nd Round
2012-13	Virginia	23-12 (11-7)	NIT Quarterfinals
2013-14	Virginia	30-7 (16-2)	NCAA Sweet 16
2014-15	Virginia	30-4 (16-2)	NCAA Third Round
2015-16	Virginia	29-8 (13-5)	NCAA Elite Eight
2016-17	Virginia	23-11 (11-7)	NCAA 2nd Round
2017-18	Virginia	31-3 (17-1)	NCAA 1st Round
2018-19	Virginia	35-3 (16-2)	NCAA Champions
2019-20	Virginia	11-2 (3-0)	
Total	14 seasons	334-124	
Virginia	11 seasons	265-91	

BENNETT VS. 2019-20 OPPONENTS

DEWNETT VS. 2019-20 OFF UNENTS						
Opponent	Career	Virginia				
Arizona State	7-0	1-0				
Boston College	9-4	9-4				
Clemson	11-3	11-3				
Columbia	1-0	1-0				
Duke	3-11	3-11				
Florida State	8-8	8-8				
Georgia Tech	12-2	12-2				
JMU	3-0	3-0				
Louisville	10-1	10-1				
Maine	1-0	1-0				
UMass	0-0	0-0				
Miami	8-6	8-6				
Navy	2-0	2-0				
North Carolina	10-8	10-7				
NC State	13-2	13-2				
Notre Dame	9-1	8-1				
Pitt	8-2	8-1				
Purdue	1-1	1-1				
St. John's	2-0	2-0				
South Carolina	1-1	1-1				
Stony Brook	1-0	1-0				
Syracuse	7-2	7-2				
Vermont	1-0	1-0				
Virginia Tech	15-6	15-6				
Wake Forest	8-4	8-4				



NATIONAL RANKINGS

ASSOCIATED PRESS (Monday, Jan, 6)

ASSUCIATED PRESS (Monday, Jan. 6)					
1	Gonzaga (54)	16-1	1607		
2	Duke (9)	13-1	1545		
3	Kansas (2)	11-2	1513		
4	Baylor	11-1	1386		
5	Auburn	13-0	1317		
6	Butler	14-1	1181		
7	San Diego State	15-0	1130		
8	Michigan State	12-3	1129		
9	Oregon	12-3	1075		
10	Florida State	13-2	966		
11	Ohio State	11-3	924		
12	Maryland	12-2	863		
13	Louisville	11-3	844		
14	Kentucky	10-3	811		
15	Dayton	13-2	614		
16	Villanova	10-3	604		
17	West Virginia	11-2	599		
18	Virginia	11-2	556		
19	Michigan	10-4	502		
20	Penn State	12-2	456		
21	Memphis	12-2	455		
22	Texas Tech	10-3	287		
23	Wichita State	13-1	252		
24	Arizona	11-3	184		
25	Colorado	12-3	81		
Others receiving votes: Iowa 63, Seton Hall 48, Arkansas					

Others receiving votes: Iowa 63, Seton Hall 48, Arkansas 38, Marquette 25, Xavier 18, Wisconsin 17, Houston 8, Creighton 6, Washington 6, VCU 5, Saint Mary's 3, Liberty 2, Northern Iowa 2, Purdue 1, BYU 1, Stephen F. Austin 1

USA TODAY COACHES (Monday, Jan. 6)

USA TUDAT COACTES (MUTUAY, Jan. U)						
1	Gonzaga (27)	16-1	788			
2	Duke (4)	13-1	764			
3	Kansas (1)	11-2	739			
4	Baylor	11-1	670			
5	Auburn	13-0	626			
6	Butler	14-1	598			
7	San Diego State	15-0	552			
8	Michigan State	12-3	518			
9	Oregon	12-3	506			
10	Florida State	13-2	456			
11	Louisville	11-3	436			
12	Ohio State	11-3	435			
13	Kentucky	10-3	425			
14	Maryland	12-2	407			
15	Dayton	13-2	370			
16	Villanova	10-3	317			
17	West Virginia	11-2	276			
18	Virginia	11-2	271			
19	Michigan	10-4	231			
20	Penn State	12-2	205			
21	Texas Tech	10-3	179			
22	Memphis	12-2	145			
23	Wichita State	13-1	127			
24	Arizona	11-3	115			
25	Seton Hall	10-4	53			

Others receiving votes: Colorado 46, Iowa 43, Marguette 22, Xavier 20, Arkansas 16, Houston 15, Creighton 8, Washington 6, Wisconsin 5, Florida 5, LSU 2, Purdue 2, Georgia 1

2019-20 Opponents in Bold

VIRGINIA PICKED FOURTH IN THE ACC

• Virginia was picked to finish fourth in the ACC preseason poll. • The Cavaliers, who were picked second and finished first last season, have finished at or higher than their predicted finish in 10 of

the last 11 seasons.

• Duke is the preseason favorite, followed by North Carolina, Louisville, Virginia, Florida State, NC State, Notre Dame, Syracuse, Miami, Pitt, Clemson, Georgia Tech, Boston College, Virginia Tech and

Wake Forest.

DIAKITE EARNS PRESEASON ALL-ACC HONORS

 Mamadi Diakite was named the preseason All-ACC first team. Diakite was joined on the All-ACC first team by preseason ACC Player of the Year Jordan Nwora (Louisville), Tre Jones (Duke), Cole Anthony (North Carolina) and John Mooney (Notre Dame).

2018-19 IN REVIEW

• Virginia claimed its first NCAA National Championship.

• The Cavaliers had a school-record 35 wins.

• UVA captured a share of its ninth ACC regular-season title.

• The Cavaliers earned their fifth No. 1 seed for the ACC Tournament.

The Cavaliers advanced to their third NCAA Final Four (1981, 1984,

2019), seventh Elite Eight (first since 2016) and 10th Sweet 16.

• Virginia has 29 or more wins in five of the last six seasons.

• UVA is 64-6 in past two seasons (31-3 & 35-3) becoming second

ACC program with no more than three losses in consecutive seasons (NC State 73-74).

• UVA won 25 or more games for the ninth time with five of the nine under 10th year head coach Tony Bennett.

• UVA won 23 or more games for a school-best seventh straight year. • UVA won 16 or more ACC games for the fourth time (2014, 2015, 2018, 2019).

• The Cavaliers have won 11 or more ACC games for a school-record seven consecutive seasons.

• UVA has won 15 or more home games in six of the last seven years.

• UVA has captured an ACC-record five ranked road wins, tied for most all-time with UConn (1998-99).

• UVA set a school record with 11 wins vs. ranked opponents.

THE ELECTRIC 70s AND AWESOME 80s

• Virginia scored 70 or more points in 21 games (19-2) last season and is 125-8 when scoring at least 70 points under Tony Bennett.

• UVA scored 80 or more points in nine games (9-0) and is 35-1 when scoring 80 or more points under Bennett with its lone loss a 93-81

decision at North Carolina in 2012-13.

• Bennett was 4-0 when scoring 80+ points at Washington State.

• UVA scored 100 points against Marshall for the first time under Tony

• UVA is 4-0 all-time when scoring 90 or more points under Bennett.

2019-20 UNIVERSITY OF VIRGINIA CAVALIERS

No.	Name	Pos.	Ht.	Wt.	Yr.	Hometown/High School [Previous College]
0	Kihei Clark *	So.	G	5-9	163	Woodland Hills, Calif./Taft Charter
2	Braxton Key *	Sr.	G	6-8	230	Charlotte, N.C./Oak Hill Academy/Alabama
4	Justin McKoy	Fr.	F	6-8	221	Cary, N.C./Panther Creek
5	Jayden Nixon *	So.	G	6-3	192	Charlottesville, Va./Choate Rosemary Hall (Conn.)
10	Sam Hauser %	Sr.	F	6-8	225	Stevens Point, Wis./SPASH/Marguette
12	Chase Coleman	Fr.	G	5-9	154	Norfolk, Va./Maury
13	Casey Morsell	Fr.	G	6-3	195	Fort Washington, Md./St. John's College
21	Kadin Shedrick	Fr.	F	6-11	214	Raleigh, N.C./Holly Springs
22	Francisco Caffaro	R-Fr.	C	7-0	244	El Trebo, Sante Fe, Argentina/NBA Global Academy
23	Kody Stattmann *	So.	G	6-7	200	Bentley Park, Queensland, Australia/St. Augustine's Col
24	Austin Katstra **	Jr.	F	6-6	227	Charlottesville, Va./Albemarle
25	Mamadi Diakite ***	R-Sr.	F	6-9	224	Conakry, Guinea, Africa/Blue Ridge School (Va.)
30	Jay Huff **	R-Jr.	F	7-1	243	Durham, N.C./Voyager Academy
53	Tomas Woldentensae	Jr.	G	6-5	196	Bologna, Italy/Indian Hills Community College (Iowa)
¥ J.			010 20		ICAA to and	6

* - denotes letters earned; % - will sit of 2019-20 season due to NCAA transfer rules

Associate Head Coach: Jason Williford (Virginia '95/11th season)

Director of Recruiting/Player Development: Kyle Getter (Hanover College '01/2nd season)

Director of Player Personnel: Johnny Carpenter (Virginia '13/5th season)

Associate AD for Men's Basketball: Ronnie Wideman (Washington State '06/11th season)

Strength and Conditioning Coach: Mike Curtis (Virginia '98/10th season)

Athletic Trainer: Ethan Saliba (Kansas '79/36th season)

MORE THAN MANAGERS

 Virginia men's basketball managers and Charlottesville natives Grant Kersey and Matt Palumbo saw two minutes of action for the Cavaliers against JMU.

• Palumbo made his collegiate debut, while Kersey saw action in 10 games in a similar role last season.

• Coach Tony Bennett calls his team managers the "ultimate servants" of the Virginia men's basketball program.

CAVALIERS IN THE NBA

• Malcolm Brogdon (Indiana), Joe Harris (Brooklyn), De'Andre Hunter (Atlanta), Ty Jerome (Phoenix), Mike Scott (Philadelphia) and Devon Hall (Oklahoma City) are former Cavaliers who played or are playing in the NBA this season.

 Brodgon, who earned NBA Rookie of the Year honors for Milwaukee in 2016-17, is in his fourth season and first with Indiana.

- Harris is in his fifth NBA season (fourth with Brooklyn) and was the 2019 NBA All-Star Three-Point champion.
- Scott is in his eighth NBA season and second season with the Sixers.
- Hunter and Jerome were NBA first-round picks.
- Kyle Guy (Sacramento) is signed to a two-way contract.

• In addition, Dallas head coach Rick Carlisle is a Virginia alum who helped the Cavaliers to their last NCAA Final Four in 1984.

ABDUR-RAHIM, BEEKMAN AND MCCORKLE SIGN NLIS

 Virginia announced the signings of guards Jabri Abdur-Rahim (Short Hills, N.J./Blair Academy), Reece Beekman (Baton Rouge, La./ Scotlandville High School) and Carson McCorkle (Greensboro, N.C./ Greensboro Day School) on Nov. 14.

• The 6-7, 205-pound Abdur-Rahim averaged 16.7 points and 8.7 rebounds during his junior season at Blair Academy in 2018-19. Abdur-Rahim was named New Jersey Gatorade Player of the Year after leading Blair Academy to the Prep A state championship. • Beekman, a 6-2, 165-pound point guard, averaged 21.9 points, 10.2 rebounds and 10.2 assists as a junior for Scotlandville in 2018-19. He was named first-team all-state from USA Today and the Louisiana Sports Writers Association.

• The 6-3, 173-pound McCorkle tallied 15.9 points per game en route to AP and NCISAA 4A All-State honors at Greensboro Day School.

ON THE HORIZON

• No. 18 Virginia hosts Syracuse in ACC action on Saturday, Jan. 11. Tipoff at John Paul Jones Arena is set for 4 p.m. on ESPN.

College

Head Coach: Tony Bennett (Green Bay '92/11th season)

Assistant Coaches: Brad Soderberg (UW-Stevens Point '85/5th season), Orlando Vandross (AIC '92/5th season)

Director of Scouting/Recruiting: Larry Mangino (Montclair State'83/4th season) Director of Player Development/Coaching Staff Consultant: Kirk Penney (Wisconsin '15/1st season)

PAGE 3

Bennett and added 97 points against Coppin State.

MEDIA INFORMATION

VIRGINIA MEDIA RELATIONS OFFICE

The UVA athletics media relations office is located in John Paul Jones Arena. Regular business hours are 9 a.m. to 5 p.m., Monday through Friday.

PRESS CREDENTIALS

Media members interested in obtaining season or game credentials should apply online at www.sportssystems.com/virginiahoops. Credential requests should be submitted no later than seven (7) days prior to the game. Credentials that can't be mailed will be held for pickup at the will call window at John Paul Jones Arena. You must have a press pass to be admitted to the media area and the press room.

PHOTO CREDENTIALS

All photographers and camera operators must wear a visible credential issued by the Virginia athletics media relations office. Photographers work from the baselines at both ends of the court at John Paul Jones Arena. Live television is given top priority for courtside space.

PRESS PARKING

Press parking passes are provided upon request on a limited basis. Please request your parking pass during the online credential application process.

INTERVIEWS

All requests for interviews with Virginia basketball coaches and players should be made through Erich Bacher in the athletics media relations office. It is requested you allow the athletics media relations staff at least one day to arrange an interview.

POSTGAME INTERVIEWS

Virginia head coach Tony Bennett, two Virginia student-athletes and the visiting head coach will meet with media representatives in the press room after each game at John Paul Jones Arena. Coach Bennett will be available in the press room approximately 10 minutes after the conclusion of the game, followed by two Virginia student-athletes or the visiting coach. Other Virginia players will be available upon request near the JPJ press room.

UVA SPORTS APP

The Virginia Sports mobile app is available for download by searching for "Virginia Athletics" or "UVA sports." The App features features news, live stats, schedules, results and news information for each of UVA sports programs, articles from Jeff White, audio and video content and more.

RADIO

Each visiting school is allowed one radio broadcast from John Paul Jones Arena. The Virginia athletics media relations office provides two ISDN lines and three business touchtone lines for use by the visiting broadcast crew. Radio network crews work from a courtside location at the scorer's table. Three seats are available at the table for visiting radio crews.

GAME SERVICES

Information packets are available before each game at John Paul Jones Arena, and a full statistical summary and play-byplay sheets are distributed at halftime and after the game. Head coach and player quotes will be available after postgame interviews. A pregame meal is served for working members of the media in the press room on the event level of John Paul Jones Arena.

TELEPHONES/WIRELESS

Should you require your own telephone for game coverage, please contact Erich Bacher in the Virginia athletics media relations office. A wireless network is available at John Paul Jones Arena for media. A UVA media relations representative will provide login directions.

ACC COACHES TELECONFERENCE

The 2020 ACC Men's Basketball Weekly Teleconference begins Monday, Jan. 6, 2020, and continues each Monday through March 2. Each coach will have 10 minutes to make an opening statement and answer questions. There will be an instant replay of each teleconference on the Conference's internet site TheACC. com each Monday afternoon. Coaches whose teams play on Monday evening will not participate in that day's teleconference.

Here is head coach Tony Bennett's (and Virginia's ACC weekly opposing coach) 2020 ACC Teleconference schedule:

<u>Monday, Jan. 13</u> 11:30 a.m. (Pastner 10:50 a.m., Hamilton 12:20 p.m.)

Monday, Jan. 27 11:30 a.m. (Hamilton Noon)

Monday, Feb. 3 11:30 a.m. (Brownell 10:40 a.m., Mack Noon)

<u>Monday, Feb. 10</u> 11:30 a.m. (Williams 11:40 a.m., Brey 12:20 p.m.)

<u>Monday, Feb. 17</u> 11:30 a.m. (Christian 10:30 a.m., Capel 11:10 a.m.)

<u>Monday, Feb. 24</u> 11:30 a.m. (Krzyzewski 12:10 p.m., Young 12:30 p.m.)

<u>Monday, March 2</u> 11:30 a.m. (Larrañaga 11 a.m., Mack Noon)

VIRGINIA RECORD BOOK CAREER BLOCKS

<u>NO.</u>	NAME	CAREER BLOCKS
1.	Ralph Sampson (1980-83)	462
2.	Chris Alexander (1993-96)	148
3.	lsaiah Wilkins (2015-18)	141
4.	Mamadi Diakite (2017-)	132
5.	Travis Watson (2000-03)	130
6.	Kris Hunter (1997-99)	126
7.	Jason Clark (2002-05)	112
8.	Steve Castellan (1976-79)	108
	Assane Sene (2009-12)	108
10.	Darion Atkins (2012-15)	102

UVA'S RECORD UNDER TONY BENNETT WHEN..

	All	2019-20
Leading at the half	212-25	11-0
Trailing at the half	46-61	0-2
Tied at the half	7-5	0-0
Playing Overtime	5-9	0-0
Shooting 50% or better	106-8	1-0
Shooting between 40-49.9%	124-33	6-1
Shooting less than 40%	35-50	4-1
Opponents shoot 50% or better	18-25	0-1
Opponents shoot less than 50%	247-66	11-1
UVA outrebounds its opponent	190-28	10-1
Opponent outrebounds UVA	68-60	1-1
Teams are tied in rebounds	7-3	0-0
UVA has 10 or more steals	22-3	0-0
UVA shoots 70% FT or better	159-46	7-1
UVA shoots less than 70% FT	106-45	4-1
Scoring less than 50 points	9-16	3-1
Scoring 50-59 points	35-35	3-1
Scoring 60-69 points	96-31	5-0
Scoring 70-79 points	90-7	0-0
Scoring 80-89 points	31-1	0-0
Scoring more than 90 points	4-0	0-0
Allowing fewer than 50 points	96-2	9-0
Allowing fewer than 40 points	27-0	4-0
Playing in John Paul Jones Arena	151-27	8-1
Playing on the road	66-45	1-1
Playing on a neutral court	47-19	2-0
Game decided by 1-4 points	31-36	1-0
Game decided by 5-10 points	58-23	3-0
Game decided by 11+ points	174-32	7-2
Playing at night	180-61	4-1
Playing in the afternoon	85-29	7-1
Playing on Monday	26-11	0-0
Playing on Tuesday	44-7	1-0
Playing on Wednesday	40-12	3-1
Playing on Thursday	20-9	0-0
Playing on Friday	28-10	0-0
Playing on Saturday	72-32	3-0
Playing on Sunday	35-10	4-1
Playing in November	66-11	6-0
Playing in December	48-12	3-2
Playing in January	62-19	1-0
Playing in February	48-27	0-0
Playing in March	40-22	0-0
Playing in April	2-0	0-0

VIRGINIA IN THE POLLS

Date	AP	USA Today
Preseason	11	9
Nov. 11	9	9
Nov. 18	7	6
Nov. 25	7	6
Dec. 2	5	2
Dec. 9	9	8
Dec. 16	9	7
Dec. 23	16	13
Dec. 30	19	19
Jan. 6	18	18



Official Basketball Box Score -- Game Totals -- Final Statistics Virginia vs Syracuse 11/06/19 9:00 pm at

Virginia 48 • 1-0,1-0 ACC

			Total	3-Ptr		Rel	ooun	ds							
##	Player		FG-FGA	FG-FGA	FT-FTA	Off	Def	Tot	PF	TP	Α	TO	Blk	Stl	Min
25	Mamadi Diakite	f	6-10	0-0	0-0	4	2	6	1	12	1	2	2	1	35
00	Kihei Clark	g	3-9	2-8	2-2	0	11	11	0	10	7	3	0	1	40
02	Braxton Key	g	3-10	0-5	1-2	1	9	10	2	7	2	2	0	2	33
13	Casey Morsell	g	1-6	1-6	0-0	1	1	2	2	3	1	2	1	0	26
53	Tomas Woldetensae	g	0-4	0-3	0-0	0	0	0	1	0	0	2	0	0	13
04	Justin McKoy		0-0	0-0	0-0	0	0	0	0	0	0	1	0	0	3
23	Kody Stattmann		2-4	1-3	0-0	1	2	3	0	5	2	1	1	0	21
30	Jay Huff		5-6	0-0	1-2	2	10	12	1	11	1	2	0	0	29
	Team					1	2	3				1			
	Totals		20-49	4-25	4-6	10	37	47	7	48	14	16	4	4	200
3FC	6 % 1st Half: 2-12 16.7%	2nd	d half: 2-	-25 36.0 -13 15.4 -4 75.0	% Gan		20-49 4-25 4-6	16	.8% .0% .7%						Deadball ebounds 1

Syracuse 34 • 0-1,0-1 ACC

			Total	3-Ptr		Reb	oun	ds							
##	Player		FG-FGA	FG-FGA	FT-FTA	Off I	Def	Tot	PF	TP	Α	TO	Blk	Stl	Min
21	Marek Dolezaj	f	2-8	0-2	0-0	3	6	9	3	4	2	2	0	0	40
33	Elijah Hughes	f	4-14	3-10	3-5	0	5	5	2	14	1	1	1	1	40
34	Bourama Sidibe	f	1-2	0-0	0-0	0	2	2	4	2	0	1	0	1	22
05	Jalen Carey	g	1-6	0-0	0-2	2	3	5	0	2	1	1	0	1	18
35	Buddy Boeheim	g	3-12	1-8	0-0	0	2	2	1	7	1	1	1	1	32
00	Bryce Goodine		0-2	0-2	0-0	0	0	0	0	0	0	0	0	0	8
01	Quincy Guerrier		0-4	0-3	0-0	0	0	0	1	0	0	0	0	1	13
11	Joseph Girard III		1-6	1-4	0-0	0	0	0	1	3	2	2	0	0	22
14	Jesse Edwards		1-1	0-0	0-0	0	1	1	0	2	0	0	1	0	5
	Team					3	1	4				1			
	Totals		13-55	5-29	3-7	8	20	28	12	34	7	9	3	5	200
3FG	% 1st Half: 7-27 25.94 % 1st Half: 3-14 21.44 % 1st Half: 2-5 40.04	% 2nd	d half: 2	-28 21.4 -15 13.3 -2 50.0	3% Gan		3-55 5-29 3-7	17	.6% .2% .9%						Deadball ebounds 1
Offic	ials: Clarence Armstrong,	oug Si	mons,Jam	nie Luckie											

Technical fouls: Virginia-None. Syracuse-None. Attendance: 22518

2019-20 Men's Basketball. Round: 0. Syracuse vs Virginia. Played at Carrier Do

Score by periods	1st	2nd	Total
Virginia	25	23	48
Syracuse	19	15	34

Official Basketball Box Score - Game Totals - Final Statistics Columbia vs Virginia 11/16/19 12:00 pm at

Columbia 42 • 1-3.0-0 Ivy Leag

 \mathbb{V}

			Total	3-Ptr		Ret	oun	ds							
##	Player		FG-FGA	FG-FGA	FT-FTA	Off	Def	Tot	PF	TP	А	то	Blk	Stl	Min
13	Randy Brumant	f	3-7	3-6	0-0	0	4	4	4	9	1	1	2	1	30
24	Ike Nweke	f	3-9	0-0	1-2	6	3	9	0	7	0	1	1	0	22
20	Jake Killingsworth	g	1-5	0-4	0-0	0	2	2	1	2	2	0	0	1	18
21	Mike Smith	g	6-14	2-4	2-2	0	3	3	1	16	2	6	0	1	37
33	Tai Bibbs	g	0-3	0-1	0-0	0	2	2	2	0	0	0	0	0	16
01	Luke Bolster		0-1	0-0	0-0	1	0	1	0	0	0	0	0	0	4
04	Jack Forrest		0-3	0-2	0-0	0	2	2	0	0	1	1	0	0	19
12	Cameron Shockley-Oke		0-3	0-1	0-0	1	4	5	2	0	0	2	0	0	20
32	Maka Ellis		2-9	1-3	1-2	0	2	2	0	6	1	1	0	1	26
50	Joseph Smoyer		1-2	0-0	0-0	2	0	2	3	2	0	1	1	0	8
_	Team					2	2	4				1			
	Totals		16-56	6-21	4-6	12	24	36	13	42	7	14	4	4	200
3FC	6 % 1st Half: 2-10 20.0%	2nd	half: 4	28 32.1 11 36.4 -4 75.0	% Gan	ne:	6-56 5-21 4-6	28	.6% .6% .7%						Deadball ebounds 2

Virginia 60 • 3-0,1-0 ACC

VII	ginia 60 • 3-0,1-0 AC	5													
			Total	3-Ptr		Ret	ooun	ds							
##	Player		FG-FGA	FG-FGA	FT-FTA	Off	Def	Tot	PF	TP	Α	то	Blk	Stl	Min
25	Mamadi Diakite	f	4-10	1-3	4-6	3	5	8	1	13	0	2	0	1	20
00	Kihei Clark	g	4-9	2-3	0-0	0	3	3	1	10	5	1	1	0	30
02	Braxton Key	g	4-7	0-1	1-3	4	5	9	0	9	0	0	0	1	21
23	Kody Stattmann	g	1-6	0-2	1-1	0	2	2	1	3	1	1	3	0	29
53	Tomas Woldetensae	g	2-7	1-2	0-0	0	6	6	3	5	0	0	0	1	33
04	Justin McKoy		0-2	0-0	0-0	0	0	0	0	0	0	1	0	0	12
05	Jayden Nixon		0-0	0-0	0-0	0	0	0	0	0	0	0	0	0	1
12	Chase Coleman		1-1	0-0	0-0	0	0	0	0	2	1	0	0	1	4
13	Casey Morsell		1-6	0-3	0-2	0	3	3	1	2	1	1	0	1	24
22	Francisco Caffaro		1-1	0-0	1-2	0	0	0	2	3	0	2	0	1	7
30	Jay Huff		6-10	1-1	0-0	4	2	6	0	13	2	1	5	2	19
	Team					3	2	5							
	Totals		24-59	5-15	7-14	14	28	42	9	60	10	9	9	8	200
3FG	6 % 1st Half: 13-28 46.4% 6 % 1st Half: 3-8 37.5% 6 % 1st Half: 2-5 40.0%	2nd		-31 35.5 -7 28.6 -9 55.6	5% Gan		24-59 5-15 7-14	33	.7% .3% .0%						Deadball ebounds 4

Officials: Anthony Burris,AJ Desai,Lee Cassell Technical fouls: Columbia-None. Virginia-None. Attendance: 13736 2019-20 Men's Basketball. Round: 0. Columbia vs Virginia. Played at John Paul

Score by periods	1st	2nd	Total
Columbia	17	25	42
Virginia	31	29	60



James Madison 34 • 1-1,0-0 CAA

Total

3-Ptr

4CC

ACC

Official Basketball Box Score -- Game Totals -- Final Statistics James Madison vs Virginia 11/10/19 6:00 pm at

Rebounds

## Player	FG-FGA	FG-FGA	FT-FTA	Off Def Tot	PF TF	A	то	Blk	Stl Min
11 Zach Jacobs		2-5	1-2	4 3 7	2 9		4	1	0 36
23 Michael Christmas	1-5	0-2	1-2	1 7 8	1 3		1	0	0 24
01 Matt Lewis		4-9	0-0	0 10 10	2 14		2	0	1 35
03 Deshon Parker		0-2	0-0	0 2 2	0 0		3	0	1 29
05 Darius Banks		2-7	0-2	0 3 3	4 6		2	0	1 35
04 Zyon Dobbs	0-0	0-0	0-0 0-0	$ \begin{array}{cccc} 0 & 0 & 0 \\ 1 & 0 & 1 \end{array} $	0 0		1 0	0 0	0 4
13 Quinn Richey14 Jayvis Harvey	1-4	0-0	0-0	0 2 2	1 2		2	0	0 16
22 Julien Wooden	0-3	0-2	0-0	0 2 2	1 0		4	0	0 15
35 Devon Flowers	0-1	0-1	0-0	0 0 0	0 0		0	0	0 2
Team				1 0 1					
Totals	12-53	8-31	2-6	7 29 36	11 34	6	19	1	3 200
3FG % 1st Half: 5-15 33.3% 2r	id half: 3	-28 14.3 -16 18.8	3% Gan	ne: 8-31 25	.6%				Deadball Rebounds 3
FT % 1st Half: 2-6 33.3% 2r Virginia 65 • 2-0,1-0 ACC	ıd half: C	-0 0.0)% Gan	ne: 2-6 33	.3%				5
	Total	3-Ptr	I	Rebounds					.1
## Player	-	FG-FGA			PF TF	-	TO		Stl Min
25 Mamadi Diakite	0.7	1-3	2-4	3 10 13	1 19		0	2	1 29
00 Kihei Clark		1-5	0-0 2-2	1 2 3 3 7 10	0 5		3	0 0	2 28 1 29
02 Braxton Key 03 13 Casey Morsell 03		2-3 0-5	0-0	0 3 3	0 14 3 C		1 2	1	0 26
13 Casey Morsell g	2.0	0-6	4-4	1 1 2	2 8		2	1	2 31
01 Matt Palumbo	0-1	0-1	0-0	0 0 0	0 0		0	Ō	0 2
04 Justin McKoy	2-4	0-0	0-0	0 2 2	2 4		1	0	0 12
05 Jayden Nixon	1-2	0-1	0-0	1 0 1	1 2	0	0	0	0 4
11 Grant Kersey	1-1	0-0	0-0	1 0 1	0 2		0	0	0 2
12 Chase Coleman	0-3	0-1	0-0	0 0 0	0 0		0	0	0 7
24 Austin Katstra	0-2	0-0	0-0	0 5 5	0 0		0	0	0 3
30 Jay Huff Team	5-6	0-0	1-4	3 4 7 2 1 3	1 11	2	1	2	2 27
Totals	26-68	4-25	9-14	15 35 50	10 65	11	10	6	8 200
		-				1		Ũ	
	id half: 13 id half: 1	-33 39.4 -11 9.1			.2%				Deadball Rebounds
		-10 70.0			.3%				3
Officials: Keith Kimble, Nathan Farrel	Tod Valor	tino							
Technical fouls: James Madison-Non									
Attendance: 13524									
		diam'r a a b	for the D	In the last sectors					
2019-20 Men's Basketball. Round: 0	James Ma	dison vs \	/irginia. P	layed at John					
Score by periods 1st	2nd To	otal	/irginia. P	layed at John					
Score by periods1stJames Madison23	2nd To 11	otal 34	/irginia. P	layed at John					
Score by periods 1st	2nd To 11	otal	/irginia. P	layed at John					
Score by periods1stJames Madison23	2nd To 11	otal 34	/irginia. P	layed at John					
Score by periods 1st James Madison 23 Virginia 31	2nd To 11 3 34 0	otal 34 55		layed at John Totals Final S	tatistics			A	
Score by periods 1st James Madison 23 Virginia 31	2nd To 11 3 34 0 Basketball	otal 34 55 Box Scor Yermon	e Game t vs Vir	Totals Final S ginia	tatistics		_	A	
Score by periods 1st James Madison 23 Virginia 31	2nd To 11 3 34 0 Basketball	btal 34 55 Box Scor	e Game t vs Vir	Totals Final S ginia	tatistics		_	A	
Score by periods 1st James Madison 23 Virginia 31	2nd To 11 3 34 0 Basketball V 11 1	otal 34 55 Box Scor Yermon	e Game t vs Vir	Totals Final S ginia	tatistics			A	
Score by periods 1st James Madison 23 Virginia 31	2nd Total 11 3 34 0 Basketball V 11 1 rica	btal 34 55 Box Scor Vermon L/19/1	e Game t vs Vir	Totals Final S ginia pm at	tatistics		_	4	
Score by periods 1st James Madison 23 Virginia 31 Officia Vermont 55 • 4-1,0-0 America	2nd To 11 3 34 0 Basketball V 12 rica	Box Scor /ermon L/19/1	e Game t vs Vir 9 7:00	Totals Final S ginia pm at Rebounds					
Score by periods 1st James Madison 23 Virginia 31 Officia Vermont 55 • 4-1,0-0 Ame ## Player	2nd To 11 3 34 0 Basketball V 13 rica Total FG-FGA	Box Scor /ermon L/19/1	e Game t vs Vir 9 7:00	Totals Final S ginia pm at Rebounds	itatistics PF TF 3 30	-	<u>T0</u> 6		Stl Min 0 37
Score by periods 1st James Madison 23 Virginia 31 Officia Vermont 55 • 4-1,0-0 Ame ## Player	2nd To 11 2 34 0 Basketball V 11 rica FG-FGA 10-21	Box Scor /ermon L/19/1 3-Ptr FG-FGA	e Game t vs Vir 9 7:00 FT-FTA	Totals Final S ginia pm at Rebounds Off Def Tot	PF TF	2	то	Blk	Stl Min
Score by periods 1st James Madison 23 Virginia 31 Virginia 31 Vermont 55 • 4-1,0-0 Ame ## Player 03 Anthony Lamb	2nd Total 11 2 34 0 Basketball V 11 11 V 11 rica Total FG-FGA 10-21 1-1 -1	Box Scor /ermon L/19/1 3-Ptr FG-FGA 7-14	e Game t vs Vir 9 7:00 FT-FTA 3-3	Totals Final S ginia pm at Rebounds Off Def Tot 2 2 4 1 6 7 0 5 5	PF TF 3 30 1 2 4 13	2	TO 6 1 3	Blk 0	Stl Min 0 37 1 21 1 33
Score by periods 1st James Madison 23 Virginia 31 Virginia 31 Vermont 55 • 4-1,0-0 Ame ## Player 02 Daniel Giddens 00 Stef Smith 04 Robin Duncan	2nd To 11 3 34 0 Basketball V 12 rica FG-FGA 10-21 1-1 5-15 0-2	Box Scor Box Scor rermon: L/19/1 3-Ptr FG-FGA 7-14 0-0 3-10 0-2	e Game t vs Vir 9 7:00 FT-FTA 3-3 0-0	Totals Final S ginia pm at Off Def Tot 2 2 4 1 6 7 0 5 5 1 1 2	PF TF 3 30 1 2 4 13 5 0	2 2 6	TO 6 1 3 2	Blk 0 1 0	Stl Min 0 37 1 21 1 33 0 30
Score by periods 1st James Madison 23 Virginia 31 Vermont 55 • 4-1,0-0 Ame ## Player 03 Anthony Lamb 00 Stef Smith 00 Stef Smith 04 Robin Duncan 21 Everett Duncan	2nd Total 11 33 34 0 Basketball 12 rica Total FG-FGA 10-21 1-1 5-15 0-2 2-6	btal btal 34 55 Box Scorr Fermon' Vermon' Image: Scorr J-Ptr FG-FGA 7-14 0-0 3-10 0-2 1-4 Image: Scorr	e Game t vs Vir 9 7:00 FT-FTA 3-3 0-0 0-0 0-0 0-0	Totals Final S ginia pm at Off Def Tot 2 2 4 1 6 7 0 5 5 1 1 2 1 4 5	PF TF 3 30 1 2 4 13 5 0 1 5	2 2 6 1 0	TO 6 1 3 2 0	Blk 0 1 0 0	Stl Min 0 37 1 21 1 33 0 30 2 38
Score by periods 1st James Madison 23 Virginia 31 Virginia 31 Vermont 55 • 4-1,0-0 Amee ## Player 03 Anthony Lamb 02 Daniel Giddens 03 Ket Smith 04 Robin Duncan 05 Evertt Duncan 06 Robin Duncan 07 Aaron Deloney	2nd Tot 11 3 34 0 Basketball V 13 13 Frica Total FG-FGA 10-21 1-1 5-15 0-2 2-6 0-2 0-2	Box Scorr /ermoni //19/1 3-Ptr FG-FGA 7-14 0-0 3-10 0-2 1-4 0-1	e Game t vs Vir 9 7:00 FT-FTA 3-3 0-0 0-0 0-0 0-0 0-0	Totals Final S ginia pm at Off Def Tot 2 2 4 1 6 7 0 5 5 1 1 2 1 4 2 0 0 0	PF TF 3 30 1 2 4 13 5 0 1 5 1 0	2 2 6 1 0 0	TO 6 1 3 2 0 0	Blk 0 1 0 0 0	Stl Min 0 37 1 21 1 33 0 30 2 38 1 7
Score by periods 1st James Madison 23 Virginia 31 Virginia 31 Officia Vermont 55 • 4-1,0-0 Ame ## Player 03 Anthony Lamb 02 Daniel Giddens 03 Stef Smith 04 Robin Duncan 01 Aaron Deloney 05 Duncan Demuth	Image: 2nd Trice Basketball V Total FG-FGA FG-FGA 10-21 1-1 5-15 0-2 0-0	Box Scor 'ermon' J-Ptr FG-FGA 7-14 0-0 3-10 0-2 1-4 0-1 0-0	e Game t vs Vir 9 7:00 FT-FTA 3-3 0-0 0-0 0-0 0-0 0-0 0-0 0-0	Totals Final S ginia pm at Off Def Tot 2 2 4 1 6 7 0 5 5 1 1 2 1 4 5 0 0 0 0	PF TF 3 30 1 2 4 13 5 0 1 5 1 0 0 0	2 2 6 1 0 0 0	TO 6 1 3 2 0 0 0	Blk 0 1 0 0 0 0	Stl Min 0 37 1 21 1 33 0 30 2 38 1 7 0 3
Score by periods 1st James Madison 23 Virginia 31 Virginia 31 Vermont 55 • 4-1,0-0 Ame ## Player 03 Anthony Lamb 02 Daniel Giddens 03 Stef Smith 04 Robin Duncan 01 Aaron Deloney 02 Duncan Demuth 12 Bailey Patella	2nd Tot 11 3 34 0 Basketball V 11 11 Sasketball V rica Total FG-FGA 10-21 1-1 5-15 0-2 2-6 0-2 0-0 0-0 0-0	Box Scorr rermon L/19/1 3-Ptr FG-FGA 7-14 0-0 3-10 0-2 1-4 0-1 0-0 0-0 0-0	e Game t vs Vir 9 7:00 FT-FTA 3-3 0-0 0-0 0-0 0-0 0-0 0-0 0-0 0-0 0-0	Totals Final S ginia pm at Off Def Tot 2 2 4 1 6 7 0 5 5 1 1 2 1 4 5 0 0 0 0 0 0 0 0 0	PF TF 3 30 1 2 4 13 5 0 1 5 1 0 0 0 0 0	2 2 6 1 0 0 0 0	TO 6 1 3 2 0 0 0 1	Blk 0 1 0 0 0 0 0 0 0	Stl Min 0 37 1 21 1 33 0 30 2 38 1 7 0 3 0 12
Score by periods 1st James Madison 23 Virginia 31 Virginia 31 Vermont 55 • 4-1,0-0 Ame ## Player 03 Anthony Lamb 02 Daniel Giddens 03 Kebin Duncan 04 Robin Duncan 02 Everett Duncan 03 Aaron Deloney 05 Duncan Demuth 12 Bailey Patella 35 Ryan Davis	Image: 2nd Trice Basketball V Total FG-FGA FG-FGA 10-21 1-1 5-15 0-2 0-0	Box Scor 'ermon' J-Ptr FG-FGA 7-14 0-0 3-10 0-2 1-4 0-1 0-0	e Game t vs Vir 9 7:00 FT-FTA 3-3 0-0 0-0 0-0 0-0 0-0 0-0 0-0	Totals Final S ginia m pm at m Off Def Tot 2 2 2 1 6 0 5 1 1 2 4 0 0 0 0 0 2 2 2	PF TF 3 30 1 2 4 13 5 0 1 5 1 0 0 0	2 2 6 1 0 0 0 0	TO 6 1 3 2 0 0 0	Blk 0 1 0 0 0 0	Stl Min 0 37 1 21 1 33 0 30 2 38 1 7 0 3
Score by periods 1st James Madison 23 Virginia 31 Vermont 31 Officia Vermont 55 • 4-1,0-0 Ame ## Player 03 Anthony Lamb 02 Daniel Giddens 03 Stef Smith 04 Robin Duncan 05 Stef Smith 06 Stef Smith 07 Everett Duncan 08 Duncan Deloney 09 Sano Deloney 03 Sayan Davis Team Team	Znd Triangle 11 3 34 0 Basketball V 11 11 FG-FGA 10-21 1-1 5-15 0-2 2-6 0-2 0-0 0-0 2-5	btal 34 35 Box Scor rermoni L/19/1 3-Ptr FG-FGA 7-14 0-0 3-10 0-2 1-4 0-1 0-0 1-3	e Game t vs Vir 9 7:00 FT-FTA 3-3 0-0 0-0 0-0 0-0 0-0 0-0 0-0 0-0 0-0	Totals Final S ginia pm at Off Def Tot 2 2 4 1 6 7 0 5 5 1 1 2 1 4 5 0 0 0 0 0 0 0 0 0 0 2 2 2 2 4 0 0 0 0	PF TF 3 30 1 2 4 13 5 0 1 5 1 0 0 0 0 0 0 1 5	2 2 6 1 0 0 0 0 1	TO 6 1 3 2 0 0 0 0 1 0	Blk 0 1 0 0 0 0 0 0 0 0	Stl Min 0 37 1 21 1 33 0 30 2 38 1 7 0 3 0 12 0 19
Score by periods 1st James Madison 23 Virginia 31 Officia 31 Vermont 55 • 4-1,0-0 Ame ## Player 03 03 Anthony Lamb 06 02 Daniel Giddens 06 03 Kein Duncan 07 04 Robin Duncan 07 05 Duncan Deloney 08 06 Aaron Deloney 09 07 Bailey Patella 23 25 Ryan Davis Team Totals Totals Totals	Znd Tr 11 2 34 0 Basketball V 11 11 State Total FG-FGA 10-21 1-1 5-15 0-2 2-6 0-0 0-2 0-0 2-5 20-52 20-52	Box Scor Fermini 3-Ptr FG-FGA 7-14 0-0 3-10 0-2 1-4 0-1 0-0 1-3 12-34	e Game t vs Vir 9 7:00 FT-FTA 3-3 0-0 0-0 0-0 0-0 0-0 0-0 0-0 0-0 0-0	Totals Final S ginia pm at Off Def Tot 2 2 4 1 6 7 0 5 5 1 1 2 1 4 5 0 0 0 0 0 0 0 0 0 0 2 2 2 2 4 0 0 0 7 22 29	PF TF 3 30 1 2 4 13 5 0 1 5 1 0 0 0 0 0 0 1 5 1 5 1 5 1 5 1 5 1 5 1 5 5 7 1 5 1 5 1 5 1 5 1 5 1 5 1 5 1 5 1 5 1 5	2 2 6 1 0 0 0 0	TO 6 1 3 2 0 0 0 0 1 0	Blk 0 1 0 0 0 0 0 0 0	Stl Min 0 37 1 21 1 33 0 30 2 38 1 7 0 3 0 12 1 7 0 3 0 12 0 19 5 200
Score by periods 1st James Madison 23 Virginia 31 Virginia 31 Vermont 55 • 4-1,0-0 Ame ## Player 02 Daniel Giddens 03 Stef Smith 04 Robin Duncan 05 Duncan Deloney 06 Duncan Deloney 07 Duncan Demuth 12 Bailey Patella 35 Ryan Davis Team Totals FG % 1st Half: 7-23 30.4% 21	Znd Tri 11 3 34 0 Basketball V 11 11 34 0 FG-FGA 10-21 1-1 5-15 5-2 2-6 0-0 0-0 2-5 20-52 20 half: 13	Box Score 3-Ptr FG-FGA 7-14 0-0 3-10 0-2 1-4 0-0 1-3 12-34 -29 -29	e Game t vs Vir 9 7:00 FT-FTA 3-3 0-0 0-0 0-0 0-0 0-0 0-0 0-0 0-0 0-0	Totals Final S ginia pm at Off Def Tot 2 2 1 6 1 1 2 1 4 5 1 1 0 0 0 0 0 2 2 2 4 5 0 0 0 2 2 2 4 5 0 0 0 2 2 2 4 5 0 0 0 2 2 2 4 0 0 7 22 2 me: 20-52	PF TF 3 3C 1 2 4 13 5 C 1 5 1 C 0 C 0 C 0 C 1 5 5 16 55 5%	2 2 6 1 0 0 0 0 1	TO 6 1 3 2 0 0 0 0 1 0	Blk 0 1 0 0 0 0 0 0 0 0	Stl Min 0 37 1 21 1 33 0 30 2 38 1 7 0 3 0 12 0 19 5 200
Score by periods 1st James Madison 23 Virginia 31 Officia 31 Vermont 55 • 4-1,0-0 Ame ## Player 02 Daniel Giddens 02 Daniel Giddens 04 Robin Duncan 05 Everett Duncan 06 Duncan Deloney 07 Duncan Demuth 12 Bailey Patella 35 Ryan Davis Team Totals	Znd Tr 11 2 34 0 Basketball V 11 11 State Total FG-FGA 10-21 1-1 5-15 0-2 2-6 0-2 0-0 0-2 2-5 20-02 0-0 0-1 11 11 5-15 0-2 2-6 0-2 0-0 0-0 2-5 20-522 dhalf: 13 dhalf: 13 dhalf: 13	Box Score 3-Ptr FG-FGA 7-14 0-0 3-10 0-2 1-4 0-0 1-3 12-34 -29 -29	e Game t vs Vir 9 7:00 FT-FTA 3-3 0-0 0-0 0-0 0-0 0-0 0-0 0-0 0-0 0-0	Totals Final S ginia pm at	PF TF 3 30 1 2 4 13 5 0 1 5 1 0 0 0 0 0 0 1 5 1 5 1 5 1 5 1 5 1 5 1 5 5 7 1 5 1 5 1 5 1 5 1 5 1 5 1 5 1 5 1 5 1 5	2 2 6 1 0 0 0 0 1	TO 6 1 3 2 0 0 0 0 1 0	Blk 0 1 0 0 0 0 0 0 0 0	Stl Min 0 37 1 21 1 33 0 30 2 38 1 7 0 3 0 12 1 7 0 3 0 12 0 19 5 200
Score by periods 1st James Madison 23 Virginia 31 Vermont 55 • 4-1,0-0 Ame ## Player 03 Anthony Lamb 02 Daniel Giddens 03 Anthony Lamb 04 Robin Duncan 05 Stef Smith 06 Quarter Duncan 07 Aaron Deloney 08 Ryan Davis Team Totals FG % 1st Half: 7-23 30.4% 22 FT % 1st Half: 0-0 0.0% 21	Znd Tr 11 2 34 0 Basketball V 11 11 State Total FG-FGA 10-21 1-1 5-15 0-2 2-6 0-2 0-0 0-2 2-5 20-02 0-0 0-1 11 11 5-15 0-2 2-6 0-2 0-0 0-0 2-5 20-522 dhalf: 13 dhalf: 13 dhalf: 13	Box Score 3-Ptr FG-FGA 7-14 0-0 3-10 0-2 1-4 0-1 0-0 1-3 12-34 -29 44.8 -20 20	e Game t vs Vir 9 7:00 FT-FTA 3-3 0-0 0-0 0-0 0-0 0-0 0-0 0-0 0-0 0-0	Totals Final S ginia pm at Cff Def Tot 2 2 4 1 6 7 0 5 5 1 1 2 1 4 5 0 0 0 0 0 0 0 2 2 2 2 4 0 0 0 7 22 29 4 0 0 0 7 22 29 8	PF TF 3 30 1 2 4 13 5 0 1 5 1 0 0 0 0 0 1 5 1 0 0 0 0 0 1 5 5 5 5 3.3%	2 2 6 1 0 0 0 0 1	TO 6 1 3 2 0 0 0 0 1 0	Blk 0 1 0 0 0 0 0 0 0 0	Stl Min 0 37 1 21 1 33 0 30 2 38 1 7 0 3 0 12 0 30 0 12 5 200 Deadball Rebounds
Score by periods 1st James Madison 23 Virginia 31 Vermont 31 Officia Vermont 55 • 4-1,0-0 Ame ## Player 03 Anthony Lamb 02 Daniel Giddens 03 Robin Duncan 04 Robin Duncan 05 Duncan Deloney 06 Duncan Demuth 12 Bailey Patella 35 Ryan Davis Team Totals FG % 1st Half: 7-23 30.4% 2r	Znd Tr 11 34 0 334 0 0 Basketball V 1: rica Total FG-FGA 10-21 1-1 5-15 0-2 2-6 0-2 0-0 0-0 2-5 20-52 0d half: 13 dd half: 3 3	Box Score 3-Ptr FG-FGA 7-14 0-0 3-10 0-2 1-4 0-1 0-0 1-3 12-34 -29 44.6 -20 40.6 -3 100	e Game t vs Vir 9 7:00 FT-FTA 3-3 0-0 0-0 0-0 0-0 0-0 0-0 0-0 0-0 0-0	Totals Final S ginia pm at Cff Def Tot 2 2 4 1 6 7 0 5 5 1 1 2 1 4 5 0 0 0 0 0 0 0 2 2 2 2 4 0 0 0 7 22 29 4 0 0 0 7 22 29 2 2 4 0 0 0 7 22 29 8 4 0 0 0 7 22 29 7 20 4 7 20 5 8 4 7 5 7 5 7 5 7 5 7 5 7 5 7 5 7 7 7 7 7 7	PF TF 3 30 1 2 4 13 5 0 1 5 1 0 0 0 0 0 1 5 1 0 0 0 0 0 1 5 5 5 5 3.3%	2 2 6 1 0 0 0 0 1	TO 6 1 3 2 0 0 0 0 1 0	Blk 0 1 0 0 0 0 0 0 0 0	Stl Min 0 37 1 21 1 33 0 30 2 38 1 7 0 3 0 12 0 30 0 12 5 200 Deadball Rebounds
Score by periods 1st James Madison 23 Virginia 31 Officia 31 Vermont 55 • 4-1,0-0 Ame ## Player 03 Anthony Lamb 02 Daniel Giddens 03 Stef Smith 04 Robin Duncan 05 Duncan Deloney 05 Duncan Demuth 12 Bailey Patella 13 Ryan Davis Team Totals FG % 1st Half: 7-23 30.4% 27 3FG % 1st Half: 7-23 30.4% 27 Virginia 61 • 4-0,1-0 ACCC 28 29	Znd Tri 11 3 34 0 Basketball V 11 11 State Total FG-FGA 10-21 1-1 5-15 0-2 2-6 0-0 0-2 0-0 2-05 0-10 2-52 010 Half: 13 0117 3 0118 Half: 3 020-52 10 020-52 10 01 16 020-52 10 018 13 020-52 10 018 13 020-52 10 018 13 019 16 02 13 02 14	Box Scor rermon J-Ptr FG-FGA 7-14 0-0 3-10 0-2 1-4 0-1 0-0 1-3 100 3-Ptr	e Game t vs Vir 9 7:00 FT-FTA 3-3 0-0 0-0 0-0 0-0 0-0 0-0 0-0 0-0 0-0	Totals Final S ginia pm at Off Def Tot 2 2 4 5 1 1 2 2 0 5 1 1 2 2 0 0 0 0 0 0 2 2 0 0 0 0 7 22 0 0 7 22 0 0 7 22 0 0 7 22 0 0 7 22 12 3 12 3 12 3 12 3 12 3 14 3 15 3 16 1	PF TF 3 3C 1 2 4 13 5 0 1 5 1 0 0 0 0 0 0 0 1 5 .5% .3% 00.0	2 2 6 1 0 0 0 0 0 1 12	TO 6 1 3 2 0 0 0 1 0 1 3 13	Blk 0 1 0 0 0 0 0 0 0	Stl Min 0 37 1 21 1 33 0 30 2 38 0 3 0 12 0 19 5 200 Deadball Rebounds 0,1
Score by periods 1st James Madison 23 Virginia 31 Vermont 55 • 4-1,0-0 Ame ## Player 03 Anthony Lamb 02 Daniel Giddens 03 Stef Smith 04 Robin Duncan 05 Duncan Deloney 05 Duncan Demuth 12 Bailey Patella 35 Ryan Davis Team Totals FG % 1st Half: 7-23 30.4% 2r 7F % 1st Half: 0-0 0.0% 2r Virginia 61 • 4-0,1-0 ACCC ## Player	Znd Tri 11 3 34 0 Basketball V 11 1 Sasketball V rica Total FG-FGA 10-21 1-1 5-15 0-2 0-0 2-5 0-0 0-0 2-5 20-52 od half: 13 od half: 8 od half: 3 Total FG-FGA	Box Scor rermon J-Ptr FG-FGA 7-14 0-0 3-10 0-2 1-4 0-1 0-0 1-3 100 3-Ptr	e Game t vs Vir 9 7:00 FT-FTA 3-3 0-0 0-0 0-0 0-0 0-0 0-0 0-0 0-0 0-0	Totals Final S ginia mm pm at mm Off Def Tot 2 2 2 1 6 0 5 1 1 2 2 1 4 0 0 0 0 2 2 4 5 0 0 0 2 2 2 0 0 7 22 4 0 0 2 2 2 4 0 7 20 2 2 0 0 7 20 8 7 9 7 9 7 9 7 9 7 9 7 9 7 9 7	PF TF 3 30 1 2 4 13 5 0 1 5 1 0 0 0 0 0 1 5 1 0 0 0 0 0 1 5 5 5 5 3.3%	2 2 6 1 0 0 0 0 1 1 12	TO 6 1 3 2 0 0 0 0 1 0	Blk 0 1 0 0 0 0 0 0 0	Stl Min 0 37 1 21 1 33 0 30 2 38 1 7 0 3 0 12 0 30 0 12 5 200 Deadball Rebounds
Score by periods 1st James Madison 23 Virginia 31 Vermont 55 • 4-1,0-0 Ame ## Player 03 Anthony Lamb 02 Daniel Giddens 03 Stef Smith 04 Robin Duncan 05 Duncan Deloney 05 Duncan Demuth 12 Bailey Patella 35 Ryan Davis Team Totals FG % 1st Half: 7-23 30.4% 2r FT % 1st Half: 0-0 0.0% 2r Virginia 61 • 4-0,1-0 ACCC ## Player	Znd Tr 11 3 34 0 Basketball V Total FG-FGA FG-FGA 0-2 0-0 2-5 20-52 20-52 20-52 20-52 dhalf: 13 dhalf: 3 Total FG-FGA FG-FGA 8-15	Box Scor g4 35 Box Scor ermonic L/19/1 3-Ptr FG-FGA 7-14 0-1 0-2 1-4 0-1 0-0 1-3 12-34 -29 -244.6 -3 3-Ptr FG-FGA	e Game t vs Vir 9 7:00 FT-FTA 3-3 0-0 0-0 0-0 0-0 0-0 0-0 0-0 0-0 0-0	Totals Final S ginia pm at Off Def Tot 2 2 1 6 5 1 1 2 1 4 0 0 0 0 0 0 0 0 0 0 0 0 0 0 0 0 0 0 7 22 2 4 0 0 0 2 12 2 4 5 0 7 2 2 4 0 0 0 12 2 13 3 14 35 15 3 14 3 15 3 16 10 17 10	PF TF 3 3C 1 2 4 13 5 C 1 5 1 C 0 C 0 C 1 5 .5% .3% 00.0 PF TF	2 2 6 1 0 0 0 0 1 1 12 A 0	TO 6 1 3 2 0 0 0 0 1 0 1 1 3 1 3	BIK 0 0 0 0 0 0 0 0 0 0 0 0 0 0 0 0 0 0 0	Stl Min 0 37 1 21 1 33 0 30 2 38 1 73 0 3 0 12 0 19 5 200 Deadball Rebounds 0,1 Stl
Score by periods 1st James Madison 23 Virginia 31 Vermont 55 • 4-1,0-0 Ame ## Player 03 Anthony Lamb 02 Daniel Giddens 03 Kermont 04 Robin Duncan 05 Stef Smith 06 Robin Duncan 07 Duncan Demuth 12 Bailey Patella 35 Ryan Davis Team Totals FG % 1st Half: 7-23 30.4% 22 Yirginia 61 4-0,1-0 ACC ## Player 25 Mamadi Diakite	Znd Tr 11 2 34 0 Basketball V rica Total FG-FGA 1-1 5-15 0-2 0-0 0-2 0-2 0-0 0-2 0-0 dhalf: 13 dhalf: 13 dhalf: 13 rotal FG-FGA 8-15 4-7	Box Scor 3-Ptr FG-FGA 7-14 0-0 3-10 0-2 1-4 0-1 0-0 1-3 12-34 -20 40.0 -3-10 0-7 0-8 1-3 12-34 -29 44.8 -20 40.0 -3-100	e Game t vs Vir 9 7:00 	Totals Final S ginia pm at Off Def Tot 2 2 1 6 0 5 1 1 2 2 1 4 0 0 0 0 0 0 0 0 0 0 0 0 0 0 7 22 4 0 0 0 7 22 9 0 7 22 9 0 7 22 9 0 12 2 4 0 7 22 9 3 10 3	PF TF 3 30 1 2 4 13 5 0 0 0 0 0 0 0 0 0 16 55 .5% .3% 00.0 PF TF 1 19	2 2 2 6 1 1 0 0 0 0 0 1 1 1 2 1 2 1 2 1 2 1 2 1	TO 6 1 3 2 0 0 0 0 1 0 0 1 1 3 1 3	BIK 0 0 0 0 0 0 0 0 0 0 0 0 0 0 0 0 0 0 0	Stl Min 0 37 1 21 1 33 0 30 2 38 1 7 0 3 0 12 0 12 0 3 5 200 Deadball Rebounds 0,1 Stl Min 1 35
Score by periods 1st James Madison 23 Virginia 31 Vermont 31 Officia Vermont 55 • 4-1,0-0 Ame ## Player 03 03 Anthony Lamb 02 Daniel Giddens 03 Anthony Lamb 04 Robin Duncan 05 Duncan Demuth 12 Bailey Patella 35 Ryan Davis Team Totals FG % 1st Half: 7-23 30.4% 21 FT % 1st Half: 0-0 0.0% 21 Virginia 61 • 4-0,1-0 ACC ## ## Player 25 Mamadi Diakite 30 Jay Huff 10 05 Kihei Clark 6	Image: 2nd matrix Total Basketball V 11 3 34 0 Basketball V rica Total FG-FGA 10-21 1-1 5-15 0-2 0-0 0-0 2-5 20-52 0-0 dhalf: 13 dhalf: 8 dhalf: 3 Total FG-FGA 8-15 4-7 5-7 4-7	Box Scor 3-Ptr FG-FGA 7-14 0-0 3-10 0-2 1-4 0-0 1-3 12-34 -29 -29 -20 -3 3-Ptr FG-FGA 3-7tr 0-2 3-40.2 -3 -20 44.8 -29 3-Ptr FG-FGA 3-3 0-2 3-44	e Game t vs Vir 9 7:00 FT-FTA 3-3 0-0 0-0 0-0 0-0 0-0 0-0 0-0 0-0 0-0	Totals Final S ginia m gm at m Off Def Tot 2 4 1 6 7 0 5 5 1 1 2 1 4 5 0 0 0 0 0 0 0 2 2 2 2 4 0 0 0 0 2 2 2 2 4 0 0 0 0 2 2 2 2 4 0 0 0 7 2 2 ne: 12-34 35 ne: 3-3 1 Rebounds 0 6 3 4 7 0 3 4 0 5 6	PF TF 3 30 1 2 4 13 5 0 1 5 1 0 0 0 0 0 0 0 1 5 .5% .3% 00.0 PF TF 1 19 1 9 4 15 3 14	2 2 2 6 1 1 0 0 0 0 0 1 1 1 2 1 2 1 2 1 2 1 2 1	TO 6 1 3 2 0 0 0 1 0 1 1 3 1 3 1 3	Blk 0 0 0 0 0 0 0 0 0 0 0 0 0 0 0 0 0 0 0	Stl Min 0 37 1 21 1 33 0 30 2 38 1 77 0 3 0 12 0 19 5 200 Deadball Rebounds 0,1 35 1 35 1 35 1 32 0 39
Score by periods 1st James Madison 23 Virginia 31 Vermont 31 Officia Vermont 55 • 4-1,0-0 Ame ## Player 03 Anthony Lamb 02 Daniel Giddens 03 Anthony Lamb 04 Robin Duncan 21 Everett Duncan 21 Everett Duncan 22 Everett Duncan 23 Ryan Davis Team Totals FG % 1st Half: 7-23 7FG % 1st Half: 7-23 Yirginia 61 • 4-0,1-0 ACC ## Player 25 Mamadi Diakite 30 Jay Huff 00 Kihei Clark 02 Braxton Key	Znd Tr 11 2 34 0 Basketball V rica Total FG-FGA 10-21 1-1 5-15 0-2 2-6 0-2 0-0 0-2 0-0 dhalf: 13 dhalf: 13 idhalf: 3 Total FG-FGA 8-15: 4-7 5-7: 4-7 1-7 1-7	Box Scor 3-Ptr FG-FGA 7-14 0-0 3-10 0-2 1-4 0-1 0-2 1-4 0-1 0-2 1-29 44.8 -29 -20 -3 00 3-Ptr FG-FGA 3-3 0-2 3-42 2-5 0-6	e Game t vs Vir 9 7:00 FT-FTA 3-3 0-0 0-0 0-0 0-0 0-0 0-0 0-0 0-0 0-0	Totals Final S ginia m pm at m Off Def Tot 2 2 2 2 4 1 6 7 0 5 5 1 1 1 4 5 0 0 0 0 0 0 0 0 0 0 0 0 2 2 2 4 0 0 0 0 0 0 0 0 0 0 0 0 0 0 0 0 0 0 0 0 0 0 0 0 0 0 0 0 0 0 0 0 0 0 0 0 0 0 0 0 0 0 0 0 0 0 0 0 0 0 0 0 0 0 0 0 0 0 0	PF TF 3 30 1 2 4 13 5 0 0 0 0 0 0 0 0 0 0 0 16 55 .5% .3% 00.0 PF TF 1 19 1 9 4 15 3 14 1 2	22 26 1 0 0 0 0 1 1 12 12	TO 6 1 3 2 0 0 0 0 1 0 0 1 1 3 1 3	Blk 0 0 0 0 0 0 0 0 0 0 0 0 0 0 0 0 0 0 0	Stl Min 0 37 1 21 1 33 0 30 2 38 1 7 0 3 0 12 0 12 0 12 0 2 Z 200 Deadball Rebounds 0,1 1 35 1 1 35 1 32 0 32 0 32 0 32 0 32 1 32
Score by periods 1st James Madison 23 Virginia 31 Vermont 31 Officia Vermont 55 • 4-1,0-0 Ame ## Player 03 Anthony Lamb 02 Daniel Giddens 03 Anthony Lamb 04 Robin Duncan 05 Duncan Deloney 05 Duncan Demuth 12 Bailey Patella 13 Ryan Davis Team Totals FG % 1st Half: 7-23 30.4% 76 % 1st Half: 7-23 30.4% 71 Bailey Patella 23 35 Ryan Davis Team Totals FG % 1st Half: 7-23 FG % 1st Half: 7-23 30.4% 21 21 Biley Patella 23 23 Ryan Davis Team Totals FG % 1st Half: 7-23 30.4% 71 St Half: 0-0 0.0% 20 Virginia 61 • 4-0,1-0 ACC ## ## Player 25 25 Mam	Znd Tr 11 3 34 0 Basketball V rica Total FG-FGA 10-21 1-1 5-15 0-2 2-6 2-6 0-2 0-0 0-0 20-52 0 dhalf: 13 dhalf: 3 Total FG-FGA schaft: 3 Total FG-FGA 8-15 4-7 5-7 4-7 1-7 0-0	Box Scor FG-FGA 7-14 0-0 3-Ptr FG-FGA 7-14 0-1 0-2 1-4 0-1 0-1 0-1 0-2 1-4 0-1 0-2 1-3 12-34 -29 40.6 3-Ptr FG-FGA 3-Ptr 3-Ptr G-FGA 3-20 40.6 3-Ptr FG-FGA 3-2 3-4 2-5 0-0	E Game t vs Vir 9 7:00 FT-FTA 3-3 0-0 0-0 0-0 0-0 0-0 0-0 0-0 0-0 0-0	Totals Final S ginia pm at Off Def Tot 2 2 1 6 7 0 5 1 1 2 1 4 5 1 1 2 2 2 0 0 0 0 2 2 4 0 0 0 7 2 2 4 0 0 7 2 8 6 1 5 1 5 3 4 0 3 1 5 1 5 1 5	PF TF 3 3C 1 2 4 13 5 0 1 5 1 0 0 0 0 0 0 0 1 5 .5% .3% 00.0 PF TF 1 19 4 15 3 14 1 2 0 0	2 2 2 6 1 0 0 0 0 1 1 1 1 2 1 2 1 2 1 2 1 2 1 2	TO 6 1 3 2 0 0 0 0 0 1 0 1 1 1 1 1 2 4 1 0	Blk 0 0 0 0 0 0 0 0 1 1 0 0 1 1 0 1	Stl Min 0 37 1 23 0 30 2 38 1 73 0 12 0 19 5 2000 Deadball Rebounds 0,1 1 1 32 0 32 0 32 0 32 0 32 0 32 0 32 0 32 0 32 0 32 0 32
Score by periods 1st James Madison 23 Virginia 31 Vermont 55 • 4-1,0-0 Ame ## Player 03 Anthony Lamb 02 Daniel Giddens 03 Stef Smith 04 Robin Duncan 05 Duncan Deloney 06 Stef Smith 07 Bailey Patella 08 Ryan Davis Team Totals FG % 1st Half: 7-23 30.4% 2r 7FT % 1st Half: 7-23 30.4% 2r 7F % 1st Half: 0-0 0.0% 2r Virginia 61 • 4-0,1-0 ACC ## ## Player 25 Mamadi Diakite 03 Jay Huff 0 00 Kihei Clark 0 02 Braxton Key 0 23 Tomas Woldetensae 0 24 Just McKoy 12	Image: 2nd Triangle of the second s	Box Scor 3-Ptr FG-FGA 7-14 0-2 1-4 0-1 0-2 1-4 0-1 0-2 1-3 12-34 -20 -24 -3 3-Ptr FG-FGA 3-3 0-2 3-4 2-5 0-6 0-0 0-0	e Game t vs Vir 9 7:00 FT-FTA 3-3 0-0 0-0 0-0 0-0 0-0 0-0 0-0 0-0 0-0	Totals Final S ginia pm at Off Def Tot 2 2 1 6 5 1 1 2 1 4 5 1 1 2 1 4 0 0 0 2 4 5 1 1 2 2 0 0 0 2 4 5 ne: 12-34 3-3 1 Rebounds 0ff Def Tot 0 6 3 4 0 3 1 5 1 5 1 5	PF TF 3 30 1 2 4 13 5 0 1 5 1 0 0 0 0 0 1 5 .5% .3% 00.0 PF TF 1 19 1 9 4 15 3 14 1 2 0 0 0 0 0 0 0 1 0 0 0 0 0 1 0 0 0 0	2 2 2 6 1 0 0 0 0 1 1 1 1 2 1 2 2 1 2 2 6 1 1 0 0 0 1 1 1 1 2 1 2 1 2 1 2 1 2 1 2	TO 6 1 3 2 0 0 0 0 1 0 0 1 1 3 7 0 0 1 1 1 2 4 1 1 2 4 1 0 0 0	BIK 0 0 0 0 0 0 0 0 0 0 0 1 1 1 0 0 1 1 0	Stl Min 0 37 1 21 1 33 0 30 2 38 1 73 0 3 0 12 0 19 5 200 Deadball Rebounds 0,1 35 1 32 0 32 0 32 0 39 2 277 0 4 0 3
Score by periods 1st James Madison 23 Virginia 31 Vermont 31 Officia Vermont 55 • 4-1,0-0 Ame ## Player 03 03 Anthony Lamb 06 02 Daniel Giddens 07 03 Anthony Lamb 07 04 Robin Duncan 07 05 Duncan Deloney 07 06 Robin Duncan 07 07 Aaron Deloney 07 08 Ist Half: 7-23 30.4% 27 37FG % 1st Half: 7-23 30.4% 27 37FG % 1st Half: 0-0 0.0% 27 Virginia 61 • 4-0,1-0 ACC 17 17 1st Half: 0-0 0.0% 27 Virginia 61 • 4-0,1-0 ACC 17 15 Mamadi Diakite 17 16 Jay Huff 18 17 Officia 19 18 Clark 19 19 Justin McKoy 12 19 Chase Coleman<	Znd Tr 11 3 34 0 Basketball V rica Total FG-FGA 10-21 1-1 5-15 0-2 2-6 2-6 0-2 0-0 2-5 0-0 0-0 20-52 dhalf: 13 Half: 14 FG-FGA 70tal FG-FGA 8-15 4-7 5-7 4-7 1-7 0-0	Box Scor FG-FGA 7-14 0-0 3-Ptr FG-FGA 7-14 0-1 0-2 1-4 0-1 0-1 0-1 0-2 1-4 0-1 0-2 1-3 12-34 -29 40.6 3-Ptr FG-FGA 3-Ptr 3-Ptr G-FGA 3-20 40.6 3-Ptr FG-FGA 3-2 3-4 2-5 0-0	E Game t vs Vir 9 7:00 FT-FTA 3-3 0-0 0-0 0-0 0-0 0-0 0-0 0-0 0-0 0-0	Totals Final S ginia pm at Off Def Tot 2 2 4 1 6 7 0 5 5 1 1 2 1 4 5 0 0 0 0 0 2 2 4 0 0 0 0 2 2 2 4 0 0 0 0 1 7 22 2 4 0 0 0 0 1 7 22 2 4 0 0 0 0 1 1 0 1 1 0 0 0 1 1 0 1 1 0 1 1 0 0 1 1 0 0 0 1 1 1 0 0 0 1 1 0 0 0 1 1 0	PF TF 3 3C 1 2 4 13 5 0 1 5 1 0 0 0 0 0 0 0 1 5 .5% .3% 00.0 PF TF 1 19 4 15 3 14 1 2 0 0	2 2 2 6 1 0 0 0 0 1 1 1 1 2 1 2 2 1 2 2 6 1 1 0 0 0 1 1 1 1 2 1 2 1 2 1 2 1 2 1 2	TO 6 1 3 2 0 0 0 0 1 0 0 1 1 3 1 3 1 3 1 1 1 2 4 1 0 0 0 0 0 0 0 0 0 0 0 0 0 0 0 0 0 0	Blk 0 0 0 0 0 0 0 0 1 1 0 0 1 1 0 1	Stl Min 0 37 1 23 0 30 2 38 1 73 0 12 0 19 5 2000 Deadball Rebounds 0,1 1 1 32 0 32 0 32 0 32 0 32 0 32 0 32 0 32 0 32 0 32 0 32
Score by periods 1st James Madison 23 Virginia 31 Vermont 55 • 4-1,0-0 Ame ## Player 03 Anthony Lamb 02 Daniel Giddens 03 Stef Smith 04 Robin Duncan 05 Duncan Deloney 06 Stef Smith 07 Bailey Patella 08 Ryan Davis Team Totals FG % 1st Half: 7-23 30.4% 2r 7FT % 1st Half: 7-23 30.4% 2r 7F % 1st Half: 0-0 0.0% 2r Virginia 61 • 4-0,1-0 ACC ## ## Player 25 Mamadi Diakite 03 Jay Huff 0 00 Kihei Clark 0 02 Braxton Key 0 23 Tomas Woldetensae 0 24 Just McKoy 12	Image: 2nd Triangle of the second s	Box Scor 3-Ptr FG-FGA 7-14 0-2 1-4 0-1 0-2 1-4 0-1 0-2 1-3 12-34 -20 -3-100 3-Ptr FG-FGA 3-3 0-2 3-4 2-5 0-6 0-0 0-0	e Game t vs Vir 9 7:00 FT-FTA 3-3 0-0 0-0 0-0 0-0 0-0 0-0 0-0 0-0 0-0	Totals Final S ginia pm at Off Def Tot 2 2 1 6 5 1 1 2 1 4 5 1 1 2 1 4 0 0 0 2 4 5 1 1 2 2 0 0 0 2 4 5 ne: 12-34 3-3 1 Rebounds 0ff Def Tot 0 6 3 4 0 3 1 5 1 5 1 5	PF TF 3 3C 1 2 4 13 5 0 1 5 1 0 0 0 1 5 .5% .3% .00.0 .3% 00.0 .0 1 1.9 1 1.9 3 1.4 1 2.2 0 0 1 2.0 1 2.2 0 .0 1 2.2 0 .0 1 2.2	2 2 2 6 1 0 0 0 0 1 1 1 1 2 1 2 2 1 2 2 6 1 1 0 0 0 1 1 1 1 2 1 2 1 2 1 2 1 2 1 2	TO 6 1 3 2 0 0 0 1 0 0 1 1 3 1 3 1 3 1 3 1 3	BIK 0 0 0 0 0 0 0 0 0 0 0 1 1 1 0 0 1 1 0	Stl Min 0 37 1 21 1 33 0 30 2 38 1 73 0 3 0 12 0 19 5 200 Deadball Rebounds 0,1 35 1 32 0 32 0 32 0 39 2 277 0 4 0 3

Totals 23-49 8-23 7-11 5 25 30 12 61 11 10 4 200
 FG % 1st Half:
 9-22
 40.9%
 2nd half:
 14-27
 51.9%
 Game:
 23-49
 46.9%

 3FG % 1st Half:
 3-12
 25.0%
 2nd half:
 5-11
 45.5%
 Game:
 8-23
 34.8%

 FT % 1st Half:
 3-3
 100.0
 2nd half:
 4-8
 50.0%
 Game:
 7-11
 63.6%
 Deadball Rebounds 2

Officials: Tim Comer, Tommy Morrissey, Bill Covington Jr.

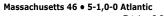
Technical fouls: Vermont-None. Virginia-None. Attendance: 13913 2019-20 Men's Basketball. Round: 0. Vermont vs Virginia. Played at John Paul J

Score by periods	1st	2nd	Total
Vermont	18	37	55
Virginia	24	37	61





Official Basketball Box Score -- Game Totals -- Final Statistics Massachusetts vs Virginia 11/23/19 12:00 pm at



ria	issaciiusells 40	• 5-1,0	0-0	Auanu	ic i											
				Total	3-Ptr		Ret	ooun	ds							
##	Player			FG-FGA	FG-FGA	FT-FTA	Off	Def	Tot	PF	TP	Α	T0	Blk	Stl	Min
05	Samba Diallo		f	1-3	0-0	4-4	3	5	8	1	6	0	1	0	0	31
33	Tre Mitchell		с	5-12	0-4	0-1	0	2	2	1	10	0	4	0	3	36
04	Keon Clergeot		g	0-6	0-4	2-2	0	4	4	4	2	3	2	0	0	32
10	Sean East		g	1-3	0-0	0-0	0	3	3	1	2	1	1	0	0	26
12	Carl Pierre		g	5-14	2-10	2-2	0	1	1	4	14	0	0	0	2	36
01	Sy Chatman			0-2	0-1	0-0	1	2	3	1	0	0	3	0	0	12
02	Preston Santos			0-0	0-0	0-0	0	1	1	0	0	0	0	0	0	1
11	Djery Baptiste			0-1	0-0	0-0	0	0	0	1	0	0	0	0	0	4
13	Kolton Mitchell			0-0	0-0	0-0	0	0	0	0	0	0	0	0	0	2
23	T.J. Weeks			3-9	3-7	3-4	0	3	3	1	12	0	0	0	0	20
	Team						0	1	1							
	Totals			15-50	5-26	11-13	4	22	26	14	46	4	11	0	5	200
3FG	6 % 1st Half: 10-28 6 % 1st Half: 2-10 7 % 1st Half: 2-3	35.7% 20.0% 66.7%	2nc	half: 3-	22 22.7 16 18.8 10 90.0	3% Gan	ne: 1 ne: ne: 1	5-26	19	.0% .2% .6%						Deadball ebounds 2

Virginia 58 • 5-0,1-0 ACC

			Total	3-Ptr		Reb	oun	ds							
##	Player		FG-FGA	FG-FGA	FT-FTA	Off	Def	Tot	PF	TP	Α	TO	Blk	Stl	Min
25	Mamadi Diakite	f	2-5	0-1	0-1	2	6	8	2	4	0	1	0	1	21
00	Kihei Clark	g	3-10	0-2	8-8	0	5	5	4	14	6	3	0	0	35
02	Braxton Key	g	7-11	0-2	2-3	2	5	7	2	16	0	1	0	3	38
13	Casey Morsell	g	2-9	1-4	0-0	2	4	6	0	5	3	2	0	1	38
53	Tomas Woldetensae	g	3-7	1-3	2-2	0	3	3	2	9	0	1	0	1	32
04	Justin McKoy		0-2	0-0	0-0	0	0	0	0	0	0	0	0	0	3
12	Chase Coleman		0-0	0-0	0-0	0	2	2	1	0	0	1	0	1	5
22	Francisco Caffaro		0-0	0-0	0-0	0	0	0	1	0	0	0	0	0	2
30	Jay Huff		5-8	0-2	0-0	3	5	8	2	10	0	1	1	0	26
	Team					0	1	1				1			
	Totals		22-52	2-14	12-14	9	31	40	14	58	9	11	1	7	200
3FG	6 % 1st Half: 2-9 22.2% 2	nd		-24 37.5 -5 0.0 -13 84.6	% Gan	ne: 2 ne: 2 ne: 1	2-14	14	.3% .3% .7%						Deadball Lebounds 1

Officials: Rob Riley, Ron Tyburski, Bo Boroski

Technical fouls: Massachusetts-TEAM. Virginia-None.

Attendance: 2019-20 Men's Basketball. Round: 0. Massachusetts vs Virginia. Played at Moheg

Score by periods	1st	2nd	Total
Massachusetts	24	22	46
Virginia	29	29	58

Official Basketball Box Score – Game Totals – Final Statistics Maine vs Virginia 11/27/19 4:00 pm at

Maine 26 • 2-4,0-0 America

			Total 3-Ptr Rebounds												
##	Player		FG-FGA	FG-FGA	FT-FTA	Off	Def	Tot	PF	TP	Α	то	Blk	Stl	Min
00	Andrew Fleming	f	3-13	1-5	0-0	2	4	6	4	7	1	2	0	2	35
03	Vilgot Larsson	f	2-5	2-4	3-3	0	1	1	2	9	0	4	0	0	28
05	Nedeljko Prijovic	f	1-9	1-8	0-0	1	3	4	0	3	2	2	0	2	34
13	Miks Antoms	f	0-4	0-1	2-2	4	1	5	4	2	4	3	1	0	36
25	Sergio El Darwich	g	2-5	1-3	0-0	0	4	4	0	5	0	3	0	0	19
01	Mykhailo Yagodin		0-2	0-2	0-0	0	2	2	1	0	0	1	1	0	15
02	Ja'Shonte Wright-Mcl		0-0	0-0	0-0	0	0	0	0	0	0	0	0	1	2
10	Stephane Ingo		0-1	0-0	0-0	1	0	1	1	0	0	0	0	0	4
11	Agah Kizilkaya		0-1	0-1	0-0	0	0	0	0	0	0	1	0	0	14
15	Taylor Schildroth		0-1	0-1	0-0	0	0	0	0	0	0	1	0	0	3
21	Precious Okoh		0-1	0-0	0-0	0	0	0	1	0	0	1	0	0	5
44	Peter Stumer		0-1	0-1	0-0	0	1	1	0	0	0	0	0	0	5
	Team					3	5	8				3			
	Totals		8-43	5-26	5-5	11	21	32	13	26	7	21	2	5	200
3FC	5 % 1st Half: 4-21 19.0% 5 % 1st Half: 3-16 18.8% 7 % 1st Half: 3-3 100.0	2nd	half: 2	22 18.2 10 20.0 -2 100	0% Gan	ne:	8-43 5-26 5-5	19	.6% .2% 00.0						Deadball ebounds 2

Virginia 46 • 7-0,1-0 ACC

			Total	3-Ptr		Rel	bour	ds							
##	Player		FG-FGA	FG-FGA	FT-FTA	Off	Def	Tot	PF	TP	А	то	Blk	Stl	Min
25	Mamadi Diakite	f	6-13	1-2	2-2	0	7	7	1	15	0	3	1	2	33
30	Jay Huff	f	5-8	1-4	2-3	2	3	5	1	13	0	1	1	0	24
00	Kihei Clark	g	3-7	3-4	0-0	0	3	3	1	9	5	1	0	3	33
13	Casey Morsell	g	1-8	0-4	2-2	0	2	2	2	4	0	2	0	1	35
53	Tomas Woldetensae	g	1-5	1-4	0-0	0	3	3	0	3	2	1	0	2	31
04	Justin McKoy		0-1	0-0	0-0	0	3	3	2	0	0	0	0	0	15
05	Jayden Nixon		0-0	0-0	0-0	0	1	1	0	0	0	1	0	0	10
12	Chase Coleman		1-2	0-0	0-0	0	0	0	2	2	0	0	0	0	11
22	Francisco Caffaro		0-0	0-0	0-0	0	0	0	1	0	0	2	1	1	8
	Team					3	0	3				2			
	Totals		17-44	6-18	6-7	5	22	27	10	46	7	13	3	9	200
3FC	6 % 1st Half: 2-11 18.2%	2nd	half: 4	-21 38.1 -7 57.1 -3 66.7	% Gan		17-44 6-18 6-7	33	.6% .3% .7%						Deadball ebounds 2

Officials: Jemel Spearman,Doug Sirmons,Jerry Heater Technical fouls: Maine-None. Virginia-None. Attendance: 14109 2019-20 Men's Basketball. Round: 0. Maine vs Virginia. Played at John Paul Jon

Score by periods	1st	2nd	Total
Maine	14	12	26
Virginia	24	22	46



ACC

Official Basketball Box Score -- Game Totals -- Final Statistics Arizona St. vs Virginia 11/24/19 1:00 pm at Uncasville, Conn. (Mohegan Sun Arena)

Arizona St. 45 • 3-2,0-0 Pac-12

Arizona St. 45 • 3-2,0-0 Pac-12 Total 3-Ptr Rebounds															
			Total	3-Ptr		Reb	oun	ds							
##	Player		FG-FGA	FG-FGA	FT-FTA	Off	Def	Tot	PF	TP	Α	TO	Blk	Stl	Min
04	Kimani Lawrence	f	0-1	0-1	0-0	1	2	3	1	0	0	1	0	1	20
23	Romello White	f	3-4	0-0	4-6	1	2	3	1	10	0	3	1	0	35
01	Remy Martin	g	8-16	3-7	2-4	0	1	1	3	21	3	4	0	2	38
02	Rob Edwards	g	4-9	2-5	0-0	0	6	6	2	10	0	2	0	1	33
05	Elias Valtonen	g	0-2	0-0	0-0	0	3	3	2	0	0	2	0	0	25
10	Jaelen House		0-2	0-1	0-0	0	4	4	2	0	3	0	0	1	25
20	Khalid Thomas		0-0	0-0	0-0	0	0	0	0	0	1	0	0	2	2
24	Jalen Graham		1-1	0-0	0-0	0	0	0	0	2	0	0	0	0	5
35	Taeshon Cherry		1-7	0-5	0-0	1	0	1	2	2	0	1	1	1	17
	Team					1	4	5				2			
	Totals		17-42	5-19	6-10	4	22	26	13	45	7	15	2	8	200
3FG FT	FG % 1st Half: 7-22 31.8% 2nd half: 10-20 50.0% Game: 17-42 40.5% Deadball 3FG % 1st Half: 3-9 33.3% 2nd half: 2-10 20.0% Game: 5-19 26.3% Rebounds FT % 1st Half: 4-5 80.0% 2nd half: 2-5 40.0% Game: 6-10 60.0% 3														
Vi.	ainia 48 a 6-0 1-0 ACC	•													

Virginia 48 • 6-0,1-0 ACC

			Total	3-Ptr		Rel	ooun	ds							
##	Player		FG-FGA	FG-FGA	FT-FTA	Off	Def	Tot	PF	TP	Α	TO	Blk	Stl	Min
25	Mamadi Diakite	f	5-13	2-4	3-3	2	1	3	2	15	1	1	2	1	36
00	Kihei Clark	g	2-10	0-2	0-0	1	4	5	2	4	2	3	0	0	38
02	Braxton Key	g	1-7	0-1	0-0	1	7	8	2	2	2	3	1	1	38
13	Casey Morsell	g	7-12	1-5	4-4	1	1	2	3	19	1	2	0	2	38
53	Tomas Woldetensae	g	0-2	0-1	0-0	0	0	0	1	0	0	2	0	0	16
04	Justin McKoy		0-0	0-0	0-0	0	1	1	0	0	0	0	0	0	4
12	Chase Coleman		1-3	1-2	0-0	0	1	1	1	3	0	0	0	0	5
30	Jay Huff		2-2	1-1	0-0	2	5	7	2	5	0	2	2	0	25
	Team					2	2	4							
	Totals		18-49	5-16	7-7	9	22	31	13	48	6	13	5	4	200
FG % 1st Half: 11-24 45.8% 2nd half: 7-25 28.0% Game: 18-49 36.7% 3FG % 1st Half: 4-9 44.4% 2nd half: 1-7 14.3% Game: 5-16 31.3% FT % 1st Half: 0-0 0.0% 2nd half: 7-7 100.0 Game: 7-7 100.0									Deadball ebounds 0						

Officials: Larry Scriotto, Bo Boroski, DJ Cartenson

Technical fouls: Arizona St.-None. Virginia-None. Attendance:

2019-20 Men's Basketball. Round: 0. Arizona St. vs Virginia. Played at Mohegan

Score by periods	1st	2nd	Total
Arizona St.	21	24	45
Virginia	26	22	48

∇
V
20

ACC

Official Basketball Box Score -- Game Totals -- Final Statistics Virginia vs Purdue 12/04/19 7:15 pm at West Lafayette, Ind. (Mackey Arena)

Virginia 40 • 7-1,1-0 ACC

Total 3-Ptr Rebounds															
			Total	3-Ptr		Rel	boun	ds							
##	Player		FG-FGA	FG-FGA	FT-FTA	Off	Def	Tot	PF	TP	Α	то	Blk	Stl	Min
25	Mamadi Diakite	f	4-10	1-5	1-4	0	5	5	1	10	0	4	1	1	36
30	Jay Huff	f	3-8	2-6	3-4	1	3	4	4	11	1	1	1	0	24
00	Kihei Clark	g	1-6	0-2	0-0	0	5	5	1	2	4	3	1	1	37
13	Casey Morsell	g	3-8	1-6	0-0	0	4	4	3	7	2	3	0	0	36
53	Tomas Woldetensae	g	0-2	0-2	0-0	0	2	2	0	0	1	0	0	0	11
04	Justin McKoy		3-3	0-0	0-0	1	0	1	1	6	0	0	0	0	12
05	Jayden Nixon		0-0	0-0	0-0	0	0	0	0	0	0	1	0	0	1
12	Chase Coleman		1-1	0-0	0-0	0	0	0	0	2	0	1	0	1	12
22	Francisco Caffaro		0-0	0-0	0-0	1	1	2	2	0	0	0	0	0	7
23	Kody Stattmann		1-5	0-3	0-0	1	1	2	2	2	0	2	1	0	24
	Team					0	1	1				1			
	Totals		16-43	4-24	4-8	4	22	26	14	40	8	16	4	3	200
3FG	6 % 1st Half: 2-15 13.3%	2nc	half: 2	21 42.9 -9 22.2 -6 50.0	% Gan		16-43 4-24 4-8	16	.2% .7% .0%						Deadball ebounds 2,1

Purdue 69 • 5-3,0-0 Big Ten

	Total 3-Ptr Rebounds														
			Total	3-Ptr		Reb	oun	ds .							
##	Player		FG-FGA	FG-FGA	FT-FTA	Off I	Def	Tot	PF	TP	Α	то	Blk	Stl	Min
32	Matt Haarms	f	4-10	2-2	1-2	1	4	5	3	11	3	0	1	0	29
50	Trevion Williams	f	3-5	0-0	0-2	3	4	7	1	6	1	3	0	0	29
02	Eric Hunter Jr.	g	3-5	2-3	2-2	2	3	5	1	10	4	1	0	2	28
03	Jahaad Proctor	g	6-12	2-5	2-2	0	4	4	0	16	1	1	0	4	35
55	Sasha Stefanovic	g	6-11	6-10	2-2	0	3	3	2	20	1	1	0	4	33
01	Aaron Wheeler		1-4	1-2	1-2	1	2	3	1	4	1	1	0	1	18
04	Emmanuel Dowuona		0-0	0-0	0-0	0	0	0	0	0	0	0	0	0	0+
11	Isaiah Thompson		0-1	0-1	0-0	1	0	1	1	0	0	0	0	0	8
12	Evan Boudreaux		0-2	0-2	0-0	1	0	1	0	0	0	0	0	0	4
14	Jared Wulbrun		0-0	0-0	0-0	0	0	0	0	0	0	0	0	0	0+
15	Tommy Luce		0-0	0-0	0-0	0	0	0	0	0	0	0	0	0	0+
20	Nojel Eastern		1-3	0-0	0-0	0	1	1	1	2	2	0	0	1	16
21	Matt Frost		0-0	0-0	0-0	0	0	0	0	0	0	0	0	0	0+
	Team					0	1	1							
	Totals		24-53	13-25	8-12	9	22	31	10	69	13	7	1	12	200
3FC	6 % 1st Half: 12-24 50.0% 6 % 1st Half: 6-13 46.2% 7 % 1st Half: 2-4 50.0%	2nc	half: 7	-29 41.4 12 58.3 -8 75.0	% Gan	ne: 2 ne: 1 ne: 8		5 52	.3% .0% .7%						Deadball ebounds 1,3

Officials: Larry Scirotto,Terry Wymer,Terry Oglesby Technical fouls: Virginia-None. Purdue-None. Attendance: 14804 2019-20 Men's Basketball. Round: 0. Purdue vs Virginia. Played at Mackey Arena

Score by periods	1st	2nd	Total
Virginia	17	23	40
Purdue	32	37	69



ACC



Official Basketball Box Score -- Game Totals -- Final Statistics North Carolina vs Virginia 12/08/19 1:00 pm at

North Carolina 47 • 6-3,1	-1 ACC											
	Total	3-Ptr			ounds	1						
# Player		FG-FGA					TP	Α	TO			Min
5 Armando Bacot	f 5-8	0-0	1-6	0		2 3	11	0	0	2	1	25
5 Garrison Brooks	f 2-5	0-0	2-2	3		8 3		2	0	0	0	33
Leaky Black	g 2-4	0-1	2-2	1		4 1	6	2	2	1	2	22
2 Cole Anthony	g 4-15	1-6	3-6	0		4 3	12	0	6	0	2	35
Brandon Robinson	g 1-4	0-3	0-0	0		3 1	2	1	2	0	0	26
Anthony Harris	2-2	0-0	0-0	0		0 0	4	0	0	0	0	6
Andrew Platek	1-3	0-1	0-0	2		2 0	2	0	0	0	0	11
3 Jeremiah Francis	0-0	0-0	1-2	0		1 2		0	1	0	0	3
Walker Miller	0-0	0-0	0-0	0		0 0	0	0	0	0	0	1
Caleb Ellis	0-1	0-1	0-0	0		0 0	0	0	0	0	0	1
K.J. Smith	0-0	0-0	0-0	0		0 0	0	0	0	0	0	2
Justin Pierce	0-4	0-2	0-0	0		3 0	0	1	1	0	1	17
Ryan McAdoo	0-0	0-0	1-2	1		1 0	1	0	0	0	0	1
Brandon Huffman	0-0	0-0	2-2	0		0 1	2	0	0	0	0	2
Christian Keeling	0-0	0-0	0-0	0		3 0	0	0	0	0	0	15
Team	17.40	1.1.4	12.22	1		1	47	~	12	2	<u> </u>	000
Totals	17-46	1-14	12-22	8	24 3	2 14	47	6	12	3	6	200
FG % 1st Half: 0-8 0.0% 2 FT % 1st Half: 4-9 44.4% 2)-23 43. L-6 16. -13 61.	7% Gar	ne: 1 ne: 1 ne: 1	1-14	37.0% 7.1% 54.5%					Reb	adball oounds 5,2
irginia 56 • 8-1,2-0 ACC	Total	3-Ptr		Ret	ounds							
Player		FG-FGA	FT-FTA		Def To		тр	А	то	Blk	Stl	Min
⊧ Player 5 Mamadi Diakite	f 3-7	1-1	5-5	2		3 5	12	1	6	1	1	28
Jay Huff	f 0-4	0-1	0-0	2		5 2		0	0	0	0	14
Kihei Clark	g 1-8	0-1	5-7			3 0	7	6	3	0	3	38
Casey Morsell	g 2-9	1-5	0-0	0		2 2	5	1	1	0	1	24
Kody Stattmann	g 3-9	1-3	0-0	0		2 2	7	0	0	1	0	27
Justin McKoy	0-0	0-0	4-6	3		5 3		0	0	0	1	17
Chase Coleman	0-0	0-0	0-0	0			0	0	1	0	0	1
Francisco Caffaro	4-5	0-0	2-5	2		7 1	10	0	Ō	1	0	21
Tomas Woldetensae	3-7	3-4	2-2	0		3 3	11	1	1	Ō	2	30
Team		5.		2		7		-	1	Ŭ	-	50
Totals	16-49	6-17	18-25	11		7 18	56	9	13	3	8 2	200
	nd holfs 9	-24 33.3		, 	C 40 7	, 32.7%					, D-	
G % 1st Half: 4-9 44.4% 2		2-8 25.0	0% Gar	ne: 1 ne: (ne: 1	5-17 3	32.7% 35.3% 72.0%						adball ounds 3
ficials: Bill Covington Jr,Jamie Lu echnical fouls: North Carolina-Non tendance: 14629 J19-20 Men's Basketball. Round:	e. Virginia-	None.	/irginia. P	layed	at John							
core by periods 1s		otal				In			2nd	Fa		
orth Carolina 18		47			Points NC	Pai 24			Chance 10	e Bre		ench 10
rginia 24	32	56			VA	16			9	2		25
st FG - NC 2nd-00:57, VA 2nd-04:40 rgest lead - NC by 2 1st-17:33, VA b led for 02:55. VA led for 32:42. Gar	/ 17 2nd-03:	13. for 04:23.					Score ti Lead ch					
V	al Basketbal Sou 2/19 3:0	th Caro	lina vs	Virg	inia				4	4		C
	, 10 010	- p u				()					
outh Carolina 70 • 8-4,0		2 Di		Deb	- 10 cm							
# Player	Total FG-FGA	3-Ptr FG-FGA	FT-FTA	1	ounds Def To	1	TP	A	то	Blk	Stl	Min
Justin Minaya	f 5-9	1-5	1-1	0		4 1	12	4	0	1	1	36
Maik Kotsar	f 2-4	0-0	0-0	2		4 3		3	2	1	3	31
Keyshawn Bryant	f 4-6	1-2	1-1	1		3 4		0	0	0	2	12
A.J. Lawson	q 5-12	0-3	4-6	1		3 3		1	4	0	2	34
Jair Bolden	g 8-13	4-6	2-4	0		2 2		0	0	0	1	37
T.J. Moss	0-0	0-0	0-0	0				0	1	0	0	3
Jermaine Couisnard	1-2	0-0	2-2	1		4 2	4	1	2	0	0	23
	2-2	0-0	0-0	0		0 1	4	0	1	0	3	7
2 Trae Hannibal	0 1	0-0	0-0	1	1		4	1	1	0	0	6

##	Player		FG-FGA	FG-FGA	FT-FTA	Off	Def	Tot	PF	TP	Α	то	Blk	Stl	Min
10	Justin Minaya	f	5-9	1-5	1-1	0	4	4	1	12	4	0	1	1	36
21	Maik Kotsar	f	2-4	0-0	0-0	2	2	4	3	4	3	2	1	3	31
24	Keyshawn Bryant	f	4-6	1-2	1-1	1	2	3	4	10	0	0	0	2	12
00	A.J. Lawson	g	5-12	0-3	4-6	1	2	3	3	14	1	4	0	2	34
52	Jair Bolden	g	8-13	4-6	2-4	0	2	2	2	22	0	0	0	1	37
01	T.J. Moss		0-0	0-0	0-0	0	0	0	0	0	0	1	0	0	3
05	Jermaine Couisnard		1-2	0-1	2-2	1	3	4	2	4	1	2	0	0	23
12	Trae Hannibal		2-2	0-0	0-0	0	0	0	1	4	0	1	0	3	7
15	Wildens Leveque		0-1	0-0	0-0	1	1	2	1	0	1	1	0	0	6
20	Alanzo Frink		0-0	0-0	0-0	0	1	1	3	0	0	1	0	2	11
	Team					0	1	1				1			
	Totals		27-49	6-17	10-14	6	18	24	20	70	10	13	2	14	200
										Deadball ebounds 1					

Virginia 59 • 9-2,2-0 ACC

			Total	3-Ptr		Reb	oun	ds							
##	Player		FG-FGA	FG-FGA	FT-FTA	Off	Def	Tot	PF	TP	Α	то	Blk	Stl	Min
25	Mamadi Diakite	f	6-13	0-3	9-11	1	4	5	2	21	0	3	2	2	38
22	Francisco Caffaro	с	0-0	0-0	0-0	0	1	1	1	0	0	0	0	0	9
00	Kihei Clark	g	2-7	1-3	4-4	2	3	5	2	9	7	7	0	1	39
13	Casey Morsell	g	2-6	1-4	1-1	0	1	1	3	6	2	2	0	0	19
23	Kody Stattmann	g	2-3	2-3	0-0	1	3	4	3	6	0	2	0	1	22
02	Braxton Key		2-4	1-1	3-5	2	3	5	3	8	2	3	2	2	29
30	Jay Huff		3-3	0-0	0-1	1	3	4	0	6	1	1	0	0	21
53	Tomas Woldetensae		1-5	1-4	0-0	0	0	0	2	3	1	1	0	0	23
	Team					0	1	1							
	Totals		18-41	6-18	17-22	7	19	26	16	59	13	19	4	6	200
3F(F	G % 1st Half: 2-8 25.0% T % 1st Half: 8-11 72.7%	2nd 2nd		-24 45.8 10 40.0	% Gan	ne: 1 ne: (ne: 1	5-18	33	.9% .3% .3%						Deadball Lebounds 3

Officials: Doug Sirmons, Pat Adams, Bill Covington Jr. Technical fouls: South Carolina-None. Virginia-None.

Attendance: 14409

2019-20 Men's Basketball, Round: 0. South Carolina vs Virginia, Plaved at John

e by periods	1st	2nd	Total		In	Off	2nd	Fast	
uth Carolina	33	37	70	Points	Paint	T/0	Chance		
rginia	24	35	59	SC VA	28 20	23 13	9	16 6	
st FG - SC 2nd-01:42, VA 2nd-0 rgest lead - SC by 13 1st-03:39 C led for 37:30. VA led for 01:50	, VA by						- 1 time. ged - 1 ti		



ACC

Official Basketball Box Score -- Game Totals -- Final Statistics Stony Brook vs Virginia 12/18/19 6:30 pm at Charlottesville, Va. (JPJ)

Stony Brook 44 • 7-6,0-0 America Total 3-Ptr Rebounds ## Player FG-FGA FG-FGA FT-FTA Off Def Tot PF TP A TO Blk Stl Min Mouhamadou Gueye 9 1 6 1 0 0-0 0 33 4-6 4 2 05 1-2 1 5 2 1 04 Jeff Otchere 0-1 0-0 0-0 0 2 4 0 0 17 01 Makale Foreman 3-10 2-8 0-0 2 4 3 7 1 0 8 1 2 2 6 0 2 1 2 34 35 1 4-14 3 11 03 Elijah Olaniyi 1-6 2-4 1 Ō 2 2 31 Andrew Garcia 3-5 0-1 2-2 0 3 8 0 4 23 02 Miles Latimer 0 3 0 0 0 2-4 1-2 1-2 6 0 0 21 3 10 Jordan McKenzie 0-0 0-0 0-0 0 3 3 0 0 0 0 0 0 9 14 Tyler Stephenson-Moo 0-0 0-0 0-0 0 0 0 3 0 0 0 0 0 0 0 0 1 Tavin Pierre Philipp 15 1-5 0-2 0-0 1 2 2 1 0 1 14 0-0 0 0 0 0 0 0 0 21 Alex Christie 0-0 0-0 0 0 1 35 Anthony Ochefu 0-0 0-0 0-0 0 1 1 0 0 1 0 0 0 4 Team 0 0 0 8 200 44 5 17 17-45 5-21 5-8 8 21 9 7 Totals 29
 FG % 1st Half:
 9-21
 42.9%
 2nd half:
 8-24
 33.3%

 3FG % 1st Half:
 2-10
 20.0%
 2nd half:
 3-11
 27.3%

 FT % 1st Half:
 1-4
 25.0%
 2nd half:
 4-4
 100.0
 Game: 17-45 37.8% Game: 5-21 23.8% Game: 5-8 62.5% Deadhall Rebounds Virginia 56 • 9-1,2-0 ACC Total 3-Ptr Rebounds ## Player FG-FGA FG-FGA FT-FTA Off Def Tot PF TP A TO Blk Stl Min $\begin{array}{cccc} 1 & 0 & 2 \\ 0 & 1 & 0 \\ 6 & 6 & 0 \end{array}$ Mamadi Diakite 4-9 0-0 0 13 37 25 5-6 5 6 0 1 3 0 0 0 22 Francisco Caffaro 0-2 0-0 0-0 3 0 0 14 Kihei Clark 5-10 2-4 2-2 5 14 6 1 39 00 1 0 2 13 Casey Morsell 1-7 0-3 0-0 0 0 0 1 Ő 0 2 20 q Kody Stattmann 3-9 1-4 0-0 0 4 4 2 2 0 1 34 23 1 g 1 7 0 02 Braxton Key 0-1 0-1 0-2 1 0 0 0 0 0 0 0 7 2-2 23 30 Jay Huff 5-10 0-1 3 4 1 12 0 2 1 1 3-4 0 0 3 0 0 53 Tomas Woldetensae 2-3 0-0 8 26 1 1

Team 56 11 10 4 200 21-52 5-16 9-12 11 20 31 8 Totals 4 Game: 21-52 40.4% Game: 5-16 31.3% Game: 9-12 75.0%
 FG % 1st Half:
 11-28
 39.3%
 2nd half:
 10-24

 3FG % 1st Half:
 2-10
 20.0%
 2nd half:
 3-6

 FT % 1st Half:
 4-6
 66.7%
 2nd half:
 5-6
 2nd half: 10-24 41.7% Deadball Rebounds 50.0% 83.3%

Officials: Raymie Styons,Leslie Jones,Lee Cassell Technical fouls: Stony Brook-None. Virginia-None. Attendance: 13665

2019-20 Men's Basketball. Round: 0. Stony Brook vs Virginia. Played at John Pa

ore by periods	1st	2nd	Total		In	Off	2nd	Fast	
tony Brook	21	23	44	Points	Paint	T/0	Chance	Break	E
/irginia	28	28	56	SB VA	24 22	12 13	5 10	9 4	
ast FG - SB 2nd-04:03, VA argest lead - SB None, VA		:13.					l - 0 times aed - 0 ti		

SB led for 00:00. VA led for 39:35. Game was tied for 00:25.

Official Basketball Box Score – Game Totals – Final Statistics Navy vs Virginia 12/29/19 4:00 pm at Charlottesville, Va. (JPJ)

Navy 56 • 6-5.0-0 Patriot

Total 3-Ptr Rebounds																
						1										
##	Player		FG-FG	A FG-FGA	FT-FTA	Off	Def	Tot	PF	TP	Α	TO	Blk	Stl	Min	
33	Luke Loehr		f 2-5	2-4	0-0	0	0	0	2	6	1	1	0	0	27	
40	Evan Wieck		5-8	0-0	3-4	5	3	8	3	13	2	2	0	0	31	
01	John Carter Jr.		1-11	1-5	2-2	0	7	7	1	5	1	2	0	0	33	
20	Greg Summers		3-7	0-0	3-4	0	4	4	2	9	1	1	0	3	31	
22	Cam Davis		7-12	4-8	1-2	0	1	1	2	19	3	1	0	1	39	
03	Sean Yoder		0-1	0-0	0-0	0	1	1	0	0	1	0	0	0	9	
05	Tyler Nelson		0-0	0-0	0-0	1	0	1	0	0	0	0	0	1	8	
25	Alec Loehr		1-4	0-3	2-2	0	1	1	0	4	1	0	0	1	20	
55	Richard Njoku		0-1	0-0	0-0	0	0	0	2	0	0	0	0	0	2	
	Team					2	1	3				2			1	
	Totals		19-49	7-20	11-14	8	18	26	12	56	10	9	0	6	200	
3FG	5 % 1st Half: 10-24 5 % 1st Half: 3-9 7 % 1st Half: 6-8	33.3% 2		9-25 36.0 4-11 36.4 5-6 83.3	4% Gan	ne: 1 ne: ne: 1	7-20	35	.8% .0% .6%						Deadbal Rebound 2,1	

Virginia 65 • 10-2,2-0 ACC

			Total	3-Ptr		Re	bour	ds .							
##	Player		FG-FGA	FG-FGA	FT-FTA	Off	Def	Tot	PF	TP	Α	то	Blk	Stl	Min
25	Mamadi Diakite	f	4-8	1-1	4-5	2	6	8	2	13	1	3	1	1	28
00	Kihei Clark	g	4-8	2-4	0-0	0	4	4	2	10	13	2	0	0	39
02	Braxton Key	g	7-11	0-3	1-1	2	5	7	2	15	2	2	1	3	37
23	Kody Stattmann	g	0-0	0-0	0-2	0	1	1	0	0	0	0	0	0	15
53	Tomas Woldetensae	g	3-5	2-4	0-0	0	1	1	2	8	1	1	1	0	28
04	Justin McKoy		0-0	0-0	0-0	0	0	0	0	0	0	0	0	0	2
12	Chase Coleman		0-0	0-0	0-0	0	0	0	0	0	0	0	0	0	4
13	Casey Morsell		3-9	2-6	2-2	0	0	0	3	10	0	0	0	0	24
30	Jay Huff		4-6	1-1	0-0	1	3	4	3	9	1	0	4	0	23
	Team					0	3	3							
	Totals		25-47	8-19	7-10	5	23	28	14	65	18	8	7	4	200
3FC	6 % 1st Half: 15-26 57.7% 6 % 1st Half: 5-10 50.0% 7 % 1st Half: 2-5 40.0%	2nc		-21 47.6 -9 33.3 -5 100	% Gan		25-47 8-19 7-10	42	.2% .1% .0%						Deadball ebounds 1

Officials: Jerry Heater, Justin Porterfield, Mike Eades Technical fouls: Navy-None. Virginia-None.

Attendance: 14399 2019-20 Men's Basketball. Round: 0. Navy vs Virginia. Played at John Paul Jone

Dointo		
		Points Paint T/O Chance Break
NAVY VA		

Last FG Largest lead - NAVY by 2 1st-19:39, VA by 11 1st-00:23. NAVY led for 02:23. VA led for 37:16. Game was tied for 00:21.

Lead changed - 5 times.



ACO



Official Basketball Box Score -- Game Totals -- Final Statistics Virginia Tech vs Virginia 01/04/20 2:00 pm at Charlottesville, Va. (JPJ) ACC

Deadball Rebounds 4

Virginia Tech 39 • 10-4,1-2 ACC

Total 3-Ptr Rebounds														
	Min													
	33													
	32													
	30													
	22													
	26													
00 Hunter Cattoor 0-1 0-1 4-4 0 1 1 0 4 1 0 0 2	23													
	16													
15 Jalen Cone 0-3 0-2 0-0 0 1 1 2 0 0 2 0 0	10													
21 John Ojiako 0-0 0-0 0-0 0 1 1 0 0 0 0 0 0	8													
Team 2 1 3 2														
Totals 13-48 4-25 9-11 5 20 25 12 39 6 13 0 7 2	00													
3FG % 1st Half: 2-12 16.7% 2nd half: 2-13 15.4% Game: 4-25 16.0% Rebounds FT % 1st Half: 1-1 100.0 2nd half: 8-10 80.0% Game: 9-11 81.8% 0,1 Virginia 65 ● 11-2,3-0 ACC Total 3-Ptr Rebounds														
	Min													
	34													
	34 34													
	34 32													
	32 32													
	32 33													
	2													
	2													
	2													
	。 12													
	11													
53 Tomas Woldetensae 1-3 1-3 0-0 0 1 1 3 0 1 0 0 Team 0 2 2 2 2 2 2 2 2 2 2 2 2 2 2 2 2 2 2 2 2 2 2 2 2 2 2 2 2 2 2 2 2 2 2 2 2 2 2 2 2 2 2 2 2 2 2 2 2 2 2 2 2 2 2 2 2 2 2 2 2 2 2 2 2 2 2 2 2 2 2 2 2 2 2 2 2 2 2 2 2 2 2 2 2 2 2 2 2 2 2<	11													
	00													
	00													

 FG % 1st Half:
 12-26
 46.2%
 2nd half:
 13-28
 46.4%
 Game:
 25-54
 46.3%

 3FG % 1st Half:
 3-10
 30.0%
 2nd half:
 4-11
 36.4%
 Game:
 7-21
 33.3%

 FT % 1st Half:
 3-4
 75.0%
 2nd half:
 5-6
 83.3%
 Game:
 8-10
 80.0%
 Officials: Nathan Farrell, Bert Smith, Ted Valentine Technical fouls: Virginia Tech-None. Virginia-None. Attendance: 14629 2019-20 Men's Basketball. Round: 0. Virginia vs Virginia Tech. Played at John Score by periods Virginia Tech
 Off
 2nd
 Fast

 T/O
 Chance
 Break
 Bench

 5
 2
 5
 7

 14
 7
 4
 8

 1st
 2nd
 Total

 17
 22
 39

 30
 35
 65
 In Paint 16 34 Points VT Virginia VA Last FG - VT 2nd-03:50, VA 2nd-00:43. Largest lead - VT None, VA by 26 2nd-00:43. VT led for 00:00. VA led for 39:27. Game was tied for 00:33. Score tied - 0 times. Lead changed - 0 times. PAGE 8

THE LAST TIME

VIRGINIA INDIVIDUALS

- Scored 30 points: Kyle Guy vs. Marshall (12/31/18)
- Scored 40 points: Sean Singletary (41) at Miami (3/1/08)
- Two players with 20 points: De'Andre Hunter (27) and Kyle Guy vs. Texas Tech (4/8/19)
- Three players with 20 points: Chris Williams (27), Roger Mason, Jr. (22) and Donald Hand (20) vs. Duke (1/5/00)
- Four players with 20 points: Chris Williams (23), Donald Hand (22), Adam Hall (21) and Travis Watson (20) vs. Georgetown (3/15/00)
- A player with back-to-back 25-point games: Joe Harris, 26 vs. Virginia Tech (2/12/13), 27 at North Carolina (2/16/13)
- One player scored in double figures: Mamadi Diakite (21) vs. South Carolina (12/22/19)
- No players scored in double figures: vs. Florida (3/18/17)
- Five players scored in double figures: De'Andre Hunter (19), Kyle Guy (15), Ty Jerome (13), Kihei Clark (12), Mamadi Diakite (10) at Notre Dame (1/26/19)
- Six players scored in double figures: Sean Singletary (27), Adrian Joseph (13), Jamil Tucker (13), Mamadi Diane (12), Calvin Baker (11), Laurynas Mikalauskas (11), vs. Maryland (3/9/08)
- Seven players scored in double figures: Cornel Parker (20), Junior Burrough (15), Ted Jeffries (14), Cory Alexander (13), Jason Williford (12), Yuri Barnes (11) and Doug Smith (11) vs. Clemson (1/13/93)
- Had 15 rebounds: Mike Tobey (16) vs. Tenn. State (11/25/14)
- Had 20 rebounds: Mike Tobey (20) vs. Louisville (3/5/16)
- Had 25 rebounds: Bob Mortell (25) vs. Washington & Lee (2/27/60)
- Two players with 10 rebounds: Mamadi Diakite (10) and Braxton Key (10) vs. Virginia Tech (1/4/20)
- Three players with 10 rebounds: Jay Huff (12), Kihei Clark (11) and Braxton Key (10) at Syracuse (11/6/19)
- **Double-Double:** Braxton Key (18 pts, 10 rebs) vs. Virginia Tech (1/4/20)
- Two players had a double-double: Mmadi Diakite (19 pts, 13 rebs) and Braxton Key (14 pts, 10 rebs) vs. JMU (11/10/19)
- Three players had a double-double: Jason Williford (10 pts, 15 rebs), Ted Jeffries (23 pts, 10 rebs), and Cornel Parker (11 pts, 11 rebs) at William & Mary (1/25/93)
- Double-Double with points and assists: Ty Jerome (15 points, 11 assists) at North Carolina (2/11/19)
- **Triple-Double:** Ralph Sampson (15 pts, 22 rebs, 10 blks) vs. Old Dominion (12/29/79)
- Four Double-Doubles in a row: Mike Scott [5] (27 pts, 15 rebs) vs. Oklahoma (11/23/10), (16 pts, 10 rebs) vs. Wichita State (11/24/10), (17 pts, 12 rebs) at Minnesota (11/29/10), (21 pts, 13 rebs) at Virginia Tech (12/5/10), (10 pts, 13 rebs) vs. Radford (12/7/10)
- 20 points and 20 rebounds: Travis Watson (21 points, 20 rebounds) vs. Wofford (1/2/03)
- 20 points and 10 rebounds: Kyle Guy (25 points, 10 rebounds) vs. Purdue (3/30/19)
- 10 assists: Kihei Clark (13) vs. Navy (12/29/19)
- 5 blocked Shots: Jay Huff (5) vs. Columbia (11/16/19)
- 5 steals: Ty Jerome (5) vs. Morgan State (12/3/18)
- Led UVA in points, rebounds and assists: Ty Jerome
 (21 points, 9 rebounds, 6 assists) vs. Auburn (4/6/19)
- Hit a last second shot to win a game: De'Andre Hunter at Louisville (3/1/18) [3-pointer at the buzzer]
- Played every minute: Kihei Clark (40) at Syracuse (11/6/19)
- Played more than 40 minutes: Kyle Guy (45), De'Andre Hunter (45) and Ty Jerome (42) vs. Texas Tech (4/8/19)

VIRGINIA TEAM

- Won in Overtime: vs. Texas Tech (4/8/19)
- Lost in Overtime: vs. Virginia Tech, 61-60 (2/10/18)
- Played Two Overtimes: at Virginia Tech, 80-78 2 OT (2/12/17)
- Played Three Overtimes: vs. Georgetown, L 115-111 (3/15/00)
 Score
- Shot 70 percent for a half: 70.4% (19-27) vs. Austin Peay 1st Half (11/13/17)
- Shot 60 percent in a game: 60% (33-55) at Boston College (1/9/19)
- Shot less than 30 percent in a game: 29.5% (13-44) vs. VCU (12/9/18)
- Shot 100 percent from the free throw line: 100% (10-10) at Louisville (2/23/19)
- Shot 90 percent from the free throw line: 100% (6-6) vs. Virginia Tech (1/15/19)
- Shot 70 percent from 3-point line: 72% (18-25) at Syracuse (3/4/19)
- Shot less than 30 percent in a half: 28% (7-25) in 2nd Half vs. Arizona State (11/24/19)
- Shot less than 20 percent in a half: 18.2% (4-22) in 1st Half vs. California (12/22/15)
- Shot 55 percent or better and lost: 58.5% (31-53) at North Carolina (2/16/13)
- Shot 50 percent or better and lost: 52.8% (28-53) at Duke (1/19/19)
- Attempted 50 FTs: 52 (made 34) vs. Howard (12/12/94)
- Attempted 35 3-pointers: 38 (11-38) vs. Va. Tech (2/10/18)
- Did Not Attempt a FT: 0 vs. Wisconsin (11/27/17)
- Made 30 FTs: 31 (31 of 36) vs. Tennessee (3/18/07)
- Made 15 3-pt FGs: 18 at Syracuse (3/4/19)
- Failed to make a 3-pt FG: vs. St. Francis Brooklyn (11/15/16)
- Had 50 rebounds: 50 vs. JMU (11/10/19)
- Had 25 assists: 26 vs. Iowa State (3/25/16)
- Had 15 steals: 16 vs. NC State (2/24/08)
- Had 10 blocks: 11 vs. Norfolk State (11/16/14)
- Scored 50 pts in a half: 50 vs. Marshall, 2nd half (12/31/18)
- Scored 60 pts in a half: 60 vs. Gonzaga, 1st half (1/3/07)
- Scored 70 pts in a half: 70 vs. Coastal Carolina, 2nd half (11/20/00)
- Scored 100 pts (ACC): 103 vs. Maryland (1/16/07)
- Scored 100 pts (non-conf): 100 vs. Marshall (12/31/18)
- Scored under 20 pts in 1st half: 17 at Purdue (12/4/19)
- Scored under 20 pts in 2nd half: 19 at No. Carolina (2/18/17)
- Scored under 50 pts in a game: 48 vs. Arizona St. (11/24/19)
- Defeated top-5 opponent: 65-63 at #4 Duke (1/27/18)
- Defeated top-5 opponent on the road: 65-63 at #4 Duke (1/27/18)
- Defeated top-ranked opponent: 86-73 vs. #1 North Carolina (1/30/86)
- Won when trailing by 16 points: Trailed 32-16 during 63-61 vs. Ohio State (11/30/16)
- Won when trailing by 17 points: Trailed 31-14 during 61-58 overtime win vs. Maryland (3/10/13)

2019-20 UVA MISCELLANEOUS STATISTICS

Largest halftime lead: 14 vs. Columbia (11/10/19) Largest halftime deficit: 15 at Purdue (12/4/19) Largest halftime deficit overcome in a win: N/A Largest halftime lead surrendered in a loss: N/A Largest deficit overcome in a win: 9 vs. Arizona State (11/24/19) Largest lead surrendered in a loss: 3 at Purdue (12/4/19) & SC (12/22/19) Largest deficit at any time: 31 at Purdue (12/4/19) Largest lead at any time: 31 vs. JMU (11/10/19) Most consecutive points allowed: 19, vs. Arizona State (11/24/19) Longest scoring drought: 9:43 vs. Arizona State (11/6/19) Longest opponent scoring drought: 9:04 at Syracuse (11/6/19) & 8:43 vs. Vermont (11/19/19)

OPPONENT INDIVIDUALS

Scored 30 points: Anthony Lamb (30), Vermont (11/19/19)

PAGE 9

- Scored 35 points: Carsen Edwards (42), Purdue (3/30/19)
- Scored 40 points: Carsen Edwards (42), Purdue (3/30/19)
- Scored 50 points: Len Chappell (50), Wake (2/12/62)
- Two players with 20 points: Andrew White (23) and Tyus Battle (23) at Syracuse (2/4/17)
- Two players with 25 points: RJ Barrett (30) and Zion Williamson (27) at Duke (1/19/19)
- Three players with 20 points: Jordan McRae (21), Jarnell Stokes (20), Josh Richardson (20), at Tennessee (12/30/13)
- Two players with 30 points: Trevor Powell (31) and Tony Smith (31), at Marquette (2/3/90)
- No players scored in double figures: Maine (11/27/19)
- Five players scored in double figures: Brandone Francis (17), Davide Moretti (15), Jarrett Culver (15), Kyler Edwards (12) and Matt Mooney (10) vs. Texas Tech (4/8/19)
- Six players scored in double figures: C.J. Harris (15), Ari Stewart (12), Travis McKie (12), J.T. Terrell (11), Ty Walker (11), Gary Clark (10), at Wake Forest (1/29/11)
- Seven players scored in double figures: Stanley Burrell (15), Drew Lavender (13), C.J. Anderson (12), B.J. Raymond (12), Josh Duncan (11), Charles Bronson (11), and Jason Love (10), at Xavier (1/3/08)
- Double-Double: Matt Lewis (14 points, 10 rebounds), JMU (11/10/19)
- Double-Double with points and assists: Keifer Sykes (21 pts, 10 assts), at Green Bay (12/7/13)
- Two players had a double-double: Marvin Bagley III (30 pts, 14 rebs) & Wendell Carter Jr. (14 pts, 15 rebs), Duke (1/27/18)
- Had 15 rebounds: John Mooney (15), Notre Dame (2/16/19)
- Had 20 rebounds: Tim Duncan (23), Wake Forest (2/22/97)
- Had 10 assists: Keifer Sykes (10), at Green Bay (12/7/13)
- 5 Blocked Shots: Gueye Mouhamadou (6), Stony Brook (12/18/19)
- 5 Steals: Briante Weber (5), VCU (12/6/14)
- Hit a last second shot to win a game: Donte DiVincenzo, Villanova (12/31/16), tip-in at the end of regulation

OPPONENT TEAM

 Shot less than 30 percent in a game: 27.1% (13-48), Virginia Tech (1/4/20)

• Shot 55 percent or better and lost: 55.3% (26-47),

• Scored 100 pts: 106, Washington (11/22/10)

Cleveland State (11/25/09)

• Had 25 assists: 27, at Xavier (1/3/08)

• Had 10 blocks: 10 at Maryland (3/5/11)

• Failed to make a 3-pt FG: Georgia Tech (1/22/15)

Had 15 steals: 15, VMI (11/16/08)

• Shot less than 30 percent in a game (ACC): 27.1% (13-48), Virginia Tech (1/4/20)

• Scored 90 pts in an ACC game: 93, North Carolina (2/16/13)

• Scored 60 pts in a half: 60, at Miami, 2nd half (3/1/08)

Scored under 10 pts in 1st half: 7, at Pitt (2/24/18)
Scored under 20 pts in 1st half: 17, vs. Virginia Tech (1/4/20)

• Scored 50 pts in a half: 53, vs. UMBC, 2nd half (3/16/18)

• Scored under 20 pts in 2nd half: 12, vs. Maine (11/27/19)

• Scored under 40 pts in a game: 39, vs. Virginia Tech (1/4/20)

• Shot 60 percent in a game: 63.8% (37-58), at Xavier (1/3/08)



Guard • 5-9 • 163 Sophomore Woodland Hills, Calif. • Taft Charter

2019-20 HIGHLIGHTS

Bob Cousy Award Watch List

- Recorded first career double-double with 10 points and career-high 11 rebounds, and added seven assists in a career-high 40 minutes at Syracuse (11/6/19)
- Dished out six assists against JMU (11/10/19)
- Scored 10 points with five assists and a block against Columbia (11/16/19)
- Scored career-high 15 points with a career-high five field goals against Vermont (11/19/19)

• Went 8-for-8 from the free throw line to finish with 14 points and had six assists and five rebounds against UMass (11/23/19)

• Finished with nine points, with a career-high three

3-pointers, and added five assists and a season-high three steals vs. Maine (11/27/19)

• Scored seven points, had six assists and matched careerhigh with three steals in a win vs. UNC (12/8/19)

- Scored 14 points with six assists and matched a career-high with five field goals vs. Stony Brook (12/18/19)
- Recorded a career-high 13 assists vs. Navy (12/29/19)
- Scored career-high 18 points and added six assists vs. Virginia Tech (1/4/20)

2019-2	0 G	A	٨E	- B	Y-(GΑ	N	۱Ε					
Opponent	GP-GS	FG	3FG	FT	0-D	Reb	A	T0	Blk	Stl	PF	Min	Pts
Syracuse	1-1	3-9	2-8	2-2	0-11	11	7	3	0	1	0	40	10
JMU	2-2	2-7	1-5	0-0	1-2	3	6	3	0	2	0	28	5
Columbia	3-3	4-9	2-3	0-0	0-3	3	5	1	1	0	1	30	10
Vermont	4-4	5-7	3-4	2-3	0-3	3	4	2	1	0	4	32	15
UMass	5-5	3-10	0-2	8-8	0-5	5	6	3	0	0	4	35	14
Arizona State	6-6	2-10	0-2	0-0	1-4	5	2	3	0	0	2	38	4
Maine	7-7	3-7	3-4	0-0	0-3	3	5	1	0	3	1	33	9
Purdue	8-8	1-6	0-2	0-0	0-5	5	4	3	1	1	1	37	2
North Carolina	9-9	1-8	0-2	5-7	0-3	3	6	3	0	3	0	38	7
Stony Brook	10-10	5-10	2-4	2-2	0-5	5	6	6	0	0	1	39	14
South Carolina	11-11	2-7	1-3	4-4	2-3	5	7	7	0	1	2	39	9
Navy	12-12	4-8	2-4	0-0	0-4	4	13	2	0	0	2	39	10
Virginia Tech	13-13	5-9	1-2	7-8	0-2	2	6	4	0	1	0	34	18

CAREER HIGHS Ро

Points	18 vs. Virginia Tech (1/4/20)
FGs	5, 3x - last vs. Virginia Tech (1/4/20)
3FGs	3, 4x - last vs. Maine (11/27/19)
FTs	8 vs. UMass (11/23/19)
Rebounds	11 at Syracuse (11/6/19)
Assists	13 vs. Navy (12/29/19)
Turnovers	7 vs. South Carolina (12/22/19)
Blocks	1, 3x - last at Purdue (12/4/19)
Steals	3, 4x - last vs. North Carolina (12/8/19)
Minutes	40 at Syracuse (11/6/19)

SEASON HIGHS

Points	18 vs. Virginia Tech (1/4/20)
FGs	5, 3x - last vs. Virginia Tech (1/4/20)
3FGs	3, 2x - last vs. Maine (11/27/19)
FTs	8 vs. UMass (11/23/19)
Rebounds	11 at Syracuse (11/6/19)
Assists	13 vs. Navy (12/29/19)
Turnovers	7 vs. South Carolina (12/22/19)
Blocks	1, 3x - last at Purdue (12/4/19)
Steals	3, 2x - last vs. North Carolina (12/8/19)
Minutes	40 at Syracuse (11/6/19)

CAREE	R STAT	ISTICS														
Year	G-GS	Min-Avg.	FG-FGA	Pct.	3FG-3FGA	Pct.	FT-FTA	Pct.	Off-Def.	Reb-Avg.	PF-DQ	Ast	то	Blk	Stl	Pts-Avg
2018-19	38-20	1018-26.8	55-157	.350	29-85	.341	33-40	.825	16-73	89-2.3	52-0	97	39	0	28	172-4.5
2019-20	12-12	428-35.7	35-98	.357	16-43	.372	23-26	.885	4-51	55-4.6	18-0	71	37	3	11	109-91
TOTAL	48-30	1368-28.5	84-240	.350	42-121	.347	52-62	.839	18-117	135-2.8	66-0	148	67	3	38	262-5.5
TOTAL	40 30	1500 20.5	04 240		46 161	.347	52 02	.057	10 117	135 2.0	000	140	07	2	50	202 5.5

CAREE	R ACC S	STATISTICS	5													
Year	G-GS	Min-Avg.	FG-FGA	Pct.	3FG-3FGA	Pct.	FT-FTA	Pct.	Off-Def.	Reb-Avg.	PF-DQ	Ast	то	Blk	Stl	Pts-Avg
2018-19	18-8	433-24.1	21-62	.339	13-35	.371	7-9	.778	7-30	37-2.1	19-0	38	16	0	11	62-3.4
2019-20	3-3	112-37.3	9-26	.346	3-12	.250	14-17	.824	0-16	16-5.3	0-0	19	10	0	5	35-11.7
TOTAL	20-10	511-25.6	25-79	.316	15-45	.333	14-18	.778	7-44	51-2.6	19-0	51	22	0	15	79-4.0



2 BRAXTON KEY

Guard • 6-8 • 230 Senior

Charlotte, N.C. • Oak Hill Academy [Alabama]

2019-20 HIGHLIGHTS

• Grabbed 10 rebounds and had seven points at Syracuse (11/6/19)

- Recorded first career double-double with 14 points and 10 rebounds against JMU (11/10/19)
- Scored nine points with team-high nine rebounds against Columbia (11/16/19)
- Scored 14 points in a career-high 38 minutes vs. Vermont (11/19/19)
- Led the team with 16 points along with seven rebounds
- and season-high three steals against UMass (11/23/19) • Had a team-high eight rebounds against Arizona State (11/24/19)
- Missed three games due to wrist injury
- Returned to action vs. Stony Brook (12/18/19)
- Scored 15 points against Navy (12/29/19)

CAREER ACC CTATICTICS

• Scored a season-high 18 points and added 10 rebounds against Virginia Tech (1/4/20)

2019-2	0 G	iAľ	ИE	-B	Y-(GA	N	1E					
Opponent	GP-GS	FG	3FG	FT	0-D	Reb	A	T0	Blk	Stl	PF	Min	Pts
Syracuse	1-1	3-10	0-5	1-2	1-9	10	2	2	0	2	2	33	7
JMU	2-2	5-8	2-3	2-2	3-7	10	2	1	0	1	0	29	14
Columbia	3-3	4-7	0-1	1-3	4-5	9	0	0	0	1	0	21	9
Vermont	4-4	4-7	2-5	4-5	1-5	6	4	4	1	0	3	38	14
UMass	5-5	7-11	0-2	2-3	2-5	7	0	1	0	3	2	38	16
Arizona State	6-6	1-7	0-1	0-0	1-7	8	2	3	1	1	2	38	2
Maine	DNP												
Purdue	DNP												
North Carolina	DNP												
Stony Brook	7-6	0-1	0-1	0-2	1-0	1	0	0	0	0	0	7	0
South Carolina	8-6	2-4	1-1	3-5	2-3	5	2	3	2	2	3	29	8
Navy	9-7	7-11	0-3	1-1	0-4	4	2	2	1	3	2	36	15
Virginia Tech	10-8	8-12	2-4	0-0	1-9	10	0	0	1	2	2	32	18

CAREER HIGHS

Points	26 at Georgia (1/26/17) *
FGs	8, 2x - last vs. Virginia Tech (1/4/20)
3FGs	3, 3x - last at Georgia (1/26/17) *
FTs	10 vs. Mississippi State (1/28/17) *
Rebounds	11 vs. Vanderbilt (1/7/17) *
Assists	7 vs. LSU (2/8/17) *
Turnovers	5, 7x - last vs. Richmond (3/14/17) *
Blocks	2, 14x - last vs. South Carolina (12/22/19)
Steals	4, 2x - last vs. Dayton (11/22/18)
Minutes	38 vs. Vermont (11/19/19)
*-at Alabama	

SEASON HIGHS

Points	18 vs. Virginia Tech (1/4/20)
FGs	8 vs. Virgunia Tech (1/4/20)
3FGs	2, 3x - last vs. Virginia Tech (1/4/20)
FTs	4 vs. Vermont (11/19/19)
Rebounds	10, 3x - last vs. Virginia Tech (1/4/20)
Assists	4 vs. Vermont (11/19/19)
Turnovers	4 vs. Vermont (11/19/19)
Blocks	2 vs. South Carolina (12/22/19)
Steals	3, 2x - last vs. Navy (12/29/19)
Minutes	38 vs. Vermont (11/19/19)

CAREE	R STAT	ISTICS														
Year	G-GS	Min-Avg.	FG-FGA	Pct.	3FG-3FGA	Pct.	FT-FTA	Pct.	Off-Def.	Reb-Avg.	PF-DQ	Ast	то	Blk	Stl	Pts-Avg
2016-17	34-30	1012-29.8	139-321	.433	32-97	.330	97-153	.634	54-139	193-5.7	86-0	86	106	21	21	407-12.0
2017-18	26-17	656-25.2	65-159	.409	16-64	.250	36-54	.667	37-101	138-5.3	51-0	48	46	11	27	182-7.0
2018-19	38-6	753-19.8	74-171	.433	18-59	.305	49-67	.731	50-150	200-5.3	66-0	38	28	21	36	215-5.7
2019-20	9-7	271-30.1	33-66	.500	5-22	.227	14-23	.609	17-46	63-7.0	14-0	14	16	5	13	85-9.4
TOTAL	107-60	2692-25.1	311-717	.434	71-242	.293	196-297	.660	158-436	594-5.6	217-0	196	196	58	97	889-8.3

CAREE	KACC :	STATISTICS														
Year	G-GS	Min-Avg.	FG-FGA	Pct.	3FG-3FGA	Pct.	FT-FTA	Pct.	Off-Def.	Reb-Avg.	PF-DQ	Ast	то	Blk	Stl	Pts-Avg
2018-19	18-1	385-21.4	38-96	.396	10-34	.294	27-36	.750	23-77	100-5.6	28-0	22	15	15	15	113-6.3
2018-19	2-2	65-32.5	11-22	.500	2-9	.222	1-2	.500	2-18	20-10.0	4-0	2	2	1	4	25-12.5
TOTAL	20-3	450-22.5	49-118	.415	12-43	.279	28-38	.737	25-95	120-6.0	32-0	24	17	16	19	138-6.9



4 JUSTIN MCKOY

Forward • 6-8 • 221 Freshman Cary, N.C. • Panther Creek

2019-20 HIGHLIGHTS

Made colliegate debut at Syracuse (11/6/19)

• Scored first collegiate basket and finished with four points vs. JMU (11/10/19)


• Went 3-for-3 from the field for career-high six points at Purdue (12/4/19)

• Played a career-high 17 minutes and finished with four points and a career-high five rebounds against North Carolina (12/8/19)

2019-2	0 G	A٨	ΛE·	- B `	Y-(GΑ	N	۱E					
Opponent	GP-GS	FG	3FG	FT	0-D	Reb	A	T0	Blk	Stl	PF	Min	Pts
Syracuse	1-0	0-0	0-0	0-0	0-0	0	0	1	0	0	0	3	0
JMU	2-0	2-4	0-0	0-0	0-2	2	0	1	0	0	2	12	4
Columbia	3-0	0-2	0-0	0-0	0-0	0	0	1	0	0	0	12	0
Vermont	4-0	0-0	0-0	0-0	0-1	1	0	0	1	0	0	4	0
UMass	5-0	0-2	0-0	0-0	0-0	0	0	0	0	0	0	3	0
Arizona State	6-0	0-0	0-0	0-0	0-1	1	0	0	0	0	0	4	0
Maine	7-0	0-1	0-0	0-0	0-3	3	0	0	0	0	2	15	0
Purdue	8-0	3-3	0-0	0-0	1-0	1	0	0	0	0	1	12	6
North Carolina	9-0	0-0	0-0	4-6	3-2	5	0	0	0	1	3	17	4
Stony Brook	DNP												
South Carolina	DNP												
Navy	DNP												
Virginia Tech	10-0	0-1	0-0	0-0	0-0	0	0	0	0	0	0	2	0

CAREER/SEASON HIGHS

Points	6 at Purdue (12/4/19)
FGs	3 at Purdue (12/4/19)
3FGs	-
FTs	4 vs. North Carolina (12/8/19)
Rebounds	5 vs. North Carolina (12/8/19)
Assists	-
Turnovers	1, 2x - last vs. JMU (11/10/19)
Blocks	1 vs. Vermont (11/19/19)
Steals	1 vs. North Carolina(12/8/19)
Minutes	17 vs. North Carolina (12/8/19)



CAREE	R STAT	ISTICS														
Year	G-GS	Min-Avg.	FG-FGA	Pct.	3FG-3FGA	Pct.	FT-FTA	Pct.	Off-Def.	Reb-Avg.	PF-DQ	Ast	то	Blk	Stl	Pts-Avg
2019-20	10-0	84-8.4	5-12	.417	0-0	.000	4-6	.667	4-9	13-1.3	8-0	0	3	1	1	14-1.4
TOTAL	10-0	84-8.4	5-12	.417	0-0	.000	4-6	.667	4-9	13-1.3	8-0	0	3	1	1	14-1.4
CAREE	R ACC S	STATISTICS	5													
CAREE	R ACC S G-GS	STATISTICS Min-Avg.	FG-FGA	Pct.	3FG-3FGA	Pct.	FT-FTA	Pct.	Off-Def.	Reb-Avg.	PF-DQ	Ast	то	Blk	Stl	Pts-Avg
			-	Pct. .000	3FG-3FGA 0-0	Pct. .000	FT-FTA 4-6	Pct. .667	Off-Def. 3-2	Reb-Avg. 5-1.7	PF-DQ 3-0	Ast 0	TO	Blk 0	Stl	Pts-Avg 4-1.3



13 CASEY MORSELL

Guard • 6-3 • 195 Freshman Fort Washington, Md. • St. John's College

2019-20 HIGHLIGHTS

Made collegiate debut at Syracuse (11/6/19)

• First true freshman to start season-opener at UVA since Taylor Barnette, Justin Anderson and Mike Tobey at George Mason (Nov. 9, 2012)

• Played a career-high 28 minutes against Vermont (11/19/19)

• Had career-high six rebounds and three assists against UMass (11/23/19)

• Named to Air Force Reserve All-Tournament Team after scoring career-high 19 points in title game against Arizona State (11/24/19)

• Scored 10 points vs. Navy (12/29/19)

2019-20 GAME-BY-GAME

Opponent	GP-GS	FG	3FG	FT	0-D	Reb	A	T0	Blk	Stl	PF	Min	Pts
Syracuse	1-1	1-6	1-6	0-0	1-1	2	1	2	1	0	2	26	3
JMU	2-2	0-9	0-5	0-0	0-3	3	1	2	1	0	3	26	0
Columbia	3-2	1-6	0-3	0-2	0-3	3	1	1	0	1	1	24	2
Vermont	4-2	1-6	0-3	0-0	0-1	1	1	0	0	0	1	28	2
UMass	5-3	2-9	1-4	0-0	2-4	6	3	2	0	1	0	38	5
Arizona State	6-4	7-12	1-5	4-4	1-1	2	1	2	0	2	3	38	19
Maine	7-5	1-8	0-4	2-2	0-2	2	0	2	0	1	2	35	4
Purdue	8-6	3-8	1-6	0-0	0-4	4	2	3	0	0	3	36	7
North Carolina	9-7	2-9	1-5	0-0	0-2	2	1	1	0	1	2	24	5
Stony Brook	10-8	1-7	0-3	0-0	0-0	0	1	0	0	2	1	20	2
Souh Carolina	11-9	2-6	1-4	1-1	0-1	1	2	2	0	0	3	18	6
Navy	12-9	3-9	2-6	2-2	0-0	0	0	0	0	0	3	24	10
Virginia Tech	13-10	2-7	1-4	0-0	0-1	1	0	1	0	1	3	32	5

CAREER/SEASON HIGHS Points 19 vs. Arizona St. (11/24/19

19 vs. Arizona St. (11/24/19)
7 vs. Arizona St. (11/24/19)
1, 7x - last vs. Virginia Tech (1/4/20)
4 vs. Arizona St. (11/24/19)
6 vs. UMass (11/23/19)
3 vs. UMass (11/23/19)
3 at Purdue (12/4/19)
1, 2x - last vs. JMU (11/10/19)
2, 2x - last vs. Stony Brook (12/18/19)
38, 2x - last vs. Arizona St. (11/24/19)



CAREE	R STAT	ISTICS														
Year	G-GS	Min-Avg.	FG-FGA	Pct.	3FG-3FGA	Pct.	FT-FTA	Pct.	Off-Def.	Reb-Avg.	PF-DQ	Ast	то	Blk	Stl	Pts-Avg
2019-20	12-9	338-28.2	24-95	.253	8-54	.148	9-11	.818	4-22	26-2.2	24-0	14	17	2	8	65-5.4
TOTAL	12-9	338-28.2	24-95	.253	8-54	.148	9-11	.818	4-22	26-2.2	24-0	14	17	2	8	65-5.4
CAREE	R ACC S	STATISTICS	5													
Year	G-GS	Min-Avg.	FG-FGA	Pct.	3FG-3FGA	Pct.	FT-FTA	Pct.	Off-Def.	Reb-Avg.	PF-DQ	Ast	то	Blk	Stl	Pts-Avg
2019-20	3-3	82-27.3	5-22	.227	3-15	.200	0-0	.000	1-4	5-1.7	7-0	2	4	1	2	13-4.3
TOTAL	3-3	82-27.3	5-22	.227	3-15	.200	0-0	.000	1-4	5-1.7	7-0	2	4	1	2	13-4.3



22 FRANCISCO CAFFARO

Center • 7-0 • 244 Redshirt Freshman El Trebo, Santa Fe, Argentina • NBA Global Academy

2019-20 HIGHLIGHTS

Missed first part of season due to injury

• Scored three points in collegiate debut vs. Columbia (11/16/19)

Had career-high two rebounds at Purdue (12/4/19)
Scored a career-high 10 points with a career-high seven

rebounds and one block in a career-high 21 minutes vs. North Carolina (12/8/19)

Recorded first career start vs. Stony Brook (12/18/19)

2019-20 GAME-BY-GAME

Opponent	GP-GS	FG	3FG	FT	0-D	Reb	Α	T0	Blk	Stl	PF	Min	Pts
Syracuse	DNP												
JMU	DNP												
Columbia	1-0	1-1	0-0	1-2	0-0	0	0	2	0	1	2	7	3
Vermont	DNP												
UMass	2-0	0-0	0-0	0-0	0-0	0	0	0	0	0	1	2	0
Arizona State	DNP												
Maine	3-0	0-0	0-0	0-0	0-0	0	0	2	1	1	1	8	0
Purdue	4-0	0-0	0-0	0-0	1-1	2	0	0	0	0	2	7	0
North Carolina	5-0	4-5	0-0	2-5	2-5	7	0	0	1	0	1	21	10
Stony Brook	6-1	0-2	0-0	0-0	3-0	3	0	1	0	0	0	14	0
South Carolina	7-2	0-0	0-0	0-0	1-0	1	0	0	0	0	1	9	0
Navy	DNP												
Virginia Tech	DNP												

CAREER/SEASON HIGHS

Points	10 vs. North Carolina (12/8/19)
FGs	4 vs. North Carolina (12/8/19)
3FGs	-
FTs	2 vs. North Carolina (12/8/19)
Rebounds	7 vs. North Carolina (12/8/19)
Assists	-
Turnovers	2, 2x - last vs. Maine (11/27/19)
Blocks	1, 2x - last vs. North Carolina (12/8/19)
Steals	1, 2x - last vs. Maine (11/27/19)
Minutes	21 vs. North Carolina (12/8/19)

CAREE	R STAT	ISTICS														
Year	G-GS	Min-Avg.	FG-FGA	Pct.	3FG-3FGA	Pct.	FT-FTA	Pct.	Off-Def.	Reb-Avg.	PF-DQ	Ast	то	Blk	Stl	Pts-Avg
2019-20	7-2	68-9.7	5-8	.625	0-0	.000	3-7	.429	6-7	13-1.9	8-0	0	5	2	2	13-1.9
TOTAL	7-2	68-9.7	5-8	.625	0-0	.000	3-7	.429	6-7	13-1.9	8-0	0	5	2	2	13-1.9
CAREE	RACC	STATISTICS	5													
Year	G-GS	Min-Avg.	FG-FGA	Pct.	3FG-3FGA	Pct.	FT-FTA	Pct.	Off-Def.	Reb-Avg.	PF-DQ	Ast	то	Blk	Stl	Pts-Avg
2019-20	1-0	21-21.0	4-5	.800	0-0	.000	2-5	.400	2-5	7-7.0	1-0	0	0	1	0	10-10.0
TOTAL	1-0	21-21.0	4-5	.800	0-0	.000	2-5	.400	2-5	7-7.0	1-0	0	0	1	0	10-10.0



23 KODY STATTMANN

Guard • 6-7 • 200

Sophomore

Bentley Park, Queensland, Australia • St. Augustine's College

2019-20 HIGHLIGHTS

- Scored five points in 21 minutes at Syracuse (11/6/19) • Finished with eight points and made first career start against JMU (11/10/19)
- Blocked career-high three shots against Columbia (11/16/19)
- Missed four games due to illness

2019-20

TOTAL

3-2

12-2

81-27.0

109-9.1

9-23

11-28

.391

.393

3-11

5-15

.273

.333

1-2

1-3

- Returned to action at Purdue (12/4/19)
- Made a career-high three field goals with one threepointer against North Carolina (12/8/19)
- Played career-high 34 minutes and matched career-highs in field goals, three-point field goals, and rebounds vs. Stony Brook (12/18/19)

• Scored a career-high 10 points and grabbed a career-high eight rebounds and matched career highs in field goals, three-point field goals, and assists against Virginia Tech (1/4/20)

2019-20 GAME-BY-GAME

Opponent	GP-GS	FG	3FG	FT	0-D	Reb	A	T0	Blk	Stl	PF	Min	Pts
Syracuse	1-0	2-4	1-3	0-0	1-2	3	2	1	1	0	0	21	5
JMU	2-1	2-9	0-6	4-4	1-1	2	0	2	1	2	2	31	8
Columbia	3-2	1-6	0-2	1-1	0-2	2	1	1	3	0	1	29	3
Vermont	DNP												
UMass	DNP												
Arizona State	DNP												
Maine	DNP												
Purdue	4-2	1-5	0-3	0-0	1-1	2	0	2	1	0	2	24	2
North Carolina	5-3	3-9	1-4	0-0	0-2	2	0	0	1	0	2	27	7
Stony Brook	6-4	3-9	1-4	0-0	0-4	4	2	1	0	1	2	34	7
South Carolina	7-5	2-3	2-3	0-0	1-3	4	2	0	0	1	3	22	6
Navy	8-6	0-0	0-0	0-2	0-1	1	0	0	0	0	0	16	0
Virginia Tech	9-7	4-10	1-4	1-2	3-5	8	2	1	0	1	2	33	10

CAREER HIGHS

Points	10 vs. Virginia Tech (1/4/20)
FGs	4 vs. Virginia Tech (1/4/20)
3FGs	1, 7x - last vs. Virginia Tech (1/4/20)
FTs	4, 3x - last vs. JMU (11/10/19)
Rebounds	8 vs. Virginia Tech (1/4/20)
Assists	2, 3x - last vs. Virginia Tech (1/4/20)
Turnovers	2, 3x - last at Purdue (12/4/19)
Blocks	3 vs. Columbia (11/16/19)
Steals	2 vs. JMU (11/10/19)
Minutes	34 vs. Stony Brook (12/18/19)

SEASON HIGHS

Points	10 vs. Virginia Tech (1/4/20)
FGs	4 vs. Virginia Tech (1/4/20)
3FGs	1, 4x - last vs. Virginia Tech (1/4/20)
FTs	4 vs. JMU (11/10/19)
Rebounds	8 vs. Virginia Tech (1/4/20)
Assists	2, 3x - last vs. Virginia Tech (1/4/20)
Turnovers	2, 2x - last at Purdue (12/4/19)
Blocks	3 vs. Columbia (11/16/19)
Steals	2 vs. JMU (11/10/19)
Minutes	34 vs. Stony Brook (12/18/19)

CAREE	R STAT	ISTICS														
Year	G-GS	Min-Avg.	FG-FGA	Pct.	3FG-3FGA	Pct.	FT-FTA	Pct.	Off-Def.	Reb-Avg.	PF-DQ	Ast	то	Blk	Stl	Pts-Avg
2018-19	18-0	73-4.1	9-21	.429	4-15	.267	8-9	.889	2-9	11-0.6	8-0	2	5	0	1	30-1.7
2019-20	8-6	203-25.4	14-45	.311	5-25	.200	5-7	.714	4-16	20-2.5	12-0	5	9	7	4	38-4.8
TOTAL	26-6	276-10.6	23-66	.348	9-40	.225	13-16	.813	6-25	31-1.2	20-0	7	14	7	5	68-2.6
CAREE	R ACC S	STATISTICS	5													
Year	G-GS	Min-Avg.	FG-FGA	Pct.	3FG-3FGA	Pct.	FT-FTA	Pct.	Off-Def.	Reb-Avg.	PF-DQ	Ast	то	Blk	Stl	Pts-Avg
2018-19	9-0	28-3.1	2-5	.400	2-4	.500	0-1	.000	0-5	5-0.6	4-0	0	3	0	0	6-0.7

.500

.333

4-9

4-14

13-4.3

18-1.5

4-0

8-0

4

Δ

2

5

2

2

1

1

22-7.3

28-2.3



25 MAMADI DIAKITE

Forward • 6-9 • 224 Redshirt Senior Conakry, Guinea, Africa • Blue Ridge School (Va.)

2019-20 HIGHLIGHTS

- Karl Malone Award Watch List
- Naismith Trophy Player of the Year watch list
- NABC Division I Player of the Year preseason watch list
- Wooden Award Preseason Top 50 List
- Oscar Robertson Award watch list
- Preseason All-ACC
- Scored team-high 12 points and had six rebounds and two blocks at Syracuse (11/6/19)
- Had career-highs with 19 points and 13 rebounds for first career double-double against JMU (11/10/19)
- Finished with 13 points and eight rebounds in 20 minutes against Columbia (11/16/19)

Made career-high three three-pointers and matched his career high with 19 points against Vermont (11/19/19)
 Air Force Reserve All-Tournament Team

Matched team-high with eight rebounds against UMass

(11/23/19) • Scored 15 points against Arizona State in Air Force Reserve

• Scored 15 points against Arizona State in Air Force Reserve title game

• Scored 15 points with 7 rebounds against Maine (11/27/19)

Went 5-5 from the free throw line and scored 12 points with one three-pointer vs. North Carolina (12/8/19)
Played a season-high 37 minutes and matched a season high with two blocks against Stony Brook (12/18/19)

• Recorded a career-high in points (21) and free throws (9) vs. South Carolina (12/22/19)

			-D	Y-(JA	VIN	IE					
iP-GS	FG	3FG	FT	0-D	Reb	A	T0	Blk	Stl	PF	Min	Pts
1-1	6-10	0-0	0-0	4-2	6	1	2	2	1	1	34	12
2-2	8-16	1-3	2-4	3-10	13	0	0	2	1	1	29	19
3-3	4-10	1-3	4-6	3-5	8	0	2	0	1	1	20	13
4-4	8-15	3-3	0-0	0-6	6	0	1	1	1	1	35	19
5-5	2-5	0-1	0-1	2-6	8	0	1	0	1	2	21	4
6-6	5-13	2-4	3-3	2-1	3	1	1	2	1	2	36	15
7-7	6-13	1-2	2-2	0-7	7	0	3	1	2	1	33	15
8-8	4-10	1-5	1-4	0-5	5	0	4	1	1	1	36	10
9-9	3-7	1-1	5-5	2-1	3	1	6	1	1	5	28	12
10-10	4-9	0-0	5-6	1-5	6	1	0	2	0	0	37	13
11-11	6-13	0-3	9-11	1-4	5	0	3	2	2	2	38	21
12-12	4-8	1-1	4-5	2-6	8	1	3	1	1	2	28	13
13-13	3-9	0-2	0-0	1-9	10	3	0	0	0	0	34	6
	1-1 2-2 3-3 4-4 5-5 6-6 7-7 8-8 9-9 10-10	1-1 6-10 2-2 8-16 3-3 4-10 4-4 8-15 5-5 2-5 6-6 5-13 7-7 6-13 8-8 4-10 9-9 3-7 10-10 4-9 11-11 6-13 12-12 4-8	1-1 6-10 0-0 2-2 8-16 1-3 3-3 4-10 1-3 4-4 8-15 3-3 5-5 2-5 0-1 6-6 5-13 2-4 7-7 6-13 1-2 8-8 4-10 1-5 9-9 3-7 1-1 10-10 4-9 0-0 11-11 6-13 0-3 12-12 4-8 1-1	1-1 6-10 0-0 0.0 2-2 8-16 1-3 2-4 3-3 4-10 1-3 4-6 4-4 8-15 3-3 0.0 5-5 2-5 0-1 0-1 6-6 5-13 2-4 3-3 7-7 6-13 1-2 2-2 8-8 4-10 1-5 1-4 9-9 3-7 1-1 5-5 10-10 4-9 0-0 5-6 11-11 6-13 0-3 9-11 12-12 4-8 1-1 4-5	$ \begin{array}{cccccccccccccccccccccccccccccccccccc$							

CAREER HIGHS Points 21 vs. Sout

Points	21 vs. South Carolina (12/22/19)
FGs	9 at Boston College (1/9/19)
3FGs	3 vs. Vermont (11/19/19)
FTs	9 vs. South Carolina (12/22/19)
Rebounds	13 vs. JMU (11/10/19)
Assists	3 vs. Virginia Tech (1/4/20)
Turnovers	6 vs. North Carolina (12/8/19)
Blocks	5 vs. Auburn (4/6/19)
Steals	3 vs. Marshall (12/31/18)
Minutes	42 vs. Purdue (3/30/19)

SEASON HIGHS

Points	21 vs. South Carolina (12/22/19)
FGs	8, 2x - last vs. Vermont (11/19/19)
3FGs	3 vs. Vermont (11/19/19)
FTs	9 vs. South Carolina (12/22/19)
Rebounds	13 vs. JMU (11/10/19)
Assists	3 vs. Virginia Tech (1/4/20)
Turnovers	6 vs. North Carolina (12/8/19)
Blocks	2, 5x - last vs. South Carolina (12/22/19)
Steals	2, 2x - last vs. South Carolina (12/22/19)
Minutes	37 vs. Stony Brook (12/18/19)

CAREE	CAREER STATISTICS															
Year	G-GS	Min-Avg.	FG-FGA	Pct.	3FG-3FGA	Pct.	FT-FTA	Pct.	Off-Def.	Reb-Avg.	PF-DQ	Ast	то	Blk	Stl	Pts-Avg
2016-17	32-1	449-14.0	50-92	.543	3-11	.273	18-33	.545	28-54	82-2.6	75-2	6	13	39	8	121-3.8
2017-18	34-0	532-15.6	75-130	.577	0-0	.000	32-41	.780	31-70	101-3.0	74-1	5	26	16	15	182-5.4
2018-19	38-22	829-21.8	121-220	.550	5-17	.294	35-50	.700	56-112	168-4.4	81-0	12	34	63	17	282-7.4
2019-20	12-12	376-31.3	60-129	.465	11-26	.423	35-47	.745	20-58	78-6.5	19-1	5	26	14	13	166-13.8
TOTAL	116-35	2186-18.8	306-571	.536	19-54	.352	120-171	.702	135-294	429-3.7	249-4	28	99	132	53	751-6.5

CAREE	R ACC S	STATISTICS	5													
Year	G-GS	Min-Avg.	FG-FGA	Pct.	3FG-3FGA	Pct.	FT-FTA	Pct.	Off-Def.	Reb-Avg.	PF-DQ	Ast	то	Blk	Stl	Pts-Avg
2016-17	18-0	242-13.4	19-34	.559	0-4	.000	12-21	.571	12-27	39-2.2	42-1	5	8	18	5	50-2.8
2017-18	18-0	231-12.8	30-54	.556	0-0	.000	17-21	.810	7-32	39-2.2	34-0	4	13	8	8	77-4.3
2018-19	18-11	405-22.5	58-111	.523	2-6	.333	18-26	.692	31-51	82-4.6	39-0	5	17	37	6	136-7.6
2019-20	3-3	97-32.3	12-26	.462	1-3	.333	5-5	1.000	7-12	19-6.3	6-1	5	8	3	2	30-10.0
TOTAL	57-14	975-17.1	119-225	.529	3-13	.231	52-73	.712	57-122	179-3.1	121-2	19	46	66	21	293-5.1



30 JAY HUFF

Forward • 7-1 • 243 Redshirt Junior Durham, N.C. • Voyager Academy

2019-20 HIGHLIGHTS

Recorded first career double-double wth 11 points and career-high 12 rebounds at Syracuse (11/6/19)
 Scored 11 points with seven rebounds, two blocks and two

- steals vs. JMU (11/10/19)
- Had 13 points, six rebounds and matched career-high with five blocks against Columbia (11/16/19)
- Recorded first career start and played career-high 32
- minutes against Vermont (11/19/19)

• Scored 10 points with eight rebounds against UMass (11/23/19)

• Led team with 11 points with season-high two 3-pointers at Purdue (12/4/19)

• Matched season-high with 13 points and one three-pointer against Maine (11/27/19)

• Recorded four blocks vs. Navy (12/29/19)

2019-2	0 G	iΑΛ	ЛE	-B	Y-(GΑ	N	1E					
Opponent	GP-GS	FG	3FG	FT	0-D	Reb	A	T0	Blk	Stl	PF	Min	Pts
Syracuse	1-0	5-6	0-0	1-2	2-10	12	1	2	0	0	1	29	11
JMU	2-0	5-6	0-0	1-4	3-4	7	2	1	2	2	1	27	11
Columbia	3-0	6-10	1-1	0-0	4-2	6	2	1	5	2	0	19	13
Vermont	4-1	4-7	0-2	1-3	3-4	7	1	1	0	1	1	32	9
UMass	5-1	5-8	0-2	0-0	3-5	8	0	1	1	0	2	26	10
Arizona State	6-1	2-2	1-1	0-0	2-5	7	0	2	2	0	2	25	5
Maine	7-1	5-8	1-4	2-3	2-3	5	0	1	1	0	1	24	13
Purdue	8-2	3-8	2-6	3-4	1-3	4	1	1	1	0	4	24	11
North Carolina	9-3	0-4	0-1	0-0	2-3	5	0	0	0	0	2	14	0
Stony Brook	10-3	5-10	0-1	2-2	3-4	7	0	2	1	1	1	23	12
South Carolina	11-4	3-3	0-0	0-1	1-4	5	1	1	0	0	0	21	6
Navy	12-4	4-6	1-1	0-0	1-3	4	1	0	4	0	3	23	9
Virginia Tech	13-4	1-2	0-1	0-0	1-2	3	2	2	1	0	3	12	2

CAREER HIGHS

Points	16 vs. Austin Peay (11/13/17)
FGs	7 vs. Austin Peay (11/13/17)
3FGs	3 vs. Louisville (3/9/19)
FTs	6 vs. Marshall (12/31/18)
Rebounds	12 at Syracuse (11/6/19)
Assists	2, 5x - last vs. Virginia Tech (1/4/20)
Turnovers	2, 5x - last vs. Virginia Tech (1/4/20)
Blocks	5, 2x - last vs. Columbia (11/16/19)
Steals	3 vs. Pittsburgh (3/2/19)
Minutes	32 vs. Vermont (11/19/19)

SEASON HIGHS

Points	13, 2x - last vs. Maine (11/27/19)
FGs	6 vs. Columbia (11/16/19)
3FGs	2 at Purdue (12/4/19)
FTs	3 at Purdue (12/4/19)
Rebounds	12 at Syracuse (11/6/19)
Assists	2, 3x - last vs. Virginia Tech (1/4/20)
Turnovers	2, 4x - last vs. Virginia Tech (1/4/20)
Blocks	5 vs. Columbia (11/16/19)
Steals	2, 2x - last vs. Columbia (11/16/19)
Steals	2, 2x - last vs. Columbia (11/16/19)
Minutes	32 vs. Vermont (11/19/19)

CAREE	R STAT	ISTICS														
Year	G-GS	Min-Avg.	FG-FGA	Pct.	3FG-3FGA	Pct.	FT-FTA	Pct.	Off-Def.	Reb-Avg.	PF-DQ	Ast	то	Blk	Stl	Pts-Avg
2017-18	12-0	106-8.8	17-25	.680	2-7	.286	5-8	.625	6-17	23-1.92	14-1	4	4	14	1	41-3.4
2018-19	34-0	318-9.4	58-96	.604	14-31	.452	20-30	.667	19-54	73-2.1	50-0	8	17	25	8	150-4.4
2019-20	12-4	287-23.9	47-78	.603	6-19	.316	10-19	.526	27-49	76-6.3	18-0	9	13	17	6	110-9.2
TOTAL	58-4	711-12.3	122-199	.613	22-57	.386	35-57	.614	52-120	172-3.0	82-1	21	34	56	15	301-5.2
CAREE	CAREER ACC STATISTICS															

Year	G-GS	Min-Avg.	FG-FGA	Pct.	3FG-3FGA	Pct.	FT-FTA	Pct.	Off-Def.	Reb-Avg.	PF-DQ	Ast	то	Blk	Stl	Pts-Avg
2017-18	4-0	13-3.3	1-2	.500	0-0	.000	2-3	.667	1-1	2-0.5	3-0	1	0	3	0	4-1.0
2018-19	18-0	199-11.1	39-61	.639	9-17	.529	10-15	.667	9-37	46-2.6	31-0	5	11	16	6	97-5.4
2019-20	3-1	55-18.3	6-12	.500	0-2	.000	1-2	.500	5-15	20-6.7	6-0	3	4	1	0	13-4.3
TOTAL	25-1	268-10.7	46-75	.613	9-19	.474	13-20	.650	15-53	68-2.7	40-0	9	15	20	6	114-4.6



53 TOMAS WOLDETENSAE

Guard • 6-5 • 196 Junior

Bologna, Italy • Indian Hills Community College

2019-20 GAME-BY-GAME

2019-20 HIGHLIGHTS

Made UVA debut at Syracuse (11/6/19)

• Scored first career points at UVA, finishing with five, and had six rebounds against Columbia (11/16/19)

- nad six rebounds against Columbia (11/16/19)
- Co-led the team with six rebounds and recorded his first assist against Vermont (11/19/19)
- Scored career-high nine points against UMass (11/23/19)
- Scored career-high 11 points with three three-pointers
- against North Carolina (12/8/19)
- Scored eight points and shot 2-3 from three against Stony Brook (12/18/19)

Opponent	GP-GS	FG	3FG	FT	0-D	Reb	A	T0	Blk	Stl	PF	Min	Pts
Syracuse	1-1	0-4	0-3	0-0	0-0	0	0	2	0	0	1	13	0
JMU	DNP												
Columbia	2-2	2-7	1-2	0-0	0-6	6	0	0	0	1	3	33	5
Vermont	3-3	1-7	0-6	0-0	1-5	6	1	1	0	2	1	27	2
UMass	4-4	3-7	1-3	2-2	0-3	3	0	1	0	1	2	32	9
Arizona State	5-5	0-2	0-1	0-0	0-0	0	0	2	0	0	1	16	0
Maine	6-6	1-5	1-4	0-0	0-3	3	2	1	0	2	0	31	3
Purdue	7-7	0-2	0-2	0-0	0-2	2	1	0	0	0	0	11	0
North Carolina	8-7	3-7	3-4	2-2	0-3	3	1	1	0	2	3	30	11
Stony Brook	9-7	3-4	2-3	0-0	0-0	0	1	0	1	0	3	26	8
South Carolina	10-7	1-5	1-4	0-0	0-0	0	1	1	0	0	2	23	3
Navy	11-8	3-5	2-4	0-0	0-1	1	1	1	1	0	2	28	8
Virginia Tech	12-8	1-3	1-3	0-0	0-1	1	0	1	0	0	1	11	3

CAREER/SEASON HIGHS

Points	11 vs. North Carolina (12/8/19)
FGs	3, 3x - last vs. Stony Brook (12/18/19)
3FGs	3 vs. North Carolina (12/8/19)
FTs	2, 2x - last vs. North Carolina (12/8/19)
Rebounds	6, 2x - last vs. Vermont (11/19/19)
Assists	2 vs. Maine (11/27/19)
Turnovers	2, 2x - last vs. Arizona State (11/24/19)
Blocks	1 vs. Stony Brook (12/18/19)
Steals	2, 3x - last vs. North Carolina (12/8/19)
Minutes	33 vs. Columbia (11/16/19)

CAREE	R STAT	ISTICS														
Year	G-GS	Min-Avg.	FG-FGA	Pct.	3FG-3FGA	Pct.	FT-FTA	Pct.	Off-Def.	Reb-Avg.	PF-DQ	Ast	то	Blk	Stl	Pts-Avg
2019-20	11-8	270-24.5	17-55	.309	11-36	.306	4-4	1.000	1-23	24-2.2	18-0	8	10	2	8	49-4.5
TOTAL	11-8	270-24.5	17-55	.309	11-36	.306	4-4	1.000	1-23	24-2.2	18-0	8	10	2	8	49-4.5
CAREE	R ACC :	STATISTICS	5													
Year	G-GS	Min-Avg.	FG-FGA	Pct.	3FG-3FGA	Pct.	FT-FTA	Pct.	Off-Def.	Reb-Avg.	PF-DQ	Ast	то	Blk	Stl	Pts-Avg
2019-20	3-1	54-18.0	4-14	.286	4-10	.400	2-2	1.000	0-4	4-1.3	5-0	1	4	0	2	14-4.7



5 JAYDEN NIXON

Guard • 6-3 • 192 Sophomore Charlottesville, Va. • Choate Rosemary Hall (Conn.)

2019-20 GAME-BY-GAME

2019-20 HIGHLIGHTS

Scored two points vs. JMU (11/10/19)

Played career-high 10 minutes against Maine (11/27/19)

Opponent	GP-GS	FG	3FG	FT	0-D	Reb	A	TO	Blk	Stl	PF	Min	Pts
Syracuse	DNP												
JMU	1-0	1-2	0-1	0-0	1-0	1	0	0	0	0	1	4	2
Columbia	2-0	0-0	0-0	0-0	0-0	0	0	0	0	0	0	1	0
Vermont	DNP												
UMass	DNP												
Arizona State	DNP												
Maine	3-0	0-0	0-0	0-0	0-1	1	0	1	0	0	0	10	0
Purdue	4-0	0-0	0-0	0-0	0-1	1	0	1	0	0	0	1	0
North Carolina	DNP												
Stony Brook	DNP												
South Carolina	DNP												
Navy	DNP												
Virginia Tech	5-0	0-0	0-0	0-0	0-0	0	0	0	0	0	0	2	0

CAREER HIGH

Points	2, 3x - last at Syracuse (3/4/19)
FGs	1, 3x - last at Syracuse (3/4/19)
3FGs	-
FTs	1, 2x - last vs. Morgan State (12/3/18)
Rebounds	3, 2x - last vs. William and Mary
(12/22/18)	
Assists	1 vs. Pittsburgh (3/2/19)
Turnovers	2 vs. Marshall (1/31/18)
Blocks	1, 2x - last at Syracuse (3/4/19)
Steals	1, 2x - last vs. Pittsburgh (3/2/19)
Minutes	10 vs. Maine (11/27/19)

SEASON HIGHS

Points	2 vs. JMU (11/10/19)
FGs	1 vs. JMU (11/10/19)
3FGs	-
FTs	-
Rebounds	1, 3x - last at Purdue (12/4/19)
Assists	-
Turnovers	1, 2x - last at Purdue (12/4/19)
Blocks	-
Steals	-
Minutes	10 vs. Maine (11/27/19)



2 CHASE COLEMAN

Guard • 5-9 • 154 Freshman Norfolk, Va. • Maury

2019-20 HIGHLIGHTS

• Made collegiate debut vs. JMU (11/10/19)

• Scored first career points, finishing with two and one steal against Columbia (11/16/19)

• Grabbed career-high two rebounds with a steal against UMass (11/23/19)

• Hit first collegiate 3-pointer for a career-high three points against Arizona State (11/24/19)

• Played career-high 11 minutes and scored two points against Maine (11/27/19)

• Played career-high 12 minutes and scored two points at Purdue (12/4/19)

• Matched career-high in points, field goals, three-point field goals, assists, and steals against Virginia Tech (1/4/20)

2019-20 GAME-BY-GAME

Opponent	GP-GS	FG	3FG	FT	0-D	Reb	A	T0	Blk	Stl	PF	Min	Pts
Syracuse	DNP												
JMU	1-0	0-3	0-1	0-0	0-0	0	0	0	0	0	0	7	0
Columbia	2-0	1-1	0-0	0-0	0-0	0	1	0	0	1	0	4	2
Vermont	3-0	0-0	0-0	0-0	0-0	0	0	0	0	0	1	2	0
UMass	4-0	0-0	0-0	0-0	0-2	2	0	1	0	1	1	5	0
Arizona State	5-0	1-3	1-2	0-0	0-1	1	0	0	0	0	1	5	3
Maine	6-0	1-2	0-0	0-0	0-0	0	0	0	0	0	2	11	2
Purdue	7-0	1-1	0-0	0-0	0-0	0	0	1	0	1	0	12	2
North Carolina	8-0	0-0	0-0	0-0	0-0	0	0	1	0	0	0	1	0
Stony Brook	DNP												
South Carolina	DNP												
Navy	9-0	0-0	0-0	0-0	0-0	0	0	0	0	0	0	4	0
Virginia Tech	10-0	1-1	1-1	0-0	0-1	1	1	0	0	1	0	8	3

CAREER HIGHS/SEASON HIGHS

Points	3, 2x - last vs. Virginia Tech (1/4/20)
FGs	1, 5x - last vs. Virginia Tech (1/4/20)
3FGs	1, 2x - last vs. Virginia Tech (1/4/20)
FTs	-
Rebounds	2 vs. UMass (11/23/19)
Assists	1, 2x - last vs. Virginia Tech (1/4/20)
Turnovers	1, 3x - last vs. UNC (12/8/19)
Blocks	-
Steals	1, 4x - last vs. Virginia Tech (1/4/20)
Minutes	12 at Purdue (12/4/19)



1 KADIN SHEDRICK

Forward • 6-11 • 214 Freshman Raleigh, N.C. • Holly Springs

2019-20 HIGHLIGHTS

2019-20 GAME-BY-GAME

Opponent	GP-GS FG	3FG	FT	0-D Reb	Α	TO Blk Stl PF Min Pts	P
Syracuse	DNP						F
JMU	DNP						3
Columbia	DNP						-
Vermont	DNP						F
UMass	DNP						R
Arizona State	DNP						A
Maine	DNP						T
Purdue	DNP						B
North Carolina	DNP						
Stony Brook	DNP						S
South Carolina	DNP						Ν
Navy	DNP						
Virginia Tech	DNP						

CAREER/SEASON HIGHS

- Points FGs
- 3FGs
- FTs
- Rebounds
- Assists
- Turnovers Blocks
- Steals
- Minutes



24 AUSTIN KATSTRA

Forward • 6-6 • 227 Junior Charlottesville, Va. • Albemarle

2019-20 HIGHLIGHTS

Had career-high five rebounds vs. JMU (11/10/19)

2019-20 GAME-BY-GAME

GP-GS	FG	3FG	FT	0-D	Reb	Α	T0	Blk	Stl	PF	Min	Pts
DNP												
1-0	0-2	0-0	0-0	0-5	5	0	0	0	0	0	3	0
DNP												
DNP												
DNP												
DNP												
DNP												
DNP												
DNP												
DNP												
DNP												
DNP												
DNP												
	DNP 1-0 DNP DNP DNP DNP DNP DNP DNP DNP DNP DNP	DNP 1-0 0-2 DNP DNP DNP DNP DNP DNP DNP DNP	DNP	DNP 1-0 0-2 0-0 0-0 DNP DNP DNP DNP DNP DNP DNP DNP	DNP 1-0 0-2 0-0 0-0 0-5 DNP DNP DNP DNP DNP DNP DNP DNP	DNP 1-0 0-2 0-0 0-0 0-5 5 DNP	DNP 1-0 0-2 0-0 0-0 0-5 5 0 DNP DNP DNP DNP DNP DNP DNP DNP	DNP 1-0 0-2 0-0 0-0 0-5 5 0 0 DNP DNP DNP DNP DNP DNP DNP DNP	DNP 1-0 0-2 0-0 0-0 0-5 5 0 0 0 0 0 0 0 0 0 0 0 0 0	DNP Image: Normal Symbol	DNP Image: Normal Symbol	1-0 0-2 0-0 0-5 5 0 0 0 0 3 DNP DNP

CAREER

Points	3 vs. UNCG (11/10/17)
FGs	1, 4x last vs. Clemson (1/23/18)
3FGs	1 vs. Austin Peay (11/13/17)
FTs	1 vs. Hampton (12/22/17)
Rebounds	5 vs. JMU (11/10/19)
Assists	
Turnovers	1 vs. Savannah State (12/19/17)
Blocks	_
Steals	1 vs. Austin Peay (11/13/17)
Minutes	4, 2x last vs. Savannah State (12/19/17)

SEASON HIGHS

3 vs. UNCG (11/10/17)
1, 4x last vs. Clemson (1/23/18)
1 vs. Austin Peay (11/13/17)
1 vs. Hampton (12/22/17)
5 vs. JMU (11/10/19)
1 vs. Savannah State (12/19/17)
-
1 vs. Austin Peay (11/13/17)
4, 2x last vs. Savannah State (12/19/17)



2019-20 Virginia Basketball Virginia Combined Team Statistics (as of Jan 04, 2020) All games



RECORD:	OVERALL	HOME	AWAY	NEUTRAL
ALL GAMES	11-2	8-1	1-1	2-0
CONFERENCE	3-0	2-0	1-0	0-0
NON-CONFERENCE	8-2	6-1	0-1	2-0

					Total		3-Poi	nt	F-Thro	W		Rebou	nds									
##	Player	gp-gs	min	avg	fg-fga	fg%	3fg-fga	3fg%	ft-fta	ft%	off	def	tot	avg	pf	dq	а	to	blk	stl	pts	avg
25	Mamadi Diakite	13-13	410	31.5	63-138	.457	11-28	.393	35-47	.745	21	67	88	6.8	19	1	8	26	14	13	172	13.2
02	Braxton Key	10-8	303	30.3	41-78	.526	7-26	.269	14-23	.609	18	55	73	7.3	16	0	14	16	6	15	103	10.3
00	Kihei Clark	13-13	462	35.5	40-107	.374	17-45	.378	30-34	.882	4	53	57	4.4	18	0	77	41	3	12	127	9.8
30	Jay Huff	13-4	299	23.0	48-80	.600	6-20	.300	10-19	.526	28	51	79	6.1	21	0	11	15	18	6	112	8.6
13	Casey Morsell	13-10	370	28.5	26-102	.255	9-58	.155	9-11	.818	4	23	27	2.1	27	0	14	18	2	9	70	5.4
23	Kody Stattmann	9-7	236	26.2	18-55	.327	6-29	.207	6-9	.667	7	21	28	3.1	14	0	7	10	7	5	48	5.3
53	Tomas Woldetensae	12-8	281	23.4	18-58	.310	12-39	.308	4-4	1.000	1	24	25	2.1	19	0	8	11	2	8	52	4.3
11	Grant Kersey	1-0	2	2.0	1-1	1.000	0-0	.000	0-0	.000	1	0	1	1.0	0	0	0	0	0	0	2	2.0
22	Francisco Caffaro	7-2	68	9.7	5-8	.625	0-0	.000	3-7	.429	6	7	13	1.9	8	0	0	5	2	2	13	1.9
04	Justin McKoy	11-0	86	7.8	5-13	.385	0-0	.000	4-6	.667	4	9	13	1.2	8	0	0	3	1	1	14	1.3
12	Chase Coleman	10-0	60	6.0	5-11	.455	2-4	.500	0-0	.000	0	4	4	0.4	5	0	2	3	0	4	12	1.2
05	Jayden Nixon	5-0	18	3.6	1-2	.500	0-1	.000	0-0	.000	1	1	2	0.4	1	0	0	2	0	0	2	0.4
24	Austin Katstra	1-0	3	3.0	0-2	.000	0-0	.000	0-0	.000	0	5	5	5.0	0	0	0	0	0	0	0	0.0
01	Matt Palumbo	1-0	2	2.0	0-1	.000	0-1	.000	0-0	.000	0	0	0	0.0	0	0	0	0	0	0	0	0.0
	Team										16	22	38					9				
	Total	13	2600		271-656	.413	70-251	.279	115-160	.719	111	342	453	34.8	156	1	141	159	55	75	727	55.9
	Opponents	13	2600		218-641	.340	82-308	.266	89-131	.679	97	283	380	29.2	169	-	100	173	26	88	607	46.7

TEAM STATISTICS	VA	OPP		Date	Opponent		Score	Att.
SCORING	727	607	*	11/06/19	at Syracuse	W	48-34	22518
Points per game	55. 9	46.7		11/10/19	JAMES MADISON	W	65-34	13524
Scoring margin	+9.2	-		11/16/19	COLUMBIA	W	60-42	13736
FIELD GOALS-ATT	271-656	218-641		11/19/19	VERMONT	W	61-55	13913
Field goal pct	.413	.340	&	11/23/19	vs Massachusetts	W	58-46	7862
3 POINT FG-ATT	70-251	82-308	&	11/24/19	vs Arizona St.	W	48-45	5822
3-point FG pct	.279	.266		11/27/19	MAINE	W	46-26	14109
3-pt FG made per game	5.4	6.3		12/04/19	at Purdue	L	40-69	14804
FREE THROWS-ATT	115-160	89-131	*	12/08/19	NORTH CAROLINA	W	56-47	14629
Free throw pct	.719	.679		12/18/19	STONY BROOK	W	56-44	13665
F-Throws made per game	8.8	6.8		12/22/19	SOUTH CAROLINA	L	59-70	14409
REBOUNDS	453	380		12/29/19	NAVY	W	65-56	14399
Rebounds per game	34.8	29.2	*	01/04/20	VIRGINIA TECH	W	65-39	14629
Rebounding margin	+5.6	-						
ASSISTS	141	100	*	= Conference	e game			
Assists per game	10.8	7.7			Reserve Tip-Off Tournament			
TURNOVERS	159	173			,			

12.2

+1.1

0.9

75

5.8

55

4.2

.

727

607

127013

9-14113

1st 2nd Totals 350 377

286 321

13.3

-

0.6

88

6.8

26

2.0

51006

2-18661

2-6842

Turnovers per game

Assist/turnover ratio

Turnover margin

Steals per game

Blocks per game

Home games-Avg/Game

Neutral site-Avg/Game

ATTENDANČE

Score by Periods Virginia

Opponents

STEALS

BLOCKS



2019-20 Virginia Basketball Virginia Combined Team Statistics (as of Jan 04, 2020) Conference games



RECORD:	OVERALL	HOME	AWAY	NEUTRAL
ALL GAMES	3-0	2-0	1-0	0-0
CONFERENCE	3-0	2-0	1-0	0-0
NON-CONFERENCE	0-0	0-0	0-0	0-0

					Tota	I	3-Poi	nt	F-Thr	OW	I	Rebou	nds									
##	Player	gp-gs	min	avg	fg-fga	fg%	3fg-fga	3fg%	ft-fta	ft%	off	def	tot	avg	pf	dq	а	to	blk	stl	pts	avg
02	Braxton Key	2-2	65	32.5	11-22	.500	2-9	.222	1-2	.500	2	18	20	10.0	4	0	2	2	1	4	25	12.5
00	Kihei Clark	3-3	112	37.3	9-26	.346	3-12	.250	14-17	.824	0	16	16	5.3	0	0	19	10	0	5	35	11.7
22	Francisco Caffaro	1-0	21	21.0	4-5	.800	0-0	.000	2-5	.400	2	5	7	7.0	1	0	0	0	1	0	10	10.0
25	Mamadi Diakite	3-3	97	32.3	12-26	.462	1-3	.333	5-5	1.000	7	12	19	6.3	6	1	5	8	3	2	30	10.0
23	Kody Stattmann	3-2	81	27.0	9-23	.391	3-11	.273	1-2	.500	4	9	13	4.3	4	0	4	2	2	1	22	7.3
53	Tomas Woldetensae	3-1	54	18.0	4-14	.286	4-10	.400	2-2	1.000	0	4	4	1.3	5	0	1	4	0	2	14	4.7
13	Casey Morsell	3-3	82	27.3	5-22	.227	3-15	.200	0-0	.000	1	4	5	1.7	7	0	2	4	1	2	13	4.3
30	Jay Huff	3-1	55	18.3	6-12	.500	0-2	.000	1-2	.500	5	15	20	6.7	6	0	3	4	1	0	13	4.3
12	Chase Coleman	2-0	9	4.5	1-1	1.000	1-1	1.000	0-0	.000	0	1	1	0.5	0	0	1	1	0	1	3	1.5
04	Justin McKoy	3-0	22	7.3	0-1	.000	0-0	.000	4-6	.667	3	2	5	1.7	3	0	0	1	0	1	4	1.3
05	Jayden Nixon	1-0	2	2.0	0-0	.000	0-0	.000	0-0	.000	0	0	0	0.0	0	0	0	0	0	0	0	0.0
	Team										3	9	12					4				
	Total	3	600		61-152	.401	17-63	.270	30-41	.732	27	95	122	40.7	36	1	37	40	9	18	169	56.3
	Opponents	3	600		43-149	.289	10-68	.147	24-40	.600	21	64	85	28.3	38	-	19	34	6	18	120	40.0
	Opponenta	5	000		TJ 147	.207	10.00	.147	27.40	.000	21	04	00	20.5	30		17	34	0	10	120	-0.0

TEAM STATISTICS	VA	OPP
SCORING	169	120
Points per game	56.3	40.0
Scoring margin	+16.3	-
FIELD GOALS-ATT	61-152	43-149
Field goal pct	.401	.289
3 POINT FG-ATT	17-63	10-68
3-point FG pct	.270	.147
3-pt FG made per game	5.7	3.3
FREE THROWS-ATT	30-41	24-40
Free throw pct	.732	.600
F-Throws made per game	10.0	8.0
REBOUNDS	122	85
Rebounds per game	40.7	28.3
Rebounding margin	+12.3	-
ASSISTS	37	19
Assists per game	12.3	6.3
TURNOVERS	40	34
Turnovers per game	13.3	11.3
Turnover margin	-2.0	-
Assist/turnover ratio	0.9	0.6
STEALS	18	18
Steals per game	6.0	6.0
BLOCKS	9	6
Blocks per game	3.0	2.0
ATTENDANCE	29258	22518
Home games-Avg/Game	2-14629	1-22518
Neutral site-Avg/Game	-	0-0
Score by Periods 1st	2nd Totals	
Virginia 79	90 169	
Opponents 54	66 120	
••		

_	Date	Opponent		Score	Att.
*	11/06/19	at Syracuse	W	48-34	22518
*	12/08/19	NORTH CAROLINA	W	56-47	14629
*	01/04/20	VIRGINIA TECH	W	65-39	14629

* = Conference game & = Air Force Reserve Tip-Off Tournament



2019-20 Virginia Basketball Virginia Team Game-by-Game Comparison (as of Jan 04, 2020) All games



Opponent	1st	2nd	Score	Mar	Total FG	FG Pct	3-Pointers	3FG Pct	Free Throws	FT Pct	Rebo	unds	Assist	T/Over	Block	Steal	Fouls
Syracuse	25/19	23/15	48-34	+14	20-49/13-55	.408/.236	4-25/5-29	.160/.172	4-6/3-7	.667/.429	47/28	+19	14/7	16/9	4/3	4/5	7/12
JAMES MADISON	31/23	34/11	65-34	+31	26-68/12-53	.382/.226	4-25/8-31	.160/.258	9-14/2-6	.643/.333	50/36	+14	11/6	10/19	6/1	8/3	10/11
COLUMBIA	31/17	29/25	60-42	+18	24-59/16-56	.407/.286	5-15/6-21	.333/.286	7-14/4-6	.500/.667	42/36	+6	10/7	9/14	9/4	8/4	9/13
VERMONT	24/18	37/37	61-55	+6	23-49/20-52	.469/.385	8-23/12-34	.348/.353	7-11/3-3	.636/1000	30/29	+1	11/12	10/13	3/1	4/5	12/16
Massachusetts	29/24	29/22	58-46	+12	22-52/15-50	.423/.300	2-14/5-26	.143/.192	12-14/11-13	.857/.846	40/26	+14	9/4	11/11	1/0	7/5	14/14
Arizona St.	26/21	22/24	48-45	+3	18-49/17-42	.367/.405	5-16/5-19	.313/.263	7-7/6-10	1000/.600	31/26	+5	6/7	13/15	5/2	4/8	13/13
MAINE	24/14	22/12	46-26	+20	17-44/8-43	.386/.186	6-18/5-26	.333/.192	6-7/5-5	.857/1000	27/32	(5)	7/7	13/21	3/2	9/5	10/13
Purdue	17/32	23/37	40-69	(29)	16-43/24-53	.372/.453	4-24/13-25	.167/.520	4-8/8-12	.500/.667	26/31	(5)	8/13	16/7	4/1	3/12	14/10
NORTH CAROLINA	24/18	32/29	56-47	+9	16-49/17-46	.327/.370	6-17/1-14	.353/.071	18-25/12-22	.720/.545	37/32	+5	9/6	13/12	3/3	8/6	18/14
STONY BROOK	28/21	28/23	56-44	+12	21-52/17-45	.404/.378	5-16/5-21	.313/.238	9-12/5-8	.750/.625	31/29	+2	11/5	10/17	4/7	4/8	8/9
SOUTH CAROLINA	24/33	35/37	59-70	(11)	18-41/27-49	.439/.551	6-18/6-17	.333/.353	17-22/10-14	.773/.714	26/24	+2	13/10	19/13	4/2	6/14	16/20
NAVY	37/29	28/27	65-56	+9	25-47/19-49	.532/.388	8-19/7-20	.421/.350	7-10/11-14	.700/.786	28/26	+2	18/10	8/9	7/0	4/6	14/12
VIRGINIA TECH	30/17	35/22	65-39	+26	25-54/13-48	.463/.271	7-21/4-25	.333/.160	8-10/9-11	.800/.818	38/25	+13	14/6	11/13	2/0	6/7	11/12

Note: Game totals are displayed in the format TEAM/OPPONENT for each category



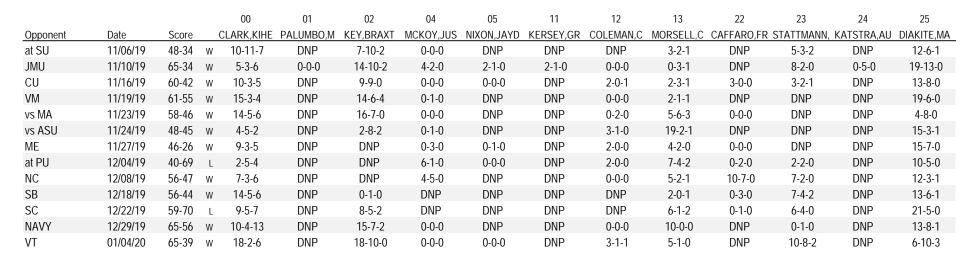
2019-20 Virginia Basketball Virginia Game-by-Game Highs (as of Jan 04, 2020) All games



Opponent	Date	Score	Points	Rebounds	Assists	Steals	Blocked shots
at Syracuse	11/06/19	48-34	12-Mamadi Diakite	12-Jay Huff	7-Kihei Clark	2-Braxton Key	2-Mamadi Diakite
JAMES MADISON	11/10/19	65-34	19-Mamadi Diakite	13-Mamadi Diakite	6-Kihei Clark	2-Jay Huff Kihei Clark Kody Stattmann	2-Mamadi Diakite Jay Huff
COLUMBIA	11/16/19	60-42	13-Mamadi Diakite Jay Huff	9-Braxton Key	5-Kihei Clark	2-Jay Huff	5-Jay Huff
VERMONT	11/19/19	61-55	19-Mamadi Diakite	7-Jay Huff	4-Braxton Key Kihei Clark	2-Tomas Woldetensa	1-Justin McKoy Kihei Clark Braxton Key
vs Massachusetts	11/23/19	58-46	16-Braxton Key	8-Mamadi Diakite Jay Huff	6-Kihei Clark	3-Braxton Key	1-Jay Huff
vs Arizona St.	11/24/19	48-45	19-Casey Morsell	8-Braxton Key	2-Braxton Key Kihei Clark	2-Casey Morsell	2-Mamadi Diakite Jay Huff
MAINE	11/27/19	46-26	15-Mamadi Diakite	7-Mamadi Diakite	5-Kihei Clark	3-Kihei Clark	1-Mamadi Diakite Jay Huff Francisco Caffaro
at Purdue	12/04/19	40-69	11-Jay Huff	5-Mamadi Diakite Kihei Clark	4-Kihei Clark	1-Kihei Clark Chase Coleman Mamadi Diakite	1-Mamadi Diakite Jay Huff Kody Stattmann Kihei Clark
NORTH CAROLINA	12/08/19	56-47	12-Mamadi Diakite	7-Francisco Caffaro	6-Kihei Clark	3-Kihei Clark	1-Francisco Caffaro Mamadi Diakite Kody Stattmann
STONY BROOK	12/18/19	56-44	14-Kihei Clark	7-Jay Huff	6-Kihei Clark	2-Casey Morsell	2-Mamadi Diakite
SOUTH CAROLINA	12/22/19	59-70	21-Mamadi Diakite	5-Mamadi Diakite Braxton Key Kihei Clark	7-Kihei Clark	2-Braxton Key Mamadi Diakite	2-Braxton Key Mamadi Diakite
NAVY	12/29/19	65-56	15-Braxton Key	8-Mamadi Diakite	13-Kihei Clark	3-Braxton Key	4-Jay Huff
VIRGINIA TECH	01/04/20	65-39	18-Braxton Key Kihei Clark	10-Mamadi Diakite Braxton Key	6-Kihei Clark	2-Braxton Key	1-Jay Huff Braxton Key



2019-20 Virginia Basketball Virginia Points-Rebounds-Assists (as of Jan 04, 2020) All games



				30	53
Opponent	Date	Score		HUFF, JAY	WOLDETENS
at SU	11/06/19	48-34	W	11-12-1	0-0-0
JMU	11/10/19	65-34	W	11-7-2	DNP
CU	11/16/19	60-42	W	13-6-2	5-6-0
VM	11/19/19	61-55	W	9-7-1	2-6-1
vs MA	11/23/19	58-46	W	10-8-0	9-3-0
vs ASU	11/24/19	48-45	W	5-7-0	0-0-0
ME	11/27/19	46-26	W	13-5-0	3-3-2
at PU	12/04/19	40-69	L	11-4-1	0-2-1
NC	12/08/19	56-47	W	0-5-0	11-3-1
SB	12/18/19	56-44	W	12-7-0	8-0-1
SC	12/22/19	59-70	L	6-4-1	3-0-1
NAVY	12/29/19	65-56	W	9-4-1	8-1-1
VT	01/04/20	65-39	W	2-3-2	3-1-0







					Francisco Caffaro														
		1	Total		3-Point		F-Throw	s		Rebour	nds							1	Scoring
Season	gp-gs	min/avg	fg-fga	pct	fg-fga	pct	ft-fta	pct	off	def	tot	avg	pf	fo	ast	to	blk	stl	pts avg
2019-20 TOTAL	7-2 7-2	68/9.7 68/9.7	5-8 5-8	.625 .625	0-0 0-0	.000. .000.	3-7 3-7	.429 .429	6 6	7 7	13 13	1.9 1.9	8 8	0 0	0 0	5 5	2 2	2 2	13 1.9 13 1.9
TOTAL	1-2	00/7.7]	5-0	.025	0-0	.000			0	,	-13	1.7	0	0	0	J	Z	2	13 1.7
							Kihei C	lark											
			Total		3-Point		F-Throw	s		Rebour	nds								Scoring
Season	gp-gs	min/avg	fg-fga	pct	fg-fga	pct	ft-fta	pct	off	def	tot	avg	pf	fo	ast	to	blk	stl	pts avg
2018-19 2019-20	38-20 12-12	1018/26.8 428/35.7	55-157 35-98	.350 .357	29-85 16-43	.341 .372	33-40 23-26	.825 .885	16 4	73 51	89 55	2.3 4.6	52 18	0 0	97 71	39 37	0 3	28 11	172 4.5 109 9.1
TOTAL		1446/28.9	90-255	.353	45-128	.352	56-66	.848	20		144	2.9	70	0	168	76	3	39	281 5.6
							Chase Co	leman	1										
		I	Total	1	3-Point		F-Throw	۰		Rebour	nds	1						I	Scoring
Season	gp-gs	min/avg	fg-fga	pct	fg-fga	pct	ft-fta	pct	off	def	tot	avg	pf	fo	ast	to	blk	stl	pts avg
2019-20	9-0	52/5.8	4-10	.400	1-3	.333	0-0	.000	0	3	3	0.3	5	0	1	3	0	3	9 1.0
TOTAL	9-0	52/5.8	4-10	.400	1-3	.333	0-0	.000	0	3	3	0.3	5	0	1	3	0	3	9 1.0
							Mamadi E	Diakite											
			Total	1	3-Point		F-Throw	s		Rebour	nds								Scoring
Season	gp-gs	min/avg	fg-fga	pct	fg-fga	pct	ft-fta	pct	off	def	tot	avg	pf	fo	ast	to	blk	stl	pts avg
2016-17 2017-18	32-1 34-0	449/14.0 532/15.6	50-92 75-130	.543 .577	3-11 0-0	.273 .000	18-33 32-41	.545 .780	28 31	54 70	82 101	2.6 3.0	75 74	2 1	6 5	13 26	39 16	8 15	121 3.8 182 5.4
2018-19	38-22	829/21.8	121-220	.550	5-17	.294	35-50	.700	56	112	168	4.4	81	0	12	34	63	17	282 7.4
2019-20 TOTAL	12-12 116-35	376/31.3 2186/18.8	60-129 306-571	.465 .536	11-26 19-54	.423 .352	35-47 120-171	.745 .702	20 135	58 294	78 429	6.5 3.7	19 249	1 4	5 28	26 99	14 132	13 53	166 13.8 751 6.5
101112		2100,1010		10000		10021	Jay H	•				0.7	2	•	20				/
				I			Jay n					1							
Sacon	an ac	min/ova	Total fa faa	net	3-Point	net	F-Throw ft-fta		off	Rebour		21/0	nf	fo	act	to	hlk	ctl	Scoring
Season 2017-18	<u>gp-gs</u> 12-0	min/avg 106/8.8	fg-fga 17-25	pct .680	fg-fga 2-7	pct .286	5-8	pct .625	off 6	def 17	<u>tot</u> 23	avg 1.9	pf 14	<u>fo</u> 1	ast 4	<u>to</u> 4	<u>blk</u> 14	stl 1	<u>pts avg</u> 41 3.4
2018-19	34-0	318/9.4	58-96	.604	14-31	.452	20-30	.667	19	54	73	2.1	50	0	8	17	25	8	150 4.4
2019-20 TOTAL	12-4 58-4	287/23.9 711/12.3	47-78 122-199	.603 .613	6-19 22-57	.316 .386	10-19 35-57	.526 .614	27 52	49 120	76 172	6.3 3.0	18 82	0 1	9 21	13 34	17 56	6 15	110 9.2 301 5.2
·		·		I			Austin K	•				•						•	
				I		1		I				I						I	
Season	gp-gs	min/avg	Total fg-fga	pct	3-Point fg-fga	pct	F-Throw ft-fta	s pct	off	Rebour def	nds tot	avq	pf	fo	ast	to	blk	stl	Scoring pts avg
2017-18	<u>99-93</u> 10-0	19/1.9	4-7	.571	1-4	.250	1-2	.500	0	5	5	0.5	1	0	0	1	0	1	10 1.0
2018-19	11-0	29/2.6	4-10	.400	2-8	.250	0-0	.000	1	5	6	0.5	4	0	3	1	1	0	10 0.9
2019-20 TOTAL	1-0 22-0	3/3.0 51/2.3	0-2 8-19	.000 .421	0-0 3-12	.000 .250	0-0 1-2	.000 .500	0 1	5 15	5 16	5.0 0.7	0 5	0 0	0 3	0 2	0 1	0 1	0 0.0 20 0.9
		1		I		1	Braxton	•				1						'	
		I	-	I		I						I						I	0
Season	gp-gs	min/avg	Total fg-fga	pct	3-Point fg-fga	pct	F-Throw ft-fta	s pct	off	Rebour def	nds tot	avq	pf	fo	ast	to	blk	stl	Scoring pts avg
2018-19	<u>99-95</u> 38-6	753/19.8	74-171	.433	18-59	.305	49-67	.731	50		200	5.3	66	0	38	28	21	36	215 5.7
2019-20	9-7 12	271/30.1	33-66	.500	5-22	.227	14-23	.609	17	46	63	7.0	14	0	14	16	5	13	85 9.4
TOTAL	47-13	1024/21.8	107-237	.451	23-81	.284	63-90	.700	67	196	263	5.6	80	0	52	44	26	49	300 6.4





					Justin McKoy														
<u> </u>		.,	Total		3-Point		F-Throw	-		Rebo			c	c					Scoring
Season	gp-gs	min/avg	fg-fga	pct	fg-fga	pct	ft-fta	pct	off	def	tot	avg	pf	fo	ast	to	blk	stl	pts avg
2019-20	10-0	84/8.4	5-12	.417	0-0	.000	4-6	.667	4	9 9	13	1.3 1.3	8 8	0	0	3	1 1	1	14 1.4
TOTAL	10-0	84/8.4	5-12	.417	0-0	.000	4-6	.667	4	9	13	1.3	ð	0	0	3	I	1	14 1.4
							Casey M	orsell											
		1	Total	I	3-Point	I	F-Throw			Rebo	undo	1						1	Scoring
Cassar	~~~~~								off				f	6.		4.0	h.I.		0
Season	gp-gs	min/avg	fg-fga	pct	fg-fga	pct	ft-fta	pct	off	def	tot	avg	pf	fo	ast	to	blk	stl	pts avg
2019-20 TOTAL	12-9 12-9	338/28.2 338/28.2	24-95 24-95	.253 .253	8-54 8-54	.148 .148	9-11 9-11	.818 .818	4 4	22 22	26 26	2.2 2.2	24 24	0 0	14 14	17 17	2 2	8 8	65 5.4 65 5.4
TOTAL	12-9	330/20.2J	24-90	.205	0-04	.140	9-11	.010	4	22	20	2.2	24	0	14	17	Z	ol	00 0.4
							Jayden I	Vixon											
			Total		3-Point		F-Throw	s		Rebo	unds								Scoring
Season	gp-gs	min/avg	fg-fga	pct	fg-fga	pct	ft-fta	pct	off	def	tot	avg	pf	fo	ast	to	blk	stl	pts avg
2018-19	14-0	43/3.1	3-10	.300	0-3	.000	2-4	.500	3	5	8	0.6	10	0	1	4	2	2	8 0.6
2019-20	4-0	16/4.0	1-2	.500	0-1	.000	0-0	.000	1	1	2	0.5	1	0	0	2	0	0	2 0.5
TOTAL	18-0	59/3.3	4-12	.333	0-4	.000	2-4	.500	4	6	10	0.6	11	0	1	6	2	2	10 0.6
							Kody Stat	tmanr	1										
							riouy olu		•										
			Total		3-Point		F-Throw	s		Rebo	unds								Scoring
Season	gp-gs	min/avg	fg-fga	pct	fg-fga	pct	ft-fta	pct	off	def	tot	avg	pf	fo	ast	to	blk	stl	pts avg
2018-19	18-0	73/4.1	9-21	.429	4-15	.267	8-9	.889	2	9	11	0.6	8	0	2	5	0	1	30 1.7
2019-20	8-6	203/25.4	14-45	.311	5-25	.200	5-7	.714	4	16	20	2.5	12	0	5	9	7	4	38 4.8
TOTAL	26-6	276/10.6	23-66	.348	9-40	.225	13-16	.813	6	25	31	1.2	20	0	7	14	7	5	68 2.6
						Т	mas Wol	hatang	30										
	Tomas Woldetensae																		
			Total		3-Point		F-Throw	s		Rebo	unds								Scoring
Season	gp-gs	min/avg	fg-fga	pct	fg-fga	pct	ft-fta	pct	off	def	tot	avg	pf	fo	ast	to	blk	stl	pts avg
2019-20	11-8	270/24.5	17-55	.309	11-36	.306		1.000	1	23	24	2.2	18	0	8	10	2	8	49 4.5
TOTAL	11-8	270/24.5	17-55	.309	11-36	.306	4-4	1.000	1	23	24	2.2	18	0	8	10	2	8	49 4.5

