

VIRGINIA

VIRGINIA ATHLETICS MEDIA RELATIONS 295 Massie Road, Room 154 Charlottesville, VA 22904

Men's Basketball Contact: Erich Bacher

OFFICE: (434) 982-5530 • CELL: (720) 318-5538

E-mail: bacher@virginia.edu
ON THE WEB: VirginiaSports.com
ON TWITTER: @UVAMensHoops, @ErichJBacher

23 NCAA TOURNAMENT APPEARANCES • 2019 NCAA CHAMPIONS • 3 NCAA FINAL FOUR BERTHS • 11 ALL-AMERICANS • 26 ALL-ACC FIRST TEAM SELECTIONS

GAME INFORMATION

Date / Time: Wednesday, Feb. 26, 2020 / 7 p.m. ET Site: Blacksburg, Va. / Cassell Coliseum (9,487) TV: ESPN2; Online: WatchESPN.com & ESPN App Mike Courage & Jon Crisnin

Mike Couzens & Jon Crispin **Radio**: Virginia Sports Radio Network Dave Koehn & Jimmy Miller

Satellite Radio: Sirius (N/A), XM (385), Internet (975) **Live Stats/Twitter:** VirginiaSports.com/@UVAMensHoops

Virginia All-Time vs. Virginia Tech: 94-56

Charlottesville: 40-13 (9-4 at John Paul Jones Arena) **Blacksburg:** 22-30 (9-16 at Cassell Coliseum)

Neutral: 32-13

First Meeting: Feb. 20, 1915 (@Virginia 39, VT 21) Last Meeting: Jan. 4, 2020 (@Virginia 65, VT 39)

Winning Streak: Virginia, 3 games

2019-20 SCHEDULE/RESULTS - 19-7, 11-5 ACC

2019-20	SCHEDOLE/RESULIS -	19-7, 11	-5 ACC
Date	Opponent	TV	Time/Result
Nov. 6	[11] at Syracuse [RV]*	ACCN	W, 48-34
Nov. 10	[9] JMU	ESPNU	W, 65-34
Nov. 16	[9] COLUMBIA ^	ACCN	W, 60-42
Nov. 19	[7] VERMONT ^	RSN	W, 61-55
Nov. 23	[7] vs. UMass ^	ESPNews	W, 58-46
Nov. 24	[7] vs. Arizona State ^	ESPN	W, 48-45
Nov. 27	[7] MAINE	ACCN	W, 46-26
Dec. 4	[5] at Purdue % [RV]	ESPN2	L, 69-40
Dec. 8	[5] NO. CAROLINA * [7]	ACCN	W, 56-47
Dec. 18	[9] STONY BROOK	ACCN	W, 56-44
Dec. 22	[9] SOUTH CAROLINA	ABC	L, 70-59
Dec. 29	[16] NAVY	ESPN2	W, 65-56
Jan. 4	[19] VA. TECH * [RV]	RSN	W, 65-39
Jan. 7	[18] at Boston College *	ACCN	L, 60-53
Jan. 11	[18] SYRACUSE *	ESPN	L, 63-55 OT
Jan. 15	[RV] at Florida State * [9]	ESPN2	L, 54-50
Jan. 18	[RV] at Georgia Tech *	ACCN	W, 63-58
Jan. 20	[RV] NC STATE *	ESPN	L, 53-51
Jan. 26	[RV] at Wake Forest *	ACCN	W, 65-63 OT
Jan. 28	FLORIDA STATE * [5]	ESPN	W, 61-56
Feb. 5	[RV] CLEMSON *	RSN	W, 51-44
Feb. 8	[RV] at Louisville * [5]	ESPN	L, 80-73
Feb. 11	[RV] NOTRE DAME *	ESPN2	W, 50-49
Feb. 15	[RV] at North Carolina *	ESPN	W, 64-62
Feb. 19	[RV] BOSTON COLLEGE *	ACCN	W, 78-65
Feb. 22	[RV] at Pitt *	ESPN2	W, 59-56
Feb. 26	[RV] at Virginia Tech *	ESPN2	7 p.m.
Feb. 29	[RV] DUKE * [7]	ESPN	6 p.m.
Mar. 4	at Miami *	ACCN	9 p.m.
Mar. 7	LOUISVILLE *	ESPN	4 p.m.
Mar. 10-14	at ACC Tournament	TBA	TBA

HOME GAMES IN BOLD CAPS

- ^ Air Force Reserve Tip-Off Tournament
- % B1G/ACC Challenge * ACC game All Times Eastern

PRONUNCIATION GUIDE

I HOHOHUMITOH GOIDE	
Kihei Clark	Key-Hey
Mamadi Diakite	Mama-DEE Dee-ah-KEE-tay
Francisco Caffaro	Cuh-FAR-oh
Sam Hauser	How-Zer
Casey Morsell	More-SELL
Tomas Woldetensae	Thomas Wohl-duh-TEN-sigh



[RV/RV] VIRGINIA CAVALIERS (19-7, 11-5 ACC)

Head Coach: Tony Bennett (Green Bay, 1992)

Record at UVA: 273-96 (11th season), Career Record: 342-129 (14th season)



VIRGINIA TECH HOKIES (15-12, 6-10 ACC)

Head Coach: Mike Young (Emory & Henry College, 1986)

Record at Virginia Tech: 15-12 (1st season), Career Record: 314-256 (18th season)

FOR OPENERS

- Virginia and Virginia Tech meet for the second time in 2019-20.
- UVA (11-5) is fourth in the ACC, while Virginia Tech (6-9) is 11th.
- UVA has won 11 or more ACC games for a school-record eight straight seasons.
- The Virginia-Virginia Tech game is part of the Commonwealth Clash presented by Virginia529, which is a head-to-head, points-based competition between the athletic teams of the Cavaliers and Hokies.

ALL-TIME AGAINST VIRGINIA TECH

- Virginia is 94-56 all-time vs. Virginia Tech, including a 22-30 mark in Blacksburg, in the series that dates back to 1914-15.
- UVA has a three-game winning streak in the series and two-game winning streak at Cassell Coliseum.
- The Cavaliers are 4-1 in their last five games against the Hokies and 7-3 in the last 10.
- Two of the last six meetings have been decided in overtime, including a double overtime thriller on Feb. 12, 2017 in Blacksburg.
- Head coach Tony Bennett is 15-6 all-time vs. Virginia Tech.

LAST TIME VS. THE HOKIES

- Braxton Key collected 18 points and 10 rebounds for his second career double-double as then-No. 19 Virginia routed Virginia Tech 65-39 on Jan. 7 at John Paul Jones Arena.
- Kihei Clark added 18 points and game-high six assists, and Mamadi Diakite chipped in six points and 10 rebounds.
 UVA held the Hokies to 27.1 percent shooting (13 of 48) and owned
- a 38-25 rebounding advantage.
- UVA outscored Virginia Tech 34-16 in the paint and forced 13 turnovers
- Landers Nolley II led the Hokies with 18 points.

LAST TIME OUT

- Kihei Clark scored 17 points as Virginia edged Pitt 59-56 in ACC action Feb. 22 at Petersen Events Center.
- The Cavaliers led 54-41 with 3:51 left and needed a Braxton Key free throw with four seconds remaining to overcome a late Pitt run to seal their fifth ACC road win.
- Mamadi Diakite, Tomas Woldetensae and Key each reached double figures with 10 points.
- Diakite added 10 rebounds for his second career double-double.
- UVA shot 52 percent in the first half en route to a 31-29 lead, improving to 15-0 when leading after the first 20 minutes.
- Xavier Johnson led Pitt with 16 points and six steals.
- UVA outrebounded Pitt 33-32 despite 10 Pitt offensive rebounds.

22 Francisco Caffaro (Sante Fe, Argentina) R-Fr. 7-0 244 1.6

Fr. 5-9

FIVE CAVALIERS AMONG ACC LEADERS

- Kihei Clark ranks first in the ACC in minutes (37.2), second in free throw percentage (86.1), third in assists (6.0) and eighth in assist-to-turnover ratio (1.7).
- Braxton Key ranks seventh in defensive rebounds (5.5), 12th in rebounding (7.2) and 13th in steals (1.4).
- Mamadi Diakite ranks eighth in blocks (1.2), 12th in defensive rebounds (5.0) and free throw percentage (74.8) and 15th in scoring (13.4) and rebounding (6.7).
- Jay Huff ranks fourth in blocks (1.8) and 20th in rebounding (6.2).
- Tomas Woldetensae ranks 10th in 3-pointers (2.0).

ON THE ROAD

- Virginia is 5-4 in true road games in 2019-20, defeating Syracuse (48-34), Georgia Tech (63-58), Wake Forest (65-63 OT), North Carolina (64-62) and Pitt (59-56).
- The Cavaliers are 7-4 away from home, including a pair of neutral site wins at the Air Force Reserve Tip-Off Tournament.
- UVA went 8-1 in ACC road action last season and 10-1 overall.

MORE ON THE COMMONWEALTH CLASH

- The Commonwealth Clash encourages a friendly, statewide rivalry between the two schools across all school-sponsored sports with 21 individual event points on the line.
- The school that accumulates 11 points or more will be crowned the winner and take home the Virginia529 Commonwealth Clash trophy.
- The UVA-VT game is worth a half point in the Clash and the Cavaliers lead this year's Clash 6.0-3.5.
- UVA captured the Clash in 2015, 2016 and 2019, while Virginia Tech has won the Clash in 2017 and 2018.

UVA IN THE NATIONAL RANKINGS

• As of Feb. 24, Virginia ranks first in the nation in scoring defense (52.7), second in field goal percentage defense (37.2) and fewest fouls (351), fifth in personal fouls per game (13.5), 17th in 3-point field goal percentage defense (29.2), 28th in blocks per game (4.7) and 44th in total blocks (121).

UVA RECEIVES VOTES IN NATIONAL POLLS

- UVA received votes in the latest AP and USA Today Coaches' poll.
- UVA, which has been unranked in seven straight polls, was unranked in the Jan. 13 AP poll for the first time since Nov. 20, 2017, ending its streak at 46 straight weeks in the national polls.

Started 2 games; 10 pts & 7 rebs vs. UNC; 6 pts vs. NC State

Walk-on has played 17 games; Has scored in five games

Played 14 games; 6 pts, 5 rebs in 17 minutes vs. UNC

VIRGINIA'S STARTING LINEUP AT PITT (2/19/20) Pos. No. Player (Hometown) Vr. Ht. Wt. PPG RPG NOTES

Chase Coleman (Norfolk, Va.)

Justin McKoy (Cary, N.C.)

	riayei (noilletowii)		111.	** **	110	111 0	HOILS
0	Kihei Clark (Woodland Hills, Calif.)	So.	5-9	163	10.8	6.0(a)	86.1% FTs; 17 points in B2B games; 10+ assists in 3 games
2	Braxton Key (Charlotte, N.C.)	Sr.	6-8	230	10.0	7.2	Career-high 13 rebs vs. ND; Iced win with FT at Pitt
25	Mamadi Diakite (Conakry, Guinea)	R-Sr.	6-9	224	13.4	6.7	Double-doubles vs. JMU & Pitt; 20 points vs. ND; 47.2 FG%
30	Jay Huff (Durham, N.C.)	R-Jr.	7-1	243	8.1	6.2	10+ pts in 11 games; 3 double-doubles; Team-high 47 blocks
53	Tomas Woldetensae (Bologna, Italy)	Jr.	6-5	196	7.3	2.2	Team-best 38.8% 3FG; 6+ 3's 3x; Career-high 27 pts at LOU
FTHI	E BENCH						
13	Casey Morsell (Fort Washington, Md.)	Fr.	6-3	195	4.2	1.8	19 pts vs. ASU; 10 pts & 3 steals at UNC; 9 pts vs. NC State
23	Kody Stattmann (Bentley Park, Old.)	So.	6-7	200	3.9	2.7	11 pts at BC & 2 3's vs. BC; Missed 6 games with injuries
	0 2 25 30 53 F THI	0 Kihei Clark (Woodland Hills, Calif.) 2 Braxton Key (Charlotte, N.C.) 25 Mamadi Diakite (Conakry, Guinea) 30 Jay Huff (Durham, N.C.) 53 Tomas Woldetensae (Bologna, Italy) FTHE BENCH 13 Casey Morsell (Fort Washington, Md.)	0 Kihei Clark (Woodland Hills, Calif.) So. 2 Braxton Key (Charlotte, N.C.) Sr. 25 Mamadi Diakite (Conakry, Guinea) R-Sr. 30 Jay Huff (Durham, N.C.) R-Jr. 53 Tomas Woldetensae (Bologna, Italy) Jr. FTHE BENCH 13 Casey Morsell (Fort Washington, Md.) Fr.	0 Kihei Clark (Woodland Hills, Calif.) So. 5-9 2 Braxton Key (Charlotte, N.C.) Sr. 6-8 25 Mamadi Diakite (Conakry, Guinea) R-Sr. 6-9 30 Jay Huff (Durham, N.C.) R-Jr. 7-1 53 Tomas Woldetensae (Bologna, Italy) Jr. 6-5 FTHE BENCH 13 Casey Morsell (Fort Washington, Md.) Fr. 6-3	0 Kihei Clark (Woodland Hills, Calif.) So. 5-9 163 2 Braxton Key (Charlotte, N.C.) Sr. 6-8 230 25 Mamadi Diakite (Conakry, Guinea) R-Sr. 6-9 224 30 Jay Huff (Durham, N.C.) R-Jr. 7-1 243 53 Tomas Woldetensae (Bologna, Italy) Jr. 6-5 196 FTHE BENCH 13 Casey Morsell (Fort Washington, Md.) Fr. 6-3 195	0 Kihéi Clark (Woodland Hills, Calif.) So. 5-9 163 10.8 2 Braxton Key (Charlotte, N.C.) Sr. 6-8 230 10.0 25 Mamadi Diakite (Conakry, Guinea) R-Sr. 6-9 224 13.4 30 Jay Huff (Durham, N.C.) R-Jr. 7-1 243 8.1 53 Tomas Woldetensae (Bologna, Italy) Jr. 6-5 196 7.3 FTHE BENCH 13 Casey Morsell (Fort Washington, Md.) Fr. 6-3 195 4.2	0 Kihéi Clark (Woodland Hills, Calif.) So. 5-9 163 10.8 6.0(a) 2 Braxton Key (Charlotte, N.C.) Sr. 6-8 230 10.0 7.2 25 Mamadi Diakite (Conakry, Guinea) R-Sr. 6-9 224 13.4 6.7 30 Jay Huff (Durham, N.C.) R-Jr. 7-1 243 8.1 6.2 53 Tomas Woldetensae (Bologna, Italy) Jr. 6-5 196 7.3 2.2 FTHE BENCH 13 Casey Morsell (Fort Washington, Md.) Fr. 6-3 195 4.2 1.8

1.4

0.5

1.1

154 0.7

6-8 221 1.0

VIRGINIA HEAD COACH TONY BENNETT

- Three-time National and four-time ACC Coach of the Year Tony Bennett has a 273-96 (.740) mark in 11 seasons at Virginia and 342-129 (.726) career mark in 14 seasons.
- In 2018-19, Bennett led the Cavaliers to their first NCAA national championship, a share of their ninth ACC regular-season title and school-record 35 wins.
- Bennett became the 80th active Division I head coach to win his 300th career game against Marshall on Dec. 31, 2018.
- Bennett was named the USBWA Henry Iba National Coach of the Year for the third time in 2018 to rank second all-time behind legendary John Wooden, who captured the award six times.
- He has led UVA to outright ACC regular-season and tournament championships in the same season two times (2014 and 2018).
- Bennett has guided UVA to six straight NCAA Tournament appearances for the first time in school history and has led UVA to 29 or more wins in five of the past six seasons.
- Bennett is the sixth coach in ACC history to win at least three outright ACC regular-season titles (Frank McGuire, Vic Bubas, Dean Smith, Mike Krzyzewski and Roy Williams).
- Bennett has led UVA to a school-best 16 or more ACC wins in four of the last six seasons and a school-record eight straight seasons with 11 or more ACC wins.
- He has led UVA to a school-best eight straight 20-win seasons.
- Bennett guided UVA to a school-record 89 wins over three seasons two times (2014-16 and 2017-19).
- Bennett has led UVA to seven consecutive postseason tournaments (NCAA in 2012, 2014, 2015, 2016, 2017 and 2018 and NIT in 2013).
- Bennett led the Cavaliers to 30 wins in back-to-back seasons two times (2014-2015 and 2018-19).
- UVA is 132-58 (.695) in ACC play, 155-29 (.842) at home and 141-38 (.788) in non-conference action (79-7 at JPJ) under Bennett.
- Bennett ranks fifth all-time in winning percentage at .695, among ACC head coaches with 100 or more ACC regular-season wins.

OUR DEFENSE NEVER RESTS

- UVA has limited 11 opponents to fewer than 50 points and four foes to fewer than 40 points.
- UVA held Virginia Tech to 39 points, marking its largest home win against the Hokies since a 48-point win on Feb. 18, 1955.
- The Cavaliers held Maine to 26 points, matching the fewest Virginia has allowed in the shot clock era (since 1985-86).
- UVA held both Syracuse and JMU to 34 points, marking the first time UVA has limited its first two opponents to fewer than 40 points in the shot clock era and since 1943-44.
- Syracuse's 34 points in the season-opener on Nov. 6, marked UVA's fewest points allowed to an ACC foe since holding Wake Forest to 34 on Feb. 25, 2015.
- The 34 points by Syracuse and JMU are tied for the fifth fewest for UVA in the shot clock era.
- UVA limited Maine to 18.6 percent shooting, second lowest for a Cavalier opponent.
- UVA limited JMU to 22.6 percent shooting, tied for fifth lowest for a Cavalier opponent.
- The Cavaliers have limited five opponents (Syracuse, JMU, Columbia, Maine and Virginia Tech) to fewer than 50 points, 29 percent or less field goal shooting and 29 percent or less 3-point shooting.
- UVA has held 19 opponents below 41 percent from the field.
- The Cavaliers have forced 20 shot clock violations in 2019-20.
- UVA has outrebounded 19 opponents.
- Bennett-coached teams have led the nation in scoring defense six times and finished in the top-five nationally in 10 of 13 seasons.

HOO ARE THESE CAVALIERS?

- The quartet of Mamadi Diakite, Kihei Clark, Braxton Key and Jay Huff lead Virginia into action this season.
- Diakite leads UVA in scoring (13.4 ppg) and is second in rebounding (6.7), while Clark is averaging 10.8 points, 4.2 rebounds and a teamhigh 6.0 assists.
- Diakite has 526 career rebounds at Virginia.
- Key is averaging 10 points and a team-high 7.2 rebounds.
- Key has totaled 1,035 career points (589 at Alabama and 446 at Virginia) and 696 career rebounds (331 at Alabama and 365 at Virginia).
 Huff has tallied 8.1 points and 6.2 rebounds and a team-high 47 blocks. Huff recorded career highs in points (17) and blocks (6) at Georgia Tech.
- Tomas Woldetensae has started the past 10 games and has made a team-high 50 3-pointers, including seven at Wake Forest and

NATIONAL	DEFENSIVE PPG RANKIN	GS UNDER BEN	NETT
Year	School	Pts/Gm	Rank
2006-07	Washington State	59.5	17th
2007-08	Washington State	56.4	3rd
2008-09	Washington State	55.4	1st
2009-10	Virginia	63.6	54th
2010-11	Virginia	62.4	36th
2011-12	Virginia	54.2	2nd
2012-13	Virginia	55.6	5th
2013-14	Virginia	55.7	1st
2014-15	Virginia	51.5	1st
2015-16	Virginia	60.1	2nd
2016-17	Virginia	56.4	1st
2017-18	Virginia	54.0	1st
2018-19 2019-20	Virginia Virginia	56.1 52.7	1st 1st

Louisville, and six at North Carolina.

- Woldetensae is the 3rd Virginia player in the last 20 seasons to have multiple games with at least seven made 3-pt FG, joining Curtis Staples (8 such games) and Kyle Guy (3).
- Casey Morsell scored a career-high 19 points against Arizona State en route to all-tournament honors at the Air Force Reserve Tip-Off Tournament. Morsell added 10 points and three steals at UNC.
- Kody Stattmann is averaging 3.9 points, including career highs in points (11) at Boston College and rebounds (8) against Virginia Tech.
- Francisco Caffaro contributed 10 points and seven rebounds against North Carolina, six points vs. NC State and four points and one block at North Carolina.
- Justin McKoy chipped in six points on 3 of 3 shooting off the bench at Purdue and four points and five rebounds vs. North Carolina.
- Walk-on Chase Coleman has averaged 5.1 minutes backing up point guard Kihei Clark, while Jayden Nixon has played in five games.
- Forward Kadin Shedrick is redshirting this season, while Sam Hauser is sitting out the season after transferring from Marquette.

UVA VS. THE COMMONWEALTH OF VIRGINIA

- UVA is 70-15 against teams from Virginia since 1999-00.
- UVA has won 23 of its last 26 games against teams from Virginia, including wins vs. JMU (65-34) and Virginia Tech (65-39) in 2019-20.

HOLDING FOES UNDER 50

- UVA is 11-0 when limiting opponents to fewer than 50 points.
- UVA is 98-2 when achieving the mark in the Tony Bennett era.
- Bennett-coached teams are 123-3 when holding opponents to fewer than 50 points (25-1 in three years at Washington State).
- UVA is 4-0 when limiting opponents to fewer than 40 points (27-0 all-time under Bennett).
- UVA has three wins when scoring fewer than 50 points for the first time since 1981-82 (Maryland and NC State twice).

THERE'S NO PLACE LIKE HOME

- Virginia is 193-45 (.811), including a 12-3 mark in 2019-20, in 14 seasons at John Paul Jones Arena.
- South Carolina ended UVA's 22-game home nonconference winning streak, while Syracuse ended the Cavaliers' six-game home ACC winning streak.
- UVA was 15-1 at JPJ last season and is 154-29 (.842), including a 120-14 (.896) mark the past eight seasons, under Tony Bennett.
- Virginia is an ACC-leading 63-8 (.887) in league home games over the past seven seasons. Duke is second at 62-9 (.873).
- UVA has won 11 or more home games for 11 straight seasons.

WATCH ME NOW

- Mamadi Diakite was named to the Oscar Robertson Trophy Player of the Year watch list from the U.S Basketball Writers Association.
- Kihei Clark (Bob Cousy Award) and Diakite (Karl Malone Award) were named to Naismith Memorial Basketball Hall of Fame preseason award top-20 watch lists.
- The Cousy Award honors the nation's top point guard, while the Malone Award honors the top power forward.
- Diakite was also one of 50 players named to the Naismith Trophy Player of the Year watch list and one of 20 players named to the NABC Division I Player of the Year preseason watch list.
- Diakite was also named to the Wooden Award Preseason Top 50.



HEAD COACH TONY BENNET

11TH SEASON PERSONAL

Birthdate: June 1, 1969 Birthplace: Clintonville, Wis.

Family: wife, Laurel; daughter, Anna; son, Eli

EDUCATION

College: Green Bay, 1992

COACHING EXPERIENCE

1999-00	Wisconsin (staff volunteer)
2000-01	Wisconsin (assistant coach)
2003-04	Washington State (assistant coach)
2004-06	Washington State (associate head coach)
2006-09	Washington State (head coach)
2009-	Virginia (head coach)

THE BENNETT RECORD

Year	School	Record (Conf)	Postseason
2006-07	Washington St.	26-8 (13-5)	NCAA 2nd Round
2007-08	Washington St.	26-9 (11-7)	NCAA Sweet 16
2008-09	Washington St.	17-16 (8-10)	NIT 1st Round
2009-10	Virginia	15-16 (5-11)	
2010-11	Virginia	16-15 (7-9)	
2011-12	Virginia	22-10 (9-7)	NCAA 2nd Round
2012-13	Virginia	23-12 (11-7)	NIT Quarterfinals
2013-14	Virginia	30-7 (16-2)	NCAA Sweet 16
2014-15	Virginia	30-4 (16-2)	NCAA Third Round
2015-16	Virginia	29-8 (13-5)	NCAA Elite Eight
2016-17	Virginia	23-11 (11-7)	NCAA 2nd Round
2017-18	Virginia	31-3 (17-1)	NCAA 1st Round
2018-19	Virginia	35-3 (16-2)	NCAA Champions
2019-20	Virginia	19-7 (11-5)	
Total	14 seasons	342-129	
Virginia	11 seasons	273-96	

BENNETT VS. 2019-20 OPPONENTS

Opponent	Career	Virginia
Arizona State	7-0	1-0
Boston College	9-4	9-4
Clemson	11-3	11-3
Columbia	1-0	1-0
Duke	3-11	3-11
Florida State	9-9	9-9
Georgia Tech	13-2	13-2
JMU	3-0	3-0
Louisville	10-2	10-2
Maine	1-0	1-0
UMass	0-0	0-0
Miami	8-6	8-6
Navy	2-0	2-0
North Carolina	11-8	11-7
NC State	13-3	13-3
Notre Dame	10-1	9-1
Pitt	9-2	9-1
Purdue	1-1	1-1
St. John's	2-0	2-0
South Carolina	1-1	1-1
Stony Brook	1-0	1-0
Syracuse	7-3	7-3
Vermont	1-0	1-0
Virginia Tech	15-6	15-6
Wake Forest	9-4	9-4

NATIONAL RANKINGS

ASSOCIATED PRESS (Monday, Feb. 24)

	/		
1	Kansas (62)	24-3	1598
2	Baylor (2)	24-2	1532
3	Gonzaga	27-2	1442
4	Dayton	25-2	1413
5	San Diego State	26-1	1287
6	Florida State	23-4	1247
7	Duke	23-4	1186
8	Kentucky	22-5	1130
9	Maryland	22-5	1124
10	Creighton	22-6	986
11	Louisville	23-5	966
12	Villanova	21-6	928
13	Seton Hall	20-7	842
14	Oregon	21-7	653
15	Auburn	23-4	643
16	Penn State	20-7	618
17	BYU	23-7	598
18	lowa	19-8	489
19	Michigan	18-9	329
20	West Virginia	19-8	313
21	Colorado	21-7	291
22	Texas Tech	18-9	226
23	Ohio State	18-9	210
24	Michigan State	18-9	160
25	Houston	21-7	102
Oth and m		na Ctata OF III:	:- 02

Others receiving votes: Arizona State 95, Illinois 82, Arizona 71, Butler 51, Virginia 50, Marquette 41, Stephen F. Austin 29, LSU 24, East Tennessee State 13, Utah State 9, Florida 8, Wisconsin 7, New Mexico State 2, Liberty 2, Northern Iowa 2, UCLA 1

USA TODAY COACHES (Monday, Feb. 24)

USA IUUI	AT COACHES (MC	niuay, rev. 24)	
1	Kansas (30)	24-3	798
2	Baylor (2)	24-2	760
3	Dayton	25-2	723
4	Gonzaga	27-2	704
5	San Diego State	26-1	631
6	Florida State	23-4	597
7	Duke	23-4	579
8	Maryland	22-5	553
9	Kentucky	22-5	543
10	Louisville	23-5	531
11	Creighton	22-6	462
12	Villanova	21-6	449
13	Seton Hall	20-7	423
14	Penn State	20-7	318
15	Auburn	23-4	316
16	Oregon	21-7	276
17	lowa	19-8	264
18	BYU	23-7	240
19	West Virginia	19-8	194
20	Colorado	21-7	155
21	Texas Tech	18-9	153
22	Michigan	18-9	139
23	Ohio State	18-9	132
24	Arizona	19-8	118
	Michigan State	18-9	118

Others receiving votes: Houston 58, Butler 48, Arizona State 27, Illinois 25, Marquette 19, Virginia 13, LSU 12, Saint Mary's 7, East Tennessee State 6, Northern Iowa 3, Wisconsin 3, Stephen F. Austin 3

2019-20 Opponents in Bold

DIAKITE EARNS PRESEASON ALL-ACC HONORS

- Mamadi Diakite was named the preseason All-ACC first team.
- Diakite was joined on the All-ACC first team by preseason ACC Player of the Year Jordan Nwora (Louisville), Tre Jones (Duke), Cole Anthony (North Carolina) and John Mooney (Notre Dame).

RECORDS WATCH

- Mamadi Diakite is second on UVA's career blocks list with 150.
- Diakite ranks second among active ACC players in career blocked
- Ralph Sampson is UVA's career blocked shots leader with 462.
- Diakite's 63 blocked shots in 2018-19 rank sixth on UVA's singleseason list.
- Kihei Clark ranks ninth on UVA's season assist list with 157.
- Clark needs 13 assists to pass John Crotty (1990-91) for eighth.
- Jay Huff ranks 10th on UVA's single-season blocks list with 47.
- Huff needs three blocks to pass Chris Alexander (1995-96) and Isaiah Wilkins (2017-18) for eighth.

VIRGINIA PICKED FOURTH IN THE ACC

- Virginia was picked to finish fourth in the ACC preseason poll.
- The Cavaliers have finished at or higher than their predicted finish in 10 of the last 11 seasons.
- Duke is the preseason favorite, followed by UNC, Louisville, UVA, FSU, NC State, Notre Dame, Syracuse, Miami, Pitt, Clemson, Georgia Tech, Boston College, Virginia Tech and Wake Forest.

ABOUT THE 2019-20 SCHEDULE

- Three of Virginia's opponents are ranked in the latest AP Top-25 poll (Florida State, Duke and Louisville).
- The Cavaliers will play 13 games against 2019 NCAA Tournament teams: home games against Duke, Florida State, Louisville, North Carolina, Syracuse, Vermont and Virginia Tech; road contests at FSU, Louisville, North Carolina, Purdue, Syracuse and Virginia Tech.
- UVA defeated First Four NCAA Tournament team Arizona State in the Air Force Reserve Tip-Off Tournament championship on Nov. 24.

UVA VS. RANKED OPPONENTS

- UVA is 2-2 against ranked opponents in 2019-20 (1-2 vs top-5 foes and all four are top-10 foes).
- UVA is 44-36 against ranked opponents in the Tony Bennett era.
- Virginia's 61-56 win over No. 5 Florida State marked its first top-five win since a 65-63 win at then-No. 4 Duke on Jan. 27, 2018
- The top-5 win was also UVA's first as an unranked team since a 73-68 win over then-No. 3 Duke on Feb. 28, 2013.
- The Cavaliers posted a 56-47 win over then-No. 7 North Carolina Dec. 8 at John Paul Jones Arena.
- UVA dropped a 54-50 decision at then-No. 9 Florida State Jan. 15 and 80-73 loss at then-No. 5 Louisville Feb. 8.
- UVA's 11 ranked wins in 2018-19 marked a school record.
- UVA posted an ACC-record five ranked wins on the road in 2018-19,

- which tied UConn (1998-99) for the most all-time since 1948-49.
- The Cavaliers are 158-331 vs. ranked opponents since 1953-54.
- UVA is 1-30 all-time vs. No. 1-ranked opponents (86-73 win vs. No. 1 North Carolina on Jan. 30, 1986).

CAVALIERS IN THE NBA

- Malcolm Brogdon (Indiana), Joe Harris (Brooklyn), De'Andre Hunter (Atlanta), Ty Jerome (Phoenix), Mike Scott (Philadelphia), Justin Anderson (Brooklyn), Devon Hall (Oklahoma City) and Kyle Guy (Sacramento) are former Cavaliers who played or are playing in the NBA this season.
- In addition, Dallas head coach Rick Carlisle is a Virginia alum who helped the Cavaliers to an NCAA Final Four in 1984.

MORE THAN MANAGERS

- Virginia men's basketball managers and Charlottesville natives Grant Kersey and Matt Palumbo saw two minutes of action vs. JMU.
- Palumbo made his collegiate debut, while Kersey saw action in 10 games in a similar role last season.
- Coach Tony Bennett calls his team managers the "ultimate servants."

2018-19 IN REVIEW

- Virginia claimed its first NCAA National Championship.
- The Cavaliers had a school-record 35 wins.
- UVA captured a share of its ninth ACC regular-season title.
- The Cavaliers earned their fifth No. 1 seed for the ACC Tournament.
- The Cavaliers advanced to their third NCAA Final Four (1981, 1984, 2019), seventh Elite Eight (first since 2016) and 10th Sweet 16.
- Virginia has 29 or more wins in five of the last six seasons.
- UVA won 25 or more games for the ninth time (five under Bennett).
- UVA won 16 or more ACC games for the fourth time.
- UVA won 11 or more ACC games for the seventh straight season.
- UVA captured an ACC-record five ranked road wins, tied for most all-time with UConn (1998-99).
- UVA set a school record with 11 wins vs. ranked opponents.

THE ELECTRIC 70s AND AWESOME 80s

- Virginia is 1-1 when scoring 70 or more points in 2019-20.
- UVA scored 70 or more points in 21 games (19-2) last season and is 126-9 when scoring at least 70 points under Tony Bennett.
- UVA scored 80 or more points in nine games last season and is 35-1 when scoring 80 or more points under Bennett with its lone loss a 93-81 decision at North Carolina in 2012-13.
- Bennett was 4-0 when scoring 80+ points at Washington State.
- UVA scored 100 points against Marshall for the first time under Tony Bennett and added 97 points against Coppin State.
- UVA is 4-0 all-time when scoring 90 or more points under Bennett.

2019-20 UNIVERSITY OF VIRGINIA CAVALIERS

			.,,	•		
No.	Name	Pos.	Ht.	Wt.	Yr.	Hometown/High School [Previous College]
0	Kihei Clark *	So.	G	5-9	163	Woodland Hills, Calif./Taft Charter
2	Braxton Key *	Sr.	G	6-8	230	Charlotte, N.C./Oak Hill Academy/Alabama
4	Justin McKoy	Fr.	F	6-8	221	Cary, N.C./Panther Creek
5	Jayden Nixon *	So.	G	6-3	192	Charlottesville, Va./Choate Rosemary Hall (Conn.)
10	Sam Hauser %	Sr.	F	6-8	225	Stevens Point, Wis./SPASH/Marquette
12	Chase Coleman	Fr.	G	5-9	154	Norfolk, Va./Maury
13	Casey Morsell	Fr.	G	6-3	195	Fort Washington, Md./St. John's College
21	Kadin Shedrick	Fr.	F	6-11	214	Raleigh, N.C./Holly Springs
22	Francisco Caffaro	R-Fr.	C	7-0	244	El Trebo, Sante Fe, Argentina/NBA Global Academy
23	Kody Stattmann *	So.	G	6-7	200	Bentley Park, Queensland, Australia/St. Augustine's College
24	Austin Katstra **	Jr.	F	6-6	227	Charlottesville, Va./Albemarle
25	Mamadi Diakite ***	R-Sr.	F	6-9	224	Conakry, Guinea, Africa/Blue Ridge School (Va.)
30	Jay Huff **	R-Jr.	F	7-1	243	Durham, N.C./Voyager Academy
53	Tomas Woldentensae	Jr.	G	6-5	196	Bologna, Italy/Indian Hills Community College (Iowa)
* do	notes letters earned: 04	citting out	2010 20 4	un to NCAA t	rancfor ruloc	

denotes letters earned; % - sitting out 2019-20 due to NCAA transfer rules

Head Coach: Tony Bennett (Green Bay '92/11th season)

Associate Head Coach: Jason Williford (Virginia '95/11th season)

Assistant Coaches: Brad Soderberg (UW-Stevens Point '85/5th season), Orlando Vandross (AIC '92/5th season)

Director of Recruiting/Player Development: Kyle Getter (Hanover College '01/2nd season)
Director of Scouting/Recruiting: Larry Mangino (Montclair State '83/4th season)

Director of Player Development/Coaching Staff Consultant: Kirk Penney (Wisconsin '15/1st season) **Director of Player Personnel:** Johnny Carpenter (Virginia '13/5th season)

Associate AD for Men's Basketball: Ronnie Wideman (Washington State '06/11th season)

Strength and Conditioning Coach: Mike Curtis (Virginia '98/10th season) Athletic Trainer: Ethan Saliba (Kansas '79/36th season)

ABDUR-RAHIM, BEEKMAN AND MCCORKLE SIGN NLIS

- Guards Jabri Abdur-Rahim (Short Hills, N.J.), Reece Beekman (Baton Rouge, La.) and Carson McCorkle (Greensboro, N.C./Greensboro Day School) signed NLIs with UVA Nov. 14.
- The 6-7, 205-pound Abdur-Rahim averaged 16.7 points and 8.7 rebounds during his junior season at Blair Academy in 2018-19.
- Beekman, a 6-2, 165-pound point guard, averaged 21.9 points, 10.2 rebounds and 10.2 assists as a junior for Scotlandville in 2018-19. He was named first-team all-state.
- •The 6-3, 173-pound McCorkle tallied 15.9 points per game en route to AP and NCISAA 4A All-State honors at Greensboro Day School.

ON THE HORIZON

• Virginia hosts Duke on Saturday, Feb. 29. Tipoff at John Paul Jones Arena is set for 6 p.m. on ESPN.

VIRGINIA RECORD BOOK

CAREER BLOCKS

NO.	NAME	CAREER BLOCKS
1.	Ralph Sampson (1980-83)	462
2.	Mamadi Diakite (2017-)	150
3.	Chris Alexander (1993-96)	148
4.	Isaiah Wilkins (2015-18)	141
5.	Travis Watson (2000-03)	130
6.	Kris Hunter (1997-99)	126
7.	Jason Clark (2002-05)	112
8.	Steve Castellan (1976-79)	108
	Assane Sene (2009-12)	108
10.	Darion Atkins (2012-15)	102

SEASON ASSISTS

<u>NO.</u>	NAME	<u>ASSISTS</u>
1.	John Crotty (1989-90)	214
2.	John Crotty (1988-89)	208
3.	Ty Jerome (2018-19)	202
	Sean Singletary (2007-08)	202
5.	Jeff Jones (1979-80)	200
6.	John Johnson (1986-87)	194
7.	Donald Hand (2000-01)	174
8.	John Crotty (1990-91)	169
9.	Kihei Clark (2019-20)	157
10.	London Perrantes (2015-16)	153

SEASON BLOCKS

JLF	IDUN DEOCKD	
NO.	NAME	BLOCKS
1.	Ralph Sampson (1979-80)	157
2.	Ralph Sampson (1980-81)	103
	Ralph Sampson (1982-83)	103
4.	Ralph Sampson (1981-82)	99
5.	Kris Hunter (1998-99)	88
6.	Mamadi Diakite (2018-19)	63
7.	Chris Alexander (1994-95)	54
8.	Chris Alexander (1995-96)	49
	Isaiah Wilkins (2017-18)	49
10.	Jay Huff (2019-20)	47

MEDIA INFORMATION

VIRGINIA MEDIA RELATIONS OFFICE

The UVA athletics media relations office is located in John Paul Jones Arena. Regular business hours are 9 a.m. to 5 p.m., Monday through Friday.

PRESS CREDENTIALS

Media members interested in obtaining season or game credentials should apply online at www.sportssystems.com/ virginiahoops. Credential requests should be submitted no later than seven (7) days prior to the game. Credentials that can't be mailed will be held for pickup at the will call window at John Paul Jones Arena. You must have a press pass to be admitted to the media area and the press room.

PHOTO CREDENTIALS

All photographers and camera operators must wear a visible credential issued by the Virginia athletics media relations office. Photographers work from the baselines at both ends of the court at John Paul Jones Arena. Live television is given top priority for courtside space.

PRESS PARKING

Press parking passes are provided upon request on a limited basis. Please request your parking pass during the online credential application process.

INTERVIEWS

All requests for interviews with Virginia basketball coaches and players should be made through Erich Bacher in the athletics media relations office. It is requested you allow the athletics media relations staff at least one day to arrange an interview.

POSTGAME INTERVIEWS

Virginia head coach Tony Bennett, two Virginia student-athletes and the visiting head coach will meet with media representatives in the press room after each game at John Paul Jones Arena. Coach Bennett will be available in the press room approximately 10 minutes after the conclusion of the game, followed by two Virginia student-athletes or the visiting coach. Other Virginia players will be available upon request near the JPJ press room.

UVA SPORTS APP

The Virginia Sports mobile app is available for download by searching for "Virginia Athletics" or "UVA sports." The App features features news, live stats, schedules, results and news information for each of UVA sports programs, articles from Jeff White, audio and video content and more.

RADIO

Each visiting school is allowed one radio broadcast from John Paul Jones Arena. The Virginia athletics media relations office provides two ISDN lines and three business touchtone lines for use by the visiting broadcast crew. Radio network crews work from a courtside location at the scorer's table. Three seats are available at the table for visiting radio crews.

GAME SERVICES

Information packets are available before each game at John Paul Jones Arena, and a full statistical summary and play-by-play sheets are distributed at halftime and after the game. Head coach and player quotes will be available after postgame interviews. A pregame meal is served for the media in the press room on the event level of John Paul Jones Arena.

UVA'S RECORD UNDER TONY BENNETT WHEN...

	All	2019-20
Leading at the half	216-25	15-0
Trailing at the half	49-66	3-7
Tied at the half	8-5	1-0
Playing Overtime	5-9	0-0
Shooting 50% or better	107-9	2-1
Shooting between 40-49.9%	128-34	10-2
Shooting less than 40%	38-53	7-4
Opponents shoot 50% or better	20-26	2-2
Opponents shoot less than 50%	253-70	17-5
UVA outrebounds its opponent	195-31	15-4
Opponent outrebounds UVA	71-62	4-3
Teams are tied in rebounds	7-3	0-0
UVA has 10 or more steals	22-3	0-0
UVA shoots 70% FT or better	163-49	11-4
UVA shoots less than 70% FT	110-47	8-3
Scoring less than 50 points	9-16	3-1
Scoring 50-59 points	38-39	6-5
Scoring 60-69 points	100-31	9-0
Scoring 70-79 points	91-8	1-1
Scoring 80-89 points	31-1	0-0
Scoring more than 90 points	4-0	0-0
Allowing fewer than 50 points	98-2	11-0
Allowing fewer than 40 points	27-0	4-0
Playing in John Paul Jones Arena	155-29	12-3
Playing on the road	70-48	5-4
Playing on a neutral court	47-19	2-0
Game decided by 1-4 points	35-38	5-2
Game decided by 5-10 points	61-26	6-3
Game decided by 11+ points	175-32	8-2
Playing at night	186-65	10-5
Playing in the afternoon	87-30	9-2
Playing on Monday	26-12	0-1
Playing on Tuesday	46-8	3-1
Playing on Wednesday	42-13	5-2
Playing on Thursday	20-9	0-0
Playing on Friday	28-10	0-0
Playing on Saturday	75-34	6-2
Playing on Sunday	36-10	5-1
Playing in November	66-11	6-0
Playing in December	48-12	3-2
Playing in January	65-23	4-4
Playing in February	53-28	5-1
Playing in March	40-22	0-0
Playing in April	2-0	0-0

VIRGINIA IN THE POLLS

Date	AP	USA Today	Date	AP	USA Today
Preseason	11	9	Jan. 13	RV	RV
Nov. 11	9	9	Jan. 20	RV	RV
Nov. 18	7	6	Jan. 27	NR	NR
Nov. 25	7	6	Feb. 3	RV	RV
Dec. 2	5	2	Feb. 10	RV	
Dec. 9	9	8	Feb. 17	RV	RV
Dec. 16	9	7	Feb. 24	RV	RV
Dec. 23	16	13			
Dec. 30	19	19			
Jan. 6	18	18			



Official Basketball Box Score -- Game Totals -- Final Statistics Virginia vs Syracuse 11/06/19 9:00 pm at



Virginia 48 • 1-0,1-0 ACC

			Total	3-Ptr		Rel	ooun	ds							
##	Player		FG-FGA	FG-FGA	FT-FTA	Off	Def	Tot	PF	TP	Α	TO	Blk	Stl	Min
25	Mamadi Diakite	f	6-10	0-0	0-0	4	2	6	1	12	1	2	2	1	35
00	Kihei Clark	g	3-9	2-8	2-2	0	11	11	0	10	7	3	0	1	40
02	Braxton Key	g	3-10	0-5	1-2	1	9	10	2	7	2	2	0	2	33
13	Casey Morsell	g	1-6	1-6	0-0	1	1	2	2	3	1	2	1	0	26
53	Tomas Woldetensae	g	0-4	0-3	0-0	0	0	0	1	0	0	2	0	0	13
04	Justin McKoy		0-0	0-0	0-0	0	0	0	0	0	0	1	0	0	3
23	Kody Stattmann		2-4	1-3	0-0	1	2	3	0	5	2	1	1	0	21
30	Jay Huff		5-6	0-0	1-2	2	10	12	1	11	1	2	0	0	29
	Team					1	2	3				1			
	Totals		20-49	4-25	4-6	10	37	47	7	48	14	16	4	4	200

FG % 1st Half: 11-24 45.8% 2nd half: 9-25 36.0% Game: 20-49 40.8% 3FG % 1st Half: 2-12 16.7% 2nd half: 2-13 15.4% Game: 4-25 16.0% FT % 1st Half: 1-2 50.0% 2nd half: 3-4 75.0% Game: 4-6 66.7% Deadball Rebounds

Syracuse 34 • 0-1,0-1 ACC

Эу	1 acuse 34 • 0-1,0-1 Ac	_													
			Total	3-Ptr		Rel	boun	ıds							
##	Player		FG-FGA	FG-FGA	FT-FTA	Off	Def	Tot	PF	TP	Α	TO	Blk	Stl	Min
21	Marek Dolezaj	f	2-8	0-2	0-0	3	6	9	3	4	2	2	0	0	40
33	Elijah Hughes	f	4-14	3-10	3-5	0	5	5	2	14	1	1	1	1	40
34	Bourama Sidibe	f	1-2	0-0	0-0	0	2	2	4	2	0	1	0	1	22
05	Jalen Carey	g	1-6	0-0	0-2	2	3	5	0	2	1	1	0	1	18
35	Buddy Boeheim	g	3-12	1-8	0-0	0	2	2	1	7	1	1	1	1	32
00	Bryce Goodine		0-2	0-2	0-0	0	0	0	0	0	0	0	0	0	8
01	Quincy Guerrier		0-4	0-3	0-0	0	0	0	1	0	0	0	0	1	13
11	Joseph Girard III		1-6	1-4	0-0	0	0	0	1	3	2	2	0	0	22
14	Jesse Edwards		1-1	0-0	0-0	0	1	1	0	2	0	0	1	0	5
	Team					3	1	4				1			
	Totals		13-55	5-29	3-7	8	20	28	12	34	7	9	3	5	200

FG % 1st Half: 7-27 25.9% 2nd half: 6-28 21.4% Game: 13-55 23.6% Deadhall 3FG % 1st Half: 3-14 21.4% 2nd half: 2-15 13.3% Game: 5-29 17.2% FT % 1st Half: 2-5 40.0% 2nd half: 1-2 50.0% Game: 3-7 42.9% Rebounds

Officials: Clarence Armstrong, Doug Simons, Jamie Luckie

Technical fouls: Virginia-None. Syracuse-None.

Attendance: 22518

2019-20 Men's Basketball. Round: 0. Syracuse vs Virginia. Played at Carrier Do

Score by periods	1st	2nd	Total
Virginia	25	23	48
Syracuse	19	15	34



Official Basketball Box Score -- Game Totals -- Final Statistics Columbia vs Virginia 11/16/19 12:00 pm at



Columbia 42 • 1-3.0-0 Ivy Leag

			IULai	J-FU		. Rei	Journ	ius ,							
##	Player		FG-FGA	FG-FGA	FT-FTA	Off	Def	Tot	PF	TP	Α	TO	Blk	Stl	Min
13	Randy Brumant	f	3-7	3-6	0-0	0	4	4	4	9	1	1	2	1	30
24	Ike Nweke	f	3-9	0-0	1-2	6	3	9	0	7	0	1	1	0	22
20	Jake Killingsworth	g	1-5	0-4	0-0	0	2	2	1	2	2	0	0	1	18
21	Mike Smith	g	6-14	2-4	2-2	0	3	3	1	16	2	6	0	1	37
33	Tai Bibbs	g	0-3	0-1	0-0	0	2	2	2	0	0	0	0	0	16
01	Luke Bolster		0-1	0-0	0-0	1	0	1	0	0	0	0	0	0	4
04	Jack Forrest		0-3	0-2	0-0	0	2	2	0	0	1	1	0	0	19
12	Cameron Shockley-Oke		0-3	0-1	0-0	1	4	5	2	0	0	2	0	0	20
32	Maka Ellis		2-9	1-3	1-2	0	2	2	0	6	1	1	0	1	26
50	Joseph Smoyer		1-2	0-0	0-0	2	0	2	3	2	0	1	1	0	8
	Team					2	2	4				1			
	Totals		16-56	6-21	4-6	12	24	36	13	42	7	14	4	4	200

FG % 1st Half: 7-28 25.0% 2nd half: 9-28 32.1% Game: 16-56 28.6% 3FG % 1st Half: 2-10 20.0% 2nd half: 4-11 36.4% Game: 6-21 28.6% FT % 1st Half: 1-2 50.0% 2nd half: 3-4 75.0% Game: 4-6 66.7%

Virginia 60 • 3-0,1-0 ACC

			Total	3-Ptr		Rel	bour	ds							
##	Player		FG-FGA	FG-FGA	FT-FTA	Off	Def	Tot	PF	TP	Α	TO	Blk	Stl	Min
25	Mamadi Diakite	f	4-10	1-3	4-6	3	5	8	1	13	0	2	0	1	20
00	Kihei Clark	g	4-9	2-3	0-0	0	3	3	1	10	5	1	1	0	30
02	Braxton Key	g	4-7	0-1	1-3	4	5	9	0	9	0	0	0	1	21
23	Kody Stattmann	g	1-6	0-2	1-1	0	2	2	1	3	1	1	3	0	29
53	Tomas Woldetensae	g	2-7	1-2	0-0	0	6	6	3	5	0	0	0	1	33
04	Justin McKoy		0-2	0-0	0-0	0	0	0	0	0	0	1	0	0	12
05	Jayden Nixon		0-0	0-0	0-0	0	0	0	0	0	0	0	0	0	1
12	Chase Coleman		1-1	0-0	0-0	0	0	0	0	2	1	0	0	1	4
13	Casey Morsell		1-6	0-3	0-2	0	3	3	1	2	1	1	0	1	24
22	Francisco Caffaro		1-1	0-0	1-2	0	0	0	2	3	0	2	0	1	7
30	Jay Huff		6-10	1-1	0-0	4	2	6	0	13	2	1	5	2	19
	Team					3	2	5							
	Totals		24-59	5-15	7-14	14	28	42	9	60	10	9	9	8	200

Deadball Rebounds 4

Officials: Anthony Burris,AJ Desai,Lee Cassell Technical fouls: Columbia-None. Virginia-None. Attendance: 13736 2019-20 Men's Basketball. Round: 0. Columbia vs Virginia. Played at John Paul

Score by periods	1st	2nd	Total
Columbia	17	25	42
Virginia	31	29	60



Official Basketball Box Score -- Game Totals -- Final Statistics James Madison vs Virginia 11/10/19 6:00 pm at



James Madison 34 ● 1-1,0-0 CAA

		Total	3-Ptr		Rel	ooun	ıds ˌ							
##	Player	FG-FGA	FG-FGA	FT-FTA	Off	Def	Tot	PF	TP	Α	TO	Blk	Stl	Min
11	Zach Jacobs f	3-9	2-5	1-2	4	3	7	2	9	0	4	1	0	36
23	Michael Christmas f	1-5	0-2	1-2	1	7	8	1	3	0	1	0	0	24
01	Matt Lewis g	5-15	4-9	0-0	0	10	10	2	14	2	2	0	1	35
03	Deshon Parker g	0-7	0-2	0-0	0	2	2	0	0	2	3	0	1	29
05	Darius Banks g	2-8	2-7	0-2	0	3	3	4	6	1	2	0	1	35
04	Zyon Dobbs	0-0	0-0	0-0	0	0	0	0	0	0	1	0	0	4
13	Quinn Richey	0-1	0-0	0-0	1	0	1	0	0	0	0	0	0	4
14	Jayvis Harvey	1-4	0-3	0-0	0	2	2	1	2	0	2	0	0	16
22	Julien Wooden	0-3	0-2	0-0	0	2	2	1	0	1	4	0	0	15
35	Devon Flowers	0-1	0-1	0-0	0	0	0	0	0	0	0	0	0	2
	Team				1	0	1							
	Totals	12-53	8-31	2-6	7	29	36	11	34	6	19	1	З	200

FG % 1st Half: 8-25 32.0% 2nd half: 4-28 14.3% 3FG % 1st Half: 5-15 33.3% 2nd half: 3-16 18.8% FT % 1st Half: 2-6 33.3% 2nd half: 0-0 0.0% 14.3% Game: 12-53 22.6% 18.8% Game: 8-31 25.8% 0.0% Game: 2-6 33.3% Deadball Rebounds

Virginia 65 • 2-0,1-0 ACC

		Total	3-Ptr		Rel	ooun	ds							
##	Player	FG-FGA	FG-FGA	FT-FTA	Off	Def	Tot	PF	TP	Α	TO	Blk	Stl	Min
25	Mamadi Diakite f	8-16	1-3	2-4	3	10	13	1	19	0	0	2	1	29
00	Kihei Clark g	2-7	1-5	0-0	1	2	3	0	5	6	3	0	2	28
02	Braxton Key g	5-8	2-3	2-2	3	7	10	0	14	2	1	0	1	29
13	Casey Morsell g	0-9	0-5	0-0	0	3	3	3	0	1	2	1	0	26
23	Kody Stattmann g	2-9	0-6	4-4	1	1	2	2	8	0	2	1	2	31
01	Matt Palumbo	0-1	0-1	0-0	0	0	0	0	0	0	0	0	0	2
04	Justin McKoy	2-4	0-0	0-0	0	2	2	2	4	0	1	0	0	12
05	Jayden Nixon	1-2	0-1	0-0	1	0	1	1	2	0	0	0	0	4
11	Grant Kersey	1-1	0-0	0-0	1	0	1	0	2	0	0	0	0	2
12	Chase Coleman	0-3	0-1	0-0	0	0	0	0	0	0	0	0	0	7
24	Austin Katstra	0-2	0-0	0-0	0	5	5	0	0	0	0	0	0	3
30	Jay Huff	5-6	0-0	1-4	3	4	7	1	11	2	1	2	2	27
	Team				2	1	3							
	Totals	26-68	4-25	9-14	15	35	50	10	65	11	10	6	8	200

FG % 1st Half: 13-35 37.1% 2nd half: 13-33 39.4% Game: 26-68 38.2% 3FG % 1st Half: 3-14 21.4% 2nd half: 1-11 9.1% Game: 4-25 16.0% FT % 1st Half: 2-4 50.0% 2nd half: 7-10 70.0% Game: 9-14 64.3%

Officials: Keith Kimble,Nathan Farrell,Ted Valentine Technical fouls: James Madison-None. Virginia-None.

Attendance: 13524

2019-20 Men's Basketball. Round: O. James Madison vs Virginia. Played at John

Score by periods	1st	2nd	Total
James Madison	23	11	34
Virginia	31	34	65



Official Basketball Box Score -- Game Totals -- Final Statistics Vermont vs Virginia 11/19/19 7:00 pm at



Vermont 55 • 4-1,0-0 America

		lotal	3-Ptr		. Kei	ooun	ıds							
##	Player	FG-FGA	FG-FGA	FT-FTA	Off	Def	Tot	PF	TP	Α	TO	Blk	Stl	Min
03	Anthony Lamb f	10-21	7-14	3-3	2	2	4	3	30	2	6	0	0	37
02	Daniel Giddens c	1-1	0-0	0-0	1	6	7	1	2	2	1	1	1	21
00	Stef Smith g	5-15	3-10	0-0	0	5	5	4	13	6	3	0	1	33
04	Robin Duncan g	0-2	0-2	0-0	1	1	2	5	0	1	2	0	0	30
21	Everett Duncan g	2-6	1-4	0-0	1	4	5	1	5	0	0	0	2	38
01	Aaron Deloney	0-2	0-1	0-0	0	0	0	1	0	0	0	0	1	7
05	Duncan Demuth	0-0	0-0	0-0	0	0	0	0	0	0	0	0	0	3
12	Bailey Patella	0-0	0-0	0-0	0	2	2	0	0	0	1	0	0	12
35	Ryan Davis	2-5	1-3	0-0	2	2	4	1	5	1	0	0	0	19
	Team				0	0	0							
	Totals	20-52	12-34	3-3	7	22	29	16	55	12	13	1	5	200

FG % 1st Half: 7-23 30.4% 2nd half: 13-29 44.8% 3FG % 1st Half: 4-14 28.6% 2nd half: 8-20 40.0% FT % 1st Half: 0-0 0.0% 2nd half: 3-3 100.0

Virginia 61 • 4-0,1-0 ACC

			Total	3-Ptr		Rel	ooun	ds .							
##	Player		FG-FGA	FG-FGA	FT-FTA	Off	Def	Tot	PF	TP	Α	TO	Blk	Stl	Min
25	Mamadi Diakite	f	8-15	3-3	0-0	0	6	6	1	19	0	1	0	1	35
30	Jay Huff	f	4-7	0-2	1-3	3	4	7	1	9	1	1	0	1	32
00	Kihei Clark	g	5-7	3-4	2-3	0	3	3	4	15	4	2	1	0	32
02	Braxton Key	g	4-7	2-5	4-5	1	5	6	3	14	4	4	1	0	39
53	Tomas Woldetensae	g	1-7	0-6	0-0	1	5	6	1	2	1	1	0	2	27
04	Justin McKoy		0-0	0-0	0-0	0	1	1	0	0	0	0	1	0	4
12	Chase Coleman		0-0	0-0	0-0	0	0	0	1	0	0	0	0	0	3
13	Casey Morsell		1-6	0-3	0-0	0	1	1	1	2	1	0	0	0	28
	Team					0	0	0				1			
	Totals		23-49	8-23	7-11	5	25	30	12	61	11	10	3	4	200

FG % 1st Half: 9-22 40.9% 2nd half: 14-27 51.9% Game: 23-49 46.9% 3FG % 1st Half: 3-12 25.0% 2nd half: 5-11 45.5% Game: 8-23 34.8% FT % 1st Half: 3-3 100.0 2nd half: 4-8 50.0% Game: 7-11 63.6% Deadhall

Officials: Tim Comer,Tommy Morrissey,Bill Covington Jr.

Technical fouls: Vermont-None. Virginia-None.
Attendance: 13913
2019-20 Men's Basketball. Round: 0. Vermont vs Virginia. Played at John Paul J

Score by periods	1st	2nd	Total
Vermont	18	37	55
Virginia	24	37	61



Official Basketball Box Score -- Game Totals -- Final Statistics Massachusetts vs Virginia 11/23/19 12:00 pm at



Massachusetts 46 ● 5-1,0-0 Atlantic

		Total	3-Ptr		Rel	ooun	ds							
##	Player	FG-FGA	FG-FGA	FT-FTA	Off	Def	Tot	PF	TP	Α	TO	Blk	Stl	Min
05	Samba Diallo f	1-3	0-0	4-4	3	5	8	1	6	0	1	0	0	31
33	Tre Mitchell	5-12	0-4	0-1	0	2	2	1	10	0	4	0	3	36
04	Keon Clergeot	0-6	0-4	2-2	0	4	4	4	2	3	2	0	0	32
10	Sean East	1-3	0-0	0-0	0	3	3	1	2	1	1	0	0	26
12	Carl Pierre	5-14	2-10	2-2	0	1	1	4	14	0	0	0	2	36
01	Sy Chatman	0-2	0-1	0-0	1	2	3	1	0	0	3	0	0	12
02	Preston Santos	0-0	0-0	0-0	0	1	1	0	0	0	0	0	0	1
11	Djery Baptiste	0-1	0-0	0-0	0	0	0	1	0	0	0	0	0	4
13	Kolton Mitchell	0-0	0-0	0-0	0	0	0	0	0	0	0	0	0	2
23	T.J. Weeks	3-9	3-7	3-4	0	3	3	1	12	0	0	0	0	20
	Team				0	1	1							
	Totals	15-50	5-26	11-13	4	22	26	14	46	4	11	0	5	200

 FG % 1st Half:
 10-28
 35.7%
 2nd half:
 5-22
 22.7%
 Game:
 15-50
 30.0%

 3FG % 1st Half:
 2-10
 20.0%
 2nd half:
 3-16
 18.8%
 Game:
 5-26
 19.2%

 FT % 1st Half:
 2-3
 66.7%
 2nd half:
 9-10
 90.0%
 Game:
 11-13
 84.6%

 Deadhall

Virginia 58 • 5-0,1-0 ACC

		_ T	otal	3-Ptr		Ret	oun	ıds							
##	Player	FG	-FGA	FG-FGA	FT-FTA	Off	Def	Tot	PF	TP	Α	TO	Blk	Stl	Min
25	Mamadi Diakite	1 2	2-5	0-1	0-1	2	6	8	2	4	0	1	0	1	21
00	Kihei Clark	.∣3	-10	0-2	8-8	0	5	5	4	14	6	3	0	0	35
02	Braxton Key	7	-11	0-2	2-3	2	5	7	2	16	0	1	0	3	38
13	Casey Morsell	1 2	2-9	1-4	0-0	2	4	6	0	5	3	2	0	1	38
53	Tomas Woldetensae	1 3	3-7	1-3	2-2	0	3	3	2	9	0	1	0	1	32
04	Justin McKoy	()-2	0-0	0-0	0	0	0	0	0	0	0	0	0	3
12	Chase Coleman	(0-0	0-0	0-0	0	2	2	1	0	0	1	0	1	5
22	Francisco Caffaro	(0-0	0-0	0-0	0	0	0	1	0	0	0	0	0	2
30	Jay Huff	5	5-8	0-2	0-0	3	5	8	2	10	0	1	1	0	26
	Team					0	1	1				1			
	Totals	22	2-52	2-14	12-14	9	31	40	14	58	9	11	1	7	200

 FG % 1st Half:
 13-28
 46.4%
 2nd half:
 9-24
 37.5%
 Game:
 22-52
 22.3%

 3FG % 1st Half:
 2-9
 22.2%
 2nd half:
 0-5
 0.0%
 Game:
 2-14
 14.3%

 FT % 1st Half:
 1-1
 100.0
 2nd half:
 11-13
 84.6%
 Game:
 12-14
 85.7%

 Deadball Rebounds

Officials: Rob Riley,Ron Tyburski,Bo Boroski Technical fouls: Massachusetts-TEAM. Virginia-None.

2019-20 Men's Basketball. Round: 0. Massachusetts vs Virginia. Played at Moheg

Score by periods	1st	2nd	Total
Massachusetts	24	22	46
Virginia	29	29	58



Official Basketball Box Score -- Game Totals -- Final Statistics Maine vs Virginia 11/27/19 4:00 pm at



Maine 26 • 2-4.0-0 America

			Total	3-Ptr		Rel	boun	ds							
##	Player		FG-FGA	FG-FGA	FT-FTA	Off	Def	Tot	PF	TP	Α	TO	Blk	Stl	Min
00	Andrew Fleming	f	3-13	1-5	0-0	2	4	6	4	7	1	2	0	2	35
03	Vilgot Larsson	f	2-5	2-4	3-3	0	1	1	2	9	0	4	0	0	28
05	Nedeljko Prijovic	f	1-9	1-8	0-0	1	3	4	0	3	2	2	0	2	34
13	Miks Antoms	f	0-4	0-1	2-2	4	1	5	4	2	4	3	1	0	36
25	Sergio El Darwich	g	2-5	1-3	0-0	0	4	4	0	5	0	3	0	0	19
01	Mykhailo Yagodin		0-2	0-2	0-0	0	2	2	1	0	0	1	1	0	15
02	Ja'Shonte Wright-Mcl		0-0	0-0	0-0	0	0	0	0	0	0	0	0	1	2
10	Stephane Ingo		0-1	0-0	0-0	1	0	1	1	0	0	0	0	0	4
11	Agah Kizilkaya		0-1	0-1	0-0	0	0	0	0	0	0	1	0	0	14
15	Taylor Schildroth		0-1	0-1	0-0	0	0	0	0	0	0	1	0	0	3
21	Precious Okoh		0-1	0-0	0-0	0	0	0	1	0	0	1	0	0	5
44	Peter Stumer		0-1	0-1	0-0	0	1	1	0	0	0	0	0	0	5
	Team					3	5	8				3			
	Totals		8-43	5-26	5-5	11	21	32	13	26	7	21	2	5	200

FG % 1st Half: 4-21 19.0% 2nd half: 4-22 18.2% Game: 8-43 18.6% 3FG % 1st Half: 3-16 18.8% 2nd half: 2-10 20.0% Game: 5-26 19.2% FT % 1st Half: 3-3 100.0 2nd half: 2-2 100.0 Game: 5-5 100.0

Virginia 46 • 7-0,1-0 ACC

		Total	3-Ptr		Rel	bour	ds							
##	Player	FG-FGA	FG-FGA	FT-FTA	Off	Def	Tot	PF	TP	Α	TO	Blk	Stl	Min
25	Mamadi Diakite	6-13	1-2	2-2	0	7	7	1	15	0	3	1	2	33
30	Jay Huff	5-8	1-4	2-3	2	3	5	1	13	0	1	1	0	24
00	Kihei Clark	3-7	3-4	0-0	0	3	3	1	9	5	1	0	3	33
13	Casey Morsell	1-8	0-4	2-2	0	2	2	2	4	0	2	0	1	35
53	Tomas Woldetensae	1-5	1-4	0-0	0	3	3	0	3	2	1	0	2	31
04	Justin McKoy	0-1	0-0	0-0	0	3	3	2	0	0	0	0	0	15
05	Jayden Nixon	0-0	0-0	0-0	0	1	1	0	0	0	1	0	0	10
12	Chase Coleman	1-2	0-0	0-0	0	0	0	2	2	0	0	0	0	11
22	Francisco Caffaro	0-0	0-0	0-0	0	0	0	1	0	0	2	1	1	8
	Team				3	0	3				2			
	Totals	17-44	6-18	6-7	5	22	27	10	46	7	13	3	9	200

FG % 1st Half: 9-23 39.1% 2nd half: 8-21 38.1% Game: 17-44 38.6% 3FG % 1st Half: 2-11 18.2% 2nd half: 4-7 57.1% Game: 6-18 33.3% FT % 1st Half: 4-4 100.0 2nd half: 2-3 66.7% Game: 6-7 85.7%

Officials: Jemel Spearman,Doug Sirmons,Jerry Heater Technical fouls: Maine-None. Virginia-None. Attendance: 14109 2019-20 Men's Basketball. Round: 0. Maine vs Virginia. Played at John Paul Jon

Score by periods	1st	2nd	Total
Maine	14	12	26
Virginia	24	22	46



Official Basketball Box Score -- Game Totals -- Final Statistics Arizona St. vs Virginia 11/24/19 1:00 pm at Uncasville, Conn. (Mohegan Sun Arena)



Arizona St. 45 • 3-2,0-0 Pac-12

		Total	3-Ptr		Rel	boun	ıds							
##	Player	FG-FGA	FG-FGA	FT-FTA	Off	Def	Tot	PF	TP	Α	TO	Blk	Stl	Min
04	Kimani Lawrence f	0-1	0-1	0-0	1	2	3	1	0	0	1	0	1	20
23	Romello White f	3-4	0-0	4-6	1	2	3	1	10	0	3	1	0	35
01	Remy Martin g	8-16	3-7	2-4	0	1	1	3	21	3	4	0	2	38
02	Rob Edwards g	4-9	2-5	0-0	0	6	6	2	10	0	2	0	1	33
05	Elias Valtonen g	0-2	0-0	0-0	0	3	3	2	0	0	2	0	0	25
10	Jaelen House	0-2	0-1	0-0	0	4	4	2	0	3	0	0	1	25
20	Khalid Thomas	0-0	0-0	0-0	0	0	0	0	0	1	0	0	2	2
24	Jalen Graham	1-1	0-0	0-0	0	0	0	0	2	0	0	0	0	5
35	Taeshon Cherry	1-7	0-5	0-0	1	0	1	2	2	0	1	1	1	17
	Team				1	4	5				2			
	Totals	17-42	5-19	6-10	4	22	26	13	45	7	15	2	8	200

FG % 1st Half: 7-22 31.8% 2nd half: 10-20 50.0% Game: 17-42 40.5% Deadball 3FG % 1st Half: 3-9 33.3% 2nd half: 2-10 20.0% Game: 5-19 26.3% FT % 1st Half: 4-5 80.0% 2nd half: 2-5 40.0% Game: 6-10 60.0% Rebounds

Virginia 48 • 6-0,1-0 ACC

	g														
			Total	3-Ptr		Reb	ooun	ds							
##	Player		FG-FGA	FG-FGA	FT-FTA	Off	Def	Tot	PF	TP	Α	TO	Blk	Stl	Min
25	Mamadi Diakite	f	5-13	2-4	3-3	2	1	3	2	15	1	1	2	1	36
00	Kihei Clark	g	2-10	0-2	0-0	1	4	5	2	4	2	3	0	0	38
02	Braxton Key	g	1-7	0-1	0-0	1	7	8	2	2	2	3	1	1	38
13	Casey Morsell	g	7-12	1-5	4-4	1	1	2	3	19	1	2	0	2	38
53	Tomas Woldetensae	g	0-2	0-1	0-0	0	0	0	1	0	0	2	0	0	16
04	Justin McKoy		0-0	0-0	0-0	0	1	1	0	0	0	0	0	0	4
12	Chase Coleman		1-3	1-2	0-0	0	1	1	1	3	0	0	0	0	5
30	Jay Huff		2-2	1-1	0-0	2	5	7	2	5	0	2	2	0	25
	Team					2	2	4							
	Totals		18-49	5-16	7-7	9	22	31	13	48	6	13	5	4	200

FG % 1st Half: 11-24 45.8% 2nd half: 7-25 28.0% Game: 18-49 36.7% 3FG % 1st Half: 4-9 44.4% 2nd half: 1-7 14.3% Game: 5-16 31.3% FT % 1st Half: 0-0 0.0% 2nd half: 7-7 100.0 Game: 7-7 100.0

Deadball Rebounds

Officials: Larry Scriotto, Bo Boroski, DJ Cartenson Technical fouls: Arizona St.-None. Virginia-None.

2019-20 Men's Basketball, Round: O. Arizona St. vs Virginia, Played at Mohegan

Score by periods	1st	2nd	Total
Arizona St.	21	24	45
Virginia	26	22	48



Official Basketball Box Score -- Game Totals -- Final Statistics Virginia vs Purdue 12/04/19 7:15 pm at West Lafayette, Ind. (Mackey Arena)



Virginia 40 • 7-1,1-0 ACC

		lotai	. 3-PLF		. Rei	oour	ius .							
##	Player	FG-FGA	FG-FGA	FT-FTA	Off	Def	Tot	PF	TP	Α	TO	Blk	Stl	Min
25	Mamadi Diakite	4-10	1-5	1-4	0	5	5	1	10	0	4	1	1	36
30	Jay Huff f	3-8	2-6	3-4	1	3	4	4	11	1	1	1	0	24
00	Kihei Clark	1-6	0-2	0-0	0	5	5	1	2	4	3	1	1	37
13	Casey Morsell	3-8	1-6	0-0	0	4	4	3	7	2	3	0	0	36
53	Tomas Woldetensae	0-2	0-2	0-0	0	2	2	0	0	1	0	0	0	11
04	Justin McKoy	3-3	0-0	0-0	1	0	1	1	6	0	0	0	0	12
05	Jayden Nixon	0-0	0-0	0-0	0	0	0	0	0	0	1	0	0	1
12	Chase Coleman	1-1	0-0	0-0	0	0	0	0	2	0	1	0	1	12
22	Francisco Caffaro	0-0	0-0	0-0	1	1	2	2	0	0	0	0	0	7
23	Kody Stattmann	1-5	0-3	0-0	1	1	2	2	2	0	2	1	0	24
	Team				0	1	1				1			
	Totals	16-43	4-24	4-8	4	22	26	14	40	8	16	4	3	200
FG % 1st Half: 7-22 31.8% 2nd half: 9-21 42.9% Game: 16-43 37.2%												Deadhall		

FG % 1st Half: 7-22 31.8% 2nd half: 9-21 42.9% Game: 16-43 37.2% SFG % 1st Half: 2-15 13.3% 2nd half: 2-9 22.2% Game: 4-24 16.7% FT % 1st Half: 1-2 50.0% 2nd half: 3-6 50.0% Game: 4-8 50.0%

Purdue 69 • 5-3,0-0 Big Ten

		lotai	3-Ptr		. Kei	ooun	ias į							
##	Player	FG-FGA	FG-FGA	FT-FTA	Off	Def	Tot	PF	TP	Α	TO	Blk	Stl	Min
32	Matt Haarms f	4-10	2-2	1-2	1	4	5	3	11	3	0	1	0	29
50	Trevion Williams f	3-5	0-0	0-2	3	4	7	1	6	1	3	0	0	29
02	Eric Hunter Jr. g	3-5	2-3	2-2	2	3	5	1	10	4	1	0	2	28
03	Jahaad Proctor g	6-12	2-5	2-2	0	4	4	0	16	1	1	0	4	35
55	Sasha Stefanovic g	6-11	6-10	2-2	0	3	3	2	20	1	1	0	4	33
01	Aaron Wheeler	1-4	1-2	1-2	1	2	3	1	4	1	1	0	1	18
04	Emmanuel Dowuona	0-0	0-0	0-0	0	0	0	0	0	0	0	0	0	0+
11	Isaiah Thompson	0-1	0-1	0-0	1	0	1	1	0	0	0	0	0	8
12	Evan Boudreaux	0-2	0-2	0-0	1	0	1	0	0	0	0	0	0	4
14	Jared Wulbrun	0-0	0-0	0-0	0	0	0	0	0	0	0	0	0	0+
15	Tommy Luce	0-0	0-0	0-0	0	0	0	0	0	0	0	0	0	0+
20	Nojel Eastern	1-3	0-0	0-0	0	1	1	1	2	2	0	0	1	16
21	Matt Frost	0-0	0-0	0-0	0	0	0	0	0	0	0	0	0	0+
	Team				0	1	1							
	Totals	24-53	13-25	8-12	9	22	31	10	69	13	7	1	12	200

FG % 1st Half: 12-24 50.0% 2nd half: 12-29 41.4% Game: 24-53 45.3% 3FG % 1st Half: 6-13 46.2% 2nd half: 7-12 58.3% Game: 13-25 52.0% FT % 1st Half: 2-4 50.0% 2nd half: 6-8 75.0% Game: 8-12 66.7%

Rebounds 1,3

Officials: Larry Scirotto, Terry Wymer, Terry Oglesby Technical fouls: Virginia-None. Purdue-None. Attendance: 14804 2019-20 Men's Basketball. Round: 0. Purdue vs Virginia. Played at Mackey Arena

Score by periods	1st	2nd	Total
Virginia	17	23	40
Burduo	32	37	60



Official Baskethall Box Score -- Game Totals -- Final Statistics North Carolina vs Virginia 12/08/19 1:00 pm at



North Carolina 47 • 6-3,1-1 ACC

			Total	3-Ptr		Rel	ooun	ds							
##	Player		FG-FGA	FG-FGA	FT-FTA	Off	Def	Tot	PF	TP	Α	TO	Blk	Stl	Min
05	Armando Bacot	f	5-8	0-0	1-6	0	2	2	3	11	0	0	2	1	25
15	Garrison Brooks	f	2-5	0-0	2-2	3	5	8	3	6	2	0	0	0	33
01	Leaky Black	g	2-4	0-1	2-2	1	3	4	1	6	2	2	1	2	22
02	Cole Anthony	g	4-15	1-6	3-6	0	4	4	3	12	0	6	0	2	35
04	Brandon Robinson	g	1-4	0-3	0-0	0	3	3	1	2	1	2	0	0	26
00	Anthony Harris		2-2	0-0	0-0	0	0	0	0	4	0	0	0	0	6
03	Andrew Platek		1-3	0-1	0-0	2	0	2	0	2	0	0	0	0	11
13	Jeremiah Francis		0-0	0-0	1-2	0	1	1	2	1	0	1	0	0	3
22	Walker Miller		0-0	0-0	0-0	0	0	0	0	0	0	0	0	0	1
25	Caleb Ellis		0-1	0-1	0-0	0	0	0	0	0	0	0	0	0	1
30	K.J. Smith		0-0	0-0	0-0	0	0	0	0	0	0	0	0	0	2
32	Justin Pierce		0-4	0-2	0-0	0	3	3	0	0	1	1	0	1	17
35	Ryan McAdoo		0-0	0-0	1-2	1	0	1	0	1	0	0	0	0	1
42	Brandon Huffman		0-0	0-0	2-2	0	0	0	1	2	0	0	0	0	2
55	Christian Keeling		0-0	0-0	0-0	0	3	3	0	0	0	0	0	0	15
	Team					1	0	1							
	Totals		17-46	1-14	12-22	8	24	32	14	47	6	12	3	6	200

FG % 1st Half: 7-23 30.4% 2nd half: 10-23 43.5% Game: 17-46 37.0% 3FG % 1st Half: 0-8 0.0% 2nd half: 1-6 16.7% Game: 1-14 7.1% FT % 1st Half: 4-9 44.4% 2nd half: 8-13 61.5% Game: 12-22 54.5%

Deadball Rebounds 5,2

Virginia 56 • 8-1,2-0 ACC

			Total	3-Ptr		Rel	ooun	ds							
##	Player		FG-FGA	FG-FGA	FT-FTA	Off	Def	Tot	PF	TP	Α	TO	Blk	Stl	Min
25	Mamadi Diakite	f	3-7	1-1	5-5	2	1	3	5	12	1	6	1	1	28
30	Jay Huff	f	0-4	0-1	0-0	2	3	5	2	0	0	0	0	0	14
00	Kihei Clark	g	1-8	0-2	5-7	0	3	3	0	7	6	3	0	3	38
13	Casey Morsell	g	2-9	1-5	0-0	0	2	2	2	5	1	1	0	1	24
23	Kody Stattmann	g	3-9	1-4	0-0	0	2	2	2	7	0	0	1	0	27
04	Justin McKoy		0-0	0-0	4-6	3	2	5	3	4	0	0	0	1	17
12	Chase Coleman		0-0	0-0	0-0	0	0	0	0	0	0	1	0	0	1
22	Francisco Caffaro		4-5	0-0	2-5	2	5	7	1	10	0	0	1	0	21
53	Tomas Woldetensae		3-7	3-4	2-2	0	3	3	3	11	1	1	0	2	30
	Team					2	5	7				1			
	Totals		16-49	6-17	18-25	11	26	37	18	56	9	13	3	8	200

FG % 1st Half: 8-25 32.0% 2nd half: 8-24 33.3% Game: 16-49 32.7% 3FG % 1st Half: 4-9 44.4% 2nd half: 2-8 25.0% FT % 1st Half: 4-6 66.7% 2nd half: 14-19 73.7% Game: 6-17 35.3% Game: 18-25 72.0%

Deadball Rebounds

Officials: Bill Covington Jr, Jamie Luckie, Ron Groover Technical fouls: North Carolina-None. Virginia-None.

Attendance: 14629 2019-20 Men's Basketball. Round: 0. North Carolina vs Virginia. Played at John

Score by periods	1st	2nd	Total
North Carolina	18	29	47
Virginia	24	32	56

Last FG - NC 2nd-00:57, VA 2nd-04:40. Largest lead - NC by 2 1st-17:33, VA by 17 2nd-03:13. NC led for 02:55. VA led for 32:42. Game was tied for 04:23.

T/O Chance Break 11 10 2 14 9 2 Points

Score tied - 2 times. Lead changed - 1 time.



Official Basketball Box Score -- Game Totals -- Final Statistics South Carolina vs Virginia 12/22/19 3:00 pm at Charlottesville, Va. (JPJ)



South Carolina 70 • 8-4.0-0 SEC

			Total	J-1 LI		. 1761	Jour	ius .							
##	Player		FG-FGA	FG-FGA	FT-FTA	Off	Def	Tot	PF	TP	Α	TO	Blk	Stl	Min
10	Justin Minaya	f	5-9	1-5	1-1	0	4	4	1	12	4	0	1	1	36
21	Maik Kotsar	f	2-4	0-0	0-0	2	2	4	3	4	3	2	1	3	31
24	Keyshawn Bryant	f	4-6	1-2	1-1	1	2	3	4	10	0	0	0	2	12
00	A.J. Lawson	9	5-12	0-3	4-6	1	2	3	3	14	1	4	0	2	34
52	Jair Bolden	g	8-13	4-6	2-4	0	2	2	2	22	0	0	0	1	37
01	T.J. Moss		0-0	0-0	0-0	0	0	0	0	0	0	1	0	0	3
05	Jermaine Couisnard		1-2	0-1	2-2	1	3	4	2	4	1	2	0	0	23
12	Trae Hannibal		2-2	0-0	0-0	0	0	0	1	4	0	1	0	3	7
15	Wildens Leveque		0-1	0-0	0-0	1	1	2	1	0	1	1	0	0	6
20	Alanzo Frink		0-0	0-0	0-0	0	1	1	3	0	0	1	0	2	11
	Team					0	1	1				1			
	Totals	1	27-49	6-17	10-14	6	18	24	20	70	10	13	2	14	200

FG % 1st Half: 14-25 56.0% 2nd half: 13-24 54.2% Game: 27-49 55.1% 3FG % 1st Half: 4-10 40.0% 2nd half: 2-7 28.6% Game: 6-17 35.3% FT % 1st Half: 1-1 100.0 2nd half: 9-13 69.2% Game: 10-14 71.4%

Virginia 59 • 9-2,2-0 ACC

	•		Total	3-Ptr		Rel	ooun	ds							
##	Player		FG-FGA	FG-FGA	FT-FTA	Off	Def	Tot	PF	TP	Α	TO	Blk	Stl	Min
25	Mamadi Diakite	f	6-13	0-3	9-11	1	4	5	2	21	0	3	2	2	38
22	Francisco Caffaro	С	0-0	0-0	0-0	0	1	1	1	0	0	0	0	0	9
00	Kihei Clark	g	2-7	1-3	4-4	2	3	5	2	9	7	7	0	1	39
13	Casey Morsell	g	2-6	1-4	1-1	0	1	1	3	6	2	2	0	0	19
23	Kody Stattmann	g	2-3	2-3	0-0	1	3	4	3	6	0	2	0	1	22
02	Braxton Key		2-4	1-1	3-5	2	3	5	3	8	2	3	2	2	29
30	Jay Huff		3-3	0-0	0-1	1	3	4	0	6	1	1	0	0	21
53	Tomas Woldetensae		1-5	1-4	0-0	0	0	0	2	3	1	1	0	0	23
	Team					0	1	1							
	Totals		18-41	6-18	17-22	7	19	26	16	59	13	19	4	6	200

FG % 1st Half: 7-17 41.2% 2nd half: 11-24 45.8% Game: 18-41 43.9% 3FG % 1st Half: 2-8 25.0% 2nd half: 4-10 40.0% Game: 6-18 33.3% FT % 1st Half: 8-11 72.7% 2nd half: 9-11 81.8% Game: 17-22 77.3%

Officials: Doug Sirmons,Pat Adams,Bill Covington Jr. Technical fouls: South Carolina-None. Virginia-None.

Attendance: 14409

2019-20 Men's Basketball, Round: 0. South Carolina vs Virginia, Played at John

Score by periods	1st	2nd	Total		In	Off	2nd	Fast	
South Carolina	33	37	70	Points	Paint	T/0	Chance		В
Virginia	24	35	59	SC VA	28 20	13	11 9	16 6	

Last FG - SC 2nd-01:42, VA 2nd-02:15. Largest lead - SC by 13 1st-03:39, VA by 3 1st-19:46. SC led for 37:30. VA led for 01:50. Game was tied for 00:40.

Score tied - 1 time. Lead changed - 1 time



Official Basketball Box Score -- Game Totals -- Final Statistics Stony Brook vs Virginia 12/18/19 6:30 pm at Charlottesville, Va. (JPJ)



Stony Brook 44 • 7-6,0-0 America

			Total	3-Ptr		Rel	ooun	ds							
##	Player		FG-FGA	FG-FGA	FT-FTA	Off	Def	Tot	PF	TP	Α	TO	Blk	Stl	Min
05	Mouhamadou Gueye	f	4-6	1-2	0-0	1	4	5	1	9	0	1	6	2	33
04	Jeff Otchere	С	0-1	0-0	0-0	0	2	2	4	0	0	1	0	0	17
01	Makale Foreman	g	3-10	2-8	0-0	1	2	3	1	8	1	2	0	2	34
03	Elijah Olaniyi	g	4-14	1-6	2-4	3	4	7	0	11	2	6	1	1	35
23	Andrew Garcia	g	3-5	0-1	2-2	2	0	2	3	8	0	4	0	2	31
02	Miles Latimer		2-4	1-2	1-2	0	3	3	0	6	0	0	0	0	21
10	Jordan McKenzie		0-0	0-0	0-0	0	3	3	0	0	0	0	0	0	9
14	Tyler Stephenson-Moo		0-0	0-0	0-0	0	0	0	0	0	0	0	0	0	1
15	Tavin Pierre Philipp		1-5	0-2	0-0	1	2	3	0	2	1	0	0	1	14
21	Alex Christie		0-0	0-0	0-0	0	0	0	0	0	0	0	0	0	1
35	Anthony Ochefu		0-0	0-0	0-0	0	1	1	0	0	1	0	0	0	4
	Team					0	0	0				3			
	Totals		17-45	5-21	5-8	8	21	29	9	44	- 5	17	7	8	200

 FG % 1st Half:
 9-21
 42.9%
 2nd half:
 8-24
 33.3%
 Game:
 17-45
 37.8%

 3FG % 1st Half:
 2-10
 20.0%
 2nd half:
 3-11
 27.3%
 Game:
 5-21
 23.8%

 FT % 1st Half:
 1-4
 25.0%
 2nd half:
 4-4
 100.0
 Game:
 5-8
 62.5%

 Deadhall Rebounds

Virginia 56 • 9-1,2-0 ACC

			Total	3-Ptr		Ret	oun	ds .							
##	Player		FG-FGA	FG-FGA	FT-FTA	Off	Def	Tot	PF	TP	Α	TO	Blk	Stl	Min
25	Mamadi Diakite	f	4-9	0-0	5-6	1	5	6	0	13	1	0	2	0	37
22	Francisco Caffaro	С	0-2	0-0	0-0	3	0	3	0	0	0	1	0	0	14
00	Kihei Clark	g	5-10	2-4	2-2	0	5	5	1	14	6	6	0	0	39
13	Casey Morsell	g	1-7	0-3	0-0	0	0	0	1	2	1	0	0	2	20
23	Kody Stattmann	g	3-9	1-4	0-0	0	4	4	2	7	2	1	0	1	34
02	Braxton Key		0-1	0-1	0-2	1	0	1	0	0	0	0	0	0	7
30	Jay Huff		5-10	0-1	2-2	3	4	7	1	12	0	2	1	1	23
53	Tomas Woldetensae		3-4	2-3	0-0	0	0	0	3	8	1	0	1	0	26
	Team					3	2	5							
	Totals		21-52	5-16	9-12	11	20	31	8	56	11	10	4	4	200

FG % 1st Half: 11-28 39.3% 2nd half: 10-24 41.7% Game: 21-52 40.4% 3FG % 1st Half: 2-10 20.0% 2nd half: 3-6 50.0% Game: 5-16 31.3% FT % 1st Half: 4-6 66.7% 2nd half: 5-6 83.3% Game: 9-12 75.0% Deadball Rebounds

Officials: Raymie Styons,Leslie Jones,Lee Cassell Technical fouls: Stony Brook-None. Virginia-None. Attendance: 13665

2019-20 Men's Basketball, Round: O. Stony Brook vs Virginia, Played at John Pa

Score by periods	1st	2nd	Total
Stony Brook	21	23	44
Virginia	28	28	56

Last FG - SB 2nd-04:03, VA 2nd-01:26. Largest lead - SB None, VA by 14 2nd-03:13. SB led for 00:00. VA led for 39:35. Game was tied for 00:25.

5 10 Score tied - 0 times Lead changed - 0 times.



Official Basketball Box Score -- Game Totals -- Final Statistics
Navy vs Virginia 12/29/19 4:00 pm at Charlottesville, Va. (JPJ)

SB VA

D - I- - - - - - I -

Navy 56 ● 6-5.0-0 Patriot

			rotai	3-Ptr		Rei	oour	ias ,							
##	Player	F	G-FGA	FG-FGA	FT-FTA	Off	Def	Tot	PF	TP	Α	TO	Blk	Stl	Min
33	Luke Loehr	f	2-5	2-4	0-0	0	0	0	2	6	1	1	0	0	27
40	Evan Wieck	:	5-8	0-0	3-4	5	3	8	3	13	2	2	0	0	31
01	John Carter Jr.	,	1-11	1-5	2-2	0	7	7	1	5	1	2	0	0	33
20	Greg Summers	,	3-7	0-0	3-4	0	4	4	2	9	1	1	0	3	31
22	Cam Davis	,	7-12	4-8	1-2	0	1	1	2	19	3	1	0	1	39
03	Sean Yoder		0-1	0-0	0-0	0	1	1	0	0	1	0	0	0	9
05	Tyler Nelson		0-0	0-0	0-0	1	0	1	0	0	0	0	0	1	8
25	Alec Loehr		1-4	0-3	2-2	0	1	1	0	4	1	0	0	1	20
55	Richard Njoku		0-1	0-0	0-0	0	0	0	2	0	0	0	0	0	2
	Team					2	1	3				2			
	Totals	Г	19-49	7-20	11-14	8	18	26	12	56	10	9	0	6	200

FG % 1st Half: 10-24 41.7% 2nd half: 9-25 36.0% Game: 19-49 38.8% 3FG % 1st Half: 3-9 33.3% 2nd half: 4-11 36.4% Game: 7-20 35.0% FT % 1st Half: 6-8 75.0% 2nd half: 5-6 83.3% Game: 11-14 78.6%

T-1-1 2 Dt-

Rebounds 2,1

Virginia 65 • 10-2,2-0 ACC

	•		Total	3-Ptr		Rel	ooun	ds							
##	Player		FG-FGA	FG-FGA	FT-FTA	Off	Def	Tot	PF	TP	Α	TO	Blk	Stl	Min
25	Mamadi Diakite	f	4-8	1-1	4-5	2	6	8	2	13	1	3	1	1	28
00	Kihei Clark	g	4-8	2-4	0-0	0	4	4	2	10	13	2	0	0	39
02	Braxton Key	g	7-11	0-3	1-1	2	5	7	2	15	2	2	1	3	37
23	Kody Stattmann	g	0-0	0-0	0-2	0	1	1	0	0	0	0	0	0	15
53	Tomas Woldetensae	g	3-5	2-4	0-0	0	1	1	2	8	1	1	1	0	28
04	Justin McKoy		0-0	0-0	0-0	0	0	0	0	0	0	0	0	0	2
12	Chase Coleman		0-0	0-0	0-0	0	0	0	0	0	0	0	0	0	4
13	Casey Morsell		3-9	2-6	2-2	0	0	0	3	10	0	0	0	0	24
30	Jay Huff		4-6	1-1	0-0	1	3	4	3	9	1	0	4	0	23
	Team					0	3	3							
	Totals		25-47	8-19	7-10	5	23	28	14	65	18	8	7	4	200

FG % 1st Half: 15-26 57.7% 2nd half: 10-21 47.6% Game: 25-47 53.2% 3FG % 1st Half: 5-10 50.0% 2nd half: 3-9 33.3% Game: 8-19 42.1% FT % 1st Half: 2-5 40.0% 2nd half: 5-5 100.0 Game: 7-10 70.0%

Officials: Jerry Heater, Justin Porterfield, Mike Eades Technical fouls: Navy-None. Virginia-None.

Attendance: 14399

2019-20 Men's Basketball, Round: O. Navy vs Virginia, Played at John Paul Jone

Score by periods	1st	2nd	Total
Navy	29	27	56
Virginia	27	28	65

Last FG - NAVY 2nd-00:06, VA 2nd-00:10. Largest lead - NAVY by 2 1st-19:39, VA by 11 1st-00:23. NAVY led for 02:23. VA led for 37:16. Game was tied for 00:21.

Score tied - 0 times. Lead changed - 5 times.

Official Basketball Box Score -- Game Totals -- Final Statistics Virginia Tech vs Virginia 01/04/20 2:00 pm at Charlottesville, Va. (JPJ)



Virginia Tech 39 • 10-4.1-2 ACC

		Total	3-Ptr		Reb	oun	ds							
##	Player	FG-FGA	FG-FGA	FT-FTA	Off	Def	Tot	PF	TP	Α	TO	Blk	Stl	Min
02	Landers Nolley II f	7-16	3-8	1-1	1	4	5	2	18	2	5	0	0	33
14	P.J. Horne f	2-12	0-9	0-0	1	4	5	3	4	0	1	0	0	32
03	Wabissa Bede g	0-2	0-1	0-0	0	4	4	3	0	2	2	0	2	30
04	Nahiem Alleyne g	1-9	0-1	0-0	0	2	2	2	2	0	0	0	1	22
23	Tyrece Radford g	2-2	0-0	4-6	1	2	3	0	8	0	1	0	2	26
00	Hunter Cattoor	0-1	0-1	4-4	0	1	1	0	4	1	0	0	2	23
01	Isaiah Wilkins	1-3	1-3	0-0	0	0	0	0	3	1	0	0	0	16
15	Jalen Cone	0-3	0-2	0-0	0	1	1	2	0	0	2	0	0	10
21	John Ojiako	0-0	0-0	0-0	0	1	1	0	0	0	0	0	0	8
	Team				2	1	3				2			
	Totals	13-48	4-25	9-11	5	20	25	12	39	6	13	0	7	200

FG % 1st Half: 7-24 29.2% 2nd half: 6-24 25.0% Game: 13-48 27.1% 3FG % 1st Half: 2-12 16.7% 2nd half: 2-13 15.4% Game: 4-25 16.0% FT % 1st Half: 1-1 100.0 2nd half: 8-10 80.0% Game: 9-11 81.8%

Deadball Rebounds 0.1

Virginia 65 • 11-2,3-0 ACC

			Total	3-Ptr		Rel	ooun	ıds ˌ							
##	Player		FG-FGA	FG-FGA	FT-FTA	Off	Def	Tot	PF	TP	Α	TO	Blk	Stl	Min
25	Mamadi Diakite	f	3-9	0-2	0-0	1	9	10	0	6	3	0	0	0	34
00	Kihei Clark	g	5-9	1-2	7-8	0	2	2	0	18	6	4	0	1	34
02	Braxton Key	g	8-12	2-4	0-0	1	9	10	2	18	0	0	1	2	32
13	Casey Morsell	g	2-7	1-4	0-0	0	1	1	3	5	0	1	0	1	32
23	Kody Stattmann	g	4-10	1-4	1-2	3	5	8	2	10	2	1	0	1	33
04	Justin McKoy		0-1	0-0	0-0	0	0	0	0	0	0	0	0	0	2
05	Jayden Nixon		0-0	0-0	0-0	0	0	0	0	0	0	0	0	0	2
12	Chase Coleman		1-1	1-1	0-0	0	1	1	0	3	1	0	0	1	8
30	Jay Huff		1-2	0-1	0-0	1	2	3	3	2	2	2	1	0	12
53	Tomas Woldetensae		1-3	1-3	0-0	0	1	1	1	3	0	1	0	0	11
	Team					0	2	2				2			
	Totals		25-54	7-21	8-10	6	32	38	11	65	14	11	2	6	200

FG % 1st Half: 12-26 46.2% 2nd half: 13-28 46.4% Game: 25-54 46.3% 3FG % 1st Half: 3-10 30.0% 2nd half: 4-11 36.4% Game: 7-21 33.3% FT % 1st Half: 3-4 75.0% 2nd half: 5-6 83.3% Game: 8-10 80.0%

Deadball Rebounds

Officials: Nathan Farrell, Bert Smith, Ted Valentine

Technical fouls: Virginia Tech-None. Virginia-None.

Attendance: 14629

2019-20 Men's Basketball. Round: 0. Virginia vs Virginia Tech. Played at John

Score by periods	1st	2nd	Total
Virginia Tech	17	22	39
Virginia	30	35	65

Last FG - VT 2nd-03:50, VA 2nd-00:43. Largest lead - VT None, VA by 26 2nd-00:43. VT led for 00:00. VA led for 39:27. Game was tied for 00:33.

Points Paint VA

Score tied - 0 times. Lead changed - 0 times.

Official Basketball Box Score -- Game Totals -- Final Statistics Syracuse vs Virginia 01/11/20 4:00 pm at Charlottesville, Va. (JPJ)



			Total	3-Ptr		Reb	oun	ıds							
#	Player		FG-FGA	FG-FGA	FT-FTA	Off	Def	Tot	PF	TP	Α	TO	Blk	Stl	Min
1	Marek Dolezaj	f	1-4	0-0	5-7	6	5	11	4	7	5	1	2	2	41
3	Elijah Hughes	f	7-20	4-9	0-0	0	9	9	0	18	2	6	0	2	45
4	Bourama Sidibe	f	2-6	0-0	0-0	5	4	9	5	4	0	1	0	1	27
1	Joseph Girard III	g	5-14	5-11	4-4	0	6	6	4	19	3	3	0	2	40
5	Buddy Boeheim	g	5-17	3-10	1-2	0	1	1	0	14	0	0	0	0	43
1	Quincy Guerrier		0-0	0-0	1-2	0	2	2	4	1	0	1	0	0	18
0	Howard Washington		0-0	0-0	0-0	0	1	1	0	0	1	0	0	0	8
4	Jesse Edwards		0-0	0-0	0-0	0	0	0	0	0	0	0	0	0	3
	Team					0	5	5							
Т	Totals		20-61	12-30	11-15	11	33	44	17	63	11	12	2	7	225

FG % 1st Half: 8-32 25.0% 2nd half: 6-22 27.3% OT: 6-7 85.7% Game: 20-61 32.8% Deadball 3FG % 1st Half: 4-13 30.8% 2nd half: 3-11 27.3% OT: 5-6 83.3% Game: 12-30 40.0% Rebounds FT % 1st Half: 4-4 100.0 2nd half: 4-7 57.1% OT: 3-4 75.0% Game: 11-15 73.3% 2

Virginia 55 • 11-4,3-2 ACC

			TOLAT	3-PU		Rei	Jour	ius .							
##	Player		FG-FGA	FG-FGA	FT-FTA	Off	Def	Tot	PF	TP	Α	TO	Blk	Stl	Min
25	Mamadi Diakite	f	5-13	1-3	2-2	2	6	8	4	13	0	2	1	0	37
30	Jay Huff	f	7-12	0-0	2-7	8	2	10	4	16	0	4	2	0	41
00	Kihei Clark	g	4-14	3-9	2-2	0	6	6	3	13	9	4	0	1	45
02	Braxton Key	g	3-11	1-5	0-0	2	9	11	3	7	1	1	0	4	39
23	Kody Stattmann	g	0-4	0-4	0-0	0	4	4	0	0	4	4	0	0	24
04	Justin McKoy		0-0	0-0	0-0	0	1	1	1	0	0	0	0	0	2
13	Casey Morsell		0-3	0-1	0-0	0	1	1	2	0	1	0	0	0	9
22	Francisco Caffaro		0-1	0-0	0-0	0	0	0	0	0	0	0	0	0	2
53	Tomas Woldetensae		2-9	2-9	0-0	2	1	3	1	6	0	0	0	1	26
	Team					2	1	3							
	Totals	T	21-67	7-31	6-11	16	31	47	18	55	15	15	3	6	225

FG % 1st Half: 8-26 30.8% 2nd half: 9-33 27.3% OT: 4-8 50.0% Game: 21-67 31.3% Deadball 3FG % 1st Half: 2-11 18.2% 2nd half: 3-17 17.6% OT: 2-3 66.7% Game: 7-31 22.6% Rebounds FT % 1st Half: 2-5 40.0% 2nd half: 2-4 50.0% OT: 2-2 100.0 Game: 6-11 54.5% 2,1

Officials: Raymie Styons,Tony Henderson,Ron Groover Technical fouls: Syracuse-None. Virginia-None. Attendance: 14133 2019-20 Men's Basketball. Round: 0. Syracuse vs Virginia. Played at John Paul

Score by periods	1st	2nd	ОТ	Total]	In	Off	2nd	Fast	
Syracuse	24	19	20	63	Points	Paint	T/O	Chance	Break	Beno
Virginia	20	23	12	55	1 50	12	11	4	15	1

Last FG - SU OT-00:46, VA OT-00:29. Largest lead - SU by 11 OT-00:46, VA by 5 2nd-12:03. SU led for 25:34. VA led for 07:59. Game was tied for 11:27.

Score tied - 8 times. Lead changed - 11 times.



Official Basketball Box Score -- Game Totals -- Final Statistics Virginia vs Boston College 01/07/20 7:00 pm at Chestnut Hill, Mass. (Conte Forum)



Virginia 53 • 11-3.3-1 ACC

			Total	3-Ptr		Rel	ooun	ıds ˌ							
##	Player		FG-FGA	FG-FGA	FT-FTA	Off	Def	Tot	PF	TP	Α	TO	Blk	Stl	Min
25	Mamadi Diakite	f	3-6	0-1	3-5	4	3	7	3	9	1	3	2	0	24
00	Kihei Clark	g	2-11	2-2	6-6	1	3	4	3	12	3	2	0	3	39
02	Braxton Key	g	5-12	0-3	6-7	0	8	8	1	16	2	2	0	2	39
13	Casey Morsell	g	0-4	0-1	0-0	1	0	1	1	0	0	0	0	1	12
23	Kody Stattmann	g	5-9	1-4	0-0	0	7	7	2	11	2	1	0	0	39
04	Justin McKoy		0-0	0-0	0-0	1	0	1	2	0	1	0	0	0	11
12	Chase Coleman		0-2	0-2	0-0	0	0	0	0	0	1	1	0	0	6
22	Francisco Caffaro		0-0	0-0	0-0	0	0	0	1	0	0	0	0	0	4
30	Jay Huff		2-6	0-1	1-2	1	1	2	5	5	0	0	0	1	18
53	Tomas Woldetensae		0-2	0-2	0-0	0	0	0	0	0	0	1	1	0	8
	Team					1	2	3							
	Totals		17-52	3-16	16-20	9	24	33	18	53	10	10	3	7	200

 FG % 1st Half:
 9-26
 34.6%
 2nd half:
 8-26
 30.8%
 Game:
 17-52
 32.7%

 3FG % 1st Half:
 2-10
 20.0%
 2nd half:
 1-6
 16.7%
 Game:
 3-16
 18.8%

 FT % 1st Half:
 6-7
 85.7%
 2nd half:
 10-13
 76.9%
 Game:
 16-20
 80.0%

Rebounds

Boston College 60 ● 9-6,3-1 ACC

			Total	3-Ptr		Rel	oun	ds .							
##	Player		FG-FGA	FG-FGA	FT-FTA	Off	Def	Tot	PF	TP	Α	TO	Blk	Stl	Min
00	CJ Felder	f	2-11	0-4	1-1	0	3	3	2	5	0	1	0	0	29
01	Jairus Hamilton	f	5-8	0-3	0-0	1	6	7	1	10	0	1	0	2	34
41	Steffon Mitchell	f	2-5	0-0	6-11	1	6	7	4	10	1	2	3	2	30
02	Julian Rishwain	g	1-5	0-2	0-0	1	3	4	1	2	2	2	0	1	20
05	Jay Heath	g	6-8	3-5	2-3	0	1	1	3	17	2	1	0	2	39
03	Jared Hamilton		5-8	1-2	5-8	1	1	2	2	16	1	1	0	1	31
13	Luka Kraljevic		0-1	0-0	0-0	0	0	0	1	0	1	0	0	0	10
24	Chris Herren Jr.		0-1	0-1	0-0	0	1	1	3	0	0	2	0	0	7
	Team					1	5	6							
	Totals		21-47	4-17	14-23	5	26	31	17	60	7	10	3	8	200

FG % 1st Half: 11-26 42.3% 2nd half: 10-21 47.6% Game: 21-47 44.7% 3FG % 1st Half: 2-9 22.2% 2nd half: 2-8 25.0% Game: 4-17 23.5% FT % 1st Half: 6-10 60.0% 2nd half: 8-13 61.5% Game: 14-23 60.9%

Deadball Rebounds

Officials: Pat Adams, Jeffrey Anderson, Mike Eades Technical fouls: Virginia-None. Boston College-None.

Attendance: 5781
2019-20 Men's Basketball. Round: 0. Boston College vs Virginia. Played at Silv

Score by periods	1st	2nd	Total
Virginia	26	27	53
Boston College	30	30	60

Last FG - VA 2nd-01:38, BC 2nd-00:38. Largest lead - VA by 5 2nd-05:25, BC by 12 2nd-13:52. VA led for 05:21. BC led for 30:30. Game was tied for 04:09.

Score tied - 4 times. Lead changed - 3 times.



Official Basketball Box Score -- Game Totals -- Final Statistics Virginia vs Florida St. 01/15/20 7:00 pm at Tallahassee, Fla. (Donald Tucker Center)



Virginia 50 • 11-5.3-3 ACC

			Total	3-Ptr		Ret	ooun	ds .							
##	Player		FG-FGA	FG-FGA	FT-FTA	Off	Def	Tot	PF	TP	Α	TO	Blk	Stl	Min
25	Mamadi Diakite	f	6-8	0-1	4-6	2	4	6	5	16	1	3	2	2	32
00	Kihei Clark	g	4-12	0-2	0-0	0	1	1	2	8	5	9	0	2	38
02	Braxton Key	g	4-10	0-4	1-2	0	2	2	3	9	1	1	0	1	36
13	Casey Morsell	g	2-6	0-2	0-0	1	0	1	1	4	0	1	0	1	19
23	Kody Stattmann	g	0-2	0-1	0-0	0	1	1	0	0	0	2	0	0	17
12	Chase Coleman		0-1	0-1	0-0	0	1	1	0	0	0	0	0	0	2
30	Jay Huff		2-2	0-0	0-0	0	7	7	0	4	0	1	0	0	24
53	Tomas Woldetensae		3-5	3-4	0-0	0	4	4	1	9	3	1	0	0	32
	Team					2	4	6							
	Totals		21-46	3-15	5-8	5	24	29	12	50	10	18	2	6	200

FG % 1st Half: 12-25 48.0% 2nd half: 9-21 42.9% Game: 21-46 45.7% 3FG % 1st Half: 0-8 0.0% 2nd half: 3-7 42.9% Game: 3-15 20.0% FT % 1st Half: 0-0 0.0% 2nd half: 5-8 62.5% Game: 5-8 62.5%

Total 2 Dtu

Florida St. 54 • 15-2,5-1 ACC

			TOLAI	J-FU		, rei	Jour	ius ,							
##	Player		FG-FGA	FG-FGA	FT-FTA	Off	Def	Tot	PF	TP	Α	TO	Blk	Stl	Min
01	RaiQuan Gray	f	1-5	0-1	1-2	1	3	4	0	3	1	1	0	0	23
10	Malik Osborne	f	2-5	1-3	0-0	3	1	4	0	5	0	0	1	0	26
03	Trent Forrest	g	1-6	0-2	3-4	1	6	7	2	5	7	5	2	4	34
23	M.J. Walker	g	2-9	1-6	0-0	0	1	1	2	5	0	3	0	1	28
24	Devin Vassell	g	7-15	2-4	2-2	1	4	5	1	18	3	0	0	1	34
00	RayQuan Evans		0-0	0-0	0-0	0	1	1	0	0	0	2	0	0	6
02	Anthony Polite		5-6	4-4	0-0	0	1	1	2	14	0	2	0	3	20
04	Patrick Williams		2-6	0-1	0-0	3	0	3	3	4	0	2	1	0	12
15	Dominik Olejniczak		0-1	0-0	0-0	1	1	2	0	0	0	0	1	1	9
31	Wyatt Wilkes		0-1	0-1	0-0	0	0	0	0	0	0	1	0	0	8
	Team					2	1	3							
	Totals		20-54	8-22	6-8	12	19	31	10	54	11	16	5	10	200

FG % 1st Half: 12-28 42.9% 2nd half: 8-26 30.8% Game: 20-54 37.0% 3FG % 1st Half: 5-12 41.7% 2nd half: 3-10 30.0% Game: 8-22 36.4% FT % 1st Half: 2-3 66.7% 2nd half: 4-5 80.0% Game: 6-8 75.0%

Officials: Jerry Heater, John Gaffney, Lee Cassell Technical fouls: Virginia-None. Florida St.-None.

Attendance: 10725

2019-20 Men's Basketball, Round: 0, Florida St. vs Virginia, Played at Donald

Score by periods	1st	2nd	Total
Virginia	24	26	50
Florida St.	31	23	54

Score tied - 8 times. Lead changed - 6 times.

Points

Last FG - VA 2nd-00:05, FS 2nd-00:14. Largest lead - VA by 4 1st-07:36, FS by 9 1st-17:32. VA led for 08:12. FS led for 23:38. Game was tied for 08:10.



Official Basketball Box Score -- Game Totals -- Final Statistics Virginia vs Georgia Tech 01/18/20 8:00 pm at Atlanta, GA



Virginia 63 • 12-5,4-3 ACC

			Total	3-Ptr		Rel	ooun	ds .							
##	Player	F	FG-FGA	FG-FGA	FT-FTA	Off	Def	Tot	PF	TP	Α	TO	Blk	Stl	Min
25	Mamadi Diakite	f	6-14	0-1	5-6	2	4	6	3	17	0	5	2	0	32
30	Jay Huff	f	7-10	1-1	2-2	5	3	8	3	17	2	1	6	0	34
00	Kihei Clark	9	3-7	0-2	1-4	0	3	3	1	7	7	2	0	3	40
02	Braxton Key	9	5-10	0-2	0-4	3	3	6	1	10	6	2	0	2	39
53	Tomas Woldetensae	9	3-8	3-7	0-0	0	2	2	3	9	2	1	1	3	32
13	Casey Morsell		0-0	0-0	0-0	0	1	1	1	0	0	0	0	0	4
23	Kody Stattmann		1-4	1-3	0-0	0	0	0	1	3	0	0	0	0	19
	Team					1	3	4				1			
	Totals		25-53	5-16	8-16	11	19	30	13	63	17	12	9	8	200

FG % 1st Half: 13-27 48.1% 2nd half: 12-26 46.2% Game: 25-53 47.2% 3FG % 1st Half: 3-6 50.0% 2nd half: 2-10 20.0% Game: 5-16 31.3% FT % 1st Half: 4-7 57.1% 2nd half: 4-9 44.4% Game: 8-16 50.0%

Deadball Rebounds

Georgia Tech 58 • 8-10,3-5 ACC

			Total	3-Ptr		Ret	oun	ıds į							
##	Player		FG-FGA	FG-FGA	FT-FTA	Off	Def	Tot	PF	TP	Α	TO	Blk	Stl	Min
04	Jordan Usher	f	2-4	1-1	1-4	0	1	1	2	6	1	3	0	0	20
05	Moses Wright	f	3-10	1-2	0-0	0	5	5	3	7	1	3	0	2	32
01	James Banks III	С	5-9	0-0	0-0	3	6	9	4	10	5	3	1	3	36
00	Michael Devoe	g	3-3	0-0	0-0	1	4	5	1	6	4	5	0	0	34
10	Jose Alvarado	g	8-14	2-7	2-3	1	1	2	4	20	2	2	0	1	35
03	Evan Cole		3-6	0-1	0-2	1	3	4	1	6	1	0	0	1	15
11	Bubba Parham		1-4	1-3	0-0	1	3	4	4	3	2	2	0	2	28
	Team					1	0	1							
	Totals		25-50	5-14	3-9	8	23	31	19	58	16	18	1	9	200

FG % 1st Half: 11-18 61.1% 2nd half: 14-32 43.8% Game: 25-50 50.0% 3FG % 1st Half: 2-4 50.0% 2nd half: 3-10 30.0% Game: 5-14 35.7% FT % 1st Half: 1-2 50.0% 2nd half: 2-7 28.6% Game: 3-9 33.3%

Deadball Rebounds

Officials: Nathan Farrell, Mark Schnur, Bert Smith

Technical fouls: Virginia-None. Georgia Tech-None.

Attendance: 7314

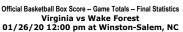
2019-20 Men's Basketball. Round: 0. Georgia Tech vs Virginia. Played at McCami

Score by periods	1st	2nd	Total		In	Off	2nd	Fast	
Virginia	33	30	63	Points	Paint	T/O	Chance	Break	Ben
Georgia Tech	25	33	58	VA GT	32 32	14 19	10 12	8 2	3 9

Last FG - VA 2nd-00:52, GT 2nd-00:06. Largest lead - VA by 14 2nd-14:47, GT by 3 1st-17:17. VA led for 35:52. GT led for 01:13. Game was tied for 02:55.

Score tied - 3 times. Lead changed - 2 times.







Virginia 65 • 13-6,5-4 ACC Total 3-Ptr

		lotai	3-Ptr		Rei	ooun	ıas							
##	Player	FG-FGA	FG-FGA	FT-FTA	Off	Def	Tot	PF	TP	Α	TO	Blk	Stl	Min
25	Mamadi Diakite f	7-10	0-1	2-4	5	2	7	1	16	1	1	0	0	37
30	Jay Huff f	1-1	1-1	0-0	2	2	4	5	3	0	2	1	0	13
00	Kihei Clark g	4-11	0-4	5-5	2	6	8	1	13	7	4	0	2	42
02	Braxton Key g	2-16	0-4	3-9	4	4	8	0	7	1	2	0	3	42
53	Tomas Woldetensae g	7-15	7-14	0-0	0	6	6	2	21	1	1	1	1	43
04	Justin McKoy	0-0	0-0	0-0	0	0	0	0	0	0	0	0	0	4
12	Chase Coleman	0-2	0-1	0-0	0	1	1	2	0	1	0	0	1	8
13	Casey Morsell	1-7	0-5	0-0	1	1	2	4	2	1	1	0	1	27
22	Francisco Caffaro	1-1	0-0	1-1	2	2	4	4	3	0	2	1	0	9
	Team				2	0	2				1			
	Totals	23-63	8-30	11-19	18	24	42	19	65	12	14	3	8	225

FG % 1st Half: 11-24 45.8% 2nd half: 9-30 30.0% OT: 3-9 33.3% Game: 23-63 36.5% Deadball 3FG % 1st Half: 4-11 36.4% 2nd half: 3-15 20.0% OT: 1-4 25.0% Game: 8-30 26.7% Rebounds FT % 1st Half: 2-3 66.7% 2nd half: 7-12 58.3% OT: 2-4 50.0% Game: 11-19 57.9% 4

Wake Forest 63 ● 9-10,2-7 ACC

		Total	. 3-Ptr		. Rei	ooun	ıds ˌ							
##	Player	FG-FGA	FG-FGA	FT-FTA	Off	Def	Tot	PF	TP	Α	TO	Blk	Stl	Min
33	Ody Oguama	0-2	0-0	0-0	2	3	5	4	0	0	0	0	0	19
30	Olivier Sarr	2-9	0-0	7-8	4	6	10	2	11	3	2	2	1	37
04	Jahcobi Neath	2-10	1-3	0-0	2	1	3	2	5	1	2	0	1	25
11	Torry Johnson	2-5	0-0	3-3	0	3	3	1	7	1	6	0	0	44
13	Andrien White	4-13	3-7	10-11	1	4	5	2	21	2	3	0	3	45
01	Isaiah Mucius	6-9	3-5	1-2	3	7	10	3	16	0	1	0	2	29
20	Michael Wynn	0-1	0-0	0-0	1	0	1	0	0	0	0	0	0	3
25	Ismael Massoud	1-5	1-4	0-0	0	2	2	3	3	1	1	0	1	23
	Team				0	0	0							
	Totals	17-54	8-19	21-24	13	26	39	17	63	8	15	2	8	225

FG % 1st Half: 9-24 37.5% 2nd half: 6-27 22.2% 0T: 2-3 66.7% Game: 17-54 31.5% Deadball 3FG % 1st Half: 6-9 66.7% 2nd half: 1-9 11.1% 0T: 1-1 100.0 Game: 8-19 42.1% Rebounds FT % 1st Half: 11-12 91.7% 2nd half: 8-8 100.0 0T: 2-4 50.0% Game: 21-24 87.5% 3

Officials: Matt Potter Brian O'Connell 1eff Clark

Officials: Male Poller, Frian O Commen, Jeff Clark Technical folis: Virginia-None. Wake Forest-None. Attendance: 7752 2019-20 Men's Basketball. Round: 0. Virginia vs Wake Forest. Played at LJVM Co

Score by periods	1st	2nd	ОТ	Total		In	Off	2nd	Fast	
Virginia	28	28	9	65	Points	Paint	T/0	Chance	Break	Ben
Wake Forest	35	21	7	63	VA WE	18	12	13	4	10

Last FG - VA OT-01:05, WF OT-01:49. Largest lead - VA by 8 1st-09:00, WF by 12 2nd-17:36. VA led for 20:45. WF led for 17:33. Game was tied for 06:41.

Score tied - 7 times Lead changed - 7 times



Official Basketball Box Score -- Game Totals -- Final Statistics NC State vs Virginia 01/20/20 7:00 pm at Charlottesville, VA



NC State 53 • 14-5,5-3 ACC

			Total	3-Ptr		Ret	oun	ds .							
##	Player		FG-FGA	FG-FGA	FT-FTA	Off	Def	Tot	PF	TP	Α	TO	Blk	Stl	Min
00	DJ Funderburk	f	6-8	0-0	2-3	0	5	5	5	14	0	0	1	1	28
04	Jericole Hellems	f	3-9	1-5	0-0	2	2	4	4	7	0	2	1	2	24
11	Markell Johnson	g	3-8	1-4	0-2	0	0	0	3	7	5	0	0	0	38
13	C.J. Bryce	g	5-13	2-5	1-3	0	2	2	2	13	1	0	0	2	38
24	Devon Daniels	g	2-9	1-1	2-3	0	5	5	1	7	2	3	0	0	33
10	Braxton Beverly		0-1	0-1	3-3	0	2	2	0	3	1	0	0	1	24
21	Danny Dixon		1-3	0-0	0-0	2	3	5	2	2	0	0	0	1	15
	Team					3	4	7				1			
	Totals		20-51	5-16	8-14	7	23	30	17	53	9	6	2	7	200

FG % 1st Half: 11-27 40.7% 2nd half: 9-24 37.5% Game: 20-51 39.2% 3FG % 1st Half: 0-7 0.0% 2nd half: 5-9 55.6% Game: 5-16 31.3% FT % 1st Half: 6-8 75.0% 2nd half: 2-6 33.3% Game: 8-14 57.1% Deadhall

Virginia 51 • 12-6,4-4 ACC

			Total	3-Ptr		Rel	boun	ds							
##	Player		FG-FGA	FG-FGA	FT-FTA	Off	Def	Tot	PF	TP	Α	TO	Blk	Stl	Min
25	Mamadi Diakite	f	2-5	1-2	3-4	0	7	7	2	8	0	2	3	1	31
30	Jay Huff	f	3-6	1-4	1-2	2	2	4	3	8	0	1	2	0	22
00	Kihei Clark	g	3-9	0-1	4-4	2	5	7	3	10	5	3	0	0	37
02	Braxton Key	g	3-11	0-1	2-2	3	5	8	2	8	0	1	0	1	27
53	Tomas Woldetensae	g	0-3	0-1	0-0	0	2	2	3	0	2	1	0	0	18
12	Chase Coleman		0-1	0-0	0-0	0	1	1	1	0	0	0	0	0	3
13	Casey Morsell		4-9	1-3	0-0	0	5	5	2	9	1	1	1	1	32
22	Francisco Caffaro		2-2	0-0	2-3	0	0	0	1	6	0	0	0	0	10
23	Kody Stattmann		1-4	0-0	0-0	2	2	4	0	2	0	0	0	0	20
	Team					2	0	2				1			
	Totals		18-50	3-12	12-15	11	29	40	17	51	8	10	6	3	200

 FG % 1st Half:
 11-26
 42.3%
 2nd half:
 7-24
 29.2%
 Game:
 18-50
 36.0%

 3FG % 1st Half:
 1-4
 25.0%
 2nd half:
 2-8
 25.0%
 Game:
 3-12
 25.0%

 FT % 1st Half:
 3-4
 75.0%
 2nd half:
 9-11
 81.8%
 Game:
 12-15
 80.0%

Rebounds

Deadhall

Bench

Officials: Pat Driscoll, James Breeding, Mike Stephens

Technical fouls: NC State-DJ Funderburk. Virginia-Francisco Caffaro. Attendance: 14163

2019-20 Men's Basketball, Round: 0. NC State vs Virginia, Played at John Paul Sco

Score by periods	1st	2nd	Total		In	Off	2n
ate	28	25	53	Points	Paint	T/0	Chance
	_	25		ST	26	12	4
'irginia	26	25	51	VA	24	10	10

Last FG - ST 2nd-00:26, VA 2nd-04:37. Largest lead - ST by 11 2nd-13:51, VA by 4 2nd-04:37. ST led for 27:46. VA led for 05:33. Game was tied for 06:41.

Score tied - 7 times. Lead changed - 9 times.



Official Basketball Box Score -- Game Totals -- Final Statistics Florida St. vs Virginia 01/28/20 7:00 pm at Charlottesville, VA



Florida St. 56 • 17-3.7-2 ACC

	niua 3t. 30 • 17-3,7-2	~													
			Total	3-Ptr		Rel	ooun	ds							
##	Player		FG-FGA	FG-FGA	FT-FTA	Off	Def	Tot	PF	TP	Α	TO	Blk	Stl	Min
01	RaiQuan Gray	f	3-4	2-2	0-0	0	3	3	4	8	1	2	0	0	16
10	Malik Osborne	f	2-7	0-2	1-1	1	3	4	2	5	0	0	2	1	25
03	Trent Forrest	g	1-4	0-1	2-2	2	1	3	3	4	3	1	1	3	31
23	M.J. Walker	g	3-10	1-2	0-0	0	0	0	1	7	2	0	1	1	31
24	Devin Vassell	g	7-15	3-8	0-0	0	6	6	2	17	2	0	0	2	34
00	RayQuan Evans		0-0	0-0	2-2	0	2	2	0	2	0	0	1	0	9
02	Anthony Polite		1-4	0-2	2-4	2	1	3	3	4	1	0	0	1	22
05	Balsa Koprivica		1-3	0-0	0-2	0	1	1	2	2	0	1	0	1	14
15	Dominik Olejniczak		1-3	0-0	0-0	0	0	0	0	2	0	1	0	0	6
31	Wyatt Wilkes		2-4	1-3	0-0	0	0	0	3	5	0	2	0	0	12
	Team					0	1	1							
	Totals		21-54	7-20	7-11	5	18	23	20	56	9	7	5	9	200

FG % 1st Half: 10-24 41.7% 2nd half: 11-30 36.7% Game: 21-54 38.9% 3FG % 1st Half: 4-11 36.4% 2nd half: 3-9 33.3% Game: 7-20 35.0% FT % 1st Half: 4-6 66.7% 2nd half: 3-5 60.0% Game: 7-11 63.6%

Virginia 61 • 14-6,6-4 ACC

		Total	. 3-Ptr		Rel	ooun	ıds ˌ							
##	Player	FG-FGA	FG-FGA	FT-FTA	Off	Def	Tot	PF	TP	Α	TO	Blk	Stl	Min
25	Mamadi Diakite f	6-10	3-3	4-4	2	7	9	3	19	1	2	1	0	37
00	Kihei Clark g	4-12	0-4	7-7	1	3	4	1	15	4	4	0	1	38
02	Braxton Key	4-9	0-0	5-7	0	9	9	1	13	1	3	1	0	37
13	Casey Morsell g	1-2	0-0	1-1	0	1	1	2	3	0	1	0	0	21
53	Tomas Woldetensae	2-4	2-4	2-2	0	1	1	3	8	3	4	0	0	29
12	Chase Coleman	0-1	0-0	0-0	0	1	1	1	0	0	2	0	0	4
22	Francisco Caffaro	0-1	0-0	0-0	0	2	2	0	0	0	0	0	0	8
30	Jay Huff	1-2	0-1	1-2	1	5	6	4	3	2	0	2	0	26
	Team				2	1	3				1			
	Totals	18-41	5-12	20-23	6	30	36	15	61	11	17	4	- 1	200

FG % 1st Half: 9-22 40.9% 2nd half: 9-19 47.4% Game: 18-41 43.9% 3FG % 1st Half: 3-7 42.9% 2nd half: 2-5 40.0% Game: 5-12 41.7% FT % 1st Half: 6-7 85.7% 2nd half: 14-16 87.5% Game: 20-23 87.0%

Officials: James Breeding,Kipp Kissinger,Bill Covington, Jr. Technical fouls: Florida St.-Balsa Koprivica. Virginia-None.

Attendance: 13869

2019-20 Men's Basketball, Round: 0, Florida St. vs Virginia, Played at John Pa

Score by periods	1st	2nd	Total	
Florida St.	28	28	56	
Virginia	27	34	61	

Last FG - FS 2nd-02:13, VA 2nd-01:00. Largest lead - FS by 8 1st-17:56, VA by 5 2nd-16:33. FS led for 26:29. VA led for 07:14. Game was tied for 06:17.

Points

Score tied - 11 times. Lead changed - 7 times



Official Basketball Box Score -- Game Totals -- Final Statistics Clemson vs Virginia 02/05/20 7:00 pm at Charlottesville, VA



Deadhall

Clemson 44 • 11-11,5-7 ACC

			Total	3-Ptr		Rel	ooun	ıds							
##	Player		FG-FGA	FG-FGA	FT-FTA	Off	Def	Tot	PF	TP	Α	TO	Blk	Stl	Min
25	Aamir Simms	f	6-16	2-5	2-4	1	2	3	2	16	2	2	2	2	40
00	Clyde Trapp	g	0-4	0-4	0-0	0	5	5	1	0	2	2	0	0	33
02	Al-Amir Dawes	g	5-12	1-6	0-1	0	8	8	4	11	0	1	0	1	31
13	Tevin Mack	g	3-10	2-9	2-2	2	5	7	4	10	1	3	0	1	32
15	John Newman III	g	3-5	1-2	0-0	1	3	4	2	7	3	0	0	0	33
05	Hunter Tyson		0-1	0-0	0-0	0	0	0	2	0	0	0	0	0	6
10	Curran Scott		0-3	0-1	0-0	1	0	1	1	0	0	0	0	1	13
12	Alex Hemenway		0-1	0-1	0-0	0	1	1	0	0	0	1	0	0	6
21	Khavon Moore		0-0	0-0	0-0	0	0	0	0	0	0	0	0	0	6
	Team					3	2	5							
	Totals	T	17-52	6-28	4-7	8	26	34	16	44	8	9	2	5	200

6-28 4-7

Virginia 51 • 15-6 7-4 ACC

3FG % 1st Half: 2-8 25.0% 2nd half: 4-20 FT % 1st Half: 0-0 0.0% 2nd half: 4-7

V !!	giilla 31 • 13-0,7-4 ACC													
		Total	3-Ptr		Rel	bour	ıds							
##	Player	FG-FGA	FG-FGA	FT-FTA	Off	Def	Tot	PF	TP	Α	TO	Blk	Stl	Min
25	Mamadi Diakite	4-10	1-3	4-6	1	7	8	1	13	1	2	2	1	35
30	Jay Huff f	4-8	0-2	2-4	2	8	10	3	10	0	0	4	0	35
00	Kihei Clark	0-3	0-1	1-3	0	2	2	2	1	10	4	0	1	37
02	Braxton Key	6-13	4-6	3-4	2	6	8	1	19	2	0	0	1	36
53	Tomas Woldetensae	1-6	1-6	0-0	0	1	1	3	3	0	1	0	2	20
12	Chase Coleman	0-0	0-0	0-0	0	0	0	0	0	0	0	0	0	3
13	Casey Morsell	0-2	0-1	0-0	0	1	1	0	0	0	0	1	0	11
23	Kody Stattmann	2-4	1-1	0-0	0	4	4	1	5	0	1	0	0	23
	Team				0	1	1							
	Totals	17-46	7-20	10-17	5	30	35	11	51	13	8	7	5	200

FG % 1st Half: 11-27 40.7% 2nd half: 6-19 31.6% 3FG % 1st Half: 4-10 40.0% 2nd half: 3-10 30.0% FT % 1st Half: 0-2 0.0% 2nd half: 10-15 66.7% Game: 17-46 37.0% Game: 7-20 35.0% Game: 10-17 58.8%

Officials: Clarence Armstrong,Bill Covington, Jr.,Mike Eades Technical fouls: Clemson-None. Virginia-None.

Attendance: 13580

2019-20 Men's Basketball. Round: 0. Clemson vs Virginia. Played at John Paul J

FG % 1st Half: 6-21 28.6% 2nd half: 11-31 35.5% Game: 17-52 32.7%

Score by periods	1st	2nd	Total		In	Off
Clemson	14	30	44	Points	Paint	T/O
Virginia	26	25	51	CLEM VA	18 18	13

Last FG - CLEM 2nd-00:18, VA 2nd-01:28. Largest lead - CLEM None, VA by 12 1st-12:55. CLEM led for 00:00. VA led for 38:22. Game was tied for 01:38.

Score tied - 0 times

Lead changed - 0 times



Official Basketball Box Score -- Game Totals -- Final Statistics Notre Dame vs Virginia 02/11/20 9:00 pm at Charlottesville, VA

Notre Dame 49 • 15-9,6-7 ACC

	a c baine 43 4 15 5/6 /	•													
			Total	3-Ptr		Re	boun	ds							
##	Player		FG-FGA	FG-FGA	FT-FTA	Off	Def	Tot	PF	TP	Α	TO	Blk	Stl	Min
11	Juwan Durham	f	3-4	0-0	0-1	1	2	3	3	6	1	1	1	0	18
33	John Mooney	f	4-14	0-5	3-6	2	12	14	4	11	0	1	1	1	38
00	Rex Pflueger	g	0-5	0-2	0-0	0	1	1	1	0	5	0	1	2	39
03	Prentiss Hubb	g	5-12	2-7	0-0	0	2	2	3	12	4	3	0	3	43
10	T.J. Gibbs	g	2-10	2-4	0-0	0	1	1	1	6	1	2	0	2	39
13	Nikola Djogo		0-0	0-0	0-0	0	0	0	0	0	0	0	0	0	1
14	Nate Laszewski		5-11	1-6	0-0	0	4	4	1	11	0	0	0	0	26
23	Dane Goodwin		1-4	1-2	0-0	1	3	4	1	3	0	0	0	0	21
	Team					2	3	5				1			
	Totals		20-60	6-26	3-7	6	28	34	14	49	11	8	3	8	225

FG % 1st Half: 9-27 33.3% 2nd half: 10-28 35.7% 3FG % 1st Half: 5-12 41.7% 2nd half: 1-11 9.1% FT % 1st Half: 3-5 60.0% 2nd half: 0-0 0.0% OT: 1-5 20.0% OT: 0-3 0.0% OT: 0-2 0.0% Game: 20-60 33.3% Game: 6-26 23.1% Game: 3-7 42.9%

Virginia 50 • 16-7,8-5 ACC

			Total	3-Ptr		Rel	ooun	ıds ˌ							
##	Player		FG-FGA	FG-FGA	FT-FTA	Off	Def	Tot	PF	TP	Α	TO	Blk	Stl	Min
25	Mamadi Diakite	f	7-15	0-1	6-8	0	5	5	2	20	0	2	1	1	41
30	Jay Huff	f	3-5	2-3	0-1	1	8	9	3	8	0	1	2	1	30
00	Kihei Clark	g	4-9	1-2	0-0	0	4	4	3	9	3	2	0	1	45
02	Braxton Key	g	1-7	0-3	1-2	2	10	12	2	3	2	3	0	0	35
53	Tomas Woldetensae	g	2-9	1-8	0-0	1	4	5	1	5	3	3	0	1	41
13	Casey Morsell		2-5	1-3	0-0	0	1	1	0	5	0	1	0	0	19
22	Francisco Caffaro		0-0	0-0	0-0	0	0	0	1	0	0	1	1	0	4
23	Kody Stattmann		0-1	0-0	0-0	0	0	0	0	0	0	0	1	0	10
	Team					2	3	5							
	Totals		19-51	5-20	7-11	6	35	41	12	50	8	13	5	4	225

FG % 1st Half: 10-26 38.5% 2nd half: 9-21 42.9% OT: 0-4 0.0% Game: 19-51 37.3% Deadball 3FG % 1st Half: 1-8 12.5% 2nd half: 4-10 FT % 1st Half: 1-1 100.0 2nd half: 3-5 40.0% OT: 60.0% OT: 0-2 0.0% 3-5 60.0% Game: 5-20 25.0% Rebounds Game: 7-11 63.6% 2

Officials: Jeffery Clark,Ron Groover,Doug Shows Technical fouls: Notre Dame-None, Virginia-None, Attendance: 13696

Last FG - ND OT-03:31, VA 2nd-00:25. Largest lead - ND by 5 2nd-13:26, VA by 5 2nd-08:02. ND led for 24:15. VA led for 10:31. Game was tied for 10:14.

2019-20 Men's Basketball. Round: 0. Notre Dame vs Virginia. Played at John Pau

Score by periods	1st	2nd	ОТ	Total
Notre Dame	26	21	2	49
Virginia	22	25	3	50

Score tied - 7 times. Lead changed - 7 times.



Official Basketball Box Score -- Game Totals -- Final Statistics Virginia vs Louisville 02/08/20 4:00 pm at Louisville, KY



Virginia 73 • 15-7,7-5 ACC

			Total	3-Ptr		Reb	oun	ds							
##	Player		FG-FGA	FG-FGA	FT-FTA	Off	Def	Tot	PF	TP	Α	TO	Blk	Stl	Min
25	Mamadi Diakite	f	3-11	0-3	4-6	0	2	2	1	10	0	0	1	0	40
30	Jay Huff	f	2-5	0-2	0-0	0	5	5	4	4	4	0	3	0	30
00	Kihei Clark	g	8-13	4-6	3-4	0	5	5	3	23	7	4	0	2	40
02	Braxton Key	g	3-7	0-1	1-2	2	2	4	3	7	2	1	0	1	36
53	Tomas Woldetensae	g	10-13	7-10	0-0	0	0	0	3	27	1	1	0	0	38
13	Casey Morsell		0-0	0-0	0-0	0	1	1	2	0	0	0	0	0	6
22	Francisco Caffaro		0-0	0-0	2-2	1	1	2	2	2	0	0	0	0	8
23	Kody Stattmann		0-0	0-0	0-0	0	0	0	2	0	0	1	1	0	2
	Team					0	0	0							
	Totals		26-49	11-22	10-14	3	16	19	20	73	14	7	5	3	200

FG % 1st Half: 13-25 52.0% 2nd half: 13-24 54.2% Game: 26-49 53.1% Deadball 3FG % 1st Half: 3-7 42.9% 2nd half: 8-15 53.3% FT % 1st Half: 1-3 33.3% 2nd half: 9-11 81.8% Game: 11-22 50.0% Game: 10-14 71.4% Rebounds

Louisville 80 • 21-3,12-1 ACC

			Total	3-Ptr		Rel	boun	ds							
##	Player		FG-FGA	FG-FGA	FT-FTA	Off	Def	Tot	PF	TP	Α	TO	Blk	Stl	Min
24	Dwayne Sutton	f	1-4	0-3	0-0	1	5	6	2	2	1	0	1	1	32
33	Jordan Nwora	f	7-14	4-8	4-4	0	7	7	1	22	0	0	0	1	37
23	Steven Enoch	С	5-7	0-1	3-4	0	2	2	1	13	0	0	0	0	21
00	Lamarr Kimble	g	2-4	1-2	0-0	0	1	1	0	5	2	1	0	0	30
02	Darius Perry	g	3-4	3-4	0-0	0	1	1	1	9	1	1	0	0	19
05	Malik Williams		3-7	0-0	7-8	5	1	6	0	13	0	0	0	0	20
10	Samuell Williamson		1-3	0-1	0-0	1	1	2	2	2	0	1	0	0	10
13	David Johnson		2-4	0-1	3-4	0	3	3	3	7	5	2	0	1	17
30	Ryan McMahon		1-2	1-2	4-4	0	1	1	1	7	0	0	0	0	14
	Team					1	1	2							
	Totals		25-49	9-22	21-24	8	23	31	11	80	9	5	1	3	200

FG % 1st Half: 18-30 60.0% 2nd half: 7-19 36.8% Game: 25-49 51.0% 3FG % 1st Half: 8-15 53.3% 2nd half: 1-7 14.3% Game: 9-22 40.9% FT % 1st Half: 0-0 0.0% 2nd half: 21-24 87.5% Game: 21-24 87.5%

Officials: Keith Kimble, John Gaffney, Bert Smith Technical fouls: Virginia-None. Louisville-TEAM.

Attendance: 19250

2019-20 Men's Basketball. Round: 0. Louisville vs Virginia. Played at KFC Yum!

	111	In Off
Points	Points Paint	Points Paint T/O
	Paint	Paint T/O

Last FG - VA 2nd-01:01, LOU 2nd-03:10. Largest lead - VA by 2 2nd-03:25, LOU by 16 1st-00:38. VA led for 00:40. LOU led for 38:23. Game was tied for 00:57. Score tied - 2 times Lead changed - 4 times.



Official Basketball Box Score -- Game Totals -- Final Statistics Virginia vs North Carolina 02/15/20 8:00 pm at Chapel Hill, NC



Virginia 64 • 17-7,9-5 ACC

			Total	3-Ptr		Reb	oun	ds .							
##	Player		FG-FGA	FG-FGA	FT-FTA	Off	Def	Tot	PF	TP	Α	TO	Blk	Stl	Min
25	Mamadi Diakite	f	6-10	0-2	3-3	1	3	4	3	15	1	2	1	1	32
30	Jay Huff	f	1-4	0-0	0-0	2	2	4	4	2	2	1	1	0	20
00	Kihei Clark	g	4-13	0-4	2-3	0	2	2	1	10	9	5	0	1	37
02	Braxton Key	g	1-5	0-1	0-0	0	3	3	0	2	0	2	0	0	24
53	Tomas Woldetensae	g	6-12	6-10	0-0	0	2	2	3	18	0	0	1	0	30
12	Chase Coleman		0-0	0-0	0-0	0	0	0	0	0	0	1	0	0	1
13	Casey Morsell		4-6	2-2	0-0	0	3	3	2	10	1	0	0	3	20
22	Francisco Caffaro		1-1	0-0	2-2	1	0	1	1	4	0	0	1	0	18
23	Kody Stattmann		1-3	1-2	0-0	1	3	4	1	3	1	0	0	3	18
	Team					2	1	3				1			
	Totals		24-54	0-21	7-8	7	10	26	15	64	14	12	4	R	200

FG % 1st Half: 11-26 42.3% 2nd half: 13-28 46.4% Game: 24-54 44.4% Deadhall 3FG % 1st Half: 3-10 30.0% 2nd half: 6-11 54.5% Game: 9-21 42.9% FT % 1st Half: 3-3 100.0 2nd half: 4-5 80.0% Game: 7-8 87.5% Rehounds

North Carolina 62 • 10-15,3-11 ACC

			iotai	J-FU		_ ne	Jour	ius .							
##	Player	FC	G-FGA	FG-FGA	FT-FTA	Off	Def	Tot	PF	TP	Α	TO	Blk	Stl	Min
05	Armando Bacot	f	3-6	0-0	2-2	2	14	16	1	8	0	5	1	1	35
15	Garrison Brooks	f 9	9-14	1-1	1-4	3	2	5	3	20	4	2	0	1	36
01	Leaky Black	9 .	2-4	0-1	2-4	1	2	3	0	6	1	1	2	3	33
02	Cole Anthony	9 7	7-16	2-5	1-1	0	3	3	4	17	5	3	0	0	35
55	Christian Keeling	9 •	4-6	0-0	3-3	0	0	0	2	11	0	0	0	1	33
03	Andrew Platek		0-2	0-1	0-0	0	1	1	0	0	3	1	0	0	19
32	Justin Pierce		0-2	0-2	0-0	0	1	1	1	0	1	1	1	0	9
	Team					2	1	3				2			
	Totals	2	5-50	3-10	9-14	8	24	32	11	62	14	15	4	6	200

FG % 1st Half: 13-23 56.5% 2nd half: 12-27 44.4% Game: 25-50 50.0% 3FG % 1st Half: 1-4 25.0% 2nd half: 2-6 33.3% FT % 1st Half: 1-1 100.0 2nd half: 8-13 61.5% Game: Game:

Deadbal Rebounds

Officials: Kipp Kissinger, Brent Hampton, Michael Roberts Technical fouls: Virginia-None, North Carolina-None,

Attendance: 21308

2019-20 Men's Basketball. Round: 0. North Carolina vs Virginia. Played at Smit

Score by periods	1st	2nd	Total
Virginia	28	36	64
North Carolina	28	34	62

Last FG - VA 2nd-00:00, NC 2nd-00:27. Largest lead - VA by 6 1st-03:28, NC by 3 2nd-13:16. VA led for 29:27. NC led for 05:58. Game was tied for 04:35.

Score tied - 7 times. Lead changed - 16 times.

2019-20 VIRGINIA BOX SCORES



Official Basketball Box Score -- Game Totals -- Final Statistics Boston College vs Virginia 02/19/20 8:00 pm at Charlottesville, VA



Boston College 65 ◆ 13-14,7-9 ACC

			Total	3-Ptr		Rel	boun	ıds							
##	Player		FG-FGA	FG-FGA	FT-FTA	Off	Def	Tot	PF	TP	Α	TO	Blk	Stl	Min
01	Jairus Hamilton	f	5-8	1-3	0-0	1	2	3	3	11	0	1	0	0	32
21	Nik Popovic	f	9-16	3-5	1-2	3	4	7	4	22	1	0	0	1	33
41	Steffon Mitchell	f	1-5	1-3	0-0	2	6	8	1	3	2	2	0	0	33
03	Jared Hamilton	9	2-8	1-4	0-0	0	1	1	0	5	1	1	1	1	29
05	Jay Heath	9	8-17	2-4	0-0	1	2	3	3	18	4	2	0	1	40
00	CJ Felder		2-3	0-0	0-0	2	0	2	2	4	0	1	0	0	9
02	Julian Rishwain		0-2	0-2	0-0	0	1	1	1	0	1	1	0	0	11
13	Luka Kraljevic		0-0	0-0	0-0	0	0	0	0	0	0	0	0	0	1
14	Kamari Williams	1	1-2	0-1	0-0	1	0	1	0	2	1	0	0	0	12
	Team					1	0	1							
	Totals	T	28-61	8-22	1-2	11	16	27	14	65	10	8	1	3	200

FG % 1st Half: 10-29 34.5% 2nd half: 18-32 56.3% Game: 28-61 45.9% 3FG % 1st Half: 3-10 30.0% 2nd half: 5-12 41.7% Game: 8-22 36.4% FT % 1st Half: 0-0 0.0% 2nd half: 1-2 50.0% Game: 1-2 50.0% Deadhall Rebounds 1

Virginia 78 • 18-7,10-5 ACC

		Total	3-Ptr		. Rel	boun	ıds ˌ							
##	Player	FG-FGA	FG-FGA	FT-FTA	Off	Def	Tot	PF	TP	Α	TO	Blk	Stl	Min
25	Mamadi Diakite f	2-4	0-0	6-8	0	7	7	2	10	0	3	2	2	29
30	Jay Huff f	5-7	3-5	1-2	2	6	8	2	14	1	0	3	0	28
00	Kihei Clark g	6-12	1-1	4-4	0	2	2	3	17	8	2	0	0	31
02	Braxton Key g	6-7	0-0	5-8	2	4	6	3	17	3	2	4	0	37
53	Tomas Woldetensae g	5-10	4-8	0-0	0	3	3	0	14	2	1	0	1	36
13	Casey Morsell	0-1	0-0	0-0	0	0	0	0	0	2	0	0	1	15
22	Francisco Caffaro	0-0	0-0	0-0	0	0	0	0	0	0	0	0	0	3
23	Kody Stattmann	2-4	2-3	0-0	0	0	0	1	6	1	0	0	0	21
	Team				0	0	0				1			
	Totals	26-45	10-17	16-22	4	22	26	11	78	17	9	9	4	200

FG % 1st Half: 13-26 50.0% 2nd half: 13-19 68.4% Game: 26-45 57.8% 3FG % 1st Half: 7-12 58.3% 2nd half: 3-5 60.0% Game: 10-17 58.8% FT % 1st Half: 2-2 100.0 2nd half: 14-20 70.0% Game: 16-22 72.7%

Officials: Mark Schnur,A.J. Desai,Bert Smith Technical fouls: Boston College-None. Virginia-None.

Attendance: 13819

2019-20 Men's Basketball. Round: 0. Boston College vs Virginia. Played at John

Score by periods	1st	2nd	Total		In	Off	2nd	Fast	
Boston College	23	42	65	Points	Paint	T/O	Chance	Break	Ben
Virginia	35	43	78	BC VA	30 30	4	18 7	6	6

Last FG - BC 2nd-00:00, VA 2nd-00:46. Largest lead - BC by 1 1st-12:08, VA by 20 2nd-05:22. BC led for 00:14. VA led for 38:44. Game was tied for 01:02.

Score tied - 1 time Lead changed - 2 times.



Official Basketball Box Score -- Game Totals -- Final Statistics Virginia vs Pittsburgh 02/22/20 12:00 pm at Pittsburgh, PA



Virginia 59 • 19-7,11-5 ACC

	•		Total	3-Ptr		Rel	oun	ds							
##	Player		FG-FGA	FG-FGA	FT-FTA	Off	Def	Tot	PF	TP	Α	TO	Blk	Stl	Min
25	Mamadi Diakite	f	4-8	0-0	2-2	3	7	10	2	10	2	2	0	0	28
30	Jay Huff	f	1-4	1-3	2-2	0	5	5	3	5	1	2	3	0	17
00	Kihei Clark	g	6-11	2-3	3-3	0	5	5	3	17	3	6	0	1	38
02	Braxton Key	g	4-6	0-1	2-4	1	6	7	2	10	4	3	1	0	36
53	Tomas Woldetensae	g	4-10	2-7	0-0	0	0	0	2	10	0	0	1	1	33
13	Casey Morsell		2-5	1-3	2-2	0	2	2	1	7	1	0	0	0	25
22	Francisco Caffaro		0-3	0-0	0-0	0	2	2	1	0	0	0	0	0	8
23	Kody Stattmann		0-1	0-1	0-0	0	1	1	0	0	0	0	1	0	15
	Team					1	0	1				3			
	Totals		21-48	6-18	11-13	5	28	33	14	59	11	16	6	2	200

 FG % 1st Half:
 13-25
 52.0%
 2nd half:
 8-23
 34.8%
 Game:
 21-48
 43.8%

 3FG % 1st Half:
 4-11
 36.4%
 2nd half:
 2-7
 28.6%
 Game:
 6-18
 33.3%

 FT % 1st Half:
 1-1
 100.0
 2nd half:
 10-12
 83.3%
 Game:
 11-13
 84.6%

Deadball Rebounds 2

Pittsburgh 56 • 15-13,6-11 ACC

			Total	3-Ptr		Rel	ooun	ds							
##	Player		FG-FGA	FG-FGA	FT-FTA	Off	Def	Tot	PF	TP	Α	TO	Blk	Stl	Min
11	Justin Champagnie	f	4-12	1-4	0-0	1	4	5	3	9	4	1	1	0	40
21	Terrell Brown	С	3-9	0-0	3-3	5	4	9	1	9	1	2	1	0	31
01	Xavier Johnson	g	6-10	1-2	3-4	1	2	3	3	16	4	2	1	6	27
02	Trey McGowens	g	3-9	1-3	1-2	0	2	2	2	8	3	3	0	1	37
05	Au'Diese Toney	g	6-8	0-2	1-3	0	4	4	3	13	2	0	1	1	40
00	Eric Hamilton		0-2	0-0	0-0	1	0	1	0	0	0	1	0	0	2
04	Gerald Drumgoole Jr.		0-0	0-0	0-0	1	0	1	0	0	0	0	0	0	3
12	Abdoul Karim Couliba		0-1	0-0	1-2	1	1	2	0	1	0	1	1	0	7
24	Ryan Murphy		0-6	0-4	0-0	0	1	1	1	0	0	0	0	0	13
	Team					0	4	4							
	Totals		22-57	3-15	9-14	10	22	32	13	56	14	10	5	8	200

Officials: Terry Wymer,Mike Stephens,Jamie Luckie Technical fouls: Virginia-None. Pittsburgh-None.

Attendance: 10133

2019-20 Men's Basketball. Round: 0. Pittsburgh vs Virginia. Played at Petersen

Score by periods	1st	2nd	Total		In	Off	2nd	Fast	
Virginia	31	28	59	Points	Paint	T/O	Chance	Break	Ben
Pittsburgh	29	27	56	VA UP	26 32	4 18	8 5	7	1

Last FG - VA 2nd-03:06, UP 2nd-00:52. Largest lead - VA by 14 2nd-06:24, UP by 3 1st-13:15. VA led for 35:33. UP led for 00:50. Game was tied for 03:37.

Score tied - 4 times. Lead changed - 4 times.

THE LAST TIME

VIRGINIA INDIVIDUALS

- Scored 30 points: Kyle Guy vs. Marshall (12/31/18)
- Scored 40 points: Sean Singletary (41) at Miami (3/1/08)
- Two players with 20 points: Tomas Woldetensae (27) and Kihei Clark (23) at Louisville (2/8/20)
- Three players with 20 points: Chris Williams (27), Roger Mason, Jr. (22) and Donald Hand (20) vs. Duke (1/5/00)
- Four players with 20 points: Chris Williams (23), Donald Hand (22), Adam Hall (21) and Travis Watson (20) vs. Georgetown (3/15/00)
- A player with back-to-back 25-point games: Joe Harris, 26 vs. Virginia Tech (2/12/13), 27 at North Carolina (2/16/13)
- One player scored in double figures: Mamadi Diakite (20) vs. Notre Dame (2/11/20)
- No players scored in double figures: vs. Florida (3/18/17)
- Five players scored in double figures: Kihei Clark (17), Braxton Key (17), Tomas Woldetensae (14), Jay Huff (14) and Mamadi Diakite (10) vs. Boston College (2/19/20)
- Six players scored in double figures: Sean Singletary (27), Adrian Joseph (13), Jamil Tucker (13), Mamadi Diane (12), Calvin Baker (11), Laurynas Mikalauskas (11), vs. Maryland (3/9/08)
- Seven players scored in double figures: Cornel Parker (20), Junior Burrough (15), Ted Jeffries (14), Cory Alexander (13), Jason Williford (12), Yuri Barnes (11) and Doug Smith (11) vs. Clemson (1/13/93)
- Had 15 rebounds: Mike Tobey (16) vs. Tenn. State (11/25/14)
- Had 20 rebounds: Mike Tobey (20) vs. Louisville (3/5/16)
- Had 25 rebounds: Bob Mortell (25) vs. Washington & Lee (2/27/60)
- Two players with 10 rebounds: Mamadi Diakite (10) and Braxton Key (10) vs. Virginia Tech (1/4/20)
- Three players with 10 rebounds: Jay Huff (12), Kihei Clark (11) and Braxton Key (10) at Syracuse (11/6/19)
- **Double-Double:** Mamadi Diakite (10 pts, 10 rebs) at Pitt (2/22/20)
- Two players had a double-double: Mmadi Diakite (19 pts, 13 rebs) and Braxton Key (14 pts, 10 rebs) vs. JMU (11/10/19)
- Three players had a double-double: Jason Williford (10 pts, 15 rebs), Ted Jeffries (23 pts, 10 rebs), and Cornel Parker (11 pts, 11 rebs) at William & Mary (1/25/93)
- **Double-Double with points and assists:** Ty Jerome (15 points, 11 assists) at North Carolina (2/11/19)
- **Triple-Double:** Ralph Sampson (15 pts, 22 rebs, 10 blks) vs. Old Dominion (12/29/79)
- Four Double-Doubles in a row: Mike Scott [5] (27 pts, 15 rebs) vs. Oklahoma (11/23/10), (16 pts, 10 rebs) vs. Wichita State (11/24/10), (17 pts, 12 rebs) at Minnesota (11/29/10), (21 pts, 13 rebs) at Virginia Tech (12/5/10), (10 pts, 13 rebs) vs. Radford (12/7/10)
- **20 points and 20 rebounds:** Travis Watson (21 points, 20 rebounds) vs. Wofford (1/2/03)
- 20 points and 10 rebounds: Kyle Guy (25 points, 10 rebounds) vs. Purdue (3/30/19)
- 10 assists: Kihei Clark (13) vs. Navy (12/29/19)
- 5 blocked Shots: Jay Huff (6) at Georgia Tech (1/18/20)
- 5 steals: Ty Jerome (5) vs. Morgan State (12/3/18)
- Led UVA in points, rebounds and assists: Ty Jerome (21 points, 9 rebounds, 6 assists) vs. Auburn (4/6/19)
- **Hit a last second shot to win a game:** Tomas Woldetensae at North Carolina (2/15/20) [3-pointer with 0.8 seconds left]
- Played more than 40 minutes: Kihei Clark (45) vs. Notre Dame (2/11/20)
- Played 40 minutes: Kihei Clark (45), Tomas Woldetensae (41) & Mamadi Diakite (40) vs. Notre Dame (2/11/20)

VIRGINIA TEAM

- Won in Overtime: 50-49 vs. Notre Dame (2/11/20)
- Lost in Overtime: 63-55 vs. Syracuse (1/11/20)
- Played Two Overtimes: at Virginia Tech, 80-78 2 OT (2/12/17)
- Played Three Overtimes: vs. Georgetown, L 115-111 (3/15/00)
 Shot 70 percent for a half: 70.4% (19-27) vs. Austin Peay 1st
- Shot 70 percent for a half: 70.4% (19-27) vs. Austin Peay 1s Half (11/13/17)
- **Shot 60 percent in a game:** 60% (33-55) at Boston College (1/9/19)
- Shot less than 30 percent in a game: 29.5% (13-44) vs. VCU (12/9/18)
- Shot 100 percent from the free throw line: 100% (10-10) at Louisville (2/23/19)
- Shot 90 percent from the free throw line: 100% (6-6) vs. Virginia Tech (1/15/19)
- Shot 70 percent from 3-point line: 72% (18-25) at Syracuse (3/4/19)
- Shot less than 30 percent in a half: 27.3% (9-33) in 2nd Half vs. Syracuse (1/11/20)
- Shot less than 20 percent in a half: 18.2% (4-22) in 1st Half vs. California (12/22/15)
- Shot 55 percent or better and lost: 58.5% (31-53) at North Carolina (2/16/13)
- Shot 50 percent or better and lost: 52.8% (28-53) at Duke (1/19/19)
- Attempted 50 FTs: 52 (made 34) vs. Howard (12/12/94)
- Attempted 35 3-pointers: 38 (11-38) vs. Va. Tech (2/10/18)
- Did Not Attempt a FT: 0 vs. Wisconsin (11/27/17)
- Made 30 FTs: 31 (31 of 36) vs. Tennessee (3/18/07)
- Made 15 3-pt FGs: 18 at Syracuse (3/4/19)
- Failed to make a 3-pt FG: vs. St. Francis Brooklyn (11/15/16)
- Had 50 rebounds: 50 vs. JMU (11/10/19)
- Had 25 assists: 26 vs. lowa State (3/25/16)
- **Had 15 steals:** 16 vs. NC State (2/24/08)
- Had 10 blocks: 11 vs. Norfolk State (11/16/14)
- Scored 50 pts in a half: 50 vs. Marshall, 2nd half (12/31/18)
- Scored 60 pts in a half: 60 vs. Gonzaga, 1st half (1/3/07)
- Scored 70 pts in a half: 70 vs. Coastal Carolina, 2nd half (11/20/00)
- Scored 100 pts (ACC): 103 vs. Maryland (1/16/07)
- Scored 100 pts (non-conf): 100 vs. Marshall (12/31/18)
- Scored under 20 pts in 1st half: 17 at Purdue (12/4/19)
- Scored under 20 pts in 2nd half: 19 at No. Carolina (2/18/17)
- Scored under 50 pts in a game: 40 at Purdue (12/4/20)
- **Defeated top-5 opponent:** 61-56 vs. #5 Florida State (1/28/20)
- Defeated top-5 opponent on the road: 65-63 at #4 Duke (1/27/18)
- **Defeated top-ranked opponent:** 86-73 vs. #1 North Carolina (1/30/86)
- **Won when trailing by 16 points:** Trailed 32-16 during 63-61 vs. Ohio State (11/30/16)
- Won when trailing by 17 points: Trailed 31-14 during 61-58 overtime win vs. Maryland (3/10/13)

2019-20 UVA MISCELLANEOUS STATISTICS

Largest halftime lead: 14 vs. Columbia (11/10/19)
Largest halftime deficit: 15 at Purdue (12/4/19)
Largest halftime deficit overcome in a win: 7 at Wake Forest (1/26/20)
Largest halftime lead surrendered in a loss: N/A
Largest deficit overcome in a win: 12 vs. Arizona State (11/24/19)
Largest lead surrendered in a loss: 5, 2x last vs. Syracuse (1/11/20)
Largest lead at any time: 31 at Purdue (12/4/19)
Largest lead at any time: 31 vs. JMU (11/10/19)
Most consecutive points scored: 15 vs. NC State (1/20/20)
Most consecutive points allowed: 19, vs. Arizona State (11/6/19)
Longest opponent scoring drought: 9:43 vs. Arizona State (11/6/19)
Longest opponent scoring drought: 10:13 vs. NC State (1/20/20)

OPPONENT INDIVIDUALS

- Scored 30 points: Anthony Lamb (30), Vermont (11/19/19)
- Scored 35 points: Carsen Edwards (42), Purdue (3/30/19)
- Scored 40 points: Carsen Edwards (42), Purdue (3/30/19)
- Scored 50 points: Len Chappell (50), Wake (2/12/62)
- Two players with 20 points: Andrew White (23) and Tyus Battle (23) at Syracuse (2/4/17)
- Two players with 25 points: RJ Barrett (30) and Zion Williamson (27) at Duke (1/19/19)
- Three players with 20 points: Jordan McRae (21), Jarnell Stokes (20), Josh Richardson (20), at Tennessee (12/30/13)
- **Two players with 30 points:** Trevor Powell (31) and Tony Smith (31), at Marquette (2/3/90)
- No players scored in double figures: Maine (11/27/19)
- Five players scored in double figures: Brandone Francis (17), Davide Moretti (15), Jarrett Culver (15), Kyler Edwards (12) and Matt Mooney (10) vs. Texas Tech (4/8/19)
- Six players scored in double figures: C.J. Harris (15), Ari Stewart (12), Travis McKie (12), J.T. Terrell (11), Ty Walker (11), Gary Clark (10), at Wake Forest (1/29/11)
- Seven players scored in double figures: Stanley Burrell (15), Drew Lavender (13), C.J. Anderson (12), B.J.
 Raymond (12), Josh Duncan (11), Charles Bronson (11), and Jason Love (10), at Xavier (1/3/08)
- **Double-Double:** Isaiah Mucias (16 points, 10 rebounds), Wake Forest (1/26/20)
- **Double-Double with points and assists:** Keifer Sykes (21 pts, 10 assts), at Green Bay (12/7/13)
- Two players had a double-double: Marvin Bagley III (30 pts, 14 rebs) & Wendell Carter Jr. (14 pts, 15 rebs), Duke (1/27/18)
- Had 15 rebounds: Amando Bacot (16), No. Carolina (2/20/20)
- Had 20 rebounds: Tim Duncan (23), Wake Forest (2/22/97)
- Had 10 assists: Keifer Sykes (10), at Green Bay (12/7/13)
- **5 Blocked Shots:** Gueye Mouhamadou (6), Stony Brook (12/18/19)
- 5 Steals: Briante Weber (5), VCU (12/6/14)
- **Hit a last second shot to win a game:** Donte DiVincenzo, Villanova (12/31/16), tip-in at the end of regulation

OPPONENT TEAM

- Shot less than 30 percent in a game: 27.1% (13-48), Virginia Tech (1/4/20)
- Shot less than 30 percent in a game (ACC): 27.1% (13-48), Virginia Tech (1/4/20)
- Shot 60 percent in a game: 63.8% (37-58), at Xavier (1/3/08)
- **Shot 55 percent or better and lost:** 55.3% (26-47), Cleveland State (11/25/09)
- Scored 100 pts: 106, Washington (11/22/10)
- Scored 90 pts in an ACC game: 93, North Carolina (2/16/13)
- Scored 60 pts in a half: 60, at Miami, 2nd half (3/1/08)
- Scored 50 pts in a half: 53, vs. UMBC, 2nd half (3/16/18)
- Scored 45 pts in the first half: 48, Tennessee (12/30/13)
- Scored under 10 pts in 1st half: 7, at Pitt (2/24/18)
- Scored under 20 pts in 1st half: 14, vs. Clemson (2/5/20)
- Scored under 20 pts in 2nd half: 19, vs. Syracuse (1/11/20)
- Scored under 40 pts in a game: 39, vs. Virginia Tech (1/4/20)
- Had 25 assists: 27, at Xavier (1/3/08)
- Had 15 steals: 15, VMI (11/16/08)
- Had 10 blocks: 10 at Maryland (3/5/11)
- Failed to make a 3-pt FG: Georgia Tech (1/22/15)



O KIHEI CLARK

Guard • 5-9 • 163 Sophomore Woodland Hills, Calif. • Taft Charter

2019-20 HIGHLIGHTS

- Bob Cousy Award Watch List
- Recorded first career double-double with 10 points and career-high 11 rebounds, and added seven assists in a career-high 40 minutes at Syracuse (11/6/19)
- Dished out six assists against JMU (11/10/19)
- Scored 10 points with five assists and a block against Columbia (11/16/19)
- Scored career-high 15 points with a career-high five field goals against Vermont (11/19/19)
- Went 8-for-8 from the free throw line to finish with 14 points and had six assists and five rebounds against UMass (11/23/19)
- Recorded a career-high 13 assists vs. Navy (12/29/19)
- Scored 18 points and added six assists vs. Virginia Tech (1/4/20)
- Scored 13 points, including 3 3-pointers, with six rebounds and nine assists vs. Syracuse (1/11/20)
- Dished out seven assists and had three steals in 40 minutes at Georgia Tech (1/18/20)
- Scored 13 points with eight rebounds and seven assists at Wake Forest (1/26/20)
- Scored 15 points, added four assists, and was a perfect 7-7 from the free throw line against Florida State (1/28/20)
- DIshed out 10 assists against Clemson (2/5/20)
- Scored a career-high 23 points with a career-best four 3-pointers, and added seven assists at Louisville (2/8/20)
- Matched team-high with 17 points and had eight assists vs.
 Boston College (2/19/20)
- Scored 17 points at Pitt (2/22/20)

2019-20

TOTAL

16-16

619-38.7

34-24 1052-30.9

61-163

82-225

.374

.364

16-53

29-88

.302

.330

52-62

59-71

2019-2	0 G	AI	ИE	-B	Y-(GA	N	1E					
Opponent	GP-GS	FG	3FG	FT	0-D	Reb	Α	T0	Blk	Stl	PF	Min	Pts
Syracuse	1-1	3-9	2-8	2-2	0-11	11	7	3	0	1	0	40	10
JMU	2-2	2-7	1-5	0-0	1-2	3	6	3	0	2	0	28	5
Columbia	3-3	4-9	2-3	0-0	0-3	3	5	1	1	0	1	30	10
Vermont	4-4	5-7	3-4	2-3	0-3	3	4	2	1	0	4	32	15
UMass	5-5	3-10	0-2	8-8	0-5	5	6	3	0	0	4	35	14
Arizona State	6-6	2-10	0-2	0-0	1-4	5	2	3	0	0	2	38	4
Maine	7-7	3-7	3-4	0-0	0-3	3	5	1	0	3	1	33	9
Purdue	8-8	1-6	0-2	0-0	0-5	5	4	3	1	1	1	37	2
North Carolina	9-9	1-8	0-2	5-7	0-3	3	6	3	0	3	0	38	7
Stony Brook	10-10	5-10	2-4	2-2	0-5	5	6	6	0	0	1	39	14
South Carolina	11-11	2-7	1-3	4-4	2-3	5	7	7	0	1	2	39	9
Navy	12-12	4-8	2-4	0-0	0-4	4	13	2	0	0	2	39	10
Virginia Tech	13-13	5-9	1-2	7-8	0-2	2	6	4	0	1	0	34	18
Boston College	14-14	2-11	2-2	6-6	1-3	4	3	2	0	3	3	39	12
Syracuse	15-15	4-14	3-9	2-2	0-6	6	9	4	0	1	3	45	13
Florida State	16-16	4-12	0-2	0-0	0-1	1	5	9	0	2	2	38	8
Georgia Tech	17-17	3-7	0-2	1-4	0-3	3	7	2	0	3	1	40	7
NC State	18-18	3-9	0-1	4-4	2-5	7	5	3	0	0	3	37	10
Wake Forest	19-19	4-11	0-4	5-5	2-6	8	7	4	0	2	1	42	13
Florida State	20-20	4-12	0-4	7-7	1-3	4	4	4	0	1	1	38	15
Clemson	21-21	0-3	0-1	1-3	0-2	2	10	4	0	1	2	37	1
Louisville	22-22	8-13	4-6	3-4	0-5	5	7	4	0	2	3	40	23
Notre Dame	23-23	4-9	1-2	0-0	0-4	4	3	2	0	1	3	45	9
North Carolina	24-24	4-13	0-4	2-3	0-2	2	9	5	0	1	1	37	10
Boston College	25-25	6-12	1-1	4-4	0-2	2	8	2	0	0	3	31	17
Pitt	26-26	6-11	2-3	3-3	0-5	5	3	6	0	1	3	38	17

CAREER HIGHS

Points 23 at Louisville (2/8/20) FGs 8 at Louisville (2/8/20) 3FGs 4 at Louisville (2/8/20) FTs 8 vs. UMass (11/23/19) Rebounds 11 at Syracuse (11/6/19) **Assists** 13 vs. Navy (12/29/19) 9 at Florida State (1/15/20) Turnovers **Blocks** 1, 3x - last at Purdue (12/4/19) Steals 3, 6x - last at Georgia Tech (1/18/20) Minutes 45, 2x - last vs. Notre Dame (2/11/20)

SEASON HIGHS

Points 23 at Louisville (2/8/20) FGs 8 at Louisville (2/8/20) 3FGs 4 at Louisville (2/8/20) FTs 8 vs. UMass (11/23/19) Rebounds 11 at Syracuse (11/6/19) Assists 13 vs. Navy (12/29/19) Turnovers 9 at Florida State (1/15/20) **Blocks** 1, 3x - last at Purdue (12/4/19) Steals 3, 4x - last at Georgia Tech (1/18/20) Minutes 45, 2x - last vs. Notre Dame (2/11/20)

CAREE	R STAT	ISTICS														
Year	G-GS	Min-Avg.	FG-FGA	Pct.	3FG-3FGA	Pct.	FT-FTA	Pct.	Off-Def.	Reb-Avg.	PF-DQ	Ast	TO	Blk	Stl	Pts-Avg
2018-19	38-20	1018-26.8	55-157	.350	29-85	.341	33-40	.825	16-73	89-2.3	52-0	97	39	0	28	172-4.5
2019-20	26-26	969-37.3	92-244	.377	30-86	.349	68=79	.861	10-100	110-4.2	47-0	157	92	3	30	282-10.8
TOTAL	64-46	1987-31.0	147-401	.367	59-171	.345	101-119	.849	26-173	199-3.1	99-0	254	131	3	58	4547.1
CAREEI	R ACC S	STATISTICS	;													
Year	G-GS	Min-Avg.	FG-FGA	Pct.	3FG-3FGA	Pct.	FT-FTA	Pct.	Off-Def.	Reb-Avg.	PF-DQ	Ast	TO	Blk	Stl	Pts-Avg
2018-19	18-8	433-24.1	21-62	.339	13-35	.371	7-9	.778	7-30	37-2.1	19-0	38	16	0	11	62-3.4

.839

.831

6-63

13-93

69-4.3

106-3.1

29-0

48-0

99

137

61

77

0

23

190-11.9

252-7.4



2 BRAXTON KEY

Guard • 6-8 • 230 Senior Charlotte, N.C. • Oak Hill Academy [Alabama]

2019-20 HIGHLIGHTS

- Grabbed 10 rebounds and had seven points at Syracuse (11/6/19)
- Recorded first career double-double with 14 points and 10 rebounds against JMU (11/10/19)
- Scored nine points with team-high nine rebounds against Columbia (11/16/19)
- Scored 14 points in a career-high 38 minutes vs. Vermont (11/19/19)
- Led the team with 16 points along with seven rebounds and season-high three steals against UMass (11/23/19)
- Had a team-high eight rebounds against Arizona State (11/24/19)
- Missed three games due to wrist injury
- Returned to action vs. Stony Brook (12/18/19)
- Scored 15 points against Navy (12/29/19)
- Scored a season-high 18 points and added 10 rebounds against Virginia Tech (1/4/20)
- Had team-high 16 points and eight rebounds at Boston College (1/7/20)
- Matched career-high with 11 rebounds vs. Syracuse (1/11/20)
- Scored 10 points with a season-high six assists at Georgia Tech (1/18/20)
- Scored 13 points and added nine rebounds against Florida State (1/28/20)
- Had season-high 19 points, going 4-of-6 beyond the arc, and added eight rebounds vs. Clemson (2/5/20)
- Hit the game-winning free throw in overtime and had a career-high 12 rebounds vs. Notre Dame (2/11/20)
- Scored 17 points and had a career-high four blocks vs. Boston College (2/19/20)

528-35.2

913-27.7

58-146

96-242

.397

.397

7-40

17-74

.175

.230

30-53

57-89

2018-19 15-15

TOTAL 33-16

2019-2	0 G	iA۱	ΝE	-B	Y-(GΑ	Λ	1E					
Opponent	GP-GS	FG	3FG	FT	0-D	Reb	Α	TO	Blk	Stl	PF	Min	Pts
Syracuse	1-1	3-10	0-5	1-2	1-9	10	2	2	0	2	2	33	7
JMU	2-2	5-8	2-3	2-2	3-7	10	2	1	0	1	0	29	14
Columbia	3-3	4-7	0-1	1-3	4-5	9	0	0	0	1	0	21	9
Vermont	4-4	4-7	2-5	4-5	1-5	6	4	4	1	0	3	38	14
UMass	5-5	7-11	0-2	2-3	2-5	7	0	1	0	3	2	38	16
Arizona State	6-6	1-7	0-1	0-0	1-7	8	2	3	1	1	2	38	2
Maine	DNP												
Purdue	DNP												
North Carolina	DNP												
Stony Brook	7-6	0-1	0-1	0-2	1-0	1	0	0	0	0	0	7	0
South Carolina	8-6	2-4	1-1	3-5	2-3	5	2	3	2	2	3	29	8
Navy	9-7	7-11	0-3	1-1	0-4	4	2	2	1	3	2	36	15
Virginia Tech	10-8	8-12	2-4	0-0	1-9	10	0	0	1	2	2	32	18
Boston College	11-9	5-12	0-3	6-7	0-8	8	2	2	0	2	1	39	16
Syracuse	12-10	3-11	1-5	0-0	2-9	11	1	1	0	4	3	39	7
Florida State	13-11	4-10	0-4	1-2	0-2	2	1	1	0	1	3	36	9
Georgia Tech	14-12	5-10	0-2	0-4	3-3	6	6	2	0	2	1	39	10
NC State	15-13	3-11	0-1	2-2	3-5	8	0	1	0	1	2	27	8
Wake Forest	16-14	2-16	0-4	3-9	4-4	8	1	2	0	3	0	42	7
Florida State	17-15	4-9	0-0	5-7	0-9	9	1	3	1	0	1	37	13
Clemson	18-16	6-13	4-6	3-4	2-6	8	2	0	0	1	1	36	19
Louisville	19-17	3-7	0-1	1-2	2-2	4	2	1	0	1	3	36	7
Notre Dame	20-18	1-7	0-3	1-2	2-10	12	2	3	0	0	2	35	3
North Carolina	21-19	1-5	0-1	0-0	0-3	3	0	2	0	0	0	24	2
Boston College	22-20	6-7	0-0	5-8	2-4	6	3	2	4	0	3	37	17
Pitt	23-21	4-6	0-1	2-4	1-6	7	4	3	1	0	2	36	10

CAREER HIGHS

Points 26 at Georgia (1/26/17) *
FGs 8, 2x - last vs. Virginia Tech (1/4/20)
3FGs 4 vs. Clemson (2/5/20)

FTs 10 vs. Mississippi State (1/28/17) *
Rebounds 12 vs. Notre Dame (2/11/20)

Assists 7 vs. LSU (2/8/17) *

Turnovers 5, 7x - last vs. Richmond (3/14/17) *
Blocks 2, 14x - last vs. South Carolina (12/22/19)
Steals 4, 3x - last vs. Syracuse (1/11/20)
Minutes 42 at Wake Forest (1/26/20)

* - at Alabama

SEASON HIGHS

19 vs. Clemson (2/5/20) 8 vs. Virgunia Tech (1/4/20) FGs 3FGs 4 vs. Clemson (2/5/20) FTs 6 at Boston College (1/7/20) Rebounds 11, 2x - last vs. Syracuse (1/11/20) Assists 6 at Georgia Tech (1/18/20) Turnovers 4 vs. Vermont (11/19/19) 4 vs. Boston College (2/19/20) **Blocks** Steals 4, 3x - last vs. Syracuse (1/11/20) Minutes 42 at Wake Forest (1/26/20)

CAREE	R STAT	ISTICS														
<u>Year</u>	G-GS	Min-Avg.	FG-FGA	Pct.	3FG-3FGA	Pct.	FT-FTA	Pct.	Off-Def.	Reb-Avg.	PF-DQ	Ast	TO	Blk	Stl	Pts-Avg
2016-17	34-30	1012-29.8	139-321	.433	32-97	.330	97-153	.634	54-139	193-5.7	86-0	86	106	21	21	407-12.0
2017-18	26-17	656-25.2	65-159	.409	16-64	.250	36-54	.667	37-101	138-5.3	51-0	48	46	11	27	182-7.0
2018-19	38-6	753-19.8	74-171	.433	18-59	.305	49-67	.731	50-150	200-5.3	66-0	38	28	21	36	215-5.7
2019-20	23-21	766-33.3	88-202	.436	12-57	.211	43-74	.581	39-126	165-7.2	38-0	39	39	12	30	231-10.0
TOTAL	121-74	3187-26.3	366-853	.429	78-277	.282	225-345	.652	180-516	696-5.8	241-0	211	219	65	114	1035-8.6
CAREE	R ACC S	STATISTICS	5													
<u>Year</u>	G-GS	Min-Avg.	FG-FGA	Pct.	3FG-3FGA	Pct.	FT-FTA	Pct.	Off-Def.	Reb-Avg.	PF-DQ	Ast	TO	Blk	Stl	Pts-Avg
2018-19	18-1	385-21.4	38-96	.396	10-34	.294	27-36	.750	23-77	100-5.6	28-0	22	15	15	15	113-6.3

.566

.640

23-89

46-166

112-7.5

212-6.4

26-0

54-0

27

49

25

40

19

34

22

153-10.2

266-8.1



4 JUSTIN MCKOY

Forward • 6-8 • 221 **Freshman** Cary, N.C. • Panther Creek

2019-20 HIGHLIGHTS

- Made colliegate debut at Syracuse (11/6/19)
- Scored first collegiate basket and finished with four points vs. JMU (11/10/19)
- Went 3-for-3 from the field for career-high six points at Purdue (12/4/19)
- Played a career-high 17 minutes and finished with four points and a career-high five rebounds against North Carolina (12/8/19)

39-6.5

Opponent	GP-GS	FG	3FG	FT	0-D	Reb	Α	TO	Blk	Stl	PF	Min	Pts
Syracuse	1-0	0-0	0-0	0-0	0-0	0	0	1	0	0	0	3	0
JMU	2-0	2-4	0-0	0-0	0-2	2	0	1	0	0	2	12	4
Columbia	3-0	0-2	0-0	0-0	0-0	0	0	1	0	0	0	12	0
Vermont	4-0	0-0	0-0	0-0	0-1	1	0	0	1	0	0	4	0
UMass	5-0	0-2	0-0	0-0	0-0	0	0	0	0	0	0	3	0
Arizona State	6-0	0-0	0-0	0-0	0-1	1	0	0	0	0	0	4	0
Maine	7-0	0-1	0-0	0-0	0-3	3	0	0	0	0	2	15	0
Purdue	8-0	3-3	0-0	0-0	1-0	1	0	0	0	0	1	12	6
North Carolina	9-0	0-0	0-0	4-6	3-2	5	0	0	0	1	3	17	4
Stony Brook	DNP												
South Carolina	DNP												
Navy	DNP												
Virginia Tech	10-0	0-1	0-0	0-0	0-0	0	0	0	0	0	0	2	0
Boston College	12-0	0-0	0-0	0-0	1-0	1	1	0	0	0	2	11	0
Syracuse	13-0	0-0	0-0	0-0	0-1	1	0	0	0	0	1	2	0
Florida State	DNP												
Georgia Tech	DNP												
NC State	DNP												
Wake Forest	14-0	0-0	0-0	0-0	0-0	0	0	0	0	0	0	4	0
Florida State	DNP												
Clemson	DNP												
Louisville	DNP												
Notre Dame	DNP												
North Carolina	DNP												
	DNP												
Boston College													

CAREER/SEASON HIGHS

6 at Purdue (12/4/19) FGs 3 at Purdue (12/4/19) 3FGs

4 vs. North Carolina (12/8/19) FTs Rebounds 5 vs. North Carolina (12/8/19)

Assists

1, 2x - last vs. JMU (11/10/19) Turnovers 1 vs. Vermont (11/19/19) Blocks 1 vs. North Carolina(12/8/19) Steals Minutes 17 vs. North Carolina (12/8/19)

4-0.7

CAREE	R STAT	ISTICS														
Year	G-GS	Min-Avg.	FG-FGA	Pct.	3FG-3FGA	Pct.	FT-FTA	Pct.	Off-Def.	Reb-Avg.	PF-DQ	Ast	TO	Blk	Stl	Pts-Avg
2019-20	14-0	103-7.4	5-13	.385	0-0	.000	4-6	.667	5-10	15-1.1	11-0	1	3	1	1	14-1.0
TOTAL	14-0	103-7.4	5-13	.385	0-0	.000	4-6	.667	5-10	15-1.1	11-0	1	3	1	1	14-1.0
CAREE	R ACC :	STATISTICS	5													
Year	G-GS	Min-Avg.	FG-FGA	Pct.	3FG-3FGA	Pct.	FT-FTA	Pct.	Off-Def.	Reb-Avg.	PF-DQ	Ast	TO	Blk	Stl	Pts-Avg
2019-20	6-0	39-6.5	0-1	.000	0-0	.000	4-6	.667	4-3	7-1.2	6-0	1	1	0	1	4-0.7

.667

4-3

7-1.2

6-0

.000

.000



13 CASEY MORSELL

Guard • 6-3 • 195 Freshman Fort Washington, Md. • St. John's College

2019-20 HIGHLIGHTS

- Made collegiate debut at Syracuse (11/6/19)
- First true freshman to start season-opener at UVA since Taylor Barnette, Justin Anderson and Mike Tobey at George Mason (Nov. 9, 2012)
- Played a career-high 28 minutes against Vermont (11/19/19)
- Had career-high six rebounds and three assists against UMass (11/23/19)
- Named to Air Force Reserve All-Tournament Team after scoring career-high 19 points in title game against Arizona State (11/24/19)
- Scored 10 points vs. Navy (12/29/19)
- Had nine points against NC State (1/20/20)
- Scored 10 points, going 2-for-2 from 3-point range, with three steals at North Carolina (2/15/20)

2019-2	U U	AI		-B	Y -(JΑ	IV						
Opponent	GP-GS	FG	3FG	FT	0-D	Reb	Α	T0	Blk	Stl	PF	Min	Pts
Syracuse	1-1	1-6	1-6	0-0	1-1	2	1	2	1	0	2	26	3
JMU	2-2	0-9	0-5	0-0	0-3	3	1	2	1	0	3	26	0
Columbia	3-2	1-6	0-3	0-2	0-3	3	1	1	0	1	1	24	2
Vermont	4-2	1-6	0-3	0-0	0-1	1	1	0	0	0	1	28	2
UMass	5-3	2-9	1-4	0-0	2-4	6	3	2	0	1	0	38	5
Arizona State	6-4	7-12	1-5	4-4	1-1	2	1	2	0	2	3	38	19
Maine	7-5	1-8	0-4	2-2	0-2	2	0	2	0	1	2	35	4
Purdue	8-6	3-8	1-6	0-0	0-4	4	2	3	0	0	3	36	7
North Carolina	9-7	2-9	1-5	0-0	0-2	2	1	1	0	1	2	24	5
Stony Brook	10-8	1-7	0-3	0-0	0-0	0	1	0	0	2	1	20	2
Souh Carolina	11-9	2-6	1-4	1-1	0-1	1	2	2	0	0	3	18	6
Navy	12-9	3-9	2-6	2-2	0-0	0	0	0	0	0	3	24	10
Virginia Tech	13-10	2-7	1-4	0-0	0-1	1	0	1	0	1	3	32	5
Boston College	14-11	0-4	0-1	0-0	1-0	1	0	0	0	1	1	12	0
Syracuse	15-11	0-3	0-1	0-0	0-1	1	1	0	0	0	2	9	0
Florida State	16-12	2-6	0-2	0-0	1-0	1	0	1	0	1	1	19	4
Georgia Tech	17-12	0-0	0-0	0-0	0-1	1	0	0	0	0	1	4	0
NC State	18-12	4-9	1-3	0-0	0-5	5	1	1	1	1	2	32	9
Wake Forest	19-12	1-7	0-5	0-0	1-1	2	1	1	0	1	4	27	2
Florida State	20-13	1-2	0-0	1-1	0-1	1	0	1	0	0	2	21	3
Clemson	21-13	0-2	0-1	0-0	0-1	1	0	0	1	0	0	11	0
Louisville	22-13	0-0	0-0	0-0	0-1	1	0	0	0	0	2	6	0
Notre Dame	23-13	2-5	1-3	0-0	0-1	1	0	1	0	0	0	19	5
North Carolina	24-13	4-6	2-2	0-0	0-3	3	1	0	0	3	2	20	10
Boston College	25-13	0-1	0-0	0-0	0-0	0	2	0	0	1	0	15	0
Pitt	26-13	2-5	1-3	2-2	0-2	2	1	0	0	0	1	25	7

CAREER/SEASON HIGHS

19 vs. Arizona St. (11/24/19) FGs 7 vs. Arizona St. (11/24/19) 3FGs 2 at North Carolina (2/15/20) FTs 4 vs. Arizona St. (11/24/19) Rebounds 6 vs. UMass (11/23/19) Assists 3 vs. UMass (11/23/19) Turnovers 3 at Purdue (12/4/19) Blocks 1, 3x - last vs. NC State (1/20/20) 3 at North Carolina (2/15/20) Steals Minutes 38, 2x - last vs. Arizona St. (11/24/19)

CAREE	R STAT	ISTICS														
<u>Year</u>	G-GS	Min-Avg.	FG-FGA	Pct.	3FG-3FGA	Pct.	FT-FTA	Pct.	Off-Def.	Reb-Avg.	PF-DQ	Ast	TO	Blk	Stl	Pts-Avg
2019-20	26-13	590-22.7	42-152	.276	14-79	.177	12-14	.857	7-40	47-1.8	45-0	21	23	4	17	110-4.2
TOTAL	26-13	590-22.7	42-152	.276	14-79	.177	12-14	.857	7-40	47-1.8	45-0	21	23	4	17	110-4.2
CAREE	R ACC S	STATISTICS	5													
Year	G-GS	Min-Avg.	FG-FGA	Pct.	3FG-3FGA	Pct.	FT-FTA	Pct.	Off-Def.	Reb-Avg.	PF-DQ	Ast	TO	Blk	Stl	Pts-Avg
2019-20	16-6	302-18.9	21-72	.292	8-36	.222	3-3	1.000	4-21	25-1.6	25-0	9	9	3	10	53-3.3
TOTAL	16-6	302-18.9	21-72	.292	8-36	.222	3-3	1.000	4-21	25-1.6	25-0	9	9	3	10	53-3.3



22 FRANCISCO CAFFARO

Center • 7-0 • 244
Redshirt Freshman
El Trebo, Santa Fe, Argentina • NBA Global Academy

2019-20 HIGHLIGHTS

- · Missed first part of season due to injury
- Scored three points in collegiate debut vs. Columbia (11/16/19)
- Had career-high two rebounds at Purdue (12/4/19)
- Scored a career-high 10 points with a career-high seven rebounds and one block in a career-high 21 minutes vs. North Carolina (12/8/19)
- Recorded first career start vs. Stony Brook (12/18/19)
- Scored six points in 10 minutes against NC State (1/20/20)

2019-20 GAME-BY-GAME GP-GS FG 3FG FT O-D Reb A TO Blk Stl PF Min Pts **Opponent** Syracuse JMU DNP Columbia 1-1 0-0 1-2 0-0 0 0 2 Vermont **UMass** 2-0 0-0 0-0 0-0 0-0 0 Arizona State 3-0 0-0 0-0 0-0 0-0 0 0 2 Maine 0-0 0-0 0-0 1-1 Purdue 5-0 4-5 0-0 2-5 2-5 7 0 0 1 0 1 North Carolina Stony Brook 6-1 0-2 0-0 0-0 3-0 3 0 1 0 0 0 14 0 South Carolina 0-0 0-0 0-0 1-0 1 0 0 0 0 Navy Virginia Tech 8-2 0-0 0-0 0-0 0-0 0 0 0 0 1 **Boston College** Syracuse 0-1 0-0 0-0 0-0 0 0 0 Florida State Georgia Tech 10-2 2-2 0-0 2-3 0-0 0 0 0 0 NC State 11-2 1-1 0-0 1-1 2-2 4 0 2 1 0 4 Wake Forest Florida State 12-2 0-1 0-0 0-0 0-2 2 0 0 0 0 0 Clemson 13-2 0-0 0-0 2-2 1-1 2 0 0 0 Louisville Notre Dame 14-2 0-0 0-0 0-0 0-0 0 0 1 1 0 1 North Carolina 15-2 1-1 0-0 2-2 1-0 1 0 0 1 0 1 16-2 0-0 0-0 0-0 0-0 0 0 17-2 0-3 0-0 0-0 0-2 2 0 0 0 1

CAREER/SEASON HIGHS

10 vs. North Carolina (12/8/19) **Points** FGs 4 vs. North Carolina (12/8/19) 3FGs FTs 2, 3x - last at North Carolina (2/15/20) Rebounds 7 vs. North Carolina (12/8/19) **Assists** Turnovers 2, 2x - last vs. Maine (11/27/19) **Blocks** 1, 3x - last at North Carolina (2/15/20) Steals 1, 2x - last vs. Maine (11/27/19) Minutes 21 vs. North Carolina (12/8/19)

CAREE	R STAT	ISTICS														
Year	G-GS	Min-Avg.	FG-FGA	Pct.	3FG-3FGA	Pct.	FT-FTA	Pct.	Off-Def.	Reb-Avg.	PF-DQ	Ast	TO	Blk	Stl	Pts-Avg
2019-20	17-2	142-8.4	9-17	.529	0-0	.000	10-15	.667	10-14	24-1.4	19-0	0	8	5	2	28-1.6
TOTAL	17-2	142-8.4	9-17	.529	0-0	.000	10-15	.667	10-14	24-1.4	19-0	0	8	5	2	28-1.6
CAREE	R ACC S	STATISTICS	;													
Year																
ieai	G-GS	Min-Avg.	FG-FGA	Pct.	3FG-3FGA	Pct.	FT-FTA	Pct.	Off-Def.	Reb-Avg.	PF-DQ	Ast	TO	Blk	Stl	Pts-Avg_
2019-20	G-GS 11-0	Min-Avg. 95-8.6	FG-FGA 8-14	Pct. .571	3FG-3FGA 0-0	.000	FT-FTA 9-13	.692	Off-Def. 6-12	Reb-Avg. 18-1.6	PF-DQ 12-0	Ast 0	TO	Blk 4	Stl 0	Pts-Avg 25-2.3



23 KODY STATTMANN

Guard • 6-7 • 200 Sophomore Bentley Park, Queensland, Australia • St. Augustine's College

2019-20 HIGHLIGHTS

- Scored five points in 21 minutes at Syracuse (11/6/19)
- Finished with eight points and made first career start against JMU (11/10/19)
- Blocked career-high three shots against Columbia (11/16/19)
- Missed four games due to illness
- Returned to action at Purdue (12/4/19)
- Made a career-high three field goals with one threepointer against North Carolina (12/8/19)
- Played career-high 34 minutes and matched career-highs in field goals, three-point field goals, and rebounds vs. Stony Brook (12/18/19)
- Scored a career-high 10 points and grabbed a career-high eight rebounds and matched career highs in field goals, three-point field goals, and assists against Virginia Tech (1/4/20)
- Scored career-high 11 points with seven rebounds at Boston College (1/7/20)
- Had career-high four assists vs. Syracuse (1/11/20)
- Returned after missing two games with a concussion, scoring five points vs. Clemson (2/5/20)
- Made career-high two 3-pointers vs. Boston College (2/19/20)

2019-2	0 G	Αľ	ΜE	-B	Y-(GΑ	N	1E					
Opponent	GP-GS	FG	3FG	FT	0-D	Reb	Α	T0	Blk	Stl	PF	Min	Pts
Syracuse	1-0	2-4	1-3	0-0	1-2	3	2	1	1	0	0	21	5
JMU	2-1	2-9	0-6	4-4	1-1	2	0	2	1	2	2	31	8
Columbia	3-2	1-6	0-2	1-1	0-2	2	1	1	3	0	1	29	3
Vermont	DNP												
UMass	DNP												
Arizona State	DNP												
Maine	DNP												
Purdue	4-2	1-5	0-3	0-0	1-1	2	0	2	1	0	2	24	2
North Carolina	5-3	3-9	1-4	0-0	0-2	2	0	0	1	0	2	27	7
Stony Brook	6-4	3-9	1-4	0-0	0-4	4	2	1	0	1	2	34	7
South Carolina	7-5	2-3	2-3	0-0	1-3	4	2	0	0	1	3	22	6
Navy	8-6	0-0	0-0	0-2	0-1	1	0	0	0	0	0	16	0
Virginia Tech	9-7	4-10	1-4	1-2	3-5	8	2	1	0	1	2	33	10
Boston College	10-8	5-9	1-4	0-0	0-7	7	2	1	0	0	2	39	11
Syracuse	11-9	0-4	0-4	0-0	0-4	4	4	4	0	0	0	24	0
Florida State	12-10	0-2	0-1	0-0	0-1	1	0	2	0	0	0	17	0
Georgia Tech	13-10	1-4	1-3	0-0	0-0	0	0	0	0	0	1	19	3
NC State	14-10	1-4	0-0	0-0	2-2	4	0	0	0	0	0	20	2
Wake Forest	DNP												
Florida State	DNP												
Clemson	15-10	2-4	1-1	0-0	0-4	4	0	1	0	0	1	23	5
Louisville	16-10	0-0	0-0	0-0	0-0	0	0	1	1	0	2	2	0
Notre Dame	17-10	0-1	0-0	0-0	0-0	0	0	0	1	0	0	10	0
North Carolina	18-10	1-3	1-2	0-0	1-3	4	1	0	0	3	1	18	3
Boston College	19-10	2-4	2-3	0-0	0-0	0	1	0	0	0	1	21	6
Pitt	20-10	0-1	0-1	0-0	0-1	1	0	0	1	0	0	15	0

CAREER HIGHS

Points 11 at Boston College (1/7/20) 5 at Boston College (1/7/20) FGs 3FGs 2 vs. Boston College (2/19/20) FTs 4, 3x - last vs. JMU (11/10/19) Rebounds 8 vs. Virginia Tech (1/4/20) Assists 4 vs. Syracuse (1/11/20) Turnovers 2, 3x - last at Purdue (12/4/19) 3 vs. Columbia (11/16/19) Blocks Steals 3 at North Carolina (2/15/20) Minutes 39 at Boston College (1/7/20)

SEASON HIGHS

11 at Boston College (1/7/20) **Points** FGs 5 at Boston College (1/7/20) 3FGs 2 vs. Boston College (2/19/20) FTs 4 vs. JMU (11/10/19) Rebounds 8 vs. Virginia Tech (1/4/20) 4 vs. Syracuse (1/11/20) Assists Turnovers 2, 2x - last at Purdue (12/4/19) **Blocks** 3 vs. Columbia (11/16/19) Steals 3 at North Carolina (2/15/20) Minutes 39 at Boston College (1/7/20)

CAREE	R STAT	ISTICS														
Year	G-GS	Min-Avg.	FG-FGA	Pct.	3FG-3FGA	Pct.	FT-FTA	Pct.	Off-Def.	Reb-Avg.	PF-DQ	Ast	TO	Blk	Stl	Pts-Avg
2018-19	18-0	73-4.1	9-21	.429	4-15	.267	8-9	.889	2-9	11-0.6	8-0	2	5	0	1	30-1.7
2019-20	20-10	444-22.2	30-91	.330	12-48	.250	6-9	.667	10-43	53-2.7	22-0	15	19	10	8	78-3.9
TOTAL	38-10	517-13.6	39-112	.348	16-63	.254	14-18	.778	12-52	64-1.7	30-0	17	24	10	9	108-2.8
			_													
CAREE	R ACC	STATISTIC	5													
Year	G-GS	Min-Avg.	FG-FGA	Pct.	3FG-3FGA	Pct.	FT-FTA	Pct.	Off-Def.	Reb-Avg.	PF-DQ	Ast	TO	Blk	Stl	Pts-Avg
2018-19	9-0	28-3.1	2-5	.400	2-4	.500	0-1	.000	0-5	5-0.6	4-0	0	3	0	0	6-0.7
2019-20	14-5	289-20.6	21-59	.356	9-30	.300	1-2	.500	7-31	38-2.7	12-0	12	11	5	4	52-3.7
TOTAL	23-5	317-13.8	23-64	.359	11-34	.324	1-3	.333	7-36	43-1.9	16-0	12	14	5	4	58-2.5



25 MAMADI DIAKITE

Forward • 6-9 • 224 **Redshirt Senior** Conakry, Guinea, Africa • Blue Ridge School (Va.)

2010 20 CAME DV CAME

2019-20 HIGHLIGHTS

- Karl Malone Award Watch List
- Naismith Trophy Player of the Year watch list
- NABC Division I Player of the Year preseason watch list
- Wooden Award Preseason Top 50 List
- Oscar Robertson Award watch list
- Preseason All-ACC

2018-19 18-11

2019-20 16-16

- ACC Player of the Week (2/7/20)
- Scored team-high 12 points and had six rebounds and two blocks at Syracuse (11/6/19)
- Had 19 points and 13 rebounds for first career doubledouble against JMU (11/10/19)
- Made career-high three three-pointers and matched his career high with 19 points against Vermont (11/19/19)
- Air Force Reserve All-Tournament Team
- Scored 15 points against Arizona State in Air Force Reserve title game
- Recorded a career-high in points (21) and free throws (9) vs. South Carolina (12/22/19)
- Went 7-of-10 from the floor for 16 points at Wake Forest (1/26/20)
- · Matched a career-high with three three-point field goals and scored 19 points with nine rebounds against Florida State (1/28/20)
- Scored 20 points and went 6-for-8 from the free throw line vs. Notre Dame (2/11/20)
- Had a double-double with 10 points and 10 rebounds at Pitt (2/22/20)

405-22.5

532-33.2

TOTAL 70-27 1410-20.1 180-349 .516

58-111

73-150

.523

2-6

7-24

9-34

.333

.292

2019-2	0 G	Αľ	ИE	-B	Y-(<u>ga</u>	N	1E					
Opponent	GP-GS	FG	3FG	FT	0-D	Reb	Α	T0	Blk	Stl	PF	Min	Pts
Syracuse	1-1 6	5-10	0-0	0-0	4-2	6	1	2	2	1	1	34	12
JMU	2-2 8	3-16	1-3	2-4	3-10	13	0	0	2	1	1	29	19
Columbia	3-3 4	4-10	1-3	4-6	3-5	8	0	2	0	1	1	20	13
Vermont	4-4 8	3-15	3-3	0-0	0-6	6	0	1	1	1	1	35	19
UMass	5-5	2-5	0-1	0-1	2-6	8	0	1	0	1	2	21	4
Arizona State	6-6	5-13	2-4	3-3	2-1	3	1	1	2	1	2	36	15
Maine	7-7 6	5-13	1-2	2-2	0-7	7	0	3	1	2	1	33	15
Purdue	8-8	4-10	1-5	1-4	0-5	5	0	4	1	1	1	36	10
North Carolina	9-9	3-7	1-1	5-5	2-1	3	1	6	1	1	5	28	12
Stony Brook	10-10	4-9	0-0	5-6	1-5	6	1	0	2	0	0	37	13
South Carolina	11-11 6	5-13	0-3	9-11	1-4	5	0	3	2	2	2	38	21
Navy	12-12	4-8	1-1	4-5	2-6	8	1	3	1	1	2	28	13
Virginia Tech	13-13	3-9	0-2	0-0	1-9	10	3	0	0	0	0	34	6
Boston College	14-14	3-6	0-1	3-5	4-3	7	1	3	2	0	3	24	9
Syracuse	15-15 5	5-13	1-3	2-2	2-6	8	0	2	1	0	4	37	13
Florida State	16-16	6-8	0-1	4-6	2-4	6	1	3	2	2	5	32	16
Georgia Tech	17-17 6	5-14	0-1	5-6	2-4	6	0	5	2	0	3	32	17
NC State	18-18	2-5	1-2	3-4	0-7	7	0	2	3	1	2	31	8
Wake Forest	19-19 7	7-10	0-1	2-4	5-2	7	1	1	0	0	1	37	16
Florida State	20-20 6	5-10	3-3	4-4	2-7	9	1	2	1	0	3	37	19
Clemson	21-21	4-10	1-3	4-6	1-7	8	1	2	2	1	1	35	13
Louisville	22-22	3-11	0-3	4-6	0-2	2	0	0	1	0	1	40	10
Notre Dame	23-23 7	7-15	0-1	6-8	0-5	5	0	2	1	1	2	41	20
North Carolina	24-24 6	5-10	0-2	3-3	1-3	4	1	2	1	1	3	32	15
Boston College	25-25	2-4	0-0	6-8	0-7	7	0	3	2	2	2	29	10
Pitt	26-26	4-8	0-0	2-2	3-7	10	2	2	0	0	2	28	10

CAREER HIGHS

Points 21 vs. South Carolina (12/22/19) FGs 9 at Boston College (1/9/19) 3FGs 3, 2x - last vs. Florida State (1/28/20) FTs 9 vs. South Carolina (12/22/19) 13 vs. JMU (11/10/19) Rebounds 3 vs. Virginia Tech (1/4/20) Assists Turnovers 6 vs. North Carolina (12/8/19) Blocks 5 vs. Auburn (4/6/19) Steals 3 vs. Marshall (12/31/18) Minutes 42 vs. Purdue (3/30/19)

SEASON HIGHS

FGs

FTs

Points 21 vs. South Carolina (12/22/19) 8, 2x - last vs. Vermont (11/19/19) 3FGs 3, 2x - last vs. Florida State (1/28/20) 9 vs. South Carolina (12/22/19) Rebounds 13 vs. JMU (11/10/19) Assists 3 vs. Virginia Tech (1/4/20) 6 vs. North Carolina (12/8/19) Turnovers Blocks 3 vs. NC State (1/20/20)

Steals 2, 3x - last at Florida State (1/15/20) Minutes 41 vs. Notre Dame (2/11/20)

CAREE	R STAT	ISTICS														
Year	G-GS	Min-Avg.	FG-FGA	Pct.	3FG-3FGA	Pct.	FT-FTA	Pct.	Off-Def.	Reb-Avg.	PF-DQ	Ast	TO	Blk	Stl	Pts-Avg
2016-17	32-1	449-14.0	50-92	.543	3-11	.273	18-33	.545	28-54	82-2.6	75-2	6	13	39	8	121-3.8
2017-18	34-0	532-15.6	75-130	.577	0-0	.000	32-41	.780	31-70	101-3.0	74-1	5	26	16	15	182-5.4
2018-19	38-22	829-21.8	121-220	.550	5-17	.294	35-50	.700	56-112	168-4.4	81-0	12	34	63	17	282-7.4
2019-20	26-26	845-32.5	124-262	.473	17-49	.347	83-111	.748	43-131	174-6.7	51-2	16	55	32	21	348-13.4
TOTAL	130-49	2655-20.4	370-704	.526	25-77	.325	168-235	.715	158-367	525-4.0	281-5	39	128	150	61	933-7.2
CAREE	R ACC S	STATISTICS	5													
Year	G-GS	Min-Avg.	FG-FGA	Pct.	3FG-3FGA	Pct.	FT-FTA	Pct.	Off-Def.	Reb-Avg.	PF-DQ	Ast	TO	Blk	Stl	Pts-Avg
2016-17	18-0	242-13.4	19-34	.559	0-4	.000	12-21	.571	12-27	39-2.2	42-1	5	8	18	5	50-2.8
2017-18	18-0	231-12.8	30-54	.556	0-0	.000	17-21	.810	7-32	39-2.2	34-0	4	13	8	8	77-4.3

.692

.768

31-51

29-76

79-186

82-4.6

105-6.6

265-3.8

39-0

38-2

153-3

17

37

75

27

37

21

6

10

29

136-7.6

206-12.9

469-6.7

18-26

52-69

.265 100-137 .730



30 JAY HUFF

Forward • 7-1 • 243
Redshirt Junior
Durham, N.C. • Voyager Academy

2019-20 HIGHLIGHTS

- Recorded first career double-double wth 11 points and career-high 12 rebounds at Syracuse (11/6/19)
- Scored 11 points with seven rebounds, two blocks and two steals vs. JMU (11/10/19)
- Had 13 points, six rebounds and matched career-high with five blocks against Columbia (11/16/19)
- Recorded first career start and played career-high 32 minutes against Vermont (11/19/19)
- Scored 10 points with eight rebounds against UMass (11/23/19)
- Led team with 11 points with season-high two 3-pointers at Purdue (12/4/19)
- Matched season-high with 13 points and one three-pointer against Maine (11/27/19)
- Recorded four blocks vs. Navy (12/29/19)
- Matched career-high with 16 points and added 10 rebounds for second career double-double vs. Syracuse (1/11/20)
- Scored career-high 17 points with career-best six blocks at Georgia Tech (1/18/20)
- Had a double-double with 10 points and 10 rebounds and four blocks vs. Clemson (2/5/20)
- Scored 14 points on a career-high three 3-pointers, had three blocks and eight rebounds vs. Boston College (2/19/20)

2018-19

2019-20

TOTAL

18-0

16-11

38-11

199-11.1

393-24.6

606-15.9

39-61

45-84

85-147

.639

.536

.578

2019-20 GAME-BY-GAME GP-GS FG 3FG FT O-D Reb A TO Blk Stl PF Min Pts 1-0 5-6 0-0 1-2 2-10 12 1 2 0 0 1 29 11 Syracuse JMU 2-0 5-6 0-0 1-4 3-4 7 2 1 2 2 1 27 11 Columbia 3-0 6-10 1-1 0-0 4-2 4-1 4-7 0-2 1-3 3-4 7 1 1 0 1 1 Vermont UMass 5-1 5-8 0-2 0-0 3-5 8 0 1 1 0 2 26 10 Arizona State 2-2 1-1 0-0 2-5 7 0 2 Maine 5-8 1-4 2-3 2-3 0 1 Purdue 8-2 3-8 2-6 3-4 1-3 4 1 1 1 0 4 24 North Carolina 9-3 0-4 0-1 0-0 2-3 5 0 0 0 0 2 Stony Brook 10-3 5-10 0-1 2-2 3-4 11-4 3-3 0-0 0-1 1-4 5 1 1 0 0 0 21 South Carolina 12-4 4-6 1-1 0-0 1-3 4 1 0 4 0 3 23 Navy Virginia Tech 13-4 1-2 0-1 0-0 1-2 **Boston College** 14-4 2-6 0-1 1-2 1-1 2 0 0 Syracuse 15-5 7-12 0-0 2-7 8-2 10 0 4 2 0 4 41 Florida State 16-5 2-2 0-0 0-0 0-7 7 0 1 0 0 0 Georgia Tech 17-6 7-10 1-1 2-2 5-3 2 1 NC State 18-7 3-6 1-4 1-2 2-2 4 0 1 **Wake Forest** 19-8 1-1 1-1 0-0 2-2 4 0 2 1 0 5 13 Florida State 20-8 1-2 0-1 1-2 1-5 2 0 21-9 4-8 0-2 2-4 2-8 10 0 0 4 0 3 35 Clemson Louisville 22-10 2-5 0-2 0-0 0-5 5 4 0 3 0 4 30 4 Notre Dame 23-11 3-5 2-3 0-1 1-8 9 0 1 North Carolina 24-12 1-4 0-0 0-0 2-2 4 2 1 Boston College 25-13 5-7 3-5 1-2 2-6 8 1 0 3 0 2 28 14

26-14 1-4 1-3 2-2 0-5 5 1 2 3 0 3 17

CAREER HIGHS

 Points
 17 at Georgia Tech (1/18/20)

 FGs
 7, 3x - last at Georgia Tech (1/18/20)

 3FGs
 3, 2x - last vs. Boston College (2/19/20)

 FTs
 6 vs. Marshall (12/31/18)

 Rebounds
 12 at Syracuse (11/6/19)

 Assists
 4 at Louisville (2/8/20)

 Turnovers
 4 vs. Syracuse (1/11/20)

 Blocks
 6 at Georgia Tech (1/18/20)

 Steals
 3 vs. Pittsburgh (3/2/19)

 Minutes
 41 vs. Syracuse (1/11/20)

SEASON HIGHS

5

15

21

31-0

49-2

83-2

11

17

28

16

30

49

6

2

97-5.4

112-7.0

213-5.6

17 at Georgia Tech (1/18/20) **Points** 7, 2x - last at Georgia Tech (1/18/20) FGs 3 vs. Boston College (2/19/20) 3FGs 3 at Purdue (12/4/19) FTs Rebounds 12 at Syracuse (11/6/19) 4 at Louisville (2/8/20) Assists Turnovers 4 vs. Svracuse (1/11/20) **Blocks** 6 at Georgia Tech (1/18/20) Steals 2, 2x - last vs. Columbia (11/16/19) Minutes 41 vs. Syracuse (1/11/20)

CAREE	R STAT	ISTICS														
Year	G-GS	Min-Avg.	FG-FGA	Pct.	3FG-3FGA	Pct.	FT-FTA	Pct.	Off-Def.	Reb-Avg.	PF-DQ	Ast	TO	Blk	Stl	Pts-Avg
2017-18	12-0	106-8.8	17-25	.680	2-7	.286	5-8	.625	6-17	23-1.92	14-1	4	4	14	1	41-3.4
2018-19	34-0	318-9.4	58-96	.604	14-31	.452	20-30	.667	19-54	73-2.1	50-0	8	17	25	8	150-4.4
2019-20	26-14	637-24.5	87-152	.572	15-43	.349	22-43	.512	54-107	161-6.2	64-2	23	28	47	8	211-8.1
TOTAL	72-14	1061-14.7	162-273	.593	31-81	.383	47-81	.580	79-178	257-3.6	128-3	35	49	86	17	402-5.6
CAREE	R ACC	STATISTICS	S													
Year	G-GS	Min-Avg.	FG-FGA	Pct.	3FG-3FGA	Pct.	FT-FTA	Pct.	Off-Def.	Reb-Avg.	PF-DQ	Ast	TO	Blk	Stl	Pts-Avg
2017-18	4-0	13-3.3	1-2	.500	0-0	.000	2-3	.667	1-1	2-0.5	3-0	1	0	3	0	4-1.0

.667

.500

.568

9-37

31-71

41-109

46-2.6

102-6.4

150-3.9

9-17

9-25

18-42

.529

.360

.429

10-15

13-26

25-44



53 TOMAS WOLDETENSAE

Guard • 6-5 • 196
Junior
Bologna, Italy • Indian Hills Community College

2019-20 HIGHLIGHTS

- Made UVA debut at Syracuse (11/6/19)
- Scored first career points at UVA, finishing with five, and had six rebounds against Columbia (11/16/19)
- Co-led the team with six rebounds and recorded his first assist against Vermont (11/19/19)
- Scored career-high nine points against UMass (11/23/19)
- Scored career-high 11 points with three three-pointers against North Carolina (12/8/19)
- Scored eight points and shot 2-3 from three against Stony Brook (12/18/19)
- Had nine points, going 3-for-4 beyond the arc, and had season-high three assists at Florida State (1/15/20)
- Scored nine points after hitting 3 3-pointers and had careerhigh three steals at Georgia Tech (1/18/20)
- Hit seven 3-pointers en route to a career-high 21 points to lead team at Wake Forest (1/26/20)
- Scored eight points and shot 2-4 from three against Florida State (1/28/20)
- Went 10-for-13 from the field with seven 3-pointers for a career-high 27 points at Louisville (2/8/20)
- Led team with 18 points and hit the game-winning 3-pointer at North Carolina (2/15/20)
- Scored 14 points, going 4-for-8 beyond the arc, vs. Boston College (2/19/20)

2019-20 GAME-BY-GAME GP-GS FG 3FG FT O-D Reb A TO Blk Stl PF Min Pts **Opponent** Syracuse 1-1 0-4 0-3 0-0 0-0 0 0 2 0 0 1 13 0 JMU Columbia 2-2 2-7 1-2 0-0 0-6 6 0 0 0 1 3 33 Vermont 1-7 0-6 0-0 1-5 6 UMass 3 0 1 4-4 3-7 1-3 2-2 0-3 Arizona State 5-5 0-2 0-1 0-0 0-0 0 0 2 0 0 1 Maine 6-6 1-5 1-4 0-0 0-3 Purdue 0-2 0-2 0-0 0-2 1 0 North Carolina 8-7 3-7 3-4 2-2 0-3 3 1 1 0 2 3 30 11 Stony Brook 9-7 3-4 2-3 0-0 0-0 0 1 0 1 0 3 1-5 1-4 0-0 0-0 0 South Carolina 11-8 3-5 2-4 0-0 0-1 1 1 1 Navy Virginia Tech 12-8 1-3 1-3 0-0 0-1 1 0 1 Boston College 13-8 0-2 0-2 0-0 0-0 0 0 1 14-8 2-9 2-9 0-0 2-1 3 Syracuse 0 0 Florida State 15-8 3-5 3-4 0-0 0-4 4 3 1 16-9 3-8 3-7 0-0 0-2 Georgia Tech NC State 17-10 0-3 0-1 0-0 0-2 2 Wake Forest 18-11 7-15 7-14 0-0 0-6 6 1 1 Florida State 19-12 2-4 2-4 2-2 0-1 1 3 4 0 0 3 Clemson 20-13 1-6 1-6 0-0 0-1 0 1 21-1410-137-10 0-0 0-0 0 1 1 Louisville Notre Dame 22-15 2-9 1-8 0-0 1-4 5 3 3 0 1 1 41 North Carolina 23-16 6-12 6-10 0-0 0-2 2 0 0 1 3 Boston College 24-17 5-10 4-8 0-0 0-3 2 1 0 25-18 4-10 2-7 0-0 0-0 0 0 0 1 1 2 33 10

CAREER/SEASON HIGHS

Points 27 at Louisville (2/8/20) FGs 10 at Louisville (2/8/20) 3FGs 7, 2x - last at Louisville (2/8/20) FTs 2, 3x - last vs. Florida State (1/28/20) 6, 3x - last at Wake Forest (1/26/20) Rebounds Assists 3, 3x - last vs. Notre Dame (2/11/20) Turnovers 4 vs. Florida State (1/28/20) **Blocks** 1, 5x - last at Pitt (2/22/20) Steals 3 at Georgia Tech (1/18/20) Minutes 43 at Wake Forest (1/26/20)

CAREE	R STAT	ISTICS														
<u>Year</u>	G-GS	Min-Avg.	FG-FGA	Pct.	3FG-3FGA	Pct.	FT-FTA	Pct.	Off-Def.	Reb-Avg.	PF-DQ	Ast	TO	Blk	Stl	Pts-Avg
2019-20	25-18	667-26.7	63-164	.384	50-129	.388	6-6	1.000	4-50	54-2.2	44-0	25	26	7	18	182-7.3
TOTAL	25-18	667-26.7	63-164	.384	50-129	.388	6-6	1.000	4-50	54-2.2	44-0	25	26	7	18	182-7.3
CAREE	R ACC S	STATISTICS	5													
Year	G-GS	Min-Avg.	FG-FGA	Pct.	3FG-3FGA	Pct.	FT-FTA	Pct.	Off-Def.	Reb-Avg.	PF-DQ	Ast	TO	Blk	Stl	Pts-Avg
2019-20	16-11	440-27.5	49-120	.408	42-100	.420	4-4	1.000	3-30	33-2.1	30-0	18	19	5	12	144-9.0
TOTAL	16-11	440-27.5	49-120	.408	42-100	.420	4-4	1.000	3-30	33-2.1	30-0	18	19	5	12	144-9.0



5 JAYDEN NIXON

Guard • 6-3 • 192
Sophomore
Charlottesville, Va. • Choate Rosemary Hall (Conn.)

2010 20 CAME DV CAME

2019-20 HIGHLIGHTS

- Scored two points vs. JMU (11/10/19)
- Played career-high 10 minutes against Maine (11/27/19)

Opponent .	GP-GS	FG	3FG	FT	0-D	Reb	Α	TO	Blk	Stl	PF	Min	Pt
Syracuse	DNP												
JMU	1-0	1-2	0-1	0-0	1-0	1	0	0	0	0	1	4	0
Columbia	2-0	0-0	0-0	0-0	0-0	0	0	0	0	0	0	1	0
Vermont	DNP												
UMass	DNP												
Arizona State	DNP												
Maine	3-0	0-0	0-0	0-0	0-1	1	0	1	0	0	0	10	0
Purdue	4-0	0-0	0-0	0-0	0-1	1	0	1	0	0	0	1	0
North Carolina	DNP												
Stony Brook	DNP												
South Carolina	DNP												
Navy	DNP												
Virginia Tech	5-0	0-0	0-0	0-0	0-0	0	0	0	0	0	0	2	0
Boston College	DNP												
Syracuse	DNP												
Florida State	DNP												
Georgia Tech	DNP												
NC State	DNP												
Wake Forest	DNP												
Florida State	DNP												
Clemson	DNP												
Louisville	DNP												
Notre Dame	DNP												
North Carolina	DNP												
Boston College	DNP												
Pitt	DNP												

CAREER HIGH

Points 2, 3x - last at Syracuse (3/4/19) FGs 1, 3x - last at Syracuse (3/4/19)

3FGs -

FTs 1, 2x - last vs. Morgan State (12/3/18) Rebounds 3. 2x - last vs. William and Mary

(12/22/18)

 Assists
 1 vs. Pittsburgh (3/2/19)

 Turnovers
 2 vs. Marshall (1/31/18)

 Blocks
 1, 2x - last at Syracuse (3/4/19)

 Steals
 1, 2x - last vs. Pittsburgh (3/2/19)

Minutes 10 vs. Maine (11/27/19)

SEASON HIGHS

Points 2 vs. JMU (11/10/19) FGs 1 vs. JMU (11/10/19)

3FGs -FTs -

Rebounds 1, 3x - last at Purdue (12/4/19)

Assists

Turnovers 1, 2x - last at Purdue (12/4/19)

Blocks -Steals -

Minutes 10 vs. Maine (11/27/19)



12 CHASE COLEMAN

Guard • 5-9 • 154 Freshman Norfolk, Va. • Maury

2019-20 HIGHLIGHTS

- Made collegiate debut vs. JMU (11/10/19)
- Scored first career points, finishing with two and one steal against Columbia (11/16/19)
- Grabbed career-high two rebounds with a steal against UMass (11/23/19)
- Hit first collegiate 3-pointer for a career-high three points against Arizona State (11/24/19)
- Played career-high 11 minutes and scored two points against Maine (11/27/19)
- Played career-high 12 minutes and scored two points at Purdue (12/4/19)
- Matched career-high in points, field goals, three-point field goals, assists, and steals against Virginia Tech (1/4/20)

2019-20 GAME-BY-GAME Opponent GP-GS FG 3FG FT O-D Reb A TO Blk Stl PF Min Pts Syracuse JMU 0-3 0-1 0-0 0-0 0 Columbia 1-1 0-0 0-0 0-0 0 Vermont 3-0 0-0 0-0 0-0 0-0 0 <u>UMass</u> 4-0 0-0 0-0 0-0 0-2 Arizona State 1-3 1-2 0-0 0-1 Maine 6-0 1-2 0-0 0-0 0-0 0 0 0 0 2 Purdue 1-1 0-0 0-0 0-0 0 North Carolina 8-0 0-0 0-0 0-0 0-0 0 Stony Brook South Carolina DNP 0-0 0-0 0-0 0-0 0 Virginia Tech 10-0 1-1 1-1 0-0 0-1 Boston College 0-2 0-0 0-0 Syracuse Florida State 12-0 0-1 Georgia Tech Wake Forest 14-0 0-2 0-1 0-0 0-1 Florida State 15-0 0-1 0-0 0-0 0-1 Clemson 12-0 0-0 0-0 0-0 0-0 0 Louisville Notre Dame 13-0 0-0 0-0 0-0 0-0 0 0 1 0 0 0 North Carolina Boston College

CAREER HIGHS/SEASON HIGHS

 Points
 3, 2x - last vs. Virginia Tech (1/4/20)

 FGs
 1, 5x - last vs. Virginia Tech (1/4/20)

 3FGs
 1, 2x - last vs. Virginia Tech (1/4/20)

FTs

Rebounds 2 vs. UMass (11/23/19)

Assists 1, 2x - last vs. Virginia Tech (1/4/20) Turnovers 2 vs. Florida State (1/28/20)

Blocks -

Steals 1, 4x - last vs. Virginia Tech (1/4/20)

Minutes 12 at Purdue (12/4/19)



21 KADIN SHEDRICK

Forward • 6-11 • 214 Freshman Raleigh, N.C. • Holly Springs

2019-20 HIGHLIGHTS

2019-20 GAME-BY-GAME **Opponent** GP-GS FG 3FG FT O-D Reb A TO Blk Stl PF Min Pts Syracuse JMU Columbia Vermont DNP UMass DNF Arizona State DNP Maine DNF Purdue DNF North Carolina DNP Stony Brook DNP South Carolina DNP Navy DNP Virginia Tech DNP DNP Boston College Syracuse DNP Florida State DNP Georgia Tech NC State DNP DNP Wake Forest DNP Florida State DNP Clemson DNP Louisville DNP Notre Dame North Carolina DNP Boston College DNP

CAREER/SEASON HIGHS

POIIIIS	-
FGs	-
3FGs	-
FTs	-
Rebounds	-
Assists	-
Turnovers	-
Blocks	-
Steals	-
Minutes	-



24 AUSTIN KATSTRA

Forward • 6-6 • 227 Junior Charlottesville, Va. • Albemarle

2019-20 HIGHLIGHTS

 \bullet Had career-high five rebounds vs. JMU (11/10/19)

2019-2	UG	AMI	F-R	Y-GA	ME
Onnonent	GD.GS	EG 3E	G ET	O-D Rob	A TO

Syracuse	DNP												
JMU	1-0	0-2	0-0	0-0	0-5	5	0	0	0	0	0	3	0
Columbia	DNP												
Vermont	DNP												
UMass	DNP												
Arizona State	DNP												
Maine	DNP												
Purdue	DNP												
North Carolina	DNP												
Stony Brook	DNP												
South Carolina	DNP												
Navy	DNP												
Virginia Tech	DNP												
Boston College	DNP												
Syracuse	DNP												
Florida State	DNP												
Georgia Tech	DNP												
NC State	DNP												
Wake Forest	DNP												
Florida State	DNP												
Clemson	DNP												
Louisville	DNP												
Notre Dame	DNP												
North Carolina	DNP												
Boston College	DNP												
Pitt	DNP												

CAREER

Blk Stl PF Min Pts

Points	3 vs. UNCG (11/10/17)
FGs	1, 4x last vs. Clemson (1/23/18)
3FGs	1 vs. Austin Peay (11/13/17)
FTs	1 vs. Hampton (12/22/17)
Rebounds	5 vs. JMU (11/10/19)

Assists -

Turnovers 1 vs. Savannah State (12/19/17)

Blocks

Steals 1 vs. Austin Peay (11/13/17)

Minutes 4, 2x last vs. Savannah State (12/19/17)

SEASON HIGHS

Points	3 vs. UNCG (11/10/17)
FGs	1, 4x last vs. Clemson (1/23/18)
3FGs	1 vs. Austin Peay (11/13/17)
FTs	1 vs. Hampton (12/22/17)
Rebounds	5 vs. JMU (11/10/19)

Assists --

Turnovers 1 vs. Savannah State (12/19/17)

Blocks -

Steals 1 vs. Austin Peay (11/13/17)

Minutes 4, 2x last vs. Savannah State (12/19/17)



Score by Periods Virginia

Opponents

1st 2nd

651 690

706 770

OT

24

29

Totals

1500

1370

RECORD:

2019-20 Virginia Basketball Virginia Combined Team Statistics (as of Feb 22, 2020) All games

HOME

OVERALL

AWAY

NEUTRAL



ALL GAMES			19-7				12-3 5-4			2-0				-								
	CONFE		F			11-5			6-2			5-3		0-0								
	NON-C			E		8-2			6-1			0-1				-0						
	11011) O I VI L	I LIVO	_		0 2			0 1			0 1			_	Ü						
					Total		3-Poir	nt	F-Thro	w		Rebou	ınds									
## Player		gp-gs	min	avg	fg-fga		3fg-fga	3fg%	ft-fta	ft%	off	def	tot	avg	pf	dq	а	to	blk	stl	pts	avg
25 Mamadi [Diakite	26-26			124-262	.473			83-111	.748	43	131	174	6.7	51	2	16		32		348	13.4
00 Kihei Clai		26-26			92-244	.377		.349		.861			110	4.2	47	0	157	92			282	10.8
		23-21			88-202	.436		.211	43-74	.581	39	126	165	7.2	38	0	39	39	12		231	10.0
02 Braxton k	key																					
30 Jay Huff		26-14			87-152		15-43	.349		.512	54		161	6.2	64	2	23		47		211	8.1
	/oldetensae	25-18			63-164		50-129	.388	6-6	1.000	4	50	54	2.2	44	0	25	26			182	7.3
13 Casey Mo		26-13			42-152		14-79	.177	12-14	.857	7	40	47	1.8	45	0	21	23			110	4.2
23 Kody Sta	ttmann	20-10	444	22.2	30-91	.330	12-48	.250	6-9	.667	10	43	53	2.7	22	0	15	19	10	8	78	3.9
11 Grant Ker	rsey	1-0	2	2.0	1-1	1.000	0-0	.000	0-0	.000	1	0	1	1.0	0	0	0	0	0	0	2	2.0
22 Francisco	o Caffaro	17-2	142	8.4	9-17	.529	0-0	.000	10-15	.667	10	14	24	1.4	19	0	0	8	5	2	28	1.6
04 Justin Mo	Коу	14-0	103	7.4	5-13	.385	0-0	.000	4-6	.667	5	10	15	1.1	11	0	1	3	1	1	14	1.0
12 Chase Co	oleman	17-0	87	5.1	5-18	.278	2-8	.250	0-0	.000	0	8	8	0.5	9	0	4	7	0	5	12	0.7
05 Jayden N	lixon	5-0	18	3.6	1-2	.500	0-1	.000	0-0	.000	1	1	2	0.4	1	0	0	2	0	0	2	0.4
24 Austin Ka		1-0	3	3.0	0-2	.000	0-0	.000	0-0	.000	0	5	5	5.0	0	0	0	0	0	0	0	0.0
01 Matt Palu		1-0	2		0-1	.000	0-1	.000	0-0	.000	0	0	0	0.0	0	0	0	0	0	0	0	0.0
Team	iiiibo	1 0		2.0	O I	.000	0 1	.000	0 0	.000	33	38	71	0.0	U	U	U	18	U	U	U	0.0
		24	F 27 F		F 47 1001	111	1E2 E01	202	254 257	711	217	673		34.2	2E1	4	301	320	101	140	1500	57.7
Total		26	5275		547-1321		152-501		254-357	.711												
Opponen	IS	26	5275		499-1341	.372	166-569	.292	206-303	.680	209	590	/99	30.7	365	-	237	312	62	1/9	13/0	52.7
					-	_				_									_			
TEAM STAT	ISTICS			VA	OF				Date		ppone								Scor			Att.
SCORING	ama.			500	137				11/06/19		Syrac						W		48-3			518
Points per g				57.7 -5.0	52	. /			11/10/19			MADI	SON				W		65-3			524
Scoring mar FIELD GOAL			547-1		499-134	- 11			11/16/19		OLUM						W		60-4			736
Field goal p				414	.37				11/19/19 11/23/19		ERMC	achus	cotto				W		61-5 58-4			913 862
3 POINT FG-			152-		166-56				11/23/19			na St.					W		48-4			822
3-point FG p				303	.29				11/27/19		AINE	na Ji.					W		46-2			109
	de per game			5.8		.4			12/04/19		Purdu	ıe.					L		40-6			804
FREE THRO			254-	357	206-30)3			12/08/19			CAR	OLINA	1			W		56-4			629
Free throw p	oct			711	.68	30			12/18/19			BRO					W		56-4			665
	ade per game			9.8		.9			12/22/19	S	HTUC	CAR	OLINA	١			L		59-7	0	14	409
REBOUNDS				890	79				12/29/19		ΑVY						W		65-5	6		399
Rebounds p	•			34.2	30	.7			01/04/20			IA TE					W		65-3			629
Rebounding	j margin			-3.5	21	-			01/07/20			n Coll	ege				L		53-6			781
ASSISTS	aamo			301 1.6	23				01/11/20		YRAC						Lo		55-6			133
Assists per g				320	9 3´				01/15/20		Florid		-1-				L		50-5			725
Turnovers p				2.3	ა 12				01/18/20			gia Te	cn				W		63-5			314
Turnovers p				-0.3	12	.0			01/20/20		C STA		nt.				L \\/-		51-5			163 752
Assist/turno	•			0.9	0	.8			01/26/20 01/28/20			Fore: OA ST.					Wo		65-6 61-5			752 869
STEALS	. 51 14110			140	17				02/05/20		LEMS						W		51-3 51-4			580
Steals per g	ame			5.4		.9			02/03/20		Louis						L VV		73-8			250
BLOCKS				121		52			02/11/20			DAM	E				Wo		50-4			696
Blocks per g	game			4.7		.4			02/15/20			Carol					W		64-6			308
ATTENDANC	Ë		210		13326				02/19/20			N CO		E			W		78-6			819
	es-Avg/Game		15-14	018	9-1328				02/22/20		Pittsb						W		59-5			133
Neutral site-	·Avg/Game			-	2-684	12						-										
								* =	Conferen	ce gan	ne											

^{* =} Conference game

[&]amp; = Air Force Reserve Tip-Off Tournament



2019-20 Virginia Basketball Virginia Combined Team Statistics (as of Feb 22, 2020) Conference games



RECORD:	OVERALL	HOME	AWAY	NEUTRAL
ALL GAMES	11-5	6-2	5-3	0-0
CONFERENCE	11-5	6-2	5-3	0-0
NON-CONFERENCE	0-0	0-0	0-0	0-0

					Total		3-Poi	nt	F-Thro	W		Rebou	ınds									
##	Player	gp-gs	min	avg	fg-fga	fg%	3fg-fga	3fg%	ft-fta	ft%	off	def	tot	avg	pf	dq	a	to	blk	stl	pts	avg
25	Mamadi Diakite	16-16	532	33.2	73-150	.487	7-24	.292	53-69	.768	29	76	105	6.6	38	2	13	37	21	10	206	12.9
00	Kihei Clark	16-16	619	38.7	61-163	.374	16-53	.302	52-62	.839	6	63	69	4.3	29	0	99	61	0	23	190	11.9
02	Braxton Key	15-15	528	35.2	58-146	.397	7-40	.175	30-53	.566	23	89	112	7.5	26	0	27	25	7	19	153	10.2
53	Tomas Woldetensae	16-11	440	27.5	49-120	.408	42-100	.420	4-4	1.000	3	30	33	2.1	30	0	18	19	5	12	144	9.0
30	Jay Huff	16-11	393	24.6	45-84	.536	9-25	.360	13-26	.500	31	71	102	6.4	49	2	15	17	30	2	112	7.0
23	Kody Stattmann	14-5	289	20.6	21-59	.356	9-30	.300	1-2	.500	7	31	38	2.7	12	0	12	11	5	4	52	3.7
13	Casey Morsell	16-6	302	18.9	21-72	.292	8-36	.222	3-3	1.000	4	21	25	1.6	25	0	9	9	3	10	53	3.3
22	Francisco Caffaro	11-0	95	8.6	8-14	.571	0-0	.000	9-13	.692	6	12	18	1.6	12	0	0	3	4	0	25	2.3
04	Justin McKoy	6-0	39	6.5	0-1	.000	0-0	.000	4-6	.667	4	3	7	1.2	6	0	1	1	0	1	4	0.7
12	Chase Coleman	9-0	36	4.0	1-8	.125	1-5	.200	0-0	.000	0	5	5	0.6	4	0	3	5	0	2	3	0.3
05	Jayden Nixon	1-0	2	2.0	0-0	.000	0-0	.000	0-0	.000	0	0	0	0.0	0	0	0	0	0	0	0	0.0
	Team										20	25	45					13				
	Total	16	3275		337-817	.412	99-313	.316	169-238	.710	133	426	559	34.9	231	4	197	201	75	83	942	58.9
	Opponents	16	3275		324-849	.382	94-329	.286	141-212	.665	133	371	504	31.5	234	-	156	173	42	109	883	55.2

TEAM STATISTICS	VA	OPP
SCORING	942	883
Points per game	58.9	55.2
Scoring margin	+3.7	-
FIELD GOALS-ATT	337-817	324-849
Field goal pct	.412	.382
3 POINT FG-ATT	99-313	94-329
3-point FG pct	.316	.286
3-pt FG made per game	6.2	5.9
FREE THROWS-ATT	169-238	141-212
Free throw pct	.710	.665
F-Throws made per game	10.6	8.8
REBOUNDS	559	504
Rebounds per game	34.9	31.5
Rebounding margin	+3.4	-
ASSISTS	197	156
Assists per game	12.3	9.8
TURNOVERS	201	173
Turnovers per game	12.6	10.8
Turnover margin	-1.7	-
Assist/turnover ratio	1.0	0.9
STEALS	83	109
Steals per game	5.2	6.8
BLOCKS	75	42
Blocks per game	4.7	2.6
ATTENDANCE	112518	104781
Home games-Avg/Game	8-14065	8-13098
Neutral site-Avg/Game	-	0-0

Score by Periods	1st	2nd	OT	Totals
Virginia	435	483	24	942
Opponents	419	435	29	883

	Date	Opponent		Score	Att.
ŧ	11/06/19	at Syracuse	W	48-34	22518
ŧ	12/08/19	NORTH CAROLINA	W	56-47	14629
ŧ	01/04/20	VIRGINIA TECH	W	65-39	14629
ŧ	01/07/20	at Boston College	L	53-60	5781
ŧ	01/11/20	SYRACUSE	Lot	55-63	14133
ŧ	01/15/20	at Florida St.	L	50-54	10725
ŧ	01/18/20	at Georgia Tech	W	63-58	7314
ŧ	01/20/20	NC STATE	L	51-53	14163
ŧ	01/26/20	at Wake Forest	Wot	65-63	7752
ŧ	01/28/20	FLORIDA ST.	W	61-56	13869
ŧ	02/05/20	CLEMSON	W	51-44	13580
ŧ	02/08/20	at Louisville	L	73-80	19250
ŧ	02/11/20	NOTRE DAME	Wot	50-49	13696
ŧ	02/15/20	at North Carolina	W	64-62	21308
ŧ	02/19/20	BOSTON COLLEGE	W	78-65	13819
ŧ	02/22/20	at Pittsburgh	W	59-56	10133

^{* =} Conference game & = Air Force Reserve Tip-Off Tournament



2019-20 Virginia Basketball Virginia Team Game-by-Game Comparison (as of Feb 22, 2020) All games



Opponent	1st 2nd	Score	Mar	Total FG	FG Pct	3-Pointers	3FG Pct	Free Throws	FT Pct	Rebo	unds	Assist	T/Over	Block	Steal	Fouls
Syracuse	25/19 23/1	5 48-34	+14	20-49/13-55	.408/.236	4-25/5-29	.160/.172	4-6/3-7	.667/.429	47/28	+19	14/7	16/9	4/3	4/5	7/12
JAMES MADISON	31/23 34/1	1 65-34	+31	26-68/12-53	.382/.226	4-25/8-31	.160/.258	9-14/2-6	.643/.333	50/36	+14	11/6	10/19	6/1	8/3	10/11
COLUMBIA	31/17 29/2	60-42	+18	24-59/16-56	.407/.286	5-15/6-21	.333/.286	7-14/4-6	.500/.667	42/36	+6	10/7	9/14	9/4	8/4	9/13
VERMONT	24/18 37/3	7 61-55	+6	23-49/20-52	.469/.385	8-23/12-34	.348/.353	7-11/3-3	.636/1000	30/29	+1	11/12	10/13	3/1	4/5	12/16
Massachusetts	29/24 29/2	2 58-46	+12	22-52/15-50	.423/.300	2-14/5-26	.143/.192	12-14/11-13	.857/.846	40/26	+14	9/4	11/11	1/0	7/5	14/14
Arizona St.	26/21 22/2	48-45	+3	18-49/17-42	.367/.405	5-16/5-19	.313/.263	7-7/6-10	1000/.600	31/26	+5	6/7	13/15	5/2	4/8	13/13
MAINE	24/14 22/1	2 46-26	+20	17-44/8-43	.386/.186	6-18/5-26	.333/.192	6-7/5-5	.857/1000	27/32	(5)	7/7	13/21	3/2	9/5	10/13
Purdue	17/32 23/3	7 40-69	(29)	16-43/24-53	.372/.453	4-24/13-25	.167/.520	4-8/8-12	.500/.667	26/31	(5)	8/13	16/7	4/1	3/12	14/10
NORTH CAROLINA	24/18 32/2	9 56-47	+9	16-49/17-46	.327/.370	6-17/1-14	.353/.071	18-25/12-22	.720/.545	37/32	+5	9/6	13/12	3/3	8/6	18/14
STONY BROOK	28/21 28/2	3 56-44	+12	21-52/17-45	.404/.378	5-16/5-21	.313/.238	9-12/5-8	.750/.625	31/29	+2	11/5	10/17	4/7	4/8	8/9
SOUTH CAROLINA	24/33 35/3	7 59-70	(11)	18-41/27-49	.439/.551	6-18/6-17	.333/.353	17-22/10-14	.773/.714	26/24	+2	13/10	19/13	4/2	6/14	16/20
NAVY	37/29 28/2	7 65-56	+9	25-47/19-49	.532/.388	8-19/7-20	.421/.350	7-10/11-14	.700/.786	28/26	+2	18/10	8/9	7/0	4/6	14/12
VIRGINIA TECH	30/17 35/2	2 65-39	+26	25-54/13-48	.463/.271	7-21/4-25	.333/.160	8-10/9-11	.800/.818	38/25	+13	14/6	11/13	2/0	6/7	11/12
Boston College	26/30 27/3	53-60	(7)	17-52/21-47	.327/.447	3-16/4-17	.188/.235	16-20/14-23	.800/.609	33/31	+2	10/7	10/10	3/3	7/8	18/17
SYRACUSE	20/24 23/1	9 55-63	(8)	21-67/20-61	.313/.328	7-31/12-30	.226/.400	6-11/11-15	.545/.733	47/44	+3	15/11	15/12	3/2	6/7	18/17
Florida St.	24/31 26/2	3 50-54	(4)	21-46/20-54	.457/.370	3-15/8-22	.200/.364	5-8/6-8	.625/.750	29/31	(2)	10/11	18/16	2/5	6/10	12/10
Georgia Tech	33/25 30/3	3 63-58	+5	25-53/25-50	.472/.500	5-16/5-14	.313/.357	8-16/3-9	.500/.333	30/31	(1)	17/16	12/18	9/1	8/9	13/19
NC STATE	26/28 25/2	5 51-53	(2)	18-50/20-51	.360/.392	3-12/5-16	.250/.313	12-15/8-14	.800/.571	40/30	+10	8/9	10/6	6/2	3/7	17/17
Wake Forest	28/35 28/2	1 65-63	+2	23-63/17-54	.365/.315	8-30/8-19	.267/.421	11-19/21-24	.579/.875	42/39	+3	12/8	14/15	3/2	8/8	19/17
FLORIDA ST.	27/28 34/2	61-56	+5	18-41/21-54	.439/.389	5-12/7-20	.417/.350	20-23/7-11	.870/.636	36/23	+13	11/9	17/7	4/5	1/9	15/20
CLEMSON	26/14 25/3	51-44	+7	17-46/17-52	.370/.327	7-20/6-28	.350/.214	10-17/4-7	.588/.571	35/34	+1	13/8	8/9	7/2	5/5	11/16
Louisville	30/44 43/3	5 73-80	(7)	26-49/25-49	.531/.510	11-22/9-22	.500/.409	10-14/21-24	.714/.875	19/31	(12)	14/9	7/5	5/1	3/3	20/11
NOTRE DAME	22/26 25/2	1 50-49	+1	19-51/20-60	.373/.333	5-20/6-26	.250/.231	7-11/3-7	.636/.429	41/34	+7	8/11	13/8	5/3	4/8	12/14
North Carolina	28/28 36/3	4 64-62	+2	24-54/25-50	.444/.500	9-21/3-10	.429/.300	7-8/9-14	.875/.643	26/32	(6)	14/14	12/15	4/4	8/6	15/11
BOSTON COLLEGE	35/23 43/4	2 78-65	+13	26-45/28-61	.578/.459	10-17/8-22	.588/.364	16-22/1-2	.727/.500	26/27	(1)	17/10	9/8	9/1	4/3	11/14
Pittsburgh	31/29 28/2	7 59-56	+3	21-48/22-57	.438/.386	6-18/3-15	.333/.200	11-13/9-14	.846/.643	33/32	+1	11/14	16/10	6/5	2/8	14/13

Note: Game totals are displayed in the format TEAM/OPPONENT for each category

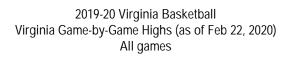


2019-20 Virginia Basketball Virginia Game-by-Game Highs (as of Feb 22, 2020) All games



Opponent	Date	Score	Points	Rebounds	Assists	Steals	Blocked shots
at Syracuse	11/06/19	48-34	12-Mamadi Diakite	12-Jay Huff	7-Kihei Clark	2-Braxton Key	2-Mamadi Diakite
JAMES MADISON	11/10/19	65-34	19-Mamadi Diakite	13-Mamadi Diakite	6-Kihei Clark	2-Jay Huff Kihei Clark Kody Stattmann	2-Mamadi Diakite Jay Huff
COLUMBIA	11/16/19	60-42	13-Mamadi Diakite Jay Huff	9-Braxton Key	5-Kihei Clark	2-Jay Huff	5-Jay Huff
VERMONT	11/19/19	61-55	19-Mamadi Diakite	7-Jay Huff	4-Braxton Key Kihei Clark	2-Tomas Woldetensa	1-Justin McKoy Kihei Clark Braxton Key
vs Massachusetts	11/23/19	58-46	16-Braxton Key	8-Mamadi Diakite Jay Huff	6-Kihei Clark	3-Braxton Key	1-Jay Huff
vs Arizona St.	11/24/19	48-45	19-Casey Morsell	8-Braxton Key	2-Braxton Key Kihei Clark	2-Casey Morsell	2-Mamadi Diakite Jay Huff
MAINE	11/27/19	46-26	15-Mamadi Diakite	7-Mamadi Diakite	5-Kihei Clark	3-Kihei Clark	1-Mamadi Diakite Jay Huff Francisco Caffaro
at Purdue	12/04/19	40-69	11-Jay Huff	5-Mamadi Diakite Kihei Clark	4-Kihei Clark	1-Kihei Clark Chase Coleman Mamadi Diakite	1-Mamadi Diakite Jay Huff Kody Stattmann Kihei Clark
NORTH CAROLINA	12/08/19	56-47	12-Mamadi Diakite	7-Francisco Caffaro	6-Kihei Clark	3-Kihei Clark	1-Francisco Caffaro Mamadi Diakite Kody Stattmann
STONY BROOK	12/18/19	56-44	14-Kihei Clark	7-Jay Huff	6-Kihei Clark	2-Casey Morsell	2-Mamadi Diakite
SOUTH CAROLINA	12/22/19	59-70	21-Mamadi Diakite	5-Mamadi Diakite Braxton Key Kihei Clark	7-Kihei Clark	2-Braxton Key Mamadi Diakite	2-Braxton Key Mamadi Diakite
NAVY	12/29/19	65-56	15-Braxton Key	8-Mamadi Diakite	13-Kihei Clark	3-Braxton Key	4-Jay Huff
VIRGINIA TECH	01/04/20	65-39	18-Braxton Key Kihei Clark	10-Mamadi Diakite Braxton Key	6-Kihei Clark	2-Braxton Key	1-Jay Huff Braxton Key
at Boston College	01/07/20	53-60	16-Braxton Key	8-Braxton Key	3-Kihei Clark	3-Kihei Clark	2-Mamadi Diakite
SYRACUSE	01/11/20	55-63	16-Jay Huff	11-Braxton Key	9-Kihei Clark	4-Braxton Key	2-Jay Huff
at Florida St.	01/15/20	50-54	16-Mamadi Diakite	7-Jay Huff	5-Kihei Clark	2-Mamadi Diakite Kihei Clark	2-Mamadi Diakite
at Georgia Tech	01/18/20	63-58	17-Jay Huff Mamadi Diakite	8-Jay Huff	7-Kihei Clark	3-Kihei Clark Tomas Woldetensae	6-Jay Huff
NC STATE	01/20/20	51-53	10-Kihei Clark	8-Braxton Key	5-Kihei Clark	1-Braxton Key Casey Morsell Mamadi Diakite	3-Mamadi Diakite
at Wake Forest	01/26/20	65-63	21-Tomas Woldetensa	8-Kihei Clark Braxton Key	7-Kihei Clark	3-Braxton Key	1-Tomas Woldetensa Jay Huff Francisco Caffaro
FLORIDA ST.	01/28/20	61-56	19-Mamadi Diakite	9-Braxton Key Mamadi Diakite	4-Kihei Clark	1-Kihei Clark	2-Jay Huff
CLEMSON	02/05/20	51-44	19-Braxton Key	10-Jay Huff	10-Kihei Clark	2-Tomas Woldetensa	4-Jay Huff
at Louisville	02/08/20	73-80	27-Tomas Woldetensa	5-Kihei Clark Jay Huff	7-Kihei Clark	2-Kihei Clark	3-Jay Huff
NOTRE DAME	02/11/20	50-49	20-Mamadi Diakite	12-Braxton Key	3-Kihei Clark Tomas Woldetensae	1-Kihei Clark Mamadi Diakite Jay Huff Tomas Woldetensae	2-Jay Huff
at North Carolina	02/15/20	64-62	18-Tomas Woldetensa	4-Mamadi Diakite Jay Huff	9-Kihei Clark	3-Casey Morsell Kody Stattmann	1-Tomas Woldetensa Mamadi Diakite







Opponent	Date	Score	Points	Rebounds	Assists	Steals	Blocked shots
				Kody Stattmann			Jay Huff
							Francisco Caffaro
BOSTON COLLEGE	02/19/20	78-65	17-Kihei Clark	8-Jay Huff	8-Kihei Clark	2-Mamadi Diakite	4-Braxton Key
			Braxton Key				
at Pittsburgh	02/22/20	59-56	17-Kihei Clark	10-Mamadi Diakite	4-Braxton Key	1-Kihei Clark	3-Jay Huff
						Tomas Woldetens	ae

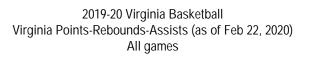


2019-20 Virginia Basketball Virginia Points-Rebounds-Assists (as of Feb 22, 2020) All games



				00	01	02	04	05	11	12	13	22	23	24	25
Opponent	Date	Score		CLARK,KIHE	PALUMBO,M	KEY,BRAXT	MCKOY,JUS	NIXON,JAYD	KERSEY,GR	COLEMAN,C	MORSELL,C	CAFFARO,FR	STATTMANN,	KATSTRA,AU	DIAKITE,MA
at SU	11/06/19	48-34	W	10-11-7	DNP	7-10-2	0-0-0	DNP	DNP	DNP	3-2-1	DNP	5-3-2	DNP	12-6-1
JMU	11/10/19	65-34	W	5-3-6	0-0-0	14-10-2	4-2-0	2-1-0	2-1-0	0-0-0	0-3-1	DNP	8-2-0	0-5-0	19-13-0
CU	11/16/19	60-42	W	10-3-5	DNP	9-9-0	0-0-0	0-0-0	DNP	2-0-1	2-3-1	3-0-0	3-2-1	DNP	13-8-0
VM	11/19/19	61-55	W	15-3-4	DNP	14-6-4	0-1-0	DNP	DNP	0-0-0	2-1-1	DNP	DNP	DNP	19-6-0
vs MA	11/23/19	58-46	W	14-5-6	DNP	16-7-0	0-0-0	DNP	DNP	0-2-0	5-6-3	0-0-0	DNP	DNP	4-8-0
vs ASU	11/24/19	48-45	W	4-5-2	DNP	2-8-2	0-1-0	DNP	DNP	3-1-0	19-2-1	DNP	DNP	DNP	15-3-1
ME	11/27/19	46-26	W	9-3-5	DNP	DNP	0-3-0	0-1-0	DNP	2-0-0	4-2-0	0-0-0	DNP	DNP	15-7-0
at PU	12/04/19	40-69	L	2-5-4	DNP	DNP	6-1-0	0-0-0	DNP	2-0-0	7-4-2	0-2-0	2-2-0	DNP	10-5-0
NC	12/08/19	56-47	W	7-3-6	DNP	DNP	4-5-0	DNP	DNP	0-0-0	5-2-1	10-7-0	7-2-0	DNP	12-3-1
SB	12/18/19	56-44	W	14-5-6	DNP	0-1-0	DNP	DNP	DNP	DNP	2-0-1	0-3-0	7-4-2	DNP	13-6-1
SC	12/22/19	59-70	L	9-5-7	DNP	8-5-2	DNP	DNP	DNP	DNP	6-1-2	0-1-0	6-4-0	DNP	21-5-0
NAVY	12/29/19	65-56	W	10-4-13	DNP	15-7-2	0-0-0	DNP	DNP	0-0-0	10-0-0	DNP	0-1-0	DNP	13-8-1
VT	01/04/20	65-39	W	18-2-6	DNP	18-10-0	0-0-0	0-0-0	DNP	3-1-1	5-1-0	DNP	10-8-2	DNP	6-10-3
at BC	01/07/20	53-60	L	12-4-3	DNP	16-8-2	0-1-1	DNP	DNP	0-0-1	0-1-0	0-0-0	11-7-2	DNP	9-7-1
SU	01/11/20	55-63	L	13-6-9	DNP	7-11-1	0-1-0	DNP	DNP	DNP	0-1-1	0-0-0	0-4-4	DNP	13-8-0
at FS	01/15/20	50-54	L	8-1-5	DNP	9-2-1	DNP	DNP	DNP	0-1-0	4-1-0	DNP	0-1-0	DNP	16-6-1
at GT	01/18/20	63-58	W	7-3-7	DNP	10-6-6	DNP	DNP	DNP	DNP	0-1-0	DNP	3-0-0	DNP	17-6-0
ST	01/20/20	51-53	L	10-7-5	DNP	8-8-0	DNP	DNP	DNP	0-1-0	9-5-1	6-0-0	2-4-0	DNP	8-7-0
at WF	01/26/20	65-63	W	13-8-7	DNP	7-8-1	0-0-0	DNP	DNP	0-1-1	2-2-1	3-4-0	DNP	DNP	16-7-1
FS	01/28/20	61-56	W	15-4-4	DNP	13-9-1	DNP	DNP	DNP	0-1-0	3-1-0	0-2-0	DNP	DNP	19-9-1
CLEM	02/05/20	51-44	W	1-2-10	DNP	19-8-2	DNP	DNP	DNP	0-0-0	0-1-0	DNP	5-4-0	DNP	13-8-1
at LOU	02/08/20	73-80	L	23-5-7	DNP	7-4-2	DNP	DNP	DNP	DNP	0-1-0	2-2-0	0-0-0	DNP	10-2-0
ND	02/11/20	50-49	W	9-4-3	DNP	3-12-2	DNP	DNP	DNP	DNP	5-1-0	0-0-0	0-0-0	DNP	20-5-0
at NC	02/15/20	64-62	W	10-2-9	DNP	2-3-0	DNP	DNP	DNP	0-0-0	10-3-1	4-1-0	3-4-1	DNP	15-4-1
BC	02/19/20	78-65	W	17-2-8	DNP	17-6-3	DNP	DNP	DNP	DNP	0-0-2	0-0-0	6-0-1	DNP	10-7-0
at UP	02/22/20	59-56	W	17-5-3	DNP	10-7-4	DNP	DNP	DNP	DNP	7-2-1	0-2-0	0-1-0	DNP	10-10-2







				30	53
Opponent	Date	Score		HUFF,JAY	WOLDETENS
at SU	11/06/19	48-34	W	11-12-1	0-0-0
JMU	11/10/19	65-34	W	11-7-2	DNP
CU	11/16/19	60-42	W	13-6-2	5-6-0
VM	11/19/19	61-55	W	9-7-1	2-6-1
vs MA	11/23/19	58-46	W	10-8-0	9-3-0
vs ASU	11/24/19	48-45	W	5-7-0	0-0-0
ME	11/27/19	46-26	W	13-5-0	3-3-2
at PU	12/04/19	40-69	L	11-4-1	0-2-1
NC	12/08/19	56-47	W	0-5-0	11-3-1
SB	12/18/19	56-44	W	12-7-0	8-0-1
SC	12/22/19	59-70	L	6-4-1	3-0-1
NAVY	12/29/19	65-56	W	9-4-1	8-1-1
VT	01/04/20	65-39	W	2-3-2	3-1-0
at BC	01/07/20	53-60	L	5-2-0	0-0-0
SU	01/11/20	55-63	L	16-10-0	6-3-0
at FS	01/15/20	50-54	L	4-7-0	9-4-3
at GT	01/18/20	63-58	W	17-8-2	9-2-2
ST	01/20/20	51-53	L	8-4-0	0-2-2
at WF	01/26/20	65-63	W	3-4-0	21-6-1
FS	01/28/20	61-56	W	3-6-2	8-1-3
CLEM	02/05/20	51-44	W	10-10-0	3-1-0
at LOU	02/08/20	73-80	L	4-5-4	27-0-1
ND	02/11/20	50-49	W	8-9-0	5-5-3
at NC	02/15/20	64-62	W	2-4-2	18-2-0
BC	02/19/20	78-65	W	14-8-1	14-3-2
at UP	02/22/20	59-56	W	5-5-1	10-0-0



Individual Career History



					Francisco Caffaro														
		- 1	Total	1	3-Point F-Throws			s		Rebo	ounds							- 1	Scoring
Season	gp-gs	min/avg	fg-fga	pct	fg-fga	pct	ft-fta	pct	off	def	tot	avg	pf	fo	ast	to	blk	stl	pts avg
2019-20	17-2	142/8.4	9-17	.529	0-0	.000	10-15	.667	10	14	24	1.4	19	0	0	8	5	2	28 1.6
TOTAL	17-2	142/8.4	9-17	.529	0-0	.000	10-15	.667	10	14	24	1.4	19	0	0	8	5	2	28 1.6
							Kihei C	lark											
		- 1	Total	1	3-Point	- 1	F-Throw	s		Reho	ounds							- 1	Scoring
Season	qp-qs	min/avg	fg-fga	pct	fg-fga	pct	ft-fta	pct	off	def	tot	avg	pf	fo	ast	to	blk	stl	pts avg
2018-19	38-20	1018/26.8	55-157	.350	29-85	.341	33-40	.825	16	73	89	2.3	52	0	97	39	0	28	172 4.5
2019-20	26-26	969/37.3	92-244	.377	30-86	.349	68-79	.861	10 26	100	110	4.2	47 99	0	157	92	3	30	282 10.8
TOTAL	64-46	1987/31.0	147-401	.367	59-171	.345	101-119	.849	20	173	199	3.1	99	0	254	131	3	58	454 7.1
							Chase Co	lemar	1										
		1	Total		3-Point		F-Throw	s		Rebo	ounds								Scoring
Season	gp-gs	min/avg	fg-fga	pct	fg-fga	pct	ft-fta	pct	off	def	tot	avg	pf	fo	ast	to	blk	stl	pts avg
2019-20	17-0	87/5.1	5-18	.278	2-8	.250	0-0	.000	0	8	8	0.5	9	0	4	7	0	5	12 0.7
TOTAL	17-0	87/5.1	5-18	.278	2-8	.250	0-0	.000	0	8	8	0.5	9	0	4	7	0	5	12 0.7
							Mamadi D	Diakite)										
		- 1	Total		3-Point		F-Throw	s		Rebo	ounds								Scoring
Season	gp-gs	min/avg	fg-fga	pct	fg-fga	pct	ft-fta	pct	off	def	tot	avg	pf	fo	ast	to	blk	stl	pts avg
2016-17	32-1	449/14.0	50-92	.543	3-11	.273	18-33	.545	28	54	82	2.6	75	2	6	13	39	8	121 3.8
2017-18 2018-19	34-0 38-22	532/15.6 829/21.8	75-130 121-220	.577 .550	0-0 5-17	.000	32-41 35-50	.780 .700	31 56	70 112	101 168	3.0 4.4	74 81	1 0	5 12	26 34	16 63	15 17	182 5.4 282 7.4
2019-20	26-26	845/32.5	124-262	.473	17-49	.347	83-111	.748	43	131	174	6.7	51	2	16	55	32	21	348 13.4
TOTAL	130-49	2655/20.4	370-704	.526	25-77	.325	168-235	.715	158	367	525	4.0	281	5	39	128	150	61	933 7.2
							Jay H	uff											
		- 1	Total	1	3-Point		F-Throw	s		Rebo	ounds							- 1	Scoring
Season	gp-gs	min/avg	fg-fga	pct	fg-fga	pct	ft-fta	pct	off	def	tot	avg	pf	fo	ast	to	blk	stl	pts avg
2017-18	12-0	106/8.8	17-25	.680	2-7	.286	5-8	.625	6	17	23	1.9	14	1	4	4	14	1	41 3.4
2018-19 2019-20	34-0 26-14	318/9.4 637/24.5	58-96 87-152	.604 .572	14-31 15-43	.452 .349	20-30 22-43	.667 .512	19 54	54 107	73 161	2.1 6.2	50 64	0 2	8 23	17 28	25 47	8	150 4.4 211 8.1
TOTAL	72-14	1061/14.7	162-273	.593	31-81	.383	47-81	.580	79	178	257	3.6	128	3	35	49	86	17	402 5.6
		·		·		·	Austin K	atetra				·						·	
		1	_	1		ı						ı						1	
Caaaan		main for an	Total		3-Point		F-Throw		- 44		ounds		6	6-			h II.		Scoring
Season 2017-18	gp-gs 10-0	min/avg 19/1.9	fg-fga 4-7	pct .571	fg-fga 1-4	.250	ft-fta 1-2	.500	off 0	<u>def</u> 5	<u>tot</u> 5	avg 0.5	pf 1	fo 0	<u>ast</u> 0	<u>to</u> 1	blk 0	stl 1	pts avg 10 1.0
2018-19	11-0	29/2.6	4-10	.400	2-8	.250	0-0	.000	1	5	6	0.5	4	0	3	1	1	ó	10 0.9
2019-20	1-0	3/3.0	0-2	.000	0-0	.000	0-0	.000	0	5	5	5.0	0	0	0	0	0	0	0 0.0
TOTAL	22-0	51/2.3	8-19	.421	3-12	.250	1-2	.500	1	15	16	0.7	5	0	3	2	1	1	20 0.9
							Braxton	Key											
			Total		3-Point		F-Throw	s		Rebo	ounds								Scoring
Season	gp-gs	min/avg	fg-fga	pct	fg-fga	pct	ft-fta	pct	off	def	tot	avg	pf	fo	ast	to	blk	stl	pts avg
2018-19	38-6	753/19.8	74-171	.433	18-59	.305	49-67	.731		150	200	5.3	66	0	38	28	21	36	215 5.7
2019-20 TOTAL	23-21 61-27	766/33.3 1519/24.9	88-202 162-373	.436 .434	12-57 30-116	.211	43-74 92-141	.581 .652	39 89	126 276	165 365	7.2 6.0	38 104	0	39 77	39 67	12 33	30 66	231 10.0 446 7.3
'	-			- 1	-			- 1	-	-		1					-	- 1	•





Individual Career History

	Justin McKoy																		
Season 2019-20 TOTAL	gp-gs 14-0 14-0	min/avg 103/7.4 103/7.4	Total fg-fga 5-13 5-13	pct .385 .385	3-Point fg-fga 0-0 0-0	.000 .000	F-Throw ft-fta 4-6 4-6	s pct .667 .667	off 5 5	Rebou def 10 10	unds tot 15 15	avg 1.1 1.1	pf 11 11	fo 0 0	ast 1 1	to 3 3	blk 1 1	stl 1 1	Scoring pts avg 14 1.0 14 1.0
							Casey M	orsell											
Season 2019-20 TOTAL	gp-gs 26-13 26-13	min/avg 590/22.7 590/22.7	Total fg-fga 42-152 42-152	pct .276 .276	3-Point fg-fga 14-79 14-79	pct .177 .177	F-Throw ft-fta 12-14 12-14	s pct .857 .857	off 7 7	Rebou def 40 40	tot 47 47	avg 1.8 1.8	pf 45 45	fo 0 0	ast 21 21	to 23 23	blk 4 4	stl 17 17	Scoring pts avg 110 4.2 110 4.2
							Jayden N	Vixon											
Season 2018-19 2019-20 TOTAL	gp-gs 14-0 5-0 19-0	min/avg 43/3.1 18/3.6 61/3.2	Total fg-fga 3-10 1-2 4-12	.300 .500 .333	3-Point fg-fga 0-3 0-1 0-4	pct .000 .000 .000	F-Throw ft-fta 2-4 0-0 2-4	.500 .000 .500	off 3 1 4	Rebou def 5 1 6	tot 8 2 10	0.6 0.4 0.5	pf 10 1 11	fo 0 0 0	ast 1 0 1	to 4 2 6	blk 2 0 2	stl 2 0 2	Scoring pts avg 8 0.6 2 0.4 10 0.5
							Kody Stat	tmanr											
Season 2018-19 2019-20 TOTAL	gp-gs 18-0 20-10 38-10	min/avg 73/4.1 444/22.2 517/13.6	Total fg-fga 9-21 30-91 39-112	pct .429 .330 .348	3-Point fg-fga 4-15 12-48 16-63	pct .267 .250 .254	F-Throw ft-fta 8-9 6-9 14-18	s pct .889 .667 .778	off 2 10 12	Rebou def 9 43 52	tot 11 53 64	avg 0.6 2.7 1.7	pf 8 22 30	fo 0 0 0	ast 2 15 17	to 5 19 24	0 10 10	stl 1 8 9	Scoring pts avg 30 1.7 78 3.9 108 2.8
Tomas Woldetensae																			
Season 2019-20 TOTAL	gp-gs 25-18 25-18	min/avg 667/26.7 667/26.7	Total fg-fga 63-164 63-164	pct .384 .384	3-Point fg-fga 50-129 50-129	pct .388 .388		s pct 1.000 1.000	off 4 4	Rebou def 50 50	tot 54 54	avg 2.2 2.2	pf 44 44	fo 0 0	ast 25 25	to 26 26	blk 7 7	stl 18 18	Scoring pts avg 182 7.3 182 7.3