

ATLANTIC COAST CONFERENCE 2012 FOOTBALL

What's Inside

Media Information 2
Ways to Follow the ACC
ACĆ SID Listing, Press Conferences 4
XM/Sirius, ACC Network, National Radio5
RSN TV Schedule, NFF Hall of Fame 6
2012 Composite Football Schedule 7
ACC Football By-The-Numbers Notes8
First Week Game Summaries9
Team Notes 10-11
Game Previews 12-14
Game-by-Game Results, Stats 15-17
Prime Time Performances18
ACC Player of the Week 19
Noting ACC Coaches 20-23
Noting the ACC 24-25
ACC Championship Game
ACC Bowl Games, Selection
The ACC & The BCS
Preseason All-ACC, Team Predictions 29
2012 Football Legends 30-32
National Rankings, Overtime 33-34
Career Statistical Leaders
ACC Individual and Team Statistics 43-51

2012 ACC Standings

	J .								
A	CC Games		0	verall					
Atlantic Division W	L For Op	p Hm	Rd W	LFor	Орр	Hm	Rd	Nu	Div Streak
Clemson0	00	0 0-0	0-0 1	026	19	0-0	0-0	1-0	0-0Won 1
Florida State0	00	0 0-0	0-0 1	069	3	1-0	0-0	0-0	0-0Won 3
Maryland0	00	0 0-0	0-0 1	07	6	1-0	0-0	0-0	0-0Won 1
Wake Forest0	00	0 0-0	0-0 1	020	17	1-0	0-0	0-0	0-0Won 1
NC State0	00	0 0-0	0-0 0	121	35	0-0	0-0	0-1	0-0 Lost 1
Boston College0	132 4	1 0-1	0-0 0	1 32	41	0-1	0-0	0-0	0-0 Lost 1
0									
Coastal Division W	L For On	n Hm	Dd W	L For	Ωnn	Hm	Рd	Nu	Div Streak
Coastal Division W									
Miami1	041 3	2 0-0	1-0 1	0 41	32	0-0	1-0	0-0	0-0Won 1
Miami1 Virginia Tech1	041 3 020 1	2 0-0 7 1-0	1-0 1 0-0 1	041 020	32 17	0-0 1-0	1-0 0-0	0-0 0-0	0-0Won 1 1-0Won 1
Miami1 Virginia Tech1 Duke0	041 3 020 1 00	2 0-0 7 1-0 0 0-0	1-0 1 0-0 1 0-0 1	041 020 046	32 17 26	0-0 1-0 1-0	1-0 0-0 0-0	0-0 0-0 0-0	0-0Won 1 1-0Won 1 0-0Won 1
Miami1 Virginia Tech1 Duke0 North Carolina0	041 3 020 1 00 00	2 0-0 7 1-0 0 0-0 0 0-0	1-0 1 0-0 1 0-0 1 0-0 1	041 020 046 062	32 17 26 0	0-0 1-0 1-0 1-0	1-0 0-0 0-0 0-0	0-0 0-0 0-0 0-0	0-0Won 1 1-0Won 1 0-0Won 1 0-0Won 1
Miami1 Virginia Tech1 Duke0 North Carolina0 Virginia0	041 3 020 1 00 00 00	2 0-0 7 1-0 0 0-0 0 0-0 0 0-0	1-0 1 0-0 1 0-0 1 0-0 1 0-0 1	041 020 046 062 043	32 17 26 0 19	0-0 1-0 1-0 1-0 1-0	1-0 0-0 0-0 0-0 0-0	0-0 0-0 0-0 0-0 0-0	0-0Won 1 1-0Won 1 0-0Won 1 0-0Won 1 0-0Won 1
Miami1 Virginia Tech1 Duke0 North Carolina0	041 3 020 1 00 00 00	2 0-0 7 1-0 0 0-0 0 0-0 0 0-0	1-0 1 0-0 1 0-0 1 0-0 1 0-0 1	041 020 046 062 043	32 17 26 0 19	0-0 1-0 1-0 1-0 1-0	1-0 0-0 0-0 0-0 0-0	0-0 0-0 0-0 0-0 0-0	0-0Won 1 1-0Won 1 0-0Won 1 0-0Won 1 0-0Won 1

Release No. 2, Tuesday, September 4, 2012

Week #2 Schedule: (AP/Coaches' Ranking: All Times Fastern)

WCCK I'Z JUTCUIC. (AI /OUDDIES KAIKING, AII TITLES LASIETI)							
Saturday, September 8	. Series Record	Last Meeting	. Network	Kickoff			
Penn State (0-1) at Virginia (1-0)							
Maryland (1-0) at Temple (1-0)	. Maryland (6-1-0)	Temple, 38-7, 2011	. ESPNU	12:00 pm			
Miami (1-0) at (21, 20) Kansas State (1-0)							
NC State (0-1) at Connecticut (1-0)	. NC State (1-0-0)	NC State, 31-24, 2003	Big East Network	12:00 pm			
Ball State (1-0) at (12, 12) Clemson (1-0)	. Clemson (2-0-0)	Clemson, 30-7, 2002	. AČČ Network	. 12:30 pm			
Maine (0-0) at Boston College (0-1)	. Series Tied (3-3-0)	Boston College, 22-0, 2006	. ESPN3	1:00 pm			
Austin Peay (0-1) at (15, 18) Virginia Tech (1-0)	. First Meeting	First Meeting	. ESPN3	1:30 pm			
North Carolina (1-0) at Wake Forest (1-0)	. North Carolina (68-34-2)	North Carolina, 49-14, 2011	. RSN	3:00 pm			
Savannah State (0-1) at (6, 6) Florida State (1-0)	. First Meeting	First Meeting	. ESPN3	6:00 pm			
Presbyterian (1-0) at Georgia Tech (0-1)	. Georgia Tech (3-0-0)	Georgia Tech, 59-0, 1937	. ESPN3	7:00 pm			
Duke (1-0) at (25, 21) Stanford (1-0)							

Virginia Hosts Penn State; North Carolina and Wake Forest Resume Rivalry Duke Travels To No. 25 Stanford; Miami Goes to No. 21 Kansas State NC State and Maryland Also Face Tough Non-Conference Road Tests

The Atlantic Coast Conference, fresh off one of the best non-conference weekends in its history begins Week Two of the 2012 season with Virginia hosting Penn State on national TV, North Carolina and Wake Forest meeting in conference play and Duke and Miami facing nationally ranked foes on the road...The ACC posted a 7-1 record against non-league foes in Week One, which ties for its fourth best weekend record.... The ACC was also 7-0 on Saturday which tied its single-day best mark (Sept. 15, 2007) outside of league play...In Charlottesville, Virginia, coached by Mike London and led by junior QB Michael Rocco, hosts the Nittany Lions under new coach Bill O'Brien in a noon game (ABC) at Scott Stadium...O'Brien coached in the ACC for 12 years at Georgia Tech, Maryland and Duke... The Cavaliers opened 2012 with a 43-19 win over Richmond with Rocco throwing for 311 yards...In Winston-Salem, N.C., Wake Forest, coached by Jim Grobe, hosts North Carolina in the 105th meeting between the two schools in football at BB&T Stadium (3 pm, RSN)...Led by **OB Bryn Renner**, UNC was impressive in a

season-opening 62-0 win over Elon which was the debut for new head coach Larry Fedora...Coach David Cutcliffe's Duke Blue Devils travel to Palo Alto, Calif., to face the 25th-ranked Stanford Cardinal (10 p.m., Pac-12 Networks)...Duke got their season off with an impressive start with a 46-26 win over FIU with **QB** Sean Renfree throwing for 290 yards and WR Conner Vernon catching 10 passes for 180 yards...Miami, coached by Al Golden, also faces a tough test, travelling to Manhattan, Kansas, to face 21st-ranked Kansas State (Fox Regionals, Noon)...The Hurricanes are led by senior QB Stephen Morris and opened the year with a 41-32 ACC win over Boston College... Two other ACC teams also face difficult road games...NC State, coached by Tom O'Brien and led by QB Mike Glennon, travels to Storrs, Conn. to face Connecticut (Big East Network, Noon) at Rentschler Field...Meanwhile Maryland, coached by Randy Edsall, will venture to Philadelphia to face Temple (Noon, ESPNU) after opening the year with a 7-6 win over William & Mary...12th-ranked Clemson, com-

ing off its impressive win over 25th-ranked Auburn last week hosts Ball State 12:30 pm, ACC Network)...The Tigers, coached by Dabo Swinney, were led by QB Tajh Boyd and RB Andre Ellington in their win over the Plainsmen...In Tallahassee, Fla., 6th-ranked Florida State hosts Savannah State (ESPN3, 6 pm), a late replacement on its schedule for West Virginia, at Doak Campbell Stadium... Coached by Jimbo Fisher, the Seminoles are led by QB EJ Manuel...15th-ranked Virginia Tech, coached by Frank Beamer, and fresh off a come-from-behind 20-17 overtime win against Georgia Tech on Labor Day Monday Night, will host Austin Peay in a short week game at Lane Stadium (1:30 p.m., ESPN3)... The Yellow Jackets, coached by Paul Johnson, will also face a short week, hosting Presbyterian (7 p.m., ESPN3) at Bobby Dodd Stadium in Atlanta...Boston College, coached by Frank Spaziani, was impressive in a 41-32 loss to Miami, as **QB Chase Rettig** threw for 441 yards and now hosts Maine Saturday at Alumni Stadium (1 pm; ESPN3) in Chesnut

The Many Ways To Follow The ACC



This fall, the ACC Digital Network debuts "ACC Kickoff Live", a one-hour preview special each Saturday to get ACC fans ready for the upcoming day of ACC Football. Join ACCDN host Jeff Fischel, ACC football experts Dorsey Levens and Riley Skinner and other ACC fans every Saturday at 11 am ET for game breakdowns, predictions, and answers to your fan questions on all the ACC action right here on "ACC Kickoff Live." Saturdays at 11 am ET, only on your ACC Digital Network brought to you by Ruby Tuesday.



The ACC Digital Network

The ACC Digital Network is the conference's fully programmed video network designed, produced, and distributed exclusively for audiences watching on connected devices such as laptops, tablets, smartphones, and iTV's. After successfully launching on Oct. 1, 2011, the ACCDN provided a daily studio presence, coverage of every ACC Championship including on-site coverage for the 2012-13 football, men's and women's basketball, and baseball Conference Championships, in the first season. Heading into the upcoming 2012-13 season, The ACC Digital Network will continue to provide fans with on-demand video coverage that is unique and the leader in college sports, as well as adding exclusive access and authentic coverage of ACC sports through live events and live studio programming

The ACCDN operation is based in Charlotte, N.C., with a custom-designed studio that features a dedicated editorial team with an exclusive focus on digital users. The ACCDN features an experienced and knowledgeable talent team led by ACC experts, which include former Georgia Tech RB Dorsey Levens, Wake Forest QB Riley Skinner, former UNC Center J.R. Reid and Georgia Tech Guard Drew Barry. The Digital Network is a joint venture between Raycom Sports, the conference's longstanding broadcast and marketing partner, and Silver Chalice Ventures, a digital media company focused on building innovative new media properties for sports fans. The ACC Digital Network is the latest banner under the expanding ACC Network brand, the official multimedia platform of the conference.

In addition to its home on theACC.com, the ACC Digital Network is viewable through a variety of other platforms including the ACC's official iPhone, Android, and iPad applications; the ACC Sports Facebook application, the Conference's official social destinations; TheACCDN.com; and hundreds of syndication partnerships with local, regional and national media websites.

ACC Network

The ACC Network is the official multi-media platform of the Atlantic Coast Conference. Dedicated to delivering live, historical and original content through innovative platforms, the ACC Network is a partnership between the ACC and Raycom Sports. Built over 30 years of broadcast production and multi-media rights, the ACC Network maximizes the distribution of ACC content through live television broadcasting, original programming via digital technologies, historical archives, mobile applications, social media, ACC Championship events and the official ACC website. The ACC Network is managed in Charlotte, N.C. For more, visit ACCNetwork.com

The ACC iPhone App

The ACC continues to expand into the digital space this fall as it will offer apps for three different platforms--the iPhone, the iPad and for android devices. These ACC apps are free downloads and each features a robust, graphically rich, intuitive design that integrates key elements of the ACC Brand and will position it as one of best designed apps in the collegiate sports space. Key features of the Apps include: daily and breaking news; extensive video (highlights, recaps and original programming); team customization; scores and stats; Conference and national standings/ polls and more. For a premium subscription of \$7.99 for the 2012-13 seasons, fans will also receive live streaming of all ACC Network productions of ACC Football (13 games) and Men's Basketball games (44 games) so they can keep up with all of the ACC action while on the go.

theACC.com/media

The Atlantic Coast Conference's official website--theACC.com--is the source for complete ACC football information including standings, statistics, game previews, notes, videos and other information. theACC.com/media is also the site for transcripts of the league's football coaches teleconferences every Wednesday afternoon during the season. The media section of theACC.com is dedicated to specific needs of the media, including downloads of ACC and school logos and headshots of players and coaches from select sports. The site also provides the ACC News Access Guidelines for the 2012 season. Please contact the ACC Communications staff for access information.

ACC Social Media

Social media outlets are also available to follow the latest news on the Atlantic Coast Conference. The ACC has multiple Twitter accounts including @theACC and @theACCfootball and has a fan page on Facebook at Facebook.com/ theACC.

Following ACC Football On Facebook

The ACC: facebook.com/theACC Boston College:

facebook.com/Boston CollegeAthletics Clemson: facebook.com/clemsontigers Duke: http://www.facebook.com/DukeAthletics Florida State: facebook.com/FSUSeminoles Georgia Tech: facebook.com/gtathletics Maryland: facebook.com/MarylandFootball facebook.com/marylandterrapinsofficial page Miami: www.facebook.com/MarylandFootball facebook.com/marylandterrapinsofficial page Miami: www.facebook.com/MarylandFootball Sorth Carolina: facebook.com/miamihurricanes North Carolina: facebook.com/tarheels NC State: facebook.com/cstateathletics Virginia: facebook.com/VirginiaCavaliers Virginia Tech: facebook.com/hokiesports Wake Forest: facebook.com/WakeForestSports

Following ACC Football On Twitter

Follow ACC Football on Twitter with tweets from the ACC or the individual ACC school. **The ACC:** @theACCFootball or

@theACC Boston College: @BCSportsnews or @ BCFootballNews Clemson: @CU_athletics Duke: @Duke_FB; @Duke_ATHLETICS Florida State: @FSU_Football; @Seminoles.com Georgia Tech: @GTAthletics Maryland: @RandyEdsall; @umterps Miami: @hurricanesports North Carolina: @TarHeelFootball NC State: @PackFootball; @PackAthletics Virginia: @VirginiaFootbal; @VirginiaSports Virginia Tech: @VT_Football; @HokieSports Wake Forest: @Wake FB or @WFUSports

Following ACC Football On YouTube The ACC

www.youtube.com/ACCdigitalnetwork Boston College youtube.com/user/EagleMarketing Clemson www.youtube.com/user/ClemsonAthletics Duke youtube.com/user/DukeAthletics Florida State www.youtube.com/flstateseminoles Georgia Tech www.youtube.com/ramblinwrecktube Maryland youtube.com/user/MarylandAthletics Miami www.youtube.com/user/CanesAll-Access North Carolina www.youtube.com/user/UNCTar HeelsAthletics NC State www.youtube.com/NC StateAthletics Virginia www.youtube.com/virginiaathletics Wake Forest youtube.com/user/WakeForestAthletics

2012 Atlantic Coast Conference TV, Radio The ACC On Sirius/XM Satellite Radio



The first intercollegiate athletics conference to reach agreement to have its sports broadcast on satellite radio, the Atlantic Coast Conference begins its ninth season in its partnership with Sirius/XM Radio. Since 2004, the ACC has had virtually all of its football and men's basketball games broadcast over XM Radio.

(Listed channels subject to change)	Game	Broadcast	XM Sirius	S
Date Game (Radio Network)	Time	Time Cha	annel Channe	ł
S 8 Penn State at Virginia (UVa)	12:00 pm.	11:00 am	91 9 ⁷	1
S. 8 Maryland at Temple (MD)	12:00 pm.	11:00 am	192 134	4
S. 8Miami at Kansas State (MD)	12:00 pm.	11:00 am	195 130	6
S. 8NC State at Connecticut (UConn)	12:00 pm.	11:00 am	193 13	7
S 8Ball State at Clemson (CL)				
S. 8Maine at Boston College (BC)	1:00 pm	12:00 pm		8
S. 8 Austin Peay at Virginia Tech (VT)	1:30 pm	12:30 pm	191 93	3
S. 8North Carolina at Wake Forest (WF)	3:00 pm	3:00 pm	197 132	2
S. 8Savannah State at Florida State (FS)	6:00 pm	6:00 pm	191 93	3
S. 8 Presbyterian at Georgia Tech (GT)	7:00 pm	7:00 pm		6
S. 8 Duke at Stanford (ST)	10:00 pm.	10:00 pm		8

ACC Network Reaches 32 States

ACC Network Now Available In Five of Nation's Top 10 Markets



ACC Network toow Available In Five of tvation's Top To Walkets This week, the ACC Network continues to take on a national look this fall reaching 93 markets in 32 states including five of the top 10 markets in the nation including New York (1) Philadelphia (4), Boston (7), Atlanta (8) and Washington, DC (9). ACC Network Games, syndicated by Raycom Sports, will be seen literally from coast-to-coast. No longer constrained by having to remain in the ACC footprint, ACC Net-work Games on ESPN3 and ESPN Game Plan in areas outside of over the air syndication. Every ACC syndicated game will be virtually a national exposure with Steve Martin and Tim Brant calling the play-by-play, Dave Archer handling the color analysis and Mike Honewood on the sidelines

Archer handling the color analysis and Mike Hogewood on the sidelines and a live studio pre-game and halftime show--ACC Network Studio Show--featuring Tom Werme and former Clemson head coach Tommy Bowden.

ACC Network Syndication for Sept.8, Ball State at Clemson

,	
Market	Station
Abilene Tex	KID7
Albany, Ga. Albany, N.Y.	WSWG-D2
Albany NY	WNYA
Anniston, Ala	
Atlanta, Ga.	
Augusta, Ga.	WEVC
Paltimora Md	
Baltimore, Md. Baton Rouge, La. Binghamton, N.Y. Birmingham, Ala	
Daloii Kouye, La.	
Birgham Ala	
Birmingnam, Ala.	
Bluefield-Beckley, W.Va Boise, Idaho	
Boise, Idano	KIVB-D2
Boston, Mass.	WSBK
Cedar Rapids, Ia	KCRG-D12
Champaign-Springfield, III.	WBUI
Cedar Rapids, Ia. Champaign-Springfield, III. Charleston, S.C. Charleston-Huntington, W.Va, Charlotte, N.C. Charlotte, N.C. Charlottesville, Va.	WTAT
Charleston-Huntington, W.Va,	WQCW
Charlotte, N.C	WJZY
Charlottesville, Va.	WVIR
Chattanooga, Tenn Cleveland, Ohio	WFLI
Cleveland Ohio	WUAB
Colorado Springs, Col. Columbia/Jefferson City, Mo Columbia, S.C.	KWHS
Columbia/Jefferson City, Mo	K70U
Columbia S C	WACH
Columbus, Ga.	WI T7-D2
Corpus Christi, Tex.	
Denver Col	KTVD
Denver, Col. Des Moines, Ia	
Dothan Ala	
Dothan, Ala. Elmira, N.Y.	
El Paso, Tex.	
Evansville, Ind	KVIA-DZ
Evalisville, Illu.	VVFIE-DZ
Fresno, Calif. Ft. Myers-Naples, Fla. Gainesville, Fla. Grand Junction, Col.	KAIL
FL. IVIYEIS-INAPIES, FIA.	
Galilesville, Fla.	
Grand Junction, Col.	
Green Bay, Wis. Greensboro-HP-Winston-Salem, NC Greenville, Wash., New Bern, N.C Greenville-Spartanburg, S.C Greenwood/Greenville, Miss.	WCWF
Greensboro-HP-Winston-Salem, NC	WGHP
Greenville, Wash., New Bern, N.C.	WIIN-D2
Greenville-Spartanburg, S.C	WLOS
Greenwood/Greenville, Miss	WABG-D2
Hallisonoulo, va	
Hattiesburg, Miss	WHPM
Huntsville-Decatur, Ala	WHNT-D2
Indianapolis, Ind.	WHMB-D2
Jacksonville, Fla.	WAWS

Markat	Ctation
Market Knoxville, Tenn	
LaCrosse, Wis	WEAU-D2
Las Vegas, Nev	KLAS-D2
Lacrosse, wis Las Vegas, Nev. Lubbock, Texas	KCBD-D2
Macon, Ga	WPGA
Madison, Wis	WISC
Medford, Ore	KFBI
Meridian, Miss.	WMDN-D2
Miami-Et, Lauderdale, Fla	WBFS
Milwaukee. Wis	WCGV
Lubbočk, Texas. Macison, Ga. Madison, Wis. Medford, Ore Miami-Ft. Lauderdale, Fla. Milwaukee, Wis. Mobile, AlaPensacola, Fla. Myrtle Beach, S. C. Néw Orleans, La. New York, N.Y. Norfolk-Newport News, Va. Orlando, Fla. Panama City, Fla. Philadelphia, Pa. Phoenix, Ariz.	WENA
Myrtle Beach S C	\\/MRF
New Orleans La	WNOI
Now Vork NV	
New TOIK, N.T.	
Orlanda Ela	
Panama City, Fia.	WIVIBB-DZ
Philadelphia, Pa	WPSG
Phoenix, Ariz	KNXV-D2
Providence, R.I.	WLWC
Raleigh-Durham, N.C.	WRAL-D2
Reno, Nev.	KOLO-D2
Richmond-Petersburg, Va	WRLH
Philadelphia, Pa. Phoenix, Ariz. Providence, R.I. Raleigh-Durham, N.C. Reno, Nev. Richmond-Petersburg, Va. Roanoke-Lynchburg, Va. Rochester, N.Y.	WWCW
Rochester, N.Y.	WHAM-D2
Salisbury, Md. San Angelo, Tex. San Antonio, Tex.	WRDF-DT
San Angelo, Tex	KIDY-D2
San Antonio Tex	KCWX
Savannah Ga	W/GSA
Spattle Wash	KIRO-D2
Shravenort La	KDY I
Springfield Holyoko Mass	WCDV
Seattle, Wash. Shreveport, La. Springfield-Holyoke, Mass Syracuse, N.Y.	
Julahassaa Ela	
Tampa St. Deteroburg Fla	
Tampa-St. Petersburg, Fla.	
Sylacuse, N. T. Tallahassee, Fla Topeka, Kan Tri-Cities, VaTenn Tulsa, Okla Tuscaloosa, Ala Twin Falls, ID Utica. N. V	WIBW-DZ
Iri-Cities, vaTenn	
Lulsa, Okla.	KWHB
Luscaloosa, Ala	WABM
Twin Falls, ID	KIFI-D2
Utica, N.Y	WPNY
Washington, DC	WDCA
West Palm Beach, Fla	WTVX
Wilkes-Barre/Scranton, Pa	WQMY
Wilmington, N.C.	WSFX
Wilrails, ID Washington, DC West Palm Beach, Fla Wilkes-Barre/Scranton, Pa Wilmington, N.C Youngstown, Ohio	WBCB
Yuma, Ariz.	KSWT-D2

2012 ACC Football Games **On National Radio**

This fall, a minimum of 15 Atlantic Coast Conference Football Games will be broadcast nationally from coast to coast by four different national radio networks including 6 games on ESPN Radio. Westwood One, Sports Radio and the Compass Radio Network are also broadcasting ACC games this year and the three ACC games against Notre Dame will be broadcast nationally on the Notre Dame Radio Network.

ACC Football National **Radio Package**

- A. 31 NC State vs. Tennessee, ESPN Radio, 7:30 pm Bill Rosinski (pbp), David Norrie (Ana.), Joe Schad (sidelines)
- S. 1 Miami at Boston College Compass Radio, 3:30 pm. Greg Daniels (pbp), Curtis Conway (Ana.)
- S. 1 Clemson vs. Auburn, Westwood One, 7:30 pm John Tautgas (pbp), Terry Donohue (Ana.)
- Georgia Tech at Virginia Tech S. 3 Westwood One, 8 p.m. Brad Sham (pbp), Rod Woodson (ana.)
- S. 22 Clemson at Florida State ESPN Radio, TBA Bill Rosinski (pbp), David Norrie (Ana.), Joe Schad (sidelines)
- O. 20 Florida State at Miami Touchdown Radio, TBA Frank Frangie (pbp), Gino Torretta (Ana.)
- O. 20 Virginia Tech at Clemson, Westwood One, TBA John Sadak (pbp), Rocky Bolman (Ana.)
- Virginia Tech at Miami N. 1 ESPN Radio, 7:30 p.m. Bill Rosinski (pbp), David Norrie (Ana.), Joe Schad (sidelines)
- N. 8 Florida State at Virginia Tech ESPN Radio, 7:30 p.m. Bill Rosinski (pbp), David Norrie (Ana.) Joe Schad (sidelines)
- N. 15 North Carolina at Virginia ESPN Radio, 7:30 p.m. Bill Rosinski (pbp), David Norrie (Ana.) Joe Schad (sidelines)
- N. 24 Florida at Florida State Sports Radio, TBA play-by-play TBA; Gary Barnett (Ana.)
- Dr Pepper ACC Football Championship D. 1 Game, 7:45 or 8 pm, ESPN Radio Bill Rosinski (pbp), David Norrie (Ana.), Joe Schad (sidelines)

2012 ACC TV, National FB College Hall of Fame

Regional Sports Networks (RSN) ACC Football Package

Beginning its second year for the ACC this year is a 14-game football syndication package which will air throughout the Atlantic Coast Conference footprint and nationally on a collection of Regional Sports Networks. The package, which will feature an announce team of Rich Waltz or Paul Kennedy (play-by-play), Keith Jones (analyst) and Jenn Hildreth (sidelines), will televise at least one game in every week of the season.

Comcast
FSFLORIDA
]

NUI III Cal Ullila	al Wake FUIESI
Sept. 8	8, 2012
FOX Sports South	Ga., Ala., Miss., Ky.
FOX Sports Carolinas	NC, SC
Sun Sports	Florida
CSN Mid Atlantic	Virginia, DC, Maryland
NESN N	lassachusetts, Connecticut
Rhode Island, New Hamp	shire, Vermont, Maine
FOX Arizona Plus	Arizona
FOX Sports Tennessee	Tennessee
FOX Sports North Plus	.Minnesota, North & South
-	Dakota, Wisconsin, Idaho
FOX Houston Plus	Texas
Fox Sports San Diego	So. California, So. Nevada,
-	So. Arizona
FOX Sports Southwest Plus	

New ACC Officiating and Rule Interpretation Website

The Atlantic Coast Conference has created a new website to help educate and inform media members of football rules and interpretations. The website utilizes video produced to provide knowledge and insight into officiating mechanics and rules. The video consists of various plays from ACC Football as well plays from around the nation that best demonstrate proper technique application. New content will be posted to the website on a regular basis throughout the 2012 football season. For more information and to receive log-in credentials please contact Ben Tario, Director of Football and Multimedia Operations at btario@theacc.org.

National Football Hall of Fame To Induct Miami's Jimmy Johnson





Atlantic Coast Conference schools will have one inductee this year at the annual National Football Foundation and College Hall of Fame annual banquet in New York City. Former Miami head coach **Jimmy Johnson**, who also coached at Arkansas and went on to professional fame as head of the Super Bowl champion Dallas Cowboys, will be inducted at the annual National Football Foundation banquet, which will be held Tuesday, December 4 at the Waldorf Astoria Hotel in New York City. Johnson's induction brings the total to 16 former players or coaches who have been tabbed for induction into the College Hall of Fame from current Atlantic Coast Conference schools over the last seven years.

Johnson coached five seasons at Miami, leading the Hurricanes to record of 52-9 and a winning percentage .852. His 1987 Miami team captured the school's second National Championship and his 1986 team played for the national title, but lost to Penn State. During his years with the Hurricanes, his teams defeated 19 nationally-ranked teams, 8 teams ranked in the top five and three teams ranked No. 1. His teams played in two Fiesta Bowls, two Orange Bowls and one Sugar Bowl game. During his five years in Miami, his teams were ranked nationally on 55 occasions, including 13 times being ranked No. 1 nationally. Prior to joining the Hurricanes, he served as head coach at Oklahoma State, rebuilding that program and posting a 29-26-2 record. His overall record in college is 81-35-2. Johnson played his collegiate football at Arkansas, where he was a starter on the Razorback's 1964 national championship team. After leaving Miami he enjoyed a successful career in the National Football League as head coach of the Dallas Cowboys and Miami Dolphins. He coached the Cowboys to two Super Bowl Championships. Johnson joins 15 other former players or coaches from current ACC schools who have been selected for the Hall of Fame since 2006 including:

2006—Bobby Bowden, Head Coach, Florida State; Charlie Ward, QB, Florida State; Bennie Blades, DB, Miami; Bruce Smith, DE, Virginia Tech.

2007—Doug Flutie, QB, Boston College; Jeff Davis, LB, Clemson.

2008—Jim Dombrowski, T, Virginia; Ron Simmons, NG, Florida State; Lou Holtz, Coach, NC State (also Notre Dame, Arkansas, Minnesota, South Carolina).

2009—Pat Swilling, DE, Georgia Tech; Gino Torretta, QB, Miami.

2010—Dennis Byrd, DE, NC State; Clarkston Hines, WR, Duke.

2011--Deion Sanders, CB, Florida State; Russell Maryland, DE, Miami.

2012 ACC Football Schedule and Results All Times Eastern (Rankings: AP/Coaches)

	All Times Eastern
Friday, August 31	
Friday, August 31 NC State 21 vs Tennessee 35	ESPNU 7:30
(Chick-fil-A Game, Georgia Dome, Atlanta, Ga.,)
Saturday Sontombor 1	
Saturday, September 1 Elon 0 at North Carolina 62	ACC Network 12.30
William & Mary 6 at Maryland 7	FSPN3 3.00
Richmond 19 at Virginia 43	PSN 3.00
Miami 41 at Boston College 32	ARC/FSDN2 3.30
Murray State 3 at Florida State 69	FSDN2 6.00
Liberty 17 at Wake Forest 20	ESDN2 6.30
FIU 26 at Duke 46	ESDN2 7.00
Auburn 19 vs. Clemson 26	ESDN 7:00
(Chick-fil-A Game, Georgia Dome, Atlanta, Ga.,	
Chick-hi-A Game, Georgia Dome, Anama, Ga.,	
Monday, September 3	
Georgia Tech 17 at Virginia Tech 20 (ot)	ESDN 8.00
Saturday, September 8	
Penn State at Virginia	ABC 12.00
Maryland at Temple	ESPNU 12:00
Miami at Kansas State	Fox Regionals 12:00
NC State at Connecticut	Big Fast Network 12:00
Ball State at Clemson	ACC Network 12:30
Maine at Boston College	FSPN3 1:00
Austin Peay at Virginia Tech North Carolina at Wake Forest	ESPN3 1:30
North Carolina at Wake Forest	
Savannah State at Florida State	ESPN3
Presbyterian at Georgia Tech	
Presbyterian at Georgia Tech Duke at Stanford	P12 Network 10:30
Saturday, September 15	
Wake Forest at Florida State	ESPN or ESPN2 . 12:00
Virginia Tech at Pittsburgh	ESPN/ESPN2/ESPNU . 12:00
Virginia Tech at Pittsburgh Bethune-Cookman at Miami	ESPN3 12:00
Connecticut at Maryland	ACC Network 12:30
Furman at Clemson	RSN 3:00
IVirginia at Georgia Tech	ESPNU
North Carolina at Louisville	ABC/ESPN2 3:30
Boston College at Northwestern	Big 10 Network 3:30
South Alabama at NC State N.C. Central at Duke	ESPN3 6:00
N.C. Central at Duke	ESPN3 /:00
Columber Contempor 22 (*To Do Anno	unand Cant. 10)
Saturday, September 22 (*To Be Anno	
Memphis at Duke	IDAIDA TDA* TDA*
Clemson at Florida State Miami at Georgia Tech	IDAIDA TDA* TDA*
Manyland at West Virginia	IDAIDA TDA* TDA*
Maryland at Wešt Virginia East Carolina at North Carolina	IDAIDA TDA* TDA*
II Last Cal VIII la at NOI ti i Cal VIII la	IDAIDA TDA* TDA*
Wirginia at TCU	ΤDAΤDA ΤΡΛ* ΤΡΛ*
The Citadel at NC State Virginia at TCU Bowling Green at Virginia Tech	ΤΒΛ* ΤΒΛ
Army at Wake Forest	TRA* TRA*
Saturday, September 29 (*To Be Anno	unced Sept 17)
Clemson at Boston College	TRA* TRA*
Duke at Wake Forest	TRA* TRA*
Duke at Wake Forest NC State at Miami Florida State at South Florida	TBA* TBA*
Florida State at South Florida	TBA* TBA*
Middle Tennessee at Georgia Tech	TBA* TBA*
Middle Tennessee at Georgia Tech Idaho at North Carolina	TBA* TBA*
Louisiana Tech at Virginia Virginia Tech vs. Cincinnati	
Virginia Tech vs. Cincinnati	TBA*TBA*
FedEx Field, Landover, Md.	
Saturday, October 6 (*To Be Announce	ed Sept. 24)
Boston College at Army	
Miami vs. Notre Dame	NBC 7:30
Soldier Field, Chicago, III.	
Georgia Tech at Clemson	TBA*
Virginia at Duke	<u>TBA*</u> <u>TBA*</u>
Florida State at NC State	I BA* I BA*
RSNRefers to the Regional Sports Networks	of EOV SportsSouth Sup Sports

RSN--Refers to the Regional Sports Networks of FOX SportsSouth, Sun Sports, Comcast Sports Atlantic, NESN, FSN West, FSN Southwest and FSN Houston.

Rankings: AP/Coaches)						
Wake Forest at Maryland Virginia Tech at North Carolina	. TBA*TBA* . TBA*TBA*					
Saturday, October 13 (*To Be Announced Oct. 1)						
Boston College at Florida State Duke at Virginia Tech	.TBA*TBA*					
Duke at Virginia Tech	. TBA*TBA*					
Maryland at Virginia North Carolina at Miami	. TBA*					
Saturday, October 20 (*To Be Announced						
Boston College at Georgia Tech Virginia Tech at Clemson North Carolina at Duke	. TBA*					
North Carolina at Duke	.TBA*TBA*					
Florida State at Mariland	. IBA* IBA*					
Florida State at Maryland NC State at Maryland Wake Forest at Virginia	. TBA*					
Thursday, October 25 Clemson at Wake Forest						
Saturday, October 27 (*To Be Announced BYU at Georgia Tech Maryland at Boston College Duke at Florida State NC State at North Carolina	Uct. 15) TRΔ* TRΛ*					
Maryland at Boston College	.TBA*TBA*					
Duke at Florida State	TBA* TBA*					
NC State at North Carolina	. I BA* I BA*					
Thursday, November 1 Virginia Tech at Miami	.ESPN 7:30					
Saturday, November 3 (*To Be Announced	d Oct. 22)					
Saturday, November 3 (*To Be Announced Boston College at Wake Forest	.TBA*TBA*					
Clemson at Duke	.TBA*TBA*					
Clemson at Duke Georgia Tech at Maryland Virginia at NC State	. TBA*					
Thursday, November 8 Florida State at Virginia Tech	. ESPN 7:30					
Saturday, November 10 (*To Be Announce	d Oct. 29)					
Notre Dame at Boston College	. IBA* IBA* TDA*					
Georgia Tech at North Carolina	. TBA*					
Notre Dame at Boston College Maryland at Clemson Georgia Tech at North Carolina Miami at Virginia	.TBA*TBA*					
Wake Forest at NC State	. TBA*TBA*					
Thursday, November 15						
North Carolina at Virginia	. ESPN 7:30					
Saturday, November 17 (*To Be Announce	ed Nov. 5)					
USF at Miami	TBA*					
Virginia Tech at Boston College NC State at Clemson	. I BA* TBA* I BA*					
Duke at Georgia Tech	. TBA*					
Duke at Georgia Tech Florida State at Maryland Wake Forest at Notre Dame	.TBA*TBA*					
Wake Forest at Notre Dame	. NBC 3:30					
Saturday, November 24 (*To Be Announce	ed Nov. 12)					
Boston College at NC State South Carolina at Clemson	TBA* TBA*					
South Carolina at Clemson	IBA*IBA*					
Florida at Florida State	TBA* TRA*					
Georgia Tech at Georgia	TBA*					
Maryland at North Carolina	TBA*					
Miami at Duke Florida at Florida State Georgia Tech at Georgia Maryland at North Carolina Virginia at Virginia Tech Vanderbilt at Wake Forest	ΙΒΑ [^] ΙΒΑ [*] ΤΒΑ [*] ΤRΛ [*]					
Saturday, December 1 8th Annual Dr Pepper ACC Football Champic Bank of America Stadium, Charlotte, NC ABC	onship Game, (8:00) or ESPN (7:45)					
Notworks may dealars a six day antion on faur ass						

Networks may declare a six-day option on four occasions during the course of the season, selecting games with six days advance notice.

2012 ACC Football By The Numbers

First - The ACC's 7-0 record against nonconference competition Saturday tied for the best record on a single day for the Conference. The ACC was 7-0 on Sept 15, 2007. The most nonconference wins on a single day for the league is 8 (8-1) set on Sept. 12, 2009.

2 - Maybe for the first time in league history, though we don't have this record, two players from the same high school returned punts for touchdowns on the same day for different ACC teams. North Carolina's **Giovani Bernard** (70 yds) and Florida State's **Rashad Greene** (47 yds) both scampered for TDs on punt returns Saturday and both played their prep football at St. Thomas Aquinas High School in Ft. Lauderdale, Fla.

2 Back-to-Back - When Virginia Tech downed Georgia Tech 20-17 in overtime on Labor Day Monday Nght, it marked the second straight overtime appearance for both schools. Virginia Tech ended the 2011 season taking Michigan into overtime in the Allstate Sugar Bowl, while Georgia Tech did the same with Utah in the Hyundai Sun Bowl.

4th - The ACC's 7-1 non-conference record this past weekend ties for the third-best weekend non-conference record in league history and second-most non-conference wins with six of more wins. Only the league's records on Sept. 1, 2009 (8-1), Sept 8, 1979 (6-0) and Sept. 20, 2008 (6-0) were better. The conference also finished 7-1 on the weekend of Sept. 13-15, 2007.

5 - The number of ACC teams selected to the Preseason Top 25 named by Sports Illustrated. Florida State (11th), Clemson (14th), Virginia Tech (18th), Georgia Tech (20th) and NC State (25th) all were named to the SI Preseason Top 25.

6 - Six of the ACC's 12 starting quarterbacks hail from Virginia and all six led their teams to bowl games in 2011 including Clemson's Tajh Boyd (Hampton, Discover Orange), Virginia Tech's Logan Thomas (Lynchburg, Allstate Sugar), Virginia's Michael Rocco (Lynchburg, Chick-fil-A), Florida State's EJ Manuel (Virginia Beach, Champs Sports), NC State's Mike Glennon (Centreville, Belk) and North Carolina's Bryn Renner (West Springfield, Advocare V100 Independence).

8 - The jersey number of sophomore Duke wide receiver **Blair Holliday**, who suffered severe head injuries in a summer boating accident. The Blue Devils will wear a decal with the No. 8 on their helmets this fall to honor him.

10 - This year, the ACC welcomes back no fewer than 10 of its 12 starting quarterbacks from the 2011 season. Only Miami, which loses starter Jacory Harris, and Maryland, which lost C.J. Brown to a season-ending injury in pre-season camp, does not return its starting signal-caller. But the Hurricanes will start junior **Stephen Morris** (Miami) who has started five games (4 in 2010, one in 2011).

11 - The number of tackles for Maryland defensive end Joe Vellano in the Terrapins 'seasonopening win over William & Mary. Vellano, who last year became part of the first father-son combination to be named first-team All-ACC football squad selected by ACSMA, also made his first career pass interception in the 7-6 win over the Tribe. Joe's father, Paul, was first-team All-ACC pick at defensive tackle for the Terrapins in 1973 by the Atlantic Coast Sportswriters Association, which was ACSMA's original name.

12 - The number of true freshmen who played their first football games for **Miami** in the Hurricanes' 41-32 win over Boston College including **RB Duke Johnson**, who ran for 135 yards on just seven carries including TD jaunts of 54 and 56 yards; **WR Malcolm Lewis**, who had an 18-yard TD catch; and starting offensive tackle **Ereck Flowers**.

13 - The number of pass receptions for Clemson junior **WR DeAndre "Nuke" Hopkins** in the Tigers win over Auburn. The reception total is a Clemson school record. Hopkins now has 137 career pass receptions to his credit. Hopkins, who ranked 6th in the ACC with 72 catches in 14 games this year (5.1/g), is the first ACC receiver to have 50 or more catches in each of his freshman and sophomore seasons.

14 - The number of teams the ACC will have on July 1, 2013. **Pittsburgh** and **Syracuse** are scheduled to join the ACC on that date with the Panthers joining the Coastal Division and the Orange moving to the Atlantic Division.

38 - Clemson **OB Tajh Boyd** set an ACC singleseason record for touchdown responsibility in 2011 with 38 TDR. Boyd threw 33 TD passes and ran for 5 scores. NC State's Philip Rivers originally held the old record with 37 TDR in 2003 that was tied by the Wolfpack's Russell Wilson in 2009.

43 - The number of ACC players selected to the first-ever **Senior Bowl Watch List**. The ACC ranked third nationally among all conferences in players selected to the list as prospective invitees to the Senior Bowl.

60th - This is the 60th year of Atlantic Coast Conference Football. The ACC was born on May 8, 1953 in Greensboro, N.C. where the conference office still resides. The league played its first season that fall, and saw its champion Maryland, win the national championship, the first of eight for current ACC schools.

60'S - In its 60th year of existence and for the first time in its history **the ACC** had two teams scored 60 or more points on the same day. Seventh-ranked Florida State began its season with a 69-3 win over Murray State, while North Carolina tallied 62 points in defeating Elon (62-0) in the UNC coaching debut of Larry Fedora. Since 1953, ACC schools have topped the 60-point mark a total of 12 times.

66.4 - Florida State quarterback **EJ Manuel** heads into his senior season as one of the most accurate passers in ACC history. Manuel, who only became a full-time starter in 2011, has completed 353 of 532 passes in his career, a completion percentage of .664. Only Virginia's Matt Schaub (.670) and Wake Forest's Riley Skinner (.690) have completed passes at an equal or better rate.

75 - The number of yards for Duke **CB Ross Cockrell** on his return of a blocked FIU field goal for a touchdown in the Blue Devils 46-26 seasonopening win. Cockrell's teammate L**B Austin Gamble** blocked the kick to set up a 10-point swing for the Devils that resulted in a commanding 37-14 lead.

100th - This is the 100th year of college football at **Duke**. The Blue Devils actually started playing football in 1888, but did not field teams from 1895 through 1919.

208 - The number of career pass receptions for Duke senior wide receiver **Conner Vernon**. Vernon moved into 4th place on the ACC career list for pass receptions in the Blue Devils' season-opening win over FIU with 10 catches. He trails only Aaron Kelly of Clemson (232), Desmond Clark of Wake Forest (216) and Billy McMullen of Virginia (210) on the ACC career list.

228 - The number of rushing yards for Clemson senior running back **Andre Ellington** in the Tigers' 26-19 win over 25th-ranked (USA Today) Auburn in the Chick-fil-A Kickoff Game. The yardage total was a career best and marked the 2nd-time Ellington has topped 200 yards in a single game. He had 212 yards in a 56-45 win over Maryland in 2011. It was also the 5th-best effort by an ACC player against a nationally-ranked foe.

252 - Virginia Tech head coach **Frank Beamer** has a total of 252 coaching victories in his career and now leads all active NCAA FBS head coaches. Beamer has moved past Lou Holtz for 8th on the NCAA's career FBS list with 7th-place Tom Osborne (Nebraska) now three wins away at 255. In 2011 alone, Beamer reached the 250 career win milestone as well as the 200-win mark at Tech.

260 - The punt return yardage total for **North Carolina** in its 62-0 dismantling of Elon last Saturday. The yardage is an ACC record, breaking the old mark of 227 yards set by Clemson against Georgia Tech in 1987. The Tigers managed their standard with 11 returns, UNC, which had three players return punts--Giovani Bernard (50.0 avg.), Roy Smith (21.1 avg.) and Erik Highsmith (33 yds on one return)--needed just 9 returns to set their record.

341 - Florida State **PK Dustin Hopkins** has 341 career points, putting him in 3rd place on the ACC career scoring list. Hopkins now only trails Maryland's Nick Novak, who scored 393 points during the 2001-04 seasons, and Florida State's Xavier Beitia who scored 375 points concurrently with Novak .

2012 ACC FB Game Summaries--Week 1

#16/20 Virginia Tech 20, Georgia Tech 17 (OT)

PK Cody Journell booted a 41-yard field goal as time expired in regulation to tie the game and then nailed a 17-yard field goal in overtime to lift Virginia Tech past Georgia Tech in Monday night's season opener. Journell's heroics came after QB Tevin Washington's 10-yard pass to AB Deon Hill with 44 seconds left in regulation had lifted the visiting Yellow Jackets (0-1, 0-1) to a 17-14 lead. The 16th-ranked Hokies (1-0, 1-0) then quickly moved into range for the tying field goal, keyed by QB Logan Thomas' 23-yard pass to SE Corey Fuller on fourth down. Virginia Tech LB Jack Tyler ended the game with 17 tackles, tops among ACC defenders during the opening weekend.

Miami 41, Boston College 32

The visiting Hurricanes rallied from an early 14-0 deficit to defeat the Eagles in Saturday's season-opening ACC game at Chestnut Hill. Freshman RB Duke Johnson scored on runs of 54 and 56 yards and finished with 135 yards rushing to key the Hurricanes (1-0, 1-0). QB Chase Rettig completed 32 of 51 passes for 441 yards and two touchdowns for Boston College (0-1, 0-1).

#14/14 Clemson 26, #--/25 Auburn 19

RB Andre Ellington rushed for 228 yards, while DeAndre Hopkins set a school record with 13 receptions, including the game-winning touchdown with 9:17 to play in the fourth quarter as No. 14 Clemson downed Auburn in Saturday night's Chick-fil-A Classic at Atlanta's Georgia Dome. Clemson rolled up 528 total yards, including 320 on the ground. PK Chandler Catanzaro connected on four field goals for Clemson, connecting from 24, 40, 37 and 18 yards. Catanzaro's final kick came with just over a minute to play and accounted for the final seven-point margin of victory.

#/7/7 Florida State 69, Murray State 3

Sophomore RB James Wilder Jr. led the way with 106 rushing yards and two touchdowns and the seventh-ranked Seminoles opened the 2012 season with an impressive victory at home. As a team, FSU rushed for 285 yards and scored seven rushing touchdowns. FSU's seven rushing touchdowns were the most since the team ran for that same number against Maryland in 1992.

Duke 46, FIU 26

A 30-point second quarter put the Blue Devils in firm control as they captured their season opener in convincing fashion Saturday night at Wallace Wade Stadium. The biggest play came on the final play of the first half, when Duke LB Austin Gamble blocked a field goal try for the Panthers and Duke teammate Ross Cockrill raced 75 yards – the longest return of a blocked field goal in school history – for a touchdown and a 37-14 Blue Devil lead at the half. Duke's Sean Renfree threw for 290 yards and two touchdowns, senior WR Conner Vernon had 10 catches for 180 yards and QB Brandon Cornette ran for one TD and threw for another.

Wake Forest 20, Liberty 17

Freshman RB Deandre Martin scored the go-ahead touchdown on a 2-yard run with 13:24 to play, allowing Wake Forest to fend off the determined Flames in Saturday night's season opener. Other big plays for the Demon Deacons included QB Tanner Price's 31 TD pass to WR Michael Campanaro in the second quarter and FS A.J. Marshall's game-tying 39-yard interception return for a TD with 4:16 left in the third quarter.

North Carolina 62, Elon 0

Giovani Bernard scored touchdowns on a 59-yard run, a 7-yard pass from Bryn Renner and a 70-yard punt return as the Tar Heels romped past Elon in Larry Fedora's UNC coaching debut. UNC posted its first shutout win since 1999 while registering its highest point total since blanking Ohio by a 62-0 score in 1995. The Tar Heels also established a new school and ACC record for single-game punt return yards with 260 on nine returns.

Virginia 43, Richmond 19

Quarterback Michael Rocco threw for 311 yards and a touchdown to lead the Cavaliers to the season-opening win in Saturday's in-state rivalry game. WR Darrius Jennings was on the receiving end of Rocco's 51-yard TD pass, while RB. Kevin Parks ran for two touchdowns and RB Perry Jones ran for another for Virginia, which defeated Richmond in a season opener for the second time in three years.

Maryland 7, William & Mary 6

Running back Justus Pickett's six-yard scoring run and Brad Craddock's extra point with 9:52 to play capped a 10-play drive and lifted Maryland to a season-opening win over William & Mary. LB Demetrius Hartsfield recorded a game-high 13 tackles and had a 15-yard fumble return to key the Terrapins' stout defensive effort. DL Joe Vellano added 11 tackles for Maryland.

Tennessee 35, NC State 21

Wide receiver Cordarrelle Patterson scored two first-quarter touchdowns - one a 41-yard catch, the second a 67-yard run – to lead the Volunteers past the Wolfpack in Friday night's Chick-fil-A Kickoff Game at Atlanta's Georgia Dome. NC State quarterback Mike Glennon threw for 288 yards and one TD, but suffered four interceptions. Running back Mustafa Greene, seeing his first action since 2010 after missing all of last season due to injury, led the Wolfpack in rushing with 53 yards on 11 carries.



ATLANTIC DIVISION TEAM NOTES



Boston College

Junior QB **Chase Rettig** registered his first career 400-plus yard passing game in Saturday's 41-32 ACC loss to Miami ... Rettig's 441 yards were the most since Doug Flutie threw for 447

yards against Penn State on Nov. 3, 1984 ... Rettig's effort ranks sixth on BC's single-game record list ... He also tallied career highs in completions (32) and attempts (51) ... Junior PK **Nate Freese** improved to 14-of-14 on field goals from 20-29 yards with a 26-yard second quarter field goal ... The Strongsville, Ohio, native's third field goal from 30 yards made him 14-of-18 from 30-39 yards in his career and gave him his sixth game with three or more field goals ... Junior LB **Kevin Pierre-Louis** recorded his seventh career double-digit tackle game (14) on Saturday ... Junior LB **Steele Divitto** recorded his second career double-digit tackle game (14) no Saturday ... Junior LB **Steele Divitto** WR **Alex Amidon** registered his second career 100-yard receiving yard game (149 yards) and set a career high with 10 receptions against the Hurricanes.



Clemson

12th-ranked Clemson's 26-19 victory over Auburn on Saturday night at Atlanta's Georgia Dome was its first season-opening win away from home since 1985 -- a victory at Virginia Tech on a field goal by David Treadwell on the last play of the game ...

Auburn was ranked 25th by USA Today in the preseason poll. Saturday's win marked just the fourth time Clemson has opened the season with a win over a top-25 team, but it is the third time it has happened since the 2005 season ... RB **Andre Ellington** rushed for a career high 228 yards vs. Auburn .. Ellington's previous high was 212 at Maryland last year ... He now has three consecutive games with at least 100 yards on the ground, and his 10 career 100-yard games are the most among active ACC players ... WR **DeAndre Hopkins** had a school-record 13 receptions for 119 yards and a touchdown vs. Auburn ... The previous record for receptions was 12 by Airese Currie against Middle Tennessee State on Sept. 13, 2003 ... PK **Chandler Catanzaro** has made his last 12 field goals (over a span of six games), two shy of the Clemson school record.



Florida State

The 6th-ranked Seminoles rolled up 606 total yards in a 69-3 season-opening win over Murray State ... The last time FSU scored 60 or more points in a game was against Charleston Southern in 2011 (62 points) ... Last Saturday night's

scoring output marked FSU's most points since scoring 69 against Western Carolina in the season opener in 2008 ... FSU finished a perfect 10-for-10 in the red zone Saturday night with eight TDs and two field goals ... Senior TB **Lonnie Pryor** rushed for a career-high three touchdowns vs. Murray State ... The last time a Seminole rushed for three touchdowns in a game was Ty Jones against Virginia Tech in the ACC Championship game on December 4, 2010 ... **Bjoern Werner** had a strong season-opening performance for the Seminoles ... The defensive end from Germany recorded a career high five tackles-for-loss for 30 yards ... Werner also produced a career-best four sacks which totaled minus-28 yards ... For the third consecutive year, Florida State's defense did not allow a touchdown in a season opener....Unfortunately, not all of FSU's news was good Saturday as senior DE Brandon Jenkins will miss the rest of the 2012 season with a foot injury.



Maryland

DL **Joe Vellano**, who led all FBS linemen with 7.8 tackles per game last season, recorded 11 tackles on Saturday in a 7-6 win over William & Mary ... Vellano played his first game in new

defensive coordinator **Brian Stewart's** 3-4 scheme ... Vellano also made his first career interception in the second quarter on a tipped pass and recorded two tackles for loss ... LB **Demetrius Hartsfield**, who entered the game as the ACC's career active leader in tackles with 260, recorded a double-digit tackle game by finishing with 13 ... Hartsfield had seven double-digit efforts in nine games last season ... Hartsfield also had a fumble recovery with 1:11 left that sealed the win ... Despite having four players making their first career starts on defense, Maryland held William & Mary to 229 yards of total offense, including just 104 on the ground on 41 rushes (2.5 yards per rush) ... OB **Perry Hills** became the first true freshman to start at quarterback for Maryland since Latrez Harrison in 1999, and the first freshman to start a season-opener since redshirt freshman Calvin McCall on Sept. 2, 1999.



NC State

Junior **Quintin Payton** had a career game for the Wolfpack in last Friday night's season opener vs. Tennessee ... The wide receiver recorded his first career start, and responded with four catches for 129 yards ... Coming into the game,

Payton had recorded 145 yards in his first two seasons combined ... Last season, NC State had only one receiver with more receiving yards in a game (T.J. Graham, 176 at Cincinnati) ... The Pack's tight ends also got into the receiving action as senior **Mario Carter** and **Asa Watson** combined for nine catches for 96 yards ... Entering the season, the two tight ends had combined for only 12 career catches (Carter 10, Watson 2) for their careers ... Plenty of players saw their first action in a Wolfpack uniform vs. the Volunteers: transfer Forrest West, junior college transfers **Deylan Buntyn** and **Robert Caldwell**, sophomore **Josh Stanley**, redshirt freshmen **Benson Browne**, **Juston Burris**, **Hakeem Flowers**, **Carlos Gray**, **Hakim Jones**, **Dave Mann**, **Maurice Morgan** and **Mike Rose** and true freshman **Charlie Hegedus** ... Hegedus had a catch for 7 yards in the same stadium in which he played his final high school game in 2011, as Lassiter (Ga.) High School fell in the 5A state semifinals at Atlanta's Georgia Dome.



Wake Forest

QB **Tanner Price** has become only the seventh Wake Forest player to reach the 400-pass completion mark ... He currently sits at 406 career completions ... WR **Michael Campanaro** caught

a pass for the 13th consecutive game and went over the 1,000-yard receiving mark for his career in last weekend's 20-17 win over visiting Liberty ... Campanaro now has 1,036 career receiving yards ... Senior LB **Riley Haynes** tied a career-high with 10 tackles vs. Liberty, eight of which were unassisted ... Sophomore CB **Kevin Johnson** also made 10 tackles, a new career-high mark ... For the first time since 2002, Wake Forest played two foreign players in the same game in P **Alex Kinal** (Australia) and DE **Hasan Hazime** (Canada) ... In 2002, the Deacons started a pair of Canadians in TE Ray Thomas and OT Mark Moro ... True freshmen **James Ward** (CB) and **Tylor Harris** (NG) both saw time for the Deacons on defense in the Liberty game ... It is the first time since 2010 that head coach **Jim Grobe** has played multiple true freshman in the season opener.



Duke

WR **Conner Vernon** has moved into fourth place on the ACC's all-time chart for pass receptions (208) ... He is the second player in Duke history and seventh player in ACC history to amass 200 career pass



receptions ... Vernon has moved into 12th on the ACC's all-time receiving yardage chart with 2,855 yards over four seasons ... Vernon continues to own the longest receiving streak in FBS football (36 games) and is one of only three players nationally with a streak of at least 30 games ... The official attendance for the Blue Devils' 46-26 win over FIU last Saturday night was 31,117, marking the 10th home crowd of 30,000 or more fans in the 28 home games since the arrival of head coach **David Cutcliffe** ... In the 47 homes games prior to Cutcliffe's arrival, Duke posted just four crowds of 30,000 or more spectators ... The Blue Devils' 30-point second quarter vs. FIU was the fourth-highest single-quarter scoring output in school history ... The Blue Devils scored at least 40 points for the eighth time under Cutcliffe and improved to 7-1 when reaching the 40-point mark during the Cutcliffe era.

Georgia Tech

OLB Jeremian Attaochu is just eight tackles shy of 100 for his career after making a team-high 10 in Monday night's 20-17 overtime loss at Virginia Tech ... Sophomore RB Charles Perkins rushed



for five yards against the Hokies to give him exactly 100 career yards ... AB **Orwin Smith** needs 143 kick-return yards to reach the 1,500-yard career mark... QB **Tevin Washington** is 210 yards shy of surpassing the 4,000-yard mark for career total offense ... Washington, who rushed for 63 yards and passed for 96 in the Virginia Tech game, currently ranks among the top 15 in six different career stat categories at Georgia Tech ... DE **Izaan Cross** and Smith both played their 40th career games on Monday night at Virginia Tech ... Despite Monday night's tough loss to the Hokies, the Yellow Jackets still own an impressive 12-5 mark under head coach **Paul Johnson** in games decided by five points or less ... Saturday's game vs. Presbyterian will be the first of four straight

Miami

LB **Denzel Perryman's** interception return for a touchdown in Saturday's 41-32 win at Boston College was the first for the Hurricanes since Kelvin Cain returned one 59 yards against Bethune-

home contests for the Yellow Jackets.



Cookman on Oct. 1, 2011 ... The interception and touchdown were career firsts for the sophomore ... With a second-quarter TD run, RB **Duke Johnson's** became the first Miami true freshman to start and score in a season-opener since Jacory Harris raced 30 yards against Charleston Southern on Aug. 28, 2008 ... Miami is now 57-29-1 all-time in season openers and has won four of the last five ... The Canes improved to 16-12 in road openers ... Miami is now 3-3 when starting the season against an ACC opponent ... Saturday marked only the second time Miami and BC had met in the season opener (1993) ... It was Miami's first win at Boston College since 2001 ... WR **Malcolm Lewis** notched a receiving touchdown in his debut, as three of the Canes' four offensive touchdowns were scored by true freshmen ... Johnson's 135 rushing yards were the most by a UM true freshman since Javarris James had 148 vs. Houston (2006).

North Carolina

UNC established a new school and ACC record for single-game punt return yards with 260 on nine returns in last Saturday's 62-0 win over Elon The previous ACC mark was 227 by Clemson against



Georgia Tech in 1987 ... UNC had 14 different receivers catch a pass in the win and no one caught more than three balls ... The shutout was the first for the Tar Heels since a 38-0 win over Duke to close out the 1999 season and the first season-opening shutout since a 45-0 win over Clemson to start the 1996 season ... QB **Bryn Renner** finished 14 of 21 for 236 yards and three touchdowns despite playing in just one series after halftime ... Renner now has 29 career touchdown passes and Saturday was his fifth career game with at least three passing scores ... Renner also registered his first career reception, an 18-yard gain from **Erik Highsmith** in the second quarter ... TB **Giovani Bernard** matched a career high with three touchdowns (one each rushing, receiving and punt return) and finished with 203 all-purpose yards ... Bernard finished with 93 yards rushing on just nine carries and two receptions for 10 yards.

Virginia

With Saturday's 43-19 win over visiting Richmond, Mike London became the first Virginia head coach since Rice Warren (1913, 1920-21) to win his first three season openers ... This marks the first time



Virginia has won three season openers since the 2003-05 seasons ... With 545 yards of total offense vs. the Spiders, Virginia reached the 500-yard plateau for the third time under London ... QB **Michael Rocco** passed for 311 yards to make him the 16th player in UVa history to reach the 3,000-yard plateau for passing in a career ... Rocco now has 3,125 career passing yards and ranks 13th on the Cavaliers' all-time passing list

... WR **Darius Jennings**' 51-yard TD catch vs. Richmond was the second longest reception of his career ... Jennings had a 53-yard TD reception in 2011 at Miami, meaning both of his career TD receptions have gone for over 50 yards ... PK **Drew Jarrett** connected on a 45-yard field goal on his first career attempt ... It was as the fifth-longest field goal in UVa history by a kicker on his first attempt.

Virginia Tech

15th-ranked Virginia Tech owns an 18-8 record in season-opening games under head caoch **Frank Beamer** following Monday night's 20-17 overtime win over visiting Georgia Tech ... The Hokies have



won 13 of their past 17 season-opening games ... Monday night's game was the first-ever overtime contest to be played at Lane Stadium ... LB Jack Tyler led all ACC tacklers during the opening weekend with 17 (seven solo, 10 assisted) vs. the Yellow Jackets ... Monday night was a big night for Virginia Tech's Fuller family ... SE Corey Fuller had a key fumble recovery to keep one scoring drive alive and then caught a clutch 23-yard pass on fourth down to set up the game-tying field goal in regulation ... CB Kyle Fuller's interception ended Georgia Tech's only possession in overtime and set the table for PK Cody Journell's 17-yard field goal that won the game for Virginia Tech ... And Vince Fuller, the oldest of the three brothers and a former Virginia Tech standout, was honored as a "Legend of Lane Stadium" at the end of the opening quarter ... The Hokies have been ranked in 106 of the 131 Associated Press polls released during their ACC tenure.

2012 ACC Game Previews



Saturday, September 8 NC State (0-1, 0-0 ACC) at Connecticut (1-0, 0-0 Big East) Noon; Big East Network Rentschler Field (40,000)



The Series: NC State leads 1-0; First meeting at Connecticut

The Coaches: Tom O'Brien: 33-31 (6th year) at NC State; 108-76 (16th year) overall Paul Pasqualoni: 6-7 (2nd year) at Connecticut; 147–83–1 (21st year) overall

Last week: Tennessee def. NC State, 35-21; Connecticut def. Massachusetts, 37-0

Of note: The Wolfpack travels to Connecticut for the first meeting between teams since 2003 ... The Wolfpack downed the Huskies in dramatic fashion in the first meeting nearly nine years ago as linebacker Freddie Aughtry-Lindsay intercepted a pass and raced 56 yards for the winning touchdown with five seconds left in a 31-24 win ... Aughtry-Lindsay had earlier scored on 48-yard interception return ... Saturday's game will be the first of two straight for the Huskies against ACC opposition ... Connecticut travels to Maryland on Sept. 15.

Ones to watch: NC State WR Quintin Payton had four catches for 129 yards in the season opener against Tennessee ... LB Yawin Smallwood had seven tackles, including 3.5 for lost yardage, as the Huskies limited UMass to 59 total yards in their opening shutout win.

Next week: South Alabama at NC State (Sept. 15); Connecticut at Maryland (Sept. 15)

NCSU				UCONN
Ava	Rank		Rank	Ava.
21.00	(72)	Scoring Offense Rushing Offense	(39)	37.0 0
119.00	(Ť78)	Rushing Offense	(67)	147.00
288.00		Passing Offense Total Offense	(52)	225.00
407.00	(53)	Total Offense	(59)	372.00
35.00	(88)	Scoring Defense		
191.00	(76)	Rushing Defense Passing Defense	(4)	3.00
333.00	(99)	Passing Defense	(4)	56.00
524.00	(95)		(1)	59.00
-3.00	(97)	Turnover Margin	(-2.00)	Т80



Saturday, September 8 Penn State (0-1, 0-0 Big Ten) at Virginia (1-0, 0-0 ACC) Noon; ABC Scott Stadium (61,500)

The Series: Penn State leads 5-2; Penn State leads 2-1 at Virginia

The Coaches: Bill O'Brien 0-1 (1st year) at Penn State and overall Mike London: 13-13 (3rd year) at Virginia; 37-18 (5th year) overall

Last week: Ohio def. Penn State, 24-14; Virginia def. Richmond, 43-19

Of note: First meeting between the teams since 2002, when Penn State scored a 35-14 win at University Park in 2002 ... Virginia won the last meeting at Charlottesville, a 20-14 decision in 2001 ... Penn State first-year head coach Bill O'Brien spent 12 years in the ACC as an assistant coach at Georgia Tech, Maryland and Duke from 1995 though 2006 ... Penn State's coaching staff also includes two former ACC head coaches in defensive coordinator Ted Roof (Duke, 2003-2007) and linebackers coach Ron Vanderlinden (1997-2000)

Ones to watch: Virginia QB Michael Rocco threw for 311 yards and a touchdown in the win over Richmond ... Penn State QB Matt McGloin recorded his eighth career 200-yard passing game, completing 27-of-48 passes for 260 yards, vs. Ohio.

Next week: Navy at Penn State; Virginia at Georgia Tech (Sept. 15)

PENN STATE		2012 Rankings		UVA
Ava	Rank		Rank	Ava.
14.00	(T89)	Scoring Offense	(26)	43.00
92.00		Scoring Offense Rushing Offense	(47)	
260.00	(37)	Passing Offense	(9)	361.00
352.00			(17)	545.00
24.00		Scoring Defense	(T47)	
175.00	(69)	Rushing Defense	(7)	28.00
324.00		Passing Defense Total Defense	(67)	
499.00			(28)	
-3.00	(97)	Turnover Margin	(T49)	



Saturday, September 8 Miami (1-0, 1-0 ACC) at #21/20 Kansas State (1-0, 0-0 Big 12) Noon; Fox Regional Bill Snyder Family Stadium (50,000)



The Series: Kansas State leads 1-0; First meeting at Kansas State

The Coaches:

Last week:

Bill Synder: 160–83–1 (21st year) at Kansas State and overall Miami def. Boston College, 41-32; Kansas State def. Missouri State, 51-9

Al Golden: 7-6 (2nd year) at Miami; 34-40 (7th year) overall

Of note: The Hurricanes travel to Kansas State to complete a home-and-home non-conference series that began with the Wildcats scoring a 28-24 win at Miami last September ... Kansas State stopped Miami quarterback Jacory Harris' fourth-down run at the goal line with 49 seconds left, capping a late stand that sealed the Wildcats' victory ... Kansas State coach Bill Snyder is one of the few men who has coached in a stadium named in his honor ... The stadium was named after Snyder stepped down following the 2005 season; he returned as head coach in 2009.

Ones to watch: Miami freshman RB Duke Johnson delivered TD runs of 54 and 56 yards vs. Boston College; Kansas State RB John Hubert rushed for 152 yards on 12 carries vs. Missouri State.

Next week: Bethune-Cookman at Miami (Sept. 15); North Texas at Kansas State (Sept. 15)

UM		2012 Rankings		KS
Ava	Rank		Rank	Ava.
41 00	(28)	Scoring Offense	(12)	51 00
208.00	(35)	Rushing Offense	(7)	324.00
207.00	(63)	Passing Offense	(T83)	
415.00	(51)	Total Offense	(31)	493.00
32.00	(85)	Scoring Defense Rushing Defense	(16)	
101.00	(38)	Rushing Defense	(35)	
441.00	(106)	Passing Defense Total Defense	(95)	
542.00		Total Defense	(73)	418.00
2.00	(T15)	Turnover Margin	(T15)	



Saturday, September 8 Maryland (1-0, 0-0 ACC) at Temple (1-0, 0-0 Big East) Noon; ESPNU



Capital One Field at Byrd Stadium (51,802)

- The Series: Maryland leads 6-1; Maryland leads 3-0 at Temple
- The Coaches: Randy Edsall: 3-10 (2nd year) at Maryland; 77-80 (13th year) overall Steve Addazio: 10-4 (2nd year) at Temple and overall

Last week: Maryland def. William & Mary, 7-6; Temple def. Villanova, 41-10

Of note: The Terps visit Temple for the eighth game in a series that began in 1997 ... Last year's 38-7 Owls' win at College Park marked the first meeting between the teams since 2005 ... Bernard Pierce set a school record with five rushing touchdowns, and Temple built a 31-point halftime lead as Temple broke through to post its first win vs. Maryland after six consecutive losses.

Ones to watch: Maryland LB Demetrius Hartsfield had 13 tackles and a game-sealing fumble recovery in the win over William & Mary ... Temple RB Matt Brown led all rushers with 145 yards in the Owls' win over Villanova.

Next week: Connecticut at Maryland (Sept. 15); Temple has an open date (Sept. 15)

UMD				TEMPLE
Ava	Rank	-	Rank	Ava.
7.00	(102)	Scoring Offense	(T28)	41.00
1 91 00	(01)	Rushing ()ttonso	(12)	201.00
145.00	(93)	Passing Offense Total Offense Scoring Defense Rushing Defense	(1`05`)	61.00
236.00	(1`02`)	Total Offense		
6.00		Scoring Defense	(18)	10.00
104.00	(40)	Rushing Defense	(87)	
1 125 00	(16)	Passing Detense	(27)	153.00
229.00	(18)	Total Defense	(59)	
-2.00	(T̀80́)	Turnover Margin	(15)	

2012 ACC Game Previews



Saturday, September 8 Ball State (1-0, 1-0 MAC) t #12/12 Clemson (1-0, 0-0 ACC) 12:30 p.m.; ACC Network Memorial Stadium (81,500)



The Series: Clemson leads 2-0 overall and at home

The Coaches: Pete Lembo: 7-6 (2nd year) at Ball State; 86-42 (12th season) overall Dabo Swinney: 30-19 (5th year) overall and at Clemson

Last week: Ball State def. Eastern Michigan, 37-26; Clemson def. Auburn, 26-19

Of note: First meeting between the teams since Clemson posted a 30-7 win at Death Valley in 2002 ... The Tigers also played host to the Cardinals in 1992, winning by a 24-10 margin ... Clemson has won 23 of its last 25 home openers, including eight straight since falling to sixth-ranked Georgia in the first game of the 2003 season.

Ones to watch: Ball State senior LB Travis Freeman ranked ninth nationally in tackles last season and was second-team All-MAC ... Clemson RB Andre Ellington rushed for a career-high 228 yards to key the season-opening win over Auburn.

Next week: Ball State at Indiana (Sept. 15); Furman at Clemson (Sept. 15)

BSU				CU
		3		
37.00	(39)	Scoring Offense	(57)	
329.00		Scoring Offense Rushing Offense		320.00
267.00	(35)	Passing Offense	(61)	208.00
596.00			(22)	528.00
26.00	(71)	Scoring Defense	(T47)	19.00
180.00	(71)	Rushing Defense		180.00
186.00	(39)	Passing Defense	(44)	194.00
366.00	(62)	Total Defense	(63)	374.00
.00	(Ť49)	Turnover Margin	(T̀31)	



Saturday, September 8 Austin Peay (0-1, 0-0 0VC) at #15/18 Virginia Tech (1-0, 1-0 ACC) 1:30 p.m.; ESPN3 Lane Stadium (65,632)



The Series: First meeting

The Coaches: Rick Christophel: 18-38 (6th year) at Austin Peay and overall Frank Beamer: 210-98-2 (26th year) at Virginia Tech; 252-121-4 (32nd year) overall

Last week: Western Kentucky def. Austin Peay, 49-10; Virginia Tech def. Georgia Tech, 20-17 (OT)

Of note: Led by LB Jack Tyler's 17 tackles, the Hokies limited Georgia Tech to 288 total yards in Monday night's season opener ... Tyler was named the ACC Linebacker of the Week ... PK Cody Journell, who had the game-tying field goal and the winning kick in overtime, was named ACC Specialist of the Week ... Virginia Tech will be Austin Peay's third BCS foe ... The Governors played at Wisconsin in 2010 and Cincinnati last season ... The Governors replace East Carolina on Virginia Tech's schedule in a one-game deal ... The East Carolina game was moved in part to make room for Tech's 2013 Chick-fil-A Kickoff Game against Alabama in Atlanta's Georgia Dome ... The Hokies, who travel to Pittsburgh next week before playing host to Bowling Green on Sept. 22, will play three of their first four games at home.

Ones to watch: Austin Peay RB Wesley Kitts rushed for 104 yards, including a 58-yard TD, vs. Western Kentucky ... SE Corey Fuller had a crucial fumble recovery and a key 23-yard reception on fourth down to help Virginia Tech top Georgia Tech in Monday night's season opener.

Next week: Austin Peay at Tennessee State (Sept. 15); Virginia Tech at Pittsburgh (Sept. 15)



Saturday, September 8 Maine (0-0, 0-0 CAA) at Boston College (0-1, 0-1 ACC) 1 p.m.; ESPN3 Alumni Stadium (44,500)



The Series: Tied 3-3; Boston College leads 3-0 at home

The Coaches: Jack Cosgrove: 106-112 (20th year) at Maine and overall Frank Spaziani: 20-20 (4th year) at Boston College and overall

Last week: Season opener for Maine; Miami def. Boston College, 41-32

Of note: Seventh meeting in a series that began in 1913 with a 6-0 Maine win ... The Eagles last played host to the Bears in 2006, posting a 22-0 win ... Bears head coach Jack Cosgrove is a Maine graduate who has spent his entire college football career at the school as a coach and player, except for two seasons he spent as a member of the Boston College staff in 1985 and 1986 ... Saturday's game will be the season opener for Maine, which returns 15 starters from last season's 9-4 team.

Ones to Watch: Maine second-team All-America TE Justin Perillo is coming off a season in which he caught 51 passes for 511 yards and four scores ... Boston College QB Chase Rettig was 32-of-51 passing for 441 yards vs. Miami.

Next week: Maine at Bryant (Sept. 15); Boston College at Northwestern (Sept. 15)

MAINE (Season Opene	r)2012 Rankings		BC
	,		
	Scoring Offense	(49)	32.00
lð	Rushing Offense	(85)	
Ιδ	Passing Offense		441.00
Ô	Total Offense	(19)	542 00
lð	Scoring Defense Rushing Defense	(93)	41.00
δ	Rushing Defense	(85)	
0	Passing Defense	(51)	
Ιδ		(72)	415.00
	<u>.</u>	()	



Saturday, September 8 North Carolina (1-0, 0-0 ACC) at Wake Forest (1-0, 0-0 ACC) 3 p.m.; RSN BB&T Field (31,500)



The Series: North Carolina leads 68-34-2; North Carolina leads 20-13 at Wake Forest

The Coaches: Larry Fedora 1-0 (1st year) at North Carolina; 35-19 (6th year) overall Jim Grobe: 69-67 (12th year) at Wake Forest; 102-100-1 (17th year) overall

Last week: North Carolina def. Elon, 62-0; Wake Forest def. Liberty, 20-17

Of note: North Carolina's 49-24 win at Chapel Hill last Oct. 29 snapped a two-game Wake Forest winning streak in the series ...Then-freshman Giovani Bernard ran for 154 yards on 27 carries and scored three touchdowns to key the Tar Heels' victory ... Despite UNC's large lead in the all-time series, Wake Forest owns a 5-4 edge in games played since 1999, and the teams split four games at Winston-Salem during that span.

Ones to watch: North Carolina DT Sylvester Williams had a pair of quarterback sacks to key the shutout win over Elon ... Wake Forest WR Michael Campanaro had nine receptions for 96 yards and a touchdown vs. Liberty.

Next week: North Carolina at Louisville (Sept. 15); Wake Forest at Florida State (Sept. 15)

UNC				WF
ΙΔνα	Rank	-	Rank	Δνα
62.00	(6)	Scoring Offense Rushing Offense Passing Offense Total Offense	(75)	
243.00	(24)	Rushing Offense	(89)	
281.00	(30)	Passing Offense	(70)	195.00
524.00	(23)	Total Offense	(86)	293.00
.00		Scoring Defense	(36)	17.00
42.00	(13)	Scoring Defense Rushing Defense	(33)	
128.00	(18)	Passing Defense	(83)	272.00
170.00		Passing Defense Total Defense	(58)	
2.00	(T1̇̀5)	Turnover Margin	(T̀31)	1.00

2012 ACC Game Previews



Saturday, September 8 Savannah State (0-1, 0-0 MEAC) at #6/6 Florida State (1-0, 0-0 ACC) 6 p.m.; ESPN3 Doak Campbell Stadium (82,300)



The Series: First meeting

The Coaches: Steve Davenport: 1-11 (2nd year) at Savannah State and overall Jimbo Fisher: 20-8 (3rd year) at Florida State and overall

Last week: Florida State def. Murray State 69-3; Oklahoma State def., 84-0

Of note: Second game in a season-opening stretch that sees Florida State play each of its first four games at home ... Savannah State head coach Steve Davenport is a Georgia Tech graduate and a former four-year lettermen for the Yellow Jackets at wide receiver (1985-88) ... Davenport was a graduate assistant coach at Georgia Tech during the 1992 and 1993 seasons ... Savannah State was a late replacement on Virginia Tech's schedule after West Virginia opted out of its contracted game vs. the Seminoles.

Ones to watch: Savannah State sophomore DB Edward Baety had a team-high nine tackles and forced a fumble in last weekend's loss at Oklahoma State ... Florida State sophomore RB James Wilder Jr. rushed for 106 yards and two touchdowns on just 12 carries vs. Murray State, keying a Seminoles' ground game that piled up 285 yards.

Next week: Savannah State has an open date (Sept. 15); Wake Forest at Florida State (Sept. 15)

SSU				FSU
		J		
00	(100)	Scoring Offonso	(2)	60 00
58.00		Rushing Offense Passing Offense	(16)	285.00
81.00	(95)	Passing Offense	(18)	321.00
139.00	(101)	I otal Offense	(/)	606.00
84.00	(105)	Scoring Defense	(6)	3.00
395.00	(101)	Rushing Detense	(11)	39.00
287.00		Passing Defense Total Defense	(14)	117.00
682.00	(104)	Total Defense		156.00
.00	(T40)	Turnover Margin	(T31)	1.00



Saturday, September 8 Duke (1-0, 0-0 ACC) at #25/21 Stanford (1-0, 0-0 Pac-12) 10:30 p.m.; Pac-12 Networks Stanford Stadium (50,000)



The Series: Stanford leads 2-1; Duke leads 1-0 at Stanford

The Coaches: David Cutcliffe: 16-33 (5th year) at Duke; 60-62 (11th year) overall David Shaw: 12-2 (2nd year) at Stanford and overall

Last week: Duke def. FIU, 46-26; Stanford def. San Jose State, 20-17

Of note: Duke makes its first trip to Palo Alto since 1971, when the Blue Devils posted a 9-3 victory ... Last year's meeting at Wallace Stadium was the first between the teams in 39 years and saw Andrew Luck, the eventual No. 1 overall pick in the 2012 NFL Draft, throw four touchdown passes in a 44-14 Cardinal win ... David Shaw is the first Stanford alumnus to serve as head football coach since Paul Wiggin, who coached the Cardinal from 1980–83

Ones to watch: Duke LB Austin Gamble had 11 tackles, a forced fumble and blocked kick in the season-opening win over FIU ... Junior PK Jordan Williamson's 20-yard field goal with 13:15 remaining in the fourth quarter provided Stanford's margin of victory vs. San Jose State. Williamson also kicked a career-long 46-yarder as time expired in the first half.

Next week: NC Central at Duke (Sept. 15); USC at Stanford (Sept. 15)

DUKE				STAN
Ava	Rank		Rank	Ava.
119.00	(T`78)	Scoring Offense Rushing Offense	(63)	155.00
301.00	(26)	Passing Offense	(100)	125.00
120.00	(10)	Total Offense	`(<u>8</u> 8)	280.00
26.00	(71)	Scoring Defense	(T36)	
165.00	(67)	Rushing Defense		
348.00	(1`00`)	Scoring Defense Rushing Defense Passing Defense Total Defense	(60)	216.00
513.00		Total Defense	(36)	
.00	(T49)	Turnover Margin	(T15)	2.00



Saturday, September 8 Presbyterian (1-0, 0-0 Big South) at Georgia Tech (0-1, 0-1 ACC) 7 p.m.; ESPN3 Bobby Dodd Stadium (55,000)



 The Series:
 Georgia Tech leads 3-0; Georgia Tech leads 3-0 at home

The Coaches: Harold Nichols: 7-27 (4th year) at Presbyterian and overall Paul Johnson: 33-20 (5th year) at Georgia Tech; 140-59 (16th year) overall

Last week: Presbyterian def. Brevard, 45-10; Virginia Tech def. Georgia Tech, 20-17 (OT)

Of note: The series resumes after a 75-year hiatus ... The teams played three straight years in Atlanta from 1935 through 1937, with the Yellow Jackets outscoring the Blue Hose by a combined 147-0 margin ... Home opener for Georgia Tech and the first of four straight games the Yellow Jackets will play at Bobby Dodd Stadium

Ones to watch: RB Lance Byrd (109 yards vs. Brevard) is the first Presbyterian player to top the 2,000-yard career rushing mark since the school began playing Division I football ... Georgia Tech junior OLB Jeremiah Attaochu recorded a team-high 10 tackles in Monday night's season opener at Virginia Tech

Next week: Presbyterian at Vanderbilt (Sept. 15); Virginia at Georgia Tech (Sept. 15)

2012 ACC Team Game-by-Game Stats

-- Game by Game Results --

						,	ne R									
	N COLLEGE (0-1, 0-1 AC		BC		Opp.)ffense		_			efense		-	
Date	Result Opponent	Att.		USA		USA		Pass	Total	Passes	TO	Run	Pass	Total	Passes	
	L, 32-41Miami	39,262					96	441	537	32-51-1	3	208	207	415	28-45-1	1
	Maine															
	at Northwestern															
	Clemson															
	at Army															
	at Florida State															
	at Georgia Tech															
	Maryland															
	at Wake Forest															
	Notre Dame															
	Virginia Tech NC State															
NZ4																
CLEMS	SON (1-0, 0-0 ACC)		C	lem		Opp.	()ffense				D	efense			
Date	Result Opponent	Att.		USA	AP	USA		Pass	Total	Passes	то	Run	Pass	Total	Passes	TO
	.W, 26-19vs. Auburn	75,211	14	14		25	320	208	528	24-35-1	1	180	194	374	11-27-1	
	Ball State	101211		•••		20	020	200	020	21001	·			071		-
	Furman															
	at Florida State															
	at Boston College															
	Georgia Tech															
	Virginia Tech															
	at Wake Forest															
N3	at Duke															
N10	Maryland															
	NC State															
N24	South Carolina															
DUKE (Date	(1-0, 0-0 ACC) Result Opponent	Att.		Duke USA	۸D	Opp. USA)ffense Pass	Total	Passes	то	D Run	efense Pass	Total	Passes	то
	. W, 46-26 FIU	ап. 31,117	AP 	USA 	AP 	U3A 	119	3 01	420	23-34-1	2	165	Pass 348	513	27-46-0	
	at Stanford	31,117					117	301	420	23-34-1	Z	105	340	515	27-40-0	Z
S15	North Carolina Central															
S15 S22	North Carolina Central															
S15 S22 S29	North Carolina Central Memphis at Wake Forest															
S15 S22 S29 O6	North Carolina Central Memphis at Wake Forest Virginia															
S15 S22 S29 O6 013	North Carolina Central Memphis at Wake Forest Virginia at Virginia Tech															
S15 S22 S29 O6 013 O20	North Carolina Central Memphis at Wake Forest Virginia at Virginia Tech North Carolina															
S15 S22 S29 O6 013 O20 O27	North Carolina Central Memphis at Wake Forest Virginia at Virginia Tech North Carolina at Florida State															
S15 S22 O6 013 O20 O27 N3	North Carolina Central Memphis 															
S15 S22 O6 013 O20 O27 N3 N17	North Carolina Central Memphis 															
S15 S22 S29 O6 O13 O20 O27 N3 N17 N24	North Carolina Central Memphis at Wake Forest Virginia at Virginia Tech North Carolina at Florida State Clemson at Georgia Tech vs. Miami															
S15 S22 S29 O6 O13 O20 O27 N3 N17 N24 FLORIE	North Carolina Central Memphis at Wake Forest Virginia at Virginia Tech North Carolina at Florida State Clemson at Georgia Tech vs. Miami			FSU		Opp.		Offense					efense			
S15 S22 S29 O6 O13 O20 O27 N3 N17 N24 FLORIE Date	North Carolina Central Memphis at Wake Forest Virginia at Virginia Tech North Carolina at Florida State Clemson at Georgia Tech vs. Miami DA STATE (1-0, 0-0 ACC) Result Opponent	Att.	AP	USA		USA	Run	Pass	Total	Passes	то	Run	Pass	Total	Passes	
S15 S22 S29 06 013 020 027 N3 N17 N24 FLORIE Date S1	North Carolina Central Memphis at Wake Forest Virginia at Virginia Tech North Carolina at Florida State Clemson at Georgia Tech vs. Miami DA STATE (1-0, 0-0 ACC) Result Opponent W, 69-3Murray State				AP				Total 606	Passes 25-35-1	TO 2			Total 156	Passes 19-38-1	
S15 S22 S29 06 013 020 027 N3 N17 N24 FLORIE Date S1 S8	North Carolina Central Memphis at Wake Forest Virginia at Virginia Tech North Carolina at Florida State Clemson at Georgia Tech vs. Miami DA STATE (1-0, 0-0 ACC) Result Opponent W 69-3Murray State Savannah State	Att.	AP	USA		USA	Run	Pass				Run	Pass			
S15 S22 S29 06 013 020 027 N3 N17 N24 FLORIE Date S1 S8 S15	North Carolina Central Memphis at Wake Forest Virginia at Virginia Tech North Carolina at Florida State Clemson at Georgia Tech vs. Miami DA STATE (1-0, 0-0 ACC) Result Opponent W 69-3Murray State Savannah State Wake Forest	Att.	AP	USA		USA	Run	Pass				Run	Pass			
S15 S22 S29 06 013 020 027 N3 N17 N24 FLORIE Date S1 S8 S15 S22	North Carolina Central Memphis at Wake Forest Virginia at Virginia Tech North Carolina at Florida State Clemson at Georgia Tech vs. Miami DA STATE (1-0, 0-0 ACC) Result Opponent W 69-3Murray State Savannah State Wake Forest Clemson	Att.	AP	USA		USA	Run	Pass				Run	Pass			
S15 S22 S29 06 013 020 027 N3 N17 N24 FLORIE Date S1 S8 S15 S22 S29	North Carolina Central Memphis at Wake Forest Virginia at Virginia Tech North Carolina at Florida State Clemson at Georgia Tech vs. Miami DA STATE (1-0, 0-0 ACC) Result Opponent W 69-3Murray State Savannah State Wake Forest Clemson at South Florida	Att.	AP	USA		USA	Run	Pass				Run	Pass			
S15 S22 S29 O6 013 O20 O27 N3 N17 N24 FLORIE Date S1 S8 S15 S22 S29 O6	North Carolina Central Memphis at Wake Forest Virginia at Virginia Tech North Carolina at Florida State Clemson at Georgia Tech vs. Miami DA STATE (1-0, 0-0 ACC) Result Opponent W, 69-3Murray State Savannah State Wake Forest Clemson at South Florida at NC State	Att.	AP	USA		USA	Run	Pass				Run	Pass			
S15 S22 S29 O6 013 O20 O27 N3 N17 N24 FLORIE Date S1 S8 S15 S22 S29 O6 O13	North Carolina Central Memphis at Wake Forest Virginia at Virginia Tech North Carolina at Florida State Clemson at Georgia Tech vs. Miami DA STATE (1-0, 0-0 ACC) Result Opponent W 69-3Murray State Savannah State Wake Forest Clemson at South Florida at NC State Boston College	Att.	AP	USA		USA	Run	Pass				Run	Pass			
S15 S22 S29 O6 013 O20 O27 N3 N17 N24 FLORIE Date S1 S2 S2 S2 S2 S2 S2 S29 O6 O13 O20	North Carolina Central Memphis at Wake Forest Virginia at Virginia Tech North Carolina at Florida State Clemson at Georgia Tech vs. Miami DA STATE (1-0, 0-0 ACC) Result Opponent W, 69-3 Murray State Savannah State Wake Forest Clemson at South Florida at NC State Boston College at Miami	Att.	AP	USA		USA	Run	Pass				Run	Pass			
S15 S22 S29 O6 013 O20 O27 N3 N17 N24 FLORIE Date S1 S22 S23 S15 S22 S29 O6 O13 O20 O27	North Carolina Central Memphis at Wake Forest Virginia at Virginia Tech North Carolina at Florida State Clemson at Georgia Tech vs. Miami DA STATE (1-0, 0-0 ACC) Result Opponent W, 69-3 Murray State Savannah State Vake Forest Clemson at South Florida at NC State Boston College at Miami Duke	Att.	AP	USA		USA	Run	Pass				Run	Pass			
S15 S22 S29 O6 013 O20 O27 N3 N17 N24 FLORIE Date S1 S22 S29 O6 O13 O20 O21 N8	North Carolina Central Memphis at Wake Forest Virginia at Virginia Tech North Carolina at Florida State Clemson at Georgia Tech vs. Miami DA STATE (1-0, 0-0 ACC) Result Opponent W, 69-3 Murray State Savannah State Vake Forest Clemson at South Florida at NC State Boston College at Miami Duke at Virginia Tech	Att.	AP	USA		USA	Run	Pass				Run	Pass			
S15 S22 S29 O6 013 O20 O27 N3 N17 N24 FLORIE Date S1 S22 S29 O6 O13 O20 O21 N8 N17	North Carolina Central Memphis at Wake Forest Virginia at Virginia Tech North Carolina at Florida State Clemson at Georgia Tech vs. Miami DA STATE (1-0, 0-0 ACC) Result Opponent W 69-3 Murray State Savannah State Wake Forest Clemson at South Florida at NC State Boston College at Miami Duke at Virginia Tech at Maryland	Att.	AP	USA		USA	Run	Pass				Run	Pass			
S15 S22 S29 O6 013 O20 O27 N3 N17 N24 FLORIE Date S1 S22 S29 O6 O13 O20 O21 N8 N17	North Carolina Central Memphis at Wake Forest Virginia at Virginia Tech North Carolina at Florida State Clemson at Georgia Tech vs. Miami DA STATE (1-0, 0-0 ACC) Result Opponent W, 69-3 Murray State Savannah State Vake Forest Clemson at South Florida at NC State Boston College at Miami Duke at Virginia Tech	Att.	AP	USA		USA	Run	Pass				Run	Pass			
S15 S22 S29 O6 013 O20 O27 N3 N17 N24 FLORIE Date S1 S22 S29 O6 O13 O20 O21 N8 N17	North Carolina Central Memphis at Wake Forest Virginia at Virginia Tech North Carolina at Florida State Clemson at Georgia Tech vs. Miami DA STATE (1-0, 0-0 ACC) Result Opponent W 69-3 Murray State Savannah State Wake Forest Clemson at South Florida at NC State Boston College at Miami Duke at Virginia Tech at Maryland	Att.	AP	USA		USA	Run	Pass				Run	Pass			
S15 S22 S29 O6 013 O20 O27 N3 N17 N24 FLORIE Date S1 S22 S29 O6 O13 O20 O21 N8 N17	North Carolina Central Memphis at Wake Forest Virginia at Virginia Tech North Carolina at Florida State Clemson at Georgia Tech vs. Miami DA STATE (1-0, 0-0 ACC) Result Opponent W 69-3 Murray State Savannah State Wake Forest Clemson at South Florida at NC State Boston College at Miami Duke at Virginia Tech at Maryland	Att.	AP	USA		USA	Run	Pass				Run	Pass			
S15 S22 S29 O6 013 O20 O27 N3 N17 N24 FLORIE Date S1 S22 S29 O6 O13 O20 O21 N8 N17	North Carolina Central Memphis at Wake Forest Virginia at Virginia Tech North Carolina at Florida State Clemson at Georgia Tech vs. Miami DA STATE (1-0, 0-0 ACC) Result Opponent W 69-3 Murray State Savannah State Vake Forest Clemson at South Florida at NC State Boston College at Miami Duke at Virginia Tech at Maryland	Att.	AP	USA		USA	Run	Pass				Run	Pass			
S15 S22 S29 O6 013 O20 O27 N3 N17 N24 FLORIE Date S1 S22 S29 O6 O13 O20 O21 N8 N17	North Carolina Central Memphis at Wake Forest Virginia at Virginia Tech North Carolina at Florida State Clemson at Georgia Tech vs. Miami DA STATE (1-0, 0-0 ACC) Result Opponent W 69-3 Murray State Savannah State Vake Forest Clemson at South Florida at NC State Boston College at Miami Duke at Virginia Tech at Maryland	Att.	AP	USA		USA	Run	Pass				Run	Pass			

2012 ACC Team Game-by-Game Stats

-- Game by Game Results --

	Gam	e by Gai	ne results			
GEORGIA TECH (0-1, 0-1 ACC) Date Result Opponent Att.	GT AP USA	Opp. AP USA			Defense Run Pass Total	Passes TO
S3S365,632S8Presbyterian515S15VirginiaS22MiamiS29Middle TennesseeO6at ClemsonO20Boston CollegeO27Brigham YoungN3at MarylandN10at North CarolinaN17DukeN24at Georgia	RV RV	16 20	192 96 288 1	0-16-1 1	96 230 326	21-38-0 0
MARYLAND (1-0, 0-0 ACC) Date Result Opponent Att.	Md AP USA	Opp. AP USA	Offense Run Pass Total	Passes TO F	Defense Run Pass Total	Passes TO
S1 W, 7-6 William & Mary 31,321 S8 at Temple 31,321 S15 Connecticut 322 S22 at West Virginia 06 O6 Wake Forest 013 O13 at Virginia 020 O20 NC State 027 O27 at Boston College N3 N10 at Clemson N17 N17 Florida State N24					104 125 229	10-23-1 2
MIAMI (1-0, 1-0 ACC)	UM	Opp.	Offense		Defense	Desses TO
DateResultOpponentAtt.S1W, 41-32at Boston College39,262S8at Kansas State35,262S15Bethune-CookmanS22at Georgia TechS29NC StateO6at Notre Dame(Chicago, III.)O13North CarolinaO20Florida StateN10at Virginia TechN17USFN24at Duke	AP USA 	AP USA 		Passes TO F 18-45-1 1	Run Pass Total 96 441 537	Passes TO 32-51-1 3
NORTH CAROLINA (1-0, 0-0 ACC)DateResultOpponentAtt.	UNC AP USA	Opp. AP USA			Defense Run Pass Total	Passes TO
S1 W, 62-0 50,500 S8 at Wake Forest 515 S15 at Louisville 522 S29 Idaho 06 O13 at Miami 020 O27 NC State N10 N15 at Virginia Tech N15 At Virginia N24	RV		243 281 524 2	20-28-1 2	42 128 170	17-34-2 4

2012 ACC Team Game-by-Game Stats

		(Gam	e b	y Gar	ne R	esul	ts							
NC STATE (0-1, 0-0 ACC)DateResultOpponentA31L, 21-35S8at ConnecticutS15South AlabamaS22The CitadelS29at Miami06Florida State020at Maryland027at North CarolinaN3VirginiaN10Wake ForestN17at ClemsonN24Boston College	Att. 55,529	AP RV	NCS USA RV	AP RV	Opp. USA RV		Offense Pass 288	Total 407	Passes 27-48-4	TO 4	<u></u> Run 191	Defense Pass 333	Total 524	Passes 27-41-0	TO 1
VIRGINIA (1-0, 0-0 ACC)DateResultOpponentS1W, 43-19RichmondS8Penn StateS15at Georgia TechS22at TCUS29Louisiana TechO6at DukeO13MarylandO20Wake ForestN3at NC StateN10MiamiN15North CarolinaN24at Virginia Tech	Att. 50,081	AP 	UVa. USA RV	AP 	Opp. USA 		Offense Pass 361	Total 545	Passes 30-43-0	TO 0	С Run 28	Defense Pass 238	Total 266	Passes 24-43-0	TO 0
VIRGINIA TECH(1-0, 1-0 ACC)DateResultOpponentS3W, 20-17 (OT)Georgia TechS8Austin PeayS15at PittsburghS22Bowling GreenS29CincinnatiO6at North CarolinaO13DukeO20at ClemsonN1at MiamiN8Florida StateN17at Boston CollegeN24Virginia	Att. 65,632	AP 16	VT USA 20	AP RV	Opp. USA RV		Offense Pass 230	Total 326	Passes 21-38-0	TO 0	Е Run 192	Defense Pass 96	Total 288	Passes 10-16-1	TO 1
WAKE FOREST (1-0, 0-0 ACC)DateResultOpponentS1W, 20-17LibertyS8North CarolinaS15at Florida StateS22ArmyS29DukeO6at MarylandO20at VirginiaO25ClemsonN3Boston CollegeN10at NC StateN17at Notre DameN24Vanderbilt	Att. 27,652	AP 	WF USA 	AP 	Opp. USA 		Offense Pass 195	Total 363	Passes 16-28-1	TO 1	E Run 91	Defense Pass 272	Total 363	Passes 21-40-1	TO 2

ACC Primetime Performances August 31-Sept. 3, 2012

Rushing

Clemson senior **TB Andre Ellington (Moncks Corner, S.C.)** ran for a career-high 228 yards on 25 carries in the Tigers' 26-19 win over 25th-ranked Auburn...Miami true freshman **RB Duke Johnson (Miami, Fla.)** ran for 135 yards on only 7 carries, including TD runs of 54 and 56 yards in the Hurricanes' 41-32 win over Boston College...Florida State sophomore **RB James Wilder, Jr. (Tampa, Fla.)** ran for 106 yards on only 12 carries and touchdown runs of nine and 42 yards in the Seminoles' 69-3 win over Murray State... North Carolina sophomore **RB Giovani Bernard (Davie, Fla.)** averaged 10.3 yards per carry, rushing for 93 yards on 9 carries in the Tar Heels' 62-0 win over Elon.

Passing and Total Offense

Boston Čollege junior **OB Chase Rettig (Sierra Madre, Calif.)** threw for a career-high 441 yards, completing 29 of 47 passes and 2 TDs in BC's 41-32 loss to Miami...Virginia junior **QB Michael Rocco (Danville, Va.)** completed 25 of 37 passes for 311 yards and a TD in the Cavaliers' 43-19 win over Richmond....Duke **QB Sean Renfree (Scottsdale, Ariz.)** completed 21 of 30 passes for 290 yards and 2 TDs in the Blue Devils' 46-26 win over FIU...Clemson junior **QB Tajh Boyd (Hampton, Va.)** completed 24 of 34 passes for 208 yards and ran for 58 more yards on 19 carries in the Tigers' 26-19 win over 25th-ranked Auburn (USA Today)...Miami junior **QB Stephen Morris (Miami, Fla.)** completed 28 of 45 passes for 212 yards 1 TD in the Canes' 41-32 win over Boston College... NC State senior **QB Mike Glennon (Centreville, Va.)** completed 27 of 46 passes for 288 yards and a TD in the Wolfpack's 35-21 loss to Tennessee.

Pass Receiving

Duke senior WR Conner Vernon (Miami, Fla.) had 10 receptions for 180 yards and a 28-yard TD catch in the Blue Devils' 46-26 win over FIU...Vernon was joined by teammate sophomore WR Jamison Crowder (Monroe, N.C.) over the century mark...Crowder had six catches for 102 yards and a 60-yard TD catch... Clemson junior WR DeAndre "Nuke" Hopkins (Central, S.C.) had a school-record 13 receptions for 119 yards and a TD in the Tigers' win over Auburn...Boston College junior WR Alex Amidon (Greenfield, Mass.) had a career-high 10 catches for 149 yards and sophomore RB Tahj Kimble (Fernandina Beach, Fla.) had 7 catches for 130 yards and a TD in the Eagles 41-32 loss to Miami...NC State junior WR Quintin Payton (Anderson, S.C.) had 4 catches for 129 yards in the Wolfpack's loss to Tennessee.

Defense

Virginia Tech junior LB Jack Tyler (Oakton, Va.) was named the ACC's Linebacker of the Week after making 17 tackles in the Hokies' 20-17 overtime win over Georgia Tech...Miami sophomore LB Denzel Perryman (Coral Gables, Fla.)made 7 tackles, including one for loss and returned an interception 41 yards for a TD in the Canes' 41-32 win over Boston College...Wake Forest junior CB A.J. Marshall (Durham, N.C.) had six tackles including 1.5 for loss, two pass deflections and an interception and 39-yard return for a TD in the Deacons' 20-17 win over Liberty...Maryland LB Demetrius Hartsfield (Raleigh, N.C.) had a game-high 13 tackles and a game-clinching fumble recovery and Maryland DE Joe Vellano (Rexford, N.Y.) added 11 tackles and a pass interception in the Terrapins 7-6 win over William & Mary.

Special Teams

Duke senior LB Austin Gamble (Weston, Fla.) blocked a field goal and junior CB Ross Cockrell (Waxhaw, N.C.) returned it 75 yards for a touchdown in Duke's 46-26 win over FIU...Later, in the same game, Duke freshman LB Kyler Brown (Matthews, N.C.) intercepted an attempted two-point conversion and returned it for a defensive conversion...North Carolina set an ACC single-game record with 266 yards in punt returns led by sophomore RB Giovani Bernard (Davie, Fla.), who had two returns for 100 yards including a 70-yard TD return...Florida State sophomore WR Rashad Greene (Ft. Lauderdale, Fla.) returned a punt 47 yards for a TD and had 63 yards on 4 returns in FSU's 69-3 win over Murray State...Clemson junior PK Chandler Cantanzaro (Greenville, S.C.) connected on 4 of his 5 field goal attempts, missing only a 55-yarder, in the Tigers' 26-19 win over Auburn....Florida State senior PK Dustin Hopkins (Houston, Tex.) had 15 points on 2 field goals and 9 extra points to bring his career scoring total to 341 points and place 3rd on the ACC's career scoring list...Hopkins has now made 137 consecutive PATs.

The ACC In the National Football League

According to ESPN.com, the ACC has more of its former players in the National Football League than any other conference except for the SEC...ACC schools had 258 of their former players make preseason NFL rosters this week compared to 315 for the SEC, which now has 14 schools...The Big Ten was 3rd with 244 players, followed by the Pac-12 (239), the Big 12 (158) and the Big East (111)... Miami leads all ACC schools with 47 former players in the NFL this year....Clemson, Florida State and Virginia Tech were next each with 25...Maryland was 5th with 23, followed by Virginia (22), North Carolina (21), Boston College, Georgia Tech and NC State with 19 apiece...Wake Forest (8) and Duke (5) completed the conferences NFL alumni...Miami's total of 47 led all schools nationally followed by Southern California (46), Texas (38), LSU, Georgia and Ohio State (each with 37), Florida (31) and California and Alabama (30).

ACC Players of the Week	
Offensive Back S4 Andre Ellington, RB, Sr., Clemson	
S10 S17	
S24 0 1	
0 8 015	
022 029	G
N 5	T
N12 N19.	d
N26	
Offensive Line S4 Dalton Freeman, C, Gr., Clemson	V
S10 S17	g
\$24 0 1	la
0 8 015	
022	D
N 5	F 0
N12 N19	0
N26	t
Receiver S4Conner Vernon, WR, Sr., Duke	
S10 S17	
\$24 0 1	E th
0 8 015	rı
022	e
027 N 5 N12	e C
N19	N N
N26	
Defensive Line S4Bjoern Werner, DE, Jr., Florida State	0
S10 S17	F
S24 0 1	fi p
0 8 015	ý y
022 029	b
N 5	R
N19 N26	
Linebacker	d
S4Jack Tyler, LB, JrR, Virginia Tech	а
\$10 \$17	C ti
\$24 0 1	a
0 8 015	K
022 029	f
N 5 N12	0
N19 N26	D
Defensive Back	V
S4 A.J. Marshall, CB, Jr., Wake Forest S10	d
\$17 \$24	ta
0 1	f
0 8	D
022	a
N 5 N12	h
N19 N26	L
Specialist	T
S4 Cody Journell, PK, Jr., Virginia Tech S10	
\$17 \$24	ÿ
01 08	D
015	
022	S
N 5 N12.	W
N19 N26	1
Rookie	S
S4Duke Johnson, RB, Fr., Miami S10	J
\$17 \$24	0
01	
0 8	R
022 029	t
N 5	S
N12 N19	S

CC Players of the Week Sept. 4, 2012

lemson's Ellington, Freeman Honored for Performance against 25th-ranked Auburn

NSBORO, N.C. – Clemson running back Andre Ellington and center Dalton Freeman headline a list of eight s named as the Atlantic Coast Conference Football Players of the Week, announced by the conference on ay. Ellington rushed for a nation-leading 228 yards and Freeman played every snap at center as the Tigers ed No. 25 Auburn, 26-19.

ia Tech also had two players recognized from its 20-17 Labor Day Monday night overtime win against Geor-ch. Jack Tyler was named the Linebacker of the Week after tallying a conference-leading 17 tackles, and nate Cody Journell was named the Specialist of the Week as he connected on a game-tying field goal on the ay of the regulation and the game-winning kick in overtime.

Conner Vernon, the Receiver of the Week, became the all-time leader in receptions in Blue Devil history. a State's Bjoern Werner, the Defensive Lineman of the Week, had four sacks for minus-28 yards in just over alf of play. Wake Forest's A.J. Marshall returned an interception 39 yards for a touchdown in a 20-17 win iberty and was named the Defensive Back of the Week. Miami's Duke Johnson rushed for 135 yards and uchdowns on just seven carries against Boston College in his debut.

VSIVE BACK – Andre Ellington, Clemson, Sr., RB, 5-9, 195, Moncks Corner, S.C. on gained 228 yards rushing in 25 carries to lead Clemson to a 26-19 victory over 25th ranked Auburn in ason opener in Atlanta. Ellington's total was the most in the nation this weekend, the most by a Clemson ng back against an SEC team in history, and the most in a season opener. Ellington had 80 yards rushing in carries in the fourth quarter when he set up two scores with long runs. The 228 yards ranks as the fifth-best by an ACC back against a ranked opponent. Ellington was named the National Running Back of the Week by pe Football Performers and is one of four candidates for the National Player of the Week by ESPN. Voting ke place during this week.

NSIVE LINEMAN – Dalton Freeman, Clemson, Sr., C, 6-5, 285, Pelion, S.C. han played every snap (87) at center and graded a team best 94 percent in the win over Auburn. Freeman had nockdown blocks to lead the team in that category as well. The senior directed the Clemson offense from a standpoint, as the Tigers ran 87 plays for 528 yards, including 320 rushing yards. It was the most rushing in a game for Clemson in three years. Clemson ran for 137 yards in the fourth quarter and many of the key or ware needed. were provided by Freeman.

IVER – Conner Vernon, Duke, Sr., WR, 6-1, 200, Miami, Fla. ke's season-opening 46-26 win over FIU, Vernon caught 10 passes for 180 yards and one 28-yard touch. . He averaged 18.0 yards per reception with five catches resulting in first downs as he became Duke's he leader in pass receptions with 208, eclipsing the previous mark of 207 held by former high school and jiate teammate Donovan Varner. In the ACC's record book, he moved into fourth place on the career recep-list (208; passed NC State's Jerricho Cotchery, Duke's Donovan Varner & FSU's Peter Warrick on the night) nto 12th place on the career receiving yardage chart (2,855; passed GT's Kerry Watkins, Clemson's Aaron WF's Desmond Clark & UNC's Hakeem Nicks on the night). Vernon matched a school career record with his n game with 10 or more receptions (Roger Boone), and extended streak of consecutive games with at least acception to 36 games, the nation's longest active streak. ception to 36 games, the nation's longest active streak.

NSIVE LINEMAN – Bjoern Werner, Florida State, Jr., DE, 6-4, 255, Berlin, Germany er turned in one of the top defensive individual performances in Florida State history as the No. 7 Seminoles ted Murray State 69-3 in Saturday's season-opener. In just over one half of play, Werner registered five solo is – all of which came behind the line of scrimmage for minus-30 yards. Four of the tackles were quarterback , accounting for minus-28 yards and matching the most by an FSU player since Alonzo Jackson recorded it Louisville in 2002. Werner's five tackles for loss came up one shy of the 45-year-old school record set by McCullers against Memphis State in 1967. In addition to his tackles, Werner forced a fumble and broke up s. His performance earned him National Defensive Performer and National Defensive Lineman of the Week 's from the College Football Performance Awards, and the national Lott IMPACT Player of the Week.

ACKER – Jack Tyler, Virginia Tech, Jr., LB, 6-1, 236, Oakton, Va.

had a huge game against Georgia Tech's tough spread option attack, registering a career-high 17 tackles 1 solo) in Virginia Tech's 20-17 overtime win. He also had a tackle for loss as the Hokies held GT to just 288 of total offense.

ISIVE BACK – A.J. Marshall, Wake Forest, Jr., CB, 6-0, 190, Durham, N.C.

all was instrumental in Wake Forest's 20-17 win over Liberty. Marshall had six total tackles including two and four assists. He led the team with 1.5 tackles for loss and two pass break-ups. His biggest contribution n interception and 39-yard return for a touchdown late in the third quarter that pulled the Deacons into a tie. The interception was the first of his career.

ALIST – Cody Journell, Virginia Tech, Jr., K, 6-0, 195, Ripplemead, Va. ell tied the game at the end of regulation with a 41-yard field goal and then won the game for the Hokies in me with a 17-yard field goal to help Virginia Tech defeat Georgia Tech, 20-17.

IE – Duke Johnson, Miami, Fr., RB, 5-9, 188, Miami, Fla. on was one of two true freshmen (Ereck Flowers, T) to start in Miami's 41-32 win at Boston College as he d 135 rushing yards and two touchdowns on seven carries, the most rushing yards by a UM true freshman Javarris James racked up 148 against Houston in 2006. He scored his career-first touchdown on a 54-yard par in the second durate acted a cold a constant to the third guarter. Johnson touchdown on a 54-yard scamper in the second quarter and added a 56-yard score in the third quarter. Johnson tallied team-high 214 all-purpose yards (135 rush, 10 receiving, 69 kick return).

Virginia Tech's Frank Beamer Becomes NCAA FBS Active Career Leader in Wins

Virginia Tech's Frank Beamer is now the leading active head coach in the NCAA's FBS in ca-

reer victories with a total of 252 triumphs in his 31-year coach-ing career. Beamer is currently in 8th place on the all-time career wins list for the FBS, and trails former Nebraska head coach Tom Osborne (255) by three triumphs and former BYU head coach LaVell Edwards (257) by five wins. Georgia Tech head coach Paul Johnson ranks 13th on the active FBS list with 140



career wins and NC State's Tom O'Brien is in 21st place (108). Former Florida State head coach Bobby Bowden, who retired after the 2009 season, finished his career in 2nd place on the all-time list with 389 victories, though the NCAA recognizes only 377 triumphs due to NCAA sanctions. With the NCAA sanctions levied against Penn State, Bowden is now the NCAA FBS all-time leader.

Career	Victories - All-Time	
1 Do	hhy Rowdon	

	er Victories - All-Time
1.	Bobby Bowden*377 Paul "Bear" Bryant
2.	Paul "Bear" Bryant
3.	Glenn "Pop" Warner
4.	Amos Alonzo Stagg
5.	Joe Paterno
6.	LaVell Edwards257
7.	Tom Osborne255
8.	Frank Beamer 252
9.	Lou Holtz249
10.	Woody Hayes238
11.	Bo Schembechler234
12.	Hayden Fry232
13.	Jim Tressel229
14.	Mack Brown228
15.	Chris Ault
	e to sanctions imposed on Florida State, the NCAA
	nizes Coach Bowden with 377 career victories.
	ad of 389 actual victories.
Care	eer Victories - Active Coaches
1	Frank Roamor Virginia Toch 252
1 .	Frank Beamer, Virginia Tech 252
2.	Mack Brown, Texas
2. 3.	Mack Brown, Texas
2. 3. 4.	Mack Brown, Texas
2. 3. 4. 5.	Mack Brown, Texas
2. 3. 4. 5. 6.	Mack Brown, Texas229Chris Ault, Nevada227Steve Spurrier, South Carolina198Brian Kelly, Notre Dame188Mike Price, UTEP174
2. 3. 4. 5. 6. 7.	Mack Brown, Texas 229 Chris Ault, Nevada 227 Steve Spurrier, South Carolina 198 Brian Kelly, Notre Dame 188 Mike Price, UTEP 174 Larry Blakeney, Troy 164
2. 3. 4. 5. 6. 7. 9.	Mack Brown, Texas 229 Chris Ault, Nevada 227 Steve Spurrier, South Carolina 198 Brian Kelly, Notre Dame 188 Mike Price, UTEP 174 Larry Blakeney, Troy 164 Bill Snyder, Kansas State 160
2. 3. 4. 5. 6. 7. 9. 10.	Mack Brown, Texas229Chris Ault, Nevada227Steve Spurrier, South Carolina198Brian Kelly, Notre Dame188Mike Price, UTEP174Larry Blakeney, Troy164Bill Snyder, Kansas State160Gary Pinkel, Missouri159
2. 3. 4. 5. 6. 7. 9.	Mack Brown, Texas229Chris Ault, Nevada227Steve Spurrier, South Carolina198Brian Kelly, Notre Dame188Mike Price, UTEP174Larry Blakeney, Troy164Bill Snyder, Kansas State160Gary Pinkel, Missouri159Paul Pasqualoni, Connecticut147
2. 3. 4. 5. 6. 7. 9. 10. 11.	Mack Brown, Texas229Chris Ault, Nevada227Steve Spurrier, South Carolina198Brian Kelly, Notre Dame188Mike Price, UTEP174Larry Blakeney, Troy164Bill Snyder, Kansas State160Gary Pinkel, Missouri159Paul Pasqualoni, Connecticut147Nick Saban, Alabama142
2. 3. 4. 5. 6. 7. 9. 10.	Mack Brown, Texas229Chris Ault, Nevada227Steve Spurrier, South Carolina198Brian Kelly, Notre Dame188Mike Price, UTEP174Larry Blakeney, Troy164Bill Snyder, Kansas State160Gary Pinkel, Missouri159Paul Pasqualoni, Connecticut147Nick Saban, Alabama142Paul Johnson, Georgia Tech.140
2. 3. 4. 5. 6. 7. 9. 10. 11. 13.	Mack Brown, Texas229Chris Ault, Nevada227Steve Spurrier, South Carolina198Brian Kelly, Notre Dame188Mike Price, UTEP174Larry Blakeney, Troy164Bill Snyder, Kansas State160Gary Pinkel, Missouri159Paul Pasqualoni, Connecticut147Nick Saban, Alabama142Paul Johnson, Georgia Tech.140Bob Stoops, Oklahoma140
2. 3. 4. 5. 6. 7. 9. 10. 11. 13. 15.	Mack Brown, Texas229Chris Ault, Nevada227Steve Spurrier, South Carolina198Brian Kelly, Notre Dame188Mike Price, UTEP174Larry Blakeney, Troy164Bill Snyder, Kansas State160Gary Pinkel, Missouri159Paul Pasqualoni, Connecticut147Nick Saban, Alabama142Paul Johnson, Georgia Tech.140Bob Stoops, Oklahoma140Terry Bowden, Akron139
2. 3. 4. 5. 6. 7. 9. 10. 11. 13. 15. 16.	Mack Brown, Texas229Chris Ault, Nevada227Steve Spurrier, South Carolina198Brian Kelly, Notre Dame188Mike Price, UTEP174Larry Blakeney, Troy164Bill Snyder, Kansas State160Gary Pinkel, Missouri159Paul Pasqualoni, Connecticut147Nick Saban, Alabama142Paul Johnson, Georgia Tech.140Bob Stoops, Oklahoma140Terry Bowden, Akron139John L. Smith, Arkansas133
2. 3. 4. 5. 6. 7. 9. 10. 11. 11. 13. 15. 16. 17.	Mack Brown, Texas229Chris Ault, Nevada227Steve Spurrier, South Carolina198Brian Kelly, Notre Dame188Mike Price, UTEP174Larry Blakeney, Troy164Bill Snyder, Kansas State160Gary Pinkel, Missouri159Paul Pasqualoni, Connecticut147Nick Saban, Alabama142Paul Johnson, Georgia Tech140Bob Stoops, Oklahoma140Terry Bowden, Akron133Tommy Tuberville, Texas Tech.124
2. 3. 4. 5. 6. 7. 9. 10. 11. 11. 13. 15. 16. 17. 18.	Mack Brown, Texas229Chris Ault, Nevada227Steve Spurrier, South Carolina198Brian Kelly, Notre Dame188Mike Price, UTEP174Larry Blakeney, Troy164Bill Snyder, Kansas State160Gary Pinkel, Missouri159Paul Pasqualoni, Connecticut147Nick Saban, Alabama142Paul Johnson, Georgia Tech140Bob Stoops, Oklahoma140Terry Bowden, Akron133Tommy Tuberville, Texas Tech.124
2. 3. 4. 5. 6. 7. 9. 10. 11. 13. 15. 16. 17. 18. 19.	Mack Brown, Texas229Chris Ault, Nevada227Steve Spurrier, South Carolina198Brian Kelly, Notre Dame188Mike Price, UTEP174Larry Blakeney, Troy164Bill Snyder, Kansas State160Gary Pinkel, Missouri159Paul Pasqualoni, Connecticut147Nick Saban, Alabama142Paul Johnson, Georgia Tech.140Bob Stoops, Oklahoma140Terry Bowden, Akron139John L. Smith, Arkansas133Tommy Tuberville, Texas Tech124Rich Rodriguez, Arizona121Gary Patterson, TCU109
2. 3. 4. 5. 6. 7. 9. 10. 11. 11. 13. 15. 16. 17. 18.	Mack Brown, Texas229Chris Ault, Nevada227Steve Spurrier, South Carolina198Brian Kelly, Notre Dame188Mike Price, UTEP174Larry Blakeney, Troy164Bill Snyder, Kansas State160Gary Pinkel, Missouri159Paul Pasqualoni, Connecticut147Nick Saban, Alabama142Paul Johnson, Georgia Tech.140Bob Stoops, Oklahoma140Terry Bowden, Akron133John L. Smith, Arkansas133Tommy Tuberville, Texas Tech124Rich Rodriguez, Arizona121Gary Patterson, TCU109Kirk Ferentz, Iowa109
2. 3. 4. 5. 6. 7. 9. 10. 11. 13. 15. 16. 17. 18. 19.	Mack Brown, Texas229Chris Ault, Nevada227Steve Spurrier, South Carolina198Brian Kelly, Notre Dame188Mike Price, UTEP174Larry Blakeney, Troy164Bill Snyder, Kansas State160Gary Pinkel, Missouri159Paul Pasqualoni, Connecticut147Nick Saban, Alabama142Paul Johnson, Georgia Tech.140Bob Stoops, Oklahoma140Terry Bowden, Akron139John L. Smith, Arkansas133Tommy Tuberville, Texas Tech124Rich Rodriguez, Arizona121Gary Patterson, TCU109

	areer	Wins	in	Third	Yea
--	-------	------	----	-------	-----

	i cui
Ralph Friedgen, Md. (01-03)	31-8-0
Lou Holtz, NCS (72-74)	26-8-2
Danny Ford, Clem. (79-81)	26-9-0
Chuck Amato, NCS (00-02)	26-12-0
Bobby Ross, Md. (82-84)	25-11-0
Paul Johnson, GT (08-10)	25-14-0
Dick Crum, UNC (78-80)	24-10-1
Ken Hatfield, Clem. (90-92)	24-10-1
Tommy Bowden, Clèm. (99-01)	22-14-0
Jerry Claiborne, Md. (72-74)	21-13-1
Chań Gailey, GT (02-04)	21-17-0
Chan Gailey, GT (02-04) Randy Shannon, UM (07-09)	21-17-0

Career Wins in Fourth Yea	ar
---------------------------	----

	i cui
Ralph Friedgen, Md. (01-04)	36-14-0
Danny Ford, Clem. (79-82)	35-10-1
Bobby Ross, Md. (82-85)	34-14-0
Chuck Amato, NCS (00-03)	34-17-0
Lou Holtz, NCS (72-75)	33-12-3
Paul Johnson, GT (08-11)	33-19-0
Dick Crum, UNC (78-81)	32-12-0
Ken Hatfield, Clem (90-93)	32-13-1
Jerry Claiborne, Md. (72-75)	30-15-2
Dabo Swinney, Clem. (08-11)	29-19-0
Tommy Bowden, Clem. (99-02)	29-20-0
George O'Leary, GT (95-98)	28-21-0
Chan Gailey, GT (02-05)	28-22-0

Career Wins in Fifth Year

	ICal
Danny Ford, Clem. (79-83)	44-11-2
Jerry Claiborne, Md. (72-76)	41-16-2
Ralph Friedgen, Md. (01-05)	41-20-0
Dick Crum, UNC (78-81)	40-16-1
Bobby Ross, Md. (82-86)	39-19-1
Chuck Amato, NCS (00-04)	39-23-0
Tommy Bowden, Clem. (99-03)	38-24-0
Chan Gailey, GT (02-06)	38-27-0
George O'Leary, GT (95-99) Dick Sheridan, NCS (86-90)	36-25-0
Dick Sheridan, NCS (86-90)	34-23-2
Paul Johnson, GT (08-12)	33-20-0
Tommy West, Clem. (94-98)	

Caroor Wine in Sixth Voor

	rear
Danny Ford, Clem. (79-84)	51-15-2
Ralph Friedgen, Md. (01-06)	50-24-0
Jerry Claiborne, Md. (72-77)	49-20-2
Dick Crum, UNC (78-82)	48-20-1
Chuck Amato, NCS (00-05)	46-28-0
George O'Leary, GT (95-00)	45-28-0
Tommy Bowden, Clem. (99-04)	44-29-0
Chan Gailey, GT (2002-07)	
Dick Sheridan, NCS (86-91)	
Bill Dooley, UNC (67-72)	
Jim Grobe, WF (01-06)	37-35-0
Mike O'Cain, NCS (93-98)	35-34-0
Mack Brown, UNC (88-93)	34-34-0

Career Wins in Seventh Year

	i real
Jerry Claiborne, Md. (72-78)	58-23-2
Danny Ford, Clem. (79-85)	57-21-2
Dick Crum, UNC (78-83)	56-24-1
Ralph Friedgen, Md. (01-07)	56-31-0
Dick Sheridăn, NCS (86-92)	52-29-3
Tommy Bowden, Clem. (99-05)	52-33-0
George O'Leary, GT (95-01)	52-33-0
Jim Grobe, WF (01-07)	46-39-0
Bill Dooley, UNC (67-73)	42-35-0
Mack Brown, UNC (88-94)	42-38-0
Mike O'Cain, NCS (93-99)	41-40-0

Winning Percentage - All Games

1. Frank Beamer, Va. Tech 85-24-0	.780
2. Bobby Bowden, Florida State 173-53-1	.764
3. Danny Ford, Clemson	.760
4. Lou Holtz, NC State	.719
5. Ken Hatfield, Clemson	.707
6. Jim Tatum, Md. & UNC 41-19-2	.677
7. Larry Coker, Miami 25-12-0	.675
8. Jerry Claiborne, Maryland72-37-3	.656
9. Dick Sheridan, NC State 52-29-3	.637
10.Dick Crum, North Carolina 72-41-3	.633
11.Bill Murray, Duke 80-45-8	.631
12.Paul Johnson, Georgia Tech 33-20-0	.623
13.Tommy Bowden, Clemson 72-45-0	.615
3 Season's Minimum	

Georgia Tech's Johnson In Select Company As ACC Head Coach

After four seasons at Georgia Tech, head coach Paul Johnson has recorded excellent numbers as the Jackets' gridiron leader.

Johnson had a 33-19 record as a head coach, and an impressive .635 winpercentning age. Only 11 other ACC head coaches have had a higher winning percentage in their first four years in the ACC. After four sea-



sons, only seven other coaches have won more games than Johnson in their first three years in the league.

Coaches Winning Pecentage First Four Seasons in ACC

Rk.	Coach, School, Yr. Rec.	Pct.
1.	Bobby Bowden, FSU (92-95) 43-5-1	
2.	Frank Beamer, VT (04-07) .42-11-0	
3.	Danny Ford, CL (79-82)35-10-1	
4.	Dick Črum, NC (78-80)34-12-1	
5.	Ralph Friedgen, MD (01-04)36-14-0.	
6.	Lou Holtz, NCS (72-75) 33-12-3	
7.	Bobby Ross, MD (82-85) 34-14-0	
8.	Bill Murray, DU (53-56)27-10-4	
9.	Ken Hatfield, CL (90-93) 32-13-1	
10.	Chuck Amato, NCS (00-03) 34-17-0	667
11.	Jerry Claiborne, MD (72-75) 30-15-2	660
12.	Paul Johnson, GT (08-11)33-19-0	635
13.	Dabo Swinney, CL (08-11)29-19-0	604
	Bo Rein, NCS (76-79)27-18-1	
	Dick Sheridan NCS (86-89) 27-18-2	
	Tommy Bowden, CL (99-02) 29-20-0	

Winning Percentage - ACC Games
1. Frank Beamer, Va. Tech 57-13-08143
2. Bobby Bowden, FSU 118-27-0 .8137
3. Jerry Claiborne, Maryland 46-11-1 802
4. Bill Murray, Duke
5. Danny Ford, Clemson
6. Lou Holtz, NC State16-5-2739
7. Jim Tatum, Md. & UNC21-9-2687
8. Frank Howard, Clemson66-30-2684
9. Bo Rein, NC State15-8-0652
10.Ken Hatfield, Clemson19-10-1650
11.Dabo Swinney, Clemson 20-11-0645
12.Paul Johnson, Georgia Tech 21-12-0636
13.Dick Sheridan, NC State 31-18-1630
14.Bobby Ross, Md. & GT38-22-2629
Mistorian All Common

Victories - All Games

1.	Bobby Bowden, Florida State173
2.	George Welsh, Virginia134
3.	Bill Dooley, UNC & WF98
4.	Danny Ford, Clemson96
	Frank Howard, Clemson
6.	Al Groh, Wake Forest & Virginia85
	Frank Beamer, Virginia Tech
8.	Bill Murray, Duke
9.	Jerry Claiborne, Maryland77
	Earle Edwards, NC State77
11.	. Ralph Friedgen, Maryland75
	. Dick Crum, North Carolina
	Tommy Bowden, Clemson72
14	. Bobby Ross, Md. & GT70

ACC Head Coaching Records ACC ACC ACC					
Head Coach, SchoolCareer Yrs Pct					
*Frank Spaziani, BC20-20-0(3)500	20-20-0 (3)50012-13-0(4)480		0-0		
Dabo Swinney, Clem	30-19-0 (5)61220-11-0 (4)645		1-1		
David Cutcliffe, Duke	16-33-0 (5)		0-0		
Jimbo Fisher, FSU	20-8-0 (2)71411-6-0 (2)688		0-1		
Paul Johnson, GT140-59-0 (16)704	33-20-0(5)62321-12-0(5)636		1-0		
Randy Edsall, Md 77-80 (14) 490	3-10-0(2)2311-7-0(1)125		0-0		
Al Golden, Miami 34-39(7)466			0-0		
Larry Fedora, UNC 35-19(5)648	1-0-0(1)1.0000-0-0(0)000		0-0		
Tom O'Brien, NCS 108-76-0 (16)587	33-31-0(6)516		0-0		
Mike London, UVa	13-13-0(3)5006-10-0(3)375		0-0		
Frank Beamer, VT 252-121-4 (32)674	210-98-2 (26)68157-13-0 (9)814		3-2		
Jim Grobe, WF 102-100-1 (18) 505	69-67-0 (12)507	22-22	1-0		
*Spaziani was credited with BC's win over Navy in the	2006 Meineke Car Care Bowl				

Johnson, Beamer Among Top 18 Active Coaches in Wins Per Season

The ACC has two coaches who rank among the Top 25 active football coaches in the NCAA in wins per season with five or more seasons as a head coach. Georgia Tech's Paul Johnson leads the way among ACC coaches, currently averaging 9.33 wins per



full šeašon. Johnson's record puts him in 9th place nationally among active head coaches with five or more years of experience. Virginia Tech's Frank Beamer (21st, 8.10) also joins

Johnson among the Top 25 coaches in the nation in the NCAA's FBS. Virginia's Mike London has had an impressive start to his career, averaging 9 wins a season in his first four years as a head coach at FCS member Richmond and at UVa., while Jimbo Fisher is averaging 9.5 wins a year in his first two seasons at the helm at Florida State.

	Average Victories per Season Current Head Football Coaches (Minimum Five Full Seasons) Name, School Avg. Wins/Yr
1.	Chris Petersen, Boise State
2.	Bob Stoops, Oklahoma10.69
3.	Urban Meyer, Ohio State 10.40
4.	Brett Bielema, Wisconsin 10.00
5.	Mark Richt, Georgia9.64
6.	Bronco Mendenhall, BYU9.43
7.	Les Miles, LSU9.36
8.	Paul Johnson, Georgia Tech 9.33
9.	Gary Patterson, TCU9.08
10.	Steve Spurrier, South Carolina8.95
11.	Butch Jones, Cincinnati8.83
12.	Nick Saban, Alabama8.81
13.	Brian Kelly, Notre Dame8.50
14.	Mike Gundy, Oklahoma State8.43
15.	Chris Ault, Nevada8.37
16.	Frank Solich, Ohio8.31
17.	Kyle Whittingham, Utah8.25
18.	Todd Graham, Arizona State8.17
19.	Mack Brown, Texas8.11
20.	Frank Beamer, Virginia Tech 8.10
21.	Jeff Tedford, California7.90



Spaziani

Mike London

Five Current ACC Head Football **Coaches Have UVa Ties**

When AI Golden joined the ACC as Miami's head coach for the 2011 season, he became the fifth former UVa assistant or graduate assistant coach to be a current head football coach in the Atlantic Coast Conference. Golden joined Boston College's Frank Spaziani, NC State's Tom O'Brien, Virginia's Mike London and Wake Forest's Jim Grobe as current ACC head coaches who have spent time as assistants or graduate assistants for the Cavaliers. Golden spent four seasons (2001-04) at Virginia as defensive coordinator under Àl Groh. The Eagles' Spaziani served as an assistant coach at Virginia under then head coach George Welsh for nine seasons (1982-90), the last five as defensive coordinator. O'Brien also served under Welsh at UVa, spending 15 seasons (1982-96) there including the last six as offensive coordinator. London served two terms at UVa under Groh, serving as defensive line coach in 2001-04 and again in 2006-07 as defensive coordinator and defensive line coach. London and Golden also served as assistants to Tom O'Brien at Boston College. Wake Forest head coach Jim Grobe, a 1975 Virginia graduate, who just completed his 11th season with the Deacons, lettered two seasons at UVa as a middle guard and linebacker and also spent one year as a graduate assistant coach (1975) under then Virginia head coach Sonny Randle.





Al Golden

Wake Forest's Jim Grobe Latest To Join 100-Win Club

With a dramatic 24-23 win over Duke on Oct. 22, 2011, Wake Forest head coach Jim Grobe became the fourth active ACC coach

with 100 career wins. Grobe now has a record of 102-100-1 career mark for 18 seasons. the last 11 with the Deacons. NC State's Tom O'Brien gained 100 career triumphs when NC State defeated 22nd-ranked West Virginia in the 2010



Champs Sports Bowl. O'Brien accumulated 75 wins in a 10-year stay at Boston College. Virginia Tech's Frank Beamer (251), and Georgia Tech's Paul Johnson (140) are the other ACC coaches over the century mark in career triumphs.

The ACC 100-Win Club			
Name	. Yrs	W-L	Pct.
Frank Beamer, VT.	32 2	252-121-4	674
Paul Johnson, GT.	16	140-59-0	704
Tom O'Brien, NCS			
Jim Grobe, WF	18	102-100-1	505

North Carolina's Larry Fedora Makes UNC/ACC Coaching Debut North Carolina made his debut as head coach a successful one, leading the Tar

Heels to a 62-0 win over in-state foe Elon last Saturday. Fedora, who led Southern Mississippi to the 2011 Conference USA championship last year, is now the 35th head coach in UNC history and its 11th since joining the ACC in 1953. Fedora compiled a record of 34-19



in four years as head coach at Southern Miss.

NC State's Tom O'Brien Latest To Coach at Multiple ACC Schools

Multiple ACC Schools NC State's Tom O'Brien is the fifth coach in Atlantic Coast Conference history to have served as a head coach of two ACC schools. O'Brien coached at Boston College from 1997 through 2006, which included the school's

first two seasons (2005-06) of ACC membership. Jim Tatum was the first ACC coach at two schools; he first coached at North Carolina in 1942, then at Maryland from 1947-55 before returning to UNC beginning in 1956 until



his death in 1958. Others who have coached at two ACC schools include Bobby Ross (Md, GT), Al Groh (WF, UVa) and Bill Dooley (UNC, WF).

Dooley actually coached at three current ACC schools as he spent nine seasons at Virginia Tech before the Hokies joined the ACC, in between stints at UNC and Wake Forest, winning 162 games in his career. Dooley and Ross are the only coaches in ACC history to be named ACC Coach of the Year at more than one school. Others who have coached at more than one current ACC school, though not necessarily when they were in the ACC, include John Heisman, who coached at both Georgia Tech and Clemson.

Coaching At More Than One ACC School

Name, School, Yrs	. Record
Jim Tatum, Maryland (1947-55)	.73-15-4
North Carolina (1942, 56-58)	.19-17-3
Bill Dooley, North Carolina (1967-77)	
Wake Forest (1987-92)	
Bobby Ross, Maryland (1983-86)	.39-19-1
Georgia Tech (1987-91)	31-6-1
Al Groh, Wake Forest (1981-86)	
Virginia (2001-09)	
Tom O'Brien, Boston College (1997-2006).	75-45-0
NC State (2007-09)	

ACC Head Coaches at More Than One Current ACC School

Name, School, Yrs	. Record
W.C. Riddick, NC State (1898-99)	
Wake Forest (1889-90)	
John Heisman, Clemson (1900-03)	19-3-2
Georgia Tech (1904-19) 1	02-29-7
Andy Gustafson, VT (1926-29)	
Miami (1948-63) 1	15-78-4
Tom Nugent, Florida State (1953-58).	34-28-1
Maryland (1959-65)	
Jerry Claiborne, Virginia Tech (1961-70)	61-39-2
Maryland (1972-81)	77-37-3
Bill Dooley, North Carolina (1967-77)	69-53-2
	64-37-1
	29-36-2
Butch Davis, Miami (1995-2000)	51-20-0
	28-23-0

2005-2012 ACC Interdivisional Records Includes Championship Game(s) #Reflects 2009 ACC title game vacated due to NCAA sanctions *UNC actual record is 9-12 but vacated two

wins due to NCAA sanctions in 2008 and 2009

Atlantic Division	Record (Rnk)
Boston College	11-14 (7th)
Clemson	12-11 (4th)
Florida State	14-9 (3rd)
Maryland	9-12 (9th)
NC Štate	12-9 (4th)
Wake Forest	11-11 (Sth)
Atlantic Totals	
	、

Coastal Division	Record
Duke	3-18 (12th)
Georgia Tech	.#16-7 (2nd)
Miami	10-12 (6th)
North Carolina	*7-12 (10th)
Virginia	8-13 (11th)
Virginia Tech	
Coastal Totals (.47	

Tech's Beamer Becomes 10th FBS Head Coach To Win 200 Games At One School

With a 17-10 win over East Carolina in 2011, Virginia Tech head football coach Frank Beamer accomplished yet another milestone in a career which now spans 32 years as a head coach. The win was Beamer's

200th at his alma mater making him only the 10th head coach in NCAA FBS history to have won 200 games at one school. He became only the second ACC head coach to do so, joining former Florida State head coach Bobby Bowden, Beamer's overall record in 25 seasons at Virginia

Tech is 210-98-2 (.681). He is now only the second active FBS head coach with 200 wins at one school with Nevada's Chris Ault (227).

200 Wins At	One So	chool	
Name, School	Years	Wins .	Pct.
Paterno, Penn State	1966-11	409	.746
Bowden, FSU	1976-09	316	756
Edwards, BYU	1972-00	257	.716
Osborne, Nebraska	1973-97	255 .	.836
Stagg, Chicago	1892-32	244	.674
Bryant, Alabama			
Ault, Nevada			
Beamer, Va. Tech			
Hayes, Ohio State			
V. Dooley, Georgia			
Boldfaced Denot			

ACC Divisional Records (All Games 2005-2012)

*Includes ACC Championship

ATLANTIC DIVISION

Boston College	Overall.	Home.	.Road
vs. Atlantic Division.	22-13.	12-6	10-7
vs. Coastal Division.	11-13*.	6-5	5-6
Totals	.33-26*.	. 18-11	15-13

Clemson

vs. Atlantic Division	23-12	13-4.	10-8
vs. Coastal Division	12-11*	7-4.	4-6
Totals	35-23*	20-8.	.14-14

Florida State

vs. Atlantic	Division	19-15	12-6.	7-9
vs. Coastal	Division	14-9*	5-5.	8-3
Totals		33-24*	17-11.	.15-12

Maryland

vs. Atlantic Division	13-22	8-9	5-13
vs. Coastal Division		6-5	3-7
Totals	22-3414	-14	8-20

NC State

VS.	Atlantic	Division	. 11-24	10-7	.1-17
VS.	Coastal	Division	12-9	7-6	5-3
Tot	als		. 23-33	17-13	.6-20

Wake Forest

vs. Atlantic E	Division 17-18 12-	65-12
vs. Coastal E	Division 11-11 5-	-55-6
Totals		110-18

COASTAL DIVISION

Duke	Overall.	Home.	.Road
vs. Atlantic Division.	3-18	1-10	2-8
vs. Coastal Division.	3-32	2-15	1-17
Totals	6-50	3-25	3-25

Georgia Tech

vs. Atlantic Division	17-7*#9-36-3
vs. Coastal Division	
Totals	38-21*21-716-13

Miami

vs. Atlantic	Division	9-12	5-7	4-5
vs. Coastal	Division	. 19-16	12-7	7-9
Totals		. 28-28	17-141	1-14

North Carolina

vs. Atlantic Division	9-12	6-5	3-7
vs. Coastal Division	15-20	9-8	.6-12
Totals	24-32	15-13	.9-19


Virginia

vs. Atlantic Division	8-13	4-6	4-7
vs. Coastal Division	16-19	10-8	6-11
Totals	24-32	14-14	10-18

Virginia Tech

vs. Atlantic Div	ision19-7*	8-2	8-3
vs. Coastal Div			
Totals		25-5	22-5

*Includes ACC Championship Game(s) # Reflects ACC title game vacated due to NCAA sanctions



Virginia Leads All ACC Schools In Games Played

Virginia, which completed its 122nd season of college football this year, leads all ACC schools in number of college football games played. The Cavaliers have played in 1,230 football games. North Carolina, which has played 122 seasons, is second with 1,216 games. Overall, Virginia ranks 6th among all NCAA Bowl Subdivision Teams and 12th overall among all schools in Division I. Ivy League member Penn (1,313) leads all schools in Division I.

ACC Schools' All-Time Records (Updated through 2012 to date)

ACC Schools Ranked By All-Time Winning Percentage (Updated through 2012 to date)

<u>.</u>

All NCAA Time Games Played (Updated Through the 2011 season)

	(υρυαιεύ ππουγπ	life 2011 Season
PI.	School	Games
1.	Penn	
2.	Yale	
3.	Rutgers	1267
4.	Lehigh	
5.	Fordham	
6.	Harvard	
	Lafayette	
8.	Navý	1244
9.	Michigan	1241
10.	Nebraska	
11.	Syracuse	
12.	Virginia	1229
	Penn State	
13.	Princeton	
15.	Texas	
16.	North Carolina .	1215

Florida State's Jimbo Fisher Joins Select Company in Second Season

In 2011Florida State's secondyear head coach Jimbo Fisher joined some select company in only his second season on the job as the Seminoles head coach. Fisher compiled a 19-8 record (.704) in his first two seasons. His winning percentage ranks him 12th among all ACC head coaches in their second season, ahead of such figures as Clemson's Danny Ford and Georgia Tech's Bobby Ross. The best mark recorded by an ACC head coach in his first two years in the league was by Fisher's predecessor at FSU, Bobby Bowden, who lost just twice in 25 games during the 1992-93 seasons, capturing ACC crowns in both years and the national title in 1993.

Rk.Coach, School, Yr	Rec Pct.
1. Bobby Bowden, FSU (92-93)	
2. Jim Tatum, MD (53-54)	17-3-0850
3. Ken Hatfield, CL (90-91)	
4. Ralph Friedgen, MD (01-02)	21-5-0808
5. Frank Beamer, VT (04-05)	21-5-0808
6. Charley Pell, CL (77-78)	18-4-1804
7. Bill Murray, DU (53-54)	
8. Larry Coker, UM (04-05)	18-6-0
9. Paul Johnson, (GT, 08-09)	20-7-0741
10.Lou Holtz, NCS (72-73)	17-6-0739
11. Jeff Jagodzinski, BC (07-08)	20-8-0714
12. Jimbo Fisher, FSU (10-11)	
13. Bobby Ross, MD (82-83)	16-8-0667
Mike O'Cain, NCS (93-94)	16-8-0667
15. Tommy Bowden, CL (99-00)	15-9-0625
Chuck Amato, NCS (00-01)	15-9-0625
17. Danny Ford, CL (79-80)	

Clemson's Memorial Stadium Is Home Sweet Home for Tiger's Dabo Swinney

Clemson head coach Dabo Swinney has enjoyed coaching in the cozy and imposing confines of the Tigers' home field, also known as Death Valley. In his first four seasons as head coach of the Tigers, Swinney's teams have won 12 of the first 14 home ACC games, a winning percentage of .857. That stacks up pretty well with some of the great names in ACC coaching. Swinney's winning percentage ties him with Maryland's Jerry Claiborne for 3rd among ACC head coaches. Another former Tiger coach, Ken Hatfield, has the highest percentage, posting a 12-1-1 mark in four seasons (.893). Legendary Florida State coach Bobby Bowden won more ACC home games than any other coach games with 62 triumphs in his 18 years in the league and his winning percentage of .861, is second-best. Bowden's successor at Florida State, Jimbo Fisher is on a pretty good pace himself, having won six of his first eight ACC home games. Four Clemson coaches rank in the Top 10 including Hatfield (1st), Swinney (tie for 3rd), Danny Ford (7th) and the legendary Frank Howard (tied for 9th).

Highest Winning Percentage, Home ACC Games (Minimum 4 Years)								
Rk.Coach, School, Yr		Pct.						
1. Ken Hatfield, CL (90-93)								
2. Bobby Bowden, FSU (92-09)								
3. Dabo Swinney, CL (08-11)	12-2-0	857						
Jerry Claiborne, MD (72-81)	24-4-0							
5. Bill Murray, Duke (53-65)	28-5-0							
6. Lou Holtz, NCS (72-75)	9-1-2							
7. Danny Ford, CL (79-89)	32-7-0							
8. Frank Beamer, VT (04-11)	26-6-0							
9. Paul Johnson, GT (08-11)	12-4-0							
Frank Howard, CL (53-69)	30-10-0							
George O'Leary, GT (95-01)	21-7-0							
* Jimbo Fisher, FSU (10-11)	6-2-0	750						
12.Dick Sheridan, NCS (86-92)	18-7-0	720						
13. George Welsh, UVa (82-00)	49-20-1							
14. Bobby Ross, MD-GT (82-91)	23-10-1	691						
15. Tom O'Brien, BC-NCS (06-11)								
16. Ralph Friedgen, MD (01-10)	26-14-0	650						
17. Al Groh, UVa (01-09)	23-13-0	639						
18. Tommy Bowden, CL (99-08)								
19. Mack Brown, UNC (88-97)								
20. Chan Gailey, GT (02-07)	15-9-0	625						

* Not yet eligible, Fisher has coached just two years

Noting ACC Football



Georgia Tech's Calvin Johnson on the Cover of the NFL Preview of ESPN The Magazine

Former Georgia Tech All-America **Calvin Johnson** was pictured on the cover of ESPN the Magazine's NFL Preview edition this past week. Johnson, who earlier was tabbed to be on the cover of NFL Madden for 2012, leads a stable of former ACC pass receivers who dominated play in the 2011 NFL Playoffs and accounted for more then 50% of all touchdown passes and 34.7% of the passing yardage in the Playoffs. Included in that group was former ACC players TE Vernon Davis (Maryland, SF), WR Hakeem Nicks (UNC, NYG), WR Demaryius Thomas (GT, Den.), WR Torrey Smith (Maryland, Balt.,), WR Eddie Royal (Virginia Tech, Den.), WR Andre Johnmy Crabam (Miami NO)

son (Miami, Hous.) and TE Jimmy Graham (Miami, NO).

ESPN.com Announces Preseason All-ACC team

ESPN.com announced its preseason all-ACC team on Aug. 29. Offensively, there was only one difference from what the media chose in July at the ACC Football Kickoff in Greensboro, N.C. Virginia Tech's Logan Thomas got the nod over Clemson's Tajh Boyd. Defensively, there were also a few tweaks, as ESPN.com chose both Florida State defensive ends, and Georgia Tech's Jeremiah Attaochu at linebacker. With the dismissal of former FSU cornerback Greg Reid, though, Clemson's Sammy Watkins was promoted to the top return man.

OFFENSE

WR Conner Vernon, Duke WR Sammy Watkins, Clemson TE Matt Furstenburg, Maryland T James Hurst, North Carolina T Oday Aboushi, Virginia G Omoregie Uzzi, Georgia Tech G Jonathan Cooper, North Carolina C Dalton Freeman, Clemson QB Logan Thomas, Virginia Tech RB Giovani Bernard, North Carolina RB Andre Ellington, Clemson

DEFENSE

DE Brandon Jenkins, Florida State DE Bjoern Werner, Florida State DT Joe Vellano, Maryland DT Nikita Whitlock, Wake Forest LB Bruce Taylor, Virginia Tech LB Kevin Reddick, North Carolina LB Jeremiah Attaochu, Georgia Tech CB David Amerson, NC State CB Kyle Fuller, Virginia Tech S Lamarcus Joyner, Florida State S Earl Wolff, NC State

SPECIALISTS

PK Dustin Hopkins, Florida State P Dalton Botts, Miami SP Sammy Watkins, Clemson



Duke's O-Line Built Wells and Hope in Ethiopia

Somewhere in between drilling pipe for two freshwater wells, visiting with children at local orphanages and traveling the vast landscape of the Ethiopian countryside, offensive guard Dave Harding, tackle Takoby Cofield, center Brian Moore and 7 of their Duke football teammates developed a deeper appreciation for all that life in the United States affords them. Harding and his fellow offensive linemen along with strength and conditioning assistant Marcus Johnson, spent nearly two weeks in Ethiopia helping to construct freshwater wells for local communities. The group finished one halfway-completed well and began the drilling process for a second well, ensuring safe drinking water for

hundreds of people nearby.

ESPN.com Names NC State's Amerson, UNC's Cooper, UVa's Aboushi to Preseason All-America Team

ESPN.com has named three ACC players to its 2012 preseason All-America team. ESPN.com tabbed NC State junior cornerback David Amerson, who led the nation in 2012 in interceptions, North Carolina senior offensive guard Jonathan Cooper and Virginia senior offensive tackle Oday Aboushi to its 25-man preseason All-America squad. Amerson is on the watch lists for the Nagurski, Jim Thorpe and Bednarik Awards, while Aboushi and Cooper both are on the watch lists for the Outland Trophy



Florida State's Hopkins Seeks ACC Scoring Marks, Groza Honors

Florida State senior **PK Dustin Hopkins**, a 2011 finalist for the Lou Groza Award and a 2010 Groza semifinalist, now has 341 career points, having made 65 of 84 FG attempts (.774) and 146 of 150 PATs, including the last 139 in a row. Hopkins now needs just 53 points to break the ACC career scoring mark of 393 points, set during the 2001-04 seasons by Maryland standout Nick Novak.

Career Scoring

PI.	.Player, School	Years	Pts.
	Nick Novak, MD		
	Xavier Beitia, FSU		
3.	Dustin Hopkins, FSU	09-**	341
4.	Sam Swank, WF	05-08	337
5.	Connor Hughes, UVa	02-05	332
6.	Scott Bentley, FSU	93-96	326

Career Field Goals

PI. Player, School	Years	FGs
1. Nick Novak, MD		
2. Sam Swank, WF		
3. Nelson Welch, CL	91-94.	70
4. Xavier Betiia, FSU	01-04.	67
5. Conner Hughes, UVa	02-05.	66
Sebasian Janikowski, FSU	97-99.	66
7. Gary Cismesia, FSU	04-07.	65
Dustin Hopkins, FSU		

Noting ACC Football

Virginia Tech Only Team Nationally With 10 Wins Each of Last Eight Years

Virginia Tech is the only team in the NCAA's FBS to have won 10 or more games in the past eight consecutive seasons. From 2004, Tech's first season in the ACC, through this year to date, the Hokies of coach Frank Beamer have posted an 85-24 record, a sizzling .780 winning percentage.

During that time, Tech has captured four ACC Football Championships and won three ACC Football Championship Games, as well as four Coastal Division titles.

Virginia Tec	h Since 20	04
Year Record A	CC Record	AP
2004 10-3	7-1	10th
2005 11-2	7-1	7th
2006 10-3	6-2	19th
2007 11-3	7-1	9th
2008 10-4	5-3	15th
2009 10-3	6-2	10th
2010 11-3	8-0	15th
2011 11-3	7-1	9th
Totals 84-24	53-11	

Glennons are the third Brother Tandem to Start at Quarterback in the ACC

When NC State's Mike Glennon started all 13 games for the Wolfpack in 2011, leading the team to an 8-5 record and throwing



for 31 touchdowns, he became part of only the third brother tandem to start at guarterback in the Atlantic Coast Conference. Glennon's older brother Sean started at guarterback for Virginia Tech during the 2004-08 seasons and was named MVP of the 2008 ACC Football Championship Game. Together, they have combined to complete 60.4% of their passes for 8,535 yards and 61 touchdowns. They follow in the footsteps of Chris (1972-74) and Matt Kupec (1976-79), who started at quarterback for North Carolina, and Rod

(1980-82) and Mike Elkins (1985-88), who started at guarterback for North Carolina and Wake Forest, respectively. The Elkins brothers have the most fraternal passing yards with 10,011. The Glennons, especially if Mike can duplicate his junior season, should pass that sometime this year, along with the Elkins' total of 68 touchdown passes.

Duke's Vernon On Pace to Break ACC Receiving Standards With 10 catches for 180 yards in his first

2012 game, Duke senior WR Conner Vernon

is within sight of becoming the ACC's all-time leading receiver. Vernon, a 2nd-team All-ACC pick last year who became the first receiver in league history with back-to-back 70-catch seasons, moved from 7th to 4th last weekend on the ACC career reception list with 208 catches, and from 15th to

F



12th in pass reception yardage with 2,855 yards. He needs 25 receptions and 663 yards to set ACC standards in both categories. One of those he passed last weekend was former teammate Donovan Varner, who ended his career last year with 207 career receptions.

ACC Career Pass Receptions

P	.Name	, Scho) 01,	Year	••••	 	Rcpt	
1.	Aaron	Kelly,	CL,	05-0	8	 	23	2

- 2. Desmond Clark, WF, 95-98.....216
- 3. Billy McMullen, UVa., 99-02......210
- 4. Conner Vernon, Duke, 09-** 208 5. Peter Warrick, FSU, 96-99207
- Donovan Varner, Duke, 08-11......207
- 7. Jerricho Cotchery, NCS, 00-03 200

ACC Career Reception Yards

Clemson's Chandler Catanzaro Named One of Lou Groza Placekickers of the Week

Clemson junior placekicker Chandler Cantanzaro was named one of five Lou



Groza Placekickers of the Week after his fourfield goal performance in Clemson's 26-19 win over 25th-ranked Catanzaro made four of his five field goal attempts, making

kicks of 24, 40, 37 and 18 yards, while missing only from 55 yards.

Catanzaro highlighted a good weeked for ACC placekickers as five ACC kickers were perfect on at least two field goal attempts and Virginia Tech's Cody Journell rebounded from an early miss, to send the Hokies' game with Georgia Tech into over time with a 41 yard threepointer, before winning the game with a 17-yarder in the first overtime session.

ACC Top Placekickers for Aug. 31-Sept. 3

- Pl. Player, School FG-FGA LFG
- 1. Chandler Catanzaro, CL......4-5.....40
- 2. Nate Freese, BC 3-3 37 Dustin Hopkins, FSU2-2......30
- Jake Wieclaw, UM2-2......24 7. Cody Journell, VT......2-3......41

Ellington's 228 Yards vs. Auburn; 5th-Best ACC Effort Against a Ranked Opponent

When Clemson's Andre Ellington ran for a career-high 228 yards on just 25 carries against 25th-ranked Auburn (USA Today), he recorded the 5th-best rushing effort by an ACC player against a nationally-ranked foe. The 200-yard day for the Moncks Corner, S.C., native was the second of his collegiate career. Ellington, who led all rushers nationally on the season's first weekend, ran for 212 yards last year against Maryland.

No.Name, School	.Yds	Opp Yr.
1. Darren Evans, VT		
2. Ted Brown, NCS	251.Penn S	t. (9) .1977
3. Willie Joyner, Md	240UNC	(10).1982
4. C.J. Spiller, CL	233G	Г(12).2009
5. Andre Ellington, CL	.228 Auburn	(25).2012
6. Morgan Kane, WF	224GT	(14).1999
7. James Davis, CL	216GT	(13) .2006
Natrone Means, UNC	216UVa	(17) .1992
9. Alvin Blount, Md	214CL	(20) .1984
10. Thomas Jones, UVa	213G	T (7) .1999
11. Thomas Jones, UVa	210 BYU	(17).1999
12. Thomas Jones, UVa	207GT	(25) .1998
Ray Robinson, NCS	202UVa	(16).1998

2012 Dr Pepper ACC Football Championship





Charlotte's Bank of America Stadium

Media Credentials

Available by application only through the ACC website--www.theacc.com-after October 15, 2012.

Media Coordinator

Mike Finn, Associate Commissioner For Football Communications 336-369-1210

Championship Headquarters The Charlotte Westin Hotel

The Charlotte Westin Hotel will serve as both the Championship Game Headquarters and the Media Headquarters for the ACC's Seventh Annual Football Championship Game.

Conveniently located in Uptown Charlotte and within walking distance of Bank of America Stadium, the hotel will serve as the media headquarters on Friday and Saturday prior to the Championship Game.

A media workroom and hospitality room with complimentary internet wireless connections will be available on Friday and Saturday. The Westin is located at 601 South College Street, Charlotte, N.C., 28202 (704) 375-2600

> Team Hotels: Atlantic Division: Omni Charlotte Hotel

Coastal Division: Charlotte Marriott City Center

2012 Championship Game Facts

In its third year in Charlotte, the Dr Pepper Atlantic Coast Conference Football Championship Game will once again be a prime time experience at Bank of America Stadium with either a 7:45 p.m. kickoff on ESPN or an 8 p.m. start on ABC on Saturday, December 1. Bank of America Stadium is home to Charlotte's Belk Bowl, to the NFL Carolina Panthers, and to various other college football games.

Championship Week Schedule: (Subject to Change)

Sunday, November 25 Coaches Media Teleconference.....4 p.m. (Media Only)

Monday, November 26 Players Media Teleconference. 11:30 a.m. (Media Only)

Friday, November 30 Championship Game Press Conference.1 p.m. (Bank of America Stadium Both Coaches Available)

ACC Night of Legends 6-10 p.m. (Charlotte Convention Center)

ACC FanFest...... 12 noon-7 p.m. (Bank of America Stadium; Graham & Mint Streets)

Dr Pepper ACC Championship Game (Bank of America Stadium) ESPN, 7:45 p.m. or ABC, 8 pm

Ticket and Event Information: The latest information is available by accessing www.accfootballcharlotte.com

ACC Divisional Tiebreaker

If more than one team in the same division is tied for the best winning percentage in its Conference games, then, in order to determine the Divisional Champions, the procedures listed below will be followed:

Two-Team Tie:

1. Head-to-head competition between the two tied teams.

2. Records of the tied teams within the division.

3. Head-to-head competition versus the team within the division with the best overall record. (Divisional) Conference record and preceding through the division. Multiple ties within the division broken from first-to-last.

4. Overall record versus all common non-divisional opponents.

5. Combined record vs. all non-divisional teams.

6. Record versus common non-divisional teams based on their order of finish (divisional and nondivisional) and proceeding through other common non-divisional teams based on their order of finish within their division.

7. The tied team with the highest ranking in the Bowl Championship Series Standings following the end of regular season game shall be the divisional representative in the ACC Championship Game. 8. The representative shall be chosen by a draw.

Three-Team (or More) Team Tie

(Once tie has been reduced to two teams, the two-team tiebreaker format is used.)

1. Combined head-to-head record among teams.

2. Records of the tied teams within the division.

3. Head-to-head competition versus the team within the division with the best overall (divisional or conference) record, and proceeding through the division. Multiple ties within the division will be broken first to last.

4. Overall record for non-divisional teams.

5. Combined record versus all common nondivisional teams.

6. Record versus common non-divisional with the best overall Conference (divisional and non divisional record) and proceeding through the other common non-divisional teams based on their order of finish within the division.

7. The tied team with the highest ranking in the BCS Standings following the conclusion of regular season games shall be the divisional representative in the ACC Championship Game, unless the second of the tied teams is ranked within five-or-fewer places of the highest ranked tied team. In this case, the head-to-head results of the top two ranked tied teams shall determine the representative in the ACC Championship Game.

8. The representative shall be chosen by a draw.

2012 ACC Bowl Games, Selection Order

2012 ACC Bowl Schedule

The ACC has agreements to send eight (or possibly nine or ten) of its member institutions to postseason bowl games in 2012 if they should qualify for post-season play. The winner of the Dr Pepper ACC Championship Game will serve as the host team of the Discover Orange Bowl, unless it is ranked No. 1 or No. 2 in the final BCS Standings and is playing in the BCS National Championship Game. A second ACC team could be chosen as an at-large selection.



Military Bowl Presented by Northrop Grumman ACC vs. Army Thursday, Dec. 27, 3 pm (ESPN) RFK Stadium Field (45,000) Washington, D.C.



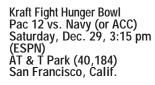
Belk Bowl ACC vs. Big East Thursday, Dec. 27, 6:30 pm (ESPN) Bank of America Stadium (73,667) Charlotte, N.C.



Advocare V100 Independence Bowl ACC vs. SEC Friday, Dec. 28, 2 pm (ESPN), Independence Stadium (49,147), Shreveport, La.



Russell Athletic Bowl ACC vs. Big East Friday, Dec. 28, 5:30 pm (ESPN) Florida Citrus Bowl (65,438) Orlando, Fla.



Franklin American Mortgage



HYUNDRI

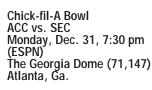
VER

DISC

ACC vs. SÉC Monday, Dec. 31, Noon (ESPN) LP Field (67,000) Nashville, Tenn.

Music City Bowl





Discover Orange Bowl ACC vs. BCS Wednesday, Jan. 1, 8:30 pm (ESPN) Sun Life Stadium (72,230), Miami Gardens, Fla.

Discover BCS National Championship Game BCS No.1 vs. BCS No. 2 Monday, Jan. 7, 8:30 pm (ESPN) Sun Life Stadium (71,540) Miami Gardens, Fla.

2012 ACC Bowl Selection Bowl Championship Series

The winner of the Dr Pepper ACC Football Championship Game will be selected to play in the Bowl Championship Series. Unless the winner of the Dr Pepper ACC



Football Championship Game is ranked No.1 or No. 2 in the final BCS Standings and plays in the BCS National Championship Game, then the ACC Champion will serve as the host team of the Discover Orange Bowl in Miami, Fla. This year's Discover BCS National Championship Game will be hosted by the Discover Orange Bowl on Jan. 7 in Miami Gardens, Fla. The BCS may also select a second ACC team, if one is eligible for selection (Won at least nine regular season games and is ranked among

the Top 14 in the final BCS Standings), and there is an At-Large berth available and the team is selected by one of the four BCS Bowl Games—Discover Orange (only if the ACC Champion is in the BCS National Championship Game), Allstate Sugar, Tostitos Fiesta and the Rose Bowl Game presented by Vizio.

After the BCS selections, then the selection order is:

Chick-fil-A Bowl, Atlanta
 Russell Athletic Bowl, Orlando
 Hyundai Sun Bowl, El Paso, Tex.
 Belk Bowl, Charlotte, N.C.
 Franklin American Mortgage Music City Bowl, Nashville, Tenn.
 Advocare V100 Independence Bowl, Shreveport, La.
 The Military Bowl Presented by Northrop Grumman, Washington, D.C.
 Conditional Agreement*

8. Kraft Fight Hunger Bowl, San Francisco, Calif. *If Pac-12 or Navy is unable to fill obligation and ACC has an available team

Conditions:

1. The runner-up of the ACC Championship Game, provided, is guaranteed not to fall further than the Hyundai Sun Bowl. The Sun Bowl will select the ACC Championship Game runner-up in any year that team is available to them.

2. Otherwise, if the bowl does not select the team available with the best Conference record, then it must choose a team that is within one conference win of the team (The "One-Win Rule") with the best conference record (ie. 5-3 to 6-2), The bowl may take a team that has more than a one game difference, only if the team is ranked more than five spaces above the team with the best Conference record in the final BCS Standings.

3. If, after all bowl selections have been made, and the Kraft Fight Hunger Bowl has an opening due to the inability of either the Pac-12 Conference or Army to provide a team, and the ACC has an available, eligible team, then the ACC will send a team to the Kraft Fight Hunger Bowl

Selection Time Frame

The Bowl Championship Series will announce its selections on the BCS ESPN Selection Show on Sunday, December 2. In conjunction with the BCS selections, each Atlantic Coast Conference affiliated bowl game will make their selections in the order specified above. The ACC, the Bowls and individual schools will announce the selections after all selections are completed on Sunday.

The ACC and The Bowl Championship Series

The Atlantic Coast Conference and the BCS

The Atlantic Coast Conference has been a member of the Bowl Championship Series (BCS) since its inception for the 1998 season. ACC Commissioner John Swofford, is the only Commissioner to twice serve as BCS Coordinator, having done so in the 2000 and 2001 seasons and again in the 2008 and 2009 campaigns, as the ACC successfully administered the BCS on two separate occasions. Swofford is also the last Commissioner to serve as BCS Coordinator. In 2009, the BCS group named longtime college administrator Bill Hancock to serve as the first Executive Director of the Bowl Championship Series. Hancock has since assumed most of the duties previously handled by the coordinator. Prior to being named Executive Director, Hancock served four years as the Administrator for the BCS.

Heading into its 15th year of determin-ing the National Championship in college football, the **Bowl Championship Series** (BCS) is a five-game arrangement that is designed to match the two top-rated teams and to create competitive match ups among eight other highly regarded teams in four other games.

other games. The bowl games participating are the Tostitos Fiesta Bowl, the Discover Orange Bowl, the Rose Bowl Game presented by Vizio and the Allstate Sugar Bowl. In addi-tion, the BCS National Championship Game is played at one of the bowl sites, this year at Sun Life Staium in Miami Gardens Fla., on January 7, 2013. The term "BCS conference" frequently is used incorrectly. Actually, all 11 NCAA Football Bowl Subdivision (FBS) confer-ences are "BCS conferences" because the BCS arrangement is managed by the com-

BCS arrangement is managed by the com-missioners of the 11 NCAA FBS conferences and the director of athletics at the University of Notre Dame. The conferences are Atlantic Coast, Big East, Big Ten, Big 12, Confer-ence USA, Mid-American, Mountain West, Sun Belt, Pacific-12, the Southeastern and the Western Athletic.

The conference commissioners and the Notre Dame athletics director make deci-sions regarding all BCS issues, in consul-tation with an athletics directors advisory group and subject to the approval of a presi-

dential oversight committee whose mem-bers represent all 120 NCAA FBS programs. The BCS games are operated by com-munity-based organizations in each of the hest cities. In addition, there are 20 other host cities. In addition, there are 30 other post-season bowls, which are managed in-dependently by entities in 27 cities around the nation. All bowl games provide mean-ingful season-ending opportunities for student-athletes

The BCS is remarkably successful. It maintains and enhances the importance of the regular season and preserves the unique bowl tradition to the benefit of the studentathletes. And it matches the top two teams. Before the creation of the BCS and its pre-decessors, the Bowl Coalition and Bowl Alliance, the top two teams had met in a bowl game only eight times in the previous 56 seasons. They have met in each of the last 14 seasons by BCS standards, and 11 of the last 14 seasons according to the Associated Press poll. The 2012 regular season **BCS Standings**

John Swofford

ACC Commissioner

The BCS Standings are composed of three elements that are weighted equally: the USA Today Coaches poll, 2) the Harris poll, and 3) the average of six computer poll rankings. The highest and lowest computer ranking is discarded each week with the computer average based on the remaining four rankings. The BCS Standings are compiled and released by the National Football Foundation eight times during the season, beginning this year on Sunday, October 16 and ending on BCS Selection Sunday, December 4.

(2013 bowl games) is the third year of the cur-

rent four-year television agreement with ESPN, which will televise all five BCS games. Six conferences (ACC, Big East, Big 12, Big Ten, SEC and Pac-12) have earned an-nual automatic qualification for the 2010-13 seasons by virtue of contracts to host the bowl games, and/or by having met a four-year metric based on competitive results (The ACC cham-pion plays in the Discover Orange Bowl, the Big Ten and Pac-12 champs in the Rose Bowl presented by Vizio, Big 12 in the Tostitos Fi-esta Bowl and SEC in the Allstate Sugar Bowl). Additionally, the bighest-ranked champion of Additionally, the highest-ranked champion of Conference USA, Mid-American, Mountain West, Sun Belt or Western Athletic conferences will be guaranteed a slot in a BCS game if that team is



2012-13 BCS Schedule Jan. 1. Rose Bowl Game Presented by Vizio (ESPN) 5:10 pm Jan. 2.. Allstate Sugar Bowl (ESPN).... 8:30 pm Jan. 1.. Discover Orange Bowl (ESPN) 8:30 pm Jan. 3.. Tostitos Fiesta Bowl (ESPN) .. 8:30 pm Jan. 7 .. Discover BCS National Championship Game(ESPN), Miami Gardens, Fla..... 8:30 pm

Playoff Coming In 2014-15 On June 26, 2012, the BCS Presidential Oversight Committee agreed to launch a four-team playoff beginning with the 2014-15 season. The new format will continue at least 12 years, through the 2025-26 season. The semifinals will be rotated among six bowl games and will be played either New Year's Eve or New Year's Day. The championship game, to be managed by the 11 conferences and rotated among neutral sites every year, will be on a Monday at least six days after the last semifinal game. A selection committee will rank the teams for the playoff.

ranked 12th or higher in the final BCS standings, 16th or higher if its ranking is higher than that of a champion from one of the six conferences with automatic qualification. Other teams are

with automatic qualification. Other feams are eligible to be selected at large by a bowl game if they finish among the top 14. The champions of the Big Ten and the Pac-12 will play in the Rose Bowl if they do not gualify for the National Championship Game. Other "regional consideration" tie-ins include the SEC champion in the Sugar Bowl, the ACC champion in the Orange Bowl and the Big 12 champion in the Fiesta Bowl if those teams are not ranked No. 1 or No. 2 in the final BCS are not ranked No. 1 or No. 2 in the final BCS Standings.

Bill Hancock, Executive Director

Longtime athletics administrator Bill Hancock was named the first Executive Director of the Bowl Championship Series on November 17, 2009 and, in doing so, achieved a unique double-double at the upper echelon of intercollegiate athletics. He was the first full-time director of the NCAA Final Four and is now the first executive director of the BCS. Hancock served for 13 years as director of the NCAA's Division I Men's Basketball Championship--the three-week March Madness event that culminates at the Final Four. After a family tragedy, he retired in 2002 and for three years was the tournament's media coordinator on a consulting basis before being named BCS administrator in October of 2005. He is a 1972 journalism graduate of the University of Oklahoma and worked in sports information at his alma mater and also on the staff of the Big Eight Conference before being named director of the Final Four in 1989.



Bill Hancock **Executive Director**

Noting ACC Football Florida State. Clemson, UNC Headline 2012 All-ACC Preseason Football Team, Each With Four Players Selected

Florida State Selected To Take ACC Football Title For the First Time Since 2005

GREENSBORO, N.C.--Florida State, seeking its first league title since 2005, is the consensus choice to win the Atlantic Division and to defeat Virginia Tech in the 8th Annual Dr Pepper ACC Football Championship Game according to a poll of media members who at-tended the 2012 ACC Football Kickoff at the Grandover Resort in Greensboro, N.C.

The ballotting marks the second straight year that Florida State has been projected to win the ACC Football Championship, as the Seminoles were tapped by the media to win the 2011 title. Clemson was the actual 2011 ACC Football champion, defeating Virginia Tech 38-10 in the 2011 ACC title game in Charlotte.

Clemson sophomore wide receiver Sammy Wat-kins (Fort Myers, Fla.), who set ACC single-season freshman records for receptions (82), reception yardage (1,219) and receiving touchdowns (12), was the choice for Preseason Player of the Year. Watkins received 25 votes and nudged out Virginia Tech ju-nior quarterback Logan Thomas (Lynchburg, Va.) who had 21 votes, Florida State senior quarterback EJ Manuel (Virginia Beach, Va.) coming in third with 19 votes and Watkins' junior teammate, quarterback Tajh Boyd (Hampton, Va.), finishing fourth with 18.

The Seminoles of coach Jimbo Fisher, who finished second in the Atlantic last year, received 72 of 95 first-place votes in that portion of the balloting. Sixty of the 95 also said Florida State will prevail in the title game, set for Dec. 1 at Bank of America Stadium in Charlotte, N.C.

The Hokies, who have captured five of the seven Coastal Division crowns since the ACC went to divisional play in 2005, got 83 votes in the Coastal election. Eighteen electors picked Virginia Tech to garner its fourth ACC football championship in the last six years.

2012 ACC Media Predictions

ACC Championship Votes

Florida State Virginia Tech Clemson Georgia Tech NC State	
Atlantic Division 1. Florida State (72) 2. Clemson (17) 3. NC State (5) 4. Wake Forest 5. Boston College 6. Maryland	
Coastal Division 1. Virginia Tech (83) 2. Georgia Tech (10) 3. North Carolina (2) 4. Virginia 5. Miami 6. Duke.	
ACC Player of the Ye 1. Sammy Watkins, Cle 2. Logan Thomas, Virg 3. EJ Manuel, Florida S 4. Tajh Boyd, Clemson	inia Tech21 tate19
ACC Championship (1. Florida State over Vi 2. Virginia Tech over Fl 3. Florida State over Ge 4. Virginia Tech over C Clemson over Georg	orida State12 eorgia Tech4

(Several with 2 or less)

GREENSBORO, N.C.-- Florida State, Clemson and North Carolina led all Atlantic Coast Conference schools each with four players selected to the 2012 Preseason All-ACC Football team in voting conducted by the media at the annual ACC Football Kickoff, which was held July 22-23 at the Grandover Resort in Greensboro. The Preseason All-ACC team was announced July 25.

In all, 19 of the 25 honorees on the team earned first or second-team All-ACC honors last fall, with eight having been selected to the All-ACC first team. Four of the selections are returning first-team or second-team 2012 All-Americas

One of those returning All-America selections, Clemson wide receiver Sammy Watkins (Fort Myers, Fla.), who was named by the me-dia as the ACC preseson Player of the Year on Monday, was the only unanimous selection on the team, being named on all 68 ballots

Florida State, tabbed by the media at the ACC Football Kickoff to win its first ACC Football title Brandon Jenkins (Tallahassee, Fla.), safety La-marcus Joyner (Ft. Lauderdale, Fla.), placekicker Dustin Hopkins (Houston, Texas) and corner-back Greg Reid (Valdosta, Ga.), who was named as the specialist for his abilities as a punt and kickoff returner.

Clemson, which captured the 2011 ACC Championship and was selected by the media at the Kickoff to finish second to the Seminoles in the Atlantic Division, also had four players selected in Watkins, quarterback Tajh Boyd (Hampton, Va.), center Dalton Freeman (Pelion, S.C.) and running back Andre Ellington (Moncks Corner,

S.C.) North Carolina also had four players chosen preseason All-ACC in running back Giovani Bernard (Davie, Fla.), offensive tackle James Hurst (Plainfield, Ind.), offensive guard Jonathan Cooper (Wilmington, N.C.) and linebacker Kevin Reddick (New Bern, N.C.) N.C.).

Virginia Tech, selected by the media to capture its sixth Coastal Division title in eight years, placed three players on the team, all from its defense, in defensive end James Gayle (Hampton, Va.), linebacker Bruce Taylor (Riceboro, Ga.) and cornerback Kyle Fuller (Baltimore, Md.)

Three schools—Maryland, NC State and Virginia-each had two players chosen. Maryland was represented by All-America defensive tackle Joe Vellano (Rexford, N.Y.) and tight end Matt Furstenburg (Flemington, N.J.). NC State saw its All-America cornerback David Amerson (Greensboro, N.C.) and safety Earl Wolff (Raeford, N.C.) chosen to the team, while Virginia had linebacker Steve Greer (Solon, Ohio) and offensive tackle Oday Aboushi (Brooklyn, N.Y.) selected. Duke, Georgia Tech, Miami and Wake For-

est each had one player selected. Duke had wide receiver Conner Vernon (Miami, Fla.); Georgia Tech was represented by offensive guard Omoregie Uzzi (Lithonia, Ga.), and Mi-ami by Dalton Botts (Taft, Calif.),

2012 Preseason All-ACC Football Team

Offense

WR	Name (Votes) Conner Vernon, Duke (41) Sammy Watkins, Clemson (68) Matt Furstenburg, Maryland (35) James Hurst, North Carolina (48) Oday Aboushi, Virginia (29) Omoregie Uzzi, Georgia Tech (57) Johnathan Cooper, North Carolina (55) Dalton Freeman, Clemson (58) Tajh Boyd, Clemson (29) Giovani Bernard, North Carolina (60) Andre Ellington, Clemson (53)	Ht 6-2 6-1 6-4 6-6 6-3 6-3 6-3 6-3 6-3 6-1 5-10 5-10	Wt 195 200 245 300 310 300 295 285 225 205 190	Class Senior Sophomore Senior Junior Senior Senior Senior Junior Sophomore Senior	Hometown Miami, Fla. Fort Myers, Fla. Flemington, N.J. Plainfield, Ind. Brooklyn, N.Y. Lithonia, Ga. Wilmington, N.C. Pelion, S.C. Hampton, Va. Davie, Fla. Moncks Corner, S.C.		
Defe	Defense						
Pos. DE DE DT LB LB LB CB CB CB S S	Name (Votes) Brandon Jenkins, Florida State (59) James Gayle, Virginia Tech (31) Joe Vellano, Maryland (58) Nikita Whitlock, Wake Forest (33) Kevin Reddick, North Carolina (49) Bruce Taylor, Virginia Tech (42) Steve Greer, Virginia (32) David Amerson, NC State (63) Kyle Fuller, Virginia Tech (25) Lamarcus Joyner, Florida State (45) Eral Wolff, NC State (30)	Ht 6-3 6-4 6-1 5-11 6-3 6-2 6-2 6-2 6-3 6-0 5-8 6-0	Wt 265 250 285 260 240 253 225 194 181 204 207	Class Senior Junior Senior Senior Senior Junior Junior Junior Senior	Hometown Tallahassee, Fla. Hampton, Va Rexford, N.Y. Wylie, Texas New Bern, N.C. Riceboro, Ga. Solon, Ohio Greensboro, N.C. Baltimore, Md. Ft. Lauderdale, Fla. Raeford, N.C.		
Spe	cialists						
Pos. PK P SP	Name (Votes) Dustin Hopkins, Florida State (54) Dalton Botts, Miami (65) Greg Reid, Florida State (35)	Ht 6-2 6-3 5-8	Wt 190 198 186	Class Senior Senior Senior	Hometown Houston, Texas Taft, Calif. Valdosta, Ga.		

2012 ACC Football Legends

ACC 2012 Football Championship Game Legends Class

College Hall of Famers Ted Hendricks of Miami and Mike McGee of Duke, ACC Players of the Year Torry Holt of NC State and Frank Quayle of Virginia Headline 2012 Class

Led by two members of the College Football Hall of Fame in former Miami defensive end Ted Hendricks (Miami Springs, Fla.) and former Duke guard Mike McGee (Elizabeth City, N.C.) and former ACC Players of the Year Frank Quayle (Garden City, N.Y.) of Virginia and Torry Holt (Gibsonville, N.C.) of NC State, the ACC has announced its Class of 2012 Dr Pepper ACC Football Championship Game Legends.

The Legends will be honored at this year's Dr Pepper ACC Football Championship Game weekend. They will be honored at the ACC Night of Legends sponsored by the Belk Bowl on Friday, Nov. 30, and on Dec. 1, during ceremonies at Bank of America Stadium for the 8th Annual Dr Pepper ACC Football Championship, which will be nationally televised with either a 7:45 pm (ESPN) or 8 p.m. (ABC) kickoff.

The group of 12 former gridiron standouts from current ACC schools includes three former ACC Football Players of the Year, six consensus first-team All-Americas, seven first-team All-Americas, and 10 players who combined for 84 years in the National Football League. Eleven of the Legends were drafted into the NFL, including eight first- or second-round draft choices.

A total of six of the 12 honorees were members of the ACC's 50th Anniversary team which selected the league's Top 50 players of its first 50 years in 2003.

Two of the honorees, McGee (1960) and Quayle (1969), were also named the winner of the ACC's McKevlin Award which is presented annually to the Conference's top overall athlete.

In all, the collection of players combined for three national championships, six ACC Championships, 10 NFL Super Bowl appearances and nine NFL Super Bowl titles.

Joining this quartet are Boston College offensive guard Bob Hyland (White Plains, N.Y.), the Eagles first lineman to be taken in the first round of the NFL Draft; Clemson tight end Bennie Cunningham (Seneca, S.C.), a consensus first-team All-America for the Tigers in 1974; Florida State linebacker Sam Cowart (Jacksonville, Fla.), a consensus first-team All-America for the Seminoles in 1997; and Georgia Tech safety Ken Swilling (Toccoa, Ga.), a consensus first-team All-America for the Jackets' 1990 National Champion-

ship team.

Completing the ACC Football Legends Class of 2012 are Maryland's Chet "The Jet" Hanulak (Hackensack, N.J.), an All-America running back off the Terrapins' 1953 National Champions; North Carolina's Dre' Bly (Chesapeake, Va.), a twotime consensus first-team All-America and one of the top cover cornerbacks in league history; Virginia Tech defensive back Pierson Prioleau (Alvin, S.C.), an All-America defensive back for the Hokies in the late 1990s and Wake Forest's Ed Stetz (Johnstown, Pa.), two-time All-ACC linebacker and defensive stalwart for the Demon Deacons' 1970 ACC Championship team.

Hendricks (1966-68), known as the "Mad Stork" for his tall (6-7), angular build and his dominating defensive play, started three seasons at defensive end for the Miami Hurricanes under coach Charlie Tate. A three-time All-America for the Hurricanes, he earned consensus, first-team All-America honors in 1967 and 1968, and led Miami to a 20-11-1 record. He ended his collegiate career as Miami's all-time leading tackler with 318 hits in 1968. That year, he was named UPI National Lineman of the Year and finished 5th in the Heisman Trophy balloting. He went on to a spectacular 15-year NFL career as an outside linebacker playing in 215 consecutive games with the Baltimore Colts, Green Bay Packers, Oakland and L.A Raiders. During his time in the NFL, he helped lead his teams to four Super Bowl championships, was an eight-time Pro Bowl selection, four times selected as an All-Pro and five times named second-team All-Pro. He was inducted into the National Football Foundation and College Hall of Fame in 1987 and was named to the Pro Football Hall of Fame in 1990. He was named to the NFL's 75th Anniversary All-Time team and to the NFL's All-Decade team of the 1970's. He was inducted into the University of Miami Hall of Fame in 1980, to its Ring of Honor in 1997 and had his jersey number—number 89—retired, also in 1997. His philanthropic foundation—The Ted Hendricks Foundation--with goals aimed at providing assistance to local and national charities through awards, grants and scholarship programs aimed at recreational, health and educational programs for both youth and seniors, also sponsors the Ted Hendricks Award, which is presented annually to the nation's top defensive end, but which also considers in the selection process academic and community excellence. Originally a native of Guatemala, he grew up in Miami Springs, Fla., and now lives in suburban Chicago, III.

McGee (1957-59) was a tenacious two-way guard for the standout Duke teams of the late 1950's under head coach Bill Murray. In 1959, he became the first ACC player to be honored with the Outland Trophy, which is presented annually to the nation's top interior lineman. That year, he was also voted the McKevlin Award, as the ACC's top overall athlete in any sport. He was also named the ACC Football Player of the Year and was a first-team All-America selection by the Football Writers Association of America (FWAA), Time and Look Magazines. The 14th overall selection of the 1960 NFL Draft, he played three seasons in the National Football League with the St. Louis Cardinals. He then began a career in coaching and served eight seasons (1971-78) as Duke's head coach. His 37 wins for the Blue Devils is the third-most for a coach in Duke football history. After leaving Duke, he began a successful 25year career in athletics administration serving as director of athletics at Cincinnati (1979-84), Southern California (1984-93) and South Carolina (1993-2005). While at Southern California in 1989, McGee founded the well-regarded Sports Management Institute (SMI) to create a highly-academic, graduatelevel business program for athletic administrators. Inducted into the National Football Foundation and College Hall of Fame as a player in 1990, he was later named to the National Association of Collegiate Directors of Athletics (NAC-DA) Hall of Fame for his administrative skills in 2010. Born in Washington, D.C., he grew up in Elizabeth City, N. C., and now lives in Montrose, Col.

Quayle (1966-68), one of the top running backs in Virginia history, set more than 20 ACC offensive records in his three seasons in Charlottesville including, at the time, the single-season rushing mark of 1,213 yards in 1968. That year, he was named the ACC Football Player of the Year and, as also a standout in lacrosse, the ACC's Athlete of the

2012 ACC Football Legends

Year and winner of the McKevlin Award. His impressive 6.93 per-carry average in 1968 is still the third-best per-carry mark by an ACC back with over 1,000 or more yards in a single season. Quayle led the nation in 1966 in all-purpose yardage and he still holds the ACC all-purpose career per-game record (166.0). Quayle still ranks 16th on the ACC's career rushing yards-per-game list, 10th in ACC career all-purpose yardage (4,981) and is 7th on the Virginia career rushing list with 2,695 yards. A two-time, first-team All-ACC honoree (1967-68), he also earned Honorable Mention All-America honors in lacrosse (1967). He was selected in the 5th round of the 1969 NFL Draft by the Denver Broncos and played one season in the NFL. He returned to Charlottesville in 1973 and began an ultra-successful career in real estate. His jersey number-24-is one of just six numbers retired at Virginia. He recently retired after 29 years as the radio football analyst on the Virginia Sports Network. Originally a native of Garden City, N.Y., he currently lives in Charlottesville, Va.

Holt (1995-98), one of the top receivers in ACC history, was named ACC Football Player of the Year in 1998 after setting league single-season records of 88 pass receptions and 1,604 receiving yards in just 11 games. Holt's record of 1,604 receiving yards still stands as the ACC's single-season record and his pergame average for that year (145.8) is still the 8th-best mark in NCAA FBS history. A two-time first-team All-ACC selection for head coach Mike O'Cain, his average of 8.0 receptions per game is an ACC singleseason mark and his total of 88 catches that year is still the 2nd-best in league history. In 1997, he set an ACC single-game record for most touchdown catches, making 5 against third-ranked Florida State. A consensus All-America in 1998, he ranks 2nd on the ACC's career receiving yardage list with 3,379 yards. A first-round selection and the 6th overall pick in the 1999 NFL Draft by the St. Louis Rams, Holt played 11 seasons in the NFL, 10 of those with the Rams. He was named to the Pro Bowl seven times and twice (2003, 2006) was named All-Pro, making 920 catches for 13,382 yards and 74 TDs. He holds NFL records for most consecutive seasons with 1,300 or more yards (6), most consecutive seasons with 90 or more catches (6). While with the Rams, he was a member of two Super Bowl teams, including helping the Rams to the championship of Super Bowl XXXIV in 2000 in which he set NFL Super Bowl rookie records for most catches (7) and receiving yards (109). A native of Gibsonville, N.C., he currently resides in Raleigh, N.C.

Hyland (1964-66) lettered three consecutive years for Boston College for head coach Jim Miller at center and offensive guard. He helped lead BC to a three-year 16-13 record and earned an invitation to the East-West Shrine Game in San Francisco. Selected in the first round and as the ninth overall pick of the 1967 NFL Draft by the Green Bay Packers and their legendary coach Vince Lombardi, he became the first Eagle offensive lineman to be drafted in the first round of the NFL Draft. He played 11 years in the National Football League, the first three seasons with Green Bay, and saw action in Super Bowl II. He then played one year for the Chicago Bears (1970), five with the New York Giants (1971-75), returned to Green Bay for one year (1976) before finishing his career with the New England Patriots (1977). He was inducted into the Boston College Varsity Hall of Fame in 1988. A native of White Plains, N.Y., he currently resides in his hometown.

Cunningham (1973-75) was the prototypical tight end for the Clemson football teams of coach Red Parker during the middle 1970s. He lettered three straight years for the Tigers, leading the team in pass receptions in 1973 and 1974. He was named first-team All-ACC in 1974 and 1975. A two-time first-team All-America, he earned consensus All-America honors in 1974. He completed his Clemson career with 64 receptions for 1,044 yards and 17 TDs. The 28th overall selection in the first round of the 1976 NFL Draft by the Pittsburgh Steelers, he played in the NFL for 10 seasons, all with the Steelers. He completed his professional career with 202 receptions for 2,879 yards and 20 touchdowns. In 1984 he was inducted into the Clemson Hall of Fame. In 2003, Cunningham was the only tight end chosen to the ACC's 50th Anniversary Team in 2003, as one of the Top 50 players in league history. He was also the recipient of Clemson's Frank Howard Award for 1974-75, as the top student-athlete who brought honor to Clemson. A native of Seneca, S.C., he currently resides in Westminster, S.C.

Cowart (1993-97) was a hard-hitting linebacker who played on four ACC Championship teams for coach Bobby Bowden at Florida State and was a key reserve on the Seminoles 1993 National Championship squad. He led FSU in tackles as a junior in 1995 (115) and as a senior in

1997 (116) after sitting out the 1996 season with a knee injury. In 1997, he was named a consensus first-team All-America, was a finalist for both the Butkus Award and the Bronko Nagurski Trophy and was named National Defensive Player of the Year by the Football News. The 1997 Florida State defense set a school record in rushing defense, allowing just 1.5 yards per rush. That year, Cowart was also honored as the winner of the ACC's Brian Piccolo Award for Courage. The 39th selection in the second round of the 1998 NFL Draft by the Buffalo Bills, Cowart went on to an eight-year NFL career with Buffalo, the New York Jets and the Minnesota Vikings. He started 87 NFL games, playing in 100, and made 715 career tackles. He was named All-Pro and to the Pro Bowl after the 2000 season. He was inducted into the Florida State Hall of Fame in 2011. A native of Jacksonville, Fla., he currently lives in his hometown.

Swilling (1988-91) a hard-hitting safety and one of the leaders of Georgia Tech's 1990 National Championship team, lettered for years for head coach Bobby Ross. A 3rd-team All-America as a sophomore in 1989, he earned consensus first-team All-America honors in 1990 as the Jackets were named national champions by the UPI Coaches poll. A two-time first-team All-ACC selection (1989-1990), he keyed Tech's defense from his free safety position and led the ACC in pass interceptions with five in 1990. He led Tech to a 16-game non-losing streak, including a stretch in the 1989 and 1990 seasons where the Jackets won 18 of 20 games. He completed his career with 13 career interceptions, returning them for 239 yards, including two for touchdowns. The 13 picks are tied for the 5th-best total for a Tech player. As a sophomore in 1989, he became the first ACC player to return an intercepted conversion attempt a 99-yard return versus Duke--for a two-point defensive conversion. That same year he had interception returns for TDs of 72 and 95 yards. He finished his career with 267 tackles, the second-highest total by a defensive back in Tech history. A seventh-round selection in the 1991 NFL Draft by the Cleveland Browns, he played one season in the NFL with Cleveland. He was named to the ACC's 50th Anniversary team in 2003 and was inducted into the Georgia Tech Sports Hall of Fame

2012 ACC Football Legends

in 2001. A native of Toccoa, Ga., he currently resides in Atlanta.

Hanulak (1951-53), one of the most explosive runners of his era, set an ACC single-season record for highest percarry rushing average in the league's first season in 1953 that still stands today. Hanulak averaged 9.78 yards per carry (minimum of 65.0 yards per game) that year in leading Maryland to a 10-1 record and the Terps first National Championship (both AP and UPI) in football. Nicknamed "Chet the Jet" for his outstanding speed, Hanulak led the ACC in rushing in 1953 with 753 yards in his only season in the league. He still holds the Terrapin record for career yards per carry (8.13) and ranks 20th on the Terps career rushing list with 1,544 yards. A three-time letterman for Maryland (1951-52-53), he earned second-team All-America (International News Service) and first-team All-ACC honors in 1953. The 24th overall selection in the second round of the 1954 NFL Draft by the Cleveland Browns, he played two seasons in the NFL with Cleveland in 1954 and 1957. A two sport (baseball) standout for the Terps, he was inducted into the Maryland Sports Hall of Fame in 1994. A native of Hackensack, N.J., he currently resides in Salisbury, Md.

Bly (1996-98) is the only player in North Carolina history to be named a three-time, first-team All-America. He was a first-team All-America as a redshirt freshman in 1996 (AP, Walter Camp) and earned consensus All-America honors in 1997 and 1998 for head coaches Mack Brown (1996-97) and Carl Torbush (1998). One of the best cover corners in ACC history, Bly led the nation and set an ACC single-season record with 11 interceptions in his freshman season of 1996. The record stood until this past season when NC State's David Amerson topped it. He still shares, with Amerson, the ACC mark for most interceptions per game in a season (1.00) and his 20 career interceptions, at the time an ACC record, still ranks second on the ACC career list. A three-time letterman, he helped lead the Tar Heels to a 28-8 mark during his time in Chapel Hill. A three-time first-team All-ACC selection, Bly was the 41st overall selection in the second round of the 1999 NFL draft by the St. Louis Rams. He went on to an 11-year NFL career with St. Louis, Detroit, Denver and San Francisco. While with St. Louis, he helped the Rams to win Super Bowl XXXIV and reach Super Bowl XXXVI. He was twice named to the NFL's Pro Bowl (2003, 2004) and earned All-Pro honors in 2003. In his 11 years in the NFL, he totaled 419 tackles and 43 career interceptions. In 2003, he was named to the ACC's 50th Anniversary Football team. A native of Chesapeake, Va., he currently resides in Charlotte, N.C.

Prioleau (1995-98) was one of the leaders of the salty Virginia Tech defenses of the mid-to-late1990s. He lettered four times for head coach Frank Beamer, helping Tech to a 26-12 fouryear record that included four consecutive bowl games. A three-year starter, he totaled 237 career tackles and had two returns for touchdowns. He was named first-team All-Big East in 1997

and earned third-team All-America honors (The Sporting News) that year. As a senior, he led a defense that led the Big East in scoring defense, allowing just 12.9 points per game. A fourth-round selection of the San Francisco 49ers in the 1999 NFL Draft, Prioleau played 12 seasons in the National Football League for San Francisco, Buffalo, Washington, Jacksonville and New Orleans. He was a member of the Saints' championship team in Super Bowl XLIV. Prioleau was also a first cousin of former ACC Legend and Georgia Tech All-America Joe Hamilton. A native of Alvin, S.C., he currently lives in Radford, Va.

Stetz (1969-71) was one of the most productive linebackers in Wake Forest history and, pound-for-pound, one of the most prolific tacklers in ACC lore. Stetz set single-season school records for the Deacons in career tackles (460), single-season tackles (203) and career solo tackles (271), despite a playing weight of just over 200 pounds. When Stetz completed his career in 1971, the 460 tackles were also an ACC career record. The lynchpin of Wake defenses of 1969, 1970 and 1971, he helped the Deacons to their first ACC football title in 1970 for head coach Cal Stoll. He still ranks 16th on the ACC career tackle list and also holds the Wake Forest single-game record for tackles with 29 hits against Clemson in 1971, as well as the season mark for tackles per game of 18.5 in 1971. He was twice named first-team All-ACC in 1970 and 1971 and played in the Blue-Gray All-Star game. A native of Johnstown, Pa., he currently resides in his hometown.

2012 ACC Football Legends Roster

Name	School	Years	Position	HometownCurrent Residence
Bob Hyland	Boston College	1964-66	Center, Guard	White Plains, N.Y White Plains, N.Y.
Bennie Cunningham	Clemson	1973-75	Tight End	Seneca, S.CWestminster, S.C.
Mike McGee	Duke	1957-59	Guard	Elizabeth City, N.CMontrose, Col.
Sam Cowart	Florida State	1993-97	Linebacker	Jacksonville, FlaJacksonville, Fla.
Ken Swilling	Georgia Tech	1988-91	Safety	Toccoa, GaAtlanta, Ga.
Chet Hanulak	Maryland	1951-53	Running Back	Hackensack, N.JSalisbury, Md.
Ted Hendricks	Miami	1966-68	Defensive End	Miami Springs, FlaChicago, III.
Dre' Bly	North Carolina	1996-98	Cornerback	Chesapeake, VaCharlotte, N.C.
Torry Holt	NC State	1995-98	Wide Receiver	Gibsonville, N.CRaleigh, N.C.
Frank Quayle	Virginia	1966-68	Running Back	Garden City, N.YCharlottesville, Va.
				Alvin, S.CRadford, Va.
Ed Stetz	Wake Forest	1969-71	Linebacker	Johnstown, PaJohnstown, Pa.

	National	Rankin	ngs
Associated Press			A Today Rankings
PS4Alabama21USC12LSU33Oregon54Oklahoma45Florida State76Georgia67Arkansas108South Carolina99West Virginia119Michigan State1311Clemson1412Wisconsin1213Ohio State1814Virginia Tech1615Nebraska1716Texas1517Oklahoma State1918Michigan819TCU2020Kansas State2221Notre Dame22Louisville2523Florida2324Stanford2125Boise State24		P S4 Alabama 2 1 USC 3 2 LSU 1 3 Oregon 5 4 Oklahoma 4 5 Florida State 7 6 Georgia 6 7 West Virginia 11 8 South Carolina 9 9 Arkansas 10 10 Michigan State 13 11 Clemson 14 12 Wisconsin 12 13 Nebraska 16 14 Texas 15 15 Oklahoma State 19 16 TCU 17 17 Virginia Tech 20 18 Michigan 8 19 Kansas State 21 20 Stanford 18 21 Notre Dame 24 22 Florida 23 23 Louisville </th <th></th>	
AP Ranking History (Reflects only last week's rankings) Consecutive Top No Weeks School Polls 10 1 Ranked Boston College 34 1 137 Clemson 15 81 2 321 Duke 57 160 Florida State 5 312 60 472 Georgia Tech 143 289 Maryland 79 6 189 Miami 288 68 446 North Carolina 74 1 230 NC State 11 143 143 Virginia 24 3 166 Virginia Tech 27 94 264 Wake Forest 0 41	Harris Interactiv	e Rankings	Bowl Championship Series

ACC Overtime Games

The ACC & Overtime

The Labor Day Monday matchup between Virginia Tech and Georgia Tech marked the 59th game featuring an ACC team that has had to go to extra sessions. Of the 59 overtime contests, a large portion of them--25--have been played in the month of September. Games have gone into overtime for ACC teams a total of 13 times in November, while 12 have been played in October, three in August, four in December and two in January (2006 FedEx Orange Bowl, 2012 Allstate Sugar Bowl). Of the 59 overtime contests, 29 have been ACC games while 30 nonconference games have gone into overtime. The home team has a 34-18 advantage in the 52 games played on campus. The team which wins the toss has a 31-28 record. Forty-six of the games were decided in the first overtime with nine games in double overtime and four in triple overtime.

ACC School's All-Time Overtime Records

School	Home	Road	Neu	Non-ACC	ACC	TOT
Boston College	4-1	1-2	0-0	2-3	3-0	5-3
Clemson	3-2	3-2	0-1	0-2	6-3	6-5
Duke	1-2	1-4	0-0	1-2	1-4	2-6
Florida State	1-0	0-2	0-1	0-2	1-1	1-3
Georgia Tech	2-2	2-2	0-1	2-1	2-4	4-5
Maryland	2-0	2-2	0-0	1-1	3-1	4-2
Miami	1-4	3-0	0-0	0-1	3-2	4-4
North Carolina	1-3	0-1	2-0	1-1	2-3	3-4
NC State	4-0	4-3	0-1	4-2	4-3	8-5
Virginia	3-3	0-1	0-1	2-2	1-2	3-5
Virginia Tech						
Wake Forest						

ACC Overtime Games, 1997-2012

				OT	Team	Reg
Date	Year	Teams & Score	Site	pds	w/choice	Score
A30	1997	NC State 32, Syracuse 31	Syracuse	1 ot	NC State	24-24
N8	1997	Clemson 29, Duke 20 Appalachian State 30, Wake Forest 27	Clemson	1 ot	Duke	20-20
03	1998	Appalachian State 30, Wake Forest 27	W-Salem	1 ot	App. St	24-24
()31	1998	Vanderbilt 36 Duke 33	Nashville	2 of	Duke	30-30
N28	1998	North Carolina 37, NC State 34	Charlotte	1 ot	N. Carolina	31-31
518	1999	Northwestern 15, Duke 12	Durnam	1 Ot	Northwestern	
09	1999	Duke 24, Virginia 17	Charlottesville	2 01	Duke	1/-1/
09	1999	Georgia Tech 31, North Carolina 24 NC State 31, Duke 24	Unaper Hill	I Ul 1 ot	N. Cal Ollina Duko	24-24
N27	1999 1000	Georgia Tech 51, Georgia 48	Dui IIdiii Atlanta	I UL 1 ot	Duke	24-24 10 10
S2	1999 2000	NC State 38, Arkansas State 31	Alidi ild Dalaiah	1 Ul 2 ot	Georyid NC Stato	40-40 21 21
S2	2000	Brigham Young 38, Virginia 35	Charlottesville	2 ot	RYLL	35-35
S21	2000	NC State 30, Georgia Tech 23	Raleigh	1 ot	Ga Tech	23-23
N11	2000	Maryland 35, NC State 28	College Park	2 of	Maryland	21-21
S29		Clemson 47, Georgia Tech 44	Atlanta	1 ot	Clemson	41-41
011		Maryland 20, Georgia Tech 17	Atlanta	1 ot	Ga. Tech	
A29	2002	N Illinois 42 Wake Forest 41	DeKalb	1 of	Wake Forest	35-35
S21	2002	NC State 51, Texas Tech 48	Lubbock	1 ot	NC State	45-45
\$26	2002	Louisville 26 Florida State 20	Louisville	1 of	Louisville	20.20
A26	2003	Northern Illinois 20, Maryland 13	Dekalb	1 ot	N. Illinois	13-13
S6	2003	Syracuse 49, North Carolina 47	Chapel Hill	3 ot	N. Carolina	34-34
\$13	2003	()hio State 44 NC State 38	Columbus	3 of	NC State	24-24
S13	2003	Duke 27, Rice 24	Durham	1 ot	Rice	24-24
S27	2003	Georgia Tech 24, Vanderbilt 17	Nashville	1 ot	Vanderbilt	17-17
011	2003	Clemson 30, Virginia 27 Florida State 50, NC State 44	Clemson	1 ot	Clemson	24-24
N15	2003	Florida State 50, NC State 44	Tallahassee	2 ot	NC State	37-37
S4	2004	Clemson 37, Wake Forest 30	Clemson	2 ot	Clemson	21-21
S10	2004	Miami 16, Florida State 10 NC State 27, Wake Forest 21	Miami	1 ot	Miami	10-10
02	2004	NC State 27, Wake Forest 21	Raieign	I OT	NC State	
NO	2004	Clemson 24, Miami 17 Fresno State 37, Virginia 34	IVIIami	I Ol	Clemson	/ - /
DZ7	2005	Miami 36, Clemson 30	Boise	I Ol	Fresho	31-31
S17	2005 2005	Boston College 16, Clemson 13	Clemson	3 Ul 1 ot	Clemson	20-20
M12	2005	Maryland 33, North Carolina 30	Chapol Hill	1 01 1 ot	Maryland	20 20
13 13	2003 2006	Ponn State 26 Florida State 23		1 01 3 ot		30-30
59	2006	Penn State 26, Florida State 23 Boston College 34, Clemson 33	Chestnut Hill	2 of	Clemson	24-24
59	2006	Virginia 13 Wyoming 12	Charlottesville	1 ot	Wyoming	2 7 2 7 6-6
S16	2006	Virginia 13, Wyoming 12 Boston College 30, BYU 23	Chestnut Hill	2 of	B College	23-23
S22	2007	Wake Forest 31. Maryland 24	Winston-Salem	1 ot	Marvland	24-24
N3		NC State 19, Miami 16 North Carolina 20, Duke 14	Miami	1 ot	NC State	
N24	2007	North Carolina 20, Duke 14	Chapel Hill	1 ot	Duke	14-14
D31	2007	Auburn 23, Clemson 20	Atlanta	1 ot	Auburn	17-17
S20	2008	NC State 30, East Carolina 24 Virginia 16, North Carolina 13	Raleigh	1 ot	NC State	24-24
018	2008	Virginia 16, North Carolina 13	Charlottesville	1 ot	Virginia	10-10
N1	2008	Miami 24, Virginia 17	Charlottesville	1 ot	Virginia	17-17
N1	2008	Wake Forest 33, Duke 30	Winston-Salem	1 ot	Duke	30-30
S12	2009	Maryland 38, James Madison 35 Boston College 27, Wake Forest 24	College Park	1 ot	Maryland	35-35
S26	2009	Boston College 27, Wake Forest 24	Chestnut Hill	1 ot	Wake Forest	24-24
024	2009	Clemson 40, Miami 37	Miami	1 ot	Clemson	34-34
N/	2009	Georgia Tech 30, Wake Forest 27	Atlanta	1 0[Georgia Tech	24-24
δ18	2010	Auburn 27, Clemson 24 East Carolina 33, NC State 27	Auburn	I Ul 1 ct	UIEITISON	24-24
		USF 23, Miami 20				
D3U	2010 2010	North Carolina 30, Tennessee 27	IVIId[[]] Nachvilla	i ut 2 ot	USF Tannassaa	20.20
S1	2010 2011	Svracuso 36 Wake Forest 20	Suracuso	2 UL 1 ot	Wake Forest	20-20
01	2011 2011	Syracuse 36, Wake Forest 29 Virginia 21, Idaho 20	Syracuse Virainia	i ot 1 ot	Idaho	27-27 1 <u>1</u> _11
D31	2011	Utah 30, Georgia Tech 27	FI Paso	i ot 1 ot	iuaii0 tah	24-24
12	2011	Michigan 23 Virginia Tech 20	New Orleans	1 ot 1 ot	Michigan	20-20
\$3	2012	Michigan 23, Virginia Tech 20 Virginia Tech 20, Georgia Tech 17	Blacksburg	1 ot	Virginia Tech	17-17

2012 ACC Active Career Statistics Total Offense Passing Yardage Pleaver School Years Yards of Pleaver Years Yards of Pleaver

PI.Player, School	Years Yards
1. Philip Rivers, NCS	2000-03 13,582
2. Joe Hamilton, GT	1996-9910,640
3. Thaddeus Lewis, DU	2006-09 9,987
4. Riley Skinner, WF	2006-09 9,923
5. Charlie Whitehurst, CL	2002-05 9,759
6. Jamie Barnette, NCS	1996-99 9,638
7. Darian Durant, UNC	2001-04 9,630
8. Russell Wilson, NCS	2008-10 9,628
9. Reggie Ball, GT	2003-06 9,579
10. Chris Weinke, FSU	1997-00 9,473
11.Shawn Jones, GT	1989-92 9,296
12.Tyrod Taylor, VT	9,213
Chris Rix, FSU	2001-04 9,213
14.Spence Fischer, DU	1992-95 9,110
15.Ben Bennett, DU	1980-83 9,061
16. T.J. Yates, UNC	2007-10 9,044
17. Matt Ryan, BC	2004-07 *9,024
18.Jacory Harris, UM	2008-11 8,823
19.Woodrow Dantzler, CL	1998-01 8,249
20.Steve Slayden, DU	1984-87 8,129
21.Brian Kuklick, WF	1994-98 7,838
22.Christian Ponder, FSU	2007-10 7,705
23.Shawn Moore, UVa	1987-90 7,697
24.Drew Weatherford, FSU	2005-08 7,606
25.Matt Schaub, UVa	2000-03 7,560
26.Mike Elkins, WF	1987-90 7,170
27.Scott Milanovich, Md	1992-95 7,111
28.Gary Schofield, WF	1981-83 6,784
29.Nealon Greene, Clem	1994-97 6,571
30.Sean Renfree, DU	2009-12 6,529
*Does Not Include pre-ACC	yardage

ACC Career Active Total Offense Leaders

1.	Sean Renfree, Sr., DU (30)	6529
2.	EJ Manuel, Sr., FSU	5079
3.	Tajh Boyd, Jr., CU	4674
	Tanner Price, Jr., WF	
5.	Logan Thomas, Jr., VT	3881
6.	Tevin Washington, Sr., GT	3789
7.	Mike Glennon, Sr., NCS	3558
8.	Chase Rettig, Jr., BC	3504
9.	Bryn Renner, Jr., UNC	3261
	Michael Rocco, Jr., UVa	

Career 400-Yard Total Offense Games

1 Tajh Boyd, Jr., CU	416Aub
1 Chase Rettig, Jr., BC	439 UM

Career 300-Yard Total Offense Games

6 Tajh Boyd, Jr., CU	416Aub
6 Sean Renfree, Sr., DU	376BC
4 Logan Thomas, Jr., VT	338 UM
3 E.J. Manuel, Sr., FS	337 CSU
3 Mike Glennon, Sr., ST	323 UC
2 Chase Rettig, Jr., BC	416 UM
2 Tanner Price, Jr., WF	342 MD
2 Bryn Renner, Jr., NC	330WF
2 Tevin Washington, Sr., GT	321 DU
1C.J. Brown, Jr., MD	339 CU
1 Clint Trickett, So., FS	329 CU
2 Michael Rocco, Sr., UVa	320 UR

Passing ra	iraage
PI.Player, School	Years Yards
1. Philip Rivers, NCS	2000-03 13,484
Thaddeus Lewis, Duke	2006-0910,065
3. Chris Weinke, FSU	1997-00 9,839
4. Riley Skinner, WF	2006-09 9,762
5. Charlie Whitehurst, Clem	2002-05 9,665
6. Ben Bennett, Duke	1980-83 9,614
7. Jamie Barnette, NCS	
8. T.J. Yates, UNC	2007-10 9,377
9. Spence Fischer, Duke	1992-95 9,021
10. Matt Ryan, BC	2004-07 *8,963
11. Joe Hamilton, GT	1996-99 8,882
12. Jacory Harris, UM	2008-11 8,826
13. Darian Durant, UNC	2001-04 8,755
14. Russell Wilson, NCS	2008-10 8,545
15. Shawn Jones, GT	1989-92 8,441
16. Chris Rix, FSU	2001-04 8,390
17. Reggie Ball, GT	2003-06 8,128
18. Brian Kuklick, WF	1994-98 8,017
19. Steve Slayden, Duke	1984-87 8,004
20. Drew Weatherford, FSU	
21. Matt Schaub, UVa	
22. Mike Elkins, WF	
23. Scott Milanovich, Md	
24. Gary Schofield, WF	1981-83 7,205
25. Tyrod Taylor, Sr., VT	
26. Christian Ponder, FSU	2007-10 6,872
27. Sean Renfree, DU	
28. Shawn Moore, UVa	
29. Chris Turner, Md	2006-09 6,543
30. Danny Kanell, FSU	
*Does Not Include pre-ACC	yardage

ACC Career Active Passing Yardage Leaders

AU	o Galeel Active rassing raiuage Leauers	
1.	Sean Renfree, Sr., DU (30) 6642	
	Tanner Price, Jr., WF 4561	
3.	EJ Manuel, Sr., FSU 4532	
	Tajh Boyd, Jr., CL 4365	
5.	Mike Glennon, Sr., NCS	
	Chase Rettig, Jr., BC	
7.	Logan Thomas, Jr., VT	
8.	Bryn Renner, Jr., UNC	
9.	Michael Rocco, Jr., UVa3125	
10.	Tevin Washington, Sr., GT 2186	
	-	

Career 300-Yard Passing Yardage Games

		ruruugo aumoo
8	Sean Renfree, Sr., DU	BC
4	Tajh Boyd, Jr., CU	Aub
3	Mike Glennon, Sr., NCS.	
3	Michael Roccó, Jr., UVa	Aub
2	Chase Rettig, Jr., BC	441 UM
2	Bryn Renner, Jr., UNC	WF
2	E.J. Manuel, Sr., FSU	329 CSU
2	Tanner Price, Jr., WF	326 Navy
1	Clint Trickett, So., FSU	336 CÚ
1	Logan Thomas, Jr., VT	

Career 200-Yard Passing Yardage Games

19	Sean Renfree, Sr., DU	BC
12	Tajh Boyd, Sr., CÚ	386Aub
12	EJ Manuel, Sr., FSU	
11	Bryn Renner, Sr., UNC	
10	Mike Glennon, Sr., NCS	
10	Tanner Price, Jr.,, WF	
9	Logan Thomas, Jr., VT	
8	Michael Rocco, Jr., UVa	
8 5	Stephen Morris, Jr., UM	
4	Dave Shinskie, Sr., BC	
4	Chase Rettig, Jr., BC	
2	Tevin Washington, Sr., GT	271 WC
1	Clint Trickett, So., FSU	

Rushing Y PI. Player, School 1. Ted Brown, NCS,	ardage	
Pl. Player, School	Years	. Yards
1. Ted Brown, NCS,	1975-78	4,602
2. Amos Lawrence, UNC	1977-80	4,391
3. LaMont Jordan, Md	1997-00	4,147
4. Robert Lavette, GT	1981-84	4,066
5. Chris Barclay, WF,	2002-05	4,032
6. Thomas Jones, UVa	1996-99	3,998
7. Raymond Priester, CL	1994-97	3,966
8. Mike Voight, UNC	1973-76	3,971
 8. Mike Voight, UNC 9. Warrick Dunn, FSU 	1993-96	3,959
10. James Davis, CL 11. James McDougald, WF.	2005-08	3,881
11. James McDougald, WF.	1976-79	3,811
12. Montel Harris, BC	2008-11	3,735
12. Montel Harris, BC 13. Jerry Mays, GT	1985-89	3,699
14. Leon Johnson, UNC	1993-96	3,693
15. Joe McIntosh, NCS	1981-84	3,642
16. Tremayne Stephens, NCS.	1994-97	3,553
17. C.J. Spiller, CL 18. Tiki Barber, UVa	2006-09	3,547
18. Tiki Barber, UVa	1993-96	3,389
19. Lashard Choice, GT	2005-07	3,365
20. Terry Kirby, UVa	1989-92	3,348
21.P.J. Daniels, GT	2002-05	3,346
22. Michael Ramseur, WF	1982-85	3,325
23. Charlie Wysocki, Md	1978-81	3,317
24. Kelvin Bryant, UNC	1980-82	3,267
25. Jonathan Dwyer, GT	2007-09	3,226
26. Travis Minor, FSU 27. Wali Lundy, UVa 28. Don McCauley, UNC	1997-00	3,218
27. Wali Lundy, UVa	2002-05	3,193
28. Don McCauley, UNC	1968-70	3,1/2
29. Chris Douglas, DU	2000-03	3,122
30. Natrone Means, UNC	1990-92	3,074
Ethan Horton, UNC	1981-84	3,074

ACC Career Active Rushing Leaders

	ACC CUICCI ACTIVE HUSHING ECOUCIE	,
1.	Andre Ellington, Sr., CU	2583
	Perry Jones, Sr, UVa	
	Tevin Washington, Sr., GT	
4.	Giovani Bernard, So., UNC	1346
5.	James Washington, Sr., NCS	1200
6.	Orwin Smith, Sr., GT	1160
	Desmond Scott, Sr., DU	
8.	Josh Harris, Jr., WF	1152
	Chris Thompson, Sr., FSU	
	Andre Williams, Jr., BC	

ACC Career Active Leaders Career 200-Yard Rushing Games

2	Andre Ellington, Sr., CU	
1	Rolandan Finch, Jr., BC	243 MD
1	Josh Harris, Jr., WF	241 VT

Career 100-Yard Rushing Games

		aannoo
10	Andre Ellington, Sr., CU	228 Aub
7	Giovani Bernard, So., UNC	165DU
6	Tevin Washington, Sr., GT	
3	Josh Harris, Jr., WF	241 VT
3	Andre Williams, Jr., BC	185 Svr
3	C.J. Brown, Jr., MD	
3	Perry Jones, Sr., UVa	
3	James Washington, Sr., NCS	131 GT
2	Desmond Scott, Sr., DU	122 WF
2	Devonta Freeman, So., FSU	109DU
1	Rolandan Finch, Jr., BC	243 MD
1	Orwin Smith, Sr., GT	157KU
1	Devon Johnson, Fr., UM	
1	Chris Thompson, Sr., FSU	
1	Kevin Parks, So., UVa	
1	James Wilder, So., FSU	

2012 ACC Active Career Statistics ACC Rushing Career All-Purpose Yardage

100, 200 Yards Games

1. Thomas Jones, Virginia (96-99)	6
2. Amos Lawrence, North Carolina (77-80)	3
Natrone Means, North Carolina (90-92)	3
Mike Voight, North Carolina (73-76)	3
Charlie Wysocki, Maryland (78-81)	3

Career 100-Yard Rushing Games

1. Ted Brown, NC State (75-78)	27
2. Amos Lawrence, North Carolina (77-80)	23
3. Montel Harris, Boston College (08-11)	22
4. Warrick Dunn, Florida State (93-96)	21
5. Joe McIntosh, NC State (81-84)	20
6. Tiki Barber, Virginia (93-96)	19
7. LaMont Jordan, Maryland (97-00)	18
Thomas Jones, Virginia (96-99)	18
Kelvin Bryant, North Carolina (79-82)	18
Robert Lavette, Georgia Tech (77-80)	18
Charlie Wysocki, Maryland (78-81)	18
Tashard Choice, Georgia Tech (05-07)	18
13. Jonathan Dwyer, Georgia Tech (07-09)	17

Rushing Touchdowns

PI Player, School	Years	TDs
1. Ted Brown, NCS	1975-78	49
2. James Davis, CL	2005-08	47
3. Robert Lavette, GT	1981-84	45
4 Rick Badanjek, MD		
5. Leon Johnson, UNC	1993-96	43
Wali Lundy, UVa	2002-05	43
7. Mike Voight, UNC	1973-76	42
8. Travis Zachery, CL	1998-01	41
9. Chris Barclay, WF	2002-05	40
10. Warrick Dunn, FSU	1993-96	37
11. Thomas Jones, UVa	1996-99	36

ACC Career Active Leaders Rushing Touchdowns

1.	Andre Ellington, Sr., CU	25
2.	Tevin Washington, Sr., GT	18
3.	Orwin Smith, Sr., GT	15
4.	Giovani Bernard, So., UNC	14
5.	Lonnie Pryor, Sr., FSU	13
6.	Logan Thomas, Jr., VT	11
	Mike James, Sr., UM	11
	James Washington, Sr., NCS	11
	Kevin Parks, So., UVa	11
10.	Brandon Connette, So., DU	10
	Josh Harris, Jr., WF	10

PI.	Player, School Years	Rush	Rec.	Ret.	Yards
1.	C. J. Spiller, Clemson 2006-09	3,547	1,420	2,621	7,588
2.	Leon Johnson, North Carolina 1993-96	3,693	1,288	847	5,828
3.	Chris Douglas, Duke	3,122	867	1,759	5,748
4.	Ted Brown, NC State 1975-78	4,602	760	203	5,565
5.	Robert Lavette, Georgia Tech 1981-84	4,066	862	465	5,393
6.	Warrick Dunn, Florida State 1993-96	3,959	1,314	48	5,321
7.	Torrey Smith, Maryland 2008-10	69	2,205	2,909	5,264
8.	T.J. Graham, NC State 2008-11	-9	1453	3781	5,225
9.	Don McCauley, North Carolina	3,172	786	1,056	5,014
10.	Frank Quayle, Virginia 1966-68	2,695	1,145	1,141	4,981
11.	Alvin Pearman, Virginia	2,394	1,396	1,179	4,969
12.	LaMont Jordan, Maryland 1997-00	4,147	737	76	4,960
13.	Chris Barclay, Wake Forest 2002-05	4,032	381	517	4,930
14.	Amos Lawrence, North Carolina 1977-80	4,391	393	144	4,928
15.	Tiki Barber, Virginia1993-96	3,389	602	878	4,869
16.	Peter Warrick, Florida State 1996-99	185	3,517	1,148	4,850
17.	Derrick Hamilton, Clemson	340	2,218	2,187	4,745
18.	Brandon Tate, North Carolina	294	927	3,523	4,744
19.	Jerry Mays, Georgia Tech 1985-89	3,699	869	175	4,743
20.	Thomas Jones, Virginia1996-99	3,998	571	129	4,698
21.	Eddie Royal, Virginia Tech 2004-07	226	1,778	2,672	4,676
22.	Terry Kirby, Virginia 1989-92	3,348	1,022	267	4,637
23.	Montel Harris, Boston College 2008-11	3735	377	468	4,580
24.	Wali Lundy, Virginia 2002-05	3,193	895	409	4,497
25.	Kelly Campbell, Georgia Tech 1998-01	152	2,907	1,415	4,474
26.	Mike Voight, North Carolina 1973-76	3,971	88	413	4,472
27.	Eric Blount, North Carolina 1988-91	814	544	3,033	4,391
28.	Mike Grayson, Duke 1980-83	2,441	1,219	721	4,381
29.	Torry Holt, NC State 1995-98	119	3,379	871	4,369
30.	Darrell Blackman, NC State 2004-07	468	1,192	2706	4,366

Active Career Leaders All-Purpose Yardage

PI.	Player, School Years	Rush	Rec.	Ret.	Yards
1.	Conner Vernon, Duke, Sr 2009-**	40	2855	476	3371
2.	Andre Ellington, Clemson, Sr 2009-**	2583	273	467	3323
3.	Orwin Smith, Georgia Tech, Sr 2009-**	1160	579	1357	3096
4.	Perry Jones, Virginia, Sr 2009-**	1622	792	524	2938
5.	Desmond Scott, Duke, Sr 2009-**	1159	547	1114	2820
6.	Dyrell Roberts, Virginia Tech, Sr 2008-**	101	970	1577	2648
7.	Sammy Watkins, Clemson, So 2011-**	231	1219	838	2288
8.	Michael Campanaro, Wake Forest, Jr.2010-**	157	1036	926	2119
9.	James Washington, NC State, Sr 2009-**	1200	554	336	2090
10.	DeAndre Hopkins, Clemson, Jr 2010-**	0	1734	114	1848
11.	Giovani Bernard, North Carolina, So. 2011-**	1346	372	100	1818
12.	Erik Highsmith, North Carolina, Sr 2009-**	37	1543	33	1613
13.	Tevin Washington, Georgia Tech, Sr. 2009-**	1603	0	0	1603
14.	Lovell Jackson, Wake Forest, Sr 2009-**	-1	84	1368	1451
15.	Chris Thompson, Florida State, Sr 2009-**	1080	182	187	1449
16.	Mike James, Miami, Sr 2009-**	773	248	404	1425
17.	Josh Harris, Wake Forest, Jr 2010-**	1152	91	72	1315
18.	Bobby Swigert, Boston College, Jr 2010-**	0	966	324	1290
19.	Jaron Brown, Clemson, Sr 2009-**	63	841	371	1275
20.	Jheranie Boyd, North Carolina, Sr 2009-**	238	851	176	1265

2012 ACC Active Career Statistics Career Scoring By Kicking Touchdowns

. Years	TD
2002-05	52
1975-78	51
2006-09	
1993-96	
1993-96	49
1998-01	49
2005-08	49
1982-85	46
1981-84	
1972-74	42
1973-76	42
2002-05	
1996-99	40
1986-89	
1979-82	38
1997-00	37
	. Years 2002-05 1975-78 2006-09 1993-96 1993-96 1998-01 2005-08 1982-85 1981-84 1972-74 1973-76 2002-05 1996-99 1986-89 1979-82

ACC Career Active Leaders Touchdowns

1.	Andre Ellington, Sr., CU	27
2.	Tevin Washington, Sr., GT	18
	Lonnie Pryor, Sr., FS	18
4.	Giovani Bernard, So., NC	17
	Orwin Smith, Sr., GT	
	Jheranie Boyd, Sr., NC	
	Conner Vernon, Sr., DU	14
8.	Sammy Watkins, So., CU	13
	Mike James, Sr., UM	
	James Washington Sr ST	

Career Field Goals

1. Nick Novak, Md (2001-04) 80
2. Sam Swank, WF (2005-08)71
3. Nelson Welch, CL (1991-94)70
4. Xavier Beitia, FSU (2001-04)67
5. Connor Hughes, UVa (2002-05) 66
Sebastian Janikowski, FSU (1997-99) 66
7. Gary Cismesia, FSU (2004-07)65
Dustin Hopkins, FSU (2009-**)65
9. Travis Bell, GT (2004-07)61
10. Obed Ariri, CL (1977-80)
Jess Atkinson, Md (1981-84) 60
Scott Sisson, GT (1989-92)
13. Rafael Garcia, UVa (1993-96)

ACC Active Career Leaders Field Goals

1. Dustin Hopkins, Sr., FSU (7)	63
2. Casey Barth, Sr., UNC	53
3. Jimmy Newman, Sr., WF	40
Chandler Catanzaro, Jr., CU	40
5. Nate Freese, Jr., BC	35
6. Nick Ferrara, Sr., MD	30
7. Cody Journell, Jr., VT	16
8. Jake Wieclaw, Sr., UM	13
9. Justin Moore, Jr., GT	11
Niklas Sade, So., NCS	11

PI	Player, School	Years	.Points
1.	Nick Novak, MD	2001-04	393
2.	Xavier Beitia, FSU	2001-04	375
3.	Dustin Hopkins, FSU	2009-**	341
4.	Sam Swank, WF	2005-08	337
5.	Connor Hughes, UVa	2002-05	332
6.	Scott Bentley, FSU	1993-96	326
7.	Sebastian Janikowski, FSU	1997-99	324
8.	Luke Manget, GT	1999-02	322
9	Travis Bell, GT	2004-07	321
10.	Aaron Hunt, CL	2000-03	314
11.	Jess Atkinson, MD	1981-84	308
	Gary Cismesia, FSU	2004-07	308
13.	Brandon Pace, VT	2004-06	306
14.	Scott Sisson, GT	1989-92	299
15.	Nelson Welch, CL	. 1991-94	292
16.	Steve Aponavicius, BC	2006-09	290
		•	

Career Scoring

Pla	iyer, School				FGs	Pts.
1.	Nick Novak, MD	2001-04	0.	153	80	393
2.	Xavier Beitia, FSU	2001-04	0.	174	67.	. 375
3.	Dustin Hopkins, FSU	2009-11	0.	146	65 .	341
4.	Sam Swank, WF	2005-08	0.	. 124	71.	337
5.	Connor Hughes, UVa	2002-05	0.	134	66	332
6.	Scott Bentley, FSU				42.	. 326
7.	Sebastian Janikowski, FSU				66	324
8.	Luke Manget, GT				54.	. 322
9.	Travis Bell, GT				60.	321
	Aaron Hunt, CL				53.	. 314
	Ted Brown, NCS				0.	312
	Wali Lundy, UVa				0	. 312
	Jess Atkinson, Md				60	308
	Gary Cismesia, FSU				65.	308
	C.J. Spiller, CL				0.	308
16.	Leon Johnson, NC				0	306
	Brandon Pace, VT				58	306
18.	Scott Sisson, GT				60.	. 299
	Warrick Dunn, FSU				0	294
	Travis Zachery, CL				0.	294
	James Davis, CL					294
22.	Nelson Welch, CL				70	292
	Steve Aponavicius, BC					290
	Rick Badanjek, Md					. 286
					5.	

ACC Career Active Leaders Scoring

		'9
1.	Dustin Hopkins, Sr., FSU (5t)	.341
2.	Casey Barth, Sr., UNC	.283
3.	Jimmy Newman, Sr., WF	.226
4.	Chandler Catanzaro, Jr., CU	.208
5.	Andre Ellington, Sr., CU	.162
	Nate Freese, Jr., BC	
7.	Nick Ferrara, Sr., MD	.143
8.	Tevin Washington, Sr., GT	.108
9.	Lonnie Pryor, Sr., FSU	.108
10.	Giovani Bernard, So., NC	.102

Career TD Passes
 Philip Rivers, NCS (2000-03) 95 Chris Weinke, FSU (1997-00) 79 Russell Wilson, NCS (2008-10) 76 Jacory Harris, UM (2008-11) 70 Darian Durant, UNC (2001-04) 68 Thaddeus Lewis, DU (2006-09) 67 Joe Hamilton, GT (1996-99) 63 Riley Skinner, WF (2006-09) 60
 Jamie Barnette, NCS (1996-99) 59 T.J. Yates, UNC (2007-10) 58 Reggie Ball, GT (2003-06) 57 Danny Kanell, FSU (1992-95) 57 Matt Schaub, UVa (2000-03) 56 Ben Bennett, DU (1980-83) 55 Shawn Moore, UVa (1987-90) 55 Shawn Jones, GT (1989-92) 50 Scott Milanovich, MD (1992-95) 49 Charlie Ward, FSU (1992-93) 49 Christian Ponder, FSU (2007-10) 49
ACC Career Active Leader Touchdown Passes

1.	Tajh Boyd, Jr., CU	
2.	Sean Renfree, Sr., DU	34
3.	Mike Glennon, Sr., NCS	33
4.	Bryn Renner, Jr., UNC	29
5.	Tanner Price, Jr., WF	
6.	EJ Manuel, Sr., FSU	25
7.	Logan Thomas, Jr., VT	21
8.	David Shinskie, Sr., BC	20
	Chase Rettig, Jr., BC	20
10.	. Michael Rocco, Jr., UVa	15

Career TDR

1.	Philip Rivers, NCS (2000-03)	112
2.	Russell Wilson, NCS (2008-10)	93
3.	Joe Hamilton, GT (1996-99)	83
•.	Chris Weinke, FSU (1997-00)	
	Shawn Moore, UVa (1987-90)	
6.		
0.	Shawn Jones, GT (1989-92)	
o		
8. 9.		70
9.		
4.4	Jacory Harris, UM (2008-11)	75
	Jamie Barnette, NCS (1996-99)	
12	. Reggie Ball, GT (2003-06)	
	Woodrow Dantzler, CL (1998-0	
14	. Tyrod Taylor, VT (2007-10)	67
A	CC Career Active Leader	
Т	ouchdown Responsibility	
1.	Tajh Boyd, Jr., CU	44
2.	Sean Renfree, Sr., DU	
3.	Mike Glennon, Sr., NCS	
4.	Tanner Price, Jr., WF	
5.	EJ Manuel, Sr., FSU	
0.		
	Tevin Washington, Sr., GT Logan Thomas, Jr., VT	32

- 10. Dave Shinskie, Sr., BC21
- Chase Rettig, Jr., BC......21

2012 ACC Active Career Statistics Pass Receptions Pass Reception Yardage PL Player, School Yardage PL PL PL PL YARAGE PL PL PL YARAGE PL YARAG

PI. F	Player, School	Years Rec.
1.	Aaron Kelly, CL	
2.	Desmond Clark, WF	1995-98216
3.	Billy McMullen, UVa	1999-02210
4.	Conner Vernon, DU	2009-**208
5.	Peter Warrick, FSU	1996-99207
	Donovan Varner, DU	2008-11 207
7.	Jerricho Cotchery, NCS	
8.	Kelly Campbell, GT	
9.	Jermaine Lewis, MD	
10.	Torry Holt, NCS	1995-98191
11.	Clarkston Hines, DU	1986-89189
12.	Ricky Proehl, WF	
13.	Geroy Simon, MD	
14.	Jammie Deese, WF	1996-99184
	Jarrett Boykin, VT	
16.	Hakeem Nicks, UNC	
	Rich Gunnell, BC	
18.	Calvin Johnson, GT	
19.	Jarwarski Pollock, UNC.	
20.	Jonathan Smith, GT	
21.	Scottie Montgomery, DL	
	Kerry Watkins, GT	
23.	Bert Reed, FSU	
24.	Roger Boone, DU	
25.	Kez McCorvey, FSU	
26.	E.G. Green, FSU	
27.	Na Brown, UNC	
	Harvey Middleton, GT	
	Corey Thomas, DU	
	Danny Coale, VT	
31.	Wes Chesson, DU	
32.	Derrick Hamilton, CL	
	Chris Givens, WF	
34.	Kris Burd, UVa	
35.	Thabiti Davis, WF	
36.	Corey Holliday, UNC	1990-93 155

ACC Career Active Leaders Pass Receptions

208

1. Conner Vernon, Sr., DU (4)	208
2. DeAndre Hopkins, Jr., CU	137
3. Erik Highsmith, Sr., UNC	116
4. Michael Campanaro, Jr., WF	92
5. Bobby Swigert, Jr., BC	83
Sammy Watkins, So., CU	82
7. Perry Jones, Sr., UVa	81
8. Desmond Scott, Sr., DU	79
9. Chris Pantale, Sr., BC	77
1 James Washington, Sr., NCS	77

Pass Reception	Yardage
1. Peter Warrick, FSU	
2. Torry Holt, NCS	
3. Clarkston Hines, DU	
4. Jerricho Cotchery, NCS	
5. Billy McMullen, UVa	
6. Ricky Proehl, WF	
7. Jermaine Lewis, MD	
8. Calvin Johnson, GT	
9. E.G. Green, FSU	
10. Kelly Campbell, GT	
11. Jarrett Boykin, VT	
12. Conner Vernon, DU	
13. Hakeem Nicks, NC	
14. Desmond Clark, WF	
15. Aaron Kelly, CL	.2005-082,733
16. Kerry Watkins, GT	. 1999-02 2,680
17. Donovan Varner, DU	
18. Danny Coale, VT	
19. Greg Carr, FSU	
20. Terry Smith, CL	
21. Herman Moore, UVa	
22. Chris Givens, WF	
23. Rich Gunnell, BC	
24. Corey Holliday, UNC	
25. Owen Spencer, NCS	
26. Eron Riley, DU	.2005-082,413
27. John Ford, UVa	. 1984-88 2,399
Wes Chesson, DU	. 1968-70 2,399
29. Octavus Barnes, UNC	. 1994-97 2,398
30. Scottie Montgomery, DU.	.1996-992,379
31. Kez McCorvey, FSU	.1992-942,357
32. Eddie Goines, NCS	
33. Jammie Deese, WF	
34. Demaryius Thomas, GT	
35. Perry Tuttle, CL	

ACC Career Active Leaders Pass Reception Yardage

2

3

۷

Ę

6

8

	r uss neoophon runuugo	
1.	Conner Vernon, Sr., DU (12)	2855
2.	DeAndre Hopkins, Jr., CU	1734
3.	Erik Highsmith, Sr., UNC	1543
4.	Sammy Watkins, So., CU	1219
5.	Michael Campanaro, Jr., WF	1036
6.	Rodney Smith, Sr., FSU	1020
7.	Dyrell Roberts, Sr., VT	970
8.	Bobby Swigert, Jr., BC	966
9.	Marcus Davis, Sr., VT	956
10.	Tim Smith, Sr., VA	893

Pl. Player, School	Years	TDs
1. Clarkston Hines, DU		
2. Peter Warrick, FSU	1996-99	31
Torry Holt, NCS	1995-98	31
4. E.G. Green, FSU	1994-97	29
Greg Carr, FSU		
6. Tyrone Davis, UVa	1991-94	28
Calvin Johnson, GT	200406	28
8. Herman Moore, UVa		
9. Ricky Proehl, WF	1986-89	25
10. Andre Cooper, FSU	1993-96	24
Kelly Campbell, GT		
Billy McMullen, UVa		

ACC Career Active Leaders Scoring Pass Receptions

1. Conner Vernon, Sr., DU14
2. Jheranie Boyd, Sr., UNC
3. Sammy Watkins, So., CU 12
4. Erik Highsmith, Sr., UNC 10
DeAndre Hopkins, Jr., CU 10
6. Marcus Davis, Sr., VT 8
Jaron Brown, Sr., CU
8. Rodney Smith, Sr., FSU
Rashad Greene, So., FSU7
Bobby Swigert, Jr., BC7

Yards Per Reception

PI.	Player, School	Years	Avg
	Herman Moore, UVa		
2.	Tyrone Davis, UVa		
3.	Gary Cooper, CL	1985-89	20.8
5.	Dez White, GT	1997-99	20.4
6.	Demaryius Thomas, GT		
7.	Owen Spencer, NCS	2007-10	19.4
8.	John Ford, UVa		
9.	Chris Castor, DU	1978-82	18.6
	Octavus Barnes, UNC.	1994-97	18.6
11.	Marvin Minnis, FSU	1997-00	18.2
12.	James Milling, MD	1984-87	18.1
13.	Jason Anderson, WF	2001-04	18.0
	Kevin Coffey, UVa	1997-00	18.0
(Mi	n. 70 receptions)		

ACC Career Active Leaders Yards Per Reception (Minimum 30 career catches)

1.	Jheranie Boyd, Sr., NC	20.8
2.	Orwin Smith, Sr., GT	18.7
3.	Marcus Davis, Sr., VT	15.9
4.	Tim Smith, Jr., VA	15.7
5.	Colin Larmond, Sr., BC	15.6
6.	Alex Amidon, Jr., BC	15.4
7.	Willie Haulstead, Jr., FS	15.3
8.	Rashad Greene, So., FS	15.2
9.	Rashad Greene, So., FS	15.2
10.	Dyrell Roberts, Sr., VT	14.9
11.	Sammy Watkins , So., CU	14.9
12.	Rodney Smith, Sr., FS	14.6
	Conner Vernon, Sr., DU	

2012 ACC Active Career Statistics ACC Career 100-Yard **Career Kickoff Return Yardage Receiving Games**

πουσινική ι	Jailles
1 Clarkston Hines DU	1986-89 17
2. Jericho Cotchery, NCS .	2000-03 15
Jermaine Lewis, MD	1992-95 15
4. Torry Holt, NCS	1995-9814
Koren Robinson, NCS	1999-0014
 Jermaine Lewis, MD Torry Holt, NCS	1996-9914
7. Calvin Johnson, GT	2004-06 13
7. Calvin Johnson, GT 8. Ricky Proehl, WF	1986-89 12
9. Desmond Clark, WF E.G. Green, FSU	1995-97 11
E.G. Green, FSU	1994-97 11
Jarrett Boykin, VT 12.Harvey Middleton, GT	2008-11 11
12.Harvey Middleton, GT	1994-97 10
Hakeem Nicks LINC	2006-08 10
Chris Givens, WF Conner Vernon, DU	2009-11 10
Conner Vernon, DU	2009-**10
16. Wayne Baumgardner, WF	1978-81
16. Wayne Baumgardner, WF Kelly Campbell, GT	1978-81
16. Wayne Baumgardner, WF Kelly Campbell, GT	1978-81
16. Wayne Baumgardner, WF Kelly Campbell, GT Wes Chesson, DU Rod Gardner, CL	1978-819 1998-019 1968-709 1997-009
 Wayne Baumgardner, WF Kelly Campbell, GT Wes Chesson, DU Rod Gardner, CL Germane Crowell. UVa 	1978-819 1998-019 1968-709 1997-009 1994-979
 Wayne Baumgardner, WF Kelly Campbell, GT Wes Chesson, DU Rod Gardner, CL Germane Crowell. UVa 	1978-819 1998-019 1968-709 1997-009 1994-979
 Wayne Baumgardner, WF Kelly Campbell, GT Wes Chesson, DU Rod Gardner, CL Germane Crowell, UVa Donovan Varner, DU Dwight Jones, NC 	
 Wayne Baumgardner, WF Kelly Campbell, GT Wes Chesson, DU Rod Gardner, CL Germane Crowell, UVa Donovan Varner, DU Dwight Jones, NC 23.Jammie Deese, WF 	
 Wayne Baumgardner, WF Kelly Campbell, GT Wes Chesson, DU Rod Gardner, CL Germane Crowell, UVa Donovan Varner, DU Dwight Jones, NC 23.Jammie Deese, WF Todd Dixon. WF 	1978-81
 Wayne Baumgardner, WF Kelly Campbell, GT Wes Chesson, DU Rod Gardner, CL Germane Crowell, UVa Donovan Varner, DU Dwight Jones, NC Jammie Deese, WF Todd Dixon, WF Eddie Goines, NCS 	
 Wayne Baumgardner, WF Kelly Campbell, GT Wes Chesson, DU Rod Gardner, CL Germane Crowell, UVa Donovan Varner, DU Dwight Jones, NC 23.Jammie Deese, WF Todd Dixon, WF Eddie Goines, NCS Billy McMullen, UVa. 	1978-81 9 1998-01 9 1968-70 9 1997-00 9 1994-97 9 2008-11 9 1996-99 8 1990-93 8 1991-94 8 1999-02 8
 Wayne Baumgardner, WF Kelly Campbell, GT Wes Chesson, DU Rod Gardner, CL Germane Crowell, UVa Donovan Varner, DU Dwight Jones, NC 23.Jammie Deese, WF Todd Dixon, WF Eddie Goines, NCS Billy McMullen, UVa. 	1978-81 9 1998-01 9 1968-70 9 1997-00 9 1994-97 9 2008-11 9 1996-99 8 1990-93 8 1991-94 8 1999-02 8
 Wayne Baumgardner, WF Kelly Campbell, GT Wes Chesson, DU Rod Gardner, CL Germane Crowell, UVa Donovan Varner, DU Dwight Jones, NC 23.Jammie Deese, WF Todd Dixon, WF Eddie Goines, NCS Billy McMullen, UVa. 	1978-81 9 1998-01 9 1968-70 9 1997-00 9 1994-97 9 2008-11 9 1996-99 8 1990-93 8 1991-94 8 1999-02 8
 Wayne Baumgardner, WF Kelly Campbell, GT Wes Chesson, DU Germane Crowell, UVa Donovan Varner, DU Dwight Jones, NC Jammie Deese, WF Todd Dixon, WF Eddie Goines, NCS Billy McMullen, UVa Herman Moore, UVa Perry Tuttle, CL Greg Carr. FSU 	
 Wayne Baumgardner, WF Kelly Campbell, GT Wes Chesson, DU Rod Gardner, CL Germane Crowell, UVa Donovan Varner, DU Dwight Jones, NC Jammie Deese, WF Todd Dixon, WF Eddie Goines, NCS 	

Active Career 100-Yard Receiving Games

0	Dorandio Hopkins, 01., 0E	
5	Sammy Watkins, So., CU	159GT
2	Jheranie Boyd, Sr., UNC	
2	Alex Amidon, Jr., BC	
2	Marcus Davis, Sr., VT	
2	Rodney Smith, Sr., FSU	
2	Colin Larmond, Sr., BC	
2	Erik Highsmith, Sr., UNC	
1	Rashad Greene, So., FS	
1	Willie Haulstead, Sr., FSU	
i	Bobby Swigert, Sr., BC	
i	Dyrell Roberts, Sr., VT	
i	Tahj Kimble, So., BC	
i	Quintin Payton, Jr., ST	120 Tenn
i	Michael Campanaro, Jr., WF	128 MiseSt
i	Bryan Underwood, So., NCS	
i	Kevin Dorsey, Sr., MD	
i	D.J. Coles, Sr., VT	
i	Orwin Smith, Sr., GT	100 1/1
1	Joron Brown Sr. Cl	107 UNC
1	Jaron Brown, Sr., CL	
	Matt Furstenberg, Sr., MD	
1	Christian Green, So., FSU	
1	Jamison Crowder, So., DU	
1	Tim Smith, Sr., UVa	
1	Kerry Boykins, Jr., MD	101UVa

Rk.	Player, School	Years	Ret.	Avg.	Yards
1.	T.J. Graham, NC State	2008-11	137	23.0	3,153
2.	Torrey Smith, Maryland	2008-10	123	24.3	2,983
3.	Brandon Tate, North Carolina	2005-08	109	24.9	2,688
4.	Jabari Marshall, Duke	2006-08	107	24.6	2,630
5.	Eric Blount, North Carolina	1988-91	97	23.8	2,313
6.	Kevin Marion, Wake Forest	2004-07	88	24.55	2,160
7.	Marcus Wall, North Carolina	1992-95	87	24.4	2,120
8.	C.J. Spiller, Clemson	2006-09	74	27.7	2,052
9.	Ralph Stringer, NC State	1973-77	78	25.5	1,988
10.	Jeff Smith, Boston College	2006-09	84	23.3	1,959
11.	Alvis Whitted, NC State	1994-97	84	23.0	1,929
12.	John Stone, Wake Forest	1998-01	75	25.4	1,906
13.	Randy Jones, Duke		81	23.3	1,890
14.	Darrell Blackman, NC State		71	25.9	1,842
15.	Anthony Williams, Wake Forest	1988-91	87	20.2	1,762
16.	Troy Slade, Duke	1973-75	83	21.2	1,757
17.	Dez White, Georgia Tech	1997-99	69	24.7	1,701
18.	Chris Douglas, Duke	2000-03	84	20.9	1,759
19.	Michael Ray Garvin, Florida State	2005-08	64	23.1	1,721
20.	Joe Sroba, Virginia	1974-76	74	22.2	1,645
21.	Dyrell Roberts, Virginia Tech	2008-**	61	25.9	1,577
22.	Greg Reid, Florida State	2009-11	63	24.7	1,553
23.	Derrick Hamilton, Clemson		58	26.7	1,552
24.	Malcolm Pittman, Virginia	1981-83, 85	70	22.0	1,543
25.	Justin Miller, Clemson		50	30.7	1,534
26.	Kevin Tisdel, Georgia Tech		68	22.4	1,526
27.	Keeta Covington, Maryland	1984-86	72	21.1	1,520
28.	Scottie Montgomery, Duke	1996-99	63	24.1	1,515
29.	Larry Marshall, Maryland	1969-71	65	23.2	1,507
30.	Andre Humphrey, Clemson		68	21.9	1,486
31.	Kelly Campbell, Georgia Tech	1998-01	59	24.0	1,415
32.	Chris Williams, NC State		62	21.9	1,358
33.	Orwin Smith, Georgia Tech		62	12.9	1,357
34.	Jerrod Washington, Virginia		63	21.2	1,336
35.	Tijan Redmon, Duke		56	23.8	1,330

ACC Career Active Leaders Kickoff Returns

1.	Orwin Smith, Sr., GT	.62
2.	Dyrell Roberts, Sr., VT	.61
3.	Lovell Jackson, Sr., WF	.58
4.	Desmond Scott, Sr., DU	.52
5.	Jamison Crowder, So., DU	.38
6.	T.J. Thorpe, So., NC	.36
7.	Michael Campanaro, Jr., WF	.35
8.	Sammy Watkins, So., CU	.33
9.	Darius Jennings, So., VA	.31
10.	Justus Pickett, So., MD	.30

ACC Career Active Leaders Kickoff Return Yards

1.	Dyrell Roberts, Sr., VT (21)	1577
2.	Orwin Smith, Sr., GT (33)	1357
3.	Lovell Jackson, Sr., WF	1297
4.	Desmond Scott, Sr., DU	1114
5.	T.J. Thorpe, So., UNC	960
6.	Michael Campanaro, Jr., WF	828
7.	Sammy Watkins, So., CU	826
8.	Jamison Crowder, So., DU	814
9.	Lamarcus Joyner, Jr., FSU	726
10.	Darius Jennings, So., UVa	622

2012 ACC Active Career Statistics

Career Punt Return Yardage

PI.	Player, School	Years Ya	rds	Rnk
1.	Eddie Royal, VT	2004-07 1,2	296	1
2.	Steve Suter, MD	2001-04 1,2	271	2 3
3.	Ledel George, NCS	1990-931,1	91	3
4.	Kelley Rhino, GT			4
5.	Greg Reid, FSU	2009-11 1,1	17	
6.	Willie Reid, FSU	2002-05 1,0)63	
7.	Troy Slade, DU	1973-751,0)21	0
8.	George Coghill, WF			9
9.	Peter Warrick, FSU	1996-999	937	
	Dee Feaster, FSU	1995-989	937	
11.	Greg Poole, UNC	1979-829	916	
12.	Bob Smith, MD	1972-748	399	14
13.	Darrell Blackman, NCS			
14.	Brandon Tate, UNC			
15.	Jayron Hosley, Jr., VT	2009-**8	315	
16.	Bosley Allen, UNC 1998,			19
17.	Pat Chester, UVa			
18.	Tony Logan, MD			
19.	Jay Wilkinson, DU	1961-637	761	23
20.	Donnell Woolford, CL			
21.	Willie Clay, GT			
22.	Fabian Davis, WF	1999-027	722	
23.	Jack Whitley, NCS	1968-707	21	
24.	Eric Blount, UNC			
25.	Corey Sawyer, FSU			
26.	Tiki Barber, UVa	1993-966	594	
27.	Larry Marshall, MD	1969-716	556	
28.	Leon Washington, FSU			34
29.	James Lott, CL			
30.	Devin Hester, UM	2004-056	538	

ACC Career Active Leaders Punt Returns

1.	Lee Butler, Sr., DU	35
2.	Bobby Swigert, Jr., BC	19
3.	Lovell Jackson, Sr., WF	15
4.	Jamison Crowder, So., DU	15
5.	Perry Jones, Sr., VA	14
6.	Dominique Terrell, So., VA	14
7.	DeAndre Hopkins, Jr., CU	12
8.	Michael Campanaro, Jr., WF	12
9.	Zach Laskey, So., GT	11

ACC Career Active Leaders Punt Return Yards

1.	Lee Butler, Sr., DU	. 300
2.	Jamison Crowder, So., DU	. 143
3.	Roy Smith, Fr., NC	. 127
4.	Bobby Swigert, Jr., BC	. 102
5.	Giovani Bernard, So., NC	. 100
6.	Michael Campanaro, Jr., WF	98
7.	Zach Laskey, So., GT	94
8.	Perry Jones, Sr., UVa	92
9.	DeAndre Hopkins, Jr., CU	82
10.	Jaron Brown, Sr., CU	63

lnk.	Player, School	Years	Yards	Avg	Int.
1.	Alphonso Smith, Wake Forest		248	11.8	21
2.	Dre' Bly, North Carolina		198	9.9	20
3.	John Talley, Duke		322	17.9	18
4.	Tom Brown, Maryland.		275	16.2	17
	Ronnie Burgess, Wake Forest		176	10.4	17
	A.J. Greene, Wake Forest		175	10.3	17
	Terry Kinard, Clemson		147	8.6	17
~	Keith McMeans, Virginia		.88	5.2	17
9.	Lou Angelo, North Carolina		115	7.2	16
	Pat Chester, Virginia Willie Clay, Georgia Tech		296	18.5	16
	Willie Clay, Georgia Tech		264	16.5	16
	Rich Searl, Duke		197	12.3	16
	Eric Williams, NC State		167	10.4	16
14.	Marcus Hamílton, Virginia		127	8.5	15
	Ronde Barber, Virginia		112	7.5	15
	Bob Smith, Maryland Victor Harris, Virginia Tech	1972-74	69	4.6	15
	Victor Harris, Virginia Tech		278	18.5	15
	DeAndre McDaniel, Clemson Morgan Burnett, Georgia Tech		162	10.2	15
19.	Morgan Burnett, Georgia Tech		135	9.6	14
	Kevin Cook, Virginia Lendell Jones, Maryland		80	5.7	14
	Lendell Jones, Maryland		83	5.9	14
	Michael Hamilin, Clemson		243	17.4	14
23.	Justin Miller, Clemson		114	8.8	13
	James Royster, Wake Forest		92	7.1	13
	Ken Schrov, Maryland	1972-74	119	9.2	13
	Ken Swilling, Georgia Tech	1988-91	239	18.4	13
	Corey Sawyer, Florida State	1992-93	-90	6.9	13
	Wyatt Smith, Duke	1988-91	189	14.5	13
	Bob Sullivan, Maryland	1963-65	88	6.8	13
	Dejuan Tribble, Boston College	2005-07	150	11.5	13
	Jamie Silva, Boston College	2005-07	147	11.3	13
	Chase Minnifield, Virginia	2008-11	164	12.6	13
	Chase Minnifield, Virginia David Amerson, NC State	2010-**	205	15.8	13
34	Deunta Williams, North Carolina	2007-10	231	19.3	12
•	Alex Ardley, Clemson	1998-00	151	12.6	12
	Jerry Barger, Duke	1953-54	170	14.2	12
	Bobby Cale, North Carolina	1976-78	90	7.5	12
	Joe Crocker, Virginia	1992-95	76	6.3	12
	Tay Cody, Florida State	1997-00	221	18.4	12
	Buddy Curry, North Carolina	1977-79	111	9.3	12
	Eddie Geathers, Clemson	1977-80	114	9.5	12
	Lloyd Harrison, NC State	1996-99	53	4.4	12
	A.J. Johnson, Maryland	1993-96	88	7.3	12
	Brian Mance, Clemson	1000-02	73	6.1	12
	Lawrence Lowe, Georgia Tech	1077-80	118	9.8	12
	Anthony Poindexter, Virginia	1005-08	141	11.8	12
	Samari Rolle, Florida State	1004-07	144	12.0	12
	Bryan Shumock, Virginia	1077-80	209	17.4	12
	Ted Thurson, Georgia Tech	1070-82	60	5.0	12
	Josh Gettis, Wake Forest	2002-06	169	14.1	12
	Jayron Hosley, Virginia Tech	2003-00	166	13.8	12
	5 57 6				
	200 Career Active Leaders	A 00	Cowoow		

ACC Career Active Leaders Pass Interceptions

1.	David Amerson, Jr., NCS (23t)	13
	Rashard Hall, Sr., CU	
3.	Brandan Bishop, Sr., NCS	9
4.	Kenny Tate, Sr., MD	7
5.	Kenny Okoro, Sr., WF	6
	Xavier Rhodes, Jr., FSU	6
7.	Jonathan Meeks, Sr., CU	5
	Lamarcus Joyner, Jr., FSU	5
	Jim Noel, Sr., BC	5

ACC Career Interception Return Yards

1.	John Talley, Duke (2003-06)	.395
2.	Kendric Burney, North Carolina (2007-10)	.358
3.	Pat Chester, Virginia (1978-82)	.296
4.	Aaron Curry, WF (2005-08)	.278
	Victor Harris, Virginia Tech (2005-08)	.278
6.	Tom Brown, Maryland (1960-62)	.275
7.	Willie Clay, Georgia Tech (1988-91)	.264
8.	Alphonso Smith, WF (2005-08)	.248
9.	Michael Hamlin, Clemson (2005-08)	.243
	Crezdon Butler, Clemson (2006-09)	.243
11.	Ken Swilling, Georgia Tech (1988-91)	.239
12.	Alex Wujchiak, Maryland (2008-10)	.238
13.	Deunta Williams, North Carolina (2007-10)	.231
14.	Tay Cody, Florida State (1997-00)	.221
15.	Marcellus Bowman, Boston College (2006-09)	. 210

2012 ACC Active Career Statistics Career Punting Average (minimum of 75 punts)

		nugo (iiiiii		10 punt	
PI.	Player, School	- Years	Punts	Yards	Avg.
1.	Durant Brooks, Georgia Tech		144	6,525	45.31
2.	Ryan Plackemeier, Wake Forest		220	9,957	45.26
3.	Brian Schmitz, North Carolina		208	9,233	44.38
4.	Ryan Weigand, Virginia	2006-07	76	3,369	44.33
5.	Shawn Powell, Florida State		168	7,424	44.19
6.	Johnny Evans, NC State	1974-77	185	8,143	44.02
7.	Chuck Ramsey, Wake Forest		205	9,010	43.95
8.	Brooks Barnard, Maryland	1999-02	200	8,732	43.66
9.	Harry Newsome, Wake Forest	1981-84	213	9,278	43.56
10.	Russ Henderson, Virginia	1975-78	276	11,951	43.30
11.	Chris Gardocki, Clemson		135	5,842	43.27
12.	Adam Podlesh, Maryland		216	9,315	43.13
13.	Dale Hatcher, Clemson		187	8,008	42.82
14.	Brian Morton, Duke		282	12,000	42.55
15.	Mike Abrams, Virginia		127	5,384	42.39
16.	Brent Bowden, Virginia Tech		214	9.022	42.16
17.	Graham Gano, Florida State	2005-08	148	6.238	42.15
18.	Will Brice, Virginia	1993-96	228	9,585	42.04
19.	Sean Liss, Florida State	1003-06	176	7,386	41.97
20.	Steve Streater, North Carolina	1077-80	178	7,442	41.808
20.	John Krueger, Duke	1002-06	228	9,532	41.807
21.	David Wooldridge, North Carolina		203		41.78
	Tommy Parabardt, North Carolina	1002 05		8,482	
23. 24.	Tommy Barnhardt, North Carolina		156	6,514	41.75
	Jimmy Maners, Clemson		105	4,381	41.72
25.	Matt Bosher, Miami		234	9,754	41.68
26.	Donnie Scott, Virginia		113	4,706	41.65
27.	Nick Vidnovic, North Carolina	19/1-/3	96	3,997	41.64
28.	Brent Bowden, Virginia Tech		157	6,527	41.57
29.	David Sims, Clemson		182	7,562	41.54
30.	Alex King, Duke	2009-**	111	4,593	41.38
	Career Punting Total	Yards (mi	inimum	of 75 nu	nts)
PI.	Player, School	Years	Punts	Yards	Ávg.
1.	Brian Morton, Duke		282	12.000	42.55
2.	Russ Henderson, Virginia		276	11,951	43.30
3.	Scott McAlister, North Carolina		278	11,520	41.44
4.	Ryan Quigley, Boston College		284	11,418	40.2
5.	Jeff Walker, Virginia	1981-83, 85	273	10,815	39.62
6.	Jeff Pierce, Georgia Tech	1978-81	252	10,271	40.76
7.	Ryan Plackemeier, Wake Forest	2002-05	220	9,957	45.26
8.	Matt Bosher, UM	2007-10	234	9,754	41.68
9.	Jimmy Howell, Virginia		241	9.649	40.04
10.	Will Brice, Virginia		228	9,585	42.04
11.	John Krueger, Duke		228	9,532	41.807
12.	Brian Monroe, Miami		220	9,352	41.007
13.	Adam Podlesh, Maryland		016	,	12 12
10.			216	9,315	43.13
4.5	Ricky Brummitt, Duke		241	9,315	38.65
15.	Harry Newsome, Wake Forest	1981-84	213	9,278	43.56
16.	Brian Schmitz, North Carolina		208	9,233	44.38
17.	Travis Baltz, Maryland	2007-10	224	9,224	41.18
1	Caroor Dun	ting Total	Dunto		

Career Punting Total Punts

PI.	Player, School	Years	Punts	Yards	Avg.
1.	Ryan Quigley, Boston College		284	11,418	40.2
2.	Brian Morton, Duke		282	12,000	42.55
3.	Scott McAlister, North Carolina		278	11,520	41.44
4.	Russ Henderson, Virginia	1975-78	276	11,951	43.30
5.	Jeff Walker, Virginia		273	10,815	39.62
6.	Jeff Pierce, Georgia Tech		252	10,271	40.76
7.	Ricky Brummitt, Duke		241	9,315	38.65
	Jimmy Howell, Virginia		241	9,649	40.04
9.	Matt Bosher, UM		234	9,754	41.68
10.	Will Brice, Virginia		228	9,585	42.04
	Trey McDonald, Duke	2001-04	228	9,004	39.49
	John Krueger, Duke		228	9,532	41.807
13.	Travis Baltz, MD		224	9,224	41.18
14.	Ryan Plackemeier, Wake Forest		220	9,957	45.26
15.	Adam Podlesh, Maryland	2003-06	216	9,315	43.13

Active Career Leaders Punting Average

Player, SchoolYears No Yds Avg.
1. Nathan Renfro, MD 2012-**4 212 53.0
2. Will Monday, DU 2012-**5 226 45.2
3. Dalton Botts, UM 2011-**53 2254 42.5
4. Alec Vozenilek, VA 2012-**3 124 41.3
5. Sean Poole, GT
6. Nick Ferrara, MD 2009-**92364139.6
7. Alex Wulfeck, WF 2010-**72 2848 39.6
8. Tommy Hibbard, NC 2011-**53 2075 39.2
9. Wil Baumann, ST 2011-**69260437.7
10.A.J. Hughes, VT

Punting Total Yards

Player, School	Years	No	Yds Avg
1. Nick Ferrara, MD	2009-**	92	. 3641 39.6
2. Alex Wulfeck, WF	2010-**	72	. 2848 39.6
3. Sean Poole, GT	2010-**	70	. 2771 39.6
4. Wil Baumann, ST	2011-**	69	. 2604 37.7
5. Dalton Botts, UM	2011-**	53	. 2254 42.5
6. Tommy Hibbard, NC 2	2011-**	53	. 2075 39.2
7. Alexander Kinal, WF	2011-**	8	288 36.0
8. Will Monday, DU	2012-**	5	226 45.2
9. A.J. Hughes, VT	2012-**	6	217 36.2
10. Nathan Renfro, MD 2	2012-**	4	21253.0

Total Punts

Player, School	Years No Yds Avg.
1. Nick Ferrara, MD	2009-**92364139.6
2. Alex Wulfeck, WF	2010-**72284839.6
3. Sean Poole, GT	2010-**70277139.6
4. Wil Baumann, ST	2011-**69260437.7
5. Tommy Hibbard, NC	2011-**53207539.2
6. Dalton Botts, UM	2011-**53225442.5
7. Alexander Kinal, WF	2011-**828836.0
8. A.J. Hughes, VT	2012-**621736.2
9. Will Monday, DU	2012-**522645.2
10.Nathan Renfro, MD	2012-**421253.0

2012 ACC Active Career Statistics Career Tackles Career QB Sacks

Name, School (Years)	.Tackles
1. Luke Kuechly, Boston College (2009-11)	532
2. Bubba Brown, Clemson (1976-79)	515
3. Mike Junkin, Duke (1983-86)	513
4. Carl McGee, Duke (1975-78)	
5. Dwight Hollier, North Carolina (1988-91)	502
6. Ryan Fowler, Duke (2000-03)	495
7. LeVar Fisher, NC State (1998-01)	
8. Anthony Simmons, Clemson (1995-97)	486
9. Eric Wilson, Maryland (1981-84)	481
10. Dantonio Burnette, NC State (1999-2002)	476
11. E.J. Henderson, Maryland (1999-2002)	473
12. Jeff Davis, Clemson (1978-81)	469
13. Keith Brooking, Georgia Tech (1994-97).	467
14. Dexter Reid, North Carolina (2000-03)	466
Chuck Faucette, Maryland (1983-86	466
16. Ed Stetz, Wake Forest (1969-71)	460
17. Damien Covington, NC State (1991-94)	457
18. Chad Carson, Clemson (1998-01)	
19. D'Quell Jackson, Maryland (2002-05)	447
20. John Leake, Clemson (2000-03)	
21. Jerrelle Williams, Georgia Tech (1988-91) 437
22. Ron Rogers, Georgia Tech (1994-97)	435
23. Jamie Sharper, Virginia (1993-96)	435
24. Michael Tauiliili, Duke (2005-08)	434
25. Charles McDaniel, Virginia (1982-83)	432
26. Carlos Bradley, Wake Forest (1978-80)	426
27. Ratliff Thomas, Maryland (1993-96)	424
28. Angelo Cromwell, Virginia (1999-02)	420
29. Darrell Spells, Duke (1989-92)	419
30. Eric Barton, Maryland (1995-98)	417
31. Erwin Sampson, Duke (1988-91)	
32. Mike Jamolovich, Maryland (1989-92)	414
33. Vince Hall, Virginia Tech (20004-2007)	404

ACC Career Active Leaders Total Tackles

1.	Demetrius Hartsfield, Sr., MD	273
2.	Steve Greer, Sr., UVa	258
3.	Earl Wolff, Sr., NCS	254
4.	Rashard Hall, Sr., CU	205
5.	Kenny Tate, Sr., MD	197
6.	Brandan Bishop, Sr., NCS	196
7.	Kevin Reddick, Sr., UNC	195
8.	Corico Wright, Sr., CU	189
9.	Kevin Pierre-Louis, Jr., BC	181
10.	Vaughn Telemaque, Sr., UM	172

Career	Tackles	For	Loss
Name,School	(Years)	Тас	kles for Lo

PI	Name, School (Years) Tackles f	or Loss	
1.	Darnell Dockett, Florida State (2000-03)	65	
2.	E.J. Henderson, Maryland (1999-2002)		
3.	Michael Dean Perry, Clemson (1984-87)		
4.	William Perry, Clemson (1981-84)		
5.	Eric Henderson, Georgia Tech (2002-05)		
6.	Chris Combs, Duke (1996-99)		
7.	William Fuller, North Carolina (1980-83)		
8.	Greg Gathers, Georgia Tech (1999-02)		
9.	Chris Slade, Virginia (1989-92)	56	
	Mario Williams, NC State (2003-05)	55 5	
	Keith Adams, Clemson (1998-2000)		
	Calvin Pace, Wake Forest (1999-02)		
	Julius Peppers, North Carolina (1999-2001)		
	Coleman Rudolph, Georgia Tech (1989-2001)		
	Anthony Simmons, Clemson (1995-97)		
	Mike Frederick, Virginia (1991-94)		
	Marco Coleman, Georgia Tech (1989-91)		
10.	Greg Ellis, North Carolina (1994-97)	50	
	Rob Bodine, Clemson (1989-91)		
20.	Leroy Hill, Clemson (2001-04)	48	
21.	Daryl Smith, Georgia Tech (2000-03)		
22.	Ryan Fowler, Duke (2000-03)	47.5	
	Everette Brown, NC State (2006-08)		
24.	Marcus Jones, North Carolina (1992-95)		
	Mike McCrary, Wake Forest (1989-92)	46	
	Michael Tauiliili, Duke (2005-08)	46	
	Sean Spence, Miami (2008-11)	46	
	Willie Young, NC State (2006-09)		
29.	Carl Reeves, NC State (1991-94)	45	
	Darryl Blackstock, Virginia (2002-04)		
	Chris Long, Virginia (2004-07)		
	Aaron Thompson, Maryland (1998-01)		
33.	Aaron Curry, Wake Forest (2005-2008)	44.5	
	Fred Robbins, Wake Forest (1996-98)		
35.	Da'Quan Bowers, Clemson (2008-10)	42.5	
	Travis Johnson, Florida State (2001-04)	42.5	
37.	Stuart Anderson, Virginia (1978-81)	42	
ACC Career Active Leaders			
	Tackles For Loss		
1.	Brandon Jenkins, Sr., FSU		
2.	Nikita Whitlock, Jr., WF	. 24.5	
3.	Bruce Taylor, Sr., VT	. 23.5	
1	Biogra Worper, Jr. ECU		

3.	Bruce rayior, Sr., VI	23.0
4.	Bjoern Werner, Jr., FSU	22.0
5.	Demetrius Hartsfield, Sr., MD	20.5
6.	James Gayle, Jr., VT	20.0
7.	Joe Vellano, Sr., MD	20.0
8.	Kyle Fuller, Jr., VT	19.5
9.	Steve Greer, Sr., UVa	19.0

10. Corico Wright, Sr., CU...... 18.5

PI	Name, School (Years)	Sacks
1.	Chris Slade, Virginia (1989-92)	40.0
2.	Reinard Wilson, Florida State (1993-96)	35.5
3.	Peter Boulware, Florida State (1994-96)	34.0
4.	Greg Ellis, North Carolina (1994-97)	32.5
5.	Greg Gathers, Georgia Tech (1999-01)	31.0
6.	Julius Peppers, No. Carolina (1999-01)	30.5
7.	Mike McCrary, Wake Forest (1989-92)	30.0
8.	Calvin Pace, Wake Forest (1999-02)	29.0
9.	Coleman Rudolph, Ga. Tech (1989-92)	28.5
10.	Michael Dean Perry, Clemson (1984-87)	28.0
	Gaines Adams, Clemson (2003-06)	28.0
12.	Marco Coleman, Georgia Tech (1989-91)	27.5
13.	Clint Sintim, Virginia (2005-08)	27.0
14.	Darryl Blackstock, Virginia (2002-04)	26.5
15.	William Perry, Clemson (1981-84)	
	Mike Frederick, Virginia (1991-94)	26.0
	Eric Henderson, Georgia Tech (2002-05)	25.5
18.		
19.	Patrick Kerney, Virginia (1995-98)	24.0
	Marcus Jones, North Carolina (1992-95)	
	Tyler Lawrence, NC State (1990-93)	
	Mike Corvino, Maryland (1979-82)	
	Quintin Coples, North Carolina (2008-11)	
24.	Jamal Reynolds, Florida State (1997-00)	
25.	Stuart Anderson, Virginia (1978-81)	
	Duane Ashman, Virginia (1993-96)	
	Pat Swilling, Georgia Tech (1982-83)	23.0
	Andre Wadsworth, FSU (1994-97)	23.0
29.	Carl Reeves, NC State (1991-94)	22.5
	Brandon Jenkins, Florida State (2009-**)	.22.5
31.	Shawne Merriman, Maryland (2002-04)	
	Keith Adams, Clemson (1998-00)	22.0
	Brentson Buckner, Clemson (1990-93)	22.0
	Charles Bowser, Duke (1978-81)	22.0
	Bryant McNeal, Clemson (1999-02)	22.0
	Chris Ellis, Virginia Tech (2004-07)	
	Everette Brown, Florida State (2006-08)	
38.	Lawrence Taylor, North Carolina (77-80)	21.0
	Mike Jones, NC State (1987-90)	
	Sean Scott, Virginia (1984-87)	21.0

ACC Career Active Leaders	

41. Manny Lawson, NC State (2003-05)......20.5 Chester McGlockton, Clemson (1989-91)20.5 Chris Long, Virginia (2004-07)20.5 Willie Young, NC State (2006-09).....20.5 45. Chris Combs, Duke (1996-99).....20.0 William Fuller, North Carolina (1980-83) 20.0

Quarterback Sacks

1.	Brandon Jenkins, Sr., FSU (29) 22.5
2.	Bjoern Werner, Jr., FSU 14.5
3.	James Gayle, Jr., VT 12.0
4.	Bruce Taylor, Sr., VT 11.5
5.	J.R. Collins, Jr., VT 11.0
6.	Bjoern Werner, Jr., FSU 10.5
7.	Jeremiah Attaochu, Jr., GT
8.	Joe Vellano, Sr., MD7.5
9.	Everett Dawkins, Sr., FSU 6.5
	Nikita Whitlock, Jr., WF 6.5
	Cornellius Carradine, So., FSU 6.5

	RUSHING	CI	G	Att.	Yds	Avg.	TD	Lg	Avg/G		TOTAL OFFENSE
1.	Andre Ellington-CU	Sr	1	25	228	9.1	0	68	228.0	1.	Chase Rettig-BC
2.	Devon Johnson-UM	Fr	1	7	135	19.3	2	56	135.0	2.	Michael Rocco-VA
3.	James Wilder, JrFS	So	1	12	106	8.8	2	42	106.0	3.	Sean Renfree-DU
4.	Giovani Bernard-NC	So	1	9	93	10.3	1	5 9	93.0		Mike Glennon-ST
5.	Deandre Martin-WF	Fr	1	21	74	3.5	1	13	74.0	5.	Logan Thomas-VT
6.	Devonta Freeman-FS	So	1	10	64	6.4	0	13	64.0		Tajh Boyd-CU
7.	Tevin Washington-GT	Sr	1	19	63	3.3	0	22	63.0		Bryn Renner-NC
8.	Tajh Boyd-CU	Jr	1	19	58	3.1		27	58.0		Andre Ellington-CU
9.	Michael Holmes-VT	Fr	1	13	54	4.2	0	18	54.0		EJ Manuel-FS
	Mike James-UM	Sr	1	14	54	3.9			54.0		Stephen Morris-UM
	PASSING AVG/GAME	CI	G	Com	p-Att-Ir	nt	Yds	TD	Avg/G		SCORING
1.	Chase Rettig-BC	Jr	1	32	-51-1		441	2	441.0	1.	Lonnie Pryor-FS
2.	Michael Rocco-VA	Jr	1	25	-37-0		311	1	311.0		Giovani Bernard-NC
3.	Sean Renfree-DU	Sr	1	21	-30-1		290	2	290.0	3.	Dustin Hopkins-FS
4.	Mike Glennon-ST	Sr	1	27	-46-4		288	1	288.0	4.	Casey Barth-NC
5.	Bryn Renner-NC	Jr	1	14	-21-1		236	3	236.0		Chandler Catanzaro-C
6.	Logan Thomas-VT	Jr	1	21	-38-0		230		230.0	6.	Nate Freese-BC
7.	Tajh Boyd-CU	Jr	1	24	-34-1		208	1	208.0		Devon Johnson-UM
8.	Stephen Morris-UM	Jr	1	28	-45-1		207	1	207.0		Kevin Parks-VA
9.		Jr	1		-28-1		195	1	195.0		Debrale Smiley-FS
	EJ Manuel-FS	Sr	1		-22-1		188	1	188.0		James Wilder, JrFS
	PASS EFFICIENCY	CI	G	Com	p-Att-Ir	nt	Yds	TD	Eff.		SCORING (TDs)
1.	Bryn Renner-NC	Jr	1	14	-21-1		236	3	198.7	1.	Giovani Bernard-NC
2.	Sean Renfree-DU	Sr	1	21	-30-1		290	2	166.5		Lonnie Pryor-FS
3.	EJ Manuel-FS	Sr	1	16	-22-1		188	1	150.4	3.	A.J. Blue-NC
4.	Michael Rocco-VA	Jr	1	25	-37-0		311	1	147.1		Devon Johnson-UM
5.	Chase Rettig-BC	Jr	1	32	-51-1		441	2	144.4		Kevin Parks-VA
6.	Tevin Washington-GT	Sr	1	10	-15-1		96	1	129.1		James Wilder, JrFS
7.	Tajh Boyd-CU	Jr	1	24	-34-1		208	1	125.8		Debrale Smiley-FS
8.	Logan Thomas-VT	Jr	1	21	-38-0		230	2	123.5	8.	Josh Snead-DU
	Tanner Price-WF	Jr	1	16	-28-1		195	1	120.3		DeAndre Hopkins-CU
	Stephen Morris-UM	Jr	1		-45-1		207	1	103.8		Jamison Crowder-DU
	RECEPTIONS/GAME	CI	G	No.	Yds	TD	Lg	Yds/C	G Rec/G		SCORING (KICK)
	DeAndre Hopkins-CU	Jr	1	13	119	1	25	119.0) 13.0	1.	Dustin Hopkins-FS
2.	Conner Vernon-DU	Sr	1	10	180	1) 10.0	2.	Casey Barth-NC
	Alex Amidon-BC	Jr	1	10	149	0	32	149.0) 10.0		Chandler Catanzaro-C
4.	Michael Campanaro-WF	Jr	1	9	96	1	31	96.0	9.0	4.	Nate Freese-BC
5.	Tahj Kimble-BC	So	1	8	130	1	31	130.0	0.8 (5.	Drew Jarrett-VA
	Allen Hurns-UM	Jr	1	8	81	0	21	81.0	0.8 (Jake Wieclaw-UM
7.	Jamison Crowder-DU	So	1	6	102	1	60	102.0) 6.0	7.	Ross Martin-DU
	Tim Smith-VA	Jr	1	6	96	0	44	96.0) 6.0		Cody Journell-VT
	Marcus Davis-VT	Sr	1	6	82	0	35	82.0		9.	David Scully-GT
10.	Darius Jennings-VA	So	1	5	84		51	84.0			Nikilas Sade-ST
	-										
	RECEIVE YDS/GAME	CI	G	No.	Yds	TD	Lg		C Yds/G		PUNT RETURN AVG
	Conner Vernon-DU	Sr	1	10	180	1	49)180.0		Giovani Bernard-NC
2.	Alex Amidon-BC	Jr	1	10	149		32		9149.0	2.	5
3.		So	1	8	130	1	31		2130.0	3.	Stefon Diggs-MD
	Quintin Payton-ST	Jr	1	4	129		49		2129.0	4.	
	DeAndre Hopkins-CU	Jr	1	13	119		25	9.2	2119.0	5.	Jamison Crowder-DU
	Jamison Crowder-DU	So	1	6	102		60	17.0	0102.0	6.	Phillip Dorsett-UM
7.	Tim Smith-VA	Jr	1	6	96	0	44	16.0	96.0		Michael Campanaro-V
	Michael Campanaro-WF	Jr	1	9	96	1	31	10.7	96.0	8.	Khalek Shepherd-VA
9.	Darius Jennings-VA	So	1	5	84	1	51	16.8	8 84.0	9.	Rashard Smith-ST
	Corey Fuller-VT	Sr	1	5	82	0	23	16.4	\$ 82.0		
	-										

	TOTAL OFFENSE	CI	G	Rush			Plays		Total	Yds/G
1.	Chase Rettig-BC	Jr	1	-2	44		54		439	439.0
2.		Jr	1	9	31		40		320	320.0
3.	Sean Renfree-DU	Sr	1	4	29	0	32		294	294.0
	Mike Glennon-ST	Sr	1	6	28	8	52		294	294.0
5.	Logan Thomas-VT	Jr	1	40	23	0	53		270	270.0
6.	Tajh Boyd-CU	Jr	1	58	20	8	53		266	266.0
7.	Bryn Renner-NC	Jr	1	13	23	6	25		249	249.0
8.		Sr	1	228		0	25		228	228.0
9.	EJ Manuel-FS	Sr	1	38	18	8	27		226	226.0
10.	Stephen Morris-UM	Jr	1	18	20	7	53		225	225.0
	SCORING	CI	G		FG	XPT	2X	Р	Pts	Pts/G
1.	Lonnie Pryor-FS	Sr	1	3	0	0		0	18	18.0
	Giovani Bernard-NC	So	1	3	0	0		0	18	18.0
3.	Dustin Hopkins-FS	Sr	1	0	2	9		0	15	15.0
4.	Casey Barth-NC	Sr	1	0	2	8		0	14	14.0
	Chandler Catanzaro-CU	Jr	1	0	4	2		0	14	14.0
6.	Nate Freese-BC	Jr	1	0	3	3		0	12	12.0
	Devon Johnson-UM	Fr	1	2	0	0		0	12	12.0
	Kevin Parks-VA	So	1	2	0	0		0	12	12.0
	Debrale Smiley-FS	Sr	1	2	0	0		0	12	12.0
	James Wilder, JrFS	So	1	2	0	0		0	12	12.0
	SCORING (TDs)	CI	G	TD R				Pat		s Avg/G
1.		So	1	3	1	1	1	0	18	
_	Lonnie Pryor-FS	Sr	1	3	3	0	0	0	18	
3.	A.J. Blue-NC	Jr	1	2	2	0	0	0	12	
	Devon Johnson-UM	Fr	1	2	2	0	0	0	12	
	Kevin Parks-VA	So	1	2	2	0	0	0	12	
	James Wilder, JrFS	So	1	2	2	0	0	0	12	
	Debrale Smiley-FS	Sr	1	2	2	0	0	0	12	
8.	Josh Snead-DU	So	1	1	1	0	0	0	6	6.0
	DeAndre Hopkins-CU	Jr	1	1	0	1	0	0	6	6.0
	Jamison Crowder-DU	So	1	1	0	1	0	0	6	6.0
	SCORING (KICK)	CI	G	PAT			G		Pts	Avg/G
1.		Sr	1	9-9			-2		15	15.0
2.	5	Sr	1	8-8			-2		14	14.0
	Chandler Catanzaro-CU	Jr	1	2-2			-4		14	14.0
4.	Nate Freese-BC	Jr	1	3-3			-3		12	12.0
5.	Drew Jarrett-VA	Jr	1	5-5			-2		11	11.0
_	Jake Wieclaw-UM	Sr	1	5-5			-2		11	11.0
1.	Ross Martin-DU	Fr	1	5-5			-2		8	8.0
_	Cody Journell-VT	Jr	1	2-2			-3		8	8.0
	David Scully-GT	Jr	1	2-2			-1		5	5.0
10.	Nikilas Sade-ST	So	1	3-3	3	0	-1		3	3.0
	PUNT RETURN AVG	CI	G	No.	,	Yds	TD	Lo	na	Avg/G
1.	Giovani Bernard-NC	So	1	2		00	1		70	50.0
2.		So	1	6		27	0		28	21.2
3.		Fr	1	3		50	0		23	16.7
	Rashad Greene-FS	So	1	4		63	1		47	15.8
	Jamison Crowder-DU	So	1	2		21	0		17	10.5
	Phillip Dorsett-UM	So	1	2		17	0		9	8.5
υ.	Michael Campanaro-WF	Jr	1	2		17	0		, 12	8.5
8.		So	1	2		9	0		7	8.5 4.5
o. 9.		Jr	1	2		-3	0		1	-1.5
7.		51	1	2		J	0		1	1.5

			~		.,		-			_
	KICK RETURN AVG	CI	G	No.	Yo		TD	Long	Avg/0	
1.	Khalek Shepherd-VA	So	1	2		0	0	59	45.0	
2.	Tobias Palmer-ST	Sr	1	3		7	0	43	29.0	
3.	Karlos Williams-FS	Fr	1	2		2	0	30	26.0	
4.	Tim Burton-DU	Fr	1	2	5	0	0	25	25.0	0
5.	Devon Johnson-UM	Fr	1	3	6	9	0	27	23.0	0
6.	Martavis Bryant-CU	So	1	2	3	0	0	15	15.0	0
	Spiffy Evans-BC	So	1	5	7	5	0	22	15.0	0
	ALL PURPOSE	CI	G	Rush	Rcv	PR	KF	R Yds	Avg/0	G
1.	Andre Ellington-CU	Sr	1	228	0	0				
2.	Devon Johnson-UM	Fr	1	135	10	0				
3.	Giovani Bernard-NC	So	1	93		100				
	Conner Vernon-DU	Sr	1	0						
4. 5.	Tahj Kimble-BC	So	1	45	130					
6.	Khalek Shepherd-VA	So	1	52	12	9				
7.	Alex Amidon-BC	Jr	1	-1	149	0				
8.	5	So	1	0		127				
9.	Quintin Payton-ST	Jr	1	0	129	0				
10.	Michael Campanaro-WF	Jr	1	11	96	17	C) 124	124.0	C
	PUNTING	CI	G	No.	Yds	Lg	120		B Avg	
1.		Fr	1	4	212	60	1	2	1 53.0	
2.	Will Monday-DU	Fr	1	5	226	60	2	2	2 45.2	2
3.	Wil Baumann-ST	So	1	4	166	45	1	0	0 41.5	5
4.	Alec Vozenilek-VA	So	1	3	124	51	2	1	0 41.3	3
5.	Dalton Botts-UM	Sr	1	5	203	48	2	0	1 40.6	6
6.	Sean Poole-GT	Jr	1	7	280	50	1	1	1 40.0	
7.		Sr	1	3	116	48	0	0	0 38.	
8.	Spencer Benton-CU	Sr	1	3	115	41	1	0	0 38.3	
9.	Tommy Hibbard-NC	So	1	2	76	40	1	0	0 38.0	
	A.J. Hughes-VT	Fr	1	6	217	48	3	0	1 36.2	
10.	A.J. Hughes-VI	Г	I	0	217	40	3	0	1 30.4	2
	FIELD GOALS	CI	G	Made	Att.	Ь	ong	Pct.	FG/0	2
1.	Chandler Catanzaro-CU	Jr	1	4	4		40	100.0		_
2.		Jr	1	3	3		37	100.0		
3.	Casey Barth-NC	Sr	1	2	2		32	100.0		
э.		Sr	1	2			30	100.0		
	Dustin Hopkins-FS									
	Jake Wieclaw-UM	Sr	1	2			24	100.0		
	Drew Jarrett-VA	Jr	1	2			45	100.0		
	Cody Journell-VT	Jr	1	2			41	66.7		
8.	David Scully-GT	Jr	1	1	1		34	100.0		
	Ross Martin-DU	Fr	1	1	2		34	50.0	1.00)
_	FIELD GOAL PCT	CI	G	М		Att.		Long	Pct	
1.	Chandler Catanzaro-CU	Jr	1		4	4		40	100.0	
	Nate Freese-BC	Jr	1		3	3		37	100.0	
	Casey Barth-NC	Sr	1		2	2		32	100.0	
	Drew Jarrett-VA	Jr	1		2	2		45	100.0	
	Dustin Hopkins-FS	Sr	1		2	2		30	100.0	
	Jake Wieclaw-UM	Sr	1		2	2		24	100.0	0
7.	Cody Journell-VT	Jr	1		2	3		41	66.	7
8.	Ross Martin-DU	Fr	1		1	2		34	50.0	

PAT KICKING PCT	CI	G	Made	Att.	Pct.
1. Dustin Hopkins-FS	Sr	1	9	9	100.0
Casey Barth-NC	Sr	1	8	8	100.0
Ross Martin-DU	Fr	1	5	5	100.0
Drew Jarrett-VA	Jr	1	5	5	100.0
Jake Wieclaw-UM	Sr	1	5	5	100.0
Nikilas Sade-ST	So	1	3	3	100.0
Nate Freese-BC	Jr	1	3	3	100.0
Cody Journell-VT	Jr	1	2	2	100.0
Chandler Catanzaro-CU	Jr	1	2	2	100.0
Jimmy Newman-WF	Sr	1	2	2	100.0

	TACKLES (All positions)	CI	G Pos	Solo	Ast	Total	Avg/G		SACKS	CI	G Pos	Solo Ast	Total	Avg/G
1.	Jack Tyler-VT	Jr	1 LB	7	10	17	17.0	1.	Bjoern Werner-FS	Jr	1 DE	4 0	4.0	4.00
2.	Kevin Pierre-Louis-BC	Jr	1	8	6	14	14.0	2.	Sylvester Williams-NC	Sr	1	2 0	2.0	2.00
3.	Demetrius Hartsfield-MD	Sr	1 LB	5	8	13	13.0	3.	Jeremiah Johnson-MD	So	1 DB	1 1	1.5	1.50
4.	Earl Wolff-ST	Sr	1	9	3	12	12.0		Justin Foxx-DU	Jr	1	1 1	1.5	1.50
5.	Joe Vellano-MD	Sr	1 DL	3	8	11	11.0	5.	Vic Beasley-CU	So	1	1 0	1.0	1.00
	Steele Divitto-BC	Jr	1	7	4	11	11.0		Brandon Watts-GT	Jr	1 LB	1 0	1.0	1.00
	J. Gouveia-Winslow-VT	Sr	1	6	5	11	11.0		Justin Jackson-WF	Jr	1	1 0	1.0	1.00
	Austin Gamble-DU	Sr	1	3	8	11	11.0		Darius Kilgo-MD	So	1 DL	1 0	1.0	1.00
	Derrick Hopkins-VT	Jr	1 DT	3	8	11	11.0		Jonathan Willard-CU	Sr	1	1 0	1.0	1.00
	Walt Canty-DU	Sr	1	6	5	11	11.0		Sterling Lucas-ST	Sr	1	1 0	1.0	1.00
11.	Brandon Braxton-DU	Jr	1	7	3	10	10.0		Riley Haynes-WF	Sr	1	1 0	1.0	1.00
	Jeremiah Attaochu-GT	Jr	1 LB	3	7	10	10.0		Dezmond Johnson-DU	So	1	1 0	1.0	1.00
	Riley Haynes-WF	Sr	1	8	2	10	10.0		Cornellius Carradine-FS	Sr	1 DE	1 0	1.0	1.00
	Kevin Johnson-WF	So	1 CB	4	6	10	10.0		James Gayle-VT	Jr	1 DE	1 0	1.0	1.00
15.	Cornellius Carradine-FS	Sr	1 DE	5	4	9	9.0		Brandon Jenkins-FS	Sr	1 DE	1 0	1.0	1.00
	Kyshoen Jarrett-VT	So	1 DB	7	2	9	9.0	16.	Kenny Anunike-DU	Sr	1	01	0.5	0.50
	Sterling Lucas-ST	Sr	1	7	2	9	9.0		Jaryd Rudolph-BC	Jr	1	01	0.5	0.50
	David Amerson-ST	Jr	1	9	0	9	9.0		Kasim Edebali-BC	Jr	1	01	0.5	0.50
	Jabari Hunt-Days-GT	Fr	1 LB	5	4	9	9.0		A.J. Francis-MD	Sr	1 DL	01	0.5	0.50
	Jonathan Meeks-CU	Sr	1	5	4	9	9.0		Bruce Taylor-VT	Sr	1 LB	01	0.5	0.50
	C.J. France-DU	So	1	2	7	9	9.0							
	Brandan Bishop-ST	Sr	1	8	1	9	9.0		TACKLES FOR LOSS	CI	G Pos	Solo Ast	Total	Avg/G
	Mike Olson-WF	Jr	1	4	5	9	9.0		Bjoern Werner-FS	Jr	1 DE	50	5.0	5.00
24.	Justin Burris-ST	Fr	1	6	2	8	8.0	2.	Malliciah Goodman-CU	Sr	1	21	2.5	2.50
	Kacy Rodgers II-UM	Jr	1	7	1	8	8.0		Rod Sweeting-GT	Sr	1 CB	21	2.5	2.50
	Josh Keyes-BC	So	1	4	4	8	8.0	4.	Cornellius Carradine-FS	Sr	1 DE	2 0	2.0	2.00
	Nick Clancy-BC	Sr	1	6	2	8	8.0		Joe Vellano-MD	Sr	1 DL	12	2.0	2.00
	Jonathan Willard-CU	Sr	1	4	4	8	8.0		Earl Wolff-ST	Sr	1	2 0	2.0	2.00
	Isaiah Johnson-GT	Jr	1	2	6	8	8.0		Shakeel Rashad-NC	Fr	1	2 0	2.0	2.00
	Brandon Watts-GT	Jr	1 LB	4	4	8	8.0		Sylvester Williams-NC	Sr	1	2 0	2.0	2.00
31.	Eric Franklin-MD	Sr	1 DB	2	5	7	7.0		Cole Farrand-MD	So	1 LB	2 0	2.0	2.00
	Corey Marshall-VT	So	1 DT	0	7	7	7.0		Sterling Lucas-ST	Sr	1	2 0	2.0	2.00
	Shayon Green-UM	Jr	1	4	3	7	7.0	11.	Justin Foxx-DU	Jr	1	1 1	1.5	1.50
	Vince Williams-FS	Sr	1 LB	3	4	7	7.0		Jeremiah Johnson-MD	So	1 DB	1 1	1.5	1.50
	Stephone Anthony-CU	So	1	2	5	7	7.0		Gene Robinson-NC	Sr	1	1 1	1.5	1.50
	Jeremiah Johnson-MD	So	1 DB	4	3	7	7.0		Kasim Edebali-BC	Jr	1	1 1	1.5	1.50
	Justin Jackson-WF	Jr	1	3	4	7	7.0		J.R. Collins-VT	Jr	1 DE	1 1	1.5	1.50
	Denzel Perryman-UM	So	1	5	2	7	7.0		Brandon Watts-GT	Jr	1 LB	1 1	1.5	1.50
	Sean Sylvia-BC	So	1	4	3	7	7.0		Bashaud Breeland-CU	So	1	1 1	1.5	1.50
40.	Rod Sweeting-GT	Sr	1 CB	3	3	6	6.0		Jonathan Willard-CU	Sr	1	1 1	1.5	1.50
	Darin Drakeford-MD	Sr	1 LB	1	5	6	6.0		Dontae Johnson-ST	Jr	1	1 1	1.5	1.50
	Anthony Harris-VA	So	1	4	2	6	6.0		Darin Drakeford-MD	Sr	1 LB	1 1	1.5	1.50
	A.J. Marshall-WF	Jr	1	2	4	6	6.0							
	Drequan Hoskey-VA	So	1	5	1	6	6.0							
	Jabari Price-NC	Jr	1	5	1	6	6.0							
	Bruce Taylor-VT	Sr	1 LB	0	6	6	6.0							
	Justin Foxx-DU	Jr	1 1 I D	4	2	6	6.0							
	Cole Farrand-MD Jamal Golden-GT	So So	1 LB 1 DB	3 3	3 3	6	6.0 6.0							
	Quayshawn Nealy-GT	50 S0	1 LB	3 1	3 5	6 6	6.0 6.0							
	Quayshawn nealy-01	30	I LD	I	U U	U	0.0							

PASSES DEFENDED	CI	G	BrUp	Int.	Total	Avg/G
1. Jabari Price-NC	Jr	1	2	1	3	3.00
Xavier Rhodes-FS	Jr	1	2	1	3	3.00
A.J. Marshall-WF	Jr	1	2	1	3	3.00
Tim Scott-NC	So	1	2	1	3	3.00
5. Tim Burton-DU	Fr	1	2	0	2	2.00
Ronald Darby-FS	Fr	1	2	0	2	2.00
Ross Cockrell-DU	Jr	1	2	0	2	2.00
Rod Sweeting-GT	Sr	1	2	0	2	2.00
Olsen Pierre-UM	So	1	1	0	1	1.00
Jim Noel-BC	Sr	1	1	0	1	1.00
Brian Mihalik-BC	So	1	1	0	1	1.00
Manual Asprilla-BC	So	1	1	0	1	1.00
Stephone Anthony-CU	So	1	1	0	1	1.00
Brent Urban-VA	Jr	1	1	0	1	1.00
Darin Drakeford-MD	Sr	1	1	0	1	1.00
Jeremiah Johnson-MD	So	1	1	0	1	1.00
Keelin Smith-FS	Fr	1	1	0	1	1.00
Mehdi Abdesmad-BC	So	1	1	0	1	1.00
Brian Slay-ST	Sr	1	1	0	1	1.00
Jonathan Willard-CU	Sr	1	1	0	1	1.00
INTERCEPTIONS	CI	G	No.	Yds	TD Long	Avg/G
 Denzel Perryman-UM 	So	1	1	41	1 41	1.00
A.J. Marshall-WF	Jr	1	1	39	1 39	1.00
Spenser Rositano-BC	So	1	1	11	0 11	1.00
Joe Vellano-MD	Sr	1	1	4	0 4	1.00
Xavier Rhodes-FS	Jr	1	1	0	0 0	1.00
Rashard Hall-CU	Sr	1	1	0	0 0	1.00
Jabari Price-NC	Jr	1	1	0	0 0	1.00
Kyle Fuller-VT	Jr	1	1	0	0 0	1.00
Tim Scott-NC	So	1	1	0	0 0	1.00
FUMBLES FORCED	CI	G	No.	AvalC		
1. Bjoern Werner-FS	Jr	1	1	Avg/G 1.00		
Lee Butler-DU	Sr	1	1	1.00		
Jamal Golden-GT	So	1	1	1.00		
C.J. France-DU	So	1	1	1.00		
Kyshoen Jarrett-VT	So	1	1	1.00		
Austin Gamble-DU	Sr	1	1	1.00		
Josh Watson-CU	So	1	1	1.00		
Kris Redding-WF	Jr	1	1	1.00		
Eddie Johnson-UM	_	1	1	1.00		
Brandan Bishop-ST	Fr					
Branuari Bishop-Si	Sr	1	1	1.00		
FUMBLES RECOVERED	CI	G	No.	Avg/G		
1. Daniel Mack-WF	So	1	1	1.00	•	
Rickey Dowdy-ST	Jr	1	1	1.00		
Ladarius Gunter-UM	Jr	1	1	1.00		
Justin Bright-FS	Jr	1	1	1.00		
Jackson Anderson-DU	Sr	1	1	1.00		
Shawn Underwood-NC	So	1	1	1.00		
Gene Robinson-NC	Sr	1	1	1.00		
Jonathan Willard-CU	Sr	1	1	1.00		
Demetrius Hartsfield-MD	Sr	1	1	1.00		
Bobby Hart-FS	So	1	1	1.00		
2000, Harri 0	00			1.00		

	~		50	VET		B .// B						• · ·					
SCORING OFFENSE	<u>G</u> 1	TD		XPT	2XP		Saf	Pts	Avg/G	RUSHING OFFENSE	G 1	Att.	Yards	Avg/A	Long	TD 1	Avg/G
1. Florida State	•	9	2	9	0	0	0	69	69.0	1. Clemson	1	52	320	6.2	68	1	320.0
2. North Carolina	1	8	2	8	0	0	0	62	62.0	2. Florida State	1	42	285	6.8	42	7	285.0
3. Duke	1	6	1	5	0	1	0	46	46.0	3. North Carolina	1	46	243	5.3	59	4	243.0
4. Virginia	1	5	2	5	0	0	1	43	43.0	4. Miami	1	34	208	6.1	56	3	208.0
5. Miami	1	5	2	5	0	0	0	41	41.0	5. Georgia Tech	1	55	192	3.5	22	1	192.0
6. Boston College	1	3	3	3	0	0	1	32	32.0	6. Virginia	1	42	184	4.4	22	4	184.0
7. Clemson	1	2	4	2	0	0	0	26	26.0	7. Duke	1	30	119	4.0	19	2	119.0
8. NC State	1	3	0	3	0	0	0	21	21.0	NC State	1	32	119	3.7	16	2	119.0
 9. Virginia Tech 	1	2	2	2	0	0	0	20	20.0	9. Wake Forest	1	38	98	2.6	13	1	98.0
Wake Forest	1	3	0	2	0	0	0	20	20.0	10. Boston College	1	34	96	2.8	11	1	96.0
11. Georgia Tech	1	2	1	2	0	0	0	17	17.0	Virginia Tech	1	35	96	2.7	18	0	96.0
12. Maryland	1	1	0	1	0	0	0	7	7.0	12. Maryland	1	33	91	2.8	11	1	91.0
SCORING DEFENSE	G	TD	FG	XPT	2XP	DXP	Saf	Pts	Avg/G	RUSHING DEFENSE	G	Att.	Yards	Avg/A	Long	TD	Avg/G
1. North Carolina	1	0	0	0	0	0	0	0	0.0	1. Virginia	1	21	28	1.3	21	1	28.0
2. Florida State	1	0	1	0	0	0	0	3	3.0	2. Florida State	1	32	39	1.2	8	0	39.0
3. Maryland	1	0	2	0	0	0	0	6	6.0	3. North Carolina	1	36	42	1.2	16	0	42.0
4. Wake Forest	1	2	1	2	0	0	0	17	17.0	4. Wake Forest	1	33	91	2.8	15	0	91.0
Virginia Tech	1	2	1	2	Ő	Ő	Õ	17	17.0	5. Georgia Tech	1	35	96	2.7	18	Ũ	96.0
6. Clemson	1	1	4	1	0	0	0	19	19.0	Miami	1	34	96	2.8	11	1	96.0
Virginia	1	3	0	1	0	0	0	19	19.0	7. Maryland	1	41	104	2.5	25	0	104.0
8. Georgia Tech	1	2	2	2	0	0	0	20	20.0	8. Duke	1	45	165	3.7	34	2	165.0
9. Duke	1	4	0	2	0	0	0	26	26.0	9. Clemson	1	37	180	4.9	30	0	180.0
10. Miami	1	4	3	2	0	0	1	20 32	32.0	10. NC State	1	38	191	4.9 5.0	30 67	2	191.0
	1		2														
11. NC State	1	4 5	2	3 5	0 0	0	1	35	35.0	11. Virginia Tech	1	55	192	3.5	22	1 3	192.0
12. Boston College	1	5	Z	5	0	0	0	41	41.0	12. Boston College	1	34	208	6.1	56	3	208.0
TOTAL OFFENSE	G	Rush	Pas	s Play	s Ya	ırds	Avg/P	TD	Avg/G	PASS OFFENSE	G	Comp-At	t-Int	Pct.	Yds	Avg/A	TD Avg/G
TOTAL OFFENSE 1. Florida State	G 1	Rush 285		s Play 1 7			Avg/P 7.9		Avg/G 606.0		G 1	Comp-At 32-51			Yds 441	Avg/A 8.6	<u>D Avg/G</u> 2 441.0
1. Florida State		285	321	1 7	76	606	7.9	8	606.0	1. Boston College		32-51	-1	62.7	441	8.6	2 441.0
 Florida State Virginia 	1 1	285 184	32 ⁻ 36 ⁻	1 7 1 8	76 55	506 545	7.9 6.4	8 5	606.0 545.0	 Boston College Virginia 	1 1	32-51 30-43	-1 -0	62.7 69.8	441 361	8.6 8.4	2 441.0 1 361.0
 Florida State Virginia Boston College 	1 1 1	285 184 96	32 36 44	1 7 1 8 1 8	76 55 55	506 545 537	7.9 6.4 6.3	8 5 3	606.0 545.0 537.0	 Boston College Virginia Florida State 	1 1 1	32-51 30-43 25-35	-1 -0 -1	62.7 69.8 71.4	441 361 321	8.6 8.4 9.2	2 441.0 1 361.0 1 321.0
 Florida State Virginia Boston College Clemson 	1 1 1 1	285 184 96 320	32 ² 36 ² 44 ² 208	1 7 1 8 1 8 3 8	7 6 5 5 5 5 7 5	506 545 537 528	7.9 6.4 6.3 6.1	8 5 3 2	606.0 545.0 537.0 528.0	 Boston College Virginia Florida State Duke 	1 1 1 1	32-51 30-43 25-35 23-34	-1 -0 -1 -1	62.7 69.8 71.4 67.6	441 361 321 301	8.6 8.4 9.2 8.9	2 441.0 1 361.0 1 321.0 3 301.0
 Florida State Virginia Boston College Clemson North Carolina 	1 1 1 1	285 184 96 320 243	32 ² 36 ² 44 ² 208 28 ²	1 7 1 8 1 8 3 8 1 7	7 6 5 5 5 5 7 5 4 5	506 545 537 528 524	7.9 6.4 6.3 6.1 7.1	8 5 3 2 7	606.0 545.0 537.0 528.0 524.0	 Boston College Virginia Florida State Duke NC State 	1 1 1 1 1	32-51 30-43 25-35 23-34 27-48	-1 -0 -1 -1 -4	62.7 69.8 71.4 67.6 56.2	441 361 321 301 288	8.6 8.4 9.2 8.9 6.0	2 441.0 1 361.0 1 321.0 3 301.0 1 288.0
 Florida State Virginia Boston College Clemson North Carolina Duke 	1 1 1 1 1	285 184 96 320 243 119	32 36 44 208 28 30	1 7 1 8 1 8 3 8 1 7 1 6	7 6 5 5 5 5 7 5 4 5 4 2	506 545 537 528 524 524	7.9 6.4 6.3 6.1 7.1 6.6	8 5 3 2 7 5	606.0 545.0 537.0 528.0 524.0 420.0	 Boston College Virginia Florida State Duke NC State North Carolina 	1 1 1 1 1 1	32-51 30-43 25-35 23-34 27-48 20-28	-1 -0 -1 -1 -4 -1	62.7 69.8 71.4 67.6 56.2 71.4	441 361 321 301 288 281	8.6 8.4 9.2 8.9 6.0 10.0	2 441.0 1 361.0 1 321.0 3 301.0 1 288.0 3 281.0
 Florida State Virginia Boston College Clemson North Carolina Duke Miami 	1 1 1 1 1 1	285 184 96 320 243 119 208	32 36 44 208 28 30 207	1 7 1 8 1 8 1 8 3 8 1 7 1 6 7 7	7 6 5 5 5 5 7 5 4 5 4 2 9 2	506 545 537 528 524 524 524 524 524 524	7.9 6.4 6.3 6.1 7.1 6.6 5.3	8 5 3 2 7 5 4	606.0 545.0 537.0 528.0 524.0 420.0 415.0	 Boston College Virginia Florida State Duke NC State North Carolina Virginia Tech 	1 1 1 1 1 1 1	32-51 30-43 25-35 23-34 27-48 20-28 21-38	-1 -0 -1 -1 -4 -1 -0	62.7 69.8 71.4 67.6 56.2 71.4 55.3	441 361 321 301 288 281 230	8.6 8.4 9.2 8.9 6.0 10.0 6.1	2 441.0 1 361.0 1 321.0 3 301.0 1 288.0 3 281.0 2 230.0
 Florida State Virginia Boston College Clemson North Carolina Duke Miami NC State 	1 1 1 1 1 1 1	285 184 96 320 243 119 208 119	32 ⁻ 36 ⁻ 208 28 ⁻ 30 ⁻ 207 288	1 7 1 8 1 8 3 8 1 7 1 6 7 7 7 7 8	7 6 5 5 5 5 7 5 4 5 4 2 9 2 0 2	506 545 528 524 524 524 524 524 524 524 524 524 524	7.9 6.4 6.3 6.1 7.1 6.6 5.3 5.1	8 5 3 2 7 5 4 3	606.0 545.0 537.0 528.0 524.0 420.0 415.0 407.0	 Boston College Virginia Florida State Duke NC State North Carolina Virginia Tech Clemson 	1 1 1 1 1 1 1 1	32-51 30-43 25-35 23-34 27-48 20-28 21-38 24-35	-1 -0 -1 -1 -4 -1 -0 -1	62.7 69.8 71.4 67.6 56.2 71.4 55.3 68.6	441 361 321 301 288 281 230 208	8.6 8.4 9.2 8.9 6.0 10.0 6.1 5.9	2 441.0 1 361.0 1 321.0 3 301.0 1 288.0 3 281.0 2 230.0 1 208.0
 Florida State Virginia Boston College Clemson North Carolina Duke Miami NC State Virginia Tech 	1 1 1 1 1 1 1 1	285 184 96 320 243 119 208 119 96	32 ⁻ 36 ⁻ 208 28 ⁻ 30 ⁻ 207 288 230	1 7 1 8 1 8 3 8 1 7 1 6 1 6 7 7 7 7 8 3 8 3 7	7 6 5 5 5 5 7 5 4 5 4 2 9 2 9 2 3 3	506 545 528 524 120 115 107 326	7.9 6.4 6.3 6.1 7.1 6.6 5.3 5.1 4.5	8 5 2 7 5 4 3 2	606.0 545.0 537.0 528.0 524.0 420.0 415.0 407.0 326.0	 Boston College Virginia Florida State Duke NC State North Carolina Virginia Tech Clemson Miami 	1 1 1 1 1 1 1 1	32-51 30-43 25-35 23-34 27-48 20-28 21-38 24-35 28-45	-1 -0 -1 -1 -4 -1 -0 -1 -1	62.7 69.8 71.4 67.6 56.2 71.4 55.3 68.6 62.2	441 361 321 288 281 230 208 207	8.6 8.4 9.2 8.9 6.0 10.0 6.1 5.9 4.6	2 441.0 1 361.0 1 321.0 3 301.0 1 288.0 3 281.0 2 230.0 1 208.0 1 208.0 1 207.0
 Florida State Virginia Boston College Clemson North Carolina Duke Miami NC State Virginia Tech Wake Forest 	1 1 1 1 1 1 1 1	285 184 96 320 243 119 208 119 96 98	32 ² 36 ² 208 28 ² 207 288 230 195	1 7 1 8 1 8 3 8 1 7 1 6 7 7 3 8 0 7 5 6	7 6 5 5 5 5 7 5 4 5 4 2 9 2 9 2 3 3 3 6 2	506 545 528 524 524 524 524 524 524 524 524 524 526 5293	7.9 6.4 6.3 6.1 7.1 6.6 5.3 5.1 4.5 4.4	8 5 2 7 5 4 3 2 2	606.0 545.0 537.0 528.0 524.0 420.0 415.0 407.0 326.0 293.0	 Boston College Virginia Florida State Duke NC State North Carolina Virginia Tech Clemson Miami Wake Forest 	1 1 1 1 1 1 1 1 1	32-51 30-43 25-35 23-34 27-48 20-28 21-38 24-35 28-45 16-28	-1 -0 -1 -1 -4 -1 -0 -1 -1 -1	62.7 69.8 71.4 67.6 56.2 71.4 55.3 68.6 62.2 57.1	441 361 321 288 281 230 208 207 195	8.6 8.4 9.2 8.9 6.0 10.0 6.1 5.9 4.6 7.0	2 441.0 1 361.0 1 321.0 3 301.0 1 288.0 3 281.0 2 230.0 1 208.0 1 208.0 1 207.0 1 195.0
 Florida State Virginia Boston College Clemson North Carolina Duke Miami NC State Virginia Tech Wake Forest Georgia Tech 	1 1 1 1 1 1 1 1 1	285 184 96 320 243 119 208 119 96 98 192	32 ⁻ 36 ⁻ 208 28 ⁻ 207 288 230 195 96	1 7 1 8 1 8 3 8 1 6 7 7 3 8 0 7 5 6 5 7	7 6 5 5 5 5 7 5 4 2 9 2 9 2 3 3 6 2 1 2	506 545 528 524 120 115 107 526 293 288	7.9 6.4 6.3 6.1 7.1 6.6 5.3 5.1 4.5 4.4 4.1	8 5 2 7 5 4 3 2 2 2	606.0 545.0 537.0 528.0 524.0 420.0 415.0 407.0 326.0 293.0 288.0	 Boston College Virginia Florida State Duke NC State North Carolina Virginia Tech Clemson Miami Wake Forest Maryland 	1 1 1 1 1 1 1 1 1 1	32-51 30-43 25-35 23-34 27-48 20-28 21-38 24-35 28-45 16-28 16-24	-1 -0 -1 -1 -4 -1 -0 -1 -1 -1 -3	62.7 69.8 71.4 67.6 56.2 71.4 55.3 68.6 62.2 57.1 66.7	441 361 321 288 281 230 208 207 195 145	8.6 8.4 9.2 8.9 6.0 10.0 6.1 5.9 4.6 7.0 6.0	2 441.0 1 361.0 1 321.0 3 301.0 1 288.0 3 281.0 2 230.0 1 208.0 1 207.0 1 195.0 0 145.0
 Florida State Virginia Boston College Clemson North Carolina Duke Miami NC State Virginia Tech Wake Forest 	1 1 1 1 1 1 1 1	285 184 96 320 243 119 208 119 96 98	32 ² 36 ² 208 28 ² 207 288 230 195	1 7 1 8 1 8 3 8 1 6 7 7 3 8 0 7 5 6 5 7	7 6 5 5 5 5 7 5 4 2 9 2 9 2 3 3 6 2 1 2	506 545 528 524 524 524 524 524 524 524 524 524 526 5293	7.9 6.4 6.3 6.1 7.1 6.6 5.3 5.1 4.5 4.4	8 5 2 7 5 4 3 2 2 2	606.0 545.0 537.0 528.0 524.0 420.0 415.0 407.0 326.0 293.0	 Boston College Virginia Florida State Duke NC State North Carolina Virginia Tech Clemson Miami Wake Forest 	1 1 1 1 1 1 1 1 1	32-51 30-43 25-35 23-34 27-48 20-28 21-38 24-35 28-45 16-28	-1 -0 -1 -1 -4 -1 -0 -1 -1 -1 -3	62.7 69.8 71.4 67.6 56.2 71.4 55.3 68.6 62.2 57.1	441 361 321 288 281 230 208 207 195	8.6 8.4 9.2 8.9 6.0 10.0 6.1 5.9 4.6 7.0	2 441.0 1 361.0 1 321.0 3 301.0 1 288.0 3 281.0 2 230.0 1 208.0 1 208.0 1 207.0 1 195.0
 Florida State Virginia Boston College Clemson North Carolina Duke Miami NC State Virginia Tech Wake Forest Georgia Tech 	1 1 1 1 1 1 1 1 1	285 184 96 320 243 119 208 119 96 98 192	32 ⁻ 36 ⁻ 208 28 ⁻ 207 288 230 195 96 145	1 7 1 8 1 8 3 8 1 6 7 7 3 8 0 7 5 6 5 7	7 6 5 5 5 5 7 5 4 2 9 2 3 3 6 2 7 2	006 545 537 528 524 120 115 107 526 293 288 236	7.9 6.4 6.3 6.1 7.1 6.6 5.3 5.1 4.5 4.5 4.4 4.1	8 5 2 7 5 4 3 2 2 1	606.0 545.0 537.0 528.0 524.0 420.0 415.0 407.0 326.0 293.0 288.0	 Boston College Virginia Florida State Duke NC State North Carolina Virginia Tech Clemson Miami Wake Forest Maryland Georgia Tech PASS DEFENSE 	1 1 1 1 1 1 1 1 1 1	32-51 30-43 25-35 23-34 27-48 20-28 21-38 24-35 28-45 16-28 16-24	-1 -0 -1 -1 -4 -1 -1 -1 -1 -1 -3 -1	62.7 69.8 71.4 67.6 56.2 71.4 55.3 68.6 62.2 57.1 66.7	441 361 321 288 281 230 208 207 195 145 96	8.6 8.4 9.2 8.9 6.0 10.0 6.1 5.9 4.6 7.0 6.0 6.0	2 441.0 1 361.0 1 321.0 3 301.0 1 288.0 3 281.0 2 230.0 1 208.0 1 207.0 1 195.0 0 145.0
 Florida State Virginia Boston College Clemson North Carolina Duke Miami NC State Virginia Tech Wake Forest Georgia Tech Maryland 	1 1 1 1 1 1 1 1 1	285 184 96 320 243 119 208 119 96 98 192 91	32 ⁻ 36 ⁻ 208 28 ⁻ 207 288 230 195 96 145	1 7 1 8 1 8 3 8 1 7 7 7 3 8 0 7 5 6 6 7 5 5 s Play	7 6 5 5 5 5 7 5 4 2 9 2 4 2 9 2 3 3 5 2 1 2 7 2 5 4 5 5 5 5 5 5 5 5 5 5 5 5 5 5 5 5 5 5	006 545 537 528 524 120 115 107 526 293 288 236	7.9 6.4 6.3 6.1 7.1 6.6 5.3 5.1 4.5 4.5 4.4 4.1	8 5 2 7 5 4 3 2 2 2 1 TD	606.0 545.0 537.0 528.0 524.0 420.0 415.0 407.0 326.0 293.0 288.0 236.0	 Boston College Virginia Florida State Duke NC State North Carolina Virginia Tech Clemson Miami Wake Forest Maryland Georgia Tech PASS DEFENSE 	1 1 1 1 1 1 1 1 1 1	32-51 30-43 25-35 23-34 27-48 20-28 21-38 24-35 28-45 16-28 16-28 16-24 10-16	-1 -0 -1 -4 -1 -0 -1 -1 -1 -3 -1 -1	62.7 69.8 71.4 67.6 56.2 71.4 55.3 68.6 62.2 57.1 66.7 62.5	441 361 321 288 281 230 208 207 195 145 96	8.6 8.4 9.2 8.9 6.0 10.0 6.1 5.9 4.6 7.0 6.0 6.0	2 441.0 1 361.0 1 321.0 3 301.0 1 288.0 3 281.0 2 230.0 1 208.0 1 208.0 1 207.0 1 195.0 0 145.0 1 96.0
 Florida State Virginia Boston College Clemson North Carolina Duke Miami NC State Virginia Tech Wake Forest Georgia Tech Maryland TOTAL DEFENSE 	1 1 1 1 1 1 1 1 5	285 184 96 320 243 119 208 119 96 98 192 91 Rush 39	32 ⁻ 36 ⁻ 208 28 ⁻ 207 288 230 195 90 145 Pass	1 7 1 8 1 8 3 8 1 7 1 6 7 7 3 8 1 7 5 6 5 7 5 5 5 5 5 5 5 5 5 5 5 7 7 7	7 (5 E 5 E 5 E 5 E 5 E 5 E 6 2 2 3 3 3 3 3 3 3 3 3 3 5 7 7 2 8 Ya 0 1	006 545 537 528 524 120 115 107 826 293 288 236 236 236	7.9 6.4 6.3 6.1 7.1 6.6 5.3 5.1 4.5 4.4 4.1 4.1 4.1 <u>Avg/P</u> 2.2	8 5 3 2 7 5 4 3 2 2 2 2 1 1 тD	606.0 545.0 537.0 528.0 524.0 420.0 415.0 407.0 326.0 293.0 288.0 236.0 236.0 240.0 288.0 236.0	 Boston College Virginia Florida State Duke NC State North Carolina Virginia Tech Clemson Miami Wake Forest Maryland Georgia Tech PASS DEFENSE Virginia Tech 	1 1 1 1 1 1 1 1 1 1 0 0	32-51 30-43 25-35 23-34 27-48 20-28 24-35 28-45 16-28 16-28 16-24 10-16 <u>Comp-At</u>	-1 -0 -1 -1 -1 -0 -1 -1 -1 -3 -1 -1	62.7 69.8 71.4 67.6 56.2 71.4 55.3 68.6 62.2 57.1 66.7 62.5 Pct.	441 361 321 288 281 230 208 207 195 145 96 Yds 96	8.6 8.4 9.2 8.9 6.0 10.0 6.1 5.9 4.6 7.0 6.0 6.0 6.0	2 441.0 1 361.0 1 321.0 3 301.0 1 288.0 3 281.0 2 230.0 1 208.0 1 207.0 1 195.0 0 145.0 1 96.0
1. Florida State 2. Virginia 3. Boston College 4. Clemson 5. North Carolina 6. Duke 7. Miami 8. NC State 9. Virginia Tech 10. Wake Forest 11. Georgia Tech 12. Maryland TOTAL DEFENSE 1. Florida State 2. North Carolina	1 1 1 1 1 1 1 1 1 1 1 1 1 1 1 1	285 184 96 320 243 119 208 119 96 98 192 91 Rush 39 42	32 36 44 208 28 30 207 288 230 195 96 145 96 145 117 128	1 7 1 8 1 8 3 8 1 7 1 6 7 7 7 3 8 7 7 7 7 7 7 7 7 7 7 7 7 7	7 6 5 5 5 5 5 5 7 7 5 8 7 7 9 2 2 00 2 3 33 3 3 36 2 3 5 Ya 9 00 1 2 00 1 1	006 545 537 528 524 120 115 107 326 293 288 236 236 236 236 70	7.9 6.4 6.3 6.1 7.1 6.6 5.3 5.1 4.5 4.4 4.1 4.1 4.1 Avg/P 2.2 2.4	8 5 3 2 7 5 4 3 2 2 2 1 TD 0 0	606.0 545.0 537.0 528.0 524.0 420.0 415.0 407.0 326.0 293.0 288.0 236.0 236.0 240.0 288.0 236.0 156.0 170.0	 Boston College Virginia Florida State Duke NC State North Carolina Virginia Tech Clemson Miami Wake Forest Maryland Georgia Tech PASS DEFENSE Virginia Tech Florida State 	1 1 1 1 1 1 1 1 1 1 1 1 1 1 1 1	32-51 30-43 25-35 23-34 27-48 20-28 21-38 24-35 28-45 16-28 16-24 10-16 <u>Comp-At</u> 10-16 19-38	-1 -0 -1 -4 -1 -0 -1 -1 -3 -1 -1 -1 -1	62.7 69.8 71.4 67.6 56.2 71.4 55.3 68.6 62.2 57.1 66.7 62.5 50.0	441 361 321 288 281 230 208 207 195 145 96 Yds 96 117	8.6 8.4 9.2 8.9 6.0 10.0 6.1 5.9 4.6 7.0 6.0 6.0 6.0 3.1	2 441.0 1 361.0 1 321.0 3 301.0 1 288.0 3 281.0 2 230.0 1 208.0 1 207.0 1 195.0 0 145.0 1 96.0 ID Avg/G 1 96.0 0 117.0
1. Florida State 2. Virginia 3. Boston College 4. Clemson 5. North Carolina 6. Duke 7. Miami 8. NC State 9. Virginia Tech 10. Wake Forest 11. Georgia Tech 12. Maryland TOTAL DEFENSE 1. Florida State 2. North Carolina 3. Maryland	1 1 1 1 1 1 1 1 1 1 1 1 1 1 1	285 184 96 320 243 119 208 119 96 98 192 91 80 91 80 81 92 91 80 91 80 91 80 91 80 91 80 91 80 91 80 91 91 91 91 91 91 91 91 91 91 91 91 91	322 36 44 208 30 20 28 230 20 28 230 195 96 145 117 128 117 128 125	1 7 7 1 8 3 8 1 7 1 6 3 8 1 7 7 7 5 6 5 5 5 5 5 5 5 5 5 5 5 5 5 5 5	7 6 5 5 5 5 5 5 7 5 5 7 7 2 7 2 2 8 Ya 2 9 2 2	006 545 528 528 524 420 115 107 326 293 288 288 236 556 70 229	7.9 6.4 6.3 6.1 7.1 6.6 5.3 5.1 4.5 4.4 4.1 4.1 4.1 2.2 2.4 3.6	8 5 3 2 7 5 4 3 2 2 2 1 1 TD 0 0 0	606.0 545.0 537.0 528.0 524.0 420.0 415.0 407.0 326.0 293.0 288.0 236.0 236.0 240.0 288.0 236.0	1. Boston College 2. Virginia 3. Florida State 4. Duke 5. NC State 6. North Carolina 7. Virginia Tech 8. Clemson 9. Miami 10. Wake Forest 11. Maryland 12. Georgia Tech PASS DEFENSE 1. Virginia Tech 2. Florida State 3. Maryland	1 1 1 1 1 1 1 1 1 1 1 1 1 1 1 1 1	32-51 30-43 25-35 23-34 27-48 20-28 21-38 24-35 28-45 16-28 16-28 16-24 10-16 10-16 19-38 10-23	-1 -0 -1 -4 -1 -0 -1 -1 -3 -1 -1 -1 -1 -1	62.7 69.8 71.4 67.6 56.2 71.4 55.3 68.6 62.2 57.1 66.7 62.5 50.0 43.5	441 361 321 288 281 230 208 207 195 145 96 Yds 96 117 125	8.6 8.4 9.2 8.9 6.0 10.0 6.1 5.9 4.6 7.0 6.0 6.0 6.0 3.1 5.4	2 441.0 1 361.0 1 321.0 3 301.0 1 288.0 3 281.0 2 230.0 1 208.0 1 207.0 1 195.0 0 145.0 1 96.0 0 117.0 0 125.0
1. Florida State 2. Virginia 3. Boston College 4. Clemson 5. North Carolina 6. Duke 7. Miami 8. NC State 9. Virginia Tech 10. Wake Forest 11. Georgia Tech 12. Maryland TOTAL DEFENSE 1. Florida State 2. North Carolina 3. Maryland 4. Virginia	1 1 1 1 1 1 1 1 1 1 1 1 1 1 1	285 184 96 320 243 119 208 119 96 98 192 91 80 81 91 80 81 91 80 91 80 91 80 91 80 91 80 91 80 91 80 91 80 92 91 80 92 91 92 91 92 92 92 92 92 92 92 92 92 92 92 92 92	322 36 44 208 28 30 207 288 230 195 96 145 96 145 238 230	1 7 1 8 1 8 3 8 1 7 7 7 3 8 0 7 5 6 5 5 5 5 5 7 7 7 3 7 3 7 5 6 5 6	7 6 55 5 5 55 5 5 7 5 7 8 7 2 9 2 2 1 2 3 3 3 3 6 2 3 7 2 3 8 Yaa 2 00 1 2 00 1 2 44 2 2	006 645 637 628 624 120 115 107 326 293 288 136 170 229 266	7.9 6.4 6.3 6.1 7.1 6.6 5.3 5.1 4.5 4.4 4.1 4.1 2.2 2.4 3.6 4.2	8 5 2 7 5 4 3 2 2 2 1 TD 0 0 3	606.0 545.0 537.0 528.0 524.0 420.0 415.0 407.0 326.0 293.0 288.0 236.0 156.0 170.0 229.0 266.0	Boston College Virginia Florida State Duke NC State North Carolina Virginia Tech Clemson Miami Wake Forest Maryland Georgia Tech PASS DEFENSE Virginia Tech Shorida State Maryland North Carolina	1 1 1 1 1 1 1 1 1 1 1 1 1 1 1 1 1	32-51 30-43 25-35 23-34 27-48 20-28 21-38 24-35 28-45 16-28 16-28 16-24 10-16 10-16 19-38 10-23 17-34	-1 -0 -1 -4 -1 -0 -1 -1 -1 -1 -1 -1 -1 -1 -1 -2	62.7 69.8 71.4 67.6 56.2 71.4 55.3 68.6 62.2 57.1 66.7 62.5 50.0 43.5 50.0	441 361 321 288 281 230 208 207 195 145 96 145 96 117 125 128	8.6 8.4 9.2 8.9 6.0 10.0 6.1 5.9 4.6 7.0 6.0 6.0 6.0 3.1 5.4 3.8	2 441.0 1 361.0 1 321.0 3 301.0 1 288.0 3 281.0 2 230.0 1 208.0 1 207.0 1 195.0 0 145.0 1 96.0 0 117.0 0 125.0 0 128.0
1. Florida State 2. Virginia 3. Boston College 4. Clemson 5. North Carolina 6. Duke 7. Miami 8. NC State 9. Virginia Tech 10. Wake Forest 11. Georgia Tech 12. Maryland TOTAL DEFENSE 1. Florida State 2. North Carolina 3. Maryland 4. Virginia 5. Virginia Tech	1 1 1 1 1 1 1 1 1 1 1 1 1 1 1 1	285 184 96 320 243 119 208 119 96 98 192 91 80 81 92 91 80 81 92 104 28 192	322 36 44 208 28 30 207 288 230 195 96 145 96 145 238 230 96 24 25 238 296	1 7 1 8 1 8 3 8 1 7 7 7 5 6 5 5 5 5 5 6 7 7 7 7 33 8 5 5 5 5 5 6 7 7 7 7 33 7 6 7 7 6 6 7 7 6 8 8 8 8 8 7 7 6 6 7	7 6 55 5 55 5 57 5 7 5 7 5 8 7 9 2 33 3 36 2 37 7 36 2 37 7 38 Yaa 44 2 44 2 44 2 44 2 44 2 41 2	006 645 637 628 624 120 115 107 326 293 288 236 rrds 56 70 229 266 288	7.9 6.4 6.3 6.1 7.1 6.6 5.3 5.1 4.5 4.4 4.1 4.1 2.2 2.4 3.6 4.2 4.1	8 5 2 7 5 4 3 2 2 2 1 TD 0 0 3 2	606.0 545.0 537.0 528.0 524.0 420.0 415.0 407.0 326.0 293.0 288.0 236.0 156.0 170.0 229.0 266.0 288.0	1. Boston College 2. Virginia 3. Florida State 4. Duke 5. NC State 6. North Carolina 7. Virginia Tech 8. Clemson 9. Miami 10. Wake Forest 11. Maryland 12. Georgia Tech PASS DEFENSE 1. Virginia Tech 2. Florida State 3. Maryland 4. North Carolina 5. Clemson	1 1 1 1 1 1 1 1 1 1 1 1 1 1 1 1 1 1	32-51 30-43 25-35 23-34 27-48 20-28 21-38 24-35 28-45 16-28 16-28 16-24 10-16 10-16 19-38 10-23 17-34 11-27	-1 -0 -1 -4 -1 -0 -1 -1 -1 -1 -1 -1 -1 -1 -2 -1	62.7 69.8 71.4 67.6 56.2 71.4 55.3 68.6 62.2 57.1 66.7 62.5 50.0 43.5 50.0 40.7	441 361 321 301 288 281 230 208 207 195 145 96 145 96 117 125 128 194	8.6 8.4 9.2 8.9 6.0 10.0 6.1 5.9 4.6 7.0 6.0 6.0 6.0 3.1 5.4 3.8 7.2	2 441.0 1 361.0 1 321.0 3 301.0 1 288.0 3 281.0 2 230.0 1 208.0 1 207.0 1 195.0 0 145.0 1 96.0 0 117.0 0 125.0 0 128.0 1 194.0
1. Florida State 2. Virginia 3. Boston College 4. Clemson 5. North Carolina 6. Duke 7. Miami 8. NC State 9. Virginia Tech 10. Wake Forest 11. Georgia Tech 12. Maryland TOTAL DEFENSE 1. Florida State 2. North Carolina 3. Maryland 4. Virginia 5. Virginia Tech 6. Georgia Tech	1 1 1 1 1 1 1 1 1 1 1 1 1 1 1 1 1	285 184 96 320 243 119 208 119 96 98 192 91 80 81 92 91 80 42 104 28 192 96	322 36 44 208 28 30 207 288 230 195 96 145 117 128 125 238 238 238 238 238	1 7 1 8 1 8 1 7 7 7 3 8 0 7 7 7 5 6 6 7 7 7 7 7 7 7 7 7 7 7 7 7 7 7 7 7 8 8 9 7 7 7 7 7 8 8 8 8 8 8 8 8 8 8 8 8 8 8 8 8 8 8 8 8 8 8 8 7 9 7	7 (6 55 55 55 55 55 55 55 55 55 55 55 55 55	006 545 537 528 524 524 520 515 507 56 70 229 266 288 226	7.9 6.4 6.3 6.1 7.1 6.6 5.3 5.1 4.5 4.4 4.1 4.1 2.2 2.4 3.6 4.2 4.1 4.5	8 5 3 2 7 5 4 3 2 2 2 2 1 TD 0 0 0 3 2 2	606.0 545.0 537.0 528.0 524.0 420.0 415.0 407.0 326.0 293.0 288.0 236.0 156.0 170.0 229.0 266.0 288.0 326.0	1. Boston College 2. Virginia 3. Florida State 4. Duke 5. NC State 6. North Carolina 7. Virginia Tech 8. Clemson 9. Miami 10. Wake Forest 11. Maryland 12. Georgia Tech PASS DEFENSE 1. Virginia Tech 2. Florida State 3. Maryland 4. North Carolina 5. Clemson 6. Boston College	1 1 1 1 1 1 1 1 1 1 1 1 1 1 1 1 1 1	32-51 30-43 25-35 23-34 27-48 20-28 21-38 24-35 28-45 16-28 16-24 10-16 19-38 10-23 17-34 11-27 28-45	-1 -0 -1 -4 -1 -0 -1 -1 -1 -1 -1 -1 -1 -1 -1 -1 -1 -1	62.7 69.8 71.4 67.6 56.2 71.4 55.3 68.6 62.2 57.1 66.7 62.5 50.0 43.5 50.0 40.7 62.2	441 361 321 301 288 281 230 208 207 195 145 96 117 125 128 194 207	8.6 8.4 9.2 8.9 6.0 10.0 6.1 5.9 4.6 7.0 6.0 6.0 6.0 3.1 5.4 3.8 7.2 4.6	2 441.0 1 361.0 1 321.0 3 301.0 1 288.0 3 281.0 2 230.0 1 208.0 1 207.0 1 195.0 0 145.0 1 96.0 0 117.0 0 125.0 0 128.0 1 194.0 1 207.0
1. Florida State 2. Virginia 3. Boston College 4. Clemson 5. North Carolina 6. Duke 7. Miami 8. NC State 9. Virginia Tech 10. Wake Forest 11. Georgia Tech 12. Maryland TOTAL DEFENSE 1. Florida State 2. North Carolina 3. Maryland 4. Virginia 5. Virginia Tech 6. Georgia Tech 7. Virginia Tech 7. Nake Forest	1 1 1 1 1 1 1 1 1 1 1 1 1 1 1 1 1	285 184 96 320 243 119 208 119 96 98 192 91 Rush 39 42 104 28 192 96 91	322 36 44 208 28 30 207 288 230 195 96 145 117 128 125 238 238 238 238 238 238 238 238 238 238	1 7 1 8 1 8 3 8 1 7 7 7 5 6 5 5 5 6 6 7 7 7 8 8 7 7 6 7 7 6 6 7 7 6 6 7 7 6 6 7 7 7 8 8 8 7 8 6 6 7 7 7 7 7	7 (6) 55 55 55 55 55 55 55 55 55 55 55 55 55	006 345 337 328 324 120 115 107 326 93 288 236 70 229 266 288 326 363	7.9 6.4 6.3 6.1 7.1 6.6 5.3 5.1 4.5 4.4 4.1 4.1 2.2 2.4 3.6 4.2 4.1 4.5 5.0	8 5 3 2 7 5 4 3 2 2 2 2 1 0 0 0 3 2 2 2 2	606.0 545.0 537.0 528.0 524.0 420.0 415.0 407.0 326.0 293.0 288.0 236.0 156.0 170.0 229.0 266.0 288.0 326.0 326.0 3326.0	1. Boston College 2. Virginia 3. Florida State 4. Duke 5. NC State 6. North Carolina 7. Virginia Tech 8. Clemson 9. Miami 10. Wake Forest 11. Maryland 12. Georgia Tech PASS DEFENSE 1. Virginia Tech 2. Florida State 3. Maryland 4. North Carolina 5. Clemson 6. Boston College 7. Georgia Tech	1 1 1 1 1 1 1 1 1 1 1 1 1 1 1 1 1 1 1	32-51 30-43 25-35 23-34 27-48 20-28 21-38 24-35 28-45 16-28 16-24 10-16 19-38 10-23 17-34 11-27 28-45 21-38	-1 -0 -1 -1 -1 -1 -1 -1 -1 -1 -1 -1 -1 -1 -1	62.7 69.8 71.4 67.6 56.2 71.4 55.3 68.6 62.2 57.1 66.7 62.5 50.0 43.5 50.0 40.7 62.2 55.3	441 361 321 301 288 281 230 208 207 195 145 96 117 125 128 194 207 230	8.6 8.4 9.2 8.9 6.0 10.0 6.1 5.9 4.6 7.0 6.0 6.0 6.0 3.1 5.4 3.8 7.2 4.6 6.1	2 441.0 1 361.0 1 321.0 3 301.0 1 288.0 3 281.0 2 230.0 1 208.0 1 207.0 1 195.0 0 145.0 1 96.0 0 117.0 0 125.0 0 128.0 1 194.0 1 207.0 2 230.0
1. Florida State 2. Virginia 3. Boston College 4. Clemson 5. North Carolina 6. Duke 7. Miami 8. NC State 9. Virginia Tech 10. Wake Forest 11. Georgia Tech 12. Maryland TOTAL DEFENSE 1. Florida State 2. North Carolina 3. Maryland 4. Virginia 5. Virginia Tech 6. Georgia Tech 7. Virginia Tech 6. Georgia Tech 7. Wake Forest 8. Clemson	1 1 1 1 1 1 1 1 1 1 1 1 1 1 1 1 1 1	285 184 96 320 243 119 208 119 96 98 192 91 39 42 104 28 192 96 91 180	322 36 44 208 28 30 207 288 230 195 96 145 117 128 125 238 228 238 227 230 230 277 2194	1 7 1 8 1 8 1 8 3 8 1 7 7 7 5 6 5 5 5 6 6 7 7 7 3 8 6 7 7 6 6 7 7 6 6 7 7 7 7 7 7 7 8 8 8 7 7 6 6 7 7 7 7 7	7 6 5 5 55 5 57 5 7 5 8 7 9 2 00 2 33 3 6 2 7 2 8 Yaa 9 2 10 1 2 3 33 3 33 3 34 3	006 345 337 328 324 420 115 107 326 293 288 236 293 288 236 70 229 266 288 326 328 326 328 326 326 327 326 328 328 328 328 328 328 328 328	7.9 6.4 6.3 6.1 7.1 6.6 5.3 5.1 4.5 4.4 4.1 4.1 2.2 2.4 3.6 4.2 4.1 4.5 5.0 5.8	8 5 2 7 5 4 3 2 2 2 1 TD 0 0 3 2 2 2 1	606.0 545.0 537.0 528.0 524.0 420.0 415.0 407.0 326.0 293.0 288.0 236.0 156.0 170.0 229.0 266.0 288.0 326.0 326.0 3326.0 3374.0	1. Boston College 2. Virginia 3. Florida State 4. Duke 5. NC State 6. North Carolina 7. Virginia Tech 8. Clemson 9. Miami 10. Wake Forest 11. Maryland 12. Georgia Tech PASS DEFENSE 1. Virginia Tech 2. Florida State 3. Maryland 4. North Carolina 5. Clemson 6. Boston College 7. Georgia Tech 8. Virginia	1 1 1 1 1 1 1 1 1 1 1 1 1 1 1 1 1 1 1	32-51 30-43 25-35 23-34 27-48 20-28 21-38 24-35 28-45 16-28 16-28 16-24 10-16 19-38 10-23 17-34 11-27 28-45 21-38 24-43	-1 -0 -1 -4 -1 -0 -1 -1 -1 -1 -1 -1 -1 -1 -1 -1 -1 -1 -1	62.7 69.8 71.4 67.6 56.2 71.4 55.3 68.6 62.2 57.1 66.7 62.5 50.0 43.5 50.0 40.7 62.2 55.3 55.8	441 361 321 301 288 281 230 208 207 195 145 96 117 125 128 194 207 230 238	8.6 8.4 9.2 8.9 6.0 10.0 6.1 5.9 4.6 7.0 6.0 6.0 6.0 3.1 5.4 3.8 7.2 4.6 6.1 5.5	2 441.0 1 361.0 1 321.0 3 301.0 1 288.0 3 281.0 2 230.0 1 208.0 1 207.0 1 195.0 0 145.0 1 96.0 0 117.0 0 125.0 0 128.0 1 194.0 1 207.0 2 230.0 2 230.0
1. Florida State 2. Virginia 3. Boston College 4. Clemson 5. North Carolina 6. Duke 7. Miami 8. NC State 9. Virginia Tech 10. Wake Forest 11. Georgia Tech 12. Maryland TOTAL DEFENSE 1. Florida State 2. North Carolina 3. Maryland 4. Virginia 5. Virginia Tech 6. Georgia Tech 7. Wake Forest 8. Clemson 9. Boston College	1 1 1 1 1 1 1 1 1 1 1 1 1 1 1 1 1 1 1	285 184 96 320 243 119 208 119 96 98 192 91 39 42 104 28 192 96 91 180 208	322 36 44 208 28 30 207 288 230 195 96 145 117 128 125 238 203 272 230 230 277 2194 207	1 7 1 8 1 8 1 8 3 8 1 7 7 7 5 6 5 5 5 6 6 7 7 7 8 8 8 7 7 6 6 7 7 7 7 7 10 7 10 7 11 10 11 10 11 10 12 10 13 10 14 10 14 10	7 6 55 5 55 5 7 5 8 7 9 2 00 2 33 3 6 2 7 2 7 2 8 Yaa 9 2 10 1 2 33 33 3 33 3 34 2 9 2	006 345 337 328 324 420 115 107 326 293 288 236 293 288 236 270 229 266 288 326 326 326 326 327 326 328 326 327 328 328 328 328 328 328 328 328	7.9 6.4 6.3 6.1 7.1 6.6 5.3 5.1 4.5 4.4 4.1 4.1 2.2 2.4 3.6 4.2 4.1 4.5 5.0 5.8 5.3	8 5 3 2 7 5 4 3 2 2 2 1 1 TD 0 0 3 2 2 2 1 4	606.0 545.0 537.0 528.0 524.0 420.0 415.0 407.0 326.0 293.0 288.0 236.0 156.0 170.0 229.0 266.0 288.0 326.0 326.0 3374.0 415.0	1. Boston College 2. Virginia 3. Florida State 4. Duke 5. NC State 6. North Carolina 7. Virginia Tech 8. Clemson 9. Miami 10. Wake Forest 11. Maryland 12. Georgia Tech PASS DEFENSE 1. Virginia Tech 2. Florida State 3. Maryland 4. North Carolina 5. Clemson 6. Boston College 7. Georgia Tech 8. Virginia 9. Wake Forest	1 1 1 1 1 1 1 1 1 1 1 1 1 1 1 1 1 1 1	32-51 30-43 25-35 23-34 27-48 20-28 21-38 24-35 28-45 16-28 16-28 16-24 10-16 19-38 10-23 17-34 11-27 28-45 21-38 24-43 21-40	-1 -0 -1 -4 -1 -0 -1 -1 -1 -1 -1 -1 -1 -1 -1 -1 -1 -1 -1	62.7 69.8 71.4 67.6 56.2 71.4 55.3 68.6 62.2 57.1 62.5 50.0 43.5 50.0 40.7 62.2 55.3 55.8 55.8 52.5	441 361 321 301 288 281 230 208 207 195 145 96 117 125 128 194 207 230 238 272	8.6 8.4 9.2 8.9 6.0 10.0 6.1 5.9 4.6 7.0 6.0 6.0 3.1 5.4 3.8 7.2 4.6 6.1 5.5 6.8	2 441.0 1 361.0 1 321.0 3 301.0 1 288.0 3 281.0 2 230.0 1 208.0 1 207.0 1 195.0 0 145.0 1 96.0 0 117.0 0 125.0 0 128.0 1 194.0 1 207.0 2 230.0 2 230.0 2 230.0
1. Florida State 2. Virginia 3. Boston College 4. Clemson 5. North Carolina 6. Duke 7. Miami 8. NC State 9. Virginia Tech 10. Wake Forest 11. Georgia Tech 12. Maryland TOTAL DEFENSE 1. Florida State 2. North Carolina 3. Maryland 4. Virginia 5. Virginia Tech 6. Georgia Tech 7. Wake Forest 8. Clemson 9. Boston College 10. Duke	1 1 1 1 1 1 1 1 1 1 1 1 1 1 1 1 1 1 1	285 184 96 320 243 119 208 119 96 98 192 91 39 42 104 28 192 96 91 180 208 165	322 36 44 208 28 30 207 288 230 195 96 145 117 128 125 238 207 230 277 219 4 230 277 2348	1 7 1 8 1 8 3 8 1 7 7 7 5 6 5 5 5 6 6 7 7 7 8 8 8 7 7 6 6 7 7 7 3 8 6 7 7 7 7 7 7 7 8 8 8 7 7 7 7 7 7 7 7 7 7 7 7 7 7 7 8 7 8 7 7 7 7 7 7 7 7 7	7 6 55 5 55 5 7 5 8 7 9 2 00 2 33 3 36 2 77 2 8 Yaa 9 2 100 1 23 3 33 3 33 3 44 2 2 4 9 2 1 5 1 5 1 5 1 5 1 5 1 5 1 5 1 5 1 5	006 345 337 328 324 420 115 407 326 293 288 236 293 288 236 270 229 266 288 326 326 326 326 327 326 328 326 327 328 328 328 328 328 328 328 328	7.9 6.4 6.3 6.1 7.1 6.6 5.3 5.1 4.5 4.4 4.1 4.1 2.2 2.4 3.6 4.2 4.1 4.5 5.0 5.8 5.3 5.6	8 5 3 2 7 5 4 3 2 2 2 1 2 2 1 0 0 3 2 2 2 1 4 4 4	606.0 545.0 537.0 528.0 524.0 420.0 415.0 407.0 326.0 293.0 288.0 236.0 236.0 170.0 229.0 266.0 288.0 326.0 326.0 326.0 3374.0 415.0 513.0	1. Boston College 2. Virginia 3. Florida State 4. Duke 5. NC State 6. North Carolina 7. Virginia Tech 8. Clemson 9. Miami 10. Wake Forest 11. Maryland 12. Georgia Tech PASS DEFENSE 1. Virginia Tech 2. Florida State 3. Maryland 4. North Carolina 5. Clemson 6. Boston College 7. Georgia Tech 8. Virginia 9. Wake Forest 10. NC State	1 1 1 1 1 1 1 1 1 1 1 1 1 1 1 1 1 1 1	32-51 30-43 25-35 23-34 27-48 20-28 21-38 24-35 28-45 16-28 16-28 16-24 10-16 19-38 10-23 17-34 11-27 28-45 21-38 24-43 21-40 27-41	-1 -0 -1 -4 -1 -0 -1 -1 -1 -1 -1 -1 -1 -1 -1 -1 -1 -1 -1	62.7 69.8 71.4 67.6 56.2 71.4 55.3 68.6 62.2 57.1 66.7 62.5 50.0 43.5 50.0 43.5 50.0 40.7 62.2 55.3 55.8 55.8 55.8 55.5 65.9	441 361 321 301 288 281 230 208 207 195 145 96 117 125 128 194 207 230 238 272 333	8.6 8.4 9.2 8.9 6.0 10.0 6.1 5.9 4.6 7.0 6.0 3.1 5.4 3.8 7.2 4.6 6.1 5.5 6.8 8.1	2 441.0 1 361.0 1 321.0 3 301.0 1 288.0 3 281.0 2 230.0 1 208.0 1 207.0 1 195.0 0 145.0 1 96.0 0 117.0 0 125.0 0 128.0 1 194.0 1 207.0 2 230.0 2 233.0
1. Florida State 2. Virginia 3. Boston College 4. Clemson 5. North Carolina 6. Duke 7. Miami 8. NC State 9. Virginia Tech 10. Wake Forest 11. Georgia Tech 12. Maryland TOTAL DEFENSE 1. Florida State 2. North Carolina 3. Maryland 4. Virginia 5. Virginia Tech 6. Georgia Tech 7. Wake Forest 8. Clemson 9. Boston College	1 1 1 1 1 1 1 1 1 1 1 1 1 1 1 1 1 1 1	285 184 96 320 243 119 208 119 96 98 192 91 39 42 104 28 192 96 91 180 208	322 36 44 208 28 30 207 288 230 195 96 145 117 128 125 238 203 272 230 230 277 2194 207	1 7 1 8 1 8 3 8 1 7 7 7 3 8 3 8 1 6 7 7 5 6 5 5 5 6 6 7 7 7 3 8 6 7 7 6 6 7 7 7 7 7 8 8 8 8 8 7 7 7 7 7 7 7 7 7 7 7 7 7 7 7 8 7 7 7 7 7 7 7 7 7	7 (55 55 55 55 55 55 55 55 55 55 55 55 55	006 345 337 328 324 420 115 107 326 293 288 236 293 288 236 270 229 266 288 326 326 326 326 327 326 328 326 327 328 328 328 328 328 328 328 328	7.9 6.4 6.3 6.1 7.1 6.6 5.3 5.1 4.5 4.4 4.1 4.1 2.2 2.4 3.6 4.2 4.1 4.5 5.0 5.8 5.3	8 5 3 2 7 5 4 3 2 2 2 1 2 2 1 0 0 0 3 2 2 2 1 4 4 4 4	606.0 545.0 537.0 528.0 524.0 420.0 415.0 407.0 326.0 293.0 288.0 236.0 156.0 170.0 229.0 266.0 288.0 326.0 326.0 3374.0 415.0	1. Boston College 2. Virginia 3. Florida State 4. Duke 5. NC State 6. North Carolina 7. Virginia Tech 8. Clemson 9. Miami 10. Wake Forest 11. Maryland 12. Georgia Tech PASS DEFENSE 1. Virginia Tech 2. Florida State 3. Maryland 4. North Carolina 5. Clemson 6. Boston College 7. Georgia Tech 8. Virginia 9. Wake Forest	1 1 1 1 1 1 1 1 1 1 1 1 1 1 1 1 1 1 1	32-51 30-43 25-35 23-34 27-48 20-28 21-38 24-35 28-45 16-28 16-28 16-24 10-16 19-38 10-23 17-34 11-27 28-45 21-38 24-43 21-40	-1 -0 -1 -4 -1 -1 -1 -1 -1 -1 -1 -1 -1 -1 -1 -1 -1	62.7 69.8 71.4 67.6 56.2 71.4 55.3 68.6 62.2 57.1 66.7 62.5 50.0 43.5 50.0 43.5 50.0 40.7 62.2 55.3 55.8 55.8 52.5	441 361 321 301 288 281 230 208 207 195 145 96 117 125 128 194 207 230 238 272	8.6 8.4 9.2 8.9 6.0 10.0 6.1 5.9 4.6 7.0 6.0 6.0 3.1 5.4 3.8 7.2 4.6 6.1 5.5 6.8	2 441.0 1 361.0 1 321.0 3 301.0 1 288.0 3 281.0 2 230.0 1 208.0 1 207.0 1 195.0 0 145.0 1 96.0 0 117.0 0 125.0 0 128.0 1 194.0 1 207.0 2 230.0 2 230.0 2 230.0

PASS EFFICIENCY	G	Comp-Att-In	t Pct.	Yds	Avg/G	TD Effic.	INTERCEPTIONS	G	N	o. Ya	irds	TD	Long	1	Avg.
1. North Carolina	1	20-28-1	71.4	281	281.0	3 183.9	1. North Carolina	1		2	0	0	C	,	0.0
2. Duke	1	23-34-1	67.6	301	301.0	3 165.2	2. Maryland	1		1	4	0	4		4.0
3. Florida State	1	25-35-1	71.4	321	321.0	1 152.2	3. Florida State	1		1	0	0	C		0.0
4. Virginia	1	30-43-0	69.8	361	361.0	1 148.0	Clemson	1		1	0	Õ	Č		0.0
5. Boston College	1	32-51-1	62.7	441	441.0	2 144.4	5. Wake Forest	1		1	39	1	39		39.0
6. Virginia Tech	1	21-38-0	55.3			2 123.5	6. Virginia Tech	1		1	0	0	C		0.0
7. Clemson	1	24-35-1	68.6	208	208.0	1 122.2	7. Boston College	1		1	11	Õ	11		11.0
8. Georgia Tech	1	10-16-1	62.5	96	96.0	1 121.0	8. Miami	1		1	41	1	41		41.0
9. Wake Forest	1	16-28-1	57.1		195.0	1 120.3	9. Georgia Tech	1		0	0	0	C		0.0
10. Miami	1	28-45-1	62.2	207	207.0	1 103.8	Virginia	1		0	0	0	C		0.0
11. NC State	1	27-48-4	56.2	288	288.0	1 96.9	Duke	1		0	0	Ő	C		0.0
12. Maryland	1	16-24-3	66.7	145		0 92.4	NC State	1		0	Õ	Õ	C		0.0
		10 2 1 0	00.7	110	110.0	0 /2.1				0	U	Ū	C		0.0
PASS DEFENSE EFFIC.		Comp-Att-In		Yds	Avg/G	TD Effic.	PUNTING	G	No.	Yards	Avg/P		Avg/R	TB	Net/P
1. North Carolina	1	17-34-2	50.0	128	128.0	0 69.9	1. Maryland	1	4	212	53.0	12	3.0	1	45.0
2. Florida State	1	19-38-1	50.0		117.0	0 70.6	2. NC State	1	4	166	41.5	5	1.2	0	40.2
3. Maryland	1	10-23-1	43.5	125	125.0	0 80.4	3. North Carolina	1	2	76	38.0	0	0.0	0	38.0
4. Boston College	1	28-45-1	62.2	207	207.0	1 103.8	4. Wake Forest	1	8	288	36.0	-11	-1.4	0	37.4
5. Clemson	1	11-27-1	40.7		194.0	1 105.9	5. Georgia Tech	1	7	280	40.0	0	0.0	1	37.1
6. Virginia	1	24-43-0	55.8		238.0	2 117.7	6. Clemson	1	3	115	38.3	5	1.7	0	36.7
7. Virginia Tech	1	10-16-1	62.5	96	96.0	1 121.0	7. Miami	1	5	203	40.6	1	0.2	1	36.4
8. Wake Forest	1	21-40-1	52.5	272		2 121.1	8. Duke	1	5	226	45.2	6	1.2	2	36.0
9. Georgia Tech	1	21-38-0	55.3	230		2 123.5	9. Virginia	1	3	124	41.3	17	5.7	0	35.7
10. Duke	1	27-46-0	58.7	348	348.0	2 136.6	10. Boston College	1	3	116	38.7	9	3.0	0	35.7
11. Miami	1	32-51-1	62.7	441	441.0	2 144.4	11. Florida State	1	3	103	34.3	2	0.7	0	33.7
12. NC State	1	27-41-0	65.9	333	333.0	2 150.2	12. Virginia Tech	1	6	217	36.2	1	0.2	1	32.7
KICKOFF RETURNS	G	No.	Yards	TD	Long	Avg.	KICKOFF COVERAGE	G	No.	Yards			Ret.	TB	NetAvg
1. Virginia	G 1	4	132	TD 0	59	33.0	KICKOFF COVERAGE 1. Maryland	1	No. 2	127	63.5		33	0	47.0
 Virginia Virginia Tech 		4 2	132 54		59 34	33.0 27.0	 Maryland Wake Forest 			127 257	63.5 64.2		33 23		47.0 46.0
 Virginia Virginia Tech Florida State 	1	4 2 2	132 54 52	0 0 0	59 34 30	33.0 27.0 26.0	1. Maryland	1 1 1	2 4 7	127 257 491	63.5 64.2 70.1		33 23 21	0 2 6	47.0 46.0 45.7
 Virginia Virginia Tech Florida State NC State 	1	4 2 2 4	132 54 52 94	0 0 0 0	59 34 30 43	33.0 27.0 26.0 23.5	 Maryland Wake Forest Clemson Florida State 	1 1	2 4 7 12	127 257 491 762	63.5 64.2 70.1 63.5		33 23 21 112	0 2 6 5	47.0 46.0 45.7 43.8
 Virginia Virginia Tech Florida State NC State Wake Forest 	1 1 1	4 2 2 4 1	132 54 52 94 22	0 0 0 0 0	59 34 30 43 22	33.0 27.0 26.0 23.5 22.0	 Maryland Wake Forest Clemson 	1 1 1 1 1	2 4 7 12 9	127 257 491 762 519	63.5 64.2 70.1 63.5 57.7		33 23 21 112 85	0 2 6 5 2	47.0 46.0 45.7 43.8 42.7
 Virginia Virginia Tech Florida State NC State 	1 1 1	4 2 4 1 2	132 54 52 94 22 39	0 0 0 0 0 0	59 34 30 43 22 21	33.0 27.0 26.0 23.5 22.0 19.5	 Maryland Wake Forest Clemson Florida State 	1 1 1 1 1 1	2 4 7 12 9 8	127 257 491 762 519 514	63.5 64.2 70.1 63.5 57.7 64.2		33 23 21 112 85 52	0 2 6 5 2 5	47.0 46.0 45.7 43.8 42.7 42.1
 Virginia Virginia Tech Florida State NC State Wake Forest 	1 1 1	4 2 4 1 2 6	132 54 52 94 22 39 110	0 0 0 0 0	59 34 30 43 22 21 37	33.0 27.0 26.0 23.5 22.0 19.5 18.3	 Maryland Wake Forest Clemson Florida State Miami Virginia Duke 	1 1 1 1 1	2 4 7 12 9 8 7	127 257 491 762 519 514 451	63.5 64.2 70.1 63.5 57.7 64.2 64.4		33 23 21 112 85 52 82	0 2 6 5 2	47.0 46.0 45.7 43.8 42.7 42.1 42.0
 Virginia Virginia Tech Florida State NC State Wake Forest Georgia Tech 	1 1 1	4 2 4 1 2 6 3	132 54 52 94 22 39 110 50	0 0 0 0 0 0 0 0	59 34 30 43 22 21 37 25	33.0 27.0 26.0 23.5 22.0 19.5 18.3 16.7	 Maryland Wake Forest Clemson Florida State Miami Virginia Duke North Carolina 	1 1 1 1 1 1 1 1	2 4 7 12 9 8 7 11	127 257 491 762 519 514 451 637	63.5 64.2 70.1 63.5 57.7 64.2 64.4 57.9		33 23 21 112 85 52 82 157	0 2 6 5 2 5 3 1	47.0 46.0 45.7 43.8 42.7 42.1 42.0 41.4
 Virginia Virginia Tech Florida State NC State Wake Forest Georgia Tech Miami Duke Clemson 	1 1 1	4 2 4 1 2 6 3 2	132 54 52 94 22 39 110 50 30	0 0 0 0 0 0 0 0 0	59 34 30 43 22 21 37 25 15	33.0 27.0 23.5 22.0 19.5 18.3 16.7 15.0	 Maryland Wake Forest Clemson Florida State Miami Virginia Duke North Carolina NC State 	1 1 1 1 1 1 1 1	2 4 7 12 9 8 7 11 5	127 257 491 762 519 514 451 637 312	63.5 64.2 70.1 63.5 57.7 64.2 64.4 57.9 62.4		33 23 21 112 85 52 82 157 45	0 2 6 5 2 5 3 1 3	47.0 46.0 45.7 43.8 42.7 42.1 42.0 41.4 38.4
 Virginia Virginia Tech Florida State NC State Wake Forest Georgia Tech Miami Duke Clemson Boston College 	1 1 1	4 2 4 1 2 6 3 2 7	132 54 52 94 22 39 110 50 30 85	0 0 0 0 0 0 0 0 0 0	59 34 30 43 22 21 37 25 15 22	33.0 27.0 23.5 22.0 19.5 18.3 16.7 15.0 12.1	 Maryland Wake Forest Clemson Florida State Miami Virginia Duke North Carolina NC State Georgia Tech 	1 1 1 1 1 1 1 1 1	2 4 7 12 9 8 7 11 5 4	127 257 491 762 519 514 451 637 312 257	63.5 64.2 70.1 63.5 57.7 64.2 64.4 57.9 62.4 64.2		33 23 21 112 85 52 82 157 45 54	0 2 6 5 2 5 3 1 3 2	47.0 46.0 45.7 43.8 42.7 42.1 42.0 41.4 38.4 38.2
 Virginia Virginia Tech Florida State NC State Wake Forest Georgia Tech Miami Duke Clemson Boston College North Carolina 	1 1 1 1 1 1 1 1 1 1	4 2 4 1 2 6 3 2 7 1	132 54 52 94 22 39 110 50 30 85 9	0 0 0 0 0 0 0 0 0 0 0	59 34 30 43 22 21 37 25 15 22 9	33.0 27.0 26.0 23.5 22.0 19.5 18.3 16.7 15.0 12.1 9.0	 Maryland Wake Forest Clemson Florida State Miami Virginia Duke North Carolina NC State Georgia Tech Virginia Tech 	1 1 1 1 1 1 1 1 1 1	2 4 7 12 9 8 7 11 5 4 3	127 257 491 762 519 514 451 637 312 257 178	63.5 64.2 70.1 63.5 57.7 64.2 64.4 57.9 62.4 64.2 59.3		33 23 21 112 85 52 82 157 45 54 39	0 2 6 5 2 5 3 1 3 2 1	47.0 46.0 45.7 43.8 42.7 42.1 42.0 41.4 38.4 38.2 38.0
 Virginia Virginia Tech Florida State NC State Wake Forest Georgia Tech Miami Duke Clemson Boston College 	1 1 1 1 1 1 1 1 1 1	4 2 4 1 2 6 3 2 7	132 54 52 94 22 39 110 50 30 85	0 0 0 0 0 0 0 0 0 0	59 34 30 43 22 21 37 25 15 22	33.0 27.0 23.5 22.0 19.5 18.3 16.7 15.0 12.1	 Maryland Wake Forest Clemson Florida State Miami Virginia Duke North Carolina NC State Georgia Tech 	1 1 1 1 1 1 1 1 1	2 4 7 12 9 8 7 11 5 4	127 257 491 762 519 514 451 637 312 257	63.5 64.2 70.1 63.5 57.7 64.2 64.4 57.9 62.4 64.2 59.3		33 23 21 112 85 52 82 157 45 54	0 2 6 5 2 5 3 1 3 2	47.0 46.0 45.7 43.8 42.7 42.1 42.0 41.4 38.4 38.2
 Virginia Virginia Tech Florida State NC State Wake Forest Georgia Tech Miami Duke Clemson Boston College North Carolina Maryland 	1 1 1 1 1 1 1 1 1 1	4 2 4 1 2 6 3 2 7 1	132 54 52 94 22 39 110 50 30 85 9	0 0 0 0 0 0 0 0 0 0 0	59 34 30 43 22 21 37 25 15 22 9 0	33.0 27.0 26.0 23.5 22.0 19.5 18.3 16.7 15.0 12.1 9.0 0.0	 Maryland Wake Forest Clemson Florida State Miami Virginia Duke North Carolina NC State Georgia Tech Virginia Tech 	1 1 1 1 1 1 1 1 1 1	2 4 7 12 9 8 7 11 5 4 3 7	127 257 491 762 519 514 451 637 312 257 178	63.5 64.2 70.1 63.5 57.7 64.2 64.4 57.9 62.4 64.2 59.3		33 23 21 112 85 52 82 157 45 54 39 110	0 2 5 2 5 3 1 3 2 1 1	47.0 46.0 45.7 43.8 42.7 42.1 42.0 41.4 38.4 38.2 38.0
 Virginia Virginia Tech Florida State NC State Wake Forest Georgia Tech Miami Duke Clemson Boston College North Carolina Maryland PUNT RETURN AVG	1 1 1 1 1 1 1 1 1 1	4 2 4 1 2 6 3 2 7 1 0	132 54 52 94 22 39 110 50 30 85 9 0 Yards	0 0 0 0 0 0 0 0 0 0 0	59 34 30 43 22 21 37 25 15 22 9 0 Long	33.0 27.0 26.0 23.5 22.0 19.5 18.3 16.7 15.0 12.1 9.0 0.0 <i>Avg.</i>	 Maryland Wake Forest Clemson Florida State Miami Virginia Duke North Carolina NC State Georgia Tech Virginia Tech Boston College FIELD GOALS 	1 1 1 1 1 1 1 1 1	2 4 7 12 9 8 7 11 5 4 3 7	127 257 491 762 519 514 451 637 312 257 178 388 Made	63.5 64.2 70.1 63.5 57.7 64.2 64.4 57.9 62.4 64.2 59.3 55.4		33 23 21 112 85 52 82 157 45 54 39 110	0 2 6 5 2 5 3 1 3 2 1 1 2 1 2 1	47.0 46.0 45.7 43.8 42.7 42.1 42.0 41.4 38.4 38.2 38.0
1. Virginia 2. Virginia Tech 3. Florida State 4. NC State 5. Wake Forest 6. Georgia Tech 7. Miami 8. Duke 9. Clemson 10. Boston College 11. North Carolina 12. Maryland PUNT RETURN AVG 1. North Carolina	1 1 1 1 1 1 1 1 1 5 6	4 2 4 1 2 6 3 2 7 1 0 No.	132 54 52 94 22 39 110 50 30 85 9 0 Yards 260	0 0 0 0 0 0 0 0 0 0 0 0 0 0 0 1	59 34 30 43 22 21 37 25 15 22 9 0 Long	33.0 27.0 26.0 23.5 22.0 19.5 18.3 16.7 15.0 12.1 9.0 0.0 Avg. 28.9	 Maryland Wake Forest Clemson Florida State Miami Virginia Duke North Carolina NC State Georgia Tech Virginia Tech Boston College ELLD GOALS Boston College 	1 1 1 1 1 1 1 1 1 1 0 6	2 4 7 12 9 8 7 11 5 4 3 7	127 257 491 762 519 514 451 637 312 257 178 388 <u>Made</u> 3	63.5 64.2 70.1 63.5 57.7 64.2 64.4 57.9 62.4 64.2 59.3 55.4 Att 3		33 23 21 112 85 52 82 157 45 54 39 110	0 2 6 5 2 5 3 1 3 2 1 1 2 1 1 900	47.0 46.0 45.7 43.8 42.7 42.1 42.0 41.4 38.4 38.2 38.0
1. Virginia 2. Virginia Tech 3. Florida State 4. NC State 5. Wake Forest 6. Georgia Tech 7. Miami 8. Duke 9. Clemson 10. Boston College 11. North Carolina 12. Maryland PUNT RETURN AVG 1. North Carolina 2. Maryland	1 1 1 1 1 1 1 1 1 5 6	4 2 4 1 2 6 3 2 7 1 0 No.	132 54 52 94 22 39 110 50 30 85 9 0 Yards	0 0 0 0 0 0 0 0 0 0 0 0 0 0 0 0 0	59 34 30 43 22 21 37 25 15 22 9 0 Long 70 23	33.0 27.0 26.0 23.5 22.0 19.5 18.3 16.7 15.0 12.1 9.0 0.0 Avg. 28.9 16.7	 Maryland Wake Forest Clemson Florida State Miami Virginia Duke North Carolina NC State Georgia Tech Virginia Tech Boston College FIELD GOALS Boston College Virginia 	1 1 1 1 1 1 1 1 1 1 0 6	2 4 7 12 9 8 7 11 5 4 3 7	127 257 491 762 519 514 451 637 312 257 178 388 <u>Made</u> 3 2	63.5 64.2 70.1 63.5 57.7 64.2 64.4 57.9 62.4 64.2 59.3 55.4 Att 3 2		33 23 21 112 85 52 82 157 45 54 39 110	0 2 6 5 2 5 3 1 3 2 1 1 2 1 1 000 000	47.0 46.0 45.7 43.8 42.7 42.1 42.0 41.4 38.4 38.2 38.0
1. Virginia 2. Virginia Tech 3. Florida State 4. NC State 5. Wake Forest 6. Georgia Tech 7. Miami 8. Duke 9. Clemson 10. Boston College 11. North Carolina 12. Maryland PUNT RETURN AVG 1. North Carolina 2. Maryland 3. Florida State	1 1 1 1 1 1 1 1 1 5 6	4 2 4 1 2 6 3 2 7 1 0 No. 9 3 5	132 54 52 94 22 39 110 50 30 85 9 0 Yards 260 50	0 0 0 0 0 0 0 0 0 0 0 0 0 0 0 0 0 0 0	59 34 30 43 22 21 37 25 15 22 9 0 Long	33.0 27.0 26.0 23.5 22.0 19.5 18.3 16.7 15.0 12.1 9.0 0.0 Avg. 28.9 16.7 13.4	 Maryland Wake Forest Clemson Florida State Miami Virginia Duke North Carolina NC State Georgia Tech Virginia Tech Boston College ELLD GOALS Boston College 	1 1 1 1 1 1 1 1 1 1 1 1 1 1 1 1	2 4 7 12 9 8 7 11 5 4 3 7	127 257 491 762 519 514 451 637 312 257 178 388 <u>Made</u> 3 2 2	63.5 64.2 70.1 63.5 57.7 64.2 64.4 57.9 62.4 64.2 59.3 55.4 Att 3 2 2 2		33 23 21 112 85 52 82 157 45 54 39 110	0 2 6 5 2 5 3 1 3 2 1 1 3 2 1 1 000 000 000	47.0 46.0 45.7 43.8 42.7 42.1 42.0 41.4 38.4 38.2 38.0
1. Virginia 2. Virginia Tech 3. Florida State 4. NC State 5. Wake Forest 6. Georgia Tech 7. Miami 8. Duke 9. Clemson 10. Boston College 11. North Carolina 12. Maryland PUNT RETURN AVG 1. North Carolina 2. Maryland 3. Florida State	1 1 1 1 1 1 1 1 1 1 5	4 2 4 1 2 6 3 2 7 1 0 No.	132 54 52 94 22 39 110 50 30 85 9 0 Yards 260 50 67	0 0 0 0 0 0 0 0 0 0 0 0 0 0 0 0 0 0 0	59 34 30 43 22 21 37 25 15 22 9 0 Long 70 23 47	33.0 27.0 26.0 23.5 22.0 19.5 18.3 16.7 15.0 12.1 9.0 0.0 Avg. 28.9 16.7	 Maryland Wake Forest Clemson Florida State Miami Virginia Duke North Carolina NC State Georgia Tech Virginia Tech Boston College FIELD GOALS Boston College Virginia Florida State 	1 1 1 1 1 1 1 1 1 1 1 1 1 1 1	2 4 7 12 9 8 7 11 5 4 3 7	127 257 491 762 519 514 451 637 312 257 178 388 <u>Made</u> 3 2	63.5 64.2 70.1 63.5 57.7 64.2 64.4 57.9 62.4 64.2 59.3 55.4 3 55.4 Att 3 2 2 2 2 2 2		33 23 21 112 85 52 82 157 45 54 39 110	0 2 6 5 2 5 3 1 3 2 1 1 2 1 1 000 000	47.0 46.0 45.7 43.8 42.7 42.1 42.0 41.4 38.4 38.2 38.0
1. Virginia 2. Virginia Tech 3. Florida State 4. NC State 5. Wake Forest 6. Georgia Tech 7. Miami 8. Duke 9. Clemson 10. Boston College 11. North Carolina 12. Maryland PUNT RETURN AVG 1. North Carolina 2. Maryland 3. Florida State 4. Duke 5. Wake Forest	1 1 1 1 1 1 1 1 1 1 5	4 2 4 1 2 6 3 2 7 1 0 No. 9 3 5 2	132 54 52 94 22 39 110 50 30 85 9 0 Yards 260 50 67 21	0 0 0 0 0 0 0 0 0 0 0 0 0 0 0 0 0 0 0	59 34 30 43 22 21 37 25 15 22 9 0 Long 70 23 47 17	33.0 27.0 26.0 23.5 22.0 19.5 18.3 16.7 15.0 12.1 9.0 0.0 Avg. 28.9 16.7 13.4 10.5	 Maryland Wake Forest Clemson Florida State Miami Virginia Duke North Carolina NC State Georgia Tech Virginia Tech Boston College FIELD GOALS Boston College Virginia Florida State Miami North Carolina 	1 1 1 1 1 1 1 1 1 1 1 1 1 1 1	2 4 7 12 9 8 7 11 5 4 3 7	127 257 491 762 519 514 451 637 312 257 178 388 <u>Made</u> 2 2 2 2	63.5 64.2 70.1 63.5 57.7 64.2 64.4 57.9 62.4 64.2 59.3 55.4 Att 3 2 2 2		33 23 21 112 85 52 82 157 45 54 39 110	0 2 6 5 2 5 3 1 3 2 1 1 3 2 1 1 1 000 000 000	47.0 46.0 45.7 43.8 42.7 42.1 42.0 41.4 38.4 38.2 38.0
1. Virginia 2. Virginia Tech 3. Florida State 4. NC State 5. Wake Forest 6. Georgia Tech 7. Miami 8. Duke 9. Clemson 10. Boston College 11. North Carolina 12. Maryland PUNT RETURN AVG 1. North Carolina 2. Maryland 3. Florida State 4. Duke 5. Wake Forest	1 1 1 1 1 1 1 1 1 1 5	4 2 4 1 2 6 3 2 7 1 0 No. 9 3 5 2 3	132 54 52 94 22 39 110 50 30 85 9 0 Yards 260 50 67 21 28	0 0 0 0 0 0 0 0 0 0 0 0 0 0 0 0 0 0 0	59 34 30 43 22 21 37 25 15 22 9 0 Long 70 23 47 17 12	33.0 27.0 26.0 23.5 22.0 19.5 18.3 16.7 15.0 12.1 9.0 0.0 28.9 16.7 13.4 10.5 9.3	 Maryland Wake Forest Clemson Florida State Miami Virginia Duke North Carolina NC State Georgia Tech Virginia Tech Boston College FIELD GOALS Boston College Virginia Florida State Miami 	1 1 1 1 1 1 1 1 1 1 1 1 1 1 1 1	2 4 7 12 9 8 7 11 5 4 3 7	127 257 491 762 519 514 451 637 312 257 178 388 <u>Made</u> 2 2 2 2 2 2	63.5 64.2 70.1 63.5 57.7 64.2 64.4 57.9 62.4 64.2 59.3 55.4 3 55.4 4tt 3 2 2 2 2 2 2 2 2 2 2 2 2		33 23 21 112 85 52 82 157 45 54 39 110 1.0 1.0 1.0 1.0 1.0 1.0 1.0	0 2 6 5 2 5 3 1 3 2 1 1 3 2 1 1 1 000 000 000 000	47.0 46.0 45.7 43.8 42.7 42.1 42.0 41.4 38.4 38.2 38.0
1. Virginia 2. Virginia Tech 3. Florida State 4. NC State 5. Wake Forest 6. Georgia Tech 7. Miami 8. Duke 9. Clemson 10. Boston College 11. North Carolina 12. Maryland PUNT RETURN AVG 1. North Carolina 2. Maryland 3. Florida State 4. Duke 5. Wake Forest 6. Virginia 7. Miami	1 1 1 1 1 1 1 1 1 1 5	4 2 4 1 2 6 3 2 7 1 0 No. 9 3 5 2 3 2 3 2	132 54 52 94 22 39 110 50 30 85 9 0 Yards 260 50 67 21 28 9	0 0 0 0 0 0 0 0 0 0 0 0 0 0 0 0 0 0 0	59 34 30 43 22 21 37 25 15 22 9 0 Long 70 23 47 17 12 7	33.0 27.0 26.0 23.5 22.0 19.5 18.3 16.7 15.0 12.1 9.0 0.0 28.9 16.7 13.4 10.5 9.3 4.5	 Maryland Wake Forest Clemson Florida State Miami Virginia Duke North Carolina NC State Georgia Tech Virginia Tech Boston College FIELD GOALS Boston College Virginia Florida State Miami North Carolina Georgia Tech 	1 1 1 1 1 1 1 1 1 1 1 1 1 1 1 1 1	2 4 7 12 9 8 7 11 5 4 3 7	127 257 491 762 519 514 451 637 312 257 178 388 <u>Made</u> 2 2 2 2 2 2 1	63.5 64.2 70.1 63.5 57.7 64.2 64.4 57.9 62.4 64.2 59.3 55.4 3 55.4 Att 3 2 2 2 2 2 2 2 2 2 2 1		33 23 21 112 85 52 82 157 45 54 39 110 1.0 1.0 1.0 1.0 1.0 1.0 1.0 1.0 1.0	0 2 6 5 2 5 3 1 3 2 1 1 3 2 1 1 1 000 000 000 000 000 000	47.0 46.0 45.7 43.8 42.7 42.1 42.0 41.4 38.4 38.2 38.0
1. Virginia 2. Virginia Tech 3. Florida State 4. NC State 5. Wake Forest 6. Georgia Tech 7. Miami 8. Duke 9. Clemson 10. Boston College 11. North Carolina 12. Maryland PUNT RETURN AVG 1. North Carolina 2. Maryland 3. Florida State 4. Duke 5. Wake Forest 6. Virginia	1 1 1 1 1 1 1 1 1 1 5	4 2 4 1 2 6 3 2 7 1 0 No. 9 3 5 2 3 2 3 2	132 54 52 94 22 39 110 50 30 85 9 0 Yards 260 50 67 21 28 9	0 0 0 0 0 0 0 0 0 0 0 0 0 0 0 0 0 0 0	59 34 30 43 22 21 37 25 15 22 9 0 Long 70 23 47 17 12 7 9	33.0 27.0 26.0 23.5 22.0 19.5 18.3 16.7 15.0 12.1 9.0 0.0 28.9 16.7 13.4 10.5 9.3 4.5 3.0	 Maryland Wake Forest Clemson Florida State Miami Virginia Duke North Carolina NC State Georgia Tech Virginia Tech Boston College FIELD GOALS Boston College Virginia Florida State Miami North Carolina Georgia Tech Clemson 	1 1 1 1 1 1 1 1 1 1 1 1 1 1 1 1 1	2 4 7 12 9 8 7 11 5 4 3 7	127 257 491 762 519 514 451 637 312 257 178 388 <u>Made</u> 2 2 2 2 2 1 4	63.5 64.2 70.1 63.5 57.7 64.2 64.4 57.9 62.4 64.2 59.3 55.4 3 55.4 4 3 2 2 2 2 2 2 2 2 2 2 2 2 1 5 5		33 23 21 112 85 52 82 157 45 54 39 110 1.0 1.0 1.0 1.0 1.0 1.0 1.0 1.0 1.0	0 2 6 5 2 5 3 1 3 2 1 1 3 2 1 1 000 000 000 000 000 000	47.0 46.0 45.7 43.8 42.7 42.1 42.0 41.4 38.4 38.2 38.0
1. Virginia 2. Virginia Tech 3. Florida State 4. NC State 5. Wake Forest 6. Georgia Tech 7. Miami 8. Duke 9. Clemson 10. Boston College 11. North Carolina 12. Maryland PUNT RETURN AVG 1. North Carolina 2. Maryland 3. Florida State 4. Duke 5. Wake Forest 6. Virginia 7. Miami 8. Boston College 6. Virginia 7. Miami 8. Boston College	1 1 1 1 1 1 1 1 1 1 5	4 2 4 1 2 6 3 2 7 1 0 No. 9 3 5 2 3 2 3 2	132 54 52 94 22 39 110 50 30 85 9 0 Yards 260 50 67 21 28 9 9 9 1	0 0 0 0 0 0 0 0 0 0 0 0 0 0 0 0 0 0 0	59 34 30 43 22 21 37 25 15 22 9 0 Long 70 23 47 17 12 7 9 1	33.0 27.0 26.0 23.5 22.0 19.5 18.3 16.7 15.0 12.1 9.0 0.0 28.9 16.7 13.4 10.5 9.3 4.5 3.0 1.0	 Maryland Wake Forest Clemson Florida State Miami Virginia Duke North Carolina NC State Georgia Tech Virginia Tech Boston College FIELD GOALS Boston College Virginia Florida State Miami North Carolina Georgia Tech Clemson Virginia Tech Clemson Virginia Tech 	1 1 1 1 1 1 1 1 1 1 1 1 1 1 1 1 1 1	2 4 7 12 9 8 7 11 5 4 3 7	127 257 491 762 519 514 451 637 312 257 178 388 <u>Made</u> 2 2 2 2 2 1 4 2 2 2 2 2 2 2 2 2 2 2 2 2	63.5 64.2 70.1 63.5 57.7 64.2 64.4 57.9 62.4 64.2 59.3 55.4 3 2 2 2 2 2 2 2 2 2 2 2 2 2 2 2 2 3 3 3 5 5 3 3		33 23 21 112 85 52 82 157 45 54 39 110 1.0 1.0 1.0 1.0 1.0 1.0 1.0 1.0 1.0	0 2 6 5 2 5 3 1 3 2 1 1 3 2 1 1 1 2 000 000 000 000 000	47.0 46.0 45.7 43.8 42.7 42.1 42.0 41.4 38.4 38.2 38.0
1. Virginia 2. Virginia Tech 3. Florida State 4. NC State 5. Wake Forest 6. Georgia Tech 7. Miami 8. Duke 9. Clemson 10. Boston College 11. North Carolina 12. Maryland PUNT RETURN AVG 1. North Carolina 2. Maryland 3. Florida State 4. Duke 5. Wake Forest 6. Virginia 7. Miami 8. Boston College Georgia Tech 10. Virginia Tech Clemson	1 1 1 1 1 1 1 1 1 1 5	4 2 4 1 2 6 3 2 7 1 0 No. 9 3 5 2 3 2 3 2	132 54 52 94 22 39 110 50 30 85 9 0 Yards 260 50 67 21 28 9 9 9 1 1	0 0 0 0 0 0 0 0 0 0 0 0 0 0 0 0 0 0 0	59 34 30 43 22 21 37 25 15 22 9 0 Long 70 23 47 17 12 7 9 1 1	33.0 27.0 26.0 23.5 22.0 19.5 18.3 16.7 15.0 12.1 9.0 0.0 28.9 16.7 13.4 10.5 9.3 4.5 3.0 1.0 1.0	 Maryland Wake Forest Clemson Florida State Miami Virginia Duke North Carolina NC State Georgia Tech Virginia Tech Boston College FIELD GOALS Boston College Virginia Florida State Miami North Carolina Georgia Tech Uirginia Tech Boston College Virginia Florida State Miami North Carolina Georgia Tech Clemson Virginia Tech Duke 	1 1 1 1 1 1 1 1 1 1 1 1 1 1 1 1 1 1 1	2 4 7 12 9 8 7 11 5 4 3 7	127 257 491 762 519 514 451 637 312 257 178 388 <u>Made</u> 2 2 2 2 2 1 4 2 2 1 4 2 1	63.5 64.2 70.1 63.5 57.7 64.2 64.4 57.9 62.4 64.2 59.3 55.4 3 55.4 4tt 3 2 2 2 2 2 2 2 2 2 2 2 2 2 2 2 2 2 2		33 23 21 112 85 52 82 157 45 54 39 110 1.0 1.0 1.0 1.0 1.0 1.0 1.0 1.0 1.0	0 2 6 5 2 5 3 1 3 2 1 1 3 2 1 1 1 2 000 000 000 000 000	47.0 46.0 45.7 43.8 42.7 42.1 42.0 41.4 38.4 38.2 38.0
1. Virginia 2. Virginia Tech 3. Florida State 4. NC State 5. Wake Forest 6. Georgia Tech 7. Miami 8. Duke 9. Clemson 10. Boston College 11. North Carolina 12. Maryland PUNT RETURN AVG 1. North Carolina 2. Maryland 3. Florida State 4. Duke 5. Wake Forest 6. Virginia 7. Miami 8. Boston College Georgia Tech 10. Virginia Tech	1 1 1 1 1 1 1 1 1 1 1 1 1 1 1 1 1 1 1	4 2 4 1 2 6 3 2 7 1 0 No. 9 3 5 2 3 5 2 3 2 3 1 1 1 1	132 54 52 94 22 39 110 50 30 85 9 0 Yards 260 50 67 21 28 9 9 9 1 1 0	0 0 0 0 0 0 0 0 0 0 0 0 0 0 0 0 0 0 0	59 34 30 43 22 21 37 25 15 22 9 0 Long 70 23 47 17 12 7 9 1 1 2 9 1	33.0 27.0 26.0 23.5 22.0 19.5 18.3 16.7 15.0 12.1 9.0 0.0 28.9 16.7 13.4 10.5 9.3 4.5 3.0 1.0 1.0 0.0	 Maryland Wake Forest Clemson Florida State Miami Virginia Duke North Carolina NC State Georgia Tech Virginia Tech Boston College FIELD GOALS Boston College Virginia Florida State Miami North Carolina Georgia Tech Uirginia Tech Boston College Virginia Florida State Miami North Carolina Georgia Tech Clemson Virginia Tech Duke Wake Forest 	1 1 1 1 1 1 1 1 1 1 1 1 1 1 1 1 1 1 1	2 4 7 12 9 8 7 11 5 4 3 7	127 257 491 762 519 514 451 637 312 257 178 388 <u>Made</u> 2 2 2 2 2 1 4 2 2 1 4 2 1 0	63.5 64.2 70.1 63.5 57.7 64.2 64.4 57.9 62.4 64.2 59.3 55.4 3 2 2 2 2 2 2 2 2 2 2 2 2 2 2 2 2 2 2		33 23 21 112 85 52 82 157 45 54 39 110 1.0 1.0 1.0 1.0 1.0 1.0 1.0 1.0 1.0	0 2 6 5 2 5 3 1 3 2 1 1 3 2 1 1 1 2 000 000 000 000 000	47.0 46.0 45.7 43.8 42.7 42.1 42.0 41.4 38.4 38.2 38.0

PAT KICKING	G	Made	Att	Pct.
1. Florida State	1	9	9	1.000
North Carolina	1	8	8	1.000
Duke	1	5	5	1.000
Virginia	1	5	5	1.000
Miami	1	5	5	1.000
Boston College	1	3	3	1.000
NC State	1	3	3	1.000
Wake Forest	1	2	2	1.000
Virginia Tech	1	2	2	1.000
Georgia Tech	1	2	2	1.000
Clemson	1	2	2	1.000
Maryland	1	1	1	1.000
waryiana	1	I		1.000
SACKS BY	G	No.	Yards	Avg/G
1. Florida State	1	6	32	6.00
2. Maryland	1	4	35	4.00
3. Duke	1	3	25	3.00
4. Clemson	1	2	16	2.00
Georgia Tech	1	2	10	2.00
Virginia Tech	1	2	4	2.00
North Carolina	1	2	12	2.00
Wake Forest	1	2	11	2.00
9. Boston College	1	1	8	1.00
NC State	1	1	3	1.00
11. Miami	1	0	0	0.00
Virginia	1	0	0	0.00
SACKS AGAINST	G	No.	Yards	Avg/G
1. Florida State	1	0	0	0.00
1. Florida State Maryland	1 1	0 0	0 0	0.00 0.00
1. Florida State Maryland Duke	1 1 1	0 0 0	0 0 0	0.00 0.00 0.00
 Florida State Maryland Duke Virginia 	1 1 1 1	0 0 0 0	0 0 0 0	0.00 0.00 0.00 0.00
 Florida State Maryland Duke Virginia Boston College 	1 1 1 1 1	0 0 0 0 0	0 0 0 0 0	0.00 0.00 0.00 0.00 0.00
 Florida State Maryland Duke Virginia Boston College North Carolina 	1 1 1 1 1 1	0 0 0 0 0 0	0 0 0 0 0	0.00 0.00 0.00 0.00 0.00 0.00
 Florida State Maryland Duke Virginia Boston College North Carolina NC State 	1 1 1 1 1 1 1	0 0 0 0 0 0 1	0 0 0 0 0 18	0.00 0.00 0.00 0.00 0.00 0.00 1.00
 Florida State Maryland Duke Virginia Boston College North Carolina NC State Miami 	1 1 1 1 1 1 1 1	0 0 0 0 0 1 1	0 0 0 0 0 18 8	0.00 0.00 0.00 0.00 0.00 0.00 1.00 1.00
 Florida State Maryland Duke Virginia Boston College North Carolina NC State Miami Wake Forest 	1 1 1 1 1 1 1 1 1	0 0 0 0 1 1 1 1	0 0 0 0 0 18 8 3	$\begin{array}{c} 0.00\\ 0.00\\ 0.00\\ 0.00\\ 0.00\\ 0.00\\ 1.00\\ 1.00\\ 1.00\\ 1.00\\ \end{array}$
 Florida State Maryland Duke Virginia Boston College North Carolina NC State Miami Wake Forest Georgia Tech 	1 1 1 1 1 1 1 1 1	0 0 0 0 0 1 1 1 2	0 0 0 0 18 8 3 4	$\begin{array}{c} 0.00\\ 0.00\\ 0.00\\ 0.00\\ 0.00\\ 1.00\\ 1.00\\ 1.00\\ 1.00\\ 2.00\\ \end{array}$
 Florida State Maryland Duke Virginia Boston College North Carolina NC State Miami Wake Forest Georgia Tech Virginia Tech 	1 1 1 1 1 1 1 1 1 1	0 0 0 0 0 1 1 1 2 2	0 0 0 0 18 8 3 4 10	$\begin{array}{c} 0.00\\ 0.00\\ 0.00\\ 0.00\\ 0.00\\ 0.00\\ 1.00\\ 1.00\\ 1.00\\ 1.00\\ \end{array}$
 Florida State Maryland Duke Virginia Boston College North Carolina NC State Miami Wake Forest Georgia Tech 	1 1 1 1 1 1 1 1 1	0 0 0 0 0 1 1 1 2	0 0 0 0 18 8 3 4	$\begin{array}{c} 0.00\\ 0.00\\ 0.00\\ 0.00\\ 0.00\\ 1.00\\ 1.00\\ 1.00\\ 1.00\\ 2.00\\ \end{array}$
 Florida State Maryland Duke Virginia Boston College North Carolina NC State Miami Wake Forest Georgia Tech Virginia Tech Clemson 	1 1 1 1 1 1 1 1 1 1	0 0 0 0 1 1 1 2 2 4	0 0 0 18 8 3 4 10 21	0.00 0.00 0.00 0.00 0.00 1.00 1.00 1.00 2.00 2.00 4.00
 Florida State Maryland Duke Virginia Boston College North Carolina NC State Miami Wake Forest Georgia Tech Virginia Tech Clemson 	1 1 1 1 1 1 1 1 1 1 0 6	0 0 0 0 1 1 1 2 2 4 Rush Pass	0 0 0 0 18 8 3 4 10 21 Pen T	0.00 0.00 0.00 0.00 0.00 1.00 1.00 1.00 2.00 2.00 4.00 otal Avg/G
 Florida State Maryland Duke Virginia Boston College North Carolina NC State Miami Wake Forest Georgia Tech Virginia Tech Clemson FIRST DOWNS Boston College 	1 1 1 1 1 1 1 1 1 1 5 0	0 0 0 0 1 1 1 1 2 2 4 Rush Pass 7 18	0 0 0 0 18 8 3 4 10 21 Pen T 4	0.00 0.00 0.00 0.00 0.00 1.00 1.00 1.00 2.00 2.00 4.00 0tal Avg/G 29 29.0
 Florida State Maryland Duke Virginia Boston College North Carolina NC State Miami Wake Forest Georgia Tech Virginia Tech Clemson FIRST DOWNS Boston College Virginia 	1 1 1 1 1 1 1 1 1 1 1 1 1 1 1 1	0 0 0 0 1 1 1 1 2 2 4 Rush Pass 7 18 13 15	0 0 0 0 18 8 3 4 10 21 Pen T 4 0	0.00 0.00 0.00 0.00 0.00 1.00 1.00 1.00 2.00 2.00 4.00 0 0 0 29 29 29 28 28.0
 Florida State Maryland Duke Virginia Boston College North Carolina NC State Miami Wake Forest Georgia Tech Virginia Tech Clemson FIRST DOWNS Boston College Virginia Clemson 	1 1 1 1 1 1 1 1 1 1 1 1 1 1 1	0 0 0 0 1 1 1 1 2 2 4 Rush Pass 7 18 13 15 17 10	0 0 0 0 18 8 3 4 10 21 Pen T 4 0 1	0.00 0.00 0.00 0.00 0.00 1.00 1.00 1.00 2.00 2.00 4.00 0.00 2.00
 Florida State Maryland Duke Virginia Boston College North Carolina NC State Miami Wake Forest Georgia Tech Virginia Tech Clemson FIRST DOWNS Boston College Virginia Clemson Florida State 	1 1 1 1 1 1 1 1 1 1 1 1 1 1 1 1	0 0 0 0 1 1 1 1 2 2 4 Rush Pass 7 18 13 15 17 10 13 15	0 0 0 0 18 8 3 4 10 21 Pen T 4 0 1 0	0.00 0.00 0.00 0.00 0.00 0.00 0.00 0.00 0.00 0.00 1.00 1.00 2.00
 Florida State Maryland Duke Virginia Boston College North Carolina NC State Miami Wake Forest Georgia Tech Virginia Tech Clemson EIRST DOWNS Boston College Virginia Clemson Florida State North Carolina 	1 1 1 1 1 1 1 1 1 1 1 1 1 1 1 1 1	0 0 0 0 0 0 0 1 1 1 2 2 4 2 7 18 13 15 17 10 13 15 14 10	0 0 0 0 18 8 3 4 10 21 Pen T 4 0 1 0 0	0.00 0.00 0.00 0.00 0.00 0.00 0.00 0.00 0.00 0.00 0.00 1.00 1.00 2.00
 Florida State Maryland Duke Virginia Boston College North Carolina NC State Miami Wake Forest Georgia Tech Virginia Tech Clemson Clemson Boston College Virginia Clemson Florida State North Carolina Miami 	1 1 1 1 1 1 1 1 1 1 1 1 1 1 1 1 1 1	0 0 0 0 0 0 0 1 1 1 2 2 4 2 7 18 13 15 17 10 13 15 14 10 9 11	0 0 0 0 18 8 3 4 10 21 Pen T 4 0 1 0 0 2	0.00 0.00 0.00 0.00 0.00 0.00 0.00 0.00 0.00 0.00 0.00 1.00 1.00 2.00 2.00 2.00 2.00 2.00 2.00 2.00 2.00 2.00 2.00 2.00 2.00 2.00 2.00 2.00 2.00 2.00 28 28 28 28 28 24 24 22
 Florida State Maryland Duke Virginia Boston College North Carolina NC State Miami Wake Forest Georgia Tech Virginia Tech Clemson EIRST DOWNS Boston College Virginia Clemson Florida State North Carolina Miami NC State 	1 1 1 1 1 1 1 1 1 1 1 1 1 1 1 1 1 1 1	0 0 0 0 0 0 0 1 1 1 2 2 4 2 7 18 13 15 17 10 13 15 14 10 9 11 8 13	0 0 0 0 18 8 3 4 10 21 Pen T 4 0 1 0 0 2 1	0.00 0.00 0.00 0.00 0.00 0.00 0.00 0.00 0.00 0.00 0.00 1.00 1.00 2.00 2.00 2.00 2.00 2.00 2.00 2.00 2.00 2.00 28 28 28 28 28 24 24 22 22 22
 Florida State Maryland Duke Virginia Boston College North Carolina NC State Miami Wake Forest Georgia Tech Virginia Tech Clemson EIRST DOWNS Boston College Virginia Clemson Florida State North Carolina Miami NC State Virginia Tech 	1 1 1 1 1 1 1 1 1 1 1 1 1 1 1 1 1 1 1	0 0 0 0 0 0 0 1 1 1 2 2 4 2 7 18 13 15 17 10 13 15 14 10 9 11 8 13 8 10	0 0 0 0 0 18 8 3 4 10 21 Pen T 4 0 1 0 0 2 1 1	0.00 0.00 0.00 0.00 0.00 0.00 0.00 0.00 0.00 0.00 0.00 1.00 1.00 2.00 2.00 2.00 2.00 2.00 2.00 2.00 2.00 2.00 28 28 28 28 28 24 24 22 22 19 19.0
 Florida State Maryland Duke Virginia Boston College North Carolina NC State Miami Wake Forest Georgia Tech Virginia Tech Clemson EIRST DOWNS Boston College Virginia Clemson Florida State North Carolina Miami NC State Virginia Tech Georgia Tech Georgia Tech Georgia Tech 	1 1 1 1 1 1 1 1 1 1 1 1 1 1 1 1 1 1 1	0 0 0 0 0 0 0 1 1 1 2 2 4 2 7 18 13 15 17 10 13 15 14 10 9 11 8 13 8 10 12 5	0 0 0 0 0 18 8 3 4 10 21 Pen T 4 0 1 0 0 2 1 1 0	0.00 0.00 0.00 0.00 0.00 0.00 0.00 0.00 0.00 0.00 0.00 1.00 1.00 2.00 2.00 2.00 2.00 2.00 2.00 2.00 2.00 28 28 28 28 28 24 24 22 22 22 19 17
 Florida State Maryland Duke Virginia Boston College North Carolina NC State Miami Wake Forest Georgia Tech Virginia Tech Clemson FIRST DOWNS Boston College Virginia Clemson Florida State North Carolina Miami NC State Virginia Tech Georgia Tech Georgia Tech Miami NC State Virginia Tech Georgia Tech Georgia Tech Georgia Tech Duke 	1 1 1 1 1 1 1 1 1 1 1 1 1 1 1 1 1 1 1	0 0 0 0 0 0 0 0 1 1 2 2 4 2 7 18 13 15 17 10 13 15 14 10 9 11 8 13 8 10 12 5 6 9	0 0 0 0 0 18 8 3 4 10 21 Pen T 4 0 1 0 0 2 1 1 0 1	0.00 0.00 0.00 0.00 0.00 0.00 0.00 0.00 0.00 0.00 0.00 0.00 1.00 1.00 2.00 2.00 2.00 2.00 2.00 2.00 2.00 28 28 28 28 28 24 24 22 22 22 19 17 17.0 16
 Florida State Maryland Duke Virginia Boston College North Carolina NC State Miami Wake Forest Georgia Tech Virginia Tech Clemson EIRST DOWNS Boston College Virginia Clemson Florida State North Carolina Miami NC State Virginia Tech Georgia Tech Georgia Tech Georgia Tech 	1 1 1 1 1 1 1 1 1 1 1 1 1 1 1 1 1 1 1	0 0 0 0 0 0 0 1 1 1 2 2 4 2 7 18 13 15 17 10 13 15 14 10 9 11 8 13 8 10 12 5	0 0 0 0 0 18 8 3 4 10 21 Pen T 4 0 1 0 0 2 1 1 0	0.00 0.00 0.00 0.00 0.00 0.00 0.00 0.00 0.00 0.00 0.00 1.00 1.00 2.00 2.00 2.00 2.00 2.00 2.00 2.00 2.00 28 28 28 28 28 24 24 22 22 22 19 17

OPF	PONENT 1ST DOWNS	G	Rush	Pass	Pen	Total	Avg/G
1.	Florida State	1	1	7	1	9	9.0
2.	North Carolina	1	3	8	0	11	11.0
3.	Maryland	1	6	6	3	15	15.0
	Wake Forest	1	4	12	0	16	16.0
	Virginia	1	2	13	1	16	16.0
6.	a	1	9	8	0	17	17.0
	Virginia Tech	1	12	5	0	17	17.0
8.	Georgia Tech	1	8	10	1	19	19.0
	Boston College	1	9	11	2	22	22.0
	NC State	1	7	14	2	23	23.0
	Duke	1	11	15	3	29	29.0
	Miami	1	7	18	4	29	29.0
	Wildim		,	10	-	27	27.0
<u>3RE</u>	D-DOWN CONVERSIONS	G	Co	onv.	Att.		Pct.
1.	Miami	1		11	21		52.4
2.	Virginia	1		8	16		50.0
	Florida State	1		5	10		50.0
4.	Clemson	1		8	17		47.1
5.	North Carolina	1		6	13		46.2
6.	Boston College	1		6	14		42.9
7.	Georgia Tech	1		7	18		38.9
	Wake Forest	1		7	18		38.9
9.	NC State	1		6	16		37.5
	Virginia Tech	1		5	16		31.2
11.		1		3	10		30.0
12.	Duke	1		3	13		23.1
OPF	9 3RD-DN CONVERT	G	Cr	onv.	Att.		Pct.
1.	Florida State	1	00	3	18		16.7
2.	Virginia	1		4	15		26.7
3.	Clemson	1		4	13		30.8
	Georgia Tech	1		5	16		31.2
	North Carolina	1		6	19		31.6
	Maryland	1		6	16		37.5
	Wake Forest	1		7	18		38.9
7.	Virginia Tech	1		7	18		38.9
0	Miami	1		6	14		42.9
	NC State	1		9	14		42.9
		1		9			47.4 50.0
	Duke	1			18 21		
IZ.	Boston College	I		11	21		52.4
4TH	-DOWN CONVERSIONS	G	Сс	onv.	Att.		Pct.
1.	Duke	1		2	2		100.0
	Clemson	1		1	1		100.0
3.	North Carolina	1		2	3		66.7
	Virginia	1		2	3		66.7
5.	Miami	1		1	2		50.0
	Georgia Tech	1		1	2		50.0
7.	NC State	1		1	3		33.3
	Virginia Tech	1		1	3		33.3
9.	Boston College	1		0	1		0.0
	Wake Forest	1		Õ	0		0.0
	Maryland	1		0	0		0.0
	Florida State	1		Ů	0		0.0
				•	0		0.0

	4TH-DN CONVERT	G	Conv.	Att.	Pct.
1.	Florida State	1	0	1	0.0
	Clemson	1	0	1	0.0
	North Carolina	1	0	1	0.0
	Maryland	1	0	1	0.0
	Miami	1	0	1	0.0
	NC State	1	0	2	0.0
7.	Duke	1	1	4	25.0
8.	Georgia Tech	1	1	3	33.3
	Boston College	1	1	2	50.0
	Virginia Tech	1	1	2	50.0
	Wake Forest	1	1	2	50.0
12.	Virginia	1	2	3	66.7
	5				
	ALTIES	G	No.	Yards	Avg/G
	Virginia Tech	1	3	15	15.0
	North Carolina	1	3	20	20.0
	Virginia	1	3	26	26.0
	Clemson	1	6	30	30.0
	Wake Forest	1	3	30	30.0
	Boston College	1	3	30	30.0
	Georgia Tech	1	5	35	35.0
	NC State	1	4	40	40.0
	Florida State	1	3	40	40.0
10.	Maryland	1	4	51	51.0
	Duke	1	9	73	73.0
12.	Miami	1	9	78	78.0
OPP	ONENT PENALTIES	G	No.	Yards	Avg/G
	Boston College	1	9	78	78.0
	Clemson	1	6	38	38.0
	Florida State	1	5	36	36.0
	Virginia Tech	1	5	35	
					35.0
	NC State	-			35.0 35.0
	NC State North Carolina	1	6	35	35.0
	North Carolina	1 1	6 3	35 35	35.0 35.0
7.	North Carolina Wake Forest	1 1 1	6 3 6	35 35 30	35.0 35.0 30.0
7.	North Carolina Wake Forest Miami	1 1 1 1	6 3 6 3	35 35 30 30	35.0 35.0 30.0 30.0
7. 9.	North Carolina Wake Forest Miami Virginia	1 1 1 1 1	6 3 6 3 3	35 35 30 30 25	35.0 35.0 30.0 30.0 25.0
7. 9. 10.	North Carolina Wake Forest Miami Virginia Duke	1 1 1 1 1	6 3 6 3 3 4	35 35 30 30 25 23	35.0 35.0 30.0 30.0 25.0 23.0
7. 9. 10. 11.	North Carolina Wake Forest Miami Virginia Duke Georgia Tech	1 1 1 1 1	6 3 6 3 3	35 35 30 30 25	35.0 35.0 30.0 30.0 25.0
7. 9. 10. 11. 12.	North Carolina Wake Forest Miami Virginia Duke Georgia Tech Maryland	1 1 1 1 1 1	6 3 3 3 4 3	35 35 30 25 23 15	35.0 35.0 30.0 25.0 23.0 15.0
7. 9. 10. 11. 12. <u>TIME</u>	North Carolina Wake Forest Miami Virginia Duke Georgia Tech Maryland	1 1 1 1 1 1 1 G	6 3 6 3 4 3 1 Total posse	35 35 30 25 23 15 10 sion A	35.0 35.0 30.0 25.0 23.0 15.0 10.0 vgerage/game
7. 9. 10. 11. 12. <u>TIME</u> 1.	North Carolina Wake Forest Miami Virginia Duke Georgia Tech Maryland E OF POSSESSION Virginia	1 1 1 1 1 1 1 1 5 6	6 3 6 3 4 3 1 Total posse 3	35 35 30 25 23 15 10 sion A 7:29	35.0 35.0 30.0 25.0 23.0 15.0 10.0 vgerage/game 37:29
7. 9. 10. 11. 12. <u>TIME</u> 1. 2.	North Carolina Wake Forest Miami Virginia Duke Georgia Tech Maryland <u>E OF POSSESSION</u> Virginia Georgia Tech	1 1 1 1 1 1 1 1 5 0	6 3 6 3 4 3 1 <u>Total posse</u> 3 3 4	35 35 30 25 23 15 10 sion A 7:29 4:56	35.0 35.0 30.0 25.0 23.0 15.0 10.0 vgerage/game 37:29 34:56
7. 9. 10. 11. 12. <u>TIME</u> 1. 2. 3.	North Carolina Wake Forest Miami Virginia Duke Georgia Tech Maryland <u>E OF POSSESSION</u> Virginia Georgia Tech Boston College	1 1 1 1 1 1 1 5 6 1 1 1	6 3 6 3 4 3 1 Total posse 3 3 4 3 3 4 3 3	35 35 30 25 23 15 10 sion A 7:29 4:56 3:39	35.0 35.0 30.0 25.0 23.0 15.0 10.0 vgerage/game 37:29 34:56 33:39
7. 9. 10. 11. 12. <u>TIME</u> 1. 2. 3. 4.	North Carolina Wake Forest Miami Virginia Duke Georgia Tech Maryland <u>E OF POSSESSION</u> Virginia Georgia Tech Boston College Wake Forest	1 1 1 1 1 1 1 1 1 1 1 1	6 3 6 3 4 3 1 <u>Total posse</u> 3 3 3 4 3 3 3 3	35 35 30 25 23 15 10 *********************************	35.0 35.0 30.0 25.0 23.0 15.0 10.0 vgerage/game 37:29 34:56 33:39 31:53
7. 9. 10. 11. 12. <u>TIME</u> 1. 2. 3. 4. 5.	North Carolina Wake Forest Miami Virginia Duke Georgia Tech Maryland E OF POSSESSION Virginia Georgia Tech Boston College Wake Forest Clemson	1 1 1 1 1 1 1 1 1 1 1 1 1	6 3 6 3 4 3 1 Total posse 3 3 4 3 3 3 3 3 3	35 35 30 25 23 15 10 *********************************	35.0 35.0 30.0 25.0 23.0 15.0 10.0 vgerage/game 37:29 34:56 33:39 31:53 31:45
7. 9. 10. 11. 12. <u>TIME</u> 1. 2. 3. 4. 5. 6.	North Carolina Wake Forest Miami Virginia Duke Georgia Tech Maryland E OF POSSESSION Virginia Georgia Tech Boston College Wake Forest Clemson Florida State	1 1 1 1 1 1 1 5 6 1 1 1 1 1 1	6 3 6 3 4 3 1 Total posse 3 3 3 4 3 3 3 3 3 3 3 3 3 3 3 3 3 3 3	35 35 30 25 23 15 10 sion A 7:29 4:56 3:39 1:53 1:45 0:36	35.0 35.0 30.0 25.0 23.0 15.0 10.0 vgerage/game 37:29 34:56 33:39 31:53 31:45 30:36
7. 9. 10. 11. 12. <u>TIME</u> 1. 2. 3. 4. 5. 6. 7.	North Carolina Wake Forest Miami Virginia Duke Georgia Tech Maryland E OF POSSESSION Virginia Georgia Tech Boston College Wake Forest Clemson Florida State Maryland	1 1 1 1 1 1 1 5 6 1 1 1 1 1 1 1	6 3 6 3 3 4 3 1 Total posse 3 3 3 3 3 3 3 3 3 3 3 2 0	35 35 30 25 23 15 10 *:50 4:56 3:39 1:53 1:45 0:36 0:12	35.0 35.0 30.0 25.0 23.0 15.0 10.0 vgerage/game 37:29 34:56 33:39 31:53 31:45 30:36 29:12
7. 9. 10. 11. 12. <u>TIME</u> 1. 2. 3. 4. 5. 6. 7. 8.	North Carolina Wake Forest Miami Virginia Duke Georgia Tech Maryland E OF POSSESSION Virginia Georgia Tech Boston College Wake Forest Clemson Florida State Maryland Duke	1 1 1 1 1 1 1 1 1 1 1 1 1 1 1	6 3 6 3 3 4 3 1 Total posse 3 3 3 4 3 3 3 3 3 3 3 3 3 3 2 2 2 5 2 5 2 5 2 5	35 35 30 25 23 15 10 <u>ssion A</u> 7:29 4:56 3:39 1:53 1:45 0:36 9:12 3:27	35.0 35.0 30.0 25.0 23.0 15.0 10.0 vgerage/game 37:29 34:56 33:39 31:53 31:45 30:36 29:12 28:27
7. 9. 10. 11. 12. <u>TIME</u> 1. 2. 3. 4. 5. 6. 7. 8.	North Carolina Wake Forest Miami Virginia Duke Georgia Tech Maryland E OF POSSESSION Virginia Georgia Tech Boston College Wake Forest Clemson Florida State Maryland	1 1 1 1 1 1 1 1 1 1 1 1 1 1 1 1	6 3 6 3 3 4 3 1 Total posse 3 3 3 3 3 3 3 3 3 3 3 3 3 3 3 3 3 3	35 35 30 25 23 15 10 55 4:56 3:39 4:56 3:39 1:53 1:45 0:36 0:12 3:27 3:13	35.0 35.0 30.0 25.0 23.0 15.0 10.0 vgerage/game 37:29 34:56 33:39 31:53 31:45 30:36 29:12 28:27 28:13
7. 9. 10. 11. 12. <u>TIME</u> 1. 2. 3. 4. 5. 6. 7. 8. 9. 10.	North Carolina Wake Forest Miami Virginia Duke Georgia Tech Maryland E OF POSSESSION Virginia Georgia Tech Boston College Wake Forest Clemson Florida State Maryland Duke NC State Miami	- - - - - - - - - - - - - - - - - - -	6 3 6 3 3 4 3 1 Total posse 3 3 3 3 3 3 3 3 3 3 3 3 3 3 3 3 3 3	35 35 30 30 25 23 15 10 *********************************	35.0 35.0 30.0 25.0 23.0 15.0 10.0 vgerage/game 37:29 34:56 33:39 31:53 31:45 30:36 29:12 28:27 28:13 26:21
7. 9. 10. 11. 12. <u>TIME</u> 1. 2. 3. 4. 5. 6. 7. 8. 9. 10. 11.	North Carolina Wake Forest Miami Virginia Duke Georgia Tech Maryland E OF POSSESSION Virginia Georgia Tech Boston College Wake Forest Clemson Florida State Maryland Duke NC State Miami North Carolina	- - - - - - - - - - - - - - - - - - -	6 3 6 3 3 4 3 1 Total posse 3 3 3 3 3 3 3 3 3 3 3 3 3 3 3 3 3 3	35 35 30 30 25 23 15 10 53 4:56 3:39 4:56 3:39 4:56 3:39 1:45 0:36 0:12 3:27 3:13 5:21 5:54	35.0 35.0 30.0 25.0 23.0 15.0 10.0 vgerage/game 37:29 34:56 33:39 31:53 31:45 30:36 29:12 28:27 28:13 26:21 25:54
7. 9. 10. 11. 12. <u>TIME</u> 1. 2. 3. 4. 5. 6. 7. 8. 9. 10. 11.	North Carolina Wake Forest Miami Virginia Duke Georgia Tech Maryland E OF POSSESSION Virginia Georgia Tech Boston College Wake Forest Clemson Florida State Maryland Duke NC State Miami	- - - - - - - - - - - - - - - - - - -	6 3 6 3 3 4 3 1 Total posse 3 3 3 3 3 3 3 3 3 3 3 3 3 3 3 3 3 3	35 35 30 30 25 23 15 10 *********************************	35.0 35.0 30.0 25.0 23.0 15.0 10.0 vgerage/game 37:29 34:56 33:39 31:53 31:45 30:36 29:12 28:27 28:13 26:21

		0							
TURNOVER MARGIN		Ga Fum	ained Int	Tot	L Fum	_ost Int	Tot Ma	argin	Per/G
1. North Carolina	1	2	2	4	1	1	2	+2	2.00
Miami	1	2	1	3	0	1	1	+2	2.00
3. Clemson	1		1	2	Õ	1	1	+1	1.00
Florida State	1	2	1	3	1	1	2	+1	1.00
Virginia Tech	1	0	1	1	0	0	0	+1	1.00
Wake Forest	1	1	1	2	0	1	1	+1	1.00
7. Duke	1	2	0	2	1	1	2	+0	0.00
Virginia	1	0	0	0	0	0	0	+0	0.00
9. Georgia Tech	1	0	0	0	0	1	1	-1	-1.00
10. Boston College	1	0	1	1	2	1	3	-2	-2.00
Maryland	1	1	1	2	1	3	4	-2	-2.00
12. NC State	1	1	0	1	0	4	4	-3	-3.00
RED ZONE OFFENSE	G	Scoros		Pct.	TDs	(D D)	FG	c	TurnO
1. Florida State	1	Scores 10-10	10		8	(R-P) 7-1	2-2		TurnO 0
Clemson	1	5-5		0.0	2	1-1	3-3	-	0
Miami	1	4-4	10		2	1-1	2-2		0
NC State	1	3-3		0.0	3	2-1	0-0	_	0
Virginia Tech	1	2-2	10		1	0-1	1-		0
Wake Forest	1	1-1	10		1	1-0	0-0	-	0
7. Boston College	1	6-7		5.7	3	1-2	3-3		0 0
8. Virginia	1	5-6	-	3.3	4	4-0	1-		0
9. Duke	1	4-5		0.0	3	2-1	1-3		0 0
10. North Carolina	1	6-8		5.0	4	3-1	2-2	_	1
Georgia Tech	1	3-4		5.0	2	1-1	1-	1	1
12. Maryland	1	1-3		3.3	1	1-0	0-	1	0
RED ZONE DEFENSE	G	Secros		Det	TDe	(D D)	FC	c.	TurnO
1. North Carolina	1	Scores 0-1		Pct. 0.0	TDs 0	(R-P) 0-0	FG 0-0		TurnO 1
2. Florida State	1	1-3		3.3	0	0-0	1-2		0
3. Duke	1	2-4		0.0	2	2-0	0-1	_	0
4. NC State	1	3-4		5.0	1	1-0	2-2		1
Virginia Tech	1	3-4		5.0	2	1-1	1-	_	1
6. Miami	1	6-7		5.7	3	1-2	3-3		0
7. Wake Forest	1	1-1	10		1	0-1	0-0		0 0
Georgia Tech	1	2-2		0.0	1	0-1	1-		Ő
Maryland	1	2-2		0.0	0	0-0	2-2	2	0
Clemson	1	3-3	10	0.0	0	0-0	3-3	3	0
Virginia	1	3-3	10	0.0	3	1-2	0-0	0	0
Boston College	1	4-4	10	0.0	2	1-1	2-2	2	0
	C	Deegy	arad	۸++	ometo	c	Success	0/	
ON-SIDE KICKS BY 1. North Carolina	<u>G</u>	Recov	0	All	empts 0		0.		
Florida State	1		0		0		0.		
Duke	1		0		0		0.		
NC State	1		0		0		0.		
Virginia Tech	1		0		0		0.		
Miami	1		0		Ő		0.		
Wake Forest	1		0		0		0.		
Georgia Tech	1		0		Ő		0.		
Maryland	1		0		0		0.		
			0						
Clemson	1				Ő		0.		
								0	
Ciemson Virginia Boston College	1		0		0		0.	0 0	

ON-SIDE KICKS AGAINST	G	Recovered	Attempts	Success%
1. North Carolina	1	0	0	0.0
Florida State	1	0	0	0.0
Boston College	1	0	0	0.0
NC State	1	0	0	0.0
Virginia Tech	1	0	0	0.0
Miami	1	0	0	0.0
Wake Forest	1	0	0	0.0
Georgia Tech	1	0	0	0.0
Maryland	1	0	0	0.0
Clemson	1	0	0	0.0
Virginia	1	0	0	0.0
12. Duke	1	1	2	50.0

2012 Atlantic Coast Conference Conference Individual Game Highs Through games of Sep 04, 2012

INDIVIDUAL PLAYER GAME HIGHS

Points scored	18	Lonnie Pryor (Florida State) vs MURRAY STATE (Sep 01, 2012)
	18	Giovani Bernard (North Carolina) vs ELON (Sep 01, 2012)
Touchdowns	3	Lonnie Pryor (Florida State) vs MURRAY STATE (Sep 01, 2012)
	3	Giovani Bernard (North Carolina) vs ELON (Sep 01, 2012)
TD responsibility	3	Lonnie Pryor (Florida State) vs MURRAY STATE (Sep 01, 2012) [3r,0p]
	3	Bryn Renner (North Carolina) vs ELON (Sep 01, 2012) [0r,3p]
Points scored kicking	15	Dustin Hopkins (Florida State) vs MURRAY STATE (Sep 01, 2012) [2fg,9pat]
	14	Chandler Catanzaro (Clemson) vs Auburn (09-01-12) [4fg,2pat]
	14	Casey Barth (North Carolina) vs ELON (Sep 01, 2012) [2fg,8pat]
Total offense yards	439	Chase Rettig (Boston College) vs MIAMI (Sep 01, 2012) [-2r,441p]
	320	Michael Rocco (Virginia) vs RICHMOND (Sep 01, 2012) [9r,311p]
Total offense plays	54	Chase Rettig (Boston College) vs MIAMI (Sep 01, 2012) [3r,51p]
	53	Stephen Morris (Miami) at Boston College (Sep 01, 2012) [8r,45p]
	53	Tajh Boyd (Clemson) vs Auburn (09-01-12) [19r,34p]
	53	Logan Thomas (Virginia Tech) vs GEORGIA TECH (Sep 03, 2012) [15r,38p]
Total offense yards/play	19.3	Devon Johnson (Miami) at Boston College (Sep 01, 2012) [7-135]
	10.3	Giovani Bernard (North Carolina) vs ELON (Sep 01, 2012) [9-93]
Rushing yards	228	Andre Ellington (Clemson) vs Auburn (09-01-12)
	135	Devon Johnson (Miami) at Boston College (Sep 01, 2012)
Rushing attempts	25	Andre Ellington (Clemson) vs Auburn (09-01-12)
	21	Deandre Martin (Wake Forest) vs LIBERTY (Aug 31, 2012)
Yards per rush	19.3	Devon Johnson (Miami) at Boston College (Sep 01, 2012) [7-135]
	10.3	Giovani Bernard (North Carolina) vs ELON (Sep 01, 2012) [9-93]
Rushing TDs	3	Lonnie Pryor (Florida State) vs MURRAY STATE (Sep 01, 2012)
	2	Devon Johnson (Miami) at Boston College (Sep 01, 2012)
	2	Debrale Smiley (Florida State) vs MURRAY STATE (Sep 01, 2012)
	2	James Wilder, Jr. (Florida State) vs MURRAY STATE (Sep 01, 2012)
		A.J. Blue (North Carolina) vs ELON (Sep 01, 2012)
Langest week	2	Kevin Parks (Virginia) vs RICHMOND (Sep 01, 2012)
Longest rush	68 50	Andre Ellington (Clemson) vs Auburn (09-01-12)
De e cie e verede	59	Giovani Bernard (North Carolina) vs ELON (Sep 01, 2012)
Passing yards	441	Chase Rettig (Boston College) vs MIAMI (Sep 01, 2012)
	311	Michael Rocco (Virginia) vs RICHMOND (Sep 01, 2012)
Passing attempts	51	Chase Rettig (Boston College) vs MIAMI (Sep 01, 2012)
	46	Mike Glennon (NC State) vs Tennessee Volunteers (Aug 31, 2012)
Passing TDs	3	Bryn Renner (North Carolina) vs ELON (Sep 01, 2012)
	2	Chase Rettig (Boston College) vs MIAMI (Sep 01, 2012)
	2	Sean Renfree (Duke) vs FIU (Sep 01, 2012)
	2	Logan Thomas (Virginia Tech) vs GEORGIA TECH (Sep 03, 2012)
Longest pass	60	Sean Renfree (Duke) vs FIU (Sep 01, 2012)
	51	Michael Rocco (Virginia) vs RICHMOND (Sep 01, 2012)
Passes completed	32	Chase Rettig (Boston College) vs MIAMI (Sep 01, 2012)
	28	Stephen Morris (Miami) at Boston College (Sep 01, 2012)
Had intercepted	4	Mike Glennon (NC State) vs Tennessee Volunteers (Aug 31, 2012)
	3	Perry Hills (Maryland) vs WILLIAM & MARY (Sep 01, 2012)
Pass completion pct	83.3	Marquise Williams (North Carolina) vs ELON (Sep 01, 2012) [5-6]
	83.3	Phillip Sims (Virginia) vs RICHMOND (Sep 01, 2012) [5-6]
Pass yards/attempt	11.2	Bryn Renner (North Carolina) vs ELON (Sep 01, 2012) [21-236]
	10.6	Clint Trickett (Florida State) vs MURRAY STATE (Sep 01, 2012) [11-117]
Pass yards/catch	16.9	Bryn Renner (North Carolina) vs ELON (Sep 01, 2012) [14-236]
	14.6	Clint Trickett (Florida State) vs MURRAY STATE (Sep 01, 2012) [8-117]
Receiving yards	180	Conner Vernon (Duke) vs FIU (Sep 01, 2012)
0,	149	Alex Amidon (Boston College) vs MIAMI (Sep 01, 2012)
Receptions	13	DeAndre Hopkins (Clemson) vs Auburn (09-01-12)
	10	

	10	Alex Amidon (Boston College) vs MIAMI (Sep. 01, 2012)
	10 10	Alex Amidon (Boston College) vs MIAMI (Sep 01, 2012) Conner Vernon (Duke) vs FIU (Sep 01, 2012)
Yards per catch	32.2	Quintin Payton (NC State) vs Tennessee Volunteers (Aug 31, 2012) [4-129]
	26.5	Eric Ebron (North Carolina) vs ELON (Sep 01, 2012) [2-53]
Receiving TDs	20.5	Bryan Underwood (NC State) vs Tennessee Volunteers (Aug 31, 2012)
Receiving TD3	1	Michael Campanaro (Wake Forest) vs LIBERTY (Aug 31, 2012)
	1	Jake Sinkovec (Boston College) vs MIAMI (Sep 01, 2012)
	1	Tahj Kimble (Boston College) vs MIAMI (Sep 01, 2012)
	1	Malcolm Lewis (Miami) at Boston College (Sep 01, 2012)
	1	DeAndre Hopkins (Clemson) vs Auburn (09-01-12)
	1	Jamison Crowder (Duke) vs FIU (Sep 01, 2012)
	1	David Reeves (Duke) vs FIU (Sep 01, 2012)
	1	Conner Vernon (Duke) vs FIU (Sep 01, 2012)
	1	Kenny Shaw (Florida State) vs MURRAY STATE (Sep 01, 2012)
	1	Jheranie Boyd (North Carolina) vs ELON (Sep 01, 2012) Jack Tabb (North Carolina) vs ELON (Sep 01, 2012)
	1	Giovani Bernard (North Carolina) vs ELON (Sep 01, 2012)
	1	Darius Jennings (Virginia) vs RICHMOND (Sep 01, 2012)
		Eric Martin (Virginia Tech) vs GEORGIA TECH (Sep 03, 2012)
	1	Demitri Knowles (Virginia Tech) vs GEORGIA TECH (Sep 03, 2012)
Longost reportion	1	Deon Hill (Georgia Tech) at Virginia Tech (Sep 03, 2012)
Longest reception	60	Jamison Crowder (Duke) vs FIU (Sep 01, 2012)
Field we all attempts	51	Darius Jennings (Virginia) vs RICHMOND (Sep 01, 2012)
Field goal attempts	4	Chandler Catanzaro (Clemson) vs Auburn (09-01-12)
	3	Nate Freese (Boston College) vs MIAMI (Sep 01, 2012)
Field reals mede	3	Cody Journell (Virginia Tech) vs GEORGIA TECH (Sep 03, 2012)
Field goals made	4	Chandler Catanzaro (Clemson) vs Auburn (09-01-12)
Longoot field gool	3	Nate Freese (Boston College) vs MIAMI (Sep 01, 2012)
Longest field goal	45	Drew Jarrett (Virginia) vs RICHMOND (Sep 01, 2012)
Field gool pot	41	Cody Journell (Virginia Tech) vs GEORGIA TECH (Sep 03, 2012)
Field goal pct	100.0	Chandler Catanzaro (Clemson) vs Auburn (09-01-12) [4-4]
	100.0 100.0	Nate Freese (Boston College) vs MIAMI (Sep 01, 2012) [3-3]
	100.0	Jake Wieclaw (Miami) at Boston College (Sep 01, 2012) [2-2]
	100.0	Dustin Hopkins (Florida State) vs MURRAY STATE (Sep 01, 2012) [2-2]
	100.0	Casey Barth (North Carolina) vs ELON (Sep 01, 2012) [2-2] Drew Jarrett (Virginia) vs RICHMOND (Sep 01, 2012) [2-2]
PAT kicks attempted	9	Dustin Hopkins (Florida State) vs MURRAY STATE (Sep 01, 2012)
FAT KICKS attempted	8	Casey Barth (North Carolina) vs ELON (Sep 01, 2012)
PAT kicks made	9	Dustin Hopkins (Florida State) vs MURRAY STATE (Sep 01, 2012)
FAT KICKS Made	9	Casey Barth (North Carolina) vs ELON (Sep 01, 2012)
PAT kicks pct	100.0	Dustin Hopkins (Florida State) vs MURRAY STATE (Sep 01, 2012) [9-9]
	100.0	Casey Barth (North Carolina) vs ELON (Sep 01, 2012) [8-8]
	100.0	Jake Wieclaw (Miami) at Boston College (Sep 01, 2012) [5-5]
	100.0	Ross Martin (Duke) vs FIU (Sep 01, 2012) [5-5]
	100.0	Drew Jarrett (Virginia) vs RICHMOND (Sep 01, 2012) [5-5]
	100.0	Nikilas Sade (NC State) vs Tennessee Volunteers (Aug 31, 2012) [3-3]
	100.0	Nate Freese (Boston College) vs MIAMI (Sep 01, 2012) [3-3]
	100.0	Jimmy Newman (Wake Forest) vs LIBERTY (Aug 31, 2012) [2-2]
	100.0	Chandler Catanzaro (Clemson) vs Auburn (09-01-12) [2-2]
	100.0	David Scully (Georgia Tech) at Virginia Tech (Sep 03, 2012) [2-2]
	100.0	Cody Journell (Virginia Tech) vs GEORGIA TECH (Sep 03, 2012) [2-2]
Punts	8	Alexander Kinal (Wake Forest) vs LIBERTY (Aug 31, 2012)
i uno	7	Sean Poole (Georgia Tech) at Virginia Tech (Sep 03, 2012)
	'	court one (congration) at virginia tont (cop 00, 2012)

Yards punted	288	Alexander Kinal (Wake Forest) vs LIBERTY (Aug 31, 2012) [8-288]
	280	Sean Poole (Georgia Tech) at Virginia Tech (Sep 03, 2012) [7-280]
Longest punt	60	Will Monday (Duke) vs FIU (Sep 01, 2012)
	60	Nathan Renfro (Maryland) vs WILLIAM & MARY (Sep 01, 2012)
Punting avg	53.0	Nathan Renfro (Maryland) vs WILLIAM & MARY (Sep 01, 2012) [4-212]
	45.2	Will Monday (Duke) vs FIU (Sep 01, 2012) [5-226]
Punt returns	6	Roy Smith (North Carolina) vs ELON (Sep 01, 2012)
	4	Rashad Greene (Florida State) vs MURRAY STATE (Sep 01, 2012)
Punt return yards	127	Roy Smith (North Carolina) vs ELON (Sep 01, 2012)
	100	Giovani Bernard (North Carolina) vs ELON (Sep 01, 2012)
Longest punt return	70	Giovani Bernard (North Carolina) vs ELON (Sep 01, 2012)
	47	Rashad Greene (Florida State) vs MURRAY STATE (Sep 01, 2012)
Punt return TDs	1	Rashad Greene (Florida State) vs MURRAY STATE (Sep 01, 2012)
	1	Giovani Bernard (North Carolina) vs ELON (Sep 01, 2012)
Punt return avg	50.0	Giovani Bernard (North Carolina) vs ELON (Sep 01, 2012) [2-100]
	21.2	Roy Smith (North Carolina) vs ELON (Sep 01, 2012) [6-127]
Kick returns	5	Spiffy Evans (Boston College) vs MIAMI (Sep 01, 2012)
	3	Tobias Palmer (NC State) vs Tennessee Volunteers (Aug 31, 2012)
	3	Devon Johnson (Miami) at Boston College (Sep 01, 2012)
Kick return yards	90	Khalek Shepherd (Virginia) vs RICHMOND (Sep 01, 2012)
,	87	Tobias Palmer (NC State) vs Tennessee Volunteers (Aug 31, 2012)
Kick return avg	45.0	Khalek Shepherd (Virginia) vs RICHMOND (Sep 01, 2012) [2-90]
	29.0	Tobias Palmer (NC State) vs Tennessee Volunteers (Aug 31, 2012) [3-87]
Longest kick return	59	Khalek Shepherd (Virginia) vs RICHMOND (Sep 01, 2012)
	43	Tobias Palmer (NC State) vs Tennessee Volunteers (Aug 31, 2012)
Combined PR/KR yards	127	Roy Smith (North Carolina) vs ELON (Sep 01, 2012) [127pr-0kr]
	100	Giovani Bernard (North Carolina) vs ELON (Sep 01, 2012) [100pr-0kr]
Interceptions	100	A.J. Marshall (Wake Forest) vs LIBERTY (Aug 31, 2012)
Interceptions	1	Spenser Rositano (Boston College) vs MIAMI (Sep 01, 2012)
	1	Denzel Perryman (Miami) at Boston College (Sep 01, 2012)
	1	Rashard Hall (Clemson) vs Auburn (09-01-12)
	1	Xavier Rhodes (Florida State) vs MURRAY STATE (Sep 01, 2012)
	1	Joe Vellano (Maryland) vs WILLIAM & MARY (Sep 01, 2012)
	1	Jabari Price (North Carolina) vs ELON (Sep 01, 2012)
	1	Tim Scott (North Carolina) vs ELON (Sep 01, 2012)
Interception return vide	1	Kyle Fuller (Virginia Tech) vs GEORGIA TECH (Sep 03, 2012)
Interception return yds	41	Denzel Perryman (Miami) at Boston College (Sep 01, 2012)
I an east interception who	39	A.J. Marshall (Wake Forest) vs LIBERTY (Aug 31, 2012)
Longest interception rtn	41	Denzel Perryman (Miami) at Boston College (Sep 01, 2012)
	39	A.J. Marshall (Wake Forest) vs LIBERTY (Aug 31, 2012)
Interception return TDs	1	A.J. Marshall (Wake Forest) vs LIBERTY (Aug 31, 2012)
	1	Denzel Perryman (Miami) at Boston College (Sep 01, 2012)
All-purpose yards	228	Andre Ellington (Clemson) vs Auburn (09-01-12)
	214	Devon Johnson (Miami) at Boston College (Sep 01, 2012)
Tackles	17.0	Jack Tyler (Virginia Tech) vs GEORGIA TECH (Sep 03, 2012) [7-10]
0	14.0	Kevin Pierre-Louis (Boston College) vs MIAMI (Sep 01, 2012) [8-6]
Sacks	4.0	Bjoern Werner (Florida State) vs MURRAY STATE (Sep 01, 2012) [4-0]
	2.0	Sylvester Williams (North Carolina) vs ELON (Sep 01, 2012) [2-0]
Tackles for loss	5.0	Bjoern Werner (Florida State) vs MURRAY STATE (Sep 01, 2012) [5-0]
	2.5	Malliciah Goodman (Clemson) vs Auburn (09-01-12) [2-1]
	2.5	Rod Sweeting (Georgia Tech) at Virginia Tech (Sep 03, 2012) [2-1]

2012 Atlantic Coast Conference Individual Stellar Games Through games of Sep 04, 2012

200-Yard Rushing Performances

228 Andre Ellington (Clemson) vs Auburn (09-01-12)

100-Yard Rushing Performances

228 Andre Ellington (Clemson) vs Auburn (09-01-12)

135 Devon Johnson (Miami) at Boston College (Sep 01, 2012)

106 James Wilder, Jr. (Florida State) vs MURRAY STATE (Sep 01, 2012)

Number of 100-Yard Rushing Performances

Andre Ellington, Clemson - 1 James Wilder, Jr., Florida State - 1 Devon Johnson, Miami - 1

500-Yard Passing Performances

None

400-Yard Passing Performances

441 Chase Rettig (Boston College) vs MIAMI (Sep 01, 2012)

300-Yard Passing Performances

- 441 Chase Rettig (Boston College) vs MIAMI (Sep 01, 2012)
- 311 Michael Rocco (Virginia) vs RICHMOND (Sep 01, 2012)

Number of 300-Yard Passing Performances

Chase Rettig, Boston College - 1 Michael Rocco, Virginia - 1

200-Yard Receiving Performances

None

100-Yard Receiving Performances

- 180 Conner Vernon (Duke) vs FIU (Sep 01, 2012)
- 149 Alex Amidon (Boston College) vs MIAMI (Sep 01, 2012)
- 130 Tahj Kimble (Boston College) vs MIAMI (Sep 01, 2012)
- 129 Quintin Payton (NC State) vs Tennessee Volunteers (Aug 31, 2012)
- 119 DeAndre Hopkins (Clemson) vs Auburn (09-01-12)
- 102 Jamison Crowder (Duke) vs FIU (Sep 01, 2012)

Number of 100-Yard Receiving Performances

Alex Amidon, Boston College - 1 Jamison Crowder, Duke - 1 DeAndre Hopkins, Clemson - 1

2012 Atlantic Coast Conference Individual Stellar Games Through games of Sep 04, 2012

Tahj Kimble, Boston College - 1 Quintin Payton, NC State - 1 Conner Vernon, Duke - 1

2012 Atlantic Coast Conference Conference Team Game Highs Through games of Sep 04, 2012

TEAM HIGHS (highest totals made by)

Points	69	Florida State vs MURRAY STATE (Sep 01, 2012)
	62	North Carolina vs ELON (Sep 01, 2012)
Points scored kicking	15	Florida State vs MURRAY STATE (Sep 01, 2012) [2fg,9pat]
3	14	Clemson vs Auburn (09-01-12) [4fg,2pat]
	14	North Carolina vs ELON (Sep 01, 2012) [2fg,8pat]
Touchdowns	9	Florida State vs MURRAY STATE (Sep 01, 2012)
	8	North Carolina vs ELON (Sep 01, 2012)
Total offense yards	606	Florida State vs MURRAY STATE (Sep 01, 2012) [285r,321p]
· · · · · · · · · · · · · · · · · · ·	545	Virginia vs RICHMOND (Sep 01, 2012) [184r,361p]
Total offense plays	87	Clemson vs Auburn (09-01-12) [52r,35p]
· · · · · · · · · · · · · · · · · · ·	85	Boston College vs MIAMI (Sep 01, 2012) [34r,51p]
	85	Virginia vs RICHMOND (Sep 01, 2012) [42r,43p]
Total offense yards/play	7.9	Florida State vs MURRAY STATE (Sep 01, 2012) [77-606]
· · · · · · · · · · · · · · · · · · ·	7.1	North Carolina vs ELON (Sep 01, 2012) [74-524]
Rushing yards	320	Clemson vs Auburn (09-01-12)
	285	Florida State vs MURRAY STATE (Sep 01, 2012)
Rushing attempts	55	Georgia Tech at Virginia Tech (Sep 03, 2012)
and the second sec	52	Clemson vs Auburn (09-01-12)
Yards per rush	6.8	Florida State vs MURRAY STATE (Sep 01, 2012) [42-285]
	6.2	Clemson vs Auburn (09-01-12) [52-320]
Rushing TDs	7	Florida State vs MURRAY STATE (Sep 01, 2012)
	4	North Carolina vs ELON (Sep 01, 2012)
	4	Virginia vs RICHMOND (Sep 01, 2012)
Longest rush	68	Clemson vs Auburn (09-01-12)
Longest rush	59	North Carolina vs ELON (Sep 01, 2012)
Passing yards	441	Boston College vs MIAMI (Sep 01, 2012)
	361	Virginia vs RICHMOND (Sep 01, 2012)
Passing attempts	51	Boston College vs MIAMI (Sep 01, 2012)
	48	NC State vs Tennessee Volunteers (Aug 31, 2012)
Passing TDs		Duke vs FIU (Sep 01, 2012)
	3	North Carolina vs ELON (Sep 01, 2012)
Longest pass	60	Duke vs FIU (Sep 01, 2012)
Longest pass	51	Virginia vs RICHMOND (Sep 01, 2012)
Passes completed	32	Boston College vs MIAMI (Sep 01, 2012)
r asses completed	30	Virginia vs RICHMOND (Sep 01, 2012)
Had intercepted	4	NC State vs Tennessee Volunteers (Aug 31, 2012)
nad intercepted	4	Maryland vs WILLIAM & MARY (Sep 01, 2012)
Pass completion pct	71.4	Florida State vs MURRAY STATE (Sep 01, 2012) [25-35]
Fass completion per	71.4	North Carolina vs ELON (Sep 01, 2012) [20-28]
Dessing vords/attempt	10.0	North Carolina vs ELON (Sep 01, 2012) [20-26]
Passing yards/attempt	9.2	
Varda par actab		Florida State vs MURRAY STATE (Sep 01, 2012) [35-321]
Yards per catch	14.1	North Carolina vs ELON (Sep 01, 2012) [20-281]
Field real attainate	13.8	Boston College vs MIAMI (Sep 01, 2012) [32-441]
Field goal attempts	5	Clemson vs Auburn (09-01-12)
	3	Boston College vs MIAMI (Sep 01, 2012)
Field goole made	3	Virginia Tech vs GEORGIA TECH (Sep 03, 2012)
Field goals made	4	Clemson vs Auburn (09-01-12)
Longoot field see	3	Boston College vs MIAMI (Sep 01, 2012)
Longest field goal	45	Virginia vs RICHMOND (Sep 01, 2012)
Field and a st	41	Virginia Tech vs GEORGIA TECH (Sep 03, 2012)
Field goal pct	100.0	Boston College vs MIAMI (Sep 01, 2012) [3-3]
	100.0	Miami at Boston College (Sep 01, 2012) [2-2]
	100.0	Florida State vs MURRAY STATE (Sep 01, 2012) [2-2]
	100.0	North Carolina vs ELON (Sep 01, 2012) [2-2]
	100.0	Virginia vs RICHMOND (Sep 01, 2012) [2-2]

2012 Atlantic Coast Conference Team Game Highs Through games of Sep 04, 2012

PAT kicks attempted	9	Florida State vs MURRAY STATE (Sep 01, 2012)
	8	North Carolina vs ELON (Sep 01, 2012)
PAT kicks made	9	Florida State vs MURRAY STATE (Sep 01, 2012)
	8	North Carolina vs ELON (Sep 01, 2012)
PAT kicks pct	100.0	Florida State vs MURRAY STATE (Sep 01, 2012) [9-9]
	100.0	North Carolina vs ELON (Sep 01, 2012) [8-8]
	100.0	Miami at Boston College (Sep 01, 2012) [5-5]
	100.0	Duke vs FIU (Sep 01, 2012) [5-5]
	100.0	Virginia vs RICHMOND (Sep 01, 2012) [5-5]
	100.0	NC State vs Tennessee Volunteers (Aug 31, 2012) [3-3]
	100.0	Boston College vs MIAMI (Sep 01, 2012) [3-3]
	100.0	Wake Forest vs LIBERTY (Aug 31, 2012) [2-2]
	100.0	Clemson vs Auburn (09-01-12) [2-2]
	100.0	Georgia Tech at Virginia Tech (Sep 03, 2012) [2-2]
	100.0	Virginia Tech vs GEORGIA TECH (Sep 03, 2012) [2-2]
2-point PAT attempts	1	Wake Forest vs LIBERTY (Aug 31, 2012)
	1	Duke vs FIU (Sep 01, 2012)
Punts	8	Wake Forest vs LIBERTY (Aug 31, 2012)
Language (7	Georgia Tech at Virginia Tech (Sep 03, 2012)
Longest punt	60	Duke vs FIU (Sep 01, 2012)
	60	Maryland vs WILLIAM & MARY (Sep 01, 2012)
Yards punted	288	Wake Forest vs LIBERTY (Aug 31, 2012) [8-288]
	280	Georgia Tech at Virginia Tech (Sep 03, 2012) [7-280]
Punting avg	53.0	Maryland vs WILLIAM & MARY (Sep 01, 2012) [4-212]
-	45.2	Duke vs FIU (Sep 01, 2012) [5-226]
Punt returns	9	North Carolina vs ELON (Sep 01, 2012)
	5	Florida State vs MURRAY STATE (Sep 01, 2012)
Punt return yards	260	North Carolina vs ELON (Sep 01, 2012)
	67	Florida State vs MURRAY STATE (Sep 01, 2012)
Punt return avg	28.9	North Carolina vs ELON (Sep 01, 2012) [9-260]
	16.7	Maryland vs WILLIAM & MARY (Sep 01, 2012) [3-50]
Punt return TDs	1	Florida State vs MURRAY STATE (Sep 01, 2012)
	1	North Carolina vs ELON (Sep 01, 2012)
Longest punt return	70	North Carolina vs ELON (Sep 01, 2012)
	47	Florida State vs MURRAY STATE (Sep 01, 2012)
Kick returns	7	Boston College vs MIAMI (Sep 01, 2012)
	6	Miami at Boston College (Sep 01, 2012)
Kick return yards	132	Virginia vs RICHMOND (Sep 01, 2012)
	110	Miami at Boston College (Sep 01, 2012)
Kick return avg	33.0	Virginia vs RICHMOND (Sep 01, 2012) [4-132]
	27.0	Virginia Tech vs GEORGIA TECH (Sep 03, 2012) [2-54]
Longest kick return	59	Virginia vs RICHMOND (Sep 01, 2012)
	43	NC State vs Tennessee Volunteers (Aug 31, 2012)
Interceptions	2	North Carolina vs ELON (Sep 01, 2012)
	1	Wake Forest vs LIBERTY (Aug 31, 2012)
	1	Boston College vs MIAMI (Sep 01, 2012)
	1	Miami at Boston College (Sep 01, 2012)
	1	Clemson vs Auburn (09-01-12)
	1	Florida State vs MURRAY STATE (Sep 01, 2012)
	1	Maryland vs WILLIAM & MARY (Sep 01, 2012)
	1	Virginia Tech vs GEORGIA TECH (Sep 03, 2012)
Interception return yds	41	Miami at Boston College (Sep 01, 2012)
	39	Wake Forest vs LIBERTY (Aug 31, 2012)
Interception return avg	0.0	North Carolina vs ELON (Sep 01, 2012) [2-0]
Longest interception rtn	41	Miami at Boston College (Sep 01, 2012)
	39	Wake Forest vs LIBERTY (Aug 31, 2012)

2012 Atlantic Coast Conference Team Game Highs Through games of Sep 04, 2012

Interception return TDs	1	Wake Forest vs LIBERTY (Aug 31, 2012)
	1	Miami at Boston College (Sep 01, 2012)
Fumbles lost	2	Boston College vs MIAMI (Sep 01, 2012)
	1	Duke vs FIU (Sep 01, 2012)
	1	Florida State vs MURRAY STATE (Sep 01, 2012)
	1	Maryland vs WILLIAM & MARY (Sep 01, 2012)
	1	North Carolina vs ELON (Sep 01, 2012)
Fumbles recovered	2	Miami at Boston College (Sep 01, 2012)
	2	Duke vs FIU (Sep 01, 2012)
	2	Florida State vs MURRAY STATE (Sep 01, 2012)
	2	North Carolina vs ELON (Sep 01, 2012)
Sacked by opp	4	Clemson vs Auburn (09-01-12)
	2	Virginia Tech vs GEORGIA TECH (Sep 03, 2012)
	2	Georgia Tech at Virginia Tech (Sep 03, 2012)
QB sacks	6	Florida State vs MURRAY STATE (Sep 01, 2012)
	4	Maryland vs WILLIAM & MARY (Sep 01, 2012)
Turnovers committed	4	NC State vs Tennessee Volunteers (Aug 31, 2012)
	4	Maryland vs WILLIAM & MARY (Sep 01, 2012)
Turnovers caused	4	North Carolina vs ELON (Sep 01, 2012)
	3	Miami at Boston College (Sep 01, 2012)
	3	Florida State vs MURRAY STATE (Sep 01, 2012)
Kicks blocked	1	Duke vs FIU (Sep 01, 2012)
First downs	29	Boston College vs MIAMI (Sep 01, 2012)
	28	Clemson vs Auburn (09-01-12)
	28	Florida State vs MURRAY STATE (Sep 01, 2012)
	28	Virginia vs RICHMOND (Sep 01, 2012)
1st downs rushing	17	Clemson vs Auburn (09-01-12)
	14	North Carolina vs ELON (Sep 01, 2012)
1st downs passing	18	Boston College vs MIAMI (Sep 01, 2012)
	15	Florida State vs MURRAY STATE (Sep 01, 2012)
	15	Virginia vs RICHMOND (Sep 01, 2012)
1st downs by penalty	4	Boston College vs MIAMI (Sep 01, 2012)
	2	Miami at Boston College (Sep 01, 2012)
Penalties	9	Miami at Boston College (Sep 01, 2012)
	9	Duke vs FIU (Sep 01, 2012)
Penalties yards	78	Miami at Boston College (Sep 01, 2012)
	73	Duke vs FIU (Sep 01, 2012)

2012 Atlantic Coast Conference Conference Opponent Game Lows Through games of Sep 04, 2012

OPPONENT LOWS (lowest totals allowed by)

Total offense yards	156	Florida State vs MURRAY STATE (Sep 01, 2012)
	170	North Carolina vs ELON (Sep 01, 2012)
Total offense yards/play	2.2	Florida State vs MURRAY STATE (Sep 01, 2012) [70-156]
	2.4	North Carolina vs ELON (Sep 01, 2012) [70-170]
Rushing yards	28	Virginia vs RICHMOND (Sep 01, 2012)
	39	Florida State vs MURRAY STATE (Sep 01, 2012)
Rushing attempts	21	Virginia vs RICHMOND (Sep 01, 2012)
	32	Florida State vs MURRAY STATE (Sep 01, 2012)
Yards per rush	1.2	North Carolina vs ELON (Sep 01, 2012) [36-42]
	1.2	Florida State vs MURRAY STATE (Sep 01, 2012) [32-39]
Longest rush	8	Florida State vs MURRAY STATE (Sep 01, 2012)
	11	Miami at Boston College (Sep 01, 2012)
Passing attempts	16	Virginia Tech vs GEORGIA TECH (Sep 03, 2012)
	23	Maryland vs WILLIAM & MARY (Sep 01, 2012)
Passing yards	96	Virginia Tech vs GEORGIA TECH (Sep 03, 2012)
	117	Florida State vs MURRAY STATE (Sep 01, 2012)
Yards per completion	6.2	Florida State vs MURRAY STATE (Sep 01, 2012) [19-117]
	7.4	Boston College vs MIAMI (Sep 01, 2012) [28-207]
Passes completed	10	Virginia Tech vs GEORGIA TECH (Sep 03, 2012)
	10	Maryland vs WILLIAM & MARY (Sep 01, 2012)
Pass completion pct	40.7	Clemson vs Auburn (09-01-12) [11-27]
	43.5	Maryland vs WILLIAM & MARY (Sep 01, 2012) [10-23]
Longest pass	16	Florida State vs MURRAY STATE (Sep 01, 2012)
	20	Virginia Tech vs GEORGIA TECH (Sep 03, 2012)
First downs	9	Florida State vs MURRAY STATE (Sep 01, 2012)
	11	North Carolina vs ELON (Sep 01, 2012)
1st downs rushing	1	Florida State vs MURRAY STATE (Sep 01, 2012)
	2	Virginia vs RICHMOND (Sep 01, 2012)
1st downs passing	5	Virginia Tech vs GEORGIA TECH (Sep 03, 2012)
	6	Maryland vs WILLIAM & MARY (Sep 01, 2012)
1st downs by penalty	0	Wake Forest vs LIBERTY (Aug 31, 2012)
	0	Clemson vs Auburn (09-01-12)
	0	North Carolina vs ELON (Sep 01, 2012)
	0	Virginia Tech vs GEORGIA TECH (Sep 03, 2012)
Penalties	1	Maryland vs WILLIAM & MARY (Sep 01, 2012)
	3	Miami at Boston College (Sep 01, 2012)
	3	North Carolina vs ELON (Sep 01, 2012)
	3	Virginia vs RICHMOND (Sep 01, 2012)
	3	Georgia Tech at Virginia Tech (Sep 03, 2012)
Penalties yards	10	Maryland vs WILLIAM & MARY (Sep 01, 2012)
	15	Georgia Tech at Virginia Tech (Sep 03, 2012)