VIRGINIA

LOUISVILLE October 29, 2016

October 29, 2016 12 p.m. • ABC/ESPN2 Charlottesville, Va. Scott Stadium (61,500) 8

#LOUVSUVA BREAKDOWN



VIRGINIA CAVALIERS Record: 2-5, ACC: 1-2

Head Coach: Bronco Mendenhall UVA Record: 2-5 • first season Career Record: 101-48 • 12th season Mendenhall vs. UL: 0-0

LOUISVILLE CARDINALS Record: 6-1, ACC: 4-1

Head Coach: Bobby Petrino
UL Record: 64-19 • seventh season
Career Record: 106-40 • 12th season
Petrino vs. UVA: 1-1

Date:	Sat., Oct. 29, 2016
Location:	Charlottesville, Va.
Stadium:	Scott Stadium (61,500)
	Louisville (5 AP, 5 Coaches)
Series vs. UL:	tied, 2-2_
In Charlottesville:	UVA leads, 2-0
at Scott Stadium:	UVA leads, 2-0
Last Meeting:	2015 (@UL, 38-31)_
First Meeting:	1988 (@UL, 30-28)
Largest UVA win:	2 (23-21), 2014
Longest Win Streal	k: 2 (1989, 2014)
Mendenhall vs. Pet	trino: First Meeting
Websites:	VirginiaSports.com
	GoCards.com

OPENING KICK

UVA WELCOMES LOUISVILLE TO SCOTT STADIUM

 Saturday Virginia welcomes the Louisville Cardinals to Charlottesville for the fifth all-time meeting in the series.

MATT BLUNDIN TO HAVE JERSEY RETIRED

- Former quarterback **Matt Blundin** will have his No. 14 jersey retired on Saturday. A plaque honoring Blundin will be added to UVA's Legends Walk under the colonnades at Scott Stadium. Jersey retirement honors Virginia players who have significantly impacted the program. Individuals recognized in this way will have their jerseys retired, but their number will remain active.
- Blundin played for Virginia from 1988-1991, backing up former UVA All-American **Shawn Moore** for three seasons.
- When Blundin was handed the reigns in 1991 he set an NCAA record that still stands today by throwing 224 straight passes without an interception. He finished the year 135-of-224 passing for 1,902 yards and 19 touchdowns with zero interceptions.
- The Kansas City Chiefs selected Blundin in the second round of the 1992 NFL Draft.
- Blundin's son, Ethan, is a walk-on freshman wide receiver on this year's Cavalier team.

GEORGE WELSH TO BE HONORED SATURDAY

•The Bobby Dodd Coach of the Year Foundation and Chick-fil-A Peach Bowl will celebrate legendary coach **George Welsh**'s 25th anniversary of winning the national coaching award on Saturday with an on-field presentation. •Coach Welsh was awarded The Dodd Trophy in 1991 after an 8-3-1 season at Virginia that was capped off with an appearance in the Gator Bowl.



TB Taquan Mizzell rushed for 106 yards against North Carolina. His two career 100-yard rushing games have both come against the Tar Heels, including 117 yards last year.

appearance in the Gator Bowl. During his tenure as head coach of Virginia from 1982-2000, Coach Welsh led the Cavaliers to an impressive overall record of 134–86–3, including two ACC titles and 12 bowl appearances.

FIVE TOP STORYLINES

- No. 5 Louisville is the highest-ranked team to visit Scott Stadium since then-No. 2 Oregon in 2013.
 UL's last visit to Scott Stadium ended in a 23-21 win by the Cavaliers over the then-No. 21 Cardinals.
 Former kicker lan Frye booted the third-longest (42 yards) game-winning field goal in program history with 1:24 left to seal the victory.
- •TB **Taquan Mizzell** needs 36 rushing yards to pass former Cavalier great, College Football and Pro Football Hall of Famer, "**Bullet**" **Bill Dudley** (1,631) for No. 25 all-time in career rushing yards at Virginia.
 •Mizzell's 174 career receptions rank No. 2 all-time at UVA, No. 3 among active ACC players, No. 1 all-time among ACC running backs and tied for No. 28 all-time in ACC history.
- P **Nicholas Conte** is No. 1 in the ACC and No. 13 in the nation with a 45.3 punting average. Eight of his 18 punts inside the 20 have also landed inside the 10. Five of the eight have pinned the opponent inside the five with four being downed at the one.

#HOOSRISING: BY THE NUMBERS

- 2 Virginia is No. 2 in the nation in red zone chances that result in a touchdown. UVA is posting a rate of 82.6 percent of its red zone chances resulting in a TD.
- TB Taquan Mizzell has a reception in 40 straight games, which is tied for the third-longest active streak in the nation.
- 200 ILB Micah Kiser recorded his 200th career tackle against UNC in his 31st career game. He has 194 tackles in his 19 career starts (10.2).

Date Opponent Time /Result TV S. 3 **RICHMOND** L. 20-37 **ACC Net. Extra** S. 10 at 24/22 Oregon L, 26-44 **ESPN** S. 17 at UConn L, 10-13 ESPN3/SNY S. 24 CENTRAL MICHIGAN W, 49-35 **RSN** W, 34-20 ACC Network at Duke* O. 15 PITT* L. 31-45 **ACC Network** O. 22 22/21 NORTH CAROLINA* L, 14-35 **RSN** O. 29 5/5 LOUISVILLE* ABC/ESPN2 12 p.m. N. 5 at Wake Forest* **RSN** 3 p.m. N. 12 MIAMI* N. 19 at Georgia Tech* TBD N. 26 at Virginia Tech* TBD

2016 SCHEDULE

All Times Eastern; *ACC game

ON THE AIR

ABC/ESPN2

Allen Bestwick, play-by-play Mike Bellotti, analyst Kris Budden, sideline





Virginia Sports Radio Network

Dave Koehn, play-by-play Tony Covington, analyst Jay James, sideline



Satellite Radio

Sirius 81 • XM 81

((SiriusXM))

VIRGINIA COACHES

On the Field

Bronco Mendenhall, Head Coach
Robert Anae, Offensive Coordinator, Inside Receivers
Mark Atuaia, Running Backs
Marques Hagans, Wide Receivers
Nick Howell, Defensive Coordinator/Secondary
Ruffin McNeill, Assistant Head Coach, Defensive Line
Kelly Poppinga, Outside Linebackers, Special Teams
Garett Tujague, Offensive Line
Daquan Romero, Graduate Assistant
Kyle Visciglia, Graduate Assistant

In the Booth

Jason Beck, Quarterbacks Shane Hunter, Inside Linebackers Famika Anae, Graduate Assistant Vic So'oto, Graduate Assistant

VIRGINIA MEDIA RELATIONS

Asst. AD for Media Relations (coach interviews)

Jim Daves • @JimDaves ♥

O: (434) 243-2467 • C: (434) 962-7668 • jimdaves@virginia.edu

Football Contact (player interviews):

Vincent Briedis • @VincentBriedis

O: (434) 982-5533 • C: (434) 362-3792 • briedis@virginia.edu

#HOOSRISING







ootball @VirginiaFootball

MEDIA INFORMATION

SUNDAY	24 MONDAY	25 TUESDAY	26 WEDNESDAY	27 THURSDAY	28 FRIDAY	29 SATURDAY
PLAYER DAY OFF No availability	Weekly press conference John Paul Jones Arena Media Room (12 p.m.)	Defensive players available for interviews Defensive coaches available for interviews DE Eli Hanback and WR Keeon Johnson Teleconference (10:45 a.m.) WINA Coaches Radio Show, Buffalo Wild Wings (7-8 p.m.)	Offensive players available for interviews Offensive coaches available for interviews Bronco Mendenhall on ACC Conference Call (10:30 a.m.)	• No availability	No availability	Game No. 7 vs. LOUISVILLE 12 p.m. ABC/ESPN2 Charlottesville, Va.

ATHLETICS MEDIA RELATIONS

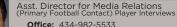


JIM DAVES

Asst. AD for Media Relations Coach Interviews

Office: 434-243-2467 Mobile: 434-962-7668 jimdaves@virginia.edu @JimDaves

VINCENT BRIEDIS



Office: 434-982-5533 Mobile: 434-326-3792 briedis@virginia.edu @VincentBriedis

MAILING ADDRESS

John Paul Jones Arena 295 Massie Road, Room 154 P.O. Box 400853 Charlottesville, VA 22904

WEEKLY PRESS CONFERENCE

Each Monday during the football season, the UVA Athletics Media Relations office will conduct a weekly football press conference, attended by head coach Bronco Mendenhall and selected student-athletes. Mendenhall will field questions beginning at 12 p.m. and student-athletes will follow.

Quotes from the press conference will be posted on VirginiaSports.com Monday afternoon.

PLAYER INTERVIEWS

Players are available for interviews each Monday, depending on class schedules. If media have specific player interview requests, they should be directed to Vincent Briedis in the UVA Athletics Media Relations office by noon Sunday.

Requested defensive players and defensive coaches will be available for telephone interviews Tuesday, while offensive players and offensive coaches will be available Wednesday.

No player or coach interviews will be arranged after Wednesday during game week.

POSTGAME INTERVIEWS

Coach Mendenhall will hold his postgame press conference in the media room, while requested players will be brought to the media room to meet with media representatives after Mendenhall. UVA athletics media relations personnel will take player requests during the fourth quarter of each game.

Virginia's locker room is closed to media following games, both at home and on the road.

FACT BOOK/ROSTER FILES

Virginia's fact book is available online throughout the season at VirginiaSports.com.

You will find the Fact Book linked on the football page, or by visiting: http://wahoowa.net/2av5Ad1

The most up-to-date Virginia roster files also are available at VirginiaSports.com.

WEEKLY GAME NOTES

Virginia's game notes will be available beginning Monday at the weekly press conference. They also can be accessed online in PDF format at VirginiaSports.com. If you are interested in receiving the weekly game notes via email, please contact Vincent Briedis.

UVA GAMEDAY APP

The Virginia Sports Gameday Mobile App is available. Fans may download the App for their iPhone or Android by searching for "Virginia Sports" in their Apps section of the mobile device. The App gives access to live game audio, stats, post-game recaps, press releases, content from Jeff White, video and much more.

COLLEGEPRESSBOX.COM

The ACC again has contracted with the FWAA for its web service, collegepressbox.com, a media web portal for ACC Football. This is a football-only site which assists the media, both locally and nationally, in covering ACC football on a more user-friendly basis. Login information will be distributed to accredited media or you can apply for a password by sending an e-mail to password@collegepressbox.com.

ACC WEEKLY TELECONFERENCE

The 14 ACC football coaches will be featured on a weekly teleconference each Wednesday from 10:30 a.m. to 12:50 p.m., beginning Aug. 31, and concluding November 16. The teleconference of Thanksgiving week will be held at the same time, but on Tuesday, Nov. 22. Each coach will have 10 minutes to make an opening statement and answer questions. There will be an audio file of each teleconference on the ACC.com Wednesday afternoon. Transcripts of the teleconference will also be available on the the ACC.com each afternoon.

Contact an ACC staff member or member institution's sports information office for access instructions to the teleconference.

Bronco Mendenhall, Virginia	10:30 a.m.
Dabo Swinney, Clemson	10:40 a.m.
Jimbo Fisher, Florida State	10:50 a.m.
Bobby Petrino, Louisville	11:00 a.m.
Dino Babers, Syracuse	
Paul Johnson, Georgia Tech	
Larry Fedora, North Carolina	11:40 a.m.
Justin Fuente, Virginia Tech	
Dave Clawson, Wake Forest	
Pat Narduzzi, Pitt	
Steve Addazio, Boston College	
David Cutcliffe, Duke	12:30 p.m.
Dave Doeren, NC State	12:40 p.m.
Mark Richt, Miami	

ACC FOOTBALL COACHES TELECONFERENCES ALSO AVAILABLE IN PODCAST FORM

Podcasts of the ACC's Coaches Teleconferences will be available at TheACC.com. They will be posted by late Wednesday afternoon each week during the season for football, and will also be available for basketball.

You can listen in iTunes and subscribe to the free feed to receive each week's new content as it becomes available.

ACC HEADSHOTS AND LOGOS

The media section of the ACC.com is dedicated to specific needs of the media, including downloads of ACC and school logos and headshots of players and coaches from select sports. You will need an individual account to access the site. To register, go to: the-ACC.com/media

ACC VIDEO CLIP SERVICE

Broadcast media outlets will be able access ACC football highlights and press conference excerpts via the ACC Video Clip Service (AVCS) throughout the football season. This video content willonly be available for download in a digital file format that can be accessed on the AVCS. To register for this service contact Scott McBurney, Assistant Commissioner/ACC Advanced Media, at smcburney@theacc.org or call 336.369.4646.

ACC INJURY GUIDELINES

On each Monday during the season, ACC schools will announce any players who are out for the season or scheduled to have surgery.

No other announcements regarding player injuries will be made until the end of practice on Thursday or two days prior to the next football game (Tuesday for Thursday game, Thursday for Saturday). On that day, within 90 minutes of the end of practice, injured players' playing status for the next game will be announced in one of five categories:

- Definitely will play
- Probable
- Questionable
- Doubtful
- Out

WAHOO CENTRAL

The Virginia athletics department's social media hub, Wahoo Central, provides Cavalier fans with an online platform to share their thoughts, experiences and conversations. Wahoo Central aggregates, shares and pusesh fan-generated content from multiple sources and tools to a single visual platform. You can access it by going to: virginiasports.com/wahoocentral. Fans can follow and interact with Wahoo Central on Twitter at @wahoocentral.

PRONUNCIATION GUIDE

PLAYERS Naji Abdullah Nah-Gee Ab-Duel-Ah Kurt Benkert Ben-Kurt Ryan Bischoff Bish-Off Osiris Crutchfield OH-Cyrus Ha-Cease Doob-Wah Hasise Dubois Keeon Johnson Key-on Newt-Son Ben Knutson Lev-rown-knee Andre Levrone Tay-Qwan My-Zell Taquan Mizzell Juwan Moye Moy (rhymes with Boy) Wilfred Wahee WA-Hee Oh-Ilama-day Zah-key-us Olamide Zaccheaus

COACHES	
Robert Anae	Ah-NIGH
Mark Atuaia	Ah-too-why-ah
Marques Hagans	Marcus
Kelly Poppinga	PUH-ping-guh
Vic So'oto	So-OH-toe
Garett Tujague	TOO-Jay
Kyle Visciglia	Vis-cig-LEE-ah
Famika Anae	Fam-EE-kah Ah-NIGH

WHAT'S INSIDE Scoring Drives Drive Charts Game-By-Game Statistics Miscellaneous/ Special Teams Tackles Leaders Individual/Team Game Highs Money Plays Long Plays of 20 Yards or Longer The Last Time Participation Career Highs Individual and Career Statistics Game-By-Game Summaries Virginia and Opponent Long Plays Virginia Numerical/Alphabetical Rosters Depth Chart Game Information Media Information/Schedule University of Virginia Facts Virginia vs. Louisville Team Notes ACC Standings/Preseason Poll Career Starts/ 2016 UVA Opponents UVA Overtime Games National Polls/Game-By-Game Notables Game-Winning Field Goals Quarterback Kurt Benkert Running Back Taquan Mizzell Game-Opening/ Second Half-Opening Drives Last Minute Game-Winning Scores Goal-to-Goal Head Coach Bronco Mendenhall Game Information NCAA & ACC Stat Leaders/Cavaliers in the NFL NFL Draft Picks Did You Know?/ National Award Watch Lists Honors & Awards 2 3 4-5 6-9, 11 18 18 Individual Statistics Team Statistics Defensive Statistics 10 Game-by-Game Starters What Happens on First Down Third Down Conversions Starting Field Position Penalties Season Drive & Turnover/ Takeaway Analysis 26 Depth Chart

UNIVERSITY OF VIRGINIA

OTTIVE INSTITUTE OF VINCOINTE	The state of the s
Location	Charlottesville, VA
Founded	1819 by Thomas Jefferson
Enrollment 23	,833 (Undergraduate 16,673)
President	Ťeresa A. Sullivan
Athletics Director	Craig Littlepage
Facutly Athletics Rep	Carolyn M. Callahan
Nicknames	Cavaliers, Wahoos, 'Hoos
Mascot	Cavalier
Colors	Orange and Blue
Song	Good Old Song
Stadium Complex	Carl Smith Center,
Home	e of David A. Harrison III Field
	at Scott Stadium
Capacity	61,500
Playing Surface	Prescription Athletic Turf
Scott Stadium Opened	Oct. 15, 1931
All-Time Record at Scott St	
Affiliations	NCAA, Division I-FBS,
Atlantic Coast C	Conference (Coastal Division)

FOOTBALL INFORMATION

First Year of Football	1888
All-Time Record	645-591-48 (127th season)
All-Time ACC Record	171-240-4 (63rd season)
ACC Championships	1989, 1995
All-Time Bowl Record	7-11
Offensive Alignment	Multiple Formation
Defensive Alignment	3-4

COACHING STAFF

Bronco Mendenhall	Head Coach
Ruffin McNeill	Assistant Head Coach/Def. Line
Robert Anae	Offensive Coord./Inside Receivers
Nick Howell	Defensive Coord./Secondary
Kelly Poppinga	Special Teams/Coord./Outside LBs
Mark Atuaia	Running Backs
Jason Beck	Quarterbacks
Marques Hagans	Wide Receivers
Shane Hunter	Inside Linebackers
Garett Tujague	Offensive Line
Frank Wintrich	Director of Football Performance
Famika Anae	Graduate Assistant
Daquan Romero	Graduate Assistant
Vic So'oto	Graduate Assistant
Kyle Visciglia	Graudate Assistant

SUPPORT STAFF

JOI I OILI JIAI I	
Assoc. AD for Football Admin	Gerry Capone
Admin. Assistant to Bronco Mendenha	II Dot Kirby
Admin. Assistant for Football Admin.	Suzanne Hoeft
Director of Player Development	Pat Hickman
Director of Player Personnel	Justin Anderson
Football Analyst	Pat Higgins
Assist. Football Performance Coach	Kevin Heiberger
Assistant Performance Coach	Chris Ronald
Recruiting Assistant	Bob Price
Assistant AD for Video Services	Luke Goldstein
Recruiting Assistant	Blanda Wolfe
Recruiting Assistant/Graphic Designer	Brett Parker
Admin. Assistant for Recruiting	Kerri Cain
Student Assistant	Adam Shaker



VIRGINIA FACTS

UNIQUELY UVA

The University of Virginia is an institution rich with history and tradition. Here is some of the terminology that contributes to UVA's culture.

Grounds: The term used by students, faculty and alumni to refer to the University dating as far back as Thomas Jefferson. "Campus" is never used.

First Year, Second Year, Third Year, Fourth Year: Instead of freshman, sophomore, junior, senior. Why you may ask? To be a "senior" implies that a person has reached the final phase of learning, a feat that Thomas Jefferson believed to be impossible, arguing instead that education is a life-long process.

Commonwealth: Virginia is one of four constituent states of the United States of America that officially uses the name "Commonwealth" instead of the word state in all references. The other three commonwealths are Kentucky, Massachusetts and Pennsylvania.

UNIVERSITY NICKNAMES

Virginia's athletics teams have been accompanied by a somewhat confusing array of nicknames. The most prominent and widely accepted of these monikers are "Cavaliers," "Wahoos" and "Hoos."

Although the terms "Cavaliers," "Wahoos" and "Hoos" are used almost interchangeably to refer to University teams and players, "Cavaliers" is more often used by the media, while "Wahoos" and "Hoos" are frequently used by Virginia students and fans.

Legend has it that Washington & Lee baseball fans dubbed the Virginia players "Wahoos" during the fiercely contested rivalry that existed between the two in-state schools in the 1890s. By 1940, "Wahoos" was in general use around Grounds to denote University students or events relating to them. The abbreviated "Hoos" sprang up later in student newspapers and has gained growing popularity in recent years.

THE CAVALIER MASCOT
The costumed Cavalier with a large character head debuted during Virginia's 1984 football season and has remained the official mascot of the University.

The first documented Cavalier on horseback was Francis Bell, a Virginia student from Dublin, Va., in 1947. Bell rode onto the field dressed as Cavaliers for Virginia's home football game with Harvard on the afternoon of October 11.

The Cavalier on horseback returned as the University's mascot in 1963. The UVA Polo Club provided both the horse and rider. However, the mounted Cavalier and his horse parted company in 1974 with the inception of AstroTurf at Scott Stadium.

The mounted Cavalier made its return in the Florida Citrus Bowl at the end of the 1989 football season. Due to its instant popularity, the Cavalier on horseback returned the following season on a regular basis and continues to lead the Virginia football team onto the field at the beginning of all home games.

UNIVERSITY COLORS

Orange and blue were adopted as the University of Virginia's official athletic colors at a mass student meeting in 1888. UVA athletic teams had previously worn silver gray and cardinal red, but those colors did not stand out on muddy football fields, prompting a student movement to change them.

One of the students attending the mass meeting was Allen Potts, a star athlete who played on Virginia's first football team in 1888. Potts showed up at the meeting wearing a navy blue-and-orange scarf that he had acquired during a summer boating expedition at Oxford University. Orange and blue were chosen as the official athletic colors after one of Potts' fellow students pulled the scarf off Potts' neck and, waving it to the crowd, yelled, "How will this do?" UVA later served as the inspiration for schools like Auburn and Florida when they selected school colors.

WAH-HOO-WAH

The origin of "Wah-hoo-wah" is uncertain. The cheer was used to root on Virginia teams as early as 1890 and may have been borrowed from Dartmouth College, whose athletics teams were once known as the Indians.

Legend attributes the yell to Natalie Floyd Otey, who sang the ballad "Where'er You Are, There Shall My Love Be" at Charlottesville's Levy Opera House in 1893. The predominantly student audience noticed that Otey warbled the first three words of the song between each of the stanzas and decided to join in the refrain. By evening's end, goes the legend, the crowd had corrupted "Where'er You Are" into "Wahhoo-wah."

The Levy Opera House stands at the corner of High Street and Park Street and has since been renovated into an office building.

LOUISVILLE SERIES NOTES

UVA VS. LOUISVILLE • SERIES HISTORY

- ► Series tied, 2-2 In Charlottesville: UVA leads, 2-0 In Louisville: UL leads, 2-0
- ► Longest UVA win streak: 2 (1989-2014) Largest Victory: 2 (23-21), 2014 in Charlottesville

Season	Site	UVA Coach	W/L/T	Score	UVA Rank	UNC Coach	Opp. Rank
1988	Away	George Welsh	L	28-30	NR	Howard Schnellenberge	r NR
1989	Home	George Welsh	W	16-15	NR	Howard Schnellenberge	r NR
2014	Home	Mike London	W	23-21	NR	Bobby Petrino	21
2015	Away	Mike London	L	31-38	NR	Bobby Petrino	NR

ON THIS DATE • OCT. 29

► Virginia has played 15 previous games in its history on Oct 29. The Cavaliers are 7-8 all-time on this date.

Season	Site	UVA Coach	W/L/T	Score	UVA Rank	Opponent	Opp. Coach	Opp. Rank
1889	Neutral	Unknown	L	12-24	NR	Lehigh	Unknown	NR
1892	Away	Unknown	W	30-18	NR	Sewanee	F. G. Sweat	NR
1895	Home	Unknown	W	14-0	NR	Roanoke	Unknown	NR
1898	Home	Joseph Massie	W	47-0	NR	George Washington	Unknown	NR
1904	Neutral	Foster Sanford	L	6-14	NR	Carlisle	Pop Warner	NR
1921	Away	Rice Warren	L	0-34	NR	Princeton	Bill Roper	NR
1927	Away	Earle Neale	L	0-42	NR	Tennessee	Robert Nyland	NR
1932	Home	Fred Dawson	W	20-6	NR	St. John's	John Gagliardi	NR
1938	Home	Frank Murray	W	34-0	NR	William & Mary	Branch Bocock	NR
1949	Home	Art Guepe	W	19-14	NR	West Virginia	Dudley DeGroot	NR
1955	Away	Ned McDonald	L	7-34	NR	Vanderbilt	Arthur Guepe	NR
1960	Home	Richard Voris	L	20-28	NR	Wake Forest	Billy Hilderand	NR
1966	Away	George Blackbu	ırn L	21-42	NR	NC State	Earle Edwards	NR
1977	Away	Dick Bestwick	L	3-6	NR	Syracuse	Frank Maloney	NR
1988	Away	George Welsh	W	16-10	NR	Virginia Tech	Frank Beamer	NR

THE LOUISVILLE SERIES

- Saturday marks the fifth time in series history the Cavaliers and Cardinals have met in football and the third time in ACC play.
- The all-time series is tied, 2-2. The series is tied, 1-1, since Louisville joined the ACC in 2014. The home team has won every game in the series.
- All four games in the series were won by a touchdown or less, including the first three on field goals in the closing minutes.
- The two schools first met at Louisville in 1988, a 30-28 Cardinal win. Louisville kicker Ron Bell connected on a 39-yard field goal with 10 seconds left in the game to give the Cardinals the triumph at Old Cardinal Stadium. UVA had led Louisville 28-14 after scoring on its opening drive of the second half. But Louisville scored 16 unanswered points to snatch the victory away from the Cavaliers.
- •The tables were flipped when the series moved to Charlottesville in 1989. Jake McInerney kicked a 37-yard field goal as time expired to lift UVA over Louisville, 16-15.
- McInerney's kick is one of two field goals in UVA history to win a game with zeros on the clock. The most recent was in 2011 when Robert Randolph chipped a 23-yard game-winner at Indiana.
- Shawn Moore gave UVA a 13-9 lead with his 4-yard passing strike to Herman Moore in the closing seconds before halftime. Louisville used two fourth-quarter field goals to build a 15-13 lead before McInerney's heroics.
- On UVA's game-winning drive, Moore orchestrated the offense on a 10-play, 60-yard drive, to set up McInerney's field goal. The drive included a 25-yard quarterback draw by Moore as the UVA signal caller accumulated for 40 yards during the drive with his own legs.
- PK Ian Frye's 42-yard field goal with 1:24 left won the game for the Cavaliers in 2014. Frye's field goal is the third-longest game-winning field goal in UVA program history.

LOUISVILLE IS UVA'S YEARLY ACC ATLANTIC DIVISION FOE

- The ACC said so long to Maryland when Louisville joined the league on July 1, 2014. Maryland had served as UVA's annual Atlantic Division crossover opponent every season since the ACC created the division format in 2005.
- Louisville not only takes Maryland's spot in the Atlantic Division, but also serves as UVA's annual crossover opponent.

UVA AT SCOTT STADIUM VS. AP TOP 5

- Ranked No. 5 in the nation by the *Associated Press*, Louisville becomes the 12th Top 5 team to come to Charlottesville to face UVA and the first since then-No. 2 Oregon in 2013.
- UVA is 2-8-1 all-time in Charlottesville against the AP Top 5. Four of those games, including both wins (1995, 2005) came against Florida State.
- UVA last played an AP Top 5 team in 2014 when the Cavaliers traveled to then-No. 2 Florida State.
- Louisville is the highest ranked opponent UVA head coach Bronco Mendenhall has faced since his 2012 BYU team played at then-No. 5 Notre Dame.
- Mendenhall is 1-2 all-time against the AP Top 5. It is the fourth time Mendenhall has faced an AP Top 5 team in his career. He beat then-No. 3 Oklahoma in 2009, lost at then-No. 5 TCU in 2010 and lost the 2012 game at Notre Dame.

UVA VS. TEAMS FROM THE BLUEGRASS STATE

- Virginia has played eight games against teams from the Commonwealth of Kentucky.
- \bullet UVA is 4-4 all-time against teams from the "Bluegrass State."
- UVA played Centre College from Danville, Ky., at Lambeth Field in Charlottesville in 1919, a 49-7 loss.
- UVA played Kentucky in 1902, 1903 and 1930. The 1902 and 1930 games against the Wildcats were played in Lexington, Ky., while the 1903 meeting was in Charlottesville.
- Including the 1898 meeting in Louisville between UVA and Vanderbilt, UVA has played five all-time games in the Commonwealth of Kentucky.

UVA-LOUISVILLE CONNECTIONS

- When Louisville head coach Bobby Petrinio was the head coach of the Atlanta Falcons, he coached former UVA standout Jason Snelling.
- A nice UVA tie to the Kentucky Derby involves alum Hollis B. Chenery. He earned a masters degree in Charlottesville at the University of Virginia. Chenery's sister, Penny, raced Secretariat on behalf of the family after their father passed. Secretariat won the Kentucky Derby in 1973 on the way to the Triple Crown. After Secretariat's victory in the Belmont Stakes, Hollis Chenery led the horse down the walkway to the winner's circle as cameras took pictures and the crowd gave a standing ovation.
- Below is a list of previous schools and hometown connections between players on UVA's roster and those on Louisville's roster:

Virginia	Hometown/Previous Sc	hool Louisville
Naji Abdullah	Jacksonville, Fla.	Johnny Richardson
Dominic Sheppare	d Gulliver Prep	Stacy Thomas
Dominic Sheppare	d Miami, Fla.	Brandon Radcliff
		Trumaine Washington
		Stacy Thomas
		Lamar Atkins

LAST MEETING • 2015

Louisville 38, Virginia 31 Nov. 14, 2015 • Louisville, Ky.

Last Meeting

Brandon Radcliff rushed for 146 yards and two touchdowns as Louisville beat Virginia 38-31 the last time these two teams met.

The Cardinals broke open a 24-24 tie game with two fourth-quarter touchdowns. James Quick forced Virginia's Olamide Zaccheaus to fumble on a punt return, setting up L.J. Scott's 1-yard score with 8:30 remaining.

Radcliff's 36-yard touchdown run capped a 96-yard drive with 2:57 left for a 38-24 lead.

Virginia tried to rally as Matt Johns threw his fourth touchdown pass with 1:16 remaining to cut the lead to 38-31. The Cavaliers then recovered the onside kick but were flagged for illegal formation, allowing Louisville to run out the clock.

Score by Quarters:

Virginia	7	10	0	14	_	31
Louisville	3	14	7	14	_	38

Scoring Summary:

1st	07:08	VA	Evan Butts 2 pass from Johns (Frye kick), 15-75 7:52, VA 7 - LOU 0
	02:07	LOU	John Wallace 20 yd field goal, 11-71 5:01, VA 7 - LOU 3
2nd	10:54	LOU	Jaylen Smith 20 yd pass from Bonnafon (Wallace kick), 4-73 1:27 LOU 10 - VA 7
	09:21	VA	Canaan Severin 30 yd pass from Johns (Frye kick), 3-69 1:30, VA 14 - LOU 10
	06:47	LOU	Cole Hikutini 21 yd pass from Bolin (Wallace kick), 6-89 2:37, LOU 17- VA 14
	00:00	VA	lan Frye 46 yd field goal, 13-53 6:47, VA 17 - LOU 17
3rd	11:56	LOU	Brandon Radcliff 9 yd run (Wallace kick), 6-73 3:04, LOU 24 - VA 17
4th	10:14	VA	Canaan Severin 30 yd pass from Johns (Frye kick), 4-44 1:54, VA 24 - LOU 24
	08:30	LOU	L.J. Scott 1 yd run (Wallace kick), 2-2 0:44, LOU 31 - VA 24
	02:57	LOU	Brandon Radcliff 36 yd run (Wallace kick), 8-96 4:21, LOU 38 - VA 24
	01:06	VA	Canaan Severin 16 yd pass from Johns (Frye kick), 11-75 1:41, LOU 38 - VA 31
	Attend	ance-	-51,233

	UVA	LOU		UVA	LOU
First Downs	22	23	Punts (Number-Avg)	5-46.8	3-44.7
Rushes-Yards (Net)	31-94	37-266	Fumbles-Lost	3-1	2-2
Passing Yards (Net)	260	159	Penalties-Yards	8-69	5-53
Passes Comp-Att-Int	25-41-0	11-22-0	Possession Time	33:29	26:31
Total Offense Plays-Yards	72-354	59-425	Third-Down Conversions	6 of 16	4 of 9
Fumble Returns-Yards	0-0	0-0	Fourth-Down Conversions	3 of 3	0 of 0
Punt Returns-Yards	0-0	0-0	Red-Zone Scores-Chances	2-3	4-4
Kickoff Returns-Yards	4-98	3-45	Sacks By: Number-Yards	2-9	2-12
Interception Returns-Yards	0-0	0-0	•		

RUSHING: Virginia-Albert Reid 3-42, Taquan Mizzell 14-40, Olamide Zaccheaus 4-11, Daniel Hamm 2-8, Matt Johns 5-2, Jordan Ellis 1--1, TEAM 1--4, T.J. Thorpe 1--4.. Louisville-Brandon Radcliff 21-146, Lamar Jackson 1-45, Traveon Samuel 2-30, Reggie Bonnafon 2-16, Jeremy Smith 3-16, Kyle Bolin 4-16, L.J. Scott 1-1, TEAM 3--4.

PASSING: Virginia-Matt Johns 25-41-0-260. **Louisville**-Kyle Bolin 10-21-0-139, Reggie Bonnafon 1-1-0-20.

RECEIVING: Virginia-Taquan Mizzell 9-89, Canaan Severin 8-116, Daniel Hamm 2-13, Olamide Zaccheaus 2-12, T.J. Thorpe 1-11, Albert Reid 1-9, Keeon Johnson 1-8, Evan Butts 1-2. **Louisville**-Cole Hikutini 4-59, Jaylen Smith 2-42, Keith Towbridge 2-31, Jamari Staples 2-19, Devante Peete 1-8.

TEAM COMPARISON



2-5
26.3
113.6
268.3
122.08
381.9
27:32
32.7
171.0
285.0
145.55
456.0
2.14
5.4
0.00
40.82
6.31
23.57



Record	6-1
Scoring Offense	52.6
Rushing Offense	285.3
Passing Offensive	331.6
Pass Efficiency	
Total Offense	616.9
Time/Possession	30:23
Scoring Defense	22.7
Rushing Defense	116.1
Passing Defense	185.1
Pass Efficiency Defense	118.79
Total Defense	301.3
Sacks	2.43
Tackles for Loss	7.0
Turnover Margin	0.14
Net Punting	40.00
Punt Returns	
Kickoff Returns	20.00



Current Pittsburgh Steeler Canaan Severin caught eight passes for 116 yards and three touchdowns the last time these teams got together in 2015 in Louisville. Two of Severin's touchdowns came in the fourth quarter as the Cavaliers tried to escape Papa John's Stadium with a victory.

LOUISVILLE SCHEDULE

Date	Opponent	Location	Time/Result
Sept. 1	Charlotte	Louisville, Ky.	W, 70-14
Sept. 9	Syracuse	at Syracuse, N.Y.	W, 62-28
Sept. 17	Florida State	Louisville, Ky.	W, 63-20
Sept. 24	Marshall	at Huntington, W.Va.	W, 59-28
Oct. 1	Clemson	at Clemson, S.C.	L, 36-42
Oct. 14	Duke	Louisville, Ky.	W, 24-14
Oct. 22	NC State	Louisville, Ky.	W, 54-13
Oct. 29	Virginia	at Charlottesville, Va.	12 p.m.
Nov. 5	Boston College	at Chestnut Hill, Mass.	TBA
Nov. 12	Wake Forest	Louisville, Ky.	TBA
Nov. 17	Houston	at Houston, Texas	8 p.m.
Nov. 26	Kentucky	Louisville, Ky.	TBA





2016 ACC STANDINGS

Conference Overall				
W	L	W	L	
4	0	7	0	
4	1	6	1	
2	2	5	2	
2	2	4	4	
2	2	5	2	
1	2	4	3	
e 0	4	3	4	
	W 4 4 2 2 2 1	W L 4 0 4 1 2 2 2 2 2 2 1 2	W L W 4 0 7 4 1 6 2 2 5 2 2 4 2 2 5 1 2 4	W L W L 4 0 7 0 4 1 6 1 2 2 5 2 2 2 4 4 2 2 5 2 1 2 4 3

4	- 1			
	1	6	2	
3	1	5	2	
2	1	5	2	
1	3	4	3	
1	2	2	5	
1	3	4	3	
0	3	3	4	
		2 1 1 3	2 1 5 1 3 4 1 2 2 1 3 4	2 1 5 2 1 3 4 3 1 2 2 5 1 3 4 3

2016 PRESEASON ACC POLL

Atlantic Division

1. Clemson (148)	1,293
2. Florida State (42)	1,176
3. Louisville (1)	961
4. NC State	704
5. Boston College	441
6. Syracuse	426
7. Wake Forest	347

Coastal Division

1. North Carolina (121)	1,238
2. Miami (50)	1,108
3. Pittsburgh (14)	859
4. Virginia Tech (3)	697
5. Duke (2)	597
6. Georgia Tech (1)	588
7. Virginia	261

ACC Championship Votes

1. Clemson	144	
2. Florida State	39	į
3. North Carolina	7	
4. Louisville	1	

MIZZELL RECEPTION STREAK ONE OF THE NATION'S LONGEST

• RB Taquan Mizzell has a reception in 40 straight games, which is tied for the third-longest active streak in the nation and the longest of any running back. Stanford's Christian McCaffrey is the next closest running back at 30 games.

Mizzell's streak started in his second career college game, Sept. 7, 2013, against then-No. 2 Oregon.

	Player, Class, School, Pos.	Reception Streak	
1.	Robert Davis, Sr., Georgia State, WR	44	
	Corey Davis, Sr., Western Michigan, WR	44	
3.	Taquan Mizzell, Sr., Virginia, RB	40	
	Nate Phillips, Sr., Arizona, WR	40	
	Jonnu Smith, Sr., FIU, TE	40	

BENKERT MOST PASSING YARDS BY A CAVALIER IN FIRST SEVEN CAREER STARTS

- QB Kurt Benkert has passed for 1,859 yards over his first seven UVA starts. That is the most all-time among UVA quarterbacks.
- Benkert's 1,733 passing yards over his first six UVA starts was also a program best.
- Benkert's 1,455 passing yards over his first five UVA starts was also a program best.
- · Benkert's 1,119 passing yards through his first four starts was also a program best, becoming the first Cavalier to amass over 1,000 passing yards through his first four career starts.

	Player	Passing Yards 1st 7 Career Starts	Passing Yards 1st 6 Career Starts	Passing Yards 1st 5 Career Starts	Passing Yards 1st 4 Career Starts (Rank)
1.	Kurt Benkert	1,859	1,733 (1)	1,455 (1)	1,119 (1)
2.	Matt Johns	1,634	1,435 (2)	1,172 (2)	883 (3)
3.	Symmion Willis	1,531	1,292 (4)	1,107 (4)	828 (5)
4.	Matt Blundin	1,478	1,351 (3)	1,110 (3)	917 (2)
5.	Marc Verica	1,420	1,281 (5)	1,011(6)	794 (7)
6.	Mike Groh	1,402	1,112 (8)	966 (6)	843 (4)
7.	Dan Ellis	1,367	1,134 (7)	970 (5)	808 (6)
8.	Michael Rocco	1,186	1,150 (6)	1,032 (5)	792 (8)
7.	Dan Ellis	1,367	1,134 (7)	970 (5)	808 (6)

BLANDING CLIMBS UVA'S CAREER TACKLE LIST

- FS Quin Blanding is No. 13 all-time at UVA with 313 career tackles.
- Blanding recored his 300th career tackle against Pitt in his 30th career game. His 16th and final tackle against the Panthers made Blanding the 16th Cavalier all-time to reach 300 career tackles.
- Blanding is the third-fastest Cavalier to record 300 tackles. Charles McDaniel (1982-85) did so in 28 games, while Jamie Sharper (1993-96) reached 300 tackles in 29 games.
- Blanding reached 300 tackles the fastest of any UVA defensive back, making it to the milestone seven
- games sooner than Anthony Poindexter (1995-98).

 Blanding is No. 2 all-time among UVA defensive backs with 313 career tackles, trailing only Poindexter, who has 342 stops, ranking No. 11 all-time at UVA. Both Blanding and Poindexter wore No. 3.
- UVA's Quin Blanding owns 16 double-digit tackle games over 31 collegiate games.
- Blanding owns four double-digit tackle games in 2016 (UConn, Central Michigan, Pitt, UNC).
- Blanding had six double-digit tackles games in 2015 and six as a freshman in 2014.
- Blanding has 313 career tackles in 31 career games (10.1 per game).
- Below is where Blanding racks up all-time on UVA's career list for tackles:

Player	Career Tackles	
9. Stuart Anderson, DL/LB, 1978-81	354	
10. Wali Rainer, LB, 1995-98	347	
11. Anthony Poindexter, S, 1995-98	342	
12. P.J. Killian, LB, 1990-93	316	
13. Quin Blanding, S, 2014-present	313	

BLANDING RANKS HIGH AMONG ACTIVE PLAYERS IN CAREER TACKLES

- Blanding's 313 career tackles rank No. 8 among all active FBS players.
- He is the only junior that ranks in the Top 25 among top active career tacklers.
- Blanding is No. 3 among active ACC players with the most career tackles, trailing Duke's Devon Edwards (327) and Wake Forest's (314) Ryan Janvion.

REID IS UVA'S OTHER 1,000-YARD RUSHER

- With 1,596 rushing yards, UVA's Taquan Mizzell is No. 26 all-time at UVA in career rushing, but he isn't the only Cavalier with at least 1,000 career rushing yards at the college level.
- TB Albert Reid reached 1,000 career yards at the college level in Week 3 at UConn.
- Reid currently has 1,173 rushing yards with 12 career scores.
- He rushed 122 times for 447 yards and three scores at Maryland from 2012-14.
- Reid has rushed 144 times for 726 yards and nine touchdowns in 18 career games at UVA.

- UVA has scored on 21 of its last 23 trips inside the red-zone, with 19 touchdowns and two field goals.
- UVA ranks second in the nation in red zone chances that ended with a touchdown (82.6 percent).
- Since Taquan Mizzell fumbled on the five-yard line against Richmond in the season-opening game, UVA scored on eight straight trips inside the red-zone, including seven touchdowns and one field goal.
- The streak was snapped on UVA's very last play of the UConn game. Alex Furbank's 20-yard field goal attempt as time expired at UConn on Sept. 17 halted UVA's streak at eight. The streak included four trips inside the red-zone at then-No. 24 Oregon, resulting in four touchdowns.

BENKERT WITH THE LONG PASS

• QB Kurt Benkert is one of two quarterbacks in the nation with passes of 82 yards or more, while he is the only "Power 5" quarterback with three passes of 70 yards or more. He has an 84-yard pass to David Eldridge at Duke, a 82-yard touchdown pass and a 74-yard touchdown pass to Olamide Zaccheaus. The 82-yard one came against Central Michigan and the 74-yard one came against Pitt.

BLANDING AND KISER TOP THE ACC IN TACKLES

- Micah Kiser (11.0) is leading the ACC in tackles per game and Quin Blanding (10.7) is No. 2 in the ACC in tackles per game.
- Kiser and Blanding join TCU's Travin Howard (9.86) and Ty Summers (9.29) as the only defensive duo from the same school to rank No. 1 and No. 2 in tackles for their respective conferences.
- This is old hat for Kiser and Blanding, as they were the only defensive duo from the same school in 2015 to rank No. 1 and No. 2 in their respective conferences in tackles.
- Kiser ranks No. 6 nationally in tackles, while Blanding ranks No. 8 nationally. Blanding is the only "Power 5" defensive back that ranks in the Top 20 nationally in tackles.
- Blanding finished 2014 and 2015 No. 2 in the ACC in tackles.

KISER DOUBLES UP THE TACKLES

- Micah Kiser owns 11 double-digit tackle games during his 19 career starts.
- Kiser enters the Louisville game with 209 career tackles during 31 career games.
- Kiser has recorded 194 tackles during his 19 career starts, which is every game since the start of the 2015 season.
- Kiser played in all 12 games a redshirt freshman, mostly on special teams when he shared the UVA team lead with nine special teams tackles.
- Kiser also has six pass breakups, which is tied for No. 2 among the nation's linebackers. Arizona State's Laiu Moeakiola leads the nation's linebackers with eight. Kiser and Air Force's Haji Dunn are tied for No. 2 with six.

QUICK STRIKE SCORES

- Of UVA's 25 touchdown drives in 2016, 18 of them have been completed in 3:50 or less.
- Ten of UVA's 23 touchdowns drives have been completed in six plays or less.
- UVA's 25 touchdown drives are averaging 3:02.
- Two of UVA's touchdown drives against Central Michigan were under 37 seconds, while five were under 2:15.
- UVA's 99-yard touchdown drive against Central Michigan was a program record. The previous record was 98 yards, done various times. UVA's longest touchdown drive against Central Michigan was completed in 11 plays and 3:50, the longest touchdown drive play and time wise in the game for UVA.

OLAMIDE ZACCHEAUS A FAVORITE TARGET OF BENKERT

- Olamide Zaccheaus leads UVA with 439 receiving yards and five touchdowns. His 31 receptions trail only Keeon Johnson's 34.
- Zaccheaus had a career day against Central Michigan when he made eight catches for 141 yards and two touchdowns.
- His 82-yard touchdown reception from Kurt Benkert is the 25th longest reception in the nation this season and the 13th longest touchdown reception in UVA program history.
- Along with a 74-yard scoring catch against Pitt, Zaccheaus is tied for No. 2 in the nation with the most receptions of 70+ yards.
- Zaccheaus came to UVA as a running back, but switched to wide receiver as a true freshman to fill a need in 2015.
- •The versatile Zaccheaus also ran back kicks in 2015 and is on the preseason watch list for the Paul Hornung Award, the national honor given to the most versatile player.
- Olamide is Nigerian for "the blessing has come."

JOHNSON EMERGES AS BIG TARGET FOR BENKERT

- Senior WR Keeon Johnson has 34 receptions for 323 yards and three touchdowns. His 34 receptions are the most on the team.
- His 26 receptions through UVA's first five games of 2016 equaled his 2014 and 2015 output combined. Johnson only recorded 13 receptions each of those seasons after grabbing 20 catches as a freshman in eight games.
- Johnson's two touchdown catches through the first two games of 2016 equaled his career total entering 2016. He now has five career touchdowns.
- Johnson's 323 receiving yards are more than the combined 311 receiving yards the senior had in 2014 and 2015. Johnson had 138 receiving yards in 2014 and his 2015 total came to 173 yards.
- Ten of his receptions have given UVA a first down on third or fourth down, including a crucial 4th and 10 at UConn that went for 34 yards.

RUSHING ATTACK IS PLAYING ITS ROLE

- After the running backs rushed for only 35 yards as a team against Richmond in the season opener, UVA received a big performance from its ground game at then-No. 24 Oregon on Sept. 10 to jumpstart the position group.
- Albert Reid's 126-yard rushing game led UVA's 220 combined rushing yards from its three backs against Oregon. Taquan Mizzell added 48 rushing yards and Jordan Ellis added 46 in the loss at Oregon.
- At Oregon, UVA's running backs gained 220 yards on 31 carries for an average of 7.1 yards per rush, while also scoring two touchdowns.
- Starting with the Oregon game, UVA's running backs have rushed for 847 yards and 10 touchdowns for an average 141.2 rushing yards per game. With 159 attempts, UVA running backs are averaging 5.3 yards per rush during that span.
- Also, since Mizzell's two fumbles against Richmond, UVA running backs have not fumbled once, a span of 25 quarters.

BENKERT BREAKS UVA PASSING RECORD FOR A GAME

- Virginia quarterback Kurt Benkert broke Marc Verica's record for passing yards in a game. Benkert threw for 421 passing yards on Sept. 24 against Central Michigan, snapping Verica's 2010 record of 417 passing yards in a game that came at Duke.
- Benkert threw five touchdowns, making him the fifth Cavalier to throw five touchdowns in a game and the first since Matt Schaub in 2002 against Akron. The five touchdowns are tied for second-most by a UVA quarterback in a game.

TEAM NOTES

VI	RGINIA'S 1,000 CAREER RECE	IVING LIST
	Name (Years)	Total Yards
1.	Billy McMullen (1999-02)	2,976
2.	Herman Moore (1988-90)	2,504
3.	John Ford (1984, 1986-88)	2,399
4.	Kris Burd (2008-11)	2,190
5.	Tyrone Davis (1991-94)	2,153
6.	Germane Crowell (1994-97)	2,142
7.	Patrick Jeffers (1992-95)	1,785
8.	Heath Miller (2002-04)	1,703
9.	Darius Jennings (2011-14)	1,667
10.	Tim Smith (2009-13)	1,591
11.	Dave Sullivan (1970-72)	1,578
12.	Bruce McGonnigal (1987-90)	1,556
13.	Terrence Wilkins (1995-98)	1,495
14.	Alvin Pearman (2001-04)	1,396
15.	Canaan Severin (2012-15)	1,383
16.	Taquan Mizzell (2013-pres.)	1,367
17.	Kevin Coffey (1997-00)	1,347
18.	Kevin Ogletree (2006-08)	1,332
19.	Demetrius Allen (1992-95)	1,312
20.	Tim Finkleston (1986-89)	1,279
21.	Tom Fadden (1973-76)	1,237
	Deyon Williams (2003-06)	1,237
23.	Aaron Mundy (1990-93)	1,196
24.	Tom Santi (2004-07)	1,183
25.	Perry Jones (2009-12)	1,165
26.	Frank Quayle (1966-68)	1,145
	Keith Mattoli (1986-87)	1,145
28.	Bob Bischoff (1968-70)	1,109
29.	Michael McGrew (2001-02, 2004)	1,101
30.	Dontrelle Inman (2007-10)	1,098
31.	Billy Smith (1981-83)	1,079
32.	Nick Merrick (1981-84)	1,044
33.	John Pincavage (1963-65)	1,033
34.	Terry Kirby (1989-92)	1,022
35.	Henry Johnson (1980-82)	1,016

Next Up: Keeon Johnson (2013- pres.)



TB Taquan Mizzell is one of five Cavaliers to record 1,000 career rushing and 1,000 career receiving yards.

916

TEAM NOTES

VIRGINIA'S 1,000 CAREER RUSHING LIST Name (Years) **Total Yards** Thomas Jones (1996-99) 3,998 Tiki Barber (1993-96) 3,389 Terry Kirby (1989-92) 3,348 3. Johnny Papit (1947-50) 3,238 Kevin Parks (2011-14) 3,219 5. Wali Lundy (2002-05) 3,193 6. Tommy Vigorito (1977-80) 2,913 Frank Quayle (1966-68) 2,695 Jim Bakhtiar (1955-57) 2,434 10. Alvin Pearman (2001-04) 2,394 Barry Word (1982-85) 2,257 11. Marcus Wilson (1987-89) 2,219 Antwoine Womack (1997-98, 2000-01) 2,207 13. Howard Petty (1983-85) 2,171 Kevin Brooks (1992-95) 2,082 15. 16. Nikki Fisher (1988-91) 2,069 17. Billy Copeland (1973-76) 2,051 18. Perry Jones (2009-12) 2,033 19. Kent Merritt (1971-73) 1,905 20. Gary Helman (1969-71) 1,832 21. Cedric Peerman (2005-08) 1,749 1,726 22. Antonio Rice (1982-84, 1986) Greg Taylor (1977-79, 1981) 23. 1,653 24. Jerrod Washington (1990-93) 1,651 Bill Dudley (1939-41) 1,631 25. 26. Taquan Mizzell (2013-pres.) 1,596 David Sloan (1973-76) 1,567 Jeff Anderson (1966-68) 1,508 28. 29. Kevin Morgan (1985-88) 1,504 30. Charles Way (1991-94) 1,330 31. Durwin Greggs (1986-89) 1.324 Jason Snelling (2002, 2004-06) 1.324 33. Mikell Simpson (2006-09) 1,274 34. Shawn Moore (1987-90) 1,268 35. Jim Lacey (1969-71) 1,259 36. John Duda (1944-46) 1,252 37. Gerry Furst (1950-52) 1,249 38. Derek Jenkins (1981-83) 1,200 39. Carroll Jarvis (1964-66) 1,138 40. Bobby Pate (1950-52) 1,115 41. Quentin Walker (1979-80, 1982-83) 1,114 42. Keith Payne (2007, 2010) 1,004

Next Up: Albert Reid (2015-pres.) 726



TB Taquan "Smoke" Mizzell rushed for 91 yards at Miami on Nov. 7, 2015 to become the 42nd Cavalier to amass at least 1,000 career rushing yards.

EIGHT TRUE FRESHMEN HAVE PLAYED SO FAR IN 2016

- Overall, 24 Cavaliers have made their collegiate debut in 2016, including eight true freshmen.
- True freshmen Hasise Dubois (WR), Bryce Hall (CB), Jordan Mack (OLB), Juwan Moye (DE) and Joe Reed (WR) made their college debut against Richmond on Sept. 3.
- True freshmen Chris Moore (S) Landan Word (OLB) made their collegiate debut at Oregon on Sept. 10.
- True freshman Matt Terrell (OLB) made his collegiate debut against Central Michigan on Sept. 24.
- In all, 13 freshmen, including true and redshirt, made their debut against Richmond: Warrent Craft (WR), Tanner Cowley (WR), Hasise Dubois (WR), Bryce Hall (CB), Eli Hanback (DE), Jordan Mack (OLB), Juwan Moye (DE), Gladimir Paul (OLB), Joe Reed (WR), Chris Sharp (S), Jahvoni Simmons (ILB), James Trucilla (DT) and Steve Wright (DE).
- Other collegiate debuts against Richmond were made by sophomores Jake Fieler (OG), Ben Hogg (WR) and Cory Jones (OLB).
- Redshirt freshman RJ Proctor (C/OG) made his collegiate debut at Oregon on Sept. 10.
- Redshirt freshman Kareem Gibson (CB) and sophomore Alex Furbank (PK) made their collegiate debuts at UConn on Sept. 17.
- Junior Sam Hayward (PK) made his football collegiate debut at Duke on Oct. 1.
- Redshirt freshman Ryan Bischoff (OL) made his collegiate debut against Pitt on Oct. 15.

NOTING FIRST CAREER STARTS IN 2016

- Thirteen Cavaliers have made their first career starts in 2016.
- Three of those Cavaliers are true freshmen.
- Six Cavaliers made their first career starts against Richmond on Sept. 3.
- First time starters on offense vs. Richmond: Kurt Benkert (QB), Warren Craft (WR), Jake Fieler (LG).
- First time starters on defense vs. Richmond: Jordan Mack (OLB), Jack Powers (DE) and Myles Robinson (CB).
- Two Cavaliers made their first career starts at Oregon on Sept. 10.
- Eli Hanback (DE) and Kirk Garner (CB) each made their first career starts on defense.
- One Cavalier made his first career start at UConn on Sept. 17.
- Hasise Dubois (WR) made his first career start on offense, becoming only the second true freshman to start a game for the Cavaliers in 2016. Jordan Mack (OLB) started the season opener against Richmond and at UConn.
- Kareem Gibson (CB) made his first career start against Central Michigan on Sept. 24.
- True freshman Bryce Hall (CB) and senior Mark Hall (DE) made their first career starts against Pitt on Oct. 15.
- Sophomore David Eldridge (WR) made his first career start against North Carolina on Oct. 22.

JORDAN MACK STARTS SEASON OPENER AT OUTSIDE LINEBACKER

- True freshman Jordan Mack (Lithonia, Ga.) started at one of the outside linebacker positions against Richmond. Mack finished with three tackles.
- Mack became the first true freshman to start at linebacker in a season opener since Ahmad Brooks in 2003. Brooks made seven tackles and broke up two passes in his debut against Duke on Aug. 30, 2003.

PLAYERS EARN THEIR NUMBERS

- On the night of Saturday, Aug. 27, inside the locker room at Scott Stadium, 60 players earned their numbers in a special ceremony.
- Eleven more Cavaliers earned their numbers on the morning of Sept. 1, prior to practice.
- On Sept. 15, prior to practice, OLB Matt Terrell (Fr.) earned his number.
- On Sept. 22, prior to practice, DT Andre Miles-Redmond (Sr.) and PK Sam Hayward (Jr.) earned their numbers.
- On Sept. 29, prior to practice, OLB Reed Kellam and WR Ross Gardner earned their numbers.
- On Oct 13, after practice, OLB Sean Fitzgerald earned his number.
- On Oct. 20 after practice, OL Ben Knutson earned his number to bring the total number of players whom have earned numbers to 78.
- Below are the Cavaliers who have number changes in 2016:

Player	Old Number	New Number	
Connor Brewer, QB	2	16	
Evan Butts, TE	45	46	
Lester Coleman, P	93	47	
Nicholas Conte, P	18	30	
Malcolm Cook, OLB	27	17	
Warren Craft, WR	1	23	
Doni Dowling, WR	19	7	
David Eldridge, WR	82	11	
Jake Fieler, OG	64	77	
Sean Fitzgerald	46	43	
Ross Gardner, WR	84	86	
Kirk Garner, CB	2	32	
Kareem Gibson, CB	7	31	
Ben Hogg, WR	83	18	
Keeon Johnson, WR	85	8	
Cory Jones, OLB	54	27	
Reed Kellam, OLB	40	45	
Andre Levrone, WR	14	19	
Brendan Marshall, TE	49	83	
Chris Peace, OLB	31	13	
Albert Reid, TB	5	2	
Myles Robinson, CB	13	14	
Jahvoni Simmons, ILB	22	42	
Joe Spaziani, QB	7	99	
C.J. Stalker, ILB	15	40	
Braedon Urie, WR	37	82	
Donte Wilkins, DT	93	1	
Steven Wright, DE	96	20	

CAREER STARTS

Defensive Players

Name, Pos.	'12	'13	'14	'15	'16	Career	Streak
Quin Blanding, FS	*	*	12	12	7	31	31
Tim Harris, CB	*	7	5	9	0	21	0
Micah Kiser, ILB	*	*	0	12	7	19	19
Kelvin Rainey, SS	*	0	0	12	7	19	19
Zach Bradshaw, OLB	*	1	0	9	7	17	7
Donte Wilkins, DT	*	4	5	1	7	17	7
Chris Peace, OLB	*	*	*	1	7	8	7
Andrew Brown, DT	*	*	0	1	6	7	6
Eli Hanback, DE	*	*	*	*	6	6	5
Wilfred Wahee, CB	*	*	0	6	0	6	0
Juan Thornhill, CB	*	*	*	0	6	6	3
Jordan Mack, OLB	*	*	*	*	5	5	1
Myles Robinson, CB	*	*	*	0	4	4	0
Darious Latimore, CB	*	*	*	3	0	3	0
A. Miles-Redmond, DT	*	0	0	3	0	3	0
Kareem Gibson, CB	*	*	*	*	2	2	0
Bryce Hall, CB	*	*	*	*	2	2	2
Mark Hall, DE	*	0	0	0	1	1	0
Eric Gallon, OLB	*	*	*	1	0	1	0
Kirk Garner, CB	*	*	0	0	1	1	0
Jack Powers, DE	*	*	0	*	1	1	0
C.J. Stalker, ILB	*	*	*	1	0	1	0
Steven Wright, DE	*	*	*	*	1	1	0
* did not play							

Offensive Players

Name, Pos.	'12	'13	'14	'15	'16	Career	Streak
Eric Smith, OT	*	8	12	12	7	39	39
Keeon Johnson, WR	*	7	3	6	7	23	8
Jackson Matteo, C	*	1	2	12	7	22	19
Michael Mooney, OT	*	0	9	5	7	21	7
Matt Johns, QB	*	0	3	12	0	15	0
Taquan Mizzell, TB	*	0	0	11	6	17	4
Jack English, OT	*	*	0	7	6	13	6
Albert Reid, TB	0	3	1	1	5	10&	0
Doni Dowling, WR	*	*	1	1	6	8	0
Jack McDonald, OG	*	*	0	2	7	9	7
O. Zaccheaus, WR	*	*	*	4	5	9	5
Evan Butts, TE	*	*	*	5	0	5	0
Kurt Benkert, QB	*	*	0	*	7	7	7
Andre Levrone, WR	*	*	2	1	1	4	1
Warren Craft, WR	*	*	*	*	3	3	0
Daniel Hamm, TB	*	0	0	2	0	2	0
Sean Karl, OG	*	0	0	2	0	2	0
Ryan Santoro, WR	*	*	0	1	0	2	0
David Eldridge, WR	*	*	*	0	1	1	1
Hasise Dubois, WR	*	*	*	*	1	1	0
Jake Fieler, OT	*	*	*	*	1	1	0
C. Wingo-Reeves, FB	*	0	1	0	0	1	0
* did not play							

did not play

	2016	VIRGIN	IIA OPPONEN	TS
Opponent	'16 Record	AP Rank	This Week	Next Game
Richmond	7-1	7 (FCS)	BYE	11/5 James Madison
at Oregon	2-5		10/29 Arizona State	11/5 at USC
at UConn	3-5		10/29 at East Carolina	11/4 Temple
Central Michigan	n 5-3		10/29 Kent State	11/4 at Miami (Ohio)
at Duke	3-4		10/29 at Georgia Tech	11/5 Virginia Tech
Pitt	5-2	RV	10/27 Virginia Tech.	11/5 at Miami
North Carolina	6-2	21	BYE	11/5 Georgia Tech
Louisville	6-1	5	10/29 at Virginia	11/5 at Boston College
at Wake Forest	5-2		10/29 Army	11/5 Virginia
Miami	4-3		10/29 at Notre Dame	11/5 Pittsburgh
at Georgia Tech	4-3		10/29 Duke	11/5 at North Caorlina
at Virginia Tech	5-2	25	10/27 at Pittsburgh	11/5 at Duke

VIRGINIA'S ALL-TIME OVERTIME GAMES

• UVA has played nine all-time OT games and has a 4-5 record all-time:

Year	Opponent	Site Result	
2015	vs. Syracuse (3 OT)	Scott Stadium	W, 44-38
2011	vs. Idaho	Scott Stadium	W, 21-20
2008	vs. Miami	Scott Stadium	L, 17-24
2008	vs. North Carolina	Scott Stadium	W, 16-13
2006	vs. Wyoming	Scott Stadium	W, 13-12
2004	vs. Fresno State *	Bronco Stadium (Boise, Idaho)	L, 34-37
2003	at Clemson	Memorial Stadium (Clemson, S.C.)	L, 27-30
2000	vs. BYU	Scott Stadium	L, 35-38
1999	vs. Duke (2 OT)	Scott Stadium	L, 17-24
***************************************	manaritana Darri		

^{*}MPC Computers Bowl

SCOTT STADIUM, HOME OF THE CAVALIERS

The Carl Smith Center, home of David A. Harrison III Field at Scott Stadium, with its unique architectural design, scenic setting on the University's Grounds and exceptional sight lines, is one of the nation's finest college football settings.

Opened in 1931, Scott Stadium might be one of the oldest campus college football stadiums in the nation, but you could never tell from its appearance. Numerous upgrades and expansions make it a modern home for the Cavaliers and their fans.

Scott Stadium was the gift of Frederic William Scott and Elisabeth Strother Scott, and was dedicated to the memory of his parents, Frederic Robert Scott and Frances Branch Scott.

Virginia played its dedication game at Scott Stadium on Oct. 15, 1931 against the Virginia Military Institute before a then-capacity crowd of 22,000. Prior to that season, the Cavaliers staged their home games at the University's Lambeth Field. Virginia has played 454 games in the historic venue. UVA's all-time record at Scott Stadium stands at 256-187-12.

Top 10 Scott Stadium Crowds All-Time

Date	Attend.	Opponent	Result
8/30/08	64,947	USC	USC, 52-7
11/13/04	63,701	Miami	UM, 31-21
11/19/05	63,344	Virginia Tech	VT, 52-14
10/15/05	63,106	Florida State	UVA, 26-21
11/6/04	63,072	Maryland	UVA, 16-0

Date	Attend.	Opponent	Result
10/18/03	62,875	Florida State	FSU, 19-14
9/11/04	62,790	North Carolina	UVA, 56-24
10/7/04	61,833	Clemson	UVA, 30-10
8/30/03	61,737	Duke	UVA, 27-0
11/24/07	61,711	Virginia Tech	VT, 33-21

CAREER STARTS BY POSITION

OFFENSE

- · · - · ·	~ —										
WR	LT	LG	C	RG	RT	TE	QB	ТВ	WR	WR	FB
Johnson (23)	Mooney (15)	Mooney (6)	Matteo (21)	McDonald (7)	Smith (39)	Butts (5)	Johns (15)	Mizzell (17)	Zaccheaus (9)	Levrone (4)	Wingo-Reeves (1)
Craft (3)	English (13)	McDonald (2)					Benkert (7)	Reid (5)	Dowling (8)	Dubois (1)	
Santoro (2)	Reid (1)	Karl (2)						Hamm (2)		Eldridge (1)	
	Matteo (1)	Fieler (1)									

DEFENSE

DE	DT	DE	OLB	ILB	ILB	OLB	СВ	FS	SS	СВ
Brown (7)	Wilkins (17)	Hanback (6)	Mack (5)	Bradshaw (7)	Kiser (19)	Bradshaw (10)	Harris. T (21)	Blanding (31)	Rainey (17)	Latimore (3)
Peace (1) I	Wiles-Redmond (3)	Wright (1)	Rainey (2)			Peace (6)	Thornhill (6)		Wahee (2)	Wahee (3)
Powers (1)			Stalker (1)			Gallon (1)	Robinson (4)			Gibson (2)
			Robinson (1)			Hall M (1)	Hall B (2)			Garner (1)

Note: Some starts may be at positions other than the ones listed.

Note: Some starts may be at positions other than the ones listed.

[&]amp; - Starts from 2012-14 were at Maryland

	GAME-BY-GAME NOTABLES									
Opponent	Coin Toss	Kickoff/ Receive	UVA 1st Poss.	Game Time (ET)	Game Length	Jersey/ Pants	Helmet	Attendance	Result	
Richmond	Loss	Kickoff	Fumble	3:30 p.m.	3:09	Blue/White	Blue	49,270	L/20-37	
at Oregon	Win	Receive	Punt	10:30 p.m.	3:30	White/White	White	53,774	L/26-44	
at Connecticut	Win	Receive	Punt	1:30 p.m.	3:11	White/White	White	31,036	L/10-13	
Central Michigan	Win	Kickoff	Punt	12:30 p.m.	3:33	Blue/White	Blue	35,211	W/49-35	
at Duke	Win	Kickoff	Downs	12:30 p.m.	3:28	White/White	White	25,021	W/34-20	
Pitt	Loss	Receive	Touchdown	12:30 p.m.	3:38	Orange/White	White	39,522	L/31-45	
North Carolina	Loss	Receive	Punt	3 p.m.	3:27	Blue/White	Blue	40,882	L/14-35	
Louisville				12 p.m.						
at Wake Forest										
Miami										
at Georgia Tech										
at Virginia Tech										

NATIONAL POLLS (OCT. 23)

ASSOCIATED PRESS

ASSOCIALED I ILL		
	Record	Points
1. Alabama (60)	8-0	1524
2. Michigan (1)	7-0	1446
3. Clemson	7-0	1382
4. Washington	7-0	1373
5. Louisville	6-1	1276
6. Ohio State	6-1	1143
7. Nebraska	7-0	1083
8. Baylor	6-0	1063
9. Texas A&M	6-1	1007
10. West Virginia	6-0	997
11. Wisconsin	5-2	725
12. Florida State	5-2	725
13. Boise State	7-0	716
14. Florida	5-1	654
15. Auburn	5-2	641
16. Oklahoma	5-2	626
17. Utah	7-1	584
18. Tennessee	5-2	572
19. LSU	5-2	352
20. Western Michigan	า 8-0	349
21. North Carolina	6-2	328
22. Navy	5-1	251
23. Colorado	6-2	207
24. Penn State	5-2	193
25. Virginia Tech	5-2	110
Others receiving ve	tace \//achi	ington State 01

Others receiving votes: Washington State 84, Houston 67, Oklahoma State 62, Arkansas 14, Troy 6, USC 5, San Diego State 2, Pittsburgh 2, SMU 1

USA TODAY

05/1105/11		
	Record	Points
1. Alabama (63)	8-0	1599
2. Michigan	7-0	1486
3. Clemson (1)	7-0	1485
4. Washington	7-0	1434
5. Louisville	6-1	1321
6. Baylor	6-0	1194
7. Nebraska	7-0	1194
8. Ohio State	6-1	1137
9. West Virginia	6-0	1007
10. Texas A&M	6-1	979
11. Wisconsin	5-2	963
12. Florida	5-1	821
13. Boise State	7-0 SPORTS	776
14. Florida State	5-2	767
15. Oklahoma	5-2	692
16. Utah	7-1	664
17. Auburn	5-2	552
18. Tennessee	5-2	523
19. LSU	5-2	424
20. North Carolina	6-2	388
21. Western Michigan	8-0	352
22. Navy	5-1	243
23. Colorado	6-2	242
24. Houston	6-2	144
25. Virginia Tech	5-2	116
	\\/ -:	-t Ct-t- 02

Others receiving votes: Washington State 93, Penn State 80, Oklahoma State 64, San Diego State 15, Arkansas 11, USC 7, Troy 6, Miami 5, Middle Tennessee 3, South Florida 3, Ole Miss 3, Tulsa 2, Pittsburgh 2, Appalachian State 2, Wyoming 1

TEAM NOTES

NICHOLAS CONTE ONE OF UVA'S BEST PUNTERS

- Conte is No. 1 in the ACC and No. 13 in the nation with a 45.3 punting average.
- Nicholas Conte owns a 44.9 yards per punt average for his career. He is four punts shy of the 100 career punt minimum to rank on the career list at UVA.
- Currently Conte's 44.9 yards per punt average would rank No. 1 in the UVA annals, topping Russ Henderson's 43.3 yards per punt mark.

SOCCER NATIONAL CHAMPION JOINS TEAM AS A PLACEKICKER

- Former UVA men's soccer player Sam Hayward joined the football team as a walk-on placekicker on Sept. 19.
- Hayward made his college football debut at Duke on Oct. 1, connecting on all four PATs he attempted.
- Hayward attempted his first career field goal in the fourth quarter against Pitt, making the 36-yard kick. It was only UVA's third field goal attempt of 2016
- Hayward was a member of UVA's men's soccer program in 2014 and 2015 after spending the 2013 season at Penn.
- Hayward was part of UVA's 2014 NCAA title team. He finished the second penalty kick in the shootout of the NCAA championship match against UCLA. He also converted on one of UVA's PKs in the quarterfinal win over Georgetown and tied the game late in the first half of the second round NCAA match with UNC Wilmington.
- Hayward played football as a kicker and wide receiver in the 8th, 9th and 10th grade.

LAST TIME: SPECIAL TEAMS

LAST UVA KICKOFF RETURN FOR A TOUCHDOWN

Terence Fells-Danzer vs. Eastern Michigan, 2010 (70 yards)

LAST UVA PUNT RETURN FOR A TOUCHDOWN

Maurice Canady vs. William & Mary, 2015 (74 yards)

LAST TIME UVA BLOCKED A PUNT

DreQuan Hoskey vs. VMI, 2013

LAST TIME UVA BLOCKED A PUNT FOR A TD

Trey Womack at Miami (Fla.), 2009 (B. Schautz TD for 20 yards)

LAST TIME UVA BLOCKED A FIELD GOAL

Daquan Romero vs. Miami, 2014

LAST TIME UVA BLOCKED A PAT

Brent Urban vs. Oregon, 2013

GAME-WINNING FIELD GOALS IN UVA HISTORY

Below is the list of UVA's all-time fourth quarter game-winning field goals that were the game's last score and gave the Cavaliers the lead for good.

Ian Frye Sept. 13, 2014 Louisville 42 3:42 23-21 Robert Randolph Sept. 10, 2011 at Indiana 23 :00 34-31 Chris Gould Oct. 13, 2007 UConn 19 3:20 17-16 Chris Gould Oct. 6, 2007 at Middle Tenn. 34 :08 23-21 Connor Hughes Dec. 30, 2005 vs. Minnesota 39 1:08 34-31 Connor Hughes Sept. 17, 2005 at Syracuse 19 :01 27-24 Connor Hughes Sept. 27, 2003 Wake Forest 38 :10 27-24 Todd Braverman Sept. 4, 1999 at North Carolina 50 :27 20-17 Todd Braverman Sept. 19, 1998 Clemson 30 :49 20-18 John A. Roberts Oct. 18, 1997 Duke 29 2:31 13-10 Rafael Garcia Nov. 16, 1996 North Carolina 32 :39 20-17 Rafael Garcia Sept. 17, 1984 Clemson 19	NAME	DATE	OPP.	DISTANCE	TIME	FINAL
Chris Gould Oct. 13, 2007 UConn 19 3:20 17-16 Chris Gould Oct. 6, 2007 at Middle Tenn. 34 :08 23-21 Connor Hughes Dec. 30, 2005 vs. Minnesota 39 1:08 34-31 Connor Hughes Sept. 17, 2005 at Syracuse 19 :01 27-24 Connor Hughes Sept. 27, 2003 Wake Forest 38 :10 27-24 Todd Braverman Sept. 4, 1999 at North Carolina 50 :27 20-17 Todd Braverman Sept. 19, 1998 Clemson 30 :49 20-18 John A. Roberts Oct. 18, 1997 Duke 29 2:31 13-10 Rafael Garcia Nov. 16, 1996 North Carolina 32 :39 20-17 Rafael Garcia Sept. 17, 1994 Clemson 19 :26 9-6 Jake McInerney Oct. 28, 1989 Louisville 37 :00 16-15 Mark Inderlied Nov. 12, 1988 North Carolina 28	lan Frye	Sept. 13, 2014	Louisville	42	3:42	23-21
Chris Gould Oct. 6, 2007 at Middle Tenn. 34 :08 23-21 Connor Hughes Dec. 30, 2005 vs. Minnesota 39 1:08 34-31 Connor Hughes Sept. 17, 2005 at Syracuse 19 :01 27-24 Connor Hughes Sept. 27, 2003 Wake Forest 38 :10 27-24 Todd Braverman Sept. 4, 1999 at North Carolina 50 :27 20-17 Todd Braverman Sept. 19, 1998 Clemson 30 :49 20-18 John A. Roberts Oct. 18, 1997 Duke 29 2:31 13-10 Rafael Garcia Nov. 16, 1996 North Carolina 32 :39 20-17 Rafael Garcia Sept. 17, 1994 Clemson 19 :26 9-6 Jake McInerney Oct. 28, 1989 Louisville 37 :00 16-15 Mark Inderlied Nov. 12, 1988 North Carolina 28 6:11 27-24 Jeff Gaffney Oct. 4, 1986 at Wake Forest 36	Robert Randolph	Sept. 10, 2011	at Indiana	23	:00	34-31
Connor Hughes Dec. 30, 2005 vs. Minnesota 39 1:08 34-31 Connor Hughes Sept. 17, 2005 at Syracuse 19 :01 27-24 Connor Hughes Sept. 27, 2003 Wake Forest 38 :10 27-24 Todd Braverman Sept. 4, 1999 at North Carolina 50 :27 20-17 Todd Braverman Sept. 19, 1998 Clemson 30 :49 20-18 John A. Roberts Oct. 18, 1997 Duke 29 2:31 13-10 Rafael Garcia Nov. 16, 1996 North Carolina 32 :39 20-17 Rafael Garcia Sept. 17, 1994 Clemson 19 :26 9-6 Jake McInerney Oct. 28, 1989 Louisville 37 :00 16-15 Mark Inderlied Nov. 12, 1988 North Carolina 28 6:11 27-24 Jeff Gaffney Oct. 4, 1986 at Wake Forest 36 :56 30-28 Kenny Stadlin Dec. 31, 1984 vs. Purdue 22	Chris Gould	Oct. 13, 2007	UConn	19	3:20	17-16
Connor Hughes Sept. 17, 2005 at Syracuse 19 :01 27-24 Connor Hughes Sept. 27, 2003 Wake Forest 38 :10 27-24 Todd Braverman Sept. 4, 1999 at North Carolina 50 :27 20-17 Todd Braverman Sept. 19, 1998 Clemson 30 :49 20-18 John A. Roberts Oct. 18, 1997 Duke 29 2:31 13-10 Rafael Garcia Nov. 16, 1996 North Carolina 32 :39 20-17 Rafael Garcia Sept. 17, 1994 Clemson 19 :26 9-6 Jake McInerney Oct. 28, 1989 Louisville 37 :00 16-15 Mark Inderlied Sept. 17, 1988 Georgia Tech 35 :09 17-16 Mark Inderlied Nov. 12, 1988 North Carolina 28 6:11 27-24 Jeff Gaffney Oct. 4, 1986 at Wake Forest 36 :56 30-28 Kenny Stadlin Dec. 31, 1984 vs. Purdue 22	Chris Gould	Oct. 6, 2007	at Middle Tenn.	34	:08	23-21
Connor Hughes Sept. 27, 2003 Wake Forest 38 :10 27-24 Todd Braverman Sept. 4, 1999 at North Carolina 50 :27 20-17 Todd Braverman Sept. 19, 1998 Clemson 30 :49 20-18 John A. Roberts Oct. 18, 1997 Duke 29 2:31 13-10 Rafael Garcia Nov. 16, 1996 North Carolina 32 :39 20-17 Rafael Garcia Sept. 17, 1994 Clemson 19 :26 9-6 Jake McInerney Oct. 28, 1989 Louisville 37 :00 16-15 Mark Inderlied Sept. 17, 1988 Georgia Tech 35 :09 17-16 Mark Inderlied Nov. 12, 1988 North Carolina 28 6:11 27-24 Jeff Gaffney Oct. 4, 1986 at Wake Forest 36 :56 30-28 Kenny Stadlin Dec. 31, 1984 vs. Purdue 22 7:17 27-24 Wayne Morrison Nov. 1, 1980 at Tennessee 43	Connor Hughes	Dec. 30, 2005	vs. Minnesota	39	1:08	34-31
Todd Braverman Sept. 4, 1999 at North Carolina 50 :27 20-17 Todd Braverman Sept. 19, 1998 Clemson 30 :49 20-18 John A. Roberts Oct. 18, 1997 Duke 29 2:31 13-10 Rafael Garcia Nov. 16, 1996 North Carolina 32 :39 20-17 Rafael Garcia Sept. 17, 1994 Clemson 19 :26 9-6 Jake McInerney Oct. 28, 1989 Louisville 37 :00 16-15 Mark Inderlied Sept. 17, 1988 Georgia Tech 35 :09 17-16 Mark Inderlied Nov. 12, 1988 North Carolina 28 6:11 27-24 Jeff Gaffney Oct. 4, 1986 at Wake Forest 36 :56 30-28 Kenny Stadlin Dec. 31, 1984 vs. Purdue 22 7:17 27-24 Wayne Morrison Oct. 31, 1981 VMI 20 11:26 13-10 Wayne Morrison Nov. 1, 1980 at Tennessee 43	Connor Hughes	Sept. 17, 2005	at Syracuse	19	:01	27-24
Todd Braverman Sept. 19, 1998 Clemson 30 :49 20-18 John A. Roberts Oct. 18, 1997 Duke 29 2:31 13-10 Rafael Garcia Nov. 16, 1996 North Carolina 32 :39 20-17 Rafael Garcia Sept. 17, 1994 Clemson 19 :26 9-6 Jake McInerney Oct. 28, 1989 Louisville 37 :00 16-15 Mark Inderlied Sept. 17, 1988 Georgia Tech 35 :09 17-16 Mark Inderlied Nov. 12, 1988 North Carolina 28 6:11 27-24 Jeff Gaffney Oct. 4, 1986 at Wake Forest 36 :56 30-28 Kenny Stadlin Dec. 31, 1984 vs. Purdue 22 7:17 27-24 Wayne Morrison Oct. 31, 1981 VMI 20 11:26 13-10 Wayne Morrison Nov. 1, 1980 at Tennessee 43 11:03 16-13	Connor Hughes	Sept. 27, 2003	Wake Forest	38	:10	27-24
John A. Roberts Oct. 18, 1997 Duke 29 2:31 13-10 Rafael Garcia Nov. 16, 1996 North Carolina 32 :39 20-17 Rafael Garcia Sept. 17, 1994 Clemson 19 :26 9-6 Jake McInerney Oct. 28, 1989 Louisville 37 :00 16-15 Mark Inderlied Sept. 17, 1988 Georgia Tech 35 :09 17-16 Mark Inderlied Nov. 12, 1988 North Carolina 28 6:11 27-24 Jeff Gaffney Oct. 4, 1986 at Wake Forest 36 :56 30-28 Kenny Stadlin Dec. 31, 1984 vs. Purdue 22 7:17 27-24 Wayne Morrison Oct. 31, 1981 VMI 20 11:26 13-10 Wayne Morrison Nov. 1, 1980 at Tennessee 43 11:03 16-13	Todd Braverman	Sept. 4, 1999	at North Carolin	ia 50	:27	20-17
Rafael Garcia Nov. 16, 1996 North Carolina 32 :39 20-17 Rafael Garcia Sept. 17, 1994 Clemson 19 :26 9-6 Jake McInerney Oct. 28, 1989 Louisville 37 :00 16-15 Mark Inderlied Sept. 17, 1988 Georgia Tech 35 :09 17-16 Mark Inderlied Nov. 12, 1988 North Carolina 28 6:11 27-24 Jeff Gaffney Oct. 4, 1986 at Wake Forest 36 :56 30-28 Kenny Stadlin Dec. 31, 1984 vs. Purdue 22 7:17 27-24 Wayne Morrison Oct. 31, 1981 VMI 20 11:26 13-10 Wayne Morrison Nov. 1, 1980 at Tennessee 43 11:03 16-13	Todd Braverman	Sept. 19, 1998	Clemson	30	:49	20-18
Rafael Garcia Sept. 17, 1994 Clemson 19 :26 9-6 Jake McInerney Oct. 28, 1989 Louisville 37 :00 16-15 Mark Inderlied Sept. 17, 1988 Georgia Tech 35 :09 17-16 Mark Inderlied Nov. 12, 1988 North Carolina 28 6:11 27-24 Jeff Gaffney Oct. 4, 1986 at Wake Forest 36 :56 30-28 Kenny Stadlin Dec. 31, 1984 vs. Purdue 22 7:17 27-24 Wayne Morrison Oct. 31, 1981 VMI 20 11:26 13-10 Wayne Morrison Nov. 1, 1980 at Tennessee 43 11:03 16-13	John A. Roberts	Oct. 18, 1997	Duke	29	2:31	13-10
Jake McInerney Oct. 28, 1989 Louisville 37 :00 16-15 Mark Inderlied Sept. 17, 1988 Georgia Tech 35 :09 17-16 Mark Inderlied Nov. 12, 1988 North Carolina 28 6:11 27-24 Jeff Gaffney Oct. 4, 1986 at Wake Forest 36 :56 30-28 Kenny Stadlin Dec. 31, 1984 vs. Purdue 22 7:17 27-24 Wayne Morrison Oct. 31, 1981 VMI 20 11:26 13-10 Wayne Morrison Nov. 1, 1980 at Tennessee 43 11:03 16-13	Rafael Garcia	Nov. 16, 1996	North Carolina	32	:39	20-17
Mark Inderlied Sept. 17, 1988 Georgia Tech 35 :09 17-16 Mark Inderlied Nov. 12, 1988 North Carolina 28 6:11 27-24 Jeff Gaffney Oct. 4, 1986 at Wake Forest 36 :56 30-28 Kenny Stadlin Dec. 31, 1984 vs. Purdue 22 7:17 27-24 Wayne Morrison Oct. 31, 1981 VMI 20 11:26 13-10 Wayne Morrison Nov. 1, 1980 at Tennessee 43 11:03 16-13	Rafael Garcia	Sept. 17, 1994	Clemson	19	:26	9-6
Mark Inderlied Nov. 12, 1988 North Carolina 28 6:11 27-24 Jeff Gaffney Oct. 4, 1986 at Wake Forest 36 :56 30-28 Kenny Stadlin Dec. 31, 1984 vs. Purdue 22 7:17 27-24 Wayne Morrison Oct. 31, 1981 VMI 20 11:26 13-10 Wayne Morrison Nov. 1, 1980 at Tennessee 43 11:03 16-13	Jake McInerney	Oct. 28, 1989	Louisville	37	:00	16-15
Jeff Gaffney Oct. 4, 1986 at Wake Forest 36 :56 30-28 Kenny Stadlin Dec. 31, 1984 vs. Purdue 22 7:17 27-24 Wayne Morrison Oct. 31, 1981 VMI 20 11:26 13-10 Wayne Morrison Nov. 1, 1980 at Tennessee 43 11:03 16-13	Mark Inderlied	Sept. 17, 1988	Georgia Tech	35	:09	17-16
Kenny Stadlin Dec. 31, 1984 vs. Purdue 22 7:17 27-24 Wayne Morrison Oct. 31, 1981 VMI 20 11:26 13-10 Wayne Morrison Nov. 1, 1980 at Tennessee 43 11:03 16-13	Mark Inderlied	Nov. 12, 1988	North Carolina	28	6:11	27-24
Wayne Morrison Oct. 31, 1981 VMI 20 11:26 13-10 Wayne Morrison Nov. 1, 1980 at Tennessee 43 11:03 16-13	Jeff Gaffney	Oct. 4, 1986	at Wake Forest	36	:56	30-28
Wayne Morrison Nov. 1, 1980 at Tennessee 43 11:03 16-13	Kenny Stadlin	Dec. 31, 1984	vs. Purdue	22	7:17	27-24
	Wayne Morrison	Oct. 31, 1981	VMI	20	11:26	13-10
Puscell Handarson Oct 22 1077 Wake Forest 24 (05 12 10	Wayne Morrison	Nov. 1, 1980	at Tennessee	43	11:03	16-13
Russell Heridersoft Oct. 22, 1977 Wake Forest 34 :05 12-10	Russell Henderson	Oct. 22, 1977	Wake Forest	34	:05	12-10
Billy Maxwell Nov. 20, 1971 at Maryland 22 :18 29-27	Billy Maxwell	Nov. 20, 1971	at Maryland	22	:18	29-27

CONSECUTIVE GAMES WITH A RECEPTION

Name, Pos.	Streak	'16 Rec.	Career I	Rec. Streak Started
Taquan Mizzell, TB	40	31	174	Sept. 7, 2013 (Oregon)
Olamide Zaccheaus, \	WR 11	31	52	Nov. 7, 2015 (Miami)
Keeon Johnson, WR	7	34	80	Sept. 3, 2016 (Richmond)
Warren Craft, WR	4	8	8	Sept. 3, 2016 (Richmond)
Albert Reid, TB	4	6	18	Sept. 24, 2016 (Central Mich.)
Hasise Dubois, WR	1	7	7	Oct. 22, 2016 (North Carolina)
Brendan Marshall, TE	1	2	3	Oct. 22, 2016 (North Carolina)
Evan Butts, TE	1	6	22	Oct. 22, 2016 (North Carolina)
Ryan Santoro, WR	1	3	4	Oct. 22, 2016 (North Carolina)
Andre Levrone, WR	1	4	21	Oct. 22, 2016 (North Carolina)

^{* -} career number includes receptions from previous FBS school

Daniel Hamm, TB

100-YARD GAMES 100+Yard Receiving Games '13 Name, Pos. 114 15 '16 Career Taquan Mizzell, TB 0 David Eldridge, WR 0 1 1 Olamide Zaccheaus, WR 0 100+Yard Rushing Games Name, Pos. 13 '15 '16 Career 114 Taquan Mizzell, TB 0 Ω Albert Reid, TB 0 0

0

0

0

20	0/300/	400-	YARI	O GA	MES	
	200)+Yard	Passin	g Gam	es	
Name	'13	'14	'15	'16	Career	
Matt Johns	0	2	8	0	10	
Kurt Benkert	*	0	*	5	5	
	300)+Yard	Passin	g Gam	es	
Name	'13	'14	'15	'16	Career	
Kurt Benkert	*	0	*	2	2	
Matt Johns	0	1	1	0	2	
	400)+Yard	Passin	g Gam	es	
Name	'13	'14	'15	'16	Career	
Kurt Benkert	*	0	*	1	1	

	UVA'S ALL-TIME RECEPTIONS	LIST (100+)							
	Name	Career Catches							
1.	Billy McMullen, WR (1999-01)	210							
2.	Taquan Mizzell, RB (2013-pres.)	174							
3.	Kris Burd, WR (2008-11)	162							
4.	Heath Miller, TE (2002-04)	144							
5.	Alvin Pearman, RB (2001-04)	138							
6.	Darius Jennings, WR (2011-14)	133							
7.	Perry Jones, RB (2009-12)	129							
8.	John Ford, WR (1984, 86-88)	128							
9.	Germane Crowell, WR (1994-97)	122							
10.	Dave Sullivan, WR (1970-72)	120							
11.	Kevin Ogletree, WR (2005-06, 08)	117							
12.	Herman Moore, WR (1988-90)	114							
	Wali Lundy, RB (2002-05)	114							
14.	Patrick Jeffers, WR (1992-95)	108							
15.	Terry Kirby, RB (1989-92)	105							
16.	Tyrone Davis, WR (1991-94)	103							
	Bruce McGonnigal, TE (1987-90)	103							
	Kevin Parks, RB (2011-14)	103							
19.	Canaan Severin (2012-15)	102							
20.	Tom Fadden, WR (1973-76)	100							
Next Up: Keeon Johnson, WR (2013-pres.) 80									

6 KURT BENKERT (BEN-KURT)

Quarterback • 6-4 • 230 • Junior Cape Coral, Fla. • Island Coast HS/East Carolina

2014 GAME-BY-GAME (AT EAST CAROLINA)

			Rushin	R	eceivir	ng		Passing					
Date	Opponent	no.	yds	td	lg	no.	yds	td	lg	cmp-att-int	yds	td	lg
Aug 30	N.C. CENTRAL	2	13	1	9	0	0	0	0	6-8-1	50	0	22
Sep 20	NORTH CAROLINA	1	4	1	4	0	0	0	0	2-2-0	8	0	11
Jan 03	vs Florida	2	6	0	6	0	0	0	0	0-0-0	0	0	0
		5	23	2	9	0	0	0	0	8-10-1	58	0	22

2016 GAME-BY-GAME

			Rushin	g		R	eceivir	ng		Passing				
Date	Opponent	no.	yds	td	lg	no.	yds	td	lg	cmp-att-int	yds	td	lg	
Sep 03	RICHMOND	8	3	0	11	0	0	0	0	26-34-1	264	3	25	
Sep 10	at Oregon	9	-27	0	13	0	0	0	0	20-39-2	193	2	26	
Sep 17	at UConn	3	-1	0	8	0	0	0	0	23-42-1	241	0	34	
Sep 24	CENTRAL MICHIGAN	1	2	0	2	0	0	0	0	27-43-1	421	5	82	
Oct 01	at Duke	5	-23	0	1	0	0	0	0	23-41-1	336	3	84	
Oct 15	PITT	4	-38	0	0	0	0	0	0	20-44-1	278	1	74	
Oct 22	NORTH CAROLINA	4	-4	0	6	0	0	0	0	19-32-0	126	0	16	
		34	-88	0	13	0	0	0	0	158-275-7	1859	14	84	

BENKERT BY THE NUMBERS (UVA CAREER)

PASSING	g	cmp-a	itt-int	yard	s td	long	pct	avg/p	avg/g	effic
2016	7	158-2	75-7	185	9 14	84	57.5	6.8	265.6	125.9
TOTAL	7	158-2	75-7	185	9 14	84	57.5	6.8	265.6	125.9
RUSHING	g	att	yards	td	long	avg/c	avç	1/g		
2016	7	34	-88	0	13	-2.6	-12	.6		
TOTAL	7	34	-88	0	13	-2.6	-12	.6		
PASSING	g	cmp-a	tt-int	yard	s td	long	pct	avg/p	avg/g	effic
2016	7	158-2	75-7	185	9 14	84	57.5	6.8	265.6	125.9
TOTAL	7	158-2	75-7	185	9 14	84	57.5	6.8	265.6	125.9



QB Kurt Benkert threw for 278 yards against Pitt, giving the junior four games in a row with at least 200 yards of passing. The program record is six set by Matt Schaub (2003) and matched by Marc Verica (2008).

KURT BENKERT NOTES

BENKERT AT QUARTERBACK

- Benkert, a transfer from East Carolina, became (vs. Richmond) the first Cavalier quarterback to start his UVA debut since 1977 when Bryan Shumock started the season opener against NC State. Shumock switched to defensive back for the 1978 season and led UVA with four interceptions.
- Benkert was the 11th different UVA starting quarterback to start an opener in the last 12 seasons. The list includes: Matt Johns (2015), Greyson Lambert (2014), David Watford (2013), Michael Rocco (2011-12), Marc Verica (2010), Vic Hall (2009), Peter Lalich (2008), Jameel Sewell (2007), Christian Olsen (2006) and Marques Hagans (2005).

UVA QUARTERBACKS IN THEIR FIRST-CAREER START

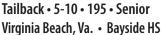
QB Kurt Benkert, a transfer from ECU, made his first collegiate start for the Cavaliers against Richmond (Sept. 3) in the season opener.
 Since 1955, 19 Virginia quarterbacks have passed for at least 150 yards in their first-career start. Here is a breakdown of the most passing yards by a Virginia QB in their first-ever start:

Year (Opp.)	Name	A-C-I	Yards	TD
1997 (Auburn)	Aaron Brooks	41-25-1	305	2
2012 (Duke)	Phillip Sims	42-21-2	268	0
2016 (Richmond)	Kurt Benkert	34-26-1	264	3
1994 (Navy)	Mike Groh	35-26-1	257	3
1964 (WFU)	Bob Davis	27-14-2	250	0
1989 (Clemson)	Matt Blundin	34-14-2	250	2
1999 (Ga. Tech)	David Rivers	30-18-1	228	3
2014 (Kent State)	Matt Johns	28-17-2	227	2
1993 (Maryland)	Symmion Willis	23-15-1	192	2
2011 (W&M)	Michael Rocco	29-21-0	174	0
1988 (W&M)	Shawn Moore	22-13-1	167	2
1999 (UNC)	Dan Ellis	25-10-3	165	1
1967 (Army)	Gene Arnette	25-14-3	164	0
1984 (Ga. Tech)	Don Majkowski	20-6-3	161	1
2008 (UConn)	Marc Verica	30-22-1	158	0
1980 (Clemson)	Lindsay Delaney	15-8-0	156	0
1982 (NC State)	Wayne Schuchts	23-10-0	156	1
2008 (USC)	Peter Lalich	35-18-1	155	0
1970 (VMI)	Bill Troup	14-13-0	154	2

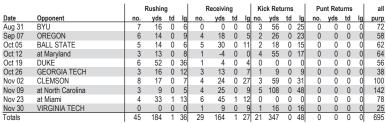
KURT BENKERT SAYS 'I DO'

- Virginia quarterback Kurt Benkert got married this summer. Him and his sweetheart, Samantha, tied the knot on July 2 at Lovers Key State Park in Fort Myers, Fla.
- Benkurt doesn't wear his actual wedding band while playing football, but he does wear a band made out of silicone as a representation of that wedding band. He rotates between three colors, black, grey and white.

4 TAQUAN MIZZELL







2014 GAME-BY-GAME

		Rushing				Receiving				Kick Returns				Pu		all		
Date	Opponent	no.	yds	td	lg	no.	yds	td	lg	no.	yds	td	lg	no.	yds	td	lg	purp
Aug 30	UCLA	10	31	0	7	6	15	0	4	1	12	0	12	0	0	0	0	58
Sep 06	RICHMOND	7	16	1	4	5	26	0	8	2	70	0	39	0	0	0	0	112
Sep 13	LOUISVILLE	5	40	0	14	3	11	0	8	1	26	0	26	0	0	0	0	77
Sep 20	at BYU	8	16	0	6	2	10	0	8	0	0	0	0	0	0	0	0	26
Sep 27	KENT STATE	9	61	1	15	3	24	0	12	2	49	0	35	0	0	0	0	134
Oct 04	PITT	3	9	0	4	2	13	0	8	0	0	0	0	0	0	0	0	22
Oct 18	at Duke	4	21	0	11	3	19	0	8	0	0	0	0	0	0	0	0	40
Oct 25	NORTH CAROLINA	5	17	0	8	3	25	0	13	1	21	0	21	0	0	0	0	63
Nov 01	at Georgia Tech	2	5	0	5	4	33	0	20	1	16	0	16	0	0	0	0	54
Nov 08	at Florida State	2	7	0	5	2	14	0	10	0	0	0	0	0	0	0	0	21
Nov 22	MIAMI (FLA.)	8	55	0	16	2	7	0	5	0	0	0	0	0	0	0	0	62
Nov 28	at Virginia Tech	1	2	0	2	4	74	0	54	1	14	0	14	0	0	0	0	90
Totals	-	64	280	2	16	39	271	0	54	9	208	0	39	0	0	0	0	759

2015 GAME-BY-GAME

		Rushing			Receiving				Kic	k Reti	ırns		Punt Returns				all	
Date	Opponent	no.	yds	td	lg	no.	yds	td	lg	no.	yds	td	lg	no.	yds	td	lg	purp
Sep 05	at UCLA	16	45	0	7	8	100	1	19	1	10	0	10	0	0	0	0	155
Sep 12	NOTRE DAME	18	66	0	25	4	10	0	6	4	51	0	16	0	0	0	0	127
Sep 19	WILLIAM & MARY	5	44	0	36	5	123	1	80	2	35	0	20	0	0	0	0	202
Sep 25	BOISE STATE	7	2	0	4	5	59	1	45	0	0	0	0	0	0	0	0	61
Oct 10	at Pitt	7	39	0	20	3	48	0	34	0	0	0	0	0	0	0	0	87
Oct 17	SYRACUSE	13	58	2	13	10	69	0	19	0	0	0	0	0	0	0	0	127
Oct 24	at North Carolina	24	117	0	25	6	57	0	16	0	0	0	0	0	0	0	0	174
Oct 31	GEORGIA TECH	14	75	0	21	5	33	0	15	0	0	0	0	0	0	0	0	108
Nov 07	at Miami (FL)	18	91	0	27	8	40	0	19	0	0	0	0	0	0	0	0	131
Nov 14	at Louisville	13	47	0	14	9	89	0	26	0	0	0	0	0	0	0	0	136
Nov 21	DUKE	17	61	2	13	5	43	1	36	0	0	0	0	0	0	0	0	104
Nov 28	VIRGINIA TECH	11	26	0	13	7	50	0	14	0	0	0	0	0	0	0	0	76
Totals		163	671	4	36	75	721	4	80	7	96	0	20	0	0	0	0	1488

2016 GAME-BY-GAME

		Rushing			Receiving			Kick Returns				Punt Returns				all		
Date	Opponent	no.	yds	td	lg	no.	yds	td	lg	no.	yds	td	lg	no.	yds	td	lg	purp
Sep 03	RICHMOND	7	7	0	3	4	24	0	9	2	32	0	20	0	0	0	0	63
Sep 10	at Oregon	10	48	1	14	2	11	0	10	0	0	0	0	0	0	0	0	59
Sep 17	at UConn	11	66	0	24	6	40	0	11	0	0	0	0	0	0	0	0	106
Sep 24	CENTRAL MICHIGAN	10	79	1	44	6	89	1	53	0	0	0	0	0	0	0	0	168
Oct 01	at Duke	14	60	0	19	3	7	0	5	0	0	0	0	0	0	0	0	67
Oct 15	PITT	12	95	1	44	3	15	0	9	0	0	0	0	0	0	0	0	110
Oct 22	NORTH CAROLINA	19	106	1	13	7	25	0	5	0	0	0	0	0	0	0	0	131
		83	461	4	44	31	211	1	53	2	32	0	20	0	0	0	0	704

TAQUAN MIZZELL NOTES

MIZZELL AS A RECEIVER

- Mizzell averaged 4.9 receptions per game in 2015, which placed him as the only running back that ranked nationally in the Top 50.
- Mizzell ranks No. 18 nationally among all active receivers in career catches per contest with 4.2.
- Mizzell is the only running back on the preseason Biletnikoff Watch List.

MIZZELL ONE OF ACC'S MOST VERSATILE

- Mizzell averaged 124 all-purpose yards a game in 2015, good to rank No. 4 in the ACC and No. 35 nationally.
- His 1,488 all-purpose yards were the most by a Cavalier since Alvin Pearman led the ACC in 2004 with 1,938 all-purpose yards.

MIZZELL ON FOUR PRESEASON WATCH LISTS

- Taquan Mizzell is on four preseason national watch lists.
- Mizzell has been named to the Maxwell Award, Bilentnikoff Award, Doak Walker Award and Senior Bowl Preseason Watch Lists.

MIZZELL'S PLACE IN UVA RECORD BOOK

Single-Season Receptions (2015, 75, 2nd)

Single-Season Receiving Yards (2015, 721, 16th)

Single-Season All-Purpose Yards (2015, 1488, 13th)

Career Receptions (2013-pres., 174, 2nd)

Career Receiving Yards (2013-pres., 1,367, 16th)

Career Rushing Yards (2013-pres., 1,596, 26th)

Career All-Purpose Yards (2013-pres., 3,646, 12th)

Fastest to 100 Career Receptions (2013-pres., 28 games, 3rd)

MIZZELL'S PLACE IN ACC RECORD BOOK

Single-Season Receptions by a Running Back (2015, 75, 2nd) Single-Season Receiving Yards by a Running Back (2015, 721, 1st)

Career Receptions (2013-pres., 174, T28)

Career Receptions by a Running Back (2013-pres., 174, 1st)

MIZZELL BY THE NUMBERS (CAREER)

2014	RUSHING	g	att	yards	3	td	long	a	ıvg/c	á	avg/g		
2015	2013	10	45	184	ļ		36		4.1		18.4		
2016	2014	12	64	280)	2	16		4.4		23.3		
RECEIVING	2015	12	163	671		4	36		4.1		55.9		
RECEIVING	2016	7	83	461		4	44		5.6	-	65.9		
2013	TOTAL	41	355	1596	3 1	11	44		4.5		38.9		
2014	RECEIVING	g		yards	td			rec/g	1	avg/	С	avg/g	
2015	2013	10	29	164	1	27	,	2.9)	5.7	7	16.4	
2016	2014	12	39	271	0	54	ļ	3.2	2	6.9	9	22.6	
SCORING	2015							6.2	2				
SCORING g td rush rcv ret pat 2pat fg total avg/g 2013 10 2 1 1 0 0 0 0 12 1.2 2014 12 2 2 0 0 0 0 12 1.2 2015 12 8 4 4 0 0 0 0 48 4.2 2016 7 5 4 1 0 0 0 0 30 4.3 TOTAL 41 17 11 6 0 0 0 0 30 4.3 TOTAL 2 12 347 0 48 16.5 34.7 2.5 KICK RETURNS g no. yards td long avg/g 23.1 17.3 2014 12 9 208 0 39 23.1 17.3 2014 17.3	2016	7	31	211	1	53	3	4.4	ļ	6.8	В	30.1	
2013 10 2 1 1 0 0 0 0 12 1.2	TOTAL	41	174	1367	6	80)	4.2	2	7.9	9	33.3	
2014 12 2 2 0 0 0 0 0 12 1.0	SCORING	g	td	rush	rcv	ret	pat	2pa	t	fg	tota		avg/g
2015 12 8 4 4 0 0 0 0 0 48 4.0 2016 7 5 4 1 0 0 0 0 0 30 48 4.0 2016 7 5 4 1 0 0 0 0 0 30 4.3 TOTAL 41 17 11 6 0 0 0 0 0 102 2.5 KICK RETURNS 9 no. yards td long avg/r avg/g 2013 10 21 347 0 48 16.5 34.7 2014 12 9 208 0 39 23.1 17.3 2014 12 9 208 0 39 23.1 17.3 2016 7 2 32 0 20 16.0 4.6 TOTAL 41 39 683 0 48 17.5 16.7 ALL PURPOSE 9 rush rcv pr kr ir total avg/g 2013 10 184 164 0 347 0 695 69.5 2014 12 280 271 0 208 0 759 63.2 2015 12 671 721 0 96 0 1488 124.0 2016 7 461 211 0 32 0 704 100.6	2013	10	2	1	1	0	0	()	0	12		1.2
2016 7 5 4 1 0 0 0 0 0 30 4.3 TOTAL 41 17 11 6 0 0 0 0 0 0 10 2 2.8 KICK RETURNS 9 no. yards td long avg/r avg/g 2013 10 21 347 0 48 16.5 34.7 2014 12 9 208 0 39 23.1 17.3 2015 12 7 96 0 20 13.7 8.0 2016 7 2 32 0 20 16.0 4.6 TOTAL 41 39 683 0 48 17.5 16.7 ALL PURPOSE 9 rush rcv pr kr ir total avg/g 2013 10 184 164 0 347 0 695 69.5 2014 12 280 271 0 208 0 759 63.2 2015 12 671 721 0 96 0 1488 124.0 2015 12 671 721 0 96 0 1488 124.0 2016 7 461 211 0 32 0 704 100.6	2014	12	2	2	0	0	0	()	0	12		1.0
No. No.	2015	12	8	4	4	0	0	C)	0	48		4.0
Name	2016	7	5	4	1	0	0	()	0	30		4.3
2013 10 21 347 0 48 16.5 34.7 2014 12 9 208 0 39 23.1 17.3 2015 12 7 96 0 20 13.7 8.0 2016 7 2 32 0 20 16.0 4.6 TOTAL 41 39 683 0 48 17.5 16.7 ALL PURPOSE g rush rev pr kr ir total avg/g 2013 10 184 164 0 347 0 695 69.5 2014 12 280 271 0 208 0 759 63.2 2015 12 671 721 0 96 0 1488 124.0 2016 7 461 211 0 32 0 704 100.6	TOTAL	41	17	11	6	0	0	C)	0	102		2.5
2014 12 9 208 0 39 23.1 17.3	KICK RETURNS	g	no.	yards	td	long		avg/r		avg/g			
2015 12 7 96 0 20 13.7 8.0 2016 7 2 32 0 20 16.0 4.6 TOTAL 41 39 683 0 48 17.5 16.7 ALL PURPOSE 9 rush rcv pr kr ir total avg/g 2013 10 184 164 0 347 0 695 69.5 2014 12 280 271 0 208 0 759 63.2 2015 12 671 721 0 96 0 1488 124.0 2016 7 461 211 0 32 0 704 100.6	2013	10	21	347	0	48		16.5		34.7			
2016 7 2 32 0 20 16.0 4.6	2014	12	9	208	0	39	- 2	23.1		17.3			
TOTAL 41 39 683 0 48 17.5 16.7 ALL PURPOSE g rush rcv pr kr ir total avg/g 2013 10 184 164 0 347 0 695 69.5 2014 12 280 271 0 208 0 759 63.2 2015 12 671 721 0 96 0 1488 124.0 2016 7 461 211 0 32 0 704 100.6	2015	12	7	96	0	20		13.7		8.0			
ALL PURPOSE g rush rcv pr kr ir total avg/g 2013 10 184 164 0 347 0 695 69.5 2014 12 280 271 0 208 0 759 63.2 2015 12 671 721 0 96 0 1488 124.0 2016 7 461 211 0 32 0 704 100.6	2016	7	2	32	0	20		16.0		4.6			
2013 10 184 164 0 347 0 695 69.5 2014 12 280 271 0 208 0 759 63.2 2015 12 671 721 0 96 0 1488 124.0 2016 7 461 211 0 32 0 704 100.6	TOTAL	41	39	683	0	48		17.5		16.7			
2014 12 280 271 0 208 0 759 63.2 2015 12 671 721 0 96 0 1488 124.0 2016 7 461 211 0 32 0 704 100.6	ALL PURPOSE	g	rush	rcv	pr	kı	r	ir	tota	al	avg/g		
2015 12 671 721 0 96 0 1488 124.0 2016 7 461 211 0 32 0 704 100.6	2013	10	184	164	0	347	,	0	69	5	69.5		
2015 12 671 721 0 96 0 1488 124.0 2016 7 461 211 0 32 0 704 100.6	2014												
2016 7 461 211 0 32 0 704 100.6	2015				0								
	2016		461		0								
	TOTAL	41			0			0					

GAME-OPENING DRIVES

			VIRGINIA	<u>OPPONENT</u>						
	Pts	Res	1st Down	PI-Yds	Time	Pts	Res	1st Down	PI-Yds	Time
Richmond	0	Fumble	3	11-52	4:11	3	FG	3	8-64	4:51
Oregon	0	Punt	0	3 - 6	0:49	0	Punt	1	5 - 18	1:12
UConn	0	Punt	0	3 - 3	1:09	0	Punt	0	3 - 9	1:54
Central Michiga	n 0	Punt	0	3 - 2	0:44	0	Punt	0	3 - 1	1:01
Duke	0	Downs	1	7 -39	1:31	0	Punt	0	3 - 2	0:46
Pitt	7	TD	4	12 - 69	4:29	0	Punt	0	3 - 7	1:28
North Carolina	0	Punt	1	5 -22	1:58	0	Punt	0	3 - 9	1:47
Totals	7				2:07*	3				1:51*

^{*-}average

SECOND HALF-OPENING DRIVES

	<u>VIRGINIA</u>						<u>OPPONENT</u>					
	Pts	Res	1st Down	PI-Yds	Time	Pts	Res	1st Down	PI-Yds	Time		
Richmond	0	Fumble	3	11-52	4:11	3	FG	3	8-64	4:51		
Oregon	0	Punt	0	3 - 6	0:49	0	Punt	1	5 - 18	1:12		
UConn	0	Punt	0	3 - 3	1:09	0	Punt	0	3 - 9	1:54		
Central Michiga	n 0	Punt	0	3 - 2	0:44	0	Punt	0	3 - 1	1:01		
Duke	0	Downs	5 1	7 -39	1:31	0	Punt	0	3 - 2	0:46		
Pitt	7	TD	4	12 - 69	4:29	0	Punt	0	3 - 7	1:28		
North Carolina	0	Punt	1	5 -22	1:58	0	Punt	0	3 - 9	1:47		
Totals	7				2:07*	3				1:51*		

^{*-}average

LAST MINUTE GAME-WINNING SCORES IN UVA HISTORY

Below is the list of UVA's all-time last minute game-winning scores. All scores happened with 60 seconds or less in the fourth quarter and was the game's last score.

DATE	SCORE	TIME	OPP.	FINAL
Nov. 10, 2012	Jake McGee 10-yd pass from Michael Rocco	:06	Miami	41-40
Sept. 10, 2011	Robert Randolph 23-yard FG	:00	at Indiana	34-31
Oct. 20, 2007	Mikell Simpson 1-yard TD run	:16	at Maryland	18-17
Oct. 6, 2007	Chris Gould 34-yard FG	:08	at Middle Tenn.	23-21
Sept. 17, 2005	Connor Hughes 19-yard FG	:01	at Syracuse	27-24
Sept. 27, 2003	Connor Hughes 38-yard FG	:10	Wake Forest	27-24
Nov. 10, 2001	Alvin Pearman 27-yd pass from Bryson Spinner	:22	Georgia Tech	39-38
Sept. 22, 2001	Billy McMullen 1-yd pass from Bryson Spinner	:01	at Clemson	26-24
Nov. 20, 1999	Billy McMullen 20-yd pass from Dan Ellis	:26	at Maryland	34-30
Sept. 4, 1999	Todd Braverman 50-yard FG	:27	at North Carolina	20-17
Sept. 19, 1998	Todd Braverman 30-yard FG	:49	Clemson	20-18
Nov. 16, 1996	Rafael Garcia 32-yard FG	:39	North Carolina	20-17
Dec. 30, 1995	Demetrius Allen 83-yard kick off return	:57	vs. Georgia	34-27
Sept. 9, 1995	Tiki Barber 1-yard TD run	:13	at NC State	29-24
Sept. 17, 1994	Rafael Garcia 19-yard FG	:26	Clemson	9-6
Oct. 28, 1989	Jake McInerney 37-yard FG	:00	Louisville	16-15
Sept. 17, 1988	Mark Inderlied 35-yard FG	:09	Georgia Tech	17-16
Nov. 14, 1987	Keith Mattioli 9-yd pass from Scott Secules	:30	North Carolina	20-17
Oct. 4, 1986	Jeff Gaffney 36-yard FG	:56	at Wake Forest	30-28
Oct. 25, 1980	Todd Kirtley 1-yard TD run	:18	at Wake Forest	24-21
Oct. 22, 1977	Russell Henderson 34-yard FG	:05	Wake Forest	12-10
Oct. 23, 1976	Andre Grier 36-yd pass from John Hitt	:53	at Wake Forest	18-17
Nov. 20, 1971	Billy Maxwell 22-yard FG	:18	at Maryland	29-27
Oct. 9, 1965	Bob Davis 3-yard pass from Tom Hodges	:01	VMI	14-10
Oct. 3, 1964	Larry Molinari 2-yard pass from Bob Davis	:20	Virginia Tech	20-17

GOAL-TO-GOAL SITUATIONS

2016 SUMMARY

Totals	Offense	Defense
Goal-to-Go Situations	12	15
Scores	11	15
Total Points	69	92
Touchdowns	10	12
Field Goals	1	3
Fumbles	0	0
Interceptions	0	0
Missed Field Goals	1	0
Lost on Downs	0	0
End of Half/Game	1	0
Ran Out Clock	0	0

GAME-BY-GAME

Date	Opponent	Offense	Defense
Sept. 3	Richmond		TD - Pass
Sept. 10	Oregon	TD - Rush	TD - Rush
		TD - Pass	TD - Rush
		TD - Pass	TD - Pass
			Field Goal
Sept. 17	UConn	Field Goal	TD-Rush
		Missed FG	
Sept. 24	Central Mich.	TD- Rush	TD - Rush
		TD- Rush	TD- Rush
		TD- Pass	
Oct. 1	Duke	TD- Rush	Field Goal
		TD- Pass	TD- Rush
Oct. 15	Pitt	TD - Rush	TD- Rush
			TD- Rush
			TD- Pass
			Field Goal
Oct. 22	North Carolina	TD - Rush	TD - Rush
			TD - Rush



Bronco Mendenhall Head Coach • First Season

Bronco Mendenhall was named Virginia's head football coach on Dec. 4, 2015. He served as the head football coach at Brigham Young University for 11 years before joining the Cavalier program. Mendenhall, Virginia's 40th head football coach, has compiled an overall record of 99-43 in his 11 seasons as head coach at BYU to rank 12th in total wins among all FBS teams during that time. Mendenhall also ranks 13th in winning percentage (.697) among all active coaches with at least five years of FBS experience, and he ranks 10th among active coaches with at least 10 years of experience.

In the three seasons prior to Mendenhall becoming the head coach at BYU, the Cougars compiled an overall record of 14-21. Over the last 11 years, the Cougars are one of only 11 programs to advance to a bowl game each season (includes the 2015 season). BYU is joined by Alabama, Boise State, Clemson, Florida State, Georgia, LSU, Oklahoma, Oregon, Virginia Tech and Wisconsin on that list.

Among those 11 teams, only Florida State has achieved more bowl wins (seven) than BYU's six bowl game victories.

BYU football student-athletes have earned freshman All-America recognition in eight of the past 10 seasons. More than 60 BYU players have signed with NFL teams since Mendenhall arrived in Provo, including defensive end Ezekiel Ansah, the No. 5 overall pick in the 2013 NFL Draft and Kyle Van Noy, the No. 40 overall pick in the 2014 NFL Draft.

Under Mendenhall, the Cougars tied for seventh among all FBS programs for the most

Under Mendenhall, the Cougars tied for seventh among all FBS programs for the most Academic All-America citations over the last decade and BYU tops all FBS programs with the most selections (39) to the National Football Foundation Hampshire Honor Society (recognizing starters and significant contributors finishing their eligibility with a 3.2 GPA or better over their college career) since the program began in 2007.

The success of Mendenhall's leadership approach in running the BYU football program has been highlighted in a management book, Running Into the Wind: Bronco Mendenhall -- 5 Strategies for Building a Successful Team, written by Alyson Von Feldt and Paul Gustavson, a leading management consultant specializing in leadership development and organizational design.

Mendenhall was elected in 2013 to the American Football Coaches Association Board of

Mendenhall was elected in 2013 to the American Football Coaches Association Board of Trustees as the District 8 Representative and also serves on the AFCA Ethics Committee.

In his first year in 2005 after taking over a program coming off three losing seasons,
Mendenhall led BYU to a 6-5 regular-season record and earned an invi-

Mendenhall led BYU to a 6-5 regular-season record and earned an invitation to the Maaco Bowl Las Vegas -- the team's first postseason bowl appearance in three seasons. The Cougars finished tied for second in the MWC with a 5-3 league ledger.

Following the 2006 season, Mendenhall was named the American Football Coaches Association Region IV Coach of the Year. In addition, the Football Writers Association of America named Mendenhall one of nine finalists for the prestigious Eddie Robinson Coach of the Year Award.

A dominant defense led BYU to its seventh winning season in as many years as the BYU football team finished the 2012 season with eight wins, a program-best fourth consecutive bowl victory and the No. 3 defense in the nation. With an 8-5 record, BYU claimed its sixth season with as least eight wins under Mendenhall's eight-year head coaching tenure. Incredibly consistent all year long, BYU finished the year ranked No. 3 in total defense, allowing just 266.1 yards per game. The Cougars ended the season ranked in the top four in five major defensive categories.

Mendenhall has served as the BYU's defensive coordinator for much of his tenure as the head coach. He returned to a full-time role with the defense again in 2015.

During his tenure in Provo, the Cougars have consistently fielded one of the nation's strongest defenses. Mendenhall's defense excels at keeping opponents out of the end zone. Entering the 2015 season, they averaged a No. 20 national ranking in scoring defense while he oversees the defense, including three top-10 ratings.

THE BRONCO MENDENHALL FILE

PERSONAL

Born: Feb. 21, 1966 in Alpine, Utah

Hometown: Alpine, Utah

Wife: Holly

Children: Raeder, Breaker and Cutter

EDUCATION

High School: American Fork High School, American Fork, Utah (1984)

College: Oregon State (1988) Graduate School: Oregon State (1990)

PLAYING EXPERIENCE

Snow College (1984-85) Oregon State (1986-87)

COACHING EXPERIENCE

1989-90 - Graduate Assistant, Oregon State

1991-92 - Defensive Coord./DBs, Snow College

1993 – Defensive Backs, Northern Arizona

1994 - Co-Defensive Coord./DBs, Northern Arizona

1995 - Defensive Line, Oregon State

1996 - Defensive Coordinator/DBs, Oregon State

1997 – Defensive Backs, Louisiana Tech

1998-2001 - Defensive Coord./DBs, New Mexico

2002 - Assistant HC/Def. Coord./DBs, New Mexico

2003-04 - Defensive Coord./DBs, BYU

2005-15 – Head Coach, BYU

2016-pres. - Head Coach, Virginia

FBS Winning Percentage of Active FBS Head Coaches (Min. 5 Full Seasons)

Name, School	FBS Years	FBS	Record	
Urban Meyer, Ohio State	15th	159-28	.850	
Jimbo Fisher, Florida State	7th	72-15	.828	
Chris Peterson, Washington	11th	113-24	.825	
Bob Stoops, Oklahoma	17th	183-49	.789	
David Shaw, Stanford	6th	58-16	.784	
Nick Saban, Alabama	21st	198-60-1	.767	
Gary Patterson, TCU	17th	147-49	.750	
Dabo Swinney, Clemson	9th	81-27	.750	
Mark Richt, Miami	16th	148-54	.733	
Bobby Petrino, Louisville	12th	106-40	.726	
Kevin Sumlin, Texas A&M	9th	77-34	.694	
Brian Kelly, Notre Dame	13th	109-49	.690	
Bronco Mendenhall, Virginia	12th	101-48	.678	

The Mendenhall Record

Year	School	Overall	Conference	Place	Postseason
2005	BYU	6-6	5-3 MWC	2nd	Las Vegas Bowl
2006	BYU	11-2	8-0 MWC	1st	Las Vegas Bowl
2007	BYU	11-2	8-0 MWC	1st	Las Vegas Bowl
2008	BYU	10-3	6-2 MWC	3rd	Las Vegas Bowl
2009	BYU	11-2	7-1 MWC	2nd	Las Vegas Bowl
2010	BYU	7-6	5-3 MWC	3rd	New Mexico Bowl
2011	BYU	10-3	Independent	N/A	Armed Forces Bowl
2012	BYU	8-5	Independent	N/A	Poinsettia Bowl
2013	BYU	8-5	Independent	N/A	Fight Hunger Bowl
2014	BYU	8-5	Independent	N/A	Miami Beach Bowl
2015	BYU	9-4	Independent	N/A	Las Vegas Bowl
2016	Virginia	2-5	1-2 ACC		
T-4-1- /1 34b		101.40	40 11 ACC/BANK		11 David American

Totals (12th year) 101-48 40-11 ACC/MWC 11 Bowl Appearance
Virginia Record (first year) 2-5 1-2

Virginia Record (first year) 2-5 1-2
BYU Record (11 years) 99-43 39-9

FUN FACTS

FUN FACTS

UVA'S EARLY FOOTBALL HISTORY AT LAMBETH FIELD

- The colonnades at Lambeth Field turn 103 in 2016. The playing surface at Lambeth Field hosted Virginia football from 1902 until Scott Stadium opened up in the midst of the 1931 season on Oct. 15, 1931.
- Lambeth Field is the location where the American game of football that we know today, played from youth league all the way up to the NFL, was first played.
- It all started in 1909 with the death of UVA's Archer Christian.
- Christian died in 1909 as a result of injuries sustained in a football game at Georgetown on Nov. 13, 1909. Christian's death highlighted 29 football related deaths during the 1909 season. Papers from all over the country carried the front-page headline of Christian's death.
- Former UVA President Edwin A. Alderman and the father of UV athletics, William Lambeth, went to New York City to meet with other presidents and administrators from other big time universities to discuss how they could make the game of football safer.
- At the time there was legislation happening in Washington to make it illegal to play the game of football in America.
- A new rules committee that was appointed from that meeting in New York City included Lambeth and the father of American football, Walter Camp.
- Lambeth noted to the committee, which met almost on a monthly basis, that the two deaths he had seen personally were due to exhaustion. At the time there were no substitutions, if you came out you could no longer return. The original game had a lot of pulling and pushing. Players were not considered down until they really couldn't move under the pile. Lambeth suggested that the game be split into four quarters, totaling 15 minutes a piece and that players could substitute back in. Walter Camp's notes from the committee meetings credit Lambeth, in the margins, with these changes.
- •The committee asked Lambeth to take the new rules back to the University of Virginia and experiment with them during the spring of 1910.
- On the Grounds of the University of Virginia, under the watchful eye of William Lambeth, a new version of American football, divided into four quarters was played for the first time in history.
- Other notable rules that were played for the first time that spring at Lambeth Field were: seven men required on the line at the time of the snap, players could no longer push or pull the ball carrier and the forward pass could now be made across the line of scrimmage.
- Virginia football returned to its roots at Lambeth Field during camp in 2013, 2014, 2015 and 2016, taking part in various scrimmages and practices on the hallowed ground.

UVA ATHLETIC TRAINER FOR FOOTBALL IS ONE OF A FEW

- Virginia's Kelli Pugh is one of 10 women at the FBS level that is their school's sports medicine department's primary care provider for football.
- Pugh is only one of four women at the FBS level that works with a Power-Five level program. Ariko Iso, who was with the Pittsburgh Steelers for years, is with Oregon State. Sally Nogle works with Michigan State and Kammy Powell took over football in 2016 at Minnesota.

Name	School	
Jennifer Brodeur	Massachusetts	
Jennifer Brown*	Eastern Michigan	
Brandy Clouse*	Georgia Southern	
Alyson Gramley*	Troy	
Ariko Iso	Oregon State	
Sally Nogle	Michigan State	
Kammy Powell	Minnesota	
Mary Vander Heiden*	UCF	
Dawn Hearn*	UTEP	
KELLI PUGH	VIRGINIA	

^{* -} sports medicine department head

RETIRED NUMBERS/JERSEYS

RETIRED NUMBERS

- 12 Shawn Moore
- 24 Frank Quayle
- 35 Bill Dudley
- 48 Joe Palumbo
- 73 Jim Dombrowski

97 - Gene Edmonds **RETIRED JERSEYS**

No.	Name	Year Jersey Retired
3	Anthony Poindexter	2009
6	Thomas Jones	2009
7	Matt Schaub	2012
10	Will Brice	2010
12	Bob Davis	2010
19	Ronde Barber	2008
21	Tiki Barber	2007
34	Jim Bakhtiar	2009
42	Terry Kirby	2008
50	John St. Clair	2011
56	Ray Savage	2008
58	Patrick Kerney	2010
61	Elton Brown	2011
65	Tom Scott	2008
66	D'Brickashaw Ferguson	2012
72	Ray Roberts	2009
77	Noel LaMontagne	2011
85	Chris Slade	2008
87	Herman Moore	2008
87	John Papit	2008
89	Heath Miller	2012
91	Chris Long	2007

ROSTER NOTES BY STATES

State	No. of Players	% of 102 man roster
Virginia	53	51.9
Pennsylvania	10	9.8
Georgia	7	6.9
Maryland	6	5.9
New Jersey	6	5.9
Florida	5	4.9
Texas	3	2.9
Massachusetts	2	1.9
District of Colun	nbia 2	1.9
California	1	0.9
Colorado	1	0.9
New York	1	0.9
North Carolina	1	0.9
West Virginia	1	0.9
Arizona	1	0.9
Ohio	1	0.9
Tennessee	1	0.9
Indiana	1	0.9

• 90.2 percent of UVA's
 roster of 102 hail from
 Virginia, Pennsylvania,
 Georgia, Maryland and
 New Jersey.

CAVALIERS AMONG NATIONAL/ACC	LEADERS
------------------------------	---------

Category	ACC	NCAA	National Leader	Stat
Rushing Offense	14 - 113.6	117	New Mexico	374.1
Passing Offense	6 - 268.3	35	Texas Tech	542.7
Total Offense	10 - 381.9	90	Texas Tech	640.3
Scoring Offense	11 - 26.3	84	Louisville	52.6
Rushing Defense	12-171.0	71	Alabama	70.1
Total Defense	14 - 456.0	108	Michigan	207.0
Scoring Defense	14 - 32.7	100	Michigan	10.0
Net Punting	2 - 40.82	21	Utah	45.26
Punt Returns	13 - 6.31	80	Syracuse	19.55
Kickoff Returns	5- 23.57	30	Air Force	32.89
Pass Defense	13 - 285.0	113	Michigan	111.0
Sacks	13 - 2.14	64	Alabama	4.00
Tackles For Loss	12 - 5.4	85	Miami (FL)	10.1
Sacks Allowed	13 - 2.86	107	Troy	0.14
Turnover Margin	6 - 0.00	54	Washington	2.00
Passing Efficiency	12 - 122.08	95	Toledo	201.46
Pass Efficiency Def.	14 - 145.55	11	Florida	80.82
3rd-Down Conv.	12 - 35.8	97	Texas Tech	59.3
Opp. 3rd-Down Conv.	13- 46.7	111	Michigan	13.0
Red-Zone%	3 - 91.3	18	Kansas State	97.0
Opp. Red-Zone%	13 - 92.6	115	Florida	64.3

Completions Per Ga	me NCAA/ACG	Receiving Yards NCAA/ACC				
Kurt Benkert	17/4	22.57	Olamide Zaccheu	s 104/10	439	
			Keeon Johnson	196/25	323	
Passing TDs			Tackles			
Kurt Benkert	30/6	14	Micah Kiser	6/1	11.0	
			Quin Blanding	8/2	10.7	
			Zach Bradshaw	108/15	7.6	
			W. L. W.D.			

Total Offense		Kickoff Returns			
Kurt Benkert	47/8	253.0	Joe Reed	22/4	27.3

Receiving Yards Per G	ame		Receptions Per G	ame	
Olamide Zaccheus	94/9	62.7	Keeon Johnson	78/8	4.9
Keeon Johnson	188/25	46.1	Olamide Zaccheus	101/14	4.4
			Tao	quan Mizze	ell
101/14	4.4				

Completion Percentage			Yards Per Pass	Attempt	
Kurt Benkert	80/11	57.5	Kurt Benkert	82/11	6.76

All Purpose Yards			Solo Tackles		
Taquan Mizzell	98/10	100.57	Quin Blanding	8/1	6.3
			Micah Kiser	46/7	5.1

Punting			Passing Efficien	су	
Nicholas Conte	13/1	45.3	Kurt Benkert	75/10	125.9

LY IN THE NFL
Current Team
Houston Texans
Miami Dolphins
San Francisco 49ers
Jacksonville Jaguars
Cincinnati Bengals
San Francisco 49ers
San Diego Chargers
Chicago Bears
New England Patriots
Philadelphia Eagles
Washington Redskins
Cleveland Browns
Denver Broncos
Cincinnati Bengals
Atlanta Falcons
Atlanta Falcons
Pittsburgh Steelers
Baltimore Ravens
Buffalo Bills

as of Oct. 16

David Watford (WR)-2014

ACC FIRST ROUND DRAFT PICKS SINCE 2002

Philadelphia Eagles

Miami*	22
Florida State	14
North Carolina	8
Boston College*	7
VIRGINIA	5
Clemson	5
NC State	4
Pitt^	4
Virginia Tech*	4
Georgia Tech	3
Syracuse^	3
Wake Forest	2
Louisville^	2
Duke	0

ACC'S LONGEST ACTIVE STREAK OF DRAFT PICKS

1. Miami	42 Years
2. VIRGINIA	33 Years
Florida State	33 Years

2016 VIRGINIA FOOTBALL

DID YOU KNOW?

- UVA junior Quin Blanding was named by his mother Cory Lee after the movie titled "The Mighty Quinn," staring Denzel Washington and Mimi Rogers. It was the first movie she saw following a checkup during her seventh month of pregnancy and the moment held significant meaning to her. At that checkup the doctor's told her they thought they saw a hole in Quin's head and that it appeared to them his cerebrum wasn't connected. Quin was born completely healthy. Cory named him Quin with one "n" instead of two in recognition of that moment during pregnancy. She knew he will be all right and that he will be the mighty one.
- Blanding's father, Kevin, played football at NCAA Division II Glenville State (W.Va.) for current Arizona football head coach Rich Rodriguez.
- When offensive coordinator Robert Anae finished playing football, he returned home to Hawaii and served as the body model for the towering statue of the father of surfing, Duke Kahanamoku, a five-time Olympian.

The statue, created by artist Jan Fisher, is right next to the famous Waikiki Beach. Anae was a graduate assistant at Hawaii at the time and the artist needed a model, a surfer that was tall, and he went looking for the tallest surfer on the North Shore.

- UVA's oldest living football alum, Dr. John Risher, turned 106 years old this year; he also works in the press box on the UVA stats crew on game day.
- Matt Johns made his collegiate debut as the UVA holder in 2013. The first time Johns made it into a college game he had to hold in the rain on lan Frye's 53-yard field goal in the 2013 season-opening win over BYU and now current UVA head coach Bronco Mendenhall. Frye's kick sailed through as time expired in the first half, tying the third-longest field goal in UVA history.
- Senior SS Kelvin Rainey has two brothers that have played FBS football. His older brother Johnathan played at New Mexico (2008-11), while his other older brother Derrick played at Arizona (2010-13).
- QB Connor Brewer spent two seasons playing for Rich Rodriguez at Arizona (2013-14).
- SS Kelvin Rainey's older brother, Derrick, spent four seasons (2010-13) playing at Arizona with his last two under Rodriguez.
 In 2013 Kelvin Rainey's brother, Derrick, was teammates with Brewer.

2016 HONORS/AWARDS

Quin Blanding, Jr., FS

- Bednarik Award Preseason Watch List
- Bronko Nagurski Trophy Preseason Watch List
- Thorpe Award Preseason Watch List
- Lott IMPACT Trophy Watch List
- Phil Steele Preseason All-American (4th)
- Athlon Sports Preseason All-American (4th)
- Phil Steele Preseason All-ACC (1st)
- Athlon Sports Preseason All-ACC (1st)

Nicholas Conte, Sr., P

- Ray Guy Award candidate
- Phil Steele Preseason All-ACC (1st)
- Athlon Sports Preseason All-ACC (2nd)

Matt Johns, Sr., QB

- Allstate AFCA Good Works Team
- Wuerffel Trophy Watch List

Micah Kiser, Jr., ILB

- Bednarik Award Preseason Watch List
- Bronko Nagurski Trophy Preseason Watch List
- Lott IMPACT Trophy Watch List
- Butkus Award Trophy Watch List
- Lombardi Award Watch List
- Phil Steele Preseason All-ACC (1st)
- Athlon Preseason All-ACC (2nd)

Jackson Matteo, Sr., C

• Rimington Trophy Preseason Watch List

Taquan Mizzell, Sr., TB

- Maxwell Award Preseason Watch List
- Biletnikoff Award Preseason Watch List
- Doak Walker Award Preseason Watch List
- Senior Bowl Watch List
- Athlon Sports Preseason All-ACC (3rd)

Eric Smith, Sr., OT

• Senior Bowl Watch List

Juan Thornhill, So., CB

• ACC Defensive Back of the Week (Oct. 3)

Olamide Zaccheaus, So., WR

• Paul Hornung Award Preseason Watch List

HONORS/WATCH LISTS

NATIONAL AWARD WATCH LISTS

BEDNARIK AWARD

- Quin Blanding, FS
- Micah Kiser, ILB



BRONKO NAGURSKI TROPHY

- Ouin Blanding, FS
- Micah Kiser, ILB



JIM THORPE AWARD

· Quin Blanding, FS



MAXWELL AWARD

• Taquan Mizzell, TB



DOAK WALKER AWARD

• Taquan Mizzell, TB



BILENTNIKOFF AWARD

• Taquan Mizzell, TB



PAUL HORNUNG AWARD

• Olamide Zaccheaus, WR



LOMBARDI AWARD

• Micah Kiser, ILB



BUTKUS AWARD

• Micah Kiser, ILB



LOTT IMPACT TROPHY

- Quin Blanding, FS
- Micah Kiser, ILB



RIMINGTON TROPHY

Jackson Matteo, C



SENIOR BOWL

- Tim Harris, CB
- Taquan Mizzell, TB
- Michael Mooney, OT
- Eric Smith, OT



Rushing	gp-gs	att	gain	loss	net	avg	td	lg	avg	ı/g
Taquan Mizzell	7-6	83	477	16	461	5.6	4	44	65	
Albert Reid	7-5	78	377	11	366	4.7	6	28	52	3
Jordan Ellis	6-0	11	57	2	55	5.0	0	12	9	.2
Olamide Zaccheaus	7-5	3	24	0	24	8.0	0	13	3	.4
Joe Reed	7-0	1	3	0	3	3.0	0	3	0	.4
Daniel Hamm	7-0	1	0	2	-2	-2.0	0	0	-0	.3
TEAM	5-0	5	0	9	-9	-1.8	0	0	-1	.8
Connor Brewer	1-0	2	0	15		-7.5	0	0	-15	.0
Kurt Benkert	7-7	34	73	161		-2.6	0		-12	
Total	7	218	1011	216	795	3.6	10	44	113	
Opponents	7	276	1343	146	1197	4.3	12	85	171	.0
Passing	gp-gs	eff	ic com	ıp-att-in	ıt p	ct	yds	td	lg	avg/g
Kurt Benkert	7-7	125.9	5 158	3-275-7	57	.5 1	859	14	84	265.6
Connor Brewer	1-0	20.8		-12-0	16	.7	6	0	3	6.0
TEAM	5-0	0.0)-2-0		.0	0	0	0	0.0
Matt Johns	4-0	319.6		2-2-0	100		13	1	11	3.2
Total	7	122.0		2-291-7			878	15		268.3
Opponents	7	145.5	5 15	1-241-7	62	.7 1	995	14	85	285.0
Орропопіо	,	140.0	70 10		-					
Receiving	gp-gs	no.	yds	avg	td	lg	avg	/ <u>g</u>		
Receiving Keeon Johnson	gp-gs 7-7	no.	yds 323	avg 9.5	td	Ig 34	avg 46	<u>/g</u> .1		
Receiving Keeon Johnson Olamide Zaccheaus	gp-gs 7-7 7-5	no. 34 31	yds 323 439	avg 9.5 14.2	td 3 5	Ig 34 82	avg 46 62	<u>/g</u> .1 .7		
Receiving Keeon Johnson Olamide Zaccheaus Taquan Mizzell	gp-gs 7-7 7-5 7-6	no. 34 31 31	yds 323 439 211	9.5 14.2 6.8	td 3 5	1g 34 82 53	avg 46 62 30	/g .1 .7 .1		
Receiving Keeon Johnson Olamide Zaccheaus Taquan Mizzell Doni Dowling	gp-gs 7-7 7-5 7-6 7-6	no. 34 31 31 21	yds 323 439 211 309	9.5 14.2 6.8 14.7	3 5 1	1g 34 82 53 36	46 62 30 44	/g .1 .7 .1		
Receiving Keeon Johnson Olamide Zaccheaus Taquan Mizzell Doni Dowling Warren Craft	gp-gs 7-7 7-5 7-6 7-6 4-3	no. 34 31 31 21 8	yds 323 439 211 309 97	9.5 14.2 6.8 14.7 12.1	td 3 5 1 1	34 82 53 36 22	avg 46 62 30 44 24	/ <u>g</u> .1 .7 .1 .1		
Receiving Keeon Johnson Olamide Zaccheaus Taquan Mizzell Doni Dowling Warren Craft Hasise Dubois	gp-gs 7-7 7-5 7-6 7-6 4-3 7-1	no. 34 31 31 21 8 7	yds 323 439 211 309 97 93	9.5 14.2 6.8 14.7 12.1 13.3	td 3 5 1 1 0	1g 34 82 53 36 22 26	46 62 30 44 24 13	/g .1 .7 .1 .1 .2		
Receiving Keeon Johnson Olamide Zaccheaus Taquan Mizzell Doni Dowling Warren Craft Hasise Dubois Albert Reid	gp-gs 7-7 7-5 7-6 7-6 4-3 7-1 7-5	no. 34 31 31 21 8 7 6	yds 323 439 211 309 97 93 48	9.5 14.2 6.8 14.7 12.1 13.3 8.0	td 3 5 1 1 1 0 1 1	1g 34 82 53 36 22 26 16	46 62 30 44 24 13	/g .1 .7 .1 .1 .2 .3		
Receiving Keeon Johnson Olamide Zaccheaus Taquan Mizzell Doni Dowling Warren Craft Hasise Dubois Albert Reid Evan Butts	gp-gs 7-7 7-5 7-6 7-6 4-3 7-1 7-5 7-0	no. 34 31 31 21 8 7 6	yds 323 439 211 309 97 93 48 42	9.5 14.2 6.8 14.7 12.1 13.3 8.0 7.0	td 3 5 1 1 0 1 1	1g 34 82 53 36 22 26 16 11	avg 46 62 30 44 24 13 6	/g .1 .7 .1 .1 .2 .3 .9		
Receiving Keeon Johnson Olamide Zaccheaus Taquan Mizzell Doni Dowling Warren Craft Hasise Dubois Albert Reid Evan Butts David Eldridge	gp-gs 7-7 7-5 7-6 7-6 4-3 7-1 7-5 7-0 7-1	no. 34 31 31 21 8 7 6 6 5	yds 323 439 211 309 97 93 48 42 149	9.5 14.2 6.8 14.7 12.1 13.3 8.0 7.0 29.8	td 3 5 1 1 1 1 0 1 1 1	1g 34 82 53 36 22 26 16 11 84	avg 46 62 30 44 24 13 6 6	/g .1 .7 .1 .1 .2 .3 .9 .0		
Receiving Keeon Johnson Olamide Zaccheaus Taquan Mizzell Doni Dowling Warren Craft Hasise Dubois Albert Reid Evan Butts David Eldridge Andre Levrone	gp-gs 7-7 7-5 7-6 7-6 4-3 7-1 7-5 7-0 7-1	no. 34 31 31 21 8 7 6 6 5 4	yds 323 439 211 309 97 93 48 42 149 87	9.5 14.2 6.8 14.7 12.1 13.3 8.0 7.0 29.8 21.8	td 3 5 1 1 1 0 1 1 0	1g 34 82 53 36 22 26 16 11 84 33	avg 46 62 30 44 24 13 6 21	/g .1 .7 .1 .1 .2 .3 .9 .0 .3		
Receiving Keeon Johnson Olamide Zaccheaus Taquan Mizzell Doni Dowling Warren Craft Hasise Dubois Albert Reid Evan Butts David Eldridge Andre Levrone Ryan Santoro	gp-gs 7-7 7-5 7-6 7-6 4-3 7-1 7-5 7-0 7-1 7-1	no. 34 31 31 21 8 7 6 6 5 4 3	yds 323 439 211 309 97 93 48 42 149 87 24	9.5 14.2 6.8 14.7 12.1 13.3 8.0 7.0 29.8 21.8 8.0	td 3 5 1 1 1 0 1 1 0 0 0	1g 34 82 53 36 22 26 16 11 84 33 10	avg 46 62 30 44 24 13 6 6 21 12	/g .1 .7 .1 .1 .2 .3 .9 .0 .3 .4		
Receiving Keeon Johnson Olamide Zaccheaus Taquan Mizzell Doni Dowling Warren Craft Hasise Dubois Albert Reid Evan Butts David Eldridge Andre Levrone Ryan Santoro Joe Reed	gp-gs 7-7 7-5 7-6 7-6 4-3 7-1 7-5 7-0 7-1 7-1 7-0 7-0	no. 34 31 31 21 8 7 6 6 5 4 3 2	yds 323 439 211 309 97 93 48 42 149 87 24 43	9.5 14.2 6.8 14.7 12.1 13.3 8.0 7.0 29.8 21.8 8.0 21.5	td 3 5 1 1 1 0 1 1 0 0 0 0	1g 34 82 53 36 22 26 16 11 84 33 10 25	46 62 30 44 24 13 6 6 21 12 3 6	/g .1 .7 .1 .2 .3 .9 .0 .3 .4 .4		
Receiving Keeon Johnson Olamide Zaccheaus Taquan Mizzell Doni Dowling Warren Craft Hasise Dubois Albert Reid Evan Butts David Eldridge Andre Levrone Ryan Santoro Joe Reed Brendan Marshall	gp-gs 7-7 7-5 7-6 7-6 4-3 7-1 7-5 7-0 7-1 7-1 7-0 7-0 6-0	no. 34 31 31 21 8 7 6 6 5 4 3 2 2	yds 323 439 211 309 97 93 48 42 149 87 24 43 8	9.5 14.2 6.8 14.7 12.1 13.3 8.0 7.0 29.8 21.8 8.0 21.5 4.0	td 3 5 1 1 1 0 1 1 0 0 0 0 0	1g 34 82 53 36 22 26 16 11 84 33 10 25 5	avg 46 62 30 44 24 13 6 6 21 12 3 6	/g .1 .7 .1 .1 .2 .3 .9 .0 .3 .4 .4 .4 .1		
Receiving Keeon Johnson Olamide Zaccheaus Taquan Mizzell Doni Dowling Warren Craft Hasise Dubois Albert Reid Evan Butts David Eldridge Andre Levrone Ryan Santoro Joe Reed Brendan Marshall Richard Burney	gp-gs 7-7 7-5 7-6 7-6 4-3 7-1 7-5 7-0 7-1 7-0 7-0 6-0 7-0	no. 34 31 31 21 8 7 6 6 5 4 3 2 2 1	yds 323 439 211 309 97 93 48 42 149 87 24 43 8	9.5 14.2 6.8 14.7 12.1 13.3 8.0 7.0 29.8 21.8 8.0 21.5 4.0 3.0	td 3 5 1 1 1 0 1 1 0 0 0 0 1	1g 34 82 53 36 22 26 16 11 84 33 10 25 5 3	avg 46 62 30 44 24 13 6 6 21 12 3 6	/g 1.1 1.7 1.1 1.2 2.3 3.9 9.0 3.3 4.4 4.1 1.3 3.4		
Receiving Keeon Johnson Olamide Zaccheaus Taquan Mizzell Doni Dowling Warren Craft Hasise Dubois Albert Reid Evan Butts David Eldridge Andre Levrone Ryan Santoro Joe Reed Brendan Marshall Richard Burney Dylan Sims	gp-gs 7-7 7-5 7-6 7-6 4-3 7-1 7-5 7-0 7-1 7-0 7-0 6-0 7-0 6-0	no. 34 31 31 21 8 7 6 6 5 4 3 2 2 1 1	yds 323 439 211 309 97 93 48 42 149 87 24 43 8 3	9.5 14.2 6.8 14.7 12.1 13.3 8.0 7.0 29.8 21.8 8.0 21.5 4.0 3.0 2.0	td 3 5 1 1 1 0 0 1 1 1 1 0 0 0 0 0 1 1 0 0	1g 34 82 53 36 22 26 16 11 84 33 10 25 5 3 2	avg 466230 44424 13366 21112 36611 000	/ <u>g</u> .1 .7 .1 .1 .2 .3 .9 .0 .3 .4 .4 .4 .3 .3		
Receiving Keeon Johnson Olamide Zaccheaus Taquan Mizzell Doni Dowling Warren Craft Hasise Dubois Albert Reid Evan Butts David Eldridge Andre Levrone Ryan Santoro Joe Reed Brendan Marshall Richard Burney	gp-gs 7-7 7-5 7-6 7-6 4-3 7-1 7-5 7-0 7-1 7-0 7-0 6-0 7-0	no. 34 31 31 21 8 7 6 6 5 4 3 2 2 1	yds 323 439 211 309 97 93 48 42 149 87 24 43 8	9.5 14.2 6.8 14.7 12.1 13.3 8.0 7.0 29.8 21.8 8.0 21.5 4.0 3.0	td 3 5 1 1 1 0 1 1 0 0 0 0 1	1g 34 82 53 36 22 26 16 11 84 33 10 25 5 3 2	avg 46 62 30 44 24 13 6 6 21 12 3 6	/g .1 .7 .1 .1 .2 .3 .9 .0 .3 .4 .4 .1 .3 .3 .3		

Punt Returns	no.	yds	avg	td	lg
Daniel Hamm	13	82	6.3	0	18
Total	13	82	6.3	0	18
Opponents	9	76	8.4	0	29
Interceptions	no.	yds	avg	td	lg
Juan Thornhill	3	32	10.7	0	17
Bryce Hall	2	-4	-2.0	0	0
Quin Blanding	1	0	0.0	0	0
Kareem Gibson	1	5	5.0	0	5
Total	7	33	4.7	0	17
Opponents	7	133	19.0	2	59
Kick Returns	no.	yds	avq	td	lg
Joe Reed	13		27.3	0	50
Chris Sharp	4	73	18.2	0	31
Taquan Mizzell	2	32	16.0	0	20
Daniel Hamm	1	24	24.0	0	24
Albert Reid	1	42	42.0	0	42
Connor Wingo-Reeves	1	16	16.0	0	17
Warren Craft	1	0	0.0	0	0
Total	23	542	23.6	0	50
Opponents	22	587	26.7	1	93
Fumble Returns	no.	yds	avg	td	lg
Eli Hanback	0	0	0.0	1	0
Total	0	0	0.0	1	0
Opponents	0	0	0.0	0	0

				PAT				
Scoring	td	fg	kick	rush	rcv pass	dxp	saf	pts
Albert Reid	7	-	-	-		-	-	42
Taquan Mizzell	5	-	-	-		-	-	30
Olamide Zaccheaus	5	-	-	0-1		-	-	30
Keeon Johnson	3	-	-	-		-	-	18
Sam Hayward	-	1-2	10-10	-		-	-	13
Alex Furbank	-	1-2	6-7	-		-	-	9
Richard Burney	1	-	-	1-1		-	-	8
Doni Dowling	1	-	-	-		-	-	6
Evan Butts	1	-	-	-		-	-	6
Warren Craft	1	-	-	-		-	-	6
Eli Hanback	1	-	-	-		-	-	6
David Eldridge	1	-	-	-		-	-	6
Dylan Sims	-	-	4-5	-		-	-	4
Kurt Benkert	-	-	-	-	- 0-2	-	-	0
Total	26	2-4	20-22	1-2	- 0-2	-	-	184
Opponents	29	9-11	28-28	-	- 0-1	-	-	229

Total Offense	g	plays	rush	pass	total	avg/g
Kurt Benkert	7	309	-88	1859	1771	253.0
Taquan Mizzell	7	83	461	0	461	65.9
Albert Reid	7	78	366	0	366	52.3
Jordan Ellis	6	11	55	0	55	9.2
Olamide Zaccheaus	7	3	24	0	24	3.4
Matt Johns	4	2	0	13	13	3.2
Joe Reed	7	1	3	0	3	0.4
Daniel Hamm	7	1	-2	0	-2	-0.3
Connor Brewer	1	14	-15	6	-9	-9.0
TEAM	5	7	-9	0	-9	-1.8
Total	7	509	795	1878	2673	381.9
Opponents	7	517	1197	1995	3192	456.0

Field Goals	fg	pct. 01-19	20-29	30-39	40-49	50-99	lg	blk
Alex Furbank	1-2	50.0 0-0	1-2	0-0	0-0	0-0	23	0
Sam Hayward	1-2	50.0 0-0	0-0	1-1	0-1	0-0	36	0

oum may mana	12 00.0 00 00	
FG Sequence	Virginia	Opponents
Richmond	-	(28),(35),(50)
Oregon	-	(20)
UConn	(23),20	(21),(43)
Central Michigan	-	29
Duke	-	(38),(21)
Pitt	(36)	47,(25)
North Carolina	46	-

Punting	no.	yas	avg	ıg	τb	TC	120	50+	DIK
Nicholas Conte	44	1992	45.3	65	6	11	18	13	0
Total	44	1992	45.3	65	6	11	18	13	0
Opponents	34	1317	38.7	52	1	13	9	2	0

Kickoffs	no.	yds	avg	tb	ob	retn	net	ydln
Dylan Sims	27 1	662	61.6	10	0			
Sam Hayward	6	355	59.2	1	0			
Total	33 2	2017	61.1	11	0	26.7	35.0	30
Opponents	43 2	2599	60.4	19	0	23.6	36.8	28

Numbers in (parentheses) indicate field goal was made.

Team Statistics	VA	OPP
SCORING	184	229
Points Per Game	26.3	32.7
Points Off Turnovers	28	48
FIRST DOWNS	147	158
Rushing	51	51
Passing	81	91
Penalty	15	16
RUSHING YARDAGE	795	1197
Yards gained rushing	1011	1343
Yards lost rushing	216	146
Rushing Attempts	218	276
Average Per Rush	3.6	4.3
Average Per Game	113.6	171.0
TDs Rushing	10	12
PASSING YARDAGE	1878	1995
Comp-Att-Int	162-291-7	151-241-7
Average Per Pass	6.5	8.3
Average Per Catch	11.6	13.2
Average Per Game	268.3	285.0
TDs Passing	15	14
TOTAL OFFENSE	2673	3192
Total Plays	509	517
Average Per Play	5.3	6.2
Average Per Game	381.9	456.0
KICK RETURNS: #-Yards	23-542	22-587
PUNT RETURNS: #-Yards	13-82	9-76
INT RETURNS: #-Yards	7-33	7-133
KICK RETURN AVERAGE	23.6	26.7
PUNT RETURN AVERAGE	6.3	8.4
INT RETURN AVERAGE	4.7	19.0
FUMBLES-LOST	5-4	10-4
PENALTIES-Yards	50-446	44-426
Average Per Game	63.7	60.9
PUNTS-Yards	44-1992	34-1317
Average Per Punt	45.3	38.7
Net punt average	40.8	35.7
KICKOFFS-Yards	33-2017	43-2599
Average Per Kick	61.1	60.4
Net kick average	35.0	36.8
TIME OF POSSESSION/Game	27:32	32:28
3RD-DOWN Conversions	38/106	50/107
3rd-Down Pct	36%	47%
4TH-DOWN Conversions	8/13	4/7
4th-Down Pct	62%	57%
SACKS BY-Yards	15-78	20-167
MISC YARDS	0	0
TOUCHDOWNS SCORED	26	29
FIELD GOALS-ATTEMPTS	2-4	9-11
ON-SIDE KICKS	0-2	0-1
RED-ZONE SCORES	(21-23) 91%	(25-27) 93%
RED-ZONE TOUCHDOWNS	(19-23) 83%	(18-27) 67%
PAT-ATTEMPTS	(20-22) 91%	(28-28) 100%
ATTENDANCE	164885	110011
Games/Avg Per Game	4/41221	3/36670
Neutral Site Games		0/0

Score by Quarters	1st	2nd	3rd	4th	ОТ	Total
Virginia	51	55	21	57	0	184
Opponents	47	75	45	62	0	229

Sep 17, 2016 at UCo	MOND Oregon onn RAL MICHIGAN	L 20-37 49 L 26-44 53 L 10-13 31 W 49-35 35	Att. 270 774 036 211 201	Record: All games Conference Non-Conference Team Statistics	Overall 2-5 1-2 1-3	Home 1-3 0-2 1-1	Away 1-2 1-0 0-2 VA	Neutral 0-0 0-0 0-0 0-0
* Oct 15, 2016 PITT	ORTH CAROLINA	L 31-45 39	522 882	FIRST DOWNS Rushing Passing			147 51 81	158 51 91
Rushing Taquan Mizzell Albert Reid Jordan Ellis Olamide Zaccheaus Joe Reed Total Opponents	gp-gs att gain loss 7-6 83 477 16 7-5 78 377 11 6-0 11 57 2 7-5 3 24 0 7-0 1 3 0 7 218 1011 216 7 276 1343 146	24 8.0 0 1 3 3.0 0 795 3.6 10 4	lg avg/g 14 65.9 28 52.3 2 9.2 3 3.4 3 0.4 14 113.6 35 171.0	Penalty RUSHING YARDAGE Rushing Attempts Average Per Rush Average Per Game TDs Rushing PASSING YARDAGE Comp-Att-Int Average Per Pass		162-	795 218 3.6 113.6 10 1878 291-7 6.5	16 1197 276 4.3 171.0 12 1995 151-241-7
Passing Kurt Benkert Connor Brewer TEAM Matt Johns Total Opponents	gp-gs effic comp-att-i 7-7 125.95 158-275- 1-0 20.87 2-12-0 5-0 0.00 0-2-0 4-0 319.60 2-2-0 7 122.08 162-291- 7 145.55 151-241-	7 57.5 1859 14 16.7 6 0 0.0 0 0 100.0 13 1 7 55.7 1878 15 7 62.7 1995 14	3 6.0 0 0.0 11 3.2	Average Per Catch Average Per Game TDs Passing TOTAL OFFENSE Average Per Play Average Per Game KICK RETURNS: #-Y PUNT RETURNS: #-Y	⁄ards	2	11.6 268.3 15 2673 5.3 381.9 3-542 13-82	13.2 285.0 14 3192 6.2 456.0 22-587 9-76
Receiving Keeon Johnson Olamide Zaccheaus Taquan Mizzell Doni Dowling Warren Craft Hasise Dubois Albert Reid	gp-gs no. yds avg 7-7 34 323 9.5 7-5 31 439 14.2 7-6 31 211 6.8 7-6 21 309 14.7 4-3 8 97 12.1 7-1 7 93 13.3 7-5 6 48 8.0	5 82 62.7 1 53 30.1 1 36 44.1 1 22 24.2 0 26 13.3 1 16 6.9		INT RETURNS: #-Yai FUMBLES-LOST PENALTIES-Yards PUNTS-AVG TIME OF POSSESSIG 3RD-DOWN Conversi 4TH-DOWN Conversi	ON/Game	44	7-33 5-4 0-446 I-45.3 27:32 8/106 8/13	7-133 10-4 44-426 34-38.7 32:28 50/107 4/7
Evan Butts David Eldridge Andre Levrone Ryan Santoro Joe Reed Brendan Marshall	7-6 31 211 6.8 7-6 21 309 14.7 4-3 8 97 14.7 7-1 7 93 13.3 7-5 6 48 8.0 7-0 6 42 7.0 7-1 5 149 29.8 7-0 3 24 8.0 7-0 2 43 21.5 6-0 2 8 4.7 7-0 1 3 3.0	1 84 21.3 0 33 12.4 0 10 3.4		Interceptions Juan Thornhill Bryce Hall Quin Blanding Kareem Gibson	no. 3 2 1 1	yds avg 32 10.7 -4 -2.0 0 0.0 5 5.0	td lg 0 17 0 0 0 0 0 5	
Richard Burney Dylan Sims Total	7-0 1 3 3.0 6-0 1 2 2.0 7 162 1878 11.6	1 3 0.4 0 2 0.3 15 84 268.3		Punting Nicholas Conte	no. 19		6 11	i20 50+ blk 18 13 0
Opponents Field Goals Alex Furbank	7 151 1995 13.2 fg pct. 01-19 20-29 1-2 50.0 0-0 1-2 1-2 50.0 0-0 0-0	30-39 40-49 50-99 0-0 0-0 0-0	l g blk 23 0 36 0	Punt Returns Daniel Hamm Total Opponents	no. 13 13	yds avg 82 6.3 82 6.3 76 8.4	td lg 0 18 0 18 0 29	
Sam Hayward	1-2 50.0 0-0 1-2 1-2 50.0 0-0 0-0	1-1 0-1 0-0	36 Ŏ	Kick Returns Joe Reed	no. 13	yds avg 355 27.3	td lg 0 50	
Scoring Albert Reid Olamide Zaccheaus Taquan Mizzell Keon Johnson Sam Hayward Alex Furbank Richard Burney Evan Butts	td fg kick rush 7		af pts - 42 - 30 - 18 - 13 - 9 - 8 - 6	Oct Reed Chris Sharp Taquan Mizzell Connor Wingo-Reever Albert Reid Warren Craft Daniel Hamm Total Opponents	4 2	73 18.2 32 16.0 16 16.0 42 42.0 0 0.0 24 24.0 542 23.6 587 26.7	0 31 0 20 0 17 0 42 0 0 0 24 0 50 1 93	
Evall Butts Warren Craft Eli Hanback Doni Dowling David Eldridge Dylan Sims Total Opponents	1		- 6 - 6 - 6 - 6 - 4 - 184 - 229	All Purpose Taquan Mizzell 7 Olamide Zacche 7 Albert Reid 7 Joe Reed 7 Keeon Johnson 7 Total 7 Opponents 7	3 0 795	48 0 43 0 3 323 0	kr ir 32 0 0 0 42 0 55 0 0 0 42 33 87 133	total avg/g 704 100.6 463 66.1 456 65.1 401 57.3 323 46.1 3330 475.7 3988 569.7
Score by Quarters Virginia Opponents	1st 2nd 3rd 4t 51 55 21 5 47 75 45 6			Total Offense Kurt Benkert		olays rush 309 -88	pass to	otal avg/g 771 253.0
				Taquan Mizzell Albert Reid Jordan Ellis Olamide Zaccheaus Total Opponents	7 7 6 7 7 7	83 461 78 366 11 55 3 24 509 795 517 1197	0 2 0 3 0 0 1878 26	461 65.9 366 52.3 55 9.2 24 3.4 373 381.9 192 456.0
## Defensive Leaders 53 Micah Kiser	gp-gs ua	41 77	tfl/yds 5.5-26	no-yds int-yds 3.5-22 .	defense brup 6	qbh rcv-	mbles yds 1-0	blkd ff kick sa 4
3 Quin Blanding 51 Zach Bradshaw 38 Kelvin Rainey 13 Chris Peace	7-7 44 7-7 20 7-7 32 7-7 9	! 16 48	1.0-5 5.0-14 3.0-11 1.5-8	1.5-9 1.0-7	3 4 1 1	1 2		1
Total Opponents	7 26 ² 7 259	270 534 190 449	38-133 36-202	15-78 7-33 20-167 7-133	33 27		4-0 4-0 4-0	8 :

				Ta	ckles	i	Sacks	Pass o	defense		Fumbles		blkd	
##	Defensive Leaders	gp-gs	ua	а	tot	tfl/yds	no-yds	int-yds	brup	qbh	rcv-yds	ff	kick	saf
53	Micah Kiser	7-7	36	41	77	5.5-26	3.5-22		6	2	1-0	4		
3	Quin Blanding	7-7	44	31	75	1.0-5		1-0	3					
51	Zach Bradshaw	7-7	20	33	53	5.0-14	1.5-9		4	1		1		
38	Kelvin Rainey	7-7	32	16	48	3.0-11			1					
13	Chris Peace	7-7	9	20	29	1.5-8	1.0-7		1	2				
37	Jordan Mack	7-5	11	18	29	4.0-11	1.5-2					2		
1	Donte Wilkins	7-7	7	21	28	1.0-1				1				
21	Juan Thornhill	7-6	14	11	25	1.0-3		3-32	4			1		
9	Andrew Brown	7-6	11	12	23	6.5-26	3.0-18		2		1-0			
58	Eli Hanback	7-6	6	14	20	0.5-1					1-0			
34	Bryce Hall	7-2	12	7	19			24	1		1-0			
32	Kirk Garner	7-1	9	6	15	1.0-1								
54	Matt Terrell	4-0	5	5	10	1.5-4	0.5-3							
31	Kareem Gibson	3-2	7	2	9			1-5	1					
14	Myles Robinson	4-4	6	3	9				2					
90	Jack Powers	7-1	1	8	9	0.5-1	0.5-1		3					
59	Mark Hall	7-1	2	6	8	2.0-6	1.0-5		1	2			•	
98	Landan Word	6-0	5	1	6	1.0-4	1.0-4							
20	Steven Wright	7-1	3	2	5	2.0-7	1.0-4							
22	Daniel Hamm	7-0	4		4									
25	Chris Sharp	7-0	1	2	3									
56	Andre Miles-Redmond	3-0		3	3									
2	Albert Reid	7-5	3		3									
95	Juwan Moye	6-0		3	3	1.0-4	0.5-3		1					
5	Tim Harris	2-0	2	1	3				2					
81	Joe Reed	7-0	2	1	3									
57	James Trucilla	4-0	1	1	2									
28	Wilfred Wahee	7-0		2	2				1					
39	Chris Moore	6-0	2		2									
27	Cory Jones	1-0	2		2									
29	Eric Gallon	6-0	1		1									
40	C.J. Stalker	3-0	1		1									
87	Richard Burney	7-0	1		1									
91	Dylan Sims	6-0	1		1									
11	David Eldridge	7-1	1		1									
77	Jake Fieler	7-1	1		1									
72	Eric Smith	7-7	1		1									
	Total	7	264	270	534	38-133	15-78	7-33	33	8	4-0	8		
	Opponents	7	259	190	449	36-202	20-167	7-133	27	7	4-0	3	•	

GAME-BY-GAME STARTERS OFFENSE WR LT LG C

Game	WR	LT	LG	C	RG	RT	RB/WR	QB	ТВ	FB/TE/WR	WR
Richmond	Dowling	Mooney	Fieler	Matteo	McDonald	Smith	Reid (RB)	Benkert	Mizzell	Craft (WR)	Johnson
at Oregon	Dowling	English	Mooney	Matteo	McDonald	Smith	Reid (RB)	Benkert	Mizzell	Craft (WR)	Johnson
at UConn	Dowling	English	Mooney	Matteo	McDonald	Smith	Dubois (WR)	Benkert	Reid	Zaccheaus (WR)	Johnson
Central Michiga	an Dowling	English	Mooney	Matteo	McDonald	Smith	Reid (RB)	Benkert	Mizzell	Zaccheaus (WR)	Johnson
at Duke	Dowling	English	Mooney	Matteo	McDonald	Smith	Reid (RB)	Benkert	Mizzell	Zaccheaus (WR)	Johnson
Pitt	Dowling	English	Mooney	Matteo	McDonald	Smith	Craft (WR)	Benkert	Mizzell	Zaccheaus (WR)	Johnson
UNC	Eldridge	English	Mooney	Matteo	McDonald	Smith	Levrone (WR)	Benkert	Mizzell	Zaccheaus (WR)	Johnson

DEFENSE

Game	DE	NT	DE	WLB	BLB	MLB	SLB/CB	СВ	FS	SABRE	СВ
Richmond	Powers	Wilkins	Wright	Peace	Bradshaw	Kiser	Mack	Thornhill	Blanding	Rainey	Robinson
at Oregon	Brown	Wilkins	Hanback	Peace	Bradshaw	Kiser	Garner (CB)	Thornhill	Blanding	Rainey	Robinson
at UConn	Brown	Wilkins	Hanback	Peace	Bradshaw	Kiser	Mack	Thornhill	Blanding	Rainey	Robinson
Central Michigan	Brown	Wilkins	Hanback	Peace	Bradshaw	Kiser	Mack	Gibson	Blanding	Rainey	Robinson
at Duke	Brown	Wilkins	Hanback	Peace	Bradshaw	Kiser	Mack	Thornhill	Blanding	Rainey	Gibson
Pitt	Brown	Wilkins	Hanback	Peace	Bradshaw	Kiser	Hall, M.	Thornhill	Blanding	Rainey	Hall, B.
UNC	Brown	Wilkins	Hanback	Peace	Bradshaw	Kiser	Mack	Thornhill	Blanding	Rainey	Hall, B.

STATISTICAL LEADERS

Game	Rushing (AttYds-TD)	Passing (C-A-I-Y-TD)	Receiving (RecYdsTD)	Tackles Total (S-A-T)
Richmond	Reid (6-28-0)	Benkert (26-34-1-264-3)	Zaccheaus (5-75-1)	Kiser (5-9-14)
at Oregon	Reid (15-126-1)	Benkert (20-39-2-193-2)	Johnson (6-40-1)	Blanding (5-4-9)
				Kiser (5-4-9)
at UConn	Reid (15-73-1)	Benkert (23-42-1-241-0)	Johnson (6-73-0)	Blanding (8-3-11)
				Kiser (8-3-11)
Central Michigan	Mizzell (10-79-1)	Benkert (27-43-1-421-5)	Zaccheaus (8-141-2)	Blanding (7-5-12)
at Duke	Mizzell (14-60-0)	Benkert (23-41-1-336-3)	Eldridge (2-112-1)	Kiser (8-10-18)
Pitt	Mizzell (12-95-1)	Benkert (20-44-1-278-1)	Zaccheaus (3-83-1)	Blanding (10-6-16)
North Carolina	Mizzell (19-106-1)	Benkert (19-32-0-126-0)	Mizzell (7-25-0)	Blanding (8-5-13)
Louisville				
at Wake Forest				
Miami				
at Georgia Tech				
at Virginia Tech	<u> </u>		·	<u> </u>

DRIVE ANALYSIS

	UVA	Opp.
Total Drives Started	93	93
Times Started Inside Own 20	12	16
Drives Started in Opp. Territory	6	6
Avg. Starting Field Position	own 29	own 28
"Three & Out"	29	32

TURNOVER SUMMARY

	UVA	Opp.
Turnovers Gained	11	11
led to touchdown	4	6
led to field goal	0	2
led to punt	5	1
other (end of game/half,	2	2
downs turnover missed FG etc	1	

WHAT HAPPENS ON 1ST DOWN																	
Team	Plays	Yar		Avg.		ush	Yard		Avg.	Pct		Pass		Yards		Avg.	Pct.
VIRGINIA	220	1,1	57	5.3	1	88	40	5	4.6	40.0)	132		752		5.7	60.0
Opponents	232	1,29	92	5.6	1	34	58	1	4.3	57.8	3	98		711		7.3	42.2
3RD DOWN CONVERSIONS																	
3rd down a	nd1	2	3	4	5	6	7	8	9	10	11	12	13	14	15+	Total	Pct.
VIRGINIA	5-8	8-11	5-7	4-13	5-13	3-7	1-3	1-5	4-6	1-13	0-2	0-0	0-1	0-4	1-13	38-106	.358
Opponent	5-9	8-11	6-12	6-8	4-10	2-8	6-10	5-9	0-5	3-10	0-3	1-1	0-1	0-3	3-6	41-88	.467
3rd down a	3rd down and1 2 3 4 5 6 7 8 9 10 11 12 13 14 15+																
VIRGINIA	62.5	72.7	71.4	30.8	38.5	42.9	33.3	20.0	66.7	7.7	0.0	0	0.0	0.0	7.7	_	
Opponent%	55.6	72.7	50.0	75.0	40.0	25.0	60.0	55.6	0.0	30.0	0.0	100.0	0.0	0.0	50.0		

Virginia Gam	e-by-C	Game															
3rd down and	11	2	3	4	5	6	7	8	9	10	11	12	13	14	15+	Total	Pct.
Richmond	0-1	2-3	0-1	0-1	0-0	0-0	0-0	0-0	0-1	0-0	0-1	0-0	0-0	0-1	0-0	2-9	.200
Oregon	0-0	2-2	0-0	1-2	0-0	1-1	1-1	0-1	0-0	0-3	0-0	0-0	0-0	0-1	1-2	6-13	.462
UConn	1-1	0-0	1-1	0-3	2-4	0-1	0-1	0-0	1-1	0-2	0-0	0-0	0-0	0-1	0-1	5-16	.313
Central Mich.	0-0	1-1	1-1	0-1	1-2	0-1	0-0	1-2	1-1	0-1	0-0	0-0	0-0	0-0	0-1	5-11	.455
Duke	1-1	2-3	3-4	2-2	0-2	1-1	0-1	0-0	1-1	1-2	0-1	0-0	0-1	0-0	0-2	11-21	.524
Pitt	3-4	0-0	0-0	0-0	1-2	1-2	0-0	0-1	1-1	0-4	0-0	0-0	0-0	0-1	0-2	6-17	.353
North Carolina	a 0-1	1-2	0-0	1-4	1-3	0-1	0-0	0-1	0-1	0-1	0-0	0-0	0-0	0-0	0-5	3-19	.158

Opponent Game-by-Game																	
3rd down and	1	2	3	4	5	6	7	8	9	10	11	12	13	14	15+	Total	Pct.
Richmond	3-3	0-0	2-3	1-1	1-1	0-1	0-0	3-3	0-0	0-2	0-0	0-0	0-0	0-1	0-2	10-17	.588
Oregon	0-1	2-2	0-1	1-1	2-3	0-0	0-0	0-0	0-1	1-2	0-0	1-1	0-0	0-0	1-1	9-14	.667
UConn	0-1	0-0	1-1	0-2	0-0	1-2	0-0	0-3	0-1	1-1	0-1	0-0	0-1	0-0	0-0	3-13	.231
Central Mich.	1-1	1-1	1-1	2-2	0-3	0-0	1-1	1-1	0-2	1-3	0-1	0-0	0-0	0-1	1-2	9-19	.473
Duke	0-0	2-3	1-4	0-0	0-1	1-1	2-3	0-1	0-0	0-1	0-1	0-0	0-0	0-0	0-0	6-15	.400
Pitt	0-0	2-4	1-2	1-1	1-1	0-3	2-3	1-1	0-1	0-0	0-0	0-0	0-0	0-1	0-0	8-17	.471
North Carolina	1-3	1-1	0-0	1-1	0-1	0-1	1-3	0-0	0-0	0-1	0-0	0-0	0-0	0-0	1-1	5-12	.417

STARTING FIELD POSITION										
UVA Avg. Start Opp. Avg. Start UVA Advantage										
Richmond	34	29	+5							
Oregon	29	23	+6							
UConn	21	29	-8							
Central Michigan	31	20	+11							
Duke	31	28	+3							
Pittsburgh	25	39	-14							
North Carolina	31	27	+4							
Totals 2	8.86	27.86	+(1.00)							

PENALTIES									
UVA PenYds. Opp. PenYds. UVA Yd Diff									
Richmond	0-0	8-70	-70						
Oregon	10-102	12-117	-15						
UConn	10-91	3-35	+56						
Central Michigan	4-45	4-50	-5						
Duke	7-59	2-25	+34						
Pittsburgh	10-67	8-69	-2						
North Carolina	9-82	7-60	+22						
Totals (per gm avg.)	63.71	60.86	+(2.86)						

PLAYS PER DRIVE							
Virginia Opponent Richmond	Off. Plays 55	Drives 10	Avg. 5.50				
Oregon	80	11	7.27				
UConn	73	12	6.08				
Central Mich.	69	15	4.60				
Duke	77	16	4.81				
Pitt	71	14	5.07				
Duke Pitt North Carolina	84	15	5.60				

Opponent Opponent			
Opponent	Off. Plays	Drives	Avg.
Richmond	76	12	6.33
Oregon	76	12	6.33
UConn	64	13	4.92
Central Michigan	79	15	5.27
Duke	85	16	5.31
Pitt	70	12	5.83
North Carolina	67	15	4.47

OFFENSIVE TD BREAKDOWN								
YARDS	No. of TD	No. of TD Drives						
1-10	12	0						
11-20	5	0						
21-30	2	0						
31-40	0	0						
41-50	1	2						
51-60	1	2						
61-70	0	6						
71-80	1	9						
81-90	1	3						
91-99	0	1						
POSS. TIME	TD Drives	Plays on TD Drive						
0:01-0:30	1	1:1						
0:31-1:00	2	2:2						
1:01-1:30	2	3:0						
1:31-2:00	4	4:1						
2:01-3:00	4	5:3						
3:01-4:00	5	6:3						
4:01-5:00	3	7:1						
5:01-6:00	1	8:4						
6:01-7:00	1	9:2						
7:01+	0	10:1						
OT	0	11+:5						

	TAKEAWAYS & TURNOVERS											
	i <u>a</u> Takeaways		w									
Opponent		Qtr	YdLine	Result								
UConn	Interception by Thornhill	3	V0	PUNT								
UConn	Fumble Recovery by Brown, A	. 4	V26	INT								
CM	Interception by Gibson	4	V47	TD								
Duke	Interception by Thornhill	1	V20	PUNT								
Duke	Interception by Hall, B	2	V35	PUNT								
Duke	Interception by Hall, B	2	V14	TD								
Duke	Interception by Blanding	2	V35	TD								
Duke	Fumble Recovery by Hanback	4	D0	TD								
Duke	Interception by Thornhill	4	V45	End of Game								
UNC	Fumble Recovery by Hall, B	1	V01	PUNT								
UNC	Fumble Recovery by Kiser, M	3	V45	PUNT								
Totals	11 Takeaways 4 TD(2	28 Pc	oints)									

Virgini	ia Turnovers			
Opponent	Takeaway	Qtr	YdLine	Result
Richmond	Fumble by Wingo-Reeve	s 1	V36	FG
Richmond	Fumble by Mizzell	1	R5	TD
Richmond	Interception by Benkert	3	R14	PUNT
Richmond	Fumble by Miźzell	3	R46	TD
Oregon	Interception by Benkert	2	O38	FG
Oregon	Interception by Benkert	4	O38	End of Game
UConn	Interception by Benkert	4	V37	TD
CM	Interception by Benkert	3	V47	TD
Duke	Interception by Benkert	4	V39	DOWNS
Pitt	Interception by Benkert	2	UP41	TD
UNC	Fumble by Benkert	3	V41	TD
Totals	11 Turnovers	6 TDs, 2 F	G (48 poin	ts)

First Half Takeaways	5	First Half Turnovers	4
First Quarter	2	First Quarter	2
Second Quarter	3	Second Quarter	2
Second Half Takeaways	6	Second Half Turnovers	7
Third Quarter	2	Third Quarter	4
Fourth Quarter	4	Fourth Quarter	3
Total Takeaways	11	Total Turnovers	11
INT	7	INT	7
FR	4	FR	4

PLAYS	GAME	RESULT	YARDS	GAME	RESULT	TIME	GAME	RESULT
1. 14	Oregon	TD	1. 99	Central Mich.	TD	1. 6:51	North Carolina	TD
14	North Carolina	TD	2. 90	UConn	TD	2. 6:17	UConn	TD
3. 13	UConn	TD	3. 86	Central Mich.	TD	3. 5:18	Oregon	TD
4. 12	Oregon	TD	86	UConn	FG	4 4:54	North Carolina	TD
12	UConn	FG	86	Duke	TD	5. 4:39	UConn	FG
-			-			-		

TOP DRIVES

Total TD Drive Time: 1:15:46/4,546 seconds

Total Offensive TD: 25 **AVG TD Time:** 3:02

Shortest TD Drive, Yards: 43 (vs Central Mich., Mizzell 4-yd run, 5 plays, 2:15)

Longest TD Drive, Yards: 99 (vs Central Mich., Keeon Johnson 13-yd pass, 11 plays, 3:50)

Shortest TD Drive Time: 0:12 (vs Central Mich., Mizzell 53-yd pass, 1 play, 53 yards)*
Longest TD Drive Time: 6:51 (vs North Carolina, Butts 11-yd pass, 14 plays, 73 yards)
Most Plays on TD Drive: 14 (vs Oregon, Craft 6-yd pass, 75 yards, 5:18)
Fewest Plays on TD Drive: 1 (vs Central Mich., Mizzell 53-yd pass, 53 yards, 0:12)

VIRGINIA SCORING CHARTS

- Total Scoring Drives: 27
- Other Scores: 1 fumble recovery for a TD

Qtr.	Орр.	Scoring Play	Plays	Yards	ТОР
2	UR	20-yard Dowling TD from Benkert	6	63	1:41
4	UR	25-yard Zaccheaus TD from Benkert	4	57	1:04
4	UR	15-yard Johnson TD from Benkert	8	66	2:13
1	ORE	7-yard run Reid	9	75	3:28
3	ORE	4-yard run Mizzell	9	65	3:29
3	ORE	6-yard Craft TD from Benkert	14	75	5:18
4	ORE	6-yard Johnson from Benkert	12	78	4:39
1	UCONN	23-yard field goal by Furbank	12	86	4:39
2	UCONN	9-yard Reid TD from Furbank kick	13	90	6:17
1	CMU	15-yard Zaccheaus TD from Benkert	5	44	1:29
1	CMU	4-yard run Reid	6	78	2:05
2	CMU	13-yard Johnson TD from Benkert	11	99	3:50
2	CMU	4-yard run Mizzell	5	43	2:15
4	CMU	82-yard Zaccheaus TD from Benkert	2	86	0:37
4	CMU	5-yard Reid TD from Benkert	8	73	3:37
4	CMU	53-yard Mizzell TD from Benkert	1	53	0:12
1	DU	28-yard Eldridge TD from Benkert	6	64	2:14
2	DU	1-yard run Reid	5	86	2:00
2	DU	12-yard Zaccheaus TD from Benkert	7	65	1:44
3	DU	3-yard Burney TD from Benkert	10	75	4:23
1	UP	5-yard run Reid	12	69	4:29
1	UP	44-yard run Mizzell	8	75	2:50
1	UP	74-yard Zaccheaus TD from Benkert	2	78	0:47
2	UP	1-yard run Reid	8	74	3:11
4	UP	36-yard Hayward field goal	10	57	1:17
2	NC	11-yard Evan Butts TD from Johns	14	73	6:51
4	NC	1-yard TD Mizzell	12	53	4:54

OPPONENT SCORING CHARTS

- Total Scoring Drives: 35
- Other Scores: 2 interception returns, 1 kickoff return

Otr.	Орр.	Scoring Play	Plays	Yards	ТОР
1	UR	28-yard field goal by Trau	8	64	4:51
1	UR	35-yard field goal by Trau	6	18	3:24
2	UR	11-yard Wilkins TD from Lauletta	10	95	4:34
2	UR	50-yard field goal by Segers	11	47	5:21
3	UR	5-yard Wilkins TD from Lauletta	11	70	5:43
4	UR	11-yard Brown TD from Lauletta	8	54	4:28
4	UR	55-yard run Collins	3	64	0:25
1	ORE	2-yard run Freeman	6	81	1:33
1	ORE	7-yard run Brooks-James	6	56	2:26
2	ORE	2-yard Stanford TD from Prukop	10	99	4:28
2	ORE	11-yard Brown TD from Prukop	12	80	3:15
2	ORE	20-yard field goal by Schneider	9	59	2:12
3	ORE	77-yard TD Allen from Prukop	3	75	1:29
2 2 3 3	ORE	85-yard run Freeman	2	90	0:45
	UCONN	21-yard field goal by Puyol	7	77	3:32
4	UCONN	1-yard Shirreffs TD from Puyol	9	37	4:04
4	UCONN	43-yard field goal by Puyol	8	50	3:23
2	CMU	1-yard run Ward	13	66	6:28
2	CMU	85-yard Willis TD from Rush	2	85	0:16
4	CMU	14-yard Willis TD from Rush	11	89	5:15
4 2 2 4 4	CMU	5-yard Hayes TD	10	88	3:17
1	DU	23-yard Rahming TD from Jones	8	76	3:14
2	DU	38-yard field goal Reed	5	27	1:28
3	DU	21-yard fied goal Reed	15	70	6:03
4	DU	4-yard Ajeigbe run	3	70	0:47
1	UP	38-yard TD Weah from Peterman	5	71	2:07
2 2 4	UP	1-yard run Connor	10	74	5:32
2	UP	1-yard run Connor	9	26	5:17
	UP	5-yard pass Aston from Peterman	8	81	3:55
4	UP	25-yard Blewitt field goal	8	33	2:47
1	NC	4-yard run Hood	5	29	1:23
2	NC	40-yard pass Howard from Trubisky	8	81	2:35
3	NC	10-yard pass Jackson from Trubisky	10	79	3:52
3	NC	4-yard run Logan	6	41	2:11
4	NC	46-yard Proehl pass from Trubisky	2	57	0:31

DRIVE CHARTS

			VII	KGIINIA	DRI	VE C	HARIS		l .				
VS. RICHMOND													
Drive Started Drive Ended Consumed													
Team	Qtr	Spot	Time	Obtained	Spot	Time	How lost	PI - Yds	TOP				
VA	1st	V37	10:09	Kickoff	V36	10:09	Fumble	0 - (1)	0:00				
VA		V43	06:45	Kickoff	R05	02:34	Fumble	11 - 52	4:11 .				
VA	2nd	V37	13:00	Kickoff	R00	11:19	*TOUCHDOWN	6 - 63	1:41 .				
VA		V28	05:58	Kickoff	V44	02:52	Punt	5 - 16	3:06				
VA	3rd	V26	15:00	Kickoff	V35	13:10	Punt	3 - 9	1:50				
VA		V47	12:08	Punt	R30	10:37	Downs	5 - 23	1:31				
VA		V20	04:54	Kickoff	R41	02:07	Interception	7 - 39	2:47				
VA		V48	01:02	Punt	R46	00:00	Fumble	3 - 6	1:02				
VA	4th	V22	10:32	Kickoff	V23	09:45	Punt	3 - 1	0:47				
VA		V43	05:22	Punt	R00	04:16	*TOUCHDOWN	4 - 57	1:06				
VA		V34	03:51	Kickoff	R00	01:38	*TOUCHDOWN	8 - 66	2:13.				

AT OREGON

			Drive	Started		Dri	ive Ended	Consumed	
Team	Qtr	Spot	Time	Obtained	Spot	Time	How lost	PI - Yds	TOP
VA	1st	V25	15:00	Kickoff	V31	14:11	Punt	3 - 6	0:49
VA		V37	12:59	Punt	H19	08:29	Downs	10 - 44	4:30
VA		V25	06:56	Kickoff	H00	03:28	*TOUCHDOWN	9 - 75	3:28 .
VA		V25	01:02	Kickoff	H40	13:18	Punt	7 - 35	2:44
VA	2nd	V46	08:50	Kickoff	H38	06:20	Punt	5 - 16	2:30
VA		V25	03:05	Kickoff	V21	02:12	Interception	3 - (4)	0:53
VA	3rd	V35	13:51	Punt	H00	10:22	*TOUCHDOWN	9 - 65	3:29 .
VA		V25	08:53	Kickoff	V31	06:10	Punt	6 - 6	2:43
VA		V25	05:25	Kickoff	H00	00:07	*TOUCHDOWN	14 - 75	5:18 .
VA	4th	V22	12:07	Punt	H00	07:28	*TOUCHDOWN	12 - 78	4:39 .
VA		V33	02:48	Downs	V47	02:19	Interception	2 - 14	0:29

AT UCONN

			Drive	Started		Dri	ve Ended	Consum	Consumed		
Team	Qtr	Spot	Time	Obtained	Spot	Time	How lost	PI - Yds	TOP		
VA	1st	V25	15:00	Kickoff	V28	13:51	Punt	3 - 3	1:09		
VA		V09	11:57	Punt	C05	07:18	*FIELD GOAL	12 - 86	4:39 .		
VA		V10	03:59	Punt	C00	12:42	*TOUCHDOWN	13 - 90	6:17 .		
VA	2nd	V14	10:49	Punt	V32	08:15	Punt	5 - 18	2:34		
VA		V25	04:43	Kickoff	C48	01:29	Punt	7 - 27	3:14		
VA		V46	00:55	Punt	C48	00:31	Punt	3 - 6	0:24		
VA	3rd	V12	12:11	Punt	V14	10:07	Punt	6 - 2	2:04		
VA		V17	07:31	Punt	V23	06:09	Punt	3 - 6	1:22		
VA		V20	01:13	Interception	V47	14:06	Punt	6 - 27	2:07		
VA	4th	V26	12:04	Fumble	V26	11:59	Interception	1 - 0	0:05		
VA		V25	07:55	Kickoff	C24	04:56	Downs	7 - 51	2:59		
VA		V25	01:33	Kickoff	C02	00:00	Missed FG	9 - 73	1:33 .		

VS. CENTRAL MICHIGAN

			Drive	Started		Drive Ended			Consumed	
Team	Qtr	Spot	Time	Obtained	Spot	Time	How lost	PI - Yds	TOP	
VA	1st	V35	13:59	Punt	V37	13:15	Punt	3 - 2	0:44	
VA		C44	11:11	Punt	C00	09:42	*TOUCHDOWN	5 - 44	1:29 .	
VA		V22	08:07	Punt	C00	06:02	*TOUCHDOWN	6 - 78	2:05 .	
VA		V01	03:15	Punt	C00	14:25	*TOUCHDOWN	11 - 99	3:50 .	
VA	2nd	C43	12:49	Punt	C00	10:34	*TOUCHDOWN	5 - 43	2:15 .	
VA		V23	04:06	Kickoff	V38	02:42	Punt	5 - 15	1:24	
VA		V25	02:26	Kickoff	V39	00:07	Punt	6 - 14	2:19	
VA	3rd	V21	15:00	Kickoff	V42	12:48	Punt	6 - 21	2:12	
VA		V20	07:34	Missed FG	C48	06:21	Interception	3 - 32	1:13	
VA		V25	06:21	Kickoff	V32	05:09	Punt	3 - 7	1:12	
VA	4th	V50	14:54	Kickoff	C44	13:50	Punt	3 - 6	1:04	
VA		V14	10:13	Punt	C00	09:36	*TOUCHDOWN	2 - 86	0:37	
VA		V27	08:37	Punt	C00	05:00	*TOUCHDOWN	8 - 73	3:37 .	
VA		V47	04:17	Interception	C00	04:05	*TOUCHDOWN	1 - 53	0:12	
VA		V50	00:48	Kickoff	V46	00:00	End of half	2 - (4)	0:48	

AT DUKE

			Drive	Started		Dri	ive Ended	Consum	ed
Team	Qtr	Spot	Time	Obtained	Spot	Time	How lost	PI - Yds	TOP
VA	1st	V37	14:14	Punt	D24	12:43	Downs	7 - 39	1:31
VA		V22	09:24	Kickoff	V20	08:16	Punt	3 - (2)	1:08
VA		V37	06:41	Interception	D48	04:19	Punt	5 - 15	2:22
VA		V36	02:52	Punt	D00	00:38	*TOUCHDOWN	6 - 64	2:14
VA	2nd	V31	13:28	Interception	V19	12:51	Punt	3 - (12)	0:37
VA		V30	11:16	Kickoff	V34	09:19	Punt	3 - 4	1:57
VA		V14	06:01	Interception	D00	04:01	*TOUCHDOWN	5 - 86	2:00 .
VA		V35	01:56	Interception	D00	00:12	*TOUCHDOWN	7 - 65	1:44 .
VA	3rd	V12	14:56	Kickoff	V34	11:43	Punt	6 - 22	3:13
VA		V25	05:40	Kickoff	D00	01:17	*TOUCHDOWN	10 - 75	4:23 .
VA	4th	V27	13:24	Punt	V26	12:21	Punt	3 - (1)	1:03
VA		V38	11:26	Kickoff	V43	10:02	Downs	4 - 5	1:24
VA		V37	08:24	Downs	V36	06:24	Interception	5 - (1)	2:00
VA		V31	06:01	Downs	D45	04:35	Punt	4 - 24	1:26
VA		D00	04:24	Fumble	D00	04:24	*TOUCHDOWN	0 - 0	0:00
VA		D40	03:37	Interception	D32	00:00	End of half	6 - 8	3:37

VS. PITT

			Drive	Started		Dri	ive Ended	Consum	ed
Team	Qtr	Spot	Time	Obtained	Spot	Time	How lost	PI - Yds	TOP
VA	1st	V31	15:00	Kickoff	P00	10:31	*TOUCHDOWN	12 - 69	4:29 .
VA		V24	09:03	Punt	V26	07:48	Punt	3 - 2	1:15
VA		V25	05:41	Kickoff	P00	02:51	*TOUCHDOWN	8 - 75	2:50
VA		V22	02:35	Kickoff	P00	01:48	*TOUCHDOWN	2 - 78	0:47
VA		V32	00:36	Punt	V36	14:40	Punt	3 - 4	0:56
VA	2nd	V26	09:08	Kickoff	P00	05:57	*TOUCHDOWN	8 - 74	3:11 .
VA		V32	00:40	Kickoff	V44	00:04	Interception	4 - 12	0:36
VA		V23	00:00	Kickoff	V23	00:00	End of half	0 - 0	0:00
VA	3rd	V29	09:48	Missed FG	V22	07:01	Punt	6 - (7)	2:47
VA		V30	06:00	Punt	V33	04:37	Punt	3 - 3	1:23
VA		V20	00:49	Punt	V43	13:42	Punt	5 - 23	2:07
VA	4th	V25	09:47	Kickoff	V30	08:41	Punt	3 - 5	1:06
VA		V08	07:06	Punt	V11	06:08	Punt	5 - 3	0:58
VA		V25	03:21	Kickoff	P18	02:04	*FIELD GOAL	10 - 57	1:17 .

OPPONENT DRIVE CHARTS

				R	ICHMO	DND			
			Drive S	tarted		Driv	e Ended	Consun	ned
Team	Qtr	Spot	Time	Obtained	Spot	Time	How lost	PI - Yds	TOP
UR	1st	R25	15:00	Kickoff	V11	10:09	*FIELD GOAL	8 - 64	4:51 .
UR		V36	10:09	Fumble	V18	06:45	*FIELD GOAL	6 - 18	3:24 .
UR		R05	02:34	Fumble	V00	13:00	*TOUCHDOWN	10 - 95	4:34 .
UR	2nd	R21	11:19	Kickoff	V32	05:58	*FIELD GOAL	11 - 47	5:21
UR		R10	02:52	Punt	V22	00:00	End of half	8 - 68	2:52
UR	3rd	R17	13:10	Punt	R17	12:08	Punt	3 - 0	1:02
UR		R30	10:37	Downs	V00	04:54	*TOUCHDOWN	11 - 70	5:43.
UR		R14	02:07	Interception	R18	01:02	Punt	3 - 4	1:05
UR	4th	R46	15:00	Fumble	V00	10:32	*TOUCHDOWN	8 - 54	4:28.
UR		R31	09:45	Punt	R37	05:22	Punt	5 - 6	4:23
UR		R36	04:16	Kickoff	V00	03:51	*TOUCHDOWN	3 - 64	0:25
UR		V47	01:38	Kickoff	R47	00:00	End of half	3 - (6)	1:38

					OREG	ON									
			Drive	Started		Dri	ve Ended	Consum	ed						
Team	Qtr	Spot	Time	Obtained	Spot	Time	How lost	PI - Yds	TOP						
ORE	1st	H21	14:11	Punt	H39	12:59	Punt	5 - 18	1:12						
ORE		H19	08:29	Downs	V00	06:56	*TOUCHDOWN	6 - 81	1:33 .						
ORE	6 - 56	2:26 .													
ORE	DRE 2nd H01 13:18 Punt V00 08:50 *TOUCHDOWN 10														
ORE 2nd H01 13:18 Punt V00 08:50 *TOUCHDOWN 10 - 98 ORE H20 06:20 Punt V00 03:05 *TOUCHDOWN 12 - 88															
ORE	DRE H20 06:20 Punt V00 03:05 *TOUCHDOWN 12 -														
ORE	3rd	H21	15:00	Kickoff	H28	13:51	Punt	3 - 7	1:09						
ORE		H25	10:22	Kickoff	V00	08:53	*TOUCHDOWN	3 - 75	1:29						
ORE		H10	06:10	Punt	V00	05:25	*TOUCHDOWN	2 - 90	0:45						
ORE		H25	00:07	Kickoff	H36	12:07	Punt	6 - 11	3:00						
ORE	4th	H25	07:28	Kickoff	V33	02:48	Downs	9 - 42	4:40						
ORE		H38	02:19	Interception	V38	00:00	End of half	6 - 24	2:19						
					UCON	N									

Team Qtr Spot Time Obtained Spot Time How lost PI - Yds TOP UCONN 1st C44 13:51 Punt V47 11:57 Punt 3 - 9 1:54 UCONN 1st C25 07:18 Kickoff V48 03:59 Punt 6 - 27 3:19 UCONN C19 08:15 Punt V04 04:33 *FIELD GOAL 7 - 77 3:32 UCONN C13 01:29 Punt C19 00:55 Punt 3 - 6 0:34 UCONN C13 00:31 Punt C08 00:00 End of half 1 - (5) 0:31 UCONN C38 10:07 Punt V39 07:31 Punt 5 - 20 2:49 UCONN C36 16:09 Punt V24 01:13 Interception 10 - 30 4:56 UCONN C46 66:09 Punt V26 12:04 Fumble 5 - 54</t

CENTRAL MICHIGAN

			Drive	Started		Dri	ve Ended	Consum	ed
Team	Qtr	Spot	Time	Obtained	Spot	Time	How lost	PI - Yds	TOP
CMU	1st	C26	15:00	Kickoff	C27	13:59	Punt	3 - 1	1:01
CMU		C20	13:15	Punt	C16	11:11	Punt	3 - (4)	2:04
CMU		C35	09:42	Kickoff	C40	08:07	Punt	3 - 5	1:35
CMU		C25	06:02	Kickoff	V49	03:15	Punt	6 - 26	2:47
CMU	2nd	C25	14:25	Kickoff	C23	12:49	Punt	3 - (2)	1:36
CMU		C34	10:34	Kickoff	V00	04:06	*TOUCHDOWN	13 - 66	6:28 .
CMU		C15	02:42	Punt	V00	02:26	*TOUCHDOWN	2 - 85	0:16
CMU		C05	00:07	Punt	C04	00:00	End of half	1 - (1)	0:07
CMU	3rd	C23	12:48	Punt	V11	07:34	Missed FG	12 - 66	5:14 .
CMU		V00	06:21	Interception	V00	06:21	*TOUCHDOWN	0 - 0	0:00
CMU		C11	05:09	Punt	V00	14:54	*TOUCHDOWN	11 - 89	5:15 .
CMU	4th	C14	13:50	Punt	V44	10:13	Punt	6 - 42	3:37
CMU		C25	09:36	Kickoff	C30	08:37	Punt	3 - 5	0:59
CMU		C18	05:00	Kickoff	C37	04:17	Interception	4 - 19	0:43
CMU		C12	04:05	Kickoff	V00	00:48	*TOUCHDOWN	10 - 88	3:17 .

DUKE

			Drive	Started		Dri	ve Ended	Consum	ed
Team	Qtr	Spot	Time	Obtained	Spot	Time	How lost	PI - Yds	TOP
DU	1st	D25	15:00	Kickoff	D27	14:14	Punt	3 - 2	0:46
DU		D24	12:43	Downs	V00	09:29	*TOUCHDOWN	8 - 76	3:14
DU		D34	08:16	Punt	V42	06:41	Interception	5 - 24	1:35
DU		D20	04:19	Punt	D27	02:52	Punt	3 - 7	1:27
DU		D30	00:32	Kickoff	V35	13:28	Interception	6 - 35	2:04
DU	2nd	V47	12:51	Punt	V20	11:23	*FIELD GOAL	5 - 27	1:28 .
DU		D01	09:19	Punt	D39	06:01	Interception	8 - 38	3:18
DU		D19	03:56	Kickoff	D44	01:56	Interception	7 - 25	2:00
DU		D36	00:07	Kickoff	D46	00:00	End of half	1 - 10	0:07
DU	3rd	D27	11:43	Punt	V03	05:40	*FIELD GOAL	15 - 70	6:03 .
DU		D20	01:08	Kickoff	D50	13:24	Punt	7 - 30	2:44
DU	4th	D30	12:21	Punt	V00	11:34	*TOUCHDOWN	3 - 70	0:47
DU		V43	10:02	Downs	V37	08:24	Downs	7 - 6	1:38
DU		V39	06:24	Interception	V31	06:01	Downs	4 - 8	0:23
DU		D01	04:35	Punt	D00	04:24	Fumble	2 - (1)	0:11
DU		D25	04.24	Kickoff	D47	03:37	Interception	3 - 22	0:47

PITT

			Drive	Started		Dri	ve Ended	Consum	ed
Team	Qtr	Spot	Time	Obtained	Spot	Time	How lost	PI - Yds	TOP
UP	1st	P21	10:31	Kickoff	P28	09:03	Punt	3 - 7	1:28
UP		P29	07:48	Punt	V00	05:41	*TOUCHDOWN	5 - 71	2:07
UP		V00	02:35	Kickoff	V00	02:35	*TOUCHDOWN	0 - 0	0:00
UP		P17	01:48	Kickoff	P21	00:36	Punt	3 - 4	1:12
UP	2nd	P26	14:40	Punt	V00	09:08	*TOUCHDOWN	10 - 74	5:32 .
UP		V26	05:57	Kickoff	V00	00:40	*TOUCHDOWN	9 - 26	5:17 .
UP		V00	00:04	Interception	V00	00:04	*TOUCHDOWN	0 - 0	0:00
UP	3rd	P21	15:00	Kickoff	V29	09:48	Missed FG	11 - 50	5:12
UP		P32	07:01	Punt	P36	06:00	Punt	3 - 4	1:01
UP		P30	04:37	Punt	V44	00:49	Punt	6 - 26	3:48
UP	4th	P19	13:42	Punt	V00	09:47	*TOUCHDOWN	8 - 81	3:55 .
UP		P32	08:41	Punt	P40	07:06	Punt	3 - 8	1:35
UP		V39	06:08	Punt	V06	03:21	*FIELD GOAL	8 - 33	2:47 .
UP		V43	02:04	Kickoff	V49	00:00	End of half	3 - (6)	2:04

VIRGINIA DRIVE CHARTS

				VS. NO	RTH CA	ROLINA			
			Drive	Started		Dri	ive Ended	Consum	ed
Team	Qtr	Spot	Time	Obtained	Spot	Time	How lost	PI - Yds	TOP
NC	1st	N20	13:02	Punt	N29	11:15	Punt	3 - 9	1:47
NC		N21	09:32	Punt	N44	07:00	Punt	5 - 23	2:32
NC		N38	05:35	Punt	V01	03:22	Fumble	6 - 61	2:13 .
NC		V29	01:56	Punt	V00	00:33	*TOUCHDOWN	5 - 29	1:23 .
NC	2nd	N20	14:11	Punt	N37	12:18	Punt	4 - 17	1:53
NC		N19	05:27	Kickoff	V00	02:52	*TOUCHDOWN	8 - 81	2:35
NC		N28	00:57	Missed FG	N38	00:23	Punt	4 - 10	0:34
NC	3rd	N23	15:00	Kickoff	V45	13:34	Fumble	3 - 32	1:26
NC		N21	11:31	Punt	V00	07:39	*TOUCHDOWN	10 - 79	3:52 .
NC		V41	03:42	Fumble	V00	01:31	*TOUCHDOWN	6 - 41	2:11 .
NC		N17	00:24	Punt	N21	13:55	Punt	3 - 4	1:29
NC	4th	N43	09:01	Kickoff	V00	08:30	*TOUCHDOWN	2 - 57	0:31
NC		N24	07:39	Punt	N33	05:50	Punt	3 - 9	1:49
NC		N01	04:01	Punt	N05	02:16	Punt	3 - 4	1:45
NC		N09	01:18	Punt	N11	00:00	End of half	2 - 2	1:18

OPPONENT DRIVE CHARTS

				NOR	TH CAF	ROLINA			
			Drive	Started		Dri	ve Ended	Consum	ed
Team	Qtr	Spot	Time	Obtained	Spot	Time	How lost	PI - Yds	TOP
NC	1st	N20	13:02	Punt	N29	11:15	Punt	3 - 9	1:47
NC		N21	09:32	Punt	N44	07:00	Punt	5 - 23	2:32
NC		N38	05:35	Punt	V01	03:22	Fumble	6 - 61	2:13 .
NC		V29	01:56	Punt	V00	00:33	*TOUCHDOWN	5 - 29	1:23 .
NC	2nd	N20	14:11	Punt	N37	12:18	Punt	4 - 17	1:53
NC		N19	05:27	Kickoff	V00	02:52	*TOUCHDOWN	8 - 81	2:35
NC		N28	00:57	Missed FG	N38	00:23	Punt	4 - 10	0:34
NC	3rd	N23	15:00	Kickoff	V45	13:34	Fumble	3 - 32	1:26
NC		N21	11:31	Punt	V00	07:39	*TOUCHDOWN	10 - 79	3:52 .
NC		V41	03:42	Fumble	V00	01:31	*TOUCHDOWN	6 - 41	2:11 .
NC		N17	00:24	Punt	N21	13:55	Punt	3 - 4	1:29
NC	4th	N43	09:01	Kickoff	V00	08:30	*TOUCHDOWN	2 - 57	0:31
NC		N24	07:39	Punt	N33	05:50	Punt	3 - 9	1:49
NC		N01	04:01	Punt	N05	02:16	Punt	3 - 4	1:45
NC		N09	01:18	Punt	N11	00:00	End of half	2 - 2	1:18

VIRGINIA GAME-BY-GAME

			Rushin	g			Receivii	ng	- 1	Pas	sing		- 1	Kid	k Reti	urns		Pu	nt Ret	ırns		tot
Date	Opponent	no.	yds	td	lg	no.	yds	td	lg	cmp-att-int	yds	td	lg	no.	yds	td	lg	no.	yds	td	lg	off
Sep 03	RICHMOND	21	38	0	14	26	264	3	25	26-34-1	264	3	25	7	121	0	31	2	11	0	6	302
Sep 10	at Oregon	40	193	2	19	21	195	2	26	21-40-2	195	2	26	1	42	0	42	2	14	0	14	388
Sep 17	at UConn	30	140	1	28	23	241	0	34	23-43-1	241	0	34	0	0	0	0	2	11	0	11	381
Sep 24	CENTRAL MICHIGAN	26	148	2	44	27	421	5	82	27-43-1	421	5	82	3	88	0	47	4	27	0	15	569
Oct 01	at Duke	36	80	1	19	23	336	3	84	23-41-1	336	3	84	4	94	0	32	0	0	0	0	416
Oct 15	PITT	26	86	3	44	20	278	1	74	20-45-1	278	1	74	5	94	0	30	3	19	0	18	364
Oct 22	NORTH CAROLINA	39	110	1	13	22	143	1	16	22-45-0	143	1	16	3	103	0	50	0	0	0	0	253
		218	795	10	44	162	1878	15	84	162-291-7	1878	15	84	23	542	0	50	13	82	0	18	2673
Opponent	S	276	1197	12	85	151	1995	14	85	151-241-7	1995	14	85	22	587	1	93	9	76	0	29	3192

Games: 7 • Avg/rush: 3.6 • Avg/catch: 11.6 • Pass effic: 122.08 • KR avg: 23.6 • PR avg: 6.3 • All purpose avg/game: 475.7 • Total offense avg/gm: 381.9

			Ta	ckles		Sacks	Fun	nble	Pass I	Defens	e	blkd	PAT A	Attempt	s		off	
Date	Opponent	ua	а	total	tfl-yds	no-yds	ff	fr-yds	int-yds	qbh	brup	kick	kick	rush	rcv	saf	t/o	pts
Sep 03	RICHMOND	40	36	76	6.0-19	2.0-15	3	0-0	0-0	0	5	0	2-2	0	0	0	0	20
Sep 10	at Oregon	48	28	76	6.0-19	1.0-4	1	0-0	0-0	2	2	0	2-3	0	0	0	0	26
Sep 17	at UConn	30	34	64	11.0-34	4.0-20	0	1-0	1-0	3	2	0	1-1	0	0	0	0	10
Sep 24	CENTRAL MICHIGAN	36	38	74	4.0-25	3.0-20	0	0-0	1-5	0	9	0	5-6	1	0	0	7	49
Oct 01	at Duke	41	56	97	4.0-13	2.0-10	1	1-0	5-28	3	8	0	4-4	0	0	0	21	34
Oct 15	PITT	32	48	80	3.0-9	1.0-2	1	0-0	0-0	0	4	0	4-4	0	0	0	0	31
Oct 22	NORTH CAROLINA	37	30	67	4.0-14	2.0-7	2	2-0	0-0	0	3	0	2-2	0	0	0	0	14
		264	270	534	38.0-133	15.0-78	8	4-0	7-33	8	33	0	20-22	1	0	0	28	184
Oppone	ents	259	190	449	36.0-202	20.0-167	3	4-0	7-133	7	27	0	28-28	0	0	0	48	229

					Pun	iting				1	Field	Goals	- 1		Ki	ckoffs		
Date	Opponent	no.	yds	avg	long	blkd	tb	fc	50+	i20	md-att	long	blkd	no.	yds	avg	tb	ob
Sep 03	RICHMOND	3	140	46.7	48	0	0	2	0	2	0-0	0	0	3	159	53.0	1	0
Sep 10	at Oregon	4	177	44.2	52	0	1	0	1	2	0-0	0	0	5	319	63.8	2	0
Sep 17	at UConn	7	279	39.9	53	0	1	3	1	3	1-2	23	0	3	195	65.0	3	0
Sep 24	CENTRAL MICHIGAN	6	288	48.0	63	0	1	2	3	4	0-0	0	0	8	507	63.4	3	0
Oct 01	at Duke	7	336	48.0	65	0	1	0	2	2	0-0	0	0	6	372	62.0	2	0
Oct 15	PITT	7	316	45.1	57	0	0	3	2	1	1-1	36	0	5	297	59.4	0	0
Oct 22	NORTH CAROLINA	10	456	45.6	59	0	2	1	4	4	0-1	0	0	3	168	56.0	0	0
		44	1992	45.3	65	0	6	11	13	18	2-4	36	0	33	2017	61.1	11	0
Oppone	nts	34	1317	38.7	52	0	1	13	2	9	9-11	50	0	43	2599	60.4	19	0

OPPONENT GAME-BY-GAME

			Rushin	g		Receiving			Pas	sing			Kid	k Reti	ırns		Pu	nt Retu	urns		tot	
Date	Opponent	no.	yds	td	lg	no.	yds	td	lg	cmp-att-int	yds	td	lg	no.	yds	td	lg	no.	yds	td	Ig	off
Sep 03	RICHMOND	41	187	1	55	24	337	3	37	24-35-0	337	3	37	2	21	0	21	0	0	0	0	524
Sep 10	at Oregon	45	301	3	85	21	331	3	77	21-31-0	331	3	77	3	84	0	43	1	3	0	3	632
Sep 17	at UConn	40	123	1	38	13	154	0	23	13-24-1	154	0	23	0	0	0	0	0	0	0	0	277
Sep 24	CENTRAL MICHIGAN	34	93	2	13	25	402	2	85	25-45-1	402	2	85	5	122	0	34	0	0	0	0	495
Oct 01	at Duke	31	106	1	12	33	324	1	43	33-54-5	324	1	43	4	97	0	29	4	22	0	9	430
Oct 15	PITT	49	209	2	20	11	137	2	38	11-21-0	137	2	38	5	210	1	93	3	46	0	29	346
Oct 22	NORTH CAROLINA	36	178	2	15	24	310	3	46	24-31-0	310	3	46	3	53	0	19	1	5	0	5	488
		276	1197	12	85	151	1995	14	85	151-241-7	1995	14	85	22	587	1	93	9	76	0	29	3192
Virginia		218	795	10	44	162	1878	15	84	162-291-7	1878	15	84	23	542	0	50	13	82	0	18	2673

Games: 7 • Avg/rush: 4.3 • Avg/catch: 13.2 • Pass effic: 145.55 • KR avg: 26.7 • PR avg: 8.4 • All purpose avg/game: 569.7 • Total offense avg/gm: 456.0

			Ta	ckles		Sacks	Fun	nble	Pass I	Defens	е	blkd	PAT A	Attempt	s		off	
Date	Opponent	ua	а	total	tfl-yds	no-yds	ff	fr-yds	int-yds	qbh	brup	kick	kick	rush	rcv	saf	t/o	pts
Sep 03	RICHMOND	37	16	53	6.0-29	3.0-25	3	3-0	1-0	0	1	0	4-4	0	0	0	17	37
Sep 10	at Oregon	50	14	64	7.0-52	6.0-51	0	0-0	2-16	2	4	0	5-5	0	0	0	3	44
Sep 17	at UConn	38	26	64	3.0-19	1.0-12	0	0-0	1-0	2	6	0	1-1	0	0	0	7	13
Sep 24	CENTRAL MICHIGAN	34	24	58	0.0-0	0.0-0	0	0-0	1-47	0	3	0	5-5	0	0	0	7	35
Oct 01	at Duke	40	40	80	9.0-36	3.0-25	0	0-0	1-11	3	4	0	2-2	0	0	0	0	20
Oct 15	PITT	26	36	62	4.0-38	4.0-38	0	0-0	1-59	0	4	0	6-6	0	0	0	7	45
Oct 22	NORTH CAROLINA	34	34	68	7.0-28	3.0-16	0	1-0	0-0	0	5	0	5-5	0	0	0	7	35
		259	190	449	36.0-202	20.0-167	3	4-0	7-133	7	27	0	28-28	0	0	0	48	229
Virginia		264	270	534	38.0-133	15.0-78	8	4-0	7-33	8	33	0	20-22	1	0	0	28	184

					Pun	iting					Field	Goals	- 1		Ki	ckoffs		
Date	Opponent	no.	yds	avg	long	blkd	tb	fc	50+	i20	md-att	long	blkd	no.	yds	avg	tb	ob
Sep 03	RICHMOND	3	101	33.7	39	0	0	1	0	0	3-3	50	0	8	395	49.4	0	0
Sep 10	at Oregon	3	117	39.0	42	0	0	0	0	0	1-1	20	0	7	451	64.4	6	0
Sep 17	at UConn	6	235	39.2	48	0	0	3	0	5	2-2	43	0	4	260	65.0	4	0
Sep 24	CENTRAL MICHIGAN	7	262	37.4	48	0	0	1	0	2	0-1	0	0	5	319	63.8	2	0
Oct 01	at Duke	3	96	32.0	37	0	0	1	0	0	2-2	38	0	5	317	63.4	1	0
Oct 15	PITT	5	244	48.8	52	0	1	1	2	1	1-2	25	0	8	480	60.0	3	0
Oct 22	NORTH CAROLINA	7	262	37.4	47	0	0	6	0	1	0-0	0	0	6	377	62.8	3	0
		34	1317	38.7	52	0	1	13	2	9	9-11	50	0	43	2599	60.4	19	0
Virginia		44	1992	45.3	65	0	6	11	13	18	2-4	36	0	33	2017	61.1	11	0

GAME-BY-GAME COMPARISON

			First I	Downs		Rushing	Passing		Total Offense	Return	Turn-
Opponent	Score	Total	Rush	Pass	Pen	Number-Yards	Comp-Att-Int	Yards	Plays-Yards	Yards	Overs
RICHMOND	20 - 37	19 / 24	5 / 8	12 / 16	2 / 0	21-38 / 41-187	26-34-1 / 24-35-0	264 / 337	55-302 / 76-524	132 / 21	4 / 0
Oregon	26 - 44	28 / 25	14 / 10	9 / 11	5 / 4	40-193 / 45-301	21-40-2 / 21-31-0	195 / 331	80-388 / 76-632	56 / 103	2 / 0
UConn	10 - 13	21 / 18	6 / 4	11 / 9	4 / 5	30-140 / 40-123	23-43-1 / 13-24-1	241 / 154	73-381 / 64-277	11 / 0	1 / 2
CENTRAL MICHIGAN	49 - 35	25 / 22	8 / 4	16 / 17	1 / 1	26-148 / 34-93	27-43-1 / 25-45-1	421 / 402	69-569 / 79-495	120 / 169	1 / 1
Duke	34 - 20	16 / 25	4 / 6	12 / 17	0 / 2	36-80 / 31-106	23-41-1 / 33-54-5	336 / 324	77-416 / 85-430	122 / 130	1 / 6
PITT	31 - 45	19 / 19	6 / 10	11 / 6	2/3	26-86 / 49-209	20-45-1 / 11-21-0	278 / 137	71-364 / 70-346	113 / 315	1 / 0
NORTH CAROLINA	14 - 35	19 / 25	8 / 9	10 / 15	1 / 1	39-110 / 36-178	22-45-0 / 24-31-0	143 / 310	84-253 / 67-488	103 / 58	1 / 2
Totals	184 - 229	147 / 158	51 / 51	81 / 91	15 / 16	218-795 / 276-1197	162-291-7 / 151-241-7	1878 / 1995	509-2673 / 517-3192	657 / 796	11 / 11

	3rd Down	4th Down	Time of	ТОР	Avg	Avg	Avg	Punting	Penalties	
Opponent	Conversions	Conversions	Possession	Margin	Yds/Rush	Yds/Pass	Yds/Play	Number-Avg	Number-Yards	Sacks
RICHMOND	2-9 / 10-17	2-3 / 0-0	20:14 / 39:46	-19:32	1.8 / 4.6	7.8 / 9.6	5.5 / 6.9	3-46.7 / 3-33.7	0-0 / 8-70	2 / 3
Oregon	6-13 / 9-14	0-1 / 0-1	31:32 / 28:28	3:04	4.8 / 6.7	4.9 / 10.7	4.8 / 8.3	4-44.2 / 3-39.0	10-102 / 12-117	1 / 6
UConn	5-16 / 3-13	1-2 / 1-1	28:27 / 31:33	-3:06	4.7 / 3.1	5.6 / 6.4	5.2 / 4.3	7-39.9 / 6-39.2	10-91 / 3-35	4 / 1
CENTRAL MICHIGAN	5-11 / 9-19	0-0 / 1-1	25:01 / 34:59	-9:58	5.7 / 2.7	9.8 / 8.9	8.2 / 6.3	6-48.0 / 7-37.4	4-45 / 4-50	3 / 0
Duke	11-21 / 6-15	0-2 / 1-3	31:03 / 28:57	2:06	2.2 / 3.4	8.2 / 6.0	5.4 / 5.1	7-48.0 / 3-32.0	7-59 / 2-25	2 / 3
PITT	6-17 / 8-17	2-2 / 1-1	23:46 / 36:14	-12:28	3.3 / 4.3	6.2 / 6.5	5.1 / 4.9	7-45.1 / 5-48.8	10-67 / 8-69	1 / 4
NORTH CAROLINA	3-19 / 5-12	3-3 / 0-0	32:42 / 27:18	5:24	2.8 / 4.9	3.2 / 10.0	3.0 / 7.3	10-45.6 / 7-37.4	9-82 / 7-60	2 / 3
Totals	38-106 / 50-107	8-13 / 4-7	192:45 / 227:15	-34:30	3.6 / 4.3	6.5 / 8.3	5.3 / 6.2	44-45.3 / 34-38.7	50-446 / 44-426	15 / 20

Note: Game totals are displayed in the format TEAM/OPPONENT for each category

VIRGINIA PASSING GAME-BY-GAME

#6 Benkert, K	Comp	Att	Int	Pct	Yards	TD	Long	Sacked	Effic
Richmond	26	34	1	76.5	264	3	25	3-25	164.93
Oregon	20	39	2	51.3	193	2	26	6-51	99.52
UConn	23	42	1	54.8	241	0	34	1-12	98.20
Central Michigan	27	43	1	62.8	421	5	82	0-0	178.75
Duke	23	41	1	56.1	336	3	84	3-25	144.20
Pitt	20	44	1	45.5	278	1	74	4-38	101.48
North Carolina	19	32	0	59.4	126	0	16	1-1	92.45
TOTALS	158	275	7	57.5	1859	14	84	18-152	125.95
#16 Brewer, C	Comp	Att	Int	Pct	Yards	TD	Long	Sacked	Effic
North Carolina	2	12	0	16.7	6	0	3	2-15	20.87
TOTALS	2	12	0	16.7	6	0	3	2-15	20.87
#15 Johns, M	Comp	Att	Int	Pct	Yards	TD	Long	Sacked	Effic
Oregon	1	1	0	100.0	2	0	2	0-0	116.80
North Carolina	1	1	0	100.0	11	1	11	0-0	522.40
TOTALS	2	2	0	100.0	13	1	11	0-0	319.60
#TM TEAM	Comp	Att	Int	Pct	Yards	TD	Long	Sacked	Effic
UConn	0	1	0	0.0	0	0	0	0-0	0.00
Pitt	0	1	0	0.0	0	0	0	0-0	0.00
TOTALS	0	2	0	0.0	0	0	0	0-0	0.00

VIRGINIA RUSHING GAME-BY-GAME

RUSHING	No-Yds/TD	UR	ORE	UCONN	CMU	DU	UP	NC
Mizzell, T RB	83-461/4	7-7/0	10-48/1	11-66/0	10-79/1	14-60/0	12-95/1	19-106/1
Reid, A RB	78-366/6	6-28/0	15-126/1	15-73/1	10-47/1	13-44/1	9-28/2	10-20/0
Ellis, J RB	11-55/0	DNP	6-46/0	1-2/0	1-5/0	1-3/0	1-1/0	12/0
Zaccheaus, O WR	3-24/0	-	-	-	2-19/0	-	-	1-5/0
Reed, J WR	1-3/0	-	-	-	-	-	-	1-3/0
Hamm, D RB	12/0	-	-	-	-	12/0	-	-
TEAM	59/0	DNP	DNP	-	24/0	22/0	-	13/0
Brewer, C QB	215/0	DNP	DNP	DNP	DNP	DNP	DNP	215/0
Benkert, K QB	3488/0	8-3/0	927/0	31/0	1-2/0	523/0	438/0	44/0

VIRGINIA RECEIVING GAME-BY-GAME

RECEIVING	No-Yds/TD	UR	ORE	UCONN	CMU	DU	UP	NC
Zaccheaus, O WR	31-439/5	5-75/1	3-47/0	6-35/0	8-141/2	4-42/1	3-83/1	2-16/0
Johnson, K WR	34-323/3	5-46/1	6-40/1	6-73/0	4-59/1	5-46/0	5-41/0	3-18/0
Dowling, D WR	21-309/1	4-53/1	4-54/0	3-51/0	5-98/0	2-21/0	3-32/0	-
Mizzell, T RB	31-211/1	4-24/0	2-11/0	6-40/0	6-89/1	3-7/0	3-15/0	7-25/0
Eldridge, D WR	5-149/1	2-21/0	-	-	-	2-112/1	1-16/0	-
Craft, W WR	8-97/1	2-16/0	2-23/1	DNP	DNP	1-8/0	3-50/0	DNP
Dubois, H WR	7-93/0	2-16/0	1-5/0	2-42/0	-	1-19/0	-	1-11/0
Levrone, A WR	4-87/0	-	-	-	-	2-65/0	-	2-22/0
Reid, A RB	6-48/1	1-5/0	-	-	2-10/1	1-6/0	1-16/0	1-11/0
Reed, J WR	2-43/0	-	-	-	1-18/0	-	1-25/0	-
Butts, E TE	6-42/1	1-8/0	2-13/0	-	-	1-7/0	-	2-14/1
Santoro, R WR	3-24/0	-	-	-	1-6/0	-	-	2-18/0
Marshall, B TE	2-8/0	-	-	-	DNP	-	-	2-8/0
Burney, R TE	1-3/1	-	-	-	-	1-3/1	-	-
Sims, D PK	1-2/0	-	1-2/0	-	-	-	-	DNP

VIRGINIA RETURNS GAME-BY-GAME

PUNT RETURNS	No-Yds	UR	ORE	UCONN	CMU	DU	UP	NC
Hamm, D	13-82	2-11	2-14	2-11	4-27	-	3-19	-
KICK RETURNS	No-Yds	UR	ORE	UCONN	CMU	DU	UP	NC
		UIX	OILL	OCCIVIA				
Reed, J	13-355	-	-	-	3-88	4-94	4-94	2-79
Sharp, C	4-73	4-73	-	-	-	-	-	-
Reid, A	1-42	-	1-42	-	-	-	-	-
Mizzell, T	2-32	2-32	-	-	-	-	-	-
Hamm, D	1-24	-	-	-	-	-	-	1-24
Wingo-Reeves, C	1-16	1-16	-	DNP	-	-	-	-
Craft, W	1-0	-	-	DNP	DNP	-	1-0	DNP
INT. RETURNS	No-Yds	UR	ORE	UCONN	CMU	DU	UP	NC
Thornhill, J	3-32	-	-	1-0	-	2-32		
Hall, B	24	_	_	-	-	24	-	_
Gibson, K	1-5	DNP	DNP		1-5		DNP	DNP
	1-0					1-0		DIVI
Blanding, Q	1-0	-	-	-	-	1-0	-	-
FUMBLE RETURNS	No-Yds	UR	ORE	UCONN	CMU	DU	UP	NC

RED-ZONE STATISTICS GAME-BY-GAME

Virginia Inside Opponent Red-Zone

				Times	Times	Total		Rush	Pass	FGs		Failed	to sco	re inside	· RZ	
Date	Opponent		Score	In RZ	Scored	Pts	TDs	TDs	TDs	Made	FGA	Down	Int	Fumb	Half	Game
Sep 03, 2016	RICHMOND	L	20-37	3	2	13	2	0	2	0	0	0	0	1	0	0
Sep 10, 2016	at Oregon	L	26-44	4	4	26	4	2	2	0	0	0	0	0	0	0
Sep 17, 2016	at UConn	L	10-13	3	2	10	1	1	0	1	1	0	0	0	0	0
Sep 24, 2016	CENTRAL MICHIGAN	W	49-35	5	5	35	5	2	3	0	0	0	0	0	0	0
Oct 01, 2016	at Duke	W	34-20	3	3	21	3	1	2	0	0	0	0	0	0	0
Oct 15, 2016	PITT	L	31-45	3	3	17	2	2	0	1	0	0	0	0	0	0
Oct 22, 2016	NORTH CAROLINA	L	14-35	2	2	14	2	1	1	0	0	0	0	0	0	0
	Totals			23	21	136	19	9	10	2	1	0	0	1	0	0

21 of 23 (91.3%)

Opponents Inside Virginia Red-Zone

				Times	Times	Total		Rush	Pass	FGs		Failed	to sco	re inside	· RZ	
Date	Opponent		Score	In RZ	Scored	Pts	TDs	TDs	TDs	Made	FGA	Down	Int	Fumb	Half	Game
Sep 03, 2016	RICHMOND	L	20-37	5	5	27	3	0	3	2	0	0	0	0	0	0
Sep 10, 2016	at Oregon	L	26-44	5	5	30	4	2	2	1	0	0	0	0	0	0
Sep 17, 2016	at UConn	L	10-13	2	2	10	1	1	0	1	0	0	0	0	0	0
Sep 24, 2016	CENTRAL MICHIGAN	W	49-35	4	3	21	3	2	1	0	1	0	0	0	0	0
Oct 01, 2016	at Duke	W	34-20	3	3	13	1	1	0	2	0	0	0	0	0	0
Oct 15, 2016	PITT	L	31-45	4	4	24	3	2	1	1	0	0	0	0	0	0
Oct 22, 2016	NORTH CAROLINA	L	14-35	4	3	21	3	2	1	0	0	0	0	1	0	0
	Totals			27	25	146	18	10	8	7	1	0	0	1	0	0

25 of 27 (92.6%)

VIRGINIA TACKLES GAME-BY-GAME

Total Tackles	UA-A	Total	UR	ORE	UCONN	CMU	DU	UP	NC
Kiser, M ILB	36-41	77	5-9	5-4	8-3	0-6	8-10	4-5	6-4
Blanding, Q FS	44-31	75	3-4	5-4	8-3	7-5	3-4	10-6	8-5
Bradshaw, Z ILB	20-33	53	4-5	4-2	1-6	6-3	3-9	2-4	0-4
Rainey, K SS	32-16	48	6-0	4-0	2-2	7-2	8-6	3-6	2-0
Peace, C OLB	9-20	29	2-3	2-2	2-5	0-3	-	2-5	1-2
Mack, J OLB	11-18	29	1-2	4-2	0-1	1-1	3-5	1-1	1-6
Wilkins, D DT	7-21	28	2-2	2-3	1-3	1-3	1-4	0-4	0-2
Thornhill, J CB	14-11	25	3-1	5-2	2-2	-	2-2	0-3	2-1
Brown, A DE	11-12	23	2-5	1-0	2-4	1-1	2-1	1-0	2-1
Hanback, E DE	6-14	20	1-1	1-2	1-4	2-4	0-3	1-0	-
Hall, B CB	12-7	19	-	1-0	-	0-1	2-2	1-3	8-1
Garner, K CB	9-6	15	5-1	3-2	-	-	1-1	-	0-2
Terrell, M OLB	5-5	10	DNP	DNP	DNP	0-2	2-1	1-2	2-0
Robinson, M CB	6-3	9	0-2	3-1	-	3-0	DNP	DNP	DNP
Gibson, K CB	7-2	9	DNP	DNP	1-0	5-1	1-1	DNP	DNP
Powers, J DE	1-8	9	-	0-2	-	0-2	1-2	0-2	-
Hall, M DE	2-6	8	-	1-0	1-0	0-1	0-1	0-4	-
Word, L ILB	5-1	6	DNP	-	-	-	1-1	-	4-0
Wright, S DE	3-2	5	-	3-1	-	-	-	0-1	-
Hamm, D	4-0	4	-	-	-	1-0	-	2-0	1-0
Reed, J	2-1	3	-	-	-	1-0	0-1	1-0	-
Harris, T CB	2-1	3	2-1	-	DNP	DNP	DNP	DNP	DNP
Sharp, C S	1-2	3	-	-	-	-	-	1-1	0-1
Reid, A	3-0	3	-	2-0	-	-	1-0	-	-
Moye, J OLB	0-3	3	-	DNP	0-1	0-1	-	-	0-1
Miles-Redmond, A DT	0-3	3	DNP	DNP	DNP	-	0-2	0-1	DNP
Trucilla, J DT	1-1	2	1-0	0-1	-	-	DNP	DNP	DNP
Wahee, W SS	0-2	2	-	-	-	0-2	-	-	-
Moore, C S	2-0	2	DNP	-	1-0	-	-	1-0	-
Jones, C OLB	2-0	2	2-0	DNP	DNP	DNP	DNP	DNP	DNP
Smith, E	1-0	1	-	-	-	-	1-0	-	-
Burney, R	1-0	1	-	-	-		1-0	-	
Sims, D	1-0	1	-	-	-	1-0	-	-	DNP
Stalker, C.J. ILB	1-0	1	DNP	1-0	-	-	DNP	DNP	DNP
Eldridge, D	1-0	1	1-0	-	-	-		-	-
Gallon, E OLB	1-0	1	-	1-0	-	-	DNP	-	-
Fieler, J	1-0	1	-	-	-	-	-	1-0	-

VIRGINIA TACKLES FOR LOSS GAME-BY-GAME

TACKLES FOR LOSS	UA-A	Total	UR	ORE	UCONN	CMU	DU	UP	NC
Brown, A DE	5-3	6.5	-	-	3.5-11	1.0-7	-	1.0-5	1.0-3
Kiser, M ILB	4-3	5.5	1.0-8	-	2.0-6	-	2.0-11	-	0.5-1
Bradshaw, Z ILB	4-2	5.0	2.0-2	-	1.0-3	1.0-7	-	1.0-2	-
Mack, J OLB	3-2	4.0	-	2.0-8	-	-	1.0-1	0.5-1	0.5-1
Rainey, K SS	3-0	3.0	-	-	2.0-6	1.0-5	-	-	-
Wright, S DE	2-0	2.0	-	2.0-7	-	-	-	-	-
Hall, M DE	2-0	2.0	-	1.0-1	1.0-5	-	-	-	-
Terrell, M OLB	1-1	1.5	DNP	DNP	DNP	0.5-3	1.0-1	-	-
Peace, C OLB	1-1	1.5	1.0-7	-	0.5-1	-	-	-	-
Thornhill, J CB	1-0	1.0	-	1.0-3	-	-	-	-	-
Moye, J OLB	0-2	1.0	-	DNP	0.5-1	0.5-3	-	-	-
Word, L ILB	1-0	1.0	DNP	-	-	-	-	-	1.0-4
Blanding, Q FS	1-0	1.0	-	-	-	-	-	-	1.0-5
Wilkins, D DT	1-0	1.0	1.0-1	-	-	-	-	-	-
Garner, K CB	1-0	1.0	1.0-1	-	-	-	-	-	-
Powers, J DE	0-1	0.5	-	-	-	-	-	0.5-1	-
Hanback, E DE	0-1	0.5	-	-	0.5-1	-	-	-	-

VIRGINIA SACKS GAME-BY-GAME

SACKS	UA-A	Total	UR	ORE	UCONN	CMU	DU	UP	NC
Kiser, M ILB	3-1	3.5	1.0-8	-	1.5-5	-	1.0-9	-	-
Brown, A DE	3-0	3.0	-	-	1.0-8	1.0-7	-	-	1.0-3
Bradshaw, Z ILB	1-1	1.5	-	-	0.5-2	1.0-7	-	-	-
Mack, J OLB	1-1	1.5	-	-	-	-	1.0-1	0.5-1	-
Wright, S DE	1-0	1.0	-	1.0-4	-	-	-	-	-
Word, L ILB	1-0	1.0	DNP	-	-	-	-	-	1.0-4
Peace, C OLB	1-0	1.0	1.0-7	-	-	-	-	-	-
Hall, M DE	1-0	1.0	-	-	1.0-5	-	-	-	-
Moye, J OLB	0-1	0.5	-	DNP	-	0.5-3	-	-	-
Terrell, M OLB	0-1	0.5	DNP	DNP	DNP	0.5-3	-	-	-
Powers, J DE	0-1	0.5	-	-	-	-	-	0.5-1	-

VIRGINIA MISCELLANEOUS TACKLES LEADERS

			,,,,,,,,,,,,,,,,,,,,,,,,,,,,,,,,,,,,,,,	MERLES						
Player	Total	Rush	Pass	Sack	ко	Punt	Int	Fumb	FF	Other
Micah Kiser	77	49	19	4	0	0	0	2	3	0
Quin Blanding	75	51	23	0	1	0	0	0	0	0
Zach Bradshaw	53	35	14	2	0	0	0	1	1	0
Kelvin Rainey	48	23	23	0	1	0	0	1	0	0
Chris Peace	29	22	5	1	1	0	0	0	0	0
Jordan Mack	29	16	9	2	1	0	0	0	1	0
Donte Wilkins	28	26	2	0	0	0	0	0	0	0
Juan Thornhill	25	13	9	0	2	0	0	0	1	0
Andrew Brown	23	18	1	3	0	0	0	1	0	0
Eli Hanback	20	19	1	0	0	0	0	0	0	0
Bryce Hall	19	6	10	0	1	2	0	0	0	0
Kirk Garner	15	7	6	0	1	1	0	0	0	0
Matt Terrell	10	5	2	1	2	0	0	0	0	0
Jack Powers	9	7	1	1	0	0	0	0	0	0
Myles Robinson	9	2	7	0	0	0	0	0	0	0
Kareem Gibson	9	2	7	0	0	0	0	0	0	0
Mark Hall	8	5	2	1	0	0	0	0	0	0
Landan Word	6	2	1	1	2	0	0	0	0	0
Steven Wright	5	4	0	1	0	0	0	0	0	0
Daniel Hamm	4	0	0	0	3	1	0	0	0	0
Tim Harris	3	1	2	0	0	0	0	0	0	0
Chris Sharp	3	1	1	0	1	0	0	0	0	0
Andre Miles-Redmond	3	3	0	0	0	0	0	0	0	0
Joe Reed	3	0	0	0	3	0	0	0	0	0
Juwan Moye	3	2	0	1	0	0	0	0	0	0
Albert Reid	3	0	0	0	0	2	1	0	0	0
James Trucilla	2	2	0	0	0	0	0	0	0	0
Wilfred Wahee	2	0	0	0	2	0	0	0	0	0
Chris Moore	2	0	1	0	1	0	0	0	0	0
Cory Jones	2	2	0	0	0	0	0	0	0	0
Jake Fieler	1	0	0	0	0	1	0	0	0	0
Eric Smith	1	0	0	0	0	0	1	0	0	0
Richard Burney	1	0	0	0	0	1	0	0	0	0
Dylan Sims	1	0	0	0	1	0	0	0	0	0
Eric Gallon	1	0	0	0	1	0	0	0	0	0
David Eldridge	1	0	0	0	0	0	1	0	0	0
C.J. Stalker	1	0	0	0	1	0	0	0	0	0
TOTALS	534	323	146	18	25	8	3	5	6	0

ALL TACKLES

Player	No.
Quin Blanding	51
Micah Kiser	49
Zach Bradshaw	35
Donte Wilkins	26
Kelvin Rainey	23
Chris Peace	22
Eli Hanback	19
Andrew Brown	18
Jordan Mack	16
Juan Thornhill	13
Jack Powers	7
Kirk Garner	7
Bryce Hall	6
Mark Hall	5
Matt Terrell	5
Steven Wright	4
Andre Miles-Redmond	3
Landan Word	2
Myles Robinson	2
Cory Jones	2
James Trucilla	2
Juwan Moye	2

1

323

RUSHING TACKLES

Kareem Gibson Tim Harris

Chris Sharp TOTALS **Player** Kelvin Rainey Quin Blanding 23 Micah Kiser Zach Bradshaw 14 Bryce Hall Juan Thornhill Jordan Mack Kareem Gibson Myles Robinson Kirk Garner **Chris Peace** Mark Hall Matt Terrell Tim Harris Donte Wilkins Landan Word Chris Sharp Chris Moore Eli Hanback Jack Powers **Andrew Brown TOTALS** 146

PASSING TACKLES

SPECIAL TE	AMS TACKLES	;	
Player	Total	ко	Punt
Daniel Hamm	4	3	1
Bryce Hall	3	1	2
Joe Reed	3	3	0
Juan Thornhill	2	2	0
Matt Terrell	2	2	0
Landan Word	2	2	0
Kirk Garner	2	1	1
Albert Reid	2	0	2
Wilfred Wahee	2	2	0
Chris Sharp	1	1	0
Chris Moore	1	1	0
Jake Fieler	1	0	1
Richard Burney	1	0	1
Chris Peace	1	1	0
Dylan Sims	1	1	0
Eric Gallon	1	1	0
Jordan Mack	1	1	0
C.J. Stalker	1	1	0
Quin Blanding	1	1	0
Kelvin Rainey	1	1	0
TOTALS	3.3	25	Q

ı	KICKOFF RETURN	TACKI FS	
	AZCROTT RETORIT	Menezes	
ı	Player		No.
- 1	Daniel Hamm		3
	Joe Reed		3
١	Wilfred Wahee		2
	Juan Thornhill		2
- 1	Matt Terrell		2
ı	Landan Word		2
(C.J. Stalker		1
(Chris Peace		1
- 1	Dylan Sims		1
-	Eric Gallon		1
	Jordan Mack		1 1
(Chris Moore		
(Chris Sharp		1
ı	Kelvin Rainey		1
- 1	Kirk Garner		1
ı	Bryce Hall		1
(Quin Blanding		1
-	TOTALS		25

Player	No.
Albert Reid	2
Bryce Hall	2
Richard Burney	1
Kirk Garner	1
Jake Fieler	1
Daniel Hamm	1
TOTALS	8

PUNT RETURN TACKLES

VIRGINIA INDIVIDUAL AND TEAM GAME HIGHS

Rushes	19	Taquan Mizzell vs North Carolina (Oct 22, 2016)
Yards Rushing	126	Albert Reid at Oregon (Sep 10, 2016)
TD Rushes	2	g (, , , , , , , , , , , , , , , , , ,
	44	Albert Reid vs Pitt (Oct 15, 2016)
Long Rush		Taquan Mizzell vs Central Michigan (Sep 24, 2016)
D	44	Taquan Mizzell vs Pitt (Oct 15, 2016)
Pass attempts	44	Kurt Benkert vs Pitt (Oct 15, 2016)
Pass completions	27	Kurt Benkert vs Central Michigan (Sep 24, 2016)
Yards Passing	421	Kurt Benkert vs Central Michigan (Sep 24, 2016)
TD Passes	5	Kurt Benkert vs Central Michigan (Sep 24, 2016)
Long Pass	84	Kurt Benkert at Duke (Oct 01, 2016)
Receptions	8	Olamide Zaccheaus vs Central Michigan (Sep 24, 2016)
Yards Receiving	141	Olamide Zaccheaus vs Central Michigan (Sep 24, 2016)
TD Receptions	2	Olamide Zaccheaus vs Central Michigan (Sep 24, 2016)
Long Reception	84	David Eldridge at Duke (Oct 01, 2016)
Field Goals	1	Alex Furbank at UConn (Sep 17, 2016)
	1	Sam Hayward vs Pitt (Oct 15, 2016)
Long Field Goal	36	Sam Hayward vs Pitt (Oct 15, 2016)
Punts	10	Nicholas Conte vs North Carolina (Oct 22, 2016)
Punting Avg	48.0	Nicholas Conte vs Central Michigan (Sep 24, 2016)
	48.0	Nicholas Conte at Duke (Oct 01, 2016)
Long Punt	65	Nicholas Conte at Duke (Oct 01, 2016)
Punts inside 20	4	Nicholas Conte vs Central Michigan (Sep 24, 2016)
	4	Nicholas Conte vs North Carolina (Oct 22, 2016)
Long Punt Return	18	Daniel Hamm vs Pitt (Oct 15, 2016)
Long Kickoff Return	50	Joe Reed vs North Carolina (Oct 22, 2016)
Tackles	18	Micah Kiser at Duke (Oct 01, 2016)
Sacks	1.5	Micah Kiser at UConn (Sep 17, 2016)
Tackles For Loss	3.5	Andrew Brown at UConn (Sep 17, 2016)
Interceptions	2	Juan Thornhill at Duke (Oct 01, 2016)
	2	Bryce Hall at Duke (Oct 01, 2016)
		,

Rushes	40	at Oregon (Sep 10, 2016)
Yards Rushing	193	at Oregon (Sep 10, 2016)
Yards Per Rush	5.7	vs Central Michigan (Sep 24, 2016)
TD Rushes	3	vs Pitt (Oct 15, 2016)
Pass attempts	45	vs Pitt (Oct 15, 2016)
	45	vs North Carolina (Oct 22, 2016)
Pass completions	27	vs Central Michigan (Sep 24, 2016)
Yards Passing	421	vs Central Michigan (Sep 24, 2016)
Yards Per Pass	9.8	vs Central Michigan (Sep 24, 2016)
TD Passes	5	vs Central Michigan (Sep 24, 2016)
Total Plays	84	vs North Carolina (Oct 22, 2016)
Total Offense	569	vs Central Michigan (Sep 24, 2016)
Yards Per Play	8.2	vs Central Michigan (Sep 24, 2016)
Points	49	vs Central Michigan (Sep 24, 2016)
Sacks By	4	at UConn (Sep 17, 2016)
First Downs	28	at Oregon (Sep 10, 2016)
Penalties	10	at Oregon (Sep 10, 2016)
	10	at UConn (Sep 17, 2016)
	10	vs Pitt (Oct 15, 2016)
Penalty Yards	102	at Oregon (Sep 10, 2016)
Turnovers	4	vs Richmond (Sep 03, 2016)
Interceptions By	5	at Duke (Oct 01, 2016)
Punts	10	vs North Carolina (Oct 22, 2016)
Punting Avg	48.0	vs Central Michigan (Sep 24, 2016)
	48.0	at Duke (Oct 01, 2016)
Long Punt	65	at Duke (Oct 01, 2016)
Punts inside 20	4	vs Central Michigan (Sep 24, 2016)
	4	vs North Carolina (Oct 22, 2016)
Long Punt Return	18	vs Pitt (Oct 15, 2016)

OPPONENT INDIVIDUAL AND TEAM GAME HIGHS

Rushes	21	Freeman, Royce, at Oregon (Sep 10, 2016)
Yards Rushing	207	Freeman, Royce, at Oregon (Sep 10, 2016)
TD Rushes	2	Freeman, Royce, at Oregon (Sep 10, 2016)
	2	Conner, J., vs Pitt (Oct 15, 2016)
Long Rush	85	Freeman, Royce, at Oregon (Sep 10, 2016)
Pass attempts	54	Jones, D, at Duke (Oct 01, 2016)
Pass completions	33	Jones, D, at Duke (Oct 01, 2016)
Yards Passing	402	Cooper Rush, vs Central Michigan (Sep 24, 2016)
TD Passes	3	Kyle Lauletta, vs Richmond (Sep 03, 2016)
	3	Prukop, Dakota, at Oregon (Sep 10, 2016)
	3	Trubisky, M, vs North Carolina (Oct 22, 2016)
Long Pass	85	Cooper Rush, vs Central Michigan (Sep 24, 2016)
Receptions	8	Nash, A, at Duke (Oct 01, 2016)
	8	Switzer, R, vs North Carolina (Oct 22, 2016)
Yards Receiving	145	Corey Willis, vs Central Michigan (Sep 24, 2016)
TD Receptions	2	Tyler Wilkins, vs Richmond (Sep 03, 2016)
	2	Corey Willis, vs Central Michigan (Sep 24, 2016)
Long Reception	85	Corey Willis, vs Central Michigan (Sep 24, 2016)
Field Goals	2	Griffin Trau, vs Richmond (Sep 03, 2016)
	2	Ja'Kev Vickers, at UConn (Sep 17, 2016)
	2	Reed, AJ, at Duke (Oct 01, 2016)
Long Field Goal	50	Ricky Segers, vs Richmond (Sep 03, 2016)
Punts	7	Sheldon, T, vs North Carolina (Oct 22, 2016)
Punting Avg	48.8	Winslow, R., vs Pitt (Oct 15, 2016)
Long Punt	52	Winslow, R., vs Pitt (Oct 15, 2016)
Punts inside 20	5	Jason Thompson, at UConn (Sep 17, 2016)
Long Punt Return	29	Henderson, Q., vs Pitt (Oct 15, 2016)
Long Kickoff Return	93	Henderson, Q., vs Pitt (Oct 15, 2016)
Tackles	13	Humphreys, B, at Duke (Oct 01, 2016)
Sacks	2.0	Winston Craig, vs Richmond (Sep 03, 2016)
	2.0	Jelks, Jalen, at Oregon (Sep 10, 2016)
	2.0	Blair, R., vs Pitt (Oct 15, 2016)
Tackles For Loss	2.5	Winston Craig, vs Richmond (Sep 03, 2016)
Interceptions	1	Tafon Mainsah, vs Richmond (Sep 03, 2016)
	1	Oliver, Khalil, at Oregon (Sep 10, 2016)
	1	Schooler, B., at Oregon (Sep 10, 2016)
	1	Tahj-An Wilson, at UConn (Sep 17, 2016)
	1	Amari Coleman, vs Central Michigan (Sep 24, 2016)
38	1	Humphrevs. B. at Duke (Oct 01. 2016)

Rushes	19	Torusa Missall va North Carolina (Oct 22, 2046)
	126	Taquan Mizzell vs North Carolina (Oct 22, 2016)
Yards Rushing	-	Albert Reid at Oregon (Sep 10, 2016)
TD Rushes	2	Albert Reid vs Pitt (Oct 15, 2016)
Long Rush	44	Taquan Mizzell vs Central Michigan (Sep 24, 2016)
5 " '	44	Taquan Mizzell vs Pitt (Oct 15, 2016)
Pass attempts	44	Kurt Benkert vs Pitt (Oct 15, 2016)
Pass completions	27	Kurt Benkert vs Central Michigan (Sep 24, 2016)
Yards Passing	421	Kurt Benkert vs Central Michigan (Sep 24, 2016)
TD Passes	5	Kurt Benkert vs Central Michigan (Sep 24, 2016)
Long Pass	84	Kurt Benkert at Duke (Oct 01, 2016)
Receptions	8	Olamide Zaccheaus vs Central Michigan (Sep 24, 2016)
Yards Receiving	141	Olamide Zaccheaus vs Central Michigan (Sep 24, 2016)
TD Receptions	2	Olamide Zaccheaus vs Central Michigan (Sep 24, 2016)
Long Reception	84	David Eldridge at Duke (Oct 01, 2016)
Field Goals	1	Alex Furbank at UConn (Sep 17, 2016)
	1	Sam Hayward vs Pitt (Oct 15, 2016)
Long Field Goal	36	Sam Hayward vs Pitt (Oct 15, 2016)
Punts	10	Nicholas Conte vs North Carolina (Oct 22, 2016)
Punting Avg	48.0	Nicholas Conte vs Central Michigan (Sep 24, 2016)
	48.0	Nicholas Conte at Duke (Oct 01, 2016)
Long Punt	65	Nicholas Conte at Duke (Oct 01, 2016)
Punts inside 20	4	Nicholas Conte vs Central Michigan (Sep 24, 2016)
	4	Nicholas Conte vs North Carolina (Oct 22, 2016)
Long Punt Return	18	Daniel Hamm vs Pitt (Oct 15, 2016)
Long Kickoff Return	50	Joe Reed vs North Carolina (Oct 22, 2016)
Tackles	18	Micah Kiser at Duke (Oct 01, 2016)
Sacks	1.5	Micah Kiser at UConn (Sep 17, 2016)
Tackles For Loss	3.5	Andrew Brown at UConn (Sep 17, 2016)
Interceptions	2	Juan Thornhill at Duke (Oct 01, 2016)
	2	Bryce Hall at Duke (Oct 01, 2016)

The Humphrevs. B. at Duke (Oct 01)

VIRGINIA MONEY PLAYS

Money plays are defined as plays resulting in first down or a touchdown

MONEY RUSHERS	1st	TD	No.	Att
Taquan Mizzell	24	4	26	83
Albert Reid	19	6	23	78
Kurt Benkert	4	0	4	16
Jordan Ellis	3	0	3	11
Olamide Zaccheaus	1	.0	1	3
TOTALS	51	10	57	198

MONEY RECEPTIONS	1st	TD	No.	Rec
Olamide Zaccheaus	18	5	18	31 34 21
Keeon Johnson	17	3	18	34
Doni Dowling	15	1	15	21
Warren Craft	6	1	7	. 8
Taquan Mizzell Hasise Dubois	6	1	6	31
Hasise Dubois	5	Q	5	7
David Eldridge	5	1	5	5
Albert Reid	2	1	3	6
Andre Levrone	3	0	3	4
Joe Reed	2	Q	2	2
Richard Burney	Ü	1	1	1
Ryan Santoro Evan Butts	1	Q	1	3
	1	1	1	6
TOTALS	81	15	85	162

1ST DOWN MONEY RUSHERS	1st	TD	No.	Att
Taquan Mizzell	6	2	8	38 33
Albert Reid	4	2	6	33
Kurt Benkert	1	0	1	4
Olamide Zaccheaus	1	0	1	3
Jordan Ellis	1	0	1	8
TOTALS	13	4	17	87

1ST DOWN MONEY RECEPTIONS	1st	TD	No.	Rec
Olamide Zaccheaus	6	2	6	13
Doni Dowling	5	1	5	8
Warren Craft	3	1	4	5
Keeon Johnson	3	1	4	13
Taquan Mizzell Hasise Dubois	3	1	3	21
Hasise Dubois	2	0	2	3
David Eldridge	2	0	2	2
Joe Reed	1	0	1	1
Andre Levrone	1	0	1	2
TOTALS	26	6	28	75

2ND DOWN MONEY RUSHERS	1st	TD	No.	Att
Taquan Mizzell	14	2	14	33
Albert Reid	4	2	6	23
Jordan Ellis	2	0	2	3
Kurt Benkert	2	0	2	5
TOTALS	22	4	24	68

2ND DOWN MONEY RECEPTIONS	1st	TD	No.	Rec
Olamide Zaccheaus	10	2	10	13
Keeon Johnson	4	1	4	10
Doni Dowling	4	0	4	6
Hasise Dubois	3	0	3	4
Andre Levrone	1	0	1	1
Ryan Santoro Joe Reed	1	0	1	2
	1	0	1	1
Warren Craft	1	0	1	1
Albert Reid	0	1	1	2
Taquan Mizzell	1	0	1	8
TOTALS	26	4	27	51

3RD DOWN MONEY RUSHERS	1st	TD	No.	Att
Albert Reid	8	2	8	18
Taquan Mizzell	3	0	3	11
Kurt Benkert	1	0	1	7
TOTALS	12	2	12	37

3RD DOWN MONEY RECEPTIONS	1st	TD	No.	Rec
Keeon Johnson	8	1	8	9
Doni Dowling	6	0	6	7
David Eldridge Olamide Zaccheaus	3	1	3	3
Olamide Zaccheaus	2	1	2	3
Taquan Mizzell	2	0	2	2
Albert Reid	2	0	2	2
Warren Craft	1	0	1	1
Richard Burney	0	1	1	1
Andre Levrone	1	0	1	1
TOTALS	25	4	26	29

4TH DOWN MONEY RUSHERS	1st	TD	No.	Att
Albert Reid	3	0	3	4
Taquan Mizzell	1	0	1	1
TOTALS	4	0	4	6

4TH DOWN MONEY RECEPTIONS	1st	TD	No.	Rec
Keeon Johnson	2	0	2	2
Warren Craft	1	0	1	1
Evan Butts	1	1	1	1
TOTALS	4	1	4	7

		IS PLAYS	
	Type	Player(s)	Opponent
84	Pass	David Eldridge from Kurt Benkert	Duke
82*	Pass	Olamide Zaccheaus from Kurt Benkert	Central Michigan
74*	Pass	Olamide Zaccheaus from Kurt Benkert	Pitt
53*	Pass	Taquan Mizzell from Kurt Benkert	Central Michigan
50	KR	Joe Reed	North Carolina
47	KR	Joe Reed	Central Michigan
44	Rush		Central Michigan
44*	Rush		Pitt
42	KR	Albert Reid	Oregon
36	Pass		Central Michigan
34	Pass		UConn
33	Pass		Duke
32		Andre Levrone from Kurt Benkert	Duke
32	Pass		Central Michigan
32	Pass		UConn
32	KR	Joe Reed	Duke
31	KR		Richmond
30	KR		Pitt
29	KR	Joe Reed	North Carolina
29	Pass		Duke
29	KR	Joe Reed	Duke
28*	Pass		Duke
28	Rush		UConn
27	KR		Pitt
26	KR		Richmond
26	Pass		UConn
26	Pass		Oregon
25	Pass	Joe Reed from Kurt Benkert	Pitt
25*	Pass	Olamide Zaccheaus from Kurt Benkert	Richmond
24	Rush		UConn
24	Pass	Olamide Zaccheaus from Kurt Benkert	Oregon
24	KR	Daniel Hamm	North Carolina
22	KR	Joe Reed	Central Michigan
22	Pass		Pitt
22	KR	Joe Reed	Pitt
22	Pass	Doni Dowling from Kurt Benkert	Pitt
21	KR	Joe Reed	Duke
21	Pass		Richmond
20	Pass	Doni Dowling from Kurt Benkert	Central Michigan
20	KR	Taquan Mizzell	Richmond
20*	Pass	Doni Dowling from Kurt Benkert	Richmond

^{*} touchdown scored on play

LONG PLAYS BY THE NUMBERS						
Long Plays By Yards	No.	TD				
100+ 90-99 80-89 70-79 60-69 50-59 40-49 30-39 20-29	0 0 2 1 0 2 4 9	0 0 1 1 0 1 1 0 3				
Long Plays By Type	No.	TD				
Rushing Passing Punt returns Kick returns Interceptions Fumble returns Other	4 22 0 15 0	1 6 0 0 0				

20-YARD PLUS BY PLAYER

Player	No.	TD	R	Р	KR	PR	IR	FR
Joe Reed	11	0	0	1	10	0	0	0
Doni Dowling	6	Ĭ.	Ō	6	0	Õ	Õ	Õ
Olamide Zaccheaus	5	3	0	5	0	Ó	0	Ó
Taguan Mizzell	5	2	3	1	1	0	0	0
Keeon Johnson	3	0	0	3	0	0	0	0
David Eldridge	2	1	0	2	0	0	0	0
Andre Levrone	2	0	0	2	0	0	0	0
Chris Sharp	2	0	0	0	2	0	0	0
Albert Reid	2	0	1	0	1	0	0	0
Warren Craft	1	0	0	1	0	0	0	0
Daniel Hamm	1	0	0	0	1	0	0	0
Hasise Dubois	1	0	0	1	0	0	0	0
TOTAL	41	7	4	22	15	0	0	0

LONGEST PLAYS OF THE YEAR

44 Taquan Mizzell vs Central Michigan (9/24/2016) 44 Taquan Mizzell vs Pitt (10/15/2016)

Rushing Touchdown 44 Taquan Mizzell vs Pitt (10/15/2016)

Passing 84 David Eldridge from Kurt Benkert vs Duke (10/1/2016)

Passing Touchdown
82 Olamide Zaccheaus from Kurt Benkert
vs Central Michigan (9/24/2016)

Punt Return 18 Daniel Hamm vs Pitt (10/15/2016)

Kick Return
50 Joe Reed vs North Carolina (10/22/2016)

Interception Return 17 Juan Thornhill vs Duke (10/1/2016)

Fumble Return

Punt 65 Nicholas Conte vs Duke (10/1/2016)

Field Goal 36 Sam Hayward vs Pitt (10/15/2016)

A VIRGINIA PLAYER HAD...

200 yards rushing: 223, Alvin Pearman vs. Duke, 2004 150 yards rushing: 169, Kevin Parks vs. Pitt, 2014

100 yards rushing: 106, Taquan Mizzell vs. North Carolina, 2016

30 carries: 30, Cedric Peerman vs. North Carolina, 2007 25 carries: 25, Kevin Parks vs. North Carolina, 2014 4 TDs rushing: 4, Keith Payne vs. Richmond, 2010 3 TDs rushing: 3, Kevin Parks vs. William & Mary, 2011

2 TDs rushing: 2, Albert Reid vs. Pitt, 2016

3 TDs rushing by a QB: 3, Shawn Moore vs. Georgia Tech, 1990 2 TDs rushing by a QB: 2, Jameel Sewell at Southern Miss, 2009 QB rushed for 100 yards: 104, Jameel Sewell vs. Virginia Tech, 2009

2 rushers with 100+ yards: Daniel Hamm (136) and Kevin Parks (135) vs. VMI, 2013 2 rushers with 2 TDs: Daniel Hamm (2), Kevin Parks (2) vs. VMI, 2013

50+ yard run: 57, Albert Reid vs. Virginia Tech, 2015 10+ receptions: 10, Taquan Mizzell vs. Syracuse, 2015 200 yards receiving: 239, Dontrelle Inman at Duke, 2010 150 yards receiving: 153, Canaan Severin vs. Notre Dame, 2015 **100 yards receiving:** 112, David Eldridge at Duke 2016 **4 TDs receiving:** 4, Ed Carrington at Maryland, 1965

3 TDs receiving: 3, Canaan Severin at Louisville, 2015 2 TDs receiving: 2, Olamide Zaccheaus vs. Central Michigan, 2016

2 receivers with 100 yards receiving: Tim Smith (151) and Darius Jennings (119) vs.

Georgia Tech. 2013

2 receivers with 2 TDs: Ryan Sawyer (2), Heath Miller (2) vs. Wake Forest, 2002 70+ yard pass play: 74 (TD), Olamide Zaccheaus from Kurt Benkert vs. Pitt, 2016 **50+ yard pass play:** 74 (TD), Olamide Zaccheaus from Kurt Benkert vs. Pitt, 2016

An OL caught a pass: Elton Brown vs. Florida State, 2004 Attempted 50 passes: 61, David Watford vs. Georgia Tech, 2013 Attempted 40 passes: 44, Kurt Benkert vs. Pitt, 2016 Completed 40 passes: 43, David Watford vs. Georgia Tech, 2013 Completed 30 passes: 43, David Watford vs. Georgia Tech, 2013 Completed 25 passes: 27, Kurt Benkert vs. Central Michigan, 2016 **400 yards passing:** 421, Kurt Benkert vs. Central Michigan, 2016

300 yards passing: 336, Kurt Benkert at Duke, 2016 **250 yards passing:** 278, Kurt Benkert vs. Pitt, 2016

Consecutive 300-yard passing games: Kurt Benkert vs. CMU (421); at Duke (336), 2016

6 TD passes: 6, Dan Ellis vs. Duke, 2000

5 TD passes: 5, Kurt Benkert vs. Central Michigan, 2016 4 TD passes: 5, Kurt Benkert vs. Central Michigan, 2016

3 TD passes: 3, Kurt Benkert at Duke, 2016

A non-QB threw a TD pass: Olamide Zaccheaus (WR) 15 yards to Evan Butts vs. Duke, 2015

Threw 3+ interceptions: 3, Matt Johns vs. Boise State, 2015 **300 yards total offense:** 313, Kurt Benkert at Duke, 2016 **200 All-purpose yards:** 231, Olamide Zaccheaus vs. Boise State, 2015

Intercepted 3 passes: 3, Rodney McLeod, at Maryland, 2011 Intercepted 2 passes: 2, Bryce Hall & Juan Thornhill at Duke, 2016

2 Players Intercepted 2 passes: 2, Bryce Hall & Juan Thornhill at Duke, 2016

INT by a lineman: David Dean at Virginia Tech, 2014
INT by a linebacker: Max Valles vs. Pitt, 2014

INT at or behind line of scrimmage: David Dean at Virginia Tech, 2014

INT Return for a TD: 35 yards, Max Valles vs. Pitt, 2014 2 INTs for Touchdowns: 2, Randy Neal vs. Virginia Tech, 1992

2 players with INTs for TD: Muffin Curry and Tony Franklin vs. W. Mich., 2003

4 sacks: 4, Jamie Sharper vs. North Carolina, 1996

3 sacks: 3, Max Valles vs. Miami, 2014 4+ TFLs: 4, Brent Urban at Pitt, 2013 15+ Tackles: 16, Quin Blanding vs. Pitt, 2016 4+ PBUs: 4, Max Valles vs Louisville, 2014 **Defensive Extra Point:** Joe Crocker vs. NC State, 1994

Fumble recovery for TD: Eli Hanback at Duke, 2016 (0 yards) Five Field Goals: 5, Chris Gould vs. North Carolina, 2007

Four Field Goals: 4, Ian Frye at Miami, 2015 Three Field Goals: 4, Ian Frye at Miami, 2015 Missed a PAT: Alex Furbank vs. Central Michigan, 2016 Blocked a Punt: DreQuan Hoskey vs VMI, 2013

Blocked Punt for a Touchdown: Trey Womack blocked punt and Bill Schautz returned it 20

vards for TD at Miami, 2009

Blocked a Field Goal: Daguan Romero vs. Miami, 2014 Blocked a PAT Attempt: Brent Urban vs. Oregon, 2013

Punt return for TD: Maurice Canady vs. William & Mary, 2015 (74 yards) **Kickoff return for TD:** Terence Fells-Danzer vs. Eastern Michigan, 2010 (70 yards) Two-point conversion: Richard Burney (rush) vs. Central Michigan, 2016

VIRGINIA...

Scored 60 points: 62-14 vs. NC State, 1997 Scored 50 points: 51-3 vs. Temple, 2005

Scored 40 points: 49-35 vs. Central Michigan, 2016

Scored 30 points: 31-45 vs. Pitt, 2016

Defeated a ranked team: 23-21 vs. No. 21 Louisville, 2014

Defeated a ranked team on the road: 14-13 at No. 23 Florida State, 2011

Recorded a Shutout: 49-0 vs. VMI, 2013

Recorded a Shutout vs. ACC: 31-0 vs. Maryland, 2008 Was Shut out: by Virginia Tech, 2011 (38-0) Scoreless first half: at North Carolina, 2013 Scoreless second half: at UConn, 2016

Did not score a TD: vs. Virginia Tech, 2013 Did not score an offensive TD: vs. Virginia Tech, 2013 Had 300 rushing yards: 357 vs. VMI, 2013

Had 200 rushing yards: 262 vs. Virginia Tech, 2015 Had fewer than 100 rushing yards: 86 vs. Pitt, 2016 Had negative yards rushing: -3 vs. Wyoming, 2007 Had 200 yards passing: 278 vs. Pitt, 2016 Had 300 yards passing: 324 at Duke, 2016

Had 400 yards passing: 421 vs. Central Michigan, 2016 Attempted 50 passes: 58 at BYU, 2014

Completed 40 passes: 43 vs. Georgia Tech, 2013

Passed for 5 touchdowns or more: 5, vs. Central Michigan, 2016 Had fewer than 100 yards passing: 75 at Miami, 2009 Had 600 yards of total offense: 625 vs. La Tech, 2012 Had 500 yards of total offense: 569 vs. Central Michigan, 2016 Had 400 yards of total offense: 569 vs. Central Michigan, 2016 Had fewer than 100 yards of total offense: 90 vs. Maryland, 1980

Had consecutive games, 500 yards of total offense: 2014, BYU (519), Kent State (520) Had three consecutive games, 500 yards of total offense: 2004, Temple (504), North

Carolina (549), Akron (522)

Kicked 5 field goals: 5 vs. North Carolina, 2007 Had 6 or more sacks in a game: 7 at Pitt, 2013 Had 10 or more TFL in a game: 11 at UConn, 2016 Missed extra point kick: vs. Central Michigan, 2016 Had a FG attempt blocked: vs. Maryland, 2012

Had successful two-point conversion: vs. Central Michigan, 2016

Forced 7 or more turnovers: 7, vs. Richmond, 2014 Forced 5 or more turnovers: 6, at Duke, 2016 **Had 5 or more turnovers:** 5 at North Carolina, 2015 Blocked 2 punts in a game: 2 at Miami, 2009 Blocked 2 kicks in a game: 2 vs. Richmond, 2008

Did not punt: vs. Duke, 1989 Had no turnovers: at Maryland, 2013 Overtime game: Syracuse, 2015 Recorded a Safety: at Miami, 2015 Was not penalized: Richmond, 2016 100+ penalty yards: 102 at Oregon, 2016 10+ penalties: 10 at UConn, 2016

Trailed after three quarters, but rallied to win: vs. Syracuse, 2015

Trailed in the fourth quarter by 10+ points, but rallied to win: vs. Syracuse, 2015 (10 points)

Did not lose a fumble: vs. Pitt, 2016 90+ offensive plays: 102 at BYU, 2014 100+ offensive plays: 102 at BYU, 2014 45 or fewer plays: 44 vs. Georgia Tech, 2009 Recovered an Onside Kick: Georgia, 1998

AN OPPONENT HAD...

200 yards rushing: 207, Royce Freeman, Oregon, 2016 **150 yards rushing:** 207, Royce Freeman, Oregon, 2016 100 yards rushing: 107, Elijah Hood, North Carolina, 2016

30 carries: 33, Jamaal Williams, BYU, 2013 25 carries: 33, Jamaal Williams, BYU, 2013 4 TDs rushing: 4, Ryan Williams, Virginia Tech, 2009 3 TDs rushing: 3, Jahwan Edwards, Ball State, 2013

2 TDs rushing: 2, Jaiwan cuwards, ball state, 2015
2 TDs rushing: 2, James Connor, Pitt, 2016
3 TDs rushing by a QB: 3, Tevin Washington, Georgia Tech, 2012
2 TDs rushed for 100 yards: 122, Marcus Mariota, Oregon, 2013

2 rushers with 100+ yards: Zach Laskey (133), Robert Godhigh (111) & David Sims (107), Georgia Tech, 2013

3 rushers with 100+ yards: Zach Laskey (133), Robert Godhigh (111) & David Sims (107), Georgia Tech, 2013

2 rushers with 2 TDs: Zach Laskey (2) & David Sims (2), Georgia Tech, 2013

50+ yard run: 85, Royce Freeman, Oregon, 2016 15+ receptions: 16, Quinshad Davis, North Carolina, 2012 10+ receptions: 12, T.J. Rahming, Duke, 2015 200 yards receiving: 202, Donald Bowens, NC State, 2007 150 yards receiving: 190, T.J. Rahming, Duke, 2015 100 yards receiving: 199, T.J. Rahming, Duke, 2015 100 yards receiving: 109, Bug Howard, North Carolina, 2016 3 TDs receiving: 3, Dez White, Georgia Tech, 1998

2 TDs receiving: 2, Corey Willis, Central Michigan, 2016

2 receivers with 100 yards receiving: T.J. Rahming (190) and Anthony Nash (104), Duke,

2 receivers with 2 TDs: Fred Zeigler (3), Benny Galloway (2), South Carolina, 1968 90+ yard pass play: 96 (TD), Tajh Boyd to Sammy Watkins, Clemson, 2013 80+ yard pass play: 85 (TD), Cooper Rush to Corey Willis, Central Michigan, 2016 70+ yard pass play: 85 (TD), Cooper Rush to Corey Willis, Central Michigan, 2016 **50+ yard pass play:** 85 (TD), Cooper Rush to Corey Willis, Central Michigan, 2016 **Attempted 50 passes:** 54, Daniel Jones, Duke, 2016

Attempted 40 passes: 54, Daniel Jones, Duke, 2016 Completed 30 passes: 33, Daniel Jones, Duke, 2016 Completed 25 passes: 33, Daniel Jones, Duke, 2016 400 yards passing: 402, Cooper Rush, Central Michigan, 2016 **300 yards passing:** 310, Mitch Trubisky, North Carolina, 2016 **250 yards passing:** 310, Mitch Trubisky, North Carolina, 2016 5 TD passes: 5, Paul Pinegar, Fresno State, 2004

4 TD passes: 4, Anthony Boone, Duke, 2012 3 TD passes: 3, Mitch Trubisky, North Carolina, 2016 Threw 3+ interceptions: 5, Daniel Jones, Duke, 2016

300 yards total offense: 310, Mitch Trubisky, North Carolina, 2016 200 All-purpose yards: 207, Royce Freeman, Oregon, 2016 Intercepted 3 passes: 3, B.W. Webb, William & Mary, 2009 Intercepted 2 passes: 2, Malik Simmons, North Carolina, 2015 INT Return for a TD: 59 yds, Jordan Whitehead, Pitt, 2016
2 players with INTs for TD: Justin Taimatuia and Mercy Maston, Boise State, 2015

3 sacks: 3, Robert Quinn, North Carolina, 2009 4+ TFLs: 4.0, Mario Edwards Jr., Florida State, 2014 15+ Tackles: 15, Denzel Perryman, Miami, 2014

Fumble recovery for TD: Antwan Cordy 44 yard return, Syracuse, 2015

Five Field Goals: 5, Will Snyderwine, Duke, 2009 Four Field Goals: 4, Tyler Rausa, Boise State, 2015 Three Field Goals: 4, Tyler Rausa, Boise State, 2015

Missed a PAT: Matt Wogan, Oregon, 2013 Missed 4 or more Field Goals: 4, Sam Ficken, Penn State, 2012 Missed 3 or more Field Goals: 4, Sam Ficken, Penn State, 2012 Missed 2 or more Field Goals: 2, Cole Murphy, Syracuse, 2015 Blocked a Punt: DeAndre Houston-Carson, William & Mary, 2015

Blocked Punt for a Touchdown: Garrett Kidd blocked punt and Hugo Delepenha returned it

for TD, Miami, 2014

Blocked Punt for a Safety: DeAndre Houston-Carson, William & Mary, 2015

Blocked a Field Goal: A.J. Francis, Maryland, 2012 Punt return for TD: Ryan Switzer, North Carolina, 2013 (85 yards) Kickoff return for TD: Quadree Henerson, Pitt, 2016 (93 yards)

Two-point conversion: Torii Hunter Jr. pass from Deshone Kizer, Notre Dame, 2015

OPPONENT TEAM...

Scored 50 points: 56-14, Boise State, 2015 **Scored 40 points:** 45-31, Pitt, 2016

Scored 30 points: 35-14, North Carolina, 2016 Recorded a Shutout: 38-0, Virginia Tech, 2011

Was Shutout: VMI, 2013 (49-0) Scoreless first half: VMI, 2013

Scoreless second half: Virginia Tech, 2013

Did not score a TD: VMI, 2013

Fewer than 10 first downs: 4, VMI, 2013 Fewer than 5 first downs: 4, VMI, 1979 One first down: 1, Richmond, 1945 No first downs: 0, NC State, 1944

No third down conversions: 0, Notre Dame, 2015 Had 300 rushing yards: 301, Oregon, 2016

Had 200 rushing yards: 209, Pitt, 2016 Had fewer than 100 rushing yards: 93, Central Michigan, 2016

Had negative yards rushing: -2, Maryland, 2012 Had 200 yards passing: 324, Duke, 2016 Had 300 yards passing: 310, North Carolina, 2016 Had 400 yards of passing: 402, Central Michigan, 2016 Had fewer than 100 yards passing: 38, VMI, 2013 Had 600 yards of total offense: 632, Oregon, 2016 Had 500 yards of total offense: 524, Richmond, 2016 Had 400 yards of total offense: 488, North Carolina, 2016 Had fewer than 100 yards of total offense: 79, VMI, 2013

Kicked 5 field goals: 5, Duke, 2009

Had 6 or more sacks in a game: 6, Florida State, 2010 Had 10 or more TFL in a game: 10, Louisville, 2015 Had Zero TFL in a game: 0, Central Michigan, 2016

Missed Extra Point Kick: Oregon, 2013

Missed 4 or more Field Goals: 4, Penn State, 2012 Missed 3 or more Field Goals: 4, Penn State, 2012 Missed 2 or more Field Goals: 2, Syracuse, 2015 Had successful Two-Point Conversion: Notre Dame, 2015 Forced 5 or more turnovers: 5, North Carolina, 2015

Scored 3 or more Defensive Touchdowns: 3, UCLA, 2014 (2 INT, 1 Fumble) Scored 2 or more Defensive Touchdowns: 2, Boise State, 2015 (2 INT)

Had 5 or more turnovers: 6, Duke, 2016

Had 4 or more passes intercepted: 5, Duke, 2016 (tied UVA school record)

Blocked 2 punts in a game: 2, Auburn, 2011

Did not punt: Georgia Tech, 2000 Had no turnovers: Pitt, 2016

Turned the ball over 7 or more times: 7, Richmond, 2014 Turned the ball over 5 or more times: 6, Duke, 2016

Overtime game: Syracuse, 2015 Recorded a Safety: Pitt, 2015 Was not penalized: Temple, 2004 **100+ penalty yards:** 117, Oregon, 2016 10+ penalties: 12, Oregon, 2016

Trailed after three quarters, but rallied to win: UConn, 2016

Did not lose a fumble: Pitt, 2016 90+ offensive plays: 93, BYU, 2013 45 or fewer plays: 44, William & Mary, 1961 Recovered an Onside Kick: Georgia Tech, 2015

##	PLAYER	GP-GS	UR	ORE	UCONN	CMU	DU	UP	NC
6	Benkert, K	7/7	START	START	START	START	START	START	START
74	Bischoff, R	1/-						XXX	
3	Blanding, Q	7/7	START	START	START	START	START	START	START
51	Bradshaw, Z	7/7	START	START	START	START	START	START	START
16	Brewer, C	1/-							XXX
9	Brown, A	7/6	XXX	START	START	START	START	START	START
87	Burney, R	7/-	XXX	XXX	XXX	XXX	XXX	XXX	XXX
46	Butts, E	7/-	XXX	XXX	XXX	XXX	XXX	XXX	XXX
26 30	Calloway, A	2/- 7/-	XXX	XXX		XXX			
30 44	Conte, N	4/-	XXX	XXX	XXX		XXX	XXX	XXX
23	Cowley, T	4/-	XXX	XXX START	XXX		XXX	CTADT	
7	Craft, W	7/6	START START	START	START	START	XXX START	START	XXX
80	Dowling, D Dubois, H	7/0	XXX	XXX	START	XXX	XXX	XXX	XXX
11	Eldridge, D	7/1	XXX	XXX	XXX	XXX	XXX	XXX	START
10	Ellis, J	6/-		XXX	XXX	XXX	XXX	XXX	XXX
67	English, J	7/6	XXX	START	START	START	START	START	START
77	Fieler, J	7/1	START	XXX	XXX	XXX	XXX	XXX	XXX
84	Furbank, A	2/-			XXX	XXX			
29	Gallon, E	6/-	XXX	XXX	XXX	XXX		XXX	XXX
32	Garner, K	7/1	XXX	START	XXX	XXX	XXX	XXX	XXX
31	Gibson, K	3/2			XXX	START	START		
34	Hall, B	7/2	XXX	XXX	XXX	XXX	XXX	START	START
59	Hall, M	7/1	XXX	XXX	XXX	XXX	XXX	START	XXX
22	Hamm, D	7/-	XXX	XXX	XXX	XXX	XXX	XXX	XXX
58	Hanback, E	7/6	XXX	START	START	START	START	START	START
5	Harris, T	2/-	XXX	XXX					
89	Hayward, S	3/-					XXX	XXX	XXX
18	Hogg, B	5/-	XXX	XXX	XXX		XXX	XXX	
15	Johns, M	4/-	XXX	XXX		XXX			XXX
8	Johnson, K	7/7	START	START	START	START	START	START	START
27	Jones, C	1/-	XXX						
53	Kiser, M	7/7	START	START	START	START	START	START	START
19	Levrone, A	7/1	XXX	XXX	XXX	XXX	XXX	XXX	START
37 83	Mack, J	7/5 6/-	START	XXX	START	START	START	XXX	START
50	Marshall, B Matteo, J	7/7	XXX START	XXX START	XXX	 START	XXX START	XXX START	XXX START
71	McDonald, J	7/7	START	START	START START	START	START	START	START
56	Miles-Redmond,A	3/-	SIANI	SIANI		XXX	XXX	XXX	SIAIN
4	Mizzell, T	7/6	START	START	XXX	START	START	START	START
76	Mooney, M	7/7	START	START	START	START	START	START	START
39	Moore, C	6/-		XXX	XXX	XXX	XXX	XXX	XXX
95	Moye, J	6/-	XXX		XXX	XXX	XXX	XXX	XXX
36	Paul, G	3/-	XXX	XXX		XXX			
13	Peace, C	7/7	START	START	START	START	START	START	START
90	Powers, J	7/1	START	XXX	XXX	XXX	XXX	XXX	XXX
78	Proctor, R.J.	4/-		XXX		XXX	XXX		XXX
38	Rainey, K	7/7	START	START	START	START	START	START	START
81	Reed, J	7/-	XXX	XXX	XXX	XXX	XXX	XXX	XXX
2	Reid, A	7/5	START	START	START	START	START	XXX	XXX
14	Robinson, M	4/4	START	START	START	START			
88	Santoro, R	7/-	XXX	XXX	XXX	XXX	XXX	XXX	XXX
25	Sharp, C	7/-	XXX	XXX	XXX	XXX	XXX	XXX	XXX
42	Simmons, J	1/-	XXX						
91	Sims, D	6/-	XXX	XXX	XXX	XXX	XXX	XXX	
72	Smith, E	7/7	START	START	START	START	START	START	START
40	Stalker, C.J.	3/-	•••	XXX	XXX	XXX			
54	Terrell, M	4/-				XXX	XXX	XXX	XXX
21	Thornhill, J	7/6	START	START	START	XXX	START	START	START
57	Trucilla, J	4/-	XXX	XXX	XXX	XXX			
28	Wahee, W	7/-	XXX	XXX	XXX	XXX	XXX	XXX	XXX
1	Wilkins, D	7/7	START	START	START	START	START	START	START
41	Wingo-Reeves, C	6/-	XXX	XXX		XXX	XXX	XXX	XXX
98	Word, L	6/- 7/1	CTADT	XXX	XXX	XXX	XXX	XXX	XXX
20 33	Wright, S	7/1	START	XXX	XXX START	XXX START	XXX START	XXX START	XXX START
33	Zaccheaus, O	110	^^^	^^^	SIARI	SIANI	SIARI	SIARI	SIANI

OFFENSIVE - KICKER CAREER HIGHS

6 KURT BENKERT

Pass Completions: 27 vs. Central Michigan, 2016 Pass Attempts: 44 vs. Pittsburgh, 2016 Completion Pct: .764 (26-of-34) vs. Richmond, 2016

Passing Yards: 457 vs. Oregon, 2016 Passing TD: 5. 2x last vs. Central Michigan, 2016 Rushes: 9 at Oregon, 2016 Rushing Yards: 13 vs. NC Central, 2014*

Rushing Yards: 13 vs. NC Central, 2014* Long Rush: 11 vs. Richmond, 2016

*- at East Carolina

46 EVAN BUTTS

Receptions: 4 vs. Georgia Tech, 2015 Receiving Yards: 48 vs. Georgia Tech, 2015 Long Reception: 28 at UCLA, 2015 Receiving Touchdowns: 1, 4x last vs. North Carolina, 2016

Long Receiving Touchdown: 15 vs. Duke, 2015

30 NICHOLAS CONTE

Punts: 10 vs. North Carolina, 2016 Long Punt: 67 at Louisville, 2015 Punting Average: 50.5 at UCLA, 2015 Inside the 20: 4 vs. Central Michigan, 2016 Punts of 50+:3 at UCLA, vs. Notre Dame, 2015

23 WARREN CRAFT

Receptions: 3, vs. Pittsburgh, 2016 Receiving Yards: 50, vs. Pittsburgh, 2016 Long Reception: 22, vs. Pittsburgh, 2016 Touchdowns: 1, at Oregon, 2016 Long Touchdown: 6, at Oregon, 2016

7 DONI DOWLING

Receptions: 5, 2x last vs. Central Michigan, 2016 Receiving Yards: 98 vs. Central Michigan, 2016 Long Reception: 36 vs. Central Michigan, 2016 Receiving Touchdown: 1 vs. Richmond, 2016 Rushes: 2 vs. Kent State, 2014 Rushing Yards: 1 vs. Kent State, 2014 Long Rush: 2 vs. Kent State, 2014

80 HASISE DUBOIS

Receptions: 2, 2x last at UConn, 2016 Receiving Yards: 42 at UConn, 2016 Long Reception: 26 at UConn, 2016

11 DAVID ELDRIDGE

Receptions: 2, 2x last at Duke, 2016 Receiving Yards: 112 at Duke, 2016 Long Reception: 84 at Duke, 2016

10 JORDAN ELLIS

Rushes: 6, vs. Syracuse, 2015 Rushing Yards: 50, vs. William & Mary, 2015 Long Rush: 39, vs. William & Mary, 2015 Long Rushing TD: 39, vs. William & Mary, 2015 Rushing Touchdowns: 1, 2x last vs. Syracuse, 2015

84 ALEX FURBANK

Field Goals: 1, at UConn, 2016 Field Goal Attempts: 2, at UConn, 2016 Long Field Goal: 23, at UConn, 2016

22 DANIEL HAMM

Rushes: 21 vs. VMI, 2013 Rushing Yards: 136 vs. VMI, 2013 Long Rush: 53 at North Carolina, 2015 Long Rush TD: 12, vs. VMI, 2013 Rushing TDs: 2 vs. VMI, 2013 Receptions: 3 vs. Boise State, 2015 Receiving Yards: 48 vs. Duke, 2015 Long Reception: 48 vs. Duke, 2015 All-Purpose Yards: 147 vs. VMI, 2013 Punt Returns: 6 at Oregon, 2016 Tackles: 2, vs. Pittsburgh, 2016

89 SAM HAYWARD

Field Goals: 1, vs. Pitt, 2016 Field Goal Attempts: 1, vs. Pitt, 2016 Long Field Goal: 36, vs. Pitt, 2016 PATs: 4-of-4, at Duke, 2016

15 MATT JOHNS

Pass Completions: 29 at Miami, 2015
Pass Attempts: 45 at Duke, 2014
Completion Pct: .739 (17-of-23) vs. W&M, 2015
Passing Yards: 344 vs. Duke, 2015
Passing TD: 4 at Louisville, 2015
Long Pass Play: 80 vs. William & Mary, 2015
Rushes: 5 vs. Kent State, 2014; vs. Notre Dame, 2015
Rushing Yards: 65 vs. Kent State, 2014

Total Offense: 342 vs. Duke, 2015 Long Rush: 42 vs. Kent State, 2014 Rushing TD: 1, 2x last vs. Notre Dame, 2015 Long TD rush: 4 vs. Notre Dame, 2015 Interceptions: 4 at North Carolina, 2015

8 KEEON JOHNSON

Receptions: 6, 2x last at UConn, 2016 Receiving Yards: 77 vs. Clemson, 2013 Long Reception: 46 vs. Notre Dame, 2013 Receiving TD: 1, 4x last vs. Central Michigan, 2016 Long Receiving Touchdown: 42 vs. Notre Dame, 2015

19 ANDRE LEVRONE

Receptions: 3 vs. UCLA, 2014; at BYU, 2014 Receiving Yards: 75 vs. UCLA, 2014 Long Reception: 29 vs. UCLA & Kent State, 2014 Receiving Touchdowns: 1 vs. UCLA & at Florida State 2014 Long Receiving Touchdown: 29 vs. UCLA, 2014

4 TAQUAN MIZZELL

Rushes: 24 at North Carolina, 2015
Rushing Yards: 117 at North Carolina, 2015
Long Rush: 44, 2x last vs. Pittsburgh, 2016
Rushing TDs: 2 vs. Syracuse; Duke, 2015
Receptions: 10 vs. Syracuse, 2015
Receiving Yards: 123 vs. William & Mary, 2015
Long Reception: 80 vs. William & Mary, 2015
TD Receptions: 1, 6x last vs. Central Michigan, 2016
Long Receiving Touchdown: 80 vs. William & Mary, 2015

Total Touchdowns: 3 vs. Duke, 2015 Long Kick Return: 39 vs Richmond, 2014 Kick Return Yardage: 108 at North Carolina, 2013 Kick Returns: 5 at North Carolina, 2013

2 ALBERT REID

Rushes: 15, 3x last at UConn, 2016 Rushing Yards: 126 at Oregon, 2016 Long Rush: 71 at Pitt, 2015 Long Rushing Touchdown: 24 vs. Georgia Tech, 2015 Rushing Touchdowns: 1, 8x, last vs. Central Michigan, 2016 Long Kick Return: 42 at Oregon, 2016 Receptions: 2 vs. Central Michigan, 2016

88 RYAN SANTORO

Receptions: 2 vs. North Carolina, 2016 Receiving Yards: 34 vs. Notre Dame, 2015 Long Reception: 34 vs. Notre Dame, 2015

41 CONNOR WINGO-REEVES

Receptions: 2 vs. William & Mary & at Pitt, 2015 Receiving Yards: 22 at Pitt, 2015 Long Reception: 18 at Pitt, 2015 Receiving Touchdowns: 1 vs. William & Mary, 2015 Long Receiving Touchdown: 3 vs. W&M, 2015

33 OLAMIDE ZACCHEAUS

Receptions: 8 vs. Central Michigan, 2016 Receiving Yards: 141 vs. Central Michigan, 2016 Long Reception: 82 vs. Central Michigan, 2016 Receiving TDs: 2 vs. Central Michigan, 2016 Long Receiving TD: 50 vs. Duke, 2015 Rushes: 4 vs. Syracuse, 2015; at Miami, 2015 Rushing Yards: 68 vs. Georgia Tech, 2015 Long Rush: 35 vs. Notre Dame, 2015 Rushing Touchdowns: 1 at Miami, 2015 Long TD rush: 3 at Miami, 2015 Kick Return Yards: 231 vs. Boise State, 2015 Kick Returns: 9 vs. Boise State, 2015 Long Kick Return: 54 vs. Boise State, 2015 Punt Return Yards: 30 vs. William & Mary, 2015 Punt Returns: 1 vs. William & Mary, 2015 Long Punt Return: 30 vs. William & Mary, 2015 All Purpose Yards: 231 vs. Boise State, 2015

2016 VIRGINIA FOOTBALL

3 QUIN BLANDING

Tackles: 15 vs. Pitt, 2014; vs. Georgia Tech, 2015 Tackles for Loss: 1.5 at Virginia Tech, 2014 Interceptions: 1, 5x last at Duke, 2016 Long INT return: 6 vs. Miami, 2014 Passes Broken Up: 2, 3x, last vs. Ga. Tech, 2015 Fumble Recoveries: 1 at Pitt, 2015

51 ZACH BRADSHAW

Tackles: 12 at Duke, 2016
Passes Broken Up: 2 vs. Central Michigan, 2016
Tackles for Loss: 2.0 vs. Richmond, 2016
Sacks: 1.0, 2x last vs. Central Michigan, 2016
Fumble Recoveries: 1 at Louisville, 2015
Forced Fumbles: 1 at Louisville, 2015

9 ANDREW BROWN

Tackles: 7 vs. Richmond, 2016 Passes Broken Up: 2 at Louisville, 2015 Tackles for Loss: 3.5 at UConn, 2016 Sacks: 1.0, 4x last vs. North Carolina, 2016

17 MALCOLM COOK

Tackles: 1 three times, last vs. Notre Dame, 2015

29 ERIC GALLON

Tackles: 1 at North Carolina, 2015

32 KIRK GARNER

Tackles: 6 vs. Richmond, 2016 Tackles for Loss: 1.0 vs. Richmond 2016

31 KAREEM GIBSON

Tackles: 6 vs. Central Michigan, 2016 Interceptions: 1 vs. Central Michigan, 2016 Passes Broken Up: 1 vs. Duke, 2016

34 BRYCE HALL

Tackles: 9 vs. North Carolina, 2016 Interceptions: 2 at Duke, 2016 Passes Broken Up: 1 at Duke, 2016 Fumble Recoveries: 1 vs. North Carolina, 2016

59 MARK HALL

Tackles: 4, 2x last vs. Pittsburgh, 2016 Tackles for Loss: 1.0, 3x, last at UConn, 2016 Sacks: 1.0 at UConn, 2016 Passes Broken Up: 1 at Duke, 2016

58 ELI HANBACK

Tackles: 6 vs. Central Michigan, 2016 Tackles for Loss: 0.5 at UConn, 2016 Fumble Recoveries: 1 at Duke, 2016

5 TIM HARRIS

Tackles: 7 vs. Clemson, 2013; vs. W&M, 2015
Tackles for Loss: 1.0 four times, last vs. Boise State, 2015

Pass Breakups: 2 vs. Boise State, 2015; Duke, 2015 Interceptions: 1 vs. Richmond, 2014 Fumble Recoveries: 1 vs. Miami, 2014

27 CORY JONES

Tackles: 2 vs. Richmond, 2016

53 MICAH KISER

Tackles: 18 at Duke, 2016
Tackles for Loss: 2.5 vs. Boise State, 2015
Sacks: 2.0 vs. William & Mary, 2015
Forced Fumble: 1, 2x last vs. Pittsburgh, 2016
Passes Broken Up: 3, vs. Central Michigan, 2016
Fumble Recoveries: 1, 2x last vs. North Carolina, 2016

Fumble Recovery Return: 21 at North Carolina, 2015

39 DARIOUS LATIMORE

Tackles: 4 vs. Duke, 2015 Interceptions: 1 at Miami, 2015; vs. Duke, 2015 Long INT Return: 8 at Miami, 2015 Passes Broken Up: 2 vs. Duke, 2015 Forced Fumbles: 1 vs. Duke, 2015

37 JORDAN MACK

Tackles: 8 vs. Duke, 2016 Tackles for Loss: 2.0, at Oregon, 2016 Forced Fumbles: 1, 2x last at Duke, 2016 Sacks: 1.0 at Duke, 2016

ANDRE MILES-REDMOND

Tackles: 2, 3x last at Duke, 2016 Sacks: 1.0 at Miami, 2015 Tackles for a Loss: 1.0 at Miami; Louisville, 2015

13 CHRIS PEACE

Tackles: 7, 2x last vs. Pittsburgh, 2016 Tackles for Loss: 1.0 at Louisville, 2015 Pass Breakups: 1, at Oregon, 2016

38 KELVIN RAINEY

Tackles: 14 at Duke, 2016
Tackles for Loss: 2.0 at UConn, 2016
Passes Broken Up: 1, 2x last vs. Richmond, 2016
Fumble Recoveries: 1 vs. Louisville, 2014

DEFENSIVE CAREER HIGHS

14 MYLES ROBINSON

Tackles: 3 vs. Central Michigan, 2016 Passes Broken Up: 1 vs. Central Michigan, 2016

25 CHRIS SHARP

Tackles: 2 vs. Pittsburgh, 2016 Kick Return Yards: 73 vs. Richmond, 2016 Kick Returns: 4 vs. Richmond, 2016 Long Kick Return: 31 vs. Richmond, 2016

40 C.J. STALKER

Tackles: 1 at UCLA, 2015; at Miami, 2015

54 MATT TERRELL

Tackes: 3, 2x last vs. Pittsburgh, 2016 Tackles for Loss: 1 at Duke, 2016

21 JUAN THORNHILL

Tackles: 7, at Oregon, 2016 Tackles for Loss: 1.0, at Oregon, 2016 Passes Broken Up: 1, 4x last vs. Pittsburgh, 2016 Interceptions: 2 at Duke, 2016

Forced Fumbles: 1 vs. North Carolina, 2016

57 JAMES TRUCILLA

Tackles: 1 vs. Richmond & Oregon, 2016

28 WILFRED WAHEE

Tackles: 7 at UCLA, 2015 Tackles for Loss: 0.5 at Miami, 2015 Fumble Recoveries: 1 vs. Syracuse, 2015; Ga. Tech, 2015

Fumble Recovery Yards: 32 vs. Syracuse, 2015 Fumble Recovery TDs: 1 vs. Syracuse, 2015 Pass Breakups: 3 vs. Duke, 2015

1 DONTE WILKINS

Tackles: 7 vs. Georgia Tech, 2013 Sacks: 0.5 vs. Clemson, 2013; vs. Syracuse, 2015 Tackles for Loss: 1.5 vs. Clemson, 2013; Pitt, 2014 Fumble Recoveries: 1 vs. VMI, 2013 Forced Fumbles: 1 vs. Georgia Tech, 2013

20 STEVEN WRIGHT

Tackles: 4, at Oregon, 2016 Tackles for Loss: 2.0, at Oregon, 2016 Sacks: 1.0, at Oregon, 2016

95 JUWAN MOYE

Tackles: 1 vs. North Carolina, 2016

98 LANDON WORD

Tackles: 4 vs. North Carolina, 2016 Tackles for Loss: 1 vs. North Carolina, 2016 Sacks: 1 vs. North Carolina, 2016 SEASON CAREER

Rushing	gp	att	gain	loss	net	avg	td	lg	avg/g		gp	att	gain	loss	net	avg	td	lg	avg/g
Taquan Mizzell	7	83	477	16	461	5.6	4	44	65.9		41	355	1677	81	1596	4.5	11	44	38.9
Albert Reid	7	78	377	11	366	4.7	6	28	52.3		18	144	752	26	726	5.0	9	71	40.3
Jordan Ellis	6	11	57	2	55	5.0	0	12	9.2		15	35	141	12	129	3.7	2	39	8.6
Olamide Zaccheaus	7	3	24	0	24	8.0	0	13	3.4		19	36	299	13	286	7.9	1	35	15.1
Joe Reed	7	1	3	0	3	3.0	0	3	0.4		7	1	3	0	3	3.0	0	3	0.4
Daniel Hamm	7	1	0	2		-2.0	0	0	-0.3		32	98	474	18	456	4.7	4	53	14.2
TEAM	5	5	0	9		-1.8	0	0	-1.8										
Connor Brewer	1	2	0	15	-15		0	0			3	4	1	18	-17	-4.2	0	1	-5.7
Kurt Benkert	7	34	73	161		-2.6	0	13			7	34	73	161	-88	-2.6	0	13	-12.6
Total	7	218	1011	216	795	3.6	10	44											
Opponents	7	276	1343	146	1197	4.3	12	85	171.0										
		-																	
Passing	gp		ic com				/ds	td	lg avg/g		gp	effi		p-att-int	pct	yds	td	إ	
Kurt Benkert		125.9		3-275-7			359	14	84 265.6		/	125.9		-275-7	57.5	1859	14	84	
Connor Brewer	1	20.8		-12-0	16.		6	0	3 6.0		3	36.8	0 6	-20-1	30.0	40	0	14	13.3
TEAM	5	0.0		0-2-0	0.		0	0	0 0.0										
Matt Johns	4	319.6		2-2-0	100.		13	1	11 3.2		40	126.9	8 338	-567-22	59.6	3932	29	80	98.3
Total	7	122.0		2-291-7			378	15	84 268.3										
Opponents	7	145.5	55 15	1-241-7	62.	7 19	95	14	85 285.0										
Danakalan					4.4	1		I							4.4	1			
Receiving	gp 7	no. 34	yds	avg	td	lg 24	avg				gp	no.	yds	avg	td	lg 40	avg/g		
Keeon Johnson	7	31	323	9.5	3	34 82	46.				39 19	80	916	11.4	5	42	23.5 34.5		
Olamide Zaccheaus	7	-	439	14.2	5	-	62.					52	655	12.6	6	82			
Taquan Mizzell	7	31	211	6.8	1	53	30.				41	174	1367	7.9	6	80	33.3		
Doni Dowling	7	21	309	14.7	1	36	44.				27	39	449	11.5	1	36	16.6		
Warren Craft	4	8	97	12.1	1	22	24.				4	8	97	12.1	1	22	24.2		
Hasise Dubois	7	7	93	13.3	0	26	13.				7	7	93	13.3	0	26	13.3		
Albert Reid	7	6	48	8.0	1	16	6.				18	18	95	5.3	1	16	5.3		
Evan Butts	7	6	42	7.0	1	11	6.				19	22	224	10.2	4	28	11.8		
David Eldridge	7	5	149	29.8	1	84	21.	-			14	7	237	33.9	1	84	16.9		
Andre Levrone	7	4	87	21.8	0	33	12.				19	21	351	16.7	2	33	18.5		
Ryan Santoro	7	3	24	8.0	0	10	3.				17	4	58	14.5	0	34	3.4		
Joe Reed	7	2	43	21.5	0	25	6.				7	2	43	21.5	0	25	6.1		
Brendan Marshall	6	2	8	4.0	0	5	1.				12	3	13	4.3	0	5	1.1		
Richard Burney	7	1	3	3.0	1	3	0.				10	1	3	3.0	1	3	0.3		
Dylan Sims	6	1	2	2.0	0	2	0.	_			40	1	2	2.0	0	2	0.1		
Total	7	162	1878	11.6	15		268.												
Opponents	7	151	1995	13.2	14	85	285.	.0											
Total Offense	g	plays	rush	pass	total	avg	'n			g	nl	ays i	rush	pass	total	avg/g			
Kurt Benkert	7	309	-88	1859	1771	253.				7		309	-88	1859	1771	253.0			
Taguan Mizzell	7	83	461	0	461	65.				41			1596	0	1596	38.9			
Albert Reid	7	78	366	0	366	52.				18			726	0	726	40.3			
Jordan Ellis	6	11	55	0	55	9.				15		35	129	0	129	8.6			
Olamide Zaccheaus	7	3	24	0	24	3.				19			286	15	301	15.8			
Matt Johns	4	2	0	13	13	3.				40		350	193	3932	4125	103.1			
Joe Reed	7	1	3	0	3	0.				7		1	3	0	3	0.4			
Daniel Hamm	7	1	-2	0	-2	-0.				32		98	456	0	456	14.2			
TEAM	5	7	-9	0	-9	-0. -1.				02		00	100	U	700	17.2			
Connor Brewer	1	14	-15	6	-9 -9	-1. -9.	-			3		24	-17	40	23	7.7			
Total	7	509	795	1878	2673	381.	_			3		47	-11	70	20	1.1			
Opponents	7	517	1197	1995	3192		_												
Opponenta	- 1	017	1131	1333	0132	1 00.	U												

SEASON CAREER

			l	P	ΑT		1						PA	т				
Scoring	td	fg	kick	rus		cv pass	dxp	saf	pts	td	fg	kick	rusi		v pass	dxp	saf	pts
Albert Reid	7	-	-	-			'	-		10	-	-	-			-	-	60
Olamide Zaccheaus	5	-	-	0-1				-	30	7	-	-	0-1			-	-	42
Taquan Mizzell	5	-	-	-			Ι.	_	30	17	-	-	-			-	-	102
Keeon Johnson	3	-	-	-			-	-	18	5	-	-	-			-	-	30
Sam Hayward	-	1-2	10-10	-			Ι.	_	13	-	1-2	10-10	-			-	-	13
Alex Furbank	-	1-2	6-7	-			-	-	9	-	1-2	6-7	-			-	-	9
Richard Burney	1	-	-	1-1			Ι.	_	8	1	-	-	1-1			-	-	8
David Eldridge	1	-	-	-			-	-	6	1	-	-	-			-	-	6
Evan Butts	1	-	-	-			-	-	6	4	-	-	-			-	-	24
Warren Craft	1	-	-	-			-	-	6	1	-	-	-			-	-	6
Doni Dowling	1	-	-	-			-	-	6	1	-	-	-			-	-	6
Eli Hanback	1	-	-	-			-	-	6	1	-	-	-			-	-	6
Dylan Sims	-	-	4-5	-			-	-	4	-	-	4-5	-			-	-	4
Kurt Benkert	-	-	-	-		- 0-2	-	-		-	-	-	-		- 0-2	-	-	0
Total	26	2-4	20-22		2	- 0-2	Τ-	-										
Opponents	29	9-11	28-28	-		- 0-1	-	-	229									
Punt Returns	no.	yds	avg	td	lg					no.	yds	avg	td	lg				
Daniel Hamm	13				18					13	82	6.3	0	18				
Total	13		6.3		18					10	02	0.0	U	10				
Opponents	9				29													
10 1 B 4																		
Kick Returns	no.	yds		td 0	lg 50					no.	yds	avg	td	lg CO				
Joe Reed	13		27.3		50 31					13 4	355 73	27.3	0	50 31				
Chris Sharp Taguan Mizzell	4		18.2	_	31 20					39	683	18.2 17.5	0	48				
Warren Craft	1			0	0					1	003	0.0	0	40				
Connor Wingo-Reeves	1		16.0		17					2	28	14.0	0	17				
Albert Reid	1		42.0	-	42					2	57	28.5	0	42				
Daniel Hamm	1		24.0		42 24					1	24	24.0	0	24				
Total	23		23.6	0	24 50					'	24	24.0	U	24				
Opponents	23		26.7		93													
Орропеніѕ	22	307	20.7	ı	93													
Interceptions	no.			td	lg					 no.	yds	avg	td	lg				
Juan Thornhill	3			0	17					3	32	10.7	0	17				
Bryce Hall	2			0	0					2	-4	-2.0	0	0				
Quin Blanding	1			0	0					5	6	1.2	0	6				
Kareem Gibson	1	5		0	5					1	5	5.0	0	5				
Total	7	33			17													
Opponents	7	133	19.0	2	59													
Fumble Returns	no.	yds	avg	td	lg					no.	yds	avg	td	lg				
Eli Hanback	0			1	0					0	0	0.0	1	0				
Total	0			1	0					٠	•		•	-				
Opponents	0			0	0													
- L.L	·	·		-	-													

SEASON

CAREER

			02, 11								O7 11 122					
All Purpose	g	rush	rcv	pr	kr	ir	total	avg/g	g	rush	rcv	pr	kr	ir	total	avg/g
Taquan Mizzell	7	461	211	0	32	0	704	100.6	41	1596	1367	0	683	0	3646	88.9
Olamide Zacche	7	24	439	0	0	0	463	66.1	19	286	655	34	541	0	1516	79.8
Albert Reid	7	366	48	0	42	0	456	65.1	18	726	95	0	57	0	878	48.8
Joe Reed	7	3	43	0	355	0	401	57.3	7	3	43	0	355	0	401	57.3
Keeon Johnson	7	0	323	0	0	0	323	46.1	39	0	916	0	0	0	916	23.5
Doni Dowling	7	0	309	0	0	0	309	44.1	27	1	449	0	0	0	450	16.7
David Eldridge	7	0	149	0	0	0	149	21.3	14	0	237	0	0	0	237	16.9
Daniel Hamm	7	-2	0	82	24	0	104	14.9	32	456	195	82	24	0	757	23.7
Warren Craft	4	0	97	0	0	0	97	24.2	4	0	97	0	0	0	97	24.2
Hasise Dubois	7	0	93	0	0	0	93	13.3	7	0	93	0	0	0	93	13.3
Andre Levrone	7	0	87	0	0	0	87	12.4	19	0	351	0	0	0	351	18.5
Chris Sharp	7	0	0	0	73	0	73	10.4	7	0	0	0	73	0	73	10.4
Jordan Ellis	6	55	0	0	0	0	55	9.2	15	129	0	0	0	0	129	8.6
Evan Butts	7	0	42	0	0	0	42	6.0	19	0	224	0	0	0	224	11.8
Juan Thornhill	7	0	0	0	0	32	32	4.6	16	0	0	0	0	32	32	2.0
Ryan Santoro	7	0	24	0	0	0	24	3.4	17	0	58	0	0	0	58	3.4
Connor Wingo-R	6	0	0	0	16	0	16	2.7	35	0	60	0	28	0	88	2.5
Brendan Marshall	6	0	8	0	0	0	8	1.3	12	0	13	0	0	0	13	1.1
Kareem Gibson	3	0	0	0	0	5	5	1.7	3	0	0	0	0	5	5	1.7
Richard Burney	7	0	3	0	0	0	3	0.4	10	0	3	0	0	0	3	0.3
Dylan Sims	6	0	2	0	0	0	2	0.3	40	0	2	0	0	0	2	0.1
Bryce Hall	7	0	0	0	0	-4	-4	-0.6	7	0	0	0	0	-4	-4	-0.6
TEAM	5	-9	0	0	0	0	-9	-1.8			•	-		•	•	
Connor Brewer	1	-15	0	0	0	0	-15		3	-17	0	0	0	0	-17	-5.7
Kurt Benkert	7	-88	0	0	0	0	-88	-12.6	7	-88	0	0	0	0	-88	-12.6
Total	7	795	1878	82	542	33	3330				•	-				
Opponents	7	1197	1995	76	587	133		569.7								
оррононю	·			. •			0000									
Field Goals		a	tt good						att	good	long	blkd				
Alex Furbank			2 1	_		0			2	1	23	0				
Sam Hayward			2 1			0			2	1	36	0				
Total			4 2			0										
Opponents		1	11 9	5	0	0										
Punting				no.	yds a	avg lg	j blk		no.	yds	avg l	g blk				
Nicholas Conte						5.3 65			96	4314	44.9 6					
Total				44 1	992 4	5.3 65										
Opponents					317 3											
Kickoffs		no	yds av	vg tb	ob				20	vds	avg tl	b ob				
Dylan Sims		no. 27	1662 61		00				no. 190		avg t l 62.3 83					
Sam Hayward		6	355 59		0				190	355		1 0				
Total			2017 61		0				0	333	JJ.Z	1 0				
			2599 60		0											
Opponents		43	2033 00	. 1 19	U											

SEASON

CAREER

		OL.	7001	N										CAI	\LLI\							
##	Defensive Leaders	gp	ua		total		sack	int p		fr	ff	blk	g j 3	o u		total	tfl	sack	int		fr	ff blk
53	Micah Kiser	7	36	41	77	5.5	3.5		6	1	4					209	18.5	11.0		8	3	7 .
3	Quin Blanding	7	44	31	75	1.0		1	3				3			313	4.5	1.0	5	12	1	1 .
51	Zach Bradshaw	7	20	33	53	5.0	1.5		4		1		34			123	10.5	3.0		5	1	2.
38	Kelvin Rainey	7	32	16	48	3.0			1				3			134	7.0			5	2	
13	Chris Peace	7	9	20	29	1.5	1.0		1				19			41	2.5	1.0		1		
37	Jordan Mack	7	11	18	29	4.0	1.5				2			7 1		29	4.0	1.5				2 .
1	Donte Wilkins	7	7	21	28	1.0							4			70	6.5	1.0			1	1 .
21	Juan Thornhill	7	14	11	25	1.0		3	4		1		10		3 11	27	1.0		3	4		1 .
9	Andrew Brown	7	11	12	23	6.5	3.0		2	1			2			33	9.5	4.0		4	1	
58	Eli Hanback	7	6	14	20	0.5				1			•	7	3 14	20	0.5				1	
34	Bryce Hall	7	12	7	19	0.0		2	1	1				7 1:	2 7	19	0.0		2	1	1	
32	Kirk Garner	7	9	6	15	1.0							3) 1	4 8	22	1.0					
54	Matt Terrell	4	5	5	10	1.5	0.5							1 :	5 5	10	1.5	0.5				
90	Jack Powers	7	1	8	9	0.5	0.5		3					7	1 8	9	0.5	0.5		3		
31	Kareem Gibson	3	7	2	9	0.0		1	1				;	3	7 2	9	0.0		1	1		·
14	Myles Robinson	4	6	3	9	0.0			2				ļ	5	3	9	0.0			2		
59	Mark Hall	7	2	6	8	2.0	1.0		1				3(3 1	1 24	35	3.5	1.0		1		
98	Landan Word	6	5	1	6	1.0	1.0							3	5 1	6	1.0	1.0				
20	Steven Wright	7	3	2	5	2.0	1.0							7 :	3 2	5	2.0	1.0				
22	Daniel Hamm	7	4		4	0.0							3	2	7 2	9	0.0					
81	Joe Reed	7	2	1	3	0.0								7 :	2 1	3	0.0					
56	Andre Miles-Redmond	3		3	3	0.0							1	7 .	4 9	13	3.0	1.0				
2	Albert Reid	7	3		3	0.0							18		3.	6	0.0					
25	Chris Sharp	7	1	2	3	0.0								7	1 2	3	0.0					
5	Tim Harris	2	2	1	3	0.0			2				3	3 6		82	5.0		2	14	1	
95	Juwan Moye	6		3	3	1.0	0.5		1					3	. 3	3	1.0	0.5		1		
39	Chris Moore	6	2		2	0.0								3 :	2 .	2	0.0					
28	Wilfred Wahee	7		2	2	0.0			1				3	1 3	7 20	57	1.0			5	2	1 .
57	James Trucilla	4	1	1	2	0.0							-	1	1 1	2	0.0					
27	Cory Jones	1	2		2	0.0								1 :	2 .	2	0.0					
40	C.J. Stalker	3	1		1	0.0							10		2 1	3	0.0					
77	Jake Fieler	7	1		1	0.0									1.	1	0.0					
72	Eric Smith	7	1		1	0.0							4) .	4 .	4	0.0					
87	Richard Burney	7	1		1	0.0							10		1 .	1	0.0			Ė		
29	Eric Gallon	6	1	•	<u>i</u>	0.0				•			1		<u>.</u> 1	2	0.0					
11	David Eldridge	7	1		1	0.0			i				1.		<u>.</u> .	2	0.0	·				
91	Dylan Sims	6	1	•	1	0.0				·			4		- .	3	0.0					
-	Total	7	264	270	534	38	15	7	33	4	8					,	0.0	•	•	•	•	
	Opponents	7		100		36	20		27	1	3	•										

7 264 270 534 7 259 190 449

Opponents

0.0 0.0 38 36

15 7 33 4 20 7 27 4

GAME 1 • Richmond 37, UVA 20 Sept. 3 • Charlottesville, Va.

Game Note:

- UVA has lost its season-opening game in each of the last three seasons.
- UVA has lost two of its last three home season openers.
- UVA's 10-game winning streak vs. Richmond ended with the loss.
- Richmond's 37 points were its most scored against UVA in 33 all-time games (19 twice).
- Virginia is now 28-3-2 all-time vs. Richmond.
- UVA allowed 524 yards, its most since allowing 610 vs. Clemson in 2013.
- UVA was not penalized for the first time since 2004 vs. Maryland.
- QB Kurt Benkert went 26-for-34 for 264 yards, three touchdowns and one interception in his first career start and UVA debut.
- Benkert's 26 completions and three touchdown passes tied for most among UVA quarterbacks in their first career start (Mike Groh, 1994).
- Benkert's 264 passing yards ranks No. 3 all-time among UVA quarterbacks in their first career start, trailing only Aaron Brooks (305) and Phillip Sims (268).
- Benkert became the 11th different UVA guarterback to start an opener in the last 12 seasons.
- Olamide Zaccheaus had five receptions (career-best) for 75 yards and one touchdown.
- Doni Dowling hauled in his first career touchdown reception and had four catches for 53 yards.
- Keeon Johnson matched career-bests in receptions (5) and touchdowns (1).
- Taguan Mizzell extended his reception streak to 34 games (4 receptions, 24 yards).
- Micah Kiser led UVA with 14 tackles and had one sack and two forced fumbles.
- Chris Sharp led UVA with 73 kickoff return yards in his collegiate debut.
- Chris Peace had five tackles and recorded his first career sack.
- Zach Bradshaw had a career-best two tackles for loss and his first career forced fumble.
- Andrew Brown had a career-best seven tackles.
- Kirk Garner had a career-best six tackles.

Score by Quarters:

Richmond	6	10	7	14	_	37
Virginia	0	7	0	13	_	20

Scoring Summary:

1st	10:09	UR	Griffin Trau 28 yd field goal, 8-64 4:51, UR 3 - VA 0
	06:45	UR	Griffin Tau 35 yd field goal, 6-18 3:24, UR 6 - VA 0
2nd	13:00	UR	Tyler Wilkins 11 yd pass from Lauletta (Tau kick), 10-95 4:34, UR 6 - VA 0
	11:19	VA	Doni Dowling 20 yd pass from Benkert (Sims kick), 6-63 1:41, UR 13 - VA 7
	05:58	UR	Ricky Segers 50 yd field goal, 11-47 5:21, UR 16 - VA 7
3rd	04:54	UR	Tyler Wilkins 5 yd pass from Lauletta (Trau kick), 11-70 5:43, UR 23 - VA 7
4th	10:32	UR	Brian Brown 11 yd pass from Lauletta (Trau kick), 8-54 4:28, UR 30 - VA 7
	04:16	VA	Zaccheaus 25 yd pass from Benkert (Sims kick), 4-57 1:06, UR 30 - VA 14
	03:51	UR	Gordon Collins 55 yd run (Trau kick), 3-64 0:25, UR 37 - VA 14
	01:38	VA	Keeon Johnson 15 yd pass from Benkurt (pass failed), 8-66 2:13, UR37-VA 2

Attendance—49,270

	UR	UVA		UR	UVA
First Downs	24	19	Punts (Number-Avg)	3-33.7	3-46.7
Rushes-Yards (Net)	41-187	21-38	Fumbles-Lost	3-0	3-3
Passing Yards (Net)	337	264	Penalties-Yards	8-70	0-0
Passes Att-Comp-Int	35-24-0	34-26-1	Possession Time	39:46	20:14
Total Offense Plays-Yards	76-524	55-302	Third-Down Conversions	10 of 17	2 of 9
Fumble Returns-Yards	0-0	0-0	Fourth-Down Conversions	0 of 0	2 of 3
Punt Returns-Yards	0-0	2-11	Red-Zone Scores-Chances	5-5	2-3
Kickoff Returns-Yards	2-21	7-121	Sacks By: Number-Yards	3-25	2-15
Interception Returns-Yards	1-0	0-0			

RUSHING: Richmond- Gordon Collins 13-114; Xavier Goodall 6-24; Deontez Thompson 2-21; Caleb Drake 1-16; Jay Palmer 7-9; David Broadus 3-7; Brian Brown 1-3; Kyle Lauletta 5-minus 1; TEAM 3-minus 6. **Virginia**-TAlbert Reid 6-28; Taquan Mizzell 7-7; Kurt Benkert 8-3.

PASSING: Richmond-Kyle Lauletta 24-35-0-337 alik Zaire 7-18-0-115, Deshone Kizer 8-12-0-92. **Virginia**-Kurt Benkert 26-34-1-264.

RECEIVING: Richmond-Brian Brown 7-88; Tyler Wilkins 4-63; Garrett Hudson 4-44; Jarmal Bevels 3-51; Deontez Thompson 2-37; Gordon Collins 2-8; Dejon Brissett 1-37; Xavier Goodall 1-9. **Virginia**-Olamide Zaccheaus 5-75; Keeon Johnson 5-46; Doni Dowling 4-53; Taquan Mizzell 4-24; David Eldridge 2-21; Hasise Dubois 2-16; Warren Craft 2-16; Evan Butts 1-8; Albert Reid 1-5.

GAME 2 • Oregon 44, UVA 26 Sept. 10 • Eugene, Ore.

Game Notes

- Virginia is now 0-2 all-time against Oregon.
- Virginia is now 0-7 all-time against teams from the Pac-12.
- Virginia played in a contiguous state that borders the Pacific Ocean for only the fourth time.
- Oregon's Royce Freeman's 85-yard touchdown rush in the third quarter is the seventh-longest rush UVA has allowed in program history.
- Virginia First Time Starters: Defense: Eli Hanback (DE), Kirk Garner (CB).
- Virginia collegiate debuts: RJ Proctor (RG), Landan Word (ILB).
- RB Albert Reid rushed for a career-high 126 yards. His previous high was 103 yards against Virginia Tech in the 2015 finale. His 15 rushes tied a career high.
- Reid recorded a career-high 42-yard kick return in the second quarter. His previous high was 37 yards against NC State in 2013 when Reid played at Maryland.
- QB Kurt Benkert threw a 6-yard touchdown pass in the third quarter to WR Warren Craft. The touchdown reception is the first of Craft's career.
- Craft finished with a career high in receptions (2), receiving yards (23) and touchdowns (1).
- Benkert and WR Keeon Johnson connected on a 6-yard touchdown in the fourth quarter. It was the second week in a row Benkert and Johnson connected for a touchdown. It was also the second game in a row Benkert threw multiple touchdowns.
- RB Taquan Mizzell notched a catch in the first quarter to extend his nation's third-best active reception streak to 35 games. The streak began against then-No. 2 Oregon in the senior's second career game in 2013.
- WR Keeon Johnson finished with a career-high six receptions.

Score by Quarters:

Virginia	6	0	14	6	_	26
Oregon	13	17	14	0	_	44

Scoring Summary:

		,	<i>l</i> -
1st	06:56	ORE	Royce Freeman 2yd run, 6-81 1:33, VA 0 - ORE 6
	03:28	VA	Albert Reid 7 yd run, 9-75 3:28, VA 6 - ORE 6
	01:02	ORE	Brooks-James 7 yd run, 5-56 2:26, VA 6 - ORE 13
2nd	08:50	ORE	Stanford 2 yd pass from Prukop, 10-99 4:28, VA 6 - ORE 20
	03:05	ORE	Pharaoh Brown 11 yd pass from Prukop, 12-80 3:15, VA 6 - ORE 27
	00:00	ORE	A. Schneider 20 yd field goal, 9-59 2:12, VA 6 - ORE 30
3rd	10:22	VA	Taquan Mizzell 4 yd run, 9-65 3:29, VA 13 - ORE 30
	08:53	ORE	Devon Allen 77 yd pass from Prukop, 3-75 1:29, VA 13 - ORE 37
	05:25	ORE	Royce Freeman 85 yd run, 2-90 0:45, VA 13 - ORE 44
	00:07	VA	Warren Craft 6 yd pass from Benkert, 14-75 5:18, VA 20 - ORE 44
4th	07:28	VA	Keeon Johnson 6 yd pass from Benkert, 12-78 4:39, VA 26 - ORE 44

Attendance—53,774

	UVA	ORE		UVA	ORE
First Downs	28	25	Punts (Number-Avg)	4-44.2	3-38.7
Rushes-Yards (Net)	40-193	45-301	Fumbles-Lost	0-0	1-0
Passing Yards (Net)	195	331	Penalties-Yards	10-102	12-117
Passes Comp-Att-Int	40-21-2	31-21-0	Possession Time	31:32	28:28
Total Offense Plays-Yards	80-388	76-632	Third-Down Conversions	6 of 13	9 of 14
Fumble Returns-Yards	0-0	0-0	Fourth-Down Conversions	0 of 1	0 of 1
Punt Returns-Yards	2-13	2-3	Red-Zone Scores-Chances	4-4	5-5
Kickoff Returns-Yards	1-42	3-84	Sacks By: Number-Yards	0-0	6-51
Interception Returns-Yards	0-0	2-16			

RUSHING: Virginia-Albert Reid 15-126; Taquan Mizzell 10-48; Jordan Ellis 6-46; Kurt Benkert 9--27. **Oregon**- Royce Freeman 21-207; Kani Benoit 7-28; Dakota Prukop, 7-19; Brooks-James 5-16; Devon Allen 1-6; D. Carrington, 1-6; Taj Griffin 3-5; D. Stanford, 0-14.

PASSING: Virginia-Kurt Benkert 20-39-2-193; Oregon-Prukop, Dakota 21-31-0-331.

RECEIVING: Virginia-Keeon Johnson 6-40; Doni Dowling 4-54; Olamide Zaccheaus 3-47;
Warren Craft 2-23; Evan Butts 2-13; Taquan Mizzell 2-11; Hasise Dubois 1-5; Dylan Sims 1-2.

Oregon-Brown, Pharaoh 5-55; Allen, Devon 4-141; Carrington, D. 4-59; Stanford, D. 3-24; Freeman, Royce 2-29; Benoit, Kani 1-10; Brooks-James 1-7; Nelson, Charles 1-6.

GAME 3 • UConn 13, UVA 10 Sept. 17 • East Hartford, Conn.

Game Notes

- UVA is now 1-2 all-time against UConn.
- UVA is now 0-2 all-time at Rentschler Field in East Hartford, Conn.
- Virginia's 90-yard touchdown drive in the second quarter was the program's longest since going for a 90-yard touchdown drive in 2015 against Virginia Tech in the season finale.
- Virginia's interception in the third quarter was the first forced turnover of the season by the Cavaliers.
- Virginia First Time Starters: Offense: Hasise Dubois (WR)
- Collegiate debuts: Alex Furbank (PK), Kareem Gibson (CB)
- The 23-yard field goal by PK Alex Furbank in the first quarter came on the first-ever football play of his life. Furbank never played football before walking on to UVA's team this season. He is a former soccer player who was on the roster last year at DIII Randolph-Macon, but didn't appear in any games last season.
- With six receptions against the Huskies, TB Taquan Mizzell extended his receptions streak to 36 games, which is third longest in the nation and longest by a running back.
- Mizzell now has 155 career receptions, which ranks No. 3 all-time in the UVA record book.
- Mizzell now has 1,231 career receiving yards, which places him No. 22 all-time in the UVA record books.
- Mizzell's 66 rushing yards pushes him up to 1,256 career rushing yards, placing him No. 35 all-time in the UVA record book.
- CB Juan Thornhill recorded his first career interception in the third quarter. He came up with the ball in the end zone, killing a prolonged UConn drive.
- WR Olamide Zaccheaus registered a career-high six receptions.

Score by Quarters:

Virginia	3	7	0	0	_	10
Connecticut	0	3	0	10	_	13

Scoring Summary:

1st	07:18	VA	Alex Furbank 23 yd field goal, 12-86 4:39, VA 3 - UCONN 0
2nd	12:42	VA	Albert Reid 9 yd run, 13-90 6:17, VA 10 - UCONN 0
	04:43	UCONN	Bobby Puyol 21 yd field goal, 7-77 3:32, VA 10 - UCONN 3
4th	07:55	UCONN	Bry Shirreffs 1 yd run, 9-37 4:04, VA 10 - UCONN 10
	01:33	UCONN	Bobby Puyol 43 yd field goal, 8-50 3:23, VA 10 - UCONN 13

Attendance—31,036

	UVA	UCONN		UVA	UCONN
First Downs	21	18	Punts (Number-Avg)	7-39.9	6-39.2
Rushes-Yards (Net)	30-140	40-123	Fumbles-Lost	1-0	1-1
Passing Yards (Net)	241	154	Penalties-Yards	10-91	3-35
Passes Comp-Att-Int	23-43-1	13-24-1	Possession Time	28:27	31:33
Total Offense Plays-Yards	73-381	64-277	Third-Down Conversions	5 of 16	3 of 13
Fumble Returns-Yards	0-0	0-0	Fourth-Down Conversions	1 of 2	1 of 1
Punt Returns-Yards	2-11	0-0	Red-Zone Scores-Chances	2-3	2-2
Kickoff Returns-Yards	0-0	0-0	Sacks By: Number-Yards	4-20	1-12
Interception Returns-Yards	1-0	1-0			

RUSHING: Virginia-Albert Reid 15-73; Taquan Mizzell 11-66; Jordan Ellis 1-2; Kurt Benkert 3-minus 1. UConn- Arkeel Newsome 13-77; Bry Shirreffs 20-33; Ron Johnson 7-13. PASSING: Virginia-Kurt Benkert 23-42-1-241; UConn-Bry Shirreffs 13-24-1-154. RECEIVING: Virginia-Keeon Johnson 6-73; Taquan Mizzell 6-40; Olamide Zaccheaus 6-35; Doni Dowling 3-51; Hasise Dubois 2-42. UConn- Noel Thomas 6-91; Hergy Mayala 2-28; Ron Johnson 2-10; Alec Bloon 1-9; Tyler Davis 1-9; Tyraiq Beals 1-7.

GAME 4 • UVA 49, Central Michigan 35 Sept. 24 • Charlottesville, Va.

Game Notes

- The 49-35 win marked Bronco Mendenhall's first career win at Virginia and 100th career win in 12 seasons as a collegiate head coach.
- UVA's 569 total yards were its most since 580 vs. VMI in 2012.
- •The 569 yards of total offense marked a season high against Central Michigan (338 by Oklahoma State).
- UVA's 99-yard scoring drive in the first half marked a school record, surpassing several 98-yard drives.
- UVA's defense allowed 402 passing yards, most since 435 by Clemson in 2013.
- UVA relinquished its first 28-point lead since Oct. 10, 1992, vs. Clemson.
- The Cavaliers led at halftime (28-14) for the second straight game.
- Virginia First Time Starters: Defense: Kareem Gibson (CB).
- True freshman Matt Terrell (OLB) made his collegiate debut.
- QB Kurt Benkert totaled career highs in completions (27), yards (421) and touchdown passes (5).
- Benkert's 421 passing yards marked a UVA single-game passing record, surpassing a 417-yard effort by Marc Verica vs. Duke in 2010.
- Benkert's five TD passes are tied for second on the UVA single-game passing touchdown list (one shy of school-record six by Dan Ellis vs. Buffalo in 1999).
- Benkert's five TD passes are the most by a UVA quarterback since Matt Schaub's five vs. Akron in 2002.
- Olamide Zaccheaus' 82-yard touchdown reception was UVA's longest since 2005 when Deyon Williams tallied a 90-varder vs. Miami.
- The 82-yard touchdown reception tied for the 13th longest in UVA history and marked the longest pass play in the ACC coming into this week's games.
- Zaccheaus tallied career-highs in receptions (8), yards (141) and touchdowns (2).
- Mizzell moved into 18th place on UVA's career receiving yards list with 1,320
- Mizzell's 161 career receptions ranks third all-time at UVA, one shy of second (Kris Burd).

Score by Quarters:

Central Michigan	0	14	7	14	_	35
Virginia	15	13	0	21	_	49

Scoring Summary:

1st	09:42	VA	Olamide Zaccheaus 15 yd pass from Benkert (Furbank kick), 5-44 1:29, CMU 0 - VA 7
	06:02	VA	Albert Reid 4 yd run(Burney rush), 6-78 2:05, CMU 0 - VA 15
2nd	14:25	VA	Keeon Johnson 13 yd pass from Benkert (Furbank kick failed), 11-99 3:50, CMU 0 - VA 21
	10:34	VA	Taquan Mizzell 4 yd rush (Furbank kick), 5-43 2:15, CMU 0 - VA 28
	04:06	CMU	Jonathan Ward 1 yd run (Eavey kick), 13-66 6:28, CMU 7 - VA 28
	02:26	CMU	Corey Willis 85 yd pass from Cooper Rush (Eavey kick), 2-85 0:16, CMU 14 - VA 28
3rd	06:21	CMU	Amari Coleman 47 yd interception return (Eavey kick), CMU 21 - VA 28
4th	14:54	CMU	Corey WIllis 14 yd pass from Cooper Rush (Eavey kick), 11-89 5:15, CMU 28 - VA 28
	09:36	VA	Olamide Zaccheaus 82 yd pass from Benkert (Furbank kick), 2-86 0:37, CMU 28 - VA 35
	05:00	VA	Albert Reid 5 yd pass from Benkert (Furbank kick), 8-73 3:37, CMU 28 - VA 42
	04:05	VA	Taquan Mizzell 53 yd pass from Benkert (Furbank kick), 1-53 0:12, CMU 28 - VA 49
	00:48	CMU	Jahray Hayes 5 yd run (eavey kick), 10-88 3:17, CMU 35 - VA 4932

Attendance—35,211

,	CMU	UVA		CMU	UVA
First Downs	22	25	Punts (Number-Avg)	7-37.4	6-48.0
Rushes-Yards (Net)	34-93	26-148	Fumbles-Lost	0-0	0-0
Passing Yards (Net)	402	421	Penalties-Yards	4-50	4-45
Passes Comp-Att-Int	45-25-1	43-27-1	Possession Time	34:59	25:01
Total Offense Plays-Yards	79-495	69-569	Third-Down Conversions	9 of 19	5 of 11
Fumble Returns-Yards	0-0	0-0	Fourth-Down Conversions	1 of 1	0 of 0
Punt Returns-Yards	0-0	4-27	Red-Zone Scores-Chances	3-4	5-5
Kickoff Returns-Yards	5-122	3-88	Sacks By: Number-Yards	0-0	3-20
Interception Returns-Yards	1-47	1-5			

RUSHING: Central Michigan-Devon Spalding 12-48; Jahray Hayes 10-33; Jonathan Ward 7-27; Cooper Rush 4-14. **Virginia**-Taquan Mizzell 10-79; Albert Reid 10-47; Olamide Zaccheaus 2-19; Jordan Ellis 1-5; Kurt Benkert 1-2.

PASSING: Central Michigan-Cooper Rush 25-45-1-402. Virginia-Kurt Benkert 27-43-1-421. RECEIVING: Central Michigan-Corey Willis 6-145; Tyler Conklin 6-97; B. Childress 3-52; Joe Bacci 3-41; Eric Cooper 3-30; Devon Spalding 2-22; Jesse Kroll 1-9; Austin Stewart 1-6. Virginia-Olamide Zaccheaus 8-141; Taquan Mizzell 6-89; Doni Dowling 5-98; Keeon Johnson 4-59; Albert Reid 2-10; Joe Reed 1-18; Ryan Santoro 1-6.

GAME 5 • Virginia 34, Duke 20 Oct. 1 • Durham, N.C.

Game Notes

- UVA is 35-33 all-time against Duke.
- UVA is 13-19 all-time against Duke in Durham.
- UVA is 24-39 all-time in ACC openers.
- UVA snaps a four-game losing streak at Duke. UVA's last win at Wallace Wade Stadium came in 2006.
- UVA wins its ACC opener for second time in three seasons (2014 vs. Louisville).
- Virginia notched five interceptions against Duke, tying a program record. It was the 10th time in program history UVA made five interceptions and the first since 2010 against Miami.
- UVA forced six turnovers, the most since forcing seven vs. Richmond in 2014
- UVA forced four interceptions in the first half. The last time UVA forced four turnovers in a half was against Richmond in 2014, forcing four in the second half against the Spiders.
- UVA snapped its 17-game road losing streak. UVA's previous road win came in 2012 at NC State.
- Eleven Cavaliers caught at least one pass against the Blue Devils.
- Collegiate debuts: Sam Hayward (PK)
- CB Juan Thornhill recorded his second career interception with his second pick of the year in the first quarter. He followed up with his second interception of the day to put a stamp on the game in the fourth quarter.
- WR David Eldridge's 28-yard touchdown reception in the first quarter was his first career touchdown.
- Eldridge pulled down a career-long 84-yard reception in the second quarter that set up UVA's second touchdown.
- Eldridge finished the game with two catches and 112 receiving yards, a career high. The two receptions matched a career high
- Benkert is the first UVA quarterback to throw passes of 80 yards or more in consecutive games. He connected on an 82-yard touchdown pass last week vs. Central Michigan.
- Benkert finished with 336 passing yards, the first time a UVA quarterback threw for at least 300 yards in back-to-back games since Michael Rocco in the 2011 Chick-fil-A Bowl and the 2012 season opener against Richmond.
- Only once before has UVA had two passes completed of 80-yards or more in the same season (1983).
- CB Bryce Hall recorded his first career interception in the second quarter.
- Hall made his second interception of the game in the second quarter, becoming the first Cavalier to have a multi-interception game since Anthony Harris against Georgia Tech in 2013.

Score by Quarters:

Virginia	6	14	/	0	_	34
Duke	7	3	3	7	_	20

Scoring Summary:

1st	09:29	DU	TJ Rahming 23 yd pass from Jones, 8-76 3:14, VA 0 - DU 7
	00:38	VA	David Eldridge 28 yd pass from Benkurt, 6-64 2:14, VA 6 - DU 7
2nd	11:23	DU	AJ Reed 38 yd field goal, 5-27 1:28, VA 6 - DU 10
	04:01	VA	Albert Reid 1 yd run, 5-86 2:00, VA 13 - DU 10
	00:12	VA	Olamide Zaccheaus 12 yd pass from Benkurt, 7-65 1:44, VA 20 - DU 10
3rd	05:40	DU	AJ Reed 21 yd field goal, 15-70 6:03, VA 20 - DU 13
	01:17	VA	Richard Burney 2 yd pass from Benkurt, 10-75 4:23, VA 27 - DU 20
4th	11:34	DU	J. Ajeigbe 4 yd run, 3-70 0:47, VA 27 - DU 20
	04:24	VA	Eli Hanback 0 vd fumble recovery, VA 34 - DU 20 UCONN 13

Attendance—25,201

	UVA	DU		UVA	DU
First Downs	16	25	Punts (Number-Avg)	7-48.0	3-32.0
Rushes-Yards (Net)	36-80	31-106	Fumbles-Lost	0-0	1-1
Passing Yards (Net)	336	324	Penalties-Yards	7-59	2-25
Passes Comp-Att-Int	41-23-1	54-33-5	Possession Time	31:03	28:57
Total Offense Plays-Yards	77-416	85-430	Third-Down Conversions	11 of 21	6 of 15
Fumble Returns-Yards	0-0	0-0	Fourth-Down Conversions	0 of 2	1 of 3
Punt Returns-Yards	0-0	4-22	Red-Zone Scores-Chances	3-3	3-3
Kickoff Returns-Yards	4-94	4-97	Sacks By: Number-Yards	2-10	2-23
Interception Returns-Yards	5-28	1-11			

RUSHING: Virginia-Taquan Mizzell 14-60; Albert Reid 13-44; Jordan Ellis 1-3; TEAM 2-minus 2; Daniel Hamm 1-minus 2; Kurt Benkert. **Duke**-Shaun Wilson 16-55; Joseph Ajeigbe 7-27; Daniel Jones 8-24.

PASSING: Virginia-Kurt Benkert 23-41-1-336; **Duke**-Daniel Jones 33-54-5-324. **RECEIVING: Virginia**-Keeon Johnson 5-46; Olamide Zaccheaus 4-42; Taquan Mizzell 3-7; David Eldridge 2-112; Andre Levrone 2-65; Doni Dowling 2-21; Hasise Dubois 1-19; Warren Craft 1-8; Evan Butts 1-7; Albert Reid 1-6; Richard Burney 1-3. **Duke**- Anthony Nash 8-82; T.J. Rahming 6-65; Quay Chambers 5-90; Davis Koppenhaver 5-30; Erich Schneider 3-32; Johnathan Lloyd 3-23; Daniel Helm 1-3; Daniel Jones 1-0; Shaun Wilson 1-minus 1.

GAME 6 • Pitt 45, Virginia 31 Oct. 15 • Charlottesville, Va.

Game Note

- Virginia has a two-game losing streak vs. Pitt and is 3-6 all-time vs. the Panthers.
- The Cavaliers have scored 30 or more points in three straight games for the first time since opening the 2004 season with five straight games of 30 or more points.
- The Cavaliers wore white helmets at home for the first time since Sept. 6, 2008 vs. Richmond.
- UVA tallied 21 first-quarter points for the first time since 2015 vs. Duke.
- Virginia yielded its first kickoff return for touchdown (93 yards, Quadree Henderson) of the season and first since Duke's DeVon Edwards' 94-yarder in 2015.
- UVA allowed a season-high 45 points in the loss (44 at Oregon).
- OG Ryan Bischoff made his collegiate debut.
- Virginia First Time Starters: Defense: Mark Hall (DE), Bryce Hall (BC).
- QB Kurt Benkert (278 yards) had a season-high 45 passing attempts and most for a Cavalier quarterback since 45 attempts by Matt Johns at Duke in 2014.
- RB Taquan Mizzell (95 yards) tiéd a career-long rush with his 44-yard scoring run in the first quarter
- Mizzell (3 receptions) extended his reception streak to 39 games, tied for the fourth-longest in the nation heading into this weekend's games.
- RB Albert Reid tallied his first multi-rushing touchdown game with a pair of scores.
- Reid has rushed for at least one touchdown in each of the last five games.
- WR Olamide Zaccheaus has at least one touchdown reception in each of the last three games after hauling in a 74-yard TD catch in the first half.
- Zaccheaus (10 games), WR Doni Dowling (6 games), WR Keeon Johnson (6 games) and WR Warren Craft (4 games) also increased their individual reception streaks.
- K Sam Hayward tallied his first career field goal (36 yards).
- FS Quin Blanding had a career-high 16 tackles.
- Blanding's 16th tackle of the game gave the junior his 300th career tackle. Blanding has 300 career tackles in 30 career games.
- DE Mark Hall matched a career best with four tackles in his first career start.
- LB Chris Peace matched a career high with seven tackles.

Score by Quarters:

Pittsburgh	14	21	0	10	_	45
Virginia	21	7	0	3	—	31

Scoring Summary:

1st	10:31	VA	Albert Reid 5 yd run (Hayward kick), 12-69 4:29, UP 0 - VA 7
	05:41	UP	Jester Weah 38 yd pass from Peterman (Blewitt kick), 5-71 2:07, UP 7 - VA 7
	02:51	VA	Taquan Mixxell 44 yd run (Hayward kick), 8-75 2:50, UP 7 - VA 14
	02:35	UP	Quadree Henderson 93 yd kickoff return (Blewitt kick), UP 14 - VA 14
	01:48	VA	Olamide Zacchaeus 74 yd pass from Benkert (Hayward kick), 2-78 0:47, UP 14 - VA 21
2nd	09:08	UP	James Connor 1 yd run (Blewitt kick), 10-74 5:32, UP 21 - VA 21
	05:57	VA	Albert Reid 1 yd run (Hayward kick), 8-74 3:11, UP 21 - VA 28
	00:40	UP	James Connor 1 yd run (Blewitt kick), 9-26 5:15, UP 28 - VA 28
	00:04	UP	Jordan Whitehead 59 yd interception return (Blewitt kick), UP 35 - VA 28
4th	09:47	UP	George Aston 5 yd pass from Peterman (Blewitt kick), 8-81 3:55, UP 42 - VA 28
	03:21	UP	Chris Blewitt 25 yd field goal, 8-33 2:47, UP 45 - VA 28
	02:04	VA	Sam Hayward 36 yd field goal, 10-57 1:17, UP 45 - VA 31

Attendance—39,522

	UP	UVA		UP	UVA
First Downs	19	19	Punts (Number-Avg)	5-48.8	7-45.1
Rushes-Yards (Net)	49-209	26-86	Fumbles-Lost	2-0	0-0
Passing Yards (Net)	137	278	Penalties-Yards	8-69	10-67
Passes Comp-Att-Int	21-11-0	45-20-1	Possession Time	36:14	23:46
Total Offense Plays-Yards	70-346	71-364	Third-Down Conversions	8 of 17	6 of 17
Fumble Returns-Yards	0-0	0-0	Fourth-Down Conversions	1 of 1	2 of 2
Punt Returns-Yards	3-46	3-19	Red-Zone Scores-Chances	4-4	3-3
Kickoff Returns-Yards	5-210	5-94	Sacks By: Number-Yards	4-38	1-2
Interception Returns-Yards	1-59	0-0			

RUSHING: Pittsburgh-James Conner 20-90; Jordan Whitehead 3-28; Nathan Peterman 5-26; Chawntez Moss 7-26; Rafael Araujo-Lopes 2-16; Tre Tipton 3-10; Maurice Ffrench 3-7; George Aston 1-6; Quadree Henderson 1-6; Qadree Ollison 1-0. **Virginia**-Taquan Mizzell 12-95; Albert Reid 9-28; Jordan Ellis 1-1; Kurt Benkert.

PASSING: Pittsburgh-Nathan Peterman 11-21-0-137. Virginia-Kurt Benkert 20-44-1-278. **RECEIVING:** Pittsburgh-Scott Orndoff 3-25; Jester Weah 2-54; James Conner 2-28;

Tre Tipton 2-20; George Aston 2-10. **Virginia**-Keeon Johnson 5-41; Olamide Zaccheaus 3-83; Warren Craft 3-50; Doni Dowling 3-32; Taquan Mizzell 3-15; Joe Reed 1-25; Albert Reid 1-16; David Eldridge 1-16.

GAME 7 • North Carolina 35, Virginia 14 Oct. 22 • Charlottesville, Va.

Game Notes

- UVA is 54-63-4 all-time against North Carolina.
- UVA is 24-25 all-time against UNC in Charlottesville.
- UVA and UNC met for the 121st time. A series that is tied for No. 2 all-time in FBS history for most games.
- First time starters on offense: David Eldridge (WR).
- UVA's 253 total yards are a season low.
- Players wore pink gloves in honor of Breast Cancer Awareness Month.
- With seven catches, TB Taquan Mizzell extended his active reception streak to 40 games. He entered the game tied for fourth longest active streak in the nation.
- With 106 rushing yards, Mizzell moves to No. 26 all-time in career rushing at UVA with, 1,596 yards. He passed David Sloan (1,567), Jeff Anderson (1,508) and Kevin Morgan (1,504).
- Mizzell reached the 100-yard rushing plateau in a game for only the second time in his career and the first time since the 2015 game at North Carolina when he rushed for 117 yards.
- FS Quin Blanding led UVA with 13 tackles, giving the junior his 16th career double-digit tackle game in 31 career games.
- Blanding's 13 tackles moves the junior to No. 13 all-time at UVA with 313 career tackles. He passed Phil Thomas (306), Ray Savage (302) and Jon Copper (301).
- True freshman Landan Word recorded his first career sack in the second quarter. It was the first game of Word's career he played defense. Previously, Word had only played on special teams. He finished with four tackles.
- WR Ryan Santoro had a career-high two catches.
- QB Matt Johns threw the 29th touchdown of his career in the second quarter on a fourth down pass when he found Evan Butts for an 11-yard pass. UVA went out to attempt a 29-yard field goal and then spread out in formation with only Sam Hayward the PK behind center. The long snapper on the play, Butts, snapped the ball over to Johns on the far left sideline to start the play.
- With 10 tackles, ILB Micah Kiser passed the 200-career tackle plateau. He now has 209 career tackles.
- CB Bryce Hall had a career-high nine tackles, eight of which were solo stops.
- P Nicholas Conte set a career high with four punts of 50 yards or more. His previous best was three against UCLA and Notre Dame last year.
- RT Eric Smith started his 40th straight game for the Cavaliers.

Score by Quarters:

North Carolina	7	7	14	7	—	35
Virginia	0	7	0	7	_	14

Scoring Summary:

1st	00:33	NC	Elijah Hood 4 yd run (Weiler kick), 5-29 1:23, NC 7 - VA 0
2nd	05:27	VA	Evan Butts 11 yd pass from Matt Johns (Hayward kick), 14-73 6:51, NC 7 - VA 7
	02:52	NC	Bug Howard 40 yd pass from Mitch Trubisky (Weiler kick), 8-81 2:35, NC 14-VA 7
3rd	07:39	NC	Thomas Jackson 10 yd pass from Mitch Trubisky (Weiler kick), 10-79 3:52, NC 21 - VA 7
	01:31	NC	T.J. Logan 4 yd run (Weiler kick), 6-41 2:11, NC 28 - VA 7
4th	09:01	VA	Taquan Mizzell 1 yd run (Hayward kick), 12-53 4:54, NC 28 - VA 14
	08:30	NC	Austin Proehl 46 yd pass from Mitch Trubisky (Weiler kick), 2-57 0:31, NC 35 - VA 14

Attendance—40.882

	NC	VA		NC	VA
First Downs	25	19	Punts (Number-Avg)	7-37.4	10-45.6
Rushes-Yards (Net)	36-178	39-110	Fumbles-Lost	2-2	1-1
Passing Yards (Net)	310	143	Penalties-Yards	7-60	9-82
Passes Comp-Att-Int	31-24-0	45-22-0	Possession Time	27:18	32:42
Total Offense Plays-Yards	67-488	84-254	Third-Down Conversions	5 of 12	3 of 19
Fumble Returns-Yards	0-0	0-0	Fourth-Down Conversions	0 of 0	3 of 3
Punt Returns-Yards	1-5	0-0	Red-Zone Scores-Chances	3-4	2-2
Kickoff Returns-Yards	3-53	3-103	Sacks By: Number-Yards	3-16	2-7
Interception Returns-Yards	0-0	0-0			

RUSHING: North Carolina-Elijah Hood 16-107; T.J. Logan 10-61; Jordon Brown 5-9; Khris Francis 1-1; Mitch Trubisky 4-0. **Virginia**-Taquan Mizzell 19-106; Albert Reid 10-20; Olamide Zaccheaus 1-5; Joe Reed 1-3; Jordan Ellis 2; TEAM 1-minus 3; Kurt Benkert 4-minus 4; Connor Brewer 2-minus 15.

PASSING: North Carolina-Mitch Trubisky 24-31-0-310. **Virginia**-Kurt Benkert 19-32-0-126; Connor Brewer 2-12-0-6; Matt Johns 1-1-0-11.

RECEIVING: North Carolina-SRyan Switzer 8-72; Bug Howard 7-109; Austin Proehl 3-76; Elijah Hood 2-4; Jordan Cunningham 1-22; Carl Tucker 1-12; Thomas Jackson 1-10; Josh Cabrera 1-5. Virginia-Taquan Mizzell 7-25; Keeon Johnson 3-18; Andre Levrone 2-22; Ryan Santoro 2-18; Olamide Zaccheaus 2-16; Evan Butts 2-14; Brendan Marshall 2-8; Albert Reid 1-11; Hasise Dubois 1-11.

VIRGINIA 10 LONGEST PLAYS

	RUNS FROM SCRIMMAGE
96	Mikell Simpson vs. Texas Tech, 2007
88	Bob Davis vs. N. C. State, 1964
81+	Tommy Vigorito vs. NC State, 1979
81	Tiki Barber vs. Michigan, 1995
+08	Tiki Barber vs. Virginia Tech, 1996
80	Thomas Jones vs. San Jose State, 1998
79	Ray Brown vs. Hampden-Sydney, 1946
79	Barry Word vs. Georgia Tech, 1985
79	Cedric Peerman vs. East Carolina, 2008
78+	Alvin Pearman vs. Virginia Tech, 2004
	+Non-scoring play

PASS COMPLETIONS

97	Harry Martin to Bus Male to John Leys, Navy, 1935
93	Wayne Schuchts to Nick Merrick, Wake Forest, 1982
92	Stan Fischer to Joe Kehoe, Navy, 1960
91	Matt Blundin to Tyrone Davis, N.C. State, 1991
90	Scott Gardner to Harrison Davis, UNC, 1973

- 90 Emmanuel Byers to Deyon Williams, Miami, 2005 Kevin Ferguson to John Ford, VMI, 1984 89
- 88 Todd Kirtley to Cole Egan, Rutgers, 1980 Symmion Willis to Larry Holmes, Ohio, 1993 87
- Bob Davis to Frank Quayle, VMI, 1966 85
- Wayne Schuchts to Barry Word, Wake Forest, 1983 85

PUNTS

- Sam Maphis, 1923, Virginia Tech 80
- 79 Ray Quillen, 1954, Lehigh
- Will Brice, 1994, Georgia Tech 78 Alec Vozenilek, 2013, Pitt 77
- 74 Russ Henderson, 1977, Syracuse
- 73 Braxton Hill, 1965, West Virginia
- 72 Kevin Ferguson, 1984, Georgia Tech
- Ed Garno, 1991, VMI 72

- Hal Trentham, 1970, Duke 71
- Hunter Richards, 1968, Navy 70
- Will Brice, 1994, North Carolina 70
- 70 Mike Abrams, 2000, Brigham Young

FIELD GOALS

- 56 Kenny Stadlin vs. Virginia Tech, 1984
- Rafael Garcia vs. Texas, 1995 56
- 53 Connor Hughes vs. Wake Forest, 2003
- 53 lan Frye vs. BYU, 2013

50

- 52 Connor Hughes vs. NC State, 2003
- Chris Hinkebein vs. Maryland, 2010 52
- Mark Inderlied vs. South Carolina, 1987 51 51 Jake McInerney vs. Georgia Tech, 1990
- 51 Chris Gould vs. North Carolina, 2007
- 50 Wayne Morrison vs. Navy, 1979
- Rafael Garcia vs. Virginia Tech, 1994 50
- Todd Braverman vs. No. Carolina, 1999 50
- 50 Connor Hughes vs. Georgia Tech, 2003 50 Connor Hughes vs. Clemson, 2004
 - Connor Hughes vs. Florida State, 2005

INTERCEPTIONS RETURNS

- 95 Ted Rzempoluch, Maryland, 1961
- Antwan Harris, North Carolina, 1996
- Bill Sinclair, Tulane, 1950 79+
- 77 Randy Neal, Georgia Tech, 1994
- John Duda, Richmond, 1946 70+
- 69 Maurice Canady, Kent State, 2014
- Greg McClellan, Duke, 1991 69+
- Chase Minnifield, Richmond, 2010 65 +
- John Pincavage, William & Mary, 1963 64+
- 64 Bob McGrail, Army, 1971
 - +Non-scoring play

KICKOFF RETURNS

- 100 Tavon Mason, Georgia Tech, 2001 Marquis Weeks, North Carolina, 2002
- 100 Marquis Weeks, North Carolina, 2004
- 99 Henry Massie, North Carolina, 1963
- 96 Jerrod Washington, Georgia Tech, 1992
- Jim Ashwell, Washington & Lee, 1951 95
- Alvin Pearman, North Carolina, 2004 93+
- Malcolm Pittman, Maryland, 1983 91+
- 90 John Pincavage, South Carolina, 1965
- Frank Quayle, South Carolina, 1967 90
- Jerrod Washington, Virginia Tech, 1991 90 +Non-scoring play

PUNT RETURNS

- Harry Martin to Bus Male to Harry Martin, Maryland, 1935
- 89 Bill Dudley, Lafayette, 1941
- Terry Sieg, Virginia Tech, 1962 79
- Jason Wallace, Clemson, 1990 79+
- 76 Chris Warren, Navy, 1986

95

- Gene Schroeder, Pennsylvania, 1950 75+
- 75+ Steve Sroba, Maryland, 1972
- 74 Tiki Barber, Navv. 1994
- Tiki Barber, NC State, 1996 74
- Maurice Canady, William & Mary, 2015 74
- Eddie Knowles, Virginia Tech, 1952 72
 - +Non-scoring play

FUMBLE RETURNS (40+)

- 92 Art Thomas, 2001, Penn State
- 79 Dennis Borchers, 1967, North Carolina
- 58 Byron Thweatt, 2000, Georgia
- 44 Chris Cook, 2007, Miami (Fla.)

BLOCKED FG RETURNS (50+)

65+ Maurice Canady, 2014, Miami (Fla.) +Non-scoring play

OPPONENT 10 LONGEST PLAYS

- **RUNS FROM SCRIMMAGE** 90
- 90
- 88
- Joe Bellino, Navy, 1960 LaMont Jordan, Maryland, 1999 Ray Robinson, N.C. State, 1998 John Mackovic, Wake Forest, 1964 87
- 87 Eddie Hicks, East Carolina, 1975
- Travis Minor, Florida State, 1997 87
- Royce Freeman, Oregon, 2016 85
- Trémayne Stephens, N.C. State, 1994 84
- Gerry Goodwin, Navy, 1974 Chuck McSwain, Clemson, 1982 83 82

PASS COMPLETIONS

- 99 Dondrial Pinkins to Troy Williamson, South Carolina, 2003 97 Mark Fellers to Craig Brantley, Clemson, 1974
- Tajh Boyd to Sammy Watkins, Clemson, 2013 96
- Andy Davis to Charlie Jones, George Washington, 1949 Charlie Ward to Tamarick Vanover, Florida State, 1993 Cooper Rush to Corey Willis, Central Michigan, 2016 93 86
- 85
- 81 T.J. Yates to Dwight Jones, UNC, 2010
- Phil Rogers to Ricky Scales, VPI, 1973 80 Jon Roddy to Gary Clark, James Madison, 1982 80
- Ray Fox to Richie Gaskell, George Washington, 1953 Chris Weinke to Peter Warrick, Florida State, 1998 79
- 79
- 79 Chris Rix to Craphonso Thorpe, Florida State, 2003 79 Mike Glennon to Bryan Underwood, NC State, 2011

PUNTS

- 95 Carl Brazell, South Carolina, 1955
- Gary Clark, JMU, 1983 89
- Gary Clark, JMU, 1983 87
- 85 Fred Combs, NC State, 1967
- 85+ Ryan Switzer, North Carolina, 2013
- 84 Sterling Wingo, VPI, 1950
- Jonathan Smith, Georgia Tech, 2003 80
- Billy Hardee, VPI, 1974 77 +
- Napoleon McCallum, Navy, 1982 72 +70
- Johnny Watkins, VPI, 1960 +Non-scoring play

- **FIELD GOALS**
- Paul Engle, VPI, 1977 Wayne Latimer, VPI, 1973 Steve Christie, William & Mary, 1988 55 53
- 53 Dave Frakes, Georgia Tech, 1996
- 52 Obed Ariri, Clemson, 1980 51
- Klaus Wilmsmeyer, Louisville, 1989 Luke Manget, Georgia Tech, 2001 51
- 51 Travis Bell, Georgia Tech, 2007
- Phil Dawson, Texas, 1995 50
- Shayne Graham, VPI, 1998 50 50
- Robbie Gould, Penn State, 2002 50 Dan Orner, North Carolina, 2003

INTERCEPTIONS RETURNS Tom Brown, Maryland, 1962 Dior Mathis, Oregon, 2013

- 100
- 89
- 88 Derrick Taylor, N.C. State, 1986

- Clint Session, Pittsburgh, 2006 78
- Zach Brown, North Carolina, 2010 70 +
- 69

- 97+
- 89+ Kevin Benson, Maryland, 1973
- Antwon Black, North Carolina, 1999
- Dennis O'Toole, William & Mary, 1961
- 80 Abdual Howard, FSU, 2001
 - Shawn Forte, Maryland, 2000 +Non-scoring play

KICKOFF RETURNS

- Dick Pawlewicz, William & Mary, 1974 Freddie Parham, South. Miss., 2009
- 100
- 100 Stefon Diggs, Maryland, 2012
- 99 Adam Hine, Brigham Young, 2014
- 96 Terry Strock, VPI, 1961
- Doug Nettles, Vanderbilt, 1955 Matthew Thomas, South Carolina, 2002 95
- 95 Duke Johnson, Miami, 2012
- 94
- Jack Hudson, Vanderbilt, 1955 93 Quadree Henderson, Pitt, 2016

PUNT RETURNS

- Carl Brazell, South Carolina, 1955
- 89 Gary Clark, JMU, 1983
- Gary Clark, JMU, 1983 87 Fred Combs, N.C. State, 1967 85
- Ryan Switzer, North Carolina, 2013 85
- 84 Sterling Wingo, VPI, 1950
- 80 Jonathan Smith, Georgia Tech, 2003 Billy Hardee, Virginia Tech, 1974 77+
- Napoleon McCallum, Navy, 1982 72+ Johnny Watkins, VPI, 1960 70

FUMBLE RETURNS (40+)

93 Antwan Edwards, Clemson, 1998

+Non-scoring play

- 75 Randall Goforth, UCLA 2014
- 72 David Gilbert, Miami (Fla.), 2013 44 Antwan Cordy, Syracuse, 2015

BLOCKED FG RETURNS (50+)

- Bill McCoy, Purdue, 1968
- Rodney Ezzard, Duke, 2007

VIRGINIA FOOTBALL ROSTERS

		_		1000			
No.	Name Donte Wilkins ***	Pos DT	Ht 6-1	Wt 300	<u>Yr</u> 4	Hometown Woodbridge, Va.	High School/Previous School Potomac
2	Albert Reid*	TB	5-9	215	4	Washington, D.C.	Friendship Collegiate/Maryland
3	Quin Blanding**	FS	6-2	215	3	Virginia Beach, Va.	Bayside
4	Taquan Mizzell***	TB	5-10	195	4	Virginia Beach, Va.	Bayside
5	Tim Harris***	СВ	6-2	205	4	Richmond, Va.	Varina
6	Kurt Benkert	QB	6-4	230	3	Cape Coral, Fla.	Island Coast/East Carolina
7	Doni Dowling**	WR	6-1	215	3	Richmond, Va.	Varina
8	Keeon Johnson***	WR	6-3	215	4	Kannapolis, N.C.	A.L. Brown
9	Andrew Brown*	DE	6-4	290	3	Chesapeake, Va.	Oscar Smith
10	Jordan Ellis	TB	5-11	220	2	Suwanee, Ga.	Peachtree Ridge
11	David Eldridge	WR	6-1	180	2	Bealeton, Va.	Kettle Run
13	Chris Peace*	OLB	6-1	230	2	Newport News, Va.	Denbigh
14	Myles Robinson Matt Johns***	CB	5-11	195	2	Olney, Md.	Our Lady of Good Counsel Central Bucks South
15 16	Connor Brewer*	QB	6-5 6-2	215 195	4	Chalfont, Pa.	
17	Malcolm Cook	QB OLB	6-1	220	3	Scottsdale, Ariz. Richmond, Va.	Chaparral/Arizona/Texas Fork Union Military Academy
18	Ben Hogg	WR	6-0	170	2	Lynchburg, Va.	Brookville
19	Andre Levrone*	WR	6-3	225	3	Laurel, Md.	Our Lady of Good Counsel
20	Steven Wright	DE	6-4	255	 1*	Waycross, Ga.	Ware County
21	Juan Thornhill*	CB	6-1	190	2	Altavista, Va.	Altavista
22	Daniel Hamm**	TB	5-10	200	3	Wytheville, Va.	Fort Chiswell
23	Warren Craft	WR	6-2	195	1*	Roanoke, Va.	William Fleming
25	Chris Sharp	S	6-2	195	1*	Princeton, N.J.	The Hun School
26	Anthony Calloway	WR	5-8	160	3	Lynchburg, Va.	Brookville
27	Cory Jones	OLB	6-5	220	2	Washington, D.C.	Archbishop Carroll
28	Wilfred Wahee**	SS	5-10	200	4	Norfolk, Va.	Norfolk Christian
29	Eric Gallon	OLB	6-2	220	2	Lakeland, Fla.	Lakeland Christian
30	Nicholas Conte*	Р	6-3	225	4	Roanoke, Va.	Patrick Henry
31	Kareem Gibson	CB	5-11	170	1*	Johnstown, Pa.	Greater Johnstown
32	Kirk Garner**	CB	5-11	180	3	Baltimore, Md.	Our Lady of Good Counsel
33	Olamide Zaccheaus*	WR	5-8	190	2	Philadelphia, Pa.	St. Joseph's Prep
34	Bryce Hall	CB	6-3	200	1	Harrisburg, Pa.	Bishop McDevitt
36 37	Gladimir Paul	OLB OLB	6-2 6-4	215 205	1* 1	Philadelphia, Pa.	Northeast
38	Jordan Mack Kelvin Rainey***	SS	6-1	205	4	Lithonia, Ga.	Wesleyan Stratford
39	Chris Moore	S S	6-2	200	1	Houston, Texas Ashburn, Va.	Broad Run
40	C.J. Stalker	ILB	6-2	225	2	West Chester, Ohio	Lakota West
41		FB	6-3	225	4	Midlothian, Va.	Monacan
42	Jahvoni Simmons	ILB	6-1	225	1*	Virginia Beach, Va.	Ocean Lakes
43	Sean Fitzgerald	OLB	5-11	225	1*	Falls Church, Va.	Gonzaga
44	Tanner Cowley	WR	6-4	220	1*	Manasquan, N.J.	Manasquan
45	Reed Kellam	OLB	6-1	225	1*	Richmond, Va.	Collegiate
46	Evan Butts*	TE	6-4	245	2	Newton Square, Pa.	
47	Lester Coleman	Р	6-5	225	2	Martinsville, Va.	Woodberry Forest School
50	Jackson Matteo**	C	6-5	290	4	Ashburn, Va.	Broad Run
51	Zach Bradshaw***	OLB	6-3	230	4	Damascus, Md.	Damascus
52	Robert Snyder	ILB	6-4	220	11	Lawrenceville, Ga.	Collins Hill
53	Micah Kiser**	ILB	6-2	240	3	Baltimore, Md.	Gilman School
54	Matt Terrell	OLB	6-4	225	1	Lynchburg, Va.	Liberty Christian
56	Andre Miles-Redmond*	DT	6-4	275	4	Richmond, Va.	Hermitage
57	James Trucilla	DT	6-1	270	1* 1*	Erie, Pa.	Cathedral Prep
58	Eli Hanback	DE	6-4	270	4	Ashland, Va.	Patrick Henry
59 62	Mark Hall** Sean Karl**	DE OG	6-2 6-6	260 300	4	Virginia Beach, Va. Manorville, N.Y.	Green Run Eastport-South Manor
65	Ben Knutson	OL	6-9	310	1	Granger, Ind.	Penn
67	Jack English**	OT	6-5	290	3	Richmond, Va.	St. Christopher's School
70	Steven Moss	OG	6-4	300	2	Fredericksburg, Va.	Chancellor
71	Jack McDonald**	OG	6-5	290	3	Quincy, Mass.	Boston College
72	Eric Smith***	OT	6-5	300	4	Decatur, Ga.	Columbia
74	Ryan Bischoff	OT	6-6	290	1*	Plymouth, Pa.	Plymouth-Whitemarsh
76	Michael Mooney***	OT	6-6	295	4	Malvern, Pa.	Malvern Prep
77	Jake Fieler	OT	6-5	300	2	Parkersburg, WVa.	Parkersburg South/Fork Union
78	R.J. Proctor	С	6-5	305	1*	Bealeton, Va.	Liberty
80	Hasise Dubois	WR	6-3	210	1	Irvington, N.J.	DePaul Catholic
81	Joe Reed	WR	6-3	210	1	Charlotte Court House, Va.	
82	Braedon Urie	WR	5-10	175	2	Purcellville, Va.	Woodgrove
83	Brendan Marshall	TE	6-5	235	3	Gaithersburg, Md.	Our Lady of Good Counsel
84	Alex Furbank	PK	6-0	220	2	Fairfax, Va.	WT Woodson
86	Ross Gardner	WR	6-3	210	2	Mechanicsville, Va	Atlee
85	Cole Blackman	WR	6-1	195	1	Glen Allen, Va.	Atlee
\circ	Richard Rurnov	TE	6-4	245	1*	Chesapeake, Va.	Hickory
87	Richard Burney		<i>c</i> ?	215	А	Oal, Hill W.	0-14
88	Ryan Santoro	WR	6-2	215	4	Oak Hill, Va.	Oakton
			6-2 6-0 6-5	215 165 280	4 3 3	Oak Hill, Va. Dallas, Texas Santa Cruz, Calif.	Oakton Highland Park/Penn Palma/Arizona State

No.	Name	Pos
	Naji Abdullah	DE
	Sonny Abramson	
_	Christian Baumgardner	DE
6 74	Kurt Benkert	QE
85	Ryan Bischoff	١٠٠٠
3	Cole Blackman Quin Blanding**	۷۷۲
,	Eathan Blundin	VF
51	Eathan Blundin Zach Bradshaw***	.OLE
16	Connor Brewer*	QE
	Christian Brooks	
9	Andrew Brown*	DE
87	Dre Bryant	
87 46	Richard Burney Evan Butts*	1 I
26	Anthony Calloway	WF
47	Lester Coleman	P
30	Nicholas Conte*	P
17	Malcolm Cook	.OLE
44	Tanner Cowley	WF
23	Warren Craft	WF
	De'Vante Cross Osiris Crutchfield D	QE
	Chuck Davis	
	Dillon Davis	OL F
7	Doni Dowling**	WF
80	Hasise Dubois	WF
11	David Eldridge	WF
10	Jordan Ellis	TE
67	Jack English**	01
77	CJ Epps Jake Fieler	 τ∩
43	Sean Fitzgerald	OI F
84	Alex Furbank	PK
29	Eric Gallon	.OLE
86	Ross Gardner	WF
32	Kirk Garner**	CE
31	Kareem Gibson	CE
	Nick Grant	
	Nash Griffin Michael Guerci	۲۲ ۱۱ ۱۲
34	Bryce Hall	
59	Mark Hall**	DE
22	Mark Hall** Daniel Hamm**	ТВ
58	Eli Hanback	DE
5	Tim Harris***	CE
89	Sam Hayward	
18	Ben Hogg Trenton Jenkins	יייעע ד∩
15	Matt Johns***	O I
8	Keeon Johnson***	WF
27	Cory Jones	.OLE
62	Sean Karl**	00
45	Reed Kellam	
	Patrick Kidd Micah Kiser**	00
53 65	Ben Knutson	ILt
03	Darious Latimore*	OL CF
	Dylan Le	WF
19	Andre Levrone*	WF
37	Jordan Mack	.OLE
83	Brendan Marshall	
50	Jackson Matteo**	0
71	Jack McDonald**	00
56 4	Andre Miles-Redmond* Taquan Mizzell***	וע` סד
76	Michael Mooney***.	ם ו ד∩
39	Chris Moore	9
70	Steven Moss	
95	Juwan Moye	DE
	Brenton Nelson	S
36	Gladimir Paul	.OLE
13	Chris Peace*	OLE
90	Jack Powers	DE

No.	Name	Pos	Ht	Wt	Yr	Hometown	High School/Previous School
91	Dylan Sims***	PK	6-0	190	4	Lynchburg, Va.	Jefferson Forest
95	Juwan Moye	DE	6-3	255	1	Lilburn, Ga.	Parkview
98	Landan Word	ILB	6-5	245	1	Vienna, Va.	Bishop O'Connell
99	Joe Spaziani	QB	6-2	210	2	Hingham, Mass.	Hingham
	Naji Abdullah	DE	6-5	235	1*	Jacksonville, Fla.	Sandalwood
	Sonny Abramson	QB	6-3	210	1	Chester, N.J.	Pope John XXIII
	Christian Baumgardner	DE	6-6	235	1	Longport, N.J.	Ocean City
	Eathan Blundin	WR	6-3	190	1	Charlottesville, Va.	Albemarle
	Christian Brooks	DE	6-5	240	1	Centreville, Va.	Centreville
	Dre Bryant	OLB	6-3	220	1	Charlottesville, Va.	Charlottesville
	De'Vante Cross	QB	6-2	200	1	Allentown, Pa.	Parkland
	Osiris Crutchfield	DE/D	Г 6-3	245	1	Crozet, Va.	Western Albemarle
	Chuck Davis	CB	5-10	170	1	Fairfax, Va.	Broad Run/Fork Union/Nebraska
	Dillon Davis	OLB	6-2	210	1	Bellaire, Texas	Episcopal/Fork Union Military
	CJ Epps	S	5-11	195	1*	Chesapeake, Va.	Bishop Sullivan Catholic
	Nick Grant	DB	6-3	185	1	Spotsylvania, Va.	Courtland
	Nash Griffin	Р	6-4	215	1	Indianapolis, Ind.	Lawrence Central
	Michael Guerci	ILB	6-2	220	2	Franklin Lakes, N.J.	Fork Union Military Academy
	Trenton Jenkins	OT	6-6	280	1*	Charlottesville, Va.	The Covenant School/Fork Union
	Patrick Kidd	OG	6-4	290	2	Woodbridge, Va.	Hylton
	Darious Latimore*	CB	6-0	170	2	Lawrenceville, Ga.	Central Gwinnett
	Dylan Le	WR	5-7	165	2	Ashburn, Va.	Briar Woods
	Brenton Nelson	S	5-11	170	1	Miami, Fla.	DeMatha Catholic (Md.)
	Dillon Reinkensmeyer	OL	6-6	275	1	Highlands Ranch, Colo.	Valor Christian
	Dominic Sheppard	ILB	6-2	220	1*	Miami, Fla.	Gulliver Prep
	Alec Shifflett	DE	6-2	220	3	Afton, Va.	Nelson County HS
	Tyler Shirley**	LS	6-3	220	3	Midlothian, Va.	James River
	Ben Trent	OT	6-7	290	1	Forest, Va.	Jefferson Forest
	Rambert Tyree	WR	6-0	175	2	Newport News, Va.	Warwick

Key:

1* = redshirt freshman, *** beside name indicates letters won

Coaching Staff:

Bronco Mendenhall (head coach), Ruffin McNeill (assistant head coach/defensive line), Robert Anae (offensive coordinator/inside receivers), Kelly Poppinga (special teams coordinator/outside linebackers), Nick Howell (defensive coordinator/secondary), Mark Atuaia (running backs), Jason Beck (quarterbacks), Marques Hagans (wide receivers), Shane Hunter (inside linebackers), Garett Tujague (offensive line), Famika Anae (graduate assistant/offense), Daquan Romero (graduate assistant/defense), Vic So'oto (graduate assistant/defense), Kyle Visciglia (graduate assistant/special teams).

No.	Name	
78	R.J. Proctor	C
38	Kelvin Rainey***	SS
81	Joe Reed	WR
2	Albert Reid*	
	Dillon Reinkensmeyer.	OL
14	Myles Robinson	CB
88	Ryan Santoro	WR
25	Chris Sharp	
	Dominic Sheppard	ILB
	Alec Shifflett	DL
	Tyler Shirley**	LS
42	Jahvoni Simmons	ILB
91	Dylan Sims***	PK
72	Eric Smith***	OT
52	Robert Snyder	ILB
99	Joe Spaziani	QB
40	C.J. Stalker	ILB
54	Matt Terrell	OLB
21	Juan Thornhill*	
	Ben Trent	OT
57	James Trucilla	DT
	Rambert Tyree	WR
82	Braedon Urie	WR
28	Wilfred Wahee**	SS
1	Donte Wilkins ***	
41	ConnorWingo-Reeves**	" FВ
98	Landan Word	
20	Steven Wright	
33	Olamide Zaccheaus*	WR

OFFENSE (Multiple)

Pos	No	Name	Ht	Wt	Yr
WR (X)	7	Doni Dowling	6-1	215	Jr.
	11	David Eldridge	6-1	180	So.
LT	67	Jack English	6-5	290	Jr.
	76	Michael Mooney	6-6	295	Sr.
LG	76	Michael Mooney	6-6	295	Sr.
	77	Jake Fieler	6-6	300	So.
C	50	Jackson Matteo	6-5	290	Sr.
	77	Jake Fieler	6-6	300	So.
RG	71	Jack McDonald	6-5	290	Jr.
	78	RJ Proctor	6-5	305	R-Fr.
RT	72	Eric Smith	6-5	300	Sr.
	76	Michael Mooney	6-6	295	Sr.
TE	46	Evan Butts	6-4	245	So.
or	87	Richard Burney	6-4	245	R-Fr.
or	83	Brendan Marshall	6-5	235	Jr.
QB	6	Kurt Benkert	6-4	230	Jr.
	16	Connor Brewer	6-2	195	Sr.
or	15	Matt Johns	6-5	215	Sr.
SB	4	Taquan Mizzell	5-10	195	Sr.
	10	Jordan Ellis	5-11	220	So.
	22	Daniel Hamm	5-10	200	Jr.
BB	2	Albert Reid	5-9	215	Sr.
	41	Connor Wingo-Reeves	6-3	225	Sr.
WR (Y)	8	Keeon Johnson	6-3	215	Sr.
	44	Tanner Cowley	6-4	220	R-Fr.
WR (H)	33	Olamide Zaccheaus	5-8	190	So.
	18	Ben Hogg	6-0	170	So.
WR (Z)	23	Warren Craft	6-2	195	R-Fr.
or	88	Ryan Santoro	6-2	215	Sr.
or	19	Andre Levrone	6-3	225	Jr.

DEFENSE (3-4)

Pos	No	Name	Ht	Wt	Yr
LE	9	Andrew Brown	6-4	290	Jr.
	90	Jack Powers	6-5	280	Jr.
	59	Mark Hall	6-2	260	Sr.
NT	1	Donte Wilkins	6-1	300	Sr.
	57	James Trucilla	6-1	270	R-Fr.
or	56	Andre Miles-Redmond	6-4	275	Sr.
RE	58	Eli Hanback	6-4	270	R-Fr.
	20	Steven Wright	6-4	255	R-Fr.
or	95	Juwan Moye	6-3	255	Fr.
SLB	37	Jordan Mack	6-4	205	Fr.
	29	Eric Gallon	6-2	220	So.
or	27	Cory Jones	6-5	220	So.
MLB	53	Micah Kiser	6-2	240	Jr.
	40	C.J. Stalker	6-2	225	So.
BLB	51	Zach Bradshaw	6-3	230	Sr.
	42	Jahvoni Simmons	6-1	225	R-Fr.
or	98	Landan Word	6-5	245	Fr.
WLB	13	Chris Peace	6-1	230	So.
	54	Matt Terrell	6-2	225	Fr.
FC	21	Juan Thornhill	6-1	190	So.
	31	Kareem Gibson	5-11	170	R-Fr.
SABRE	38	Kelvin Rainey	6-1	205	Sr.
	32	Kirk Garner	5-11	180	Jr.
FS	3	Quin Blanding	6-2	215	Jr.
	25	Chris Sharp	6-2	195	R-Fr.
ВС	34	Bryce Hall	6-3	200	Fr.
	28	Wilfred Wahee	5-10	200	Sr.

SPECIAL TEAMS

Р	30	Nicholas Conte	6-3	225	Sr.
PK	89	Sam Hayward	6-0	165	Jr.
	84	Alex Furbank	6-0	220	So.
КО	91	Dylan Sims	6-0	190	Sr.
or	89	Sam Hayward	6-0	165	Jr.
Hold	15	Matt Johns	6-5	215	Sr.
	33	Olamide Zaccheaus	5-8	190	So.
LS	51	Zach Bradshaw	6-3	230	Sr.
or	87	Richard Burney	6-4	245	R-Fr.
PR	22	Daniel Hamm	5-10	200	Jr.
	4	Taquan Mizzell	5-10	195	Sr.
	33	Olamide Zaccheaus	5-8	190	So.
KOR	2	Albert Reid	5-9	215	Sr.
	81	Joe Reed	6-3	210	Fr.