

#### Scoring Summary (Final) The Automated ScoreBook Virginia vs #13 UCLA (Sep 05, 2015 at Pasadena, Calif.)



Virginia (0-1) vs. UCLA (1-0) Date: Sep 05, 2015 • Site: Pasadena, Calif. • Stadium: The Rose Bowl Attendance: 68615

Score by Quarters	1	2	3	4	Total
Virginia	3	6	0	7	16
UCLA	7	10	14	3	34

Qtr	Time	Scoring Play	V-H
1st	09:14	VA - Frye, I 42 yd field goal, 10-60 5:46	3 - 0
	02:43	UCLA - Fuller 4 yd pass from Rosen (Fairbairn kick), 7-56 2:32	3 - 7
2nd	09:43	VA - Frye, I 31 yd field goal, 10-72 3:37	6 - 7
	07:37	UCLA - Duarte 30 yd pass from Rosen (Fairbairn kick), 7-75 2:06	6 - 14
	01:37	VA - Frye, I 19 yd field goal, 13-73 6:00	9 - 14
	00:02	UCLA - Fairbairn 26 yd field goal, 10-57 1:35	9 - 17
3rd	07:37	UCLA - Jack 1 yd run (Fairbairn kick), 11-85 4:11	9 - 24
	03:40	UCLA - Clark, K 3 yd pass from Rosen (Fairbairn kick), 6-67 1:11	9 - 31
4th	07:05	UCLA - Fairbairn 21 yd field goal, 8-60 2:35	9 - 34
	03:29	VA - Mizzell, T 19 yd pass from Johns, M (Frye, I kick), 8-75 3:36	16 - 34

Kickoff time: 12:36pm • End of Game: 3:48pm • Total elapsed time: 3:12 Officials: Referee: Jer. Magallanes; Umpire: Terrance Ramsey; Linesman: Matt Fitzgerald; Line judge: Deon Lawrence; Back judge: Rob Luklan; Field judge: Wayne Rundell; Side judge: M. McCarthy; Center judge: Tracy Lynch;

Temperature: 74, 56%h • Wind: 7mph SW • Weather: Light Haze





	VA	UCLA
FIRST DOWNS	19	25
Rushing	3	11
Passing	13	12
Penalty	3	2
NET YARDS RUSHING	98	152
Rushing Attempts	34	34
Average Per Rush	2.9	4.5
Rushing Touchdowns	0	1
Yards Gained Rushing	109	179
Yards Lost Rushing	11	27
NET YARDS PASSING	238	351
Completions-Attempts-Int	21-35-1	28-37-0
Average Per Attempt	6.8	9.5
Average Per Completion	11.3	12.5
Passing Touchdowns	1	3
TOTAL OFFENSE YARDS	336	503
Total offense plays	69	71
Average Gain Per Play	4.9	7.1
Fumbles: Number-Lost	0-0	1-0
Penalties: Number-Yards	7-45	7-75
PUNTS-YARDS	4-202	3-113
Average Yards Per Punt	50.5	37.7
Net Yards Per Punt	43.5	37.7
Inside 20	2	1
50+ Yards	3	0
Touchbacks	0	0
Fair catch	0	0
KICKOFFS-YARDS	5-309	7-455
Average Yards Per Kickoff	61.8	65.0
Net Yards Per Kickoff	43.6	43.6
Touchbacks	3	5
Punt returns: Number-Yards-TD	0-0-0	3-28-0
Average Per Return	0.0	9.3
Kickoff returns: Number-Yds-TD	2-25-0	1-16-0
Average Per Return	12.5	16.0
Interceptions: Number-Yds-TD	0-0-0	1-0-0
Fumble Returns: Number-Yds-TD	0-0-0	0-0-0
Miscellaneous Yards	0	0
Possession Time	34:14	25:46
1st Quarter	10:27	4:33
2nd Quarter	9:39	5:21
3rd Quarter	6:18	8:42
4th Quarter	7:50	7:10
Third-Down Conversions	4 of 13	7 of 13
Fourth-Down Conversions	1 of 2	0 of 0
Red-Zone Scores-Chances	3-3	5-6
Touchdowns	1-3	3-6
Field goals	2-3	2-6
Sacks By: Number-Yards	1-1	1-5
PAT Kicks	1-1	4-4
Field Goals	3-3	2-3
Points off turnovers	0	7





### Individual Statistics (Final) The Automated ScoreBook Virginia vs #13 UCLA (Sep 05, 2015 at Pasadena, Calif.)

#### Virginia

#### UCLA

Rushing	No.	Gain	Loss	Net	TD	Lg	Avg
Mizzell, T	16	47	2	45	0	7	2.8
Reid, A	12	33	2	31	0	7	2.6
Johns, M	3	16	5	11	0	13	3.7
Croce, V	1	7	0	7	0	7	7.0
Conte, N	1	6	0	6	0	6	6.0
TEAM	1	0	2	-2	0	0	-2.0
Totals	34	109	11	98	0	13	2.9

Passing	C-A-I	Yds	TD	Long	Sack
Johns, M	21-35-1	238	1	28	1
Totals	21-35-1	238	1	28	1

Receiving	No.	Yards	TD	Long
Mizzell, T	8	100	1	19
Severin, C	5	58	0	21
Butts, E	2	42	0	28
Levrone, A	2	16	0	10
Hopkins, C	1	8	0	8
Croce, V	1	6	0	6
Reid, A	1	5	0	5
Zaccheaus, O	1	3	0	3
Totals	21	238	1	28

Punting	No.	Yds	Avg	Long	In20	TB
Conte, N	4	202	50.5	56	2	0
Totals	4	202	50.5	56	2	0

		Punt		, k	Cickof				
Returns	No	Yds	Lg	No	Yds	Lg	No	Yds	Lg
Reid, A	0	0	0	1	15	15	0	0	0
Mizzell, T	0	0	0	1	10	10	0	0	0
Totals	0	0	0	2	25	15	0	0	0

Field goals	Qtr	Time Dist		Result		
Frye, I	1st	09:14	42 ya	rds	Good	
Frye, I	2nd	09:43	31 ya	rds	Good	
Frye, I	2nd	01:37	19 ya	rds	Good	
Kickoffs	No.	Yards	A	vg	TB	OB
Sims, D	5	309	61	8.	3	1
All-purpose	Rur	n Rcv	KR	PR	IR	Total
Mizzell, T	45	5 100	10	0	0	155
Severin, C	(	) 58	0	0	0	58
Reid, A	31	15	15	0	0	51
Butts, E	(	) 42	0	0	0	42

FUMBLES: Virginia-None. UCLA-TEAM 1-0.

Rushing		Gai		oss	Ne		TD	Lg		vg
Jamabo	9	-		2		'9	0	39		8.8
Perkins	14	- 6	1	2	5	9	0	18	4	4.2
Olorunfunmi	5	3	0	0	3	0	0	14	(	6.0
Jack	2		7	0		7	1	6	:	3.5
Rosen	1		0	1	-	·1	0	0	- '	1.0
TEAM	3		0	22	-2	2	0	0	-7	7.3
Totals	34	17	9	27	15	2	1	39	4	4.5
Passing		C-A-I		Yo	ds '	TD	Lo	ng	Sa	ck
Rosen	28	8-35-0	)	35	51	3		41		1
Neuheisel		)-2-0			0	0		0		0
Totals	28	8-37-0	)	35	51	3		41		1
Receiving	N	р. Y	′ard	s	TD	L	ong			
Fuller		6	4	4	1		11			
Perkins		5	5	8	0		30			
Payton		3	5	4	0		41			
Duarte		2	4	6	1		30			
lese		2	4	3	0		37			
Walker		2	4	-	0		35			
Massington		2	3	-	0		17			
Sweet		2	2		0		18			
Johnson, M		2		5	0		.0			
Andrews		1		6	0		6			
Clark, K		1		3	1		3			
Totals	2	28	35		3		41			
101013	2	.0	00		0					
Punting	No.		ds			Lon		In2		TB
Mengel	3		13	37			5		1	0
Totals	3	5 1	13	37	.7	4	5		1	0
_		Punt			licko			Inter		
Returns	No		-	No			_	o Yo		Lg
Goforth	2	28	21	0	0		-	0	0	0
Fuller	1	0	0	0	0		-	0	0	0
Johnson, M	0	0	0	1	16			0	0	0
Pickett	0	0	0	0	0		_	1	0	0
Totals	3	28	21	1	16	10	6	1	0	0
Field goals	Qtr	Tim		Dis			Res			
Fairbairn	2nd	00:0			yard		Goo			
Fairbairn	4th	13:5			yard		Miss			
Fairbairn	4th	07:0	)5	21	yard	S	Goo	bd		
Kickoffs	No.		irds		Avg		ТВ	OE	3	
Fairbairn	7	•	455		65.0	)	5	(	)	
All-purpose	Ru	n R	cv	KF	2	PR	I	R		tal
Perkins			58	(	)	0		0	1	17
Jamabo	7	'9	0	(	)	0		0		79
Payton		0	54	(	)	0		0		54
Duarte		0	46	(	)	0		0		46





### Defensive Statistics (Final) The Automated ScoreBook Virginia vs #13 UCLA (Sep 05, 2015 at Pasadena, Calif.)

##	Virginia	Solo	Ast	Total	Sacks-Yds	TFL-Yds	FF	FR-Yds	Int-Yds	BrUp	Blks	QBH
53	Kiser, M	10	2	11.0	-	1.0-2	-	-	-	-	-	-
3	Blanding, Q	7	3	8.5	-	1.0-4	-	-	-	-	-	-
28	Wahee, W	6	1	6.5	-	-	-	-	-	-	-	-
1	Nicholson, D	5	2	6.0	-	-	-	-	-	-	-	-
38	Rainey, K	5	0	5.0	-	-	-	-	-	-	-	-
43	<b>J</b> /	4	2	5.0	-	1.0-1	-	-	-	-	-	-
	Canady, M	4	0	4.0	-	-	-	-	-	-	-	-
32	Moore, M	3	0	3.0	-	1.0-1	-	-	-	-	-	-
51	Bradshaw, Z	2	0	2.0	-	-	-	-	-	-	-	-
55	Dean, D	2	0	2.0	1.0-1	2.0-4	-	-	-	-	-	-
27	Cook, M	1	0	1.0	-	-	-	-	-	-	-	-
31	Peace, C	1	0	1.0	-	-	-	-	-	-	-	-
93	Wilkins, D	1	0	1.0	-	-	-	-	-	-	-	-
5	Harris, T	1	0	1.0	-	-	-	-	-	-	-	-
	Stalker, C.J.	0	1	0.5	-	-	-	-	-	-	-	-
16	Thomas, M	0	1	0.5	-	-	-	-	-	-	-	-
	Totals	52	12	58.0	1.0-1	6.0-12	0	0-0	0-0	0	0	0
##	UCLA	Solo	Ast	Total	Sacks-Yds	TFL-Yds	FF	FR-Yds	Int-Yds	BrUp	Blks	QBH
	Vanderdoes	6	2	7.0	-	2.0-2	<u> </u>	-	-	-	-	-
	Clark, K	5	2	6.0	-	0.5-1	-	-	-	-	-	-
	Jack	4	3	5.5	-	-	-	-	-	-	-	-
	Moreau	4	2	5.0	-	-	-	-	-	-	-	-
42	Young	4	1	4.5	-	-	-	-	-	-	-	-
0G	Rios	3	0	3.0	-	-	-	-	-	-	-	-
0E	Pickett	2	1	2.5	-	-	-	-	1-0	-	-	-
12	Brown	2	1	2.5	-	-	-	-	-	-	-	-
21	Goodman	2	0	2.0	-	-	-	-	-	-	-	-
98	McKinley	2	0	2.0	-	-	-	-	-	2	-	-
	Goforth	2	0	2.0	-	-	-	-	-	-	-	-
1E	Spencer	1	2	2.0	-	-	-	-	-	-	-	-
58	Hollins	1	2	2.0	1.0-5	1.5-6	-	-	-	-	-	-
0F	Johnson, J	1	1	1.5	-	-	-	-	-	-	-	-
51	Wallace	1	1	1.5	-	-	-	-	-	-	-	-
4	Judge	1	0	1.0	-	-	-	-	-	-	-	-
Т	TEAM	1	0	1.0	-	1.0-2	-	-	-	-	-	-
46	Orjioke	1	0	1.0	-	-	-	-	-	1	-	-
96	Ankou	1	0	1.0	-	-	-	-	-	-	-	-
25	Fisher	0	2	1.0	-	-	-	-	-	-	-	-
2	Wadood	0	2	1.0	-	-	-	-	-	1	-	-
91	Tuioti-Mariner	0	1	0.5	-	-	-	-	-	-	-	-
99	Dickerson	0	0	0.0	-	-	-	-	-	1	-	-
	Totals	44	23	55.5	1.0-5	5.0-11	0	0-0	1-0	5	0	0





### Participation Report (Final) The Automated ScoreBook Virginia vs #13 UCLA (Sep 05, 2015 at Pasadena, Calif.)



#### Virginia

#### UCLA

Pos	##	OFFENSE	Pos	##	OFFENSE
WR	9S	Severin, C	REC	9	Payton
LT	76	Mooney, M	OT	68	McDermott
LG	71	McDonald, J	0G	5A	Redmond
С	50	Matteo, J	С	54	Brendel
RG	65	Burbank, R	OG	76	Lacy
RT	72	Smith, E	OT	74	Benenoch
TE	86	Hopkins, C	REC	1A	Walker
QB	15	Johns, M	QB	3	Rosen
ΤB	4	Mizzell, T	FB	32	lese
FB	47	Croce, V	ΤВ	24	Perkins
WR	14	Levrone, A	REC	7	Fuller
Pos	##	DEFENSE	Pos	##	DEFENSE
Pos DE	<b>##</b> 43	DEFENSE Corney, T	Pos DL	<b>##</b> 47	DEFENSE Vanderdoes
-			-		
DE	43	Corney, T	DL	47	Vanderdoes
DE DT	43 55	Corney, T Dean, D	DL DL	47 97	Vanderdoes Clark, K
DE DT DT	43 55 34	Corney, T Dean, D Moore, K	DL DL DL	47 97 98	Vanderdoes Clark, K McKinley
DE DT DT DE	43 55 34 32	Corney, T Dean, D Moore, K Moore, M	DL DL DL LB	47 97 98 51	Vanderdoes Clark, K McKinley Wallace
DE DT DT DE SLB	43 55 34 32 51	Corney, T Dean, D Moore, K Moore, M Bradshaw, Z	DL DL DL LB LB	47 97 98 51 30	Vanderdoes Clark, K McKinley Wallace Jack
DE DT DT DE SLB MLB	43 55 34 32 51 53	Corney, T Dean, D Moore, K Moore, M Bradshaw, Z Kiser, M	DL DL DL LB LB LB	47 97 98 51 30 42	Vanderdoes Clark, K McKinley Wallace Jack Young
DE DT DT DE SLB MLB CB	43 55 34 32 51 53 28	Corney, T Dean, D Moore, K Moore, M Bradshaw, Z Kiser, M Wahee, W	DL DL DL LB LB LB LB	47 97 98 51 30 42 58	Vanderdoes Clark, K McKinley Wallace Jack Young Hollins
DE DT DT SLB MLB CB CB	43 55 34 32 51 53 28 26	Corney, T Dean, D Moore, K Moore, M Bradshaw, Z Kiser, M Wahee, W Canady, M	DL DL DL LB LB LB DB	47 97 98 51 30 42 58 10	Vanderdoes Clark, K McKinley Wallace Jack Young Hollins Moreau
DE DT DE SLB MLB CB CB FS	43 55 34 32 51 53 28 26 3	Corney, T Dean, D Moore, K Moore, M Bradshaw, Z Kiser, M Wahee, W Canady, M Blanding, Q	DL DL LB LB LB LB DB DB	47 97 98 51 30 42 58 10 0C	Vanderdoes Clark, K McKinley Wallace Jack Young Hollins Moreau Goforth

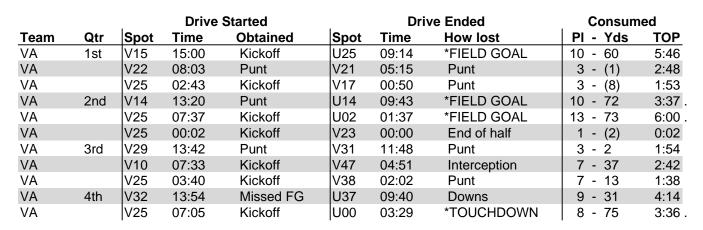
Virginia: 1S-Stalker, C.J., 1F-Frye, I, 2-Garner, K, 3S-Smith, L, 5R-Reid, A, 5-Harris, T, 6-Carter, D, 9-Brown, A, 11-Walker, D, 16-Thomas, M, 17-Dockins, K, 18-Conte, N, 22-Hamm, D, 27-Cook, M, 31-Peace, C, 33-Zaccheaus, O, 42-Shirley, T, 45-Butts, E, 59-Hall, M, 60-Pond, J, 62-Karl, S, 67-English, J, 77-Whitmire, J, 85-Johnson, K, 88-Santoro, R, 89-Burns, R, 91-Sims, D, 93-Wilkins, D.

UCLA: 0E-Pickett, 0D-Andrews, 0A-Jamabo, 0F-Johnson, J, 0B-Lasley, 1E-Spencer, 3A-Luther, 4-Judge, 11-Neuheisel, 12-Brown, 14-Johnson, M, 15-Fairbairn, 18-Duarte, 19-Mengel, 20-Olorunfunmi, 21-Goodman, 22-Davis, R, 25-Fisher, 28-Lagace, 35-Taua, 40-Griffin, 44-Savaiinaea, 46-Orjioke, 55-Burd, 57-Hulick, 59-Longo, 71-Moala, 77-Miller, 81-Scott, 82-Massington, 83-Van Dyke, 85-Cyburt, 86-Sweet, 87-Clark, C, 88-Roberts, 91-Tuioti-Mariner, 96-Ankou, 99-Dickerson.



### Drive Chart (By Team) (Final) The Automated ScoreBook Virginia vs #13 UCLA (Sep 05, 2015 at Pasadena, Calif.)

40



	1st	2nd	3rd	4th	1st	2nd	
Virginia	Qtr	Qtr	Qtr	Qtr	Half	Half	Total
Time of possession	10:27	09:39	06:18	07:50	20:06	14:08	34:14
3rd down conversions	1-4	1-3	1-4	1-2	2-7	2-6	4-13
Average field position	V20	V21	V21	V28	V21	V24	V22
4th down conversions	0-0	0-0	1-1	0-1	0-0	1-2	1-2

		Drive Started				Dri	ive Ended	Consum	ed
Team	Qtr	Spot	Time	Obtained	Spot	Time	How lost	PI - Yds	TOP
UCLA	1st	U25	09:14	Kickoff	U33	08:03	Punt	3 - 8	1:11
UCLA		U44	05:15	Punt	V00	02:43	<b>*TOUCHDOWN</b>	7 - 56	2:32 .
UCLA		U41	00:50	Punt	V49	13:20	Punt	5 - 10	2:30
UCLA	2nd	U25	09:43	Kickoff	V00	07:37	<b>*TOUCHDOWN</b>	7 - 75	2:06
UCLA		U35	01:37	Kickoff	V08	00:02	*FIELD GOAL	10 - 57	1:35 .
UCLA	3rd	U25	15:00	Kickoff	U38	13:42	Punt	5 - 13	1:18
UCLA		U15	11:48	Punt	V00	07:37	<b>*TOUCHDOWN</b>	11 - 85	4:11.
UCLA		U33	04:51	Interception	V00	03:40	<b>*TOUCHDOWN</b>	6 - 67	1:11.
UCLA		U09	02:02	Punt	V32	13:54	Missed FG	9 - 59	3:08 .
UCLA	4th	U37	09:40	Downs	V03	07:05	*FIELD GOAL	8 - 60	2:35 .
UCLA		U24	03:21	Kickoff	U33	00:00	End of half	5 - 9	3:21

	1st	2nd	3rd	4th	1st	2nd	
UCLA	Qtr	Qtr	Qtr	Qtr	Half	Half	Total
Time of possession	04:33	05:21	08:42	07:10	09:54	15:52	25:46
3rd down conversions	2-3	1-3	3-4	1-3	3-6	4-7	7-13
Average field position	U36	U30	U20	U30	U34	U23	U28
4th down conversions	0-0	0-0	0-0	0-0	0-0	0-0	0-0



## Drive Chart (By Quarter) (Final) The Automated ScoreBook Virginia vs #13 UCLA (Sep 05, 2015 at Pasadena, Calif.)

			Drive Started			Dri	Consum	ed	
Team	Qtr	Spot	Time	Obtained	Spot	Time	How lost	PI - Yds	TOP
VA	1st	V15	15:00	Kickoff	U25	09:14	*FIELD GOAL	10 - 60	5:46
UCLA		U25	09:14	Kickoff	U33	08:03	Punt	3 - 8	1:11
VA		V22	08:03	Punt	V21	05:15	Punt	3 - (1)	2:48
UCLA		U44	05:15	Punt	V00	02:43	<b>*TOUCHDOWN</b>	7 - 56	2:32 .
VA		V25	02:43	Kickoff	V17	00:50	Punt	3 - (8)	1:53
UCLA		U41	00:50	Punt	V49	13:20	Punt	5 - 10	2:30
VA	2nd	V14	13:20	Punt	U14	09:43	*FIELD GOAL	10 - 72	3:37 .
UCLA		U25	09:43	Kickoff	V00	07:37	<b>*TOUCHDOWN</b>	7 - 75	2:06
VA		V25	07:37	Kickoff	U02	01:37	*FIELD GOAL	13 - 73	6:00.
UCLA		U35	01:37	Kickoff	V08	00:02	*FIELD GOAL	10 - 57	1:35 .
VA		V25	00:02	Kickoff	V23	00:00	End of half	1 - (2)	0:02
UCLA	3rd	U25	15:00	Kickoff	U38	13:42	Punt	5 - 13	1:18
VA		V29	13:42	Punt	V31	11:48	Punt	3 - 2	1:54
UCLA		U15	11:48	Punt	V00	07:37	<b>*TOUCHDOWN</b>	11 - 85	4:11.
VA		V10	07:33	Kickoff	V47	04:51	Interception	7 - 37	2:42
UCLA		U33	04:51	Interception	V00	03:40	<b>*TOUCHDOWN</b>	6 - 67	1:11.
VA		V25	03:40	Kickoff	V38	02:02	Punt	7 - 13	1:38
UCLA		U09	02:02	Punt	V32	13:54	Missed FG	9 - 59	3:08.
VA	4th	V32	13:54	Missed FG	U37	09:40	Downs	9 - 31	4:14
UCLA		U37	09:40	Downs	V03	07:05	*FIELD GOAL	8 - 60	2:35 .
VA		V25	07:05	Kickoff	U00	03:29	<b>*TOUCHDOWN</b>	8 - 75	3:36 .
UCLA		U24	03:21	Kickoff	U33	00:00	End of half	5 - 9	3:21





# Play-by-Play Summary (1st quarter) Virginia vs #13 UCLA (Sep 05, 2015 at Pasadena, Calif.)



UCLA won the toss & w			d the	South g	goal						
1-10 VA 35	UCLA ball on UCL		to th		Reid	A return	15 vards	to the VA15 (P	ickett)		
1-10 VA 15	Mizzell, T rush for						ro yarac		ionotij.		
2-5 VA 20	[S], Johns, M pass	•							'A (Jack).		P1
1-10 VA 30	Reid, A rush for los							).			
2-12 VA 28 3-8 VA 32	[S], Mizzell, T rush [S], Johns, M pass								VA (Goodman)		P2
1-10 VA 49	[S], Johns, M pass										P2
1-10 Ucla 32	[S], Mizzell, T rush							,			
2-8 Ucla 30	[S], Reid, A rush fo										
3-8 Ucla 30	[S], Johns, M pass						UCLA25	(Clark, K;Youn	g).		
4-3 Ucla 25	Frye, I field goal at	tempt from	42 G(			3, UCLA	0				
						60 yard					
	Sims, D kickoff 65	yards to the	UCL	A0, tou	ichbao	ck.					
UCLA drive start at 09:				- \^/- !!							
1-10 Ucla 25 2-10 Ucla 25	[SN], Rosen p [SN], Perkins					7 (Paine	v K)				
3-8 Ucla 27								3 (Nicholson, D)	).		
4-2 Ucla 33	Mengel punt 4							- ( , , ,			
				3	plays,	8 yards,	1:11				
VIRGINIA drive start at		for 7 vord	to the	~ \/A O							
1-10 VA 22 2-3 VA 29	[SN], Croce, V rush PENALTY VA pers						<b>A</b> 15				
2-17 VA 15	[S], PENALTY VA										
2-22 VA 10	2nd and 22.			,							
2-22 VA 10	[S], Mizzell, T rush										
3-19 VA 13 4-11 VA 21	[S], Johns, M pass Conte, N punt 56 y								Vahaa MI		
4-11 VA21	Conte, in punt 56 y		UCLA			inus 1 ya		the OCLA44 (V	vanee, w).		
UCLA drive start at 05:	15.			- 1	. <b>,</b>		,				
1-10 Ucla 44	[SN], Perkins										
2-12 Ucla 42								A46 (Canady, N		K)	
3-8 Ucla 46 1-10 VA 24								24, 131 DOWN 9 (Blanding, Q).	UCLA (Rainey,	n).	P1
2-5 VA 19	[SN], Jamabo										
3-6 VA 20			ete to	Duarte	for 16	6 yards to	the VA4	, 1ST DOWN U	ICLA (Nicholson,		P2
	D;Blanding, C										
1-G VA 04				Fuller f	or 4 y	ards to th	ne VA0,	FOUCHDOWN,	clock 02:43.		
1-G VA 03	Fairbairn kick	allempt go	<u>Ju.</u>	UC	LA 7.	Virginia	3				
						56 yards					
	Fairbairn kick	off 65 yards	to th	e VA0,	touch	back.					
VIRGINIA drive start at			40.00		C (O=	:-!>					
1-10 VA 25 2-10 VA 25	[N], Johns, M pass Reid, A rush for 2 y					loke).					
3-8 VA 27	[S], PENALTY VA					VA22.					
3-13 VA 22	3rd and 13.	, ,		•							
3-13 VA 22	[S], Johns, M sack										
4-18 VA 17	Conte, N punt 39 y										
	C.J.; Thomas, M), F UCLA ball on UCL		CLA	illegal i	лоск (	Lagace)	TU yards	to the UCLA41	, 1st and 10,		
				3 pla	ys, mi	inus 8 yai	rds, 1:53				
UCLA drive start at 00:	50.										
1-10 Ucla 41	PENALTY VA										
1-5 Ucla 46	[SN], Perkins		•							du	50
2-5 Ucla 46	[Sin], Rosen µ M).	bass comple	ele lo	Jonnso	on, ivi i	or 9 yard	is to the	VA45, 151 DOV	VN UCLA (Cana	uy,	P3
		ENI	OOF	1st QU	ARTE	R: UCL	4 7 <u>,</u> Virg	inia 3			
Quarter Summ	ary Score	Time Poss		stDown PX	_	Conve 3rd	ersions 4th	Rushing	Passing	Penalties	
Virginia	3			3 0	3	1-4	0-0	9-16	5-6-0-59	4-29	-
UCLA	7			3 0	3	2-3	0-0	4-(-1)	7-8-0-74	1-10	



## Quickie Statistics (1st quarter only) Virginia vs #13 UCLA (Sep 05, 2015 at Pasadena, Calif.)



	VA	UCLA
Score	3	7
FIRST DOWNS	3	3
RUSHES-YARDS (NET)	9-16	41
PASSING YDS (NET)	59	74
Passes Att-Comp-Int	6-5-0	8-7-0
TOTAL OFFENSE PLAYS-YARDS	15-75	12-73
Fumble Returns-Yards	0-0	0-0
Punt Returns-Yards	0-0	2-28
Kickoff Returns-Yards	1-15	0-0
Interception Returns-Yards	0-0	0-0
Punts (Number-Avg)	2-47.5	1-45.0
Fumbles-Lost	0-0	0-0
Penalties-Yards	4-29	1-10
Possession Time	10:27	04:33
Third-Down Conversions	1 of 4	2 of 3
Fourth-Down Conversions	0 of 0	0 of 0

Virginia		UCLA		
Rushing	No. Gain Loss Net TD Lg Avg	Rushing	No. Gain Loss Net TD	Lg Avg
Mizzell, T	4 14 0 14 0 5 3.5	Perkins	3 2 2 0 0	2 0.0
Croce, V	1 7 0 7 0 7 7.0	Jamabo	1 0 1 -1 0	0 -1.0
Reid, A	3 2 2 0 0 2 0.0			
Johns, M	1 0 5 -5 0 0 -5.0			
Passing	C-A-I Yds TD Long Sack	Passing	C-A-I Yds TD Lo	ong Sack
Johns, M	5-6-0 59 0 19 1	Rosen	7-8-0 74 1	30 0
Receiving	No. Yards TD Long	Receiving	No. Yards TD Long	1
Mizzell, T	3 37 0 19	Perkins	2 34 0 30	)
Severin, C	1 17 0 17	Duarte	1 16 0 16	
Reid, A	1 5 0 5	Johnson, M	1 9 0 9	
		lese	1 6 0 6	6
Punting	No. Yds Avg Long In20 TB	Punting	No. Yds Avg Long	In20 TB
Conte, N	2 95 47.5 56 0 0	Mengel	1 45 45.0 45	0 0
Punt Returns	No. Yards TD Long	Punt Returns	No. Yards TD Long	L
		Goforth	2 28 0 21	_
Kick Returns	No. Yards TD Long	Kick Returns	No. Yards TD Long	L
Reid, A	1 15 0 15			
Tackles	UA-A Total Sacks TFL	Tackles	UA-A Total Sacks	TFL
Rainey, K	3-0 3.0 0.0 0.0	Clark, K	3-2 4.0 0.0	0.5
Canady, M	2-0 2.0 0.0 0.0	Jack	1-2 2.0 0.0	0.0
Nicholson, D	1-1 1.5 0.0 0.0	Young	1-1 1.5 0.0	0.0
Blanding, Q	1-1 1.5 0.0 0.0	Hollins	1-1 1.5 1.0	1.0
Qtr Time	Scoring Play			V-H
1st 09:14	VA - Frye, I 42 yd field goal, 10-60 5:46			3 - 0
02:43	UCLA - Fuller 4 yd pass from Rosen (Fairbai	rn kick), 7-56 2:32		3 - 7



## Play-by-Play Summary (2nd quarter) Virginia vs #13 UCLA (Sep 05, 2015 at Pasadena, Calif.)



1	-10 VA 45	Start of 2nd quarter, clock 15:00.	
1	-10 VA 45	[SN], Rosen pass incomplete to Payton.	
	2-10 VA 45	[SN], Rosen pass complete to Johnson, M for loss of 4 yards to the VA49 (Blanding, Q).	
	3-14 VA 49	[SN], PENALTY UCLA holding (McDermott) 10 yards to the UCLA41.	
	3-24 Ucla 41	3rd and 24.	
	3-24 Ucla 41 I-14 VA 49	[SN], Rosen pass complete to Fuller for 10 yards to the VA49 (Kiser, M). Mengel punt 35 yards to the VA14, downed.	
4	F14 VA 49	5 plays, 10 yards, 2:30	
VIRGINI	A drive start a		
	VA 14	[SN], Mizzell, T rush for 4 yards to the VA18 (Jack).	
2-6	VA 18	PENALTY UCLA personal foul (Jack) 15 yards to the VA33, 1ST DOWN VA.	X4
1-10	VA 33	[S], Johns, M pass complete to Butts, E for 28 yards to the UCLA39, 1ST DOWN VA (Goforth).	P5
1-10	Ucla 39	Mizzell, T rush for 2 yards to the UCLA37 (Vanderdoes).	
2-8	Ucla 37	[S], Johns, M pass incomplete to Butts, E (McKinley).	
3-8	Ucla 37	[S], PENALTY UCLA pass interference (Moreau) 15 yards to the UCLA22, 1ST DOWN VA.	X6
1-10 1-10	Ucla 22 Ucla 22	1st and 10. [S], Reid, A rush for 3 yards to the UCLA19 (Clark, K).	
2-7	Ucla 19	Timeout Virginia, clock 11:04.	
2-7	Ucla 19	[SN], Reid, A rush for 4 yards to the UCLA15 (Goforth).	
3-3	Ucla 15	[S], Reid, A rush for 1 yard to the UCLA14 (Jack; Tuioti-Mariner).	
4-2	Ucla 14	Frye, I field goal attempt from 31 GOOD, clock 09:43.	
		UCLA 7, Virginia 6	
		10 plays, 72 yards, 3:37	
		Sims, D kickoff 65 yards to the UCLA0, touchback.	
	ive start at 09		
	-10 Ucla 25 2-9 Ucla 26	[SN], Rosen pass complete to Perkins for 1 yard to the UCLA26 (Rainey, K). [SN], Rosen pass complete to Andrews for 6 yards to the UCLA32 (Kiser, M).	
	3-3 Ucla 32	[SN], PENALTY VA pass interference (Harris, T) 8 yards to the UCLA92 (NSer, M).	X4
	-10 Ucla 40	1st and 10.	74
	-10 Ucla 40	[SN], Perkins rush for 3 yards to the UCLA43 (Bradshaw, Z).	
2	2-7 Ucla 43	[SN], Perkins rush for 9 yards to the VA48, 1ST DOWN UCLA (Kiser, M).	R5
1	-10 VA 48	[SN], Perkins rush for 18 yards to the VA30, 1ST DOWN UCLA (Rainey, K).	R6
1	-10 VA 30	[SN], Rosen pass complete to Duarte for 30 yards to the VA0, 1ST DOWN UCLA, TOUCHDOWN,	P7
		clock 07:37.	
1	-G VA 03	Fairbairn kick attempt good.	
1	-G VA 03	UCLA 14, Virginia 6	
	I-G VA 03	UCLA 14, Virginia 6 7 plays, 75 yards, 2:06	
	A drive start a	UCLA 14, Virginia 6 7 plays, 75 yards, 2:06 Fairbairn kickoff 65 yards to the VA0, touchback.	
VIRGINI		UCLA 14, Virginia 6 7 plays, 75 yards, 2:06 Fairbairn kickoff 65 yards to the VA0, touchback. t 07:37. Mizzell, T rush for 2 yards to the VA27 (Young).	
VIRGINI/ 1-10 2-8	<b>A drive start a</b> VA 25 VA 27	UCLA 14, Virginia 6 7 plays, 75 yards, 2:06 Fairbairn kickoff 65 yards to the VA0, touchback. t 07:37. Mizzell, T rush for 2 yards to the VA27 (Young). Johns, M pass complete to Severin, C for 11 yards to the VA38, 1ST DOWN VA (Moreau).	P7
VIRGINI/ 1-10 2-8	<b>A drive start a</b> VA 25	UCLA 14, Virginia 6 7 plays, 75 yards, 2:06 Fairbairn kickoff 65 yards to the VA0, touchback. t 07:37. Mizzell, T rush for 2 yards to the VA27 (Young). Johns, M pass complete to Severin, C for 11 yards to the VA38, 1ST DOWN VA (Moreau). [S], Johns, M pass complete to Mizzell, T for 19 yards to the UCLA43, 1ST DOWN VA	P7 P8
VIRGINI/ 1-10 2-8 1-10	<b>A drive start a</b> VA 25 VA 27 VA 38	UCLA 14, Virginia 6 7 plays, 75 yards, 2:06 Fairbairn kickoff 65 yards to the VA0, touchback. t 07:37. Mizzell, T rush for 2 yards to the VA27 (Young). Johns, M pass complete to Severin, C for 11 yards to the VA38, 1ST DOWN VA (Moreau). [S], Johns, M pass complete to Mizzell, T for 19 yards to the UCLA43, 1ST DOWN VA (Wallace).	
VIRGINI/ 1-10 2-8 1-10 1-10	A drive start a VA 25 VA 27 VA 38 Ucla 43	UCLA 14, Virginia 6 7 plays, 75 yards, 2:06 Fairbairn kickoff 65 yards to the VA0, touchback. t 07:37. Mizzell, T rush for 2 yards to the VA27 (Young). Johns, M pass complete to Severin, C for 11 yards to the VA38, 1ST DOWN VA (Moreau). [S], Johns, M pass complete to Mizzell, T for 19 yards to the UCLA43, 1ST DOWN VA (Wallace). Mizzell, T rush for loss of 1 yard to the UCLA44 (Vanderdoes).	
VIRGINI 1-10 2-8 1-10 1-10 2-11	A drive start a VA 25 VA 27 VA 38 Ucla 43 Ucla 44	UCLA 14, Virginia 6 7 plays, 75 yards, 2:06 Fairbairn kickoff 65 yards to the VA0, touchback. t 07:37. Mizzell, T rush for 2 yards to the VA27 (Young). Johns, M pass complete to Severin, C for 11 yards to the VA38, 1ST DOWN VA (Moreau). [S], Johns, M pass complete to Mizzell, T for 19 yards to the UCLA43, 1ST DOWN VA (Wallace). Mizzell, T rush for loss of 1 yard to the UCLA44 (Vanderdoes). [S], timeout Virginia, clock 05:05.	
VIRGINI/ 1-10 2-8 1-10 1-10	A drive start a VA 25 VA 27 VA 38 Ucla 43	UCLA 14, Virginia 6 7 plays, 75 yards, 2:06 Fairbairn kickoff 65 yards to the VA0, touchback. t 07:37. Mizzell, T rush for 2 yards to the VA27 (Young). Johns, M pass complete to Severin, C for 11 yards to the VA38, 1ST DOWN VA (Moreau). [S], Johns, M pass complete to Mizzell, T for 19 yards to the UCLA43, 1ST DOWN VA (Wallace). Mizzell, T rush for loss of 1 yard to the UCLA44 (Vanderdoes).	
VIRGINI 1-10 2-8 1-10 1-10 2-11 2-11	<b>A drive start a</b> VA 25 VA 27 VA 38 Ucla 43 Ucla 44 Ucla 44	UCLA 14, Virginia 6 7 plays, 75 yards, 2:06 Fairbairn kickoff 65 yards to the VA0, touchback. t 07:37. Mizzell, T rush for 2 yards to the VA27 (Young). Johns, M pass complete to Severin, C for 11 yards to the VA38, 1ST DOWN VA (Moreau). [S], Johns, M pass complete to Mizzell, T for 19 yards to the UCLA43, 1ST DOWN VA (Wallace). Mizzell, T rush for loss of 1 yard to the UCLA44 (Vanderdoes). [S], timeout Virginia, clock 05:05. [N], PENALTY VA false start (Hopkins, C) 5 yards to the UCLA49.	
VIRGINI 1-10 2-8 1-10 1-10 2-11 2-11 2-16	A drive start a VA 25 VA 27 VA 38 Ucla 43 Ucla 44 Ucla 44 Ucla 49	UCLA 14, Virginia 6 7 plays, 75 yards, 2:06 Fairbairn kickoff 65 yards to the VA0, touchback. t 07:37. Mizzell, T rush for 2 yards to the VA27 (Young). Johns, M pass complete to Severin, C for 11 yards to the VA38, 1ST DOWN VA (Moreau). [S], Johns, M pass complete to Mizzell, T for 19 yards to the UCLA43, 1ST DOWN VA (Wallace). Mizzell, T rush for loss of 1 yard to the UCLA44 (Vanderdoes). [S], timeout Virginia, clock 05:05. [N], PENALTY VA false start (Hopkins, C) 5 yards to the UCLA49. 2nd and 16. [S], Mizzell, T rush for 7 yards to the UCLA42 (Vanderdoes). [S], Johns, M pass complete to Zaccheaus, O for 3 yards to the UCLA39 (Jack), PENALTY	
VIRGINI 1-10 2-8 1-10 1-10 2-11 2-11 2-16 2-16 3-9	A drive start at VA 25 VA 27 VA 38 Ucla 43 Ucla 44 Ucla 44 Ucla 49 Ucla 49 Ucla 49 Ucla 49	UCLA 14, Virginia 6 7 plays, 75 yards, 2:06 Fairbairn kickoff 65 yards to the VA0, touchback. t 07:37. Mizzell, T rush for 2 yards to the VA27 (Young). Johns, M pass complete to Severin, C for 11 yards to the VA38, 1ST DOWN VA (Moreau). [S], Johns, M pass complete to Mizzell, T for 19 yards to the UCLA43, 1ST DOWN VA (Wallace). Mizzell, T rush for loss of 1 yard to the UCLA44 (Vanderdoes). [S], timeout Virginia, clock 05:05. [N], PENALTY VA false start (Hopkins, C) 5 yards to the UCLA49. 2nd and 16. [S], Mizzell, T rush for 7 yards to the UCLA42 (Vanderdoes). [S], Johns, M pass complete to Zaccheaus, O for 3 yards to the UCLA39 (Jack), PENALTY UCLA personal foul (Jack) 15 yards to the UCLA24, 1ST DOWN VA.	P8
VIRGINI/ 1-10 2-8 1-10 1-10 2-11 2-11 2-16 2-16 3-9 1-10	A drive start at VA 25 VA 27 VA 38 Ucla 43 Ucla 44 Ucla 44 Ucla 49 Ucla 49 Ucla 49 Ucla 42 Ucla 24	UCLA 14, Virginia 6 7 plays, 75 yards, 2:06 Fairbairn kickoff 65 yards to the VA0, touchback. t 07:37. Mizzell, T rush for 2 yards to the VA27 (Young). Johns, M pass complete to Severin, C for 11 yards to the VA38, 1ST DOWN VA (Moreau). [S], Johns, M pass complete to Mizzell, T for 19 yards to the UCLA43, 1ST DOWN VA (Wallace). Mizzell, T rush for loss of 1 yard to the UCLA44 (Vanderdoes). [S], timeout Virginia, clock 05:05. [N], PENALTY VA false start (Hopkins, C) 5 yards to the UCLA49. 2nd and 16. [S], Mizzell, T rush for 7 yards to the UCLA42 (Vanderdoes). [S], Johns, M pass complete to Zaccheaus, O for 3 yards to the UCLA39 (Jack), PENALTY UCLA personal foul (Jack) 15 yards to the UCLA24, 1ST DOWN VA. [S], Mizzell, T rush for 1 yard to the UCLA23 (Vanderdoes).	P8
VIRGINI/ 1-10 2-8 1-10 1-10 2-11 2-11 2-16 2-16 3-9 1-10 2-9	A drive start at VA 25 VA 27 VA 38 Ucla 43 Ucla 44 Ucla 44 Ucla 49 Ucla 49 Ucla 49 Ucla 42 Ucla 24 Ucla 23	UCLA 14, Virginia 6 7 plays, 75 yards, 2:06 Fairbairn kickoff 65 yards to the VA0, touchback. t 07:37. Mizzell, T rush for 2 yards to the VA27 (Young). Johns, M pass complete to Severin, C for 11 yards to the VA38, 1ST DOWN VA (Moreau). [S], Johns, M pass complete to Mizzell, T for 19 yards to the UCLA43, 1ST DOWN VA (Wallace). Mizzell, T rush for loss of 1 yard to the UCLA44 (Vanderdoes). [S], timeout Virginia, clock 05:05. [N], PENALTY VA false start (Hopkins, C) 5 yards to the UCLA49. 2nd and 16. [S], Mizzell, T rush for 7 yards to the UCLA42 (Vanderdoes). [S], Johns, M pass complete to Zaccheaus, O for 3 yards to the UCLA39 (Jack), PENALTY UCLA personal foul (Jack) 15 yards to the UCLA24, 1ST DOWN VA. [S], Mizzell, T rush for 1 yard to the UCLA23 (Vanderdoes). [S], Johns, M pass complete to Mizzell, T for 8 yards to the UCLA15 (Young).	P8 X9
VIRGINI/ 1-10 2-8 1-10 1-10 2-11 2-11 2-16 2-16 3-9 1-10 2-9 3-1	A drive start at VA 25 VA 27 VA 38 Ucla 43 Ucla 44 Ucla 44 Ucla 49 Ucla 49 Ucla 49 Ucla 42 Ucla 23 Ucla 23 Ucla 15	UCLA 14, Virginia 6 7 plays, 75 yards, 2:06 Fairbairn kickoff 65 yards to the VA0, touchback. t 07:37. Mizzell, T rush for 2 yards to the VA27 (Young). Johns, M pass complete to Severin, C for 11 yards to the VA38, 1ST DOWN VA (Moreau). [S], Johns, M pass complete to Mizzell, T for 19 yards to the UCLA43, 1ST DOWN VA (Wallace). Mizzell, T rush for loss of 1 yard to the UCLA44 (Vanderdoes). [S], timeout Virginia, clock 05:05. [N], PENALTY VA false start (Hopkins, C) 5 yards to the UCLA49. 2nd and 16. [S], Mizzell, T rush for 7 yards to the UCLA42 (Vanderdoes). [S], Johns, M pass complete to Zaccheaus, O for 3 yards to the UCLA39 (Jack), PENALTY UCLA personal foul (Jack) 15 yards to the UCLA24, 1ST DOWN VA. [S], Mizzell, T rush for 1 yard to the UCLA23 (Vanderdoes). [S], Johns, M pass complete to Mizzell, T for 8 yards to the UCLA15 (Young). [S], Johns, M pass complete to Severin, C for 5 yards to the UCLA10, 1ST DOWN VA (Rios).	P8
VIRGINI/ 1-10 2-8 1-10 1-10 2-11 2-11 2-16 2-16 3-9 1-10 2-9 3-1 1-G	A drive start at VA 25 VA 27 VA 38 Ucla 43 Ucla 44 Ucla 44 Ucla 49 Ucla 49 Ucla 49 Ucla 42 Ucla 23 Ucla 23 Ucla 15 Ucla 10	UCLA 14, Virginia 6 7 plays, 75 yards, 2:06 Fairbairn kickoff 65 yards to the VA0, touchback. t 07:37. Mizzell, T rush for 2 yards to the VA27 (Young). Johns, M pass complete to Severin, C for 11 yards to the VA38, 1ST DOWN VA (Moreau). [S], Johns, M pass complete to Mizzell, T for 19 yards to the UCLA43, 1ST DOWN VA (Wallace). Mizzell, T rush for loss of 1 yard to the UCLA44 (Vanderdoes). [S], timeout Virginia, clock 05:05. [N], PENALTY VA false start (Hopkins, C) 5 yards to the UCLA49. 2nd and 16. [S], Mizzell, T rush for 7 yards to the UCLA42 (Vanderdoes). [S], Johns, M pass complete to Zaccheaus, O for 3 yards to the UCLA39 (Jack), PENALTY UCLA personal foul (Jack) 15 yards to the UCLA24, 1ST DOWN VA. [S], Mizzell, T rush for 1 yard to the UCLA23 (Vanderdoes). [S], Johns, M pass complete to Mizzell, T for 8 yards to the UCLA15 (Young). [S], Johns, M pass complete to Severin, C for 5 yards to the UCLA10, 1ST DOWN VA (Rios). Johns, M pass incomplete to Butts, E.	P8 X9
VIRGINI/ 1-10 2-8 1-10 1-10 2-11 2-11 2-16 2-16 3-9 1-10 2-9 3-1	A drive start at VA 25 VA 27 VA 38 Ucla 43 Ucla 44 Ucla 44 Ucla 49 Ucla 49 Ucla 49 Ucla 42 Ucla 23 Ucla 23 Ucla 15	UCLA 14, Virginia 6 7 plays, 75 yards, 2:06 Fairbairn kickoff 65 yards to the VA0, touchback. t 07:37. Mizzell, T rush for 2 yards to the VA27 (Young). Johns, M pass complete to Severin, C for 11 yards to the VA38, 1ST DOWN VA (Moreau). [S], Johns, M pass complete to Mizzell, T for 19 yards to the UCLA43, 1ST DOWN VA (Wallace). Mizzell, T rush for loss of 1 yard to the UCLA44 (Vanderdoes). [S], timeout Virginia, clock 05:05. [N], PENALTY VA false start (Hopkins, C) 5 yards to the UCLA49. 2nd and 16. [S], Mizzell, T rush for 7 yards to the UCLA42 (Vanderdoes). [S], Johns, M pass complete to Zaccheaus, O for 3 yards to the UCLA39 (Jack), PENALTY UCLA personal foul (Jack) 15 yards to the UCLA24, 1ST DOWN VA. [S], Mizzell, T rush for 1 yard to the UCLA23 (Vanderdoes). [S], Johns, M pass complete to Mizzell, T for 8 yards to the UCLA15 (Young). [S], Johns, M pass complete to Severin, C for 5 yards to the UCLA10, 1ST DOWN VA (Rios).	P8 X9
VIRGINI/ 1-10 2-8 1-10 1-10 2-11 2-11 2-16 2-16 3-9 1-10 2-9 3-1 1-G 2-G	A drive start at VA 25 VA 27 VA 38 Ucla 43 Ucla 44 Ucla 44 Ucla 49 Ucla 49 Ucla 49 Ucla 24 Ucla 23 Ucla 15 Ucla 10 Ucla 10	UCLA 14, Virginia 6 7 plays, 75 yards, 2:06 Fairbairn kickoff 65 yards to the VA0, touchback. t 07:37. Mizzell, T rush for 2 yards to the VA27 (Young). Johns, M pass complete to Severin, C for 11 yards to the VA38, 1ST DOWN VA (Moreau). [S], Johns, M pass complete to Mizzell, T for 19 yards to the UCLA43, 1ST DOWN VA (Wallace). Mizzell, T rush for loss of 1 yard to the UCLA44 (Vanderdoes). [S], timeout Virginia, clock 05:05. [N], PENALTY VA false start (Hopkins, C) 5 yards to the UCLA49. 2nd and 16. [S], Mizzell, T rush for 7 yards to the UCLA42 (Vanderdoes). [S], Johns, M pass complete to Zaccheaus, O for 3 yards to the UCLA39 (Jack), PENALTY UCLA personal foul (Jack) 15 yards to the UCLA24, 1ST DOWN VA. [S], Mizzell, T rush for 1 yard to the UCLA23 (Vanderdoes). [S], Johns, M pass complete to Mizzell, T for 8 yards to the UCLA15 (Young). [S], Johns, M pass incomplete to Butts, E. Reid, A rush for 4 yards to the UCLA6 (Clark, K).	P8 X9
VIRGINI/ 1-10 2-8 1-10 1-10 2-11 2-11 2-16 2-16 3-9 1-10 2-9 3-1 1-G 2-G 3-G	A drive start at VA 25 VA 27 VA 38 Ucla 43 Ucla 44 Ucla 44 Ucla 49 Ucla 49 Ucla 49 Ucla 42 Ucla 23 Ucla 15 Ucla 10 Ucla 10 Ucla 06	UCLA 14, Virginia 6         7 plays, 75 yards, 2:06         Fairbairn kickoff 65 yards to the VA0, touchback.         to the VA27 (Young).         Johns, M pass complete to Severin, C for 11 yards to the VA38, 1ST DOWN VA (Moreau).         [S], Johns, M pass complete to Mizzell, T for 19 yards to the UCLA43, 1ST DOWN VA (Moreau).         [S], Johns, M pass complete to Mizzell, T for 19 yards to the UCLA43, 1ST DOWN VA (Moreau).         [S], timeout Virginia, clock 05:05.         [N], PENALTY VA false start (Hopkins, C) 5 yards to the UCLA49.         2nd and 16.         [S], Mizzell, T rush for 7 yards to the UCLA42 (Vanderdoes).         [S], Johns, M pass complete to Zaccheaus, O for 3 yards to the UCLA39 (Jack), PENALTY         UCLA personal foul (Jack) 15 yards to the UCLA24, 1ST DOWN VA.         [S], Johns, M pass complete to Mizzell, T for 8 yards to the UCLA15 (Young).         [S], Johns, M pass complete to Severin, C for 5 yards to the UCLA10, 1ST DOWN VA (Rios).         Johns, M pass incomplete to Butts, E.         Reid, A rush for 4 yards to the UCLA6 (Clark, K).         Timeout UCLA, clock 01:46.         [S], Johns, M pass complete to Severin, C for 4 yards to the UCLA2 (Rios).         Frye, I field goal attempt from 19 GOOD, clock 01:37.	P8 X9
VIRGINI/ 1-10 2-8 1-10 1-10 2-11 2-11 2-16 2-16 3-9 1-10 2-9 3-1 1-G 2-G 3-G 3-G 3-G	A drive start at VA 25 VA 27 VA 38 Ucla 43 Ucla 44 Ucla 44 Ucla 49 Ucla 49 Ucla 49 Ucla 24 Ucla 23 Ucla 15 Ucla 10 Ucla 10 Ucla 06 Ucla 06	UCLA 14, Virginia 6         7 plays, 75 yards, 2:06         Fairbairn kickoff 65 yards to the VA0, touchback.         to 7:37.         Mizzell, T rush for 2 yards to the VA27 (Young).         Johns, M pass complete to Severin, C for 11 yards to the VA38, 1ST DOWN VA (Moreau).         [S], Johns, M pass complete to Mizzell, T for 19 yards to the UCLA43, 1ST DOWN VA (Moreau).         [S], Johns, M pass complete to Mizzell, T for 19 yards to the UCLA43, 1ST DOWN VA (Wallace).         [Mizzell, T rush for loss of 1 yard to the UCLA44 (Vanderdoes).         [S], timeout Virginia, clock 05:05.         [N], PENALTY VA false start (Hopkins, C) 5 yards to the UCLA49.         2nd and 16.         [S], Johns, M pass complete to Zaccheaus, O for 3 yards to the UCLA39 (Jack), PENALTY         UCLA personal foul (Jack) 15 yards to the UCLA42 (Vanderdoes).         [S], Johns, M pass complete to Zaccheaus, O for 3 yards to the UCLA39 (Jack), PENALTY         UCLA personal foul (Jack) 15 yards to the UCLA23 (Vanderdoes).         [S], Johns, M pass complete to Mizzell, T for 8 yards to the UCLA15 (Young).         [S], Johns, M pass complete to Severin, C for 5 yards to the UCLA10, 1ST DOWN VA (Rios).         Johns, M pass incomplete to Butts, E.         Reid, A rush for 4 yards to the UCLA6 (Clark, K).         Timeout UCLA, clock 01:46.         [S], Johns, M pass complete to Severin, C for 4 yards to the UCLA2 (Rios). </td <td>P8 X9</td>	P8 X9
VIRGINI/ 1-10 2-8 1-10 1-10 2-11 2-11 2-16 2-16 3-9 1-10 2-9 3-1 1-G 2-G 3-G 3-G 3-G	A drive start at VA 25 VA 27 VA 38 Ucla 43 Ucla 44 Ucla 44 Ucla 49 Ucla 49 Ucla 49 Ucla 24 Ucla 23 Ucla 15 Ucla 10 Ucla 10 Ucla 06 Ucla 06	UCLA 14, Virginia 6         7 plays, 75 yards, 2:06         Fairbairn kickoff 65 yards to the VA0, touchback.         607:37.         Mizzell, T rush for 2 yards to the VA27 (Young).         Johns, M pass complete to Severin, C for 11 yards to the VA38, 1ST DOWN VA (Moreau).         [S], Johns, M pass complete to Mizzell, T for 19 yards to the UCLA43, 1ST DOWN VA (Moreau).         [S], Johns, M pass complete to Mizzell, T for 19 yards to the UCLA43, 1ST DOWN VA (Wallace).         [Mizzell, T rush for loss of 1 yard to the UCLA44 (Vanderdoes).         [S], timeout Virginia, clock 05:05.         [N], PENALTY VA false start (Hopkins, C) 5 yards to the UCLA49.         2nd and 16.         [S], Mizzell, T rush for 7 yards to the UCLA42 (Vanderdoes).         [S], Johns, M pass complete to Zaccheaus, O for 3 yards to the UCLA39 (Jack), PENALTY         UCLA personal foul (Jack) 15 yards to the UCLA24, 1ST DOWN VA.         [S], Johns, M pass complete to Mizzell, T for 8 yards to the UCLA15 (Young).         [S], Johns, M pass complete to Severin, C for 5 yards to the UCLA10, 1ST DOWN VA (Rios).         Johns, M pass incomplete to Butts, E.         Reid, A rush for 4 yards to the UCLA6 (Clark, K).         Timeout UCLA, clock 01:46.         [S], Johns, M pass complete to Severin, C for 4 yards to the UCLA2 (Rios).         Frye, I field goal attempt from 19 GOOD, clock 01:37. <td>P8 X9</td>	P8 X9
VIRGINI/ 1-10 2-8 1-10 1-10 2-11 2-11 2-16 2-16 3-9 1-10 2-9 3-1 1-G 2-G 3-G 3-G 3-G 4-G	A drive start at VA 25 VA 27 VA 38 Ucla 43 Ucla 44 Ucla 44 Ucla 49 Ucla 49 Ucla 49 Ucla 24 Ucla 23 Ucla 15 Ucla 10 Ucla 10 Ucla 10 Ucla 06 Ucla 02	UCLA 14, Virginia 6         7 plays, 75 yards, 2:06         Fairbairn kickoff 65 yards to the VA0, touchback.         for 37.         Mizzell, T rush for 2 yards to the VA27 (Young).         Johns, M pass complete to Severin, C for 11 yards to the VA38, 1ST DOWN VA (Moreau).         [S], Johns, M pass complete to Mizzell, T for 19 yards to the UCLA43, 1ST DOWN VA (Moreau).         [S], Johns, M pass complete to Mizzell, T for 19 yards to the UCLA43, 1ST DOWN VA (Wallace).         Mizzell, T rush for loss of 1 yard to the UCLA44 (Vanderdoes).         [S], timeout Virginia, clock 05:05.         [N], PENALTY VA false start (Hopkins, C) 5 yards to the UCLA49.         2nd and 16.         [S], Mizzell, T rush for 7 yards to the UCLA42 (Vanderdoes).         [S], Johns, M pass complete to Zaccheaus, O for 3 yards to the UCLA39 (Jack), PENALTY         UCLA personal foul (Jack) 15 yards to the UCLA24, 1ST DOWN VA.         [S], Johns, M pass complete to Mizzell, T for 8 yards to the UCLA15 (Young).         [S], Johns, M pass complete to Mizzell, T for 8 yards to the UCLA10, 1ST DOWN VA (Rios).         Johns, M pass incomplete to Severin, C for 5 yards to the UCLA2 (Rios).         [S], Johns, M pass complete to Severin, C for 4 yards to the UCLA2 (Rios).         Fyre, I field goal attempt from 19 GOOD, clock 01:37.         UCLA 14, Virginia 9         13 plays, 73	P8 X9
VIRGINIA 1-10 2-8 1-10 1-10 2-11 2-11 2-16 2-16 3-9 1-10 2-9 3-1 1-G 2-G 3-G 3-G 4-G UCLA dr	A drive start at VA 25 VA 27 VA 38 Ucla 43 Ucla 44 Ucla 44 Ucla 49 Ucla 49 Ucla 49 Ucla 23 Ucla 15 Ucla 10 Ucla 10 Ucla 10 Ucla 06 Ucla 02 Vcla 02	UCLA 14, Virginia 6         7 plays, 75 yards, 2:06         Fairbaim kickoff 65 yards to the VA0, touchback.         to 7:37.         Mizzell, T rush for 2 yards to the VA27 (Young).         Johns, M pass complete to Severin, C for 11 yards to the VA38, 1ST DOWN VA (Moreau).         [S], Johns, M pass complete to Mizzell, T for 19 yards to the UCLA43, 1ST DOWN VA (Moreau).         [S], Johns, M pass complete to Mizzell, T for 19 yards to the UCLA43, 1ST DOWN VA (Wallace).         Mizzell, T rush for loss of 1 yard to the UCLA44 (Vanderdoes).         [S], timeout Virginia, clock 05:05.         [N], PENALTY VA false start (Hopkins, C) 5 yards to the UCLA49.         2nd and 16.         [S], Mizzell, T rush for 7 yards to the UCLA42 (Vanderdoes).         [S], Mizzell, T rush for 7 yards to the UCLA24 (Vanderdoes).         [S], Johns, M pass complete to Zaccheaus, O for 3 yards to the UCLA39 (Jack), PENALTY         UCLA personal foul (Jack) 15 yards to the UCLA24, 1ST DOWN VA.         [S], Johns, M pass complete to Mizzell, T for 8 yards to the UCLA15 (Young).         [S], Johns, M pass complete to Severin, C for 5 yards to the UCLA10, 1ST DOWN VA (Rios).         Johns, M pass incomplete to Butts, E.         Reid, A rush for 4 yards to the UCLA6 (Clark, K).         Timeout UCLA, clock 01:46.         [S], Johns, M pass complete to Severin, C for 4 yards to the UCLA2 (Rios).	P8 X9 P10
VIRGINIA 1-10 2-8 1-10 1-10 2-11 2-11 2-16 2-16 3-9 1-10 2-9 3-1 1-G 2-G 3-G 3-G 4-G UCLA dr	A drive start at VA 25 VA 27 VA 38 Ucla 43 Ucla 44 Ucla 44 Ucla 49 Ucla 49 Ucla 49 Ucla 24 Ucla 23 Ucla 15 Ucla 10 Ucla 10 Ucla 10 Ucla 06 Ucla 02	UCLA 14, Virginia 6         7 plays, 75 yards, 2:06         Fairbaim kickoff 65 yards to the VA0, touchback.         67:37.         Mizzell, T rush for 2 yards to the VA27 (Young).         Johns, M pass complete to Severin, C for 11 yards to the VA38, 1ST DOWN VA (Moreau).         [S], Johns, M pass complete to Mizzell, T for 19 yards to the UCLA43, 1ST DOWN VA (Moreau).         [S], Johns, M pass complete to Mizzell, T for 19 yards to the UCLA43, 1ST DOWN VA (Moreau).         [S], timeout Virginia, clock 05:05.         [N], PENALTY VA false start (Hopkins, C) 5 yards to the UCLA49.         2nd and 16.         [S], Mizzell, T rush for 7 yards to the UCLA42 (Vanderdoes).         [S], Mizzell, T rush for 7 yards to the UCLA24 (Vanderdoes).         [S], Johns, M pass complete to Zaccheaus, O for 3 yards to the UCLA39 (Jack), PENALTY         UCLA personal foul (Jack) 15 yards to the UCLA24, 1ST DOWN VA.         [S], Johns, M pass complete to Mizzell, T for 8 yards to the UCLA15 (Young).         [S], Johns, M pass complete to Severin, C for 5 yards to the UCLA10, 1ST DOWN VA (Rios).         Johns, M pass incomplete to Severin, C for 4 yards to the UCLA2 (Rios).         [S], Johns, M pass complete to Severin, C for 4 yards to the UCLA2 (Rios).         [S], Johns, M pass complete to Severin, C for 4 yards to the UCLA2 (Rios).         Frye, I field goal attempt from 19 GOOD, clock 01:37.      <	P8 X9
VIRGINI/ 1-10 2-8 1-10 1-10 2-11 2-11 2-16 2-16 3-9 1-10 2-9 3-1 1-G 2-G 3-G 3-G 4-G UCLA dr 1	A drive start at VA 25 VA 27 VA 38 Ucla 43 Ucla 44 Ucla 44 Ucla 49 Ucla 49 Ucla 49 Ucla 23 Ucla 15 Ucla 10 Ucla 10 Ucla 10 Ucla 06 Ucla 02 Vcla 02	UCLA 14, Virginia 6         7 plays, 75 yards, 2:06         Fairbaim kickoff 65 yards to the VA0, touchback.         to 7:37.         Mizzell, T rush for 2 yards to the VA27 (Young).         Johns, M pass complete to Severin, C for 11 yards to the VA38, 1ST DOWN VA (Moreau).         [S], Johns, M pass complete to Mizzell, T for 19 yards to the UCLA43, 1ST DOWN VA (Moreau).         [S], Johns, M pass complete to Mizzell, T for 19 yards to the UCLA43, 1ST DOWN VA (Wallace).         Mizzell, T rush for loss of 1 yard to the UCLA44 (Vanderdoes).         [S], timeout Virginia, clock 05:05.         [N], PENALTY VA false start (Hopkins, C) 5 yards to the UCLA49.         2nd and 16.         [S], Mizzell, T rush for 7 yards to the UCLA42 (Vanderdoes).         [S], Mizzell, T rush for 7 yards to the UCLA24 (Vanderdoes).         [S], Johns, M pass complete to Zaccheaus, O for 3 yards to the UCLA39 (Jack), PENALTY         UCLA personal foul (Jack) 15 yards to the UCLA24, 1ST DOWN VA.         [S], Johns, M pass complete to Mizzell, T for 8 yards to the UCLA15 (Young).         [S], Johns, M pass complete to Severin, C for 5 yards to the UCLA10, 1ST DOWN VA (Rios).         Johns, M pass incomplete to Butts, E.         Reid, A rush for 4 yards to the UCLA6 (Clark, K).         Timeout UCLA, clock 01:46.         [S], Johns, M pass complete to Severin, C for 4 yards to the UCLA2 (Rios).	P8 X9 P10
VIRGINI/ 1-10 2-8 1-10 1-10 2-11 2-11 2-16 2-16 3-9 1-10 2-9 3-1 1-G 2-9 3-1 1-G 2-G 3-G 3-G 4-G UCLA dr 1 1	A drive start at VA 25 VA 27 VA 38 Ucla 43 Ucla 44 Ucla 44 Ucla 49 Ucla 49 Ucla 49 Ucla 23 Ucla 15 Ucla 10 Ucla 10 Ucla 06 Ucla 06 Ucla 02 Vcla 24	UCLA 14, Virginia 6         7 plays, 75 yards, 2:06         Fairbairn kickoff 65 yards to the VA0, touchback.         to 7:37.         Mizzell, T rush for 2 yards to the VA27 (Young).         Johns, M pass complete to Severin, C for 11 yards to the VA38, 1ST DOWN VA (Moreau).         [S], Johns, M pass complete to Mizzell, T for 19 yards to the UCLA43, 1ST DOWN VA (Moreau).         [S], Johns, M pass complete to Mizzell, T for 19 yards to the UCLA43, 1ST DOWN VA (Moreau).         [S], timeout Virginia, clock 05:05.         [N], PENALTY VA false start (Hopkins, C) 5 yards to the UCLA49.         Zand and 16.         [S], Johns, M pass complete to Zaccheaus, O for 3 yards to the UCLA39 (Jack), PENALTY         UCLA personal foul (Jack) 15 yards to the UCLA24, 1ST DOWN VA.         [S], Johns, M pass complete to Mizzell, T for 8 yards to the UCLA15 (Young).         [S], Johns, M pass complete to Severin, C for 5 yards to the UCLA10, 1ST DOWN VA (Rios).         Johns, M pass complete to Severin, C for 5 yards to the UCLA2 (Rios).         [S], Johns, M pass complete to Severin, C for 4 yards to the UCLA2 (Rios).         [S], Johns, M pass complete to Severin, C for 4 yards to the UCLA2 (Rios).         [S], Johns, M pass complete to Severin, C for 4 yards to the UCLA2 (Rios).         [S], Johns, M pass complete to Severin, C for 4 yards to the UCLA2 (Rios).         Free I field goal attempt from 1	P8 X9 P10
VIRGINI/ 1-10 2-8 1-10 1-10 2-11 2-11 2-16 2-16 3-9 1-10 2-9 3-1 1-G 2-G 3-G 3-G 4-G UCLA dr 1 2 3 3 4 3 4 3 4 3 4 3 4 3 4 3 4 3 4 3 4 3 4 3 4 3 4 3 4 3 4 4 3 4 4 3 4 4 4 4 4 4 4 4 4 4 4 4 4	A drive start at VA 25 VA 27 VA 38 Ucla 43 Ucla 44 Ucla 44 Ucla 49 Ucla 49 Ucla 49 Ucla 23 Ucla 15 Ucla 10 Ucla 10 Ucla 06 Ucla 06 Ucla 02	UCLA 14, Virginia 6           7 plays, 75 yards, 2:06           Fairbaim kickoff 65 yards to the VA0, touchback.           107:37.           Mizzell, T rush for 2 yards to the VA27 (Young).           Johns, M pass complete to Severin, C for 11 yards to the VA38, 1ST DOWN VA (Moreau).           [S], Johns, M pass complete to Mizzell, T for 19 yards to the UCLA43, 1ST DOWN VA (Wallace).           Mizzell, T rush for loss of 1 yard to the UCLA44 (Vanderdoes).           [S], timeout Virginia, clock 05:05.           [N], PENALTY VA false start (Hopkins, C) 5 yards to the UCLA49.           2nd and 16.           [S], Mizzell, T rush for 7 yards to the UCLA42 (Vanderdoes).           [S], Johns, M pass complete to Zaccheaus, O for 3 yards to the UCLA39 (Jack), PENALTY           UCLA personal foul (Jack) 15 yards to the UCLA24, 1ST DOWN VA.           [S], Johns, M pass complete to Mizzell, T for 8 yards to the UCLA15 (Young).           [S], Johns, M pass complete to Severin, C for 5 yards to the UCLA10, 1ST DOWN VA (Rios).           Johns, M pass complete to Butts, E.           Reid, A rush for 4 yards to the UCLA6 (Clark, K).           Timeout UCLA, clock 01:46.           [S], Johns, M pass complete to Severin, C for 4 yards to the UCLA2 (Rios).           Frye, I field goal attempt from 19 GODD, clock 01:37. <b>UCLA 14, Virginia 9</b> 13 plays, 73 yards, 6:00           Sims, D kickoff	P8 X9 P10
VIRGINI/ 1-10 2-8 1-10 1-10 2-11 2-11 2-16 2-16 3-9 1-10 2-9 3-1 1-6 2-6 3-6 3-6 3-6 4-6 UCLA dr 1 2 3 3 3 3 3	A drive start at VA 25 VA 27 VA 38 Ucla 43 Ucla 44 Ucla 44 Ucla 49 Ucla 49 Ucla 49 Ucla 23 Ucla 15 Ucla 10 Ucla 10 Ucla 10 Ucla 06 Ucla 02 Vive start at 01 -10 Ucla 35 -10 VA 39 2-13 VA 42	UCLA 14, Virginia 6         7 plays, 75 yards, 2:06         Fairbaim kickoff 65 yards to the VA0, touchback.         COT:37.         Mizzell, T rush for 2 yards to the VA27 (Young).         Johns, M pass complete to Severin, C for 11 yards to the VA38, 1ST DOWN VA (Moreau).         [S], Johns, M pass complete to Mizzell, T for 19 yards to the UCLA43, 1ST DOWN VA (Moreau).         [S], timeout Virginia, clock 05:05.         [N], PENALTY VA false start (Hopkins, C) 5 yards to the UCLA49.         2nd and 16.         [S], Mizzell, T rush for 7 yards to the UCLA42 (Vanderdoes).         [S], Mizzell, T rush for 7 yards to the UCLA42 (Vanderdoes).         [S], Mizzell, T rush for 7 yards to the UCLA42 (Vanderdoes).         [S], Johns, M pass complete to Zaccheaus, O for 3 yards to the UCLA39 (Jack), PENALTY         UCLA personal foul (Jack) 15 yards to the UCLA23 (Vanderdoes).         [S], Johns, M pass complete to Mizzell, T for 8 yards to the UCLA15 (Young).         [S], Johns, M pass complete to Butts, E.         Reid, A rush for 4 yards to the UCLA6 (Clark, K).         Timeout UCLA, clock 01:46.         [S], Johns, M pass complete to Severin, C for 4 yards to the UCLA2 (Rios).         Frye, I field goal attempt from 19 GOOD, clock 01:37.         UCLA 14. Virginia 9         13 plays, 73 yards, 6:00	

1-10 VA 26 [SN], Rosen pass incomplete to Perkins.



## Play-by-Play Summary (2nd quarter) Virginia vs #13 UCLA (Sep 05, 2015 at Pasadena, Calif.)



2-10	VA 26	[SN], Rosen pass complete to Massington for 14 yards to the VA12, 1ST DOWN UCLA (Harris,	P10
1-10	VA 12	I). [SN], Rosen pass incomplete to Duarte.	
2-10	VA 12	[SN], Rosen pass complete to Payton for 4 yards to the VA8 (Kiser, M).	
3-6	VA 08	Timeout UCLA, clock 00:11.	
3-6	VA 08	[SN], Rosen pass incomplete to Duarte.	
4-6	VA 08	Fairbairn field goal attempt from 26 GOOD, clock 00:02.	
		LICLA 17 Virginia 9	

UCLA 17, Virginia 9 10 plays, 57 yards, 1:35

Fairbairn kickoff 65 yards to the VA0, touchback.

#### VIRGINIA drive start at 00:02.

1-10 VA 25

TEAM rush for loss of 2 yards to the VA23 (TEAM). End of half, clock 00:00.

	nun, olook	00.00.										
					1 play	, min	us 2 yar	ds, 0:02				
		El	ND OI	F 2nd	QUA	RTE	R: UCLA	17, Virg	inia 9			
		Time		1st D	owns		Conve	ersions				
Quarter Summary	Score	Poss	R	Р	Х	Т	3rd	4th	Rushing	Passing	Penalties	
Virginia	6	09:39	0	4	3	7	1-3	0-0	11-25	7-9-0-78	2-13	
UCLA	10	05:21	2	4	1	7	1-3	0-0	4-29	10-14-0-101	4-55	



## Quickie Statistics (2nd quarter only) Virginia vs #13 UCLA (Sep 05, 2015 at Pasadena, Calif.)



	VA	UCLA
Score	6	10
FIRST DOWNS	7	7
RUSHES-YARDS (NET)	11-25	4-29
PASSING YDS (NET)	78	101
Passes Att-Comp-Int	9-7-0	14-10-0
TOTAL OFFENSE PLAYS-YARDS	20-103	18-130
Fumble Returns-Yards	0-0	0-0
Punt Returns-Yards	0-0	0-0
Kickoff Returns-Yards	0-0	0-0
Interception Returns-Yards	0-0	0-0
Punts (Number-Avg)	0-0.0	1-35.0
Fumbles-Lost	0-0	0-0
Penalties-Yards	2-13	4-55
Possession Time	09:39	05:21
Third-Down Conversions	1 of 3	1 of 3
Fourth-Down Conversions	0 of 0	0 of 0

Rushing         No. Gain Loss         Net         TD         Lg         Avg           Mizzell, T         6         16         1         15         0         7         2.5           Reid, A         4         12         0         12         0         4         3.0         0         1         1         0         1         0         1         1         0         1         1         0         1         1         1         0         1         1         1         0         1         1         1         1         1         1         1         1         1         1         1         1         1         1         1         1	Virginia		UCLA						
Mizzell, T       6       16       1       15       0       7       2.5       Perkins       3       30       0       30       0       10.0       18       10.0         Reid, A       4       12       0       12       0       4       3.0       Rosen       1       0       1       1       0       0       -1.0       0       -1.0         Passing       C-A-I       Yds       TD       Long       Sack       Passing       C-A-I       Yds       TD       Long       Sack         Johns, M       7-9-0       78       0       28       0       Receiving       No.       Yards       TD       Long       Sack         Severin, C       3       20       0       11       Perkins       3       24       0       26         Mizzell, T       2       27       0       19       Massington       2       31       0       17         Butts, E       1       28       0       28       Duarte       1       30       1       30         Zaccheaus, O       1       3       0       3       Fuller       1       10       10       10       10<	Rushing	No. Gain Loss Net TD Lg Avg	Rushing	No. G	ain Los	s Ne	et TD	Lg	Avg
TEAM       1       0       2       -2       0       0       -2.0         Passing Johns, M       C-A-I       Yds <td< th="">       Long 0       Sack 0       Passing Rosen       C-A-I       Yds<td< th="">       Long 10-14-0       Sack 10         Receiving Severin, C       No.       Yards<td< th="">       Long 10       Sack 10       Passing 10-14-0       C-A-I       Yds<td< th="">       Long 10       Sack 10         Receiving Severin, C       No.       Yards<td< th="">       Long 10       Receiving Perkins       No.       Yards<td< th="">       Long 10       Sack 10       TD       Long 10       Sack 10       TD       Long 10       Sack 10       TD       Long 10       Sack 10       TD       Long 10       Perkins       3       24       0       26         Muzzell, T       2       27       0       19       Massington       2       31       0       17         Butts, E       1       30       3       0       3       9</td<></td<></td<></td<></td<></td<>	Mizzell, T		Perkins	3	30	0 3	80 0		
Passing Johns, M         C-A-I         Yds 78         TD 0         Long 28         Sack Rosen         Passing Rosen         C-A-I         Yds 10-14-0         TD 101         Long 10         Sack 10           Receiving Severin, C         3         20         0         11         Receiving Perkins         No.         Yards         TD         Long 10-14-0         Long         Sack         No.         Yards         TD         Long         No.         Yards         No.         Yards         No.         Yards         No.         Yards         No.         Yards         No.         Yards         TB         No.         Yards         TD         Long         Massington         2         35.0         35         1         0           Punting         No.         Yards         TD         Long         Massington         Yards         TD         Long           Kick Returns         No.         Yards         TD         Long         Kick Returns <th< td=""><td>Reid, A</td><td></td><td>Rosen</td><td>1</td><td>0</td><td>1 -</td><td>·1 0</td><td>0</td><td>-1.0</td></th<>	Reid, A		Rosen	1	0	1 -	·1 0	0	-1.0
Johns, M         7-9-0         78         0         28         0         Rosen         10-14-0         101         1         30         1           Receiving         No.         Yards         TD         Long         Receiving         No.         Yards         TD         Long           Severin, C         3         20         0         11         Perkins         3         24         0         26           Mizzell, T         2         27         0         19         Massington         2         31         0         17           Butts, E         1         28         0         28         Duarte         1         30         1         30           Zaccheaus, O         1         3         0         3         Fuller         1         10         0         10           Punting         No.         Yards         TD         Long         Punt Returns         No.         Yards         TD         Long           Kick Returns         No.         Yards         TD         Long         Kick Returns         No.         Yards         TD         Long           Kick Returns         No.         Yards         TD         Lon	TEAM								
Receiving Severin, C         No.         Yards         TD         Long 1         Receiving Perkins         No.         Yards         TD         Long 26           Mizzell, T         2         2.7         0         19         Massington         2         31         0         17           Butts, E         1         28         0         28         Duarte         1         30         1         30           Zaccheaus, O         1         3         0         3         Fuller         1         10         0         10           Punting         No.         Yds         Avg         Long         TB         Punting         No.         Yards         TD         Long           Kick Returns         No.         Yards         TD         Long         Punt Returns         No.         Yards         TD         Long           Kick Returns         No.         Yards         TD         Long         Kick Returns         No.         Yards         TD         Long           Kick Returns         No.         Yards         TD         Long         Yards         TD         Long           Rackles         UA-A         Total         Sacks         TFL	Passing	C-A-I Yds TD Long Sack	Passing	C-A	<b>\-</b> I	Yds	TD Lo	ong S	Sack
Severin, C       3       20       0       11       Perkins       3       24       0       26         Mizzell, T       2       27       0       19       Massington       2       31       0       17         Butts, E       1       28       0       28       Duarte       1       30       1       30         Zaccheaus, O       1       3       0       3       Fuller       1       10       0       10         Punting       No.       Yards       TD       Long       Punting       No.       Yards       TD       Long         Kick Returns       No.       Yards       TD       Long       Kick Returns       No.       Yards       TD       Long         Kick Returns       No.       Yards       TD       Long       Kick Returns       No.       Yards       TD       Long         Kisser, M       4-0       4.0       0.0       0.0       Yands       Yands       Yands       TE         Kisser, M       4-0       4.0       0.0       0.0       Yands       Yands       Yands       TE         Bradshaw, Z       2-0       2.0       0.0       0.0	Johns, M	7-9-0 78 0 28 0	Rosen	10-1	4-0	101	1	30	1
Mizzell, T       2       27       0       19       Massington       2       31       0       17         Butts, E       1       28       0       28       Duarte       1       30       1       30         Zaccheaus, O       1       3       0       3       Butts       Massington       2       31       0       17         Butts, E       1       28       0       28       Duarte       1       30       1       30         Zaccheaus, O       No.       Yds       Avg       Long       In20       TB       Punting       No.       Yds       Avg       Long       In20       TB         Punt Returns       No.       Yards       TD       Long       Kick Returns       No.       Yards       TD       Long         Kick Returns       No.       Yards       TD       Long       Kick Returns       No.       Yards       TD       Long         Kick Returns       No.       Yards       TD       Long       Kick Returns       No.       Yards       TPL       D         Bradshaw, Z       2-0       2.0       0.0       0.0       Quanderdoes       4-0       4.0       0.0					Yards	TD	Long	9	
Butts, É         1         28         0         28         Duarte         1         30         1         30           Punting         No.         Yds         Avg         Long         Image         No.         Yards         TD         Long           Kick Returns         No.         Yards         TD         Long         Kick Returns         No.         Yards         TD         Long           Kick Returns         No.         Yards         TD         Long         Kick Returns         No.         Yards         TD         Long           Tackles         UA-A         Total         Sacks         TFL         Tackles         UA-A         Total         Sacks         TFL           Kiser, M         4-0         4.0         0.0         0.0         Zo         Jack         Zo         Zo         Do         Oo         Do         Oo         Do         Oo         Do         Oo         Oo         Oo	Severin, C		Perkins	-	24	0	26	6	
Zaccheaus, O       1       3       0       3       Fuller       1       10       0       10         Punting       No.       Yds       Avg       Long       In20       TB       Punting       No.       Yds       Avg       Long       In20       TB         Punt Returns       No.       Yards       TD       Long       Punt Returns       No.       Yards       TD       Long         Kick Returns       No.       Yards       TD       Long       Kick Returns       No.       Yards       TD       Long         Kick Returns       No.       Yards       TD       Long       Kick Returns       No.       Yards       TFL         Kiser, M       4-0       4.0       0.0       0.0       10       Vanderdoes       4-0       4.0       0.0       0.0         Dean, D       2-0       2.0       0.0       0.0       Young       2-0       2.0       0.0       0.0         Bradshaw, Z       2-0       2.0       0.0       0.0       Young       2-0       2.0       0.0       0.0         Bradshaw, Z       2-0       2.0       0.0       0.0       Goforth       2-0       2.0       0.	Mizzell, T		Massington		-	0			
Punting         No.         Yds         Avg         Long         In20         TB           Mengel         1         35         35.0         35         1         0           Punt Returns         No.         Yards         TD         Long         Punt Returns         No.         Yards         TD         Long           Kick Returns         No.         Yards         TD         Long         Kick Returns         No.         Yards         TD         Long           Tackles         UA-A         Total         Sacks         TFL         Tackles         UA-A         Total         Sacks         TFL           Kiser, M         4-0         4.0         0.0         0.0         Vanderdoes         4-0         4.0         0.0         0.0           Bradshaw, Z         2-0         2.0         0.0         0.0         Young         2-0         2.0         0.0         0.0           Bradshaw, Z         2-0         2.0         0.0         0.0         Got of the         3-0         3-0         3-0           O2:43         UCLA - Frye, I 42 yd field goal, 10-60 5:46         3 -0         3 -0         3 -0         3 -0         3 -0           O1:37         VA	Butts, E		Duarte	1	30	1	30	0	
Punt Returns         No.         Yards         TD         Long         Punt Returns         No.         Yards         TD         Long           Kick Returns         No.         Yards         TD         Long         Punt Returns         No.         Yards         TD         Long           Kick Returns         No.         Yards         TD         Long         Kick Returns         No.         Yards         TD         Long           Tackles         UA-A         Total         Sacks         TFL         Tackles         UA-A         Total         Sacks         TFL           Kiser, M         4-0         4.0         0.0         0.0         Long         Kick Returns         No.         Yards         TD         Long           Bradshaw, Z         2-0         2.0         1.0         2.0         Jack         2-1         2.5         0.0         0.0           Bradshaw, Z         2-0         2.0         0.0         0.0         Goforth         2-0         2.0         0.0         0.0           Bradshaw, Z         2-0         2.0         0.0         0.0         Goforth         2-0         2.0         0.0         0.0           Ist         09:14	Zaccheaus, O	1 3 0 3	Fuller	1	10	0	1(	0	
Punt Returns         No.         Yards         TD         Long         Punt Returns         No.         Yards         TD         Long           Kick Returns         No.         Yards         TD         Long         Kick Returns         No.         Yards         TD         Long           Tackles         UA-A         Total         Sacks         TFL         Tackles         UA-A         Total         Sacks         TFL           Kiser, M         4-0         4.0         0.0         0.0         2.0         Jack         2-1         2.5         0.0         0.0           Bradshaw, Z         2-0         2.0         0.0         0.0         Young         2-0         2.0         0.0         0.0           Bradshaw, Z         2-0         2.0         0.0         0.0         Young         2-0         2.0         0.0         0.0           Bradshaw, Z         2-0         2.0         0.0         0.0         Goforth         2-0         2.0         0.0         0.0           Bradshaw, Z         2-0         2.0         0.0         0.0         Goforth         2-0         2.0         0.0         0.0           Rainey, K         Scoring Play         K	Punting	No. Yds Avg Long In20 TB	Punting	No.	Yds	Avg	Long	In20	тв
Kick Returns         No.         Yards         TD         Long         Kick Returns         No.         Yards         TD         Long           Tackles         UA-A         Total         Sacks         TFL         Yanderdoes         UA-A         Total         Sacks         TFL           Kiser, M         4-0         4.0         0.0         0.0         Vanderdoes         4-0         4.0         0.0         1.0           Dean, D         2-0         2.0         1.0         2.0         Jack         2-1         2.5         0.0         0.0           Bradshaw, Z         2-0         2.0         0.0         0.0         Young         2-0         2.0         0.0         0.0           Rainey, K         2-0         2.0         0.0         0.0         Goforth         2-0         2.0         0.0         0.0           1st         09:14         VA - Frye, I 42 yd field goal, 10-60 5:46         3 - 0         3 - 0         3 - 0         3 - 0           2nd         09:43         VA - Frye, I 31 yd field goal, 10-72 3:37         3 - 0         3 - 0         3 - 0         3 - 7           01:37         VA - Frye, I 19 yd field goal, 13-73 6:00         6 - 7         3 - 7         3 - 7			Mengel	1	35	35.0	35	1	0
Tackles         UA-A         Total         Sacks         TFL         Tackles         UA-A         Total         Sacks         TFL           Kiser, M         4-0         4.0         0.0         0.0         Vanderdoes         4-0         4.0         0.0         1.0           Dean, D         2-0         2.0         1.0         2.0         Jack         2-1         2.5         0.0         0.0           Bradshaw, Z         2-0         2.0         0.0         0.0         Young         2-0         2.0         0.0         0.0           Rainey, K         2-0         2.0         0.0         0.0         Goforth         2-0         2.0         0.0         0.0           Ist         09:14         VA - Frye, I 42 yd field goal, 10-60 5:46         3 - 0         3 - 0         3 - 0           02:43         UCLA - Fuller 4 yd pass from Rosen (Fairbairn kick), 7-56 2:32         3 - 7         3 - 0           2nd         09:43         VA - Frye, I 31 yd field goal, 10-72 3:37         3 - 0         3 - 0           07:37         UCLA - Duarte 30 yd pass from Rosen (Fairbairn kick), 7-75 2:06         3 - 7         3 - 7           01:37         VA - Frye, I 19 yd field goal, 13-73 6:00         6 - 7         3 - 7  <									
Kiser, M       4-0       4.0       0.0       0.0       Vanderdoes       4-0       4.0       0.0       1.0         Dean, D       2-0       2.0       1.0       2.0       Jack       2-1       2.5       0.0       0.0         Bradshaw, Z       2-0       2.0       0.0       0.0       Young       2-0       2.0       0.0       0.0         Rainey, K       2-0       2.0       0.0       0.0       Goforth       2-0       2.0       0.0       0.0         Qtr       Time       Scoring Play       V-H       V-H       Scoring Play       V-H         1st       09:14       VA - Frye, I 42 yd field goal, 10-60 5:46       3 - 0       3 - 0         02:43       UCLA - Fuller 4 yd pass from Rosen (Fairbairn kick), 7-56 2:32       3 - 7       3 - 0         2nd       09:43       VA - Frye, I 31 yd field goal, 10-72 3:37       3 - 0       3 - 0       3 - 7       3 - 0       3 - 7       3 - 7       3 - 0       3 - 7       3 - 0       3 - 7       3 - 7       3 - 7       3 - 7       3 - 7       3 - 7       3 - 7       3 - 7       3 - 7       3 - 7       3 - 7       3 - 7       3 - 7       3 - 7       3 - 7       3 - 7       3 - 7       3 - 7	Punt Returns	No. Yards TD Long	Punt Returns	No.	Yards	TD	Long	Ł	
Kiser, M       4-0       4.0       0.0       0.0       Vanderdoes       4-0       4.0       0.0       1.0         Dean, D       2-0       2.0       1.0       2.0       Jack       2-1       2.5       0.0       0.0         Bradshaw, Z       2-0       2.0       0.0       0.0       Young       2-0       2.0       0.0       0.0         Rainey, K       2-0       2.0       0.0       0.0       Goforth       2-0       2.0       0.0       0.0         Qtr       Time       Scoring Play       V-H       V-H       Scoring Play       V-H         1st       09:14       VA - Frye, I 42 yd field goal, 10-60 5:46       3 - 0       3 - 0         02:43       UCLA - Fuller 4 yd pass from Rosen (Fairbairn kick), 7-56 2:32       3 - 7       3 - 0         2nd       09:43       VA - Frye, I 31 yd field goal, 10-72 3:37       3 - 0       3 - 0       3 - 7       3 - 0       3 - 7       3 - 7       3 - 0       3 - 7       3 - 0       3 - 7       3 - 7       3 - 7       3 - 7       3 - 7       3 - 7       3 - 7       3 - 7       3 - 7       3 - 7       3 - 7       3 - 7       3 - 7       3 - 7       3 - 7       3 - 7       3 - 7       3 - 7								-	
Bradshaw, Z         2-0         2.0         0.0         0.0         Young         2-0         2.0         0.0         0.0           Rainey, K         Z-0         2.0         0.0         0.0         0.0         Goforth         2-0         2.0         0.0         0.0           Qtr         Time         Scoring Play         V-H           1st         09:14         VA - Frye, I 42 yd field goal, 10-60 5:46         3 - 0           02:43         UCLA - Fuller 4 yd pass from Rosen (Fairbairn kick), 7-56 2:32         3 - 7           2nd         09:43         VA - Frye, I 31 yd field goal, 10-72 3:37         3 - 0           07:37         UCLA - Duarte 30 yd pass from Rosen (Fairbairn kick), 7-75 2:06         3 - 7           01:37         VA - Frye, I 19 yd field goal, 13-73 6:00         6 - 7	Kick Returns	No. Yards TD Long	Kick Returns	No.	Yards	TD	Long	1	
Qtr         Time         Scoring Play         V-H           1st         09:14         VA - Frye, I 42 yd field goal, 10-60 5:46         3 - 0           02:43         UCLA - Fuller 4 yd pass from Rosen (Fairbairn kick), 7-56 2:32         3 - 7           2nd         09:43         VA - Frye, I 31 yd field goal, 10-72 3:37         3 - 0           07:37         UCLA - Duarte 30 yd pass from Rosen (Fairbairn kick), 7-75 2:06         3 - 7           01:37         VA - Frye, I 19 yd field goal, 13-73 6:00         6 - 7	Kick Returns	No. Yards TD Long UA-A Total Sacks TFL	Kick Returns	No. UA-A	Yards Total	TD Sa	Long cks	L TFL	-
Qtr         Time         Scoring Play         V-H           1st         09:14         VA - Frye, I 42 yd field goal, 10-60 5:46         3 - 0           02:43         UCLA - Fuller 4 yd pass from Rosen (Fairbairn kick), 7-56 2:32         3 - 7           2nd         09:43         VA - Frye, I 31 yd field goal, 10-72 3:37         3 - 0           07:37         UCLA - Duarte 30 yd pass from Rosen (Fairbairn kick), 7-75 2:06         3 - 7           01:37         VA - Frye, I 19 yd field goal, 13-73 6:00         6 - 7	Kick Returns Tackles Kiser, M	No.         Yards         TD         Long           UA-A         Total         Sacks         TFL           4-0         4.0         0.0         0.0	Kick Returns Tackles Vanderdoes	<b>No.</b> <b>UA-A</b> 4-0	Yards Total 4.0	TD Sa	<b>Long</b> cks 0.0	L TFL 1.0	
1st         09:14         VA - Frye, I 42 yd field goal, 10-60 5:46         3 - 0           02:43         UCLA - Fuller 4 yd pass from Rosen (Fairbairn kick), 7-56 2:32         3 - 7           2nd         09:43         VA - Frye, I 31 yd field goal, 10-72 3:37         3 - 0           07:37         UCLA - Duarte 30 yd pass from Rosen (Fairbairn kick), 7-75 2:06         3 - 7           01:37         VA - Frye, I 19 yd field goal, 13-73 6:00         6 - 7	Kick Returns Tackles Kiser, M Dean, D	No.         Yards         TD         Long           UA-A         Total         Sacks         TFL           4-0         4.0         0.0         0.0           2-0         2.0         1.0         2.0	Kick Returns Tackles Vanderdoes Jack	<b>No.</b> <b>UA-A</b> 4-0 2-1	Yards Total 4.0 2.5	TD Sa	Long cks 0.0 0.0	L TFL 1.0 0.0	- 
02:43         UCLA - Fuller 4 yd pass from Rosen (Fairbairn kick), 7-56 2:32         3 - 7           2nd         09:43         VA - Frye, I 31 yd field goal, 10-72 3:37         3 - 0           07:37         UCLA - Duarte 30 yd pass from Rosen (Fairbairn kick), 7-75 2:06         3 - 7           01:37         VA - Frye, I 19 yd field goal, 13-73 6:00         6 - 7	Kick Returns Tackles Kiser, M Dean, D Bradshaw, Z	No.         Yards         TD         Long           UA-A         Total         Sacks         TFL           4-0         4.0         0.0         0.0           2-0         2.0         1.0         2.0           2-0         2.0         0.0         0.0	Kick Returns Tackles Vanderdoes Jack Young	No. UA-A 4-0 2-1 2-0	Yards Total 4.0 2.5 2.0	TD Sa	Long cks 0.0 0.0 0.0 0.0	L TFL 1.0 0.0 0.0	-   
2nd         09:43         VA - Frye, I 31 yd field goal, 10-72 3:37         3 - 0           07:37         UCLA - Duarte 30 yd pass from Rosen (Fairbairn kick), 7-75 2:06         3 - 7           01:37         VA - Frye, I 19 yd field goal, 13-73 6:00         6 - 7	Kick Returns Tackles Kiser, M Dean, D Bradshaw, Z Rainey, K	No.         Yards         TD         Long           UA-A         Total         Sacks         TFL           4-0         4.0         0.0         0.0           2-0         2.0         1.0         2.0           2-0         2.0         0.0         0.0           2-0         2.0         0.0         0.0           2-0         2.0         0.0         0.0	Kick Returns Tackles Vanderdoes Jack Young	No. UA-A 4-0 2-1 2-0	Yards Total 4.0 2.5 2.0	TD Sa	Long cks 0.0 0.0 0.0 0.0	L TFL 1.0 0.0 0.0 0.0	
2nd         09:43         VA - Frye, I 31 yd field goal, 10-72 3:37         3 - 0           07:37         UCLA - Duarte 30 yd pass from Rosen (Fairbairn kick), 7-75 2:06         3 - 7           01:37         VA - Frye, I 19 yd field goal, 13-73 6:00         6 - 7	Kick Returns Tackles Kiser, M Dean, D Bradshaw, Z Rainey, K Qtr Time	No.         Yards         TD         Long           UA-A         Total         Sacks         TFL           4-0         4.0         0.0         0.0           2-0         2.0         1.0         2.0           2-0         2.0         0.0         0.0           2-0         2.0         0.0         0.0           2-0         2.0         0.0         0.0           Scoring Play         Image: Control of the second seco	Kick Returns Tackles Vanderdoes Jack Young	No. UA-A 4-0 2-1 2-0	Yards Total 4.0 2.5 2.0	TD Sa	Long cks 0.0 0.0 0.0 0.0	L TFL 1.0 0.0 0.0 0.0 V-H	
01:37 VA - Frye, I 19 yd field goal, 13-73 6:00 6 - 7	Kick Returns Tackles Kiser, M Dean, D Bradshaw, Z Rainey, K <u>Qtr Time</u> 1st 09:14	No.         Yards         TD         Long           UA-A         Total         Sacks         TFL           4-0         4.0         0.0         0.0           2-0         2.0         1.0         2.0           2-0         2.0         0.0         0.0           2-0         2.0         0.0         0.0           2-0         2.0         0.0         0.0           2-0         2.0         0.0         0.0           Scoring Play         VA - Frye, I 42 yd field goal, 10-60 5:46         VA	Kick Returns Tackles Vanderdoes Jack Young Goforth	No. UA-A 4-0 2-1 2-0	Yards Total 4.0 2.5 2.0	TD Sa	Long cks 0.0 0.0 0.0 0.0	<b>E</b> <b>TFL</b> 1.0 0.0 0.0 0.0 <b>V-H</b> 3 - 0	- - - - -
01:37 VA - Frye, I 19 yd field goal, 13-73 6:00 6 - 7	Kick Returns Tackles Kiser, M Dean, D Bradshaw, Z Rainey, K Qtr Time 1st 09:14 02:43	No.         Yards         TD         Long           UA-A         Total         Sacks         TFL           4-0         4.0         0.0         0.0           2-0         2.0         1.0         2.0           2-0         2.0         0.0         0.0           2-0         2.0         0.0         0.0           2-0         2.0         0.0         0.0           2-0         2.0         0.0         0.0           Scoring Play         VA - Frye, I 42 yd field goal, 10-60 5:46         UCLA - Fuller 4 yd pass from Rosen (Fairbai	Kick Returns Tackles Vanderdoes Jack Young Goforth	No. UA-A 4-0 2-1 2-0	Yards Total 4.0 2.5 2.0	TD Sa	Long cks 0.0 0.0 0.0 0.0	L TFL 1.0 0.0 0.0 0.0 0.0 0.0 0.0 0.0 0.0 0.0	)
00:02 UCLA - Fairbairn 26 vd field goal, 10-57 1:35 6 - 10	Kick Returns Tackles Kiser, M Dean, D Bradshaw, Z Rainey, K Qtr Time 1st 09:14 02:43 2nd 09:43	No.         Yards         TD         Long           UA-A         Total         Sacks         TFL           4-0         4.0         0.0         0.0           2-0         2.0         1.0         2.0           2-0         2.0         0.0         0.0           2-0         2.0         0.0         0.0           2-0         2.0         0.0         0.0           2-0         2.0         0.0         0.0           Scoring Play         VA - Frye, I 42 yd field goal, 10-60 5:46         UCLA - Fuller 4 yd pass from Rosen (Fairbai           VA - Frye, I 31 yd field goal, 10-72 3:37         10-72 3:37         10-72 3:37	Kick Returns Tackles Vanderdoes Jack Young Goforth	No. UA-A 4-0 2-1 2-0	Yards Total 4.0 2.5 2.0	TD Sa	Long cks 0.0 0.0 0.0 0.0	L TFL 1.0 0.0 0.0 0.0 0.0 V-H 3 - ( 3 - 7 3 - (	)
	Kick Returns Tackles Kiser, M Dean, D Bradshaw, Z Rainey, K Qtr Time 1st 09:14 02:43 2nd 09:43 07:37	No.         Yards         TD         Long           UA-A         Total         Sacks         TFL           4-0         4.0         0.0         0.0           2-0         2.0         1.0         2.0           2-0         2.0         0.0         0.0           2-0         2.0         0.0         0.0           2-0         2.0         0.0         0.0           2-0         2.0         0.0         0.0           Scoring Play         VA - Frye, I 42 yd field goal, 10-60 5:46         UCLA - Fuller 4 yd pass from Rosen (Fairbai VA - Frye, I 31 yd field goal, 10-72 3:37           UCLA - Duarte 30 yd pass from Rosen (Fairbai VA - Fuller 4 yd pass from Rosen (Fairbai VA - Fuller	Kick Returns Tackles Vanderdoes Jack Young Goforth	No. UA-A 4-0 2-1 2-0	Yards Total 4.0 2.5 2.0	TD Sa	Long cks 0.0 0.0 0.0 0.0	L TFL 1.0 0.0 0.0 0.0 V-H 3 - ( 3 - 7 3 - ( 3 - 7	) 7 ) 7



## Play-by-Play Summary (3rd quarter) Virginia vs #13 UCLA (Sep 05, 2015 at Pasadena, Calif.)



	Start of 3rd quarter, clock 15:00, VA ball on VA35. Sims, D kickoff 65 yards to the UCLA0, touchback.	
UCLA drive start at 15		
1-10 Ucla 25 2-1 Ucla 34	[SN], Rosen pass complete to Fuller for 9 yards to the UCLA34 (Nicholson, D). [SN], Perkins rush for 6 yards to the UCLA40, 1ST DOWN UCLA (Corney, T).	R11
1-10 Ucla 40	[SN], Rosen pass complete to Fuller for 3 yards to the UCLA43 (Blanding, Q).	K11
2-7 Ucla 43	[SN], Rosen pass incomplete to Perkins.	
3-7 Ucla 43	[SN], Rosen pass incomplete to Jamabo.	
4-7 Ucla 43	PENALTY UCLA false start (Judge) 5 yards to the UCLA38.	
4-12 Ucla 38	Mengel punt 33 yards to the VA29, downed. 5 plays, 13 yards, 1:18	
VIRGINIA drive start a		
1-10 VA 29	[S], Mizzell, T rush for loss of 1 yard to the VA28 (Hollins; Vanderdoes).	
2-11 VA 28 3-9 VA 30	[S], Mizzell, T rush for 2 yards to the VA30 (Vanderdoes). [S], Johns, M pass complete to Mizzell, T for 1 yard to the VA31 (Young).	
4-8 VA 31	Conte, N punt 54 yards to the UCLA15, Fuller return 0 yards to the UCLA15 (Wahee, W).	
	3 plays, 2 yards, 1:54	
UCLA drive start at 11		
1-10 Ucla 15 2-6 Ucla 19	[SN], Perkins rush for 4 yards to the UCLA19 (Wahee, W). [SN], Perkins rush for 3 yards to the UCLA22 (Wahee, W).	
3-3 Ucla 22	[SN], Rosen pass complete to lese for 37 yards to the VA41, 1ST DOWN UCLA (Blanding, Q).	P12
1-10 VA 41	[SN], Perkins rush for 9 yards to the VA32 (Blanding, Q;Wahee, W).	
2-1 VA 32	[SN], Perkins rush for 3 yards to the VA29, 1ST DOWN UCLA (Corney, T).	R13
1-10 VA 29 1-10 VA 18	[SN], Rosen pass complete to Fuller for 11 yards to the VA18, 1ST DOWN UCLA (Wahee, W). [SN], timeout Virginia, clock 09:33.	P14
1-10 VA 18	[SN], Perkins rush for 2 yards to the VA16 (Kiser, M).	
2-8 VA 16	[SN], Rosen pass complete to Fuller for 7 yards to the VA9 (Blanding, Q).	
3-1 VA 09	[SN], Perkins rush for 2 yards to the VA7, 1ST DOWN UCLA (Nicholson, D).	R15
1-G VA 07 2-G VA 01	[SN], Jack rush for 6 yards to the VA1 (Kiser, M). [SN], Jack rush for 1 yard to the VA0, TOUCHDOWN, clock 07:37.	
1-G VA 01	Fairbairn kick attempt good.	
	UCLA 24, Virginia 9	
	<i>11 plays, 85 yards, 4:15</i> Fairbairn kickoff 65 yards to the VA0, Mizzell, T return 10 yards to the VA10 (Pickett).	
VIRGINIA drive start a	•	
1-10 VA 10 2-10 VA 10	[SN], Johns, M pass incomplete to Levrone, A. [S], Johns, M pass incomplete to Levrone, A.	
3-10 VA 10	[S], Johns, M rush for 13 yards to the VA23, 1ST DOWN VA (Moreau).	R11
1-10 VA 23	Reid, A rush for 3 yards to the VA26 (Vanderdoes).	
2-7 VA 26 1-10 VA 40	[S], Johns, M pass complete to Butts, E for 14 yards to the VA40, 1ST DOWN VA. [S], Mizzell, T rush for 7 yards to the VA47 (Brown).	P12
2-3 VA 40	[S], Johns, M pass intercepted by Pickett at the UCLA33, Pickett return 0 yards to the	
	UCLA33, out-of-bounds.	
	7 plays, 37 yards, 2:42	
UCLA drive start at 04 1-10 Ucla 33	:51. [SN], Olorunfunmi rush for 14 yards to the UCLA47, 1ST DOWN UCLA (Canady, M).	R16
1-10 Ucla 33	[SN], Olorunfunmi rush for 12 yards to the VA41, 1ST DOWN OCLA (Canady, M).	R10
1-10 VA 41	[SN], Rosen pass complete to Walker for 35 yards to the VA6, 1ST DOWN UCLA (Blanding, Q).	P18
1-G VA 06	PENALTY VA roughing passer (Dean, D) 3 yards to the VA3, 1ST DOWN UCLA.	X19
1-G VA 03	[SN], Perkins rush for no gain to the VA3 (Moore, M).	
2-G VA 03 1-G VA 03	[SN], Rosen pass complete to Clark, K for 3 yards to the VA0, TOUCHDOWN, clock 03:40. Fairbairn kick attempt good.	
	UCLA 31, Virginia 9	
	6 plays, 67 yards, 1:11	
	Fairbairn kickoff 65 yards to the VA0, touchback.	
VIRGINIA drive start a 1-10 VA 25	[NH], Reid, A rush for 7 yards to the VA32 (Rios).	
2-3 VA 32	[NH], Johns, M pass incomplete to Mizzell, T.	
Review 2:35.7 incomple	ete pass	
3-3 VA 32	[S], Johns, M pass incomplete to Mizzell, T.	D40
4-3 VA 32 1-10 VA 38	Conte, N rush for 6 yards to the VA38, 1ST DOWN VA (Judge). [SN], Johns, M pass incomplete to Hopkins, C (Wadood).	R13
2-10 VA 38	Johns, M pass incomplete.	
3-10 VA 38	[S], Johns, M pass incomplete (McKinley).	
4-10 VA 38	Conte, N punt 53 yards to the UCLA9, downed.	
UCLA drive start at 02	7 plays, 13 yards, 1:38	
1-10 Ucla 09	[SN], Jamabo rush for no gain to the UCLA9 (Kiser, M).	
2-10 Ucla 09	[SN], Rosen pass complete to Payton for 9 yards to the UCLA18 (Canady, M).	



# Play-by-Play Summary (3rd quarter) Virginia vs #13 UCLA (Sep 05, 2015 at Pasadena, Calif.)



3-1	Ucla 18	[SN], Jamabo rush for 2 yards to the UCLA20, 1ST DOWN UCLA (Blanding, Q;Kiser, M).	R20
1-10	Ucla 20	[SN], Rosen pass complete to Sweet for 18 yards to the UCLA38, 1ST DOWN UCLA (Nicholson,	P21
		D).	
1-10	Ucla 38	[SN], Rosen pass complete to Payton for 41 yards to the VA21, 1ST DOWN UCLA (Nicholson,	P22
		D).	
1-10	VA 21	[SN], Jamabo rush for 5 yards to the VA16 (Kiser, M).	
		END OF 3rd QUARTER: UCLA 31, Virginia 9	

		Time		1st D	owns		Conve	ersions			
Quarter Summary	Score	Poss	R	Р	Х	Т	3rd	4th	Rushing	Passing	Penalties
Virginia	0	06:14	2	1	0	3	1-4	1-1	7-37	2-10-1-15	1-3
UCLA	14	08:46	6	5	1	12	2-3	0-0	15-69	10-12-0-173	1-5



## Quickie Statistics (3rd quarter only) Virginia vs #13 UCLA (Sep 05, 2015 at Pasadena, Calif.)



	VA	UCLA
Score	0	14
FIRST DOWNS	3	12
RUSHES-YARDS (NET)	7-37	15-69
PASSING YDS (NET)	15	173
Passes Att-Comp-Int	10-2-1	12-10-0
TOTAL OFFENSE PLAYS-YARDS	17-52	27-242
Fumble Returns-Yards	0-0	0-0
Punt Returns-Yards	0-0	1-0
Kickoff Returns-Yards	1-10	0-0
Interception Returns-Yards	0-0	1-0
Punts (Number-Avg)	2-53.5	1-33.0
Fumbles-Lost	0-0	0-0
Penalties-Yards	1-3	1-5
Possession Time	06:14	08:46
Third-Down Conversions	1 of 4	3 of 4
Fourth-Down Conversions	1 of 1	0 of 0

Virginia		UCLA				
Rushing	No. Gain Loss Net TD Lg Avg	Rushing N	No. G	ain Los	s Net T	D Lg Avg
Johns, M	1 13 0 13 0 13 13.0	Perkins	8	29	0 29	0 9 3.6
Reid, A	2 10 0 10 0 7 5.0	Olorunfunmi	2	26	0 26	0 14 13.0
Mizzell, T	3 9 1 8 0 7 2.7	Jack	2	7	0 7	1 6 3.5
Conte, N	1 6 0 6 0 6 6.0	Jamabo	3	7	0 7	0 5 2.3
Passing	C-A-I Yds TD Long Sack	Passing	C-A	<b>\-</b> I	Yds TD I	Long Sack
Johns, M	2-10-1 15 0 14 0	Rosen	10-12	2-0	173 1	41 0
Receiving	No. Yards TD Long	Receiving	No.	Yards	TD Lo	ng
Butts, E	1 14 0 14	Fuller	4	30	-	11
Mizzell, T	1 1 0 1	Payton	2	50		41
		lese	1	37		37
		Walker	1	35	0	35
Punting	No. Yds Avg Long In20 TB	Punting N	No.	Yds	Avg Long	In20 TB
Conte, N	2 107 53.5 54 2 0	Mengel	1	33	33.0 33	0 0
Punt Returns	No. Yards TD Long	Punt Returns	No.	Yards	TD Lor	ng
		Fuller	1	0	0	0
Kick Returns	No. Yards TD Long	Kick Returns	No.	Yards	TD Lor	ng
Mizzell, T	1 10 0 10					
Tackles	UA-A Total Sacks TFL	Tackles	UA-A	Total	Sacks	TFL
Blanding, Q	4-2 5.0 0.0 0.0	Vanderdoes	2-1	2.5	0.0	0.5
Wahee, W	4-1 4.5 0.0 0.0	Young	1-0	1.0		0.0
Kiser, M	4-1 4.5 0.0 0.0	Rios	1-0	1.0	0.0	0.0
Nicholson, D	4-0 4.0 0.0 0.0	Judge	1-0	1.0	0.0	0.0
Qtr Time	Scoring Play					V-H
1st 09:14	VA - Frye, I 42 yd field goal, 10-60 5:46					3 - 0
02:43	UCLA - Fuller 4 yd pass from Rosen (Fairba	irn kick), 7-56 2:32				3 - 7
2nd 09:43	VA - Frye, I 31 yd field goal, 10-72 3:37					6 - 7
07:37	UCLA - Duarte 30 yd pass from Rosen (Fai	bairn kick), 7-75 2:06				6 - 14
01:37	VA - Frye, I 19 yd field goal, 13-73 6:00					9 - 14
00:02	UCLA - Fairbairn 26 yd field goal, 10-57 1:3	5				9 - 17
3rd 07:37	UCLA - Jack 1 yd run (Fairbairn kick), 11-8					0 - 7
03:40	UCLA - Clark, K 3 yd pass from Rosen (Fai					0 - 14



# Play-by-Play Summary (4th quarter) Virginia vs #13 UCLA (Sep 05, 2015 at Pasadena, Calif.)



2-5 VA 16	Start of 4th qu	arter, clock	15:00.								
2-5 VA 16	[SN], Rosen p			eet fo	r 3 ya	rds to th	e VA13	(Wahee, W).			
3-2 VA 13	• •	ish for loss c	of 19 ya	rds to	the V	A32, fun	hble by <sup>-</sup>	TEAM recovere	d by UCLA Roser	า	
	at VA32.										
Wild pass from center re									0.54		
4-21 VA 32	Fairbairn field	goal attemp	t from t					at VA32, clock 1	13:54.		
VIRGINIA drive start at	13.54			9 pia	ays, o	9 yards,	3.00				
1-10 VA 32	[SN], Reid, A rush f	or 1 vard to	the VA	33 (Ja	ick).						
2-9 VA 33	Reid, A rush for 1 y										
3-8 VA 34	[S], Johns, M pass	complete to	Hopkin	is, C <sup>´</sup> fo	or 8 ya	ards to tl	ne VA42	2, 1ST DOWN V	'A		P14
	(Wadood;Pickett).										
1-10 VA 42	[S], Johns, M rush f										
2-7 VA 45	Johns, M pass com								A (Goodman).		P15
1-10 Ucla 45	[S], Johns, M pass	•						A39 (Moreau).			
2-4 Ucla 39 3-2 Ucla 37	[S], Mizzell, T rush [S], Johns, M pass					reau).					
4-2 Ucla 37	[S], Johns, M pass				(Dick	erson)					
42 001007			0 LOVIC			1 yards,	4:14				
UCLA drive start at 09:	40.			- 1		, <b>,</b> ,					
1-10 Ucla 37	[SN], Jamabo	rush for loss	of 1 ya	ard to	the UC	CLA36 (	Corney,	T).			
2-11 Ucla 36							WN UCI	LA (Corney, T;N	licholson, D).		R23
1-10 VA 38	[SN], Neuheise										
2-10 VA 38	[SN], PENALT	Y UCLA fals	e start	(Oloru	unfunn	ni) 5 yar	ds to the	e VA43.			
2-15 VA 43	1st and 15.			0				A (O			Dod
1-15 VA 43 1-G VA 04	[SN], Jamabo [SN], Olorunfu							A (Corney, T;Ki	ser, M).		R24
2-G VA 03	[SN], Olorunfu										
3-G VA 03	[SN], Neuheise					(Dianai	ng, œ).				
4-G VA 03	Fairbairn field				OD, c	lock 07:0	)5.				
		<u> </u>				/irginia					
						0 yards,	2:35				
	Fairbairn kicko	off 65 yards t	o the V	'A0, to	buchba	ack.					
VIRGINIA drive start at		h far 2 varda	to the	1/100	(Ficho		(a.r.)				
1-10 VA 25 2-7 VA 28	[SN], Mizzell, T rush Johns, M pass com										P16
2-1 VA 20	(Moreau;Johnson,	•	enn, C	101 21	yarus		//////	ST DOWN VA			FIU
1-10 VA 49	(;Brown).	<i>,</i> ,,,,,,,,,,,,,,,,,,,,,,,,,,,,,,,,,,,									
1-10 VA 49	Reid, A rush for 7 y	ards to the l	JCLA44	1 (Spe	ncer;F	-isher).					
2-3 Ucla 44	Mizzell, T rush for 3	3 yards to the	UCLA	41, 18	ST DC	OWN VA	(Brown)	).			R17
1-10 Ucla 41	Johns, M pass inco										
2-10 Ucla 41	Johns, M pass com								(Spencer).		P18
1-10 Ucla 25	Johns, M pass com										D40
2-4 Ucla 19	Johns, M pass com		zeii, i t	or 19	yards	to the U	CLA0, 1	ST DOWN VA,	TOUCHDOWN,		P19
1-G Ucla 03	clock 03:29. Frye, I kick attempt	aood									
	Trye, Thiok attempt	9000.	l	JCLA	34. Vi	irginia 1	6				
						5 yards,					
	Sims, D kickoff 57 y	ards to the	UCLA8	, John	ison, N	M return	16 yard	s to the UCLA2	4 (Peace,		
	C).										
UCLA drive start at 03:											
0:39.9 - Ruling on the fie 1-10 Ucla 24	eld confirmed.	ruch for 7 ve	rda ta i	ha 110	21 4 24	/Vicor	N // \				
2-3 Ucla 31	[SN], Jamabo Jamabo rush f						IVI).				
3-1 Ucla 33					•			UCLA (Cook, M	<i>A</i> )		R25
1-10 Ucla 36	TEAM rush for						20111		••)•		1120
2-12 Ucla 34	TEAM rush for										
	End of game,	clock 00:00.									
						) yards,					
		F	NAL S	CORE	:: UCL	<u> </u>	irginia 1	16			
		Time	1et D	owns		Conver	sione				
Quarter Summ	ary Score	Poss R		owns X	т	3rd	sions 4th	Rushing	Passing	Penalties	
Virginia		07:58 1		0	6	1-2	0-1	7-20	7-10-0-86	0-0	-
UCLA		07:02 3		Õ	3	1-3	0-0	11-55	1-3-0-3	1-5	



## Quickie Statistics (4th quarter only) Virginia vs #13 UCLA (Sep 05, 2015 at Pasadena, Calif.)



VA	UCLA
7	3
6	3
7-20	11-55
86	3
10-7-0	3-1-0
17-106	14-58
0-0	0-0
0-0	0-0
0-0	1-16
0-0	0-0
0-0.0	0-0.0
0-0	1-0
0-0	1-5
07:58	07:02
1 of 2	1 of 3
0 of 1	0 of 0
	6 7-20 86 10-7-0 17-106 0-0 0-0 0-0 0-0 0-0 0-0 0-0 0-0 0-0 0

Virginia				UCLA					
Rushing	No. Gain Loss	Net TD I	Lg Avg	Rushing	No. G	ain Loss	s Net	TD Lg	y Avg
Reid, A	3 9 0	9 0	7 3.0	Jamabo	5		1 73	0 39	
Mizzell, T	3 8 0	8 0	3 2.7	Olorunfunmi	3	4 (		0 3	
Johns, M	1 3 0	3 0	3 3.0	TEAM	3	0 22	2 -22	0 0	) -7.3
Passing	C-A-I Yd	s TD Long	g Sack	Passing	C-A	λ-Ι Υ	′ds TD	Long	Sack
Johns, M	7-10-0 8	6 1 2 <sup>.</sup>	1 0	Neuheisel	0-2		0 0		0
				Rosen	1-1-	-0	3 0	3	0
Receiving		۲D Long		Receiving	No.	Yards		Long	
Mizzell, T	2 35	1 19		Sweet	1	3	0	3	
Levrone, A	2 16	0 10							
Severin, C	1 21	0 21							
Hopkins, C	1 8	0 8							
Punting	No. Yds Av	g Long li	n20 TB	Punting	No.	Yds A	Avg Lo	ng In2	20 TB
0		0 0						U	
Punt Returns	No. Yards T	D Long		Punt Returns	No.	Yards	TD L	ong	
Kick Returns	No. Yards T	D Long		Kick Returns	No.	Yards		ong	
Kick Returns	No. Yards 1	D Long		Kick Returns Johnson, M	<b>No.</b> 1	Yards 16	<b>TD L</b>	<u>_ong</u> 16	
Kick Returns	No. Yards 1 UA-A Total		TFL					16	FL
			<b>TFL</b> 1.0	Johnson, M	1	16	0	16 s T	<u>FL</u> 0.0
Tackles Corney, T Kiser, M	<b>UA-A Total</b> 2-2 3.0 1-1 1.5	Sacks 0.0 0.0	1.0 0.0	Johnson, M <b>Tackles</b> Moreau Spencer	1 <b>UA-A</b> 2-1 1-2	16 <b>Total</b> 2.5 2.0	0 <b>Sacks</b> 0.0	16 <u>s T</u> 0 ( 0 (	0.0 0.0
Tackles Corney, T Kiser, M Peace, C	<b>UA-A Total</b> 2-2 3.0 1-1 1.5 1-0 1.0	Sacks 0.0 0.0 0.0	1.0 0.0 0.0	Johnson, M Tackles Moreau Spencer Brown	1 <b>UA-A</b> 2-1 1-2 1-1	16 <b>Total</b> 2.5 2.0 1.5	0 <b>Sacks</b> 0.0 0.0	16 s T 0 ( 0 ( 0 (	0.0 0.0 0.0
Tackles Corney, T Kiser, M	<b>UA-A Total</b> 2-2 3.0 1-1 1.5	Sacks 0.0 0.0	1.0 0.0	Johnson, M <b>Tackles</b> Moreau Spencer	1 <b>UA-A</b> 2-1 1-2	16 <b>Total</b> 2.5 2.0	0 <b>Sacks</b> 0.0	16 s T 0 ( 0 ( 0 (	0.0 0.0
Tackles Corney, T Kiser, M Peace, C	UA-A         Total           2-2         3.0           1-1         1.5           1-0         1.0           1-0         1.0	Sacks 0.0 0.0 0.0	1.0 0.0 0.0	Johnson, M Tackles Moreau Spencer Brown	1 <b>UA-A</b> 2-1 1-2 1-1	16 <b>Total</b> 2.5 2.0 1.5	0 <b>Sacks</b> 0.0 0.0	16 <b>s T</b> 0 ( 0 ( 0 ( 0 (	0.0 0.0 0.0
Tackles Corney, T Kiser, M Peace, C Cook, M	<b>UA-A Total</b> 2-2 3.0 1-1 1.5 1-0 1.0	Sacks 0.0 0.0 0.0 0.0 0.0	1.0 0.0 0.0 0.0	Johnson, M Tackles Moreau Spencer Brown	1 <b>UA-A</b> 2-1 1-2 1-1	16 <b>Total</b> 2.5 2.0 1.5	0 <b>Sacks</b> 0.0 0.0	16 <b>s T</b> 0 ( 0 ( 0 ( 0 ( <b>v</b>	0.0 0.0 0.0 0.0
Tackles Corney, T Kiser, M Peace, C Cook, M <u>Qtr Time</u>	UA-A         Total           2-2         3.0           1-1         1.5           1-0         1.0           1-0         1.0           Scoring Play	Sacks 0.0 0.0 0.0 0.0 0.0	1.0 0.0 0.0 0.0 60 5:46	Johnson, M <b>Tackles</b> Moreau Spencer Brown Johnson, J	1 <b>UA-A</b> 2-1 1-2 1-1	16 <b>Total</b> 2.5 2.0 1.5	0 <b>Sacks</b> 0.0 0.0	16 <b>s T</b> 0 ( 0 ( 0 ( 0 ( <b>v</b> 3	<u>0.0</u> 0.0 0.0 0.0 0.0
Tackles Corney, T Kiser, M Peace, C Cook, M <u>Qtr Time</u> 1st 09:14	UA-A         Total           2-2         3.0           1-1         1.5           1-0         1.0           1-0         1.0           Scoring Play         VA - Frye, I 42 yd fi	<u>Sacks</u> 0.0 0.0 0.0 0.0 eld goal, 10-6 pass from Ro	1.0 0.0 0.0 0.0 50 5:46 psen (Fairbail	Johnson, M <b>Tackles</b> Moreau Spencer Brown Johnson, J	1 <b>UA-A</b> 2-1 1-2 1-1	16 <b>Total</b> 2.5 2.0 1.5	0 <b>Sacks</b> 0.0 0.0	16 <b>s T</b> 0 ( 0 ( 0 ( 0 ( <b>v</b> 3 3	0.0 0.0 0.0 0.0 0.0 <b>/-H</b> - 0
Tackles Corney, T Kiser, M Peace, C Cook, M <u>Qtr Time</u> 1st 09:14 02:43	UA-A         Total           2-2         3.0           1-1         1.5           1-0         1.0           1-0         1.0           VA - Frye, I 42 yd fi           UCLA - Fuller 4 yd fi           VA - Frye, I 31 yd fi	Sacks 0.0 0.0 0.0 0.0 eld goal, 10-6 pass from Ro eld goal, 10-7	1.0 0.0 0.0 0.0 50 5:46 psen (Fairbail 72 3:37	Johnson, M <b>Tackles</b> Moreau Spencer Brown Johnson, J	1 <b>UA-A</b> 2-1 1-2 1-1	16 <b>Total</b> 2.5 2.0 1.5	0 <b>Sacks</b> 0.0 0.0	16 <b>s T</b> 0 (0) 0 (0) 0 (0) <b>v</b> 3 3 6	0.0 0.0 0.0 0.0 0.0 <b>/-H</b> - 0 - 7
TacklesCorney, TKiser, MPeace, CCook, MQtrTime1st09:141st02:432nd09:43	UA-A         Total           2-2         3.0           1-1         1.5           1-0         1.0           1-0         1.0           VA - Frye, I 42 yd fi           UCLA - Fuller 4 yd fi           VA - Frye, I 31 yd fi	Sacks           0.0           0.0           0.0           0.0           0.0           0.0           bass from Ro           eld goal, 10-7           d pass from F	1.0 0.0 0.0 0.0 50 5:46 59 50 59 50 59 50 59 50 59 50 59 50 59 50 5	Johnson, M Tackles Moreau Spencer Brown Johnson, J rn kick), 7-56 2:32	1 <b>UA-A</b> 2-1 1-2 1-1	16 <b>Total</b> 2.5 2.0 1.5	0 <b>Sacks</b> 0.0 0.0	16 <b>s T</b> 0 (0) 0 (0) 0 (0) <b>v</b> 3 3 6 6	0.0 0.0 0.0 0.0 7-H - 0 - 7 - 7
Tackles Corney, T Kiser, M Peace, C Cook, M <u>Qtr Time</u> 1st 09:14 02:43 2nd 09:43 07:37	UA-A         Total           2-2         3.0           1-1         1.5           1-0         1.0           1-0         1.0           VA - Frye, I 42 yd fi           UCLA - Fuller 4 yd fi           VA - Frye, I 31 yd fi           UCLA - Duarte 30 y	Sacks           0.0           0.0           0.0           0.0           0.0           0.0           eld goal, 10-6           pass from Ro           eld goal, 10-7           d pass from F           eld goal, 13-7	1.0 0.0 0.0 0.0 50 5:46 59 5:46 50 59 5 59 50 59 50 59 50 59 50 59 50 59 50 59 50 59 50 59 50 59 50 5	Johnson, M Tackles Moreau Spencer Brown Johnson, J rn kick), 7-56 2:32 pairn kick), 7-75 2:06	1 <b>UA-A</b> 2-1 1-2 1-1	16 <b>Total</b> 2.5 2.0 1.5	0 <b>Sacks</b> 0.0 0.0	16 <b>s T</b> 0 (0) 0 (0) 0 (0) <b>v</b> 3 3 6 6 9	0.0 0.0 0.0 0.0 7-H - 0 - 7 - 7 - 7 - 14
Tackles           Corney, T           Kiser, M           Peace, C           Cook, M           1st         09:14           1st         09:43           2nd         09:43           07:37         01:37	UA-A         Total           2-2         3.0           1-1         1.5           1-0         1.0           1-0         1.0           VA - Frye, I 42 yd fi           UCLA - Fuller 4 yd fi           VA - Frye, I 31 yd fi           UCLA - Duarte 30 y           VA - Frye, I 19 yd fi	Sacks           0.0           0.0           0.0           0.0           0.0           0.0           0.0           0.0           0.0           0.0           0.0           0.0           0.0           0.0           0.0           0.0           0.0           eld goal, 10-7           d pass from Ro           eld goal, 10-7           d pass from F           eld goal, 13-7           yd field goal	1.0 0.0 0.0 0.0 50 5:46 50 5:46 52 3:37 Rosen (Fairbain 73 6:00 1, 10-57 1:35	Johnson, M Tackles Moreau Spencer Brown Johnson, J rn kick), 7-56 2:32 pairn kick), 7-75 2:06	1 <b>UA-A</b> 2-1 1-2 1-1	16 <b>Total</b> 2.5 2.0 1.5	0 <b>Sacks</b> 0.0 0.0	16 <b>s T</b> 0 (0) 0 (0) 0 (0) <b>v</b> 3 3 6 9 9	0.0 0.0 0.0 0.0 0.0 - 7 - 7 - 7 - 7 - 14 - 14
Tackles           Corney, T           Kiser, M           Peace, C           Cook, M           1st         09:14           02:43           2nd         09:43           07:37           01:37           00:02	UA-A         Total           2-2         3.0           1-1         1.5           1-0         1.0           1-0         1.0           1-0         1.0           VA - Frye, I 42 yd fi           UCLA - Fuller 4 yd fi           UCLA - Fuller 30 y           VA - Frye, I 31 yd fi           UCLA - Duarte 30 y           VA - Frye, I 19 yd fi           UCLA - Fairbairn 26           UCLA - Jack 1 yd ru	Sacks 0.0 0.0 0.0 0.0 eld goal, 10-6 pass from Ro eld goal, 10-7 d pass from R eld goal, 13-7 5 yd field goal un (Fairbairn	1.0 0.0 0.0 0.0 50 5:46 50 50 5:46 50 5	Johnson, M Tackles Moreau Spencer Brown Johnson, J rn kick), 7-56 2:32 pairn kick), 7-75 2:06	1 <b>UA-A</b> 2-1 1-2 1-1	16 <b>Total</b> 2.5 2.0 1.5	0 <b>Sacks</b> 0.0 0.0	16 <b>s T</b> 0 (0) 0 (0) 0 (0) <b>v</b> 3 3 6 9 9 9 9	0.0 0.0 0.0 0.0 0.0 - 7 - 7 - 7 - 7 - 14 - 14 - 14 - 17
Tackles           Corney, T           Kiser, M           Peace, C           Cook, M           1st         09:14           1st         09:43           2nd         09:43           07:37         01:37           00:02         3rd         07:37	UA-A         Total           2-2         3.0           1-1         1.5           1-0         1.0           1-0         1.0           1-0         1.0           VA - Frye, I 42 yd fi           UCLA - Fuller 4 yd fi           UCLA - Fuller 30 y           VA - Frye, I 31 yd fi           UCLA - Duarte 30 y           VA - Frye, I 19 yd fi           UCLA - Fairbairn 26           UCLA - Jack 1 yd ru	Sacks 0.0 0.0 0.0 0.0 eld goal, 10-6 bass from Ro eld goal, 10-7 d pass from R eld goal, 13-7 5 yd field goal un (Fairbairn I d pass from R	1.0 0.0 0.0 0.0 50 5:46 50 50 5:46 50 50 5:46 50 5	Johnson, M Tackles Moreau Spencer Brown Johnson, J rn kick), 7-56 2:32 pairn kick), 7-75 2:06 4:15	1 <b>UA-A</b> 2-1 1-2 1-1	16 <b>Total</b> 2.5 2.0 1.5	0 <b>Sacks</b> 0.0 0.0	16 <b>s T</b> 0 (0) 0 (0) 0 (0) <b>v</b> 3 3 6 9 9 9 9 9 9	0.0 0.0 0.0 0.0 - 0 - 7 - 7 - 7 - 14 - 14 - 14 - 17 - 24



#### Scoring Summary (Final) The Automated ScoreBook #9 Notre Dame vs Virginia (Sep 12, 2015 at Charlottesville, Va.)



Notre Dame (2-0) vs. Virginia (0-2) Date: Sep 12, 2015 • Site: Charlottesville, Va. • Stadium: Smith/Harrison/Scott Attendance: 58200

Score by Quarters	1	2	3	4	Total
Notre Dame	12	0	14	8	34
Virginia	0	14	0	13	27

Qtr	Time	Scoring Play	V-H
1st	09:29	ND - Durham Smythe 7 yd pass from Deshone Kizer (Deshone Kizer rush failed), 13-75 5:31	6 - 0
	03:09	ND - Justin Yoon 32 yd field goal, 9-55 4:21	9 - 0
	00:07	ND - Justin Yoon 45 yd field goal, 6-34 1:41	12 - 0
2nd	10:54	VA - Butts, E 2 yd pass from Johns, M (Frye, I kick), 8-75 4:13	12 - 7
	03:04	VA - Johnson, K 42 yd pass from Johns, M (Frye, I kick), 7-75 3:33	12 - 14
3rd	07:04	ND - Will Fuller 59 yd pass from Malik Zaire (Justin Yoon kick), 1-59 0:08	19 - 14
	00:54	ND - C.J. Prosise 24 yd run (Justin Yoon kick), 3-45 1:02	26 - 14
4th	13:42	VA - Johns, M 4 yd run (Frye, I kick), 6-75 2:12	26 - 21
	01:54	VA - Reid, A 1 yd run (Johns, M pass failed), 13-80 6:01	26 - 27
	00:12	ND - Will Fuller 39 yd pass from Deshone Kizer (Torii Hunter Jr pass from Deshone Kizer), 8-80 1:42	34 - 27

Kickoff time: 3:36 PM • End of Game: 7:12 • Total elapsed time: 3:36

Officials: Referee: Gary Patterson; Umpire: Rich McMahan; Linesman: Michael Kelley;

Line judge: Deon Lawrence; Back judge: H.Wittelsberger; Field judge: Harry Tyson;

Side judge: Tony Tarantini; Center judge: James Cole;

Temperature: 73 • Wind: SSW 4mph • Weather: Cloudy





# Team Statistics (Final) The Automated ScoreBook

#9 Notre Dame vs Virginia (Sep 12, 2015 at Charlottesville, Va.)

	ND	VA
FIRST DOWNS	20	22
Rushing	12	4
Passing	7	16
Penalty	1	2
NET YARDS RUSHING	253	_ 127
Rushing Attempts	34	30
Average Per Rush	7.4	4.2
Rushing Touchdowns	1	2
Yards Gained Rushing	262	_ 145
Yards Lost Rushing	9	18
NET YARDS PASSING	207	289
Completions-Attempts-Int	15-30-0	26-38-0
Average Per Attempt	6.9	7.6
Average Per Completion	13.8	11.1
Passing Touchdowns	3	2
TOTAL OFFENSE YARDS	460	416
Total offense plays	64	68
Average Gain Per Play	7.2	6.1
Fumbles: Number-Lost	0-0	1-1
Penalties: Number-Yards	4-40	9-55
PUNTS-YARDS	4-223	5-236
Average Yards Per Punt	55.8	47.2
Net Yards Per Punt	43.0	37.6
Inside 20		07.0
50+ Yards	3	3
Touchbacks	2	0
Fair catch	0	0
KICKOFFS-YARDS	7-427	5-320
Average Yards Per Kickoff	61.0	64.0
Net Yards Per Kickoff	43.0	42.0
Touchbacks	3	3
Punt returns: Number-Yards-TD	4-48-0	1-11-0
Average Per Return	12.0	11.0
Kickoff returns: Number-Yds-TD	2-35-0	4-51-0
Average Per Return	17.5	12.8
Interceptions: Number-Yds-TD	0-0-0	0-0-0
Fumble Returns: Number-Yds-TD	0-0-0	0-0-0
Miscellaneous Yards	0	0
Possession Time	26:37	33:23
1st Quarter	11:33	3:27
2nd Quarter	5:57	9:03
3rd Quarter	3:37	11:23
4th Quarter	5:30	9:30
Third-Down Conversions	0 of 10	6 of 14
Fourth-Down Conversions	2 of 3	1 of 1
Red-Zone Scores-Chances	2-3	3-4
Touchdowns	1-3	3-4
Field goals	1-3	0-4
Sacks By: Number-Yards	1-11	2-6
PAT Kicks	2-2	3-3
Field Goals	2-3	0-1
Points off turnovers	0	0
	•	Ū



### Individual Statistics (Final) The Automated ScoreBook



#9 Notre Dame vs Virginia (Sep 12, 2015 at Charlottesville, Va.)

#### Notre Dame

#### Virginia

Rushing	No.	Gain	Loss	Net	TD	Lg	Avg
C.J. Prosise	17	156	1	155	1	 25	9.1
Malik Zaire	10	90	3	87	0	39	8.7
	-				-		
Josh Adams	3	10	0	10	0	8	3.3
Amir Carlisle	1	2	0	2	0		2.0
Deshone Kizer	2	4	3	1	0	4	0.5
Torii Hunter Jr	1	0	2	-2	0	0	-2.0
Totals	34	262	9	253	1	39	7.4
Passing		-A-I	Yo		) Lo	ong	Sack
Malik Zaire	7-	18-0	11	15 <sup>-</sup>	1	59	1
Deshone Kizer	8-	12-0	ę		2	39	1
Totals	15	-30-0	20	)7 (	3	59	2
			_		_		
Receiving	No		rds	TD	Lon		
Will Fuller		-	124	2	5		
Chris Brown		3	41	0	1	8	
C.J. Prosise		3	20	0	1	7	
Amir Carlisle		2	4	0		6	
Corey Robinson		1	11	0	1	1	
Durham Smythe		1	7	1		7	
Totals	15	5 2	207	3	5	9	
Punting	No.	Yds	s Av	/g Lo	ong	In2	
<b>Punting</b> Tyler Newsome	<b>No.</b> 4	<b>Yd</b> : 223			<b>ong</b> 62		
			3 55	.8			
Tyler Newsome	4	223	3 55	.8	62		
Tyler Newsome	4	223 223 Punt	<u>3 55</u> 3 55	.8 .8 (ickoff	62 62	Inter	1 2 1 2
Tyler Newsome	4	223 223 Punt	3 55 3 55	.8 .8 (ickoff	62 62		1 2 1 2
Tyler Newsome Totals	4 4 P	223 223 Punt (ds L	<u>3 55</u> 3 55	.8 .8 (ickoff	62 62	Inter	1 2 1 2
Tyler Newsome Totals <b>Returns</b>	4 4 P No 1	223 223 Punt (ds L	3 55 3 55 <b>K</b> .g No	.8 .8 (ickoff Yds	62 62 Lg I	Inter No Yo	<u>1 2</u> 1 2 rcept ds Lg
Tyler Newsome Totals Returns C.J. Sanders	4 4 P No Y 4	223 223 Punt (ds L 48 3 0	3 55 3 55 ₩ .g No 80 0	.8 .8 (ickoff Yds 0	62 62 Lg I	Inter No Yo 0	1 2 1 2 rcept ds Lg 0 0
Tyler Newsome Totals Returns C.J. Sanders Amir Carlisle	4 4 <b>P</b> No Y 4 0	223 223 Punt (ds L 48 3 0	3 55 3 55 <b>k</b> .g No 30 0 0 2	.8 .8 <b>(ickoff</b> Yds 0 35	62 62 Lg I 0 20	Inter No Yo 0 0	1 2 1 2 rcept ds Lg 0 0 0 0
Tyler Newsome Totals Returns C.J. Sanders Amir Carlisle	4 4 <b>P</b> No Y 4 0	223 223 Punt (ds L 48 3 0	3 55 3 55 <b>k</b> .g No 30 0 0 2	.8 .8 Yds 0 35 35	62 62 Lg 1 20 20	Inter No Yo 0 0	1 2 1 2 rcept ds Lg 0 0 0 0
Tyler Newsome Totals Returns C.J. Sanders Amir Carlisle Totals	4 4 <b>P</b> No Y 4 0 4	223 223 Punt (ds L 48 3 0 48 3	3 55 3 55 <b>k</b> <b>g No</b> 30 0 0 2 30 2 Dis	.8 .8 Yds 0 35 35	62 62 <b>Lg I</b> 0 20 20 <b>Re</b>	Inter No Yo 0 0	1 2 1 2 rcept ds Lg 0 0 0 0
Tyler Newsome Totals Returns C.J. Sanders Amir Carlisle Totals Field goals	4 4 No Y 4 0 4 Qtr	223 223 223 201 (ds L 48 3 0 48 3 48 3 7 48 3 48 3 20 48 3	3         55           3         55 <b>k .g .g No</b> 30         0           0         2           30         2           30         2           30         2           30         2           30         2	.8 .8 Yds 0 35 35 .t yards	62 62 <b>Lg I</b> 0 20 20 <b>Re</b>	Inter No Yo 0 0 0 sult	1 2 1 2 rcept ds Lg 0 0 0 0
Tyler Newsome         Totals         Returns         C.J. Sanders         Amir Carlisle         Totals         Field goals         Justin Yoon         Justin Yoon	4 4 <b>No</b> 10 4 0 4 <b>Qtr</b> 1st 1st	223 223 223 223 20 48 3 0 48 3 48 3 48 3 7 48 3 0 48 3 0 48 3 0 0 309 00:07	3         55           3         55           8         55           9         No           30         0           0         2           30         2           30         2           30         32           45	.8 .8 Yds 0 35 35 st yards yards	62 62 <b>Lg I</b> 0 20 20 <b>Re</b> Go	Inter No Yo 0 0 0 0 0 0 0 0 0 0 0 0 0	1 2 1 2 rcept ds Lg 0 0 0 0
Tyler Newsome         Totals         Returns         C.J. Sanders         Amir Carlisle         Totals         Field goals         Justin Yoon	4 4 <b>P</b> No Y 4 0 4 <b>Qtr</b> 1st	223 223 223 201 (ds L 48 3 0 48 3 48 3 7 48 3 48 3 20 48 3	3         55           3         55           8         55           9         No           30         0           0         2           30         2           30         2           30         32           45	.8 .8 Yds 0 35 35 .t yards	62 62 <b>Lg I</b> 0 20 20 <b>Re</b> Go	Inter No Yo 0 0 0 sult	1 2 1 2 rcept ds Lg 0 0 0 0
Tyler NewsomeTotalsReturnsC.J. SandersAmir CarlisleTotalsField goalsJustin YoonJustin YoonJustin YoonJustin YoonKickoffs	4 4 <b>No</b> 10 4 0 4 <b>Qtr</b> 1st 1st	223 223 223 223 20 48 3 0 48 3 48 3 48 3 7 48 3 0 48 3 0 48 3 0 0 309 00:07	3         555           3         555           4         -g           9         No           0         0           0         2           00         2           00         2           00         2           00         2           300         2           300         2           300         32           45         34	.8 .8 Yds 0 35 35 35 yards yards yards yards	62 62 <b>Lg I</b> 0 20 20 <b>Re</b> Go	Inter No Yo 0 0 0 sult pod ssed	1         2           1         2           rcept         ds         Lg           0         0         0           0         0         0           0         0         0
Tyler NewsomeTotalsReturnsC.J. SandersAmir CarlisleTotalsField goalsJustin YoonJustin YoonJustin YoonJustin Yoon	4 4 No Y 4 0 4 4 0 4 2 0 4 2 0 1 5 1 5 1 51 3 rd	223 223 2011 (ds L 48 3 0 48 3 0 48 3 0 48 3 0 03:09 00:07 03:36 03:36	3         555           3         555           4         -g           9         No           00         0           00         2           300         2           300         2           300         2           300         2           300         2           300         32           45         34           34         34	.8 .8 Yds 0 35 35 st yards yards	62 62 0 20 20 20 8 6 6 6 6 6 6 0 6 0 6 0 0 10 10 10 10 10 10 10 10 10 10 10 10	Inter No Yo 0 0 0 0 0 0 0 0 0 0 0 0 0 0 0 0 0 0 0	1         2           1         2           rcept         ds         Lg           0         0         0           0         0         0           0         0         0
Tyler NewsomeTotalsReturnsC.J. SandersAmir CarlisleTotalsField goalsJustin YoonJustin YoonJustin YoonJustin YoonKickoffs	4 4 No N 4 0 4 4 0 4 4 0 4 1 5t 1 st 1 st 3 rd No.	223 223 2011 (ds L 48 3 0 48 3 0 48 3 0 48 3 0 03:09 00:07 03:36 03:36	3         555           3         555           4         -g           9         No           00         0           00         2           300         2           300         2           300         2           300         2           300         2           300         32           45         34           34         34	.8 .8 Yds 0 35 35 35 vards yards yards yards yards	62 62 0 20 20 8 6 6 6 6 6 6 7 8	Inter No Yo 0 0 0 0 0 0 0 0 0 0 0 0 0 0 0 0 0 0 0	1         2           1         2           rcept           ds         Lg           0         0           0         0           0         0           0         0
Tyler NewsomeTotalsReturnsC.J. SandersAmir CarlisleTotalsField goalsJustin YoonJustin YoonJustin YoonJustin YoonKickoffs	4 4 No N 4 0 4 4 0 4 4 0 4 1 5t 1 st 1 st 3 rd No.	223 223 223 204 48 3 0 48 3 48 3 0 48 3 0 309 00:07 03:09 00:07 03:36 Varc 42	3         555           3         555           4         -g           9         No           00         0           00         2           300         2           300         2           300         2           300         2           300         2           300         2           300         2           300         32           45         34           45         34           45         34	.8 .8 Yds 0 35 35 35 yards yards yards yards yards yards yards	62 62 0 20 20 20 8 6 0 6 0 6 0 6 0 6 0 8 0 20 20 7 0 8 7 8 9 8 9	Inter No Yo 0 0 0 0 0 0 0 0 0 0 0 0 0 0 0 0 0 0 0	1         2           1         2           rcept           ds         Lg           0         0           0         0           0         0           0         0
Tyler NewsomeTotalsReturnsC.J. SandersAmir CarlisleTotalsField goalsJustin YoonJustin Yoon	4 4 <b>P</b> 4 0 4 4 <b>Qtr</b> 1st 1st 1st 3rd <b>No.</b> 7	223 223 200 48 3 0 48 3 0 48 3 0 48 3 0 3 0 3 0 3 0 3 0 3 3 6 42 3 42 1 8 6 42 1 1 8 6 42 1 1 1 1 1 1 1 1 1 1 1 1 1 1 1 1 1 1	3         55           3         55           3         55           4         5           30         0           0         2           30         2           30         2           30         2           30         2           31         32           45         34           32         34           34         34           35         KF	.8 .8 <b>Xickoff</b> Yds 0 35 35 35 <b>t</b> yards yards yards yards yards yards <b>Avg</b> 61.0	62 62 0 20 20 20 8 6 0 6 0 6 0 6 0 6 0 8 0 20 20 7 0 8 7 8 9 8 9	Inter No Yo 0 0 ssult bod ssed OF	$     \begin{array}{c}       1 & 2 \\       1 & 2 \\       rcept \\       ds & Lg \\       0 & 0 \\       0 & 0 \\       0 & 0 \\       \hline       3 \\       \overline{0} \\       \hline       0 \\       0 \\       \hline       0 \\       \hline       0 \\       \hline       0 \\       0 \\       \hline       0 \\       \hline       0 \\       0 \\       \hline       0 \\       \hline       0 \\       0 \\       0 \\      \hline       0 \\       0 \\       0 \\       0 \\       0 \\       \hline       0 \\       0 \\       0 \\ $
Tyler NewsomeTotalsReturnsC.J. SandersAmir CarlisleTotalsField goalsJustin YoonJustin YoonJustin YoonJustin YoonJustin YoonJustin YoonAmir CarlisleAmir CarlisleTyler NewsomeAll-purpose	4 4 0 4 4 0 4 4 0 4 4 0 4 1 5 5 3 rd 7 7 7 8 ur 155	223 223 200 48 3 0 48 3 0 48 3 0 48 3 0 3 0 3 0 3 0 3 0 3 3 6 42 3 42 1 8 6 42 1 1 8 6 42 1 1 1 1 1 1 1 1 1 1 1 1 1 1 1 1 1 1	3         55           3         55           3         55           4         5           50         0           0         2           30         2           0         2           30         2           0         2           30         2           0         2           32         45           34         34           27         KF           0         (0)	.8 .8 (ickoff Yds 0 35 35 35 vards yards yards yards yards yards yards yards yards	62 62 0 20 20 20 8 6 6 6 6 7 8 7 8 8	Inter No Yo 0 0 0 0 0 0 0 0 0 0 0 0 0 0 0 0 0 0 0	<u>1 2</u> 1 2 <b>rcept</b> <b>ds Lg</b> 0 0 0 0 0 0 0 0 0 0 0 0 0 0 0
Tyler NewsomeTotalsReturnsC.J. SandersAmir CarlisleTotalsField goalsJustin YoonJustin YoonJustin YoonJustin YoonJustin YoonJustin YoonListin YoonMickoffsTyler NewsomeAll-purposeC.J. Prosise	4 4 0 4 4 0 4 4 0 4 4 0 4 1 5 5 3 rd 7 7 7 8 ur 155	223 223 2011 (ds L 48 3 0 48 3 0 48 3 0 48 3 0 03:09 00:07 03:36 Yaro 42 0 0 2 0 1 2 0 1 2 1 1 1 1 1 1 1 1 1 1 1 1 1	3         55           3         55           3         55           4         10           10         0           10         0           10         0           10         2           10         2           10         2           10         2           10         2           11         32           12         34           13         10           14         10	.8         .8           .8         .8           Yds         0           35         .35           .8         .8           .9         .8           .8         .8           .8         .8           .8         .8           .9         .35           .8         .8           .9         .9           .9         .7           .8         .9           .9         .0           .9         .0	62 62 0 20 20 8 6 6 6 6 6 6 6 6 7 8 7 8 3 3 8 7 0	Inter No Yo 0 0 0 0 0 0 0 0 0 0 0 0 0 0 0 0 0 0 0	<u>1 2</u> 1 2 <b>rcept</b> <b>ds Lg</b> 0 0 0 0 0 0 0 0 0 0 0 0 0 0 0
Tyler Newsome         Totals         Returns         C.J. Sanders         Amir Carlisle         Totals         Field goals         Justin Yoon         Market State         C.J. Prosise         Will Fuller	4 4 0 4 0 4 4 0 4 4 0 4 4 0 4 5 5 1 5 5 7 7 7 7 8 1 5 5 6 ( 8 5 8 5 8 1 8 1 8 1 8 1 8 1 8 1 8 1 8 1	223 223 2011 (ds L 48 3 0 48 3 0 48 3 0 48 3 0 03:09 00:07 03:36 Yaro 42 124 5 20 0 124 7 (0	3         55           3         55           3         55           4         0           0         2           0         2           0         2           0         2           0         2           0         2           0         2           0         2           30         2           0         2           32         45           34         34           15         (1)           27         (1)           10         (1)           11         (1)	.8         .8           .8         .8           Yds         0           35         .35           .8         .8           .9         .8           .8         .8           .8         .8           .8         .8           .9         .35           .8         .8           .9         .9           .9         .7           .8         .9           .9         .0           .9         .0	62 62 20 20 20 8 6 6 6 6 6 6 7 8 7 8 7 8 7 7 7 7 7 7 7	Inter No Yo 0 0 0 0 0 0 0 0 0 0 0 0 0 0	<u>1 2</u> 1 2 <b>rcept</b> <b>ds Lg</b> 0 0 0 0 0 0 0 0 0 0 0 0 0 0 0

Rushing	No.	Gain I	_oss	Net	TD	Lg	Avg
Mizzell, T	18	73	7	66	0	25	3.7
Zaccheaus, O	2	39	0	39	0	35	19.5
Reid, A	5	23	0	23	1	16	4.6
Johns, M	5	10	11	-1	1	4	-0.2
Totals	30	145	18	127	2	35	4.2
Passing	C	-A-I	Yds	s TD	Lor	na 9	ack
Johns, M		38-0	289		-	42	1
Totals		38-0	289			<u>+2</u> 42	1
101015						+2	ı
Receiving	No.			DI	ong		
Severin, C	11		53	0	38		
Reid, A	4		14	0	12		
Mizzell, T	4		10	0	6		
Johnson, K	2	4	46	1	42		
Zaccheaus, O	2		25	0	15		
Santoro, R	1		34	0	34		
Hopkins, C	1		5	0	5		
Butts, E	1		2	1	2		
Totals	26	20	39	2	42		
		20		_	42		
Punting	No.	Yds	Ave	g Loi	ng	In20	тв
Punting Conte, N	<b>No.</b> 5	<b>Yds</b> 236	<b>Avg</b> 47.2	<b>g Lo</b> i	n <b>g</b> 59	0	0
Punting	<b>No.</b> 5 5	Yds 236 236	<b>Avg</b> 47.2 47.2	<b>g Lo</b> i 2	ng 59 59	0 0	<u>0</u> 0
Punting Conte, N Totals	<b>No.</b> 5 5	<u>Yds</u> 236 236 unt	<b>Avg</b> 47.2 47.2 <b>Ki</b>	g Loi 2 : 2 : ckoff	ng 59 59	0 0 nterc	0 0 ept
Punting Conte, N Totals Returns	No. 5 5 No Y	<u>Yds</u> 236 236 unt ds Lg	Avg 47.2 47.2 Ki	g Loi 2 : 2 ckoff (ds l	ng 59 59 I _g №	0 0 nterc	0 0 ept Lg
Punting Conte, N Totals Returns Canady, M	No. 5 5 No Y 1	<u>Yds</u> 236 236 unt ds Lg 11 11	Avg 47.2 47.2 47.2 Ki J No Y	g Loi 2 2 ckoff (ds l 0	ng 59 59 1 59 <b>I</b> 0 (	0 0 nterco yds 0 0	0 0 ept Lg 0
Punting Conte, N Totals Returns Canady, M Mizzell, T	No. 5 5 No Y 1 0	<u>Yds</u> 236 236 unt ds Lg 11 11 0 0	Avg 47.2 47.2 47.2 Ki J No 0 0 4	g Loi 2 2 ckoff (ds l 51	ng 59 59 Lg No 0 ( 16 (	0 0 nterc 0 Yds 0 0 0 0	0 0 ept Lg 0 0
Punting Conte, N Totals Returns Canady, M Mizzell, T Totals	No. 5 5 No Y 1 0	<u>Yds</u> 236 236 unt ds Lg 11 11	Avg 47.2 47.2 47.2 Ki J No 0 0 4	<b>g Loi</b> 2 <b>ckoff</b> (ds l 51	ng 59 59 1 <u>-g No</u> 0 (	0 0 nterc 0 Yds 0 0 0 0	0 0 ept Lg 0
Punting         Conte, N         Totals         Returns         Canady, M         Mizzell, T         Totals         Field goals	No. 5 5 No Y 1 0 1	<u>Yds</u> 236 236 unt ds Lg 11 11 0 0	Avg 47.2 47.2 Ki No V 0 0 4 4 Dist	<b>g Loi</b> 2 2 <b>ckoff</b> (ds I 51 51	ng 59 59 Lg No 0 ( 16 (	0 0 nterco 0 Yds 0 0 0 0 0 0	0 0 ept Lg 0 0
Punting Conte, N Totals Returns Canady, M Mizzell, T Totals	No. 5 5 No Y 1 0 1 Qtr	Yds           236           236           1236           0           0           11           11	Avg 47.2 47.2 Ki No No 0 0 4 4	<b>g Loi</b> 2 2 <b>ckoff</b> (ds I 51 51	ng 59 59 Lg No 0 (1 16 (1 16 (1)	0 0 <b>nterc</b> <b>Yds</b> 0 0 0 0 0 0 0 0	0 0 ept Lg 0 0
Punting Conte, N Totals Returns Canady, M Mizzell, T Totals Field goals Frye, I	No. 5 7 No Y 1 0 1 1 <b>Qtr</b> 3rd	Yds           236           236           unt           ds         Lg           11         11           0         0           11         11           0         0           09:54	Avg 47.2 47.2 No N 0 4 4 4 Dist 43 y	<b>g Loi</b> 2 <b>ckoff</b> (ds I 0 <u>51</u> 51 7 ards	ng 59 59 <b>I</b> <u>-g</u> No 0 (0 16 (0 16 (0 <b>Res</b> Miss	0 0 0 0 0 0 0 0 0 0 0 0 0 0	0 0 ept Lg 0 0
Punting         Conte, N         Totals         Returns         Canady, M         Mizzell, T         Totals         Field goals	No. 5 5 No Y 1 0 1 Qtr	Yds           236           236           unt           ds         Lg           11         11           0         0           11         11           Time         Time	Avg 47.2 47.2 Ki No Y 0 4 4 Dist 43 y s A	<b>g Loi</b> 2 2 <b>ckoff</b> (ds I 51 51	ng 59 59 <b>I</b> <b>g</b> No 0 ( 16 ( 16 ( Res	0 0 <b>nterc</b> <b>Yds</b> 0 0 0 0 0 0 0 0	0 0 ept Lg 0 0
PuntingConte, NTotalsReturnsCanady, MMizzell, TTotalsField goalsFrye, IKickoffsSims, D	No. 5 5 No Y 1 0 1 0 1 3rd	Yds           236           236           unt           ds         Lg           11         11           0         0           11         11           0         0           09:54         320	Avg 47.2 47.2 <b>Ki</b> <b>No</b> No 0 4 <b>Dist</b> 43 y <b>s</b> A 0 6	<b>g Loi</b> 2 <b>ckoff</b> (ds I 0 51 51 - 51 - ards	ng 59 59 <b>I</b> <b>g</b> No 0 ( 16 ( 16 ( Res Miss TB 3	0 0 <b>Yds</b> 0 0 0 0 0 0 0 0 0 0 0 0 0 0 0 0 0 0 0	0 0 <b>Lg</b> 0 0 0
PuntingConte, NTotalsReturnsCanady, MMizzell, TTotalsField goalsFrye, IKickoffsSims, DAll-purpose	No. 5 5 No Y 1 0 1 0 1 3rd 3rd 5	Yds           236           236           unt           ds         Lg           11         11           0         0           11         11           0         0           09:54         320           Yards         320	Avg 47.2 47.2 Ki No Y 0 4 4 Dist 43 y s A	<b>g Loi</b> 2 <b>ckoff</b> (ds I 0 <u>51</u> 51 - 51 - ards <b>Avg</b> - 4.0	ng 59 59 1 9 No 0 ( 16 ( 16 ( 16 ( 16 ( 16 ( 16 ( 16 ( 16	0 0 <b>Yds</b> 0 0 0 0 0 0 0 0 0 0 0 0 0 0 0 0 0 0 0	0 0 Lg 0 0 0
PuntingConte, NTotalsReturnsCanady, MMizzell, TTotalsField goalsFrye, IKickoffsSims, D	No. 5 7 No Y 1 0 1 0 1 3 7 3 7 5 8 0 0	Yds           236           236           unt           ds         Lg           11         11           0         0           11         11           09:54         320           Yards         320           Rcv         153	Avg 47.2 47.2 Ki No N 0 0 4 4 Dist 43 y s A 0 6 KR 0	<b>g Loi</b> 2 <b>ckoff</b> (ds I 0 51 51 51 ards <b>Avg</b> 4.0 <b>PR</b>	ng 59 59 1 9 No 0 ( 16 ( 16 ( 16 ( 16 ( 16 ( 16 ( 16 ( 16	0 0 <b>Yds</b> 0 0 0 0 0 0 0 0 0 0 0 0 0 0 0 0 0 0 0	0 0 <b>ept</b> 0 0 0 0
Punting         Conte, N         Totals         Returns         Canady, M         Mizzell, T         Totals         Field goals         Frye, I         Kickoffs         Sims, D         All-purpose         Severin, C         Mizzell, T	No. 5 7 No Y 1 0 1 0 1 2 0 7 3 7 3 7 0 5 8 un	Yds           236           236           unt           ds         Lg           11         11           0         0           11         11           09:54         320           Yards         320           153         10	Avg 47.2 47.2 Ki No 0 4 4 Dist 43 y 5 KR	<b>g Loi</b> 2 <b>ckoff</b> (ds I 0 51 51 51 ards <b>Avg</b> 4.0 <b>PR</b> 0	ng 59 59 I g No 0 ( 16 ( 16 ( 16 ( Res Miss TB 3 IF	0 0 <b>Yds</b> 0 0 0 0 0 0 0 0 0 0 <b>ult</b> 0 8 0 0 0 0 0 0 0	0 0 Lg 0 0 0
Punting         Conte, N         Totals         Returns         Canady, M         Mizzell, T         Totals         Field goals         Frye, I         Kickoffs         Sims, D         All-purpose         Severin, C	No. 5 7 No Y 1 0 1 0 1 3 7 3 7 0 5 8 Un 66	Yds           236           236           unt           ds         Lg           11         11           0         0           11         11           0         0           09:54         320           Yards         320           153         10           25         25	Avg 47.2 47.2 Ki No 0 4 4 4 4 4 4 y 4 5 KR 0 51	<b>g Loi</b> 2 <b>ckoff</b> (ds I 0 51 51 51 ards <b>Avg</b> 4.0 <b>PR</b> 0 0 0 0 0	ng 59 59 1 9 No 0 ( 16 ( 16 ( 16 ( 16 ( 16 ( 16 ( 16 ( 16	0 0 <b>Nterc</b> <b>Yds</b> 0 0 0 0 0 0 <b>ult</b> 5 sed 0 0 0 0 0 0 0 0 0	0 0 <b>ept</b> <u>Lg</u> 0 0 0 0

FUMBLES: Notre Dame-None. Virginia-Johns, M 1-1.



### Defensive Statistics (Final) The Automated ScoreBook #9 Notre Dame vs Virginia (Sep 12, 2015 at Charlottesville, Va.)



##	Notre Dame	Solo	Ast		Sacks-Yds	TFL-Yds	FF	FR-Yds	Int-Yds	BrUp	Blks	QBH
9	Jaylon Smith	6	5	8.5	-	2.5-8	-	-	-	-	-	-
6	K. Russell	7	2	8.0	1.0-11	1.0-11	1	-	-	-	-	-
22	Elijah Shumate	6	4	8.0	-	-	-	-	-	-	-	-
90	Isaac Rochell	3	4	5.0	-	1.0-4	-	-	-	-	-	-
36	Cole Luke	3	2	4.0	-	-	-	-	-	2	-	-
38	Joe Schmidt	2	4	4.0	-	-	-	-	-	1	-	-
12	Devin Butler	2	1	2.5	-	-	-	-	-	-	-	-
75	Daniel Cage	2	1	2.5	-	-	-	-	-	-	-	-
45	Romeo Okwara	2	0	2.0	-	-	-	1-0	-	-	-	-
23	Drue Tranquill	1	2	2.0	-	0.5-2	-	-	-	-	-	-
17	James Onwualu	1	2	2.0	-	-	-	-	-	-	-	-
10	Max Redfield	1	2	2.0	-	-	-	-	-	1	-	-
91	Sheldon Day	1	0	1.0	-	1.0-3	-	-	-	-	-	-
98	A. Trumbetti	1	0	1.0	-	-	-	-	-	-	-	-
41	Matthias Farley	1	0	1.0	-	-	-	-	-	-	-	-
24	Nick Coleman	0	1	0.5	-	-	-	-	-	-	-	-
_	Totals	39	30	54.0	1.0-11	6.0-28	1	1-0	0-0	4	0	0
##	Virginia	Solo	Ast	Total	Sacks-Yds	TFL-Yds	FF	FR-Yds	Int-Yds	BrUp	Blks	QBH
38	Rainey, K	5	3	6.5	-	-	-	-	-	-	-	-
3	Blanding, Q	4	4	6.0	-	-	-	-	-	-	-	-
32	Moore, M	2	6	5.0	0.5-2	1.0-2	-	-	-	-	-	-
5	Harris, T	4	1	4.5	-	1.0-2	-	-	-	-	-	-
43	Corney, T	2	3	3.5	-	-	-	-	-	-	-	-
53	Kiser, M	2	3	3.5	1.5-4	1.5-4	-	-	-	-	-	1
28	Wahee, W	3	0	3.0	-	-	-	-	-	-	-	-
26	Canady, M	2	1	2.5	-	1.0-2	-	-	-	2	-	-
51	Bradshaw, Z	1	2	2.0	-	-	-	-	-	-	-	-
34	Moore, K	1	2	2.0	-	-	-	-	-	-	-	-
31	Peace, C	1	1	1.5	-	-	-	-	-	-	-	-
56	Miles-Redmond,A	1	1	1.5	-	0.5-1	-	-	-	-	-	-
59	Hall, M	1	0	1.0	-	-	-	-	-	-	-	-
9	Brown, A	1	0	1.0	-	-	-	-	-	-	-	-
1	Nicholson, D	1	0	1.0	-	-	-	-	-	3	-	-
47	Croce, V	1	0	1.0	-	-	-	-	-	-	-	-
3S	Smith, L	1	0	1.0	-	-	-	-	-	-	-	-
55	Dean, D	0	2	1.0	-	-	-	-	-	-	-	-
11	Walker, D	0	1	0.5	-	-	-	-	-	-	-	-
16	Thomas, M	0	1	0.5	-	-	-	-	-	-	-	-
27	Cook, M	0	1	0.5	-	-	-	-	-	-	-	-
	Totals	33	32	49.0	2.0-6	5.0-11	0	0-0	0-0	5	0	1



### Participation Report (Final) The Automated ScoreBook



#9 Notre Dame vs Virginia (Sep 12, 2015 at Charlottesville, Va.)

#### Notre Dame

#### Virginia

Pos	##	OFFENSE	Pos	##	OFFENSE
WR	2	Chris Brown	WR	33	Zaccheaus, O
LT	78	Ronnie Stanley	LT	76	Mooney, M
LG	56	Quenton Nelson	LG	71	McDonald, J
С	72	Nick Martin	С	50	Matteo, J
RG	79	Steve Elmer	RG	65	Burbank, R
RT	68	Mike Mcglinchey	RT	72	Smith, E
ΤE	80	Durham Smythe	ΤE	86	Hopkins, C
ΤE	13	Tyler Luatua	QB	15	Johns, M
WR	7	Will Fuller	ΤB	4	Mizzell, T
QB	8	Malik Zaire	FB	47	Croce, V
RB	20	C.J. Prosise	WR	88	Santoro, R
Pos	##	DEFENSE	Pos	##	DEFENSE
DL	45	Romeo Okwara	DE	31	Peace, C
DL	91	Sheldon Day	DT	55	Dean, D
DL	75	Daniel Cage	DT	56	Miles-Redmond,A
DL	90	Isaac Rochell	DE	43	Corney, T
LB	38	Joe Schmidt	SLB	32	Moore, M
LB	9	Jaylon Smith	MLB	53	Kiser, M
LB	17	James Onwualu	WLB	51	Bradshaw, Z
СВ	6	K. Russell	CB	26	Canady, M
S	10	Max Redfield	FS	3	Blanding, Q
S	22	Elijah Shumate	SS	38	Rainey, K
СВ	36	Cole Luke	СВ	5	Harris, T

Notre Dame: 1A-Alize Jones, 3-Amir Carlisle, 5-Nyles Morgan, 9A-C.J. Sanders, 12-Devin Butler, 14-Deshone Kizer, 16-Torii Hunter Jr, 18-C. Hounshell, 19-Justin Yoon, 21-Nick Watkins, 23-Drue Tranquill, 24-Nick Coleman, 28-Nicco Fertitta, 29-Nicky Baratti, 32-Nick Ossello, 33-Josh Adams, 41-Matthias Farley, 44-Doug Randolph, 48-Greer Martini, 55-J. Bonner, 59-Jarrett Grace, 61-Scott Daly, 70-Hunter Bivin, 82-Nic Weishar, 85-Tyler Newsome, 88-Corey Robinson, 98-A. Trumbetti, 99-Jerry Tillery.

Virginia: 1-Nicholson, D, 1F-Frye, I, 2-Garner, K, 3S-Smith, L, 5R-Reid, A, 9-Brown, A, 9S-Severin, C, 10-Ellis, J, 11-Walker, D, 16-Thomas, M, 17-Dockins, K, 18-Conte, N, 22-Hamm, D, 27-Cook, M, 28-Wahee, W, 34-Moore, K, 41-Wingo-Reeves, C, 42-Shirley, T, 45-Butts, E, 59-Hall, M, 60-Pond, J, 62-Karl, S, 67-English, J, 77-Whitmire, J, 82-Eldridge, D, 85-Johnson, K, 89-Burns, R, 91-Sims, D, 93-Wilkins, D.



# Drive Chart (By Team) (Final) The Automated ScoreBook



#9 Notre Dame vs Virginia (Sep 12, 2015 at Charlottesville, Va.)

			Drive	Started		Dri	Consum	ed	
Team	Qtr	Spot	Time	Obtained	Spot	Time	How lost	PI - Yds	TOP
ND	1st	N25	15:00	Kickoff	V00	09:29	*TOUCHDOWN	13 - 75	5:31.
ND		N30	07:30	Punt	V15	03:09	*FIELD GOAL	9 - 55	4:21.
ND		N38	01:48	Punt	V28	00:07	*FIELD GOAL	6 - 34	1:41
ND	2nd	N25	10:54	Kickoff	V25	06:37	Downs	8 - 50	4:17
ND		N20	03:04	Kickoff	N21	01:24	Punt	3 - 1	1:40
ND	3rd	N26	09:54	Missed FG	N26	08:42	Punt	3 - 0	1:12
ND		N41	07:12	Punt	V00	07:04	*TOUCHDOWN	1 - 59	0:08
ND		N45	04:51	Punt	V17	03:36	Missed FG	5 - 38	1:15.
ND		V45	01:56	Punt	V00	00:54	*TOUCHDOWN	3 - 45	1:02
ND	4th	N25	13:42	Kickoff	V49	11:30	Punt	5 - 26	2:12
ND		N49	09:31	Fumble	N46	07:55	Punt	3 - (3)	1:36
ND		N20	01:54	Kickoff	V00	00:12	<b>*TOUCHDOWN</b>	8 - 80	1:42

	1st	2nd	3rd	4th	1st	2nd	
Notre Dame	Qtr	Qtr	Qtr	Qtr	Half	Half	Total
Time of possession	11:33	05:57	03:37	05:30	17:30	09:07	26:37
3rd down conversions	0-3	0-2	0-2	0-3	0-5	0-5	0-10
Average field position	N31	N22	N41	N31	N27	N37	N33
4th down conversions	1-1	0-1	0-0	1-1	1-2	1-1	2-3

			Drive	Started		Dri	Consum	ed	
Team	Qtr	Spot	Time	Obtained	Spot	Time	How lost	PI - Yds	TOP
VA	1st	V25	09:29	Kickoff	V29	07:30	Punt	3 - 4	1:59
VA		V20	03:09	Kickoff	V28	01:48	Punt	3 - 8	1:21
VA		V25	00:07	Kickoff	N00	10:54	*TOUCHDOWN	8 - 75	4:13 .
VA	2nd	V25	06:37	Downs	N00	03:04	*TOUCHDOWN	7 - 75	3:33
VA		V32	01:24	Punt	V29	00:00	End of half	2 - (3)	1:24
VA	3rd	V25	15:00	Kickoff	N26	09:54	Missed FG	11 - 49	5:06 .
VA		V12	08:42	Punt	V15	07:12	Punt	3 - 3	1:30
VA		V08	07:04	Kickoff	V06	04:51	Punt	3 - (2)	2:13
VA		V20	03:36	Missed FG	V25	01:56	Punt	3 - 5	1:40
VA		V25	00:54	Kickoff	N00	13:42	*TOUCHDOWN	6 - 75	2:12 .
VA	4th	V20	11:30	Punt	N49	09:31	Fumble	5 - 31	1:59
VA		V20	07:55	Punt	N00	01:54	*TOUCHDOWN	13 - 80	6:01.
VA		V16	00:12	Kickoff	V27	00:00	End of half	2 - 11	0:12

	1st	2nd	3rd	4th	1st	2nd	
Virginia	Qtr	Qtr	Qtr	Qtr	Half	Half	Total
Time of possession	03:27	09:03	11:23	09:30	12:30	20:53	33:23
3rd down conversions	0-2	3-3	1-5	2-4	3-5	3-9	6-14
Average field position	V23	V28	V18	V18	V25	V18	V21
4th down conversions	0-0	0-0	0-0	1-1	0-0	1-1	1-1



## Drive Chart (By Quarter) (Final) The Automated ScoreBook



#9 Notre Dame vs Virginia (Sep 12, 2015 at Charlottesville, Va.)

			Drive	Started		Dr	ive Ended	Consum	ed
Team	Qtr	Spot	Time	Obtained	Spot	Time	How lost	PI - Yds	TOP
ND	1st	N25	15:00	Kickoff	V00	09:29	*TOUCHDOWN	13 - 75	5:31.
VA		V25	09:29	Kickoff	V29	07:30	Punt	3 - 4	1:59
ND		N30	07:30	Punt	V15	03:09	*FIELD GOAL	9 - 55	4:21.
VA		V20	03:09	Kickoff	V28	01:48	Punt	3 - 8	1:21
ND		N38	01:48	Punt	V28	00:07	*FIELD GOAL	6 - 34	1:41
VA		V25	00:07	Kickoff	N00	10:54	<b>*TOUCHDOWN</b>	8 - 75	4:13.
ND	2nd	N25	10:54	Kickoff	V25	06:37	Downs	8 - 50	4:17
VA		V25	06:37	Downs	N00	03:04	*TOUCHDOWN	7 - 75	3:33
ND		N20	03:04	Kickoff	N21	01:24	Punt	3 - 1	1:40
VA		V32	01:24	Punt	V29	00:00	End of half	2 - (3)	1:24
VA	3rd	V25	15:00	Kickoff	N26	09:54	Missed FG	11 - 49	5:06 .
ND		N26	09:54	Missed FG	N26	08:42	Punt	3 - 0	1:12
VA		V12	08:42	Punt	V15	07:12	Punt	3 - 3	1:30
ND		N41	07:12	Punt	V00	07:04	<b>*TOUCHDOWN</b>	1 - 59	0:08
VA		V08	07:04	Kickoff	V06	04:51	Punt	3 - (2)	2:13
ND		N45	04:51	Punt	V17	03:36	Missed FG	5 - 38	1:15.
VA		V20	03:36	Missed FG	V25	01:56	Punt	3 - 5	1:40
ND		V45	01:56	Punt	V00	00:54	*TOUCHDOWN	3 - 45	1:02
VA		V25	00:54	Kickoff	N00	13:42	<b>*TOUCHDOWN</b>	6 - 75	2:12 .
ND	4th	N25	13:42	Kickoff	V49	11:30	Punt	5 - 26	2:12
VA		V20	11:30	Punt	N49	09:31	Fumble	5 - 31	1:59
ND		N49	09:31	Fumble	N46	07:55	Punt	3 - (3)	1:36
VA		V20	07:55	Punt	N00	01:54	*TOUCHDOWN	13 - 80	6:01.
ND		N20	01:54	Kickoff	V00	00:12	<b>*TOUCHDOWN</b>	8 - 80	1:42
VA		V16	00:12	Kickoff	V27	00:00	End of half	2 - 11	0:12



# Play-by-Play Summary (1st quarter)



#9 Notre Dame vs Virginia (Sep 12, 2015 at Charlottesville, Va.)

Virginia won the toss 1-10 ND 35	and elected to defer. VA ball on VA35.	
1-10 ND 33	Sims, D kickoff 65 yards to the ND0, touchback.	
1-10 ND 25	Malik Zaire pass incomplete to Chris Brown.	
2-10 ND 25	C.J. Prosise rush for 15 yards to the ND40, 1ST DOWN ND, out-of-bounds.	R1
1-10 ND 40	C.J. Prosise rush for 3 yards to the ND43 (Corney, T;Dean, D).	
2-7 ND 43	Malik Zaire pass complete to Will Fuller for 11 yards to the VA46, 1ST DOWN ND	P2
	(Nicholson, D), PENALTY VA offside declined.	
1-10 VA 46	Amir Carlisle rush for 2 yards to the VA44 (Corney, T).	
2-8 VA 44	Josh Adams rush for 8 yards to the VA36, 1ST DOWN ND (Rainey, K).	R3
1-10 VA 36	Timeout Notre Dame, clock 12:23.	D.4
1-10 VA 36 1-10 VA 20	Malik Zaire rush for 16 yards to the VA20, 1ST DOWN ND (Rainey, K;Blanding, Q). Malik Zaire pass incomplete to Will Fuller.	R4
2-10 VA 20	C.J. Prosise rush for 5 yards to the VA15 (Corney, T).	
3-5 VA 15	PENALTY VA offside 5 yards to the VA10, 1ST DOWN ND.	X5
1-G VA 10	Malik Zaire rush for 3 yards to the VA7 (Peace, C).	7.0
2-G VA 07	C.J. Prosise rush for no gain to the VA7 (Bradshaw, Z;Peace, C).	
3-G VA 07	Malik Zaire pass incomplete to Will Fuller (Canady, M).	
4-G VA 07	PENALTY ND delay of game declined.	
4-G VA 07	Deshone Kizer pass complete to Durham Smythe for 7 yards to the VA0, TOUCHDOWN, clock	
	09:29.	
1-G VA 03	Deshone Kizer rush attempt failed.	
	Notre Dame 6, Virginia 0	
	13 plays, 75 yards, 5:31	
	Tyler Newsome kickoff 55 yards to the VA10, Mizzell, T return 15 yards to the VA25 (Nick	
	Coleman;Devin Butler).	
VIRGINIA drive star		
1-10 VA 25 2-5 VA 30		
2-5 VA 30 3-9 VA 26		
4-6 VA 29		
40 7720	3 plays, 4 yards, 1:59	
NOTRE DAME drive		
1-10 ND 30	Malik Zaire pass incomplete to Chris Brown.	
2-10 ND 30	C.J. Prosise rush for 14 yards to the ND44, 1ST DOWN ND (Rainey, K).	R6
1-10 ND 44	Timeout Notre Dame, clock 06:40.	
1-10 ND 44	Malik Zaire pass complete to Chris Brown for 16 yards to the VA40, 1ST DOWN ND (Blanding,	P7
	Q).	
1-10 VA 40	Torii Hunter Jr rush for loss of 2 yards to the VA42 (Harris, T).	
2-12 VA 42	Malik Zaire rush for 18 yards to the VA24, 1ST DOWN ND, out-of-bounds.	R8
1-10 VA 24	Josh Adams rush for 2 yards to the VA22 (Brown, A).	
2-8 VA 22	PENALTY VA offside 5 yards to the VA17.	
2-3 VA 17	Malik Zaire rush for 2 yards to the VA15 (Blanding, Q).	
3-1 VA 15	Josh Adams rush for no gain to the VA15 (Moore, K;Canady, M).	
4-1 VA 15	Justin Yoon field goal attempt from 32 GOOD, clock 03:09.	
	Notre Dame 9, Virginia 0	
	9 plays, 55 yards, 4:21	
	Tyler Newsome kickoff 61 yards to the VA4, Mizzell, T return 16 yards to the VA20	
	(Matthias Farley).	
VIRGINIA drive star		
1-10 VA 20 2-6 VA 24		
3-2 VA 28		
4-2 VA 28		
72 07720	3 plays, 8 yards, 1:21	
NOTRE DAME drive		
1-10 ND 38	Malik Zaire pass complete to Chris Brown for 7 yards to the ND45 (Harris, T).	
2-3 ND 45	C.J. Prosise rush for 25 yards to the VA30, 1ST DOWN ND, out-of-bounds (Blanding, Q).	R9
1-10 VA 30	C.J. Prosise rush for 2 yards to the VA28 (Moore, M;Rainey, K).	
2-8 VA 28	Malik Zaire pass incomplete to Torii Hunter Jr.	
3-8 VA 28	Malik Zaire pass incomplete to Will Fuller (Nicholson, D).	
4-8 VA 28	Justin Yoon field goal attempt from 45 GOOD, clock 00:07.	
	Notre Dame 12, Virginia 0	
	6 plays, 34 yards, 1:41	
	Tyler Newsome kickoff 65 yards to the VA0, touchback.	
VIRGINIA drive star		<b>.</b>
1-10 VA 25	Johns, M pass complete to Severin, C for 16 yards to the VA41, 1ST DOWN VA (Jaylon Smith:K. Russell).	P1

END OF 1st QUARTER: Notre Dame 12, Virginia 0

Smith;K. Russell).



Play-by-Play Summary (1st quarter) #9 Notre Dame vs Virginia (Sep 12, 2015 at Charlottesville, Va.)



		Time		1st Downs			Conversions				
Quarter Summary	Score	Poss	R	Р	Х	Т	3rd	4th	Rushing	Passing	Penalties
Notre Dame	12	11:33	6	2	1	9	0-3	1-1	16-113	4-10-0-41	0-0
Virginia	0	03:27	0	1	0	1	0-2	0-0	4-8	2-3-0-20	2-10



# Quickie Statistics (1st quarter only) #9 Notre Dame vs Virginia (Sep 12, 2015 at Charlottesville, Va.)



ND	VA
12	0
9	1
16-113	4-8
41	20
10-4-0	3-2-0
26-154	7-28
0-0	0-0
1-0	0-0
0-0	2-31
0-0	0-0
0-0.0	2-37.5
0-0	0-0
0-0	2-10
11:33	03:27
0 of 3	0 of 2
1 of 1	0 of 0
	12 9 16-113 41 10-4-0 26-154 0-0 1-0 0-0 0-0 0-0 0-0 0-0 0-0 0-0 0-0

Virginia

#### Notre Dame

Rushing	No. Gain Los	s Net TD	Lg Avg	Rushing	No. G	ain Los	s Net T	D Lg A	vg
C.J. Prosise	7 64	0 64 0	25 9.1	Zaccheaus, O	1	4	0 4	0 4 4	4.0
Malik Zaire	4 39	0 39 0	18 9.8	Johns, M	1		03	0 3 3	3.0
Josh Adams	3 10	0 10 0	8 3.3	Mizzell, T	2	5	4 1	0 5 0	0.5
Amir Carlisle	1 2	0 2 0	2 2.0						
Passing	C-A-I	Yds TD Lon	g Sack	Passing	C-A	λ-I `	Yds TD	Long Sa	ck
Malik Zaire	3-9-0	34 0 1	6 0	Johns, M	2-3	-0	20 0	16	0
Deshone Kizer	1-1-0	7 1	7 0						
Receiving	No. Yards	TD Long		Receiving	No.	Yards	TD Lo	ong	
Chris Brown	2 23	0 16		Severin, C	2	20	0	16	
Will Fuller	1 11	0 11							
Durham Smythe	1 7	1 7							
Punting	No. Yds	Avg Long I	In20 TB	Punting	No.	Yds /	Avg Lond	a In20	тв
<u> </u>				Conte, N	2		37.5 4 <sup>°</sup>		0
Punt Returns	No. Yards	TD Long		Punt Returns	No.	Yards	TD Lo	ong	
C.J. Sanders	1 0	0 0							
Kick Returns	No. Yards	TD Long		Kick Returns	No.	Yards	TD Lo	ong	
				Mizzell, T	2	31	0	16	
Tackles	UA-A Total	Sacks	TFL	Tackles	UA-A	Total	Sacks	TFL	
Jaylon Smith	1-2 2.0		0.0	Blanding, Q	3-1	3.5	0.0	0.0	
Isaac Rochell	1-0 1.0	0.0	1.0	Rainey, K	2-2	3.0	0.0	0.0	
Matthias Farley	1-0 1.0	0.0	0.0	Corney, T	2-1	2.5	0.0	0.0	
Drue Tranquill	1-0 1.0	0.0	0.0	Harris, T	2-0	2.0	0.0	1.0	
Qtr Time	Scoring Play							<b>V-</b> Н	
		e 7 yd pass from De	eshone Kizer (De	shone Kizer rush failed), 13-	75 5:31			6 - 0	
	ND - Justin Yoor							9 - 0	
	ND - Justin Yoor							12 - 0	-



### Play-by-Play Summary (2nd quarter) #9 Notre Dame vs Virginia (Sep 12, 2015 at Charlottesville, Va.)



1-1	0 VA 41	Start of 2nd quarter, clock 15:00.	
1-1	0 VA 41	Mizzell, T rush for 3 yards to the VA44 (Jaylon Smith).	
2-7	VA 44	Mizzell, T rush for 1 yard to the VA45 (Joe Schmidt;Isaac Rochell).	
3-6	VA 45	PENALTY VA false start (Mooney, M) 5 yards to the VA40.	
3-1	1 VA 40	Johns, M pass complete to Severin, C for 18 yards to the ND42, 1ST DOWN VA.	P2
1-1	0 ND 42	Johns, M pass complete to Severin, C for 38 yards to the ND4, 1ST DOWN VA (James Onwualu).	P3
1-G	ND 04	Timeout Virginia, clock 12:13.	
1-G	ND 04	Mizzell, T rush for 2 yards to the ND2, out-of-bounds (Isaac Rochell).	
2-G	ND 02	Reid, A rush for no gain to the ND2 (Elijah Shumate;Max Redfield).	
3-G	ND 02	Johns, M pass complete to Butts, E for 2 yards to the ND0, TOUCHDOWN, clock 10:54.	
1-G	ND 03	Frye, I kick attempt good.	

#### Notre Dame 12, Virginia 7

 		·,			2
8	plays,	75	yards,	4:13	

Sims, D kickoff 65 yards to the ND0, touchback.

#### NOTRE DAME drive start at 10:54

NOTRE	DAM	= drive st	art at 10:54.	
1-10	ND 2	25	Malik Zaire rush for 8 yards to the ND33 (Rainey, K).	
2-2	ND (	33	C.J. Prosise rush for 15 yards to the ND48, 1ST DOWN ND (Rainey, K).	R10
1-10	ND 4	48	Malik Zaire pass complete to Amir Carlisle for loss of 2 yards to the ND46 (Canady, M).	
2-12	ND 4	46	C.J. Prosise rush for 21 yards to the VA33, 1ST DOWN ND (Moore, M).	R11
1-10	VA 3	33	C.J. Prosise rush for 8 yards to the VA25 (Blanding, Q).	
2-2	VA 2	25	Malik Zaire rush for no gain to the VA25 (Kiser, M;Moore, M).	
3-2	VA 2	25	Malik Zaire rush for 1 yard to the VA24 (Corney, T;Blanding, Q).	
4-1	VA 2	24	C.J. Prosise rush for loss of 1 yard to the VA25 (Miles-Redmond,A;Moore, M).	
			8 plays, 50 yards, 4:17	
VIRGINI	A driv	/e start a	t 06:37.	
	1-10	VA 25	Johns, M rush for 3 yards to the VA28 (Romeo Okwara).	
2	2-7	VA 28	Mizzell, T rush for 7 yards to the VA35, 1ST DOWN VA (Jaylon Smith;Elijah Shumate).	R4
	1-10	VA 35	Timeout Virginia, clock 05:19.	
	1-10	VA 35	Johns, M pass complete to Reid, A for 12 yards to the VA47, 1ST DOWN VA (K. Russell).	P5
	1-10	VA 47	Johns, M pass complete to Hopkins, C for 5 yards to the ND48 (K. Russell).	
2	2-5	ND 48	Mizzell, T rush for 1 yard to the ND47 (Isaac Rochell;Cole Luke).	
3	3-4	ND 47	Johns, M pass complete to Severin, C for 5 yards to the ND42, 1ST DOWN VA (Cole Luke).	P6
	1-10	ND 42	Johns, M pass complete to Johnson, K for 42 yards to the ND0, 1ST DOWN VA, TOUCHDOWN,	P7
			clock 03:04.	
	1-G	ND 03	Frye, I kick attempt good.	

#### Virginia 14, Notre Dame 12

7 plays, 75 yards, 3:33

Sims, D kickoff 65 yards to the ND0, Amir Carlisle return 20 yards to the ND20 (Hall, M).

#### NOTRE DAME drive start at 03:04.

ND 20	Malik Zaire pass incomplete to C.J. Prosise, QB hurry by Kiser, M.
ND 20	Malik Zaire pass complete to Amir Carlisle for 6 yards to the ND26 (Kiser, M).
ND 26	PENALTY ND false start (Mike Mcglinchey) 5 yards to the ND21.
ND 21	Malik Zaire pass incomplete to Will Fuller (Nicholson, D).
ND 21	Tyler Newsome punt 58 yards to the VA21, Canady, M return 11 yards to the VA32 (Devin
	Butler).
	3 plays, 1 yard, 1:40
	ND 20 ND 26 ND 21

#### VIRGINIA drive start at 01:24.

1-10VA 32Johns, M pass complete to Reid, A for loss of 3 yards to the VA29 (Jaylon Smith).2-13VA 29Mizzell, T rush for no gain to the VA29 (Isaac Rochell;Joe Schmidt).End of half, clock 00:00.

#### 2 plays, minus 3 yards, 1:24 END OF 2nd QUARTER: Virginia 14, Notre Dame 12

		Time		1st D	owns		Conve	rsions			
Quarter Summary	Score	Poss	R	Р	Х	Т	3rd	4th	Rushing	Passing	Penalties
Notre Dame	0	05:57	2	0	0	2	0-2	0-1	7-52	2-4-0-4	1-5
Virginia	14	09:03	1	5	0	6	3-3	0-0	8-17	8-8-0-119	1-5



# Quickie Statistics (2nd quarter only) #9 Notre Dame vs Virginia (Sep 12, 2015 at Charlottesville, Va.)



	ND	VA
Score	<u></u> 0	 14
FIRST DOWNS	2	• •
	—	6
RUSHES-YARDS (NET)	7-52	8-17
PASSING YDS (NET)	4	119
Passes Att-Comp-Int	4-2-0	8-8-0
TOTAL OFFENSE PLAYS-YARDS	11-56	16-136
Fumble Returns-Yards	0-0	0-0
Punt Returns-Yards	0-0	1-11
Kickoff Returns-Yards	1-20	0-0
Interception Returns-Yards	0-0	0-0
Punts (Number-Avg)	1-58.0	0-0.0
Fumbles-Lost	0-0	0-0
Penalties-Yards	1-5	1-5
Possession Time	05:57	09:03
Third-Down Conversions	0 of 2	3 of 3
Fourth-Down Conversions	0 of 1	0 of 0

Notre Dame		Virginia				
Rushing	No. Gain Loss Net TD Lg Avg	Rushing	No. G	ain Los	s Net T	D Lg Avg
C.J. Prosise	4 44 1 43 0 21 10.8	Mizzell, T	6	14	0 14	0 7 2.3
Malik Zaire	3 9 0 9 0 8 3.0	Johns, M	1	3	0 3	0 3 3.0
		Reid, A	1	0	0 0	0 0 0.0
Passing	C-A-I Yds TD Long Sack	Passing	C-A	A-I	Yds TD	Long Sack
Malik Zaire	2-4-0 4 0 6 0	Johns, M	8-8	-0	119 2	42 0
Receiving	No. Yards TD Long	Receiving	No.	Yards	TD Lo	ong
Amir Carlisle	2 4 0 6	Severin, C	3	61	0	38
		Reid, A	2	9	0	12
		Johnson, K	1	42	1	42
		Hopkins, C	1	5	0	5
Punting	No. Yds Avg Long In20 TB	Punting	No.	Yds	Avg Long	g In20 TB
Tyler Newsome	1 58 58.0 58 0 0					
Punt Returns	No. Yards TD Long	Punt Returns	No.	Yards		ng
Punt Returns	No. Yards TD Long	Canady, M	<b>No.</b> 1	Yards 11	<b>TD Lo</b> 0	n <u>g</u> 11
Kick Returns	No. Yards TD Long		<u>No.</u> 1 <u>No.</u>		0	
		Canady, M	1	11	0	11
<u>Kick Returns</u> Amir Carlisle Tackles	No. Yards TD Long 1 20 0 20 UA-A Total Sacks TFL	Canady, M <u>Kick Returns</u> Tackles	1 No. UA-A	11 Yards Total	0 TD Lo Sacks	11 ng TFL
<u>Kick Returns</u> Amir Carlisle <u>Tackles</u> Jaylon Smith	No.         Yards         TD         Long           1         20         0         20           UA-A         Total         Sacks         TFL           2-1         2.5         0.0         1.0	Canady, M <u>Kick Returns</u> Tackles Rainey, K	1 No. UA-A 2-0	11 Yards Total 2.0	0 <b>TD Lo</b> <b>Sacks</b> 0.0	11 ng TFL 0.0
Kick Returns Amir Carlisle Tackles Jaylon Smith Isaac Rochell	No.         Yards         TD         Long           1         20         0         20           UA-A         Total         Sacks         TFL           2-1         2.5         0.0         1.0           1-3         2.5         0.0         0.0	Canady, M <u>Kick Returns</u> Tackles Rainey, K Moore, M	1 No. UA-A 2-0 1-2	11 Yards Total 2.0 2.0	0 <b>TD Lo</b> <b>Sacks</b> 0.0 0.0	11 ng TFL 0.0 0.5
Kick Returns Amir Carlisle Tackles Jaylon Smith Isaac Rochell K. Russell	No.         Yards         TD         Long           1         20         0         20           UA-A         Total         Sacks         TFL           2-1         2.5         0.0         1.0           1-3         2.5         0.0         0.0           2-0         2.0         0.0         0.0	Canady, M <u>Kick Returns</u> Tackles Rainey, K Moore, M Kiser, M	1 No. UA-A 2-0 1-2 1-1	11 Yards Total 2.0 2.0 1.5	0 <b>TD Lo</b> <b>Sacks</b> 0.0 0.0 0.0	11 ng TFL 0.0 0.5 0.0
Kick Returns Amir Carlisle Tackles Jaylon Smith Isaac Rochell	No.         Yards         TD         Long           1         20         0         20           UA-A         Total         Sacks         TFL           2-1         2.5         0.0         1.0           1-3         2.5         0.0         0.0	Canady, M <u>Kick Returns</u> Tackles Rainey, K Moore, M	1 No. UA-A 2-0 1-2	11 Yards Total 2.0 2.0	0 <b>TD Lo</b> <b>Sacks</b> 0.0 0.0	11 ng TFL 0.0 0.5
Kick Returns Amir Carlisle Tackles Jaylon Smith Isaac Rochell K. Russell	No.         Yards         TD         Long           1         20         0         20           UA-A         Total         Sacks         TFL           2-1         2.5         0.0         1.0           1-3         2.5         0.0         0.0           2-0         2.0         0.0         0.0           1-1         1.5         0.0         0.0	Canady, M <u>Kick Returns</u> Tackles Rainey, K Moore, M Kiser, M Blanding, Q	1 No. 2-0 1-2 1-1 1-1	11 Yards Total 2.0 2.0 1.5	0 <b>TD Lo</b> <b>Sacks</b> 0.0 0.0 0.0	11 ng TFL 0.0 0.5 0.0
Kick Returns Amir Carlisle Tackles Jaylon Smith Isaac Rochell K. Russell Cole Luke	No.         Yards         TD         Long           1         20         0         20           UA-A         Total         Sacks         TFL           2-1         2.5         0.0         1.0           1-3         2.5         0.0         0.0           2-0         2.0         0.0         0.0           1-1         1.5         0.0         0.0	Canady, M <u>Kick Returns</u> Tackles Rainey, K Moore, M Kiser, M Blanding, Q	1 No. 2-0 1-2 1-1 1-1	11 Yards Total 2.0 2.0 1.5	0 <b>TD Lo</b> <b>Sacks</b> 0.0 0.0 0.0	11 ng 0.0 0.5 0.0 0.0 0.0 V-H 6 - 0
Kick Returns Amir Carlisle Tackles Jaylon Smith Isaac Rochell K. Russell Cole Luke <u>Qtr Time</u>	No.         Yards         TD         Long           1         20         0         20           UA-A         Total         Sacks         TFL           2-1         2.5         0.0         1.0           1-3         2.5         0.0         0.0           2-0         2.0         0.0         0.0           1-1         1.5         0.0         0.0	Canady, M <u>Kick Returns</u> Tackles Rainey, K Moore, M Kiser, M Blanding, Q	1 No. 2-0 1-2 1-1 1-1	11 Yards Total 2.0 2.0 1.5	0 <b>TD Lo</b> <b>Sacks</b> 0.0 0.0 0.0	11 ng TFL 0.0 0.5 0.0 0.0 0.0 V-H
Kick Returns         Amir Carlisle         Tackles         Jaylon Smith         Isaac Rochell         K. Russell         Cole Luke <u>Qtr       Time</u> 1st       09:29	No.         Yards         TD         Long           1         20         0         20           UA-A         Total         Sacks         TFL           2-1         2.5         0.0         1.0           1-3         2.5         0.0         0.0           2-0         2.0         0.0         0.0           1-1         1.5         0.0         0.0           Scoring Play         ND - Durham Smythe 7 yd pass from Deshone Kizer (	Canady, M <u>Kick Returns</u> Tackles Rainey, K Moore, M Kiser, M Blanding, Q	1 No. 2-0 1-2 1-1 1-1	11 Yards Total 2.0 2.0 1.5	0 <b>TD Lo</b> <b>Sacks</b> 0.0 0.0 0.0	<u>ng</u> <u>TFL</u> 0.0 0.5 0.0 0.0 0.0 <u>V-н</u> 6 - 0
Kick ReturnsAmir CarlisleTacklesJaylon SmithIsaac RochellK. RussellCole LukeQtrTime1st09:2903:09	No.         Yards         TD         Long           1         20         0         20           UA-A         Total         Sacks         TFL           2-1         2.5         0.0         1.0           1-3         2.5         0.0         0.0           2-0         2.0         0.0         0.0           1-1         1.5         0.0         0.0           Scoring Play         ND - Durham Smythe 7 yd pass from Deshone Kizer (	Canady, M <u>Kick Returns</u> <u>Tackles</u> Rainey, K Moore, M Kiser, M Blanding, Q Deshone Kizer rush failed), 13	1 No. 2-0 1-2 1-1 1-1	11 Yards Total 2.0 2.0 1.5	0 <b>TD Lo</b> <b>Sacks</b> 0.0 0.0 0.0	11 ng 0.0 0.5 0.0 0.0 0.0 V-H 6 - 0 9 - 0



## Play-by-Play Summary (3rd quarter) #9 Notre Dame vs Virginia (Sep 12, 2015 at Charlottesville, Va.)



Start of 3rd quarter, clock 15:00, ND ball on ND35.

	Teday Marca and Lista (COE) and a testh a MAO, taxadda a du	
	Tyler Newsome kickoff 65 yards to the VA0, touchback.	
VIRGINIA drive start a		
1-10 VA 25	Mizzell, T rush for 1 yard to the VA26 (Daniel Cage).	
2-9 VA 26	Johns, M pass incomplete to Johnson, K (Cole Luke).	
3-9 VA 26	Johns, M pass incomplete to Severin, C, PENALTY ND personal foul (A. Trumbetti) 15 yards	X8
	to the VA41, 1ST DOWN VA.	
1-10 VA 41	Mizzell, T rush for loss of 3 yards to the VA38 (Sheldon Day).	
2-13 VA 38	Mizzell, T rush for 9 yards to the VA47 (Joe Schmidt).	
3-4 VA 47	3rd and 4.	
3-4 VA 47	Johns, M pass complete to Mizzell, T for 6 yards to the ND47, 1ST DOWN VA (Elijah	P9
0	Shumate).	
1-10 ND 47	Johns, M pass incomplete to Severin, C, PENALTY ND pass interference (Cole Luke) 15 yards	X10
	to the ND32, 1ST DOWN VA, NO PLAY.	710
1-10 ND 32	PENALTY VA delay of game (Johns, M) 5 yards to the ND37.	
1-10 ND 32	Reid, A rush for 16 yards to the ND21, 1ST DOWN VA (Romeo Okwara).	R11
1-10 ND 21	Mizzell, T rush for 4 yards to the ND17 (Elijah Shumate).	N11
2-6 ND 17	Reid, A rush for 1 yard to the ND16 (Isaac Rochell).	
3-5 ND 16	PENALTY VA holding 10 yards to the ND26.	
3-15 ND 26	Johns, M pass incomplete to Severin, C.	
4-15 ND 26	Frye, I field goal attempt from 43 MISSED - wide right, spot at ND26, clock 09:54.	
	11 plays, 49 yards, 5:06	
NOTRE DAME drive s		
1-10 ND 26	C.J. Prosise rush for 3 yards to the ND29 (Moore, M;Corney, T).	
2-7 ND 29	Malik Zaire pass incomplete to Will Fuller (Nicholson, D).	
3-7 ND 29	Malik Zaire sacked for loss of 3 yards to the ND26 (Kiser, M).	
4-10 ND 26	Tyler Newsome punt 62 yards to the VA12, downed.	
	3 plays, 0 yards, 1:12	
VIRGINIA drive start a	it 08:42.	
1-10 VA 12	Mizzell, T rush for 3 yards to the VA15 (Daniel Cage; Jaylon Smith).	
2-7 VA 15	Johns, M pass incomplete to Mizzell, T.	
3-7 VA 15	Johns, M rush for no gain to the VA15 (Elijah Shumate).	
4-7 VA 15	Conte, N punt 52 yards to the ND33, C.J. Sanders return 8 yards to the ND41 (Smith, L).	
4- <i>i</i> VA IJ		
4-7 VA 13	3 plays, 3 yards, 1:30	
NOTRE DAME drive s	3 plays, 3 yards, 1:30	
	3 plays, 3 yards, 1:30	P12
NOTRE DAME drive s	3 plays, 3 yards, 1:30	P12
NOTRE DAME drive s	<i>3 plays, 3 yards, 1:30</i> tart at 07:12. Malik Zaire pass complete to Will Fuller for 59 yards to the VA0, 1ST DOWN ND, TOUCHDOWN,	P12
NOTRE DAME drive s 1-10 ND 41	<i>3 plays, 3 yards, 1:30</i> tart at 07:12. Malik Zaire pass complete to Will Fuller for 59 yards to the VA0, 1ST DOWN ND, TOUCHDOWN, clock 07:04.	P12
NOTRE DAME drive s 1-10 ND 41	<i>3 plays, 3 yards, 1:30</i> <b>tart at 07:12.</b> Malik Zaire pass complete to Will Fuller for 59 yards to the VA0, 1ST DOWN ND, TOUCHDOWN, clock 07:04. Justin Yoon kick attempt good.	P12
NOTRE DAME drive s 1-10 ND 41	3 plays, 3 yards, 1:30 tart at 07:12. Malik Zaire pass complete to Will Fuller for 59 yards to the VA0, 1ST DOWN ND, TOUCHDOWN, clock 07:04. Justin Yoon kick attempt good. Notre Dame 19, Virginia 14	P12
NOTRE DAME drive s 1-10 ND 41	<i>3 plays, 3 yards, 1:30</i> <b>tart at 07:12.</b> Malik Zaire pass complete to Will Fuller for 59 yards to the VA0, 1ST DOWN ND, TOUCHDOWN, clock 07:04. Justin Yoon kick attempt good. Notre Dame 19, Virginia 14 <i>1 play, 59 yards, 0:08</i> Tyler Newsome kickoff 59 yards to the VA6, Mizzell, T return 12 yards to the VA18 (K.	P12
NOTRE DAME drive s 1-10 ND 41	3 plays, 3 yards, 1:30 tart at 07:12. Malik Zaire pass complete to Will Fuller for 59 yards to the VA0, 1ST DOWN ND, TOUCHDOWN, clock 07:04. Justin Yoon kick attempt good. Notre Dame 19, Virginia 14 1 play, 59 yards, 0:08	P12
NOTRE DAME drive s 1-10 ND 41 1-G VA 03	<i>3 plays, 3 yards, 1:30</i> <b>tart at 07:12.</b> Malik Zaire pass complete to Will Fuller for 59 yards to the VA0, 1ST DOWN ND, TOUCHDOWN, clock 07:04. Justin Yoon kick attempt good. Notre Dame 19, Virginia 14 <i>1 play, 59 yards, 0:08</i> Tyler Newsome kickoff 59 yards to the VA6, Mizzell, T return 12 yards to the VA18 (K. Russell), PENALTY VA illegal block (Walker, D) 10 yards to the VA8, 1st and 10, VA ball on VA8.	P12
NOTRE DAME drive s 1-10 ND 41 1-G VA 03 VIRGINIA drive start a	<i>3 plays, 3 yards, 1:30</i> <b>tart at 07:12.</b> Malik Zaire pass complete to Will Fuller for 59 yards to the VA0, 1ST DOWN ND, TOUCHDOWN, clock 07:04. Justin Yoon kick attempt good. Notre Dame 19, Virginia 14 <i>1 play, 59 yards, 0:08</i> Tyler Newsome kickoff 59 yards to the VA6, Mizzell, T return 12 yards to the VA18 (K. Russell), PENALTY VA illegal block (Walker, D) 10 yards to the VA8, 1st and 10, VA ball on VA8. <b>tt 07:04.</b>	P12
NOTRE DAME drive s 1-10 ND 41 1-G VA 03 VIRGINIA drive start a 1-10 VA 08	<i>3 plays, 3 yards, 1:30</i> <b>tart at 07:12.</b> Malik Zaire pass complete to Will Fuller for 59 yards to the VA0, 1ST DOWN ND, TOUCHDOWN, clock 07:04. Justin Yoon kick attempt good. Notre Dame 19, Virginia 14 <i>1 play, 59 yards, 0:08</i> Tyler Newsome kickoff 59 yards to the VA6, Mizzell, T return 12 yards to the VA18 (K. Russell), PENALTY VA illegal block (Walker, D) 10 yards to the VA8, 1st and 10, VA ball on VA8. <b>tt 07:04.</b> Reid, A rush for 5 yards to the VA13 (Daniel Cage).	P12
NOTRE DAME drive s           1-10         ND 41           1-G         VA 03           VIRGINIA drive start a         1-10           1-10         VA 08           2-5         VA 13	<i>3 plays, 3 yards, 1:30</i> <b>tart at 07:12.</b> Malik Zaire pass complete to Will Fuller for 59 yards to the VA0, 1ST DOWN ND, TOUCHDOWN, clock 07:04. Justin Yoon kick attempt good. <b>Notre Dame 19, Virginia 14</b> <i>1 play, 59 yards, 0:08</i> Tyler Newsome kickoff 59 yards to the VA6, Mizzell, T return 12 yards to the VA18 (K. Russell), PENALTY VA illegal block (Walker, D) 10 yards to the VA8, 1st and 10, VA ball on VA8. <b>tt 07:04.</b> Reid, A rush for 5 yards to the VA13 (Daniel Cage). Johns, M pass complete to Mizzell, T for no gain to the VA13 (Elijah Shumate).	P12
NOTRE DAME drive s 1-10 ND 41 1-G VA 03 VIRGINIA drive start a 1-10 VA 08 2-5 VA 13 3-5 VA 13	<i>3 plays, 3 yards, 1:30</i> <b>tart at 07:12.</b> Malik Zaire pass complete to Will Fuller for 59 yards to the VA0, 1ST DOWN ND, TOUCHDOWN, clock 07:04. Justin Yoon kick attempt good. <b>Notre Dame 19, Virginia 14</b> <i>1 play, 59 yards, 0:08</i> Tyler Newsome kickoff 59 yards to the VA6, Mizzell, T return 12 yards to the VA18 (K. Russell), PENALTY VA illegal block (Walker, D) 10 yards to the VA8, 1st and 10, VA ball on VA8. <b>t 07:04.</b> Reid, A rush for 5 yards to the VA13 (Daniel Cage). Johns, M pass complete to Mizzell, T for no gain to the VA13 (Elijah Shumate). PENALTY VA false start 5 yards to the VA8.	P12
VIRGINIA drive start a           1-10         VA 03           VIRGINIA drive start a           1-10         VA 08           2-5         VA 13           3-5         VA 13           3-10         VA 08	<i>3 plays</i> , <i>3 yards</i> , <i>1:30</i> <b>tart at 07:12.</b> Malik Zaire pass complete to Will Fuller for 59 yards to the VA0, 1ST DOWN ND, TOUCHDOWN, clock 07:04. Justin Yoon kick attempt good. Notre Dame 19, Virginia 14 <i>1 play, 59 yards, 0:08</i> Tyler Newsome kickoff 59 yards to the VA6, Mizzell, T return 12 yards to the VA18 (K. Russell), PENALTY VA illegal block (Walker, D) 10 yards to the VA8, 1st and 10, VA ball on VA8. <b>t 07:04.</b> Reid, A rush for 5 yards to the VA13 (Daniel Cage). Johns, M pass complete to Mizzell, T for no gain to the VA13 (Elijah Shumate). PENALTY VA false start 5 yards to the VA8. Johns, M pass complete to Mizzell, T for loss of 2 yards to the VA6 (Jaylon Smith).	P12
NOTRE DAME drive s 1-10 ND 41 1-G VA 03 VIRGINIA drive start a 1-10 VA 08 2-5 VA 13 3-5 VA 13	<i>3 plays</i> , <i>3 yards</i> , <i>1:30</i> <b>tart at 07:12.</b> Malik Zaire pass complete to Will Fuller for 59 yards to the VA0, 1ST DOWN ND, TOUCHDOWN, clock 07:04. Justin Yoon kick attempt good. <b>Notre Dame 19, Virginia 14</b> <i>1 play, 59 yards, 0:08</i> Tyler Newsome kickoff 59 yards to the VA6, Mizzell, T return 12 yards to the VA18 (K. Russell), PENALTY VA illegal block (Walker, D) 10 yards to the VA8, 1st and 10, VA ball on VA8. <b>tt 07:04.</b> Reid, A rush for 5 yards to the VA13 (Daniel Cage). Johns, M pass complete to Mizzell, T for no gain to the VA13 (Elijah Shumate). PENALTY VA false start 5 yards to the VA8. Johns, M pass complete to Mizzell, T for loss of 2 yards to the VA6 (Jaylon Smith). Conte, N punt 59 yards to the ND35, C.J. Sanders return 10 yards to the ND45 (Thomas,	P12
VIRGINIA drive start a           1-10         VA 03           VIRGINIA drive start a           1-10         VA 08           2-5         VA 13           3-5         VA 13           3-10         VA 08	<i>s plays, 3 yards, 1:30</i> <b>tart at 07:12.</b> Malik Zaire pass complete to Will Fuller for 59 yards to the VA0, 1ST DOWN ND, TOUCHDOWN, clock 07:04. Justin Yoon kick attempt good. <b>Notre Dame 19, Virginia 14</b> <i>1 play, 59 yards, 0:08</i> Tyler Newsome kickoff 59 yards to the VA6, Mizzell, T return 12 yards to the VA18 (K. Russell), PENALTY VA illegal block (Walker, D) 10 yards to the VA8, 1st and 10, VA ball on VA8. <b>tt 07:04.</b> Reid, A rush for 5 yards to the VA13 (Daniel Cage). Johns, M pass complete to Mizzell, T for no gain to the VA13 (Elijah Shumate). PENALTY VA false start 5 yards to the VA8. Johns, M pass complete to Mizzell, T for loss of 2 yards to the VA6 (Jaylon Smith). Conte, N punt 59 yards to the ND35, C.J. Sanders return 10 yards to the ND45 (Thomas, M;Harris, T).	P12
NOTRE DAME drive s 1-10 ND 41 1-G VA 03 VIRGINIA drive start a 1-10 VA 08 2-5 VA 13 3-5 VA 13 3-10 VA 08 4-12 VA 06	<i>s plays, 3 yards, 1:30</i> <b>tart at 07:12.</b> Malik Zaire pass complete to Will Fuller for 59 yards to the VA0, 1ST DOWN ND, TOUCHDOWN, clock 07:04. Justin Yoon kick attempt good. <b>Notre Dame 19, Virginia 14</b> <i>1 play, 59 yards, 0:08</i> Tyler Newsome kickoff 59 yards to the VA6, Mizzell, T return 12 yards to the VA18 (K. Russell), PENALTY VA illegal block (Walker, D) 10 yards to the VA8, 1st and 10, VA ball on VA8. <b>tt 07:04.</b> Reid, A rush for 5 yards to the VA13 (Daniel Cage). Johns, M pass complete to Mizzell, T for no gain to the VA13 (Elijah Shumate). PENALTY VA false start 5 yards to the VA8. Johns, M pass complete to Mizzell, T for loss of 2 yards to the VA6 (Jaylon Smith). Conte, N punt 59 yards to the ND35, C.J. Sanders return 10 yards to the ND45 (Thomas, M;Harris, T). <i>3 plays, minus 2 yards, 2:13</i>	P12
NOTRE DAME drive s 1-10 ND 41 1-G VA 03 VIRGINIA drive start a 1-10 VA 08 2-5 VA 13 3-5 VA 13 3-5 VA 13 3-10 VA 08 4-12 VA 06 NOTRE DAME drive s	<i>s plays, 3 yards, 1:30</i> <b>tart at 07:12.</b> Malik Zaire pass complete to Will Fuller for 59 yards to the VA0, 1ST DOWN ND, TOUCHDOWN, clock 07:04. Justin Yoon kick attempt good. Notre Dame 19, Virginia 14 <i>1 play, 59 yards, 0:08</i> Tyler Newsome kickoff 59 yards to the VA6, Mizzell, T return 12 yards to the VA18 (K. Russell), PENALTY VA illegal block (Walker, D) 10 yards to the VA8, 1st and 10, VA ball on VA8. <b>tt 07:04.</b> Reid, A rush for 5 yards to the VA13 (Daniel Cage). Johns, M pass complete to Mizzell, T for no gain to the VA13 (Elijah Shumate). PENALTY VA false start 5 yards to the VA8. Johns, M pass complete to Mizzell, T for loss of 2 yards to the VA6 (Jaylon Smith). Conte, N punt 59 yards to the ND35, C.J. Sanders return 10 yards to the ND45 (Thomas, M;Harris, T). <i>3 plays, minus 2 yards, 2:13</i> <b>tart at 04:51.</b>	
NOTRE DAME drive s 1-10 ND 41 1-G VA 03 VIRGINIA drive start a 1-10 VA 08 2-5 VA 13 3-5 VA 13 3-10 VA 08 4-12 VA 06 NOTRE DAME drive s 1-10 ND 45	<i>S plays, 3 yards, 1:30</i> tart at 07:12. Malik Zaire pass complete to Will Fuller for 59 yards to the VA0, 1ST DOWN ND, TOUCHDOWN, clock 07:04. Justin Yoon kick attempt good. Notre Dame 19, Virginia 14 <i>1 play, 59 yards, 0:08</i> Tyler Newsome kickoff 59 yards to the VA6, Mizzell, T return 12 yards to the VA18 (K. Russell), PENALTY VA illegal block (Walker, D) 10 yards to the VA8, 1st and 10, VA ball on VA8. It 07:04. Reid, A rush for 5 yards to the VA13 (Daniel Cage). Johns, M pass complete to Mizzell, T for no gain to the VA13 (Elijah Shumate). PENALTY VA false start 5 yards to the VA8. Johns, M pass complete to Mizzell, T for loss of 2 yards to the VA6 (Jaylon Smith). Conte, N punt 59 yards to the ND35, C.J. Sanders return 10 yards to the ND45 (Thomas, M;Harris, T). <i>3 plays, minus 2 yards, 2:13</i> tart at 04:51. Malik Zaire rush for 39 yards to the VA16, 1ST DOWN ND (Harris, T).	P12
NOTRE DAME drive s 1-10 ND 41 1-G VA 03 VIRGINIA drive start a 1-10 VA 08 2-5 VA 13 3-5 VA 13 3-5 VA 13 3-10 VA 08 4-12 VA 06 NOTRE DAME drive s 1-10 ND 45 1-10 VA 16	<i>splays, 3 yards, 1:30</i> <b>tart at 07:12.</b> Malik Zaire pass complete to Will Fuller for 59 yards to the VA0, 1ST DOWN ND, TOUCHDOWN, clock 07:04. Justin Yoon kick attempt good. <b>Notre Dame 19, Virginia 14</b> <i>1 play, 59 yards, 0:08</i> Tyler Newsome kickoff 59 yards to the VA6, Mizzell, T return 12 yards to the VA18 (K. Russell), PENALTY VA illegal block (Walker, D) 10 yards to the VA8, 1st and 10, VA ball on VA8. <b>tt 07:04.</b> Reid, A rush for 5 yards to the VA13 (Daniel Cage). Johns, M pass complete to Mizzell, T for no gain to the VA13 (Elijah Shumate). PENALTY VA false start 5 yards to the VA8. Johns, M pass complete to Mizzell, T for loss of 2 yards to the VA6 (Jaylon Smith). Conte, N punt 59 yards to the ND35, C.J. Sanders return 10 yards to the ND45 (Thomas, M;Harris, T). <i>3 plays, minus 2 yards, 2:13</i> <b>tart at 04:51.</b> Malik Zaire rush for 39 yards to the VA16, 1ST DOWN ND (Harris, T). C.J. Prosise rush for 4 yards to the VA12 (Blanding, Q;Rainey, K).	
NOTRE DAME drive s 1-10 ND 41 1-G VA 03 VIRGINIA drive start a 1-10 VA 08 2-5 VA 13 3-5 VA 13 3-5 VA 13 3-10 VA 08 4-12 VA 06 NOTRE DAME drive s 1-10 ND 45 1-10 VA 16 2-6 VA 12	<i>splays, 3 yards, 1:30</i> <b>tart at 07:12.</b> Malik Zaire pass complete to Will Fuller for 59 yards to the VA0, 1ST DOWN ND, TOUCHDOWN, clock 07:04. Justin Yoon kick attempt good. <b>Notre Dame 19, Virginia 14</b> <i>1 play, 59 yards, 0:08</i> Tyler Newsome kickoff 59 yards to the VA6, Mizzell, T return 12 yards to the VA18 (K. Russell), PENALTY VA illegal block (Walker, D) 10 yards to the VA8, 1st and 10, VA ball on VA8. <b>tt 07:04.</b> Reid, A rush for 5 yards to the VA13 (Daniel Cage). Johns, M pass complete to Mizzell, T for no gain to the VA13 (Elijah Shumate). PENALTY VA false start 5 yards to the VA8. Johns, M pass complete to Mizzell, T for loss of 2 yards to the VA6 (Jaylon Smith). Conte, N punt 59 yards to the ND35, C.J. Sanders return 10 yards to the ND45 (Thomas, M;Harris, T). <i>3 plays, minus 2 yards, 2:13</i> <b>tart at 04:51.</b> Malik Zaire rush for 39 yards to the VA16, 1ST DOWN ND (Harris, T). C.J. Prosise rush for 4 yards to the VA12 (Blanding, Q;Rainey, K). Malik Zaire pass incomplete to Chris Brown.	
NOTRE DAME drive s 1-10 ND 41 1-G VA 03 VIRGINIA drive start a 1-10 VA 08 2-5 VA 13 3-5 VA 13 3-10 VA 08 4-12 VA 06 NOTRE DAME drive s 1-10 ND 45 1-10 VA 16 2-6 VA 12 3-6 VA 12	3 plays, 3 yards, 1:30         tart at 07:12.         Malik Zaire pass complete to Will Fuller for 59 yards to the VA0, 1ST DOWN ND, TOUCHDOWN, clock 07:04.         Justin Yoon kick attempt good.         Notre Dame 19, Virginia 14         1 play, 59 yards, 0:08         Tyler Newsome kickoff 59 yards to the VA6, Mizzell, T return 12 yards to the VA18 (K. Russell), PENALTY VA illegal block (Walker, D) 10 yards to the VA8, 1st and 10, VA ball on VA8.         att 07:04.         Reid, A rush for 5 yards to the VA13 (Daniel Cage).         Johns, M pass complete to Mizzell, T for no gain to the VA13 (Elijah Shumate).         PENALTY VA false start 5 yards to the VA8.         Johns, M pass complete to Mizzell, T for loss of 2 yards to the VA6 (Jaylon Smith).         Conte, N punt 59 yards to the ND35, C.J. Sanders return 10 yards to the ND45 (Thomas, M;Harris, T). <i>3 plays, minus 2 yards, 2:13</i> tart at 04:51.         Malik Zaire rush for 39 yards to the VA12 (Blanding, Q;Rainey, K).         Malik Zaire pass incomplete to Chris Brown.         PENALTY ND delay of game (Malik Zaire) 5 yards to the VA17.	
NOTRE DAME drive s 1-10 ND 41 1-G VA 03 VIRGINIA drive start a 1-10 VA 08 2-5 VA 13 3-5 VA 13 3-5 VA 13 3-10 VA 08 4-12 VA 06 NOTRE DAME drive s 1-10 ND 45 1-10 VA 16 2-6 VA 12 3-6 VA 12 3-11 VA 17	<i>3 plays, 3 yards, 1:30</i> <b>tart at 07:12.</b> Malik Zaire pass complete to Will Fuller for 59 yards to the VA0, 1ST DOWN ND, TOUCHDOWN, clock 07:04. Justin Yoon kick attempt good. <b>Notre Dame 19, Virginia 14</b> <i>1 play, 59 yards, 0:08</i> Tyler Newsome kickoff 59 yards to the VA6, Mizzell, T return 12 yards to the VA18 (K. Russell), PENALTY VA illegal block (Walker, D) 10 yards to the VA8, 1st and 10, VA ball on VA8. <b>t 07:04.</b> Reid, A rush for 5 yards to the VA13 (Daniel Cage). Johns, M pass complete to Mizzell, T for no gain to the VA13 (Elijah Shumate). PENALTY VA false start 5 yards to the VA8. Johns, M pass complete to Mizzell, T for loss of 2 yards to the VA6 (Jaylon Smith). Conte, N punt 59 yards to the ND35, C.J. Sanders return 10 yards to the ND45 (Thomas, M;Harris, T). <i>3 plays, minus 2 yards, 2:13</i> <b>tart at 04:51.</b> Malik Zaire push for 39 yards to the VA12 (Blanding, Q;Rainey, K). Malik Zaire pass incomplete to Chris Brown. PENALTY ND delay of game (Malik Zaire) 5 yards to the VA17. Malik Zaire pass incomplete to Will Fuller.	
NOTRE DAME drive s 1-10 ND 41 1-G VA 03 VIRGINIA drive start a 1-10 VA 08 2-5 VA 13 3-5 VA 13 3-10 VA 08 4-12 VA 06 NOTRE DAME drive s 1-10 ND 45 1-10 VA 16 2-6 VA 12 3-6 VA 12	3 plays, 3 yards, 1:30         tart at 07:12.         Malik Zaire pass complete to Will Fuller for 59 yards to the VA0, 1ST DOWN ND, TOUCHDOWN, clock 07:04.         Justin Yoon kick attempt good.         Notre Dame 19, Virginia 14         1 play, 59 yards, 0:08         Tyler Newsome kickoff 59 yards to the VA6, Mizzell, T return 12 yards to the VA18 (K. Russell), PENALTY VA illegal block (Walker, D) 10 yards to the VA8, 1st and 10, VA ball on VA8.         att 07:04.         Reid, A rush for 5 yards to the VA13 (Daniel Cage).         Johns, M pass complete to Mizzell, T for no gain to the VA13 (Elijah Shumate).         PENALTY VA false start 5 yards to the VA8.         Johns, M pass complete to Mizzell, T for loss of 2 yards to the VA6 (Jaylon Smith).         Conte, N punt 59 yards to the ND35, C.J. Sanders return 10 yards to the ND45 (Thomas, M;Harris, T). <i>3 plays, minus 2 yards, 2:13</i> tart at 04:51.         Malik Zaire rush for 39 yards to the VA12 (Blanding, Q;Rainey, K).         Malik Zaire pass incomplete to Chris Brown.         PENALTY ND delay of game (Malik Zaire) 5 yards to the VA17.	
NOTRE DAME drive s 1-10 ND 41 1-G VA 03 VIRGINIA drive start a 1-10 VA 08 2-5 VA 13 3-5 VA 13 3-10 VA 08 4-12 VA 06 NOTRE DAME drive s 1-10 ND 45 1-10 VA 16 2-6 VA 12 3-6 VA 12 3-11 VA 17 4-11 VA 17	<i>S plays, 3 yards, 1:30</i> <b>tart at 07:12.</b> Malik Zaire pass complete to Will Fuller for 59 yards to the VA0, 1ST DOWN ND, TOUCHDOWN, clock 07:04. Justin Yoon kick attempt good. <b>Notre Dame 19, Virginia 14</b> <i>1 play, 59 yards, 0:08</i> Tyler Newsome kickoff 59 yards to the VA6, Mizzell, T return 12 yards to the VA18 (K. Russell), PENALTY VA illegal block (Walker, D) 10 yards to the VA8, 1st and 10, VA ball on VA8. <b>tt 07:04.</b> Reid, A rush for 5 yards to the VA13 (Daniel Cage). Johns, M pass complete to Mizzell, T for no gain to the VA13 (Elijah Shumate). PENALTY VA false start 5 yards to the VA3. Johns, M pass complete to Mizzell, T for loss of 2 yards to the VA6 (Jaylon Smith). Conte, N punt 59 yards to the ND35, C.J. Sanders return 10 yards to the ND45 (Thomas, M;Harris, T). <i>3 plays, minus 2 yards, 2:13</i> <b>tart at 04:51.</b> Malik Zaire rush for 39 yards to the VA12 (Blanding, Q;Rainey, K). Malik Zaire pass incomplete to Chris Brown. PENALTY ND delay of game (Malik Zaire) 5 yards to the VA17. Malik Zaire pass incomplete to Will Fuller. Justin Yoon field goal attempt from 34 MISSED - wide right, spot at VA17, clock 03:36. <i>5 plays, 38 yards, 2:55</i>	
NOTRE DAME drive s 1-10 ND 41 1-G VA 03 VIRGINIA drive start a 1-10 VA 08 2-5 VA 13 3-5 VA 13 3-5 VA 13 3-10 VA 08 4-12 VA 06 NOTRE DAME drive s 1-10 ND 45 1-10 VA 16 2-6 VA 12 3-6 VA 12 3-6 VA 12 3-11 VA 17 4-11 VA 17 1-10 VA 17	3 plays, 3 yards, 1:30         tart at 07:12.         Malik Zaire pass complete to Will Fuller for 59 yards to the VA0, 1ST DOWN ND, TOUCHDOWN, clock 07:04.         Justin Yoon kick attempt good.         Notre Dame 19, Virginia 14         1 play, 59 yards, 0:08         Tyler Newsome kickoff 59 yards to the VA6, Mizzell, T return 12 yards to the VA18 (K.         Russell), PENALTY VA illegal block (Walker, D) 10 yards to the VA8, 1st and 10, VA ball on VA8.         to 70:04.         Reid, A rush for 5 yards to the VA13 (Daniel Cage).         Johns, M pass complete to Mizzell, T for no gain to the VA13 (Elijah Shumate).         PENALTY VA false start 5 yards to the VA8.         Johns, M pass complete to Mizzell, T for loss of 2 yards to the VA6 (Jaylon Smith).         Conte, N punt 59 yards to the ND35, C.J. Sanders return 10 yards to the ND45 (Thomas, M;Harris, T). <i>S plays, minus 2 yards, 2:13</i> tart at 04:51.         Malik Zaire rush for 39 yards to the VA16, IST DOWN ND (Harris, T).         C.J. Prosise rush for 4 yards to the VA12 (Blanding, Q;Rainey, K).         Malik Zaire pass incomplete to Chris Brown.         PENALTY ND delay of game (Malik Zaire) 5 yards to the VA17.         Malik Zaire pass incomplet	
NOTRE DAME drive s 1-10 ND 41 1-G VA 03 VIRGINIA drive start a 1-10 VA 08 2-5 VA 13 3-5 VA 13 3-10 VA 08 4-12 VA 06 NOTRE DAME drive s 1-10 ND 45 1-10 VA 16 2-6 VA 12 3-6 VA 12 3-11 VA 17 4-11 VA 17	3 plays, 3 yards, 1:30         tart at 07:12.         Malik Zaire pass complete to Will Fuller for 59 yards to the VA0, 1ST DOWN ND, TOUCHDOWN, clock 07:04.         Justin Yoon kick attempt good.         Notre Dame 19, Virginia 14         1 play, 59 yards, 0:08         Tyler Newsome kickoff 59 yards to the VA6, Mizzell, T return 12 yards to the VA18 (K.         Russell), PENALTY VA illegal block (Walker, D) 10 yards to the VA8, 1st and 10, VA ball on VA8.         to 7:04.         Reid, A rush for 5 yards to the VA13 (Daniel Cage).         Johns, M pass complete to Mizzell, T for no gain to the VA13 (Elijah Shumate).         PENALTY VA false start 5 yards to the VA8.         Johns, M pass complete to Mizzell, T for loss of 2 yards to the VA6 (Jaylon Smith).         Corte, N punt 59 yards to the ND35, C.J. Sanders return 10 yards to the ND45 (Thomas, M;Harris, T).         3 plays, minus 2 yards, 2:13         tart at 04:51.         Malik Zaire rush for 39 yards to the VA16, 1ST DOWN ND (Harris, T).         C.J. Prosise rush for 4 yards to the VA16, 1ST DOWN ND (Harris, T).         C.J. Prosise rush for 4 yards to the VA16, 1ST DOWN ND (Harris, T).         Malik Zaire pass incomplete to Chris Brown.         PENALTY ND delay of game (Malik Zaire) 5 yards to the VA17.         Malik Zaire pass incomplete to Will Fuller.         Justin Yoon field goal attempt from 34 MISSED - wide right, spot at VA17, clock 03:36. </td <td></td>	
NOTRE DAME drive s 1-10 ND 41 1-G VA 03 VIRGINIA drive start a 1-10 VA 08 2-5 VA 13 3-5 VA 13 3-5 VA 13 3-10 VA 08 4-12 VA 06 NOTRE DAME drive s 1-10 ND 45 1-10 VA 16 2-6 VA 12 3-6 VA 12 3-6 VA 12 3-11 VA 17 4-11 VA 17 1-10 VA 17	3 plays, 3 yards, 1:30         tart at 07:12.         Malik Zaire pass complete to Will Fuller for 59 yards to the VA0, 1ST DOWN ND, TOUCHDOWN, clock 07:04.         Justin Yoon kick attempt good.         Notre Dame 19, Virginia 14         1 play, 59 yards, 0:08         Tyler Newsome kickoff 59 yards to the VA6, Mizzell, T return 12 yards to the VA18 (K.         Russell), PENALTY VA illegal block (Walker, D) 10 yards to the VA8, 1st and 10, VA ball on VA8.         to 70:04.         Reid, A rush for 5 yards to the VA13 (Daniel Cage).         Johns, M pass complete to Mizzell, T for no gain to the VA13 (Elijah Shumate).         PENALTY VA false start 5 yards to the VA8.         Johns, M pass complete to Mizzell, T for loss of 2 yards to the VA6 (Jaylon Smith).         Conte, N punt 59 yards to the ND35, C.J. Sanders return 10 yards to the ND45 (Thomas, M;Harris, T). <i>S plays, minus 2 yards, 2:13</i> tart at 04:51.         Malik Zaire rush for 39 yards to the VA16, IST DOWN ND (Harris, T).         C.J. Prosise rush for 4 yards to the VA12 (Blanding, Q;Rainey, K).         Malik Zaire pass incomplete to Chris Brown.         PENALTY ND delay of game (Malik Zaire) 5 yards to the VA17.         Malik Zaire pass incomplet	
NOTRE DAME drive s 1-10 ND 41 1-G VA 03 VIRGINIA drive start a 1-10 VA 08 2-5 VA 13 3-5 VA 13 3-5 VA 13 3-10 VA 08 4-12 VA 06 NOTRE DAME drive s 1-10 ND 45 1-10 VA 16 2-6 VA 12 3-6 VA 12 3-6 VA 12 3-11 VA 17 4-11 VA 17 1-10 VA 17 1-10 VA 20	3 plays, 3 yards, 1:30         tart at 07:12.         Malik Zaire pass complete to Will Fuller for 59 yards to the VA0, 1ST DOWN ND, TOUCHDOWN, clock 07:04.         Justin Yoon kick attempt good.         Notre Dame 19, Virginia 14         1 play, 59 yards, 0:08         Tyler Newsome kickoff 59 yards to the VA6, Mizzell, T return 12 yards to the VA18 (K.         Russell), PENALTY VA illegal block (Walker, D) 10 yards to the VA8, 1st and 10, VA ball on VA8.         to 7:04.         Reid, A rush for 5 yards to the VA13 (Daniel Cage).         Johns, M pass complete to Mizzell, T for no gain to the VA13 (Elijah Shumate).         PENALTY VA false start 5 yards to the VA8.         Johns, M pass complete to Mizzell, T for loss of 2 yards to the VA6 (Jaylon Smith).         Corte, N punt 59 yards to the ND35, C.J. Sanders return 10 yards to the ND45 (Thomas, M;Harris, T).         3 plays, minus 2 yards, 2:13         tart at 04:51.         Malik Zaire rush for 39 yards to the VA16, 1ST DOWN ND (Harris, T).         C.J. Prosise rush for 4 yards to the VA16, 1ST DOWN ND (Harris, T).         C.J. Prosise rush for 4 yards to the VA16, 1ST DOWN ND (Harris, T).         Malik Zaire pass incomplete to Chris Brown.         PENALTY ND delay of game (Malik Zaire) 5 yards to the VA17.         Malik Zaire pass incomplete to Will Fuller.         Justin Yoon field goal attempt from 34 MISSED - wide right, spot at VA17, clock 03:36. </td <td></td>	
NOTRE DAME drive s 1-10 ND 41 1-G VA 03 VIRGINIA drive start a 1-10 VA 08 2-5 VA 13 3-5 VA 13 3-5 VA 13 3-10 VA 08 4-12 VA 06 NOTRE DAME drive s 1-10 ND 45 1-10 VA 16 2-6 VA 12 3-6 VA 12 3-11 VA 17 4-11 VA 17 1-10 VA 17 1-10 VA 20 2-9 VA 21	3 plays, 3 yards, 1:30         tart at 07:12.         Malik Zaire pass complete to Will Fuller for 59 yards to the VA0, 1ST DOWN ND, TOUCHDOWN, clock 07:04.         Justin Yoon kick attempt good.         Notre Dame 19, Virginia 14         1 play, 59 yards, 0:08         Tyler Newsome kickoff 59 yards to the VA6, Mizzell, T return 12 yards to the VA18 (K.         Russell), PENALTY VA illegal block (Walker, D) 10 yards to the VA8, 1st and 10, VA ball on VA8.         to 7:04.         Reid, A rush for 5 yards to the VA13 (Daniel Cage).         Johns, M pass complete to Mizzell, T for no gain to the VA13 (Elijah Shumate).         PENALTY VA false start 5 yards to the VA8.         Johns, M pass complete to Mizzell, T for loss of 2 yards to the VA6 (Jaylon Smith).         Conte, N punt 59 yards to the VA13, CJ, Sanders return 10 yards to the ND45 (Thomas, M;Harris, T). <i>S plays, minus 2 yards, 2:13</i> tart at 04:51.         Malik Zaire pass incomplete to Chris Brown.         PENALTY ND delay of game (Malik Zaire 5 yards to the VA17.         Malik Zaire pass incomplete to Will Fuller.         Justin Yoon field goal attempt from 34 MISSED - wide right, spot at VA17, clock 03:36.         S plays, 38 yards, 2:55	
NOTRE DAME drive s 1-10 ND 41 1-G VA 03 VIRGINIA drive start a 1-10 VA 08 2-5 VA 13 3-5 VA 13 3-5 VA 13 3-10 VA 08 4-12 VA 06 NOTRE DAME drive s 1-10 ND 45 1-10 VA 16 2-6 VA 12 3-6 VA 12 3-11 VA 17 4-11 VA 17 1-10 VA 17 1-10 VA 20 2-9 VA 21 3-5 VA 25	<i>splays, 3 yards, 1:30</i> <b>tart at 07:12.</b> Malik Zaire pass complete to Will Fuller for 59 yards to the VA0, 1ST DOWN ND, TOUCHDOWN, clock 07:04. Justin Yoon kick attempt good. Notre Dame 19, Virginia 14 <i>1 play, 59 yards, 0:08</i> Tyler Newsome kickoff 59 yards to the VA6, Mizzell, T return 12 yards to the VA18 (K. Russell), PENALTY VA illegal block (Walker, D) 10 yards to the VA8, 1st and 10, VA ball on VA8. <b>tt 07:04.</b> Reid, A rush for 5 yards to the VA13 (Daniel Cage). Johns, M pass complete to Mizzell, T for no gain to the VA13 (Elijah Shumate). PENALTY VA false start 5 yards to the VA8. Johns, M pass complete to Mizzell, T for loss of 2 yards to the VA6 (Jaylon Smith). Conte, N punt 59 yards to the ND35, C.J. Sanders return 10 yards to the ND45 (Thomas, M;Harris, T). <i>3 plays, minus 2 yards, 2:13</i> <b>tart at 04:51.</b> Malik Zaire rush for 39 yards to the VA16, 1ST DOWN ND (Harris, T). C.J. Prosise rush for 39 yards to the VA16, STD OWN ND (Harris, T). C.J. Prosise rush for 39 yards to the VA12 (Blanding, Q;Rainey, K). Malik Zaire pass incomplete to Chris Brown. PENALTY ND delay of game (Malik Zaire) 5 yards to the VA17. Malik Zaire pass incomplete to Will Fuller. Justin Yoon field goal attempt from 34 MISSED - wide right, spot at VA17, clock 03:36. <i>5 plays, 38 yards, 2:55</i> VA ball on VA20. Mizzell, T rush for 1 yard to the VA21 (A. Trumbetti). Johns, M pass complete to Mizzell, T for 4 yards to the VA25 (Jaylon Smith). Johns, M pass incomplete to Severin, C (Max Redfield).	
NOTRE DAME drive s 1-10 ND 41 1-G VA 03 VIRGINIA drive start a 1-10 VA 08 2-5 VA 13 3-5 VA 13 3-5 VA 13 3-10 VA 08 4-12 VA 06 NOTRE DAME drive s 1-10 ND 45 1-10 VA 16 2-6 VA 12 3-6 VA 12 3-11 VA 17 4-11 VA 17 1-10 VA 17 1-10 VA 20 2-9 VA 21 3-5 VA 25	3 plays, 3 yards, 1:30         tart at 07:12.         Malik Zaire pass complete to Will Fuller for 59 yards to the VA0, 1ST DOWN ND, TOUCHDOWN, clock 07:04.         Justin Yoon kick attempt good.         Notre Dame 19, Virginia 14         1 play, 59 yards, 0:08         Tyler Newsome kickoff 59 yards to the VA6, Mizzell, T return 12 yards to the VA18 (K.         Russell), PENALTY VA illegal block (Walker, D) 10 yards to the VA3, 1st and 10, VA ball on VA8.         att 07:04.         Reid, A rush for 5 yards to the VA13 (Daniel Cage).         Johns, M pass complete to Mizzell, T for no gain to the VA13 (Elijah Shumate).         PENALTY VA false start 5 yards to the VA8.         Johns, M pass complete to Mizzell, T for loss of 2 yards to the VA6 (Jaylon Smith).         Corte, N punt 59 yards to the ND35, C.J. Sanders return 10 yards to the ND45 (Thomas, M;Harris, T).         3 plays, minus 2 yards, 2:13         tart at 04:51.         Malik Zaire pass incomplete to Chris Brown.         PENALTY ND delay of game (Malik Zaire) 5 yards to the VA17.         Malik Zaire pass incomplete to Will Fuller.         Justin Yoon field goal attempt from 34 MISSED - wide right, spot at VA17, clock 03:36.         S plays, 38 yards, 2:55         VA ball on VA20.         Mizzell, T rush for 1 yard to the VA21 (A. Trumbetti).         Johns, M pass incomplete to Mizzell, T for 4 yards to the VA25 (Jaylon Sm	
NOTRE DAME drive server 1-10 ND 41 1-G VA 03 VIRGINIA drive start a 1-10 VA 08 2-5 VA 13 3-5 VA 13 3-5 VA 13 3-10 VA 08 4-12 VA 06 NOTRE DAME drive server 1-10 ND 45 1-10 VA 16 2-6 VA 12 3-6 VA 12 3-11 VA 17 4-11 VA 17 1-10 VA 17 1-10 VA 17 1-10 VA 20 2-9 VA 21 3-5 VA 25 4-5 VA 25 NOTRE DAME drive server	3 plays, 3 yards, 1:30         tart at 07:12.         Malik Zaire pass complete to Will Fuller for 59 yards to the VA0, 1ST DOWN ND, TOUCHDOWN, clock 07:04.         Justin Yoon kick attempt good.         Notre Dame 19, Virginia 14         1 play, 59 yards, 0:08         Tyler Newsome kickoff 59 yards to the VA6, Mizzell, T return 12 yards to the VA18 (K.         Russell), PENALTY VA illegal block (Walker, D) 10 yards to the VA8, 1st and 10, VA ball on VA8.         to 70:04.         Reid, A rush for 5 yards to the VA13 (Daniel Cage).         Johns, M pass complete to Mizzell, T for nog ain to the VA13 (Elijah Shumate).         PENALTY VA false start 5 yards to the VA8.         Johns, M pass complete to Mizzell, T for loss of 2 yards to the VA6 (Jaylon Smith).         Conte, N punt 59 yards to the VA15, CJ. Sanders return 10 yards to the ND45 (Thomas, M;Harris, T). <i>3 plays, minus 2 yards, 2:13</i> tart at 04:51.         Malik Zaire pass incomplete to Chris Brown.         PENALTY VA delay of game (Malik Zaire) 5 yards to the VA17.         Malik Zaire pass incomplete to Will Fuller.         Justin Yoon field goal attempt from 34 MISSED - wide right, spot at VA17, clock 03:36.         Splays, 38 yards, 2:55	
NOTRE DAME drive s 1-10 ND 41 1-G VA 03 VIRGINIA drive start a 1-10 VA 08 2-5 VA 13 3-5 VA 13 3-5 VA 13 3-10 VA 08 4-12 VA 06 NOTRE DAME drive s 1-10 ND 45 1-10 VA 16 2-6 VA 12 3-6 VA 12 3-6 VA 12 3-11 VA 17 4-11 VA 17 1-10 VA 17 1-10 VA 20 2-9 VA 21 3-5 VA 25 4-5 VA 25	3 plays, 3 yards, 1:30         tart at 07:12.         Malik Zaire pass complete to Will Fuller for 59 yards to the VA0, 1ST DOWN ND, TOUCHDOWN, clock 07:04.         Justin Yoon kick attempt good.         Notre Dame 19, Virginia 14         1 play, 59 yards, 0:08         Tyler Newsome kickoff 59 yards to the VA6, Mizzell, T return 12 yards to the VA18 (K.         Russell), PENALTY VA illegal block (Walker, D) 10 yards to the VA3, 1st and 10, VA ball on VA8.         att 07:04.         Reid, A rush for 5 yards to the VA13 (Daniel Cage).         Johns, M pass complete to Mizzell, T for no gain to the VA13 (Elijah Shumate).         PENALTY VA false start 5 yards to the VA8.         Johns, M pass complete to Mizzell, T for loss of 2 yards to the VA6 (Jaylon Smith).         Corte, N punt 59 yards to the ND35, C.J. Sanders return 10 yards to the ND45 (Thomas, M;Harris, T).         3 plays, minus 2 yards, 2:13         tart at 04:51.         Malik Zaire pass incomplete to Chris Brown.         PENALTY ND delay of game (Malik Zaire) 5 yards to the VA17.         Malik Zaire pass incomplete to Will Fuller.         Justin Yoon field goal attempt from 34 MISSED - wide right, spot at VA17, clock 03:36.         S plays, 38 yards, 2:55         VA ball on VA20.         Mizzell, T rush for 1 yard to the VA21 (A. Trumbetti).         Johns, M pass incomplete to Mizzell, T for 4 yards to the VA25 (Jaylon Sm	R13

1-10 VA 27 Malik Zaire rush for 3 yards to the VA24 (Rainey, K).



# Play-by-Play Summary (3rd quarter) #9 Notre Dame vs Virginia (Sep 12, 2015 at Charlottesville, Va.)



2-7 VA	24	C.J. Prosise rush for 24 yards to the VA0, 1ST DOWN ND, TOUCHDOWN, clock 00:54.	R15
1-G VA	03	Justin Yoon kick attempt good.	
		Notre Dame 26, Virginia 14	
		3 plays, 45 yards, 1:02	
		Tyler Newsome kickoff 65 yards to the VA0, touchback.	
VIRGINIA dr	ive start at	00:54.	
1-10	VA 25	Johns, M pass complete to Severin, C for 20 yards to the VA45, 1ST DOWN VA (K. Russell).	P12
1-10	VA 45	Zaccheaus, O rush for 35 yards to the ND20, 1ST DOWN VA (Max Redfield).	R13
		END OF 3rd QUARTER: Notre Dame 26, Virginia 14	

		Time		1st D	owns		Conve	rsions			
Quarter Summary	Score	Poss	R	Р	Х	Т	3rd	4th	Rushing	Passing	Penalties
Notre Dame	14	05:17	2	2	0	4	0-2	0-0	6-70	2-5-0-77	3-35
Virginia	0	09:43	2	2	2	6	1-5	0-0	11-72	5-10-0-28	4-30



# Quickie Statistics (3rd quarter only) #9 Notre Dame vs Virginia (Sep 12, 2015 at Charlottesville, Va.)



	ND	VA
Score	14	0
FIRST DOWNS	4	6
RUSHES-YARDS (NET)	6-70	11-72
PASSING YDS (NET)	77	28
Passes Att-Comp-Int	5-2-0	10-5-0
TOTAL OFFENSE PLAYS-YARDS	11-147	21-100
Fumble Returns-Yards	0-0	0-0
Punt Returns-Yards	3-48	0-0
Kickoff Returns-Yards	0-0	1-12
Interception Returns-Yards	0-0	0-0
Punts (Number-Avg)	1-62.0	3-53.7
Fumbles-Lost	0-0	0-0
Penalties-Yards	3-35	4-30
Possession Time	05:17	09:43
Third-Down Conversions	0 of 2	1 of 5
Fourth-Down Conversions	0 of 0	0 of 0

Notre Dame	
<b>B</b>	

**Kick Returns** 

Elijah Shumate

Jaylon Smith Daniel Cage K. Russell

Tackles

Rushing	No.	Gain	Loss	Net	TD	Lg	Avg
Malik Zaire	3	42	3	39	0	39	13.0
C.J. Prosise	3	31	0	31	1	24	10.3

Passing	C-/	A-I	Yds	TD Lo	ong	Sack
Malik Zaire	2-5	5-0	77	1	59	1
Receiving	No.	Yards	TD	Long	3	
Will Fuller	1	59	1	59	9	
Chris Brown	1	18	0	18	3	
Punting	No.	Yds	Avg	Long	In20	ТВ
Tyler Newsome	1	62	62.0	62	1	0
Punt Returns	No.	Yards	TD	Long	L	
C.J. Sanders	3	48	0	30	)	

No. Yards

Total

4.0

2.5

2.5

2.0

UA-A

4-0

2-1

2-1

2-0

TD

Sacks

0.0

0.0

0.0

0.0

Long

TFL

0.0

1.0

0.0

0.0

Virginia							
Rushing	No. (	Gain Lo	ss N	let	TD	Lg	Avg
Zaccheaus, O	1	35	0	35	0	35	35.0
Reid, A	3	22	0	22	0	16	7.3
Mizzell, T	6	18	3	15	0	9	2.5
Johns, M	1	0	0	0	0	0	0.0
Passing	C-/	A-I	Yds	TD	Lo	ng	Sack
Johns, M	5-1	0-0	28	0		20	0
Receiving	No.	Yards	TD	L	ong		
Mizzell, T	4	8	0		6		
Severin, C	1	20	0		20		
Punting	No.	Yds	Avg	Lon	g	In20	) тв
Conte, N	3	161	53.7		59	(	) 0
Punt Returns	No.	Yards	TD	L	ong		
Kick Returns	No.	Yards	TD	L	ong		
Mizzell, T	1	12	0		12		
Tackles	UA-A	Tota	I S	acks		TF	L
Rainey, K	1-1	1.5	5	0.0		0.	.0
Harris, T	1-1	1.5	5	0.0		0.	.0
Croce, V	1-0	1.0	)	0.0		0.	.0
Smith, L	1-0	1.(	)	0.0		0.	.0
						v-	н

Qtr	Time	Scoring Play	V-H
1st	09:29	ND - Durham Smythe 7 yd pass from Deshone Kizer (Deshone Kizer rush failed), 13-75 5:31	6 - 0
	03:09	ND - Justin Yoon 32 yd field goal, 9-55 4:21	9 - 0
	00:07	ND - Justin Yoon 45 yd field goal, 6-34 1:41	12 - 0
2nd	10:54	VA - Butts, E 2 yd pass from Johns, M (Frye, I kick), 8-75 4:13	12 - 7
	03:04	VA - Johnson, K 42 yd pass from Johns, M (Frye, I kick), 7-75 3:33	12 - 14
3rd	07:04	ND - Will Fuller 59 yd pass from Malik Zaire (Justin Yoon kick), 1-59 0:08	7 - 0
	00:54	ND - C.J. Prosise 24 yd run (Justin Yoon kick), 3-45 1:02	14 - 0



### Play-by-Play Summary (4th quarter) #9 Notre Dame vs Virginia (Sep 12, 2015 at Charlottesville, Va.)



1-10 ND 20	Start of 4th quarter, clock 15:00.	
1-10 ND 20	Mizzell, T rush for no gain to the ND20 (Joe Schmidt;Cole Luke).	
2-10 ND 20	Johns, M pass incomplete to Johnson, K (Cole Luke).	P14
3-10 ND 20 1-G ND 04	Johns, M pass complete to Severin, C for 16 yards to the ND4, 1ST DOWN VA (Cole Luke). Johns, M rush for 4 yards to the ND0, TOUCHDOWN, clock 13:42.	P14
1-G ND 03	Frye, I kick attempt good.	
	Notre Dame 26, Virginia 21	
	<i>6 plays, 75 yards, 2:12</i> Sims, D kickoff 65 yards to the ND0, touchback.	
NOTRE DAME drive		
1-10 ND 25	Deshone Kizer pass incomplete to Chris Brown.	
2-10 ND 25	C.J. Prosise rush for 17 yards to the ND42, 1ST DOWN ND (Wahee, W).	R16
1-10 ND 42	Deshone Kizer pass complete to C.J. Prosise for 2 yards to the ND44 (Blanding,	
	Q;Bradshaw, Z). Dashana Kiran asar samulata ta Will Fullon (an 7 usuda ta tha MA 40 (Canadu, M)	
2-8 ND 44 3-1 VA 49	Deshone Kizer pass complete to Will Fuller for 7 yards to the VA49 (Canady, M). C.J. Prosise rush for no gain to the VA49 (Miles-Redmond,A).	
4-1 VA 49	Tyler Newsome punt 49 yards to the VA0, touchback.	
	5 plays, 26 yards, 2:12	
VIRGINIA drive start		
1-10 VA 20	Mizzell, T rush for 25 yards to the VA45, 1ST DOWN VA (James Onwualu; Elijah Shumate).	R15
1-10 VA 45	Johns, M pass complete to Reid, A for 10 yards to the ND45, 1ST DOWN VA (Jaylon Smith).	P16
1-10 ND 45	Johns, M pass incomplete to Severin, C.	
2-10 ND 45 3-3 ND 38	Mizzell, T rush for 7 yards to the ND38 (K. Russell). Johns, M sacked for loss of 11 yards to the ND49 (K. Russell), fumble by Johns, M	
3-3 ND 30	recovered by ND Romeo Okwara at ND49.	
	5 plays, 31 yards, 1:59	
NOTRE DAME drive		
1-10 ND 49	Deshone Kizer pass incomplete to Chris Brown.	
2-10 ND 49	C.J. Prosise rush for no gain to the ND49 (Moore, M).	
3-10 ND 49 4-13 ND 46	Deshone Kizer sacked for loss of 3 yards to the ND46 (Moore, M;Kiser, M). Tyler Newsome punt 54 yards to the VA0, touchback.	
4-13 ND 40	<i>3 plays, minus 3 yards, 1:36</i>	
VIRGINIA drive start		
1-10 VA 20	Johns, M pass incomplete to Hopkins, C (Joe Schmidt).	
2-10 VA 20	Johns, M pass complete to Zaccheaus, O for 15 yards to the VA35, 1ST DOWN VA (K. Russell).	P17
1-10 VA 35	PENALTY VA substitution infraction 5 yards to the VA30.	
1-15 VA 30 2-11 VA 34	Mizzell, T rush for 4 yards to the VA34 (Elijah Shumate;Isaac Rochell).	P18
1-10 VA 49	Johns, M pass complete to Severin, C for 15 yards to the VA49, 1ST DOWN VA (Devin Butler). Johns, M pass complete to Reid, A for loss of 5 yards to the VA44 (Jaylon Smith;Drue	FIO
	Tranquill).	
2-15 VA 44	Johns, M pass complete to Severin, C for 8 yards to the ND48 (Elijah Shumate).	
3-7 ND 48	Johns, M pass complete to Johnson, K for 4 yards to the ND44 (Cole Luke).	
4-3 ND 44	Johns, M pass complete to Severin, C for 4 yards to the ND40, 1ST DOWN VA (Joe Schmidt).	P19
1-10 ND 40	Johns, M pass complete to Zaccheaus, O for 10 yards to the ND30, 1ST DOWN VA,	P20
1-10 ND 30	out-of-bounds. Johns, M pass incomplete to Reid, A.	
2-10 ND 30	Johns, M pass incomplete to Nizzell, T.	
3-10 ND 30	PENALTY VA ineligible downfield on pass 5 yards to the ND35.	
3-15 ND 35	Johns, M pass complete to Santoro, R for 34 yards to the ND1, 1ST DOWN VA (James	P21
	Onwualu; Joe Schmidt).	
1-G ND 01	Reid, A rush for 1 yard to the ND0, TOUCHDOWN, clock 01:54.	
1-G ND 03	Timeout Virginia, clock 01:54.	
1-G ND 03	Johns, M pass attempt failed. Virginia 27, Notre Dame 26	
	13 plays, 80 yards, 6:01	
	Sims, D kickoff 60 yards to the ND5, Amir Carlisle return 15 yards to the ND20 (Cook,	
	M;Walker, D).	
NOTRE DAME drive		
1-10 ND 20	Deshone Kizer pass complete to Will Fuller for 8 yards to the ND28 (Wahee, W).	
2-2 ND 28 3-2 ND 28	Deshone Kizer pass incomplete to Will Fuller. Deshone Kizer pass incomplete to Will Fuller (Canady, M).	
4-2 ND 28	Timeout Notre Dame, clock 01:20.	
4-2 ND 28	Deshone Kizer rush for 4 yards to the ND32, 1ST DOWN ND (Kiser, M;Moore, K).	R17
1-10 ND 32	Deshone Kizer pass complete to Corey Robinson for 11 yards to the ND43, 1ST DOWN ND	P18
	(Harris, T).	
	Dechang Kizer page complete to C. J. Dresign for 17 yerds to the V/A40, 1ST DOWN ND (Means	D10

(Harris, T).
 1-10 ND 43 Deshone Kizer pass complete to C.J. Prosise for 17 yards to the VA40, 1ST DOWN ND (Moore, P19 K).
 1-10 VA 40 Timeout Notre Dame, clock 00:43.

1-10 VA 40 Deshone Kizer pass complete to C.J. Prosise for 1 yard to the VA39 (Moore, M;Dean, D).



# Play-by-Play Summary (4th quarter) #9 Notre Dame vs Virginia (Sep 12, 2015 at Charlottesville, Va.)



2-9	VA 3	39	Deshone Kizer pa	ss comple	ete to	Will Fu	ller fo	or 39	yards to	the VAC	), 1ST DOWN I	ND,		P20
			TOUCHDOWN, cl	ock 00:12	2.									
1-G	VA (	03	Timeout Notre Da	me, clock	00:12	2.								
1-G	VA (	03	Deshone Kizer pa	ss attemp	ot to T	orii Hur	nter J	r goo	od.					
						Notre	Dan	ne 34	4, Virgini	a 27				
							8 pla	ys, 8	0 yards,	1:42				
			Tyler Newsome ki	ckoff 57 y	vards	to the V	′A8, N	Mizze	ell, T retu	n 8 yar	ds to the VA16			
VIRGIN	IA driv	/e start a	t 00:12.											
	1-10	VA 16	Johns, M pas	ss incomp	lete to	o Mizze	II, T.							
	2-10	VA 16	Johns, M pas	s comple	te to	Severin	, C fc	or 9 y	ards to th	ne VA25	5, Mizzell, T for	2 yards to		P22
			the VA27, 1S	T DOWN	VA (	Drue Tr	anqu	ill;K.	Russell).			-		
			End of game	, clock 00	:00.				,					
			-				2 pla	ys, 1	1 yards,	0:12				
				F	INAL	SCOR	E: No	otre I	Dame 34	, Virgin	ia 27			
				Time		1st Do	wns		Convers	sions				
	0.1.2	rtor Sum	Scoro	Doce	Р	D	Y	т	2rd	4+h	Puching	Passing	Popultion	

		THILE		1310	000113		COULA	1310113				
Quarter Summary	Score	Poss	R	Р	Х	Т	3rd	4th	Rushing	Passing	Penalties	_
Notre Dame	8	05:30	2	3	0	5	0-3	1-1	5-18	7-11-0-85	0-0	
Virginia	13	09:30	1	8	0	9	2-4	1-1	7-30	11-17-0-122	2-10	



# **Quickie Statistics (4th quarter only)** #9 Notre Dame vs Virginia (Sep 12, 2015 at Charlottesville, Va.)



	ND	VA
Score	8	13
FIRST DOWNS	5	9
RUSHES-YARDS (NET)	5-18	7-30
PASSING YDS (NET)	85	122
Passes Att-Comp-Int	11-7-0	17-11-0
TOTAL OFFENSE PLAYS-YARDS	16-103	24-152
Fumble Returns-Yards	0-0	0-0
Punt Returns-Yards	0-0	0-0
Kickoff Returns-Yards	1-15	1-8
Interception Returns-Yards	0-0	0-0
Punts (Number-Avg)	2-51.5	0-0.0
Fumbles-Lost	0-0	1-1
Penalties-Yards	0-0	2-10
Possession Time	05:30	09:30
Third-Down Conversions	0 of 3	2 of 4
Fourth-Down Conversions	1 of 1	1 of 1

Virginia

#### **Notre Dame**

**Punt Returns** 

**Kick Returns** 

Amir Carlisle

Tackles

K. Russell

Cole Luke

Elijah Shumate

Time

09:29

03:09 00:07

Joe Schmidt

Qtr

1st

Rushing	No.	Gain	Los	s N	let <sup>·</sup>	TD	Lg	Avg
C.J. Prosise	3	17		0	17	0	17	5.7
Deshone Kizer	2	4		3	1	0	4	0.5
Passing	-	-A-I		Yds	TD	Lor		Sack
Deshone Kizer	7-1	11-0		85	1	;	39	1
Receiving	No.	Ya	rds	TD	L	ong		
Receiving Will Fuller	<u>No.</u> 3		<b>rds</b> 54	<b>TD</b> 1	L	<u>ong</u> 39		
U						_		
Will Fuller	3		54	1		39		
Will Fuller C.J. Prosise	3		54 20 11	1 0		39 17 11	In2(	) тв

NO. G	Gain Los	s Ne	t TD	Lg	Avg	Rushing	No.	Gain	Loss	i N	et	TD	Lg	Avg
3		0 17	-	17	5.7	Mizzell, T	4	36	0	) 3	36	0	25	9.0
2	4	3 1	0	4	0.5	Reid, A	1	1	0		1	1	1	1.0
						Johns, M	2	4	11		-7	1	4	-3.5
C-A	<b>\-I</b>		D Lo	ng	Sack	Passing	C-	A-I			TD	Lo	ng	Sack
7-11	1-0	85	1	39	1	Johns, M	11-	17-0	1	22	0		34	1
No.	Yards	TD	Long	l		Receiving	No.	Yaı	rds	TD	L	.ong		
3	54	1	39	)		Severin, C	5		52	0		16		
3	20	0	17	7		Zaccheaus, O	2		25	0		15		
1	11	0	11			Reid, A	2		5	0		10		
						Santoro, R	1		34	0		34		
No.	Yds /	Avg L	.ong	In20		Punting	No.	Yds	s A	vg	Lon	ng	In20	TB
2	103 క	51.5	54	C	) 2									
No.	Yards	TD	Long	_		Punt Returns	No.	Yar	ds	TD	L	ong		
				-										
No.	Yards	TD	Long	_		Kick Returns	No.	Yar Yar	ds	TD		ong		
				_										
<b>No.</b> 1	Yards 15	<b>TD</b> 0	<b>Long</b> 15	_		Kick Returns Mizzell, T	<b>No.</b> 1	Yar	<b>ds</b> 8	<b>TD</b> 0	L	ong 8		
<u>No.</u> 1 UA-A	Yards 15 Total	TD 0 Sac	<b>Long</b> 15	TF		Kick Returns Mizzell, T Tackles	<u>No.</u> 1 UA-A	Yar	ds 8 otal	<b>TD</b> 0	L acks	<b>ong</b> 8	TFI	
No. 1 UA-A 3-1	Yards 15 Total 3.5	<b>TD</b> 0 <b>Sac</b>	Long 15 ks 1.0	- - TF 1.	0	Kick Returns Mizzell, T Tackles Wahee, W	No. 1 UA-A 2-0	Yar	<u>ds</u> 8 <u>otal</u> 2.0	<b>TD</b> 0	L acks 0.0	<u>ong</u> 8	<b>TFI</b>	0
No. 1 UA-A 3-1 2-1	Yards 15 Total 3.5 2.5	<b>TD</b> 0 <b>Sac</b>	Long 15 ks 1.0 0.0	- - 1. 0.	0 0	Kick Returns Mizzell, T Tackles Wahee, W Moore, M	No. 1 UA-A 2-0 1-2	Yar	ds 8 otal 2.0 2.0	<b>TD</b> 0	La acks 0.0 0.5	<u>ong</u> 8	<b>TFI</b> 0.0	0 5
No. 1 UA-A 3-1 2-1 1-2	Yards 15 Total 3.5 2.5 2.0	<b>TD</b> 0 <b>Sac</b>	Long 15 ks 1.0 0.0 0.0	<b>TF</b> 1. 0. 0.	0 0 0	Kick Returns Mizzell, T Tackles Wahee, W Moore, M Moore, K	No. 1 UA-A 2-0 1-2 1-1	Yar	ds 8 <u>otal</u> 2.0 2.0 1.5	<b>TD</b> 0	L acks 0.0 0.5 0.0	<u>ong</u> 8	<b>TFI</b> 0.0 0.4 0.0	0 5 0
No. 1 UA-A 3-1 2-1	Yards 15 Total 3.5 2.5	<b>TD</b> 0 <b>Sac</b>	Long 15 ks 1.0 0.0	- - 1. 0.	0 0 0	Kick Returns Mizzell, T Tackles Wahee, W Moore, M	No. 1 UA-A 2-0 1-2	Yar	ds 8 otal 2.0 2.0	<b>TD</b> 0	La acks 0.0 0.5	<u>ong</u> 8	<b>TFI</b> 0.0	0 5 0
No. 1 UA-A 3-1 2-1 1-2	Yards 15 Total 3.5 2.5 2.0	<b>TD</b> 0 <b>Sac</b>	Long 15 ks 1.0 0.0 0.0	<b>TF</b> 1. 0. 0.	0 0 0	Kick Returns Mizzell, T Tackles Wahee, W Moore, M Moore, K	No. 1 UA-A 2-0 1-2 1-1	Yar	ds 8 <u>otal</u> 2.0 2.0 1.5	<b>TD</b> 0	L acks 0.0 0.5 0.0	<u>ong</u> 8	<b>TFI</b> 0.0 0.4 0.0	0 5 0
No. 1 UA-A 3-1 2-1 1-2 1-2 Scoring	Yards 15 Total 3.5 2.5 2.0 2.0 2.0 Play	<b>TD</b> 0 <b>Sac</b> () ()	Long 15 .ks 1.0 0.0 0.0 0.0	<b>TF</b> 1. 0. 0. 0.	0 0 0 0	Kick Returns Mizzell, T Tackles Wahee, W Moore, M Moore, K Harris, T	No. 1 2-0 1-2 1-1 1-0	Yar	ds 8 <u>otal</u> 2.0 2.0 1.5	<b>TD</b> 0	L acks 0.0 0.5 0.0	<u>ong</u> 8	<b>TFI</b> 0.0 0.0 0.0 0.0	0 5 0 0 <b>1</b>
No. 1 UA-A 3-1 2-1 1-2 1-2 Scoring ND - Durh	Yards           15           Total           3.5           2.5           2.0           2.0           2.0           mam Smythe	<b>TD</b> 0 <b>Sac</b> ( ( ( ( (	Long 15 ks 1.0 0.0 0.0 0.0 5.0 ss from	- - - - - - - - - - - - - - - - - - -	0 0 0 0 ne Kizer	Kick Returns Mizzell, T Tackles Wahee, W Moore, M Moore, K Harris, T (Deshone Kizer rush failed)	No. 1 2-0 1-2 1-1 1-0	Yar	ds 8 <u>otal</u> 2.0 2.0 1.5	<b>TD</b> 0	L acks 0.0 0.5 0.0	<u>ong</u> 8	<b>TFI</b> 0.0 0.0 0.0 <b>V-H</b> 6 -	0 5 0 0 <b>1</b>
No. 1 UA-A 3-1 2-1 1-2 1-2 Scoring ND - Durh ND - Jus	Yards           15           Total           3.5           2.5           2.0           2.0           am Smythestin Yoon	TD 0 Sac	Long 15 :ks 1.0 0.0 0.0 0.0 5.0 ss from field go	- - 1. 0. 0. 0. Desho pal, 9-	0 0 0 0 ne Kizer •55 4:2	Kick Returns Mizzell, T Tackles Wahee, W Moore, M Moore, K Harris, T (Deshone Kizer rush failed)	No. 1 2-0 1-2 1-1 1-0	Yar	ds 8 <u>otal</u> 2.0 2.0 1.5	<b>TD</b> 0	L acks 0.0 0.5 0.0	<u>ong</u> 8	<b>TFI</b> 0.0 0.0 0.0 0.0 0.0 0.0 0.0 0.0 0.0 0.	0 5 0 0 <b>1</b> 0 0
No. 1 UA-A 3-1 2-1 1-2 1-2 Scoring ND - Durh ND - Jus ND - Jus	Yards 15 Total 3.5 2.5 2.0 2.0 2.0 Play mam Smythestin Yoon stin Yoon	TD 0 Sac 0 2 32 yd 1 45 yd 1	Long 15 ks 1.0 0.0 0.0 0.0 5.0 5.0 5.0 5.0 5.0 5.0 5	- - 1. 0. 0. Desho pal, 9- pal, 6-	0 0 0 0 ne Kizer •55 4:2 •34 1:4	Kick Returns Mizzell, T Tackles Wahee, W Moore, M Moore, K Harris, T (Deshone Kizer rush failed)	No. 1 2-0 1-2 1-1 1-0	Yar	ds 8 <u>otal</u> 2.0 2.0 1.5	<b>TD</b> 0	L acks 0.0 0.5 0.0	<u>ong</u> 8	<b>TFI</b> 0.0 0.0 0.0 <b>V-H</b> 6 -	0 5 0 0 <b>1</b> 0 0 0

12 - 14

19 - 14 26 - 14

0 - 7 0 - 13 8 - 13

		00:07	ND - Justin Yoon 45 yd field goal, 6-34 1:41
1	2nd	10:54	VA - Butts, E 2 yd pass from Johns, M (Frye, I kick), 8-75 4:13
		03:04	VA - Johnson, K 42 yd pass from Johns, M (Frye, I kick), 7-75 3:33
:	3rd	07:04	ND - Will Fuller 59 yd pass from Malik Zaire (Justin Yoon kick), 1-59 0:08
		00:54	ND - C.J. Prosise 24 yd run (Justin Yoon kick), 3-45 1:02
	4th	13:42	VA - Johns, M 4 yd run (Frye, I kick), 6-75 2:12
		01:54	VA - Reid, A 1 yd run (Johns, M pass failed), 13-80 6:01
		00:12	ND - Will Fuller 39 yd pass from Deshone Kizer (Torii Hunter Jr pass from Deshone Kizer), 8-80 1:42





## William & Mary (1-1) vs. Virginia (1-2)

Date: Sep 19, 2015 • Site: Charlottesville, Va. • Stadium: Smith/Harrison/Scott Attendance: 41881

Score by Quarters	1	2	3	4	Total
William & Mary	7	13	0	9	29
Virginia	7	14	14	0	35

Qtr	Time	Scoring Play	V-H
1st	12:57	WM - DeVonte Dedmon 41 yd pass from Steve Cluley (Nick Dorka kick), 5-75 2:03	7 - 0
	03:44	VA - Wingo-Reeves, C 3 yd pass from Johns, M (Frye, I kick), 16-84 9:13	7 - 7
2nd	14:50	WM - Andrew Caskin 37 yd pass from Steve Cluley (Nick Dorka kick), 7-75 3:54	14 - 7
	12:16	WM - Nick Dorka 43 yd field goal, 4-4 1:49	17 - 7
	11:23	VA - Ellis, J 39 yd run (Frye, I kick), 2-75 0:53	17 - 14
	05:07	WM - Nick Dorka 21 yd field goal, 14-71 6:16	20 - 14
	01:46	VA - Severin, C 26 yd pass from Johns, M (Frye, I kick), 6-90 3:21	20 - 21
3rd	12:29	VA - Mizzell, T 80 yd pass from Johns, M (Frye, I kick), 2-80 0:51	20 - 28
	10:00	VA - Canady, M 74 yd punt return (Frye, I kick)	20 - 35
4th	08:57	WM - TEAM safety	22 - 35
	05:18	WM - DeVonte Dedmon 4 yd pass from Steve Cluley (Nick Dorka kick), 10-49 3:39	29 - 35

Kickoff time: 3:34 PM • End of Game: 7:02 PM • Total elapsed time: 3:28 Officials: Referee: Penn Wagers; Umpire: Troy Riley; Linesman: John Hoffmann; Line judge: Jeff Jones; Back judge: Gary Dancewicz; Field judge: Billy Beckett; Side judge: George Liotus; Center judge: Larry Hayes; Temperature: 85 • Wind: S 11mph • Weather: Sunny





## Team Statistics (Final) The Automated ScoreBook

William & Mary vs Virginia (Sep 19, 2015 at Charlottesville, Va.)

	WM	VA
FIRST DOWNS	21	15
Rushing	9	7
Passing	9	8
Penalty	3	0
NET YARDS RUSHING	145	110
Rushing Attempts	39	29
Average Per Rush	3.7	3.8
Rushing Touchdowns	0	1
Yards Gained Rushing	180	133
Yards Lost Rushing	35	23
NET YARDS PASSING	226	263
Completions-Attempts-Int	23-37-0	17-23-2
Average Per Attempt	6.1	11.4
Average Per Completion	9.8	15.5
Passing Touchdowns	3.0	3
TOTAL OFFENSE YARDS	371	373
Total offense plays	76	52
	4.9	52 7.2
Average Gain Per Play Fumbles: Number-Lost	-	
	3-0	1-0
Penalties: Number-Yards	6-45	5-60
PUNTS-YARDS	4-225	2-58
Average Yards Per Punt	56.2	29.0
Net Yards Per Punt	20.2	14.5
Inside 20	0	0
50+ Yards	4	1
Touchbacks	1	0
Fair catch	0	0
KICKOFFS-YARDS	5-316	7-438
Average Yards Per Kickoff	63.2	62.6
Net Yards Per Kickoff	43.6	38.3
Touchbacks	2	4
Punt returns: Number-Yards-TD	2-29-0	3-124-1
Average Per Return	14.5	41.3
Kickoff returns: Number-Yds-TD	3-70-0	3-48-0
Average Per Return	23.3	16.0
Interceptions: Number-Yds-TD	2-12-0	0-0-0
Fumble Returns: Number-Yds-TD	0-0-0	0-0-0
Miscellaneous Yards	0	0
Possession Time	34:55	25:05
1st Quarter	5:47	9:13
2nd Quarter	8:44	6:16
3rd Quarter	10:35	4:25
4th Quarter	9:49	5:11
Third-Down Conversions	7 of 19	7 of 12
Fourth-Down Conversions	2 of 4	0 of 1
Red-Zone Scores-Chances	2-3	1-1
Touchdowns	1-3	1-1
Field goals	1-3	0-1
Sacks By: Number-Yards	1-8	3-23
PAT Kicks	3-3	5-5
Field Goals	2-2	0-1
Points off turnovers	3	0



#### **Individual Statistics (Final)** The Automated ScoreBook



William & Mary vs Virginia (Sep 19, 2015 at Charlottesville, Va.)

#### William & Mary

#### Virginia

Rushing	No.	Gain	Loss	Net	TD	Lg	Avg
M. Abdul-Saboor	22	104	4	100	0	21	4.5
K. Anderson	8	51	0	51	0	16	6.4
DeVonte Dedmon	2	14	0	14	0	10	7.0
Kevin Hart	1	0	6	-6	0	0	-6.0
Steve Cluley	6	11	25	-14	0	6	-2.3
Totals	39	180	35	145	0	21	3.7

Passing	C-A-I	Yds	TD	Long	Sack
Steve Cluley	23-36-0	226	3	41	3
C. Reeves	0-1-0	0	0	0	0
Totals	23-37-0	226	3	41	3

Receiving	No.	Yards	TD	Long
DeVonte Dedmon	7	80	2	41
C. Reeves	4	41	0	18
M. Abdul-Saboor	4	34	0	18
Andrew Caskin	3	43	1	37
Kevin Hart	3	7	0	4
Daniel Kuzjak	1	11	0	11
Jack Armstrong	1	10	0	10
Totals	23	226	3	41

Punting	No.	Yds	Avg	Long	In20	TΒ
H. Windmuller	4	225	56.2	62	0	1
Totals	4	225	56.2	62	0	1

	Punt			ł	lickof	f	Intercept		
Returns	No	Yds	Lg	No	Yds	Lg	No	Yds	Lg
Houston-Carson	1	1	0	0	0	0	1	10	10
DeVonte Dedmon	1	28	28	2	41	24	0	0	0
Jared Velasquez	0	0	0	1	29	29	0	0	0
Josh Dulaney	0	0	0	0	0	0	1	2	2
Totals	2	29	28	3	70	29	2	12	10

Field goals	Qtr	Time	Dist	Result
Nick Dorka	2nd	12:16	43 yards	Good
Nick Dorka	2nd	05:07	21 yards	Good

Kickoffs	No.	Yards	Avg	тв	OB
Nick Dorka	5	316	63.2	2	0

All-purpose	Run	Rcv	KR	PR	IR	Total
DeVonte Dedmon	14	80	41	28	0	163
M. Abdul-Saboor	100	34	0	0	0	134
K. Anderson	51	0	0	0	0	51
Andrew Caskin	0	43	0	0	0	43

Rushing	No.	Gain	Loss	N	let	TD	Lg	Av	g
Ellis, J	5	50	0		50	1	39	10	0
Mizzell, T	5	46	2		44	0	36	8	8
Reid, A	7	16	3		13	0	6	1.	9
Hamm, D	3	6	0	1	6	0	4	2.	0
Johns, M	6	15	13		2	0	8	0.	3
TEAM	3	0	5		-5	0	0	-1.	7
Totals	29	133	23	1	10	1	39	3	8
Passing	C	-A-I	Y	ds	TD	Loi	na	Sac	k
Johns, M	-	-23-2		63	3		80		1
Totals		-23-2		63	3		80		1
			_		Ū				•
Receiving	No	. Ya	rds	TD	L	.ong			
Mizzell, T			123	1		80			
Severin, C		3	53	1		26			
Butts, E		2	11	0		6			
Wingo-Reeves, C		2	9	1		6			
Zaccheaus, O		2	8	0		6			
Eldridge, D		1	43	Ő		43			
Johnson, K		1	13	Ő		13			
Hamm, D		1	3	0		3			
Totals	17		263	3		80			
Dunting	Na	Val			1		1	<b>.</b> .	тп
Punting TEAM	<u>No.</u>	Yds		. <b>vg</b> 0.0	Lor		In20		<u>TB</u>
	1				,	0		)	0
Conte, N	<u>1</u> 2	58		<u>B.0</u>		58		)	0
Totals	2	58	5 29	9.0	:	58	(	)	0
	F	unt		Kick				сер	t
Returns	F No N		l .g No			l .g No		-	t Lg
Returns Canady, M		/ds L			s L	.g No		-	
	No	<mark>/ds L</mark> 94 7	<b>g No</b> 74 0 80 1	Yds	s L )	.g No 0 (	o Yo	ls .	Lg
Canady, M Zaccheaus, O Mizzell, T	No 1 2 1 0	<mark>/ds L</mark> 94 7 30 3 0	<b>g No</b> 74 0 80 1 0 2	Yds (	s L ) 3 1 5 2	.g No 0 ( 3 ( 20 (	<mark>o Yo</mark>	<b>is</b> 0	<b>Lg</b> 0
Canady, M Zaccheaus, O	No 1 2 1 0	/ds L 94 7 30 3 0	<b>g No</b> 74 0 80 1	Yds ( 13	s L ) 3 1 5 2	.g No 0 ( 3 ( 20 (	<b>5 Yc</b> ) )	<b>is</b> 0 0	<u>Lg</u> 0 0
Canady, M Zaccheaus, O Mizzell, T	No 1 2 1 0	/ds L 94 7 30 3 0	<b>g No</b> 74 0 80 1 0 2	Yds ( 13 35	s L ) 3 1 5 2	.g No 0 ( 3 ( 20 (	<b>y Yc</b> ) ) )	<b>is</b> 0 0 0	Lg 0 0 0
Canady, M Zaccheaus, O Mizzell, T	No 1 2 1 0	/ds L 94 7 30 3 0	<b>g No</b> 74 0 80 1 0 2	Yds ( 13 35 48	s L ) 3 1 5 2	.g No 0 ( 3 ( 20 (	<b>y</b> Yo ) ) )	<b>is</b> 0 0 0	Lg 0 0 0
Canady, M Zaccheaus, O <u>Mizzell, T</u> Totals	No N 2 1 0 3 1	(ds         L           94         7           30         3           0         24	g         No           74         0           30         1           0         2           74         3           74         3	Yds ( 13 35 48	s L ) 3 1 5 2 3 2	.g No 0 ( 3 ( 20 ( 20 (	<u>v Ya</u> ) ) ) ult	<b>is</b> 0 0 0	Lg 0 0 0
Canady, M Zaccheaus, O <u>Mizzell, T</u> Totals <b>Field goals</b> Frye, I	No         No           2         1           0         3           3         1           Qtr         3rd	′ds         L           94         7           30         3           0         24           24         7           Time         04:27	<u>.g</u> No 74 0 30 1 0 2 74 3 <b>Di</b> : 41	Yds ( 13 35 48 <b>st</b> yard	s L ) 3 1 5 2 3 2 ds	<u>g</u> No 0 ( 3 ( 20 ( 20 ( 20 ( 8 8 8 8 8 8 8 8 8 8 8 8 8 8 8 8 8 8 8	<u>v Ya</u> ) ) ) ult	<b>is</b> 0 0 0	Lg 0 0 0
Canady, M Zaccheaus, O <u>Mizzell, T</u> Totals Field goals Frye, I Kickoffs	No 1 2 1 0 3 1 Qtr 3rd	(ds         L           94         7           30         3           0         24           24         7           Time         04:27           Yard         Yard	<u>g</u> No 4 0 30 1 0 2 4 3 Di: 41	Yds ( 13 35 48 st yarc	s L ) 3 1 5 2 3 2 ds	.g         No           0         0         0           3         0         0           20         0         0           20         0         0           20         0         0           20         0         0           Res         Miss           TB         1	<u>v Ya</u> ) ) ) ult	215 0 0 0 0	Lg 0 0 0
Canady, M Zaccheaus, O <u>Mizzell, T</u> Totals Field goals Frye, I Kickoffs Sims, D	No         No           2         1           0         3           3         1           Qtr         3rd           No.         6	(ds         L           94         7           30         3           0         24           24         7           Time         0           04:27         38           Yard         38	.g         No           '4         0           30         1           0         2           '4         3           '4         3           Dis         41           ds         35	Yds ( 13 35 48 st yard 64.3	s L ) 3 1 5 2 3 2 ds g 2	g         No           0         0         0           3         0         0           20         0         0           20         0         0           Res         Miss           TB         4	<u>v Yo</u> ) ) ) ult sed	<b>at</b> 0 0 0 0 0	Lg 0 0 0
Canady, M Zaccheaus, O <u>Mizzell, T</u> Totals Field goals Frye, I Kickoffs	No 1 2 1 0 3 1 Qtr 3rd	(ds         L           94         7           30         3           0         24           24         7           Time         0           04:27         38           Yard         38	<u>g</u> No 4 0 30 1 0 2 4 3 Di: 41	Yds ( 13 35 48 st yarc	s L ) 3 1 5 2 3 2 ds g 2	.g         No           0         0         0           3         0         0           20         0         0           20         0         0           20         0         0           20         0         0           Res         Miss           TB         1	<u>v Yo</u> ) ) ) ult sed	<b>1</b> s 0 0 0 0	Lg 0 0 0
Canady, M Zaccheaus, O <u>Mizzell, T</u> Totals Field goals Frye, I Kickoffs Sims, D Conte, N All-purpose	No 1 2 1 0 3 1 Qtr 3rd No. 6 1 Run	(ds         L           94         7           30         3           0         24           24         7           Time           04:27           Yard           38           4           38           4           1           Rcm	g         No           '4         0           0         2           '4         3           Dis         41           ds         53	Yds ( 13 35 48 <b>st</b> yard 64.: 53.0	s L ) 3 1 5 2 3 2 ds g 2	g         No           0         0         0           3         0         0           20         0         0           20         0         0           Res         Miss           TB         4	<u>o Yo</u> ) ) ) ) ) ( ( ( ( (	<b>at</b> 0 0 0 0 0	Lg 0 0 0
Canady, M Zaccheaus, O <u>Mizzell, T</u> Totals Field goals Frye, I Kickoffs Sims, D Conte, N All-purpose Mizzell, T	No         No           1         0           3         1           Qtr         3rd           No.         6           1         1	(ds         L           94         7           30         3           0         24           24         7           Time           04:27           Yard           38           4           38           4           1           Rcm	g         No           '4         0           0         2           '4         3           0         2           '4         3           Dis         41           35         53           v         K	Yds ( 13 35 48 <b>st</b> yard 64.: 53.0	s L ) 3 1 5 2 2 3 2 ds g 2 0	g         No           0         (           3         (           20         (           20         (           20         (           20         (           20         (           20         (           20         (           20         (           20         (           20         (           20         (           20         (           20         (           8         (           9         (           4         (           0         (           16         (	<u>o Yo</u> ) ) ) ) ) ( ( ( ( (	<b>1</b> s 0 0 0 0 0 0 0 0 0 0 0 0 0	Lg 0 0 0 0
Canady, M Zaccheaus, O <u>Mizzell, T</u> Totals Field goals Frye, I Kickoffs Sims, D Conte, N All-purpose	No         N           2         1           0         3           Qtr         3rd           3rd         1           No.         6           1         1           0         1           0         1	(ds         L           94         7           30         3           0         24           24         7           Time           04:27           Yard           38           1         22           1         123           0         0	g         No           '4         0           0         2           '4         3           0         2           '4         3           Dis         41           ds         53           v         Kl           33         3           0         2	Yds ( 13 35 48 st yard 64.: 53.0 R	s L ) 3 1 5 2 2 3 2 ds g 2 0 PR	g         No           0         (           3         (           20         (           4         0           11         (	<u>o Yo</u> ) ) ) ) ( ( ( ( R	<b>is</b> 0 0 0 0 0 0 0 0 0 0 0 0 0	Lg 0 0 0 0
Canady, M Zaccheaus, O <u>Mizzell, T</u> Totals Field goals Frye, I Kickoffs Sims, D Conte, N All-purpose Mizzell, T	No         No           1         0           3         1           Qtr         3rd           No.         6           1         1           Run         44	(ds         L           94         7           30         3           0         24           24         7           Time           04:27           Yard           38           1         22	g         No           '4         0           0         2           '4         3           0         2           '4         3           Dis         41           ds         53           v         Kl           33         3           0         2	Yds ( 13 35 48 st yard 64.1 53.0 <b>R</b> 5	s         L           0         3         1           3         1         1           5         2         2           3         2         2           ds         3         2           ds         3         2           0         9         0           94         0         0	g         No           0         (           3         (           20         (           20         (           20         (           20         (           20         (           20         (           20         (           20         (           20         (           20         (           7         B           4         0           11         (	<u>v Yc</u> ) ) <u>ult</u> <u>oe</u> ( ( ( R 0	<b>3</b> <b>3</b> <b>3</b> <b>5</b> <b>1</b> <b>1</b> <b>1</b> <b>1</b> <b>1</b> <b>1</b> <b>1</b> <b>1</b>	$\begin{array}{c} \underline{Lg} \\ 0 \\ 0 \\ 0 \\ 0 \\ 0 \\ 0 \\ 0 \\ 0 \\ 0 \\ $
Canady, M Zaccheaus, O <u>Mizzell, T</u> Totals Field goals Frye, I <u>Kickoffs</u> Sims, D Conte, N <u>All-purpose</u> Mizzell, T Canady, M	No         No           1         0           3         1           Qtr         3rd           3rd         1           No.         6           1         1           Run         44           0         0	(ds         L           94         7           30         3           0         2           24         7           Time           04:27           Yard           38           4         123           0         0           0         53	g         No           '4         0           0         2           '4         3           0         2           '4         3           Dis         41           ds         53           v         Kl           33         3           0         3	Yds ( 13 35 48 <b>st</b> yard 64.3 53.0 <b>R</b> 5 0	s         L           0         3         1           3         1         1           5         2         2           3         2         2           dds         1         1           g         2         2           0         94         94	g No 0 ( 3 ( 20 ( 20 ( 20 ( 20 ( 20 ( 20 ( 20 ( 20	<b>o</b> Yo ) ) <b>ult</b> 6ed ( ( ( ( ( ( ( ( ( ( ( ( (	<b>3</b> <b>3</b> <b>3</b> <b>5</b> <b>1</b> <b>1</b> <b>1</b> <b>1</b> <b>1</b> <b>1</b> <b>1</b> <b>1</b>	$\frac{\mathbf{Lg}}{0}$

FUMBLES: William & Mary-Steve Cluley 2-0; M. Abdul-Saboor 1-0. Virginia-Johns, M 1-0.



11 Walker, D

93 Wilkins, D

55 Dean, D

22 Hamm, D

85 Johnson, K

86 Hopkins, C

59 Hall, M

9

27 Cook, M

28 Wahee, W

Totals

Brown, A

1

1

1

1

1

1

0

0

0

0

45

2

2

2

0

0

0

2

1

1

1

36

2.0

2.0

2.0

1.0

1.0

1.0

1.0

0.5

0.5

0.5

63.0

-

-

1.0-8

-

-

-

-

-

-

-

3.0-23

-

-

1.0-8

-

-

-

-

-

-

-

6.0-33

-

-

-

-

-

-

-

-

-

-

0-0

-

-

-

-

-

-

-

-

-

-

0-0

-

-

-

-

-

-

-

-

-

-

2

#### Defensive Statistics (Final) The Automated ScoreBook William & Mary vs Virginia (Sep 19, 2015 at Charlottesville, Va.)



-

-

-

-

-

-

-

-

-

-

-

-

-

-

-

-

-

-

-

0

-

-

-

-

-

-

-

-

-

-

2

##	William & Mary	Solo	Ast	Total	Sacks-Yds	TFL-Yds	FF	FR-Yds	Int-Yds	BrUp	Blks	QBH
36	Houston-Carson	3	6	6.0	-	1.0-1	-	-	1-10	-	1	-
15	Zach Fetters	3	3	4.5	-	-	-	-	-	-	-	-
32	Josh Dulaney	3	2	4.0	-	-	-	-	1-2	-	-	-
58	Matt Ahola	3	0	3.0	-	1.0-2	-	-	-	-	-	-
50	Luke Rhodes	2	2	3.0	-	1.0-2	-	-	-	-	-	-
31	Jared Velasquez	2	1	2.5	-	-	-	-	-	-	-	-
28	Raeshawn Smith	2	1	2.5	-	-	-	-	-	-	-	-
24	Denzel Dykes	2	1	2.5	-	-	-	-	-	-	-	-
73	Isaiah Stephens	1	3	2.5	-	-	-	-	-	-	-	-
30	A. Weidinger	2	0	2.0	-	-	-	-	-	-	-	-
8	Trey Reed	1	1	1.5	-	-	-	-	-	-	-	-
99	Tyler Claytor	1	1	1.5	1.0-8	1.0-8	-	-	-	-	-	-
33	Stephen Lubnow	1	1	1.5	-	-	-	-	-	1	-	-
21	Keanu Reuben	1	1	1.5	-	-	-	-	-	-	-	-
93	Peyton Gryder	1	1	1.5	-	-	-	-	-	-	-	-
97		0	1	0.5	-	-	-	-	-	-	-	-
90	V.J. Davey	0	1	0.5	-	-	-	-	-	-	-	-
Т	TEAM	0	0	0.0	-	-	-	-	-	-	-	-
	Totals	28	26	41.0	1.0-8	4.0-13	0	0-0	2-12	1	1	0
##	Virginia	Solo	Ast	Total	Sacks-Yds	TFL-Yds	FF	FR-Yds	Int-Yds	BrUp	Blks	QBH
53	Kiser, M	9	6	12.0	2.0-15	2.0-15	1	-	-	-	-	-
51	Bradshaw, Z	5	3	6.5	-	1.0-6	-	-	-	-	-	-
5	Harris, T	5	2	6.0	-	1.0-2	-	-	-	1	-	-
26	Canady, M	5	1	5.5	-	-	1	-	-	-	-	-
3	Blanding, Q	4	3	5.5	-	-	-	-	-	-	-	-
1	Nicholson, D	4	1	4.5	-	-	-	-	-	-	-	-
34	Moore, K	3	3	4.5	-	-	-	-	-	-	-	-
32	Moore, M	2	3	3.5	-	1.0-2	-	-	-	-	-	-
38	Rainey, K	2	3	3.5	-	-	-	-	-	1	-	-
	· · · · · · · · · · · · · · · · · · ·											



#### Participation Report (Final) The Automated ScoreBook



William & Mary vs Virginia (Sep 19, 2015 at Charlottesville, Va.)

#### William & Mary

#### Virginia

Pos	##	OFFENSE	Pos	##	OFFENSE
WR	89	Daniel Kuzjak	LT	76	Mooney, M
WR	9	Kevin Hart		62	Karl, S
WR	88	C. Reeves	С	50	Matteo, J
TE	44	Andrew Caskin	RG	65	Burbank, R
LT	71	Jared Templeton	RT	72	Smith, E
LG	51	Connor Hilland	ΤE	86	Hopkins, C
С	77	Andrew Jones	ΤE	45	Butts, E
RG	72	D. Martinelli	QB	15	Johns, M
RT	78	Jerry Ugokwe	ТВ	4	Mizzell, T
QB	16	Steve Cluley	ΤB	5R	Reid, A
ТВ	7	M. Abdul-Saboor	WR	88	Santoro, R
Pos	##	DEFENSE	Pos	##	DEFENSE
DE	97	Xavier Roscoe	DE	32	Moore, M
DT	99	Tyler Claytor	DT	55	Dean, D
DT	73	Isaiah Stephens	DT	9	Brown, A
DE	93	Peyton Gryder	DE	43	Corney, T
WLB	40	lan Haislip	MLB	53	Kiser, M
MLB	50	Luke Rhodes	WLB	51	Bradshaw, Z
SLB	15	Zach Fetters	СВ	26	Canady, M
СВ	24	Denzel Dykes	CB	5	Harris, T
SS	31	Jared Velasquez	FS	3	Blanding, Q
FS	36	Houston-Carson	SS	38	Rainey, K

William & Mary: 11-DeVonte Dedmon, 13-Nick Dorka, 18-Evan McGill, 21-Keanu Reuben, 22-Jack Armstrong, 23-K. Anderson, 28-Raeshawn Smith, 30-A. Weidinger, 32-Josh Dulaney, 33-Stephen Lubnow, 38-Mike Barta, 46-H. Windmuller, 52-M. Vlissides, 55-Kevin Jennings, 56-Chris Donald, 58-Matt Ahola, 63-Nick Easter, 69-Jesse Anderson, 70-N. McConnell, 84-Flynn Heald, 86-Eric Hensley, 90-V.J. Davey.

Virginia: 1F-Frye, I, 2-Garner, K, 8-Thorpe, T.J., 9S-Severin, C, 10-Ellis, J, 11-Walker, D, 16-Thomas, M, 17-Dockins, K, 18-Conte, N, 22-Hamm, D, 27-Cook, M, 28-Wahee, W, 29-Gallon, E, 31-Peace, C, 33-Zaccheaus, O, 34-Moore, K, 39-Latimore, D, 41-Wingo-Reeves, C, 42-Shirley, T, 47-Croce, V, 56-Miles-Redmond, A, 59-Hall, M, 60-Pond, J, 67-English, J, 71-McDonald, J, 77-Whitmire, J, 82-Eldridge, D, 85-Johnson, K, 89-Burns, R, 91-Sims, D, 93-Wilkins, D.



#### Drive Chart (By Team) (Final) The Automated ScoreBook



William & Mary vs Virginia (Sep 19, 2015 at Charlottesville, Va.)

			Drive	Started		Dri	ive Ended	Consum	ed
Team	Qtr	Spot	Time	Obtained	Spot	Time	How lost	PI - Yds	TOP
WM	1st	W25	15:00	Kickoff	V00	12:57	*TOUCHDOWN	5 - 75	2:03
WM		W25	03:44	Kickoff	V00	14:50	*TOUCHDOWN	7 - 75	3:54
WM	2nd	V30	14:05	Interception	V26	12:16	*FIELD GOAL	4 - 4	1:49
WM		W25	11:23	Kickoff	V04	05:07	*FIELD GOAL	14 - 71	6:16.
WM		W25	01:46	Kickoff	W29	01:17	Punt	3 - 4	0:29
WM		W11	00:00	Interception	W11	00:00	End of half	0 - 0	0:00
WM	3rd	W46	15:00	Kickoff	W47	13:20	Punt	3 - 1	1:40
WM		W20	12:29	Kickoff	W12	10:00	Punt	3 - (8)	2:29
WM		W31	10:00	Kickoff	W32	08:01	Punt	3 - 1	1:59
WM		W24	04:27	Missed FG	V01	10:24	Downs	18 - 75	9:03 .
WM	4th	V49	08:57	Kickoff	V00	05:18	*TOUCHDOWN	10 - 49	3:39.
WM		W46	03:01	Punt	V30	01:27	Downs	8 - 24	1:34

	1st	2nd	3rd	4th	1st	2nd	
William & Mary	Qtr	Qtr	Qtr	Qtr	Half	Half	Total
Time of possession	05:47	08:44	10:35	09:49	14:31	20:24	34:55
3rd down conversions	1-2	2-5	2-5	2-7	3-7	4-12	7-19
Average field position	W25	W40	W30	W48	W34	W36	W35
4th down conversions	0-0	1-1	0-0	1-3	1-1	1-3	2-4

		Drive Started				Dri	ve Ended	Consum	ed
Team	Qtr	Spot	Time	Obtained	Spot	Time	How lost	PI - Yds	TOP
VA	1st	V16	12:57	Kickoff	W00	03:44	<b>*TOUCHDOWN</b>	16 - 84	9:13.
VA	2nd	V25	14:50	Kickoff	V23	14:05	Interception	2 - (2)	0:45
VA		V25	12:16	Kickoff	W00	11:23	<b>*TOUCHDOWN</b>	2 - 75	0:53
VA		V10	05:07	Kickoff	W00	01:46	<b>*TOUCHDOWN</b>	6 - 90	3:21
VA		V31	01:17	Punt	V47	00:00	Interception	6 - 16	1:17
VA	3rd	V20	13:20	Punt	W00	12:29	<b>*TOUCHDOWN</b>	2 - 80	0:51
VA		W00	10:00	Punt	W00	10:00	<b>*TOUCHDOWN</b>	0 - 0	0:00
VA		V48	08:01	Punt	W24	04:27	Missed FG	10 - 28	3:34
VA	4th	V02	10:24	Downs	V01	08:57	*SAFETY	3 - (1)	1:27
VA		V21	05:18	Kickoff	V24	03:01	Punt	3 - 3	2:17
VA		V31	01:27	Downs	V26	00:00	End of half	3 - (5)	1:27

	1st	2nd	3rd	4th	1st	2nd	
Virginia	Qtr	Qtr	Qtr	Qtr	Half	Half	Total
Time of possession	09:13	06:16	04:25	05:11	15:29	09:36	25:05
3rd down conversions	4-4	1-2	2-3	0-3	5-6	2-6	7-12
Average field position	V16	V22	V34	V18	V21	V24	V22
4th down conversions	0-0	0-1	0-0	0-0	0-1	0-0	0-1



#### Drive Chart (By Quarter) (Final) The Automated ScoreBook



William & Mary vs Virginia (Sep 19, 2015 at Charlottesville, Va.)

			Drive	Started		Dri	ive Ended	Consum	Consumed		
Team	Qtr	Spot	Time	Obtained	Spot	Time	How lost	PI - Yds	TOP		
WM	1st	W25	15:00	Kickoff	V00	12:57	*TOUCHDOWN	5 - 75	2:03		
VA		V16	12:57	Kickoff	W00	03:44	<b>*TOUCHDOWN</b>	16 - 84	9:13.		
WM		W25	03:44	Kickoff	V00	14:50	<b>*TOUCHDOWN</b>	7 - 75	3:54		
VA	2nd	V25	14:50	Kickoff	V23	14:05	Interception	2 - (2)	0:45		
WM		V30	14:05	Interception	V26	12:16	*FIELD GOAL	4 - 4	1:49		
VA		V25	12:16	Kickoff	W00	11:23	<b>*TOUCHDOWN</b>	2 - 75	0:53		
WM		W25	11:23	Kickoff	V04	05:07	*FIELD GOAL	14 - 71	6:16 .		
VA		V10	05:07	Kickoff	W00	01:46	<b>*TOUCHDOWN</b>	6 - 90	3:21		
WM		W25	01:46	Kickoff	W29	01:17	Punt	3 - 4	0:29		
VA		V31	01:17	Punt	V47	00:00	Interception	6 - 16	1:17		
WM		W11	00:00	Interception	W11	00:00	End of half	0 - 0	0:00		
WM	3rd	W46	15:00	Kickoff	W47	13:20	Punt	3 - 1	1:40		
VA		V20	13:20	Punt	W00	12:29	<b>*TOUCHDOWN</b>	2 - 80	0:51		
WM		W20	12:29	Kickoff	W12	10:00	Punt	3 - (8)	2:29		
VA		W00	10:00	Punt	W00	10:00	<b>*TOUCHDOWN</b>	0 - 0	0:00		
WM		W31	10:00	Kickoff	W32	08:01	Punt	3 - 1	1:59		
VA		V48	08:01	Punt	W24	04:27	Missed FG	10 - 28	3:34		
WM		W24	04:27	Missed FG	V01	10:24	Downs	18 - 75	9:03.		
VA	4th	V02	10:24	Downs	V01	08:57	*SAFETY	3 - (1)	1:27		
WM		V49	08:57	Kickoff	V00	05:18	<b>*TOUCHDOWN</b>	10 - 49	3:39.		
VA		V21	05:18	Kickoff	V24	03:01	Punt	3 - 3	2:17		
WM		W46	03:01	Punt	V30	01:27	Downs	8 - 24	1:34		
VA		V31	01:27	Downs	V26	00:00	End of half	3 - (5)	1:27		



## Play-by-Play Summary (1st quarter) William & Mary vs Virginia (Sep 19, 2015 at Charlottesville, Va.)



Virginia wins	toss, defe	rs.	
1-10 WM		VA ball on VA35.	
1-10	VA 35	Clock 15:00.	
1-10 WN	1 25	Sims, D kickoff 65 yards to the WM0, touchback. Steve Cluley rush for 5 yards to the WM30 (Rainey, K).	
	M 30	M. Abdul-Saboor rush for 4 yards to the WM34 (Bradshaw, Z;Rainey, K).	
	vi 00 vi 34	Steve Cluley pass complete to DeVonte Dedmon for 4 yards to the WM38, 1ST DOWN WM	P1
		(Bradshaw, Z;Blanding, Q).	
1-10 WN	M 38	M. Abdul-Saboor rush for 21 yards to the VA41, 1ST DOWN WM (Blanding, Q).	R2
1-10 VA	41	Steve Cluley pass complete to DeVonte Dedmon for 41 yards to the VA0, 1ST DOWN WM,	P3
		TOUCHDOWN, clock 12:57.	
		d on play, declined. Ruled a touchdown. Nick Dorka kick attempt good.	
1-G VA	03	William & Mary 7, Virginia 0	
		5 plays, 75 yards, 2:03	
		Nick Dorka kickoff 64 yards to the VA1, Mizzell, T return 15 yards to the VA16 (Raeshawn	
		Smith).	
VIRGINIA dr			
-	VA 16	Reid, A rush for 1 yard to the VA17 (Luke Rhodes;Xavier Roscoe).	
2-9	VA 17	Johns, M pass complete to Severin, C for 6 yards to the VA23 (Houston-Carson).	D1
3-3	VA 23 VA 26	Johns, M rush for 3 yards to the VA26, 1ST DOWN VA (Josh Dulaney). Hamm, D rush for 4 yards to the VA30 (Houston-Carson;Denzel Dykes).	R1
2-6	VA 20 VA 30	Hamm, D rush for 2 yards to the VA32 (Josh Dulaney).	
3-4	VA 30 VA 32	Johns, M pass complete to Johnson, K for 13 yards to the VA45, 1ST DOWN VA (Zach Fetters).	P2
-	VA 45	Johns, M pass complete to Mizzell, T for 13 yards to the WM42, 1ST DOWN VA (Isaiah	P3
		Stephens).	
1-10	WM 42	Johns, M pass complete to Mizzell, T for 13 yards to the WM29, 1ST DOWN VA (Zach Fetters).	P4
1-10	WM 29	Johns, M pass complete to Zaccheaus, O for 2 yards to the WM27 (Matt Ahola).	
2-8	WM 27	Reid, A rush for 6 yards to the WM21 (Trey Reed).	
3-2	WM 21	Johns, M pass complete to Hamm, D for 3 yards to the WM18, 1ST DOWN VA (Denzel Dykes).	P5
1-10		Reid, A rush for 3 yards to the WM15 (Zach Fetters;Houston-Carson).	Do
2-7	WM 15	Mizzell, T rush for 8 yards to the WM7, 1ST DOWN VA (Josh Dulaney).	R6
1-G 2-G	WM 07 WM 01	Reid, A rush for 6 yards to the WM1 (Peyton Gryder). Reid, A rush for loss of 2 yards to the WM3 (Matt Ahola).	
2-0 3-G	WM 03	Johns, M pass complete to Wingo-Reeves, C for 3 yards to the WM0, TOUCHDOWN, clock 03:44.	
1-G	WM 03	Frye, I kick attempt good.	
		Virginia 7, William & Mary 7	
		16 plays, 84 yards, 9:13	
		Sims, D kickoff 65 yards to the WM0, touchback.	
		ve start at 03:44.	
1-10 WN 2-2 WN	vi 25 Vi 33	M. Abdul-Saboor rush for 8 yards to the WM33 (Dean, D;Canady, M). DeVonte Dedmon rush for 4 yards to the WM37, 1ST DOWN WM, out-of-bounds (Blanding, Q).	D4
2-2 VVN 1-10 WN		Steve Cluley pass complete to DeVonte Dedmon for 4 yards to the WM41 (Harris, T).	R4
	M 41	Steve Cluley pass incomplete to C. Reeves, PENALTY VA pass interference (Harris, T) 15	X5
20 11		yards to the VA44, 1ST DOWN WM, NO PLAY.	,
1-10 VA	44	Kevin Hart rush for loss of 6 yards to the 50 yardline (Bradshaw, Z).	
2-16 WN	M 50	PENALTY WM false start (Jerry Ugokwe) 5 yards to the WM45.	

2-21 WM 45 3-5

K. Anderson rush for 16 yards to the VA39 (Kiser, M). Steve Cluley pass complete to Kevin Hart for 2 yards to the VA37 (Nicholson, D). END OF 1st QUARTER: Virginia 7, William & Mary 7 VA 39 1st De ---\_

		Time		1st D	owns		Conve	ersions			
Quarter Summary	Score	Poss	R	Ρ	Х	Т	3rd	4th	Rushing	Passing	Penalties
William & Mary	7	05:47	2	2	1	5	1-1	0-0	7-52	4-4-0-51	1-5
Virginia	7	09:13	2	4	0	6	4-4	0-0	9-31	7-7-0-53	1-15



## Quickie Statistics (1st quarter only) William & Mary vs Virginia (Sep 19, 2015 at Charlottesville, Va.)



	WM	VA
Score	7	7
FIRST DOWNS	5	6
RUSHES-YARDS (NET)	7-52	9-31
PASSING YDS (NET)	51	53
Passes Att-Comp-Int	4-4-0	7-7-0
TOTAL OFFENSE PLAYS-YARDS	11-103	16-84
Fumble Returns-Yards	0-0	0-0
Punt Returns-Yards	0-0	0-0
Kickoff Returns-Yards	0-0	1-15
Interception Returns-Yards	0-0	0-0
Punts (Number-Avg)	0-0.0	0-0.0
Fumbles-Lost	0-0	0-0
Penalties-Yards	1-5	1-15
Possession Time	05:47	09:13
Third-Down Conversions	1 of 2	4 of 4
Fourth-Down Conversions	0 of 0	0 of 0

· ·· . .

#### William & Mary

Qtr

1st

Time 12:57

03:44

Rushing	No.	Gain	Loss	Net	TD	Lg	Avg	Rushing
M. Abdul-Saboor	3	33	0	33	0	21		Reid, A
K. Anderson	1	16	0	16	0	16	16.0	Mizzell, 7
Steve Cluley	1	5	0	5	0	5	5.0	Hamm, D
DeVonte Dedmon	1	4	0	4	0	4	4.0	Johns, N
Passing	C-	A-I	Yo	ds TI	) Lo	ng	Sack	Passing
Steve Cluley	4-	4-0	Ę	51	1	41	0	Johns, N
Receiving	No.	Ya	rds	TD	Long	I		Receivir
DeVonte Dedmon	3		49	1	41			Mizzell, 7
Kevin Hart	1		2	0	2	2		Johnson
								<u> </u>
								Severin,
								Severin, Hamm, [
Punting	No.	Yds	5 A\	/g Lo	ong	In20	<u>) тв</u>	Hamm, Í
Punting Punt Returns	No. No.	Yds Yar			ong Long		<u>) тв</u>	Hamm, Í
			rds <sup>–</sup>	TD		_	<u>) ТВ</u>	Hamm, I <u>Punting</u> <u>Punt Re</u>
Punt Returns	No.	Yar	rds <sup>–</sup>	TD	Long	_	<u>) ТВ</u>	Hamm, Î <u>Punting</u>
Punt Returns	No.	Yar Yar	rds <sup>–</sup>	TD	Long Long	_		Hamm, Í <u>Punting</u> <u>Punt Re</u> <u>Kick Re</u> Mizzell,
Punt Returns Kick Returns	No. No.	Yar Yar	rds rds	TD TD Sacł	Long Long	- - TF		Hamm, Í Punting Punt Re Kick Re Mizzell, Tackles
Punt Returns Kick Returns Tackles	No. No. UA-A	Yar Yar	rds rds	TD TD Sacl	Long Long	- - 	<u></u>	Hamm, <sup>E</sup> <u>Punting</u> <u>Punt Re</u> <u>Kick Re</u>
Punt Returns Kick Returns Tackles Josh Dulaney	No. No. UA-A 3-0	Yar Yar	rds rds rotal 3.0	TD TD Sacl 0 0	Long Long (s	- - 	: <b>L</b> .0	Hamm, E Punting Punt Re <u>Kick Re</u> Mizzell, Tackles Blanding

No. Gain Loss Net TD Lg Avg	Virginia						
No. Gain Loss Net TD Lg Avg	Rushing	No. G	ain Los	s Ne	t TD	Lg	Avg
3 33 0 33 0 21 11.0	Reid, A	5	16	2 14	4 0	6	2.8
1 16 0 16 0 16 16.0	Mizzell, T	1	8	0 8	8 0	8	8.0
1 5 0 5 0 5 5.0	Hamm, D	2	6	0 6	60	4	3.0
1 4 0 4 0 4 4.0	Johns, M	1		0 3	3 0	3	3.0
C-A-I Yds TD Long Sack	Passing	C-A	<b>\-</b> I	Yds T	TD Lo	ng S	ack
4-4-0 51 1 41 0	Johns, M	7-7	-0	53	1	13	0
No. Yards TD Long	Receiving	No.	Yards	TD	Long		
3 49 1 41	Mizzell, T	2	26	0	13		
1 2 0 2	Johnson, K	1	13	0	13		
	Severin, C	1	6	0	6		
	Hamm, D	1	3	0	3		
No. Yds Avg Long In20 TB	Punting	No.	Yds	Avg L	ong	In20	TB
No. Yards TD Long	Punt Returns	No.	Yards	TD	Long		
No. Yards TD Long	Kick Returns	No.	Yards	TD	Long		
No. Yards TD Long	Kick Returns Mizzell, T	<b>No.</b> 1	Yards 15	<b>TD</b> 0	<b>Long</b> 15		
<u>No. Yards TD Long</u> UA-A Total Sacks TFL_				0	15	TFL	
<u>_</u>	Mizzell, T	1	15	0 <b>Sac</b>	15		
UA-A Total Sacks TFL	Mizzell, T <b>Tackles</b> Blanding, Q Bradshaw, Z	1 <b>UA-A</b>	15 <b>Total</b>	0 <b>Sa</b> c	15 c <b>ks</b>	TFL	
UA-A Total Sacks TFL 3-0 3.0 0.0 0.0	Mizzell, T <b>Tackles</b> Blanding, Q	1 <b>UA-A</b> 2-1	15 <b>Total</b> 2.5	0 <b>Sa</b> c	15 <b>cks</b> 0.0	<b>TFL</b> 0.0	•
UA-A         Total         Sacks         TFL           3-0         3.0         0.0         0.0           2-1         2.5         0.0         0.0	Mizzell, T <b>Tackles</b> Blanding, Q Bradshaw, Z	1 <b>UA-A</b> 2-1 1-2	15 <b>Total</b> 2.5 2.0	0 Sac	15 <u>cks</u> 0.0 0.0	<b>TFL</b> 0.0 1.0	-
UA-A         Total         Sacks         TFL           3-0         3.0         0.0         0.0           2-1         2.5         0.0         0.0           2-0         2.0         0.0         1.0           1-2         2.0         0.0         0.0           Scoring Play	Mizzell, T <b>Tackles</b> Blanding, Q Bradshaw, Z Rainey, K Nicholson, D	1 2-1 1-2 1-1 1-0	15 <b>Total</b> 2.5 2.0 1.5 1.0	0 Sac	15 <b>cks</b> 0.0 0.0 0.0	<b>TFL</b> 0.0 1.0 0.0	-
UA-A         Total         Sacks         TFL           3-0         3.0         0.0         0.0           2-1         2.5         0.0         0.0           2-0         2.0         0.0         1.0           1-2         2.0         0.0         0.0	Mizzell, T <b>Tackles</b> Blanding, Q Bradshaw, Z Rainey, K Nicholson, D	1 2-1 1-2 1-1 1-0	15 <b>Total</b> 2.5 2.0 1.5 1.0	0 Sac	15 <b>cks</b> 0.0 0.0 0.0	<b>TFL</b> 0.0 1.0 0.0 0.0	



## Play-by-Play Summary (2nd quarter)



William & Mary vs Virginia (Sep 19, 2015 at Charlottesville, Va.)

4-3	VA 37	Start of 2nd quarter, clock 15:00.	Do
4-3	VA 37	Steve Cluley pass complete to Andrew Caskin for 37 yards to the VA0, 1ST DOWN WM, TOUCHDOWN, clock 14:50.	P6
1-G	VA 03	Nick Dorka kick attempt good.	
10	VA 00	William & Mary 14, Virginia 7	
		7 plays, 75 yards, 3:54	
		Nick Dorka kickoff 65 yards to the VA0, touchback.	
-	A drive start a		
	1-10 VA 25	Mizzell, T rush for loss of 2 yards to the VA23 (Luke Rhodes). Johns, M pass intercepted by Josh Dulaney at the VA32, Josh Dulaney return 2 yards to the	
4	2-12 VA 23	VA30 (Hopkins, C).	
		2 plays, minus 2 yards, 0:45	
VILLIAN	M & MARY driv	re start at 14:05.	
1-10	VA 30	M. Abdul-Saboor rush for 4 yards to the VA26 (Blanding, Q).	
2-6	VA 26	PENALTY WM illegal motion 5 yards to the VA31.	
	VA 31	Steve Cluley pass complete to DeVonte Dedmon for 5 yards to the VA26 (Canady, M).	
3-6	VA 26	Steve Cluley pass incomplete to C. Reeves.	
4-6	VA 26	Nick Dorka field goal attempt from 43 GOOD, clock 12:16.	
		William & Mary 17, Virginia 7 4 plays, 4 yards, 1:49	
		Nick Dorka kickoff 65 yards to the VA0, touchback.	
/IRGINI	A drive start a		
-	1-10 VA 25	Mizzell, T rush for 36 yards to the WM39, 1ST DOWN VA (Matt Ahola).	R7
	1-10 WM 39	Ellis, J rush for 39 yards to the WM0, 1ST DOWN VA, TOUCHDOWN, clock 11:23.	R8
	1-G WM 03	Frye, I kick attempt good.	
		William & Mary 17, Virginia 14	
		2 plays, 75 yards, 0:53	
	A & MARY driv	Sims, D kickoff 65 yards to the WM0, touchback. re start at 11:23.	
	WM 25	M. Abdul-Saboor rush for 2 yards to the WM27 (Moore, K).	
2-8	WM 27	Steve Cluley pass complete to C. Reeves for 9 yards to the WM36, 1ST DOWN WM,	P7
20		out-of-bounds (Canady, M).	
1-10	WM 36	M. Abdul-Saboor rush for 9 yards to the WM45 (Kiser, M).	
2-1	WM 45	Steve Cluley pass incomplete to Kevin Hart.	
3-1	WM 45	M. Abdul-Saboor rush for 9 yards to the VA46, 1ST DOWN WM (Bradshaw, Z).	R8
1-10	VA 46	Steve Cluley pass complete to DeVonte Dedmon for 11 yards to the VA35, 1ST DOWN WM	P9
		(Harris, T).	
	VA 35	K. Anderson rush for 12 yards to the VA23, 1ST DOWN WM (Harris, T).	R10
	VA 23	Steve Cluley pass complete to C. Reeves for 7 yards to the VA16 (Kiser, M).	
2-3	VA 16	K. Anderson rush for 1 yard to the VA15 (Rainey, K).	54
3-2	VA 15	M. Abdul-Saboor rush for 5 yards to the VA10, 1ST DOWN WM (Kiser, M;Wilkins, D).	R11
1-G 2-G	VA 10 VA 12	M. Abdul-Saboor rush for loss of 2 yards to the VA12 (Moore, M). Steve Cluley pass complete to M. Abdul-Saboor for 7 yards to the VA5 (Bradshaw, Z).	
2-0 3-G	VA 12 VA 05	Steve Cluley pass complete to M. Abdul-Saboor for 7 yards to the VAS (Bradshaw, 2).	
4-G	VA 04	Nick Dorka field goal attempt from 21 GOOD, clock 05:07.	
	WICH .	William & Mary 20, Virginia 14	
		14 plays, 71 yards, 6:16	
		Nick Dorka kickoff 65 yards to the VA0, Mizzell, T return 20 yards to the VA20	
		(Houston-Carson), PENALTY VA holding (Thornhill, J) 10 yards to the VA10, 1st and 10, VA	
		ball on VA10.	
	A drive start a		
	1-10 VA 10	Mizzell, T rush for 2 yards to the VA12 (Isaiah Stephens;Peyton Gryder).	
	2-8 VA 12 3-2 VA 18	Johns, M pass complete to Butts, E for 6 yards to the VA18 (Luke Rhodes;Zach Fetters). Johns, M rush for 8 yards to the VA26, 1ST DOWN VA.	R9
	1-10 VA 26	Johns, M pass complete to Butts, E for 5 yards to the VA31.	13
	2-5 VA 31	Johns, M pass complete to Eldridge, D for 43 yards to the WM26, 1ST DOWN VA (Jared	P1(
-		Velasquez).	
	1-10 WM 26	Johns, M pass complete to Severin, C for 26 yards to the WM0, 1ST DOWN VA, TOUCHDOWN,	P11
	-	clock 01:46.	
	1-G WM 03	Frye, I kick attempt good.	
		Virginia 21, William & Mary 20	
		6 plays, 90 yards, 3:21	
		Sims, D kickoff 65 yards to the WM0, touchback.	
		ve start at 01:46.	
1-10	WM 25	M. Abdul-Saboor rush for 2 yards to the WM27 (Rainey, K;Moore, M).	
2-8	WM 27	Timeout Virginia, clock 01:41.	

2-8 WM 27 M. Abdul-Saboor rush for 2 yards to the WM29 (Moore, M;Kiser, M).

3-6 WM 29 Timeout Virginia, clock 01:35.

3-6 WM 29 Steve Cluley pass incomplete to Andrew Caskin.



## Play-by-Play Summary (2nd quarter) William & Mary vs Virginia (Sep 19, 2015 at Charlottesville, Va.)



4-6	WM	29	H. Windmuller punt 60 yards to the VA11, Canady, M return 20 yards to the VA31 (A.	
			Weidinger).	
			3 plays, 4 yards, 0:29	
VIRGIN	IA driv	/e start a	t 01:17.	
	1-10	VA 31	PENALTY VA holding (Karl, S) 10 yards to the VA21.	
	1-20	VA 21	Johns, M rush for 4 yards to the VA25, out-of-bounds (Keanu Reuben).	
	2-16	VA 25	Johns, M pass complete to Severin, C for 21 yards to the VA46, 1ST DOWN VA (Jared	P12
			Velasquez).	
	1-10	VA 46	Johns, M pass complete to Mizzell, T for 6 yards to the WM48 (Denzel Dykes).	
	2-4	WM 48	Johns, M pass incomplete to Reid, A.	
	3-4	WM 48	Johns, M rush for loss of 5 yards to the VA47, fumble by Johns, M recovered by VA Johns,	
			M at VA47.	
	4-9	VA 47	Timeout William & Mary, clock 00:04.	
	4-9	VA 47	Timeout William & Mary, clock 00:04.	
	4-9	VA 47	Johns, M pass intercepted by Houston-Carson at the WM1, Houston-Carson return 10 yards to	
			the WM11 (Johnson, K).	
			E plava 16 vorda 1:17	

WILLIAM & MARY drive start at 00:00.

6 plays, 16 yards, 1:17

יהי													
	End of	half, clock	00:00.										
	END OF 2nd QUARTER: Virginia 21, William & Mary 20												
	Quarter Summarv	Score	Time Poss	в	1st D	owns v	Ŧ	Conve 3rd	rsions 4th	Rushina	Passing	Penalties	
				N	F	^		JIU	401				-
	William & Mary	13	08:44	3	3	0	6	2-5	1-1	10-44	7-10-0-77	1-5	
	Virginia	14	06:16	3	3	0	6	1-2	0-1	7-82	6-9-2-107	2-20	



## Quickie Statistics (2nd quarter only) William & Mary vs Virginia (Sep 19, 2015 at Charlottesville, Va.)



13 - 7

13 - 14

	WM	VA
Score	13	14
FIRST DOWNS	6	6
RUSHES-YARDS (NET)	10-44	7-82
PASSING YDS (NET)	77	107
Passes Att-Comp-Int	10-7-0	9-6-2
TOTAL OFFENSE PLAYS-YARDS	20-121	16-189
Fumble Returns-Yards	0-0	0-0
Punt Returns-Yards	0-0	1-20
Kickoff Returns-Yards	0-0	1-20
Interception Returns-Yards	2-12	0-0
Punts (Number-Avg)	1-60.0	0-0.0
Fumbles-Lost	0-0	1-0
Penalties-Yards	1-5	2-20
Possession Time	08:44	06:16
Third-Down Conversions	2 of 5	1 of 2
Fourth-Down Conversions	1 of 1	0 of 1

Virginia

#### William & Mary

Rushing	No. G	ain Loss	s Net	TD	Lg /	Avg	Rushing	No.	Gain Lo	ss N	let TD	Lg	Avg
M. Abdul-Saboor	8	33 2	2 31	0	9	3.9	Ellis, J	1	39	0	39 1	39	39.0
K. Anderson	2	13 C	) 13	0	12	6.5	Mizzell, T	3	38	2	36 0	36	12.0
							Johns, M	3	12	5	7 0	8	2.3
Passing	C-A	-I Y	′ds T	D Lo	ong S	ack	Passing		-A-I	Yds	TD Lo	ong S	Sack
Steve Cluley	7-10	-0	77	1	37	0	Johns, M	6-	9-2	107	1	43	0
Receiving	No.	Yards	TD	Long	1		Receiving	No.	Yards	TD	Long	1	
Andrew Caskin	2	38	1	37	7		Severin, C	2	47	1	26	5	
DeVonte Dedmon	2	16	0	11	1		Butts, E	2	11	0			
C. Reeves	2	16	0	9	9		Eldridge, D	1	43	0	43	3	
M. Abdul-Saboor	1	7	0	7	7		Mizzell, T	1	6	0	6	6	
Punting	No.	Yds A	vg L	ong	In20	тв	Punting	No.	Yds	Avg	Long	In20	тв
H. Windmuller	1		0.0	60	0	0							
Punt Returns	No.	Yards	TD	Long	l		Punt Returns	No.	Yards	TD	Long	I	
					-		Canady, M	1	20	0	20	)	
Kick Returns	No.	Yards	TD	Long			Kick Returns	No.	Yards	TD	Long	I	
							Mizzell, T	1	20	0	20	)	
Tackles	UA-A	Total	Sac	ks	TFL		Tackles	UA-A	A Tota	l Sa	acks	TFL	-
Jared Velasquez	2-0	2.0	C	0.0	0.0	•	Kiser, M	2-2	3.	0	0.0	0.0	ī
Luke Rhodes	1-1	1.5	C	0.0	1.0		Canady, M	2-0	2.	0	0.0	0.0	)
Houston-Carson	1-0	1.0	C	0.0	0.0		Bradshaw, Z	2-0	2.	0	0.0	0.0	)
Keanu Reuben	1-0	1.0	C	0.0	0.0		Harris, T	2-0	2.	0	0.0	0.0	)
Qtr Time	Scoring F	Play										V-H	
1st 12:57	WM - De	Vonte De	edmon	41 yd	pass fr	om St	eve Cluley (Nick Dorka	kick), 5-	75 2:03			7 - 0	)
03:44							s, M (Frye, I kick), 16-8					7 - 7	7
2nd 14:50							e Cluley (Nick Dorka kic		3:54			7 - 0	)
12:16		ck Dorka										10 -	0
11:23		s, J 39 yd					53					10 -	7
		· - ·	`	í.			-						_

05:07 WM - Nick Dorka 21 yd field goal, 14-71 6:16

01:46 VA - Severin, C 26 yd pass from Johns, M (Frye, I kick), 6-90 3:21



# Play-by-Play Summary (3rd quarter) William & Mary vs Virginia (Sep 19, 2015 at Charlottesville, Va.)



		Start of 3rd quarter, clock 15:00, WM ball on WM25	
		Start of 3rd quarter, clock 15:00, WM ball on WM35. Nick Dorka kickoff 11 yards to the WM46, on-side kick, recovered by WM Keanu Reuben on	
		WM46 (Walker, D).	
	WM 46	e start at 15:00. Steve Cluley pass incomplete to DeVonte Dedmon (Harris, T).	
	WM 46	M. Abdul-Saboor rush for 8 yards to the VA46 (Moore, K).	
3-2	VA 46	Steve Cluley sacked for loss of 7 yards to the WM47 (Kiser, M).	
4-9	WM 47	H. Windmuller punt 53 yards to the VA0, touchback.	
VIRGINI	A drive start at	3 plays, 1 yard, 1:40	
	1-10 VA 20	Hamm, D rush for no gain to the VA20 (Zach Fetters;Trey Reed).	
	2-10 VA 20	Johns, M pass complete to Mizzell, T for 80 yards to the WM0, 1ST DOWN VA, TOUCHDOWN,	P13
		clock 12:29.	
1	1-G WM 03	Frye, I kick attempt good.	
		Virginia 28, William & Mary 20 2 plays, 80 yards, 0:51	
		Sims, D kickoff 62 yards to the WM3, DeVonte Dedmon return 17 yards to the WM20 (Walker,	
		D;Wahee, W).	
	WM 20	re start at 12:29. M. Abdul-Saboor rush for loss of 2 yards to the WM18, out-of-bounds (Harris, T).	
	WM 18	M. Abdul-Saboor rush for 2 yards to the WM20 (Dean, D;Kiser, M).	
	WM 20	Steve Cluley sacked for loss of 8 yards to the WM12 (Dean, D).	
4-18	WM 12	H. Windmuller punt 62 yards to the VA26, Canady, M return 74 yards to the WM0, TOUCHDOWN,	
		clock 10:00.	
1	1-G WM 03	<i>3 plays, minus 8 yards, 2:29</i> Frye, I kick attempt good.	
		Virginia 35, William & Mary 20	
		Sims, D kickoff 63 yards to the WM2, Jared Velasquez return 29 yards to the WM31 (Cook,	
		M;Hall, M).	
	WM 31	e start at 10:00. Steve Cluley pass complete to Kevin Hart for 4 yards to the WM35, out-of-bounds (Harris,	
1 10	WW OT	T).	
2-6	WM 35	Steve Cluley pass incomplete.	
3-6	WM 35	Timeout Virginia, clock 09:20.	
3-6	WM 35	PENALTY WM holding (Jerry Ugokwe) 10 yards to the WM25.	
3-16 4-9	WM 25 WM 32	K. Anderson rush for 7 yards to the WM32 (Kiser, M;Harris, T). H. Windmuller punt 50 yards to the VA18, Zaccheaus, O return 30 yards to the VA48,	
10	1111 02	out-of-bounds (A. Weidinger).	
		3 plays, 1 yard, 1:59	
	A drive start at		
	1-10 VA 48 2-4 WM 46	Johns, M pass complete to Zaccheaus, O for 6 yards to the WM46 (Raeshawn Smith). Ellis, J rush for 2 yards to the WM44 (Zach Fetters).	
	3-2 WM 44	Ellis, J rush for 5 yards to the WM39, 1ST DOWN VA (Jared Velasquez;Houston-Carson).	R14
	1-10 WM 39	Timeout Virginia, clock 06:31.	
	1-10 WM 39	Johns, M pass complete to Wingo-Reeves, C for 6 yards to the WM33 (Luke Rhodes).	
	2-4 WM 33	Ellis, J rush for 2 yards to the WM31 (Houston-Carson;V.J. Davey).	DAG
	3-2 WM 31 1-10 WM 29	Ellis, J rush for 2 yards to the WM29, 1ST DOWN VA (Houston-Carson;Stephen Lubnow). Johns, M pass incomplete to Zaccheaus, O.	R15
	2-10 WM 29	Johns, M pass incomplete to Hamm, D.	
3	3-10 WM 29	Johns, M pass incomplete to Mizzell, T (Stephen Lubnow).	
2	4-10 WM 29	Frye, I field goal attempt from 46 MISSED - hit left upright,, PENALTY WM roughing the	
		kicker (Trey Reed) 5 yards to the WM24, NO PLAY.	
	4-5 WM 24 4-5 WM 24	Timeout William & Mary, clock 04:29. Frye, I field goal attempt from 41 MISSED - hit right upright, spot at WM24, clock 04:27.	
	10 111124	10 plays, 28 yards, 3:34	
WILLIAN	/I & MARY driv	re start at 04:27.	
1-10	WM 24	Steve Cluley rush for loss of 2 yards to the WM22, fumble by Steve Cluley recovered by WM	
2 12	WM 22	Steve Cluley at WM22. M. Abdul-Saboor rush for 9 yards to the WM31 (Moore, K;Rainey, K).	
3-3	WM 31	Steve Cluley pass complete to M. Abdul-Saboor for 6 yards to the WM37, 1ST DOWN WM	P12
		(Kiser, M).	=
	WM 37	K. Anderson rush for 9 yards to the WM46 (Moore, K).	
2-1	WM 46	Steve Cluley pass complete to C. Reeves for 7 yards to the VA47, 1ST DOWN WM (Canady, M).	P13
1-10 2-4	VA 47 VA 41	Steve Cluley rush for 6 yards to the VA41, out-of-bounds. K. Anderson rush for 3 yards to the VA38 (Kiser, M).	
2-4 3-1	VA 38	M. Abdul-Saboor rush for 2 yards to the VA36, 1ST DOWN WM (Bradshaw, Z).	R14
	VA 36	PENALTY WM holding (Andrew Jones) 10 yards to the VA46.	
1-20	VA 46	Steve Cluley pass complete to Jack Armstrong for 10 yards to the VA36, out-of-bounds	
		(Nicholson, D).	





END OF 3rd QUARTER: Virginia 35, William & Mary 20											
		Time		1st D	owns			ersions			
Quarter Summary	Score	Poss	R	Р	Х	Т	3rd	4th	Rushing	Passing	Penalties
William & Mary	0	10:35	1	2	0	3	0-3	0-0	12-27	4-6-0-27	3-25
Virginia	14	04:25	2	1	0	3	2-3	0-0	5-11	3-6-0-92	0-0



## Quickie Statistics (3rd quarter only) William & Mary vs Virginia (Sep 19, 2015 at Charlottesville, Va.)



	WM	VA
Score	0	14
FIRST DOWNS	3	3
RUSHES-YARDS (NET)	12-27	5-11
PASSING YDS (NET)	27	92
Passes Att-Comp-Int	6-4-0	6-3-0
TOTAL OFFENSE PLAYS-YARDS	18-54	11-103
Fumble Returns-Yards	0-0	0-0
Punt Returns-Yards	0-0	2-104
Kickoff Returns-Yards	2-46	0-0
Interception Returns-Yards	0-0	0-0
Punts (Number-Avg)	3-55.0	0-0.0
Fumbles-Lost	1-0	0-0
Penalties-Yards	3-25	0-0
Possession Time	10:35	04:25
Third-Down Conversions	2 of 5	2 of 3
Fourth-Down Conversions	0 of 0	0 of 0

Virginia

#### William & Mary

Rushing M. Abdul-S	Saboor	No. 0	ain Loss				No. 0	Bain Los		<b>D Lg Avg</b> 0 5 2.8
K. Anderso		3	19 0				1	0		0 0 0.0
Steve Club		4	6 17					U	0 0 0	5 0 0.0
	Cy	т	0 17	11 0	0 2.0					
Passing		C-4			ong Sack		C-4		Yds TD L	ong Sack
Steve Clul	еу	4-6	-0	27 0	10 2	Johns, M	3-6	-0	92 1	80 0
Receiving		No.	Yards	TD Long	9	Receiving	No.	Yards	TD Lor	ng
Jack Arms	strong	1	10	0 1	0	Mizzell, T	1	80	1 8	80
C. Reeves	5	1	7	0	7	Wingo-Reeves, C	1	6	0	6
M. Abdul-S	Saboor	1	6		6	Zaccheaus, O	1	6	0	6
Kevin Hart	t	1	4	0	4					
Punting		No.	Yds A	vg Long	In20 T	B Punting	No.	Yds	Avg Long	In20 TB
H. Windm	uller	3	165 5	5.0 62	0	1				
Punt Retu	irns	No.	Yards	TD Long	Y	Punt Returns	No.	Yards	TD Lon	Na
<u>1 une rect</u>			Turuo		2_	Zaccheaus, O	1	30		30
						Canady, M	1	74		74
						ounday, m	•	• •		•
Kick Retu	ırns	No.	Yards	TD Long	1	<b>Kick Returns</b>	No.	Yards	TD Lon	ig
DeVonte [	Dedmon	1	17	0 17						
Jared Vela	asquez	1	29	0 29	9					
Tackles		UA-A	Total	Sacks	TFL	Tackles	UA-A	Tota	Sacks	TFL
Zach Fette	ers	1-1	1.5	0.0	0.0	Kiser, M	3-2	4.0	) 1.0	1.0
Houston-C		0-3	1.5	0.0	0.0	Moore, K	2-1	2.5		0.0
A. Weiding		1-0	1.0	0.0	0.0	Harris, T	2-1	2.5		1.0
Raeshawr	n Smith	1-0	1.0	0.0	0.0	Dean, D	1-1	1.5	5 1.0	1.0
Qtr	Time	Scoring	Plav							V-H
1st	12:57			dmon 41 yd	pass from	Steve Cluley (Nick Dork	a kick), 5-7	5 2:03		7 - 0
	03:44					hns, M (Frye, I kick), 16				7 - 7
2nd	14:50	WM - Ai	ndrew Cas	kin 37 yd pa	ass from St	eve Cluley (Nick Dorka I	kick), 7-75 3	3:54		14 - 7
	12:16			43 yd field g						17 - 7
	11:23			run (Frye, I						17 - 14
	05:07			21 yd field g						20 - 14
	01:46					/ (Frye, I kick), 6-90 3:2	1			20 - 21
3rd	12:29					(Frye, I kick), 2-80 0:51				0 - 7
	10:00			4 yd punt rei						0 - 14



## Play-by-Play Summary (4th quarter) William & Mary vs Virginia (Sep 19, 2015 at Charlottesville, Va.)



2-10 VA 36	Start of 4th quarter, clock 15:00.	
2-10 VA 36	Steve Cluley pass complete to Andrew Caskin for 5 yards to the VA31 (Kiser, M).	
3-5 VA 31	Steve Cluley pass incomplete to C. Reeves.	
4-5 VA 31	Steve Cluley pass incomplete to DeVonte Dedmon, PENALTY VA roughing passer (Moore, M) 15	X15
1 10 \/A 16	yards to the VA16, 1ST DOWN WM, NO PLAY.	
1-10 VA 16 2-8 VA 14	M. Abdul-Saboor rush for 2 yards to the VA14 (Moore, M). Steve Cluley pass complete to Kevin Hart for 1 yard to the VA13 (Nicholson, D).	
3-7 VA 13	M. Abdul-Saboor rush for 9 yards to the VA4, 1ST DOWN WM (Bradshaw, Z).	R16
1-G VA 04	M. Abdul-Saboor rush for 2 yards to the VA2 (Kiser, M).	K IU
2-G VA 02	M. Abdul-Saboor rush for 1 yard to the VA2 (Moore, K;Harris, T).	
3-G VA 01	M. Abdul-Saboor rush for no gain to the VA1 (Wilkins, D;Moore, K).	
4-G VA 01	Timeout William & Mary, clock 10:30.	
4-G VA 01	C. Reeves pass incomplete to Steve Cluley (Rainey, K).	
	18 plays, 75 yards, 9:03	
VIRGINIA drive start a		
1-10 VA 01	VA ball on VA2.	
1-10 VA 02	Reid, A rush for loss of 1 yard to the VA1 (Houston-Carson).	
2-11 VA 01	Johns, M rush for no gain to the VA1 (Josh Dulaney;Isaiah Stephens).	
3-11 VA 01	Reid, A rush for no gain to the VA1 (Josh Dulaney;Isaiah Stephens).	
4-11 VA 01	Conte, N punt BLOCKED, recovered by VA TEAM at VA0 (blocked by Houston-Carson), TEAM	
	safety, clock 08:57.	
	Virginia 35, William & Mary 22	
	3 plays, minus 1 yard, 1:27	
	Conte, N kickoff 53 yards to the WM27, DeVonte Dedmon return 24 yards to the VA49 (Hamm,	
	D).	
WILLIAM & MARY dri		
1-10 VA 49	PENALTY WM holding 10 yards to the WM41.	
1-20 WM 41	Steve Cluley pass incomplete to DeVonte Dedmon.	
2-20 WM 41	Steve Cluley pass complete to C. Reeves for 18 yards to the VA41 (Nicholson, D;Blanding,	
	Q).	
3-2 VA 41	M. Abdul-Saboor rush for 3 yards to the VA38, 1ST DOWN WM (Kiser, M;Moore, M).	R17
1-10 VA 38	Steve Cluley pass complete to M. Abdul-Saboor for 18 yards to the VA20, 1ST DOWN WM	P18
	(Blanding, Q;Kiser, M).	
1-10 VA 20	K. Anderson rush for 3 yards to the VA17 (Wilkins, D).	5.44
2-7 VA 17	DeVonte Dedmon rush for 10 yards to the VA7, 1ST DOWN WM, out-of-bounds (Blanding, Q).	R19
1-G VA 07	K. Anderson rush for no gain to the VA7 (Brown, A;Bradshaw, Z).	
2-G VA 07	Steve Cluley pass incomplete to A. Weidinger.	
3-G VA 07	Timeout Virginia, clock 05:28.	
3-G VA 07	Steve Cluley pass complete to M. Abdul-Saboor for 3 yards to the VA4, fumble forced by	
	Canady, M, fumble by M. Abdul-Saboor recovered by WM TEAM at VA4, out-of-bounds.	
4-G VA 04 4-G VA 04	Timeout William & Mary, clock 05:22. Steve Cluley pass complete to DeVonte Dedmon for 4 yards to the VA0, TOUCHDOWN, clock	
4-G VA 04	05:18.	
1-G VA 03	Nick Dorka kick attempt good.	
	Virginia 35, William & Mary 29	
	10 plays, 49 yards, 3:39	
	Nick Dorka kickoff 57 yards to the VA8, Zaccheaus, O return 13 yards to the VA21 (Stephen	
	Lubnow).	
VIRGINIA drive start a	nt 05:18. Ś	
1-10 VA 21	Mizzell, T rush for no gain to the VA21 (Tyler Claytor;Houston-Carson).	
2-10 VA 21	Johns, M sacked for loss of 8 yards to the VA13 (Tyler Claytor).	
3-18 VA 13	Johns, M pass complete to Mizzell, T for 11 yards to the VA24 (Keanu Reuben;Raeshawn	
	Smith).	
4-7 VA 24	Conte, N punt 58 yards to the WM18, DeVonte Dedmon return 28 yards to the WM46 (Walker,	
	D;Hall, M).	
	3 plays, 3 yards, 2:17	
WILLIAM & MARY dri		
1-10 WM 46	Steve Cluley pass complete to Daniel Kuzjak for 11 yards to the VA43, 1ST DOWN WM	P20
	(Canady, M).	
1-10 VA 43	Steve Cluley pass incomplete to Kevin Hart.	
2-10 VA 43	Steve Cluley pass incomplete.	
3-10 VA 43	Steve Cluley pass incomplete to Daniel Kuzjak.	
4-10 VA 43	Steve Cluley pass incomplete to DeVonte Dedmon, PENALTY VA holding (Canady, M) 10 yards	X21
	to the VA33, 1ST DOWN WM, NO PLAY.	
1-10 VA 33	Steve Cluley sacked for loss of 8 yards to the VA41 (Kiser, M), fumble by Steve Cluley	
	recovered by WM Jared Templeton at VA41.	
2-18 VA 41	Steve Cluley pass complete to DeVonte Dedmon for 11 yards to the VA30 (Nicholson, D).	
3-7 VA 30	Steve Cluley pass incomplete to DeVonte Dedmon.	
4-7 VA 30	Steve Cluley pass incomplete to DeVonte Dedmon.	



#### Play-by-Play Summary (4th quarter) William & Mary vs Virginia (Sep 19, 2015 at Charlottesville, Va.)



#### 8 plays, 24 yards, 1:34

#### VIRGINIA drive start at 01:27.

1-10	VA 30	VA ball on VA31.
1-10	VA 31	TEAM rush for loss of 1 yard to the VA30.
2-11	VA 30	TEAM rush for loss of 1 yard to the VA29.
3-12	VA 29	TEAM rush for loss of 3 yards to the VA26.
		End of game, clock 00:00.

Quarter Summary	Score	Poss	R	Р	X	T	3rd	4th	Rushing	Passing	Penalties	_
William & Mary	9	09:49	3	2	2	7	2-7	1-3	10-22	8-17-0-71	1-10	
Virginia	0	05:11	0	0	0	0	0-3	0-0	8-(-14)	1-1-0-11	2-25	



## Quickie Statistics (4th quarter only) William & Mary vs Virginia (Sep 19, 2015 at Charlottesville, Va.)



	WM	VA
Score	9	0
FIRST DOWNS	7	0
RUSHES-YARDS (NET)	10-22	814

RUSHES-YARDS (NET)	10-22	814
PASSING YDS (NET)	71	11
Passes Att-Comp-Int	17-8-0	1-1-0
TOTAL OFFENSE PLAYS-YARDS	27-93	93
Fumble Returns-Yards	0-0	0-0
Punt Returns-Yards	2-29	0-0
Kickoff Returns-Yards	1-24	1-13
Interception Returns-Yards	0-0	0-0
Punts (Number-Avg)	0-0.0	2-29.0
Fumbles-Lost	2-0	0-0
Penalties-Yards	1-10	2-25
Possession Time	09:49	05:11
Third-Down Conversions	2 of 7	0 of 3
Fourth-Down Conversions	1 of 3	0 of 0

#### William & Mary

William & Ma	ry				Virginia				
Rushing	No. (	Gain Loss	Net TD	Lg Avg	Rushing	No. G	ain Los	s Net T	D Lg Avg
M. Abdul-Saboo	or 6	17 0	17 0	9 2.8	Mizzell, T	1		0 0	0 0 0.0
DeVonte Dedm	on 1	10 0	10 0	10 10.0	Reid, A	2		1 -1	0 0 -0.5
K. Anderson	2	3 0	3 0	3 1.5	TEAM	3		5 -5	0 0 -1.7
Steve Cluley	1	0 8	-8 0	0 -8.0	Johns, M	2	0	8 -8	0 0 -4.0
Passing	C-/	A-I Yd	s TD Lon	g Sack	Passing	C-A	\-I	Yds TD	Long Sack
Steve Cluley	8-1		1 1 1	8 1	Johns, M	1-1·	-0	11 0	11 1
C. Reeves	0-1	-0	0 0	0 0					
Receiving	No.		TD Long		Receiving	No.	Yards	TD Lo	ong
M. Abdul-Saboo		21	0 18		Mizzell, T	1	11	0	11
DeVonte Dedm		15	1 11						
C. Reeves	1	18	0 18						
Daniel Kuzjak	1	11	0 11						
Punting	No.	Yds Av	g Long I	n20 TB	Punting	No.	Yds	Avg Long	JIN20 TB
					TEAM	1	0	0.0 (	
					Conte, N	1	58 5	58.0 58	3 0 0
Punt Returns	No.	Yards T	D Long		Punt Returns	No.	Yards	TD Lo	ng
DeVonte Dedm	ion 1	28	0 28						
Houston-Carso	n 1	1	0 0						
Kick Returns	No.	Yards T	D Long		Kick Returns	No.	Yards	TD Lo	ng
DeVonte Dedm		24	0 24		Zaccheaus, O	1	13	0	13
		21	0 21		20001100000, 0		10	Ū	
Tackles	UA-A		Sacks	TFL	Tackles	UA-A	Total	Sacks	TFL
Houston-Carso		1.5	0.0	1.0	Kiser, M	3-2	4.0	1.0	1.0
Tyler Claytor	1-1	1.5	1.0	1.0	Nicholson, D	2-1	2.5	0.0	0.0
Stephen Lubno	w 1-0	1.0	0.0	0.0	Canady, M	2-0	2.0	0.0	0.0
Qtr Time	e Scoring	Play							V-H
1st 12:5					e Cluley (Nick Dorka k		5 2:03		7 - 0
03:4					M (Frye, I kick), 16-84				7 - 7
2nd 14:5					Cluley (Nick Dorka kick	x), 7-75 3	:54		14 - 7
12:1			3 yd field goa						17 - 7
11:2				ck), 2-75 0:53					17 - 14
05:0				l, 14-71 6:16					20 - 14
01:4					ye, I kick), 6-90 3:21				20 - 21
3rd 12:2					re, I kick), 2-80 0:51				20 - 28
10:0			ya punt retur	n (Frye, I kick	()				20 - 35
4th 08:5		EAM safety			Olulay (Niek Darba bi	-1.) 10 1	0.0.00		2 - 0
05:1	δ VVIVI - D	evonte Ded	mon 4 ya pa	ss from Steve	e Cluley (Nick Dorka kid	ск), 10-4	9 3:39		9 - 0



Scoring Summary (Final) The Automated ScoreBook Boise State vs Virginia (Sep 25, 2015 at Charlottesville, Va.)



Boise State (3-1) vs. Virginia (1-3) Date: Sep 25, 2015 • Site: Charlottesville, Va. • Stadium: Smith/Harrison/Scott Attendance: 42427

Score by Quarters	1	2	3	4	Total
Boise State	17	12	17	10	56
Virginia	7	7	0	0	14

Qtr	Time	Scoring Play	V-H
1st	14:46	BSU - J. Taimatuia 21 yd interception return (Tyler Rausa kick)	7 - 0
	10:16	BSU - J. Mcnichols 2 yd run (Tyler Rausa kick), 6-80 2:32	14 - 0
	07:53	BSU - Tyler Rausa 51 yd field goal, 45 0:55	17 - 0
	06:51	VA - Thorpe, T.J. 75 yd pass from Johns, M (Frye, I kick), 3-75 1:02	17 - 7
2nd	08:26	BSU - J. Mcnichols 10 yd pass from Brett Rypien (Tyler Rausa kick), 6-69 2:23	24 - 7
	07:36	BSU - Team safety	26 - 7
	05:11	BSU - Tyler Rausa 30 yd field goal, 6-37 2:25	29 - 7
	03:09	VA - Mizzell, T 45 yd pass from Johns, M (Frye, I kick), 4-65 2:02	29 - 14
3rd	10:19	BSU - Tyler Rausa 39 yd field goal, 14-53 4:41	32 - 14
	08:01	BSU - T. Sperbeck 30 yd pass from Brett Rypien (Tyler Rausa kick), 1-30 0:06	39 - 14
	03:00	BSU - Mercy Maston 25 yd interception return (Tyler Rausa kick)	46 - 14
4th	13:26	BSU - Tyler Rausa 45 yd field goal, 5-9 2:00	49 - 14
	10:26	BSU - T. Sperbeck 64 yd pass from Brett Rypien (Tyler Rausa kick), 3-71 1:21	56 - 14

Kickoff time: 8:02 PM • End of Game: 11:22 PM • Total elapsed time: 3:20 Officials: Referee: Reggie Smith; Umpire: Joel Bellinger; Linesman: Mike Moeller; Line judge: Mark Stewart; Back judge: Lyndon Nixon; Field judge: Matt Mills; Side judge: Tim Murray; Center judge: Dan Scanlan; Temperature: 67 • Wind: NNE 11 • Weather: Light Rain





## Team Statistics (Final) The Automated ScoreBook

Boise State vs Virginia (Sep 25, 2015 at Charlottesville, Va.)

	BSU	VA
FIRST DOWNS	19	10
Rushing	5	1
Passing	13	9
Penalty	1	0
NET YARDS RUSHING	89	40
Rushing Attempts	31	33
Average Per Rush	2.9	1.2
Rushing Touchdowns	1	0
Yards Gained Rushing	127	69
Yards Lost Rushing	38	29
NET YARDS PASSING	358	233
Completions-Attempts-Int	25-38-0	16-33-4
Average Per Attempt	9.4	7.1
Average Per Completion	14.3	14.6
Passing Touchdowns	3	2
TOTAL OFFENSE YARDS	447	273
Total offense plays	69	66
Average Gain Per Play	6.5	4.1
Fumbles: Number-Lost	1-0	1-1
Penalties: Number-Yards	4-25	9-80
PUNTS-YARDS	4-179	6-235
Average Yards Per Punt	44.8	39.2
Net Yards Per Punt	39.5	39.2
Inside 20	0	1
50+ Yards	1	1
Touchbacks	0	0
Fair catch	2	2
KICKOFFS-YARDS	11-690	4-250
Average Yards Per Kickoff	62.7	62.5
Net Yards Per Kickoff	37.2	49.0
Touchbacks	2	10.0
Punt returns: Number-Yards-TD	1-0-0	2-21-0
Average Per Return	0.0	10.5
Kickoff returns: Number-Yds-TD	2-29-0	9-231-0
Average Per Return	14.5	25.7
Interceptions: Number-Yds-TD	4-66-2	0-0-0
Fumble Returns: Number-Yds-TD	1-10-0	0-0-0
Miscellaneous Yards	0	0
Possession Time	28:05	31:55
1st Quarter	8:03	6:57
2nd Quarter	6:06	8:54
3rd Quarter	7:27	7:33
4th Quarter	6:29	8:31
Third-Down Conversions	3 of 14	7 of 17
Fourth-Down Conversions	1 of 2	0 of 1
Red-Zone Scores-Chances	4-5	0-0
Touchdowns	2-5	0-0
Field goals	2-5	0-0
Sacks By: Number-Yards	4-16	4-28
PAT Kicks	6-6	2-2
Field Goals	4-5	0-1
Points off turnovers	27	0
	<u> </u>	- 0



#### Individual Statistics (Final) The Automated ScoreBook

Boise State vs Virginia (Sep 25, 2015 at Charlottesville, Va.)

#### **Boise State**

#### Virginia

Rushing

Rushing	No.	Gain	Lo	ss	Net	TD	Lg	Avg	
J. Mcnichols	9	69		0	69	1	47	7.7	
Kelsey Young	5	17		0	17	0	7	3.4	
Jack Fields	3	9		0	9	0	6	3.0	
Williams-Rhodes	1	5		0	5	0	5	5.0	
Devan Demas	3	6		5	1	0	6	0.3	
Team	2	0		2	-2	0	0	-1.0	
Brett Rypien	6	19	2	22	-3	0	11	-0.5	
Thomas Stuart	2	2		9	-7	0	2	-3.5	
Totals	31	127	;	38	89	1	47	2.9	
Passing	С	-A-I		Yds	TC	) Lo	na	Sack	
Brett Rypien		-35-0		321			64	3	
T. Sperbeck		-2-0		0_0	-		0	0	
Thomas Stuart	1-1-0			37	-		37	1	
Totals		-38-0		358			64	4	
Receiving	No	. Ya	rds	Т	D	Long			
Williams-Rhodes	6	6	28		0	20			
T. Sperbeck	Ę	5	121		2	64			
Jake Roh	Ę	5	48		0	15	,		
J. Mcnichols	Ę	5	47		1	19	)		
Chaz Anderson	2	2	30		0	22	2		
Holden Huff		1	47		0	47			
A. Cottrell		1	37		0	37			
Totals	25	5 3	358		3	64	•		
Punting	No.	Yd	5	Avg	J Lo	na	In20	) ТВ	
Sean Wale	4	179	-	44.8		51		0 0	
Totals	4	179		44.8		51		0 0	
	Punt			Kid	koff		Intercent		

		Punt		Kickoff			Intercept		
Returns	No	Yds	Lg	No	Yds	Lg	No	Yds	Lg
Donte Deayon	1	0	0	0	0	0	1	1	1
J. Mcnichols	0	0	0	1	8	8	0	0	0
D. Thompson	0	0	0	0	0	0	1	19	19
Mercy Maston	0	0	0	0	0	0	1	25	25
J. Taimatuia	0	0	0	0	0	0	1	21	21
Kelsey Young	0	0	0	1	21	21	0	0	0
Totals	1	0	0	2	29	21	4	66	25

Field goals	Qtr	Time	Dist	Result
Tyler Rausa	1st	07:53	51 yards	Good
Tyler Rausa	1st	02:03	54 yards	Missed
Tyler Rausa	2nd	05:11	30 yards	Good
Tyler Rausa	3rd	10:19	39 yards	Good
Tyler Rausa	4th	13:26	45 yards	Good

Kickoffs	No.	Yards	Avg	ΤВ	OB	
Tyler Rausa	11	690	62.7	2	0	

All-purpose	Run	Rcv	KR	PR	IR	Total
J. Mcnichols	69	47	8	0	0	124
T. Sperbeck	0	121	0	0	0	121
Jake Roh	0	48	0	0	0	48
Holden Huff	0	47	0	0	0	47

Hamm, D Reid, A Johns, M Mizzell, T Brewer, C	8 3 7 7 2 6	22 11 22 7 1 6	0 0 13 5 3 8	22 11 9 2 -2 -2	0 0 0 0 0 0	6 2.8 8 3.7 10 1.3 4 0.3 1 -1.0 4 -0.3
<u>Ellis, J</u> Totals	33	69	29	40	-	<u>4 -0.3</u> 10 1.2
Passing Johns, M Brewer, C	<b>C-</b> <i>A</i> 12-2 4-8	5-3 -1	Yds 199 34	<b>TD</b> 2 0 2	Long 75 14 75	5 3 4 1
Totals <b>Receiving</b>	16-3 <b>No.</b>	Yard		) L	ong	o 4
Mizzell, T Severin, C Hamm, D Thorpe, T.J.	5 4 3 1	5 3 2 7	4 ( 0 (	)	45 16 14 75	
Johnson, K Hopkins, C <u>Butts, E</u>	1 1 1	2 1	3 ( 4 ( <u>8 (</u>	)	23 14 <u>8</u>	
Totals <u>Punting</u> Conte, N	16 <b>No.</b> 5	23 <u>Yds</u> 204	3 2 <u>Avg</u> 40.8	<u></u> 5	0	n <u>20 TB</u> 1 0
<u>Coleman, J</u> Totals	1 6 <b>Pu</b>	31 235	31.0 39.2 <b>Kic</b> l	3 5 <b>koff</b>	1	000 100
Returns Canady, M Zaccheaus, O Totals	No Yd 2 2	<b>s Lg</b> 1 18 0 0	No Yo	ls Ly 0 ( 31 54	<b>g No</b> 0 0 4 0	
Field goals Frye, I		<b>ime</b> 0:49	Dist 48 yai		<b>Resu</b> Misse	
Kickoffs	No.	Yards	Av	/a -	ТВ	ОВ
Sims, D Conte, N	3 1	185 65	61 65	.7 .0	1 0	0 1
All-purpose Zaccheaus, O Thorpe, T.J. Mizzell, T	<u>Run</u> 0 0	<b>Rcv</b> 0 75	<b>KR</b> 231 0	<b>PR</b> 0 0	IR 0 0	<u>Total</u> 231 75



No. Gain Loss Net TD Lg Avg

FUMBLES: Boise State-Brett Rypien 1-0. Virginia-Mizzell, T 1-1.



Wahee, W

59 Hall, M

31 Peace, C

34 Moore, K

39 Latimore, D93 Wilkins, D

3

1

1

1

1

1

0

3

2

1

0

0

3.0

2.5

2.0

1.5

1.0

1.0

-

-

1.0-5

-

-

28

#### Defensive Statistics (Final) The Automated ScoreBook Boise State vs Virginia (Sep 25, 2015 at Charlottesville, Va.)



##	Boise State	Solo	Ast	Total	Sacks-Yds	TFL-Yds	FF	FR-Yds	Int-Yds	BrUp	Blks	QBH
51	Ben Weaver	4	5	6.5	-	-	-	1-10	-	-	-	-
4	D. Thompson	3	2	4.0	-	0.5-3	-	-	1-19	-	-	-
5	Donte Deayon	2	2	3.0	-	-	-	-	1-1	-	-	-
99	Dereck Boles	2	2	3.0	-	1.0-3	-	-	-	-	-	-
38	L. Vander Esch	2	1	2.5	-	-	-	-	-	-	-	-
18	Jabril Frazier	2	1	2.5	1.5-3	1.5-3	-	-	-	-	-	-
94	Sam Mccaskill	1	3	2.5	0.5-2	0.5-2	-	-	-	-	-	-
44	Darren Lee	1	3	2.5	-	-	-	-	-	1	-	-
24	Kameron Miles	2	0	2.0	-	-	1	-	-	1	-	-
91	D. Lucero	2	0	2.0	-	1.0-3	-	-	-	-	-	-
96	Elliott Hoyte	2	0	2.0	-	1.0-2	-	-	-	-	-	-
3	C. James	2	0	2.0	-	-	-	-	-	-	-	-
21	Jack Fields	2	0	2.0	-	-	-	-	-	-	-	-
36	Tyler Gray	1	2	2.0	-	0.5-2	-	-	-	-	-	-
40	Armand Nance	1	2	2.0	1.0-10	1.0-10	-	-	-	-	-	-
20	Tanner Vallejo	1	2	2.0	-	-	-	-	-	-	-	-
29	Sumner-Gardner	1	1	1.5	-	-	-	-	-	-	-	-
2	Jonathan Moxey	1	1	1.5	-	-	-	-	-	-	-	-
7	J. Martarano	0	3	1.5	-	-	-	-	-	-	-	-
48	David Moa	1	0	1.0	-	-	-	-	-	-	-	-
58	Robert Ash	1	0	1.0	-	-	-	-	-	-	-	-
Т	Team	1	0	1.0	1.0-1	1.0-1	-	-	-	-	-	-
69	Tyler Horn	1	0	1.0	-	-	-	-	-	-	-	-
84	Jake Hardee	1	0	1.0	-	-	-	-	-	-	-	-
31	Skyler Seibold	0	2	1.0	-	-	-	-	-	-	-	-
9	Mercy Maston	0	2	1.0	-	-	-	-	1-25	-	-	-
90	J. Taimatuia	0	1	0.5	-	-	-	-	1-21	-	-	-
25	Raymond Ford	0	1	0.5	-	-	-	-	-	-	-	-
8	Kamalei Correa	0	1	0.5	-	-	-	-	-	-	-	-
97	Austin Silsby	0	1	0.5	-	-	-	-	-	-	-	-
	Totals	37	38	56.0	4.0-16	8.0-29	1	1-10	4-66	2	0	0
##	0	Solo	Ast		Sacks-Yds	TFL-Yds	FF	FR-Yds	Int-Yds	BrUp	Blks	QBH
51	Bradshaw, Z	6	4	8.0	-	-	-	-	-	-	-	-
53	,	6	1	6.5	1.0-9	2.5-14	-	-	-	-	-	-
38	Rainey, K	6	1	6.5	-	-	-	-	-	-	-	-
26	Canady, M	4	0	4.0	-	1.0-4	-	-	-	-	-	-
32	Moore, M	3	2	4.0	1.5-12	2.0-14	1	-	-	-	-	-
3	Blanding, Q	3	1	3.5	-	-	-	-	-	-	-	-
5	Harris, T	3	0	3.0	-	1.0-1	-	-	-	2	-	-
00	Wahaa W	0	0	0.0						4		

		•	•									
9	Brown, A	1	0	1.0	-	1.0-1	-	-	-	-	-	-
8	Thorpe, T.J.	1	0	1.0	-	-	-	-	-	-	-	-
16	Thomas, M	1	0	1.0	-	-	-	-	-	-	-	-
72	Smith, E	1	0	1.0	-	-	-	-	-	-	-	-
86	Hopkins, C	1	0	1.0	-	-	-	-	-	-	-	-
55	Dean, D	0	2	1.0	0.5-2	0.5-2	-	-	-	-	-	-
43	Corney, T	0	1	0.5	-	-	-	-	-	-	-	-
	Totals	44	18	53.0	4.0-28	9.0-41	1	0-0	0-0	3	0	0

-

-

-

1.0-5

-

-

-

-

-

-

-

-

-

-

-

-

-

-

-

-

-

-

-

-

1

-

-

-

-

-

-

-

-

-

-

-

-

-

-

-

-

-



#### Participation Report (Final) The Automated ScoreBook



Boise State vs Virginia (Sep 25, 2015 at Charlottesville, Va.)

#### **Boise State**

#### Virginia

Pos	##	OFFENSE	Pos	##	OFFENSE
Х	82	T. Sperbeck	WR	9S	Severin, C
Н	1	Williams-Rhodes	LT	76	Mooney, M
Z	6	Chaz Anderson	LG	62	Karl, S
LT	71	Rees Odhiambo	С	50	Matteo, J
LG	73	Travis Averill	RG	65	Burbank, R
С	72	Marcus Henry	RT	72	Smith, E
RG	70	Steven Baggett	TE	86	Hopkins, C
RT	66	Mario Yakoo	QB	15	Johns, M
ΤE	88	Jake Roh	ТВ	4	Mizzell, T
QB	0D	Brett Rypien	FB	47	Croce, V
RB	13	J. Mcnichols	WR	8	Thorpe, T.J.
Pos	##	DEFENSE	Pos	##	DEFENSE
DE	69	Tyler Horn	DE	32	Moore, M
NT	40	Armand Nance	DT	34	Moore, K
DT	90	J. Taimatuia	DT	55	Dean, D
STUD	8	Kamalei Correa	DE	43	Corney, T
WLB	51	Ben Weaver	MLB	53	Kiser, M
WLB	36	Tyler Gray	WLB	51	Bradshaw, Z
MLB	20	Tanner Vallejo	CB	26	Canady, M
СВ	5	Donte Deayon	CB	5	Harris, T
S	29	Sumner-Gardner	FS	3	Blanding, Q
S	4	D. Thompson	SS	38	Rainey, K
СВ	2	Jonathan Moxey	СВ	28	Wahee, W

Boise State: 0C-Thomas Stuart, 2J-T. Johnson, 3-C. James, 7-J. Martarano, 9-Mercy Maston, 9A-Durrant Miles, 10-Cory Young, 14-Tyler Horton, 16-Taylor Pope, 17-A. Cottrell, 18-Jabril Frazier, 19-Sean Wale, 21-Jack Fields, 24-Kameron Miles, 25-Raymond Ford, 26-Devan Demas, 28-Aj Richardson, 30-Ryan Wolpin, 31-Skyler Seibold, 37-C. Hartsfield, 38-L. Vander Esch, 39-Kelsey Young, 44-Darren Lee, 46-Kevin Keane, 48-David Moa, 49-Tyler Rausa, 52-Andrew Tercek, 55-T. Mataele, 58-Robert Ash, 59-Mason Hampton, 60-Kellen Buhr, 74-Archie Lewis, 76-Jerhen Ertel, 81-Akilian Butler, 84-Jake Hardee, 85-Holden Huff, 87-Alec Dhaenens, 91-D. Lucero, 94-Sam Mccaskill, 96-Elliott Hoyte, 97-Austin Silsby, 99-Dereck Boles.

Virginia: 1F-Frye, I, 2-Garner, K, 2B-Brewer, C, 3S-Smith, L, 3J-Coleman, J, 5R-Reid, A, 6-Carter, D, 9-Brown, A, 10-Ellis, J, 11-Walker, D, 13-Robinson, M, 16-Thomas, M, 17-Dockins, K, 18-Conte, N, 21-Thornhill, J, 22-Hamm, D, 29-Gallon, E, 31-Peace, C, 33-Zaccheaus, O, 39-Latimore, D, 41-Wingo-Reeves, C, 42-Shirley, T, 45-Butts, E, 56-Miles-Redmond, A, 59-Hall, M, 60-Pond, J, 67-English, J, 71-McDonald, J, 77-Whitmire, J, 82-Eldridge, D, 85-Johnson, K, 88-Santoro, R, 89-Burns, R, 91-Sims, D, 93-Wilkins, D.



#### Drive Chart (By Team) (Final) The Automated ScoreBook



Boise State vs Virginia (Sep 25, 2015 at Charlottesville, Va.)

			Drive	Started		Dri	ive Ended	Consum	ed
Team	Qtr	Spot	Time	Obtained	Spot	Time	How lost	PI - Yds	TOP
BSU	1st	V00	14:46	Interception	V00	14:46	<b>*TOUCHDOWN</b>	0 - 0	0:00
BSU		B20	12:48	Punt	V00	10:16	<b>*TOUCHDOWN</b>	6 - 80	2:32 .
BSU		V29	08:48	Interception	V34	07:53	*FIELD GOAL	4 - (5)	0:55
BSU		B18	06:51	Kickoff	B09	05:19	Punt	3 - (9)	1:32
BSU		B13	04:22	Punt	V37	02:03	Missed FG	7 - 50	2:19
BSU		B20	00:45	Punt	B24	14:50	Punt	3 - 4	0:55
BSU	2nd	B31	10:49	Missed FG	V00	08:26	<b>*TOUCHDOWN</b>	6 - 69	2:23.
BSU		B50	07:36	Kickoff	B50	07:36	Possession	0 - 0	0:00
BSU		B50	07:36	Possession	V13	05:11	*FIELD GOAL	6 - 37	2:25 .
BSU		B26	03:09	Kickoff	B29	02:01	Punt	3 - 3	1:08
BSU	3rd	B25	15:00	Kickoff	V22	10:19	*FIELD GOAL	14 - 53	4:41
BSU		V30	08:07	Fumble	V00	08:01	<b>*TOUCHDOWN</b>	1 - 30	0:06
BSU		B38	06:08	Downs	B35	03:54	Punt	6 - (3)	2:14
BSU		V00	03:00	Interception	V00	03:00	<b>*TOUCHDOWN</b>	0 - 0	0:00
BSU		V37	00:26	Interception	V28	13:26	*FIELD GOAL	5 - 9	2:00.
BSU	4th	B29	11:47	Punt	V00	10:26	<b>*TOUCHDOWN</b>	3 - 71	1:21
BSU		B41	08:15	Punt	V14	05:42	Downs	5 - 45	2:33 .
BSU		B35	01:01	Punt	B33	00:00	End of half	2 - (2)	1:01

	1st	2nd	3rd	4th	1st	2nd	
Boise State	Qtr	Qtr	Qtr	Qtr	Half	Half	Total
Time of possession	08:03	06:06	07:27	06:29	14:09	13:56	28:05
3rd down conversions	1-5	0-2	1-4	1-3	1-7	2-7	3-14
Average field position	B28	B35	B49	B35	B31	B43	B36
4th down conversions	0-0	0-0	1-1	0-1	0-0	1-2	1-2

			Drive	Started		Dri	ve Ended	Consum	ed
Team	Qtr	Spot	Time	Obtained	Spot	Time	How lost	PI - Yds	TOP
VA	1st	V27	15:00	Kickoff	V27	14:46	Interception	1 - 0	0:14
VA		V20	14:46	Kickoff	V29	12:48	Punt	3 - 9	1:58
VA		V25	10:16	Kickoff	V22	08:48	Interception	3 - (3)	1:28
VA		V25	07:53	Kickoff	B00	06:51	<b>*TOUCHDOWN</b>	3 - 75	1:02
VA		B42	05:19	Punt	B43	04:22	Punt	3 - (1)	0:57
VA		V37	02:03	Missed FG	V42	00:45	Punt	3 - 5	1:18
VA	2nd	V24	14:50	Punt	B31	10:49	Missed FG	8 - 45	4:01
VA		V10	08:26	Kickoff	V00	07:36	*SAFETY	2 - (10)	0:50
VA		V35	05:11	Kickoff	B00	03:09	<b>*TOUCHDOWN</b>	4 - 65	2:02
VA		V28	02:01	Punt	V34	00:00	End of half	6 - 6	2:01
VA	3rd	V21	10:19	Kickoff	V40	08:07	Fumble	5 - 19	2:12
VA		B40	08:01	Kickoff	B38	06:08	Downs	4 - 2	1:53
VA		V25	03:54	Punt	V20	03:00	Interception	2 - (5)	0:54
VA		V18	03:00	Kickoff	V29	00:26	Interception	5 - 11	2:34
VA	4th	V18	13:26	Kickoff	V22	11:47	Punt	3 - 4	1:39
VA		V22	10:26	Kickoff	V23	08:15	Punt	3 - 1	2:11
VA		V14	05:42	Downs	V34	01:01	Punt	9 - 20	4:41

	1st	2nd	3rd	4th	1st	2nd	
Virginia	Qtr	Qtr	Qtr	Qtr	Half	Half	Total
Time of possession	06:57	08:54	07:33	08:31	15:51	16:04	31:55
3rd down conversions	1-5	2-4	2-3	2-5	3-9	4-8	7-17
Average field position	V32	V24	V31	V18	V28	V25	V27
4th down conversions	0-0	0-0	0-1	0-0	0-0	0-1	0-1



# Drive Chart (By Quarter) (Final) The Automated ScoreBook Boise State vs Virginia (Sep 25, 2015 at Charlottesville, Va.)



			Drive S	Started		Dri	ve Ended	Consum	ed
Team	Qtr	Spot	Time	Obtained	Spot	Time	How lost	PI - Yds	TOP
VA	1st	V27	15:00	Kickoff	V27	14:46	Interception	1 - 0	0:14
BSU		V00	14:46	Interception	V00	14:46	<b>*TOUCHDOWN</b>	0 - 0	0:00
VA		V20	14:46	Kickoff	V29	12:48	Punt	3 - 9	1:58
BSU		B20	12:48	Punt	V00	10:16	<b>*TOUCHDOWN</b>	6 - 80	2:32 .
VA		V25	10:16	Kickoff	V22	08:48	Interception	3 - (3)	1:28
BSU		V29	08:48	Interception	V34	07:53	*FIELD GOAL	4 - (5)	0:55
VA		V25	07:53	Kickoff	B00	06:51	<b>*TOUCHDOWN</b>	3 - 75	1:02
BSU		B18	06:51	Kickoff	B09	05:19	Punt	3 - (9)	1:32
VA		B42	05:19	Punt	B43	04:22	Punt	3 - (1)	0:57
BSU		B13	04:22	Punt	V37	02:03	Missed FG	7 - 50	2:19
VA		V37	02:03	Missed FG	V42	00:45	Punt	3 - 5	1:18
BSU		B20	00:45	Punt	B24	14:50	Punt	3 - 4	0:55
VA	2nd	V24	14:50	Punt	B31	10:49	Missed FG	8 - 45	4:01
BSU		B31	10:49	Missed FG	V00	08:26	<b>*TOUCHDOWN</b>	6 - 69	2:23 .
VA		V10	08:26	Kickoff	V00	07:36	*SAFETY	2 - (10)	0:50
BSU		B50	07:36	Kickoff	B50	07:36	Possession	0 - 0	0:00
BSU		B50	07:36	Possession	V13	05:11	*FIELD GOAL	6 - 37	2:25 .
VA		V35	05:11	Kickoff	B00	03:09	<b>*TOUCHDOWN</b>	4 - 65	2:02
BSU		B26	03:09	Kickoff	B29	02:01	Punt	3 - 3	1:08
VA		V28	02:01	Punt	V34	00:00	End of half	6 - 6	2:01
BSU	3rd	B25	15:00	Kickoff	V22	10:19	*FIELD GOAL	14 - 53	4:41
VA		V21	10:19	Kickoff	V40	08:07	Fumble	5 - 19	2:12
BSU		V30	08:07	Fumble	V00	08:01	<b>*TOUCHDOWN</b>	1 - 30	0:06
VA		B40	08:01	Kickoff	B38	06:08	Downs	4 - 2	1:53
BSU		B38	06:08	Downs	B35	03:54	Punt	6 - (3)	2:14
VA		V25	03:54	Punt	V20	03:00	Interception	2 - (5)	0:54
BSU		V00	03:00	Interception	V00	03:00	<b>*TOUCHDOWN</b>	0 - 0	0:00
VA		V18	03:00	Kickoff	V29	00:26	Interception	5 - 11	2:34
BSU		V37	00:26	Interception	V28	13:26	*FIELD GOAL	5 - 9	2:00.
VA	4th	V18	13:26	Kickoff	V22	11:47	Punt	3 - 4	1:39
BSU		B29	11:47	Punt	V00	10:26	<b>*TOUCHDOWN</b>	3 - 71	1:21
VA		V22	10:26	Kickoff	V23	08:15	Punt	3 - 1	2:11
BSU		B41	08:15	Punt	V14	05:42	Downs	5 - 45	2:33 .
VA		V14	05:42	Downs	V34	01:01	Punt	9 - 20	4:41
BSU		B35	01:01	Punt	B33	00:00	End of half	2 - (2)	1:01



**Play-by-Play Summary (1st quarter)** Boise State vs Virginia (Sep 25, 2015 at Charlottesville, Va.)



1-10 BSU 35	BSU ball on BSU35.	
1-10 BSU 35	Clock 15:00.	
	Tyler Rausa kickoff 65 yards to the VA0, Zaccheaus, O return 27 yards to the VA27,	
	out-of-bounds (C. James).	
1-10 VA 27	Johns, M pass intercepted by J. Taimatuia at the VA21, J. Taimatuia return 21 yards to	
	the VA0, TOUCHDOWN, clock 14:46.	
1-G VA 03	<i>1 play, 0 yards, 0:14</i> Tyler Rausa kick attempt good.	
10 1100	Boise State 7, Virginia 0	
	Tyler Rausa kickoff 65 yards to the VA0, Zaccheaus, O return 20 yards to the VA20 (Darren	
	Lee;Skyler Seibold).	
IRGINIA drive start		
1-10 VA 20	Mizzell, T rush for no gain to the VA20 (Tanner Vallejo;Tyler Gray). Johns, M pass incomplete to Severin, C.	
2-10 VA 20 3-10 VA 20	Johns, M rush for 9 yards to the VA29 (Ben Weaver).	
4-1 VA 29	Timeout Virginia, clock 12:57.	
Replay confirmed on		
4-1 VA 29	Conte, N punt 51 yards to the BSU20, Donte Deayon return 0 yards to the BSU20 (Wahee, W). <i>3 plays, 9 yards, 1:58</i>	
OISE STATE drive		
1-10 BSU 20	Brett Rypien pass complete to Chaz Anderson for 8 yards to the BSU28 (Bradshaw, Z).	
2-2 BSU 28	Brett Rypien pass complete to Williams-Rhodes for 1 yard to the BSU29 (Rainey, K). J. Mcnichols rush for 47 yards to the VA24, 1ST DOWN BSU, out-of-bounds (Canady, M).	
3-1 BSU 29 1-10 VA 24	Brett Rypien pass complete to Williams-Rhodes for 20 yards to the VA4, 1ST DOWN BSU	
1-10 VA 24	(Rainey, K).	
1-G VA 04	J. Mcnichols rush for 2 yards to the VA2 (Bradshaw, Z).	
2-G VA 02	J. Mcnichols rush for 2 yards to the VA0, TOUCHDOWN, clock 10:16.	
1-G VA 03	Tyler Rausa kick attempt good.	
	Boise State 14, Virginia 0	
	6 plays, 80 yards, 2:32	
	Tyler Rausa kickoff 65 yards to the VA0, touchback.	
IRGINIA drive start 1-10 VA 25	Mizzell, T rush for 2 yards to the VA27 (Ben Weaver).	
2-8 VA 27	Mizzell, T rush for loss of 5 yards to the VA22 (D. Thompson;Tyler Gray).	
3-13 VA 22	Johns, M pass intercepted by D. Thompson at the VA48, D. Thompson return 19 yards to the	
	$\lambda$ (A 20 (Smith E)	
	VA29 (Smith, E).	
	3 plays, minus 3 yards, 1:28	
OISE STATE drive	3 plays, minus 3 yards, 1:28 start at 08:48.	
OISE STATE drive 1-10 VA 29	3 plays, minus 3 yards, 1:28 start at 08:48. Brett Rypien pass incomplete to Williams-Rhodes.	
<b>OISE STATE drive</b> 1-10 VA 29 2-10 VA 29	3 plays, minus 3 yards, 1:28 start at 08:48. Brett Rypien pass incomplete to Williams-Rhodes. T. Sperbeck pass incomplete to Holden Huff.	
OISE STATE drive 1-10 VA 29	3 plays, minus 3 yards, 1:28 start at 08:48. Brett Rypien pass incomplete to Williams-Rhodes. T. Sperbeck pass incomplete to Holden Huff. Brett Rypien sacked for loss of 5 yards to the VA34 (Moore, M;Dean, D), fumble by Brett	
OISE STATE drive 1-10 VA 29 2-10 VA 29 3-10 VA 29	3 plays, minus 3 yards, 1:28 start at 08:48. Brett Rypien pass incomplete to Williams-Rhodes. T. Sperbeck pass incomplete to Holden Huff. Brett Rypien sacked for loss of 5 yards to the VA34 (Moore, M;Dean, D), fumble by Brett Rypien recovered by BSU Brett Rypien at VA34.	
<b>OISE STATE drive</b> 1-10 VA 29 2-10 VA 29	3 plays, minus 3 yards, 1:28 start at 08:48. Brett Rypien pass incomplete to Williams-Rhodes. T. Sperbeck pass incomplete to Holden Huff. Brett Rypien sacked for loss of 5 yards to the VA34 (Moore, M;Dean, D), fumble by Brett	
OISE STATE drive 1-10 VA 29 2-10 VA 29 3-10 VA 29	3 plays, minus 3 yards, 1:28 start at 08:48. Brett Rypien pass incomplete to Williams-Rhodes. T. Sperbeck pass incomplete to Holden Huff. Brett Rypien sacked for loss of 5 yards to the VA34 (Moore, M;Dean, D), fumble by Brett Rypien recovered by BSU Brett Rypien at VA34. Tyler Rausa field goal attempt from 51 GOOD, clock 07:53. Boise State 17, Virginia 0 4 plays, minus 5 yards, 0:55	
OISE STATE drive 1-10 VA 29 2-10 VA 29 3-10 VA 29 4-15 VA 34	3 plays, minus 3 yards, 1:28 start at 08:48. Brett Rypien pass incomplete to Williams-Rhodes. T. Sperbeck pass incomplete to Holden Huff. Brett Rypien sacked for loss of 5 yards to the VA34 (Moore, M;Dean, D), fumble by Brett Rypien recovered by BSU Brett Rypien at VA34. Tyler Rausa field goal attempt from 51 GOOD, clock 07:53. Boise State 17, Virginia 0 4 plays, minus 5 yards, 0:55 Tyler Rausa kickoff 65 yards to the VA0, touchback.	
OISE STATE drive 1-10 VA 29 2-10 VA 29 3-10 VA 29 4-15 VA 34 IRGINIA drive start	3 plays, minus 3 yards, 1:28 start at 08:48. Brett Rypien pass incomplete to Williams-Rhodes. T. Sperbeck pass incomplete to Holden Huff. Brett Rypien sacked for loss of 5 yards to the VA34 (Moore, M;Dean, D), fumble by Brett Rypien recovered by BSU Brett Rypien at VA34. Tyler Rausa field goal attempt from 51 GOOD, clock 07:53. Boise State 17, Virginia 0 <i>4 plays, minus 5 yards, 0:55</i> Tyler Rausa kickoff 65 yards to the VA0, touchback. at 07:53.	
OISE STATE drive 1-10 VA 29 2-10 VA 29 3-10 VA 29 4-15 VA 34 IRGINIA drive start 1-10 VA 25	3 plays, minus 3 yards, 1:28 start at 08:48. Brett Rypien pass incomplete to Williams-Rhodes. T. Sperbeck pass incomplete to Holden Huff. Brett Rypien sacked for loss of 5 yards to the VA34 (Moore, M;Dean, D), fumble by Brett Rypien recovered by BSU Brett Rypien at VA34. Tyler Rausa field goal attempt from 51 GOOD, clock 07:53. Boise State 17, Virginia 0 <i>4 plays, minus 5 yards, 0:55</i> Tyler Rausa kickoff 65 yards to the VA0, touchback. at 07:53. Johns, M pass incomplete to Thorpe, T.J	
OISE STATE drive 1-10 VA 29 2-10 VA 29 3-10 VA 29 4-15 VA 34 IRGINIA drive start 1-10 VA 25 2-10 VA 25	3 plays, minus 3 yards, 1:28 start at 08:48. Brett Rypien pass incomplete to Williams-Rhodes. T. Sperbeck pass incomplete to Holden Huff. Brett Rypien sacked for loss of 5 yards to the VA34 (Moore, M;Dean, D), fumble by Brett Rypien recovered by BSU Brett Rypien at VA34. Tyler Rausa field goal attempt from 51 GOOD, clock 07:53. Boise State 17, Virginia 0 <i>4 plays, minus 5 yards, 0:55</i> Tyler Rausa kickoff 65 yards to the VA0, touchback. at 07:53. Johns, M pass incomplete to Thorpe, T.J Mizzell, T rush for no gain to the VA25 (Armand Nance;Ben Weaver).	
OISE STATE drive 1-10 VA 29 2-10 VA 29 3-10 VA 29 4-15 VA 34 IRGINIA drive start 1-10 VA 25	3 plays, minus 3 yards, 1:28 start at 08:48. Brett Rypien pass incomplete to Williams-Rhodes. T. Sperbeck pass incomplete to Holden Huff. Brett Rypien sacked for loss of 5 yards to the VA34 (Moore, M;Dean, D), fumble by Brett Rypien recovered by BSU Brett Rypien at VA34. Tyler Rausa field goal attempt from 51 GOOD, clock 07:53. Boise State 17, Virginia 0 <i>4 plays, minus 5 yards, 0:55</i> Tyler Rausa kickoff 65 yards to the VA0, touchback. at 07:53. Johns, M pass incomplete to Thorpe, T.J	
OISE STATE drive 1-10 VA 29 2-10 VA 29 3-10 VA 29 4-15 VA 34 IRGINIA drive start 1-10 VA 25 2-10 VA 25	<i>3 plays, minus 3 yards, 1:28</i> <b>start at 08:48.</b> Brett Rypien pass incomplete to Williams-Rhodes. T. Sperbeck pass incomplete to Holden Huff. Brett Rypien sacked for loss of 5 yards to the VA34 (Moore, M;Dean, D), fumble by Brett Rypien recovered by BSU Brett Rypien at VA34. Tyler Rausa field goal attempt from 51 GOOD, clock 07:53. <b>Boise State 17, Virginia 0</b> <i>4 plays, minus 5 yards, 0:55</i> Tyler Rausa kickoff 65 yards to the VA0, touchback. <b>at 07:53.</b> Johns, M pass incomplete to Thorpe, T.J Mizzell, T rush for no gain to the VA25 (Armand Nance;Ben Weaver). Johns, M pass complete to Thorpe, T.J. for 75 yards to the BSU0, 1ST DOWN VA, TOUCHDOWN,	
OISE STATE drive 1-10 VA 29 2-10 VA 29 3-10 VA 29 4-15 VA 34 IRGINIA drive start 1-10 VA 25 2-10 VA 25	<i>3 plays, minus 3 yards, 1:28</i> <b>start at 08:48.</b> Brett Rypien pass incomplete to Williams-Rhodes. T. Sperbeck pass incomplete to Holden Huff. Brett Rypien sacked for loss of 5 yards to the VA34 (Moore, M;Dean, D), fumble by Brett Rypien recovered by BSU Brett Rypien at VA34. Tyler Rausa field goal attempt from 51 GOOD, clock 07:53. <b>Boise State 17, Virginia 0</b> <i>4 plays, minus 5 yards, 0:55</i> Tyler Rausa kickoff 65 yards to the VA0, touchback. <b>at 07:53.</b> Johns, M pass incomplete to Thorpe, T.J Mizzell, T rush for no gain to the VA25 (Armand Nance;Ben Weaver). Johns, M pass complete to Thorpe, T.J. for 75 yards to the BSU0, 1ST DOWN VA, TOUCHDOWN, clock 06:51. <i>But calls against VA No. 8 and BSU No. 51.</i>	
OISE STATE drive 1-10 VA 29 2-10 VA 29 3-10 VA 29 4-15 VA 34 IRGINIA drive start 1-10 VA 25 2-10 VA 25 3-10 VA 25 1nsportsmanlike con	<i>3 plays, minus 3 yards, 1:28</i> <b>start at 08:48.</b> Brett Rypien pass incomplete to Williams-Rhodes. T. Sperbeck pass incomplete to Holden Huff. Brett Rypien sacked for loss of 5 yards to the VA34 (Moore, M;Dean, D), fumble by Brett Rypien recovered by BSU Brett Rypien at VA34. Tyler Rausa field goal attempt from 51 GOOD, clock 07:53. <b>Boise State 17, Virginia 0</b> <i>4 plays, minus 5 yards, 0:55</i> Tyler Rausa kickoff 65 yards to the VA0, touchback. <b>at 07:53.</b> Johns, M pass incomplete to Thorpe, T.J Mizzell, T rush for no gain to the VA25 (Armand Nance;Ben Weaver). Johns, M pass complete to Thorpe, T.J. for 75 yards to the BSU0, 1ST DOWN VA, TOUCHDOWN, clock 06:51. <i>fuct calls against VA No. 8 and BSU No. 51.</i> <i>play stands.</i> <b>3</b> Frye, I kick attempt good.	
OISE STATE drive 1-10 VA 29 2-10 VA 29 3-10 VA 29 4-15 VA 34 IRGINIA drive start 1-10 VA 25 2-10 VA 25 3-10 VA 25 Insportsmanlike con ouchdown reviewed	3 plays, minus 3 yards, 1:28 start at 08:48. Brett Rypien pass incomplete to Williams-Rhodes. T. Sperbeck pass incomplete to Holden Huff. Brett Rypien sacked for loss of 5 yards to the VA34 (Moore, M;Dean, D), fumble by Brett Rypien recovered by BSU Brett Rypien at VA34. Tyler Rausa field goal attempt from 51 GOOD, clock 07:53. Boise State 17, Virginia 0 4 plays, minus 5 yards, 0:55 Tyler Rausa kickoff 65 yards to the VA0, touchback. at 07:53. Johns, M pass incomplete to Thorpe, T.J Mizzell, T rush for no gain to the VA25 (Armand Nance;Ben Weaver). Johns, M pass complete to Thorpe, T.J. for 75 yards to the BSU0, 1ST DOWN VA, TOUCHDOWN, clock 06:51. duct calls against VA No. 8 and BSU No. 51. play stands. 3 Frye, I kick attempt good. Boise State 17, Virginia 7	
OISE STATE drive 1-10 VA 29 2-10 VA 29 3-10 VA 29 4-15 VA 34 IRGINIA drive start 1-10 VA 25 2-10 VA 25 3-10 VA 25 Insportsmanlike con ouchdown reviewed	<i>3 plays, minus 3 yards, 1:28</i> <b>start at 08:48.</b> Brett Rypien pass incomplete to Williams-Rhodes. T. Sperbeck pass incomplete to Holden Huff. Brett Rypien sacked for loss of 5 yards to the VA34 (Moore, M;Dean, D), fumble by Brett Rypien recovered by BSU Brett Rypien at VA34. Tyler Rausa field goal attempt from 51 GOOD, clock 07:53. <b>Boise State 17, Virginia 0</b> <i>4 plays, minus 5 yards, 0:55</i> Tyler Rausa kickoff 65 yards to the VA0, touchback. <b>at 07:53.</b> Johns, M pass incomplete to Thorpe, T.J Mizzell, T rush for no gain to the VA25 (Armand Nance;Ben Weaver). Johns, M pass complete to Thorpe, T.J. for 75 yards to the BSU0, 1ST DOWN VA, TOUCHDOWN, clock 06:51. <i>fuct calls against VA No. 8 and BSU No. 51.</i> <i>play stands.</i> <b>3</b> Frye, I kick attempt good. <b>Boise State 17, Virginia 7</b> <i>3 plays, 75 yards, 1:02</i>	
OISE STATE drive 1-10 VA 29 2-10 VA 29 3-10 VA 29 4-15 VA 34 IRGINIA drive start 1-10 VA 25 2-10 VA 25 3-10 VA 25 Insportsmanlike con ouchdown reviewed	<i>3 plays, minus 3 yards, 1:28</i> <b>start at 08:48.</b> Brett Rypien pass incomplete to Williams-Rhodes. T. Sperbeck pass incomplete to Holden Huff. Brett Rypien sacked for loss of 5 yards to the VA34 (Moore, M;Dean, D), fumble by Brett Rypien recovered by BSU Brett Rypien at VA34. Tyler Rausa field goal attempt from 51 GOOD, clock 07:53. <b>Boise State 17, Virginia 0</b> <i>4 plays, minus 5 yards, 0:55</i> Tyler Rausa kickoff 65 yards to the VA0, touchback. <b>at 07:53.</b> Johns, M pass incomplete to Thorpe, T.J Mizzell, T rush for no gain to the VA25 (Armand Nance;Ben Weaver). Johns, M pass complete to Thorpe, T.J. for 75 yards to the BSU0, 1ST DOWN VA, TOUCHDOWN, clock 06:51. <i>fuct calls against VA No. 8 and BSU No. 51.</i> <i>play stands.</i> <b>3</b> Frye, I kick attempt good. <b>Boise State 17, Virginia 7</b> <i>3 plays, 75 yards, 1:02</i> Sims, D kickoff 55 yards to the BSU10, J. Mcnichols return 8 yards to the BSU18 (Thomas,	
OISE STATE drive 1-10 VA 29 2-10 VA 29 3-10 VA 29 4-15 VA 34 IRGINIA drive start 1-10 VA 25 2-10 VA 25 3-10 VA 25 disportsmanlike con ouchdown reviewed 1-G BSU 0	<i>S plays, minus 3 yards, 1:28</i> <b>start at 08:48.</b> Brett Rypien pass incomplete to Williams-Rhodes. T. Sperbeck pass incomplete to Holden Huff. Brett Rypien sacked for loss of 5 yards to the VA34 (Moore, M;Dean, D), fumble by Brett Rypien recovered by BSU Brett Rypien at VA34. Tyler Rausa field goal attempt from 51 GOOD, clock 07:53. <b>Boise State 17, Virginia 0</b> <i>4 plays, minus 5 yards, 0:55</i> Tyler Rausa kickoff 65 yards to the VA0, touchback. <b>at 07:53.</b> Johns, M pass incomplete to Thorpe, T.J Mizzell, T rush for no gain to the VA25 (Armand Nance;Ben Weaver). Johns, M pass complete to Thorpe, T.J. for 75 yards to the BSU0, 1ST DOWN VA, TOUCHDOWN, clock 06:51. <i>fuct calls against VA No. 8 and BSU No. 51.</i> <i>play stands.</i> <b>3</b> Frye, I kick attempt good. <b>Boise State 17, Virginia 7</b> <i>3 plays, 75 yards, 1:02</i> Sims, D kickoff 55 yards to the BSU10, J. Mcnichols return 8 yards to the BSU18 (Thomas, M).	
OISE STATE drive 1-10 VA 29 2-10 VA 29 3-10 VA 29 4-15 VA 34 IRGINIA drive start 1-10 VA 25 2-10 VA 25 3-10 VA 25 Insportsmanlike con ouchdown reviewed 1-G BSU 0 OISE STATE drive	<i>3 plays, minus 3 yards, 1:28</i> start at 08:48. Brett Rypien pass incomplete to Williams-Rhodes. T. Sperbeck pass incomplete to Holden Huff. Brett Rypien sacked for loss of 5 yards to the VA34 (Moore, M;Dean, D), fumble by Brett Rypien recovered by BSU Brett Rypien at VA34. Tyler Rausa field goal attempt from 51 GOOD, clock 07:53. Boise State 17, Virginia 0 <i>4 plays, minus 5 yards, 0:55</i> Tyler Rausa kickoff 65 yards to the VA0, touchback. at 07:53. Johns, M pass incomplete to Thorpe, T.J Mizzell, T rush for no gain to the VA25 (Armand Nance;Ben Weaver). Johns, M pass complete to Thorpe, T.J. for 75 yards to the BSU0, 1ST DOWN VA, TOUCHDOWN, clock 06:51. <i>fuct calls against VA No. 8 and BSU No. 51.</i> <i>play stands.</i> 3 Frye, I kick attempt good. Boise State 17, Virginia 7 <i>3 plays, 75 yards, 1:02</i> Sims, D kickoff 55 yards to the BSU10, J. Mcnichols return 8 yards to the BSU18 (Thomas, M). start at 06:51.	
OISE STATE drive 1-10 VA 29 2-10 VA 29 3-10 VA 29 4-15 VA 34 IRGINIA drive start 1-10 VA 25 2-10 VA 25 3-10 VA 25 disportsmanlike con ouchdown reviewed 1-G BSU 0	<i>3 plays, minus 3 yards, 1:28</i> <b>start at 08:48.</b> Brett Rypien pass incomplete to Williams-Rhodes. T. Sperbeck pass incomplete to Holden Huff. Brett Rypien sacked for loss of 5 yards to the VA34 (Moore, M;Dean, D), fumble by Brett Rypien recovered by BSU Brett Rypien at VA34. Tyler Rausa field goal attempt from 51 GOOD, clock 07:53. <b>Boise State 17, Virginia 0</b> <i>4 plays, minus 5 yards, 0:55</i> Tyler Rausa kickoff 65 yards to the VA0, touchback. <b>at 07:53.</b> Johns, M pass incomplete to Thorpe, T.J Mizzell, T rush for no gain to the VA25 (Armand Nance;Ben Weaver). Johns, M pass complete to Thorpe, T.J. for 75 yards to the BSU0, 1ST DOWN VA, TOUCHDOWN, clock 06:51. <i>fuct calls against VA No. 8 and BSU No. 51.</i> <i>play stands.</i> <b>3</b> Frye, I kick attempt good. <b>Boise State 17, Virginia 7</b> <i>3 plays, 75 yards, 1:02</i> Sims, D kickoff 55 yards to the BSU10, J. Mcnichols return 8 yards to the BSU18 (Thomas, M). <b>start at 06:51.</b> Devan Demas rush for loss of 4 yards to the BSU14 (Kiser, M;Moore, M).	
OISE STATE drive 1-10 VA 29 2-10 VA 29 3-10 VA 29 4-15 VA 34 IRGINIA drive start 1-10 VA 25 2-10 VA 25 3-10 VA 25 Insportsmanlike con iouchdown reviewed 1-G BSU 0 OISE STATE drive 1-10 BSU 18	<i>3 plays, minus 3 yards, 1:28</i> start at 08:48. Brett Rypien pass incomplete to Williams-Rhodes. T. Sperbeck pass incomplete to Holden Huff. Brett Rypien sacked for loss of 5 yards to the VA34 (Moore, M;Dean, D), fumble by Brett Rypien recovered by BSU Brett Rypien at VA34. Tyler Rausa field goal attempt from 51 GOOD, clock 07:53. Boise State 17, Virginia 0 <i>4 plays, minus 5 yards, 0:55</i> Tyler Rausa kickoff 65 yards to the VA0, touchback. at 07:53. Johns, M pass incomplete to Thorpe, T.J Mizzell, T rush for no gain to the VA25 (Armand Nance;Ben Weaver). Johns, M pass complete to Thorpe, T.J. for 75 yards to the BSU0, 1ST DOWN VA, TOUCHDOWN, clock 06:51. <i>fuct calls against VA No. 8 and BSU No. 51.</i> <i>play stands.</i> 3 Frye, I kick attempt good. Boise State 17, Virginia 7 <i>3 plays, 75 yards, 1:02</i> Sims, D kickoff 55 yards to the BSU10, J. Mcnichols return 8 yards to the BSU18 (Thomas, M). start at 06:51.	
OISE STATE drive 1-10 VA 29 2-10 VA 29 3-10 VA 29 4-15 VA 34 IRGINIA drive start 1-10 VA 25 2-10 VA 25 3-10 VA 25 Insportsmanlike con ouchdown reviewed 1-G BSU 0 OISE STATE drive 1-10 BSU 18 2-14 BSU 14	3 plays, minus 3 yards, 1:28 start at 08:48. Brett Rypien pass incomplete to Williams-Rhodes. T. Sperbeck pass incomplete to Holden Huff. Brett Rypien sacked for loss of 5 yards to the VA34 (Moore, M;Dean, D), fumble by Brett Rypien recovered by BSU Brett Rypien at VA34. Tyler Rausa field goal attempt from 51 GOOD, clock 07:53. <b>Boise State 17, Virginia 0</b> <i>4 plays, minus 5 yards, 0:55</i> Tyler Rausa kickoff 65 yards to the VA0, touchback. at 07:53. Johns, M pass incomplete to Thorpe, T.J Mizzell, T rush for no gain to the VA25 (Armand Nance;Ben Weaver). Johns, M pass complete to Thorpe, T.J. for 75 yards to the BSU0, 1ST DOWN VA, TOUCHDOWN, clock 06:51. <i>fuct calls against VA No. 8 and BSU No. 51.</i> <i>play stands.</i> 3 Frye, I kick attempt good. <b>Boise State 17, Virginia 7</b> <i>3 plays, 75 yards, 1:02</i> Sims, D kickoff 55 yards to the BSU10, J. Mcnichols return 8 yards to the BSU18 (Thomas, M). start at 06:51. Devan Demas rush for loss of 4 yards to the BSU14 (Kiser, M;Moore, M). Brett Rypien pass incomplete to Chaz Anderson.	
OISE STATE drive 1-10 VA 29 2-10 VA 29 3-10 VA 29 4-15 VA 34 IRGINIA drive start 1-10 VA 25 2-10 VA 25 3-10 VA 25 Insportsmanlike con ouchdown reviewed 1-G BSU 0 OISE STATE drive 1-10 BSU 18 2-14 BSU 14 3-14 BSU 14	<i>3 plays, minus 3 yards, 1:28</i> start at 08:48. Brett Rypien pass incomplete to Williams-Rhodes. T. Sperbeck pass incomplete to Holden Huff. Brett Rypien sacked for loss of 5 yards to the VA34 (Moore, M;Dean, D), fumble by Brett Rypien recovered by BSU Brett Rypien at VA34. Tyler Rausa field goal attempt from 51 GOOD, clock 07:53. <b>Boise State 17, Virginia 0</b> <i>4 plays, minus 5 yards, 0:55</i> Tyler Rausa kickoff 65 yards to the VA0, touchback. at 07:53. Johns, M pass incomplete to Thorpe, T.J Mizzell, T rush for no gain to the VA25 (Armand Nance;Ben Weaver). Johns, M pass complete to Thorpe, T.J. for 75 yards to the BSU0, 1ST DOWN VA, TOUCHDOWN, clock 06:51. <i>bluct calls against VA No. 8 and BSU No. 51.</i> <i>play stands.</i> <b>7</b> Frye, I kick attempt good. <b>8</b> Dise State 17, Virginia 7 <i>3 plays, 75 yards, 1:02</i> Sims, D kickoff 55 yards to the BSU10, J. Mcnichols return 8 yards to the BSU18 (Thomas, M). start at 06:51. Devan Demas rush for loss of 4 yards to the BSU14 (Kiser, M;Moore, M). Brett Rypien pass incomplete to Chaz Anderson. PENALTY BSU false start (Travis Averill) 5 yards to the BSU9.	

1-10 BSU 42 Johns, M pass incomplete to Mizzell, T.



2-6

2-1

3-1

#### Play-by-Play Summary (1st quarter) Boise State vs Virginia (Sep 25, 2015 at Charlottesville, Va.)



P3

P4

2-10 BSU 42 Johns, M pass incomplete to Hopkins, C. Johns, M sacked for loss of 1 yard to the BSU43 (Team). 3-10 BSU 42 Conte, N punt 30 yards to the BSU13, out-of-bounds. 4-11 BSU 43 3 plays, minus 1 yard, 0:57 BOISE STATE drive start at 04:22. Brett Rypien pass complete to T. Sperbeck for 12 yards to the BSU25, 1ST DOWN BSU 1-10 BSU 13 (Rainey, K). 1-10 BSU 25 Brett Rypien rush for loss of 3 yards to the BSU22 (Kiser, M). 2-13 BSU 22 Brett Rypien pass complete to Holden Huff for 47 yards to the VA31, 1ST DOWN BSU (Canady, M). J. Mcnichols rush for 4 yards to the VA27 (Kiser, M). 1-10 VA 31 PENALTY BSU holding (Rees Odhiambo) 10 yards to the VA37. VA 27 Brett Rypien pass incomplete to Chaz Anderson (Harris, T). 2-16 VA 37 3-16 VA 37 Brett Rypien pass incomplete to Jake Roh. Tyler Rausa field goal attempt from 54 MISSED - hit right upright, spot at VA37, clock 4-16 VA 37 02:03 7 plays, 50 yards, 2:19 VIRGINIA drive start at 02:03. 1-10 VA 37 Hamm, D rush for 2 yards to the VA39 (Ben Weaver;Sam Mccaskill). Johns, M pass incomplete to Thorpe, T.J.. 2-8 VA 39 3-8 VA 39 Johns, M sacked for loss of 2 yards to the VA37 (Jabril Frazier). 4-10 VA 37 PENALTY BSU substitution infraction 5 yards to the VA42. Conte, N punt 38 yards to the BSU20, fair catch by Donte Deayon. 4-5 VA 42 3 plays, 5 yards, 1:18 BOISE STATE drive start at 00:45. Brett Rypien pass complete to Jake Roh for 9 yards to the BSU29 (Moore, M). 1-10 BSU 20 **BSU 29** Brett Rypien pass incomplete to T. Sperbeck. Brett Rypien sacked for loss of 5 yards to the BSU24 (Moore, K) BSU 29 END OF 1st QUARTER: Boise State 17, Virginia 7

		Time		1st D	owns		Conve	ersions			
Quarter Summary	Score	Poss	R	Р	Х	Т	3rd	4th	Rushing	Passing	Penalties
Boise State	17	08:03	1	3	0	4	1-4	0-0	8-38	7-13-0-97	3-20
Virginia	7	06:57	0	1	0	1	1-5	0-0	8-5	1-8-2-75	0-0



## Quickie Statistics (1st quarter only) Boise State vs Virginia (Sep 25, 2015 at Charlottesville, Va.)



	BSU	VA
Score	17	7
FIRST DOWNS	4	1
RUSHES-YARDS (NET)	8-38	8-5
PASSING YDS (NET)	97	75
Passes Att-Comp-Int	13-7-0	8-1-2
TOTAL OFFENSE PLAYS-YARDS	21-135	16-80
Fumble Returns-Yards	0-0	0-0
Punt Returns-Yards	1-0	1-18
Kickoff Returns-Yards	1-8	2-47
Interception Returns-Yards	2-40	0-0
Punts (Number-Avg)	1-51.0	3-39.7
Fumbles-Lost	1-0	0-0
Penalties-Yards	3-20	0-0
Possession Time	08:03	06:57
Third-Down Conversions	1 of 5	1 of 5
Fourth-Down Conversions	0 of 0	0 of 0

#### **Boise State**

Boise State				Virginia				
Rushing	No. Gain Lo	oss Net TD	Lg Avg	Rushing	No. G	ain Loss	Net TD	Lg Avg
J. Mcnichols	4 55	0 55 1		Johns, M	3	9 3		9 2.0
Devan Demas	1 0	4 -4 C	0 -4.0	Hamm, D	1	2 0	) 2 0	2 2.0
Brett Rypien	3 0	13 -13 0	0 -4.3	Mizzell, T	4	2 5		2 -0.8
Passing	C-A-I		ong Sack	Passing	C-/			ng Sack
Brett Rypien	7-12-0	97 0	47 2	Johns, M	1-8	-2	75 1	75 2
T. Sperbeck	0-1-0	0 0	0 0					
Receiving	No. Yards	s TD Lon	g	Receiving	No.	Yards	TD Long	
Williams-Rhodes	3 21		20	Thorpe, T.J.	1	75	1 75	
Holden Huff	1 47	7 0 4	7	•				
T. Sperbeck	1 12	2 0 1	2					
Jake Roh	1 9	90	9					
Punting	No. Yds	Avg Long	<u>In20 TB</u>	Punting	No.		vg Long	In20 TB
Sean Wale	1 51	51.0 51	0 0	Conte, N	3	119 3	9.7 51	1 0
Punt Returns	No. Yards	TD Lon	g	Punt Returns	No.	Yards	TD Long	_
Donte Deayon	1 C		0	Canady, M	1	18	0 18	
Kick Returns	No. Yards	TD Lon	g	Kick Returns	No.	Yards	TD Long	
J. Mcnichols	1 8	3 0	8	Zaccheaus, O	2	47	0 27	
Tackles	UA-A Tota		TFL	Tackles	UA-A		Sacks	TFL
Ben Weaver	-	.0 0.0	0.0	Rainey, K	3-0	3.0	0.0	0.0
C. James	-	.0 0.0	0.0	Kiser, M	2-1	2.5	0.0	1.5
Jabril Frazier		.0 1.0	1.0	Wahee, W	2-0	2.0	0.0	0.0
Team	1-0 1.	.0 1.0	1.0	Canady, M	2-0	2.0	0.0	0.0
Qtr Time	Scoring Play							V-H
1st 14:46	BSU - J. Taima	atuia 21 yd inte	rception return	(Tyler Rausa kick)				7 - 0
10:16	BSU - J. Mcnic							14 - 0
07:53	BSU - Tyler Ra	usa 51 yd field	l goal, 45 0:55	5				17 - 0
06:51	VA - Thorpe, T	.J. 75 yd pass	from Johns, M	(Frye, I kick), 3-75 1:02				17 - 7



#### **Play-by-Play Summary (2nd quarter)** Boise State vs Virginia (Sep 25, 2015 at Charlottesville, Va.)



4-6 BSU 24	Start of 2nd quarter, clock 15:00.	
4-6 BSU 24	Sean Wale punt 45 yards to the VA31, Canady, M return 3 yards to the VA34 (Jake Hardee),	
	PENALTY VA illegal block (Smith, L) 10 yards to the VA24, 1st and 10, VA ball on VA24. 3 plays, 4 yards, 0:55	
VIRGINIA drive start a		
1-10 VA 24	Johns, M pass complete to Hamm, D for 14 yards to the VA38, 1ST DOWN VA (Jonathan	P2
	Moxey;Ben Weaver).	
1-10 VA 38	Johns, M pass incomplete to Thorpe, T.J	
2-10 VA 38 3-9 VA 39	Johns, M pass complete to Mizzell, T for 1 yard to the VA39 (Ben Weaver).	P3
3-9 VA 39 1-10 BSU 38	Johns, M pass complete to Johnson, K for 23 yards to the BSU38, 1ST DOWN VA (D. Thompson). Hamm, D rush for 2 yards to the BSU36 (Robert Ash).	гэ
2-8 BSU 36		
3-6 BSU 34	Johns, M pass complete to Hamm, D for 3 yards to the BSU31 (Donte Deayon).	
4-3 BSU 31		
BOISE STATE drive s	8 plays, 45 yards, 4:01	
1-10 BSU 31	Brett Rypien pass complete to Chaz Anderson for 22 yards to the VA47, 1ST DOWN BSU,	P5
	out-of-bounds (Harris, T).	
1-10 VA 47	J. Mcnichols rush for no gain to the VA47 (Dean, D;Bradshaw, Z).	
2-10 VA 47	Brett Rypien pass complete to Jake Roh for 11 yards to the VA36, 1ST DOWN BSU (Blanding,	P6
1-10 VA 36	Q). Brett Rypien pass complete to J. Mcnichols for 11 yards to the VA25, 1ST DOWN BSU,	P7
110 17 30	out-of-bounds (Bradshaw, Z).	17
1-10 VA 25	Brett Rypien pass complete to Jake Roh for 15 yards to the VA10, 1ST DOWN BSU (Kiser, M).	P8
1-G VA 10	Brett Rypien pass complete to J. Mcnichols for 10 yards to the VA0, TOUCHDOWN, clock	
	08:26. Tidas Davias kiek attempt good	
1-G VA 03	Tyler Rausa kick attempt good. Boise State 24, Virginia 7	
	6 plays, 69 yards, 2:23	
	Tyler Rausa kickoff 59 yards to the VA6, Zaccheaus, O return 14 yards to the VA20	
	(Raymond Ford;L. Vander Esch), PENALTY VA holding (Johnson, K) 10 yards to the VA10, 1st	
VIRGINIA drive start a	and 10, VA ball on VA10.	
1-10 VA 10	Ellis, J rush for no gain to the VA10 (Tanner Vallejo).	
2-10 VA 10	Johns, M sacked for loss of 10 yards to the VA0 (Armand Nance), Team safety, clock 07:36.	
	Boise State 26, Virginia 7	
	2 plays, minus 10 yards, 0:50	
1-10 BSU 50	Conte, N kickoff 65 yards to the BSU15, out-of-bounds, BSU ball on 50 yardline. Change of possession, BSU ball on 50 yardline, 1st and 10.	
BOISE STATE drive s		
1-10 BSU 50	Brett Rypien pass complete to T. Sperbeck for 10 yards to the VA40, 1ST DOWN BSU,	P9
4 4 9 1 1 4 9	out-of-bounds, .	540
1-10 VA 40	Brett Rypien pass complete to J. Mcnichols for 19 yards to the VA21, 1ST DOWN BSU (Blanding, Q:Hall, M).	P10
1-10 VA 21	Brett Rypien pass complete to Jake Roh for 7 yards to the VA14 (Bradshaw, Z).	
2-3 VA 14	J. Mcnichols rush for 2 yards to the VA12 (Bradshaw, Z;Hall, M).	
3-1 VA 12	Brett Rypien pass complete to J. Mcnichols for loss of 1 yard to the VA13 (Harris, T).	
4-2 VA 13	Tyler Rausa field goal attempt from 30 GOOD, clock 05:11.	
	Boise State 29, Virginia 7 6 plays, 37 yards, 2:25	
	Tyler Rausa kickoff 65 yards to the VA0, Zaccheaus, O return 35 yards to the VA35 (C.	
	James).	
VIRGINIA drive start a		
1-10 VA 35	Mizzell, T rush for 1 yard to the VA36 (Dereck Boles;Tanner Vallejo). Johns, M pass complete to Severin, C for 16 yards to the BSU48, 1ST DOWN VA	
2-9 VA 36	Jonns, M pass complete to Severin, C for 16 yards to the BS048, 1ST DOWN VA (Sumner-Gardner).	P4
1-10 BSU 48		
2-7 BSU 45		P5
	clock 03:09.	
1-G BSU 03		
	Boise State 29, Virginia 14 4 plays, 65 yards, 2:02	
	Sims, D kickoff 65 yards to the BSU0, Kelsey Young return 21 yards to the BSU21 (Peace,	
	C;Hall, M), PENALTY VA offside 5 yards to the BSU26, 1st and 10, BSU ball on BSU26.	
BOISE STATE drive s		
1-10 BSU 26 2-7 BSU 29	Kelsey Young rush for 3 yards to the BSU29 (Wilkins, D). Brett Rypien pass complete to T. Sperbeck for 5 yards to the BSU34 (Canady, M).	
3-2 BSU 34	Brett Rypien pass incomplete to Williams-Rhodes (Wahee, W).	

3-2BSU 34Brett Rypien pass incomplete to Williams-Rhodes (Wahee, W).4-2BSU 34PENALTY BSU false start 5 yards to the BSU29.



#### Play-by-Play Summary (2nd quarter) Boise State vs Virginia (Sep 25, 2015 at Charlottesville, Va.)



R6

#### 4-7 **BSU 29** Sean Wale punt 43 yards to the VA28, fair catch by Canady, M. 3 plays, 3 yards, 1:08 VIRGINIA drive start at 02:01. 1-10 VA 28 Johns, M pass incomplete to Reid, A. Johns, M pass complete to Mizzell, T for 2 yards to the VA30 (Armand Nance; J. Martarano). 2-10 VA 28 VA 30 Johns, M rush for 10 yards to the VA40, 1ST DOWN VA. 3-8 1-10 VA 40 Johns, M rush for 3 yards to the VA43 (Elliott Hoyte). Timeout Virginia, clock 00:46. 2-7 VA 43 VA 43 PENALTY VA false start (Mooney, M) 5 yards to the VA38. 2-7 2-12 VA 38 Johns, M pass incomplete to Mizzell, T (C. James), PENALTY VA pass interference (Mizzell, T) 15 yards to the VA23, NO PLAY. Reid, A rush for 3 yards to the VA26 (Tyler Gray). 2-27 VA 23 3-24 VA 26 Reid, A rush for 8 yards to the VA34 (Jonathan Moxey). End of half, clock 00:00.

#### 6 plays, 6 yards, 2:01 END OF 2nd QUARTER: Boise State 29, Virginia 14

		Time		1st D	owns		Conve	ersions			
Quarter Summary	Score	Poss	R	Р	Х	Т	3rd	4th	Rushing	Passing	Penalties
Boise State	12	06:06	0	6	0	6	0-2	0-0	3-5	10-11-0-109	1-5
Virginia	7	08:54	1	4	0	5	2-4	0-0	9-19	8-10-0-107	5-45



## Quickie Statistics (2nd quarter only) Boise State vs Virginia (Sep 25, 2015 at Charlottesville, Va.)



Score	12	
		7
FIRST DOWNS	6	5
RUSHES-YARDS (NET)	3-5	9-19
PASSING YDS (NET)	109	107
Passes Att-Comp-Int	11-10-0	10-8-0
TOTAL OFFENSE PLAYS-YARDS	14-114	19-126
Fumble Returns-Yards	0-0	0-0
Punt Returns-Yards	0-0	1-3
Kickoff Returns-Yards	1-21	2-49
Interception Returns-Yards	0-0	0-0
Punts (Number-Avg)	2-44.0	0-0.0
Fumbles-Lost	0-0	0-0
Penalties-Yards	1-5	5-45
Possession Time	06:06	08:54
Third-Down Conversions	0 of 2	2 of 4
Fourth-Down Conversions	0 of 0	0 of 0

#### **Boise State**

Jonathan Moxey

Qtr Time

Rushing	No.	Gain	Loss	Net	TD	Lg	Avg
Kelsey Young	1	3	0	3	0	3	3.0
J. Mcnichols	2	2	0	2	0	2	1.0

Passing	C-A	A-I	Yds	TD L	.ong	Sack
Brett Rypien	10-1	1-0	109	1	22	0
Receiving	No.	Yards	TD	Lor	ng	
J. Mcnichols	4	39	1		19	
Jake Roh	3	33	0		15	
T. Sperbeck	2	15	0		10	
Chaz Anderson	1	22	0	2	22	
Punting	No.	Yds	Avg	Long	In20	) ТВ
Sean Wale	2	88	44.0	45	(	) 0
Punt Returns	No.	Yards	TD	Lon	g	

Kick Returns	No.	Yards	TD	Long	
Kelsey Young	1	21	0	21	
Tackles	UA-A	Total	Sa	cks	TFL
Ben Weaver	2-1	2.5		0.0	0.0
Armand Nance	1-1	1.5		1.0	1.0
Tanner Vallejo	1-1	1.5		0.0	0.0

1-1

Scoring Play

1.5

0.0

0.0

Virginia							
Rushing	No. G	ain L	oss	Net	TD	Lg	Avg
Reid, A	2	11	0	11	0	8	5.5
Johns, M	3	13	10	3	0	10	1.0
Hamm, D	1	2	0	2	0	2	2.0
Ellis, J	2	2	0	2	0	2	1.0
Passing	C-A	<b>\-I</b>	Yds		Lo	ng	Sack
Johns, M	8-10	0-0	107	7 1		45	1
Receiving	No.	Yard	s T	D	Long		
Mizzell, T	3	4	.8	1	45		
Severin, C	2	1	9	0	16		
Hamm, D	2	1	7	0	14		
Johnson, K	1	2	3	0	23		
Punting	No.	Yds	Avg	g Lo	ng	In20	TB
Punt Returns	No.	Yard	s T	DL	_ong		
Canady, M	1		3	0	3		
Kick Returns	No.	Yard	s T	DL	ong		
Zaccheaus, O	2	4	9	0	35		
Tackles	UA-A	То	tal	Sack	s	TFI	<u>L</u>
Bradshaw, Z	2-2	3	3.0	0.	0	0.	0
Harris, T	2-0	2	2.0	0.	0	1.	0
Blanding, Q	1-1	1	.5	0.	0	0.	0
Hall, M	0-3	1	.5	0.	0	0.	0
						V-ł	-
Tyler Rausa kick)						7 -	0
(), 6-80 2:32						14 -	0
						17 -	0

1st	14:46	BSU - J. Taimatuia 21 yd interception return (Tyler Rausa kick)	7 - 0
	10:16	BSU - J. Mcnichols 2 yd run (Tyler Rausa kick), 6-80 2:32	14 - 0
	07:53	BSU - Tyler Rausa 51 yd field goal, 45 0:55	17 - 0
	06:51	VA - Thorpe, T.J. 75 yd pass from Johns, M (Frye, I kick), 3-75 1:02	17 - 7
2nd	08:26	BSU - J. Mcnichols 10 yd pass from Brett Rypien (Tyler Rausa kick), 6-69 2:23	7 - 0
	07:36	BSU - Team safety	9 - 0
	05:11	BSU - Tyler Rausa 30 yd field goal, 6-37 2:25	12 - 0
	03:09	VA - Mizzell, T 45 yd pass from Johns, M (Frye, I kick), 4-65 2:02	12 - 7



#### Play-by-Play Summary (3rd quarter) Boise State vs Virginia (Sep 25, 2015 at Charlottesville, Va.)



Intentional grounding ca	Iled in the endzone. Safety.	
	Iled in endzone resulting in safety.	
	Start of 3rd quarter, clock 15:00, VA ball on VA35.	
4-16 VA 35	VA ball on VA35.	
	Sims, D kickoff 65 yards to the BSU0, touchback.	
BOISE STATE drive sta 1-10 BSU 25	Brett Rypien pass incomplete to T. Sperbeck.	
2-10 BSU 25	Brett Rypien pass complete to Williams-Rhodes for 10 yards to the BSU35, 1ST DOWN BSU	P11
210 000 20	(Kiser, M).	
1-10 BSU 35	Brett Rypien pass incomplete to T. Sperbeck.	
2-10 BSU 35	Brett Rypien rush for 11 yards to the BSU46, 1ST DOWN BSU, out-of-bounds.	R12
1-10 BSU 46	J. Mcnichols rush for 3 yards to the BSU49 (Bradshaw, Z).	
2-7 BSU 49	J. Mcnichols rush for 9 yards to the VA42, 1ST DOWN BSU (Kiser, M).	R13
1-10 VA 42	Williams-Rhodes rush for 5 yards to the VA37 (Rainey, K).	
2-5 VA 37	T. Sperbeck pass incomplete to Williams-Rhodes.	
3-5 VA 37	Brett Rypien pass incomplete to T. Sperbeck.	
4-5 VA 37 1-10 VA 29	Brett Rypien rush for 8 yards to the VA29, 1ST DOWN BSU. Kelsey Young rush for 3 yards to the VA26 (Bradshaw, Z).	R14
2-7 VA 26	Kelsey Young rush for 4 yards to the VA20 (Corney, T;Bradshaw, Z).	
3-3 VA 22	J. Mcnichols rush for no gain to the VA22 (Rainey, K).	
4-3 VA 22	Tyler Rausa field goal attempt from 39 GOOD, clock 10:19.	
	Boise State 32, Virginia 14	
	14 plays, 53 yards, 4:41	
	Tyler Rausa kickoff 62 yards to the VA3, Zaccheaus, O return 18 yards to the VA21 (Jack	
	Fields).	
VIRGINIA drive start at		
1-10 VA 21	Mizzell, T rush for no gain to the VA21 (J. Taimatuia;Ben Weaver).	
2-10 VA 21	Johns, M pass complete to Severin, C for 3 yards to the VA24 (D. Thompson).	7
3-7 VA 24 1-10 VA 36	Johns, M pass complete to Severin, C for 12 yards to the VA36, 1ST DOWN VA (Donte Deayon). Johns, M pass incomplete to Mizzell, T.	P7
2-10 VA 36	Mizzell, T rush for 4 yards to the VA40, fumble forced by Kameron Miles, fumble by	
210 14 30	Mizzell, T recovered by BSU Ben Weaver at VA40, Ben Weaver for 10 yards to the VA30	
	(Thorpe, T.J.).	
	5 plays, 19 yards, 2:12	
BOISE STATE drive sta	art at 08:07, BSU ball on VA30.	
Replay confirms call.		
1-10 VA 30	Brett Rypien pass complete to T. Sperbeck for 30 yards to the VA0, 1ST DOWN BSU,	P15
4.0	TOUCHDOWN, clock 08:01.	
1-G VA 03	Tyler Rausa kick attempt good.	
	Boise State 39, Virginia 14 1 play, 30 yards, 0:06	
	Tyler Rausa kickoff 59 yards to the VA6, Zaccheaus, O return 54 yards to the BSU40,	
	out-of-bounds.	
VIRGINIA drive start at		
1-10 BSU 40	Johns, M pass incomplete to Butts, E.	
2-10 BSU 40	Johns, M pass complete to Mizzell, T for 2 yards to the BSU38 (D. Thompson;Mercy Maston).	
3-8 BSU 38	Johns, M rush for no gain to the BSU38 (Dereck Boles).	
4-8 BSU 38	Johns, M pass incomplete to Thorpe, T.J. (Kameron Miles).	
	4 plays, 2 yards, 1:53	
BOISE STATE drive sta		
1-10 BSU 38	Brett Rypien pass complete to J. Mcnichols for 8 yards to the BSU46 (Blanding, Q).	
2-2 BSU 46	Brett Rypien pass incomplete to Holden Huff.	5.40
3-2 BSU 46	Thomas Stuart rush for 2 yards to the BSU48, 1ST DOWN BSU (Moore, K;Rainey, K).	R16
1-10 BSU 48	Thomas Stuart sacked for loss of 9 yards to the BSU39 (Moore, M).	
2-19 BSU 39 3-19 BSU 39	Brett Rypien pass incomplete to T. Sperbeck (Harris, T). Brett Rypien pass complete to Williams-Rhodes for loss of 4 yards to the BSU35 (Canady,	
J-19 D00 J9	M).	
4-23 BSU 35	Sean Wale punt 40 yards to the VA25, fair catch by Zaccheaus, O.	
120 200 00	6 plays, minus 3 yards, 2:14	
/IRGINIA drive start at		
	PENALTY VA false start (Burbank, R) 5 yards to the VA20.	
1-10 VA 25		
1-10 VA 25 1-15 VA 20	Reid, A rush for no gain to the VA20 (Kamalei Correa; Donte Deayon).	
	Reid, A rush for no gain to the VA20 (Kamalei Correa;Donte Deayon). Johns, M pass intercepted by Mercy Maston at the VA25, Mercy Maston return 25 yards to	
1-15 VA 20	Reid, A rush for no gain to the VA20 (Kamalei Correa;Donte Deayon). Johns, M pass intercepted by Mercy Maston at the VA25, Mercy Maston return 25 yards to the VA0, TOUCHDOWN, clock 03:00.	
1-15 VA 20 2-15 VA 20	Reid, A rush for no gain to the VA20 (Kamalei Correa;Donte Deayon). Johns, M pass intercepted by Mercy Maston at the VA25, Mercy Maston return 25 yards to the VA0, TOUCHDOWN, clock 03:00. <i>2 plays, minus 5 yards, 0:54</i>	
1-15 VA 20	Reid, A rush for no gain to the VA20 (Kamalei Correa;Donte Deayon). Johns, M pass intercepted by Mercy Maston at the VA25, Mercy Maston return 25 yards to the VA0, TOUCHDOWN, clock 03:00. <i>2 plays, minus 5 yards, 0:54</i> Tyler Rausa kick attempt good.	
1-15 VA 20 2-15 VA 20	Reid, A rush for no gain to the VA20 (Kamalei Correa;Donte Deayon). Johns, M pass intercepted by Mercy Maston at the VA25, Mercy Maston return 25 yards to the VA0, TOUCHDOWN, clock 03:00. <i>2 plays, minus 5 yards, 0:54</i>	

out-of-bounds (Jack Fields), PENALTY VA personal foul (Johnson, K) 15 yards to the VA18,



#### Play-by-Play Summary (3rd quarter) Boise State vs Virginia (Sep 25, 2015 at Charlottesville, Va.)



1st and 10, VA ball on VA18. VIRGINIA drive start at 03:00. Hamm, D rush for 2 yards to the VA20 (D. Thompson), PENALTY VA holding (Matteo, J) 10 1-10 VA 18 yards to the VA10. 1-18 VA 10 1st and 18. 1-18 VA 10 Hamm, D rush for 2 yards to the VA12 (Donte Deayon; Ben Weaver). 2-16 VA 12 Hamm, D rush for 3 yards to the VA15 (J. Martarano;Sam Mccaskill). Brewer, C pass complete to Hopkins, C for 14 yards to the VA29, 1ST DOWN VA (J. P8 3-13 VA 15 Martarano; Mercy Maston). Brewer, C pass intercepted by Donte Deayon at the VA38, Donte Deayon return 1 yards to 1-10 VA 29 the VA37 (Hopkins, C). 5 plays, 11 yards, 2:34

#### BOISE STATE drive start at 00:26.

1-10 VA 37	Devan Demas rush for 6 yards to the VA31, out-of-bounds (Blanding, Q).	
	END OF 3rd QUARTER: Boise State 46. Virginia 14	

		Time		1st D	owns		Conve	rsions			
Quarter Summary	Score	Poss	R	Р	Х	Т	3rd	4th	Rushing	Passing	Penalties
Boise State	17	07:27	4	2	0	6	1-4	1-1	11-42	4-10-0-44	0-0
Virginia	0	07:33	0	2	0	2	2-3	0-1	7-11	4-9-2-31	3-30



## Quickie Statistics (3rd quarter only) Boise State vs Virginia (Sep 25, 2015 at Charlottesville, Va.)



	BSU	VA
Score	17	0
FIRST DOWNS	6	2
RUSHES-YARDS (NET)	11-42	7-11
PASSING YDS (NET)	44	31
Passes Att-Comp-Int	10-4-0	9-4-2
TOTAL OFFENSE PLAYS-YARDS	21-86	16-42
Fumble Returns-Yards	1-10	0-0
Punt Returns-Yards	0-0	0-0
Kickoff Returns-Yards	0-0	3-98
Interception Returns-Yards	2-26	0-0
Punts (Number-Avg)	1-40.0	0-0.0
Fumbles-Lost	0-0	1-1
Penalties-Yards	0-0	3-30
Possession Time	07:27	07:33
Third-Down Conversions	1 of 4	2 of 3
Fourth-Down Conversions	1 of 1	0 of 1

#### **Boise State**

Qtr

1st

Time 14:46

Rushing	No. (	Gain Lo	ss l	Vet	TD	Lg	Av	g	Rushir
Brett Rypien	2	19	0	19	0	11	9.	5	Hamm,
J. Mcnichols	3	12	0	12	0	9	4.0	0	Mizzell
Kelsey Young	2	7	0	7	0	4	3.	5	Reid, A
Devan Demas	1	6	0	6	0	6	6.	0	Johns,
Passing	C-/	A-I	Yds	TD	Lo	ng	Sac	k	Passin
Brett Rypien	4-9	9-0	44	1		30	(	0	Johns,
T. Sperbeck	0-1	-0	0	0		0	(	0	Brewer
Receiving	No.	Yards	TD	) L	ong				Receiv
Williams-Rhodes	2	6	C		10				Severir
T. Sperbeck	1	30	1		30				Hopkin
J. Mcnichols	1	8	C	)	8				Mizzell
Punting	No.	Yds	Avg	Lor	ng	In20	ר כ	ГВ	Puntin
Sean Wale	1	40	40.0		40	(	)	0	
Punt Returns	No.	Yards	TD	L	ong				Punt F
Kick Returns	No.	Yards	TD	L	ong				Kick R
									Zacche
Tackles	UA-A	Tota	I S	acks	5	TF	L		Tackle
D. Thompson	2-1	2.	5	0.0	)	0	.0		Bradsh
Jack Fields	2-0	2.0	0	0.0	)	0	.0		Rainey
Donte Deayon	1-2	2.0	0	0.0	)	0	.0		Blandi

#### Virginia

virginia	
No. Gain Loss Net TD Lg Avg <u>Rushing</u>	No. Gain Loss Net TD Lg Avg
2 19 0 19 0 11 9.5 Hamm, D	3 7 0 7 0 3 2.3
3 12 0 12 0 9 4.0 Mizzell, T	2 4 0 4 0 4 2.0
2 7 0 7 0 4 3.5 Reid, A	1 0 0 0 0 0.0
1 6 0 6 0 6 6.0 Johns, M	1 0 0 0 0 0.0
C-A-I Yds TD Long Sack Passing	C-A-I Yds TD Long Sack
4-9-0 44 1 30 0 Johns, M	3-7-1 17 0 12 0
0-1-0 0 0 0 0 Brewer, C	1-2-1 14 0 14 0
No. Yards TD Long Receiving	No. Yards TD Long
2 6 0 10 Severin, Č	2 15 0 12
1 30 1 30 Hopkins, C	1 14 0 14
1 8 0 8 Mizzell, T	1 2 0 2
No. Yds Avg Long In20 TB Punting	No. Yds Avg Long In20 TB
1 40 40.0 40 0 0	····· ···· ···· ···· ·················
No. Yards TD Long Punt Return	ns No. Yards TD Long
No. Yards TD Long Kick Return	ns No. Yards TD Long
Zaccheaus,	
UA-A Total Sacks TFL Tackles	UA-A Total Sacks TFL
2-1 2.5 0.0 0.0 Bradshaw, 2	
2-0 2.0 0.0 0.0 Rainey, K	2-1 2.5 0.0 0.0
1-2 2.0 0.0 0.0 Blanding, Q	
<u> </u>	
Scoring Play	V-Н
Scoring Play BSU - J. Taimatuia 21 yd interception return (Tyler Rausa k	v-H kick) 7 - 0
Scoring Play BSU - J. Taimatuia 21 yd interception return (Tyler Rausa k BSU - J. Mcnichols 2 yd run (Tyler Rausa kick), 6-80 2:32	v-H kick) 7 - 0 14 - 0
Scoring Play BSU - J. Taimatuia 21 yd interception return (Tyler Rausa k	xick) 7 - 0 14 - 0 17 - 0

	10:16	BSU - J. Mcnichols 2 yd run (Tyler Rausa kick), 6-80 2:32	14 - 0
	07:53	BSU - Tyler Rausa 51 yd field goal, 45 0:55	17 - 0
	06:51	VA - Thorpe, T.J. 75 yd pass from Johns, M (Frye, I kick), 3-75 1:02	17 - 7
2nd	08:26	BSU - J. Mcnichols 10 yd pass from Brett Rypien (Tyler Rausa kick), 6-69 2:23	24 - 7
	07:36	BSU - Team safety	26 - 7
	05:11	BSU - Tyler Rausa 30 yd field goal, 6-37 2:25	29 - 7
	03:09	VA - Mizzell, T 45 yd pass from Johns, M (Frye, I kick), 4-65 2:02	29 - 14
3rd	10:19	BSU - Tyler Rausa 39 yd field goal, 14-53 4:41	3 - 0
	08:01	BSU - T. Sperbeck 30 yd pass from Brett Rypien (Tyler Rausa kick), 1-30 0:06	10 - 0
	03:00	BSU - Mercy Maston 25 yd interception return (Tyler Rausa kick)	17 - 0



Virginia

0 08:31

#### **Play-by-Play Summary (4th quarter)** Boise State vs Virginia (Sep 25, 2015 at Charlottesville, Va.)



2-4 VA 31	Start of 4th quarter, clock 15:00.	
2-4 VA 31	PENALTY VA offside (Moore, M) 5 yards to the VA26, 1ST DOWN BSU.	X17
1-10 VA 26	Kelsey Young rush for no gain to the VA26 (Moore, M).	
2-10 VA 26 3-3 VA 19	Kelsey Young rush for 7 yards to the VA19, out-of-bounds (Harris, T). Brett Rypien sacked for loss of 9 yards to the VA28 (Kiser, M).	
4-12 VA 28	Tyler Rausa field goal attempt from 45 GOOD, clock 13:26.	
4-12 VA 20	Boise State 49, Virginia 14	
	5 plays, 9 yards, 2:00	
	Tyler Rausa kickoff 62 yards to the VA3, Zaccheaus, O return 15 yards to the VA18 (D.	
	Lucero).	
VIRGINIA drive start a	,	
1-10 VA 18	Ellis, J rush for loss of 2 yards to the VA16 (Elliott Hoyte).	
2-12 VA 16	Hamm, D rush for 6 yards to the VA22 (Tyler Horn).	
3-6 VA 22	Brewer, C pass incomplete to Hamm, D.	
4-6 VA 22	Conte, N punt 49 yards to the BSU29, fair catch by Williams-Rhodes.	
	3 plays, 4 yards, 1:39	
BOISE STATE drive s		
1-10 BSU 29	Brett Rypien pass complete to Jake Roh for 6 yards to the BSU35 (Rainey, K).	
2-4 BSU 35	Brett Rypien pass complete to Williams-Rhodes for 1 yard to the BSU36 (Bradshaw, Z;Peace,	
	C).	
3-3 BSU 36	Brett Rypien pass complete to T. Sperbeck for 64 yards to the VA0, 1ST DOWN BSU,	P18
	TOUCHDOWN, clock 10:26.	
1-G VA 03	Tyler Rausa kick attempt good.	
	Boise State 56, Virginia 14	
	3 plays, 71 yards, 1:21	
	Tyler Rausa kickoff 65 yards to the VA0, Zaccheaus, O return 22 yards to the VA22 (Darren Lee).	
VIRGINIA drive start a		
1-10 VA 22	Ellis, J rush for loss of 3 yards to the VA19 (D. Lucero).	
2-13 VA 19	Brewer, C rush for 1 yard to the VA20 (Sam Mccaskill).	
3-12 VA 20	Brewer, C pass complete to Hamm, D for 3 yards to the VA23 (Darren Lee;Dereck Boles).	
4-9 VA 23	Conte, N punt 36 yards to the BSU41, downed.	
	3 plays, 1 yard, 2:11	
BOISE STATE drive s		
1-10 BSU 41	Thomas Stuart pass complete to A. Cottrell for 37 yards to the VA22, 1ST DOWN BSU	P19
	(Latimore, D).	
1-10 VA 22	Devan Demas rush for loss of 1 yard to the VA23 (Brown, A).	
2-11 VA 23	Jack Fields rush for 3 yards to the VA20 (Hall, M).	
3-8 VA 20	Jack Fields rush for no gain to the VA20 (Peace, C).	
4-8 VA 20	Jack Fields rush for 6 yards to the VA14 (Wahee, W).	
	5 plays, 45 yards, 2:33	
VIRGINIA drive start		
1-10 VA 14	Hamm, D rush for 1 yard to the VA15 (Austin Silsby;Darren Lee).	
2-9 VA 15	Hamm, D rush for 4 yards to the VA19 (David Moa).	Do
3-5 VA 19	Brewer, C pass complete to Mizzell, T for 9 yards to the VA28, 1ST DOWN VA (L. Vander	P9
1-10 VA 28	Esch). Ellia J ruch for 4 vorde to the VA22 (J. Vander Esch)	
2-6 VA 32	Ellis, J rush for 4 yards to the VA32 (L. Vander Esch). Brewer, C pass incomplete to Hamm, D.	
3-6 VA 32	Brewer, C pass complete to Butts, E for 8 yards to the VA40, 1ST DOWN VA (Kameron Miles).	P10
1-10 VA 40	Ellis, J rush for loss of 3 yards to the VA37 (Dereck Boles).	FIU
2-13 VA 37	Brewer, C sacked for loss of 3 yards to the VA34 (Sam Mccaskill; Jabril Frazier).	
3-16 VA 34	Brewer, C pass incomplete (Darren Lee).	
4-16 VA 34	Coleman, J punt 31 yards to the BSU35, downed.	
. 10 07.04	9 plays, 20 yards, 4:41	
BOISE STATE drive s		
1-10 BSU 35	Team rush for loss of 1 yard to the BSU34.	
2-11 BSU 34	Team rush for loss of 1 yard to the BSU33.	
	End of game, clock 00:00.	
	2 plays, minus 2 yards, 1:01	
	FINAL SCORE: Boise State 56, Virginia 14	
-	Time 1st Downs Conversions	
Quarter Sum	•	_
Boise State	10 06:29 0 2 1 3 1-3 0-1 9-4 4-4-0-108 0-0	

0 2 0 2 2-5 0-0

9-5

3-6-0-20

1-5



## Quickie Statistics (4th quarter only) Boise State vs Virginia (Sep 25, 2015 at Charlottesville, Va.)



	BSU	VA
Score	10	0
FIRST DOWNS	3	2
RUSHES-YARDS (NET)	9-4	9-5
PASSING YDS (NET)	108	20
Passes Att-Comp-Int	4-4-0	6-3-0
TOTAL OFFENSE PLAYS-YARDS	13-112	15-25
Fumble Returns-Yards	0-0	0-0
Punt Returns-Yards	0-0	0-0
Kickoff Returns-Yards	0-0	2-37
Interception Returns-Yards	0-0	0-0
Punts (Number-Avg)	0-0.0	3-38.7
Fumbles-Lost	0-0	0-0
Penalties-Yards	0-0	1-5
Possession Time	06:29	08:31
Third-Down Conversions	1 of 3	2 of 5

#### **Boise State**

D013C 01	ale						Virginia			
Rushing		No. Ga	ain Loss	Net <sup>·</sup>	TD Lg	Avg	Rushing	No. C	ain Los	SS
Jack Field	ds	3	9 0	9	0 6	3.0	Hamm, D	3	11	0
Kelsey Yo	bung	2	7 0	7	0 7	3.5	Brewer, C	2	1	3
Devan De	emas	1	0 1	-	0 0	-	Ellis, J	4	4	8
Team		2	0 2	-2	0 0	-1.0				
Passing		C-A-		ds TD	Long	Sack	Passing	C-4		Yc
Brett Ryp	ien	3-3-0		71 1	64	1	Brewer, C	3-6	-0	2
Thomas S	Stuart	1-1-(	)	37 0	37	0				
Receiving	g	No.	Yards	TD L	ong		Receiving	No.	Yards	
T. Sperbe	eck	1	64	1	64		Mizzell, T	1	9	
A. Cottrel	I	1	37	0	37		Butts, E	1	8	
Jake Roh		1	6	0	6		Hamm, D	1	3	
Williams-I	Rhodes	1	1	0	1					
Punting		No.	Yds A	vg Lon	g In2	0 ТВ	Punting	No.	Yds	Av
							Conte, N	2		42
							Coleman, J	1	31	31.
Punt Ret	urns	No.	Yards	TD Lo	ong		Punt Returns	No.	Yards	
Kick Ret	urns	No.	Yards	TD Lo	ong		Kick Returns	No.	Yards	-
							Zaccheaus, O	2	37	
Tackles		UA-A	Total	Sacks	т	FL	Tackles	UA-A	Tota	I
L. Vande	r Esch	2-0	2.0	0.0	C	0.0	Peace, C	1-1	1.5	;
D. Lucero	)	2-0	2.0	0.0	1	.0	Latimore, D	1-0	1.0	)
Qtr	Time	Scoring P	lay							
1st	14:46			a 21 yd ir	ntercepti	on return	(Tyler Rausa kick)			
	10:16	BSU - J. I	Mcnichols	s 2 yd rur	n (Tyler	Rausa kic	ck), 6-80 2:32			
	07:53	BSU - Ty								
	06:51						(Frye, I kick), 3-75 1:02	2		
2nd	08:26						pien (Tyler Rausa kick		23	
	07:36	BSU - Te	am safety	/				• •		
	05:11	BSU - Ty	ler Rausa	a 30 yd fie	eld goal.	6-37 2:2	5			
	03:09	VA - Mizz	ell, T 45	yd pass f	from Joł	nns, M (Fr	ye, I kick), 4-65 2:02			
3rd	10:19	BSU - Ty								
	08:01						pien (Tyler Rausa kick)	), 1-30 0:0	06	
	03:00						n (Tyler Rausa kick)			
4th	13:26	BSU - Tyl								
	10:26						pien (Tyler Rausa kick)	), 3-71 1:2	21	

Fourth-Down Conversions

#### Virginia

0 of 1

vg	Rushing	No. G	ain Lo	ss N	let TC	) Lg Av	g
5.0 5.5 .0 .0	Hamm, D Brewer, C Ellis, J	3 2 4	11 1 4	0 3 8	-2 (	) 6 3. ) 1 -1. ) 4 -1.	0
						-	_
<u>ck</u> 1 0	Passing Brewer, C	<u>С-А</u> 3-6-		<u>Yds</u> 20	<u>TD L</u> 0	.ong Sac 9	1 1
	Receiving	No.	Yards	TD	Lor	ng	
	Mizzell, T Butts, E Hamm, D	1 1 1	9 8 3	0 0 0		9 8 3	
тв	Punting	No.	Yds	Avg	Long	In20	тв
	Conte, N	2	85	42.5	49	0	0
	Coleman, J	1	31	31.0	31	0	0
	Punt Returns	No.	Yards	TD	Lon	g	
	Kick Returns	No.	Yards	TD	Lon	g	
	Kick Returns Zaccheaus, O	<b>No.</b> 2	Yards 37	<b>TD</b> 0		<b>g</b> 22	
		<u>No.</u> 2 UA-A		0			
	Zaccheaus, O	2	37	0 I <b>S</b> á	2	22	
	Zaccheaus, O Tackles Peace, C	2 <b>UA-A</b> 1-1	37 <b>Tota</b> 1.5	0 I <b>S</b> á	2 acks 0.0	<b>TFL</b> 0.0	
	Zaccheaus, O <b>Tackles</b> Peace, C Latimore, D Fyler Rausa kick)	2 <b>UA-A</b> 1-1	37 <b>Tota</b> 1.5	0 I <b>S</b> á	2 acks 0.0	<u>ТFL</u> 0.0 0.0 <u>V-H</u> 7 - 0	-
sa kick	Zaccheaus, O <b>Tackles</b> Peace, C Latimore, D	2 <b>UA-A</b> 1-1	37 <b>Tota</b> 1.5	0 I <b>S</b> á	2 acks 0.0	<b>TFL</b> 0.0 0.0 <b>V-H</b> 7 - 0 14 - 0	-
sa kick 5 0:55	Zaccheaus, O Tackles Peace, C Latimore, D Fyler Rausa kick) ), 6-80 2:32	2 <b>UA-A</b> 1-1	37 <b>Tota</b> 1.5	0 I <b>S</b> á	2 acks 0.0	<b>TFL</b> 0.0 0.0 <b>V-H</b> 7 - 0 14 - 0 17 - 0	_
sa kick 5 0:55 s, M (F	Zaccheaus, O Tackles Peace, C Latimore, D Fyler Rausa kick) ), 6-80 2:32 Frye, I kick), 3-75 1:02	2 UA-A 1-1 1-0	37 Tota 1.5 1.0	0 I <b>S</b> á	2 acks 0.0	<b>TFL</b> 0.0 0.0 <b>V-H</b> 7 - 0 14 - 0 17 - 0 17 - 7	
sa kick 5 0:55 s, M (F	Zaccheaus, O Tackles Peace, C Latimore, D Fyler Rausa kick) ), 6-80 2:32	2 UA-A 1-1 1-0	37 Tota 1.5 1.0	0 I <b>S</b> á	2 acks 0.0	<b>TFL</b> 0.0 0.0 <b>V-H</b> 7 - 0 14 - 0 17 - 0 17 - 7 24 - 7	-
sa kick 5 0:55 s, M (F ett Ryp	Zaccheaus, O Tackles Peace, C Latimore, D Fyler Rausa kick) ), 6-80 2:32 Frye, I kick), 3-75 1:02	2 UA-A 1-1 1-0	37 Tota 1.5 1.0	0 I <b>S</b> á	2 acks 0.0	<b>TFL</b> 0.0 0.0 <b>V-H</b> 7 - 0 14 - 0 17 - 0 17 - 7 24 - 7 26 - 7	-
sa kick 5 0:55 s, M (F ett Ryp 7 2:25	Zaccheaus, O Tackles Peace, C Latimore, D Fyler Rausa kick) ), 6-80 2:32 Frye, I kick), 3-75 1:02 ien (Tyler Rausa kick), f	2 UA-A 1-1 1-0	37 Tota 1.5 1.0	0 I <b>S</b> á	2 acks 0.0	<b>TFL</b> 0.0 0.0 <b>V-H</b> 7 - 0 14 - 0 17 - 0 17 - 7 24 - 7 26 - 7 29 - 7	-
sa kick 5 0:55 s, M (F ett Ryp 7 2:25	Zaccheaus, O Tackles Peace, C Latimore, D Fyler Rausa kick) ), 6-80 2:32 Frye, I kick), 3-75 1:02 ien (Tyler Rausa kick), 4 e, I kick), 4-65 2:02	2 UA-A 1-1 1-0	37 Tota 1.5 1.0	0 I <b>S</b> á	2 acks 0.0	<b>TFL</b> 0.0 0.0 <b>V-H</b> 7 - 0 14 - 0 17 - 0 17 - 7 24 - 7 26 - 7	-

39 - 14

0 of 0



#### Scoring Summary (Final) The Automated ScoreBook Virginia vs Pitt (Oct 10, 2015 at Pittsburgh, Pa.)



Virginia (1-4,0-1) vs. Pitt (4-1,2-0) Date: Oct 10, 2015 • Site: Pittsburgh, Pa. • Stadium: Heinz Field Attendance: 45237

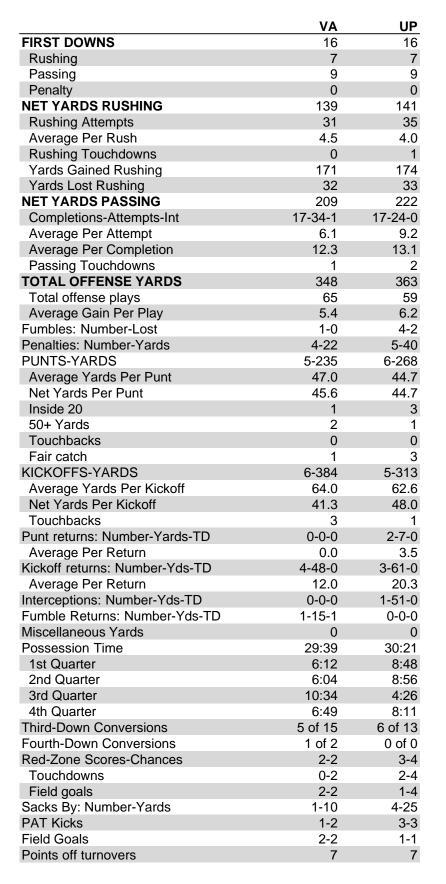
Score by Quarters	1	2	3	4	Total
Virginia	3	7	3	6	19
Pitt	17	0	7	2	26

Qtr	Time	Scoring Play	V-H
1st	12:56	UP - Orndoff, S. 37 yd pass from Peterman, N. (Blewitt, C. kick), 5-75 2:04	0 - 7
	10:38	VA - Frye, I 33 yd field goal, 6-66 2:18	3 - 7
	04:50	UP - Ollison, Q. 4 yd run (Blewitt, C. kick), 3-59 1:21	3 - 14
	00:11	UP - Blewitt, C. 33 yd field goal, 7-56 3:05	3 - 17
2nd	10:40	VA - Moore, K 15 yd fumble recovery (Frye, I kick)	10 - 17
3rd	11:25	UP - Boyd, T. 8 yd pass from Peterman, N. (Blewitt, C. kick), 2-20 0:24	10 - 24
	04:02	VA - Frye, I 26 yd field goal, 15-66 7:23	13 - 24
4th	13:23	UP - Caprara, M. safety	13 - 26
	05:50	VA - Severin, C 32 yd pass from Johns, M (Frye, I kick blockd), 6-66 2:36	19 - 26

Kickoff time: 12:30 PM • End of Game: 3:48 PM • Total elapsed time: 3:18 Officials: Referee: Heydt, D.; Umpire: Worrell, D.; Linesman: Pavese, M.; Line judge: Andrick, A.; Back judge: Luklan, R.; Field judge: Biddle, J.; Side judge: Bartis, A.; Center judge: Hayes, L.; Temperature: 56 deg • Wind: 4 mph NE • Weather: Sunny











### **Individual Statistics (Final)** The Automated ScoreBook Virginia vs Pitt (Oct 10, 2015 at Pittsburgh, Pa.)

# Virginia

Thorpe, T.J.

Mizzell, T

Severin, C

Reid, A

#### Pitt

Rushing	No.	Gain	Loss	Net	TD	Lg	Avg
Reid, A	4	74	0	74	0	71	18.5
Mizzell, T	7	42	3	39	0	20	5.6
Hamm, D	10	38	2	36	0	11	3.6
TEAM	1	0	2	-2	0	0	-2.0
Johns, M	9	17	25	-8	0	6	-0.9
Totals	31	171	32	139	0	71	4.5

Passing	C-A-I	Yds	TD	Long	Sack
Johns, M	17-33-1	209	1	34	4
Mizzell, T	0-1-0	0	0	0	0
Totals	17-34-1	209	1	34	4

Receiving	No.	Yards	TD	Long
Thorpe, T.J.	5	70	0	32
Severin, C	3	50	1	32
Mizzell, T	3	48	0	34
Wingo-Reeves, C	2	22	0	18
Johnson, K	2	18	0	11
Reid, A	1	2	0	2
Zaccheaus, O	1	-1	0	0
Totals	17	209	1	34

Punting	No.	Yds	Avg	Long	In20	TB
Conte, N	5	235	47.0	52	1	0
Totals	5	235	47.0	52	1	0

		Punt			Kickoff			Intercept		
Returns	No	Yds	Lg	No	Yds	Lg	No	Yds	Lg	
Zaccheaus, O	0	0	0	3	30	16	0	0	0	
Thorpe, T.J.	0	0	0	1	18	18	0	0	0	
Totals	0	0	0	4	48	18	0	0	0	

Field goals	Qtr	Time	Dist		Res	ult
Frye, I	1st	10:38	33 yar	ds	Goo	d
Frye, I	3rd	04:02	26 yar	ds	Goo	d
Kickoffs	No.	Yards	Av	g	тв	OB
Sims, D	6	384	64.	0	3	0
All-purpose	Rur	n Rcv	KR	PR	IF	R Total

No.	Gain	Loss	Net	TD	Lg	Avg
11	96	2	94	0	48	8.5
13	51	2	49	1	11	3.8
1	7	0	7	0	7	7.0
6	17	12	5	0	12	0.8
2	3	1	2	0	3	1.0
2	0	16	-16	0	0	-8.0
35	174	33	141	1	48	4.0
<u> </u>	-A-I	Yc	ls TD	) Lo	ng	Sack
17	-24-0	22	22 2	2	37	1
17-24-0		22	222 2		37	1
	11 13 1 6 2 2 35 35 <b>C</b>	11 96 13 51 1 7 6 17 2 3 2 0 35 174 <b>C-A-I</b> 17-24-0	13       51       2         1       7       0         6       17       12         2       3       1         2       0       16         35       174       33         C-A-I       Yc         17-24-0       22	11       96       2       94         13       51       2       49         1       7       0       7         6       17       12       5         2       3       1       2         2       0       16       -16         35       174       33       141         C-A-I       Yds       TE         17-24-0       222       2	11       96       2       94       0         13       51       2       49       1         1       7       0       7       0         6       17       12       5       0         2       3       1       2       0         2       0       16       -16       0         35       174       33       141       1         C-A-I       Yds       TD       Lc         17-24-0       222       2       2	11       96       2       94       0       48         13       51       2       49       1       11         1       7       0       7       0       7         6       17       12       5       0       12         2       3       1       2       0       3         2       0       16       -16       0       0         35       174       33       141       1       48         C-A-I       Yds       TD       Long         17-24-0       222       2       37

Receiving	No.	Yards	TD	Long
Boyd, T.	7	54	1	22
Ford, D.	3	63	0	33
Orndoff, S.	2	63	1	37
Holtz, J.	2	36	0	28
James, C.	1	4	0	4
Parrish, J	1	3	0	3
Aston, G.	1	-1	0	0
Totals	17	222	2	37

Punting	No.	Yds	Avg	Long	In20	TB
Winslow, R.	6	268	44.7	52	3	0
Totals	6	268	44.7	52	3	0

	Punt			Kickoff			Intercept		
Returns	No	Yds	Lg	No	Yds	Lg	No	Yds	Lg
Boyd, T.	2	7	7	3	61	24	0	0	0
Galambos, M.	0	0	0	0	0	0	1	51	51
Totals	2	7	7	3	61	24	1	51	51

Field goals	Qtr	Time	Dist	Result
Blewitt, C.	1st	00:11	33 yards	Good

Kickoffs	No.	Yards	Avg		тв	OB
Blewitt, C.	5	313	62	2.6	1	0
All-purpose	Run	Rcv	KR	PR	IF	R Total
Boyd, T.	7	54	61	7	(	) 129
James, C.	94	4	0	0	(	) 98
Orndoff, S.	0	63	0	0	(	) 63
Ford, D.	0	63	0	0	(	) 63

FUMBLES: Virginia-Johns, M 1-0. Pitt-Peterman, N. 2-1; TEAM 1-0; Ollison, Q. 1-1.





#### Defensive Statistics (Final) The Automated ScoreBook Virginia vs Pitt (Oct 10, 2015 at Pittsburgh, Pa.)

##	Virginia	Solo	Ast	Total	Sacks-Yds	TFL-Yds	FF	FR-Yds	Int-Yds	BrUp	Blks	QBH
53	Kiser, M	7	4	9.0	-	1.0-1	1	-	-	-	-	-
3	Blanding, Q	7	0	7.0	-	-	-	1-0	-	1	-	-
38	Rainey, K	5	0	5.0	-	-	-	-	-	-	-	-
5	Harris, T	5	0	5.0	-	-	-	-	-	-	-	-
	Dean, D	4	1	4.5	-	1.0-2	-	-	-	-	-	1
32	Moore, M	3	1	3.5	1.0-10	2.5-13	1	-	-	-	-	-
26	Canady, M	3	0	3.0	-	-	-	-	-	-	-	-
51	Bradshaw, Z	1	4	3.0	-	-	-	-	-	-	-	-
93	Wilkins, D	2	1	2.5	-	-	-	-	-	-	-	-
39	Latimore, D	1	1	1.5	-	-	-	-	-	-	-	-
43	Corney, T	1	1	1.5	-	0.5-0	-	-	-	-	-	-
3S	Smith, L	1	0	1.0	-	-	-	-	-	-	-	-
33	Zaccheaus, O	1	0	1.0	-	-	-	-	-	-	-	-
16	Thomas, M	1	0	1.0	-	-	-	-	-	-	-	-
	Wahee, W	1	0	1.0	-	-	-	-	-	-	-	1
34	Moore, K	1	0	1.0	-	-	-	1-15	-	-	-	1
	Hamm, D	1	0	1.0	-	-	-	-	-	-	-	-
31	Peace, C	0	1	0.5	-	-	-	-	-	-	-	-
	Totals	45	14	52.0	1.0-10	5.0-16	2	2-15	0-0	1	0	3
	Ditt	0-1-		Tatal					les ( Mala	Dalla	DUL	
##		Solo	Ast		Sacks-Yds	TFL-Yds	FF	FR-Yds	Int-Yds	BrUp	Blks	QBH
9	Whitehead, J.	7	5	9.5	-	-	-	-	-	-	-	-
9 4	Whitehead, J. Bradley, B.	7 5	5 1	9.5 5.5	-	-	-	-	-	-	-	- 2
9 4 30	Whitehead, J. Bradley, B. Caprara, M.	7 5 4	5 1 1	9.5 5.5 4.5	- - 1.0-2	- - 2.0-4	-	- - -	-	-	-	-
9 4 30 47	Whitehead, J. Bradley, B. Caprara, M. Galambos, M.	7 5 4 3	5 1 1 2	9.5 5.5 4.5 4.0	- - 2.0-15	- 2.0-4 2.0-15		- - -	- - - 1-51	- - -	- - -	- 2
9 4 30 47 6	Whitehead, J. Bradley, B. Caprara, M. Galambos, M. Pitts, L.	7 5 4 3 3	5 1 1 2 1	9.5 5.5 4.5 4.0 3.5	- - 1.0-2 2.0-15 -	- 2.0-4 2.0-15 -		- - - -	- - - 1-51 -	- - - 1	- - - -	- 2 1 -
9 4 30 47 6 5	Whitehead, J. Bradley, B. Caprara, M. Galambos, M. Pitts, L. Price, E.	7 5 4 3 3 2	5 1 1 2 1 2	9.5 5.5 4.5 4.0 3.5 3.0	- - 2.0-15 - 0.5-4	- 2.0-4 2.0-15 - 2.0-8			- - 1-51 - -	- - - 1	- - - - 1	- 2
9 4 30 47 6 5 14	Whitehead, J. Bradley, B. Caprara, M. Galambos, M. Pitts, L. Price, E. Maddox, A.	7 5 4 3 3 2 2	5 1 2 1 2 2	9.5 5.5 4.5 4.0 3.5 3.0 3.0	- 1.0-2 2.0-15 - 0.5-4 0.5-4	- 2.0-4 2.0-15 - 2.0-8 0.5-4		- - - -	- - 1-51 - - -	- - - 1 -	- - - - 1	- 2 1 -
9 4 30 47 6 5 14 25	Whitehead, J. Bradley, B. Caprara, M. Galambos, M. Pitts, L. Price, E. Maddox, A. Amara, P.	7 5 4 3 3 2 2 2 1	5 1 2 1 2 2 1	9.5 5.5 4.5 4.0 3.5 3.0 3.0 1.5	- 1.0-2 2.0-15 - 0.5-4 0.5-4 -	- 2.0-4 2.0-15 - 2.0-8 0.5-4 -			- - 1-51 - -	- - - 1	- - - 1 -	- 2 1 -
9 4 30 47 6 5 14 25 97	Whitehead, J. Bradley, B. Caprara, M. Galambos, M. Pitts, L. Price, E. Maddox, A. Amara, P. Scarpinato, M.	7 5 4 3 3 2 2 1 1	5 1 2 1 2 2 1 1 1	9.5 5.5 4.5 4.0 3.5 3.0 3.0 1.5 1.5	- 1.0-2 2.0-15 - 0.5-4 0.5-4	- 2.0-4 2.0-15 - 2.0-8 0.5-4 -	- - - - - - -	- - - - - -	- - 1-51 - - -	- - - 1 -	- - - - 1	- 2 1 -
9 4 30 47 6 5 14 25 97 92	Whitehead, J. Bradley, B. Caprara, M. Galambos, M. Pitts, L. Price, E. Maddox, A. Amara, P. Scarpinato, M. Blair, R.	7 5 4 3 2 2 1 1 1	5 1 1 2 1 2 2 1 1 1 1	9.5 5.5 4.5 4.0 3.5 3.0 3.0 1.5 1.5 1.5	- 1.0-2 2.0-15 - 0.5-4 0.5-4 -	- 2.0-4 2.0-15 - 2.0-8 0.5-4 -		- - - - - -	- - 1-51 - - - -	- - - 1 -	- - - 1 -	- 2 1 -
9 4 30 47 6 5 14 25 97 92 38	Whitehead, J. Bradley, B. Caprara, M. Galambos, M. Pitts, L. Price, E. Maddox, A. Amara, P. Scarpinato, M. Blair, R. Lewis, R.	7 5 4 3 2 2 1 1 1 1	5 1 2 1 2 2 1 1 1 0	9.5 5.5 4.5 4.0 3.5 3.0 3.0 1.5 1.5 1.5 1.0	- 1.0-2 2.0-15 - 0.5-4 0.5-4 - -	- 2.0-4 2.0-15 - 2.0-8 0.5-4 -	- - - - - - -	- - - - - -	- - 1-51 - - - -	- - - 1 -	- - - 1 -	- 2 1 -
9 4 30 47 6 5 14 25 97 92 38 44	Whitehead, J. Bradley, B. Caprara, M. Galambos, M. Pitts, L. Price, E. Maddox, A. Amara, P. Scarpinato, M. Blair, R. Lewis, R. Steinbeck, M.	7 5 4 3 2 2 1 1 1 1 1 1 1	5 1 2 1 2 2 1 1 1 1 0 0	9.5 5.5 4.5 4.0 3.5 3.0 3.0 1.5 1.5 1.5 1.0 1.0	- 1.0-2 2.0-15 - 0.5-4 0.5-4 - -	- 2.0-4 2.0-15 - 2.0-8 0.5-4 -	- - - - - - - - - - - 1	- - - - - - - - - - -	- - 1-51 - - - -	- - - 1 -	- - - - 1 - - - -	- 2 1 -
9 4 30 47 6 5 14 25 97 92 38 44 58	Whitehead, J. Bradley, B. Caprara, M. Galambos, M. Pitts, L. Price, E. Maddox, A. Amara, P. Scarpinato, M. Blair, R. Lewis, R. Steinbeck, M. Wirginis, Q.	7 5 4 3 2 2 1 1 1 1	5 1 2 1 2 2 1 1 1 0	9.5 5.5 4.5 4.0 3.5 3.0 3.0 1.5 1.5 1.5 1.0	- 1.0-2 2.0-15 - 0.5-4 0.5-4 - - -	- 2.0-4 2.0-15 - 2.0-8 0.5-4 - - 0.5-0 -	- - - - - - - 1	- - - - - - - - - - - - - -	- - 1-51 - - - - - - - - - -	- - - 1 -	- - - - 1 - - - -	- 2 1 -
9 4 30 47 6 5 14 25 97 92 38 44 58	Whitehead, J. Bradley, B. Caprara, M. Galambos, M. Pitts, L. Price, E. Maddox, A. Amara, P. Scarpinato, M. Blair, R. Lewis, R. Steinbeck, M. Wirginis, Q. Motley, P.	7 5 4 3 2 2 1 1 1 1 1 1 1	5 1 2 1 2 2 1 1 1 1 0 0	9.5 5.5 4.5 4.0 3.5 3.0 3.0 1.5 1.5 1.5 1.0 1.0	- 1.0-2 2.0-15 - 0.5-4 0.5-4 - - - -	- 2.0-4 2.0-15 - 2.0-8 0.5-4 - - 0.5-0 -	- - - - - - - - - - - - - - - -	- - - - - - - - - - - - -	- - 1-51 - - - - - - - - - - -	- - - 1 - - - - - - - - - - - - - - - -		- 2 1 -
9 4 30 47 6 5 14 25 97 92 38 44 58	Whitehead, J. Bradley, B. Caprara, M. Galambos, M. Pitts, L. Price, E. Maddox, A. Amara, P. Scarpinato, M. Blair, R. Lewis, R. Steinbeck, M. Wirginis, Q. Motley, P. Grigsby, N.	7 5 4 3 2 2 1 1 1 1 1 1 1 1	5 1 2 1 2 2 1 1 1 1 0 0 0	9.5 5.5 4.5 4.0 3.5 3.0 3.0 1.5 1.5 1.5 1.0 1.0 1.0	- 1.0-2 2.0-15 - 0.5-4 0.5-4 - - - - -	- 2.0-4 2.0-15 - 2.0-8 0.5-4 - - 0.5-0 -		- - - - - - - - - - - - - - - - - -	- - 1-51 - - - - - - - - - - - - -	- - - 1 - - - 1 - - - - - - - - - - - -	- - - 1 - - - - - - - - -	- 2 1 -
9 4 30 47 6 5 14 25 97 92 38 44 58 32	Whitehead, J. Bradley, B. Caprara, M. Galambos, M. Pitts, L. Price, E. Maddox, A. Amara, P. Scarpinato, M. Blair, R. Lewis, R. Steinbeck, M. Wirginis, Q. Motley, P.	7 5 4 3 2 2 1 1 1 1 1 1 1 1 1 1	5 1 1 2 1 2 2 1 1 1 0 0 0 0 0	9.5 5.5 4.5 4.0 3.5 3.0 3.0 1.5 1.5 1.5 1.0 1.0 1.0 1.0	- 1.0-2 2.0-15 - 0.5-4 0.5-4 - - - - - - - - -	- 2.0-4 2.0-15 - 2.0-8 0.5-4 - - 0.5-0 - - - -		- - - - - - - - - - - - - - - - - -	- - - - - - - - - - - - - - - - - - -	- - - 1 - - - - - - - - - - - - - - - -		- 2 1 -
9 4 30 47 6 5 14 25 97 92 38 44 58 32 3	Whitehead, J. Bradley, B. Caprara, M. Galambos, M. Pitts, L. Price, E. Maddox, A. Amara, P. Scarpinato, M. Blair, R. Lewis, R. Steinbeck, M. Wirginis, Q. Motley, P. Grigsby, N.	7 5 4 3 2 2 1 1 1 1 1 1 1 1 1 1	5 1 1 2 1 2 2 1 1 1 0 0 0 0 0 0	9.5 5.5 4.5 4.0 3.5 3.0 3.0 1.5 1.5 1.5 1.0 1.0 1.0 1.0 1.0	- 1.0-2 2.0-15 - 0.5-4 0.5-4 - - - - - - - - -	- 2.0-4 2.0-15 - 2.0-8 0.5-4 - - 0.5-0 - - - - -	- - - - - - - - - - - - - - - -	- - - - - - - - - - - - - - - - - - -	- - - - - - - - - - - - - - - - - - -	- - - 1 - - - - - - - - - - - - - - - -		- 2 1 -





### Participation Report (Final) The Automated ScoreBook Virginia vs Pitt (Oct 10, 2015 at Pittsburgh, Pa.)



#### Virginia

Pitt

Pos	##	OFFENSE	Pos	##	OFFENSE
WR	9S	Severin, C	WR	19	Ford, D.
WR	8	Thorpe, T.J.	WR	23	Boyd, T.
LT	76	Mooney, M	LT	69	Bisnowaty, A.
LG	65	Burbank, R	LG	53	Johnson, D.
С	50	Matteo, J	С	57	Rowell, A.
RG	77	Whitmire, J	RG	63	Officer, A.
RT	72	Smith, E	RT	70	O'Neill, B.
ΤE	86	Hopkins, C	TE	86	Holtz, J.
WR	85	Johnson, K	QB	4P	Peterman, N.
QB	15	Johns, M	RB	37	Ollison, Q.
RB	4	Mizzell, T	FB	35	Aston, G.
Pos	##	DEFENSE	Pos	##	DEFENSE
Pos DE	<b>##</b> 34	DEFENSE Moore, K	Pos DE	<b>##</b> 92	DEFENSE Blair, R.
			-		
DE	34	Moore, K	DE	92	Blair, R.
DE DT	34 55	Moore, K Dean, D	DE DT	92 91	Blair, R. Render, D.
DE DT DT	34 55 56	Moore, K Dean, D Miles-Redmond,A	DE DT NT	92 91 95	Blair, R. Render, D. Mosley-Smith, K
DE DT DT DE	34 55 56 43	Moore, K Dean, D Miles-Redmond,A Corney, T	DE DT NT DE	92 91 95 5	Blair, R. Render, D. Mosley-Smith, K Price, E.
DE DT DT DE SLB	34 55 56 43 32	Moore, K Dean, D Miles-Redmond,A Corney, T Moore, M	DE DT NT DE OLB	92 91 95 5 3	Blair, R. Render, D. Mosley-Smith, K Price, E. Grigsby, N.
DE DT DT DE SLB MLB	34 55 56 43 32 53	Moore, K Dean, D Miles-Redmond,A Corney, T Moore, M Kiser, M	DE DT NT DE OLB MLB	92 91 95 5 3 47	Blair, R. Render, D. Mosley-Smith, K Price, E. Grigsby, N. Galambos, M.
DE DT DE SLB MLB WLB	34 55 56 43 32 53 51	Moore, K Dean, D Miles-Redmond,A Corney, T Moore, M Kiser, M Bradshaw, Z	DE DT NT DE OLB MLB OLB	92 91 95 5 3 47 4	Blair, R. Render, D. Mosley-Smith, K Price, E. Grigsby, N. Galambos, M. Bradley, B.
DE DT DE SLB MLB WLB CB	34 55 56 43 32 53 51 26	Moore, K Dean, D Miles-Redmond,A Corney, T Moore, M Kiser, M Bradshaw, Z Canady, M	DE DT NT DE OLB MLB OLB CB	92 91 95 5 3 47 4 6	Blair, R. Render, D. Mosley-Smith, K Price, E. Grigsby, N. Galambos, M. Bradley, B. Pitts, L.
DE DT DE SLB MLB WLB CB CB	34 55 56 43 32 53 51 26 5	Moore, K Dean, D Miles-Redmond,A Corney, T Moore, M Kiser, M Bradshaw, Z Canady, M Harris, T	DE DT NT DE OLB MLB OLB CB CB	92 91 95 5 3 47 4 6 14	Blair, R. Render, D. Mosley-Smith, K Price, E. Grigsby, N. Galambos, M. Bradley, B. Pitts, L. Maddox, A.

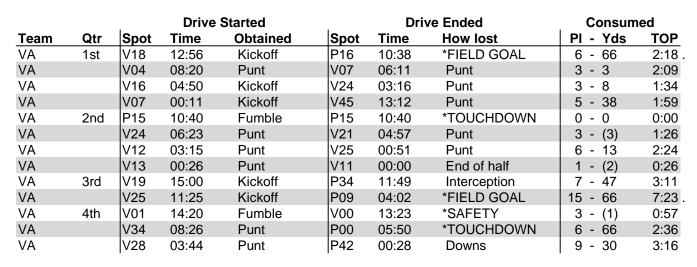
Virginia: 1F-Frye, I, 1-Nicholson, D, 1S-Stalker, C.J., 2-Garner, K, 3S-Smith, L, 5R-Reid, A, 9-Brown, A, 16-Thomas, M, 17-Dockins, K, 18-Conte, N, 19-Dowling, D, 21-Thornhill, J, 22-Hamm, D, 28-Wahee, W, 29-Gallon, E, 31-Peace, C, 33-Zaccheaus, O, 39-Latimore, D, 41-Wingo-Reeves, C, 42-Shirley, T, 45-Butts, E, 47-Croce, V, 59-Hall, M, 60-Pond, J, 67-English, J, 71-McDonald, J, 87-Burney, R, 89-Burns, R, 91-Sims, D, 93-Wilkins, D.

Pitt: 5P-Popp, B., 5J-James, C., 7-Davis II, J., 12-Blewitt, C., 16-Voytik, C., 18-Winslow, R., 20-Briggs, D., 21-Poteat, J., 25-Amara, P., 26-Pitts, J., 28-Zeise, E., 29-Idowu, O., 30-Caprara, M., 31-Parrish, J, 32-Motley, P., 38-Lewis, R., 44-Steinbeck, M., 52-Soto, S., 54-Jarrett, T., 58-Wirginis, Q., 60-Reese, A., 61-Quirin, P., 67-Murphy, D., 72-Baker, C., 76-Dintino, C., 78-Bookser, A., 83-Orndoff, S., 85-Weah, J, 97-Scarpinato, M..



### Drive Chart (By Team) (Final) The Automated ScoreBook Virginia vs Pitt (Oct 10, 2015 at Pittsburgh, Pa.)

40

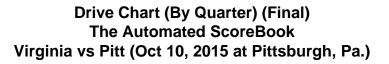


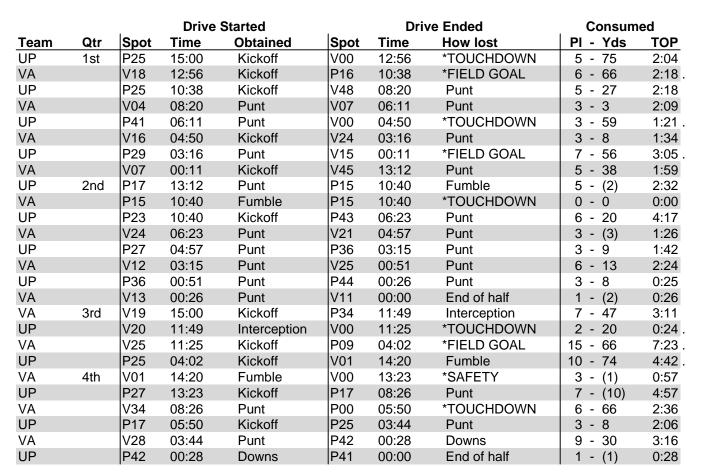
	1st	2nd	3rd	4th	1st	2nd	
Virginia	Qtr	Qtr	Qtr	Qtr	Half	Half	Total
Time of possession	06:12	06:04	10:34	06:49	12:16	17:23	29:39
3rd down conversions	0-3	1-4	3-4	1-4	1-7	4-8	5-15
Average field position	V11	V16	V22	V21	V13	V21	V16
4th down conversions	0-0	0-0	0-0	1-2	0-0	1-2	1-2

			Drive	Started		Dri	ive Ended	Consumed		
Team	eam Qtr Spot Time Obtained						How lost	PI - Yds	TOP	
UP	1st	P25	15:00	Kickoff	V00	12:56	*TOUCHDOWN	5 - 75	2:04	
UP		P25	10:38	Kickoff	V48	08:20	Punt	5 - 27	2:18	
UP		P41	06:11	Punt	V00	04:50	*TOUCHDOWN	3 - 59	1:21.	
UP		P29	03:16	Punt	V15	00:11	*FIELD GOAL	7 - 56	3:05 .	
UP	2nd	P17	13:12	Punt	P15	10:40	Fumble	5 - (2)	2:32	
UP		P23	10:40	Kickoff	P43	06:23	Punt	6 - 20	4:17	
UP		P27	04:57	Punt	P36	03:15	Punt	3 - 9	1:42	
UP		P36	00:51	Punt	P44	00:26	Punt	3 - 8	0:25	
UP	3rd	V20	11:49	Interception	V00	11:25	*TOUCHDOWN	2 - 20	0:24 .	
UP		P25	04:02	Kickoff	V01	14:20	Fumble	10 - 74	4:42	
UP	4th	P27	13:23	Kickoff	P17	08:26	Punt	7 - (10)	4:57	
UP		P17	05:50	Kickoff	P25	03:44	Punt	3 - 8	2:06	
UP		P42	00:28	Downs	P41	00:00	End of half	1 - (1)	0:28	

	1st	2nd	3rd	4th	1st	2nd	
Pitt	Qtr	Qtr	Qtr	Qtr	Half	Half	Total
Time of possession	08:48	08:56	04:26	08:11	17:44	12:37	30:21
3rd down conversions	1-3	2-5	1-1	2-4	3-8	3-5	6-13
Average field position	P30	P25	V48	P28	P27	P38	P31
4th down conversions	0-0	0-0	0-0	0-0	0-0	0-0	0-0











# Play-by-Play Summary (1st quarter) Virginia vs Pitt (Oct 10, 2015 at Pittsburgh, Pa.)



1-10 VA 35	əfer, Pitt will receive.	
1-10 VA 33	VA ball on VA35.	
	Sims, D kickoff 65 yards to the UP0, touchback.	
1-10 UP 25	Ollison, Q. rush for 11 yards to the UP36, 1ST DOWN UP (Blanding, Q).	R
1-10 UP 36	Peterman, N. pass incomplete to Ollison, Q., QB hurry by Moore, K.	
2-10 UP 36	Voytik, C. rush for loss of 1 yard to the UP35 (Moore, M;Corney, T).	
3-11 UP 35	Peterman, N. pass complete to Holtz, J. for 28 yards to the VA37, 1ST DOWN UP (Canady, M).	P
1-10 VA 37	Peterman, N. pass complete to Orndoff, S. for 37 yards to the VA0, 1ST DOWN UP,	P
1-G VA 03	TOUCHDOWN, clock 12:56. Blewitt, C. kick attempt good.	
1-G VA 03	Pitt 7, Virginia 0	
	5 plays, 75 yards, 2:04	
	Blewitt, C. kickoff 65 yards to the VA0, Thorpe, T.J. return 18 yards to the VA18	
	(Caprara, M.;Amara, P.).	
VIRGINIA drive start a	12:56.	
1-10 VA 18	Mizzell, T rush for 1 yard to the VA19 (Grigsby, N.).	
2-9 VA 19	Reid, A rush for 71 yards to the UP10, 1ST DOWN VA, out-of-bounds (Pitts, L.).	R
1-G UP 10	Hamm, D rush for 4 yards to the UP6 (Whitehead, J.).	
2-G UP 06	Johns, M pass incomplete to Reid, A, QB hurry by Price, E	
3-G UP 06	PENALTY VA delay of game 5 yards to the UP11.	
3-G UP 11	PENALTY VA false start (Wingo-Reeves, C) 5 yards to the UP16.	
3-G UP 16	Johns, M pass incomplete, QB hurry by Price, E.	
4-G UP 16	Frye, I field goal attempt from 33 GOOD, clock 10:38.	
	Pitt 7, Virginia 3	
	6 plays, 66 yards, 2:18	
DITT drive start at 10.1	Sims, D kickoff 65 yards to the UP0, touchback.	
2111 PITT drive start at 10 1-10 UP 25	Peterman, N. pass incomplete to Orndoff, S.	
2-10 UP 25	Peterman, N. pass incomplete to Boyd, T. for 22 yards to the UP47, 1ST DOWN UP (Kiser, M).	P
1-10 UP 47	Ollison, Q. rush for 1 yard to the UP48 (Moore, K).	1
2-9 UP 48	Ollison, Q. rush for 4 yards to the VA48 (Bradshaw, Z;Dean, D).	
3-5 VA 48	Peterman, N. pass incomplete to Boyd, T	
4-5 VA 48	Winslow, R. punt 44 yards to the VA4, downed.	
	5 plays, 27 yards, 2:18	
VIRGINIA drive start a		
1-10 VA 04	Mizzell, T rush for loss of 3 yards to the VA1 (Price, E.).	
2-13 VA 01	Johns, M rush for 2 yards to the VA3.	
3-11 VA 03	Johns, M pass complete to Wingo-Reeves, C for 4 yards to the VA7 (Caprara, M.).	
4-7 VA 07	Conte, N punt 52 yards to the UP41, Boyd, T. return 0 yards to the UP41 (Thomas, M).	
	3 plays, 3 yards, 2:09	
PITT drive start at 06:1	1.	
1-10 UP 41	James, C. rush for 48 yards to the VA11, 1ST DOWN UP, out-of-bounds (Rainey, K).	R
1-10 VA 11	Boyd, T. rush for 7 yards to the VA4 (Blanding, Q).	
2-3 VA 04	Ollison, Q. rush for 4 yards to the VA0, 1ST DOWN UP, TOUCHDOWN, clock 04:50.	R
1-G VA 03	Blewitt, C. kick attempt good.	
	Pitt 14, Virginia 3	
	3 plays, 59 yards, 1:21	
	Blewitt, C. kickoff 65 yards to the VA0, Zaccheaus, O return 16 yards to the VA16 (Lewis,	
(DONUA 1)	R.).	
	R.). 2 <b>04:50.</b>	
1-10 VA 16	R.). : <b>04:50.</b> Hamm, D rush for 1 yard to the VA17 (Bradley, B.).	
1-10 VA 16 2-9 VA 17	R.). 2 <b>04:50.</b> Hamm, D rush for 1 yard to the VA17 (Bradley, B.). Johns, M pass complete to Johnson, K for 7 yards to the VA24.	
1-10 VA 16 2-9 VA 17 3-2 VA 24	R.). <b>04:50.</b> Hamm, D rush for 1 yard to the VA17 (Bradley, B.). Johns, M pass complete to Johnson, K for 7 yards to the VA24. Johns, M pass incomplete to Thorpe, T.J	
1-10 VA 16 2-9 VA 17	R.). <b>04:50.</b> Hamm, D rush for 1 yard to the VA17 (Bradley, B.). Johns, M pass complete to Johnson, K for 7 yards to the VA24. Johns, M pass incomplete to Thorpe, T.J Conte, N punt 47 yards to the UP29, downed.	
1-10 VA 16 2-9 VA 17 3-2 VA 24 4-2 VA 24	R.). <b>04:50.</b> Hamm, D rush for 1 yard to the VA17 (Bradley, B.). Johns, M pass complete to Johnson, K for 7 yards to the VA24. Johns, M pass incomplete to Thorpe, T.J Conte, N punt 47 yards to the UP29, downed. <i>3 plays, 8 yards, 1:34</i>	
1-10 VA 16 2-9 VA 17 3-2 VA 24 4-2 VA 24 PITT drive start at 03:1	R.). <b>04:50.</b> Hamm, D rush for 1 yard to the VA17 (Bradley, B.). Johns, M pass complete to Johnson, K for 7 yards to the VA24. Johns, M pass incomplete to Thorpe, T.J Conte, N punt 47 yards to the UP29, downed. <i>3 plays, 8 yards, 1:34</i> <b>6.</b>	
1-10 VA 16 2-9 VA 17 3-2 VA 24 4-2 VA 24 PITT drive start at 03:1 1-10 UP 29	R.). <b>04:50.</b> Hamm, D rush for 1 yard to the VA17 (Bradley, B.). Johns, M pass complete to Johnson, K for 7 yards to the VA24. Johns, M pass incomplete to Thorpe, T.J Conte, N punt 47 yards to the UP29, downed. <i>3 plays, 8 yards, 1:34</i> <b>6.</b> James, C. rush for 6 yards to the UP35, out-of-bounds (Bradshaw, Z;Kiser, M).	Q
1-10 VA 16 2-9 VA 17 3-2 VA 24 4-2 VA 24 PITT drive start at 03:1	<ul> <li>R.).</li> <li>04:50.</li> <li>Hamm, D rush for 1 yard to the VA17 (Bradley, B.).</li> <li>Johns, M pass complete to Johnson, K for 7 yards to the VA24.</li> <li>Johns, M pass incomplete to Thorpe, T.J</li> <li>Conte, N punt 47 yards to the UP29, downed.</li> <li>3 plays, 8 yards, 1:34</li> <li>6.</li> <li>James, C. rush for 6 yards to the UP35, out-of-bounds (Bradshaw, Z;Kiser, M).</li> <li>Peterman, N. pass complete to Ford, D. for 18 yards to the VA47, 1ST DOWN UP (Blanding,</li> </ul>	Ρ
1-10 VA 16 2-9 VA 17 3-2 VA 24 4-2 VA 24 PITT drive start at 03:1 1-10 UP 29 2-4 UP 35	<ul> <li>R.).</li> <li><b>04:50.</b></li> <li>Hamm, D rush for 1 yard to the VA17 (Bradley, B.).</li> <li>Johns, M pass complete to Johnson, K for 7 yards to the VA24.</li> <li>Johns, M pass incomplete to Thorpe, T.J</li> <li>Conte, N punt 47 yards to the UP29, downed.</li> <li><i>3 plays, 8 yards, 1:34</i></li> <li><b>6.</b></li> <li>James, C. rush for 6 yards to the UP35, out-of-bounds (Bradshaw, Z;Kiser, M).</li> <li>Peterman, N. pass complete to Ford, D. for 18 yards to the VA47, 1ST DOWN UP (Blanding, Q).</li> </ul>	
1-10 VA 16 2-9 VA 17 3-2 VA 24 4-2 VA 24 PITT drive start at 03:1 1-10 UP 29	<ul> <li>R.).</li> <li><b>04:50.</b></li> <li>Hamm, D rush for 1 yard to the VA17 (Bradley, B.).</li> <li>Johns, M pass complete to Johnson, K for 7 yards to the VA24.</li> <li>Johns, M pass incomplete to Thorpe, T.J</li> <li>Conte, N punt 47 yards to the UP29, downed.</li> <li><i>3 plays, 8 yards, 1:34</i></li> <li><b>6.</b></li> <li>James, C. rush for 6 yards to the UP35, out-of-bounds (Bradshaw, Z;Kiser, M).</li> <li>Peterman, N. pass complete to Ford, D. for 18 yards to the VA47, 1ST DOWN UP (Blanding, Q).</li> <li>Peterman, N. pass complete to Orndoff, S. for 26 yards to the VA21, 1ST DOWN UP</li> </ul>	
1-10 VA 16 2-9 VA 17 3-2 VA 24 4-2 VA 24 PITT drive start at 03:1 1-10 UP 29 2-4 UP 35 1-10 VA 47	<ul> <li>R.).</li> <li><b>04:50.</b></li> <li>Hamm, D rush for 1 yard to the VA17 (Bradley, B.).</li> <li>Johns, M pass complete to Johnson, K for 7 yards to the VA24.</li> <li>Johns, M pass incomplete to Thorpe, T.J</li> <li>Conte, N punt 47 yards to the UP29, downed.</li> <li><i>3 plays, 8 yards, 1:34</i></li> <li><b>6.</b></li> <li>James, C. rush for 6 yards to the UP35, out-of-bounds (Bradshaw, Z;Kiser, M).</li> <li>Peterman, N. pass complete to Ford, D. for 18 yards to the VA47, 1ST DOWN UP (Blanding, Q).</li> <li>Peterman, N. pass complete to Orndoff, S. for 26 yards to the VA21, 1ST DOWN UP (Blanding, Q).</li> </ul>	
1-10 VA 16 2-9 VA 17 3-2 VA 24 4-2 VA 24 PITT drive start at 03:1 1-10 UP 29 2-4 UP 35 1-10 VA 47 1-10 VA 21	<ul> <li>R.).</li> <li><b>64:50.</b></li> <li>Hamm, D rush for 1 yard to the VA17 (Bradley, B.).</li> <li>Johns, M pass complete to Johnson, K for 7 yards to the VA24.</li> <li>Johns, M pass incomplete to Thorpe, T.J</li> <li>Conte, N punt 47 yards to the UP29, downed.</li> <li><i>3 plays, 8 yards, 1:34</i></li> <li><b>6.</b></li> <li>James, C. rush for 6 yards to the UP35, out-of-bounds (Bradshaw, Z;Kiser, M).</li> <li>Peterman, N. pass complete to Ford, D. for 18 yards to the VA47, 1ST DOWN UP (Blanding, Q).</li> <li>Peterman, N. pass complete to Orndoff, S. for 26 yards to the VA21, 1ST DOWN UP (Blanding, Q).</li> <li>Peterman, N. rush for 2 yards to the VA19 (Kiser, M).</li> </ul>	
2-9 VA 17 3-2 VA 24 4-2 VA 24 PITT drive start at 03:1 1-10 UP 29 2-4 UP 35 1-10 VA 47 1-10 VA 21 2-8 VA 19	<ul> <li>R.).</li> <li><b>64:50.</b></li> <li>Hamm, D rush for 1 yard to the VA17 (Bradley, B.).</li> <li>Johns, M pass complete to Johnson, K for 7 yards to the VA24.</li> <li>Johns, M pass incomplete to Thorpe, T.J</li> <li>Conte, N punt 47 yards to the UP29, downed.</li> <li><i>3 plays, 8 yards, 1:34</i></li> <li><b>6.</b></li> <li>James, C. rush for 6 yards to the UP35, out-of-bounds (Bradshaw, Z;Kiser, M).</li> <li>Peterman, N. pass complete to Ford, D. for 18 yards to the VA47, 1ST DOWN UP (Blanding, Q).</li> <li>Peterman, N. pass complete to Orndoff, S. for 26 yards to the VA21, 1ST DOWN UP (Blanding, Q).</li> <li>Peterman, N. rush for 2 yards to the VA19 (Kiser, M).</li> <li>Peterman, N. pass incomplete to Weah, J.</li> </ul>	P: Pł
1-10 VA 16 2-9 VA 17 3-2 VA 24 4-2 VA 24 PITT drive start at 03:1 1-10 UP 29 2-4 UP 35 1-10 VA 47 1-10 VA 21	<ul> <li>R.).</li> <li><b>64:50.</b></li> <li>Hamm, D rush for 1 yard to the VA17 (Bradley, B.).</li> <li>Johns, M pass complete to Johnson, K for 7 yards to the VA24.</li> <li>Johns, M pass incomplete to Thorpe, T.J</li> <li>Conte, N punt 47 yards to the UP29, downed.</li> <li><i>3 plays, 8 yards, 1:34</i></li> <li><b>6.</b></li> <li>James, C. rush for 6 yards to the UP35, out-of-bounds (Bradshaw, Z;Kiser, M).</li> <li>Peterman, N. pass complete to Ford, D. for 18 yards to the VA47, 1ST DOWN UP (Blanding, Q).</li> <li>Peterman, N. pass complete to Orndoff, S. for 26 yards to the VA21, 1ST DOWN UP (Blanding, Q).</li> <li>Peterman, N. rush for 2 yards to the VA19 (Kiser, M).</li> </ul>	

*7 plays, 56 yards, 3:05* Blewitt, C. kickoff 59 yards to the VA6, Zaccheaus, O return 1 yards to the VA7 (Whitehead, J.;Poteat, J.).



# Play-by-Play Summary (1st quarter) Virginia vs Pitt (Oct 10, 2015 at Pittsburgh, Pa.)



VIRGINIA drive start at 00:11. 1-10 VA 07 Reid, A	rush for 2	/					/	7 \//	1- 0		
		Time	END		<u>t QUA</u> owns	ARIE	Conve	7, Virgin rsions			
Quarter Summary	Score	Poss	R	Р	X	Т	3rd	4th	Rushing	Passing	Penalties
Virginia Pitt	3 17	06:12 08:48	1 3	0 5	0 0	1 8	0-3 1-3	0-0 0-0	7-78 9-82	2-5-0-11 6-10-0-135	2-10 0-0



# Quickie Statistics (1st quarter only) Virginia vs Pitt (Oct 10, 2015 at Pittsburgh, Pa.)



	VA	UP
Score	3	17
FIRST DOWNS	1	8
RUSHES-YARDS (NET)	7-78	9-82
PASSING YDS (NET)	11	135
Passes Att-Comp-Int	5-2-0	10-6-0
TOTAL OFFENSE PLAYS-YARDS	12-89	19-217
Fumble Returns-Yards	0-0	0-0
Punt Returns-Yards	0-0	1-0
Kickoff Returns-Yards	3-35	0-0
Interception Returns-Yards	0-0	0-0
Punts (Number-Avg)	2-49.5	1-44.0
Fumbles-Lost	0-0	0-0
Penalties-Yards	2-10	0-0
Possession Time	06:12	08:48
Third-Down Conversions	0 of 3	1 of 3
Fourth-Down Conversions	0 of 0	0 of 0

Virginia		Pitt	
Rushing	No. Gain Loss Net TD Lg Avg	Rushing No. Gain Loss Net TD	) Lg Avg
Reid, A	2 73 0 73 0 71 36.5	James, C. 2 54 0 54 0	<u> </u>
Hamm, D	2 5 0 5 0 4 2.5	Ollison, Q. 4 20 0 20 1	11 5.0
Johns, M	1 2 0 2 0 2 2.0	Boyd, T. 1 7 0 7 0	) 7 7.0
Mizzell, T	2 1 3 -2 0 1 -1.0	Peterman, N. 1 2 0 2 0	) 2 2.0
Passing	C-A-I Yds TD Long Sack	Passing C-A-I Yds TD L	ong Sack
Johns, M	2-5-0 11 0 7 0	Peterman, N. 6-10-0 135 1	37 0
Receiving	No. Yards TD Long	Receiving No. Yards TD Lon	g
Johnson, K	1 7 0 7	Orndoff, S. 2 63 1 3	37
Wingo-Reeves, C	1 4 0 4	Holtz, J. 1 28 0 2	28
		Boyd, T. 1 22 0 2	22
		Ford, D. 1 18 0 1	8
Punting	No. Yds Avg Long In20 TB	Punting No. Yds Avg Long	In20 TB
Conte, N	2 99 49.5 52 0 0	Winslow, R. 1 44 44.0 44	1 0
Punt Returns	No. Yards TD Long	Punt Returns No. Yards TD Lon	g
		Boyd, T. 1 0 0	0
Kick Returns	No. Yards TD Long	Kick Returns No. Yards TD Lon	<u>g</u>
Zaccheaus, O	2 17 0 16		
Thorpe, T.J.	1 18 0 18		
Tackles	UA-A Total Sacks TFL	Tackles UA-A Total Sacks	TFL
Blanding, Q	4-0 4.0 0.0 0.0	Whitehead, J. 2-1 2.5 0.0	0.0
Kiser, M	2-1 2.5 0.0 0.0	Caprara, M. 1-1 1.5 0.0	0.0
Rainey, K	1-0 1.0 0.0 0.0	Lewis, R. 1-0 1.0 0.0	0.0
Canady, M	1-0 1.0 0.0 0.0	Pitts, L. 1-0 1.0 0.0	0.0
	Scoring Play		V-H
1st 12:56	UP - Orndoff, S. 37 yd pass from Peterman	, N. (Blewitt, C. kick), 5-75 2:04	0 - 7
1st 12:56 10:38	UP - Orndoff, S. 37 yd pass from Peterman VA - Frye, I 33 yd field goal, 6-66 2:18		
1st 12:56 10:38	UP - Orndoff, S. 37 yd pass from Peterman		0 - 7



# Play-by-Play Summary (2nd quarter) Virginia vs Pitt (Oct 10, 2015 at Pittsburgh, Pa.)



2-8 VA 09	Start of 2nd guarter, clock 15:00.	
2-8 VA 09	Johns, M pass complete to Mizzell, T for 34 yards to the VA43, 1ST DOWN VA (Bradley, B.).	P2
1-10 VA 43	Johns, M pass incomplete to Thorpe, T.J	
2-10 VA 43 2-10 VA 43	Timeout Virginia, clock 14:18. Johns, M pass complete to Reid, A for 2 yards to the VA45 (Maddox, A.).	
3-8 VA 45	Johns, M pass incomplete to Thorpe, T.J	
4-8 VA 45	Conte, N put 45 yards to the UP10, Boyd, T. return 7 yards to the UP17, out-of-bounds	
	(Smith, L).	
	5 plays, 38 yards, 1:59	
PITT drive start at 13:		
1-10 UP 17 2-7 UP 20	Peterman, N. pass complete to Parrish, J for 3 yards to the UP20 (Harris, T). Voytik, C. rush for 3 yards to the UP23 (Kiser, M).	
3-4 UP 23	Peterman, N. pass complete to Boyd, T. for 6 yards to the UP29, 1ST DOWN UP (Harris, T).	P9
1-10 UP 29	Ollison, Q. rush for loss of 2 yards to the UP27 (Dean, D).	-
2-12 UP 27	Peterman, N. sacked for loss of 10 yards to the UP17 (Moore, M), fumble by Peterman, N.	
	recovered by VA Moore, K at UP15, Moore, K for 15 yards to the UP0, TOUCHDOWN, clock	
	10:40.	
1-G UP 03	5 plays, minus 2 yards, 2:32 Frye, I kick attempt good.	
	Pitt 17, Virginia 10	
	Sims, D kickoff 63 yards to the UP2, Boyd, T. return 21 yards to the UP23 (Latimore, D).	
PITT drive start at 10:		
1-10 UP 23	Ollison, Q. rush for 4 yards to the UP27 (Wilkins, D).	
2-6 UP 27	Peterman, N. pass complete to Aston, G. for loss of 1 yard to the UP26 (Kiser, M).	<b>D</b> 10
3-7 UP 26 1-10 UP 35	Peterman, N. pass complete to Boyd, T. for 9 yards to the UP35, 1ST DOWN UP (Kiser, M). Ollison, Q. rush for 1 yard to the UP36 (Kiser, M;Wilkins, D).	P10
2-9 UP 36	PENALTY UP false start (O'Neill, B.) 5 yards to the UP31.	
2-14 UP 31	Peterman, N. pass complete to Ford, D. for 12 yards to the UP43, out-of-bounds (Harris,	
	T).	
3-2 UP 43	Peterman, N. pass complete to Boyd, T. for no gain to the UP43 (Canady, M).	
4-2 UP 43	Winslow, R. punt 33 yards to the VA24, downed.	
	6 plays, 20 yards, 4:17	
VIRGINIA drive start a 1-10 VA 24	Reid, A rush for 1 yard to the VA25 (Price, E.).	
2-9 VA 25	Johns, M pass incomplete to Severin, C.	
3-9 VA 25	Johns, M sacked for loss of 4 yards to the VA21 (Galambos, M.).	
4-13 VA 21	Conte, N punt 52 yards to the UP27, downed.	
	3 plays, minus 3 yards, 1:26	
PITT drive start at 04:		
1-10 UP 27	James, C. rush for 7 yards to the UP34 (Wahee, W).	
2-3 UP 34 3-1 UP 36	James, C. rush for 2 yards to the UP36 (Dean, D). Peterman, N. rush for no gain to the UP36, fumble by Peterman, N. recovered by UP	
5-1 01 50	Peterman, N. at UP36, Peterman, N. for no gain to the UP36 (Dean, D).	
4-1 UP 36	Winslow, R. punt 52 yards to the VA12, fair catch by Canady, M.	
	3 plays, 9 yards, 1:42	
VIRGINIA drive start a		
1-10 VA 12	Johns, M pass complete to Mizzell, T for 6 yards to the VA18 (Maddox, A.), QB hurry by	
2-4 VA 18	Bradley, B., QB hurry by Price, E Johns, M pass complete to Thorpe, T.J. for 2 yards to the VA20.	
3-2 VA 20	Johns, M rush for no gain to the VA20, fumble forced by Blair, R., fumble by Johns, M	R3
02 0720	recovered by VA Johns, M at VA23, 1ST DOWN VA.	110
1-10 VA 23	Johns, M sacked for loss of 8 yards to the VA15 (Price, E.;Maddox, A.).	
2-18 VA 15	Timeout Pitt, clock 01:11.	
2-18 VA 15	Mizzell, T rush for 5 yards to the VA20 (Whitehead, J.).	
3-13 VA 20	Timeout Pitt, clock 01:05.	
3-13 VA 20 4-8 VA 25	Mizzell, T rush for 5 yards to the VA25 (Galambos, M.;Bradley, B.). Timeout Pitt, clock 00:59.	
4-8 VA 25 4-8 VA 25	Conte, N punt 39 yards to the UP36, fair catch by Boyd, T	
10 1120	6 plays, 13 yards, 2:24	
PITT drive start at 00:	51.	
1-10 UP 36	Peterman, N. pass incomplete to Ford, D., QB hurry by Wahee, W, QB hurry by Dean, D.	
2-10 UP 36	Peterman, N. pass complete to Holtz, J. for 8 yards to the UP44, out-of-bounds.	
3-2 UP 44	Peterman, N. pass incomplete to Weah, J (Blanding, Q), PENALTY UP illegal shift declined.	
4-2 UP 44	Winslow, R. punt 43 yards to the VA13, fair catch by Canady, M.	
VIRGINIA drive start a	3 plays, 8 yards, 0:25 t 00:26.	
1-10 VA 13	TEAM rush for loss of 2 yards to the VA11.	
-	End of half, clock 00:00.	
	1 play minus 2 yards 0:26	



# Play-by-Play Summary (2nd quarter) Virginia vs Pitt (Oct 10, 2015 at Pittsburgh, Pa.)



	END OF 2nd QUARTER: Pitt 17, Virginia 10											
		Time		1st D	owns		Conve	ersions				
Quarter Summary	Score	Poss	R	Р	Х	Т	3rd	4th	Rushing	Passing	Penalties	
Virginia	7	06:04	1	1	0	2	1-4	0-0	7-0	4-7-0-44	0-0	
Pitt	0	08:56	0	2	0	2	2-5	0-0	8-3	7-9-0-37	1-5	



# Quickie Statistics (2nd quarter only) Virginia vs Pitt (Oct 10, 2015 at Pittsburgh, Pa.)



VA	UP
7	0
2	2
7-0	8-3
44	37
7-4-0	9-7-0
14-44	17-40
1-15	0-0
0-0	1-7
0-0	1-21
0-0	0-0
3-45.3	3-42.7
1-0	2-1
0-0	1-5
06:04	08:56
1 of 4	2 of 5
0 of 0	0 of 0
	7 2 7-0 44 7-4-0 14-44 1-15 0-0 0-0 0-0 3-45.3 1-0 0-0 06:04 1 of 4

Virginia		Pitt			
Rushing	No. Gain Loss Net TD Lg Avg	Rushing No.	Gain Loss	s Net TD	Lg Avg
Mizzell, T	2 10 0 10 0 5 5.0	James, C. 2	9 (	) 9 0	7 4.5
Reid, A	1 1 0 1 0 1 1.0	Ollison, Q. 3	5 2		4 1.0
TEAM	1 0 2 -2 0 0 -2.0	Voytik, C. 1	3 (		3 3.0
Johns, M	3 3 12 -9 0 0 -3.0	Peterman, N. 2	0 12	2 -12 0	0 -6.0
Passing	C-A-I Yds TD Long Sack	Passing C-	A-I Y	ds TD Lo	ng Sack
Johns, M	4-7-0 44 0 34 2	Peterman, N. 7-	9-0	37 0	12 1
Receiving	No. Yards TD Long	Receiving No.	Yards	TD Long	
Mizzell, T	2 40 0 34	Boyd, T. 3	15	0 9	
Thorpe, T.J.	1 2 0 2	Ford, D. 1	12	0 12	
Reid, A	1 2 0 2	Holtz, J. 1	8	0 8	
		Parrish, J 1	3	0 3	
Punting	No. Yds Avg Long In20 TB	Punting No.	Yds A	Avg Long	In20 TB
Conte, N	3 136 45.3 52 1 0	Winslow, R. 3	128 4	2.7 52	2 0
Punt Returns	No. Yards TD Long	Punt Returns No.	Yards	TD Long	
Punt Returns	No. Yards TD Long	Punt ReturnsNo.Boyd, T.1	Yards 7	<b>TD Long</b> 0 7	
Punt Returns Kick Returns	No. Yards TD Long No. Yards TD Long			0 7 TD Long	-
		Boyd, T. 1	7	0 7	-
		Boyd, T. 1 Kick Returns No.	7 <b>Yards</b> 21	0 7 TD Long	-
Kick Returns	No.         Yards         TD         Long           UA-A         Total         Sacks         TFL           3-1         3.5         0.0         1.0	Boyd, T.1Kick ReturnsNo.Boyd, T.1TacklesUA-AMaddox, A.2-1	7 Yards 21 A Total 2.5	0 7 <u>TD Long</u> 0 21 <u>Sacks</u> 0.5	
Kick Returns Tackles Kiser, M Dean, D	No.         Yards         TD         Long           UA-A         Total         Sacks         TFL           3-1         3.5         0.0         1.0           3-0         3.0         0.0         1.0	Boyd, T.1Kick ReturnsNo.Boyd, T.1TacklesUA-AMaddox, A.2-1Galambos, M.1-1	7 Yards 21 A Total 2.5 1.5	0 7 <u>TD Long</u> 0 21 <u>Sacks</u> 0.5 1.0	<b>TFL</b> 0.5 1.0
Kick Returns Tackles Kiser, M Dean, D Harris, T	No.         Yards         TD         Long           UA-A         Total         Sacks         TFL           3-1         3.5         0.0         1.0           3-0         3.0         0.0         1.0           3-0         3.0         0.0         0.0	Boyd, T.1Kick ReturnsNo.Boyd, T.1TacklesUA-AMaddox, A.2-1Galambos, M.1-1Price, E.1-1	7 Yards 21 A Total 2.5 1.5 1.5	0 7 TD Long 0 21 Sacks 0.5 1.0 0.5	<b>TFL</b> 0.5 1.0 0.5
Kick Returns Tackles Kiser, M Dean, D	No.         Yards         TD         Long           UA-A         Total         Sacks         TFL           3-1         3.5         0.0         1.0           3-0         3.0         0.0         1.0	Boyd, T.1Kick ReturnsNo.Boyd, T.1TacklesUA-AMaddox, A.2-1Galambos, M.1-1	7 Yards 21 A Total 2.5 1.5	0 7 <u>TD Long</u> 0 21 <u>Sacks</u> 0.5 1.0	<b>TFL</b> 0.5 1.0
Kick Returns Tackles Kiser, M Dean, D Harris, T	No.         Yards         TD         Long           UA-A         Total         Sacks         TFL           3-1         3.5         0.0         1.0           3-0         3.0         0.0         1.0           3-0         3.0         0.0         0.0           1-1         1.5         0.0         0.0           Scoring Play	Boyd, T.1Kick ReturnsNo.Boyd, T.1TacklesUA-AMaddox, A.2-1Galambos, M.1-1Price, E.1-1Bradley, B.1-1	7 Yards 21 A Total 2.5 1.5 1.5	0 7 TD Long 0 21 Sacks 0.5 1.0 0.5	<b>TFL</b> 0.5 1.0 0.5
<u>Kick Returns</u> <u>Tackles</u> Kiser, M Dean, D Harris, T Wilkins, D <u>Qtr Time</u> 1st 12:56	No.         Yards         TD         Long           UA-A         Total         Sacks         TFL           3-1         3.5         0.0         1.0           3-0         3.0         0.0         1.0           3-0         3.0         0.0         0.0           1-1         1.5         0.0         0.0           Scoring Play           UP - Orndoff, S. 37 yd pass from Peterman	Boyd, T.1Kick ReturnsNo.Boyd, T.1TacklesUA-AMaddox, A.2-1Galambos, M.1-1Price, E.1-1Bradley, B.1-1	7 Yards 21 A Total 2.5 1.5 1.5	0 7 TD Long 0 21 Sacks 0.5 1.0 0.5	ТFL 0.5 1.0 0.5 0.0 V-H 0 - 7
Kick Returns Tackles Kiser, M Dean, D Harris, T Wilkins, D Qtr Time 1st 12:56 10:38	No.         Yards         TD         Long           UA-A         Total         Sacks         TFL           3-1         3.5         0.0         1.0           3-0         3.0         0.0         1.0           3-0         3.0         0.0         0.0           1-1         1.5         0.0         0.0           Scoring Play         UP - Orndoff, S. 37 yd pass from Peterman         VA - Frye, I 33 yd field goal, 6-66 2:18	Boyd, T.         1           Kick Returns         No.           Boyd, T.         1           Tackles         UA-A           Maddox, A.         2-1           Galambos, M.         1-1           Price, E.         1-1           Bradley, B.         1-1           N. (Blewitt, C. kick), 5-75 2:04	7 Yards 21 A Total 2.5 1.5 1.5	0 7 TD Long 0 21 Sacks 0.5 1.0 0.5	ТFL 0.5 1.0 0.5 0.0 V-H 0 - 7 3 - 7
Kick Returns Tackles Kiser, M Dean, D Harris, T Wilkins, D Qtr Time 1st 12:56 10:38 04:50	No.         Yards         TD         Long           UA-A         Total         Sacks         TFL           3-1         3.5         0.0         1.0           3-0         3.0         0.0         1.0           3-0         3.0         0.0         0.0           1-1         1.5         0.0         0.0           Scoring Play         UP - Orndoff, S. 37 yd pass from Peterman         VA - Frye, I 33 yd field goal, 6-66 2:18           UP - Ollison, Q. 4 yd run (Blewitt, C. kick), 3         UP - Ollison, Q. 4 yd run (Blewitt, C. kick), 3         UP - Ollison, Q. 4 yd run (Blewitt, C. kick), 3	Boyd, T.         1           Kick Returns         No.           Boyd, T.         1           Tackles         UA-A           Maddox, A.         2-1           Galambos, M.         1-1           Price, E.         1-1           Bradley, B.         1-1           N. (Blewitt, C. kick), 5-75 2:04	7 Yards 21 A Total 2.5 1.5 1.5	0 7 TD Long 0 21 Sacks 0.5 1.0 0.5	ТFL 0.5 1.0 0.5 0.0 V-H 0 - 7 3 - 7 3 - 14
Kick Returns Tackles Kiser, M Dean, D Harris, T Wilkins, D Qtr Time 1st 12:56 10:38	No.         Yards         TD         Long           UA-A         Total         Sacks         TFL           3-1         3.5         0.0         1.0           3-0         3.0         0.0         1.0           3-0         3.0         0.0         0.0           1-1         1.5         0.0         0.0           Scoring Play         UP - Orndoff, S. 37 yd pass from Peterman         VA - Frye, I 33 yd field goal, 6-66 2:18	Boyd, T.         1           Kick Returns         No.           Boyd, T.         1           Tackles         UA-A           Maddox, A.         2-1           Galambos, M.         1-1           Price, E.         1-1           Bradley, B.         1-1           N. (Blewitt, C. kick), 5-75 2:04         3-59 1:21	7 Yards 21 A Total 2.5 1.5 1.5	0 7 TD Long 0 21 Sacks 0.5 1.0 0.5	ТFL 0.5 1.0 0.5 0.0 V-H 0 - 7 3 - 7



# Play-by-Play Summary (3rd quarter) Virginia vs Pitt (Oct 10, 2015 at Pittsburgh, Pa.)



		Start of 3rd quarte	r, clock 1	5:00,	UP ba	all on I	UP35.						
		Blewitt, C. kid	koff 59 y	ards	to the	VA6, 2	Zacch	ieaus, C	return	13 yards to the	VA19		
		(Wirginis, Q.)											
VIRGINIA dr 1-10 VA		Hamm, D rush for	11 varde	to th	۵ ۱/۵3	0 197			(Pitte I	)			R4
1-10 VA		Mizzell, T rush for							• •	,			R5
1-10 VA		Johns, M rush for					, . <b>c</b> .						
	9 45	Johns, M pass inc											
	9 45	Johns, M pass cor	nplete to	Seve	erin, C	for 11	yards	s to the	UP34, 1	ST DOWN VA.			P6
		the field stands.			_								
1-10 UF		Johns, M pass inc											
2-10 UF	34	Johns, M pass inte the VA20 (Zacche		by Ga	alambo	os, M.	at the	9 UP29,	Galamb	oos, M. return 5'	l yards to		
		the VA20 (Zacche	aus, 0).			7 nl:	avs 4	7 yards	3.11				
PITT drive s	tart at 11:4	9.				i pic	<i>ay</i> 0, 4	i yarao	0.11				
	VA 20		rush for	12 ya	ards to	the V	A8, 1	ST DOV	VN UP (	Bradshaw, Z).			R11
1-G	VA 08					oyd, T	for 8	3 yards	to the V	A0, TOUCHDO	NN, clock 11:25.		
1-G	VA 03	Blewitt, C. kic	ck attemp	t goo	d.								
								rginia 1					
		Blewitt, C. kid	woff 65 v	arda	to tho			0 yards	0:24				
VIRGINIA dr	ive start at		KUII 05 y	aius		v A0, 1	loucin	Dack.					
1-10 VA		Hamm, D rush for	6 vards t	o the	VA31	(Gala	mbos	. M.:Wł	itehead	. J.).			
2-4 VA	31	Hamm, D rush for								. ,			
	29	Johns, M pass cor	mplete to	Seve	erin, C	for 7	yards	to the \		ST DOWN VA (F	Pitts, L.).		P7
1-10 VA		Hamm, D rush for											
	45	Hamm, D rush for	,		,			· ·		3.).			R8
1-10 VA 2-6 VA	x 46 x 50	Hamm, D rush for Johns, M pass cor									(Madday		P9
2-0 VF	1 30	A.;Whitehead, J.).	•	mor	pe, r.,	. 101 1	i U yai		e of 40,				Fθ
1-10 UF	9 40	Reid, A rush for no		the U	P40 (E	Bradle	v. B.).						
2-10 UF		Timeout Virginia, o			- (		, ,						
2-10 UF	P 40	Johns, M pass inc	omplete,	PEN	ALTY	UP off	fside o	defense	(Jarrett	, T.) 5 yards to t	he UP35,		
		NO PLAY.					_						
	P 35	Hamm, D rush for											<b>D</b> 40
3-4 UF	° 34	Johns, M rush for		o the	UP28,	151	DOW	N VA, O	ut-of-boi	unds (Whitehea	d,		R10
1-10 UF	28 °	J.;Scarpinato, M.). Johns, M pass cor		Winc	10-Ree	wes (	C for 1	18 varde	to the I	IP10 1ST DOV	VN VA (Motley		P11
	20	P.), QB hurry by B	•			, voo, v		io yulut		51 10, 101 201	vit vit (money,		
1-G UF	P 10	Mizzell, T pass inc			itts, E	(Amar	a, P.)						
2-G UF	P 10	Hamm, D rush for	1 yard to	the l	JP9 (S	steinbe	eck, Ń	1.).					
	o 09	Timeout Pitt, clock											
	9 09	Johns, M pass inc						~~					
4-G UF	o 09	Frye, I field goal a	ttempt fro	om 26	6 GOO				<b>o</b>				
								r <b>ginia 1</b> 66 yards					
		Sims, D kickoff 65	vards to	the L	JP0. to			jo yarac	, 7.20				
PITT drive s	tart at 04:0		,										
1-10	UP 25	Ollison, Q. ru											
2-3	UP 32										N UP (Blanding,	Q).	P12
1-10									N UP, ou	ut-of-bounds (Bl	anding, Q).		R13
1-10 2-3	UP 48 VA 45	Ollison, Q. ru Ollison, Q. ru											
2-3 3-1	VA 45 VA 43	,	,				`	. ,	LIP (Kis	ser, M;Bradshav	v 7)		R14
	VA 41	Peterman, N					-	DOWN			♥, ∠).		1114
2-10		James, C. ru	•					re, M).					
									4, Virgiı	nia 13			
<u></u>	uarter Summ	ary Score	Time Poss	R	1st D P	owns X	т	Conve 3rd	rsions 4th	Rushing	Passing	Penalties	
		<u>ary Score</u> 3	10:34	4	<u>г</u> 4	0	8	3-4	0-0	12-62	4-9-1-46	0-0	-
Pi	rginia #	3 7	04:26	4	4	0	о 4	3-4 0-0	0-0	7-43	2-3-0-13	0-0 1-5	
		1	0 1.20	0	'	U	-	5.5	5.0	1 40	20010	10	



# Quickie Statistics (3rd quarter only) Virginia vs Pitt (Oct 10, 2015 at Pittsburgh, Pa.)



	VA	UP
Score	3	7
FIRST DOWNS	8	4
RUSHES-YARDS (NET)	12-62	7-43
PASSING YDS (NET)	46	13
Passes Att-Comp-Int	9-4-1	3-2-0
TOTAL OFFENSE PLAYS-YARDS	21-108	10-56
Fumble Returns-Yards	0-0	0-0
Punt Returns-Yards	0-0	0-0
Kickoff Returns-Yards	1-13	0-0
Interception Returns-Yards	0-0	1-51
Punts (Number-Avg)	0-0.0	0-0.0
Fumbles-Lost	0-0	0-0
Penalties-Yards	0-0	1-5
Possession Time	10:34	04:26
Third-Down Conversions	3 of 4	1 of 1
Fourth-Down Conversions	0 of 0	0 of 0

Virginia		Pitt	
Rushing	No. Gain Loss Net TD Lg Avg	Rushing No. Gain Loss Net TI	) Lg Avg
Hamm, D	8 33 2 31 0 11 3.9		) 7 4.5
Mizzell, T	1 20 0 20 0 20 20.0		0 11 6.5
Johns, M	2 11 0 11 0 6 5.5	,	) 12 12.0
Reid, A	1 0 0 0 0 0.0		
Passing	C-A-I Yds TD Long Sack	Passing C-A-I Yds TD L	ong Sack
Johns, M	C-A-I         Yds         TD         Long         Sack           4-8-1         46         0         18         0	Peterman, N. 2-3-0 13 1	ong Sack
Mizzell, T	0-1-0 0 0 0 0	2-3-0	0 0
	0-1-0 0 0 0 0		
Receiving	No. Yards TD Long	Receiving No. Yards TD Lor	ng
Severin, C	2 18 0 11	Boyd, T. 2 13 1	8
Wingo-Reeves, C	1 18 0 18		
Thorpe, T.J.	1 10 0 10		
Punting	No. Yds Avg Long In20 TB	Punting No. Yds Avg Long	In20 TB
Durat Datuma	No Yordo TD Long	Runt Deturne No Verde TD Ler	-
Punt Returns	No. Yards TD Long	Punt Returns No. Yards TD Lon	g
Kick Returns	No. Yards TD Long	Kick Returns No. Yards TD Lon	a
Zaccheaus, O	1 13 0 13		
Tackles	UA-A Total Sacks TFL	Tackles UA-A Total Sacks	<u>TFL</u>
Blanding, Q	2-0 2.0 0.0 0.0	Bradley, B. 3-0 3.0 0.0	0.0
Rainey, K	2-0 2.0 0.0 0.0	Whitehead, J. 1-3 2.5 0.0	0.0
Bradshaw, Z	1-1 1.5 0.0 0.0	Pitts, L. 2-0 2.0 0.0	0.0
Zaccheaus, O	1-0 1.0 0.0 0.0	Scarpinato, M. 1-1 1.5 0.0	0.0
Qtr Time	Scoring Play		V-H
1st 12:56	UP - Orndoff, S. 37 yd pass from Peterman,	N. (Blewitt, C. kick), 5-75 2:04	0 - 7
10:38	VA - Frye, I 33 yd field goal, 6-66 2:18		3 - 7
04:50	UP - Ollison, Q. 4 yd run (Blewitt, C. kick), 3-	59 1:21	3 - 14
00:11	UP - Blewitt, C. 33 yd field goal, 7-56 3:05		3 - 17
2nd 10:40	VA - Moore, K 15 yd fumble recovery (Frye, I	kick)	10 - 17
3rd 11:25			
310 11.20	UP - Boyd, T. 8 vd pass from Peterman. N. (	Blewitt, C. kick), 2-20 0:24	0 - 7
04:02	UP - Boyd, T. 8 yd pass from Peterman, N. ( VA - Frye, I 26 yd field goal, 15-66 7:23	Blewitt, C. kick), 2-20 0:24	0 - 7 3 - 7



# Play-by-Play Summary (4th quarter) Virginia vs Pitt (Oct 10, 2015 at Pittsburgh, Pa.)



3-8 VA 39	Start of 4th quarter, clock 15:00.	
3-8 VA 39	Peterman, N. pass complete to Ford, D. for 33 yards to the VA6, 1ST DOWN UP (Blanding, Q).	P15
1-G VA 06	Ollison, Q. rush for 5 yards to the VA1, fumble forced by Kiser, M, fumble by Ollison, Q. recovered by VA Blanding, Q at VA1.	
	10 plays, 74 yards, 4:42	
VIRGINIA drive start a		
1-10 VA 01	Johns, M rush for 1 yard to the VA2 (Galambos, M.).	
2-9 VA 02 3-9 VA 02	Johns, M pass incomplete to Thorpe, T.J. (Pitts, L.). Timeout Virginia, clock 13:30.	
3-9 VA 02 3-9 VA 02	Johns, M sacked for loss of 2 yards to the VA0 (Caprara, M.), Caprara, M. safety, clock	
	13:23.	
	Pitt 26, Virginia 13	
1-G VA 20	PENALTY UP sideline interference 15 yards to the VA35. 3 plays, minus 1 yard, 0:57	
	Sims, D kickoff 62 yards to the UP3, Boyd, T. return 24 yards to the UP27 (Peace,	
	C;Latimore, D).	
PITT drive start at 13:		
1-10 UP 27 2-4 UP 33	James, C. rush for 6 yards to the UP33 (Wilkins, D). James, C. rush for 3 yards to the UP36 (Kiser, M).	
2-4 UP 33 3-1 UP 36	James, C. rush for 4 yards to the UP40, 1ST DOWN UP (Rainey, K).	R16
1-10 UP 40	James, C. rush for 7 yards to the UP47 (Corney, T).	-
2-3 UP 47	Peterman, N. rush for 2 yards to the UP49 (Rainey, K), PENALTY UP holding (Bisnowaty, A.)	
	10 yards to the UP39.	
2-11 UP 39 2-11 UP 39	2nd and 11. TEAM rush for loss of 15 yards to the UP24, fumble by TEAM recovered by UP Peterman, N.	
211 01 00	at UP24.	
3-26 UP 24	PENALTY UP delay of game 5 yards to the UP19.	
3-31 UP 19	James, C. rush for loss of 2 yards to the UP17 (Moore, M).	
4-33 UP 17	Winslow, R. punt 49 yards to the VA34, downed. 7 plays, minus 10 yards, 4:57	
VIRGINIA drive start a		
1-10 VA 34	Mizzell, T rush for 6 yards to the VA40 (Whitehead, J.).	
2-4 VA 40	Johns, M pass incomplete to Thorpe, T.J	
3-4 VA 40 1-10 VA 45	Mizzell, T rush for 5 yards to the VA45, 1ST DOWN VA (Pitts, L.;Whitehead, J.). Johns, M pass complete to Thorpe, T.J. for 24 yards to the UP31, 1ST DOWN VA (Whitehead,	R12 P13
1-10 VA 45	J.).	FIJ
1-10 UP 31	Johns, M pass complete to Zaccheaus, O for loss of 1 yard to the UP32 (Price, E.;Blair,	
		544
2-11 UP 32	Johns, M pass complete to Severin, C for 32 yards to the UP0, 1ST DOWN VA, TOUCHDOWN, clock 05:50, QB hurry by Price, E	P14
1-G UP 03	Frye, I kick attempt failed (blocked), returned by Webb, T no score (blocked by Price,	
	E.).	
	Pitt 26, Virginia 19	
	<i>6 plays, 66 yards, 2:36</i> Sims, D kickoff 64 yards to the UP1, Boyd, T. return 16 yards to the UP17 (Hamm, D).	
PITT drive start at 05:		
1-10 UP 17	Ollison, Q. rush for 3 yards to the UP20 (Dean, D).	
2-7 UP 20	Peterman, N. pass complete to Boyd, T. for 4 yards to the UP24 (Canady, M).	
3-3 UP 24 4-2 UP 25	Peterman, N. rush for 1 yard to the UP25 (Bradshaw, Z;Kiser, M). Winslow, R. punt 47 yards to the VA28, fair catch by Canady, M.	
4-2 01 25	3 plays, 8 yards, 2:06	
VIRGINIA drive start a		
1-10 VA 28	Johns, M sacked for loss of 11 yards to the VA17 (Galambos, M.), PENALTY VA intentional	
1 01 \/A 17	grounding (Johns, M) 0 yards to the VA17.	
1-21 VA 17 2-21 VA 17	2nd and 21. Johns, M pass complete to Mizzell, T for 8 yards to the VA25.	
3-13 VA 25	Johns, M pass complete to Thorpe, T.J. for loss of 12 yards to the VA13 (Pitts, L.),	
	PENALTY VA illegal block (Matteo, J) 12 yards to the VA13, NO PLAY.	
3-25 VA 13	Johns, M pass complete to Thorpe, T.J. for 2 yards to the VA15 (Whitehead, J.), QB hurry	
4-23 VA 15	by Davis II, J Johns, M pass complete to Thorpe, T.J. for 32 yards to the VA47, 1ST DOWN VA.	P15
4-23 VA 15 1-10 VA 47	Johns, M pass complete to Thorpe, 1.3. for 32 yards to the UP42, 1ST DOWN VA.	P16
1-10 UP 42	Johns, M pass incomplete to Thorpe, T.J	
2-10 UP 42	Johns, M pass incomplete to Thorpe, T.J	
3-10 UP 42	Johns, M pass incomplete to Johnson, K.	
4-10 UP 42 4-10 UP 42	Timeout Virginia, clock 00:35. Timeout Pitt, clock 00:35.	
4-10 UP 42 4-10 UP 42	Johns, M pass incomplete to Thorpe, T.J	
	g plays 30 yards 3:16	



# Play-by-Play Summary (4th quarter) Virginia vs Pitt (Oct 10, 2015 at Pittsburgh, Pa.)



#### **PITT drive start at 00:28.** 1-10 UP 42

TEAM rush for loss of 1 yard to the UP41. End of game, clock 00:00.

	nu or game	, CIUCK UU	.00.								
					1 pla	y, min	ius 1 yai	rd, 0:28			
			FI	NAL	SCOF	RE: Pi	tt 26. V	rginia 19	9		
								0			
		Time		1st D	owns		Conve	rsions			
Quarter Summary	Score	Poss	R	P	Х	т	3rd	4th	Rushing	Passing	Penalties
Virginia	6	06:49	1	4	0	5	1-4	1-2	5-(-1)	7-13-0-108	2-12



### Quickie Statistics (4th quarter only) Virginia vs Pitt (Oct 10, 2015 at Pittsburgh, Pa.)



	VA	UP
Score	6	2
FIRST DOWNS	5	2
RUSHES-YARDS (NET)	51	11-13
PASSING YDS (NET)	108	37
Passes Att-Comp-Int	13-7-0	2-2-0
TOTAL OFFENSE PLAYS-YARDS	18-107	13-50
Fumble Returns-Yards	0-0	0-0
Punt Returns-Yards	0-0	0-0
Kickoff Returns-Yards	0-0	2-40
Interception Returns-Yards	0-0	0-0
Punts (Number-Avg)	0-0.0	2-48.0
Fumbles-Lost	0-0	2-1
Penalties-Yards	2-12	3-30
Possession Time	06:49	08:11
Third-Down Conversions	1 of 4	2 of 4
Fourth-Down Conversions	1 of 2	0 of 0

Virginia		Pitt					
Rushing	No. Gain Loss Net TD Lg Avg	Rushing No.	Gain Loss	Net TD	Lg Avg		
Mizzell, T	2 11 0 11 0 6 5.5	James, C. 5	20 2		7 3.6		
Johns, M	3 1 13 -12 0 1 -4.0	Ollison, Q. 2	8 C		5 4.0		
·		Peterman, N. 2	3 0		2 1.5		
		TEAM 2	0 16	6 -16 0	0 -8.0		
Passing	C-A-I Yds TD Long Sack				ong Sack		
Johns, M	7-13-0 108 1 32 2	Peterman, N. 2-	2-0	37 0	33 0		
Receiving	No. Yards TD Long	Receiving No.		TD Long	1		
Thorpe, T.J.	3 58 0 32	Ford, D. 1	33	0 33	3		
Severin, C	1 32 1 32	Boyd, T. 1	4	0 4	1		
Johnson, K	1 11 0 11						
Mizzell, T	1 8 0 8						
Punting	No. Yds Avg Long In20 TB	Punting No.	Yds A	vg Long	In20 TB		
		Winslow, R. 2	96 4	8.0 49	0 0		
Punt Returns	No. Yards TD Long	Punt Returns No.	Yards	TD Long	L		
Kick Returns	No. Yards TD Long	Kick Returns No.	Yards	TD Long	l		
		Boyd, T. 2	40	0 24	Ē		
Tackles	UA-A Total Sacks TFL	Tackles UA-/	A Total	Sacks	TFL		
Kiser, M	2-1 2.5 0.0 0.0	Whitehead, J. 3-1	3.5	0.0	0.0		
Rainey, K	2-0 2.0 0.0 0.0	Caprara, M. 2-0	2.0	1.0	1.0		
Dean, D	1-0 1.0 0.0 0.0	Galambos, M. 2-0		1.0	1.0		
Wilkins, D	1-0 1.0 0.0 0.0	Blair, R. 0-1	0.5	0.0	0.5		
Qtr Time	Scoring Play				V-H		
1st 12:56	UP - Orndoff, S. 37 yd pass from Peterman, I	N. (Blewitt, C. kick), 5-75 2:04			0 - 7		
10:38	VA - Frye, I 33 yd field goal, 6-66 2:18				3 - 7		
04:50 UP - Ollison, Q. 4 yd run (Blewitt, C. kick), 3-59 1:21							
00:11	UP - Blewitt, C. 33 yd field goal, 7-56 3:05				3 - 17		
2nd 10:40	VA - Moore, K 15 yd fumble recovery (Frye, I	kick)			10 - 17		
3rd 11:25	UP - Boyd, T. 8 yd pass from Peterman, N. (I				10 - 24		
04:02	VA - Frye, I 26 yd field goal, 15-66 7:23				13 - 24		
4th 13:23	UP - Caprara, M. safety				0 - 2		
05:50	VA - Severin, C 32 yd pass from Johns, M (F	rye, I kick blockd), 6-66 2:36			6 - 2		



#### Scoring Summary (Final) The Automated ScoreBook Syracuse vs Virginia (Oct 17, 2015 at Charlottesville, Va.)



#### Syracuse (3-3,1-1) vs. Virginia (2-4,1-1) Date: Oct 17, 2015 • Site: Charlottesville, Va. • Stadium: Smith/Harrison/Scott Attendance: 39223

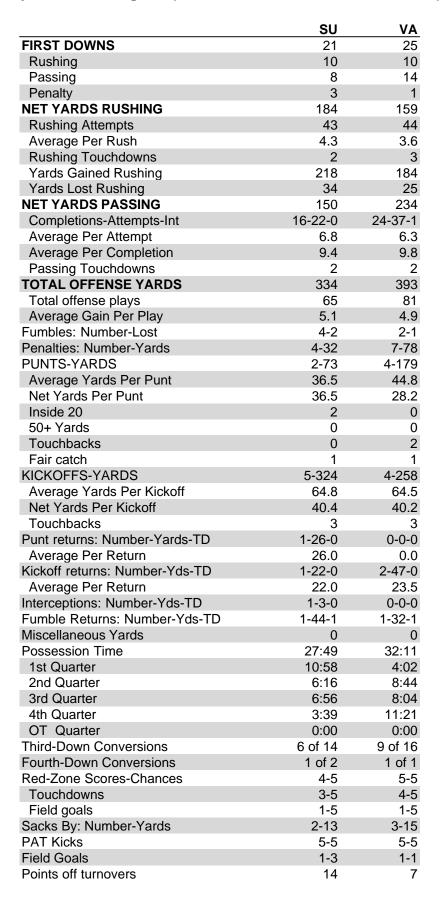
Score by Quarters	1	2	3	4	ОТ	01	02	03	Total
Syracuse	0	21	3	0	14	7	7	0	38
Virginia	0	14	0	10	20	7	7	6	44

Qtr	Time	Scoring Play	V-H
2nd	10:20	SU - Cordy, A. 44 yd fumble recovery (Murphy, C. kick)	7 - 0
	05:07	VA - Mizzell, T 11 yd run (Frye, I kick), 11-75 5:13	7 - 7
	03:49	VA - Wahee, W 32 yd fumble recovery (Frye, I kick)	7 - 14
	01:02	SU - Fredericks, J. 1 yd run (Murphy, C. kick), 11-76 2:47	14 - 14
	00:24	SU - Dungey, E. 26 yd run (Murphy, C. kick), 1-26 0:08	21 - 14
3rd	02:26	SU - Murphy, C. 22 yd field goal, 13-75 6:56	24 - 14
4th	10:31	VA - Hopkins, C 2 yd pass from Johns, M (Frye, I kick), 15-75 6:55	24 - 21
	00:00	VA - Frye, I 25 yd field goal, 19-88 6:52	24 - 24
ОТ	15:00	SU - Philips, E. 7 yd pass from Dungey, E. (Murphy, C. kick), 5-25 0:00	31 - 24
	15:00	VA - Severin, C 36 yd pass from Johns, M (Frye, I kick), 3-25 0:00	31 - 31
	15:00	VA - Mizzell, T 13 yd run (Frye, I kick), 3-25 0:00	31 - 38
	15:00	SU - Ishmael, S. 12 yd pass from Dungey, E. (Murphy, C. kick), 1-25 0:00	38 - 38
	15:00	VA - Ellis, J 3 yd run, 5-25 0:00	38 - 44

Kickoff time: 3:34 PM • End of Game: 7:08 PM • Total elapsed time: 3:34 Officials: Referee: Riley Johnson; Umpire: Danny Worrell; Linesman: Kavin McGrath; Line judge: Tim Graham; Back judge: Barry Hendon; Field judge: C. Clougherty; Side judge: Mike Safrit; Center judge: Steve Disangro; Temperature: 61 • Wind: WNW 7 • Weather: Sunny



#### Team Statistics (Final) The Automated ScoreBook Syracuse vs Virginia (Oct 17, 2015 at Charlottesville, Va.)







#### Individual Statistics (Final) The Automated ScoreBook Syracuse vs Virginia (Oct 17, 2015 at Charlottesville, Va.)



#### Virginia

Rushing	No. Gain Loss Net TD Lg Avg	Rushing No. Gain Loss Net TD Lg Avg
Dungey, E.	18 111 26 85 1 28 4.7	Mizzell, T 13 65 7 58 2 13 4.5
Fredericks, J.	9 34 1 33 1 15 3.7	Zaccheaus, O 4 37 0 37 0 18 9.2
Philips, E.	5 28 0 28 0 13 5.6	Hamm, D 7 35 0 35 0 9 5.0
McFarlane, D.	5 18 0 18 0 7 3.6	Ellis, J 6 15 1 14 1 5 2.3
Dixon, R.	1 15 0 15 0 15 15.0	Reid, A 6 14 3 11 0 6 1.8
Strickland, D.	2 9 0 9 0 8 4.5	Johns, M 7 18 13 5 0 7 0.7
Morris, G.	2 3 0 3 0 3 1.5	TEAM 1 0 1 -1 0 0 -1.0
TEAM	1 0 7 -7 0 0 -7.0	Totals 44 184 25 159 3 18 3.6
Totals	43 218 34 184 2 28 4.3	
Passing	C-A-I Yds TD Long Sack	Passing C-A-I Yds TD Long Sack
Dungey, E.	<u>16-22-0 150 2 21 3</u>	Johns, M         24-37-1         234         2         36         2           Totals         24-37-1         234         2         36         2
Totals	16-22-0 150 2 21 3	Totals         24-37-1         234         2         36         2
Receiving	No. Yards TD Long	Receiving No. Yards TD Long
Ishmael, S.	4 40 1 19	Mizzell, T 10 69 0 19
Philips, E.	4 33 1 16	Severin, C 4 70 1 36
Lewis, B.	3 40 0 21	Zaccheaus, O 3 13 0 6
Estime, B.	2 12 0 6	Thorpe, T.J. 2 31 0 22
Cornelius, A.	1 11 0 11	Hamm, D 2 31 0 19
Avant, S.	1 11 0 11	Johnson, K 1 12 0 12
Fredericks, J.	1 3 0 3	Reid, A 1 6 0 6
Totals	16 150 2 21	Hopkins, C 1 2 1 2
		Totals         24         234         2         36
Punting	No. Yds Avg Long In20 TB	Punting No. Yds Avg Long In20 TB
Dixon, R.	2 73 36.5 47 2 0	Conte, N 4 179 44.8 49 0 2
Totals	2 73 36.5 47 2 0	Totals         4         179         44.8         49         0         2
	Punt Kickoff Intercept	Punt Kickoff Intercept
Returns	No Yds Lg No Yds Lg No Yds Lg	Returns No Yds Lg No Yds Lg No Yds Lg
Estime, B.	1 26 26 1 22 22 0 0 0	Zaccheaus, O 0 0 0 2 47 27 0 0 0
Sheppard, Q.	0 0 0 0 0 0 1 3 3	Totals         0         0         0         2         47         27         0         0         0
Totals	1 26 26 1 22 22 1 3 3	
Field goals	Qtr Time Dist Result	Field goals Qtr Time Dist Result
Murphy, C.	2nd 11:33 48 yards Missed	Frye, I 4th 00:00 25 yards Good
Murphy, C.	3rd 02:26 22 yards Good	
Murphy, C.	OT 15:00 48 yards Missed	
Kickoffs	No. Yards Avg TB OB	Kickoffs No. Yards Avg TB OB
Norton, R.	5 324 64.8 3 0	Sims, D 4 258 64.5 3 0
All-purpose	Run Rcv KR PR IR Total	All-purpose Run Rcv KR PR IR Total
Dungey, E.	85 0 0 0 85	Mizzell, T 58 69 0 0 0 127
Philips, E.	28 33 0 0 0 61	Zaccheaus, O 37 13 47 0 0 97
Estime, B.	0 12 22 26 0 60	Severin, C 0 70 0 0 70
Lewis, B.	0 40 0 0 0 40	Hamm, D 35 31 0 0 66

FUMBLES: Syracuse-Dungey, E. 3-2; TEAM 1-0. Virginia-Johns, M 1-0; Mizzell, T 1-1.





#### Defensive Statistics (Final) The Automated ScoreBook Syracuse vs Virginia (Oct 17, 2015 at Charlottesville, Va.)



	Syracuse	Solo	Ast		Sacks-Yds	TFL-Yds	FF	FR-Yds	Int-Yds	BrUp	Blks	QBH
30	Bennett, P.	7	6	10.0	-	1.0-3	-	-	-	-	-	-
11	,	6	2	7.0	2.0-13	2.0-13	1	-	-	-	-	-
33	Hodge, M.	2	4	4.0	-	-	-	-	-	-	-	-
51	Simmons, D.	2	4	4.0	-	1.5-5	1	-	-	-	-	-
8C	Cordy, A.	1	6	4.0	-	-	-	1-44	-	-	-	-
4	Franklin, Z.	2	3	3.5	-	-	-	-	-	-	-	-
37	Taylor, T.	3	0	3.0	-	-	-	-	-	-	-	-
13	Thompson, R.	2	2	3.0	-	0.5-1	-	-	-	-	-	-
7C	Clark, S.	1	3	2.5	-	-	-	-	-	-	-	-
21	Scissum, C.	0	5	2.5	-	0.5-0	-	-	-	-	-	-
95	Slayton, C.	0	5	2.5	-	0.5-0	-	-	-	-	-	-
2	Morgan, W.	2	0	2.0	-	-	-	-	-	1	-	-
50	Raymon, J.	1	1	1.5	-	-	-	-	-	-	-	-
5	Arciniega, L.	0	3	1.5	-	0.5-1	-	-	-	-	-	-
25	Whitner, K.	1	0	1.0	-	-	-	-	-	-	-	-
15		1	0	1.0	-	-	-	-	-	1	-	-
19	Ellison, D.	1	0	1.0	-	-	-	-	-	-	-	-
1	Whigham, J.	0	2	1.0	-	-	-	-	-	-	-	-
20	Hudson, C.	0	1	0.5	-	-	-	-	-	1	-	-
31	Kleinberg, K.	0	1	0.5	-	-	-	-	-	-	-	-
23	Thomas, J.	0	1	0.5	-	-	-	-	-	-	-	-
7	Vigille, O.	0	1	0.5	-	0.5-1	-	-	-	-	-	-
93	Sheppard, Q.	0	0	0.0	-	-	-	-	1-3	-	-	-
	Totals	32	50	57.0	2.0-13	7.0-24	2	1-44	1-3	3	0	0
		<b>.</b> .	•		<b>•</b> • • • •					<b>_</b>		
	Virginia	Solo	Ast		Sacks-Yds	TFL-Yds	FF	FR-Yds	Int-Yds	BrUp	Blks	QBH
3	Blanding, Q	6	6	9.0	-	-	-	-	-	-	-	-
	Kiser, M	4	7	7.5	0.5-3	2.0-5	-	-	-	1	-	-
	Rainey, K	4	4	6.0	-	1.0-7	-	-	-	-	-	-
55		2	7	5.5	0.5-3	1.0-4	-	-	-	1	-	-
	Wahee, W	4	1	4.5	-	-	-	1-32	-	-	-	-
	Canady, M	4	1	4.5	-	1.0-4	-	-	-	-	-	-
	Moore, K	3	2	4.0	-	2.0-10	1	1-0	-	-	-	-
51		2	3	3.5	-	-	-	-	-	-	-	-
	Moore, M	2	3	3.5	1.5-8	1.5-8	1	-	-	-	-	-
	Johns, M	1	0	1.0	-	-	-	-	-	-	-	-
5	Harris, T	1	0	1.0	-	-	-	-	-	-	-	-
	Smith, L	1	0	1.0	-	-	-	-	-	-	-	-
	Hall, M	1	0	1.0	-	-	-	-	-	-	-	-
	Wilkins, D	0	2	1.0	0.5-1	0.5-1	-	-	-	-	-	-
	Thomas, M	0	1	0.5	-	-	-	-	-	-	-	-
56	Miles-Redmond,A	0	1	0.5	-	-	-	-	-	-	-	-
	Totals	35	38	54.0	3.0-15	9.0-39	2	2-32	0-0	2	0	0



#### Participation Report (Final) The Automated ScoreBook Syracuse vs Virginia (Oct 17, 2015 at Charlottesville, Va.)



#### Syracuse

#### Virginia

Pos	##	OFFENSE	Pos	##	OFFENSE
WR	9	Estime, B.	LT	67	English, J
WR	8	Ishmael, S.	LG	65	Burbank, R
LT	72	Foy, I.	С	50	Matteo, J
LG	68	Robinson, N.	RG	77	Whitmire, J
С	78	Emerich, J.	RT	72	Smith, E
RG	55	Trudo, R.	TE	86	Hopkins, C
RT	57	Palmer, O.	TE	45	Butts, E
QB	2D	Dungey, E.	QB	15	Johns, M
RB	22	Fredericks, J.	ΤВ	4	Mizzell, T
HB	3	Philips, E.	WR	85	Johnson, K
HB	84	Lewis, B.	WR	8	Thorpe, T.J.
Pos	##	DEFENSE	Pos	##	DEFENSE
DE	51	Simmons, D.	DE	34	Moore, K
NT	52	Samuels, K.	DT	55	Dean, D
DT	50	Raymon, J.	DT	93	Wilkins, D
DE	13	Thompson, R.	SLB	32	Moore, M
SLB	30	Bennett, P.	MLB	53	Kiser, M
MLB	4	Franklin, Z.	WLB	51	Bradshaw, Z
WLB	33	Hodge, M.	СВ	26	Canady, M
СВ	1	Whigham, J.	СВ	5	Harris, T
SS	8C	Cordy, A.	FS	3	Blanding, Q
FS	21	Scissum, C.	SS	38	Rainey, K
СВ	11	Winfield, C.	СВ	28	Wahee, W

Syracuse: 2-Morgan, W., 5-Arciniega, L., 7C-Clark, S., 7-Vigille, O., 12-Norton, R., 14-Womack, K., 15-Dowels, J., 17-Custis, J., 18-Strickland, D., 19-Ellison, D., 20-Hudson, C., 23-Thomas, J., 25-Whitner, K., 27-Morris, G., 29-McFarlane, D., 31-Kleinberg, K., 34-Hill, J., 37-Taylor, T., 41-Anthony, E., 47-Keller, M., 48-Murphy, C., 69-Mitsuuchi, K., 74-Shanley, S., 82-Cornelius, A., 83-Avant, S., 89-Parris, J., 90-MacPherson, C., 92-Dixon, R., 93-Sheppard, Q., 95-Slayton, C., 97-Ealey, A..

Virginia: 1F-Frye, I, 1-Nicholson, D, 2-Garner, K, 3S-Smith, L, 5R-Reid, A, 6-Carter, D, 9S-Severin, C, 10-Ellis, J, 16-Thomas, M, 18-Conte, N, 19-Dowling, D, 21-Thornhill, J, 22-Hamm, D, 23-Muhammad-Wyatt, 29-Gallon, E, 31-Peace, C, 33-Zaccheaus, O, 39-Latimore, D, 41-Wingo-Reeves, C, 42-Shirley, T, 43-Corney, T, 47-Croce, V, 56-Miles-Redmond, A, 59-Hall, M, 60-Pond, J, 71-McDonald, J, 87-Burney, R, 89-Burns, R, 91-Sims, D.



# Drive Chart (By Team) (Final) The Automated ScoreBook Syracuse vs Virginia (Oct 17, 2015 at Charlottesville, Va.)



		Drive Started				Dri	ve Ended	Consum	Consumed		
Team	Qtr	Spot	Time	Obtained	Spot	Time	How lost	PI - Yds	TOP		
SU	1st	S25	15:00	Kickoff	V48	13:48	Fumble	2 - 27	1:12		
SU		S20	11:35	Punt	V38	07:05	Punt	8 - 42	4:30		
SU		V31	05:16	Punt	V05	00:00	Downs	9 - 26	5:16 .		
SU	2nd	S49	13:36	Punt	V31	11:33	Missed FG	5 - 20	2:03		
SU		V44	10:20	Fumble	V44	10:20	<b>*TOUCHDOWN</b>	0 - 0	0:00		
SU		S25	05:07	Kickoff	S32	03:49	Fumble	3 - 7	1:18		
SU		S24	03:49	Kickoff	V00	01:02	<b>*TOUCHDOWN</b>	11 - 76	2:47 .		
SU		V26	00:32	Interception	V00	00:24	<b>*TOUCHDOWN</b>	1 - 26	0:08		
SU	3rd	S20	09:22	Punt	V05	02:26	*FIELD GOAL	13 - 75	6:56 .		
SU	4th	S25	10:31	Kickoff	S49	06:52	Punt	6 - 24	3:39		
SU	OT	V25	15:00	Possession	V00	15:00	<b>*TOUCHDOWN</b>	5 - 25	0:00.		
SU		V25	15:00	Possession	V00	15:00	<b>*TOUCHDOWN</b>	1 - 25	0:00 .		
SU		V25	15:00	Possession	V31	15:00	Missed FG	4 - (6)	0:00		

	1st	2nd	3rd	4th	1st	2nd	
Syracuse	Qtr	Qtr	Qtr	Qtr	Half	Half	Total
Time of possession	10:58	06:16	06:56	03:39	17:14	10:35	27:49
3rd down conversions	2-4	0-3	2-3	1-2	2-7	3-5	6-14
Average field position	S38	S43	S20	S25	S40	S22	S36
4th down conversions	0-1	1-1	0-0	0-0	1-2	0-0	1-2

Drive Started						Dri	ive Ended	Consum	Consumed		
Team	Qtr	Spot	Time	Obtained	Spot	Time	How lost	PI - Yds	TOP		
VA	1st	V48	13:48	Fumble	S49	11:35	Punt	4 - 3	2:13		
VA		V12	07:05	Punt	V18	05:16	Punt	3 - 6	1:49		
VA	2nd	V05	15:00	Downs	V09	13:36	Punt	3 - 4	1:24		
VA		V31	11:33	Missed FG	V44	10:20	Fumble	3 - 13	1:13		
VA		V25	10:20	Kickoff	S00	05:07	<b>*TOUCHDOWN</b>	11 - 75	5:13.		
VA		S32	03:49	Fumble	S32	03:49	<b>*TOUCHDOWN</b>	0 - 0	0:00		
VA		V20	01:02	Kickoff	V39	00:32	Interception	4 - 19	0:30		
VA		V25	00:24	Kickoff	V24	00:00	End of half	1 - (1)	0:24		
VA	3rd	V28	15:00	Kickoff	S49	09:22	Punt	8 - 23	5:38		
VA		V25	02:26	Kickoff	S00	10:31	<b>*TOUCHDOWN</b>	15 - 75	6:55 .		
VA	4th	V04	06:52	Punt	S08	00:00	*FIELD GOAL	19 - 88	6:52 .		
VA	OT	S25	15:00	Possession	S00	15:00	<b>*TOUCHDOWN</b>	3 - 25	0:00		
VA		S25	15:00	Possession	S00	15:00	<b>*TOUCHDOWN</b>	3 - 25	0:00.		
VA		S25	15:00	Missed FG	S00	15:00	*TOUCHDOWN	5 - 25	0:00 .		

	1st	2nd	3rd	4th	1st	2nd	
Virginia	Qtr	Qtr	Qtr	Qtr	Half	Half	Total
Time of possession	04:02	08:44	08:04	11:21	12:46	19:25	32:11
3rd down conversions	0-2	3-5	2-3	3-5	3-7	5-8	9-16
Average field position	V30	V21	V26	V04	V23	V19	V22
4th down conversions	0-0	0-0	0-0	1-1	0-0	1-1	1-1



# Drive Chart (By Quarter) (Final) The Automated ScoreBook Syracuse vs Virginia (Oct 17, 2015 at Charlottesville, Va.)



Drive Started						Dri	Consum	ed	
Team	Qtr	Spot	Time	Obtained	Spot	Time	How lost	PI - Yds	TOP
SU	1st	S25	15:00	Kickoff	V48	13:48	Fumble	2 - 27	1:12
VA		V48	13:48	Fumble	S49	11:35	Punt	4 - 3	2:13
SU		S20	11:35	Punt	V38	07:05	Punt	8 - 42	4:30
VA		V12	07:05	Punt	V18	05:16	Punt	3 - 6	1:49
SU		V31	05:16	Punt	V05	00:00	Downs	9 - 26	5:16.
VA	2nd	V05	15:00	Downs	V09	13:36	Punt	3 - 4	1:24
SU		S49	13:36	Punt	V31	11:33	Missed FG	5 - 20	2:03
VA		V31	11:33	Missed FG	V44	10:20	Fumble	3 - 13	1:13
SU		V44	10:20	Fumble	V44	10:20	*TOUCHDOWN	0 - 0	0:00
VA		V25	10:20	Kickoff	S00	05:07	<b>*TOUCHDOWN</b>	11 - 75	5:13.
SU		S25	05:07	Kickoff	S32	03:49	Fumble	3 - 7	1:18
VA		S32	03:49	Fumble	S32	03:49	<b>*TOUCHDOWN</b>	0 - 0	0:00
SU		S24	03:49	Kickoff	V00	01:02	*TOUCHDOWN	11 - 76	2:47 .
VA		V20	01:02	Kickoff	V39	00:32	Interception	4 - 19	0:30
SU		V26	00:32	Interception	V00	00:24	<b>*TOUCHDOWN</b>	1 - 26	0:08
VA		V25	00:24	Kickoff	V24	00:00	End of half	1 - (1)	0:24
VA	3rd	V28	15:00	Kickoff	S49	09:22	Punt	8 - 23	5:38
SU		S20	09:22	Punt	V05	02:26	*FIELD GOAL	13 - 75	6:56.
VA		V25	02:26	Kickoff	S00	10:31	*TOUCHDOWN	15 - 75	6:55 .
SU	4th	S25	10:31	Kickoff	S49	06:52	Punt	6 - 24	3:39
VA		V04	06:52	Punt	S08	00:00	*FIELD GOAL	19 - 88	6:52 .
SU	OT	V25	15:00	Possession	V00	15:00	*TOUCHDOWN	5 - 25	0:00 .
VA		S25	15:00	Possession	S00	15:00	<b>*TOUCHDOWN</b>	3 - 25	0:00
VA		S25	15:00	Possession	S00	15:00	*TOUCHDOWN	3 - 25	0:00 .
SU		V25	15:00	Possession	V00	15:00	*TOUCHDOWN	1 - 25	0:00 .
SU		V25	15:00	Possession	V31	15:00	Missed FG	4 - (6)	0:00
VA		S25	15:00	Missed FG	S00	15:00	*TOUCHDOWN	5 - 25	0:00.



# Play-by-Play Summary (1st quarter) Syracuse vs Virginia (Oct 17, 2015 at Charlottesville, Va.)



Virginia wins toss, defe		
1-10 SU 35	VA ball on VA35.	
1-10 VA 35	Clock 15:00.	
1 10 811 25	Sims, D kickoff 65 yards to the SU0, touchback.	
1-10 SU 25 1-5  SU 30	PENALTY VA offside 5 yards to the SU30.	R1
1-5 SU 30 1-10 VA 42	Dungey, E. rush for 28 yards to the VA42, 1ST DOWN SU (Rainey, K).	KI
1-10 VA 42	Dungey, E. rush for loss of 6 yards to the VA48, fumble forced by Moore, K, fumble by Dungey, E. recovered by VA Moore, K at VA48.	
	2 plays, 27 yards, 1:12	
VIRGINIA drive start a		
1-10 VA 48	Mizzell, T rush for 4 yards to the SU48 (Cordy, A.;Bennett, P.).	
2-6 SU 48	Mizzell, T rush for 2 yards to the SU46 (Cordy, A.), PENALTY VA holding (Smith, E) 10	
20 00 10	yards to the VA44.	
2-14 VA 44	2nd and 14.	
2-14 VA 44	Johns, M pass complete to Mizzell, T for 4 yards to the VA48 (Franklin, Z.).	
3-10 VA 48	Johns, M pass complete to Mizzell, T for 3 yards to the SU49 (Whitner, K.).	
4-7 SU 49	Conte, N punt 49 yards to the SU0, touchback.	
	4 plays, 3 yards, 2:13	
SYRACUSE drive star	t at 11:35.	
1-10 SU 20	Dungey, E. pass complete to Lewis, B. for 12 yards to the SU32, 1ST DOWN SU (Rainey, K).	P2
1-10 SU 32	Fredericks, J. rush for 3 yards to the SU35 (Dean, D).	
2-7 SU 35	Dungey, E. rush for no gain to the SU35 (Dean, D).	
3-7 SU 35	Dungey, E. pass complete to Philips, E. for 16 yards to the VA49, 1ST DOWN SU (Rainey,	P3
	K;Blanding, Q).	
1-10 VA 49	Dungey, E. rush for 15 yards to the VA34, 1ST DOWN SU (Rainey, K;Canady, M).	R4
1-10 VA 34	Philips, E. rush for 3 yards to the VA31 (Bradshaw, Z).	
2-7 VA 31	Dungey, E. pass complete to Ishmael, S. for 3 yards to the VA28 (Canady, M).	
3-4 VA 28	PENALTY SU holding (Robinson, N.) 10 yards to the VA38.	
3-14 VA 38	Dungey, E. pass incomplete to Ishmael, S	
4-14 VA 38	Dixon, R. punt 26 yards to the VA12, fair catch by Zaccheaus, O.	
VIRCINIA drive start a	8 plays, 42 yards, 4:30	
VIRGINIA drive start a 1-10 VA 12	Reid, A rush for loss of 2 yards to the VA10 (Thompson, R.;Simmons, D.).	
2-12 VA 10	Johns, M rush for 1 yard to the VA11, out-of-bounds (Hodge, M.).	
3-11 VA 11	Johns, M rush for 7 yards to the VA18, out-of-bounds.	
4-4 VA 18	Conte, N punt 39 yards to the SU43, Estime, B. return 26 yards to the VA31 (Smith, L).	
	3 plays, 6 yards, 1:49	
SYRACUSE drive star		
1-10 VA 31	Philips, E. rush for 3 yards to the VA28 (Miles-Redmond, A; Blanding, Q).	
2-7 VA 28	Fredericks, J. rush for 15 yards to the VA13, 1ST DOWN SU (Moore, K).	R5
1-10 VA 13	Fredericks, J. rush for loss of 1 yard to the VA14 (Dean, D;Kiser, M).	
2-11 VA 14	Dungey, E. pass complete to Philips, E. for 6 yards to the VA8 (Wahee, W).	
3-5 VA 08	Dungey, E. rush for 6 yards to the VA2, 1ST DOWN SU (Blanding, Q).	R6
1-G VA 02	TEAM rush for loss of 7 yards to the VA9, fumble by TEAM recovered by SU Dungey, E. at	
	VA9 (Rainey, K).	
2-G VA 09	Timeout Syracuse, clock 01:52.	
2-G VA 09	Strickland, D. rush for 8 yards to the VA1 (Rainey, K;Moore, K).	
After review,play stand		
3-G VA 01	Fredericks, J. rush for no gain to the VA1 (Blanding, Q;Kiser, M).	
4-G VA 01	Dungey, E. rush for loss of 4 yards to the VA5 (Canady, M).	
	9 plays, 26 yards, 5:16	
VIRGINIA drive start a	it 00:00.	

#### VIRGINIA drive start at 00:00.

END OF 1st QUARTER: Virginia 0, Syracuse 0

		Time		1st Downs			Conve	rsions			
Quarter Summary	Score	Poss	R	Ρ	Х	Т	3rd	4th	Rushing	Passing	Penalties
Syracuse	0	10:58	4	2	0	6	2-4	0-1	14-63	4-5-0-37	1-10
Virginia	0	04:02	0	0	0	0	0-2	0-0	5-12	2-2-0-7	2-15



# Quickie Statistics (1st quarter only) Syracuse vs Virginia (Oct 17, 2015 at Charlottesville, Va.)



	011	
	SU	VA
Score	0	0
FIRST DOWNS	6	0
RUSHES-YARDS (NET)	14-63	5-12
PASSING YDS (NET)	37	7
Passes Att-Comp-Int	5-4-0	2-2-0
TOTAL OFFENSE PLAYS-YARDS	19-100	7-19
Fumble Returns-Yards	0-0	0-0
Punt Returns-Yards	1-26	0-0
Kickoff Returns-Yards	0-0	0-0
Interception Returns-Yards	0-0	0-0
Punts (Number-Avg)	1-26.0	2-44.0
Fumbles-Lost	2-1	0-0
Penalties-Yards	1-10	2-15
Possession Time	10:58	04:02
Third-Down Conversions	2 of 4	0 of 2
Fourth-Down Conversions	0 of 1	0 of 0

Suraquica						Virginio						
Syracuse Rushing	No. Gair	ا معما م	Net TD	Lg A	vg	Virginia Rushing	No	Gain Lo	nee N	let TD	Lg	Avg
Dungey, E.	<u>6 49</u>		39 0		6.5	Johns, M	2	8	0	8 0	<u>g</u>	4.0
Fredericks, J.	4 18		17 0	-	4.2	Mizzell, T	2	6	Ő	6 0	4	3.0
Strickland, D.	1 8		8 0		8.0	Reid, A	1	Ō	2	-2 0		-2.0
Philips, E.	2 6		6 0		3.0	,						
Passing	C-A-I	Yds	TD Lo	ng Sa	nck	Passing	C-	A-I	Yds	TD Lo	ng S	ack
Dungey, E.	4-5-0	37	0	16	0	Johns, M	2-2	2-0	7	0	4	0
Receiving	No. Ya	ards TD	Long	Į		Receiving	No.	Yards	5 TD	Long	l	
Philips, E.	2	22 (	-			Mizzell, T	2	7	<b>7</b> 0	4	Ī	
Lewis, B.	1	12 (										
Ishmael, S.	1	3 (	) 3	3								
Punting	No. Yo		Long	In20	тв	Punting	No.	Yds	Avg	Long	In20	ТВ
Dixon, R.	1 2	26 26.0	26	1	0	Conte, N	2	88	44.0	49	0	1
Punt Returns	No. Ya	ards TD	Long	_		Punt Returns	No.	Yards	TD	Long	_	
Estime, B.	1	26 0	26								_	
Kick Returns	No. Ya	ards TD	Long	-		Kick Returns	No.	Yards	TD	Long	-	
Tackles	UA-A	Total S	acks	TFL		Tackles	UA-A	Tota	al S	acks	TFL	
Cordy, A.	1-1	1.5	0.0	0.0		Rainey, K	3-3	4.		0.0	1.0	
Whitner, K.	1-0	1.0	0.0	0.0		Moore, K	2-1	2.	5	0.0	1.0	
Hodge, M.	1-0	1.0	0.0	0.0		Dean, D	2-1	2.	5	0.0	0.5	
Franklin, Z.	1-0	1.0	0.0	0.0		Canady, M	2-1	2.	5	0.0	1.0	



# Play-by-Play Summary (2nd quarter) Syracuse vs Virginia (Oct 17, 2015 at Charlottesville, Va.)



1-10 VA 05	Start of 2nd quarter, clock 15:00.	
1-10 VA 05	Ellis, J rush for 2 yards to the VA7 (Hodge, M.).	
2-8 VA 07	Ellis, J rush for 2 yards to the VA9 (Clark, S.).	
3-6 VA 09 4-6 VA 09	Johns, M pass incomplete to Severin, C. Conte, N punt 42 yards to the SU49, fair catch by Estime, B	
4-0 VA 03	3 plays, 4 yards, 1:24	
SYRACUSE drive start		
1-10 SU 49	Dungey, E. pass complete to Avant, S. for 11 yards to the VA40, 1ST DOWN SU (Kiser, M).	P7
1-10 VA 40	Dungey, E. rush for no gain to the VA40 (Wahee, W;Kiser, M).	
2-10 VA 40	Dungey, E. rush for loss of 2 yards to the VA42, fumble by Dungey, E. recovered by SU TEAM at VA42, out-of-bounds.	
3-12 VA 42	Dungey, E. pass complete to Cornelius, A. for 11 yards to the VA31, out-of-bounds.	
Play reviewed, confirme		
4-1 VA 31	Murphy, C. field goal attempt from 48 MISSED - wide left, spot at VA31, clock 11:33.	
	5 plays, 20 yards, 2:03	
VIRGINIA drive start at 1-10 VA 31	t 11:33. Johns, M pass complete to Severin, C for 20 yards to the SU49, 1ST DOWN VA.	P1
1-10 VA 31 1-10 SU 49	Mizzell, T rush for loss of 3 yards to the VA48 (Bennett, P.).	FI
2-13 VA 48	Mizzell, T rush for loss of 4 yards to the VA44, fumble forced by Simmons, D., fumble by	
	Mizzell, T recovered by SU Cordy, A. at VA44, Cordy, A. for 44 yards to the VA0,	
	TOUCHDOWN, clock 10:20.	
After review, play stand		
1-G VA 03	<i>3 plays, 13 yards, 1:13</i> Murphy, C. kick attempt good.	
	Syracuse 7, Virginia 0	
	Norton, R. kickoff 65 yards to the VA0, touchback.	
VIRGINIA drive start at		
1-10 VA 25	Johns, M pass incomplete to Thorpe, T.J. (Dowels, J.).	
2-10 VA 25 3-3 VA 32	Mizzell, T rush for 7 yards to the VA32 (Bennett, P.). Johns, M pass complete to Zaccheaus, O for 6 yards to the VA38, 1ST DOWN VA (Bennett,	P2
55 VA 52	P.;Cordy, A.).	12
1-10 VA 38	Johns, M pass incomplete to Severin, C.	
2-10 VA 38	Johns, M pass complete to Thorpe, T.J. for 9 yards to the VA47 (Whigham, J.;Bennett, P.).	
3-1 VA 47	Ellis, J rush for 5 yards to the SU48, 1ST DOWN VA (Bennett, P.;Simmons, D.).	R3
1-10 SU 48 1-10 SU 38	Johns, M pass complete to Mizzell, T for 10 yards to the SU38, 1ST DOWN VA (Raymon, J.). Zaccheaus, O rush for 18 yards to the SU20, 1ST DOWN VA (Bennett, P.).	P4 R5
1-10 SU 20	Mizzell, T rush for 5 yards to the SU15 (Slayton, C.;Cordy, A.).	110
2-5 SU 15	Hamm, D rush for 4 yards to the SU11 (Scissum, C.;Slayton, C.).	
3-1 SU 11	Mizzell, T rush for 11 yards to the SU0, 1ST DOWN VA, TOUCHDOWN, clock 05:07.	R6
1-G SU 03	Frye, I kick attempt good.	
	Virginia 7, Syracuse 7 11 plays, 75 yards, 5:13	
	Sims, D kickoff 65 yards to the SU0, touchback.	
SYRACUSE drive start		
1-10 SU 25	Dungey, E. pass complete to Fredericks, J. for 3 yards to the SU28, out-of-bounds.	
2-7 SU 28	Fredericks, J. rush for 1 yard to the SU29 (Dean, D;Kiser, M).	
3-6 SU 29	Dungey, E. sacked for loss of 7 yards to the SU22 (Moore, M), fumble by Dungey, E. recovered by VA Wahee, W at SU32, Wahee, W for 32 yards to the SU0, TOUCHDOWN, clock	
	3 plays, 7 yards, 1:18	
1-G SU 03	Frye, I kick attempt good.	
	Virginia 14, Syracuse 7	
SYRACUSE drive start	Sims, D kickoff 63 yards to the SU2, Estime, B. return 22 yards to the SU24 (Hall, M).	
1-10 SU 24	Dungey, E. pass incomplete to Estime, B	
2-10 SU 24	Dungey, E. rush for 13 yards to the SU37, 1ST DOWN SU, out-of-bounds (Wahee, W).	R8
1-10 SU 37	Dungey, E. pass incomplete to Lewis, B. (Dean, D).	
2-10 SU 37	Dungey, E. pass incomplete to Lewis, B.	
3-10 SU 37 4-4 SU 43	Dungey, E. rush for 6 yards to the SU43 (Blanding, Q). Timeout Virginia, clock 02:49.	
4-4 SU 43	Dixon, R. rush for 15 yards to the VA42, 1ST DOWN SU (Blanding, Q;Thomas, M).	R9
1-10 VA 42	Dungey, E. pass incomplete to Ishmael, S., PENALTY VA pass interference (Canady, M) 15	X10
	yards to the VA27, 1ST DOWN SU, NO PLAY.	
1-10 VA 27	Dungey, E. pass complete to Lewis, B. for 7 yards to the VA20 (Bradshaw, Z).	_ ~ ~
2-3 VA 20	Dungey, E. pass complete to Estime, B. for 6 yards to the VA14, 1ST DOWN SU,	P11
1-10 VA 14	out-of-bounds (Canady, M). Morris, G. rush for no gain to the VA14 (Wilkins, D;Dean, D).	
2-10 VA 14	Philips, E. rush for 13 yards to the VA1, 1ST DOWN SU (Wahee, W).	R12
1-G VA 01	Timeout Syracuse, clock 01:08.	



# Play-by-Play Summary (2nd quarter) Syracuse vs Virginia (Oct 17, 2015 at Charlottesville, Va.)



	Virginia 14, Syracuse 14	
	11 plays, 76 yards, 2:47	
	Norton, R. kickoff 65 yards to the VA0, Zaccheaus, O return 20 yards to the VA20	
	(Ellison, D.).	
/IRGINIA drive start a		
1-10 VA 20	Johns, M pass complete to Mizzell, T for 19 yards to the VA39, 1ST DOWN VA (Winfield, C.).	P7
1-10 VA 20	Johns, M pass complete to Mizzell, 1 for 19 yards to the VA39, 131 DOWN VA (Willield, C.).	
2-10 VA 39	Johns, M pass incomplete to hopkins, C. Johns, M pass incomplete to Thorpe, T.J	
3-10 VA 39	Johns, M pass intercepted by Sheppard, Q. at the VA29, Sheppard, Q. return 3 yards to the	
3-10 VA 39	VA26 (Johns, M).	
	4 plays, 19 yards, 0:30	
SYRACUSE drive star		D40
1-10 VA 26	Dungey, E. rush for 26 yards to the VA0, 1ST DOWN SU, TOUCHDOWN, clock 00:24.	R13
1-G VA 03	Murphy, C. kick attempt good.	
	Syracuse 21, Virginia 14	
	1 play, 26 yards, 0:08	
	Norton, R. kickoff 65 yards to the VA0, touchback.	
/IRGINIA drive start a		
1-10 VA 25	TEAM rush for loss of 1 yard to the VA24.	
	End of half, clock 00:00.	
	1 play, minus 1 yard, 0:24	
	END OF 2nd QUARTER: Syracuse 21, Virginia 14	

		Time		1st D	owns		Conve	ersions			
Quarter Summary	Score	Poss	R	Р	Х	Т	3rd	4th	Rushing	Passing	Penalties
Syracuse	21	06:16	4	2	1	7	0-3	1-1	11-76	5-8-0-38	0-0
Virginia	14	08:44	3	4	0	7	3-5	0-0	11-46	5-11-1-64	1-15



# Quickie Statistics (2nd quarter only) Syracuse vs Virginia (Oct 17, 2015 at Charlottesville, Va.)



	SU	VA
Score	21	14
FIRST DOWNS	7	7
RUSHES-YARDS (NET)	11-76	11-46
PASSING YDS (NET)	38	64
Passes Att-Comp-Int	8-5-0	11-5-1
TOTAL OFFENSE PLAYS-YARDS	19-114	22-110
Fumble Returns-Yards	1-44	1-32
Punt Returns-Yards	0-0	0-0
Kickoff Returns-Yards	1-22	1-20
Interception Returns-Yards	1-3	0-0
Punts (Number-Avg)	0-0.0	1-42.0
Fumbles-Lost	2-1	1-1
Penalties-Yards	0-0	1-15
Possession Time	06:16	08:44
Third-Down Conversions	0 of 3	3 of 5
Fourth-Down Conversions	1 of 1	0 of 0

Syracuse
----------

Rushing	No.	Gain	Loss	Net	TD	Lg	Avg
Dungey, E.	6	48	2	46	1	26	7.7
Dixon, R.	1	15	0	15	0	15	15.0
Philips, E.	1	13	0	13	0	13	13.0
Fredericks, J.	2	2	0	2	1	1	1.0
Passing	С	-A-I	Yd	ls TD	Lo	ng	Sack
Dungey, E.	5	-8-0	3	8 0		11	1

Receiving	No.	Yards	TD	Long
Cornelius, A.	1	11	0	11
Avant, S.	1	11	0	11
Lewis, B.	1	7	0	7
Estime, B.	1	6	0	6

Punting	No.	Yds	Avg	Long	In20	TB
Punt Returns	No.	Yards	TD	Long	-	
Kick Returns	No.	Yards	TD	Long	_	
Estime, B.	1	22	0	22	-	

Tackles	UA-A	Total	Sacks	TFL
Bennett, P.	3-3	4.5	0.0	1.0
Simmons, D.	1-1	1.5	0.0	1.0
Raymon, J.	1-0	1.0	0.0	0.0
Ellison, D.	1-0	1.0	0.0	0.0

Virginia							
Rushing	No. (	Gain Lo	ss N	let '	TD	Lg	Avg
Zaccheaus, O	1	18	0	18	0	18	18.0
Mizzell, T	5	23	7	16	1	11	3.2
Ellis, J	3	9	0	9	0	5	3.0
Hamm, D	1	4	0	4	0	4	4.0
Passing	C-7		Yds	TD	Loi		Sack
Johns, M	5-1	1-1	64	0		20	0
Dessiving	Na	Varda	тр				
Receiving	<u>No.</u>	Yards			ong		
Mizzell, T	2 1	29	-		19		
Severin, C		20			20		
Thorpe, T.J.	1	9	-		9		
Zaccheaus, O	1	6	0		6		
Punting	No.	Yds	Avg	Lon	a	In20	тв
Conte, N	1	42	42.0		2	C	
Punt Returns	No.	Yards	TD	Lo	ong		
Kiele Determe	N	Varia	-				
Kick Returns	<u>No.</u>	Yards	<b>TD</b>		ong		
Zaccheaus, O	.1	20	0		20		
Tackles	UA-A	Tota	I S	acks		TF	L
Wahee, W	2-1	2.5	5	0.0		0.	0
Kiser, M	1-2	2.0	5	0.0		0.	0
Blanding, Q	1-1	1.	5	0.0		0.	0
Canady, M	1-0	1.0	-	0.0		0.	-
<b>,</b> ,			-				-
						V-	H

Qtr	Time	Scoring Play	V-H
2nd	10:20	SU - Cordy, A. 44 yd fumble recovery (Murphy, C. kick)	7 - 0
	05:07	VA - Mizzell, T 11 yd run (Frye, I kick), 11-75 5:13	7 - 7
	03:49	VA - Wahee, W 32 yd fumble recovery (Frye, I kick)	7 - 14
	01:02	SU - Fredericks, J. 1 yd run (Murphy, C. kick), 11-76 2:47	14 - 14
	00:24	SU - Dungey, E. 26 yd run (Murphy, C. kick), 1-26 0:08	21 - 14



1-10 VA 35

2-10 VA 35

Syracuse

Virginia

Quarter Summary

#### Play-by-Play Summary (3rd quarter) Syracuse vs Virginia (Oct 17, 2015 at Charlottesville, Va.)



P11

	Start of 3rd quarter, clock 15:00, SU ball on SU35.	
2-11 SU 35	Clock 15:00.	
	Norton, R. kickoff 64 yards to the VA1, Zaccheaus, O return 27 yards to the VA28	
	(Kleinberg, K.;Thomas, J.).	
VIRGINIA drive s		
1-10 VA		
2-9 VA		_
3-5 VA	33 Johns, M pass complete to Mizzell, T for 8 yards to the VA41, 1ST DOWN VA (Franklin, Z.;Cordy, A.).	P8
1-10 VA	41 Zaccheaus, O rush for 9 yards to the 50 yardline (Scissum, C.;Cordy, A.).	
2-1 VA	50 Reid, A rush for 6 yards to the SU44, 1ST DOWN VA (Slayton, C.;Hodge, M.).	R9
1-10 SU	44 Mizzell, T rush for 2 yards to the SU42 (Franklin, Z.;Clark, S.).	
2-8 SU	42 Johns, M pass complete to Mizzell, T for 5 yards to the SU37 (Clark, S.;Winfield, C.).	
3-3 SU	37 Johns, M sacked for loss of 12 yards to the SU49 (Winfield, C.), fumble by Johns, M	
	recovered by VA Johns, M at SU49.	
4-15 SU	49 Conte, N punt 49 yards to the SU0, touchback.	
	8 plays, 23 yards, 5:38	
SYRACUSE drive		
1-10 SU 20	Fredericks, J. rush for 5 yards to the SU25 (Dean, D;Bradshaw, Z).	
2-5 SU 25	Dungey, E. sacked for loss of 2 yards to the SU23 (Moore, M;Wilkins, D).	
3-7 SU 23	Dungey, E. pass incomplete to Philips, E., PENALTY VA pass interference (Wahee, W) 15 yards to the SU38, 1ST DOWN SU, NO PLAY.	X14
1-10 SU 38	Dungey, E. pass complete to Lewis, B. for 21 yards to the VA41, 1ST DOWN SU (Kiser, M).	P15
1-10 VA 41	McFarlane, D. rush for 4 yards to the VA37 (Blanding, Q).	
2-6 VA 37	Dungey, E. rush for no gain to the VA37 (Moore, M;Kiser, M).	
3-6 VA 37	Dungey, E. pass complete to Ishmael, S. for 6 yards to the VA31, 1ST DOWN SU (Canady, M).	P16
Play reviewed, pla		
1-10 VA 31	McFarlane, D. rush for 7 yards to the VA24 (Blanding, Q;Moore, M).	
2-3 VA 24	McFarlane, D. rush for 1 yard to the VA23 (Blanding, Q;Dean, D).	
3-2 VA 23	Dungey, E. rush for 14 yards to the VA9, 1ST DOWN SU (Wahee, W).	R17
1-G VA 09	Morris, G. rush for 3 yards to the VA6 (Blanding, Q).	
2-G VA 06	Strickland, D. rush for 1 yard to the VA5 (Dean, D;Bradshaw, Z).	
3-G VA 05	Dungey, E. pass incomplete to Custis, J. (Kiser, M).	
4-GVA 05	Murphy, C. field goal attempt from 22 GOOD, clock 02:26.	
	Syracuse 24, Virginia 14	
	13 plays, 75 yards, 6:56	
	Norton, R. kickoff 65 yards to the VA0, touchback.	
VIRGINIA drive s		
1-10 VA		
2-9 VA		
3-2 VA	D.;Hodge, M.).	P10
4 4 9 1 / 4		

Johns, M pass complete to Mizzell, T for no gain to the VA35 (Bennett, P.).

1st Downs

0 4

Time

Poss

06:56

08:04

R P X T

1 2 1 4

1 3

Score

3

0

Johns, M pass complete to Hamm, D for 19 yards to the SU46, 1ST DOWN VA (Morgan, W.).

3rd

2-3

1-2

Conversions

4th

0-0

0-0

Rushing

9-33

8-18

Passing

2-3-0-27

5-5-0-34

Penalties

0-0

1-15

END OF 3rd QUARTER: Syracuse 24, Virginia 14



# Quickie Statistics (3rd quarter only) Syracuse vs Virginia (Oct 17, 2015 at Charlottesville, Va.)



	SU	VA
Score	3	0
FIRST DOWNS	4	4
RUSHES-YARDS (NET)	9-33	8-18
PASSING YDS (NET)	27	34
Passes Att-Comp-Int	3-2-0	5-5-0
TOTAL OFFENSE PLAYS-YARDS	12-60	13-52
Fumble Returns-Yards	0-0	0-0
Punt Returns-Yards	0-0	0-0
Kickoff Returns-Yards	0-0	1-27
Interception Returns-Yards	0-0	0-0
Punts (Number-Avg)	0-0.0	1-49.0
Fumbles-Lost	0-0	1-0
Penalties-Yards	0-0	1-15
Possession Time	06:56	08:04
Third-Down Conversions	2 of 3	2 of 3
Fourth-Down Conversions	0 of 0	0 of 0

Syracuse		Virginia				
Rushing	No. Gain Loss Net TD Lg Avg	Rushing	No. G	ain Loss	Net TD	) Lg Avg
Dungey, E.	3 14 2 12 0 14 4.0	Mizzell, T	3	10 0		
McFarlane, D.	3 12 0 12 0 7 4.0	Zaccheaus, O	1	9 0	) 9 (	) 9 9.0
Fredericks, J.	1 5 0 5 0 5 5.0	Reid, A	1	6 0		0 6 6.0
Morris, G.	1 3 0 3 0 3 3.0	Hamm, D	1	1 0		0 1 1.0
Passing	C-A-I Yds TD Long Sack	Passing	C-A	-I Y	ds TD L	ong Sack
Dungey, E.	2-3-0 27 0 21 1	Johns, M	5-5-	0	34 0	19 1
Receiving	No. Yards TD Long	Receiving	No.	Yards	TD Lor	ng
Lewis, B.	1 21 0 21	Mizzell, T	4	15	0	8
Ishmael, S.	1 6 0 6	Hamm, D	1	19	0 1	19
Punting	No. Yds Avg Long In20 TB	Punting	No.	Yds A	vg Long	In20 TB
		Conte, N	1	49 49	9.0 49	0 1
Punt Returns	No. Yards TD Long	Punt Returns	No.	Yards	TD Lon	g
Kick Returns	No. Yards TD Long	Kick Returns	No.	Yards	TD Lon	g
Kick Returns	No. Yards TD Long	Kick Returns Zaccheaus, O	<b>No.</b> 1	Yards 27		<b>g</b> 27
Kick Returns	<u>No. Yards TD Long</u> UA-A Total Sacks TFL		<u>No.</u> 1 UA-A			
	<u>_</u>	Zaccheaus, O	1	27	0 2	27
Tackles	UA-A Total Sacks TFL	Zaccheaus, O <b>Tackles</b>	1 <b>UA-A</b>	27 Total	0 2 Sacks	27 TFL
Tackles Morgan, W.	UA-A Total Sacks TFL 2-0 2.0 0.0 0.0	Zaccheaus, O <b>Tackles</b> Blanding, Q	1 <b>UA-A</b> 2-2	27 <b>Total</b> 3.0	0 2 Sacks 0.0	27 TFL 0.0
<b>Tackles</b> Morgan, W. Simmons, D.	UA-A         Total         Sacks         TFL           2-0         2.0         0.0         0.0           1-1         1.5         0.0         0.0	Zaccheaus, O <b>Tackles</b> Blanding, Q Kiser, M	1 <b>UA-A</b> 2-2 1-1	27 <b>Total</b> 3.0 1.5	0 2 <b>Sacks</b> 0.0 0.0	<b>TFL</b> 0.0 0.0
Tackles Morgan, W. Simmons, D. Winfield, C.	UA-A         Total         Sacks         TFL           2-0         2.0         0.0         0.0           1-1         1.5         0.0         0.0           1-1         1.5         1.0         1.0	Zaccheaus, O Tackles Blanding, Q Kiser, M Moore, M	1 <b>UA-A</b> 2-2 1-1 0-3	27 <b>Total</b> 3.0 1.5 1.5	0 2 <b>Sacks</b> 0.0 0.0 0.5	<b>TFL</b> 0.0 0.0 0.5
Tackles Morgan, W. Simmons, D. Winfield, C. Hodge, M.	UA-A         Total         Sacks         TFL           2-0         2.0         0.0         0.0           1-1         1.5         0.0         0.0           1-1         1.5         1.0         1.0           0-3         1.5         0.0         0.0	Zaccheaus, O <b>Tackles</b> Blanding, Q Kiser, M Moore, M Dean, D	1 <b>UA-A</b> 2-2 1-1 0-3	27 <b>Total</b> 3.0 1.5 1.5	0 2 <b>Sacks</b> 0.0 0.0 0.5	<b>TFL</b> 0.0 0.0 0.5 0.0
Tackles Morgan, W. Simmons, D. Winfield, C. Hodge, M. Qtr Time	UA-A         Total         Sacks         TFL           2-0         2.0         0.0         0.0           1-1         1.5         0.0         0.0           1-1         1.5         1.0         1.0           0-3         1.5         0.0         0.0           Scoring Play         SU - Cordy, A. 44 yd fumble recovery (Murph VA - Mizzell, T 11 yd run (Frye, I kick), 11-75	Zaccheaus, O Tackles Blanding, Q Kiser, M Moore, M Dean, D by, C. kick) 5:13	1 <b>UA-A</b> 2-2 1-1 0-3	27 <b>Total</b> 3.0 1.5 1.5	0 2 <b>Sacks</b> 0.0 0.0 0.5	TFL 0.0 0.0 0.5 0.0 V-H
Tackles Morgan, W. Simmons, D. Winfield, C. Hodge, M. <u>Qtr Time</u> 2nd 10:20	UA-A         Total         Sacks         TFL           2-0         2.0         0.0         0.0           1-1         1.5         0.0         0.0           1-1         1.5         1.0         1.0           0-3         1.5         0.0         0.0           Scoring Play         SU - Cordy, A. 44 yd fumble recovery (Murph	Zaccheaus, O Tackles Blanding, Q Kiser, M Moore, M Dean, D by, C. kick) 5:13	1 <b>UA-A</b> 2-2 1-1 0-3	27 <b>Total</b> 3.0 1.5 1.5	0 2 <b>Sacks</b> 0.0 0.0 0.5	TFL 0.0 0.0 0.5 0.0 V-H 7 - 0
Tackles Morgan, W. Simmons, D. Winfield, C. Hodge, M. <u>Qtr Time</u> 2nd 10:20 05:07	UA-A         Total         Sacks         TFL           2-0         2.0         0.0         0.0           1-1         1.5         0.0         0.0           1-1         1.5         1.0         1.0           0-3         1.5         0.0         0.0           Scoring Play         SU - Cordy, A. 44 yd fumble recovery (Murph VA - Mizzell, T 11 yd run (Frye, I kick), 11-75	Zaccheaus, O Tackles Blanding, Q Kiser, M Moore, M Dean, D hy, C. kick) 5:13 , I kick)	1 <b>UA-A</b> 2-2 1-1 0-3	27 <b>Total</b> 3.0 1.5 1.5	0 2 <b>Sacks</b> 0.0 0.0 0.5	<b>TFL</b> 0.0 0.5 0.0 <b>V-H</b> 7 - 0 7 - 7
Tackles Morgan, W. Simmons, D. Winfield, C. Hodge, M. <u>Qtr Time</u> 2nd 10:20 05:07 03:49	UA-A         Total         Sacks         TFL           2-0         2.0         0.0         0.0           1-1         1.5         0.0         0.0           1-1         1.5         1.0         1.0           0-3         1.5         0.0         0.0           SU - Cordy, A. 44 yd fumble recovery (Murph VA - Mizzell, T 11 yd run (Frye, I kick), 11-75         VA - Wahee, W 32 yd fumble recovery (Frye	Zaccheaus, O Tackles Blanding, Q Kiser, M Moore, M Dean, D by, C. kick) 5:13 , I kick) ), 11-76 2:47	1 <b>UA-A</b> 2-2 1-1 0-3	27 <b>Total</b> 3.0 1.5 1.5	0 2 <b>Sacks</b> 0.0 0.0 0.5	TFL         0.0         0.5         0.0         7 - 0         7 - 7         7 - 14



# Play-by-Play Summary (4th quarter) Syracuse vs Virginia (Oct 17, 2015 at Charlottesville, Va.)



1-10 SU 46	Start of 4th guarter, clock 15:00.	
1-10 SU 46	Johns, M rush for no gain to the SU46.	
2-10 SU 46	Johns, M pass incomplete to Severin, C (Hudson, C.).	
3-10 SU 46	Timeout Virginia, clock 14:14.	5.40
3-10 SU 46	Johns, M pass complete to Thorpe, T.J. for 22 yards to the SU24, 1ST DOWN VA (Hudson,	P12
1-10 SU 24	C.;Bennett, P.). Hamm, D rush for 9 yards to the SU15 (Cordy, A.;Hodge, M.).	
2-1 SU 15	Mizzell, T rush for 1 yard to the SU14, 1ST DOWN VA (Thompson, R.).	R13
1-10 SU 14	Reid, A rush for 3 yards to the SU11 (Taylor, T.).	
2-7 SU 11	Hamm, D rush for 8 yards to the SU3, 1ST DOWN VA (Winfield, C.), PENALTY SU personal foul	R14
	2 yards to the SU1.	
1-G SU 01	1st and 2.	
1-G SU 01 2-G SU 01	Reid, A rush for no gain to the SU1 (Franklin, Z.).	
3-G SU 02	Reid, A rush for loss of 1 yard to the SU2 (Arciniega, L.;Slayton, C.). Johns, M pass complete to Hopkins, C for 2 yards to the SU0, TOUCHDOWN, clock 10:31.	
1-G SU 03	Frye, I kick attempt good.	
	Syracuse 24, Virginia 21	
	15 plays, 75 yards, 6:55	
	Sims, D kickoff 65 yards to the SU0, touchback.	
SYRACUSE drive star		
1-10 SU 25 2-8 SU 27	McFarlane, D. rush for 2 yards to the SU27 (Moore, M). McFarlane, D. rush for 4 yards to the SU31 (Kiser, M).	
3-4 SU 31	Dungey, E. pass complete to Ishmael, S. for 19 yards to the 50 yardline, 1ST DOWN SU	P18
54 00 51	(Rainey, K).	110
1-10 SU 50	PENALTY SU false start (Palmer, O.) 5 yards to the SU45.	
1-15 SU 45	Dungey, E. rush for loss of 2 yards to the SU43 (Kiser, M).	
2-17 SU 43	Dungey, E. pass complete to Estime, B. for 6 yards to the SU49, out-of-bounds (Harris, T).	
3-11 SU 49	Dungey, E. pass incomplete to Estime, B	
4-11 SU 49	Dixon, R. punt 47 yards to the VA4, downed.	
VIRGINIA drive start a	6 plays, 24 yards, 3:39	
1-10 VA 04	Hamm, D rush for 1 yard to the VA5 (Simmons, D.;Raymon, J.).	
2-9 VA 05	Johns, M pass complete to Severin, C for 9 yards to the VA14, 1ST DOWN VA.	P15
1-10 VA 14	PENALTY VA delay of game 5 yards to the VA9.	
1-15 VA 09	Johns, M pass incomplete to Thorpe, T.J. (Morgan, W.).	
2-15 VA 09	Johns, M pass incomplete to Thorpe, T.J	
3-15 VA 09	Johns, M pass complete to Reid, A for 6 yards to the VA15 (Thompson, R.), PENALTY SU face	X16
1-10 VA 30	mask (Thompson, R.) 15 yards to the VA30, 1ST DOWN VA. 1st and 10.	
1-10 VA 30	Zaccheaus, O rush for 3 yards to the VA33 (Bennett, P.;Scissum, C.).	
2-7 VA 33	Johns, M pass incomplete to Thorpe, T.J	
3-7 VA 33	Johns, M pass complete to Mizzell, T for 7 yards to the VA40, 1ST DOWN VA (Taylor, T.).	P17
1-10 VA 40	Johns, M rush for 6 yards to the VA46.	
2-4 VA 46	Johns, M pass complete to Zaccheaus, O for 1 yard to the VA47 (Winfield, C.).	
3-3 VA 47	Johns, M pass incomplete to Thorpe, T.J	D40
4-3 VA 47	Johns, M pass complete to Mizzell, T for 11 yards to the SU42, 1ST DOWN VA, out-of-bounds	P18
1-10 SU 42	(Taylor, T.). Johns, M pass complete to Johnson, K for 12 yards to the SU30, 1ST DOWN VA (Bennett, P.).	P19
1-10 SU 30	Johns, M pass complete to Zaccheaus, O for 6 yards to the SU24, out-of-bounds.	1.10
2-4 SU 24	Johns, M pass complete to Hamm, D for 12 yards to the SU12, 1ST DOWN VA (Winfield,	P20
	C.;Scissum, C.).	
1-10 SU 12	Johns, M pass incomplete to Severin, C.	
2-10 SU 12	Johns, M sacked for loss of 1 yard to the SU13 (Winfield, C.).	
3-11 SU 13	Johns, M pass complete to Severin, C for 5 yards to the SU8 (Dowels, J.).	
4-6 SU 08 4-6 SU 08	Timeout Virginia, clock 00:02. Timeout Syracuse, clock 00:02.	
4-6 SU 08	Frye, I field goal attempt from 25 GOOD, clock 00:00.	
	Virginia 24, Syracuse 24	
	End of game, clock 00:00.	
	19 plays, 88 yards, 6:52	
	END OF 4th QUARTER: Virginia 24, Syracuse 24	

		Time		1st D	owns		Conve	ersions			
Quarter Summary	Score	Poss	R	Р	Х	Т	3rd	4th	Rushing	Passing	Penalties
Syracuse	0	03:39	0	1	0	1	1-2	0-0	3-4	2-3-0-25	3-22
Virginia	10	11:21	2	6	1	9	3-5	1-1	11-29	11-17-0-93	1-5



# Quickie Statistics (4th quarter only) Syracuse vs Virginia (Oct 17, 2015 at Charlottesville, Va.)



	SU	VA
Score	0	10
FIRST DOWNS	1	9
RUSHES-YARDS (NET)	3-4	11-29
PASSING YDS (NET)	25	93
Passes Att-Comp-Int	3-2-0	17-11-0
TOTAL OFFENSE PLAYS-YARDS	6-29	28-122
Fumble Returns-Yards	0-0	0-0
Punt Returns-Yards	0-0	0-0
Kickoff Returns-Yards	0-0	0-0
Interception Returns-Yards	0-0	0-0
Punts (Number-Avg)	1-47.0	0-0.0
Fumbles-Lost	0-0	0-0
Penalties-Yards	3-22	1-5
Possession Time	03:39	11:21
Third-Down Conversions	1 of 2	3 of 5
Fourth-Down Conversions	0 of 0	1 of 1

Syracuse		Virginia				
Rushing	No. Gain Loss Net TD Lg Avg	Rushing	No. G	ain Los	s Net TD	Lg Avg
McFarlane, D.	2 6 0 6 0 4 3.0	Hamm, D	3		0 18 0	9 6.0
Dungey, E.	1 0 2 -2 0 0 -2.0	Johns, M	3	6	1 5 0	6 1.7
		Zaccheaus, O	1	3 (	0 3 0	3 3.0
		Reid, A	3		1 2 0	3 0.7
Passing	C-A-I Yds TD Long Sack	Passing	C-A	\-I \	rds TD Lo	ong Sack
Dungey, E.	2-3-0 25 0 19 0	Johns, M	11-1		93 1	22 1
Receiving	No. Yards TD Long	Receiving	No.	Yards	TD Long	9
Ishmael, S.	1 19 0 19	Mizzell, T	2	18	0 1	Ī
Estime, B.	1 6 0 6	Severin, C	2	14	0 9	9
		Zaccheaus, O	2	7	0 6	5
		Thorpe, T.J.	1	22	0 22	2
Punting	No. Yds Avg Long In20 TB	Punting	No.	Yds A	Avg Long	In20 TB
	<u>1 47 47.0 47 1 0</u>	<u>. anang</u>		140 /		
Dixon, R.	1 47 47.0 47 1 0					
,				X. I.		
Dixon, R. <u>Punt Returns</u>	No. Yards TD Long	Punt Returns	No.	Yards	TD Long	L
,		Punt Returns Kick Returns	No. No.	Yards Yards	TD Long	-
Punt Returns	No. Yards TD Long					- L 
Punt Returns Kick Returns	No. Yards TD Long No. Yards TD Long	Kick Returns	No.	Yards	TD Long	- L
Punt Returns Kick Returns Tackles Winfield, C. Taylor, T.	No.         Yards         TD         Long           No.         Yards         TD         Long           UA-A         Total         Sacks         TFL           3-1         3.5         1.0         1.0           3-0         3.0         0.0         0.0	Kick Returns Tackles	No. UA-A	Yards Total	TD Long Sacks	- L <u>TFL</u> 1.0 0.0
Punt Returns Kick Returns Tackles Winfield, C.	No.         Yards         TD         Long           No.         Yards         TD         Long           UA-A         Total         Sacks         TFL           3-1         3.5         1.0         1.0           3-0         3.0         0.0         0.0           2-0         2.0         0.0         0.0	Kick Returns Tackles Kiser, M	<b>No.</b> <b>UA-A</b> 2-0 1-0 1-0	Yards Total 2.0 1.0 1.0	TD Long Sacks 0.0	- L <u>TFL</u> 1.0 0.0 0.0
Punt Returns Kick Returns Tackles Winfield, C. Taylor, T.	No.         Yards         TD         Long           No.         Yards         TD         Long           UA-A         Total         Sacks         TFL           3-1         3.5         1.0         1.0           3-0         3.0         0.0         0.0	Kick Returns Tackles Kiser, M Moore, M	<b>No.</b> <b>UA-A</b> 2-0 1-0	Yards Total 2.0 1.0	<b>TD Long</b> <b>Sacks</b> 0.0 0.0	- L <u>TFL</u> 1.0 0.0
Punt Returns Kick Returns Tackles Winfield, C. Taylor, T. Thompson, R.	No.         Yards         TD         Long           No.         Yards         TD         Long           UA-A         Total         Sacks         TFL           3-1         3.5         1.0         1.0           3-0         3.0         0.0         0.0           2-0         2.0         0.0         0.0           1-2         2.0         0.0         0.0	Kick Returns Tackles Kiser, M Moore, M Rainey, K	<b>No.</b> <b>UA-A</b> 2-0 1-0 1-0	Yards Total 2.0 1.0 1.0	TD Long Sacks 0.0 0.0 0.0	<b>TFL</b> 1.0 0.0 0.0 0.0 0.0
Punt Returns Kick Returns Tackles Winfield, C. Taylor, T. Thompson, R. Bennett, P. Qtr Time	No.         Yards         TD         Long           No.         Yards         TD         Long           UA-A         Total         Sacks         TFL           3-1         3.5         1.0         1.0           3-0         3.0         0.0         0.0           2-0         2.0         0.0         0.0           1-2         2.0         0.0         0.0	<u>Kick Returns</u> Tackles Kiser, M Moore, M Rainey, K Harris, T	<b>No.</b> <b>UA-A</b> 2-0 1-0 1-0	Yards Total 2.0 1.0 1.0	TD Long Sacks 0.0 0.0 0.0	- L <u>TFL</u> 1.0 0.0 0.0
Punt ReturnsKick ReturnsTacklesWinfield, C.Taylor, T.Thompson, R.Bennett, P.QtrTime	No.         Yards         TD         Long           No.         Yards         TD         Long           UA-A         Total         Sacks         TFL           3-1         3.5         1.0         1.0           3-0         3.0         0.0         0.0           2-0         2.0         0.0         0.0           1-2         2.0         0.0         0.0	Kick Returns Tackles Kiser, M Moore, M Rainey, K Harris, T y, C. kick)	<b>No.</b> <b>UA-A</b> 2-0 1-0 1-0	Yards Total 2.0 1.0 1.0	TD Long Sacks 0.0 0.0 0.0	- <b>TFL</b> 1.0 0.0 0.0 0.0 <b>V-H</b>
Punt ReturnsKick ReturnsTacklesWinfield, C.Taylor, T.Thompson, R.Bennett, P.QtrTime2nd10:20	No.         Yards         TD         Long           No.         Yards         TD         Long           UA-A         Total         Sacks         TFL           3-1         3.5         1.0         1.0           3-0         3.0         0.0         0.0           2-0         2.0         0.0         0.0           1-2         2.0         0.0         0.0           Scoring Play         SU - Cordy, A. 44 yd fumble recovery (Murph	Kick Returns Tackles Kiser, M Moore, M Rainey, K Harris, T y, C. kick) 5:13	<b>No.</b> <b>UA-A</b> 2-0 1-0 1-0	Yards Total 2.0 1.0 1.0	TD Long Sacks 0.0 0.0 0.0	Т <b>FL</b> 1.0 0.0 0.0 0.0 0.0 <b>V-H</b> 7 - 0
Punt ReturnsKick ReturnsTacklesWinfield, C.Taylor, T.Thompson, R.Bennett, P.QtrTime2nd10:2005:07	No.         Yards         TD         Long           No.         Yards         TD         Long           UA-A         Total         Sacks         TFL           3-1         3.5         1.0         1.0           3-0         3.0         0.0         0.0           2-0         2.0         0.0         0.0           1-2         2.0         0.0         0.0           Scoring Play         SU - Cordy, A. 44 yd fumble recovery (Murph VA - Mizzell, T 11 yd run (Frye, I kick), 11-75         VA - Wahee, W 32 yd fumble recovery (Frye, I kick), 11-75	Kick Returns Tackles Kiser, M Moore, M Rainey, K Harris, T y, C. kick) 5:13 I kick)	<b>No.</b> <b>UA-A</b> 2-0 1-0 1-0	Yards Total 2.0 1.0 1.0	TD Long Sacks 0.0 0.0 0.0	<b>TFL</b> 1.0 0.0 0.0 0.0 0.0 <b>V-H</b> 7 - 0 7 - 7
Punt ReturnsKick ReturnsTacklesWinfield, C.Taylor, T.Thompson, R.Bennett, P.QtrTime2nd10:2005:0703:49	No.         Yards         TD         Long           No.         Yards         TD         Long           UA-A         Total         Sacks         TFL           3-1         3.5         1.0         1.0           3-0         3.0         0.0         0.0           2-0         2.0         0.0         0.0           1-2         2.0         0.0         0.0           SU - Cordy, A. 44 yd fumble recovery (Murph         VA - Mizzell, T 11 yd run (Frye, I kick), 11-75         VA - Wahee, W 32 yd fumble recovery (Frye, SU - Fredericks, J. 1 yd run (Murphy, C. kick)	Kick Returns Tackles Kiser, M Moore, M Rainey, K Harris, T y, C. kick) 5:13 I kick) 11-76 2:47	<b>No.</b> <b>UA-A</b> 2-0 1-0 1-0	Yards Total 2.0 1.0 1.0	TD Long Sacks 0.0 0.0 0.0	ТFL 1.0 0.0 0.0 0.0 0.0 <b>V-Н</b> 7 - 0 7 - 7 7 - 14
Punt Returns Kick Returns Tackles Winfield, C. Taylor, T. Thompson, R. Bennett, P. Qtr Time 2nd 10:20 05:07 03:49 01:02	No.         Yards         TD         Long           No.         Yards         TD         Long           UA-A         Total         Sacks         TFL           3-1         3.5         1.0         1.0           3-0         3.0         0.0         0.0           2-0         2.0         0.0         0.0           1-2         2.0         0.0         0.0           Scoring Play         SU - Cordy, A. 44 yd fumble recovery (Murph VA - Mizzell, T 11 yd run (Frye, I kick), 11-75         VA - Wahee, W 32 yd fumble recovery (Frye, I kick), 11-75	Kick Returns Tackles Kiser, M Moore, M Rainey, K Harris, T y, C. kick) 5:13 I kick) 11-76 2:47	<b>No.</b> <b>UA-A</b> 2-0 1-0 1-0	Yards Total 2.0 1.0 1.0	TD Long Sacks 0.0 0.0 0.0	Т <b>FL</b> 1.0 0.0 0.0 0.0 <b>V-Н</b> 7 - 0 7 - 7 7 - 14 14 - 14
Punt Returns Kick Returns Tackles Winfield, C. Taylor, T. Thompson, R. Bennett, P. Qtr Time 2nd 10:20 05:07 03:49 01:02 00:24	No.         Yards         TD         Long           No.         Yards         TD         Long           UA-A         Total         Sacks         TFL           3-1         3.5         1.0         1.0           3-0         3.0         0.0         0.0           2-0         2.0         0.0         0.0           1-2         2.0         0.0         0.0           SU - Cordy, A. 44 yd fumble recovery (Murph         VA - Mizzell, T 11 yd run (Frye, I kick), 11-75           VA - Wahee, W 32 yd fumble recovery (Frye, SU - Fredericks, J. 1 yd run (Murphy, C. kick), SU - Dungey, E. 26 yd run (Murphy, C. kick),	Kick Returns Tackles Kiser, M Moore, M Rainey, K Harris, T y, C. kick) 5:13 I kick) 11-76 2:47 1-26 0:08	<b>No.</b> <b>UA-A</b> 2-0 1-0 1-0	Yards Total 2.0 1.0 1.0	TD Long Sacks 0.0 0.0 0.0	ТFL 1.0 0.0 0.0 0.0 V-Н 7 - 0 7 - 7 7 - 14 14 - 14 21 - 14



# Play-by-Play Summary (OT quarter) Syracuse vs Virginia (Oct 17, 2015 at Charlottesville, Va.)



	Syracuse	14	00:00	9	7	2	18	5-12	1-2	37-176	13-19-0-127	4-32	
	Quarter Sur	nmary Score	Time Poss	R	1st Do P	owns X	т	Conve 3rd	rsions 4th	Rushing	Passing	Penalties	_
					Vir			Syracuse					
					Vir			Syracuse 25 yards,					
2	2-G SU 03	Ellis, J rush	for 3 yards	to th						:00.			
	1-G SU 02	Ellis, J rush	for loss of	1 yar	d to th	ne SU	I3 (Vig	gille, O.;S	Scissum	, C.).			
	2-2 SU 05												R2
	1-10 SU 25 1-10 SU 13												R2
	1-10 VA 31	VA ball on S		orda	to the	CLIA	0 407		\/A /D-	ppott D)			<b>D</b> 0
	A drive start					-		-					
								us 6 yar					
	VA 25 VA 31	Murphy, C. field									5:00.		
2-6 3-10	VA 21 VA 25	Dungey, E. rush Dungey, E. sack					``	,		M)			
	VA 25	Dungey, E. pass								ut-of-bounds.			
	USE drive sta							-					
		2.1	,					5 yards,	0:00				
1-G	SU 35	Change of posse	ssion. SU	ball o					, 50				
1-G	VA 03	Murphy, C. kick a	attempt goo	ba.	Vir	ainia	38 6	Syracuse	28				
4.0	1/4 00	clock 15:00.											
	VA 12										J, TOUCHDOWN,		P2
	USE drive sta VA 25	PENALTY VA un	sportsman	like c	onduc	t (Sm	hith. F	) 13 varo	ls to the	VA12. 1ST DO	OWN SU.		X2
						3 pla	ays, 2	25 yards,	0:00				
	1-G VA 35	Change of p	ossession	, SU ł	oall on								
								Syracuse	e 31				
	1-G SU 03					,		201111	.,				
	2-3 3018 1-10 SU 13								•	JCHDOWN, clo			R2
	1-10 SU 25 2-3 SU 18									Vinfield, C.). lin, Z.;Clark, S.)			R2
	A drive start		<i>.</i>	_									
		5 - 5 1					'	25 yards,	0:00				
	1-G VA 35	Change of p	ossession	VAt									
rirginia :	51 alsqualifie	d for targeting on TD	pass.		Vir	ainia	31 9	Syracuse	31				
	1-G SU 03			od.									
		clock 15:00											
	3-6 SU 36							yards to	the SU	0, 1ST DOWN	VA, TOUCHDOW	'N,	P2
	2-6 SU 36	,						yu, L.,	yna	, 0			
	IA drive start 1-10 SU 40		ish for 4 va	rds to	the 9	51136	(Arcir	niega I ·	Whiaha	m .l.)			
	1-25 SU 40												
	1-10 SU 25		/A persona	l foul	(Brad	shaw	, Z) 1	5 yards t	o the Sl	J40.			
		<b>.</b> .				5 pla	ays, 2	25 yards,					
1-G	SU 35	Change of posse	ssion, VA I	call o					127				
1-G	VA 03	Murphy, C. kick a	attempt god	ba.	Sv	racus	se 31	, Virginia	24				
2-G	VA 07	Dungey, E. pass			lips, E	$\cdot$ for $$	7 yarc	to the	VA0, TC	DUCHDOWN, d	lock 15:00.		
1-G	VA 10	Fredericks, J. rus											
3-1	VA 16	Fredericks, J. rus								ding, Q).			R1
2-3	VA 25 VA 18	Philips, E. rush fo							n				
	USE drive sta VA 25	art at 15:00. Philips, E. rush fo	or 7 vorda t	a tha	1/110	(Plor	adina	$\sim$					
	1-G VA 35	0 1	ossession	, SU Ł	oall on	n VA2	5, 1st	and 10.					



# Quickie Statistics (OT quarter only) Syracuse vs Virginia (Oct 17, 2015 at Charlottesville, Va.)



	SU	VA
Score	14	20
FIRST DOWNS	3	5
RUSHES-YARDS (NET)	6-8	9-54
PASSING YDS (NET)	23	36
Passes Att-Comp-Int	3-3-0	2-1-0
TOTAL OFFENSE PLAYS-YARDS	9-31	11-90
Fumble Returns-Yards	0-0	0-0
Punt Returns-Yards	0-0	0-0
Kickoff Returns-Yards	0-0	0-0
Interception Returns-Yards	0-0	0-0
Punts (Number-Avg)	0-0.0	0-0.0
Fumbles-Lost	0-0	0-0
Penalties-Yards	0-0	2-28
Possession Time	00:00	00:00
Third-Down Conversions	1 of 2	1 of 1
Fourth-Down Conversions	0 of 0	0 of 0

Syracuse				Virginia					
Rushing	No. Gain Los	s Net TD	Lg Avg	Rushing	No. (	Gain Loss	s Net	TD	Lg Avg
Fredericks, J.	29	0 9 0	6 4.5	Mizzell, T	2	25 (	) 25	1	13 12.5
Philips, E.		0 9 0	7 4.5	Hamm, D	2	12 (	) 12	0	8 6.0
Dungey, E.	2 0 1	0 -10 0	0 -5.0	Zaccheaus, O	1	7 (	) 7	0	7 7.0
				Reid, A	1	5 (	) 5	0	5 5.0
Passing	C-A-I	Yds TD Lo	ng Sack	Passing	C-/	Α-I Y	′ds TD	) Lon	g Sack
Dungey, E.	3-3-0	23 2	12 1	Johns, M	1-2	2-0	36 1	3	6 0
Receiving	No. Yards	TD Long		Receiving	No.	Yards	TD	Long	
Philips, E.	2 11	1 7		Severin, C	1	36	1	36	
Ishmael, S.	1 12	1 12							
Punting	No. Yds	Avg Long	In20 TB	Punting	No.	Yds A	Avg Lo	ng l	n20 Tl
Punting Punt Returns	No. Yds No. Yards	Avg Long TD Long		Punting Punt Returns	No. No.	Yds A Yards		ng l Long	<u>n20 Tl</u>
							TD I		n20 TI
Punt Returns	No. Yards	TD Long TD Long		Punt Returns	No.	Yards Yards	TD I	Long Long	<u>n20 Ti</u> TFL
Punt Returns Kick Returns	No. Yards No. Yards	TD Long TD Long Sacks		Punt Returns Kick Returns	No. No.	Yards Yards	TD I	Long Long s	
Punt Returns Kick Returns Tackles	No. Yards No. Yards UA-A Total	TD         Long           TD         Long           Sacks         0.0	TFL	Punt Returns Kick Returns Tackles	No. No. UA-A	Yards Yards Total	TD I TD I Sack	Long Long S 0	<u>TFL</u>

Qtr	Time	Scoring Play	V-H
2nd	10:20	SU - Cordy, A. 44 yd fumble recovery (Murphy, C. kick)	7 - 0
	05:07	VA - Mizzell, T 11 yd run (Frye, I kick), 11-75 5:13	7 - 7
	03:49	VA - Wahee, W 32 yd fumble recovery (Frye, I kick)	7 - 14
	01:02	SU - Fredericks, J. 1 yd run (Murphy, C. kick), 11-76 2:47	14 - 14
	00:24	SU - Dungey, E. 26 yd run (Murphy, C. kick), 1-26 0:08	21 - 14
3rd	02:26	SU - Murphy, C. 22 yd field goal, 13-75 6:56	24 - 14
4th	10:31	VA - Hopkins, C 2 yd pass from Johns, M (Frye, I kick), 15-75 6:55	24 - 21
	00:00	VA - Frye, I 25 yd field goal, 19-88 6:52	24 - 24
OT	15:00	SU - Philips, E. 7 yd pass from Dungey, E. (Murphy, C. kick), 5-25 0:00	7 - 0
	15:00	VA - Severin, C 36 yd pass from Johns, M (Frye, I kick), 3-25 0:00	7 - 7
	15:00	VA - Mizzell, T 13 yd run (Frye, I kick), 3-25 0:00	7 - 14
	15:00	SU - Ishmael, S. 12 yd pass from Dungey, E. (Murphy, C. kick), 1-25 0:00	14 - 14
	15:00	VA - Ellis, J 3 yd run, 5-25 0:00	14 - 20



#### Scoring Summary (Final) The Automated ScoreBook Virginia vs North Carolina (Oct 24, 2015 at Chapel Hill, N.C.)



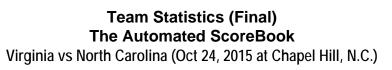
Virginia (2-5,1-2) vs. North Carolina (6-1,3-0) Date: Oct 24, 2015 • Site: Chapel Hill, N.C. • Stadium: Kenan Stadium Attendance: 52000

Score by Quarters	1	2	3	4	Total
Virginia	10	3	0	0	13
North Carolina	7	6	3	10	26

Qtr	Time	Scoring Play	V-H
1st	07:04	VA - Frye, I 35 yd field goal, 7-34 4:01	3 - 0
	04:36	NC - Logan, T 16 yd run (Weiler, N kick), 7-75 2:28	3 - 7
	01:20	VA - Hopkins, C 1 yd pass from Johns, M (Frye, I kick), 6-75 3:16	10 - 7
2nd	08:11	NC - Hood, E 3 yd run (Mangili, J pass failed), 8-80 2:46	10 - 13
	00:25	VA - Frye, I 26 yd field goal, 12-56 4:46	13 - 13
3rd	09:45	NC - Weiler, N 29 yd field goal, 6-4 2:27	13 - 16
4th	14:44	NC - Hood, E 3 yd run (Weiler, N kick), 13-93 5:58	13 - 23
	09:07	NC - Weiler, N 37 yd field goal, 5-30 1:27	13 - 26

Kickoff time: 3:34 PM • End of Game: 6:49 PM • Total elapsed time: 3:15 Officials: Referee: David Epperley; Umpire: Troy Riley; Linesman: Steve Clein; Line judge: Robert Zivkovic; Back judge: Pat Ryan; Field judge: Chris Junjulas; Side judge: Angie Bartis; Center judge: Mike Webster; Temperature: 71 Deg • Wind: SSE @ 4 • Weather: Mostly Sunny



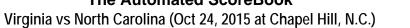


AC

FIRST DOWNS         23         24           Rushing         7         11           Passing         10         12           Penalty         6         1           NET YARDS RUSHING         205         196           Rushing Attempts         39         38           Average Per Rush         5.3         5.2           Rushing Touchdowns         0         3           Yards Gained Rushing         215         2111           Yards Lost Rushing         10         15           NET YARDS PASSING         148         226           Completions-Attempts-Int         17-30-4         21-26-1           Average Per Completion         8.7         10.8           Passing Touchdowns         1         0         0           Total offense plays         69         64           Average Gain Per Play         5.1         6.6           Fumbles: Number-Lost         1-1         3-1           PUNTS-YARDS         3-127         3-108           Average Gain Per Punt         42.3         36.0           Net Yards Per Punt         35.3         29.3           Inside 20         2         0           S0+ Yards		VA	NC
Passing         10         12           Penalty         6         1           NET YARDS RUSHING         205         196           Rushing Attempts         39         38           Average Per Rush         5.3         5.2           Rushing Touchdowns         0         3           Yards Gained Rushing         215         2111           Yards Lost Rushing         10         15           NET YARDS PASSING         148         226           Completions-Attempts-Int         17-30-4         21-26-1           Average Per Attempt         4.9         8.7           Average Per Completion         8.7         10.8           Passing Touchdowns         1         0           TOTAL OFFENSE YARDS         353         422           Total offense plays         69         64           Average Gain Per Play         5.1         6.6           Fumbles: Number-Lost         1-1         3-1127           Passing Touchdowns         3-127         3-108           Average Yards Per Punt         42.3         36.0           Net Yards         0         0         0           Touchbacks         1         1         1	FIRST DOWNS	23	24
Penalty         6         1           NET YARDS RUSHING         205         196           Rushing Attempts         39         38           Average Per Rush         5.3         5.2           Rushing Touchdowns         0         3           Yards Gained Rushing         215         2111           Yards Lost Rushing         10         15           NET YARDS PASSING         148         226           Completions-Attempts-Int         17-30-4         21-26-1           Average Per Attempt         4.9         8.7           Average Per Completion         8.7         10.8           Passing Touchdowns         1         0           Total offense plays         69         64           Average Gain Per Play         5.1         6.6           Fumbles: Number-Lost         1-1         3-11           Penalties: Number-Yards         10-62         13-135           PUNTS-YARDS         3-127         3-108           Average Yards Per Punt         35.3         29.3           Inside 20         2         0         0           Touchbacks         1         1         1           Fair catch         0         1	Rushing	7	11
NET YARDS RUSHING         205         196           Rushing Attempts         39         38           Average Per Rush         5.3         5.2           Rushing Touchdowns         0         3           Yards Gained Rushing         215         211           Yards Lost Rushing         10         15           NET YARDS PASSING         148         226           Completions-Attempts-Int         17-30-4         21-26-1           Average Per Attempt         4.9         8.7           Average Per Completion         8.7         10.8           Passing Touchdowns         1         0           TOTAL OFFENSE YARDS         353         422           Total offense plays         69         64           Average Gain Per Play         5.1         6.6           Fumbles: Number-Lost         1-1         3-110           PUNTS-YARDS         3-127         3-108           Puerage Yards Per Punt         42.3         36.0           Net Yards Per Punt         35.3         29.3           Inside 20         2         0         0           50+ Yards         0         0         1           KICKOFFS-YARDS         4-253	Passing	10	12
Rushing Attempts         39         38           Average Per Rush         5.3         5.2           Rushing Touchdowns         0         3           Yards Gained Rushing         215         211           Yards Lost Rushing         10         15           NET YARDS PASSING         148         226           Completions-Attempts-Int         17-30-4         21-26-1           Average Per Attempt         4.9         8.7           Average Per Completion         8.7         10.8           Passing Touchdowns         1         0           TOTAL OFFENSE YARDS         353         422           Total offense plays         69         64           Average Gain Per Play         5.1         6.6           Fumbles: Number-Vards         10-62         13-13           PUNTS-YARDS         3-127         3-108           Average Yards Per Punt         42.3         36.0           Net Yards Per Punt         42.3         36.0           Net Yards Per Punt         36.2         41.7           Fair catch         0         0         0           Touchbacks         1         1         1           Fair catch         0	Penalty	6	1
Average Per Rush         5.3         5.2           Rushing Touchdowns         0         3           Yards Gained Rushing         215         211           Yards Gained Rushing         10         15           NET YARDS PASSING         148         226           Completions-Attempts-Int         17-30-4         21-26-1           Average Per Attempt         4.9         8.7           Average Per Completion         8.7         10.8           Passing Touchdowns         1         0           TOTAL OFFENSE YARDS         353         422           Total offense plays         69         64           Average Gain Per Play         5.1         6.6           Fumbles: Number-Lost         1-1         3-1           Penalties: Number-Yards         10-62         13-135           PUNTS-YARDS         3-127         3-108           Average Yards Per Punt         35.3         29.3           Inside 20         2         0           50+ Yards         0         0           Touchbacks         1         1           Fair catch         0         1           KICKOFFS-YARDS         4-253         6-389           Average	NET YARDS RUSHING	205	196
Rushing Touchdowns         0         3           Yards Gained Rushing         215         2111           Yards Lost Rushing         10         15           NET YARDS PASSING         148         226           Completions-Attempts-Int         17-30-4         21-26-1           Average Per Completion         8.7         10.8           Passing Touchdowns         1         0           TOTAL OFFENSE YARDS         353         422           Total offense plays         69         64           Average Gain Per Play         5.1         6.6           Fumbles: Number-Lost         1-1         3-117           Penalties: Number-Yards         10-62         13-135           PUNTS-YARDS         3-127         3-108           Average Yards Per Punt         42.3         36.0           Net Yards Per Punt         35.3         29.3           Inside 20         2         0           50+ Yards         0         0           Touchbacks         1         1           Fair catch         0         1           KICKOFFS-YARDS         4-253         6-389           Average Yards Per Kickoff         36.2         41.7	Rushing Attempts	39	38
Rushing Touchdowns         0         3           Yards Gained Rushing         215         2111           Yards Lost Rushing         10         15           NET YARDS PASSING         148         226           Completions-Attempts-Int         17-30-4         21-26-1           Average Per Completion         8.7         10.8           Passing Touchdowns         1         0           TOTAL OFFENSE YARDS         353         422           Total offense plays         69         64           Average Gain Per Play         5.1         6.6           Fumbles: Number-Lost         1-1         3-117           Penalties: Number-Yards         10-62         13-135           PUNTS-YARDS         3-127         3-108           Average Yards Per Punt         42.3         36.0           Net Yards Per Punt         35.3         29.3           Inside 20         2         0           50+ Yards         0         0           Touchbacks         1         1           Fair catch         0         1           KICKOFFS-YARDS         4-253         6-389           Average Yards Per Kickoff         36.2         41.7	Average Per Rush	5.3	5.2
Yards Lost Rushing       10       15         NET YARDS PASSING       148       226         Completions-Attempts-Int       17-30-4       21-26-1         Average Per Attempt       4.9       8.7         Average Per Completion       8.7       10.8         Passing Touchdowns       1       0         TOTAL OFFENSE YARDS       353       422         Total offense plays       69       64         Average Gain Per Play       5.1       6.6         Fumbles: Number-Lost       1-1       3-1         Penalties: Number-Yards       10-62       13-135         PUNTS-YARDS       3-127       3-108         Average Yards Per Punt       42.3       36.0         Net Yards Per Punt       35.3       29.3         Inside 20       2       0         50+ Yards       0       0       0         Touchbacks       1       1       1         Fair catch       0       1       1         KICKOFFS-YARDS       4-253       6-389         Average Pare Retickoff       63.2       64.8         Net Yards Per Kickoff       36.2       41.7         Touchbacks       2       5		0	3
NET YARDS PASSING         148         226           Completions-Attempts-Int         17-30-4         21-26-1           Average Per Attempt         4.9         8.7           Average Per Completion         8.7         10.8           Passing Touchdowns         1         0           TOTAL OFFENSE YARDS         353         422           Total offense plays         69         64           Average Gain Per Play         5.1         6.6           Fumbles: Number-Lost         1-1         3-1           Penalties: Number-Yards         10-62         13-135           PUNTS-YARDS         3-127         3-108           Average Yards Per Punt         42.3         36.0           Net Yards Per Punt         35.3         29.3           Inside 20         2         0           50+ Yards         0         0           Touchbacks         1         1           Fair catch         0         1           KICKOFFS-YARDS         4-253         6-389           Average Yards Per Kickoff         63.2         64.8           Net Yards Per Kickoff         63.2         41.8           Kickoff returns: Number-Yds-TD         1-14-0         2-58-0	Yards Gained Rushing	215	211
NET YARDS PASSING         148         226           Completions-Attempts-Int         17-30-4         21-26-1           Average Per Attempt         4.9         8.7           Average Per Completion         8.7         10.8           Passing Touchdowns         1         0           TOTAL OFFENSE YARDS         353         422           Total offense plays         69         64           Average Gain Per Play         5.1         6.6           Fumbles: Number-Lost         1-1         3-1           Penalties: Number-Yards         10-62         13-135           PUNTS-YARDS         3-127         3-108           Average Yards Per Punt         42.3         36.0           Net Yards Per Punt         35.3         29.3           Inside 20         2         0           50+ Yards         0         0           Touchbacks         1         1           Fair catch         0         1           KICKOFFS-YARDS         4-253         6-389           Average Par Stickoff         63.2         64.8           Net Yards Per Kickoff         36.2         41.7           Touchbacks         2         5           Punt	Yards Lost Rushing	10	15
Average Per Attempt       4.9       8.7         Average Per Completion       8.7       10.8         Passing Touchdowns       1       0         TOTAL OFFENSE YARDS       353       422         Total offense plays       69       64         Average Gain Per Play       5.1       6.6         Fumbles: Number-Lost       1-1       3-1         Penalties: Number-Yards       10-62       13-135         PUNTS-YARDS       3-127       3-108         Average Yards Per Punt       42.3       36.0         Net Yards Per Punt       35.3       29.3         Inside 20       2       0         50+ Yards       0       0         Touchbacks       1       1         Fair catch       0       1         KICKOFFS-YARDS       4-253       6-389         Average Yards Per Kickoff       63.2       64.8         Net Yards Per Kickoff       36.2       41.7         Touchbacks       2       5         Punt returns: Number-Yards-TD       0-0-0       2-1-0         Average Per Return       0.0       0.5         Kickoff returns: Number-Yds-TD       1-14-0       2-58-0         Averag		148	226
Average Per Attempt       4.9       8.7         Average Per Completion       8.7       10.8         Passing Touchdowns       1       0         TOTAL OFFENSE YARDS       353       422         Total offense plays       69       64         Average Gain Per Play       5.1       6.6         Fumbles: Number-Lost       1-1       3-1         Penalties: Number-Yards       10-62       13-135         PUNTS-YARDS       3-127       3-108         Average Yards Per Punt       42.3       36.0         Net Yards Per Punt       35.3       29.3         Inside 20       2       0         50+ Yards       0       0         Touchbacks       1       1         Fair catch       0       1         KICKOFFS-YARDS       4-253       6-389         Average Yards Per Kickoff       63.2       64.8         Net Yards Per Kickoff       36.2       41.7         Touchbacks       2       5         Punt returns: Number-Yards-TD       0-0-0       2-1-0         Average Per Return       0.0       0.5         Kickoff returns: Number-Yds-TD       1-14-0       2-58-0         Averag	Completions-Attempts-Int	17-30-4	21-26-1
Average Per Completion         8.7         10.8           Passing Touchdowns         1         0           TOTAL OFFENSE YARDS         353         422           Total offense plays         69         64           Average Gain Per Play         5.1         6.6           Fumbles: Number-Lost         1-1         3-1           Penalties: Number-Yards         10-62         13-135           PUNTS-YARDS         3-127         3-108           Average Yards Per Punt         42.3         36.0           Net Yards Per Punt         35.3         29.3           Inside 20         2         0           50+ Yards         0         0           Touchbacks         1         1           Fair catch         0         1           KICKOFFS-YARDS         4-253         6-389           Average Yards Per Kickoff         63.2         64.8           Net Yards Per Kickoff         63.2         45.8           Punt returns: Number-Yards-TD         0-0-0         2-1-0           Average Per Return         0         0         0           Interceptions: Number-Yds-TD         1-14-0         2-58-0           Average Per Return         1-0-0			
Passing Touchdowns         1         0           TOTAL OFFENSE YARDS         353         422           Total offense plays         69         64           Average Gain Per Play         5.1         6.6           Fumbles: Number-Lost         1-1         3-1           Penalties: Number-Yards         10-62         13-135           PUNTS-YARDS         3-127         3-108           Average Yards Per Punt         42.3         36.0           Net Yards Per Punt         35.3         29.3           Inside 20         2         0           50+ Yards         0         0           Touchbacks         1         1           Fair catch         0         1           KICKOFFS-YARDS         4-253         6-389           Average Yards Per Kickoff         63.2         64.8           Net Yards Per Kickoff         36.2         41.7           Touchbacks         2         5           Punt returns: Number-Yards-TD         0-0-0         2-1-0           Average Per Return         0.0         0           Naterage Per Return         14.0         29.0           Interceptions: Number-Yds-TD         1-0-0         4-46-0		8.7	
TOTAL OFFENSE YARDS         353         422           Total offense plays         69         64           Average Gain Per Play         5.1         6.6           Fumbles: Number-Lost         1-1         3-1           Penalties: Number-Yards         10-62         13-135           PUNTS-YARDS         3-127         3-108           Average Yards Per Punt         42.3         36.0           Net Yards Per Punt         35.3         29.3           Inside 20         2         0           50+ Yards         0         0           Touchbacks         1         1           Fair catch         0         1           KICKOFFS-YARDS         4-253         6-389           Average Yards Per Kickoff         63.2         64.8           Net Yards Per Kickoff         63.2         64.8           Net Yards Per Kickoff         36.2         41.7           Touchbacks         2         5           Punt returns: Number-Yds-TD         0-0-0         2-1-0           Average Per Return         0.0         0.5           Kickoff returns: Number-Yds-TD         1-14-0         29.0           Interceptions: Number-Yds-TD         1-0-0         4-46-0 </td <td></td> <td>1</td> <td></td>		1	
Total offense plays         69         64           Average Gain Per Play         5.1         6.6           Fumbles: Number-Lost         1-1         3-1           Penalties: Number-Yards         10-62         13-135           PUNTS-YARDS         3-127         3-108           Average Yards Per Punt         42.3         36.0           Net Yards Per Punt         35.3         29.3           Inside 20         2         0           50+ Yards         0         0           Touchbacks         1         1           Fair catch         0         1           KICKOFFS-YARDS         4-253         6-389           Average Yards Per Kickoff         63.2         64.8           Net Yards Per Kickoff         63.2         64.8           Net Yards Per Kickoff         63.2         64.8           Net Yards Per Kickoff         36.2         41.7           Touchbacks         2         5           Punt returns: Number-Yards-TD         0-0-0         2-10           Average Per Return         0         0         0           Average Per Return         14.0         29.0           Interceptions: Number-Yds-TD         1-21-0         0		-	-
Average Gain Per Play       5.1       6.6         Fumbles: Number-Lost       1-1       3-1         Penalties: Number-Yards       10-62       13-135         PUNTS-YARDS       3-127       3-108         Average Yards Per Punt       42.3       36.0         Net Yards Per Punt       35.3       29.3         Inside 20       2       0         50+ Yards       0       0         Touchbacks       1       1         Fair catch       0       1         KICKOFFS-YARDS       4-253       6-389         Average Yards Per Kickoff       63.2       64.8         Net Yards Per Kickoff       36.2       41.7         Touchbacks       2       5         Punt returns: Number-Yards-TD       0-0-0       2-1-0         Average Per Return       0       0       0.5         Kickoff returns: Number-Yds-TD       1-14-0       2-58-0         Average Per Return       14.0       29.0         Interceptions: Number-Yds-TD       1-0-0       4-46-0         Fumble Returns: Number-Yds-TD       1-0-0       4-46-0         Fumble Returns: Number-Yds-TD       1-21-0       0-0-0         Miscellaneous Yards			
Fumbles: Number-Lost         1-1         3-1           Penalties: Number-Yards         10-62         13-135           PUNTS-YARDS         3-127         3-108           Average Yards Per Punt         42.3         36.0           Net Yards Per Punt         35.3         29.3           Inside 20         2         0           50+ Yards         0         0           Touchbacks         1         1           Fair catch         0         1           KICKOFFS-YARDS         4-253         6-389           Average Yards Per Kickoff         63.2         64.8           Net Yards Per Kickoff         36.2         41.7           Touchbacks         2         5           Punt returns: Number-Yards-TD         0-0-0         2-1-0           Average Per Return         0.0         0.5           Kickoff returns: Number-Yds-TD         1-14-0         2-58-0           Average Per Return         14.0         29.0           Interceptions: Number-Yds-TD         1-0-0         4-46-0           Fumble Returns: Number-Yds-TD         1-0-0         4-60           Fumble Returns: Number-Yds-TD         1-21-0         0-0-0           Miscellaneous Yards         <			
Penalties: Number-Yards         10-62         13-135           PUNTS-YARDS         3-127         3-108           Average Yards Per Punt         42.3         36.0           Net Yards Per Punt         35.3         29.3           Inside 20         2         0           50+ Yards         0         0           Touchbacks         1         1           Fair catch         0         1           KICKOFFS-YARDS         4-253         6-389           Average Yards Per Kickoff         63.2         64.8           Net Yards Per Kickoff         36.2         41.7           Touchbacks         2         5           Punt returns: Number-Yards-TD         0-0-0         2-1-0           Average Per Return         0.0         0.5           Kickoff returns: Number-Yds-TD         1-14-0         2-58-0           Average Per Return         14.0         29.0           Interceptions: Number-Yds-TD         1-0-0         4-46-0           Fumble Returns: Number-Yds-TD         1-0-0         4-46-0           Fumble Returns: Number-Yds-TD         1-21-0         0-0-0           Miscellaneous Yards         0         0         0           Possession Time <td></td> <td></td> <td></td>			
PUNTS-YARDS         3-127         3-108           Average Yards Per Punt         42.3         36.0           Net Yards Per Punt         35.3         29.3           Inside 20         2         0           50+ Yards         0         0           Touchbacks         1         1           Fair catch         0         1           KICKOFFS-YARDS         4-253         6-389           Average Yards Per Kickoff         63.2         64.8           Net Yards Per Kickoff         63.2         44.7           Touchbacks         2         5           Punt returns: Number-Yards-TD         0-0-0         2-1-0           Average Per Return         0.0         0.5           Kickoff returns: Number-Yds-TD         1-14-0         2-58-0           Average Per Return         14.0         29.0           Interceptions: Number-Yds-TD         1-0-0         4-46-0           Fumble Returns: Number-Yds-TD         1-0-0         4-46-0           Fumble Returns: Number-Yds-TD         1-21-0         0-0-0           Miscellaneous Yards         0         0         0           Possession Time         33:57         26:03         1st Quarter         6:51 <td></td> <td></td> <td></td>			
Average Yards Per Punt         42.3         36.0           Net Yards Per Punt         35.3         29.3           Inside 20         2         0           50+ Yards         0         0           Touchbacks         1         1           Fair catch         0         1           KICKOFFS-YARDS         4-253         6-389           Average Yards Per Kickoff         63.2         64.8           Net Yards Per Kickoff         36.2         41.7           Touchbacks         2         5           Punt returns: Number-Yards-TD         0-0-0         2-1-0           Average Per Return         0.0         0.5           Kickoff returns: Number-Yds-TD         1-14-0         2-58-0           Average Per Return         14.0         29.0           Interceptions: Number-Yds-TD         1-0-0         4-46-0           Fumble Returns: Number-Yds-TD         1-0-0         4-46-0           Fumble Returns: Number-Yds-TD         1-21-0         0-0-0           Miscellaneous Yards         0         0         0           Possession Time         33:57         26:03         1st Quarter         3:54           3rd Quarter         6:51         8:09         <			
Net Yards Per Punt         35.3         29.3           Inside 20         2         0           50+ Yards         0         0           Touchbacks         1         1           Fair catch         0         1           KICKOFFS-YARDS         4-253         6-389           Average Yards Per Kickoff         63.2         64.8           Net Yards Per Kickoff         36.2         41.7           Touchbacks         2         5           Punt returns: Number-Yards-TD         0-0-0         2-1-0           Average Per Return         0.0         0.5           Kickoff returns: Number-Yds-TD         1-14-0         2-58-0           Average Per Return         14.0         29.0           Interceptions: Number-Yds-TD         1-0-0         4-46-0           Fumble Returns: Number-Yds-TD         1-0-0         4-46-0           Fumble Returns: Number-Yds-TD         1-21-0         0-0-0           Miscellaneous Yards         0         0         0           Possession Time         33:57         26:03         1st Quarter         3:54           3rd Quarter         7:17         7:43         2nd Quarter         6:51         8:09           4th Quar			
Inside 20         2         0           50+ Yards         0         0           Touchbacks         1         1           Fair catch         0         1           KICKOFFS-YARDS         4-253         6-389           Average Yards Per Kickoff         63.2         64.8           Net Yards Per Kickoff         36.2         41.7           Touchbacks         2         5           Punt returns: Number-Yards-TD         0-0-0         2-1-0           Average Per Return         0.0         0.5           Kickoff returns: Number-Yds-TD         1-14-0         2-58-0           Average Per Return         14.0         29.0           Interceptions: Number-Yds-TD         1-0-0         4-46-0           Fumble Returns: Number-Yds-TD         1-21-0         0-0-0           Miscellaneous Yards         0         0         0           Possession Time         33:57         26:03         1st Quarter         7:17         7:43           2nd Quarter         6:51         8:09         4th Quarter         6:51         8:09           4th Quarter         6:51         8:09         4th Quarter         6:51         8:09           4th Quarter         6:51			
50+ Yards         0         0           Touchbacks         1         1           Fair catch         0         1           KICKOFFS-YARDS         4-253         6-389           Average Yards Per Kickoff         63.2         64.8           Net Yards Per Kickoff         36.2         41.7           Touchbacks         2         5           Punt returns: Number-Yards-TD         0-0-0         2-1-0           Average Per Return         0.0         0.5           Kickoff returns: Number-Yds-TD         1-14-0         2-58-0           Average Per Return         14.0         29.0           Interceptions: Number-Yds-TD         1-0-0         4-46-0           Fumble Returns: Number-Yds-TD         1-21-0         0-0-0           Miscellaneous Yards         0         0         0           Possession Time         33:57         26:03         1st Quarter         7:17         7:43           2nd Quarter         6:51         8:09         4th Quarter         6:51         8:09           4th Quarter         6:51         8:09         4th Quarter         6:51         8:09           4th Quarter         6:51         8:09         4th Quarter         6:55			
Touchbacks         1         1         1           Fair catch         0         1           KICKOFFS-YARDS         4-253         6-389           Average Yards Per Kickoff         63.2         64.8           Net Yards Per Kickoff         36.2         41.7           Touchbacks         2         5           Punt returns: Number-Yards-TD         0-0-0         2-1-0           Average Per Return         0.0         0.5           Kickoff returns: Number-Yds-TD         1-14-0         2-58-0           Average Per Return         14.0         29.0           Interceptions: Number-Yds-TD         1-0-0         4-46-0           Fumble Returns: Number-Yds-TD         1-0-0         4-46-0           Fumble Returns: Number-Yds-TD         1-21-0         0-0-0           Miscellaneous Yards         0         0         0           Possession Time         33:57         26:03         1st Quarter         7:17         7:43           2nd Quarter         6:51         8:09         4th Quarter         6:51         8:09           4th Quarter         8:43         6:17         7         7:43         10 of 0           Red-Zone Scores-Chances         3-4         5-5			-
Fair catch         0         1           KICKOFFS-YARDS         4-253         6-389           Average Yards Per Kickoff         63.2         64.8           Net Yards Per Kickoff         36.2         41.7           Touchbacks         2         5           Punt returns: Number-Yards-TD         0-0-0         2-1-0           Average Per Return         0.0         0.5           Kickoff returns: Number-Yds-TD         1-14-0         2-58-0           Average Per Return         14.0         29.0           Interceptions: Number-Yds-TD         1-0-0         4-46-0           Fumble Returns: Number-Yds-TD         1-21-0         0-0-0           Miscellaneous Yards         0         0         0           Possession Time         33:57         26:03         1st Quarter         7:17         7:43           2nd Quarter         6:51         8:09         4th Quarter         8:43         6:17           Third-Down Conversions         5 of 14         2 of 8         Fourth-Down Conversions         0 of 0           Red-Zone Scores-Chances         3-4         5-5         5         5         5         5           Touchdowns         1-4         3-5         5         5		-	-
KICKOFFS-YARDS         4-253         6-389           Average Yards Per Kickoff         63.2         64.8           Net Yards Per Kickoff         36.2         41.7           Touchbacks         2         5           Punt returns: Number-Yards-TD         0-0-0         2-1-0           Average Per Return         0.0         0.5           Kickoff returns: Number-Yds-TD         1-14-0         2-58-0           Average Per Return         14.0         29.0           Interceptions: Number-Yds-TD         1-0-0         4-46-0           Fumble Returns: Number-Yds-TD         1-0-0         4-46-0           Fumble Returns: Number-Yds-TD         1-21-0         0-0-0           Miscellaneous Yards         0         0         0           Possession Time         33:57         26:03         1st Quarter         7:17         7:43           2nd Quarter         11:06         3:54         3:617         1         1         2:06           4th Quarter         6:51         8:09         4th Quarter         6:51         8:09           4th Quarter         8:43         6:17         1         1:06         3:54           Fourth-Down Conversions         0 of 1         0 of 0         0 </td <td></td> <td>•</td> <td></td>		•	
Average Yards Per Kickoff       63.2       64.8         Net Yards Per Kickoff       36.2       41.7         Touchbacks       2       5         Punt returns: Number-Yards-TD       0-0-0       2-1-0         Average Per Return       0.0       0.5         Kickoff returns: Number-Yds-TD       1-14-0       2-58-0         Average Per Return       14.0       29.0         Interceptions: Number-Yds-TD       1-0-0       4-46-0         Fumble Returns: Number-Yds-TD       1-0-0       4-46-0         Fumble Returns: Number-Yds-TD       1-21-0       0-0-0         Miscellaneous Yards       0       0         Possession Time       33:57       26:03         1st Quarter       7:17       7:43         2nd Quarter       11:06       3:54         3rd Quarter       8:43       6:17         Third-Down Conversions       5 of 14       2 of 8         Fourth-Down Conversions       0 of 1       0 of 0         Red-Zone Scores-Chances       3-4       5-5         Touchdowns       1-4       3-5         Field goals       2-4       2-5         Sacks By: Number-Yards       1-9       2-14         PAT Kicks		-	· ·
Net Yards Per Kickoff         36.2         41.7           Touchbacks         2         5           Punt returns: Number-Yards-TD         0-0-0         2-1-0           Average Per Return         0.0         0.5           Kickoff returns: Number-Yds-TD         1-14-0         2-58-0           Average Per Return         14.0         29.0           Interceptions: Number-Yds-TD         1-0-0         4-46-0           Fumble Returns: Number-Yds-TD         1-21-0         0-0-0           Miscellaneous Yards         0         0         0           Possession Time         33:57         26:03         1st Quarter         7:17         7:43           2nd Quarter         11:06         3:54         3:54         3:54         3:54         3:54           3rd Quarter         6:51         8:09         4th Quarter         8:43         6:17           Third-Down Conversions         5 of 14         2 of 8         50         14         2 of 8           Fourth-Down Conversions         0 of 1         0 of 0         0         14         3:55           Touchdowns         1-4         3-5         5         5         5         5         5         5         5         5			
Touchbacks         2         5           Punt returns: Number-Yards-TD         0-0-0         2-1-0           Average Per Return         0.0         0.5           Kickoff returns: Number-Yds-TD         1-14-0         2-58-0           Average Per Return         14.0         29.0           Interceptions: Number-Yds-TD         1-0-0         4-46-0           Fumble Returns: Number-Yds-TD         1-21-0         0-0-0           Miscellaneous Yards         0         0         0           Possession Time         33:57         26:03         1st Quarter         7:17         7:43           2nd Quarter         11:06         3:54         3rd Quarter         6:51         8:09           4th Quarter         8:43         6:17         7         7:43         1.106         3:54           3rd Quarter         8:43         6:17         7         1.4         2.05         8           Fourth-Down Conversions         5 of 14         2 of 8         1.07         1.06         3:54           Field goals         2-4         2-5         3-4         5-5         5         5         5         5         5         5         5         5         5         5         5			
Punt returns: Number-Yards-TD         0-0-0         2-1-0           Average Per Return         0.0         0.5           Kickoff returns: Number-Yds-TD         1-14-0         2-58-0           Average Per Return         14.0         29.0           Interceptions: Number-Yds-TD         1-0-0         4-46-0           Fumble Returns: Number-Yds-TD         1-0-0         4-46-0           Fumble Returns: Number-Yds-TD         1-21-0         0-0-0           Miscellaneous Yards         0         0         0           Possession Time         33:57         26:03         1st Quarter         7:17         7:43           2nd Quarter         11:06         3:54         3rd Quarter         6:51         8:09           4th Quarter         8:43         6:17         7         7:43         1.106         3:54           3rd Quarter         8:43         6:17         1.11         2.01         0         0           4th Quarter         8:43         6:17         1.11         0.10         0         0           Red-Zone Scores-Chances         3-4         5-5         5         5         5         5         5         5         5         5         5         5         5			
Average Per Return         0.0         0.5           Kickoff returns: Number-Yds-TD         1-14-0         2-58-0           Average Per Return         14.0         29.0           Interceptions: Number-Yds-TD         1-0-0         4-46-0           Fumble Returns: Number-Yds-TD         1-21-0         0-0-0           Miscellaneous Yards         0         0         0           Possession Time         33:57         26:03         1st Quarter         7:17         7:43           2nd Quarter         7:17         7:43         2nd Quarter         6:51         8:09           4th Quarter         8:43         6:17         1hird-Down Conversions         5 of 14         2 of 8           Fourth-Down Conversions         0 of 1         0 of 0         0         0           Red-Zone Scores-Chances         3-4         5-5         5         5           Touchdowns         1-4         3-5         5         5         5           Field goals         2-4         2-5         5         5         5         1-1         2-2           Field Goals         2-2         2-2         2-2         2-2         2-2			-
Kickoff returns: Number-Yds-TD         1-14-0         2-58-0           Average Per Return         14.0         29.0           Interceptions: Number-Yds-TD         1-0-0         4-46-0           Fumble Returns: Number-Yds-TD         1-21-0         0-0-0           Miscellaneous Yards         0         0           Possession Time         33:57         26:03           1st Quarter         7:17         7:43           2nd Quarter         11:06         3:54           3rd Quarter         6:51         8:09           4th Quarter         8:43         6:17           Third-Down Conversions         5 of 14         2 of 8           Fourth-Down Conversions         0 of 1         0 of 0           Red-Zone Scores-Chances         3-4         5-5           Touchdowns         1-4         3-5           Field goals         2-4         2-5           Sacks By: Number-Yards         1-9         2-14           PAT Kicks         1-1         2-2           Field Goals         2-2         2-2			
Average Per Return       14.0       29.0         Interceptions: Number-Yds-TD       1-0-0       4-46-0         Fumble Returns: Number-Yds-TD       1-21-0       0-0-0         Miscellaneous Yards       0       0         Possession Time       33:57       26:03         1st Quarter       7:17       7:43         2nd Quarter       11:06       3:54         3rd Quarter       6:51       8:09         4th Quarter       8:43       6:17         Third-Down Conversions       5 of 14       2 of 8         Fourth-Down Conversions       0 of 1       0 of 0         Red-Zone Scores-Chances       3-4       5-5         Touchdowns       1-4       3-5         Field goals       2-4       2-5         Sacks By: Number-Yards       1-9       2-14         PAT Kicks       1-1       2-2         Field Goals       2-2       2-2			
Interceptions: Number-Yds-TD         1-0-0         4-46-0           Fumble Returns: Number-Yds-TD         1-21-0         0-0-0           Miscellaneous Yards         0         0           Possession Time         33:57         26:03           1st Quarter         7:17         7:43           2nd Quarter         11:06         3:54           3rd Quarter         6:51         8:09           4th Quarter         8:43         6:17           Third-Down Conversions         5 of 14         2 of 8           Fourth-Down Conversions         0 of 1         0 of 0           Red-Zone Scores-Chances         3-4         5-5           Touchdowns         1-4         3-5           Field goals         2-4         2-5           Sacks By: Number-Yards         1-9         2-14           PAT Kicks         1-1         2-2           Field Goals         2-2         2-2			
Fumble Returns: Number-Yds-TD         1-21-0         0-0-0           Miscellaneous Yards         0         0           Possession Time         33:57         26:03           1st Quarter         7:17         7:43           2nd Quarter         11:06         3:54           3rd Quarter         6:51         8:09           4th Quarter         8:43         6:17           Third-Down Conversions         5 of 14         2 of 8           Fourth-Down Conversions         0 of 1         0 of 0           Red-Zone Scores-Chances         3-4         5-5           Touchdowns         1-4         3-5           Field goals         2-4         2-5           Sacks By: Number-Yards         1-9         2-14           PAT Kicks         1-1         2-2           Field Goals         2-2         2-2	-		
Miscellaneous Yards         0         0           Possession Time         33:57         26:03           1st Quarter         7:17         7:43           2nd Quarter         11:06         3:54           3rd Quarter         6:51         8:09           4th Quarter         8:43         6:17           Third-Down Conversions         5 of 14         2 of 8           Fourth-Down Conversions         0 of 1         0 of 0           Red-Zone Scores-Chances         3-4         5-5           Touchdowns         1-4         3-5           Field goals         2-4         2-5           Sacks By: Number-Yards         1-9         2-14           PAT Kicks         1-1         2-2           Field Goals         2-2         2-2			
Possession Time         33:57         26:03           1st Quarter         7:17         7:43           2nd Quarter         11:06         3:54           3rd Quarter         6:51         8:09           4th Quarter         8:43         6:17           Third-Down Conversions         5 of 14         2 of 8           Fourth-Down Conversions         0 of 1         0 of 0           Red-Zone Scores-Chances         3-4         5-5           Touchdowns         1-4         3-5           Field goals         2-4         2-5           Sacks By: Number-Yards         1-9         2-14           PAT Kicks         1-1         2-2           Field Goals         2-2         2-2			-
1st Quarter         7:17         7:43           2nd Quarter         11:06         3:54           3rd Quarter         6:51         8:09           4th Quarter         8:43         6:17           Third-Down Conversions         5 of 14         2 of 8           Fourth-Down Conversions         0 of 1         0 of 0           Red-Zone Scores-Chances         3-4         5-5           Touchdowns         1-4         3-5           Field goals         2-4         2-5           Sacks By: Number-Yards         1-9         2-14           PAT Kicks         1-1         2-2           Field Goals         2-2         2-2		-	-
2nd Quarter       11:06       3:54         3rd Quarter       6:51       8:09         4th Quarter       8:43       6:17         Third-Down Conversions       5 of 14       2 of 8         Fourth-Down Conversions       0 of 1       0 of 0         Red-Zone Scores-Chances       3-4       5-5         Touchdowns       1-4       3-5         Field goals       2-4       2-5         Sacks By: Number-Yards       1-9       2-14         PAT Kicks       1-1       2-2         Field Goals       2-2       2-2			
3rd Quarter         6:51         8:09           4th Quarter         8:43         6:17           Third-Down Conversions         5 of 14         2 of 8           Fourth-Down Conversions         0 of 1         0 of 0           Red-Zone Scores-Chances         3-4         5-5           Touchdowns         1-4         3-5           Field goals         2-4         2-5           Sacks By: Number-Yards         1-9         2-14           PAT Kicks         1-1         2-2           Field Goals         2-2         2-2			
4th Quarter8:436:17Third-Down Conversions5 of 142 of 8Fourth-Down Conversions0 of 10 of 0Red-Zone Scores-Chances3-45-5Touchdowns1-43-5Field goals2-42-5Sacks By: Number-Yards1-92-14PAT Kicks1-12-2Field Goals2-22-2			
Third-Down Conversions5 of 142 of 8Fourth-Down Conversions0 of 10 of 0Red-Zone Scores-Chances3-45-5Touchdowns1-43-5Field goals2-42-5Sacks By: Number-Yards1-92-14PAT Kicks1-12-2Field Goals2-22-2			
Fourth-Down Conversions0 of 10 of 0Red-Zone Scores-Chances3-45-5Touchdowns1-43-5Field goals2-42-5Sacks By: Number-Yards1-92-14PAT Kicks1-12-2Field Goals2-22-2			
Red-Zone Scores-Chances3-45-5Touchdowns1-43-5Field goals2-42-5Sacks By: Number-Yards1-92-14PAT Kicks1-12-2Field Goals2-22-2			
Touchdowns         1-4         3-5           Field goals         2-4         2-5           Sacks By: Number-Yards         1-9         2-14           PAT Kicks         1-1         2-2           Field Goals         2-2         2-2			
Field goals2-42-5Sacks By: Number-Yards1-92-14PAT Kicks1-12-2Field Goals2-22-2			
Sacks By: Number-Yards1-92-14PAT Kicks1-12-2Field Goals2-22-2			
PAT Kicks         1-1         2-2           Field Goals         2-2         2-2	•		
Field Goals 2-2 2-2			
Points off turnovers 6 6			
	Points off turnovers	6	6



#### Individual Statistics (Final) The Automated ScoreBook



#### Virginia

#### North Carolina

Rushing	No. Ga	in Loss	Net TD L	g Avg	Rushing
Mizzell, T	24 1 <i>°</i>	17 0	117 0 2	5 4.9	Hood, E
Hamm, D	7 7	70 0	70 0 5	3 10.0	Williams, M
Zaccheaus, O	2 ′	17 0	17 0 1	3 8.5	Logan, T
Ellis, J	4 <i>*</i>	1 0	11 0	7 2.8	TEAM
Johns, M	2	0 10	-10 0	0 -5.0	Totals
Totals	39 2 <sup>-</sup>			3 5.3	
Passing	C-A-I		TD Long	Sack	Passing
Johns, M	17-30-		1 21		Williams, M
Totals	17-30-	4 148	1 21	2	Totals
Receiving	No.	Yards TI			Receiving
Mizzell, T	6	-	0 16		Davis, Q
Severin, C	3		0 15		Switzer, R
Hopkins, C	3	36	1 21		Hollins, M
Thorpe, T.J.	2	11	0 16		Howard, B
Marshall, B	1	5	0 5		Washington
Zaccheaus, O	1	2	0 2		Logan, T
Croce, V	1	-3	0 0		Singleton, k
Totals	17		1 21		Morris, R
					Totals
Punting	No. Y	′ds Avg	Long In	20 TB	Punting
Conte, N	3 ′	127 42.3	48	2 1	Daly, C
Totals	3 ′	127 42.3	48	2 1	Lent, H
					Totals
	Punt	Kic	koff Int	ercept	
Returns	No Yds	Lg No Y		Yds Lg	Returns
Thorpe, T.J.	0 0	0 1	14 14 0	0 0	Switzer, R
Blanding, Q	0 0	0 0	0 0 1	0 0	Logan, T
Totals	0 0	0 1	14 14 1	0 0	Simmons, N
					Rashad, S
					Smiley, S
					Totals
Field goals	Qtr Tin	ne Dist	Resul		Field goals
	1st 07:			L	Field goals Weiler, N
Frye, I					
Frye, I	2nd 00:	25 26 ya	rds Good		Weiler, N
Kickoffs				<u>DB</u>	Kickoffs
Sims, D	4	253 63	3.2 2	0	Weiler, N
All-purpose		Rev KR	PR IR	Total	All-purpos
Mizzell, T	117	57 0	0 0	174	Logan, T
Hamm, D	70	0 0	0 0	70	Hood, E
Severin, C	0	40 0	0 0	40	Williams, M
Hopkins, C	0	36 0	0 0	36	Howard, B

Duching	N	0				<b>.</b> .		
Rushing	<u>No.</u>	Gain						Avg
Hood, E	21	103		2 10			15	4.8
Williams, M	12	82	1			-	31	5.9
Logan, T	3	26		-	6		16	8.7
TEAM	2	0				0	0	-1.0
Totals	38	211	15	5 19	6	3	31	5.2
Passing	C	-A-I	``	′ds <sup>·</sup>	TD	Long	а S	ack
Williams, M		-26-1		226	0	3		1
Totals		- <u>26-1</u> -26-1		226	0	3		1
10(0)5	21	-20-1	4	220	0	0	0	I
Receiving	No	. Ya	rds	TD	Lo	ng		
Davis, Q	6	6	40	0		12		
Switzer, R	(	5	37	0		15		
Hollins, M	(	3	38	0		21		
Howard, B		2	43	0		36		
Washington, D		1	27	0		27		
Logan, T		1	21	Ő		21		
Singleton, K		1	16	Ő		16		
Morris, R		1	4	0		4		
Totals	2	-	226	0		36		
10(a)5	2	1 4	220	0		30		
Punting	No.	Yds			Long		n20	TB
Daly, C	2	93	34	6.5	49		0	1
Lent, H	1	1:	51	5.0	15		0	0
Totals	3	108	83	6.0	49		0	1
	P	unt		Kicko	ff	In	terc	ent
Returns				Yds			Yds	
Switzer, R	2	1	1 0		0	0	0	
Logan, T	0	0	0 2	-	39	-	0	-
Simmons, M	0	0			0	2	5	
Rashad, S	0	0		-	-	1	0	
	-	-		-	-	1	-	
Smiley, S	0	0 1			0 39	4	<u>41</u> 46	<u>41</u> 41
Totals	2	I	1  2	2 58	29	4	40	41
Field goals	Qtr	Time	D	ist	R	lesu	lt	
Weiler, N	3rd	09:45	29	9 yard	s G	Good		
Weiler, N	4th	09:07		7 yard		Good		
Kickoffs	No.	Yard	٩e	Avg	T	R	ов	
Weiler, N	-		39 89			5	0	
	6	30	59	64.8	1	J	U	
All-purpose	Rur	ו Rcי	v K	R I	PR	IR	Т	otal
Logan, T	26			58	0	0		105
Hood, E	10 <sup>-</sup>		C	0	0	0		101
Williams, M	7		)	0	0	0		71
· · · · · · · · ·		- 4	<b>`</b>	~	~	_		40

0 43

0

0

0

43

FUMBLES: Virginia-Johns, M 1-1. North Carolina-Switzer, R 1-0; Williams, M 1-0; Hollins, M 1-1.





#### Defensive Statistics (Final) The Automated ScoreBook Virginia vs North Carolina (Oct 24, 2015 at Chapel Hill, N.C.)



##		Solo	Ast		Sacks-Yds	TFL-Yds	FF	FR-Yds	Int-Yds	BrUp	Blks	QBH
3	Blanding, Q	7	5	9.5	-	-	1	-	1-0	-	-	-
53		4	6	7.0	-	-	-	1-21	-	-	-	-
38	Rainey, K	4	5	6.5	-	-	-	-	-	-	-	-
1	Nicholson, D	4	1	4.5	-	1.5-5	1	-	-	-	-	-
26		4	0	4.0	-	-	-	-	-	-	-	-
5	Harris, T	3	1	3.5	-	-	-	-	-	-	-	-
28	,	3	1	3.5	-	-	-	-	-	-	-	-
43	<b>3</b> /	2	3	3.5	-	0.5-1	-	-	-	-	-	-
51	,	1	3	2.5	-	0.5-0	-	-	-	-	-	-
8	Thorpe, T.J.	2	0	2.0	-	-	-	-	-	-	-	-
32		1	1	1.5	1.0-9	1.0-9	-	-	-	-	-	2
59	,	0	3	1.5	-	-	-	-	-	-	-	-
21	Thornhill, J	1	0	1.0	-	-	-	-	-	-	-	-
39	Latimore, D	1	0	1.0	-	-	-	-	-	-	-	-
4	Mizzell, T	1	0	1.0	-	-	-	-	-	-	-	-
9	Brown, A	0	2	1.0	-	0.5-0	-	-	-	-	-	-
3S	Smith, L	0	1	0.5	-	-	-	-	-	-	-	-
29	Gallon, E	0	1	0.5	-	-	-	-	-	-	-	-
	Hamm, D	0	1	0.5	-	-	-	-	-	-	-	-
	Dean, D	0	1	0.5	-	-	-	-	-	1	-	-
34	Moore, K	0	1	0.5	-	-	-	-	-	-	-	2
	Totals	38	36	56.0	1.0-9	4.0-15	2	1-21	1-0	1	0	4
##	North Carolina	Solo	Ast	Total	Sacks-Yds	TFL-Yds	FF	FR-Yds	Int-Yds	BrUp	Blks	QBH
<u>##</u> 42		Solo 6	<u>Ast</u> 4	Total 8.0	Sacks-Yds	TFL-Yds 1.0-3		FR-Yds -	Int-Yds 1-0	BrUp -	Blks -	<u>QBH</u> -
	Rashad, S										Blks - -	<u>QBH</u> - -
42	Rashad, S Schoettmer, J	6	4	8.0	-	1.0-3	-	-	1-0	-	-	<u>QBH</u> - - 1
42 10	Rashad, S Schoettmer, J	6 3	4 6	8.0 6.0	-	1.0-3 -	-	-	1-0 -	-	-	-
42 10 43 2	Rashad, S Schoettmer, J Rogers, J	6 3 4	4 6 2	8.0 6.0 5.0	-	1.0-3 - -	-	-	1-0 -	-	-	-
42 10 43 2	Rashad, S Schoettmer, J Rogers, J Lawrence, D Smith, A	6 3 4 3	4 6 2 3	8.0 6.0 5.0 4.5	- - -	1.0-3 - - 1.0-5	-		1-0 - -	- - - 1		-
42 10 43 2 56	Rashad, S Schoettmer, J Rogers, J Lawrence, D Smith, A	6 3 4 3 2	4 6 2 3 5	8.0 6.0 5.0 4.5 4.5	- - -	1.0-3 - - 1.0-5			1-0 - -	- - - 1		-
42 10 43 2 56 15	Rashad, S Schoettmer, J Rogers, J Lawrence, D Smith, A Miles, D Clarke, J Thomason, J	6 3 4 3 2 2 3 1	4 6 2 3 5 3	8.0 6.0 5.0 4.5 4.5 3.5	- - - - -	1.0-3 - - 1.0-5 - -		- - - - -	1-0 - - - -	- - 1 -	- - - - -	- - 1 - -
42 10 43 2 56 15 49	Rashad, S Schoettmer, J Rogers, J Lawrence, D Smith, A Miles, D Clarke, J Thomason, J	6 3 4 3 2 2 3	4 6 2 3 5 3 0	8.0 6.0 5.0 4.5 4.5 3.5 3.0	- - - - -	1.0-3 - - 1.0-5 - -		- - - - -	1-0 - - - -	- - 1 -	- - - - -	- - 1 - -
42 10 43 2 56 15 49 98 45 11	Rashad, S Schoettmer, J Rogers, J Lawrence, D Smith, A Miles, D Clarke, J Thomason, J Bart, M Simmons, M	6 3 4 3 2 2 3 1	4 6 2 3 5 3 0 4	8.0 6.0 5.0 4.5 4.5 3.5 3.0 3.0	- - - - - - - -	1.0-3 - - 1.0-5 - - - -		- - - - - - -	1-0 - - - - - - -	- - 1 - - -	- - - - - - - -	- - 1 - - -
42 10 43 2 56 15 49 98 45 11	Rashad, S Schoettmer, J Rogers, J Lawrence, D Smith, A Miles, D Clarke, J Thomason, J Bart, M Simmons, M Smiley, S	6 3 4 3 2 2 3 1 2	4 6 2 3 5 3 0 4	8.0 6.0 5.0 4.5 3.5 3.0 3.0 2.5	- - - - - 2.0-14	1.0-3 - - 1.0-5 - - - 2.0-14	- - - - - - - 1	- - - - - - - - -	1-0 - - - - - - - - -	- - - 1 - - - - - - -	- - - - - - - -	- 1 - - - - 2
42 10 43 2 56 15 49 98 45 11	Rashad, S Schoettmer, J Rogers, J Lawrence, D Smith, A Miles, D Clarke, J Thomason, J Bart, M Simmons, M Smiley, S Green, D	6 3 4 3 2 2 3 1 2 2 1 2 1 2	4 6 2 3 5 3 0 4 1 1	8.0 6.0 5.0 4.5 4.5 3.5 3.0 3.0 2.5 2.5	- - - - - 2.0-14	1.0-3 - - 1.0-5 - - - 2.0-14 -	- - - - - - - 1	- - - - - - - - - - -	1-0 - - - - - - 2-5	- - - 1 - - - - - - - - 1		- 1 - - - 2
42 10 43 2 56 15 49 98 45 11 3A 26 5	Rashad, S Schoettmer, J Rogers, J Lawrence, D Smith, A Miles, D Clarke, J Thomason, J Bart, M Simmons, M Smiley, S Green, D Walker, B	6 3 4 3 2 2 3 1 2 2 2 1	4 6 2 3 5 3 0 4 1 1 3	8.0 6.0 5.0 4.5 4.5 3.5 3.0 3.0 2.5 2.5 2.5	- - - - - 2.0-14 -	1.0-3 - - 1.0-5 - - - 2.0-14 -	- - - - - - - 1	- - - - - - - - - - -	1-0 - - - - - - 2-5 1-41	- - - 1 - - - - - - - - 1 -		- 1 - - - 2
42 10 43 2 56 15 49 98 45 11 3A 26 5	Rashad, S Schoettmer, J Rogers, J Lawrence, D Smith, A Miles, D Clarke, J Thomason, J Bart, M Simmons, M Smiley, S Green, D	6 3 4 3 2 2 3 1 2 2 1 2 1 2	4 6 2 3 5 3 0 4 1 1 3 0	8.0 6.0 5.0 4.5 3.5 3.0 3.0 2.5 2.5 2.5 2.0	- - - - - 2.0-14 - - -	1.0-3 - - 1.0-5 - - - 2.0-14 - - -	- - - - - - - - - - - - - - - - - - -	- - - - - - - - - - - - - - - - -	1-0 - - - - - 2-5 1-41 -	- - - 1 - - - - - - - - - - - - - - - -	- - - - - - - - - - - - - - - -	- 1 - - - - 2 - -
42 10 43 2 56 15 49 98 45 11 3A 26 5	Rashad, S Schoettmer, J Rogers, J Lawrence, D Smith, A Miles, D Clarke, J Thomason, J Bart, M Simmons, M Smiley, S Green, D Walker, B Dalton, J Proehl, A	6 3 4 3 2 2 3 1 2 2 1 2 2 1 2 2	4 6 2 3 5 3 0 4 1 1 3 0 0 0	8.0 6.0 5.0 4.5 3.5 3.0 3.0 2.5 2.5 2.5 2.0 2.0	- - - - - - 2.0-14 - - - - -	1.0-3 - - 1.0-5 - - - 2.0-14 - - -	- - - - - - - - - - - - - - - - - - -	- - - - - - - - - - - - - - - - -	1-0 - - - - - 2-5 1-41 -	- - - 1 - - - - - - - - - - - - - - - -	- - - - - - - - - - - - - - - -	- 1 - - - - 2 - -
42 10 43 2 56 15 49 98 45 11 3A 26 5 97	Rashad, S Schoettmer, J Rogers, J Lawrence, D Smith, A Miles, D Clarke, J Thomason, J Bart, M Simmons, M Smiley, S Green, D Walker, B Dalton, J Proehl, A	6 3 4 3 2 2 3 1 2 2 1 2 2 1 2 1 1 1	4 6 2 3 5 3 0 4 1 1 3 0 0 0 1	8.0 6.0 5.0 4.5 3.5 3.0 3.0 2.5 2.5 2.5 2.0 2.0 1.5 1.0 1.0	- - - - - - 2.0-14 - - - - - -	1.0-3 - - 1.0-5 - - - 2.0-14 - - - - - - -	- - - - - - - - - - - - - - - - - - -	- - - - - - - - - - - - - - - - - - -	1-0 - - - - - 2-5 1-41 - - - -	- - - - - - - - - - - - - - - - - - -	- - - - - - - - - - - - - - - - - - -	- 1 - - - - 2 - -
42 10 43 2 56 15 49 98 45 11 3A 26 5 97 7	Rashad, S Schoettmer, J Rogers, J Lawrence, D Smith, A Miles, D Clarke, J Thomason, J Bart, M Simmons, M Smiley, S Green, D Walker, B Dalton, J Proehl, A Hollins, M Drennon, D	6 3 4 3 2 2 3 1 2 2 1 2 2 1 2 1 1 1 1 1	4 6 2 3 5 3 0 4 1 1 3 0 0 0 1 0 0 0 0 0	8.0 6.0 5.0 4.5 3.5 3.0 3.0 2.5 2.5 2.5 2.0 2.0 1.5 1.0	- - - - - - 2.0-14 - - - - - -	1.0-3 - - 1.0-5 - - - 2.0-14 - - - - - - -	- - - - - - - - - - - - - - - - - - -	- - - - - - - - - - - - - - - - - - -	1-0 - - - - - 2-5 1-41 - - - -	- - - - - - - - - - - - - - - - - - -	- - - - - - - - - - - - - - - - - - -	- - - - - - - - - - - - - - - - - - -
42 10 43 2 56 15 49 98 45 11 3A 26 5 97 7 13	Rashad, S Schoettmer, J Rogers, J Lawrence, D Smith, A Miles, D Clarke, J Thomason, J Bart, M Simmons, M Smiley, S Green, D Walker, B Dalton, J Proehl, A Hollins, M Drennon, D	6 3 4 3 2 2 3 1 2 2 1 2 2 1 2 2 1 1 2 2 1 1 1 1	4 6 2 3 5 3 0 4 1 1 3 0 0 0 1 0 0	8.0 6.0 5.0 4.5 3.5 3.0 3.0 2.5 2.5 2.5 2.0 2.0 1.5 1.0 1.0	- - - - - - 2.0-14 - - - - - - - - - - - - - - - - - -	1.0-3 - - 1.0-5 - - - 2.0-14 - - - - - - - - - - -	- - - - - - - - - - - -	- - - - - - - - - - - - - - - - - - -	1-0 - - - - - 2-5 1-41 - - - - - - -	- - - - - - - - - - - - - - - - - - -	- - - - - - - - - - - - - - - - - - -	- 1 - - - - 2 - -
42 10 43 2 56 15 49 98 45 11 3A 26 5 97 7 13 17 44	Rashad, S Schoettmer, J Rogers, J Lawrence, D Smith, A Miles, D Clarke, J Thomason, J Bart, M Simmons, M Smiley, S Green, D Walker, B Dalton, J Proehl, A Hollins, M Drennon, D Gnonkonde, J Holcomb, C	6 3 4 3 2 2 3 1 2 2 1 2 2 1 2 2 1 1 1 1 1 0 0	4 6 2 3 5 3 0 4 1 1 3 0 0 1 0 0 1 0 0 2 1	8.0 6.0 5.0 4.5 3.5 3.0 3.0 2.5 2.5 2.5 2.0 2.0 1.5 1.0 1.0 1.0	- - - - - - - 2.0-14 - - - - - - - - - - - - - - - - - -	1.0-3 - - 1.0-5 - - - 2.0-14 - - - - - - - - - - -		- - - - - - - - - - - - - - - - - - -	1-0 - - - - - 2-5 1-41 - - - - - - -	- - - 1 - - - - - - - - - - - - - - - -	- - - - - - - - - - - - - - - - - - -	- 1 - - - - - - - - - - - - - - - - - -
42 10 43 2 56 15 49 98 45 11 3A 26 5 97 7 13 17 44	Rashad, S Schoettmer, J Rogers, J Lawrence, D Smith, A Miles, D Clarke, J Thomason, J Bart, M Simmons, M Smiley, S Green, D Walker, B Dalton, J Proehl, A Hollins, M Drennon, D Gnonkonde, J Holcomb, C	6 3 4 3 2 2 3 1 2 2 1 2 2 1 2 2 1 1 1 1 1 0 0 0	4 6 2 3 5 3 0 4 1 1 3 0 0 1 0 0 1 0 0 2	8.0 6.0 5.0 4.5 3.5 3.0 3.0 2.5 2.5 2.5 2.0 2.0 1.5 1.0 1.0 1.0 1.0	- - - - - - - 2.0-14 - - - - - - - - - - - - - - - - - -	1.0-3 - - 1.0-5 - - - 2.0-14 - - - - - - - - - - - - - - - - - -			1-0 - - - - - 2-5 1-41 - - - - - - - - -	- - - - - - - - - - - - - - - - - - -	- - - - - - - - - - - - - - - - - - -	- 1 - - - - - - - - - - - - - - - - - -
42 10 43 2 56 15 49 98 45 11 3A 26 5 97 7 13 17 44 36	Rashad, S Schoettmer, J Rogers, J Lawrence, D Smith, A Miles, D Clarke, J Thomason, J Bart, M Simmons, M Smiley, S Green, D Walker, B Dalton, J Proehl, A Hollins, M Drennon, D Gnonkonde, J Holcomb, C	6 3 4 3 2 2 3 1 2 2 1 2 2 1 2 2 1 1 1 1 1 0 0	4 6 2 3 5 3 0 4 1 1 3 0 0 1 0 0 1 0 0 2 1	8.0 6.0 5.0 4.5 3.5 3.0 3.0 2.5 2.5 2.5 2.0 2.0 1.5 1.0 1.0 1.0 0.5	- - - - - - - 2.0-14 - - - - - - - - - - - - - - - - - -	1.0-3 - - 1.0-5 - - - 2.0-14 - - - - - - - - - - - - - - - - - -			1-0 - - - - - 2-5 1-41 - - - - - - - - - -	- - - - - - - - - - - - - - - - - - -	- - - - - - - - - - - - - - - - - - -	- 1 - - - - - - - - - - - - - - - - - -



#### Participation Report (Final) The Automated ScoreBook



Virginia vs North Carolina (Oct 24, 2015 at Chapel Hill, N.C.)

#### Virginia

#### OFFENSE Pos ## Pos LT 67 English, J LG 65 Burbank, R 50 Matteo, J С RG 77 Whitmire, J RT 72 Smith, E ΤE 86 Hopkins, C Butts, E ΤE 45 QB 15 Johns, M Mizzell, T ΤВ 4 WR 85 Johnson, K WR Thorpe, T.J. 8 Pos ## DEFENSE DE 32 Moore, M DT 34 Moore, K DT 55 Dean, D DE 43 Corney, T MLB 53 Kiser, M WLB 29 Gallon, E СВ 26 Canady, M CB 5 Harris, T СВ 28 Wahee, W Blanding, Q FS 3 SS 38 Rainey, K

North	Carolina
NOT UT	Garonna

##

105	пп	
LT	77	Ferranto, J
LG	70	Peterson, C
С	68	Crowley, L
RG	78	Turner, L
RT	71	Heck, J
TE	81	Singleton, K
QB	12	Williams, M
ΤВ	34	Hood, E
WR	3	Switzer, R
WR	14	Davis, Q
WR	35	Washington, D
Pos	##	DEFENSE
Pos DE	<b>##</b> 17	DEFENSE Drennon, D
		-
DE	17	Drennon, D
DE DT	17 98	Drennon, D Thomason, J
DE DT DT	17 98 93	Drennon, D Thomason, J Dinkins, R
DE DT DT DE	17 98 93 45	Drennon, D Thomason, J Dinkins, R Bart, M
DE DT DT DE WLB	17 98 93 45 56	Drennon, D Thomason, J Dinkins, R Bart, M Smith, A
DE DT DT DE WLB MLB	17 98 93 45 56 10	Drennon, D Thomason, J Dinkins, R Bart, M Smith, A Schoettmer, J
DE DT DE WLB MLB SLB	17 98 93 45 56 10 42	Drennon, D Thomason, J Dinkins, R Bart, M Smith, A Schoettmer, J Rashad, S
DE DT DE WLB MLB SLB CB	17 98 93 45 56 10 42 11	Drennon, D Thomason, J Dinkins, R Bart, M Smith, A Schoettmer, J Rashad, S Simmons, M
DE DT DE WLB MLB SLB CB FS	17 98 93 45 56 10 42 11 3A	Drennon, D Thomason, J Dinkins, R Bart, M Smith, A Schoettmer, J Rashad, S Simmons, M Smiley, S

OFFENSE

Virginia: 1M-Marshall, B, 1S-Stalker, C.J., 1-Nicholson, D, 1F-Frye, I, 2-Garner, K, 3S-Smith, L, 9-Brown, A, 9S-Severin, C, 10-Ellis, J, 16-Thomas, M, 17-Dockins, K, 18-Conte, N, 19-Dowling, D, 21-Thornhill, J, 22-Hamm, D, 31-Peace, C, 33-Zaccheaus, O, 39-Latimore, D, 42-Shirley, T, 47-Croce, V, 51-Bradshaw, Z, 59-Hall, M, 60-Pond, J, 69-Burns, R, 71-McDonald, J, 87-Burney, R, 88-Santoro, R, 91-Sims, D, 93-Wilkins, D.

North Carolina: 1-Hughes, M, 1A-Francis, K, 2C-Mangili, J, 4-Artis, A, 5-Walker, B, 7-Proehl, A, 8-Logan, T, 9A-Daly, C, 9P-Lent, H, 13-Hollins, M, 20-Dibble, I, 21-Morris, R, 23-Collins, C, 24-Weiler, N, 25-Bonilla, A, 26-Green, D, 27-Brunson, C, 29-Britt, J, 36-Holcomb, C, 37-Jiles, T, 43-Rogers, J, 44-Gnonkonde, J, 47-Mastromatteo, D, 49-Clarke, J, 60-Murphy, K, 61-Bancroft, T, 64-Bernhardt, T, 73-Henson, B, 75-Spain, B, 76-Prince, R, 82-Fritts, B, 84-Howard, B, 97-Dalton, J.



## Drive Chart (By Team) (Final) The Automated ScoreBook Virginia vs North Carolina (Oct 24, 2015 at Chapel Hill, N.C.)



			Drive	Started		Dri	ive Ended	Consum	ed
Team	Qtr	Spot	Time	Obtained	Spot	Time	How lost	PI - Yds	TOP
VA	1st	V49	11:05	Fumble	N17	07:04	*FIELD GOAL	7 - 34	4:01.
VA		V25	04:36	Kickoff	N00	01:20	<b>*TOUCHDOWN</b>	6 - 75	3:16.
VA	2nd	V27	14:47	Punt	N39	10:57	Punt	7 - 34	3:50
VA		V25	08:11	Kickoff	V42	05:41	Punt	4 - 17	2:30
VA		V35	05:11	Interception	N09	00:25	*FIELD GOAL	12 - 56	4:46 .
VA	3rd	V25	15:00	Kickoff	V36	12:12	Interception	6 - 11	2:48
VA		V25	09:45	Kickoff	V45	05:42	Punt	6 - 20	4:03
VA	4th	V08	14:38	Kickoff	V50	10:34	Interception	8 - 42	4:04
VA		V25	09:07	Kickoff	N04	05:50	Interception	7 - 71	3:17 .
VA		V23	04:59	Punt	N44	03:49	Fumble	7 - 33	1:10
VA		V20	00:54	Punt	V20	00:48	Interception	1 - 0	0:06

	1st	2nd	3rd	4th	1st	2nd	
Virginia	Qtr	Qtr	Qtr	Qtr	Half	Half	Total
Time of possession	07:17	11:06	06:51	08:43	18:23	15:34	33:57
3rd down conversions	1-2	1-4	2-4	1-4	2-6	3-8	5-14
Average field position	V37	V29	V25	V19	V32	V21	V26
4th down conversions	0-0	0-0	0-0	0-1	0-0	0-1	0-1

			Drive	Started		Dri	ve Ended	Consum	ed
Team	Qtr	Spot	Time	Obtained	Spot	Time	How lost	PI - Yds	TOP
NC	1st	N24	15:00	Kickoff	V28	11:05	Fumble	10 - 48	3:55
NC		N25	07:04	Kickoff	V00	04:36	*TOUCHDOWN	7 - 75	2:28 .
NC		N41	01:14	Kickoff	V42	14:47	Punt	5 - 17	1:27
NC	2nd	N20	10:57	Punt	V00	08:11	<b>*TOUCHDOWN</b>	8 - 80	2:46 .
NC		N19	05:41	Punt	N30	05:11	Interception	2 - 11	0:30
NC		N25	00:25	Kickoff	N31	00:00	End of half	1 - 6	0:25
NC	3rd	V16	12:12	Interception	V12	09:45	*FIELD GOAL	6 - 4	2:27 .
NC		N07	05:42	Punt	V00	14:44	<b>*TOUCHDOWN</b>	13 - 93	5:58.
NC	4th	N50	10:34	Interception	V20	09:07	*FIELD GOAL	5 - 30	1:27 .
NC		N20	05:50	Interception	N28	04:59	Punt	3 - 8	0:51
NC		N44	03:49	Fumble	V44	00:54	Punt	4 - 12	2:55
NC		V47	00:48	Interception	V49	00:00	End of half	2 - (2)	0:48

	1st	2nd	3rd	4th	1st	2nd	
North Carolina	Qtr	Qtr	Qtr	Qtr	Half	Half	Total
Time of possession	07:43	03:54	08:09	06:17	11:37	14:26	26:03
3rd down conversions	1-2	0-1	1-2	0-3	1-3	1-5	2-8
Average field position	N30	N21	N45	N41	N25	N43	N34
4th down conversions	0-0	0-0	0-0	0-0	0-0	0-0	0-0



# Drive Chart (By Quarter) (Final) The Automated ScoreBook Virginia vs North Carolina (Oct 24, 2015 at Chapel Hill, N.C.)



			Drive	Started		Dri	ive Ended	Consum	ed
Team	Qtr	Spot	Time	Obtained	Spot	Time	How lost	PI - Yds	TOP
NC	1st	N24	15:00	Kickoff	V28	11:05	Fumble	10 - 48	3:55
VA		V49	11:05	Fumble	N17	07:04	*FIELD GOAL	7 - 34	4:01.
NC		N25	07:04	Kickoff	V00	04:36	*TOUCHDOWN	7 - 75	2:28 .
VA		V25	04:36	Kickoff	N00	01:20	<b>*TOUCHDOWN</b>	6 - 75	3:16.
NC		N41	01:14	Kickoff	V42	14:47	Punt	5 - 17	1:27
VA	2nd	V27	14:47	Punt	N39	10:57	Punt	7 - 34	3:50
NC		N20	10:57	Punt	V00	08:11	<b>*TOUCHDOWN</b>	8 - 80	2:46 .
VA		V25	08:11	Kickoff	V42	05:41	Punt	4 - 17	2:30
NC		N19	05:41	Punt	N30	05:11	Interception	2 - 11	0:30
VA		V35	05:11	Interception	N09	00:25	*FIELD GOAL	12 - 56	4:46.
NC		N25	00:25	Kickoff	N31	00:00	End of half	1 - 6	0:25
VA	3rd	V25	15:00	Kickoff	V36	12:12	Interception	6 - 11	2:48
NC		V16	12:12	Interception	V12	09:45	*FIELD GOAL	6 - 4	2:27 .
VA		V25	09:45	Kickoff	V45	05:42	Punt	6 - 20	4:03
NC		N07	05:42	Punt	V00	14:44	<b>*TOUCHDOWN</b>	13 - 93	5:58.
VA	4th	V08	14:38	Kickoff	V50	10:34	Interception	8 - 42	4:04
NC		N50	10:34	Interception	V20	09:07	*FIELD GOAL	5 - 30	1:27.
VA		V25	09:07	Kickoff	N04	05:50	Interception	7 - 71	3:17.
NC		N20	05:50	Interception	N28	04:59	Punt	3 - 8	0:51
VA		V23	04:59	Punt	N44	03:49	Fumble	7 - 33	1:10
NC		N44	03:49	Fumble	V44	00:54	Punt	4 - 12	2:55
VA		V20	00:54	Punt	V20	00:48	Interception	1 - 0	0:06
NC		V47	00:48	Interception	V49	00:00	End of half	2 - (2)	0:48



#### Play-by-Play Summary (1st quarter) Virginia vs North Carolina (Oct 24, 2015 at Chapel Hill, N.C.)



Virginia wins the toss; defers choice to Second Half.

virginia wino a	e toss; defers ch		
		D kickoff 60 yards to the NC5, Logan, T return 19 yards to the NC24 (Smith, L;Hamm,	
	D).		
1-10		lood, E rush left for 1 yard to the NC25, out-of-bounds (Wahee, W).	
		Villiams, M sideline pass complete to Hollins, M for 5 yards to the NC30, out-of-bounds.	P1
3-4		Villiams, M middle pass complete to Singleton, K for 16 yards to the NC46, 1ST DOWN NC	PI
1-10	,	Rainey, K). Villiams, M rush for loss of 2 yards to the NC44, fumble by Williams, M recovered by NC	
1-10		Villiams, M at NC44.	
Fumbled on ex			
2-12		Villiams, M screen pass complete to Switzer, R for 15 yards to the VA41, 1ST DOWN NC	P2
		Gallon, E;Harris, T).	• =
1-10		Villiams, M pass complete to Howard, B for 7 yards to the VA34 (Harris, T).	
		lood, E rush up middle for 4 yards to the VA30, 1ST DOWN NC (Blanding, Q).	R3
1-10	VA 30 P	PENALTY NC false start (Hood, E) 5 yards to the VA35.	
1-15	VA 35 W	Villiams, M slant pass complete to Hollins, M for 22 yards to the VA13 (Blanding, Q),	
	Р	PENALTY NC ineligible downfield on pass (Ferranto, J) 5 yards to the VA40, NO PLAY.	
1-20		Villiams, M pass incomplete, QB hurry by Moore, M.	
2-20	VA 40 W	Villiams, M sideline pass incomplete to Logan, T, QB hurry by Moore, M, QB hurry by	
		loore, K.	
3-20		Villiams, M middle pass complete to Hollins, M for 14 yards to the VA26, fumble forced by	
		licholson, D, fumble by Hollins, M recovered by VA Kiser, M at VA28, Kiser, M for 21	
		ards to the VA49 (Hollins, M).	
Play was revie	ved and upheld a		
		10 plays, 48 yards, 3:55	
		VA ball on VA49.	
1-10 VA 4		II, T rush for 8 yards to the NC43 (Miles, D;Smiley, S).	
		Reviewed and overturned.	D4
2-2 NC 4		II, T rush left for 4 yards to the NC39, 1ST DOWN VA (Thomason, J;Rashad, S).	R1 P2
1-10 NC 3		, M screen pass complete to Hopkins, C for 14 yards to the NC25, 1ST DOWN VA ions, M).	P2
1-10 NC 2	```	I, T rush left for 4 yards to the NC21 (Schoettmer, J;Simmons, M).	
2-6 NC 2		I, T rush up middle for 3 yards to the NC18 (Rashad, S;Smith, A).	
3-3 NC 1		I, T rush left for 1 yard to the NC17 (Drennon, D).	
4-2 NC 1		field goal attempt from 35 GOOD, clock 07:04.	
		Virginia 3, North Carolina 0	
		Virginia 3, North Carolina 0 7 plays, 34 yards, 4:01	
	Sims, I	7 plays, 34 yards, 4:01 D kickoff 65 yards to the NC0, touchback.	
	Sims, I	7 plays, 34 yards, 4:01 D kickoff 65 yards to the NC0, touchback.	
1-10	Sims, I LINA drive start NC 25 W	7 plays, 34 yards, 4:01 D kickoff 65 yards to the NC0, touchback. t <b>at 07:04.</b> Villiams, M rush right for 7 yards to the NC32 (Hall, M;Rainey, K).	
1-10	Sims, I LINA drive start NC 25 W NC 32 W	7 plays, 34 yards, 4:01 D kickoff 65 yards to the NC0, touchback. t <b>at 07:04.</b> Villiams, M rush right for 7 yards to the NC32 (Hall, M;Rainey, K). Villiams, M screen pass complete to Switzer, R for 11 yards to the NC43, fumble forced by	P4
1-10 2-3	Sims, I LINA drive start NC 25 W NC 32 W B	7 plays, 34 yards, 4:01 D kickoff 65 yards to the NC0, touchback. t <b>at 07:04.</b> Villiams, M rush right for 7 yards to the NC32 (Hall, M;Rainey, K).	P4
1-10 2-3 Ball fumbled ou	Sims, I LINA drive start NC 25 W NC 32 W B it of bounds.	<i>7 plays, 34 yards, 4:01</i> D kickoff 65 yards to the NC0, touchback. t <b>at 07:04.</b> Villiams, M rush right for 7 yards to the NC32 (Hall, M;Rainey, K). Villiams, M screen pass complete to Switzer, R for 11 yards to the NC43, fumble forced by Blanding, Q, fumble by Switzer, R recovered by NC TEAM at NC43, 1ST DOWN NC.	
1-10 2-3	Sims, I LINA drive start NC 25 W NC 32 W B <i>it of bounds.</i> NC 43 W	7 plays, 34 yards, 4:01 D kickoff 65 yards to the NC0, touchback. t at 07:04. Villiams, M rush right for 7 yards to the NC32 (Hall, M;Rainey, K). Villiams, M screen pass complete to Switzer, R for 11 yards to the NC43, fumble forced by Blanding, Q, fumble by Switzer, R recovered by NC TEAM at NC43, 1ST DOWN NC. Villiams, M screen pass complete to Switzer, R for 10 yards to the VA47, 1ST DOWN NC,	P4 P5
1-10 2-3 Ball fumbled of 1-10	Sims, I LINA drive start NC 25 W NC 32 W B <i>it of bounds</i> . NC 43 W	7 plays, 34 yards, 4:01 D kickoff 65 yards to the NC0, touchback. t at 07:04. Villiams, M rush right for 7 yards to the NC32 (Hall, M;Rainey, K). Villiams, M screen pass complete to Switzer, R for 11 yards to the NC43, fumble forced by Blanding, Q, fumble by Switzer, R recovered by NC TEAM at NC43, 1ST DOWN NC. Villiams, M screen pass complete to Switzer, R for 10 yards to the VA47, 1ST DOWN NC, ut-of-bounds (Wahee, W).	
1-10 2-3 Ball fumbled ou 1-10 1-10	Sims, I LINA drive start NC 25 W NC 32 W B It of bounds. NC 43 W O VA 47 H	<i>7 plays, 34 yards, 4:01</i> D kickoff 65 yards to the NC0, touchback. t <b>at 07:04.</b> Villiams, M rush right for 7 yards to the NC32 (Hall, M;Rainey, K). Villiams, M screen pass complete to Switzer, R for 11 yards to the NC43, fumble forced by Blanding, Q, fumble by Switzer, R recovered by NC TEAM at NC43, 1ST DOWN NC. Villiams, M screen pass complete to Switzer, R for 10 yards to the VA47, 1ST DOWN NC, ut-of-bounds (Wahee, W). Blood, E rush up middle for 6 yards to the VA41 (Kiser, M;Hall, M).	
1-10 2-3 Ball fumbled of 1-10	Sims, I LINA drive start NC 25 W NC 32 W It of bounds. NC 43 W VA 47 H VA 41 H	<i>7 plays</i> , <i>34 yards</i> , <i>4:01</i> D kickoff 65 yards to the NC0, touchback. t <b>at 07:04.</b> Villiams, M rush right for 7 yards to the NC32 (Hall, M;Rainey, K). Villiams, M screen pass complete to Switzer, R for 11 yards to the NC43, fumble forced by Blanding, Q, fumble by Switzer, R recovered by NC TEAM at NC43, 1ST DOWN NC. Villiams, M screen pass complete to Switzer, R for 10 yards to the VA47, 1ST DOWN NC, ut-of-bounds (Wahee, W). Blood, E rush up middle for 6 yards to the VA41 (Kiser, M;Hall, M). Blood, E rush up middle for 4 yards to the VA37 (Blanding, Q), PENALTY NC holding (Heck,	
1-10 2-3 Ball fumbled ou 1-10 1-10 2-4	Sims, I LINA drive start NC 25 W NC 32 W B <i>it of bounds.</i> NC 43 W O VA 47 H VA 41 H J	<i>7 plays</i> , <i>34 yards</i> , <i>4:01</i> D kickoff 65 yards to the NC0, touchback. t <b>at 07:04.</b> Villiams, M rush right for 7 yards to the NC32 (Hall, M;Rainey, K). Villiams, M screen pass complete to Switzer, R for 11 yards to the NC43, fumble forced by Blanding, Q, fumble by Switzer, R recovered by NC TEAM at NC43, 1ST DOWN NC. Villiams, M screen pass complete to Switzer, R for 10 yards to the VA47, 1ST DOWN NC, ut-of-bounds (Wahee, W). Blood, E rush up middle for 6 yards to the VA41 (Kiser, M;Hall, M). Blood, E rush up middle for 4 yards to the VA37 (Blanding, Q), PENALTY NC holding (Heck, ) 10 yards to the VA47.	P5
1-10 2-3 Ball fumbled ou 1-10 1-10 2-4 2-10	Sims, I LINA drive start NC 25 W NC 32 W B <i>it of bounds.</i> NC 43 W VA 47 H VA 47 H J) VA 47 W	<i>7 plays</i> , <i>34 yards</i> , <i>4:01</i> D kickoff 65 yards to the NC0, touchback. t <b>at 07:04.</b> Villiams, M rush right for 7 yards to the NC32 (Hall, M;Rainey, K). Villiams, M screen pass complete to Switzer, R for 11 yards to the NC43, fumble forced by Blanding, Q, fumble by Switzer, R recovered by NC TEAM at NC43, 1ST DOWN NC. Villiams, M screen pass complete to Switzer, R for 10 yards to the VA47, 1ST DOWN NC, ut-of-bounds (Wahee, W). Bood, E rush up middle for 6 yards to the VA41 (Kiser, M;Hall, M). Bood, E rush up middle for 4 yards to the VA37 (Blanding, Q), PENALTY NC holding (Heck, ) 10 yards to the VA47. Villiams, M rush up middle for 31 yards to the VA16, 1ST DOWN NC (Rainey, K).	P5 R6
1-10 2-3 Ball fumbled ou 1-10 2-4 2-10 1-10	Sims, I LINA drive start NC 25 W NC 32 W It of bounds. NC 43 W VA 47 H VA 47 H VA 47 H VA 47 W VA 47 W	<i>7 plays</i> , <i>34 yards</i> , <i>4:01</i> D kickoff 65 yards to the NC0, touchback. <b>a t 07:04.</b> Villiams, M rush right for 7 yards to the NC32 (Hall, M;Rainey, K). Villiams, M screen pass complete to Switzer, R for 11 yards to the NC43, fumble forced by Blanding, Q, fumble by Switzer, R recovered by NC TEAM at NC43, 1ST DOWN NC. Villiams, M screen pass complete to Switzer, R for 10 yards to the VA47, 1ST DOWN NC, ut-of-bounds (Wahee, W). Blood, E rush up middle for 6 yards to the VA41 (Kiser, M;Hall, M). Blood, E rush up middle for 4 yards to the VA37 (Blanding, Q), PENALTY NC holding (Heck, ) 10 yards to the VA47. Villiams, M rush up middle for 31 yards to the VA16, 1ST DOWN NC (Rainey, K). ogan, T rush up middle for 16 yards to the VA0, 1ST DOWN NC, TOUCHDOWN, clock 04:36.	P5
1-10 2-3 Ball fumbled ou 1-10 2-4 2-10 1-10	Sims, I LINA drive start NC 25 W NC 32 W It of bounds. NC 43 W VA 47 H VA 47 H VA 47 J VA 47 W VA 47 W	<i>7 plays</i> , <i>34 yards</i> , <i>4:01</i> D kickoff 65 yards to the NC0, touchback. t <b>at 07:04.</b> Villiams, M rush right for 7 yards to the NC32 (Hall, M;Rainey, K). Villiams, M screen pass complete to Switzer, R for 11 yards to the NC43, fumble forced by Blanding, Q, fumble by Switzer, R recovered by NC TEAM at NC43, 1ST DOWN NC. Villiams, M screen pass complete to Switzer, R for 10 yards to the VA47, 1ST DOWN NC, ut-of-bounds (Wahee, W). lood, E rush up middle for 6 yards to the VA41 (Kiser, M;Hall, M). lood, E rush up middle for 4 yards to the VA37 (Blanding, Q), PENALTY NC holding (Heck, ) 10 yards to the VA47. Villiams, M rush up middle for 31 yards to the VA16, 1ST DOWN NC (Rainey, K). ogan, T rush up middle for 16 yards to the VA0, 1ST DOWN NC, TOUCHDOWN, clock 04:36. Veiler, N kick attempt good.	P5 R6
1-10 2-3 Ball fumbled ou 1-10 2-4 2-10 1-10	Sims, I LINA drive start NC 25 W NC 32 W It of bounds. NC 43 W VA 47 H VA 47 H VA 47 H VA 47 W VA 47 W	<i>T plays</i> , <i>34 yards</i> , <i>4:01</i> D kickoff 65 yards to the NC0, touchback. t <b>at 07:04.</b> Villiams, M rush right for 7 yards to the NC32 (Hall, M;Rainey, K). Villiams, M screen pass complete to Switzer, R for 11 yards to the NC43, fumble forced by Banding, Q, fumble by Switzer, R recovered by NC TEAM at NC43, 1ST DOWN NC. Villiams, M screen pass complete to Switzer, R for 10 yards to the VA47, 1ST DOWN NC, ut-of-bounds (Wahee, W). lood, E rush up middle for 6 yards to the VA41 (Kiser, M;Hall, M). lood, E rush up middle for 4 yards to the VA37 (Blanding, Q), PENALTY NC holding (Heck, ) 10 yards to the VA47. Villiams, M rush up middle for 31 yards to the VA16, 1ST DOWN NC (Rainey, K). ogan, T rush up middle for 16 yards to the VA0, 1ST DOWN NC, TOUCHDOWN, clock 04:36. Veiler, N kick attempt good. <b>North Carolina 7, Virginia 3</b>	P5 R6
1-10 2-3 Ball fumbled ou 1-10 2-4 2-10 1-10	Sims, I LINA drive start NC 25 W NC 32 W It of bounds. NC 43 W ON VA 43 H VA 47 H VA 47 H VA 47 J VA 47 W VA 47 W VA 47 W VA 47 W	<i>T plays, 34 yards, 4:01</i> D kickoff 65 yards to the NC0, touchback. t <b>at 07:04.</b> Villiams, M rush right for 7 yards to the NC32 (Hall, M;Rainey, K). Villiams, M screen pass complete to Switzer, R for 11 yards to the NC43, fumble forced by Banding, Q, fumble by Switzer, R recovered by NC TEAM at NC43, 1ST DOWN NC. Villiams, M screen pass complete to Switzer, R for 10 yards to the VA47, 1ST DOWN NC, ut-of-bounds (Wahee, W). lood, E rush up middle for 6 yards to the VA41 (Kiser, M;Hall, M). lood, E rush up middle for 4 yards to the VA37 (Blanding, Q), PENALTY NC holding (Heck, ) 10 yards to the VA47. Villiams, M rush up middle for 31 yards to the VA16, 1ST DOWN NC (Rainey, K). ogan, T rush up middle for 16 yards to the VA0, 1ST DOWN NC, TOUCHDOWN, clock 04:36. Veiler, N kick attempt good. <u>North Carolina 7, Virginia 3</u> <i>7 plays, 75 yards, 2:28</i>	P5 R6
1-10 2-3 Ball fumbled ou 1-10 2-4 2-10 1-10 1-G	Sims, I LINA drive start NC 25 W NC 32 W It of bounds. NC 43 W OT VA 47 H VA 47 H VA 41 H J) VA 47 W VA 47 W VA 47 W VA 16 LU VA 03 W	<i>T plays</i> , <i>34 yards</i> , <i>4:01</i> D kickoff 65 yards to the NC0, touchback. t <b>at 07:04.</b> Villiams, M rush right for 7 yards to the NC32 (Hall, M;Rainey, K). Villiams, M screen pass complete to Switzer, R for 11 yards to the NC43, fumble forced by Banding, Q, fumble by Switzer, R recovered by NC TEAM at NC43, 1ST DOWN NC. Villiams, M screen pass complete to Switzer, R for 10 yards to the VA47, 1ST DOWN NC, ut-of-bounds (Wahee, W). lood, E rush up middle for 6 yards to the VA41 (Kiser, M;Hall, M). lood, E rush up middle for 4 yards to the VA37 (Blanding, Q), PENALTY NC holding (Heck, ) 10 yards to the VA47. Villiams, M rush up middle for 31 yards to the VA16, 1ST DOWN NC (Rainey, K). ogan, T rush up middle for 16 yards to the VA0, 1ST DOWN NC, TOUCHDOWN, clock 04:36. Veiler, N kick attempt good. <b>North Carolina 7, Virginia 3</b>	P5 R6
1-10 2-3 Ball fumbled ou 1-10 2-4 2-10 1-10 1-G VIRGINIA drive	Sims, I LINA drive start NC 25 W NC 32 W It of bounds. NC 43 W ON VA 47 H VA 47 H VA 41 H J) VA 47 W VA 47 W VA 47 W VA 47 W VA 16 Lu VA 03 W	<i>T plays, 34 yards, 4:01</i> D kickoff 65 yards to the NC0, touchback. <b>t at 07:04.</b> Villiams, M rush right for 7 yards to the NC32 (Hall, M;Rainey, K). Villiams, M screen pass complete to Switzer, R for 11 yards to the NC43, fumble forced by Banding, Q, fumble by Switzer, R recovered by NC TEAM at NC43, 1ST DOWN NC. Villiams, M screen pass complete to Switzer, R for 10 yards to the VA47, 1ST DOWN NC, ut-of-bounds (Wahee, W). Bood, E rush up middle for 6 yards to the VA41 (Kiser, M;Hall, M). Bood, E rush up middle for 4 yards to the VA47 (Blanding, Q), PENALTY NC holding (Heck, ) 10 yards to the VA47. Villiams, M rush up middle for 31 yards to the VA16, 1ST DOWN NC (Rainey, K). ogan, T rush up middle for 16 yards to the VA0, 1ST DOWN NC, TOUCHDOWN, clock 04:36. Veiler, N kick attempt good. North Carolina 7, Virginia 3 <i>T plays, 75 yards, 2:28</i> Veiler, N kickoff 65 yards to the VA0, touchback.	P5 R6
1-10 2-3 Ball fumbled ou 1-10 2-4 2-10 1-10 1-G VIRGINIA drive 1-10 VA 2	Sims, I LINA drive start NC 25 W NC 32 W It of bounds. NC 43 W OI VA 47 H VA 47 H VA 47 H VA 47 H VA 47 L VA 47 W VA 47 W VA 16 L VA 03 W Se start at 04:36. 5 Hamm	<i>T plays</i> , <i>34 yards</i> , <i>4:01</i> D kickoff 65 yards to the NC0, touchback. <b>t at 07:04.</b> Villiams, M rush right for 7 yards to the NC32 (Hall, M;Rainey, K). Villiams, M screen pass complete to Switzer, R for 11 yards to the NC43, fumble forced by Banding, Q, fumble by Switzer, R recovered by NC TEAM at NC43, 1ST DOWN NC. Villiams, M screen pass complete to Switzer, R for 10 yards to the VA47, 1ST DOWN NC, ut-of-bounds (Wahee, W). Bood, E rush up middle for 6 yards to the VA41 (Kiser, M;Hall, M). Bood, E rush up middle for 4 yards to the VA37 (Blanding, Q), PENALTY NC holding (Heck, ) 10 yards to the VA47. Villiams, M rush up middle for 31 yards to the VA16, 1ST DOWN NC (Rainey, K). ogan, T rush up middle for 16 yards to the VA0, 1ST DOWN NC, TOUCHDOWN, clock 04:36. Veiler, N kick attempt good. North Carolina 7, Virginia 3 <i>T plays</i> , <i>75 yards</i> , <i>2:28</i> Veiler, N kickoff 65 yards to the VA0, touchback. n, D rush up middle for 4 yards to the VA29 (Gnonkonde, J;Smith, A).	P5 R6 R7
1-10 2-3 Ball fumbled ou 1-10 2-4 2-10 1-10 1-6 VIRGINIA drive 1-10 VA 2 2-6 VA 2	Sims, I LINA drive start NC 25 W NC 32 W It of bounds. NC 43 W VA 47 H VA 47 H VA 47 H VA 47 H VA 47 L VA 47 W VA 47 H M M A 16 L W A 16 L W W A 16 L W W W A 16 L W W W A 16 L W W W A 16 L W W W A 16 L W W W A 16 L W W W W A 16 L W W W W W W H 16 L W W W W W H 16 L W W W W W W W W W W W W W W W W W W W	<i>T plays, 34 yards, 4:01</i> D kickoff 65 yards to the NC0, touchback. <b>: at 07:04.</b> Villiams, M rush right for 7 yards to the NC32 (Hall, M;Rainey, K). Villiams, M screen pass complete to Switzer, R for 11 yards to the NC43, fumble forced by standing, Q, fumble by Switzer, R recovered by NC TEAM at NC43, 1ST DOWN NC. Villiams, M screen pass complete to Switzer, R for 10 yards to the VA47, 1ST DOWN NC, ut-of-bounds (Wahee, W). lood, E rush up middle for 6 yards to the VA41 (Kiser, M;Hall, M). lood, E rush up middle for 4 yards to the VA37 (Blanding, Q), PENALTY NC holding (Heck, ) 10 yards to the VA47. Villiams, M rush up middle for 31 yards to the VA16, 1ST DOWN NC (Rainey, K). ogan, T rush up middle for 16 yards to the VA0, 1ST DOWN NC, TOUCHDOWN, clock 04:36. Veiler, N kick attempt good. <b>North Carolina 7, Virginia 3</b> <i>T plays, 75 yards, 2:28</i> Veiler, N kickoff 65 yards to the VA29 (Gnonkonde, J;Smith, A). n, D rush up middle for 4 yards to the NC18, 1ST DOWN VA (Smiley, S;Miles, D).	P5 R6 R7
1-10 2-3 Ball fumbled ou 1-10 2-4 2-10 1-10 1-G VIRGINIA drive 1-10 VA 2	Sims, I LINA drive start NC 25 W NC 32 W NC 32 W NC 43 W OI VA 47 H VA 47 H VA 47 H VA 47 H VA 47 U VA 47 W VA 47 W VA 47 W VA 16 L VA 03 W Se start at 04:36. 5 Hamm 9 Hamm 8 Johns,	<i>T plays</i> , <i>34 yards</i> , <i>4:01</i> D kickoff 65 yards to the NC0, touchback. <b>t at 07:04.</b> Villiams, M rush right for 7 yards to the NC32 (Hall, M;Rainey, K). Villiams, M screen pass complete to Switzer, R for 11 yards to the NC43, fumble forced by Banding, Q, fumble by Switzer, R recovered by NC TEAM at NC43, 1ST DOWN NC. Villiams, M screen pass complete to Switzer, R for 10 yards to the VA47, 1ST DOWN NC, ut-of-bounds (Wahee, W). Bood, E rush up middle for 6 yards to the VA41 (Kiser, M;Hall, M). Bood, E rush up middle for 4 yards to the VA37 (Blanding, Q), PENALTY NC holding (Heck, ) 10 yards to the VA47. Villiams, M rush up middle for 31 yards to the VA16, 1ST DOWN NC (Rainey, K). ogan, T rush up middle for 16 yards to the VA0, 1ST DOWN NC, TOUCHDOWN, clock 04:36. Veiler, N kick attempt good. North Carolina 7, Virginia 3 <i>T plays</i> , <i>75 yards</i> , <i>2:28</i> Veiler, N kickoff 65 yards to the VA0, touchback. n, D rush up middle for 4 yards to the VA29 (Gnonkonde, J;Smith, A).	P5 R6 R7
1-10 2-3 Ball fumbled ou 1-10 2-4 2-10 1-10 1-6 VIRGINIA drive 1-10 VA 2 2-6 VA 2 1-10 NC 1	Sims, I LINA drive start NC 25 W NC 32 W It of bounds. NC 43 W VA 47 H VA 47 H VA 47 H VA 47 H VA 47 L VA 47 W VA 47 H M S Start at 04:36. 5 Hamm 9 Hamm 8 Johns, S).	<i>T plays, 34 yards, 4:01</i> D kickoff 65 yards to the NC0, touchback. <b>: at 07:04.</b> Villiams, M rush right for 7 yards to the NC32 (Hall, M;Rainey, K). Villiams, M screen pass complete to Switzer, R for 11 yards to the NC43, fumble forced by Blanding, Q, fumble by Switzer, R recovered by NC TEAM at NC43, 1ST DOWN NC. Villiams, M screen pass complete to Switzer, R for 10 yards to the VA47, 1ST DOWN NC, ut-of-bounds (Wahee, W). lood, E rush up middle for 6 yards to the VA41 (Kiser, M;Hall, M). lood, E rush up middle for 4 yards to the VA37 (Blanding, Q), PENALTY NC holding (Heck, ) 10 yards to the VA47. Villiams, M rush up middle for 13 yards to the VA16, 1ST DOWN NC (Rainey, K). ogan, T rush up middle for 16 yards to the VA0, 1ST DOWN NC, TOUCHDOWN, clock 04:36. Veiler, N kick attempt good. <b>North Carolina 7, Virginia 3</b> <i>T plays, 75 yards, 2:28</i> Veiler, N kickoff 65 yards to the VA0, touchback. n, D rush up middle for 4 yards to the VA29 (Gnonkonde, J;Smith, A). n, D rush up middle for 53 yards to the VA29 (Gnonkonde, J;Smith, A). h, D rush up middle for 53 yards to the NC18, 1ST DOWN VA (Smiley, S;Miles, D). , M screen pass complete to Mizzell, T for 11 yards to the NC7, 1ST DOWN VA (Rashad,	P5 R6 R7
1-10 2-3 Ball fumbled ou 1-10 2-4 2-10 1-10 1-6 VIRGINIA drive 1-10 VA 2 2-6 VA 2	Sims, I LINA drive start NC 25 W NC 32 W It of bounds. NC 43 W VA 47 H VA 47 H VA 47 H VA 47 H VA 47 L VA 47 W VA 47 L VA 47 W VA 16 L VA 03 W Se start at 04:36. 5 Hamm 9 Hamm 8 Johns, S). 7 Hamm	<i>T plays, 34 yards, 4:01</i> D kickoff 65 yards to the NC0, touchback. <b>: at 07:04.</b> Villiams, M rush right for 7 yards to the NC32 (Hall, M;Rainey, K). Villiams, M screen pass complete to Switzer, R for 11 yards to the NC43, fumble forced by standing, Q, fumble by Switzer, R recovered by NC TEAM at NC43, 1ST DOWN NC. Villiams, M screen pass complete to Switzer, R for 10 yards to the VA47, 1ST DOWN NC, ut-of-bounds (Wahee, W). lood, E rush up middle for 6 yards to the VA41 (Kiser, M;Hall, M). lood, E rush up middle for 4 yards to the VA37 (Blanding, Q), PENALTY NC holding (Heck, ) 10 yards to the VA47. Villiams, M rush up middle for 31 yards to the VA16, 1ST DOWN NC (Rainey, K). ogan, T rush up middle for 16 yards to the VA0, 1ST DOWN NC, TOUCHDOWN, clock 04:36. Veiler, N kick attempt good. <b>North Carolina 7, Virginia 3</b> <i>T plays, 75 yards, 2:28</i> Veiler, N kickoff 65 yards to the VA29 (Gnonkonde, J;Smith, A). n, D rush up middle for 4 yards to the NC18, 1ST DOWN VA (Smiley, S;Miles, D).	P5 R6 R7
1-10 2-3 Ball fumbled ou 1-10 2-4 2-10 1-10 1-6 VIRGINIA drive 1-10 VA 2 2-6 VA 2 1-10 NC 1 1-G NC 0	Sims, I LINA drive start NC 25 W NC 32 W It of bounds. NC 43 W VA 47 H VA 47 H VA 47 H VA 47 H VA 47 L VA 47 W VA 47 L VA 47 W VA 16 L VA 03 W Start at 04:36. 5 Hamm 9 Hamm 8 Johns, 5). 7 Hamm	<i>T plays, 34 yards, 4:01</i> D kickoff 65 yards to the NC0, touchback. <b>: at 07:04.</b> Villiams, M rush right for 7 yards to the NC32 (Hall, M;Rainey, K). Villiams, M screen pass complete to Switzer, R for 11 yards to the NC43, fumble forced by Blanding, Q, fumble by Switzer, R recovered by NC TEAM at NC43, 1ST DOWN NC. Villiams, M screen pass complete to Switzer, R for 10 yards to the VA47, 1ST DOWN NC, ut-of-bounds (Wahee, W). lood, E rush up middle for 6 yards to the VA41 (Kiser, M;Hall, M). lood, E rush up middle for 4 yards to the VA37 (Blanding, Q), PENALTY NC holding (Heck, ) 10 yards to the VA47. Villiams, M rush up middle for 13 yards to the VA16, 1ST DOWN NC (Rainey, K). ogan, T rush up middle for 16 yards to the VA0, 1ST DOWN NC, TOUCHDOWN, clock 04:36. Veiler, N kick attempt good. <b>North Carolina 7, Virginia 3</b> <i>T plays, 75 yards, 2:28</i> Veiler, N kickoff 65 yards to the VA0, touchback. n, D rush up middle for 4 yards to the VA29 (Gnonkonde, J;Smith, A). n, D rush up middle for 53 yards to the VA29 (Gnonkonde, J;Smith, A). h, D rush up middle for 53 yards to the NC18, 1ST DOWN VA (Smiley, S;Miles, D). , M screen pass complete to Mizzell, T for 11 yards to the NC7, 1ST DOWN VA (Rashad,	P5 R6 R7
1-10 2-3 Ball fumbled ou 1-10 2-4 2-10 1-10 1-6 VIRGINIA drive 1-10 VA 2 2-6 VA 2 1-10 NC 1 1-G NC 0 Hamm took a c	Sims, I LINA drive start NC 25 W NC 32 W It of bounds. NC 43 W VA 47 H VA 47 H VA 47 H VA 47 H VA 47 H VA 47 H VA 47 W VA 47 H M S Start at 04:36. 5 Hamm 8 Johns, 5 S). 7 Hamm lirect snap. 3 Mizzel	<i>T plays, 34 yards, 4:01</i> D kickoff 65 yards to the NC0, touchback. et <b>d 07:04.</b> Villiams, M rush right for 7 yards to the NC32 (Hall, M;Rainey, K). Villiams, M screen pass complete to Switzer, R for 11 yards to the NC43, fumble forced by Janding, Q, fumble by Switzer, R recovered by NC TEAM at NC43, 1ST DOWN NC. Villiams, M screen pass complete to Switzer, R for 10 yards to the VA47, 1ST DOWN NC, ut-of-bounds (Wahee, W). lood, E rush up middle for 6 yards to the VA41 (Kiser, M;Hall, M). lood, E rush up middle for 4 yards to the VA37 (Blanding, Q), PENALTY NC holding (Heck, ) 10 yards to the VA47. Villiams, M rush up middle for 13 yards to the VA16, 1ST DOWN NC (Rainey, K). ogan, T rush up middle for 16 yards to the VA0, 1ST DOWN NC, TOUCHDOWN, clock 04:36. Veiler, N kick attempt good. <b>North Carolina 7, Virginia 3</b> <i>7 plays, 75 yards, 2:28</i> Veiler, N kickoff 65 yards to the VA29 (Gnonkonde, J;Smith, A). n, D rush up middle for 4 yards to the NC18, 1ST DOWN VA (Smiley, S;Miles, D). , M screen pass complete to Mizzell, T for 11 yards to the NC7, 1ST DOWN VA (Rashad, n, D rush left for 4 yards to the NC3 (Gnonkonde, J;Smith, A).	P5 R6 R7
1-10 2-3 Ball fumbled ou 1-10 2-4 2-10 1-10 1-6 VIRGINIA drivu 1-10 VA 2 2-6 VA 2 1-10 NC 1 1-G NC 0 Hamm took a c 2-G NC 0	Sims, I LINA drive start NC 25 W NC 32 W It of bounds. NC 43 W VA 47 H VA 47 H VA 47 H VA 47 H VA 47 U VA 47 U V VA 47 U V V V V 4 47 U V V V V V V V V V V V V V V V V V V V	<i>T plays</i> , <i>34 yards</i> , <i>4:01</i> D kickoff 65 yards to the NC0, touchback. et <b>at 07:04.</b> Villiams, M rush right for 7 yards to the NC32 (Hall, M;Rainey, K). Villiams, M screen pass complete to Switzer, R for 11 yards to the NC43, fumble forced by standing, Q, fumble by Switzer, R recovered by NC TEAM at NC43, 1ST DOWN NC. Villiams, M screen pass complete to Switzer, R for 10 yards to the VA47, 1ST DOWN NC, ut-of-bounds (Wahee, W). lood, E rush up middle for 6 yards to the VA41 (Kiser, M;Hall, M). lood, E rush up middle for 4 yards to the VA37 (Blanding, Q), PENALTY NC holding (Heck, ) 10 yards to the VA47. Villiams, M rush up middle for 31 yards to the VA16, 1ST DOWN NC (Rainey, K). ogan, T rush up middle for 16 yards to the VA0, 1ST DOWN NC, TOUCHDOWN, clock 04:36. Veiler, N kick attempt good. <b>North Carolina 7, Virginia 3</b> <i>7 plays, 75 yards, 2:28</i> Veiler, N kickoff 65 yards to the VA0, touchback. a, D rush up middle for 53 yards to the VA29 (Gnonkonde, J;Smith, A). a, D rush up middle for 53 yards to the VA29 (Gnonkonde, J;Smith, A). b, D rush up middle for 53 yards to the NC18, 1ST DOWN VA (Smiley, S;Miles, D). c, M screen pass complete to Mizzell, T for 11 yards to the NC7, 1ST DOWN VA (Rashad, a, D rush left for 4 yards to the NC3 (Gnonkonde, J;Smith, A). c, D rush left for 4 yards to the NC3 (Gnonkonde, J;Smith, A). c, D rush up middle for 2 yards to the NC1 (Rashad, S;Thomason, J).	P5 R6 R7
1-10 2-3 Ball fumbled ou 1-10 2-4 2-10 1-10 1-0 1-0 1-0 VIRGINIA drivu 1-10 VA 2 2-6 VA 2 1-10 NC 1 1-6 NC 0 Hamm took a c 2-G NC 0 3-G NC 0	Sims, I LINA drive start NC 25 W NC 32 W It of bounds. NC 43 W VA 47 H VA 47 H VA 47 H VA 47 H VA 47 U VA 47 U V VA 47 U V V V V 4 47 U V V V V V V V V V V V V V V V V V V V	<i>T plays</i> , <i>34 yards</i> , <i>4:01</i> D kickoff 65 yards to the NC0, touchback. et <b>at 07:04.</b> Williams, M rush right for 7 yards to the NC32 (Hall, M;Rainey, K). Williams, M screen pass complete to Switzer, R for 11 yards to the NC43, fumble forced by Blanding, Q, fumble by Switzer, R recovered by NC TEAM at NC43, 1ST DOWN NC. Williams, M screen pass complete to Switzer, R for 10 yards to the VA47, 1ST DOWN NC, ut-of-bounds (Wahee, W). lood, E rush up middle for 6 yards to the VA41 (Kiser, M;Hall, M). lood, E rush up middle for 6 yards to the VA37 (Blanding, Q), PENALTY NC holding (Heck, ) 10 yards to the VA47. Villiams, M rush up middle for 31 yards to the VA16, 1ST DOWN NC (Rainey, K). ogan, T rush up middle for 16 yards to the VA0, 1ST DOWN NC, TOUCHDOWN, clock 04:36. Veiler, N kick attempt good. <b>North Carolina 7, Virginia 3</b> <i>7 plays, 75 yards, 2:28</i> Veiler, N kickoff 65 yards to the VA0, touchback. h, D rush up middle for 53 yards to the VA29 (Gnonkonde, J;Smith, A). n, D rush up middle for 53 yards to the VA29 (Gnonkonde, J;Smith, A). h, D rush up middle for 53 yards to the NC18, 1ST DOWN VA (Smiley, S;Miles, D). , M screen pass complete to Mizzell, T for 11 yards to the NC7, 1ST DOWN VA (Rashad, h, D rush left for 4 yards to the NC3 (Gnonkonde, J;Smith, A). l, T rush up middle for 2 yards to the NC1 (Rashad, S;Thomason, J). , M middle pass complete to Hopkins, C for 1 yard to the NC0, TOUCHDOWN, clock 01:20.	P5 R6 R7

6 plays, 75 yards, 3:22

Sims, D kickoff 63 yards to the NC2, Logan, T return 39 yards to the NC41, out-of-bounds (Thornhill, J).



### Play-by-Play Summary (1st quarter) Virginia vs North Carolina (Oct 24, 2015 at Chapel Hill, N.C.)



1-10	NC 41	Williams, M sideline pass complete to Davis, Q for 8 yards to the NC49, out-of-bounds	
		(Harris, T).	
2-2	NC 49	Hood, E rush up middle for 2 yards to the VA49, 1ST DOWN NC (Corney, T).	R8
1-10	VA 49	Williams, M rush up middle for 4 yards to the VA45 (Blanding, Q;Dean, D).	
2-6	VA 45	Hood, E rush up middle for 3 yards to the VA42 (Hall, M;Brown, A).	
		END OF 1st QUARTER: Virginia 10, North Carolina 7	

		Time		1st D	owns		Conve	rsions			
Quarter Summary	Score	Poss	R	Р	Х	Т	3rd	4th	Rushing	Passing	Penalties
Virginia	10	07:23	2	2	0	4	1-2	0-0	9-83	3-3-0-26	0-0
North Carolina	7	07:37	4	4	0	8	1-2	0-0	11-76	8-10-0-84	3-20



#### Quickie Statistics (1st quarter only) Virginia vs North Carolina (Oct 24, 2015 at Chapel Hill, N.C.)



	VA	NC
Score	10	7
FIRST DOWNS	4	8
RUSHES-YARDS (NET)	9-83	11-76
PASSING YDS (NET)	26	84
Passes Att-Comp-Int	3-3-0	10-8-0
TOTAL OFFENIOF DLAVO VADDO	40,400	04 400

26	84
3-3-0	10-8-0
12-109	21-160
1-21	0-0
0-0	0-0
0-0	2-58
0-0	0-0
0-0.0	0-0.0
0-0	3-1
0-0	3-20
07:23	07:37
1 of 2	1 of 2
0 of 0	0 of 0
	12-109 1-21 0-0 0-0 0-0 0-0.0 0-0 0-0 07:23 1 of 2

Virginio		North Carolina				
Virginia		North Carolina				
Rushing	No. Gain Loss Net TD Lg Avg	Rushing	No. G	ain Los	s Net TD	Lg Avg
Hamm, D	3 61 0 61 0 53 20.3	Williams, M	4		2 40 0	31 10.0
Mizzell, T	6 22 0 22 0 8 3.7	Hood, E	6	20	0 20 0	6 3.3
		Logan, T	1	16	0 16 1	16 16.0
Passing	C-A-I Yds TD Long Sack	Passing	C-A	λ-I `	Yds TD Lo	ong Sack
Johns, M	3-3-0 26 1 14 0	Williams, M	8-10		84 0	16 0
Receiving	No. Yards TD Long	Receiving	No.	Yards	TD Lon	a
Hopkins, C	2 15 1 14	Switzer, R	3	36	0 1	
Mizzell, T	1 11 0 11	Hollins, M	2	17	0 1	-
		Singleton, K	1	16	0 1	
		Davis, Q	1	8		8
		2 4 1 0 , 2	•	Ũ	Ū.	•
Punting	No. Yds Avg Long In20 TB	Punting	No.	Yds /	Avg Long	In20 TB
Punt Returns	No. Yards TD Long	Punt Returns	No.	Yards	TD Long	1
Kick Returns	No. Yards TD Long	Kick Returns	No.	Yards	TD Long	1
		Logan, T	2	58	0 39	9
Tackles	UA-A Total Sacks TFL	Tackles	UA-A	Total	Sacks	TFL
Blanding, Q	3-1 3.5 0.0 0.0	Rashad, S	1-3	2.5	0.0	0.0
Harris, T	2-1 2.5 0.0 0.0	Simmons, M	1-1	1.5	0.0	0.0
Rainey, K	2-1 2.5 0.0 0.0	Smith, A	0-3	1.5	0.0	0.0
Wahee, W	2-0 2.0 0.0 0.0	Hollins, M	1-0	1.0	0.0	0.0
Qtr Time	Scoring Play					V-H
1st 07:04	VA - Frye, I 35 yd field goal, 7-34 4:01					3-0
04:36	NC - Logan, T 16 yd run (Weiler, N kick), 7-	75 2.28				3 - 7
01:20	VA - Hopkins, C 1 yd pass from Johns, M (F					10 - 7



#### Play-by-Play Summary (2nd quarter) Virginia vs North Carolina (Oct 24, 2015 at Chapel Hill, N.C.)



3-3 VA 42	Start of 2nd quarter, clock 15:00.	
3-3 VA 42 4-3 VA 42	Williams, M pass incomplete to Switzer, R. Lent, H punt 15 yards to the VA27, downed.	
4-3 VA 42	5 plays, 17 yards, 1:27	
VIRGINIA drive start		
1-10 VA 27	Mizzell, T rush up middle for 8 yards to the VA35 (Smith, A).	
2-2 VA 35	Johns, M pass complete to Mizzell, T for 4 yards to the VA39, 1ST DOWN VA (Rashad, S).	P5
1-10 VA 39 2-3 VA 46	Mizzell, T rush up middle for 7 yards to the VA46 (Lawrence, D). Johns, M sideline pass complete to Thorpe, T.J. for 16 yards to the NC38, 1ST DOWN VA	P6
2-3 VA 40	(Smith, A).	FU
1-10 NC 38	Ellis, J rush up middle for no gain to the NC38 (Rogers, J;Smith, A).	
2-10 NC 38	Mizzell, T rush right for 4 yards to the NC34 (Dalton, J;Schoettmer, J).	
3-6 NC 34	Johns, M slant pass incomplete to Zaccheaus, O (Walker, B).	
4-6 NC 34	PENALTY VA false start (Mizzell, T) 5 yards to the NC39.	
4-11 NC 39	Conte, N punt 39 yards to the NC0, touchback. 7 plays, 34 yards, 3:50	
NORTH CAROLINA c		
1-10 NC 20		
2-8 NC 22		R9
1-10 NC 30	<b>e e e e e e e e e e</b>	
2-3 NC 37		R10
1-10 NC 50	M). Hood, E rush up middle for 3 yards to the VA47 (Rainey, K;Corney, T).	
2-7 VA 47	Williams, M rush guarterback draw for 8 yards to the VA39, 1ST DOWN NC (Rainey, K).	R11
1-10 VA 39	Williams, M deep pass complete to Howard, B for 36 yards to the VA3, 1ST DOWN NC,	P12
	out-of-bounds (Nicholson, D).	
1-G VA 03	Timeout North Carolina, clock 08:15.	
1-G VA 03	Hood, E rush up middle for 3 yards to the VA0, TOUCHDOWN, clock 08:11.	
1-G VA 03	Mangili, J pass attempt failed.	
vveller caught pass bl	ut did not make it to End Zone. North Carolina 13, Virginia 10	
	8 plays, 80 yards, 2:46	
	Weiler, N kickoff 65 yards to the VA0, touchback.	
VIRGINIA drive start		
1-10 VA 25	Johns, M pass complete to Hopkins, C for 21 yards to the VA46, 1ST DOWN VA (Rogers, J).	P7
1-10 VA 46	PENALTY VA illegal procedure (Matteo, J) 5 yards to the VA41.	
1-15 VA 41 2-12 VA 44	Mizzell, T rush left for 3 yards to the VA44 (Schoettmer, J;Smiley, S). Mizzell, T rush up middle for 3 yards to the VA47 (Rogers, J).	
3-9 VA 47	PENALTY VA false start (Smith, E) 5 yards to the VA42.	
3-14 VA 42	Johns, M pass incomplete to Mizzell, T, QB hurry by Dinkins, R.	
4-14 VA 42	Conte, N punt 40 yards to the NC18, Switzer, R return 1 yards to the NC19 (Thorpe, T.J.).	
	4 plays, 17 yards, 2:30	
	frive start at 05:41. Williams, M rush guarterback draw for 11 yards to the NC30, 1ST DOWN NC (Kiser, M:Wahee,	D10
1-10 NC 19	Williams, windshi quarterback draw for itt yards to the NC30, TST DOWN NC (Riser, M, Wanee, W).	R13
1-10 NC 30		
	to the VA35 (Proehl, A), QB hurry by Moore, K.	
	2 plays, 11 yards, 0:30	
VIRGINIA drive start		
1-10 VA 35	Mizzell, T rush up middle for 7 yards to the VA42 (Miles, D).	50
2-3 VA 42 1-10 VA 46	Mizzell, T rush right for 4 yards to the VA46, 1ST DOWN VA (Rashad, S). Johns, M sideline pass complete to Severin, C for 14 yards to the NC40, 1ST DOWN VA.	R8 P9
	caught ball while on the ground.	F9
1-10 NC 40	Ellis, J rush right for 3 yards to the NC37 (Thomason, J).	
2-7 NC 37	Mizzell, T rush right for no gain to the NC37 (Schoettmer, J;Lawrence, D).	
3-7 NC 37	Johns, M screen pass complete to Mizzell, T for 12 yards to the NC25, 1ST DOWN VA	P10
	(Simmons, M).	
1-10 NC 25	Johns, M sideline pass incomplete to Mizzell, T, QB hurry by Rogers, J.	
2-10 NC 25	Mizzell, T rush right for 3 yards to the NC22 (Clarke, J).	V11
3-7 NC 22	Johns, M middle pass incomplete to Thorpe, T.J., PENALTY NC pass interference (Schoettmer, J) 5 yards to the NC17, 1ST DOWN VA, NO PLAY.	X11
1-10 NC 17	Hamm, D rush right for 4 yards to the NC13 (Lawrence, D).	
2-6 NC 13	Timeout Virginia, clock 00:44.	
2-6 NC 13	Hamm, D rush up middle for 4 yards to the NC9 (Schoettmer, J;Miles, D).	
3-2 NC 09	Timeout Virginia, clock 00:34.	
3-2 NC 09	Timeout North Carolina, clock 00:34.	
3-2 NC 09 4-2 NC 09	Johns, M middle pass incomplete to Johnson, K (Simmons, M).	
4-2 100 09	Frye, I field goal attempt from 26 GOOD, clock 00:25. North Carolina 13, Virginia 13	



## Play-by-Play Summary (2nd quarter) Virginia vs North Carolina (Oct 24, 2015 at Chapel Hill, N.C.)



		12 plays, 56 yards, 4:46	
		Sims, D kickoff 65 yards to the NC0, touchback.	
NORTH CAR	OLINA driv	re start at 00:25.	
1-10	NC 25	Williams, M middle pass complete to Hollins, M for 21 yards to the NC46, 1ST DOWN NC (Latimore, D).	P14
1-10	NC 46	Williams, M deep pass complete to Hollins, M for 53 yards to the VA1 (Rainey, K), PENALTY NC pass interference (Hollins, M) 15 yards to the NC31, NO PLAY. End of half, clock 00:00.	
		1 play, 6 yards, 0:25	
		END OF 2nd QUARTER: North Carolina 13, Virginia 13	

		Time		1st D	owns		Conve	rsions			
Quarter Summary	Score	Poss	R	Р	Х	Т	3rd	4th	Rushing	Passing	Penalties
Virginia	3	11:06	1	5	1	7	1-4	0-0	13-50	5-9-0-67	3-15
North Carolina	6	03:54	4	2	0	6	0-1	0-0	8-55	2-4-1-57	2-20



## Quickie Statistics (2nd quarter only) Virginia vs North Carolina (Oct 24, 2015 at Chapel Hill, N.C.)



VA	NC
3	6
7	6
13-50	8-55
67	57
9-5-0	4-2-1
22-117	12-112
0-0	0-0
0-0	1-1
0-0	0-0
1-0	0-0
2-39.5	1-15.0
0-0	0-0
3-15	2-20
11:06	03:54
1 of 4	0 of 1
0 of 0	0 of 0
	3 7 13-50 67 9-5-0 22-117 0-0 0-0 0-0 1-0 2-39.5 0-0 3-15 11:06 1 of 4

Virginia		North Carolina						
Rushing	No. Gain Loss Net TD Lg Avg	Rushing	No. G	ain Los	s Net	t TD	Lg Avg	q
Mizzell, T	9 39 0 39 0 8 4.3		4	28	0 28	3 0	11 7.0	Ō
Hamm, D	2 8 0 8 0 4 4.0	Hood, E	4	27	0 27	' 1	13 6.8	8
Ellis, J	2 3 0 3 0 3 1.5							
Passing	C-A-I Yds TD Long Sack		C-A	<b>\-</b> I	Yds T	D Lo	ng Sack	k
Johns, M	5-9-0 67 0 21 0	Williams, M	2-4	-1	57	0	36 (	0
Receiving	No. Yards TD Long	Receiving	No.	Yards	TD	Long	L	
Mizzell, T	2 16 0 12	Howard, B	1	36	0	36		
Hopkins, C	1 21 0 21	Hollins, M	1	21	0	21		
Thorpe, T.J.	1 16 0 16							
Severin, C	1 14 0 14							
Punting	No. Yds Avg Long In20 T	B Punting	No.	Yds	Avg L	ong	ln20 T	ГB
Conte, N	2 79 39.5 40 1	1 Lent, H	1	15	15.0	15		0
Punt Returns	No. Yards TD Long	Punt Returns	No.	Yards	TD	Long	_	
Punt Returns	No. Yards TD Long	Punt Returns Switzer, R	<b>No.</b> 1	Yards 1	<b>TD</b> 0	Long 1	-	
Punt Returns Kick Returns	No. Yards TD Long No. Yards TD Long		<u>No.</u> 1 No.	Yards 1 Yards		Long 1 Long	-	
	<u>No. Yards TD Long</u> UA-A Total Sacks TFL	Switzer, R	1	1	0 <b>TD</b>	1 Long	-	
Kick Returns	No. Yards TD Long	Switzer, R Kick Returns	1 <b>No.</b>	1 Yards	0 TD Sac	1 Long	-	
Kick Returns	<u>No. Yards TD Long</u> UA-A Total Sacks TFL	Switzer, R <u>Kick Returns</u> Tackles	1 No. UA-A	1 Yards Total	0 TD Sac	1 Long ks		
Kick Returns Tackles Kiser, M	No.YardsTDLongUA-ATotalSacksTFL1-22.00.00.0	Switzer, R <u>Kick Returns</u> <u>Tackles</u> Rogers, J	1 <b>No.</b> <u>UA-A</u> 2-1	1 Yards Total 2.5	0 TD Sac	1 <b>Long</b> ks ).0	- <b>TFL</b> 0.0	
Kick Returns Tackles Kiser, M Rainey, K	No.         Yards         TD         Long           UA-A         Total         Sacks         TFL           1-2         2.0         0.0         0.0           1-1         1.5         0.0         0.0	Switzer, R Kick Returns Tackles Rogers, J Lawrence, D	1 <b>No.</b> 2-1 2-1	1 Yards Total 2.5 2.5	0 TD Sac ( ( ( ( (	1 <b>Long</b> <b>ks</b> 0.0 0.0	- <b>TFL</b> 0.0 0.0	
Kick Returns Tackles Kiser, M Rainey, K Latimore, D	No.         Yards         TD         Long           UA-A         Total         Sacks         TFL           1-2         2.0         0.0         0.0           1-1         1.5         0.0         0.0           1-0         1.0         0.0         0.0	Switzer, R <u>Kick Returns</u> Tackles Rogers, J Lawrence, D Smith, A	1 No. UA-A 2-1 2-1 2-1 2-1	1 Yards Total 2.5 2.5 2.5	0 TD Sac ( ( ( ( (	1 <u>Long</u> <u>ks</u> 0.0 0.0 0.0 0.0	- - - - - - - - - - - - - -	
<u>Kick Returns</u> Tackles Kiser, M Rainey, K Latimore, D Nicholson, D	No.         Yards         TD         Long           UA-A         Total         Sacks         TFL           1-2         2.0         0.0         0.0           1-1         1.5         0.0         0.0           1-0         1.0         0.0         0.0           1-0         1.0         0.0         0.0           1-0         1.0         0.0         0.0           Scoring Play         VA - Frye, I 35 yd field goal, 7-34 4:01         VA	Switzer, R <u>Kick Returns</u> <u>Tackles</u> Rogers, J Lawrence, D Smith, A Rashad, S	1 No. UA-A 2-1 2-1 2-1 2-1	1 Yards Total 2.5 2.5 2.5	0 TD Sac ( ( ( ( (	1 <u>Long</u> <u>ks</u> 0.0 0.0 0.0 0.0	- <b>TFL</b> 0.0 0.0 0.0 0.0 0.0	
Kick Returns Tackles Kiser, M Rainey, K Latimore, D Nicholson, D Qtr Time	No.         Yards         TD         Long           UA-A         Total         Sacks         TFL           1-2         2.0         0.0         0.0           1-1         1.5         0.0         0.0           1-0         1.0         0.0         0.0           1-0         1.0         0.0         0.0           Scoring Play         K         K         K	Switzer, R <u>Kick Returns</u> <u>Tackles</u> Rogers, J Lawrence, D Smith, A Rashad, S	1 No. UA-A 2-1 2-1 2-1 2-1	1 Yards Total 2.5 2.5 2.5	0 TD Sac ( ( ( ( (	1 <u>Long</u> <u>ks</u> 0.0 0.0 0.0 0.0	- - - - - - - - - - - - - -	
Kick Returns Tackles Kiser, M Rainey, K Latimore, D Nicholson, D Qtr Time 1st 07:04	No.         Yards         TD         Long           UA-A         Total         Sacks         TFL           1-2         2.0         0.0         0.0           1-1         1.5         0.0         0.0           1-0         1.0         0.0         0.0           1-0         1.0         0.0         0.0           1-0         1.0         0.0         0.0           Scoring Play         VA - Frye, I 35 yd field goal, 7-34 4:01         NC - Logan, T 16 yd run (Weiler, N kick), VA - Hopkins, C 1 yd pass from Johns, N	Switzer, R <u>Kick Returns</u> <u>Tackles</u> Rogers, J Lawrence, D Smith, A Rashad, S 7-75 2:28 (Frye, I kick), 6-75 3:22	1 No. UA-A 2-1 2-1 2-1 2-1	1 Yards Total 2.5 2.5 2.5	0 TD Sac ( ( ( ( (	1 <u>Long</u> <u>ks</u> 0.0 0.0 0.0 0.0	- - - - - - - - - - - - - -	
Kick Returns Tackles Kiser, M Rainey, K Latimore, D Nicholson, D Qtr Time 1st 07:04 04:36	No.         Yards         TD         Long           UA-A         Total         Sacks         TFL           1-2         2.0         0.0         0.0           1-1         1.5         0.0         0.0           1-0         1.0         0.0         0.0           1-0         1.0         0.0         0.0           1-0         1.0         0.0         0.0           Scoring Play         VA - Frye, I 35 yd field goal, 7-34 4:01         NC - Logan, T 16 yd run (Weiler, N kick),	Switzer, R <u>Kick Returns</u> <u>Tackles</u> Rogers, J Lawrence, D Smith, A Rashad, S 7-75 2:28 (Frye, I kick), 6-75 3:22	1 No. UA-A 2-1 2-1 2-1 2-1	1 Yards Total 2.5 2.5 2.5	0 TD Sac ( ( ( ( (	1 <u>Long</u> <u>ks</u> 0.0 0.0 0.0 0.0	- TFL 0.0 0.0 0.0 0.0 V-H 3 - 0 3 - 7	



Play-by-Play Summary (3rd quarter) Virginia vs North Carolina (Oct 24, 2015 at Chapel Hill, N.C.)



	Start of 3rd quarter, clock 15:00, NC ball on NC35. Weiler, N kickoff 65 yards to the VA0, touchback.	
VIRGINIA drive start	at 15:00.	
1-10 VA 25	Zaccheaus, O rush right for 4 yards to the VA29 (Miles, D).	
2-6 VA 29	Johns, M middle pass complete to Marshall, B for 5 yards to the VA34 (Schoettmer, J).	
3-1 VA 34	Ellis, J rush up middle for 1 yard to the VA35, 1ST DOWN VA (Smith, A; Thomason, J).	R12
1-10 VA 35	Hamm, D rush up middle for 1 yard to the VA36 (Thomason, J;Bart, M).	
Hamm took a direct s		
2-9 VA 36	Johns, M sideline pass incomplete to Hopkins, C, QB hurry by Gnonkonde, J, QB hurry by Bart, M.	
3-9 VA 36	Johns, M middle pass intercepted by Smiley, S at the NC43, Smiley, S return 41 yards to the VA16, out-of-bounds.	
	6 plays, 11 yards, 2:48	
NORTH CAROLINA		
1-10 VA 16	Williams, M screen pass complete to Switzer, R for 1 yard to the VA15, out-of-bounds	
	(Blanding, Q), PENALTY NC holding (Davis, Q) 10 yards to the VA25.	
1-19 VA 25	Williams, M middle pass complete to Logan, T for 21 yards to the VA4, 1ST DOWN NC, out-of-bounds (Rainey, K).	P15
1-G VA 04	PENALTY NC false start (Ferranto, J) 5 yards to the VA9.	
1-G VA 09	Williams, M rush right for 4 yards to the VA5 (Rainey, K;Kiser, M).	
2-G VA 05	Logan, T rush up middle for 2 yards to the VA3 (Blanding, Q;Rainey, K).	
3-G VA 03	Williams, M sacked for loss of 9 yards to the VA12 (Moore, M).	
4-G VA 12	Weiler, N field goal attempt from 29 GOOD, clock 09:45.	
	North Carolina 16, Virginia 13	
	6 plays, 4 yards, 2:27	
/IDCINIA drive start	Weiler, N kickoff 65 yards to the VA0, touchback.	
/IRGINIA drive start 1-10 VA 25	Mizzell, T rush left for 3 yards to the VA28 (Dalton, J).	
2-7 VA 28	Mizzell, Trush left for 1 yard to the VA29 (Rogers, J;Lawrence, D).	
3-6 VA 29	Johns, M middle pass complete to Mizzell, T for 16 yards to the VA45, 1ST DOWN VA	P13
	(Rashad, S).	FIJ
1-10 VA 45	Johns, M sacked for loss of 6 yards to the VA39 (Bart, M).	
2-16 VA 39	Mizzell, T rush left for 4 yards to the VA43 (Rashad, S).	
3-12 VA 43 4-10 VA 45	Johns, M middle pass complete to Zaccheaus, O for 2 yards to the VA45 (Schoettmer, J). Conte, N punt 48 yards to the NC7, Switzer, R return 0 yards to the NC7 (Thorpe, T.J.).	
	6 plays, 20 yards, 4:03	
		D40
1-10 NC 07	(Canady, M).	P16
1-10 NC 19		
2-2 NC 27		R17
1-10 NC 42	(Canady, M).	P18
1-10 VA 48	Williams, M sideline pass complete to Davis, Q for 1 yard to the VA47 (Canady, M).	
2-9 VA 47	Hood, E rush left for 4 yards to the VA43 (Corney, T;Kiser, M), PENALTY VA offside defense (Moore, M) 5 yards to the VA42, NO PLAY.	
2-4 VA 42	PENALTY VA offside defense (Moore, K) 5 yards to the VA37, 1ST DOWN NC.	X19
1-10 VA 37	Logan, T rush left for 8 yards to the VA29 (Bradshaw, Z;Blanding, Q).	
2-2 VA 29	Williams, M screen pass complete to Morris, R for 4 yards to the VA25, 1ST DOWN NC (Bradshaw, Z).	P20
1-10 VA 25	Hood, E rush left for 4 yards to the VA21 (Corney, T).	
2-6 VA 21	Williams, M pass complete to Davis, Q for 6 yards to the VA15, 1ST DOWN NC (Nicholson, D).	P21
-	Hood, E rush up middle for 1 yard to the VA14 (Kiser, M).	
1-10 VA 15		
1-10 VA 15 2-9 VA 14	Williams, M pass complete to Davis, Q for 3 yards to the VA11 (Kiser, M).	
1-10 VA 15		R22

		Time		1st D	owns		Conve	rsions			
Quarter Summary	Score	Poss	R	Р	Х	Т	3rd	4th	Rushing	Passing	Penalties
Virginia	0	06:51	1	1	0	2	2-4	0-0	7-8	3-5-1-23	2-10
North Carolina	3	08:09	2	5	1	8	0-1	0-0	9-41	8-8-0-58	2-15



#### Quickie Statistics (3rd quarter only) Virginia vs North Carolina (Oct 24, 2015 at Chapel Hill, N.C.)



	VA	NC
Score	0	3
FIRST DOWNS	2	8
RUSHES-YARDS (NET)	7-8	9-41
PASSING YDS (NET)	23	58
Passes Att-Comp-Int	5-3-1	8-8-0
TOTAL OFFENSE PLAYS-YARDS	12-31	17-99
Fumble Returns-Yards	0-0	0-0
Punt Returns-Yards	0-0	1-0
Kickoff Returns-Yards	0-0	0-0
Interception Returns-Yards	0-0	1-41
Punts (Number-Avg)	1-48.0	0-0.0
Fumbles-Lost	0-0	0-0
Penalties-Yards	2-10	2-15
Possession Time	06:51	08:09
Third-Down Conversions	2 of 4	1 of 2
Fourth-Down Conversions	0 of 0	0 of 0

Virginia		North Carolina					
Rushing	No. Gain Loss Net TD Lg Avg	Rushing	No. (	Gain Loss	s Net	TD Lg	Avg
Mizzell, T	3 8 0 8 0 4 2.7	Hood, E	4	28 (		0 15	
Zaccheaus, O	1 4 0 4 0 4 4.0	Logan, T	2	10 0	) 10	0 8	5.0
Ellis, J	1 1 0 1 0 1 1.0	Williams, M	3	12 9	) 3	0 8	1.0
Hamm, D	1 1 0 1 0 1 1.0						
Passing	C-A-I Yds TD Long Sack	Passing	C-/		′ds TD	Long	Sack
Johns, M	3-5-1 23 0 16 1	Williams, M	8-8	3-0	58 0	21	1
Receiving	No. Yards TD Long	Receiving	No.	Yards		ong	
Mizzell, T	1 16 0 16	Davis, Q	5	32	0	12	
Marshall, B	1 5 0 5	Logan, T	1	21	0	21	
Zaccheaus, O	1 2 0 2	Morris, R	1	4	0	4	
		Switzer, R	1	1	0	1	
Punting	No. Yds Avg Long In20 TB	Punting	No.	Yds A	vg Lor	ng In20	<u>0 ТВ</u>
Conte, N	1 48 48.0 48 1 0						
Punt Returns	No. Yards TD Long	Punt Returns	No.	Yards	TD L	ong	
Punt Returns	No. Yards TD Long	Punt Returns Switzer, R	<b>No.</b> 1	Yards 0	<b>TD L</b>	<b>.ong</b> 0	
Punt Returns Kick Returns	No. Yards TD Long No. Yards TD Long				0		
		Switzer, R	1	0 Yards	0	0 .ong	: <u>L</u>
Kick Returns	No.         Yards         TD         Long           UA-A         Total         Sacks         TFL           3-2         4.0         0.0         0.0	Switzer, R Kick Returns	1 <b>No.</b> <b>UA-A</b> 2-0	0 Yards Total 2.0	0 TD L Sacks 0.0	0 .ong .s TF .) 0	.0
Kick Returns Tackles Blanding, Q Canady, M	No.         Yards         TD         Long           UA-A         Total         Sacks         TFL           3-2         4.0         0.0         0.0           3-0         3.0         0.0         0.0	Switzer, R <u>Kick Returns</u> <u>Tackles</u> Schoettmer, J Rashad, S	1 <b>No.</b> <b>UA-A</b> 2-0 2-0	0 Yards Total 2.0 2.0	0 TD L Sacks 0.0 0.0	0 <u>ong</u> <u>s TF</u> 0 0 0 0	.0 .0
Kick Returns Tackles Blanding, Q Canady, M Kiser, M	No.         Yards         TD         Long           UA-A         Total         Sacks         TFL           3-2         4.0         0.0         0.0           3-0         3.0         0.0         0.0           2-2         3.0         0.0         0.0	Switzer, R <u>Kick Returns</u> <u>Tackles</u> Schoettmer, J Rashad, S Bart, M	1 <b>No.</b> <b>UA-A</b> 2-0 2-0 1-1	0 Yards Total 2.0 2.0 1.5	0 <b>TD</b> L Sacks 0.0 0.0 1.0	<u>ong</u> <u>s TF</u> ) 0 ) 0 ) 1	.0 .0 .0
Kick Returns Tackles Blanding, Q Canady, M	No.         Yards         TD         Long           UA-A         Total         Sacks         TFL           3-2         4.0         0.0         0.0           3-0         3.0         0.0         0.0	Switzer, R <u>Kick Returns</u> <u>Tackles</u> Schoettmer, J Rashad, S	1 <b>No.</b> <b>UA-A</b> 2-0 2-0	0 Yards Total 2.0 2.0	0 TD L Sacks 0.0 0.0	<u>ong</u> <u>s TF</u> ) 0 ) 0 ) 1	.0 .0
<u>Kick Returns</u> Tackles Blanding, Q Canady, M Kiser, M Rainey, K Qtr Time	No.         Yards         TD         Long           UA-A         Total         Sacks         TFL           3-2         4.0         0.0         0.0           3-0         3.0         0.0         0.0           2-2         3.0         0.0         0.0           1-2         2.0         0.0         0.0           Scoring Play         K         K         K	Switzer, R <u>Kick Returns</u> <u>Tackles</u> Schoettmer, J Rashad, S Bart, M	1 <b>No.</b> <b>UA-A</b> 2-0 2-0 1-1	0 Yards Total 2.0 2.0 1.5	0 <b>TD</b> L Sacks 0.0 0.0 1.0	<u>ong</u> <u>s TF</u> 0 0 0 0 0 1 0 0 V-	.0 .0 .0 .0 .0
Kick Returns Tackles Blanding, Q Canady, M Kiser, M Rainey, K Qtr Time 1st 07:04	No.         Yards         TD         Long           UA-A         Total         Sacks         TFL           3-2         4.0         0.0         0.0           3-0         3.0         0.0         0.0           2-2         3.0         0.0         0.0           1-2         2.0         0.0         0.0           Scoring Play         VA - Frye, I 35 yd field goal, 7-34 4:01	Switzer, R <u>Kick Returns</u> <u>Tackles</u> Schoettmer, J Rashad, S Bart, M Dalton, J	1 <b>No.</b> <b>UA-A</b> 2-0 2-0 1-1	0 Yards Total 2.0 2.0 1.5	0 <b>TD</b> L Sacks 0.0 0.0 1.0	<u>ong</u> <u>s TF</u> 0 0 0 0 0 1 0 0 V- 3 -	.0 .0 .0 .0 .0 <b>.</b> 0
Kick Returns Tackles Blanding, Q Canady, M Kiser, M Rainey, K Qtr Time 1st 07:04 04:36	No.         Yards         TD         Long           3-2         4.0         0.0         0.0           3-0         3.0         0.0         0.0           2-2         3.0         0.0         0.0           1-2         2.0         0.0         0.0           Scoring Play         VA - Frye, I 35 yd field goal, 7-34 4:01         NC - Logan, T 16 yd run (Weiler, N kick), 7-7	Switzer, R <u>Kick Returns</u> <u>Tackles</u> Schoettmer, J Rashad, S Bart, M Dalton, J 5 2:28	1 <b>No.</b> <b>UA-A</b> 2-0 2-0 1-1	0 Yards Total 2.0 2.0 1.5	0 <b>TD</b> L Sacks 0.0 0.0 1.0	<u>ong</u> <u>s TF</u> 0 0 0 0 0 1 0 0 <u>v</u> - 3 - 3 -	.0 .0 .0 .0 .0 .0 .0 .0 .0 .7
Kick Returns Tackles Blanding, Q Canady, M Kiser, M Rainey, K Qtr Time 1st 07:04 04:36 01:20	No.         Yards         TD         Long           3-2         4.0         0.0         0.0           3-0         3.0         0.0         0.0           2-2         3.0         0.0         0.0           1-2         2.0         0.0         0.0           Scoring Play         VA - Frye, I 35 yd field goal, 7-34 4:01         NC - Logan, T 16 yd run (Weiler, N kick), 7-7           VA - Hopkins, C 1 yd pass from Johns, M (Fr         Yd pass from Johns, M (Fr	Switzer, R <u>Kick Returns</u> <u>Tackles</u> Schoettmer, J Rashad, S Bart, M Dalton, J 5 2:28 ye, I kick), 6-75 3:22	1 <b>No.</b> <b>UA-A</b> 2-0 2-0 1-1	0 Yards Total 2.0 2.0 1.5	0 <b>TD</b> L Sacks 0.0 0.0 1.0	<u>ong</u> <u>s TF</u> 0 0 0 0 0 1 0 0 <u>v</u> - 3 - 3 - 10	.0 .0 .0 .0 .0 - - - 7 - 7
Kick Returns Tackles Blanding, Q Canady, M Kiser, M Rainey, K Qtr Time 1st 07:04 04:36 01:20 2nd 08:11	No.         Yards         TD         Long           3-2         4.0         0.0         0.0           3-0         3.0         0.0         0.0           2-2         3.0         0.0         0.0           1-2         2.0         0.0         0.0           Scoring Play         VA - Frye, I 35 yd field goal, 7-34 4:01         NC - Logan, T 16 yd run (Weiler, N kick), 7-7           VA - Hopkins, C 1 yd pass from Johns, M (Fr         NC - Hood, E 3 yd run (Mangili, J pass failed)	Switzer, R <u>Kick Returns</u> <u>Tackles</u> Schoettmer, J Rashad, S Bart, M Dalton, J 5 2:28 ye, I kick), 6-75 3:22	1 <b>No.</b> <b>UA-A</b> 2-0 2-0 1-1	0 Yards Total 2.0 2.0 1.5	0 <b>TD</b> L Sacks 0.0 0.0 1.0	<u>ong</u> <u>s TF</u> 0 0 0 0 0 1 0 0 V- 3 - 3 - 10 10 -	.0 .0 .0 .0 -0 -7 -7 -13
Kick Returns Tackles Blanding, Q Canady, M Kiser, M Rainey, K Qtr Time 1st 07:04 04:36 01:20 2nd 08:11 00:25	No.         Yards         TD         Long           3-2         4.0         0.0         0.0           3-0         3.0         0.0         0.0           2-2         3.0         0.0         0.0           1-2         2.0         0.0         0.0           Scoring Play         VA - Frye, I 35 yd field goal, 7-34 4:01         NC - Logan, T 16 yd run (Weiler, N kick), 7-7           VA - Hopkins, C 1 yd pass from Johns, M (Fr         Yd pass from Johns, M (Fr	Switzer, R <u>Kick Returns</u> <u>Tackles</u> Schoettmer, J Rashad, S Bart, M Dalton, J 5 2:28 ye, I kick), 6-75 3:22	1 <b>No.</b> <b>UA-A</b> 2-0 2-0 1-1	0 Yards Total 2.0 2.0 1.5	0 <b>TD</b> L Sacks 0.0 0.0 1.0	<u>ong</u> <u>s TF</u> 0 0 0 0 0 1 0 0 V- 3 - 3 - 10 10 -	.0 .0 .0 .0 - 0 - 7 - 7 - 13 - 13



Play-by-Play Summary (4th quarter) Virginia vs North Carolina (Oct 24, 2015 at Chapel Hill, N.C.)



	nd upheld as called.	
	3 Weiler, N kick attempt good.	
	North Carolina 23, Virginia 13	
	13 plays, 93 yards, 6:04 Weiler, N kickoff 64 yards to the VA1, Thorpe, T.J. return 14 yards to the VA15 (Holcomb, C;Artis, A), PENALTY VA illegal block (Croce, V) 7 yards to the VA8, 1st and 10, VA ball on VA8.	
/IRGINIA drive sta	rt at 14:38.	
1-10 VA 08 2-3 VA 15	Ellis, J rush up middle for 7 yards to the VA15 (Rogers, J). Mizzell, T rush right for 25 yards to the VA40, 1ST DOWN VA (Walker, B), PENALTY VA illegal block (Johnson, K) 10 yards to the VA30.	R1
1-20 VA 30	1st and 10.	
1-10 VA 30	Mizzell, T rush for 5 yards to the VA35 (Rashad, S;Dinkins, R).	
2-5 VA 35	Hamm, D rush up middle for no gain to the VA35 (Rogers, J).	
Hamm took a direct 3-5 VA 35	<i>snap.</i> Johns, M screen pass complete to Thorpe, T.J. for loss of 5 yards to the VA30 (Lawrence,	
3-3 VA 33	D).	
4-10 VA 30 1-10 VA 45	PENALTY NC unsportsmanlike conduct (Dinkins, R) 15 yards to the VA45, 1ST DOWN VA. Mizzell, T rush left for 5 yards to the 50 yardline (Schoettmer, J).	X1
2-5 VA 50	Mizzell, T rush up middle for no gain to the 50 yardline (Clarke, J).	
3-5 VA 50	Johns, M pass intercepted by Simmons, M at the NC45, Simmons, M return 5 yards to the 50	
	yardline (Mizzell, T). 8 plays, 42 yards, 4:04	
	drive start at 10:34.	
1-10 NC 5		P2
1-10 VA 2 2-3 VA 1	Hood, E rush up middle for 7 yards to the VA16 (Moore, K;Bradshaw, Z). Williams, M screen pass complete to Switzer, R for loss of 4 yards to the VA20	
	(Nicholson, D).	
3-7 VA 2		
4-7 VA 2	0 Weiler, N field goal attempt from 37 GOOD, clock 09:07. North Carolina 26, Virginia 13	
	5 plays, 30 yards, 1:27	
	Weiler, N kickoff 65 yards to the VA0, touchback.	
VIRGINIA drive sta		
1-10 VA 25	Zaccheaus, O rush right for 13 yards to the VA38, 1ST DOWN VA, out-of-bounds (Smiley, S),	X1
	PENALTY NC face mask (Smiley, S) 15 yards to the NC47, 1ST DOWN VA.	
1-10 NC 47	Johns, M pass complete to Mizzell, T for 8 yards to the NC39 (Clarke, J).	
2-2 NC 39	Mizzell, T rush for 6 yards to the NC33, 1ST DOWN VA (Green, D).	R1
1-10 NC 33	Johns, M deep pass incomplete to Severin, C, PENALTY NC pass interference (Simmons, M) 15	X1
1-10 NC 18	yards to the NC18, 1ST DOWN VA, NO PLAY. PENALTY VA delay of game 5 yards to the NC23.	
1-15 NC 23	Johns, M deep pass incomplete to Thorpe, T.J., PENALTY NC pass interference (Simmons, M)	X2
110 110 20	15 yards to the NC8, 1ST DOWN VA, NO PLAY.	
1-G NC 08	Johns, M pass complete to Croce, V for loss of 3 yards to the NC11 (Rashad, S).	
2-G NC 11	Mizzell, T rush right for 7 yards to the NC4 (Lawrence, D;Schoettmer, J).	
3-G NC 04	Johns, M pass incomplete to Thorpe, T.J. (Lawrence, D), QB hurry by Bart, M.	
4-G NC 04	Johns, M pass intercepted by Rashad, S at the NC0, Rashad, S return 0 yards to the NC0,	
	touchback, QB hurry by Gnonkonde, J.	
	7 plays, 71 yards, 3:17	
	drive start at 05:50.	
1-10 NC 2 2-10 NC 2 3-11 NC 1	Hood, E rush up middle for loss of 1 yard to the NC19 (Corney, T;Brown, A).	
3-11 NC 1		
4-7 NC 2		
4-7 NC 2		
4-2 NC 2		
	3 plays, 8 yards, 0:51	
/IRGINIA drive sta 1-10 VA 23	t at 04:59. Johns, M screen pass complete to Mizzell, T for 6 yards to the VA29, out-of-bounds, PENALTY VA holding (Butts, E) 10 yards to the VA19.	
	I LIVALI I VA HUIUHIY (DUILS, L) IV VAIUS IU IHE VAIU.	
1-14 \/A 10		
1-14 VA 19 2-14 VA 19	Johns, M sideline pass incomplete to Severin, C (Walker, B).	Xo
1-14 VA 19 2-14 VA 19		X2

1-10 VA 34 Johns, M pass incomplete to Mizzell, T.



## **Play-by-Play Summary (4th quarter)** Virginia vs North Carolina (Oct 24, 2015 at Chapel Hill, N.C.)



2-10 VA 34	Johns, M middle pass incomplete to Mizzell, T (Walker, B).	Baa
3-10 VA 34	Johns, M middle pass complete to Severin, C for 11 yards to the VA45, 1ST DOWN VA (Green, D).	P22
1-10 VA 45	Johns, M pass complete to Severin, C for 15 yards to the NC40, 1ST DOWN VA (Walker, B).	P23
1-10 NC 40	Johns, M sacked for loss of 8 yards to the NC48 (Bart, M), fumble by Johns, M recovered by NC Dinkins, R at NC44.	
	7 plays, 33 yards, 1:10	
NORTH CAROL	NA drive start at 03:49.	
1-10 N	C 44 Hood, E rush up middle for 15 yards to the VA41, 1ST DOWN NC (Kiser, M).	R24
1-10 V	A 41 Hood, E rush up middle for 1 yard to the VA40 (Blanding, Q).	
2-9 V	A 40 Hood, E rush right for 2 yards to the VA38 (Canady, M).	
3-7 V.	A 38 PENALTY NC illegal procedure (Crowley, L) 5 yards to the VA43.	
3-12 V	A 43 Hood, E rush left for loss of 1 yard to the VA44 (Nicholson, D;Bradshaw, Z).	
4-13 V	A 44 Timeout Virginia, clock 01:02.	
4-13 V	A 44 Daly, C punt 44 yards to the VA0, touchback.	
	4 plays, 12 yards, 2:55	
VIRGINIA drive	start at 00:54.	
1-10 VA 20	Johns, M sideline pass intercepted by Simmons, M at the VA47, Simmons, M return 0 yards	
	to the VA47, out-of-bounds.	
	1 play, 0 yards, 0:06	
NORTH CAROL	NA drive start at 00:48.	
1-10 V	A 47 TEAM rush for loss of 1 yard to the VA48.	
2-11 V	A 48 TEAM rush for loss of 1 yard to the VA49.	
	End of game, clock 00:00.	
	2 plays, minus 2 yards, 0:48	
	FINAL SCORE: North Carolina 26, Virginia 13	

		Time		1st D	owns		Conve	ersions			
Quarter Summary	Score	Poss	R	Р	Х	Т	3rd	4th	Rushing	Passing	Penalties
Virginia	0	08:37	3	2	5	10	1-4	0-1	10-64	6-13-3-32	5-37
North Carolina	10	06:23	1	1	0	2	0-3	0-0	10-24	3-4-0-27	6-80



#### Quickie Statistics (4th quarter only) Virginia vs North Carolina (Oct 24, 2015 at Chapel Hill, N.C.)



	VA	NC
Score	0	10
FIRST DOWNS	10	2
RUSHES-YARDS (NET)	10-64	10-24
PASSING YDS (NET)	32	27
Passes Att-Comp-Int	13-6-3	4-3-0
TOTAL OFFENSE PLAYS-YARDS	23-96	14-51
Fumble Returns-Yards	0-0	0-0
Punt Returns-Yards	0-0	0-0
Kickoff Returns-Yards	1-14	0-0
Interception Returns-Yards	0-0	3-5
Punts (Number-Avg)	0-0.0	2-46.5
Fumbles-Lost	1-1	0-0
Penalties-Yards	5-37	6-80
Possession Time	08:37	06:23
Third-Down Conversions	1 of 4	0 of 3
Fourth-Down Conversions	0 of 1	0 of 0

Virginia		North Carolina
Rushing	No. Gain Loss Net TD Lg Avg	Rushing No. Gain Loss Net TD Lg Avg
Mizzell, T	6 48 0 48 0 25 8.0	Hood, E 7 28 2 26 1 15 3.7
Zaccheaus, O	1 13 0 13 0 13 13.0	Williams, M 1 0 0 0 0 0.0
Ellis, J	1 7 0 7 0 7 7.0	TEAM 2 0 2 -2 0 0 -1.0
Hamm, D	1 0 0 0 0 0.0	
Passing	C-A-I Yds TD Long Sack	Passing C-A-I Yds TD Long Sack
Johns, M	6-13-3 32 0 15 1	Williams, M 3-4-0 27 0 27 0
Receiving	No. Yards TD Long	Receiving No. Yards TD Long
Severin, C	2 26 0 15	Switzer, R 2 0 0 4
Mizzell, T	2 14 0 8	Washington, D 1 27 0 27
Croce, V	1 -3 0 0	
Thorpe, T.J.	1 -5 0 0	
Punting	No. Yds Avg Long In20 TB	Punting No. Yds Avg Long In20 TB
		Daly, C         2         93         46.5         49         0         1
Punt Returns	No. Yards TD Long	Punt Returns No. Yards TD Long
	No. Tarus TD Long	
Kick Returns	No. Yards TD Long	Kick Returns No. Yards TD Long
Thorpe, T.J.	1 14 0 14	
Tackles	UA-A Total Sacks TFL	Tackles UA-A Total Sacks TFL
Blanding, Q	1-1 1.5 0.0 0.0	Clarke, J 2-0 2.0 0.0 0.0
Nicholson, D	1-1 1.5 0.0 1.5	Rogers, J 2-0 2.0 0.0 0.0
Kiser, M	1-1 1.5 0.0 0.0	Walker, B 2-0 2.0 0.0 0.0
Canady, M	1-0 1.0 0.0 0.0	Green, D 2-0 2.0 0.0 0.0
Qtr Time	Scoring Play	V-H
1st 07:04	VA - Frye, I 35 yd field goal, 7-34 4:01	3 - 0
04:36	NC - Logan, T 16 yd run (Weiler, N kick), 7-7	5 2:28 3 - 7
01:20	VA - Hopkins, C 1 yd pass from Johns, M (Fr	rye, I kick), 6-75 3:22 10 - 7
2nd 08:11	NC - Hood, E 3 yd run (Mangili, J pass failed	), 8-80 2:46 10 - 13
00:25	VA - Frye, I 26 yd field goal, 12-56 4:46	13 - 13
3rd 09:45	NC - Weiler, N 29 yd field goal, 6-4 2:27	13 - 16
4th 14:44	NC - Hood, E 3 yd run (Weiler, N kick), 13-93	
09:07	NC - Weiler, N 37 yd field goal, 5-30 1:27	0 - 10





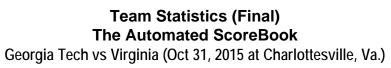
Georgia Tech (3-6,1-5) vs. Virginia (3-5,2-2) Date: Oct 31, 2015 • Site: Charlottesville, Va. • Stadium: Smith/Harrison/Scott Attendance: 32308

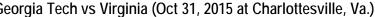
Score by Quarters	1	2	3	4	Total
Georgia Tech	7	7	0	7	21
Virginia	10	0	10	7	27

Qtr	Time	Scoring Play	V-H
1st	07:42	VA - Frye, I 19 yd field goal, 5-17 2:20	0 - 3
	05:18	GT - Lynch, C. 49 yd run (Butker, H. kick), 5-77 2:24	7 - 3
	00:15	VA - Hamm, D 4 yd run (Frye, I kick), 10-75 5:03	7 - 10
2nd	01:44	GT - Lynch, C. 30 yd pass from Thomas, J. (Butker, H. kick), 6-44 3:18	14 - 10
3rd	09:55	VA - Frye, I 24 yd field goal, 9-58 3:40	14 - 13
	08:44	VA - Severin, C 30 yd pass from Johns, M (Frye, I kick), 2-30 0:51	14 - 20
4th	13:15	VA - Reid, A 24 yd run (Frye, I kick), 13-91 8:08	14 - 27
	01:41	GT - Lynch, C. 22 yd pass from Thomas, J. (Butker, H. kick), 10-95 2:31	21 - 27

Kickoff time: 3:04 PM • End of Game: 6:19 PM • Total elapsed time: 3:15 Officials: Referee: Duane Heydt; Umpire: Rich McMahan; Linesman: Arthur Hardin; Line judge: Robert Bassett; Back judge: Paul Vargo; Field judge: Kip Johnson; Side judge: D. Harrison; Center judge: Steve Disangro; Temperature: 58 • Wind: S 9 MPH • Weather: Overcast







	GT	VA
FIRST DOWNS	18	21
Rushing	6	10
Passing	12	10
Penalty	0	1
NET YARDS RUSHING	144	233
Rushing Attempts	33	42
Average Per Rush	4.4	5.5
Rushing Touchdowns	1	2
Yards Gained Rushing	157	241
Yards Lost Rushing	13	8
NET YARDS PASSING	251	175
Completions-Attempts-Int	13-31-0	17-28-1
Average Per Attempt	8.1	6.2
Average Per Completion	19.3	10.3
Passing Touchdowns	2	10.0
TOTAL OFFENSE YARDS	395	408
Total offense plays	64	70
Average Gain Per Play	6.2	5.8
Fumbles: Number-Lost	3-2	0-0
Penalties: Number-Yards	6-42	7-45
PUNTS-YARDS	4-153	5-181
Average Yards Per Punt	38.2	36.2
Net Yards Per Punt	38.2	36.2
Inside 20	2	30.2
50+ Yards	0	0
Touchbacks	0	•
Fair catch	3	0
KICKOFFS-YARDS	3-191	6-386
	63.7	64.3
Average Yards Per Kickoff Net Yards Per Kickoff		
Touchbacks	41.3 2	39.0
		3
Punt returns: Number-Yards-TD	0-0-0	0-0-0
Average Per Return	0.0	0.0
Kickoff returns: Number-Yds-TD	3-77-0	1-17-0
Average Per Return	25.7	17.0
Interceptions: Number-Yds-TD	1-16-0	0-0-0
Fumble Returns: Number-Yds-TD	0-0-0	1-14-0
Miscellaneous Yards	0	0
Possession Time	23:17	36:43
1st Quarter	4:01	10:59
2nd Quarter	6:53	8:07
3rd Quarter	4:06	10:54
4th Quarter	8:17	6:43
Third-Down Conversions	5 of 13	7 of 14
Fourth-Down Conversions	0 of 3	0 of 0
Red-Zone Scores-Chances	0-1	3-3
Touchdowns	0-1	1-3
Field goals	0-1	2-3
Sacks By: Number-Yards	0-0	1-3
PAT Kicks	3-3	3-3
Field Goals	0-0	2-2
Points off turnovers	7	10





#### **Individual Statistics (Final)** The Automated ScoreBook



Georgia Tech vs Virginia (Oct 31, 2015 at Charlottesville, Va.)

#### Georgia Tech

#### Virginia

No. Gain Loss Net TD Lg Avg		ain Loss Net TD Lg Avg
3 63 0 63 1 49 21.0		76 1 75 0 21 5.4
	Zaccheaus, O 4	68 0 68 0 34 17.0
8 27 4 23 0 8 2.9	Hamm, D 11	44 2 42 1 9 3.8
10 26 8 18 0 6 1.8	Reid, A 7	34 2 32 1 24 4.6
5 10 1 9 0 5 1.8	Johns, M 3	13 0 13 0 6 4.3
2 8 0 8 0 6 4.0	Thorpe, T.J. 1	6 0 6 0 6 6.0
1 0 0 0 0 0.0	•	0 3 -3 0 0 -1.5
33 157 13 144 1 49 4.4	Totals 42 2	41 8 233 2 34 5.
C-A-I Yds TD Long Sack	Passing C-A-	I Yds TD Long Sacl
13-31-0 251 2 37 1	Johns, M 17-28	-1 175 1 30 (
13-31-0 251 2 37 1		
No. Yards TD Long	Receiving No.	Yards TD Long
5 103 0 37	Mizzell, T 5	33 0 15
4 58 0 33		55 1 30
3 69 2 30		48 0 18
		20 0 14
		11 0 11
		8 0 8
		175 1 30
No Yds Ava Long In20 TB	Punting No	Yds Avg Long In20 1
<u>4 153 38.2 44 2 0</u> 4 153 38.2 44 2 0	Conte, N 5 Totals 5	181         36.2         38         1           181         36.2         38         1
<u>4 153 38.2 44 2 0</u> 4 153 38.2 44 2 0	Conte, N 5 Totals 5	181         36.2         38         1           181         36.2         38         1
4         153         38.2         44         2         0           4         153         38.2         44         2         0           Punt         Kickoff         Intercept	Conte, N 5 Totals 5 <b>Pun</b>	181         36.2         38         1           181         36.2         38         1           t         Kickoff         Intercept
4         153         38.2         44         2         0           4         153         38.2         44         2         0           Punt         Kickoff         Intercept           No         Yds         Lg         No         Yds         Lg	Conte, N 5 Totals 5 Pun Returns No Yds	181         36.2         38         1           181         36.2         38         1           t         Kickoff         Intercept           Lg         No         Yds         Lg
4         153         38.2         44         2         0           4         153         38.2         44         2         0           Punt         Kickoff         Intercept           No         Yds         Lg         No         Yds         Lg           0         0         0         0         1         16         16	Conte, N 5 Totals 5 Pun Returns No Yds Zaccheaus, O 0 0	181         36.2         38         1           181         36.2         38         1           t         Kickoff         Intercept           Lg         No         Yds         Lg         No         Yds         L           0         1         17         17         0         0
4         153         38.2         44         2         0           4         153         38.2         44         2         0           Punt         Kickoff         Intercept           No         Yds         Lg         No         Yds         Lg           0         0         0         0         1         16         16           0         0         0         1         21         0         0         0	Conte, N 5 Totals 5 Pun Returns No Yds	181         36.2         38         1           181         36.2         38         1           t         Kickoff         Intercept           Lg         No         Yds         Lg         No         Yds         I           0         1         17         17         0         0
4         153         38.2         44         2         0           4         153         38.2         44         2         0           4         153         38.2         44         2         0           Punt         Kickoff         Intercept           No         Yds         Lg         No         Yds         Lg           0         0         0         0         1         16         16           0         0         0         1         21         0         0         0           0         0         2         56         29         0         0         0	Conte, N 5 Totals 5 Pun Returns No Yds Zaccheaus, O 0 0	181         36.2         38         1           181         36.2         38         1           t         Kickoff         Intercept           Lg         No         Yds         Lg         No         Yds         L           0         1         17         17         0         0
4         153         38.2         44         2         0           4         153         38.2         44         2         0           Punt         Kickoff         Intercept           No         Yds         Lg         No         Yds         Lg           0         0         0         0         1         16         16           0         0         0         1         21         0         0         0	Conte, N 5 Totals 5 Pun Returns No Yds Zaccheaus, O 0 0	181         36.2         38         1           181         36.2         38         1           t         Kickoff         Intercept           Lg         No         Yds         Lg         No         Yds         I           0         1         17         17         0         0
4         153         38.2         44         2         0           4         153         38.2         44         2         0           4         153         38.2         44         2         0           Punt         Kickoff         Intercept           No         Yds         Lg         No         Yds         Lg           0         0         0         0         0         1         16         16           0         0         0         1         21         21         0         0         0           0         0         0         2         56         29         0         0         0           0         0         0         3         77         29         1         16         16	Conte, N5Totals5PunReturnsNo YdsZaccheaus, O0Totals0	181         36.2         38         1           181         36.2         38         1           t         Kickoff         Intercept           Lg         No         Yds         Lg         No         Yds         I           0         1         17         17         0         0         0           0         1         17         17         0
4         153         38.2         44         2         0           4         153         38.2         44         2         0           4         153         38.2         44         2         0           Punt         Kickoff         Intercept           No         Yds         Lg         No         Yds         Lg           0         0         0         0         0         1         16         16           0         0         0         1         2         0         0         0           0         0         0         0         0         1         16         16           0         0         0         2         56         29         0         0         0           0         0         0         3         77         29         1         16         16	Conte, N     5       Totals     5       Pun       Returns     No Yds       Zaccheaus, O     0       Totals     0       Field goals     Qtr	181       36.2       38       1         181       36.2       38       1         t       Kickoff       Intercept         Lg       No       Yds       Lg       No       Yds       I         0       1       17       17       0       0         0       1       17       17       0       0         me       Dist       Result
4         153         38.2         44         2         0           4         153         38.2         44         2         0           4         153         38.2         44         2         0           Punt         Kickoff         Intercept           No         Yds         Lg         No         Yds         Lg           0         0         0         0         0         1         16         16           0         0         0         1         21         21         0         0         0           0         0         0         2         56         29         0         0         0           0         0         0         3         77         29         1         16         16	Conte, N         5           Totals         5           Returns         No Yds           Zaccheaus, O         0           Totals         0           Field goals         Qtr           Frye, I         1st         07	181         36.2         38         1           181         36.2         38         1           t         Kickoff         Intercept           Lg         No         Yds         Lg         No         Yds         I           0         1         17         17         0         0         0           0         1         17         17         0
4       153       38.2       44       2       0         4       153       38.2       44       2       0         4       153       38.2       44       2       0         Punt       Kickoff       Intercept         No       Yds       Lg       No       Yds       Lg         0       0       0       0       0       1       16       16         0       0       0       1       21       21       0       0       0         0       0       0       2       56       29       0       0       0         0       0       0       3       77       29       1       16       16         Qtr       Time       Dist       Result       Est       Result       Est	Conte, N         5           Totals         5           Totals         5           Returns         No         Yds           Zaccheaus, O         0         0           Totals         0         0           Field goals         Qtr         Tin           Frye, I         1st         07           Frye, I         3rd         09	181         36.2         38         1           181         36.2         38         1           t         Kickoff         Intercept           Lg         No         Yds         Lg         No         Yds         L           0         1         17         17         0         0           0         1         17         17         0         0           0         1         17         17         0         0           #         Dist         Result         Result         12         19 yards         Good           :55         24 yards         Good         13         14         14         14
4       153       38.2       44       2       0         4       153       38.2       44       2       0         Punt       Kickoff       Intercept         No       Yds       Lg       No       Yds       Lg         0       0       0       0       0       1       16       16         0       0       0       1       2       0       0       0       0       1       16       16         0       0       0       1       2       56       29       0       0       0         0       0       0       3       77       29       1       16       16         Qtr       Time       Dist       Result	Conte, N         5           Totals         5           Totals         5           Returns         No         Yds           Zaccheaus, O         0         0           Totals         0         0           Field goals         Qtr         Tin           Frye, I         1st         07           Frye, I         3rd         09	181       36.2       38       1         181       36.2       38       1         t       Kickoff       Intercept         Lg       No       Yds       Lg       No       Yds       L         0       1       17       17       0       0       0         0       1       17       17       0       0         0       1       17       5       0       0         0       1       17       5       0       0         me       Dist       Result       10       10         :42       19 yards       Good       19       19         :55       24 yards       Good       10       10
4       153       38.2       44       2       0         4       153       38.2       44       2       0         Punt       Kickoff       Intercept         No       Yds       Lg       No       Yds       Lg         0       0       0       0       0       1       16       16         0       0       0       1       2       0       0       0       0       1       16       16         0       0       0       1       2       56       29       0       0       0         0       0       0       3       77       29       1       16       16         Qtr       Time       Dist       Result       Mos       Mos       Yards       Avg       TB       OB	Conte, N         5           Totals         5           Totals         5           Returns         No Yds           Zaccheaus, O         0         0           Totals         0         0           Totals         0         0           Field goals         Qtr         Tin           Frye, I         1st         07           Frye, I         3rd         09           Kickoffs         No.         Y           Sims, D         6         All-purpose	181       36.2       38       1         181       36.2       38       1         t       Kickoff       Intercept         Lg       No       Yds       Lg       No       Yds       I         0       1       17       17       0       0       0         0       1       17       17       0       0         0       1       17       17       0       0         0       1       17       17       0       0         me       Dist       Result         :42       19 yards       Good       3         :55       24 yards       Good       3         :55       24 yards       Good       3         386       64.3       3       0
4       153       38.2       44       2       0         4       153       38.2       44       2       0         4       153       38.2       44       2       0         Punt       Kickoff       Intercept         No       Yds       Lg       No       Yds       Lg         0       0       0       0       0       1       16       16         0       0       0       1       21       21       0       0       0         0       0       0       2       56       29       0       0       0         0       0       0       3       77       29       1       16       16         Qtr       Time       Dist       Result       No.       Yards       Avg       TB       OB         3       191       63.7       2       0       0       0       11       16       16	Conte, N         5           Totals         5           Totals         5           Returns         No Yds           Zaccheaus, O         0         0           Totals         0         0           Field goals         Qtr         Tin           Frye, I         1st         07           Frye, I         3rd         09           Kickoffs         No.         Y           Sims, D         6         6	181       36.2       38       1         181       36.2       38       1         t       Kickoff       Intercept         Lg       No       Yds       Lg       No       Yds       I         0       1       17       17       0       0       0         0       1       17       17       0       0         0       1       17       17       0       0         1       17       17       0       0         me       Dist       Result         :42       19 yards       Good         :55       24 yards       Good         :55       24 yards       Good         :386       64.3       3       0         Rcv       KR       PR       IR       Tota
4       153       38.2       44       2       0         4       153       38.2       44       2       0         Punt       Kickoff       Intercept         No       Yds       Lg       No       Yds       Lg         0       0       0       0       0       1       16       16         0       0       0       1       21       0       0       0         0       0       0       2       56       29       0       0       0         0       0       0       3       77       29       1       16       16         Qtr       Time       Dist       Result       Result       Result       Result         No.       Yards       Avg       TB       OB       OB	Conte, N         5           Totals         5           Totals         5           Returns         No Yds           Zaccheaus, O         0         0           Totals         0         0           Totals         0         0           Field goals         Qtr         Tin           Frye, I         1st         07           Frye, I         3rd         09           Kickoffs         No.         Y           Sims, D         6         All-purpose	181         36.2         38         1           181         36.2         38         1           t         Kickoff         Intercept           Lg         No         Yds         Lg         No         Yds         L           0         1         17         17         0         0           0         1         17         17         0         0           0         1         17         17         0         0           0         1         17         17         0         0           1         17         17         0         0         0           2         19 yards         Good         3         3         0           24         yards         Good         3         0         0           7ards         Avg         TB         OB         386         64.3         3         0           33         0         0         0         104         104         104
4       153       38.2       44       2       0         4       153       38.2       44       2       0         4       153       38.2       44       2       0         Punt       Kickoff       Intercept         No       Yds       Lg       No       Yds       Lg         0       0       0       0       0       1       16       16         0       0       0       1       21       21       0       0       0         0       0       0       2       56       29       0       0       0         0       0       0       3       77       29       1       16       16         Qtr       Time       Dist       Result       Result       Result       Result         No.       Yards       Avg       TB       OB       OB       Result         No.       Yards       Avg       TB       OB       OB       OB       OB       OB       OB         3       191       63.7       2       0       OB       OB       OB       OB       OB       OB       OB       <	Conte, N         5           Totals         5           Totals         5           Returns         No Yds           Zaccheaus, O         0           Totals         0           Totals         0           Field goals         Qtr           Frye, I         1st           Frye, I         3rd           Sims, D         6           All-purpose         Run           Mizzell, T         75	181         36.2         38         1           181         36.2         38         1           t         Kickoff         Intercept           Lg         No         Yds         Lg         No         Yds         L           0         1         17         17         0         0           0         1         17         17         0         0           0         1         17         17         0         0           0         1         17         17         0         0           1         17         17         0         0         0           24         19         yards         Good         336         64.3         3           33         0         0         0         108         0         108
-	3       63       0       63       1 $49$ 21.0         4       23       0       23       0       9       5.8         8       27       4       23       0       8       2.9         10       26       8       18       0       6       1.8         5       10       1       9       0       5       1.8         2       8       0       8       0       6       4.0         1       0       0       0       0       0       0.0         33       157       13       144       1       49       4.4         C-A-I       Yds       TD       Long       Sack         13-31-0       251       2       37       1         13-31-0       251       2       37       1         No.       Yards       TD       Long       Sack         5       103       0       37       4       58       0       33       3       69       2       30       1       1       21       0       21       13       251       2       37       1       13	$\begin{array}{c ccccccccccccccccccccccccccccccccccc$

FUMBLES: Georgia Tech-TEAM 1-0; Marshall, M. 1-1; Thomas, J. 1-1. Virginia-None.



#### Defensive Statistics (Final) The Automated ScoreBook Georgia Tech vs Virginia (Oct 31, 2015 at Charlottesville, Va.)



##	Georgia Tech	Solo	Ast	Total	Sacks-Yds	TFL-Yds	FF	FR-Yds	Int-Yds	BrUp	Blks	QBH
4	Golden, J.	5	4	7.0	-	-	-	-	-	2	-	-
12	Smith, D.	5	3	6.5	-	0.5-1	-	-	-	-	-	-
91	Gamble, P.	4	5	6.5	-	0.5-1	-	-	-	1	-	-
51	Mitchell, B.	3	6	6.0	-	0.5-0	-	-	-	-	-	-
40	Davis, P.	3	6	6.0	-	1.5-2	-	-	-	-	-	-
35	Marcordes, T.	3	4	5.0	-	1.0-1	-	-	-	-	-	-
28	White, D.	4	1	4.5	-	-	-	-	-	-	-	-
92	Kallon, F.	2	2	3.0	-	-	-	-	-	-	-	-
42	Freeman, K.	1	4	3.0	-	0.5-1	-	-	-	1	-	-
93	Simmons, A.	1	1	1.5	-	-	-	-	-	-	-	-
41	Chungong, R.	1	1	1.5	-	-	-	-	1-16	-	-	-
54	Cerge-Henderson	0	1	0.5	-	0.5-1	-	-	-	-	-	-
48	Alford, C.	0	1	0.5	-	-	-	-	-	-	-	-
20	Austin, Law.	0	1	0.5	-	-	-	-	-	-	-	-
6	Milton, C.	0	0	0.0	-	-	-	-	-	2	-	-
	Totals	32	40	52.0	0.0-0	5.0-7	0	0-0	1-16	6	0	0

##	Virginia	Solo	Ast	Total	Sacks-Yds	TFL-Yds	FF	FR-Yds	Int-Yds	BrUp	Blks	QBH
3	Blanding, Q	8	7	11.5	-	-	-	-	-	2	-	-
53	Kiser, M	3	5	5.5	0.5-1	0.5-1	1	-	-	1	-	-
43	Corney, T	3	1	3.5	-	2.0-6	1	-	-	-	-	-
1	Nicholson, D	3	1	3.5	-	-	-	-	-	1	-	-
28	Wahee, W	2	2	3.0	-	0.5-0	-	1-14	-	-	-	-
32	Moore, M	2	1	2.5	-	1.0-3	-	-	-	1	-	-
55	Dean, D	2	1	2.5	-	-	-	-	-	-	-	-
51	Bradshaw, Z	0	4	2.0	0.5-2	1.0-3	-	-	-	-	-	-
26	Canady, M	1	1	1.5	-	-	-	-	-	2	-	-
72	Smith, E	1	0	1.0	-	-	-	-	-	-	-	-
47	Croce, V	1	0	1.0	-	-	-	-	-	-	-	-
21	Thornhill, J	1	0	1.0	-	-	-	-	-	-	-	-
19	Dowling, D	1	0	1.0	-	-	-	-	-	-	-	-
38	Rainey, K	0	1	0.5	-	-	-	1-0	-	-	-	-
	Totals	28	24	40.0	1.0-3	5.0-13	2	2-14	0-0	7	0	0



#### Participation Report (Final) The Automated ScoreBook



Georgia Tech vs Virginia (Oct 31, 2015 at Charlottesville, Va.)

#### **Georgia Tech**

#### Virginia

Pos	##	OFFENSE	Pos	##	OFFENSE
QB	5	Thomas, J.	WR	9S	Severin, C
BB	34	Marshall, M.	LT	67	English, J
AB	3	Willis, I.	LG	65	Burbank, R
AB	37	Lands-Davis, M.	С	50	Matteo, J
WR	2	Jeune, R.	RG	77	Whitmire, J
WR	84	Summers, M.	RT	72	Smith, E
LT	53	Chamberlain, B.	QB	15	Johns, M
LG	78	Braun, T.	ΤВ	22	Hamm, D
С	58	Burden, F.	FB	47	Croce, V
RG	75	Joe, E.	WR	85	Johnson, K
RT	70	Bryan, W.	WR	19	Dowling, D
Pos	##	DEFENSE	Pos	##	DEFENSE
Pos DE	<b>##</b> 42	DEFENSE Freeman, K.	Pos DE	<b>##</b> 32	DEFENSE Moore, M
DE	42	Freeman, K.	DE	32	Moore, M
DE DT	42 96	Freeman, K. Gotsis, A.	DE DT	32 34	Moore, M Moore, K
DE DT NT	42 96 91	Freeman, K. Gotsis, A. Gamble, P.	DE DT DT	32 34 55	Moore, M Moore, K Dean, D
DE DT NT DE	42 96 91 41	Freeman, K. Gotsis, A. Gamble, P. Chungong, R.	DE DT DT DE	32 34 55 43	Moore, M Moore, K Dean, D Corney, T
DE DT NT DE LB	42 96 91 41 35	Freeman, K. Gotsis, A. Gamble, P. Chungong, R. Marcordes, T.	DE DT DT DE MLB	32 34 55 43 51	Moore, M Moore, K Dean, D Corney, T Bradshaw, Z
DE DT NT DE LB LB	42 96 91 41 35 40	Freeman, K. Gotsis, A. Gamble, P. Chungong, R. Marcordes, T. Davis, P.	DE DT DT DE MLB WLB	32 34 55 43 51 53	Moore, M Moore, K Dean, D Corney, T Bradshaw, Z Kiser, M
DE DT NT DE LB LB CB	42 96 91 41 35 40 6	Freeman, K. Gotsis, A. Gamble, P. Chungong, R. Marcordes, T. Davis, P. Milton, C.	DE DT DT DE MLB WLB SLB	32 34 55 43 51 53 38	Moore, M Moore, K Dean, D Corney, T Bradshaw, Z Kiser, M Rainey, K
DE DT NT DE LB LB CB SS	42 96 91 41 35 40 6 4	Freeman, K. Gotsis, A. Gamble, P. Chungong, R. Marcordes, T. Davis, P. Milton, C. Golden, J.	DE DT DE MLB WLB SLB CB	32 34 55 43 51 53 38 1	Moore, M Moore, K Dean, D Corney, T Bradshaw, Z Kiser, M Rainey, K Nicholson, D
DE DT DE LB LB CB SS FS	42 96 91 41 35 40 6 4 12	Freeman, K. Gotsis, A. Gamble, P. Chungong, R. Marcordes, T. Davis, P. Milton, C. Golden, J. Smith, D.	DE DT DE MLB WLB SLB CB SS	32 34 55 43 51 53 38 1 28	Moore, M Moore, K Dean, D Corney, T Bradshaw, Z Kiser, M Rainey, K Nicholson, D Wahee, W

Georgia Tech: 7-Skov, P., 9-Alexander, V., 13-Marvin, J., 14-Griffin, Co., 17-Austin, Lan., 20-Austin, Law., 22-Snoddy, B., 23-Noble, D., 25-Jackson, T., 27-Griffin, L., 29-McClellan, A., 44-Kagawa, S., 48-Alford, C., 49-Lynch, C., 50-Marshall, A., 52-Lewis, T., 54-Cerge-Henderson, 61-Wilson, C., 65-Klock, T., 79-Fromayan, E., 80-Oliver, B., 81-Johnson, J., 83-Stewart, B., 85-Rodwell, R., 87-Butker, H., 92-Kallon, F., 93-Simmons, A., 94-Saint-Amour, A., 99-Stargel, T..

Virginia: 1F-Frye, I, 2-Garner, K, 3S-Smith, L, 4-Mizzell, T, 5R-Reid, A, 8-Thorpe, T.J., 10-Ellis, J, 16-Thomas, M, 17-Dockins, K, 18-Conte, N, 21-Thornhill, J, 31-Peace, C, 33-Zaccheaus, O, 39-Latimore, D, 42-Shirley, T, 45-Butts, E, 59-Hall, M, 60-Pond, J, 62-Karl, S, 69-Burns, R, 71-McDonald, J, 82-Eldridge, D, 86-Hopkins, C, 88-Santoro, R, 91-Sims, D, 93-Wilkins, D.



## Drive Chart (By Team) (Final) The Automated ScoreBook Georgia Tech vs Virginia (Oct 31, 2015 at Charlottesville, Va.)



			Drive	Started		Dri	Consum	Consumed		
Team	Qtr	Spot	Time	Obtained	Spot	Time	How lost	PI - Yds	TOP	
GT	1st	G20	11:24	Punt	G33	10:02	Fumble	3 - 13	1:22	
GT		G23	07:42	Kickoff	V00	05:18	*TOUCHDOWN	5 - 77	2:24	
GT		G25	00:15	Kickoff	G25	14:43	Punt	3 - 0	0:32	
GT	2nd	G25	13:00	Punt	G43	10:33	Punt	5 - 18	2:27	
GT		V44	05:02	Interception	V00	01:44	<b>*TOUCHDOWN</b>	6 - 44	3:18	
GT		G23	00:51	Punt	G19	00:00	End of half	1 - (4)	0:51	
GT	3rd	G31	15:00	Kickoff	G30	13:35	Punt	3 - (1)	1:25	
GT		G27	09:55	Kickoff	G30	09:35	Fumble	1 - 3	0:20	
GT		G25	08:44	Kickoff	V42	06:23	Punt	7 - 33	2:21	
GT	4th	G25	13:15	Kickoff	V25	09:43	Downs	8 - 50	3:32 .	
GT		G36	07:30	Punt	G48	05:51	Downs	6 - 12	1:39	
GT		G05	04:12	Punt	V00	01:41	<b>*TOUCHDOWN</b>	10 - 95	2:31	
GT		G46	01:41	Kickoff	V34	01:06	Downs	6 - 20	0:35	

	1st	2nd	3rd	4th	1st	2nd	
Georgia Tech	Qtr	Qtr	Qtr	Qtr	Half	Half	Total
Time of possession	04:01	06:53	04:06	08:17	10:54	12:23	23:17
3rd down conversions	0-1	2-4	1-3	2-5	2-5	3-8	5-13
Average field position	G22	G34	G27	G28	G28	G27	G28
4th down conversions	0-0	0-0	0-0	0-3	0-0	0-3	0-3

	Drive Started					Dri	Consum	Consumed		
Team	Qtr	Spot	Time	Obtained	Spot	Time	How lost	PI - Yds	TOP	
VA	1st	V25	15:00	Kickoff	V42	11:24	Punt	6 - 17	3:36	
VA		G19	10:02	Fumble	G02	07:42	*FIELD GOAL	5 - 17	2:20.	
VA		V25	05:18	Kickoff	G00	00:15	*TOUCHDOWN	10 - 75	5:03 .	
VA	2nd	V31	14:43	Punt	V37	13:00	Punt	3 - 6	1:43	
VA		V15	10:33	Punt	G39	05:02	Interception	11 - 46	5:31	
VA		V21	01:44	Kickoff	V40	00:51	Punt	5 - 19	0:53	
VA	3rd	V36	13:35	Punt	G06	09:55	*FIELD GOAL	9 - 58	3:40.	
VA		G30	09:35	Fumble	G00	08:44	<b>*TOUCHDOWN</b>	2 - 30	0:51	
VA		V09	06:23	Punt	G00	13:15	<b>*TOUCHDOWN</b>	13 - 91	8:08	
VA	4th	V25	09:43	Downs	V32	07:30	Punt	3 - 7	2:13	
VA		G48	05:51	Downs	G41	04:12	Punt	3 - 7	1:39	
VA		V34	01:06	Downs	V31	00:00	End of half	2 - (3)	1:06	

	1st	2nd	3rd	4th	1st	2nd	
Virginia	Qtr	Qtr	Qtr	Qtr	Half	Half	Total
Time of possession	10:59	08:07	10:54	06:43	19:06	17:37	36:43
3rd down conversions	2-4	2-4	3-4	0-2	4-8	3-6	7-14
Average field position	V43	V22	V38	V37	V33	V37	V35
4th down conversions	0-0	0-0	0-0	0-0	0-0	0-0	0-0



# Drive Chart (By Quarter) (Final) The Automated ScoreBook Georgia Tech vs Virginia (Oct 31, 2015 at Charlottesville, Va.)



Drive Started						Dri	ve Ended	Consum	Consumed		
Team	Qtr	Spot	Time	Obtained	Spot	Time	How lost	PI - Yds	TOP		
VA	1st	V25	15:00	Kickoff	V42	11:24	Punt	6 - 17	3:36		
GT		G20	11:24	Punt	G33	10:02	Fumble	3 - 13	1:22		
VA		G19	10:02	Fumble	G02	07:42	*FIELD GOAL	5 - 17	2:20.		
GT		G23	07:42	Kickoff	V00	05:18	<b>*TOUCHDOWN</b>	5 - 77	2:24		
VA		V25	05:18	Kickoff	G00	00:15	<b>*TOUCHDOWN</b>	10 - 75	5:03.		
GT		G25	00:15	Kickoff	G25	14:43	Punt	3 - 0	0:32		
VA	2nd	V31	14:43	Punt	V37	13:00	Punt	3 - 6	1:43		
GT		G25	13:00	Punt	G43	10:33	Punt	5 - 18	2:27		
VA		V15	10:33	Punt	G39	05:02	Interception	11 - 46	5:31		
GT		V44	05:02	Interception	V00	01:44	<b>*TOUCHDOWN</b>	6 - 44	3:18		
VA		V21	01:44	Kickoff	V40	00:51	Punt	5 - 19	0:53		
GT		G23	00:51	Punt	G19	00:00	End of half	1 - (4)	0:51		
GT	3rd	G31	15:00	Kickoff	G30	13:35	Punt	3 - (1)	1:25		
VA		V36	13:35	Punt	G06	09:55	*FIELD GOAL	9 - 58	3:40.		
GT		G27	09:55	Kickoff	G30	09:35	Fumble	1 - 3	0:20		
VA		G30	09:35	Fumble	G00	08:44	<b>*TOUCHDOWN</b>	2 - 30	0:51		
GT		G25	08:44	Kickoff	V42	06:23	Punt	7 - 33	2:21		
VA		V09	06:23	Punt	G00	13:15	<b>*TOUCHDOWN</b>	13 - 91	8:08		
GT	4th	G25	13:15	Kickoff	V25	09:43	Downs	8 - 50	3:32 .		
VA		V25	09:43	Downs	V32	07:30	Punt	3 - 7	2:13		
GT		G36	07:30	Punt	G48	05:51	Downs	6 - 12	1:39		
VA		G48	05:51	Downs	G41	04:12	Punt	3 - 7	1:39		
GT		G05	04:12	Punt	V00	01:41	<b>*TOUCHDOWN</b>	10 - 95	2:31		
GT		G46	01:41	Kickoff	V34	01:06	Downs	6 - 20	0:35		
VA		V34	01:06	Downs	V31	00:00	End of half	2 - (3)	1:06		



**Play-by-Play Summary (1st quarter)** Georgia Tech vs Virginia (Oct 31, 2015 at Charlottesville, Va.)



Virginia wins toss, elec		
1-10 GT 35	GT ball on GT35.	
1-10 VA 25	Butker, H. kickoff 65 yards to the VA0, touchback. Hamm, D rush for 2 yards to the VA27 (Gamble, P.;Mitchell, B.).	
2-8 VA 27	PENALTY VA false start (Whitmire, J) 5 yards to the VA22.	
2-13 VA 22	Zaccheaus, O rush for 10 yards to the VA32, out-of-bounds.	
3-3 VA 32	Johns, M pass complete to Hamm, D for 11 yards to the VA43, 1ST DOWN VA (Marcordes, T.).	P1
1-10 VA 43	Hamm, D rush for 6 yards to the VA49 (Chungong, R.).	
2-4 VA 49	Hamm, D rush for 3 yards to the GT48 (Gamble, P.).	
3-1 GT 48	PENALTY VA false start (Burbank, R) 5 yards to the VA47.	
3-6 VA 47	Johns, M pass incomplete to Thorpe, T.J. (Golden, J.).	
4-6 VA 47	PENALTY VA delay of game 5 yards to the VA42.	
4-11 VA 42	Conte, N punt 38 yards to the GT20, fair catch by Golden, J	
	6 plays, 17 yards, 3:36	
GEORGIA TECH drive	Lands-Davis, M. rush for loss of 1 yard to the GT19 (Bradshaw, Z;Wahee, W).	
1-10 GT 20 2-11 GT 19	Lynch, C. rush for 9 yards to the GT28, out-of-bounds (Wahee, W).	
3-2 GT 28	Marshall, M. rush for 5 yards to the GT33, fumble forced by Kiser, M, fumble by Marshall,	
52 0120	M. recovered by VA Wahee, W at GT33, Wahee, W for 14 yards to the GT19, out-of-bounds.	
	3 plays, 13 yards, 1:22	
VIRGINIA drive start a	at 10:02, VA ball on GT19.	
1-10 GT 19	Zaccheaus, O rush for 12 yards to the GT7, 1ST DOWN VA (Smith, D.).	R2
1-G GT 07	Hamm, D rush for 6 yards to the GT1 (Smith, D.; Freeman, K.).	
2-G GT 01	Reid, A rush for no gain to the GT1 (Gamble, P.).	
3-G GT 01	Reid, A rush for loss of 1 yard to the GT2 (Cerge-Henderson;Mitchell, B.).	
4-G GT 02	Frye, I field goal attempt from 19 GOOD, clock 07:42.	
	Virginia 3, Georgia Tech 0	
	5 plays, 17 yards, 2:20	
	Sims, D kickoff 63 yards to the GT2, Golden, J. return 21 yards to the GT23 (Croce, V).	
GEORGIA TECH drive		
1-10 GT 23	Marshall, M. rush for 8 yards to the GT31 (Bradshaw, Z;Blanding, Q).	54
2-2 GT 31	Marshall, M. rush for 3 yards to the GT34, 1ST DOWN GT (Corney, T;Blanding, Q).	R1
1-10 GT 34	Thomas, J. pass complete to Jeune, R. for 17 yards to the VA49, 1ST DOWN GT (Nicholson,	P2
1 10 \/A 40	D). TEAM rush for no gain to the VA49, fumble by TEAM recovered by GT Thomas, J. at VA49.	
1-10 VA 49 2-10 VA 49	Lynch, C. rush for 49 yards to the VA9, 1ST DOWN GT, TOUCHDOWN, clock 05:18.	R3
1-G VA 03	Butker, H. kick attempt good.	K3
	Georgia Tech 7, Virginia 3	
	5 plays, 77 yards, 2:24	
	Butker, H. kickoff 65 yards to the VA0, touchback.	
VIRGINIA drive start a	at 05:18.	
1-10 VA 25	Hamm, D rush for 5 yards to the VA30 (Freeman, K.).	
2-5 VA 30	Johns, M pass complete to Butts, E for 18 yards to the VA48, 1ST DOWN VA (Golden, J.).	P3
1-10 VA 48	Mizzell, T rush for 21 yards to the GT31, 1ST DOWN VA (Smith, D.).	R4
1-10 GT 31	Mizzell, T rush for 2 yards to the GT29 (Gamble, P.;White, D.).	
2-8 GT 29	Johns, M pass complete to Mizzell, T for 4 yards to the GT25 (Gamble, P.).	
3-4 GT 25	Johns, M pass complete to Severin, C for 4 yards to the GT21, 1ST DOWN VA (White, D.).	P5
1-10 GT 21	PENALTY VA false start (Croce, V) 5 yards to the GT26.	
1-15 GT 26	Johns, M pass incomplete to Croce, V (Freeman, K.).	_
2-15 GT 26	Johns, M pass complete to Severin, C for 17 yards to the GT9, 1ST DOWN VA (Golden, J.).	P6
1-G GT 09	Reid, A rush for 5 yards to the GT4 (Mitchell, B.;Smith, D.).	
2-G GT 04	Hamm, D rush for 4 yards to the GT0, TOUCHDOWN, clock 00:15.	
1-G GT 03	Frye, I kick attempt good.	
	Virginia 10, Georgia Tech 7 10 plays, 75 yards, 5:03	
	Sims, D kickoff 65 yards to the GT0, touchback.	
GEORGIA TECH drive		
1-10 GT 25	Thomas, J. pass incomplete to Jeune, R	
2-10 GT 25	Lands-Davis, M. rush for no gain to the GT25 (Rainey, K;Blanding, Q).	
	END OF 1st QUARTER: Virginia 10, Georgia Tech 7	
	Time 1st Downs Conversions	
Quarter Sum	nary Score Poss R P X T 3rd 4th Rushing Passing Penalties	
o · -		

2 2

7

04:01

10 10:59

1 0 4 0 3

6

0-1

2-4

0-0

0-0

8-73

13-75

1-2-0-17

5-7-0-54

0-0

4-20

Georgia Tech

Virginia



#### Quickie Statistics (1st quarter only) Georgia Tech vs Virginia (Oct 31, 2015 at Charlottesville, Va.)



	GT	VA
Score	7	10
FIRST DOWNS	3	6
RUSHES-YARDS (NET)	8-73	13-75
PASSING YDS (NET)	17	54
Passes Att-Comp-Int	2-1-0	7-5-0
TOTAL OFFENSE PLAYS-YARDS	10-90	20-129
Fumble Returns-Yards	0-0	1-14
Punt Returns-Yards	0-0	0-0
Kickoff Returns-Yards	1-21	0-0
Interception Returns-Yards	0-0	0-0
Punts (Number-Avg)	0-0.0	1-38.0
Fumbles-Lost	2-1	0-0
Penalties-Yards	0-0	4-20
Possession Time	04:01	10:59
Third-Down Conversions	0 of 1	2 of 4
Fourth-Down Conversions	0 of 0	0 of 0

#### Georgia Tech

Rushing	No. G	ain Loss	s Net	TD L	g Avg	R
Lynch, C.	2	58 (	) 58	1 4		<u>R</u> H
Marshall, M.	3	16 (	) 16	0	8 5.3	Ν
TEAM	1	0 0	) 0	0	0.0	Z
Lands-Davis, M.	2	0 1	-1	0	0 -0.5	R
Passing	C-A	λ-I Υ	′ds TE	) Long	Sack	Р
Thomas, J.	1-2	-0	17 (	) 17	0	<u>Р</u> Ј
Receiving	No.	Yards	TD	Long		R
Jeune, R.	1	17	0	17		R S B
						Н
						Ν
Punting	No.	Yds A		ong In:	20 TB	
<u>r unung</u>	110.	103 F	lvg Lo	ng m	20 10	
<u>r unting</u>				ng m	20 10	<u>P</u> C
				3	20 18	C
Punt Returns	No.	Yards		Long	20 16	
			TD	3	20 18	C _F
Punt Returns	No.	Yards	TD	Long	20 16	C
Punt Returns Kick Returns	No. No.	Yards Yards	<b>TD</b> <b>TD</b> 0	Long Long 21	20 18	C _F
Punt Returns Kick Returns Golden, J. Tackles	No. No.	Yards Yards	TD TD	Long Long 21	<u>FL</u>	
Punt Returns Kick Returns Golden, J.	No. No. 1 UA-A 3-2	Yards Yards 21	TD TD 0 Sack	Long Long 21 Is 1		
Punt Returns Kick Returns Golden, J. Tackles Gamble, P. Smith, D.	No. No. 1 UA-A 3-2 2-2	Yards Yards 21 Total 4.0 3.0	<b>TD</b> <b>TD</b> 0 <b>Sack</b> 0. 0.	Long Long 21 (s T 0 0	<u>FL</u> 0.0 0.0	
Punt Returns Kick Returns Golden, J. Tackles Gamble, P. Smith, D. Golden, J.	No. No. 1 UA-A 3-2 2-2 2-0	Yards Yards 21 Total 4.0 3.0 2.0	TD TD 0 Sack 0. 0. 0. 0.	Long 21 21 (s 1 0 0 0 0	FL 0.0 0.0 0.0	
Punt Returns Kick Returns Golden, J. Tackles Gamble, P. Smith, D.	No. No. 1 UA-A 3-2 2-2	Yards Yards 21 Total 4.0 3.0	<b>TD</b> <b>TD</b> 0 <b>Sack</b> 0. 0.	Long 21 21 (s 1 0 0 0 0	<u>FL</u> 0.0 0.0	
Punt Returns Kick Returns Golden, J. Tackles Gamble, P. Smith, D. Golden, J. White, D.	No. 1 UA-A 3-2 2-2 2-0 1-1	Yards           21           Total           4.0           3.0           2.0           1.5	TD TD 0 Sack 0. 0. 0. 0.	Long 21 21 (s 1 0 0 0 0	FL 0.0 0.0 0.0	
Punt Returns Kick Returns Golden, J. Tackles Gamble, P. Smith, D. Golden, J.	No. No. 1 UA-A 3-2 2-2 2-0	Yards           21           Total           4.0           3.0           2.0           1.5	TD 0 Sack 0. 0. 0. 0. 0.	Long 21 21 (s 1 0 0 0 0	FL 0.0 0.0 0.0 0.0 0.0	

Virginia							
Rushing	No. C	Gain Lo	ss I	Net	TD	Lg	Avg
Hamm, D	6	26	0	26	1	6	4.3
Mizzell, T	2	23	0	23	0	21	11.5
Zaccheaus, O	2	22	0	22	0	12	11.0
Reid, A	3	5	1	4	0	5	1.3
Passing	C-/	A-I	Yds	TD	Lo	ng	Sack
Johns, M	5-7	<b>'-0</b>	54	0		18	0
Receiving	No.	Yards	TD	) L	.ong		
Severin, C	2	21	C		17		
Butts, E	1	18	C	)	18		
Hamm, D	1	11	C	)	11		
Mizzell, T	1	4	C	)	4		
Punting	No.	Yds	Avg	Lor	ng	In20	) ТВ
Conte, N	1	38	38.0	3	38	(	) 0
Punt Returns	No.	Yards	TD	L	ong		
Kick Returns	No.	Yards	TD	L	ong		
Tackles	UA-A	Tota	I S	acks	5	TF	L
Wahee, W	1-1	1.	5	0.0	)	0.	5
Blanding, Q	0-3	1.	5	0.0	)	0.	0
Nicholson, D	1-0	1.0	)	0.0	)	0.	0
Kiser, M	1-0	1.0	)	0.0	)	0.	0

Qtr	Time	Scoring Play	V-H
1st	07:42	VA - Frye, I 19 yd field goal, 5-17 2:20	0 - 3
	05:18	GT - Lynch, C. 49 yd run (Butker, H. kick), 5-77 2:24	7 - 3
	00:15	VA - Hamm, D 4 yd run (Frye, I kick), 10-75 5:03	7 - 10



Play-by-Play Summary (2nd quarter) Georgia Tech vs Virginia (Oct 31, 2015 at Charlottesville, Va.)



3-10 GT 25	Start of 2nd quarter, clock 15:00.	
3-10 GT 25	Thomas, J. pass incomplete to Jeune, R. (Nicholson, D).	
4-10 GT 25	Rodwell, R. punt 44 yards to the VA31, downed. <i>3 plays, 0 yards, 0</i> :32	
VIRGINIA drive start a		
1-10 VA 31	Mizzell, T rush for 5 yards to the VA36 (Gamble, P.;Freeman, K.).	
2-5 VA 36	Mizzell, T rush for 2 yards to the VA38 (Chungong, R.;Golden, J.).	
3-3 VA 38 4-4 VA 37	Mizzell, T rush for loss of 1 yard to the VA37 (Marcordes, T.). Conte, N punt 38 yards to the GT25, fair catch by Golden, J	
	3 plays, 6 yards, 1:43	
GEORGIA TECH drive		
1-10 GT 25 2-4 GT 31	Willis, I. rush for 6 yards to the GT31 (Blanding, Q). Willis, I. rush for 9 yards to the GT40, 1ST DOWN GT (Nicholson, D).	R4
1-10 GT 40	Marshall, M. rush for 3 yards to the GT43 (Kiser, M).	
2-7 GT 43	Lands-Davis, M. rush for no gain to the GT43.	
3-7 GT 43	Thomas, J. pass incomplete to Summers, M	
4-7 GT 43	Rodwell, R. punt 42 yards to the VA15, fair catch by Canady, M. 5 plays, 18 yards, 2:27	
VIRGINIA drive start a		
1-10 VA 15	Johns, M pass complete to Thorpe, T.J. for 14 yards to the VA29, 1ST DOWN VA (White, D.).	P7
Play reviewed, play sta	nds. Johns, M pass complete to Reid, A for 8 yards to the VA37 (Davis, P.).	
1-10 VA 29 2-2 VA 37	Johns, M pass complete to Neid, A for o yards to the VA37 (Davis, P.).	
3-4 VA 35	Johns, M rush for 6 yards to the VA41, 1ST DOWN VA (Davis, P.).	R8
1-10 VA 41	Mizzell, T rush for 1 yard to the VA42 (Kallon, F.;Davis, P.).	
2-9 VA 42 3-9 VA 42	Johns, M pass incomplete to Hopkins, C. Johns, M pass incomplete to Mizzell, T, PENALTY GT pass interference (White, D.) 7 yards	Х9
5-5 VA 42	to the VA49, 1ST DOWN VA, NO PLAY.	73
1-10 VA 49	Timeout Virginia, clock 07:12.	
1-10 VA 49	Thorpe, T.J. rush for 6 yards to the GT45 (Kallon, F.).	
2-4 GT 45 3-3 GT 44	Hamm, D rush for 1 yard to the GT44 (Marcordes, T.;Davis, P.). Johns, M pass complete to Mizzell, T for 5 yards to the GT39, 1ST DOWN VA (Marcordes, T.).	P10
1-10 GT 39	Johns, M pass incomplete to Hopkins, C.	110
2-10 GT 39	Johns, M pass intercepted by Chungong, R. at the GT40, Chungong, R. return 16 yards to	
	the VA44 (Smith, E).	
GEORGIA TECH drive	11 plays, 46 yards, 5:31 start at 05:02.	
1-10 VA 44	Skov, P. rush for 2 yards to the VA42 (Dean, D).	
2-8 VA 42	Lands-Davis, M. rush for 5 yards to the VA37, out-of-bounds (Blanding, Q).	
3-3 VA 37 1-10 VA 32	Thomas, J. rush for 5 yards to the VA32, 1ST DOWN GT (Kiser, M;Blanding, Q). Thomas, J. rush for loss of 2 yards to the VA34 (Corney, T).	R5
2-12 VA 34	Marshall, M. rush for 4 yards to the VA30 (Dean, D).	
3-8 VA 30	Timeout Georgia Tech, clock 01:52.	
3-8 VA 30	Thomas, J. pass complete to Lynch, C. for 30 yards to the VA0, 1ST DOWN GT, TOUCHDOWN,	P6
1-G VA 03	clock 01:44. Butker, H. kick attempt good.	
	Georgia Tech 14, Virginia 10	
	6 plays, 44 yards, 3:18	
	Butker, H. kickoff 61 yards to the VA4, Zaccheaus, O return 17 yards to the VA21 (Mitchell, B.:Alford, C.).	
VIRGINIA drive start a		
1-10 VA 21	Johns, M pass incomplete to Mizzell, T.	
2-10 VA 21	Johns, M pass complete to Mizzell, T for 11 yards to the VA32, 1ST DOWN VA (Gamble,	P11
1-10 VA 32	P.;Golden, J.). Johns, M pass complete to Butts, E for 8 yards to the VA40.	
2-2 VA 40	Johns, M pass incomplete to Mizzell, T (Gamble, P.).	
3-2 VA 40	Johns, M pass incomplete to Zaccheaus, O (Golden, J.).	
4-2 VA 40	Conte, N punt 37 yards to the GT23, fair catch by Golden, J 5 plays, 19 yards, 0:53	
GEORGIA TECH drive		
1-10 GT 23	Thomas, J. pass incomplete to Summers, M. (Canady, M), PENALTY GT ineligible downfield on	
	pass 5 yards to the GT18, NO PLAY.	
1-15 GT 18	Thomas, J. rush for 1 yard to the GT19 (Kiser, M). End of half, clock 00:00.	
	1 play, minus 4 yards, 0:51	
	END OF 2nd QUARTER: Georgia Tech 14, Virginia 10	



Play-by-Play Summary (2nd quarter) Georgia Tech vs Virginia (Oct 31, 2015 at Charlottesville, Va.)



		Time		1st D	owns		Conve	rsions			
Quarter Summary	Score	Poss	R	Р	Х	Т	3rd	4th	Rushing	Passing	Penalties
Georgia Tech	7	06:53	2	1	0	3	2-4	0-0	10-33	1-3-0-30	2-12
Virginia	0	08:07	1	3	1	5	2-4	0-0	7-20	6-12-1-44	0-0



### Quickie Statistics (2nd quarter only) Georgia Tech vs Virginia (Oct 31, 2015 at Charlottesville, Va.)



	GT	VA
Score	7	0
FIRST DOWNS	3	5
RUSHES-YARDS (NET)	10-33	7-20
PASSING YDS (NET)	30	44
Passes Att-Comp-Int	3-1-0	12-6-1
TOTAL OFFENSE PLAYS-YARDS	13-63	19-64
Fumble Returns-Yards	0-0	0-0
Punt Returns-Yards	0-0	0-0
Kickoff Returns-Yards	0-0	1-17
Interception Returns-Yards	1-16	0-0
Punts (Number-Avg)	2-43.0	2-37.5
Fumbles-Lost	0-0	0-0
Penalties-Yards	2-12	0-0
Possession Time	06:53	08:07
Third-Down Conversions	2 of 4	2 of 4
Fourth-Down Conversions	0 of 0	0 of 0

Virginia

#### Georgia Tech

Rushing	No. Gain Loss Net TD Lg Avg	Rushing	No. C	Gain Los	s Net	TD	Lg	Avg
Willis, I.	2 15 0 15 0 9 7.5	Mizzell, T	4	8	1 7	0	5	1.8
Marshall, M.	2 7 0 7 0 4 3.5	Johns, M	1	6	0 6	0	6	6.0
Lands-Davis, M.	2 5 0 5 0 5 2.5	Thorpe, T.J.	1	6	0 6	0	6	6.0
Thomas, J.	3 6 2 4 0 5 1.3	Hamm, D	1	1	0 1	0	1	1.0
Passing	C-A-I Yds TD Long Sack	Passing	C-/	A-I	Yds Tl	D Lo	ng S	ack
Thomas, J.	1-3-0 30 1 30 0	Johns, M	6-12	2-1	44	0	14	0
Receiving	No. Yards TD Long	Receiving	No.	Yards	TD	Long		
Lynch, C.	1 30 1 30	Mizzell, T	3	14	0	11		
		Thorpe, T.J.	1	14	0	14		
		Butts, E	1	8	0	8		
		Reid, A	1	8	0	8		
Punting	No. Yds Avg Long In20 TB	Punting	No.		Avg Lo	ong	In20	ТВ
Rodwell, R.	2 86 43.0 44 1 0	Conte, N	2		37.5	38	0	0
Punt Returns	No. Yards TD Long	Punt Returns	No.	Yards	TD	Long		
Kick Returns	No. Yards TD Long	Kick Returns	No.	Yards	TD	Long		
		Zaccheaus, O	1	17	0	17		
Tackles	UA-A Total Sacks TFL	Tackles	UA-A	Total	Sac	ks	TFL	
Davis, P.	3-2 4.0 0.0 1.0	Kiser, M	2-1	2.5		0.0	0.0	
Marcordes, T.	2-1 2.5 0.0 1.0	Blanding, Q	2-1	2.5	0	0.0	0.0	
Kallon, F.	1-1 1.5 0.0 0.0	Dean, D	2-0	2.0	0	0.0	0.0	
White, D.	1-0 1.0 0.0 0.0	Smith, E	1-0	1.0	0	0.0	0.0	
Qtr Time	Scoring Play						V-H	
1st 07:42	VA - Frye, I 19 yd field goal, 5-17 2:20						0 - 3	
05:18	GT - Lynch, C. 49 yd run (Butker, H. kick), 5	-77 2:24					7 - 3	5
00:15	VA - Hamm, D 4 yd run (Frye, I kick), 10-75						7 - 10	0
2nd 01:44	GT - Lynch, C. 30 yd pass from Thomas, J.	(Butker, H. kick), 6-44 3:1	8				7 - 0	



**Play-by-Play Summary (3rd quarter)** Georgia Tech vs Virginia (Oct 31, 2015 at Charlottesville, Va.)



	Start of 3rd quarter, clock 15:00, VA ball on VA35.	
	Sims, D kickoff 63 yards to the GT2, Marshall, M. return 29 yards to the GT31 (Dowling,	
SEORGIA TECH drive	D). start at 15:00	
1-10 GT 31	Thomas, J. rush for no gain to the GT31, out-of-bounds.	
2-10 GT 31	Thomas, J. pass complete to Summers, M. for loss of 1 yard to the GT30.	
3-11 GT 30	Thomas, J. pass incomplete to Lynch, C	
4-11 GT 30	Rodwell, R. punt 34 yards to the VA36, fair catch by Canady, M.	
	3 plays, minus 1 yard, 1:25	
/IRGINIA drive start at		
1-10 VA 36	Mizzell, T rush for 12 yards to the VA48, 1ST DOWN VA (Golden, J.).	R
1-10 VA 48 2-3  GT 45	Johns, M pass complete to Butts, E for 7 yards to the GT45 (Smith, D.). PENALTY VA false start (English, J) 5 yards to the 50 yardline.	
2-8 VA 50	Johns, M pass incomplete to Thorpe, T.J	
3-8 VA 50	Johns, M pass complete to Butts, E for 15 yards to the GT35, 1ST DOWN VA (Austin,	P
	Law.;Golden, J.).	-
1-10 GT 35	Zaccheaus, O rush for 34 yards to the GT1, 1ST DOWN VA, out-of-bounds (White, D.).	R
Play reviewed, play stan	ds.	
1-G GT 01	PENALTY VA holding 10 yards to the GT11.	
1-G GT 11	Mizzell, T rush for 5 yards to the GT6 (Golden, J.).	
2-G GT 06	Johns, M pass incomplete to Thorpe, T.J. (Milton, C.).	
3-G GT 06	Johns, M pass incomplete to Severin, C (Milton, C.).	
4-G GT 06	Frye, I field goal attempt from 24 GOOD, clock 09:55. Georgia Tech 14, Virginia 13	
	9 plays, 58 yards, 3:40	
	Sims, D kickoff 65 yards to the GT0, Marshall, M. return 27 yards to the GT27 (Thornhill,	
	J).	
EORGIA TECH drive		
1-10 GT 27	Thomas, J. rush for 3 yards to the GT30, fumble forced by Corney, T, fumble by Thomas, J.	
	Thomas, J. rush for 3 yards to the GT30, fumble forced by Corney, T, fumble by Thomas, J. recovered by VA Rainey, K at GT30.	
1-10 GT 27	recovered by VA Rainey, K at GT30. 1 play, 3 yards, 0:20	
1-10 GT 27	recovered by VA Rainey, K at GT30. 1 play, 3 yards, 0:20 09:35.	
1-10 GT 27 /IRGINIA drive start at 1-10 GT 30	recovered by VA Rainey, K at GT30. <i>1 play, 3 yards, 0:20</i> <b>09:35.</b> Mizzell, T rush for no gain to the GT30 (Marcordes, T.;Mitchell, B.).	
1-10 GT 27	recovered by VA Rainey, K at GT30. <i>1 play, 3 yards, 0:20</i> <b>09:35.</b> Mizzell, T rush for no gain to the GT30 (Marcordes, T.;Mitchell, B.). Johns, M pass complete to Severin, C for 30 yards to the GT0, 1ST DOWN VA, TOUCHDOWN,	P1
1-10 GT 27 /IRGINIA drive start at 1-10 GT 30 2-10 GT 30	recovered by VA Rainey, K at GT30. <i>1 play, 3 yards, 0:20</i> <b>09:35.</b> Mizzell, T rush for no gain to the GT30 (Marcordes, T.;Mitchell, B.). Johns, M pass complete to Severin, C for 30 yards to the GT0, 1ST DOWN VA, TOUCHDOWN, clock 08:44.	P1
1-10 GT 27 /IRGINIA drive start at 1-10 GT 30	recovered by VA Rainey, K at GT30. <i>1 play, 3 yards, 0:20</i> <b>09:35.</b> Mizzell, T rush for no gain to the GT30 (Marcordes, T.;Mitchell, B.). Johns, M pass complete to Severin, C for 30 yards to the GT0, 1ST DOWN VA, TOUCHDOWN, clock 08:44. Frye, I kick attempt good.	P1
1-10 GT 27 /IRGINIA drive start at 1-10 GT 30 2-10 GT 30	recovered by VA Rainey, K at GT30. <i>1 play, 3 yards, 0:20</i> <b>09:35.</b> Mizzell, T rush for no gain to the GT30 (Marcordes, T.;Mitchell, B.). Johns, M pass complete to Severin, C for 30 yards to the GT0, 1ST DOWN VA, TOUCHDOWN, clock 08:44. Frye, I kick attempt good. Virginia 20, Georgia Tech 14	P
1-10 GT 27 <b>/IRGINIA drive start at</b> 1-10 GT 30 2-10 GT 30	recovered by VA Rainey, K at GT30. <i>1 play, 3 yards, 0:20</i> <b>09:35.</b> Mizzell, T rush for no gain to the GT30 (Marcordes, T.;Mitchell, B.). Johns, M pass complete to Severin, C for 30 yards to the GT0, 1ST DOWN VA, TOUCHDOWN, clock 08:44. Frye, I kick attempt good. <u>Virginia 20, Georgia Tech 14</u> <i>2 plays, 30 yards, 0:51</i>	P
1-10 GT 27 /IRGINIA drive start at 1-10 GT 30 2-10 GT 30 1-G GT 03	recovered by VA Rainey, K at GT30. <i>1 play, 3 yards, 0:20</i> <b>09:35.</b> Mizzell, T rush for no gain to the GT30 (Marcordes, T.;Mitchell, B.). Johns, M pass complete to Severin, C for 30 yards to the GT0, 1ST DOWN VA, TOUCHDOWN, clock 08:44. Frye, I kick attempt good. <u>Virginia 20, Georgia Tech 14</u> <i>2 plays, 30 yards, 0:51</i> Sims, D kickoff 65 yards to the GT0, touchback.	P <sup>7</sup>
1-10 GT 27 /IRGINIA drive start at 1-10 GT 30 2-10 GT 30 1-G GT 03	recovered by VA Rainey, K at GT30. <i>1 play, 3 yards, 0:20</i> <b>09:35.</b> Mizzell, T rush for no gain to the GT30 (Marcordes, T.;Mitchell, B.). Johns, M pass complete to Severin, C for 30 yards to the GT0, 1ST DOWN VA, TOUCHDOWN, clock 08:44. Frye, I kick attempt good. <u>Virginia 20, Georgia Tech 14</u> <i>2 plays, 30 yards, 0:51</i> Sims, D kickoff 65 yards to the GT0, touchback. start at 08:44.	P
1-10 GT 27 /IRGINIA drive start at 1-10 GT 30 2-10 GT 30 1-G GT 03 SEORGIA TECH drive s	recovered by VA Rainey, K at GT30. <i>1 play, 3 yards, 0:20</i> <b>09:35.</b> Mizzell, T rush for no gain to the GT30 (Marcordes, T.;Mitchell, B.). Johns, M pass complete to Severin, C for 30 yards to the GT0, 1ST DOWN VA, TOUCHDOWN, clock 08:44. Frye, I kick attempt good. <u>Virginia 20, Georgia Tech 14</u> <i>2 plays, 30 yards, 0:51</i> Sims, D kickoff 65 yards to the GT0, touchback.	
1-10 GT 27 /IRGINIA drive start at 1-10 GT 30 2-10 GT 30 1-G GT 03 SEORGIA TECH drive s 1-10 GT 25	recovered by VA Rainey, K at GT30. <i>1 play, 3 yards, 0:20</i> <b>09:35.</b> Mizzell, T rush for no gain to the GT30 (Marcordes, T.;Mitchell, B.). Johns, M pass complete to Severin, C for 30 yards to the GT0, 1ST DOWN VA, TOUCHDOWN, clock 08:44. Frye, I kick attempt good. <u>Virginia 20, Georgia Tech 14</u> <i>2 plays, 30 yards, 0:51</i> Sims, D kickoff 65 yards to the GT0, touchback. <b>start at 08:44.</b> PENALTY GT false start (Joe, E.) 5 yards to the GT20.	P1
1-10 GT 27 /IRGINIA drive start at 1-10 GT 30 2-10 GT 30 1-G GT 03 SEORGIA TECH drive s 1-10 GT 25	recovered by VA Rainey, K at GT30. <i>1 play, 3 yards, 0:20</i> <b>09:35.</b> Mizzell, T rush for no gain to the GT30 (Marcordes, T.;Mitchell, B.). Johns, M pass complete to Severin, C for 30 yards to the GT0, 1ST DOWN VA, TOUCHDOWN, clock 08:44. Frye, I kick attempt good. <u>Virginia 20, Georgia Tech 14</u> <i>2 plays, 30 yards, 0:51</i> Sims, D kickoff 65 yards to the GT0, touchback. <b>start at 08:44.</b> PENALTY GT false start (Joe, E.) 5 yards to the GT20. Thomas, J. pass complete to Summers, M. for 33 yards to the VA47, 1ST DOWN GT (Blanding,	
1-10 GT 27 /IRGINIA drive start at 1-10 GT 30 2-10 GT 30 1-G GT 03 GEORGIA TECH drive s 1-10 GT 25 1-15 GT 20 1-10 VA 47 2-4 VA 41	recovered by VA Rainey, K at GT30. <i>1 play, 3 yards, 0:20</i> <b>09:35.</b> Mizzell, T rush for no gain to the GT30 (Marcordes, T.;Mitchell, B.). Johns, M pass complete to Severin, C for 30 yards to the GT0, 1ST DOWN VA, TOUCHDOWN, clock 08:44. Frye, I kick attempt good. <b>Virginia 20, Georgia Tech 14</b> <i>2 plays, 30 yards, 0:51</i> Sims, D kickoff 65 yards to the GT0, touchback. <b>start at 08:44.</b> PENALTY GT false start (Joe, E.) 5 yards to the GT20. Thomas, J. pass complete to Summers, M. for 33 yards to the VA47, 1ST DOWN GT (Blanding, Q). Thomas, J. rush for 6 yards to the VA41 (Kiser, M;Wahee, W). Willis, I. rush for 3 yards to the VA38 (Nicholson, D;Blanding, Q).	P7
1-10 GT 27 //RGINIA drive start at 1-10 GT 30 2-10 GT 30 1-G GT 03 SEORGIA TECH drive s 1-10 GT 25 1-15 GT 20 1-10 VA 47	recovered by VA Rainey, K at GT30. <i>1 play, 3 yards, 0:20</i> <b>09:35.</b> Mizzell, T rush for no gain to the GT30 (Marcordes, T.;Mitchell, B.). Johns, M pass complete to Severin, C for 30 yards to the GT0, 1ST DOWN VA, TOUCHDOWN, clock 08:44. Frye, I kick attempt good. <b>Virginia 20, Georgia Tech 14</b> <i>2 plays, 30 yards, 0:51</i> Sims, D kickoff 65 yards to the GT0, touchback. <b>start at 08:44.</b> PENALTY GT false start (Joe, E.) 5 yards to the GT20. Thomas, J. pass complete to Summers, M. for 33 yards to the VA47, 1ST DOWN GT (Blanding, Q). Thomas, J. rush for 6 yards to the VA41 (Kiser, M;Wahee, W). Willis, I. rush for 6 yards to the VA38 (Nicholson, D;Blanding, Q). Marshall, M. rush for 1 yard to the VA37, 1ST DOWN GT (Kiser, M;Bradshaw, Z).	P7
1-10 GT 27 /IRGINIA drive start at 1-10 GT 30 2-10 GT 30 1-G GT 03 GEORGIA TECH drive s 1-10 GT 25 1-15 GT 20 1-10 VA 47 2-4 VA 41 3-1 VA 38 1-10 VA 37	recovered by VA Rainey, K at GT30. <i>1 play, 3 yards, 0:20</i> <b>09:35.</b> Mizzell, T rush for no gain to the GT30 (Marcordes, T.;Mitchell, B.). Johns, M pass complete to Severin, C for 30 yards to the GT0, 1ST DOWN VA, TOUCHDOWN, clock 08:44. Frye, I kick attempt good. <b>Virginia 20, Georgia Tech 14</b> <i>2 plays, 30 yards, 0:51</i> Sims, D kickoff 65 yards to the GT0, touchback. <b>start at 08:44.</b> PENALTY GT false start (Joe, E.) 5 yards to the GT20. Thomas, J. pass complete to Summers, M. for 33 yards to the VA47, 1ST DOWN GT (Blanding, Q). Thomas, J. rush for 6 yards to the VA41 (Kiser, M;Wahee, W). Willis, I. rush for 6 yards to the VA38 (Nicholson, D;Blanding, Q). Marshall, M. rush for 1 yard to the VA37, 1ST DOWN GT (Kiser, M;Bradshaw, Z). Thomas, J. pass incomplete to Stewart, B	P7
1-10 GT 27 /IRGINIA drive start at 1-10 GT 30 2-10 GT 30 1-G GT 03 EEORGIA TECH drive s 1-10 GT 25 1-15 GT 20 1-10 VA 47 2-4 VA 41 3-1 VA 38 1-10 VA 37 2-10 VA 37	recovered by VA Rainey, K at GT30. <i>1 play, 3 yards, 0:20</i> <b>09:35.</b> Mizzell, T rush for no gain to the GT30 (Marcordes, T.;Mitchell, B.). Johns, M pass complete to Severin, C for 30 yards to the GT0, 1ST DOWN VA, TOUCHDOWN, clock 08:44. Frye, I kick attempt good. <b>Virginia 20, Georgia Tech 14</b> <i>2 plays, 30 yards, 0:51</i> Sims, D kickoff 65 yards to the GT0, touchback. <b>start at 08:44.</b> PENALTY GT false start (Joe, E.) 5 yards to the GT20. Thomas, J. rush for 6 yards to the VA41 (Kiser, M;Wahee, W). Willis, I. rush for 6 yards to the VA41 (Kiser, M;Wahee, W). Willis, I. rush for 6 yards to the VA43 (Nicholson, D;Blanding, Q). Marshall, M. rush for 1 yard to the VA37, 1ST DOWN GT (Kiser, M;Bradshaw, Z). Thomas, J. pass incomplete to Stewart, B PENALTY GT false start (Joe, E.) 5 yards to the VA42.	P7
1-10 GT 27 /IRGINIA drive start at 1-10 GT 30 2-10 GT 30 1-G GT 03 3 3 3 3 3 3 3 3 3 3 3 3 3	recovered by VA Rainey, K at GT30. 1 play, 3 yards, 0:20 09:35. Mizzell, T rush for no gain to the GT30 (Marcordes, T.;Mitchell, B.). Johns, M pass complete to Severin, C for 30 yards to the GT0, 1ST DOWN VA, TOUCHDOWN, clock 08:44. Frye, I kick attempt good. Virginia 20, Georgia Tech 14 2 plays, 30 yards, 0:51 Sims, D kickoff 65 yards to the GT0, touchback. start at 08:44. PENALTY GT false start (Joe, E.) 5 yards to the GT20. Thomas, J. pass complete to Summers, M. for 33 yards to the VA47, 1ST DOWN GT (Blanding, Q). Thomas, J. rush for 6 yards to the VA41 (Kiser, M;Wahee, W). Willis, I. rush for 3 yards to the VA38 (Nicholson, D;Blanding, Q). Marshall, M. rush for 1 yard to the VA37, 1ST DOWN GT (Kiser, M;Bradshaw, Z). Thomas, J. pass incomplete to Stewart, B PENALTY GT false start (Joe, E.) 5 yards to the VA42. Thomas, J. pass incomplete to Jeune, R	P7
1-10 GT 27 /IRGINIA drive start at 1-10 GT 30 2-10 GT 30 1-G GT 03 GEORGIA TECH drive start at 1-10 GT 25 1-15 GT 20 1-10 VA 47 2-4 VA 41 3-1 VA 38 1-10 VA 37 2-10 VA 37 2-10 VA 37 2-15 VA 42 3-15 VA 42	recovered by VA Rainey, K at GT30. <i>1 play, 3 yards, 0:20</i> <b>09:35.</b> Mizzell, T rush for no gain to the GT30 (Marcordes, T.;Mitchell, B.). Johns, M pass complete to Severin, C for 30 yards to the GT0, 1ST DOWN VA, TOUCHDOWN, clock 08:44. Frye, I kick attempt good. <b>Virginia 20, Georgia Tech 14</b> <i>2 plays, 30 yards, 0:51</i> Sims, D kickoff 65 yards to the GT0, touchback. <b>start at 08:44.</b> PENALTY GT false start (Joe, E.) 5 yards to the GT20. Thomas, J. pass complete to Summers, M. for 33 yards to the VA47, 1ST DOWN GT (Blanding, Q). Thomas, J. rush for 6 yards to the VA41 (Kiser, M;Wahee, W). Willis, I. rush for 3 yards to the VA38 (Nicholson, D;Blanding, Q). Marshall, M. rush for 1 yard to the VA37, 1ST DOWN GT (Kiser, M;Bradshaw, Z). Thomas, J. pass incomplete to Stewart, B PENALTY GT false start (Joe, E.) 5 yards to the VA42. Thomas, J. pass incomplete to Jeune, R Thomas, J. pass incomplete.	P
1-10 GT 27 /IRGINIA drive start at 1-10 GT 30 2-10 GT 30 1-G GT 03 GEORGIA TECH drive s 1-10 GT 25 1-15 GT 20 1-10 VA 47 2-4 VA 41 3-1 VA 38 1-10 VA 37 2-10 VA 37 2-10 VA 42	recovered by VA Rainey, K at GT30. 1 play, 3 yards, 0:20 09:35. Mizzell, T rush for no gain to the GT30 (Marcordes, T.;Mitchell, B.). Johns, M pass complete to Severin, C for 30 yards to the GT0, 1ST DOWN VA, TOUCHDOWN, clock 08:44. Frye, I kick attempt good. Virginia 20, Georgia Tech 14 2 plays, 30 yards, 0:51 Sims, D kickoff 65 yards to the GT0, touchback. start at 08:44. PENALTY GT false start (Joe, E.) 5 yards to the GT20. Thomas, J. pass complete to Summers, M. for 33 yards to the VA47, 1ST DOWN GT (Blanding, Q). Thomas, J. rush for 6 yards to the VA41 (Kiser, M;Wahee, W). Willis, I. rush for 6 yards to the VA38 (Nicholson, D;Blanding, Q). Marshall, M. rush for 1 yard to the VA37, 1ST DOWN GT (Kiser, M;Bradshaw, Z). Thomas, J. pass incomplete to Stewart, B PENALTY GT false start (Joe, E.) 5 yards to the VA42. Thomas, J. pass incomplete to Jeune, R Thomas, J. pass incomplete. Rodwell, R. punt 33 yards to the VA9, fair catch by Zaccheaus, O.	P
1-10 GT 27 //RGINIA drive start at 1-10 GT 30 2-10 GT 30 1-G GT 03 SEORGIA TECH drive s 1-10 GT 25 1-15 GT 20 1-10 VA 47 2-4 VA 41 3-1 VA 38 1-10 VA 37 2-10 VA 37 2-10 VA 37 2-15 VA 42 3-15 VA 42 4-15 VA 42	recovered by VA Rainey, K at GT30. 1 play, 3 yards, 0:20 09:35. Mizzell, T rush for no gain to the GT30 (Marcordes, T.;Mitchell, B.). Johns, M pass complete to Severin, C for 30 yards to the GT0, 1ST DOWN VA, TOUCHDOWN, clock 08:44. Frye, I kick attempt good. Virginia 20, Georgia Tech 14 2 plays, 30 yards, 0:51 Sims, D kickoff 65 yards to the GT0, touchback. start at 08:44. PENALTY GT false start (Joe, E.) 5 yards to the GT20. Thomas, J. pass complete to Summers, M. for 33 yards to the VA47, 1ST DOWN GT (Blanding, Q). Thomas, J. rush for 6 yards to the VA41 (Kiser, M;Wahee, W). Willis, I. rush for 6 yards to the VA43 (Nicholson, D;Blanding, Q). Marshall, M. rush for 1 yard to the VA37, 1ST DOWN GT (Kiser, M;Bradshaw, Z). Thomas, J. pass incomplete to Stewart, B PENALTY GT false start (Joe, E.) 5 yards to the VA42. Thomas, J. pass incomplete to Jeune, R Thomas, J. pass incomplete. Rodwell, R. punt 33 yards to the VA9, fair catch by Zaccheaus, O. <i>T plays, 33 yards, 2:21</i>	P
1-10 GT 27 //RGINIA drive start at 1-10 GT 30 2-10 GT 30 1-G GT 03 SEORGIA TECH drive s 1-10 GT 25 1-15 GT 20 1-10 VA 47 2-4 VA 41 3-1 VA 38 1-10 VA 37 2-10 VA 37 2-10 VA 37 2-15 VA 42 3-15 VA 42 4-15 VA 42 //IRGINIA drive start at	recovered by VA Rainey, K at GT30. 1 play, 3 yards, 0:20 09:35. Mizzell, T rush for no gain to the GT30 (Marcordes, T.;Mitchell, B.). Johns, M pass complete to Severin, C for 30 yards to the GT0, 1ST DOWN VA, TOUCHDOWN, clock 08:44. Frye, I kick attempt good. Virginia 20, Georgia Tech 14 2 plays, 30 yards, 0:51 Sims, D kickoff 65 yards to the GT0, touchback. start at 08:44. PENALTY GT false start (Joe, E.) 5 yards to the GT20. Thomas, J. pass complete to Summers, M. for 33 yards to the VA47, 1ST DOWN GT (Blanding, Q). Thomas, J. rush for 6 yards to the VA41 (Kiser, M;Wahee, W). Willis, I. rush for 3 yards to the VA38 (Nicholson, D;Blanding, Q). Marshall, M. rush for 1 yard to the VA37, 1ST DOWN GT (Kiser, M;Bradshaw, Z). Thomas, J. pass incomplete to Stewart, B PENALTY GT false start (Joe, E.) 5 yards to the VA42. Thomas, J. pass incomplete to Jeune, R Thomas, J. pass incomplete. Rodwell, R. punt 33 yards to the VA9, fair catch by Zaccheaus, O. <i>T plays, 33 yards, 2:21</i> 06:23.	P
1-10 GT 27 //RGINIA drive start at 1-10 GT 30 2-10 GT 30 1-G GT 03 3 3 3 3 3 3 3 3 3 1-10 GT 25 1-15 GT 20 1-10 VA 47 2-4 VA 41 3-1 VA 38 1-10 VA 37 2-10 VA 37 2-10 VA 37 2-15 VA 42 3-15 VA 42 4-15 VA 42 //RGINIA drive start at 1-10 VA 09	recovered by VA Rainey, K at GT30. <i>1 play, 3 yards, 0:20</i> <b>09:35.</b> Mizzell, T rush for no gain to the GT30 (Marcordes, T.;Mitchell, B.). Johns, M pass complete to Severin, C for 30 yards to the GT0, 1ST DOWN VA, TOUCHDOWN, clock 08:44. Frye, I kick attempt good. <u>Virginia 20, Georgia Tech 14</u> <i>2 plays, 30 yards, 0:51</i> Sims, D kickoff 65 yards to the GT0, touchback. <b>start at 08:44.</b> PENALTY GT false start (Joe, E.) 5 yards to the GT20. Thomas, J. pass complete to Summers, M. for 33 yards to the VA47, 1ST DOWN GT (Blanding, Q). Thomas, J. rush for 6 yards to the VA41 (Kiser, M;Wahee, W). Willis, I. rush for 3 yards to the VA37, 1ST DOWN GT (Kiser, M;Bradshaw, Z). Thomas, J. pass incomplete to Stewart, B PENALTY GT false start (Joe, E.) 5 yards to the VA42. Thomas, J. pass incomplete to Jeune, R Thomas, J. pass incomplete. Rodwell, R. punt 33 yards to the VA9, fair catch by Zaccheaus, O. <i>T plays, 33 yards, 2:21</i> <b>06:23.</b> Mizzell, T rush for 3 yards to the VA12 (Freeman, K.;Davis, P.).	P
1-10 GT 27 /IRGINIA drive start at 1-10 GT 30 2-10 GT 30 1-G GT 03	recovered by VA Rainey, K at GT30. <i>1 play, 3 yards, 0:20</i> <b>09:35.</b> Mizzell, T rush for no gain to the GT30 (Marcordes, T.;Mitchell, B.). Johns, M pass complete to Severin, C for 30 yards to the GT0, 1ST DOWN VA, TOUCHDOWN, clock 08:44. Frye, I kick attempt good. <b>Virginia 20, Georgia Tech 14</b> <i>2 plays, 30 yards, 0:51</i> Sims, D kickoff 65 yards to the GT0, touchback. <b>start at 08:44.</b> PENALTY GT false start (Joe, E.) 5 yards to the GT20. Thomas, J. pass complete to Summers, M. for 33 yards to the VA47, 1ST DOWN GT (Blanding, Q). Thomas, J. rush for 6 yards to the VA41 (Kiser, M;Wahee, W). Willis, I. rush for 3 yards to the VA38 (Nicholson, D;Blanding, Q). Marshall, M. rush for 1 yard to the VA37, 1ST DOWN GT (Kiser, M;Bradshaw, Z). Thomas, J. pass incomplete to Stewart, B PENALTY GT false start (Joe, E.) 5 yards to the VA42. Thomas, J. pass incomplete to Jeune, R Thomas, J. pass incomplete to Jeune, R Thomas, J. pass incomplete. Rodwell, R. punt 33 yards to the VA9, fair catch by Zaccheaus, O. <i>T plays, 33 yards, 2:21</i> <b>06:23.</b> Mizzell, T rush for 3 yards to the VA12 (Freeman, K.;Davis, P.). Johns, M pass complete to Thorpe, T.J. for 6 yards to the VA18 (White, D.).	Pī
1-10 GT 27 /IRGINIA drive start at 1-10 GT 30 2-10 GT 30 1-G GT 03 3 3 3 3 3 3 3 3 3 4 3 1-0 GT 25 1-15 GT 20 1-10 VA 47 2-4 VA 41 3-1 VA 38 1-10 VA 37 2-10 VA 37 2-10 VA 37 2-15 VA 42 3-15 VA 42 4-15 VA 42 4-15 VA 42 4-15 VA 42 /IRGINIA drive start at 1-10 VA 09 2-7 VA 12 3-1 VA 18	recovered by VA Rainey, K at GT30. <i>1 play, 3 yards, 0:20</i> <b>09:35.</b> Mizzell, T rush for no gain to the GT30 (Marcordes, T.;Mitchell, B.). Johns, M pass complete to Severin, C for 30 yards to the GT0, 1ST DOWN VA, TOUCHDOWN, clock 08:44. Frye, I kick attempt good. <b>Virginia 20, Georgia Tech 14</b> <i>2 plays, 30 yards, 0:51</i> Sims, D kickoff 65 yards to the GT0, touchback. <b>start at 08:44.</b> PENALTY GT false start (Joe, E.) 5 yards to the GT20. Thomas, J. pass complete to Summers, M. for 33 yards to the VA47, 1ST DOWN GT (Blanding, Q). Thomas, J. rush for 6 yards to the VA41 (Kiser, M;Wahee, W). Willis, I. rush for 3 yards to the VA38 (Nicholson, D;Blanding, Q). Marshall, M. rush for 1 yard to the VA37, 1ST DOWN GT (Kiser, M;Bradshaw, Z). Thomas, J. pass incomplete to Stewart, B PENALTY GT false start (Joe, E.) 5 yards to the VA42. Thomas, J. pass incomplete to Stewart, B PENALTY GT false start (Joe, E.) 5 yards to the VA42. Thomas, J. pass incomplete to Jeune, R Thomas, J. pass incomplete to Jeune, R Thomas, J. pass incomplete. Rodwell, R. punt 33 yards to the VA9, fair catch by Zaccheaus, O. <i>T plays, 33 yards, 2:21</i> <b>06:23.</b> Mizzell, T rush for 3 yards to the VA12 (Freeman, K.;Davis, P.). Johns, M pass complete to Thorpe, T.J. for 6 yards to the VA18 (White, D.). Reid, A rush for 2 yards to the VA20, 1ST DOWN VA (Golden, J.).	Pī
1-10 GT 27 /IRGINIA drive start at 1-10 GT 30 2-10 GT 30 1-G GT 03 3 3 3 3 3 3 3 3 3 3 3 3 3	recovered by VA Rainey, K at GT30. <i>1 play, 3 yards, 0:20</i> <b>09:35.</b> Mizzell, T rush for no gain to the GT30 (Marcordes, T.;Mitchell, B.). Johns, M pass complete to Severin, C for 30 yards to the GT0, 1ST DOWN VA, TOUCHDOWN, clock 08:44. Frye, I kick attempt good. <b>Virginia 20, Georgia Tech 14</b> <i>2 plays, 30 yards, 0:51</i> Sims, D kickoff 65 yards to the GT0, touchback. <b>start at 08:44.</b> PENALTY GT false start (Joe, E.) 5 yards to the GT20. Thomas, J. pass complete to Summers, M. for 33 yards to the VA47, 1ST DOWN GT (Blanding, Q). Thomas, J. rush for 6 yards to the VA41 (Kiser, M;Wahee, W). Willis, I. rush for 3 yards to the VA38 (Nicholson, D;Blanding, Q). Marshall, M. rush for 1 yard to the VA37, 1ST DOWN GT (Kiser, M;Bradshaw, Z). Thomas, J. pass incomplete to Stewart, B PENALTY GT false start (Joe, E.) 5 yards to the VA42. Thomas, J. pass incomplete to Jeune, R Thomas, J. pass incomplete. Rodwell, R. punt 33 yards to the VA9, fair catch by Zaccheaus, O. <i>T plays, 33 yards, 2:21</i> <b>06:23.</b> Mizzell, T rush for 3 yards to the VA12 (Freeman, K.;Davis, P.). Johns, M pass complete to Thorpe, T.J. for 6 yards to the VA18 (White, D.). Reid, A rush for 2 yards to the VA20, 1ST DOWN VA (Golden, J.). Johns, M rush for 2 yards to the VA22 (Simmons, A.;Davis, P.).	P7 R8
1-10 GT 27 /IRGINIA drive start at 1-10 GT 30 2-10 GT 30 1-G GT 03 3 3 3 3 3 3 3 3 3 3 3 3 3	recovered by VA Rainey, K at GT30. <i>1 play, 3 yards, 0:20</i> <b>09:35.</b> Mizzell, T rush for no gain to the GT30 (Marcordes, T.;Mitchell, B.). Johns, M pass complete to Severin, C for 30 yards to the GT0, 1ST DOWN VA, TOUCHDOWN, clock 08:44. Frye, I kick attempt good. <b>Virginia 20, Georgia Tech 14</b> <i>2 plays, 30 yards, 0:51</i> Sims, D kickoff 65 yards to the GT0, touchback. <b>start at 08:44.</b> PENALTY GT false start (Joe, E.) 5 yards to the GT20. Thomas, J. pass complete to Summers, M. for 33 yards to the VA47, 1ST DOWN GT (Blanding, Q). Thomas, J. rush for 6 yards to the VA41 (Kiser, M;Wahee, W). Willis, I. rush for 3 yards to the VA38 (Nicholson, D;Blanding, Q). Marshall, M. rush for 1 yard to the VA37, 1ST DOWN GT (Kiser, M;Bradshaw, Z). Thomas, J. pass incomplete to Stewart, B PENALTY GT false start (Joe, E.) 5 yards to the VA42. Thomas, J. pass incomplete to Jeune, R Thomas, J. pass incomplete. Rodwell, R. punt 33 yards to the VA9, fair catch by Zaccheaus, O. <i>7 plays, 33 yards, 2:21</i> <b>06:23.</b> Mizzell, T rush for 3 yards to the VA12 (Freeman, K.;Davis, P.). Johns, M pass complete to Thorpe, T.J. for 6 yards to the VA48 (White, D.). Reid, A rush for 2 yards to the VA20, 1ST DOWN VA (Golden, J). Johns, M pass complete to Mizzell, T for 15 yards to the VA37, 1ST DOWN VA (Gamble, P.).	P7 R8
1-10 GT 27 /IRGINIA drive start at 1-10 GT 30 2-10 GT 30 1-G GT 03 3 3 3 3 3 3 3 3 3 3 3 3 3	recovered by VA Rainey, K at GT30. <i>1 play, 3 yards, 0:20</i> <b>09:35.</b> Mizzell, T rush for no gain to the GT30 (Marcordes, T.;Mitchell, B.). Johns, M pass complete to Severin, C for 30 yards to the GT0, 1ST DOWN VA, TOUCHDOWN, clock 08:44. Frye, I kick attempt good. <b>Virginia 20, Georgia Tech 14</b> <i>2 plays, 30 yards, 0:51</i> Sims, D kickoff 65 yards to the GT0, touchback. <b>start at 08:44.</b> PENALTY GT false start (Joe, E.) 5 yards to the GT20. Thomas, J. pass complete to Summers, M. for 33 yards to the VA47, 1ST DOWN GT (Blanding, Q). Thomas, J. rush for 6 yards to the VA41 (Kiser, M;Wahee, W). Willis, I. rush for 6 yards to the VA38 (Nicholson, D;Blanding, Q). Marshall, M. rush for 1 yard to the VA37, 1ST DOWN GT (Kiser, M;Bradshaw, Z). Thomas, J. pass incomplete to Stewart, B PENALTY GT false start (Joe, E.) 5 yards to the VA42. Thomas, J. pass incomplete to Jeune, R Thomas, J. pass incomplete. Rodwell, R. punt 33 yards to the VA9, fair catch by Zaccheaus, O. <i>T plays, 33 yards, 2:21</i> <b>06:23.</b> Mizzell, T rush for 3 yards to the VA12 (Freeman, K:;Davis, P.). Johns, M pass complete to Thorpe, T.J. for 6 yards to the VA18 (White, D.). Reid, A rush for 2 yards to the VA20, 1ST DOWN VA (Golden, J.). Johns, M rush for 2 yards to the VA22 (Simmons, A.;Davis, P.). Johns, M rush for 2 yards to the VA22 (Simmons, A.;Davis, P.). Johns, M rush for 9 yards to the VA22 (Simmons, A.;Davis, P.). Johns, M rush for 9 yards to the VA20, Mizzell, T for 15 yards to the VA37, 1ST DOWN VA (Gamble, P.). Hamm, D rush for 9 yards to the VA46 (Mitchell, B.).	P7 R8 R1 P1
1-10 GT 27 /IRGINIA drive start at 1-10 GT 30 2-10 GT 30 1-G GT 03 3 3 3 3 3 3 3 3 3 3 3 3 3	recovered by VA Rainey, K at GT30. 1 play, 3 yards, 0:20 09:35. Mizzell, T rush for no gain to the GT30 (Marcordes, T.;Mitchell, B.). Johns, M pass complete to Severin, C for 30 yards to the GT0, 1ST DOWN VA, TOUCHDOWN, clock 08:44. Frye, I kick attempt good. Virginia 20, Georgia Tech 14 2 plays, 30 yards, 0:51 Sims, D kickoff 65 yards to the GT0, touchback. start at 08:44. PENALTY GT false start (Joe, E.) 5 yards to the GT20. Thomas, J. pass complete to Summers, M. for 33 yards to the VA47, 1ST DOWN GT (Blanding, Q). Thomas, J. rush for 6 yards to the VA41 (Kiser, M;Wahee, W). Willis, I. rush for 3 yards to the VA38 (Nicholson, D;Blanding, Q). Marshall, M. rush for 1 yard to the VA37, 1ST DOWN GT (Kiser, M;Bradshaw, Z). Thomas, J. pass incomplete to Stewart, B PENALTY GT false start (Joe, E.) 5 yards to the VA42. Thomas, J. pass incomplete to Jeune, R Thomas, J. pass incomplete. Rodwell, R. punt 33 yards to the VA9, fair catch by Zaccheaus, O. <i>T plays, 33 yards, 2:21</i> 06:23. Mizzell, T rush for 3 yards to the VA22 (Fireman, K.;Davis, P.). Johns, M pass complete to Thorpe, T.J. for 6 yards to the VA18 (White, D.). Reid, A rush for 2 yards to the VA22 (Simmons, A.;Davis, P.). Johns, M rush for 2 yards to the VA22 (Simmons, A.;Davis, P.). Johns, M pass complete to Mizzell, T for 15 yards to the VA37, 1ST DOWN VA (Gamble, P.). Hamm, D rush for 9 yards to the VA46 (Mitchell, B.). Hamm, D rush for 9 yards to the VA48, 1ST DOWN VA (Simmons, A.).	
1-10 GT 27 /IRGINIA drive start at 1-10 GT 30 2-10 GT 30 1-G GT 03 3 3 3 3 3 3 3 3 3 3 3 3 3	recovered by VA Rainey, K at GT30. 1 play, 3 yards, 0:20 09:35. Mizzell, T rush for no gain to the GT30 (Marcordes, T.;Mitchell, B.). Johns, M pass complete to Severin, C for 30 yards to the GT0, 1ST DOWN VA, TOUCHDOWN, clock 08:44. Frye, I kick attempt good. Virginia 20, Georgia Tech 14 2 plays, 30 yards, 0:51 Sims, D kickoff 65 yards to the GT0, touchback. start at 08:44. PENALTY GT false start (Joe, E.) 5 yards to the GT20. Thomas, J. pass complete to Summers, M. for 33 yards to the VA47, 1ST DOWN GT (Blanding, Q). Thomas, J. rush for 6 yards to the VA41 (Kiser, M;Wahee, W). Willis, I. rush for 6 yards to the VA38 (Nicholson, D;Blanding, Q). Marshall, M. rush for 1 yard to the VA37, 1ST DOWN GT (Kiser, M;Bradshaw, Z). Thomas, J. pass incomplete to Stewart, B. PENALTY GT false start (Joe, E.) 5 yards to the VA42. Thomas, J. pass incomplete to Stewart, B. PENALTY GT false start (Joe, E.) 5 yards to the VA42. Thomas, J. pass incomplete to Jeune, R Thomas, J. pass incomplete to Jeune, R Thomas, J. pass incomplete to Thorpe, T.J. for 6 yards to the VA18 (White, D.). Reid, A rush for 3 yards to the VA20, 1ST DOWN VA (Golden, J.). Johns, M pass complete to Thorpe, T.J. for 6 yards to the VA18 (White, D.). Reid, A rush for 2 yards to the VA20, ST DOWN VA (Golden, J.). Johns, M pass complete to Mizzell, T for 15 yards to the VA37, 1ST DOWN VA (Gamble, P.). Hamm, D rush for 9 yards to the VA44 (Mitchell, B.).	P7 R8 R1 P1
1-10 GT 27 /IRGINIA drive start at 1-10 GT 30 2-10 GT 30 1-G GT 03 EEORGIA TECH drive s 1-10 GT 25 1-15 GT 20 1-10 VA 47 2-4 VA 41 3-1 VA 38 1-10 VA 37 2-10 VA 37 2-10 VA 37 2-15 VA 42 3-15 VA 42 4-15 VA 42 /IRGINIA drive start at 1-10 VA 09 2-7 VA 12 3-1 VA 18 1-10 VA 37 2-8 VA 22 1-10 VA 37 2-1 VA 46	recovered by VA Rainey, K at GT30. 1 play, 3 yards, 0:20 09:35. Mizzell, T rush for no gain to the GT30 (Marcordes, T.;Mitchell, B.). Johns, M pass complete to Severin, C for 30 yards to the GT0, 1ST DOWN VA, TOUCHDOWN, clock 08:44. Frye, I kick attempt good. Virginia 20, Georgia Tech 14 2 plays, 30 yards, 0:51 Sims, D kickoff 65 yards to the GT0, touchback. start at 08:44. PENALTY GT false start (Joe, E.) 5 yards to the GT20. Thomas, J. pass complete to Summers, M. for 33 yards to the VA47, 1ST DOWN GT (Blanding, Q). Thomas, J. rush for 6 yards to the VA41 (Kiser, M;Wahee, W). Willis, I. rush for 3 yards to the VA38 (Nicholson, D;Blanding, Q). Marshall, M. rush for 1 yard to the VA37, 1ST DOWN GT (Kiser, M;Bradshaw, Z). Thomas, J. pass incomplete to Stewart, B PENALTY GT false start (Joe, E.) 5 yards to the VA42. Thomas, J. pass incomplete to Jeune, R Thomas, J. pass incomplete. Rodwell, R. punt 33 yards to the VA9, fair catch by Zaccheaus, O. <i>T plays, 33 yards, 2:21</i> 06:23. Mizzell, T rush for 3 yards to the VA22 (Fireman, K.;Davis, P.). Johns, M pass complete to Thorpe, T.J. for 6 yards to the VA18 (White, D.). Reid, A rush for 2 yards to the VA22 (Simmons, A.;Davis, P.). Johns, M rush for 2 yards to the VA22 (Simmons, A.;Davis, P.). Johns, M pass complete to Mizzell, T for 15 yards to the VA37, 1ST DOWN VA (Gamble, P.). Hamm, D rush for 9 yards to the VA46 (Mitchell, B.). Hamm, D rush for 9 yards to the VA48, 1ST DOWN VA (Simmons, A.).	P7 R8 R1 P1



**Play-by-Play Summary (3rd quarter)** Georgia Tech vs Virginia (Oct 31, 2015 at Charlottesville, Va.)



		Time		1st D	owns		Conve	rsions			
Quarter Summary	Score	Poss	R	Р	Х	Т	3rd	4th	Rushing	Passing	Penalties
Georgia Tech	0	04:06	1	1	0	2	1-3	0-0	5-13	2-6-0-32	2-10
Virginia	10	10:54	5	3	0	8	1-2	0-0	11-77	6-9-0-77	2-15



#### Quickie Statistics (3rd quarter only) Georgia Tech vs Virginia (Oct 31, 2015 at Charlottesville, Va.)



	GT	VA
Score	0	10
FIRST DOWNS	2	8
RUSHES-YARDS (NET)	5-13	11-77
PASSING YDS (NET)	32	77
Passes Att-Comp-Int	6-2-0	9-6-0
TOTAL OFFENSE PLAYS-YARDS	11-45	20-154
Fumble Returns-Yards	0-0	0-0
Punt Returns-Yards	0-0	0-0
Kickoff Returns-Yards	2-56	0-0
Interception Returns-Yards	0-0	0-0
Punts (Number-Avg)	2-33.5	0-0.0
Fumbles-Lost	1-1	0-0
Penalties-Yards	2-10	2-15
Possession Time	04:06	10:54
Third-Down Conversions	1 of 3	3 of 4
Fourth-Down Conversions	0 of 0	0 of 0

Georgia Tech		Virginia					
Rushing	No. Gain Loss Net TD Lg Avg	Rushing	No. G	ain Los	s Net	t TD L	_g Avg
Thomas, J.	3 9 0 9 0 6 3.0	Zaccheaus, O	1		0 34		34 34.0
Willis, I.	1 3 0 3 0 3 3.0	Mizzell, T	4	20	0 20		12 5.0
Marshall, M.	1 1 0 1 0 1 1.0	Hamm, D	2		0 11		9 5.5
		Johns, M	2	7	0 7	<b>7</b> 0	5 3.5
Passing	C-A-I Yds TD Long Sack	Passing	C-A	<b>\-I</b>	Yds T	D Long	g Sack
Thomas, J.	2-6-0 32 0 33 0	Johns, M	6-9	-0	77	1 30	<u>0 C</u>
Receiving	No. Yards TD Long	Receiving	No.	Yards	TD	Long	
Summers, M.	2 32 0 33	Severin, C	2	34	1	30	
		Butts, E	2	22	0	15	
		Mizzell, T	1	15	0	15	
		Thorpe, T.J.	1	6	0	6	
Punting	No. Yds Avg Long In20 TB	Punting	No.	Yds	Avg L	ong li	n20 TB
Rodwell, R.	2 67 33.5 34 1 0						
Punt Returns	No. Yards TD Long	Punt Returns	No.	Yards	TD	Long	
	¥		No.	Yards Yards	TD TD	Long Long	
Punt Returns Kick Returns Marshall, M.	¥	Punt Returns Kick Returns					
Kick Returns	No. Yards TD Long	Kick Returns			TD	Long	TFL_
Kick Returns Marshall, M.	No.         Yards         TD         Long           2         56         0         29           UA-A         Total         Sacks         TFL           3-1         3.5         0.0         0.0	Kick Returns	<b>No.</b> <u>UA-A</u> 1-1	Yards	TD Sac	Long	0.0
Kick Returns Marshall, M. Tackles	No.         Yards         TD         Long           2         56         0         29           UA-A         Total         Sacks         TFL           3-1         3.5         0.0         0.0           2-1         2.5         0.0         0.0	Kick Returns Tackles Blanding, Q Corney, T	No. UA-A	Yards Total	TD Sac	Long ks	0.0 0.0
Kick Returns Marshall, M. Tackles Golden, J. Mitchell, B. Smith, D.	No.         Yards         TD         Long           2         56         0         29           UA-A         Total         Sacks         TFL           3-1         3.5         0.0         0.0           2-1         2.5         0.0         0.0           2-0         2.0         0.0         0.0	Kick Returns Tackles Blanding, Q Corney, T Thornhill, J	<b>No.</b> <b>UA-A</b> 1-1 1-0 1-0	Yards Total 1.5 1.0 1.0	TD Sac	Long ks 0.0 0.0 0.0 0.0	0.0 0.0 0.0
Kick Returns Marshall, M. Tackles Golden, J. Mitchell, B.	No.         Yards         TD         Long           2         56         0         29           UA-A         Total         Sacks         TFL           3-1         3.5         0.0         0.0           2-1         2.5         0.0         0.0	Kick Returns Tackles Blanding, Q Corney, T	<b>No.</b> <b>UA-A</b> 1-1 1-0	Yards Total 1.5 1.0	TD Sac	Long ks 0.0 0.0	0.0 0.0
Kick Returns Marshall, M. Tackles Golden, J. Mitchell, B. Smith, D. White, D. Qtr Time	No.         Yards         TD         Long           2         56         0         29           UA-A         Total         Sacks         TFL           3-1         3.5         0.0         0.0           2-1         2.5         0.0         0.0           2-0         2.0         0.0         0.0           2-0         2.0         0.0         0.0           Scoring Play	Kick Returns Tackles Blanding, Q Corney, T Thornhill, J	<b>No.</b> <b>UA-A</b> 1-1 1-0 1-0	Yards Total 1.5 1.0 1.0	TD Sac	Long bks 0.0 0.0 0.0 0.0 0.0	0.0 0.0 0.0 0.0 <b>V-H</b>
Kick ReturnsMarshall, M.TacklesGolden, J.Mitchell, B.Smith, D.White, D.QtrTime1st07:42	No.         Yards         TD         Long           2         56         0         29           UA-A         Total         Sacks         TFL           3-1         3.5         0.0         0.0           2-1         2.5         0.0         0.0           2-0         2.0         0.0         0.0           2-0         2.0         0.0         0.0           2-0         2.0         0.0         0.0           Scoring Play         VA - Frye, I 19 yd field goal, 5-17 2:20         0.0	Kick Returns Tackles Blanding, Q Corney, T Thornhill, J Dowling, D	<b>No.</b> <b>UA-A</b> 1-1 1-0 1-0	Yards Total 1.5 1.0 1.0	TD Sac	Long bks 0.0 0.0 0.0 0.0 0.0	0.0 0.0 0.0 0.0 <b>V-H</b> 0 - 3
Kick ReturnsMarshall, M.TacklesGolden, J.Mitchell, B.Smith, D.White, D.QtrTime1st07:4205:18	No.         Yards         TD         Long           2         56         0         29           UA-A         Total         Sacks         TFL           3-1         3.5         0.0         0.0           2-1         2.5         0.0         0.0           2-0         2.0         0.0         0.0           2-0         2.0         0.0         0.0           2-0         2.0         0.0         0.0           Scoring Play         VA - Frye, I 19 yd field goal, 5-17 2:20         GT - Lynch, C. 49 yd run (Butker, H. kick), 5-	Kick Returns Tackles Blanding, Q Corney, T Thornhill, J Dowling, D	<b>No.</b> <b>UA-A</b> 1-1 1-0 1-0	Yards Total 1.5 1.0 1.0	TD Sac	Long <b>ks</b> 0.0 0.0 0.0 0.0 0.0 0.0	0.0 0.0 0.0 0.0 <b>V-H</b> 0 - 3 7 - 3
Kick ReturnsMarshall, M.TacklesGolden, J.Mitchell, B.Smith, D.White, D.QtrTime1st07:4205:1800:15	No.         Yards         TD         Long           2         56         0         29           UA-A         Total         Sacks         TFL           3-1         3.5         0.0         0.0           2-1         2.5         0.0         0.0           2-0         2.0         0.0         0.0           2-0         2.0         0.0         0.0           2-0         2.0         0.0         0.0           2-0         2.0         0.0         0.0           2-0         2.0         0.0         0.0           Coring Play         VA - Frye, I 19 yd field goal, 5-17 2:20         GT - Lynch, C. 49 yd run (Butker, H. kick), 5-VA - Hamm, D 4 yd run (Frye, I kick), 10-75 4	Kick Returns Tackles Blanding, Q Corney, T Thornhill, J Dowling, D 77 2:24 5:03	<b>No.</b> 1-1 1-0 1-0 1-0	Yards Total 1.5 1.0 1.0	TD Sac	Long <b>ks</b> 0.0 0.0 0.0 0.0 0.0 0.0	0.0 0.0 0.0 0.0 <b>V-H</b> 0 - 3 7 - 3 7 - 10
Kick ReturnsMarshall, M.TacklesGolden, J.Mitchell, B.Smith, D.White, D.QtrTime1st07:4205:1800:152nd01:44	No.         Yards         TD         Long           2         56         0         29           UA-A         Total         Sacks         TFL           3-1         3.5         0.0         0.0           2-1         2.5         0.0         0.0           2-0         2.0         0.0         0.0           2-0         2.0         0.0         0.0           2-0         2.0         0.0         0.0           2-0         2.0         0.0         0.0           Scoring Play         VA - Frye, I 19 yd field goal, 5-17 2:20         GT - Lynch, C. 49 yd run (Butker, H. kick), 5-           VA - Hamm, D 4 yd run (Frye, I kick), 10-75 3         GT - Lynch, C. 30 yd pass from Thomas, J. (	Kick Returns Tackles Blanding, Q Corney, T Thornhill, J Dowling, D 77 2:24 5:03	<b>No.</b> 1-1 1-0 1-0 1-0	Yards Total 1.5 1.0 1.0	TD Sac	Long 	0.0 0.0 0.0 0.0 0 - 3 7 - 3 7 - 10 4 - 10
Kick ReturnsMarshall, M.TacklesGolden, J.Mitchell, B.Smith, D.White, D.QtrTime1st07:4205:1800:15	No.         Yards         TD         Long           2         56         0         29           UA-A         Total         Sacks         TFL           3-1         3.5         0.0         0.0           2-1         2.5         0.0         0.0           2-0         2.0         0.0         0.0           2-0         2.0         0.0         0.0           2-0         2.0         0.0         0.0           2-0         2.0         0.0         0.0           2-0         2.0         0.0         0.0           Coring Play         VA - Frye, I 19 yd field goal, 5-17 2:20         GT - Lynch, C. 49 yd run (Butker, H. kick), 5-VA - Hamm, D 4 yd run (Frye, I kick), 10-75 4	Kick Returns Tackles Blanding, Q Corney, T Thornhill, J Dowling, D 77 2:24 5:03 Butker, H. kick), 6-44 3:18	<b>No.</b> 1-1 1-0 1-0 1-0	Yards Total 1.5 1.0 1.0	TD Sac	Long •ks 0.0 0.0 0.0 0.0 0.0 1	0.0 0.0 0.0 0.0 <b>V-H</b> 0 - 3 7 - 3 7 - 10



### **Play-by-Play Summary (4th quarter)** Georgia Tech vs Virginia (Oct 31, 2015 at Charlottesville, Va.)



1-10 GT 40 1-10 GT 40	Start of 4th quarter, clock 15:00. PENALTY VA holding (Thorpe, T.J.) 10 yards to the 50 yardline.	
1-10 GT 40 1-20 VA 50	Mizzell, T rush for 14 yards to the GT36 (Kallon, F.).	
2-6 GT 36	Zaccheaus, O rush for 12 yards to the GT24, 1ST DOWN VA, out-of-bounds.	R20
1-10 GT 24	Reid, A rush for 24 yards to the GT0, 1ST DOWN VA, TOUCHDOWN, clock 13:15.	R2
1-G GT 03	Frye, I kick attempt good.	
	Virginia 27, Georgia Tech 14	
	13 plays, 91 yards, 8:08	
	Sims, D kickoff 65 yards to the GT0, touchback.	
GEORGIA TECH drive 1-10 GT 25	Lynch, C. rush for 5 yards to the GT30 (Blanding, Q).	
2-5 GT 30	Marshall, M. rush for 3 yards to the GT33 (Moore, M;Dean, D).	
3-2 GT 33	Thomas, J. rush for 6 yards to the GT39, 1ST DOWN GT (Blanding, Q).	R9
1-10 GT 39	Thomas, J. pass complete to Jeune, R. for 37 yards to the VA24, 1ST DOWN GT (Blanding,	P10
	Q;Canady, M).	
1-10 VA 24	Lands-Davis, M. rush for 5 yards to the VA19 (Blanding, Q).	
2-5 VA 19	Thomas, J. rush for loss of 3 yards to the VA22 (Moore, M).	
3-8 VA 22	Thomas, J. pass incomplete to Lynch, C. (Kiser, M).	
Play reviewed, play sta		
4-8 VA 22	Thomas, J. sacked for loss of 3 yards to the VA25 (Bradshaw, Z;Kiser, M).	
	8 plays, 50 yards, 3:32	
VIRGINIA drive start a		
1-10 VA 25 2-7 VA 28	Mizzell, T rush for 3 yards to the VA28 (Mitchell, B.).	
3-1 VA 34	Hamm, D rush for 6 yards to the VA34 (Marcordes, T.;Golden, J.). Hamm, D rush for loss of 2 yards to the VA32 (Smith, D.;Freeman, K.).	
4-3 VA 34	Conte, N punt 32 yards to the GT36, out-of-bounds.	
40 0//02	3 plays, 7 yards, 2:13	
GEORGIA TECH drive		
1-10 GT 36	Thomas, J. pass complete to Jeune, R. for 17 yards to the VA47, 1ST DOWN GT (Canady, M).	P11
1-10 VA 47	Thomas, J. rush for 5 yards to the VA42 (Kiser, M;Blanding, Q).	
2-5 VA 42	Willis, I. rush for 5 yards to the VA37 (Blanding, Q), PENALTY GT personal foul (Klock,	
	T.) 15 yards to the GT48.	
2-15 GT 48	2nd and 15.	
2-15 GT 48	Thomas, J. pass incomplete to Stewart, B	
3-15 GT 48	Thomas, J. pass incomplete.	
4-15 GT 48	Thomas, J. pass incomplete to Summers, M	
VIRGINIA drive start a	6 plays, 12 yards, 1:39	
1-10 GT 48	Mizzell, T rush for 8 yards to the GT40 (Smith, D.).	
2-2 GT 40	Mizzell, T rush for no gain to the GT40 (Marcordes, T.;Mitchell, B.).	
3-2 GT 40	Reid, A rush for loss of 1 yard to the GT41 (Gamble, P.;Davis, P.).	
4-3 GT 41	Timeout Georgia Tech, clock 04:23.	
4-3 GT 41	Conte, N punt 36 yards to the GT5, downed.	
	3 plays, 7 yards, 1:39	
GEORGIA TECH drive		
1-10 GT 05	Marshall, M. rush for loss of 4 yards to the GT1 (Corney, T).	
2-14 GT 01	Thomas, J. pass incomplete to Jeune, R. (Canady, M).	
3-14 GT 01	Thomas, J. pass complete to Lynch, C. for 17 yards to the GT18, 1ST DOWN GT,	P12
4 40 OT 40	out-of-bounds (Blanding, Q).	DAG
1-10 GT 18	Thomas, J. pass complete to Jeune, R. for 11 yards to the GT29, 1ST DOWN GT.	P13
1-10 GT 29 1-10 GT 41	Thomas, J. pass complete to Summers, M. for 12 yards to the GT41, 1ST DOWN GT (Wahee, W). Thomas, J. pass incomplete to Lynch, C. (Blanding, Q).	P14
2-10 GT 41	PENALTY GT delay of game 5 yards to the GT36.	
2-15 GT 36	Thomas, J. pass complete to Jeune, R. for 21 yards to the VA43, 1ST DOWN GT,	P15
210 0100	out-of-bounds.	1.10
1-10 VA 43	Thomas, J. pass incomplete to Jeune, R.,	
2-10 VA 43	Thomas, J. pass complete to Willis, I. for 21 yards to the VA22, 1ST DOWN GT,	P16
	out-of-bounds (Nicholson, D).	
1-10 VA 22	Thomas, J. pass complete to Lynch, C. for 22 yards to the VA0, 1ST DOWN GT, TOUCHDOWN,	P17
	clock 01:41, PENALTY VA pass interference declined.	
1-G VA 03	Butker, H. kick attempt good.	
	Virginia 27, Georgia Tech 21	
	10 plays, 95 yards, 2:31	
	Butker, H. kickoff 11 yards to the GT46, on-side kick, recovered by GT Griffin, Co. on GT46.	

JEOKG	ATECHUN	
1-10	GT 46	Thomas, J. pass incomplete to Willis, I. (Moore, M).
2-10	GT 46	Thomas, J. pass complete to Summers, M. for 14 yards to the VA40, 1ST DOWN GT,
		out-of-bounds.



## Play-by-Play Summary (4th quarter) Georgia Tech vs Virginia (Oct 31, 2015 at Charlottesville, Va.)



1-10	VA 40	Thomas, J. pass incomplete to Jeune, R
2-10	VA 40	Skov, P. rush for 6 yards to the VA34 (Moore, M).
3-4	VA 34	Timeout Georgia Tech, clock 01:16.
3-4	VA 34	Thomas, J. pass incomplete to Jeune, R. (Canady, M).
4-4	VA 34	Timeout Georgia Tech, clock 01:11.
4-4	VA 34	Thomas, J. pass incomplete to Lands-Davis, M. (Blanding, Q).
		6 plays, 20 yards, 0:35
	A drive start of	01.06

#### VIRGINIA drive start at 01:06.

1-10 VA 34	TEAM rush for loss of 2 yards to the VA32.
0 10 1/4 00	$T \Gamma \Lambda M$ ruch for loss of 1 yord to the $\lambda/\Lambda 21$

TEAM rush for loss of 1 yard to the VA31. 2-12 VA 32

#### End of game, clock 00:00. 0 mla

LI	iu oi yame	, CIUCK UU	.00.									
2 plays, minus 3 yards, 1:06												
FINAL SCORE: Virginia 27, Georgia Tech 21												
		Time		1st Downs		Conversions						
Quarter Summary	Score	Poss	R	Р	Х	Т	3rd	4th	Rushing	Passing	Penalties	
Georgia Tech	7	08:17	1	9	0	10	2-5	0-3	10-25	9-20-0-172	2-20	
Virginia	7	06:43	2	0	0	2	0-2	0-0	11-61	0-0-0-0	1-10	
5				-	-		-		-		-	



### Quickie Statistics (4th quarter only) Georgia Tech vs Virginia (Oct 31, 2015 at Charlottesville, Va.)



	GT	VA
Score	7	7
FIRST DOWNS	10	2
RUSHES-YARDS (NET)	10-25	11-61
PASSING YDS (NET)	172	0
Passes Att-Comp-Int	20-9-0	0-0-0
TOTAL OFFENSE PLAYS-YARDS	30-197	11-61
Fumble Returns-Yards	0-0	0-0
Punt Returns-Yards	0-0	0-0
Kickoff Returns-Yards	0-0	0-0
Interception Returns-Yards	0-0	0-0
Punts (Number-Avg)	0-0.0	2-34.0
Fumbles-Lost	0-0	0-0
Penalties-Yards	2-20	1-10
Possession Time	08:17	06:43
Third-Down Conversions	2 of 5	0 of 2

0 of 0

0 - 7

7 - 7

0 of 3

Virginia

#### **Georgia Tech**

4th

13:15 01:41

Rushing Skov, P. Willis, I. Lands-Da Thomas,	avis, M.	No. G 1 1 1 4	ain Loss 6 0 5 0 5 0 11 6	6 ( 5 ( 5 (	) 6 6.0 ) 5 5.0 ) 5 5.0	<b>Rushing</b> Mizzell, T Reid, A Zaccheaus, O Hamm, D	No. 0 4 2 1 2	24 12	s         Net           0         25           1         23           0         12           2         4	<b>TD</b> 0 1 0 0	14 6 24 11 12 12	<b>vg</b> 5.2 1.5 2.0 2.0
Passing		C-A			ong Sack	Passing	C-4	A-I `	Yds TD	) Lo	ng Sa	ck
Thomas,	J.	9-20	-0 1	72 1	37 1							
Receivin	g	No.	Yards	TD Lon	ng	Receiving	No.	Yards	TD	Long		
Jeune, R		4	86	0 3	37							
Lynch, C.		2	39	1 2	22							
Summers	s, M.	2	26		14							
Willis, I.		1	21	0 2	21							
Punting		No.	Yds A	vg Long	In20 TB	Punting	No.	Yds	Avg Lo	ng	In20	тв
						Conte, N	2	68 3	34.0	36	1	0
Punt Ret	turns	No.	Yards	TD Lon	g	Punt Returns	No.	Yards	TD I	Long		
Kick Ret	urns	No.	Yards	TD Lon	g	Kick Returns	No.	Yards	TD I	Long		
Tackles		UA-A	Total	Sacks	TFL	Tackles	UA-A	Total	Sack	S	TFL	
Smith, D		1-1	1.5	0.0	0.5	Blanding, Q	5-2	6.0	0.	0	0.0	
Mitchell,	В.	1-1	1.5	0.0	0.0	Moore, M	2-1	2.5	0.	0	1.0	
Kallon, F	•	1-0	1.0	0.0	0.0	Canady, M	1-1	1.5	0.	0	0.0	
Marcorde	es, T.	0-2	1.0	0.0	0.0	Nicholson, D	1-0	1.0	0.	0	0.0	
Qtr	Time	Scoring F	Play								V-H	
1st	07:42	VA - Frye	e, I 19 yd 1	field goal, 5	5-17 2:20						0 - 3	-
	05:18	GT - Lyn	ch, C. 49	yd run (But	tker, H. kick), 5	5-77 2:24					7 - 3	
	00:15	VA - Har	nm, D 4 y	d run (Frye	, I kick), 10-75	5:03					7 - 10	
2nd	01:44								14 - 10			
3rd	09:55			field goal, 9							14 - 13	
	08:44	VA - Sev	erin, C 30	yd pass fr	om Johns, M (	Frye, I kick), 2-30 0:51	1				14 - 20	
446	10.15	\/A Boid A 24 vd rup (Envo   kick) 12 01 8:09								0 7		

VA - Reid, A 24 yd run (Frye, I kick), 13-91 8:08 GT - Lynch, C. 22 yd pass from Thomas, J. (Butker, H. kick), 10-95 2:31

Fourth-Down Conversions



Scoring Summary (Final) The Automated ScoreBook Virginia vs Miami (FL) (Nov 07, 2015 at Miami Gardens, Fla.)



Virginia (3-6,2-3) vs. Miami (FL) (6-3,3-2) Date: Nov 07, 2015 • Site: Miami Gardens, Fla. • Stadium: Sun Life Stadium Attendance: 40963

Score by Quarters	1	2	3	4	Total
Virginia	0	8	7	6	21
Miami (FL)	0	14	3	10	27

Qtr	Time	Scoring Play	V-H
2nd	13:25	UM - David Njoku 5 yd pass from Brad Kaaya (Michael Badgley kick), 16-95 6:37	0 - 7
	11:05	VA - TEAM safety	2 - 7
	04:49	VA - Frye, I 25 yd field goal, 12-66 6:16	5 - 7
	03:17	UM - Stacy Coley 67 yd pass from Brad Kaaya (Michael Badgley kick), 3-75 1:32	5 - 14
	00:05	VA - Frye, I 48 yd field goal, 6-40 0:56	8 - 14
3rd	05:28	VA - Zaccheaus, O 3 yd run (Frye, I kick), 6-80 2:51	15 - 14
	03:08	UM - Michael Badgley 28 yd field goal, 6-64 2:20	15 - 17
4th	12:52	UM - Mark Walton 1 yd run (Michael Badgley kick), 7-79 2:50	15 - 24
	07:08	VA - Frye, I 36 yd field goal, 12-56 5:44	18 - 24
	02:15	UM - Michael Badgley 39 yd field goal, 11-58 4:53	18 - 27
	00:35	VA - Frye, I 47 yd field goal, 10-45 1:40	21 - 27

Kickoff time: 3:06 p.m • End of Game: 6:19 pm • Total elapsed time: 3:13 Officials: Referee: Gary Patterson; Umpire: Mike Morton; Linesman: John Hoffmann; Line judge: Jeff Jones; Back judge: Gary Dancewicz; Field judge: Billy Beckett; Side judge: George Liotus; Center judge: Larry Hayes; Temperature: 85 deg. • Wind: SE 15mph • Weather: Partly Sunny 64%rh



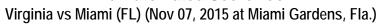


# Team Statistics (Final) The Automated ScoreBook Virginia vs Miami (FL) (Nov 07, 2015 at Miami Gardens, Fla.)

	VA	UM
FIRST DOWNS	24	18
Rushing	8	7
Passing	14	9
Penalty	2	2
NET YARDS RUSHING	127	143
Rushing Attempts	32	33
Average Per Rush	4.0	4.3
Rushing Touchdowns	1	1
Yards Gained Rushing	141	169
Yards Lost Rushing	14	26
NET YARDS PASSING	280	286
Completions-Attempts-Int	29-42-1	20-26-1
Average Per Attempt	6.7	11.0
Average Per Completion	9.7	14.3
Passing Touchdowns	0	2
TOTAL OFFENSE YARDS	407	429
Total offense plays	74	59
Average Gain Per Play	5.5	7.3
Fumbles: Number-Lost	0-0	1-0
Penalties: Number-Yards	8-80	7-52
PUNTS-YARDS	5-205	2-85
Average Yards Per Punt	41.0	42.5
Net Yards Per Punt	40.0	42.5
Inside 20	3	2
50+ Yards	0	1
Touchbacks	0	0
Fair catch	1	1
KICKOFFS-YARDS	5-309	7-458
Average Yards Per Kickoff	61.8	65.4
Net Yards Per Kickoff	42.4	43.1
Touchbacks	2	5
Punt returns: Number-Yards-TD	0-0-0	2-5-0
Average Per Return	0.0	2.5
Kickoff returns: Number-Yds-TD	2-31-0	3-47-0
Average Per Return	15.5	15.7
Interceptions: Number-Yds-TD	1-8-0	1-0-0
Fumble Returns: Number-Yds-TD	0-0-0	0-0-0
Miscellaneous Yards	0	0
Possession Time	33:09	26:51
1st Quarter	7:39	7:21
2nd Quarter	11:31	3:29
3rd Quarter	6:35	8:25
4th Quarter	7:24	7:36
Third-Down Conversions	4 of 13	8 of 13
Fourth-Down Conversions	0 of 0	0 of 0
Red-Zone Scores-Chances	3-3	4-5
Touchdowns	1-3	2-5
Field goals	2-3	2-5
Sacks By: Number-Yards	1-8	2-8
PAT Kicks	1-1	3-3
Field Goals	4-4	2-3
Points off turnovers	3	0
	•	



#### Individual Statistics (Final) The Automated ScoreBook



#### Virginia

#### Miami (FL)

Rushing	No.	Gain	Loss	Net	TD	Lg	Avg
Mizzell, T	18	94	3	91	0	27	5.1
Zaccheaus, O	4	22	2	20	1	15	5.0
Johns, M	5	15	8	7	0	6	1.4
Hamm, D	1	6	0	6	0	6	6.0
Reid, A	3	3	1	2	0	2	0.7
Ellis, J	1	1	0	1	0	1	1.0
Totals	32	141	14	127	1	27	4.0
Passing	c	-A-I	Yo	is TE	) Lo	ong	Sack
Johns, M	29	-42-1	28	30 (	)	28	2
Totals	29	-42-1	28	30 (	)	28	2

Receiving	No.	Yards	TD	Long
Mizzell, T	8	40	0	19
Severin, C	5	70	0	19
Hamm, D	4	48	0	28
Zaccheaus, O	4	46	0	25
Butts, E	2	29	0	18
Johnson, K	2	26	0	18
Thorpe, T.J.	2	19	0	17
Hopkins, C	1	4	0	4
Reid, A	1	-2	0	0
Totals	29	280	0	28

Punting	No.	Yds	Avg	Long	In20	ТВ
Conte, N	5	205	41.0	44	3	0
Totals	5	205	41.0	44	3	0

	Punt				lickof	f	Intercept		
Returns	No	Yds	Lg	No	Yds	Lg	No	Yds	Lg
Zaccheaus, O	0	0	0	2	31	17	0	0	0
Latimore, D	0	0	0	0	0	0	1	8	8
Totals	0	0	0	2	31	17	1	8	8

Field goals	Qtr	Time	Dist	Result
Frye, I	2nd	04:49	25 yards	Good
Frye, I	2nd	00:05	48 yards	Good
Frye, I	4th	07:08	36 yards	Good
Frye, I	4th	00:35	47 yards	Good

Kickoffs	No.	Yards	Avg	ΤВ	OB
Sims, D	5	309	61.8	2	0

All-purpose	Run	Rcv	KR	PR	IR	Total
Mizzell, T	91	40	0	0	0	131
Zaccheaus, O	20	46	31	0	0	97
Severin, C	0	70	0	0	0	70
Hamm, D	6	48	0	0	0	54

FUMBLES: Virginia-None. Miami (FL)-Brad Kaaya 1-0.

Rushing	No.	Gain	Loss	Net	TD	Lg	Avg
Joe Yearby	17	88	10	78	0	20	4.6
Mark Walton	11	62	3	59	1	26	5.4
Herb Waters	1	10	0	10	0	10	10.0
Team	1	0	1	-1	0	0	-1.0
Brad Kaaya	3	9	12	-3	0	9	-1.0
Totals	33	169	26	143	1	26	4.3
<b>D</b>	•			TO			<b>.</b>
Passing		<u>-A-I</u>	Yd			ong	Sack
Brad Kaaya		<u>-26-1</u>	28			67	1
Totals	20	-26-1	28	6 2	-	67	1
Receiving	No	. Yar	ds <sup>-</sup>	ΓD	Long	1	
Stacy Coley	7		32	1	67		
Herb Waters	5		31	0	23		
David Njoku	2		63	1	58		
Rashawn Scott	2		37	0	33		
Standish Dobard	2		19	0	13		
Chris Herndon	1		4	0	4		
Joe Yearby	1		0	0	Ċ	-	
Totals	20		86	2	67	-	
101015	20	) 2	00	2	07		
Dunting	Na	Yds	۸.,	~   ~		1-20	, тр
Punting	No.	Tas	Av	g Lo	ng	In20	) ТВ
	<u></u>	0.5	40	r	<b>F</b> O	~	
Justin Vogel	2	85	42.		50	2	
Justin Vogel Totals	2	85 85	42. 42.		50 50	2	
	2	85 unt	42. <b>K</b> i	5 i <b>ckoff</b>	50	2 Inter	2 0
	2 P	85 unt	42. <b>K</b> i	5 i <b>ckoff</b>	50	2 Inter	2 0 cept
Totals	2 P	85 unt ′ds Lg	42. <b>K</b> i	5 i <b>ckoff</b>	50 Lg N	2 Inter Io Yd	2 0 cept
Totals <b>Returns</b>	2 P No Y	85 unt <u>′ds Lg</u> 5 3	42. Ki g No	5 i <b>ckoff</b> Yds	50 Lg N	2 Inter Io Yd 0	2 0 cept ls Lg
Totals Returns Braxton Berrios	2 P No Y 2	85 unt íds Lg 5 ( 0 (	42. <b>K</b> i g No 3 0	5 i <b>ckoff</b> Yds 0	50 Lg N 0 0	2 Inter Io Yd 0 1	2 0 <b>cept</b> Is Lg 0 0
Totals Returns Braxton Berrios Jaquan Johnson Corn Elder	2 No Y 2 0 0	85 unt <u>′ds Lg</u> 5 (` 0 (	42. <b>K</b> i <b>g No</b> 3 0 0 0 1	5 ickoff Yds 0 0 8	50 Lg N 0 8	2 Inter Io Yd 0 1 0	2 0 cept ls Lg 0 0 0 0 0 0 0 0
Totals Returns Braxton Berrios Jaquan Johnson	2 P No Y 2 0	85 <b>unt</b> <u>ds Lg</u> 5 3 0 0 0 0	42. <b>K</b> i <b>g No</b> 3 0 0 0 0 1	5 ickoff Yds 0 0 8 39	50 Lg N 0 8	2 Inter Io Yd 0 1 0 0	2 0 cept ls Lg 0 0 0 0 0 0 0 0
Totals Returns Braxton Berrios Jaquan Johnson Corn Elder Mark Walton Totals	2 No Y 2 0 0 0 2	85 <b>unt</b> <b>(ds Lg</b> 5 ( 0 () 0 () 5 () 5 ()	42. <b>K</b> i <b>3</b> 0 0 0 1 1 2 3 3 3	5 ickoff Yds 0 0 8 39 47	50 Lg N 0 0 8 20 20	2 Inter 0 1 0 0 1	2         0           cept         Lg           0         0           0         0           0         0           0         0           0         0           0         0
Totals           Returns           Braxton Berrios           Jaquan Johnson           Corn Elder           Mark Walton           Totals           Field goals	2 No Y 2 0 0 0 2 Qtr	85 unt 5 ( 0 ( 0 ( 5 ( Time	42. <b>K</b> i <b>3</b> 0 0 0 1 1 2 3 3 3 <b>Dist</b>	5 Yds 0 8 39 47	50 Lg N 0 0 8 20 20 Res	2 Inter 0 1 0 0 1 1 sult	2         0           cept         Lg           0         0           0         0           0         0           0         0           0         0           0         0
Totals          Returns         Braxton Berrios         Jaquan Johnson         Corn Elder         Mark Walton         Totals         Field goals         Michael Badgley	2 No Y 2 0 0 2 Qtr 3rd	85 unt 5 ( 0 ( 0 ( 5 ( <u>5</u> 5 ( <u>5</u> 7 ( <u>100</u> 08:19	42. <b>K</b> i <b>y</b> No 3 0 0 0 1 1 2 3 3 3 <b>Dist</b> 34 y	5 ickoff Yds 0 0 8 39 47 47	50 <b>Lg N</b> 0 0 8 20 20 <b>Res</b> Mis	2 Inter 10 10 0 1 1 5 5 5 5 5 5 5 5 5 5 5 5 5 5	2         0           cept         Lg           0         0           0         0           0         0           0         0           0         0
Totals          Returns         Braxton Berrios         Jaquan Johnson         Corn Elder         Mark Walton         Totals         Field goals         Michael Badgley         Michael Badgley	2 No Y 2 0 0 2 Qtr 3rd 3rd	85 unt (ds Lg 5 ( 0 ( 0 ( 0 ( 5 ( Time 08:19 03:08	42. <b>K</b> i <b>No</b> 3 0 0 0 1 1 2 3 3 3 <b>Dist</b> 34 y 28 y	5 ickoff Yds 0 0 8 39 47 47 /ards /ards /ards	50 <b>Lg N</b> 0 0 8 20 20 20 <b>Res</b> Goo	2 Inter 10 1 0 0 1 1 5 5 5 5 5 5 5 5 5 5 5 5 5	2         0           cept         Lg           0         0           0         0           0         0           0         0           0         0
Totals          Returns         Braxton Berrios         Jaquan Johnson         Corn Elder         Mark Walton         Totals         Field goals         Michael Badgley	2 No Y 2 0 0 2 Qtr 3rd	85 unt 5 ( 0 ( 0 ( 5 ( <u>5</u> 5 ( <u>5</u> 7 ( <u>100</u> 08:19	42. <b>K</b> i <b>No</b> 3 0 0 0 1 1 2 3 3 3 <b>Dist</b> 34 y 28 y	5 ickoff Yds 0 0 8 39 47 47	50 <b>Lg N</b> 0 0 8 20 20 <b>Res</b> Mis	2 Inter 10 1 0 0 1 1 5 5 5 5 5 5 5 5 5 5 5 5 5	2         0           cept         Lg           0         0           0         0           0         0           0         0           0         0
Totals          Returns         Braxton Berrios         Jaquan Johnson         Corn Elder         Mark Walton         Totals         Field goals         Michael Badgley         Michael Badgley	2 No Y 2 0 0 2 Qtr 3rd 3rd	85 unt (ds Lg 5 ( 0 ( 0 ( 0 ( 5 ( Time 08:19 03:08	42. <b>K</b> i <b>No</b> 3 0 0 0 1 1 2 3 3 3 <b>Dist</b> 34 y 28 y	5 ickoff Yds 0 0 8 39 47 47 /ards /ards /ards	50 <b>Lg N</b> 0 0 8 20 20 20 <b>Res</b> Goo	2 Inter 10 1 0 0 1 1 5 5 5 5 5 5 5 5 5 5 5 5 5	2         0           cept         Lg           0         0           0         0           0         0           0         0           0         0
Totals          Returns         Braxton Berrios         Jaquan Johnson         Corn Elder         Mark Walton         Totals         Field goals         Michael Badgley         Michael Badgley         Michael Badgley	2 No Y 2 0 0 2 Qtr 3rd 3rd 4th	85 unt 5 0 0 0 0 0 5 5 7 Time 08:19 03:08 02:15	42. <b>K</b> i <b>No</b> <b>O</b> <b>O</b> <b>O</b> <b>O</b> <b>O</b> <b>O</b> <b>O</b> <b>O</b>	5 ickoff Yds 0 8 39 47 47 /ards /ards /ards /ards	50 <b>Lg N</b> 0 0 8 20 20 <b>Res</b> Goo Goo	2 Inter 10 10 0 1 1 5 5 5 5 5 5 5 5 5 5 5 5 5 5	2 0 cept <u>Is Lg</u> 0 0 0 0 0 0 0 0 0 0 0 0
Totals          Returns         Braxton Berrios         Jaquan Johnson         Corn Elder         Mark Walton         Totals         Field goals         Michael Badgley	2 No Y 2 0 0 0 2 Qtr 3rd 3rd 4th No.	85 unt <u>ds Lg</u> 5 ( 0 ( 0 ( 0 ( 5 ( 7 19 03:08 02:15 Yard	42. <b>K</b> i <b>No</b> 3 0 0 1 0 2 3 3 <b>Dist</b> 34 y 28 y 39 y <b>S</b>	5 ickoff Yds 0 8 39 47 47 47 47 47 47 47 47 47 47 47 47 47	50 Lg N 0 8 20 20 Res Goo Goo TB	Inter No Yd O 1 0 0 1 sult sed od OE	2 0 cept <u>Is Lg</u> 0 0 0 0 0 0 0 0 0 0 0 0 0 0 0
Totals          Returns         Braxton Berrios         Jaquan Johnson         Corn Elder         Mark Walton         Totals         Field goals         Michael Badgley	2 No Y 2 0 0 2 Qtr 3rd 3rd 3rd 4th No. 3	85 unt <u>ds Lg</u> 5 ( 0 ( 0 ( 0 ( 5 ( 7 08:19 03:08 02:15 <u>Yard</u> 19	42. <b>K</b> i <b>No</b> 3 0 0 1 0 2 3 3 <b>Dist</b> 34 y 28 y 39 y <b>s</b>	5 ickoff Yds 0 0 8 39 47 47 47 47 47 47 47 47 47 55.0	50 Lg N 0 0 8 20 20 Res Good TB 3	2 Inter o Yd 0 1 0 0 1 sed 0 d sed od 0 d	2 0 cept <u>Is Lg</u> 0 0 0 0 0 0 0 0 0 0 0 0 0 0 0
Totals          Returns         Braxton Berrios         Jaquan Johnson         Corn Elder         Mark Walton         Totals         Field goals         Michael Badgley	2 No Y 2 0 0 0 2 Qtr 3rd 3rd 4th No.	85 unt <u>ds Lg</u> 5 ( 0 ( 0 ( 0 ( 5 ( 7 08:19 03:08 02:15 Yard	42. <b>K</b> i <b>No</b> 3 0 0 1 0 2 3 3 <b>Dist</b> 34 y 28 y 39 y <b>s</b>	5 ickoff Yds 0 8 39 47 47 47 47 47 47 47 47 47 47 47 47 47	50 Lg N 0 8 20 20 Res Goo Goo TB	Inter No Yd O 1 0 0 1 sult sed od OE	2 0 cept <u>Is Lg</u> 0 0 0 0 0 0 0 0 0 0 0 0 0 0 0
Totals          Returns         Braxton Berrios         Jaquan Johnson         Corn Elder         Mark Walton         Totals         Field goals         Michael Badgley	2 No Y 2 0 0 2 Qtr 3rd 3rd 3rd 4th No. 3	85 unt ds Lg 5 ( 0 ( 0 ( 0 ( 5 ( 7 08:19 03:08 02:15 Yard 19 26	42. <b>K</b> i <b>No</b> 3 0 0 1 0 2 3 3 <b>Dist</b> 34 y 28 y 39 y <b>s</b> 6 (1) 10 2 3 3 4 2 3 3 4 3 3 4 3 3 4 3 3 4 5 6 6 6 7 7 8 8 10 10 10 10 10 10 10 10 10 10	5 ickoff Yds 0 0 8 39 47 47 47 47 47 47 47 47 47 55.0	50 Lg N 0 20 20 Res Good TB 3 2	2 Inter o Yd 0 1 0 0 1 sed 0 0 1 sed 0 0 0 0 0 0 0 0 0 0 0 0 0 0 0 0 0 0 0	2 0 cept <u>Is Lg</u> 0 0 0 0 0 0 0 0 0 0 0 0 0 0 0
Totals          Returns         Braxton Berrios         Jaquan Johnson         Corn Elder         Mark Walton         Totals         Field goals         Michael Badgley         Michael Badgley         Michael Badgley         Michael Badgley         Michael Badgley         Michael Badgley         Jon Semerene         Justin Vogel	2 No Y 2 0 0 2 Qtr 3rd 3rd 4th No. 3 4	85 unt <u>ds Lg</u> 5 ( 0 ( 0 ( 0 ( 5 ( 19 03:08 02:15 <u>Yard</u> 19 26 <u>A</u> Rcv	42. <b>K</b> <b>No</b> <b>No</b> <b>O</b> <b>O</b> <b>O</b> <b>O</b> <b>O</b> <b>O</b> <b>O</b> <b>O</b>	5 ickoff Yds 0 0 8 39 47 47 47 47 47 47 47 47 47 55.0 55.8 55.8 65.8 65.8	50 Lg N 0 20 20 Res Good TB 3 2 2 Lg N 8 4 1 1 1 1 1 1 1 1 1 1 1 1 1	2 Inter o Yd 0 1 0 0 1 sed 0 0 1 sed 0 0 0 0 0 0 0 0 0 0 0 0 0 0 0 0 0 0 0	2 0 cept <u>Is Lg</u> 0 0 0 0 0 0 0 0 0 0 0 0 0 0 0
Totals          Returns         Braxton Berrios         Jaquan Johnson         Corn Elder         Mark Walton         Totals         Field goals         Michael Badgley         Michael Badgley	2 No Y 2 0 0 2 Qtr 3rd 3rd 4th No. 3 4 Rur	85 unt ds Lg 5 ( 0 ( 0 ( 0 ( 5 ( 19 03:08 02:15 Yard 19 26 26 19 26 19 26 19 26 19 26 19 26 19 26 19 26 19 26 19 26 19 26 19 26 19 26 19 26 19 26 19 26 19 26 19 26 19 19 26 19 26 19 19 26 19 19 26 19 19 19 19 19 19 19 19 19 19	42. <b>K</b> <b>No</b> 3 0 0 0 1 0 2 3 3 <b>Dist</b> 34 y 28 y 39 y <b>s</b> <b>k</b> <b>k</b> <b>k</b> 0 0 0 0 1 0 2 3 3 4 0 0 0 0 0 0 0 0 0 0 0 0 0	5 ickoff Yds 0 0 8 39 47 47 vards vards vards vards vards vards vards vards vards vards	50 Lg N 0 0 8 20 20 20 Mis Goo Goo TB 3 2 2 1 0	2 Inter 0 7 0 0 1 0 0 1 sed 0 0 0 0 0 0 0 0 0 0 0 0 0 0 0 0 0 0 0	2 0 cept <u>Is Lg</u> 0 0 0 0 0 0 0 0 0 0 0 0 0 0 0
Totals          Returns         Braxton Berrios         Jaquan Johnson         Corn Elder         Mark Walton         Totals         Field goals         Michael Badgley         Mark Vogel         All-purpose         Stacy Coley         Mark Walton	2 No Y 2 0 0 2 Qtr 3rd 3rd 4th No. 3 4 Run 0 0 0 0 0 0 0 0 0 0 0 0 0	85 unt ds Lg 5 ( 0 ( 0 ( 0 ( 5 ( 19 03:08 02:15 Yard 19 26 <u>Yard</u> 19 26 <u>19</u> 26 <u>0</u> 132 0 0 0 132 0 0 0 0 0 0 0 0 0 0 0 0 0	42. <b>K</b> <b>No</b> 3 0 0 1 0 2 3 3 <b>Dist</b> 34 y 28 y 39 y <b>s</b> 5 ( 3 ( <b>K</b> 0 0	5 ickoff Yds 0 0 8 39 47 47 47 47 47 47 47 47 47 55.0 55.8 PR 0 0 0 0 0 0 0 0 0 0 0 0 0	50 Lg N 0 20 20 Mis Goo Goo TB 3 2 2 1 0 0 1 0 1 1 1 1 1 1 1 1 1 1 1 1 1	2 Inter 0 7 0 0 1 0 0 1 sed 0 0 0 0 0 0 0 0 0 0 0 0 0 0 0 0 0 0 0	2 0 cept <u>Is Lg</u> 0 0 0 0 0 0 0 0 0 0 0 0 0 0 0
Totals          Returns         Braxton Berrios         Jaquan Johnson         Corn Elder         Mark Walton         Totals         Field goals         Michael Badgley         Stacy Coley	2 No Y 2 0 0 2 Qtr 3rd 3rd 4th No. 3 4 Run 0 55	85           unt           'ds         Lg           5         3           0         0           0         0           0         0           0         0           0         0           0         0           5         3           0         0           0         0           0         0           0         0           0         0           19         26           19         26           0         132           0         0           3         0	42. <b>K</b> <b>No</b> <b>3</b> 0 0 1 0 2 3 3 <b>Dist</b> <b>3</b> <b>4</b> 28 39 39 39 5 <b>6</b> <b>7</b> <b>8</b> <b>7</b> <b>8</b> <b>9</b> <b>1</b> <b>1</b> <b>1</b> <b>1</b> <b>1</b> <b>1</b> <b>1</b> <b>1</b>	5 ickoff Yds 0 0 8 39 47 47 47 47 47 47 47 47 47 55.0 55.8 PR 0 0 0 0 0 0 0 0 0 0 0 0 0	50 Lg N 0 20 20 Mis Goo Goo TB 3 2 2 Lg N 0 0 0 1 0 0 1 0 0 0 0 1 0 0 0 0 0 0 0 0 0 0 0 0 0	2 Inter 0 7 0 0 1 0 0 1 sult ssed od 0 0 0 0 0 0 0 0 0 0 0 0 0 0 0 0 0 0	2 0 cept <u>Is Lg</u> 0 0 0 0 0 0 0 0 0 0 0 0 0 0 0





#### Defensive Statistics (Final) The Automated ScoreBook Virginia vs Miami (FL) (Nov 07, 2015 at Miami Gardens, Fla.)



##	Virginia	Solo	Ast	Total	Sacks-Yds	TFL-Yds	FF	FR-Yds	Int-Yds	BrUp	Blks	QBH
51	Bradshaw, Z	4	4	6.0	-	-	-	-	-	-	-	-
55	Dean, D	3	6	6.0	-	1.0-3	-	-	-	-	-	1
1	Nicholson, D	5	1	5.5	-	-	-	-	-	-	-	-
	Corney, T	4	3	5.5	-	2.5-4	-	-	-	-	-	-
53	Kiser, M	3	3	4.5	-	-	-	-	-	-	-	-
3	Blanding, Q	3	2	4.0	-	-	-	-	-	-	-	-
38	Rainey, K	3	1	3.5	-	1.0-7	-	-	-	-	-	-
32	Moore, M	2	2	3.0	-	-	-	-	-	-	-	-
28	Wahee, W	2	1	2.5	-	0.5-2	-	-	-	-	-	-
39	Latimore, D	1	1	1.5	-	-	-	-	1-8	1	-	-
56	Miles-Redmond,A	1	1	1.5	1.0-8	1.0-8	-	-	-	-	-	-
42	Shirley, T	1	0	1.0	-	-	-	-	-	-	-	-
47	Croce, V	1	0	1.0	-	-	-	-	-	-	-	-
31	Peace, C	1	0	1.0	-	-	-	-	-	-	-	-
1S	Stalker, C.J.	1	0	1.0	-	-	-	-	-	-	-	-
26	Canady, M	0	2	1.0	-	-	-	-	-	-	-	-
34	Moore, K	0	1	0.5	-	-	-	-	-	-	-	-
Т	TEAM	0	0	0.0	-	-	-	-	-	-	-	-
9	Brown, A	0	0	0.0	-	-	-	-	-	-	-	1
	Totals	35	28	49.0	1.0-8	6.0-24	0	0-0	1-8	1	0	2
##	Miami (FL)	Solo	Ast	Total	Sacks-Yds	TFL-Yds	FF	FR-Yds	Int-Yds	BrUp	Blks	QBH
	R. Jenkins	7	1	7.5	-	1.0-2		-	-			-
	Trent Harris	7	1	7.5	1.0-7	1.0-7	-	-	-	-	-	-
5	Jermaine Grace	7	1	7.5	-	1.0-2	-	-	-	1	-	1
	A. Muhammad	4	0	4.0	-	-	-	-	-	1	-	-
	S. Redwine	4	0	4.0	-	-	-	-	-	-	-	-
	Ufomba Kamalu	3	1	3.5	-	1.0-2	-	-	-	-	-	-
3	Tracy Howard	3	1	3.5	-	-	-	-	-	1	-	-
	Jamal Carter	2	3	3.5	-	-	-	-	-	-	-	-
29		2	0	2.0	-	-	-	-	-	-	-	-
17	Tyriq McCord	2	0	2.0	1.0-1	1.0-1	-	-	-	-	-	1
	Courtel Jenkins	1	1	1.5	-	-	-	-	-	-	-	-
	Mike Smith	1	1	1.5	-	-	-	-	-	-	-	-
2	Deon Bush			1.0	-	-	-	-	-	1	-	-
7	Kendrick Norton	1	0	1.0	-	-	-	-	-	-	-	-
	Dallas Crawford	1	0	1.0	-	1.0-1	-	-	-	-	-	-
-	Rashawn Scott	1	0	1.0	-	-	-	_	-	-	-	-
95		1	0	1.0	-	-	-	-	-	-	-	
	RJ McIntosh	0	1	0.5	_	0.5-0	-	_			_	_
	C. Heurtelou	0	1	0.5	-	0.5-1	-	-	-	_	_	_
4	Jaquan Johnson	0	1	0.5	-	-	-	_	1-0			_
<del>4</del> 51	Juwon Young	0	1	0.5	-	-	_	-	-	-	-	_
-	Chad Thomas	0	0	0.0	-	_	-	_		-	-	-
JA		0	U	0.0	-			_				
0/ 1	Totals	48	14	55.0	2.0-8	7.0-16	0	0-0	1-0	4	0	3



#### Participation Report (Final) The Automated ScoreBook



Virginia vs Miami (FL) (Nov 07, 2015 at Miami Gardens, Fla.)

#### Virginia

#### Miami (FL)

Pos	##	OFFENSE	Pos	##	OFFENSE
WR	9S	Severin, C	WR	1A	Rashawn Scott
LT	67	English, J	LT	73	Trevor Darling
LG	65	Burbank, R	LG	2B	Kc McDermott
С	50	Matteo, J	С	68	Nick Linder
RG	77	Whitmire, J	RG	63	Danny Isidora
RT	72	Smith, E	RT	66	Sunny Odogwu
ΤE	86	Hopkins, C	ΤE	86	David Njoku
QB	15	Johns, M	WR	6	Herb Waters
ΤВ	4	Mizzell, T	WR	ЗA	Stacy Coley
ΤE	45	Butts, E	QB	15	Brad Kaaya
WR	8	Thorpe, T.J.	RB	2A	Joe Yearby
Pos	##	DEFENSE	Pos	##	DEFENSE
Pos DE	<b>##</b> 34	DEFENSE Moore, K	Pos DE	<b>##</b> 9A	DEFENSE Chad Thomas
DE	34	Moore, K	DE	9A	Chad Thomas
DE DT	34 55	Moore, K Dean, D	DE NT	9A 93	Chad Thomas C. Heurtelou
DE DT DT	34 55 56	Moore, K Dean, D Miles-Redmond,A	DE NT DT	9A 93 95	Chad Thomas C. Heurtelou Anthony Moten
DE DT DT DE	34 55 56 43	Moore, K Dean, D Miles-Redmond,A Corney, T	DE NT DT OLB	9A 93 95 17	Chad Thomas C. Heurtelou Anthony Moten Tyriq McCord
DE DT DT DE SLB	34 55 56 43 32	Moore, K Dean, D Miles-Redmond,A Corney, T Moore, M	DE NT DT OLB DE	9A 93 95 17 47	Chad Thomas C. Heurtelou Anthony Moten Tyriq McCord Ufomba Kamalu
DE DT DT DE SLB MLB	34 55 56 43 32 53	Moore, K Dean, D Miles-Redmond,A Corney, T Moore, M Kiser, M Bradshaw, Z	DE NT DT OLB DE ILB	9A 93 95 17 47 5	Chad Thomas C. Heurtelou Anthony Moten Tyriq McCord Ufomba Kamalu Jermaine Grace A. Muhammad
DE DT DE SLB MLB WLB CB	34 55 56 43 32 53 51	Moore, K Dean, D Miles-Redmond,A Corney, T Moore, M Kiser, M Bradshaw, Z Canady, M	DE NT DT OLB DE ILB OLB CB	9A 93 95 17 47 5 8A 3	Chad Thomas C. Heurtelou Anthony Moten Tyriq McCord Ufomba Kamalu Jermaine Grace
DE DT DE SLB MLB WLB CB FS	34 55 56 43 32 53 51 26 3	Moore, K Dean, D Miles-Redmond,A Corney, T Moore, M Kiser, M Bradshaw, Z Canady, M Blanding, Q	DE NT DT OLB DE ILB OLB CB S	9A 93 95 17 47 5 8A 3 26	Chad Thomas C. Heurtelou Anthony Moten Tyriq McCord Ufomba Kamalu Jermaine Grace A. Muhammad Tracy Howard
DE DT DE SLB MLB WLB CB	34 55 56 43 32 53 51 26	Moore, K Dean, D Miles-Redmond,A Corney, T Moore, M Kiser, M Bradshaw, Z Canady, M	DE NT DT OLB DE ILB OLB CB	9A 93 95 17 47 5 8A 3	Chad Thomas C. Heurtelou Anthony Moten Tyriq McCord Ufomba Kamalu Jermaine Grace A. Muhammad Tracy Howard R. Jenkins

Virginia: 1S-Stalker, C.J., 1M-Marshall, B, 1F-Frye, I, 2B-Brewer, C, 2-Garner, K, 3S-Smith, L, 5R-Reid, A, 9-Brown, A, 10-Ellis, J, 16-Thomas, M, 17-Dockins, K, 18-Conte, N, 19-Dowling, D, 21-Thornhill, J, 22-Hamm, D, 28-Wahee, W, 31-Peace, C, 33-Zaccheaus, O, 39-Latimore, D, 42-Shirley, T, 47-Croce, V, 59-Hall, M, 60-Pond, J, 62-Karl, S, 69-Burns, R, 71-McDonald, J, 82-Eldridge, D, 85-Johnson, K, 88-Santoro, R, 91-Sims, D, 93-Wilkins, D.

Miami (FL): 1-Artie Burns, 1B-Mark Walton, 4-Jaquan Johnson, 5B-Michael Badgley, 5C-Frank Gabriel, 5A-Standish Dobard, 6A-Jamal Carter, 7-Kendrick Norton, 8-Braxton Berrios, 9-Malcolm Lewis, 16-Justin Vogel, 21-Terrance Henley, 22-S. Redwine, 23-Chris Herndon, 25-Dallas Crawford, 28-Michael Jackson, 31-D. Jackson, 33-Trent Harris, 34-Charles Perry, 39-Jordan Butler, 40-Gage Batten, 43-Jon Semerene, 44-Walter Tucker, 51-Juwon Young, 52-Jamie Gordinier, 54-Hunter Knighton, 57-Mike Smith, 67-Alex Gall, 78-Tyree St. Louis, 80-RJ McIntosh, 82-Tyre Brady, 92-Courtel Jenkins, 97-Earl Moore.



# Drive Chart (By Team) (Final) The Automated ScoreBook Virginia vs Miami (FL) (Nov 07, 2015 at Miami Gardens, Fla.)



			Drive	Started		Dri	ive Ended	Consumed		
Team	Qtr	Spot	Time	Obtained	Spot	Time	How lost	PI - Yds	TOP	
VA	1st	V25	15:00	Kickoff	H46	11:31	Punt	6 - 29	3:29	
VA		V11	09:12	Punt	H47	05:02	Punt	9 - 42	4:10	
VA	2nd	V25	13:25	Kickoff	V43	11:12	Punt	6 - 18	2:13	
VA		V26	11:05	Kickoff	H08	04:49	*FIELD GOAL	12 - 66	6:16.	
VA		V25	03:17	Kickoff	V20	01:11	Punt	3 - (5)	2:06	
VA		V29	01:01	Interception	H31	00:05	*FIELD GOAL	6 - 40	0:56	
VA	3rd	V18	11:48	Punt	V18	10:30	Interception	3 - 0	1:18	
VA		V20	08:19	Missed FG	H00	05:28	*TOUCHDOWN	6 - 80	2:51.	
VA		V17	03:08	Kickoff	V37	00:42	Punt	5 - 20	2:26	
VA	4th	V25	12:52	Kickoff	H19	07:08	*FIELD GOAL	12 - 56	5:44 .	
VA		V25	02:15	Kickoff	H30	00:35	*FIELD GOAL	10 - 45	1:40	

	1st	2nd	3rd	4th	1st	2nd	
Virginia	Qtr	Qtr	Qtr	Qtr	Half	Half	Total
Time of possession	07:39	11:31	06:35	07:24	19:10	13:59	33:09
3rd down conversions	2-4	1-4	0-2	1-3	3-8	1-5	4-13
Average field position	V18	V26	V18	V25	V23	V21	V22
4th down conversions	0-0	0-0	0-0	0-0	0-0	0-0	0-0

			Drive	Started		Dri	ive Ended	Consum	ed
Team	Qtr	Spot	Time	Obtained	Spot	Time	How lost	PI - Yds	TOP
UM	1st	H09	11:31	Punt	H39	09:12	Punt	4 - 30	2:19
UM		H05	05:02	Punt	V00	13:25	*TOUCHDOWN	16 - 95	6:37 .
UM	2nd	H08	11:12	Punt	H00	11:05	*SAFETY	1 - (8)	0:07
UM		H25	04:49	Kickoff	V00	03:17	*TOUCHDOWN	3 - 75	1:32
UM		H42	01:11	Punt	H42	01:01	Interception	1 - 0	0:10
UM		H18	00:05	Kickoff	H18	00:00	End of half	0 - 0	0:05
UM	3rd	H25	15:00	Kickoff	H47	11:48	Punt	6 - 22	3:12
UM		V37	10:30	Interception	V17	08:19	Missed FG	6 - 20	2:11.
UM		H25	05:28	Kickoff	V11	03:08	*FIELD GOAL	6 - 64	2:20.
UM		H21	00:42	Punt	V00	12:52	<b>*TOUCHDOWN</b>	7 - 79	2:50.
UM	4th	H20	07:08	Kickoff	V22	02:15	*FIELD GOAL	11 - 58	4:53.
UM		V43	00:35	Kickoff	V44	00:00	End of half	1 - (1)	0:35

	1st	2nd	3rd	4th	1st	2nd	
Miami (FL)	Qtr	Qtr	Qtr	Qtr	Half	Half	Total
Time of possession	07:21	03:29	08:25	07:36	10:50	16:01	26:51
3rd down conversions	2-3	3-3	1-4	2-3	5-6	3-7	8-13
Average field position	H07	H23	H33	H38	H17	H35	H26
4th down conversions	0-0	0-0	0-0	0-0	0-0	0-0	0-0



# Drive Chart (By Quarter) (Final) The Automated ScoreBook Virginia vs Miami (FL) (Nov 07, 2015 at Miami Gardens, Fla.)



		Drive Started				Dri	Consumed		
Team	Qtr	Spot	Time	Obtained	Spot	Time	How lost	PI - Yds	TOP
VA	1st	V25	15:00	Kickoff	H46	11:31	Punt	6 - 29	3:29
UM		H09	11:31	Punt	H39	09:12	Punt	4 - 30	2:19
VA		V11	09:12	Punt	H47	05:02	Punt	9 - 42	4:10
UM		H05	05:02	Punt	V00	13:25	*TOUCHDOWN	16 - 95	6:37 .
VA	2nd	V25	13:25	Kickoff	V43	11:12	Punt	6 - 18	2:13
UM		H08	11:12	Punt	H00	11:05	*SAFETY	1 - (8)	0:07
VA		V26	11:05	Kickoff	H08	04:49	*FIELD GOAL	12 - 66	6:16
UM		H25	04:49	Kickoff	V00	03:17	*TOUCHDOWN	3 - 75	1:32
VA		V25	03:17	Kickoff	V20	01:11	Punt	3 - (5)	2:06
UM		H42	01:11	Punt	H42	01:01	Interception	1 - 0	0:10
VA		V29	01:01	Interception	H31	00:05	*FIELD GOAL	6 - 40	0:56
UM		H18	00:05	Kickoff	H18	00:00	End of half	0 - 0	0:05
UM	3rd	H25	15:00	Kickoff	H47	11:48	Punt	6 - 22	3:12
VA		V18	11:48	Punt	V18	10:30	Interception	3 - 0	1:18
UM		V37	10:30	Interception	V17	08:19	Missed FG	6 - 20	2:11.
VA		V20	08:19	Missed FG	H00	05:28	*TOUCHDOWN	6 - 80	2:51.
UM		H25	05:28	Kickoff	V11	03:08	*FIELD GOAL	6 - 64	2:20 .
VA		V17	03:08	Kickoff	V37	00:42	Punt	5 - 20	2:26
UM		H21	00:42	Punt	V00	12:52	*TOUCHDOWN	7 - 79	2:50.
VA	4th	V25	12:52	Kickoff	H19	07:08	*FIELD GOAL	12 - 56	5:44 .
UM		H20	07:08	Kickoff	V22	02:15	*FIELD GOAL	11 - 58	4:53.
VA		V25	02:15	Kickoff	H30	00:35	*FIELD GOAL	10 - 45	1:40
UM		V43	00:35	Kickoff	V44	00:00	End of half	1 - (1)	0:35



#### Play-by-Play Summary (1st quarter) Virginia vs Miami (FL) (Nov 07, 2015 at Miami Gardens, Fla.)



UVa Capt.: 9, 55, 65, 4	17	
MIA Capt.: 15, 25, 29,		
UVa wins the coin toss	s, elects to receive. Miami will defend east.	
1-10 VA 35	UM ball on UM35.	
	Jon Semerene kickoff 65 yards to the VA0, touchback.	
1-10 VA 25	PENALTY VA false start (Whitmire, J) 5 yards to the VA20.	
1-15 VA 20	Mizzell, T rush for 1 yard to the VA21 (A. Muhammad).	
2-14 VA 21	Johns, M rush for 4 yards to the VA25 (Ufomba Kamalu).	5.
3-10 VA 25	Johns, M pass complete to Hamm, D for 28 yards to the UM47, 1ST DOWN VA (R. Jenkins).	P1
1-10 UM 47	Mizzell, T rush for 2 yards to the UM45 (Trent Harris).	
2-8 UM 45	Johns, M sacked for loss of 1 yard to the UM46 (Tyriq McCord).	
3-9 UM 46	Johns, M pass incomplete to Severin, C.	
4-9 UM 46	Conte, N punt 37 yards to the UM9, downed.	
	6 plays, 29 yards, 3:29	
MIAMI (FL) drive star 1-10 UM 09		P1
	Brad Kaaya pass complete to Rashawn Scott for 33 yards to the UM42, 1ST DOWN UM (Nicholson, D).	PI
1-10 UM 42	Joe Yearby rush for 3 yards to the UM45 (Dean, D;Corney, T).	
2-7 UM 45	Brad Kaaya pass complete to Chris Herndon for 4 yards to the UM49.	
3-3 UM 49	PENALTY UM false start (Brad Kaaya) 5 yards to the UM44.	
3-8 UM 44	PENALTY UM false start (Tyre Brady) 5 yards to the UM39.	
3-13 UM 39	Brad Kaaya pass incomplete to Tyre Brady (Latimore, D).	
4-13 UM 39	Justin Vogel punt 50 yards to the VA11, downed.	
	4 plays, 30 yards, 2:19	
VIRGINIA drive start		
1-10 VA 11	Brewer, C at QB for Virginia.	Da
1-10 VA 11	Zaccheaus, O rush for 15 yards to the VA26, 1ST DOWN VA, out-of-bounds.	R2
1-10 VA 26	Johns, M at QB for Virginia.	
1-10 VA 26	Mizzell, T rush for 3 yards to the VA29 (Trent Harris).	
2-7 VA 29	Johns, M pass complete to Mizzell, T for 6 yards to the VA35 (Jermaine Grace).	50
3-1 VA 35	Mizzell, T rush for 4 yards to the VA39, 1ST DOWN VA, out-of-bounds (R. Jenkins).	R3
1-10 VA 39	Johns, M pass incomplete to Thorpe, T.J	R4
2-10 VA 39	Mizzell, T rush for 12 yards to the UM49, 1ST DOWN VA (Courtel Jenkins).	K4
Direct snap to 5 1-10 UM 49	Reid, A rush for 2 yards to the UM47 (Courtel Jenkins; Jamal Carter).	
	ns, MIA 33-T.Harris (both walked off on own)	
2-8 UM 47	Mizzell, T rush for no gain to the UM47 (Tyriq McCord).	
3-8 UM 47	Johns, M pass incomplete to Hopkins, C, QB hurry by Chad Thomas.	
4-8 UM 47	Conte, N punt 42 yards to the UM5, downed.	
40 00047	9 plays, 42 yards to the owns, downed. 9 plays, 42 yards, 4:10	
MIAMI (FL) drive star		
1-10 UM 05	Joe Yearby rush for 2 yards to the UM7 (Kiser, M;Dean, D).	
2-8 UM 07	Brad Kaaya pass incomplete to Herb Waters, PENALTY VA OFF (Corney, T) 5 yards to the	
20 01101	UM12, NO PLAY.	
2-3 UM 12	Joe Yearby rush for 1 yard to the UM13 (Kiser, M;Dean, D).	
3-2 UM 13	Joe Yearby rush for 20 yards to the UM33, 1ST DOWN UM (Wahee, W).	R2
1-10 UM 33	Joe Yearby rush for 2 yards to the UM35 (Kiser, M).	
2-8 UM 35	Brad Kaaya pass incomplete to Rashawn Scott, QB hurry by Dean, D.	
3-8 UM 35	Brad Kaaya pass complete to Stacy Coley for 17 yards to the VA48, 1ST DOWN UM (Rainey, K).	P3
1-10 VA 48	Brad Kaaya pass complete to Herb Waters for 5 yards to the VA43, out-of-bounds (Latimore,	
	D;Canady, M).	
2-5 VA 43	Joe Yearby rush for 15 yards to the VA28, 1ST DOWN UM, out-of-bounds.	R4
1-10 VA 28	Brad Kaaya pass complete to Stacy Coley for 7 yards to the VA21 (Nicholson, D).	
2-3 VA 21	Brad Kaaya pass incomplete to Stacy Coley.	
3-3 VA 21	Brad Kaaya pass incomplete to Tyre Brady, PENALTY VA OFF 5 yards to the VA16, 1ST DOWN	X5
00 0021	UM, NO PLAY.	
1-10 VA 16	Mark Walton rush for 7 yards to the VA9 (Miles-Redmond,A;Bradshaw, Z).	
2-3 VA 09	Mark Walton rush for loss of 1 yard to the VA10 (Corney, T).	
	END OF 1st QUARTER: Miami (FL) 0, Virginia 0	

		Time		1st D	owns		Conve	rsions			
Quarter Summary	Score	Poss	R	Р	Х	Т	3rd	4th	Rushing	Passing	Penalties
Virginia	0	07:39	3	1	0	4	2-4	0-0	10-42	2-5-0-34	3-15
Miami (FL)	0	07:21	2	2	1	5	0-1	0-0	8-49	5-8-0-66	2-10



## Quickie Statistics (1st quarter only) Virginia vs Miami (FL) (Nov 07, 2015 at Miami Gardens, Fla.)



	VA	UM
Score	0	0
FIRST DOWNS	4	5
RUSHES-YARDS (NET)	10-42	8-49
PASSING YDS (NET)	34	66
Passes Att-Comp-Int	5-2-0	8-5-0
TOTAL OFFENSE PLAYS-YARDS	15-76	16-115
Fumble Returns-Yards	0-0	0-0
Punt Returns-Yards	0-0	0-0
Kickoff Returns-Yards	0-0	0-0
Interception Returns-Yards	0-0	0-0
Punts (Number-Avg)	2-39.5	1-50.0
Fumbles-Lost	0-0	0-0
Penalties-Yards	3-15	2-10
Possession Time	07:39	07:21
Third-Down Conversions	2 of 4	2 of 3
Fourth-Down Conversions	0 of 0	0 of 0
	3 01 0	0 01 0

Virginia				Miami (FL)					
Rushing	No. Gain Loss	Net TD	Lg Avg	Rushing	No. G	ain Los	ss Net	TD Lg	Avg
Mizzell, T	6 22 (	) 22 0	12 3.7	Joe Yearby	6	43	0 43	0 20	7.2
Zaccheaus, O	1 15 (		15 15.0	Mark Walton	2	7	1 6	0 7	3.0
Johns, M		3 0	4 1.5						
Reid, A	1 2 (	) 2 0	2 2.0						
Passing	C-A-I	′ds TD Lo	ong Sack	Passing	C-A	<b>\-</b> I	Yds TD	) Long	Sack
Johns, M	2-5-0	34 0	28 1	Brad Kaaya	5-8-	-0	66 C		0
Receiving	No. Yards	TD Long	1	Receiving	No.	Yards	TD	Long	
Hamm, D	1 28	0 28		Stacy Coley	2	24	0	17	
Mizzell, T	1 6	0 6	6	Rashawn Scott	1	33	0	33	
				Herb Waters	1	5	0	5	
				Chris Herndon	1	4	0	4	
Punting	No. Yds A	vg Long	In20 TB	Punting	No.	Yds	Avg Lo	ng In20	) TB
Conte, N		9.5 42	2 0	Justin Vogel	1			50 1	
Punt Returns	No. Yards	TD Long	-	Punt Returns	No.	Yards	TD I	Long	
Kick Returns	No. Yards	TD Long	-	Kick Returns	No.	Yards	TD I	Long	
Tackles	UA-A Total	Sacks	TFL	Tackles	UA-A	Tota	l Sack	s TF	L
Nicholson, D	2-0 2.0	0.0	0.0	R. Jenkins	2-0	2.0			
Kiser, M	1-2 2.0	0.0	0.0	Trent Harris	2-0	2.0	) 0.	0 0.	0
Corney, T	1-1 1.5	0.0	1.0	Tyriq McCord	2-0	2.0	) 1.	0 1.	0
Dean, D	0-3 1.5	0.0	0.0	Courtel Jenkins	1-1	1.5	<b>5</b> 0.	0 0.	0



## Play-by-Play Summary (2nd quarter) Virginia vs Miami (FL) (Nov 07, 2015 at Miami Gardens, Fla.)



3-4 3-4	VA 10 VA 10	Start of 2nd quarter, clock 15:00. Brad Kaaya pass complete to Rashawn Scott for 4 yards to the VA6, 1ST DOWN UM (Nicholson,	P6
5-4	VATU	Diau Kaaya pass complete to Kashawn Scott for 4 yards to the VAO, 131 DOWN OW (Nicholson, D).	FC
1-G	VA 06	Brad Kaaya pass complete to Herb Waters for 1 yard to the VA5 (Bradshaw, Z).	
2-G	VA 05	Mark Walton rush for no gain to the VA5 (Corney, T;Moore, M).	
3-G	VA 05	Brad Kaaya pass complete to David Njoku for 5 yards to the VA0, TOUCHDOWN, clock 13:25.	
1-G	VA 03	Michael Badgley kick attempt good.	
		Miami (FL) 7, Virginia 0	
		16 plays, 95 yards, 6:37	
		Jon Semerene kickoff 65 yards to the VA0, touchback.	

		Jon Semerene kickoff 65 yards to the VA0, touchback.	
VIRGINI	A drive star	•	
1-10	VA 25	Reid, A rush for loss of 1 yard to the VA24 (C. Heurtelou;RJ McIntosh).	
2-11	VA 24	Johns, M pass complete to Zaccheaus, O for 5 yards to the VA29 (Corn Elder), PENALTY VA	
		holding declined.	
3-6	VA 29	Johns, M pass complete to Severin, C for 16 yards to the VA45, 1ST DOWN VA (Juwon	P5
		Young;R. Jenkins).	
1-10	VA 45	Johns, M pass incomplete to Mizzell, T.	
2-10	VA 45	Mizzell, T rush for loss of 2 yards to the VA43 (Jermaine Grace).	
3-12	VA 43	Johns, M pass incomplete to Hopkins, C.	
4-12	VA 43	Conte, N punt 44 yards to the UM13, Braxton Berrios return 3 yards to the UM16 (Croce,	
		V), PENALTY UM illegal block (Terrance Henley) 8 yards to the UM8, 1st and 10, UM ball on	
		UM8.	
		6 plays, 18 yards, 2:13	
•	FL) drive sta		
	1-10 UM 0		
Kaavaa	allod for into	11:05. ntional grounding in end zone, automatic safety	
Naaya C		Miami (FL) 7, Virginia 2	
		1 play, minus 8 yards, 0:07	
		Justin Vogel kickoff 68 yards to the VA12, Zaccheaus, O return 14 yards to the VA26 (S.	
		Redwine).	
VIRGINI	A drive star	t at 11:05, 1st and 10.	
	VA 26	Mizzell, T rush for 4 yards to the VA30 (Trent Harris).	
2-6	VA 30	Johns, M pass complete to Severin, C for 19 yards to the VA49, 1ST DOWN VA (Tracy	P6
		Howard; Jaquan Johnson).	
1-10	VA 49	Johns, M pass complete to Johnson, K for 8 yards to the UM43 (Tracy Howard).	
2-2	UM 43	Mizzell, T rush for 7 yards to the UM36 (Tracy Howard; Juwon Young), PENALTY VA illegal	
		block (Whitmire, J) 15 yards to the VA42, NO PLAY.	
2-17	VA 42	Johns, M pass complete to Mizzell, T for 19 yards to the UM39, 1ST DOWN VA (Kendrick	P7
		Norton).	
1-10	UM 39	Mizzell, T rush for 7 yards to the UM32 (Mike Smith).	
2-3	UM 32	Johns, M rush for 6 yards to the UM26, 1ST DOWN VA, out-of-bounds.	R8
1-10	UM 26	Johns, M pass complete to Hopkins, C for 4 yards to the UM22 (S. Redwine).	
2-6	UM 22	Zaccheaus, O rush for 4 yards to the UM18 (Trent Harris), PENALTY UM face mask (Ufomba	X9
		Kamalu) 9 yards to the UM9, 1ST DOWN VA.	
1-G	UM 09	1st and 9.	
1-G	UM 09	Timeout Virginia, clock 05:57.	
1-G	UM 09	Johns, M pass incomplete to Reid, A (A. Muhammad).	
2-G	UM 09	Mizzell, T rush for no gain to the UM9, out-of-bounds (A. Muhammad).	
3-G	UM 09	Timeout Miami (FL), clock 05:23.	
3-G	UM 09	Johns, M pass complete to Hamm, D for 1 yard to the UM8 (Corn Elder).	
4-G	UM 08	Frye, I field goal attempt from 25 GOOD, clock 04:49.	
		Miami (FL) 7, Virginia 5	
		12 plays, 66 yards, 6:16	
		Sims, D kickoff 59 yards to the UM6, Mark Walton return 19 yards to the UM25 (Peace, C).	
	FL) drive sta		
	1-10 UM 2		
2	2-13 UM 2	2 Brad Kaaya pass complete to Stacy Coley for 11 yards to the UM33 (Moore, M).	

clock 03:17.

### Miami (FL) 14, Virginia 5 3 plays, 75 yards, 1:32

		3 plays, 75 yards, 1:32
		Jon Semerene kickoff 65 yards to the VA0, touchback.
VIRGINI	A drive start at	03:17.
1-10	VA 25	Johns, M sacked for loss of 7 yards to the VA18 (Trent Harris).
2-17	VA 18	PENALTY VA delay of game 5 yards to the VA13.
0.00	1/4 /0	

2-22 VA 13 Reid, A rush for 1 yard to the VA14 (Anthony Moten).



## Play-by-Play Summary (2nd quarter) Virginia vs Miami (FL) (Nov 07, 2015 at Miami Gardens, Fla.)



-	VA 14	Johns, M pass complete to Hamm, D for 6 yards to the VA20 (Ufomba Kamalu; Jamal Carter).	
4-15		Timeout Miami (FL), clock 01:20.	
4-15	VA 20	Conte, N punt 40 yards to the UM40, Braxton Berrios return 2 yards to the UM42 (Shirley,	
		Т).	
		3 plays, minus 5 yards, 2:06	
MIAMI (I	FL) drive star	t at 01:11.	
	1-10 UM 42	Brad Kaaya pass intercepted by Latimore, D at the VA36, Latimore, D return 8 yards to the VA44 (Rashawn Scott), PENALTY VA unsportsmanlike conduct (Dean, D) 15 yards to the VA29, 1st and 10, VA ball on VA29.	
		1 play, 0 yards, 0:10	
VIRGINI	A drive start		
1-10	VA 29	Johns, M rush for 5 yards to the VA34 (Jamal Carter).	
2-5	VA 34	Johns, M pass complete to Johnson, K for 18 yards to the UM48, 1ST DOWN VA, out-of-bounds	P10
		(R. Jenkins).	
1-10	UM 48	Johns, M pass complete to Thorpe, T.J. for 2 yards to the UM46 (Jamal Carter).	
2-8	UM 46	Timeout Virginia, clock 00:29.	
2-8	UM 46	Johns, M pass incomplete to Severin, C, PENALTY UM pass interference (Deon Bush) 15 yards	X11
		to the UM31, 1ST DOWN VA, NO PLAY.	
1-10	UM 31	Johns, M pass incomplete to Butts, E (Jermaine Grace), QB hurry by Jermaine Grace.	
Injury- U	IVa 77-J.Whiti	nire (assisted off field)	
	UM 31	Johns, M pass complete to Mizzell, T for no gain to the UM31 (Ufomba Kamalu).	
3-10	UM 31	Timeout Virginia, clock 00:10.	
3-10	UM 31	Frye, I field goal attempt from 48 GOOD, clock 00:05.	
		Miami (FL) 14, Virginia 8	
		6 plays, 40 yards, 0:56	
		Sims, D kickoff 55 yards to the UM10, Corn Elder return 8 yards to the UM18 (Stalker,	
		C-I)	

### C.J.). MIAMI (FL) drive start at 00:05.

End of half, clock 00:00.

### 0 plays, 0 yards, 0:05 END OF 2nd QUARTER: Miami (FL) 14, Virginia 8

	Time		1st D	owns		Conve	rsions			
Score	Poss	R	Р	Х	Т	3rd	4th	Rushing	Passing	Penalties
8	11:31	1	4	2	7	1-4	0-0	10-17	11-15-0-98	3-35
14	03:29	0	2	0	2	3-3	0-0	2-(-8)	6-7-1-85	3-32
	8	Time Score Poss 8 11:31	Time Score Poss R 8 11:31 1	Time         1st D           Score         Poss         R         P           8         11:31         1         4	Time1st DownsScorePossRP811:31142	Time1st DownsScorePossRPX811:311427	Time1st DownsConveScorePossRPXT811:3114271-4	Time1st DownsConversionsScorePossRPXT811:3114271-40-0	Time1st DownsConversionsScorePossRPXT811:3114271-40-010-17	Time1st DownsConversionsScorePossRPXT3rd4thRushingPassing811:3114271-40-010-1711-15-0-98



## Quickie Statistics (2nd quarter only) Virginia vs Miami (FL) (Nov 07, 2015 at Miami Gardens, Fla.)



	VA	UM
Score	8	14
FIRST DOWNS	7	2
RUSHES-YARDS (NET)	10-17	28
PASSING YDS (NET)	98	85
Passes Att-Comp-Int	15-11-0	7-6-1
TOTAL OFFENSE PLAYS-YARDS	25-115	9-77
Fumble Returns-Yards	0-0	0-0
Punt Returns-Yards	0-0	2-5
Kickoff Returns-Yards	1-14	2-27
Interception Returns-Yards	1-8	0-0
Punts (Number-Avg)	2-42.0	0-0.0
Fumbles-Lost	0-0	0-0
Penalties-Yards	3-35	3-32
Possession Time	11:31	03:29
Third-Down Conversions	1 of 4	3 of 3
Fourth-Down Conversions	0 of 0	0 of 0

Virginia		Miami (FL)		
Rushing	No. Gain Loss Net TD Lg Avg	Rushing No. (	Gain Loss N	et TD Lg Avg
Mizzell, T	4 11 2 9 0 7 2.2	Mark Walton 1	0 0	0 0 0 0.0
Zaccheaus, O	1 4 0 4 0 4 4.0	Brad Kaaya 1		-8 0 0 -8.0
Johns, M	3 11 7 4 0 6 1.3	-		
Reid, A	2 1 1 0 0 1 0.0			
Dessing		Dessing		TD Laws Cook
Passing	<u>C-A-I Yds TD Long Sack</u> 11-15-0 98 0 19 1	Passing C- Brad Kaava 6-7		TD         Long         Sack           2         67         1
Johns, M	11-15-0 96 0 19 1	Brad Kaaya 6-7	c-1 00	2 0/ 1
Receiving	No. Yards TD Long	Receiving No.	Yards TD	Long
Severin, C	2 35 0 19	Stacy Coley 2	78 1	67
Johnson, K	2 26 0 18	Herb Waters 2	-2 0	1
Mizzell, T	2 19 0 19	David Njoku 1	5 1	5
Hamm, D	2 7 0 6	Rashawn Scott 1	4 0	4
Punting	No. Yds Avg Long In20 TB	Punting No.	Yds Avq	Long In20 TB
Conte. N	2 84 42.0 44 1 0	<u>ranang</u> no.	ruo Arg	
001110,11				
Punt Returns	No. Yards TD Long	Punt Returns No.	Yards TD	Long
		Braxton Berrios 2	5 0	3
Kick Returns	No. Yards TD Long	Kick Returns No.	Yards TD	Long
Zaccheaus, O	<u>1 14 0 14</u>	Corn Elder 1	8 0	8
Labonoudo, o		Mark Walton 1	19 0	19
Tackles	UA-A Total Sacks TFL	Tackles UA-A	Total Sa	icks TFL
Moore, M	1-1 1.5 0.0 0.0	Trent Harris 3-0	3.0	1.0 1.0
Miles-Redmond,A	1-0 1.0 1.0 1.0	Jamal Carter 2-1	2.5	0.0 0.0
Croce, V	1-0 1.0 0.0 0.0	Corn Elder 2-0	2.0	0.0 0.0
Shirley, T	1-0 1.0 0.0 0.0	S. Redwine 2-0	2.0	0.0 0.0
Qtr Time	Scoring Play	<u></u>		<u>V-H</u>
2nd 13:25	UM - David Njoku 5 yd pass from Brad Kaay	a (Michael Badgley kick), 16-95	6:37	0 - 7
11:05	VA - TEAM safety			2 - 7
04:49	VA - Frye, I 25 yd field goal, 12-66 6:16	(Michael Dedaley (Kiel)) 0.75	4.00	5-7
03:17	UM - Stacy Coley 67 yd pass from Brad Kaa	ya (iviichael Badgley Kick), 3-75	1:32	5 - 14
00:05	VA - Frye, I 48 yd field goal, 6-40 0:56			8 - 14



#### Play-by-Play Summary (3rd quarter) Virginia vs Miami (FL) (Nov 07, 2015 at Miami Gardens, Fla.)



Start of 3rd guarter, clock 15:00, VA ball on VA35. MIAM (PL) drive start at 15:00. 1-10 UM 20 JeP PEALTY UM faise start (Trevor Daring) 5 yards to the UM20, 'UK36 WA30, 'UK3				
MIAM (FL) drive start at 15:00.  1-16 UM25 FERNALTY UM failse start (Trevor Darling) 5 yards to the UM42.  1-16 UM25 FERNALTY UM failse start (UM25 FERNALTY UM failse start (Trevor Darling) 5 yards to the UM41 (Rainey, K).  3-4 UM31 Find UM33 Find Kaaya pass complete to Stardshollower (K).  3-4 UM31 Find UM43 Find Kaaya pass complete to Stardshollower (K).  1-10 UM47 Find Kaaya pass complete to Stardshollower (K).  1-10 UM47 Find Kaaya pass complete to Stardshollower (K).  1-10 UM47 Find Kaaya pass complete to Stardshollower (K).  1-10 UM47 Find Kaaya pass complete to Stardshollower (K).  1-10 UM47 Find Kaaya pass complete to Stardshollower (K).  1-10 UM47 Find Kaaya pass complete to Market (K).  1-10 UM47 Find Kaaya pass complete to Market (K).  1-10 UM47 Find Kaaya pass complete to Market (K).  1-10 UM47 Find Kaaya pass complete to Market (K).  1-10 UM47 Find Kaaya pass complete to Market (K).  1-10 UM47 Find Kaaya pass complete to Market (K).  1-10 UM47 Find Kaaya pass complete (K).  1-10 UM47 Find Kaaya pass complete (K).  1-10 VA37 Johns, M pass complete (K).  1-10 VA20 Johns, M pass comp				
1-10         UM 25         PENALTY UM false start (Trevor Darling) 5 yards to the UM20.           1-15         UM 25         Brad Kaaya pass complete to Stanck Dobard for 6 yards to the UM43 (Rainey, K).           2-10         UM 25         Brad Kaaya pass complete to Stanck Optice 118 yards to the UM43 (Rainey, K).         P8           1-10         UM 49         Joe Yearby runh for Zyards to the VA46 (Moore, M/Moore, K).         P8           1-10         UM 49         Joe Yearby runh for Zyards to the VA46 (Moore, M/Moore, K).         P8           1-10         UM 49         Joe Yearby runh for Zyards to the VA46 (Moore, M/Moore, K).         P8           1-14         VA 46         Joe Yearby runh for Zyards to the VA46 (R) excited pub Zyarchaus, O.         C           VIRGNA drive start 11:48.         Johns, M pass complete to Xizel. If for Zyarchaus, O.         C         G/giys, O zyards, 1:16           VIRGNA drive start 11:43.         Johns, M pass intercepted by Jaquan Johnson at the VA37, Jaquan Johnson return 0 yards to the VA37 (Trecy Howard).         R 9           1-10         VA 37         Jae Yearby runh for 0 yards to the VA33 (Corney, T).         R 9           1-10         VA 37         Jae Yearby runh for 10 yards to the VA33 (Corney, T).         R 9           1-10         VA 37         Jae Yearby runh for 10 yards to the VA33. IST DOWN UM (Kiser, M).         R 9           1-10	MIAMI (EL) drive start	•		
1-15         UN 20         Jow Yearby runk for 5 yards to the UM25 (Wainew, W).         P8           2-10         UM 25         Brad Kaaya pass complete to Standish Dobard for 6 yards to the UM41 (Rainey, K).         P8           1-10         UM 43         Jow Yearby runk for 5 yards to the UM41 (Moren, M.Moore, K).         P8           1-10         UM 47         Jost Hearby runk for forse of 7 yards to the UM47 (Moren, K).         P8           2-5         V-44         Jost More and Kaaya pass complete to Jost Aff (Moren, M.Moore, K).         P1           2-4         V-44         Jost More and Kaaya pass complete to Jost Aff (Moren, M.Moore, K).         P1           2-12         V-44         Jost More and VA16 (R.Jeenine).         P1           2-14         VA16         Johns, M pass intercepted to Juguan Johnson at the VA37, Jaquan Johnson return 0 yards to the VA33 (Dorney, T).         P4           2-10         VA18         Johns, M pass intercepted to VA23 (Corney, T).         P4           3-10         VA18         Johns M pass intercepted to VA23 (Corney, T).         P4           3-10         VA18         Johns M pass intercepted to VA23 (Corney, T).         P4           1-10         VA2         Job Veatty runk for 4 yards to the VA33 (Corney, T).         P4           1-10         VA2         Job Veatty runk for 4 yards to the VA23 (DOTNeW) MI	. ,			
2-10         UM 25         Brad Kaaya pass complete to Standish Dobard for § yards to the UM43 (Rainey, K).         P8           1-10         UM 43         Brad Kaaya pass complete to Stand Coley for 16 yards to the UM47, 13T DOWN UM.         P8           1-10         UM 44         Joe Yearby runh for 5 yards to the VA46 (Moore, M/Moore, K).         10           2-5         V/A6         Joe Yearby runh for foss of 7 yards to the UM47, out-of-bounds (Rainey, K).         21           3-12         UM 47         Brad Kaaya pass complete to Joe Yearby for no gain to the UM47 (Keer, M, Dean, D).         41           4-12         UM 47         Brad Kaaya pass complete to VA16, If ar catch by Zacheaus, O.         C           9/ROINL drive start at 11:40.         Johns, M pass complete to Mizell. Tfor 2 yards to the VA37, Jaquan Johnson return 0 yards to the VA37, Tracy Howard).         3plays. 0 yards. 1:18           MIAM (FL) drive start at 0:30.         3plays. 0 yards to the VA32, TB DOWN UM (Kiser, M).         R9           1-10         VA 37         Joe Yearby runh for 10 yards to the VA32, TB DOWN UM (Kiser, M).         R9           1-10         VA 33         Joe Yearby runh for 10 yards to the VA32, TB DOWN UM (Kiser, M).         R9           1-10         VA 30         Joe Yearby runh for 10 yards to the VA32, TB DOWN VM (Kiser, M).         R9           1-10         VA 30         Joe Yearby runh for 10 yards to the VA				
3-4         UM 31         Brad Kaaya pass complete to Stacy Coley for 1% yards to the UM49, 1ST DOWN UM.         P8           1-10         UM 47         35-TDadring (marks off on own)         2-5         V-46         Joe Veathy rush for loss of 7 yards to the UMA1, out-of-bounds (Rainey, K).         3-12         UM 47         Errad Kaaya pass complete to Joe Veathy for no gain to the UM47 (Kiser, M,Dean, D).         4-12         UM 47         Justin Vogel punt 35 yards to the VA16, fill, cahring).         6 phys, 22 yards, 3-12           VIRENMA drive start at 11-28.         Charling Variation (Society 2) yards, 5 the VA18 (R.Jenkins).         6 phys, 22 yards, 3-12           1-10         VA 18         Johns, M pass intercepted by Jaquan Johnson return 0 yards to the VA37 (Jaquan Johnson return 0 yards to the VA37 (Tracy Howard).         3 plays, 0 yards, 1-16           3-10         VA 18         Johns, M pass intercepted by Jaquan Johnson return 0 yards to the VA37 (Jaquan Johnson return 0 yards to the VA37 (Tracy Howard).         R9           3-14         VA 17         Dave Yashy rush for 10 yards to the VA32 (Corney, T).         2-6         VA33         Joe Yeashy rush for 10 yards to the VA32 (Dorney, D).         R9           2-13         VA 26         Brad Kaaya pass incomplete to Sacy Coley.         4-4         VA 17         Michael Badgiey field goal attempt from 34 MISSED - wide right, spot at VA20, clock 08:19.         6 phys, 20 yards, 2:11           VIRINA drive start at 08:19.				
Injury. MAR 73-T.Derling (weiks off on owin)         Processing of the intervention of the UMA7, out-of-bounds (Rainey, K),           3-12         UM 47         Brad Kaaya pass complete to Joe Yearby for no gain to the UMA7 (Kier, M.Dean, D),           4-12         UM 47         Justin Vogel punt 35 yards to the VA16, fair catch by Zaccheaus, O.         6 plays, 22 yards, 3:12           VIRGINIA drive start at 11:48.         Thio VA 18         Zaccheaus, O ush for loss of 2 yards to the VA16 (Boen Bush).           3-10         VA 18         Johns, M pass complete to Mizzell, T for 2 yards to the VA37 (Boen Bush).           3-10         VA 37         Joe Yearby rush for 4 yards to the VA33 (Coney, T),           2-6         VA 33         Joe Yearby rush for 10 yards to the VA32 (Coney, T),           2-14         VA 16         Brad Kaaya nash for Josa of 3 yards to the VA32 (Coney, T),           2-6         VA 33         Joe Yearby rush for 10 yards to the VA23 (Coney, T),         2-6           2-15         VA 16         Brad Kaaya nash for Josa of 3 yards to the VA37, Outor-bounds,         3-4           4-4         VA 17         Michae Badgie find goal attempt from 34 MSED - wide right, spot at VA20, clock 08-19.         6 plays, 20 yards, 2:17           VIRGINA drive start at 03:0.         Johns, M pass complete to Zaccheaus, 0 for 5 yards to the VA45, 1ST DOWN VA,         P12           VI-10         VA 20         Johns, M pas		Brad Kaaya pass complete to Stacy Coley for 18 yards to the UM49, 1ST DOWN UM.	P8	
2-5       VA 46       Joe Yearby rush for loss of 7 yards to the UMA7, out-of-bounds (Rainey, K),         3-12       UM 47       Brad Kaaya pass complete to Joe Yearby for no gain to the UMA7, (Kainey, M.Dean, D),         4-12       UM 47       Brad Kaaya pass complete to Joe Yearby rush for Joes of 2 yards to the VA16, fair catch by Zaccheaus, O.         6 <i>β</i> plays, 22 yards, 3:12         VIRGINIA drive start at 11:48.       11:148.         1-10       VA 18       Zaccheaus, O rush for loss of 2 yards to the VA16 (R. Jenkins).         2-12       VA 16       Johns, M pass intercepted by Jaquan Johnson at the VA37, Jaquan Johnson return 0 yards to the VA37 (Tracy Howard).         3-10       VA 18       Johns, M pass intercepted by Jaquan Johnson at the VA37, Jaquan Johnson return 0 yards to the VA37 (Tracy Howard).         3-10       VA 18       Johns, M pass intercepted by Jaquan Johnson at the VA37, Jaquan Johnson return 0 yards to the VA32 (Comey, T).         2-6       VA 37       Joe Yearby rush for 10 yards to the VA23 (Comey, T).       2-6         2-6       VA 28       Brad Kaaya pass incomplete to Stary Coley.       8-7         2-13       VA 28       Brad Kaaya nask for 0 yards to the VA32. (STD DOWN UM (Kiser, M).       8-9         2-14       VA 17       Michael Badgley field gaal attempt trion 34 MISSED - wide right, spot at VA20, clock 08:19.       6         1-10       VA 32 <td>1-10 UM 49</td> <td>Joe Yearby rush for 5 yards to the VA46 (Moore, M;Moore, K).</td> <td></td>	1-10 UM 49	Joe Yearby rush for 5 yards to the VA46 (Moore, M;Moore, K).		
3-12       UM 47       Brad Kaaya pass complete to Joe Yearby for no gain to the UM47 (Kiser, M;Dean, D).         4-12       UM 47       Justin Vogel punt 35 yards to the VA16, fair catch by Zaccheaus, O.       6 plays, 22 yards, 3:12         1-10       VA 18       Zaccheaus, O. rush for loss of 2 yards to the VA16 (R- Jenkins).       3         3-10       VA 18       Johns, M pass intercepted by Jaquan Johnson at the VA37, Jaquan Johnson return 0 yards to the VA18 (Deon Dush).       3         3-10       VA 18       Johns, M pass intercepted by Jaquan Johnson at the VA37, Jaquan Johnson return 0 yards to the VA23, Jac Down UM (Kiser, M).       R9         1-10       VA 37       Joe Yearby rush for 4 yards to the VA26 (Dean, D).       R9         1-10       VA 23       Joe Yearby rush for 10 yards to the VA20, IST DOWN UM (Kiser, M).       R9         1-10       VA 23       Joe Yearby rush for loss of 3 yards to the VA20, IST DOWN VA, 10, 40, Hounds.       P12         2-4       VA 17       Brad Kaaya rush for 10 yards to the VA20, Globan, D).       P14         1-10       VA 28       Brad, Kaaya rush for 10 yards to the VA20, T, Out-Obounds.       P12         2-4       VA 17       Michael Badge for digo al attempt from 34 MISED - wide right, spot at VA20, clock 08:19.       Ø plays, 20 yards, 2:11         1-10       VA 20       Johns, M pass complete to Zaccheaus, 0 for 25 yards to the VA45, 1ST DOWN VA,				
4.12 UM 47 Justin Vogel punt 35 yards to the VA16, fair catch by Zaccheaus, O. $\beta plays, 22 yards, 3.12$ URGINIA drive start at 11-48, 1-10 VA18 Zaccheaus, O rush for loss of 2 yards to the VA16 (R. Jenkins), 2-12 VA16 Johns, M pass complete bot Mizzell, T for 2 yards to the VA18 (Deon Bush), 3-10 VA18 Johns, M pass complete by Jaqua Johnson at the VA37, Jaquan Johnson return 0 yards to the VA37 (Tracy Howard). 3 plays, 0 yards, 1:18 MIAM (FL) drive start at 10:30. 1-10 VA18 Johns, M pass completed by Jaqua Johnson at the VA33 (Corney, T). 2-6 VA33 Joe Yearby rush for 10 yards to the VA33 (Corney, T). 2-6 VA33 Joe Yearby rush for 10 yards to the VA33 (Corney, T). 2-6 VA33 Joe Yearby rush for 10 yards to the VA32, IST DOWN UM (Kiser, M). 2-13 VA 26 Brad Kaaya rush for 9 yards to the VA37, Unit-Orbounds. 3-4 VA 17 Brad Kaaya rush for 9 yards to the VA37, Unit-Orbounds. 3-4 VA 17 Brad Kaaya rush for 9 yards to the VA17, out-Orbounds. 3-4 VA 17 Brad Kaaya rush for 9 yards to the VA17, Unit-Orbounds. 1-10 VA 40 Johns, M pass complete to Zaccheaus, O for 25 yards to the VA45, IST DOWN VA, unit-Orbounds. 1-10 VA 20 Johns, M pass complete to Zaccheaus, O for 5 yards to the 50 yardfine, out-of-bounds (Tracy Howard). 2-5 VA 50 Mizzell, T rush for 7 yards to the UM30, IST DOWN VA (Tracy Howard). 1-10 UM 23 Mizzell, T rush for 7 yards to the UM30, SIST DOWN VA (Jermaine Grace). 2-4 VA 50 Mizzell, T rush for 7 yards to the UM16 (Jermaine Grace). 2-5 VA 50 Mizzell, T rush for 7 yards to the UM16, 14 <i>6 plays, 80 yards, 251</i> 5 Jims, D kickoff 55 yards to the VA19, IST DOWN VA (Jermaine Grace). 1-10 VA 49 Mark Walton rush for 75 yards to the VA49, IST DOWN VA (Jermaine Grace). 1-10 VA 49 Mark Walton rush for 75 yards to the VA49, IST DOWN VA (Jermaine Grace). 1-10 VA 19 Mark Walton rush for 75 yards to the VA49, IST DOWN VA (Jermaine Grace). 1-10 VA 19 Mark Walton rush for 75 yards to the VA49, IST DOWN VA (Jermaine Grace). 2-4 VA 10 Mark Walton rush for 75 yards to the VA49, IST DOWN VA (Jerma				
6 plays, 22 yards, 3:12         (FIGNIA drive start at 11-48.         1-10       VA 18       Zaccheaus, O rush for loss of 2 yards to the VA16 (Pc. Jerkins).         2-12       VA 18       Johns, M pass complete to Mizzell, To Y yards to the VA16 (Deon Bush).         3-10       VA 18       Johns, M pass intercepted by Jaquan Johnson at the VA37, Jaquan Johnson return 0 yards to the VA37 (Tracy Howard).         3/10       VA 37       Joe Yearby rush for 1 by ards to the VA32 (Corney, T).         2-6       VA33       Joe Yearby rush for 1 by ards to the VA23. (STD DOWN UM (Kiser, M).       R9         1-10       VA 28       Berad Kaaya aush for 10 yards to the VA23. (STD DOWN UM (Kiser, M).       R9         2-3       VA 28       Berad Kaaya aush for 10 yards to the VA23. (STD DOWN UM (Kiser, M).       R9         3-4       VA 17       Berad Kaaya aush for 10 wards to the VA37. (Jourto-Dounds.       6 plays, 20 yards. 2:11          0.01-02-0000ds.       10 uorto-foounds.       10 uorto-foounds.       110 UA 25          110       VA 25       Johns, M pass complete to Zaccheaus, 0 for 5 yards to the VA45, 1ST DOWN VA (Jermaine Grace).       P14          110       VA 25       Johns, M pass complete to Zaccheaus, 0 for 5 yards to the UM3, UST DOWN VA (Jermaine Grace).       P14				
VIRGINA drive start at 11:42. <ul> <li>1:10</li> <li>VA 18</li> <li>Zaccheaus, O rush for loss of 2 yards to the VA16 (R. Jenkins).</li> <li>2:12</li> <li>VA 16</li> <li>Johns, M pass complete to Mizzell, T for 2 yards to the VA18 (Deon Bush).</li> <li>3:10</li> <li>VA 18</li> <li>Johns, M pass intercepted by Jaquan Johnson at the VA37, Jaquan Johnson return 0 yards to the VA37 (Tracy Howard).</li> <li><i>3 plays, 0 yards, 1:18</i></li> <li>MIAM (FL) drive start at 10:30.</li> <li>1:10</li> <li>VA 37</li> <li>Joe Y earby rush for 10 yards to the VA33 (Corney, T).</li> <li>2:6</li> <li>VA 33</li> <li>Joe Y earby rush for 10 sards to the VA23 (Dan, D).</li> <li>2:13</li> <li>VA 28</li> <li>Brad Kaaya rush for 9 yards to the VA23 (Dan, D).</li> <li>2:13</li> <li>VA 28</li> <li>Brad Kaaya rush for 9 yards to the VA26 (Dan, D).</li> <li>2:14</li> <li>VA 28</li> <li>Brad Kaaya rush for 9 yards to the VA26 (Dan, D).</li> <li>2:14</li> <li>VA 28</li> <li>Brad Kaaya rush for 9 yards to the VA17, out-of-bounds.</li> <li><i>6 plays. 20 yards, 2:11</i></li> <li>VIRGINA drive start at 06:19.</li> <li><i>6 plays. 20 yards, 1:15</i></li> <li>VIRGINA drive start at 08:19.</li> <li><i>1:10</i></li> <li>VA 20</li> <li>Johns, M pass complete to Zaccheaus, O for 5 yards to the VA45, 1ST DOWN VA,</li> <li>P12</li> <li>VA 30</li> <li>Mizzell, T rush for 7 yards to the UM30, 1ST DOWN VA (Tracy Howard).</li> <li>Mizzell, T rush for 7 yards to the UM30, 1ST DOWN VA (Jermaine Grace).</li> <li>P14</li> <li>Johns, M pass complete to Harm, D for 3 yards to the UM3, 1ST DOWN VA (Jermaine Grace).</li> <li>P14</li> <li>Johns, M pass complete to Harm, D for 3 yards</li></ul>	4-12 UM 47			
1-10VA 18Zaccheaus, O rush for loss of 2 yards to the VA16 (R. Jenkins). 2-12VA163-10VA 18Johns, M pass intercepted by Jaquan Johnson at the VA37, Jaquan Johnson return 0 yards to the VA37 (Tracy Howard).3 plays, 0 yards, 1:18MIAMI (FL) drive start at 10:30. 1-10YA 33Joe Yearby rush for 4 yards to the VA33 (Corney, T). 2-43Key Santhan 10 to 10 yards to the VA23 (Corney, T). 2-43Key Santhan 10 to 10 yards to the VA23 (Corney, T). 2-43Key Santhan 10 to 10 yards to the VA23 (Corney, T). 2-43Key Santhan 10 to 10 yards to the VA23 (Corney, T). 2-43Key Santhan 10 to 10 yards to the VA23 (Corney, T). 2-43Key Santhan 10 to 10 yards to the VA23 (DONN UM (Kiser, M)). 2-43Key Santhan 10 to 10 yards to the VA23 (DONN UM (Kiser, M)). 2-43Key Santhan 10 to 10 yards to the VA23 (DONN UM (Kiser, M). 2-44Key Santhan 10 to 10 yards to the VA23 (DONN UM (Kiser, M)). 2-44Key Santhan 10 to 10 yards to the VA17, out-of-bounds. 2-44Key Santhan 10 to 10 yards to the VA17, out-of-bounds. 2-45Key Santhan 10 to 10 yards to the UM23 (ST DOWN VA, Carnay Howard). 2-45Key Santhan 10 to 12 yards to the UM3, 1ST DOWN VA (Jernay Howard). 2-45Key Santhan 10 to 13 yards to the UM3, 1ST DOWN VA (Jernay Howard).Key Santhan 10 to 10 yards to the UM3, 1ST DOWN VA (Jernaine Grace).P141-10VA 40Johns, M pass complete to Stacy Coley for 5 yards to the VA14 (Bradshaw, Z,Nicholson, D). 2-46K10Key Santhan 10 to 10 yards to the UM3, 1ST DOWN VA (Jernaine Grace).P141-10UM 25Mark Walton rush for 26 yards to the VA49, 1ST DOWN UM (Blanding, Q). 2-57Key Santhan Log Santhan 10 to 13 yards to the UM3, 1ST DOWN UM (Bland	VIRGINIA drive start at			
2-12       VA 16       Johns, M pass intercepted by Jaquan Johnson at the VA3 (Deen Bush).         3-10       VA 18       Johns, M pass intercepted by Jaquan Johnson at the VA3, Jaquan Johnson return 0 yards to the VA37 (Tracy Howard).         3/10       VA 37       Joe Yearby rush for 4 yards to the VA33 (Corney, T).       2-6         2-6       VA 37       Joe Yearby rush for 4 yards to the VA23, IST DOWN UM (Kiser, M).       R9         1-10       VA 23       Joe Yearby rush for 10 yards to the VA23, IST DOWN UM (Kiser, M).       R9         2-13       VA 26       Brad Kaaya rush for 9 yards to the VA24, Out-of-bounds.       84         3-4       VA 17       Brad Kaaya pass incomplete to Zaccheaus. O for 25 yards to the VA24, Devalue, Johns, M pass complete to Zaccheaus. O for 25 yards to the VA45, 1ST DOWN VA,       P12         1-10       VA 20       Johns, M pass complete to Zaccheaus. O for 5 yards to the VA45, 1ST DOWN VA,       P12         1-10       VA 35       Johns, M pass complete to Zaccheaus. O for 5 yards to the UM3, 1ST DOWN VA, (Jermaine Grace).       P14         2-5       VA 50       Mizzell, T rush for 2 yards to the UM3, 1ST DOWN VA, (Jermaine Grace).       P14         2-4       UM 03       Zaccheaus. O rush for 3 yards to the UM3, 1ST DOWN VA (Jermaine Grace).       P14         2-4       UM 03       Zaccheaus. O rush for 3 yards to the UM43, 1ST DOWN VA (Jermaine Grace).       P14 </td <td></td> <td></td> <td></td>				
3-10       VA 18       Johns, M pass intercepted by Jaquan Johnson raturn 0 yards to the VA37, Jaquan Johnson raturn 0 yards to the VA37         3 plays, 0 yards, 1:18       3 plays, 0 yards, 1:18         MIAMI (FL) drive start at 0:30.       10e Yearby rush for 10 yards to the VA32, (Corney, T).         2:4       VA 33       Joe Yearby rush for 10 yards to the VA32, (Corney, T).         2:43       VA 26       Brad Kaaya angh for 9 yards to the VA32, (Corney, T).         2:43       VA 27       Brad Kaaya angh for 9 yards to the VA32, (Corney, T).         4:4       VA 17       Michael Badgley field goal attempt from 34 MISEED - wide right, spot at VA20, clock 08:19.         6 plays, 20 yards, 2:11       0 yards, 1:18         VIRGINIA drive start at 08:19.       6 plays, 20 yards, 2:11         VIRGINIA drive start at 08:19.       6 plays, 20 yards, 2:11         VIRGINIA drive start at 08:19.       6 plays, 20 yards, 2:11         VIRGINIA drive start at 08:19.       Fig. 1 rush for 7 yards to the UM13 (JST DOWN VA (Tracy Howard).       R13         1-10       VA 45       Johns, M pass complete to Zaccheaus, O for 13 yards to the UM3, IST DOWN VA (Jarmaine Grace).       P14         2-5       VA 50       Mizzeli, T rush for 7 yards to the UM16 (Jermaine Grace).       P14         1-6       Johns, M pass complete to Zaccheaus, O rot 13 yards to the UM3, IST DOWN VM (Bradshaw, Z,Nicholson, D).       R1				
Jplays, 0 yards, 1:18         MAMI (FL) drive start at 10:30.         1-10       VA 37       Joe Yearby rush for 1 yards to the VA33 (Corney, T).       R9         2-6       VA 33       Joe Yearby rush for 10 yards to the VA33 (SC TDOWN UM (Kiser, M).       R9         2-13       VA 26       Bard Kaaya rush for 9 yards to the VA17, 01-05-00nds.       S4         3-4       VA 17       Brad Kaaya rush for 9 yards to the VA17, 01-05-00nds.       Gplays, 20 yards, 2:11         VIRGINA drive start at 08:19.       Gplays, 20 yards, 2:17         VIRGINA drive start at 08:19.       Gplays, 20 yards, 2:11         11-10       VA 45       Johns, M pass complete to Zaccheaus, O for 5 yards to the VA45, 1ST DOWN VA, cut-of-bounds       Citracy Howard).       R13         11-10       VA 45       Johns, M pass complete to Zaccheaus, O for 5 yards to the UM45, 1ST DOWN VA, jorn, Howard).       R13         2-5       VA 50       Mizzell, T rush for 27 yards to the UM16 (Jermaine Grace).       P14         2-6       VA50       Mizzell, T rush for 7 yards to the UM0, TOUCHDOWN, clock 05:28.       P14         1-6       UM 03       Zaccheaus, O rush for 3 yards to the VA49, IST DOWN VA (Jermaine Grace).       P14         1-6       UM 20       Kaya pass complete to Bann, D. <td></td> <td></td> <td></td>				
MIAMI (FL) drive start at 10:30.          1-10       VA 37       Joe Yearby rush for 4 yards to the VA33 (CGrmey, T).       R9         1-10       VA 23       Joe Yearby rush for 10 yards to the VA33 (CGrmey, T).       R9         2-11       VA 23       Joe Yearby rush for 19 yards to the VA33 (CGrmey, T).       R9         2-13       VA 26       Brad Kaaya rush for 19 yards to the VA26 (Dean, D).       R9         2-13       VA 27       Brad Kaaya rush for 19 yards to the VA17, out-of-bounds.       S4         3-4       VA 17       Michael Badgley field goal attempt from 34 MISSED - wide right, spot at VA20, clock 08:19.       6 <i>plays, 20 yards, 2:11</i> VIRGINIA drive start at 08:19.       6 <i>plays, 20 yards, 2:11</i> VIRGINIA drive start at 08:19.       F12         1-10       VA 35       Johns, M pass complete to Zaccheaus, O for 25 yards to the VA45, 1ST DOWN VA, cout-of-bounds (Tracy Howard).       R13         1-10       VA 45       Johns, M pass complete to Zaccheaus, O for 5 yards to the UM3, 1ST DOWN VA (Urracy Howard).       R14         1-10       VA 23       Johns, M pass complete to Harmm, D for 13 yards to the UM3, 1ST DOWN VA (Jermaine Grace).       P14         1-3       UM 03       Zaccheaus, O rush for 3 yards to the UM0, TOUCHDOWN, clock 05:28.       16       174         1-4       UM 03       Zaccheaus, O rush for 28 yards to the UM0, TOUCHDOWN, clock 05:28.		the VA37 (Tracy Howard).		
1-10         VA 37         Joe Yearby rush for 4 yards to the VA33 (Corney, T).         R8           2-6         VA 33         Joe Yearby rush for 10 yards to the VA26 (Dean, D).         R1           2-13         VA 26         Brad Kaaya rush for 10 yards to the VA26 (Dean, D).         Brad Kaaya rush for 10 yards to the VA26 (Dean, D).           3-4         VA 17         Brad Kaaya rush for 10 yards to the VA27, rout-of-bounds.         Brad Kaaya rush for 10 yards to the VA27, rout-of-bounds.           3-4         VA 17         Brad Kaaya pass incomplete to Stary Coley.         A           4-4         VA 17         Michael Badgley field goal attempt from 34 MISSED - wide right, spot at VA20, clock 08:19.         6 plays, 20 yards. 2:11           VIRGINIA drive start at 08:19.         Garbaya Scomplete to Zaccheaus, O for 5 yards to the VA45, 1ST DOWN VA, cout-of-bounds (Tracy Howard).         R13           1-10         VA 25         Johns, M pass complete to Zaccheaus, O for 5 yards to the UM3, 1ST DOWN VA (Jermaine Grace).         P14           2-5         VA 50         Mizzell, Trush for 27 yards to the UM6 (Jermaine Grace).         P14           2-6         UM 03         Zaccheaus, O rush for 3 yards to the UM0, TOUCHDOWN, clock 05:28.         P14           1-6         UM 03         Zaccheaus, O rush for 26 yards to the VA49, 1ST DOWN UM (Bradshaw, Z:Nicholson, D).         R10           1-10         VA 49		3 plays, 0 yards, 1:18		
2-6       VA 33       Joe Yearby rush for 10 yards to the VA23, 1ST DOWN UM (Kiser, M).       R9         1-10       VA 26       Brad Kaaya pash for 10 yards to the VA26 (Dean, D).         2-13       VA 26       Brad Kaaya pass incomplete to Stacy Coley.         4-4       VA 17       Brad Kaaya pass incomplete to Stacy Coley.         4-4       VA 17       Michael Badgley field goal attempt from 34 MISSED - wide right, spot at VA20, clock 08:19.         0/// 44       VA 17       Michael Badgley field goal attempt from 34 MISSED - wide right, spot at VA20, clock 08:19.         1-10       VA20       Johns, M pass complete to Zaccheaus, O for 25 yards to the VA45, 1ST DOWN VA, clock 08:19.         1-10       VA 45       Johns, M pass complete to Zaccheaus, O for 5 yards to the 50 yardline, out-of-bounds.         (Tracy Howard).       R13         1-10       VA 45       Mizzell, Trush for 27 yards to the UM6 (Jermaine Grace).         2-3       VA 50       Mizzell, Trush for 7 yards to the UM6 (Jermaine Grace).         2-4       VA 50       Johns, M pass complete to Hamm, D for 13 yards to the UM3, IST DOWN VA (Jermaine Grace).         2-3       UM 16       Johns for 3 yards to the UM0, TOUCHDOWN, clock 05:28.         1-6       UM 03       Zaccheaus, O trush for 25 yards to the UM0, touchback.         MIAMI (FL) drive start at 05:28.       Frye, I kick attempt goad.				
<ul> <li>1-10 VA 23 Joe Yearby rush for loss of 3 yards to the VA26 (Dean, D).</li> <li>2-13 VA 26 Brad Kaaya nash for 9 yards to the VA17, out-of-bounds.</li> <li>3-4 VA 17 Brad Kaaya pass incomplete to Stacy Coley.</li> <li>4-4 VA 17 Michael Badgley fiel goal attempt from 34 MISSED - wide right, spot at VA20, clock 08:19.</li> <li><i>5 plays, 20 yards, 2:11</i></li> <li>VIRGINIA drive start at 08:19.</li> <li>1-10 VA 25 Johns, M pass complete to Zaccheaus, O for 5 yards to the VA45, IST DOWN VA, out-of-bounds.</li> <li>1-10 VA 3 Johns, M pass complete to Zaccheaus, O for 5 yards to the 50 yardine, out-of-bounds (Tracy Howard).</li> <li>2-5 VA 50 Mizzell, Trush for 27 yards to the UM23, IST DOWN VA (Tracy Howard).</li> <li>3-10 UM 32 Mizzell, Trush for 7 yards to the UM46 (Jemaine Grace).</li> <li>2-3 UM 16 Johns, M pass complete to Hamn, D for 13 yards to the UA3, IST DOWN VA (Jermaine Grace).</li> <li>2-4 UM 03 Zaccheaus, O rush for 3 yards to the UM0, TOUCHDOWN, clock 05:28.</li> <li>1-6 UM 03 Frye, I kick attempt good.</li> <li>Virginia 15, Miami (FL) 14 <ul> <li><i>b plays, 80 yards, 2:51</i></li> <li>Sims, D kickoff 65 yards to the VA49, IST DOWN VM (Bradshaw, Z:Nicholson, D).</li> <li>R10 WA 49 Mark Walton rush for 75 yards to the VA49, IST DOWN UM (Bradshaw, Z:Nicholson, D).</li> <li>R10 WA 49 Mark Walton rush for 26 yards to the VA49, IST DOWN UM (Bradshaw, Z:Blanding, Q).</li> <li>2-5 VA 14 Mark Walton rush for 26 yards to the VA49, IST DOWN UM (Bradshaw, Z:Blanding, Q).</li> <li>2-5 VA 14 Mark Walton rush for 15 yards to the VA49, IST DOWN UM (Bradshaw, Z:Blanding, Q).</li> <li>2-5 VA 14 Mark Walton rush for 15 yards to the VA49, IST DOWN UM (Bradshaw, Z:Blanding, Q).</li> <li>2-5 VA 14 Mark Walton rush for 15 yards to the VA49, IST DOWN UM (Bradshaw, Z:Blanding, Q).</li> <li>2-5 VA 14 Mark Walton rush for 15 yards to the VA49, IST DOWN UM (Bradshaw, Z:Blanding, Q).</li> <li>2-5 VA 14 Mark Walton rush for 15 yards to the VA49, IST DOWN VA (A.</li> <li>2-10 VA 49 Johns, M pass complete to Harm, D.</li> <li>2-</li></ul></li></ul>				
<ul> <li>VA 26 Brad Kaaya pass incomplete to Stacy Coley.</li> <li>VA 77 Brad Kaaya pass incomplete to Stacy Coley.</li> <li>VIRGINIA drive start at 08:19.</li> <li>1-10 VA 20 Johns, M pass complete to Zaccheaus, O for 25 yards to the VA45, 1ST DOWN VA, OL-bounds.</li> <li>VIRGINIA drive start at 08:19.</li> <li>1-10 VA 45 Johns, M pass complete to Zaccheaus, O for 5 yards to the 50 yardline, out-of-bounds.</li> <li>CTracy Howard).</li> <li>2-5 VA 50 Mizzell, Trush for 27 yards to the UM23, 1ST DOWN VA (Tracy Howard).</li> <li>2-3 UM 16 Johns, M pass complete to Hamm, D for 13 yards to the UM3, 1ST DOWN VA (Jermaine Grace).</li> <li>2-4 VA 50 Mizzell, Trush for 7 yards to the UM16 (Jermaine Grace).</li> <li>2-5 VA 50 Mizzell, Trush for 7 yards to the UM16 (Jermaine Grace).</li> <li>2-3 UM 16 Johns, M pass complete to Hamm, D for 13 yards to the UM3, 1ST DOWN VA (Jermaine Grace).</li> <li>2-4 UM 03 Zaccheaus, O rush for 3 yards to the UM0, TOUCHDOWN, clock 05:28.</li> <li>1-3 UM 03 Frye, I kick attempt good.</li> <li>Virginia 15, Miami (FL) 14 6 Johns, M pass complete to Favor the UM0, touchback.</li> <li>MIMI (FL) drive start at 05:28.</li> <li>1-10 UM 25 Mark Waiton rush for 26 yards to the VA49, 1ST DOWN UM (Bradshaw, Z:Nicholson, D).</li> <li>1-10 VA 49 Mark Waiton rush for 12 yards to the VA49, 1ST DOWN UM.</li> <li>1-10 VA 19 Tat and 10.</li> <li>1-10 VA 19 Tat and 30 pass complete to Stacy Coley for 5 yards to the VA11 (Nicholson, D).</li> <li>2-5 VA 11 Mark Waiton rush for 15 yards to the VA49, 1ST DOWN UM.</li> <li>2-7 VA 14 Mark Waiton rush for 15 yards to the VA16 (Corney, T).</li> <li>3-7 VA 16 Brad Kaaya pass complete to Stacy Coley for 5 yards to the VA14 (Bradshaw, Z;Blanding, Q).</li> <li>2-5 VA 11 Michael Badgley field goal attempt from 28 GOOD, clock 03:08.</li> <li>1-10 VA 40 Johns, M pass complete to Stacy Coley for 5 yards to the VA14 (Bradshaw, Z;Blanding, Q).</li> <li>2-7 VA 14 Mark Waiton rush</li></ul>			R9	
<ul> <li>3.4 VA 17 Brad Kaaya pass incomplete to Stacy Coley.</li> <li>4.4 VA 17 Michael Badgley field goal attempt from 34 MISSED - wide right, spot at VA20, clock 08:19. 6 plays, 20 yards, 2:11</li> <li>VIRGINIA drive start at 08:19.</li> <li>1.10 VA 20 Johns, M pass complete to Zaccheaus, O for 25 yards to the VA45, 1ST DOWN VA, P12 out-of-bounds.</li> <li>1.10 VA 20 Johns, M pass complete to Zaccheaus, O for 25 yards to the VA45, 1ST DOWN VA, P12 out-of-bounds.</li> <li>1.10 VA 20 Miczell, T rush for 27 yards to the UM12, 1ST DOWN VA (Tracy Howard).</li> <li>2.5 VA 50 Mizzell, T rush for 7 yards to the UM12, 1ST DOWN VA (Tracy Howard).</li> <li>2.3 UM 16 Johns, M pass complete to Hamm, D for 13 yards to the UM3, 1ST DOWN VA (Jermaine Grace).</li> <li>2.4 UM 03 Zaccheaus, O rush for 3 yards to the UM0. OUCHDOWN, Lock 05:28.</li> <li>1.6 UM 03 Zaccheaus, O rush for 3 yards to the UM0. OUCHDOWN, Lock 05:28.</li> <li>1.10 VA 49 Mark Walton rush for 26 yards to the VA49, 1ST DOWN UM (Bradshaw, Z;Nicholson, D).</li> <li>1.10 VA 49 Mark Walton rush for 26 yards to the VA49, 1ST DOWN UM (Blanding, Q), PENALTY VA personal foul (Blanding, Q) 15 yards to the VA49, 1ST DOWN UM (Blanding, Q), PENALTY VA personal foul (Blanding, Q) 15 yards to the VA49, 1ST DOWN UM.</li> <li>1.10 VA 19 Brad Kaaya pass complete to Stacy Coley for 5 yards to the VA14 (Bradshaw, Z;Blanding, Q).</li> <li>2.5 VA 14 Mark Walton rush for 150 yards to the VA16 (Comey, T).</li> <li>3.7 VA 16 Brad Kaaya pass complete to Hard N46 (Stores 5 yards to the VA17 (R. Jenkins).</li> <li>VIRGINIA drive start at 03:08.</li> <li>1.10 VA 19 Brad Kaaya pass complete to Yack ot the VA16 (Bradshaw, Z;Blanding, Q).</li> <li>2.5 VA 14 Mark Walton rush for 165 yards to the VA36 (Store, T).</li> <li>VA 16 Brad Kaaya pass complete to Yack ot the VA16 (Comey, T).</li> <li>VA 10 Michael Badgley field goal attempt from 28 GOOD, clock 03:08.</li> <li>1.10 VA 19 Brad Kaaya pass complete t</li></ul>				
<ul> <li>4.4 VA 17 Michael Badgley field goal attempt from 34 MISSED - wide right, spot at VA20, clock 08:19. 6 plays, 20 yards, 2:11 6 plays, 20 yards, 2:11 1.10 VA 20 Johns. M pass complete to Zaccheaus, O for 25 yards to the VA45, 1ST DOWN VA, P12 out-of-bounds. 1.10 VA 45 Johns. M pass complete to Zaccheaus, O for 5 yards to the 50 yardline, out-of-bounds (Tracy Howard). 2.5 VA 50 Mizzell, T rush for 27 yards to the UM23, 1ST DOWN VA (Tracy Howard). 1.10 UM 23 Mizzell, T rush for 7 yards to the UM46 (Jermaine Grace). 2.3 UM 16 Johns. M pass complete to Hamm, D for 13 yards to the UM3, 1ST DOWN VA (Jermaine Grace). 1.3 UM 03 Frye, I kick attempt good. Virginia 15, Miami (FL) 14 6 plays, 80 yards, 2:51 Sims, D kickoff 65 yards to the UM0, touchback. MIAMI (FL) drive start at 05:28. 1.10 UM 25 Mark Walton rush for 26 yards to the VA49, 1ST DOWN UM (Bradshaw, Z,Nicholson, D). 1.10 UM 25 Mark Walton rush for 26 yards to the VA49, 1ST DOWN UM (Bradshaw, Z,Nicholson, D). 1.10 VA 19 Tat and 10. 1.10 VA 19 Tat ad 10. 1.10 VA 19 Tat add 10. 1.10 VA 19</li></ul>				
6 plays, 20 yards, 2:11         110       VA 20       Johns, M pass complete to Zaccheaus, O for 25 yards to the VA45, 1ST DOWN VA, Out-of-bounds.       P12         110       VA 45       Johns, M pass complete to Zaccheaus, O for 5 yards to the 50 yardline, out-of-bounds.       R13         110       VA 45       Johns, M pass complete to Zaccheaus, O for 5 yards to the 50 yardline, out-of-bounds.       R13         125       VA 50       Mizzell, T rush for 7 yards to the UM16 (Jermaine Grace).       R13         123       UM 03       Zaccheaus, O rush for 3 yards to the UM0, TOUCHDOWN, clock 05:28.       P14         126       UM 03       Zaccheaus, O rush for 3 yards to the UM0, TOUCHDOWN, clock 05:28.       P14         126       UM 03       Frye, I kick attempt good.       Frye, I kick attempt good.       R10         Virginia 15, Miami (FL) 14         6 plays, 80 yards, 2:51         Sims. D kickoff 65 yards to the VA49, 1ST DOWN UM (Bradshaw, Z;Nicholson, D).       R10         1-10       UM 25       Mark Walton rush for 15 yards to the VA19, 1ST DOWN UM       Stand 10.         1-10       VA 49       Mark Walton rush for 15 yards to the VA14 (Bradshaw, Z;Nicholson, D).       K12         1-10       VA 19       Brad Kaaya pass complete to Stacy Coley for 5 yards to the VA11 (Nicholson, D).       K12 <td col<="" td=""><td></td><td></td><td></td></td>	<td></td> <td></td> <td></td>			
VIRCINIA drive start at 08:19. Johns, M pass complete to Zaccheaus, O for 25 yards to the VA45, 1ST DOWN VA, out-of-bounds. Johns, M pass complete to Zaccheaus, O for 5 yards to the 50 yardline, out-of-bounds (Tracy Howard). 2-5 VA 50 Mizzell, T rush for 27 yards to the UM03, 1ST DOWN VA (Tracy Howard). 1-10 UM 23 Mizzell, T rush for 7 yards to the UM04 (Tracy Howard). 2-3 UM 16 Johns, M pass complete to Hamm, D for 13 yards to the UM3, 1ST DOWN VA (Jermaine Grace). 2-3 UM 16 Johns, M pass complete to Hamm, D for 13 yards to the UM3, 1ST DOWN VA (Jermaine Grace). 2-3 UM 16 Johns, M pass complete to Hamm, D for 13 yards to the UM3, 1ST DOWN VA (Jermaine Grace). 2-3 UM 16 Johns, M pass complete to Hamm, D for 13 yards to the UM3, 1ST DOWN VA (Jermaine Grace). 2-3 UM 03 Zaccheaus, O rush for 3 yards to the UM0, TOUCHDOWN, clock 05:28. 1-6 UM 03 Frye, I kick attempt good. <b>Virginia 15, Miami (FL) 14</b> 50 <i>plays, 80 yards, 2:51</i> 5 ims, D kickoff 65 yards to the UA49, 1ST DOWN UM (Bradshaw, Z;Nicholson, D). 1-10 UM 25 Mark Walton rush for 15 yards to the VA49, 1ST DOWN UM (Blanding, Q), PENALTY VA personal 1-10 VA 19 1st and 10. 1-10 VA 19 1st and 10. 1-10 VA 19 1st and 10. 1-10 VA 19 Ist and 10. 1-25 VA 14 Mark Walton rush for 10 sos of 2 yards to the VA14 (Bradshaw, Z;Blanding, Q). 2-5 VA 14 Mark Walton rush for loss of 2 yards to the VA15 (Corney, T). 3-7 VA 16 Brad Kaaya pass complete to Stacy Coley for 5 yards to the VA11 (Nicholson, D). Michael Badgley field goal attempt from 28 GOOD, clock 03:08. Miami (FL) 17, Virginia 15 6 <i>plays, 64 yards, 2:20</i> Justin Vogel kickoff 65 yards to the VA0, IST DOWN VA (A. Mihammad). 1-10 VA 17 Johns, M pass complete to Zaccheaus, O for 11 yards to the VA17 (R. Jenkins). VIRGINIA drive start at 03:08. 1-10 VA 40 Mizzell, T rush for 10s of 1 yard to the VA39 (Dallas Crawford). 3-11 VA 39 Johns, M pass complete to Raid, A for loss of 2 yards to the VA39. 3-11 VA 39 Johns, M pass complete to Raid, A for loss of 2 yards to the VA39. 3-11 VA 39 Johns, M pass complete to Reid, A				
out-of-bounds.       Johns, M pass complete to Zaccheaus, O for 5 yards to the 50 yardline, out-of-bounds (Tracy Howard).       R13         1-10       W12281, T rush for 27 yards to the UM23, 1ST DOWN VA (Tracy Howard).       R13         1-10       UM 23       Mizzell, T rush for 7 yards to the UM16, Uremaine Grace).       P14         2-5       VA 50       Mizzell, T rush for 7 yards to the UM0, TOUCHDOWN, clock 05:28.       P14         1-6       UM 03       Zaccheaus, O rush for 3 yards to the UM0, TOUCHDOWN, clock 05:28.       P14         1-6       UM 03       Frye, I kick attempt good.       Virginia 15, Miami (FL) 14       P14         G/pays, 80 yards, 2:51         Sims, D kickoff 65 yards to the UM0, touchback.         MIAMI (FL) drive start at 05:28.         1-10       UM 25       Mark Walton rush for 26 yards to the VA34, IST DOWN UM (Bradshaw, Z,Nicholson, D).       R10         1-10       VA 9       Mark Walton rush for 15 yards to the VA19, IST DOWN UM.       Flaver at 05:28.         1-10       VA 19       1 st and 10.       Ist and 10.       Ist and 10.         1-10       VA 19       1 st and 10.       St yards to the VA14 (Bradshaw, Z;Blanding, Q).       Ze VA 11         Miami (FL) 17, Virginia 15         OUL (Blanding, Q) 15 yards to the VA19, Clock 03:08.	VIRGINIA drive start at			
1-10       VA 45       Johns, M pass complete to Zaccheaus, O for 5 yards to the 50 yardline, out-of-bounds (Tracy Howard).       R13         2-5       VA 50       Mizzell, T rush for 27 yards to the UM23, 1ST DOWN VA (Tracy Howard).       R13         1-10       UM 23       Mizzell, T rush for 7 yards to the UM16 (Jermaine Grace).       P14         2-3       UM 16       Johns, M pass complete to Hamm, D for 13 yards to the UM3, 1ST DOWN VA (Jermaine Grace).       P14         1-6       UM 03       Zaccheaus, O rush for 3 yards to the UM0, TOUCHDOWN, clock 05:28.       P14         1-6       UM 03       Excheaus, O rush for 26 yards to the UM0, TOUCHDOWN, clock 05:28.       P14         1-70       UM 25       Sims, D kickoff 65 yards to the VA49, 1ST DOWN UM (Bradshaw, Z;Nicholson, D).       R10         1-10       UM 25       Mark Walton rush for 26 yards to the VA49, 1ST DOWN UM (Blanding, Q), PENALTY VA personal foul (Blanding, Q) 15 yards to the VA19, 1ST DOWN UM.       P14         1-10       VA 19       1st and 10.       P14         1-10       VA 19       Ist and 10.       P15         1-10       VA 19       Ist and 10.	1-10 VA 20	Johns, M pass complete to Zaccheaus, O for 25 yards to the VA45, 1ST DOWN VA,	P12	
(Tracy Howard).       R13         2-5       VA 50       Mizzell, T rush for 27 yards to the UM23, 1ST DOWN VA (Tracy Howard).       R13         1-10       UM 23       Mizzell, T rush for 7 yards to the UM16 (Jermaine Grace).       P14         1-6       UM 03       Zaccheaus, O rush for 3 yards to the UM0, TOUCHDOWN, clock 05:28.       P14         1-6       UM 03       Frye, I kick attempt good.       Virginia 15, Miami (FL) 14       P6 plays, 80 yards, 2:51         Sims, D kickoff 65 yards to the UM0, touchback.         MIAMI (FL) drive start at 05:28.         1-10       UM 25       Mark Walton rush for 26 yards to the VA49, 1ST DOWN UM (Bradshaw, Z;Nicholson, D).       R10         1-10       VA 49       Mark Walton rush for 15 yards to the VA49, 1ST DOWN UM (Blanding, Q), PENALTY VA personal       X12         1-10       VA 19       Ist and 10.       1-10       VA 19       Brad Kaaya pass complete to Stacy Coley for 5 yards to the VA14 (Bradshaw, Z;Blanding, Q).       2-5 VA 14       Mark Walton rush for 10 sos 0 2 yards to the VA14 (Corney, T).       3-7       VA 16       Brad Kaaya pass complete to Stacy Coley for 5 yards to the VA14 (Bradshaw, Z;Blanding, Q).       2-45 VA 14       Mark Walton rush for 0 sos 0 2 yards to the VA14 (Bradshaw, Z;Blanding, Q).       2-5 VA 14       Mark Walton rush for 0 sos 0 2 yards to the VA17 (Corney, T).       3-7       VA 16       Brad Kaaya pass complete to Stac		out-of-bounds.		
2-5       VA 50       Mizzell, T rush for 27 yards to the UM23, 1ST DOWN VA (Tracy Howard).       R13         1-10       UM 23       Mizzell, T rush for 7 yards to the UM16 (Jermaine Grace).       P14         2-3       UM 16       Johns, M pass complete to Hamm, D for 13 yards to the UM3, IST DOWN VA (Jermaine Grace).       P14         1-6       UM 03       Zaccheaus, O rush for 3 yards to the UM0, TOUCHDOWN, clock 05:28.       P14         1-6       UM 03       Frye, I kick attempt good. <i>6 plays, 80 yards, 2:51</i> Sims, D kickoff 65 yards to the UM0, touchback.         MIAMI (FL) drive start at 05:28.         1-10       UM 25       Mark Walton rush for 15 yards to the VA49, IST DOWN UM (Bradshaw, Z;Nicholson, D).       R10         1-10       UM 49       Mark Walton rush for 15 yards to the VA19, IST DOWN UM.       Istand 10.       112         1-10       VA 49       Mark Walton rush for 15 yards to the VA19, IST DOWN UM.       Istand 10.       141         1-10       VA 19       Brad Kaaya pass complete to Stacy Coley for 5 yards to the VA14 (Bradshaw, Z;Blanding, Q).       2.5       VA 14       Mark Walton rush for loss of 2 yards to the VA16 (Corney, T).       3.7       VA 16       Brad Kaaya pass complete to Hatwere VA16 (Corney, T).       4.2       VA 11       Michael Badgley field goal attempt from 28 GOOD, clock 03:08.       Mark Walton for 19 yards	1-10 VA 45	Johns, M pass complete to Zaccheaus, O for 5 yards to the 50 yardline, out-of-bounds		
1-10       UM 23       Mizzell, T rush for 7 yards to the UM16 (Jermaine Grace).       P14         2-3       UM 16       Johns, M pass complete to Hamm, D for 13 yards to the UM3, IST DOWN VA (Jermaine Grace).       P14         1-6       UM 03       Zaccheaus, O rush for 3 yards to the UM0, TOUCHDOWN, clock 05:28.       P14         1-6       UM 03       Frye, I kick attempt good. <i>6 plays, 80 yards, 2:51</i> Sims, D kickoff 65 yards to the UM0, touchback.         MIAMI (FL) drive start at 05:28.         1-10       UM 42       Mark Walton rush for 26 yards to the VA49, 1ST DOWN UM (Bradshaw, Z;Nicholson, D).       R10         1-10       WA 49       Mark Walton rush for 15 yards to the VA19, 1ST DOWN UM (Blanding, Q), PENALTY VA personal       X12         1-10       VA 49       Mark Walton rush for 15 yards to the VA19, IST DOWN UM.       (Blandshaw, Z;Blanding, Q).       2.5         1-10       VA 19       Tat and 10.       1st and 20.       2.55       VA 16       Brad Kaaya pass complete to Stacy Coley for 5 yards to the VA14 (Bradshaw, Z;Blanding, Q).       2.45       VA 16       Brad Kaaya pass complete to Back o3:08.       1st and 10.       1st and 10.       1st and 10.				
2-3       UM 16       Johns, M pass complete to Hamm, D for 13 yards to the UM3, 1ST DOWN VA (Jermaine Grace).       P14         1-6       UM 03       Zaccheaus, O rush for 3 yards to the UM0, TOUCHDOWN, clock 05:28.       P14         1-6       UM 03       Frye, I kick attempt good.       6 plays, 80 yards, 2:51         Sims, D kickoff 65 yards to the UM0, touchback.         MIAMI (FL) drive start at 05:28.         1-10       UM 25       Mark Walton rush for 26 yards to the VA49, 1ST DOWN UM (Blanding, Q), PENALTY VA personal       X12         1-10       VA 9       Mark Walton rush for 15 yards to the VA14, IST DOWN UM (Blanding, Q), PENALTY VA personal       X12         1-10       VA 19       1st and 10.       Mark Walton rush for loss of 2 yards to the VA14 (Bradshaw, Z;Blanding, Q).       2-5         2-5       VA 14       Mark Walton rush for loss of 2 yards to the VA16 (Corney, T).       3-7       VA 16       Brad Kaaya pass complete to Stacy Coley for 5 yards to the VA11 (Nicholson, D).       4-2         VA 11       Michael Badgley field goal attempt from 28 GOD, clock 03:08.       9/20       Justin Vogel kickoff 65 yards to the VA0, Zaccheaus, O return 17 yards to the VA17 (R. Jenkins).       9/20         VIRGINIA drive start at 03:08.         10       VA 10       Johns, M pass complete to Zaccheaus, O for 111 yards to the VA28, 1ST DOWN VA (A. Moltant tothor),			R13	
1-G       UM 03       Zaccheaus, Q rush for 3 yards to the UM0, TOUCHDOWN, clock 05:28.         1-G       UM 03       Frye, I kick attempt good.         Øplays, 80 yards, 2:51         Sims, D kickoff 65 yards to the UM0, touchback.         MIAMI (FL) drive start at 05:28.         1-10       UM 25       Mark Walton rush for 26 yards to the VA49, 1ST DOWN UM (Bradshaw, Z;Nicholson, D).       R10         1-10       VA 49       Mark Walton rush for 15 yards to the VA49, 1ST DOWN UM (Blanding, Q), PENALTY VA personal       X12         1-10       VA 19       1st and 10.       1       100       (Blanding, Q) 15 yards to the VA19, 1ST DOWN UM.       110         1-10       VA 19       1st and 10.       1       1       100       VA 19       1st and 10.         1-10       VA 19       Brad Kaaya pass complete to Stacy Coley for 5 yards to the VA14 (Bradshaw, Z;Blanding, Q).       2-5       VA 14       Mark Walton rush for loss of 2 yards to the VA16 (Corney, T).       3-7       VA 16       Brad Kaaya pass complete to Stacy Coley for 5 yards to the VA11 (Nicholson, D).       4-2       VA 11       Michael Badgley field goal attempt from 28 GOD, clock 03:08.       6 plays, 64 yards, 2:20       Justin Vogel kickoff 65 yards to the VA0, Zaccheaus, O return 17 yards to the VA17 (R. Jenkins).       Justin Vogel kickoff 65 yards to the VA40, IST DOWN VA (S. Redwine).       R16				
1-G       UM 03       Frye, I kick attempt good.         Virginia 15, Miami (FL) 14         6 plays, 80 yards, 2:51         Sims, D kickoff 65 yards to the UM0, touchback.         MIAMI (FL) drive start at 05:28.       Mark Walton rush for 26 yards to the VA49, 1ST DOWN UM (Bradshaw, Z;Nicholson, D).       R10         1-10       UM 29       Mark Walton rush for 15 yards to the VA49, 1ST DOWN UM (Blanding, Q), PENALTY VA personal       X12         1-10       VA 49       Mark Walton rush for 15 yards to the VA19, 1ST DOWN UM.       Ist and 10.       1.10         1-10       VA 19       Brad Kaaya pass complete to Stacy Coley for 5 yards to the VA14 (Bradshaw, Z;Blanding, Q).       2.5         2-5       VA 14       Mark Walton rush for loss of 2 yards to the VA16 (Corney, T).       Nichael Badgley field goal attempt from 28 GOOD, clock 03:08.         Miami (FL) 17, Virginia 15         6 plays, 64 yards, 2:20         Justin Vogel kickoff 65 yards to the VA0, Zaccheaus, O return 17 yards to the VA17 (R. Jenkins).         VIRGINIA drive start at 03:08.         1-10       VA 40       Johns, M pass complete to Zaccheaus, O for 11 yards to the VA28, 1ST DOWN VA (A.       P15         Miami (FL) drive start at 03:08.         1-10       VA 40       Johns, M pass incomplete to Hamm, D.       P14			P14	
Virginia 15, Miami (FL) 14         6 plays, 80 yards, 2:51         Sims, D kickoff 65 yards to the UM0, touchback.         MIAMI (FL) drive start at 05:28.       Nark Walton rush for 15 yards to the VA49, 1ST DOWN UM (Bradshaw, Z;Nicholson, D).       R10         1-10       UM 25       Mark Walton rush for 15 yards to the VA49, 1ST DOWN UM (Blanding, Q), PENALTY VA personal foul (Blanding, Q) 15 yards to the VA19, 1ST DOWN UM.       1.10       VA 19       1st and 10.       1.10       VA 19       Brad Kaaya pass complete to Stacy Coley for 5 yards to the VA16 (Corney, T).       3.7       VA 16       Brad Kaaya pass complete to Herb Waters for 5 yards to the VA11 (Nicholson, D).       4.2       VA 11       Michael Badgley field goal attempt from 28 GOOD, clock 03:08.       6 plays, 64 yards, 2:20       Justin Vogel kickoff 65 yards to the VA0, Zaccheaus, O return 17 yards to the VA17 (R. Jenkins).       915         VIRGINIA drive start at 03:08.         1-10       VA 17       Johns, M pass complete to Zaccheaus, O for 11 yards to the VA28, 1ST DOWN VA (A. P15 Muhammad).       P15         10       VA 40       Johns, M pass incomplete to Hamm, D.       P16         110 VA 28       Mizzell, T rush for 12 yards to the VA39 (Dallas Crawford).       P15         110 VA 40       Johns, M pass complete to Hamm, D.       P16         110 VA 40       Mizzell, T rush for 10 sos of 1				
6 plays, 80 yards, 2:51         Sims, D kickoff 65 yards to the UM0, touchback.         MIAMI (FL) drive start at 05:28.         1-10       UM 25       Mark Walton rush for 26 yards to the VA34, 1ST DOWN UM (Bradshaw, Z;Nicholson, D).       R10         1-10       VA 49       Mark Walton rush for 15 yards to the VA34, 1ST DOWN UM (Blanding, Q), PENALTY VA personal foul (Blanding, Q) 15 yards to the VA19, 1ST DOWN UM.       110         1-10       VA 19       1st and 10.       110       VA 19       Brad Kaaya pass complete to Stacy Coley for 5 yards to the VA14 (Bradshaw, Z;Blanding, Q).       2.5         2-5       VA 14       Mark Walton rush for loss of 2 yards to the VA16 (Corney, T).       3.7       VA 16       Brad Kaaya pass complete to Herb Waters for 5 yards to the VA11 (Nicholson, D).         4-2       VA 11       Michael Badgley field goal attempt from 28 GOOD, clock 03:08.       6 <i>plays, 64 yards, 2:20</i> Justin Vogel kickoff 65 yards to the VA0, Zaccheaus, O return 17 yards to the VA17 (R. Jenkins).         VIRGINIA drive start at 03:08.         1-10       VA 17       Johns, M pass complete to Zaccheaus, O for 11 yards to the VA28, 1ST DOWN VA (A. Mizzell, T rush for 12 yards to the VA40, 1ST DOWN VA (S. Redwine).       P15         Miam (IFL) VA 28       Mizzell, T rush for 12 yards to the VA39 (Dallas Crawford).         1-10       VA 40       Joh				
MIAMI (FL) drive start at 05:28.       Mark Walton rush for 26 yards to the VA49, 1ST DOWN UM (Bradshaw, Z;Nicholson, D).       R10         1-10       VA 49       Mark Walton rush for 15 yards to the VA34, 1ST DOWN UM (Bradshaw, Z;Nicholson, D).       R10         1-10       VA 49       Mark Walton rush for 15 yards to the VA34, 1ST DOWN UM (Bradshaw, Z;Nicholson, D).       R10         1-10       VA 19       1st and 10.       1       1.10       VA 19       Brad Kaaya pass complete to Stacy Coley for 5 yards to the VA14 (Bradshaw, Z;Blanding, Q).       2.5       VA 14       Mark Walton rush for loss of 2 yards to the VA16 (Corney, T).       3.7       VA 16       Brad Kaaya pass complete to Herb Waters for 5 yards to the VA11 (Nicholson, D).       4.2       VA 11       Michael Badgley field goal attempt from 28 GOOD, clock 03:08.       6 plays, 64 yards, 2:20       Justin Vogel kickoff 65 yards to the VA0, Zaccheaus, O return 17 yards to the VA17 (R. Jenkins).         VIRGINIA drive start at 03:08.         1-10       VA 17       Johns, M pass complete to Zaccheaus, O for 11 yards to the VA28, 1ST DOWN VA (A. P15 Muhammad).         1-10       VA 28       Mizzell, T rush for 12 yards to the VA39 (Dallas Crawford).         1-10       VA 40       Johns, M pass incomplete to Reid, A for loss of 2 yards to the VA37 (Ufomba Kamalu).         2-10       VA 40       Mizzell, T rush for loss of 1 yard to the VA39 (Dallas Crawford).				
1-10       UM 25       Mark Walton rush for 26 yards to the VA49, 1ST DOWN UM (Bradshaw, Z;Nicholson, D).       R10         1-10       VA 49       Mark Walton rush for 15 yards to the VA34, 1ST DOWN UM (Blanding, Q), PENALTY VA personal foul (Blanding, Q) 15 yards to the VA19, 1ST DOWN UM.       X12         1-10       VA 19       1st and 10.       1.10       VA 19       Brad Kaaya pass complete to Stacy Coley for 5 yards to the VA14 (Bradshaw, Z;Blanding, Q).       2.5       VA 14       Mark Walton rush for loss of 2 yards to the VA16 (Corney, T).       3.7       VA 16       Brad Kaaya pass complete to Herb Waters for 5 yards to the VA11 (Nicholson, D).       4.2       VA 11       Michael Badgley field goal attempt from 28 GOOD, clock 03:08.       6 plays, 64 yards, 2:20       Justin Vogel kickoff 65 yards to the VA0, Zaccheaus, O return 17 yards to the VA17 (R. Jenkins).       915         VIRGINIA drive start at 03:08.         1-10       VA 28       Mizzell, T rush for 12 yards to the VA39 (Dallas Crawford).       R16         1-10       VA 28       Mizzell, T rush for 12 yards to the VA39 (Dallas Crawford).       R16         1-10       VA 39       Johns, M pass complete to Reid, A for loss of 2 yards to the VA37 (Ufomba Kamalu).       4-13         2-10       VA 40       Johns, M pass incomplete to Hamm, D.       2-10       5 plays, 20 yards, 2:26         MiAmmaduli (FL) drive start at 00:42. <td 20="" 2:26<="" colsplays,="" t<="" td="" yards,=""><td></td><td>Sims, D kickoff 65 yards to the UM0, touchback.</td><td></td></td>	<td></td> <td>Sims, D kickoff 65 yards to the UM0, touchback.</td> <td></td>		Sims, D kickoff 65 yards to the UM0, touchback.	
<ul> <li>1-10 VA 49 Mark Walton rush for 15 yards to the VA34, 1ST DOWN UM (Blanding, Q), PENALTY VA personal foul (Blanding, Q) 15 yards to the VA19, 1ST DOWN UM.</li> <li>1-10 VA 19 Ist and 10.</li> <li>1-10 VA 19 Brad Kaaya pass complete to Stacy Coley for 5 yards to the VA14 (Bradshaw, Z;Blanding, Q).</li> <li>2-5 VA 14 Mark Walton rush for loss of 2 yards to the VA16 (Corney, T).</li> <li>3-7 VA 16 Brad Kaaya pass complete to Herb Waters for 5 yards to the VA11 (Nicholson, D).</li> <li>4-2 VA 11 Michael Badgley field goal attempt from 28 GOOD, clock 03:08.</li> </ul> <b>Wire Walton Vision</b> Value (EL) <b>17</b> , Virginia 15 <ul> <li>6 plays, 64 yards, 2:20</li> <li>Justin Vogel kickoff 65 yards to the VA0, Zaccheaus, O return 17 yards to the VA17 (R. Jenkins).</li> </ul> <b>VIRGINIA drive start at 03:08.</b> 1-10 VA 17 Johns, M pass complete to Zaccheaus, O for 11 yards to the VA28, 1ST DOWN VA (A. P15 Muhammad). 1-10 VA 28 Mizzell, T rush for 12 yards to the VA40, 1ST DOWN VA (S. Redwine). 1-10 VA 28 Mizzell, T rush for 12 yards to the VA39 (Dallas Crawford). 3-11 VA 39 Johns, M pass complete to Reid, A for loss of 2 yards to the VA37 (Ufomba Kamalu). 4-13 VA 37 Conte, N punt 42 yards to the UM21, fair catch by Braxton Berrios. <i>5 plays, 20 yards, 2:26</i> <b>MIAMI (FL) drive start at 00:42.</b> 1-10 UM 21 Mark Walton rush for 3 yards to the UM24 (Corney, T).	. ,			
foul (Blanding, Q) 15 yards to the VA19, 1ST DOWN UM. 1-10 VA 19 1st and 10. 1-10 VA 19 Brad Kaaya pass complete to Stacy Coley for 5 yards to the VA14 (Bradshaw, Z;Blanding, Q). 2-5 VA 14 Mark Walton rush for loss of 2 yards to the VA16 (Corney, T). 3-7 VA 16 Brad Kaaya pass complete to Herb Waters for 5 yards to the VA11 (Nicholson, D). 4-2 VA 11 Michael Badgley field goal attempt from 28 GOOD, clock 03:08. Miami (FL) 17, Virginia 15 6 plays, 64 yards, 2:20 Justin Vogel kickoff 65 yards to the VA0, Zaccheaus, O return 17 yards to the VA17 (R. Jenkins). VIRGINIA drive start at 03:08. 1-10 VA 17 Johns, M pass complete to Zaccheaus, O for 11 yards to the VA28, 1ST DOWN VA (A. P15 Muhammad). 1-10 VA 28 Mizzell, T rush for 12 yards to the VA40, 1ST DOWN VA (S. Redwine). 1-10 VA 40 Johns, M pass incomplete to Hamm, D. 2-10 VA 40 Mizzell, T rush for 12 yards to the VA39 (Dallas Crawford). 3-11 VA 39 Johns, M pass complete to Reid, A for loss of 2 yards to the VA37 (Ufomba Kamalu). 4-13 VA 37 Conte, N punt 42 yards to the UM21, fair catch by Braxton Berrios. 5 plays, 20 yards, 2:26 MIAMI (FL) drive start at 00:42. 1-10 UM 21 Mark Walton rush for 3 yards to the UM24 (Corney, T).				
1-10       VA 19       1st and 10.         1-10       VA 19       Brad Kaaya pass complete to Stacy Coley for 5 yards to the VA14 (Bradshaw, Z;Blanding, Q).         2-5       VA 14       Mark Walton rush for loss of 2 yards to the VA16 (Corney, T).         3-7       VA 16       Brad Kaaya pass complete to Herb Waters for 5 yards to the VA11 (Nicholson, D).         4-2       VA 11       Michael Badgley field goal attempt from 28 GOOD, clock 03:08.         Miami (FL) 17, Virginia 15         6 plays, 64 yards, 2:20         Justin Vogel kickoff 65 yards to the VA0, Zaccheaus, O return 17 yards to the VA17 (R. Jenkins).         VIRGINIA drive start at 03:08.         1-10       VA 17       Johns, M pass complete to Zaccheaus, O for 11 yards to the VA28, 1ST DOWN VA (A. P15 Muhammad).         1-10       VA 28       Mizzell, T rush for 12 yards to the VA40, 1ST DOWN VA (S. Redwine).       R16         1-10       VA 40       Johns, M pass incomplete to Hamm, D.       2-10       VA 40       Mizzell, T rush for loss of 1 yard to the VA39 (Dallas Crawford).       3-11       VA 39       Johns, M pass complete to Reid, A for loss of 2 yards to the VA37 (Ufomba Kamalu).       4-13       VA 37       Conte, N punt 42 yards to the UM21, fair catch by Braxton Berrios. <i>S plays, 20 yards, 2:26</i> MIAMI (FL) drive start at 00:42.         1-10       UM 21 <t< td=""><td>1-10 VA 49</td><td></td><td>X12</td></t<>	1-10 VA 49		X12	
1-10       VA 19       Brad Kaaya pass complete to Stacy Coley for 5 yards to the VA14 (Bradshaw, Z;Blanding, Q).         2-5       VA 14       Mark Walton rush for loss of 2 yards to the VA16 (Corney, T).         3-7       VA 16       Brad Kaaya pass complete to Herb Waters for 5 yards to the VA11 (Nicholson, D).         4-2       VA 11       Michael Badgley field goal attempt from 28 GOOD, clock 03:08.         Miami (FL) 17, Virginia 15         6 plays, 64 yards, 2:20         Justin Vogel kickoff 65 yards to the VA0, Zaccheaus, O return 17 yards to the VA17 (R. Jenkins).         VIRGINIA drive start at 03:08.         1-10       VA 17       Johns, M pass complete to Zaccheaus, O for 11 yards to the VA28, 1ST DOWN VA (A. P15 Muhammad).         1-10       VA 40       Johns, M pass incomplete to Hamm, D.         2-10       VA 40       Mizzell, T rush for loss of 1 yard to the VA39 (Dallas Crawford).         3-11       VA 39       Johns, M pass complete to Reid, A for loss of 2 yards to the VA37 (Ufomba Kamalu).         4-13       VA 37       Corte, N punt 42 yards to the UM21, fair catch by Braxton Berrios.         Splays, 20 yards, 2:26         MIAMI (FL) drive start at 00:42.         1-10       UM 21       Mark Walton rush for 3 yards to the UM24 (Corney, T).				
2-5       VA 14       Mark Walton rush for loss of 2 yards to the VA16 (Corney, T).         3-7       VA 16       Brad Kaaya pass complete to Herb Waters for 5 yards to the VA11 (Nicholson, D).         4-2       VA 11       Michael Badgley field goal attempt from 28 GOOD, clock 03:08.         Miami (FL) 17, Virginia 15         6 plays, 64 yards, 2:20         Justin Vogel kickoff 65 yards to the VA0, Zaccheaus, O return 17 yards to the VA17 (R. Jenkins).         VIRGINIA drive start at 03:08.         1-10       VA 17       Johns, M pass complete to Zaccheaus, O for 11 yards to the VA28, 1ST DOWN VA (A. P15 Muhammad).         1-10       VA 40       Johns, M pass incomplete to Hamm, D.         2-10       VA 40       Mizzell, T rush for loss of 1 yard to the VA39 (Dallas Crawford).         3-11       VA 39       Johns, M pass complete to Reid, A for loss of 2 yards to the VA37 (Ufomba Kamalu).         4-13         JUMIN (FL) drive start at 00:42.         1-10       UM 21				
<ul> <li>3-7 VA 16 Brad Kaaya pass complete to Herb Waters for 5 yards to the VA11 (Nicholson, D). <u>4-2 VA 11</u> Michael Badgley field goal attempt from 28 GOOD, clock 03:08. <u>Miami (FL) 17, Virginia 15</u> 6 plays, 64 yards, 2:20 Justin Vogel kickoff 65 yards to the VA0, Zaccheaus, O return 17 yards to the VA17 (R. Jenkins).     </li> <li>VIRGINIA drive start at 03:08. 1-10 VA 17 Johns, M pass complete to Zaccheaus, O for 11 yards to the VA28, 1ST DOWN VA (A. P15 Muhammad). 1-10 VA 28 Mizzell, T rush for 12 yards to the VA40, 1ST DOWN VA (S. Redwine). 1-10 VA 40 Johns, M pass incomplete to Hamm, D. 2-10 VA 40 Mizzell, T rush for loss of 1 yard to the VA39 (Dallas Crawford). 3-11 VA 39 Johns, M pass complete to Reid, A for loss of 2 yards to the VA37 (Ufomba Kamalu). 4-13 VA 37 Conte, N punt 42 yards to the UM21, fair catch by Braxton Berrios. <i>5 plays, 20 yards, 2:26</i> MIAMI (FL) drive start at 00:42. 1-10 UM 21 Mark Walton rush for 3 yards to the UM24 (Corney, T).</li> </ul>				
4-2       VA 11       Michael Badgley field goal attempt from 28 GOOD, clock 03:08.         Miami (FL) 17, Virginia 15         6 plays, 64 yards, 2:20         Justin Vogel kickoff 65 yards to the VA0, Zaccheaus, O return 17 yards to the VA17 (R. Jenkins).         VIRGINIA drive start at 03:08.         1-10       VA 17       Johns, M pass complete to Zaccheaus, O for 11 yards to the VA28, 1ST DOWN VA (A. P15 Muhammad).         1-10       VA 28       Mizzell, T rush for 12 yards to the VA40, 1ST DOWN VA (S. Redwine).       R16         1-10       VA 40       Johns, M pass incomplete to Hamm, D.       R16         2-10       VA 40       Mizzell, T rush for loss of 1 yard to the VA39 (Dallas Crawford).       R16         3-11       VA 39       Johns, M pass complete to Reid, A for loss of 2 yards to the VA37 (Ufomba Kamalu).       4-3         4/13         MIAMI (FL) drive start at 00:42.         1-10       UM 21       Mark Walton rush for 3 yards to the UM24 (Corney, T).				
Miami (FL) 17, Virginia 15         6 plays, 64 yards, 2:20         Justin Vogel kickoff 65 yards to the VA0, Zaccheaus, O return 17 yards to the VA17 (R. Jenkins).         VIRGINIA drive start at 03:08.         1-10       VA 17       Johns, M pass complete to Zaccheaus, O for 11 yards to the VA28, 1ST DOWN VA (A. P15 Muhammad).         1-10       VA 28       Mizzell, T rush for 12 yards to the VA40, 1ST DOWN VA (S. Redwine).       R16         1-10       VA 40       Johns, M pass incomplete to Hamm, D.       2-10       VA 40       Mizzell, T rush for loss of 1 yard to the VA39 (Dallas Crawford).       R16         3-11       VA 39       Johns, M pass complete to Reid, A for loss of 2 yards to the VA37 (Ufomba Kamalu).       4-13       VA 37       Conte, N punt 42 yards to the UM21, fair catch by Braxton Berrios.       5 plays, 20 yards, 2:26         MIAMI (FL) drive start at 00:42.         1-10       UM 21       Mark Walton rush for 3 yards to the UM24 (Corney, T).				
Justin Vogel kickoff 65 yards to the VA0, Zaccheaus, O return 17 yards to the VA17 (R. Jenkins). VIRGINIA drive start at 03:08. 1-10 VA 17 Johns, M pass complete to Zaccheaus, O for 11 yards to the VA28, 1ST DOWN VA (A. P15 Muhammad). 1-10 VA 28 Mizzell, T rush for 12 yards to the VA40, 1ST DOWN VA (S. Redwine). R16 1-10 VA 40 Johns, M pass incomplete to Hamm, D. 2-10 VA 40 Mizzell, T rush for loss of 1 yard to the VA39 (Dallas Crawford). 3-11 VA 39 Johns, M pass complete to Reid, A for loss of 2 yards to the VA37 (Ufomba Kamalu). 4-13 VA 37 Conte, N punt 42 yards to the UM21, fair catch by Braxton Berrios. <i>5 plays, 20 yards, 2:26</i> MIAMI (FL) drive start at 00:42. 1-10 UM 21 Mark Walton rush for 3 yards to the UM24 (Corney, T).				
Jenkins).         VIRGINIA drive start at 03:08.         1-10       VA 17       Johns, M pass complete to Zaccheaus, O for 11 yards to the VA28, 1ST DOWN VA (A.       P15         Muhammad).       1-10       VA 28       Mizzell, T rush for 12 yards to the VA40, 1ST DOWN VA (S. Redwine).       R16         1-10       VA 40       Johns, M pass incomplete to Hamm, D.       2-10       VA 40       Mizzell, T rush for loss of 1 yard to the VA39 (Dallas Crawford).       3-11       VA 39       Johns, M pass complete to Reid, A for loss of 2 yards to the VA37 (Ufomba Kamalu).       4-13       VA 37       Conte, N punt 42 yards to the UM21, fair catch by Braxton Berrios.       5 plays, 20 yards, 2:26         MIAMI (FL) drive start at 00:42.       1-10       UM 21       Mark Walton rush for 3 yards to the UM24 (Corney, T).				
VIRGINIA drive start at 03:08.       1-10       VA 17       Johns, M pass complete to Zaccheaus, O for 11 yards to the VA28, 1ST DOWN VA (A.       P15         1-10       VA 28       Mizzell, T rush for 12 yards to the VA40, 1ST DOWN VA (S. Redwine).       R16         1-10       VA 40       Johns, M pass incomplete to Hamm, D.       2-10         2-10       VA 40       Mizzell, T rush for loss of 1 yard to the VA39 (Dallas Crawford).       3-11         3-11       VA 39       Johns, M pass complete to Reid, A for loss of 2 yards to the VA37 (Ufomba Kamalu).       4-13         4-13       VA 37       Conte, N punt 42 yards to the UM21, fair catch by Braxton Berrios.       5 plays, 20 yards, 2:26         MIAMI (FL) drive start at 00:42.         1-10       UM 21       Mark Walton rush for 3 yards to the UM24 (Corney, T).		Justin Vogel kickoff 65 yards to the VA0, Zaccheaus, O return 17 yards to the VA17 (R.		
1-10VA 17Johns, M pass complete to Zaccheaus, O for 11 yards to the VA28, 1ST DOWN VA (A.P15 Muhammad).1-10VA 28Mizzell, T rush for 12 yards to the VA40, 1ST DOWN VA (S. Redwine).R161-10VA 40Johns, M pass incomplete to Hamm, D.2-102-10VA 40Mizzell, T rush for loss of 1 yard to the VA39 (Dallas Crawford).3-113-11VA 39Johns, M pass complete to Reid, A for loss of 2 yards to the VA37 (Ufomba Kamalu).4-134-13VA 37Conte, N punt 42 yards to the UM21, fair catch by Braxton Berrios. 5 plays, 20 yards, 2:265 plays, 2:26MIAMI (FL) drive start at 00:42. 1-10Mark Walton rush for 3 yards to the UM24 (Corney, T).		Jenkins).		
Muhammad). 1-10 VA 28 Mizzell, T rush for 12 yards to the VA40, 1ST DOWN VA (S. Redwine). 1-10 VA 40 Johns, M pass incomplete to Hamm, D. 2-10 VA 40 Mizzell, T rush for loss of 1 yard to the VA39 (Dallas Crawford). 3-11 VA 39 Johns, M pass complete to Reid, A for loss of 2 yards to the VA37 (Ufomba Kamalu). 4-13 VA 37 Conte, N punt 42 yards to the UM21, fair catch by Braxton Berrios. <i>5 plays, 20 yards, 2:26</i> MIAMI (FL) drive start at 00:42. 1-10 UM 21 Mark Walton rush for 3 yards to the UM24 (Corney, T).				
1-10VA 28Mizzell, T rush for 12 yards to the VA40, 1ST DOWN VA (S. Redwine).R161-10VA 40Johns, M pass incomplete to Hamm, D	1-10 VA 17		P15	
1-10       VA 40       Johns, M pass incomplete to Hamm, D.         2-10       VA 40       Mizzell, T rush for loss of 1 yard to the VA39 (Dallas Crawford).         3-11       VA 39       Johns, M pass complete to Reid, A for loss of 2 yards to the VA37 (Ufomba Kamalu).         4-13       VA 37       Conte, N punt 42 yards to the UM21, fair catch by Braxton Berrios.         5 plays, 20 yards, 2:26         MIAMI (FL) drive start at 00:42.         1-10       UM 21         Mark Walton rush for 3 yards to the UM24 (Corney, T).	4 4 9 1 1 4 9 9		<b>D</b> 40	
2-10       VA 40       Mizzell, T rush for loss of 1 yard to the VA39 (Dallas Crawford).         3-11       VA 39       Johns, M pass complete to Reid, A for loss of 2 yards to the VA37 (Ufomba Kamalu).         4-13       VA 37       Conte, N punt 42 yards to the UM21, fair catch by Braxton Berrios.         5       plays, 20 yards, 2:26         MIAMI (FL) drive start at 00:42.       1-10         1-10       UM 21         Mark Walton rush for 3 yards to the UM24 (Corney, T).			R16	
<ul> <li>3-11 VA 39 Johns, M pass complete to Reid, A for loss of 2 yards to the VA37 (Ufomba Kamalu).</li> <li>4-13 VA 37 Conte, N punt 42 yards to the UM21, fair catch by Braxton Berrios. 5 plays, 20 yards, 2:26</li> <li>MIAMI (FL) drive start at 00:42. 1-10 UM 21 Mark Walton rush for 3 yards to the UM24 (Corney, T).</li> </ul>				
4-13 VA 37 Conte, N punt 42 yards to the UM21, fair catch by Braxton Berrios. 5 plays, 20 yards, 2:26 MIAMI (FL) drive start at 00:42. 1-10 UM 21 Mark Walton rush for 3 yards to the UM24 (Corney, T).				
5 plays, 20 yards, 2:26 MIAMI (FL) drive start at 00:42. 1-10 UM 21 Mark Walton rush for 3 yards to the UM24 (Corney, T).				
MIAMI (FL) drive start at 00:42.         1-10       UM 21         Mark Walton rush for 3 yards to the UM24 (Corney, T).	+10 07.07			
1-10 UM 21 Mark Walton rush for 3 yards to the UM24 (Corney, T).	MIAMI (FL) drive start			
2-7 UM 24 Brad Kaaya pass complete to Stacy Coley for 7 yards to the UM31, 1ST DOWN UM (Bradshaw, P13			P13	
Z).		7		



Play-by-Play Summary (3rd quarter) Virginia vs Miami (FL) (Nov 07, 2015 at Miami Gardens, Fla.)



		Time		1st D	owns		Conve	rsions			
Quarter Summary	Score	Poss	R	Р	Х	Т	3rd	4th	Rushing	Passing	Penalties
Virginia	7	06:35	2	3	0	5	0-2	0-0	6-46	6-8-1-54	1-15
Miami (FL)	3	08:25	3	2	1	6	1-4	0-0	11-65	6-7-0-41	1-5



## Quickie Statistics (3rd quarter only) Virginia vs Miami (FL) (Nov 07, 2015 at Miami Gardens, Fla.)



	VA	UM
Score	7	3
FIRST DOWNS	5	6
RUSHES-YARDS (NET)	6-46	11-65
PASSING YDS (NET)	54	41
Passes Att-Comp-Int	8-6-1	7-6-0
TOTAL OFFENSE PLAYS-YARDS	14-100	18-106
Fumble Returns-Yards	0-0	0-0
Punt Returns-Yards	0-0	0-0
Kickoff Returns-Yards	1-17	0-0
Interception Returns-Yards	0-0	1-0
Punts (Number-Avg)	1-42.0	1-35.0
Fumbles-Lost	0-0	0-0
Penalties-Yards	1-15	1-5
Possession Time	06:35	08:25
Third-Down Conversions	0 of 2	1 of 4
Fourth-Down Conversions	0 of 0	0 of 0

Virginia		Miami (FL)	
Rushing	No. Gain Loss Net TD Lg Avg	Rushing No. Gain Loss Net TD	Lg Avg
Mizzell, T	4 46 1 45 0 27 11.2	Mark Walton 4 44 2 42 0	26 10.5
Zaccheaus, O	2 3 2 1 1 3 0.5	Joe Yearby 6 24 10 14 0	10 2.3
		Brad Kaaya 1 9 0 9 0	9 9.0
Passing	C-A-I Yds TD Long Sack	Passing C-A-I Yds TD Lo	ng Sack
Johns, M	6-8-1 54 0 25 0	Brad Kaaya 6-7-0 41 0	18 0
Receiving	No. Yards TD Long	Receiving No. Yards TD Long	l
Zaccheaus, O	3 41 0 25	Stacy Coley 3 30 0 18	3
Hamm, D	1 13 0 13	Standish Dobard 1 6 0 6	
Mizzell, T	1 2 0 2	Herb Waters 1 5 0 5	5
Reid, A	1 -2 0 0	Joe Yearby 1 0 0 0	)
Punting	No. Yds Avg Long In20 TB	Punting No. Yds Avg Long	In20 TB
Conte, N	1 42 42.0 42 0 0		1 0
Punt Returns	No. Yards TD Long	Punt Returns No. Yards TD Long	
	<u>_</u>		-
Kick Returns	No. Yards TD Long	Kick Returns No. Yards TD Long	_
Zaccheaus, O	1 17 0 17		
Tackles	UA-A Total Sacks TFL	Tackles UA-A Total Sacks	TFL
Corney, T	3-0 3.0 0.0 1.0	Jermaine Grace 2-0 2.0 0.0	0.0
Rainey, K	2-0 2.0 0.0 1.0	R. Jenkins 2-0 2.0 0.0	1.0
Bradshaw, Z	1-2 2.0 0.0 0.0	Tracy Howard 2-0 2.0 0.0	0.0
Blanding, Q	1-1 1.5 0.0 0.0	A. Muhammad 1-0 1.0 0.0	0.0
Qtr Time	Scoring Play		V-H
2nd 13:25	UM - David Njoku 5 yd pass from Brad Kaa	iya (Michael Badgley kick), 16-95 6:37	0 - 7
11:05	VA - TEAM safety		2 - 7
04:49	VA - Frye, I 25 yd field goal, 12-66 6:16		5 - 7
03:17	UM - Stacy Coley 67 yd pass from Brad Ka	aya (Michael Badgley kick), 3-75 1:32	5 - 14
00:05	VA - Frye, I 48 yd field goal, 6-40 0:56		8 - 14
3rd 05:28	VA - Zaccheaus, O 3 yd run (Frye, I kick), 6		7 - 0
03:08	UM - Michael Badgley 28 yd field goal, 6-64	4 2:20	7 - 3



#### Play-by-Play Summary (4th quarter) Virginia vs Miami (FL) (Nov 07, 2015 at Miami Gardens, Fla.)



1-10	UM 31	Start of 4th guarter, clock 15:00.	
1-10	UM 31	Mark Walton rush for 4 yards to the UM35 (Nicholson, D).	
2-6	UM 35	Brad Kaaya pass complete to David Njoku for 58 yards to the VA7, 1ST DOWN UM (Blanding,	P14
		Q).	
1-G	VA 07	Mark Walton rush for 6 yards to the VA1 (Bradshaw, Z;Dean, D).	
2-G	VA 01	Mark Walton rush for no gain to the VA1 (Moore, M).	
3-G	VA 01	Mark Walton rush for 1 yard to the VA0, TOUCHDOWN, clock 12:52.	
 1-G	VA 03	Michael Badgley kick attempt good.	
		Miami (FL) 24, Virginia 15	
		7 plays, 79 yards, 2:50	

Justin Vogel kickoff 65 yards to the VA0, touchback.

VIRGINI	A drive start at	12:52.				
1-10	VA 25	Johns, M pass complete to Mizzell, T for 6 yards to the VA31 (S. Redwine).				
2-4	VA 31	Mizzell, T rush for 5 yards to the VA36, 1ST DOWN VA (Mike Smith; Jamal Carter).	R17			
1-10	VA 36	Johns, M pass complete to Severin, C for 18 yards to the UM46, 1ST DOWN VA.	P18			
1-10	UM 46	Mizzell, T rush for 6 yards to the UM40 (Jermaine Grace).				
2-4	UM 40	Hamm, D rush for 6 yards to the UM34, 1ST DOWN VA (Jermaine Grace; Trent Harris).	R19			
1-10	UM 34	Johns, M pass complete to Butts, E for 18 yards to the UM16, 1ST DOWN VA, out-of-bounds.	P20			
1-10	UM 16	Mizzell, T rush for 4 yards to the UM12 (Trent Harris).				
2-6	UM 12	Johns, M pass complete to Mizzell, T for 7 yards to the UM5, 1ST DOWN VA (Jermaine Grace).	P21			
1-G	UM 05	Ellis, J rush for 1 yard to the UM4 (A. Muhammad).				
2-G	UM 04	Timeout Virginia, clock 07:50.				
2-G	UM 04	Mizzell, T rush for no gain to the UM4 (Trent Harris).				
Injury- M	1IA 95-A.Moten,	47-U.Kamalu (both walked off on own)				
3-G	UM 04	Johns, M pass complete to Severin, C for 4 yards to the UM0, clock 07:21, PENALTY VA pass				
		interference (Hopkins, C) 15 yards to the UM19, NO PLAY.				
3-G	UM 19	Johns, M pass incomplete to Butts, E (Deon Bush).				
4-G	UM 19	Frye, I field goal attempt from 36 GOOD, clock 07:08.				
	Miami (FL) 24, Virginia 18					

#### 12 plays, 56 yards, 5:44

Sims, D kickoff 65 yards to the UM0, Mark Walton return 20 yards to the UM20 (Latimore,

D). MIAMI (FL) drive start at 07:08.

inve start at	07.00.	
UM 20	Brad Kaaya pass complete to Standish Dobard for 13 yards to the UM33, 1ST DOWN UM (Bradshaw, Z).	P15
UM 33	Joe Yearby rush for 3 yards to the UM36 (Kiser, M).	
UM 36	Brad Kaaya pass incomplete to Tyre Brady, QB hurry by Brown, A.	
UM 36	Brad Kaaya pass complete to Herb Waters for 23 yards to the VA41, 1ST DOWN UM (Blanding, Q).	P16
VA 41	Joe Yearby rush for 10 yards to the VA31, 1ST DOWN UM (Canady, M,Blanding, Q).	R17
VA 31	Joe Yearby rush for 7 yards to the VA24 (Dean, D;Rainey, K).	
VA 24	Herb Waters rush for 10 yards to the VA14, 1ST DOWN UM, out-of-bounds (Bradshaw, Z).	R18
VA 14	Brad Kaaya rush for loss of 4 yards to the VA18, fumble by Brad Kaaya recovered by UM Joe Yearby at VA18.	
VA 18	Timeout Virginia, clock 03:02.	
VA 18	Joe Yearby rush for no gain to the VA18 (Dean, D).	
VA 18	Timeout Virginia, clock 02:58.	
VA 18	PENALTY UM false start (Herb Waters) 5 yards to the VA23.	
VA 23	Joe Yearby rush for 1 yard to the VA22 (Dean, D).	
VA 22	Michael Badgley field goal attempt from 39 GOOD, clock 02:15.	
	Miami (FL) 27, Virginia 18	
	UM 20 UM 33 UM 36 UM 36 VA 41 VA 31 VA 24 VA 14 VA 18 VA 18 VA 18 VA 18 VA 18 VA 18	<ul> <li>(Bradshaw, Ż).</li> <li>UM 33 Joe Yearby rush for 3 yards to the UM36 (Kiser, M).</li> <li>UM 36 Brad Kaaya pass incomplete to Tyre Brady, QB hurry by Brown, A.</li> <li>UM 36 Brad Kaaya pass complete to Herb Waters for 23 yards to the VA41, 1ST DOWN UM (Blanding, Q).</li> <li>VA 41 Joe Yearby rush for 10 yards to the VA31, 1ST DOWN UM (Canady, M;Blanding, Q).</li> <li>VA 31 Joe Yearby rush for 7 yards to the VA24 (Dean, D;Rainey, K).</li> <li>VA 24 Herb Waters rush for 10 yards to the VA14, 1ST DOWN UM, out-of-bounds (Bradshaw, Z).</li> <li>VA 14 Brad Kaaya rush for loss of 4 yards to the VA18, fumble by Brad Kaaya recovered by UM Joe Yearby at VA18.</li> <li>VA 18 Joe Yearby rush for no gain to the VA18 (Dean, D).</li> <li>VA 18 Timeout Virginia, clock 02:58.</li> <li>VA 18 PENALTY UM false start (Herb Waters) 5 yards to the VA23.</li> <li>VA 23 Joe Yearby rush for 1 yard to the VA22 (Dean, D).</li> <li>VA 22 Michael Badgley field goal attempt from 39 GOOD, clock 02:15.</li> </ul>

		11 plays, 58 yards, 4:53	
		Justin Vogel kickoff 65 yards to the VA0, touchback.	
VIRGINI	A drive start	at 02:15.	
1-10	VA 25	Johns, M pass complete to Severin, C for 9 yards to the VA34.	
2-1	VA 34	Johns, M pass complete to Mizzell, T for 1 yard to the VA35, 1ST DOWN VA (Jermaine Grace).	P22
1-10	VA 35	Johns, M pass incomplete to Mizzell, T.	
2-10	VA 35	Johns, M pass incomplete to Severin, C, dropped pass.	
3-10	VA 35	Johns, M pass complete to Butts, E for 11 yards to the VA46, 1ST DOWN VA.	P23
1-10	VA 46	Johns, M pass complete to Thorpe, T.J. for 17 yards to the UM37, 1ST DOWN VA,	P24
		out-of-bounds (R. Jenkins).	
1-10	UM 37	Johns, M pass complete to Mizzell, T for loss of 1 yard to the UM38, out-of-bounds.	
2-11	UM 38	Johns, M pass incomplete to Dowling, D, QB hurry by Tyriq McCord.	
3-11	UM 38	Johns, M pass complete to Severin, C for 8 yards to the UM30 (R. Jenkins).	
4-3	UM 30	Timeout Miami (FL), clock 00:40.	
4-3	UM 30	Frve, I field goal attempt from 47 GOOD, clock 00:35.	

#### Miami (FL) 27, Virginia 21

10 plays, 45 yards, 1:40

Frye, I kickoff 8 yards to the VA43, on-side kick, recovered by UM Malcolm Lewis on VA43.



Play-by-Play Summary (4th quarter) Virginia vs Miami (FL) (Nov 07, 2015 at Miami Gardens, Fla.)



#### MIAMI (FL) drive start at 00:35.

1-10 VA 43 Team rush for loss of 1 yard to the VA44. Intentional Grounding was called on the play with Kaaya in the EZ End of game, clock 00:00.

1 play, minus 1 yard, 0:35 FINAL SCORE: Miami (FL) 27, Virginia 21											
Quarter Summary	Saara	Time	Б	1st D	owns	Ŧ		rsions	Ducking	Dessing	Denelties
Quarter Summary	Score	Poss	<u>R</u>	<u>Р</u>	<u> </u>	<u> </u>	3rd	4th	Rushing	Passing	Penalties
Virginia Miami (EL)	6	07:24	2	6	0	8	1-3	0-0	6-22	10-14-0-94	1-15
Miami (FL)	10	07:36	2	3	0	5	2-3	0-0	12-37	3-4-0-94	1-5



#### Quickie Statistics (4th quarter only) Virginia vs Miami (FL) (Nov 07, 2015 at Miami Gardens, Fla.)



	VA	UM
Score	6	10
FIRST DOWNS	8	5
RUSHES-YARDS (NET)	6-22	12-37
PASSING YDS (NET)	94	94
Passes Att-Comp-Int	14-10-0	4-3-0
TOTAL OFFENSE PLAYS-YARDS	20-116	16-131
Fumble Returns-Yards	0-0	0-0
Punt Returns-Yards	0-0	0-0
Kickoff Returns-Yards	0-0	1-20
Interception Returns-Yards	0-0	0-0
Punts (Number-Avg)	0-0.0	0-0.0
Fumbles-Lost	0-0	1-0
Penalties-Yards	1-15	1-5
Possession Time	07:24	07:36
Third-Down Conversions	1 of 3	2 of 3
Fourth-Down Conversions	0 of 0	0 of 0

Virginia		Miami (FL)
Rushing	No. Gain Loss Net TD Lg Avg	Rushing No. Gain Loss Net TD Lg Avg
Mizzell, T	4 15 0 15 0 6 3.8	Joe Yearby 5 21 0 21 0 10 4.2
Hamm, D	1 6 0 6 0 6 6.0	Mark Walton 4 11 0 11 1 6 2.8
Ellis, J	1 1 0 1 0 1 1.0	Herb Waters 1 10 0 10 0 10 10.0
		Team 1 0 1 -1 0 0 -1.0
Passing	C-A-I Yds TD Long Sack	Passing C-A-I Yds TD Long Sack
Johns, M	10-14-0 94 0 18 0	Brad Kaaya 3-4-0 94 0 58 0
Receiving	No. Yards TD Long	Receiving No. Yards TD Long
Mizzell, T	4 13 0 7	David Njoku 1 58 0 58
Severin, C	3 35 0 18	Herb Waters 1 23 0 23
Butts, E	2 29 0 18	Standish Dobard 1 13 0 13
Thorpe, T.J.	1 17 0 17	
Punting	No. Yds Avg Long In20 TB	Punting No. Yds Avg Long In20 TB
Punt Returns	No. Yards TD Long	Punt Returns No. Yards TD Long
Kick Returns	No. Yards TD Long	Kick Returns No. Yards TD Long
KICK RELUITIS	No. Yards TD Long	Kick ReturnsNo.YardsTDLongMark Walton120020
Tackles	UA-A Total Sacks TFL	Tackles UA-A Total Sacks TFL
Dean, D	2-2 3.0 0.0 0.0	Jermaine Grace 3-1 3.5 0.0 0.0
Bradshaw, Z	2-1 2.5 0.0 0.0	Trent Harris 2-1 2.5 0.0 0.0
Blanding, Q	2-1 2.5 0.0 0.0	R. Jenkins 2-0 2.0 0.0 0.0
Qtr Tim		V-H
2nd 13:	5 UM - David Njoku 5 yd pass from Brad Kaa	/a (Michael Badgley kick), 16-95 6:37 0 - 7
11:		2 - 7
04:		5 - 7
03:	7 UM - Stacy Coley 67 yd pass from Brad Ka	aya (Michael Badgley kick), 3-75 1:32 5 - 14
00:	5 VA - Frye, I 48 yd field goal, 6-40 0:56	8 - 14
3rd 05:		
03:	8 UM - Michael Badgley 28 yd field goal, 6-64	2:20 15 - 17
4th 12:	2 UM - Mark Walton 1 yd run (Michael Badgle	y kick), 7-79 2:50 0 - 7
07:	8 VA - Frye, I 36 yd field goal, 12-56 5:44	3 - 7
02:		
02.	5 UM - Michael Badgley 39 yd field goal, 11-5	8 4:53 3 - 10



#### Scoring Summary (Final) The Automated ScoreBook Virginia vs Louisville (Nov 14, 2015 at Louisville, Ky.)



Virginia (3-7,2-4) vs. Louisville (6-4,5-3) Date: Nov 14, 2015 • Site: Louisville, Ky. • Stadium: Papa John's Cardinal Attendance: 51233

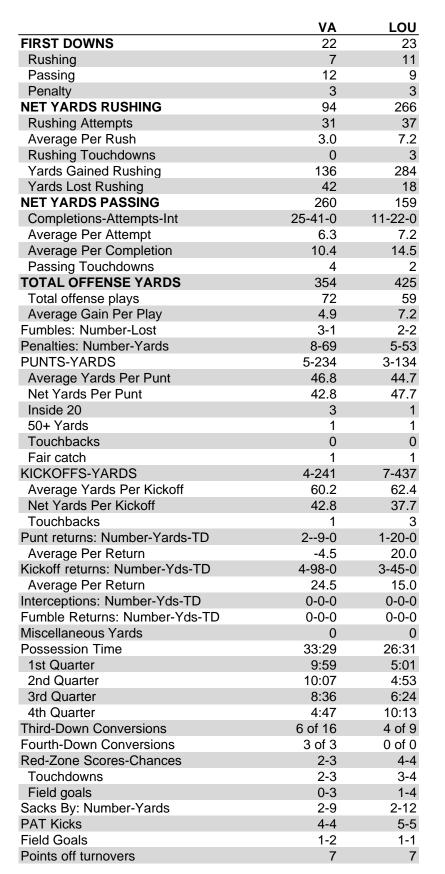
Score by Quarters	1	2	3	4	Total
Virginia	7	10	0	14	31
Louisville	3	14	7	14	38

Qtr	Time	Scoring Play	V-H
1st	07:08	VA - Butts, E 2 yd pass from Johns, M (Frye, I kick), 15-75 7:52	7 - 0
	02:07	LOU - Wallace, J. 20 yd field goal, 11-71 5:01	7 - 3
2nd	10:54	LOU - Smith, Ja. 20 yd pass from Bonnafon, R. (Wallace, J. kick), 4-73 1:27	7 - 10
	09:24	VA - Severin, C 30 yd pass from Johns, M (Frye, I kick), 3-69 1:30	14 - 10
	06:47	LOU - Hikutini, C. 21 yd pass from Bolin, K. (Wallace, J. kick), 6-89 2:37	14 - 17
	00:00	VA - Frye, I 46 yd field goal, 13-53 6:47	17 - 17
3rd	11:56	LOU - Radcliff, B. 9 yd run (Wallace, J. kick), 6-73 3:04	17 - 24
4th	10:14	VA - Severin, C 23 yd pass from Johns, M (Frye, I kick), 4-44 1:54	24 - 24
	08:30	LOU - Scott, L. 1 yd run (Wallace, J. kick), 2-2 0:44	24 - 31
	02:57	LOU - Radcliff, B. 36 yd run (Wallace, J. kick), 8-96 4:21	24 - 38
	01:16	VA - Severin, C 16 yd pass from Johns, M (Frye, I kick), 11-75 1:41	31 - 38

Kickoff time: 12:34PM • End of Game: 3:56PM • Total elapsed time: 3:22 Officials: Referee: J. Heaser; Umpire: M. Wooten; Linesman: J. Griesser; Line judge: R. Misner; Back judge: J. Hooper; Field judge: M. Cullin; Side judge: J. Hocker; Center judge: M. Geier; Temperature: 53 • Wind: SSW-4mph • Weather: Sunny











#### Individual Statistics (Final) The Automated ScoreBook Virginia vs Louisville (Nov 14, 2015 at Louisville, Ky.)

#### Virginia

#### Louisville

Rushing	No.		Loss	Net	TD	Lg	Avg
Mizzell, T	13	57	10	47	0	14	3.6
Reid, A	3	42	0	42	0	35	14.0
Zaccheaus, O	4	15	4	11	0	10	2.8
Johns, M	5	14	12	2	0	8	0.4
Hamm, D	3	8	7	1	0	7	0.3
Ellis, J	1	0	1	-1	0	0	-1.0
TEAM	1	0	4	-4	0	0	-4.0
Thorpe, T.J.	1	0	4	-4	0	0	-4.0
Totals	31	136	42	94	0	35	3.0
Passing		-A-I		ds TD			Sack
Johns, M		-41-0	26	60 4	1 :	30	2
Totals	25	-41-0	20	60 4	1 :	30	2
Receiving	No		rds		Long		
Mizzell, T		9	89	0	26		
Severin, C			116	3	30		
Hamm, D		2	13	0	15		
Zaccheaus, O		2	12	0	6		
Thorpe, T.J.		1	11	0	11		
Reid, A		1	9	0	9		
Johnson, K		1	8	0	8		
Butts, E		1	2	1	2		
Totals	25	5 2	260	4	30		
Punting	No.	Yd			ng	In20	ТВ
Conte, N	5	234			67	3	0
Totals	5	234	4 46	5.8	67	3	0
	P	unt		lickoff		nterc	
Returns	No	/ds L	.g No	Yds	Lg No	o Yds	s Lg
Zaccheaus, O	2	-9	5 4	98	34 (	) (	
Totals	2	-9	5 4	98	34 (	) (	) 0
Field goals	Qtr	Time	Dis		Res		
Frye, I	2nd	00:00		yards	Goo		
Frye, I	3rd	00:14	24	yards	Miss	sed	
Kickoffs	No.	Yare		Avg	тв	OB	
Sims, D	4	24	41	60.2	1	0	
All-purpose	Rur	n Ro	V KF	R PR	L II	<b>र</b> ा	<u>Fotal</u>
Mizzell, T	47			) C		0	136
Severin, C		) 110	6 (	) (	)	0	116
Zaccheaus, O	11	1 1:	2 98	8-9	2	0	112
						0	112
Reid, A	42			5 0		0	51

Rushing	No.	Gain	Loss	Ne	t T	DL	.g	Avg
Radcliff, B.	21	155	9	14	6		36	7.0
Jackson, L.	1	45	0	4				45.0
Samuel, T.	2	30	0	30				15.0
Bonnafon, R.	2	16	0	10		-	0	8.0
Bolin, K.	4	-	5	10	-	-	1	4.0
Smith, Je.	3		0	10	-	-	5	5.3
Scott, L.	1	10	0		1	1	1	1.0
TEAM	3	0	4	-4	-	0	0	-1.3
Totals	37	284	18	26		-	15	7.2
10(0)3	57	204	10	200	0	5 -	Ð	1.2
Passing	-	C-A-I				Long		Sack
Bolin, K.	10	)-21-0	1:	39	1	26	6	2
Bonnafon, R.	1	-1-0		20	1	20	)	0
Totals	11	-22-0	1:	59	2	26	6	2
Receiving	No	o. Ya	rds	TD	Lo	ng		
Hikutini, C.		4	59	1		21		
Smith, Ja.		2	42	1		22		
Towbridge, K.		2	31	0		26		
Staples, J.		2	19	Õ		11		
Peete, D.		1	8	0		8		
Totals	1		159	2		26		
Punting	No	Yde	s Δ.	va I	ona	Ir	<b>120</b>	TB
Punting	<u>No.</u>	Yds 134			<u>ong.</u>		1 <u>20</u> 1	<u><b>TB</b></u>
Appleby, J.	3	134	44	.7	50		1	0
	3	134 134	44 44 44	.7	50 50		1 1	0 0
Appleby, J. Totals	3 3 F	<u>134</u> 134 Punt	44 44 44	.7 .7 Kicko	50 50 ff	Int	1 1 terc	0 0 ept
Appleby, J. Totals <b>Returns</b>	3 3 F No `	<u>13</u> 4 134 Punt Yds L	4 44 4 44 • <b>k</b> • <b>g</b> No	.7 .7 (icko Yds	50 50 ff Lg	In No	1 1 terc Yds	0 0 ept Lg
Appleby, J. Totals Returns Alexander, J.	3 3 <b>F</b> No `` 1	<u>134</u> 134 <b>Punt</b> Yds L 20 2	4 44 4 44 -g No 20 0	.7 .7 (icko Yds 0	50 50 ff Lg 0	Int No 0	1 1 terc Yds 0	0 0 ept <u>Lg</u>
Appleby, J. Totals Returns Alexander, J. Lamb, C.	3 3 <b>F</b> <u>No `</u> 1 0	<u>134</u> 134 <b>Punt</b> <u>Yds L</u> 20 2 0	4 44 4 44 -g No 20 0 0 2	.7 .7 (icko Yds 0 29	50 50 ff Lg 0 21	<b>Int</b> <b>No</b> 0	1 1 <b>terc</b> Yds 0 0	0 0 ept 5 Lg 0 0 0
Appleby, J. Totals Returns Alexander, J. Lamb, C. Smith, Je.	3 3 <b>F</b> No 1 0 0	<u>13</u> 4 134 Punt Yds L 20 2 0 0	4 44 4 44 -g No 20 0 0 2 0 1	.7 .7 Yds 0 29 16	50 50 <b>ff</b> 0 21 16	<b>In</b> t <b>No</b> 0 0	1 1 <b>terc</b> Yds 0 0 0	0 0 ept 5 Lg 0 0 0 0
Appleby, J. Totals Returns Alexander, J. Lamb, C.	3 3 <b>F</b> <u>No `</u> 1 0	<u>13</u> 4 134 Punt Yds L 20 2 0 0	4 44 4 44 -g No 20 0 0 2	.7 .7 (icko Yds 0 29	50 50 ff Lg 0 21	<b>In</b> t <b>No</b> 0 0	1 1 <b>terc</b> Yds 0 0	0 0 ept 5 Lg 0 0 0 0
Appleby, J. Totals Returns Alexander, J. Lamb, C. Smith, Je. Totals Field goals	3 3 <b>F</b> No 1 0 0	<u>13</u> 4 134 Punt Yds L 20 2 0 0	4 44 4 44 -g No 20 0 0 2 0 1	.7 (icko Yds 0 29 16 45	50 50 <b>ff</b> 21 16 21	<b>In</b> t <b>No</b> 0 0	1 1 Yds 0 0 0 0	0 0 ept 5 Lg 0 0 0 0
Appleby, J. Totals Returns Alexander, J. Lamb, C. Smith, Je. Totals	3 3 <b>F</b> No 1 0 0 1	134 134 <b>Punt</b> 20 2 0 0 20 2	4 44 4 44 20 0 0 2 0 1 20 3 Dis	.7 (icko Yds 0 29 16 45	50 50 <b>ff</b> 0 21 16 21 8	Int No 0 0 0	1 1 Yds 0 0 0 0	0 0 ept 5 Lg 0 0 0 0
Appleby, J. Totals Returns Alexander, J. Lamb, C. Smith, Je. Totals Field goals	3 3 <b>No</b> 1 0 0 1 <b>Qtr</b>	<u>13</u> 2 134 <b>Punt</b> <b>Yds L</b> 20 2 0 0 20 2 <b>Time</b>	4 44 4 44 20 0 0 2 0 1 20 3 Dis	.7 (icko Yds 0 29 16 45	50 50 <b>ff</b> 0 21 16 21 8	Int No 0 0 0	1 1 Yds 0 0 0 0	0 0 ept 5 Lg 0 0 0 0
Appleby, J. Totals Returns Alexander, J. Lamb, C. Smith, Je. Totals Field goals	3 3 <b>No</b> 1 0 0 1 <b>Qtr</b>	<u>13</u> 2 134 <b>Punt</b> <b>Yds L</b> 20 2 0 0 20 2 <b>Time</b>	4     44       4     44       9     No       20     0       0     2       0     1       20     3       Dis       20	.7 (icko Yds 0 29 16 45	50 50 <b>ff</b> 0 21 16 21 8	Int No 0 0 0 0	1 1 Yds 0 0 0 0	0 0 ept 5 Lg 0 0 0 0
Appleby, J. Totals Returns Alexander, J. Lamb, C. Smith, Je. Totals Field goals Wallace, J.	3 3 <b>F</b> No 1 0 0 1 1 <b>Qtr</b> 1st	134 134 Punt 20 2 0 20 2 Time 02:07 Yard	4     44       4     44       9     No       20     0       0     2       0     1       20     3       Dis       20	.7 .7 Yds 0 29 16 45 st yards	50 50 <b>ff</b> 21 16 21 8 6 7	Int No 0 0 0 0	1 1 Yds 0 0 0 0	0 0 ept 5 Lg 0 0 0 0
Appleby, J. Totals Returns Alexander, J. Lamb, C. Smith, Je. Totals Field goals Wallace, J. Kickoffs Wallace, J. All-purpose	3 3 <b>F</b> No 1 0 0 1 1 <b>Qtr</b> 1st	132           133           Punt           Yds         L           20         2           0         2           20         2           Time         0           02:07         2           Yaro         43	4     44       4     44       4     44       9     No       20     0       0     2       0     1       20     3       Dis     20       337	7 7 <b>Yds</b> 0 29 16 45 <b>st</b> yards <b>Avg</b> 62.4	50 50 <b>ff</b> 21 16 21 8 6 7	Int No 0 0 0 0 0 0 8 esul 600d	1 1 Yds 0 0 0 0 0 0 0 t	0 0 ept 5 Lg 0 0 0 0
Appleby, J. Totals Returns Alexander, J. Lamb, C. Smith, Je. Totals Field goals Wallace, J. Kickoffs Wallace, J.	3 3 <b>F</b> No 0 0 1 1 <b>Qtr</b> 1st <b>No.</b> 7	134 134 20 2 0 20 2 0 20 2 <u>Time</u> 02:07 <u>Yarc</u> 43	4     44       4     44       9     No       20     0       0     2       0     1       20     3       Dis     20       337     KF	7 7 <b>Yds</b> 0 29 16 45 <b>st</b> yards <b>Avg</b> 62.4	50 50 <b>ff</b> 21 16 21 21 3 6 7 7	Int No 0 0 0 0 0 0 0 0 0 0 0 0 0	1 1 Yds 0 0 0 0 0 0 0 t	0 0 <b>ept</b> 0 0 0 0
Appleby, J. Totals Returns Alexander, J. Lamb, C. Smith, Je. Totals Field goals Wallace, J. Kickoffs Wallace, J. All-purpose	3 3 <b>F</b> No 1 0 0 1 1 1 1 st <b>No.</b> 7 <b>Run</b> 14	134 134 20 2 0 20 2 0 20 2 <u>Time</u> 02:07 <u>Yarc</u> 43	4     44       4     44       4     44       9     No       20     0       0     2       0     1       20     3       Dis     20       337     KF       0     0	7 7 Yds 0 29 16 45 st yards 62.4 ₹ F	50 50 <b>ff</b> 21 16 21 21 7 8 7 7	In No 0 0 0 0 0 0 0 0 0 0 0 0 0	1 1 Yds 0 0 0 0 0 0 0 t	0 0 <b>ept</b> 0 0 0 0 0
Appleby, J. Totals Returns Alexander, J. Lamb, C. Smith, Je. Totals Field goals Wallace, J. Kickoffs Wallace, J. All-purpose Radcliff, B.	3 3 <b>F</b> No 1 0 0 1 1 1 1 st <b>No.</b> 7 <b>Run</b> 14	132           133           134           134           134           20           0           0           20           20           20           20           20           100           20           100           20           100           20           100           100           100           100	4     44       4     44       4     44       9     No       20     0       0     2       0     1       20     3       Dis     20       337     KF       0     0       20     0	7 7 <b>Yds</b> 0 29 16 45 <b>st</b> 62.4 <b>Avg</b> 62.4 <b>€</b> <b>F</b>	50 50 ff 21 16 21 21 21 21 21 7 8 6 7 7 7 8 0	In No 0 0 0 0 0 0 0 0 0 0 0 0 0	1 1 Yds 0 0 0 0 0 0 0 t	0 0 ept 0 0 0 0 0 0 0
Appleby, J. Totals Returns Alexander, J. Lamb, C. Smith, Je. Totals Field goals Wallace, J. Kickoffs Wallace, J. All-purpose Radcliff, B. Hikutini, C.	3 3 7 1 0 0 1 1 1 1 1 5 7 7 7 <b>Rui</b> 14 4	132           133           134           134           134           20           0           0           20           20           20           20           20           100           20           100           20           20           20           20           20           100           20	4     44       4     44       4     44       9     No       20     0       0     2       0     1       20     3       Dis     20       337     KF       0     0       0     0       0     1       0     1       0     3       0     1       0     0       0     0       0     0       0     0       0     0	7 7 <b>Yds</b> 0 29 16 45 <b>st</b> <b>Avg</b> 62.4 <b>Avg</b> 62.4 <b>C</b> <b>C</b> <b>C</b> <b>C</b> <b>C</b> <b>C</b> <b>C</b> <b>C</b>	50 50 ff 21 16 21 21 21 21 7 7 7 7 7 7 7 7 7 7 7 7 7 7	Int No 0 0 0 0 0 0 0 0 0 3 3 IR 0 0 0	1 1 Yds 0 0 0 0 0 0 0 t	0 0 ept 0 0 0 0 0 0 0 0

FUMBLES: Virginia-TEAM 1-0; Zaccheaus, O 1-1; Hamm, D 1-0. Louisville-Bolin, K. 2-2.





#### Defensive Statistics (Final) The Automated ScoreBook Virginia vs Louisville (Nov 14, 2015 at Louisville, Ky.)



##	Virginia	Solo	Ast	Total	Sacks-Yds	TFL-Yds	FF	FR-Yds	Int-Yds	BrUp	Blks	QBH
3	Blanding, Q	9	5	11.5	-	-	-	-	-	-	-	-
38	Rainey, K	3	3	4.5	-	1.0-4	-	-	-	-	-	-
53	Kiser, M	3	2	4.0	-	-	-	1-0	-	-	-	1
55	Dean, D	3	0	3.0	-	-	-	-	-	-	-	1
34	Moore, K	3	0	3.0	1.0-4	2.0-5	1	-	-	-	-	-
51	Bradshaw, Z	2	2	3.0	1.0-5	1.0-5	1	1-0	-	-	-	-
5	Harris, T	1	4	3.0	-	-	-	-	-	1	-	-
31	Peace, C	2	0	2.0	-	1.0-2	-	-	-	-	-	-
39	Latimore, D	2	0	2.0	-	-	-	-	-	-	-	-
19	Dowling, D	2	0	2.0	-	-	-	-	-	-	-	-
32	Moore, M	1	2	2.0	-	-	-	-	-	-	-	1
3S	Smith, L	1	0	1.0	-	-	-	-	-	-	-	-
47	Croce, V	1	0	1.0	-	-	-	-	-	-	-	-
56	Miles-Redmond,A	1	0	1.0	-	1.0-2	-	-	-	-	-	-
9	Brown, A	0	0	0.0	-	-	-	-	-	2	-	2
	Totals	34	18	43.0	2.0-9	6.0-18	2	2-0	0-0	3	0	5

##	Louisville	Solo	Ast	Total	Sacks-Yds	TFL-Yds	FF	FR-Yds	Int-Yds	BrUp	Blks	QBH
55	Kelsey, K.	9	5	11.5	-	1.0-1	-	-	-	-	-	-
13	Burgess, J.	6	1	6.5	-	2.0-4	-	-	-	-	-	-
92	Fields, D.	4	1	4.5	1.0-5	3.5-11	-	-	-	-	-	2
25	Harvey-Clemons	3	3	4.5	-	-	-	-	-	-	-	-
98	Rankins, S.	4	0	4.0	1.0-7	1.0-7	-	-	-	-	-	-
22	Williams, C.	2	4	4.0	-	-	-	-	-	1	-	-
15	Washington, T.	3	1	3.5	-	-	-	-	-	1	-	-
91	Young, T.	2	1	2.5	-	1.0-4	-	-	-	-	-	-
6	Wiggins, S.	2	1	2.5	-	-	-	-	-	1	-	-
	Brown, D.	2	0	2.0	-	1.0-7	-	-	-	-	-	-
27	Reve, J.	1	2	2.0	-	0.5-1	-	-	-	1	-	-
	Cannon, Z.	1	0	1.0	-	-	-	-	-	-	-	-
	Quick, J.	1	0	1.0	-	-	1	-	-	-	-	-
	Shortridge, K.	1	0	1.0	-	-	-	-	-	-	-	-
26	Culver, D.	1	0	1.0	-	-	-	-	-	-	-	-
84	Pascascio, G.	1	0	1.0	-	-	-	-	-	-	-	-
99	Hearns, J.	1	0	1.0	-	-	-	-	-	-	-	-
44	Vatuvei, P.	0	1	0.5	-	-	-	-	-	-	-	-
32	Thomas, S.	0	0	0.0	-	-	-	1-0	-	-	-	-
	Totals	44	20	54.0	2.0-12	10.0-35	1	1-0	0-0	4	0	2



#### Participation Report (Final) The Automated ScoreBook Virginia vs Louisville (Nov 14, 2015 at Louisville, Ky.)



#### Virginia

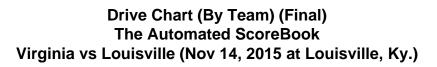
#### Louisville

Pos	##	OFFENSE	Pos	##	OFFENSE
WR	9S	Severin, C	TE	89	Towbridge, K.
WR	33	Zaccheaus, O	LT	74	Christian, G.
LT	67	English, J	LG	72	McNeil, L.
LG	65	Burbank, R	С	61	Hughley, T.
С	50	Matteo, J	RG	75	Lacy, S.
RG	77	Whitmire, J	RT	78	Epps, A.
RT	72	Smith, E	WR	2	Staples, J.
TE	86	Hopkins, C	WR	87	Smith, Ja.
QB	15	Johns, M	WR	17	Quick, J.
ΤВ	4	Mizzell, T	QB	14	Bailey, D.
WR	85	Johnson, K	RB	23	Radcliff, B.
Pos	##	DEFENSE	Pos	##	DEFENSE
DT	34	Moore, K	DE	98	Rankins, S.
DT	55	Dean, D	NT	97	Brown, D.
DE	43	Corney, T	OLB	91	Young, T.
DE	32	Moore, M	ILB	55	Kelsey, K.
MLB	53	Kiser, M	ILB	13	Burgess, J.
WLB	51	Bradshaw, Z	OLB	92	Fields, D.
СВ	26	Canady, M	СВ	15	Washington, T.
FS	3	Blanding, Q	SAF	25	Harvey-Clemons
SS	38	Rainey, K	SAF	22	Williams, C.
СВ	39	Latimore, D	SAF	27	Reve, J.
СВ	5	Harris, T	СВ	6	Wiggins, S.

Virginia: 1F-Frye, I, 1S-Stalker, C.J., 2-Garner, K, 3S-Smith, L, 5R-Reid, A, 8-Thorpe, T.J., 9-Brown, A, 10-Ellis, J, 16-Thomas, M, 18-Conte, N, 19-Dowling, D, 21-Thornhill, J, 22-Hamm, D, 28-Wahee, W, 31-Peace, C, 42-Shirley, T, 45-Butts, E, 47-Croce, V, 49-Marshall, B, 56-Miles-Redmond, A, 60-Pond, J, 62-Karl, S, 69-Burns, R, 71-McDonald, J, 91-Sims, D, 93-Wilkins, D.

Louisville: 1A-Brown, K., 1-Carter, A., 3A-Sturghill, C., 4-Lamb, C., 4A-Scott, L., 6A-Bolin, K., 7-Bonnafon, R., 8-Jackson, L., 9-Samuel, T., 10-Alexander, J., 18-Hikutini, C., 24-Cannon, Z., 26-Culver, D., 31-Skinner, D., 32-Thomas, S., 34-Smith, Je., 40-Appleby, J., 44-Vatuvei, P., 45-Wallace, J., 46-Atkins, L., 49-Holba, C., 52-Dawson, N., 56-Mahoni, K., 80-Standberry, C., 81-Spence, E., 82-Byrd, D., 84-Pascascio, G., 86-Peete, D., 88-Bagley, J., 95-Shortridge, K., 99-Hearns, J..







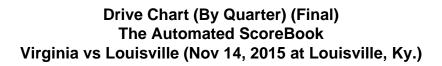
			Drive	Started		Dri	ive Ended	Consum	ed
Team	Qtr	Spot	Time	Obtained	Spot	Time	How lost	PI - Yds	TOP
VA	1st	V25	15:00	Kickoff	L00	07:08	<b>*TOUCHDOWN</b>	15 - 75	7:52 .
VA		V36	02:07	Kickoff	L48	14:46	Punt	5 - 16	2:21
VA	2nd	V50	13:57	Punt	L46	12:21	Punt	3 - 4	1:36
VA		V31	10:54	Kickoff	L00	09:24	*TOUCHDOWN	3 - 69	1:30
VA		V18	06:47	Kickoff	L29	15:00	*FIELD GOAL	13 - 53	6:47
VA	3rd	V25	11:56	Kickoff	V33	08:50	Punt	5 - 8	3:06
VA		V25	06:59	Punt	V49	03:34	Punt	7 - 24	3:25
VA		L20	02:19	Fumble	L07	00:14	Missed FG	5 - 13	2:05 .
VA	4th	L44	12:08	Fumble	L00	10:14	*TOUCHDOWN	4 - 44	1:54
VA		V19	00:00	Punt	V05	09:14	Fumble	0 - (14)	0:00
VA		V31	08:30	Kickoff	V29	07:18	Punt	3 - (2)	1:12
VA		V25	02:57	Kickoff	L00	01:16	<b>*TOUCHDOWN</b>	11 - 75	1:41.

	1st	2nd	3rd	4th	1st	2nd	
Virginia	Qtr	Qtr	Qtr	Qtr	Half	Half	Total
Time of possession	09:59	10:07	08:36	04:47	20:06	13:23	33:29
3rd down conversions	4-4	0-4	1-4	1-4	4-8	2-8	6-16
Average field position	V30	V33	V43	V37	V32	V40	V36
4th down conversions	0-0	1-1	0-0	2-2	1-1	2-2	3-3

		Drive Started				Dri	Consum	ed	
Team	Qtr	Spot	Time	Obtained	Spot	Time	How lost	PI - Yds	TOP
LOU	1st	L26	07:08	Kickoff	V03	02:07	*FIELD GOAL	11 - 71	5:01.
LOU	2nd	L08	14:46	Punt	L06	13:57	Punt	3 - (2)	0:49
LOU		L27	12:21	Punt	V00	10:54	*TOUCHDOWN	4 - 73	1:27 .
LOU		L11	09:24	Kickoff	V00	06:47	<b>*TOUCHDOWN</b>	6 - 89	2:37
LOU	3rd	L27	15:00	Kickoff	V00	11:56	*TOUCHDOWN	6 - 73	3:04 .
LOU		L24	08:50	Punt	L40	06:59	Punt	4 - 16	1:51
LOU		L06	03:34	Punt	L20	02:19	Fumble	3 - 14	1:15
LOU		L20	00:14	Missed FG	L44	12:08	Fumble	7 - 24	3:06
LOU	4th	L25	10:14	Kickoff	L31	09:14	Punt	3 - 6	1:00
LOU		V02	09:14	Fumble	V00	08:30	<b>*TOUCHDOWN</b>	2 - 2	0:44 .
LOU		L04	07:18	Punt	V00	02:57	*TOUCHDOWN	8 - 96	4:21
LOU		V41	01:16	Kickoff	V45	00:00	End of half	3 - (4)	1:16

	1st	2nd	3rd	4th	1st	2nd	
Louisville	Qtr	Qtr	Qtr	Qtr	Half	Half	Total
Time of possession	05:01	04:53	06:24	10:13	09:54	16:37	26:31
3rd down conversions	0-1	1-2	0-1	3-5	1-3	3-6	4-9
Average field position	L26	L15	L19	L46	L18	L32	L27
4th down conversions	0-0	0-0	0-0	0-0	0-0	0-0	0-0





			Drive	Started		Dri	ive Ended	Consum	ed
Team	Qtr	Spot	Time	Obtained	Spot	Time	How lost	PI - Yds	TOP
VA	1st	V25	15:00	Kickoff	L00	07:08	*TOUCHDOWN	15 - 75	7:52 .
LOU		L26	07:08	Kickoff	V03	02:07	*FIELD GOAL	11 - 71	5:01.
VA		V36	02:07	Kickoff	L48	14:46	Punt	5 - 16	2:21
LOU	2nd	L08	14:46	Punt	L06	13:57	Punt	3 - (2)	0:49
VA		V50	13:57	Punt	L46	12:21	Punt	3 - 4	1:36
LOU		L27	12:21	Punt	V00	10:54	*TOUCHDOWN	4 - 73	1:27.
VA		V31	10:54	Kickoff	L00	09:24	<b>*TOUCHDOWN</b>	3 - 69	1:30
LOU		L11	09:24	Kickoff	V00	06:47	*TOUCHDOWN	6 - 89	2:37
VA		V18	06:47	Kickoff	L29	15:00	*FIELD GOAL	13 - 53	6:47
LOU	3rd	L27	15:00	Kickoff	V00	11:56	<b>*TOUCHDOWN</b>	6 - 73	3:04 .
VA		V25	11:56	Kickoff	V33	08:50	Punt	5 - 8	3:06
LOU		L24	08:50	Punt	L40	06:59	Punt	4 - 16	1:51
VA		V25	06:59	Punt	V49	03:34	Punt	7 - 24	3:25
LOU		L06	03:34	Punt	L20	02:19	Fumble	3 - 14	1:15
VA		L20	02:19	Fumble	L07	00:14	Missed FG	5 - 13	2:05 .
LOU		L20	00:14	Missed FG	L44	12:08	Fumble	7 - 24	3:06
VA	4th	L44	12:08	Fumble	L00	10:14	<b>*TOUCHDOWN</b>	4 - 44	1:54
LOU		L25	10:14	Kickoff	L31	09:14	Punt	3 - 6	1:00
VA		V19	00:00	Punt	V05	09:14	Fumble	0 - (14)	0:00
LOU		V02	09:14	Fumble	V00	08:30	<b>*TOUCHDOWN</b>	2 - 2	0:44.
VA		V31	08:30	Kickoff	V29	07:18	Punt	3 - (2)	1:12
LOU		L04	07:18	Punt	V00	02:57	<b>*TOUCHDOWN</b>	8 - 96	4:21
VA		V25	02:57	Kickoff	L00	01:16	<b>*TOUCHDOWN</b>	11 - 75	1:41.
LOU		V41	01:16	Kickoff	V45	00:00	End of half	3 - (4)	1:16





#### Play-by-Play Summary (1st quarter) Virginia vs Louisville (Nov 14, 2015 at Louisville, Ky.)



1-10       VA 37       Bolin, K. slant pass incomplete to Staples, J. (Harris, T), PENALTY VA pass interference (Harris, T) 11 yards to the VA26, 1ST DOWN LOU, NO PLAY.         1-10       VA 26       Radcliff, B. rush SR for 9 yards to the VA17, out-of-bounds (Blanding, Q).         2-1       VA 17       Radcliff, B. rush up middle for 10 yards to the VA7, 1ST DOWN LOU (Rainey, K;Moore, M).         1-G       VA 07       Radcliff, B. rush up middle for loss of 1 yard to the VA8 (Moore, K).         2-G       VA 08       Bolin, K. middle pass complete to Towbridge, K. for 5 yards to the VA3 (Kiser, M).         3-G       VA 03       Bolin, K. crossing pass incomplete to Crum, M         4-G       VA 03       Wallace, J. field goal attempt from 20 GOOD, clock 02:07.         Virginia 7, Louisville 3         11 plays, 71 yards, 5:01         Wallace, J. kickoff 63 yards to the VA2, Zaccheaus, O return 34 yards to the VA36 (Williams, C.).         VIRGINIA drive start at 02:07.         1-10       VA 36       Johns, M sideline pass complete to Mizzell, T for 1 yard to the VA37 (Rankins, S.).         2-9       VA 37       Johns, M pass complete to Hamm, D for 15 yards to the LOU48, 1ST DOWN VA, out-of-bounds (Williams, C.).         1-10       LOU 48       Hamm, D rush up middle for 7 yards to the LOU48 (Brown, D.).         2-3       LOU 41       Mizzell, T rush left for loss of 7 yards to the LOU48 (Brown	R2 R3 X4 R5
1-10       VA 37       Bolin, K. slant pass incomplete to Staples, J. (Harris, T), PENALTY VA pass interference (Harris, T) 11 yards to the VA26, 1ST DOWN LOU, NO PLAY.         1-10       VA 26       Radcliff, B. rush SR for 9 yards to the VA17, out-of-bounds (Blanding, Q).         2-1       VA 17       Radcliff, B. rush SR for 9 yards to the VA17, out-of-bounds (Blanding, Q).         1-G       VA 07       Radcliff, B. rush up middle for 10 yards to the VA7, 1ST DOWN LOU (Rainey, K;Moore, M).         2-G       VA 08       Bolin, K. middle pass complete to Towbridge, K. for 5 yards to the VA3 (Kiser, M).         3-G       VA 03       Bolin, K. crossing pass incomplete to Crum, M         4-G       VA 03       Wallace, J. field goal attempt from 20 GOOD, clock 02:07.         Virginia 7, Louisville 3         11 plays, 71 yards, 5:01         Wallace, J. kickoff 63 yards to the VA2, Zaccheaus, O return 34 yards to the VA36 (Williams, C.).         VIRGINIA drive start at 02:07.         VIRGINIA drive start at 02:07.	R3 X4 R5
1-10VA 37Bolin, K. slant pass incomplete to Staples, J. (Harris, T), PENALTY VA pass interference (Harris, T) 11 yards to the VA26, 1ST DOWN LOU, NO PLAY.1-10VA 26Radcliff, B. rush SR for 9 yards to the VA17, out-of-bounds (Blanding, Q).2-1VA 17Radcliff, B. rush up middle for 10 yards to the VA7, 1ST DOWN LOU (Rainey, K;Moore, M).1-GVA 07Radcliff, B. rush up middle for loss of 1 yard to the VA8 (Moore, K).2-GVA 08Bolin, K. middle pass complete to Towbridge, K. for 5 yards to the VA3 (Kiser, M).3-GVA 03Bolin, K. crossing pass incomplete to Crum, M4-GVA 03Wallace, J. field goal attempt from 20 GOOD, clock 02:07.Virginia 7, Louisville 311 plays, 71 yards, 5:01Wallace, J. kickoff 63 yards to the VA2, Zaccheaus, O return 34 yards to the VA36	R3 X4
1-10VA 37Bolin, K. slant pass incomplete to Staples, J. (Harris, T), PENALTY VA pass interference (Harris, T) 11 yards to the VA26, 1ST DOWN LOU, NO PLAY.1-10VA 26Radcliff, B. rush SR for 9 yards to the VA17, out-of-bounds (Blanding, Q).2-1VA 17Radcliff, B. rush up middle for 10 yards to the VA7, 1ST DOWN LOU (Rainey, K;Moore, M).1-GVA 07Radcliff, B. rush up middle for loss of 1 yard to the VA8 (Moore, K).2-GVA 08Bolin, K. middle pass complete to Towbridge, K. for 5 yards to the VA3 (Kiser, M).3-GVA 03Bolin, K. crossing pass incomplete to Crum, M4-GVA 03Wallace, J. field goal attempt from 20 GOOD, clock 02:07.Virginia 7, Louisville 3	R3 X4
1-10VA 37Bolin, K. slant pass incomplete to Staples, J. (Harris, T), PENALTY VA pass interference (Harris, T) 11 yards to the VA26, 1ST DOWN LOU, NO PLAY.1-10VA 26Radcliff, B. rush SR for 9 yards to the VA17, out-of-bounds (Blanding, Q).2-1VA 17Radcliff, B. rush up middle for 10 yards to the VA7, 1ST DOWN LOU (Rainey, K;Moore, M).1-GVA 07Radcliff, B. rush up middle for loss of 1 yard to the VA8 (Moore, K).2-GVA 08Bolin, K. middle pass complete to Towbridge, K. for 5 yards to the VA3 (Kiser, M).3-GVA 03Bolin, K. crossing pass incomplete to Crum, M4-GVA 03Wallace, J. field goal attempt from 20 GOOD, clock 02:07.	R3 X4
<ul> <li>1-10 VA 37 Bolin, K. slant pass incomplete to Staples, J. (Harris, T), PENALTY VA pass interference (Harris, T) 11 yards to the VA26, 1ST DOWN LOU, NO PLAY.</li> <li>1-10 VA 26 Radcliff, B. rush SR for 9 yards to the VA17, out-of-bounds (Blanding, Q).</li> <li>2-1 VA 17 Radcliff, B. rush up middle for 10 yards to the VA7, 1ST DOWN LOU (Rainey, K;Moore, M).</li> <li>1-G VA 07 Radcliff, B. rush up middle for loss of 1 yard to the VA8 (Moore, K).</li> <li>2-G VA 08 Bolin, K. middle pass complete to Towbridge, K. for 5 yards to the VA3 (Kiser, M).</li> </ul>	R3 X4
<ul> <li>1-10 VA 37 Bolin, K. slant pass incomplete to Staples, J. (Harris, T), PENALTY VA pass interference (Harris, T) 11 yards to the VA26, 1ST DOWN LOU, NO PLAY.</li> <li>1-10 VA 26 Radcliff, B. rush SR for 9 yards to the VA17, out-of-bounds (Blanding, Q).</li> <li>2-1 VA 17 Radcliff, B. rush up middle for 10 yards to the VA7, 1ST DOWN LOU (Rainey, K;Moore, M).</li> <li>1-G VA 07 Radcliff, B. rush up middle for loss of 1 yard to the VA8 (Moore, K).</li> </ul>	R3 X4
<ul> <li>1-10 VA 37 Bolin, K. slant pass incomplete to Staples, J. (Harris, T), PENALTY VA pass interference (Harris, T) 11 yards to the VA26, 1ST DOWN LOU, NO PLAY.</li> <li>1-10 VA 26 Radcliff, B. rush SR for 9 yards to the VA17, out-of-bounds (Blanding, Q).</li> <li>2-1 VA 17 Radcliff, B. rush up middle for 10 yards to the VA7, 1ST DOWN LOU (Rainey, K;Moore, M).</li> </ul>	R3 X4
<ul> <li>1-10 VA 37 Bolin, K. slant pass incomplete to Staples, J. (Harris, T), PENALTY VA pass interference (Harris, T) 11 yards to the VA26, 1ST DOWN LOU, NO PLAY.</li> <li>1-10 VA 26 Radcliff, B. rush SR for 9 yards to the VA17, out-of-bounds (Blanding, Q).</li> </ul>	R3 X4
1-10 VA 37 Bolin, K. slant pass incomplete to Staples, J. (Harris, T), PENALTY VA pass interference	R3
	R3
1-10 VA 47 Bonnafon, R. rush SL for 10 yards to the VA37, 1ST DOWN LOU, out-of-bounds (Blanding, Q).	
2-10 LOU 40 Samuel, T. rush right for 13 yards to the VA47, 1ST DOWN LOU, out-of-bounds (Blanding, Q).	
1-10 LOU 40 Bolin, K. deep pass incomplete to Staples, J. (Harris, T).	
2-4 LOU 32 Bolin, K. sideline pass complete to Staples, J. for 8 yards to the LOU40, 1ST DOWN LOU (Harris, T;Rainey, K).	P1
LOUISVILLE drive start at 07:08. 1-10 LOU 26 Radcliff, B. rush left for 6 yards to the LOU32 (Blanding, Q;Bradshaw, Z).	
Sims, D kickoff 60 yards to the LOU5, Lamb, C. return 21 yards to the LOU26 (Dowling, D).	
Virginia 7, Louisville 0 15 plays, 75 yards, 7:52	
1-G LOU 03 Frye, I kick attempt good.	
2-G LOU 02 Johns, M crossing pass complete to Butts, E for 2 yards to the LOU0, TOUCHDOWN, clock 07:08.	
1-G LOU 01 Ellis, J rush over right tackle for loss of 1 yard to the LOU2 (Kelsey, K.).	
3-1 LOU 05 Zaccheaus, O rush right for 4 yards to the LOU1, 1ST DOWN VA (Kelsey, K.).	R5
K.).	
1-10LOU 14Zaccheaus, O rush left for 1 yard to the LOU13, out-of-bounds (Harvey-Clemons).2-9LOU 13Johns, M crossing pass complete to Severin, C for 8 yards to the LOU5 (Reve, J.;Kelsey,	
3-7 LOU 22 Johns, M rush left for 8 yards to the LOU14, 1ST DOWN VA, out-of-bounds (Burgess, J.).	R4
2-7 LOU 22 Johns, M crossing pass incomplete to Mizzell, T (Reve, J.).	
C.). 1-10 LOU 25 Reid, A rush up middle for 3 yards to the LOU22 (Rankins, S.).	
1-10 LOU 35 Mizzell, T rush up middle for 10 yards to the LOU25, 1ST DOWN VA (Kelsey, K.;Williams,	R3
(Kelsey, K.).	12
<ul> <li>2-12 VA 43 Johns, M sideline pass incomplete to Mizzell, T.</li> <li>3-12 VA 43 Johns, M sideline pass complete to Severin, C for 22 yards to the LOU35, 1ST DOWN VA</li> </ul>	P2
1-15 VA 40 Mizzell, T rush up middle for 3 yards to the VA43 (Kelsey, K.).	
1-10 VA 45 Mizzell, T rush right for 1 yard to the VA46 (Burgess, J.), PENALTY VA illegal motion 5 yards to the VA40, NO PLAY.	
C.;Kelsey, K.).	
3-2 VA 33 Johns, M pass complete to Mizzell, T for 12 yards to the VA35, 1ST DOWN VA (Williams,	P1
S.;Harvey-Clemons). 2-4 VA 31 Mizzell, T rush up middle for 2 yards to the VA33 (Kelsey, K.).	
1-10 VA 25 Johns, M sideline pass complete to Zaccheaus, O for 6 yards to the VA31 (Wiggins,	
Wallace, J. kickoff 65 yards to the VA0, touchback.	
receive. Louisville to defend South Goal. 1-10 VA 35 LOU ball on LOU35.	



#### Quickie Statistics (1st quarter only) Virginia vs Louisville (Nov 14, 2015 at Louisville, Ky.)



	VA	LOU
Score	7	3
FIRST DOWNS	6	5
RUSHES-YARDS (NET)	10-30	6-47
PASSING YDS (NET)	66	13
Passes Att-Comp-Int	9-7-0	4-2-0
TOTAL OFFENSE PLAYS-YARDS	19-96	10-60
Fumble Returns-Yards	0-0	0-0
Punt Returns-Yards	0-0	0-0
Kickoff Returns-Yards	1-34	1-21
Interception Returns-Yards	0-0	0-0
Punts (Number-Avg)	0-0.0	0-0.0
Fumbles-Lost	0-0	0-0
Penalties-Yards	2-16	0-0
Possession Time	09:59	05:01
Third-Down Conversions	4 of 4	0 of 1
Fourth-Down Conversions	0 of 0	0 of 0

Virginia		Louisville	
Rushing	No. Gain Loss Net TD Lg	Avg Rushing	No. Gain Loss Net TD Lg Avg
Johns, M	1 8 0 8 0 8	8.0 Radcliff, B.	4 25 1 24 0 10 6.0
Mizzell, T	4 15 7 8 0 10	2.0 Samuel, T.	1 13 0 13 0 13 13.0
Hamm, D	1 7 0 7 0 7	7.0 Bonnafon, R.	1 10 0 10 0 10 10.0
Zaccheaus, O	2 5 0 5 0 4	2.5	
Passing	C-A-I Yds TD Long	Sack Passing	C-A-I Yds TD Long Sack
Johns, M	7-9-0 66 1 22	0 Bolin, K.	2-4-0 13 0 8 0
Receiving	No. Yards TD Long	Receiving	No. Yards TD Long
Severin, C	2 30 0 22	Staples, J.	1 8 0 8
Mizzell, T	2 13 0 12	Towbridge, K.	1 5 0 5
Hamm, D	1 15 0 15		
Zaccheaus, O	1 6 0 6		
Punting	No. Yds Avg Long In20	0 TB Punting	No. Yds Avg Long In20 TB
Punting Punt Returns	No. Yds Avg Long In2( No. Yards TD Long	0 TB Punting Punt Returns	<u>No. Yds Avg Long In20 TB</u> <u>No. Yards TD Long</u>
	<u> </u>		<u> </u>
Punt Returns	No. Yards TD Long	Punt Returns	No. Yards TD Long
Punt Returns Kick Returns	No. Yards TD Long No. Yards TD Long	Punt Returns Kick Returns Lamb, C.	No. Yards TD Long No. Yards TD Long 1 21 0 21 UA-A Total Sacks TFL
Punt Returns Kick Returns Zaccheaus, O	No. Yards TD Long No. Yards TD Long 1 34 0 34 UA-A Total Sacks TF	Punt Returns Kick Returns Lamb, C.	No. Yards TD Long No. Yards TD Long 1 21 0 21
Punt Returns Kick Returns Zaccheaus, O Tackles	No.         Yards         TD         Long           No.         Yards         TD         Long           1         34         0         34           UA-A         Total         Sacks         TF           3-1         3.5         0.0         0	Punt Returns Kick Returns Lamb, C. Lackles	No. Yards TD Long No. Yards TD Long 1 21 0 21 UA-A Total Sacks TFL
Punt Returns Kick Returns Zaccheaus, O Tackles Blanding, Q	No.         Yards         TD         Long           No.         Yards         TD         Long           1         34         0         34           UA-A         Total         Sacks         TF           3-1         3.5         0.0         0.           1-0         1.0         0.0         0.	Punt Returns         Kick Returns         Lamb, C.         Tackles         .0       Kelsey, K.	No.         Yards         TD         Long           No.         Yards         TD         Long           1         21         0         21           UA-A         Total         Sacks         TFL           5-4         7.0         0.0         1.0
Punt Returns         Kick Returns         Zaccheaus, O         Tackles         Blanding, Q         Dowling, D	No.         Yards         TD         Long           No.         Yards         TD         Long           1         34         0         34           UA-A         Total         Sacks         TF           3-1         3.5         0.0         0.           1-0         1.0         0.0         0.	Punt Returns         Kick Returns         Lamb, C.         Lamb, C.         0       Kelsey, K.         .0       Williams, C.	No.         Yards         TD         Long           No.         Yards         TD         Long           1         21         0         21           UA-A         Total         Sacks         TFL           5-4         7.0         0.0         1.0           2-2         3.0         0.0         0.0
Punt Returns         Kick Returns         Zaccheaus, O         Tackles         Blanding, Q         Dowling, D         Kiser, M	No.         Yards         TD         Long           No.         Yards         TD         Long           1         34         0         34           UA-A         Total         Sacks         TF           3-1         3.5         0.0         0.           1-0         1.0         0.0         0.	Punt Returns         Kick Returns         Lamb, C.         Lamb, C.         0       Kelsey, K.         .0       Williams, C.         .0       Rankins, S.	No.         Yards         TD         Long           No.         Yards         TD         Long           1         21         0         21           UA-A         Total         Sacks         TFL           5-4         7.0         0.0         1.0           2-2         3.0         0.0         0.0           2-0         2.0         0.0         0.0
Punt Returns         Kick Returns         Zaccheaus, O         Tackles         Blanding, Q         Dowling, D         Kiser, M         Moore, K	No.         Yards         TD         Long           No.         Yards         TD         Long           1         34         0         34           UA-A         Total         Sacks         TF           3-1         3.5         0.0         0.           1-0         1.0         0.0         0.           1-0         1.0         0.0         0.           1-0         1.0         0.0         1.	Punt Returns         Kick Returns         Lamb, C.         Lamb, C.         0       Kelsey, K.         .0       Williams, C.         .0       Rankins, S.         .0       Harvey-Clemons	No.         Yards         TD         Long           No.         Yards         TD         Long           1         21         0         21           UA-A         Total         Sacks         TFL           5-4         7.0         0.0         1.0           2-2         3.0         0.0         0.0           2-0         2.0         0.0         0.0           1-1         1.5         0.0         0.0
Punt Returns         Kick Returns         Zaccheaus, O         Tackles         Blanding, Q         Dowling, D         Kiser, M         Moore, K         Qtr       Time	No.         Yards         TD         Long           No.         Yards         TD         Long           1         34         0         34           UA-A         Total         Sacks         TF           3-1         3.5         0.0         0.           1-0         1.0         0.0         0.           1-0         1.0         0.0         0.           1-0         1.0         0.0         1.           Scoring Play         Score and set the set of th	Punt Returns         Kick Returns         Lamb, C.         Lamb, C.         0       Kelsey, K.         0       Williams, C.         0       Rankins, S.         0       Harvey-Clemons         M (Frye, I kick), 15-75 7:52	No.         Yards         TD         Long           No.         Yards         TD         Long           1         21         0         21           UA-A         Total         Sacks         TFL           5-4         7.0         0.0         1.0           2-2         3.0         0.0         0.0           2-0         2.0         0.0         0.0           1-1         1.5         0.0         0.0



#### Play-by-Play Summary (2nd quarter) Virginia vs Louisville (Nov 14, 2015 at Louisville, Ky.)



3-10 LOU 4		Start of 2nd quarter, clock 15:00.		
3-10 LOU 4 4-10 LOU 4	-	Johns, M sideline pass incomplete to Thorpe, T.J. (Wiggins, S.). Conte, N punt 40 yards to the LOU8, downed.		
4-10 LOO 4	40	5 plays, 16 yards, 2:21		
LOUISVILLE dr		at 14:46.		
1-10 L	LOU 08	Radcliff, B. rush right for loss of 2 yards to the LOU6 (Miles-Redmond,A), PENALTY LOU illegal formation declined.		
2-12 L		Bolin, K. slant pass incomplete to Staples, J		
3-12 L 4-12 L		Bolin, K. CU pass incomplete to Staples, J. (Brown, A). Appleby, J. punt 49 yards to the VA45, Zaccheaus, O return 5 yards to the 50 yardline		
- 12 E	200 00	(Kelsey, K.).		
		3 plays, minus 2 yards, 0:49		
VIRGINIA drive 1-10 VA 50		13:57. Mizzell, T rush up middle for no gain to the 50 yardline (Kelsey, K.;Vatuvei, P.).		
2-10 VA 50		Reid, A rush up middle for 4 yards to the LOU46 (Shortridge, K.).		
3-6 LOU 4		Johns, M slant pass incomplete to Mizzell, T.		
4-6 LOU 4	46	Conte, N punt 39 yards to the LOU7, Alexander, J. return 20 yards to the LOU27 (Smith, L). 3 plays, 4 yards, 1:36		
LOUISVILLE dr	rive star			
1-10 L	_OU 27	Bolin, K. crossing pass incomplete to Towbridge, K., QB hurry by Moore, M.		
2-10 L		Bolin, K. rush right for 8 yards to the LOU35, out-of-bounds (Latimore, D).	De	
3-2 L 1-10 V	LOU 35 VA 20	Jackson, L. rush left for 45 yards to the VA20, 1ST DOWN LOU, out-of-bounds (Harris, T). Bonnafon, R. crossing pass complete to Smith, Ja. for 20 yards to the VA0, 1ST DOWN LOU,	R6 P7	
		TOUCHDOWN, clock 10:54.		
1-G V	VA 03	Wallace, J. kick attempt good.		
		Louisville 10, Virginia 7 4 plays, 73 yards, 1:27		
		Wallace, J. kickoff 54 yards to the VA11, Zaccheaus, O return 20 yards to the VA31		
		(Pascascio, G.).		
VIRGINIA drive 1-10 VA 31		10:54. Mizzell, T rush left for 4 yards to the VA35 (Rankins, S.).		
2-6 VA 35		Reid, A rush up middle for 35 yards to the LOU30, 1ST DOWN VA (Washington, T.).	R7	
1-10 LOU 3	30	Johns, M sideline pass complete to Severin, C for 30 yards to the LOU0, 1ST DOWN VA,	P8	
		TOUCHDOWN, clock 09:24.		
1-6 1010	03			
1-G LOU C	03	Frye, I kick attempt good. Virginia 14, Louisville 10		
1-G LOU (	03	Frye, I kick attempt good. Virginia 14, Louisville 10 3 plays, 69 yards, 1:30		
		Frye, I kick attempt good. Virginia 14, Louisville 10 <i>3 plays, 69 yards, 1:30</i> Sims, D kickoff 62 yards to the LOU3, Lamb, C. return 8 yards to the LOU11 (Dowling, D).		
1-G LOUC LOUISVILLE dr 1-10 L	rive start	Frye, I kick attempt good.         Virginia 14, Louisville 10         3 plays, 69 yards, 1:30         Sims, D kickoff 62 yards to the LOU3, Lamb, C. return 8 yards to the LOU11 (Dowling, D).         at 09:24.	X8	
LOUISVILLE dr 1-10 L	rive start LOU 11	Frye, I kick attempt good.         Virginia 14, Louisville 10         3 plays, 69 yards, 1:30         Sims, D kickoff 62 yards to the LOU3, Lamb, C. return 8 yards to the LOU11 (Dowling, D).         at 09:24.         Bailey, D. deep pass incomplete to Staples, J. (Harris, T), PENALTY VA pass interference (Harris, T) 15 yards to the LOU26, 1ST DOWN LOU, NO PLAY.	X8	
LOUISVILLE dr 1-10 L 1-10 L	rive start LOU 11 LOU 26	Frye, I kick attempt good.         Virginia 14, Louisville 10            Sims, D kickoff 62 yards to the LOU3, Lamb, C. return 8 yards to the LOU11 (Dowling, D).            Bailey, D. deep pass incomplete to Staples, J. (Harris, T), PENALTY VA pass interference (Harris, T) 15 yards to the LOU26, 1ST DOWN LOU, NO PLAY.         Radcliff, B. rush up middle for 8 yards to the LOU34 (Rainey, K).		
LOUISVILLE dr 1-10 L 1-10 L	rive start LOU 11	Frye, I kick attempt good.         Virginia 14, Louisville 10            Sims, D kickoff 62 yards to the LOU3, Lamb, C. return 8 yards to the LOU11 (Dowling, D).            Bailey, D. deep pass incomplete to Staples, J. (Harris, T), PENALTY VA pass interference (Harris, T) 15 yards to the LOU26, 1ST DOWN LOU, NO PLAY.         Radcliff, B. rush up middle for 8 yards to the LOU34 (Rainey, K).         Radcliff, B. rush left for 2 yards to the LOU36, 1ST DOWN LOU (Moore, K), PENALTY VA	X8 X10	
LOUISVILLE dr 1-10 L 1-10 L 2-2 L 1-10 V	rive start _OU 11 _OU 26 _OU 34 VA 49	Frye, I kick attempt good.         Virginia 14, Louisville 10            Sims, D kickoff 62 yards to the LOU3, Lamb, C. return 8 yards to the LOU11 (Dowling, D).            Bailey, D. deep pass incomplete to Staples, J. (Harris, T), PENALTY VA pass interference (Harris, T) 15 yards to the LOU26, 1ST DOWN LOU, NO PLAY.         Radcliff, B. rush up middle for 8 yards to the LOU34 (Rainey, K).         Radcliff, B. rush left for 2 yards to the LOU36, 1ST DOWN LOU (Moore, K), PENALTY VA personal foul (Moore, K) 15 yards to the VA49, 1ST DOWN LOU.         1st and 10.		
LOUISVILLE dr 1-10 L 2-2 L 1-10 V 1-10 V 1-10 V	rive start LOU 11 LOU 26 LOU 34 VA 49 VA 49	Frye, I kick attempt good.         Virginia 14, Louisville 10            Sims, D kickoff 62 yards to the LOU3, Lamb, C. return 8 yards to the LOU11 (Dowling, D).         at 09:24.         Bailey, D. deep pass incomplete to Staples, J. (Harris, T), PENALTY VA pass interference (Harris, T) 15 yards to the LOU26, 1ST DOWN LOU, NO PLAY.         Radcliff, B. rush up middle for 8 yards to the LOU34 (Rainey, K).         Radcliff, B. rush left for 2 yards to the LOU36, 1ST DOWN LOU (Moore, K), PENALTY VA personal foul (Moore, K) 15 yards to the VA49, 1ST DOWN LOU.         1st and 10.         Radcliff, B. rush left for 11 yards to the VA38, 1ST DOWN LOU (Blanding, Q;Bradshaw, Z).		
LOUISVILLE dr 1-10 L 2-2 L 1-10 V 1-10 V 1-10 V 1-10 V	rive start LOU 11 LOU 26 LOU 34 VA 49 VA 49 VA 38	Frye, I kick attempt good.         Virginia 14, Louisville 10            Sims, D kickoff 62 yards to the LOU3, Lamb, C. return 8 yards to the LOU11 (Dowling, D).            Bailey, D. deep pass incomplete to Staples, J. (Harris, T), PENALTY VA pass interference (Harris, T) 15 yards to the LOU26, 1ST DOWN LOU, NO PLAY.         Radcliff, B. rush up middle for 8 yards to the LOU34 (Rainey, K).         Radcliff, B. rush left for 2 yards to the LOU36, 1ST DOWN LOU (Moore, K), PENALTY VA personal foul (Moore, K) 15 yards to the VA49, 1ST DOWN LOU.         1st and 10.         Radcliff, B. rush left for 11 yards to the VA38, 1ST DOWN LOU (Blanding, Q;Bradshaw, Z).         Bolin, K. deep pass incomplete to Towbridge, K	X10 R11	
LOUISVILLE dr 1-10 L 2-2 L 1-10 V 1-10 V 1-10 V	rive start LOU 11 LOU 26 LOU 34 VA 49 VA 49 VA 38	Frye, I kick attempt good.         Virginia 14, Louisville 10            Sims, D kickoff 62 yards to the LOU3, Lamb, C. return 8 yards to the LOU11 (Dowling, D).         at 09:24.         Bailey, D. deep pass incomplete to Staples, J. (Harris, T), PENALTY VA pass interference (Harris, T) 15 yards to the LOU26, 1ST DOWN LOU, NO PLAY.         Radcliff, B. rush up middle for 8 yards to the LOU34 (Rainey, K).         Radcliff, B. rush left for 2 yards to the LOU36, 1ST DOWN LOU (Moore, K), PENALTY VA personal foul (Moore, K) 15 yards to the VA49, 1ST DOWN LOU.         1st and 10.         Radcliff, B. rush left for 11 yards to the VA38, 1ST DOWN LOU (Blanding, Q;Bradshaw, Z).	X10	
LOUISVILLE dr 1-10 L 2-2 L 1-10 V 1-10 V 1-10 V 1-10 V	rive start _OU 11 _OU 26 _OU 34 VA 49 VA 49 VA 38 VA 38	Frye, I kick attempt good.         Virginia 14, Louisville 10         3 plays, 69 yards, 1:30         Sims, D kickoff 62 yards to the LOU3, Lamb, C. return 8 yards to the LOU11 (Dowling, D).         at 09:24.         Bailey, D. deep pass incomplete to Staples, J. (Harris, T), PENALTY VA pass interference (Harris, T) 15 yards to the LOU26, 1ST DOWN LOU, NO PLAY.         Radcliff, B. rush up middle for 8 yards to the LOU34 (Rainey, K).         Radcliff, B. rush left for 2 yards to the LOU36, 1ST DOWN LOU (Moore, K), PENALTY VA personal foul (Moore, K) 15 yards to the VA49, 1ST DOWN LOU.         1st and 10.         Radcliff, B. rush left for 11 yards to the VA38, 1ST DOWN LOU (Blanding, Q;Bradshaw, Z).         Bolin, K. deep pass incomplete to Towbridge, K         Bolin, K. pass complete to Hikutini, C. for 17 yards to the VA21, 1ST DOWN LOU (Blanding, Q).         Bolin, K. sideline pass complete to Hikutini, C. for 21 yards to the VA0, 1ST DOWN LOU,	X10 R11	
LOUISVILLE dr 1-10 L 1-10 L 2-2 L 1-10 V 1-10 V 1-10 V 2-10 V 1-10 V	rive start _OU 26 _OU 34 VA 49 VA 49 VA 38 VA 38 VA 38 VA 21	Frye, I kick attempt good.         Virginia 14, Louisville 10         3 plays, 69 yards, 1:30         Sims, D kickoff 62 yards to the LOU3, Lamb, C. return 8 yards to the LOU11 (Dowling, D).         at 09:24.         Bailey, D. deep pass incomplete to Staples, J. (Harris, T), PENALTY VA pass interference (Harris, T) 15 yards to the LOU26, 1ST DOWN LOU, NO PLAY.         Radcliff, B. rush up middle for 8 yards to the LOU34 (Rainey, K).         Radcliff, B. rush left for 2 yards to the LOU36, 1ST DOWN LOU (Moore, K), PENALTY VA personal foul (Moore, K) 15 yards to the VA49, 1ST DOWN LOU.         1st and 10.         Radcliff, B. rush left for 11 yards to the VA38, 1ST DOWN LOU (Blanding, Q;Bradshaw, Z).         Bolin, K. deep pass incomplete to Towbridge, K         Bolin, K. pass complete to Hikutini, C. for 17 yards to the VA21, 1ST DOWN LOU (Blanding, Q).         Bolin, K. sideline pass complete to Hikutini, C. for 21 yards to the VA0, 1ST DOWN LOU, TOUCHDOWN, clock 06:47.	X10 R11 P12	
LOUISVILLE dr 1-10 L 1-10 L 2-2 L 1-10 V 1-10 V 1-10 V 2-10 V 1-10 V	rive start _OU 11 _OU 26 _OU 34 VA 49 VA 49 VA 38 VA 38	Frye, I kick attempt good.         Virginia 14, Louisville 10         3 plays, 69 yards, 1:30         Sims, D kickoff 62 yards to the LOU3, Lamb, C. return 8 yards to the LOU11 (Dowling, D).         at 09:24.         Bailey, D. deep pass incomplete to Staples, J. (Harris, T), PENALTY VA pass interference (Harris, T) 15 yards to the LOU26, 1ST DOWN LOU, NO PLAY.         Radcliff, B. rush up middle for 8 yards to the LOU34 (Rainey, K).         Radcliff, B. rush left for 2 yards to the LOU36, 1ST DOWN LOU (Moore, K), PENALTY VA personal foul (Moore, K) 15 yards to the VA49, 1ST DOWN LOU.         1st and 10.         Radcliff, B. rush left for 11 yards to the VA38, 1ST DOWN LOU (Blanding, Q;Bradshaw, Z).         Bolin, K. deep pass incomplete to Towbridge, K         Bolin, K. pass complete to Hikutini, C. for 17 yards to the VA21, 1ST DOWN LOU (Blanding, Q).         Bolin, K. sideline pass complete to Hikutini, C. for 21 yards to the VA0, 1ST DOWN LOU,	X10 R11 P12	
LOUISVILLE dr 1-10 L 1-10 L 2-2 L 1-10 V 1-10 V 1-10 V 2-10 V 1-10 V	rive start _OU 26 _OU 34 VA 49 VA 49 VA 38 VA 38 VA 38 VA 21	Frye, I kick attempt good.         Virginia 14, Louisville 10            Sims, D kickoff 62 yards to the LOU3, Lamb, C. return 8 yards to the LOU11 (Dowling, D).            Bailey, D. deep pass incomplete to Staples, J. (Harris, T), PENALTY VA pass interference (Harris, T) 15 yards to the LOU26, 1ST DOWN LOU, NO PLAY.         Radcliff, B. rush up middle for 8 yards to the LOU34 (Rainey, K).         Radcliff, B. rush left for 2 yards to the LOU36, 1ST DOWN LOU (Moore, K), PENALTY VA personal foul (Moore, K) 15 yards to the VA49, 1ST DOWN LOU.         1st and 10.         Radcliff, B. rush left for 11 yards to the VA38, 1ST DOWN LOU (Blanding, Q;Bradshaw, Z).         Bolin, K. deep pass incomplete to Towbridge, K         Bolin, K. pass complete to Hikutini, C. for 17 yards to the VA21, 1ST DOWN LOU (Blanding, Q).         Bolin, K. sideline pass complete to Hikutini, C. for 21 yards to the VA0, 1ST DOWN LOU, TOUCHDOWN, clock 06:47.         Wallace, J. kick attempt good.         Louisville 17, Virginia 14         6 plays, 89 yards, 2:37	X10 R11 P12	
LOUISVILLE dr 1-10 L 1-10 L 2-2 L 1-10 V 1-10 V 1-10 V 2-10 V 1-10 V	rive start _OU 26 _OU 34 VA 49 VA 49 VA 38 VA 38 VA 38 VA 21	Frye, I kick attempt good.         Virginia 14, Louisville 10         3 plays, 69 yards, 1:30         Sims, D kickoff 62 yards to the LOU3, Lamb, C. return 8 yards to the LOU11 (Dowling, D).         at 09:24.         Bailey, D. deep pass incomplete to Staples, J. (Harris, T), PENALTY VA pass interference (Harris, T) 15 yards to the LOU26, 1ST DOWN LOU, NO PLAY.         Radcliff, B. rush up middle for 8 yards to the LOU34 (Rainey, K).         Radcliff, B. rush left for 2 yards to the LOU36, 1ST DOWN LOU (Moore, K), PENALTY VA personal foul (Moore, K) 15 yards to the VA49, 1ST DOWN LOU.         1st and 10.         Radcliff, B. rush left for 11 yards to the VA38, 1ST DOWN LOU (Blanding, Q;Bradshaw, Z).         Bolin, K. deep pass incomplete to Towbridge, K         Bolin, K. pass complete to Hikutini, C. for 17 yards to the VA21, 1ST DOWN LOU (Blanding, Q).         Bolin, K. sideline pass complete to Hikutini, C. for 21 yards to the VA0, 1ST DOWN LOU, TOUCHDOWN, clock 06:47.         Wallace, J. kick attempt good.         Louisville 17, Virginia 14         6 plays, 89 yards, 2:37         Wallace, J. kickoff 64 yards to the VA1, Zaccheaus, O return 17 yards to the VA18	X10 R11 P12	
LOUISVILLE dr 1-10 L 1-10 L 2-2 L 1-10 V 1-10 V 1-10 V 2-10 V 1-10 V	rive start _OU 26 _OU 34 VA 49 VA 38 VA 38 VA 38 VA 21 <u>VA 03</u>	Frye, I kick attempt good.         Virginia 14, Louisville 10         3 plays, 69 yards, 1:30         Sims, D kickoff 62 yards to the LOU3, Lamb, C. return 8 yards to the LOU11 (Dowling, D).         at 09:24.         Bailey, D. deep pass incomplete to Staples, J. (Harris, T), PENALTY VA pass interference (Harris, T) 15 yards to the LOU26, 1ST DOWN LOU, NO PLAY.         Radcliff, B. rush up middle for 8 yards to the LOU34 (Rainey, K).         Radcliff, B. rush left for 2 yards to the LOU36, 1ST DOWN LOU (Moore, K), PENALTY VA personal foul (Moore, K) 15 yards to the VA49, 1ST DOWN LOU.         1st and 10.         Radcliff, B. rush left for 11 yards to the VA38, 1ST DOWN LOU (Blanding, Q;Bradshaw, Z).         Bolin, K. deep pass incomplete to Towbridge, K         Bolin, K. pass complete to Hikutini, C. for 17 yards to the VA21, 1ST DOWN LOU (Blanding, Q).         Bolin, K. sideline pass complete to Hikutini, C. for 21 yards to the VA0, 1ST DOWN LOU, TOUCHDOWN, clock 06:47.         Wallace, J. kick attempt good.         Louisville 17, Virginia 14         6 plays, 89 yards, 2:37         Wallace, J. kickoff 64 yards to the VA1, Zaccheaus, O return 17 yards to the VA18 (Cannon, Z.).	X10 R11 P12	
LOUISVILLE dr 1-10 L 1-10 L 2-2 L 1-10 V 1-10 V 1-10 V 1-10 V 1-10 V 1-10 V 1-10 V 1-10 V 1-10 V 1-10 V 1-3 V 1-3 V 1-10 V 1-3 V 1-10 V 1-3 V 1-10	rive start _OU 11 _OU 26 _OU 34 VA 49 VA 49 VA 38 VA 38 VA 38 VA 21 VA 03	Frye, I kick attempt good.          3 plays, 69 yards, 1:30         Sims, D kickoff 62 yards to the LOU3, Lamb, C. return 8 yards to the LOU11 (Dowling, D).       eat 09:24.         Bailey, D. deep pass incomplete to Staples, J. (Harris, T), PENALTY VA pass interference (Harris, T) 15 yards to the LOU26, 1ST DOWN LOU, NO PLAY.         Radcliff, B. rush up middle for 8 yards to the LOU34 (Rainey, K).         Radcliff, B. rush up middle for 2 yards to the LOU36, 1ST DOWN LOU (Moore, K), PENALTY VA personal foul (Moore, K) 15 yards to the VA49, 1ST DOWN LOU.         1st and 10.         Radcliff, B. rush left for 11 yards to the VA38, 1ST DOWN LOU (Blanding, Q;Bradshaw, Z).         Bolin, K. deep pass incomplete to Towbridge, K         Bolin, K. pass complete to Hikutini, C. for 17 yards to the VA21, 1ST DOWN LOU (Blanding, Q).         Bolin, K. sideline pass complete to Hikutini, C. for 21 yards to the VA0, 1ST DOWN LOU, TOUCHDOWN, clock 06:47.         Wallace, J. kick attempt good.         Custover 17, Virginia 14         6 plays, 89 yards, 2:37         Wallace, J. kickoff 64 yards to the VA1, Zaccheaus, O return 17 yards to the VA18 (Cannon, Z.).         06:47.         Johns, M sideline pass incomplete.	X10 R11 P12	
LOUISVILLE dr 1-10 L 1-10 L 2-2 L 1-10 V 1-10 V 1-10 V 2-10 V 1-10 V 1-10 V 1-10 V 1-10 V 1-10 V 1-10 V 1-3 V 1-10 V 1-3 V 1-10 V 1-3 V 1-3 V 1-10 V 1-3 V 1-10	rive start _OU 11 _OU 26 _OU 34 VA 49 VA 49 VA 38 VA 38 VA 38 VA 21 VA 03	Frye, I kick attempt good.         Virginia 14, Louisville 10            Sims, D kickoff 62 yards to the LOU3, Lamb, C. return 8 yards to the LOU11 (Dowling, D).            Bailey, D. deep pass incomplete to Staples, J. (Harris, T), PENALTY VA pass interference (Harris, T) 15 yards to the LOU26, 1ST DOWN LOU, NO PLAY.         Radcliff, B. rush up middle for 8 yards to the LOU34 (Rainey, K).         Radcliff, B. rush left for 2 yards to the LOU36, 1ST DOWN LOU (Moore, K), PENALTY VA personal foul (Moore, K) 15 yards to the VA49, 1ST DOWN LOU.         1st and 10.         Radcliff, B. rush left for 11 yards to the VA38, 1ST DOWN LOU (Blanding, Q;Bradshaw, Z).         Bolin, K. deep pass incomplete to Towbridge, K         Bolin, K. sideline pass complete to Hikutini, C. for 21 yards to the VA21, 1ST DOWN LOU (Blanding, Q).         Bolin, K. sideline pass complete to Hikutini, C. for 21 yards to the VA0, 1ST DOWN LOU, TOUCHDOWN, clock 06:47.         Wallace, J. kick attempt good.         Cuousville 17, Virginia 14         6 plays, 89 yards, 2:37         Wallace, J. kickoff 64 yards to the VA1, Zaccheaus, O return 17 yards to the VA18 (Cannon, Z.).         06:47.         Wallace, J. kickoff 64 yards to the VA1, Zaccheaus, O return 17 yards to the VA18         (Cannon, Z.).         04:47.         Johns,	X10 R11 P12 P13	
LOUISVILLE dr 1-10 L 1-10 L 2-2 L 1-10 V 1-10 V 1-10 V 1-10 V 1-10 V 1-10 V 1-10 V 1-10 V 1-10 V 1-10 V 1-3 V 1-3 V 1-10 V 1-3 V 1-10 V 1-3 V 1-10	rive start _OU 11 _OU 26 _OU 34 VA 49 VA 49 VA 38 VA 38 VA 38 VA 21 VA 03	Frye, I kick attempt good.         Virginia 14, Louisville 10         3 plays, 69 yards, 1:30         Sims, D kickoff 62 yards to the LOU3, Lamb, C. return 8 yards to the LOU11 (Dowling, D).         : at 09:24.         Bailey, D. deep pass incomplete to Staples, J. (Harris, T), PENALTY VA pass interference (Harris, T) 15 yards to the LOU26, 1ST DOWN LOU, NO PLAY.         Radcliff, B. rush up middle for 8 yards to the LOU34 (Rainey, K).         Radcliff, B. rush left for 2 yards to the LOU36, 1ST DOWN LOU (Moore, K), PENALTY VA personal foul (Moore, K) 15 yards to the VA49, 1ST DOWN LOU.         1 st and 10.         Radcliff, B. rush left for 11 yards to the VA38, 1ST DOWN LOU (Blanding, Q;Bradshaw, Z).         Bolin, K. deep pass incomplete to Towbridge, K         Bolin, K. pass complete to Hikutini, C. for 17 yards to the VA21, 1ST DOWN LOU (Blanding, Q).         Bolin, K. sideline pass complete to Hikutini, C. for 21 yards to the VA0, 1ST DOWN LOU, TOUCHDOWN, clock 06:47.         Wallace, J. kick attempt good.         Louisville 17, Virginia 14         6 plays, 89 yards, 2:37         Wallace, J. kickoff 64 yards to the VA1, Zaccheaus, O return 17 yards to the VA18         (Cannon, Z.).         Ofe:47.         Johns, M sideline pass incomplete.         Mizzell, T rush up middle for 6 yards to the VA24 (Burgess, J.;Williams, C.).	X10 R11 P12	
LOUISVILLE dr 1-10 L 1-10 L 2-2 L 1-10 V 1-10 V 1-10 V 2-10 V 1-10 V 1-10 V 1-10 V 1-10 V 1-10 V 1-10 V 1-3 V 1-10 V 1-3 V 1-10 V 1-3 V 1-10 V 1-3 V 1-10	rive start _OU 11 _OU 26 _OU 34 VA 49 VA 38 VA 38 VA 38 VA 21 VA 03 e start at 3 4	Frye, I kick attempt good.         Virginia 14, Louisville 10         3 plays, 69 yards, 1:30         Sims, D kickoff 62 yards to the LOU3, Lamb, C. return 8 yards to the LOU11 (Dowling, D).         at 09:24.         Bailey, D. deep pass incomplete to Staples, J. (Harris, T), PENALTY VA pass interference         (Harris, T) 15 yards to the LOU26, 1ST DOWN LOU, NO PLAY.         Radcliff, B. rush left for 2 yards to the LOU36, 1ST DOWN LOU (Moore, K), PENALTY VA personal foul (Moore, K) 15 yards to the VA49, 1ST DOWN LOU.         1st and 10.         Radcliff, B. rush left for 11 yards to the VA38, 1ST DOWN LOU (Blanding, Q;Bradshaw, Z).         Bolin, K. deep pass incomplete to Towbridge, K         Bolin, K. deep pass complete to Hikutini, C. for 17 yards to the VA21, 1ST DOWN LOU (Blanding, Q).         Bolin, K. sideline pass complete to Hikutini, C. for 21 yards to the VA0, 1ST DOWN LOU, TOUCHDOWN, clock 06:47.         Wallace, J. kick attempt good.         Counser: 17 yards to the VA1, Zaccheaus, O return 17 yards to the VA18 (Cannon, Z).         Of:47.         Johns, M sideline pass incomplete.         Mizzell, T rush up middle for 6 yards to the VA24 (Burgess, J.;Williams, C.).         Johns, M sideline pass incomplete.         Mizzell, T rush up middle for 6 yards to the VA24 (Burgess, J.;Williams, C.). <td (burgess,="" box="" colspase:="" j.;william<="" low="" of="" prind="" td="" the="" tof="" va24=""><td>X10 R11 P12 P13</td></td>	<td>X10 R11 P12 P13</td>	X10 R11 P12 P13
LOUISVILLE dr 1-10 L 1-10 L 2-2 L 1-10 V 1-10 V 1-10 V 1-10 V 1-10 V 1-10 V 1-10 V 1-10 V 1-10 V 1-10 V 1-2 V 1-10 V 1-10 V 1-3 V 1-10 V 1-4 V 1-10 V 1-4 V 1-10 V 1-4 V 1-10 V 1-4 V 1-10 V 1-2 V 1-10 V 1-2 V 1-2 V 1-10 V 1-2 V 1-2 V 1-10 V 1-2	rive start _OU 26 _OU 34 VA 49 VA 49 VA 38 VA 38 VA 21 VA 03 e start at 3 4	Frye, I kick attempt good. Sims, D kickoff 62 yards to the LOU3, Lamb, C. return 8 yards to the LOU11 (Dowling, D). at 09:24. Bailey, D. deep pass incomplete to Staples, J. (Harris, T), PENALTY VA pass interference (Harris, T) 15 yards to the LOU26, 1ST DOWN LOU, NO PLAY. Radcliff, B. rush up middle for 8 yards to the LOU34 (Rainey, K). Radcliff, B. rush left for 2 yards to the LOU36, 1ST DOWN LOU (Moore, K), PENALTY VA personal foul (Moore, K) 15 yards to the VA49, 1ST DOWN LOU. 1st and 10. Radcliff, B. rush left for 11 yards to the VA38, 1ST DOWN LOU (Blanding, Q;Bradshaw, Z). Bolin, K. deep pass incomplete to Towbridge, K Bolin, K. deep pass incomplete to Hikutini, C. for 17 yards to the VA21, 1ST DOWN LOU (Blanding, Q). Bolin, K. sideline pass complete to Hikutini, C. for 21 yards to the VA0, 1ST DOWN LOU, TOUCHDOWN, clock 06:47. Wallace, J. kickoff 64 yards to the VA1, Zaccheaus, O return 17 yards to the VA18 (Cannon, Z). <b>06:47.</b> Johns, M sideline pass incomplete. Mizzell, T rush up middle for 6 yards to the VA24 (Burgess, J.;Williams, C.). Johns, M pass complete to Severin, C for 1 yard to the VA25 (Washington, T.), PENALTY LOU personal foul (Burgess, J.) 15 yards to the VA40, 1ST DOWN VA. 1st and 10. Johns, M crossing pass complete to Mizzell, T for 7 yards to the VA47, out-of-bounds	X10 R11 P12 P13	
LOUISVILLE dr 1-10 L 1-10 L 2-2 L 1-10 V 1-10 V 1-10 V 2-10 V 1-10 V	rive start _OU 26 _OU 34 VA 49 VA 49 VA 38 VA 38 VA 38 VA 38 VA 21 VA 03 e start at 3 4	Frye, I kick attempt good.         Virginia 14, Louisville 10          3 plays, 69 yards, 1:30         Sims, D kickoff 62 yards to the LOU3, Lamb, C. return 8 yards to the LOU11 (Dowling, D).         et 09:24.         Bailey, D. deep pass incomplete to Staples, J. (Harris, T), PENALTY VA pass interference (Harris, T) 15 yards to the LOU26, 1ST DOWN LOU, NO PLAY.         Radcliff, B. rush up middle for 8 yards to the LOU34 (Rainey, K).         Radcliff, B. rush left for 1 yards to the LOU36, 1ST DOWN LOU (Moore, K), PENALTY VA personal foul (Moore, K) 15 yards to the VA49, 1ST DOWN LOU.         1st and 10.         Radcliff, B. rush left for 11 yards to the VA38, 1ST DOWN LOU (Blanding, Q;Bradshaw, Z).         Bolin, K. deep pass incomplete to Towbridge, K         Bolin, K. jass complete to Hikutini, C. for 17 yards to the VA21, 1ST DOWN LOU (Blanding, Q).         Bolin, K. sideline pass complete to Hikutini, C. for 21 yards to the VA0, 1ST DOWN LOU, TOUCHDOWN, clock 06:47.         Wallace, J. kick attempt good.         Coursevent for a plays, 89 yards, 2:37         Wallace, J. kickoff 64 yards to the VA1, Zaccheaus, O return 17 yards to the VA18 (Cannon, Z.).         Ofe:47.         Johns, M sideline pass incomplete.         Mizzell, T rush up middle for 6 yards to the VA24 (Burgess, J.;Williams, C.).         Johns, M sideline pass incomplete.         Mizzell, T rush up middle for 6 yards to the VA	X10 R11 P12 P13	
LOUISVILLE dr 1-10 L 1-10 L 2-2 L 1-10 V 1-10 V 1-10 V 1-10 V 1-10 V 1-10 V 1-10 V 1-10 V 1-10 V 1-2 V 1-10 V 1	rive start _OU 26 _OU 34 VA 49 VA 49 VA 38 VA 38 VA 38 VA 38 VA 21 VA 03 e start at 3 4	Frye, I kick attempt good. Sims, D kickoff 62 yards to the LOU3, Lamb, C. return 8 yards to the LOU11 (Dowling, D). at 09:24. Bailey, D. deep pass incomplete to Staples, J. (Harris, T), PENALTY VA pass interference (Harris, T) 15 yards to the LOU26, 1ST DOWN LOU, NO PLAY. Radcliff, B. rush up middle for 8 yards to the LOU34 (Rainey, K). Radcliff, B. rush left for 2 yards to the LOU36, 1ST DOWN LOU (Moore, K), PENALTY VA personal foul (Moore, K) 15 yards to the VA49, 1ST DOWN LOU. 1st and 10. Radcliff, B. rush left for 11 yards to the VA38, 1ST DOWN LOU (Blanding, Q;Bradshaw, Z). Bolin, K. deep pass incomplete to Towbridge, K Bolin, K. deep pass incomplete to Hikutini, C. for 17 yards to the VA21, 1ST DOWN LOU (Blanding, Q). Bolin, K. sideline pass complete to Hikutini, C. for 21 yards to the VA0, 1ST DOWN LOU, TOUCHDOWN, clock 06:47. Wallace, J. kickoff 64 yards to the VA1, Zaccheaus, O return 17 yards to the VA18 (Cannon, Z). <b>06:47.</b> Johns, M sideline pass incomplete. Mizzell, T rush up middle for 6 yards to the VA24 (Burgess, J.;Williams, C.). Johns, M pass complete to Severin, C for 1 yard to the VA25 (Washington, T.), PENALTY LOU personal foul (Burgess, J.) 15 yards to the VA40, 1ST DOWN VA. 1st and 10. Johns, M crossing pass complete to Mizzell, T for 7 yards to the VA47, out-of-bounds	X10 R11 P12 P13	
LOUISVILLE dr 1-10 L 1-10 L 2-2 L 1-10 V 1-10 V 1-10 V 2-10 V 1-10 V	rive start _OU 26 _OU 34 VA 49 VA 38 VA 38 VA 38 VA 21 VA 03 • start at 3 4	Frye, I kick attempt good.         Virginia 14, Louisville 10         3 plays, 69 yards, 1:30         Sims, D kickoff 62 yards to the LOU3, Lamb, C. return 8 yards to the LOU11 (Dowling, D).         at 09:24.         Bailey, D. deep pass incomplete to Staples, J. (Harris, T), PENALTY VA pass interference (Harris, T) 15 yards to the LOU26, 1ST DOWN LOU, NO PLAY.         Radcliff, B. rush up middle for 8 yards to the LOU34 (Rainey, K).         Radcliff, B. rush left for 2 yards to the LOU36, 1ST DOWN LOU (Moore, K), PENALTY VA personal foul (Moore, K) 15 yards to the VA38, 1ST DOWN LOU.         1 st and 10.         Radcliff, B. rush left for 11 yards to the VA38, 1ST DOWN LOU (Blanding, Q;Bradshaw, Z).         Bolin, K. deep pass incomplete to Towbridge, K         Bolin, K. sideline pass complete to Hikutini, C. for 21 yards to the VA0, 1ST DOWN LOU, (Blanding, Q).         Bolin, K. sideline pass complete to Hikutini, C. for 21 yards to the VA0, 1ST DOWN LOU, TOUCHDOWN, clock 06:47.         Wallace, J. kickoff 64 yards to the VA1, Zaccheaus, O return 17 yards to the VA18 (Cannon, Z.).         6 plays, 89 yards, 2:37         Wallace, J. kickoff 64 yards to the VA24 (Burgess, J.;Williams, C.).         Johns, M sideline pass incomplete.         Mizzell, T rush up middle for 6 yards to the VA24 (Burgess, J.;Williams, C.).         Johns, M pass complete to Severin, C for 1 yard to the VA25 (Washington, T.), PENALTY LOU personal foul	X10 R11 P12 P13	
LOUISVILLE dr 1-10 L 1-10 L 2-2 L 1-10 V 1-10 V 1-10 V 2-10 V 1-10 V 1-10 V 1-10 V VIRGINIA drive 1-10 VA 18 2-10 VA 18 2-10 VA 18 3-4 VA 24 1-10 VA 40 1-10 VA 40 2-3 VA 47	rive start _OU 26 _OU 34 VA 49 VA 49 VA 38 VA 38 VA 21 VA 03 • start at 3 4 0 0	Virginia 14, Louisville 10         3 plays, 69 yards, 1:30         Sims, D kickoff 62 yards to the LOU3, Lamb, C. return 8 yards to the LOU11 (Dowling, D).         at 09:24.         Bailey, D. deep pass incomplete to Staples, J. (Harris, T), PENALTY VA pass interference (Harris, T) 15 yards to the LOU26, 1ST DOWN LOU, NO PLAY.         Radcliff, B. rush up middle for 8 yards to the LOU34 (Rainey, K).         Radcliff, B. rush left for 2 yards to the UA36, 1ST DOWN LOU (Moore, K), PENALTY VA personal foul (Moore, K) 15 yards to the VA49, 1ST DOWN LOU.         1 st and 10.         Radcliff, B. rush left for 11 yards to the VA38, 1ST DOWN LOU (Blanding, Q;Bradshaw, Z).         Bolin, K. deep pass incomplete to Towbridge, K         Bolin, K. sideline pass complete to Hikutini, C. for 21 yards to the VA21, 1ST DOWN LOU (Blanding, Q).         Bolin, K. sideline pass complete to Hikutini, C. for 21 yards to the VA0, 1ST DOWN LOU, TOUCHDOWN, clock 06:47.         Wallace, J. kick attempt good.         Louisville 17, Virginia 14         6 plays, 89 yards, 2:37         Wallace, J. kickoff 64 yards to the VA24 (Burgess, J.;Williams, C.).         Johns, M sideline pass incomplete.         Mizzell, T rush up middle for 6 yards to the VA24 (Burgess, J.;Williams, C.).         Johns, M pass complete to Severin, C for 1 yard to the VA25 (Washington, T.), PENALTY LOU personal foul (Burgess, J.) 15 yards to the VA40, 1ST DOWN VA.	X10 R11 P12 P13	



#### Play-by-Play Summary (2nd quarter) Virginia vs Louisville (Nov 14, 2015 at Louisville, Ky.)



3-13	LOU 44	Johns, M pass complete to Zaccheaus, O for 6 yards to the LOU38 (Hearns, J.).	
4-7	LOU 38	Johns, M crossing pass complete to Mizzell, T for 14 yards to the LOU24, 1ST DOWN VA.	P11
1-10	LOU 24	Zaccheaus, O rush right for loss of 4 yards to the LOU28 (Fields, D.).	
2-14	LOU 28	Johns, M sacked for loss of 5 yards to the LOU33 (Fields, D.).	
3-19	LOU 33	Timeout Virginia, clock 00:30.	
3-19	LOU 33	PENALTY VA substitution infraction 5 yards to the LOU38.	
3-24	LOU 38	Johns, M screen pass complete to Reid, A for 9 yards to the LOU29 (Young, T.).	
4-15	LOU 29	Timeout Virginia, clock 00:04.	
4-15	LOU 29	Timeout Louisville, clock 00:04.	
4-15	LOU 29	Frye, I field goal attempt from 46 GOOD, clock 00:00.	
		Louisville 17, Virginia 17	

End of half, clock 00:00.

### 13 plays, 53 yards, 6:47

			END	OF 2	nd Q	UART	ER: I	Louisvil	<u>le 17, Vir</u>	ginia 17			l
			Time		1st D	owns		Conve	ersions				
Quarter S	ummary	Score	Poss	R	Р	х	т	3rd	4th	Rushing	Passing	Penalties	
Virginia		10	10:07	1	3	1	5	0-4	1-1	9-37	7-10-0-79	3-35	
Louisville	)	14	04:53	3	3	2	8	1-2	0-0	6-72	3-7-0-58	1-15	



#### Quickie Statistics (2nd quarter only) Virginia vs Louisville (Nov 14, 2015 at Louisville, Ky.)



	VA	LOU
Score	10	14
FIRST DOWNS	5	8
RUSHES-YARDS (NET)	9-37	6-72
PASSING YDS (NET)	79	58
Passes Att-Comp-Int	10-7-0	7-3-0
TOTAL OFFENSE PLAYS-YARDS	19-116	13-130
Fumble Returns-Yards	0-0	0-0
Punt Returns-Yards	1-5	1-20
Kickoff Returns-Yards	2-37	1-8
Interception Returns-Yards	0-0	0-0
Punts (Number-Avg)	2-39.5	1-49.0
Fumbles-Lost	1-0	0-0
Penalties-Yards	3-35	1-15
Possession Time	10:07	04:53
Third-Down Conversions	0 of 4	1 of 2
Fourth-Down Conversions	1 of 1	0 of 0

Virginia							Louisville						
Rushing	No. Gai	n Loss	s Ne	t TD	Lg A	lvg	Rushing	No. (	Gain Lo	ss N	let TD	Lg	Avg
Reid, A		9 C				9.5	Jackson, L.	1	45	0	45 0	45	45.0
Mizzell, T		0 0		0 0		3.3	Radcliff, B.	4	21		19 0	11	4.8
Hamm, D		1 C		10		1.0	Bolin, K.	1	8	0	8 0	8	8.0
TEAM	1	0 4	4 -4	40	0 -	4.0							
Passing	C-A-I	Y	′ds T	D Lor	ng Sa	ack	Passing	C-	A-I	Yds	TD Lo	ng S	Sack
Johns, M	7-10-0	)	79		30	1	Bolin, K.	2-6	6-0	38	1	21	0
							Bonnafon, R.	1-1	I-0	20	1	20	0
Receiving	No. Y	′ards	TD	Long			Receiving	No.	Yards	TD	Long		
Mizzell, T	3	33	0	14			Hikutini, C.	2	38				
Severin, C	2	31	1	30			Smith, Ja.	1	20				
Reid, A	1	9	0	9			_ ,						
Zaccheaus, O	1	6	0	6									
Punting	No. Y	ds A	lvg L	ong	In20	тв	Punting	No.	Yds	Avg	Long	In20	тв
Conte, N			9.5	40	1	0	Appleby, J.	1	49	49.0	49	0	0
Punt Returns	No. Y	ards	TD	Long			Punt Returns	No.	Yards	TD	Long		
Zaccheaus, O	1	5	0	5			Alexander, J.	1	20	0	20		
200010000, 0		Ū	Ŭ	Ŭ			Alexander, e.		20	Ŭ	20		
Kick Returns	No. Y	ards	TD	Long			Kick Returns	No.	Yards	TD	Long	_	
Zaccheaus, O	2	37	0	20			Lamb, C.	1	8	0	8		
Tackles	UA-A	Total	Sac	ks	TFL		Tackles	UA-A	Tota	I S	acks	TFL	_
Blanding, Q	1-1	1.5		0.0	0.0		Washington, T.	2-0	2.0	)	0.0	0.0	5
Rainey, K	1-0	1.0		0.0	0.0		Fields, D.	2-0	2.0		1.0	2.0	
Smith, L	1-0	1.0		0.0	0.0		Kelsey, K.	1-1	1.5		0.0	0.0	
Harris, T	1-0	1.0		0.0	0.0		Hearns, J.	1-0	1.(	)	0.0	0.0	)
Qtr Time	Scoring Pla	av										V-H	1
1st 07:08			pass	from Jol	hns, M	(Frye,	l kick), 15-75 7:52					7 - (	
02:07	LOU - Wal	llace, J.		field go	al, 11-							7 - 3	3
													-
2nd 10:54	LOU - Smi						R. (Wallace, J. kick), 4	-73 1:27	·			0 - 1	
09:24	LOU - Smi VA - Sever	rin, C 30	0 yd pa	ass from	n Johns	s, M (F	rye, I kick), 3-69 1:30		, 			7 - 1	7
	LOU - Smi VA - Sever	rin, C 30 utini, C.	0 yd pa 21 yd	ass from pass fro	n Johns om Bol	s, M (F in, K. (							7 4



#### Play-by-Play Summary (3rd quarter) Virginia vs Louisville (Nov 14, 2015 at Louisville, Ky.)



	Start of 3rd quarter, clock 15:00, VA ball on VA35.	
	Sims, D kickoff 54 yards to the LOU11, Smith, Je. return 16 yards to the LOU27,	
	out-of-bounds (Croce, V).	
LOUISVILLE drive star 1-10 LOU 27	rt at 15:00. Bolin, K. middle pass complete to Towbridge, K. for 26 yards to the VA47, 1ST DOWN LOU	P14
1-10 20027	(Bradshaw, Z).	F 14
1-10 VA 47	Radcliff, B. rush up middle for 2 yards to the VA45 (Dean, D).	
2-8 VA 45	Bolin, K. crossing pass complete to Smith, Ja. for 22 yards to the VA23, 1ST DOWN LOU,	P15
1 10 \/A 22	out-of-bounds (Blanding, Q).	
1-10 VA 23 2-4 VA 17	Bonnafon, R. rush right for 6 yards to the VA17 (Kiser, M). Bolin, K. CU pass complete to Peete, D. for 8 yards to the VA9, 1ST DOWN LOU (Blanding,	P16
	Q;Harris, T).	
1-G VA 09	Radcliff, B. rush left for 9 yards to the VA0, TOUCHDOWN, clock 11:56.	
1-G VA 03	Wallace, J. kick attempt good.	
	Louisville 24, Virginia 17 6 plays, 73 yards, 3:04	
	Wallace, J. kickoff 65 yards to the VA0, touchback.	
VIRGINIA drive start at		
1-10 VA 25	Mizzell, T rush left for 3 yards to the VA28 (Burgess, J.).	D10
2-7 VA 28 1-10 VA 42	Mizzell, T rush right for 14 yards to the VA42, 1ST DOWN VA (Burgess, J.). Johns, M crossing pass complete to Mizzell, T for no gain to the VA42.	R12
2-10 VA 42	Mizzell, T rush up middle for loss of 2 yards to the VA40 (Burgess, J.).	
3-12 VA 40	Johns, M sacked for loss of 7 yards to the VA33 (Rankins, S.).	
4-19 VA 33	Conte, N punt 43 yards to the LOU24, downed.	
	5 plays, 8 yards, 3:06	
1-10 LOUISVILLE drive star	Samuel, T. rush left for 17 yards to the LOU41, 1ST DOWN LOU (Kiser, M).	R17
1-10 LOU 41	PENALTY LOU false start 5 yards to the LOU36.	
1-15 LOU 36	Timeout Louisville, clock 08:00.	
1-15 LOU 36	Bolin, K. deep pass incomplete to Quick, J., QB hurry by Kiser, M.	
2-15 LOU 36 3-15 LOU 36	Bolin, K. crossing pass incomplete to Quick, J., QB hurry by Brown, A.	
4-11 LOU 40	Radcliff, B. rush left for 4 yards to the LOU40 (Harris, T;Rainey, K). Appleby, J. punt 35 yards to the VA25, fair catch by Zaccheaus, O.	
	4 plays, 16 yards, 1:51	
VIRGINIA drive start at		
1-10 VA 25	Zaccheaus, O rush right for 1 yard to the VA26, out-of-bounds (Harvey-Clemons), PENALTY	X13
	VA holding (Hopkins, C) 10 yards to the VA15, NO PLAY, PENALTY LOU personal foul (Harvey-Clemons) 15 yards to the VA30, 1ST DOWN VA, NO PLAY.	
1-10 VA 30	Johns, M deep pass incomplete to Johnson, K (Williams, C.).	
2-10 VA 30	Timeout Virginia, clock 06:30.	
2-10 VA 30	Johns, M CU pass complete to Johnson, K for 8 yards to the VA38 (Burgess, J.).	D.( )
3-2 VA 38	Zaccheaus, O rush right for 10 yards to the VA48, 1ST DOWN VA (Williams, C.:Harvey-Clemons), PENALTY LOU offside defense declined.	R14
1-10 VA 48	Johns, M sideline pass complete to Mizzell, T for 10 yards to the LOU42, 1ST DOWN VA,	P15
	out-of-bounds (Kelsey, K.).	
1-10 LOU 42	Hamm, D rush left for loss of 7 yards to the LOU49, fumble by Hamm, D recovered by VA	
	Mizzell, T at LOU49.	
2-17 LOU 49 3-17 LOU 49	Johns, M crossing pass incomplete to Robinson, M. Johns, M screen pass complete to Hamm, D for loss of 2 yards to the VA49 (Reve,	
5-17 LOO 45	J.;Fields, D.).	
4-19 VA 49	Conte, N punt 45 yards to the LOU6, fair catch by Alexander, J	
	7 plays, 24 yards, 3:25	
1-10 LOUISVILLE drive star		
1-13 LOU 03	PENALTY LOU false start (Staples, J.) 3 yards to the LOU3. Smith, Je. rush up middle for no gain to the LOU3 (Dean, D).	
2-13 LOU 03	Smith, Je. rush up middle for 15 yards to the LOU18, 1ST DOWN LOU (Blanding, Q).	R18
1-10 LOU 18	Bolin, K. sacked for loss of 4 yards to the LOU14 (Moore, K), fumble by Bolin, K.	
	recovered by VA Kiser, M at LOU20.	
VIRGINIA drive start at	3 plays, 14 yards, 1:15	
1-10 LOU 20	Mizzell, T rush up middle for 11 yards to the LOU9, 1ST DOWN VA (Washington,	R16
	T.;Harvey-Clemons).	
1-G LOU 09	Johns, M middle pass incomplete to Hopkins, C, QB hurry by Fields, D	
2-G LOU 09	Thorpe, T.J. rush left for loss of 4 yards to the LOU13 (Young, T.).	
3-G LOU 13 4-G LOU 07	Johns, M rush left for 6 yards to the LOU7, out-of-bounds (Kelsey, K.). Frye, I field goal attempt from 24 MISSED - wide left, spot at LOU20, clock 00:14.	
- 0 LOU UI	5 plays, 13 yards, 2:05	
LOUISVILLE drive star		
4 40 1 011 00	Delia K. Oli sees incomplete to Carithe Is. OD human hu Dean D	

1-10 LOU 20 Bolin, K. CU pass incomplete to Smith, Ja., QB hurry by Dean, D.



# Play-by-Play Summary (3rd quarter) Virginia vs Louisville (Nov 14, 2015 at Louisville, Ky.)



2-10 LOU 20	Radcliff, B. ru	ush up mie	ddle fo	or no	gain t	o the	LOU20	(Peace, (	C).			
END OF 3rd QUARTER: Louisville 24, Virginia 17												
Time 1st Downs Conversions												
Quarter Summary	Score	Poss	R	Р	Х	Т	3rd	4th	Rushing	Passing	Penalties	
<u>Quarter Summary</u> Virginia	<b>Score</b> 0	Poss 08:36	<b>R</b> 3	<u>Р</u> 1	<u>x</u> 1	<u>т</u> 5	3rd 1-4	4th 0-0	Rushing 9-24	Passing 4-7-0-16	Penalties 1-10	



#### Quickie Statistics (3rd quarter only) Virginia vs Louisville (Nov 14, 2015 at Louisville, Ky.)



	VA	LOU
Score	0	7
FIRST DOWNS	5	5
RUSHES-YARDS (NET)	9-24	9-55
PASSING YDS (NET)	16	56
Passes Att-Comp-Int	7-4-0	6-3-0
TOTAL OFFENSE PLAYS-YARDS	16-40	15-111
Fumble Returns-Yards	0-0	0-0
Punt Returns-Yards	0-0	0-0
Kickoff Returns-Yards	0-0	1-16
Interception Returns-Yards	0-0	0-0
Punts (Number-Avg)	2-44.0	1-35.0
Fumbles-Lost	1-0	1-1
Penalties-Yards	1-10	3-23
Possession Time	08:36	06:24
Third-Down Conversions	1 of 4	0 of 1
Fourth-Down Conversions	0 of 0	0 of 0

Virginia		Louisville			
Rushing	No. Gain Loss Net TD Lg Avg	Rushing No.	Gain Loss	Net TD	Lg Avg
Mizzell, T	4 28 2 26 0 14 6.5	Samuel, T. 1	17 (		
Zaccheaus, O	1 10 0 10 0 10 10.0	Smith, Je. 2	15 (	) 15 0	15 7.5
Johns, M	2 6 7 -1 0 6 -0.5	Radcliff, B. 4	15 (	) 15 1	9 3.8
Thorpe, T.J.	1 0 4 -4 0 0 -4.0	Bonnafon, R. 1	6 (		6 6.0
Passing	C-A-I Yds TD Long Sack	Passing C-	A-I Y	′ds TD L	ong Sack
Johns, M	4-7-0 16 0 10 1	Bolin, K. 3-	6-0	56 0	26 1
Receiving	No. Yards TD Long	Receiving No.	Yards	TD Lon	g
Mizzell, T	2 10 0 10	Towbridge, K. 1	26	0 2	6
Johnson, K	1 8 0 8	Smith, Ja. 1	22		2
Hamm, D	1 -2 0 0	Peete, D. 1	8	0	8
Punting	No. Yds Avg Long In20 TB	Punting No.	Yds A	vg Long	In20 TB
Conte, N	2 88 44.0 45 1 0	Appleby, J. 1	35 3	5.0 35	0 0
Punt Returns	No. Yards TD Long	Punt Returns No.	Yards	TD Long	9
Kick Returns	No. Yards TD Long	Kick Returns No.	Yards	TD Lon	n
<u>Nick Returns</u>	No. Taras TD Long	Smith, Je. 1	16	0 1	
Tackles	UA-A Total Sacks TFL	Tackles UA-/	A Total	Sacks	TFL
Blanding, Q	2-1 2.5 0.0 0.0	Burgess, J. 4-0	4.0	0.0	1.0
Kiser, M	2-0 2.0 0.0 0.0	Kelsey, K. 2-0	2.0	0.0	0.0
Dean, D	2-0 2.0 0.0 0.0	Rankins, S. 1-0	1.0	1.0	1.0
Croce, V	1-0 1.0 0.0 0.0	Young, T. 1-0	1.0	0.0	1.0
Qtr Time	Scoring Play				V-H
1st 07:08	VA - Butts, E 2 yd pass from Johns, M (Frye,	l kick), 15-75 7:52			7 - 0
02:07	LOU - Wallace, J. 20 yd field goal, 11-71 5:07				7 - 3
2nd 10:54	LOU - Smith, Ja. 20 yd pass from Bonnafon,	R. (Wallace, J. kick), 4-73 1:2	7		7 - 10
09:24	VA - Severin, C 30 yd pass from Johns, M (F	rye, I kick), 3-69 1:30			14 - 10
06:47	LOU - Hikutini, C. 21 yd pass from Bolin, K. (	Wallace, J. kick), 6-89 2:37			14 - 17
00:00	VA - Frye, I 46 yd field goal, 13-53 6:47				17 - 17
3rd 11:56	LOU - Radcliff, B. 9 yd run (Wallace, J. kick),	6-73 3:04			0 - 7



#### Play-by-Play Summary (4th quarter) Virginia vs Louisville (Nov 14, 2015 at Louisville, Ky.)



3-10 LOU 20	Start of 4th quarter, clock 15:00.	D10
3-10 LOU 20 1-10 LOU 35	Bolin, K. sideline pass complete to Hikutini, C. for 15 yards to the LOU35, 1ST DOWN LOU. Radcliff, B. rush right for 8 yards to the LOU43 (Kiser, M;Moore, M).	P19
2-2 LOU 43	Radcliff, B. rush right for 3 yards to the LOU46, 1ST DOWN LOU (Dean, D).	R20
1-10 LOU 46	Radcliff, B. rush up middle for 3 yards to the LOU49 (Moore, M).	
2-7 LOU 49	Bolin, K. sacked for loss of 5 yards to the LOU44 (Bradshaw, Z), fumble by Bolin, K. recovered by VA Bradshaw, Z at LOU44.	
	7 plays, 24 yards, 3:06	
VIRGINIA drive start at 1-10 LOU 44		P17
1-10 LOO 44	Johns, M sideline pass complete to Severin, C for 18 yards to the LOU26, 1ST DOWN VA (Wiggins, S.).	F17
1-10 LOU 26	Mizzell, T rush up middle for 4 yards to the LOU22 (Harvey-Clemons).	
2-6 LOU 22	Mizzell, T rush up middle for loss of 1 yard to the LOU23 (Fields, D.).	D40
3-7 LOU 23	Johns, M pass complete to Severin, C for 23 yards to the LOU0, 1ST DOWN VA, TOUCHDOWN, clock 10:14.	P18
1-G LOU 03	Frye, I kick attempt good.	
	Louisville 24, Virginia 24	
	<i>4 plays, 44 yards, 1:54</i> Sims, D kickoff 65 yards to the LOU0, touchback.	
LOUISVILLE drive star		
1-10 LOU 25	Bolin, K. crossing pass incomplete to Quick, J., QB hurry by Brown, A.	
2-10 LOU 25 3-10 LOU 25	Bolin, K. crossing pass incomplete (Brown, A). Bolin, K. crossing pass complete to Hikutini, C. for 6 yards to the LOU31 (Blanding, Q).	
4-4 LOU 31	Appleby, J. punt 50 yards to the VA19, Zaccheaus, O return 0 yards to the VA19, fumble	
	forced by Quick, J., fumble by Zaccheaus, O recovered by LOU Thomas, S. at VA5, PENALTY	
	VA unsportsmanlike conduct (Thorpe, T.J.) 3 yards to the VA2, 1st and 10, LOU ball on VA2.	
LOUISVILLE drive star	3 plays, 6 yards, 1:00 t at 09:14.	
1-G VA 02	Smith, Je. rush right for 1 yard to the VA1 (Rainey, K).	
2-G VA 01	Scott, L. rush up middle for 1 yard to the VA0, TOUCHDOWN, clock 08:30.	
1-G VA 03	Wallace, J. kick attempt good. Louisville 31, Virginia 24	
	2 plays, 2 yards, 0:44	
	Wallace, J. kickoff 61 yards to the VA4, Zaccheaus, O return 27 yards to the VA31	
VIRGINIA drive start at	(Culver, D.). 08:30	
1-10 VA 31	Johns, M pass complete to Severin, C for loss of 2 yards to the VA29 (Burgess, J.).	
2-12 VA 29	Johns, M deep pass incomplete to Severin, C.	
3-12 VA 29 4-12 VA 29	Johns, M crossing pass incomplete to Zaccheaus, O (Washington, T.). Conte, N punt 67 yards to the LOU4, downed.	
4-12 VA 25	3 plays, minus 2 yards, 1:12	
LOUISVILLE drive star	t at 07:18.	
1-10 LOU 04	Radcliff, B. rush left for 7 yards to the LOU11, out-of-bounds (Blanding, Q).	
2-3 LOU 11 3-7 LOU 07	Radcliff, B. rush left for loss of 4 yards to the LOU7 (Rainey, K). Bolin, K. sideline pass complete to Staples, J. for 11 yards to the LOU18, 1ST DOWN LOU	P21
0. 2000.	(Latimore, D).	
1-10 LOU 18	Radcliff, B. rush left for loss of 2 yards to the LOU16 (Peace, C).	
2-12 LOU 16 3-1 LOU 27	Bolin, K. rush up middle for 11 yards to the LOU27 (Blanding, Q). Radcliff, B. rush over left tackle for 31 yards to the VA42, 1ST DOWN LOU (Harris,	R22
51 20021	T;Blanding, Q).	1122
1-10 VA 42	Radcliff, B. rush left for 6 yards to the VA36 (Kiser, M;Blanding, Q).	
2-4 VA 36	Radcliff, B. rush SR for 36 yards to the VA0, 1ST DOWN LOU, TOUCHDOWN, clock 02:57.	R23
1-G VA 03	Wallace, J. kick attempt good. Louisville 38, Virginia 24	
	8 plays, 96 yards, 4:21	
VIDCINIA drive stort of	Wallace, J. kickoff 65 yards to the VA0, touchback.	
VIRGINIA drive start at 1-10 VA 25	Johns, M CU pass complete to Mizzell, T for 7 yards to the VA32 (Kelsey, K.).	
2-3 VA 32	Johns, M sideline pass incomplete to Johnson, K, QB hurry by Fields, D	
3-3 VA 32	Johns, M sideline pass incomplete to Zaccheaus, O.	
4-3 VA 32	Johns, M CU pass complete to Thorpe, T.J. for 11 yards to the VA43, 1ST DOWN VA (Fields,	P19
1-10 VA 43	D.). Johns, M sideline pass incomplete to Zaccheaus, O, PENALTY LOU unsportsmanlike conduct	X20
	(Hearns, J.) 15 yards to the LOU42, 1ST DOWN VA.	×20
1-10 LOU 42	Johns, M sideline pass incomplete to Johnson, K.	
2-10 LOU 42 2-10 LOU 42	2nd and 10.	P21
1-10 LOU 42	Johns, M CU pass complete to Mizzell, T for 26 yards to the LOU16, 1ST DOWN VA (Reve, J.). Johns, M sideline pass incomplete to Thorpe, T.J	P21
2-10 LOU 16	Johns, M sideline pass incomplete.	



#### Play-by-Play Summary (4th quarter) Virginia vs Louisville (Nov 14, 2015 at Louisville, Ky.)



3-10 LOI	J 16	Johns, M rush for no gain to the LOU16 (Washington, T.).	
4-10 LOI	J 16	Johns, M slant pass complete to Severin, C for 16 yards to the LOU0, 1ST DOWN VA,	P22
		TOUCHDOWN, clock 01:16.	
<u> </u>	J 03	Frye, I kick attempt good.	
		Louisville 38, Virginia 31	
1-G VA	35	PENALTY VA illegal formation 5 yards to the VA30.	
		11 plays, 75 yards, 1:41	
		Frye, I kickoff 11 yards to the VA41, on-side kick, recovered by LOU Carter, A. on VA41.	
LOUISVILLE	drive star	t at 01:16.	
1-10	VA 41	TEAM rush for loss of 1 yard to the VA42.	
2-11	VA 42	TEAM rush for loss of 2 yards to the VA44.	
3-13	VA 44	Timeout Virginia, clock 00:14.	
3-13	VA 44	TEAM rush for loss of 1 yard to the VA45.	
		End of game, clock 00:00.	
		3 plays, minus 4 yards, 1:16	
		FINAL SCORE: Louisville 38, Virginia 31	

		Time		1st D	owns		Conver	rsions			
Quarter Summary	Score	Poss	R	Р	Х	Т	3rd	4th	Rushing	Passing	Penalties
Virginia	14	04:47	0	5	1	6	1-4	2-2	3-3	7-15-0-99	2-8
Louisville	14	10:13	3	2	0	5	3-5	0-0	16-92	3-5-0-32	1-15



#### Quickie Statistics (4th quarter only) Virginia vs Louisville (Nov 14, 2015 at Louisville, Ky.)



	VA	LOU
Score	14	14
FIRST DOWNS	6	5
RUSHES-YARDS (NET)	3-3	16-92
PASSING YDS (NET)	99	32
Passes Att-Comp-Int	15-7-0	5-3-0
TOTAL OFFENSE PLAYS-YARDS	18-102	21-124
Fumble Returns-Yards	0-0	0-0
Punt Returns-Yards	114	0-0
Kickoff Returns-Yards	1-27	0-0
Interception Returns-Yards	0-0	0-0
Punts (Number-Avg)	1-67.0	1-50.0
Fumbles-Lost	1-1	1-1
Penalties-Yards	2-8	1-15
Possession Time	04:47	10:13
Third-Down Conversions	1 of 4	3 of 5
Fourth-Down Conversions	2 of 2	0 of 0

Virginia		Louisville	
-	No Coin Loss Not TD La Ava		
Rushing Mizzell, T	No. Gain Loss         Net         TD         Lg         Avg           2         4         1         3         0         4         1.5		<b>vg</b> ).8
Johns, M			9.0 3.0
JUIIIIS, IVI			.0
			.0
			.0
Passing	C-A-I Yds TD Long Sack	Passing C-A-I Yds TD Long Sad	ck
Johns, M	7-15-0 99 2 26 0	Bolin, K. 3-5-0 32 0 15	1
Receiving	No. Yards TD Long	Receiving No. Yards TD Long	
Severin, C	4 55 2 23	Hikutini, C. 2 21 0 15	
Mizzell, T	2 33 0 26	Staples, J. 1 11 0 11	
Thorpe, T.J.	1 11 0 11		
Punting	No. Yds Avg Long In20 Ti	Punting No. Yds Avg Long In20	тв
Conte, N	1 67 67.0 67 1		0
Punt Returns	No. Yards TD Long	Punt Returns No. Yards TD Long	
Zaccheaus, O	1 -14 0 0		
Kick Returns	No. Yards TD Long	Kick Returns No. Yards TD Long	
Kick Returns Zaccheaus, O	No. Yards TD Long 1 27 0 27	Kick Returns No. Yards TD Long	
Zaccheaus, O	1 27 0 27		
Zaccheaus, O Tackles	1 27 0 27 UA-A Total Sacks TFL	Tackles UA-A Total Sacks TFL	
Zaccheaus, O <b>Tackles</b> Blanding, Q	1         27         0         27           UA-A         Total         Sacks         TFL           3-2         4.0         0.0         0.0	TacklesUA-ATotalSacksTFLFields, D.2-02.00.01.0	
Zaccheaus, O Tackles Blanding, Q Rainey, K	1         27         0         27           UA-A         Total         Sacks         TFL           3-2         4.0         0.0         0.0           2-0         2.0         0.0         1.0	Tackles         UA-A         Total         Sacks         TFL           Fields, D.         2-0         2.0         0.0         1.0           Washington, T.         1-0         1.0         0.0         0.0	
Zaccheaus, O <b>Tackles</b> Blanding, Q	1         27         0         27           UA-A         Total         Sacks         TFL           3-2         4.0         0.0         0.0	TacklesUA-ATotalSacksTFLFields, D.2-02.00.01.0	
Zaccheaus, O Tackles Blanding, Q Rainey, K	1         27         0         27           UA-A         Total         Sacks         TFL           3-2         4.0         0.0         0.0           2-0         2.0         0.0         1.0	Tackles         UA-A         Total         Sacks         TFL           Fields, D.         2-0         2.0         0.0         1.0           Washington, T.         1-0         1.0         0.0         0.0	
Zaccheaus, O Tackles Blanding, Q Rainey, K Moore, M	1         27         0         27           UA-A         Total         Sacks         TFL           3-2         4.0         0.0         0.0           2-0         2.0         0.0         1.0           1-1         1.5         0.0         0.0	Tackles         UA-A         Total         Sacks         TFL           Fields, D.         2-0         2.0         0.0         1.0           Washington, T.         1-0         1.0         0.0         0.0           Reve, J.         1-0         1.0         0.0         0.0	_
Zaccheaus, O Tackles Blanding, Q Rainey, K Moore, M Qtr Time	1         27         0         27           UA-A         Total         Sacks         TFL           3-2         4.0         0.0         0.0           2-0         2.0         0.0         1.0           1-1         1.5         0.0         0.0           Scoring Play         Scoring Play         Scoring Play         Scoring Play	Tackles         UA-A         Total         Sacks         TFL           Fields, D.         2-0         2.0         0.0         1.0           Washington, T.         1-0         1.0         0.0         0.0           Reve, J.         1-0         1.0         0.0         0.0           e, I kick), 15-75 7:52         7 - 0         7 - 0	
Zaccheaus, O <u>Tackles</u> Blanding, Q Rainey, K Moore, M <u>Qtr Time</u> 1st 07:08	1         27         0         27           UA-A         Total         Sacks         TFL           3-2         4.0         0.0         0.0           2-0         2.0         0.0         1.0           1-1         1.5         0.0         0.0           Scoring Play         VA - Butts, E 2 yd pass from Johns, M (From Johns, M (	Tackles         UA-A         Total         Sacks         TFL           Fields, D.         2-0         2.0         0.0         1.0           Washington, T.         1-0         1.0         0.0         0.0           Reve, J.         1-0         1.0         0.0         0.0           V-H           e, I kick), 15-75 7:52         7 - 0           7 - 3	_
Zaccheaus, O Tackles Blanding, Q Rainey, K Moore, M <u>Qtr Time</u> 1st 07:08 02:07	1         27         0         27           UA-A         Total         Sacks         TFL           3-2         4.0         0.0         0.0           2-0         2.0         0.0         1.0           1-1         1.5         0.0         0.0           Scoring Play         VA - Butts, E 2 yd pass from Johns, M (Fr           LOU - Wallace, J. 20 yd field goal, 11-71	Tackles         UA-A         Total         Sacks         TFL           Fields, D.         2-0         2.0         0.0         1.0           Washington, T.         1-0         1.0         0.0         0.0           Reve, J.         1-0         1.0         0.0         0.0           V-H           e, I kick), 15-75 7:52         7 - 0           r - 0           r - 3           n, R. (Wallace, J. kick), 4-73 1:27         7 - 10	
Zaccheaus, O Tackles Blanding, Q Rainey, K Moore, M <u>Qtr Time</u> 1st 07:08 02:07 2nd 10:54	1         27         0         27           UA-A         Total         Sacks         TFL           3-2         4.0         0.0         0.0           2-0         2.0         0.0         1.0           1-1         1.5         0.0         0.0           Scoring Play         VA - Butts, E 2 yd pass from Johns, M (Fr           LOU - Wallace, J. 20 yd field goal, 11-71         LOU - Smith, Ja. 20 yd pass from Bonnaf	Tackles         UA-A         Total         Sacks         TFL           Fields, D.         2-0         2.0         0.0         1.0           Washington, T.         1-0         1.0         0.0         0.0           Reve, J.         1-0         1.0         0.0         0.0           V-H           e, I kick), 15-75 7:52         7 - 0           rol           r01         7 - 3           n, R. (Wallace, J. kick), 4-73 1:27         7 - 10           (Frye, I kick), 3-69 1:30         14 - 10	
Zaccheaus, O Tackles Blanding, Q Rainey, K Moore, M <u>Qtr Time</u> 1st 07:08 02:07 2nd 10:54 09:24	1         27         0         27           UA-A         Total         Sacks         TFL           3-2         4.0         0.0         0.0           2-0         2.0         0.0         1.0           1-1         1.5         0.0         0.0           Scoring Play         VA - Butts, E 2 yd pass from Johns, M (Fr           LOU - Wallace, J. 20 yd field goal, 11-71         LOU - Smith, Ja. 20 yd pass from Bonnaf           VA - Severin, C 30 yd pass from Johns, M         Yanafield from Bonnaf	Tackles         UA-A         Total         Sacks         TFL           Fields, D.         2-0         2.0         0.0         1.0           Washington, T.         1-0         1.0         0.0         0.0           Reve, J.         1-0         1.0         0.0         0.0           V-H           e, I kick), 15-75 7:52         7 - 0           rol           r01         7 - 3           n, R. (Wallace, J. kick), 4-73 1:27         7 - 10           (Frye, I kick), 3-69 1:30         14 - 10	
Zaccheaus, O Tackles Blanding, Q Rainey, K Moore, M <u>Qtr Time</u> 1st 07:08 02:07 2nd 10:54 09:24 06:47	1         27         0         27           UA-A         Total         Sacks         TFL           3-2         4.0         0.0         0.0           2-0         2.0         0.0         1.0           1-1         1.5         0.0         0.0           Scoring Play         VA - Butts, E 2 yd pass from Johns, M (Fr           LOU - Wallace, J. 20 yd field goal, 11-71         LOU - Smith, Ja. 20 yd pass from Bonnaf           VA - Severin, C 30 yd pass from Johns, M         LOU - Hikutini, C. 21 yd pass from Bolin,	Tackles         UA-A         Total         Sacks         TFL           Fields, D.         2-0         2.0         0.0         1.0           Washington, T.         1-0         1.0         0.0         0.0           Reve, J.         1-0         1.0         0.0         0.0           .         1-0         1.0         0.0         0.0           .         1-0         1.0         0.0         0.0           .         0.0         0.0         0.0         0.0           .         1-0         1.0         0.0         0.0           .         0.0         0.0         0.0         0.0           .         0.0         0.0         0.0         0.0           .         0.0         0.0         0.0         0.0           .         0.0         0.0         0.0         0.0           .         0.0         0.0         0.0         0.0           .         0.0         0.0         0.0         0.0           .         0.0         7 - 3         7 - 10         14 - 10           .         0.0         14 - 17         17 - 17         17 - 17	
Zaccheaus, O Tackles Blanding, Q Rainey, K Moore, M <u>Qtr Time</u> 1st 07:08 02:07 2nd 10:54 09:24 06:47 00:00	1         27         0         27           UA-A         Total         Sacks         TFL           3-2         4.0         0.0         0.0           2-0         2.0         0.0         1.0           1-1         1.5         0.0         0.0           Scoring Play           VA - Butts, E 2 yd pass from Johns, M (Fr           LOU - Wallace, J. 20 yd field goal, 11-71           LOU - Smith, Ja. 20 yd pass from Bonnaf           VA - Severin, C 30 yd pass from Johns, M           LOU - Hikutini, C. 21 yd pass from Bolin,           VA - Frye, I 46 yd field goal, 13-53 6:47	Tackles         UA-A         Total         Sacks         TFL           Fields, D.         2-0         2.0         0.0         1.0           Washington, T.         1-0         1.0         0.0         0.0           Reve, J.         1-0         1.0         0.0         0.0           .         1-0         1.0         0.0         0.0           .         1-0         1.0         0.0         0.0           .         1-0         1.0         0.0         0.0           .         1-0         1.0         0.0         0.0           .         0.0         0.0         0.0         0.0           .         1-0         1.0         0.0         0.0           .         0.0         0.0         0.0         0.0           .         0.0         0.0         0.0         0.0           .         .         .         .         .         .           .         .         .         .         .         .           .         .         .         .         .         .           .         .         .         .         .         .	
Zaccheaus, O Tackles Blanding, Q Rainey, K Moore, M <u>Qtr Time</u> 1st 07:08 02:07 2nd 10:54 09:24 06:47 00:00 3rd 11:56	1         27         0         27           UA-A         Total         Sacks         TFL           3-2         4.0         0.0         0.0           2-0         2.0         0.0         1.0           1-1         1.5         0.0         0.0           Scoring Play           VA - Butts, E 2 yd pass from Johns, M (Fr           LOU - Wallace, J. 20 yd field goal, 11-71           LOU - Smith, Ja. 20 yd pass from Bonnaf           VA - Severin, C 30 yd pass from Johns, M           LOU - Hikutini, C. 21 yd pass from Bolin,           VA - Frye, I 46 yd field goal, 13-53 6:47           LOU - Radcliff, B. 9 yd run (Wallace, J. king	Tackles         UA-A         Total         Sacks         TFL           Fields, D.         2-0         2.0         0.0         1.0           Washington, T.         1-0         1.0         0.0         0.0           Reve, J.         1575752         7 - 0         7 - 3         14 - 10           reve, I kick), 3-69 1:30         14 - 10         17 - 17         17 - 17           reve, Grag 3:04         17 - 24         17 - 24         17 - 24	
Zaccheaus, O Tackles Blanding, Q Rainey, K Moore, M <u>Qtr Time</u> 1st 07:08 02:07 2nd 10:54 09:24 06:47 00:00 3rd 11:56 4th 10:14	1         27         0         27           UA-A         Total         Sacks         TFL           3-2         4.0         0.0         0.0           2-0         2.0         0.0         1.0           1-1         1.5         0.0         0.0           Scoring Play           VA - Butts, E 2 yd pass from Johns, M (Fr           LOU - Wallace, J. 20 yd field goal, 11-71           LOU - Smith, Ja. 20 yd pass from Bonnaf           VA - Severin, C 30 yd pass from Bonnaf           VA - Severin, C 30 yd pass from Bolin, M           LOU - Hikutini, C. 21 yd pass from Bolin,           VA - Frye, I 46 yd field goal, 13-53 6:47           LOU - Radcliff, B. 9 yd run (Wallace, J. ki           VA - Severin, C 23 yd pass from Johns, M	$\begin{tabular}{ c c c c c c c c c c c c c c c c c c c$	
Zaccheaus, O Tackles Blanding, Q Rainey, K Moore, M <u>Qtr Time</u> 1st 07:08 02:07 2nd 10:54 09:24 06:47 00:00 3rd 11:56 4th 10:14 08:30	1         27         0         27           UA-A         Total         Sacks         TFL           3-2         4.0         0.0         0.0           2-0         2.0         0.0         1.0           1-1         1.5         0.0         0.0           Scoring Play           VA - Butts, E 2 yd pass from Johns, M (Fr           LOU - Wallace, J. 20 yd field goal, 11-71           LOU - Smith, Ja. 20 yd pass from Bonnaf           VA - Severin, C 30 yd pass from Bonnaf           VA - Severin, C 30 yd pass from Bolin, N           LOU - Hikutini, C. 21 yd pass from Bolin,           VA - Frye, I 46 yd field goal, 13-53 6:47           LOU - Radcliff, B. 9 yd run (Wallace, J. kic           VA - Severin, C 23 yd pass from Johns, M           LOU - Scott, L. 1 yd run (Wallace, J. kick)	$\begin{array}{c c c c c c c c c c c c c c c c c c c $	



#### Scoring Summary (Final) The Automated ScoreBook Duke vs Virginia (Nov 21, 2015 at Charlottesville, Va.)



Duke (6-5,3-4) vs. Virginia (4-7,3-4) Date: Nov 21, 2015 • Site: Charlottesville, Va. • Stadium: Smith/Harrison/Scott Attendance: 35178

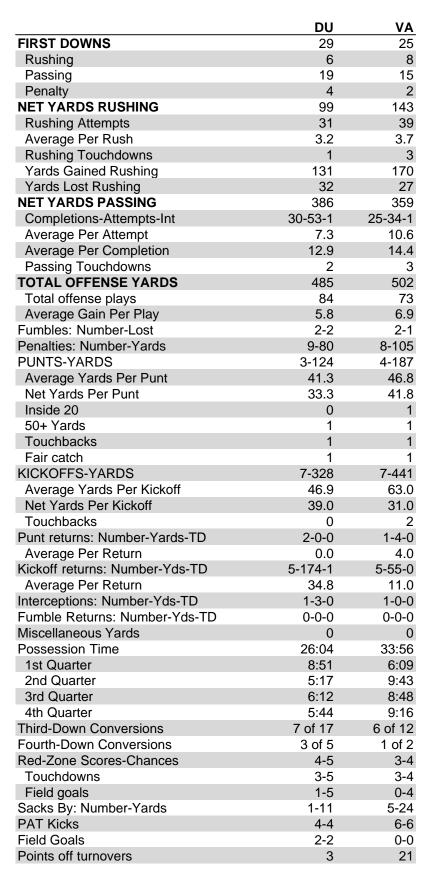
Score by Quarters	1	2	3	4	Total
Duke	7	6	7	14	34
Virginia	21	7	14	0	42

Qtr	Time	Scoring Play	V-H
1st	07:56	VA - Butts, E 15 yd pass from Zaccheaus, O (Frye, I kick), 6-80 2:47	0 - 7
	01:52	VA - Thorpe, T.J. 26 yd run (Frye, I kick), 4-80 1:52	0 - 14
	00:27	VA - Mizzell, T 3 yd run (Frye, I kick), 4-23 1:15	0 - 21
	00:15	DU - Edwards, D 94 yd kickoff return (Martin, R kick)	7 - 21
2nd	03:36	DU - Martin, R 36 yd field goal, 11-69 3:54	10 - 21
	01:08	VA - Mizzell, T 36 yd pass from Johns, M (Frye, I kick), 4-79 0:28	10 - 28
	00:04	DU - Martin, R 42 yd field goal, 8-51 1:04	13 - 28
3rd	10:30	VA - Mizzell, T 10 yd run (Frye, I kick), 7-38 2:54	13 - 35
	05:56	DU - Deaver, B 7 yd pass from Sirk, T (Martin, R kick), 14-67 4:34	20 - 35
	02:03	VA - Zaccheaus, O 50 yd pass from Johns, M (Frye, I kick), 7-88 3:53	20 - 42
4th	09:20	DU - Rahming, T.J. 12 yd pass from Boehme, P (Martin, R kick), 7-69 2:07	27 - 42
	07:24	DU - Boehme, P 1 yd run (Martin, R kick), 4-68 0:53	34 - 42

Kickoff time: 3:34 PM • End of Game: 7:05 PM • Total elapsed time: 3:35 Officials: Referee: Stuart Mullins; Umpire: Johnnie Forte; Linesman: Mike Pavese; Line judge: Danny Short; Back judge: Delbert Bell; Field judge: Tom Potts; Side judge: Jim Corpora; Center judge: David Goodwin; Temperature: 53 • Wind: S 8 mph • Weather: Sunny











#### **Individual Statistics (Final)** The Automated ScoreBook Duke vs Virginia (Nov 21, 2015 at Charlottesville, Va.)



#### Virginia

Rushing	No.	Gain	Loss	Net	TD	Lg	Avg
Sirk, T	14	50	14	36	0	11	2.6
Duncan, J	4	28	0	28	0	15	7.0
Boehme, P	8	34	18	16	1	13	2.0
Powell, S	3	14	0	14	0	8	4.7
Wilson, S	2	5	0	5	0	4	2.5
Totals	31	131	32	99	1	15	3.2

Passing	C-A-I	Yds	TD	Long	Sack
Sirk, T	22-34-1	208	1	21	3
Boehme, P	8-19-0	178	1	49	2
Totals	30-53-1	386	2	49	5

Receiving	No.	Yards	TD	Long
Rahming, T.J.	12	190	1	47
Nash, A	5	104	0	49
Duncan, J	4	35	0	13
Schneider, E	3	26	0	13
Deaver, B	3	19	1	10
McCaffrey, M	1	5	0	5
Reeves, D	1	5	0	5
Wilson, S	1	2	0	2
Totals	30	386	2	49

Punting	No.	Yds	Avg	Long	In20	тв
Monday, W	3	124	41.3	50	0	1
Totals	3	124	41.3	50	0	1

		Punt		_ <b>k</b>	<b>Kicko</b>	ff	In	terce	pt
Returns	No	Yds	Lg	No	Yds	Lg	No	Yds	Lg
Smith, R	2	0	0	0	0	0	0	0	0
Edwards, D	0	0	0	5	174	94	0	0	0
Borders, B	0	0	0	0	0	0	1	3	3
Totals	2	0	0	5	174	94	1	3	3

Field goals	Qtr	Time	Dist	Result
Martin, R	2nd	03:36	36 yards	Good
Martin, R	2nd	00:04	42 yards	Good

Kickoffs	No.	Yards	Avg	ΤВ	OB	
Martin, R	6	313	52.2	0	0	
Kline, W	1	15	15.0	0	0	
	Pup	Pov		) ID	о та	.tal

All-purpose	Run	RCV	ĸĸ	PR	IR	lotal
Rahming, T.J.	0	190	0	0	0	190
Edwards, D	0	0	174	0	0	174
Nash, A	0	104	0	0	0	104
Duncan, J	28	35	0	0	0	63

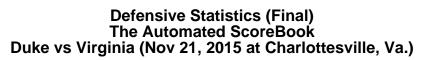
Virginia										
Rushing	No.	Gair	ιL	oss	N	let	TC	)	Lg	Avg
Mizzell, T	17	70	-	9		61	2	2	13	3.6
Thorpe, T.J.	2	26		1		25	1	1	26	12.5
Hamm, D	6	23	3	1		22	(	)	14	3.7
Zaccheaus, O	3	20		0		20	(	)	8	6.7
Reid, A	7	22	2	4		18	(	)	6	2.6
TEAM	1	(	)	1		-1	(	)	0	-1.0
Johns, M	3	ç	9	11		-2	(	)	9	-0.7
Totals	39	17(	)	27	1	43	3	3	26	3.7
Passing		C-A-I		Y	ds	TD	L	.on	g	Sack
Johns, M	24	-33-1		34	44	2		5	0	1
Zaccheaus, O	1	-1-0			15	1		1	5	0
Totals	25	5-34-1		3	59	3		5	0	1
Receiving	No	). Y	ard	s	TD	L	_or	ng		
Thorpe, T.J.	:	5	5	8	0		2	21		
Mizzell, T	:	5	4	3	1		3	36		
Zaccheaus, O	:	3	8	9	1		5	50		
Johnson, K		3	2	7	0		1	17		
Hopkins, C	:	3	2	1	0		1	12		
Hamm, D		1	4	8	0		4	18		
Eldridge, D		1	4	5	0		2	15		
Butts, E		1	1	5	1		1	15		
Severin, C		1	1	4	0		1	14		
Reid, A		1		0	0			0		
Dowling, D		1	-	1	0			0		
Totals	2	5	35	9	3		5	50		
Punting	No.	Yo	ls	A	vg	Loi	ng	I	n20	ТВ
Conte, N	4	18	37	46	6.8		52		1	1
Totals	4	18	37	46	6.8	4	52		1	1
		Punt			Kick					cept
Returns		Yds	Lg	No	Yd		_g	No	Yd	<u>s Lg</u>
Zaccheaus, O	1	4	4	4	50		28	0		0 0
Peace, C	0	0	0	1	į	5	5	0		0 0
Latimore, D	0	0	0	0		0	0	1		0 0
Totals	1	4	4	5	5	52	28	1		0 0
Field goals	Qtr	Time	<b>e</b>	Dis	st		R	esu	lt	
Kickoffs	No.	Ya	rds		Av	g	TE	3	OB	_
Sims, D	7	4	441	_	63.	0	2	2	0	
	_	_			_					
All-purpose	Ru	n Ro		K	<u>&lt;</u>	<u> </u>				Total

All-purpose	Run	Rcv	KR	PR	IR	Total
Zaccheaus, O	20	89	50	4	0	163
Mizzell, T	61	43	0	0	0	104
Thorpe, T.J.	25	58	0	0	0	83
Hamm, D	22	48	0	0	0	70

FUMBLES: Duke-Duncan, J 1-1; Boehme, P 1-1. Virginia-Mizzell, T 2-1.









	Duke	Solo	Ast		Sacks-Yds	TFL-Yds	FF	FR-Yds	Int-Yds	BrUp	Blks	QBH
	Bere, T	4	3	5.5	0.5-6	3.0-13	1	-	-	-	-	-
40	Norman, D	3	5	5.5	-	1.0-1	-	-	-	-	-	-
27		5	0	5.0	-	-	-	-	-	-	-	-
	Cash, J	4	2	5.0	-	0.5-1	-	-	-	1	-	-
55	Boyce, B	3	2	4.0	-	1.0-2	1	-	-	-	-	-
31	,	3	1	3.5	-	-	-	-	1-3	-	-	-
	Ramsay, M	3	1	3.5	-	0.5-1	-	-	-	-	-	-
	Brown, K	2	3	3.5	-	-	-	-	-	-	-	-
	Price, M	2	2	3.0	0.5-5	1.5-6	-	-	-	-	-	-
	Singleton, D	2	1	2.5	-	-	-	1-0	-	1	-	-
	Muniz, Z	2	0	2.0	-	-	-	-	-	-	-	-
	Grier, B	2	0	2.0	-	-	-	-	-	-	-	-
	Ferguson, Q	1	1	1.5	-	-	-	-	-	-	-	-
26	McCarthy, C	1	1	1.5	-	-	-	-	-	-	-	-
	Boden, Z	1	0	1.0	-	-	-	-	-	-	-	-
	Mann, Q	1	0	1.0	-	-	-	-	-	-	-	-
98	Wray, C	1	0	1.0	-	-	-	-	-	-	-	-
21		1	0	1.0	-	-	-	-	-	-	-	-
	Carmichael, Z	0	2	1.0	-	0.5-1	-	-	-	-	-	-
93	Wolf, A.J.	0	2	1.0	-	-	-	-	-	-	-	-
83	Nash, A	0	1	0.5	-	-	-	-	-	-	-	-
48	Williams, D	0	1	0.5	-	-	-	-	-	-	-	-
	Totals	41	28	55.0	1.0-11	8.0-25	2	1-0	1-3	2	0	0
	Virginia	Solo	Ast	Total	Sacks-Yds	TFL-Yds	FF	FR-Yds	Int-Yds	BrUp	Blks	QBH
	Virginia Kiser, M	Solo 9	Ast 8	<b>Total</b> 13.0	Sacks-Yds 1.0-7	<b>TFL-Yds</b> 1.0-7	FF -	FR-Yds	Int-Yds -	BrUp -	Blks -	QBH -
								FR-Yds - -		BrUp - -	Blks - -	<u>QBH</u> - -
53	Kiser, M	9	8	13.0	1.0-7	1.0-7	-	-	-	-	-	<u>QBH</u> - -
53 3 1	Kiser, M Blanding, Q	9 6	8 5	13.0 8.5	1.0-7 -	1.0-7 -	-	-	-	-	-	<u>QBH</u> - - -
53 3 1 39	Kiser, M Blanding, Q Nicholson, D	9 6 4	8 5 1	13.0 8.5 4.5	1.0-7 - -	1.0-7 - 1.0-3	-	-	- - -	-	-	<u>QBH</u> - - - -
53 3 1 39	Kiser, M Blanding, Q Nicholson, D Latimore, D Rainey, K	9 6 4 4	8 5 1 0	13.0 8.5 4.5 4.0	1.0-7 - - -	1.0-7 - 1.0-3 -	- - - 1	• • •	- - - 1-0	- - - 2		QBH - - - - - -
53 3 1 39 38 43	Kiser, M Blanding, Q Nicholson, D Latimore, D Rainey, K Corney, T Canady, M	9 6 4 4 4	8 5 1 0 0	13.0 8.5 4.5 4.0 4.0	1.0-7 - - -	1.0-7 - 1.0-3 - -	- - 1	• • •	- - - 1-0 -	- - - 2		QBH - - - - - - - - -
53 3 1 39 38 43	Kiser, M Blanding, Q Nicholson, D Latimore, D Rainey, K Corney, T Canady, M	9 6 4 4 4 3	8 5 1 0 0 1	13.0 8.5 4.5 4.0 4.0 3.5	1.0-7 - - - 2.0-9	1.0-7 - 1.0-3 - - 2.0-9	- - 1 -		- - 1-0 -	- - 2 -		QBH - - - - - - - - -
53 3 1 39 38 43 26 55	Kiser, M Blanding, Q Nicholson, D Latimore, D Rainey, K Corney, T Canady, M	9 6 4 4 4 3 2	8 5 1 0 0 1 3	13.0 8.5 4.5 4.0 4.0 3.5 3.5	1.0-7 - - - 2.0-9 -	1.0-7 - 1.0-3 - - 2.0-9 -	- - 1 -		- - 1-0 -	- - 2 - - 1		QBH - - - - - - - - - - - - - - - -
53 3 1 39 38 43 26 55	Kiser, M Blanding, Q Nicholson, D Latimore, D Rainey, K Corney, T Canady, M Dean, D	9 6 4 4 4 3 2 1	8 5 1 0 0 1 3 4	13.0 8.5 4.5 4.0 4.0 3.5 3.5 3.0	1.0-7 - - 2.0-9 - 0.5-1	1.0-7 - 1.0-3 - - 2.0-9 - 1.5-3	- - 1 - - -	- - - - - - -	- - 1-0 - - -	- - 2 - 1 1		QBH - - - - - - - - - - - - - - - - - - -
53 3 1 39 38 43 26 55 28 31	Kiser, M Blanding, Q Nicholson, D Latimore, D Rainey, K Corney, T Canady, M Dean, D Wahee, W	9 6 4 4 4 3 2 1 1	8 5 1 0 0 1 3 4 2	13.0 8.5 4.5 4.0 4.0 3.5 3.5 3.0 2.0	1.0-7 - - 2.0-9 - 0.5-1 -	1.0-7 - 1.0-3 - - 2.0-9 - 1.5-3 -	- - 1 - - -	- - - - - - - - -	- - 1-0 - - -	- - 2 - 1 1 3		QBH - - - - - - - - - - - - - - - - - - -
53 3 1 39 38 43 26 55 28 31 32	Kiser, M Blanding, Q Nicholson, D Latimore, D Rainey, K Corney, T Canady, M Dean, D Wahee, W Peace, C	9 6 4 4 3 2 1 1 1	8 5 1 0 0 1 3 4 2 1	13.0 8.5 4.0 4.0 3.5 3.5 3.0 2.0 1.5	1.0-7 - - 2.0-9 - 0.5-1 -	1.0-7 - 1.0-3 - 2.0-9 - 1.5-3 -	- - 1 - - -	- - - - - - - - - - - -	- - 1-0 - - - - - -	- - 2 - 1 1 3 -		QBH - - - - - - - - - - - - - - - - - - -
53 3 1 39 38 43 26 55 28 31 32 34	Kiser, M Blanding, Q Nicholson, D Latimore, D Rainey, K Corney, T Canady, M Dean, D Wahee, W Peace, C Moore, M	9 6 4 4 3 2 1 1 1 0	8 5 1 0 0 1 3 4 2 1 3	13.0 8.5 4.5 4.0 4.0 3.5 3.5 3.0 2.0 1.5 1.5	1.0-7 - - 2.0-9 - 0.5-1 - 0.5-0	1.0-7 - 1.0-3 - - 2.0-9 - 1.5-3 - - 0.5-0	- - 1 - - - - -	- - - - - - - - - - 1-0	- - - - - - - - - - - - - -	- - 2 - - 1 1 3 - 2	- - - - - - - - - - - - - - -	QBH - - - - - - - - - - - - - - - - - - -
53 3 1 39 38 43 26 55 28 31 32 34	Kiser, M Blanding, Q Nicholson, D Latimore, D Rainey, K Corney, T Canady, M Dean, D Wahee, W Peace, C Moore, M Moore, K	9 6 4 4 3 2 1 1 1 1 0 0	8 5 1 0 0 1 3 4 2 1 3 3	13.0 8.5 4.0 4.0 3.5 3.5 3.0 2.0 1.5 1.5 1.5	1.0-7 - - 2.0-9 - 0.5-1 - 0.5-0 -	1.0-7 - 1.0-3 - - 2.0-9 - 1.5-3 - - 0.5-0 -	- - 1 - - - - - - -	- - - - - - - - - - 1-0 1-0	- - - - - - - - - - - - - - - -	- - 2 - - 1 1 3 - 2 -	- - - - - - - - - - - - - - - - - - -	QBH - - - - - - - - - - - - - - - - - - -
53 3 1 39 38 43 26 55 28 31 32 34 5R 9	Kiser, M Blanding, Q Nicholson, D Latimore, D Rainey, K Corney, T Canady, M Dean, D Wahee, W Peace, C Moore, M Moore, K Reid, A	9 6 4 4 3 2 1 1 1 0 0 1	8 5 1 0 0 1 3 4 2 1 3 3 0	13.0 8.5 4.0 4.0 3.5 3.5 3.0 2.0 1.5 1.5 1.5 1.0	1.0-7 - - 2.0-9 - 0.5-1 - 0.5-0 - -	1.0-7 - 1.0-3 - - 2.0-9 - 1.5-3 - - 0.5-0 -	- - - - - - - - - - - - -	- - - - - - - 1-0 1-0 -	- - - - - - - - - - - - - - - -	- - 2 - - 1 1 3 - 2 -	- - - - - - - - - - - - - - - - - - -	QBH - - - - - - - - - - - - - - - - - - -
53 3 1 39 38 43 26 55 28 31 32 34 5R 9	Kiser, M Blanding, Q Nicholson, D Latimore, D Rainey, K Corney, T Canady, M Dean, D Wahee, W Peace, C Moore, M Moore, K Reid, A Brown, A	9 6 4 4 3 2 1 1 1 0 0 1 1	8 5 1 0 0 1 3 4 2 1 3 3 0 0 0	13.0 8.5 4.0 4.0 3.5 3.5 3.0 2.0 1.5 1.5 1.5 1.0 1.0	1.0-7 - - 2.0-9 - 0.5-1 - 0.5-0 - - 1.0-7	1.0-7 - 1.0-3 - - 2.0-9 - 1.5-3 - - 0.5-0 - - 1.0-7	- - - - - - - - - - - - - - - - - - -	- - - - - - - 1-0 1-0 - - - - - - - - -	- - - - - - - - - - - - - - - - - - -	- - 2 - - 1 1 3 - 2 - - - - -	- - - - - - - - - - - - - - - - - - -	QBH - - - - - - - - - - - - - - - - - - -
53 3 1 39 38 43 26 55 28 31 32 34 5R 9 47	Kiser, M Blanding, Q Nicholson, D Latimore, D Rainey, K Corney, T Canady, M Dean, D Wahee, W Peace, C Moore, M Moore, K Reid, A Brown, A Croce, V TEAM	9 6 4 4 3 2 1 1 1 0 0 1 1 1	8 5 1 0 0 1 3 4 2 1 3 3 0 0 0 0	13.0 8.5 4.0 4.0 3.5 3.5 3.0 2.0 1.5 1.5 1.5 1.0 1.0 1.0	1.0-7 - - 2.0-9 - 0.5-1 - 0.5-0 - - 1.0-7 -	1.0-7 - 1.0-3 - - 2.0-9 - 1.5-3 - 0.5-0 - - 1.0-7 -	- - - - - - - - - - - -	- - - - - - - 1-0 1-0 - - - - - - - - -	- - - - - - - - - - - - - - - - - - -	- - 2 - 1 1 3 - 2 - - - - - - - -	- - - - - - - - - - - - - - - - - - -	QBH - - - - - - - - - - - - - - - - - - -
53 3 1 39 38 43 26 55 28 31 32 34 5R 9 47 T	Kiser, M Blanding, Q Nicholson, D Latimore, D Rainey, K Corney, T Canady, M Dean, D Wahee, W Peace, C Moore, M Moore, K Reid, A Brown, A Croce, V TEAM Harris, T	9 6 4 4 3 2 1 1 1 0 0 1 1 1 1 1	8 5 1 0 0 1 3 4 2 1 3 3 0 0 0 0 0 0	13.0 8.5 4.0 4.0 3.5 3.5 3.0 2.0 1.5 1.5 1.5 1.0 1.0 1.0 1.0 1.0	1.0-7 - - 2.0-9 - 0.5-1 - 0.5-0 - - 1.0-7 - -	1.0-7 - 1.0-3 - 2.0-9 - 1.5-3 - 0.5-0 - 1.0-7 - 1.0-6	- - - - - - - - - - - - - 1	- - - - - - - 1-0 1-0 - - - - - - -	- - - - - - - - - - - - - - - - - - -	- - 2 - - 1 1 3 - - - - - - - - - - -	- - - - - - - - - - - - - - - - - - -	QBH - - - - - - - - - - - - - - - - - - -
53 3 1 39 38 43 26 55 28 31 32 34 5R 9 47 T 5 8	Kiser, M Blanding, Q Nicholson, D Latimore, D Rainey, K Corney, T Canady, M Dean, D Wahee, W Peace, C Moore, M Moore, K Reid, A Brown, A Croce, V TEAM Harris, T Thorpe, T.J.	9 6 4 4 3 2 1 1 1 0 0 1 1 1 1 1 1	8 5 1 0 0 1 3 4 2 1 3 3 0 0 0 0 0 0 0 0 0	13.0 8.5 4.0 3.5 3.5 3.0 2.0 1.5 1.5 1.5 1.0 1.0 1.0 1.0 1.0 1.0	1.0-7 - - 2.0-9 - 0.5-1 - 0.5-0 - - 1.0-7 - -	1.0-7 - 1.0-3 - 2.0-9 - 1.5-3 - 0.5-0 - 1.0-7 - 1.0-6	- - - - - - - - - - - - - 1	- - - - - - - 1-0 1-0 - - - - - - -	- - - - - - - - - - - - - - - - - - -	- - 2 - - 1 1 3 - - - - - - - - - - -	- - - - - - - - - - - - - - - - - - -	QBH - - - - - - - - - - - - - - - - - - -
53 3 1 39 38 43 26 55 28 31 32 34 5R 9 47 T 5 8	Kiser, M Blanding, Q Nicholson, D Latimore, D Rainey, K Corney, T Canady, M Dean, D Wahee, W Peace, C Moore, M Moore, K Reid, A Brown, A Croce, V TEAM Harris, T Thorpe, T.J. Hamm, D	9 6 4 4 3 2 1 1 1 1 0 0 1 1 1 1 1 1 1 1 1 1	8 5 1 0 0 1 3 4 2 1 3 3 0 0 0 0 0 0 0 0 0 0 0 0 0 0	13.0 8.5 4.0 4.0 3.5 3.5 3.0 2.0 1.5 1.5 1.5 1.0 1.0 1.0 1.0 1.0	1.0-7 - - 2.0-9 - 0.5-1 - 0.5-0 - - 1.0-7 - - - - - - - - - - - - - - - - - -	1.0-7 - 1.0-3 - 2.0-9 - 1.5-3 - 0.5-0 - 1.0-7 - 1.0-6 - - -	- - - - - - - - - - - - - - - - - - -	- - - - - - - 1-0 1-0 - - - - - - - - -	- - - - - - - - - - - - - - - - - - -	- - 2 - - 1 1 3 - - - - - - - - - - - - - - -		QBH - - - - - - - - - - - - - - - - - - -
53 3 1 39 38 43 26 55 28 31 32 34 5R 9 47 T 5 8 22	Kiser, M Blanding, Q Nicholson, D Latimore, D Rainey, K Corney, T Canady, M Dean, D Wahee, W Peace, C Moore, M Moore, K Reid, A Brown, A Croce, V TEAM Harris, T Thorpe, T.J.	9 6 4 4 3 2 1 1 1 0 0 1 1 1 1 1 1 1 1	8 5 1 0 0 1 3 4 2 1 3 3 0 0 0 0 0 0 0 0 0 0 0	13.0 8.5 4.5 4.0 3.5 3.5 3.0 2.0 1.5 1.5 1.5 1.0 1.0 1.0 1.0 1.0 1.0 1.0	1.0-7 - - 2.0-9 - 0.5-1 - 0.5-0 - - 1.0-7 - - - - - - - - - - - - - - - - - -	1.0-7 - 1.0-3 - 2.0-9 - 1.5-3 - 0.5-0 - 1.0-7 - 1.0-6 - - -	- - - - - - - - - - - - - - - - - - -	- - - - - - - 1-0 1-0 - - - - - - - - -	- - - - - - - - - - - - - - - - - - -	- - 2 - - 1 1 3 - - - - - - - - - - - - - - -		QBH - - - - - - - - - - - - - - - - - - -



#### Participation Report (Final) The Automated ScoreBook Duke vs Virginia (Nov 21, 2015 at Charlottesville, Va.)



#### Duke

#### Virginia

Pos	##	OFFENSE	Pos	##	OFFENSE
QB	1	Sirk, T	WR	33	Zaccheaus, O
RB	28	Powell, S	LT	67	English, J
WR	83	Nash, A	LG	65	Burbank, R
WR	3	Rahming, T.J.	С	50	Matteo, J
WR	87	McCaffrey, M	RG	77	Whitmire, J
ΤE	80	Reeves, D	RT	72	Smith, E
LT	76	Brandner, G	ΤE	86	Hopkins, C
LG	67	Patrick, L	ΤE	45	Butts, E
С	62	Skura, M	QB	15	Johns, M
RG	79	Stone, T	ΤВ	4	Mizzell, T
RT	71	Blaser, C	ΤВ	22	Hamm, D
Pos	##	DEFENSE	Dee	##	DEFENSE
100		DEFENJE	Pos	##	
DE	48	Williams, D	DT	34	Moore, K
DE	48	Williams, D	DT	34	Moore, K
DE DT	48 93	Williams, D Wolf, A.J.	DT DT	34 55	Moore, K Dean, D
DE DT DT	48 93 98	Williams, D Wolf, A.J. Wray, C	DT DT DE	34 55 43	Moore, K Dean, D Corney, T
DE DT DT DE	48 93 98 91	Williams, D Wolf, A.J. Wray, C Price, M	DT DT DE DE	34 55 43 32	Moore, K Dean, D Corney, T Moore, M
DE DT DT DE MLB	48 93 98 91 24	Williams, D Wolf, A.J. Wray, C Price, M Carmichael, Z	DT DT DE DE MLB	34 55 43 32 53	Moore, K Dean, D Corney, T Moore, M Kiser, M
DE DT DT DE MLB WLB	48 93 98 91 24 40	Williams, D Wolf, A.J. Wray, C Price, M Carmichael, Z Norman, D	DT DT DE DE MLB CB	34 55 43 32 53 26	Moore, K Dean, D Corney, T Moore, M Kiser, M Canady, M
DE DT DE MLB WLB CB CB S	48 93 98 91 24 40 31	Williams, D Wolf, A.J. Wray, C Price, M Carmichael, Z Norman, D Borders, B	DT DT DE DE MLB CB CB	34 55 43 32 53 26 39	Moore, K Dean, D Corney, T Moore, M Kiser, M Canady, M Latimore, D
DE DT DT DE MLB WLB CB	48 93 98 91 24 40 31 39	Williams, D Wolf, A.J. Wray, C Price, M Carmichael, Z Norman, D Borders, B Muniz, Z	DT DT DE DE MLB CB CB FS	34 55 43 32 53 26 39 3	Moore, K Dean, D Corney, T Moore, M Kiser, M Canady, M Latimore, D Blanding, Q
DE DT DT DE MLB WLB	48 93 98 91 24 40	Williams, D Wolf, A.J. Wray, C Price, M Carmichael, Z Norman, D	DT DT DE DE MLB CB	34 55 43 32 53 26	Moore, K Dean, D Corney, T Moore, M Kiser, M Canady, M

Duke: 2-Edwards, E, 3D-Cockey, J, 5-Lloyd, J, 9-McDuffie, J, 10-Smith, R, 12-Boehme, P, 15-Mann, Q, 19-Chambers, Q, 20-Kite, J, 21-Saxton II, A, 22-Grier, B, 23-Ajeigbe, J, 25-Duncan, J, 26-McCarthy, C, 29-Wilson, S, 34-Humphreys, B, 35-Martin, R, 37-Carter, P, 38-Boden, Z, 41-Monday, W, 43-Bere, T, 47-Kline, W, 50-Davis, A, 51-McDonald, D, 55-Boyce, B, 56-Brown, K, 57-Hennessy, T, 82-Taylor, C, 85-Beilinson, D, 88-Schneider, E, 89-Deaver, B, 92-Cerenord, E, 97-Ferguson, Q, 99-Ramsay, M.

Virginia: 1F-Frye, I, 1S-Stalker, C.J., 1-Nicholson, D, 2C-Calloway, A, 2-Garner, K, 3S-Smith, L, 5R-Reid, A, 8-Thorpe, T.J., 9-Brown, A, 9S-Severin, C, 16-Thomas, M, 18-Conte, N, 19-Dowling, D, 21-Thornhill, J, 31-Peace, C, 42-Shirley, T, 47-Croce, V, 49-Marshall, B, 60-Pond, J, 62-Karl, S, 69-Burns, R, 71-McDonald, J, 82-Eldridge, D, 85-Johnson, K, 91-Sims, D, 93-Wilkins, D.



#### Drive Chart (By Team) (Final) The Automated ScoreBook Duke vs Virginia (Nov 21, 2015 at Charlottesville, Va.)



		Drive Started				Dri	Consum	ed	
Team	Qtr	Spot	Time	Obtained	Spot	Time	How lost	PI - Yds	TOP
DU	1st	D16	15:00	Kickoff	V42	10:43	Punt	10 - 42	4:17
DU		D25	07:56	Kickoff	V43	03:44	Interception	9 - 32	4:12
DU		D29	01:52	Kickoff	D23	01:42	Fumble	1 - (6)	0:10
DU		V00	00:15	Kickoff	V00	00:15	<b>*TOUCHDOWN</b>	0 - 0	0:00
DU	2nd	D13	07:30	Interception	V18	03:36	*FIELD GOAL	11 - 69	3:54 .
DU		D47	01:55	Fumble	D47	01:36	Punt	3 - 0	0:19
DU		D25	01:08	Kickoff	V24	00:04	*FIELD GOAL	8 - 51	1:04
DU	3rd	D20	13:34	Punt	D38	13:24	Fumble	1 - 18	0:10
DU		D33	10:30	Kickoff	V00	05:56	*TOUCHDOWN	14 - 67	4:34 .
DU		D25	02:03	Kickoff	D22	00:35	Punt	3 - (3)	1:28
DU	4th	D31	11:27	Downs	V00	09:20	<b>*TOUCHDOWN</b>	7 - 69	2:07 .
DU		D32	08:17	Punt	V00	07:24	<b>*TOUCHDOWN</b>	4 - 68	0:53 .
DU		D13	04:26	Punt	V36	02:31	Downs	10 - 51	1:55
DU		D37	00:54	Punt	V06	00:05	Downs	5 - 57	0:49.

	1st	2nd	3rd	4th	1st	2nd	
Duke	Qtr	Qtr	Qtr	Qtr	Half	Half	Total
Time of possession	08:51	05:17	06:12	05:44	14:08	11:56	26:04
3rd down conversions	3-5	0-2	1-4	3-6	3-7	4-10	7-17
Average field position	D42	D28	D26	D28	D36	D27	D31
4th down conversions	0-0	0-0	2-2	1-3	0-0	3-5	3-5

			Drive	Started		Dri	ive Ended	Consum	ed
Team	Qtr	Spot	Time	Obtained	Spot	Time	How lost	PI - Yds	TOP
VA	1st	V20	10:43	Punt	D00	07:56	*TOUCHDOWN	6 - 80	2:47 .
VA		V20	03:44	Interception	D00	01:52	*TOUCHDOWN	4 - 80	1:52
VA		D23	01:42	Fumble	D00	00:27	<b>*TOUCHDOWN</b>	4 - 23	1:15.
VA		V11	00:15	Kickoff	D18	07:30	Interception	14 - 71	7:45.
VA	2nd	V32	03:36	Kickoff	D47	01:55	Fumble	4 - 21	1:41
VA		V21	01:36	Punt	D00	01:08	*TOUCHDOWN	4 - 79	0:28
VA		V38	00:00	Kickoff	V38	00:00	End of half	0 - 0	0:00
VA	3rd	V50	15:00	Kickoff	D49	13:34	Punt	3 - 1	1:26
VA		D38	13:24	Fumble	D00	10:30	*TOUCHDOWN	7 - 38	2:54 .
VA		V12	05:56	Kickoff	D00	02:03	*TOUCHDOWN	7 - 88	3:53
VA		V32	00:35	Punt	D31	11:27	Downs	8 - 37	4:08
VA	4th	V23	09:20	Kickoff	V24	08:17	Punt	3 - 1	1:03
VA		V31	07:24	Kickoff	V35	04:26	Punt	5 - 4	2:58
VA		V36	02:31	Downs	V36	00:54	Punt	3 - 0	1:37
VA		V06	00:05	Downs	V05	00:00	End of half	1 - (1)	0:05

	1st	2nd	3rd	4th	1st	2nd	
Virginia	Qtr	Qtr	Qtr	Qtr	Half	Half	Total
Time of possession	06:09	09:43	08:48	09:16	15:52	18:04	33:56
3rd down conversions	1-1	1-2	3-4	1-5	2-3	4-9	6-12
Average field position	V32	V30	V39	V24	V31	V31	V31
4th down conversions	0-0	1-1	0-0	0-1	1-1	0-1	1-2



#### Drive Chart (By Quarter) (Final) The Automated ScoreBook Duke vs Virginia (Nov 21, 2015 at Charlottesville, Va.)



			Drive	Started		Dri	ve Ended	Consum	ed
Team	Qtr	Spot	Time	Obtained	Spot	Time	How lost	PI - Yds	TOP
DU	1st	D16	15:00	Kickoff	V42	10:43	Punt	10 - 42	4:17
VA		V20	10:43	Punt	D00	07:56	*TOUCHDOWN	6 - 80	2:47.
DU		D25	07:56	Kickoff	V43	03:44	Interception	9 - 32	4:12
VA		V20	03:44	Interception	D00	01:52	<b>*TOUCHDOWN</b>	4 - 80	1:52
DU		D29	01:52	Kickoff	D23	01:42	Fumble	1 - (6)	0:10
VA		D23	01:42	Fumble	D00	00:27	<b>*TOUCHDOWN</b>	4 - 23	1:15.
DU		V00	00:15	Kickoff	V00	00:15	<b>*TOUCHDOWN</b>	0 - 0	0:00
VA		V11	00:15	Kickoff	D18	07:30	Interception	14 - 71	7:45.
DU	2nd	D13	07:30	Interception	V18	03:36	*FIELD GOAL	11 - 69	3:54 .
VA		V32	03:36	Kickoff	D47	01:55	Fumble	4 - 21	1:41
DU		D47	01:55	Fumble	D47	01:36	Punt	3 - 0	0:19
VA		V21	01:36	Punt	D00	01:08	<b>*TOUCHDOWN</b>	4 - 79	0:28
DU		D25	01:08	Kickoff	V24	00:04	*FIELD GOAL	8 - 51	1:04
VA		V38	00:00	Kickoff	V38	00:00	End of half	0 - 0	0:00
VA	3rd	V50	15:00	Kickoff	D49	13:34	Punt	3 - 1	1:26
DU		D20	13:34	Punt	D38	13:24	Fumble	1 - 18	0:10
VA		D38	13:24	Fumble	D00	10:30	<b>*TOUCHDOWN</b>	7 - 38	2:54 .
DU		D33	10:30	Kickoff	V00	05:56	<b>*TOUCHDOWN</b>	14 - 67	4:34 .
VA		V12	05:56	Kickoff	D00	02:03	<b>*TOUCHDOWN</b>	7 - 88	3:53
DU		D25	02:03	Kickoff	D22	00:35	Punt	3 - (3)	1:28
VA		V32	00:35	Punt	D31	11:27	Downs	8 - 37	4:08
DU	4th	D31	11:27	Downs	V00	09:20	<b>*TOUCHDOWN</b>	7 - 69	2:07.
VA		V23	09:20	Kickoff	V24	08:17	Punt	3 - 1	1:03
DU		D32	08:17	Punt	V00	07:24	<b>*TOUCHDOWN</b>	4 - 68	0:53.
VA		V31	07:24	Kickoff	V35	04:26	Punt	5 - 4	2:58
DU		D13	04:26	Punt	V36	02:31	Downs	10 - 51	1:55
VA		V36	02:31	Downs	V36	00:54	Punt	3 - 0	1:37
DU		D37	00:54	Punt	V06	00:05	Downs	5 - 57	0:49.
VA		V06	00:05	Downs	V05	00:00	End of half	1 - (1)	0:05



#### Play-by-Play Summary (1st quarter) Duke vs Virginia (Nov 21, 2015 at Charlottesville, Va.)



P6

Virginia wins toss, defe 1-10 DU 35	rs. VA ball on VA35.	
1-10 00 33	Sims, D kickoff 64 yards to the DU1, Edwards, D return 15 yards to the DU16 (Peace, C).	
1-10 DU 16	Sirk, T rush for 4 yards to the DU20 (Kiser, M).	
2-6 DU 20	Powell, S rush for 3 yards to the DU23 (Kiser, M).	
3-3 DU 23	Sirk, T pass complete to Reeves, D for 5 yards to the DU28, 1ST DOWN DU, out-of-bounds.	P1
1-10 DU 28	Sirk, T pass complete to Rahming, T.J. for 13 yards to the DU41, 1ST DOWN DU (Wahee, W).	P2
1-10 DU 41	Powell, S rush for 3 yards to the DU44 (Dean, D;Wahee, W).	
2-7 DU 44	Sirk, T rush for 2 yards to the DU46 (Kiser, M;Dean, D).	
3-5 DU 46	PENALTY DU false start (Rahming, T.J.) 5 yards to the DU41.	
3-10 DU 41	Sirk, T pass complete to Rahming, T.J. for 13 yards to the VA46, 1ST DOWN DU (Harris, T).	P3
1-10 VA 46	Sirk, T pass incomplete to McCaffrey, M.	
2-10 VA 46	Duncan, J rush for 4 yards to the VA42 (Canady, M).	
3-6 VA 42 4-6 VA 42	Sirk, T pass incomplete (Moore, M).	
4-0 VA 42	Monday, W punt 42 yards to the VA0, touchback. 10 plays, 42 yards, 4:17	
VIRGINIA drive start a		
1-10 VA 20	Hamm, D rush for 5 yards to the VA25 (Wray, C).	
2-5 VA 25	Johns, M pass complete to Thorpe, T.J. for 10 yards to the VA35, 1ST DOWN VA (Singleton,	P1
2020	D).	
1-10 VA 35	Mizzell, T rush for 4 yards to the VA39 (Borders, B).	
2-6 VA 39	Johns, M pass complete to Hamm, D for 48 yards to the DU13, 1ST DOWN VA (Singleton, D).	P2
1-10 DU 13	PENALTY DU offside (Wolf, A.J.) 5 yards to the DU8.	
1-5 DU 08	Mizzell, T rush for 3 yards to the DU5, PENALTY VA holding (Smith, E) 10 yards to the	
	DU15.	
1-12 DU 15	1st and 12.	
1-12 DU 15	Zaccheaus, O pass complete to Butts, E for 15 yards to the DU0, 1ST DOWN VA, TOUCHDOWN,	P3
	clock 07:56.	
1-G DU 03	Frye, I kick attempt good.	
	Virginia 7, Duke 0 6 plays, 80 yards, 2:47	
	Sims, D kickoff 65 yards to the DU0, touchback.	
DUKE drive start at 0		
DUKE drive start at 0 1-10 DU 25	7:56.	R4
1-10 DU 25	7 <b>:56.</b> Sirk, T rush for 11 yards to the DU36, 1ST DOWN DU (Kiser, M;Blanding, Q).	R4 P5
	7:56.	
1-10 DU 25 1-10 DU 36	7 <b>:56.</b> Sirk, T rush for 11 yards to the DU36, 1ST DOWN DU (Kiser, M;Blanding, Q). Sirk, T pass complete to Duncan, J for 13 yards to the DU49, 1ST DOWN DU (Rainey, K).	
1-10 DU 25 1-10 DU 36 1-10 DU 49	<b>7:56.</b> Sirk, T rush for 11 yards to the DU36, 1ST DOWN DU (Kiser, M;Blanding, Q). Sirk, T pass complete to Duncan, J for 13 yards to the DU49, 1ST DOWN DU (Rainey, K). Duncan, J rush for 1 yard to the 50 yardline (Kiser, M;Moore, M).	
1-10 DU 25 1-10 DU 36 1-10 DU 49	7:56. Sirk, T rush for 11 yards to the DU36, 1ST DOWN DU (Kiser, M;Blanding, Q). Sirk, T pass complete to Duncan, J for 13 yards to the DU49, 1ST DOWN DU (Rainey, K). Duncan, J rush for 1 yard to the 50 yardline (Kiser, M;Moore, M). Sirk, T rush for 4 yards to the VA46 (Kiser, M), PENALTY DU holding (Skura, M) 10 yards	
1-10 DU 25 1-10 DU 36 1-10 DU 49 2-9 DU 50 2-15 DU 44 2-15 DU 44	<ul> <li>7:56.</li> <li>Sirk, T rush for 11 yards to the DU36, 1ST DOWN DU (Kiser, M;Blanding, Q).</li> <li>Sirk, T pass complete to Duncan, J for 13 yards to the DU49, 1ST DOWN DU (Rainey, K).</li> <li>Duncan, J rush for 1 yard to the 50 yardline (Kiser, M;Moore, M).</li> <li>Sirk, T rush for 4 yards to the VA46 (Kiser, M), PENALTY DU holding (Skura, M) 10 yards to the DU44.</li> <li>2nd and 15.</li> <li>Sirk, T pass complete to Wilson, S for 2 yards to the DU46 (Canady, M;Nicholson, D).</li> </ul>	P5
1-10 DU 25 1-10 DU 36 1-10 DU 49 2-9 DU 50 2-15 DU 44	<ul> <li>7:56.</li> <li>Sirk, T rush for 11 yards to the DU36, 1ST DOWN DU (Kiser, M;Blanding, Q).</li> <li>Sirk, T pass complete to Duncan, J for 13 yards to the DU49, 1ST DOWN DU (Rainey, K).</li> <li>Duncan, J rush for 1 yard to the 50 yardline (Kiser, M;Moore, M).</li> <li>Sirk, T rush for 4 yards to the VA46 (Kiser, M), PENALTY DU holding (Skura, M) 10 yards to the DU44.</li> <li>2nd and 15.</li> </ul>	
1-10       DU 25         1-10       DU 36         1-10       DU 49         2-9       DU 50         2-15       DU 44         2-15       DU 44         3-13       DU 46	<ul> <li>7:56.</li> <li>Sirk, T rush for 11 yards to the DU36, 1ST DOWN DU (Kiser, M;Blanding, Q).</li> <li>Sirk, T pass complete to Duncan, J for 13 yards to the DU49, 1ST DOWN DU (Rainey, K).</li> <li>Duncan, J rush for 1 yard to the 50 yardline (Kiser, M;Moore, M).</li> <li>Sirk, T rush for 4 yards to the VA46 (Kiser, M), PENALTY DU holding (Skura, M) 10 yards to the DU44.</li> <li>2nd and 15.</li> <li>Sirk, T pass complete to Wilson, S for 2 yards to the DU46 (Canady, M;Nicholson, D).</li> <li>Sirk, T pass complete to Rahming, T.J. for 18 yards to the VA36, 1ST DOWN DU (Blanding, Q).</li> </ul>	P5
1-10 DU 25 1-10 DU 36 1-10 DU 49 2-9 DU 50 2-15 DU 44 2-15 DU 44 3-13 DU 46 1-10 VA 36	<ul> <li>7:56.</li> <li>Sirk, T rush for 11 yards to the DU36, 1ST DOWN DU (Kiser, M;Blanding, Q).</li> <li>Sirk, T pass complete to Duncan, J for 13 yards to the DU49, 1ST DOWN DU (Rainey, K).</li> <li>Duncan, J rush for 1 yard to the 50 yardline (Kiser, M;Moore, M).</li> <li>Sirk, T rush for 4 yards to the VA46 (Kiser, M), PENALTY DU holding (Skura, M) 10 yards to the DU44.</li> <li>2nd and 15.</li> <li>Sirk, T pass complete to Wilson, S for 2 yards to the DU46 (Canady, M;Nicholson, D).</li> <li>Sirk, T pass complete to Rahming, T.J. for 18 yards to the VA36, 1ST DOWN DU (Blanding, Q).</li> <li>Wilson, S rush for 1 yard to the VA35 (Corney, T;Moore, K).</li> </ul>	P5
1-10 DU 25 1-10 DU 36 1-10 DU 49 2-9 DU 50 2-15 DU 44 2-15 DU 44 3-13 DU 46 1-10 VA 36 2-9 VA 35	<ul> <li>7:56.</li> <li>Sirk, T rush for 11 yards to the DU36, 1ST DOWN DU (Kiser, M;Blanding, Q).</li> <li>Sirk, T pass complete to Duncan, J for 13 yards to the DU49, 1ST DOWN DU (Rainey, K).</li> <li>Duncan, J rush for 1 yard to the 50 yardline (Kiser, M;Moore, M).</li> <li>Sirk, T rush for 4 yards to the VA46 (Kiser, M), PENALTY DU holding (Skura, M) 10 yards to the DU44.</li> <li>2nd and 15.</li> <li>Sirk, T pass complete to Wilson, S for 2 yards to the DU46 (Canady, M;Nicholson, D).</li> <li>Sirk, T pass complete to Rahming, T.J. for 18 yards to the VA36, 1ST DOWN DU (Blanding, Q).</li> <li>Wilson, S rush for 1 yard to the VA35 (Corney, T;Moore, K).</li> <li>Sirk, T rush for 2 yards to the VA33 (Moore, K;Kiser, M).</li> </ul>	P5
1-10 DU 25 1-10 DU 36 1-10 DU 49 2-9 DU 50 2-15 DU 44 2-15 DU 44 3-13 DU 46 1-10 VA 36 2-9 VA 35 3-7 VA 33	<ul> <li>7:56.</li> <li>Sirk, T rush for 11 yards to the DU36, 1ST DOWN DU (Kiser, M;Blanding, Q).</li> <li>Sirk, T pass complete to Duncan, J for 13 yards to the DU49, 1ST DOWN DU (Rainey, K).</li> <li>Duncan, J rush for 1 yard to the 50 yardline (Kiser, M;Moore, M).</li> <li>Sirk, T rush for 4 yards to the VA46 (Kiser, M), PENALTY DU holding (Skura, M) 10 yards to the DU44.</li> <li>2nd and 15.</li> <li>Sirk, T pass complete to Wilson, S for 2 yards to the DU46 (Canady, M;Nicholson, D).</li> <li>Sirk, T pass complete to Rahming, T.J. for 18 yards to the VA36, 1ST DOWN DU (Blanding, Q).</li> <li>Wilson, S rush for 1 yard to the VA35 (Corney, T;Moore, K).</li> <li>Sirk, T rush for 2 yards to the VA33 (Moore, K;Kiser, M).</li> <li>PENALTY DU false start (Rahming, T.J.) 5 yards to the VA38.</li> </ul>	P5
1-10 DU 25 1-10 DU 36 1-10 DU 49 2-9 DU 50 2-15 DU 44 2-15 DU 44 3-13 DU 46 1-10 VA 36 2-9 VA 35 3-7 VA 33 3-12 VA 38	<ul> <li>7:56.</li> <li>Sirk, T rush for 11 yards to the DU36, 1ST DOWN DU (Kiser, M;Blanding, Q).</li> <li>Sirk, T pass complete to Duncan, J for 13 yards to the DU49, 1ST DOWN DU (Rainey, K).</li> <li>Duncan, J rush for 1 yard to the 50 yardline (Kiser, M;Moore, M).</li> <li>Sirk, T rush for 4 yards to the VA46 (Kiser, M), PENALTY DU holding (Skura, M) 10 yards to the DU44.</li> <li>2nd and 15.</li> <li>Sirk, T pass complete to Wilson, S for 2 yards to the DU46 (Canady, M;Nicholson, D).</li> <li>Sirk, T pass complete to Rahming, T.J. for 18 yards to the VA36, 1ST DOWN DU (Blanding, Q).</li> <li>Wilson, S rush for 1 yard to the VA35 (Corney, T;Moore, K).</li> <li>Sirk, T rush for 2 yards to the VA33 (Moore, K;Kiser, M).</li> <li>PENALTY DU false start (Rahming, T.J.) 5 yards to the VA38.</li> <li>PENALTY DU false start (Rahming, T.J.) 5 yards to the VA43.</li> </ul>	P5
1-10 DU 25 1-10 DU 36 1-10 DU 49 2-9 DU 50 2-15 DU 44 2-15 DU 44 3-13 DU 46 1-10 VA 36 2-9 VA 35 3-7 VA 33	<ul> <li>7:56.</li> <li>Sirk, T rush for 11 yards to the DU36, 1ST DOWN DU (Kiser, M;Blanding, Q).</li> <li>Sirk, T pass complete to Duncan, J for 13 yards to the DU49, 1ST DOWN DU (Rainey, K).</li> <li>Duncan, J rush for 1 yard to the 50 yardline (Kiser, M;Moore, M).</li> <li>Sirk, T rush for 4 yards to the VA46 (Kiser, M), PENALTY DU holding (Skura, M) 10 yards to the DU44.</li> <li>2nd and 15.</li> <li>Sirk, T pass complete to Wilson, S for 2 yards to the DU46 (Canady, M;Nicholson, D).</li> <li>Sirk, T pass complete to Rahming, T.J. for 18 yards to the VA36, 1ST DOWN DU (Blanding, Q).</li> <li>Wilson, S rush for 1 yard to the VA35 (Corney, T;Moore, K).</li> <li>Sirk, T rush for 2 yards to the VA33 (Moore, K;Kiser, M).</li> <li>PENALTY DU false start (Rahming, T.J.) 5 yards to the VA38.</li> <li>PENALTY DU false start (Rahming, T.J.) 5 yards to the VA43.</li> <li>Sirk, T pass intercepted by Latimore, D at the VA0, Latimore, D return 0 yards to the</li> </ul>	P5
1-10 DU 25 1-10 DU 36 1-10 DU 49 2-9 DU 50 2-15 DU 44 2-15 DU 44 3-13 DU 46 1-10 VA 36 2-9 VA 35 3-7 VA 33 3-12 VA 38	<ul> <li>7:56.</li> <li>Sirk, T rush for 11 yards to the DU36, 1ST DOWN DU (Kiser, M;Blanding, Q).</li> <li>Sirk, T pass complete to Duncan, J for 13 yards to the DU49, 1ST DOWN DU (Rainey, K).</li> <li>Duncan, J rush for 1 yard to the 50 yardline (Kiser, M;Moore, M).</li> <li>Sirk, T rush for 4 yards to the VA46 (Kiser, M), PENALTY DU holding (Skura, M) 10 yards to the DU44.</li> <li>2nd and 15.</li> <li>Sirk, T pass complete to Wilson, S for 2 yards to the DU46 (Canady, M;Nicholson, D).</li> <li>Sirk, T pass complete to Rahming, T.J. for 18 yards to the VA36, 1ST DOWN DU (Blanding, Q).</li> <li>Wilson, S rush for 1 yard to the VA35 (Corney, T;Moore, K).</li> <li>Sirk, T rush for 2 yards to the VA33 (Moore, K;Kiser, M).</li> <li>PENALTY DU false start (Rahming, T.J.) 5 yards to the VA38.</li> <li>PENALTY DU false start (Rahming, T.J.) 5 yards to the VA43.</li> <li>Sirk, T pass intercepted by Latimore, D at the VA0, Latimore, D return 0 yards to the VA0, touchback.</li> </ul>	P5
<ul> <li>1-10 DU 25</li> <li>1-10 DU 36</li> <li>1-10 DU 49</li> <li>2-9 DU 50</li> <li>2-15 DU 44</li> <li>2-15 DU 44</li> <li>3-13 DU 46</li> <li>1-10 VA 36</li> <li>2-9 VA 35</li> <li>3-7 VA 33</li> <li>3-12 VA 38</li> <li>3-17 VA 43</li> </ul>	<ul> <li>7:56.</li> <li>Sirk, T rush for 11 yards to the DU36, 1ST DOWN DU (Kiser, M;Blanding, Q).</li> <li>Sirk, T pass complete to Duncan, J for 13 yards to the DU49, 1ST DOWN DU (Rainey, K).</li> <li>Duncan, J rush for 1 yard to the 50 yardline (Kiser, M;Moore, M).</li> <li>Sirk, T rush for 4 yards to the VA46 (Kiser, M), PENALTY DU holding (Skura, M) 10 yards to the DU44.</li> <li>2nd and 15.</li> <li>Sirk, T pass complete to Wilson, S for 2 yards to the DU46 (Canady, M;Nicholson, D).</li> <li>Sirk, T pass complete to Rahming, T.J. for 18 yards to the VA36, 1ST DOWN DU (Blanding, Q).</li> <li>Wilson, S rush for 1 yard to the VA35 (Corney, T;Moore, K).</li> <li>Sirk, T rush for 2 yards to the VA33 (Moore, K;Kiser, M).</li> <li>PENALTY DU false start (Rahming, T.J.) 5 yards to the VA38.</li> <li>PENALTY DU false start (Rahming, T.J.) 5 yards to the VA43.</li> <li>Sirk, T pass intercepted by Latimore, D at the VA0, Latimore, D return 0 yards to the VA0, touchback.</li> </ul>	P5
1-10 DU 25 1-10 DU 36 1-10 DU 49 2-9 DU 50 2-15 DU 44 2-15 DU 44 3-13 DU 46 1-10 VA 36 2-9 VA 35 3-7 VA 33 3-12 VA 38 3-17 VA 43 VIRGINIA drive start a	<ul> <li>7:56.</li> <li>Sirk, T rush for 11 yards to the DU36, 1ST DOWN DU (Kiser, M;Blanding, Q).</li> <li>Sirk, T pass complete to Duncan, J for 13 yards to the DU49, 1ST DOWN DU (Rainey, K).</li> <li>Duncan, J rush for 1 yard to the 50 yardline (Kiser, M;Moore, M).</li> <li>Sirk, T rush for 4 yards to the VA46 (Kiser, M), PENALTY DU holding (Skura, M) 10 yards to the DU44.</li> <li>2nd and 15.</li> <li>Sirk, T pass complete to Wilson, S for 2 yards to the DU46 (Canady, M;Nicholson, D).</li> <li>Sirk, T pass complete to Rahming, T.J. for 18 yards to the VA36, 1ST DOWN DU (Blanding, Q).</li> <li>Wilson, S rush for 1 yard to the VA35 (Corney, T;Moore, K).</li> <li>Sirk, T rush for 2 yards to the VA35 (Moore, K;Kiser, M).</li> <li>PENALTY DU false start (Rahming, T.J.) 5 yards to the VA38.</li> <li>PENALTY DU false start (Rahming, T.J.) 5 yards to the VA43.</li> <li>Sirk, T pass intercepted by Latimore, D at the VA0, Latimore, D return 0 yards to the VA0, touchback.</li> </ul>	P5 P6
1-10 DU 25 1-10 DU 36 1-10 DU 49 2-9 DU 50 2-15 DU 44 2-15 DU 44 3-13 DU 46 1-10 VA 36 2-9 VA 35 3-7 VA 33 3-12 VA 38 3-17 VA 43 VIRGINIA drive start a 1-10 VA 20	<ul> <li>7:56.</li> <li>Sirk, T rush for 11 yards to the DU36, 1ST DOWN DU (Kiser, M;Blanding, Q).</li> <li>Sirk, T pass complete to Duncan, J for 13 yards to the DU49, 1ST DOWN DU (Rainey, K).</li> <li>Duncan, J rush for 1 yard to the 50 yardline (Kiser, M;Moore, M).</li> <li>Sirk, T rush for 4 yards to the VA46 (Kiser, M), PENALTY DU holding (Skura, M) 10 yards to the DU44.</li> <li>2nd and 15.</li> <li>Sirk, T pass complete to Wilson, S for 2 yards to the DU46 (Canady, M;Nicholson, D).</li> <li>Sirk, T pass complete to Rahming, T.J. for 18 yards to the VA36, 1ST DOWN DU (Blanding, Q).</li> <li>Wilson, S rush for 1 yard to the VA35 (Corney, T;Moore, K).</li> <li>Sirk, T rush for 2 yards to the VA35 (Moore, K;Kiser, M).</li> <li>PENALTY DU false start (Rahming, T.J.) 5 yards to the VA38.</li> <li>PENALTY DU false start (Rahming, T.J.) 5 yards to the VA43.</li> <li>Sirk, T pass intercepted by Latimore, D at the VA0, Latimore, D return 0 yards to the VA0, touchback.</li> <li><i>9 plays</i>, <i>32 yards</i>, <i>4:12</i></li> <li>t 03:44.</li> <li>Johns, M pass complete to Eldridge, D for 45 yards to the DU35, 1ST DOWN VA (Borders, B).</li> </ul>	P5
1-10 DU 25 1-10 DU 36 1-10 DU 49 2-9 DU 50 2-15 DU 44 2-15 DU 44 3-13 DU 46 1-10 VA 36 2-9 VA 35 3-7 VA 33 3-12 VA 38 3-17 VA 43 VIRGINIA drive start a 1-10 VA 20 1-10 DU 35	<ul> <li>7:56.</li> <li>Sirk, T rush for 11 yards to the DU36, 1ST DOWN DU (Kiser, M;Blanding, Q).</li> <li>Sirk, T pass complete to Duncan, J for 13 yards to the DU49, 1ST DOWN DU (Rainey, K).</li> <li>Duncan, J rush for 1 yard to the 50 yardline (Kiser, M;Moore, M).</li> <li>Sirk, T rush for 4 yards to the VA46 (Kiser, M), PENALTY DU holding (Skura, M) 10 yards to the DU44.</li> <li>2nd and 15.</li> <li>Sirk, T pass complete to Wilson, S for 2 yards to the DU46 (Canady, M;Nicholson, D).</li> <li>Sirk, T pass complete to Rahming, T.J. for 18 yards to the VA36, 1ST DOWN DU (Blanding, Q).</li> <li>Wilson, S rush for 1 yard to the VA35 (Corney, T;Moore, K).</li> <li>Sirk, T rush for 2 yards to the VA35 (Corney, T;Moore, K).</li> <li>Sirk, T rush for 2 yards to the VA35 (Corney, T;Moore, K).</li> <li>Sirk, T rush for 2 yards to the VA35 (Corney, T;Moore, K).</li> <li>Sirk, T rush for 2 yards to the VA35 (Corney, T;Moore, K).</li> <li>Sirk, T rush for 2 yards to the VA35 (Lorney, T;Moore, K).</li> <li>Sirk, T rush for 2 yards to the VA35 (Lorney, T;Moore, K).</li> <li>Sirk, T rush for 2 yards to the VA35 (Lorney, T;Moore, K).</li> <li>Sirk, T pass intercepted by Latimore, D at the VA08.</li> <li>PENALTY DU false start (Rahming, T.J.) 5 yards to the VA43.</li> <li>Sirk, T pass intercepted by Latimore, D at the VA0, Latimore, D return 0 yards to the VA0, touchback.</li> <li><i>9 plays</i>, <i>32 yards</i>, <i>4:12</i></li> <li>t 03:44.</li> <li>Johns, M pass complete to Eldridge, D for 45 yards to the DU35, 1ST DOWN VA (Borders, B). Zaccheaus, O rush for 8 yards to the DU27, out-of-bounds.</li> </ul>	P5 P6
1-10 DU 25 1-10 DU 36 1-10 DU 49 2-9 DU 50 2-15 DU 44 2-15 DU 44 3-13 DU 46 1-10 VA 36 2-9 VA 35 3-7 VA 33 3-12 VA 38 3-17 VA 43 VIRGINIA drive start a 1-10 VA 20 1-10 DU 35 2-2 DU 27	<ul> <li>7:56.</li> <li>Sirk, T rush for 11 yards to the DU36, 1ST DOWN DU (Kiser, M;Blanding, Q).</li> <li>Sirk, T pass complete to Duncan, J for 13 yards to the DU49, 1ST DOWN DU (Rainey, K).</li> <li>Duncan, J rush for 1 yard to the 50 yardline (Kiser, M;Moore, M).</li> <li>Sirk, T rush for 4 yards to the VA46 (Kiser, M), PENALTY DU holding (Skura, M) 10 yards to the DU44.</li> <li>2nd and 15.</li> <li>Sirk, T pass complete to Wilson, S for 2 yards to the DU46 (Canady, M;Nicholson, D).</li> <li>Sirk, T pass complete to Rahming, T.J. for 18 yards to the VA36, 1ST DOWN DU (Blanding, Q).</li> <li>Wilson, S rush for 1 yard to the VA35 (Corney, T;Moore, K).</li> <li>Sirk, T rush for 2 yards to the VA33 (Moore, K;Kiser, M).</li> <li>PENALTY DU false start (Rahming, T.J.) 5 yards to the VA38.</li> <li>PENALTY DU false start (Rahming, T.J.) 5 yards to the VA43.</li> <li>Sirk, T pass intercepted by Latimore, D at the VA0, Latimore, D return 0 yards to the VA0, touchback.</li> <li><i>9 plays</i>, <i>32 yards</i>, <i>4:12</i></li> <li>t 03:44.</li> <li>Johns, M pass complete to Eldridge, D for 45 yards to the DU35, 1ST DOWN VA (Borders, B).</li> <li>Zaccheaus, O rush for 8 yards to the DU27, out-of-bounds.</li> <li>Hamm, D rush for 1 yard to the DU26 (Bere, T;Williams, D).</li> </ul>	P5 P6
1-10 DU 25 1-10 DU 36 1-10 DU 49 2-9 DU 50 2-15 DU 44 2-15 DU 44 3-13 DU 46 1-10 VA 36 2-9 VA 35 3-7 VA 33 3-12 VA 38 3-17 VA 43 VIRGINIA drive start a 1-10 VA 20 1-10 DU 35 2-2 DU 27 3-1 DU 26	<ul> <li>7:56.</li> <li>Sirk, T rush for 11 yards to the DU36, 1ST DOWN DU (Kiser, M;Blanding, Q).</li> <li>Sirk, T pass complete to Duncan, J for 13 yards to the DU49, 1ST DOWN DU (Rainey, K).</li> <li>Duncan, J rush for 1 yard to the 50 yardline (Kiser, M;Moore, M).</li> <li>Sirk, T rush for 4 yards to the VA46 (Kiser, M), PENALTY DU holding (Skura, M) 10 yards to the DU44.</li> <li>2nd and 15.</li> <li>Sirk, T pass complete to Wilson, S for 2 yards to the DU46 (Canady, M;Nicholson, D).</li> <li>Sirk, T pass complete to Rahming, T.J. for 18 yards to the VA36, 1ST DOWN DU (Blanding, Q).</li> <li>Wilson, S rush for 1 yard to the VA35 (Corney, T;Moore, K).</li> <li>Sirk, T rush for 2 yards to the VA35 (Corney, T;Moore, K).</li> <li>Sirk, T rush for 2 yards to the VA35 (Corney, T;Moore, K).</li> <li>Sirk, T rush for 2 yards to the VA35 (Corney, T;Moore, K).</li> <li>Sirk, T rush for 2 yards to the VA35 (Corney, T;Moore, K).</li> <li>Sirk, T rush for 2 yards to the VA35 (Lorney, T;Moore, K).</li> <li>Sirk, T rush for 2 yards to the VA35 (Lorney, T;Moore, K).</li> <li>Sirk, T rush for 2 yards to the VA35 (Lorney, T;Moore, K).</li> <li>Sirk, T pass intercepted by Latimore, D at the VA08.</li> <li>PENALTY DU false start (Rahming, T.J.) 5 yards to the VA43.</li> <li>Sirk, T pass intercepted by Latimore, D at the VA0, Latimore, D return 0 yards to the VA0, touchback.</li> <li><i>9 plays</i>, <i>32 yards</i>, <i>4:12</i></li> <li>t 03:44.</li> <li>Johns, M pass complete to Eldridge, D for 45 yards to the DU35, 1ST DOWN VA (Borders, B). Zaccheaus, O rush for 8 yards to the DU27, out-of-bounds.</li> </ul>	P5 P6
1-10 DU 25 1-10 DU 36 1-10 DU 49 2-9 DU 50 2-15 DU 44 2-15 DU 44 3-13 DU 46 1-10 VA 36 2-9 VA 35 3-7 VA 33 3-12 VA 38 3-17 VA 43 VIRGINIA drive start a 1-10 VA 20 1-10 DU 35 2-2 DU 27 3-1 DU 26	<ul> <li>7:56.</li> <li>Sirk, T rush for 11 yards to the DU36, 1ST DOWN DU (Kiser, M;Blanding, Q).</li> <li>Sirk, T pass complete to Duncan, J for 13 yards to the DU49, 1ST DOWN DU (Rainey, K).</li> <li>Duncan, J rush for 1 yard to the 50 yardline (Kiser, M;Moore, M).</li> <li>Sirk, T rush for 4 yards to the VA46 (Kiser, M), PENALTY DU holding (Skura, M) 10 yards to the DU44.</li> <li>2nd and 15.</li> <li>Sirk, T pass complete to Wilson, S for 2 yards to the DU46 (Canady, M;Nicholson, D).</li> <li>Sirk, T pass complete to Rahming, T.J. for 18 yards to the VA36, 1ST DOWN DU (Blanding, Q).</li> <li>Wilson, S rush for 1 yard to the VA35 (Corney, T;Moore, K).</li> <li>Sirk, T rush for 2 yards to the VA33 (Moore, K;Kiser, M).</li> <li>PENALTY DU false start (Rahming, T.J.) 5 yards to the VA38.</li> <li>PENALTY DU false start (Rahming, T.J.) 5 yards to the VA43.</li> <li>Sirk, T pass intercepted by Latimore, D at the VA0, Latimore, D return 0 yards to the VA0, touchback.</li> <li><i>9 plays, 32 yards, 4:12</i></li> <li>t 03:44.</li> <li>Johns, M pass complete to Eldridge, D for 45 yards to the DU35, 1ST DOWN VA (Borders, B).</li> <li>Zaccheaus, O rush for 1 yard to the DU26 (Bere, T;Williams, D).</li> <li>Thorpe, T.J. rush for 26 yards to the DU0, 1ST DOWN VA, TOUCHDOWN, clock 01:52.</li> </ul>	P5 P6
1-10 DU 25 1-10 DU 36 1-10 DU 49 2-9 DU 50 2-15 DU 44 2-15 DU 44 3-13 DU 46 1-10 VA 36 2-9 VA 35 3-7 VA 33 3-12 VA 38 3-17 VA 43 VIRGINIA drive start a 1-10 VA 20 1-10 DU 35 2-2 DU 27 3-1 DU 26	7:56. Sirk, T rush for 11 yards to the DU36, 1ST DOWN DU (Kiser, M;Blanding, Q). Sirk, T pass complete to Duncan, J for 13 yards to the DU49, 1ST DOWN DU (Rainey, K). Duncan, J rush for 1 yard to the 50 yardline (Kiser, M;Moore, M). Sirk, T rush for 4 yards to the VA46 (Kiser, M), PENALTY DU holding (Skura, M) 10 yards to the DU44. 2nd and 15. Sirk, T pass complete to Wilson, S for 2 yards to the DU46 (Canady, M;Nicholson, D). Sirk, T pass complete to Rahming, T.J. for 18 yards to the VA36, 1ST DOWN DU (Blanding, Q). Wilson, S rush for 1 yard to the VA35 (Corney, T;Moore, K). Sirk, T rush for 2 yards to the VA33 (Moore, K;Kiser, M). PENALTY DU false start (Rahming, T.J.) 5 yards to the VA38. PENALTY DU false start (Rahming, T.J.) 5 yards to the VA33. Sirk, T pass intercepted by Latimore, D at the VA0, Latimore, D return 0 yards to the VA0, touchback. <i>9 plays, 32 yards, 4:12</i> t 03:44. Johns, M pass complete to Eldridge, D for 45 yards to the DU35, 1ST DOWN VA (Borders, B). Zaccheaus, O rush for 8 yards to the DU27, out-of-bounds. Hamm, D rush for 1 yard to the DU26 (Bere, T;Williams, D). Thorpe, T.J. rush for 26 yards to the DU0, 1ST DOWN VA, TOUCHDOWN, clock 01:52. Frye, I kick attempt good. <u>Virginia 14, Duke 0</u> <i>4 plays, 80 yards, 1:52</i>	P5 P6
1-10 DU 25 1-10 DU 36 1-10 DU 49 2-9 DU 50 2-15 DU 44 2-15 DU 44 3-13 DU 46 1-10 VA 36 2-9 VA 35 3-7 VA 33 3-12 VA 38 3-17 VA 43 VIRGINIA drive start a 1-10 VA 20 1-10 DU 35 2-2 DU 27 3-1 DU 26 1-G DU 03	7:56. Sirk, T rush for 11 yards to the DU36, 1ST DOWN DU (Kiser, M;Blanding, Q). Sirk, T pass complete to Duncan, J for 13 yards to the DU49, 1ST DOWN DU (Rainey, K). Duncan, J rush for 1 yard to the 50 yardline (Kiser, M;Moore, M). Sirk, T rush for 4 yards to the VA46 (Kiser, M), PENALTY DU holding (Skura, M) 10 yards to the DU44. 2nd and 15. Sirk, T pass complete to Wilson, S for 2 yards to the DU46 (Canady, M;Nicholson, D). Sirk, T pass complete to Rahming, T.J. for 18 yards to the VA36, 1ST DOWN DU (Blanding, Q). Wilson, S rush for 1 yard to the VA35 (Corney, T;Moore, K). Sirk, T rush for 2 yards to the VA33 (Moore, K;Kiser, M). PENALTY DU false start (Rahming, T.J.) 5 yards to the VA38. PENALTY DU false start (Rahming, T.J.) 5 yards to the VA33. Sirk, T pass intercepted by Latimore, D at the VA0, Latimore, D return 0 yards to the VA0, touchback. <i>9 plays, 32 yards, 4:12</i> tt 03:44. Johns, M pass complete to Eldridge, D for 45 yards to the DU35, 1ST DOWN VA (Borders, B). Zaccheaus, O rush for 8 yards to the DU26 (Bere, T;Williams, D). Thorpe, T.J. rush for 26 yards to the DU0, 1ST DOWN VA, TOUCHDOWN, clock 01:52. Frye, 1 kick attempt good. Virginia 14, Duke 0 <i>4 plays, 80 yards, 1:52</i> Sims, D kickoff 58 yards to the DU7, Edwards, D return 22 yards to the DU29 (Hamm, D).	P5 P6
1-10 DU 25 1-10 DU 36 1-10 DU 49 2-9 DU 50 2-15 DU 44 2-15 DU 44 3-13 DU 46 1-10 VA 36 2-9 VA 35 3-7 VA 33 3-12 VA 38 3-17 VA 43 VIRGINIA drive start a 1-10 DU 35 2-2 DU 27 3-1 DU 26 1-G DU 03 DUKE drive start at 0	7:56. Sirk, T rush for 11 yards to the DU36, 1ST DOWN DU (Kiser, M;Blanding, Q). Sirk, T pass complete to Duncan, J for 13 yards to the DU49, 1ST DOWN DU (Rainey, K). Duncan, J rush for 1 yard to the 50 yardline (Kiser, M;Moore, M). Sirk, T rush for 4 yards to the VA46 (Kiser, M), PENALTY DU holding (Skura, M) 10 yards to the DU44. 2nd and 15. Sirk, T pass complete to Wilson, S for 2 yards to the DU46 (Canady, M;Nicholson, D). Sirk, T pass complete to Rahming, T.J. for 18 yards to the VA36, 1ST DOWN DU (Blanding, Q). Wilson, S rush for 1 yard to the VA33 (Corney, T;Moore, K). Sirk, T rush for 1 yards to the VA33 (Moore, K;Kiser, M). PENALTY DU false start (Rahming, T.J.) 5 yards to the VA38. PENALTY DU false start (Rahming, T.J.) 5 yards to the VA38. Sirk, T pass intercepted by Latimore, D at the VA0, Latimore, D return 0 yards to the VA0, touchback. <i>9 plays, 32 yards, 4:12</i> t 03:44. Johns, M pass complete to Eldridge, D for 45 yards to the DU35, 1ST DOWN VA (Borders, B). Zaccheaus, O rush for 8 yards to the DU27, out-of-bounds. Hamm, D rush for 1 yard to the DU26 (Bere, T;Williams, D). Thorpe, T.J. rush for 26 yards to the DU0, 1ST DOWN VA, Clock 01:52. Frye, I kick attempt good. Virgina 14, Duke 0 4 plays, 80 yards, 1:52 Sims, D kickoff 58 yards to the DU7, Edwards, D return 22 yards to the DU29 (Hamm, D).	P5 P6
1-10 DU 25 1-10 DU 36 1-10 DU 49 2-9 DU 50 2-15 DU 44 2-15 DU 44 3-13 DU 46 1-10 VA 36 2-9 VA 35 3-7 VA 33 3-12 VA 38 3-17 VA 43 VIRGINIA drive start a 1-10 VA 20 1-10 DU 35 2-2 DU 27 3-1 DU 26 1-G DU 03	<ul> <li>7:56.</li> <li>Sirk, T rush for 11 yards to the DU36, 1ST DOWN DU (Kiser, M;Blanding, Q).</li> <li>Sirk, T pass complete to Duncan, J for 13 yards to the DU49, 1ST DOWN DU (Rainey, K).</li> <li>Duncan, J rush for 1 yard to the 50 yardline (Kiser, M;Moore, M).</li> <li>Sirk, T rush for 4 yards to the VA46 (Kiser, M), PENALTY DU holding (Skura, M) 10 yards to the DU44.</li> <li>2nd and 15.</li> <li>Sirk, T pass complete to Wilson, S for 2 yards to the DU46 (Canady, M;Nicholson, D).</li> <li>Sirk, T pass complete to Rahming, T.J. for 18 yards to the VA36, 1ST DOWN DU (Blanding, Q).</li> <li>Wilson, S rush for 1 yard to the VA35 (Corney, T;Moore, K).</li> <li>Sirk, T rush for 2 yards to the VA33 (Moore, K;Kiser, M).</li> <li>PENALTY DU false start (Rahming, T.J.) 5 yards to the VA38.</li> <li>PENALTY DU false start (Rahming, T.J.) 5 yards to the VA38.</li> <li>PENALTY DU false start (Rahming, T.J.) 5 yards to the VA43.</li> <li>Sirk, T pass intercepted by Latimore, D at the VA0, Latimore, D return 0 yards to the VA0, touchback.</li> <li><i>9 plays, 32 yards, 4:12</i></li> <li>t 03:44.</li> <li>Johns, M pass complete to Eldridge, D for 45 yards to the DU35, 1ST DOWN VA (Borders, B).</li> <li>Zaccheaus, O rush for 8 yards to the DU26 (Bere, T;Williams, D).</li> <li>Thorpe, T.J. rush for 26 yards to the DU0, 1ST DOWN VA, TOUCHDOWN, clock 01:52.</li> <li>Frye, I kick attempt good.</li> </ul> <b>Virginia 14, Duke 0</b> <ul> <li><i>4 plays, 80 yards, 1:52</i></li> <li>Sims, D kickoff 58 yards to the DU7, Edwards, D return 22 yards to the DU29 (Hamm, D).</li> </ul>	P5 P6
1-10 DU 25 1-10 DU 36 1-10 DU 49 2-9 DU 50 2-15 DU 44 2-15 DU 44 3-13 DU 46 1-10 VA 36 2-9 VA 35 3-7 VA 33 3-12 VA 38 3-17 VA 43 VIRGINIA drive start a 1-10 VA 20 1-10 DU 35 2-2 DU 27 3-1 DU 26 1-G DU 03	7:56. Sirk, T rush for 11 yards to the DU36, 1ST DOWN DU (Kiser, M;Blanding, Q). Sirk, T pass complete to Duncan, J for 13 yards to the DU49, 1ST DOWN DU (Rainey, K). Duncan, J rush for 1 yard to the 50 yardline (Kiser, M;Moore, M). Sirk, T rush for 4 yards to the VA46 (Kiser, M), PENALTY DU holding (Skura, M) 10 yards to the DU44. 2nd and 15. Sirk, T pass complete to Wilson, S for 2 yards to the DU46 (Canady, M;Nicholson, D). Sirk, T pass complete to Rahming, T.J. for 18 yards to the VA36, 1ST DOWN DU (Blanding, Q). Wilson, S rush for 1 yard to the VA33 (Corney, T;Moore, K). Sirk, T rush for 1 yards to the VA33 (Moore, K;Kiser, M). PENALTY DU false start (Rahming, T.J.) 5 yards to the VA38. PENALTY DU false start (Rahming, T.J.) 5 yards to the VA38. Sirk, T pass intercepted by Latimore, D at the VA0, Latimore, D return 0 yards to the VA0, touchback. <i>9 plays, 32 yards, 4:12</i> t 03:44. Johns, M pass complete to Eldridge, D for 45 yards to the DU35, 1ST DOWN VA (Borders, B). Zaccheaus, O rush for 8 yards to the DU27, out-of-bounds. Hamm, D rush for 1 yard to the DU26 (Bere, T;Williams, D). Thorpe, T.J. rush for 26 yards to the DU0, 1ST DOWN VA, Clock 01:52. Frye, I kick attempt good. Virgina 14, Duke 0 4 plays, 80 yards, 1:52 Sims, D kickoff 58 yards to the DU7, Edwards, D return 22 yards to the DU29 (Hamm, D).	P5 P6

#### VIRGINIA drive start at 01:42.

1-10	DU 23	Johns, M pass incomplete.
2-10	DU 23	Timeout Virginia, clock 01:35.

- 2-10 DU 23 Johns, M pass complete to Zaccheaus, O for 22 yards to the DU1, 1ST DOWN VA (Cash, J).
- 1-G DU 01 Reid, A rush for loss of 2 yards to the DU3 (Bere, T;Carmichael, Z).
- 2-G DU 03 Mizzell, T rush for 3 yards to the DU0, TOUCHDOWN, clock 00:27.
- 1-G DU 03 Frye, I kick attempt good.



### Play-by-Play Summary (1st quarter) Duke vs Virginia (Nov 21, 2015 at Charlottesville, Va.)



	Virginia 21, Duke 0			
	4 plays, 23 yards, 1:27			
	Sims, D kickoff 59 yards to the DU6, Edwards, D return 94 yards to the VA0, TOUCHDOWN,			
	clock 00:15.			
1-G VA 0	3 Martin, R kick attempt good.			
	Virginia 21, Duke 7			
	0 plays, 0 yards, 0:12			
	Martin, R kickoff 54 yards to the VA11, downed.			
VIRGINIA drive	e start at 00:15.			
1-10	VA 11 Mizzell, T rush for 6 yards to the VA17 (Ramsay, M).			
	END OF 1st QUARTER: Virginia 21, Duke 7			

		Time		1st D	owns		Conve	rsions			
Quarter Summary	Score	Poss	R	Р	Х	Т	3rd	4th	Rushing	Passing	Penalties
Duke	7	08:39	1	5	0	6	3-5	0-0	11-29	6-9-1-64	5-30
Virginia	21	06:21	1	5	0	6	1-1	0-0	9-54	5-6-0-140	1-10



#### Quickie Statistics (1st quarter only) Duke vs Virginia (Nov 21, 2015 at Charlottesville, Va.)



	DU	VA
Score	7	21
FIRST DOWNS	6	6
RUSHES-YARDS (NET)	11-29	9-54
PASSING YDS (NET)	64	140
Passes Att-Comp-Int	9-6-1	6-5-0
TOTAL OFFENSE PLAYS-YARDS	20-93	15-194
Fumble Returns-Yards	0-0	0-0
Punt Returns-Yards	0-0	0-0
Kickoff Returns-Yards	3-131	0-0
Interception Returns-Yards	0-0	1-0
Punts (Number-Avg)	1-42.0	0-0.0
Fumbles-Lost	1-1	0-0
Penalties-Yards	5-30	1-10
Possession Time	08:39	06:21
Third-Down Conversions	3 of 5	1 of 1
Fourth-Down Conversions	0 of 0	0 of 0

Duke		Virginia
Rushing	No. Gain Loss Net TD Lg Avg	Rushing No. Gain Loss Net TD Lg Avg
Sirk, T	5 23 0 23 0 11 4.6	Thorpe, T.J. 1 26 0 26 1 26 26.0
Powell, S	2 6 0 6 0 3 3.0	Mizzell, T 4 16 0 16 1 6 4.0
Duncan, J	2 5 0 5 0 4 2.5	Zaccheaus, O 1 8 0 8 0 8 8.0
Wilson, S	1 1 0 1 0 1 1.0	Hamm, D 2 6 0 6 0 5 3.0
Passing	C-A-I Yds TD Long Sack	Passing C-A-I Yds TD Long Sack
Sirk, T	6-9-1 64 0 18 0	Johns, M 4-5-0 125 0 48 0
		Zaccheaus, O 1-1-0 15 1 15 0
Receiving	No. Yards TD Long	Receiving No. Yards TD Long
Rahming, T.J.	3 44 0 18	Hamm, D 1 48 0 48
Duncan, J	1 13 0 13	Eldridge, D 1 45 0 45
Reeves, D	1 5 0 5	Zaccheaus, O 1 22 0 22
Wilson, S	1 2 0 2	Butts, E 1 15 1 15
Punting	No. Yds Avg Long In20 TB	Punting No. Yds Avg Long In20 TB
Monday, W	1 42 42.0 42 0 1	
Punt Returns	No. Yards TD Long	Punt Returns No. Yards TD Long
Kick Returns	No. Yards TD Long	Kick Returns No. Yards TD Long
Edwards, D	3 131 1 94	
Tackles	UA-A Total Sacks TFL	Tackles UA-A Total Sacks TFL
Singleton, D	2-0 2.0 0.0 0.0	Kiser, M 3-4 5.0 0.0 0.0
Borders, B	2-0 2.0 0.0 0.0	Blanding, Q 1-1 1.5 0.0 0.0
Ramsay, M	1-0 1.0 0.0 0.0	Canady, M 1-1 1.5 0.0 0.0
Cash, J	1-0 1.0 0.0 0.0	Wahee, W 1-1 1.5 0.0 0.0
Qtr Time	Scoring Play	V-H
1st 07:56	VA - Butts, E 15 yd pass from Zaccheaus, C	
01:52	VA - Thorpe, T.J. 26 yd run (Frye, I kick), 4-	
00:27	VA - Mizzell, T 3 yd run (Frye, I kick), 4-23 1	
00:15	DU - Edwards, D 94 yd kickoff return (Martin	n, R kick) 7 - 21



## Play-by-Play Summary (2nd quarter) Duke vs Virginia (Nov 21, 2015 at Charlottesville, Va.)



2-4 VA 17	Start of 2nd quarter, clock 15:00.	
2-4 VA 17	Mizzell, T rush for 13 yards to the VA30, 1ST DOWN VA (Ramsay, M).	R7
1-10 VA 30	Johns, M pass complete to Hopkins, C for 9 yards to the VA39 (Muniz, Z).	
2-1 VA 39	Mizzell, T rush for 3 yards to the VA42, 1ST DOWN VA (Price, M).	R8
1-10 VA 42 2-10 VA 42	Johns, M pass complete to Mizzell, T for no gain to the VA42 (Borders, B). Zaccheaus, O rush for 7 yards to the VA49, out-of-bounds.	
3-3 VA 49	Johns, M rush for no gain to the VA49 (Wolf, A.J.;Brown, K).	
4-3 VA 49	Zaccheaus, O rush for 5 yards to the DU46, 1ST DOWN VA (Edwards, D).	R9
1-10 DU 46	Johns, M pass complete to Mizzell, T for 10 yards to the DU36, 1ST DOWN VA (Borders,	P10
	B;Cash, J).	
1-10 DU 36 2-15 DU 41	Johns, M pass complete to Mizzell, T for loss of 5 yards to the DU41 (Bere, T). Hamm, D rush for 14 yards to the DU27 (Grier, B).	
3-1 DU 27	Reid, A rush for 3 yards to the DU24, 1ST DOWN VA (Cash, J).	R11
1-10 DU 24	Johns, M pass incomplete to Severin, C (Borders, B), PENALTY DU pass interference	X12
	(Borders, B) 15 yards to the DU9, 1ST DOWN VA, NO PLAY.	
1-G DU 09	Mizzell, T rush for loss of 2 yards to the DU11, fumble forced by Boyce, B, fumble by	
2-G DU 18	Mizzell, T recovered by VA Mizzell, T at DU18. Johns, M pass intercepted by Borders, B at the DU10, Borders, B return 3 yards to the	
2-G D016	DU13 (Thorpe, T.J.).	
	14 plays, 71 yards, 7:45	
DUKE drive start at 0		
1-10 DU 13	Sirk, T pass complete to Rahming, T.J. for 8 yards to the DU21 (Canady, M).	
2-2 DU 21	Sirk, T pass complete to Duncan, J for 5 yards to the DU26, 1ST DOWN DU, out-of-bounds.	P7
1-10 DU 26 2-12 DU 24	Sirk, T rush for loss of 2 yards to the DU24 (Dean, D). Sirk, T pass complete to Schneider, E for 13 yards to the DU37, 1ST DOWN DU (Kiser, M).	P8
1-10 DU 37	Sirk, T rush for no gain to the DU37 (Dean, D;Kiser, M).	10
2-10 DU 37	Sirk, T pass complete to Nash, A for 21 yards to the VA42, 1ST DOWN DU (Rainey, K).	P9
1-10 VA 42	Duncan, J rush for 5 yards to the VA37 (Rainey, K).	
2-5 VA 37	PENALTY VA face mask (Wahee, W) 15 yards to the VA22, 1ST DOWN DU.	X10
1-10 VA 22 2-10 VA 22	Sirk, T pass incomplete to McCaffrey, M. Sirk, T pass complete to Rahming, T.J. for loss of 3 yards to the VA25 (Nicholson, D).	
3-13 VA 25	Sirk, T pass complete to Nash, A for 7 yards to the VA18 (Blanding, Q;Kiser, M).	
4-6 VA 18	Martin, R field goal attempt from 36 GOOD, clock 03:36.	
	Virginia 21, Duke 10	
	11 plays, 69 yards, 3:54	
VIRGINIA drive start a	Martin, R kickoff 61 yards to the VA4, Zaccheaus, O return 28 yards to the VA32 (Mann, Q).	
1-10 VA 32	Johns, M pass incomplete to Thorpe, T.J. (Cash, J).	
2-10 VA 32	Johns, M pass complete to Severin, C for 14 yards to the VA46, 1ST DOWN VA, out-of-bounds	P13
	(Cash, J).	
1-10 VA 46	Johns, M pass complete to Johnson, K for 5 yards to the DU49 (Brown, K).	
2-5 DU 49	Johns, M pass complete to Mizzell, T for 4 yards to the DU45, fumble forced by Bere, T, fumble by Mizzell, T recovered by DU Singleton, D at DU47.	
	4 plays, 21 yards, 1:41	
DUKE drive start at 0 <sup>-</sup>		
1-10 DU 47	Sirk, T pass incomplete (Moore, M).	
2-10 DU 47	Sirk, T pass incomplete to Powell, S.	
3-10 DU 47 4-10 DU 47	Sirk, T pass incomplete to Nash, A. Monday, W punt 32 yards to the VA21, fair catch by Zaccheaus, O.	
410 0047	3 plays. 0 yards, 0:19	
VIRGINIA drive start a	at 01:36.	
1-10 VA 21	Johns, M rush for 9 yards to the VA30 (Edwards, D).	5
2-1 VA 30	Johns, M pass complete to Zaccheaus, O for 17 yards to the VA47, 1ST DOWN VA,	P14
1-10 VA 47	out-of-bounds (Saxton II, A). Johns, M pass complete to Johnson, K for 17 yards to the DU36, 1ST DOWN VA, out-of-bounds.	P15
1-10 DU 36	Johns, M pass complete to Mizzell, T for 36 yards to the DU0, 1ST DOWN VA, TOUCHDOWN,	P16
	clock 01:08.	
1-G DU 03	Frye, I kick attempt good.	
	Virginia 28, Duke 10	
	<i>4 plays, 79 yards, 0:28</i> Sims, D kickoff 65 yards to the DU0, touchback.	
DUKE drive start at 0		
1-10 DU 25	Sirk, T pass complete to Rahming, T.J. for 3 yards to the DU28 (Kiser, M).	
2-7 DU 28	Sirk, T pass complete to Rahming, T.J. for 11 yards to the DU39, 1ST DOWN DU,	P11
1-10 0120	out-of-bounds (Latimore, D).	P12
1-10 DU 39 1-10 DU 49	Sirk, T pass complete to Deaver, B for 10 yards to the DU49, 1ST DOWN DU. Timeout Duke, clock 00:31.	P12
1-10 DU 49	Sirk, T pass incomplete to Nash, A.	
2-10 DU 49	Sirk, T pass complete to Nash, A for 16 yards to the VA35, 1ST DOWN DU (Blanding, Q).	P13

-			
2-10	DU 49	Sirk, T pass complete to Nash, A for 16 yards to the VA35, 1ST DOWN DU (Blanding, Q).	



### Play-by-Play Summary (2nd quarter) Duke vs Virginia (Nov 21, 2015 at Charlottesville, Va.)



1-10	VA 35	Timeout Duke, clock 00:16.	
1-10	VA 35	Sirk, T pass incomplete (Dean, D).	
2-10	VA 35	Sirk, T pass complete to Nash, A for 11 yards to the VA24, 1ST DOWN DU, out-of-bounds.	P14
1-10	VA 24	Timeout Virginia, clock 00:08.	
1-10	VA 24	Timeout Virginia, clock 00:08.	
1-10	VA 24	Martin, R field goal attempt from 42 GOOD, clock 00:04.	
		Virginia 28, Duke 13	
		8 plays, 51 yards, 1:08	

*8 plays, 51 yards, 1:08* Martin, R kickoff 32 yards to the VA33, Peace, C return 5 yards to the VA38 (Boden, Z).

	Martin, R kickoff 32 yards to the	e VA33, Peace, C	C return 5 yards to the VA38 (Boden, Z).
VIRGINIA drive start a	it 00:00.		
	End of half, clock 00:00.		
	END	OF 2nd QUARTE	ER: Virginia 28, Duke 13
	Time	1st Downs	Conversions

		rime		1St DOV			Conversions				
Quarter Summary	Score	Poss	R	Р	Х	Т	3rd	4th	Rushing	Passing	Penalties
Duke	6	05:21	0	7	1	8	0-2	0-0	3-3	11-17-0-102	1-15
Virginia	7	09:39	4	5	1	10	1-2	1-1	9-45	10-12-1-105	1-15



#### Quickie Statistics (2nd quarter only) Duke vs Virginia (Nov 21, 2015 at Charlottesville, Va.)



	DU	VA
Score	6	7
FIRST DOWNS	8	10
RUSHES-YARDS (NET)	3-3	9-45
PASSING YDS (NET)	102	105
Passes Att-Comp-Int	17-11-0	12-10-1
TOTAL OFFENSE PLAYS-YARDS	20-105	21-150
Fumble Returns-Yards	0-0	0-0
Punt Returns-Yards	0-0	0-0
Kickoff Returns-Yards	0-0	2-33
Interception Returns-Yards	1-3	0-0
Punts (Number-Avg)	1-32.0	0-0.0
Fumbles-Lost	0-0	2-1
Penalties-Yards	1-15	1-15
Possession Time	05:21	09:39
Third-Down Conversions	0 of 2	1 of 2
Fourth-Down Conversions	0 of 0	1 of 1

Duke		Virginia				
Rushing	No. Gain Loss Net TD Lg Avg	Rushing N	No. Ga	in Loss	Net T	D Lg Avg
Duncan, J	1 5 0 5 0 5 5.0	Hamm, D	1	14 0	) 14	0 14 14.0
Sirk, T	2 0 2 -2 0 0 -1.0	Zaccheaus, O		12 0		0 7 6.0
		Johns, M	2	9 0		0 9 4.5
		Mizzell, T	3	16 9	) 7	0 13 2.3
Passing	C-A-I Yds TD Long Sack	Passing	C-A-	I Y	ds TD	Long Sack
Sirk, T	<u>11-17-0 102 0 21 0</u>	Johns, M	10-12		05 1	<u>36</u> 0
, ·				-		
Receiving	No. Yards TD Long			Yards	TD Lo	ong
Nash, A	4 55 0 21	Mizzell, T	5	43	1	36
Rahming, T.J.	4 19 0 11	Johnson, K	2	22	0	17
Schneider, E	1 13 0 13	Zaccheaus, O	1	17	0	17
Deaver, B	1 10 0 10	Severin, C	1	14	0	14
Punting	No. Yds Avg Long In20 TB	Punting N	No. `	Yds A	vg Long	a In20 TB
Monday, W	1 32 32.0 32 0 0	i unting i t	10.			<u>, 11120 10</u>
Punt Returns	No. Yards TD Long	Punt Returns	No.	Yards	TD Lo	ng
Kick Returns	No. Yards TD Long	Kick Returns	No.	Yards	TD Lo	ng
THER RECUINS	No. Taras TE Long	Peace, C	1	5	0	5
		Zaccheaus. O	1	28	0	28
		, _	-		•	
Tackles	UA-A Total Sacks TFL		UA-A	Total	Sacks	TFL
Cash, J	2-1 2.5 0.0 0.0		2-2	3.0	0.0	0.0
Edwards, D	2-0 2.0 0.0 0.0	<b>3</b> 7	2-0	2.0	0.0	0.0
Bere, T	2-0 2.0 0.0 1.0	Blanding, Q	1-1	1.5	0.0	0.0
Brown, K	1-1 1.5 0.0 0.0	Dean, D	1-1	1.5	0.0	1.0
Qtr Time	Scoring Play					V-H
1st 07:56	VA - Butts, E 15 yd pass from Zaccheaus, O	(Frve, Lkick), 6-80 2.47				0 - 7
01:52	VA - Thorpe, T.J. 26 yd run (Frye, I kick), 4-8					0 - 14
00:27						0 - 21
	VA - IVIZZEII, 1 3 VQ (UN (FIVE, 1 KICK), 4-23 1					
00:15	VA - Mizzell, T 3 yd run (Frye, I kick), 4-23 1:: DU - Edwards, D 94 yd kickoff return (Martin,					
00:15 2nd 03:36	DU - Edwards, D 94 yd kickoff return (Martin,					7 - 21 3 - 0
	DU - Edwards, D 94 yd kickoff return (Martin, DU - Martin, R 36 yd field goal, 11-69 3:54	R kick)				7 - 21
2nd 03:36	DU - Edwards, D 94 yd kickoff return (Martin,	R kick)				7 - 21 3 - 0



Play-by-Play Summary (3rd quarter) Duke vs Virginia (Nov 21, 2015 at Charlottesville, Va.)



	Start of 3rd quarter, clock 15:00, DU ball on DU35. Kline, W kickoff 15 yards to the 50 yardline, downed.	
/IRGINIA drive start a		
1-10 VA 50	Mizzell, T rush for 3 yards to the DU47 (Norman, D;Wolf, A.J.).	
2-7 DU 47	Reid, A rush for loss of 2 yards to the DU49 (Cash, J;Ramsay, M).	
3-9 DU 49	Johns, M pass incomplete to Mizzell, T.	
4-9 DU 49	Conte, N punt 49 yards to the DU0, touchback.	
	3 plays, 1 yard, 1:26	
OUKE drive start at 13		
1-10 DU 20	Duncan, J rush for 15 yards to the DU35, fumble forced by Latimore, D, fumble by Duncan, J recovered by VA Moore, K at DU38.	
/IRGINIA drive start a	1 play, 18 yards, 0:10	
1-10 DU 38	Hamm, D rush for 1 yard to the DU37 (Norman, D).	
2-9 DU 37	Johns, M pass incomplete to Severin, C.	
3-9 DU 37	Johns, M pass complete to Thorpe, T.J. for 12 yards to the DU25, 1ST DOWN VA.	P1
1-10 DU 25	Thorpe, T.J. rush for loss of 1 yard to the DU26 (Bere, T).	
2-11 DU 26	Mizzell, T rush for 4 yards to the DU22 (Norman, D;Ferguson, Q).	
3-7 DU 22	Johns, M pass complete to Hopkins, C for 12 yards to the DU10, 1ST DOWN VA (Cash, J).	P1
1-G DU 10	Mizzell, T rush for 10 yards to the DU0, TOUCHDOWN, clock 10:30.	
1-G DU 03	Frye, I kick attempt good.	
	Virginia 35, Duke 13	
	7 plays, 38 yards, 2:54	
	Sims, D kickoff 65 yards to the DU0, Edwards, D return 18 yards to the DU18 (Croce, V),	
	PENALTY VA unsportsmanlike conduct (Garner, K) 15 yards to the DU33, 1st and 10, DU ball on DU33.	
UKE drive start at 10		
1-10 DU 33	Sirk, T rush for 11 yards to the DU44, 1ST DOWN DU (Canady, M;Blanding, Q).	R
1-10 DU 44	PENALTY DU illegal shift (Rahming, T.J.) 5 yards to the DU39.	
1-15 DU 39	Sirk, T pass complete to Rahming, T.J. for 12 yards to the VA49 (Nicholson, D).	
2-3 VA 49	Sirk, T sacked for loss of 1 yard to the 50 yardline (Dean, D;Moore, M).	
3-4 DU 50	Sirk, T pass complete to Deaver, B for 2 yards to the VA48 (Latimore, D).	
4-2 VA 48	Sirk, T rush for 4 yards to the VA44, 1ST DOWN DU (Moore, K;Kiser, M).	R
1-10 VA 44	Sirk, T sacked for loss of 4 yards to the VA48 (Corney, T).	
2-14 VA 48	Sirk, T rush for 4 yards to the VA44 (Canady, M;Moore, M).	
3-10 VA 44	Sirk, T pass incomplete to Rahming, T.J. (Latimore, D).	
4-10 VA 44	Sirk, T pass complete to Rahming, T.J. for 16 yards to the VA28, 1ST DOWN DU (Latimore,	P1
	D).	
1-10 VA 28	Powell, S rush for 8 yards to the VA20 (Kiser, M;Blanding, Q).	
2-2 VA 20	Sirk, T rush for 8 yards to the VA12, 1ST DOWN DU (Blanding, Q).	R
1-10 VA 12	Sirk, T pass incomplete to Deaver, B (Wahee, W).	
2-10 VA 12	Sirk, T pass complete to McCaffrey, M for 5 yards to the VA7 (Blanding, Q).	_
3-5 VA 07	Sirk, T pass complete to Deaver, B for 7 yards to the VA0, 1ST DOWN DU, TOUCHDOWN, clock	P1
	05:56.	
1-G VA 03	Martin, R kick attempt good.	
	Virginia 35, Duke 20 14 plays, 67 yards, 4:34	
	Martin, R kickoff 65 yards to the VA0, Zaccheaus, O return 12 yards to the VA12.	
IRGINIA drive start a		
1-10 VA 12	Johns, M pass complete to Thorpe, T.J. for 9 yards to the VA21 (Muniz, Z).	
2-1 VA 21	Mizzell, T rush for 1 yard to the VA22, 1ST DOWN VA (Brown, K).	R
1-10 VA 22	Reid, A rush for 6 yards to the VA28 (Ramsay, M).	
2-4 VA 28	Reid, A rush for 5 yards to the VA33, 1ST DOWN VA (Norman, D).	R
1-10 VA 33	Johns, M pass incomplete to Severin, C, PENALTY DU roughing passer (Cash, J) 15 yards to	X
	the VA48, 1ST DOWN VA, NO PLAY.	
Ouke #16 ejected for ta		
1-10 VA 48	Hamm, D rush for 2 yards to the 50 yardline (Boyce, B).	
2-8 VA 50	Johns, M pass complete to Hopkins, C for no gain to the 50 yardline (Edwards, D).	
3-8 VA 50	Johns, M pass complete to Zaccheaus, O for 50 yards to the DU0, 1ST DOWN VA, TOUCHDOWN,	P2
	clock 02:03.	
1-G DU 03	Frye, I kick attempt good.	
	Virginia 42, Duke 20 7 plays, 88 yards, 3:53	
	( DIAVS XX VAROS 153	
	Sims, D kickoff 65 yards to the DU0, Edwards, D return 25 yards to the DU25 (Garner,	

- 1-10 DU 25 Sirk, T pass incomplete to Rahming, T.J..
- 2-10 DU 25 Wilson, S rush for 4 yards to the DU29 (Corney, T).
- 3-6 DU 29 Sirk, T sacked for loss of 7 yards to the DU22 (Kiser, M).



#### Play-by-Play Summary (3rd quarter) Duke vs Virginia (Nov 21, 2015 at Charlottesville, Va.)



4-13 DU 22 Monday, W punt 50 yards to the VA28, Zaccheaus, O return 4 yards to the VA32 (Nash, A;Carmichael, Z).

#### 3 plays, minus 3 yards, 1:28

VIRGINIA drive start at 00:35. 1-10 VA 32 Ja Johns, M pass complete to Thorpe, T.J. for 21 yards to the DU47, 1ST DOWN VA (Edwards, D). END OF 3rd QUARTER: Virginia 42, Duke 20 P23

		Time		1st D	owns		Conve	rsions			
Quarter Summary	Score	Poss	R	Р	Х	Т	3rd	4th	Rushing	Passing	Penalties
Duke	7	06:12	3	2	0	5	1-4	2-2	10-45	5-8-0-42	2-20
Virginia	14	08:48	2	4	1	7	3-4	0-0	10-29	6-8-0-104	1-15



#### Quickie Statistics (3rd quarter only) Duke vs Virginia (Nov 21, 2015 at Charlottesville, Va.)



	DU	VA
Score	7	14
FIRST DOWNS	5	7
RUSHES-YARDS (NET)	10-45	10-29
PASSING YDS (NET)	42	104
Passes Att-Comp-Int	8-5-0	8-6-0
TOTAL OFFENSE PLAYS-YARDS	18-87	18-133
Fumble Returns-Yards	0-0	0-0
Punt Returns-Yards	0-0	1-4
Kickoff Returns-Yards	2-43	1-12
Interception Returns-Yards	0-0	0-0
Punts (Number-Avg)	1-50.0	1-49.0
Fumbles-Lost	1-1	0-0
Penalties-Yards	2-20	1-15
Possession Time	06:12	08:48
Third-Down Conversions	1 of 4	3 of 4
Fourth-Down Conversions	2 of 2	0 of 0

Duke		Virginia					
Rushing	No. Gain Loss Net TD Lg Avg	Rushing	No. G	ain Los	ss Net	TD L	g Avg
Duncan, J	1 18 0 18 0 15 18.0	Mizzell, T	4	18	0 18	1 1	<u> </u>
Sirk, T	7 27 12 15 0 11 2.1	Reid, A	3	11	2 9	0	6 3.0
Powell, S	1 8 0 8 0 8 8.0	Hamm, D	2	3	0 3	0	2 1.5
Wilson, S	1 4 0 4 0 4 4.0	Thorpe, T.J.	1	0	1 -1	0	0 -1.0
Passing	C-A-I Yds TD Long Sack	Passing	C-A		Yds TD		
Sirk, T	5-8-0 42 1 16 3	Johns, M	6-8	-0	104 1	50	0
Receiving	No. Yards TD Long	Receiving	No.	Yards		Long	
Rahming, T.J.	2 28 0 16	Thorpe, T.J.	3	42	0	21	
Deaver, B	2 9 1 7	Hopkins, C	2	12	0	12	
McCaffrey, M	1 5 0 5	Zaccheaus, O	1	50	1	50	
Punting	No. Yds Avg Long In20 TB	Punting	No.	Yds	Avg Lo	ng In	20 TB
Monday, W	1 50 50.0 50 0 0	Conte, N	1			49	0 1
Punt Returns	No. Yards TD Long	Punt Returns	No.	Yards	TD L	ong	
	<b>_</b>	Zaccheaus, O	1	4	0	4	
Kick Returns	No. Yards TD Long	Kick Returns	No.	Yards	TD L	ong	
Edwards, D	2 43 0 25	Zaccheaus, O	1	12	0	12	
Tackles	UA-A Total Sacks TFL	Tackles	UA-A	Total	Sack	s 1	<u>IFL</u>
Norman, D	2-2 3.0 0.0 0.0	Latimore, D	3-0	3.0			0.0
Edwards, D	2-0 2.0 0.0 0.0	Blanding, Q	2-2	3.0			0.0
Cash, J	1-1 1.5 0.0 0.5	Corney, T	2-0	2.0			1.0
Ramsay, M	1-1 1.5 0.0 0.5	Kiser, M	1-2	2.0	) 1.0	0	1.0
							V-H
Qtr Time	Scoring Play						
1st 07:56	VA - Butts, E 15 yd pass from Zaccheaus, O					(	) - 7
1st 07:56 01:52	VA - Butts, E 15 yd pass from Zaccheaus, O VA - Thorpe, T.J. 26 yd run (Frye, I kick), 4-8	30 1:52				( 0	) - 7 - 14
1st 07:56 01:52 00:27	VA - Butts, E 15 yd pass from Zaccheaus, O VA - Thorpe, T.J. 26 yd run (Frye, I kick), 4-8 VA - Mizzell, T 3 yd run (Frye, I kick), 4-23 1:	30 1:52 27				( 0 0	) - 7 - 14 - 21
1st 07:56 01:52 00:27 00:15	VA - Butts, E 15 yd pass from Zaccheaus, O VA - Thorpe, T.J. 26 yd run (Frye, I kick), 4-8 VA - Mizzell, T 3 yd run (Frye, I kick), 4-23 1: DU - Edwards, D 94 yd kickoff return (Martin	30 1:52 27				( 0 0 7	) - 7 - 14 - 21 - 21
1st         07:56           01:52         00:27           00:15         00:15           2nd         03:36	<ul> <li>VA - Butts, E 15 yd pass from Zaccheaus, O</li> <li>VA - Thorpe, T.J. 26 yd run (Frye, I kick), 4-8</li> <li>VA - Mizzell, T 3 yd run (Frye, I kick), 4-23 1:</li> <li>DU - Edwards, D 94 yd kickoff return (Martin DU - Martin, R 36 yd field goal, 11-69 3:54</li> </ul>	0 1:52 27 , R kick)				( 0 0 7 1(	) - 7 - 14 - 21 - 21 ) - 21
1st         07:56           01:52         00:27           00:15         00:15           2nd         03:36           01:08         01:08	<ul> <li>VA - Butts, E 15 yd pass from Zaccheaus, O</li> <li>VA - Thorpe, T.J. 26 yd run (Frye, I kick), 4-8</li> <li>VA - Mizzell, T 3 yd run (Frye, I kick), 4-23 1:</li> <li>DU - Edwards, D 94 yd kickoff return (Martin DU - Martin, R 36 yd field goal, 11-69 3:54</li> <li>VA - Mizzell, T 36 yd pass from Johns, M (Fr</li> </ul>	0 1:52 27 , R kick)				( 0 7 1( 1(	) - 7 - 14 - 21 - 21 ) - 21 ) - 28
1st         07:56           01:52         00:27           00:15         2nd         03:36           01:08         00:04	<ul> <li>VA - Butts, E 15 yd pass from Zaccheaus, O</li> <li>VA - Thorpe, T.J. 26 yd run (Frye, I kick), 4-8</li> <li>VA - Mizzell, T 3 yd run (Frye, I kick), 4-23 1:</li> <li>DU - Edwards, D 94 yd kickoff return (Martin DU - Martin, R 36 yd field goal, 11-69 3:54</li> <li>VA - Mizzell, T 36 yd pass from Johns, M (Fr DU - Martin, R 42 yd field goal, 8-51 1:08</li> </ul>	0 1:52 27 , R kick) ye, I kick), 4-79 0:28				0 0 7 10 10	) - 7 - 14 - 21 - 21 ) - 21 ) - 28 3 - 28
1st         07:56           01:52         00:27           00:15         03:36           01:08         00:04           3rd         10:30	<ul> <li>VA - Butts, E 15 yd pass from Zaccheaus, O</li> <li>VA - Thorpe, T.J. 26 yd run (Frye, I kick), 4-8</li> <li>VA - Mizzell, T 3 yd run (Frye, I kick), 4-23 1:</li> <li>DU - Edwards, D 94 yd kickoff return (Martin DU - Martin, R 36 yd field goal, 11-69 3:54</li> <li>VA - Mizzell, T 36 yd pass from Johns, M (Fr</li> <li>DU - Martin, R 42 yd field goal, 8-51 1:08</li> <li>VA - Mizzell, T 10 yd run (Frye, I kick), 7-38 2</li> </ul>	0 1:52 27 , R kick) ye, I kick), 4-79 0:28 2:54				( 0 7 1( 1( 13	) - 7 - 14 - 21 - 21 ) - 21 ) - 21 ) - 28 3 - 28 ) - 7
1st         07:56           01:52         00:27           00:15         2nd         03:36           01:08         00:04	<ul> <li>VA - Butts, E 15 yd pass from Zaccheaus, O</li> <li>VA - Thorpe, T.J. 26 yd run (Frye, I kick), 4-8</li> <li>VA - Mizzell, T 3 yd run (Frye, I kick), 4-23 1:</li> <li>DU - Edwards, D 94 yd kickoff return (Martin DU - Martin, R 36 yd field goal, 11-69 3:54</li> <li>VA - Mizzell, T 36 yd pass from Johns, M (Fr DU - Martin, R 42 yd field goal, 8-51 1:08</li> </ul>	80 1:52 27 , R kick) ye, I kick), 4-79 0:28 2:54 n, R kick), 14-67 4:34				( 0 7 1( 1( 13 ( 7	) - 7 - 14 - 21 - 21 ) - 21 ) - 28 3 - 28



### Play-by-Play Summary (4th quarter) Duke vs Virginia (Nov 21, 2015 at Charlottesville, Va.)



1-10 DU 47	Start of 4th guarter, clock 15:00.	
1-10 DU 47	Mizzell, T rush for 4 yards to the DU43 (Ferguson, Q).	
2-6 DU 43	Johns, M pass complete to Reid, A for no gain to the DU43 (Boyce, B).	
3-6 DU 43	Johns, M pass complete to Thorpe, T.J. for 6 yards to the DU37, 1ST DOWN VA (Edwards, D).	P24
1-10 DU 37 1-10 DU 37	Timeout Virginia, clock 13:02. Mizzell, T rush for 7 yards to the DU30 (Brown, K;Singleton, D).	
2-3 DU 30	Hamm, D rush for loss of 1 yard to the DU31 (Price, M).	
3-4 DU 31	Johns, M pass incomplete to Johnson, K.	
4-4 DU 31	Johns, M pass incomplete to Dowling, D.	
DUKE drive start at 1	8 plays, 37 yards, 4:08	
DUKE drive start at 11 1-10 DU 31	Boehme, P pass incomplete to Duncan, J.	
2-10 DU 31	Boehme, P pass complete to Duncan, J for 9 yards to the DU40 (Kiser, M).	
3-1 DU 40	Boehme, P rush for 3 yards to the DU43, 1ST DOWN DU (Blanding, Q).	R20
1-10 DU 43	Boehme, P pass complete to Rahming, T.J. for 40 yards to the VA17, 1ST DOWN DU	P21
1-10 VA 17	(Nicholson, D). Boehme, P sacked for loss of 7 yards to the VA24 (Brown, A).	
2-17 VA 24	Boehme, P rush for 12 yards to the VA12 (Blanding, Q;Wahee, W).	
3-5 VA 12	Boehme, P pass complete to Rahming, T.J. for 12 yards to the VA0, 1ST DOWN DU, TOUCHDOWN,	P22
	clock 09:20.	
1-G VA 03	Martin, R kick attempt good.	
	Virginia 42, Duke 27 7 plays, 69 yards, 2:07	
	Martin, R kickoff 47 yards to the VA18, Zaccheaus, O return 5 yards to the VA23.	
VIRGINIA drive start a		
1-10 VA 23	Mizzell, T rush for 1 yard to the VA24 (Bere, T).	
2-9 VA 24 3-9 VA 24	Johns, M pass incomplete to Dowling, D (Singleton, D). Johns, M pass incomplete to Dowling, D.	
4-9 VA 24	Conte, N punt 44 yards to the DU32, Smith, R return 0 yards to the DU32 (Reid, A).	
	3 plays, 1 yard, 1:03	
DUKE drive start at 08		_
1-10 DU 32	Boehme, P pass complete to Rahming, T.J. for 47 yards to the VA21, 1ST DOWN DU	P23
1-10 VA 21	(Nicholson, D). Boehme, P pass incomplete to McCaffrey, M, PENALTY VA pass interference (Canady, M) 15	X24
110 17(2)	yards to the VA6, 1ST DOWN DU, NO PLAY.	
1-G VA 06	Boehme, P pass incomplete to Taylor, C (Wahee, W).	
2-G VA 06	Boehme, P rush for 5 yards to the VA1 (Kiser, M).	
3-G VA 01 1-G VA 03	Boehme, P rush for 1 yard to the VA0, TOUCHDOWN, clock 07:24. Martin, R kick attempt good.	
	Virginia 42, Duke 34	
	4 plays, 68 yards, 0:53	
	Martin, R kickoff 54 yards to the VA11, Zaccheaus, O return 5 yards to the VA16, PENALTY	
	DU unsportsmanlike conduct (Kite, J) 15 yards to the VA31, 1st and 10, VA ball on VA31.	
VIRGINIA drive start a 1-10 VA 31	Reid, A rush for 4 yards to the VA35 (Grier, B).	
2-6 VA 35	Mizzell, T rush for 7 yards to the VA42, 1ST DOWN VA (Norman, D;McCarthy, C).	R25
1-10 VA 42	Johns, M sacked for loss of 11 yards to the VA31 (Bere, T;Price, M).	
2-21 VA 31	Johns, M pass complete to Dowling, D for loss of 1 yard to the VA30 (Norman, D).	
3-22 VA 30 4-17 VA 35	Johns, M pass complete to Johnson, K for 5 yards to the VA35 (McCarthy, C). Timeout Duke, clock 04:33.	
4-17 VA 35	Conte, N punt 52 yards to the DU13, Smith, R return 0 yards to the DU13, out-of-bounds.	
	5 plays, 4 yards, 2:58	
DUKE drive start at 04		
1-10 DU 13	Boehme, P pass incomplete to Nash, A.	Vac
2-10 DU 13	Boehme, P pass incomplete to Nash, A, PENALTY VA pass interference (Latimore, D) 15 yards to the DU28, 1ST DOWN DU, NO PLAY, PENALTY VA unsportsmanlike conduct 15 yards to the	X26
	DU43, 1ST DOWN DU, NO PLAY.	
1-10 DU 43	Boehme, P rush for 13 yards to the VA44, 1ST DOWN DU (Kiser, M).	R27
1-10 VA 44	Boehme, P pass incomplete to Nash, A.	
2-10 VA 44	Boehme, P pass complete to Schneider, E for 9 yards to the VA35, out-of-bounds (Rainey,	
3-1 VA 35	K). Boehme, P pass incomplete to Rahming, T.J. (Harris, T).	
4-1 VA 35	Boehme, P pass complete to Schneider, E for 4 yards to the VA31, 1ST DOWN DU (Blanding,	P28
	Q).	
1-10 VA 31	Boehme, P pass incomplete to McCaffrey, M (Canady, M).	
2-10 VA 31 3-15 VA 36	Boehme, P sacked for loss of 5 yards to the VA36 (Corney, T). Boehme, P pass incomplete to Nash, A (Harris, T).	
4-15 VA 36	Timeout Duke, clock 02:38.	
4-15 VA 36	Boehme, P pass incomplete to Rahming, T.J. (Latimore, D).	



#### Play-by-Play Summary (4th quarter) Duke vs Virginia (Nov 21, 2015 at Charlottesville, Va.)



10 plays, 51 yards, 1:55 VIRGINIA drive start at 02:31. 1-10 VA 36 Mizzell, T rush for no gain to the VA36 (Norman, D;Boyce, B). 2-10 VA 36 PENALTY VA false start 5 yards to the VA31. 2-15 VA 31 Reid, A rush for 4 yards to the VA35 (Brown, K;Boyce, B). 3-11 VA 35 Timeout Virginia, clock 01:00. Mizzell, T rush for 1 yard to the VA36 (Price, M;Norman, D). 3-11 VA 35 4-10 VA 36 Timeout Duke, clock 00:54. Conte, N punt 42 yards to the DU22, fair catch by Smith, R, PENALTY VA kick catching 4-10 VA 36 interference 15 yards to the DU37, 1st and 10, DU ball on DU37. 3 plays, 0 yards, 1:37 DUKE drive start at 00:54. 1-10 DU 37 Boehme, P pass complete to Nash, A for 49 yards to the VA14, 1ST DOWN DU. P29 1-10 VA 14 Boehme, P pass incomplete to Rahming, T.J..

2-10 VA 14 Boehme, P pass complete to Duncan, J for 8 yards to the VA6.

3-2 VA 06 Boehme, P pass incomplete.

4-2 VA 06 Boehme, P pass incomplete to Nash, A (Wahee, W).

5 plays, 57 yards, 0:49

#### VIRGINIA drive start at 00:05. 1-10 VA 06 T

TEAM rush for loss of 1 yard to the VA5.

End of game, clock 00:00.

#### 1 play, minus 1 yard, 0:05 FINAL SCORE: Virginia 42, Duke 34

		Time		1st D	owns		Conve	ersions			
Quarter Summary	Score	Poss	R	Р	Х	Т	3rd	4th	Rushing	Passing	Penalties
Duke	14	05:44	2	5	3	10	3-6	1-3	7-22	8-19-0-178	1-15
Virginia	0	09:16	1	1	0	2	1-5	0-1	11-15	4-8-0-10	5-65



#### Quickie Statistics (4th quarter only) Duke vs Virginia (Nov 21, 2015 at Charlottesville, Va.)



	DU	VA
Score	14	0
FIRST DOWNS	10	2
RUSHES-YARDS (NET)	7-22	11-15
PASSING YDS (NET)	178	10
Passes Att-Comp-Int	19-8-0	8-4-0
TOTAL OFFENSE PLAYS-YARDS	26-200	19-25
Fumble Returns-Yards	0-0	0-0
Punt Returns-Yards	2-0	0-0
Kickoff Returns-Yards	0-0	2-10
Interception Returns-Yards	0-0	0-0
Punts (Number-Avg)	0-0.0	3-46.0
Fumbles-Lost	0-0	0-0
Penalties-Yards	1-15	5-65
Possession Time	05:44	09:16
Third-Down Conversions	3 of 6	1 of 5
Fourth-Down Conversions	1 of 3	0 of 1

Duke			Virginia					
Rushing		No. Gain Loss Net TD Lg Avg	Rushing	No. G	ain Los	s Net	TD Lg	Avg
Boehme,	Р	7 34 12 22 1 13 3.1	Mizzell, T	6		0 20	0 7	3.3
			Reid, A	2	8	0 8	0 4	4.0
			Hamm, D	1	0	1 -1	0 0	-1.0
			TEAM	1	0	1 -1	0 0	-1.0
Passing		C-A-I Yds TD Long Sack	Passing	C-A		Yds TD		Sack
Boehme,	Р	8-19-0 178 1 49 2	Johns, M	4-8	-0	10 0	6	1
Receivin		No. Yards TD Long	Receiving	No.	Yards		ong	
Rahming		3 99 1 47	Thorpe, T.J.	1	6	0	6	
Duncan,		2 17 0 9	Johnson, K	1	5	0	5	
Schneide	er, E	2 13 0 9	Reid, A	1	0	0	0	
Nash, A		1 49 0 49	Dowling, D	1	-1	0	0	
Punting		No. Yds Avg Long In20 TB	Punting	No.	Yds /	Avg Loi	ng In20	ТВ
			Conte, N	3			52 1	0
Punt Ret Smith, R		No. Yards TD Long	Punt Returns	No.	Yards	TD L	.ong	
Onnun, IX		2 0 0 0						
Kick Ret	urns	No. Yards TD Long	Kick Returns	No.	Yards	TD L	.ong	
		<u> </u>	Zaccheaus, O	2	10	0	5	
Tackles		UA-A Total Sacks TFL	Tackles	UA-A			s TFL	_
Norman,	D	1-3 2.5 0.0 1.0	Kiser, M	3-0	3.0	0.0	) 0.0	)
Price, M		1-2 2.0 0.5 1.5	Blanding, Q	2-1	2.5	0.0	) 0.0	)
Qtr	Time	Scoring Play					V-H	
1st	07:56	VA - Butts, E 15 yd pass from Zaccheaus,					0 - 1	-
	01:52	VA - Thorpe, T.J. 26 yd run (Frye, I kick), 4					0 - 1	
	00:27	VA - Mizzell, T 3 yd run (Frye, I kick), 4-23					0 - 2	
	00:15						7 - 2	
2nd	03:36						10 - 1	
	01:08						10 - 1 13 - 1	
3rd						13 - 1		
310	05:56	DU - Deaver, B 7 yd pass from Sirk, T (Mai					20 - 2	
	02:03	VA - Zaccheaus, O 50 yd pass from Johns		3			20 -	
4th	02.03	DU - Rahming, T.J. 12 yd pass from Boehr					20-	
TUI	07:24	DU - Boehme, P 1 yd run (Martin, R kick), 4		. 2.01			14 -	-
	51.21							•





Virginia Tech (6-6,4-4) vs. Virginia (4-8,3-5) Date: Nov 28, 2015 • Site: Charlottesville, Va. • Stadium: Smith/Harrison/Scott Attendance: 53777

Score by Quarters	1	2	3	4	Total
Virginia Tech	3	3	0	17	23
Virginia	3	3	7	7	20

Qtr	Time	Scoring Play	V-H
1st	11:37	VT - Slye, J 48 yd field goal, 7-28 3:23	3 - 0
	03:40	VA - Frye, I 42 yd field goal, 14-51 7:57	3 - 3
2nd	04:24	VA - Frye, I 42 yd field goal, 11-67 4:59	3 - 6
	00:57	VT - Slye, J 44 yd field goal, 5-21 1:12	6 - 6
3rd	00:59	VA - Reid, A 57 yd run (Frye, I kick), 5-84 1:37	6 - 13
4th	14:55	VT - Rogers, S 3 yd pass from Brewer, M (Slye, J kick), 3-75 1:04	13 - 13
	10:04	VA - Severin, C 27 yd pass from Johns, M (Frye, I kick), 12-90 4:51	13 - 20
	08:40	VT - Ford, I 32 yd pass from Brewer, M (Slye, J kick), 6-75 1:24	20 - 20
	01:38	VT - Slye, J 41 yd field goal, 11-56 5:00	23 - 20

Kickoff time: 12:02 PM • End of Game: 3:34 PM • Total elapsed time: 3:32 Officials: Referee: Jeff Flanagan; Umpire: Mike Morton; Linesman: Matt Fitzgerald; Line judge: Hugh Campbell; Back judge: Bryan Platt; Field judge: Mark Furtado; Side judge: Glenn Street; Center judge: Steve Disangro; Temperature: 67 • Wind: NW 2 mph • Weather: Mostly Cloudy







Virginia Tech vs Virginia (Nov 28, 2015 at Charlottesville, Va.)

	VT	VA
FIRST DOWNS	12	21
Rushing	4	11
Passing	7	9
Penalty	1	1
NET YARDS RUSHING	67	262
Rushing Attempts	30	40
Average Per Rush	2.2	6.6
Rushing Touchdowns	0	1
Yards Gained Rushing	103	276
Yards Lost Rushing	36	14
NET YARDS PASSING	237	171
Completions-Attempts-Int	15-29-1	18-38-2
Average Per Attempt	8.2	4.5
Average Per Completion	15.8	9.5
Passing Touchdowns	2	1
TOTAL OFFENSE YARDS	304	433
Total offense plays	59	433
Average Gain Per Play	5.2	5.6
Fumbles: Number-Lost		5.0 1-0
	1-0	
Penalties: Number-Yards	3-35	9-65
PUNTS-YARDS	8-348	6-274
Average Yards Per Punt	43.5	45.7
Net Yards Per Punt	42.4	39.7
Inside 20	5	1
50+ Yards	1	2
Touchbacks	0	1
Fair catch	4	1
KICKOFFS-YARDS	6-384	5-325
Average Yards Per Kickoff	64.0	65.0
Net Yards Per Kickoff	43.3	39.0
Touchbacks	4	3
Punt returns: Number-Yards-TD	3-16-0	1-9-0
Average Per Return	5.3	9.0
Kickoff returns: Number-Yds-TD	2-55-0	2-24-0
Average Per Return	27.5	12.0
Interceptions: Number-Yds-TD	2-0-0	1-0-0
Fumble Returns: Number-Yds-TD	0-0-0	0-0-0
Miscellaneous Yards	0	0
Possession Time	25:23	34:37
1st Quarter	5:42	9:18
2nd Quarter	6:23	8:37
3rd Quarter	5:50	9:10
4th Quarter	7:28	7:32
Third-Down Conversions	3 of 14	8 of 18
Fourth-Down Conversions	0 of 0	0 of 1
Red-Zone Scores-Chances	1-1	1-1
Touchdowns	1-1	0-1
Field goals	0-1	1-1
Sacks By: Number-Yards	1-4	3-24
PAT Kicks	2-2	2-2
Field Goals	3-3	2-2
Points off turnovers	0	2-3
	0	0



#### Individual Statistics (Final) The Automated ScoreBook



Virginia Tech vs Virginia (Nov 28, 2015 at Charlottesville, Va.)

#### Virginia Tech

#### Virginia

Rushing	No.	Gain	Loss	Net	TD	Lg	Avg
McMillian, T	18	84	3	81	0	16	4.5
Ford, I	1	6	0	6	0	6	6.0
Rogers, S	4	5	1	4	0	4	1.0
TEAM	2	0	4	-4	0	0	-2.0
Brewer, M	5	8	28	-20	0	6	-4.0
Totals	30	103	36	67	0	16	2.2

Passing	C-A	<b>A-I</b>	Yds	TD	Long	Sack
Brewer, M	15-2	15-29-1		2	71	3
Totals	15-2	15-29-1		2	71	3
Receiving	No.	Yards	TD	L	ong	
Ford, I	6	121	1		38	
Hodges, B	3	34	0		16	

Ford, I	6	121	1	38
Hodges, B	3	34	0	16
Phillips, C	3	13	0	7
Malleck, R	2	66	0	71
Rogers, S	1	3	1	3
Totals	15	237	2	71

Punting	No.	Yds	Avg	Long	In20	TB
Hughes, A.J.	8	348	43.5	54	5	0
Totals	8	348	43.5	54	5	0

	Punt			Kickoff			Intercept		
Returns	No	Yds	Lg	No	Yds	Lg	No	Yds	Lg
Stroman, G	3	16	16	0	0	0	0	0	0
Clark, C	0	0	0	0	0	0	1	0	0
Greene, D	0	0	0	1	41	41	0	0	0
Alexander, A	0	0	0	0	0	0	1	0	0
Coleman, J.C.	0	0	0	1	14	14	0	0	0
Totals	3	16	16	2	55	41	2	0	0

Field goals	Qtr	Time	Dist	Result
Slye, J	1st	11:37	48 yards	Good
Slye, J	2nd	00:57	44 yards	Good
Slye, J	4th	01:38	41 yards	Good

Kickoffs	No.	Yards	Avg		ΤВ	OB
Slye, J	6	384	64	.0	4	0
All-purpose	Run	Rcv	KR	PR	IF	R Total
Ford, I	6	121	0	0	(	0 127
McMillian, T	81	0	0	0	(	0 81
Malleck, R	0	66	0	0	(	0 66
Greene, D	0	0	41	0	(	0 41

FUMBLES: Virginia Tech-Brewer, M 1-0. Virginia-Johns, M 1-0.

Rushing	No.	Gain	Loss	Net	TD	Lg	Avg
Reid, A	9	103	0	103	1	57	11.4
Johns, M	6	62	4	58	0	25	9.7
Zaccheaus, O	10	57	7	50	0	25	5.0
Mizzell, T	11	29	3	26	0	13	2.4
Conte, N	1	14	0	14	0	14	14.0
Hamm, D	1	2	0	2	0	2	2.0
Ellis, J	1	1	0	1	0	1	1.0
Thorpe, T.J.	1	1	0	1	0	1	1.0
English, J	0	7	0	7	0	0	0.0
Totals	40	276	14	262	1	57	6.6
Passing	C	-A-I	Yo	ds TE	) Lo	ong	Sack
Johns, M	18	-38-2	1	71 <sup>·</sup>	1	27	1
Totals		-38-2	17	71 <sup>~</sup>	1	27	1
Receiving	No	Va	rdo	TD	Long		
<u>Receiving</u> Mizzell, T			<b>rds</b> 50		<u>Long</u> 14	-	
Severin, C		3	30 46	0 1	27		
Thorpe, T.J.		3	26	0	11		
Butts, E		2	20 25	0	21		
Zaccheaus, O		2	19	0	15		
Reid, A		-	5	0	5		
Totals	18		171	1	27		
Punting	No.	Yds		vg Lo		In20	
Conte, N	6	274			57	1	
Totals	6	274	4 45	.7	57	1	1
	F	unt	k	lickoff		Inter	cept
Returns	F No N					Inter lo Yd	
Returns Zaccheaus, O			<b>∦</b> .g No 9 2		<b>Lg</b> N	lo Yd	-
	No	′ds L	<b>.g No</b> 9 2 0 0	Yds	Lg N	<b>lo Yd</b> 0	s Lg
Zaccheaus, O	<b>No</b> 1	<b>′ds L</b> 9	<b>.g No</b> 9 2	Yds 24	<b>Lg N</b> 14	lo Yd 0 1	s Lg 0 0
Zaccheaus, O Harris, T	<b>No</b> 1 0	<mark>/ds L</mark> 9 0	<b>.g No</b> 9 2 0 0	<b>Yds</b> 24 0	<b>Lg</b> N 14 0	lo Yd 0 1	s Lg 0 0 0 0
Zaccheaus, O Harris, T	<b>No</b> 1 0	<mark>/ds L</mark> 9 0	<b>.g No</b> 9 2 0 0	<b>Yds</b> 24 0	<b>Lg N</b> 14 0	lo Yd 0 1	s Lg 0 0 0 0
Zaccheaus, O Harris, T	<b>No</b> 1 0	<mark>/ds L</mark> 9 0	<b>.g No</b> 9 2 0 0	<b>Yds</b> 24 0	<b>Lg N</b> 14 0	lo Yd 0 1	s Lg 0 0 0 0
Zaccheaus, O Harris, T Totals <b>Field goals</b>	No 1 1 1 1 Qtr	/ds L 9 0 9 7	.g         No           9         2           0         0           9         2           0         0           9         2	Yds 24 0 24	Lg N 14 0 14 8	lo Yd 0 1 1 sult	s Lg 0 0 0 0
Zaccheaus, O Harris, T Totals Field goals Frye, I	No 1 1 1 1 Qtr 1st	<pre>/ds L 9 0 9</pre> 9  Time 03:40	.g         No           9         2           0         0           9         2           0         0           9         2	Yds 24 0 24 st yards	Lg N 14 0 14 14 Res Goo	lo Yd 0 1 1 sult_ od	s Lg 0 0 0 0
Zaccheaus, O Harris, T Totals Field goals Frye, I Frye, I	No 1 1 1 1 Qtr 1st 2nd	<pre>/ds L 9 0 9 9 </pre> Time 03:40 04:24	.g         No           9         2           0         0           9         2           Ø         2	Yds 24 0 24 st yards yards	Lg N 14 0 14 14 Res Goo Goo	lo Yd 0 1 1 sult_ od od	s Lg 0 0 0 0
Zaccheaus, O Harris, T Totals Field goals Frye, I	No 1 1 1 1 Qtr 1st	<pre>/ds L 9 0 9</pre> 9  Time 03:40	.g         No           9         2           0         0           9         2           Ø         2	Yds 24 0 24 st yards	Lg N 14 0 14 14 Res Goo Goo	lo Yd 0 1 1 sult_ od	s Lg 0 0 0 0
Zaccheaus, O <u>Harris, T</u> Totals Field goals Frye, I Frye, I Frye, I	No 1 1 1 1 Qtr 1st 2nd	r/ds         L           9         0           9         0           9         0           9         0           03:40         04:24           04:22         04:22	g         No           9         2           0         0           9         2           0         0           9         2           0         0           9         2           0         0           9         2	Yds 24 0 24 24 st yards yards yards yards	Lg N 14 0 14 14 Res Goo Goo Mis	lo Yd 0 1 1 sult_ od od	<u>s Lg</u> 0 0 0 0 0 0
Zaccheaus, O Harris, T Totals Field goals Frye, I Frye, I	No         Y           1         0           1         1           0         1           1         1	rime 0 0 9 7 7 7 0 0 3 4 0 0 3 4 0 0 3 4 0 0 3 4 0 0 3 4 0 0 3 4 0 0 2 4 0 0 3 4 0 3 4 0 0 3 4 0 0 3 4 0 0 3 4 0 0 3 4 0 0 3 4 0 0 3 4 0 0 3 4 0 0 3 4 0 0 3 4 0 0 1 1 1 1 1 1 1 1 1 1 1 1 1	g         No           9         2           0         0           9         2           0         0           9         2           0         0           9         2           0         0           9         2	Yds 24 0 24 st yards yards	Lg N 14 0 14 14 Res Goo Goo	lo Yd 0 1 1 sult od od ssed	<u>s Lg</u> 0 0 0 0 0 0
Zaccheaus, O <u>Harris, T</u> Totals Field goals Frye, I Frye, I Frye, I Frye, I Sims, D	No         N           1         0           1         1           Qtr         1           1st         2nd           3rd         No.           5	rds L 9 0 9 9 7 0 3 :40 0 3 :40 0 4 :22 7 27 3	·g         No           9         2           0         0           9         2           Dis         42           42         45           45         45           25         5	Yds 24 0 24 st yards yards yards yards yards yards 5.0	Lg N 14 0 14 Res Goo Goo Mis TB 3	lo Yd 0 1 1 od od ised 0 0 0 0 0 0 0 0 0	<u>s Lg</u> 0 0 0 0 0 0
Zaccheaus, O <u>Harris, T</u> Totals Field goals Frye, I Frye, I Frye, I Kickoffs Sims, D All-purpose	No         N           1         0           1         1           0         1           1         1           Qtr         1           1st         2nd           3rd         No.           5         Run	rds         L           9         0           9         9           9         0           03:40         04:24           04:24         04:22           Yard         32           n         Rc	·g         No           9         2           0         0           9         2           Dis         42           42         45           ds         25           v         KF	Yds           24           0           24           9           24           9           st           yards           yards           yards           65.0           R         PF	Lg N 14 14 14 Res Goo Mis TB 3 R	lo Yd 0 1 1 sult od od ssed 0 B R	<u>s Lg</u> 0 0 0 0 0 0
Zaccheaus, O <u>Harris, T</u> Totals Field goals Frye, I Frye, I Frye, I Kickoffs Sims, D All-purpose Reid, A	No 1 1 0 1 1 1 1 1 2 nd 3 rd No. 5 Run 10 3	rds         L           9         0           9         9           9         0           03:40         04:24           04:24         04:22           Yard         32           1         Rcr           3         4	·g         No           9         2           0         0           9         2           Dis           42           42           45           ds           25           v         KF           5         ()	Yds           24           0           24           9           24           9           st           yards           yards           yards           9           0           65.0           R         PF           0         ()	Lg N 14 14 14 Res Goo Mis TB 3 R I	lo Yd 0 1 1 sult od od ssed 0 B 0 0	<u>s Lg</u> 0 0 0 0 0 0 0 0
Zaccheaus, O <u>Harris, T</u> Totals Field goals Frye, I Frye, I Frye, I Kickoffs Sims, D All-purpose Reid, A Zaccheaus, O	No 1 1 0 1 1 1 1 1 1 2 nd 3 rd No. 5 Run 10 5 0	rds         L           9         0           9         9           9         0           9         0           03:40         04:24           04:24         04:22           Yard         3:           9         8           10         Rc           3         4           0         15	·g         No           9         2           0         0           9         2           Dis           42           45           45           45           45           45           45           45           45           45           45           45           45	Yds           24           0           24           0           24           st           yards           yards           yards           yards           65.0           c           PF           D           (14)	Lg N 14 0 14 14 Res Goo Mis TB 3 R 1 0 9	lo Yd 0 1 1 sult od od ssed 0 lR 0 0	<u>s Lg</u> 0 0 0 0 0 0 0 0 0 0 0
Zaccheaus, O <u>Harris, T</u> Totals Field goals Frye, I Frye, I Frye, I Kickoffs Sims, D All-purpose Reid, A	No 1 1 0 1 1 1 1 1 2 nd 3 rd No. 5 Run 10 3	rds         L           9         0           9         9           9         0           9         0           03:40         04:24           04:24         04:22           Yard         3:           1         Rc           3         5           5         50	·g         No           9         2           0         0           9         2           Dis           42           45 <t< td=""><td>Yds           24           0           24           0           24           st           yards           yards           yards           yards           65.0           R         PF           0         0           4         9           0         0</td><td>Lg N 14 14 14 Res Goo Mis TB 3 R I</td><td>lo Yd 0 1 1 sult od od ssed 0 B 0 0</td><td><u>s Lg</u> 0 0 0 0 0 0 0 0</td></t<>	Yds           24           0           24           0           24           st           yards           yards           yards           yards           65.0           R         PF           0         0           4         9           0         0	Lg N 14 14 14 Res Goo Mis TB 3 R I	lo Yd 0 1 1 sult od od ssed 0 B 0 0	<u>s Lg</u> 0 0 0 0 0 0 0 0



#### Defensive Statistics (Final) The Automated ScoreBook Virginia Tech vs Virginia (Nov 28, 2015 at Charlottesville, Va.)



## Virginia Tech	Solo	Ast	Total	Sacks-Yds	TFL-Yds	FF	FR-Yds	Int-Yds	BrUp	Blks	QBH
19 Clark, C	6	6	9.0	-	-	-	-	1-0	-	-	-
26 Frye, D	6	1	6.5	-	-	-	-	-	-	-	-
54 Motuapuaka, A	5	2	6.0	-	1.0-2	-	-	-	-	-	-
40 Clarke, D	4	4	6.0	-	1.0-7	-	-	-	-	-	-
22 Edmunds, Te	3	3	4.5	-	-	-	-	-	-	-	-
24 Shegog, A	2	2	3.0	-	0.5-1	-	-	-	1	-	-
2 Riley, D	2	2	3.0	-	-	-	-	-	-	-	-
3 Stroman, G	1	2	2.0	-	-	-	-	-	2	-	-
4D Ekanem, K	1	2	2.0	1.0-4	1.5-4	1	-	-	-	-	-
92 Maddy, L	0	4	2.0	-	-	-	-	-	-	-	-
96 Marshall, C	1	1	1.5	-	-	-	-	-	-	-	-
90 Nicolas, D	1	1	1.5	-	-	-	-	-	-	-	-
36 Alexander, A	1	0	1.0	-	-	-	-	1-0	2	-	-
32 Peoples, S	1	0	1.0	-	-	-	-	-	-	-	-
1 Ford, I	1	0	1.0	-	-	-	-	-	-	-	-
31 Facyson, B	1	0	1.0	-	-	-	-	-	-	-	-
18 Minor, R	1	0	1.0	-	-	-	-	-	-	-	-
49 Edmunds, Trem	1	0	1.0	-	-	-	-	-	-	-	-
60 Baron, W	0	1	0.5	-	-	-	-	-	-	-	-
95 Williams, N	0	1	0.5	-	-	-	-	-	-	-	-
Totals	38	32	54.0	1.0-4	4.0-14	1	0-0	2-0	5	0	0
					-						-
	0.1		Treet	On alter Male					Dulla	DU	
<u>## Virginia</u>	Solo	Ast		Sacks-Yds	TFL-Yds	FF	FR-Yds	Int-Yds	BrUp	Blks	QBH
## Virginia 53 Kiser, M	4	6	7.0	1.0-9	<b>TFL-Yds</b> 1.5-9	-		Int-Yds -	-	Blks -	QBH -
<ul><li>## Virginia</li><li>53 Kiser, M</li><li>3 Blanding, Q</li></ul>	4 4	6 6	7.0 7.0	1.0-9 -	<b>TFL-Yds</b> 1.5-9 -	-	FR-Yds - -	Int-Yds - -	-	-	<u>QBH</u> - -
<ul> <li>## Virginia</li> <li>53 Kiser, M</li> <li>3 Blanding, Q</li> <li>34 Moore, K</li> </ul>	4 4 3	6 6 2	7.0 7.0 4.0	1.0-9 - -	<b>TFL-Yds</b> 1.5-9 - 1.0-2	-	FR-Yds - - -	Int-Yds - - -	-	-	<u>QBH</u> - -
##Virginia53Kiser, M3Blanding, Q34Moore, K55Dean, D	4 4 3 2	6 6 2 3	7.0 7.0 4.0 3.5	1.0-9 - - 1.0-8	<b>TFL-Yds</b> 1.5-9 - 1.0-2 1.0-8	- - - 1	FR-Yds - - - -	Int-Yds - - -	- - -	- - -	<u>QBH</u> - - -
##Virginia53Kiser, M3Blanding, Q34Moore, K55Dean, D38Rainey, K	4 4 3 2 1	6 6 2 3 5	7.0 7.0 4.0 3.5 3.5	1.0-9 - -	<b>TFL-Yds</b> 1.5-9 - 1.0-2 1.0-8 -	-	FR-Yds - - -	Int-Yds - - -	- - - 2	-	<u>QBH</u> - - - -
##Virginia53Kiser, M3Blanding, Q34Moore, K55Dean, D38Rainey, K59Hall, M	4 4 3 2 1 2	6 6 2 3 5 2	7.0 7.0 4.0 3.5 3.5 3.0	1.0-9 - - 1.0-8 - -	<b>TFL-Yds</b> 1.5-9 - 1.0-2 1.0-8 - -	- - 1 -	FR-Yds - - - - - -	Int-Yds - - - - - -	- - - 2 -	- - - - -	<u>QBH</u> - - - - -
##Virginia53Kiser, M3Blanding, Q34Moore, K55Dean, D38Rainey, K59Hall, M5RReid, A	4 4 3 2 1 2 2	6 6 2 3 5 2 0	7.0 7.0 4.0 3.5 3.5 3.0 2.0	1.0-9 - - 1.0-8 - - -	TFL-Yds 1.5-9 - 1.0-2 1.0-8 - - - -	- - 1 - -	FR-Yds - - - -	Int-Yds - - - - - - -	- - - 2 -		<u>QBH</u> - - - - - - -
##Virginia53Kiser, M3Blanding, Q34Moore, K55Dean, D38Rainey, K59Hall, M5RReid, A5Harris, T	4 3 2 1 2 2 2 2	6 2 3 5 2 0	7.0 7.0 4.0 3.5 3.5 3.0 2.0 2.0	1.0-9 - - 1.0-8 - - - -	TFL-Yds 1.5-9 - 1.0-2 1.0-8 - - - - - -	- - 1 - -	FR-Yds	Int-Yds - - - - - -	- - - 2 - -	- - - - - - -	QBH - - - - - - - - - - - - - - - -
##Virginia53Kiser, M3Blanding, Q34Moore, K55Dean, D38Rainey, K59Hall, M5RReid, A5Harris, T39Latimore, D	4 4 3 2 1 2 2 2 2 2	6 2 3 5 2 0 0 0	7.0 7.0 4.0 3.5 3.5 3.0 2.0 2.0 2.0	1.0-9 - - 1.0-8 - - - - - -	TFL-Yds 1.5-9 - 1.0-2 1.0-8 - - - -		FR-Yds - - - - - -	Int-Yds - - - - - - 1-0 -	- - - 2 - - - - 1		QBH - - - - - - - - - - - - - - - - - - -
##Virginia53Kiser, M3Blanding, Q34Moore, K55Dean, D38Rainey, K59Hall, M5RReid, A5Harris, T39Latimore, D82Eldridge, D	4 3 2 1 2 2 2 2 2 1	6 6 2 3 5 2 0 0 0 0 0	7.0 7.0 4.0 3.5 3.5 3.0 2.0 2.0 2.0 1.0	1.0-9 - - 1.0-8 - - - - - - - -	TFL-Yds 1.5-9 - 1.0-2 1.0-8 - - - - - - - - - - - - -	- - 1 - - - - -	FR-Yds	Int-Yds - - - - - - 1-0 - - - - - - - - - - - -	- - - 2 - - - - 1	- - - - - - - - - - - - -	QBH - - - - - - - - - - - - - - - - - - -
##Virginia53Kiser, M3Blanding, Q34Moore, K55Dean, D38Rainey, K59Hall, M5RReid, A5Harris, T39Latimore, D82Eldridge, D3SSmith, L	4 4 3 2 1 2 2 2 2 2 1 1	6 6 2 3 5 2 0 0 0 0 0 0 0	7.0 7.0 4.0 3.5 3.5 3.0 2.0 2.0 2.0 1.0 1.0	1.0-9 - - 1.0-8 - - - - - - - - - -	TFL-Yds 1.5-9 - 1.0-2 1.0-8 - - - - - - - - - - - - -		FR-Yds	Int-Yds - - - - - - 1-0 -	- - - 2 - - - - - - - - - - - - - - - -		QBH - - - - - - - - - - - - - - - - - - -
##Virginia53Kiser, M3Blanding, Q34Moore, K55Dean, D38Rainey, K59Hall, M5RReid, A5Harris, T39Latimore, D82Eldridge, D3SSmith, L93Wilkins, D	4 4 3 2 1 2 2 2 2 2 1 1 1 1	6 6 2 3 5 2 0 0 0 0 0 0 0 0	7.0 7.0 4.0 3.5 3.5 3.0 2.0 2.0 2.0 1.0 1.0 1.0	1.0-9 - - 1.0-8 - - - - - - - - - - - - -	TFL-Yds - 1.0-2 1.0-8 - - - - - - - - 1.0-1		FR-Yds	Int-Yds - - - - - - 1-0 - - - - - - - - - - - -	- - - 2 - - - - - - - - - - - - - - - -	- - - - - - - - - - - - - - - - - - -	QBH - - - - - - - - - - - - - - - - - - -
##Virginia53Kiser, M3Blanding, Q34Moore, K55Dean, D38Rainey, K59Hall, M5RReid, A5Harris, T39Latimore, D82Eldridge, D3SSmith, L93Wilkins, D91Sims, D	4 4 3 2 1 2 2 2 2 2 1 1 1 1 1	6 6 2 3 5 2 0 0 0 0 0 0 0 0 0 0	7.0 7.0 4.0 3.5 3.5 3.0 2.0 2.0 2.0 1.0 1.0 1.0 1.0	1.0-9 - - 1.0-8 - - - - - - - - - - - - -	TFL-Yds 1.5-9 - 1.0-2 1.0-8 - - - - - - - 1.0-1 -		FR-Yds	Int-Yds - - - - - - 1-0 - - - - - - - - - - - -	- - - 2 - - - - - - - - - - - - - - - -	- - - - - - - - - - - - - - - - - - -	QBH - - - - - - - - - - - - - - - - - - -
##Virginia53Kiser, M3Blanding, Q34Moore, K55Dean, D38Rainey, K59Hall, M5RReid, A5Harris, T39Latimore, D82Eldridge, D3SSmith, L93Wilkins, D91Sims, D32Moore, M	4 4 3 2 1 2 2 2 2 1 1 1 1 1 1 1	6 6 2 3 5 2 0 0 0 0 0 0 0 0 0 0 0 0 0	7.0 7.0 4.0 3.5 3.5 3.0 2.0 2.0 2.0 1.0 1.0 1.0 1.0 1.0	1.0-9 - - - - - - - - - - - - - - - - - -	TFL-Yds - 1.0-2 1.0-8 - - - - - - 1.0-1 - 1.0-7		FR-Yds	Int-Yds - - - - - - 1-0 - - - - - - - - - - - -	- - - 2 - - - - - - - - - - - - - - - -	- - - - - - - - - - - - - - - - - - -	QBH - - - - - - - - - - - - - - - - - - -
##Virginia53Kiser, M3Blanding, Q34Moore, K55Dean, D38Rainey, K59Hall, M5RReid, A5Harris, T39Latimore, D82Eldridge, D3SSmith, L93Wilkins, D91Sims, D32Moore, M45Butts, E	4 4 3 2 1 2 2 2 2 1 1 1 1 1 1 1 1	6 6 2 3 5 2 0 0 0 0 0 0 0 0 0 0 0 0 0 0 0 0	7.0 7.0 4.0 3.5 3.5 3.0 2.0 2.0 2.0 1.0 1.0 1.0 1.0 1.0 1.0	1.0-9 - - - - - - - - - - - - - - - - - -	TFL-Yds 1.5-9 - 1.0-2 1.0-8 - - - - - - - 1.0-1 -		FR-Yds	Int-Yds - - - - - - 1-0 - - - - - - - - - - - -	- - - 2 - - - - - - - - - - - - - - - -	- - - - - - - - - - - - - - - - - - -	QBH - - - - - - - - - - - - - - - - - - -
##Virginia53Kiser, M3Blanding, Q34Moore, K55Dean, D38Rainey, K59Hall, M5RReid, A5Harris, T39Latimore, D82Eldridge, D35Smith, L93Wilkins, D91Sims, D32Moore, M45Butts, E2Garner, K	4 4 3 2 1 2 2 2 2 1 1 1 1 1 1 1 1 1 1	6 6 2 3 5 2 0 0 0 0 0 0 0 0 0 0 0 0 0 0 0 0 0 0	7.0 7.0 4.0 3.5 3.5 3.0 2.0 2.0 1.0 1.0 1.0 1.0 1.0 1.0 1.0 1.0	1.0-9 - - - - - - - - - - - - - - - - - -	TFL-Yds 1.0-2 1.0-8 1.0-1 - 1.0-7	- - - - - - - - - - - - - - -	FR-Yds	Int-Yds - - - - - - 1-0 - - - - - - - - - - - -	- - - 2 - - - - - - - - - - - - - - - -	- - - - - - - - - - - - - - - - - - -	QBH - - - - - - - - - - - - - - - - - - -
##Virginia53Kiser, M3Blanding, Q34Moore, K55Dean, D38Rainey, K59Hall, M5RReid, A5Harris, T39Latimore, D82Eldridge, D3SSmith, L93Wilkins, D91Sims, D32Moore, M45Butts, E2Garner, K26Canady, M	4 4 3 2 1 2 2 2 2 1 1 1 1 1 1 1 1 1 1 1	6 6 2 3 5 2 0 0 0 0 0 0 0 0 0 0 0 0 0 0 0 0 0 0	7.0 7.0 4.0 3.5 3.5 3.0 2.0 2.0 1.0 1.0 1.0 1.0 1.0 1.0 1.0 1.0 1.0	1.0-9 - - - - - - - - - - - - - - - - - -	TFL-Yds 1.0-2 1.0-8 1.0-1 - 1.0-7	- - - - - - - - - - - - - -	FR-Yds	Int-Yds - - - - - - 1-0 - - - - - - - - - - - -	- - - 2 - - - - - - - - - - - - - - - -	- - - - - - - - - - - - - - - - - - -	QBH - - - - - - - - - - - - - - - - - - -
##Virginia53Kiser, M3Blanding, Q34Moore, K55Dean, D38Rainey, K59Hall, M5RReid, A5Harris, T39Latimore, D82Eldridge, D35Smith, L93Wilkins, D91Sims, D32Moore, M45Butts, E2Garner, K	4 4 3 2 1 2 2 2 2 1 1 1 1 1 1 1 1 1 1	6 6 2 3 5 2 0 0 0 0 0 0 0 0 0 0 0 0 0 0 0 0 0 0	7.0 7.0 4.0 3.5 3.5 3.0 2.0 2.0 1.0 1.0 1.0 1.0 1.0 1.0 1.0 1.0	1.0-9 - - - - - - - - - - - - - - - - - -	TFL-Yds 1.0-2 1.0-8 1.0-1 - 1.0-7	- - - - - - - - - - - - - - -	FR-Yds	Int-Yds	- - - 2 - - - - - - - - - - - - - - - -	- - - - - - - - - - - - - - - - - - -	QBH - - - - - - - - - - - - - - - - - - -



#### Participation Report (Final) The Automated ScoreBook



Virginia Tech vs Virginia (Nov 28, 2015 at Charlottesville, Va.)

#### Virginia Tech

#### Virginia

Pos	##	OFFENSE	Pos	##	OFFENSE
FL	5	Phillips, C	WR	33	Zaccheaus, O
LT	71	McLaughlin, J	LT	67	English, J
LG	57	Teller, W	LG	65	Burbank, R
С	64	Gallo, E	С	50	Matteo, J
RG	72	Conte, A	RG	77	Whitmire, J
RT	77	Hansen, W	RT	72	Smith, E
ΤE	88	Malleck, R	TE	86	Hopkins, C
ΤE	7	Hodges, B	QB	15	Johns, M
ΤВ	34	McMillian, T	ΤB	4	Mizzell, T
QB	12	Brewer, M	FB	47	Croce, V
SE	1	Ford, I	WR	85	Johnson, K
Pos	##	DEFENSE	Pos	##	DEFENSE
RCB	<b>##</b> 22	DEFENSE Edmunds, Te	Pos DE	<b>##</b> 43	DEFENSE Corney, T
RCB FS					
RCB	22	Edmunds, Te	DE	43	Corney, T
RCB FS	22 36	Edmunds, Te Alexander, A	DE DT	43 34	Corney, T Moore, K
RCB FS FS	22 36 26 19	Edmunds, Te Alexander, A Frye, D	DE DT DT	43 34 55	Corney, T Moore, K Dean, D
RCB FS FS ROV	22 36 26 19	Edmunds, Te Alexander, A Frye, D Clark, C	DE DT DT DE	43 34 55 32	Corney, T Moore, K Dean, D Moore, M
RCB FS FS ROV ROLB	22 36 26 19 24	Edmunds, Te Alexander, A Frye, D Clark, C Shegog, A	DE DT DT DE MLB	43 34 55 32 53	Corney, T Moore, K Dean, D Moore, M Kiser, M
RCB FS FS ROV ROLB MLB	22 36 26 19 24 54	Edmunds, Te Alexander, A Frye, D Clark, C Shegog, A Motuapuaka, A	DE DT DT DE MLB WLB	43 34 55 32 53 1S	Corney, T Moore, K Dean, D Moore, M Kiser, M Stalker, C.J.
RCB FS FS ROV ROLB MLB LOLB	22 36 26 19 24 54 40	Edmunds, Te Alexander, A Frye, D Clark, C Shegog, A Motuapuaka, A Clarke, D	DE DT DT DE MLB WLB CB	43 34 55 32 53 1S 26	Corney, T Moore, K Dean, D Moore, M Kiser, M Stalker, C.J. Canady, M
RCB FS FS ROV ROLB MLB LOLB RDE	22 36 26 19 24 54 40 4D	Edmunds, Te Alexander, A Frye, D Clark, C Shegog, A Motuapuaka, A Clarke, D Ekanem, K	DE DT DE MLB WLB CB CB	43 34 55 32 53 1S 26 39	Corney, T Moore, K Dean, D Moore, M Kiser, M Stalker, C.J. Canady, M Latimore, D
RCB FS FS ROV ROLB MLB LOLB RDE NT	22 36 26 19 24 54 40 4D 96	Edmunds, Te Alexander, A Frye, D Clark, C Shegog, A Motuapuaka, A Clarke, D Ekanem, K Marshall, C	DE DT DE MLB WLB CB CB FS	43 34 55 32 53 1S 26 39 3	Corney, T Moore, K Dean, D Moore, M Kiser, M Stalker, C.J. Canady, M Latimore, D Blanding, Q

Virginia Tech: 2-Riley, D, 3-Stroman, G, 4-Coleman, J.C., 6-Reynolds, M, 14-Edmunds, Trey, 15-Caleb, J, 17-Alleyne, J, 18-Minor, R, 21-Brainard, M, 23-Greene, D, 27-Hughes, A.J., 29-Jones, G, 31-Facyson, B, 32-Peoples, S, 33-Galante, J, 37-Vandyke, R, 41-Willenbrock, J, 44-Lydon, C, 45-Rogers, S, 46-Slye, J, 47-Taylor, Q, 49-Edmunds, Trem, 50-Moss, J, 52-Redman, D, 53-Young, T, 60-Baron, W, 67-Osterloh, P, 69-Nijman, Y, 81-Asante, K, 83-Meyer, C, 87-Taylor, C, 90-Nicolas, D, 93-Haynes, J, 95-Williams, N.

Virginia: 1-Nicholson, D, 1F-Frye, I, 2-Garner, K, 3S-Smith, L, 5R-Reid, A, 8-Thorpe, T.J., 9S-Severin, C, 9-Brown, A, 10-Ellis, J, 16-Thomas, M, 18-Conte, N, 19-Dowling, D, 21-Thornhill, J, 22-Hamm, D, 23-Muhammad-Wyatt, 28-Wahee, W, 31-Peace, C, 42-Shirley, T, 45-Butts, E, 49-Marshall, B, 56-Miles-Redmond, A, 59-Hall, M, 60-Pond, J, 62-Karl, S, 69-Burns, R, 71-McDonald, J, 82-Eldridge, D, 88-Santoro, R, 91-Sims, D, 93-Wilkins, D.



# Drive Chart (By Team) (Final) The Automated ScoreBook Virginia Tech vs Virginia (Nov 28, 2015 at Charlottesville, Va.)



	Drive Started				Dri	Consum	Consumed		
Team	Qtr	Spot	Time	Obtained	Spot	Time	How lost	PI - Yds	TOP
VT	1st	T41	15:00	Kickoff	V31	11:37	*FIELD GOAL	7 - 28	3:23
VT		T25	03:40	Kickoff	T43	01:21	Punt	4 - 18	2:19
VT	2nd	T33	14:49	Punt	T31	13:09	Punt	3 - (2)	1:40
VT		T32	11:33	Punt	T43	09:23	Punt	4 - 11	2:10
VT		T14	04:24	Kickoff	T22	03:03	Punt	3 - 8	1:21
VT		V48	02:09	Downs	V27	00:57	*FIELD GOAL	5 - 21	1:12
VT	3rd	T22	11:15	Punt	T26	10:48	Punt	3 - 4	0:27
VT		T41	10:42	Interception	V43	09:06	Punt	4 - 16	1:36
VT		T45	07:41	Punt	V49	06:46	Punt	3 - 6	0:55
VT		T17	05:28	Punt	T17	05:21	Interception	1 - 0	0:07
VT		T28	04:22	Missed FG	T35	02:36	Punt	3 - 7	1:46
VT		T25	00:59	Kickoff	V00	14:55	<b>*TOUCHDOWN</b>	3 - 75	1:04 .
VT	4th	T25	10:04	Kickoff	V00	08:40	<b>*TOUCHDOWN</b>	6 - 75	1:24
VT		T20	06:38	Punt	V24	01:38	*FIELD GOAL	11 - 56	5:00
VT		T22	00:59	Interception	T18	00:00	End of half	2 - (4)	0:59

	1st	2nd	3rd	4th	1st	2nd	
Virginia Tech	Qtr	Qtr	Qtr	Qtr	Half	Half	Total
Time of possession	05:42	06:23	05:50	07:28	12:05	13:18	25:23
3rd down conversions	1-3	0-4	0-4	2-3	1-7	2-7	3-14
Average field position	T33	T32	T29	T22	T32	T27	T29
4th down conversions	0-0	0-0	0-0	0-0	0-0	0-0	0-0

	Drive Started				Dri	Consum	Consumed		
Team	Qtr	Spot	Time	Obtained	Spot	Time	How lost	PI - Yds	TOP
VA	1st	V25	11:37	Kickoff	T24	03:40	*FIELD GOAL	14 - 51	7:57 .
VA		V16	01:21	Punt	V23	14:49	Punt	3 - 7	1:32
VA	2nd	V24	13:09	Punt	V34	11:33	Punt	3 - 10	1:36
VA		V08	09:23	Punt	T25	04:24	*FIELD GOAL	11 - 67	4:59
VA		V40	03:03	Punt	V48	02:09	Downs	4 - 8	0:54
VA		V25	00:57	Kickoff	V27	00:00	End of half	2 - 2	0:57
VA	3rd	V25	15:00	Kickoff	V41	11:15	Punt	8 - 16	3:45
VA		V29	10:48	Punt	V29	10:42	Interception	1 - 0	0:06
VA		V03	09:06	Punt	V18	07:41	Punt	4 - 15	1:25
VA		V17	06:46	Punt	V26	05:28	Punt	3 - 9	1:18
VA		T31	05:21	Interception	T28	04:22	Missed FG	4 - 3	0:59
VA		V16	02:36	Punt	T00	00:59	<b>*TOUCHDOWN</b>	5 - 84	1:37
VA	4th	V10	14:55	Kickoff	T00	10:04	<b>*TOUCHDOWN</b>	12 - 90	4:51
VA		V25	08:40	Kickoff	T49	06:38	Punt	4 - 26	2:02
VA		V20	01:38	Kickoff	V35	00:59	Interception	3 - 15	0:39

	1st	2nd	3rd	4th	1st	2nd	
Virginia	Qtr	Qtr	Qtr	Qtr	Half	Half	Total
Time of possession	09:18	08:37	09:10	07:32	17:55	16:42	34:37
3rd down conversions	3-5	1-4	1-5	3-4	4-9	4-9	8-18
Average field position	V20	V24	V26	V18	V23	V23	V23
4th down conversions	0-0	0-1	0-0	0-0	0-1	0-0	0-1



# Drive Chart (By Quarter) (Final) The Automated ScoreBook Virginia Tech vs Virginia (Nov 28, 2015 at Charlottesville, Va.)



			Drive	Started		Dri	ive Ended	Consum	ed
Team	Qtr	Spot	Time	Obtained	Spot	Time	How lost	PI - Yds	TOP
VT	1st	T41	15:00	Kickoff	V31	11:37	*FIELD GOAL	7 - 28	3:23
VA		V25	11:37	Kickoff	T24	03:40	*FIELD GOAL	14 - 51	7:57.
VT		T25	03:40	Kickoff	T43	01:21	Punt	4 - 18	2:19
VA		V16	01:21	Punt	V23	14:49	Punt	3 - 7	1:32
VT	2nd	T33	14:49	Punt	T31	13:09	Punt	3 - (2)	1:40
VA		V24	13:09	Punt	V34	11:33	Punt	3 - 10	1:36
VT		T32	11:33	Punt	T43	09:23	Punt	4 - 11	2:10
VA		V08	09:23	Punt	T25	04:24	*FIELD GOAL	11 - 67	4:59
VT		T14	04:24	Kickoff	T22	03:03	Punt	3 - 8	1:21
VA		V40	03:03	Punt	V48	02:09	Downs	4 - 8	0:54
VT		V48	02:09	Downs	V27	00:57	*FIELD GOAL	5 - 21	1:12
VA		V25	00:57	Kickoff	V27	00:00	End of half	2 - 2	0:57
VA	3rd	V25	15:00	Kickoff	V41	11:15	Punt	8 - 16	3:45
VT		T22	11:15	Punt	T26	10:48	Punt	3 - 4	0:27
VA		V29	10:48	Punt	V29	10:42	Interception	1 - 0	0:06
VT		T41	10:42	Interception	V43	09:06	Punt	4 - 16	1:36
VA		V03	09:06	Punt	V18	07:41	Punt	4 - 15	1:25
VT		T45	07:41	Punt	V49	06:46	Punt	3 - 6	0:55
VA		V17	06:46	Punt	V26	05:28	Punt	3 - 9	1:18
VT		T17	05:28	Punt	T17	05:21	Interception	1 - 0	0:07
VA		T31	05:21	Interception	T28	04:22	Missed FG	4 - 3	0:59
VT		T28	04:22	Missed FG	T35	02:36	Punt	3 - 7	1:46
VA		V16	02:36	Punt	T00	00:59	*TOUCHDOWN	5 - 84	1:37
VT		T25	00:59	Kickoff	V00	14:55	*TOUCHDOWN	3 - 75	1:04 .
VA	4th	V10	14:55	Kickoff	T00	10:04	*TOUCHDOWN	12 - 90	4:51
VT		T25	10:04	Kickoff	V00	08:40	*TOUCHDOWN	6 - 75	1:24
VA		V25	08:40	Kickoff	T49	06:38	Punt	4 - 26	2:02
VT		T20	06:38	Punt	V24	01:38	*FIELD GOAL	11 - 56	5:00
VA		V20	01:38	Kickoff	V35	00:59	Interception	3 - 15	0:39
VT		T22	00:59	Interception	T18	00:00	End of half	2 - (4)	0:59



## Play-by-Play Summary (1st quarter) Virginia Tech vs Virginia (Nov 28, 2015 at Charlottesville, Va.)



Virginia v	wins toss, defe	ers.	
1-10	VT 35	VA ball on VA35.	
		Sims, D kickoff 65 yards to the VT0, Greene, D return 41 yards to the VT41, out-of-bounds	
		(Sims, D).	
1-10	VT 41	Brewer, M pass complete to Hodges, B for 6 yards to the VT47.	
2-4	VT 47	McMillian, T rush for loss of 1 yard to the VT46 (Corney, T;Kiser, M).	
3-5	VT 46	Brewer, M pass complete to Hodges, B for 16 yards to the VA38, 1ST DOWN VT, out-of-bounds.	P1
1-10	VA 38	Rogers, S rush for 4 yards to the VA34 (Kiser, M).	
2-6	VA 34	PENALTY VT false start 5 yards to the VA39.	
2-11	VA 39	McMillian, T rush for 8 yards to the VA31 (Kiser, M;Rainey, K).	
3-3	VA 31	Brewer, M pass incomplete to Phillips, C.	
4-3	VA 31	Slye, J field goal attempt from 48 GOOD, clock 11:37.	
		Virginia Tech 3, Virginia 0	
		7 plays, 28 yards, 3:23	
		Slye, J kickoff 65 yards to the VA0, touchback.	
_	A drive start a		
	I-10 VA 25	Johns, M pass complete to Mizzell, T for 12 yards to the VA37, 1ST DOWN VA (Frye, D).	P1
	I-10 VA 37	Mizzell, T rush for loss of 2 yards to the VA35 (Motuapuaka, A).	
	2-12 VA 35	Timeout Virginia, clock 10:33.	
	2-12 VA 35	Johns, M pass complete to Butts, E for 4 yards to the VA39 (Frye, D).	
	3-8 VA 39	Johns, M rush for 14 yards to the VT47, 1ST DOWN VA, out-of-bounds.	R2
	I-10 VT 47	Mizzell, T rush for 7 yards to the VT40 (Clark, C;Marshall, C).	
	2-3 VT 40	Mizzell, T rush for 1 yard to the VT39 (Riley, D).	
3	3-2 VT 39	Johns, M pass complete to Zaccheaus, O for 4 yards to the VT35, 1ST DOWN VA, out-of-bounds.	P3
1	I-10 VT 35	Mizzell, T rush for no gain to the VT35 (Clarke, D).	
2	2-10 VT 35	Johns, M pass complete to Mizzell, T for 2 yards to the VT33 (Riley, D;Edmunds, Te).	
	3-8 VT 33	Johns, M pass complete to Mizzell, T for 14 yards to the VT19, 1ST DOWN VA (Riley, D).	P4
1	I-10 VT 19	Zaccheaus, O rush for 6 yards to the VT13, out-of-bounds.	

VIRGINIA dri	ve start at 1	1:37.	
1-10	VA 25	Johns, M pass complete to Mizzell, T for 12 yards to the VA37, 1ST DOWN VA (Frye, D).	P1
1-10	VA 37	Mizzell, T rush for loss of 2 yards to the VA35 (Motuapuaka, A).	
2-12	VA 35	Timeout Virginia, clock 10:33.	
2-12	VA 35	Johns, M pass complete to Butts, E for 4 yards to the VA39 (Frye, D).	
3-8	VA 39	Johns, M rush for 14 yards to the VT47, 1ST DOWN VA, out-of-bounds.	R2
1-10	VT 47	Mizzell, T rush for 7 yards to the VT40 (Clark, C;Marshall, C).	
2-3	VT 40	Mizzell, T rush for 1 yard to the VT39 (Riley, D).	
3-2	VT 39	Johns, M pass complete to Zaccheaus, O for 4 yards to the VT35, 1ST DOWN VA,	P3
		out-of-bounds.	
1-10	VT 35	Mizzell, T rush for no gain to the VT35 (Clarke, D).	
2-10	VT 35	Johns, M pass complete to Mizzell, T for 2 yards to the VT33 (Riley, D;Edmunds, Te).	
3-8	VT 33	Johns, M pass complete to Mizzell, T for 14 yards to the VT19, 1ST DOWN VA (Riley, D).	P4
1-10	VT 19	Zaccheaus, O rush for 6 yards to the VT13, out-of-bounds.	
2-4	VT 13	PENALTY VA holding (Matteo, J) 10 yards to the VT23.	
2-14	VT 23	Johns, M pass incomplete to Zaccheaus, O.	
3-14	VT 23	PENALTY VA offside (Mizzell, T) 5 yards to the VT28.	
3-19	VT 28	Johns, M pass complete to Mizzell, T for 4 yards to the VT24 (Motuapuaka, A).	
4-15	VT 24	Frye, I field goal attempt from 42 GOOD, clock 03:40.	
		Virginia 3 Virginia Toch 3	

### Virginia 3, Virginia Tech 3 14 plays, 51 yards, 7:57

Sims, D kic	koff 65 yards t	to the VT0.	touchback.	
0	nien ee janae			

#### VIRGINIA TECH drive start at 03-40

VIRGINIA LECH drive	y start at 03:40.						
1-10 VT 25	Brewer, M pass complete to Hodges, B for 12 yards to the VT37, 1ST DOWN VT (Latimore, D).	P2					
1-10 VT 37	Brewer, M sacked for loss of 7 yards to the VT30 (Moore, M).						
2-17 VT 30	Brewer, M pass complete to Phillips, C for 7 yards to the VT37 (Kiser, M;Corney, T).						
3-10 VT 37	Brewer, M rush for 6 yards to the VT43 (Harris, T).						
4-4 VT 43	Hughes, A.J. punt 41 yards to the VA16, fair catch by Zaccheaus, O.						
4 plays, 18 yards, 2:19							
VIDCINIA drive stort	at 01-01						

#### VIRGINIA drive start at 01:21.

1-10 VA 16	Johns, M pass incomplete to Zaccheaus, O.
2-10 VA 16	Zaccheaus, O rush for 6 yards to the VA22 (Alexander, A).
3-4 VA 22	Johns, M pass complete to Mizzell, T for 1 yard to the VA23 (Motuapuaka, A).
	END OF 1st QUARTER: Virginia 3, Virginia Tech 3

		Time		1st D	owns		Conve	rsions			
Quarter Summary	Score	Poss	R	Р	Х	Т	3rd	4th	Rushing	Passing	Penalties
Virginia Tech	3	05:42	0	2	0	2	1-3	0-0	5-10	4-5-0-41	1-5
Virginia	3	09:18	1	3	0	4	3-4	0-0	7-32	7-9-0-41	2-15



#### Quickie Statistics (1st quarter only) Virginia Tech vs Virginia (Nov 28, 2015 at Charlottesville, Va.)



VT	VA
3	3
2	4
5-10	7-32
41	41
5-4-0	9-7-0
10-51	16-73
0-0	0-0
0-0	0-0
1-41	0-0
0-0	0-0
1-41.0	0-0.0
0-0	0-0
1-5	2-15
05:42	09:18
1 of 3	3 of 5
0 of 0	0 of 0
	3 2 5-10 41 5-4-0 10-51 0-0 0-0 1-41 0-0 1-41.0 0-0 1-41.0 0-0 1-5 05:42 1 of 3

Virginia

#### Virginia Tech

Rushing		vg Rushing	No. Gain Loss Net TD Lg	Avg
McMillian, T		3.5 Johns, M	1 14 0 14 0 14	14.0
Rogers, S		4.0 Zaccheaus, O	2 12 0 12 0 6	6.0
Brewer, M	2 6 7 -1 0 6 -	0.5 Mizzell, T	4 8 2 6 0 7	1.5
Passing	C-A-I Yds TD Long Sa	ick Passing	C-A-I Yds TD Long	Sack
Brewer, M	4-5-0 41 0 16	1 Johns, M	7-9-0 41 0 14	0
Receiving	No. Yards TD Long	Receiving	No. Yards TD Long	
Hodges, B	3 34 0 16	Mizzell, T	5 33 0 14	
Phillips, C	1 7 0 7	Zaccheaus, O	1 4 0 4	
•		Butts, E	1 4 0 4	
Punting	No. Yds Avg Long In20	TB Punting	No. Yds Avg Long In20	тв
Hughes, A.J.	1 41 41.0 41 1	0	<u> </u>	
Punt Returns	No. Yards TD Long	Punt Returns	No. Yards TD Long	
Punt Returns Kick Returns	No. Yards TD Long No. Yards TD Long	Punt Returns Kick Returns	No. Yards TD Long No. Yards TD Long	
Kick Returns	No. Yards TD Long 1 41 0 41 UA-A Total Sacks TFL	Kick Returns	No. Yards TD Long UA-A Total Sacks TFI	
Kick Returns Greene, D	No.         Yards         TD         Long           1         41         0         41	Kick Returns	No. Yards TD Long	
Kick Returns Greene, D Tackles	No. Yards TD Long 1 41 0 41 UA-A Total Sacks TFL	Kick Returns	No. Yards TD Long UA-A Total Sacks TFI	5
Kick Returns Greene, D Tackles Motuapuaka, A	No.         Yards         TD         Long           1         41         0         41           UA-A         Total         Sacks         TFL           3-0         3.0         0.0         1.0	Kick Returns Tackles Kiser, M	No.         Yards         TD         Long           UA-A         Total         Sacks         TFI           1-3         2.5         0.0         0.5	5
Kick Returns Greene, D Tackles Motuapuaka, A Riley, D	No.         Yards         TD         Long           1         41         0         41           UA-A         Total         Sacks         TFL           3-0         3.0         0.0         1.0           2-1         2.5         0.0         0.0	Kick Returns Tackles Kiser, M Harris, T	No.         Yards         TD         Long           UA-A         Total         Sacks         TFI           1-3         2.5         0.0         0.4           1-0         1.0         0.0         0.0	5 ) )
Kick Returns Greene, D Tackles Motuapuaka, A Riley, D Frye, D Alexander, A	No.         Yards         TD         Long           1         41         0         41           UA-A         Total         Sacks         TFL           3-0         3.0         0.0         1.0           2-1         2.5         0.0         0.0           2-0         2.0         0.0         0.0           1-0         1.0         0.0         0.0	Kick Returns Tackles Kiser, M Harris, T Latimore, D	No.         Yards         TD         Long           UA-A         Total         Sacks         TFI           1-3         2.5         0.0         0.4           1-0         1.0         0.0         0.0           1-0         1.0         0.0         0.0	
Kick Returns Greene, D Tackles Motuapuaka, A Riley, D Frye, D Alexander, A Qtr Time	No.         Yards         TD         Long           1         41         0         41           UA-A         Total         Sacks         TFL           3-0         3.0         0.0         1.0           2-1         2.5         0.0         0.0           2-0         2.0         0.0         0.0           1-0         1.0         0.0         0.0	Kick Returns Tackles Kiser, M Harris, T Latimore, D Moore, M	No.         Yards         TD         Long           UA-A         Total         Sacks         TFI           1-3         2.5         0.0         0.5           1-0         1.0         0.0         0.0           1-0         1.0         0.0         0.0           1-0         1.0         1.0         1.0	5 0 0 0
Kick Returns Greene, D Tackles Motuapuaka, A Riley, D Frye, D Alexander, A Qtr Time	No.         Yards         TD         Long           1         41         0         41           UA-A         Total         Sacks         TFL           3-0         3.0         0.0         1.0           2-1         2.5         0.0         0.0           2-0         2.0         0.0         0.0           1-0         1.0         0.0         0.0	Kick Returns Tackles Kiser, M Harris, T Latimore, D Moore, M	No.         Yards         TD         Long           UA-A         Total         Sacks         TFI           1-3         2.5         0.0         0.4           1-0         1.0         0.0         0.0           1-0         1.0         0.0         0.0           1-0         1.0         1.0         1.0           1-0         1.0         1.0         1.0	5 0 0 0 1 0



Play-by-Play Summary (2nd quarter) Virginia Tech vs Virginia (Nov 28, 2015 at Charlottesville, Va.)



4-3 VA 23	Start of 2nd quarter, clock 15:00.	
4-3 VA 23	Conte, N punt 44 yards to the VT33, downed.	
	3 plays, 7 yards, 1:32	
VIRGINIA TECH drive 1-10 VT 33	McMillian, T rush for 2 yards to the VT35 (Rainey, K;Blanding, Q).	
2-8 VT 35	Brewer, M sacked for loss of 9 yards to the VT26 (Kiser, M).	
3-17 VT 26	Brewer, M pass incomplete to Rogers, S.	
4-17 VT 26	PENALTY VA offside 5 yards to the VT31.	
4-12 VT 31	Hughes, A.J. punt 54 yards to the VA15, Zaccheaus, O return 9 yards to the VA24 (Shegog,	
	A).	
VIRGINIA drive start a	3 plays, minus 2 yards, 1:40	
1-10 VA 24	PENALTY VA holding (Smith, E) 10 yards to the VA14.	
1-20 VA 14	Johns, M pass incomplete to Mizzell, T, PENALTY VT pass interference (Clark, C) 15 yards	X5
-	to the VA29, 1ST DOWN VA, NO PLAY.	-
1-10 VA 29	Zaccheaus, O rush for no gain to the VA29 (Clarke, D;Maddy, L).	
2-10 VA 29	Johns, M pass incomplete to Thorpe, T.J	
3-10 VA 29	Johns, M rush for 5 yards to the VA34, out-of-bounds (Stroman, G).	
4-5 VA 34 4-5 VA 34	Timeout Virginia Tech, clock 11:41. Conte, N punt 34 yards to the VT32, Stroman, G return 0 yards to the VT32 (Reid, A).	
4-3 VA 34	3 plays, 10 yards, 1:36	
VIRGINIA TECH drive		
1-10 VT 32	McMillian, T rush for 16 yards to the VT48, 1ST DOWN VT (Blanding, Q).	R3
1-10 VT 48	McMillian, T rush for 6 yards to the VA46 (Rainey, K;Blanding, Q).	
2-4 VA 46	Rogers, S rush for 1 yard to the VA45 (Moore, K;Hall, M).	
3-3 VA 45	Brewer, M sacked for loss of 8 yards to the VT47 (Dean, D), fumble by Brewer, M recovered	
4-15 VT 43	by VT Hansen, W at VT43. Hughes, A.J. punt 49 yards to the VA8, fair catch by Zaccheaus, O.	
4-15 VI 45	4 plays, 11 yards, 2:10	
VIRGINIA drive start a		
1-10 VA 08	Mizzell, T rush for loss of 1 yard to the VA7 (Shegog, A;Ekanem, K).	
2-11 VA 07	Johns, M pass complete to Thorpe, T.J. for 11 yards to the VA18, 1ST DOWN VA (Edmunds,	P6
	Те).	
Holding on Virginia and		
1-10 VA 18	Johns, M pass incomplete to Johnson, K (Shegog, A). Johns, M rush for 25 yards to the VA43, 1ST DOWN VA, out-of-bounds (Motuapuaka, A).	R7
2-10 VA 18 1-10 VA 43	Zaccheaus, O rush for 7 yards to the 50 yardline (Frye, D).	<b>Γ</b> /
2-3 VA 50	Mizzell, T rush for 2 yards to the VT48 (Clark, C;Shegog, A).	
3-1 VT 48	Johns, M rush for 15 yards to the VT33, 1ST DOWN VA.	R8
1-10 VT 33	Johns, M pass incomplete to Zaccheaus, O (Alexander, A).	
2-10 VT 33	Johns, M pass complete to Severin, C for 7 yards to the VT26 (Stroman, G;Clarke, D).	
3-3 VT 26	Reid, A rush for 1 yard to the VT25 (Shegog, A).	
4-2 VT 25	Frye, I field goal attempt from 42 GOOD, clock 04:24.	
	Virginia 6, Virginia Tech 3 11 plays, 67 yards, 4:59	
	Sims, D kickoff 65 yards to the VT0, Coleman, J.C. return 14 yards to the VT14 (Garner,	
	K).	
VIRGINIA TECH drive	start at 04:24.	
1-10 VT 14	Timeout Virginia Tech, clock 04:18.	
1-10 VT 14	McMillian, T rush for no gain to the VT14 (Moore, K).	
2-10 VT 14 3-2 VT 22	Brewer, M pass complete to Ford, I for 8 yards to the VT22, out-of-bounds. Brewer, M pass incomplete to Phillips, C.	
3-2 VT 22 4-2 VT 22	Hughes, A.J. punt 38 yards to the VA40, fair catch by Zaccheaus, O.	
	3 plays, 8 yards, 1:21	
VIRGINIA drive start a	nt 03:03.	
1-10 VA 40	PENALTY VA false start (Dowling, D) 5 yards to the VA35.	
1-15 VA 35	Johns, M pass incomplete to Thorpe, T.J	
2-15 VA 35	PENALTY VA false start (Burbank, R) 5 yards to the VA30.	
2-20 VA 30	Johns, M pass complete to Thorpe, T.J. for 4 yards to the VA34 (Motuapuaka, A;Edmunds,	
3-16 VA 34	Te). Johns, M pass incomplete to Dowling, D.	
4-16 VA 34	Timeout Virginia, clock 02:16.	
4-16 VA 34	Conte, N rush for 14 yards to the VA48 (Edmunds, Trem).	
	4 plays, 8 yards, 0:54	
VIRGINIA TECH drive	start at 02:09	

#### VIRGINIA TECH drive start at 02:09.

1-10	VA 48	Brewer, M pass incomplete to Ford, I.
2-10	VA 48	PENALTY VA pass interference (Rainey, K) 15 yards to the VA33, 1ST DOWN VT.
1-10	VA 33	Brewer, M pass complete to Phillips, C for 2 yards to the VA31 (Hall, M).
2-8	VA 31	Brewer, M pass complete to Phillips, C for 4 yards to the VA27 (Latimore, D).



## Play-by-Play Summary (2nd quarter) Virginia Tech vs Virginia (Nov 28, 2015 at Charlottesville, Va.)



3-4 VA	. 27	Brewer, M pass incomplete to Hodges, B (Canady, M).
4-4 VA	27	Slye, J field goal attempt from 44 GOOD, clock 00:57.
		Virginia 6, Virginia Tech 6
		5 plays, 21 yards, 1:12
		Slye, J kickoff 65 yards to the VA0, touchback.
VIRGINIA dr	ive start at	00:57.
1-10	VA 25	Mizzell, T rush for 1 yard to the VA26 (Clarke, D;Maddy, L).
2-9	VA 26	Mizzell, T rush for 1 yard to the VA27 (Frye, D).
		End of half, clock 00:00.
		2 plays, 2 yards, 0:57
		END OF 2nd QUARTER: Virginia 6, Virginia Tech 6

		Time		1st D	owns		Conve	rsions			
Quarter Summary	Score	Poss	R	Р	Х	Т	3rd	4th	Rushing	Passing	Penalties
Virginia Tech	3	06:23	1	0	1	2	0-4	0-0	7-4	3-7-0-14	1-15
Virginia	3	08:37	2	1	1	4	1-4	0-1	11-70	3-8-0-22	5-40



### Quickie Statistics (2nd quarter only) Virginia Tech vs Virginia (Nov 28, 2015 at Charlottesville, Va.)



Virginia	Teen	<b>V</b> 5 VII (	ginia	(1404	20, 2	.013		anot	10.5 VII		vu.j
							,	νт		v	/Α

	V I	VA
Score	3	3
FIRST DOWNS	2	4
RUSHES-YARDS (NET)	7-4	11-70
PASSING YDS (NET)	14	22
Passes Att-Comp-Int	7-3-0	8-3-0
TOTAL OFFENSE PLAYS-YARDS	14-18	19-92
Fumble Returns-Yards	0-0	0-0
Punt Returns-Yards	1-0	1-9
Kickoff Returns-Yards	1-14	0-0
Interception Returns-Yards	0-0	0-0
Punts (Number-Avg)	3-47.0	2-39.0
Fumbles-Lost	1-0	0-0
Penalties-Yards	1-15	5-40
Possession Time	06:23	08:37
Third-Down Conversions	0 of 4	1 of 4
Fourth-Down Conversions	0 of 0	0 of 1

#### Virginia Tech

ingina i	0011							
Rushing		No. C	Gain Lo	ss N	let	TD	Lg	Avg
McMillian,	Т	4	24	0	24	0	16	6.0
Rogers, S		1	1	0	1	0	1	1.0
Brewer, M		2	0	21 -	21	0	0	-10.5
Passing		C-/	A-I	Yds	TD	Lo	ng	Sack
Brewer, M		3-7	<b>'-0</b>	14	0		8	2
Receiving		No.	Yards	TD	L	ong		
Phillips, C		2	6	0		4		
Ford, I		1	8	0		8		
Punting		No.	Yds	Avg	Lon	g	In20	тв
Hughes, A	.J.	3	141	47.0	5	54	1	0
Punt Retu	rns	No.	Yards	TD	L	ong		
Stroman, O		1	0	0		0		
Kick Retu	rns	No.	Yards	TD	L	ong		
Coleman,	J.C.	1	14	0		14		
Tackles		UA-A	Tota	l S	acks		TF	L
Shegog, A		2-2	3.	0	0.0		0.	5
Frye, D		2-0	2.	0	0.0		0.	0
Stroman, C	3	1-1	1.	5	0.0		0.	0
Motuapual		1-1	1.	5	0.0		0.	0
		Scoring	Play				-	-
Motuapual	ka, A <b>Time</b> 11:37	Scoring VT - Sly	<b>Play</b> /e, J 48	yd field	d goa	l, 7-:	28 3:	23
Motuapual	ka, A <u>Time</u> 11:37 03:40	Scoring VT - Sly VA - Fry	<b>Play</b> /e, J 48 /e, I 42 <u>)</u>	yd field yd field	l goa I goa	l, 7-: l, 14	28 3: -51 7	23 :57
Motuapual	ka, A <b>Time</b> 11:37	Scoring VT - Sly VA - Fry VA - Fry	<b>Play</b> /e, J 48	yd fielo yd fielo yd fielo	l goa I goa I goa	l, 7-: l, 14 l, 11	28 3: -51 7 -67 4	23 :57 :59

Virginia							
Rushing	No.	Gain L	oss	Net	TD	Lg	Avg
Johns, M	3	45	0	45	0	25	15.0
Conte, N	1	14	0	14	0	14	14.0
Zaccheaus, O	2	7	0	7	0	7	3.5
Mizzell, T	4	4	1	3	0	2	0.8
Passing	C-	A-I	Yd	s TD	Lo	ng s	Sack
Johns, M	3-8	3-0	2	2 0		11	0
Receiving	No.	Yard	s T	D I	Long		
Thorpe, T.J.	2	1	5	0	11		
Severin, C	1		7	0	7		
Punting	No.	Yds	Av	g Lo	ng	In20	ТВ
Conte, N	2	78	39.0	0	44	0	0
Punt Returns	No.	Yard	s T	DL	ong		
Zaccheaus, O	1		9	0	9	•	
Kick Returns	No.	Yard	s T	DL	ong		
Tackles	UA-A	To	tal	Sack	s	TFL	_
Blanding, Q	1-2	2	2.0	0.0	0	0.0	)
Moore, K	1-1		.5	0.0	0	0.0	)
Hall, M	1-1	1	.5	0.0	0	0.0	)
Garner, K	1-0	1	.0	0.0	0	0.0	)
						V-H	<u> </u>
						3 - (	0
						3 - 3	3
						0 - 3	
						~	<b>^</b>

3 - 3



2-5

3-1

2-6 3-6

4-6

1-10

3-7

4-7

4-1

2-10 3-7

3-7

4-7

2-7

3-3

4-3

2-10

3-4

4-4



R9

P10

P5

R11

Play-by-Play Summary (3rd quarter) Virginia Tech vs Virginia (Nov 28, 2015 at Charlottesville, Va.) Start of 3rd guarter, clock 15:00, VT ball on VT35. Slye, J kickoff 65 yards to the VA0, touchback. VIRGINIA drive start at 15:00. 1-10 VA 25 Zaccheaus, O rush for 5 yards to the VA30 (Clarke, D). VA 30 Mizzell, T rush for 4 yards to the VA34 (Clark, C). VA 34 Ellis, J rush for 1 yard to the VA35, 1ST DOWN VA (Nicolas, D;Clark, C). 1-10 VA 35 Zaccheaus, O rush for no gain to the VA35 (Frye, D). 2-10 VA 35 Johns, M pass complete to Thorpe, T.J. for 11 yards to the VA46, 1ST DOWN VA (Edmunds, Te). 1-10 VA 46 Johns, M pass incomplete to Thorpe, T.J.. 2-10 VA 46 PENALTY VA false start (Zaccheaus, O) 5 yards to the VA41. 2-15 VA 41 Mizzell, T rush for no gain to the VA41 (Marshall, C). 3-15 VA 41 Johns, M pass incomplete to Reid, A. 4-15 VA 41 Conte, N punt 53 yards to the VT6, Stroman, G return 16 yards to the VT22 (Smith, L). 8 plays, 16 yards, 3:45 VIRGINIA TECH drive start at 11:15. 1-10 VT 22 McMillian, T rush for 4 yards to the VT26 (Kiser, M;Rainey, K). VT 26 Brewer, M pass incomplete to Ford, I. VT 26 Brewer, M pass incomplete to Ford, I. Hughes, A.J. punt 45 yards to the VA29, fair catch by Canady, M. VT 26 3 plays, 4 yards, 0:27 VIRGINIA drive start at 10:48. 1-10 VA 29 Johns, M pass intercepted by Alexander, A at the VT41, Alexander, A return 0 yards to the VT41 (Eldridge, D). 1 play, 0 yards, 0:06 VIRGINIA TECH drive start at 10:42. 1-10 VT 41 Brewer, M pass complete to Ford, I for 16 yards to the VA43, 1ST DOWN VT (Blanding, Q). VA 43 Rogers, S rush for no gain to the VA43 (Moore, K). 2-10 VA 43 Brewer, M pass incomplete to Phillips, C (Latimore, D). 3-10 VA 43 Brewer, M pass incomplete to Ford, I (Rainey, K). 4-10 VA 43 Hughes, A.J. punt 40 yards to the VA3, downed. 4 plays, 16 yards, 1:36 VIRGINIA drive start at 09:06. 1-10 VA 03 Reid, A rush for 12 yards to the VA15, 1ST DOWN VA (Motuapuaka, A). 1-10 VA 15 Johns, M pass incomplete to Zaccheaus, O. 2-10 VA 15 Johns, M rush for 3 yards to the VA18 (Nicolas, D). VA 18 Johns, M pass incomplete to Thorpe, T.J.. VA 18 Conte, N punt 37 yards to the VT45, fair catch by Stroman, G. 4 plays, 15 yards, 1:25 VIRGINIA TECH drive start at 07:41. 1-10 VT 45 Brewer, M pass incomplete to Hodges, B. VT 45 Ford, I rush for 6 yards to the VA49 (Blanding, Q). VA 49 Brewer, M pass incomplete to Ford, I. VA 49 Hughes, A.J. punt 32 yards to the VA17, out-of-bounds. 3 plays, 6 yards, 0:55 VIRGINIA drive start at 06:46. 1-10 VA 17 Zaccheaus, O rush for loss of 7 yards to the VA10 (Clarke, D). Thorpe, T.J. rush for 1 yard to the VA11 (Riley, D;Maddy, L). 2-17 VA 10 3-16 VA 11 Johns, M pass complete to Zaccheaus, O for 15 yards to the VA26 (Facyson, B). VA 26 Conte, N punt 57 yards to the VT17, Stroman, G return 0 yards to the VT17 (Reid, A). 3 plays, 9 yards, 1:18 VIRGINIA TECH drive start at 05:28. Brewer, M pass intercepted by Harris, T at the VT31, Harris, T return 0 yards to the VT31 1-10 VT 17 (Ford, I). 1 play, 0 yards, 0:07 VIRGINIA drive start at 05:21. 1-10 VT 31 Johns, M pass incomplete to Butts, E. VT 31 Reid, A rush for 3 yards to the VT28 (Ekanem, K;Williams, N). VT 28 Timeout Virginia, clock 04:31. Johns, M pass incomplete to Severin, C (Stroman, G). VT 28 VT 28 Frye, I field goal attempt from 45 MISSED - short, spot at VT28, clock 04:22. 4 plays, 3 yards, 0:59 VIRGINIA TECH drive start at 04:22. McMillian, T rush for 3 yards to the VT31 (Dean, D). 1-10 VT 28 VT 31 McMillian, T rush for 4 yards to the VT35 (Hall, M). VT 35 McMillian, T rush for no gain to the VT35 (Kiser, M). VT 35 Hughes, A.J. punt 49 yards to the VA16, downed. 3 plays, 7 yards, 1:46 VIRGINIA drive start at 02:36.



## Play-by-Play Summary (3rd quarter) Virginia Tech vs Virginia (Nov 28, 2015 at Charlottesville, Va.)



	Virginia 13 Virginia Tech 6						
1-G	VT 03	Frye, I kick attempt good.					
1-10	VA 43	Reid, A rush for 57 yards to the VT0, 1ST DOWN VA, TOUCHDOWN, clock 00:59.	R14				
		D;Clark, C).					
2-10	VA 30	Johns, M pass complete to Mizzell, T for 13 yards to the VA43, 1ST DOWN VA (Frye,	P13				
1-10	VA 30	Johns, M pass incomplete to Thorpe, T.J. (Stroman, G).					
2-3	VA 23	Zaccheaus, O rush for 7 yards to the VA30, 1ST DOWN VA, out-of-bounds (Edmunds, Te).	R12				
	VA 16	Reid, A rush for 7 yards to the VA23 (Clark, C).					

1-0 0100	5 Trye, Trick attempt good.						
	Virginia 13, Virginia Tech 6						
5 plays, 84 yards, 1:37							
Sims, D kickoff 65 yards to the VT0, touchback.							
VIRGINIA TECH drive start at 00:59.							
1-10 VT 25	Brewer, M pass complete to Malleck, R for 71 yards to the VA4, 1ST DOWN VT (Harris, T).	P6					
1-G VA 04	McMillian, T rush for 1 yard to the VA3 (Dean, D;Blanding, Q).						
	END OF 3rd QUARTER: Virginia 13, Virginia Tech 6						

		Time		1st D	owns		Conve	ersions			
Quarter Summary	Score	Poss	R	Р	Х	Т	3rd	4th	Rushing	Passing	Penalties
Virginia Tech	0	05:50	0	2	0	2	0-4	0-0	7-18	2-9-1-87	0-0
Virginia	7	09:10	4	2	0	6	1-5	0-0	13-93	3-11-1-39	1-5



Virginia Tech

### Quickie Statistics (3rd quarter only) Virginia Tech vs Virginia (Nov 28, 2015 at Charlottesville, Va.)



VT	VA
0	7
2	6
7-18	13-93
87	39
9-2-1	11-3-1
16-105	24-132
0-0	0-0
2-16	0-0
0-0	0-0
1-0	1-0
4-41.5	3-49.0
0-0	0-0
0-0	1-5
05:50	09:10
0 of 4	1 of 5
0 of 0	0 of 0
	0 2 7-18 87 9-2-1 16-105 0-0 2-16 0-0 2-16 0-0 1-0 4-41.5 0-0 0-0 0-0 05:50 0 of 4

-							
Rushing	No.	Gain L	.oss	Net	TD	Lg	Avg
McMillian, T	5	12	0	12	0	4	2.4
Ford, I	1	6	0	6	0	6	6.0
Rogers, S	1	0	0	0	0	0	0.0
Passing	C	-A-I	Yds	5 TD	Lo	ng	Sack
Brewer, M	2-	9-1	87	<b>7</b> 0		71	0
Receiving	No.	Yard	ls T	DI	Long	l	

Receiving	No.	Yards	TD	Long
Malleck, R	1	71	0	71
Ford, I	1	16	0	16

Punting	No.	Yds	Avg	Long	In20	ТВ
Hughes, A.J.	4	166	41.5	49	3	0
Punt Returns	No.	Yards	TD	Long		
Stroman, G	2	16	0	16		
Kick Returns	No.	Yards	TD	Long		

Tackles	UA-A	Total	Sacks	TFL
Clark, C	2-2	3.0	0.0	0.0
Clarke, D	2-0	2.0	0.0	1.0
Edmunds, Te	2-0	2.0	0.0	0.0
Nicolas, D	1-1	1.5	0.0	0.0

Virginia							
Rushing	No. G	ain Lo	ss N	let	TD	Lg	Avg
Reid, A	4	79	0	79	1	57	19.8
Zaccheaus, O	4	12	7	5	0	7	1.2
Mizzell, T	2	4	0	4	0	4	2.0
Johns, M	1	3	0	3	0	3	3.0
Passing	C-A	<b>\-I</b>	Yds	TD	Lo	ng S	Sack
Johns, M	3-11	I-1	39	0		15	0
Receiving	No.	Yards	TD	L	ong		
Zaccheaus, O	1	15	0		15		
Mizzell, T	1	13	0		13		
Thorpe, T.J.	1	11	0		11		
Punting	No.	Yds	Avg	Lon	g	In20	тв
Conte, N	3	147	49.0		57	1	0
Punt Returns	No.	Yards	TD	L	ong		
Kick Returns	No.	Yards	TD	L	ong		
Tackles	UA-A	Tota	I S	acks		TFL	<u>.</u>
Blanding, Q	2-1	2.	5	0.0		0.0	)
Dean, D	1-1	1.	-	0.0		0.0	)
Kiser, M	1-1	1.	5	0.0		0.0	)
Reid, A	1-0	1.0	C	0.0		0.0	)
						V-H	l
						<b>V-н</b> З - (	

Qtr	Time	Scoring Play	V-H
1st	11:37	VT - Slye, J 48 yd field goal, 7-28 3:23	3 - 0
	03:40	VA - Frye, I 42 yd field goal, 14-51 7:57	3 - 3
2nd	04:24	VA - Frye, I 42 yd field goal, 11-67 4:59	3 - 6
	00:57	VT - Slye, J 44 yd field goal, 5-21 1:12	6 - 6
3rd	00:59	VA - Reid, A 57 yd run (Frye, I kick), 5-84 1:37	0 - 7



Play-by-Play Summary (4th quarter) Virginia Tech vs Virginia (Nov 28, 2015 at Charlottesville, Va.)



2-G VA 03 1-G VA 03	Brewer, M pass complete to Rogers, S for 3 yards to the VA0, TOUCHDOWN, clock 14:55. Slye, J kick attempt good.	
	Virginia 13, Virginia Tech 13	
	3 plays, 75 yards, 1:04	
	Slye, J kickoff 65 yards to the VA0, Zaccheaus, O return 10 yards to the VA10 (Peoples,	
VIRGINIA drive start a	S). + 14-55	
1-10 VA 10	Reid, A rush for 4 yards to the VA14 (Maddy, L;Edmunds, Te).	
2-6 VA 14	Johns, M pass incomplete to Mizzell, T.	
3-6 VA 14	Johns, M pass complete to Butts, E for 21 yards to the VA35, 1ST DOWN VA.	P1
1-10 VA 35	Johns, M pass complete to Mizzell, T for 4 yards to the VA39 (Clark, C;Motuapuaka, A).	
2-6 VA 39 3-1 VA 44	Johns, M pass complete to Reid, A for 5 yards to the VA44 (Clarke, D;Stroman, G).	R1
1-10 VA 44	Zaccheaus, O rush for 1 yard to the VA45, 1ST DOWN VA (Clark, C). Johns, M pass incomplete to Zaccheaus, O (Alexander, A).	
2-10 VA 45	Reid, A rush for 11 yards to the VT44, 1ST DOWN VA (Minor, R).	R1
1-10 VT 44	Mizzell, T rush for 13 yards to the VT31, 1ST DOWN VA (Clarke, D).	R1
1-10 VT 31	Johns, M pass incomplete to Mizzell, T.	
Previous play reviewed		
2-10 VT 31 3-6 VT 27	Reid, A rush for 4 yards to the VT27 (Clark, C). Johns, M pass complete to Severin, C for 27 yards to the VT0, 1ST DOWN VA, TOUCHDOWN,	P1
5-0 VI 27	clock 10:04.	FI
Previous play reviewed	Call overturned. Virginia touchdown.	
1-G VT 03	Frye, I kick attempt good.	
	Virginia 20, Virginia Tech 13	
	<i>12 plays, 90 yards, 4:51</i> Sims, D kickoff 65 yards to the VT0, touchback.	
VIRGINIA TECH drive		
1-10 VT 25	Brewer, M pass incomplete to Ford, I (Rainey, K).	
2-10 VT 25	McMillian, T rush for 10 yards to the VT35, 1ST DOWN VT (Blanding, Q).	R7
1-10 VT 35	Brewer, M pass complete to Ford, I for 38 yards to the VA27, 1ST DOWN VT.	P8
1-10 VA 27	Brewer, M pass incomplete to Hodges, B.	
2-10 VA 27 3-15 VA 32	Brewer, M pass complete to Malleck, R for loss of 5 yards to the VA32. Brewer, M pass complete to Ford, I for 32 yards to the VA0, 1ST DOWN VT, TOUCHDOWN, clock	P9
5-15 VA 52		F 3
1-G VA 03	Slye, J kick attempt good.	
	Virginia 20, Virginia Tech 20	
	6 <i>plays, 75 yards, 1:24</i> Slye, J kickoff 65 yards to the VA0, touchback.	
VIRGINIA drive start a		
1-10 VA 25	Zaccheaus, O rush for 25 yards to the 50 yardline, 1ST DOWN VA (Clark, C).	R2
1-10 VA 50	Reid, A rush for 4 yards to the VT46 (Frye, D).	
2-6 VT 46	Johns, M pass incomplete, PENALTY VA illegal shift 5 yards to the VA49, NO PLAY.	
2-11 VA 49	Hamm, D rush for 2 yards to the VT49 (Baron, W;Clark, C).	
3-9 VT 49	Johns, M pass incomplete to Severin, C.	
4-9 VT 49	Conte, N punt 49 yards to the VT0, touchback. <i>4 plays, 26 yards, 2:02</i>	
VIRGINIA TECH drive		
1-10 VT 20	Brewer, M pass complete to Ford, I for 6 yards to the VT26 (Canady, M).	
2-4 VT 26	Brewer, M pass complete to Ford, I for 21 yards to the VT47, 1ST DOWN VT (Kiser, M).	P1
1-10 VT 47	McMillian, T rush for 4 yards to the VA49 (Hall, M;Blanding, Q).	
2-6 VA 49 3-1 VA 44	McMillian, T rush for 5 yards to the VA44 (Blanding, Q;Rainey, K). Brewer, M rush for 2 yards to the VA42, 1ST DOWN VT (Dean, D;Moore, K).	R1
	McMillian, T rush for 9 yards to the VA33, out-of-bounds (Rainey, K).	
1-10 VA 42 2-1 VA 33	McMillian, T rush for 8 yards to the VA25, 1ST DOWN VT (Kiser, M;Dean, D).	R1
1-10 VA 42		R1
1-10 VA 42 2-1 VA 33 1-10 VA 25 2-12 VA 27	McMillian, T rush for 8 yards to the VA25, 1ST DOWN VT (Kiser, M;Dean, D). McMillian, T rush for loss of 2 yards to the VA27 (Moore, K). McMillian, T rush for 4 yards to the VA23 (Blanding, Q;Kiser, M).	R1
1-10 VA 42 2-1 VA 33 1-10 VA 25 2-12 VA 27 3-8 VA 23	McMillian, T rush for 8 yards to the VA25, 1ST DOWN VT (Kiser, M;Dean, D). McMillian, T rush for loss of 2 yards to the VA27 (Moore, K). McMillian, T rush for 4 yards to the VA23 (Blanding, Q;Kiser, M). Timeout Virginia, clock 01:49.	R1
1-10       VA 42         2-1       VA 33         1-10       VA 25         2-12       VA 27         3-8       VA 23         3-8       VA 23	McMillian, T rush for 8 yards to the VA25, 1ST DOWN VT (Kiser, M;Dean, D). McMillian, T rush for loss of 2 yards to the VA27 (Moore, K). McMillian, T rush for 4 yards to the VA23 (Blanding, Q;Kiser, M). Timeout Virginia, clock 01:49. Rogers, S rush for loss of 1 yard to the VA24 (Wilkins, D).	R1
1-10 VA 42 2-1 VA 33 1-10 VA 25 2-12 VA 27 3-8 VA 23	McMillian, T rush for 8 yards to the VA25, 1ST DOWN VT (Kiser, M;Dean, D). McMillian, T rush for loss of 2 yards to the VA27 (Moore, K). McMillian, T rush for 4 yards to the VA23 (Blanding, Q;Kiser, M). Timeout Virginia, clock 01:49. Rogers, S rush for loss of 1 yard to the VA24 (Wilkins, D). Slye, J field goal attempt from 41 GOOD, clock 01:38.	R1
1-10       VA 42         2-1       VA 33         1-10       VA 25         2-12       VA 27         3-8       VA 23         3-8       VA 23	McMillian, T rush for 8 yards to the VA25, 1ST DOWN VT (Kiser, M;Dean, D). McMillian, T rush for loss of 2 yards to the VA27 (Moore, K). McMillian, T rush for 4 yards to the VA23 (Blanding, Q;Kiser, M). Timeout Virginia, clock 01:49. Rogers, S rush for loss of 1 yard to the VA24 (Wilkins, D).	R1
1-10       VA 42         2-1       VA 33         1-10       VA 25         2-12       VA 27         3-8       VA 23         3-8       VA 23	McMillian, T rush for 8 yards to the VA25, 1ST DOWN VT (Kiser, M;Dean, D). McMillian, T rush for loss of 2 yards to the VA27 (Moore, K). McMillian, T rush for 4 yards to the VA23 (Blanding, Q;Kiser, M). Timeout Virginia, clock 01:49. Rogers, S rush for loss of 1 yard to the VA24 (Wilkins, D). Slye, J field goal attempt from 41 GOOD, clock 01:38. Virginia Tech 23, Virginia 20 11 plays, 56 yards, 5:00 Slye, J kickoff 59 yards to the VA6, Zaccheaus, O return 14 yards to the VA20,	R1
1-10       VA 42         2-1       VA 33         1-10       VA 25         2-12       VA 27         3-8       VA 23         3-8       VA 23         4-9       VA 24	McMillian, T rush for 8 yards to the VA25, 1ST DOWN VT (Kiser, M;Dean, D). McMillian, T rush for loss of 2 yards to the VA27 (Moore, K). McMillian, T rush for 4 yards to the VA23 (Blanding, Q;Kiser, M). Timeout Virginia, clock 01:49. Rogers, S rush for loss of 1 yard to the VA24 (Wilkins, D). Slye, J field goal attempt from 41 GOOD, clock 01:38. Virginia Tech 23, Virginia 20 11 plays, 56 yards, 5:00 Slye, J kickoff 59 yards to the VA6, Zaccheaus, O return 14 yards to the VA20, out-of-bounds.	R1
1-10 VA 42 2-1 VA 33 1-10 VA 25 2-12 VA 27 3-8 VA 23 3-8 VA 23 4-9 VA 24 VIRGINIA drive start a	McMillian, T rush for 8 yards to the VA25, 1ST DOWN VT (Kiser, M;Dean, D). McMillian, T rush for loss of 2 yards to the VA27 (Moore, K). McMillian, T rush for 4 yards to the VA23 (Blanding, Q;Kiser, M). Timeout Virginia, clock 01:49. Rogers, S rush for loss of 1 yard to the VA24 (Wilkins, D). Slye, J field goal attempt from 41 GOOD, clock 01:38. Virginia Tech 23, Virginia 20 11 plays, 56 yards, 5:00 Slye, J kickoff 59 yards to the VA6, Zaccheaus, O return 14 yards to the VA20, out-of-bounds. t 01:38.	R1
1-10       VA 42         2-1       VA 33         1-10       VA 25         2-12       VA 27         3-8       VA 23         3-8       VA 23         4-9       VA 24	McMillian, T rush for 8 yards to the VA25, 1ST DOWN VT (Kiser, M;Dean, D). McMillian, T rush for loss of 2 yards to the VA27 (Moore, K). McMillian, T rush for 4 yards to the VA23 (Blanding, Q;Kiser, M). Timeout Virginia, clock 01:49. Rogers, S rush for loss of 1 yard to the VA24 (Wilkins, D). Slye, J field goal attempt from 41 GOOD, clock 01:38. Virginia Tech 23, Virginia 20 11 plays, 56 yards, 5:00 Slye, J kickoff 59 yards to the VA6, Zaccheaus, O return 14 yards to the VA20, out-of-bounds. t 01:38. Johns, M sacked for loss of 4 yards to the VA16 (Ekanem, K), fumble by Johns, M recovered	R1
1-10 VA 42 2-1 VA 33 1-10 VA 25 2-12 VA 27 3-8 VA 23 3-8 VA 23 4-9 VA 24 VIRGINIA drive start a	McMillian, T rush for 8 yards to the VA25, 1ST DOWN VT (Kiser, M;Dean, D). McMillian, T rush for loss of 2 yards to the VA27 (Moore, K). McMillian, T rush for 4 yards to the VA23 (Blanding, Q;Kiser, M). Timeout Virginia, clock 01:49. Rogers, S rush for loss of 1 yard to the VA24 (Wilkins, D). Slye, J field goal attempt from 41 GOOD, clock 01:38. Virginia Tech 23, Virginia 20 11 plays, 56 yards, 5:00 Slye, J kickoff 59 yards to the VA6, Zaccheaus, O return 14 yards to the VA20, out-of-bounds. t 01:38.	R1



### Play-by-Play Summary (4th quarter) Virginia Tech vs Virginia (Nov 28, 2015 at Charlottesville, Va.)



(Butts, E), PENALTY VT unsportsmanlike conduct 15 yards to the VT22, 1st and 10, VT ball on VT22. 3 plays, 15 yards, 0:39

VIRGINIA TECH drive start at 00:59. 1-10 VT 22 TEAM rush fo TEAM rush for loss of 2 yards to the VT20. 2-12 VT 20

TEAM rush for loss of 2 yards to the VT18.

End of game, clock 00:00.

2 plays, minus 4 yards, 0:59						
FINAL SCORE: Virginia Tech 23, Virginia 20						
	Time	1st Downs	Conversions			

		rime		1St D	owns		Conve	ersions			
Quarter Summary	Score	Poss	R	Р	Х	Т	3rd	4th	Rushing	Passing	Penalties
Virginia Tech	17	07:28	3	3	0	6	2-3	0-0	11-35	6-8-0-95	1-15
Virginia	7	07:32	4	3	0	7	3-4	0-0	9-67	5-10-1-69	1-5



### Quickie Statistics (4th quarter only) Virginia Tech vs Virginia (Nov 28, 2015 at Charlottesville, Va.)



	VT	VA
Score	17	7
FIRST DOWNS	6	7
RUSHES-YARDS (NET)	11-35	9-67
PASSING YDS (NET)	95	69
Passes Att-Comp-Int	8-6-0	10-5-1
TOTAL OFFENSE PLAYS-YARDS	19-130	19-136
Fumble Returns-Yards	0-0	0-0
Punt Returns-Yards	0-0	0-0
Kickoff Returns-Yards	0-0	2-24
Interception Returns-Yards	1-0	0-0
Punts (Number-Avg)	0-0.0	1-49.0
Fumbles-Lost	0-0	1-0
Penalties-Yards	1-15	1-5
Possession Time	07:28	07:32
Third-Down Conversions	2 of 3	3 of 4
Fourth-Down Conversions	0 of 0	0 of 0

Virginia

#### Virginia Tech

· · · g							<del>-</del>		
Rushing		No. Gaiı	n Loss	Net T	D Lg	Avg	Rushing		
McMillian	, Т	7 40	02	38	0 10	5.4	Zaccheaus, O		
Brewer, N		1 :	2 0	2	0 2	2.0	Reid, A		
Rogers, S	5	1 (	0 1	-1	0 0	-1.0	Mizzell, T		
TEĂM		2 (	0 4	-4	0 0	-2.0	Hamm, D		
Passing		C-A-I	Yd			<u>Sack</u>	Passing		
Brewer, N	Л	6-8-0	9	52	38	0	Johns, M		
Receivin	a	No. Y	ards	TD Lo	ong		Receiving		
Ford, I	9	4	97	1	38		Severin, C		
Rogers, S	2	1	3	1	3		Butts, E		
Malleck,		1	-5	0	0		Reid, A		
maneek,			-0	0	0		Mizzell, T		
Punting		No. Y	ds Av	g Long	a In20	тв	Punting		
U				<u> </u>			Conte, N		
Punt Ret	turns	No. Ya	ards 🏾	TD Lo	ng		Punt Returns		
					ng				
Kick Ret	urns	No. Ya	ards 🛛	Kick Returns					
							Zaccheaus, O		
Tackles		UA-A	Total	Sacks	TF	L	Tackles		
Clark, C		4-2	5.0	0.0	0.	_	Blanding, Q		
Clarke, D	)	1-1	1.5	0.0	0.	0	Kiser, M		
Frye, D		1-0	1.0	0.0	0.		Rainey, K		
Peoples,	S	1-0	1.0	0.0	0.	0	Moore, K		
							·		
Qtr	Time	Scoring Pla							
1st	11:37	VT - Slye, 、							
	03:40	VA - Frye, I 42 yd field goal, 14-51 7:57							
2nd	04:24	VA - Frye, I 42 yd field goal, 11-67 4:59							
	00:57	VT - Slye, .							
3rd	00:59	VA - Reid,							
4th	14:55	VT - Rogers, S 3 yd pass from Brewer, M (Slye, J kick), 3-75 1:04							
	10:04								
	08:40	VT - Ford,	I 32 yd p	ass from	Brewer	M (Slye	e, J kick), 6-75 1:24		
	01:38	VT - Slye, .	J 41 vd f	ield goal.	, 11-56 5	:00			
		•	,	0	,				

Rushing	No.	Gain	Loss	s N	et	TD	Lg	Avg
Zaccheaus, O	2	26	0	) 2	26	0	25	13.0
Reid, A	4	23	0	) 2	23	0	11	5.8
Mizzell, T	1	13	0	) ·	13	0	13	13.0
Hamm, D	1	2	0	)	2	0	2	2.0
Passing	C-	A-I	Yds		TD Lo			
Johns, M	5-10-1		69		1		27	1
Receiving	No.	Yar	ds	TD	L	ong		
Severin, C	2		39	1		27		
Butts, E	1		21	0		21		
Reid, A	1		5	0		5		
Mizzell, T	1		4	Õ		4		
,								
Punting	No.	Yds	Α	vg	Lon	g	In20	TB
Conte, N	1	49	4	9.0	4	.9	C	) 1
Punt Returns	No.	Yar	ds	TD	L	ong		
	-							
Kick Returns	No.	Yare	ds	TD	L	ong		
Zaccheaus, O	2		24	0		14		
Tackles	UA-A	<b>ч</b> то	otal	Sa	icks		TF	L
Blanding, Q	1-3		2.5		0.0		0.	0
Kiser, M	1-2		2.0		0.0		0.	0
Rainey, K	1-1		1.5		0.0		0.	0
Moore, K	1-1		1.5	5 (		0.0		0
							V-	
							3 -	-
							3 -	3
							3 -	6
							6 -	6

6 - 13

7 - 0

7 - 7

17 - 7

14 - 7