

VIRGINIA BASEBALL 2010

VIRGINIA CAVALIERS (45-10, 23-7 ACC)

Probable Starting Rotation

Wed. - RHP Cody Winiarski (5-0, 4.23 ERA) Thu. - RHP Robert Morey (9-2, 3.13 ERA) Sat. - LHP Danny Hultzen (8-1, 2.08 ERA)



ACC BASEBALL CHAMPIONSHIP

Wed. - No. 8 Boston College, Noon (LHP Pat Dean; 5-2, 4.71 ERA) **Thu.** - No. 5 Florida State, 4 p.m. (LHP Brian Busch; 4-1, 4.42 ERA) **Sat.** - No. 4 Miami, Noon (RHP David Gutierrez, 5-1, 4.32 ERA)

SCHEDULE/RESULTS

FEBR	UARY (6-1)	
19	at No. 11 East Carolina	W, 6-2
20	at No. 11 East Carolina	L, 1-6
21	at No. 11 East Carolina	W, 14-11
24	GEORGE WASHINGTON	W, 5-2
26	RHODE ISLAND	W, 13-0
27	RHODE ISLAND	W, 22-2
28	RHODE ISLAND	W, 8-5

MARCH (16-3)

5	WRIGHT STATE	L, 1-2
6	DARTMOUTH	W, 14-3
7	DARTMOUTH	W, 11-5
7	WRIGHT STATE	
10	at William and Mary	W, 12-6
12	at No. 2 Florida State *	W, 5-0
13	at No. 2 Florida State *	W, 9-8
14	at No. 2 Florida State * (Sun Sports)	L, 8-9
16	WILLIAM AND MARY	
17	at James Madison	
19	BOSTON COLLEGE *+	W, 7-1
20	BOSTON COLLEGE *+ (RSN)	W, 4-3
21	BOSTON COLLEGE *%	W, 11-1
23	MARSHALL %	
26	No. 5 CLEMSON *+	W, 4-3
27	No. 5 CLEMSON *+	L, 5-8
27	No. 5 CLEMSON *+	W, 3-1
30	TOWSON %	W, 8-5
31	TOWSON %	W, 17-4

APRIL (15-5)

2	at NC State *+	L, 5-6 (11)
3	at NC State *%	W, 8-4
4	at NC State *+	L, 6-7
6	JAMES MADISON %	W, 9-4
7	RADFORD %	W, 12-2
9	No. 2 GEORGIA TECH *+	W, 7-4
10	No. 2 GEORGIA TECH *%	L, 7-9
11	No. 2 GEORGIA TECH *+	W, 9-1
14	at No. 26 VMI	L, 3-12
16	No. 20 VIRGINIA TECH *+	W, 4-2
17	No. 20 VIRGINIA TECH *+	W, 8-2
18	No. 20 VIRGINIA TECH *+	L, 5-8
20	RICHMOND +	W, 11-3
21	GEORGE MASON +	
23	at Maryland *%	W, 5-1
23	at Maryland *+	W, 27-4
24	at Maryland *+	
27	No. 4 COASTAL CAROLINA +	
28	GEORGETOWN +	W, 10-5
30	at Duke *+%	W, 12-3

MAY (8-1)

1	at Duke ^ '%	VV, I I-I
2	at Duke *+%	W, 10-6
4	VCU +	W, 10-5
15	No. 21 NORTH CAROLINA *+	W, 3-2
15	No. 21 NORTH CAROLINA *+ (RSN)	W, 5-1
16	No. 21 NORTH CAROLINA *+	W, 5-3
18	VMI +	Cancelled
20	at No. 9 Miami *+	L, 4-5 (11)
21	at No. 9 Miami *+ (CSS)	W, 3-1
22	at No. 9 Miami *+	W, 7-4
26	vs. Boston College #+ (RSN)	Noon
27	vs. No. 13 Florida State #+ (RSN)	4 p.m.
29	vs. No. 10 Miami #+ (RSN)	Noon

JUNE

4-7	NCAA Regionals +	TBA
11-14	NCAA Super Regionals +	TBA
19-30	College World Series ^+	

- *Atlantic Coast Conference Game
- % Durham Bulls Athletic Park (Durham, N.C.)
- # ACC Baseball Championship, NewBridge Bank Park (Greensboro, N.C.)
- ^ Rosenblatt Stadium (Omaha, Neb.)
- † UVa Radio Broadcast on WINA 1070-AM and VirginiaSports.com % Broadcast on VirginiaSports.com

VIRGINIA AT THE ACC BASEBALL CHAMPIONSHIP

- Virginia has won two tournament titles (1996, 2009).
- Virginia is the tournament's No. 1 seed for the second time (1985); UVa has now played in each of the 37 ACC tournaments.
- As the No. 6 seed last year, the Cavaliers won four games in four days to claim the crown (Clemson, UNC, Duke, FSU); UVa was the lowest seed ever to win the title.
- Virginia is 43-62 all-time at the ACC Baseball Championship.
- Under Brian O'Connor (since 2004), Virginia is 12-8 in the tournament.

RECORD SEVEN CAVALIERS NAMED ALL-ACC

- A school-record seven Virginia baseball players were named to the 2010 All-Atlantic Coast Conference Team by voting of the league's coaches.
- Danny Hultzen (starting pitcher), Phil Gosselin (outfield) and Kevin Arico (relief pitcher) made the All-ACC First Team.
- UVa had four second-team honorees: Keith Werman (second base), Tyler Cannon (shortstop), Jarrett Parker (outfield) and Robert Morey (starting pitcher).
- It marks the most players Virginia has ever put on the All-ACC Baseball Team. The previous high was five, set in 2007 and 2009.

HULTZEN FIRST CAVALIER NAMED ACC PITCHER OF YEAR

- Danny Hultzen was named the 2010 ACC Pitcher of the Year; he is the first Cavalier to earn that distinction.
- Hultzen was a first-team honoree at utility last season as a freshman.
- In 2010, he leads the ACC with a 2.08 earned run average as well as 106 strikeouts. He boasts an 8-1 record, including a 6-0 mark in ACC games.

O'CONNOR HONORED AS ACC'S TOP COACH

- Brian O'Connor earned ACC Coach of the Year honors for 2010.
- This is his second such honor; he also earned the award in his first season at Virginia (2004).
- He led the Cavaliers to a 45-10 overall regular-season record, a Coastal Division title (with a 23-7 ACC mark) and the top seeding for the ACC Championship.

THE BASICS

Site	Greensboro, N.C.
NewBrid	dge Bank Park (7,499)
Date/Time	Wednesday, Noon
	Thursday, 4 p.m.
	Saturday, Noon
UVa Radio	WINA 1070-AM
Television	RSN
Live Stats	VirginiaSports.com

NATIONAL RANKINGS

	UVa	UM	FSU	BC
Baseball America	1	17	14	NR
Collegiate Baseball	2	10	17	NR
NCBWA	2	14	17	NR
Rivals.com	2	17	13	NR
USA Today/ESPN	3	13	14	NR

ODDS AND ENDS

- John Hicks enters the tournament on a career-best 14-game hit streak.
- Opponents are 10-for-24 in stolen base attempts over the last 17 games.
- UVa has 17 wins this season against the RPI Top 50.
- UVa has set school single-season records for doubles (143) and triples (30).
- UVa earned its most road wins (15) since the 2004 season (19).

PROBABLE STARTERS BY POSITION (Lineup Subject to Change)

Pos.	No.	Name, Class	BA	GP-GS	HR	RBI	R	SB	Notes
C	33	Franco Valdes, Sr.	.208	23-22	1	8	7	0-1	Missed three weeks after knee surgery, returned May 14
C/1B	8	John Hicks, So.	.297	53-53	6	41	49	6-7	Has thrown out 16-of-32 of potential basestealers in 2010
or	35	Kenny Swab, Jr.	.345	38-31	4	28	29	2-2	Batting .352 in ACC games
2B/LF	5	Phil Gosselin, Jr.	.379	54-54	7	49	56	15-18	Third in ACC with 85 hits this season
or 2B	2	Keith Werman, So.	.446	41-31	0	21	28	9-13	Has hits in 13 of last 15 games
SS	10	Tyler Cannon, Sr.	.342	49-49	3	34	39	9-14	Holds UVa career doubles (60) and games (234) records
3B	19	Steven Proscia, So.	.317	54-54	8	58	45	7-7	Owns six multiple-hit games in his nine contests
LF/DH	7	John Barr, Jr.	.368	40-31	1	17	29	6-7	Hit walk-off single in first game of UNC series
CF	3	Jarrett Parker, Jr.	.340	55-55	8	48	49	8-10	Owns Virginia career triples record (18), 10th in ACC history
RF	21	Dan Grovatt, Jr.	.291	51-51	6	48	40	6-7	All six homers have come in ACC games

г	NO.	Naille, Class	W-L	LINA	IF	п	n	LN	DD	n	MATES
RHP	32	Cody Winiarski, Jr.	5-0	4.23	61.2	65	30	29	23	36	Pitched six innings of one-run ball in start vs. BC (3/21)
RHP	22	Robert Morey, Jr.	9-2	3.13	86.0	67	34	30	33	66	Has won each of last five starts (1.62 ERA in 39 IP)
LHP	23	Danny Hultzen, So.	8-1	2.08	86.2	56	22	20	20	106	ACC Pitcher of the Year; also started last Saturday vs. Miam

VIRGINIA ATHLETICS MEDIA RELATIONS

PO Box 400583 • JPJA • Charlottesville, VA 22904-4853 Phone: (434) 982-5500 • Website: VirginiaSports.com

BASEBALL MEDIA CONTACT INFORMATION

Andy Fledderjohann, Assistant Media Relations Director 0: (434) 982-5131 • C: (434) 906-0075 • E-mail: fledder@virginia.edu

UVA JOINS SELECT FEW TO WIN NINE ACC SERIES

- · Virginia won nine ACC series for the first time in program history.
- UVa is the first ACC team to win nine league series since Miami and North Carolina did so in 2008.
- Since the ACC went to the 10-series format in 2005, only five teams have won nine or more ACC series in a year (FSU in 2007 and Clemson in 2006 were the others).
- UVa won four of its ACC series by sweeps.

STRONG PITCHING SINCE EXAM BREAK

 Since returning from a nine-day break for final exams, the Cavaliers' pitching staff has been sensational.

- UVa has posted a 2.43 ERA in six games since May 14 (three vs. UNC and Miami).
- UVa's pitchers have limited opponents to a .188 batting average in those six games.
- Virginia has not given up big innings either opponents have scored more than one run in just two innings (two runs in each).

VIRGINIA CAPTURES FIRST COASTAL CROWN

- Virginia captured its first-ever ACC Coastal Division crown this year, winning a school-record 23 ACC games in the process.
- UVa now has won three regular-season ACC titles (1972, 1985, 2010).

40 WINS IN RECORD TIME

- Virginia earned its 40th victory with its win May 4 vs. VCU, marking the earliest UVa has reached the mark.
- It is the first time UVa has gotten to the 40-win mark before its exam break.
- Overall, this is the seventh time Virginia has won 40

games in a season;
UVa has won at least
40 games in six of
Brian O'Connor's
seven seasons at
Virginia (39 in '08).

 Virginia enters the tournament as one of 15 schools in Division I with 40 or more wins this season (third most overall).

Most Wins - NCAA Divsion I
1. Coastal Carolina47
2. Louisville 46
3. Virginia45
Texas 45

Wins in Season at Virginia						
1. 2009	49					
2. 2006	47					
3. 2010	45					
2007	45					
5. 2004	44					

NO SLOUCHES IN THE NINE-HOLE

- Virginia has gotten big production out of its nine-hole hitters this season.
- The No. 9 hitters in the Virginia lineup have combined to go 79-for-192 (.412) this season with 41 RBI and 57
- Outside of the top two spots in the lineup, UVa has gotten its most hits out of the ninth spot in the order.
- · Keith Werman, out of the nine-hole, has gone 24-for-46 with 14 runs scored and eight RBI this year.
- Stephen Bruno is 23-for-59 (.390) with two homers, 17 RBI and 21 runs scored in the ninth spot.

MORE PRODUCTION FROM MOREY

- · Robert Morey has pitched some of the best baseball of his career over his last five starts.
- · Morey has won each of his last five starts, going at least seven innings in each.
- He has a 1.62 ERA in 39 innings in that stretch and has allowed no more than five hits in any of the outings.
- · In each of his last two starts, Morey has taken a nohitter into the sixth inning (through 5 IP vs. UNC, 5.1 IP
- He pitched back-to-back complete games vs. Duke and UNC, a first at UVa since Andrew Dobies in 2004.

ROTATION PRODUCING FOR WAHOOS

- Virginia's starting rotation has produced 17 ACC wins this season — most of any ACC team.
- Robert Morey led the league with seven ACC wins, while Danny Hultzen earned six ACC victories, which tied for second. Cody Winiarski has four ACC wins which is tied for ninth.
- · Only six other pitchers in the ACC have at least five wins in league games.

ANOTHER DAY, ANOTHER GAME FOR CANNON

- · Senior infielder Tyler Cannon broke the UVa career games played record April 30. playing in his 226th game.
- He stands at 234 career games entering the ACC Baseball Championship.
- David Stone set the previous record (225) from 1999-2002.

2010 ACC ST	ANC	NIC	GS													
			1	ACC								OVE	RALL			
Atlantic	W	L	T	Pct.	Н	R	١	N	L	T	Pct.	Н	R	N	vs. Div.	Streak
Clemson	18	12	0	.600	12-3	6-9	3	37	19	0	.661	27-8	8-10	2-1	12-3	Won 4
Florida State	18	12	0	.600	9-6	9-6	3	39	16	0	.709	26-8	11-8	2-0	10-5	Lost 3
NC State	15	15	0	.500	8-7	7-8	3	36	20	0	.643	25-9	9-10	2-1	6-9	Won 4
Boston College	14	16	0	.467	9-6	5-10	2	29	26	0	.527	15-9	11-16	3-1	10-5	Won 1
Wake Forest	8	22	0	.267	7-8	1-14	1	18	37	0	.327	16-17	2-20	0-0	5-10	Won 2
Maryland	5	25	0	.167	2-13	3-12	1	17	39	0	.304	11-20	6-19	0-0	2-13	Lost 2
Coastal	W	L	T	Pct.	Н	R	١	N	L	Т	Pct.	Н	R	N	vs. Div.	Streak
Virginia	23	7	0	.767	12-3	11-4	4	15	10	0	.818	30-4	15-6	0-0	12-3	Won 2
Georgia Tech	21	9	0	.700	12-3	9-6	4	14	11	0	.800	29-4	14-7	1-0	10-5	Lost 1
Miami	20	10	0	.667	12-3	8-7	3	39	15	0	.722	27-8	11-7	1-0	9-6	Lost 2
Virginia Tech	16	14	0	.533	11-4	5-10	3	36	19	0	.655	24-7	11-11	1-1	7-8	Lost 4
North Carolina	14	16	0	.467	9-6	5-10	3	36	20	0	.643	29-9	7-11	0-0	4-11	Won 4
Duke	8	22	0	.267	5-10	3-12	2	29	26	0	.518	20-11	8-15	1-1	3-12	Lost 3

THE POLLS (May 24)

Baseball America 1. Virginia (45-10)

- 2. Texas (46-8)
- 3. Arizona State (45-7)
- 4 Florida (40-13)
- 5. Coastal Carolina (47-7)
- 6. Texas Christian (43-11)
- 7. UCLA (41-11)
- 8. Cal State Fullerton (37-15)
- 9. Louisville (46-10)
- 10. South Carolina (43-13)
- 11. Georgia Tech (44-11)
- 12. Oklahoma (42-14)
- 13. Auburn (39-17)
- 14. Florida State (39-16)
- 15. Arkansas (40-16)
- 16. San Diego (33-18)
- 17. Miami (39-15)
- 18. Virginia Tech (36-19)
- 19. Connecticut (43-12) 20. Rice (35-20)
- 21. Oregon (37-19)
- 22. Washington State (31-18)
- 23. UC Irvine (34-18)
- 24. Vanderbilt (40-15)
- 25. Clemson (37-19)
- Italics = 2010 UVa opponent

Collegiate Baseball

- 1. Texas (46-8)
- 2. Virginia (45-10)
- 3. Arizona St. (45-7)
- 4. Florida (40-13) 5. Coastal Carolina (47-7)
- 6. Cal. St. Fullerton (37-15)
- 7. South Carolina (43-13) 8. UCLA (41-11)
- 9. Georgia Tech. (44-11)
- 10. Miami, Fla. (39-15) 11. Texas Christian (43-11)
- 12. Louisville (46-10)
- 13. Oklahoma (42-14) 14. Auburn (39-17)
- 15. San Diego (33-18) 16. Clemson (37-19) 17. Florida St. (39-16)
- 18. Arkansas (40-16)
- 19. Vanderbilt (40-15) 20. Washington St. (31-18)
- 21. Mississippi (36-20) 22. Connecticut (43-12)
- 23. Rice (35-20) 24. U.C. Irvine (34-18)
- 25. Stanford (30-21) 26. Texas A&M (36-19-1)
- 27. Fresno St. (35-23) 28. Fla. Gulf Coast (37-18)
- 29. Oregon (37-19) 30. Southern Miss. (32-21)

ESPN/USA Today Coaches

- 1. Texas (46-8)
- 2. Arizona State (45-7)
- 3. Virginia (45-10)
- 4. Coastal Carolina (47-7) 5. Florida (40-13)
- 6. Georgia Tech (44-11)
- 7. UCLA (41-11) 8. TCU (43-11)
- 9. South Carolina (43-13)
- 10. Louisville (46-10) 11. Cal State-Fullerton (37-15)
- 12. Arkansas (40-16) 13. Miami (Fla.) (39-15)
- 14. Florida State (39-16) 15. Oklahoma (42-14)
- 16. Auburn (39-17) 17. Vanderbilt (40-15)
- 18. Clemson (37-19) 19. Connecticut (43-12) 20. Rice (35-20)
- 21. Oregon (37-19) 22. Mississippi (36-20)
- 23. San Diego (33-18) 24. UC-Irvine (34-18) 25t. Virginia Tech (36-19) 25t. Kansas State (35-18)

NCBWA

- 1. Texas (46-8)
- 2. Virginia (45-10) 3. Arizona State (45-7)
- 4. Florida (40-13)
- 5. Coastal Carolina (47-7) 6. TCU (43-11)
- 7. Georgia Tech (44-11) 8. UCLA (41-11)
- 9. Louisville (46-10) 10. South Carolina (43-13)
- 11. Cal State Fullerton (37-15)
- 12. Oklahoma (42-14) 13. Florida State (39-16)
- 14. Miami (Fla.) (39-15) 15. Arkansas (40-16)
- 16. Auburn (39-17) 17. Clemson (37-19)
- 18. Connecticut (43-12)
- 19. Vanderbilt (40-15) 20. Rice (35-20)
- 21. UC Irvine (34-18) 22. Virginia Tech (36-19)
- 23. Oregon (37-19) 24. North Carolina (36-20)
- 25. Ole Miss (36-20)
- 26. San Diego (33-18) 27. Stanford (30-21)
- 28. Arizona (32-20) 29. College of Charleston (41-15)
- 30. LSU (36-20)

QUICK FACTS

THE UNIVERSITY OF VIRGINIA

• •	
Name	The University of Virginia
Founded	by Thomas Jefferson in 1819
Nicknames	Cavaliers, Wahoos, 'Hoos
Location	Charlottesville, Va.
Enrollment	20,399
President	John T. Casteen III (Virginia, '65)
Athletics Director	Craig Littlepage (Pennsylvania, '73)
Conference	Atlantic Coast
Colors	Orange and Blue

STADIUM INFORMATION

Facility (Capacity)	Ted Davenport Field
	at UVa Baseball Stadium (4,825)
Dimensions	
Surface	Natural Grass
First Year of Operation	2002
Largest Attendance Fig	gure4,825
	vs. North Carolina (May 16, 2010)
UVa's Overall Record in	r Facility 230-77
First Game	Feb. 16, 2002 vs. Bucknell
First Night Game	March 29, 2002 vs. Duke
First UVa Win	Feb. 16, 2002 vs. Bucknell (10-3)
First NCAA Regional.	June 4-6, 2004

COACHING STAFF

Head Coach	Brian O'Connor (Creighton, '93)
	Seventh season
Career/School Record	310-114-1, 126-71-1 ACC
Associate Head Coach k	Cevin McMullan (Indiana-Pa., '90)
Assistant Coach	Karl Kuhn (Florida, '92)
Assistant Coach	Eddie Smith (Notre Dame, '06)

TEAM INFORMATION

2009 Record49-15-1
ACC Record/Finish16-11-1/Fourth, Coastal Division
ACC Tournament4-0/Champions
NCAA Tournament College World Series Participants
Position Starters Returning/Lost9/0
Pitchers Returning/Lost
Lettermen Returning/Lost22/7
Newcomers12

ATHLETICS MEDIA RELATIONS

Assistant AD for Media Relations.	Jim Daves
Asst. Director/Baseball Contact	Andy Fledderjohann
Office	(434) 982-5131
Cell	(434) 906-0075
Email	fledder@virginia.edu
UVa Media Relations	(434) 982-5500
Media Relations Fax	(434) 982-5525
Davenport Field Press Box	(434) 244-4071
Official UVa Athletics Website	VirginiaSports.com

2010 ACC COACHES PRESEASON POLL

(first-place votes in parentheses)

Atlantic Division

Team, Points	Team, Points
1. Florida State (10), 70	1. Virginia (11), 71
2. Clemson (2), 62	2. Georgia Tech, 57
3. Boston College, 42	3. North Carolina (1), 44
3. NC State, 38	4. Miami, 42
4. Wake Forest, 21	5. Virginia Tech, 20

Coastal Division

6. Maryland, 19 6. Duke, 18

Overall champion: Virginia (8)

PARKER RIDES HOT STRETCH

- Jarrett Parker has come on strong over the last month (since April 20), batting .400 during UVa's stretch of 16 wins in 17 games.
- During that time, Parker has a team-best 15 extrabase hits (5 2B, 5 3B, 5 HR), 26 hits and 21 runs.
- He leads the ACC with eight triples this year and is tied for 10th in ACC history with 18 career triples.

GOSSELIN HAS BIG SUCCESS AT TOP OF ORDER

- Phil Gosselin moved into the Cavaliers' leadoff slot this year and has been solid, with a .379 batting average, .457 on base percentage and 15 stolen bases.
- He is second in the ACC in batting and third in hits (85).
- He ranks second in the ACC in doubles (21), seventh in triples (4) and 10th in stolen bases.
- Gosselin has reached base to lead off 20 games.
- He had a streak of 122-consecutive starts snapped April 24 when he sat out because of food poisoning.

HICKS SHOWS OFF THE ARM

- John Hicks has thrown out seven of the last 11 potential basestealers over the past 16 games.
- For the season, Hicks has thrown out 50 percent (16-of-32) of runners attempting to steal. That percentage ranks third nationally.
- As a team, UVa has thrown out 29-of-67 (ACC-best 43.3 percent) of potential basestealers.
- Opponents have stolen an ACC-low 38 bases vs. UVa.

NCAA Caught Stealing Pct.

Player,	School	Pct.	(CS-SBA)

1.	Rocky Gale, Portland	783 (18-23)
2.	Adam Nelson, Villanova	524 (11-21)
3.	John Hicks, Virginia	.500 (16-32)
	Gregg Glime, Baylor	500 (22-44)
г	Bryan Holaday, TCU	106 (10 27)

CAVALIERS RANKED NO. 2 IN LATEST RPI

- Virginia is ranked No. 3 in the latest RPI report, which was released May 18 by the NCAA. Arizona State tops the rankings.
- Virginia has 17 wins against the RPI top 50 this year, with games against Boston College (No. 48), Miami (No. 9) and Florida State (No. 12) remaining this week.

2010 NCAA RPI (through May 16 games)

Arizona State
 Virginia
 Coastal Carolina
 Florida
 Louisville
 Texas
 UCLA
 Arkansas
 Miami (Fla.)
 Georgia Tech

WAHOOS RACK UP SERIES WINS OVER RANKED TEAMS

- Virginia won all seven of its series against ranked foes, including ACC series wins over Top-10 opponents Florida State, Clemson, Georgia Tech and Miami.
- The Cavaliers are 16-7 this year against ranked foes.
- Virginia has played the most ranked opponents this year among ACC teams.

2010 HONORS

ACC HONORS

All-ACC First Team

Kevin Arico, Relief Pitcher Phil Gosselin, Outfield Danny Hultzen, Starting Pitcher

All-ACC Second Team

Tyler Cannon, Shortstop Robert Morey, Starting Pitcher Jarrett Parker, Outfield Keith Werman, Second Base

ACC Coach of the Year

Brian O'Connor

ACC Pitcher of the Year

Danny Hultzen

ACC Pitcher of the Week

Danny Hultzen, March 1 Danny Hultzen, May 2 Robert Morey, May 16

ACC Player of the Week

Dan Grovatt, March 15 Phil Gosselin, May 2

NATIONAL HONORS

Baseball America Preseason All-Americans

Jarrett Parker, first team (OF) Danny Hultzen, second team (UTL)

Brooks Wallace Award Watch List (top SS)

Tyler Cannon

Collegiate Baseball Preseason All-Americans

Jarrett Parker, first team (OF) Danny Hultzen, second team (UTL)

CoSIDA Academic All-District First Team

Danny Hultzen (P)

Dick Howser Trophy Semifinalist

Danny Hultzen

ESPN the Magazine Academic All-American

Danny Hultzen, second team

Golden Spikes Award Watch List

Phil Gosselin Danny Hultzen

Pitcher of the Year Watch List

Danny Hultzen

Rivals.com Preseason All-Americans

Danny Hultzen (UTL) Jarrett Parker (OF)

Stopper of the Year Midseason Watch List

Kevin Arico

BALANCE THROUGHOUT LINEUP

- UVa has gotten production from its entire lineup, with 10 players boasting at least 35 hits and 25 runs each.
- In 23 games at least eight of the nine Virginia starters have recorded at least one hit.
- On six occasions all nine UVa starters posted at least one hit.
- The Cavaliers are hitting an ACC-best .335 as a team.
 Ten regular starters are batting .290 or better.

VIRGINIA PITCHING LIMITS HITS

- Virginia's pitchers had given up an average of 7.68 hits per nine innings first in the ACC and fourth fewest in the nation.
- UVa ranked third nationally last year in fewest hits allowed per nine innings (7.97).
- UVa has given up more than nine hits just 16 times this season and four times in the last 21 games.

LEGGING OUT THE EXTRA BAGGERS

- Virginia has sprayed the ball all over the field this year and ranks among the nation's leaders in triples and doubles (ACC leader in triples, second in doubles).
- UVa has set school records in both categories, with 143 doubles and 30 triples.
- UVa ranks third nationally in triples behind Air Force and Arizona State (36 each)
- The Cavaliers also were 16th nationally in doubles.
- The extra-base hits are coming from everyone Jarrett Parker is the only Cavalier ranks in the top 50 nationally in either category; he is seventh nationally in triples with eight.

CANNON CLIMBS VIRGINIA CHARTS

- Tyler Cannon has now played in the most career games at UVa with 234. He passed David Stone (1999-2002) for first on the all-time UVa list April 30 at Duke.
- Cannon also comes into the week with 873 career at bats, which also is first in UVa history. He recently passed Ryan Gilleland (1995-98) for first.
- Cannon has 60 career doubles and has broken the UVa career doubles record, previously set by Brandon Guyer (53, 2005-07). He needs one double to reach the ACC's career Top 25.
- He also is third in triples (12), fourth in hits (266), fifth in runs (175), sixth in total bases (368), eighth in stolen bases (48), ninth in walks (106) and 11th in HBP (19).

GOLDEN EYES

- Virginia's offense ranks 24th nationally with 263 bases on balls.
- Interestingly, the Cavaliers are just sixth in walks in the ACC – six ACC teams rank among the NCAA's top 25 in walks.
- FSU (2), Clemson (3), NC State (4), Georgia Tech (6), and UNC (8) also rank among the top 25.

DEFENSE REMAINS AMONG NATION'S BEST

- Through 55 games, Virginia has committed 47 errors good for a .977 fielding percentage.
- UVa is second in the ACC in fielding and ninth nationally in fielding.
- The Cavaliers recorded a .972 fielding mark last year.
- The school record for fielding percentage is .975, set in 2005.

ARICO TIED FOR NATIONAL LEAD IN SAVES

- Kevin Arico leads all Division I pitchers in saves with 15 this season (in 18 attempts).
- He boasts 26 career saves second in Virginia history and tied for eighth in ACC history with UNC's Derrick DePriest (1997-2000).
- Former Cavalier Casey Lambert (2004-07) is the ACC's all-time leader with 43 saves.
- Arico was named to the midseason watch list for the NCBWA Stopper of the Year Award, presented to the top relief pitcher in NCAA Division I baseball.

OFFENSE REVS UP IN SECOND

- Virginia has outscored its opponents 41-28 in the first inning this year, but the Cavaliers have exploded from there.
- UVa has outscored its opponents 59-17 in the second inning this year and 175-54 from the second through the fourth innings.
- Overall, Virginia is outscoring its opponents 455-210 this season.

NOTING THE 14-GAME WIN STREAK

- Virginia posted the seventh-longest winning streak in the country this season, 14 games, from April 20 to May 16; the streak was snapped last Thursday at Miami.
- Virginia hit .351, with 71 extra-base hits, including 44 doubles, in the streak.
- The team posted a 2.50 ERA during this stretch, walking just 32 while striking out 111. Opponents batted just .216 in the 14 games.
- UVa also stole 17 bases in 21 attempts opponents were just 7-for-20 in that same 14-game span.
- Steven Proscia and John Hicks each had 18 RBI during the streak, while Phil Gosselin and Jarrett Parker had a team-high 21 hits each.

VIRGINIA RANKS 22ND NATIONALLY IN ATTENDANCE

- With a season average of 2,819 spectators per game, Virginia ranks 22nd nationally in attendance.
- UVa has drawn 93,040 fans this year (33 dates).
- Both totals easily are school records; UVa has obliterated the single-season attendance average record of 1,774, set in 2007.
- On April 6 vs. James Madison, UVa had its largest midweek attendance ever with 2,521 spectators.
- UVa ranks fourth in attendance this season among ACC schools, behind Florida State, Clemson and Miami.

UVA SHATTERS ATTENDANCE RECORDS

• Virginia broke its three-game series attendance record again last weekend, as 13,294 fans came out for

Hitting Streaks	Lo	ongest	С	urrent	_
10 Tyler Cannon		16		-	
1 Stephen Bruno		15		-	
8 John Hicks		14		14	
5 Phil Gosselin		14		2	
35 Kenny Swab		11		-	
2 Keith Werman		10		1	
7 John Barr		10		_	
21 Dan Grovatt		9		_	
19 Steven Proscia		9		1	
4 Reed Gragnani		7		'	
3 Jarrett Parker		7		7	
		5		1	
23 Danny Hultzen				-	
33 Franco Valdes		5		2	
6 Chris Taylor		4		2	
9 David Coleman		1		1	
27 Tyler Biddix		1		-	
Multiple Hit Games	2	3	4	5+	Total
5 Phil Gosselin	22	5	3	-	30
19 Steven Proscia	20	4	-	-	24
3 Jarrett Parker	18	4	-	1	23
10 Tyler Cannon	14	5	1	-	20
2 Keith Werman	11	3	2	-	16
21 Dan Grovatt	8	5	1	-	14
8 John Hicks	11	3	-	-	14
7 John Barr	9	2	1	-	12
35 Kenny Swab	8	2	2	-	12
1 Stephen Bruno	7	3	-	-	10
4 Reed Gragnani	5	1	-	-	6
6 Chris Taylor	3	1	-	-	4
23 Danny Hultzen	2	1	-	-	3
33 Franco Valdes	3	-	-	-	3
9 David Coleman	2	-	-	-	2
TEAM	143	39	10	1	193
Multiple RBI Games	2	3	4	5+	Total
8 John Hicks	10	4	-	-	14
19 Steven Proscia	6	3	5	-	14
5 Phil Gosselin	6	5	1	-	12
21 Dan Grovatt	9	1	2	-	12
3 Jarrett Parker	5	3	2	1	11
1 Stephen Bruno	7	1	1	-	9
10 Tyler Cannon	5	2	1	1	9
35 Kenny Swab	4	1	2	-	7
4 Reed Gragnani	3	2	-	-	5
2 Keith Werman	3	1	-	-	4
23 Danny Hultzen	1	2	-	-	3
7 John Barr	2	-	-	-	2
33 Franco Valdes	-	1	-	-	1
TEAM	61	26	14	2	103

the UNC series.

- Over the final three home weekends, UVa drew 38,530 fans for series against Georgia Tech, Virginia Tech and North Carolina.
- UVa has had six sellouts this season, including a stadium-record crowd of 4,825 on May 16 vs. UNC.
- A record total of 93,040 fans have come out this year (33 dates) the record was 65,661 in 2007 (37 dates).
- UVa has had 11 home crowds of more than 3,500 and averaged 3,801 for home ACC games.

IF YOU BUILD IT, THEY WILL COME

- Virginia has added 979 general admission bleacher seats down the right-field line this season.
- Nearly 600 new bleacher seats in right field were added for the UNC series (May 14-16), pushing the Davenport Field capacity to 4,825.
- Davenport Field started the season with a capacity of 3,600, and UVa has added seats on three occasions to push the capacity to 4,825.

VETERAN-LADEN CAVALIERS

- Virginia has one of its most experienced teams ever.
- The Cavaliers' returning position players have combined for 1,364 career starts, led by senior shortstop Tyler Cannon, who has started 228 games.
- Eleven players have started at least 50 career games apiece for UVa. Cannon, Dan Grovatt (170), Jarrett Parker (165), Phil Gosselin (157), Steven Proscia (118), John Hicks (112), Franco Valdes (110) and John Barr (100) each have made at least 100 career starts.

FRESHMEN PRODUCE WHILE WAITING TURN

- UVa's freshman infielders (Stephen Bruno, Reed Gragnani and Chris Taylor) have combined to go 77-for-209 (.368).
- Bruno is batting .392 and had a 15-game hit streak at one point this season.
- Gragnani is 11-for-25 in his last nine games.
- Taylor scored nine runs the week ending April 24 and had a career-high three hits out of the leadoff spot April 24 at Maryland.

BRUNO STREAK COMES TO HALT AT 15

- Stephen Bruno had his 15-game hit streak snapped April 16 vs. Virginia Tech.
- He batted .397 (23-for-58) during that stretch.
- It was the longest hit streak for a UVa freshman since Brandon Guyer recorded hits in 15 straight games in 2005.

MOST MARCH WINS EVER

- Virginia recorded one of its best months of March in program history.
- UVa won a school-record 16 games in March (16-3).
- It also is the third-best winning percentage for a UVa team in March (.842), behind only the 1967 (5-0) and 1971 (6-0) teams.

WAHOOS NOTCH FIRST SERIES WIN VS. FLORIDA STATE

- Virginia scored its first-ever series win against Florida State March 12-14, taking two of three games in Tallahassee.
- UVa was 0-for-14 in its previous three-game series with the Seminoles.
- It also marked the highest-ranked opponent that UVa has won a series against since March 17-18, 2007 at then-No. 1 North Carolina.

CAVALIERS EARN FIRST-EVER NO. 1 NATIONAL RANKING

- Virginia earned a No. 1 ranking from Baseball America and Rivals.com for six-consecutive weeks this season and has been back at No. 1 in the Baseball America rankings for the last five weeks.
- It marks the first No. 1 ranking in school history for Virginia Baseball.
- The baseball team becomes the 10th athletics program at Virginia to garner a No. 1 national ranking, joining men's basketball, women's basketball, field hockey, football, men's lacrosse, women's lacrosse, men's soccer, women's soccer and men's tennis.
- Virginia has had five teams ranked No. 1 this season baseball, men's lacrosse, women's rowing, men's soccer and men's tennis.

UVA LEADS NATION IN ERA LAST FIVE YEARS

- Virginia led all NCAA Division I teams in ERA over the past five seasons, boasting a 3.13 team ERA.
- UVa ranked in the top 15 in the country in ERA each of the last six seasons, including No. 3 marks in 2005, 2006, 2007 and 2009.
- North Carolina is the only other team to rank among the top 15 nationally in ERA for the last six years.
- Virginia is the only team in Division I to rank among the top 20 nationally in ERA, strikeouts and fewest hits and walks allowed each of the last two years.

NCAA Division I ERA Since 2005

1.	Virginia	3.13
	North Carolina	
3.	Wichita State	3.34
4.	Rice/Texas	3.48

CAVALIERS RANK THIRD IN SB SINCE 2006

- Virginia ranks third nationally in stolen bases the last four years with 495 (123.7 per year).
- UVa trails only Prairie View and Jackson State over that span.
- The Cavaliers stole 119 bases in 145 attempts last year, as five players stole at least 13 bases apiece.

NCAA Division I Stolen Bases Since 2006

1. Prairie View	561
2. Jackson State	556
3. Virginia	495
4. Mississippi Valley State	471
5. Wichita State	469

VERSATILITY KEY FOR CAVALIERS

- Much of the UVa's depth comes because of its versatility

 several players could see action at a variety of positions.
- several players could see action at a variety of positions.
 John Hicks and Kenny Swab each are athletic players
- John Hicks and Kenny Swab each are athletic players who primarily are catchers but both will shift to first base and the outfield at times.
- Danny Hultzen will pitch and also is a strong first baseman and will DH as well, while Phil Gosselin could play at second or left field.
- Corey Hunt (INF) and Shane Halley (OF) each will pitch, but are great defensive players in the field as well.

CAVALIERS LOOK TO REPEAT

- The Cavaliers claimed their first ACC Baseball Championship since 1996 last year. UVa won the tournament title in '96.
- The sixth seed, UVa was the lowest-seeded team to ever win the ACC Baseball Championship.
- Virginia defeated Clemson, North Carolina (by run rule), Duke and Florida State in consecutive days to win the crown.
- Virginia had three representatives on the ACC All-Tournament Team, highlighted by tournament MVP Dan Grovatt (8-for-15, 3 2B, HR, 5 RBI).
- Franco Valdes (5 RBI) and Danny Hultzen (6.1 IP, .357 BA) also made the squad.
- Virginia's bullpen stepped up and was outstanding at the ACC Baseball Championship.
- The bullpen combined to throw 17.1 innings in the four games (1.67 ERA).
- The 'pen allowed only three earned runs, 11 hits and five walks while striking out 20.
- Tyler Wilson notched two wins, while Andrew Carraway picked up one.
- Kevin Arico saved two games and finished three.

STARTING LINEUP BACK IN TACT

- Virtually the entire offense returns from 2009, including everyone from the starting lineup.
- Almost all of the offensive production is back 99 percent of the RBI-production returns, with 98.4 percent of the hit-producers (755 of 767) coming back.
- Virginia hit .327 last season the Cavaliers' best mark since 1985 and swatted 59 home runs UVa's most since 2002.
- Dan Grovatt (.356), Jarrett Parker (.355) and Tyler Cannon (.351) led UVa in batting last year. UVa has nine regular starters back who hit at least .292 last year.

CAPTAIN OF THE WEEK

- Instead of naming team captains for the season, UVa has decided that all 35 players are responsible to take captain roles throughout the year.
- Each week, one player will be designated the team captain and don the captain's C on his jersey.

Week 1	Tyler Cannon
Week 2	Neal Davis
Week 3	Keith Werman
Week 4	Phil Gosselin
Week 5	Dan Grovatt
Week 6	Danny Hultzer
Week 7	Cody Winiarsk
Week 8	Steven Proscia
Week 9	Tyler Biddix
Week 10	Tyler Wilson
Week 11	John Hicks
Week 12/13	Jarrett Parker
Week 14	John Barr
Week 15	TBA

CAVALIERS IN THE PROS

Major League Baseball

Javier Lopez (1996-98)	Pittsburgh Pirates
Mark Reynolds (2001-04)	Arizona Diamondbacks
Ryan Zimmerman (2003-05)	Washington Nationals

Minor League Baseball

Millor League Daseball
David Adams (2005-07) Trenton Thunder (AA)
Mike Ballard (2003-06)Okla. City RedHawks (AAA)
Andrew Carraway (2006-09) High Desert Mavericks
(High A)
Andrew Dobies (2002-04) Birmingham Barons (AA)
Sean Doolittle (2005-07)Sacramento River Cats (AAA)
Jeremy Farrell (2006-08)Bradenton Marauders (High A)
Brandon Guyer (2005-07) Tennessee Smokies (AA)
Casey Lambert (2004-07)*Tennessee Smokies (AA)
Jeff Lorick (2007-09)Rome Braves (A)
Joe Koshansky (2001-04) Nashville Sounds (AAA)
Tim Lavigne (1997-2000) Acereros del Norte
(Mexican League - AAA)
Pat McAnaney (2005-08)Mobile BayBears (AA)
Greg Miclat (2005-07)Frederick Keys (High A)
Mike Mitchell (2004-07) Modesto Nuts (High A)
Matt Packer (2007-09)Lake County Captains (A)
Robert Poutier (2005-09)Fort Wayne TipCaps (A)
Michael Schwimer (2005-08)Reading Phillies (AA)

Beau Seabury (2006-07) Modesto Nuts (High A)

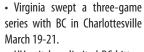
Jacob Thompson (2005-07)...... Mississippi Braves (AA)

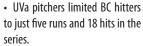
*will miss 2010 season because of injury

VIRGINIA VS. POOL OPPONENTS



NO. 8 BOSTON COLLEGE 2010 (UVa 3-0)





• Phil Gosselin was 7-for-10 in the

series, while Dan Grovatt went 4-for-10 and drove in six runs.

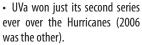
- Virginia pitchers posted a 1.67 ERA in the series, with starters Danny Hultzen, Robert Morey and Cody Winiarski combining for a 0.81 ERA while striking out 23 and walking just three
- Cody Winiarski (UVa's scheduled starter Wednesday) worked six innings to earn the Sunday win (ER, 3 H, 2 BB, 3 K).

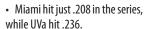
ALL-TIME SERIES

- Virginia is 13-1 all-time against Boston College, with all the meetings coming since BC started ACC play in 2006.
- UVa has won all five series; BC won its first game against UVa last year in Chestnut Hill, although the Cavaliers won two of three in the series.
- This is the teams' first-ever meeting in the tournament.



NO. 4 MIAMI 2010 (UVa 2-1)





• Jarrett Parker was 5-for-13 in the series, with a pair of triples as

well as a double.

• UVa's starting rotation (Kline, Morey, Hultzen) combined for a 2.65 ERA over 17 IP (5 ER, 15 K).

ALL-TIME SERIES

- Miami holds an 18-11 advantage in the all-time series with Virginia.
- UVa won two of three last weekend in Coral Gables, although the Hurricanes had won seven of the eight prior meetings.
- The teams have met only once in the ACC Tournament, with Miami winning 8-4 in the championship game of the 2008 tournament.



NO. 5 FLORIDA STATE 2010 (UVa 2-1)

- Virginia won two of three in Tallahassee March 12-14.
- It marked UVa's first-ever series win over the Seminoles.
- UVa won the opener, 5-0, behind seven shutout innings from Danny Hultzen.
- UVa scored six runs in the ninth inning to rally from an 8-3 deficit and win 9-8 in the Saturday game.
- FSU got a two-run homer from Tyler Holt in the eighth inning to win the finale, 9-8.
- Robert Morey (UVa's scheduled starter Thursday) pitched five innings and gave up five runs (three earned), seven hits and three walks with six strikeouts on March 13 vs. FSU.
- Dan Grovatt earned ACC Player of the Week honors following an 8-for-14, three homer weekend at FSU.

ALL-TIME SERIES

- Florida State owns a 43-16 all-time series advantage against Virginia.
- Virginia captured both meetings last year, winning 15-2 in Charlottesville and 6-3 in the ACC Championship Game.
- Virginia is 5-6 all-time vs. Florida State in the ACC Tournament.

HEAD COACH BRIAN O'CONNOR

PERSONAL INFORMATION

Born: April 21, 1971, in Omaha, Neb.

High School: Saint Albert H.S., Council Bluffs, Iowa (1989) **College:** Creighton (1993), bachelor's in marketing

Coaching Career:

Creighton, Assistant Coach (1993-94)

Notre Dame, Assistant Coach (1994-2001)

Notre Dame, Assoc. Head Coach (2001-03)

Virginia, Head Coach (2004-present)

Family: Married to former Cindy Petratis; three children - daughters, Ellie and Maggie and son, Dillon

VIRGINIA NOTES

- · Seventh season at Virginia
- Overall record of 310-114-1 (126-71-1 ACC)
- 2009 National Coach of the Year (NCBWA, CBI)
- 2009 ACBA Atlantic Region Coach of the Year
- Two-time ACC Coach of the Year (2004, 2010)
- NCAA tournament appearances in each of his six seasons (UVa had been to three NCAA tournaments prior to his arrival)
- Guided UVa to 2009 College World Series first in school history (Irvine Regional and Oxford Regional champions)
- Hosted NCAA regionals three times
- Third-fastest coach in ACC history to 250 wins (Jack Leggett, Mike Martin)
- In first six seasons, his teams averaged 44.1 wins per season
- Guided UVa to school-record 49 wins in 2009
- Led teams to ACC Championship games in 2005, 2008 and 2009 (won '09 title)
- Program has had 22 players picked in Major League Baseball Draft over the last four years
- UVa has had eight All-America and 23 all-conference selections in his tenure
- UVa has posted six 40-win seasons
- Has moved into second place in career wins at UVa only Dennis Womack has more (594, 1981-2003)

CAREER NOTES

- Associate head coach of Notre Dame's 2002 College World Series team
- Coached at Notre Dame from 1994-2003
- Played college baseball at Creighton and pitched on the Bluejays' 1991 College World Series team
- Played in the minor leagues in the Philadelphia Phillies' farm system before assistant coaching stints at Creighton and Notre Dame

COACHING RECORD AT VIRGINIA

Year	Overall	ACC	Postseason
2004	44-15	18-6	NCAA Regional
2005	41-20	14-14	NCAA Regional
2006	47-15	21-9	NCAA Regional
2007	43-14	19-9	NCAA Regional
2008	39-23	15-15	NCAA Regional
2009	49-15-1	16-11-1	NCAA College World Series
2010	45-10	23-7	-

Career 310-114-1 126-71-1

THE LAST TIME VIRGINIA ...

THE EAST TIME VINGINIA	
Won 10 or more consecutive games	April 20-May 16, 2010 (14 games)
Won 19 consecutive games (school record)	Feb. 20-March 20, 2009
	Feb. 20-March 20, 2009 (16 games)
Won 18 consecutive home games (school record)	Feb. 22-March 25, 2008
Lost five or more consecutive games	April 29-May 12, 2003 (5 games)
Scored 20 or more runs in a game	27 at Maryland (April 23, 2010)
Had 20 or more hits in a game	28 at Maryland (April 23, 2010)
	at North Carolina A&T (Feb. 13, 2004)
Shut out an opponent (9 innings)	at Florida State (5-0) (March 12, 2010)
	Stony Brook (3-0) (March 18, 2008)
Shut out consecutive opponents	Bucknell (12-0, 7-0), Feb. 20-21, 2009
Was shut out	at Miami (10-0), April 27, 2008
Was shut out in two consecutive games	NC State (6-0 and 1-0), April 9-10, 2005
Hit consecutive triples	larrett Parker and Tyler Cannon at UC Irvine (May 31, 2009)
Hit consecutive home runs	Steven Proscia and Jarrett Parker at Duke (May 1, 2010)
Hit three consecutive home runs	Jon Benick, Mark Rueffert
	and Dan Street at Virginia Tech (April 18, 2001)
Had four different players homer in one game	Matt Street, Josh Darby,
	Sean Doolittle, Joe Florio at Liberty (April 5, 2005)
Swept an ACC doubleheader	North Carolina (May 15, 2010)
Was swept in an ACC doubleheader	at Florida State (April 6, 2008)
Swept a three-game ACC series at home	North Carolina (May 16, 2010)
Swept a three-game ACC series on the road	at Duke (April 30-May 2, 2010)
	Georgia Tech (May 9-11, 2003)
	at Miami (April 25-27, 2008)

THE LAST TIME A CAVALIER ...

THE EWO HOTHE TUILS HE a Gaine	Jailett Faikei at Duke (May 1, 2010)
	Dan Street vs. Old Dominion in Charleston, S.C. (February 22, 2002)
	John Hicks vs. North Carolina (May 16, 2010)
	Phil Gosselin vs. Coastal Carolina (April 27, 2010)
Hit a home run over UVa's "Blue Monster".	Joe Koshansky
	vs. Central Connecticut (March 7, 2004)
	David Adams vs. William and Mary (Feb. 20, 2007)
Hit a pinch-hit home run	
Hit a home run to lead off a game	Phil Gosselin vs. VCU (May 4, 2010)
Hit for the cycle	Hunter Wyant at High Point (March 12, 2001)
Hit three doubles in a game	Dan Grovatt vs. Duke (May 23, 2009)
Hit two triples in a game	Steven Proscia vs. Towson (March 31, 2010)
Had four hits in a game	Phil Gosselin vs. Georgetown (April 28, 2010)
Had five hits in a game	Jarrett Parker at Duke (May 1, 2010)
Scored five or more runs in a game	Tyler Cannon (5) at Wake Forest (March 6, 2009)
Had five RBI in a game	Jarrett Parker vs. Towson (March 31, 2010)
Had six RBI in a game	Brandon Marsh vs. Maryland (April 27, 2007)
Had seven or more RBI in a game	Brandon Guyer (9) vs. Niagara (March 13, 2007)
Stole three bases in a game	Tyler Cannon vs. Georgia Tech (April 10, 2010)
	Greg Miclat (4) at Clemson (April 20, 2007)
Stole home	Danny Hultzen vs. Radford (April 8, 2010)
Walked five times in a game	Phil Gosselin at James Madison (March 17, 2010)
Had 10 or more strikeouts in a game	Danny Hultzen (13) at Duke (April 30, 2010)

Pitched back-to-back complete gamesRobert Morey vs. Duke (May 1, 2010) and UNC (May 15, 2010)
Pitched shutout.....Jacob Thompson vs. Maryland (April 27, 2007)

2010 Virginia Baseball Overall Statistics for Virginia (as of May 24, 2010) (All games Sorted by Batting avg)

Record: 45-10 Home: 30-4 Away: 15-6 ACC: 23-7

Player	avg	gp-gs	ab	r	h	2b	3b	hr	rbi	tb	sIg%	bb	hp	so	gdp	ob%	sf	sh	sb-att	ро	а	е	fld%
2 Keith Werman	.446	41-31	121	28	54	4	3	0	21	64	.529	17	4	9	0	.521	2	11	9-13	64	80	2	.986
1 Stephen Bruno	.392	34-25	97	29	38	9	1	3	30	58	.598	11	7	16	2	.479	2	1	5-7	11	24	2	.946
5 Phil Gosselin	.379	54-54	224	56	85	21	4	7	49	135	.603	32	4	39	3	.457	5	2	15-18	82	65	0	1.000
7 John Barr	.368	40-31	114	29	42	10	2	1	17	59	.518	21	4	19	0	.479	1	2	6-7	44	0	0	1.000
35Kenny Swab	.345	38-31	116	29	40	7	0	4	28	59	.509	15	6	23	1	.442	1	2	2-2	235	19	1	.996
10 Tyler Cannon	.342	49-49	190	39	65	17	3	3	34	97	.511	28	0	35	4	.423	2	4	9-14	78	88	7	.960
3 Jarrett Parker	.340	55-55	206	49	70	15	8	8	48	125	.607	28	8	48	0	.427	6	1	8-10	142	1	0	1.000
19 Steven Proscia	.317	54-54	218	45	69	16	4	8	58	117	.537	17	4	37	3	.364	8	0	7-7	38	86	14	.899
8 John Hicks	.297	53-53	209	49	62	16	0	7	41	99	.474	11	6	28	3	.345	3	2	6-7	370	52	5	.988
21 Dan Grovatt	.291	51-51	199	40	58	8	3	6	48	90	.452	34	4	33	3	.393	7	2	6-7	99	2	1	.990
4 Reed Gragnani	.367	26-12	60	12	22	3	0	0	17	25	.417	8	2	11	2	.451	1	0	3-4	26	1	0	1.000
6 Chris Taylor	.321	25-11	53	19	17	2	1	0	5	21	.396	16	3	10	2	.493	1	0	0-0	4	19	4	.852
23 Danny Hultzen	.286	24-15	56	16	16	9	0	0	10	25	.446	10	0	9	3	.394	0	1	3-3	48	16	1	.985
9 David Coleman	.238	25-2	21	6	5	1	0	1	4	9	.429	3	2	8	0	.370	1	0	0-0	11	0	0	1.000
33 Franco Valdes	.208	23-22	77	7	16	4	1	1	8	25	.325	10	0	22	3	.299	0	3	0-1	198	13	2	.991
27 Tyler Biddix	.167	7-0	6	1	1	1	0	0	1	2	.333	2	0	1	0	.333	1	0	0-0	8	0	1	.889
12 Corey Hunt	.000	3-0	2	1	0	0	0	0	0	0	.000	0	0	0	1	.000	0	0	0-0	2	0	0	1.000
Totals	.335	55	1969	455	660	143	30	49	419	1010	.513	263	54	348	30	.420	41	31	79-100	1483	518	47	.977
Opponents	.231	55	1829	210	422	69	12	43	199	644	.352	184	24	467	37	.307	15	16	38-67	1410	516	64	.968

LOB - Team (494), Opp (375). DPs turned - Team (44), Opp (36). Cl - Team (0), Opp (1). IBB - Team (6), Cannon, T. 2, Proscia, S. 1, Gosselin, P. 1, Valdes, F. 1, Hicks, J. 1, Opp (3). Picked off - Parker, J. 3, Barr, J. 2, Hicks, J. 2, Werman, K. 1, Bruno, S. 1, Gosselin, P. 1.

(All games Sorted by Earned run avg)

Player	era	w-l	арр	gs	cg	sho	sv	ip	h	r	er	bb	so	2b	3b	hr	b/avg	wp	hp	bk:	sfa	sha
23 Danny Hultzen	2.08	8-1	13	13	1	0/2	0	86.2	56	22	20	20	106	7	3	6	.179	5	3	0	1	4
22 Robert Morey	3.14	9-2	13	13	2	0/0	0	86.0	67	34	30	33	66	11	1	6	.218	7	2	0	3	5
32 Cody Winiarski	4.23	5-0	13	12	0	0/0	o	61.2	65	30	29	23	36	7	3	10	.275	4	8	1	2	3
28 Chad O'Connor	1.35	0-0	10	0	0	0/1	o	13.1	10	2	2	4	16	1	0	2	.204	0	0	1	0	0
17 Shane Halley	1.98	2-0	8	1	0	0/0	0	13.2	10	3	3	9	16	0	0	1	.208	1	0	1	1	0
11 Kevin Arico	3.04	1-1	24	0	0	0/1	15	26.2	21	10	9	7	36	5	0	1	.210	0	2	1	0	0
16 Branden Kline	3.06	4-0	17	6	0	0/0	2	50.0	40	21	17	14	41	6	3	3	.219	0	2	1	1	0
18 Tyler Wilson	3.25	6-3	26	0	0	0/1	3	52.2	36	19	19	23	57	5	0	5	.193	1	2	1	1	1
31 Justin Thompson	3.79	3-0	11	0	0	0/0	0	19.0	13	8	8	6	24	3	0	2	.186	1	1	1	0	0
25 Will Roberts	3.82	3-0	10	6	0	0/0	1	30.2	32	15	13	20	26	7	0	1	.278	6	0	0	2	0
47 Whit Mayberry	5.62	1-2	12	4	0	0/0	0	24.0	28	17	15	10	24	8	1	3	.301	1	2	1	1	2
12 Corey Hunt	7.20	0-0	10	0	0	0/0	0	10.0	15	8	8	6	8	3	0	1	.366	1	0	0	2	0
39 Neal Davis	7.94	2-1	18	0	0	0/0	0	17.0	25	18	15	7	8	5	1	1	.338	0	2	0	1	1
21 Dan Grovatt	9.00	1-0	4	0	0	0/0	0	3.0	4	3	3	2	3	1	0	1	.308	1	0	0	0	0
Totals	3.48	45-10	55	55	3	2/2	21	494.1	422	210	191	184	467	69	12	43	. 23 1	28	24	8	15	16
Opponents	7.81	10-45	55	55	1	0/0	3	470.0	660	455	408	263	348	143	30	49	.335	71	54	13	41	31

PB - Team (8), Hicks, J. 4, Valdes, F. 3, Swab, K. 1, Opp (14). Pickoffs - Team (4), Winiarski, C 2, Kline, B. 1, Hicks, J. 1, Opp (11). SBA/ATT - Hicks, J. (16-32), Valdes, F. (11-16), Swab, K. (10-16), Mayberry, W. (9-13), Roberts, W. (7-9), Morey, R. (2-8), Kline, B. (3-7), Wilson, T. (4-7), Hultzen, D. (4-7), Winiarski, C (2-5), Davis, N. (4-4), Halley, S. (1-3), Arico, K. (2-2), Hunt, C. (0-1), O'Connor, C. (0-1).

2010 Virginia Baseball Conference statistics for Virginia (as of May 24, 2010) (ACC games only Sorted by Batting avg)

Record: 23-7 Home: 12-3 Away: 11-4 ACC: 23-7

Player	avg	gp-gs	ab	r	h	2b	3b	hr	rbi	tb	slg%	bb	hp	so	gdp	ob%	sf	sh	sb-att	ро	а	е	fld%
3 Jarrett Parker	.371	30-30	116	27	43	9	5	5	21	77	.664	12	3	29	0	.436	2	1	4-5	83	1	0	1.000
2 Keith Werman	.354	24-20	79	13	28	1	1	0	10	31	.392	11	2	7	0	.441	1	6	4-7	41	49	2	.978
35Kenny Swab	.352	17-14	54	14	19	4	0	3	14	32	.593	3	2	18	0	.407	0	1	0-0	103	8	1	.991
1 Stephen Bruno	.352	18-13	54	13	19	4	0	2	15	29	.537	5	3	11	1	.435	0	1	2-3	3	5	1	.889
5 Phil Gosselin	.344	29-29	122	25	42	13	1	2	22	63	.516	15	2	24	2	.418	2	2	4-6	47	27	0	1.000
7 John Barr	.344	20-17	64	15	22	7	1	0	6	31	.484	7	0	10	0	.408	0	2	3-4	21	0	0	1.000
10 Tyler Cannon	.336	29-29	110	22	37	7	0	3	14	53	.482	18	0	25	2	.423	2	3	6-9	52	53	4	.963
19 Steven Proscia	.298	30-30	121	22	36	9	0	5	22	60	.496	11	1	21	3	.356	2	0	3-3	18	41	6	.908
8 John Hicks	.282	29-29	117	27	33	8	0	5	26	56	.479	7	2	18	2	.331	1	1	3-3	201	26	3	.987
21 Dan Grovatt	.274	29-29	117	18	32	4	1	6	31	56	.479	18	1	20	2	.370	2	1	3-3	59	1	0	1.000
33 Franco Valdes	.161	17-16	56	5	9	2	0	1	3	14	.250	7	0	20	2	.254	0	1	0-0	141	9	1	.993
	1		ı																				
23 Danny Hultzen	.333	10-4	15	5	5	3	0	0	4	8	.533	2	0	2	2	.412	0	0	1-1	8	8	1	.941
9 David Coleman	.333	14-0	6	1	2	0	0	0	2	2	.333	1	0	1	0	.429	0	0	0-0	4	0	0	1.000
4 Reed Gragnani	.276	11-7	29	8	8	2	0	0	6	10	.345	2	2	8	1	.364	0	0	0-1	14	0	0	1.000
6 Chris Taylor	.261	10-4	23	3	6	1	0	0	2	7	.304	4	1	7	0	.393	0	0	0-0	3	9	1	.923
12 Corey Hunt	.000	1-0	1	0	0	0	0	0	0	0	.000	0	0	0	0	.000	0	0	0-0	2	0	0	1.000
Totals	.315	30	1084	218	341	74	9	32	198	529	.488	123	19	221	17	.390	12	19	33-45	814	261	24	.978
Opponents	.224	30	1010	110	226	34	7	26	105	352	.349	88	17	245	16	.295	6	7	16-26	789	292	31	.972

LOB - Team (251), Opp (204). DPs turned - Team (21), Opp (19). CI - Team (0), Opp (1). IBB - Team (4), Cannon, T. 2, Hicks, J. 1, Valdes, F. 1, Opp (1). Picked off - Parker, J. 2, Bruno, S. 1, Werman, K. 1, Barr, J. 1.

(ACC games only Sorted by Earned run avg)

Player	era	w-l	app g	gs	cg	sho	sv	ip	h	r	er	bb	so	2b	3b	hr	b/avg	wp	hp	bk :	sfa :	sha_
23 Danny Hultzen	2.30	6-0	10 1	10	1	0/1	0	66.2	45	18	17	17	81	5	3	6	.184	5	2	0	1	1
22 Robert Morey	3.01	7-1	10 1	10	2	0/0	0	68.2	51	26	23	25	58	9	0	4	.209	4	2	0	2	5
18 Tyler Wilson	3.41	4-3	16	0	0	0/1	2	34.1	22	13	13	14	38	4	0	4	.183	0	1	1	0	0
32 Cody Winiarski	3.59	4-0	10	9	0	0/0	0	47.2	48	20	19	16	25	4	2	8	.264	3	8	1	1	1
28 Chad O'Connor	0.00	0-0	1	0	0	0/0	o	2.2	2	0	0	1	1	0	0	0	.222	0	0	0	0	0
17 Shane Halley	0.00	0-0	2	0	0	0/0	0	1.2	2	0	0	0	0	0	0	0	.333	0	0	1	1	0
25 Will Roberts	0.00	0-0	1	0	0	0/0	0	0.0	1	0	0	1	0	1	0	0	1.000	0	0	0	0	0
16 Branden Kline	1.10	0-0	5	1	0	0/0	1	16.1	10	3	2	3	13	1	1	1	.169	0	1	0	1	0
12 Corey Hunt	3.00	0-0	3	0	0	0/0	0	3.0	4	1	1	0	1	1	0	0	.308	0	0	0	0	0
11 Kevin Arico	5.65	1-1	13	0	0	0/1	6	14.1	16	10	9	6	16	4	0	1	.276	0	1	1	0	0
47 Whit Mayberry	8.44	0-1	3	0	0	0/0	0	5.1	6	5	5	4	6	1	0	0	.273	1	1	1	0	0
31 Justin Thompson	9.00	0-0	4	0	0	0/0	0	4.0	5	4	4	0	3	1	0	1	.294	0	1	0	0	0
21 Dan Grovatt	9.00	1-0	1	0	0	0/0	0	1.0	1	1	1	0	1	0	0	1	.250	0	0	0	0	0
39 Neal Davis	9.53	0-1	5	0	0	0/0	0	5.2	13	9	6	1	2	3	1	0	.419	0	0	0	0	0
Totals	3.32	23-7	30	30	3	1/1	9	271.1	226	110	100	88	245	34	7	26	.224	13	17	5	6	7
Opponents	6.74	7-23	30	30	1	0/0	2	263.0	341	218	197	123	221	74	9	32	.315	32	19	6	12	19

PB - Team (5), Hicks, J. 3, Valdes, F. 2, Opp (6). Pickoffs - Team (2), Winiarski, C 2, Opp (6). SBA/ATT - Hicks, J. (7-11), Valdes, F. (7-11), Morey, R. (2-6), Hultzen, D. (4-6), Wilson, T. (2-4), Mayberry, W. (4-4), Winiarski, C (1-2), Arico, K. (1-1), Swab, K. (1-1), Davis, N. (1-1), Kline, B. (1-1), O'Connor, C. (0-1).

2010 Virginia Baseball Game Results for Virginia (as of May 24, 2010) (All games)

Date	Opponent		Score	Inns	Overall	ACC	Pitcher of record	Attend	Time
Feb 19, 2010	at #11 East Carolina	W	6-2	9	1-0-0	0-0-0	Hultzen, D. (W 1-0)	5012	2:46
Feb 20, 2010	at #11 East Carolina	L	1-6	9	1-1-0	0-0-0	Morey, R. (L 0-1)	5136	3:07
Feb 21, 2010	at #11 East Carolina	W	14-11	9	2-1-0	0-0-0	Davis, N. (W 1-0)	4774	4:11
Feb 24, 2010	GEORGE WASHINGTON	W	5-2	9	3-1-0	0-0-0	Roberts, W. (W 1-0)	1567	3:04
Feb 26, 2010	RHODE ISLAND	W	13-0	9	4-1-0	0-0-0	Hultzen, D. (W 2-0)	1668	2:59
Feb 27, 2010	RHODE ISLAND	W	22-2	9	5-1-0	0-0-0	Morey, R. (W 1-1)	2041	2:52
Feb 28, 2010	RHODE ISLAND	W	8-5	9	6-1-0	0-0-0	Winiarski, C (W 1-0)	1969	3:03
Mar 05, 2010	WRIGHT STATE	L	1-2	9	6-2-0	0-0-0	Hultzen, D. (L 2-1)	1740	2:43
Mar 06, 2010	DARTMOUTH	W	14-3	9	7-2-0	0-0-0	Morey, R. (W 2-1)	2414	2:52
Mar 07, 2010	DARTMOUTH-1	W	11-5	9	8-2-0	0-0-0	Wilson, T. (W 1-0)	-	3:04
Mar 07, 2010	WRIGHT STATE-2	W	13-3	9	9-2-0	0-0-0	Davis, N. (W 2-0)	2557	2:51
Mar 10, 2010	at William and Mary	W	12-6	9	10-2-0	0-0-0	Wilson, T. (W 2-0)	1304	3:36
* Mar 12, 2010	at #3 Florida State	W	5-0	9	11-2-0	1-0-0	Hultzen, D. (W 3-1)	3857	2:45
* Mar 13, 2010	at #3 Florida State	W	9-8	9	12-2-0	2-0-0	Grovatt, D. (W 1-0)	4528	3:54
* Mar 14, 2010	at #3 Florida State	L	8-9	9	12-3-0	2-1-0	Wilson, T. (L 2-1)	4204	3:16
Mar 16, 2010	WILLIAM AND MARY	W	9-1	9	13-3-0	2-1-0	Roberts, W. (W 2-0)	1815	3:16
Mar 17, 2010	at James Madison	W	6-3	9	14-3-0	2-1-0	Kline, B. (W 1-0)	1815	3:22
* Mar 19, 2010	BOSTON COLLEGE	W	7-1	9	15-3-0	3-1-0	Hultzen, D. (W 4-1)	2923	2:25
* Mar 20, 2010	BOSTON COLLEGE	W	4-3	9	16-3-0	4-1-0	Morey, R. (W 3-1)	3513	2:54
* Mar 21, 2010	BOSTON COLLEGE	W	11-1	9	17-3-0	5-1-0	Winiarski, C (W 2-0)	3206	2:36
Mar 23, 2010	MARSHALL	W	6-3	9	18-3-0	5-1-0	Kline, B. (W 2-0)	1687	2:50
* Mar 26, 2010	#5 CLEMSON	W	4-3	9	19-3-0	6-1-0	Wilson, T. (W 3-1)	2305	2:53
* Mar 27, 2010	#5 CLEMSON-1	L	5-8	9	19-4-0	6-2-0	Mayberry, W. (L 0-1)	3540	3:27
* Mar 27, 2010	#5 CLEMSON-2	W	3-1	9	20-4-0	7-2-0	Winiarski, C (W 3-0)	3012	2:30
Mar 30, 2010	TOWSON	W	8-5	9	21-4-0	7-2-0	Halley, S. (W 1-0)	1713	2:50
Mar 31, 2010	TOWSON	W	17-4	9	22-4-0	7-2-0	Roberts, W. (W 3-0)	2042	3:25
* Apr 02, 2010	at NC State	L	5-6	(11)	22-5-0	7-3-0	Davis, N. (L 2-1)	1519	3:52
* Apr 03, 2010	at NC State	W	8-4	9	23-5-0	8-3-0	Morey, R. (W 4-1)	1458	3:39
* Apr 04, 2010	at NC State	L	6-7	9	23-6-0	8-4-0	Wilson, T. (L 3-2)	1024	3:24
Apr 06, 2010	JAMES MADISON	W	9-4	9	24-6-0	8-4-0	Thompson, J. (W 1-0)	2521	3:43
Apr 07, 2010	RADFORD	W	12-2	9	25-6-0	8-4-0	Mayberry, W. (W 1-1)	2052	2:51
* Apr 09, 2010	#2 GEORGIA TECH #2 GEORGIA TECH	W	7-4 7-9	9 9	26-6-0 26-7-0	9-4-0 9-5-0	Hultzen, D. (W 5-1)	4155	3:02 3:13
* Apr 10, 2010 * Apr 11, 2010	#2 GEORGIA TECH	L W	7-9 9-1	9	27-7-0	10-5-0	Morey, R. (L 4-2) Winiarski, C (W 4-0)	4219 4205	3:01
Apr 14, 2010	at #26 VMI	VV L	3-12	9	27-7-0	10-5-0	Mayberry, W. (L 1-2)	1463	3:28
* Apr 16, 2010	#20 VIRGINIA TECH	W	4-2	9	28-8-0	11-5-0	Wilson, T. (W 4-2)	4219	2:48
* Apr 17, 2010	#20 VIRGINIA TECH	W	8-2	9	29-8-0	12-5-0	Morey, R. (W 5-2)	4219	2:50
* Apr 18, 2010	#20 VIRGINIA TECH	L	5-8	9	29-9-0	12-6-0	Arico, K. (L 0-1)	4219	3:15
Apr 10, 2010 Apr 20, 2010	RICHMOND	W	11-3	9	30-9-0	12-6-0	Halley, S. (W 2-0)	1978	3:25
Apr 21, 2010	GEORGE MASON	w	10-3	9	31-9-0	12-6-0	Thompson, J. (W 2-0)	1738	3:13
* Apr 23, 2010	at Maryland-1	w	5-1	9	32-9-0	13-6-0	Hultzen, D. (W 6-1)	488	2:39
* Apr 23, 2010	at Maryland-2	w	27-4	9	33-9-0	14-6-0	Morey, R. (W 6-2)	849	3:35
* Apr 24, 2010	at Maryland	w	11-2	9	34-9-0	15-6-0	Winiarski, C (W 5-0)	757	3:07
Apr 27, 2010	#10 COASTAL CAROLINA	w	6-3	9	35-9-0	15-6-0	Kline, B. (W 3-0)	2260	2:46
Apr 28, 2010	GEORGETOWN	W	10-5	9	36-9-0	15-6-0	Thompson, J. (W 3-0)	2052	3:06
* Apr 30, 2010	at Duke	W	12-3	9	37-9-0	16-6-0	Hultzen, D. (W 7-1)	623	2:51
* May 01, 2010	at Duke	W	11-1	9	38-9-0	17-6-0	Morey, R. (W 7-2)	819	2:37
* May 02, 2010	at Duke	W	10-6	9	39-9-0	18-6-0	Wilson, T. (W 5-2)	718	3:13
May 04, 2010	VCU	W	10-5	9	40-9-0	18-6-0	Kline, B. (W 4-0)	2197	2:26
* May 15, 2010	#21 NORTH CAROLINA-1	W	3-2	9	41-9-0	19-6-0	Arico, K. (W 1-1)	4257	2:56
* May 15, 2010	#21 NORTH CAROLINA-2	W	5-1	9	42-9-0	20-6-0	Morey, R. (W 8-2)	4212	2:30
* May 16, 2010	#21 NORTH CAROLINA	W	5-3	9	43-9-0	21-6-0	Wilson, T. (W 6-2)	4825	2:40
* May 20, 2010	at #9 Miami	L	4-5	(11)	43-10-0	21-7-0	Wilson, T. (L 6-3)	2877	3:52
* May 21, 2010	at #9 Miami	W	3-1	9	44-10-0	22-7-0	Morey, R. (W 9-2)	3450	3:34
* May 22, 2010	at #9 Miami	W	7-4	9	45-10-0	23-7-0	Hultzen, D. (W 8-1)	3176	3:42

⁽⁾ extra inning game

2010 Virginia Baseball Overall Statistics for Virginia (as of May 24, 2010) (All games vs Boston College Sorted by Batting avg)

Record: 3-0 Home: 3-0 Away: 0-0 ACC: 3-0

Player	avg	gp-gs	ab	r	h	2b	3b	hr	rbi	tb	sIg%	bb	hp	so	gdp	ob%	sf	sh	sb-att	ро	а	е	fld%
5 Phil Gosselin	.700	3-3	10	3	7	3	0	0	4	10	1.000	2	1	1	0	.769	0	1	1-1	1	0	0	1.000
21 Dan Grovatt	.400	3-3	10	2	4	0	1	1	6	9	.900	2	0	4	0	.462	1	0	0-0	8	0	0	1.000
3 Jarrett Parker	.333	3-3	12	3	4	2	1	0	4	8	.667	0	1	3	0	.385	0	0	0-0	11	0	0	1.000
33 Franco Valdes	.286	2-2	7	2	2	1	0	0	0	3	.429	2	0	1	0	.444	0	0	0-0	18	0	0	1.000
10 Tyler Cannon	.273	3-3	11	1	3	1	0	0	2	4	.364	1	0	2	0	.333	0	0	0-0	8	5	0	1.000
2 Keith Werman	.273	3-3	11	1	3	0	0	0	2	3	.273	1	0	0	0	.333	0	2	1-1	4	7	0	1.000
19 Steven Proscia	.222	3-3	9	2	2	1	0	0	1	3	.333	2	0	0	1	.333	1	0	0-0	1	2	1	.750
8 John Hicks	.167	3-3	12	2	2	1	0	0	1	3	.250	0	0	0	1	.167	0	0	0-0	24	2	0	1.000
	ı		ı																				
1 Stephen Bruno	1.000	1-0	1	1	1	0	0	0	0	1	1.000	0	0	0	0	1.000	0	0	0-0	0	0	0	.000
7 John Barr	.500	1-1	2	2	1	0	0	0	0	1	.500	1	0	0	0	.667	0	0	0-0	0	0	0	.000
4 Reed Gragnani	.333	1-1	3	2	1	0	0	0	0	1	.333	0	0	0	0	.333	0	0	0-0	0	0	0	.000
23 Danny Hultzen	.333	1-1	3	1	1	0	0	0	0	1	.333	0	0	0	1	.333	0	0	1-1	1	2	0	1.000
35Kenny Swab	.250	2-1	4	0	1	0	0	0	0	1	.250	0	0	2	0	.250	0	0	0-0	4	2	0	1.000
6 Chris Taylor	.000	2-0	1	0	0	0	0	0	0	0	.000	1	0	1	0	.500	0	0	0-0	0	0	0	.000
9 David Coleman	.000	2-0	0	0	0	0	0	0	0	0	.000	1	0	0	0	1.000	0	0	0-0	0	0	0	.000
Totals	.333	3	96	22	32	9	2	1	20	48	.500	13	2	14	3	.416	2	3	3-3	81	21	1	.990
Opponents	.189	3	95	5	18	3	1	2	5	29	.305	6	1	29	3	.245	0	0	0-1	72	30	2	.981

LOB - Team (22), Opp (16). DPs turned - Team (3), Opp (4).

(All games vs Boston College Sorted by Earned run avg)

Player	era	w-l	арр	gs	cg	sho	sv	ip	h	r	er	bb	so	2b	3b	hr	b/avg	wp	hp	bk	sfa	sha
22 Robert Morey	0.00	1-0	1	1	0	0/0	0	7.0	4	0	0	0	8	1	0	0	.174	0	0	0	0	0
23 Danny Hultzen	1.12	1-0	1	1	0	0/0	0	8.0	3	1	1	1	12	1	1	1	.111	0	0	0	0	0
32 Cody Winiarski	1.50	1-0	1	1	0	0/0	0	6.0	3	1	1	2	3	0	0	1	.150	1	0	0	0	0
47 Whit Mayberry	0.00	0-0	1	0	0	0/0	ol	2.0	4	0	0	0	3	0	0	0	.400	0	0	0	0	0
17 Shane Halley	0.00	0-0	1	0	0	0/0	0	1.0	1	0	0	0	0	0	0	0	.250	0	0	1	0	0
39 Neal Davis	0.00	0-0	1	0	0	0/0	0	1.0	1	0	0	0	0	0	0	0	.250	0	0	0	0	0
18 Tyler Wilson	0.00	0-0	1	0	0	0/0	0	1.0	0	0	0	2	1	0	0	0	.000	0	0	0	0	0
11 Kevin Arico	27.00	0-0	1	0	0	0/0	0	1.0	2	3	3	1	2	1	0	0	.400	0	1	1	0	0
Totals	1.67	3-0	3	3	0	0/0	0	27.0	18	5	5	6	29	3	1	2	. 189	1	1	2	0	0
Opponents	7.88	0-3	3	3	0	0/0	0	24.0	32	22	21	13	14	9	2	1	.333	3	2	1	2	3

Pickoffs - Team (1), Winiarski, C1. SBA/ATT - Hicks, J. (0-1), Morey, R. (0-1).

2010 Virginia Baseball Overall Statistics for Virginia (as of May 24, 2010) (All games vs Florida State Sorted by Batting avg)

Record: 2-1 Home: 0-0 Away: 2-1 ACC: 2-1

Player	avg	gp-gs	ab	r	h	2b	3b	hr	rbi	tb	slg%	bb	hp	so	gdp	ob%	sf	sh	sb-att	ро	а	е	fld%
21 Dan Grovatt	.571	3-3	14	5	8	0	0	3	5	17	1.214	0	0	2	0	.533	1	0	0-0	4	0	0	1.000
1 Stephen Bruno	.500	3-2	6	2	3	1	0	1	2	7	1.167	0	1	1	0	.571	0	0	0-0	0	0	0	.000
19 Steven Proscia	.417	3-3	12	2	5	1	0	0	4	6	.500	2	0	0	0	.467	1	0	1-1	2	3	0	1.000
10 Tyler Cannon	.385	3-3	13	3	5	1	0	0	1	6	.462	3	0	6	0	.500	0	0	0-1	2	4	1	.857
4 Reed Gragnani	.333	3-1	6	3	2	1	0	0	1	3	.500	0	1	2	0	.429	0	0	0-1	0	0	0	.000
5 Phil Gosselin	.308	3-3	13	2	4	2	0	1	2	9	.692	3	0	4	0	.438	0	0	0-2	4	5	0	1.000
7 John Barr	.286	3-2	7	0	2	0	0	0	0	2	.286	0	0	2	0	.286	0	0	1-1	3	0	0	1.000
3 Jarrett Parker	.250	3-3	12	2	3	0	0	0	1	3	.250	3	0	5	0	.400	0	0	2-2	11	0	0	1.000
8 John Hicks	.000	3-3	13	1	0	0	0	0	0	0	.000	1	1	1	0	.133	0	0	0-0	23	3	0	1.000
33 Franco Valdes	.000	3-2	7	0	0	0	0	0	0	0	.000	2	0	3	1	.222	0	0	0-0	18	0	0	1.000
	1		ı																	1			
35Kenny Swab	.667	1-1	3	1	2	0	0	0	0	2	.667	0	0	1	0	.667	0	0	0-0	5	1	1	.857
2 Keith Werman	.200	2-1	5	1	1	0	0	0	2	1	.200	0	0	0	0	.200	0	0	0-0	4	3	0	1.000
23 Danny Hultzen	.000	2-0	1	0	0	0	0	0	0	0	.000	0	0	1	0	.000	0	0	0-0	1	3	0	1.000
6 Chris Taylor	.000	1-0	0	0	0	0	0	0	0	0	.000	1	0	0	0	1.000	0	0	0-0	0	0	0	.000
9 David Coleman	.000	2-0	0	0	0	0	0	0	0	0	.000	0	0	0	0	.000	0	0	0-0	0	0	0	.000
Totals	.313	3	112	22	35	6	0	5	18	56	.500	15	3	28	1	.402	2	0	4-8	78	24	3	.971
Opponents	.257	3	101	17	26	7	2	4	17	49	.485	7	1	26	1	.309	1	3	1-1	81	26	5	.955

LOB - Team (30), Opp (18). DPs turned - Team (1), Opp (1). Cl - Team (0), Opp (1).

(All games vs Florida State Sorted by Earned run avg)

Player	era	w-l	app g	gs	cg	sho	sv	ip	h	r	er	bb	so	2b	3b	hr	b/avg	wp	hp	bk	sfa	sha
23 Danny Hultzen	0.00	1-0	1	1	0	0/1	0	6.0	2	0	0	0	6	1	0	0	.100	0	0	0	0	0
18 Tyler Wilson	4.50	0-1	2	0	0	0/1	0	4.0	1	2	2	1	5	0	0	1	.077	0	0	0	0	0
22 Robert Morey	5.40	0-0	1	1	0	0/0	0	5.0	7	5	3	3	6	2	0	0	.333	1	0	0	1	3
32 Cody Winiarski	9.82	0-0	1	1	0	0/0	0	3.2	7	4	4	1	3	1	1	2	.412	0	1	0	0	0
11 Kevin Arico	0.00	0-0	2	0	0	0/1	1	2.0	2	0	0	0	2	0	0	0	.286	0	0	0	0	0
12 Corey Hunt	0.00	0-0	1	0	0	0/0	0	1.0	1	0	0	0	0	1	0	0	.250	0	0	0	0	0
47 Whit Mayberry	9.00	0-0	1	0	0	0/0	0	2.0	1	2	2	2	3	1	0	0	.143	0	0	0	0	0
21 Dan Grovatt	9.00	1-0	1	0	0	0/0	0	1.0	1	1	1	0	1	0	0	1	.250	0	0	0	0	0
39 Neal Davis	20.25	0-0	1	0	0	0/0	0	1.1	4	3	3	0	0	1	1	0	.500	0	0	0	0	0
Totals	5.19	2-1	3	3	0	1/1	1	26.0	26	17	15	7	26	7	2	4	.257	1	1	0	1	3
Opponents	5.33	1-2	3	3	0	0/0	0	27.0	35	22	16	15	28	6	0	5	.313	6	3	0	2	0

PB - Team (1), Hicks, J. 1, Opp (1). SBA/ATT - Hicks, J. (1-1), Mayberry, W. (1-1).

2010 Virginia Baseball Overall Statistics for Virginia (as of May 24, 2010) (All games vs Miami Sorted by Batting avg)

Record: 2-1 Home: 0-0 Away: 2-1 ACC: 2-1

Player	avg	gp-gs	ab	r	h	2b	3b	hr	rbi	tb	slg%	bb	hp	so	gdp	ob%	sf	sh	sb-att	ро	а	е	fld%
3 Jarrett Parker	.385	3-3	13	3	5	1	2	0	0	10	.769	1	0	5	0	.429	0	0	1-1	8	0	0	1.000
8 John Hicks	.333	3-3	9	3	3	0	0	0	2	3	.333	4	0	4	0	.500	1	0	0-0	24	2	1	.963
5 Phil Gosselin	.286	3-3	14	2	4	2	0	0	2	6	.429	2	0	3	0	.375	0	0	0-0	5	2	0	1.000
2 Keith Werman	.286	2-2	7	1	2	0	0	0	1	2	.286	0	0	0	0	.286	0	2	0-0	4	3	0	1.000
7 John Barr	.250	2-2	8	0	2	1	0	0	1	3	.375	1	0	2	0	.333	0	0	0-0	3	0	0	1.000
33 Franco Valdes	.222	2-2	9	0	2	0	0	0	1	2	.222	0	0	4	0	.222	0	0	0-0	18	2	1	.952
19 Steven Proscia	.200	3-3	15	1	3	1	0	0	3	4	.267	0	0	2	0	.200	0	0	0-0	2	9	1	.917
21 Dan Grovatt	.167	3-3	12	0	2	0	0	0	1	2	.167	3	0	3	0	.333	0	0	1-1	6	0	0	1.000
10 Tyler Cannon	.143	2-2	7	1	1	1	0	0	0	2	.286	2	0	4	0	.333	0	1	0-0	3	3	0	1.000
			١.		_	_	•	_		_		•	_				•	_		l .			
6 Chris Taylor	.500	1-1	4	1	2	0	0	0	1	2	.500	0	0	1	0	.500	0	0	0-0	0	0	0	.000
35Kenny Swab	.000	2-1	5	0	0	0	0	0	0	0	.000	0	0	4	0	.000	0	0	0-0	11	0	0	1.000
4 Reed Gragnani	.000	1-1	5	0	0	0	0	0	0	0	.000	0	0	3	1	.000	0	0	0-0	0	0	0	.000
1 Stephen Bruno	.000	2-1	2	2	0	0	0	0	0	0	.000	2	1	1	0	.600	0	0	1-1	1	3	1	.800
Totals	.236	3	110	14	26	6	2	0	12	36	.327	15	1	36	1	.331	1	3	3-3	86	28	4	.966
Opponents	.208	3	106	10	22	2	1	2	9	32	.302	18	1	26	1	.325	1	0	3-4	87	28	3	.975

LOB - Team (29), Opp (30). DPs turned - Team (1), Opp (1).

(All games vs Miami Sorted by Earned run avg)

Player	era	w-l	арр	gs	cg	sho	sv	ip	h	r	er	bb	so	2b	3b	hr	b/avg	wp	hp	bk :	sfa	sha_
22 Robert Morey	1.29	1-0	1	1	0	0/0	0	7.0	3	1	1	4	5	0	0	0	.125	0	0	0	0	0
23 Danny Hultzen	3.60	1-0	1	1	0	0/0	0	5.0	4	2	2	5	7	0	0	0	.200	2	0	0	0	0
16 Branden Kline	3.60	0-0	1	1	0	0/0	0	5.0	3	2	2	2	3	0	1	1	.176	0	0	0	1	0
18 Tyler Wilson	4.76	0-1	1	0	0	0/0	0	5.2	5	3	3	4	7	0	0	1	.238	0	0	0	0	0
11 Kevin Arico	0.00	0-0	2	0	0	0/0	2	2.1	4	0	0	0	2	1	0	0	.364	0	0	0	0	0
32 Cody Winiarski	0.00	0-0	1	0	0	0/0	0	1.0	0	0	0	2	0	0	0	0	.000	0	0	0	0	0
25 Will Roberts	0.00	0-0	1	0	0	0/0	0	0.0	1	0	0	1	0	1	0	0	1.000	0	0	0	0	0
31 Justin Thompson	6.75	0-0	1	0	0	0/0	0	2.2	2	2	2	0	2	0	0	0	.200	0	1	0	0	0
Totals	3.14	2-1	3	3	0	0/0	2	28.2	22	10	10	18	26	2	1	2	.208	2	1	0	1	0
Opponents	3.41	1-2	3	3	0	0/0	0	29.0	26	14	11	15	36	6	2	0	.236	3	1	1	1	3

PB - Team (0), Opp (1). SBA/ATT - Valdes, F. (2-3), Wilson, T. (0-1), Kline, B. (1-1), Hultzen, D. (1-1), Hicks, J. (1-1), Morey, R. (1-1).

2010 Virginia Baseball Games Summary for Virginia (as of May 24, 2010) (All games)

Score by innings Virginia Opponents	1 41 28	2 59 17		4 55 12	5 53 29	6 56 27	7 53 19	8 50 28	9 27 23	EX 0 2		Total 455 210
N	cord when Ove Conferer on-Conferer Home gam Away gam Neutral s Day gam Night gam vs Left star	rall ice ice es es ite es es es ter	45-10 23-7 22-3 30-4 15-6 0-0 27-7 18-3 15-3					Aft	er 7 er 8	leadin trailin tie leadin trailin tie leadin trailin tie	ig id ig ig id ig	40-4 3-5 2-1 42-3 2-6 1-1 42-1 2-7 1-2
	s Right star 1-Run gam 2-Run gam 5+Run gam Extra innin	es es es gs	30-7 4-5 4-1 23-2 0-2					2+	1 ho + hon	ne run ome ru ne run	in is	21-6 11-3 13-1
Sc	Shutou oring 0-2 ru	ns	2-0 0-2			(Oppo		. 1 ho	ne run me ru 2+ HR	ın	22-3 17-1 6-6
	3-5 ru 6-9 ru 10+ ru	ns ns	11-5 15-3 19-0							error 1 error error	or	24-3 12-3 9-4
	nent 0-2 ru 3-5 ru 6-9 ru 10+ ru	ns ns	19-1 22-1 3-7 1-1				O			error 1 error error	or	15-3 17-4 13-3
Орр.	d in 1st inni scored in ' Scores fi p. scores fi	1st rst	16-7 17-3 28-8 17-2				Oı	ut-hit l	by op	poner poner are tie	nt	40-6 4-4 1-0
Record when team Runs 0 1 W-L 0-0 0-2	2	3 3-1	4 3-1		5 5-3	6 4-		7 3-1		8 -1	9 4-0	10+ 19-0
Record when opportune Runs 0 1 W-L 2-0 9-0	2	s: 3 11-0	4 6-0		5 5-1	6 2-		7 0-1		8 -2	9 0-2	10+ 1-1
Record when leadin Inn. 1 2 W-L 10-6 25-	3	4 35-4	5 36-3	3	6 40-4	7 42		8 42-1				
Record when trailing Inn. 1 2 W-L 11-2 12-	3	4 6-2	5 4-5		6 3-5	7 2-		8 2-7				
Record when tied at Inn. 1 2 W-L 24-2 8-3	3	4 4-4	5 5-2		6 2-1	7 1-		8 1-2				
Current winning strea Longest winning strea Longest losing streak	ık: 14											

Home attendance : 93040 (33 dates avg = 2819) Away attendance : 49851 (21 dates avg = 2373) Total attendance: 142891 (54 dates avg = 2646)

2010 Virginia Baseball Team Game-by-Game for Virginia (as of May 24, 2010) Batting (All games)

Data	0	-1-	_		la :	26	26	h.,	L L	:	-1-		h.h.a		-4	a. al.a.	ı,		_	_	
Date Feb 19	Opponent at East Carolina	ab 35	<u> </u>	<u>h</u> 10	<u>rbi</u> 6	2b 2	3b ()	<u>hr</u>	<u>bb</u> 2	<u>ibb</u> ()	<u>sb</u> ()		hbp_	sac 0	<u>sf</u> 1	gdp 0	<u>k</u> 6	<u>ро</u> 27	<u>a</u> 15	<u>e</u>	.286
Feb 19 Feb 20	at East Carolina	33	1	5	1	0	0	Ó	4	0	0	0	Ó	0	Ó	0	7	24	13	Ó	.221
Feb 21	at East Carolina	43	14	19	14	5	2	1	9	0	2	0	3	2	1	0	8	27	14	0	.306
Feb 24	GEORGEWASHINGTO	32	5	10	4	4	0	Ó	5	Ö	3	0	0	0	i	1	1	27	12	0	.308
Feb 26	RHODEISLAND	35	13	15	13	2	2	1	7	0	2	2	4	0	1	1	7	27	3	0	.331
Feb 27	RHODEISLAND	47	22	26	21	4	1	3	2	0	0	0	5	0	2	2	4	27	9	1	.378
Feb 28	RHODEISLAND	32	8	9	8	4	Ó	Ő	7	Ö	3	0	Ő	Ö	2	0	1	27	6	i	.366
Mar 05	WRIGHTSTATE	33	1	8	1	2	0	0	1	Ö	0	0	0	0	0	0	11	27	12	3	.352
Mar 06	DARTMOUTH	36	14	16	14	6	1	Õ	ż	Ő	Õ	Õ	Õ	Ö	2	1	2	27	12	1	.362
Mar 07	DARTMOUTH	37	11	18	10	5	i	Õ	2	Õ	3	2	1	3	1	Ó	2	27	12	i	.375
Mar 07	WRIGHTSTATE	36	13	16	13	3	i	Ö	8	ő	1	1	i	1	Ó	1	2	27	17	2	.381
Mar 10	at William and Mary	38	12	13	11	3	Ó	2	4	Õ	2	Ó	i	i	2	Ó	7	27	13	Ō	.378
*Mar 12	at Florida State	38	5	12	5	2	Õ	3	3	Õ	1	1	i	Ö	Ō	Õ	9	27	7	Õ	.373
*Mar 13	at Florida State	39	9	13	8	2	Õ	Õ	6	ŏ	i	2	i	Õ	1	Õ	10	27	10	3	.370
*Mar 14	at Florida State	35	8	10	5	2	Ŏ	2	6	ŏ	ż	1	i	Ŏ	i	ĭ	9	24	7	Ŏ	.364
Mar 16	WILLIAMANDMARY	38	9	14	9	2	ĭ	0	10	Ŏ	1	Ö	1	Õ	2	Ò	9	27	8	Ŏ	.365
Mar 17	at James Madison	32	6	8	3	2	Ö	ĭ	12	2	2	Ŏ	2	2	1	Ŏ	9	27	5	2	.359
*Mar 19	BOSTONCOLLEGE	33	7	11	6	5	Õ	Ò	4	0	1	Õ	0	1	Ó	ĭ	6	27	7	0	.357
*Mar 20	BOSTONCOLLEGE	32	4	10	3	2	Ĭ	Ŏ	2	Ŏ	ż	Ŏ	Ŏ	Ó	Ŏ	2	6	27	7	Ŏ	.355
*Mar 21	BOSTONCOLLEGE	31	11	11	11	2	1	1	7	Ö	0	Ö	2	2	2	0	2	27	7	1	.355
Mar 23	MARSHALL	37	6	12	6	4	1	0	1	0	2	1	1	0	1	0	3	27	14	2	.354
*Mar 26	CLEMSON	34	4	9	4	1	0	2	1	1	1	0	0	1	0	0	4	27	7	0	.350
*Mar 27	CLEMSON	35	5	10	4	0	0	1	3	0	0	0	0	0	1	1	5	27	8	2	.347
*Mar 27	CLEMSON	28	3	6	3	1	0	2	1	0	0	1	0	0	1	1	2	27	8	0	.343
Mar 30	TOWSON	30	8	11	8	2	0	0	8	0	3	1	2	1	2	1	3	27	8	0	.344
Mar 31	TOWSON	42	17	16	16	1	4	2	5	0	1	0	3	0	1	0	2	27	8	0	.345
*Apr 02	at NC State	41	5	13	4	2	0	0	5	1	2	3	0	1	0	1	9	32	8	0	.344
*Apr 03	at NC State	43	8	15	6	4	0	0	1	0	2	0	3	1	0	0	11	27	11	0	.344
*Apr 04	at NC State	37	6	13	5	4	1	0	4	0	1	0	0	1	1	1	7	24	12	1	.345
Apr 06	JAMESMADISON	34	9	14	8	3	1	1	5	0	3	0	0	0	2	1	1	27	6	0	.347
Apr 07	RADFORD	36	12	16	10	2	2	0	9	0	7	1	1	1	0	2	0	27	16	0	.350
*Apr 09	GEORGIATECH	33	7	9	6	0	0	3	6	0	0	0	1	0	0	0	7	27	2	0	.348
*Apr 10	GEORGIATECH	34	7	8	7	2	1	0	8	0	5	0	1	0	1	0	7	27	8	3	.344
*Apr 11	GEORGIATECH	35 33	9	12	8 3	1 1	0	0 1	4	0	2	1	1	0	1	2 1	5	27	8	2 1	.344
Apr 14	atVMI	30	3 4	7 7	3 4	3	0	0	5 6	0	0	0	2	0	0	0	10 7	24 27	8 8	0	.341 .338
*Apr 16	VIRGINIATECH		8	12	8	ა 1	1	0	3	0	1	0	0	2 1	1	0	3	27 27	12	0	.339
*Apr 17 *Apr 18	VIRGINIATECH VIRGINIATECH	33 34	o 5	9	5	2	0	1	3	0	2	0	0	2	0	0	12	27	9	2	.337
Apr 10 Apr 20	RICHMOND	27	11	7	9	1	0	1	16	0	1	1	2	0	3	1	6	27	8	1	.336
Apr 21	GEORGEMASON	36	10	15	10	1	2	Ó	2	0	4	Ó	3	1	1	Ó	5	27	11	4	.338
*Apr 23	at Maryland	35	5	9	5	4	0	1	3	1	0	0	0	2	Ó	0	8	27	9	0	.336
*Apr 23	at Maryland	57	27	28	26	10	1	3	7	Ó	0	0	1	0	0	0	10	27	12	0	.342
*Apr 24	at Maryland	41	11	14	9	5	Ó	2	5	ő	2	Ô	Ó	Õ	0	0	5	27	11	1	.342
Apr 27	COASTALCAROLINA	32	6	10	6	3	0	1	2	0	1	0	0	0	1	1	7	27	10	i	.341
Apr 28	GEORGETOWN	37	10	13	7	4	1	Ó	3	Õ	3	Õ	1	0	i	Ó	5	27	7	2	.341
*Apr 30	at Duke	41	12	16	11	2	i	1	7	Õ	1	Õ	i	Õ	i	0	11	27	7	1	.342
*May 01	at Duke	40	11	17	10	3	Ó	4	3	ŏ	1	1	Ó	Õ	Ó	2	7	27	13	Ó	.344
*May 02	at Duke	42	10	16	10	7	ŏ	1	4	ŏ	Ó	Ó	ĭ	Ŏ	ŏ	1	5	27	12	ŏ	.345
May 04	VCU	34	10	11	10	3	Ĭ	2	4	Ŏ	2	Ŏ	1	Õ	Ĭ	Ö	9	27	10	Ŏ	.345
*May 15	NORTHCAROLINA	31	3	7	3	Ō	Ó	0	3	Ž	0	Ö	1	1	Ó	Ĩ	6	27	4	3	.343
*May 15	NORTHCAROLINA	32	5	7	5	1	Ö	2	2	Ó	2	Ö	1	Ó	Ö	Ó	8	27	9	1	.341
*May 16	NORTHCAROLINA	30	5	11	5	0	0	3	1	0	0	2	1	1	0	2	4	27	10	0	.341
*May 20	at Miami	40	4	9	4	3	1	0	4	0	1	0	0	1	1	0	13	32	10	1	.339
*May 21	at Miami	34	3	6	3	0	1	0	5	0	0	0	0	1	0	0	14	27	9	1	.336
*May 22	at Miami	36	7	11	5	3	0	0	6	0	2	0	1	1	0	1	9	27	9	2	.335
Totals		1969	455	660	419	143	30	49	263	6	79	21	54	31	41	30	348	1483	518	47	.335

2010 Virginia Baseball Team Game-by-Game for Virginia (as of May 24, 2010) Pitching (All games)

Date	Opponent	ip	h	r	er	bb	so	2b	3b	hr	wp	bk	hbp	dp	ibb	score	w-l	sv	era
Feb 19	at East Carolina	9.0	.6	2	2	5	8	2	0	0	0	0	1	1	0	6-2	1-0	1	2.00
Feb 20	at East Carolina	8.0	11	6	.5	6	3	0	0	1	1	0	0	3	2	1-6	1-1	1	3.71
Feb 21	at East Carolina	9.0	11	11	11	6	5	2	0	2	0	0	0	0	0	14-11	2-1	2	6.23
Feb 24	GEORGEWASHINGTO	9.0	9	2	2	2	6	1	0	0	1	0	0	2	0	5-2	3-1	3	5.14
Feb 26	RHODEISLAND	9.0	5	0	0		16	0	0	0	0	0	0	0	0	13-0	4-1	3	4.09
Feb 27	RHODEISLAND	9.0	5	2	2	2	7	1	0	1	1	0	0	1	0	22-2	5-1	3	3.74
Feb 28	RHODEISLAND	9.0	10	5	5	2	13	2	0	2	0	0	0	1	0	8-5	6-1	4	3.92
Mar 05	WRIGHTSTATE	9.0	7	2	1	1	12	0	0	0	0	0	0	0	0	1-2	6-2	4	3.55
Mar 06	DARTMOUTH	9.0	8	3	3	5	6	1	1	0	2	0	0	2	0	14-3	7-2	4	3.49
Mar 07	DARTMOUTH	9.0	10	5	5	3	7	0	0	0	3	0	1	1	0	11-5	8-2	5	3.64
Mar 07	WRIGHTSTATE	9.0	10	3	3	2	7	1	1	0	1	0	1	1	0	13-3	9-2	6	3.58
Mar 10	at William and Mary	9.0	6	6	6	8	6	2	0	1	0	0	0	0	0	12-6	10-2	6	3.79
*Mar 12	at Florida State	9.0	3	0	0	0	11	1	0	0	0	0	0	0	0	5-0	11-2	6	3.49
*Mar 13	at Florida State	9.0	10	8	6	5	11	3	0	1	1	0	Ò	0	0	9-8	12-2	7	3.67
*Mar 14	at Florida State	8.0	13	9	9	2	4	3	2	3	0	0	1	1	0	8-9	12-3	7	4.06
Mar 16	WILLIAMANDMARY	9.0	4	1	1	5	13	1	0	0	3	0	0	1	0	9-1	13-3	7	3.87
Mar 17	at James Madison	9.0	4	3	2	4	9	2	Ō	0	0	0	1	1	0	6-3	14-3	8	3.75
*Mar 19	BOSTONCOLLEGE	9.0	4	1	1	1	12	1	1	1	0	1	0	0	0	7-1	15-3	8	3.60
*Mar 20	BOSTONCOLLEGE	9.0	6	3	3	3	11	2	0	0	0	1	1	2	0	4-3	16-3	8	3.57
*Mar 21	BOSTONCOLLEGE	9.0	8	1	1	2	6	0	0	1	1	0	0	1	0	11-1	17-3	8	3.44
Mar 23	MARSHALL	9.0	6	3	3	3	4	3	0	0	0	0	0	3	0	6-3	18-3	9	3.42
*Mar 26	CLEMSON	9.0	9	3	3	4	11	0	0	0	2	0	0	0	0	4-3	19-3	9	3.40
*Mar 27	CLEMSON	9.0	9	8	5	7	8	1	0	0	2	1	1	1	0	5-8	19-4	9	3.47
*Mar 27	CLEMSON	9.0	7	1	1	5	4	0	0	0	1	0	0	1	0	3-1	20-4	10	3.36
Mar 30	TOWSON	9.0	10	5	5	0	9	3	1	1	0	0	0	0	0	8-5	21-4	11	3.43
Mar 31	TOWSON	9.0	8	4	4	8	10	4	0	2	1	0	0	1	0	17-4	22-4	11	3.45
*Apr 02	at NC State	10.2	9	6	6	2	11	4	0	2	0	0	2	0	0	5-6	22-5	11	3.52
*Apr 03	at NC State	9.0	11	4	4	4	8	4	0	0	0	0	1	1	0	8-4	23-5	12	3.54
*Apr 04	at NC State	8.0	12	7	7	3	2	0	1	2	0	1	0	2	0	6-7	23-6	12	3.67
Apr 06	JAMESMADISON	9.0	5	4	4	14	18	1	0	1	2	0	1	0	0	9-4	24-6	13	3.68
Apr 07	RADFORD	9.0	4	2	2	3	5	0	0	1	0	1	0	0	0	12-2	25-6	13	3.63
*Apr 09	GEORGIATECH	9.0	6	4	4	3	17	0	0	2	1	0	1	0	0	7-4	26-6	14	3.64
*Apr 10	GEORGIATECH	9.0	11	9	7	2	7	1	0	2	1	0	0	1	0	7-9	26-7	14	3.74
*Apr 11	GEORGIATECH	9.0	7	1	1	3	8	1	0	1	0	0	1	2	0	9-1	27-7	14	3.66
Apr 14	atVMI	8.0	15	12	11	2	11	5	0	2	0	0	0	0	0	3-12	27-8	14	3.89
*Apr 16	VIRGINIATECH	9.0	8	2	2	0	13	1	1	1	0	0	0	1	0	4-2	28-8	15	3.83
*Apr 17	VIRGINIATECH	9.0	7 7	2	2	3	4	0	0	0	1	0	1	3	0	8-2	29-8	16	3.78
*Apr 18	VIRGINIATECH	9.0		8	7 1	4 4	7	1	0	-	0	1	1	0	-	5-8	29-9	16	3.87
Apr 20	RICHMOND	9.0	10	3		4 4	8	0	0	0	0	0 1	0	1	0	11-3	30-9	17	3.79
Apr 21	GEORGEMASON et Mandand	9.0 9.0	8 6	3 1	1	4	9 6	2	0	0 1	0	0	0	2	0	10-3 5-1	31-9 32-9	17 18	3.72 3.66
*Apr 23 *Apr 23	at Maryland	9.0	7	4	4	3	5	1	0	1	0	0	0	1	0	27-4	33-9	18	3.67
	at Maryland	9.0	8	2	2	ى 1	3	1	0	1	0	0	1	1	0		33-9 34-9	18	
*Apr 24	at Maryland COASTALCAROLINA	9.0	o 7	3	2	1	ა 9	0	1	0	0	0	1	0	0	11-2 6-3	34-9 35-9	19	3.63 3.59
Apr 27		9.0	10	5 5	5	•	-	2	1	1	0	0	1	1	0	10-5		19	
Apr 28	GEORGETOWN at Duke	9.0	4	3	2	5 0	13 13	1	1	1	0	0	0	0	0	12-3	36-9 37-9	19	3.62 3.59
*Apr 30		9.0	5	ა 1	1	1	8	0	0	1	0	0	0	0	0	12-3 11-1	37-9 38-9	19	3.53
*May 01 *May 02	at Duke at Duke	9.0 9.0	ე 11	6	6	0	6	4	0	1	0	0	2	0	0	10-6	39-9	19	3.58
	VCU	9.0	7	5	5	1	8	0	0		0	1	0	1	0	10-6	40-9	19	3.61
May 04 *May 15	NORTHCAROLINA	9.0	6	2	ე 1	4	0 10	0	0	2	0	0	0	0	0		40-9 41-9	19	3.56
*May 15 *May 15	NORTHCAROLINA	9.0	3	1	1	2	8	1	0	0	0	0	1	0	0	3-2 5-1	41-9 42-9	19	3.50 3.51
*May 16	NORTHCAROLINA	9.0	3 7	3	3	5	5	1	0	2	1	0	2	1	1	5-1 5-3	42-9 43-9	19	3.50
*May 20	at Miami	10.2	8	5 5	5 5	6	10	0	1	2	0	0	0	0	0	5-5 4-5	43-9 43-10	19	3.51
*May 21	at Miami	9.0	o 4	ე 1	ວ 1	6	6	0	0	0	0	0	0	1	0	4-5 3-1	43-10 44-10	20	3.47
*May 22	at Miami	9.0	10	4	4	6	10	2	0	0	2	0	1	0	0	3-1 7-4	44-10 45-10	21	3.48
Totals	at Milattii	494.1	422	210	191	184	467	<u>69</u>	12	43	- 2	8	24	44	3	455-210	45-10	21	3.48
iolais		7J7.1	744	210	131	104	701	00	14	70	20	U	47	77	J	100 2 10	70-10	۱ ک	0.70

					AB-R-H-	2 RBI Break	010 Virgin cdown for (All g	2010 Virginia Baseball B-R-H-RBI Breakdown forVirginia (as of May 24, 2010) (All games)	ıll ıs of May	24, 2010)						
Opponent	Date	#7 Barr,J	#1 Bruno,S	—	#9 Coleman,D G	#5 Gosselin,P G	#4 Gragnani,R	#21 Grovatt,D	#8 Hicks,J	#23 Hultzen,D	#3 Parker,J	#19 Proscia,S	#35 Swab,K	#6 Taylor,C	#33 Valdes,F	#2 Werman,K
EastCarolina EastCarolina EastCarolina	Feb 19 Feb 20 Feb 21	2-1-1-0	1-0-0-0			l		5-2-2-1 4-0-0-0 4-2-3-2	4-0-1-0 4-0-1-0 5-2-2-1	4-2-2-0 1-0-0-0 4-1-1-0	3-0-2-1 4-0-0-0 5-2-2-2	3-1-2-4 4-0-0-0 3-1-2-2	3-0-1-0	2-0-0-0 1-0-1-1	3-0-0-0	4-2-3-1
George Washington Rhode Island Rhode Island	Feb 26 Feb 27 Feb 27	0-1-0-0-0-0-0-0-0-0-0-0-0-0-0-0-0-0-0-0	1-1-1-1	2-4-4-6-6-4-6-6-6-6-6-6-6-6-6-6-6-6-6-6-	2-1-0-0 1-0-0-1	3-2-2-1 5-0-2-2 1-2-2	0-0-0-0 3-1-1-1	4-1-2-1 4-3-1-0 0-0-1-2-1		3-0-1-2 3-0-1-2 1-1-2	4-2-2-1 4-3-3-1	4-4-3-2 4-4-3-3	0-0-0-0-0-0-0-0-0-0-0-0-0-0-0-0-0-0-0-	3-1-1-0	4-1-2-3	4-1-1-0 Def 4-1-4-2
Wright State Dartmouth	Mar05 Mar06	1-0-0-0 4-2-2-1		4-0-0-0 4-0-1-0 4-2-2-3	1-0-0-0	5-2-4-1 5-2-4-1	3-1-2-2	4-1-2-0 4-0-2-0 3-2-2-2	5-1-0-1-0-1-0-1-0-1-0-1-0-1-0-1-0-1-0-1-	4-0-0-0	5-1-0-0 5-1-1-2	4-0-0-1 4-1-2-3	2-2-0-0	0 : :0	3-0-2-0	2-0-0-0
Dartmoun Wright State William andMary	Mar 07 Mar 10	1-1-1-0	3-2-3-2	5-2-3-5	Def	6-1-2-0 6-1-2-0 6-0-0-0	4-0-2-3	3-2-1-1 3-2-1-1	4-1-1-0 4-1-2-2 6-1-1-0	2-2-0-0	4-1-2-0 4-2-2-2 4-1-1-4	5-1-2-2 4-2-2-0 5-2-3-4	5-2-3-3	0-0-0-1	0-1-0-4	2-1-2-3 3-1-2-0
Florida State Florida State Florida State	Mar 13 Mar 14 Mar 14	3-0-1-0 Def	2-1-1-0-1-1-0-1-1-1-1-1-1-1-1-1-1-1-1-1-	4-1-2-1 5-0-1-0 7-0-1-0	Def Def	3-1-2-1 3-1-1-1	2-1-1-1 4-2-1-0 1-1-1	5-2-3-1 5-2-3-1	0-0-0-4 0-0-0-6 0-0-0-6	1-0-0-0 Def	3-2-1-0 3-2-1-0	3-1-2-1 3-1-2-2	3-1-2-0	0-0-0	0-0-0-0 4-0-0-0	3-0-0-0
JamesMadison Boston College	Mar 17	3-2-1-1	2-0-0-0	5-0-2-0 5-0-2-0 1-1-1	Def	3-0-5-0-0-0-0-0-0-0-0-0-0-0-0-0-0-0-0-0-	1-0-0-0 3-2-1-0	24 4 6 24 0 - 0 - 0 - 0 - 0 - 0 - 0 - 0 - 0 - 0	4-2-2-0 4-1-1-1	7 :	5-0-1-0 4-2-2-1	4-1-1-0 1-1-0 1-1-0 1-1-0	3-1-2-1	1-0-0-0	3-0-1-0	3-0-1-0-0
Boston College Boston College Marshall	Mar 21 Mar 23 Mar 23	2-2-1-0 3-0-2-1	1-1-1-0	3-0-4-4-4-4-4-4-4-4-4-4-4-4-4-4-4-4-4-4-	0-0-0-0	3-2-2-2 4-1-1-1		3-2-1-1 3-2-2-4 5-0-0-0	4-0-0-0 4-2-1-1	0-1-1-0	0-1-1-4 0-1-1-4 0-1-1-0	2-1-1-0-0-0-0-0-0-0-0-0-0-0-0-0-0-0-0-0-	2-0-1-0 1-0-0-0 4-0-1-1	0-0-0-0	4-2-1-0	4-1-1-1 4-0-1-0 Def
Clemson	Mar 27 Mar 27	3-0-0-0	4-1-1-0	5-1-2-0 3-0-1-0	Def	3-1-1-1 4-0-2-0		4-1-1-0 1-1-0-0-0-0-0-0-0-0-0-0-0-0-0-0-0	3-0-0-0 4-0-1-2	3-1-1-0	3-0-0-0 3-0-0-0	4 4 %	4-1-2-1 3-1-1-1		3-1-1-1	2-0-0-1
Towson	Mar30 Mar31	5-1-2-1	4-4-3-2	4-1-0-0	3-2-1-1	4-1-1-1		3-1-0-0	4-0-2-2		2-0-0-1 4-1-3-5	6-3-2-4	3-2-3-2 3-2-0-0	2-1-1-0 5-2-2-1		2-1-1-1
NC State NC State NC State	Apr 02 Apr 03 Apr 04	5-0-1-1	3-0-1-0 3-0-1-0	5-0-1-1 5-0-1-1 4-1-2-0		5-3-2-0 5-3-2-0 5-1-2-0		5-0-1-7 6-1-3-2 4-0-0-1	5-1-4-0 5-1-1-0 5-1-3-2	1-0-0-0	94.04.0 90-1-1-0-0-1-1-1-1-1-1-1-1-1-1-1-1-1-1-1	3-0-2-0 3-1-3-1 4-3-2-0	4-0-0-0 Def		3-0-1-0	6-1-2-0
JamesMadison Radford Geomia Tech	Apr 06 Apr 07 Apr 09	4-1-2-1 0-0-0-0	5-1-2-0 3-1-1-2	5-1-3-2	0-1-0-0 Def	3-1-1-2 4-2-2-3 4-0-0-0	1-0-0-0	4-1-1-2	3-1-1-1 4-2-1-0 4-0-2-0	5-1-3-3	3-1-0-1 4-1-2-0 2-0-0-0	3-0-1-0 3-0-1-0 1-1-1-1	4-1-2-1 2-0-0-0	3-2-2-0 1-0-1-0		3-3-3-2
Georgia Tech Georgia Tech	Apr 10	3-2-2-1	-4-0-4 -1-1-2 -1-2-4	3-1-2-0 3-0-1-0 0-1-0		3-2-0-0 4-1-2-3		0.000 0.000 0.000 1.0000	5-1-2-2 4-2-1-0	1-0-0-0	4-2-2-2 2-2-1-2-2	3.21-0 5-0-0-0 7-0-0-0	2-0-0-0	2-0-0-0	3-2-2-1	3-0-0-0
Virginia Tech Virginia Tech	Apr 14 Apr 16	2-1-2-2	3-0-1-0	0-0-0-4 0-0-0-4 0-0-0-4 0-0-6-4	, CCC	5-1-2-0 4-2-3-2	0-0-0-1	2-4-0-0-0-0-0-0-0-0-0-0-0-0-0-0-0-0-0-0-	4-1-1-0 -1-1-0 -1-1-0	1-0-0-0	2000 2000 2000 2000 2000	3-0-1-1 4-1-2-0 5-0-1-1	4-0-0-0 4-1-2-2	0-0-0-0 4-0-0-0	3-0-0-0	0-0-0-0
Virginia I ech Richmond GeorgeMason	Apr 18 Apr 20 Apr 21	2.0-0-0-0-0-0-0-0-0-0-0-0-0-0-0-0-0-0-0-	4-0-1-1	3-1-0-0	1-0-0-0	4-1-0-0 3-2-1-1 5-0-2-0	1-0-0-0	3-1-0-1 2-2-1-0 5-1-2-1	3-0-1-1 3-1-0-0 3-1-0-0	1-0-0-0	4-2-3-2 1-2-0-0 3-1-2-3	2-1-1-3 5-1-2-2	3-0-1-1 Def	34-1-0	0-1-0-4	4-1-3-1 4-1-3-1
Maryland Maryland Maryland	Apr 23 Apr 23 Apr 24	0-0-0-0 6-4-4-1 5-1-1-0	7-2-3-2	3-0-0-0 4-1-1-0 3-2-1-0	3-1-2-1 1-0-0-1	5-1-0-1 5-0-2-1	3-0-2-2 2-2-1-1	4-0-1-1 7-1-3-4	4-1-1-0 4-3-2-3 5-2-2-2	1-2-1-3	4-1-1-1 4-2-2-0 5-1-1-0	4-0-1-0 3-2-2-4 4-1-1-2	4-2-2-0 7-4-4-4 4-2-1-2	2-1-0-1 5-1-3-0		4-0-1-0 1-2-1-1 5-0-2-1
CoastalCarolina Georgetown	Apr 27	3-0-0-0	0-1-0-0	4-0-0-0	4-1-2-0	4-2-2-4 5-2-4-3	2-0-1-0 4-1-2-1	3-0-1-0	4-2-2-0	2-2-1-0	3-0-0-1 2-0-0-1	4-0-1-0 4-1-1-1	3-1-1-2	3-1-1-0		1-0-1-0 4-1-1-0
Duke Ouke	May 01	4-1-1-0 2-2-2-4-0 1-1-0-0	1-0-1-0	6-3-3-1 6-3-3-1		5-2-2-0 5-0-1-0 6-1-3-1	3-0-0-0	4-1-1-0 5-0-1-0 7-0-1-0	5-2-3-2 5-2-3-2 4-1-1-1	1-0-0-0	5-3-5-4 5-3-5-4 2-0-0-1	5-2-2-4 5-2-3-1 5-2-3-1	3-1-2-4	4-0-1-0		4-2-2-0
North Carolina North Carolina	May 15 May 15	3-1-1-0 3-1-1-0	7-I-I-+ 	24-4-4-4-4-4-4-4-4-4-4-4-4-4-4-4-4-4-4-		3-1-1-3 -1-1-3	1-0-0-0	-0-0-4 -0-0-4 -0-0-4	3-1-1-0 1-1-1-0 1-1-2		3-1-2-1 4-1-2-1 2-1-2-0	4-0-2-0 4-0-0-0	3-1-1-0		3-0-0-0	3-0-1-0
Miami Miami Miami	May 20 May 21 May 22	5-0-2-1 3-0-0-0	1-0-0-0	4-1-1-0 3-0-0-0		6-0-0-0 6-0-0-0 4-1-1-0 7-1-3-2	2-0-0-9	3-0-1-0 5-0-1-1 4-0-0-0	3-1-1-2 3-1-1-0 3-2-1-0		5-2-1-0 5-2-1-0 3-0-1-0 5-1-3-0	5-1-2-1 5-1-2-1 5-0-1-1	1-0-0-0	4-1-2-1	5-0-1-0	3-0-2-0 3-0-0-0 4-1-2-1

2010 Virginia Baseball Individual Season/Career Summary for Virginia (as of May 24, 2010) (All games Sorted by Batting avg)

ACC: 23-7
Away: 15-6
Home: 30-4
Record: 45-10

Record: 45-10 H	SEASON H 2B 3B HP BBI	41-31 121 28 54 4 3 0 21 34-25 97 29 38 9 1 3 30 54-54 224 56 85 21 4 7 49 40-31 114 29 42 10 2 1 17	345 38-31 116 29 40 7 0 4 28 34 49-49 190 39 65 17 3 3 34 34 340 55-55 206 49 70 15 8 8 48 317 54-54 218 45 69 16 4 8 58 297 53-53 209 49 62 16 0 7 41 5291 51-51 199 40 58 8 3 6 48	367 26-12 60 12 22 3 0 0 17 3.32 25-11 53 19 17 2 1 0 5 5 2.86 24-15 56 16 16 9 0 0 10 2.38 25-2 21 6 5 1 0 1 4 1 1 8 2.08 23-22 77 7 16 4 1 1 8 2.00 3-0 2 1 0 0 0 0 0 0 0 0 0 0 0 0 0 0 0 0 0	ERA W-L App GS CG Sho Sv IP H 2.08 8-1 13 13 1 0 0 86.2 56 3.14 9-2 13 13 2 0 0 86.0 67 4.23 5-0 13 12 0 0 61.2 65	1.35 0-0 10 0 0 13.1 10 1.98 2-0 8 1 0 0 13.2 10 3.04 1-1 24 0 0 15 26.2 21 3.06 4-0 17 6 0 0 2 50.0 40 3.25 6-3 26 0 0 0 19.0 13 3.82 3-0 11 0 0 0 19.0 13 5.62 1-2 12 4 0 0 24.0 28 5.62 1-2 12 4 0 0 24.0 28 7.20 0-0 10 0 0 10.0 15 7.94 2-1 18 0 0 0 17.0 25 9.00 1-0 4 0 0 0 17.0 25 9.00 1-0 4 0 0 3.0 4 7.81 10-45 55 55 1 3 470.0 600 4	
) Home: 30-4 Away: 15-6	BB Hbr. 42 Os. adl. BB	17 16 32 4 39 29 39 39 39 39 39 39 39 39 39 39 39 39 39	15 6 23 2-2 28 0 35 9-14 28 8 48 8-10 17 4 37 7-7 11 6 28 6-7 34 4 33 6-7	8 2 11 3-4 16 3 10 0-0 10 0 9 3-3 3 2 8 0-0 10 0 22 0-1 2 0 1 0-0 0 0 0-0 263 54 348 79-100 184 24 467 38-67	All games Sorted by Earned run avg) H R ER BB SO E 56 22 20 20 106 2 67 34 30 33 66 3 65 30 29 23 36 4	2 2 4 16 3 3 9 16 10 9 7 36 21 17 14 41 19 19 23 57 8 8 6 24 15 13 20 26 17 15 10 24 8 8 6 8 17 45 408 263 348	
ACC: 23-7	ט ט	7847 191 42 82 6 34-25 97 29 38 9 159-157 620 131 207 49 127-100 355 79 117 20	345 38-31 116 29 40 7 0 3.05 234-228 873 175 266 60 12 328 170-165 619 154 203 39 18 326 118-118 476 98 155 38 6 3.02 117-112 463 100 140 29 3 3.26 173-170 656 134 214 38 8	367 26-12 60 12 22 3 321 25-11 53 19 17 2 318 80-69 255 56 81 17 290 115-64 259 40 75 14 252 118-110 416 61 105 27 278 37-7 54 16 15 1 340 63-25 100 24 34 2	PERA W-L App GS CG Sho SV 2.13 17-2 30 29 1 0 0 11 3.72 14-2 47 22 2 0 4 11 4.23 5-0 13 12 0 0 0 0	1.35 0-0 10 0 0 0 0 0 0 0 0 0 0 0 0 0 0 0 0	
	HV 48 US WHERE ING OF	3 30 11 7 16 113 15 14 15 69	4 28 15 6 23 2-2 6 136 106 19 167 48-62 24 129 86 23 169 42-51 18 116 34 9 87 20-22 15 80 21 11 68 12-18 17 145 95 16 102 30-36	0 17 8 2 11 3-4 0 5 16 3 10 0-0 3 47 39 0 44 12-12 2 35 27 13 28 11-17 9 72 29 2 130 1-5 0 8 8 2 7 5-6 0 19 5 2 11 7-8	IP H R ER BB SO 182.0 144 55 43 48 213 181.1 146 83 75 78 180 61.2 65 30 29 23 36	13.1 10 2 2 4 16 33.0 20 8 7 12 39 77.2 67 30 28 18 99 50.0 40 21 17 14 41 134.1 106 49 48 53 133 27.0 16 8 8 9 29 67.2 68 34 30 32 64 24.0 28 17 15 10 24 10.0 15 8 6 8 105.1 116 56 49 31 85 3.0 4 3 3 2 3	

2009 Virginia Baseball Overall Statistics for Virginia (as of May 25, 2010) (2009 ACC Baseball Championship - Series ACCT Sorted by Batting avg)

Record: 4-0 Home: 0-0 Away: 0-0 Neutral: 4-0 ACC: 0-0

Player	avg	gp-gs	ab	r	h	2b	3b	hr	rbi	tb	sIg%	bb	hp	so	gdp	ob%	sf	sh	sb-att	ро	а	е	fld%
21 Dan Grovatt	.533	4-4	15	7	8	3	0	1	5	14	.933	4	0	4	0	.632	0	0	0-0	6	0	0	1.000
23 Danny Hultzen	.357	4-4	14	5	5	1	0	0	1	6	.429	4	0	3	0	.500	0	0	1-1	14	2	0	1.000
3 Jarrett Parker	.316	4-4	19	2	6	0	0	1	2	9	.474	2	0	7	0	.381	0	0	0-1	7	0	0	1.000
10 Tyler Cannon	.308	4-4	13	4	4	2	0	0	0	6	.462	6	0	3	1	.526	0	0	1-1	6	11	1	.944
33 Franco Valdes	.286	4-3	14	4	4	1	0	0	5	5	.357	1	0	4	0	.333	0	0	0-0	36	1	0	1.000
19 Steven Proscia	.235	4-4	17	4	4	1	1	0	4	7	.412	0	2	7	1	.316	0	0	0-0	2	5	0	1.000
8 John Hicks	.222	4-4	18	3	4	0	0	1	5	7	.389	0	1	6	0	.263	0	0	0-0	19	3	2	.917
2 Keith Werman	.222	4-2	9	1	2	0	1	0	2	4	.444	1	0	0	0	.300	0	0	0-0	10	3	0	1.000
5 Phil Gosselin	.188	4-4	16	3	3	0	0	0	1	3	.188	3	0	5	0	.316	0	0	0-0	2	0	0	1.000
7 John Barr	.333	2-2	6	1	2	0	0	0	2	2	.333	0	0	2	0	.333	0	0	0-0	1	0	0	1.000
9 David Coleman	.250	2-1	4	0	1	0	0	0	0	1	.250	1	0	0	0	.400	0	0	0-0	1	0	0	1.000
29 Scott Silverstein	.000	1-0	1	0	0	0	0	0	1	0	.000	1	0	0	0	.500	0	0	0-0	0	0	0	.000
17 Shane Halley	.000	3-0	0	0	0	0	0	0	0	0	.000	0	0	0	0	.000	0	0	0-0	0	0	0	.000
Totals	.295	4	146	34	43	8	2	3	28	64	.438	23	3	41	2	.401	0	0	2-3	105	31	3	.978
Opponents	.237	4	131	16	31	8	0	2	12	45	.344	11	0	41	1	.292	2	3	6-8	104	45	6	.961

LOB - Team (34), Opp (26). DPs turned - Team (2), Opp (2). IBB - Team (1), Grovatt, D. 1, Opp (1).

(2009 ACC Baseball Championship - Series ACCT Sorted by Earned run avg)

Player	era	w-l	арр с	gs	cg	sho	sv	ip	h	r	er	bb	so	2b	3b	hr	b/avg	wp	hp	bk	sfa	sha
23 Danny Hultzen	1.42	1-0	1	1	0	0/0	0	6.1	5	1	1	2	6	1	0	1	.217	0	0	0	0	0
22 Robert Morey	3.60	0-0	1	1	0	0/0	0	5.0	4	4	2	3	7	1	0	0	.211	2	0	0	0	0
38Andrew Carraway	3.86	1-0	2	1	0	0/0	0	7.0	6	3	3	1	10	1	0	1	.222	0	0	1	0	0
18 Tyler Wilson	5.40	2-0	2	0	0	0/0	0	5.0	6	3	3	2	5	4	0	0	.300	1	0	0	0	1
15 Matt Packer	6.43	0-0	2	1	0	0/0	0	7.0	9	5	5	3	6	1	0	0	.333	0	0	0	2	2
	ı						1						1				ı					
11 Kevin Arico	0.00	0-0	3	0	0	0/0	2	3.0	1	0	0	0	4	0	0	0	.100	0	0	0	0	0
34 Robert Poutier	0.00	0-0	1	0	0	0/0	0	1.2	0	0	0	0	3	0	0	0	.000	0	0	0	0	0
Totals	3.60	4-0	4	4	0	0/0	2	35.0	31	16	14	11	41	8	0	2	.237	3	0	1	2	3
Opponents	6.49	0-4	4	4	0	0/0	0	34.2	43	34	25	23	41	8	2	3	.295	8	3	0	0	0

PB - Team (0), Opp (2). Pickoffs - Team (1), Packer, M. 1. SBA/ATT - Valdes, F. (5-5), Packer, M. (4-5), Morey, R. (1-2), Hicks, J. (1-2), Arico, K (1-1).

1 STEPHEN BRUNO • INF

- Had 15-game hitting streak snapped April 16 (longest by UVa freshman since Brandon Guyer in
- Walked twice and scored twice at Miami (5/22)
- · Tied career best with three hits in win over Maryland (4/23-G2)
- · Hit go-ahead two-run single in seventh inning of comeback win over Georgia Tech (4/9)
- Went 5-for-13 in three starts at DH during NC State series
- · Fell home run shy of cycle and scored four runs vs. Towson (3/31)
- Hit walkoff RBI single in Friday win over Clemson
- Went 2-for-4 with solo home run, walkoff RBI single in Friday win over Clemson (3/26)
- Hit solo home run in win over FSU (3/12)
- Went 3-for-6 in FSU series (two starts at DH)
- Went 3-for-3 in first career start (SS) with pair of runs scored in win over Dartmouth (3/7)
- Second career hit was a grand slam (2/28 vs. URI)
- Picked up first career hit (single) against Rhode Island (2/26)

Season/Career Highs

AB	7	at Maryland (4/23)
R	4	Towson (3/31))
Н	3	3x, last at Maryland (4/23)
BB	2	2x, last at Miami (5/22)
RBI	4	Rhode Island (2/27)
SB	1	5x, last at Miami (5/22)

2 KEITH WERMAN • INF

- Second-Team All-ACC honoree at second base
- Had career-best 10-game hit streak snapped against UNC (5/15 Gm. 1) but rebounded to go 3-for-6 in the last two games of the series
- Second on team in batting in ACC games only
- · Excellent handler of bat; one of team's best bunters - has team-high 11 sacrifices this season (third in ACC)
- · Has two or more hits in 16 of his 31 starts
- Went 2-for-4 with an RBI and a run scored at Miami (5/22)
- Went 6-for-9 in Duke series; had four hits in 4/30 win (all six hits were singles)
- Had three hits in win over George Mason (4/21) • Went 2-for-4 in the Friday win over Georgia Tech (4/9)
- · Went 3-for-3 with three runs scored, two RBI in win over Radford (4/7)
- · Hit go-ahead two-out, two-run single in ninth inning to cap six-run inning in 9-8 win at FSU (3/13) • Recorded second career four-hit game vs. Rhode
- Island (2/27); other was in '09 CWS vs. LSU • Went 3-for-4 in win at East Carolina (2/21)
- Great defensive player just five career errors (three since Feb. 27, 2009)

Season Highs

AB	6	at NC State (4/3)
R	3	Radford (4/7)
Н	4	2x, last at Duke (4/30)
BB	2	3x, last at Maryland (4/23)
RBI	3	Dartmouth (3/7)
SB	2	Radford (4/7)

Career Highs

AB	6	at NC State (4/3/10)
R	3	Radford (4/7/10)
Н	4	3x, last at Duke (4/30/10)
BB	2	4x, last at Maryland (4/23/10)
RBI	3	Dartmouth (3/7/10)
SB	2	Radford (4/7/10)

3 JARRETT PARKER • OF

- Second-Team All-ACC honoree (second straight) All-ACC honor)
- Preseason First-Team All-American
- · Lone UVa player to start in all 55 games this season; started last 120 games in CF
- · Virginia's career leader in triples (18); 10th in ACC history; eight triples this year (first in the ACC, seventh in NCAA)
- Has hit well in ACC games, with .371 average (seventh in ACC games only)
- · Went 3-for-5 in rubber match at Miami, scoring a run in the winning effort
- Went 6-for-10 in three-game sweep of UNC (5/15-16) with four runs scored
- Tripled, homered, drove in three vs. VCU (5/4)
- Was 7-for-13 with six RBI in Duke series
- Went career-best 5-for-5 with two HR, four RBI. three runs in win over Duke (5/1); was first career two-HR game
- Hit long home run in win at Maryland (4/23-G1)
- Had three hits, three RBI in win over George Mason (4/21); broke UVa's career triples record in
- Homered and went 3-for-4 with two runs, two RBI vs. Virginia Tech (4/18)
- Went 4-for-10 against Georgia Tech, contributing two runs and three RBI to the series win
- Swatted grand slam, drove in five and had three hits against Towson (3/31)
- Hit first home run of season to tie game in sixth inning and also drove in four runs in win at W&M (3/10)
- Went 3-for-4 with three runs in win over Rhode Island (2/27)
- Great range in center field; one of fastest players on team
- After spending last season in leadoff spot, he has primarily hit in the five-hole this season

Season Highs

AB	5	10x, last at Miami (5/22)
R	3	2x, last at Duke (5/1)
Н	5	at Duke (5/1)
BB	4	Richmond (4/20)
RBI	5	Towson (3/31)
SB	1	7x, last at Miami (5/22)

Career Highs

AB	6	8x, last vs. Arkansas (6/17/09)
R	4	at Georgia Tech (4/11/09)
Н	5	at Duke (5/1/10)
BB	3	6x, last vs. LSU (6/13/09)
RBI	4	Richmond (4/20/10)
SB	2	3x, last at Georgia Tech (4/11/09)

4 REED GRAGNANI • INF

- Has gone 12-for-32 in nine starts at DH this year
- · Also has made three starts at first base
- Has hits in seven of his last 10 games (11-for-30) • Went 6-for-10 with six RBI the week of April 19
- · Had three hits, three RBI in win over George Mason (4/21); also made first career start at first base
- Doubled, scored twice at Florida State (3/14)
- Notched go-ahead single in seventh inning in win at William and Mary (3/10)
- · Posted go-ahead two-run single in sixth inning of win over Wright State (3/7); went 2-for-4 with three RBI
- · Also had two hits vs. Dartmouth (3/6) and Wright State (3/7)

Season/Career Highs

AB	5	at Miami (5/22)
R	2	3x, last at Maryland (4/23)
Н	3	George Mason (4/21)
BB	2	Rhode Island (2/26)
RBI	3	2x, last vs. George Mason (4/21)
SB	2	Georgetown (4/28)

5 PHIL GOSSELIN • INF/OF

- First-Team All-ACC honoree in outfield
- Had streak of 122-consecutive starts snapped on April 24 – at the time it was the 27th-longest current streak in NCAA Division I
- · Ranks third in ACC in hits (85), fourth in batting
- 15th in ACC in batting in ACC games only (.344)
- Ranks second in ACC in doubles (21), seventh in triples (4), 10th in stolen bases (15)
- · Already has set career highs in nearly every offensive category
 • Has led off 21 games with a base hit
- · Leads team with 30 multiple-hit games
- Reached base safely in 50 of 54 games
- Team leader in hits (85), runs (56), doubles (21), stolen bases (15) and total bases (135)
- · Has two outfield assists
- Owns career-high seven home runs against East Carolina, Rhode Island, Florida State, Richmond, Coastal Carolina, VCU and North Carolina
- · Hit three-run home run to break tie in win over North Carolina (5/15-Gm 2)
- Named ACC Player of the Week for week ending May 2; went 12-for-25 (.480) with HR, eight RBI
- Went 4-for-5 with three RBI against Georgetown (4/28)
- Hit grand slam in win over Coastal Carolina (4/27)
- Went 5-for-13 and scored four times in Virginia Tech series
- · Had three hits and reached base four times in win vs. Virginia Tech (4/17)
- Had career-best 14-game hitting streak snapped against Georgia Tech (4/9); batted .444 with 13 RBI during streak
- 2-for-4 with three RBI in the Sunday match up against Georgia Tech (4/11)
- Went 6-for-14, scored five runs in NC State series
- Had four hits in 11 at bats in Clemson series
- Went 0-for-0 in six trips to the plate at JMU (3/17; five walks, one HBP)
- 4-for-13 in Florida State series; homered in series finale Sunday
- · Had back-to-back four-hit games against Dartmouth (3/6-7)
- Went 11-for-20 in four games from 3/5-7

Season Highs

AB	6	3x, last at Duke (5/2)
R	3	3x, last at NC State (4/3)
Н	4	3x, last vs. Georgetown (4/28)
BB	5	at James Madison (3/17)
RBI	4	Coastal Carolina (4/27)
SB	1	15x, last vs. Georgetown (4/28)

Career Highs

AB	6	4x, last at Duke (5/2/10)
R	4	at Wake Forest (3/6/09)
Н	4	3x, last vs. Georgetown (4/28/10)
BB	5	at James Madison (3/17/10)
RBI	5	Maryland (4/5/09)
SB	2	4x, last at Ole Miss (6/7/09)

6 CHRISTAYLOR • INF

- Went 2-for-4 in win over Miami (5/21)
- Had career-high three hits while batting out of leadoff spot in win over Maryland (4/24)
- Scored nine runs in the week of April 19 (four games)
- Went 1-for-3 with four runs scored vs. Richmond (4/20)
- Two hits, two runs scored in win over James Madison (4/6)
- Went 2-for-5 in start vs. Towson (3/31)
- Reached base safely three times (hit, two walks) vs. Towson (3/30)
- Hit ninth-inning RBI triple to provide a key insurance run in UVa's win at East Carolina (2/21)
- Went 1-for-2 with a double and a run scored against Towson (3/30)

Season/Career Highs

AB	5	2x, last at Maryland (4/24)
R	4	Richmond (4/20)
Н	2	2x, last at Miami (5/21)
BB	3	Richmond (4/20)
RBI	1	5x, last at Miami (5/21)
SB	-	

7 JOHN BARR • OF

- One of fastest players on team
- · Fourth on team with .368 batting average
- Has at least one hit in 25 of his 31 starts this year
- Reached base safely in 30 of his 31 starts this year
 Went 2-for-5 wirh a double and an RBI at Miami
- Went 2-for-5 wirh a double and an RBI at Miar (5/21)
- Delivered walk-off single to top UNC (5/15)
- Doubled twice in win at Duke (5/2)
- Tied career high with four hits in win at Maryland (4/23-G2); also set career best with four runs scored; doubled and tripled in the win
- Posted three hits against Virginia Tech (4/18)
- Hit first career home run as part of 2-for-3, two-RBI day against VMI (4/14)
- Went 2-for-3 with two runs scored in the rubber match against Georgia Tech (4/11)
- Had three hits, two RBI vs. William and Mary (3/16)

Season Highs

AB	6	at Maryland (4/23)
R	4	at Maryland (4/23)
Н	4	at Maryland (4/23)
BB	2	3x, last vs. VCU (5/4)
RBI	2	2x, last at VMI (4/14)
SB	1	6x, last vs. North Carolina (5/15)

Career Highs

AB	6	at Maryland (4/23)
R	4	at Maryland (4/23)
Н	4	2x, last at Maryland (4/23)
BB	2	6x, last vs. VCU (5/4/10)
RBI	5	Coppin State (2/28/08)
SB	2	vs. North Carolina (5/21/08)

8 JOHN HICKS • C/1B/OF

• Versatile player who could see time at C, 1B, OF or DH

- Has hits in a career-high 14 straight games
- Great arm; very accurate has thrown out 16-of-
- 32 potential basestealers this season (50 percent); caught stealing percentage ranks fourth nationally
- Went 3-for-9 with three runs scored in series win over Miami (5/20-22)
- Hit walk-off three-run HR against UNC to complete the series sweep (5/16)
 Went 3-for-10, drove in five in UNC series; also hit
- two-run HR in second game of series
 Went 6-for-14 with two HR, five runs, six RBI in
- Went 6-for-14 with two HK, five runs, six RBI in Duke series
- •Two hits, two runs in win over Coastal Carolina (4/27)
 •Went 5-for-13 in Maryland series
- Homered, drove in three and scored three times in win over Maryland (4/23-G2)
- Had 11-game hit streak snapped vs. Va Tech (4/18)
- Hit go-ahead single in eighth inning of win vs.
 Virginia Tech (4/16)
- Homered vs. James Madison (4/6)
- Went 5-for-13 in Georgia Tech series (.385)
- Went 6-for-14 in series at NC State
- Had hits in first 12 games this year (16 straight dating to last season)
- After going hitless at Florida State, he bounced back with eight hits in the next six games
- Drove in three runs in victory over URI (2/28)
- Hit two-run home run in win over URI (2/27)

Season Highs

AB	5	9x, last at Duke (5/2)
R	3	at Maryland (4/23)
Н	3	3x, last at Duke (5/2)
BB	2	at Miami (5/22)
RBI	3	4x, last vs. North Carolina (5/16)
SB	1	6x, last at Duke (5/1)

Career Highs

AB	6	3x, last vs. Arkansas (6/17/09)
R	4	at Wake Forest (3/6/09)
Н	4	2x, last vs. Maryland (4/5/09)
BB	2	at Miami (5/22/10)
RBI	3	8x, last vs. North Carolina (5/16/10)
SB	1	12x, last at Duke (5/1/10)

9 DAVID COLEMAN • OF

- Posted two hits in win over Georgetown (4/28)
- Had two hits in win over Maryland (4/23)
- Made first start of 2010 against Towson and hit first home run while reaching base three times (3/31)
- Has seen action in 24 games this season, mainly as pinch hitter and defensive replacement

Season Highs

AB	3	2x, last at Maryland (4/23)
R	2	Towson (3/31)
H	2	2x, last vs. Georgetown (4/28)
BB	1	3x, last vs. Richmond (4/20)
RBI	1	4x, last at Maryland (4/24)
SB	-	

Career Highs

AB	5	6x, last vs. Florida State (5/23/08)
R	3	2x, last vs. Delaware (2/27/09)
Н	3	vs. Florida State (5/23/08)
BB	2	3x, last vs. Miami (5/25/08)
RBI	4	Siena (2/29/08)
SB	2	2x, last vs. Mount St. Mary's (4/29/08)

10 TYLER CANNON • INF

- Second-Team All-ACC honoree (second straight year he has earned All-ACC honors)
- Named a quarterfinalist on Wallace Award Watch List (nation's top shortstop)
- Has played most games (234) and owns most at bats (873) in UVa history
- Career leader in doubles at Virginia with 60 doubles needs one to reach top 25 in ACC history
- Also is second in career triples (12), third in hits (266), tied for fourth in runs (175), sixth in total bases (370), eighth in stolen bases (48), eighth in walks (106) and 11th in HBP (19)
- Extra-base hit machine this year, with 17 doubles, three triples and career-high three homers
- Has reached base safely in 28 of 29 ACC games and has hits in 24 of 29 ACC contests
- Went 6-for-14 with five runs, four RBI in Duke series; homered off Durham Bull sign in left field in final game of series
- Started at first base for first time in college career against Maryland (4/24)
- Went 4-for-10 in Virginia Tech series
- Posted a career-best 16-game hit streak (3/5-3/30), with at least two hits in 10 of those games
- Batted .500 (5-for-10) against Georgia Tech, contributing a home run and double in the series win
- Went 4-for-13 in NC State series
- Went 5-for-13 in Florida State series
- Had double, triple and five RBI vs. Wright St. (3/7) • 3-for-4 with four RBI, three runs, two doubles vs. Rhode Island (2/27)
- Scored a pair of hits, two RBI in win at ECU (2/21)

Season Highs

AB	6	at Duke (5/2)
R	3	3x, last at Duke (5/2)
Н	4	Marshall (3/23)
BB	2	4x, last vs. Georgia Tech (4/11)
RBI	5	Wright State (3/7)
SB	3	vs. Georgia Tech (4/10)

Career Highs

Cuici		,
AB	6	3x, last at Duke (5/2/10)
R	5	at Wake Forest (3/6/09)
Н	5	at Virginia Tech (5/15/09)
BB	3	Wake Forest (4/18/08)
RBI	6	Delaware (3/2/07)
SB	3	vs. Georgia Tech (4/10/10)

11 KEVIN ARICO • RHP

- First-Team All-ACC honoree
- Named to Midseason Watch List for Stopper of the Year Award
- Tied for NCAA lead with 15 saves
- With 15 saves, he is first on single-season UVa saves list
- Has 26 career saves second in Virginia history and eighth in ACC history
- 15-for-18 in save opportunities this season
- 36 strikeouts, seven walks in 26.2 innings
- Struck out side in save against Georgia Tech (4/9)
- Recorded save at Florida State (3/13)
- Picked up 2.1 inning save in win vs. Wright State (3/7)

Season Highs

IΡ	2.1	2x, last at NC State (4/2)
Н	3	at Miami (5/22)
R	3	2x, last vs. Virginia Tech (4/18)
ER	3	2x, last vs. Virginia Tech (4/18)
BB	3	Virginia Tech (4/18)
K	4	Wright State (3/7)

Career Highs

IP	2.2	at Ole Miss (6/5/09)
Н	4	2x, last at Florida State (4/4/08)
R	3	4x, last vs. Virginia Tech (4/18/10)
ER	3	4x, last vs. Virginia Tech (4/18/10)
BB	3	Virginia Tech (4/18/10)
K	4	Wright State (3/7/10)

CAREER PITCHING LINES

2008								
Date	Opponent	GS IP	Н	R	ER	BB	SO	DEC
2/23	Lehigh	1.1	1	0	0	0	1	W
3/1	Siena	0.2	0	0	0	0	0	
3/8	at NC State	1.0	0	0	0	2	1	
3/12	Navy	2.0	1	0	0	0	3	W
3/18	Stony Brook-2	0.2	2	1	1	0	0	
3/25	VCU	1.2	4	1	1	0	1	
4/2	Towson	1.0	0	0	0	2	2	
4/4	at Florida State	1.0	4	3	3	1	2	
4/29	Mount St. Mary's	1.0	0	0	0	0	2	
5/13	VMI	1.1	0	0	0	0	1	
5/16	Georgia Tech	1.1	2	1	1	0	2	
5/24	vs. Wake Forest	1.1	3	2	2	0	1	

2009									
Date	Opponent	GS	IΡ	Н	R	ER	BB	so	DEC
2/21	Bucknell-1		1.0	0	0	0	0	3	
2/24	William & Mary		0.2	0	0	0	0	1	
3/4	George Washington		1.0	0	0	0	1	2	
3/7	at Wake Forest		1.2	1	1	1	0	3	
3/11	VMI		1.0	1	1	1	0	0	
3/17	Marshall		2.0	0	0	0	1	2	S S
3/18	Wagner		2.0	0	0	0	0	3	S
3/20	Miami		1.0	2	1	1	0	0	
3/21	Miami		1.0	1	0	0	0	0	
3/31	vs. Radford		1.0	1	0	0	0	3	
4/3	Maryland		1.1	1	0	0	0	2	W
4/4	Maryland		0.0	3	3	3	0	0	L
4/8	Stony Brook		1.0	0	0	0	0	2	
4/11	at Georgia Tech		1.0	0	0	0	1	1	S
4/12	at Georgia Tech		1.1	0	0	0	0	3	
4/19	at Boston College		1.1	0	0	0	1	1	S
4/25	NC State		1.1	0	0	0	0	0	S
4/26	NC State		2.0	2	1	1	1	2	L
4/28	Liberty		1.0	1	0	0	0	2	S
5/9	Duke		0.2	0	0	0	1	0	W
5/12	VCU		1.0	1	0	0	0	1	S S S
5/16	at Virginia Tech		1.0	0	0	0	0	2	S
5/21	vs. Clemson		1.0	0	0	0	0	1	S
5/23	vs. Duke		1.0	1	0	0	0	0	
5/24	vs. Florida State		1.0	0	0	0	0	3	S
5/29	vs. San Diego State		1.0	0	0	0	0	1	
5/31	vs. UC Irvine		2.0	0	0	0	0	2	S
6/5	vs. Ole Miss		2.2	3	1	1	0	3	L
6/7	vs. Ole Miss		1.0	1	0	0	0	2	
6/15	vs. Cal State Fullerton	n	1.0	3	2	1	0	2	
6/17	vs. Arkansas		0.2	4	2	2	0	0	

2010								
Date	Opponent	GS IP	Н	R	ER	BB	SO	DEC
2/21	at East Carolina	1.1	1	0	0	0	2	S
2/24	George Washington	1.1	1	0	0	0	2	S
2/28	Rhode Island	1.0	1	0	0	0	2	S
3/7	Wright State	2.1	1	0	0	0	4	S
3/10	at William & Mary	1.0	0	0	0	0	0	
3/12	at Florida State	1.0	1	0	0	0	1	
3/13	at Florida State	1.0	1	0	0	0	0	S
3/17	at James Madison	1.0	0	0	0	1	2	S
3/20	Boston College	1.0	2	3	3	1	2	
3/23	Marshall	1.0	0	0	0	0	2	S
3/27	Clemson-2	1.1	1	0	0	0	0	S
3/30	Towson	1.0	1	0	0	0	2	S
4/4	at NC State	2.1	2	2	2	0	3	
4/6	James Madison	0.1	0	0	0	0	1	S
4/9	Georgia Tech	1.0	0	0	0	1	3	S
4/11	Georgia Tech	1.0	0	0	0	1	0	
4/16	Virginia Tech	1.0	1	0	0	0	1	S
4/18	Virginia Tech	0.1	0	3	3	3	1	L
4/21	George Mason	1.0	0	0	0	0	2	
4/27	Coastal Carolina	1.0	0	0	0	0	1	S
5/2	at Duke	1.0	2	1	1	0	0	
5/15	North Carolina	1.0	2	1	0	0	2	W
5/21	at Miami	1.0	1	0	0	0	1	S
5/22	at Miami	1.1	3	0	0	0	1	S

12 COREY HUNT • INF/RHP

- Pitching for first time this season
- · Had great fall and preseason on the mound
- · Worked career-long 2.0 scoreless innings vs. James Madison (4/6)
- •Tossed perfect eighth inning at NC State (4/4) • Pitched scoreless inning at Florida State (3/14)
- · Great glove as well; committed only one error in 74 attempts last year
- Earned degree in psychology on May 23

Season/Career Pitching Highs

ΙP	2.0	2x, last vs. Richmond (4/20)
Н	3	3x, last at Maryland (4/24)
R	4	at East Carolina (2/21)
ER	4	at East Carolina (2/21)
BB	3	James Madison (4/6)
K	3	Dartmouth (3/6)

Career Batting Highs

AB	4	9x, last vs. Georgetown (4/22/09)
R	3	Coppin State (2/28/08)
Н	4	Coppin State (2/28/08)
BB	2	Coppin State (2/28/08)
RBI	5	Coppin State (2/28/08)
SB	1	5x, last at Georgia Tech (4/11/09)

CAREER PITCHING LINES

2010									
Date	Opponent	GS	IΡ	Н	R	ER	BB	SO	DEC
2/21	at East Carolina		0.2	3	4	4	1	0	
2/24	George Washington		0.0	2	0	0	0	0	
3/6	Dartmouth		1.0	0	0	0	2	3	
3/14	at Florida State		1.0	1	0	0	0	0	
3/31	Towson		1.0	1	0	0	0	2	
4/4	at NC State		1.0	0	0	0	0	0	
4/6	James Madison		2.0	0	0	0	3	2	
4/14	at VMI		0.1	3	3	3	0	0	
4/20	Richmond		2.0	2	0	0	0	0	
4/24	at Maryland		1.0	3	1	1	0	1	

16 BRANDEN KLINE • RHP

- Highly-regarded freshman right-hander who was sixth-round draft pick out of high school
- · Has made five midweek starts, six total
- Made first ACC start at Miami (5/20; 5.0 IP, 3H, 2R, 2ER, 2BB, 3K)
- Tossed three innings of scoreless relief against North Carolina (5/15)
- Overcame four-run second inning to pick up win vs. VCU (5/4; 6 IP, 4 ER, 5 H, BB, 5 K)
- Started against Coastal Carolina and earned win (4/27; 5 IP, ER, 4 H, BB, 4 K)
- Pitched two perfect innings vs. Virginia Tech
- Tossed four innings of relief vs. Georgia Tech
- (4/10) and allowed just one unearned run
 Picked up save at NC State with 2.1 innings of scoreless relief (4/3)
- Tossed two scoreless innings of relief vs. Marshall to earn win (3/23)
- Pitched five strong innings at James Madison (3/17) to earn first win (2 R, 1 ER, 2 H, 3 BB, 3 K); retired first nine batters of game

Season/Career Highs

Jeus	on, care	i ingnis
IP	6.0	VCU (5/4)
Н	7	Towson (3/30)
R	4	2x, last vs. VCU (5/4)
ER	4	2x, last vs. VCU (5/4)
BB	3	2x, last at James Madison (3/17)
K	5	VCU (5/4)

CAREER PITCHING LINES

2010									
Date	Opponent	GS	IΡ	Н	R	ER	BB	so	DEC
2/20	at East Carolina		2.1	4	2	2	1	2	
2/27	Rhode Island		1.0	1	0	0	0	2	
3/7	Dartmouth		2.1	1	0	0	1	2	S
3/10	at William & Mary	*	4.0	4	3	3	3	3	
3/17	at James Madison	*	5.0	2	2	1	3	3	W
3/23	Marshall		2.0	1	0	0	0	2	
3/30	Towson	*	3.0	7	4	4	0	2	
4/3	at NC State		2.1	3	0	0	1	3	S
4/6	James Madison		1.0	0	0	0	0	2	
4/7	Radford		1.0	0	0	0	0	0	
4/10	Georgia Tech		4.0	3	1	0	0	3	
4/18	Virginia Tech		2.0	0	0	0	0	1	
4/21	George Mason		1.0	1	1	0	1	1	
4/27	Coastal Carolina	*	5.0	4	2	1	1	4	W
5/4	VCU	*	6.0	5	4	4	1	5	W
5/15	North Carolina		3.0	1	0	0	0	3	
5/20	at Miami	*	5.0	3	2	2	2	3	

17 SHANE HALLEY • RHP/OF

- · Has great arm; will see action out of bullpen
- Batters are hitting .208 against him
- Earned win over Richmond in first career start with four shutout innings of work
- Pitched scoreless inning at VMI (4/14)
- Struck out career-high five in 2.1 innings against James Madison (4/6)
- Earned win vs. Towson (3/30) with three innings of relief
- Pitched perfect ninth inning vs. William and Mary in first outing this season (3/16)

Season Highs

IP	4.0	Richmond (4/20)
Н	3	Richmond (4/20)
R	1	3x, last vs. Georgetown (4/28)
ER	1	3x, last vs. Georgetown (4/28)
BB	5	James Madison (4/6)
K	5	James Madison (4/6)

Career Highs

AB	2	2x, last vs. Navy (3/10/09)
R	1	2x, last vs. Navy (3/10/09)
Н	2	Navy (3/10/09)
BB	1	2x, last Maryland (4/5/09)
RBI	_	
SB	_	

IP	4.0	Richmond (4/20/10)
Н	4	at Georgia Tech (4/11/09)
R	4	at Georgia Tech (4/11/09)
ER	4	at Georgia Tech (4/11/09)
BB	5	James Madison (4/6/10)
K	5	2x, last vs. James Madison (4/6/10)

CAREER PITCHING LINES

2009									
Date	Opponent	GS	IΡ	Н	R	ER	BB	so	DEC
2/20	Bucknell		1.0	0	0	0	0	3	
3/4	George Washington		1.2	1	0	0	0	5	
3/11	VMI		2.0	0	0	0	0	2	
3/13	Florida State		2.0	2	1	0	1	1	
3/18	Wagner		2.2	0	0	0	1	4	W
3/25	Towson		1.0	2	0	0	0	2	
3/29	North Carolina		1.0	0	0	0	0	0	
4/1	Norfolk State		3.1	1	0	0	0	3	W
4/8	Stony Brook		3.1	0	0	0	0	3	
4/11	Georgia Tech		1.1	4	4	4	1	0	W

2010									
Date	Opponent	GS	IP	Н	R	ER	BB	so	DEC
3/16	William and Mary		1.0	0	0	0	0	1	
3/19	Boston College		1.0	1	0	0	0	0	
3/27	Clemson-1		0.2	1	0	0	0	0	
3/30	Towson		3.0	2	1	1	0	2	W
4/6	James Madison		2.1	1	1	1	5	5	
4/14	at VMI		1.0	1	0	0	0	2	
4/20	Richmond	*	4.0	3	0	0	2	4	W
4/28	Georgetown		0.2	1	1	1	2	2	

18 TYLER WILSON • RHP

- Durable right-hander who can start or relieve
 Has tossed most innings of any ACC relief pitcher
- this year (52.2 IP)

 Batters are hitting .193 against him, including
- league-leading .183 in ACC games only
 Tied for seventh in ACC with 26 appearances this year; has pitched in 67 career games (one shy of top 10 in UVa history)
- Pitched at least two innings in 14 of his 26 appearances this year
- Earned wins out of bullpen against Dartmouth, William and Mary, Clemson, Virginia Tech, Duke, and North Carolina
- Pitched career-high 5.2 innings of relief at Miami
- Earned the win against North Carolina with 5.1 scoreless innings of relief (5/15)
- Fired 2.1 scoreless innings of relief to earn win at Duke (5/2)
- Notched win and save in Virginia Tech series

- Tossed three scoreless innings with five strikeouts March 26 vs. Clemson
- Picked up three-inning save in first outing of year at East Carolina (2/19)

Season Highs

IP	5.2	at Miami (5/20)
Н	5	at Miami (5/20)
R	4	at NC State (4/4)
ER	4	at NC State (4/4)
BB	4	at Miami (5/20)
K	7	2x, last vs. Georgia Tech (5/20)

Career Highs

IP	5.1	vs. North Carolina (5/15/10)
H	6	2x, last vs Maryland (4/5/09)
R	5	2x, last vs. Miami (3/22/09)
ER	5	2x, last vs. Miami (3/22/09)
BB	4	at Miami (5/20/10)
K	7	2x, last at Miami (5/20/10)

CAREER PITCHING LINES

CAREER PITCHING LINES											
2008											
Date	Opponent	GS	IΡ	Н	R	ER	BB	SO	DE		
2/24	Lehigh		1.0	2	1	1	0	1			
3/2	Cornell		2.2	1	0	0	1	5			
3/11	Radford		1.1	1	1	1	3	0			
3/26	George Washington	*	3.0	6	5	5	1	4			
4/15	Coastal Carolina		0.1	0	0	0	0	1			
4/19	Wake Forest		3.0	0	0	0	2	0			
4/27	at Miami		1.0	2	0	0	0	2			
5/9	North Carolina		1.0	0	0	0	1	0			
5/17	Georgia Tech		0.2	1	0	0	0	0			
5/24	vs. Wake Forest		1.0	0	0	0	0	0			

2009	0	GS	ın		_	ER			DE.
Date 2/21	Opponent Bucknell-2	GS	2.0	H	R 0	0	BB	2	DE
2/21	William & Mary		2.0	0	1	0	0	3	
2/24	Delaware		3.2	2	0	0	1	6	w
3/8	at Wake Forest		1.0	0	0	0	0	1	vv
3/11	VMI	*	2.0	2	0	0	0	0	W
3/11	Canisius		3.2	3	0	0	2	5	W
3/10	Miami		3.0	6	5	5	3	2	L
3/25	Towson		1.1	0	0	0	1	1	W
3/27	North Carolina		1.0	2	2	2	1	1	L
3/29	North Carolina		2.0	1	0	0	1	3	_
4/5	Maryland	*	5.0	6	2	2	1	5	W
4/10	Georgia Tech		3.2	4	2	2	1	0	•••
4/12	Georgia Tech		1.1	0	0	0	0	1	
4/17	at Boston College		4.2	3	1	1	2	3	W
4/22	Georgetown		2.0	0	0	0	0	4	
4/24	NC State		3.2	1	0	0	1	3	S
4/26	NC State		1.1	3	2	2	0	0	
4/28	Liberty		1.2	1	0	0	1	0	
5/8	Duke ´		0.1	0	0	0	1	0	
5/9	Duke		0.2	2	0	0	0	0	
5/12	VCU		0.1	0	0	0	1	0	
5/14	at Virginia Tech		3.1	3	1	1	0	7	L
5/23	vs. Duke		3.0	5	3	3	0	3	
5/24	vs. Florida State		2.0	1	0	0	2	2	W
5/29	vs. San Diego State		1.2	1	1	1	1	3	
5/30	vs. UC Irvine		1.0	4	0	0	0	0	
6/5	vs. Ole Miss		2.0	2	0	0	0	2	
6/7	vs Ole Miss		3.1	2	0	0	1	3	W
6/13	vs. LSU		2.0	2	3	3	0	1	
6/15	vs. Cal State Fullertor	1	1.0	1	0	0	0	1	
6/17	vs. Arkansas		1.0	0	0	0	0	1	

2010									
Date	Opponent	GS	IΡ	Н	R	ER	BB	so	DEC
2/19	at East Carolina		3.0	2	0	0	2	4	S
2/21	at East Carolina		0.0	2	2	2	1	0	
2/28	Rhode Island		2.0	2	2	2	1	2	
3/5	Wright State		2.0	2	0	0	1	3	
3/7	Dartmouth		3.0	3	1	1	1	1	W
3/10	at William & Mary		2.1	0	0	0	2	2	W
3/12	at Florida State		2.0	0	0	0	0	4	
3/14	at Florida State		2.0	1	2	2	1	1	L
3/17	at James Madison		1.1	0	0	0	0	2	
3/20	Boston College		1.0	0	0	0	2	1	
3/23	Marshall		0.2	0	0	0	0	0	
3/26	Clemson		3.0	1	0	0	2	5	W
3/27	Clemson-2		1.2	0	0	0	1	0	
4/2	at NC State		2.0	2	2	2	0	2	
4/4	at NC State		1.0	2	4	4	2	1	L
4/7	Radford		1.0	0	0	0	1	1	
4/9	Georgia Tech		1.0	0	0	0	0	3	
4/11	Georgia Tech		2.2	2	0	0	1	5	

4/16	Virginia Tech	1.0	0	0	0	0	1	
4/17	Virginia Tech	2.0	2	0	0	0	1	S
4/18	Virginia Tech	0.1	3	2	2	1	1	
4/23	at Maryland-1	1.1	0	0	0	0	1	S
4/27	Coastal Carolina	3.0	3	1	1	0	4	
5/2	at Duke	2.1	2	0	0	0	2	W
5/16	North Carolina	5.1	2	0	0	0	2	W

19 STEVEN PROSCIA • INF

- Holds team lead with 58 RBI; is also tied for team lead in home runs with eight
- Has hits in 14 of last 17 games
- Owns 24 multiple-hit games and 14 multiple-RBI games
- •Tied for seventh in ACC with four triples
- Hit 5-for-10 with four runs, five RBI in final two games of Duke series
- Homered, drove in four in win at Duke (5/1)
 Went 4-for-11 with three homers, six RBI in Maryland series
- Notched first career two-home run game against Maryland (4/23-G2)
- Went 1-for-2 with three RBI against Richmond (4/20)
- Went 7-for-12 (.583) in NC State series
- Had two triples, four RBI against Towson (3/31)
- Had nine-game hit streak snapped at James Madison (3/17)
- Went 5-for-12 with four RBI in Florida State series
- Stole home at Florida State (3/14)
- Four RBI in wins at East Carolina (2/19) and William and Mary (3/10)
- Went 3-for-4 with home run, two doubles, four RBI at William and Mary (3/10)
- Scored four times and went 3-for-4 with three RBI against Rhode Island (2/27)

Season Highs

AB	6	Towson (3/31)
R	4	Rhode Island (2/27)
Н	3	4x, last at Duke (5/2)
BB	2	Georgia Tech (4/10)
RBI	4	5x, last at Duke (5/1)
SB	1	8x, last at Duke (5/1)

Career Highs

AB	6	4x, last vs. Towson (3/31/10)
R	4	Rhode Island (2/27/10)
Н	4	Maryland (4/4/09)
BB	2	2x, last vs. Georgia Tech (4/10/10)
RBI	5	at VCU (4/21/09)
SB	2	2x, last vs. Ole Miss (6/7/09)

21 DAN GROVATT • OF/LHP

- Tied for sixth in the league with 31 RBI in ACC games
- Has six home runs all in ACC games
- · Leads team with 34 walks this year
- Launched a solo HR in the seventh inning vs. UNC (5/16) to start the Cavaliers' rally in 5-3 win
- Went 4-for-11 in Maryland series
- Had RBI, run scored in each of Virginia Tech games
- Hit key two-run home run to cap UVa comeback in win over Georgia Tech (4/9)
- Had three-hit game in win at NC State (4/3)
- ACC Player of the Week for the week of March 15, going 9-for-17 (.529) last week with 3 HR, 7 RBI, 7 R
- Hit a two-run homerun against Georgia Tech (4/9) in the Cavaliers' seventh inning rally.
- · 8-for-13 in FSU series (3 HR, 5 RBI, 5 runs)
- Went 4-for-5 with two home runs, three RBI at Florida State (3/12)
- Went 3-for-4 with two runs, two RBI at ECU (2/21); reached base in five of six ABs
- Pitching for the first time since high school this year made debut at East Carolina (2/21)
- Earned first career pitching win at FSU (3/13)
- Tossed perfect frame in win over URI (2/27)

Season Highs

AB	7	at Maryland (4/23)
R	3	Rhode Island (2/27)
Н	4	at Florida State (3/12)
BB	2	6x, last at Miami (5/20)
RBI	4	2x, last at Maryland (4/23)
SB	1	4x, last vs. Virginia Tech (4/16)

Career Highs

AB	7	at Maryland (4/23/10)
R	4	Canisius (3/18/09)
Н	4	4x, last at Florida State (3/12/10)
BB	3	3x, last vs. Florida State (5/24/09)
RBI	5	Coppin State (2/28/08)
SB	2	3x, last vs. Canisius (3/18/09)

CAREER PITCHING LINES

2010								
Date	Opponent	GS IP	Н	R	ER	BB	SO	DEC
2/21	at East Carolina	1.0	1	1	1	0	1	
2/27	Rhode Island	1.0	0	0	0	0	1	
3/6	Dartmouth	0.0	2	1	1	2	0	
3/13	at Florida State	1.0	1	1	1	0	1	W

22 ROBERT MOREY • RHP

- Named Second-Team All-ACC
- Tied for first in ACC and team leader with nine wins; ACC leader with seven wins in conference games
- Worked at least seven innings in each of last five starts (1.62 ERA in 39 IP in that stretch)
- Opponents are batting .209 against him in ACC games (third in conference)
- Fired second straight complete game vs. UNC (ER, 3 H, 2 BB, 8 K); had no-hitter through five innings
- Recorded first career complete game against Duke (9 IP, ER, 5 H, BB, 8 K); needed just 109 pitches
- Picked up win at Maryland (2 ER, 3 H, 3 BB, 4 K)
- Pitched seven innings in win against Virginia Tech (2 ER, 5 H, 3 BB, 3 K)
- Earned win at NC State with 6.2 innings of work (4 ER, 8 H, 3 BB, 5 K)
- Pitched six innings and earned no decision against Clemson (2 ER, 5 H, 4 BB, 7 K)
- Recorded best start of season with seven shutout innings in win vs. BC (4 H, 0 BB, 8 K)
- Tossed five innings in earning no decision in start at FSU (3/13; 5 R, 3 ER, 7 H, 3 BB, 6 K)
- Pitched six innings to earn win against Dartmouth; gave up run in first and allowed just a run and three hits over final five innings
- Tossed seven strong innings vs. URI, allowing just

two runs, four hits and two walks

- Struggled with control in first game at ECU, setting career high with five walks
- Holds runners well opponents are 1-for-7 in stolen base tries this year (2-for-6 last year)

Season Highs

2003	vg	3
IΡ	9.0	2x, last vs. North Carolina (5/15)
Н	8	2x, last vs. Georgia Tech (4/10)
R	8	Georgia Tech (4/10)
ER	7	Georgia Tech (4/10)
BB	5	at East Carolina (2/20)
K	8	3x, last vs. North Carolina (5/15)

Career Highs

IΡ	9.0	2x, last vs. North Carolina (5/15/10)
Н	10	at Virginia Tech (5/16/09)
R	8	Georgia Tech (4/10/10)
ER	7	Georgia Tech (4/10/10)
BB	5	at East Carolina (2/20/10)
K	12	at Boston College (4/19/09)

CAREER PITCHING LINES

CARLETT IT CHING EINES										
	2008									
ı	Date	Opponent	GS I	IΡ	Н	R	ER	BB	so	DEC
ı	2/24	Lehigh	3	3.0	0	0	0	0	4	W
ı	2/27	Old Dominion	2	2.2	2	2	0	4	3	
	3/9	at NC State	(0.1	1	0	0	2	0	
ı	3/12	Navy	3	3.0	0	0	0	0	4	S
ı	3/18	Stony Brook		1.1	0	0	0	0	2	
ı	3/23	Boston College		1.2	1	2	2	1	1	
	3/26	George Washington	3	3.1	3	4	4	2	3	
ı	4/2	Towson	1	1.1	3	2	2	1	0	
ı	4/9	Liberty	3	3.0	1	0	0	1	5	S
ı	4/13	at Maryland		1.0	4	3	3	0	0	
ı	4/15	Coastal Carolina		1.0	1	1	1	1	1	
ı	4/19	Wake Forest		1.0	3	4	4	2	1	
ı	4/27	at Miami	(0.1	2	2	2	1	1	
ı	5/13	VMI	1	1.0	0	0	0	2	3	W
ı	5/17	Georgia Tech		1.1	2	1	1	0	1	
	5/25	vs. Miami	2	2.1	4	1	1	0	1	

ı	2009									
	Date	Opponent	GS	IΡ	Н	R	ER	BB	so	DEC
ı	2/22	Bucknell		2.1	2	0	0	0	3	
ı	2/27	Fordham		3.0	1	0	0	0	4	S
ı	3/4	George Washington		0.1	1	2	2	3	1	
ı	3/8	at Wake Forest		1.0	2	2	2	1	3	
ı	3/11	VMI		1.0	0	2	2	2	2	
ı	3/24	Towson		2.0	0	0	0	0	3	
ı	3/31	Radford		2.0	3	2	2	0	3	
ı	4/4	Maryland		1.0	0	0	0	0	0	
	4/7	Stony Brook		4.0	2	0	0	0	7	S
	4/12	at Georgia Tech	*	5.2	3	2	2	1	4	
ı	4/19	at Boston College	*	7.2	4	0	0	1	12	W
ı	4/26	NC State	*	5.2	4	3	3	4	7	
	5/10	Duke	*	7.0	4	1	1	2	5	W
ı	5/16	at Virginia Tech	*	5.0	10	4	4	1	9	
ı	5/23	vs. Duke	*	5.0	4	4	2	3	7	
	5/29	vs. San Diego State	*	6.0	5	0	0	3	9	W
	6/6	vs. Ole Miss	*	5.0	2	3	3	5	4	
	6/15	vs. Cal St. Fullerton	*	4.0	5	3	3	2	1	

2010									
Date	Opponent	GS	IΡ	Н	R	ER	BB	so	DEC
2/20	at East Carolina	*	4.1	7	4	3	5	1	L
2/27	Rhode Island	*	7.0	4	2	2	2	4	W
3/6	Dartmouth	*	6.0	5	2	2	1	3	W
3/13	at Florida State	*	5.0	7	5	3	3	6	
3/20	Boston College	*	7.0	4	0	0	0	8	W
3/27	Clemson	*	6.0	5	2	2	4	7	
4/3	at NC State	*	6.2	8	4	4	3	5	W
4/10	Georgia Tech	*	5.0	8	8	7	2	4	L
4/17	Virginia Tech	*	7.0	5	2	2	3	3	W
4/23	at Maryland	*	7.0	3	2	2	3	4	W
5/2	at Duke	*	9.0	5	1	1	1	8	W
5/15	North Carolina	*	9.0	3	1	1	2	8	W
5/21	at Miami	*	7.0	3	1	1	4	5	W

23 DANNY HULTZEN • LHP/INF

- ACC Pitcher of the Year (first in UVa history)
- Named First-Team All-ACC for second straight year
 Named ESPN the Magazine Second-Team Aca-
- demic All-American
- Preseason All-American
- Named to Golden Spikes Award and College Baseball Foundation's Pitcher of Year watch lists

- Holds ACC lead in ERA (2.08), strikeouts (106) and opponent batting average (.179)
- Fifth nationally in hits allowed per nine innings (5.81), 13th in strikeouts and 14th in ERA
- Fifth in ACC in innings pitched (86.2)
- Pitched at least six innings in 11 of his 13 starts
- Ranks seventh nationally in hits allowed per nine innings (5.73), 12th in ERA and 14th in strikeouts
- Snagged the series-deciding win at Miami (5/22' 5.0 IP, 4H, 2R, 2ER, 5BB, 7K)
- Recorded first career complete game against Duke (4/30), retiring 21 of final 22 batters while tying career high with 13 strikeouts and not walking a batter
- Named ACC Pitcher of the Week for second time this year following the Duke game
- Pitched 7.2 innings to earn win at Maryland
- Worked seven innings, struck out 10 against Virginia Tech (4/16)
- Picked up win with seven innings, 11 strikeouts against Georgia Tech (4/9)
- Received no decision vs. NC State (6 IP, ER, 2 H, 2 BB, 6 K); retired 17 straight batters from first through sixth innings
- Struggled with control against Clemson but battled to throw six innings and take no decision (3 ER, 8 H, 2 BB, 6 K)
- Fired career-high eight innings vs. BC (3/19; 1 ER, 3 H, 1 BB, 12 K)
- Tossed six shutout innings at FSU (3/12); retired first 14 batters and allowed just two baserunners in six innings
- Pitched seven strong innings (1 ER, 5 H, 0 BB, 9 K) but was victimized by defense in 2-1 loss to Wright State (3/5)
- Allowed just two hits over seven innings in win over Rhode Island (0 BB, 12 K); was named ACC Pitcher of the Week following that outing
- Gave up two runs in the first inning at ECU, then shut out the Pirates over the next five innings
- shut out the Pirates over the next five innings
 Not easy to run against baserunners have
- attempted just six stolen bases this year (3-for-6; 2-for-10 last year)
- Drove in three runs in win at Maryland (4/23-G2)
 Had three hits, including two doubles, and three RBI vs. Radford (4/7)
- Had two hits at East Carolina in season opener

Season Highs

AB	5	2x, last vs. Radford (4/7)
R	2	4x, last at Maryland (4/23)
Н	3	at Maryland (4/23)
BB	3	at East Carolina (2/21)
RBI	3	Radford (4/7)
SB	1	3x, last vs. Radford (4/7)
ID	0.0	at Duko (4/30)

ΙP	9.0	at Duke (4/30)
Н	8	Clemson (3/26)
R	4	Georgia Tech (4/9)
ER	4	Georgia Tech (4/9)
BB	4	North Carolina (5/15)
K	13	at Duke (4/30)

Career Highs

AB	6	vs. Arkansas (6/17/09)
R	3	2x, last at Boston College (4/17/09)
Н	4	Maryland (4/3/09)
BB	3	3x, last at East Carolina (2/21/10)
RBI	4	at Boston College (4/18/09)
SB	1	12x, last vs. Radford (4/7/10)

IΡ	9.0	at Duke (4/30/10)
Н	8	Clemson (3/27/10)
R	6	Duke (5/8/09)
ER	4	2x, last vs. Georgia Tech (4/10/10)
BB	5	at North Carolina (3/27/09)
K	13	2x, last at Duke (4/30/10)

CAREER PITCHING LINES									
2009									
Date	Opponent	GS	IΡ	Н	R	ER	BB	so	DEC
2/21	Bucknell-1	*	6.0	6	0	0	0	5	W
2/27	Fordham	*	6.0	6	2	0	1	12	W
3/6	at Wake Forest	*	7.0	5	2	2	2	9	W
3/13	Florida State	*	7.0	4	1	1	2	13	W
3/20	Miami	*	6.0	7	3	3	2	6	W
3/27	at North Carolina	*	7.0	6	2	1	5	8	
4/3	Maryland	*	6.2	7	4	4	4	5	
4/10	at Georgia Tech	*	3.1	3	2	2	2	5	
4/17	at Boston College	*	4.1	5	2	1	2	3	
4/24	NC State	*	5.1	5	2	1	2	9	W
5/8	Duke	*	5.1	6	6	2	1	1	L
5/16	at Virginia Tech		3.0	0	0	0	0	4	W
5/22	vs. North Carolina	*	6.1	5	1	1	2	6	W
5/30	vs. UC Irvine	*	7.1	6	0	0	1	4	W
6/5	vs. Ole Miss	*	5.1	5	2	2	1	5	
6/13	vs. LSU	*	3.0	7	3	3	1	5	
6/17	vs. Arkansas	*	6.1	5	1	0	0	7	

2010									
Date	Opponent	GS	ΙP	Н	R	ER	BB	so	DEC
2/19	at East Carolina	*	6.0	4	2	2	3	4	W
2/26	Rhode Island	*	7.0	2	0	0	0	12	W
3/5	Wright State	*	7.0	5	2	1	0	9	L
3/12	at Florida State	*	6.0	2	0	0	0	6	W
3/19	Boston College	*	8.0	3	1	1	1	12	W
3/26	Clemson	*	6.0	8	3	3	2	6	
4/2	at NC State	*	6.0	2	1	1	2	6	
4/9	Georgia Tech	*	7.0	6	4	4	2	11	W
4/16	Virginia Tech	*	7.0	7	2	2	0	10	
4/23	at Maryland	*	7.2	6	1	1	1	5	W
4/30	at Duke	*	9.0	4	3	2	0	13	W
5/15	North Carolina	*	5.0	3	1	1	4	5	
5/22	at Miami	*	5.0	4	2	2	5	7	W

25 WILL ROBERTS • RHP

- Earned first career save with 3.0-inning appearance in win over Richmond (4/20)
- Earned win in start vs. Towson with five innings · Started against Marshall and worked four innings
- (ER, 3 H, BB, 0 K); took no decision
- Tied career high with eight strikeouts in win against William and Mary (3/16; 6 IP, ER, 4 H, 5 BB)
- Earned win in UVa's first midweek game of 2010 against George Washington (2/24)

Season Highs

IP	6.0	William and Mary (3/16)
Н	6	Dartmouth (3/7)
R	4	Dartmouth (3/7)
ER	4	Dartmouth (3/7)
BB	6	Towson (3/31)
K	8	William and Mary (3/16)

Career Highs

IΡ	7.0	VCU (5/12/09)
Н	7	at Wake Forest (3/8/09)
R	4	Dartmouth (3/7/10)
ER	4	Dartmouth (3/7/10)
BB	6	Towson (3/31/10)
K	8	2x, last vs. William and Mary (3/16/10)

CAREER PITCHING LINES

2009									
Date	Opponent	GS	IΡ	Н	R	ER	BB	so	DEC
2/21	Bucknell-1		2.0	1	0	0	1	3	
2/24	William & Mary	*	5.0	3	0	0	1	8	W
3/4	George Washington		2.0	3	1	1	0	4	
3/8	at Wake Forest	*	6.0	7	3	3	2	7	W
3/17	Marshall		1.0	2	3	1	1	1	
3/22	Miami	*	4.0	5	2	2	0	0	
3/29	at North Carolina	*	3.0	6	3	3	3	4	
4/5	Maryland		1.0	1	0	0	1	1	
4/22	Georgetown		5.0	4	3	3	1	4	W
5/8	Duke		1.0	2	4	4	2	0	
5/12	VCU	*	7.0	2	0	0	0	6	W

2010									
Date	Opponent	GS	IΡ	Н	R	ER	BB	so	DEC
2/24	George Washington	*	5.2	5	2	2	2	1	W
3/7	Dartmouth	*	3.2	6	4	4	1	4	
3/16	William and Mary	*	6.0	4	1	1	5	8	W
3/23	Marshall	*	4.0	3	1	1	1	0	
3/31	Towson	*	5.0	4	2	2	6	3	W
4/6	Radford	*	0.1	1	1	1	2	1	
4/20	Richmond		3.0	5	3	1	2	4	S
4/28	Georgetown		2.0	2	1	1	0	3	
5/4	VCU		1.0	1	0	0	0	2	
5/21	at Miami		0.0	1	0	0	1	0	

28 CHAD O'CONNOR • RHP

- Allowed just two runs in first 10 outings (13.1 IP)
- Pitched 2.2 scoreless innings at NC State (4/4) •Tossed two perfect innings vs. William and Mary
- · Made first career appearance vs. Rhode Island; finished off UVa's shutout with two innings of work
- Redshirted the 2009 season

Sassan/Career Highs

Jeas	on/ care	ei iligiis	
IP	2.2	at NC State (4/4	·)
Н	3	Rhode Island (2/26	
R	1	2x, last at VMI (4/14	-)
ER	1	2x, lat at VMI (4/14	
BB	1	4x, last vs. Radford (4/7	7
K	4	2x, last vs. William and Mary (3/16)

CAREER PITCHING LINES

2010							
Date	Opponent	GS IP	Н	R	ER	BB	SO DEC
2/26	Rhode Island	2.0	3	0	0	0	4
3/16	William and Mary	2.0	0	0	0	0	4
3/23	Marshall	0.2	1	0	0	1	0
3/31	Towson	1.0	0	0	0	1	2
4/4	at NC State	2.2	2	0	0	1	1
4/7	Radford	1.0	1	1	1	1	2
4/14	at VMI	1.0	2	1	1	0	2
4/21	George Mason	1.0	1	0	0	0	0
4/28	Georgetown	1.0	0	0	0	0	1
5/4	VCU	1.0	0	0	0	0	0

31 JUSTIN THOMPSON • RHP

- Batters are hitting .183 against him this season
- Has 22 strikeouts in 16.1 innings pitched
- Earned win April 28 with 3.1 scoreless innings of relief against Georgetown (4/28)
- · Picked up win with 2.2 scoreless innings of relief vs. George Mason (4/21)
- Worked 2.1 innings, with all his outs coming by strikeout, to earn first career win against James Madison (4/7)
- Fired two perfect innings with three strikeouts against Towson (3/30)
- Pitched two shutout innings to wrap up UVa's win over Dartmouth (3/7)

Season Highs 3.1

Н	2	4x, last at Miami (5/22)			
R	3	at VMI (4/14)			
ER	3	at VMI (4/14)			
BB	2	James Madison (4/6)			
K	7	James Madison (4/6)			
Career Highs					
IP	2.1	James Madison (4/6/10)			
Н	2	2x, last at Duke (5/2/10)			
R	3	at VMI (4/14/10)			
ER	3	at VMI (4/14/10)			
BB	2	James Madison (4/6/10)			
K	7	James Madison (4/6/10)			

Georgetown (4/28)

CAREER PITCHING LINES

Date	Opponent	GS	ΙP	н	R	ER	BB	so	DEC
3/10	Navy		1.0	0	0	0	1	1	
3/18	Canisius		1.1	0	0	0	1	1	
4/1	Norfolk State		1.1	1	0	0	0	1	
4/5	Maryland		1.0	1	0	0	0	1	
4/8	Stony Brook		2.0	1	0	0	0	1	
4/18	at Boston College		0.1	0	0	0	0	0	
4/22	Georgetown		1.0	0	0	0	1	0	
2010									
Date	Opponent	GS	IΡ	Н	R	ER	ВВ	so	DEC
Date 3/6	Opponent Dartmouth	GS	IP 2.0	H 1	R 0	ER 0	BB 0	SO 0	DEC
		GS							DEC
3/6	Dartmouth	GS	2.0	1	0	0	0	0	DEC
3/6 3/30	Dartmouth Towson	GS	2.0	1	0	0	0	0	DEC W
3/6 3/30 4/3	Dartmouth Towson at NC State	GS	2.0 2.0 0.0	1 0 1	0 0	0 0 0	0 0 0	0 3 0	
3/6 3/30 4/3 4/6	Dartmouth Towson at NC State James Madison	GS	2.0 2.0 0.0 2.1	1 0 1 1	0 0 0	0 0 0 0	0 0 0 2	0 3 0 7	

32 CODY WINIARSKI • RHP

4/28 Georgetown

at Duke

5/22 at Miami

· Owns four ACC wins (tied for ninth in league); has 3.59 ERA in ACC games (ranks ninth in league) • Made first career relief appearance at Miami (5/21); got out of bases-loaded, one-out jam in eighth with 1-2-3 double play to keep UVa in lead · Pitched career-best 8.0 innings in win at Mary-

3.1 2 0 0 1 1.0 2 2 2 0 1.0 1 0 0 0

3

- land (4/24)
- Pitched 6.0 strong innings against Virginia Tech; struck out side in final inning (3 R, 2 ER, 4 H, 0 BB); left with 4-2 lead
- Clinched the Georgia Tech series with a 9-1 win (4/11; 5.1 IP, 5 H, 1 ER, 1 BB, 3 K)
- Fired 6.0 innings vs. Clemson in 3-1 win (ER, 6 H, 4 BB, 4 K)
- Worked 6.0 innings to earn win in start vs. Boston College (3/21; 1 ER, 3 H, 2 BB, 3 K)
- Earned first win with five strong innings against Rhode Island (2/28); also struck out seven in win · Made debut at ECU (2/21) and pitched well before walking bases loaded in fourth inning, which spelled the end of the day for him (3.2 IP)
- Transfer from Madison Area Technical College in Madison, Wis.

Season/Career Highs

IΡ	8.0	at Maryland (4/24)
Н	8	at NC State (4/4)
R	4	2x, last at Florida State (3/14)
ER	4	2x, last at Florida State (3/14)
BB	5	North Carolina (5/15)
K	7	Rhode Island (2/28)

CAREER PITCHING LINES

2010									
Date	Opponent	GS	IΡ	Н	R	ER	BB	so	DEC
2/21	at East Carolina	*	3.2	3	4	4	4	2	
2/28	Rhode Island	*	5.0	7	3	3	1	7	W
3/7	Wright State	*	5.1	7	3	3	2	2	
3/14	at Florida State	*	3.2	7	4	4	1	3	
3/21	Boston College	*	6.0	3	1	1	2	3	W
3/27	Clemson	*	6.0	6	1	1	4	4	W
4/4	at NC State	*	3.1	8	3	3	0	0	
4/11	Georgia Tech	*	5.1	5	1	1	1	3	W
4/18	Virginia Tech	*	6.0	4	3	2	0	4	
4/24	at Maryland	*	8.0	5	1	1	1	2	W
5/2	at Duke	*	4.2	5	3	3	0	3	
5/15	North Carolina	*	3.2	5	3	3	5	3	
5/21	at Miami		1.0	0	0	0	2	0	

33 FRANCO VALDES • C

- Missed 3 1/2 weeks after surgery on meniscus in left knee (surgery on April 19); returned last weekend
- Great handler of pitching staff
- Has drawn 10 walks this season (six in 2009)
- Had hits in both starts at Miami (5/20, 22)
- Went 2-for-3 with two runs scored in the rubber match against Georgia Tech (4/11)
- Hit game-tying HR in game two of DH vs. Clemson (3/26)
- · Had two hits, including a double, in BC series
- Went 2-for-4 with three RBI and third career triple in win over Rhode Island (2/26)
- Earned degree in Spanish on May 23

Season Highs

AB	5	at Miami (5/22)
R	2	2x, last vs. Georgia Tech (4/11)
Н	2	3x, last vs. Georgia Tech (4/11)
BB	1	10x, last vs. Georgia Tech (4/11)
RBI	3	Rhode Island (2/26)
SB	-	

Career Highs

AB	6	3x, last vs. Arkansas (6/17/09)
R	3	Coppin State (2/28/08)
Н	3	5x, last vs. LSU (6/13/09)
BB	2	2x, last vs. North Carolina (5/11/08)
RBI	4	3x, last vs. Maryland (4/5/09)
SB	1	at Maryland (4/11/08)

35 KENNY SWAB • C/1B/OF

- Versatile player who could see time at C, 1B, OF or DH
- Great arm; very accurate (thrown out 6-of-16 runners attempting to steal)
- Career-high 11 game hit streak broken at Miami (5/20)
- Has made 20 starts at first base, eight at catcher and two in right field
- Went 3-for-7 in two starts in Duke series
- Recorded four RBI in win over Duke (5/2)
- Had two hits, RBI vs. Coastal Carolina (4/27)
- Went 7-for-15 the week of April 19 scored eight runs, drove in six, hit three doubles
- Went 4-for-7 with two doubles, four runs, four RBI in win at Maryland (4/23)
- Hit two-run home run and scored twice in win the following day at Maryland
- Went 1-for-3 with two walks and an RBI in win over Richmond (4/20)
- over Richmond (4/20)
 Homered in both games of doubleheader against Clemson (3/27); 3-for-7 in series
- Hit first UVa home run as part of two-hit night at James Madison (3/17); long HR cleared not only the left-center fence but also a nearby retaining
- Scored three hits in victory against Dartmouth (3/7); also had three RBI, double and SB
- Drew three walks in win over Dartmouth (3/6)
- Had four hits in win against Rhode Island (2/27)

Season/Career Highs

AB	7	at Maryland (4/23)
R	4	at Maryland (4/23)
Н	4	2x, last at Maryland (4/23)
BB	3	Dartmouth (3/6)
RBI	4	2x, last at Duke (5/2)
SB	1	2x, last at James Madison (3/17)

39 NEAL DAVIS • LHP

- Key left-handed option out of Cavaliers' bullpen
 Struggled with injuries last year but is back to full strength this season
- Tossed scoreless inning against Radford (4/7)
- Had not given up a run in first four outings before allowing three March 10 at W&M
- Earned win at East Carolina (2/21) after tossing 2.1 shutout innings in relief
- Earmed degree in commerce May 23

Season Highs

IP	2.1	at East Carolina (2/21)
Н	4	2x, last at Maryland (4/23)
R	3	3x, last vs. Clemson (3/27)
ER	3	2x, last at Florida State (3/14)
BB	3	at William and Mary (3/10)
K	1	8x, last at Maryland (4/23)

Career Highs

IP	6.0	Bucknell (2/21/09)
Н	6	George Mason (3/27/07)
R	5	James Madison (4/25/07)
ER	5	James Madison (4/25/07)
BB	3	2x, last at William and Mary (3/10/10)
K	6	2x last vs Siena (3/1/08)

CAREER PITCHING LINES

C/IIIL	EICT IT CITING EINES								
2007									
Date	Opponent	GS	IΡ	Н	R	ER	BB	so	DEC
2/10	vs North Florida		1.0	1	0	0	0	0	
2/18	George Washington		3.0	3	0	0	0	4	S
2/21	Coppin State	*	3.0	1	0	0	0	6	W
2/27	VMI	*	3.0	5	3	2	0	2	
3/3	Delaware		1.0	2	2	2	0	2	
3/6	at James Madison		1.0	3	2	2	0	1	
3/13	Niagara		1.0	1	0	0	0	0	
3/18	at North Carolina-2		1.0	0	0	0	1	0	
3/20	at Richmond		1.0	1	0	0	1	0	
3/27	George Mason	*	4.0	6	2	2	0	1	W
4/7	Duke		2.0	4	2	2	0	2	
4/25	James Madison		2.0	4	5	5	1	3	
5/12	NC State		2.0	0	0	0	3	1	

2008									
Date	Opponent	GS	ΙP	Н	R	ER	BB	so	DEG
2/24	Lehigh		2.0	0	0	0	1	2	
3/1	Siena		2.1	3	1	1	0	6	
3/9	at NC State		0.1	0	1	1	1	0	
3/11	Radford		1.2	1	0	0	0	2	
3/14	at Duke		4.0	2	0	0	1	5	
3/18	Stony Brook-2		1.1	3	1	0	0	1	
3/22	Boston College		2.0	1	0	0	0	3	W
3/25	VCU		1.0	1	0	0	1	2	
4/1	Towson		5.1	2	0	0	0	4	
4/4	at Florida State		0.2	2	0	0	0	0	
4/6	at Florida State-2		2.1	2	0	0	1	2	
4/11	at Maryland		3.0	3	0	0	2	2	W
4/15	Coastal Carolina		1.2	0	0	0	0	3	
4/18	Wake Forest		3.0	0	0	0	2	2	W
4/23	William and Mary		4.0	4	1	1	0	3	
4/27	at Miami		0.2	0	0	0	1	1	
5/11	North Carolina		1.0	3	2	2	1	0	W
5/13	VMI		2.1	2	0	0	1	0	
5/17	Georgia Tech		0.0	4	2	2	0	0	
5/25	vs. Miami		1.1	2	0	0	1	1	

2009

Date	Opponent	GS	IP	п	ĸ	EK	DD	30	DEC
2/21	Bucknell-2	*	6.0	2	1	0	1	3	W
2/27	Delaware		3.0	1	0	0	1	4	
3/4	George Washington	*	2.0	1	0	0	0	1	W
3/7	at Wake Forest		0.1	3	3	3	0	1	
3/25	Towson		1.0	2	1	1	0	1	
3/29	at North Carolina		1.0	3	2	2	0	0	
4/5	Maryland		1.0	0	0	0	0	1	
4/8	Stony Brook		1.1	2	1	0	0	0	
4/11	at Georgia Tech		0.1	0	0	0	0	1	
4/12	at Georgia Tech		0.2	1	2	2	2	1	
4/18	at Boston College		0.0	1	0	0	0	0	
4/21	at VCU		2.1	1	0	0	0	0	
4/25	NC State		1.1	0	0	0	1	3	
5/8	Duke		1.1	3	1	1	0	0	
5/12	VCU		0.2	3	1	1	0	0	
5/15	at Virginia Tech		1.0	2	2	2	0	0	

GS ID H R FR RR SO DEC

Date Opponent GS IP H R ER BB SO DEC 2/20 at East Carolina 0.2 0	2010									
2/21 at East Carolina 2.1 2 0 0 0 W 2/24 George Washington 0.2 0 0 0 0 1	Date	Opponent	GS	IΡ	Н	R	ER	BB	so	DEC
2/24 George Washington 0.2 0 0 0 1	2/20	at East Carolina		0.2	0	0	0	0	0	
	2/21	at East Carolina		2.1	2	0	0	0	0	W
3/7 Wright State 11 2 0 0 0 1	2/24	George Washington		0.2	0	0	0	0	1	
3/7 Wilgin State 1.1 2 0 0 0 1	3/7	Wright State		1.1	2	0	0	0	1	
3/10 at William & Mary 1.2 2 3 3 3 1	3/10	at William & Mary		1.2	2	3	3	3	1	
3/14 at Florida State 1.1 4 3 3 0 0	3/14	at Florida State		1.1	4	3	3	0	0	
3/17 at James Madison 0.1 0 0 0 0	3/17	at James Madison		0.1	0	0	0	0	0	
3/21 Boston College 1.0 1 0 0 0 0	3/21	Boston College		1.0	1	0	0	0	0	
3/23 Marshall 0.2 1 2 2 1 0	3/23	Marshall		0.2	1	2	2	1	0	
3/27 Clemson-2 1.0 2 3 0 1 1	3/27	Clemson-2		1.0	2	3	0	1	1	
3/31 Towson 1.0 0 0 0 1	3/31	Towson		1.0	0	0	0	0	1	
4/2 at NC State 0.1 2 1 1 0 0 L	1/2	at NC State		0.1	2	1	1	0	0	L
4/6 James Madison 0.2 2 2 2 0	1/6	James Madison		0.2	2	2	2	2	0	
4/7 Radford 1.0 0 0 0 0	1/7	Radford		1.0	0	0	0	0	0	
4/14 at VMI 0.1 1 0 0 0 1	1/14	at VMI		0.1	1	0	0	0	1	
4/21 George Mason 0.1 1 0 0 0 1	1/21	George Mason		0.1	1	0	0	0	1	
4/23 at Maryland 2.0 4 2 2 0 1	1/23	at Maryland		2.0	4	2	2	0	1	
4/28 Georgetown 0.1 2 2 2 0 0	1/28	Georgetown		0.1	2	2	2	0	0	

47 WHIT MAYBERRY • RHP

- Freshman has seen action in 12 contests, including three ACC games
- 24 strikeouts in 23.0 innings
- · Started last four Wednesday games
- Earned win in first career start vs. Radford (4/7);
- 5.0 IP, ER, 3 H, 2 K retired 10 of first 11 batters
- Pitched two shutout innings vs. BC (3/21)
- Struck out season-best three batters in two innings of work at Florida State (3/13)

Season/Career Highs

IP	5.0	Radford (4/7)
H	6	at VMI (4/14)
R	5	at VMI (4/14)
ER	4	at VMI (4/14)
BB	2	3x, last vs. Georgetown (4/28)
K	4	Georgetown (4/28)

CAREER PITCHING LINES

2010									
Date	Opponent	GS	IΡ	Н	R	ER	BB	so	DEC
2/20	at East Carolina		0.2	0	0	0	0	0	
2/24	George Washington		1.1	1	0	0	0	2	
2/28	Rhode Island		1.0	0	0	0	0	2	
3/13	at Florida State		2.0	1	2	2	2	3	
3/17	at James Madison		1.1	2	1	1	0	2	
3/21	Boston College		2.0	4	0	0	0	3	
3/27	Clemson-1		1.1	1	3	3	2	0	L
3/31	Towson		1.0	3	2	2	1	2	
4/7	Radford	*	5.0	3	1	1	1	2	W
4/14	at VMI	*	3.2	6	5	4	1	3	L
4/21	George Mason	*	3.0	4	2	1	1	1	
4/28	Georgetown	*	1.2	3	1	1	2	4	
	-								

IN THE RECORD BOOKS

GAMES PLAYED	HOME RUNS	APPEARANCES (PITCHING)	RUNS (SINGLE SEASON)
1. Tyler Cannon (2007-pres.)234	1. E.J. Anderson (1995-98)	1. Casey Lambert (2004-07)110	1. Jarrett Parker (2009)76
2. David Stone (1999-2002)225	2. Mark Reynolds (2002-04)	2. Michael Schwimer (2005-08)93	2. Mark Reynolds (2004)60
3. Ryan Gilleland (1995-98)221	Jon Benick (1998-2001)35	3. Tim LaVigne (1997-2000)92	David Guy (1988)60
Kyle Werman (2002-05)221	4. Mike Lindner (1987-90)33	4. Andrew Carraway (2006-09)74	4. Bobby Rivell (1990)58
5. Adam Robinson (1994-97)219	5. Brian Buchanan (1992-94)30	5. Matt Packer (2007-09)73	Keith Kowalski (1985)58
Matt Street (2002-05)219	6. Bill Narleski (1984-87)28	6. Don Melroy (1990-93)72	6. David Adams (2006)57
Matt 500ct (2002-05)217	7. Ryan Gilleland (1995-98)27	7. Brandon Creswell (1998-2001)70	Brian Buchanan (1994)57
AT-BATS	8. Joe Koshansky (2001-04)26	Matt Moore (1992-95)70	Bill Narleski (1985)57
1. Tyler Cannon (2007-pres.) 873	9. Bobby Rivell (1987-90)25	9. Kent Kruse (1990-93)69	9. Phil Gosselin (2010)56
2. Ryan Gilleland (1995-98)865	10. Jarrett Parker (2008-present)24	10. Kevin Stock (1989-92)68	10. Three tied with 55
3. Matt Street (2002-05)861	Adam Robinson (1994-97)24	Neal Davis (2007-pres.)67	
4. David Stone (1999-2002)851	, ,	Tyler Wilson (2008-pres.)67	DOUBLES (SINGLE SEASON)
5. Adam Robinson (1994-97)826	STOLEN BASES	Kevin Arico (2008-pres.)67	1. Dan Street (2002)23
	1. Greg Miclat (2006-08)83		2. Steven Proscia (2009)22
RUNS	David Stone (1999-02)83	WINNING PERCENTAGE	Dan Grovatt (2008)22
1. Bobby Rivell (1987-90)199	3. Bill Narleski (1984-87)72	(MINIMUM 10 DECISIONS)	4. Phil Gosselin (2010)21
2. Bill Narleski (1984-87)193	4. Adam Robinson (1994-97)57	1. Robert Poutier (2005-09/11-1)917	5. Jarrett Parker (2009)20
3. Matt Street (2002-05)183	5. Bobby Rivell (1987-90)56	2. Danny Hultzen (2009-pres./17-2) .895	Robert Word (2002)20
4. Tyler Cannon (2007-pres.) 175	6. Matt Street (2002-05)55	3. Robert Morey (2008-pres./14-2) 875	7. Tyler Cannon (2009)19
Adam Robinson (1994-97)175	7. Chris Kughn (1987-90)50	Craig Zaikov (1993-96/12-2)	Four others with 19
6. David Stone (1999-02)174	8. Tyler Cannon (2007-pres.)48	5. Neal Davis (2007-pres./10-2)833	TRIPLES (SINGLE SEASON)
7. John Galloway (1994-97)	9. Robbin Marvin (1969-72)47	Mike Judkins (1971-72/10-2)	TRIPLES (SINGLE SEASON)
Greg Miclat (2006-08)156	Mike Mitchell (2004-07)47	7. Andrew Carraway (06-09/20-5)800	1. Jarrett Parker (2010) 8
9. Jarrett Parker (2008-pres.)154	Phil Gosselin (2008-pres.)45	Jack Leachman (1947-49/12-3)800	2. Jarrett Parker (2009)7
10. David Adams (2006-08)150	Jarrett Parker (2008-pres.)42	9. Jacob Thompson (06-08/27-8)	Hunter Wyant (2001)7
Steve Heon (1979-82)150	TOTAL DACEC	10. Thomas Evans (1948-51/13-4)	4. Brian Buchanan (1993)6
IIITE	TOTAL BASES	EARNED DIIN AVERACE	Keith Kowalski (1985)6
HITS 1. Bill Narleski (1984-87)281	1. Bill Narleski (1984-87)431	(MINIMUM 100 INNINGS)	Jay West (1978)6 Steve Bryant (1969)6
2. David Stone (1999-02)276	 Ryan Gilleland (1995-98)	1. Larry Gammon (1964-67)1.97	8. Tyler Cannon (2009)5
3. Tyler Cannon (2007-pres.)266	4. Bobby Rivell (1987-90)379	2. Danny Hultzen (2009-pres.) .2.13	Mark Reynolds (2004)5
4. Adam Robinson (1994-97)263	5. Jon Benick (1998-01)372	3. Richard Spigone (1969-71)2.15	Jason Cook (1992)5
5. Ryan Gilleland (1995-98)262	6. Tyler Cannon (2007-pres.)368	4. Sean Doolittle (2005-07)2.23	343011 COOK (1772)
6. Matt Street (2002-05)255	7. Jarrett Parker (2008-pres.)350	5. Ed Kihm (1968-71)2.32	WINS (SINGLE SEASON)
7. Ryan Zimmerman (2003-05) 250	8. Brian Buchanan (1992-94)345	6. Scott Gardner (1973-75)2.44	1. Seth Greisinger (1996)12
8. Bobby Rivell (1987-90)240	9. Brandon Guyer (2005-07)	7. Bill Spencer (1961-1962)2.48	2. Jacob Thompson (2007)11
9. David Adams (2006-08)226	10. John Galloway (1994-97)340	8. Keith Liskey (1965-67)2.51	Sean Doolittle (2006)11
10. Chris Kughn (1987-90)225	,,,,,,,,,,,,,,,,,,,,,,,,,,,,,,,,,,,,,,,	9. Robert Poutier (2005-09)2.54	Tim Burcham (1985)11
	BASES ON BALLS	10. Jacob Thompson (2006-08)2.65	5. Jacob Thompson (2006)10
RUNS BATTED IN	1. David Stone (1999-2002)156		6. Robert Morey (2010)9
1. Sean Doolittle (2005-07)167	2. Sean Doolittle (2005-07)125	SAVES	Five others tied with 9
2. Ryan Gilleland (1995-98)166	Bill Narleski (1984-87)125	1. Casey Lambert (2004-07)43	The sales are many
Bill Narleski (1984-87)166	4. Justin Counts (1993-96)114	2. Kevin Arico (2008-present)26	STRIKEOUTS (SINGLE SEASON)
4. Jon Benick (1998-2001)162	5. George Priftis (1980-83)112	3. Tim LaVigne (1997-00)18	1. Tim Burcham (1985)146
5. George Priftis (1980-83)158	6. Steve Heon (1979-82)110		2. Seth Greisinger (1996)141
6. Mike Lindner (1987-90)154	7. Bobby Rivell (1987-90)108	HITS (SINGLE SEASON)	3. Buddy Charles (1950)113
7. Dan Grovatt (2008-pres.)145	8. Tyler Cannon (2007-pres.) 106	1. Jarrett Parker (2009)94	4. Andrew Dobies (2004)109
8. David Adams (2006-08)143	9. David Adams (2006-08)102	2. Ryan Zimmerman (2005)92	5. Sean Doolittle (2006)108
9. Chris Kughn (1987-90)141	10. Jason Cook (1990-93)	3. Ryan Zimmerman (2004)90	6. Danny Hultzen (2009)107
10. Ryan Zimmerman (2003-05)140	Dan Grovatt (2008-pres.)95	4. Dan Grovatt (2009)88 Jon Benick (1999)88	7. Danny Hultzen (2010)106
Tyler Cannon (2007-pres.) 136	HIT BY PITCH	6. Steven Proscia (2009)86	8. Yates Hall (1994)104
DOUBLES	1. Tim LaVigne (1997-00)51	Dan Street (2002)86	9. Jacob Thompson (2007)101
1. Tyler Cannon (2007-present)60	2. Matt Street (2002-05)38	Hunter Wyant (2001)86	10. Seth Greisinger (1995)95
2. Brandon Guyer (2005-07)53	3. Kyle Werman (2002-05)30	9. Phil Gosselin (2010)85	CAVEC (CINCLE CEACON)
3. Bill Narleski (1984-87)52	4. Tom Hagan (2003-06)28	10. David Adams (2007)84	SAVES (SINGLE SEASON)
4. Phil Gosselin (2008-present)49	5. Brandon Guyer (2005-07)28	Brandon Guyer (2007)84	1. Kevin Arico (2010)15
Ryan Gilleland (1995-98)49	6. Jeremy Farrell (2005-08)27		2. Michael Schwimer (2008)14
, , , , , , , , , , , , , , , , , , , ,	Beau Seabury (2006-07)27		Casey Lambert (2005)14 4. Kevin Arico (2009)11
TRIPLES	8. Dan Street (1999-02)24		Casey Lambert (2007)11
1. Jarrett Parker (2008-present)18	9. Jarrett Parker (2008-present)23		Cuscy Lumbert (2007)
2. Brian Buchanan (1992-94)13	10. Justin Counts (1993-96)20		Active players listed in bold .
3. Tyler Cannon (2007-present)12	Tyler Cannon (2007-present)19		payers instead in words.
4. Three with 11			
1			

2010 VIRGINIA BASEBALL ROSTER

No.	Name	Pos.	B/T	Ht.	Wt.	CI.	Hometown/Previous School
1	Stephen Bruno	INF	R/R	5-9	165	Fr.	Gloucester, N.J./Gloucester Catholic
2	Keith Werman	INF/C	L/R	5-7	150	So.	Vienna, Va./Oakton
3	Jarrett Parker	OF	L/L	6-4	210	Jr.	Stafford, Va./Colonial Forge
4	Reed Gragnani	INF	S/R	5-11	180	Fr.	Richmond, Va./Mills Godwin
5	Phil Gosselin	INF/OF	R/R	6-1	190	Jr.	West Chester, Pa./Malvern Prep
6	Chris Taylor	INF	R/R	6-0	170	Fr.	Virginia Beach, Va./Cox
7	John Barr	OF	R/R	6-2	195	Jr.	Ivyland, Pa./Germantown Academy
8	John Hicks	C/1B/OF	R/R	6-2	205	So.	Sandy Hook, Va./Goochland
9	David Coleman	OF	L/L	5-11	210	Jr.	Richmond, Va./Trinity Episcopal
10	Tyler Cannon	INF	S/R	6-0	205	Sr.	Pigeon Forge, Tenn./Pigeon Forge
11	Kevin Arico	RHP	R/R	6-4	215	Jr.	Flemington, N.J./Hunterdon Central Regional
12	Corey Hunt	INF/RHP	L/R	6-1	175	R-Jr.	Charlottesville, Va./Monticello
13	Jared King	INF	R/R	6-1	195	So.	Radford, Va./Pulaski County
14	Colin Harrington	INF/OF	R/R	5-10	170	Fr.	Johnstown, Pa./Bishop McCort
15	Ryan Briggs	RHP	R/R	6-1	195	Fr.	Omaha, Neb./Creighton Prep
16	Branden Kline	RHP	R/R	6-3	190	Fr.	Frederick, Md./Gov. Thomas Jefferson
17	Shane Halley	OF/RHP	S/R	6-1	190	So.	Burke, Va./Lake Braddock
18	Tyler Wilson	RHP	R/R	6-2	190	Jr.	Midlothian, Va./Midlothian
19	Steven Proscia	INF	R/R	6-2	215	So.	Suffern, N.Y./Don Bosco Prep
21	Dan Grovatt	OF	L/L	6-1	195	Jr.	Tabernacle, N.J./Seneca
22	Robert Morey	RHP	R/R	6-1	185	Jr.	Virginia Beach, Va./Cape Henry Collegiate School
23	Danny Hultzen	LHP/1B	L/L	6-3	200	So.	Bethesda, Md./St. Albans
25	Will Roberts	RHP	L/R	6-4	205	So.	Richmond, Va./Maggie Walker Governor's School
27	Tyler Biddix	INF/OF	R/R	6-1	210	Jr.	Richmond, Va./Mills E. Godwin
28	Chad O'Connor	RHP	L/R	6-1	190	R-Fr.	Chesapeake, Va./Western Branch
29	Scott Silverstein	LHP	L/L	6-6	235	So.	Olney, Md./St. John's College H.S.
30	Rob Amaro	INF/C	R/R	6-3	215	Fr.	Philadelphia, Pa./William Penn Charter
31	Justin Thompson	RHP	R/R	6-1	195	So.	Danville, Va./Tunstall
32	Cody Winiarski	RHP	R/R	6-4	200	Jr.	Madison, Wis./Madison Area Tech
33	Franco Valdes	C	S/R	5-11	205	Sr.	Miami, Fla./Broward C.C.
35	Kenny Swab	C/1B/OF	R/R	6-1	195	Jr.	Kernersville, N.C./Young Harris J.C.
39	Neal Davis	LHP	L/L	6-6	210	Sr.	Baltimore, Md./Catonsville
43	Ryan Levine	C/1B	S/R	6-0	215	Fr.	Montvale, N.J./St. Joseph Regional
45	Aaron Stull	LHP	L/L	6-6	185	Fr.	Newport, N.C./Croatan
47	Whit Mayberry	RHP	R/R	6-0	185	Fr.	Alexandria, Va./St. Stephen's

Head Coach: 26 Brian O'Connor Associate Head Coach: 44 Kevin McMullan

Assistant Coaches: 36 Karl Kuhn, 55 Eddie Smith

Baseball Administration: Justin Armistead

Managers: 41 Rod Larson, 48 Tyler Wagner, 20 Sean Lucas

Athletic Trainer: Brian McGuire

	PHABETICAL
	Name Pos.
30	Amaro, RobINF
11	Arico, KevinRHP
7	Barr, JohnOF
27	Biddix, TylerINF/OF
15	Briggs, RyanRHP
1	Bruno, StephenINF
10	Cannon, TylerINF
9	Coleman, DavidOF
39	Davis, NealLHP
5	Gosselin, PhilINF
4	Gragnani, ReedINF
21	Grovatt, DanOF
17	Halley, ShaneOF/RHP
14	Harrington, ColinINF/OF
8	Hicks, JohnC/1B/OF
23	Hultzen, DannyLHP/1B
12	Hunt, CoreyINF/RHP
13	King, JaredINF
16	Kline, BrandenRHP
43	Levine, RyanC/1B
43 47	Mayberry, WhitRHP
• • •	
22	Morey, RobertRHP
28	O'Connor, ChadRHP
3	Parker, JarrettOF
19	Proscia, StevenINF
25	Roberts, WillRHP
29	Silverstein, ScottLHP
45	Stull, AaronLHP
35	Swab, KennyC/1B/OF
6	Taylor, ChrisINF
31	Thompson, JustinRHP
33	Valdes, FrancoC
2	Werman, KeithINF/C
18	Wilson, TylerRHP
32	Winiarski, CodyRHP
	ONUNCIATIONS
	aroAh-MAR-oh
	coAh-REE-coe
	gnaniGrag-NAN-ee
Gro	vattGROW-vat
Hal	leyHALL-ee
	ineLuh-VEEN
	nnKyoon
	sciaPRO-shuh
	erstein Silver-STEEN
	niarskiWin-ARE-skee
BRI	EAKDOWN BY STATE
	rida1
	ryland4
Nek	oraska1
	w Jersey4
	w York1
Nor	rth Carolina2
	nsylvania4
	nessee1
	ginia16
Wis	consin1
	•

ALPHABETICAL