

VIRGINIA **BASEBALL 2013**

VIRGINIA CAVALIERS (47-10, 22-8 ACC)

Probable Starting Pitchers

Fr. LHP Brandon Waddell (5-2, 4.02 ERA) R-Sr. LHP Scott Silverstein (9-1, 3.07 ERA) R-Jr. RHP Whit Mayberry (4-0, 2.05 ERA)



NCAA CHARLOTTESVILLE REGIONAL

Fri. - Army, 1 p.m.

Sat.- UNC Wilmington or Elon, 1 or 6 p.m.

SCHEDULE/RESULTS

FEBRU/	ARY (8	-0)	
Fri.	15	at East Carolina	W, 14-4
Sat.	16	at East Carolina	W, 13-9
Sun.	17	at East Carolina	ccd./snow
Mon.	18	SAINT PETER'S	W, 9-1
Tue.	19	WILLIAM & MARY	W, 11-2
Fri.	22	TOLEDO	W, 15-0
Sat.	23	TOLEDO	W, 5-0
Sun.	24	TOLEDO	W, 6-3
Wed.	27	GEORGE WASHINGTON	W, 11-0

MARCH (17-3)

MAKCH	1(1/-3,)	
Fri.	1	HARVARD	W, 3-0
Sat.	2	BUCKNELL	W, 11-5
Sat.	2	HARVARD	W, 12-4
Sun.	3	BUCKNELL	W, 9-1
Wed.	6	VMI	ppd./snow
Sat.	9	MARYLAND* (DH)	
Sun.	10	MARYLAND*	L, 2-4
Wed.	13	LIBERTY	W, 7-2
Fri.	15	at Clemson* (ESPN3)	W, 6-5 (11)
Sat.	16	at Clemson* (ESPN3)	L, 6-7
Sun.	17	at Clemson* (ESPN3)	W, 8-5
Tue.	19	YALE	W, 14-3
Wed.	20	YALE	W, 10-0
Sat.	23	NC STATE* (DH)	W, 8-2/W, 4-3
Sun.	25	NC STATE*	W, 6-3
Wed.	27	TOWSON	W, 7-1
Fri.	29	MIAMI*	W, 15-4
Sat.	30	MIAMI* (RSN/ESPN3)	W, 8-1
Sun.	31	MIAMI*	

APRIL (14-5)

Tue.	2	at Liberty (ESPN3)W, 2-0
Wed.	3	VMIW, 8-6
Sat.	6	at Wake Forest*W, 7-6
Sun.	7	at Wake Forest*W, 8-6
Mon.	8	at Wake Forest* (ESPNU)W, 9-7
Wed.	10	RADFORD L, 8-9
Fri.	12	at Georgia Tech* (ESPN3)L, 1-2
Sat.	13	at Georgia Tech* (RSN/ESPN3)W, 7-2
Sun.	14	at Georgia Tech* (CSS/ESPN3)L, 2-3 (6)
Wed.	17	OLD DOMINION
Sat.	20	FLORIDA STATE* (DH)W, 9-2/W, 2-0
Sun.	21	FLORIDA STATE*W, 5-2
Tue.	23	RICHMONDW, 6-2
Wed.	24	JAMES MADISONW, 16-8
Fri.	26	at Virginia Tech*W, 15-6
Sat.	27	at Virginia Tech* (DH)L, 3-5/L, 6-11
Tue.	30	at VCUW, 11-3

MAY (8-2)

Fri.	10	DUKE*	W, 6-5
Sat.	11	DUKE*	W, 17-8
Sun.	12	DUKE*	W, 14-6
Tue.	14	VCU	W, 17-3
Thu.	16	at North Carolina* (ESPN3)	W, 10-4
Fri.	17	at North Carolina* (ESPN3)	L, 5-8
Sat.	18	at North Carolina* (ESPN3)	W, 8-7 (11)
Wed.	22	Virginia Tech (RSN)1	L, 1-10
Thu.	23	Georgia Tech (RSN)1	W, 8-2
Sat.	25	Florida State (RSN)1	W, 7-4 (12)
Fri.	31	Army (ESPN3)2	1 p.m.

JUNE

ıt.	1	UNC Wilmington or Elon (ESPN3)2 1 or 6 p.n	n.
	7-10	NCAA Super Regionals ² TB	Α
	15-25	College World Series ³ (ESPN/ESPN2)TB	A

Home games in BOLD; *denotes ACC games; all times Eastern ¹Durham Bulls Athletic Park, Durham, N.C.; ²NCAA Charlottesville Regional; 3TD Ameritrade Park, Omaha, Neb.; All games can be heard on VirginiaSports.com, with select games airing on WINA 1070-AM

VIRGINIA IN THE NCAA BASEBALL CHAMPIONSHIP

- Counting this year, Virginia has competed in each of the last 10 NCAA tournaments and 13 overall.
- UVa is 30-27 all-time in the NCAA tournament, although the Cavaliers are 18-11 over the last four seasons.
- Under Brian O'Connor (since 2004), UVa is 24-21 in the NCAAs.
- Seeded sixth in the 2013 field, Virginia has earned a national seed for the third time. UVa was the No. 5 seed in 2010 and the top seed in 2011.
- UVa owns three regional championships (2009, 2010, 2011) and advanced to the College World Series in 2009 and 2011.

VIRGINIA ONE OF EIGHT SCHOOLS IN LAST 10 NCAA TOURNAMENTS

- Virginia is one of eight Division I baseball programs to reach the NCAA tournament each of the last 10 seasons (including 2013).
- The Cavaliers are one of four teams in the ACC to hold that distinction, joining Florida State, Miami and North Carolina.
- The other programs: Arkansas, Cal State Fullerton, Rice and South Carolina.

VIRGINIA AGAINST THE 2013 NCAA FIELD

- Virginia faced 10 teams this year that advanced to the NCAA tournament (Clemson, Florida State, Georgia Tech, Liberty, North Carolina, NC State, Miami, Towson, Virginia Tech and William and Mary).
- Twenty-eight of Virginia's 57 games were against NCAA qualifiers UVa went 20-8 against those teams.

VIRGINIA PLAYS HOST TO FOURTH STRAIGHT REGIONAL

- This is UVa's seventh regional at Davenport Field and its fourth straight (2004, 2006, 2007, 2010-2013); UVa won home regionals in 2010 and 2011.
- Virginia joins South Carolina and UCLA as the only schools to host regionals each of the last four years.
- UVa is 12-9 in its six previous home regionals.

CAVALIERS BOAST FOURTH-MOST WINS IN PROGRAM HISTORY

- Virginia has 47 victories this season, matching the 2006 team for the fourth-most wins in a season in UVa baseball history.
- The only UVa seasons with more wins: 2011 (56), 2010 (51) and 2009 (49).
- Virginia earned 45 regular-season wins, tying the 2006 and 2011 teams for the most in program history.

THE BASICS

Site	Charlottesville, Va.
	Davenport Field (4,956)
	Friday, 1 p.m.
Satu	rday-Monday, 1 or 6 p.m.
UVa Radio	WINA 1070-AM
Webcast	ESPN3
Live Stats	VirginiaSports.com

SOCIAL MEDIA







@UVABaseball UVABaseball

NATIONAL RANKINGS

	UVa	UNCW	Elon	Army
Baseball America	6	NR	NR	NR
Collegiate Baseba	ll 6	NR	NR	NR
NCBWA	6	NR	NR	NR
USA Today/ESPN	6	NR	NR	NR

ODDS AND ENDS

- UVa is the only team nationally to win three series against top-10 RPI teams.
- The Cavaliers rank 11th nationally in batting and third in scoring.
- UVa is first in the ACC in batting (.314), third in ERA (3.14) and seventh in fieldina (.969).
- Mike Papi leads the nation in on base percentage (.536).
- UVa pitchers rank fifth nationally in fewest walks per nine innings (2.37/9 IP).
- UVa owns 21 come-from-behind wins this season.

PROBABLE STARTERS BY POSITION (Lineup Subject to Change)

Pos.	No.	Name, Class	BA	GP-GS	R	Н	RBI	SB	Notes
C	18	Nate Irving, So.	.279	51-51	37	46	28	2-5	Was 6-for-12 in UNC series
1B	13	Jared King, R-Sr.	.294	54-54	39	64	37	8-10	Fourth in UVa history with 121 career walks
2B	25	Reed Gragnani, Sr.	.311	56-55	42	61	48	4-7	Batting .450 (18-40) in 10 games since exam break
SS	7	Branden Cogswell, So.	.346	47-47	55	63	22	12-17	Has not played since April 30 because of broken finger
or	2	John LaPrise, Fr.	.171	19-7	7	6	6	0-0	Hit two-run triple in 11th inning in Saturday win at UNC
SS/3B	33	Nick Howard, So.	.311	45-45	31	55	36	1-2	Hit solo home run in ACC tournament against Georgia Tech
or 3B	9	Kenny Towns, So.	.280	50-43	35	47	39	5-6	Was 4-for-12 with 2 HR, 6 RBI at ACC tournament
LF/DH	23	Derek Fisher, So.	.315	50-50	42	58	44	8-11	Was 5-for-12 in North Carolina series
CF	10	Brandon Downes, So.	.318	56-56	62	74	57	6-7	Owns team-high 35 XBH (19 2B, 7 3B, 9 HR)
RF	14	Joe McCarthy, Fr.	.329	55-55	45	68	49	10-11	Has third-best OBP of any freshman nationally (.455)
LF/RF	38	Mike Papi, So.	.400	50-42	55	62	54	5-7	Named ACC Player of Week final two weeks of regular season

VIRGINIA ATHLETICS MEDIA RELATIONS

PO Box 400583 • JPJA • Charlottesville, VA 22904-4853 Phone: (434) 982-5500 • Website: VirginiaSports.com

BASEBALL MEDIA CONTACT INFORMATION

Andy Fledderjohann, Assistant Media Relations Director 0: (434) 982-5131 • C: (434) 906-0075 • E-mail: fledder@virginia.edu

CAVALIERS HIT 40 WINS FOR EIGHTH TIME IN 10 YEARS

- Virginia recorded its 40th win of the year May 10 against Duke, reaching the 40-win plateau for the eighth time in the last 10 seasons.
- UVa had one season of 40 wins or more prior to 2004 (1996).
- UVa has recorded 39 wins or more in all 10 years under the current coaching staff (39 wins in 2008, 2012).

ACC Pct.

20-10 .667

19-10 .655

18-12 .600

SIX CAVALIERS NAMED ALL-ACC

- Virginia boasted a conference-high six players on the 2013 All-ACC Team.
- UVa had four players on the All-ACC First Team: Kyle Crockett (relief pitcher), Reed Gragnani (second base), Nick Howard (utility) and Mike Papi (outfield).
- Joe McCarthy was named to the second team at outfield, while Branden Cogswell was a second-team honoree at shortstop.
- Gragnani also was named to the ACC All-Tournament Team.
- McCarthy was named the ACC Freshman of the Year, while Brian O'Connor was tabbed the league's Coach of the Year for the fourth time (2004, 2010, 2011).

VIRGINIA AIMS TO CONTINUE SUCCESS AT HOME

- Virginia has played some of its best baseball this season on its home turf at Davenport Field.
- The Cavaliers posted a 32-3 record at home, including a 13-2 mark in conference play.
- Following a 9-8 loss on April 10 to Radford, Virginia won its final 10 home games, including ACC series sweeps of Florida State and Duke.
- UVa is 156-31 (.834) at home since 2009.

POTENT LINEUP FROM TOP TO BOTTOM

- There is not an easy out in the Virginia lineup, as all nine Virginia starters are batting at least .279, while six are batting over .300.
- Five Cavaliers have at least 44 RBI apiece, including Reed Gragnani, who owns 48 RBI while typically batting in the 7- or 8-hole.
- Nine of UVa's 10 regulars in the lineup own on base percentages of .367 or better, while four are over .400.

VIRGINIA FINISHES THIRD IN RPI

- Virginia finished No. 3 in the NCAA's RPI report.
- Vanderbilt and North Carolina held the top two spots.
- UVa is 9-1 against the RPI top 10, 16-8 against the top 25 and 19-9 against the top 50.
- UVa is the only team nationally to win three series against RPI top-10 foes (NCSU, FSU, UNC).

CAVALIERS FINISH OFF DEGREES

- Seven members of the Virginia baseball program earned degrees from the University of Virginia on May 19.
- Rob Amaro (sociology), Reed Gragnani (history), Colin Harrington (chemistry), Whit Mayberry (commerce) and manager Taylor Myers (psychology) all earned their bachelor's degrees.
- Jared King (kinesiology) and Scott Silverstein (education) earned their master's degrees.
- King and Silverstein have been on five UVa teams that have combined for 242 wins, while the fourth-year class has been a part of 193 victories.

OFFENSE PUTS UP BIG INNINGS REGULARLY

- Virginia has scored three or more runs in an inning 68 times this year.
- UVa has recorded three runs in an inning on 31 occasions this year.
- UVa has been particularly potent later in the game and has outscored foes 227-75 in the fifth through eighth innings: 43-18 in fifth, 54-25 in sixth, 53-16 in seventh and 77-16 in eighth.
- UVa averages 8.1 runs per game, outscoring its opponents 463-225.

ACC STANDINGS (AS OF MAY 27) UVA WEEK-BY-WEEK IN THE POLLS

L-4

L-1

L-5

Overall Pct. Streak

.746

.759

.661

44-15

44-14

39-20

Maryland	11-19	.367	30-25	.545	W-2
Wake Forest	9-20	.310	28-27	.509	L-3
Boston College	4-25	.138	12-40	.231	L-2
Coastal	ACC	Pct.	Overall	Pct.	Streak
North Carolina	21-7	.750	52-8	.867	W-4
Virginia	22-8	.733	47-10	.825	W-2
Virginia Tech	15-14	.517	38-20	.655	L-1
Georgia Tech	15-15	.500	34-25	.576	L-2
Miami	14-16	.467	36-23	.610	W-1
Duke	9-21	.300	26-29	.473	L-3

	BA	CB	Coaches	NCBWA
PRE	NR	35	t25	30
2/18	NR	29	t25	25
2/25	NR	24	19	22
3/4	25	17	17	19
3/11	22	12	13	17
3/18	14	11	13	15
3/25	9	5	8	9
4/1	5	4	8	6
4/8	5	4	5	5
4/15	7	9	8	8
4/22	5	5	5	5
4/29	7	8	7	7
5/6	7	8	8	7
5/13	7	7	7	7
5/20	5	6	6	5
5/27	6	6	6	6

THE POLLS

Atlantic

NC State

Clemson

Florida State

Baseball America 1. Vanderbilt 2. Louisiana State 3. Cal State Fullerton 4. Oregon State 5. North Carolina 6. Virginia 7. North Carolina State 8. Indiana

9. Oregon 10. UCLA 11. Florida State

12. Arkansas 13. Kansas State

14. Mississippi State 15. Louisville

16. Virginia Tech 17. New Mexico

18. South Carolina 19. Oklahoma 20. Rice

21. Austin Peay
22. Clemson
23. Florida Atlantic

24. Arizona State 25. San Diego

Italics = 2013 UVa opponent

Collegiate Baseball USA Today Coaches

Louisiana State
 Vanderbilt
 North Carolina

5. Oregon State

6. Virginia

7. Oregon

8. Louisville

9. Florida State

10. N.C. State

12. Arkansas

13. South Carolina

15. Kansas State

16. Arizona State

18. New Mexico

19. Virginia Tech

20. Oklahoma

24. Mississippi

25. Oklahoma State

27. South Alabama

29. Coastal Carolina

30. San Diego

28. Sam Houston State

21. Cal Poly

22. Indiana

23. Rice

26. Troy

17. Clemson

14. Mississippi State

11. UCLA

3. North Carolina4. Cal St. Fullerton3. North Carolina (1)4. Cal State-Fullerton

5. Oregon State

2. Vanderbilt (3)

6. Virginia 7. Oregon

1. LSU (27)

8. North Carolina State

9. Florida State 10. UCLA

11. Mississippi State

12. Louisville 13. Indiana 14. South Carolina

15. Arkansas 16. Rice 17. Kansas State

18. Oklahoma 19. Oklahoma State 20. Arizona State

21. Cal Poly 22. Virginia Tech 23. Mississippi 24. Clemson

25. Campbell

NCBWA 1. LSU

2. Vanderbilt

3. Cal State Fullerton 4. North Carolina

Oregon StateVirginia

7. Oregon
8. NC State
9. Mississippi State

9. MISSISSIPPI State
10. Florida State
11. UCLA

12. Indiana13. Louisville14. Kansas State

15. Rice 16. South Carolina

17. Arkansas 18. Oklahoma State 19. Oklahoma

20. Arizona State 21. Cal Poly 22. Ole Miss

23. Campbell 24. Clemson 25. Austin Peay

26. Virginia Tech27. Mercer28. New Mexico

29. South Alabama

30. Bryant

2 · 2013 Virginia Baseball Game Notes

QUICK FACTS

THE UNIVERSITY OF VIRGINIA

Name	The University of Virginia
Founded	by Thomas Jefferson in 1819
Nicknames	Cavaliers, Wahoos, 'Hoos
Location	Charlottesville, Va.
Enrollment	20,399
President	Teresa A. Sullivan
Athletics Director	Craig Littlepage
Conference	Atlantic Coast
Colors	Orange and Blue

STADIUM INFORMATION

Facility (Capacity)	Ted Davenport Field
	at UVa Baseball Stadium (4,980)
Dimensions	332-370-404-370-332
Surface	Natural Grass
First Year of Operation	2002
Largest Attendance Fi	gure5,074
	vs. North Carolina (April 14, 2012)
UVa's Overall Record in	r Facility 322-96 (.767)
First Game	Feb. 16, 2002 vs. Bucknell
Hosted Regionals	. 2004, 2006, 2007, 2010, 2011, 2012
Hosted Super Region	nals2010, 2011

COACHING STAFF

Head Coach	Brian O'Connor (Creighton, '93)
	10th season
Career/School Record	458-159-2, 188-99-1 ACC
Associate Head Coach	.Kevin McMullan (Indiana-Pa., '90)
Assistant Coach	Karl Kuhn (Florida, '92)
Assistant Coach	Matt Kirby (William and Mary, '03)

TEAM INFORMATION

2012 Record	39-19-1
ACC Record/Finish 18-12/2r	nd, Coastal Division
ACC Tournament	2-1
NCAA Tournament 1-2 at Cha	rlottesville Regional
Position Starters Returning/Lost	6/3
Pitchers Returning/Lost	8/5
Lettermen Returning/Lost	19/9
Newcomers	14

ATHLETICS MEDIA RELATIONS

Assistant AD for Media Relations	Jim Daves
Asst. Director/Baseball Contact	Andy Fledderjohann
Office	(434) 982-5131
Cell	(434) 906-0075
Email	fledder@virginia.edu
UVa Media Relations	(434) 982-5500
Media Relations Fax	(434) 982-5525
Davenport Field Press Box	(434) 244-4071
Official UVa Athletics Website	VirginiaSports.com

2013 ACC COACHES PRESEASON POLL

(first-place votes in parentheses)			
Atlantic Division	Coastal Division		
Team, Points	Team, Points		
1. NC State (10), 69	1. North Carolina (9), 69		
2. Florida State (1), 60	2. Georgia Tech (1), 55		
3. Clemson (1), 50	3. Virginia (2), 50		
4. Wake Forest, 34	4. Miami, 39		
5. Maryland, 22	5. Virginia Tech, 27		
6. Boston College, 17	6. Duke, 12		
Overall champion: NC State (10)			

HOT WAHOO BATS

- Virginia has has hit .345 as a team in the 10 games since coming back from its exam break, while recording at least seven hits in each contest.
- UVa has scored at least five runs in nine of the 10 games, totaling 93 runs in that stretch.
- Forty of the Cavaliers' 129 hits have gone for extra bases (25 2B, 6 3B, 9 HR).
- In a four-game stretch from May 11-16, UVa recorded four consecutive double-figure scoring outputs for the first time since racking up five straight from April 28-May 4, 2010.

PAPI CONTINUES TO RAKE

- Mike Papi leads the nation with a .536 on-base percentage and ranks seventh in batting (.400) and 24th in slugging (.645).
- The ACC leader in batting, Papi has been hot at the plate of late, going 18-for-42 (.429) with 14 runs and 16 RBI in 10 games since UVa returned from its finals break (all in leadoff spot in batting order).
- Papi was named the ACC Player of the Week each of the last two weeks of the regular season and owns hits in 13 of his last 15 games.
- Since being inserted into the Cavaliers' lineup as a pinch hitter March 15 at Clemson, Papi is batting .425 (57-for-134) with 49 runs and 49 RBI (41 games).

NOTING THE ACC TOURNAMENT

- Virginia went 2-1 in pool play at the ACC tournament. The third-seeded Cavaliers bounced back from a 10-1 loss to No. 6 seed Virginia Tech to win two games.
- UVa knocked off No. 7 Georgia Tech, 8-2, before winning the finale against No. 2 Florida State, 7-4 in 12 innings, on Kenny Towns' walkoff three-run homer.
- UVa hit five solo homers in the tournament.
- Towns homered twice while going 4-for-12 with six RBI in the tournament. Reed Gragnani also was 4-for-12 and was named to the all-tournament team.
- UVa pitchers did not allow a run after the sixth inning during the tournament.

GRAGNANI A TOUGH OUT

- Despite batting in the bottom third of Virginia's batting order, Reed Gragnani has been a tough out for opposing pitchers.
- Nationally, he is the fourth toughest to strike out, with just nine strikeouts in 196 at bats (one per 21.8 AB).
- He also has been one of UVa's top run producers with 48 RBI, which is fourth on the team and tied for 14th in the ACC.

Hitting Streaks	L	onges	t	Curre	ent_
7 Branden Cogswell		12		2	
23 Derek Fisher		12		3	
10 Brandon Downes		11		_	
33 Nick Howard		10		_	
38 Mike Papi		10		3	
31 Joe McCarthy		9		1	
•		7		3	
13 Jared King		-			
18 Nate Irving		7		2	
9 Kenny Towns		6		6	
25 Reed Gragnani		6		4	
8 Robbie Coman		3		-	
2 John LaPrise		2		-	
14 Colin Harrington		2		1	
32 George Ragsdale		2		2	
16 Rob Bennie		1		-	
December Dece Chronic				C	.4
Reached Base Streaks		ongest		Currer	<u> </u>
31 Joe McCarthy		36		1	
23 Derek Fisher		18		16	
38 Mike Papi		17		17	
13 Jared King		16		3	
7 Branden Cogswell		15		2	
10 Brandon Downes		14		_	
9 Kenny Towns		12		9	
•				ð	
33 Nick Howard		10		-	
25 Reed Gragnani		8		4	
18 Nate Irving		8		2	
2 John LaPrise		4		-	
8 Robbie Coman		3		-	
16 Rob Bennie		3		_	
14 Colin Harrington		2		1	
32 George Ragsdale		2		2	
Multiple Hit Games	2	3	4	5+	Total
10 Brandon Downes	18	7	-	-	25
7 Branden Cogswell	15	5	-	-	20
38 Mike Papi	13	4	2	-	19
25 Reed Gragnani	14	4	1	-	19
13 Jared King	14	5	-	-	19
31 Joe McCarthy	12	4	3	-	19
33 Nick Howard	12	2	1	1	16
23 Derek Fisher	9	3	2	-	14
18 Nate Irving	10	3	-	-	13
9 Kenny Towns	10 2	3 1	-	-	13
14 Colin Harrington	1		-	-	3 1
16 Rob Bennie TEAM	130	41	9		181
				•	
Multiple RBI Games	2	3	4	5+	Total
38 Mike Papi	11	-	4	1	16
10 Brandon Downes	11	3	-	1	15
31 Joe McCarthy	10	1	3	-	14
25 Reed Gragnani	6	4	3	-	13
23 Derek Fisher	7	3	-	1	11
13 Jared King	6	4	-	-	10
33 Nick Howard	6	4 1	-	-	10
9 Kenny Towns	4	I	1	1	7
7 Branden Cogswell	6	2	-	-	6 4
18 Nate Irving 14 Colin Harrington	2	_	-	-	2
2 John LaPrise	1	-	-	-	1
L OUTIN EAT HOU	- 1		_		- 1

Hitting Streaks

LATE-INNING THUNDER

- Virginia has been strong in the late innings, outscoring its foes 166-54 from the seventh inning on this year.
- UVa did not allow a run after the sixth inning in the ACC tournament.
- UVa owns three ninth-inning rallies from two runs or more down 5-2 in ninth at Clemson, won 6-5 in 11; 6-2 at Wake Forest, won 7-6; 5-3 vs. Duke, won 6-5.
- The Cavaliers also rallied from five runs down in the sixth inning on April 17 against Old Dominion to win 10-9 in 10 innings.

COMEBACK KIDS

- Virginia scored its 21st comeback win of the season last Saturday against Florida State.
- UVa has rallied from three runs or more behind to win on eight occasions this year, with six coming in the sixth inning or later:

Date	Deficit	Final	Opponent
2/16	4-0 in 6th	13-9	at East Carolina
3/2	3-0 in 2nd	12-4	Harvard
3/15	5-1 in 7th	6-5 (11)	at Clemson
4/6	6-1 in 7th	7-6	at Wake Forest
4/7	6-3 in 6th	8-6	at Wake Forest
4/17	7-2 in 6th	10-9 (10)	Old Dominion
5/12	3-0 in 2nd	14-6	Duke
5/25	4-1 in 6th	7-4 (12)	vs. Florida State

CROCKETT ANCHORS BULLPEN

- Junior lefty Kyle Crockett has closed out games this season and been sensational. He owns 10 saves, which ranks second in the ACC.
- Crockett was named to the NCBWA Stopper of the Year Watch List (one of 51 players nationally).
- Crockett has made 26 appearances this year, allowing just 10 earned runs while opponents have hit .197 against him. He appeared in 19 of UVa's 30 ACC games (most of any conference pitcher).
- He has made 85 career appearances most on the staff and fifth most in program history.

VIRGINIA SLOWS THE RUNNING GAME

- Virginia has shown the propensity to shut down its opponents' running games this year.
- Virginia has allowed just 31 stolen base attempts in 57 games, with 18 successful steals (58% success rate).
- The Cavaliers also have picked off 11 baserunners.
- UVa has given up just six stolen bases in nine attempts in the last 25 contests.
- Against the ACC's top three running teams, Clemson, NC State and Maryland, UVa allowed a combined three stolen bases - zero to Clemson and NCSU and three to Maryland.

FRESHMEN PLAYING KEY ROLES

- Virginia has leaned heavily on its first-year players early this season, particularly on the mound.
- Twelve true freshmen have seen playing time.
- Seven true freshmen have accounted for 45 percent of the innings pitched this year (229 of 512 2/3 total).
- Joe McCarthy has started 55 of 57 contests in the batting order and currently is UVa's 3-hole hitter.

VIRGINIA AMONG NATIONAL LEADERS IN RUNS

- Virginia ranks third nationally in runs and scoring.
 The Cavaliers have scored 463 runs (8.1 per game) in
- The Cavaliers have scored 463 runs (8.1 per game) in 57 games.
- The Cavaliers rank among the nation's top 20 in 11 statistical categories on offense.

Runs Per Game - Division I

Team	Runs	Runs/Game
1. New Mexico	479	8.4
2. North Carolina	490	8.2
3. Virginia	463	8.1

FOUR CAVALIERS NAMED TO AWARD WATCH LISTS

- Four Virginia players have been named to watch lists for various national awards.
- Branden Cogswell is one of 25 players to be named to the watch list for the Wallace Award, presented to the nation's top shortstop.
- Kyle Crockett is one of 51 players on the NCBWA's watch list for the Stopper of the Year Award, which is given to the premier relief pitcher in NCAA baseball. He also is on the Golden Spikes Award watch list.
- Nick Howard stands as one of 25 players on the John Olerud Two-Way Player of the Year Award Watch List. UVa's Danny Hultzen won this award in 2011.
- Nate Irving was named to the watch list for the Johnny Bench Award for the nation's best catcher.

COGSWELL OUT WITH FRACTURED FINGER

- Branden Cogswell suffered a fractured finger in practice on May 4, breaking the middle finger on his right hand.
- He had surgery to repair the break and will be reevaluated prior to the NCAA regional.
- Cogswell was having a sensational year, batting .346 (10th in ACC) with a .464 on base percentage (seventh).
- Prior to his injury, Cogswell was the lone Cavalier to play in every game in 2013 and had reached base safely in 43 of 47 games this year.

McCARTHY NAMED ACC FRESHMAN OF YEAR

- Virginia freshman Joe McCarthy has put together an impressive rookie campaign and was named the ACC's Freshman of the Year last week.
- He currently ranks third among all ACC freshmen in batting with a .329 average (17th overall).
- He is second among ACC rookies in walks with 46 (fifth overall) and on base percentage at .455 (ninth overall).
- McCarthy is the second UVa player to earn ACC Freshman of the Year honors, joining Danny Hultzen (2009).

CAVALIERS IN THE PROS

Minor League Baseball (24)

Kevin Arico (2008-10) Dayton Dragons (A)
Stephen Bruno (2010-12)Daytona Cubs (High A)
Andrew Carraway (2006-09) Tacoma Rainiers (AAA)
Jeremy Farrell (2006-08) Winston-Salem Dash (High A)
Phil Gosselin (2008-10) Mississippi Braves (AA)
Dan Grovatt (2008-10) Bradenton Marauders (High A)
Brandon Guyer (2005-07)Durham Bulls (AAA)
Shane Halley (2009-12) AZL Royals (Rookie)
John Hicks (2009-11)Jackson Generals (AA)
Danny Hultzen (2009-11) Tacoma Rainiers (AAA)
Branden Kline (2010-12) Delmarva Shorebirds (High A)
Greg Miclat (2005-07)Round Rock Express (AAA)
Robert Morey (2008-10)Jacksonville Suns (AA)
Matt Packer (2007-09) Akron Aeros (AA)
Jarrett Parker (2008-10) Richmond Flying Squirrels (AA)
Steven Proscia (2009-11) Jackson Generals (AA)
Will Roberts (2009-11) Akron Aeros (AA)
Beau Seabury (2006-07) Harrisburg Senators (AA)
Kenny Swab (2010-11)Wilmington Blue Rocks (High A)
Chris Taylor (2010-12) High Desert Mavericks (High A)
Justin Thompson (2009-12) Missoula Osprey (Rookie)
Keith Werman (2009-12)Clinton LumberKings (A)
Tyler Wilson (2008-11)Frederick Keys (High A)
Cody Winiarski (2010-11) Winston-Salem Dash (High A)

McCARTHY A REGULAR ON BASEPATHS

- Joe McCarthy was the only ACC player to reach base safely in every game this year until April 14 when he went 0-for-3 in the rain-shortened game at Georgia Tech.
- He has reached base safely in 51 of his 55 games.
- The rookie reached base safely in the first 36 games this year, the longest streak by a UVa player since Dan Grovatt reached base in 43 straight games in 2009.
- He owns a .455 on base percentage, which is third on the team and ninth in the ACC.
- He has the third-best OBP of any freshman in Division I this year.

DOWNES AN EXTRA-BASE HIT MACHINE

- In his first year as the Cavaliers' cleanup hitter, Brandon Downes has been solid and is batting .318 with 35 extra-base hits.
- Downes tops the team in home runs (9), triples (7), doubles (19), runs (62), RBI (57) and total bases (134).
- Downes is first in the ACC in triples, fifth in doubles and sixth in home runs.
- Downes ranks first on the team in hits (74) and runs and second in slugging (.575).

NO FREE PASSES ...

- Virginia pitchers make opposing batters earn their way on base. The UVa pitching staff has issued just 135 walks in 57 games, by far the fewest walks allowed in the ACC this year. Miami is second with 171.
- UVa allows just 2.37 walks per nine innings, which is fifth fewest nationally and has a 3.38 strikeout-to-walk ratio, which ranks second nationally behind Cal State Fullerton.
- The Cavaliers also have hit only 25 batters this year (third fewest nationally).

... BUT PLENTY OF FREEBIES FOR UVA BATTERS

- While the Cavaliers' pitchers have thrived on not issuing walks, Virginia batters have found plenty of ways to get on base.
- Virginia batters rank sixth nationally with 293 walks (third in ACC).
- UVa batters also have been hit by 67 pitches, which is third among ACC squads.
- The Cavaliers rank fifth nationally with a .412 on base percentage.

NOTING THE UNC SERIES

- Virginia won a series in Chapel Hill (May 14-16) for the first time since March 17-18, 2007.
- UNC was the highest-ranked opponent the Cavaliers have defeated in a road series since UVa won two of three at then-No. 1 UNC in 2007.
- Virginia hit .318 as a team in the series and racked up 11 extra-base hits.
- UVa's loss in Game 2 was its first this season when leading after seven innings (UVa is 39-1 when leading after seven innings).
- UVa scored first in all three games and trailed in just four innings in the series.

VIRGINIA TOPS 100,000 IN ATTENDANCE AGAIN

- Despite the chilly temperatures and poor weather earlier this year, Virginia ranks 13th nationally in total attendance (102,410) and 17th in average attendance (3,012) this year (third in ACC).
- More than 100,000 fans have attended Cavalier games each of the past four seasons. UVa has ranked among the top 20 programs nationally in attendance each of the last four years.
- UVa ranked 15th nationally in total attendance (112,281) and 19th in average attendance (3,208) last year.
- Davenport Field seats 4,980 per game, slightly down this year after the addition of more chairback seats in place of the bleacher seats in the grandstand.
- The entire reserved section in the grandstand sold out once again this year.

UVA BREAKS SERIES ATTENDANCE RECORD

- Virginia broke the program's three-game series attendance record April 20-21 by drawing 13,890 fans for its series with Florida State.
- The program's three-game series record was 13,625, set April 13-15, 2012, against North Carolina.
- The final two games at Davenport Field each drew capacity crowds of 4,980.

UVA 12TH NATIONALLY IN SHUTOUTS

- Virginia has racked up eight shutouts, which is tied for 12th in the country.
- UVa is three off the lead, which is held by Oregon State and Rice.
- The total is already tied with the 2007 squad for fourth most in a season at Virginia.
- UVa finished with just two shutouts in 2012.

PAPI MAKES A GRAND STATEMENT

- Mike Papi has had a flair for the dramatic this year.
- Two of his homers have been clutch, late-inning grand slams.
- Papi hit a seventh-inning grand slam to tie the game against Old Dominion.
- He hit a two-out grand slam on an 0-2 pitch in the ninth inning April 6 to rally UVa to a 7-6 win at Wake.
- Papi also blasted an 11th-inning homer to win the Clemson game on March 15, just two innings after he hit a two-out RBI single to tie the game in the ninth inning.

WADDELL ANCHORS ROTATION AS ROOKIE

- Southpaw Brandon Waddell has been a standout while serving as UVa's Friday starter as a freshman.
- He owns a team-high 73 strikeouts in 78 1/3 innings this year; he ranks fourth among all freshmen nationally in strikeouts.
- He was named one of Collegiate Baseball's six National Players of the Week on Feb. 25 following a dominating outing vs. Toledo.
- In six innings, he struck out 15 batters, most by a UVa freshman hurler since Seth Greisinger fanned 15 against UNC in 1994. He allowed just six hits and one walk.
- On Feb. 15 at ECU, Waddell became the first UVa freshman to make the opening-game start since Dave Sammons on Feb. 26, 1986, at William and Mary.

CAVALIERS OWN MOST WINS IN NATION SINCE 2009

- Virginia has posted 242 wins since the start of the 2009 season most in Division I baseball.
- South Carolina has 237 victories in that span, while North Carolina has 235.
- UVa set a school record with 49 wins in 2009, topped it in 2010 with 51 victories, then upped it again in 2011 with a national-best 56 wins. The Cavaliers are nearing those numbers and have 47 wins in 2013.
- Jared King and Scott Silverstein are in their fifth years at UVa and have been part of this entire stretch.

Wins Since Start of 2009 (All Division I programs)

- 1. Virginia, 242
- 2. South Carolina, 237
- 3. North Carolina, 235

2013 HONORS

All-ACC First Team

Kyle Crockett, relief pitcher Reed Gragnani, second base Nick Howard, utility Mike Papi, outfield

All-ACC Second Team

Branden Cogswell, shortstop Joe McCarthy, outfield

ACC Coach of the Year

Brian O'Connor

ACC Freshman of the Year

Joe McCarthy

ACC Player of the Week

Mike Papi - May 13, May 20

ACC All-Tournament Team

Reed Gragnani

Golden Spikes Award Watch List

Kyle Crockett

John Olerud Two-Way Player Award Watch List Nick Howard

Johnny Bench Award Watch List (nation's top C)
Nate Irving

NCBWA Stopper of Year Watch List

Kyle Crockett

Wallace Award Watch List (nation's top SS)

Branden Cogswell

PRESEASON

Baseball America Preseason All-American

Derek Fisher, second team

FIFTH-YEARS PROVIDE LEADERSHIP

- Virginia has a pair of veteran fifth-year seniors guiding the young 2013 team: Jared King and Scott Silverstein.
- King has played 197 career games, with 178 career starts. His streak of 90 straight starts, dating to 2011, was snapped March 2 in the first game of the DH.
- King could become just the ninth Virginia baseball player to play in 200 career games.
- Silverstein has been the Cavaliers' Saturday starter for most of last two seasons since battling back from a pair of shoulder surgeries.
- The two have been part of two ACC championship teams, three regional championship squads and two College World Series teams.

CHANGES AT DAVENPORT FIELD

- Davenport Field underwent several changes during the offseason.
- A new sand-based playing surface has been installed. After removing the previous surface, crews put in a new irrigation and field drainage system (previous field had no drainage system).
- The \$1 million project also included the installation of a new synthetic warning track that runs in foul territory between the foul poles as well as new dugout flooring surfaces and a new FieldTurf collar behind home plate.
- Home plate was moved in about five feet, creating more foul territory down the lines as well as new field dimensions: 332-370-404-370-332.
- In separate projects, new chairback seats were added to replace the grandstand bleachers and a new video board was erected.

O'CONNOR NAMED BASEBALL AMERICA'S COACH OF THE FIRST HALF

- Virginia head coach Brian O'Connor was tabbed the National Coach of the First Half by Baseball America on April 4.
- The Cavaliers racked up a 27-3 record (9-3 ACC) at that point despite featuring a lineup of primarily sophomores and freshmen as well as a freshman-laden pitching staff.

O'CONNOR FOURTH AMONG ACTIVE COACHES IN WIN PERCENTAGE

- Virginia head coach Brian O'Connor is 458-159-2 (.741) in 10 seasons at the helm of the Cavaliers.
- O'Connor's 73.4 percent winning percentage entering the season ranked fourth among active Division I head coaches behind only UNC's Mike Fox (.744), Florida State's Mike Martin (.743) and Wichita State's Gene Stephenson (.735).

VIRGINIA LEADS NATION IN ERA FROM 2005-12

- Virginia led all NCAA Division I teams in ERA over the past eight seasons, boasting a 3.14 team ERA from 2005-12.
- UVa was the only school to rank in the top 20 in the country in ERA from 2005-11 seasons; UVa was 57th with a 3.48 ERA last year.
- Virginia led the nation in ERA in 2012 (2.24) and posted No. 3 marks in 2005, 2006, 2007 and 2009.
- Virginia also was the only team in Division I to rank among the top 20 nationally in ERA, strikeouts and fewest hits allowed each season from 2008-11.

NCAA Division I ERA Since 2005

1. Virginia	3.14
2. Texas	
3. North Carolina	3.36
4. Wichita State	3.46
5. Rice	3.49

DEFENSE TOPS ACC UNDER CURRENT STAFF

- Virginia's defense has racked up the ACC's best fielding percentage since the current coaching staff arrived in 2004.
- Virginia has accumulated a .973 fielding percentage over the last nine years combined.
- North Carolina ranks second in the ACC over the same span with a .969 fielding mark.

ACC Fielding Since 2004

.973
.969
.967
.967
.967

CAVALIERS TOP ACC IN BATTING SINCE 2009

- Virginia boasts the ACC's top offense over the past four years, with a combined .315 average.
- The Cavaliers led the conference in batting in 2009 and 2010 and were second in 2011 and 2012.
- Last season UVa finished second to Georgia Tech (.297) in batting. The Cavaliers hit .296 as a team in 2012.

ACC Batting Since 2009

1. Virginia	315
2. Georgia Tech	
3. Virginia Tech	305
4. Florida State	
5. Clemson	298

O'CONNOR SECOND FASTEST TO 400 WINS IN ACC HISTORY

- Brian O'Connor became just the second UVa coach to reach 400 career wins when UVa topped VCU on April 25, 2012; he is now 458-159-2 in his career.
- He was the second fastest to reach 400 wins in ACC history, doing so in his 546th game at UVa (400-144-2). Mike Martin (FSU) achieved this feat in 542 games.
- O'Connor is second in career wins at UVa to Dennis Womack (594; 1981-2003).

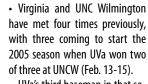
Fastest to 400 Wins - ACC History

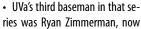
1. Mike Martin (Florida State)	542 games (1992-1999)
2. Brian O'Connor (Virginia)	546 games (2004-2012)
3. Jack Leggett (Clemson)	556 games (1994-2002)
4. Danny Hall (Georgia Tech)	572 games (1993-2003)
5. Mike Fox (North Carolina)	577 games (1999-2008)

VIRGINIA VS. REGIONAL OPPONENTS



NO. 2 UNC WILMINGTON Series: Virginia 5-1





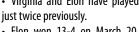
with the Washington Nationals, while its Sunday starter was Sean Doolittle, now with the Oakland Athletics.

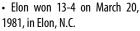
- All six previous games were in Wilmington.
- UVa is 187-100-5 all-time against current members of the CAA and went 4-0 this year against teams from the CAA.



NO. 3 ELON Series: 1-1

Virginia and Elon have played





• UVa picked up a 10-3 win over the Phoenix on Feb. 9, 2007, in the season opener in Myrtle

Beach, S.C.

• UVa is 35-23 against current members of the Southern Conference and also played a member of the SoCon last year in the tournament, falling 6-5 to Appalachian State.



NO. 4 ARMY Series: UVa leads 3-2-1

- Virginia and Army met last season in the NCAA tournament for the first time since the 1913 season.
- The Cavaliers scored a 9-1 victory over the Black Knights last year (June 2) in the opener of the

NCAA Charlottesville Regional.

- UVa is 95-37-1 against current Patriot League teams and scored a pair of wins of Patriot member Bucknell earlier this season.
- A Patriot League team has competed in five of UVa's last six home regionals Lehigh (2006), Lafayette (2007), Navy (2011) and Army (2012-13).

VIRGINIA'S ALL-TIME NCAA TOURNAMENT RESULTS

1972 (2-2) NCAA District III Playoffs Sims Legion Park • Gastonia, N.C.

June 1	Richmond	W, 18-2
June 2	Mississippi	W, 9-3
June 2	South Alabama	L, 1-6
June 2	Mississippi	L, 0-9

1985 (1-2)

NCAA Atlantic Regional Mark Light Stadium • Coral Gables, Fla.

May 24	Florida W, 14-1
May 25	Miami L, 6-22
May 26	Florida L. 2-15

1996 (3-2)

NCAA South I Regional Sewell Thomas Stadium • Tuscaloosa, Ala.

May 23	Notre Dame	L, 1-12
May 24	Princeton	W, 12-2
May 25	Notre Dame	W, 7-1
May 25	Stetson	W, 5-4
May 26	Alabama	L, 8-18

2004 (2-2)

NCAA Charlottesville Regional Davenport Field • Charlottesville, Va.

June 5	Princeton	L, 2-4
June 5	George Mason	W, 7-2
June 6	Princeton	W, 9-0
June 6	Vanderbilt	L, 3-7

2005 (0-2)

NCAA Corvallis Regional Goss Stadium • Corvallis, Ore.

June 3	St. John's	L,	3-5
June 4	Ohio State	L,	1-2

2006 (1-2)

NCAA Charlottesville Regional Davenport Field • Charlottesville, Va.

June 2	Lehigh W, 11-5
June 3	South CarolinaL, 2-8
June 4	EvansvilleL, 4-15

2007 (2-2)

NCAA Charlottesville Regional Davenport Field • Charlottesville, Va.

Lafayette	W, 5-1
Oregon State	W, 7-4 (13)
Oregon State	L, 3-5
Oregon State	L, 3-7
	Oregon State Oregon State

2008 (1-2)

NCAA Fullerton Regional Goodwin Field • Fullerton, Calif.

May 30	UCLA	L, 2-3
May 31	Rider	W, 8-2
June 1	Cal State Fullerton	L, 1-4

2009 (6-3)

NCAA Irvine Regional

May 30	No. 6 seed UC Irvine	W, !	5-0
May 31	No. 6 seed UC Irvine	W, :	5-1

NCAA Oxford Super Regional Oxford-University Stadium/

Swayze Field • Oxford, Miss.

June 5	Ole Miss L, 3-4 (12)
June 6	Ole Miss W, 4-3
June 7	Ole Miss W, 5-1

NCAA College World Series

Rosenblatt Stadium • Omaha, Neb.

June 13	No. 1 seed LSU	. L, 5-9
June 15	No. 2 seed Cal State Fullerton	. W, 7-5
June 17	Arkansas	. L, 3-4 (12)

2010 (4-3) • No. 5 National Seed NCAA Charlottesville Regional

NCAA Charlottesville Regional Davenport Field • Charlottesville, Va.

June 4	VCU	W, 15-4
June 5	Ole Miss	W, 13-7
June 6	VCU	L, 5-6
June 7	St. John's	W, 5-3

NCAA Charlottesville Super Regional Davenport Field • Charlottesville, Va.

June 12	OklahomaW, 3-2
June 13	OklahomaL, 7-10
lune 14	Oklahoma I 0-11

2011 (7-3) • No. 1 National Seed NCAA Charlottesville Regional Davenport Field • Charlottesville, Va.

June 3	Navy	W, 6-0
June 4	St. John's	W, 10-2
June 5	East Carolina	W, 13-1

NCAA Charlottesville Super Regional Davenport Field • Charlottesville, Va.

June 11	UC Irvine	W, 6-0
June 12	UC Irvine	L, 4-6
June 13	UC Irvine	W, 3-2

NCAA College World Series Omaha, Neb. • TD Ameritrade Park

June 19 California W, 6-1 June 21 No. 4 seed South Carolina L, 1-7 June 23 California W, 8-1 June 24 No. 4 seed South Carolina L, 2-3 (13)

2012 (1-2)

NCAA Charlottesville Regional Davenport Field • Charlottesville, Va.

June 2	Army W, 9-1
June 3	Appalachian StateL, 5-6
June 3	OklahomaL, 4-5

HEAD COACH BRIAN O'CONNOR

PERSONAL INFORMATION

Born: April 21, 1971, in Omaha, Neb.

High School: Saint Albert H.S., Council Bluffs, Iowa (1989) **College:** Creighton (1993), bachelor's in marketing

Coaching Career:

Creighton, Assistant Coach (1993-94)

Notre Dame, Assistant Coach (1994-2001)

Notre Dame, Assoc. Head Coach (2001-03)

Virginia, Head Coach (2004-present)

Family: Married to former Cindy Petratis; three children

- daughters, Ellie and Maggie and son, Dillon

VIRGINIA NOTES

- 10th season at Virginia
- Overall record of 458-159-2 (188-99-1 ACC)
- 2009 National Coach of the Year (NCBWA, CBI)
- 2009 and 2011 ACBA Atlantic Region Coach of the Year
- Four-time ACC Coach of the Year (2004, '10, '11, '13)
- Named Baseball America's 2013 National Coach of the First Half
- NCAA tournament appearances in each of his 10 seasons (UVa had been to three NCAA tournaments prior to his arrival)
- Guided UVa to 2009 and 2011 College World Series
- 2009 trip to CWS was first in school history

(Irvine Regional and Oxford Super Regional champions)

- Hosted six NCAA regionals and two super regionals
- Led UVa to 2010 and 2011 ACC Coastal Division titles
- Fastest coach in ACC history to 350 wins (472 games)
- Led teams to ACC Championship games in 2005, 2008, 2009 and 2011 (won '09 and '11 titles)
- In his first nine seasons, O'Connor's teams averaged 45.6 wins per season
- Guided UVa to school-record win total from 2009-11 (49 in 2009, 51 in 2010, 56 in 2011)
- Program has had 48 players picked in Major League Baseball Draft over the last nine years
- UVa has had 13 All-America and 40 all-conference selections in his tenure
- UVa has posted eight 40-win seasons (39 in 2008 and '12)
- Second in career wins at UVa only Dennis Womack has more (594, 1981-2003)

CAREER NOTES

- Associate head coach of Notre Dame's 2002 College World Series team
- Coached at Notre Dame from 1994-2003
- Played college baseball at Creighton and pitched on the Bluejays' 1991 College World Series team
- Played in the minor leagues in the Philadelphia Phillies' farm system before assistant coaching stints at Creighton and Notre Dame

COACHING RECORD AT VIRGINIA

rear	overali	ACC	Postseason
2004	44-15	18-6	NCAA Regional
2005	41-20	14-14	NCAA Regional
2006	47-15	21-9	NCAA Regional
2007	43-14	19-9	NCAA Regional
2008	39-23	15-15	NCAA Regional
2009	49-15-1	16-11-1	NCAA College World Series
2010	51-14	23-7	NCAA Super Regional
2011	56-12	22-8	NCAA College World Series
2012	39-19-1	18-12	NCAA Regional
2013	47-10	22-8	
Career	458-159-2	188-99-1	

THE LAST TIME VIRGINIA ...

THE EAST TIME VINGINIA	
	Feb. 15-March 9, 2013 (14 games)
	Feb. 20-March 20, 2009
Won 10 or more consecutive home games	Feb. 18-March 9, 2013 (12 games)
Won 18 consecutive home games (school record)	Feb. 22-March 25, 2008
Lost five or more consecutive games	April 29-May 12, 2003 (5 games)
Scored 20 or more runs in a game	27 at Maryland (April 23, 2010)
Had 20 or more hits in a game	22 vs. Duke (May 11, 2013)
	10 in 4th inning vs. Maryland (March 25, 2011)
Turned a triple play	at North Carolina A&T (Feb. 13, 2004)
Shut out an opponent (9 innings)	Florida State (2-0) (April 20, 2013)
Shut out an opponent (7 innings)	Stony Brook (3-0) (March 18, 2008)
Shut out consecutive opponents	Toledo (15-0 and 5-0) (Feb. 22-23, 2013)
	Liberty (8-0) (Feb. 28, 2012)
	NC State (6-0 and 1-0) (April 9-10, 2005)
Hit consecutive triples	arrett Parker and Tyler Cannon at UC Irvine (May 31, 2009)
Hit consecutive home runsNick	Howard and Kenny Towns vs. Georgia Tech (May 23, 2013)
Hit three consecutive home runs	Jon Benick, Mark Rueffert
	and Dan Street at Virginia Tech (April 18, 2001)
Had four different players homer in one game	Matt Street, Josh Darby,
	Sean Doolittle, Joe Florio at Liberty (April 5, 2005)
Swept an ACC doubleheader	Florida State (April 20, 2013)
	at Virginia Tech (April 27, 2013)
Swept a three-game ACC series at home	
Swept a three-game ACC series on the road	at Wake Forest (April 6-8, 2013)
Was swept in a three-game ACC series at home	North Carolina (April 13-15, 2012)
Was swept in a three-game ACC series on the road	at Florida State (March 17-19, 2012)

THE LAST TIME A CAVALIER ...

THE LAST TIME A CAVALIER	
Hit two home runs in a game	Joe McCarthy at Wake Forest (April 8, 2013)
Hit three home runs in a game	Dan Street vs. Old Dominion in Charleston, S.C. (February 22, 2002)
Hit a walkoff home run	Kenny Towns vs. Florida State (May 25, 2013)
Hit a grand slam	Mike Papi vs. Old Dominion (April 17, 2013)
Hit a home run over UVa's "Blue Monster".	Joe Koshansky
	vs. Central Connecticut (March 7, 2004)
Hit an inside-the-park home run	Danny Hultzen vs. Richmond (April 20, 2011)
Hit a pinch-hit home run	Shane Halley vs. Richmond (April 20, 2011)
Hit a home run to lead off a game	Chris Taylor at Radford (April 19, 2011)
Hit for the cycle	Hunter Wyant at High Point (March 12, 2001)
Hit three doubles in a game	Jared King at Duke (April 21, 2012)
Hit two triples in a game	Steven Proscia vs. Towson (March 31, 2010)
Had four hits in a game	Derek Fisher at North Carolina (May 17, 2013)
Had five hits in a game	Nick Howard vs. Richmond (April 24, 2013)
Scored five or more runs in a game	
Had five RBI in a game	Mike Papi vs. Old Dominion (April 17, 2013)
Had six RBI in a game	Kenny Towns (8) at East Carolina (Feb. 15, 2013)
	Kenny Towns (8) at East Carolina (Feb. 15, 2013)
Had eight RBI in a game	Kenny Towns at East Carolina (Feb. 15, 2013)
	Brandon Guyer (9) vs. Niagara (March 13, 2007)
	Chris Taylor vs. NC State (April 24, 2011)
5	Greg Miclat (4) at Clemson (April 20, 2007)
	Branden Cogswell vs. Saint Peter's (Feb. 18, 2013)
	Phil Gosselin at James Madison (March 17, 2010)
	Brandon Waddell (15) vs. Toledo (Feb. 22, 2013)
	Branden Kline vs. Clemson (March 24, 2012)
Pitched back-to-back complete games	
	Branden Kline vs. Maryland (March 26, 2011)
	Will Roberts vs. George Washington (March 29, 2011)
Pitched a perfect game	Will Roberts vs. George Washington (March 29, 2011)

2013 Virginia Baseball Overall Statistics for Virginia (as of May 26, 2013) (All games Sorted by Batting avg)

Record: 47-10 Home: 32-3 Away: 13-6 Neutral: 2-1 ACC: 22-8

Player	avg	gp-gs	ab	r	h	2b	3b	hr	rbi	tb	slg%	bb	hp	so	gdp	ob%	sf	sh	sb-att	ро	а	е	fld%
38 Mike Papi	.400	50-42	155	55	62	14	3	6	54	100	.645	41	10	22	3	.536	5	2	5-7	75	4	2	.975
7 Branden Cogswell	.346	47-47	182	55	63	11	4	0	22	82	.451	38	3	19	0	.464	1	8	12-17	60	114	11	.941
31 Joe McCarthy	.329	55-55	207	45	68	10	2	4	49	94	.454	46	6	29	2	.455	5	1	10-11	93	0	0	1.000
10 Brandon Downes	.318	56-56	233	62	74	19	7	9	57	134	.575	24	7	56	2	.393	3	2	6-7	148	4	6	.962
23 Derek Fisher	.315	50-50	184	42	58	12	3	7	44	97	.527	28	11	36	0	.431	2	4	8-11	51	1	3	.945
25 Reed Gragnani	.311	56-55	196	42	61	11	3	3	48	87	.444	24	4	9	3	.387	6	7	4-7	83	157	13	.949
33 Nick Howard	.311	45-45	177	31	55	11	2	3	36	79	.446	8	1	29	3	.335	5	4	1-2	32	81	16	.876
13 Jared King	.294	54-54	218	39	64	15	1	1	37	84	.385	35	3	50	2	.388	7	2	8-10	462	37	5	.990
9 Kenny Towns	.280	50-43	168	35	47	8	4	7	39	84	.500	17	9	24	4	.367	5	3	5-6	42	47	6	.937
18 Nate Irving	.279	51-51	165	37	46	9	0	0	28	55	.333	22	8	17	1	.388	1	12	2-5	377	34	1	.998
3 Kyle Crockett	1.000	1-0	1	1	1	0	0	0	0	1	1.000	0	0	0	0	1.000	0	0	0-0	1	12	0	1.000
14 Colin Harrington	.583	7-3	12	3	7	1	0	1	5	11	.917	0	2	0	0	.643	0	2	0-0	9	0	0	1.000
32 George Ragsdale	.333	5-0	6	2	2	0	0	0	2	2	.333	0	0	1	0	.286	1	0	0-0	1	4	0	1.000
16 Rob Bennie	.200	13-0	15	4	3	0	0	0	2	3	.200	2	0	3	1	.294	0	0	0-0	3	0	0	1.000
8 Robbie Coman	.190	9-5	21	2	4	3	0	0	3	7	.333	3	1	3	0	.320	0	1	0-0	54	3	0	1.000
2 John LaPrise	.171	19-7	35	7	6	0	1	0	6	8	.229	3	1	7	0	.244	2	2	0-0	19	17	0	1.000
37 Thomas Woodruff	.000	7-0	4	1	0	0	0	0	1	0	.000	2	1	1	0	.429	0	0	0-0	2	0	0	1.000
Totals	.314	57	1979	463	621	124	30	41	433	928	.469	293	67	306	21	.412	43	50	61-83	1538	584	67	.969
Opponents	.247	57	1933	225	478	76	18	19	211	647	.335	135	25	456	34	.301	24	40	18-31	1461	518	77	.963

LOB - Team (510), Opp (395). DPs turned - Team (44), Opp (33). CI - Team (1), Irving, N. 1, Opp (2).

(All games Sorted by Earned run avg)

Player	era	w-l	арр	gs	cg	sho	sv	ip	h	r	er	bb	so	2b	3b	hr	b/avg	wp	hp	bk	sfa	sha
29 Scott Silverstein	3.07	9-1	14	14	0	0/3	0	82.0	80	38	28	23	63	13	5	2	.261	2	3	1	6	10
33 Nick Howard	3.38	6-4	13	12	0	0/0	0	61.1	67	31	23	15	52	8	4	2	.277	2	4	0	4	8
20 Brandon Waddell	4.02	5-2	14	14	0	0/2	0	78.1	91	47	35	21	73	12	2	5	.288	4	3	1	5	8
28 Kevin Doherty	0.00	0-0	3	0	0	0/2	0	3.2	2	0	0	1	3	0	1	0	.154	0	0	0	0	0
42 Brett Lisle	0.00	0-0	2	0	0	0/0	0	1.1	0	0	0	0	0	0	0	0	.000	0	1	0	0	0
35 David Rosenberger	1.42	2-0	18	0	0	0/1	0	25.1	20	5	4	3	18	3	0	1	.211	0	0	0	1	0
3 Kyle Crockett	1.81	4-1	26	0	0	0/3	10	49.2	35	12	10	6	61	5	3	0	.197	3	3	0	1	1
27 Josh Sborz	1.91	3-0	27	3	0	0/5	2	47.0	34	13	10	11	44	10	0	1	.202	3	3	1	0	4
47 Whit Mayberry	2.05	4-0	21	3	0	0/3	2	48.1	39	15	11	8	34	4	1	0	.223	3	3	0	2	0
6 Cameron Tekker	2.08	0-0	4	0	0	0/1	0	4.1	3	1	1	2	4	0	0	0	.188	0	0	0	0	0
39 Austin Young	2.25	5-0	27	0	0	0/3	0	32.0	21	9	8	11	32	5	0	2	.188	0	3	0	2	3
22 Trey Oest	4.46	5-0	11	7	0	0/1	0	38.1	34	19	19	12	29	8	1	3	.241	4	0	0	2	2
19 Nathan Kirby	6.19	4-1	23	2	0	0/1	0	32.0	43	26	22	13	37	8	0	2	.321	4	2	0	0	4
46 Nathaniel Abel	6.43	0-0	6	0	0	0/1	0	7.0	6	5	5	6	6	0	1	1	.240	2	0	1	1	0
34 Artie Lewicki	13.50	0-1	2	2	0	0/0	0	2.0	3	4	3	3	0	0	0	0	.333	0	0	0	0	0
Totals	3.14	47-10	57	57	0	8/8	14	512.2	478	225	179	135	456	76	18	19	.247	27	25	4	24	40
Opponents	7.48	10-47	57	57	2	0/0	6	487.0	621	463	405	293	306	124	30	41	.314	51	67	11	43	50

PB - Team (4), Irving, N. 3, Coman, R. 1, Opp (8). Pickoffs - Team (11), Mayberry, W. 4, Silverstein 2, Crockett, K. 1, Oest, T. 1, Lewicki, A. 1, Sborz, J. 1, Irving, N. 1, Opp (8).

2013 Virginia Baseball Conference statistics for Virginia (as of May 18, 2013) (ACC games only Sorted by Batting avg)

Record: 22-8 Home: 13-2 Away: 9-6 ACC: 22-8

Player	avg	gp-gs	ab	r	h	2b	3b	hr	rbi	tb	slg%	bb	hp	so	gdp	ob%	sf	sh	sb-att	ро	а	е	fld%
38 Mike Papi	.412	26-24	85	28	35	9	2	3	30	57	.671	22	5	12	2	.534	4	1	2-3	39	3	1	.977
31 Joe McCarthy	.357	30-30	115	23	41	8	2	2	24	59	.513	20	4	18	1	.458	3	1	5-5	44	0	0	1.000
25 Reed Gragnani	.346	30-30	107	28	37	7	0	3	27	53	.495	14	3	5	0	.429	2	4	4-6	55	94	9	.943
23 Derek Fisher	.320	26-26	97	15	31	9	2	4	17	56	.577	10	6	21	0	.412	1	4	4-5	24	1	2	.926
7 Branden Cogswell	.304	24-24	102	19	31	5	2	0	11	40	.392	13	1	14	0	.388	0	4	5-8	33	75	7	.939
33 Nick Howard	.289	22-22	90	17	26	4	0	1	11	33	.367	3	1	14	0	.316	1	2	0-1	18	38	9	.862
10 Brandon Downes	.279	30-30	129	22	36	10	3	4	28	64	.496	7	3	38	2	.329	1	2	2-2	78	1	2	.975
13 Jared King	.277	29-29	119	20	33	7	1	1	22	45	.378	18	3	34	0	.375	4	0	3-5	261	16	3	.989
9 Kenny Towns	.267	24-23	90	13	24	4	2	1	9	35	.389	6	4	15	2	.333	2	0	1-2	21	31	5	.912
18 Nate Irving	.261	29-29	92	22	24	5	0	0	15	29	.315	12	5	11	1	.376	0	9	1-3	208	20	1	.996
16 Rob Bennie	1.000	1-0	1	0	1	0	0	0	0	1	1.000	0	0	0	0	1.000	0	0	0-0	0	0	0	.000
3 Kyle Crockett	1.000	1-0	1	1	1	0	0	0	0	1	1.000	0	0	0	0	1.000	0	0	0-0	1	7	0	1.000
8 Robbie Coman	.250	2-1	4	0	1	1	0	0	1	2	.500	0	1	0	0	.400	0	0	0-0	6	1	0	1.000
2 John LaPrise	.182	5-2	11	4	2	0	1	0	3	4	.364	1	0	4	0	.231	1	1	0-0	5	8	0	1.000
37 Thomas Woodruff	.000	1-0	1	0	0	0	0	0	1	0	.000	0	0	0	0	.000	0	0	0-0	0	0	0	.000
Totals	.309	30	1044	212	323	69	15	19	199	479	.459	126	36	186	8	.396	19	28	27-40	797	328	42	.964
Opponents	.260	30	1003	134	261	37	14	9	126	353	.352	72	15	219	20	.314	17	29	10-20	777	252	30	.972

LOB - Team (264), Opp (206). DPs turned - Team (26), Opp (15). CI - Team (1), Irving, N. 1.

(ACC games only Sorted by Earned run avg)

Player	era	w-l	арр	gs	cg	sho	sv	ip	h	r	er	bb	so	2b	3b	hr	b/avg	wp	hp	bk	sfa	sha
3 Kyle Crockett	2.55	3-1	19	0	0	0/1	7	35.1	27	12	10	5	40	3	3	0	.213	3	2	0	1	1
29 Scott Silverstein	3.44	6-1	10	10	0	0/2	0	55.0	52	28	21	17	46	9	3	2	.250	2	3	1	4	7
33 Nick Howard	4.47	3-4	9	9	0	0/0	0	44.1	52	30	22	14	36	7	4	2	.295	2	2	0	4	7
20 Brandon Waddell	4.99	3-1	10	10	0	0/0	0	57.2	67	39	32	16	44	8	2	4	.293	3	3	1	5	7
22 Trey Oest	0.00	0-0	1	0	0	0/0	0	1.0	2	0	0	1	2	0	0	0	.400	1	0	0	0	0
39 Austin Young	1.40	4-0	16	0	0	0/0	0	19.1	11	3	3	6	19	3	0	1	.167	0	1	0	0	3
47 Whit Mayberry	1.47	1-0	9	1	0	0/1	1	18.1	18	3	3	1	8	1	1	0	.265	0	1	0	1	0
27 Josh Sborz	2.25	0-0	12	0	0	0/1	0	16.0	12	4	4	4	13	3	0	0	.222	0	3	0	0	2
35 David Rosenberger	3.12	1-0	7	0	0	0/0	0	8.2	8	4	3	1	4	2	0	0	.250	0	0	0	1	0
19 Nathan Kirby	7.00	1-1	10	0	0	0/0	0	9.0	11	9	7	6	7	1	0	0	.314	1	0	0	0	2
46 Nathaniel Abel	18.00	0-0	1	0	0	0/0	0	1.0	1	2	2	1	0	0	1	0	.333	0	0	0	1	0
Totals	3.62	22-8	30	30	0	2/2	8	265.2	261	134	107	72	219	37	14	9	.260	12	15	2	17	29
Opponents	6.50	8-22	30	30	2	0/0	5	259.0	323	212	187	126	186	69	15	19	.309	16	36	3	19	28

PB - Team (2), Irving, N. 1, Coman, R. 1, Opp (5). Pickoffs - Team (4), Mayberry, W. 2, Crockett, K. 1, Irving, N. 1, Opp (6).

2013 Virginia Baseball Overall Statistics for Virginia (as of May 29, 2013) (All games - Series ACCT Sorted by Batting avg)

Record: 2-1 Home: 0-0 Away: 0-0 Neutral: 2-1 ACC: 0-0

Player	avg	gp-gs	ab	r	h	2b	3b	hr	rbi	tb	slg%	bb	hp	so	gdp	ob%	sf	sh	sb-att	ро	а	е	fld%
13 Jared King	.400	2-2	10	0	4	1	0	0	0	5	.500	1	0	0	0	.455	0	0	0-0	21	1	0	1.000
9 Kenny Towns	.333	3-3	12	4	4	0	1	2	6	12	1.000	2	0	1	1	.429	0	0	0-0	9	4	1	.929
25 Reed Gragnani	.333	3-3	12	3	4	1	0	0	0	5	.417	3	0	0	0	.467	0	0	0-0	3	11	0	1.000
18 Nate Irving	.333	3-3	9	1	3	2	0	0	0	5	.556	2	0	0	0	.455	0	0	0-0	21	0	0	1.000
38 Mike Papi	.308	3-3	13	1	4	1	0	0	3	5	.385	2	0	1	0	.400	0	0	1-2	5	1	0	1.000
31 Joe McCarthy	.250	3-3	12	1	3	0	0	1	2	6	.500	3	0	3	0	.375	1	0	0-0	9	0	0	1.000
23 Derek Fisher	.250	3-3	12	3	3	0	0	0	0	3	.250	3	0	6	0	.400	0	0	0-0	0	0	0	.000
10 Brandon Downes	.154	3-3	13	2	2	0	0	1	1	5	.385	1	1	4	0	.267	0	0	1-1	9	0	0	1.000
33 Nick Howard	.143	3-3	14	1	2	0	0	1	2	5	.357	0	0	3	0	.143	0	1	0-0	4	8	1	.923
8 Robbie Coman	.000	1-0	2	0	0	0	0	0	0	0	.000	0	0	0	0	.000	0	0	0-0	3	0	0	1.000
2 John LaPrise	.000	2-1	2	0	0	0	0	0	1	0	.000	0	0	1	0	.000	1	1	0-0	3	2	0	1.000
Totals	.261	3	111	16	29	5	1	5	15	51	.459	17	1	19	1	.359	2	2	2-3	90	32	2	.984
Opponents	.272	3	114	16	31	7	1	2	15	46	.404	7	1	23	4	.317	1	2	1-1	88	30	6	.952

LOB - Team (30), Opp (19). DPs turned - Team (5), Opp (1). CI - Team (0), Opp (1).

(All games - Series ACCT Sorted by Earned run avg)

Player	era	w-l	app g	s c	g sho	sv	ip	h	r	er	bb	so	2b	3b	hr	b/avg	wp	hp	bk :	sfa s	sha_
3 Kyle Crockett	0.00	0-0	1 ()	0/0	0	4.0	2	0	0	1	6	0	0	0	.154	0	0	0	0	0
35 David Rosenberger	0.00	0-0	1 ()	0/0	0	3.0	1	0	0	0	2	0	0	0	.091	0	0	0	0	0
29 Scott Silverstein	2.08	1-0	1		0/0	0	8.2	10	2	2	2	6	2	1	0	.333	0	0	0	1	1
20 Brandon Waddell	4.50	0-1	1		0/0	0	4.0	10	6	2	0	2	4	0	1	.455	0	0	0	0	1
47 Whit Mayberry	5.06	0-0	1		0/0	0	5.1	4	3	3	1	1	0	0	0	.211	0	1	0	0	0
27 Josh Sborz	0.00	0-0	2 ()	0/0	0	1.1	0	0	0	0	2	0	0	0	.000	0	0	0	0	0
33 Nick Howard	0.00	1-0	1 ()	0/0	0	1.0	1	0	0	0	2	0	0	0	.250	0	0	0	0	0
22 Trey Oest	0.00	0-0	1 ()	0/0	0	1.0	0	0	0	0	1	0	0	0	.000	0	0	0	0	0
19 Nathan Kirby	0.00	0-0	1 ()	0/0	0	0.1	1	0	0	0	0	1	0	0	.500	0	0	0	0	0
39 Austin Young	33.75	0-0	2 ()	0/0	0	1.1	2	5	5	3	1	0	0	1	.333	0	0	0	0	0
Totals	3.60	2-1	3	3	0/0	0	30.0	31	16	12	7	23	7	1	2	.272	0	1	0	1	2
Opponents	4.30	1-2	3	3	0/0	0	29.1	29	16	14	17	19	5	1	5	.261	4	1	0	2	2

PB - Team (1), Irving, N. 1. Pickoffs - Team (0), Opp (1).

2013 Virginia Baseball Game Results for Virginia (as of May 26, 2013) (All games)

Date	Opponent		Score	Inns	Overall	ACC	Pitcher of record	Attend	Time
Feb 15, 2013	at #37 East Carolina	W	14-4	9	1-0-0	0-0-0	Sborz, J. (W 1-0)	3511	3:24
Feb 16, 2013	at #37 East Carolina	W	13-9	9	2-0-0	0-0-0	Mayberry, W. (W 1-0)	2483	3:27
Feb 18, 2013	SAINT PETER'S	W	9-1	9	3-0-0	0-0-0	Oest, T. (W 1-0)	2333	2:51
Feb 19, 2013	WILLIAM AND MARY	W	11-2	9	4-0-0	0-0-0	Howard, N. (W 1-0)	2251	2:19
Feb 22, 2013	TOLEDO	W	15-0	9	5-0-0	0-0-0	Waddell, B. (W 1-0)	2246	2:46
Feb 23, 2013	TOLEDO	W	5-0	9	6-0-0	0-0-0	Silverstein (W 1-0)	2405	2:13
Feb 24, 2013	TOLEDO	W	6-3	9	7-0-0	0-0-0	Kirby, N. (W 1-0)	2536	2:46
Feb 27, 2013	GEORGE WASHINGTON	W	11-0	9	8-0-0	0-0-0	Oest, T. (W 2-0)	2266	2:42
Mar 01, 2013	HARVARD	W	3-0	9	9-0-0	0-0-0	Waddell, B. (W 2-0)	2437	2:36
Mar 02, 2013	BUCKNELL-1	W	12-4	9	10-0-0	0-0-0	Silverstein (W 2-0)	-	2:31
Mar 02, 2013	HARVARD-2	W	11-5	9	11-0-0	0-0-0	Mayberry, W. (W 2-0)	2685	3:23
Mar 03, 2013	BUCKNELL	W	9-1	9	12-0-0	0-0-0	Howard, N. (W 2-0)	2468	2:46
* Mar 09, 2013	MARYLAND-1	W	7-6	9	13-0-0	1-0-0	Crockett, K. (W 1-0)	3102	3:15
* Mar 09, 2013	MARYLAND-2	W	5-0	9	14-0-0	2-0-0	Silverstein (W 3-0)	2664	2:46
* Mar 10, 2013	MARYLAND	L	2-4	9	14-1-0	2-1-0	Howard, N. (L 2-1)	3211	3:04
Mar 13, 2013	LIBERTY	W	7-2	9	15-1-0	2-1-0	Oest, T. (W 3-0)	2364	3:14
* Mar 15, 2013	at Clemson	W	6-5	(11)	16-1-0	3-1-0	Crockett, K. (W 2-0)	4823	3:53
* Mar 16, 2013	at Clemson	L	6-7	9	16-2-0	3-2-0	Kirby, N. (L 1-1)	5006	3:22
* Mar 17, 2013	at Clemson	W	8-5	9	17-2-0	4-2-0	Howard, N. (W 3-1)	4919	3:20
Mar 19, 2013	YALE	W	14-3	9	18-2-0	4-2-0	Oest, T. (W 4-0)	2327	2:46
Mar 20, 2013	YALE	w	10-0	9	19-2-0	4-2-0	Sborz, J. (W 2-0)	2316	2:45
* Mar 23, 2013	#16 NC STATE-1	W	8-2	9	20-2-0	5-2-0	Young, A. (W 1-0)	3086	3:05
* Mar 23, 2013	#16 NC STATE-2	w	4-3	9	21-2-0	6-2-0	Silverstein (W 4-0)	2841	2:46
* Mar 24, 2013	#16 NC STATE	w	6-3	9	22-2-0	7-2-0	Young, A. (W 2-0)	2446	3:30
Mar 27, 2013	TOWSON	W	7-1	9	23-2-0	7-2-0	Kirby, N. (W 2-1)	2321	2:50
* Mar 29, 2013	MIAMI	W	15-4	9	24-2-0	8-2-0	Young, A. (W 3-0)	3299	3:44
* Mar 30, 2013	MIAMI	W	8-1	9	25-2-0	9-2-0	Silverstein (W 5-0)	4258	2:52
* Mar 31, 2013	MIAMI	L	3-4	9	25-3-0	9-3-0	Howard, N. (L 3-2)	2760	3:17
Apr 02, 2013	at Liberty	W	2-0	9	26-3-0	9-3-0	Sborz, J. (W 3-0)	2543	2:20
Apr 02, 2013	VMI	W	8-6	9	27-3-0	9-3-0	Oest, T. (W 5-0)	2745	3:14
* Apr 06, 2013	at Wake Forest	W	7-6	9	28-3-0	10-3-0	Mayberry, W. (W 3-0)	1012	2:51
* Apr 07, 2013	at Wake Forest	W	8-6	9	29-3-0	11-3-0	Young, A. (W 4-0)	977	3:45
* Apr 08, 2013	at Wake Forest	W	9-7	9	30-3-0	12-3-0	Howard, N. (W 4-2)	626	3:22
Apr 10, 2013	RADFORD	L	8-9	9	30-3-0	12-3-0	Lewicki, A. (L 0-1)	2977	3:10
*Apr 12, 2013	at #19 Georgia Tech	L	1-2	9	30-4-0	12-3-0	Waddell, B. (L 2-1)	1621	2:41
*Apr 13, 2013	at #19 Georgia Tech	W	7-2	9	31-5-0	13-4-0	Silverstein (W 6-0)	1884	3:01
*Apr 14, 2013	at #19 Georgia Tech	L VV	2-3	6	31-6-0	13-4-0	Howard, N. (L 4-3)	1273	2:07
Apr 17, 2013	OLD DOMINION	W	10-9	(10)	32-6-0	13-5-0	Crockett, K. (W 3-0)	2797	3:32
•			9-2	9	33-6-0	14-5-0		3930	3:11
* Apr 20, 2013	#5 FLORIDA STATE-1	W	2-0	9	34-6-0	15-5-0	Waddell, B. (W 3-1)	4980	2:13
* Apr 20, 2013	#5 FLORIDA STATE-2	W	5-2	9	35-6-0	16-5-0	Silverstein (W 7-0)	4980	3:01
* Apr 21, 2013 Apr 23, 2013	#5 FLORIDA STATE RICHMOND	W	6-2	9	36-6-0	16-5-0	Howard, N. (W 5-3) Rosenberger (W 1-0)	2799	3:26
· ·	JAMES MADISON		16-8	9	37-6-0	16-5-0	- · · · · · · · · · · · · · · · · · · ·	3063	3:35
Apr 24, 2013		W	15-6	9	38-6-0	17-5-0	Young, A. (W 5-0)		
* Apr 26, 2013	at Virginia Tech	W					Waddell, B. (W 4-1)	3142	3:16
* Apr 27, 2013	at Virginia Tech-1	L	3-5	9	38-7-0	17-6-0	Silverstein (L 7-1)	2681	2:54
* Apr 27, 2013	at Virginia Tech-2	L	6-11	9	38-8-0	17-7-0	Howard, N. (L 5-4)	1161	2:51
Apr 30, 2013	at VCU	W	11-3	9	39-8-0	17-7-0	Kirby, N. (W 3-1)	4104	3:18
* May 10, 2013	DUKE	W	6-5	9	40-8-0	18-7-0	Kirby, N. (W 4-1)	3669	3:01
* May 11, 2013	DUKE	W	17-8	9	41-8-0	19-7-0	Silverstein (W 8-1)	4040	3:31
* May 12, 2013	DUKE	W	14-6	9	42-8-0	20-7-0	Crockett, K. (W 4-0)	4646	3:40
May 14, 2013	VCU	W	17-3	9	43-8-0	20-7-0	Mayberry, W. (W 4-0)	3162	2:54
* May 16, 2013	at #2 North Carolina	W	10-4	9	44-8-0	21-7-0	Waddell, B. (W 5-1)	3095	3:27
* May 17, 2013	at #2 North Carolina	L	5-8	9	44-9-0	21-8-0	Crockett, K. (L 4-1)	4100	3:09
* May 18, 2013	at #2 North Carolina	W	8-7	(11)	45-9-0	22-8-0	Rosenberger (W 2-0)	4100	3:30
May 22, 2013	vs #21 Virginia Tech	L	1-10	9	45-10-0	22-8-0	Waddell, B. (L 5-2)	2455	2:56
May 23, 2013	vs Georgia Tech	W	8-2	9	46-10-0	22-8-0	Silverstein (W 9-1)	2998	2:44
May 25, 2013	vs #7 Florida State	W	7-4	(12)	47-10-0	22-8-0	Howard, N. (W 6-4)	3670	4:07

^{* =} Conference game
() extra inning game

2013 Virginia Baseball Team Game-by-Game for Virginia (as of May 26, 2013) Batting (All games)

Description Page	Data	Omnoment	-1-	_		ula:	21-	26	h	414	h.h.	:66	- 1-		. معاما				1.		_	_	lah	
Feb 16	Date Fob 15	Opponent at Fact Carolina	20	<u>r</u>	12	<u>rbi</u>	2b	<u>3b</u>	<u>hr</u>	20		<u>ibb</u> ∩	<u>sb</u>	_cs			sf	gdp 1	k	27	<u>a</u>	<u>e</u>	10b	<u>avg</u>
Feb 18 SAINT PETERS 33 9 11 8 2 1 1 18 6 0 5 2 2 2 2 1 6 27 12 2 12 345 Feb 19 WILLIAM AND MARY 33 11 13 11 33 11 30 2 22 5 0 1 1 0 1 3 0 0 2 0 4 27 14 0 7 357 Feb 22 TOLEDO 28 5 7 5 1 2 1 15 4 1 0 1 0 2 0 0 2 0 4 27 16 0 9 361 Feb 23 TOLEDO 28 5 7 5 1 2 1 15 4 1 0 1 0 2 0 0 2 0 4 27 16 0 9 361 Feb 24 TOLEDO 28 5 7 5 1 2 1 15 4 1 0 1 0 2 0 0 2 2 7 13 0 5 346 Feb 24 TOLEDO 28 5 7 5 1 2 1 15 5 1 0 0 1 1 3 1 0 4 27 7 0 0 7 323 Feb 27 TOLEDO 28 5 7 5 1 1 0 1 7 8 1 0 0 1 1 3 1 0 4 27 7 0 0 7 323 Feb 27 GEORGE WASHINGTO 40 11 15 11 2 1 1 0 2 0 0 2 0 3 3 0 1 1 2 0 0 2 1 1 0 0 0 2 9 331 Mar 01 HARVARD 35 11 15 11 2 10 0 0 0 9 3 0 0 1 1 2 0 0 4 27 17 0 0 9 318 Mar 02 MARVAND 35 11 17 12 10 0 0 0 2 2 8 3 0 1 1 2 0 0 0 0 3 2 7 0 0 0 0 0 0 0 0 0 0 0 0 0 0 0 0 0 0								-				-	-			U		1						
Feb 19 WILLIAM AND MARY 33 11 13 11 3 0 2 22 25 5 0 1 0 1 0 1 3 0 0 4 27 14 0 7 357 Feb 22 TOLEDO								- 1				-				Ĭ		- 1	-					
Feb 22 TOLEDO 40 15 15 15 3 2 0 22 6 1 1 0 0 0 2 0 4 27 6 0 9 361 Feb 23 TOLEDO 28 5 7 5 1 2 1 15 4 1 0 1 0 2 0 0 2 0 4 27 6 0 9 361 Feb 24 TOLEDO 28 5 7 5 1 2 1 15 4 1 0 1 0 2 0 0 2 0 4 27 6 0 9 361 Feb 24 TOLEDO 28 5 7 5 1 1 1 1 1 1 1 1 1 0 2 1 1 0 2 0 1 2 7 1 0 7 323 Feb 24 TOLEDO 28 5 7 5 1 1 1 1 1 1 1 1 1 1 1 1 1 1 1 1 1				-								-	5		2		_	1						
Feb 23												•	1	-	1	-						-	•	
Feb 24 TOLEDO CHARDON 240 6 3 6 1 0 1 7 8 1 0 0 1 1 3 1 0 4 27 7 0 7 323 Mar of 1 HARVARD NO 6 27 1 1 1 15 11 2 1 1 22 2 0 2 0 2 0 1 1 0 0 6 27 1 0 2 9 331 Mar of 1 HARVARD NO 6 2 1 15 11 2 1 0 1 2 1 0 1 2 1 0 1 2 0 2 0 1 1 0 1 2 7 7 0 6 319 Mar of 2 BUCKNELL 37 1 2 15 11 2 1 0 1 5 0 2 23 7 0 4 0 1 1 1 0 0 1 2 7 1 1 2 9 339 Mar of 2 BUCKNELL 34 9 13 9 13 9 13 9 13 0 1 0 1 0 1 0 1 0 1 0 1 2 7 1 1 2 9 339 Mar of 2 BUCKNELL 34 9 13 9 13 9 13 9 13 0 1 0 1 0 1 0 1 0 1 0 1 0 1 2 7 1 1 2 2 9 339 Mar of 2 BUCKNELL 34 9 13 9 13 9 13 9 13 0 1 0 1 0 1 0 1 0 1 0 1 0 1 0 1 2 7 1 1 2 1 0 1 1 0 1 0 1 0 1 0 1 0 1 1 1 1	Feb 22	TOLEDO		15	15	15	3	2	0		6	1	1	0	0		2	0			6	0	9	
Feb 27 GEORGE WASHINGTO 40 11 15 11 21 1 22 2 0 2 0 1 1 0 0 6 27 10 2 9 3.31	Feb 23	TOLEDO	28	5	7	5	1	2	1	15	4	1	0	1	0	2	0	0	2	27	13	0	5	.346
Mar Ol HARVARD 26 3 5 5 3 0 2 0 9 3 0 3 1 2 0 2 0 4 0 4 27 7 0 6 319 Mar OL BUCKNELL 37 12 15 11 2 1 0 19 3.98 Mar O2 HARVARD 35 11 12 10 5 0 2 23 7 0 4 0 1 1 2 0 1 0 1 27 11 1 9 3.98 Mar O3 HARVARD 35 11 12 10 5 0 2 23 7 0 4 0 1 1 1 0 0 1 2 7 12 12 9 .330 Mar O3 Mar O3 MARYLAND 37 5 6 5 0 1 0 8 7 0 1 1 0 1 0 3 1 2 0 3 27 12 2 9 .330 Mar O3 MARYLAND 37 5 6 5 0 1 0 8 7 0 1 1 0 1 0 0 0 0 7 27 11 3 9 .330 Mar O3 MARYLAND 32 7 5 6 5 0 1 0 8 7 0 1 1 1 0 2 0 3 27 12 2 8 .334 Mar O3 MARYLAND 32 7 5 6 5 0 1 0 8 7 0 1 1 1 0 2 0 3 27 12 2 8 .334 Mar O1 MARYLAND 32 7 6 6 5 0 1 0 8 7 0 1 1 1 0 0 0 0 7 27 11 3 3 9 .330 Mar O3 MARYLAND 32 7 6 6 5 0 1 0 8 7 0 1 1 1 1 0 0 0 1 7 27 11 3 3 9 .330 Mar O3 MARYLAND 32 7 6 6 5 0 1 0 8 6 0 2 0 5 1 0 0 0 6 27 10 3 15 .315 Mar O3 MARYLAND 32 2 6 6 2 0 1 0 8 6 0 2 0 5 1 0 0 0 1 5 27 7 1 11 .313 Mar 15 1 Clemson 43 6 12 6 3 1 1 0 1 1 1 1 0 1 1 0 1 0 1 5 27 7 1 11 .313 Mar 15 1 Clemson 43 6 12 6 3 1 1 0 1 1 1 1 1 0 1 1 0 1 1 0 1 1 3 31 13 1 8 .310 Mar 15 1 Clemson 42 8 15 8 4 1 1 20 1 2 0 2 0 1 0 0 1 1 1 1 1 1 4 2 6 6 2 7 10 3 13 .315 Mar 15 2 0 2 0 1 0 0 1 1 1 1 1 1 4 2 6 6 2 7 10 3 13 .315 Mar 15 2 0 0 2 1 0 2 1 0 0 0 1 1 1 1 1 1 4 2 6 6 3 1 1 0 1 0 2 1 0 0 1 1 1 1 1 1 1 4 2 6 6 2 7 10 3 13 .316 Mar 17 4 LE MARYLAND 33 1 4 12 11 3 0 1 18 8 7 0 2 2 1 0 1 0 0 1 1 1 1 1 4 2 6 6 2 7 7 0 1 0 3 .310 Mar 17 4 LE MARYLAND 33 1 4 12 11 3 0 1 18 8 7 0 2 2 1 0 1 0 0 1 1 1 1 1 4 2 6 6 2 7 7 0 1 0 3 .310 Mar 17 4 LE MARYLAND 43 1 4 1 1 1 1 1 1 1 1 1 1 1 1 1 1 1 1	Feb 24	TOLEDO	24	6	3	6	1	0	1	7	8	1	0	0	1	3	1	0	4	27	7	0	7	.323
Mar Ol HARVARD 26 3 5 5 3 0 2 0 9 3 0 3 1 2 0 2 0 4 0 4 27 7 0 6 319 Mar OL BUCKNELL 37 12 15 11 2 1 0 19 3.98 Mar O2 HARVARD 35 11 12 10 5 0 2 23 7 0 4 0 1 1 2 0 1 0 1 27 11 1 9 3.98 Mar O3 HARVARD 35 11 12 10 5 0 2 23 7 0 4 0 1 1 1 0 0 1 2 7 12 12 9 .330 Mar O3 Mar O3 MARYLAND 37 5 6 5 0 1 0 8 7 0 1 1 0 1 0 3 1 2 0 3 27 12 2 9 .330 Mar O3 MARYLAND 37 5 6 5 0 1 0 8 7 0 1 1 0 1 0 0 0 0 7 27 11 3 9 .330 Mar O3 MARYLAND 32 7 5 6 5 0 1 0 8 7 0 1 1 1 0 2 0 3 27 12 2 8 .334 Mar O3 MARYLAND 32 7 5 6 5 0 1 0 8 7 0 1 1 1 0 2 0 3 27 12 2 8 .334 Mar O1 MARYLAND 32 7 6 6 5 0 1 0 8 7 0 1 1 1 0 0 0 0 7 27 11 3 3 9 .330 Mar O3 MARYLAND 32 7 6 6 5 0 1 0 8 7 0 1 1 1 1 0 0 0 1 7 27 11 3 3 9 .330 Mar O3 MARYLAND 32 7 6 6 5 0 1 0 8 6 0 2 0 5 1 0 0 0 6 27 10 3 15 .315 Mar O3 MARYLAND 32 2 6 6 2 0 1 0 8 6 0 2 0 5 1 0 0 0 1 5 27 7 1 11 .313 Mar 15 1 Clemson 43 6 12 6 3 1 1 0 1 1 1 1 0 1 1 0 1 0 1 5 27 7 1 11 .313 Mar 15 1 Clemson 43 6 12 6 3 1 1 0 1 1 1 1 1 0 1 1 0 1 1 0 1 1 3 31 13 1 8 .310 Mar 15 1 Clemson 42 8 15 8 4 1 1 20 1 2 0 2 0 1 0 0 1 1 1 1 1 1 4 2 6 6 2 7 10 3 13 .315 Mar 15 2 0 2 0 1 0 0 1 1 1 1 1 1 4 2 6 6 2 7 10 3 13 .315 Mar 15 2 0 0 2 1 0 2 1 0 0 0 1 1 1 1 1 1 4 2 6 6 3 1 1 0 1 0 2 1 0 0 1 1 1 1 1 1 1 4 2 6 6 2 7 10 3 13 .316 Mar 17 4 LE MARYLAND 33 1 4 12 11 3 0 1 18 8 7 0 2 2 1 0 1 0 0 1 1 1 1 1 4 2 6 6 2 7 7 0 1 0 3 .310 Mar 17 4 LE MARYLAND 33 1 4 12 11 3 0 1 18 8 7 0 2 2 1 0 1 0 0 1 1 1 1 1 4 2 6 6 2 7 7 0 1 0 3 .310 Mar 17 4 LE MARYLAND 43 1 4 1 1 1 1 1 1 1 1 1 1 1 1 1 1 1 1	Feb 27	GEORGE WASHINGTO	40	11	15	11	2	1	1	22	2	0	2	0	1	1	0	0	6	27	10	2	9	
Mar Quant Mar Ma					5			2	Ò			Õ	3	1	2	Ò								
Mar 02 HARVARD 35 11 12 10 5 0 2 23 7 0 4 0 1 1 0 0 4 27 12 2 9 3.30 Mar 03 BUCKNELL 34 9 13 9 13 0 20 8 0 1 0 3 1 2 0 3 27 5 3 15 .334 Mar 09 MARYLAND 38 7 11 7 3 1 0 16 3 0 1 0 1 0 0 0 7 27 11 3 9 .330 Mar 01 MARYLAND 27 5 6 5 5 0 1 0 8 7 0 1 1 0 2 1 0 3 27 12 2 8 .324 Mar 10 MARYLAND 27 5 6 6 5 0 1 0 8 6 7 0 1 1 0 2 1 0 3 27 12 2 8 .324 Mar 10 MARYLAND 32 2 6 6 2 0 1 1 0 8 6 0 2 0 5 1 0 0 6 27 10 3 15 .315 Mar 11 Mar 11 Mar 12 Mar 15 4 10 MARYLAND 32 2 6 6 2 0 1 1 0 8 6 0 2 0 5 1 0 0 6 27 10 3 15 .315 Mar 15 4 10 MARYLAND 32 2 6 6 2 0 1 1 0 8 6 0 2 0 5 1 0 0 1 5 2 7 7 1 11 .313 Mar 15 4 10 Mar 15									Õ			ñ		Ò					1					
Mar					12						7	-		•	i				ά					
MARYLAND											8	-	1	-	3	1		-						
MARYLAND								-	-			•	1	•		1	_	-						
Mar 10								1	-			-	1	1			-	-						
Mar 13								1	-		-	•		1			•							
Mar 15							-	1	-			-	2	Ų	5	•	-							
Mar 16 at Clemson								1	-			-	1	1	1	-	-		-					
Mar 17								1	٠.			-		0	-	1	1							
Mar 19 YALE								1				·	-	1	-	1	1						-	
Mar 20	*Mar 17	at Clemson		8	15	8		1	0	21	2	0			2		0	0	8		14		13	.311
Mar 23 NC STATE	Mar 19	YALE	35	14		11	3		1	18	7	0		2			1	0			17			.313
Mar 23	Mar 20	YALE	34	10	10	9	4		0	14	7	1	3	0	2	0	0	0	6	27	7	0	10	.312
Mar 23	*Mar 23	NC STATE	31	8	10	8	3	2	0	17	6	0	3	0	1	1	1	0	8	27	9	1	8	.312
Mar 24									1			0		1	2	0	0				16	2		
Mar 27 TOWSON 30 7 9 7 2 0 0 11 1 9 0 1 0 1 1 0 2 4 27 4 0 10 313 1Mar 29 MIAMI 38 15 16 15 5 1 1 26 3 0 0 2 2 2 0 1 1 5 27 11 2 6 318 1Mar 30 MIAMI 36 8 11 7 3 0 0 14 2 0 0 0 1 1 0 0 0 7 27 10 1 7 317 1Mar 31 MIAMI 36 3 9 2 1 0 0 10 3 3 0 1 0 3 1 0 0 0 6 27 9 1 13 315 Apr 02 at Liberty 30 2 3 2 0 0 0 3 2 1 0 0 1 0 0 1 0 0 0 10 27 7 2 4 308 Apr 03 WIII 35 8 13 7 2 0 0 15 5 0 0 0 0 1 0 0 1 4 2 27 4 0 9 310 1Apr 03 WIII 35 8 13 7 2 0 0 15 5 0 0 0 0 1 0 0 1 4 2 27 4 0 9 310 1Apr 07 at Wake Forest 33 7 9 7 1 0 1 13 7 0 0 1 0 0 0 1 0 2 7 7 2 4 1 1 8 309 1Apr 07 at Wake Forest 37 8 11 7 4 0 1 18 14 0 1 0 1 3 7 0 0 1 0 0 5 27 14 1 8 309 1Apr 08 at Wake Forest 37 8 11 7 4 0 1 18 14 0 1 0 1 0 1 3 2 7 13 1 18 309 1Apr 07 at Wake Forest 37 9 7 1 0 1 1 2 0 0 1 2 3 5 0 2 1 3 4 0 0 7 27 11 2 1 3 311 Apr 10 RADFORD 32 8 8 8 8 1 0 2 15 5 0 0 0 0 1 1 0 2 0 4 2 7 6 1 5 309 1Apr 12 at Georgia Tech 32 1 10 1 2 0 0 1 2 1 0 2 2 0 0 0 2 10 24 10 2 5 309 1Apr 14 at Georgia Tech 32 1 10 1 2 0 0 1 5 5 0 0 0 0 0 1 1 0 2 0 4 2 7 6 1 5 309 1Apr 14 at Georgia Tech 35 7 10 1 1 9 3 0 1 1 7 7 1 0 0 0 0 0 0 0 0 0 1 1 4 3 0 1 0 1 3 1 3 1 1 1 3 1 3 1 1 3 1 1 3 1 1 3 1 1 3 1 1 3 1 1 3 1 1 3 1 1 3 1 1 3 1 1 3 1 3 1 1 3 1 1 3 1 1 3 1 1 3 1 1 3 1 1 3 1 1 3 1 1 3 1 1 3 1 1 3 1 3 1 3 1 1 3 1 1 3 1 1 3 1 1 3 1 1 3 1 1 3 1 1 3 1 1 3 1 1 3 1 1 3 1 3 1 1 3 1 1 3 1 1 3 1 3 1 1 3 1 1 3 1 3 1 1 3 1 1 3 1 1 3 1 3 1 3 1 1 3 1				6			2	-	Ò			-	1	1		-		-						
*Mar 39 MIAMI									-			-	1	'n		-	_		•					
*Mar 30 MIAMI								-	-			•		•			-		•		•			
*Mar 31 MIAMI Apr 02 at Liberty 30 2 3 2 0 0 0 10 3 0 1 0 0 1 0 0 0 6 27 9 1 13 315 Apr 03 VMI 35 8 13 7 2 0 0 15 5 0 0 0 0 0 1 4 2 27 4 0 9 310 *Apr 06 at Wake Forest 33 7 9 7 1 0 1 13 37 7 0 0 1 0 0 0 2 0 5 27 14 1 8 309 *Apr 07 at Wake Forest 37 8 11 7 4 0 1 18 14 0 1 0 1 1 0 1 1 0 0 2 2 5 27 14 1 8 309 *Apr 08 at Wake Forest 37 8 11 7 4 0 1 18 14 0 1 0 1 1 0 1 1 0 1 3 27 13 1 18 309 *Apr 10 RADFORD 32 8 8 8 1 0 0 2 15 5 0 0 0 1 0 2 0 5 27 14 1 2 13 311 Apr 10 RADFORD 32 8 8 8 8 1 0 2 15 5 0 0 0 1 0 2 0 4 27 6 1 5 309 *Apr 13 at Georgia Tech 32 1 10 1 2 0 0 12 1 0 2 2 0 0 0 2 10 24 10 2 5 309 *Apr 13 at Georgia Tech 35 7 12 7 1 0 2 19 4 0 2 0 3 2 1 0 6 27 10 0 11 310 *Apr 14 at Georgia Tech 35 7 12 7 1 0 0 2 19 4 0 2 0 3 2 1 0 6 27 10 0 11 310 *Apr 10 CLD DOMINION 39 10 11 9 3 0 1 17 7 1 1 0 0 0 0 1 1 4 30 16 3 8 308 *Apr 20 FLORIDA STATE 30 9 10 9 0 0 3 19 8 0 0 0 1 0 1 0 0 0 7 27 1 1 1 308 *Apr 23 RICHMOND 37 6 12 6 3 3 0 1 2 5 0 0 0 1 0 0 0 0 6 27 9 1 8 308 *Apr 23 RICHMOND 37 6 12 6 3 3 0 0 15 6 0 0 0 0 0 0 0 4 27 5 0 13 303 *Apr 24 Advision Tech 38 6 11 6 5 1 0 1 8 2 0 1 0 0 0 0 0 5 2 2 7 7 1 1 0 308 *Apr 27 at Virginia Tech 45 15 17 14 6 0 0 1 26 3 0 0 0 1 0 2 0 2 2 2 7 7 1 7 306 *Apr 27 at Virginia Tech 38 6 11 6 5 1 0 1 8 2 0 1 0 0 0 0 0 5 2 0 1 0 0 0 5 3 308 *Apr 28 RICHMOND 37 6 12 6 3 0 0 15 6 0 0 0 0 0 0 0 0 0 0 0 0 0 0 0 0 0 0												•	•	_			•					_	-	
Apr 06 VMI 35 8 13 7 2 0 0 15 5 0 0 0 1 4 2 27 4 0 9 310 *Apr 07 at Wake Forest 37 8 11 7 4 0 1 18 309 *Apr 08 at Wake Forest 37 9 14 8 3 0 2 22 3 4 0 0 7 27 11 2 13 31 18 3.09 *Apr 10 RADFORD 32 8 8 1 0 2 15 5 0 0 0 0 7 27 11 2 13 33 11 18 3.09 *Apr 12 at Georgia Tech 35 7 12 7 1 0 2 0 0 0 0 0 1 3 3 1 1								-	-			-	-	-	-		-	-					•	
Apr 06 VMI 35 8 13 7 2 0 0 15 5 0 0 0 1 4 2 27 4 0 9 310 *Apr 07 at Wake Forest 37 8 11 7 4 0 1 18 309 *Apr 08 at Wake Forest 37 9 14 8 3 0 2 22 3 4 0 0 7 27 11 2 13 31 18 3.09 *Apr 10 RADFORD 32 8 8 1 0 2 15 5 0 0 0 0 7 27 11 2 13 33 11 18 3.09 *Apr 12 at Georgia Tech 35 7 12 7 1 0 2 0 0 0 0 0 1 3 3 1 1				S	9	2	•				3			-							9			
*Apr 06 at Wake Forest 33 7 9 7 1 0 1 13 7 0 0 1 0 0 2 0 5 27 14 1 8 309 *Apr 07 at Wake Forest 37 8 11 7 4 0 1 18 14 0 1 0 1 1 0 1 3 27 13 1 18 309 *Apr 10 at Wake Forest 37 9 14 8 3 0 2 23 5 0 2 1 3 4 0 0 7 27 11 2 13 311 *Apr 10 RADFORD 32 8 8 8 8 1 1 0 2 15 5 0 0 0 1 1 0 2 0 4 27 6 1 5 309 *Apr 12 at Georgia Tech 35 7 12 7 1 0 0 12 1 0 0 2 2 0 0 0 0 2 10 24 10 2 5 309 *Apr 13 at Georgia Tech 35 7 12 7 1 0 2 19 4 0 2 0 3 2 1 0 6 27 10 0 11 310 *Apr 14 at Georgia Tech 20 2 2 2 0 0 0 1 5 2 0 0 0 0 1 1 4 30 16 3 8 306 *Apr 20 FLORIDA STATE 33 9 10 9 0 0 3 19 8 0 0 0 0 2 0 1 0 9 27 10 1 11 306 *Apr 20 FLORIDA STATE 33 9 10 9 0 0 3 19 8 0 0 0 0 2 0 1 0 9 27 10 1 11 306 *Apr 21 FLORIDA STATE 30 5 8 4 1 0 0 9 2 1 1 0 0 0 0 1 1 0 7 27 4 1 5 302 *Apr 22 RICHMOND 37 6 12 6 3 0 0 15 6 0 0 0 0 1 0 0 0 0 0 0 4 27 5 0 13 303 *Apr 24 JAMES MADISON 39 16 16 13 2 1 1 2 2 3 5 0 0 0 0 1 0 0 0 0 0 0 0 0 0 0 0 0 0 0									-				•	-			1						•	
*Apr 07 at Wake Forest 37 8 11 7 4 0 1 18 14 0 1 0 1 1 1 0 1 3 27 13 1 18 .309 *Apr 08 at Wake Forest 37 9 14 8 3 0 2 23 5 0 2 1 3 4 0 0 7 27 11 2 13 .311 Apr 10 RADFCND 32 8 8 8 1 0 2 15 5 0 0 0 1 0 2 0 4 27 6 1 5 .309 *Apr 12 at Georgia Tech 32 1 10 1 2 0 0 12 1 0 2 2 0 0 0 2 10 24 10 2 5 .309 *Apr 13 at Georgia Tech 35 7 12 7 1 0 2 19 4 0 2 0 3 2 1 0 6 27 10 0 11 .310 *Apr 14 at Georgia Tech 20 2 2 2 0 0 1 5 2 0 1 0 0 0 0 0 6 15 7 1 2 .307 Apr 17 OLD DOMINION 39 10 11 9 3 0 1 17 7 1 1 0 0 0 0 1 1 1 4 30 16 3 8 .306 *Apr 20 FLORIDA STATE 33 9 10 9 0 0 3 19 8 0 0 0 2 0 1 0 9 9 7 10 1 11 .306 *Apr 21 FLORIDA STATE 30 5 8 4 1 0 0 0 9 2 1 0 0 0 0 7 27 8 0 4 .303 *Apr 24 JAMES MADISON 39 16 16 13 2 1 1 23 5 0 0 0 0 1 1 0 0 0 0 4 27 5 0 13 .302 Apr 24 JAMES MADISON 39 16 16 13 2 1 1 23 5 0 0 0 0 1 0 0 0 0 6 27 9 1 8 .308 *Apr 26 at Virginia Tech 31 3 6 3 0 0 1 2 6 3 0 0 2 0 1 0 0 0 6 27 7 7 1 7 .306 *Apr 27 at Virginia Tech 31 3 6 3 0 0 1 2 6 3 0 0 2 0 1 0 0 6 27 9 1 8 .308 *Apr 27 at Virginia Tech 38 6 11 6 5 1 0 18 2 0 1 0 0 0 0 1 0 6 27 9 1 8 .308 *Apr 27 at Virginia Tech 38 6 11 6 5 0 0 0 16 9 0 3 0 0 2 2 0 7 27 12 1 14 .307 *May 10 DUKE 34 17 22 15 4 2 0 0 0 6 2 0 1 0 0 0 0 1 0 2 0 4 27 1 1 1 0 .312 *May 11 DUKE 35 14 15 13 5 11 25 9 0 0 0 1 0 1 0 1 0 2 0 2 7 6 1 1 2 .307 *May 12 Technical State 46 7 13 6 2 0 2 2 1 5 0 0 0 0 0 0 0 0 0 1 4 27 7 1 1 1 1 1 1 1 1 1 1 1 1 1 1 1 1 1									-			•	•	Ų			1	•				-		
*Apr 08 at Wake Forest 37 9 14 8 3 0 2 23 5 0 2 1 3 4 0 0 7 27 11 2 13 .311 Apr 10 RADFORD 32 8 8 8 1 0 2 15 5 0 0 0 1 0 2 0 4 27 6 1 5 .309 *Apr 12 at Georgia Tech 32 1 10 1 2 0 0 12 1 0 2 2 0 0 0 2 10 24 10 2 5 .309 *Apr 13 at Georgia Tech 35 7 12 7 1 0 2 19 4 0 2 0 3 2 1 0 6 27 10 0 11 .310 *Apr 14 at Georgia Tech 20 2 2 2 0 0 1 5 2 0 1 0 0 0 0 0 6 15 7 1 2 .307 *Apr 14 at Georgia Tech 20 2 2 2 0 0 1 5 2 0 1 0 0 0 0 0 6 15 7 1 2 .307 *Apr 14 at Georgia Tech 20 2 2 2 1 0 0 1 5 2 0 1 0 0 0 0 0 0 6 15 7 1 2 .307 *Apr 15 0 0 0 0 0 0 0 0 0 0 0 0 0 0 0 0 0 0							- :		_ :			-		1										
Apr 10 RADFORD 32 8 8 8 1 0 2 15 5 0 0 1 0 2 0 4 27 6 1 5 .309 *Apr 12 at Georgia Tech 35 7 12 7 1 0 2 19 4 0 2 0 0 0 1 0 2 10 24 10 2 5 .309 *Apr 14 at Georgia Tech 20 2 2 2 0 0 1 5 2 0 1 0 0 0 6 15 7 1 2 .307 Apr 17 OLD DOMINION 39 10 11 9 3 0 1 17 7 1 1 0 0 0 1 1 4 30 16 3 3 3 1 1 1 3 3														0										
*Apr 12 at Georgia Tech 32 1 10 1 2 0 0 12 1 0 2 2 0 0 0 2 10 24 10 2 5 .309 *Apr 13 at Georgia Tech 35 7 12 7 1 0 2 19 4 0 2 0 3 2 1 0 6 27 10 0 11 .310 *Apr 14 at Georgia Tech 20 2 2 2 0 0 1 5 2 0 1 0 0 0 0 0 6 27 10 0 11 .310 *Apr 17 OLD DOMINION 39 10 11 9 3 0 1 17 7 1 1 0 0 0 0 1 1 4 30 16 3 8 .306 *Apr 20 FLORIDA STATE 33 9 10 9 0 0 3 19 8 0 0 0 0 2 0 1 0 9 27 10 1 11 .306 *Apr 20 FLORIDA STATE 26 2 4 2 1 0 0 5 3 0 0 1 1 0 1 0 0 7 27 8 0 4 .303 *Apr 21 FLORIDA STATE 30 5 8 4 1 0 0 9 2 1 0 0 0 1 1 0 7 27 4 1 5 .302 *Apr 23 RICHMOND 37 6 12 6 3 0 0 15 6 0 0 0 0 0 0 0 0 4 27 5 0 13 .303 *Apr 24 JAMES MADISON 39 16 16 13 2 1 1 23 5 0 0 0 1 1 0 2 0 2 27 7 1 7 .306 *Apr 26 at Virginia Tech 45 15 17 14 6 0 1 26 3 0 2 0 1 1 0 0 0 6 27 9 1 8 .308 *Apr 27 at Virginia Tech 38 6 11 6 5 1 0 18 2 0 1 1 0 0 0 5 24 11 1 9 .305 *Apr 27 at Virginia Tech 38 6 11 6 5 1 0 18 2 0 1 0 0 0 0 1 6 27 11 2 5 .306 *May 10 DUKE 34 6 10 5 0 1 0 12 2 1 0 0 0 0 1 0 0 0 1 0 0 0 0	*Apr 08											-		1	3			-						
*Apr 13	Apr 10	RADFORD		8		8		•			5	•					_		•					
*Apr 14	*Apr 12	at Georgia Tech	32	1		1	2	0	0	12	1	0		2	0		0	2		24	10	2	5	.309
Apr 17 OLD DŎMINION 39 10 11 9 3 0 1 17 7 1 1 0 0 0 1 1 4 30 16 3 8 306 *Apr 20 FLORIDA STATE 26 2 4 2 1 0 0 0 1 0 9 27 10 1 11 306 *Apr 21 FLORIDA STATE 26 2 4 2 1 0 0 9 2 1 0 0 7 27 4 1 303 Apr 21 FLORIDA STATE 30 5 8 4 1 0 0 0 0 0 0 7 27 4 1 5 302 Apr 21 FLORIDA STATE 26 2 4 2 1 0 0 0 0 0 0 4 27 4 1	*Apr 13	at Georgia Tech	35	7	12	7	1	0	2	19	4	0	2	0	3	2	1	0	6	27	10	0	11	.310
Apr 17 OLD DŎMINION 39 10 11 9 3 0 1 17 7 1 1 0 0 0 1 1 4 30 16 3 8 306 *Apr 20 FLORIDA STATE 26 2 4 2 1 0 0 0 1 0 0 7 27 8 0 4 30 16 3 8 306 *Apr 20 FLORIDA STATE 26 2 4 2 1 0 0 0 1 0 0 7 27 4 1 303 Apr 21 FLORIDA STATE 30 5 8 4 1 0 0 9 2 1 0 0 0 0 1 0 7 27 4 1 5 302 Apr 23 RICHMOND 37 6 12 6 3 0 <th< td=""><td>*Apr 14</td><td>at Georgia Tech</td><td>20</td><td>2</td><td>2</td><td>2</td><td>0</td><td>0</td><td>1</td><td>5</td><td>2</td><td>0</td><td>1</td><td>0</td><td>0</td><td>0</td><td>0</td><td>0</td><td>6</td><td>15</td><td>7</td><td>1</td><td>2</td><td>.307</td></th<>	*Apr 14	at Georgia Tech	20	2	2	2	0	0	1	5	2	0	1	0	0	0	0	0	6	15	7	1	2	.307
*Apr 20 FLORIDA STATE 26 2 4 2 1 0 0 5 3 0 0 1 0 1 0 0 7 27 8 0 4 303 *Apr 21 FLORIDA STATE 30 5 8 4 1 0 0 9 2 1 0 0 0 1 1 0 7 27 4 1 5 302 Apr 23 RICHMOND 37 6 12 6 3 0 0 15 6 0 0 0 0 0 0 0 4 27 5 0 13 303 Apr 24 JAMES MADISON 39 16 16 13 2 1 1 23 5 0 0 0 1 0 2 0 2 27 7 1 7 306 *Apr 26 at Virginia Tech 45 15 17 14 6 0 1 26 3 0 2 0 1 1 0 0 0 6 27 9 1 8 308 *Apr 27 at Virginia Tech 31 3 6 3 0 0 2 12 5 0 0 1 0 1 0 1 0 1 6 24 13 2 7 306 *Apr 27 at Virginia Tech 38 6 11 6 5 1 0 18 2 0 1 0 2 0 0 0 5 24 11 1 9 305 Apr 30 at VCU 39 11 14 11 2 0 0 16 9 0 3 0 0 2 2 2 0 7 7 12 1 14 307 *May 10 DUKE 34 6 10 5 0 1 0 12 2 1 0 0 0 0 0 1 6 27 11 2 5 306 *May 11 DUKE 43 17 22 15 4 2 0 30 2 0 0 0 2 1 3 0 4 27 11 1 10 312 *May 12 DUKE 35 14 15 13 5 1 1 25 9 0 0 0 1 0 2 1 2 1 1 2 7 7 2 9 314 May 14 VCU 37 17 17 16 3 0 1 23 7 0 4 0 2 1 2 1 1 0 0 7 7 27 12 1 6 319 *May 16 at North Carolina 35 5 11 5 3 0 2 20 1 0 0 0 0 0 1 1 0 2 0 0 7 36 13 0 12 319 *May 18 at North Carolina 39 8 8 7 2 1 0 12 6 1 0 0 0 0 0 1 1 0 8 24 12 1 6 319 *May 22 vs Virginia Tech 32 8 9 8 3 0 3 2 1 5 0 2 0 1 2 2 0 8 27 7 0 7 7 315 May 23 vs Georgia Tech 32 8 9 8 3 0 3 2 1 5 0 2 0 1 2 2 0 8 27 7 0 7 315 May 25 vs Florida State 46 7 13 6 2 0 2 21 6 1 0 1 0 0 0 0 7 36 13 0 12 314	Apr 17	OLD DŎMINION	39	10	11	9	3	0	1	17	7	1	1	0	0	0	1	1	4	30	16	3	8	.306
*Apr 20 FLORIDA STATE 26 2 4 2 1 0 0 5 3 0 0 1 0 1 0 0 7 27 8 0 4 303 *Apr 21 FLORIDA STATE 30 5 8 4 1 0 0 9 2 1 0 0 0 1 1 0 7 27 4 1 5 302 Apr 23 RICHMOND 37 6 12 6 3 0 0 15 6 0 0 0 0 0 0 0 4 27 5 0 13 303 Apr 24 JAMES MADISON 39 16 16 13 2 1 1 23 5 0 0 0 1 0 2 0 2 27 7 1 7 306 *Apr 26 at Virginia Tech 45 15 17 14 6 0 1 26 3 0 2 0 1 1 0 0 0 6 27 9 1 8 308 *Apr 27 at Virginia Tech 31 3 6 3 0 0 2 12 5 0 0 1 0 1 0 1 0 1 6 24 13 2 7 306 *Apr 27 at Virginia Tech 38 6 11 6 5 1 0 18 2 0 1 0 2 0 0 0 5 24 11 1 9 305 Apr 30 at VCU 39 11 14 11 2 0 0 16 9 0 3 0 0 2 2 2 0 7 7 12 1 14 307 *May 10 DUKE 34 6 10 5 0 1 0 12 2 1 0 0 0 0 0 1 6 27 11 2 5 306 *May 11 DUKE 43 17 22 15 4 2 0 30 2 0 0 0 2 1 3 0 4 27 11 1 10 312 *May 12 DUKE 35 14 15 13 5 1 1 25 9 0 0 0 1 0 2 1 2 1 1 2 7 7 2 9 314 May 14 VCU 37 17 17 16 3 0 1 23 7 0 4 0 2 1 2 1 1 0 0 7 7 27 12 1 6 319 *May 16 at North Carolina 35 5 11 5 3 0 2 20 1 0 0 0 0 0 1 1 0 2 0 0 7 36 13 0 12 319 *May 18 at North Carolina 39 8 8 7 2 1 0 12 6 1 0 0 0 0 0 1 1 0 8 24 12 1 6 319 *May 22 vs Virginia Tech 32 8 9 8 3 0 3 2 1 5 0 2 0 1 2 2 0 8 27 7 0 7 7 315 May 23 vs Georgia Tech 32 8 9 8 3 0 3 2 1 5 0 2 0 1 2 2 0 8 27 7 0 7 315 May 25 vs Florida State 46 7 13 6 2 0 2 21 6 1 0 1 0 0 0 0 7 36 13 0 12 314	*Apr 20	FLORIDA STATE	33	9	10	9	0	0	3	19	8	0	0	0	2	0	1	0	9	27	10	1	11	.306
*Apr 21 FLORIDA STATE 30 5 8 4 1 0 0 0 9 2 1 0 0 0 0 1 1 0 7 27 4 1 5 302 Apr 23 RICHMOND 37 6 12 6 3 0 0 15 6 0 0 0 0 0 0 0 0 4 27 5 0 13 303 Apr 24 JAMES MADISON 39 16 16 13 2 1 1 23 5 0 0 0 1 0 2 0 2 27 7 1 7 306 *Apr 26 at Virginia Tech 45 15 17 14 6 0 1 26 3 0 2 0 1 1 0 0 0 6 27 9 1 8 308 *Apr 27 at Virginia Tech 31 3 6 3 0 0 2 12 5 0 0 1 0 1 0 1 0 1 6 24 13 2 7 306 *Apr 27 at Virginia Tech 38 6 11 6 5 1 0 18 2 0 1 0 2 0 0 0 5 24 11 1 9 305 Apr 30 at VCU 39 11 14 11 2 0 0 16 9 0 3 0 0 2 2 0 0 0 5 24 11 1 9 305 *Apr 30 at VCU 39 11 14 11 2 0 0 0 16 9 0 3 0 0 2 2 0 0 0 5 24 11 1 9 305 *May 10 DUKE 34 17 22 15 4 2 0 30 2 0 0 0 0 2 1 3 0 0 4 27 11 1 10 312 *May 12 DUKE 35 14 15 13 5 1 1 25 9 0 0 0 0 1 0 2 1 1 27 7 2 9 314 May 14 VCU 37 17 17 16 3 0 1 23 7 0 4 0 2 1 2 1 1 2 7 7 2 9 314 May 14 VCU 37 17 17 16 3 0 1 23 7 0 4 0 2 1 2 1 0 2 7 15 0 8 317 *May 16 at North Carolina 35 5 11 5 3 0 2 20 1 0 0 0 0 1 1 0 2 0 9 27 6 1 12 319 *May 17 at North Carolina 39 8 8 7 2 1 0 12 6 1 0 0 0 0 0 1 4 27 12 2 11 315 May 22 vs Virginia Tech 32 8 9 8 3 0 3 21 5 0 2 0 1 2 2 0 8 27 7 0 7 315 May 23 vs Georgia Tech 32 8 9 8 3 0 3 21 5 0 2 0 1 2 2 0 8 27 7 0 7 315 May 25 vs Florida State 46 7 13 6 2 0 2 21 6 1 0 1 0 0 0 0 7 36 13 0 12 314						2	1	Ō	0			0	0	1		1	0	Ō				0		
Apr 23 RICHMOND 37 6 12 6 3 0 0 15 6 0 0 0 0 0 4 27 5 0 13 .303 Apr 24 JAMES MADISON 39 16 16 13 2 1 1 23 5 0 0 0 1 0 2 27 7 1 7 .306 *Apr 26 at Virginia Tech 45 15 17 14 6 0 1 0 0 6 27 9 1 8 .308 *Apr 27 at Virginia Tech 31 3 6 3 0 0 2 1 0 0 0 1 6 24 13 2 7 .306 *Apr 27 at Virginia Tech 38 6 11 6 5 0 1 0 2 0 0 5 24 <							1		Õ			1	Õ	Ò		1	1						5	
Apr 24 JAMES MADISON 39 16 16 13 2 1 1 23 5 0 0 0 1 0 2 0 2 27 7 1 7 .306 *Apr 26 at Virginia Tech 45 15 17 14 6 0 1 26 3 0 2 0 1 1 0 0 6 27 9 1 8 .308 *Apr 27 at Virginia Tech 31 3 6 3 0 0 2 12 5 0 0 1 0 1 0 1 6 24 13 2 7 .306 *Apr 27 at Virginia Tech 38 6 11 6 5 1 0 18 2 0 1 0 2 0 0 0 0 0 0 0 0 0 0							3		-			Ò	-	-		Ò	Ò					Ò		
*Apr 26 at Virginia Tech 45 15 17 14 6 0 1 26 3 0 2 0 1 1 0 0 6 27 9 1 8 308 *Apr 27 at Virginia Tech 31 3 6 3 0 0 2 12 5 0 0 1 0 1 0 1 6 24 13 2 7 306 *Apr 27 at Virginia Tech 38 6 11 6 5 1 0 18 2 0 1 0 2 0 0 0 5 24 11 1 9 305 Apr 30 at VCU 39 11 14 11 2 0 0 16 9 0 3 0 0 2 2 0 7 27 12 1 14 307 *Amy 10 DUKE 34 6 10 5 0 1 0 12 2 1 0 0 0 0 0 1 6 27 11 2 5 306 *May 11 DUKE 43 17 22 15 4 2 0 30 2 0 0 0 2 1 3 0 4 27 11 1 1 0 312 *May 12 DUKE 35 14 15 13 5 1 1 25 9 0 0 0 1 0 2 1 3 0 4 27 11 1 1 0 312 *May 14 VCU 37 17 17 16 3 0 1 23 7 0 4 0 2 1 2 1 0 27 15 0 8 317 *May 16 at North Carolina 40 10 17 9 3 0 0 20 5 0 1 0 1 1 2 2 0 9 27 6 1 12 319 *May 18 at North Carolina 35 5 11 5 3 0 2 20 1 0 0 0 0 1 1 0 8 24 12 1 6 319 *May 22 vs Virginia Tech 33 1 7 1 0 1 0 0 9 6 0 0 0 0 0 1 4 27 12 2 11 315 *May 23 vs Georgia Tech 32 8 9 8 3 0 3 21 5 0 2 0 1 2 2 0 8 27 7 0 7 36 13 0 12 314									-			-	-	-	-	-	-							
*Apr 27 at Virginia Tech 31 3 6 3 0 0 2 12 5 0 0 1 0 1 0 1 6 24 13 2 7 .306 *Apr 27 at Virginia Tech 38 6 11 6 5 1 0 18 2 0 1 0 2 0 0 0 5 24 11 1 9 .305 Apr 30 at VCU 39 11 14 11 2 0 0 16 9 0 3 0 0 2 2 0 7 27 12 1 14 .307 *May 10 DUKE 34 6 10 5 0 1 0 12 2 1 0 0 0 0 0 1 6 27 11 2 5 .306 *May 11 DUKE 34 6 10 5 0 1 0 12 2 1 0 0 0 0 0 1 6 27 11 2 5 .306 *May 11 DUKE 35 14 15 13 5 1 1 25 9 0 0 0 0 2 1 3 0 4 27 11 1 10 .312 *May 12 DUKE 35 14 15 13 5 1 1 25 9 0 0 0 0 1 0 2 1 1 2 7 7 2 9 .314 May 14 VCU 37 17 17 16 3 0 1 23 7 0 4 0 2 1 2 1 0 0 27 15 0 8 .317 *May 16 at North Carolina 40 10 17 9 3 0 0 20 5 0 1 0 1 1 2 0 9 27 6 1 12 .319 *May 17 at North Carolina 35 5 11 5 3 0 2 20 1 0 0 0 1 1 0 2 1 1 0 27 15 0 8 .317 *May 18 at North Carolina 39 8 8 7 2 1 0 12 6 1 0 0 1 1 0 8 24 12 1 6 .319 *May 22 vs Virginia Tech 33 1 7 1 0 1 0 9 6 0 0 0 0 0 1 2 2 0 8 27 7 0 7 .315 May 23 vs Georgia Tech 32 8 9 8 3 0 3 21 5 0 2 0 1 2 2 0 8 27 7 0 7 .315 May 25 vs Florida State 46 7 13 6 2 0 2 21 6 1 0 1 0 0 0 0 7 36 13 0 12 .314									٠.			-	-	•		1	_	-						
*Apr 27 at Virginia Tech 38 6 11 6 5 1 0 18 2 0 1 0 2 0 0 0 5 24 11 1 9 .305 Apr 30 at VCU 39 11 14 11 2 0 0 16 9 0 3 0 0 2 2 0 7 27 12 1 14 .307 *May 10 DUKE 34 6 10 5 0 1 0 12 2 1 0 0 0 0 0 1 6 27 11 2 5 .306 *May 11 DUKE 43 17 22 15 4 2 0 30 2 0 0 0 2 1 3 0 4 27 11 1 1 10 .312 *May 12 DUKE 35 14 15 13 5 1 1 25 9 0 0 0 1 0 2 1 1 2 7 7 2 9 .314 May 14 VCU 37 17 17 16 3 0 1 23 7 0 4 0 2 1 2 1 0 0 27 15 0 8 .317 *May 16 at North Carolina 40 10 17 9 3 0 0 20 5 0 1 0 1 1 2 0 9 27 6 1 12 .319 *May 17 at North Carolina 35 5 11 5 3 0 2 20 1 0 0 0 0 1 1 0 8 24 12 1 6 .319 *May 18 at North Carolina 39 8 8 7 2 1 0 12 6 1 0 0 1 3 0 0 5 33 20 2 8 .317 May 22 vs Virginia Tech 33 1 7 1 0 1 0 9 6 0 0 0 0 1 2 2 0 8 27 7 0 7 .315 May 23 vs Georgia Tech 32 8 9 8 3 0 3 21 5 0 2 0 1 2 2 0 8 27 7 0 7 .315 May 25 vs Florida State 46 7 13 6 2 0 2 21 6 1 0 1 0 0 0 0 7 36 13 0 12 .314		U										·				1								
Apr 30 at VCU 39 11 14 11 2 0 0 16 9 0 3 0 0 2 2 0 7 27 12 1 14 .307 *May 10 DUKE 34 6 10 5 0 1 0 12 2 1 0 0 0 0 0 0 1 6 27 11 2 5 .306 *May 11 DUKE 43 17 22 15 4 2 0 30 2 0 0 0 1 6 27 11 1 10 .312 *May 12 DUKE 35 14 15 13 5 1 1 25 9 0 0 0 1 0 27 15 0 8 .317 *May 14 VCU 37 17 17 16 3				-	-			-				-	1				-						-	
*May 10 DUKE 34 6 10 5 0 1 0 12 2 1 0 0 0 0 0 1 6 27 11 2 5 .306 *May 11 DUKE 43 17 22 15 4 2 0 30 2 0 0 0 2 1 3 0 4 27 11 1 1 10 .312 *May 12 DUKE 35 14 15 13 5 1 1 25 9 0 0 0 1 0 2 1 1 2 7 7 2 9 .314 May 14 VCU 37 17 17 16 3 0 1 23 7 0 4 0 2 1 2 1 0 27 15 0 8 .317 *May 16 at North Carolina 40 10 17 9 3 0 0 20 5 0 1 0 1 1 2 0 9 27 6 1 12 .319 *May 17 at North Carolina 35 5 11 5 3 0 2 20 1 0 0 0 0 1 1 0 8 24 12 1 6 .319 *May 18 at North Carolina 39 8 8 7 2 1 0 12 6 1 0 0 1 3 0 0 5 33 20 2 8 .317 May 22 vs Virginia Tech 33 1 7 1 0 1 0 9 6 0 0 0 0 0 0 1 4 27 12 2 11 .315 May 23 vs Georgia Tech 32 8 9 8 3 0 3 21 5 0 2 0 1 2 0 0 0 0 7 36 13 0 12 .314							5						1	•								•		
*May 11 DUKE 43 17 22 15 4 2 0 30 2 0 0 0 2 1 3 0 4 27 11 1 10 .312 *May 12 DUKE 35 14 15 13 5 1 1 25 9 0 0 0 1 0 2 1 1 27 7 2 9 .314 May 14 VCU 37 17 17 16 3 0 1 23 7 0 4 0 2 1 2 1 0 27 15 0 8 .317 *May 16 at North Carolina 40 10 17 9 3 0 0 20 5 0 1 0 1 1 2 0 9 27 6 1 12 .319 *May 17 at North Carolina 35 5 11 5 3 0 2 20 1 0 0 0 1 1 0 8 24 12 1 6 .319 *May 18 at North Carolina 39 8 8 7 2 1 0 12 6 1 0 0 1 3 0 0 5 33 20 2 8 .317 May 22 vs Virginia Tech 33 1 7 1 0 1 0 9 6 0 0 0 0 0 0 1 4 27 12 2 11 .315 May 23 vs Georgia Tech 32 8 9 8 3 0 3 21 5 0 2 0 1 2 2 0 8 27 7 0 7 .315 May 25 vs Florida State 46 7 13 6 2 0 2 21 6 1 0 1 0 0 0 0 7 36 13 0 12 .314								-	-			0	•	•	-	_	_	-						
*May 12 DUKE 35 14 15 13 5 1 1 25 9 0 0 0 1 0 2 1 1 27 7 2 9 .314 May 14 VCU 37 17 17 16 3 0 1 23 7 0 4 0 2 1 2 1 0 27 15 0 8 .317 May 16 at North Carolina 40 10 17 9 3 0 0 20 5 0 1 0 1 1 2 0 9 27 6 1 12 .319 May 17 at North Carolina 35 5 11 5 3 0 2 20 1 0 0 0 0 1 1 0 8 24 12 1 6 .319 May 18 at North Carolina 39 8 8 7 2 1 0 12 6 1 0 0 1 3 0 0 5 33 20 2 8 .317 May 22 vs Virginia Tech 33 1 7 1 0 1 0 9 6 0 0 0 0 0 1 4 27 12 2 11 .315 May 23 vs Georgia Tech 32 8 9 8 3 0 3 21 5 0 2 0 1 2 2 0 8 27 7 0 7 .315 May 25 vs Florida State 46 7 13 6 2 0 2 21 6 1 0 1 0 0 0 0 0 7 36 13 0 12 .314						-						T	•	•		- 7			-				-	
May 14 VCU 37 17 17 16 3 0 1 23 7 0 4 0 2 1 2 1 0 27 15 0 8 .317 *May 16 at North Carolina 40 10 17 9 3 0 0 20 5 0 1 0 9 27 6 1 12 .319 *May 17 at North Carolina 35 5 11 5 3 0 2 20 1 0 0 0 1 1 0 8 24 12 1 6 .319 *May 18 at North Carolina 39 8 8 7 2 1 0 12 6 1 0 0 0 1 1 0 8 .317 May 22 vs Virginia Tech 33 1 7 1 0 1 0 <									-			-	•	-										
*May 16 at North Carolina 40 10 17 9 3 0 0 20 5 0 1 0 1 1 2 0 9 27 6 1 12 319 *May 17 at North Carolina 35 5 11 5 3 0 2 20 1 0 0 0 0 1 1 0 8 24 12 1 6 319 *May 18 at North Carolina 39 8 8 7 2 1 0 12 6 1 0 0 1 3 0 0 5 33 20 2 8 317 May 22 vs Virginia Tech 33 1 7 1 0 1 0 9 6 0 0 0 0 0 1 4 27 12 2 11 315 May 23 vs Georgia Tech 32 8 9 8 3 0 3 21 5 0 2 0 1 2 2 0 8 27 7 0 7 315 May 25 vs Florida State 46 7 13 6 2 0 2 21 6 1 0 1 0 0 0 0 7 36 13 0 12 314								•					-	-	-				•					
*May 17 at North Carolina 35 5 11 5 3 0 2 20 1 0 0 0 0 1 1 0 8 24 12 1 6 .319 *May 18 at North Carolina 39 8 8 7 2 1 0 12 6 1 0 0 1 3 0 0 5 33 20 2 8 .317 May 22 vs Virginia Tech 33 1 7 1 0 1 0 9 6 0 0 0 0 0 1 4 27 12 2 11 .315 May 23 vs Georgia Tech 32 8 9 8 3 0 3 21 5 0 2 0 1 2 2 0 8 27 7 0 7 .315 May 25 vs Florida State 46 7 13 6 2 0 2 21 6 1 0 1 0 0 0 0 7 36 13 0 12 .314	- 1							-	٠.				4	-	2	1	_		-			0		
*May 18 at North Carolina 39 8 8 7 2 1 0 12 6 1 0 0 1 3 0 0 5 33 20 2 8 .317 May 22 vs Virginia Tech 33 1 7 1 0 1 0 9 6 0 0 0 0 0 0 1 4 27 12 2 11 .315 May 23 vs Georgia Tech 32 8 9 8 3 0 3 21 5 0 2 0 1 2 2 0 8 27 7 0 7 .315 May 25 vs Florida State 46 7 13 6 2 0 2 21 6 1 0 1 0 0 0 0 7 36 13 0 12 .314	*May 16							-			5	0	1	•	1	1	2	-				1		
May 22 vs Virginia Tech 33 1 7 1 0 1 0 9 6 0 0 0 0 0 1 4 27 12 2 11 .315 May 23 vs Georgia Tech 32 8 9 8 3 0 3 21 5 0 2 0 1 2 2 0 8 27 7 0 7 .315 May 25 vs Florida State 46 7 13 6 2 0 2 21 6 1 0 1 0 0 0 7 36 13 0 12 .314	*May 17	at North Carolina	35	5	11	5	3	0	2	20	1	0	0	0	0	1	1	0	8	24	12	1	6	.319
May 22 vs Virginia Tech 33 1 7 1 0 1 0 9 6 0 0 0 0 0 1 4 27 12 2 11 .315 May 23 vs Georgia Tech 32 8 9 8 3 0 3 21 5 0 2 0 1 2 2 0 8 27 7 0 7 .315 May 25 vs Florida State 46 7 13 6 2 0 2 21 6 1 0 1 0 0 0 7 36 13 0 12 .314				8	8	7	2	1	0	12	6	1	0	0	1	3	0	0	5	33	20	2	8	.317
May 23 vs Georgia Tech 32 8 9 8 3 0 3 21 5 0 2 0 1 2 2 0 8 27 7 0 7 .315 May 25 vs Florida State 46 7 13 6 2 0 2 21 6 1 0 1 0 0 0 0 7 36 13 0 12 .314				1	7	1	0	1	0	9	6	0	0	0	0	0	0	1	4	27	12		11	.315
May 25 vs Florida State 46 7 13 6 2 0 2 21 6 1 0 1 0 0 0 0 7 36 13 0 12 .314				8		8		0	3			-		Õ				Ó	8					
										21		1	_	1	0				7		13	-	12	
15.5 .15 .15 .15 .15 .15 .15 .15 .15 .15				463			_	30	41			10	61	22		•	43	•	306					
											_,,	. •					•							

2013 Virginia Baseball Team Game-by-Game for Virginia (as of May 26, 2013) Pitching (All games)

Date	Opponent	ip	h	r	er	bb	so	2b	3b	hr	wp	bk	hbp	dp	ibb	score	w-l	sv	era
Feb 15	at East Carolina	9.0	8	4	2	2	11	1	0	1	0	0	0	0	0	14-4	1-0	0	2.00
Feb 16	at East Carolina	9.0	15	9	7	4	6	2	0	0	1	0	0	0	0	13-9	2-0	0	4.50
Feb 18	SAINT PETER'S	9.0	4	1	1	2	6	0	0	0	2	0	0	0	0	9-1	3-0	0	3.33
Feb 19	WILLIAM AND MARY	9.0	7	2	2	2	5	2	0	0	1	0	0	1	0	11-2	4-0	0	3.00
Feb 22	TOLEDO	9.0	7	0	0	5	18	0	Õ	Ō	1	Õ	Ö	Ò	Ō	15-0	5-0	Ō	2.40
Feb 23	TOLEDO	9.0	5	Ö	Ŏ	2	8	Ö	Õ	Ŏ	Ö	Ö	Ö	1	Ö	5-0	6-0	1	2.00
Feb 24	TOLEDO	9.0	8	3	3	2	6	1	Õ	1	Õ	Õ	4	Ó	Õ	6-3	7-0	2	2.14
Feb 27	GEORGE WASHINGTO	9.0	4	Ö	0	3	6	1	Ö	Ó	Ö	Ö	0	1	Ö	11-0	8-0	2	1.88
Mar 01	HARVARD	9.0	7	Õ	Ö	2	11	Ó	Õ	Õ	0	0	Õ	Ó	0	3-0	9-0	3	1.67
Mar 02	BUCKNELL	9.0	7	4	3	0	7	1	1	0	0	0	0	1	0	12-4	10-0	3	1.80
			10	5		5	5	-	0	0	4	1	0	•	0				
Mar 02	HARVARD	9.0	10	ວ 1	4	•	•	2	1	-			-	2		11-5 9-1	11-0	3	2.00
Mar 03	BUCKNELL	9.0	7		1	0	16	1	ı	0	0	0	0	0	0		12-0	3	1.92
*Mar 09	MARYLAND	9.0	12	6	4	1	11	2	0	0	2	0	2	0	1	7-6	13-0	3	2.08
*Mar 09	MARYLAND	9.0	8	0	0	4	6	2	0	0	0	0	1	1	0	5-0	14-0	3	1.93
*Mar 10	MARYLAND	9.0	7	4	1	0	10	0	1	0	0	0	2	1	0	2-4	14-1	3	1.87
Mar 13	LIBERTY	9.0	7	2	2	2	7	3	0	0	0	0	0	1	0	7-2	15-1	3	1.88
*Mar 15	at Clemson	11.0	10	5	4	3	14	3	0	1	0	0	0	1	0	6-5	16-1	3	1.97
*Mar 16	at Clemson	8.2	11	7	6	3	6	0	2	1	1	1	0	1	1	6-7	16-2	3	2.20
*Mar 17	at Clemson	9.0	14	5	5	1	5	2	0	0	0	0	0	1	0	8-5	17-2	3	2.35
Mar 19	YALE	9.0	6	3	3	2	6	0	0	2	0	0	0	2	0	14-3	18-2	3	2.38
Mar 20	YALE	9.0	7	0	0	2	11	1	0	0	0	0	0	0	0	10-0	19-2	3	2.27
*Mar 23	NC STATE	9.0	6	2	2	0	9	0	0	0	0	1	0	0	0	8-2	20-2	3	2.25
*Mar 23	NC STATE	9.0	7	3	3	0	7	1	0	0	1	0	0	1	0	4-3	21-2	4	2.29
*Mar 24	NC STATE	9.0	11	3	3	2	7	1	1	0	0	0	0	1	0	6-3	22-2	4	2.32
Mar 27	TOWSON	9.0	8	Ž	Ĭ.	1	12	2	Ó	Ō	Ō	Ō	Ö	1	Ō	7-1	23-2	4	2.26
*Mar 29	MIAMI	9.0	8	4	3	4	5	2	Õ	Ŏ	Õ	Õ	Ĭ	Ö	Õ	15-4	24-2	4	2.29
*Mar 30	MIAMI	9.0	4	i	1	2	12	ō	Ŏ	ŏ	1	ŏ	1	1	Ŏ	8-1	25-2	5	2.24
*Mar 31	MIAMI	9.0	5	4	4	4	7	1	0	Õ	Ö	Ö	Ö	2	Ö	3-4	25-3	5	2.31
Apr 02	at Liberty	9.0	1	0	0	0	14	i	Õ	Õ	Õ	Õ	Õ	0	Õ	2-0	26-3	6	2.23
Apr 03	VMI	9.0	11	6	6	1	12	4	1	1	1	0	0	Ö	0	8-6	27-3	7	2.35
*Apr 06	at Wake Forest	9.0	10	6	5	1	8	1	Ó	1	Ó	0	0	1	0	7-6	28-3	8	2.44
*Apr 07	at Wake Forest	9.0	9	6	6	3	6	3	1	0	0	0	1	1	0	8-6	29-3	9	2.55
		9.0	6	7	3	2	9	ა 1	1	1	1	0	1	0	0	9-7	30-3	10	2.56
*Apr 08	at Wake Forest			-					ı	1		-	1	-	-				
Apr 10	RADFORD	9.0	11	9	8	3	5	2	0	ı	0	0	I	0	0	8-9	30-4	10	2.72
*Apr 12	at Georgia Tech	8.0	7	2	2	2	8	0	1	0	0	0	0	2	0	1-2	30-5	10	2.71
*Apr 13	at Georgia Tech	9.0	4	2	2	2	12	1	0	1	0	0	0	0	1	7-2	31-5	10	2.69
*Apr 14	at Georgia Tech	5.0	8	3	2	3	6	4	0	0	2	0	0	1	1	2-3	31-6	10	2.70
Apr 17	OLD DOMINION	10.0	16	9	5	3	8	3	0	1	2	0	0	0	0	10-9	32-6	10	2.76
*Apr 20	FLORIDA STATE	9.0	6	2	2	3	4	1	0	0	0	0	0	2	0	9-2	33-6	10	2.74
*Apr 20	FLORIDA STATE	9.0	1	0	0	3	7	1	0	0	0	0	0	0	0	2-0	34-6	11	2.67
*Apr 21	FLORIDA STATE	9.0	7	2	1	4	8	0	1	0	0	0	0	0	0	5-2	35-6	12	2.63
Apr 23	RICHMOND	9.0	9	2	2	6	10	1	0	0	1	1	0	1	0	6-2	36-6	12	2.61
Apr 24	JAMES MADISON	9.0	12	8	7	4	12	3	0	1	0	0	2	0	0	16-8	37-6	13	2.71
*Apr 26	at Virginia Tech	9.0	10	6	6	1	8	2	1	0	0	0	0	0	0	15-6	38-6	14	2.79
*Apr 27	at Virginia Tech	8.0	10	5	4	1	5	1	0	0	0	0	1	2	0	3-5	38-7	14	2.82
*Apr 27	at Virginia Tech	8.0	11	11	11	4	5	3	1	2	2	0	0	0	2	6-11	38-8	14	3.01
Apr 30	at VCŬ	9.0	4	3	0	1	5	0	0	0	1	0	2	2	0	11-3	39-8	14	2.95
*May 10	DUKE	9.0	10	5	3	2	7	3	0	2	1	0	1	2	0	6-5	40-8	14	2.95
*May 11	DUKE	9.0	11	8	3	6	6	0	1	0	1	0	1	0	0	17-8	41-8	14	2.95
*May 12	DUKE	9.0	15	6	5	1	8	1	0	Ŏ	Ö	Ö	1	2	0	14-6	42-8	14	2.99
May 14	VCU	9.0	5	3	3	2	7	i	ŏ	ŏ	1	ŏ	Ó	ō	ŏ	17-3	43-8	14	2.99
*May 16	at North Carolina	9.0	9	4	4	3	6	Ó	Ö	0	Ó	Ö	Ö	Ö	Ö	10-4	44-8	14	3.01
*May 17	at North Carolina	8.0	11	8	6	3	4	1	2	ő	Õ	ő	1	ő	Õ	5-8	44-9	14	3.07
*May 18	at North Carolina	11.0	13	7	6	4	3	0	1	0	0	0	1	3	0	8-7	45-9	14	3.11
May 22	vs Virginia Tech	9.0	13	10	6	2	6	4	Ó	2	0	0	Ó	0	0	1-10	45-10	14	3.17
	vs Virginia Tech	9.0	10		2	2	7	2	1		0				0	8-2	46-10	14	3.17
May 23				2	4	3			0	0		0	0	3					
May 25	vs Florida State	12.0 512.2	8 478	<u>4</u> 225	179	135	10 456	1 76	0 18	0 19	0 27	<u>0</u>	<u>1</u> 25	<u>2</u> 44	0	7-4 463-225	47-10 47-10	14 14	3.14 3.14
Totals		512.2	4/0	220	119	133	400	70	10	19	21	4	20	44	6	400-220	47-10	14	J. 14

Plant
#32 Ragsdale, G. 1-0-0-0 1-0-0-0 1-0-0-1 2-1-1-1
#38 Pagi: M Pagi: M
MoCapt West State of the Control of
2-0-0-0 2-0-0-
24044040444444444444444444444444444444
5
#33 44-1-0-0 44-1-0-0 44-1-1-1 44-1-1 44-1 4
#14 Hammgton Def 0-0-0-0 3-1-2-2 4-2-3-2 1-0-0-0 4-0-2-1
Ga #55
######################################
OC
Crockett, K D
Coman, R Com
0 0 0 0 0 0 0 0 0 0 0 0 0 0 0 0 0 0 0
#16 Bennie, R Cog Def 1-0-0
Date Feb 132 Feb 145 F
ashington sit te
Opponent East Carolina Toledo Toledo Toledo Toledo George Washington Harvard Bucknell Maryland Mar

2013 Virginia Baseball Games Summary for Virginia (as of May 26, 2013) (All games)

Score by innin Virginia Opponents	gs	1 50 29	2 44 32	3 51 31	4 55 36	5 43 18	6 54 25	7 53 16	8 77 16	9 27 19	EX 9 3	7	Fotal 463 225
	Non-Co Hom Awa Ne Da Nig vs Le	Overage of the conference of t	all ce ce es es te es es er	47-1 22- 25- 32- 13- 2- 34- 13-	8 2 3 6 1 6 4				Aff	er 7 l	eadin trailin tie eadin trailin eadin trailin tie	9999999	37-1 6-8 4-0 39-1 4-8 4-0 41-0 3-8 3-1
	1-Ri 2-Ri 5+Ri	iht starte in game in game in game a inning	es es es	29- 7- 5- 27- 4-	5 2 2					1 ho	ne run me ru ne run	n	23-6 16-1 8-3
	Scoring	Shutou 0-2 rur 3-5 rur	ts is is	8- 2- 5-	4 3		(Oppo		1 ho	me ru 2+ HR	n s	36-6 9-2 2-2
		6-9 rur 10+ rur	ıs	22- 18-	0						error 1 error error	or	16-0 15-5 16-5
		3-5 rur 6-9 rur 10+ rur	is is	20- 15- 12- 0-	4 3			C			error 1 error error	or	10-5 15-5 22-0
	Scored in 7 Opp. sco Sc Opp. sc	red in 1 cores fir	st st	22- 13- 31- 16-	6 4			С	ut-hit l	оу ор	poner poner are tie	nt	35-2 9-6 3-2
Record when to Runs 0 W-L 0-0	eam score 1 0-2	e s: 2 2-2	3 1-2	2 1-		5 3-1	6 5-		7 6-0		3 -1	9 4-0	10+ 18-0
Record when of Runs 0 W-L 8-0	opponent s 1 4-0	scores: 2 8-1	3 6-1	2 5-		5 4-1	6- 6-		7 2-1		3 -1	9 2-1	10+ 0-2
Record when I Inn. 1 W-L 20-0	2	e r: 3 29-1	4 32-1	5 38		6 37-1	7 39		8 41-0				
Record when to Inn. 1 W-L 7-6	railing afto 2 5-7	er: 3 8-7	4 7-8	5 6-		6 6-8	7 4-		8 3-8				
Record when to Inn. 1 W-L 20-4	2	3 10-2	4 8-1	3-		6 4-0	7 4-		8 3-1				
Current winning Longest winning Longest losing	g streak: 14	4											
Home attendan Away attendand Total attendand	ce: 62184	(22 da	ates a	vg =	2826	i)							

2013 Virginia Baseball Season Game Highs for Virginia (as of May 26, 2013) (All games)

TEAM GAME HIGHS

Batting

At bats: 46 - vs Florida State (May 25, 2013 at Durham, N.C.) Runs scored: 17 - vs Duke (May 11, 2013) 17 - vs VCU (May 14, 2013) 22 - vs Duke (May 11, 2013) Hits: RBIs: 16 - vs VCU (May 14, 2013) Doubles: 6 - at Virginia Tech (Apr 26, 2013) 3 - vs Bucknell (Mar 03, 2013) Triples: Home runs: 3 - vs Florida State (Apr 20, 2013) 3 - vs Georgia Tech (May 23, 2013 at Durham, N.C.) Total bases: 30 - vs Duke (May 11, 2013) at Wake Forest (Apr 07, 2013) Walks: 14 -Strikeouts: 11 - at Clemson (Mar 15, 2013) 4 - at Wake Forest (Apr 08, 2013) Sac hits: 3 - vs Duke (May 11, 2013) Sac flies: 5 - vs Saint Peter's (Feb 18, 2013) Stolen bases: Hit by pitch: 5 - at East Carolina (Feb 15, 2013) 5 - vs Maryland (Mar 10, 2013) 2 - (4 times) Caught stealing: Runners LOB: 18 - at Wake Forest (Apr 07, 2013) Hit into DP: 4 - vs VMI (Apr 03, 2013) Fielding Putouts: 36 - vs Florida State (May 25, 2013 at Durham, N.C.) at North Carolina (May 18, 2013) Assists: 20 -Errors: 3 - (5 times) Passed balls: 1 - (4 times) 3 - at North Carolina (May 18, 2013) DPs turned: 3 - vs Georgia Tech (May 23, 2013 at Durham, N.C.) Pitching Innings pitched: 12.0 - vs Florida State (May 25, 2013 at Durham, N.C.) Runs allowed: at Virginia Tech (Apr 27, 2013) Earned runs: 11 - at Virginia Tech (Apr 27, 2013) Walks allowed: vs Richmond (Apr 23, 2013) vs Duke (May 11, 2013) Strikeouts: 18 - vs Toledo (Feb 22, 2013) 16 - vs Old Dominion (Apr 17, 2013) Hits allowed: Doubles allowed: 4 - vs VMI (Apr 03, 2013) - at Georgia Tech (Apr 14, 2013) 4 - vs Virginia Tech (May 22, 2013 at Durham, N.C.) 2 - at Clemson (Mar 16, 2013) Triples allowed: at North Carolina (May 17, 2013) 2 -Homers allowed: 2 - (4 times) Wild pitches: 4 - vs Harvard (Mar 02, 2013) Hit batters: 4 - vs Toledo (Feb 24, 2013)

2013 Virginia Baseball Season Game Highs for Virginia (as of May 26, 2013) (All games)

INDIVIDUAL GAME HIGHS

Batting

At bats: 6 - (24 times)

Runs scored: 4 - Brandon Downes vs James Madison (Apr 24, 2013)

Hits: 5 - Nick Howard vs Richmond (Apr 23, 2013)

RBIs: 8 - Kenny Towns at East Carolina (Feb 15, 2013)

Doubles: 3 - Mike Papi vs Miami (Mar 29, 2013)

Triples: 1 - (30 times)

Home runs: 2 - Kenny Towns at East Carolina (Feb 15, 2013)

2 - Joe McCarthy at Wake Forest (Apr 08, 2013)

Total bases: 11 - Joe McCarthy at Wake Forest (Apr 08, 2013)
Walks: 4 - Mike Papi at Wake Forest (Apr 07, 2013)
Strikeouts: 4 - Derek Fisher vs NC State (Mar 24, 2013)

Sac hits: 2 - (4 times)

Sac flies: 2 - Nick Howard vs Saint Peter's (Feb 18, 2013)

2 - Jared King at Wake Forest (Apr 06, 2013)

Stolen bases: 2 - (5 times)

Hit by pitch: 3 - Derek Fisher at East Carolina (Feb 15, 2013)

Caught stealing: 1 - (22 times)

Runners LOB: 6 - Reed Gragnani at East Carolina (Feb 16, 2013)

6 - Reed Gragnani at Clemson (Mar 17, 2013)6 - Reed Gragnani vs Richmond (Apr 23, 2013)

Fielding

Putouts: 16 - Nate Irving vs Bucknell (Mar 03, 2013)
Assists: 8 - Reed Gragnani at Clemson (Mar 17, 2013)

Errors: 2 - Brandon Downes vs Saint Peter's (Feb 18, 2013)

2 - Nick Howard vs Maryland (Mar 09, 2013)2 - Kenny Towns vs Maryland (Mar 10, 2013)

Passed balls: 1 - (4 times)

Pitching

Innings pitched: 8.2 - Scott Silverstein vs Georgia Tech (May 23, 2013 at Durham, N.C.)

Runs allowed: 7 - Nick Howard at Virginia Tech (Apr 27, 2013)
Earned runs: 7 - Nick Howard at Virginia Tech (Apr 27, 2013)

Walks allowed: 3 - (10 times)

Strikeouts: 15 - Brandon Waddell vs Toledo (Feb 22, 2013)
Hits allowed: 10 - Scott Silverstein at Virginia Tech (Apr 27, 2013)

10 - Brandon Waddell vs Virginia Tech (May 22, 2013 at Durham, N.C.)
 10 - Scott Silverstein vs Georgia Tech (May 23, 2013 at Durham, N.C.)

Doubles allowed: 4 - Brandon Waddell vs Virginia Tech (May 22, 2013 at Durham, N.C.)

Triples allowed: 2 - Scott Silverstein at Clemson (Mar 16, 2013)

2 - Kyle Crockett at North Carolina (May 17, 2013)

Homers allowed: 2 - Nick Howard at Virginia Tech (Apr 27, 2013)

2 - Brandon Waddell vs Duke (May 10, 2013)2 - Trey Oest vs Saint Peter's (Feb 18, 2013)

Wild pitches: 2 - Trey Oest vs Saint Peter's (Feb 18, 2013) 2 - Nathaniel Abel vs Harvard (Mar 02, 2013)

2 - Brandon Waddell vs Maryland (Mar 09, 2013)

Hit batters: 2 - Nick Howard vs Toledo (Feb 24, 2013)

2 - Brandon Waddell vs Maryland (Mar 09, 2013)

2013 Virginia Baseball Individual Season/Career Summary for Virginia (as of May 26, 2013) (All games Sorted by Batting avg)

Record: 47-10 Home: 32-3 Away: 13-6 Neutral: 2-1 ACC: 22-8

_	ا.																						_	le.	_			_							_				
* 40 00	10 11	2 - 2	17-41		9-11	12-20	8-15	5-4	27-40	2-9	6-10	,	0	7-15	0-0	0-0	0-0	0-0	9				SO	117	88	73	ന	0	9	150	44	114	4	89	23	37	99	3	
ç	38	0 0	200	87	83	97	46	45	165	32	41		0	22	_	က	က	_	က				88	09	27	21	_	0	က	27	=	32	7	8	12	3	3 9	<u>_</u>	
2	16	5 4	<u>.</u>	٥	10	7	71	7	15	12	22		0	8	0	0	_	_	_				R	99	36	32	0	0	4	32	9	20	_	28	19	22	, w	ેં	
a	2 2	2 4	4 5	40	33	20	23	9	121	22	45	,	0	22	0	7	က	က	က				œ	98	46	47	0	0	2	43	73	22	_	23	9	58	6 6	40	
<u>a</u>	74	- 6	2	49	79	94	106	45	125	21	63		0	40	7	7	က	9	7				Ŧ	156	101	91	2	0	20	106	34	135	က	23	8	43	 ;	2	
9	= -	- د	۰ د	4	10	4	က	က	7	_	0	,	0	7	0	0	0	0	0				₾	30.2	103.0	78.1	3.2	1.	25.1	1.2	0'.4	32.2	4.1	0.0	 	32.0	12.1	O. O.	
EER	2	o 0	0 0	7	တ	Ξ	2	က	∞	4	_	,	0	က	0	0	0	_	0			0	SV	16)					•		•							
CAREER	3 5	47	2 9	2	26	23	21	12	41	13	16		0	တ	0	0	က	0	_			5	် ဂ				Ŭ			=	•	• •	_	_	_	_	00		
=	- 6	700	8 6	8	108	121	146	23	187	62	8		_	9/	7	က	4	9	_				Sho	0	0	0	0	0	0	0	0	0	0	0	0	0	00	>	
٥	202	2 0	S :	42	82	8	87	42	132	4	2		-	42	7	4	7	_	7				9		0												0		
9	ני פיל	- 6	7 0	<u>`</u>	33	03	64	29	25	19	319		_	8	9	15	71	35	တ						2 12												ω, Ο ή		
																							Api	4	32	7	•		₩	8	2	2	7	Ω	÷	S	13	7	
ט	֓֞֞֜֞֜֓֓֓֓֓֓֓֓֓֓֓֓֓֓֓֓֓֓֓֓֓֓֓֓֓֓֓֓֓֓֓֓	1-00	20-1	22-6	90-82	106-10	155-12	71-5	197-17	78-6	104-100		÷	89-6	ιĊ	₩	9-2	6	13				W-L	12-6	9-4	2-5	0-0	9	5-0	12-3	3-0	12-2	9	6-1	2-0	4-1	0-0	t-7	
Ş.	250	200	ن 0 و	329	.319	300	315	319	.287	.283	.279		1.000	.330	.333	.200	.190	.171	.1			vg)	ERA	3.70	3.15	4.02	0.00	0.00	1.42	2.03	1.91	3.39	2.08	3.39	4.46	6.19	5.84	5.74	
#4	יייי	17	- ;	Ę	<u></u>	-	-/-	?	-10	ဖှ	2-2		_ 으	으	<u></u>	<u> </u>	_ 으	으	오	61-83	با ا	(All games Sorted by Earned run avg)	SO	63	25	73	က	0	9	9	4	8	4	32	23	37	ဖ င	0 9	306
S C									50 8				0	0	-	0 က	0 က	0				<u>=</u> arnec	88	23	12	21	_	0	က	9	=	œ	7	Ξ	12	3	9 (ر ا	293
	1												_	۰.	_	_				306		d by E	24	28	23	35	0	0									ഹ		405 2
20 24 24 24 24	1						4		5 3		22		0	0	0	2	'n	` က		3 67		Sorte			31		0	0											
																	က			3 293		james	Ŧ																1 463
											78		_							433		(All 9			9														621
2 N									_				0				0			41		3	_ <u>-</u>	82.0	61.1	78.1	3.2	1.	25.1	49.2	47.0	48.1	4.1	32.0	38.1	32.0	0.0	Z.0	312.2 487.0
SEASON		t ~	- 0	_	တ	2		_	5 1	, ∞	ნ		0	_ _	0	0	ი ა	0		124 30		70 4 1	Sv	0	0	0	0	0	0	9	7	7	0	0	0	0	0	> =	<u>4</u> 9
, so		70	_ `	n .	4	س	_	5	4	_	က		_	_	~	m	4					ď	Sho	0	0	0	0	0	0	0	0	0	0	0	0	0	0	> o	00
									64		46									621			S S S	0	0	0	0	0	0	0	0	0	0	0	0	0	0	> c	20
٥	צע	3 1		42	62	42	42	ઝ	33	35	37		_	ന	~	4	7	_	_	463	225		GS C	14	12	4	0	0	0	0	က	က	0	0	_	7	0 (7 2	57
9	15 A	5 6	107	20	233	184	196	177	218	168	165		_	12	9	15	7	35	4	1979	1933		App (13	4	က	7	9	56	27	7	4	22	=	23	တ (7 2	27
9	20 42	24-00	41-41	22-22	26-56	50-50	26-55	45-45	54-54	50-43	51-51		-	7-3	2-0	13-0	9-2	19-7	2-0	27-57	27-57		W-L	9-1	6-4	2-5	오	0-0	<u></u>	<u> </u>	오	4-0	으	9	2	4-1	0.0		10-47
,											.279		000	83	က္လ	8	8	Z		.314					3.38 (7.48 10
_	(\	į c	<u>.</u>		<u></u>	<u></u> نن	ن	<i>د</i> ن		<u>ς</u>				ιΩ	<u></u>		_	<u> </u>	o.	w.		_		ς.	<u>က</u>	4.	0	<u> </u>		<u>-</u>	<u>—</u>	-2	-2		4.	<u> </u>	6	3,0	٠, الج
		=	<u></u>		S									_	<u>e</u>				H.							=			ger										
		000	wsfio.	Ę.	Jowne	her	gnani	ard		NIS	C		ett	ringtor	agsda	<u>.e</u> .	man	se	Voodri					ərsteir	ard	Nadde	erty		senbe	ett	Į.	эепу	Tekke	gun		ģ	Abel	3	
	Don	בל מלי		NS NS NS NS NS NS NS NS NS NS NS NS NS N	J uopt	옷 Fis	d Gra	How	d Kin	ĭ To	Ivin		Kyle Crockett	ר Han	rge R	Benn	ie Co	LaPn	mas V		ents			t Silve	How	\ nopt	n Dor	t Lisle	d Ro	Crock	Sbor	May	eron	in Yo	Oest	an Ki	naniel -	Lew	ents
واوروا	R Miko Dani	DEPT	/ Diamoen Cogswei	31 Joe McCartny	10 Brandon Downes	3 Dere	25 Reed Gragnani	33 Nick Howard	13 Jared King	Kenn	18 Nate Irving		Kyle	14 Colin Harrington	32 George Ragsdale	3 Rob	8 Robbie Coman	2 John LaPrise	37 Thomas Woodruff	Totals	Opponents		Plaver	29 Scott Silverstein	33 Nick Howard	20 Brandon Waddel	28 Kevin Doherty	42 Brett Lisle	5 Davi	3 Kyle Crockett	7 Josh	47 Whit Mayberry	Cam	9 Aust	2 Trey	9 Nath	5 Nath	34 Artie Lewicki	Opponents
ō	- ∺	5 ^	- 7	ທ	=	K	ř	က်	Ή,	တ	~	i	က	7	r r	~	∞	7	က	ı <u>~</u>	0		۵	ĸ	က်	ĭΖ.	۱ ۲	4	ಹ	സ	2	4	9	గ	7	~	<u>4</u> ç	ڼ⊩	-0

2 JOHN LAPRISE • FR. • INF

Last 5 Games: .167 (1-6) **Last 10 Games:** .231 (3-13)

- Has played in 19 games, appearing in nine as pinch hitter
- Has earned seven starts, including two in ACC play: May 12 against Duke and May 18 at UNC
- Started ACC tournament game against Georgia Tech and had sac fly
- Hit two-run triple in 11th inning in win at UNC (5/18)
- Had pinch-hit single, scored run against VCU (5/14)
- Was 1-for-6 in Duke series
- Went 1-for-4 as DH against JMU (4/24)

SEASON/CAREER HIGHS

AB	4	3x, last at North Carolina (5/18)
R	1	7x, last at North Carolina (5/18)
Н	1	6x, last at North Carolina (5/18)
BB	1	3x, last vs. Duke (5/12)
RBI	2	at North Carolina (5/18)
CD		

3 KYLE CROCKETT • JR. • LHP

- First-Team All-ACC honoree (relief pitcher)
- Named to watch list for Golden Spikes and NCBWA Stopper of Year awards
- Has appeared in 85 career games (fifth in UVa history), including 26 this year
- Has 10 saves this year (second in ACC), including seven in ACC play (also second in ACC)
- Has struck out 61 and issued only six walks this year in 49 2/3 innings (three walks were intentional)
- First pitcher in Virginia history to record saves in five consecutive games (April 2-8)
- Appeared in at least two of three games in seven of 10 ACC series, including all three against Miami and Wake
- Recorded 2.55 ERA in 19 ACC games this year, sixth lowest in league (35 1/3 IP); conference ERA ballooned from 1.56 following last outing at UNC
- Pitched four scoreless innings and struck out season-high six in ACC tournament game vs. Florida State (5/27)
- Worked season-long 4 1/3 innings to earn win over Duke (5/12)
- Earned pair of two-inning saves in FSU series
- Pitched 3 1/3 scoreless innings while earning three saves in Wake Forest series
- Worked four scoreless innings, allowed one hit in Miami series
- Picked up win at Clemson with 2 2/3 shutout innings in Cavaliers' 11-inning win (3/15)
- Earned win in first game of DH vs. Maryland with 1 1/3 innings of scoreless relief

Duke (5/12)

SEASON HIGHS IP 4.1

Н	6	at North Carolina (5/17)
R	6	at North Carolina (5/17)
ER	4	at North Carolina (5/17)
BB	2	at Virginia Tech (4/27)
K	6	Florida State (5/27)
CARE	ER HIGHS	
IP	5.0	vs. Boston College (2/17/12)
IP H	5.0	vs. Boston College (2/17/12) at North Carolina (5/17/13)
-		
Н	6	at North Carolina (5/17/13)
H R	6	at North Carolina (5/17/13) at North Carolina (5/17/13)

2013									
Date	Opponent	GS	ΙP	Н	R	ER	BB	SO	DEC
2/27	George Washington		1.2	2	0	0	0	1	
3/3	Bucknell		2.0	1	0	0	0	4	
3/9	Maryland-1		1.1	1	0	0	0	1	W
3/10	Maryland		2.2	1	0	0	0	2	
3/15	at Clemson		2.2	1	0	0	0	4	W
3/17	at Clemson		2.0	4	1	1	0	2	
3/23	NC State-2		2.0	1	0	0	0	1	S
3/24	NC State		1.0	2	1	1	0	2	
3/29	Miami		1.0	0	0	0	0	2	
3/30	Miami		2.0	1	0	0	0	3	S
3/31	Miami		1.0	0	0	0	0	1	
4/2	at Liberty		1.0	0	0	0	0	2	S
4/3	VMI		1.0	0	0	0	0	2	S
4/6	at Wake Forest		1.0	0	0	0	0	3	S
4/7	at Wake Forest		1.2	1	0	0	0	1	S
4/8	at Wake Forest		0.2	0	0	0	0	1	S
4/14	at Georgia Tech		1.2	3	0	0	1	2	
4/17	Old Dominion		2.2	2	0	0	0	3	W
4/20	Florida State-2		2.0	0	0	0	0	1	S
4/21	Florida State		2.0	1	0	0	0	4	S
4/24	James Madison		2.0	1	0	0	0	3	S
4/27	at Virginia Tech-2		3.2	2	2	2	2	2	
5/12	Duke		4.1	5	2	2	1	4	W
5/16	at North Carolina		2.0	1	0	0	0	4	
5/17	at North Carolina		0.2	3	6	4	1	0	L
5/25	vs Florida State		4.0	2	0	0	1	6	

2012 Date Opponent GS IP H R ER BB SO DEC vs. Boston College 5.0 2 0 0 2 3 2/22 William and Mary 1.0 1 1 0 2 1 2/28 Liberty 2.1 4 2 0 0 0 3/3 Seton Hall 1.0 0 0 0 1 1 3/4 Seton Hall 1.0 1 1 1 0 0 3/9 Virginia Tech 1.1 0 0 0 0 3/11 Virginia Tech 1.1 3 2 2 0 3/18 at Florida State 1.0 1 3 3 1 3

3/19 at Florida State 1.1 1 2 2 2 2 3/23 Clemson 1.0 0 0 0 1 1 3/27 Towson 1.2 0 0 0 0 3/31 at NC State 0.2 0 0 0 0 0 at NC State 1.0 2 2 2 0 0 4/1 4/4 IMU 4.0 3 2 2 1 2 4/8 Wake Forest 0.1 0 0 0 0 0 4/9 Wake Forest 4.0 1 0 0 0 2 4/13 North Carolina 3.0 2 0 0 0 4/15 North Carolina 2.2 2 1 1 0 4/21 at Duke 2.0 0 0 0 0

* 5.0 3 1 0 0 4/24 Radford 4/28 at Miami 3.1 1 0 0 0 4/30 at Miami 2.0 1 2 0 1 5/9 High Point 0.1 0 0 0 0 0 5/11 Georgia Tech 3.2 2 0 0 1 5 5/12 Georgia Tech 1.0 2 0 0 0 5/17 at Maryland 1.2 2 2 2 0 5/19 at Maryland 1.1 2 0 0 0 0

5/26 vs. Florida State 6/1 Army 6/3 Appalachian State

5/24 vs. Clemson

 2011

 Date
 Opponent
 GS IP
 H
 R
 ER BB SO DEC

 2/20
 vs. Arkansas State
 1.0
 0.
 0.
 0.
 0

 2/26
 East Carolina
 0.1
 0.
 0.
 0
 0
 0

1.1 1 1 0 0 2

1.0 2 0 0 0 1

1.1 1 0 0 0 2

2.1 2 0 0 0 2

3/1	William and Mary	*	4.0	2	0	0	1	6	W
3/5	Rider		0.1	0	0	0	1	0	
3/12	at Clemson		0.1	1	3	2	1	1	
3/13	at Clemson		1.0	1	1	0	0	2	
3/16	James Madison		0.1	1	0	0	0	0	
3/19	Florida State		1.1	0	0	0	0	3	
3/22	Towson		3.0	2	0	0	0	4	
3/26	Maryland-1		0.2	0	0	0	0	1	W
4/3	at Virginia Tech		2.1	2	0	0	0	1	
4/5	Radford		1.0	1	0	0	0	1	
4/9	at Georgia Tech		0.1	2	0	0	1	1	
4/10	at Georgia Tech		1.0	2	1	1	1	0	
4/13	Coastal Carolina		0.2	0	0	0	0	0	
4/20	Richmond		1.0	1	0	0	0	0	
4/24	NC State		2.1	3	0	0	0	2	W
4/30	at Boston College		2.0	0	0	0	1	3	
5/14	Miami		0.0	0	0	0	1	0	
5/15	Miami		0.1	0	0	0	0	1	
5/19	at North Carolina		0.2	2	2	2	1	0	
5/21	at North Carolina		1.0	2	0	0	0	0	

6 CAMERON TEKKER • FR. • RHP

• Has made four appearances, including both games of the Yale series

SEASON HIGHS/CAREER HIGHS

IP	2.0	Saint Peter's (2/18)
Н	2	Saint Peter's (2/18)
R	1	Saint Peter's (2/18)
ER	1	Saint Peter's (2/18)
BB	1	2x, last vs Yale (3/19)
K	2	Yale (3/19)

2013

Opponent	GS IP	Н	K	ĿК	RR	50	DEC
vs. Saint Peter's	2.0	2	1	1	1	1	
Yale	1.0	0	0	0	1	2	
Yale	1.0	1	0	0	0	1	
Towson	0.1	0	0	0	0	0	
	vs. Saint Peter's Yale Yale	vs. Saint Peter's 2.0 Yale 1.0 Yale 1.0	vs. Saint Peter's 2.0 2 Yale 1.0 0 Yale 1.0 1	vs. Saint Peter's 2.0 2 1 Yale 1.0 0 0 Yale 1.0 1 0	vs. Saint Peter's 2.0 2 1 1 Yale 1.0 0 0 0 Yale 1.0 1 0 0	vs. Saint Peter's 2.0 2 1 1 1 Yale 2.0 2 0 0 0 1 Yale 1.0 0 0 0 0	vs. Saint Peter's 2.0 2 1 1 1 1 Yale 1.0 0 0 0 1 2 Yale 1.0 1 0 0 0 0 1

7 BRANDEN COGSWELL • SO. • INF

Last 5 Games: -

Last 10 Games: -

- Second-Team All-ACC honoree
- Currently out with broken finger (middle finger on right hand); has missed 10 games and will be reevaluated prior to NCAA tournament
- Named to watch list for Wallace Award (nation's top SS)
- Batted leadoff and started in first 47 games this year; second on team with .346 batting average (currently 12th in ACC)
- Lone Cavalier to play in all 47 games at time of injury
- Had 12-game hit streak snapped April 2 at Liberty (career best and team high this year)
- Second on team with 20 multiple-hit games, including five three-hit games
- Went 3-for-16 in Virginia Tech series
- Was 3-for-11 with three runs in FSU series; hit key 2-run double in game 2 of Saturday DH in 2-0 win
- Went 3-for-10 in Georgia Tech series
- Was 5-for-10 and scored five times in Wake Forest series
- Went 4-for-14 in Miami series
- Was 5-for-13 (.385) with two SB in NC State series

SEASON HIGHS

JEAJU	חטוח אל)
AB	6	3x, last at Virginia Tech (4/26)
R	3	4x, last at VCU (4/30)
Н	3	5x, last at Clemson (3/17)
BB	3	3x, last at Wake Forest (4/7)
RBI	2	6x, last at Virginia Tech (4/26)
SB	2	2x, last vs Harvard (3/2)
CARE	ER HIGH:	S
AB	6	3x, last vs Clemson (3/17/13)
R	4	George Washington (4/11/12)
Н	3	5x, last vs. Clemson (3/17/13)
BB	3	3x, last at Wake Forest (4/7/13)
UU	,	
RBI	4	Army (6/1/12)

8 ROBBIE COMAN • FR. • C/RHP

Last 5 Games: .000 (0-2) Last 10 Games: .231 (3-13)

- Missed first 19 games with injury
- Returned March 19 and doubled in run in first AB
- Earned first ACC start in second game of DH at Virginia Tech (4/27); went 1-for-3 with double, RBI
- Made first career start March 20 vs. Yale; also started April
 against Richmond and March 27 vs. Towson
- Three of four hits are doubles

SEASON/CAREER HIGHS

AB	5	Yale (3/20)
R	2	VCU (5/14)
Н	1	4x, last at Virginia Tech (4/27)
BB	2	Towson (3/27)
RBI	1	3x, last at Virginia Tech (4/27)
CR		

9 KENNY TOWNS • SO. • INF

Last 5 Games: .313 (5-16) Last 10 Games: .344 (11-32)

- Has driven in 39 runs this season
 Tied for second on team with seven home runs
- Hed for second off team with seven nome runs
- Hit two grand slams, drove in eight runs in season opener at East Carolina (2/15)
- Had good ACC tournament, going 4-for-12 with team-high six RBI

- Hit solo homer in ACC tourney game vs. Georgia Tech (5/23) and then ripped first career walkoff HR against Florida State (5/25), a three-run blast in 12th inning
- Went 3-for-8 with pair of RBI in UNC series
- Was 3-for-10 with four runs in Duke series
- Had good series at Virginia Tech, going 5-for-8 with home run and pair of doubles in the doubleheader
- Went 2-for-6 in Florida State series
- Was 0-for-2 with walk in Georgia Tech series
- Was 2-for-10 with double in Wake Forest series
- Picked up three hits in Miami series
- Hit team-best fourth homer of year vs. Yale (3/19)
- Had three hits, including pair of doubles, in win over Harvard (3/2)

SEASON HIGHS

AB	5	8x, last at Wake Forest (4/8)
R	3	Duke (5/11)
H	3	3x, last vs. Duke (5/11)
BB	2	vs Florida State (5/25)
RBI	8	at East Carolina (2/15)
SB	1	5x, last vs. VCU (5/14)
CARE	ER HIGH	IS
AB	5	8x, last at Wake Forest (4/8/13)
AB R	5	8x, last at Wake Forest (4/8/13) Duke (5/11/13)
R	3	Duke (5/11/13)
R H	3	Duke (5/11/13) 3x, last vs. Duke (5/11/13)
R H BB	3 3 3	Duke (5/11/13) 3x, last vs. Duke (5/11/13) at Duke (4/21/12)

10 BRANDON DOWNES - SO. - OF/C

Last 5 Games: .217 (5-23) Last 10 Games: .326 (15-46)

- Tied for sixth nationally in triples (7) and 15th in runs (62)
- First in ACC in triples, third in runs, fifth in RBI (57) and doubles (19), sixth in home runs (9) and total bases (134), seventh in slugging (.575) and hits (74)
- Extra-base hit machine: owns 35 extra-baggers (19 2B, 7 3B, 9 HR)
- In UVa single-season annals: tied for third with seven triples, fourth with 62 runs and 10th with 19 doubles; needs two total bases and two RBI to reach top 10 in those categories
- Holds team lead with 25 multiple-hit games
- Has reached base safely in 50 of his 56 games this year
- Was 2-for-13 in ACC tournament; hit solo home run in win over Georgia Tech (5/23)
- Was 5-for-16 with four RBI in UNC series; hit solo HR in game 2
- Was 6-for-14 with four RBI in Duke series
- Went 4-for-15 with two doubles, triple in Virginia Tech series
- Was 2-for-10 in FSU series; hit 2-run HR in first game
- Was 1-for-10 in Georgia Tech series
- Went 5-for-16 with three doubles, four RBI in Wake series
- Was 4-for-12 with five RBI in Miami series; hit homer and drove in career-high five runs in opener
- Was 3-for-10 in NC State series; homered in second game
- Wet 3-for-12 with two doubles in Clemson series
- Hit two-run triple in first inning against Liberty (3/13)
- Was 3-for-14 in Maryland series
- · Also owns home runs against Saint Peter's, Toledo and GW
- Had seven-game hit streak from Feb. 18-March 1

SEASON HIGHS

6	5x, last vs Florida State (5/25)
4	James Madison (4/24)
3	7x, last vs. Duke (5/11)
2	3x, last vs Florida State (4/20)
5	Miami (3/29)
1	5x, last vs. VCU (5/14)
	6 4 3 2 5 1

CAREER HIGHS

CAIL	LIV III GIII	
AB	6	5x, last vs Florida State (5/25)
R	4	James Madison (4/24/13)
Н	3	9x, last vs. Duke (5/11/13)
BB	2	5x, last vs. Florida State (4/20/13)
RBI	5	Miami (3/29/13)
SB	1	8x, last vs. VCU (5/14/13)

13 JARED KING • R-SR. • INF

Last 5 Games: .238 (5-21)

Last 10 Games: .275 (11-40)

- Started 54 of 57 games at first base
- Has played in team-best 197 career games (178 starts); will reach top 10 in career games at UVa by playing in two more contests.
- Ranks fourth in career walks at UVa with 121 (needs four to tie for second)
- Was 4-for-10 in ACC tournament; missed Georgia Tech game with stomach virus
- Was 2-for-14 in UNC series, but had key 11th-inning single to score eventual game-winning run in Game 3
- Went 4-for-13 with four runs in Duke series
- Was 4-for-13 with two doubles in Virginia Tech series
- Was 4-for-11 in Florida State series
- Recorded three hits vs. Old Dominion, including walk-off single in 10th inning
- Had solid series at Georgia Tech, going 4-for-12, including first HR of season on Sunday
- Was 2-for-10 with four walks, four RBI in Wake Forest series
- Picked up three hits in Miami series
- Went 6-for-15 with five runs in Clemson series
- Had streak of 90 straight starts snapped when he sat during game 1 of DH on March 3
- Went 3-for-9 with three walks in Maryland series

SEASON HIGHS

RBI

SEAS	ON HIGHS	
AB	6	6x, last vs Florida State (5/25)
R	3	at Clemson (3/17)
Н	3	5x, last at Virginia Tech (4/26)
BB	3	4x, last at North Carolina (5/16)
RBI	3	4x, last vs. VCU (5/14)
SB	2	Yale (3/19)
CARE	ER HIGHS	
AB	6	6x, last vs Florida State (5/25/13)
R	4	3x, last vs. JMU (4/4/12)
Н	3	14x, last at Virginia Tech (4/26/13)
BB	4	at VCU (4/25/12)

3x, last vs. Clemson (3/23/12)

3x, last vs Yale (3/19/13)

14 COLIN HARRINGTON • R-JR. • OF

Last 5 Games: – Last 10 Games: –

- Has played in seven games, but has not seen action since March 3 because of injury
- Racked up at least two hits in all three of his starts, including three against Bucknell (3/2)

SEASON HIGHS

AB	4	2x, last vs. Bucknell (3/2)
Н	3	Bucknell (3/2)
R	2	Bucknell (3/2)
BB	-	
RBI	2	2x, last vs Bucknell (3/2)
SB	-	
CARE	ER HIGHS	

R HIGHS	
5	5x, last at Duke (4/21/12)
3	5x, last vs. Bucknell (3/2/13)
3	Clemson (3/25/12)
2	2x, last vs Radford (4/24/12)
4	2x, last at Duke (4/21/12)
1	5x, last vs. Georgia Tech (5/12/12)
	5 3 3 2 4

16 ROB BENNIE • FR. • OF/INF

Last 5 Games: .000 (0-2) Last 10 Games: .250 (1-4)

- Has played in 13 games, coming in as pinch hitter or defensive replacement in each
- Picked up first two hits against Yale (3/20)
- Has scored runs in four different games

SEASON/CAREER HIGHS

AB	2	3x, last vs. VCU (5/14)
Н	2	Yale (3/20)
R	1	4x, last vs Yale (3/19)
BB	1	2x, last vs Yale (3/19)
RBI	1	2x, last vs. Yale (3/20)
SB	-	

18 NATE IRVING • SO. • C

Last 5 Games: .375 (6-16) Last 10 Games: .406 (13-32)

- Named to initial watch list for Johnny Bench Award
- Reached base safely in 22 of 34 plate appearances in NC State, Miami and Wake Forest series
- Solid bunter; owns team-high 12 sacrifice bunts this year (third in ACC)
- Was 3-for-9 with pair of doubles at ACC tournament
- Was 6-for-12 and scored four runs in UNC series
- Went 4-for-11 with five RBI in Duke series; hit walk-off single to cap three-run ninth-inning rally in Game 1
- Was 0-for-6, scored two runs and drove in two runs in VT series
- Went 1-for-9 in Florida State series
- Was 0-for-9 in Georgia Tech series
- Was 3-for-8 with four walks in Wake Forest series
- Went 3-for-8, reached base in 7-of-12 plate appearances in Miami series
- Went 4-for-7 with two doubles, reached base in 7-of-11 plate appearances in NC State series
- Was 3-for-12 in Clemson series
- Hit two-run double in seventh inning against Liberty (3/13)

SEASON HIGHS

AB	5	6x, last vs Florida State (5/25)
R	2	9x, last at North Carolina (5/18)
Н	3	3x, last at North Carolina (5/18)
BB	2	5x, lastvs Georgia Tech (5/23)
RBI	3	2x, last vs. Duke (5/12)
SB	1	2x, last vs. Maryland (3/9)
CARE	R HIGHS	;
AB	5	7x, last at North Carolina (5/16/13)
R	3	High Point (5/9/12)
Н	4	Radford (4/24/12)
BB	3	at Coastal Carolina (2/18/12)
RBI	4	Wake Forest (4/9/12)
SB	1	6x, last vs. Maryland (3/9/13)

19 NATHAN KIRBY • FR. • LHP

- · Has pitched in 23 games (fourth on staff)
- Induced inning-ending double play to end ninth against Duke; earned win after UVa rallied for win in bottom of inning (5/10)
- Started and tossed two scoreless innings to earn win at VCU (4/30)
- Worked 3 1/3 hitless innings, struck out six at Liberty (both career highs)
- Picked up win vs. Towson with 1 1/3 scoreless innings (3/27)
- Worked twice out of bullpen in Clemson series, including perfect eighth inning in Friday game
- Made first college start against Harvard (3/2)
- Earned win in relief against Toledo (2/24)

SEASON/CAREER HIGHS

IP	3.1	Liberty (4/2)
Н	7	2x, last vs. Old Dominion (4/17)
R	5	at East Carolina (2/16)
ER	5	at East Carolina (2/16)
BB	3	Harvard (3/2)
K	6	Liberty (4/2)

2013

П	-0.5									
l	Date	Opponent	GS	ΙP	Н	R	ER	BB	SO	DEC
l	2/16	at East Carolina		1.1	7	5	5	0	3	
l	2/19	William and Mary		2.0	1	0	0	0	1	
	2/24	Toledo		2.1	3	3	3	0	4	W
l	3/2	Harvard	*	2.2	5	3	2	3	1	
	3/15	at Clemson		1.0	0	0	0	0	1	
l	3/16	at Clemson		1.1	2	1	1	1	2	L
	3/19	Yale		1.0	0	0	0	0	2	
l	3/27	Towson		1.1	1	0	0	0	3	W
	3/29	Miami		0.1	0	0	0	0	0	
l	3/31	Miami		1.1	0	0	0	1	0	
l	4/2	at Liberty		3.1	0	0	0	0	6	
	4/8	at Wake Forest		1.0	2	3	2	0	2	
l	4/10	Radford		2.0	1	0	0	1	3	
	4/12	Georgia Tech		0.2	0	0	0	1	1	
	4/17	Old Dominion		2.0	7	2	1	0	2	
l	4/21	Florida State		0.0	1	1	0	1	0	
l	4/24	James Madison		1.2	4	3	3	1	3	
	4/27	at Virginia Tech-2		0.2	2	2	2	1	0	
	4/30	at VCU	*	2.0	0	0	0	1	1	W
	5/10	Duke		0.2	1	0	0	0	0	W
	5/14	VCU		1.0	2	1	1	1	1	
	5/18	at North Carolina		2.0	3	2	2	1	1	
	5/25	vs Florida State		0.1	1	0	0	0	0	

20 BRANDON WADDELL • FR. • LHP

- Ranks fourth among all freshmen nationally in strikeouts (73)
- Tied for 11th in ACC in strikeouts
- Took loss in last start, giving up six runs (two earned) and 10 hits in four innings vs. Virginia Tech in ACC tournament (5/22); all runs came in second inning
- Pitched career-long seven innings at UNC (5/16); gave up four runs in first three innings before shutting out UNC over final four frames
- Worked 6 1/3 innings in no decision against Duke, giving up four runs (two earned) on five hits, including pair of two-run homers (5/10)
- Picked up Friday win at Virginia Tech, working 5 2/3 innings (6ER, 8H, BB, 5K)
- Worked six innings of one-run baseball in win over Florida State (4/20); 4H, 3BB, 3K
- Suffered first loss at Georgia Tech despite good outing; worked 5 2/3 innings, allowing 2 ER, 6 H, BB (4/12)
- Had one bad inning at Wake Forest; gave up five runs, five hits in fourth inning and six runs (five earned) on nine hits in six innings in no decision (4/6)
- Struggled with control against Miami (3/29), walking three and hitting batter in three-plus innings in no-decision (4R, 3ER, 5H, 1K)
- Earned no decision vs. NC State (3/23), tossing 5 2/3 innings (2ER, 6H, 0BB, 6K)
- Pitched season-best 6 1/3 innings against Clemson (3/15), striking out eight
- Worked into seventh inning vs. Maryland; allowed three earned runs in six innings (3/9)
- Struck out 15 batters in six IP against Toledo most strikeouts by a UVa freshman since Seth Greisinger vs. UNC in 1994
- Named one of Collegiate Baseball's six National Players of the Week on Feb. 25 following his outing against Toledo
- Was first freshman to start a UVa season opener since Dave Sammons on Feb. 26, 1986, at William and Mary

SEASON/CAREER HIGHS

IP	7.0	at North Carolina (5/16)
Н	10	vs Virginia Tech (5/22)
R	6	3x, last avsVirginia Tech (5/22)
ER	6	at Virginia Tech (4/26)
BB	3	3x, last at North Carolina (5/16)
K	15	Toledo (2/22)

2013

Date	Opponent	GS	ΙP	Н	R	ER	BB	SO	DEC
2/15	at East Carolina	*	4.2	5	2	1	2	5	
2/19	Toledo	*	6.0	6	0	0	1	15	W
3/1	Harvard	*	6.0	3	0	0	2	7	W
3/9	Maryland-1	*	6.0	8	5	3	1	6	
3/15	at Clemson	*	6.1	8	5	4	2	8	
3/23	NC State	*	5.2	6	2	2	0	6	
3/29	Miami	*	3.0	5	4	3	3	1	
4/6	at Wake Forest	*	6.0	9	6	5	1	4	
4/12	at Georgia Tech	*	5.2	6	2	2	1	3	L
4/20	Florida State-1	*	6.0	4	1	1	3	3	W
4/26	at Virginia Tech	*	5.2	8	6	6	1	5	W
5/10	Duke	*	6.1	5	4	2	1	6	
5/16	at North Carolina	*	7.0	8	4	4	3	2	W
5/22	vs Virginia Tech	*	4.0	10	6	2	0	2	L

22 TREY OEST • FR. • RHP

- Has made seven midweek starts and four relief outings, earning five wins
- Opponents are batting .241 against him this year
- Has allowed 34 hits, 12 walks in 38 1/3 innings
- Worked perfect ninth inning vs. Virginia Tech in ACC tourna-
- Gave up six earned runs, five hits in two-thirds of inning in first relief outing against Radford (4/10)
- Worked 5 1/3 innings, allowed five earned runs and struck out seven in win over VMI (4/3)
- Retired final 11 batters he faced in win over Liberty (3/13)

SEASON/CAREER HIGHS

IP	6.0	2x, last vs Yale (3/19)
Н	7	VMI (4/3)
R	6	Radford (4/10)
ER	6	Radford (4/10)
BB	2	2x, last vs. James Madison (4/24)
K	7	VMI (4/3)

2013

Date	Opponent	GS	IP	Н	R	ER	BB	SO	DE
2/18	Saint Peter's	*	6.0	1	0	0	1	4	W
2/27	George Washington	*	5.0	2	0	0	2	4	W
3/13	Liberty	*	5.0	4	2	2	1	4	W
3/19	Yale	*	6.0	3	1	1	1	2	W
3/27	Towson	*	4.2	5	1	1	1	4	
4/3	VMI	*	5.1	7	5	5	1	7	W
4/10	Radford		0.2	5	6	6	1	0	
4/24	James Madison	*	2.2	5	4	4	2	2	
5/11	Duke		1.0	2	0	0	1	2	
5/14	VCU		1.0	0	0	0	1	2	
5/22	vs Virginia Tech		1.0	0	0	0	0	1	

23 DEREK FISHER • SO. • OF

Last 5 Games: .368 (7-19) Last 10 Games: .324 (12-37)

- Second-Team Preseason All-American
- Tied for fourth in career triples at UVa with 11
- Owns .431 on base percentage (fourth on team)
- Missed six games, including Miami series, with ankle injury;
- returned April 7 against Wake Forest
- Was 3-for-12 with three runs in ACC tournament
- Was 5-for-11 in UNC series; went 4-for-4 with pair of doubles
- Batted 3-for-10, scored four runs in Duke series
- Was 4-for-12 with HR in Virginia Tech series
- Went 3-for-10 in FSU series; hit 2-run homer in game 1
- Had solid series at Georgia Tech, going 5-for-11; hit solo HR and had three hits in Saturday win
- · Homered and drove in pair while going 2-for-4 vs. Radford (4/10)
- Went 2-for-9 in two games in Wake series
- Was 3-for-12 in NC State series
- Was 2-for-13 in Clemson series
- Went 4-for-4 with three extra-base hits, including walk-off double, in 7-6 win over Maryland (3/9); was 4-for-9, reached base in 9 of 14 PA in series
- Hit three-run homer in sixth inning to break tie against Toledo (2/24)
- · Homered and drove in five runs as part of three-hit day at East Carolina (2/15)

SEASON HIGHS

AB	6	at East Carolina (2/16)						
R	3	Duke (5/12)						
Н	4	2x, last at North Carolina (5/17)						
BB	2	8x, last vs Florida State (5/25)						
RBI	5	at East Carolina (2/16)						
SB	2	Saint Peter's (2/18)						
CAREER HIGHS								
~,								
AB	6	3x, last at East Carolina (2/16/13)						
		3x, last at East Carolina (2/16/13) Towson (3/28/12)						
AB								
AB R		Towson (3/28/12)						
AB R H	6 4 4	Towson (3/28/12) 4x, last at North Carolina (5/17/13)						
AB R H BB	6 4 4	Towson (3/28/12) 4x, last at North Carolina (5/17/13) 14x, last vs Florida State (5/25/13)						

25 REED GRAGNANI • SR. • INF/OF

Last 5 Games: .300 (6-20) Last 10 Games: .450 (18-40)

- First-Team All-ACC honoree (second base)
- Named to ACC All-Tournament Team
- Started 55 of 57 games at second base (played in 53)
- Fourth toughest nationally to strike out has fanned nine times in 184 at bats (1 K per 21.8 AB)
- Despite batting in bottom third of order, he ranks third on team and 14th in ACC with 48 RBI
- Was 4-for-12 with three walks in ACC tournament
- Was 4-for-11 with four runs in UNC series
- Had team-high nine hits in 14 ABs in Duke series and drove in four in series; had game-tying hit in ninth inning of comeback win
- Was 3-for-11 with four RBI in VT series
- Was 0-for-9 with three walks in FSU series, but bounced back with three hits and four RBI in midweek games
- Was UVa's top hitter in Georgia Tech series, going 6-for-8, including HR and three hits in Saturday win
- Was 3-for11 with four runs, two RBI in Wake series
- Hit tie-breaking two-run HR in eighth inning of UVa's 8-6 win Sunday at Wake (first career home run)
- Had great Miami series, going 6-for-12 with four runs and nine RBI (most by a UVa player in ACC series this year)

2x, last at Wake Forest (4/7)

- Was 2-for-8 with .500 OBP in NC State series (2 BB, 2 HBP)
- Had one hit (double) in Clemson series
- Went 3-for-10 with two walks in Maryland series

SEASON HIGHS

AB

R	3	2x, last at North Carolina (5/16)
H	4	Duke (5/12)
BB	2	4x, last at North Carolina (5/16)
RBI	4	3x, last at Virginia Tech (4/26)
SB	2	at Wake Forest (4/8)
CARE	ER HIGHS	
AB	6	2x, last at Wake Forest (4/7/13)
R	3	6x, last at North Carolina (5/16/13)
H	4	4x, last vs. Duke (5/12/13)
BB	2	10x, last vs Florida State (4/20/13)
RBI	4	3x, last at Virginia Tech (4/26/13)

27 JOSH SBORZ • FR. • RHP

- Has pitched in team-high 27 games this year, making three midweek starts
- · Batters are hitting .202 against him
- Owns two saves this year
- Pitched twice in ACC tournament, totaling 1 1/3 perfect innings against Georgia Tech (1/3) and Florida State (1)
- Worked twice in UNC series, pitching combined 2 2/3 innings in final two games
- Pitched 2 1/3 scoreless innings against VCU, allowing just one hit (5/14)
- Worked 2 2/3 perfect innings in first game of DH at Virginia Tech (4/27)
- Started and pitched three innings against Richmond (4/24)
- Worked 3 1/3 scoreless innings vs. Radford (4/10)
- Tossed four shutout innings to earn win at Liberty (4/2); allowed just one hit and two baserunners (one on error)
- Worked twice in NC State series, pitching five scoreless innings (allowed two hits, no walks)
- Made midweek start vs. Yale, going three innings to earn
- Earned win in his first college game against East Carolina (2/15)

SEASON/CAREER HIGHS

IP	4.0	at Liberty (4/2)
Н	4	2x, last vs. Old Dominion (4/17)
R	4	Old Dominion (4/17)
ER	2	4x, last vs. Richmond (4/23)
BB	2	3x, last at North Carolina (5/18)
K	5	at Liberty (4/2)

2013

Date	Opponent	GS	ΙP	Н	R	ER	BB	S0	DE
2/15	at East Carolina		2.1	2	1	0	0	4	W
2/19	William & Mary		1.0	1	2	2	2	2	
2/24	Toledo		1.2	1	0	0	0	1	S
2/27	George Washington		1.1	0	0	0	1	1	
3/1	Harvard		1.0	1	0	0	0	2	
3/9	Maryland-2		1.0	0	0	0	1	1	S
3/13	Liberty		2.0	1	0	0	1	2	
3/15	at Clemson		0.1	1	0	0	0	1	
3/16	at Clemson		0.0	1	0	0	0	0	
3/20	Yale	*	3.0	4	0	0	0	4	W
3/23	NC State-2		2.0	0	0	0	0	1	
3/24	NC State		3.0	2	0	0	0	2	
3/31	Miami		0.2	0	0	0	0		
4/2			4.0	1	0	0	0		W
4/7			0.2	1		_	0		
						-			
			1.0	0	-	-	-		
-			2.2	4		_			
		*		-					
	_			-					
				-	-	-	-		
				-	-	-			
				-	-	-			
				-	-	-	-	-	
					-	-			
5/23	vs Georgia Tech		0.1	0		0			
5/25	vs Florida State		1.0	0	0	0	0	1	
	2/15 2/19 2/24 2/27 3/1 3/9 3/13 3/15 3/16 3/20 3/23 3/24 4/7 4/10 4/12 4/17 4/23 4/27 4/30 5/10 5/14 5/17 5/18	2/15 at East Carolina 2/19 William & Mary 2/24 Toledo 2/27 George Washington 3/1 Harvard 3/9 Maryland-2 3/13 Liberty 3/15 at Clemson 3/20 Yale 3/23 NC State-2 3/24 NC State 3/31 Miami 4/2 at Liberty 4/7 at Wake Forest 4/10 Radford 4/12 at Georgia Tech 4/17 Old Dominion 4/23 Richmond 4/27 at Virginia Tech-1 4/30 at VCU 5/10 Duke 5/14 VCU 5/17 at North Carolina 5/23 vs Georgia Tech	2/15 at East Carolina 2/19 William & Mary 2/24 Toledo 2/27 George Washington 3/1 Harvard 3/9 Maryland-2 3/13 Liberty 3/15 at Clemson 3/16 at Clemson 3/20 Yale * 3/23 NC State-2 3/24 NC State 3/31 Miami 4/2 at Liberty 4/7 at Wake Forest 4/10 Radford 4/12 at Georgia Tech 4/17 Old Dominion 4/23 Richmond * 4/27 at Virginia Tech-1 4/30 at VCU 5/10 Duke 5/14 VCU 5/17 at North Carolina 5/18 at North Carolina 5/18 at North Carolina 5/23 vs Georgia Tech	2/15 at East Carolina 2.1 2/19 William & Mary 1.0 2/24 Toledo 1.2 2/27 George Washington 1.1 3/1 Harvard 1.0 3/9 Maryland-2 1.0 3/13 Liberty 2.0 3/15 at Clemson 0.0 3/20 Yale * 3.0 3/23 NC State-2 2.0 3/24 NC State 3.0 3/31 Miami 0.2 4/2 at Liberty 4.0 4/7 at Wake Forest 0.2 4/10 Radford 3.1 4/12 at Georgia Tech 1.0 4/17 Old Dominion 2.2 4/23 Richmond * 3.0 4/27 at Virginia Tech-1 2.2 4/30 at VCU 2.0 5/10 Duke 2.0 5/14 VCU 2.1 5/17 at North Carolina 0.2 5/18 at North Carolina 0.2	2/15 at East Carolina 2.1 2 2/19 William & Mary 1.0 1 2/24 Toledo 1.2 1 2/27 George Washington 1.1 0 3/1 Harvard 1.0 1 3/9 Maryland-2 1.0 0 3/13 Liberty 2.0 1 3/15 at Clemson 0.0 1 3/16 at Clemson 0.0 1 3/20 Yale * 3.0 4 3/23 NC State-2 2.0 0 3/24 NC State 3.0 2 3/31 Miami 0.2 0 4/2 at Liberty 4.0 1 4/7 at Wake Forest 0.2 1 4/10 Radford 3.1 2 4/17 Old Dominion 2.2 4 4/23 Richmond * 3.0 3 4/27 at Virginia Tech-1 2.2 0 4/30 at VCU 2.0 1<	2/15 at East Carolina 2.1 2 1 2/19 William & Mary 1.0 1 2 2/24 Toledo 1.2 1 0 2/27 George Washington 1.1 0 0 3/1 Harvard 1.0 1 0 0 3/9 Maryland-2 1.0 0 0 0 1 0 0 3/13 Liberty 2.0 1 0 0 1 1 0 0 3/15 at Clemson 0.0 1 1 0 0 1 1 0 0 1 1 0 0 1 1 0 0 1 1 0 0 0 1 1 0 0 0 1 1 0 0 0 1 1 0 0 0 1 1 0 0 0 0 0 0 0 0 0 0 0 0 0 0 0 0 0 0	2/15 at East Carolina 2.1 2 1 0 2/19 William & Mary 1.0 1 2 2 2/24 Toledo 1.2 1 0 0 2/27 George Washington 1.1 0 0 0 3/1 Harvard 1.0 1 0 0 3/9 Maryland-2 1.0 0 0 0 3/13 Liberty 2.0 1 0 0 3/15 at Clemson 0.1 1 0 0 3/16 at Clemson 0.0 1 0 0 3/20 Yale * 3.0 4 0 0 3/23 NC State-2 2.0 0 0 0 3/24 NC State 3.0 2 0 0 4/2 at Liberty 4.0 1 0 0 4/7 at Wake Forest 0.2 1 2 2 4/10 Radford 3.1 2 0 0 </th <th>2/15 at East Carolina 2.1 2 1 0 0 2/19 William & Mary 1.0 1 2 2 2 2/24 Toledo 1.2 1 0 0 0 2/27 George Washington 1.1 0 0 0 1 3/1 Harvard 1.0 1 0 0 0 0 3/9 Maryland-2 1.0 0 0 0 1 3/13 Liberty 2.0 1 0 0 0 1 3/15 at Clemson 0.1 1 0 0 0 0 0 0 0 0 0 0 0 0 0 0 0 0 0 0 0 0 0 0 0 0 0 0 0 0 0 0 0 0 0 0 0 0 0 0 0 0 0 0 0 0 0 0 0 0 0</th> <th>2/15 at East Carolina 2.1 2 1 0 0 4 2/19 William & Mary 1.0 1 2 2 2 2 2 2/24 Toledo 1.2 1 0 0 0 1 1 2/27 George Washington 1.1 0 0 0 0 1 1 3/1 Harvard 1.0 1 0 0 0 1 1 3/9 Maryland-2 1.0 0 0 0 1 1 2 3/13 Liberty 2.0 1 0 0 0 1 2 3/15 at Clemson 0.1 1 0 0 0 0 0 0 0 0 0 0 0 0 0 0 0 0 0 0 0 0 0 0 0 0 0 0 0 0 0 0 0 0 0 0 0 0 0 0</th>	2/15 at East Carolina 2.1 2 1 0 0 2/19 William & Mary 1.0 1 2 2 2 2/24 Toledo 1.2 1 0 0 0 2/27 George Washington 1.1 0 0 0 1 3/1 Harvard 1.0 1 0 0 0 0 3/9 Maryland-2 1.0 0 0 0 1 3/13 Liberty 2.0 1 0 0 0 1 3/15 at Clemson 0.1 1 0 0 0 0 0 0 0 0 0 0 0 0 0 0 0 0 0 0 0 0 0 0 0 0 0 0 0 0 0 0 0 0 0 0 0 0 0 0 0 0 0 0 0 0 0 0 0 0 0	2/15 at East Carolina 2.1 2 1 0 0 4 2/19 William & Mary 1.0 1 2 2 2 2 2 2/24 Toledo 1.2 1 0 0 0 1 1 2/27 George Washington 1.1 0 0 0 0 1 1 3/1 Harvard 1.0 1 0 0 0 1 1 3/9 Maryland-2 1.0 0 0 0 1 1 2 3/13 Liberty 2.0 1 0 0 0 1 2 3/15 at Clemson 0.1 1 0 0 0 0 0 0 0 0 0 0 0 0 0 0 0 0 0 0 0 0 0 0 0 0 0 0 0 0 0 0 0 0 0 0 0 0 0 0

29 SCOTT SILVERSTEIN • R-SR. • LHP

- · Leads team with nine wins this year (tied for third in ACC); had three wins in his first two years on mound
- Tied for fourth among all pitchers with six ACC wins this year
- Went career-long 8 2/3 innings in ACC tournament to earn win against Georgia Tech (5/23)
- Took no decision against UNC, allowing two earned runs, seven hits over six innings (5/17)
- Earned Saturday win against Duke; touched up for five unearned runs in fifth inning (5 IP, 6R, ER, 6H 3BB, 3K)
- Suffered first loss of 2013 in first game of DH at Virginia Tech (5.1 IP, 5R, 4ER, 10H, BB, 2K)
- Allowed just one hit over seven scoreless innings to earn win against Florida State (4/20); allowed just one runner to reach
- Worked seven strong innings to earn win at Georgia Tech (4/13); retired 17 of 18 batters in one stretch
- Gave up four earned runs, six hits in 3 2/3 innings in no deci- **2011** sion at Wake (4/7)
- Worked 6 2/3 innings of one-run baseball against Miami (3/30), tying career high in strikeouts with nine; retired 14 of 15 batters from second to seventh innings
- Pitched four shutout innings against NC State before Wolfpack got to him for three runs; earned win (3/23)
- Fired six shutout innings to earn win over Maryland in second game of doubleheader (3/9)

SEASON HIGHS

IP	8.2	vs Georgia Tech (5/23)
Н	10	2x, last vs Georgia Tech (5/23)
R	6	2x, last vs. Duke (5/11)
ER	5	at Clemson (3/16)
BB	3	3x, last vs. Duke (5/11)
K	9	2x, last at Georgia Tech (4/13)
CARE	ER HIGHS	-
IP	8.2	vs Georgia Tech 5/23/13)
Н	10	2x, last vs Georgia Tech (5/23/13)
R	6	2x, last vs. Duke (5/11/13)
ER	5	at Clemson (3/16/13)
BB	4	2x, last vs. Clemson (3/23/13)
K	9	3x, last at Georgia Tech (4/13/13)
		_
AB	4	Stony Brook (4/7/09)
R	1	2x, last at Virginia Tech (4/1/11)
Н	1	5x, last at Virginia Tech (4/1/11)
BB	1	3x, last Rider (3/4/11)
RBI	2	Bucknell (2/21/09)
SB	-	

2013

Date	Opponent	GS	IP	Н	R	ER	BB	S0	DEC
2/16	at East Carolina	*	5.0	7	4	2	2	2	
2/23	Toledo	*	6.1	4	0	0	2	4	W
3/2	Bucknell-1	*	7.0	7	4	3	0	5	W
3/9	Maryland-2	*	6.0	4	0	0	3	3	W
3/16	at Clemson	*	3.1	7	6	5	1	3	
3/23	NC State-2	*	5.0	6	3	3	0	5	W
3/30	Miami	*	6.2	3	1	1	2	9	W
4/7	at Wake Forest	*	3.2	6	4	4	1	2	
4/13	at Georgia Tech	*	7.0	2	1	1	2	9	W
4/20	Florida State- 2	*	7.0	1	0	0	3	6	W
4/27	at Virginia Tech-1	*	5.1	10	5	4	1	2	L
5/11	Duke	*	5.0	6	6	1	3	3	W
5/17	at North Carolina	*	6.0	7	2	2	1	4	
5/23	vs Georgia Tech	*	8.2	10	2	2	2	6	W

2012

2012									
Date	Opponent	GS	IP	Н	R	ER	BB	SO	DI
2/22	vs. James Madison	*	5.0	0	2	1	3	4	
2/25	Monmouth	*	7.0	3	1	1	2	8	W
3/3	Seton Hall	*	6.0	6	3	1	1	3	L
3/10	Virginia Tech	*	6.0	3	3	3	2	9	
3/17	at Florida State	*	4.1	5	5	1	4	4	L
3/23	Clemson	*	6.0	5	1	1	4	3	W
3/30	at NC State	*	6.0	7	4	4	3	2	L
4/8	Wake Forest	*	4.1	3	1	1	3	3	
4/14	North Carolina	*	3.2	3	4	2	2	2	L
4/21	at Duke	*	2.0	4	3	3	1	1	
4/29	at Miami	*	2.0	4	4	4	3	0	
5/9	High Point	*	2.0	2	1	1	0	1	
5/12	Georgia Tech	*	4.0	3	2	2	0	2	
5/18	at Maryland	*	3.2	7	3	3	3	0	
5/25	vs. Georgia Tech	*	2.1	4	4	4	1	1	L

Date	Opponent	GS	ΙP	Н	R	ER	BB	S0	DEC
2/27	East Carolina		1.0	0	0	0	0	1	
3/2	Niagara		0.2	0	0	0	0	0	
3/8	Marshall		0.0	1	0	0	0	0	
3/13	at Clemson		0.2	1	0	0	0	0	
3/20	Florida State		0.1	1	1	1	0	0	
3/23	Towson		2.0	1	0	0	0	2	
4/10	at Georgia Tech		1.1	4	3	3	2	1	
4/13	Coastal Carolina		0.2	2	1	1	0	1	
4/17	Duke-2		2.0	0	0	0	0	2	
4/20	Richmond	*	3.0	1	0	0	2	2	W
5/3	at VCU		1.0	2	1	0	1	1	
5/19	at North Carolina		1.0	2	1	1	0	0	

31 JOE McCARTHY • FR. • OF/1B

Last 5 Games: .227 (5-22) Last 10 Games: .391 (18-46)

- ACC Freshman of the Year and Second-Team All-ACC honoree
- Has started 55 of 57 games this year
- Missed two midweek games (April 23-24) with jammed finger; returned vs. Virginia Tech
- Has reached base safely in 51 of 55 games; was only ACC player to reach base safely in each contest this year prior to April 14 when he went 0-for-3 at Georgia Tech (36 games)
- His .455 on base percentage ranks third on team and nine in ACC; had .458 OBP in ACC games (fifth in league)
- · Ranks fourth among all freshmen nationally in OBP
- Posted .357 batting average in ACC play (seventh among all players)
- Leads team with 45 walks (fifth in ACC, 18th nationally)
- Was 3-for-12 in ACC tournament; homered against Florida
- Went 3-for-14 in UNC series
- Was 8-for-14 with three doubles, four RBI in Duke series
- Was 4-for-12 with with three runs, two RBI in VT series
- Had two hits, two RBI in eight ABs in FSU series
- Was 2-for-9 with three walks in Georgia Tech series
- Went 6-for-13 with five runs in Wake series; was 4-for-6 with two homers, four RBI in Monday finale
- Was 5-for-14 with three RBI in Miami series
- Went 2-for-9 in NC State series
- Was 4-for-15 in Clemson series
- Was 2-for-3 with two walks, two runs against Liberty (3/13)

- Scored three runs, including game winner, in walkoff win over Maryland (3/9); went 3-for-10 in series
- Homered, drove in three against Harvard (3/2)
- Had three hits, drove in four runs and reached base five times at ECU (2/16)

SEASON/CAREER HIGHS

JENS	OII, CAIL	EKINGIS
AB	6	4x, last at North Carolina (5/18)
R	3	2x, last at Wake Forest (4/8)
Н	4	3x, last vs. VCU (5/14)
BB	3	2x, last at Georgia Tech (4/13)
RBI	4	3x, last vs VCU (5/14)
SB	1	10x, last at North Carolina (5/16)

32 GEORGE RAGSDALE • FR. • INF

Last 5 Games: 1.000 (1-1) Last 10 Games: 1.000 (1-1) • Has played in five games this year

• Picked up first career hit against Yale (3/20)

SEASON/CAREER HIGHS

AB	2	Yale (3/20)
R	1	2x, last vs. VCU (5/14)
Н	1	2x, last vs. VCU (5/14)
BB	-	
RBI	1	2x, last vs. Yale (3/20)
SB	-	

33 NICK HOWARD - SO. - INF/RHP

BATTING

Last 5 Games: .100 (2-20) **Last 10 Games:** .229 (8-35)

- Named to watch list for John Olerud Two-Way Player of Year Award
- Owns hits in 33 of his 45 starts at plate
- Has batted and pitched in Sunday game three times this year
- against Miami, NC State and Maryland
- Of his 45 starts, 37 have come at third base, seven at short-stop and one at DH
- Had career-best 10-game streak from March 9-24
- Was 2-for-14 in ACC tournament; homered in Georgia Tech game
- Was 2-for-11 in UNC series
- Cranked three-run homer against VCU (5/14)
- Went 2-for-6 in Duke series, making first two starts at SS
- Was 2-for-5 in game one of Virginia Tech series
- Went 5-for-5 with three RBI on April 23 vs. Richmond
- Hit in one game of FSU series, going 2-for-5 with first career HR in game 1 of Saturday DH
- Had two hits in opening game of Georgia Tech series; went 2-for-8 in series
- Was 2-for-10 in Wake series
- Recorded three hits in Miami series
- \bullet Went 4-for-12 in NC State series; had three hits in second game of DH
- Was 2-for-9 in Clemson series
- Went 4-for 11 with two walks in Maryland series

PITCHING

- Sunday starting pitcher for much of year
- Struck out 52, walked 15 this year
- Has allowed only 14 extra-base hits (8 2B, 4 3B, 2 HR)
- Picked up win in ACC tournament against Florida State after pitching scoreless 12th inning (5/25)
- Did not earn decision in last start against Duke, going 3 2/3 innings, allowing four runs (three earned) and eight hits
- Took loss at Virginia Tech after giving up seven earned runs, six hits in 2 1/3 innings (4/27)
- \bullet Went 6 2/3 strong innings against Florida State to earn fifth win (ER, 5H, 3BB, 4K)
- Pulled after 3 1/3 innings at Georgia Tech; took loss after giving up 3R, 2ER, 5H, 2BB in rain-shortened game (4/14)
- Had best start of season at Wake; took no-hitter into sixth inning in earning win (career-high 7 1/3 IP, 3R, 0ER, 3H, 2BB, 6K)
- Struggled with control against Miami; gave up four first-inning runs (4 1/3 IP, 4ER, 5H, 3BB, 4K)
- Worked 4 1/3 innings, allowed two earned runs in no decision against NC State (3/24)
- Pitched six innings and allowed two earned runs to earn win over Clemson (3/17)
- Worked into seventh inning for first time against Maryland (3/10), but was tagged with loss (6 1/3IP, 4R, 1ER, 8K)
- Struck out career-best 11 in win over Bucknell (3/3)
- Worked 10 scoreless innings in earning wins over William and Mary (2/19) and Toledo (2/24)

SEASON HIGHS

AB	6	2x, last vs Florida State (5/25)
R	3	Toledo (2/22)
Н	5	Richmond (4/23)
BB	2	Maryland (3/10)
RBI	3	4x, last vs VCU (5/14)
SB	1	George Washington (2/27)

IP	7.1	at Wake Forest (4/8)
Н	8	Duke (5/12)
R	7	at Virginia Tech (4/27)
ER	7	at Virginia Tech (4/27)
BB	3	2x, last vs Florida State (4/21)
K	11	Bucknell (3/3)

CAREER HIGHS

AB	6	2x, last vs Florida State (5/25/13)
R	3	2x, last vs. Toledo (2/22/13)
Н	3	Toledo (2/22/13)
BB	2	3x, last vs. Maryland (3/10/13)
RBI	3	2x, last vs. George Washington (2/27/13)
SB	1	2x, last vs. George Washington (2/27/13)

IP	7.1	at Wake Forest (4/8/13)
Н	8	Duke (5/12/13)
R	7	at Virginia Tech (4/27/13)
ER	7	at Virginia Tech (4/27/13)
BB	3	3x, last vs. Florida State (4/21/13)
K	11	Bucknell (3/3/13)

2013

Date	Opponent	GS	ΙP	Н	R	ER	BB	SO	DEC
2/19	William & Mary	*	6.0	5	0	0	0	2	W
2/24	Toledo	*	4.0	4	0	0	1	1	
3/3	Bucknell	*	6.0	5	1	1	0	11	W
3/10	Maryland	*	6.1	6	4	1	0	8	L
3/17	at Clemson	*	6.0	7	2	2	1	3	W
3/24	NC State	*	4.1	6	2	2	2	3	
3/31	Miami	*	4.1	5	4	4	3	4	L
4/8	at Wake Forest	*	7.1	3	3	0	2	6	W
4/13	at Georgia Tech	*	3.1	5	3	2	2	4	L
4/21	Florida State	*	6.2	5	1	1	3	4	W
4/27	at Virginia Tech-2	*	2.1	6	7	7	1	1	L
5/12	Duke	*	3.2	8	4	3	0	3	
5/25	vs. Florida State		1.0	1	0	0	0	2	W

2012

Date	Opponent	GS	IP	Н	R	ER	BB	SO	DEC
2/26	Monmouth		1.1	1	0	0	0	3	
3/14	Marist		2.1	2	0	0	0	2	
3/21	VMI		3.0	3	0	0	0	6	
3/28	Towson		4.1	5	2	2	0	4	W
4/4	JMU		3.0	2	0	0	1	3	
4/8	Wake Forest		0.2	0	0	0	1	1	
4/9	Wake Forest		0.0	1	0	0	1	0	
4/11	George Washington		2.0	1	0	0	0	3	
4/14	North Carolina		3.1	3	1	0	0	1	
4/17	Richmond		2.2	3	1	1	1	3	
4/24	Radford		2.0	1	1	1	1	0	
4/25	at VCU		1.2	4	3	3	0	3	
5/9	High Point		1.2	0	0	0	0	2	
5/11	Georgia Tech		1.0	0	0	0	0	1	W
5/12	Georgia Tech		2.0	0	0	0	0	0	
5/13	Georgia Tech		1.0	1	0	0	0	0	
5/18	at Maryland		5.1	2	0	0	1	1	W
5/25	vs. Georgia Tech		0.2	4	6	6	3	0	
6/3	Oklahoma		3.2	1	1	0	3	4	

34 ARTIE LEWICKI • JR. • RHP

- Has made two Wednesday starts, pitching one inning in each while on strict pitch count
- Made first appearance of season April 10 against Radford
- Underwent offseason arm surgery on Aug. 7, 2012; was cleared to return in early April

CAREER HIGHS

IP	7.0	3x, last vs. Florida State (5/26/12)
Н	9	Appalachian State (6/3/12)
R	6	Appalachian State (6/3/12)
ER	6	Appalachian State (6/3/12)
BB	3	3x, last vs. Appalachian State (6/3/12)
K	5	3x, last at Maryland (5/19/12)

2013

Date	Opponent	GS	IP	Н	R	ER	BB	SO	DEC
4/10	Radford	*	1.0	2	3	2	1	0	L
4/17	Old Dominion	*	1.0	1	1	1	2	0	

2012

Date	Opponent	GS	ΙP	Н	R	ER	BB	SO	DEC
2/18	vs. James Madison		2.2	3	2	1	1	2	
2/22	William and Mary		3.1	2	1	1	1	2	
2/28	Liberty	*	3.0	5	5	4	2	2	L
3/6	at James Madison	*	3.2	2	4	4	3	3	
3/11	Virginia Tech	*	5.0	3	1	0	0	5	
3/19	at Florida State		2.1	3	1	1	1	3	
3/25	Clemson	*	6.0	6	2	2	2	4	W
4/1	at NC State	*	5.1	5	2	2	1	4	
4/9	Wake Forest	*	3.1	6	2	2	0	1	
4/15	North Carolina	*	4.1	6	4	4	1	3	L
4/21	Duke	*	7.0	6	3	2	1	1	W
4/30	at Miami	*	6.1	3	2	2	1	5	W
5/13	Georgia Tech	*	7.0	4	2	2	3	2	
5/19	at Maryland	*	6.2	3	4	0	0	5	
5/26	vs. Florida State	*	7.0	3	0	0	2	4	W
6/3	Appalachian State	*	4.2	9	6	6	3	4	L

2011

Date	Opponent	GS	IP	Н	R	ER	BB	SO	DEC
3/5	Cornell		1.1	0	0	0	0	2	
3/13	at Clemson		1.0	0	0	0	0	0	
3/16	James Madison		0.0	0	0	0	2	0	
3/20	Florida State		2.0	1	1	1	1	3	L
3/23	Towson		1.0	0	0	0	0	2	
4/10	at Georgia Tech		1.0	0	0	0	0	1	
4/15	Duke		1.0	0	0	0	1	1	
5/3	at VCU		1.0	0	0	0	1	0	
5/19	at North Carolina		1.0	0	0	0	1	1	

35 DAVID ROSENBERGER • FR. • LHP

- Has made 18 appearances out of bullpen
- Opponents are batting just .211 against him
- Fired three scoreless innings and allowed just one hit in ACC tournament game against Virginia Tech (5/25)
- Worked 10th and 11th innings at UNC to earn win (5/18)
- Had streak of 13 straight scoreless innings snapped at UNC
- Tossed 1 1/3 scoreless innings against Virginia Tech in second game of DH (4/27)
- Pitched three scoreless innings to earn first career win against Richmond (4/23)
- Tossed scoreless inning in game 1 of series against Florida State (4/20)
- Pitched twice in Clemson series

SEASON/CAREER HIGHS

IP	3.0	Richmond (4/23)
Н	4	Richmond (4/23)
R	3	at North Carolina (5/18)
ER	2	at North Carolina (5/18)
BB	2	Richmond (4/23)
K	2	6x, lastvs Virginia Tech (5/22)

2013									
Date	Opponent	GS	IP	Н	R	ER	BB	SO	DEC
2/15	at East Carolina		2.0	1	1	1	0	2	
2/18	Saint Peter's		1.0	1	0	0	0	1	
3/2	Bucknell		2.0	0	0	0	0	2	
3/13	Liberty		0.0	0	0	0	0	0	
3/16	at Clemson		1.2	0	0	0	0	0	
3/17	at Clemson		0.2	2	1	1	0	0	
3/20	Yale		2.0	2	0	0	0	2	
3/27	Towson		0.2	2	0	0	0	1	
4/10	Radford		0.1	1	0	0	0	0	
4/20	Florida State		1.0	0	0	0	0	1	
4/23	Richmond		3.0	4	0	0	2	2	W
4/27	at Virginia Tech-2		1.1	1	0	0	0	2	
4/30	at VCU		2.0	0	0	0	0	1	
5/11	Duke		1.0	1	0	0	1	0	
5/14	VCU		0.2	0	0	0	0	1	
5/18	at North Carolina		2.0	3	3	2	0	1	W
5/22	vs Virginia Tech		3.0	1	0	0	0	2	

37 THOMAS WOODRUFF • SO. • INF

Last 5 Games: .000 (0-1) Last 10 Games: .000 (0-1)

• Has appeared in seven games as pinch hitter

SEASON HIGHS

AB	1	4x, last vs. Duke (5/11)
R	1	Yale (3/19)
Н	-	
BB	1	2x, last vs. VCU (5/14)
RBI	1	Duke (5/11)
CD		

CAREER HIGHS

AB	1	7x, last vs. Duke (5/11/13)
R	1	2x, last vs. Yale (3/19/13)
Н	1	Marist (3/14/12)
BB	1	3x, last vs. VCU (5/14/13)
RBI	1	2x, last vs. Duke (5/11/13)
SB	-	

38 MIKE PAPI • SO. • OF/1B

Last 5 Games: .300 (6-20) Last 10 Games: .429 (18-42)

- First-Team All-ACC honoree (outfield)
- Named ACC Player of Week last two weeks of regular season
- Has started last 33 games for Virginia
- Ranks first in ACC in batting (.400), on-base percentage (.536) and slugging (.645)
- Entering the weekend he ranks first nationally in OBP, seventh in batting and 24th in slugging
- Since being inserted into lineup March 15 at Clemson, he is batting .425 (57-for-134) with 49 runs, 48 RBI (41 games)
- Had career-best 10-game hit streak snapped April 2 at Liberty (20-for-32 during streak)
- Has reached base safely in 39 of his 47 games
- Third on team with six home runs; four have been gametying or go-ahead blasts, including two grand slams
- Has gone 14-for-27 in last seven games in leadoff spot in batting order
- Went 5-for-13 with four runs, four RBI in UNC series
- Named ACC Co-Player of Week after going 6-for-11 with eight RBI in Duke series
- Reached base safely in all six plate appearances at VCU (4/30), going 3-for-3 with three walks
- Was 4-for-12 with three runs in VT series

- Was 2-for-9 with pair of RBI in FSU series
- Cranked game-tying grand slam in seventh inning vs. Old Dominion; drove in career-high five runs in game (4/17)
- Was 1-for-8 with two runs in Georgia Tech series
- Was 4-for-10 with six walks, seven RBI in Wake series
- \bullet Hit two-out grand slam on 0-2 pitch in ninth inning of to rally UVa for 7-6 win in game one at Wake (4/6)
- Was 6-for-10 with six runs, three doubles in Miami series; had four hits in series opener
- Was 2-for-4 against NC State (3/23, game 2)
- Hit game-tying pinch-hit single in ninth inning against Clemson, then cranked go-ahead solo HR in 11th (3/15)
- Was 5-for-7 in Clemson series and 5-for-8 in Yale series
- Scored twice and tripled in win over Bucknell (3/3)
- Hit three-run homer and drove in four runs in win over Harvard (3/2)

SEASON HIGHS

AB	6	at North Carolina (5/18)
R	3	5x, last vs. VCU (5/14)
Н	4	2x, last vs. Duke (5/11)
BB	4	at Wake Forest (4/7)
RBI	5	Old Dominion (4/17)
SB	1	5x, last vs Georgia Tech (5/23)

CAREER HIGHS

AB	6	at North Carolina (5/18/13)
R	3	5x, last vs. VCU (5/14/13)
Н	4	2x, last vs. Duke (5/11/13)
BB	4	at Wake Forest (4/7/13)
RBI	5	Old Dominion (4/17/13)
SB	2	Monmouth (2/24)

39 AUSTIN YOUNG • JR. • RHP

- Has worked out of the bullpen in 25 games this year (tied for team lead), including all three contests in Clemson and Miami series
- Owns four ACC wins this year and has held opposing batters to .167 batting average in ACC games
- Made 16 appearances in ACC games (second in conference)
- Has allowed just three earned runs this year; had streak of 14 consecutive scoreless innings over seven outings snapped April 8 at Wake Forest
- Tossed 2 1/3 innings, allowed one unearned run to earn win against James Madison (4/24)
- Pitched 1 2/3 scoreless innings in two games at Georgia Tech
 Worked three scoreless innings at Wake to earn fourth win
- Pitched 5 1/3 scoreless innings in Miami series; earned win in game 1 after tying career high with 3 2/3 innings pitched
- Worked twice in NC State series, allowing just one of 13 batters to reach base (on error)
- \bullet Earned two wins in NCSU series, escaping jams in both games

Miami (3/29)

2011

SEASON HIGHS

Н	3	2x, last vs. Maryland (3/9)
R	4	vs. Virginia Tech (5/22)
ER	4	vs. virginia Tech (5/22)
BB	2	2x last, vs. Virginia Tech (4/7)
K	4	Maryland (3/9)
CARE	ER HIGHS	
IP	3.2	2x, last vs Miami (3/29/13)
Н	6	vs. Georgia Tech (5/25/12)
R	7	vs. Georgia Tech (5/25/12)
ER	7	vs. Georgia Tech (5/25/12)
BB	2	2x, last at Wake Forest (4/7/13)
K	4	2v last vs Maryland (3/9/13)

2013									
Date	Opponent	GS	IP	Н	R	ER	BB	SO	DEC
2/24	Toledo		1.0	0	0	0	1	0	
2/27	George Washington		1.0	0	0	0	0	2	
3/1	Harvard		2.0	3	0	0	0	2	
3/9	Maryland-1		1.2	3	1	1	0	4	
3/13	Liberty		2.0	2	0	0	0	2	
3/15	at Clemson		0.2	0	0	0	1	0	
3/16	at Clemson		0.2	0	0	0	0	1	
3/17	at Clemson		0.1	1	1	1	0	0	
3/23	NC State-1		3.1	0	0	0	0	3	W
3/24	NC State		0.2	0	0	0	0	0	W
3/29	Miami		3.2	2	0	0	1	2	W
3/31	Miami		1.2	0	0	0	0	1	
4/2	at Liberty		0.2	0	0	0	0	1	
4/3	VMI		1.0	1	0	0	0	1	
4/7	at Wake Forest		3.0	1	0	0	2	3	W
4/8	at Wake Forest		0.0	1	1	1	0	0	
4/12	at Georgia Tech		0.2	1	0	0	0	2	
4/13	at Georgia Tech		1.0	0	0	0	0	2	
4/17	Old Dominion		0.1	0	0	0	0	0	
4/21	Florida State		0.1	0	0	0	0	0	
4/24	James Madison		2.1	2	1	0	1	3	W
5/12	Duke		1.0	2	0	0	0	1	
5/14	VCU		1.0	0	0	0	0	1	
5/17	at North Carolina		0.2	0	0	0	1	0	
5/18	at North Carolina		0.0	0	0	0	1	0	
5/22	vs Virginia Tech		1.0	2	4	4	2	1	
5/25	vs Florida State		.1	0	1	1	1	0	

Date	Opponent	GS	IP	Н	R	ER	BB	SO	DEC
2/18	at Coastal Carolina		1.0	2	1	1	0	1	
2/25	Monmouth		1.0	0	0	0	0	2	
3/6	at James Madison		3.0	0	0	0	1	4	W
3/11	Virginia Tech		0.1	1	2	0	0	0	
3/13	Marist		2.1	2	0	0	1	2	
3/17	at Florida State		1.2	2	3	3	1	2	
3/19	at Florida State		0.2	0	1	1	0	1	
3/25	Clemson		2.0	0	0	0	0	0	
3/27	Towson		1.0	0	0	0	0	1	
3/30	at NC State		2.0	2	1	1	0	2	
4/1	at NC State		0.2	1	0	0	1	0	
4/8	Wake Forest		2.0	3	1	1	0	2	
4/13	North Carolina		1.0	3	1	1	0	2	L
4/17	Richmond		3.2	4	2	2	0	3	
4/20	at Duke		1.0	0	0	0	0	2	
4/24	Radford		1.1	2	0	0	0	3	
4/25	at VCU		1.2	2	0	0	0	0	
4/29	at Miami		0.2	0	0	0	0	0	
5/9	High Point		1.0	1	1	1	1	1	
5/25	vs. Georgia Tech		3.1	6	7	7	2	2	
6/1	Army		2.0	0	0	0	1	0	

2012

Date	Opponent	GS	IP	Н	R	ER	BB	SO	DEC
3/2	Niagara		0.2	0	0	0	0	2	
3/4	Rider		2.0	1	0	0	1	2	
3/22	Towson		1.0	0	0	0	0	2	

42 BRETT LISLE • R-FR. • LHP

• Made first career appearance with scoreless ninth inning at VCU (4/30)

SEASON/CAREER HIGHS

IP	1.0	VCU (4/30)
Н	-	_
R	-	
ER	-	
BB	-	
K	_	

2013

Date	Opponent	GS	ΙP	Н	R	ER	BB	SO	DEC
4/30	at VCU		1.0	0	0	0	0	0	
5/14	VCU		0.1	0	0	0	0	0	

46 NATHANIEL ABEL • SO. • LHP

- Has made six appearances this year
- Struck out batter to strand pair of runners in seventh inning against James Madison (4/24)
- Worked scoreless inning against Richmond (4/23)
- Pitched career-high 2 1/3 innings out of bullpen in win over Harvard (3/2)

SEASON HIGHS IP 2.1

Н	3	Yale (3/19)
R	2	2x, last vs. Duke (5/11)
ER	2	2x, last vs. Duke (5/11)
BB	3	Toledo (2/22)
K	2	2x, last vs. Richmond (4/23)
CARE	ER HIGHS	
IP	2.1	Harvard (3/2/13)
Н	3	atYale (3/19/13)
R	3	at Florida State (3/19/12)
ER	3	at Florida State (3/19/12)
BB	3	Toledo (2/22/13)
K	2	2x, last vs. Richmond (4/23/13)

2013

Date	Opponent	GS	IP	Н	R	ER	BB	SO DEC
2/22	Toledo		1.1	0	0	0	3	1
3/2	Harvard-2		2.1	1	1	1	1	2
3/19	Yale		1.0	3	2	2	0	0
4/23	Richmond		1.0	1	0	0	1	2
4/24	James Madison		0.1	0	0	0	0	1
5/11	Duke		1.0	1	2	2	1	0

2012

Date	Opponent	GS	IP	Н	R	ER	BB	SO	DEC
2/26	Monmouth		0.1	0	0	0	0	1	
2/28	Liberty		0.1	1	0	0	1	0	
3/14	Marist		0.2	0	0	0	0	1	
3/19	at Florida State		1.0	2	3	3	1	0	
3/28	Towson		1.0	0	0	0	0	1	
4/4	James Madison		1.0	1	2	0	2	1	
4/11	George Washington		1.0	1	0	0	0	0	

47 WHIT MAYBERRY • R-JR. • RHP

- Returned from elbow surgery Feb. 16 after missing most of 2012 season
- Allowed eight earned runs in 43 innings (1.67 ERA, .224 BAA)
- Started at UNC and worked five innings of one-run baseball (5/18; 5H, OBB, OK)
- Made first start against VCU, going 2 2/3 innings to earn win (5/14)
- Pitched 3 1/3 innings to earn save in first game of Virginia

Tech series (4/26)

- Worked two scoreless innings at Wake Forest to earn third win of year (4/6)
- Came in and recorded one out March 30 vs. Miami to get out of two-on, two-out jam without allowing run to score
- Escaped second/third, none out jam without any damage in seventh inning against Maryland (3/9)
- Notched win with four innings of one-run relief against Harvard (3/2)
- Earned win in first game back with 2 2/3 scoreless innings of relief at East Carolina (2/16)

SEASON HIGHS

IP	5.1	vs Florida State(5/25)
Н	5	at North Carolina (5/18)
R	3	2x, last vs Florida State (5/25)
ER	3	vs Florida State (5/25)
BB	2	2x, last vs. Yale (3/20)
K	4	4x, last vs. Richmond (4/23)
CARE	ER HIGHS	
IP	6.0	3x, last vs. Wright State (3/3/12)
Н	8	Wright State (3/3/12)
R	5	at VMI (4/14/11)
ER	4	2x, last vs. Florida State (3/20/11)
BB	4	Virginia Tech (3/9/12))

2x, last vs. Virginia Tech (3/9/12)

2013

Harvard (3/2)

ı	2013									
ı	Date	Opponent	GS	IP	Н	R	ER	BB	SO	DEC
ı	2/16	at East Carolina		2.2	1	0	0	2	1	W
ı	2/23	Toledo		2.2	1	0	0	0	4	S
ı	3/2	Harvard-2		4.0	4	1	1	1	2	W
ı	3/9	Maryland-2		2.0	4	0	0	0	2	
ı	3/16	at Clemson		1.2	1	0	0	1	0	
ı	3/20	Yale		2.0	0	0	0	2	4	
ı	3/27	Towson		2.0	0	0	0	0	4	
ı	3/30	Miami		0.1	0	0	0	0	0	
ı	4/3	VMI		1.2	3	1	1	0	2	
ı	4/6	at Wake Forest		2.0	1	0	0	0	1	W
ı	4/10	Radford		1.2	0	0	0	0	1	
ı	4/13	at Georgia Tech		1.0	2	1	1	0	1	
ı	4/17	Old Dominion		1.1	2	2	1	0	1	
ı	4/20	Florida State-1		2.0	2	1	1	0	0	
ı	4/23	Richmond		2.0	1	0	0	1	4	
ı	4/26	at Virginia Tech		3.1	2	0	0	0	3	S
ı	4/30	at VCU		2.0	3	3	0	0	2	
ı	5/11	Duke		1.0	1	0	0	1	1	
ı	5/14	VCU	*	2.2	2	2	2	0	0	W
	5/18	at North Carolina	*	5.0	5	1	1	0	0	
ı	5/25	vs. Florida State	*	5.1	4	3	3	1	1	

2012 Date

Date	Opponent	GS	ΙP	Н	R	ER	BB	S0	DE
2/18	at Coastal Carolina	*	6.0	6	2	2	0	4	W
2/26	Monmouth	*	6.0	6	0	0	0	3	W
3/3	Wright State	*	6.0	8	3	3	0	7	
3/9	Virginia Tech	*	5.2	7	3	3	4	7	
3/19	at Florida State	*	3.1	4	3	3	2	3	

2011 Date

Date	Opponent	GS	ΙP	Н	R	ER	BB	S0	DEC
	vs. UAB		1.2	4	3	2	0	1	
2/24	VMI		2.2	3	0	0	0	2	W
2/27	East Carolina		0.2	1	0	0	1	1	
	Cornell	*	5.0	6	1	1	1	3	W
3/12	at Clemson		2.0	2	1	1	1	2	W
3/18	Florida State		0.1	1	0	0	1	0	

3/20	Florida State		1.0	3	4	4	0	1	
3/23	Towson	*	5.0	4	0	0	1	4	W
1/1	at Virginia Tech		3.0	2	1	1	0	4	S
1/13	Coastal Carolina		1.1	1	0	0	0	1	
1/17	Duke-2		1.0	2	1	1	0	2	
1/20	Richmond		3.0	3	0	0	2	4	
7/3	at VCII		1 0	Λ	Λ	Λ	Λ	Λ	

2010

Date	Opponent	GS	IP	Н	R	ER	BB	SO	DEC
2/20	at East Carolina		0.2	0	0	0	0	0	
2/24	George Washington		1.1	1	0	0	0	2	
2/28	Rhode Island		1.0	0	0	0	0	2	
3/13	at Florida State		2.0	1	2	2	2	3	
3/17	at James Madison		1.1	2	1	1	0	2	
3/21	Boston College		2.0	4	0	0	0	3	
3/27	Clemson-1		1.1	1	3	3	2	0	L
3/31	Towson		1.0	3	2	2	1	2	
4/7	Radford	*	5.0	3	1	1	1	2	W
4/14	at VMI	*	3.2	6	5	4	1	3	L
4/21	George Mason	*	3.0	4	2	1	1	1	
4/28	Georgetown	*	1.2	3	1	1	2	4	
5/27	vs. Florida State		0.1	2	2	2	1	0	

20	13 VIRGINIA E	BASEBA	ALL	ROS	ΓER			ALPHABETICAL No. Name
No.	Name	Pos.	B/T	Ht.	Wt.	CI.	Hometown/Previous School	46 Abel, Nathani
2	John LaPrise	INF	L/R	6-3	175	Fr.	Exton, Pa./Devon Prep	30 Amaro, Rob
3	Kyle Crockett	LHP	L/L	6-2	170	Jr.	Poquoson, Va./Poquoson	— 16 Bennie, Rob — 15 Carrico, Tyler.
6	Cameron Tekker	RHP	R/R	6-3	185	Fr.	Waxhaw, N.C./Cuthbertson	7 Cogswell, Bra
7	Branden Cogswell	INF	L/R	6-2	170	So.	Ballston Lake, N.Y./Shenendehowa	8 Coman, Robb
8	Robbie Coman	C/RHP	R/R	6-1	205	Fr.	Lake Worth, Fla./Park Vista	3 Crockett, Kyle
9	Kenny Towns	INF/C	R/R	5-11	185	So.	Burke, Va./Lake Braddock	28 Doherty, Kevi
10	Brandon Downes	OF/C	R/R	6-3	190	So.	South Plainfield, N.J./South Plainfield	10 Downes, Brar
11	Scott Williams	C/RHP	R/R	6-1	190	Fr.	Berwyn, Pa./Conestoga	23 Fisher, Derek.
13	Jared King	INF	R/R	6-0	205	R-Sr.	Radford, Va./Pulaski County	— 25 Gragnani, Rec
14	Colin Harrington	0F	R/R	5-10	190	R-Jr.	Johnstown, Pa./Bishop McCort	14 Harrington, C 33 Howard, Nick
15	Tyler Carrico	RHP	R/R	6-0	180	Fr.	Midlothian, Va./James River	18 Irving, Nate
16	Rob Bennie	OF/INF	R/R	6-2	205	 Fr.	Stroudsburg, Pa./Stroudsburg	13 King, Jared
18	Nate Irving	(R/R	6-0	220	So.	Yonkers, N.Y./Riverdale	19 Kirby, Nathan
19	Nathan Kirby	LHP	L/L	6-2	185	Fr.	Midlothian, Va./James River	— 2 LaPrise, John
20	Brandon Waddell	LHP	L/L	6-2	160	Fr.	Houston, Texas/Clear Lake	— 34 Lewicki, Artie
20 21	Barrett O'Neill	RHP	R/R	6-1	205	So.	Ashland, Mass./The Dexter School	42 Lisle, Brett
21 22		RHP	R/R	6-3	205		Dover, Fla./Durant	47 Mayberry, Wh
22 23	Trey Oest	OF				Fr. So.	Rexmont, Pa./Cedar Crest	31 McCarthy, Joe 21 O'Neill, Barre
	Derek Fisher		L/R	6-3	210			22 Oest, Trey
25	Reed Gragnani	INF/OF	S/R	6-0	175	Sr.	Richmond, Va./Mills E. Godwin	38 Papi, Mike
27	Josh Sborz	RHP	R/R	6-3	225	Fr.	McLean, Va./McLean	— 32 Ragsdale, Geo
28	Kevin Doherty	LHP	R/L	6-0	185	Fr.	Laytonsville, Md./Good Counsel	— 35 Rosenberger,
29	Scott Silverstein	LHP	L/L	6-6	240	R-Sr.	Olney, Md./St. John's College H.S.	27 Sborz, Josh
30	Rob Amaro	INF/C	R/R	6-3	205	R-Jr.	Philadelphia, Pa./William Penn Charter	29 Silverstein, Sc
31	Joe McCarthy	0F/1B	L/L	6-3	225	Fr.	Scranton, Pa./Scranton	6 Tekker, Came
32	George Ragsdale	INF	R/R	6-1	190	Fr.	North Port, Fla./North Port	9 Towns, Kenny
33	Nick Howard	INF/RHP	R/R	6-3	215	So.	Olney, Md./St. John's College HS	20 Waddell, Brar 11 Williams, Sco
34	Artie Lewicki	RHP	R/R	6-3	195	Jr.	Wyckoff, N.J./St. Joseph Regional	— 37 Woodruff, The
35	David Rosenberger	LHP	L/L	5-11	185	Fr.	Bethlehem, Pa./Allentown Central Catholic	39 Young, Austin
37	Thomas Woodruff	INF	R/R	5-11	175	So.	Clifton, Va./Thomas Jefferson	
38	Mike Papi	0F/1B	L/R	6-3	195	So.	Tunkhannock, Pa./Tunkhannock	PRONUNCIATION
39	Austin Young	RHP	R/R	6-4	225	Jr.	Mechanicsville, Va./Atlee	Abel
42	Brett Lisle	LHP	L/L	6-9	210	R-Fr.	Highlands Ranch, Colo./ThunderRidge	Amaro
46	Nathaniel Abel	LHP	L/L	6-1	190	So.	Haymarket, Va./Battlefield	— Coman
47	Whit Mayberry	RHP	R/R	6-1	185	R-Jr.	Alexandria, Va./St. Stephen's and St. Agnes	— Downes
	,							Gragnani LaPrise
Head	l Coach:	26 Brian	O'Conr	or (Crei	ahton '	93). 10tl	ı vear	Lewicki
	ciate Head Coach:							Lisle
	tant Coaches:	44 Kevin McMullan (Indiana-Pa. '90), 10th year 36 Karl Kuhn (Florida '92), 10th year						Kuhn
42313	tunt Coatnes.	1 Matt K	Papi					
_	hall Administrations	lacon la						Silverstein

NO.	Name	POS.
46	Abel, Nathaniel	LHP
30	Amaro, Rob	
16	Bennie, Rob	
	C	DIID
15	Carrico, Tyler	KHP
7	Cogswell, Branden	
8	Coman, Robbie	.C/RHP
3	Crockett, Kyle	IHD
	Dahantu Varin	LIID
28	Doherty, Kevin	ЕПР
10	Downes, Brandon	0F/C
23	Fisher, Derek	0F
25	Gragnani, Reed	
14	Harrington, Colin	ΛΕ ΛΕ
	Harrington, Comm	ME/DUD
33	Howard, NickI	
18	Irving, Nate	
13	King, Jared	INF
19	Kirby, Nathan	
2	LaPrise, John	INE
	Laribe, Julii	
34	Lewicki, Artie	KHP
42	Lisle, Brett	LHP
47	Mayberry, Whit	RHP
31	McCarthy, Joe	OF/1R
21	O'Neill, Barrett	PHD
	O+ T	חוות
22	0est, Trey	
38	Papi, Mike	OF/1B
32	Ragsdale, George	INF
35	Rosenberger, David	I HP
27	Sborz, Josh	DUD
2/	30012, 30311	ППГ
29	Silverstein, Scott	LHP
6	Tekker, Cameron	RHP
9	Towns, Kenny	INF/C
20	Waddell, Brandon	I HP
11	Williams, Scott	C/DUD
	Willidiis, Stott	C/ NПГ
37	Woodruff, Thomas	INF
39	Young, Austin	
39	Young, Austin	
PRO	NUNCIATIONS	RHP
PRO Abel	NUNCIATIONS	RHP Able
PRO Abel	NUNCIATIONS	RHP Able
PRO Abel Amai	NUNCIATIONS Ah-r	RHP Able MAR-oh
PRO Abel Amai Coma	NUNCIATIONS Ah-I anAh-C	RHP Able MAR-oh DE-mun
PRO Abel Amai Coma Dowi	NUNCIATIONS 	RHP Able MAR-oh DE-mun . Downs
PRO Abel Amai Coma Dowi Gragi	NUNCIATIONSAh-I anCo	RHP Able MAR-oh DE-mun Downs NANNY
PRO Abel Amai Coma Dowi Gragi LaPri	NUNCIATIONS roAh-I anCO nesGrag- seLa-	RHP Able MAR-oh DE-mun Downs NANNY PREECE
PRO Abel Amai Coma Dowi Gragi LaPri	NUNCIATIONSAh-I anCo	RHP Able MAR-oh DE-mun Downs NANNY PREECE
PRO Abel Amai Coma Dowi Gragi LaPri Lewid	NUNCIATIONS	RHP Able MAR-oh DE-mun Downs NANNY PREECE VICK-ee
PRO Abel Amai Coma Dowi Gragi LaPri Lewid	NUNCIATIONS	RHP Able MAR-oh DE-mun Downs NANNY PREECE VICK-ee LIE-uhl
PRO Abel Amai Coma Dowi Gragi LaPri Lewic Lisle Kuhn	NUNCIATIONS ro	RHP Able MAR-oh DE-mun Downs NANNY PREECE VICK-ee LIE-uhl Kyoon
PRO Abel Amai Coma Dowi Gragi LaPri Lewid Lisle Kuhn Papi.	NUNCIATIONS	RHP Able MAR-oh DE-mun Downs NANNY PREECE VICK-ee .LIE-uhl Kyoon .PAP-ee
PRO Abel Amai Coma Down Gragi LaPri Lewid Lisle Kuhn Papi. Silvei	NUNCIATIONS ro	RHP Able MAR-oh DE-mun Downs NANNY PREECE VICK-ee .LIE-uhl Kyoon .PAP-ee
PRO Abel Amaa Coma Down Gragg LaPri Lewid Lisle Kuhn Papi. Silver	NUNCIATIONS ro	RHP Able MAR-oh DE-mun Downs NANNY PREECE VICK-ee .LIE-uhl Kyoon .PAP-ee r-STEEN SPORES
PRO Abel Amaa Coma Down Gragg LaPri Lewid Lisle Kuhn Papi. Silver	NUNCIATIONS ro	RHP Able MAR-oh DE-mun Downs NANNY PREECE VICK-ee .LIE-uhl Kyoon .PAP-ee r-STEEN SPORES
PRO Abel Amaa Coma Down Gragg LaPri Lewid Lisle Kuhn Papi. Silver	NUNCIATIONS ro	RHP Able MAR-oh DE-mun Downs NANNY PREECE VICK-ee .LIE-uhl Kyoon .PAP-ee r-STEEN SPORES
PRO Abel Aman Coma Down Gragn LaPri Lewid Lisle Kuhn Papi. Silver Sborz Wadd	NUNCIATIONS ro	RHP Able MAR-oh DE-mun Downs NANNY PREECE VICK-ee .LIE-uhl Kyoon .PAP-ee r-STEEN SPORES
PRO Abel Amai Coma Dowi Gragi LaPri Lewi Lisle Kuhn Papi Silvei Wado	NUNCIATIONS	RHP Able MAR-oh DE-mun Downs NANNY PREECE VICK-ee LIE-uhl Kyoon PAP-ee r-STEEN SPORES sh-DELL
PRO Abel Amai Coma Down Graggi LaPri Lewic Lisle Kuhn Papi Silvei Wado	NUNCIATIONS ro	RHP Able MAR-oh DE-mun Downs NANNY PREECE VICK-ee LIE-uhl Kyoon PAP-ee r-STEEN SPORES sh-DELL
PRO Abel Amai Coma Down Graggi LaPri Lewic Lisle Kuhn Papi Silve Sborz Wado BRE Color	NUNCIATIONS ro	RHP Able MAR-oh DE-mun Downs NANNY PREECE VICK-ee LIE-ubl Kyoon PAP-ee r-STEEN SPORES sh-DELL
PRO Abel Amai Coma Down Gragi LaPri Lewi Lisle Kuhn Papi Silvei Sborz Wado BRE Color Floric Mary	NUNCIATIONS	RHP Able MAR-oh DE-mun Downs NANNY PREECE VICK-eeLIE-uhl Kyoon .PAP-ee r-STEEN SPORES sh-DELL
PRO Abel Amai Coma Down Gragi LaPri Lewi Lisle Kuhn Papi Silvei Sborz Wado BRE Color Floric Mary	NUNCIATIONS	RHP Able MAR-oh DE-mun Downs NANNY PREECE VICK-eeLIE-uhl Kyoon .PAP-ee r-STEEN SPORES sh-DELL
PRO Abel Amai Coma Down Gragi LaPri Lewic Lisle Kuhn Papi Silvei Shorz Wado BRE Color Floric Mary Mass	NUNCIATIONS ro	Able MAR-oh DE-mun Downs NANNY PREECE VICK-ee .LIE-uhlKyoon .PAP-ee r-STEEN SPORES sh-DELL
PRO Abel Amai Coma Down Gragi LaPri Lewi Lisle Kuhn Papi Silvei Sborz Wado Mary Mary Mess New	NUNCIATIONS ro	Able MAR-oh DE-mun Downs NANNY PREECE VICK-ee .LIE-uhlKyoon .PAP-ee r-STEEN SPORES sh-DELL
PRO Abel Amai Coma Down Gragi LaPri Lewi Lisle Kuhn Papi Silvei Sbora Wado BRE Mary Mary Mes New	NUNCIATIONS	Able MAR-oh DE-mun Downs NANNY PREECE VICK-ee .LIE-uhlKyoon .PAP-ee r-STEEN SPORES sh-DELL
PRO Abel Amai Coma Down Gragg LaPri Lewic Lisle Kuhn Papi Silvei Sborz Wadd Mary Mass New New Nortl	NUNCIATIONS ro	Able MAR-oh DE-mun Downs NANNY PREECE VICK-ee .LIE-uhlKyoon .PAP-ee r-STEEN SPORES sh-DELL
PRO Abel Amai Coma Down Gragg LaPri Lewic Lisle Kuhn Papi Silvei Sborz Wadd Mary Mass New New Nortl	NUNCIATIONS ro	Able MAR-oh DE-mun Downs NANNY PREECE VICK-ee .LIE-uhlKyoon .PAP-ee r-STEEN SPORES sh-DELL
PRO Abel Amai Coma Down Gragg LaPri Lewic Lisle Kuhn Papi Silvei Sborz Wadd Mary Mass New New North Penn	NUNCIATIONS ro	Able MAR-oh DE-mun Downs NANNY PREECE VICK-ee .LIE-uhlKyoon .PAP-ee r-STEEN SPORES sh-DELL
PRO Abel Amai Coma Down Gragi LaPri Lewid Lisle Kuhn Papi Silvei Sborz Wado BREA Mary Mass New North Penn Texas	NUNCIATIONS ro	Able MAR-oh DE-mun Downs NANNY PREECE VICK-ee .LIE-uhlKyoon .PAP-ee r-STEEN SPORES sh-DELL
PRO Abel Amai Coma Down Gragi LaPri Lewid Lisle Kuhn Papi Silvei Sborz Wado BREA Mary Mass New North Penn Texas	NUNCIATIONS ro	Able MAR-oh DE-mun Downs NANNY PREECE VICK-ee .LIE-uhlKyoon .PAP-ee r-STEEN SPORES sh-DELL
PRO Abel Amai Coma Down Gragi LaPri Lewic Lisle Kuhn Papi. Silvei Sborz Wado BRE Color Floric Mary Mass New New New New Texas Virgii	NUNCIATIONS ro	Able MAR-oh DE-mun Downs NANNY PREECE VICK-ee .LIE-uhlKyoon .PAP-ee r-STEEN SPORES sh-DELL
PRO Abel Amai Coma Down Gragi LaPri Lewid Lisle Kuhn Papi. Silvei Sborz Wado BRE Color Floric Mary Mass New North Penn Texas Virgin	NUNCIATIONS ro	Able MAR-oh DE-mun Downs NANNY PREECE VICK-ee LLIE-uhlKyoon .PAP-ee r-STEEN SPORES sh-DELL
PRO Abel Amai Coma Down Gragi LaPri Lewid Lisle Kuhn Papi. Silvei Sborz Wado BRE Color Floric Mary Mass New New New Texas Virgii BRE True	NUNCIATIONS ro	Able MAR-oh DE-mun Downs NANNY PREECE VICK-ee LIE-uhlKyoon .PAP-ee r-STEEN SPORES sh-DELL
PRO Abel Amai Coma Down Gragi LaPri Lewid Lisle Kuhn Papi. Silvei Sborz Wado BRE Color Floric Mary Mass New New New Texas Virgii BRE True	NUNCIATIONS ro	Able MAR-oh DE-mun Downs NANNY PREECE VICK-ee LIE-uhlKyoon .PAP-ee r-STEEN SPORES sh-DELL
PRO Abel Amai Coma Down Gragi LaPri Lewic Lisle Kuhn Papi. Silvei Sborz Wado BRE Color Floric Mary Mass New New New Texas Virgii BRE Reds	NUNCIATIONS ro	Able MAR-oh DE-mun Downs NANNY PREECE VICK-ee LLIE-uhlKyoon .PAP-ee r-STEEN SPORES sh-DELL
PRO Abel Amai Coma Down Gragi LaPri Lewic Lisle Kuhn Papi. Silvei Sborz Wado BRE Color Floric Mary Mass New New New Texas Virgii BRE Reds Soph	NUNCIATIONS ro	Able MAR-oh DE-mun Downs NANNY PREECE VICK-ee LLIE-uhlKyoon .PAP-ee r-STEEN SPORES sh-DELL
PRO Abel Amai Coma Down Gragi LaPri Lewic Lisle Kuhn Papi. Silvei Sborz Wado BRE Color Floric Mary Mass New New New Texas Virgii BRE Reds Soph Junio	NUNCIATIONS ro	Able MAR-oh DE-mun Downs NANNY PREECE VICK-ee LLIE-uhlKyoon .PAP-ee r-STEEN SPORES sh-DELL

Pos.

Athletic Trainer: Brian McGuire