Virginia Women's Golf Fact Book



2015-16 Virginia Women's Golf (from left): Assistant coach Calle Nielson, Lauren Diaz-Yi, Katharine Patrick, Lyberty Anderson, Lauren Coughlin, Morgan Gonzales, Rachel Corry, Lyndsey Hunnell, Elizabeth Szokol, Ariana Dial, Anna Redding, Alex Hershberger, Sarah Kolodzik, Ju Hee Bae, Jessie Merrill, Maho Hayakawa, head coach Kim Lewellen.

Name	Class	Hometown (High School)
Lyberty Anderson	Sophomore	Chesterfield, VA (Manchester)
Ju Hee Bae	RS Freshman	Chantilly, VA (Chantilly)
Rachel Corry	Freshman	Ridgefield, CT (Ridgefield)
Lauren Coughlin	Senior	Chesapeake, VA (Hickory)
Ariana Dial	Junior	Clarksville, MD (River Hill)
Lauren Diaz-Yi	Junior	Thousand Oaks, CA (Westlake)
Morgan Gonzales	Freshman	Chandler, AZ (Phoenix Country Day)
Maho Hayakawa	Sophomore	Lake Mary, FL (Lake Mary Prep)
Alex Hershberger	Senior	Basking Ridge, NJ
Lyndsey Hunnell	RS Freshman	Troutville, VA (Lord Botetourt)
Sarah Kolodzik	Sophomore	Bellbrook, OH (Miami Valley)
Jessie Merrill	Ĵunior	Reston, VA (Herndon)
Katharine Patrick	Freshman	Houston, TX (The High School for the Performing & Visual Arts)
Elizabeth Szokol	Senior	Winnetka, IL (New Trier)

Head coach: Kim Lewellen (ninth season) Assistant coach: Calle Nielson (second season)

Volunteer Assistant Coach: Dr. Bob Rotella (seventh season)

Cavalier Quick Facts

Location: Charlottesville, Va. 22904 Founded: 1819, by Thomas Jefferson

Enrollment: 21,800

President: Dr. Teresa A. Sullivan Athletic Director: Craig Littlepage Nicknames: Cavaliers, Wahoos, Hoos

Mascot: Cavalier Colors: Blue & Orange Conference: Atlantic Coast

Home Course: Birdwood Golf Course (Par 72; 6,820 yards)

May 20-25

2015-16 V11	ginia Schedule	
Sept. 13-15	Cougar Classic	N. Charleston, S.C.
Sept. 18-20	Mason Rudolph Championship	Franklin, Tenn.
Oct. 9-11	Tar Heel Invitational	Chapel Hill, N.C.
Oct. 23-25	Landfall Tradition	Wilmington, N.C.
Feb. 12-14	FSU Match-Up	Tallahassee, Fla.
Feb. 21-23	Sugar Bowl Intercollegiate	New Orleans, La.
March 4-6	Darius Rucker Intercollegiate	Hilton Head, S.C.
April 1-3	Bryan National Collegiate	Browns Summit, N.C.
April 15-17	ACC Championship	Greensboro, N.C.
May 5-7	NCAA Regional	TBA

Eugene, Ore.

NCAA Championships

VIRGINIA GOLF 2015-16



The 2015-16 season marks the ninth year Kim Lewellen has directed the women's golf program at Virginia. During that time she has guided the Cavaliers to the NCAA Championships eight times and led the program to its first ACC Championship.

The 2014-15 season will always be a memorable one for Lewellen. The Cavaliers shot 27-under to win the ACC title by a whopping 26strokes. UVa placed three players on the all-conference team for the first time and the team advanced to the NCAA Championships, finishing 20th.

For her efforts, Lewellen was named the ACC Coach of the Year for the second time during her career.

In 2013-14, Lewellen's squad finished 14th at the NCAA Championships despite not having a single player on the roster who earned all-confernece honors during the season. UVa was the runner-up at the ACC Championships.

Lewellen has directed Virginia to a number of outstanding accomplishments during her tenure and helped make the Cavaliers a team that is annually ranked among the tops in the nation.

One recent example of that came during the spring of 2013, when

senior Brittany Altomare became the first UVa player to win the ACC individual championship and also earn first-team All-America honors.

During Lewellen's tenure, the Cavaliers have enjoyed their greatest success at the

THE LEWELLEN FILE

Coaching Experience

2007-PresentVirginia, head coach2006-07East Carolina, head coach2003-04The Citadel, head coach (M&W)

Coaching Honors

2015	Virginia, ACC Coach of the Year
2011	LPGA National College Coach of the Year
2011	LPGA East Region College Coach of the Year
2010	LPGA East Region College Coach of the Year
2009	NGCA East Region Coach of the Year
2008	Virginia, ACC Coach of the Year

Professional Experience

1994-95	Women's European Pro Golf Tour
1997-2006	Future's Tour
1993-1997	LPGA Tour appearances

College

conce	
North Carolina	
B.A. in speech communications & psychology	1993
All-American	1993
All-ACC	1992-93
ACC 50th Anniversary team	2003

NCAA Championships.

In 2012, behind the eighth-place finish of sophomore Portland Rosen, the Cavaliers placed fourth for the second consecutive season. Rosen received honorable mention All-America honors while Altomare was named

a second-team All-American.

During her tenure at Virginia, Lewellen's teams have placed fourth (2012 & 2011), eighth (2009), 12th (2008), 13th (2010) and 14th (2014) at the NCAA Championships. The only other schools to finish in the top-14 of the NCAA Championships over the same period of time are UCLA, Purdue, USC and Alabama.

Lewellen was recognized by the LPGA as its East Region college coach of the year in 2012 after also receiving the award in 2011 and 2010. In 2011 she was also named the National College Coach of the Year by the LPGA.

In 2011 Lewellen watched her first class of recruits graduate and led the Cavaliers to a fourth-place finish at the NCAA Championships, at that time the best showing in program history.

There were plenty of other highlights during the 2010-11 season. The Cavaliers won the Golfweek Conference Challenge and finished in the top four in eight of 12 tournaments, including the ACC Championships and NCAA West Regional.

Altomare placed first at the Golfweek Conference Challenge and The Landfall Tradition on the way to earning second-team All-America honors. Calle Nielson also picked up All-America accolades for the third time in her career. UVa finished the season ranked No. 5 by Golfstat and No. 7 by Golfweek.

In 2009-10 Lewellen guided a team that featured three freshmen players in its lineup to a 13th place finish at the NCAA Championships. UVa finished the season ranked No. 11 in the final Golfweek standings.

Virginia was the runner-up at the ACC Championships behind the second-place finishes of freshman Brittany Altomare and junior Calle Nielson.

Both players earned All-America honors as Nielson finished first at the NCAA West Regional and Altomare was 15th at the NCAA Championships.

In 2008-09 Lewellen was named the East Region Coach of the Year after guiding the Cavaliers to a best-ever eighth-place finish at the NCAA Championships. Her team produced three players that earned some form of All-America recognition. Ranked in the top-five of the collegiate golf polls most of the season, the Cavaliers won the LSU Golf Classic and finished in the top four in eight of 11 tournaments during the season.

In 2008, her first year as the Virginia women's golf coach, Lewellen had a big impact on the program that is still in its first decade of competition. The highly energetic Lewellen saw her team placed 12th at the NCAA Championships.

That was not the only hallmark moment during the season. The Cavaliers made a strong showing at the NCAA East Regional, placing fifth overall to earn a bid to the NCAA Championships. For her efforts, Lewellen was named the ACC Coach of the Year.

Lewellen came to Virginia after spending two seasons as the head women's coach at East Carolina. She led the Pirates to the program's first ever Conference USA Championship in 2006 and a runner-up finish in 2007. Her 2006 squad qualified for the NCAA East Regional, the third time a team from ECU reached NCAA postseason play. In 2007 the Pirate squad qualified an individual competitor for the NCAA East Regional.

Before taking over the program at East Carolina, Lewellen served as both the head men's and women's coach at The Citadel for the 2003-04 season.

Lewellen, who competed at North Carolina from 1990-93 under her maiden name of Byham, was a two-time All-ACC performer during her junior and senior seasons. In 1993 she earned first-team All-America honors from the National Golf Coaches Association, only the second Tar Heel golfer



to achieve that honor. As a senior, she won medalist honors at the NCAA East Regional Championships and helped North Carolina to its second straight eighth-place finish at the NCAA Championships. Her score of 3-under 213 at the NCAA East Regional still ranks as one of the 10 lowest tournament scores in Tar Heel history.

During her collegiate career Lewellen won a total of three tournaments, including the Lady Tar Heel Classic in 1992 and the Woodbridge Collegiate in 1993. In 2003 she was honored as a member of the Atlantic Coast Conference 50th Anniversary Women's Golf Team. She was mentored at UNC by legendary coach Dot Gunnells.

Lewellen earned a bachelor's degree in speech communications and psychology from North Carolina in 1993.

After graduation, Lewellen spent one season on the Women's European Professional Golf Tour (1994-95) before gaining full membership status on the Future's Professional Golf Tour from 1997 to 1999. She claimed her first tour victory at the Briarwood Invitational in 1997. She has also competed in events on the LPGA tour from 1993 to 1997.

Lewellen's role as a golf instructor dates back to her undergraduate days when she worked as a teacher and counselor at North Carolina's Golf School from 1992 to 1994. From 1995 to 1997 she worked as the teaching professional at Carmel Country Club in Charlotte, N.C. In 1997, she was nominated as North Carolina's Favorite Golf Teacher in Golf For Women Magazine. Lewellen served as the tournament director for the 2001 Carolina Celebrity Classic in Raleigh, N.C.

Lewellen was named East Carolina's women's head coach on Jan. 10, 2006, after Pirate coach Kevin Williams resigned at mid-season to become the head professional at Walnut Creek Country Club in Goldsboro, N.C.

Lewellen has appeared on The Golf Channel's reality shot "The Big Break" twice. The series allows competitors the chance to play in an LPGA tournament. In 2006 she was a member of the cast for "Big Break V: Hawaii" that was played at Turtle Bay Resort on Oahu. In 2007 she participated in "Big Break: The Reunion" which began airing in February.

Lewellen was born in Salisbury, Md. and grew up in Raleigh, N.C., She won back-to-back North Carolina State girls junior championships. While attending Broughton High School, she earned all-conference honors while competing for the boy's team.

She and her husband John, an Episcopal minister, have two sons, Jack and Simon.



Former Virginia All-American Calle Nielson joined the Virginia women's golf program as an assistant coach in the fall of 2014. Nielson played for Virginia from 2007 to 2011 and helped the Cavaliers to four consecutive top-15 finishes at the NCAA Championships.

Nielson served in a temporary role as an assistant coach for the Cavaliers during the 2012 NCAA Championships when former assistant coach Brian Bailie was unable to travel with the team due to a family matter.

Nielson won three tournaments dur-

ing her Virginia career including the 2010 NCAA West Regional title. She had 17 top-10 finishes as a collegiate and her best outing in four NCAA Championship appearances was a sixth-place finish in 2009 as a sophomore.

Three times (2009-2011) she was named an honorable mention All-American by the National Golf Coaches Association. She was tabbed a third-team All-American by Golfweek in 2009 and picked up honorable mention All-America honors by the publication in 2010 and 2011. She earned All-ACC

honors during each of her four seasons at Virginia.

A native of Nashville, Tenn., Nielson graduated from Virginia in 2011 with a degree in sociology. She played professionally on the Symetra Tour in 2012, 2013 and 2014. She has qualified for the U.S. Amateur four times (2007, 2009-2011) and has been named the Tennessee Women's Amateur Player of the Year four times (2008-2011), won the 2010 Tennessee Women's Amateur and the 2011 Women's Southern Amateur.

Rory McIlroy, Padraig Harrington and Darren Clarke all have something in common in addition to their victories in Majors. They are all clients of Dr. Bob Rotella, who works with the Virginia golf programs as a volunteer assistant coach.

Internationally known for his work in the area of applied sports psychology, Dr. Rotella is consistently recognized as the Top Sports Psychologist in the world.

Harrington thought so much of "Dr. Bob" that as a show of appreciation he gave him one of the British Open trophies - the Claret Jug - from his backto-back wins in 2007 and 2008.

Rotella, who resides in Keswick, meets with the Cavalier players on a regular basis to assist with their mental approach to the game. His work with many of the world's best players provides a tremendous resource of information and knowledge for UVa's aspiring student-athletes.

Rotella's book, "Golf Is Not a Game of Perfect" is the best selling sport psychology book of all time and one of the three best selling golf books in history.

In 2012 he published his most recent book "The Unstoppable Golfer." It focuses on the short game--the putts, chips, pitches and bunker shots that have such a major impact on a player's score.

"We are extremely fortunate to have Dr. Bob Rotella as part of our support staff," said head coach Kim Lewellen. "Golfers of all abilities, from around the world, have been drawn to his teachings. His books have all become classics for golfers everywhere.

"His teachings are simple and direct -- and in the end, what 'Doc' says makes us play better golf. We are confident that his advice will improve our games just like it has many other accomplished golfers. What a privileged and invaluable resource for our student-athletes and for that we are truly grateful."

Since 1984 Dr. Bob Rotella has coached the winners of more than 74 major championships in men's, women's and senior professional golf. In 2011, he helped Darren Clarke win the British Open and



Keegan Bradley win the PGA Championship. Dr. Bob Rotella also works with winners in tennis, baseball, basketball and other sports. Anyone whose work or play involves mental challenges can benefit from his proven wisdom – from performers to business leaders.

He has served on the editorial board of Golf Digest and been a columnist for that publication. He is the past president of the North American Association for Applied Sports Psychology and a contributing editor for the Sport Psychology Journal.

He has worked as a consultant for personnel for the NBA, NFL, Major League Baseball, NASCAR, PGA Tour, LPGA Tour, Senior Tour, U.S. Olympic Ski Team and the U.S. Olympic Equestrian Team.

He has served as a corporate consultant

at companies including Merrill Lynch, General Electric, Ford, Tim Life, Coca Cola, Chrysler, Newsweek, Pepsi-Cola, Taco Bell and Pizza Hut.

The list of professional golfers he has consulted is exhaustive. It includes players such as Davis Love, III, Brad Faxon, Nick Price, Paul Azinger, Trevor Immelman, Billy Mayfair, Padraig Harrington, David Toms, Scott Verplank, Jeff Sluman, Fred Funk and Tom Kite.

In his more than two decades of service at the University of Virginia, Dr. Rotella was most recently Director of the Sports Psychology Department, one of the nation's best programs for sports psychology.

LYBERTY ANDERSON

Sophomore • Manchester • Chesterfield, Va.

Virginia 2014-15 (Freshman)

- Helped UVa to a 20th-place finish at the NCAA Championships
- In the lineup for eight tournaments
- Posted a 77.31 stroke average
- Top outing was at ACC Championships where she finished 4-under 212 to place seventh and help Cavaliers to the team title
- Shot 4-under 68 in opening round, her best 18-hole score as a collegiate
- \bullet Previous best finish came at Landfall Tradition where she shot 10-over 226 including low round of 71
- Finished 72nd at NCAA Regional
- Her 68 at ACCs ranks as lowest round ever by UVa freshman
- ACC score of 212 was lowest 54-hole by a UVa freshman

Junior / Amateur Notes

- Won the 2014 Virginia State Golf Association Women's Amateur Champion
- The VSGA's co-women's golfer of the year for 2013
- Was the 2013 VSGA Virginias Women's Stroke Play champion
- Won the Richmond Women's Golf Association Championship for the fourth time in five years
- 2012 VSGA Junior Player of the Year
- A four-time qualifier for the U.S. Girls Junior Championship
- Four-time RWGA Wome's Amateur Champion

Hickory High School / Personal

- Tied for first at the 2013 5A boy's state championship but lost medalist honors in a playoff
- \bullet Won the 2012 VHSL boy's 3A state title, becoming only the second female competitor to win the event since VHSL established three classifications in 1970
- Was named the 2012 Richmond Times Dispatch's player of the year
- In 2010, won the VHSL Girl's Open state title, setting a tournament record
- Was the VSGA's Junior Player of the Year in 2011
- Parents are Christle and Wayne
- Has a younger sister, Jurnee
- Born in Chesterfield, Va.

Career Statistics

Years	Rounds	Strokes	Avg.	Low
2014-2015	2.4	1857	77.38	68

Career Best Tournament Finish: 7th, ACC Championships, April 18, 2015 Career Top-10 Finishes: 1

Career Best 54-Hole Score: 212, ACC Championships, April 18, 2015 Career Best 18-Hole Score: 68, ACC Championships, April 18, 2015

TOURNAMENT RESULTS

2014-15

						UVa
Date	Tournament	1-2-3-4	Par	Tot.	Pl.	Pl.
9/14-16	Cougar Classic	76-79-76	+15	231	87	5
10/10-12	Tar Heel Invitational	78-82-77	+21	237	85	5
10/24-26	Landfall Tradition	79-71-76	+10	226	61	5
3/6-8	Rucker Intercollegiate*	76-75-81	+19	232	66	na
4/3-5	Bryan National	77-75-87	+23	239	67	5
4/17-18	ACC Championships	68-71-73	-4	212	7	4
5/7-9	NCAA Regional	83-78-75	+20	236	72	5
5/22-24	NCAAs	79-78-87	+28	244	108	5
* Compet	ed as an individual					



JU HEE BAE

RS Freshman • Chantilly • Chantilly, Va.

Virginia 2014-15 (Freshman)


• Redshirted the season

Junior / Amateur Notes

- Medalist qualifier for 2012 USGA Girls' Championship
- Medalist qualifier for 2014 USGA Womens' Public Links Championship
- Played in the 2011 USGA Junior Girls' Championship
- Played in the 2012 USGA Junior Girls' Championship (round of 32)
- Played in the 2013 USGA Womens' Amateur Public Links Championship
- Played in the 2013 USGA Womens' Amateur Championship
- Played in the 2014 USGA Womens' Amateur Public Links Championship
- First at 2010 VSGA Junior Girls' Championship
- Semifinalsist at 2010 VSGA Womens' Amatuer Championship
- Finalist at 2011 VSGA Womens' Amateur Championship
- Was seventh at 2014 VSGA Womens' Stroke play Championship
- Placed 6th at 2010 AJGA Junior at Kingsmill Resort and Spa
- Had three top-three finishes for AJGA
- Best finish on the American Junior Golf Association's circuit was a secondplace showing at the 2012 Cleveland Open

Chantilly High School / Personal

- \bullet Won the 2013 VHSL State Open Championship for girls and was runner-up in the same season for boys title
- Was runner-up at the event in 2010
- Won three conference titles at Chantilly
- Played in both the boys and girls state championships all four years
- Born in South Korea and lived there until she was eight when her family moved to Canada before eventually relocating to Virginia
- Parents are Hyun Ok and Pan Han
- Has one sister, Sally



RACHEL CORRY


Freshman • Ridgefield • Ridgefield, Conn.

Junior / Amateur Notes

- Qualified for 2015 USGA Women's Amateur as an alternate
- Placed second at 2015 MetPGA Junior Championship
- Medalist for "The Architect Cup" on 2014 International Junior Golf Tour
- Medalist at 2013 Metropolitan PGA Junior Championship
- Qualified for 2013 National Junior PGA Championships
- Was a five-time winner on the metropolitan PGA tour
- Had top-five finish at 2014 Northeast Golfweek Invitational
- Top-10 showing at Junior PGA Series at Penn State

High School/Personal

- Played for coach Deb Doniger at Ridgefield High School
- Won four letters in golf, three in volleyball and also played basketball for one season
- Volleyball team MVP as a junior and senior
- Named the Fairfield County Interscholastic Athletic Conference MVP in 2014
- Named to all-state team as a sophomore, junior and senior
- First team all-FCIAC in 2013, 2014 and 2015 and was second team in 2012
- Team MVP final three seasons after being named Rookie of the Year in 2012
- Parents are Barbara and Thomas
- Father ran track at Westminster College
- Has an older sister, Maggie, who attends William & Mary
- Born in Greenwich, Conn.



LAUREN COUGHLIN

Senior • Hickory • Chesapeake, Va.

Virginia 2014-15 (Junior)

- Helped UVa to a 20th-place finish at NCAA Championships
- Named to 2015 All-ACC team
- Led Cavaliers with ninth-place finish at NCAA Regional
- Set UVa single-round scoring record with 7-under 65 at UCF Challenge
- That score tied as best by an ACC golfer during the season
- Ranked No. 86 by Golfweek and No. 99 by Golfstat
- Tied for 14th in the ACC in stroke average
- One of four players on the roster to compete in all 11 tournaments
- Had best performance of her career, placing fourth at ACC Championships to help UVa to team title
- Shot career best 6-under 210 at the ACCs
- Was team's No. 2 scorer in last three outings heading into ACCs
- Team's No. 3 finisher at NCAAs with 85th-place finish
- Led UVa in scoring at Mason Rudolph with 16th-place finish
- Placed 14th at both UCF Challenge and FSU Matchup
- Shot 1-under 215 at UCF Challenge in UVa victory
- Works in UVa football office as a student intern
- Completed her undergrad degree in psychology and went through UVa's Final Exercises (graduation) in the spring

2013–14 (Sophomore)

- Led the team with a 74.61 stroke average
- Cavaliers No. 2 finisher at NCAAs, placing 48th at +12, 292
- Topped UVa with 15th-place finish at NCAA East Regional
- Shot 2-under 214 at Regional to post team's low tourney score of the year
- Regional score was career low 54-hole tourney total
- Ranked 15th in ACC in stroke average scoring
- Placed fifth at the ACC Championships, the best finish of her career
- At the time, her 4-over 220 matched her best collegiate tourney score
- Had five top-25 finishes during the season
- Previous to ACCs, turned in best finish of her career with seventh-place performace at Texas A&M's Mo-Morial
- Shot then-career best 4-over 220 at Mo-Morial to finish as UVa's No. 2 scorer

2012-13 (Redshirt Freshman)

- Played in two spring tournaments
- Placed 20th in first collegiae event at UCF Challenge
- Posted a 69 in her first collegiate round
- Was 60th at Darius Rucker Intercollegiate

2011-12 (Freshman)

• Did not play in any tournaments

Junior / Amateur Notes

- Took top honors at 2014 Virginia State Golf Association Virginias Women's Stroke Play Championship
- Won 2013 VSGA Women's Amateur Championship to become the third player in 15 years to claim back-to-back titles at the event
- Runner-up at the 2009 and 2010 Virginia State Golf Association's Girls Championship
- One of eight girls on the Virginia team that competed against the top juniors from Maryland in 2009 and 2010
- One of four girls selected to the VSGA-MGA Junior team in 2010
- Had a pair of top-five finishes at AJGA events including a seventh place finish in the 72-player field at the Junior Girls Championships
- Qualified for the same event in 2009
- Named to the AJGA/HP Scholastic Honor Roll
- \bullet Was ranked No. 139 nationally among all junior players when she signed with UVa



Hickory High School / Personal

- The first girl to play on the Hickory High School boys team for all four years
- Named to the VHSL all-state boys and girls teams in 2010 after winning allstate girls honors in 2008 and 2009
- Was first-team all-district as a sophomore, junior and senior
- \bullet Placed third at the girls state championship in 2010 after finishing second in 2009
- Recognized by the Chesapeake School Board as a Chesapeake Scholar Athlete in 2008, 2009 and 2010
- Born in Minneapolis, Minn.
- Parents are Yvette and Michael
- Has a younger sister and younger brother

Career Statistics

Years	Rounds	Strokes	Avg.	Low
2012-2013	6	456	76.00	69
2013-2014	31	2313	74.61	70
2014-2015	33	2449	74.21	65
Totals	70	5218	74.54	65

Career Best Tournament Finish: 4th, ACC Championships, April 18, 2015 Career Top-10 Finishes: $4\,$

Career Best 54-Hole Score: 210, ACC Championships, April 18, 2015 Career Best 18-Hole Score: 65, UCF Challenge, Feb. 9, 2015

TOURNAMENT RESULTS

2012-13

						Uva
Date	Tournament	1-2-3-4	Par	Tot.	Pl.	Pl.
2/10-12	UCF Challenge*	69-77-74	+4	220	20	na
3/8-10	Rucker Intercollegiate	81-79-76	+23	236	60	5

2013-14

						Uva
Date	Tournament	1-2-3-4	Par	Tot.	Pl.	Pl.
9/9-11	Mo Morial	76-73-71	+4	220	7	2
9/20-22	Mason Rudolph	78-78-79	+19	235	72	4
10/25-27	Landfall Tradition	76-78-80	+18	234	55	4
2/14-16	FSU Match-Up	73-78-74	+9	225	25	4
3/7-9	Rucker Intercollegiate	75-74-76	+12	225	36	2
3/14-16	Gator Invitational	73-72-76	+11	221	21	2
3/28-30	Bryan National	78-73-76	+11	227	20	2
4/17-19	ACC Championships	71-73-76	+7	220	5	2*
5/8-10	NCAA East Regional	70-72-72	-2	214	15	1
5/19-23	NCAAs	77-73-72-70	+12	292	48	2

2014-15

						UVa
Date	Tournament	1-2-3-4	Par	Tot.	Pl.	Pl.
9/14-16	Cougar Classic	73-74-71	+2	218	26	4
9/19-21	Mason Rudolph	71-74-77	+6	222	16	1
10/10-12	Tar Heel Invitational	78-75-74	+11	227	46	3
10/24-26	Landfall Tradition	77-72-76	+9	225	55	4
2/8-10	UCF Challenge	71-65-79	-1	215	14	3
2/13-15	FSU Matchup	71-75-74	+4	220	14	2
3/6-8	Rucker Intercollegiate	72-80-73	+12	225	30	2
4/3-5	Bryan National	78-76-74	+12	228	21	2
4/17-18	ACC Championships	72-69-69	-6	210	4	2
5/7-9	NCAA Regional	74-73-74	+5	221	9	1
5/22-24	NCAAs	78-80-80	+22	238	85	3
* Compet	ed as an individual					





Junior • River Hill • Clarksville, Md.

Virginia 2014-15 (Sophomore)

• Did not play in any tournaments

2013-14 (Freshman)

- Joined the team through tryout process
- Did not play in any tournaments

Junior / Amateur Notes

- Top finishes were in two CAGT tournaments in 2011 and placed third in MAPGA, Jr tournament at Andrews Air Force Base
- Placed sixth in IJGT tournament at Falcons Fire Golf Course in 2012
- Ranked top five for the CAGT tour in 2010-2011.

Hickory High School / Personal

- Won four varsity letters at River Hill High School playing for coach Matthew Graves
- Also a member of the Hawks' tennis team
- Spent a post-graduate year at Hank Haney International Junior Golf Academy
- MVP and team captain from 2008-2012
- Maryland state semi-finalist in 2010-2011
- All-county first team in 2010-2011 and 2011-2012
- Received Maryland's Scholar Athlete Award and River Hill's Scholar Athlete Award from 2008-2012 for both golf and tennis
- Parents are Janine and Alphonso
- Has two younger brothers
- Uncle, Alan Dial, played football as a defensive back at UCLA and for the Philadelphia Eagles



LAUREN DIAZ-YI

Junior • Westlake • Thousand Oaks, Calif.

Virginia 2014-15 (Sophomore)

- Named to 2015 All-ACC team
- Finished the fall ranked No. 22 by Golfweek and No. 26 in the Golfstat College Cup standings
- Led the team in scoring with a 72.08 stroke average
- Tied fof fifth among ACC players in stroke average
- Named the ACC Golfer of the Month for October
- Won the first tournament of her career when she placed first at the Tar Heel Invitational
- Shot a career-low 7-under 209, taking medalist honors by four strokes
- Matched her career-low 18-hole score with a 3-under 69 during the final round
- Was UVa's No. 2 scorer in other three fall tournaments
- In spring, captured medalist honors at UCF Challenge when she set UVa tourney scoring mark with 9-under 207
- Set her career-low 18-hole score with a 4-under 68 at UCF Challenge
- Tied for fourth at ACCs (-6, 210) to help UVa win its first league title
- Was 41st at NCAA Regional (+16, 229) after battling illness throughout the event

2013-14 (Freshman)

- Led Cavaliers with 28th place finish at NCAAs
- Posted sixth best finish by a freshman at national championships
- Finished 29th at NCAA East Regional
- Set career low tournament score by finishing at 2-over 218
- Tied for 25th at ACC Championships to help UVa place second
- Ranked No. 16 in ACC in stroke average (74.91)
- Top finish was seventh-place showing at FSU Match-Up tournament to open the spring
- Had her low single-round (70) at FSU Match-Up
- Led team in scoring at the FSU Match-Up and Rucker Intercollegiate

Junior / Amateur Notes

- Won the 2013 USGA U.S. Women's Public Links Championship
- Reached the quarterfinals of the 2013 U.S Women's Amateur
- Was ranked the No. 21 player for the Class of 2013 by Junior Golf Scoreboard when she signed with UVa
- Quarterfinalist at 2012 U.S Girls Junior Championship
- Reached the match play portion of the 2012 U.S. Women's Pub Links
- Also qualified for the Ú.S. Pub Links in 2008 and 2009
- AJGA Junior All-Star event for golfers ages 12 to 15
- In 2012, was one of the top 18 juniors in Southern California to play in the fresh&easy Kraft Foods Legacy Junior Challenge at the Mission Hills Country Club in Rancho Mirage for the opportunity to qualify for the Kraft Nabisco Championship
- Finished third at the Legacy Junior Challenge
- Placed 21st at the Junior PGA Championship
- Was 14th at the AJGA Junior Challenge and was fifth at the U.S. Girls Junior Championship
- Finished 21st at the Rolex Girls Junior Championship
- Placed 17th at the Polo Golf Junior Classic
- In 2012 tied for fifth at Under Armour/Gary Woodland Championship
- •Won the 2009 AJGA Junior All-Star



Westlake High School / Personal

- Tied for second at the 2010 CIF/WSCGA state championship qualifier
- Tied for third at 2009 CIF/WSCGA state championship
- Placed second at 2009 CIF Northern Team Divisonal Championship
- Father is Oswaldo and mother is Connie
- Born in Glendale, Calif.



Career Statistics

Years	Rounds	Strokes	Avg.	Low
2013-2014	34	2547	74.91	70
2014-2015	33	2416	73.21	68
Totals	67	4963	74.08	68

Career Best Tournament Finish: 1, UCF Challenge, Feb. 8-10, 2015 & Tar Heel Invitational, Oct. 10-12, 2014

Career Top-10 Finishes: 5

Career Best 54-Hole Score: 207, UCF Challenge, Feb. 8-10, 2015 Career Best 18-Hole Score: 68, UCF Challenge, Feb. 9, 2015

TOURNAMENT RESULTS

2013-14

						UVa
Date	Tournament	1-2-3-4	Par	Tot.	Pl.	Pl.
9/9-11	Mo Morial	73-76-76	+9	225	22	4
9/20-22	Mason Rudolph	76-77-79	+16	232	63	3
10/11-13	Tar Heel Invitational	78-79-74	+15	231	76	4
10/25-27	Landfall Tradition	78-77-74	+13	229	33	3
2/14-16	FSU Match-Up	76-73-70	+3	219	7	1
3/7-9	Rucker Intercollegiate	79-73-71	+10	223	26	1
3/14-16	Gator Invitational	75-71-76	+12	222	27	3
3/28-30	Bryan National	79-73-79	+15	231	33	3
4/17-19	ACC Championships	73-76-80	+16	229	25	3
5/8-10	NCAA East Regional	70-75-73	+2	218	29	2
5/19-23	NCAAs	71-71-75-71	+8	288	28	1

2014-15

						U va
Date	Tournament	1-2-3-4	Par	Tot.	Pl.	Pl.
9/14-16	Cougar Classic	69-71-74	214	-2	15	2
9/19-21	Mason Rudolph	78-69-78	225	+9	30	2
10/10-12	Tar Heel Invitational	70-69-70	209	-7	1	1
10/24-26	Landfall Tradition	72-70-75	217	+1	14	2
2/8-10	UCF Challenge	70-68-69	-9	207	1	1
2/13-15	FSU Matchup	81-74-70	+9	225	23	4
3/6-8	Rucker Intercollegiate	73-73-70	+3	216	5	1
4/3-5	Bryan National	74-77-77	+12	228	21	2
4/17-18	ACC Championships	72-68-70	-6	210	4	2
5/7-9	NCAA Regional	83-72-74	+13	229	41	4
5/22-24	NCAAs	77-84-75	+20	236	78	2

MORGAN GONZALES


Freshman • Phoenix Country Day • Chandler, Ariz.

Junior / Amateur Notes

- Won AJGA at Forest Lake in 2014
- Took top honors at AJGA Randy Wise Open
- Ranked as 31 on Polo Golf Rankings
- Finished eighth at Yani Tseng Invitational 2014
- Was 14th at Rolex Girls Championship 2014

High School/Personal

- Played for coach Ben Sullivan on boys team at Phoenix Country Day
- Team MVP from 2011 to 2015
- Won the Boy's State Division III Regional Champion in 2012, 2014 and 2015
- Parents are Monica and John
- Has a younger brother (Jaxon)
- Born in San Diego, Calif.



MAHO HAYAKAWA

Sophomore • Lake Mary Prep • Lake Mary, Fla.

Virginia 2014-15 (Freshman)

- Qualified for four tournaments
- Only fall tournament appearance came at Mason Rudolph where she competed as an individual
- Mason Rudolph was her best finish, placing 30th, shooting 9-over 225
- Mason Rudolph also featured her low round (70) of the season
- In the spring competed in the UCF Challenge, FSU Matchup and Rucker Intercollegiate

Junior / Amateur Notes

- Medalist at Florida State Golf Association's Girls' Junior Match Play Championship in 2013
- Tied for eighth at FSGA women's amateur stroke play championship
- Was fourth at FSGA Girls' Junior Championship
- In 2013, was the runner up at the Hurricane Junior Golf Tour's (HJGT) Falcon's Fire and Orlando Junior Challenge tournaments
- Placed second at Future Collegians World Tour (FCWT) at Harmony Golf Preserve
- Had top-five finishes at FCWT MetroWest and Orage County National and HJGT at Timacuan
- Attended Mike Bender Golf Academy and competed at the same high school as UVa men's freshman Austen Truslow

Career Statistics

Years	Rounds	Strokes	Avg.	Low
2014-2015	12	926	77.17	70

Career Best Tournament Finish: 30th, Sept. 21, 2014, Mason Rudolph Career Top-10 Finishes: 0

Career Best 54-Hole Score: 225, Sept. 21, 2014, Mason Rudolph Career Best 18-Hole Score: 70, Sept. 19, 2014, Mason Rudolph

TOURNAMENT RESULTS

2014-15

						UVa
Date	Tournament	1-2-3-4	Par	Tot.	Pl.	Pl.
9/19-21	Mason Rudolph*	70-80-74	+9	225	30	2
2/8-10	UCF Challenge	75-77-77	+13	229	76	5
2/13-15	FSU Matchup*	78-75-78	+15	231	46	na
3/6-8	Rucker Intercollegiate	81-78-82	+28	241	81	5
* Compe	ted as an individual					



ALEX HERSHBERGER

Senior • Ridge • Ridge, N.J.

Virginia 2014-15 (Junior)

- Competed in three tournaments
- Posted career-low total of +5, 221 at UCF Challenge
- Placed 34th overall at UCF Challenge
- Only fall tournament appearnace came at Mason Rudolph
- Was 63rd at Mason Rudolph after shooting 235
- Was 63rd at FSU Matchup event

2013-14 (Sophomore)

- Played in three fall tournaments, all as an individual competitor
- Was 24th at Texas A&M's Mo-Morial in her best collegiate finish
- Turned in her best collegiate single-round (70) and tourney score (223) at the Mason Rudolph

2012-13 (Freshman)

- Played in the final three tournaments of the fall
- Competed as an individual at the Mason Rudolph, placing 60th
- Qualified for the UVa lineup for the Fall Preview and Tar Heel Invit
- Was Cavaliers' No. 3 finisher at the Fall Preview (67th, 231)
- Low round was 73 at Tar Heel Invitational

Amateur & Junior Notes

- Won the 2013 WMGA/MGA Women's Public Links for the tri-state area of N.Y., N.J. and Conn.
- Runnerup at 2013 New Jersey Golf Association's Women's Amateur
- Won the 2012 New Jersey Golf Association's Women's title
- Runner-up at the 2011 New Jersey Golf Association's Women's Championship
- One of 12 female junior golfers selected in 2011 for Hewlett Packard Scholastic American Junior Golf Association All-American team
- Placed second a the 2011 Deutsch Bank Partners Shoot-Out
- Was fourth at the 2011 Lessing's Classic
- In May 2011 she was named Golfweek's junior of the week after placing first at the International Junior Golf Tour's tournament at the Hershey (Pa.) Country Club
- Was ranked as high as No. 30 in the AJGA Polo junior golf standings, No. 43 by Golfweek and No. 98 by Junior Scoreboard

Ridge High School / Personal

- A first-team all-state golfer as a senior at Ridge High School
- Won the 2010 New Jersey State Golf Association's Junior Girl title
- Helped Ridge High School to the 2012 and 2011 state championships in only the program's third and fourth years of existence
- Mother, Madeleine, was a member of the Swedish National Team and competed at Florida International University

Career Statistics

Years	Rounds	Strokes	Avg.	Low
2012-2013	9	702	78.00	73
2013-2014	9	680	75.56	70
2014-2015	9	696	77.33	72
Totals	27	2078	76.96	70

Career Best Tournament Finish: 24, Mo Morial, Sept. 9-11, 2013

Career Top-10 Finishes: 0

Career Best 54-Hole Score: 221, UCF Challenge, Feb. 10, 2015 Career Best 18-Hole Score: 70, Mason Rudolph, Sept. 22, 2013



TOURNAMENT RESULTS

2012-13

* Competed as an individual

Date	Tournament	1-2-3-4	Par	Tot.	Pl.	UVa Pl.
9/21-23	Mason Rudolph*	82-80-76	+22	238	60	na
10/5-7	Fall Preview	75-80-76	+15	231	67	3
	Tar Heel Invitational	73-83-77	+17	233	63	5
2013-1	14					
						UVa
Date	Tournament	1-2-3-4	Par	Tot.	Pl.	Pl.
9/9-11	Mo Morial*	77-72-77	+10	226	24	na
9/20-22	Mason Rudolph*	75-78-70	+7	223	32	na
10/11-13	Tar Heel Invitational*	76-80-75	+15	231	76	na
2014-1	15					
						UVa
Date	Tournament	1-2-3-4	Par	Tot.	Pl.	Pl.
9/19-21	Mason Rudolph	75-82-78	+19	235	63	5
2/8-10	UCF Challenge*	73-72-76	+5	221	34	na
2/13-15	FSU Matchup	86-77-80	+27	243	63	5

LYNDSEY HUNNELL

RS Freshman • Lord Botetourt • Troutville, Va.

Virginia 2014-15 (Freshman)


• Did not play in any tournaments and redshirted the season

Junior / Amateur Notes

- Won the 2015 Roanoke Valley Golf Hall of Fame tourney, defeating Virginia Tech women's coach Carol Robertson in the final
- Won the 2015 Roanoke Valley Women's Golf Association City-County championship
- Selected as the Roanoke Valley Women's Player of the year in 2012
- Was selected the Roanoke Valley girls player of the year from 2010 to 2013
- Won the Roanoke Valley Women's City County Tournament in 2012
- Selected to the VSGA Poindexter Cup Team and Mid Atlantic Challenge Teams in 2012 and 2013
- $\bullet\,$ Finished fourth in the VSGA Women's stroke play tournament in 2013
- • Was runner up in the Roanoke Valley Women's Hall of Fame Tournament in 2011 and 2012 with a third place in 2013
- Played for the three-person Virginia Team in the USGA Women's State Team Tournament (finished third)

Lord Botetourt / Personal

- Was the Blue Ridge District Player of the Year in 2013
- Roanoke Valley Girls' Player of the Year in 2010, 2011, 2012 and 2013
- The runner-up at the VHSL State Open in 2012 and finished sixth in 2013
- · All-state selection in 2012 and 2013
- Helped Lord Botetourt finish third at 2012 state championships
- Parents are Cindy and Jeffrey
- Born in Roanoke, Va.



SARAH KOLODZIK

Sophomore • Miami Valley School • Bellbrook, Ohio

Virginia 2014-15 (Freshman)

- Played in four tournaments, all as an individual
- Best finish was 51st at FSU Matchup
- \bullet Top tourney score was 230 at Landfall Tradition where she posted her low round of the year (74)

Junior / Amateur Notes

- 2014 Ohio Women's Amateur Champion
- Listed No. 40 in the Golfweek/Sagarin Rankings for Class of 2014
- Ranked No. 138 in AJGA Polo Golf Rankings when she enrolled at UVa
- Placed fifth at the 2013 Golfweek Junior Tour's Clicgear Challenge
- Was seventh at 2012 AJGA Lockton Kansas City Junior Open
- Third at 2012 USGA Girls Sectional Qualifier
- Finished eighth at 2012 Women's Western Golf Junior Championship and Hudson Junior Girls Invitational
- Was second at 2012 FCWT Yankee Trace Open
- Won the 2012 Golfweek Junior at Shaker Run

Miami Valley School / Personal

- A four-time first-team All-Ohio honoree
- Finished fourth at the 2013 OHSAA Girls Division II state championship
- Was the runner up as a junior at championship and fourth as a sophomore
- \bullet Was the runner up at the 2010 Ohio Division II state tournament for Miami Valley School
- Played for the boy's team in 2010 because there were not enough female golfers at her school to form a girls team
- Parents are Joan and Paul
- Has older brothers, Daniel and Matthew
- Brother, Daniel, wrestled at Princeton
- Born in China

Career Statistics

Years	Rounds	Strokes	Avg.	Low
2014-2015	12	936	78.00	74

Career Best Tournament Finish: 51st, FSU Matchup, Feb. 13-15, 2015 Career Top-10 Finishes: 0

Career Best 54-Hole Score: 230, Landfall Tradition, Oct. 24-26, 2014 Career Best 18-Hole Score: 74, Landfall Tradition, Oct. 24, 2014

TOURNAMENT RESULTS

2014-15

						UVa
Date	Tournament	1-2-3-4	Par	Tot.	Pl.	Pl.
10/10-12	Tar Heel Invitational*	78-77-79	+18	234	80	na
10/24-26	Landfall Tradition*	74-79-77	+14	230	74	na
2/13-15	FSU Matchup*	78-77-77	+16	232	51	na
4/3-5	Bryan National*	79-82-79	+24	240	71	na
* Compet	ted as an individual					



JESSIE MERRILL

Junior • Herndon • Reston, Va.

Virginia 2014-15(Sophomore)

- Did not play in any tournaments
- Transferred to Virginia from Wisconsin
- \bullet Did not compete for the varsity program her first year (2013-14) at UVa
- Played for UVa men's club golf team during the 2013-14 academic year

Wisconsin

2012-13 (Freshman)

• Did not play in any tournaments

Amateur and Junior Notes

- Quarter-finalist at the 2014 Virginia Women's Amateur tournament
- Bedell-Dozier Champion 2014 CCV Invitational in Richmond, Virginia
- $\bullet\,$ Selected to 24-women Virginias team in the 2014 Virginias-Carolinas matches
- $\bullet\,$ Ranked second in her 2012 class within the state of Virginia by Junior Golf Scoreboard
- One of 8 female junior golfers from Virginia to dominate their Maryland counterparts in the 2012 Virginia-Maryland team matches
- Runner-up at the 2011 Junior North & South Championship in Pinehurst where she carded her low 3-day tourney score (223)
- Top-10 finish at the 2011 AJGA Rochester Open. Three additional AJGA top-20 finishes
- Runner-up at the IJGT Tournament at Hershey East (Girls 16-18) in 2011 and multiple top-five finishes on the Peggy Kirk Bell Girls tour in 2011 and 2012
- Runner-up Girls 2010 MAPGA Player of the Year (2nd/ 42) and runner-up 2010 MAPGA Tour Championship, US Naval Academy Golf Club, during junior golf rookie season

Herndon High School and Personal

- $\bullet\,$ A first-team all-state golfer, four-year letter winner and 2010 MVP of the Herndon High School boys golf team which she captained her junior and senior years
- \bullet Top-10 finishes at the VHSL Girls State Open Championship in both 2011 and 2010
- Parents are Tracey and Dave (CLAS '83)
- Has two older brothers Sam and Luke, and an older sister Katie (NURS '12, '16)
- Her uncle and grandfather were professional baseball players
- Bert Heffernan, Sr., pitched a perfect game in the Carolina League and Bert, Jr., was a first-team All-American catcher at Clemson and played for the Seattle Mariners



KATHARINE PATRICK

Freshman • HS for Visual & Performing Arts • Houston, Texas

Junior / Amateur Notes

- Participated in 2015 North and South Amateur
- Won the 2014 AJGA David Toms Invitational
- Advanced to round of 32 at 2014 AJGA Polo Junior Classic
- Reached round of 32 at 2014 USGA Women's Amateur
- Played in 2014 and 2015 Junior PGA Championship, making cut in 2015 event
- \bullet From 2011 to 2015 played in eight AJGA Invitationals and had four top-three finishes
- Participated in Arizona Silver Belle Championship from 2012 to 2014
- Took top honors at 2011 AJGA Under Armour/Steve Marino Junior All-Star Championship
- Ranked No. 38 for her class in Polo and Golfweek Junior Rankings
- Ranked No. 20 for her class by Junior Golf Association

High School/Personal

- Played in West University Little League baseball system for nine seasons
- Also participated in soccer, basketball and swimming
- Majored in classical piano at The High School for the Performing and Visual Arts
- Parents are Terri and John
- Has a younger sister, Elizabeth
- Grandfather, Carrel Willoughby, played professional baseball for the St. Louis Browns
- Born in Houston, Texas



ANNA REDDING

Freshman • Cannon • Concord, N.C.

Junior / Amateur Notes

- Ranked No. 19 player for Class of 2015 by Polo Junior Rankings
- Listed No. 55 overall in AJGA Polo Junior Rankings
- 2015 Semifinalist at the Women's North and South Amateur
- Champion of the 2015 PKBGT Collegiate Series Event 5
- 2015 AJGA Eagles Dream runner up
- 2015 AJGA Innisbrook top 10 finisher
- Registered top-10 finishes at 2014 and 2015 Sea Pines Junior Heritage
- Was in the top 10 at Vicki DiSantis in 2013, 2014 and 2015
- Qualified for the 2015 Rolex Girls Junior Championship, the Rolex Tournament of Champions, and the Yani Tseng Invitational
- 2014 US Girls Junior qualifier
- 2014 PKBGT Order of Merit Champion
- 2014 AJGA IZOD Championship runner up
- Champion of the 2013 PKBGT Wolfpack Classic
- Finished third in the 2013 Hudson Invitation
- Was ninth at 2013 Bubba Conlee
- Champion on the 2013 North and South Junior Championship
- Qualified for the 2013 Callaway World Junior
- Champion of the PKBGT Invitation at Grandover Resort
- 2013 AJGA Girls Championship top 10 finisher
- Finished third at the 2013 Charles Tilghman shooting 30 on my back nine
- Champion of the 2012 TGF-EJGA-NJGT-TYGA "4" Tour Championship
- Runner up at 2012 AJGA Chateau Elan Preseason Junior

High School/Personal

- Played for coach Pat Whiseneat at Cannon School
- Won four letters in golf
- First team all-conference all four seasons
- CISAA individual champion from 2011 to 2014
- Earned first-team NCISAA all-state honors from 2011 to 2014
- Helped team to NCISAA state championship from 2011 to 2014
- Won the 2014 NCISAA individual state title
- 2014 Charlotte Observer Girls Golfer of the Year
- 2014 Independent Tribune Girls Golfer of the Year
- North Carolina State Girls High School Challenge Individual Champion
- \bullet Featured in Faces in the Crowd in the Nov. 10 2014 edition of Sports Illustrated
- Parents are Andea and Mark
- Father was a four-time letterwinner on The Ohio State tennis team
- Mother was a two-time letterwinner for Youngstown State volleyball team
- Has a younger brother (Andrew) and younger sister (Abbey)
- Born in Concord, N.C.



ELIZABETH SZOKOL

Senior • New Trier • Winnetka, III.

Virginia 2014-15 (Junior)

- Transferred to Virginia after playing for two years at Northwestern
- Ranked No. 14th in the ACC in stroke average
- Ranked No. 68 by Golfstat and No. 87 by Golfweek
- Led UVa to 20th-place finish at NCAA Championships
- Topped the Cavaliers at NCAAs with +15, 231 to finish 51st
- Placed 15th at NCAA Regional, +10, 223
- Led the team in scoring at Cougar Classic, Landfall Tradition and FSU Matchup tournaments
- Topped off the fall with fourth-place finish at Landfall Tradition and best outing in the spring was fifth-place effort at FSU Matchup
- Low tourney of the season was 4-under 212 at Cougar Classic and best 18-hole score was 4-under 68 at Cougar Classic and UCF Challenge
- Was 17th at the ACC Championships at +2, 218

Northwestern 2013-14 (Sophomore)

- Second Team All-Big Ten
- Academic All-Big Ten
- Played in all 12 events, compiling a 75.17 scoring average, which ranks ninth in NU single-season history
- Had six rounds under par, one top-10 finish and three top-20 showings
- Competed at 2014 NCAA Championships, helping NU tie for 15th
- Carded a 3-under 67 during the second round for career-low for 18 holes, which was a stroke off the program record
- Second-highest NU finisher at the NCAA West Regional, helping the Wildcats finish eighth and qualify for the 2014 NCAA Championships
- Placed in the top 15 at the 2014 Big Ten Championships, helping NU finish third
- Helped Northwestern set a new single-round program record, carding an 11-under 277 to finish first at the Liz Murphey Collegiate Classic
- Had her best finish of the season at the Liz Murphey, placing fifth with a 2-under 70
- Helped Northwestern win the 2014 Hurricane Invitational, carding an 8-over 221 (73-73-75) to tie for 26th

2012-13 (Freshman)

- Played in eight of 12 events on the year
- •Key part of the starting lineup in the Wildcats' final four events of the season •Finished the season with a 76.70 scoring average with three rounds of par or
- Played at the 2013 NCAA Championships and had NU's low round (67) of the tournament tying for 80th
- Registered career lows at the 2013 NCAA East Regional with a third-round score of 4-under 68 and 54-hole total of 3-over 219
- Second in the NU standings (32nd) at the regional and helped Northwestern finish sixth to qualify for just the second trip to the NCAA Championships in program history
- •One of three Wildcats to finish in the top 10 (ninth) at the 2013 Big Ten Championships, helping NU tie for first and claim a share of the first conference title in program history
- \bullet Carded a career-low score of 8-over 224 (74-75-75) at Big Ten Championships

Amateur/Junior Golf

- •2012 Illinois Women's Amateur Champion
- •Qualified for the championship flight at the Women's Western Amateur
- •Was ranked second in her 2012 class within the state of Illinois by Junior Golf Scoreboard
- •Had four top-20 finishes, in as many starts, during the summer of 2011 in AJGA events





High School/Personal

- •Four-year letterwinner at New Trier High School
- •All-state and all-conference honoree
- \bullet New Trier won the 2010 Illinois State Championship \bullet During her four years at New Trier, the team finished third (2008), second (2009), first (2010) and second (2011) at the state meet
- \bullet Posted top-10 finishes at the Illinois State High School Championships the last two years
- •Daughter of Pam and Joseph Szokol

Career Statistics

Years	Rounds	Strokes	Avg.	Low
2012-2013 (NW)	35	2631	75.17	67
2013-2014 (NW)	23	1764	76.70	68
2014-2015	33	2449	74.21	68
Totals	91	6844	75.21	67

NW - While competing at Northwestern

Career Best Tournament Finish: 4th, Landfall Tradition, Oct. 26, 2014 Career Top-10 Finishes: 3

Career Best 54-Hole Score: 212, Cougar Classic, Sept. 14-16, 2014 Career Best 18-Hole Score: 67, 2014 NCAA Championships, May 20-23, 2014 (NW)

2012-13 (Northwestern)

Date	Tournament	1-2-3-4	Par	Tot.	Pl.	
2/10-12	Lady Puerto Rico*	76-81-80	+21	237	66	
3/8-10	Clover Cup*	76-73-76	+9	225	24	
3/28	SDSU Dual*	78	+6	78	8	
3/31-4-2	SDSU Invitational*	89-76-78	+27	243	54	
4/20-21	Lady Buckeye	77-71-84	+16	232	13	
4/26-28	Big Tens	74-75-75	+8	224	9	
5/8-10	NCAA Regional	75-76-68	+3	219	32	
5/21-24	NCAA Champs	82-78-70-76	+18	30	80	

2013-14 (Northwestern)

Date	Tournament	1-2-3-4	Par	Tot.	Pl.
9/14-15	Fossum Invitational	75-79-77	+15	231	30
9/20-21	Dick McGuire Invitational	79-73-81	+14	233	51
9/30-10-1	Windy City Collegiate	72-72-75	+6	219	22
10/25-27	Stanford Intercollegiate	74-75-71	+7	220	39
2/16-18	Lady Puerto Rico	76-74-74	+8	224	24
3/3-5	Hurricane Invitational	73-73-75	+8	221	26
3/29-31	Bryan National Collegiate	80-77-81	+22	238	76
4/4-6	Liz Murphey Collegiate	70	-2	70	5
4/14-15	Silverado Showdown	74-75-72	+5	221	16
4/25-27	Big Ten Championships	80-74-74	+12	228	13
5/8-10	NCAA West Regional	79-72-78	+13	229	31
5/20-23	NCAA Championships 7	6-67-77-77	+17	297	77

2014-15

						UVa
Date	Tournament	1-2-3-4	Par	Tot.	Pl.	Pl.
9/14-16	Cougar Classic	73-68-71	-4	212	11	1
9/19-21	Mason Rudolph	77-77-71	+9	225	30	2
10/10-12	Tar Heel Invitational	76-74-81	+15	231	64	4
10/24-26	Landfall Tradition	69-73-71	-3	213	4	1
2/8-10	UCF Challenge	68-73-75	E	216	19	4
2/13-15	FSU Matchup	75-70-72	+1	217	5	1
3/6-8	Rucker Intercollegiate	79-77-70	+12	225	30	2
4/3-5	Bryan National	76-83-78	+21	237	62	4
4/17-18	ACC Championships	73-73-72	+2	218	17	5
5/7-9	NCAA Regional	76-73-74	+7	223	13	2
5/22-24	NCAAs	76-77-78	+15	231	51	1
* Competed as an individual						

2014-15 SEASON RESULTS

2014-15 TOURNAMENT SUMMARY

Date	Tournament	Rd-1	Rd-2	Rd-3	Rd-4	Total	Finish	Low Player
Sept. 14-16	Cougar Classic	288	289	284		861	4 of 23	Szokol (11th, 212)
Sept. 19-21	Mason Rudolph Championship	297	298	299		894	6 of 15	Coughlin (16th, 222)
Oct. 10-12	Tar Heel Invitational	298	289	296		883	6 of 18	Diaz-Yi (1st, 209)
Oct. 24-26	Landfall Tradition	292	286	294		872	5 of 18	Szokol (4th, 213)
Feb. 8-10	UCF Challenge	282	*275	293		850	1 of 18	Diaz-Yi (1st, 207)
Feb. 13-15	FSU Match-Up Tournament	300	294	289		883	2 of 12	Szokol (5th, 217)
March 6-8	Rucker Intercollegiate	304	303	293		900	8 of 17	Diaz-Yi (5th, 216)
April 3-5	Bryan National Collegiate	297	302	301		900	1 of 18	Mao (1st, 216)
April 17-18	ACC Championships	280	279	278		#837	1 of 11	Mao (2nd, 206)
May 7-9	NCAA Regional (St. George, U	T)308	296	294		898	5 of 18	Coughlin (9th, 221)
May 22-24	NCAA Championships	309	319	310		938	20 of 24	Szokol (51st, 231)

^{*} UVa single-round scoring record

2014-15 INDIVIDUAL STATISTICS

				Low	Low		Top	Top			
Player	Events	Rounds	Strokes	Avg.	Round	54-Hole	Finish	10	60s	-Par	Par
Lauren Diaz-Yi	11	33	2416	73.21	68	207	1	4	5	14	2
Briana Mao	11	33	2441	73.97	67	^206	1	2	4	7	5
Lauren Coughlin	11	33	2449	74.21	+65	210	4	2	3	7	2
Elizabeth Szokol	11	33	2449	74.21	68	212	4	2	3	8	2
Maho Hayakawa	~4	12	926	77.17	70	225	30	0	0	1	0
Lyberty Anderson	#8	24	1857	77.38	68	212	7	1	1	3	0
Alex Hershberger	3	9	699	77.67	72	221	34	0	0	0	1
Sarah Kolodzik	%4	12	936	78.00	74	230	51	0	0	0	0

[^] UVa 54-hole scoring record

Individual Bests for 2014-15

Individual Best Rounds - Gross Score

65+	-7	Lauren Coughlin	UCF Challenge	2-9-15
67	-5	Briana Mao	ACC Championships	4-18-15
68	-4	Lauren Diaz-Yi	ACC Championships	4-18-15
68	-4	Briana Mao	ACC Championships	4-17-15
68	-4	Lyberty Anderson	ACC Championships	4-17-15
68	-4	Lauren Diaz-Yi	UCF Challenge	2-9-15
68	-4	Elizabeth Szokol	UCF Challenge	2-8-15
68	-4	Briana Mao	Cougar Classic	9-16-14
68	-4	Elizabeth Szokol	Cougar Classic	9-15-14
69	-3	Lauren Coughlin	ACC Championships	4-18-15
69	-3	Lauren Coughlin	ACC Championships	4-18-15
69	-3	Lauren Diaz-Yi	UCF Challenge	2-10-15
69	-3	Briana Mao	UCF Challenge	2-9-15
69	-3	Elizabeth Szokol	Landfall Tradition	10-24-14
69	-3	Lauren Diaz-Yi	Tar Heel Invitational	10-11-14
69	-3	Lauren Diaz-Yi	Mason Rudolph	9-20-14
69	-3	Lauren Diaz-Yi	Cougar Classic	9-14-14
+ UV	'a 18-	hole scoring record		

Individual Best Rounds - vs. Par

-7+	65	Lauren Coughlin	UCF Challenge	2-9-15
-5	67	Briana Mao	ACC Championships	4-18-15
-4	68	Lauren Diaz-Yi	ACC Championships	4-18-15
-4	68	Briana Mao	ACC Championships	4-17-15
-4	68	Lyberty Anderson	ACC Championships	4-17-15
-4	68	Lauren Diaz-Yi	UCF Challenge	2-9-15
-4	68	Elizabeth Szokol	UCF Challenge	2-8-15
-4	68	Briana Mao	Cougar Classic	9-16-14
-4	68	Elizabeth Szokol	Cougar Classic	9-15-14
-3	69	Lauren Coughlin	ACC Championships	4-18-15
-3	69	Lauren Coughlin	ACC Championships	4-18-15
-3	69	Lauren Diaz-Yi	UCF Challenge	2-10-15
-3	69	Briana Mao	UCF Challenge	2-9-15
-3	69	Elizabeth Szokol	Landfall Tradition	10-24-14
-3	69	Lauren Diaz-Yi	Tar Heel Invitational	10-11-14
-3	69	Lauren Diaz-Yi	Mason Rudolph	9-20-14
-3	69	Lauren Diaz-Yi	Cougar Classic	9-14-14
+ UV	7a 18-l	hole scoring record		

[#] UVa and ACC Championship 54-hole scoring record

⁺ UVa 18-hole scoring record

[#] Includes one tournament competing as an individual

[~] Includes two tournaments competing as an individual

Individual Best Tournaments – Gross Score (54 holes)

206 +	-10	Briana Mao	ACC Championships	4-18-15
207	-9	Lauren Diaz-Yi	UCF Challenge	2-10-15
209	-7	Lauren Diaz-Yi	Tar Heel Invitational	10-12-14
210	-6	Lauren Diaz-Yi	ACC Championships	4-18-15
210	-6	Lauren Coughlin	ACC Championships	4-18-15
212	-4	Lyberty Anderson	ACC Championships	4-18-15
212	-4	Elizabeth Szokol	Cougar Classic	9-16-14
213	-3	Elizabeth Szokol	Landfall Tradition	10-26-14
214	-2	Briana Mao	UCF Challenge	2-10-15
215	-1	Lauren Coughlin	UCF Challenge	2-10-15
216	E	Briana Mao	Bryan National Collegia	te 4-5-15
216	+3	Lauren Diaz-Yi	Rucker Intercollegiate	3-8-15
216	E	Elizabeth Szokol	UCF Challenge	2-10-15
217	+1	Elizabeth Szokol	FSU Matchup	2-15-15
217	+1	Lauren Diaz-Yi	Landfall Tradition	10-26-14
217	+1	Briana Mao	Cougar Classic	9-16-14
+ UV	/a 54-h	ole scoring record	-	

Individual Best Tournaments - vs. Par

-10+	- 206	Briana Mao	ACC Championships	4-18-15
-9	207	Lauren Diaz-Yi	UCF Challenge	2-10-15
-7	209	Lauren Diaz-Yi	Tar Heel Invitational	10-12-14
-6	210	Lauren Diaz-Yi	ACC Championships	4-18-15
-6	210	Lauren Coughlin	ACC Championships	4-18-15
-4	212	Lyberty Anderson	ACC Championships	4-18-15
-4	212	Elizabeth Szokol	Cougar Classic	9-16-14
-3	213	Elizabeth Szokol	Landfall Tradition	10-26-14
-2	214	Briana Mao	UCF Challenge	2-10-15
-2	214	Lauren Diaz-Yi	Cougar Classic	9-16-14
-1	215	Lauren Coughlin	UCF Challenge	2-10-15
E	216	Briana Mao	Bryan National Collegi	ate 4-5-15
E	216	Elizabeth Szokol	UCF Challenge	2-10-15
+1	217	Elizabeth Szokol	FSU Matchup	2-15-15
+1	217	Lauren Diaz-Yi	Landfall Tradition	10-26-14
+1	217	Briana Mao	Cougar Classic	9-16-14
+ U	Va 54-h	ole scoring record	•	

Team Bests for 2014-15

Team Best Rounds – Gross Score

275+	-13	UCF Challenge	Second Round	2-9-15
278	-10	ACC Championships	Third Round	4-18-15
279	-9	ACC Championships	Second Round	4-18-15
280	-8	ACC Championships	First Round	4-17-15
282	-6	UCF Challenge	First Round	2-8-15
284	-4	Cougar Classic	Third Round	9-16-14
286	-2	Landfall Tradition	Second Round	10-25-14
288	E	Cougar Classic	First Round	9-14-14
289	+1	FSU Matchup	Third Round	2-15-15
289	+1	Tar Heel Invitational	Second Round	10-11-14
289	+1	Cougar Classic	Second Round	9-15-14
292	+4	Landfall Tradition	First Round	10-24-14
+UV	a 18-h	ole scoring record		

Team Best Rounds - vs. Par

-13	275	UCF Challenge	Second Round	2-9-15
-10	278	ACC Championships	Third Round	4-18-15
-9	279	ACC Championships	Second Round	4-18-15
-8	280	ACC Championships	First Round	4-17-15
-6	282	UCF Challenge	First Round	2-8-15
-4	284	Cougar Classic	Third Round	9-16-14
-2	286	Landfall Tradition	Second Round	10-25-14
E	288	Cougar Classic	First Round	9-14-14
+1	289	FSU Matchup	Third Round	2-15-15
+1	289	Tar Heel Invitational	Second Round	10-11-14
+1	289	Cougar Classic	Second Round	9-15-14
+4	292	Landfall Tradition	First Round	10-24-14
+UV	√a 18-h	ole scoring record		

Team Best Tournaments – Gross Score (54 holes)

837+	-27	ACC Championships	4-18-15	
850	-14	UCF Challenge	2-10-15	
861	-3	Cougar Classic	9-16-14	
872	+8	Landfall Tradition	10-26-14	
+ UVa 54-hole scoring record				

Team Best Tournaments – vs. Par

-27+	837	ACC Championships	4-18-15
-14	850	UCF Challenge	2-10-15
-3	861	Cougar Classic	9-16-14
+8	872	Landfall Tradition	10-26-14

+ UVa 54-hole scoring record

CAVALIER RECORD BOOK

Individual Records

Annual Scoring Leaders

Golfer	Year	Rounds	Strokes	Average
Leah Wigger	2003-04	25	1920	76.80
Leah Wigger	2004-05	34	2520	74.12
Leah Wigger	2005-06	34	2491	73.26
Leah Wigger	2006-07	30	2199	73.30
Lene Krog	2007-08	34	2542	74.77
Whitney Neuhauser	2008-09	31	2276	73.42
Brittany Altomare	2009-10	34	2500	73.53
Brittany Altomare	2010-11	34	2488	73.18
Brittany Altomare	2011-12	33	2429	73.61
Brittany Altomare	2012-13	30	2167	72.23
Lauren Coughlin	2013-14	31	2313	74.61
Lauren Diaz-Yi	2014-15	33	2416	73.21

Low Rounds		
Overall	65	Lauren Coughlin, UCF Challenge, 2014-15
Overall vs. Par	-7	Lauren Coughlin, UCF Challenge, 2014-15
By a Freshman	68	Lyberty Anderson, ACC Champ, 2014-15
	68	Brittany Altomare, Bryan National, 2009-10
	68	Joy Kim, NCAA East Regional, 2007-08
By a Freshman vs. Par	-4	Lyberty Anderson, ACC Champ, 2014-15
	-4	Brittany Altomare, Bryan National, 2009-10
	-4	Joy Kim, NCAA East Regional, 2007-08
By a Sophomore	66	Portland Rosen, NCAA Championships, 2011-12
By a Sophomore vs. Par	-6	Portland Rosen, NCAA Championships, 2011-12
By a Junior	65	Lauren Coughlin, UCF Challenge, 2014-15
By a Junior vs. Par	-7	Lauren Coughlin, UCF Challenge, 2014-15
By a Senior	67	Briana Mao, ACC Championships, 2014-15
	67	Calle Nielson, Tar Heel Invitational, 2010-11
By a Senior vs. Par	-5	Briana Mao, ACC Championships, 2014-15
	-5	Calle Nielson, Tar Heel Invitational, 2010-11
In a First Round	66	Portland Rosen, NCAA Championships, 2011-12
In a Second Round	65	Lauren Coughlin, UCF Challenge, 2014-15
In a Third Round	67	Briana Mao, ACC Championships, 2014-15
	67	Calle Nielson, Tar Heel Invitational, 2010-11
In a Fourth Round	69	Leah Wigger, NCAA Champ., 2004-05
In the NCAA Tourney	66	Portland Rosen, NCAA Championships, 2011-12
vs. Par	-6	Portland Rosen, NCAA Championships, 2011-12
In the ACC Tourney	67	Briana Mao, ACC Championships, 2014-15
vs. Par	-5	Briana Mao, ACC Championships, 2014-15

Low Tournaments

Overall (72 holes)	287	Leah Wigger, NCAA Champ., 2004-05
vs. Par (72 holes)	+2	Brittany Altomare, NCAA Champ., 2010-11
Overall (54 holes)	206	Briana Mao, ACC Championships, 2014-15
vs. Par (54 holes)	-10	Briana Mao, ACC Championships, 2014-15
Overall (36 holes)	139	Calle Nielson, NGCA Match Play, 2008-09
vs. Par (36 holes)	-5	Calle Nielson, NGCA Match Play, 2008-09
By a Freshman	212	Lyberty Anderson, ACC Champ., 2014-15
		Brittany Altomare, ACC Champ., 2009-10
By a Freshman vs. Par	-4	Lyberty Anderson, ACC Champ., 2014-15
By a Sophomore	207	Lauren Diaz-Yi, UCF Challenge, 2014-15
vs. Par	-9	Lauren Diaz-Yi, UCF Challenge, 2014-15
By a Junior	208	Whitney Neuhauser, Cougar Classic, 2008-09
vs. Par	-8	Whitney Neuhauser, Cougar Classic, 2008-09
By a Senior	206	Briana Mao, ACC Championships, 2014-15
vs. Par	-10	Briana Mao, ACC Championships, 2014-15

In the NCAA Tourney	287	Leah Wigger, NCAA Champ., 2004-05
vs. Par	+2	Brittany Altomare, NCAA Champ., 2010-11
In the ACC Tourney	206	Briana Mao, ACC Championships, 2014-15
vs. Par	-10	Briana Mao, ACC Championships, 2014-15

Single Season Bests

Jiligic Jeason	DC3C3	
Stroke Average		
By a Freshman	73.53	Brittany Altomare, 2009-10
By a Sophomore	73.18	Brittany Altomare, 2010-11
By a Junior	73.26	Leah Wigger, 2005-06
By a Senior	72.23	Brittany Altomare, 2012-13
Tourneys Played	12	Brittany Altomare, 2009-10
, ,	12	Calle Nielson, 2009-10
	12	Nicole Agnello, 2009-10
Rounds Played	34	Numerous Players
Rounds in the 60s	6	Brittany Altomare, 2010-11
	6	Whitney Neuhauser, 2008-09
Rounds Below Par	14	Lauren Diaz-Yi, 2014-15
Rds of Par or Better	16	Lauren Diaz-Yi, 2014-15
		Brittany Altomare, 2012-13
Top-10 Finishes	10	Leah Wigger, 2005-06
Rounds Counted	34 (of 34)	Brittany Altomare, 2009-10
	34 (of 34)	Nicole Agnello, 2009-10
	34 (of 34)	Leah Wigger, 2004-05
Rds Counted by Pct.	1.000	(34 of 34) Brittany Altomare, 2009-10
(min. 25)		(34 of 34) Nicole Agnello, 2009-10
		(34 of 34) Leah Wigger, 2004-05
		(30 of 30) Brittany Altomare, 2012-13
		(30 of 30) Leah Wigger, 2004-05
		(25 of 25) Rachel Smith, 2003-04

Career Bests

Stroke Average	73.13	Brittany Altomare, 2009-13
Tournaments Played	44	Calle Nielson, 2007-2011
•	44	Brittany Altomare, 2009-13
Rounds Played	131	Brittany Altomare, 2009-13
Rounds in the 60s	12	Brittany Altomare, 2009-13
Rounds Below Par	38	Brittany Altomare, 2009-13
Rounds of Par or Better	52	Brittany Altomare, 2009-13
Top-10 Finishes	19	Brittany Altomare, 2009-13
Pct. of Rds at Par or Better	.370	Brittany Altomare, 2009-13
Pct. of Rds Under Par	.290	Brittany Altomare, 2009-13
Pct. of Finishes in Top-10	.439	Leah Wigger, 2003-2007
Pct. of Rounds in the 60s.	.091	Brittany Altomare, 2009-13



Leah Wigger

Individual Bests

Tournament Medalists

Year	Name	Tournament	Scores
2003-04	Leah Wigger	vs. Richmond	74
2004-05	Rachel Smith	Cougar Classic	74-70-68-214
2006-07	Leah Wigger	Liz Murphey Classic	72-72-71-215
2008-09	Calle Nielson	LSU Classic	67-71-71-209
2009-10	Calle Nielson	Tri-Match @ Ironwood	72-72-144
2009-10	Calle Nielson	NCAA West Regional	72-71-71-214
2010-11	Brittany Altomare	Golfweek Challenge	69-73-70-212
2010-11	Brittany Altomare*	Landfall Tradition	70-68-75-213
2012-13	Briana Mao	UCF Challenge	70-69-73-212
2012-13	Brittany Altomare	ACC Championship	71-70-76-217
2014-15	Lauren Diaz-Yi	Tar Heel Invitational	70-69-70-209
2014-15	Lauren Diaz-Yi	UCF Challenge	70-68-69-207
*Co-med	alist	· ·	

All-Time Single Round Scores

No	. Score	Name	Year	Tournament	Rd	vs. Par
1.	65	Lauren Coughlin	2014-15	UCF Challenge	2	-7
2.	66	Portland Rosen	2011-12	NCAA Champ	1	-6
3.	67	Briana Mao	2014-15	ACC Champ	3	-5
	67	Briana Mao	2013-14	NCAA Champ	4	-3
	67	Brittany Altomare	2011-12	Stanford Intercol.	1	-4
	67	Calle Nielson	2010-11	Tar Heel Invit.	3	-5
	67	Calle Nielson	2008-09	Bryan National	1	-5
	67	Whitney Neuhauser	2008-09	LSU Classic	2	-5
	67	Calle Nielson	2008-09	LSU Classic	1	-5
	67	Leah Wigger	2004-05	NCAA East Reg.	2	-3

All-Time Tournament Scores

No.	Score	Name	Year	Tournament	vs. Par	Scores
1.	206	Briana Mao	2014-15	ACC Champ	-10	68-71-67
2.	207	Lauren Diaz-Yi	2014-15	UCF Challenge	-9	70-68-69
3.	208	Whitney Neuhauser	2008-09	Cougar Classic	-8	68-72-68
4.	209	Lauren Diaz-Yi	2014-15	Tar Heel Invit	-7	70-69-70
	209	Calle Nielson	2008-09	LSU Classic	-7	67-71-71
6.	210	Brittany Altomare	2010-11	Tar Heel Invit.	-6	68-69-73
7.	210	Lauren Diaz-Yi	2014-15	ACC Champ.	-6	72-68-70
	210	Lauren Coughlin	2014-15	ACC Champ.	-6	72-69-69
	210	Leah Wigger	2004-05	NCAA East Reg.	E	70-67-73
10.	211	Portland Rosen	2012-13	Gator Invitational	+1	68-72-71
	211	Brittany Altomare	2011-12	Stanford Intercol.	-2	67-70-74
	211	Calle Nielson	2010-11	Tar Heel Invit.	-5	71-73-67
	211	Whitney Neuhauser	2008-09	LSU Classic	-5	74-67-70
	211	Whitney Neuhauser	2008-09	The Derby	-5	69-71-71

Top Freshmen Scoring Averages (Min. 15 Rounds)

No.	Name	Year	Rds	Strokes	Avg.
1.	Brittany Altomare	2009-10	34	2500	73.53
2.	Lauren Diaz-Yi	2013-14	34	2547	74.91
3.	Briana Mao	2011-12	24	1799	74.96
4.	Calle Nielson	2007-08	30	2252	75.07
5.	Jennie Arseneault	2005-06	18	1359	75.50
6.	Portland Rosen	2010-11	28	2116	75.57
7.	Nicole Agnello	2009-10	34	2571	75.62
8.	Joy Kim	2007-08	25	1894	75.76
9.	Leah Wigger	2003-04	25	1920	76.80
10.	Rachel Smith	2003-04	25	1926	77.04

Tournaments Played

No.	Name	Year	Rds	Tourneys
1.	Brittany Altomare	2009-10	34	12
	Nicole Agnello	2009-10	34	12
	Calle Nielson	2009-10	34	12
4.	Multiple players			11

Rounds Played

No.	Name	Year	Tourneys	Rds
1.	Briana Mao	2013-14	i 1	34
	Lauren Diaz-Yi	2013-14	11	34
	Portland Rosen	2013-14	11	34
	Brittany Altomare	2010-11	11	34
	Calle Nielson	2010-11	11	34
	Brittany Altomare	2009-10	12	34
	Nicole Agnello	2009-10	12	34
	Calle Nielson	2009-10	12	34
	Leah Wigger	2004-05	11	34
	Rachel Smith	2004-05	11	34
	Sally Shonk	2004-05	11	34
	Lauren Mielbrecht	2004-05	11	34
	Leah Wigger	2005-06	11	34
	Lene Krog	2007-08	11	34



2013 ACC Champion Brittany Altomare

Rounds in the 60s

No.	Name	Year	Rds	60s
1.	Brittany Altomare	2010-11	34	6
	Whitney Neuhauser	2008-09	31	6
3.	Lauren Diaz-Yi	2014-15	33	5
4.	Briana Mao	2014-15	33	4
	Calle Nielson	2008-09	31	4
6.	Lauren Coughlin	2014-15	33	3
	Elizabeth Szokol	2014-15	33	3
	Calle Nielson	2009-10	34	3
	Leah Wigger	2004-05	34	3
10.	Multiple players			2

Rounds Under Par

No.	Name	Year	Rds	-Par
1.	Lauren Diaz-Yi	2014-15	33	14
	Brittany Altomare	2012-13	30	11
3.	Brittany Altomare	2011-12	33	10
4.	Brittany Altomare	2009-10	34	9
	Whitney Neuhauser	2008-09	31	9
6.	Elizabeth Szokol	2014-15	33	8
	Calle Nielson	2008-09	31	8
8.	Briana Mao	2014-15	33	7
	Lauren Coughlin	2014-15	33	7
10.	Briana Mao	2012-13	27	6
	Brittany Altomare	2010-11	34	6
	Calle Nielson	2009-10	34	6
	Leah Wigger	2006-07	30	6

Rounds of Par or Better

No.	Name	Year	Rds	Par or Better
1.	Lauren Diaz-Yi	2014-15	33	16
	Brittany Altomare	2012-13	30	16
3.	Calle Nielson	2009-10	34	15
4.	Brittany Altomare	2011-12	33	13
5.	Briana Mao	2014-15	33	12
	Brittany Altomare	2009-10	34	12
	Leah Wigger	2006-07	30	12
8.	Brittany Altomare	2010-11	34	11
	Whitney Neuhauser	2008-09	31	11
10.	Elizabeth Szokol	2014-15	33	10
	Calle Nielson	2010-11	34	10

Top-10 Finishes

No.	Name	Year	Tourneys	Finishes
1.	Leah Wigger	2005-06	<u>i</u> 1	10
2.	Brittany Altomare	2012-13	10	6
3.	Calle Nielson	2008-09	11	6
	Leah Wigger	2006-07	10	6
	Leah Wigger	2004-05	11	6
6.	Brittany Altomare	2011-12	11	5
7.	Jennie Arseneault	2008-09	9	5
8.	Laurden Diaz-Yi	2014-15	11	4
	Briana Mao	2012-13	9	4
	Brittany Altomare	2010-11	11	4
	Brittany Altomare	2009-10	12	4
	Calle Nielson	2009-10	12	4
	Whitney Neuhauser	2008-09	11	4
	Calle Nielson	2007-08	10	4
	Lauren Mielbrecht	2005-06	10	4

Season Stroke Averages

No.	Name	Year	Rds	Strokes	Avg.
1.	Brittany Altomare	2012-13	30	2167	72.23
2.	Brittany Altomare	2010-11	34	2488	73.18
3.	Lauren Diaz-Yi	2014-15	33	2416	73.21
4.	Leah Wigger	2005-06	34	2491	73.26
5.	Leah Wigger	2006-07	30	2199	73.30
6.	Whitney Neuhauser	2008-09	31	2276	73.42
7.	Calle Nielson	2008-09	31	2279	73.52
8.	Brittany Altomare	2009-10	34	2500	73.53
9.	Brittany Altomare	2010-11	33	2429	73.61
10.	Briana Mao	2014-15	33	2441	73.97
	Calle Nielson	2009-10	34	2515	73.97

Individual Bests ACC Championships

All-Time Single Round Scores

No.	Score	Name	Year	Rd	vs. Par
1.	67	Briana Mao	2014-15	3	-5
2.	68	Lauren Diaz-Yi	2014-15	2	-4
	68	Briana Mao	2014-15	1	-4
	68	Lyberty Anderson	2014-15	1	-4
	68	Whitney Neuhauser	2008-09	3	-3
	68	Rachel Smith	2006-07	1	-4
7.	69	Lauren Coughlin	2014-15	3	-3
	69	Lauren Coughlin	2014-15	2	-3
	69	Brittany Altomare	2009-10	2	-2
	69	Whitney Neuhauser	2008-09	1	-2
	69	Joy Kim	2007-08	1	-3

ACC Championships

All-Time Tournament Scores

No.	Score	Name	Year	vs. Par	Scores
1.	206	Briana Mao	2014-15	-10	68-71-67
2.	210	Lauren Diaz-Yi	2014-15	-6	72-68-70
	210	Lauren Coughlin	2014-15	-6	72-69-69
4.	212	Lyberty Anderson	2014-15	-4	68-71-73
	212	Calle Nielson	2009-10	-1	70-73-69
	212	Brittany Altomare	2009-10	-1	72-69-71
7.	216	Calle Nielson	2007-08	E	70-70-76
8.	217	Brittany Altomare	2012-13	+4	71-70-76
	217	Leah Wigger	2003-04	+1	71-75-71
10.	218	Elizabeth Szokol	2014-15	+2	73-73-72
	218	Briana Mao	2013-14	+5	71-73-74

Individual Bests NCAA Regionals

All-Time Single Round Scores

No.	Score	Name	Year	Site	Rd	vs. Par
1.	67	Leah Wigger	2004-05	East	2	-3
2.	68	Joy Kim	2007-08	East	3	-4
	68	Rachel Smith	2006-07	East	3	-4
4.	69	Leah Wigger	2006-07	East	2	-3
	69	Leah Wigger	2005-06	East	3	-3
6.	70	Lauren Coughlin	2013-14	East	1	-2
	70	Lauren Diaz-Yi	2013-14	East	1	-2
	70	Calle Nielson	2010-11	West	3	-2
	70	Brittany Altomare	2009-10	West	1	-1
	70	Leah Wigger	2004-05	East	1	E

All-Time Tournament Scores

No.	Score	Name	Year	Site	vs. Par	Scores
1.	210	Leah Wigger	2004-05	East	E	70-67-73
2.	213	Leah Wigger	2006-07	East	-3	71-69-73
3.	214	Lauren Coughlin	2013-14	East	-2	70-72-72
	214	Calle Nielson	2009-10	West	+1	72-71-71
	214	Rachel Smith	2006-07	East	-2	72-74-68
6.	215	Brittany Altomare	2012-13	East	-1	72-71-72
7.	215	Leah Wigger	2005-06	East	-1	74-72-69
8.	216	Calle Nielson	2010-11	West	E	72-74-70
	216	Whitney Neuhauser	2008-09	East	+6	71-74-71
20.	217	Calle Nielson	2008-09	East	+7	72-74-71
	217	Rachel Smith	2005-06	East	+1	71-72-74

Individual Bests NCAA Championships

All-Time Single Round Scores

No.	Score	Name	Year	Round	vs. Par
1.	66	Portland Rosen	2011-12	1	-6
2.	67	Briana Mao	2013-14	4	-3
3.	69	Brittany Altomare	2010-11	1	-3
	69	Leah Wigger	2004-05	4	-2
5.	70	Lauren Coughlin	2013-14	4	E
	70	Briana Mao	2013-14	3	E
	70	Brittany Altomare	2009-10	4	-2
	70	Nicole Agnello	2009-10	2	-2
	70	Brittany Altomare	2009-10	1	-2
	70	Lene Krog	2007-08	1	-2
		-			

All-Time Tournament Scores

No.	Score	Name	Year	vs. Par	Scores
1.	287	Leah Wigger	2004-05	+3	73-72-73-69
2.	288	Lauren Diaz-Yi	2013-14	+8	71-71-75-71
3.	289	Brittany Altomare	2009-10	+1	70-75-74-70
4.	290	Brittany Altomare	2010-11	+2	69-75-72-74
5.	291	Portland Rosen	2011-12	+3	66-75-74-76
6.	292	Lauren Coughlin	2013-14	+12	77-73-72-70
7.	293	Briana Mao	2013-14	+13	79-77-70-67
8.	294	Calle Nielson	2008-09	+6	75-76-71-72
9.	295	Brittany Altomare	2011-12	+7	71-73-80-71
10.	296	Portland Rosen	2013-14	+16	76-74-75-71

Career Records

Tournaments Played

No.	Name	Years	Tournaments
1.	Brittany Altomare	2009-2013	44
	Calle Nielson	2007-2011	44
3.	Leah Wigger	2003-2007	41
4.	Rachel Smith	2003-2007	40
5.	Briana Mao	2011-2015	39
6.	Portland Rosen	2010-2014	39
7.	Whitney Neuhauser	2006-2010	36
8.	Elizabeth Brightwell	2010-2014	34
9.	Nicole Agnello	2009-2013	33
10.	Joy Kim	2007-2011	31

Rounds Played

No.	Name	Years	Rounds
1.	Brittany Altomare	2009-2013	131
2.	Calle Nielson	2007-2011	129
3.	Leah Wigger	2003-2007	123
4.	Portland Rosen	2010-2014	120
5.	Rachel Smith	2003-2007	119
6.	Briana Mao	2011-2015	118
7.	Whitney Neuhauser	2006-2010	104
8.	Elizabeth Brightwell	2010-14	101
9.	Nicole Agnello	2009-2013	97
10.	Joy Kim	2007-2011	92

Rounds in the 60s

No.	Name	Years	Rds	60s
1.	Brittany Altomare	2009-2013	131	12
2.	Calle Nielson	2007-2011	129	10
3.	Briana Mao	2011-2015	85	7
4.	Lauren Diaz-Yi	2013-present	67	6
	Whitney Neuhauser	2006-2010	120	6
6.	Lauren Coughlin	2012-present	70	4
7.	Elizabeth Szokol	2014-present	33	3
	Portland Rosen	2010-2014	102	3
	Joy Kim	2007-2011	92	3
10.	Nicole Agnello	2009-2013	97	2
	Rachel Smith	2003-2007	119	2
	Leah Wigger	2003-2007	123	2

Rounds Under Par

No.	Name	Years	Rds	-Par
1.	Brittany Altomare	2009-2013	131	38
2.	Calle Nielson	2007-2011	129	27
3.	Briana Mao	2011-2015	118	17
4.	Lauren Diaz-Yi	2013-present	67	16
5.	Lauren Coughlin	2012-present	70	11
6.	Jennie Arseneault	2005-2009	91	11
7.	Whitney Neuhauser	2006-2010	104	10
	Leah Wigger	2003-2007	123	10
9.	Elizabeth Brighwell	2011-2014	101	9
10.	Elizabeth Szokol	2014-present	33	8

Rounds of Par or Better

No.	Name	Years	Rds	Par or Better
1.	Brittany Altomare	2009-2013	131	52
2.	Calle Nielson	2007-2011	129	42
3.	Briana Mao	2011-2015	118	31
4.	Leah Wigger	2003-2007	123	23
5.	Lauren Diaz-Yi	2013-present	67	19
	Jennie Arseneault	2005-2009	91	19
7.	Lauren Coughlin	2012-present	70	16
	Whitney Neuhauser	2006-2010	104	16
9.	Elizabeth Brightwell	2011-2014	101	14
10.	Lene Krog	2007-2009	60	12
	Nicole Agnello	2009-2013	97	12
	Portland Rosen	2010-2014	102	12

Top-10 Finishes

No.	Name	Years	Tourneys	<u>Finishes</u>
1.	Brittany Altomare	2009-2013	44	19
2.	Leah Wigger	2003-2007	41	18
3.	Calle Nielson	2007-2011	44	17
4.	Jennie Arseneault	2005-2009	30	10
5.	Briana Mao	2011-2015	39	8
6.	Whitney Neuhauser	2006-2010	36	6
7.	Lauren Diaz-Yi	2014-present	22	5
8.	Lauren Coughlin	2012-present	33	4
9.	Lauren Mielbrecht	2004-2007	24	4
	Elizabeth Brightwell	2010-2014	34	4
	Portland Rosen	2010-2014	39	4

Career Stroke Average

(Min. 40 rounds)

(Min. 40 Tourids)							
No.	Name	Years	Rds	Strokes	Avg.		
1.	Brittany Altomare	2009-2013	131	9580	73.13		
2.	Lauren Diaz-Yi	2013-present	67	4963	74.08		
3.	Lene Krog	2007-2009	60	4491	74.85		
4.	Calle Nielson	2007-2011	129	9574	74.22		
5.	Leah Wigger	2003-2007	123	9130	74.22		
6.	Briana Mao	2011-2015	118	8792	74.51		
7.	Lauren Coughlin	2012-present	70	5218	74.54		
8.	Jennie Arseneault	2005-2009	91	6852	75.30		
9.	Portland Rosen	2010-2014	120	9062	75.52		
10.	Elizabeth Brightwell	2010-2014	101	7671	75.95		

Pct. of Rounds of Par or Better

(Min.	(Min. 15 total)								
No.	Name	Years	Rds	Total	Pct.				
1.	Brittany Altomare	2009-2013	131	52	.397				
2.	Calle Nielson	2007-2011	129	42	.326				
3.	Elizabeth Szokol	2014-present	33	10	.303				
4.	Lauren Diaz-Yi	2014-present	67	19	.284				
5.	Briana Mao	2012-2015	118	19	.263				
6.	Lauren Coughlin	2013-present	70	16	.229				
7.	Jennie Arseneault	2005-2009	91	19	.209				
8.	Leah Wigger	2003-2007	123	23	.187				
9.	Whitney Neuhauser	2006-2010	104	16	.154				
10.	Elizabeth Brightwell	2010-2014	101	14	.139				

Pct. of Rounds Under Par

(Min. of 10 rounds under par)

Name	Years	Rds	Total	Pct.
Brittany Altomare	2009-2013	131	38	.288
Elizabeth Szokol	2014-present	33	8	.242
Lauren Diaz-Yi	2014-present	67	16	.239
Calle Nielson	2007-2011	129	27	.209
Lauren Coughlin	2013-present	70	11	.157
Briana Mao	2011-2015	118	17	.144
Jennie Arseneault	2005-09	91	11	.121
Elizabeth Brightwell	2010-2014	101	9	.089
Leah Wigger	2003-2007	123	10	.081
Whitney Neuhauser	2006-2010	104	10	.066
	Brittany Altomare Elizabeth Szokol Lauren Diaz-Yi Calle Nielson Lauren Coughlin Briana Mao Jennie Arseneault Elizabeth Brightwell Leah Wigger	Brittany Altomare Elizabeth Szokol Lauren Diaz-Yi Calle Nielson Lauren Coughlin Briana Mao Jennie Arseneault Elizabeth Brightwell Leah Wigger 2009-2013 2014-present 2007-2011 2013-present 2011-2015 2015-09 2010-2014 2003-2007	Brittany Altomare 2009-2013 131 Elizabeth Szokol 2014-present 33 Lauren Diaz-Yi 2014-present 67 Calle Nielson 2007-2011 129 Lauren Coughlin 2013-present 70 Briana Mao 2011-2015 118 Jennie Arseneault 2005-09 91 Elizabeth Brightwell 2010-2014 101 Leah Wigger 2003-2007 123	Brittany Altomare 2009-2013 131 38 Elizabeth Szokol 2014-present 33 8 Lauren Diaz-Yi 2014-present 67 16 Calle Nielson 2007-2011 129 27 Lauren Coughlin 2013-present 70 11 Briana Mao 2011-2015 118 17 Jennie Arseneault 2005-09 91 11 Elizabeth Brightwell 2010-2014 101 9 Leah Wigger 2003-2007 123 10

Annual Leaders

Rounds

Year	Player	No.
2003-04	Leah Wigger	25
	Sally Shonk	25
	Lindsay Robinson	25
	Rachel Smith	25
2004-05	Leah Wigger	34
	Sally Shonk	34
	Lauren Mielbrecht	34
	Rachel Smith	34
2005-06	Leah Wigger	34
2006-07	Leah Wigger	30
	Rachel Smith	30
2007-08	Lene Krog	34
2008-09	Whitney Neuhauser	31
	Calle Nielson	31
2009-10	Brittany Altomare	34
	Calle Nielson	34
	Nicole Agnello	34
2010-11	Brittany Altomare	34
	Calle Nielson	34
2011-12	Brittany Altomare	33
2012-13	Brittany Altomare	30
	Portland Rosen	30
	Elizabeth Brightwell	30
2013-14	Briana Mao	34
	Lauren Diaz-Yi	34
	Portland Rosen	34
2014-15	Lauren Diaz-Yi	33
	Briana Mao	33
	Lauren Coughlin	33
	Elizabeth Szokol	33

Stroke Average Year Player

1 ear	Player	Avg.
2003-04	Leah Wigger	76.80
2004-05	Leah Wigger	74.12
2005-06	Leah Wigger	73.26
2006-07	Leah Wigger	73.30
2007-08	Lene Krog	74.77
2008-09	Whitney Neuhauser	73.42
2009-10	Brittany Altomare	73.53
2010-11	Brittany Altomare	73.18
2011-12	Brittany Altomare	73.61
2012-13	Brittany Altomare	72.23
2013-14	Lauren Coughlin	74.61
2014-15	Lauren Diaz-Yi	73.21

Rounds in the 60s

noullu	noulius III tile ous							
Year	Player	No.						
2003-04	None							
2004-05	Leah Wigger	3						
2005-06	Leah Wigger	1						
2006-07	Rachel Smith	2						
2007-08	Joy Kim	2						
2008-09	Whitney Neuhaser	6						
2009-10	Calle Nielson	3						
2010-11	Brittany Altomare	6						
2011-12	Brittany Altomare	2						
2012-13	Brittany Altomare	2						
	Briana Mao	2						
2013-14	Elizabeth Brightwell	2						
2014-15	Lauren Diaz-Yi	5						

Rounds of Par or Better

Year	Player	No.
2003-04	Leah Wigger	3
2004-05	Leah Wigger	8
2005-06	Leah Wigger	7
2006-07	Leah Wigger	12
2007-08	Lene Krog	9
2008-09	Whitney Neuhauser	11
2009-10	Calle Nielson	15
2010-11	Brittany Altomare	11
2011-12	Brittany Altomare	13
2012-13	Brittany Altomare	16
2013-14	Briana Mao	8
2014-15	Lauren Diaz-Yi	16

Top-10 Finishes Year Player

<u>Y ear</u>	Player	No.
2003-04	Leah Wigger	2
	Rachel Smith	2
2004-05	Leah Wigger	6
2005-06	Leah Wigger	10
2006-07	Leah Wigger	6
2007-08	Calle Nielson	4
2008-09	Calle Nielson	6
2009-10	Brittany Altomare	4
	Calle Nielson	4
2010-11	Brittany Altomare	4
2011-12	Brittany Altomare	5
2012-13	Brittany Altomare	6
2013-14	Lauren Coughlin	2
	Elizabeth Brightwell	2
2014-15	Lauren Diaz-Yi	4

All-Time Career Statistics (listed alphabetically)

					Low	Low-54	Top	Top			
Player	Events	Rds	Strokes	Avg.	Rd	Hole	Finish	10	60s	-Par	<u>Par</u>
Nicole Agnello (2009-2013)	33	97	7405	76.34	68	218	6	2	2	5	4
Brittany Altomare (2009-2013)	44	131	9580	73.13	67	210	1	19	12	38	14
Lyberty Anderson (2014-present)	8	24	1857	77.38	68	212	7	1	1	3	0
Jennie Arseneault (2005-2009)	30	91	6852	75.30	68	217	5	10	1	11	8
Elizabeth Brighwell (2010-2014)	34	101	7671	75.95	68	216	4	4	4	9	5
Eleana Collins (2009-11)	9	25	1924	76.96	71	225	19	0	0	1	1
Lauren Coughlin (2012-present)	21	70	5218	74.54	65	210	4	4	4	11	5
Lauren Diaz-Yi (2013-present)	22	67	4963	74.08	68	207	1	5	5	16	3
Evie Dole (2013-2014)	2	6	479	79.83	72	229	29	0	0	0	1
Michele Graham (2004-05)	1	1	89	89.00	89	na	12	0	0	0	0
Melissa Edmondson (2010-2012)	2	6	464	77.33	74	225	63	0	0	0	0
Lauren Greenlief (2009-2012)	21	63	4879	77.44	70	221	9	1	0	3	6
Maho Hayakawa (2014-present)	4	12	926	77.17	70	225	30	0	0	1	0
Alex Hershberger (2012-present)	9	27	2081	77.07	70	221	24	0	0	1	2
Joy Kim (2007-2011)	31	92	7056	76.70	68	218	6	3	3	4	<u>5</u>
Sarah Kolodzik (2014-present)	4	12	936	78.00	74	230	51	0	0	0	0
Lene Krog (2007-2009)	20	60	4491	74.85	70	215	4	3	0	6	6
Briana Mao (2011-2015)	39	118	8792	74.51	67	206	1	8	7	17	14
Kaira Martin (2011-2015)	7	21	1645	78.33	74	226	43	0	0	0	0
Ashley Mayo (2003-2007)	9	25	2085	83.40	79	243	22	0	0	0	0
Kira Mayo (2003-2007)	9	24	2038	84.92	79	242	34	0	0	0	0
Lauren Mielbrecht (2004-2007)	24	73	5615	76.92	70	218	6	4	0	3	2
Whitney Neuhauser (2006-10)	36	104	7992	76.85	67	208	2	6	6	10	6
Calle Nielson (2007-2011)	44	129	9574	74.22	67	209	1	17	10	27	15
Lindsay Robinson (2003-2007)	28	79	6303	79.78	71	226	8	1	0	1	0
Portland Rosen (2010-2014)	39	120	9062	75.52	66	211	2	4	3	7	7
Sally Shonk (2003-2007)	28	79	6173	78.14	71	225	6	1	0	1	1
Kristin Simpson (2005-2009)	24	66	5121	77.59	68	222	19	2	1	2	0
Rachel Smith (2003-2007)	40	119	9136	76.77	68	214	5	3	2	5	6
Elizabeth Szokol (2014-present)	11	33	2449	74.21	68	212	4	2	3	8	2
Carly Truitt (2005-2010)	21	62	4801	77.44	74	222	6	1	0	2	0
Leah Wigger (2003-07)	41	123	9130	74.22	67	213	1	18	2	10	13

All-Time ACC Tournament Statistics (listed alphabetically)

					Low	Low-54	Top	Top			
Player	Events	Rds	Strokes	Avg.	Rd	Hole	Finish	10	60s	-Par	Par
Nicole Agnello (2009-2013)	3	9	690	76.67	71	224	10	1	0	0	1
Brittany Altomare (2009-2013)	4	12	880	73.33	69	212	1	3	1	2	2
Lyberty Anderson (2014-present)	1	3	212	70.67	68	212	7	1	1	2	0
Jennie Arseneault (2005-2009)	3	9	700	77.78	71	222	9	1	0	1	0
Elizabeth Brightwell (2012-2014)	3	9	693	77.00	73	225	12	0	0	0	0
Eleana Collins (2009-2011)	1	3	232	77.33	77	232	21	0	0	0	0
Lauren Coughlin (2012-present)	2	6	430	71.67	69	210	4	2	2	2	2
Lauren Diaz-Yi (2013-present)	2	6	439	73.16	68	210	4	1	1	2	1
Lauren Greenlief (2009-2012)	2	6	459	76.50	71	225	12	0	0	0	1
Joy Kim (2007-2011)	1	3	219	73.00	69	219	6	1	1	1	0
Lene Krog (2007-2009)	2	6	455	75.83	70	223	13	0	0	1	0
Briana Mao (2012-2015)	4	12	873	72.75	67	206	t1	3	2	3	1
Kira Mayo (2003-2007)	1	3	252	84.00	83	252	34	0	0	0	0
Lauren Mielbrecht (2004-2007)	2	6	471	78.50	74	231	15	0	0	0	0
Whitney Neuhauser (2006-2010)	4	12	945	78.75	68	225	15	0	1	1	0
Calle Nielson (2007-2011)	4	12	882	73.50	69	212	2	3	2	5	0
Lindsay Robinson (2003-2007)	2	6	476	79.33	77	232	27	0	0	0	0
Portland Rosen (2010-2014)	4	12	916	76.33	74	228	15	0	0	0	0
Sally Shonk (2003-2007)	3	9	709	78.78	71	228	19	0	0	1	0
Kristen Simpson (2005-2009)	1	3	229	76.33	74	229	21	0	0	0	0
Rachel Smith (2003-2007)	4	12	906	75.50	68	214	11	0	1	0	1
Elizabeth Szokol (2014-present)	1	3	218	72.67	72	218	17	0	0	0	1
Carly Truitt (2005-2010)	2	6	456	76.00	71	228	13	0	0	1	0
Leah Wigger (2003-2007)	4	12	882	73.50	69	213	2	1	1	3	3

All-Time NCAA Championship Statistics (listed alphabetically)

					Low	Low-72	Top	Top			
Player	Events	Rds	Strokes	Avg.	Rd	Hole	Finish	10	60s	-Par	Par
Nicole Agnello (2009-2013)	2	8	596	74.50	70	297	37	0	0	1	0
Brittany Altomare (2009-2013)	3	12	874	72.83	69	289	12	0	1	5	1
Lyberty Anderson (2014-present)^	1	3	244	81.33	78	244	108	0	0	0	0
Jennie Arseneault (2005-2009)	1	4	300	75.00	71	300	34	0	0	1	0
Elizabeth Brightwell (2012-2014)#	2	7	530	75.71	71	309	118	0	0	0	1
Lauren Coughlin (2012-present)^	2	7	530	75.71	70	292	48	0	0	0	1
Lauren Diaz-Yi (2013-present)^	2	7	524	74.86	71	288	28	0	0	0	0
Lauren Greenlief (2009-2012)	2	8	615	76.88	72	306	99	0	0	0	1
Joy Kim (2007-2011)	4	16	1232	77.00	72	300	61	0	0	0	1
Lene Krog (2007-2009)	2	8	604	75.50	70	299	28	0	0	1	0
Briana Mao (2012-2015)^	3	11	832	75.64	67	293	38	0	1	1	2
Lauren Mielbrecht (2004-2007)	1	4	296	74.00	73	296	16	0	0	0	0
Whitney Neuhauser (2006-2010)	2	8	624	78.00	75	307	54	0	0	0	0
Calle Nielson (2007-2011)	4	16	1203	75.19	71	294	6	1	0	2	1
Lindsay Robinson (2003-2007)	1	4	326	81.50	78	326	126	0	0	0	0
Portland Rosen (2010-2014)	3	12	900	75.00	66	291	8	1	1	1	1
Sally Shonk (2003-2007)	1	4	315	78.75	75	315	114	0	0	0	0
Kristen Simpson (2005-2009)	1	4	311	77.75	76	311	70	0	0	0	0
Rachel Smith (2003-2007)	1	4	304	76.00	72	304	68	0	0	0	0
Elizabeth Szokol (2014-present)^	1	3	231	77.00	76	231	51	0	0	0	0
Leah Wigger* (2003-2007)	2	8	581	72.63	69	287	2	2	1	1	2

^{*} Competed once as an individual

[#] One round not included due to disqualification

[^] Includes round of 54 holes



Virginia won three tournaments during the 2014-15 season including the UCF Challenge, the Bryan National Collegiate and the ACC Championship.

Team Records

Tournament Championships

Date	Tournament	Site	Par	Yards	Teams	Score	Victory Margin
9-7-03	vs. Richmond	Charlottesville, Va.	72	6155	2	302	27
10-29-06	Landfall Tradition	Wilmington, NC	72	6115	12	902	*
3-15-09	LSU Classic	Baton Rouge, LA	72	6424	18	856	6
4-10-10	Tri-Match @ Ironwood	Greenville, NC	72	6325	3	582	16
9-28-10	Golfweek Challenge	Vail, CO	72	6247	18	877	6
3-31-13	Bryan National Collegiate	Brown Summit, NC	72	6386	17	869	4
2-10-15	UCF Challenge	Orlando, Fla.	72	6349	18	850	1
4-5-15	Bryan National Collegiate	Brown Summit, NC	72	6386	18	900	~
4-18-15	ACC Championships	Greensboro, NC	72	6,089	11	837	26

[~] Won two-hole playoff with Wake Forest

Team Scoring

Overall Lowest 54-Hole Tournament Score

No.	Score	Par	Place	Year	Tournament
1.	837	-27	1 of 11	2014-15	ACC Championships
2.	850	-14	1 of 18	2014-15	UCF Challenge
3.	856	-8	1 of 18	2008-09	LSU Classic
4.	861	-3	4 of 23	2014-15	Cougqr Classic
5.	862	-2	4 of 18	2010-11	Tar Heel Invitational
6.	869	+5	6 of 24	2013-14	NCAA East Regional
7.	869	+5	1 of 17	2012-13	Bryan National Col.
8.	872	+8	5 of 18	2014-15	Landfall Tradition
	872	+8	2 of 9	2007-08	ACC Championships
10.	873	+9	4 of 18	2011-12	Liz Murphey Collegiate

Lowest 54-Hole Tournament Score vs. Par

No.	<u> Par</u>	Score	<u> Place</u>	Year	Tournament
1.	-27	837	1 of 11	2014-15	ACC Championships
2.	-14	850	1 of 18	2014-15	UCF Challenge
3.	-8	856	1 of 18	2008-09	LSU Classic
4.	-3	861	4 of 23	2014-15	Cougqr Classic
5.	-2	862	4 of 18	2010-11	Tar Heel Invitational
6.	+5	869	6 of 24	2013-14	NCAA East Regional
	+5	869	1 of 17	2012-13	Bryan National Col.
8.	+8	872	5 of 18	2014-15	Landfall Tradition
9.	+8	872	2 of 9	2007-08	ACC Championships
10.	+9	873	4 of 18	2011-12	Liz Murphey Collegiate

Best Single-Round Score

No.	Score	Rd	Par	Date	Tournament
1.	275	2nd	-13	2-9-15	UCF Challenge
2.	278	3rd	-10	4-18-15	ACC Championships
3.	279	2nd	-9	4-18-15	ACC Championships
	279	4th	-1	5-23-14	NCAA Championships
5.	280	1st	-8	4-17-15	ACC Championships
6.	281	1st	-7	3-29-13	Bryan National
7.	282	1st	-6	2-8-15	UCF Challenge
8.	283	1st	-5	5-8-14	NCAA East Regional
	283	3rd	-5	10-10-10	Tar Heel Invitational
10.	284	3rd	-4	9-16-14	Cougar Classic
	284	3rd	-4	3-15-09	LSU Classic
	284	2nd	-4	11-2-08	NGCA Match Play
	284	1st	-4	4-18-08	ACC Championships

Best Single-Round Score vs. Par

No.	Par	Score	Rd	Date	Tournament						
1.	-13	275	2nd	2-9-15	UCF Challenge						
2.	-10	278	3rd	4-18-15	ACC Championships						
3.	-9	279	2nd	4-18-15	ACC Championships						
4.	-8	280	1st	4-17-15	ACC Championships						
5.	-7	281	1st	3-29-13	Bryan National						
6.	-6	282	1st	2-8-15	UCF Challenge						
7.	-5	283	1st	5-8-14	NCAA East Regional						
	-5	283	3rd	10-10-10	Tar Heel Invitational						
9.	-4	284	3rd	9-16-14	Cougar Classic						
	-4	284	3rd	3-15-09	LSU Classic						
	-4	284	2nd	11-2-08	NGCA Match Play						
	-4	284	1st	4-18-08	ACC Championships						

^{*} Won tiebreaker with Michigan State, no playoff

ACC Tournament

Lowest 54-Hole Tournament Score

					-
No.	Score	Par	Place	Year	Site
1.	837	-27	1	2015	Greensboro, NC
2.	872	+8	2	2008	Daytona Beach, FL
3.	873	+21	2	2010	Greensboro, NC
4.	889	+37	2	2014	Greensboro, NC
5.	903	+51	5	2012	Greensboro, NC
6.	903	+51	3	2011	Greensboro, NC
7.	904	+40	2	2006	Pinehurst, NC
8.	907	+55	5	2009	Greensboro, NC
9.	909	+57	3	2013	Greensboro, NC
10.	915	+63	7	2004	Clemmons, NC

FINAL NATIONAL RANKINGS

	niioii.	il iminiido
2004	Team	Top Individuals
GolfWeek/Sagarin	No. 61	
2005		
GolfWeek/Sagarin		No. 19, Leah Wigger
GolfStat	No. 22	
2006	N- 10	NI- 10 I l- IAT:
GolfWeek/Sagarin Golfstat	No. 19 No. 16	No. 19, Lean Wigger
2007		
GolfWeek/Sagarin	No. 20	No. 14, Leah Wigger
Golfstat	No. 21	
2008		
GolfWeek/Sagarin Golfstat		
Golistat	10. 10	
2009 GolfWeek/Sagarin	No 6	No. 27, Whitney Neuhauser
Golfstat	No. 4	No. 23, Calle Nielson
2010		
GolfWeek/Sagarin	No. 11	No. 27, Brittany Altomare
Golfstat	No. 13	No. 38, Calle NielsonNo. 25, Brittany Altomare
		· · · · · · , · · · · · , · · · · · · ·
2011 Golfweek/Sagarin	No. 7	No. 15, Brittany Altomare
		. No. 18, Brittany Altomare
2012		
		No. 28, Brittany Altomare . No. 43, Brittany Altomare
2013		•
Golfweek/Sagarin		. No. 15, Brittany Altomare
Golfstat	12	. No. 13, Brittany Altomare
2014 Golfweek/Sagarin	20	. No. 108, Lauren Coughlin
		. No. 118, Lauren Coughlin
2015		
Golfweek/Sagarin Golfstat		
		The state of the s

Lowest 54-Hole Tournament Score vs. Par

No.	Par	Score	Place	Year	Site
1.	-27	837	1	2015	Greensboro, NC
2.	+8	872	2	2008	Daytona Beach, FL
3.	+21	873	2	2010	Greensboro, NC
4.	+37	889	2	2014	Greensboro, NC
5.	+40	904	2	2006	Pinehurst, NC
6.	+51	903	5	2012	Greensboro, NC
7.	+51	903	3	2011	Greensboro, NC
8.	+55	907	5	2009	Greensboro, NC
9.	+56	920	5	2007	Charlotte, NC
10.	+57	909	3	2013	Greensboro, NC

Best Single-Round Score

No.	Score	Round	Par	Date	Site
1.	278	3	-10	2015	Greensboro, NC
2.	279	2	-9	2015	Greensboro, NC
3.	280	1	-8	2015	Greensboro, NC
4.	284	1	-4	2008	Greensboro, NC
5.	287	3	-1	2010	Greensboro, NC
6.	288	1	E	2010	Greensboro, NC
7.	291	1	+7	2014	Greensboro, NC
8.	293	3	+5	2008	Greensboro, NC
9.	295	1	+7	2011	Greensboro, NC
	295	1	+11	2009	Greensboro, NC
	295	2	+7	2008	Greensboro, NC

Best Single-Round Score vs. Par

No.	Par	Round	Score	Date	Site
1.	-10	3	278	2015	Greensboro, NC
2.	-9	2	279	2015	Greensboro, NC
3.	-8	1	280	2015	Greensboro, NC
4.	-4	1	284	2008	Greensboro, NC
5.	-1	3	287	2010	Greensboro, NC
6.	E	1	288	2010	Greensboro, NC
7.	+5	3	293	2008	Greensboro, NC
8.	+7	1	291	2014	Greensboro, NC
	+7	1	295	2011	Greensboro, NC
	+7	2	295	2008	Greensboro, NC

NCAA Regional

Lowest 54-Hole Tournament Score

No.	Score	Par	Place	Year	Site
1.	869	+5	6 of 24	2014	East-Talahassee, FL
2.	874	+34	4 of 21	2009	East-Gainesville, FL
	874	+10	t9 of 21	2007	East-Baton Rouge, LA
4.	881	+41	5 of 21	2005	East-Gainesville, FL
5.	887	+23	3 of 24	2011	West-Auburn, WA
	887	+23	t8 of 21	2006	East-Greensboro, NC
7.	894	+30	10 of 24	2013	East-Auburn, AL
	894	+42	5 of 24	2010	West-Stanford, CA
9.	898	+34	5 of 18	2015	St. George, UT
	898	+34	5 of 21	2008	East-Athens, GA

Lowest 54-Hole Tournament Score vs. Par

No.	Par	Score	Place	Year	Site
1.	+5	869	6 of 24	2014	East-Talahassee, FL
2.	+10	874	t9 of 21	2007	East-Baton Rouge, LA
3.	+23	887	3 of 24	2011	West-Auburn, WA
	+23	887	t8 of 21	2006	East-Greensboro, NC
5.	+30	894	10 of 24	2013	East-Auburn, AL
6.	+34	898	5 of 18	2015	St. George, UT
	+34	874	4 of 21	2009	East-Gainesville, FL
	+34	898	5 of 21	2008	East-Athens, GA
9.	+41	905	4 of 24	2012	CentColumbus, OH
	+41	881	5 of 21	2005	East-Gainesville, FL

Best Single-Round Score

No	. Score	Round	Par	Date	Site
1.	283	1st	-5	5-8-14	East-Talahassee, FL
	287	3rd	+7	5-9-09	East-Gainesville, FL
3.	288	2nd	E	5-11-07	East-Baton Rouge, LA
4.	290	1st	+2	5-5-11	West-Auburn, WA
	290	1st	+10	5-7-09	East-Gainesville, FL
6.	291	1st	+7	5-6-10	West-Stanford, CA
	291	3rd	+3	5-12-07	East-Baton Rouge, LA
	291	3rd	+13	5-13-06	East-Greensboro, NC
9.	292	2nd	+4	5-9-14	East-Talahassee, FL
	292	3rd	+4	5-10-08	East-Gainesville, FL
	292	3rd	+12	5-7-05	East-Gainesville, FL
	292	1st	+12	5-5-05	East-Gainesville, FL

Best Single-Round Score vs. Par

No.	Par	Score	Rd	Date	Site
1.	-5	283	1st	5-8-14	East-Talahassee, FL
2.	Е	288	2nd	5-11-07	East-Baton Rouge, LA
3.	+2	290	1st	5-5-11	West-Auburn, WA
4.	+3	291	3rd	5-12-07	East-Baton Rouge, LA
5.	+4	292	2nd	5-9-14	East-Talahassee, FL
	+4	292	3rd	5-10-08	East-Gainesville, FL
	+6	294	3rd	5-9-15	St. George, UT
8.	+7	291	1st	5-6-10	West-Stanford, CA
	+7	287	3rd	5-9-09	East-Gainesville, FL
	+7	295	1st	5-10-07	East-Baton Rouge, LA

NCAA Championships

Lowest 72-Hole Tournament Score

No.	Score	Par	Place	Year	Site
1.	1165	+45	14 of 24	2014	Tulsa, OK
2.	1175	+23	4 of 24	2012	Franklin, TN
3.	1184	+32	13 of 23	2010	Wilmington, NC
4.	1186	+34	4 of 24	2011	Bryan, TX
5.	1200	+64	13 of 24	2005	Sunriver, OR
6.	1212	+60	8 of 24	2009	Owings Mills, MD
6.	1215	+63	12 of 24	2008	Albuquerque, NM

Lowest 72-Hole Tournament Score vs. Par

No.	Par	Score	Place	Year	Site
1.	+23	1175	4 of 24	2012	Franklin, TN
2.	+32	1184	13 of 23	2010	Wilmington, NC
3.	+34	1186	4 of 24	2011	Bryan, TX
4.	+45	1165	14 of 24	2014	Tulsa, OK
5.	+60	1212	8 of 24	2009	Owings Mills, MD
6.	+63	1215	12 of 24	2008	Albuquerque, NM
6.	+64	1200	13 of 24	2005	Sunriver, OR

Best Single-Round Score

	200000000000000000000000000000000000000					
No.	Score	Round	Par	Date	Site	
1.	279	4th	-1	2014	Tulsa, OK	
2.	288	3rd	+8	2014	Tulsa, OK	
3.	288	1st	E	2012	Franklin, TN	
4.	291	1st	+3	2011	Bryan, TX	
	291	2nd	+3	2010	Wilmington, NC	
6.	292	4th	+4	2012	Franklin, TN	
	292	4th	+4	2010	Wilmington, NC	
8.	293	4th	+9	2005	Sunriver, OR	
9.	294	2nd	+6	2012	Franklin, TN	
	294	1st	+6	2010	Wilmington, NC	

Best Single-Round Score vs. Par

No.	Par	Score	Round	Date	Site
1.	-1	279	4th	2014	Tulsa, OK
2.	E	288	1st	2012	Franklin, TN
3.	+3	291	1st	2011	Bryan, TX
	+3	291	2nd	2010	Wilmington, NC
5.	+4	292	4th	2012	Franklin, TN
	+4	292	4th	2010	Wilmington, NC
7.	+6	294	2nd	2012	Franklin, TN
	+6	294	1st	2010	Wilmington, NC
9.	+8	296	4th	2011	Bryan, TX
	+8	296	1st	2008	Albuquerque, NM

ACC CHAMPIONSHIP HISTORY

2004

Salem Glen Golf & CC - Clemmons, N.C.

Par-71, 6,348 yards	
1. Duke	279-286-273-838
Wake Forest	290-292-275-857
3. North Carolina	285-294-282-861
4. NC State	303-293-288-884
5. Florida State	293-300-294-887
6. Maryland	306-308-290-904
7. Virginia	307-304-304-915

Individual Champion

1. Brittany Lang, Duke	67-69-68-204
------------------------	--------------

Virginia Results

11. Leah Wigger	71-75-71-217
24. Rachel Smith	75-75-77-227
30. Lindsey Robinson	78-77-77-232
33. Sally Shonk	85-77-79-241
34. Kira Mayo	83-85-84-252

2005

Carmel CC - Charlotte, NC Par-72, 6,318 yards

Par-72, 0,516 yards	
1. Duke	303-291-292-886
Wake Forest	323-316-305-933
3. Virginia	320-311-313-944
3. NC State	323-310-311-944
5. Miami	319-322-305-946
6. Florida State	329-314-306-949
7. North Carolina	326-327-310-963
8. Maryland	337-322-330-989

Individual Champion

 Brittany Lang, Duke 	75-74-70-219

Virginia Results

12. Leah Wigger	76-80-77-233
17. Rachel Smith	85-76-77-238
19. Sally Shonk	83-77-80-240
20. Lauren Mielbrecht	80-78-83-241
27. Lindsey Robinson	81-84-79-244

2006

Pinehurst No. 8 - Pinehurst, NC

Par 72, 6,293 yards	
1. Duke	294-297-294-885
2. Virginia	308-300-296-904
Wake Forest	314-302-298-914
4. Maryland	308-304-305-917
5. Florida State	302-307-309-918
6. NC State	302-312-306-920
7. North Carolina	315-306-307-928
8. Miami	316-310-307-933
9. Boston College	330-323-314-967

Individual Champion

Virginia Results

2. Leah Wigger	76-72-71-219
11. Rachel Smith	75-77-75-227
13. Carly Truitt	78-74-76-228
15. Lauren Mielbrecht	80-77-74-231
26. Jennie Arseneault	79-77-79-235

2007

Carmel Country Club - Charlotte, NC

Par 72, 6,293 yards	
1. Duke	287-284-302-873
Wake Forest	297-296-315-908
Florida State	290-302-321-913
4. North Carolina	300-306-311-917
Virginia	297-303-320-920
6. Maryland	312-308-311-931
7. NC State	306-313-328-947
8. Miami	325-315-324-964
Boston College	344-330-327-1001

Individual Champion

1. Amanda Blumenherst, DU	70-68-74-212
Virginia Results	T (T) T) 210

Virginia Results	
4. Leah Wigger	76-70-73-219
5. Rachel Smith	68-75-77-220
30. Whitney Neuhauser	77-78-85-240
32. Kristen Simpson	76-80-85-241
Jennie Arseneault	82-WD-

2008

LPGA International – Daytona Beach, FL	
Par-72, 6,315 yards	•
1. Duke	294-285-292-87
2. Virginia	284-295-293-872
3. Florida State	296-293-291-880
4. Wake Forest	299-297-298-894
North Carolina	304-302-298-904
6. NC State	299-315-301-91:
7. Maryland	307-306-309-922
8. Miami	300-315-318-933
9. Boston College	321-322-320-963

Individual Champion

 Amanda 	Blumenherst, DU	73-68-71-212

Virginia Poculte

vii giina ixesuits	
3. Calle Nielson	70-70-76-216
6. Joy Kim	69-76-74-219
Jennie Arseneault	71-74-77-222
13. Lene Krog	78-75-70-223
24. Whitney Neuhauser	74-83-73-230



Calle Nielson had three top-10 finishes at the ACC Championships during her Cavalier

2009

Sedgefield Country Club – Greensboro, NC	
Par-71, 6,355 yards	
1. Wake Forest	286-296-287-869
2. North Carolina	300-306-287-893
3. Duke	309-290-295-894
4. NC State	302-298-296-896
5. Virginia	295-310-302-907
6. Florida State	317-314-302-933
7. Maryland	317-318-306-941
8. Boston College	334-328-316-981
9. Miami	339-326-326-988

Individual Champion

1. Natalie Sheary, WFU*	66-74-74-214
1. Amanda Blumenherst, DU	73-68-73-214
* Won playoff	

Virginia Results

7. Calle Nielson	69-75-77-221
15. Whitney Neuhauser	78-79-68-225
21. Kristen Simpson	74-76-79-229
22. Lene Krog	74-80-78-232
32. Jennie Arseneault	78-82-83-243

Sedgefield Country Club - Greensboro, NC

Par-71, 6,355 yards	
 Wake Forest 	286-285-298-869
2. Virginia	288-298-287-873
3. Duke	288-298-288-874
4. Florida State	301-298-302-901
North Carolina	302-291-313-906
6. Maryland	299-305-311-915
7. NC State	301-304-322-927
8. Miami	318-324-323-965
9. Boston College	324-323-340-987

Individual Champion

1. Michelle Shin,	WFU	70-70-71-211

Virginia Results

Brittany Altomare	72-69-71-212
2. Calle Nielson	70-73-69-212
11. Nicole Agnello	71-77-76-224
12. Lauren Greenlief	78-79-71-225
44. Whitney Neuhauser	94-85-76-255

Sedgefield Country Club - Greensboro, NC

Par-/1, 6,185 yards	
1. North Carolina	289-286-300-875
2. Duke	297-302-300-899
3. Virginia	295-304-304-903
4. Wake Forest	296-310-298-904
Florida State	295-307-309-911
6. Maryland	298-309-323-930
7. NC State	311-303-323-937
8. Miami	302-327-309-938
9. Boston College	314-322-331-967

Individual Champion

1. Cheyenne Woods, WFU

Virginia Results	
7. Brittany Altomare	73-77-72-222
10. Nicole Agnello	72-76-76-224
15. Portland Rosen	76-74-79-229
21. Eleana Collins	78-77-77-232
26. Calle Nielson	74-79-80-233

70-70-68-208

2012

Sedgefield Country Club – Greensboro, NC Par-71, 6,185 yards

Pai-/1, 0,165 yards	
1. Duke	280-303-292-875
2. North Carolina	290-302-293-885
3. Florida State	308-294-289-892
Wake Forest	298-305-297-899
5. Virginia	303-300-300-903
6. NC State	299-314-296-909
7. Maryland	307-302-308-917
8. Miami	308-318-302-928
9. Boston College	301-317-316-934

Individual Champion 1. Lindy Duncan, Duke

70 - 69 - 71 - 210

Virginia Results

vii Aiiiu itebuits	
11. Briana Mao	75-74-75-224
12. Elizabeth Brightwell	76-73-76-225
19. Portland Rosen	77-74-77-228
22. Brittany Altomare	76-79-74-229
31. Lauren Greenlief	76-83-75-234

2013

Sedgefield Country Club – Greensboro, NC Par-71, 6,210 yards

1 ai / 1, 0,210 yai as	
1. Duke	293-292-297-882
2. NC State	301-295-310-906
3. Virginia	300-300-309-909
4. Florida State	306-303-310-919
5. North Carolina	308-309-307-924
5. Miami	314-304-306-924
7. Wake Forest	310-304-311-925
8. Maryland	311-321-312-944
9. Boston College	311-314-321-946

Individual Champion

1. Brittany Altomare, Virginia 71-70-76-217

Virginia Results

1. Brittany Altomare	71-70-76-217
9. Briana Mao	74-72-79-225
Portland Rosen	76-78-76-230
35. Elizabeth Brightwell	79-82-78-239
38. Nicole Agnello	82-80-80-242

2014

Sedgefield Country Club – Greensboro, NC Par-71, 6,210 yards

1. Duke	291-285-286-862
2. Virginia	291-299-299-889
3. NC State	308-292-290-890
4. North Carolina	299-298-299-896
Notre Dame	306-303-296-905
5. Miami	298-301-306-905
Florida State	306-299-303-908
Wake Forest	311-306-302-919
Maryland	306-305-310-921
9. Clemson	307-304-310-921
11. Boston College	335-309-315-959

Individual Champion

1. Celine Boutier, Duke 71-69-70-210

Virginia Results

3. Briana Mao	71-73-74-218
Lauren Coughlin	71-73-76-220
25. Lauren Diaz-Yi	73-76-80-229
25. Portland Rosen	76-77-76-229
25. Elizabeth Brightwell	79-77-73-229

2015

Sedgefield Country Club – Greensboro, NC Par-71, 6,210 yards

1 til 71, 0,210 ytilds	
1. Virginia	280-279-278-837
2. Duke	286-288-289-863
North Carolina	289-290-287-866
3. Florida State	281-293-292-866
Wake Forest	288-281-297-866
6. Notre Dame	287-295-294-876
7. Louisville	291-297-296-884
8. NC State	296-295-296-887
8. Clemson	292-298-297-887
8. Miami	294-296-303-893
11. Boston College	303-305-306-914

Individual Champion

1. Leona Maguire, Duke* 68-68-70-206 * Won two-play playoff for individual championship

Virginia Results

THE SHIP TECHNIC	
1. Briana Mao *	68-71-67-206
4. Lauren Diaz-Yi	72-68-70-210
4. Lauren Coughlin	72-69-69-210
7. Lyberty Anderson	68-71-73-212
17. Elizabeth Szokol	73-73-72-218
* Lost two-play playoff for i	ndividual championship



NCAA CHAMPIONSHIP HISTORY

2005 NCAA Championships The Meadows Course Sunriver, Ore. Par-71, 6312 yards

1	[ea	am	Results
	1	-	1

I CHILL ILCOMING	
1. Duke	292-303-278-297-1170
2. UCLA	288-302-292-293-1175
2. Auburn	290-296-295-295-1176
4. Pepperdine	291-295-299-294-1179
California	295-299-296-290-1180
Tennessee	300-303-297-285-1187
6. Ohio State	301-296-300-291-1187
8. Arizona State	304-301-297-289-1190
Oklahoma State	298-306-299-287-1190
10. Florida	301-304-297-293-1195
11. Southern California	287-312-301-296-1196
11. Arkansas	296-307-293-301-1197
11. Arkansas 13. Virginia	296-307-293-301-1197 304-308-295-293-1200
13. Virginia	304-308-295-293-1200
13. Virginia 14. Washington	304-308-295-293-1200 292-314-296-299-1201
13. Virginia 14. Washington 15. Tulane	304-308-295-293-1200 292-314-296-299-1201 305-312-299-286-1202
13. Virginia 14. Washington 15. Tulane 16. Missouri	304-308-295-293-1200 292-314-296-299-1201 305-312-299-286-1202 307-300-296-302-1205
13. Virginia 14. Washington 15. Tulane 16. Missouri 17. Michigan State	304-308-295-293-1200 292-314-296-299-1201 305-312-299-286-1202 307-300-296-302-1205 304-301-299-302-1206
13. Virginia 14. Washington 15. Tulane 16. Missouri 17. Michigan State 18. UC Irvine	304-308-295-293-1200 292-314-296-299-1201 305-312-299-286-1202 307-300-296-302-1205 304-301-299-302-1206 311-304-297-299-1211
13. Virginia 14. Washington 15. Tulane 16. Missouri 17. Michigan State 18. UC Irvine 19. Stanford	304-308-295-293-1200 292-314-296-299-1201 305-312-299-286-1202 307-300-296-302-1205 304-301-299-302-1206 311-304-297-299-1211 300-311-298-303-1212
13. Virginia 14. Washington 15. Tulane 16. Missouri 17. Michigan State 18. UC Irvine 19. Stanford 20. Purdue	304-308-295-293-1200 292-314-296-299-1201 305-312-299-286-1202 307-300-296-302-1205 304-301-299-302-1206 311-304-297-299-1211 300-311-298-303-1212 309-302-304-301-1216
13. Virginia 14. Washington 15. Tulane 16. Missouri 17. Michigan State 18. UC Irvine 19. Stanford 20. Purdue 21. Furman	304-308-295-293-1200 292-314-296-299-1201 305-312-299-286-1202 307-300-296-302-1205 304-301-299-302-1206 311-304-297-299-1211 300-311-298-303-1212 309-302-304-301-1216 307-301-309-300-1217

Virginia Results

Virginia Results	
Leah Wigger	73-72-73-69-287
16. Lauren Mielbrecht	76-74-73-73-296
68. Rachel Smith	77-81-74-72-304
114. Sally Shonk	80-81-75-79-315
126. Lindsay Robinson	78-84-79-85-326

2008 NCAA Championships University of New Mexico Championship Course Albuquerque, NM Par-72, 6,424 yards

Team Results

I culli Results	
1. USC	284-300-295-289-1168
2. UCLA	289-295-298-292-1174
3. Duke	299-300-300-281-1180
4. Purdue	298-304-303-283-1188
Arizona State	290-301-301-297-1189
6. Denver	293-294-308-296-1191
6. Texas A&M	295-299-299-298-1191
8. Arkansas	298-297-302-297-1194
9. Florida	301-299-297-299-1196
10. Georgia	297-303-303-295-1197
10. Wake Forest	293-306-306-292-1197
12. Virginia	296-317-301-301-1215
12. Auburn	289-315-309-302-1215
12. Alabama	296-311-306-302-1215
15. LSU	300-315-312-295-1222
16. UNLV	314-297-304-308-1223
17. TCU	298-310-312-307-1227
17. Texas	298-319-309-301-1227
Oklahoma State	294-312-307-315-1228
19. Tulsa	297-317-310-304-1228
21. UC Davis	298-319-315-302-1234
22. South Carolina	306-316-310-303-1235
23. Arizona	307-309-314-310-1240
24. Furman	312-313-315-313-1253

Virginia Results

70-82-74-73-299
71-79-76-74-300
79-79-74-77-309
78-77-78-77-310
77-85-77-78-317

2009 NCAA Championships Caves Valley Golf Club Owings Mills, Md. Par-72, 6,443 yards

Team Results

1. Arizona State	302-298-291-291-1182
2. UCLA	296-293-304-297-1190
3. USC	301-295-294-301-1191
Oklahoma State	303-297-309-290-1199
5. Denver	294-304-309-299-1206
6. Duke	308-301-302-296-1207
7. North Carolina	299-301-306-304-1210
8. Virginia	305-302-301-304-1212
9. Pepperdine	312-298-302-301-1213
10. Purdue	306-301-311-298-1216
11. Alabama	305-302-311-299-1217
12. LSU	302-304-309-304-1219
13. Michigan State	307-303-315-300-1225
13. Wake Forest	303-300-318-304-1225
15. Georgia	316-307-301-310-1234
16. Arizona	310-305-314-306-1235
17. Tennessee	307-313-306-311-1237
18. TCU	314-316-301-307-1238
19. New Mexico	311-314-307-310-1242
20. Tulane	312-305-317-312-1246
21. UT Chattanooga	316-307-305-320-1248
22. UC Irvine	320-316-312-301-1249
23. Texas	314-311-313-314-1252
24. Ohio State	323-311-314-310-1258

Virginia Results

6. Calle Nielson	75-76-71-72-294
48. Lene Krog	78-74-73-80-305
54. Whitney Neuhauser	75-76-81-75-307
70. Kristen Simpson	77-76-78-80-311
75. Joy Kim	79-77-79-77-312

2005 NCAA Championships The Meadows Course Sunriver, Ore. Par-71, 6312 yards

Team Results

Team Results	
1. Duke	292-303-278-297-1170
2. UCLA	288-302-292-293-1175
2. Auburn	290-296-295-295-1176
4. Pepperdine	291-295-299-294-1179
California	295-299-296-290-1180
6. Tennessee	300-303-297-285-1187
Ohio State	301-296-300-291-1187
Arizona State	304-301-297-289-1190
Oklahoma State	298-306-299-287-1190
10. Florida	301-304-297-293-1195
Southern California	287-312-301-296-1196
11. Arkansas	296-307-293-301-1197
13. Virginia	304-308-295-293-1200
13. Virginia 14. Washington	304-308-295-293-1200 292-314-296-299-1201
14. Washington	292-314-296-299-1201
14. Washington15. Tulane16. Missouri17. Michigan State	292-314-296-299-1201 305-312-299-286-1202
14. Washington 15. Tulane 16. Missouri	292-314-296-299-1201 305-312-299-286-1202 307-300-296-302-1205 304-301-299-302-1206 311-304-297-299-1211
14. Washington15. Tulane16. Missouri17. Michigan State	292-314-296-299-1201 305-312-299-286-1202 307-300-296-302-1205 304-301-299-302-1206 311-304-297-299-1211 300-311-298-303-1212
14. Washington 15. Tulane 16. Missouri 17. Michigan State 18. UC Irvine 19. Stanford 20. Purdue	292-314-296-299-1201 305-312-299-286-1202 307-300-296-302-1205 304-301-299-302-1206 311-304-297-299-1211 300-311-298-303-1212 309-302-304-301-1216
14. Washington 15. Tulane 16. Missouri 17. Michigan State 18. UC Irvine 19. Stanford 20. Purdue 21. Furman	292-314-296-299-1201 305-312-299-286-1202 307-300-296-302-1205 304-301-299-302-1206 311-304-297-299-1211 300-311-298-303-1212 309-302-304-301-1216 307-301-309-300-1217
14. Washington 15. Tulane 16. Missouri 17. Michigan State 18. UC Irvine 19. Stanford 20. Purdue 21. Furman 22. Texas A&M	292-314-296-299-1201 305-312-299-286-1202 307-300-296-302-1205 304-301-299-302-1206 311-304-297-299-1211 300-311-298-303-1212 309-302-304-301-1216 307-301-309-300-1217 305-306-309-299-1219
14. Washington 15. Tulane 16. Missouri 17. Michigan State 18. UC Irvine 19. Stanford 20. Purdue 21. Furman	292-314-296-299-1201 305-312-299-286-1202 307-300-296-302-1205 304-301-299-302-1206 311-304-297-299-1211 300-311-298-303-1212 309-302-304-301-1216 307-301-309-300-1217 305-306-309-299-1219 307-313-310-292-1222
14. Washington 15. Tulane 16. Missouri 17. Michigan State 18. UC Irvine 19. Stanford 20. Purdue 21. Furman 22. Texas A&M	292-314-296-299-1201 305-312-299-286-1202 307-300-296-302-1205 304-301-299-302-1206 311-304-297-299-1211 300-311-298-303-1212 309-302-304-301-1216 307-301-309-300-1217 305-306-309-299-1219

Virginia Results

in Sillia Itebalis	
Leah Wigger	73-72-73-69-287
Lauren Mielbrecht	76-74-73-73-296
68. Rachel Smith	77-81-74-72-304
114. Sally Shonk	80-81-75-79-315
126. Lindsay Robinson	78-84-79-85-326

2008 NCAA Championships University of New Mexico Championship Course Albuquerque, NM Par-72, 6,424 yards

Team Results

I cam results	
1. USC	284-300-295-289-1168
2. UCLA	289-295-298-292-1174
3. Duke	299-300-300-281-1180
4. Purdue	298-304-303-283-1188
Arizona State	290-301-301-297-1189
6. Denver	293-294-308-296-1191
6. Texas A&M	295-299-299-298-1191
8. Arkansas	298-297-302-297-1194
9. Florida	301-299-297-299-1196
10. Georgia	297-303-303-295-1197
Wake Forest	293-306-306-292-1197
12. Virginia	296-317-301-301-1215
12. Auburn	289-315-309-302-1215
12. Alabama	296-311-306-302-1215
15. LSU	300-315-312-295-1222
16. UNLV	314-297-304-308-1223
17. TCU	298-310-312-307-1227
17. Texas	298-319-309-301-1227
Oklahoma State	294-312-307-315-1228
19. Tulsa	297-317-310-304-1228
21. UC Davis	298-319-315-302-1234
22. South Carolina	306-316-310-303-1235
23. Arizona	207 200 214 210 1240
23. mizona	307-309-314-310-1240

Virginia Results

28. Lene Krog	70-82-74-73-299
34. Jennie Arseneault	71-79-76-74-300
80. Joy Kim	79-79-74-77-309
84. Calle Nielson	78-77-78-77-310
101. Whitney Neuhauser	77-85-77-78-317

2009 NCAA Championships Caves Valley Golf Club Owings Mills, Md. Par-72, 6,443 yards

Team Results

 Arizona State 	302-298-291-291-1182
2. UCLA	296-293-304-297-1190
3. USC	301-295-294-301-1191
4. Oklahoma State	303-297-309-290-1199
5. Denver	294-304-309-299-1206
6. Duke	308-301-302-296-1207
North Carolina	299-301-306-304-1210
8. Virginia	305-302-301-304-1212
9. Pepperdine	312-298-302-301-1213
10. Purdue	306-301-311-298-1216
11. Alabama	305-302-311-299-1217
12. LSU	302-304-309-304-1219
13. Michigan State	307-303-315-300-1225
13. Wake Forest	303-300-318-304-1225
15. Georgia	316-307-301-310-1234
16. Arizona	310-305-314-306-1235
17. Tennessee	307-313-306-311-1237
18. TCU	314-316-301-307-1238
19. New Mexico	311-314-307-310-1242
20. Tulane	312-305-317-312-1246
21. UT Chattanooga	316-307-305-320-1248
22. UC Irvine	320-316-312-301-1249
23. Texas	314-311-313-314-1252
24. Ohio State	323-311-314-310-1258

Virginia Results

vii giina ixcourto	
6. Calle Nielson	75-76-71-72-294
48. Lene Krog	78-74-73-80-305
54. Whitney Neuhauser	75-76-81-75-307
70. Kristen Simpson	77-76-78-80-311
75 Iov Kim	79-77-79-77-312

2010 NCAA Championships Country Club of Landfall Wilmington, NC Par-72, 6,368 yards

Team	

1. Purdue	284-294-280-295-1153
2. USC	282-288-295-289-1154
3. Alabama	289-288-294-286-1157
 Arizona State 	288-293-290-290-1161
Arizona	296-286-293-291-1166
6. UCLA	288-292-302-287-1169
Vanderbilt	296-292-291-291-1170
8. Duke	288-303-300-288-1179
Oklahoma State	295-294-296-294-1179
10. Florida State	289-302-294-297-1182
11. Auburn	293-296-295-299-1183
11. Texas A&M	297-302-286-298-1183
13. Virginia	294-291-307-292-1184
13. Virginia 14. South Carolina	294-291-307-292-1184 300-297-293-296-1186
14. South Carolina	300-297-293-296-1186
14. South Carolina14. Pepperdine	300-297-293-296-1186 297-306-288-295-1186
14. South Carolina14. Pepperdine16. New Mexico	300-297-293-296-1186 297-306-288-295-1186 303-296-295-295-1189
14. South Carolina14. Pepperdine16. New Mexico16. Texas	300-297-293-296-1186 297-306-288-295-1186 303-296-295-295-1189 299-296-300-294-1189
14. South Carolina14. Pepperdine16. New Mexico16. Texas18. Tulane	300-297-293-296-1186 297-306-288-295-1186 303-296-295-295-1189 299-296-300-294-1189 311-292-297-293-1193
14. South Carolina 14. Pepperdine 16. New Mexico 16. Texas 18. Tulane 19. TCU	300-297-293-296-1186 297-306-288-295-1186 303-296-295-295-1189 299-296-300-294-1189 311-292-297-293-1193 292-308-295-304-1199
14. South Carolina 14. Pepperdine 16. New Mexico 16. Texas 18. Tulane 19. TCU 19. Tennessee	300-297-293-296-1186 297-306-288-295-1186 303-296-295-295-1189 299-296-300-294-1189 391-292-297-293-1193 292-308-295-304-1199 297-307-300-295-1199
14. South Carolina 14. Pepperdine 16. New Mexico 16. Texas 18. Tulane 19. TCU 19. Tennessee 19. Stanford 22. Kent State	300-297-293-296-1186 297-306-288-295-1186 303-296-295-295-1189 299-296-300-294-1189 311-292-297-293-1193 292-308-295-304-1199 297-307-300-295-1199 300-307-302-290-1199
14. South Carolina 14. Pepperdine 16. New Mexico 16. Texas 18. Tulane 19. TCU 19. Tennessee 19. Stanford	300-297-293-296-1186 297-306-288-295-1186 303-296-295-295-1189 299-296-300-294-1189 311-292-297-293-1193 292-308-295-304-1199 297-307-300-295-1199 300-307-302-290-1199 307-305-297-291-1200

Virginia Results

15. Brittany Altomare	70-75-74-70-289
50. Nicole Agnello	74-70-78-75-297
61. Joy Kim	77-75-76-72-300
76. Calle Nielson	73-73-81-75-302
99. Lauren Greenlief	79-73-79-75-306

2011 NCAA Championships The Traditions Club Bryan, TX Par-72, 6,260 yards

Team Results

1. UCLA	289-295-294-295-1173
2. Purdue	292-295-298-292-1177
3. LSU	292-296-303-290-1181
4. Virginia	291-300-299-296-1186
5. USČ	302-302-292-294-1190
5. Arkansas	305-296-296-293-1190
7. Texas A&M	295-294-302-300-1191
8. North Carolina	305-293-297-298-1193
8. Alabama	301-303-297-292-1193
10. Vanderbilt	297-294-304-301-1196
10. Florida	294-298-309-295-1196
12. California	306-292-305-294-1197
13. Tennessee	299-299-306-296-1200
14. Wake Forest	298-307-301-296-1202
15. Arizona	304-295-305-301-1205
16. Washington	312-307-297-293-1209
17. Arizona State	296-303-308-303-1210
18. South Carolina	302-315-298-296-1211
19. Minnesota	305-294-307-307-1213
20. UC Davis	313-305-307-294-1219
21. Ohio State	303-315-298-305-1221
22. Notre Dame	308-310-307-299-1224
23. Stanford	308-305-303-309-1225
24. Coastal Carolina	322-302-298-310-1232

Virginia Results

12. Brittany Altomare	69-75-72-74-290
26. Calle Nielson	71-73-76-77-297
Nicole Agnello	76-76-74-73-299
95. Joy Kim	75-76-81-79-311
102. Portland Rosen	80-84-77-72-313

2012 NCAA Championships Vanderbilt Legends Club – North Course Franklin, TN Par-72, 6,377 yards

Team Results 1. Alabama

1. Alabama	286-285-306-294-1171
2. USC	297-288-294-293-1172
3. LSU	293-294-297-289-1173
4. Virginia	288-294-301-292-1175
South Carolina	302-281-300-293-1176
Arizona State	292-291-304-292-1179
Oklahoma	294-299-295-291-1179
8. UCLA	292-290-306-293-1181
9. Purdue	293-295-295-299-1182
North Carolina	290-292-303-299-1184
11. Vanderbilt	306-284-311-285-1186
12. Florida	302-293-297-298-1190
13. Texas	297-295-313-286-1191
13. NC State	299-294-305-293-1191
15. Duke	289-302-301-300-1192
16. Baylor	299-304-300-290-1193
16. Texas A&M	301-298-300-294-1193
18. Colorado	297-298-305-296-1196
Tennessee	300-307-307-286-1200
Michigan State	296-311-294-300-1201
21. Pepperdine	306-293-304-301-1204
22. Ohio State	303-307-305-296-1211
23. Arkansas	303-301-309-301-1214
24. Stanford	309-304-307-296-1216

Virginia Results

Portland Rosen	66-75-74-76-291
Brittany Altomare	71-73-80-71-295
38. Briana Mao	77-75-72-73-297
102. Lauren Greenlief	74-72-82-81-309
126. Elizabeth Brightwell	DQ-74-75-72-na

2014 NCAA Championships Tulsa Country Club Tulsa, OK Par-70, 6,194 yards

Team Results

1. Duke	293-285-278-274-1130
2. USC	293-291-278-270-1132
3. UCLA	291-293-283-278-1145
4. Oklahoma	288-287-291-281-1147
Arizona State	293-287-291-279-1150
Mississippi State	302-285-283-287-1157
7. Arizona	298-286-287-287-1158
Ohio State	299-291-288-280-1158
9. Alabama	305-285-289-282-1161
Vanderbilt	303-290-286-284-1163
10. Texas A&M	305-292-288-278-1163
10. NC State	307-284-280-292-1163
10.11C State	
13. South Carolina	301-299-283-281-1164
13. South Carolina	301-299-283-281-1164
13. South Carolina 14. Virginia	301-299-283-281-1164 303-295-288-279-1165
13. South Carolina14. Virginia15. Northwestern	301-299-283-281-1164 303-295-288-279-1165 305-289-284-288-1166
13. South Carolina 14. Virginia 15. Northwestern 15. Tulane	301-299-283-281-1164 303-295-288-279-1165 305-289-284-288-1166 303-294-278-291-1166
13. South Carolina14. Virginia15. Northwestern15. Tulane17. Washington	301-299-283-281-1164 303-295-288-279-1165 305-289-284-288-1166 303-294-278-291-1166 299-289-293-286-1167
13. South Carolina 14. Virginia 15. Northwestern 15. Tulane 17. Washington 18. Florida	301-299-283-281-1164 303-295-288-279-1165 305-289-284-288-1166 303-294-278-291-1166 299-289-293-286-1167 305-292-290-282-1169
13. South Carolina 14. Virginia 15. Northwestern 15. Tulane 17. Washington 18. Florida 18. Stanford	301-299-283-281-1164 303-295-288-279-1165 305-289-284-288-1166 303-294-278-291-1166 299-289-293-286-1167 305-292-290-282-1169 300-286-294-289-1169
13. South Carolina 14. Virginia 15. Northwestern 15. Tulane 17. Washington 18. Florida 18. Stanford 20. Michigan State	301-299-283-281-1164 303-295-288-279-1165 305-289-284-288-1166 303-294-278-291-1166 299-289-293-286-1167 305-292-290-282-1169 300-286-294-289-1169 305-283-302-288-1169
13. South Carolina 14. Virginia 15. Northwestern 15. Tulane 17. Washington 18. Florida 18. Stanford 20. Michigan State 20. Campbell	301-299-283-281-1164 303-295-288-279-1165 305-289-284-288-1166 303-294-278-291-1166 299-289-293-286-1167 305-292-290-282-1169 300-286-294-289-1169 305-283-302-288-1169 305-303-289-288-1178

Virginia Results

28. Lauren Diaz-Yi 71-7	1-75-71-288
48. Lauren Coughlin 77-73	3-72-70-292
50. Briana Mao 79-7	7-70-67-293
74. Portland Rosen 76-7	4-75-71-296
118. Elizabeth Brightwell 82-7	8-71-78-309

2015 NCAA Championships Concession Golf Club Bradenton, FL Par 72, 6,468 yards

Team Results	
1. USC	

1.030	271-303-270-27 4 -1172	
2. Duke	293-309-292-303-1197	
3. Baylor	297-307-306-288-1198	
4. Stanford ^	293-323-296-287-1199	
Arizona	300-311-294-300-1205	
6. Tennessee	301-309-300-302-1212	
Texas Tech	319-294-307-292-1212	
Top 8 teams advance to m	atch play	
8. Washington	301-316-297-300-1214	
9. Arkansas	310-306-303-298-1217	
10. Northwestern	310-301-305-302-1218	
11. UC Davis	305-304-306-305-1220	
12. Purdue	307-302-302-311-1222	
Wake Forest	310-320-297-297-1224	
13. Alabama	310-307-310-299-1226	
15. UCLA	319-318-293-303-1233	
Top 15 teams advance to final round		
16. UNLV	305-324-302-931	
17. South Carolina	308-322-302-931	
18. Texas A&M	309-312-312-933	
19. Tulane	314-309-312-935	
20. Virginia	309-319-310-938	
20. LSŬ	309-316-313-938	
22. NC State	317-323-302-942	
23. Campbell	315-311-324-950	
24. California	321-320-312-953	
^ Won match play for NC.	AA Championship	
1 2		

297-303-298-294-1192

Virginia Results

viigiina ixcourto	
 Elizabeth Szokol 	76-77-78-231
78. Lauren Diaz-Yi	77-84-75-236
85. Lauren Coughlin	78-80-80-238
99. Briana Mao	78-87-77-242
108. Lyberty Anderson	79-78-87-244
UVa finishes based on 54 ho	oles of stroke play.

HONORS & LETTERWINNERS

NGCA All-Americans

2005	Leah Wigger – Honorable Mention
2006	Leah Wigger – 2nd Team
2007	Leah Wigger – 2nd Team
2009	Whitney Neuhauser - Honorable Mention
2009	Calle Nielson - Honorable Mention
2010	Brittany Altomare - Honorable Mention
	Calle Nielson – Honorable Mention
2011	Calle Nielson – Honorable mention
2011	Brittany Altomare – 2nd Team
2012	Brittany Altomare – 2nd Team
	Portland Rose - Honorable Mention
2013	Brittany Altomare – 1st Team
2015	Lauren Diaz-Yi -Honorable Mention

NGCA Coaching Awards

Kim Lewellen – East Region 2011 Brian Bailie – Assistant Coach of the Year

LPGA Coaching Awards

2010	Kim Lewellen – East Region
2011	Kim Lewellen – East Region
2011	Kim Lewellen – National
2012	Kim Lewellen – East Region

Golfweek All-Americans

2006	Leah Wigger – 2nd Team
2007	Leah Wigger – 2nd Team
2009	Whitney Neuhauser - 3rd Team
2009	Calle Nielson – 3rd Team
2009	Jennie Arseneault – Honorable mention
2010	Brittany Altomare – 3rd Team
	Calle Nielson – Honorable Mention
2011	Calle Nielson – Honorable Mention
2011	Brittany Altomare – 2nd Team
2012	Brittany Altomare – 3rd Team
2013	Brittany Altomare – 2nd Team
2015	Lauren Diaz-Yi –3rd TEam

NGCA Scholar All-Americans

2004	Lindsay Robinson
	Leah Wigger
2005	Lindsay Robinson
	Leah Wigger
2006	Lindsay Robinson
	Leah Wigger
2007	Leah Wigger
2008	Kristen Simpson
2009	Kristen Simpson
2010	Nicole Agnello
	Lauren Greenlief
2011	Nicole Agnello
2012	Nicole Agnello
	Lauren Greenlief
	Elizabeth Brightwell
2013	Nicole Agnello
	Elizabeth Brightwell
2014	Elizabeth Brightwell
AU ACC	

All-ACC	
2004	Leah Wigger
2005	Leah Wigger
2006	Lauren Mielbrecht
	Leah Wigger
2007	Jennie Arseneault
	Leah Wigger
2008	Lene Krog
	Calle Nielson
2009	Iennie Arseneault



Virginia All-Americans Brittany Altomare, Leah Wigger and Calle Nielson.

	Calle Nielson
	Whitney Neuhauser
2010	Brittany Altomare
	Calle Nielson
2011	Calle Nielson
	Brittany Altomare
2012	Brittany Altomare
2013	Brittany Altomare
	Briana Mao
2015	Lauren Diaz-Yi
	Briana Mao
	Lauren Coughlin

ACC Coach of the Year

2005	Jan Mann
2008	Kim Lewellen
2015	Kim Lewellen

2013	Tuili Bewelleli
Academic All-ACC	
2004	Ashley Mayo
	Kira Mayo
	Lindsay Robinson
	Sally Shonk
	Rachel Smith
	Leah Wigger
2005	Michele Graham
	Kira Mayo
	Lindsay Robinson
	Sally Shonk
	Kristen Simpson
	Rachel Smith
2006	Leah Wigger
2006	Rachel Smith Marie Tuitt
2007	Leah Wigger
2007	Whitney Neuhauser Kristen Simpson
	Rachel Smith
	Leah Wigger
2008	Whitney Neuhauser
2009	Whitney Neuhauser
2007	Kristen Simpson
2010	Nicole Agnello
2010	Lauren Greenlief
	Whitney Neuhauser
2011	Nicole Agnello
·	Portland Rosen
2012	Elizabeth Brightwell
	0

	Lauren Greenlief
2013	Elizabeth Brightwell
2014	Elizabeth Brightwell

All-Time Letterwinners

(since 2004)	
Agnello, Nicole	2010, 11, 12, 13
Altomare, Brittany	2010, 11, 12, 13
Anderson, Lyberty	2015
Arseneault, Jennie	2006, 07, 08, 09
Elizabeth Brightwell	2012, 13, 14
Collins, Eleana	2010, 11
Coughlin, Lauren	2013, 14, 15
Dial, Ariana	2015
Diaz-Yi, Lauren	2014, 15
Dole, Evelyn	2014
Edmonson, Melissa	2013
Graham, Michele	2004
Greenlief, Lauren	2010, 11, 12
Hayakawa, Maho	2015
Hershberger, Alexandra	2013, 14, 15
Kim, Joy	2008, 09, 10, 11
Kolodzik, Sarah	2015
Krog, Lene	2008, 09
Mao, Briana	2012, 13, 14, 15
Martin, Kaira	2013, 14, 15
Merrill, Jessie	2015
Mielbrecht, Lauren	2005, 06
Neuhauser, Whitney	2007, 09, 10
Nielson, Calle	2008. 09, 10, 11
Robinson, Lindsay	2004, 05, 06
Rosen, Portland	2011, 12, 13, 14
Shonk, Sally	2004, 05, 06, 07
Simpson, Kristen	2005, 06, 07, 08, 09
Smith, Rachel	2004, 05, 06, 07
Szokol, Elizabeth	2015
Truitt, Carly	2007, 08, 10
Wigger, Leah	2004, 05, 06, 07

All-Time Head Coaches

Mann, Jan	2004-07
Kim Lewellen	2007-present

Assistant Coaches

2004-05
2004-06
2005-14
2014-present