2017 CAVALLER FOOTBALL

SON ANNIVERSARY 2000, 12

NORTHROP GRUMMAN

42

EUSOE

MILITARY BOWL MEDIA GUIDE NAVY-MARINE CORPS MEMORIAL STADIUM THURSDAY, DECEMBER 28



MEDIA INFORMATION

| Table of Contents | 1 |
|-------------------------------|---|
| Virginia Football Information | 2 |
| Media Relations Information | 2 |
| Depth Chart | 3 |
| Virginia Rosters | |
| VII 91111a NOSCEIS | |
| Pronunciation Guide | |
| | 5 |

MILITARY BOWL GAME NOTES

| Game Information7 |
|-------------------------------------|
| Virginia vs. Navy8-9 |
| Team Notes10-14 |
| ACC Standings/Preseason Poll 10 |
| Career Starts15 |
| 2017 UVA Opponents 15 |
| UVA Overtime Games15 |
| Game-Winning Field Goals16 |
| Active Reception Streak 16 |
| 100-yd Rushing/Receiving Games .16 |
| 200/300/400 Passing Games |
| Quarterback Kurt Benkert 17 |
| Safety Quin Blanding18 |
| Linebacker Micah Kiser19 |
| Last Minute Game-Winning Scores 20 |
| Opening Drives/Goal-to-Goal20 |
| Game-By-Game Notables21 |
| Retired Numbers21 |
| NCAA & ACC Stat Leaders22 |
| Cavaliers in the NFL22 |
| NFL Draft Picks22 |
| Did You Know?23 |
| National Award Watch Lists23 |
| Season Honors & Awards23 |
| Individual Statistics24-25 |
| Team Statistics26 |
| Defensive Statistics 27 |
| Game-By-Game Starters28 |
| Statistical Leaders28 |
| What Happens on First Down29 |
| Third Down Conversions29 |
| Starting Field Position |
| Penalties |
| Season Drive & Turnover Analysis 30 |

UVA All-Time Bowl Results

2017 VIRGINIA MILITARY BOWL GUIDE

Virginia's All-Time Bowl Record: 7-11 Date Bowl Dec. 31, 1984 Peach Dec. 22, 1987 All-American Jan. 1, 1990 Florida Citrus Jan. 1, 1991 USF&G Sugar Dec. 29, 1991 Gator Bowl Jan. 1, 1994 Carquest Dec. 28, 1994 Independence Peach Dec. 30, 1995 Dec. 27, 1996 Carquest Chick-fil-A Peach Dec. 31, 1998 Dec. 30, 1999 Micronpc.com Dec. 24, 2000 Jeep O[']ahu Continental Tire Dec. 28, 2002 Dec. 27, 2003 Continental Tire Dec. 27, 2004 Dec. 30, 2005 **MPC** Computers Music City Konica Minolta Gator Jan. 1, 2008 Dec. 31, 2011 Chick-fil-A

| Takeaway Analysis |
|-------------------------------------|
| Scoring Drives |
| Drive Charts |
| Game-By-Game Statistics |
| Miscellaneous Tackles Leaders 41 |
| Special Teams Tackles Leaders41 |
| Individual/Team Game Highs42 |
| Money Plays43 |
| Long Plays of 20 Yards or Longer44 |
| The Last Time45-46 |
| Participation47 |
| Career Highs48-49 |
| Individual & Career Statistics50-53 |
| Game-By-Game Summeries54-59 |
| Virginia & Opponent Long Plays 60 |

COACHING STAFF

| Bronco Mendenhall (HC)61-64 |
|-----------------------------------|
| Assistant Coaches65-74 |
| Robert Anae (OC/Inside Rec)65 |
| Nick Howell (DC/Secondary) |
| Kelly Poppinga (STC/OLBs)67 |
| Mark Atuaia (RBs)68 |
| Jason Back (QBs)69 |
| Marques Hagans (WRs)70 |
| Shane Hunter (ILBs)71 |
| Vic So'oto (DL)72 |
| Garett Tujague (OL)73 |
| Frank Wintrich (FB Performance)74 |
| Graduate Assistants74 |
| |

VIRGINIA CAVALIERS

Student-Athlete Profiles..........75-113

2017 SEASON IN REVIEW

| Game-By-Game Summeries | .54-59 |
|------------------------|--------|
| William & Mary Recap | 54 |
| Indiana Recap | |

Result Virginia 27, Purdue 24 Virginia 22, BYU 16 Illinois 31, Virginia 21 Tennessee 23, Virginia 22 Oklahoma 48, Virginia 14 Boston College 31, Virginia 13 Virginia 20, TCU 10 Virginia 34, Georgia 27 Miami 31, Virginia 21 Georgia 35, Virginia 33 Illinois 63, Virginia 21 Georgia 37, Virginia 14 Virginia 48, West Virginia 22 Virginia 23, Pittsburgh 16 Fresno State 37, Virginia 34 (OT) Virginia 34, Minnesota 31 Texas Tech 31, Virginia 28 Auburn 43, Virginia 24

| UConn Recap | |
|----------------------|----|
| Boise State Recap | 55 |
| Duke Recap | 56 |
| North Carolina Recap | 56 |
| Boston College Recap | 57 |
| Pittsburgh Recap | |
| Georgia Tech Recap | |
| Louisville Recap | 58 |
| Miami Recap | |
| Virginia Tech Recap | 59 |

BOWL HISTORY

2017 VIRGINIA FOOTBALL INFORMATION



ATHLETICS MEDIA RELATIONS

JIM DAVES

Asst. AD for Media Relations Coach Interviews Office: 434-243-2467 Mobile: 434-962-7668 jimdaves@virginia.edu @JimDaves@

VINCENT BRIEDIS

Asst. Director for Media Relations (Primary Football Contact) Player Interviews

Office: 434-982-5533 Mobile: 434-326-3792 briedis@virginia.edu @VincentBriedis

MAILING ADDRESS John Paul Jones Arena 295 Massie Road, Room 154 P.O. Box 400853 Charlottesville, VA 22904

A QUICK LOOK AT VIRGINIA

| Location | Charlottesville, Va. 22904 |
|--------------------------|-----------------------------------|
| Founded | |
| Enrollment | 21,800 (Undergraduate 14,898) |
| President | Dr. Teresa A. Sullivan |
| Athletics Director | Carla Williams |
| Facutly Athletics Rep | Carolyn M. Callahan |
| Nicknames | Cavaliers, Wahoos, 'Hoos |
| Mascot | Cavalier |
| Colors | Orange and Blue |
| Song | Good Old Song |
| AffiliationsNCAA, Divisi | on I-A, Atlantic Coast Conference |
| | |

2017 COACHING STAFF

| Bronco Mendenhall | Head Coach |
|---------------------------------|---------------------------------|
| Robert AnaeOffensiv | ve Coordinator/Inside Receivers |
| Kelly Poppinga Special Teams Co | oordinator/Outside Linebackers |
| Nick HowellDe | fensive Coordinator/Secondary |
| Mark Atuaia | Running Backs |
| Jason Beck | Quarterbacks |
| Marques Hagans | Wide Receivers |
| Shane Hunter | Inside Linebackers |
| Vic So'oto | Defensive Line |
| Garett Tujague | Offensive Line |
| Famika Anae | Graduate Assistant (Offense) |
| Jackson Matteo | Graduate Assistant (Defense) |
| Drew Meyer Graduate As | sistant (Defense/Special Teams) |
| Albert Reid | Graduate Assistant (Defense) |
| | |

SUPPORT STAFF

| Assoc. AD for Football Admin | Gerry Capone |
|---------------------------------------|-----------------|
| Admin. Assistant to Bronco Mendenhall | Dot Kirby |
| Admin. Assistant for Football Admin | Suzanne Hoeft |
| Director of Player Development | Pat Hickman |
| Director of Player Personnel | Justin Anderson |
| Football Analyst | Matt Edwards |
| Assist. Football Performance Coach | |
| Assistant Performance Coach | Chris Ronald |
| Recruiting Assistant | Bob Price |
| Assistant AD for Video Services | Luke Goldstein |
| Recruiting Assistant | Blanda Wolfe |
| Recruiting Assistant/Graphic Designer | Brett Parker |
| Admin. Assistant for Recruiting | Kerri Cain |

FOOTBALL INFORMATION

| 2017 Record |
|---|
| ACC Record (Finish) 3-5 (tied for fourth in Coastal Division) |
| Starters Returning for 2017 |
| (5 on offense, 8 on defense, plus punter and long snapper) |
| Starters Lost for 2017 12 |
| (6 on offense, 3 on defense, plus placekicker, holder and punter) |
| Lettermen Returning 35 (18 offense, 16 defense, 1 specialist) |
| Lettermen Lost |
| Offensive Alignment |
| Defensive Alignment |

COACH BRONCO MENDENHALL

| Seasons | ' is his 2nd season at UVA) |
|--|-----------------------------|
| UVA Record | |
| Overall Career Head Coaching Record | 107-59 (.656) 166 games |
| Career Conference Record | 43-21 (.714) 64 games |
| Career vs. Non-Conference Opponents | 64-38 (.622) 102 games |
| Career Record in Bowl Games | 6-5 (.545) 11 games |
| Twitter | @UVACoachBronco |

PROGRAM HISTORY

| First Year of Football | 1888 (2017 is the 128th season) |
|------------------------|---------------------------------|
| Total Number of Games | 1,301 |
| All-Time Record | 651-602-48 |
| Winning Seasons | 70 |
| | |
| | 9 |

STADIUM

| Stadium Complex | Carl Smith Center, |
|----------------------------|----------------------------------|
| Home of David A. Harri | ison, III Field at Scott Stadium |
| Official Capacity | 61,500 |
| Largest Crowd 64,947 - / | |
| Playing Surface | Prescription Athletic Turf |
| Total Games Played at Site | |
| All-Time Stadium Record | |
| First Game at Site | Oct. 15, 1931 (VMI 18, UVA 3) |

SOCIAL MEDIA • #HOOSRISING • #WAHOOWA

| Twitter | @UVA_Football |
|-----------|-------------------|
| | @UVACoachBronco |
| | |
| Instagram | @VirginiaFootball |
| - | @VirginiaSports |
| Facebook | |
| | |

OFFENSE (Multiple)

| Pos | No | Name | Ht | Wt | Yr |
|--------|----|----------------------|------|-----|-------|
| WR (X) | 14 | Andre Levrone | 6-3 | 225 | Sr. |
| | 84 | Terrell Jana | 6-0 | 185 | Fr. |
| LT | 67 | Jack English | 6-5 | 305 | Sr. |
| | 79 | Dillon Reinkensmeyer | 6-4 | 305 | R-Fr. |
| | 75 | Osiris Crutchfield | 6-3 | 280 | R-Fr. |
| LG | 65 | Ben Knutson | 6-9 | 325 | R-Fr. |
| | 74 | John Montelus | 6-3 | 325 | Sr. |
| С | 77 | Jake Fieler | 6-6 | 315 | Jr. |
| | 71 | Jack McDonald | 6-4 | 305 | Sr. |
| RG | 78 | RJ Proctor | 6-4 | 315 | So. |
| | 71 | Jack McDonald | 6-4 | 305 | Sr. |
| RT | 55 | Brandon Pertile | 6-5 | 320 | Sr. |
| | 69 | Chris Glaser | 6-3 | 280 | Fr. |
| TE | 46 | Evan Butts | 6-4 | 250 | Jr. |
| | 44 | Tanner Cowley | 6-4 | 235 | So. |
| QB | 6 | Kurt Benkert | 6-4 | 215 | Sr. |
| | 36 | Lindell Stone | 6-0 | 200 | Fr. |
| SB | 22 | Daniel Hamm | 5-9 | 200 | Sr. |
| | 1 | Jordan Ellis | 5-10 | 225 | Jr. |
| | 31 | Chris Sharp | 6-1 | 195 | So. |
| BB | 1 | Jordan Ellis | 5-10 | 225 | Jr. |
| | 27 | Jamari Peacock | 5-11 | 230 | Fr. |
| WR (Y) | 2 | Joe Reed | 6-1 | 215 | So. |
| | 8 | Hasise Dubois | 6-3 | 210 | So. |
| WR (H) | 4 | Olamide Zaccheaus | 5-8 | 190 | Jr. |
| WR (Z) | 5 | Doni Dowling | 6-1 | 220 | Sr. |
| | 15 | De'Vante Cross | 6-2 | 200 | R-Fr. |

| DEFENSE | (3-4) |
|---------|-------|
|---------|-------|

| Pos | No | Name | Ht | Wt | Yr |
|-------|----|-----------------------|------|-----|-------|
| LE | 9 | Andrew Brown | 6-4 | 285 | Sr. |
| | 98 | John Kirven | 6-5 | 265 | Fr. |
| NT | 58 | Eli Hanback | 6-4 | 305 | So. |
| | 57 | James Trucilla | 6-0 | 280 | So. |
| RE | 91 | Mandy Alonso | 6-2 | 290 | Fr. |
| | 98 | John Kirven | 6-5 | 265 | Fr. |
| | 16 | Richard Burney | 6-4 | 265 | So. |
| SLB | 17 | Malcolm Cook | 6-1 | 230 | Jr. |
| | 39 | Chris Moore | 6-0 | 210 | So. |
| MLB | 53 | Micah Kiser | 6-2 | 240 | Sr. |
| | 33 | Zane Zandier | 6-3 | 215 | Fr. |
| BLB | 37 | Jordan Mack | 6-2 | 225 | So. |
| | 40 | C.J. Stalker | 6-2 | 240 | Jr. |
| WLB | 13 | Chris Peace | 6-2 | 245 | Jr. |
| | 38 | Charles Snowden | 6-7 | 205 | Fr. |
| FC | 21 | Juan Thornhill | 6-0 | 200 | Jr. |
| | 15 | De'Vante Cross | 6-2 | 200 | R-Fr. |
| SABRE | 28 | Brenton Nelson | 5-11 | 180 | R-Fr. |
| | 20 | Nick Grant | 6-1 | 190 | R-Fr. |
| FS | 3 | Quin Blanding | 6-2 | 215 | Sr. |
| | 29 | Joey Blount | 6-1 | 180 | Fr. |
| BC | 34 | Bryce Hall | 6-1 | 200 | So. |
| | 32 | Darrius Bratton | 6-0 | 185 | Fr. |

SPECIAL TEAMS

| Р | 47 | Lester Coleman | 6-5 | 225 | Jr. |
|------|----|----------------|------|-----|-------|
| PK | 95 | A.J. Mejia | 5-8 | 180 | Fr. |
| | 87 | Andrew King | 5-9 | 185 | Jr. |
| KO | 89 | Brian Delaney | 5-10 | 220 | Fr. |
| | 87 | Andrew King | 5-9 | 185 | Jr. |
| Hold | 81 | Nash Griffin | 6-2 | 230 | R-Fr. |
| | 47 | Lester Coleman | 6-5 | 225 | Jr. |
| LS | 11 | Joe Spaziani | 6-2 | 210 | So. |
| | 16 | Richard Burney | 6-4 | 265 | So. |
| PR | 22 | Daniel Hamm | 5-9 | 200 | Sr. |
| | 19 | Chuck Davis | 5-9 | 175 | R-Fr. |
| or | 21 | Juan Thornhill | 6-0 | 200 | Jr. |
| KOR | 22 | Daniel Hamm | 5-9 | 200 | Sr. |
| | 2 | Joe Reed | 6-1 | 215 | So. |

VIRGINIA FOOTBALL ROSTERS

| 3 4 5 6 8 9 10 11 13 14 15 | Name Jordan Ellis* Joe Reed* Quin Blanding*** Olamide Zaccheaus** Doni Dowling*** Kurt Benkert* Hasise Dubois* | Pos TB WR FS HB | Ht 5-10 6-1 6-2 | Wt 225 215 | Yr 3 2 | Hometown Suwanee, Ga. | High School/Previous School Peachtree Ridge |
|---|---|-----------------------------|--------------------------|------------------|---------------------|-------------------------------------|---|
| 2 3 4 5 6 8 9 10 11 13 14 15 16 17 | Joe Reed* Quin Blanding*** Olamide Zaccheaus** Doni Dowling*** Kurt Benkert* Hasise Dubois* | WR FS | 6-1 | | - | | |
| 3 4 5 6 8 9 10 11 13 14 15 16 17 | Quin Blanding*** Olamide Zaccheaus** Doni Dowling*** Kurt Benkert* Hasise Dubois* | FS | | 215 |) | | |
| 4 5 6 8 9 10 11 13 14 15 16 17 | Olamide Zaccheaus** Doni Dowling*** Kurt Benkert* Hasise Dubois* | | 6-2 | 210 | | Charlotte Court House, Va. | Randolph-Henry |
| 5 6 8 9 10 11 13 14 15 16 17 | Doni Dowling*** Kurt Benkert* Hasise Dubois* | ΠВ | | 210 | 4 | Virginia Beach, Va. | Bayside St. Joseph's Prep (Pa.) |
| 6 8 9 10 11 13 14 15 16 17 | Kurt Benkert* Hasise Dubois* | WR | 5-8 6-1 | 190 220 | 3 | Planfield, N.J. Richmond, Va. | Varina |
| 8 9 10 11 13 14 15 16 17 | Hasise Dubois* | QB | 6-4 | 215 | 4 | Cape Coral, Fla. | Island Coast/East Carolina |
| 9 10 11 13 14 15 16 17 | | WR | 6-3 | 210 | 2 | Irvington, N.J. | DePaul Catholic |
| 10 11 13 14 15 16 17 | Andrew Brown** | DE | 6-4 | 285 | 4 | Chesapeake, Va. | Oscar Smith |
| 11 13 14 15 16 17 | Kirk Garner*** | CB | 5-9 | 185 | 4 | Baltimore, Md. | Our Lady of Good Counsel |
| 13 14 15 16 17 | Joe Spaziani* | LS | 6-2 | 210 | 3 | Hingham, Mass. | Hingham |
| 15 16 17 | Chris Peace** | OLB | 6-1 | 245 | 3 | Newport News, Va. | Denbigh |
| 16 17 | Andre Levrone** | WR | 6-3 | 225 | 4 | Laurel, Md. | Our Lady of Good Counsel |
| 17 | | CB/WR | | 200 | 1* | Allentown, Pa. | Parkland |
| | Richard Burney* | DE | 6-4 | 265 | 2 | Chesapeake, Va. | Hickory |
| 18 | Malcolm Cook | OLB | 6-1 | 230 | 3 | Richmond, Va. | Fork Union Military Academy |
| - | Ben Hogg | WR | 5-10 | 175 | 3 | Lynchburg, Va. | Brookville |
| 19 | Chuck Davis | WR | 5-9 | 175 | 1* | Fairfax, Va. | Broad Run/Fork Union/Nebraska |
| 20 | Nick Grant | CB | 6-1 | 190 | 1* | Spotsylvania, Va. | Courtland |
| 21 | Juan Thornhill** | CB | 6-0 | 200 | 3 | Altavista, Va. | Altavista |
| | Daniel Hamm*** | TB | 5-9 | 200 | 4 | Wytheville, Va. | Fort Chiswell |
| | Warren Craft* Lamont Atkins | WR TB | 6-2 5-10 | 210 200 | 2 | Roanoke, Va. | William Fleming Lake Braddock |
| | PK Kier | RB | 5-10 6-0 | 200 | 1 | Burke, Va. Winchester, Va. | Millbrook |
| 20 | Jamari Peacock | FB | 5-11 | 223 | 1 | Yulee, Fla. | Yulee |
| 28 | Brenton Nelson | SS | 5-11 | 180 | 1* | Miami, Fla. | DeMatha Catholic (Md.) |
| | Joey Blount | FS | 6-1 | 180 | 1 | Fayetteville, Ga. | Landmark Christian |
| | Dominic Sheppard | ILB | 6-1 | 230 | 2 | Miami, Fla. | Gulliver Prep |
| 31 | Chris Sharp* | TB | 6-1 | 195 | 2 | Princeton, N.J. | The Hun School |
| 32 | Darrius Bratton | CB | 6-0 | 185 | 1 | Roanoke, Va. | Fleming/Fork Union Military |
| 33 | Zane Zandier | LB | 6-3 | 215 | 1 | Pittsburgh, Pa. | Thomas Jefferson |
| 34 | Bryce Hall* | CB | 6-1 | 200 | 2 | Harrisburg, Pa. | Bishop McDevitt |
| | Lindell Stone | QB | 6-0 | 200 | 1 | Dallas, Texas | Woodberry Forest (Va.) |
| - | Jordan Mack* | ILB | 6-2 | 225 | 2 | Lithonia, Ga. | Wesleyan |
| - | Charles Snowden | LB | 6-7 | 205 | 1 | Silver Spring, Md. | St. Alban's School |
| 39 | Chris Moore* | OLB | 6-0 | 210 | 2 | Ashburn, Va. | Broad Run |
| | C.J. Stalker* | ILB | 6-2 | 240 | 3 | West Chester, Ohio | Lakota West |
| 41 | Germane Crowell | CB | 6-0 | 190 | 1 | Winston-Salem, N.C. | Carver |
| 42 | Jahvoni Simmons Elliott Brown | ILB OLB | 5-11 6-5 | 235 225 | 2 | Virginia Beach, Va. Odenton, Md. | Ocean Lakes Flowers/Taft School (Conn.) |
| 45 | Tanner Cowley* | TE | 6-4 | 225 | 2 | Manasquan, N.J. | Manasquan |
| 44 | Reed Kellam | ILB | 6-1 | 235 | 2 | Richmond, Va. | Collegiate |
| 46 | Evan Butts** | TE | 6-4 | 250 | 3 | Springfield, Pa. | Episcopal Academy |
| 47 | Lester Coleman | P | 6-5 | 225 | 3 | Martinsville, Va. | Woodberry Forest School |
| 49 | Alec Shifflett | FB | 6-2 | 235 | 4 | Afton, Va. | Nelson County HS |
| 50 | Dre Bryant | OLB | 6-1 | 225 | 1* | Charlottesville, Va. | Charlottesville |
| 52 | Shane Eilers | WR | 6-1 | 195 | 1 | Tampa, Fla. | Jesuit |
| 53 | Micah Kiser*** | ILB | 6-2 | 240 | 4 | Baltimore, Md. | Gilman School |
| 54 | Ryan Nelson | OL | 6-4 | 290 | 1 | Buena Park, Calif. | Buena Park |
| 55 | Brandon Pertile | OT | 6-5 | 320 | 4 | Clearwater, Fla. | Countryside/Oklahoma State |
| 56 | Matt Gahm | LB | 6-3 | 225 | 1 | Dallas, Texas | Highland Park |
| | James Trucilla* | DT | 6-0 | 280 | 2 | Erie, Pa. | Cathedral Prep |
| 58 | Eli Hanback* | DT | 6-4 | 305 | 2 | Ashland, Va. | Patrick Henry |
| 64 | Ben Trent | OT | 6-5 | 320 | 1* | Forest, Va. | Jefferson Forest |
| 65 | Ben Knutson | OG | 6-9 | 325 | 1* | Granger, Ind. | Penn Ch. Christensker/s Cale and |
| 67 | Jack English*** | OT | 6-5 | 305 | 4 | Richmond, Va. | St. Christopher's School |
| 69 | Chris Glaser | OT OG | 6-3 | 280 | 1 | Solon, Ohio | Solon Chancellor |
| | Steven Moss Jack McDonald*** | OG OG | 6-4 | 315 | 3 | Fredericksburg, Va. | Chancellor Boston College |
| 71 72 | Tyler Fannin | C | 6-4 6-3 | 305 285 | 4 | Quincy, Mass. Hoschton, Ga. | Boston College Mill Creek |
| | John Montelus | OG | 6-3 | 325 | 4 | Everett, Mass. | Everett/Notre Dame |
| 77 | Jake Fieler* | <u>C</u> | 6-6 | 315 | 3 | Parkersburg, W.Va. | Parkersburg South/Fork Union |
| | R.J. Proctor* | OG | 6-4 | 315 | 2 | Bealeton, Va. | Liberty |
| | Dillon Reinkensmeyer | | 6-4 | 305 | 1* | Highlands Ranch, Colo. | Valor Christian |
| 80 | Shawn Smith | WR | 5-11 | 160 | 1 | Brunswick, Ga. | Brunswick |
| 81 | Nash Griffin | HLD | 6-2 | 230 | 1* | Indianapolis, Ind. | Lawrence Central |
| 82 | Braedon Urie | WR | 5-10 | 180 | 3 | Purcellville, Va. | Woodgrove |
| 83 | Hayden Mitchell | WR | 5-11 | 180 | 1 | Rockville, Va. | St. Christopher's |
| 84 | Terrell Jana | WR | 6-0 | 185 | 1 | Vancouver, B.C. | Woodberry Forest (Va.) |
| 85 | Andrew Yavinsky | FB | 6-0 | 240 | 1 | West Palm Beach, Fla. | Oxbridge Academy |

| No. | NamePos. |
|----------|--|
| 91 | Mandy AlonsoDE |
| 25 | Lamont Atkins TB |
| 93 6 | Christian BaumgardnerDE |
| 0 | Kurt Benkert*QB Ryan BischoffOT |
| | Cole Blackman*WR |
| 3 | Quin Blanding***FS |
| 29 | Joey BlountFS |
| 32 | Darrius BrattonCB |
| | Christian BrooksDE |
| 9 | Andrew Brown**DE |
| 43 | Elliott Brown OLB |
| 50 | Dre Bryant OLB |
| | Isaac BuellDL |
| 16 | Richard Burney*DE |
| 94 46 | Riah BurtonCB Evan Butts**TE |
| 40 | Tommy ChristDL |
| 47 | Lester ColemanP |
| 17 | Malcolm Cook OLB |
| 44 | Tanner Cowley*TE |
| 23 | Warren Craft*WR |
| 15 | De'Vante CrossCB/WR |
| 41 | Germane CrowellCB |
| 88 | Osiris CrutchfieldTE |
| 19 | Chuck DavisWR |
| 89 | Brian Delaney PK |
| ~ | Colin DixonDL Doni Dowling***WR |
| 5 8 | Hasise Dubois*WR |
| 52 | Shane EilersWR |
| 1 | Jordan Ellis* |
| 67 | Jack English***OT |
| 96 | CJ EppsSS |
| 72 | Tyler FanninC |
| 77 | Jake Fieler*C |
| 56 | Matt GahmLB |
| 86 | Ross GardnerWR |
| 10 | Kirk Garner***CB Chris GlaserOT |
| 69 20 | Nick GrantCB |
| 81 | Nash GriffinHLD |
| 34 | Brvce Hall*CB |
| 22 | Bryce Hall*CB Daniel Hamm***TB |
| 58 | Eli Hanback*DT |
| | Tim Harris***CB |
| | Tristan HillerichQB |
| 18 | Ben HoggWR |
| 84 45 | Terrell JanaWR Reed KellamILB |
| 45 | Zain KhokharDB |
| 26 | PK Kier TB |
| 87 | Andrew King PK |
| 98 | John KirvenDE |
| 53 | Micah Kiser*** ILB |
| | T.J. KittsQB |
| 65 | Ben KnutsonOG |
| | Darious Latimore*CB |
| 14 | Andre Levrone**WR |
| 37 | Jordan Mack*ILB |
| 71 | Jack McDonald*** OG Mikey McDonaldILB |
| 95 | A.J. MejiaPK |
| 25 | Matthew Merrick QB |
| 83 | Hayden Mitchell WR |
| 74 | John Montelus OL |
| 39 | Chris Moore*OLB |
| 70 | Steven Moss OG |
| 28 | Brenton Nelson SS |
| | |

VIRGINIA FOOTBALL ROSTERS

| No. | Name | Pos | Ht | Wt | Yr | Hometown | High School/Previous School |
|-----|-----------------------|-----|------|-----|----|------------------------|-----------------------------------|
| 86 | Ross Gardner | WR | 6-3 | 215 | 3 | Mechanicsville, Va | Atlee |
| 87 | Andrew King | ΡK | 5-9 | 185 | 3 | Raleigh, N.C. | Broughton |
| 88 | Osiris Crutchfield | ΤE | 6-3 | 280 | 1* | Crozet, Va. | Western Albemarle |
| 89 | Brian Delaney | PK | 5-10 | 220 | 1 | Chantilly, Va. | Westfield |
| 91 | Mandy Alonso | DE | 6-2 | 290 | 1 | Miami, Fla. | Gulliver Prep |
| 92 | Davion Zeno | WR | 6-3 | 185 | 1 | Houston, Texas | Heights |
| 93 | Christian Baumgardner | DE | 6-5 | 290 | 1* | Longport, N.J. | Ocean City |
| 94 | Riah Burton | CB | 6-0 | 180 | 1 | New Castle, Del. | William Penn |
| 95 | A.J. Mejia | PK | 5-8 | 180 | 1 | Fairfax, Va. | Paul VI |
| 96 | CJ Epps | SS | 5-11 | 200 | 2 | Chesapeake, Va. | Bishop Sullivan Catholic |
| 98 | John Kirven | DE | 6-5 | 265 | 1 | Raleigh, N.C. | Woodberry Forest (Va.) |
| | Ryan Bischoff | OT | 6-4 | 330 | 2 | Plymouth, Pa. | Plymouth-Whitemarsh |
| | Cole Blackman* | WR | 6-1 | 210 | 2 | Glen Allen, Va. | Atlee |
| | Christian Brooks | DE | 6-5 | 275 | 1* | Centreville, Va. | Centreville |
| | Isaac Buell | DL | 6-2 | 265 | 1 | Knoxville, Tenn. | Knoxville Central |
| | Tommy Christ | DL | 6-5 | 280 | 1 | Sterling, Va. | Dominion |
| | Colin Dixon | DL | 6-4 | 200 | 1 | Winston-Salem, N.C. | Episcopal |
| | Tim Harris*** | CB | 6-1 | 205 | 4 | Richmond, Va. | Varina |
| | Tristan Hillerich | QB | 6-1 | 185 | 1 | Sarasota, Fla. | Cardinal Mooney |
| | Zain Khokhar | DB | 6-2 | 200 | 3 | Arlington, Va. | Wakefield |
| | T.J. Kitts | QB | 5-10 | 210 | 1 | Tazewell, Va. | Tazewell |
| | Darious Latimore* | CB | 6-0 | 180 | 3 | Lawrenceville, Ga. | Central Gwinnett |
| | Mikey McDonald | ILB | 6-0 | 225 | 3 | Midlothian, Va. | Benedictine College/Virginia Tech |
| | Matthew Merrick | QB | 6-2 | 200 | 2 | Dallas, Texas | Cistercian Prep/Texas |
| | Gladimir Paul | OLB | 6-2 | 220 | 2 | Philadelphia, Pa. | Northeast |
| | Christian Pluchino | ILB | 6-1 | 230 | 1 | Berkeley Heights, N.J. | IMG Academy (Fla.) |
| | Darnell Pratt | WR | 6-2 | 180 | 1 | Ellicott City, Md. | Our Lady of Good Counsel |
| | Donovan Rolle | DB | 5-11 | 190 | 1 | Washington, D.C. | St. Albans School |
| | Robert Snyder | ILB | 6-2 | 230 | 1* | Lawrenceville, Ga. | Collins Hill |
| | Ryan Swoboda | OL | 6-10 | 270 | 1 | Windermere, Fla. | Windermere Prep |
| | Gerrik Vollmer | OL | 6-3 | 280 | 1 | Hamburg, Germany | Taft School (Conn.) |
| | Justin Zollar | RB | 5-7 | 170 | 2 | Mechanicsville, Va. | Atlee |

| No. | Name Pos. |
|-----|------------------------|
| 54 | Ryan Nelson OT |
| 51 | Gladimir PaulOLB |
| 13 | Chris Peace**OLB |
| 27 | Jamari PeacockFB |
| 55 | Brandon Pertile OT |
| | Christian PluchinoILB |
| | Darnell Pratt WR |
| 78 | R Proctor* OG |
| 2 | Joe Reed* WR |
| 79 | Dillon ReinkensmeyerOT |
| | Donovan RolleDB |
| 31 | Chris Sharp*TB |
| 30 | Dominic SheppardILB |
| 49 | Alec Shifflett |
| 42 | Jahvoni SimmonsILB |
| 80 | Shawn Smith WR |
| 38 | Charles Snowden LB |
| | Robert SnyderILB |
| 11 | Joe Spaziani*LS |
| 40 | C.J. Stalker*ILB |
| 36 | Lindell StoneQB |
| | Ryan Swoboda OL |
| 21 | Juan Thornhill** CB |
| 64 | Ben Trent OT |
| 57 | James Trucilla* DT |
| 82 | Braedon Urie WR |
| | Gerrik Vollmer OL |
| 85 | Andrew YavinskyFB |
| 4 | Olamide Zaccheaus** HB |
| 33 | Zane ZandierLB |
| 92 | Davion Zeno WR |
| | Justin ZollarRB |
| | |

Key:

1* = redshirt freshman, *** beside name indicates letters won

Coaching Staff:

Bronco Mendenhall (head coach), Robert Anae (offensive coordinator/inside receivers), Kelly Poppinga (special teams coordinator/outside linebackers), Nick Howell (defensive coordinator/secondary), Mark Atuaia (running backs), Jason Beck (quarterbacks), Marques Hagans (wide receivers), Shane Hunter (inside linebackers), Vic So'oto (defensive line), Garett Tujague (offensive line), Famika Anae (graduate assistant/offense), Jackson Matteo (graduate assistant/defense), Drew Meyer (graduate assistant/special teams/defense), Albert Reid (graduate assistant/defense).

| PRONUNCI/ | ATION GUIDE |
|--------------------|-------------------------|
| PLAYERS | |
| Kurt Benkert | Ben-Kurt |
| Ryan Bischoff | Bish-Off |
| Riah Burton | RYE-uh |
| Osiris Crutchfield | OH-Cyrus |
| Hasise Dubois | Ha-Cease Doob-Wah |
| Matt Gaham | Gam (rhymes with Ham) |
| Terrell Jana | Tur-Rell Jan-ah |
| Zain Khokhar | Zane Coh-Car |
| Ben Knutson | Newt-Son |
| Andre Levrone | Lev–rown-knee |
| A.J. Mejia | meh-HEE-uh |
| John Montelus | Mon-Tell-es |
| Brandon Pertile | Purr-Tile |
| Donovan Rolle | Roll |
| Ryan Swoboda | Swo-Bo-Duh |
| Olamide Zaccheaus | Oh-Ilama-day Zah-key-us |
| Zane Zandier | Zann-Deer |
| COACHES | |
| Robert Anae | Ah-NIGH |
| Mark Atuaia | Ah-too-why-ah |
| Margues Hagans | Marcus |
| Kelly Poppinga | PUH-ping-guh |
| Vic So'oto | So-OH-toe |
| Garett Tujague | TOO-Jay |
| Famika Anae | Fam-EE-kah Ah-NIGH |

5

2017 POSTSEASON HONORS



ILB Micah Kiser is the 28th winner of the William V. Campbell Trophy, which is known as the "Academic Heisman." He is the second Cavalier all-time to win the award and UVA is one of five schools with multiple winners.

Kurt Benkert, Sr., QB

CoSIDA Academic All-America (2nd)

- Quin Blanding, Sr., FS Walter Camp All-America (2nd) Football Writers Association of America All-America (2nd) Sporting News All-America (2nd) USA Today All-America (2nd) America Dura All America (2nd)

- Associated Press All-America (3rd)
- Phil Steele All-America (2nd)
- Bleacher Report All-America (1st)
- SB Nation All-America (1st)
- College Football News All-America (1st)
- Sports on Earth All-America (3rd)
- All-ACC (1st)
- Associated Press All-ACC (1st)
- Phil Steele All-ACC (1st)
 TD Club of Richmond's Defensive Back of the Year

Lester Coleman, Jr., P

- All-ACC (2nd)
- Phil Steele All-ACC (3rd)

- Micah Kiser, Sr., ILB William V. Campbell Trophy Winner Dudley Award Winner Sporting News All-America (1st) Walter Camp All-America (2nd) Football Writers Association of America All-America (2nd)
- USA Today All-America (2nd)
 Associated Press All-America (3rd)
- CBS Sports All-America (2nd)
 Phil Steele All-America (2nd)
- SB Nation All-America (2nd)
- College Football News All-America (2nd)
 All-ACC (1st)

- Associated Press All-ACC (1st)
 Phil Steele All-ACC (1st)
 TD Club of Richmond's Linebacker of the Year

Brenton Nelson, Fr., SS

ACC Defensive Rookie of the Year

Chris Peace, Jr., OLB All-ACC (HM)

Joe Reed, So., WR • All-ACC (HM, Kick Return) • Phil Steele All-ACC (2nd, Kick Return)

Juan Thornhill, Jr., CB

 All-ACC (3rd) Phil Steele All-ACC (2nd)

Olamide Zaccheaus, Jr., HB • All-ACC (2nd)

VIRGINIA FACTS

UNIQUELY UVA

The University of Virginia is an institution rich with history and tradition. Here is some of the terminology that contributes to UVA's culture

Grounds: The term used by students, faculty and alumni to refer to the University dating as far back as Thomas Jefferson. "Campus" is never used.

First Year, Second Year, Third Year, Fourth Year: Instead of freshman, sophomore, junior, senior. Why you may ask? To be a "senior" implies that a person has reached the final phase of learning, a feat that Thomas Jefferson believed to be impossible, arguing instead that education is a life-long process.

Commonwealth: Virginia is one of four constituent states of the United States of America that officially uses the name "Commonwealth" instead of the word state in all references. The other three commonwealths are Kentucky, Massachusetts and Pennsylvania.

UNIVERSITY NICKNAMES

Virginia's athletics teams have been accompanied by a somewhat confusing array of nicknames. The most prominent and widely accepted of these moni-kers are "Cavaliers," "Wahoos" and "Hoos."

Although the terms "Cavaliers," "Wahoos" and "Hoos" are used almost inter-changeably to refer to University teams and players, "Cavaliers" is more often used by the media, while "Wahoos" and "Hoos" are frequently used by Virginia students and fans.

Legend has it that Washington & Lee baseball fans dubbed the Virginia players "Wahoos" during the fiercely contested rivalry that existed between the two in-state schools in the 1890s. By 1940, "Wahoos" was in general use around Grounds to denote University students or events relating to them. The abbreviated "Hoos" sprang up later in student newspapers and has gained growing popularity in recent years.

THE CAVALIER MASCOT

The costumed Cavalier with a large character head debuted during Virginia's 1984 football season and has remained the official mascot of the University.

The first documented Cavalier on horseback was Francis Bell, a Virginia student from Dublin, Va., in 1947. Bell rode onto the field dressed as Cavaliers for Virginia's home football game with Harvard on the afternoon of October 11.

The Cavalier on horseback returned as the University's mascot in 1963. The UVA Polo Club provided both the horse and rider. However, the mounted Cavalier and his horse parted company in 1974 with the inception of AstroTurf at Scott Stadium.

The mounted Cavalier made its return in the Florida Citrus Bowl at the end of the 1989 football season. Due to its instant popularity, the Cavalier on horseback returned the following season on a regular basis and continues to lead the Virginia football team onto the field at the beginning of all home games.

UNIVERSITY COLORS Orange and blue were adopted as the University of Virginia's official athletic colors at a mass student meeting in 1888. UVA athletic teams had previously worn silver gray and cardinal red, but those colors did not stand out on muddy football fields, prompting a student movement to change them.

One of the students attending the mass meeting was Allen Potts, a star athlete who played on Virginia's first football team in 1888. Potts showed up at the meeting wearing a navy blue-and-orange scarf that he had acquired during a summer boating expedition at Oxford University. Orange and blue were chosen as the official athletic colors after one of Potts' fellow students pulled the scarf off Potts' neck and, waving it to the crowd, yelled, "How will this do?" UVA later served as the inspiration for schools like Auburn and Florida when they selected school colors.

WAH-HOO-WAH The origin of "Wah-hoo-wah" is uncertain. The cheer was used to root on Virginia teams as early as 1890 and may have been borrowed from Dartmouth College, whose athletics teams were once known as the Indians.

Legend attributes the yell to Natalie Floyd Otey, who sang the ballad "Where'er You Are, There Shall My Love Be" at Charlottesville's Levy Opera House in 1893. The predominantly student audience noticed that Otey warbled the first three words of the song between each of the stanzas and decid-ed to join in the refrain. By evening's end, goes the legend, the crowd had cor-rupted "Where'er You Are" into "Wah-hoo-wah."

The Levy Opera House stands at the corner of High Street and Park Street and has since been renovated into an office building.

December 28, 2017 1:30 p.m. • ESPN Annapolis, Md. Navy-Marine Corps Stadium (34,000)



NAVY

| Date | Opponent | Time /Res | ult TV |
|-------|-----------------------------|-----------|----------------|
| S. 2 | WILLIAM & MARY | W/28-10 | ACC Net. Extra |
| S. 9 | INDIANA | L/17-34 | ESPNU |
| S. 16 | UCONN | W/38-18 | ESPN2 |
| S. 22 | at Boise State [^] | W/42-23 | ESPN2 |
| 0.7 | DUKE* | W/28-21 | ACC Network |
| 0.14 | at North Carolina* | W/20-14 | RSN |
| 0.21 | BOSTON COLLEGE*1 | L/10-41 | RSN |
| O. 28 | at Pitt* | L/14-31 | RSN |
| N.4 | GEORGIA TECH* | W/40-36 | RSN |
| N.11 | at Louisville* | L/21-38 | ESPNU |
| N. 18 | at No. 2/2/3 Miami* | L/28-44 | ABC |
| N.24 | No. 24/25/25 VIRGINIA TECH* | ^ L/0-10 | ESPN |
| D. 28 | at Navy (Military Bowl) | 1:30 p.m. | ESPN |
| | | | |

All Times Eastern; *ACC game; 1Homecomings; ^ Friday

ON THE AIR

Alex Corddry, sideline

Dave Koehn, play-by-play Tony Covington, analyst Jay James, sideline

John Brickley, play-by-play TBD, analyst

Satellite Radio Sirius 80 • XM 80

((SiriusXM))

VIRGINIA COACHES

On the Field

Bronco Mendenhall, Head Coach Mark Atuaia, Running Backs Jason Beck, Quarterbacks Marques Hagans, Wide Receivers Shane Hunter, Inside Linebackers Nick Howell, Defensive Coordinator/Secondary Vic So'oto, Defensive Line Garett Tujague, Offensive Line Drew Meyer, Graduate Assistant

In the Booth

Robert Anae, Offensive Coordinator, Inside Receivers Kelly Poppinga, Outside Linebackers, Special Teams Famika Anae, Graduate Assistant Albert Reid, Graduate Assistant Jackson Matteo, Graduate Assistant

VIRGINIA MEDIA RELATIONS

Asst. AD for Media Relations (coach interviews) Jim Daves • @JimDaves 🍤 O: (434) 243-2467 • C: (434) 962-7668 • jimdaves@virginia.edu

Football Contact (player interviews) Vincent Briedis • @VincentBriedis O: (434) 982-5533 • C: (434) 362-3792 • briedis@virginia.edu

#HOOSRISING

@UVA Football @VirginiaFootball

#MILITARYBOWL BREAKDOWN Date:



VIRGINIA CAVALIERS Record: 6-6, ACC: 3-5 Head Coach: Bronco Mendenhall

UVA Record: 8-16 • second season

Career Record: 107-59 • 13th season

Mendenhall vs. Navy: 0-0

NAVY MIDSHIPMEN Record: 6-6, AAC: 4-4

Head Coach: Ken Niumatalolo Navy Record: 83-48 • 10th season Career Record: 83-48 • 10th season Niumatalolo vs. UVA: 0-0

OPENING KICK

Location:

Surface:

Websites:

Series vs. Navy:

In Annapolis:

Last Meeting:

First Meeting:

Largest UVA win: 53 (@l Longest UVA Win Streak:

Mendenhall in Bowl Games:

VIRGINIA MAKES MILITARY BOWL DEBUT

 Virginia returns to action in the 10th annual Military Bowl against the Navy Midshipmen. UVA is making its first bowl appearance since the 2011 Chick-fil-A Bowl.

THE SERIES VS. THE MIDSHIPMEN

• This is the 39th renewal of a rivalry that dates back to the 1889 season, the second year of Virginia football. Navy holds a 27-11 record in the all-time series, including a 19-5 mark in Annapolis.

• There is a difference in the series record between the two schools because of a game in 1895 that was scheduled for Nov. 2. UVA did not make the trip due to the historic fire that destroyed the Rotunda and its annex on Oct. 27, 1895. Navy counts the game as a forfeit win and UVA recognizes the game as mutually canceled.

• Virginia has won five straight in the series and has won three of its last four in Annapolis.

• The 1934 and 1956 meetings are the only netural site games in the series and neither venue exists today. The 1934 contest was played at Washington, D.C.'s Griffith Stadium, while the 1956 meeting took place at Baltimore's Memorial Stadium.

FIVE TOP STORYLINES

• Virginia is making its 19th bowl appearance and its first bowl matchup against a team from the American Athletic Conference. UVA is one of four bowl teams in 2017 that will play a "road game" in its bowl. Akron (Boca Raton), Iowa State (Liberty) and Wisconsin (Orange) also will face opponents in their home stadium.

• UVA's all-time leader in wins by a head coach, George Welsh, is a 1956 graduate of the Naval Academy. The Hall of Fame coach was the head coach at Navy from 1973-81 and posted a 55-46-1 record, the second most wins in program history. Coach Welsh went on to post a 134-86-3 record from 1982-2000 at Virginia

• ILB Micah Kiser (134), FS Quin Blanding (121) and ILB Jordan Mack (105) are the only trio of teammates in the nation to each have at least 100 tackles. Olamide Zaccheaus (833), Andre Levrone (662) and Doni Dowling (632) are the first UVA receiving trio to have 600 or more receiving yards in the same season. The 2011 season is the only time in program history three Cavaliers even had 500 or more receiving yards in the same season.

• Olamide Zaccheaus (80) needs four receptions to pass Billy McMullen's 2001 single-season UVA record of 83 receptions.

#HoosRising: BY THE NUMBERS


FS Quin Blanding's 479 career tackles are the most among all active FBS players. He ranks No. 1 all-time at UVA and No. 10 all-time in the ACC.

With 282 completions, QB Kurt Benkert needs seven more to break the UVA single-season record set by Matt Schaub (288) in 2002.

TB Daniel Hamm will play in his 50th career game against Navy. He is the 11th Cavalier to reach the 50-game plateau. The UVA record is 51 games.



The Military Bowl will be the 49th career start for FS Quin Blanding, tying him with Clint Sintim and D'Brickashaw Ferguson for No. 2 all-time at UVA



Thurs., Dec. 28, 2017

Stadium: Navy-Marine Corps Stadium (34,000)

at Navy-Marine Corps Stadium: Navy leads, 7-4

Mendenhall vs. Niumatalolo: First Meeting

Annapolis, Md.

Navy leads, 27-11

Navy leads, 19-6

5 (1990-pres.)

VirginiaSports.com

NavySports.com

6-5

1994 (@Navy, W, 47-10)

1889 (@Navy, L, 22-12)

53 (@Navy, W, 53-0), 1992

FieldTurf

GAME





(RADIO))





UVA VS. NAVY • SERIES HISTORY

Navy, 27-11. In Charlottesville: Navy leads, 6-5. In Annapolis: Navy leads, 19-6. at Neutral Site: Navy leads, 2-0

Longest UVA win streak: 5 (1990-pres.) • Longest Navy win Streak: 11 (1933-61) • Largest Victory: 53 (53-0, UVA), 1992 in Annapolis

| Season | Site | UVA Coach | W/L/T | Score | UVA Rank | Navy Coach | Opp. Rank |
|--------|---------|------------------|-------|-------|----------|------------------|-----------|
| 1889 | Navy | Unkown | L | 12-22 | NR | Unknown | NR |
| 1893 | Navy | John Poe | L | 0-28 | NR | Josh Hartwell | NR |
| 1893 | Navy | John Poe | W | 12-0 | NR | Josh Hartwell | NR |
| 1897 | Navy | Martin Bergen | L | 0-4 | NR | Bill Armstrong | NR |
| 1898 | UVA | Joseph Massie | L | 0-6 | NR | Bill Armstrong | NR |
| 1903 | Navy | Gresham Poe | L | 5-6 | NR | Burr Chamberlain | NR |
| 1904 | UVA | Foster Sanford | L | 0-5 | NR | Paul Dashiell | NR |
| 1905 | Navy | William Cole | L | 0-22 | NR | Paul Dashiell | NR |
| 1909 | Navy | John Neff | W | 5-0 | NR | Frank Berrien | NR |
| 1933 | Navy | Fred Dawson | L | 7-13 | NR | Rip Miller | NR |
| 1934 | Neutral | Gus Tebell | L | 6-24 | NR | Tom Hamilton | NR |
| 1935 | Navy | Gus Tebell | L | 7-26 | NR | Tom Hamilton | NR |
| 1936 | Navy | Gus Tebell | L | 14-35 | NR | Tom Hamilton | NR |
| 1937 | Navy | Frank Murray | L | 13-40 | NR | Hank Hardwick | NR |
| 1938 | Navy | Frank Murray | L | 0-33 | NR | Hank Hardwick | NR |
| 1939 | Navy | Frank Murray | L | 12-14 | NR | Swede Larson | NR |
| 1942 | Navy | Frank Murray | L | 0-35 | NR | Billick Whelchel | NR |
| 1956 | Neutral | Ben Martin | L | 7-34 | NR | Eddie Erdelatz | 15 |
| 1960 | Navy | Richard Voris | L | 6-41 | NR | Wayne Hardin | 8 |
| 1961 | Navy | Bill Elias | L | 3-13 | NR | Wayne Hardin | NR |
| 1968 | Navy | George Blackburn | W | 24-0 | NR | Bill Elias | NR |
| 1969 | Navy | George Blackburn | L | 0-10 | NR | Rick Forzano | NR |
| 1971 | UVA | Don Lawrence | L | 6-10 | NR | Rick Forzano | NR |
| 1974 | Navy | Sonny Randle | L | 28-35 | NR | George Welsh | NR |
| 1975 | UVA | Sonny Randle | L | 14-42 | NR | George Welsh | NR |
| 1978 | UVA | Dick Bestwick | L | 0-32 | NR | George Welsh | NR |
| 1979 | Navy | Dick Bestwick | L | 10-17 | NR | George Welsh | NR |
| 1980 | UVA | Dick Betweick | W | 6-3 | NR | George Welsh | NR |
| 1982 | Navy | George Welsh | L | 16-20 | NR | Gary Tranquill | NR |
| 1983 | UVA | George Welsh | W | 27-16 | NR | Gary Tranquill | NR |
| 1984 | Navy | George Welsh | W | 21-9 | NR | Gary Tranquill | NR |
| 1985 | UVA | George Welsh | L | 13-17 | NR | Gary Tranquill | NR |
| 1986 | Navy | George Welsh | L | 10-20 | NR | Gary Tranquill | NR |
| 1990 | UVA | George Welsh | W | 56-14 | NR | George Chaump | NR |
| 1991 | UVA | George Welsh | W | 17-10 | NR | George Chaump | NR |
| 1992 | Navy | George Welsh | W | 53-0 | NR | George Chaump | NR |
| 1993 | UVA | George Welsh | W | 38-0 | NR | George Chaump | NR |
| 1994 | Navy | George Welsh | W | 47-10 | NR | George Chaump | NR |

ON THIS DATE • DEC. 28

▶ Virginia has played two previous games in its history on Dec. 28. The Cavaliers are 2-0 all-time on this date.

| Season | Site | UVA Coach | W/L/T | Score | UVA Rank | Opponent | Opp. Coach | Opp. Rank |
|--------|------------|--------------|-------|-------|----------|---------------|----------------|-----------|
| 1994 | Shreveport | George Welsh | W | 20-10 | 18 | TCU | Pat Sullivan | NR |
| 2002 | Charlotte | Al Groh | W | 48-22 | NR | West Virginia | Rich Rodriguez | 15 |

VIRGINIA ON THURSDAY

• UVA is playing its 22nd all-time game on a Thursday.

- The Military Bowl is UVA's first bowl game to be played on a Thursday.
- UVA has an all-time record of 7-14 on Thursday.
- UVA's first Thursday game was on Nov. 25, 1937 at North Carolina.
 UVA's last Thursday game was on Nov. 15, 2012 vs. North Carolina.

VIRGINIA AGAINST THE AMERICAN ATHLETIC CONFERENCE • The Military Bowl is UVA's third all-time game against an AAC school (second this season), while that program is an active member of the conference, which began in 2013.

• The two previous games against an active AAC school were both against UConn, including a 38-18 win over the Huskies at Scott Stadium on Sept. 16.

• UVA is 1-1 all-time against the AAC since it started in 2013.

• UVA is 18-35 all-time against current members of the American Athletic Conference, this includes 38 games against Navy. UVA has faced AAC member East Carolina (1-2), Navy (11-27), Temple (2-0), Tulane (2-4) and UConn (2-2).

VIRGINIA AND NAVY SHARE HEAD COACHS

 There are three men that have been the head football coach at Virginia and Navy John Poe was the head coach at UVA in 1893-94 and at Navy in 1896. Bill Elias led the Cavaliers from 1961-64 and was at Navy from 1965-68. George Welsh was at Navy from 1973-81 and at Virginia from 1982-2000.

WELSH COACHED 15 GAMES IN THE UVA-NAVY SERIES

George Welsh, a 1956 alum of the Naval Academy, was the head coach in 15 of the previous 38 meetings between Virginia and Navy. He was the head coach at Navy for five meetings and the head coach at UVA for 10 meetinas

• UVA's all-time leader in wins, Welsh, went 7-3 all-time against the Midshipmen as the head coach of Virginia, while going 4-1 as the head coach of Navy.

UVA RECORDS AT NAVY-MARINE CORPS STADIUM

As the visiting team at Navy-Marine Corps Stadium, Virginia owns a couple records for the stadium.

- Stan Fischer's touchdown pass to Joe Kehoe during the
- 1960 meeting is the longest pass in the stadium.
- Bobby Goodman's five passing touchdowns in the 1992
- meeting are the most in a single-game at the venue.

SOME CAVALIERS ARE NO STRANGER TO ANNAPOLIS

A few Cavaliers played high school football games at Navy-Marine Corps Stadium.

- ILB Micah Kiser, a graduate of Baltimore's Gilman School, intercepted a pass and returned it 70 yards for
- a touchdown to help his high school beat New Jersey
- powerhouse Don Bosco Prep, 13-6, in 2012. UVA WR Andre Levrone, CB Kirk Garner and WR DJ

Pratt all played in games at Navy-Marine Corps Stadium during their time at Our Lady of Good Counsel.

MENDENHALL NO STRANGER TO THE OPTION

Bronco Mendenhall and his staff are facing the option attack for the second time this season and the 11th time in his coaching career.

• Mendenhall's BYU teams went 5-1 against Air Force and 2-0 against Georgia Tech. Since coming to Virginia, his teams are 1-1 against the Yellow Jackets for an alltime record of 8-2 against the option between his head coaching stints at BYU and UVA

VIRGINIA RETURNS TO MARYLAND

• Virginia is playing its first game in the state of Maryland since 2013 when they went to Byrd Stadium to face the Terripans.

- That is the longest drought of playing in the bordering state of Maryland since 1957.
- After playing at Navy in 1942, UVA didn't return to Maryland for a game until 1957.

UVA-NAVY CONNECTIONS

• Six Cavaliers hail from the state of Maryland - Elliott Brown (Odenton), Kirk Garner (Baltimore), Micah Kiser (Baltimore), Andre Levrone (Laurel), Darnell Pratt (Ellicott City) and Charles Snowden (Silver Spring). • Current Navy radio analyst Tom O'Brien is a 1971 graduate of the Naval Academy. He coached at Navy under George Welsh from 1975-81 and came to UVA with Welsh in 1982. While at Virginia he coached the offensive line and was an offensive coordinator. His first of two tenures in Charlottesville was from 1982-1996. After he was the head coach at Boston College and NC State, O'Brien returned to UVA to be the assistant head coach and tight end coach from 2013-14 before retiring from coaching following the 2014 season.

 Navy coach Ken Niumatalolo was a quarterback at Hawaii in 1987 when current UVA offensive coordinator Robert Anae was an offensive graduate assistant for the Warriors

· Niumatalolo's son, Va'a, was a linebacker at BYU, playing for current UVA head coach Bronco Mendenhall in 2014 and 2015.

· Below is a list of previous schools and hometown connections between players on UVA's roster and those on Navy's roster:

| Virginia | Hometown/Previous School | Navy |
|------------------|--------------------------|------------------|
| Brenton Nelson | DeMatha Catholic | Jordan Pittman |
| Micah Kiser | Gilman School | Wes Mehl |
| Chris Sharp | The Hun School | Cameron Dudeck |
| Jordan Mack | Lithonia, Ga. | Khaylan Williams |
| Jordan Ellis | Suwanee, Ga. | Jacob Gregory |
| Darious Latimore | Lawrenceville, Ga. | John Gillis |
| Malcolm Cook | Richmond, Va. | Buck Elliott |
| Doni Dowling | | |
| Jack English | | |
| Tim Harris | | |
| Reed Kellam | | |

LAST MEETING • 1994

Virginia 47, Navy 10 Sept. 10, 1994 • Annapolis, Md.

Last Meeting

Virginia quarterback Mike Groh made his first career start in the place of injured Symmion Willis and completed 26 of 35 passes for 257 yards and three touchdowns with one interception. He also scored the first touchdown of his career on a two-yard run.

Wide receiver Tyrone Davis caught all three of Groh's touchdown passes as he totaled nine receptions for 119 yards. Tailback Tiki Barber returned a punt 74 yards for a touchdown and place-kicker Rafael Garcia kicked field goals of 32 and 24 yards.

Defensively, the Cavaliers limited the Midshipmen to 63 yards rushing in 24 attempts. Linebacker James Farrior was in on 12 tackles, including a quarterback sack, while linebacker Jamie Sharper and cornerback Sam McKiver had pass interceptions.

Score by Quarters:

| Virginia | 10 | 10 | 20 | 7 | — 47 |
|----------|----|----|----|---|------|
| Navy | 0 | 3 | 0 | 7 | — 10 |

Scoring Summary:

| 1st | 09:02 | VA | Rafael Garcia 32 yd field goal, 4-8 1:57, VA 3 - Navy 0 |
|-----|-------|----|--|
| | 02:24 | VA | Mike Groh 2 yd run (Garcia kick), 8-81 2:57, VA 10 - Navy 0 |
| 2nd | 05:30 | VA | Rafael Garcia 24 yd field goal, 14-68 5:44, VA 13 - Navy O |
| | 02:47 | Ν | Ryan Bucchianeri 36 yd field goal, 8-35 2:43, VA 13 - Navy 3 |
| | 00:09 | VA | Tyrone Davis 2 yd pass from Groh (Garcia kick), 2-14 0:35, VA 20 - Navy 3 |
| 3rd | 12:41 | VA | Tyrone Davis 9 yd pass from Groh (Garcia kick), 3-26 0:54, VA 27 - Navy 3 |
| | 02:44 | VA | Tyrone Davis 5 yd pass from Groh (Garcia kick), 10-79 5:08, VA 34 - Navy 3 |
| | 01:51 | VA | Tiki Barber 74 yd punt return (pass failed), VA 40 - Navy 3 |
| 4th | 06:29 | VA | Kevin Brooks 1 yd run (Garcia kick), 3-17 0:56, VA 47 - Navy 3 |
| | 00:15 | Ν | Monte Williams 1 yd run (Bucchianeri kick), 11-67 2:41, VA 47 - Navy 10 |
| | | | |

Attendance—25,463

| | UVA | Ν | | UVA | Ν |
|----------------------------|---------|---------|------------------------|---------|---------|
| First Downs | 21 | 18 | Punts (Number-Avg) | 4-33.7 | 7-32.6 |
| Rushes-Yards (Net) | 35-123 | 24-63 | Fumbles-Lost | 1-0 | 1-0 |
| Passing Yards (Net) | 295 | 298 | Penalties-Yards | 7-40 | 6-40 |
| Passes Comp-Att-Int | 30-40-1 | 25-55-2 | Possession Time | 31:33 | 28:27 |
| Total Offense Plays-Yards | 75-418 | 79-361 | Third-Down Conversions | 7 of 13 | 8 of 18 |
| Fumble Returns-Yards | 0-0 | 0-0 | Sacks By: Number-Yards | 2-8 | 1-6 |
| Punt Returns-Yards | 6-108 | 321 | | | |
| Kickoff Returns-Yards | 2-11 | 7-170 | | | |
| Interception Returns-Yards | 2-32 | 1-8 | | | |

RUSHING: Virginia-Kevin Brooks 13-73; Tyrone Davis 1-17; Charles Way 5-12; Tiki Barber 6-8; C.E. Rhodes 1-6; Charles Kirby 1-3; Mike Groh 1-2; Darrell Medley 1-1; Tim Sherman 6-1. **Navy**-Omar Nelson 5-36; Monty Williams 5-26; Jim Kubiak 4-1.

PASSING: Virginia-Mike Groh 26-35-1-257; Tim Sherman 4-5-0-38. **Navy**-Jim Kubiak 25-55-2-298.

RECEIVING: Virginia-Tyrone Davis 9-119; Tiki Barber 7-53; Bobby Neely 4-36; Patrick Jeffers 2-34; Bryan Owen 2-20; Charles Way 2-6; Walt Derey 1-15; Germane Crowell 1-7; Derick Byrd 1-4; Demetrius Allen 1-1. **Navy**- Damon Dixon 6-85; Kevin Hickman 4-63; Monty Williams 4-41; Omar Nelson 3-8; Michael Jefferson 3-7; Jim Mill 2-26; Matt Scornavacchi 2-25; Greg Emery 1-43.

TEAM COMPARISON


NAVY SERIES NOTES



| Record | 6-6 |
|-------------------------|--------|
| Scoring Offense | 23.8 |
| Rushing Offense | |
| Passing Offensive | |
| Pass Efficiency | 125.44 |
| Total Offense | 356.2 |
| Time/Possession | 31:30 |
| Scoring Defense | 26.7 |
| Rushing Defense | 178.3 |
| Passing Defense | 179.6 |
| Pass Efficiency Defense | 119.13 |
| Total Defense | 357.8 |
| Sacks | 2.25 |
| Tackles for Loss | 5.3 |
| Turnover Margin | 17 |
| Net Punting | |
| Punt Returns | 4.76 |
| Kickoff Returns | 27.24 |



| Record | 6-6 |
|-------------------------|--------|
| Scoring Offense | |
| Rushing Offense | |
| Passing Offensive | 83.8 |
| Pass Efficiency | 138.04 |
| Total Offense | |
| Time/Possession | 35:49 |
| Scoring Defense | |
| Rushing Defense | 164.9 |
| Passing Defense | |
| Pass Efficiency Defense | 160.05 |
| Total Defense | |
| Sacks | 1.25 |
| Tackles for Loss | 4.6 |
| Turnover Margin | 0.50 |
| Net Punting | |
| Punt Returns | 7.29 |
| Kickoff Returns | 19.83 |
| | |



TB Tiki Barber returned a punt 74 yards for a touchdown the last time Virginia and Navy met in football. It is still the fifth-longest punt return for a touchdown in program history. It currently is tied for eighth longest punt return in UVA history.



ACC STANDINGS

| Conference Overall | | | | | | |
|-----------------------|---|---|----|---|--|--|
| Atlantic | W | L | W | L | | |
| Clemson | 7 | 1 | 12 | 1 | | |
| NC State | 6 | 2 | 8 | 4 | | |
| Wake Forest | 4 | 4 | 7 | 5 | | |
| Louisville | 4 | 4 | 8 | 4 | | |
| Boston College | 4 | 4 | 7 | 5 | | |
| Florida State | 3 | 5 | 6 | 6 | | |
| Syracuse | 2 | 6 | 4 | 8 | | |
| | | | | | | |
| Coastal | W | L | W | L | | |
| Miami | 7 | 1 | 10 | 2 | | |
| Virginia Tech | 5 | 3 | 9 | 3 | | |
| | | | | | | |

| Virginia Tech | 5 | 3 | 9 | 3 | |
|----------------|---|---|---|---|--|
| Georgia Tech | 4 | 4 | 5 | 6 | |
| VIRGINIA | 3 | 5 | 6 | 6 | |
| Duke | 3 | 5 | 6 | 6 | |
| Pittsburgh | 3 | 5 | 5 | 7 | |
| North Carolina | 1 | 7 | 3 | 9 | |

2017 PRESEASON ACC POLL Atlantic Division

| 1. Florida State (121) | 1,108 |
|------------------------|-------|
| 2. Clemson (37) | 1,007 |
| 3. Louisville (9) | 843 |
| 4. NC State | 658 |
| 5. Wake Forest | 415 |
| 6. Syracuse | 362 |
| 7. Boston College | 283 |

Coastal Division

| 1. Miami (103) | 1,065 |
|-----------------------|-------|
| 2. Virginia Tech (40) | 932 |
| 3. Georgia Tech (9) | 708 |
| 4. Pittsburgh (7) | 673 |
| 5. North Carolina (4) | 606 |
| 6. Duke (4) | 473 |
| 7. Virginia | 219 |

ACC Championship Votes

| 1. Florida State | |
|------------------|---|
| 2. Clemson | |
| 3. Louisville | 7 |
| 4. Miami | |
| Virginia Tech | |
| 6. Duke | |
| | |

FOUR CAVALIERS ACCEPT SENIOR BOWL INVITES

- QB Kurt Benkert, FS Quin Blanding, DE Andrew Brown and ILB Micah Kiser have all accepted invites to play in the Senior Bowl on Jan. 27, 2018 in Mobile, Ala.
 - It is the first time UVA will send four players to the Senior Bowl in the same season. Previously, UVA had sent three on two previous occasions.

TEAM NOTES

• In 2009 UVA sent Cedric Peerman (RB), John Phillips (TE) and Clint Sintim (LB). In 1997 UVA sent Tiki Barber (RB), James Farrior (LB) and Jamie Sharper (LB).

FIVE MORE CAVALIERS EARNED DEGREES THIS FALL

• FS Quin Blanding, WR Doni Dowling, OG/C Jake Fieler and DE Andrew Brown all earned their undergraduate degrees this December, while QB Kurt Benkert graduated with his master's degree.

Counting Benkert's undergraduate degree, UVA has 15 football student-athletes with their degree.

• (OLB) Malcolm Cook, (OT) Jack English, (CB) Kirk Garner, (TB) Daniel Hamm, (CB) Tim Harris, (ILB) Micah Kiser, (WR) Andre Levrone, (OG) Jack McDonald, (OG) John Montelus and (OT) Brandon Pertile also hold their undergraduate degrees.

BLANDING MAKES 49TH CAREER START

- FS Quin Blanding is set to make the 49th start of his UVA career, which will tie him with Clint Sintim and D'Brickashaw Ferguson for No. 2 all-time at UVA.
- The UVA record for starts is 51, which was done by defensive end Brennan Schmidt.
- Blanding has started every game Virginia has played since his arrival on Grounds in 2014.

VIRGINIA DEFENSE STRONG IN THE RED-ZONE

• UVA is allowing opponents to score only 70.3 percent (26-of-37) of the time inside the red-zone. That ranks No. 2 in the ACC and No. 5 in the nation.

• Miami was the best inside the red-zone against the Cavaliers, going 4-of-4, while Pitt was 3-of-3. The other 10 UVA opponents went a combined 19-of-30 (63.3 percent).

VIRGINIA LONG OFFENSIVE PLAYS OF 20 YARDS OR MORE

• Virginia has 71 offensive plays of 20 yards or more in 2017, which is the most since the Cavaliers had 80 in 2014.

• Of those 71 plays, 39 are on the pass. It is the most passing plays of 20 yards or more since UVA had 50 in 2012.

• Over the past 10 season, the 2011 (95) and 2012 (90) seasons are the two most productive of producing plays of 20 yards or more. In 2011 43 of them were passes, while the 2012 50 of them were in the air.

VIRGINIA HAS THREE RECEIVERS WITH 600+ RECEIVING YARDS

• For the first time in program history, UVA has three receivers with 600+ receiving yards in the same season.

Olamide Zaccheaus (833), Andre Levrone (662) and Doni Dowling (632) all have over 600 yards receiving in 2017.

• The 2011 season (Kris Burd, Perry Jones, Tim Smith) was the only year UVA has ever had three players with at least 500 yards receiving in the same season.

• The 2010 season (Kris Burd, Dontrelle Inman) and the 2015 season (Canaan Severin, Taquan Mizzell) are the only years UVA has had at least two players with 700 yards receiving. With one game to play, UVA has a chance to equal or surpass that number.

ZACCHEAUS CLIMBS SEASON RECEPTIONS LIST

- Junior Olamide Zaccheaus is currently No. 2 on UVA's single-season reception list with 80 catches.
- His 80 receptions are the third most in the ACC and rank No. 8 nationally.
- Below is where Zaccheaus ranks all-time on UVA's single-season list for receptions:

| Player, Season | Receptions | |
|----------------------------|------------|--|
| 1. Billy McMullen, 2001 | 83 | |
| 2. Olamide Zaccheaus, 2017 | 80 | |
| 3. Taquan Mizzell, 2015 | 75 | |
| 4. Heath Miller, 2003 | 70 | |
| 5. Billy McMullen, 2002 | 69 | |

ZACCHEAUS CLIMBS SEASON RECEIVING LIST

Olamide Zaccheaus is currently No. 9 on UVA's single-season receiving list with 833 receiving yards.
 Below is where Zaccheaus ranks all-time on UVA's single-season list for receiving yards:

| Player, Season | Receiving Yards | |
|----------------------------|-----------------|--|
| 1. Herman Moore, 1990 | 1,190 | |
| 2. Billy McMullen, 2001 | 1,060 | |
| 3. Germane Crowell, 1997 | 969 | |
| 4. Kris Burd, 2011 | 913 | |
| 5. Billy McMullen, 2002 | 894 | |
| 6. John Ford, 1987 | 855 | |
| 7. Herman Moore, 1989 | 848 | |
| 8. Heath Miller, 2003 | 835 | |
| 9. Olamide Zaccheaus, 2017 | 833 | |

GOAL-2-GO HAS BEEN UVA'S SPECIALTY

- Outside of two turnovers on downs at Pitt, UVA is 14-of-14 on scoring when they are goal-to-go.
- UVA has scored 11 touchdowns (7 rush, 4 pass) and three field goals when in a goal-to-go situation.
- More on UVA's goal-to-go situations on page 16.

UVA DEFENSE STARTS STRONG

• UVA's defense has started strong, forcing five three and outs in 12 opening drives. UVA has forced its opponent to a three and out in three of the last five games. One game they did not during that span they forced Miami to throw an interception on its sixth play of the drive, the other against Virginia Tech, UVA forced the Hokies to punt on its sixth play.

• Only Boise State (TD) and Boston College (FG) have scored on its opening drive against UVA and are the only two teams to manage more than two first downs on an opening drive.

• UVA is No. 23 in the nation and No. 4 in the ACC in three and outs forced per game with 4.33. Of UVA's 157 defensive opportunities this season, 33.1 percent of them were a three and out.

LEVRONE'S LONG TOUCHDOWNS

 Senior WR Andre Levrone has seven touchdown catches for 295 yards, or 42.14 yards per scoring reception.

- Overall, Levrone is No. 2 in the ACC and No. 9 in the nation with 21.35 yards per reception.
- Levrone has 13 receptions of 20 yards or more, the most by a Cavalier since Canaan Severin had 13 in
- 2015. Severin had 14 receptions of 20 yards or more in 2014, while Darius Jennings had 13 in 2014.

UVA HAS BEEN PLUS IN THE FIELD POSITION BATTLE

• Virginia has won the field position battle in seven of its 12 games. For most of the season UVA won the field position battle after losing it against Indiana and UConn. UVA lost the field position battle in the last three games (at Louisville, at Miami, vs. Virginia Tech), all Cavalier losses. UVA is 1-4 this season when losing the field position battle.

• UVA's best field position win was against William & Mary (+16), while the Boise State (+13), Pitt (+13) and Georgia Tech (+10) games have also been in the plus by double digits.

• See page 29 for more on field position.

ZACCHEAUS A BIG OFFENSIVE WEAPON FOR VIRGINIA

• Junior Olamide Zaccheaus recorded his second career receiving touchdown of 80+ yards when he scored on an 81-yard pass from Kurt Benkert at North Carolina.

• It is the longest reception in the ACC this season.

• Zaccheaus is the only player in UVA history with two career receptions of 80+ yards. He also scored on an 82-yard scoring strike from Benkert in 2016 against Central Michigan.

• In UVA's six wins in 2017, Zaccheaus has caught 40 passes for 474 yards and four touchdowns, while also rushing 16 times for 132 yards and one more score.

• Over the eight wins of the Mendenhall era, Zaccheaus has caught 52 passes for 657 yards and seven touchdowns, which comes out to 12.6 yards per reception.

• His active reception streak of 28 games is the third longest active streak in the ACC.

• Zaccheaus became the 37th Cavalier all-time with 1,000 career receiving yards after his 122-yard day against UConn.

• Zaccheaus also became the 21st Cavalier to reach 100-career receptions in UVA history after grabbing four at Boise State.

Zaccheaus' 12 receptions against Indiana on Sept. 9 are the sixth most in a single game in UVA history.
Olamide is Nigerian for "the blessing has come."

JOE REED EXCELS ON KICK RETURN

• Wide Receiver Joe Reed has returned 26 kicks in 2017 for 743 yards (28.6 yards per return), which is No. 1 in the ACC and No. 9 nationally.

• Reed has seven returns of 30 yards or more. That is the most by a Cavalier since UVA's all-time kick return leader Darius Jennings had seven in 2014. Reed and Jennings' mark is the most at UVA since Cedric Peerman returned nine kicks in 2005 for 30 yards or more.

• With only 53 kick returns to his career resume, Reed already ranks No. 5 all-time at UVA in career kick return yards with 1,421.

• Reed's 743 kick return yards are the second most in a season by a Cavalier, trailing only Khalek Shepherd's single-season program record of 929 in 2012.

• Reed's best game this season was against Georgia Tech when he had a career-high 170 return yards and the program's eighth-longest return which went 92 yards for a touchdown

• Reed's 25.1 yards per kick return average was No. 3 in the ACC and No. 21 in the nation in 2016.

• Below is where Reed ranks all-time among UVA's top kick returners.

| Player, Career | Return Yards | |
|-----------------------------|--------------|--|
| 1. Darius Jennings, 2011-14 | 1,839 | |
| 2. Joe Sroba, 1974-76 | 1,645 | |
| 3. Malcolm Pittmanm 1981-83 | 1,543 | |
| 4. Khalek Shepherdm 2011-14 | 1,468 | |
| 5. Joe Reed, 2016-pres. | 1,421 | |

BENKERT HAS REACHED 25 PASSING TOUCHDOWNS THROUGH 12 GAMES

• With 25 passing touchdowns, quarterback Kurt Benkert is the first Cavalier in program history to throw for at least 20 touchdowns in multiple seasons. He had 21 last year.

• With Benkert reaching 25 passing touchdowns this season, it marks only the eighth time in program history a UVA quarterback has reached the 20-passing touchdown plateau.

• Benkert's 25 touchdown passes this season ranks No. 2 all-time on UVA's single-season ledger. The program's single-season record for passing touchdowns in a season is 28 by Matt Schaub in 2002.

• Benkert is No. 1 in the ACC with 25 passing touchdowns and is No. 22 in the nation through 12 games.

TEAM NOTES

| _ v . | KOINIAO 1,000 CAREER RECEI | |
|--------------|--------------------------------|--------------------|
| | Name (Years) | Total Yards |
| 1. | Billy McMullen (1999-02) | 2,976 |
| 2. | Herman Moore (1988-90) | 2,504 |
| 3. | John Ford (1984, 1986-88) | 2,399 |
| 4. | Kris Burd (2008-11) | 2,190 |
| 5. | Tyrone Davis (1991-94) | 2,153 |
| 6. | Germane Crowell (1994-97) | 2,142 |
| 7. | Patrick Jeffers (1992-95) | 1,785 |
| 8. | Heath Miller (2002-04) | 1,703 |
| 9. | Darius Jennings (2011-14) | 1,667 |
| 10. | Olamide Zaccheaus (2015-pres.) | 1,633 |
| 11. | Tim Smith (2009-13) | 1,591 |
| 12. | Dave Sullivan (1970-72) | 1,578 |
| 13. | Taquan Mizzell (2013-16) | 1,560 |
| 14. | Bruce McGonnigal (1987-90) | 1,556 |
| 15. | Terrence Wilkins (1995-98) | 1,495 |
| 16. | Doni Dowling (2014-pres.) | 1,398 |
| 17. | Alvin Pearman (2001-04) | 1,396 |
| 18. | Canaan Severin (2012-15) | 1,383 |
| 19. | Kevin Coffey (1997-00) | 1,347 |
| 20. | Kevin Ogletree (2006-08) | 1,332 |
| 21. | Demetrius Allen (1992-95) | 1,312 |
| 22. | Tim Finkleston (1986-89) | 1,279 |
| 23. | Tom Fadden (1973-76) | 1,237 |
| | Deyon Williams (2003-06) | 1,237 |
| 25. | Aaron Mundy (1990-93) | 1,196 |
| 26. | Tom Santi (2004-07) | 1,183 |
| 27. | Perry Jones (2009-12) | 1,165 |
| 28. | Frank Quayle (1966-68) | 1,145 |
| | Keith Mattoli (1986-87) | 1,145 |
| 30. | Bob Bischoff (1968-70) | 1,109 |
| 31. | Michael McGrew (2001-02, 2004) | 1,101 |
| 32. | Dontrelle Inman (2007-10) | 1,098 |
| 33. | Billy Smith (1981-83) | 1,079 |
| 34. | Keeon Johnson (2013-16) | 1,069 |
| 35. | Andre Levrone (2014-pres.) | 1,052 |
| 36. | Nick Merrick (1981-84) | 1,044 |
| 37. | John Pincavage (1963-65) | 1,033 |
| 38. | Terry Kirby (1989-92) | 1,022 |
| 39. | Henry Johnson (1980-82) | 1,016 |
| | · · | |



HB Olamide Zaccheaus (above) and WR Doni Dowling each passed the 1,000 career receiving threshold against UConn, becoming the 37th and 38th Cavaliers all-time to do so.

VIRGINIA'S 1,000 CAREER RUSHING LIST

| VIRGINIA'S 1,000 CAREER RUSHING LIST | | | | |
|--------------------------------------|------------------------------------|----------|--|--|
| | Name (Years) Tota | al Yards | | |
| 1. | Thomas Jones (1996-99) | 3,998 | | |
| 2. | Tiki Barber (1993-96) | 3,389 | | |
| 3. | Terry Kirby (1989-92) | 3,348 | | |
| 4. | Johnny Papit (1947-50) | 3,238 | | |
| 5. | Kevin Parks (2011-14) | 3,219 | | |
| 6. | Wali Lundy (2002-05) | 3,193 | | |
| 7. | Tommy Vigorito (1977-80) | 2,913 | | |
| 8. | Frank Quayle (1966-68) | 2,695 | | |
| 9. | Jim Bakhtiar (1955-57) | 2,434 | | |
| 10. | Alvin Pearman (2001-04) | 2,394 | | |
| 11. | Barry Word (1982-85) | 2,257 | | |
| 12. | Marcus Wilson (1987-89) | 2,219 | | |
| 13. | Antwoine Womack (1997-98, 2000-01) | 2,207 | | |
| 14. | Howard Petty (1983-85) | 2,171 | | |
| 15. | Kevin Brooks (1992-95) | 2,082 | | |
| 16. | Taquan Mizzell (2013-16) | 2,075 | | |
| 17. | Nikki Fisher (1988-91) | 2,069 | | |
| 18. | Billy Copeland (1973-76) | 2,051 | | |
| 19. | Perry Jones (2009-12) | 2,033 | | |
| 20. | Kent Merritt (1971-73) | 1,905 | | |
| 21. | Gary Helman (1969-71) | 1,832 | | |
| 22. | Cedric Peerman (2005-08) | 1,749 | | |
| 23. | Antonio Rice (1982-84, 1986) | 1,726 | | |
| 24. | Greg Taylor (1977-79, 1981) | 1,653 | | |
| 25. | Jerrod Washington (1990-93) | 1,651 | | |
| 26. | Bill Dudley (1939-41) | 1,631 | | |
| 27. | David Sloan (1973-76) | 1,567 | | |
| 28. | Jeff Anderson (1966-68) | 1,508 | | |
| 29. | Kevin Morgan (1985-88) | 1,504 | | |
| 30. | Charles Way (1991-94) | 1,330 | | |
| 31. | Durwin Greggs (1986-89) | 1,324 | | |
| | Jason Snelling (2002, 2004-06) | 1,324 | | |
| 33. | Mikell Simpson (2006-09) | 1,274 | | |
| 34. | Shawn Moore (1987-90) | 1,268 | | |
| 35. | Jim Lacey (1969-71) | 1,259 | | |
| 36. | John Duda (1944-46) | 1,252 | | |
| 37. | Gerry Furst (1950-52) | 1,249 | | |
| 38. | Derek Jenkins (1981-83) | 1,200 | | |
| 39. | Carroll Jarvis (1964-66) | 1,138 | | |
| 40. | Bobby Pate (1950-52) | 1,115 | | |
| 41. | Quentin Walker (1979-80, 1982-83) | 1,114 | | |
| 42. | Keith Payne (2007, 2010) | 1,004 | | |
| | | | | |

Next Up: Jordan Ellis (2015-pres.)



934

Last season, TB Taquan "Smoke" Mizzell became the first player in ACC History with 1,500 career receiving and 1,500 career rushing yards. Mizzell is a current member of the Chicago Bears.

BENKERT'S TOUCHDOWN PASSES

• With 46 passing touchdowns QB Kurt Benkert is one of 10 active "Power 5" quarterbacks to have at least 40 passing touchdowns since the start of the 2016 season. Benkert and 2016 Heisman Trophy winner Lamar Jackson (53) are the only ones from the ACC.

• Baker Mayfield (Oklahoma), Luke Falk (Washington State), Jake Browning (Washington), Sam Darnold (USC), Drew Lock (Missouri), Mason Rudolph (Oklahoma State), J.T. Barrett (Ohio State) and Trace McSorley (Penn State) are the others.

BLOUNT RECORDS THE TACKLES ON SPECIAL TEAMS

- Freshman Joey Blount leads UVA with 13 tackles on special teams, 11 of which have come on kickoffs.
 Blount recorded his first career double-digit tackle game against Boston College, notching 10 stops while seeing his most playing time on defense to date.
- Blount made his first collegiate start at cornerback at Pitt for the injured Juan Thornhill.
- Blount is the son of former UVA safety, Tony Blount, who played for the Cavaliers from 1976-79 and owns the 11th-longest interception return (63) in program history.

BENKERT AND PASSES OF 80+ YARDS

• At North Carolina on Oct. 14, Kurt Benkert found Olamide Zaccheaus on an 81-yard scoring strike. The touchdown served as the fourth-longest one-play scoring drive in program history and it was Benkert's third career pass of 80 yards or more.

- In program history, only Benkert and Wayne Schuchts have three career passes of 80 yards or more.
- Benkert's first two came in 2016 at Duke (84 yards to David Eldridge) and against Central Michigan (82yard touchdown to Zaccheaus).

• Schuchts' passes were 93 yards (to Nick Merrick, vs. Wake Forest, 1982), 85 yards (to Barry Word, vs. Wake Forest, 1983) and 80 yards (to Quentin Walker, vs. Duke, 1983).

COLEMAN GIVES UVA ADDED EDGE IN THE PUNT GAME

Junior Lester Coleman sat his first three years on Grounds before making his collegiate debut in the season opener against William & Mary. He sat the last two years behind former first-team All-ACC punter Nicholas Conte.

• Coleman did not punt in high school until his senior season. He had played defensive line and receiver at Woodberry Forest. His high school needed a punter and because Lester's older brother, James, had walked on to UVA as a punter in 2012, Lester was asked to punt without any experience. Lester's brother, James, redshirted at UVA in 2012 and punted two times over three seasons (2013-15) before using his fifth year to be the starting punter at Western Michigan last year.

• Lester Coleman averaged 52.3 yards per punt over his seven punts against Boston College (Oct. 21) to break the single-game UVA punting record.

• The previous record belonged to Ryan Weigand, who averaged 51.6 yards per punt at Wyoming in 2007. • Coleman had a long punt of 60 yards against the Eagles and five landed inside the 20, three of which were downed inside the 10.

• Coleman is No. 3 in the ACC and No. 22 in the nation with a 44.0 yards per punt average. Of his 64 punts, 28 have landed inside the 20 and another 23 have been for 50+ yards.

• His 28 punts inside the 20 are No. 9 in the nation and No. 2 in the ACC. his 23 punts of 50+ lead the ACC.

BLANDING AND KISER ANCHOR THE DEFENSE

- ILB Micah Kiser (11.2) and FS Quin Blanding (10.1) currently rank No. 1 and No. 2 in the ACC in tackles. This is nothing new for the duo as they finished No. 1 and No. 2 in the ACC in tackles in 2015 and 2016.
- Kiser ranks No. 5 in the nation in tackles in 2017, while Blanding ranks No. 13 in the nation.
 In 2016 Kiser (11.2) led the ACC in tackles and finished No. 4 nationally. Blanding (10.0) finished No. 2 in
- In 2016 Niser (11.2) led the ACC in tackies and inished No. 4 hationally. Blanding (10.0) inished No. 2 in the ACC in tackles for the third year in a row and No. 9 nationally.
- Kiser (9.75) and Blanding (9.58) also finished No. 1 and No. 2, respectively, in the ACC in tackles in 2015.
- Since the ACC started tracking tackle leaders in 1990, no previous tandem of tacklers has led the league in tackles for two consecutive seasons until Kiser and Blanding.

• Blanding, who also finished No. 2 in the ACC in tackles in 2014 (10.25), is the only player in ACC history to finish second in tackles for three straight seasons.

• The only ACC player since 1990 to lead the league in tackles for three consecutive seasons is Boston College's Luke Kuechly (2009-11), now of the NFL's Carolina Panthers.

BLANDING AND KISER GET HELP ON DEFENSE

- Despite ranking No. 1 and No. 2 in the ACC in tackles, FS Quin Blanding and ILB Micah Kiser are getting solid help on defense as UVA has three of the ACC's Top 5 tacklers.
- ILB Jordan Mack is No. 5 in the ACC with 8.8 tackles per game.
- Virginia is the only school in the nation with three players with 100+ tackles each this season as ILB
- Micah Kiser (134), FS Quin Blanding (121) and ILB Jordan Mack (105) complete the trio.

BLANDING DOUBLES UP THE TACKLES

- UVA's Quin Blanding has 24 double-digit tackle games over 48 collegiate games.
- Blanding has had six double-digit tackle games in each of his four seasons.
- Blanding has 479 career tackles, 9.98 per game.

CROSS IS A TRIPLE-THREAT

• Redshirt freshmen De'Vante Cross has played offense, defense and special teams in the same game three times this season, doing so against Duke, Boston College and Louisville.

• Prior to Cross, the last time UVA had a player accomplish that feat was Vic Hall in 2009, when he did so in numerous games, the last time coming against Virginia Tech.

- Against Boston College Cross saw his most time on defense, notching one tackle. He also rushed once for 13 yards out of the wildcat formation.
- Recruited as a guarterback, Cross has seen time in the wildcat and at wide receiver.

UVA RECEIVERS HAVE RARE ACCOMPLISHMENT IN 2017

• UVA is one of eight schools in all of FBS in 2017 with at least three different players with at least one 100-yard receiving game.

• UVA is tied for No. 4 in the nation with three.

• Oklahoma State, who had four receivers go over 100 yards against Pitt this year, is the only other team this season with at least three players in the same game reach the 100-yard receiving mark.

RECEIVING TRIO SETS RECORD AGAINST UCONN

• For the first time in program history, UVA had three different players record at least 100 yards receiving in the same game. Doni Dowling (136), Andre Levrone (127) and Olamide Zaccheaus (122) became the first UVA trio to accomplish the milestone in UVA's 38-18 win over UConn.

• It was only the 10th time UVA had multiple Cavaliers with at least 100 yards receiving in the same game and the first time since the 2013 Georgia Tech game (Tim Smith, 151 yard & Darius Jennings, 119 yards).

Dowling, Levrone and Zaccheaus are only the sixth ACC trio to accomplish the feat since 2000.
Since 2000, Florida State accomplished the feat twice in 2000 and once in 2005. Miami did it in 2012 and Virginia Tech in 2016.

Year ACC School vs. Opponent Players

| | ICui | Acc School V3. Opponent | T layers |
|---|------|-------------------------------|--|
| | 2017 | Virginia vs. UConn | Doni Dowling (136), Andre Levrone (127), Olamide Zaccheaus (122) |
| | 2016 | Virginia Tech at Pitt | Bucky Hodges (145), Isaiah Ford (143), Cam Phillips (109) |
| | 2012 | Miami vs. South Florida | Clive Walford (135), Herb Waters (130), Phillip Dorsett (111) |
| | 2005 | Florida State vs. The Citadel | Chris Davis (125), De'Cody Fagg (113), Greg Carr (104) |
| | 2000 | Florida State vs. Clemson | Snoop Minnis (163), Atrews Bell (111), Javon Walker (109) |
| 1 | 2000 | Florida State at Miami | Atrews Bell (146), Snoop Minnis (145), Anguan Boldin (108) |

BENKERT HAS STRONG OUTING AT NO. 2 MIAMI

• QB Kurt Benkert completed 28-of-37 passes for 384 yards and four touchdowns at No. 2 Miami on Nov. 18.

• That was the most passing yards against Miami this season and the most passing TDs vs. the Hurricanes this year.

• In the first half, he completed his first 12 passes and finished the first half completing 17 of 18 throws for 262 yards and three scores. UVA led the third-ranked Hurricanes 21-14 at the half. He had TD passes of 33, 75, 33 and 26 yards.

• The 75-yard pass was the longest scoring play against Miami this season.

• Entering the game, Miami's defense had held opponents to an average of 192.6 passing yards per game and just nine passing TDs in its previous nine games.

• Benkurt's passing total ties for the seventh most by an ACC QB this season.

• His 455 passing yards against UConn is the second most by an ACC QB this season.

UVA MAKES A LITTLE HISTORY AT BOISE STATE

• UVA's 42-23 win at Boise State on Sept. 22 created a little niche in history for the Cavaliers.

• It was UVA's first win on a Friday since Nov. 10, 1939 when UVA beat Washington & Lee, 7-0.

• It was UVA's first non-conference road win since 2011 (at Indiana).

• UVA is now 6-8-1 all-time on Fridays in the regular season.

• UVA handed Boise State its first double-digit loss at home since Sept. 8, 2001 vs. Washington State, which was a 41-20 triumph.

• UVA snapped Boise State's 32-game regular season non-conference home winning streak, which dated back to the 2001 Washington State game.

• Boise State lost by 19 points at home to Virginia. In its 102 previous home games, Boise State lost 4 games by a combined 17 points.

• It was UVA's first win west of the Mississippi River since winning at BYU in 1999.

HAMM RUSHES FOR A TOUCHDOWN IN FIVE STRAIGHT SEASONS

• After his five-yard rushing score against UConn, TB Daniel Hamm has rushed for at least one touchdown in five straight seasons.

• Hamm becomes the first Cavalier to rush for at least one touchdown in five straight seasons.

• With available records dating back to 2004, no ACC player has rushed for at least one touchdown in five straight seasons.

• Hamm played in two games as a true freshman in 2013 before being hurt at Pitt and receiving a medical hardship. In his collegiate debut, he set a UVA record for most rushing yards in a college debut with 136 against VMI. Hamm also rushed for two touchdowns against the Keydets in 2013.

Hamm has six career rushing touchdowns.

BENKERT BREAKS UVA SINGLE-GAME PASSING/TOTAL OFFENSE RECORD

• QB Kurt Benkert was 30-of-40 for a career-high 455 passing yards against UConn on Sept. 16. He broke his own UVA single-game passing record (421) that he set last season against Central Michigan.

• Benkert's 455 passing yards against UConn are the most in the ACC this season for a game and ranks No. 16 among performances in the FBS this season.

• UVA has had a quarterback throw for over 400 yards only three times in program history and Benkert has done it twice.

• Marc Verica was the first Cavalier to throw for at least 400 yards in a game in 2010 when he threw for 417 at Duke.

• Benkert also broke Verica's record for total offense in a game with 465 yards of total offense. Verica's record was 413 at Duke in 2010.

TEAM NOTES

UVA FUTURE SCHEDULES

| 201 | 8 |
|-----|---|
| 201 | ð |

| Sept. 1 | Richmond | Charlottesville, Va. |
|----------|------------------|----------------------|
| Sept. 8 | at Indiana | Bloomington, Ind. |
| Sept. 15 | Ohio | Charlottesville, Va. |
| Nov. 10 | Liberty | Charlottesville, Va. |
| TBA | at N.C. State | Raleigh, N.C. |
| TBA | at Duke | Durham, N.C. |
| TBA | at Georgia Tech | Atlanta, Ga. |
| TBA | Louisville | Charlottesville, Va. |
| TBA | Miami | Charlottesville, Va. |
| TBA | North Carolina | Charlottesville, Va. |
| TBA | Pittsburgh | Charlottesville, Va. |
| TBA | at Virginia Tech | Blacksburg, Va. |

2019

| Sept. 7 | William & Mary | Charlottesville, Va. |
|----------|-------------------|----------------------|
| Sept. 21 | Old Dominion | Charlottesville, Va. |
| Sept. 28 | at Notre Dame | Notre Dame, Ind. |
| Nov. 23 | Liberty | Charlottesville, Va. |
| TBA | Florida State | Charlottesville, Va. |
| TBA | Duke | Charlottesville, Va. |
| ТВА | Georgia Tech | Charlottesville, Va. |
| ТВА | at Louisville | Louisville, Ky. |
| ТВА | at Miami | Miami Gardens, Fla. |
| ТВА | at North Carolina | Chapel Hill, N.C. |
| TBA | at Pittsburgh | Pittsburgh, Pa. |
| ТВА | Virginia Tech | Charlottesville, Va. |

2020

| Sept. 7 | vs. Georgia | Atlanta, Ga. |
|----------|------------------|----------------------|
| Sept. 12 | VMI | Charlottesville, Va. |
| Nov. 7 | Liberty | Charlottesville, Va. |
| Nov. 21 | at Old Dominion | Norfolk, Va. |
| TBA | at Clemson | Clemson, S.C. |
| TBA | at Duke | Durham, N.C. |
| TBA | at Georgia Tech | Atlanta, Ga. |
| TBA | Louisville | Charlottesville, Va. |
| TBA | Miami | Charlottesville, Va. |
| TBA | North Carolina | Charlottesville, Va. |
| TBA | Pittsburgh | Charlottesville, Va. |
| TBA | at Virginia Tech | Blacksburg, Va. |
| | | |

2021

| Sept. 4 | William & Mary | Charlottesville, Va. |
|----------|-------------------|----------------------|
| Sept. 11 | Illinois | Charlottesville, Va. |
| Oct. 30 | at BYU | Provo, Utah |
| Nov. 13 | Notre Dame | Charlottesville, Va. |
| TBA | Wake Forest | Charlottesville, Va. |
| TBA | Duke | Charlottesville, Va. |
| TBA | Georgia Tech | Charlottesville, Va. |
| TBA | at Louisville | Louisville, Ky. |
| TBA | at Miami | Miami Gardens, Fla. |
| TBA | at North Carolina | Chapel Hill, N.C. |
| TBA | at Pittsburgh | Pittsburgh, Pa. |
| TBA | Virginia Tech | Charlottesville, Va. |

UVA FUTURE SCHEDULES

2022

| Sept. 3 | Richmond | Charlottesville, Va. |
|----------|------------------|----------------------|
| Sept. 10 | Illinois | Champaign, Ill. |
| Sept. 17 | Old Dominion | Charlottesville, Va. |
| TBA | at Syracuse | Syracuse, N.Y. |
| TBA | at Duke | Durham, N.C. |
| TBA | at Georgia Tech | Atlanta, Ga. |
| TBA | Louisville | Charlottesville, Va. |
| TBA | Miami | Charlottesville, Va. |
| TBA | North Carolina | Charlottesville, Va. |
| TBA | Pittsburgh | Charlottesville, Va. |
| TBA | at Virginia Tech | Blacksburg, Va. |

2023

| | | • |
|----------|-------------------|----------------------|
| Sept. 2 | William & Mary | Charlottesville, Va. |
| Sept. 9 | BYU | Charlottesville, Va. |
| Sept. 16 | at Maryland | College Park, Md. |
| TBA | NC State | Charlottesville, Va. |
| TBA | Duke | Charlottesville, Va. |
| TBA | Georgia Tech | Charlottesville, Va. |
| TBA | at Louisville | Louisville, Ky. |
| TBA | at Miami | Miami Gardens, Fla. |
| TBA | at North Carolina | Chapel Hill, N.C. |
| TBA | at Pittsburgh | Pittsburgh, Pa. |
| TBA | Virginia Tech | Charlottesville, Va. |

2024

| Aug. 31 | Richmond | Charlottesville, Va. |
|----------|-------------------|----------------------|
| Sept. 14 | Maryland | Charlottesville, Va. |
| Nov. 16 | at Notre Dame | Notre Dame, Ind. |
| ТВА | at Boston College | Chestnut Hill, Mass. |
| ТВА | at Duke | Durham, N.C. |
| ТВА | at Georgia Tech | Atlanta, Ga. |
| ТВА | Louisville | Charlottesville, Va. |
| ТВА | Miami | Charlottesville, Va. |
| ТВА | North Carolina | Charlottesville, Va. |
| ТВА | Pittsburgh | Charlottesville, Va. |
| ТВА | at Virginia Tech | Blacksburg, Va. |

| Nov. 1 | at BYU | 2025 | Provo, Utah |
|----------|--------------|-------------|----------------------|
| | | | |
| Oct 17 | at Notre Dar | 2026 | Notre Dame, Ind. |
| 000.17 | at Notie Dai | ne | Notre Dame, ind. |
| | | 2027 | |
| TBA | at Liberty | | Lynchburg, Va. |
| | | 2020 | |
| Sept. 15 | at Liberty | 2029 | Lynchburg, Va. |
| | , | | |
| | | 2030 | |
| Sept. 15 | Liberty | | Charlottesville, Va. |
| | | 2031 | |
| TBA | Notre Dame | | Charlottesville, Va. |
| | | | |
| тва | at Notre Dar | 2034 | Notre Dame, Ind. |
| אטי | at NOLIE Dal | ne | Notic Dame, illu. |

DOWLING HONORS TIM HARRIS

• WR Doni Dowling moved from No. 7 to No. 5 prior to the Indiana game to honor CB Tim Harris. Wearing No. 5 since his arrival on Grounds in 2013, Harris had a season-ending injury in the opener against William & Mary.

Dowling and Harris have been lifelong friends, as well as teammates at Richmond's Varina High School.

VIRGINIA FOOTBALL TO WEAR #HOOSTOGETHER PATCHES ON UNIFORMS IN 2017

• In the aftermath of the events that took place in Charlottesville this summer, the Virginia athletics department initiated the #HoosTogether campaign on social media in an effort to unite our community in support of love, diversity and inclusion.

• During the 2017-18 academic year, all UVA sports programs will incorporate a #HoosTogether patch on their uniforms or equipment. It is UVA's hope the patches serve as a reminder of what can be accomplished when we are united behind a common goal and we hope this effort continues to help bring our community together.

SEVENTEEN TRUE FRESHMEN HAVE PLAYED IN 2017

• Seventeen UVA true freshmen have played in 2017, which ranks No. 4 in the nation entering week No. 10. UVA is tied at No. 4 with Alabama, Arizona, Baylor, Miami and Tennessee.

• Ten true freshmen made their collegiate debut against William & Mary on Sept. 2. Mandy Alonso (DL), Lamont Atkins (TB), Joey Blount (FS), Germane Crowell (CB), Brian Delaney (PK), Matt Gahm (LB), Terrell Jana (WR), PK Kier (TB), A.J. Mejia (PK) and Jamari Peacock (FB) all made their collegiate debuts against the Tribe.

• ILB Zane Zandier became the 11th UVA true freshman to play in 2017 after he appeared on defense against Indiana.

• OLB Elliott Brown and DL John Kirven became the 12th and 13th UVA true freshmen to play in 2017.

- Brown saw time on defense and Kirven played on special teams against UConn.
- OLB Charles Snowden and CB Darrius Bratton made their collegiate debuts at Boise State.
- QB Lindell Stone made his collegiate debut against Boston College.
- OT Chris Glaser made his collegiate debut against Georgia Tech.

• The 10 true freshmen playing on the opening weekend ranked No. 8 among the nation's FBS teams.

• Six redshirt freshmen also made their collegiate debut against William & Mary. Dillon Reinkensmeyer (OT), Brenton Nelson (CB), DeVante Cross (WR), Nick Grant (CB) Nash Griffin (Holder) and Ben Knutson (OG) also made their collegiate debuts against the Tribe.

PLAYERS EARN THEIR NUMBERS

• On the night of Friday, Aug. 18, inside the locker room at Scott Stadium, 50 players earned their numbers in a special ceremony.

• For the second year in a row, TB Jordan Ellis earned the first pick of the number draft.

• Throughout the season players that earn their numbers will have the opportunity to make a selection on Wednesday after practice.

• To date, 83 Cavaliers have earned numbers.

• Below are the Cavaliers who have number changes from what they selected in 2016:

| Player | Old Number | New Number | |
|-----------------------|------------|------------|--|
| Jordan Ellis, TB | 10 | 1 | |
| Chuck Davis, WR | 66 | 19 | |
| Doni Dowling, WR | 7 | 5^ | |
| Hasise Dubois, WR | 80 | 8 | |
| Kirk Garner, CB | 32 | 10 | |
| Nick Grant, SS | 69 | 20 | |
| Andrew King, PK | 92* | 87 | |
| Andre Levrone, WR | 19 | 14 | |
| Joe Reed, WR | 81 | 2 | |
| Chris Sharp, WR | 25 | 31 | |
| Joe Spaziani, QB | 99 | 11 | |
| Olamide Zaccheaus, HB | 33 | 4 | |

* - Andrew King wore No. 92 in 2015 ^ - Doni Dowling changed after W&M game to honor Tim Harris

BREAKING IN A NEW PLACEKICKER/PUNTER

• Entering 2017, zero of the UVA kickers on the 2017 roster had attempted a field goal or a punt in a collegiate game. In fact, no UVA kicker or punter had appeared in a college game.

• Virginia, Arizona State and UAB were the only programs in the nation that entered 2017 with a kicker or a punter on its roster with zero collegiate experience.

• Virginia was one of six schools in the nation that had zero career collegiate field goal attempts and punts among the kickers on its roster entering 2017. Arizona State, Georgia Tech, Hawaii, Troy and UAB are the other schools.

• This was the the second year in a row UVA has entered a season without a kicker that had attempted a field goal in college.

• Punter Lester Coleman and placekicker A.J. Mejia both made debuts against William & Mary in the season-opening win.

• Mejia is 8-of-11 on field goals and 36-of-36 PATs. Coleman is averaging 44.0 yards per punt with 28 of his 71 punts landing inside the 20.

TEAM NOTES

CAREER STARTS

Defensive Players

| Name, Pos. | | '14 | '15 | '16 | '17 | Career | Streak |
|----------------------|-----|-----|-----|-----|-----|--------|--------|
| Quin Blanding, FS | * | 12 | 12 | 12 | 12 | 48 | 48 |
| Micah Kiser, ILB | * | 0 | 12 | 12 | 12 | 36 | 36 |
| Chris Peace, OLB | * | * | 1 | 12 | 12 | 24 | 24 |
| Andrew Brown, DE | * | 0 | 1 | 10 | 12 | 23 | 13 |
| Eli Hanback, DT | * | * | * | 11 | 12 | 23 | 22 |
| Juan Thornhill, CB | * | * | 0 | 11 | 11 | 22 | 19 |
| Tim Harris, CB | 7 | 5 | 9 | 0 | 1 | 22 | 0 |
| Jordan Mack, ILB | * | * | * | 9 | 12 | 21 | 12 |
| Bryce Hall, CB | * | * | * | 7 | 12 | 19 | 19 |
| Brenton Nelson, SS | * | * | * | * | 12 | 12 | 12 |
| Chris Moore, CB | * | * | * | 1 | 6 | 7 | 2 |
| Malcolm Cook, OLB | * | 0 | 0 | * | 5 | 5 | 0 |
| Mandy Alonso, DE | * | * | * | * | 3 | 3 | 2 |
| Darious Latimore, CE | 8 * | * | 3 | 0 | 0 | 3 | 0 |
| C.J. Stalker, ILB | * | * | 1 | 0 | 1 | 2 | 0 |
| Kirk Garner, CB | * | 0 | 0 | 1 | 0 | 1 | 0 |
| Joey Blount, FS | * | * | * | * | 1 | 1 | 0 |
| Wellel and select | | | | | | | |

* did not play

Note: Some starts may be at positions other than the ones listed.

Offensive Players

| Name, Pos. | '13 | '14 | '15 | '16 | '17 | Career | Streak |
|--------------------------|-----|-----|-----|-----|-----|--------|--------|
| Jack English, OT | * | 0 | 7 | 11 | 10 | 28 | 3 |
| Kurt Benkert, QB | * | 0 | * | 10 | 12 | 22 | 12 |
| Doni Dowling, WR | * | 1 | 1 | 10 | 2 | 14 | 0 |
| Jack McDonald, OG | * | 0 | 2 | 11 | 0 | 13 | 0 |
| Jake Fieler, C/OG | * | * | * | 2 | 12 | 14 | 13 |
| Andre Levrone, WR | * | 2 | 1 | 2 | 7 | 12 | 0 |
| O. Zaccheaus, WR | * | * | 4 | 7 | 1 | 12 | 0 |
| Jordan Ellis, TB | * | * | 0 | 1 | 12 | 13 | 13 |
| Brandon Pertile, OT | * | * | * | * | 10 | 10 | 0 |
| Dillon Reinkensmeyer, OT | * | * | * | * | 10 | 10 | 2 |
| John Monetlus, OG | * | * | * | * | 9 | 9 | 2 |
| Tanner Cowley, TE | * | * | * | 0 | 8 | 8 | 1 |
| Joe Reed, WR | * | * | * | 1 | 8 | 9 | 6 |
| Evan Butts, TE | * | * | 5 | 0 | 2 | 7 | 0 |
| Daniel Hamm, TB | 0 | 0 | 2 | 0 | 5 | 7 | 1 |
| Hasise Dubois, WR | * | * | * | 2 | 5 | 7 | 1 |
| RJ Proctor, OG | * | * | * | 1 | 5 | 6 | 0 |
| Richard Burney, TE | * | * | 0 | 0 | 3 | 3 | 0 |
| Warren Craft, WR | * | * | * | 3 | 0 | 3 | 0 |
| Ben Hogg, WR | * | * | * | 0 | 2 | 2 | 0 |
| Jamari Peacock, FB | * | * | * | * | 2 | 2 | 0 |
| Ben Knutston, OG | * | * | * | * | 2 | 2 | 0 |
| Chris Glaser, OT | * | * | * | * | 2 | 2 | 2 |
| Terrell Jana, WR | * | * | * | * | 1 | 1 | 0 |
| PK Kier, TB | * | * | * | * | 1 | 1 | 0 |
| Lamont Atkins, TB | * | * | * | * | 1 | 1 | 0 |

* did not play

Note: Some starts may be at positions other than the ones listed.

| Opponent | '17 Record | AP Rank | Bowl Game |
|-------------------|------------|---------|--|
| William & Mary | 2-9 | | |
| Indiana | 5-7 | | |
| UConn | 3-9 | | |
| at Boise State | 9-3 | 25 | Las Vegas Bowl vs. Oregon |
| Duke | 6-6 | | Quick Lane Bowl vs. Northern Illinois |
| at North Carolina | a 3-9 | | |
| Boston College | 7-5 | | Pinstripe Bowl vs. Iowa |
| at Pitt | 5-7 | | |
| Georgia Tech | 5-6 | | |
| at Louisville | 8-4 | RV | Taxslayer.com Bowl vs. Mississippi State |
| at Miami | 10-1 | 11 | Orange Bowl vs. Wisconsin |
| Virginia Tech | 9-3 | 22 | Camping World Bowl vs. Oklahoma State |
| - | | | |

2017 VIRGINIA OPPONENTS

VIRGINIA'S ALL-TIME OVERTIME GAMES

• UVA has played nine all-time OT games and has a 4-5 record all-time:

| Year | Opponent | Site Result | |
|--------|---------------------|----------------------------------|----------|
| 2015 | vs. Syracuse (3 OT) | Scott Stadium | W, 44-38 |
| 2011 | vs. Idaho | Scott Stadium | W, 21-20 |
| 2008 | vs. Miami | Scott Stadium | L, 17-24 |
| 2008 | vs. North Carolina | Scott Stadium | W, 16-13 |
| 2006 | vs. Wyoming | Scott Stadium | W, 13-12 |
| 2004 | vs. Fresno State * | Bronco Stadium (Boise, Idaho) | L, 34-37 |
| 2003 | at Clemson | Memorial Stadium (Clemson, S.C.) | L, 27-30 |
| 2000 | vs. BYU | Scott Stadium | L, 35-38 |
| 1999 | vs. Duke (2 OT) | Scott Stadium | L, 17-24 |
| *MDC C | amputors Rowl | | |

*MPC Computers Bowl

SCOTT STADIUM, HOME OF THE CAVALIERS

The Carl Smith Center, home of David A. Harrison III Field at Scott Stadium, with its unique architectural design, scenic setting on the University's Grounds and exceptional sight lines, is one of the nation's finest college football settings. Opened in 1931, Scott Stadium might be one of the oldest campus college football stadiums in the nation, but you could never tell from its appearance. Numerous upgrades and expansions make it a modern home for the Cavaliers and their fans.

Scott Stadium was the gift of Frederic William Scott and Elisabeth Strother Scott, and was dedicated to the memory of his parents, Frederic Robert Scott and Frances Branch Scott.

Virginia played its dedication game at Scott Stadium on Oct. 15, 1931 against the Virginia Military Institute before a then-capacity crowd of 22,000. Prior to that season, the Cavaliers staged their home games at the University's Lambeth Field. Virginia has played 464 games in the historic venue. UVA's all-time record at Scott Stadium stands at 260-192-12.

Top 10 Scott Stadium Crowds All-Time

| Date | Attend. | Opponent | Result | Date | Attend. | Opponent | Result |
|----------|---------|---------------|------------|----------|---------|----------------|------------|
| 8/30/08 | 64,947 | USC | USC, 52-7 | 10/18/03 | 62,875 | Florida State | FSU, 19-14 |
| 11/13/04 | 63,701 | Miami | UM, 31-21 | 9/11/04 | 62,790 | North Carolina | UVA, 56-24 |
| 11/19/05 | 63,344 | Virginia Tech | VT, 52-14 | 10/7/04 | 61,833 | Clemson | UVA, 30-10 |
| 10/15/05 | 63,106 | Florida State | UVA, 26-21 | 8/30/03 | 61,737 | Duke | UVA, 27-0 |
| 11/6/04 | 63,072 | Maryland | UVA, 16-0 | 11/24/07 | 61,711 | Virginia Tech | VT, 33-21 |
| | | | | | | | |

CAREER STARTS BY POSITION

| OFFEN | OFFENSE | | | | | | | | | | | | |
|------------|-------------------|-----------------|-----------------|------------------|--------------|------------|----------------|----------------|----------------|---------------|---------------|--|--|
| WR | LT | LG | С | RG | RT | TE | QB | ТВ | WR | WR | FB | | |
| Reed (9) | English (28) | Montelus (9) Re | einkensmeyer (8 | B) McDonald (11) | Pertile (10) | Butts (7 |) Benkert (22) | Ellis (12) | Dowling (14) | Levrone (12) | Peacock (2) | | |
| Craft (4) | Reinkensmeyer (2) | McDonald (2) | Fieler (4) | Fieler (8) | Glaser (2) | Cowley (| 5) | Hamm (6) | Zaccheaus (12) | Dubois (7) | | | |
| Jana (1) | | Fieler (2) | | Proctor (4) | | Burney (| 3) | Kier (1) | Hogg (2) | Cowley (2) | | | |
| | | Proctor (2) | | Knutson (1) | | | | Atkins (1) | | | | | |
| | | Knutson (1) | | | | | | | | | | | |
| DEFEN | ISE | | | | | | | | | | | | |
| DE | DT | DE | C | DLB | ILB | ILB | OLB | CB | FS | SS | CB | | |
| Brown (23) | Hanback (12) | Hanback (| 11) Ma | nck (9) M | ack (12) | Kiser (36) | Peace (24) | Harris. T (22) | Blanding (48) | Nelson (11) | Hall, B. (19) | | |
| Peace (1) | | Alonso (3 | 3) Sta | ker (2) | | | Cook (5) | Thornhill (21) | | Thornhill (1) | Moore (7) | | |
| | | | | | | | | Latimore (3) | | | Garner (1) | | |
| | | | | | | | | Nelson (1) | | | Blount (1) | | |

TEAM NOTES

LAST TIME: SPECIAL TEAMS

LAST UVA KICKOFF RETURN FOR A TOUCHDOWN

Joe Reed vs. Georgia Tech, 2017 (92 yards)

LAST UVA PUNT RETURN FOR A TOUCHDOWN

Maurice Canady vs. William & Mary, 2015 (74 yards)

LAST TIME UVA BLOCKED A PUNT

Charles Snowden at Miami, 2017

LAST TIME UVA BLOCKED A PUNT FOR A TD

Trey Womack at Miami (Fla.), 2009 (B. Schautz TD for 20 yards)

LAST TIME UVA BLOCKED A FIELD GOAL

Daquan Romero vs. Miami, 2014

LAST TIME UVA BLOCKED A PAT

Brent Urban vs. Oregon, 2013

GAME-WINNING FIELD GOALS IN UVA HISTORY

Below is the list of UVA's all-time fourth quarter game-winning field goals that were the game's last score and gave the Cavaliers the lead for good.

| NAME | DATE | OPP. | DISTANCE | TIME | FINAL |
|-------------------|----------------|------------------|----------|-------|-------|
| lan Frye | Sept. 13, 2014 | Louisville | 42 | 3:42 | 23-21 |
| Robert Randolph | Sept. 10, 2011 | at Indiana | 23 | :00 | 34-31 |
| Chris Gould | Oct. 13, 2007 | UConn | 19 | 3:20 | 17-16 |
| Chris Gould | Oct. 6, 2007 | at Middle Tenn. | 34 | :08 | 23-21 |
| Connor Hughes | Dec. 30, 2005 | vs. Minnesota | 39 | 1:08 | 34-31 |
| Connor Hughes | Sept. 17, 2005 | at Syracuse | 19 | :01 | 27-24 |
| Connor Hughes | Sept. 27, 2003 | Wake Forest | 38 | :10 | 27-24 |
| Todd Braverman | Sept. 4, 1999 | at North Carolin | ia 50 | :27 | 20-17 |
| Todd Braverman | Sept. 19, 1998 | Clemson | 30 | :49 | 20-18 |
| John A. Roberts | Oct. 18, 1997 | Duke | 29 | 2:31 | 13-10 |
| Rafael Garcia | Nov. 16, 1996 | North Carolina | 32 | :39 | 20-17 |
| Rafael Garcia | Sept. 17, 1994 | Clemson | 19 | :26 | 9-6 |
| Jake McInerney | Oct. 28, 1989 | Louisville | 37 | :00 | 16-15 |
| Mark Inderlied | Sept. 17, 1988 | Georgia Tech | 35 | :09 | 17-16 |
| Mark Inderlied | Nov. 12, 1988 | North Carolina | 28 | 6:11 | 27-24 |
| Jeff Gaffney | Oct. 4, 1986 | at Wake Forest | 36 | :56 | 30-28 |
| Kenny Stadlin | Dec. 31, 1984 | vs. Purdue | 22 | 7:17 | 27-24 |
| Wayne Morrison | Oct. 31, 1981 | VMI | 20 | 11:26 | 13-10 |
| Wayne Morrison | Nov. 1, 1980 | at Tennessee | 43 | 11:03 | 16-13 |
| Russell Henderson | Oct. 22, 1977 | Wake Forest | 34 | :05 | 12-10 |
| Billy Maxwell | Nov. 20, 1971 | at Maryland | 22 | :18 | 29-27 |

CONSECUTIVE GAMES WITH A RECEPTION

| Name, Pos. | Streak | '17 Rec. | Career Re | c. Streak Started |
|----------------------|--------|----------|-----------|------------------------------|
| Olamide Zaccheaus, I | HB 28 | 80 | 152 | Nov. 7, 2015 (Miami) |
| Doni Dowling, WR | 17 | 48 | 116 | Oct. 29, 2016 (Louisville) |
| Jordan Ellis | 8 | 20 | 20 | Oct. 7, 2017 (Duke) |
| Andre Levrone | 6 | 31 | 56 | Oct. 21, 2017 (BC) |
| Hasise Dubois | 6 | 16 | 24 | Oct, 21, 2017 (BC) |
| Evan Butts | 3 | 30 | 53 | Nov. 11, 2017 (Louisville) |
| Daniel Hamm | 3 | 22 | 38 | Nov. 11, 2017 (Louisville) |
| Joe Reed | 2 | 21 | 25 | Nov. 18, 2017 (Miami) |
| Tanner Cowley | 1 | 2 | 2 No | ov. 24, 2017 (Virginia Tech) |
| Terrell Jana | 1 | 2 | 2 No | ov. 24, 2017 (Virginia Tech) |

100-YARD GAMES

| | 100 |)+Yard | Receivi | ing Ga | mes | |
|----------------------|------|--------|---------|--------|--------|--------|
| Name, Pos. | '14 | '15 | '16 | '17 | Career | |
| Olamide Zaccheaus, V | NR * | 0 | 1 | 2 | 3 | |
| Andre Levrone, WR | 0 | 0 | 0 | 2 | 2 | |
| Doni Dowling, WR | 0 | 0 | 0 | 1 | 1 | |
| | 10 | 0+Yard | Rushin | g Gam | ies | |
| Name, Pos. | '13 | '14 | '15 | '16 | '17 | Career |
| Iordan Ellis TB | * | * | 0 | 0 | 1 | 1 |

| Jordan Ellis, TB | * | * | 0 | 0 | 1 | 1 | |
|------------------|-------|------|-----|-----|-----|---|---|
| Daniel Hamm, TB | 1 | 0 | 0 | 0 | 0 | 1 | |
| | | | | | | | _ |
| 200 | /300/ | 400- | YAR | GAN | 1ES | | |

| | 200 |)+Yard | Passin | ig Gam | es | | | | | | |
|-------------------------|------------|---------------|--------|---------------|--------------|--|--|--|--|--|--|
| lame | '14 | '15 | '16 | '17 | Career | | | | | | |
| urt Benkert | 0 | * | 6 | 9 | 15 | | | | | | |
| 300+Yard Passing Games | | | | | | | | | | | |
| | 300 |)+Yard | Passin | ig Gam | es | | | | | | |
| lame | 300 '14 |)+Yard '15 | | ig Gam '17 | es Career | | | | | | |
| me rt Benkert | | | | | | | | | | | |

| Name | '14 | '15 | '16 | ´'17 | Career | |
|--------------|-----|-----|-----|------|--------|--|
| Kurt Benkert | 0 | * | 1 | 1 | 2 | |

UVA'S ALL-TIME RECEPTIONS LIST (100+)

| | Name | Career Catches |
|-----|------------------------------------|----------------|
| 1. | Billy McMullen, WR (1999-01) | 210 |
| 2. | Taquan Mizzell, RB (2013-16) | 195 |
| 3. | Kris Burd, WR (2008-11) | 162 |
| 4. | Olamide Zaccheaus, WR (2015-pres.) | 152 |
| 5. | Heath Miller, TE (2002-04) | 144 |
| 6. | Alvin Pearman, RB (2001-04) | 138 |
| 7. | Darius Jennings, WR (2011-14) | 133 |
| 8. | Perry Jones, RB (2009-12) | 129 |
| 9. | John Ford, WR (1984, 86-88) | 128 |
| 10. | Germane Crowell, WR (1994-97) | 122 |
| 11. | Dave Sullivan, WR (1970-72) | 120 |
| 12. | Kevin Ogletree, WR (2005-06, 08) | 117 |
| 13. | Doni Dowling, WR (2014-pres.) | 116 |
| 14. | Herman Moore, WR (1988-90) | 114 |
| | Wali Lundy, RB (2002-05) | 114 |
| 16. | Patrick Jeffers, WR (1992-95) | 108 |
| 17. | Terry Kirby, RB (1989-92) | 105 |
| 18. | Tyrone Davis, WR (1991-94) | 103 |
| | Bruce McGonnigal, TE (1987-90) | 103 |
| | Kevin Parks, RB (2011-14) | 103 |
| 21. | Canaan Severin (2012-15) | 102 |
| 22. | Tom Fadden, WR (1973-76) | 100 |

6 KURT BENKERT (BEN-KURT)



Quarterback • 6-4 • 215 • Senior Cape Coral, Fla. • Island Coast HS/East Carolina

2014 GAME-BY-GAME (AT EAST CAROLINA)

| | | | Rushing | | | Receiving | | | | Passing | | | |
|--------|----------------|-----|---------|----|----|-----------|-----|----|----|-------------|-----|----|----|
| Date | Opponent | no. | yds | td | lg | no. | yds | td | lg | cmp-att-int | yds | td | lg |
| Aug 30 | N.C. CENTRAL | 2 | 13 | 1 | 9 | 0 | 0 | 0 | 0 | 6-8-1 | 50 | 0 | 22 |
| Sep 20 | NORTH CAROLINA | 1 | 4 | 1 | 4 | 0 | 0 | 0 | 0 | 2-2-0 | 8 | 0 | 11 |
| Jan 03 | vs Florida | 2 | 6 | 0 | 6 | 0 | 0 | 0 | 0 | 0-0-0 | 0 | 0 | 0 |
| | | 5 | 23 | 2 | 9 | 0 | 0 | 0 | 0 | 8-10-1 | 58 | 0 | 22 |

2016 GAME-BY-GAME

| | | Rushing | | | Receiving | | | | Passing | | | | |
|---------------|------------------|---------|-----|----|-----------|-----|-----|----|---------|-------------|------|----|----|
| Date Opponent | | | yds | td | lg | no. | yds | td | lg | cmp-att-int | yds | td | lg |
| Sep 03 | RICHMOND | 8 | 3 | 0 | 11 | 0 | 0 | 0 | 0 | 26-34-1 | 264 | 3 | 25 |
| Sep 10 | at Oregon | 9 | -27 | 0 | 13 | 0 | 0 | 0 | 0 | 20-39-2 | 193 | 2 | 26 |
| Sep 17 | at UConn | 3 | -1 | 0 | 8 | 0 | 0 | 0 | 0 | 23-42-1 | 241 | 0 | 34 |
| Sep 24 | CENTRAL MICHIGAN | 1 | 2 | 0 | 2 | 0 | 0 | 0 | 0 | 27-43-1 | 421 | 5 | 82 |
| Oct 01 | at Duke | 5 | -23 | 0 | 1 | 0 | 0 | 0 | 0 | 23-41-1 | 336 | 3 | 84 |
| Oct 15 | PITT | 4 | -38 | 0 | 0 | 0 | 0 | 0 | 0 | 20-44-1 | 278 | 1 | 74 |
| Oct 22 | NORTH CAROLINA | 4 | -4 | 0 | 6 | 0 | 0 | 0 | 0 | 19-32-0 | 126 | 0 | 16 |
| Oct 29 | LOUISVILLE | 7 | 17 | 0 | 9 | 0 | 0 | 0 | 0 | 25-39-2 | 238 | 3 | 42 |
| Nov 05 | at Wake Forest | 11 | -10 | 0 | 10 | 0 | 0 | 0 | 0 | 20-39-2 | 190 | 2 | 45 |
| Nov 12 | MIAMI (FLA.) | 6 | -13 | 0 | 0 | 0 | 0 | 0 | 0 | 16-27-0 | 143 | 1 | 22 |
| Nov 26 | at Virginia Tech | 2 | 0 | 0 | 5 | 0 | 0 | 0 | 0 | 9-26-0 | 122 | 1 | 39 |
| | | 60 | -94 | 0 | 13 | 0 | 0 | 0 | 0 | 228-406-11 | 2552 | 21 | 84 |

2017 GAME-BY-GAME

| | | Rushing | | | Receiving | | | | Passing | | | | |
|--------|-------------------|---------|-----|----|-----------|-----|-----|----|---------|-------------|------|----|----|
| Date | Opponent | no. | yds | td | lg | no. | yds | td | lg | cmp-att-int | yds | td | lg |
| Sep 02 | WILLIAM & MARY | 3 | -17 | 0 | 0 | 0 | 0 | 0 | 0 | 27-39-0 | 262 | 3 | 34 |
| Sep 09 | INDIANA | 3 | 0 | 0 | 11 | 0 | 0 | 0 | 0 | 39-66-0 | 259 | 1 | 20 |
| Sep 16 | UCONN | 3 | 10 | 0 | 11 | 0 | 0 | 0 | 0 | 30-40-1 | 455 | 3 | 73 |
| Sep 22 | at Boise State | 3 | 6 | 0 | 5 | 0 | 0 | 0 | 0 | 19-29-0 | 273 | 3 | 64 |
| Oct 07 | DUKE | 5 | 17 | 0 | 15 | 0 | 0 | 0 | 0 | 24-43-2 | 182 | 3 | 25 |
| Oct 14 | at North Carolina | 6 | -17 | 0 | 2 | 0 | 0 | 0 | 0 | 19-31-0 | 249 | 2 | 81 |
| Oct 21 | BOSTON COLLEGE | 4 | -17 | 0 | 0 | 0 | 0 | 0 | 0 | 17-33-1 | 126 | 0 | 19 |
| Oct 28 | at Pitt | 7 | 2 | 0 | 10 | 0 | 0 | 0 | 0 | 22-42-1 | 212 | 2 | 41 |
| Nov 04 | GEORGIA TECH | 6 | 18 | 0 | 6 | 0 | 0 | 0 | 0 | 21-43-1 | 260 | 3 | 34 |
| Nov 11 | at Louisville | 7 | -30 | 0 | 1 | 0 | 0 | 0 | 0 | 19-36-1 | 214 | 1 | 30 |
| Nov 18 | at Miami (Fla.) | 7 | -25 | 0 | 6 | 0 | 0 | 0 | 0 | 28-37-1 | 384 | 4 | 75 |
| Nov 24 | VIRGINIA TECH | 7 | -6 | 0 | 11 | 0 | 0 | 0 | 0 | 17-34-0 | 186 | 0 | 51 |
| Totals | | 61 | -59 | 0 | 15 | 0 | 0 | 0 | 0 | 282-473-8 | 3062 | 25 | 81 |

BENKERT BY THE NUMBERS (UVA CAREER)

| PASSING | g | cm | p-att-int | ya | ards | td | long | pct | avg/p | avg/g | effic |
|---------------|----|------|-----------|-------|------|------|------|-------|-------|-------|-------|
| 2016 | 11 | 228 | -406-11 | 2 | 552 | 21 | 84 | 56.2 | 6.3 | 232.0 | 120.6 |
| 2017 | 12 | 282 | 2-473-8 | 30 | 062 | 25 | 81 | 59.6 | 6.5 | 255.2 | 128.1 |
| TOTAL | 23 | 510 | -879-19 | 56 | 614 | 46 | 84 | 58.0 | 6.4 | 244.1 | 124.6 |
| RUSHING | g | att | yards | td | long | a | vg/c | avg/g | | | |
| 2016 | 11 | 60 | -94 | 0 | 13 | | -1.6 | -8.5 | | | |
| 2017 | 12 | 61 | -59 | 0 | 15 | | -1.0 | -4.9 | | | |
| TOTAL | 23 | 121 | -153 | 0 | 15 | | -1.3 | -6.7 | | | |
| TOTAL OFFENSE | g | rush | pass | total | a | vg/g | | | | | |
| 2016 | 11 | -94 | 2552 | 2458 | 22 | 23.5 | | | | | |
| 2017 | 12 | -59 | 3062 | 3003 | 25 | 50.2 | | | | | |
| TOTAL | 23 | -153 | 5614 | 5461 | 23 | 37.4 | | | | | |



QB Kurt Benkert is No. 3 all-time at UVA with 5,614 career passing yards. He also ranks No. 3 all-time with 46 career passing touchdowns.

KURT BENKERT

BENKERT SETS SEASON-PASSING STANDARD

• With 3,062 passing yards this season, Kurt Benkert is the first Cavalier in program history to pass for 3,000 yards in a season.

| Rank | Name | Passing Yards |
|------|---------------------|---------------|
| 1. | Kurt Benkert (2017) | 3,062 |
| 2. | Matt Schaub (2002) | 2,976 |
| 3. | Matt Schaub (2003) | 2,952 |
| 4. | Matt Johns (2015) | 2,810 |
| 5. | Marc Verica (2010) | 2,799 |

BENKERT CLIMBING SEASON PASSING TD LIST

• With 25 passing touchdowns this season, Kurt Benkert is No. 2 alltime at UVA in single-season touchdown passes.

• Benkert is the only quarterback in UVA history to have multiple seasons with at least 20 passing touchdowns.

| Rank | Name | Passing Touchdowns |
|------|----------------------|--------------------|
| 1. | Matt Schaub (2002) | 28 |
| 2. | Kurt Benkert (2017) | 25 |
| 3. | Shawn Moore (1990) | 21 |
| | Bobby Goodman (1992) | 21 |
| | Kurt Benkert (2016) | 21 |
| 6. | Aaron Brooks (1997) | 20 |
| | Dan Ellis (1999) | 20 |
| | Matt Johns (2015) | 20 |
| | | |

BENKERT IS NO. 3 AT UVA IN CAREER TD PASSES

With 46 career passing touchdowns, Kurt Benkert is No. 3 all-time at UVA.

 \bullet In 21 career starts, Benkert has 10 games where he has thrown for at least three touchdowns.

| Name, Years | Passing Touchdowns |
|--------------------------|---|
| Matt Schaub, 2000-03 | 56 |
| Shawn Moore, 1987-90 | 55 |
| Kurt Benkert, 2016-pres. | 46 |
| Scott Gardner, 1972-75 | 33 |
| Aaron Brooks, 1995-98 | 33 |
| Matt Johns, 2013-16 | 30 |
| | Matt Schaub, 2000-03 Shawn Moore, 1987-90 Kurt Benkert, 2016-pres. Scott Gardner, 1972-75 Aaron Brooks, 1995-98 |

BENKERT IS TOP-5 IN UVA CAREER PASSING

Benkert ranks No. 3 all-time at UVA for career passing.

| Rank | Name | Career Passing Yards |
|------|-------------------------------|----------------------|
| 1. | Matt Schaub (2000-03) | 7,502 |
| 2. | Shawn Moore (1987-90) | 6,629 |
| 3. | Kurt Benkert, 2016-pres. | 5,614 |
| 4. | Jameel Sewell (2006-07, 2009) | 5,366 |
| 5. | Scott Gardner (1972-75) | 5.218 |

BENKERT HAS 15 CAREER 200-YD PASSING GAMES

• With 15 career games with 200 yards of passing or more, Benkert is No. 2 all-time at UVA, tied with Shawn Moore.

• Benkert's nine 200-yard passing games in 2017 ties him for most in a season with Matt Schaub (2003).

| Rank | Name, Years | 200-Yard Passing Games |
|------|--------------------------|------------------------|
| 1. | Matt Schaub, 2000-03 | 20 |
| 2. | Shawn Moore, 1987-90 | 15 |
| | Kurt Benkert, 2016-pres. | 15 |
| 4. | Marc Verica, 2007-10 | 14 |
| 4. | | |

BENKERT HAS SEVEN CAREER PASSES OF 50+ YARDS

• Benkert has nine career passes of 50 yards or more, which ranks No. 3 all-time at UVA.

• Benkert has five in 2017, which ranks No. 4 all-time for a season, tying him with Shawn Moore (1988).

| | Rank | Name, Years | Passes of 50+ Yards | |
|---|------|--------------------------|---------------------|---|
| ' | 1. | Mike Groh, 1992-95 | 13 | _ |
| · | 2. | Shawn Moore, 1987-90 | 12 | |
| . | 3. | Scott Gardner, 1972-75 | 9 | _ |
| | | Kurt Benkert, 2016-pres. | 9 | |
| | 5. | Aaron Brooks, 1995-98 | 7 | |

KURT BENKERT IS A MARRIED MAN

• Benkert married his sweetheart, Samantha, on July 2, 2016 at Lovers Key State Park in Fort Myers, Fla.

• Benkert doesn't wear his actual wedding band while playing football, but he does wear a band made out of silicone as a representation of that wedding band. He rotates between three colors: black, grey and white.

3 QUIN BLANDING

Free Safety • 6-2 • 215 • Senior Virginia Beach, Va. • Bayside HS

2014 GAME-BY-GAME

| | | | Та | ckles | | Sacks | Fun | nble | Pass I | Defense | e | blkd |
|--------|------------------|----|----|-------|---------|--------|-----|--------|---------|---------|------|------|
| Date | Opponent | ua | а | total | tfl-yds | no-yds | ff | fr-yds | int-yds | qbh | brup | kick |
| Aug 30 | UCLA | 4 | 5 | 9 | 0.0-0 | 0.0-0 | 0 | 0-0 | 0-0 | 0 | 0 | 0 |
| Sep 06 | RICHMOND | 4 | 3 | 7 | 0.0-0 | 0.0-0 | 0 | 0-0 | 1-0 | 0 | 2 | 0 |
| Sep 13 | LOUISVILLE | 6 | 3 | 9 | 0.0-0 | 0.0-0 | 0 | 0-0 | 0-0 | 0 | 1 | 0 |
| Sep 20 | at BYU | 7 | 1 | 8 | 0.0-0 | 0.0-0 | 0 | 0-0 | 0-0 | 0 | 0 | 0 |
| Sep 27 | KENT STATE | 3 | 10 | 13 | 0.0-0 | 0.0-0 | 0 | 0-0 | 0-0 | 0 | 0 | 0 |
| Oct 04 | PITT | 6 | 9 | 15 | 1.0-5 | 0.0-0 | 0 | 0-0 | 0-0 | 0 | 1 | 0 |
| Oct 18 | at Duke | 3 | 6 | 9 | 0.0-0 | 0.0-0 | 0 | 0-0 | 0-0 | 0 | 0 | 0 |
| Oct 25 | NORTH CAROLINA | 2 | 4 | 6 | 0.0-0 | 0.0-0 | 0 | 0-0 | 1-0 | 0 | 2 | 0 |
| Nov 01 | at Georgia Tech | 10 | 3 | 13 | 0.0-0 | 0.0-0 | 0 | 0-0 | 0-0 | 0 | 0 | 0 |
| Nov 08 | at Florida State | 7 | 6 | 13 | 0.0-0 | 0.0-0 | 0 | 0-0 | 0-0 | 0 | 0 | 0 |
| Nov 22 | MIAMI (FLA.) | 2 | 5 | 7 | 0.0-0 | 0.0-0 | 0 | 0-0 | 1-6 | 0 | 0 | 0 |
| Nov 28 | at Virginia Tech | 6 | 8 | 14 | 1.5-2 | 1.0-1 | 0 | 0-0 | 0-0 | 0 | 0 | 0 |
| Totals | | 60 | 63 | 123 | 2.5-7 | 1.0-1 | 0 | 0-0 | 3-6 | 0 | 6 | 0 |

2015 GAME-BY-GAME

| | | | Ta | ckles | | Sacks | Fun | nble | Pass I | Defens | e | blkd |
|--------|-------------------|----|----|-------|---------|--------|-----|--------|---------|--------|------|------|
| Date | Opponent | ua | а | total | tfl-yds | no-yds | ff | fr-yds | int-yds | qbh | brup | kick |
| Sep 05 | at UCLA | 7 | 3 | 10 | 1.0-4 | 0.0-0 | 0 | 0-0 | 0-0 | 0 | 0 | 0 |
| Sep 12 | NOTRE DAME | 4 | 4 | 8 | 0.0-0 | 0.0-0 | 0 | 0-0 | 0-0 | 0 | 0 | 0 |
| Sep 19 | WILLIAM & MARY | 4 | 3 | 7 | 0.0-0 | 0.0-0 | 0 | 0-0 | 0-0 | 0 | 0 | 0 |
| Sep 25 | BOISE STATE | 3 | 1 | 4 | 0.0-0 | 0.0-0 | 0 | 0-0 | 0-0 | 0 | 0 | 0 |
| Oct 10 | at Pitt | 7 | 0 | 7 | 0.0-0 | 0.0-0 | 0 | 1-0 | 0-0 | 0 | 1 | 0 |
| Oct 17 | SYRACUSE | 6 | 6 | 12 | 0.0-0 | 0.0-0 | 0 | 0-0 | 0-0 | 0 | 0 | 0 |
| Oct 24 | at North Carolina | 7 | 5 | 12 | 0.0-0 | 0.0-0 | 1 | 0-0 | 1-0 | 0 | 0 | 0 |
| Oct 31 | GEORGIA TECH | 8 | 7 | 15 | 0.0-0 | 0.0-0 | 0 | 0-0 | 0-0 | 0 | 2 | 0 |
| Nov 07 | at Miami (FL) | 3 | 2 | 5 | 0.0-0 | 0.0-0 | 0 | 0-0 | 0-0 | 0 | 0 | 0 |
| Nov 14 | at Louisville | 9 | 5 | 14 | 0.0-0 | 0.0-0 | 0 | 0-0 | 0-0 | 0 | 0 | 0 |
| Nov 21 | DUKE | 6 | 5 | 11 | 0.0-0 | 0.0-0 | 0 | 0-0 | 0-0 | 0 | 0 | 0 |
| Nov 28 | VIRGINIA TECH | 4 | 6 | 10 | 0.0-0 | 0.0-0 | 0 | 0-0 | 0-0 | 0 | 0 | 0 |
| Totals | | 68 | 47 | 115 | 1.0-4 | 0.0-0 | 1 | 1-0 | 1-0 | 0 | 3 | 0 |

2016 GAME-BY-GAME

| | | | Ta | ckles | | Sacks | Fun | nble | Pass I | Defens | e | blkd |
|--------|------------------|----|----|-------|---------|--------|-----|--------|---------|--------|------|------|
| Date | Opponent | ua | а | total | tfl-yds | no-yds | ff | fr-yds | int-yds | qbh | brup | kick |
| Sep 03 | RICHMOND | 3 | 4 | 7 | 0.0-0 | 0.0-0 | 0 | 0-0 | 0-0 | 0 | 1 | 0 |
| Sep 10 | at Oregon | 5 | 4 | 9 | 0.0-0 | 0.0-0 | 0 | 0-0 | 0-0 | 0 | 0 | 0 |
| Sep 17 | at UConn | 8 | 3 | 11 | 0.0-0 | 0.0-0 | 0 | 0-0 | 0-0 | 0 | 0 | 0 |
| Sep 24 | CENTRAL MICHIGAN | 7 | 5 | 12 | 0.0-0 | 0.0-0 | 0 | 0-0 | 0-0 | 0 | 1 | 0 |
| Oct 01 | at Duke | 3 | 4 | 7 | 0.0-0 | 0.0-0 | 0 | 0-0 | 1-0 | 0 | 0 | 0 |
| Oct 15 | PITT | 10 | 6 | 16 | 0.0-0 | 0.0-0 | 0 | 0-0 | 0-0 | 0 | 1 | 0 |
| Oct 22 | NORTH CAROLINA | 8 | 5 | 13 | 1.0-5 | 0.0-0 | 0 | 0-0 | 0-0 | 0 | 0 | 0 |
| Oct 29 | LOUISVILLE | 6 | 2 | 8 | 0.0-0 | 0.0-0 | 0 | 0-0 | 1-30 | 0 | 2 | 0 |
| Nov 05 | at Wake Forest | 5 | 2 | 7 | 0.0-0 | 0.0-0 | 0 | 0-0 | 0-0 | 0 | 0 | 0 |
| Nov 12 | MIAMI (FLA.) | 5 | 7 | 12 | 0.0-0 | 0.0-0 | 0 | 0-0 | 0-0 | 0 | 0 | 0 |
| Nov 19 | at Georgia Tech | 5 | 1 | 6 | 0.0-0 | 0.0-0 | 0 | 0-0 | 0-0 | 0 | 1 | 0 |
| Nov 26 | at Virginia Tech | 5 | 7 | 12 | 1.0-2 | 0.0-0 | 0 | 1-0 | 0-0 | 0 | 0 | 0 |
| Totals | | 70 | 50 | 120 | 2.0-7 | 0.0-0 | 0 | 1-0 | 2-30 | 0 | 6 | 0 |

2017 GAME-BY-GAME

| | | | Та | ckles | | Sacks | Fun | nble | Pass I | Defens | e | blkd |
|--------|-------------------|----|----|-------|---------|--------|-----|--------|---------|--------|------|------|
| Date | Opponent | ua | а | total | tfl-yds | no-yds | ff | fr-yds | int-yds | qbh | brup | kick |
| Sep 02 | WILLIAM & MARY | 4 | 8 | 12 | 0.0-0 | 0.0-0 | 0 | 0-0 | 0-0 | 0 | 0 | 0 |
| Sep 09 | INDIANA | 6 | 6 | 12 | 0.0-0 | 0.0-0 | 0 | 0-0 | 0-0 | 0 | 0 | 0 |
| Sep 16 | UCONN | 4 | 5 | 9 | 0.0-0 | 0.0-0 | 0 | 0-0 | 0-0 | 0 | 0 | 0 |
| Sep 22 | at Boise State | 8 | 2 | 10 | 1.0-3 | 0.0-0 | 0 | 0-0 | 0-0 | 0 | 0 | 0 |
| Oct 07 | DUKE | 3 | 5 | 8 | 0.0-0 | 0.0-0 | 0 | 0-0 | 1-58 | 0 | 1 | 0 |
| Oct 14 | at North Carolina | 5 | 5 | 10 | 0.0-0 | 0.0-0 | 0 | 0-0 | 0-0 | 1 | 0 | 0 |
| Oct 21 | BOSTON COLLEGE | 6 | 7 | 13 | 0.5-1 | 0.0-0 | 0 | 0-0 | 0-0 | 0 | 0 | 0 |
| Oct 28 | at Pitt | 5 | 4 | 9 | 1.0-1 | 0.0-0 | 0 | 0-0 | 1-1 | 0 | 0 | 0 |
| Nov 04 | GEORGIA TECH | 1 | 3 | 4 | 0.5-1 | 0.0-0 | 0 | 0-0 | 1-13 | 0 | 0 | 0 |
| Nov 11 | at Louisville | 5 | 4 | 9 | 0.0-0 | 0.0-0 | 0 | 0-0 | 0-0 | 0 | 1 | 0 |
| Nov 18 | at Miami (Fla.) | 2 | 6 | 8 | 0.0-0 | 0.0-0 | 0 | 0-0 | 1-0 | 0 | 0 | 0 |
| Nov 24 | VIRGINIA TECH | 5 | 12 | 17 | 0.5-1 | 0.0-0 | 0 | 0-0 | 0-0 | 0 | 0 | 0 |
| Totals | | 54 | 67 | 121 | 3.5-7 | 0.0-0 | 0 | 0-0 | 4-72 | 1 | 2 | 0 |

BLANDING BY THE NUMBERS (CAREER)

| TACKLES | g | ua | a | t | otal | tfi | pd | ff | fr | blk | qbh |
|---------------|----|-----|-------|----|-------|--------|----|------|----|-----|-----|
| 2014 | 12 | 60 | 63 | 1 | 23 | 2.5-7 | 9 | 0 | 0 | 0 | 0 |
| 2015 | 12 | 68 | 47 | 1 | 15 | 1.0-4 | 4 | 1 | 1 | 0 | 0 |
| 2016 | 12 | 70 | 50 | 1 | 20 | 2.0-7 | 8 | 0 | 1 | 0 | 0 |
| 2017 | 12 | 54 | 67 | 1 | 21 | 3.5-7 | 6 | 0 | 0 | 0 | 1 |
| TOTAL | 48 | 252 | 227 | 4 | 79 | 9.0-25 | 27 | 1 | 2 | 0 | 1 |
| SACKS | g | u | a | а | total | yards | | | | | |
| 2014 | 12 | | 1 | 0 | 1.0 | 1 | | | | | |
| 2015 | 12 | (|) | 0 | 0.0 | 0 | | | | | |
| 2016 | 12 | (|) | 0 | 0.0 | 0 | | | | | |
| 2017 | 12 | (|) | 0 | 0.0 | 0 | | | | | |
| TOTAL | 48 | | 1 | 0 | 1.0 | 1 | | | | | |
| INTERCEPTIONS | g | no. | yards | td | long | avg/r | a | vg/g | | | |
| 2014 | 12 | 3 | 6 | 0 | 6 | 2.0 | | 0.5 | | | |
| 2015 | 12 | 1 | 0 | 0 | 0 | 0.0 | | 0.0 | | | |
| 2016 | 12 | 2 | 30 | 0 | 30 | 15.0 | | 2.5 | | | |
| 2017 | 12 | 4 | 72 | 1 | 58 | 18.0 | | 6.0 | | | |
| TOTAL | 48 | 10 | 108 | 1 | 58 | 10.8 | | 2.2 | | | _ |
| 8 | | | | | | | | | | | |



BLANDING CLIMBS UVA'S CAREER TACKLE LIST

- FS Quin Blanding is No. 1 all-time at UVA with 479 career tackles.
 Blanding is the second-fastest in program history to record 400 tackles, which he did in his 40th career game. Charles McDaniel (1982-85) did so in 39 games.
- Blanding was the third-fastest in program history to record 300 tackles, which he did in his 30th career game. Charles McDaniel (1982-85) did so in 28 games, while Jamie Sharper (1993-96) reached 300 tackles in 29 games.

• Blanding reached 300 tackles the fastest of any UVA defensive back, making it to the milestone seven games sooner than Anthony Poindexter (1995-98).

• UVA's Quin Blanding owns 24 double-digit tackle games over 48 collegiate games.

• Blanding has six double-digit tackle games in 2017 (William & Mary, Indiana, Boise State, UNC, Boston College and Virginia Tech).

• Blanding owned five double-digit tackle games in 2016 (UConn, Central Michigan, Pitt, UNC, Miami).

• Blanding had six double-digit tackles games in 2015 and six as a freshman in 2014.

Blanding has 479 career tackles in 48 career games (10 per game).
Below is where Blanding ranks all-time on UVA's career list for tackles:

| | Player | Career Tackles |
|-----|--------------------------------|-----------------------|
| 1. | Quin Blanding, S, 2014-present | 479 |
| 2. | Jamie Sharper, LB, 1993-96 | 435 |
| 2. | Charles McDaniel, LB, 1982-85 | 432 |
| 4. | Angelo Crowell, LB, 1999-02 | 420 |
| 5. | Micah Kiser, LB, 2014-pres. | 400 |
| 6. | Byron Thweatt, LB, 1997-00 | 387 |
| 7. | James Farrior, LB, 1993-96 | 381 |
| 8. | Steve Greer, LB, 2009-12 | 376 |
| 9. | Russ Swan, LB, 1982-85 | 373 |
| 10. | Randy Neal, LB, 1991-94 | 367 |
| | | |

NATION'S ACTIVE CAREER TACKLE LEADERS

Quin Blanding ranks No. 1 among active FBS players with 479 career tackles.

- UVA's Micah Kiser ranks No. 3 among active FBS career tacklers.
- Below are the nation's top active tacklers.

| Name, School | Tackles | Games |
|-------------------------------------|---|---|
| Quin Blanding, Virginia | 479 | 48 |
| Josey Jewell, Iowa | 426 | 49 |
| Micah Kiser, Virginia | 400 | 48 |
| Auggie Sanchez, USF | 376 | 52 |
| Dalton Herrington, New Mexico State | 373 | 47 |
| | Quin Blanding, Virginia Josey Jewell, Iowa Micah Kiser, Virginia Auggie Sanchez, USF | Quin Blanding, Virginia479Josey Jewell, Iowa426Micah Kiser, Virginia400Auggie Sanchez, USF376 |

BLANDING ALL-TIME IN THE ACC IN TACKLES

• Quin Blanding is one of 35 players in ACC history with at least 400 career tackles.

Blanding's 479 career tackles ranks No. 1 all-time in the ACC among defensive backs

• UVA's Micah Kiser is No. 35 all-time in ACC history with 400 tackles.

• Below is where Blanding ranks all-time on the ACC's career list for tackles:

| Player, School, Years | Career Tackles |
|--|----------------|
| 5. Dwight Hollier, North Carolina, 1988-91 | 502 |
| 6. Ryan Fowler, Duke, 2000-03 | 495 |
| 7. Levar Fisher, NC State, 1998-01 | 492 |
| 8. Anthony Simmons, Clemson, 1995-97 | 486 |
| 9. Eric Wilson, Maryland, 1981-84 | 481 |
| 10. Quin Blanding, Virginia, 2014-pres. | 479 |

35. Micah Kiser, Virginia, 2014-pres.

400

53 MICAH KISER



Inside Linebacker • 6-2 • 240 • Senior Baltimore, Md. • Gilman School

2014 GAME-BY-GAME

| | | | Tackles | | | Sacks | Fun | nble | Pass I | Defens | e | blkd |
|--------|------------------|----|---------|-------|---------|--------|-----|--------|---------|--------|------|------|
| Date | Opponent | ua | а | total | tfl-yds | no-yds | ff | fr-yds | int-yds | qbh | brup | kick |
| Aug 30 | UCLA | 0 | 1 | 1 | 0.0-0 | 0.0-0 | 0 | 0-0 | 0-0 | 0 | 0 | (|
| Sep 06 | RICHMOND | 0 | 1 | 1 | 0.0-0 | 0.0-0 | 0 | 0-0 | 0-0 | 0 | 0 | (|
| Sep 13 | LOUISVILLE | 0 | 0 | 0 | 0.0-0 | 0.0-0 | 0 | 0-0 | 0-0 | 0 | 0 | (|
| Sep 20 | at BYU | 1 | 0 | 1 | 0.0-0 | 0.0-0 | 0 | 0-0 | 0-0 | 0 | 0 | (|
| Sep 27 | KENT STATE | 1 | 1 | 2 | 0.0-0 | 0.0-0 | 0 | 0-0 | 0-0 | 0 | 0 | (|
| Oct 04 | PITT | 0 | 1 | 1 | 0.0-0 | 0.0-0 | 0 | 0-0 | 0-0 | 0 | 0 | (|
| Oct 18 | at Duke | 1 | 1 | 2 | 0.0-0 | 0.0-0 | 0 | 0-0 | 0-0 | 0 | 0 | (|
| Oct 25 | NORTH CAROLINA | 1 | 0 | 1 | 0.0-0 | 0.0-0 | 0 | 0-0 | 0-0 | 0 | 0 | (|
| Nov 01 | at Georgia Tech | 3 | 0 | 3 | 0.0-0 | 0.0-0 | 0 | 0-0 | 0-0 | 0 | 0 | (|
| Nov 08 | at Florida State | 0 | 0 | 0 | 0.0-0 | 0.0-0 | 0 | 0-0 | 0-0 | 0 | 0 | (|
| Nov 22 | MIAMI (FLA.) | 1 | 0 | 1 | 0.0-0 | 0.0-0 | 0 | 0-0 | 0-0 | 0 | 0 | (|
| Nov 28 | at Virginia Tech | 1 | 1 | 2 | 0.0-0 | 0.0-0 | 0 | 0-0 | 0-0 | 0 | 0 | (|
| Totals | | 9 | 6 | 15 | 0.0-0 | 0.0-0 | 0 | 0-0 | 0-0 | 0 | 0 | (|

2015 GAME-BY-GAME

| | | | Та | ckles | | Sacks | Fur | nble | Pass I | Defens | e | blkd |
|--------|-------------------|----|----|-------|---------|--------|-----|--------|---------|--------|------|------|
| Date | Opponent | ua | а | total | tfl-yds | no-yds | ff | fr-yds | int-yds | qbh | brup | kick |
| Sep 05 | at UCLA | 10 | 2 | 12 | 1.0-2 | 0.0-0 | 0 | 0-0 | 0-0 | 0 | 0 | 0 |
| Sep 12 | NOTRE DAME | 2 | 3 | 5 | 1.5-4 | 1.5-4 | 0 | 0-0 | 0-0 | 1 | 0 | 0 |
| Sep 19 | WILLIAM & MARY | 9 | 6 | 15 | 2.0-15 | 2.0-15 | 1 | 0-0 | 0-0 | 0 | 0 | 0 |
| Sep 25 | BOISE STATE | 6 | 1 | 7 | 2.5-14 | 1.0-9 | 0 | 0-0 | 0-0 | 0 | 0 | 0 |
| Oct 10 | at Pitt | 7 | 4 | 11 | 1.0-1 | 0.0-0 | 1 | 0-0 | 0-0 | 0 | 0 | 0 |
| Oct 17 | SYRACUSE | 4 | 7 | 11 | 2.0-5 | 0.5-3 | 0 | 0-0 | 0-0 | 0 | 1 | 0 |
| Oct 24 | at North Carolina | 4 | 6 | 10 | 0.0-0 | 0.0-0 | 0 | 1-21 | 0-0 | 0 | 0 | 0 |
| Oct 31 | GEORGIA TECH | 3 | 5 | 8 | 0.5-1 | 0.5-1 | 1 | 0-0 | 0-0 | 0 | 1 | 0 |
| Nov 07 | at Miami (FL) | 3 | 3 | 6 | 0.0-0 | 0.0-0 | 0 | 0-0 | 0-0 | 0 | 0 | 0 |
| Nov 14 | at Louisville | 3 | 2 | 5 | 0.0-0 | 0.0-0 | 0 | 1-0 | 0-0 | 1 | 0 | 0 |
| Nov 21 | DUKE | 9 | 8 | 17 | 1.0-7 | 1.0-7 | 0 | 0-0 | 0-0 | 0 | 0 | 0 |
| Nov 28 | VIRGINIA TECH | 4 | 6 | 10 | 1.5-9 | 1.0-9 | 0 | 0-0 | 0-0 | 0 | 0 | 0 |
| Totals | | 64 | 53 | 117 | 13.0-58 | 7.5-48 | 3 | 2-21 | 0-0 | 2 | 2 | 0 |

2016 GAME-BY-GAME

| | | | Та | | Sacks | Fun | nble | Pass Defense | | | blkd | |
|--------|------------------|----|----|-------|---------|--------|------|--------------|---------|-----|------|------|
| Date | Opponent | ua | а | total | tfl-yds | no-yds | ff | fr-yds | int-yds | qbh | brup | kick |
| Sep 03 | RICHMOND | 5 | 9 | 14 | 1.0-8 | 1.0-8 | 2 | 0-0 | 0-0 | 0 | 0 | 0 |
| Sep 10 | at Oregon | 5 | 4 | 9 | 0.0-0 | 0.0-0 | 0 | 0-0 | 0-0 | 0 | 0 | 0 |
| Sep 17 | at UConn | 8 | 3 | 11 | 2.0-6 | 1.5-5 | 0 | 0-0 | 0-0 | 0 | 0 | 0 |
| Sep 24 | CENTRAL MICHIGAN | 0 | 6 | 6 | 0.0-0 | 0.0-0 | 0 | 0-0 | 0-0 | 0 | 1 | 0 |
| Oct 01 | at Duke | 8 | 10 | 18 | 2.0-11 | 1.0-9 | 0 | 0-0 | 0-0 | 2 | 3 | 0 |
| Oct 15 | PITT | 4 | 5 | 9 | 0.0-0 | 0.0-0 | 1 | 0-0 | 0-0 | 0 | 0 | 0 |
| Oct 22 | NORTH CAROLINA | 6 | 4 | 10 | 0.5-1 | 0.0-0 | 1 | 1-0 | 0-0 | 0 | 2 | 0 |
| Oct 29 | LOUISVILLE | 7 | 7 | 14 | 3.0-18 | 2.0-15 | 0 | 1-0 | 0-0 | 0 | 0 | 0 |
| Nov 05 | at Wake Forest | 6 | 5 | 11 | 1.5-4 | 1.0-4 | 0 | 0-0 | 0-0 | 0 | 0 | 0 |
| Nov 12 | MIAMI (FLA.) | 5 | 8 | 13 | 0.0-0 | 0.0-0 | 0 | 0-0 | 1-7 | 0 | 0 | 0 |
| Nov 19 | at Georgia Tech | 5 | 0 | 5 | 0.0-0 | 0.0-0 | 0 | 0-0 | 0-0 | 0 | 0 | 0 |
| Nov 26 | at Virginia Tech | 6 | 8 | 14 | 0.0-0 | 0.0-0 | 1 | 0-0 | 0-0 | 0 | 1 | 0 |
| Totals | | 65 | 69 | 134 | 10.0-48 | 6.5-41 | 5 | 2-0 | 1-7 | 2 | 7 | 0 |

2017 GAME-BY-GAME

| | | | Tackles | | | Sacks | Fun | nble | Pass I | Defens | e | blkd |
|--------|-------------------|----|---------|-------|---------|--------|-----|--------|---------|--------|------|------|
| Date | Opponent | ua | а | total | tfl-yds | no-yds | ff | fr-yds | int-yds | qbh | brup | kick |
| Sep 02 | WILLIAM & MARY | 2 | 5 | 7 | 1.0-4 | 1.0-4 | 0 | 0-0 | 0-0 | 0 | 0 | 0 |
| Sep 09 | INDIANA | 4 | 10 | 14 | 2.0-20 | 2.0-20 | 0 | 0-0 | 0-0 | 0 | 1 | 0 |
| Sep 16 | UCONN | 7 | 8 | 15 | 2.0-12 | 2.0-12 | 0 | 1-3 | 0-0 | 0 | 0 | 0 |
| Sep 22 | at Boise State | 3 | 6 | 9 | 0.0-0 | 0.0-0 | 0 | 0-0 | 0-0 | 0 | 2 | 0 |
| Oct 07 | DUKE | 3 | 7 | 10 | 1.0-2 | 0.0-0 | 0 | 0-0 | 0-0 | 0 | 0 | 0 |
| Oct 14 | at North Carolina | 3 | 5 | 8 | 0.0-0 | 0.0-0 | 0 | 0-0 | 0-0 | 1 | 0 | 0 |
| Oct 21 | BOSTON COLLEGE | 5 | 4 | 9 | 0.0-0 | 0.0-0 | 0 | 0-0 | 0-0 | 0 | 0 | 0 |
| Oct 28 | at Pitt | 5 | 2 | 7 | 1.0-1 | 0.0-0 | 0 | 0-0 | 0-0 | 0 | 0 | 0 |
| Nov 04 | GEORGIA TECH | 5 | 13 | 18 | 0.0-0 | 0.0-0 | 0 | 0-0 | 0-0 | 0 | 0 | 0 |
| Nov 11 | at Louisville | 4 | 5 | 9 | 1.0-1 | 0.0-0 | 0 | 1-0 | 0-0 | 1 | 1 | 0 |
| Nov 18 | at Miami (Fla.) | 3 | 6 | 9 | 0.0-0 | 0.0-0 | 0 | 0-0 | 0-0 | 0 | 0 | 0 |
| Nov 24 | VIRGINIA TECH | 5 | 14 | 19 | 1.5-2 | 0.0-0 | 0 | 0-0 | 0-0 | 0 | 0 | 0 |
| Totals | | 49 | 85 | 134 | 9.5-42 | 5.0-36 | 0 | 2-3 | 0-0 | 2 | 4 | 0 |

KISER BY THE NUMBERS (CAREER)

| TACKLES | g | ua | а | total | tfi | pd | ff | fr | blk | qbh |
|---------|----|-----|-----|-------|--------------------|----|----|----|-----|-----|
| 2013 | 0 | 0 | 0 | 0 | 0.0-0 | 0 | 0 | 0 | 0 | C |
| 2014 | 12 | 9 | 6 | 15 | 0.0-0 | 0 | 0 | 0 | 0 | C |
| 2015 | 12 | 64 | 53 | 117 | 13.0-58 | 2 | 3 | 2 | 0 | 2 |
| 2016 | 12 | 65 | 69 | 134 | 10.0-48 | 8 | 5 | 2 | 0 | 2 |
| 2017 | 12 | 49 | 85 | 134 | 9.5-42 | 4 | 0 | 2 | 0 | 2 |
| TOTAL | 48 | 187 | 213 | 400 | 32.5-148 | 14 | 8 | 6 | 0 | 6 |
| | | | | | | | | | | |
| SACKS | g | ua | a | to | ital yard | s | | | | |
| 2013 | 0 | 0 | 0 | C |).0 (|) | | | | |
| 2014 | 12 | 0 | 0 | 0 |).0 (|) | | | | |
| 2015 | 12 | 6 | 3 | 7 | 7.5 48 | 3 | | | | |
| 2016 | 12 | 6 | 1 | 6 | 6.5 4 ⁻ | 1 | | | | |
| 2017 | 12 | 5 | 0 | 5 | 5.0 36 | 5 | | | | |
| TOTAL | 48 | 17 | 4 | 19 | 0.0 12 | 5 | | | | |
| | | | | | | | | | | |

MICAH KISER NOTES

KISER GETS 19 STOPS AGAINST VIRGINIA TECH

 Micah Kiser set a new career high with 19 tackles against Virginia Tech last time out.

• His 19 stops against the Hokies are the most by any player in a single game this season in the ACC and the ninth most in the nation. His 18 tackles against Georgia Tech are the second most in a game this season amongst the ACC teams.

KISER WINS THE CAMPBELL TROPHY

Micah Kiser was named the winner of the 2017 Campbell Trophy.
Selected from a nationwide pool of 181 semifinalists from among all NCAA divisions and the NAIA, Kiser was one of 13 finalists for the award and attended the 60th NFF Annual Awards Dinner in New York City on Dec. 5.

- The Campbell Trophy recognizes the nation's top football scholar-athlete.
- It has been dubbed the "Academic Heisman."
- Kiser will receive an \$25,000 postgraduate scholarship as the winner of the 2017 Campbell Trophy, presented by Fidelity Investments.
 Former Virginia standout Tom Burns was the Campbell Trophy's
- fourth recipient. He won the award in 1994.
- UVA is one of five schools in the nation to have multiple Campbell Trophy winners and the only one from the ACC.

KISER DOUBLES UP THE TACKLES

Micah Kiser owns 20 double-digit tackle games during his 36 career starts.

• Kiser has 400 career tackles during 48 career games, which ranks No. 5 all-time at UVA.

• Kiser has recorded 385 tackles during his 36 career starts, which is every game since the start of the 2015 season.

• Kiser played in all 12 games a redshirt freshman, mostly on special teams when he shared the UVA team lead with nine special teams tackles.

NATION'S ACTIVE CAREER TACKLE LEADERS

Kiser ranks No. 3 among active FBS players with 400 career tackles.
UVA's Quin Blanding ranks No. 1 among active FBS career tacklers.
Below are the nation's top active tacklers.

| Rank | Name, School | Tackles | Games |
|------|-------------------------------------|---------|-------|
| 1. | Quin Blanding, Virginia | 479 | 48 |
| 2. | Josey Jewell, Iowa | 426 | 49 |
| 3. | Micah Kiser, Virginia | 400 | 48 |
| 4. | Auggie Sanchez, USF | 376 | 52 |
| 5. | Dalton Herrington, New Mexico State | 373 | 47 |

KISER CLIMBS THE UVA CAREER SACK LADDER

Kiser is No. 10 all-time at UVA with 19 career sacks.
Below is where Kiser ranks among UVA's all-time best sack artists.

| Rank | Name | Career Sacks | |
|------|----------------------------------|--------------|--|
| 6. | Stuart Anderson, DL/LB (1978-81) | 23 | |
| | Duane Ashman, DE (1993-96) | 23 | |
| 8. | Chris Long, DE (2004-07) | 22 | |
| 9. | Sean Scott, DE (1984-87) | 21 | |
| 10. | Micah Kiser, LB (2014-pres.) | 19 | |
| 11. | Ron Mattes, DT (1981-84) | 18 | |
| 12. | Eli Harold, DE (2012-14) | 17.5 | |

KISER CLIMBS THE UVA CAREER TFL LADDER

Kiser is No. 11 all-time at UVA with 32.5 career tackles for loss.
Below is where Kiser ranks among UVA's all-time best TFL artists.

| Rank | Name | Career TFL | |
|------|------------------------------|------------|--|
| 10. | Eli Harold, DE (2012-14) | 36.5 | |
| 11. | Kai Parham, LB (2003-05) | 32.5 | |
| | Cam Johnson, LB/DE (2008-11) | 32.5 | |
| | Micah Kiser, LB (2014-pres.) | 32.5 | |

GAME-OPENING DRIVES

| | | VI | RGINIA | | | | | OPPONEN | IT | |
|----------------|-----|------------|--------|--------|-------|----|------------|----------|--------|-------|
| | Pts | Res 1st | Down | Pl-Yds | Time | Pt | s Res | 1st Down | Pl-Yds | Time |
| W&M | 0 | Punt | 0 | 31 | 1:25 | C | Punt | 1 | 5-14 | 3:28 |
| Indiana | 0 | Punt | 0 | 3-7 | 1:16 | 0 | Punt | 2 | 8-27 | 1:44 |
| UConn | 7 | TD-Run | 7 | 18-88 | 9:46 | 0 | Punt | 2 | 7-33 | 3:08 |
| Boise State | 0 | Punt | 0 | 3-1 | 1:42 | 7 | TD-Rush | n 4 | 7-80 | 2:58 |
| Duke | 0 | Downs | 0 | 4-9 | 1:36 | 0 | Intercepti | on O | 3-2 | 0:53 |
| UNC | 0 | Punt | 1 | 6-15 | 2:32 | 0 | Punt | 0 | 3-7 | 1:47 |
| Boston College | 0 | Punt | 1 | 6-19 | 2:29 | 3 | Field Go | al 5 | 15-85 | 5:40 |
| Pitt | 0 | INT | 2 | 6-26 | 1:56 | 0 | Punt | 0 | 3-6 | 1:34 |
| Georgia Tech | 3 | Field Goal | 1 | 7-16 | 2:43 | 0 | Punt | 0 | 3-5 | 1:32 |
| Louisville | 7 | TD-Run | 2 | 7-54 | 3:47 | 0 | Punt | 0 | 3-3 | 0:53 |
| Miami | 7 | TD-Pass | 4 | 9-75 | 5:11 | 0 | Intercepti | on 1 | 6-18 | 2:27 |
| Virginia Tech | 0 | Punt | 0 | 33 | 1:03 | 0 | Punt | 1 | 6-18 | 2:47 |
| Totals | 24 | | | | 2:57* | 10 |) | | | 2:24* |
| *-average | | | | | | | | | | |

SECOND HALF-OPENING DRIVES

| | | V | IRGINIA | | | | | OPPC | DNENT | |
|----------------|-----|--------------|---------|--------|-------|-----|-----------|----------|--------|-------|
| | Pts | Res 1s | t Down | Pl-Yds | Time | Pts | Res | 1st Down | Pl-Yds | Time |
| W&M | 7 | TD-Pass | 3 | 6-56 | 3:15 | 3 | FG | 2 | 8-46 | 4:43 |
| Indiana | 7 | TD- Rush | 3 | 8-55 | 2:38 | 0 | Punt | 0 | 39 | 1:52 |
| UConn | 0 | Interception | 3 | 7-56 | 2:53 | 0 | Downs | 4 | 13-69 | 5:57 |
| Boise State | 7 | TD-Pass | 2 | 3-75 | 1:29 | 0 | Punt | 2 | 6-33 | 2:04 |
| Duke | 7 | TD-Pass | 5 | 10-79 | 3:29 | 0 | Punt | 1 | 5-16 | 1:01 |
| UNC | 0 | Punt | 0 | 33 | 1:33 | 7 | TD-Rush | 2 | 4-75 | 1:19 |
| Boston College | 0 | Punt | 2 | 6-20 | 1:58 | 3 | Field Goa | I 3 | 10-50 | 4:18 |
| Pitt | 0 | Punt | 0 | 3-9 | 2:02 | 7 | TD-Rush | 5 | 10-82 | 5:43 |
| Georgia Tech | 0 | Interception | 0 | 1-0 | 0:15 | 7 | TD-Rush | 1 | 1-78 | 0:20 |
| Louisville | 0 | Punt | 2 | 6-32 | 3:14 | 7 | TD-Pass | 6 | 10-80 | 4:55 |
| Miami | 7 | TD-Pass | 1 | 2-21 | 0:52 | 0 | Punt | 0 | 39 | 1:47 |
| Virginia Tech | 0 | Fumble | 1 | 2-15 | 0:36 | 7 | TD-Pass | 2 | 4-40 | 1:40 |
| Totals | 35 | | | | 2:01* | 41 | | | | 2:58* |
| *-average | | | | | | | | | | |

LAST MINUTE GAME-WINNING SCORES IN UVA HISTORY

Below is the list of UVA's all-time last minute game-winning scores. All scores happened with 60 seconds or less in the fourth quarter and was the game's last score.

| DATE | SCORE | TIME | OPP. | FINAL |
|----------------|--|------|-------------------|-------|
| Nov. 10, 2012 | Jake McGee 10-yd pass from Michael Rocco | :06 | Miami | 41-40 |
| Sept. 10, 2011 | Robert Randolph 23-yard FG | :00 | at Indiana | 34-31 |
| Oct. 20, 2007 | Mikell Simpson 1-yard TD run | :16 | at Maryland | 18-17 |
| Oct. 6, 2007 | Chris Gould 34-yard FG | :08 | at Middle Tenn. | 23-21 |
| Sept. 17, 2005 | Connor Hughes 19-yard FG | :01 | at Syracuse | 27-24 |
| Sept. 27, 2003 | Connor Hughes 38-yard FG | :10 | Wake Forest | 27-24 |
| Nov. 10, 2001 | Alvin Pearman 27-yd pass from Bryson Spinner | :22 | Georgia Tech | 39-38 |
| Sept. 22, 2001 | Billy McMullen 1-yd pass from Bryson Spinner | :01 | at Clemson | 26-24 |
| Nov. 20, 1999 | Billy McMullen 20-yd pass from Dan Ellis | :26 | at Maryland | 34-30 |
| Sept. 4, 1999 | Todd Braverman 50-yard FG | :27 | at North Carolina | 20-17 |
| Sept. 19, 1998 | Todd Braverman 30-yard FG | :49 | Clemson | 20-18 |
| Nov. 16, 1996 | Rafael Garcia 32-yard FG | :39 | North Carolina | 20-17 |
| Dec. 30, 1995 | Demetrius Allen 83-yard kick off return | :57 | vs. Georgia | 34-27 |
| Sept. 9, 1995 | Tiki Barber 1-yard TD run | :13 | at NC State | 29-24 |
| Sept. 17, 1994 | Rafael Garcia 19-yard FG | :26 | Clemson | 9-6 |
| Oct. 28, 1989 | Jake McInerney 37-yard FG | :00 | Louisville | 16-15 |
| Sept. 17, 1988 | Mark Inderlied 35-yard FG | :09 | Georgia Tech | 17-16 |
| Nov. 14, 1987 | Keith Mattioli 9-yd pass from Scott Secules | :30 | North Carolina | 20-17 |
| Oct. 4, 1986 | Jeff Gaffney 36-yard FG | :56 | at Wake Forest | 30-28 |
| Oct. 25, 1980 | Todd Kirtley 1-yard TD run | :18 | at Wake Forest | 24-21 |
| Oct. 22, 1977 | Russell Henderson 34-yard FG | :05 | Wake Forest | 12-10 |
| Oct. 23, 1976 | Andre Grier 36-yd pass from John Hitt | :53 | at Wake Forest | 18-17 |
| Nov. 20, 1971 | Billy Maxwell 22-yard FG | :18 | at Maryland | 29-27 |
| Oct. 9, 1965 | Bob Davis 3-yard pass from Tom Hodges | :01 | VMI | 14-10 |
| Oct. 3, 1964 | Larry Molinari 2-yard pass from Bob Davis | :20 | Virginia Tech | 20-17 |

TEAM NOTES

GOAL-TO-GOAL SITUATIONS

2017 SUMMARY

| Totals | Offense | Defense |
|------------------------------|---------|---------|
| Goal-to-Go Situations | 16 | 11 |
| Scores | 14 | 9 |
| Total Points | 86 | 63 |
| Touchdowns | 11 | 9 |
| Field Goals | 3 | 0 |
| Fumbles | 0 | 0 |
| Interceptions | 0 | 0 |
| Missed Field Goals | 0 | 0 |
| Lost on Downs | 0 | 1 |
| End of Half/Game | 0 | 1 |
| Ran Out Clock | 0 | 0 |

GAME-BY-GAME

| Date | Opponent | Offense | Defense |
|----------|-------------|------------|------------|
| Sept. 2 | W&M | TD- Rush | TD- Rush |
| | | TD- Pass | |
| Sept. 9 | IU | Field Goal | Downs |
| | | TD- Pass | |
| Sept. 16 | UConn | TD- Rush | |
| Sept. 23 | Boise State | TD-Rush | TD-Rush |
| | | TD-Rush | TD-Rush |
| Oct. 7 | Duke | TD- Pass | TD-Rush |
| Oct. 14 | UNC | Field Goal | TD-Rush |
| | | TD- Pass | |
| Oct. 21 | BC | TD- Rush | TD-Pass |
| Oct. 28 | Pitt | Downs | |
| | | Downs | |
| Nov. 4 | GT | Field Goal | TD- Rush |
| | | TD- Rush | |
| Nov. 11 | UL | TD-Rush | |
| Nov. 18 | UM | | TD-Pass |
| | | | TD-Rush |
| Nov. 24 | VT | E | nd of Game |

TEAM NOTES

| GAME-BY-GAME NOTABLES | | | | | | | | | |
|-----------------------|--------------|---------------------|------------------|-------------------|----------------|------------------|--------|------------|---------|
| Opponent | Coin Toss | Kickoff/ Receive | UVA 1st Poss. | Game Time (ET) | Game Length | Jersey/ Pants | Helmet | Attendance | Result |
| W&M | Loss | Receive | Punt | 3:30 p.m. | 2:52 | Blue/White | White | 38,828 | W/28-10 |
| Indiana | Loss | Receive | Punt | 3:30 p.m. | 3:26 | Blue/White | White | 38,993 | L/34-17 |
| Connecticut | Won | Kickoff | Touchdown | 12:00 p.m. | 2:59 | Blue/White | White | 33,056 | W/38-18 |
| at Boise State | Won | Kickoff | Punt | 8:00 p.m. | 3:24 | White/White | White | 33,947 | W/42-23 |
| Duke | Loss | kickoff | Downs | 12:20 p.m. | 3:35 | Blue/White | White | 38,638 | W/28-21 |
| at North Carolina | Loss | Receive | Punt | 3:30 p.m. | 2:58 | White/White | White | 50,000 | W/20-14 |
| Boston College | Loss | Receive | Punt | 12:30 p.m. | 3:02 | Blue/White | White | 39,216 | L/41-10 |
| at Pittsburgh | Won | Kickoff | Interception | 12:30 p.m. | 2:54 | White/White | White | 30,889 | L/31-14 |
| vs Georgia Tech | Loss | Receive | Field Goal | 3:00 p.m. | 3:30 | Blue/White | White | 38,448 | W/40-36 |
| at Louisville | Won | Kickoff | Touchdown | 3:30 p.m. | 3:13 | White/White | White | 46.787 | L/21-38 |
| at Miami | Loss | Receive | Touchdown | 12:00 p.m. | 3:21 | White/White | White | 63,415 | L/44-28 |
| Virginia Tech | Won | Kickoff | Punt | 8:00 p.m. | 2:58 | Blue/White | White | 48,609 | L/10-0 |

TEAM NOTES

UVA ATHLETIC TRAINER FOR FOOTBALL IS ONE OF A FEW

• Virginia's Kelli Pugh is one of nine women at the FBS level that is their school's sports medicine department's primary care provider for football.

• Pugh is only one of two women at the FBS level that works with a Power-Five level program. Sally Nogle works with Michigan State.

| Name | School | |
|---------------------|------------------|--|
| Jennifer Brodeur | Massachusetts | |
| Jennifer Brown* | Eastern Michigan | |
| Brandy Clouse* | Georgia Southern | |
| Dani Coppes | Bowling Green | |
| Alyson Gramley* | Troy | |
| Sally Nogle | Michigan State | |
| Mary Vander Heiden* | UCF | |
| Dawn Hearn* | UTEP | |
| KELLI PUGH | VIRGINIA | |

* - sports medicine department head

RETIRED NUMBERS/JERSEYS

RETIRED NUMBERS

- 12 Shawn Moore
- 24 Frank Quayle
- 35 Bill Dudley
- 48 Joe Palumbo

73 - Jim Dombrowski

97 - Gene Edmonds

RETIRED JERSEYS

| REII | RED JERSETS | |
|------|-----------------------|------------------------|
| No. | Name | Year Jersey Retired |
| 3 | Anthony Poindexter | 2009 |
| 6 | Thomas Jones | 2009 |
| 7 | Matt Schaub | 2012 |
| 10 | Will Brice | 2010 |
| 12 | Bob Davis | 2010 |
| 14 | Matt Blundin | 2016 |
| 19 | Ronde Barber | 2008 |
| 21 | Tiki Barber | 2007 |
| 34 | Jim Bakhtiar | 2009 |
| 42 | Terry Kirby | 2008 |
| 50 | John St. Clair | 2011 |
| 56 | Ray Savage | 2008 |
| 58 | Patrick Kerney | 2010 |
| 61 | Elton Brown | 2011 |
| 65 | Tom Scott | 2008 |
| 66 | D'Brickashaw Ferguson | 2012 |
| 72 | Ray Roberts | 2009 |
| 77 | Noel LaMontagne | 2011 |
| 85 | Chris Slade | 2008 |
| 87 | Herman Moore | 2008 |
| 87 | John Papit | 2008 |
| 89 | Heath Miller | 2012 |
| 91 | Chris Long | 2007 |
| | | |

ROSTER NOTES BY STATES

| State | No. of Players | % of 102 man roster | • 76.7 percent of UVA's |
|-------------------|----------------|---------------------|-------------------------------|
| Virginia | 42 | 39.8 | _ roster of 102 hail from |
| Florida | 10 | 9.7 | - Virginia, Florida, Georgia, |
| Pennsylvania | 8 | 7.8 | 5 |
| Georgia | 7 | 8.7 | Pennsylvania, Maryland |
| Maryland | 6 | 5.8 | and New Jersey. |
| New Jersey | 5 | 4.8 | |
| North Carolina | 4 | 3.9 | _ |
| Texas | 4 | 3.9 | _ |
| Massachusetts | 3 | 2.9 | _ |
| California | 2 | 1.9 | _ |
| Indiana | 2 | 1.9 | _ |
| Ohio | 2 | 1.9 | _ |
| Colorado | 1 | 0.9 | _ |
| Delaware | 1 | 0.9 | _ |
| District of Colum | bia 1 | 0.9 | _ |
| Tennessee | 1 | 0.9 | _ |
| West Virginia | 1 | 0.9 | _ |
| British of Columb | pia 1 | 0.9 | _ |
| Germany | 1 | 0.9 | _ |

CAVALIERS AMONG NATIONAL/ACC LEADERS

| Category | ACC | NCAA | National Leader | Stat |
|----------------------|------------|------|-------------------|--------|
| Rushing Offense | 14 - 98.8 | 125 | Army | 355.8 |
| Passing Offense | 5 - 257.3 | 41 | Oklahoma State | 392.3 |
| Total Offense | 13- 356.2 | 100 | Oklahoma | 583.3 |
| Scoring Offense | 14 - 23.8 | 101 | UCF | 49.4 |
| Rushing Defense | 10-178.3 | 80 | Washington | 92.3 |
| Total Defense | 6 - 357.8 | 36 | Wisconsin | 253.2 |
| Scoring Defense | 11 - 26.7 | 66 | Alabama | 11.5 |
| Net Punting | 12 - 36.30 | 104 | Texas | 44.66 |
| Punt Returns | 14 - 4.76 | 111 | Texas A&M | 18.64 |
| Kickoff Returns | 1 - 27.24 | 3 | Wyoming | 29.50 |
| Pass Defense | 3 - 179.6 | 15 | Michigan | 142.7 |
| Sacks | 5 - 2.25 | 48 | Miami (FL) | 3.58 |
| Tackles For Loss | 12 - 5.3 | 83 | Northern Illinois | 8.8 |
| Sacks Allowed | 10 - 2.50 | 95 | Army | 0.08 |
| Turnover Margin | 8 - 0.17 | 54 | Wyoming | 1.33 |
| Passing Efficiency | 9 - 125.44 | 85 | Oklahoma | 206.90 |
| Pass Efficiency Def. | 8 - 119.13 | 34 | Wisconsin | 94.31 |
| 3rd-Down Conv. | 5- 39.8 | 70 | Army | 53.1 |
| Opp. 3rd-Down Conv. | 6-34.9 | 41 | Washington State | 24.8 |
| Red-Zone% | 12 - 78.8 | 98 | FIU | 97.5 |
| Opp. Red-Zone% | 2-70.3 | 5 | Troy | 59.0 |

| Completions Per Game | NCAA/ACO | C Stat | Receiving Yards N | CAA/ACC | Stat | |
|--------------------------------|----------|--------|--------------------------|---------|-------|--|
| Kurt Benkert | 10/3 | 23.50 | Olamide Zaccheus | 50/6 | 833 | |
| | | | Andre Levrone | 103/11 | 662 | |
| | | | Doni Dowling | 116/13 | 632 | |
| Passing TDs | | | Tackles | | | |
| Kurt Benkert | 22/1 | 25 | Micah Kiser | 5/1 | 11.2 | |
| | | | Quin Blanding | 13/2 | 10.1 | |
| | | | Jordan Mack | 38/5 | 8.8 | |
| Total Offense | | | Sacks | | | |
| Kurt Benkert | 46/8 | 250.3 | Chris Peace | 33/4 | 0.63 | |
| Receiving Yards Per Gan | ne | | Receptions Per Ga | ame | | |
| Olamide Zaccheus | 57/6 | 69.4 | Olamide Zaccheus | 9/3 | 6.7 | |
| Andre Levrone | 109/11 | 55.2 | Doni Dowling | 110/12 | 4.0 | |
| Doni Dowling | 124/15 | 52.7 | | | | |
| Completion Percentage | | | Yards Per Pass Attempt | | | |
| Kurt Benkert | 61/7 | 59.6 | Kurt Benkert | 92/11 | 6.47 | |
| All-Purpose Yards | | | Kickoff Returns | | | |
| Joe Reed | 93/10 | 97.82 | Joe Reed | 9/1 | 28.6 | |
| Olamide Zaccheus | 121/16 | 89.25 | | | | |
| Jordan Ellis | 197/24 | 76.42 | | | | |
| Punting | | | Passing Efficiency | , | | |
| Lester Coleman | 22/3 | 44.0 | Kurt Benkert | 73/9 | 128.1 | |

HOOS IN THE NFL/LEADERS

CAVALIERS CURRENTLY IN THE NFL

| Player (Pos.)–Last UVA Season | Current Team |
|-------------------------------|---------------------|
| Oday Aboushi (OT) –2013 | Seattle Seahawks |
| Luke Bowanko (C/OG) –2013 | Baltimore Ravens |
| Ahmad Brooks (LB)–2015 | Green Bay Packers |
| Maurice Canady (CB)–2015 | Baltimore Ravens |
| Eli Harold (DE)–2014 | San Francisco 49ers |
| Anthony Harris (SS)–2014 | Minnesota Vikings |
| Dontrelle Inman (WR) –2010 | Chicago Bears |
| Chris Long (DE)–2007 | Philadelphia Eagles |
| Jake McGee (TE) –2013 | Pittsburgh Steelers |
| Rodney McLeod (S) –2011 | Philadelphia Eagles |
| Taquan Mizzell (TB) –2016 | Chicago Bears |
| Morgan Moses (OT) –2013 | Washington Redskins |
| Austin Pasztor (OG) –2011 | Atlanta Falcons |
| John Phillips (TE)-2008 | New Orleans Saints |
| Cedric Peerman (RB)-2008 | Cincinnati Bengals |
| La'Roy Reynolds (LB)–2012 | Atlanta Falcons |
| Matt Schaub (QB)–2003 | Atlanta Falcons |
| Eric Smith (OT)–2016 | Miami Dolphins |
| Brent Urban (DT)–2013 | Baltimore Ravens |

as of Dec. 28

ACC FIRST ROUND DRAFT PICKS SINCE 2002

| Miami* | 23 |
|-----------------|----|
| Florida State | 14 |
| North Carolina | 9 |
| Boston College* | 7 |
| Clemson | 7 |
| VIRGINIA | 5 |
| NC State | 4 |
| Pitt^ | 4 |
| Virginia Tech* | 4 |
| Georgia Tech | 3 |
| Syracuse^ | 3 |
| Wake Forest | 2 |
| Louisville^ | 2 |
| Duke | 0 |
| | |

*joined ACC in 2004 or 2005

^joined ACC in 2013 or 2014

DID YOU KNOW?

 UVA senior Ouin Blanding was named by his mother Cory Lee after the movie entitled "The Mighty Quinn," staring Denzel Washington and Mimi Rogers. It was the first movie she saw following a checkup during her seventh month of pregnancy and the moment held significant meaning to her. At that checkup the doctors told her they thought they saw a hole in Quin's head and that it appeared to them his cerebrum wasn't connected. Quin was born completely healthy. Cory named him Quin with one "n" instead of two in recognition of that moment during pregnancy. She knew he will be all right and that he will be the mighty one.

• Blanding's father, Kevin, played football at NCAA Division II Glenville State (W.Va.) for current Arizona football head coach Rich Rodriguez.

• When offensive coordinator Robert Anae finished playing football, he returned home to Hawaii and served as the body model for the towering stature of the father of surfing, Duke Kahanamoku, a five-time Olympian.

• The statue, created by artist Jan Fisher, is right next to the famous Waikiki Beach. Anae was a graduate assistant at Hawaii at the time and the artist needed a model, a surfer that was tall, and he went looking for the tallest surfer on the North Shore.

 Walk-on first year Tristan Hillerich is one of four boys. His parents, Brent and Colleen, are proud parents of two sets of twins. Tristan has a twin brother, Bart, while the pair has a younger set of twin brothers, Quinn and Grady.

 Virginia has five players on its roster who are the sons of former Cavalier football players. Joey Blount (Tony Blount), Germane Crowell (Germane Crowell, Sr.), Mikey McDonald (Geoff McDonald), Matthew Merrick (Nick Merrick) and Andrew Yavinsky (Marc Yavinsky).

• WR Chuck Davis won \$100,000 playing the Virginia Lottery in June. He spent \$1 for a Cash 5 game ticket at a 7-Eleven in Ashburn, Va. He used the numbers on his grandmother's license plate on the car he drove to the market.

• DB Donovan Rolle participated in the 2011 and 2013 Scripps National Spelling Bee.

2017 HONORS/AWARDS

Kurt Benkert, Sr., QB

- Johnny Unitas Golden Arm Watch List
- Senior Bowl Watch List
- ACC Offensive Back of the Week (Sept. 25)
- Maxwell Award Watch List (Oct. 6)

Quin Blanding, Sr., FS

- Bednarik Award Preseason Watch List
- Bronko Nagurski Trophy Preseason Watch List
- Thorpe Award Preseason Watch List
- Lott IMPACT Trophy Watch List
- Senior Bowl Watch List
- Allstate AFCA Good Works Team
- Wuerffel Trophy Watch List
- Associated Press All-American (2nd)
- Phil Steele Preseason All-American (2nd)
- Phil Steele Preseason All-ACC (1st)
- Athlon Sports Preseason All-American (2nd)
- Athlon Sports Preseason All-ACC (1st)
- ACC Defensive Back of the Week (Oct. 9)
- ACC Defensive Back of the Week (Oct. 16)
- Lott IMPACT Trophy Quarterfinalist (Oct. 18)
- Thorpe Award Semifinalist (Oct. 23)

Andrew Brown, Sr., DE

- Senior Bowl Watch List
- Athlon Sports Preseason All-ACC (4th)

Micah Kiser, Jr., ILB

- Bednarik Award Preseason Watch List
- Bronko Nagurski Trophy Preseason Watch List
- Lott IMPACT Trophy Watch List
- Butkus Award Trophy Watch List
 Lombardi Award Watch List
- Senior Bowl Watch List
- Associated Press All-American (2nd)
- Phil Steele Preseason All-American (3rd)
- Phil Steele Preseason All-ACC (1st)
- Athlon Sports Preseason All-American (2nd)
- Athlon Preseason All-ACC (1st)
- Walter Camp National Defensive POW (Sept. 17)
- ACC Linebacker of the Week (Sept. 18)
- Lott IMPACT Trophy Player of the Week (Sept. 19)
- Campbell Trophy Semifinalist (Sept. 27)
- Associated Press Midseason All-American (2nd)
- Lott IMPACT Trophy Quarterfinalist (Oct. 18)
- Butkus Award Semifinalist (Oct. 30)
- Campbell Trophy Finalist (Nov. 1)
- ACC Linebacker of the Week (Nov. 6)
- Lott IMPACT Trophy Player of the Week (Nov. 6)
- Senior CLASS Award Finalist (Nov. 8)
- Lott IMPACT Trophy Semifinalist (Nov. 9)
- Pop Warner College Football Award Finalist (Nov. 15)
- Bobby Bowden Award Finalist (Dec. 6)

Andre Levrone, Sr., WR

ACC Receiver of the Week (Sept. 25)

Joe Reed, So., WR

- Phil Steele Preseason All-ACC (3rd) at KR
- Athlon Sports Preseason All-ACC (2nd) at KR
- ACC Specialist of the Week (Nov. 6)
- * Postseason Awards are on Page 6

HONORS/WATCH LISTS

NATIONAL AWARD WATCH LISTS

BEDNARIK AWARD

- Quin Blanding, FS
- Micah Kiser, ILB



BRONKO NAGURSKI TROPHY

- Quin Blanding, FS
- Micah Kiser, ILB



JIM THORPE AWARD

• Quin Blanding, FS



• Micah Kiser, ILB

BUTKUS AWARD

Micah Kiser, ILB



LOTT IMPACT TROPHY

- Quin Blanding, FS
- Micah Kiser, ILB



WUERFFEL TROPHY

• Quin Blanding, QB



JOHNNY UNITAS GOLDEN ARM

Kurt Benkert, QB



MAXWELL AWARD

• Kurt Benkert, QB

SENIOR BOWL

Kurt Benkert, QB
Quin Blanding, FS

Andrew Brown, DE

Micah Kiser, ILB



23

| Rushing | gp-gs | att | gain | loss | net | avg | td | lg | avg/g |
|-------------------|-------|-----|------|------|------|------|----|----|-------|
| Jordan Ellis | 12-12 | 204 | 845 | 46 | 799 | 3.9 | 6 | 25 | 66.6 |
| Olamide Zaccheaus | 12-1 | 27 | 187 | 5 | 182 | 6.7 | 1 | 56 | 15.2 |
| Joe Reed | 11-8 | 19 | 106 | 5 | 101 | 5.3 | 1 | 29 | 9.2 |
| Daniel Hamm | 12-5 | 26 | 110 | 11 | 99 | 3.8 | 1 | 16 | 8.2 |
| Chris Sharp | 12-0 | 11 | 49 | 9 | 40 | 3.6 | 1 | 9 | 3.3 |
| PK Kier | 11-1 | 6 | 32 | 0 | 32 | 5.3 | 0 | 12 | 2.9 |
| De'Vante Cross | 12-0 | 5 | 27 | 0 | 27 | 5.4 | 0 | 13 | 2.2 |
| Nash Griffin | 9-0 | 1 | 3 | 0 | 3 | 3.0 | 0 | 3 | 0.3 |
| Lamont Atkins | 12-1 | 1 | 1 | 0 | 1 | 1.0 | 0 | 1 | 0.1 |
| TEAM | 6-0 | 10 | 0 | 39 | -39 | -3.9 | 0 | 0 | -6.5 |
| Kurt Benkert | 12-12 | 61 | 130 | 189 | -59 | -1.0 | 0 | 15 | -4.9 |
| Total | 12 | 371 | 1490 | 304 | 1186 | 3.2 | 10 | 56 | 98.8 |
| Opponents | 12 | 481 | 2431 | 292 | 2139 | 4.4 | 18 | 78 | 178.2 |

| Passing | gp-gs | effic | comp-att-int | pct | yds | td | lg | avg/g |
|---------------|-------|--------|--------------|------|------|----|----|-------|
| Kurt Benkert | 12-12 | 128.06 | 282-473-8 | 59.6 | 3062 | 25 | 81 | 255.2 |
| Lindell Stone | 1-0 | 2.04 | 2-9-2 | 22.2 | 26 | 0 | 15 | 26.0 |
| TEAM | 6-0 | 0.00 | 0-1-0 | 0.0 | 0 | 0 | 0 | 0.0 |
| Total | 12 | 125.44 | 284-483-10 | 58.8 | 3088 | 25 | 81 | 257.3 |
| Opponents | 12 | 119.13 | 172-321-15 | 53.6 | 2155 | 18 | 76 | 179.6 |

| Receiving | gp-gs | no. | yds | avg | td | lg | avg/g |
|-------------------|-------|-----|------|------|----|----|-------|
| Olamide Zaccheaus | 12-1 | 80 | 833 | 10.4 | 5 | 81 | 69.4 |
| Doni Dowling | 12-2 | 48 | 632 | 13.2 | 5 | 42 | 52.7 |
| Andre Levrone | 12-7 | 31 | 662 | 21.4 | 7 | 73 | 55.2 |
| Evan Butts | 12-2 | 30 | 256 | 8.5 | 2 | 25 | 21.3 |
| Daniel Hamm | 12-5 | 22 | 100 | 4.5 | 1 | 26 | 8.3 |
| Joe Reed | 11-8 | 21 | 232 | 11.0 | 2 | 75 | 21.1 |
| Jordan Ellis | 12-12 | 20 | 118 | 5.9 | 1 | 26 | 9.8 |
| Hasise Dubois | 11-5 | 16 | 120 | 7.5 | 1 | 19 | 10.9 |
| Warren Craft | 5-0 | 5 | 55 | 11.0 | 0 | 18 | 11.0 |
| Terrell Jana | 12-1 | 2 | 21 | 10.5 | 0 | 12 | 1.8 |
| Tanner Cowley | 12-8 | 2 | 16 | 8.0 | 0 | 9 | 1.3 |
| Ben Hogg | 4-2 | 2 | 16 | 8.0 | 0 | 8 | 4.0 |
| Richard Burney | 12-3 | 2 | 8 | 4.0 | 1 | 6 | 0.7 |
| Lamont Atkins | 12-1 | 1 | 11 | 11.0 | 0 | 11 | 0.9 |
| De'Vante Cross | 12-0 | 1 | 8 | 8.0 | 0 | 8 | 0.7 |
| Chris Sharp | 12-0 | 1 | 0 | 0.0 | 0 | 0 | 0.0 |
| Total | 12 | 284 | 3088 | 10.9 | 25 | 81 | 257.3 |
| Opponents | 12 | 172 | 2155 | 12.5 | 18 | 76 | 179.6 |

| Punt Returns | no. | yds | avg | td | lg |
|-------------------|-----|-----|------|----|---------------------|
| Daniel Hamm | 21 | 100 | 4.8 | 0 | 18 |
| Total | 21 | 100 | 4.8 | 0 | 18 |
| Opponents | 24 | 314 | 13.1 | 2 | 75 |
| | | | | | |
| Interceptions | no. | yds | avg | td | lg |
| Brenton Nelson | 4 | 31 | 7.8 | 0 | 18 |
| Juan Thornhill | 4 | 4 | 1.0 | 0 | 4 |
| Quin Blanding | 4 | 72 | 18.0 | 1 | 58 |
| Chris Peace | 1 | 3 | 3.0 | 0 | 3 |
| Chris Moore | 1 | 8 | 8.0 | 0 | 8 |
| Bryce Hall | 1 | 36 | 36.0 | 0 | 36 |
| Total | 15 | 154 | 10.3 | 1 | 58 |
| Opponents | 10 | 234 | 23.4 | 4 | 45 |
| | | | | | |
| Kick Returns | no. | yds | avg | td | lg |
| Joe Reed | 26 | 743 | 28.6 | 1 | 92 |
| Daniel Hamm | 4 | 68 | 17.0 | 0 | 21 |
| Olamide Zaccheaus | 2 | 56 | 28.0 | 0 | 31 |
| Hasise Dubois | 1 | 32 | 32.0 | 0 | 32 |
| Total | 33 | 899 | 27.2 | 1 | 92 |
| Opponents | 33 | 820 | 24.8 | 0 | 76 |
| | | | | | |
| Fumble Returns | no. | yds | avg | td | lg |
| Micah Kiser | 1 | 3 | 3.0 | 0 | <u>lg</u> 3 3 |
| Total | 1 | 3 | 3.0 | 0 | 3 |
| Opponents | 1 | 13 | 13.0 | 0 | 13 |
| | | | | | |

| | | | | PAT | | | |
|-------------------|----|------|-------|------|----------|---------|-----|
| Scoring | td | fg | kick | rush | rcv pass | dxp saf | pts |
| A.J. Mejia | - | 8-11 | 36-36 | - | | | 60 |
| Jordan Ellis | 7 | - | - | - | | | 42 |
| Andre Levrone | 7 | - | - | - | | | 42 |
| Olamide Zaccheaus | 6 | - | - | - | 1 - | | 38 |
| Doni Dowling | 5 | - | - | - | | | 30 |
| Joe Reed | 4 | - | - | - | | | 24 |
| Daniel Hamm | 2 | - | - | - | | | 12 |
| Evan Butts | 2 | - | - | - | | | 12 |
| Chris Sharp | 1 | - | - | - | | | 6 |
| Quin Blanding | 1 | - | - | - | | | 6 |
| Hasise Dubois | 1 | - | - | - | | | 6 |
| Richard Burney | 1 | - | - | - | | | 6 |
| TEAM | - | - | - | - | | - 1 | 2 |
| Kurt Benkert | - | - | - | - | - 1-1 | | 0 |
| Total | 37 | 8-11 | 36-36 | - | 1 1-1 | - 1 | 286 |
| Opponents | 42 | 9-13 | 37-38 | 1-2 | - 0-2 | - 1 | 320 |

| Total Offense | g | plays | rush | pass | total | avg/g |
|-------------------|----|-------|------|------|-------|-------|
| Kurt Benkert | 12 | 534 | -59 | 3062 | 3003 | 250.2 |
| Jordan Ellis | 12 | 204 | 799 | 0 | 799 | 66.6 |
| Olamide Zaccheaus | 12 | 27 | 182 | 0 | 182 | 15.2 |
| Joe Reed | 11 | 19 | 101 | 0 | 101 | 9.2 |
| Daniel Hamm | 12 | 26 | 99 | 0 | 99 | 8.2 |
| Chris Sharp | 12 | 11 | 40 | 0 | 40 | 3.3 |
| PK Kier | 11 | 6 | 32 | 0 | 32 | 2.9 |
| De'Vante Cross | 12 | 5 | 27 | 0 | 27 | 2.2 |
| Lindell Stone | 1 | 9 | 0 | 26 | 26 | 26.0 |
| Nash Griffin | 9 | 1 | 3 | 0 | 3 | 0.3 |
| Lamont Atkins | 12 | 1 | 1 | 0 | 1 | 0.1 |
| TEAM | 6 | 11 | -39 | 0 | -39 | -6.5 |
| Total | 12 | 854 | 1186 | 3088 | 4274 | 356.2 |
| Opponents | 12 | 802 | 2139 | 2155 | 4294 | 357.8 |

| Field Goals | fg | pct. 01-19 | 20-29 | 30-39 | 40-49 | 50-99 | lg |
|----------------|----------|------------|-------|--------|-------|-------|----|
| A.J. Mejia | 8-11 | 72.7 0-0 | 5-5 | 3-3 | 0-3 | 0-0 | 38 |
| | | | | | | | |
| FG Sequence | Virginia | l | | Орро | nents | | |
| William & Mary | 42 | | | (41) | | | |
| Indiana | (22) | | | (51),(| 48) | | |
| UConn | (28) | | | - | | | |
| Boise State | - | | | - | | | |
| Duke | - | | | - | | | |
| North Carolina | (20),(27 | 7) | | 36 | | | |
| Boston College | (38) | | | (30),(| 36) | | |
| Pitt | 43 | | | 43,(3 | 0) | | |
| Georgia Tech | (36),(23 | 3),(33) | | - | | | |
| Louisville | - | | | (40),3 | 32 | | |
| Miami (Fla.) | - | | | (44) | | | |
| Virginia Tech | 41 | | | (30),3 | 32 | | |
| | | | | | | | |

| j blk | Punting | no. | yds | avg | lg | tb | fc | i20 | 50+ | blk |
|-------|--|------------------------|--------------------------|----------------------|--------------|------------------|--------------|------------|-------|-------------------|
| 3 0 | Lester Coleman | 71 3 | 3123 | 44.0 | 63 | 8 | 14 | 28 | 23 | 0 |
| | TEAM | 3 | 37 | 12.3 | 37 | 0 | 0 | 0 | 0 | 3 |
| | Total | 74 3 | 3160 | 42.7 | 63 | 8 | 14 | 28 | 23 | 3 |
| | Opponents | 68 2 | 2672 | 39.3 | 59 | 8 | 23 | 20 | 8 | 2 |
| | | | | | | | | | | |
| | Kickoffs | no. | yds | avg | tb | ob | retr | n r | net y | /dln |
| | Kickoffs Brian Delaney | - | | avg 62.7 | | ob 2 | retr | n r | net y | /dln |
| | | - | 3384 | | | | retr | <u>ı</u> r | net y | <u>/dln</u> |
| | Brian Delaney | - | 3384 55 | 62.7 | 20 | 2 | retr | <u>n</u> r | net y | <u>/dln</u> |
| | Brian Delaney A.J. Mejia | 54 3 1 1 | 3384 55 65 | 62.7 55.0 65.0 | 20 0 | 2 0 0 | retr 24.8 | | | <u>/dln</u> 26 |
| | Brian Delaney A.J. Mejia Andrew King | 54 3 1 1 56 3 | 3384 55 65 3504 | 62.7 55.0 65.0 | 20 0 0 | 2 0 0 2 | | 3 39 | 9.0 | |

Numbers in (parentheses) indicate field goal was made.

| Team Statistics | VA | OPP |
|--|--------------|-------------|
| SCORING | 286 | 320 |
| Points Per Game | 23.8 | 26.7 |
| Points Off Turnovers | 35 | 66 |
| FIRST DOWNS | 230 | 221 |
| Rushing | 74 | 102 |
| Passing | 134 | 101 |
| Penalty | 22 | 18 |
| RUSHING YARDAGE | 1186 | 2139 |
| Yards gained rushing | 1490 | 2431 |
| Yards lost rushing | 304 | 292 |
| Rushing Attempts | 371 | 481 |
| Average Per Rush | 3.2 | 4.4 |
| Average Per Game | 98.8 | 178.2 |
| TDs Rushing | 10 | 18 |
| PASSING YARDAGE | 3088 | 2155 |
| Comp-Att-Int | 284-483-10 | 172-321-15 |
| Average Per Pass | 6.4 | 6.7 |
| Average Per Catch | 10.9 | 12.5 |
| Average Per Game | 257.3 | 179.6 |
| TDs Passing | 257.5 | 18 |
| TOTAL OFFENSE | 4274 | 4294 |
| | | |
| Total Plays | 854 | 802 |
| Average Per Play | 5.0 | 5.4 |
| Average Per Game | 356.2 | 357.8 |
| KICK RETURNS: #-Yards | 33-899 | 33-820 |
| PUNT RETURNS: #-Yards | 21-100 | 24-314 |
| INT RETURNS: #-Yards | 15-154 | 10-234 |
| KICK RETURN AVERAGE | 27.2 | 24.8 |
| PUNT RETURN AVERAGE | 4.8 | 13.1 |
| INT RETURN AVERAGE | 10.3 | 23.4 |
| FUMBLES-LOST | 21-6 | 15-3 |
| PENALTIES-Yards | 59-552 | 63-564 |
| Average Per Game | 46.0 | 47.0 |
| PUNTS-Yards | 74-3160 | 68-2672 |
| Average Per Punt | 42.7 | 39.3 |
| Net punt average | 36.3 | 35.5 |
| KICKOFFS-Yards | 56-3504 | 62-3775 |
| Average Per Kick | 62.6 | 60.9 |
| Net kick average | 39.0 | 35.9 |
| TIME OF POSSESSION/Game | 31:30 | 28:30 |
| 3RD-DOWN Conversions | 78/196 | 60/172 |
| 3rd-Down Pct | 40% | 35% |
| 4TH-DOWN Conversions | 10/25 | 12/23 |
| 4th-Down Pct | 40% | 52% |
| SACKS BY-Yards | 27-191 | 30-188 |
| MISC YARDS | 0 | 0 |
| TOUCHDOWNS SCORED | 37 | 42 |
| FIELD GOALS-ATTEMPTS | 8-11 | 9-13 |
| ON-SIDE KICKS | 0-2 | 0-1 |
| RED-ZONE SCORES | (26-33) 79% | (26-37) 70% |
| | | |
| RED-ZONE TOUCHDOWNS | (18-33) 55% | (21-37) 57% |
| PAT-ATTEMPTS | (36-36) 100% | (37-38) 97% |
| ATTENDANCE | 275788 | 225038 |
| Games/Avg Per Game Neutral Site Games | 7/39398 | 5/45008 |
| | | 0/0 |

| Score by Quarters | 1st | 2nd | 3rd | 4th | от | Total |
|-------------------|-----|-----|-----|-----|----|-------|
| Virginia | 52 | 96 | 71 | 67 | 0 | 286 |
| Opponents | 59 | 79 | 102 | 80 | 0 | 320 |

DEFENSIVE STATISTICS

| | | | | Та | ackles | | Sacks | Pass | defense | | Fumbles | | blkd | |
|----|-------------------|-------|-------|-----|--------|----------|--------|---------|---------|-----|---------|----|------|----------|
| ## | Defensive Leaders | gp-gs | ua | а | tot | tfl/yds | no-yds | int-yds | brup | qbh | rcv-yds | ff | kick | saf |
| 53 | Micah Kiser | 12-12 | 49 | 85 | 134 | 9.5-42 | 5.0-36 | | 4 | 2 | 2-3 | | | |
| 3 | Quin Blanding | 12-12 | 54 | 67 | 121 | 3.5-7 | | 4-72 | 2 | 1 | | - | | |
| 37 | Jordan Mack | 12-12 | 37 | 68 | 105 | 7.0-33 | 3.0-22 | | | 1 | | 2 | | |
| 13 | Chris Peace | 12-12 | 29 | 31 | 60 | 10.5-65 | 7.5-60 | 1-3 | 2 | 2 | | 2 | | |
| 28 | Brenton Nelson | 12-12 | 31 | 27 | 58 | 2.0-3 | | 4-31 | 6 | | • | | | |
| 21 | Juan Thornhill | 11-11 | 39 | 14 | 53 | 1.5-5 | 0.5-2 | 4-4 | 12 | | | - | | |
| 58 | Eli Hanback | 12-12 | 17 | 36 | 53 | 5.5-19 | 1.5-9 | | - | | • | | | |
| 34 | Bryce Hall | 12-12 | 25 | 18 | 43 | 3.0-15 | 1.0-5 | 1-36 | 8 | | | 1 | | |
| 9 | Andrew Brown | 12-12 | 16 | 26 | 42 | 9.0-32 | 3.0-21 | | | 3 | | 1 | | |
| 17 | Malcolm Cook | 8-5 | 18 | 21 | 39 | 3.5-10 | 1.5-7 | | | | | - | | |
| 39 | Chris Moore | 11-6 | 19 | 19 | 38 | 2.0-4 | | 1-8 | 2 | 1 | | | | |
| 29 | Joey Blount | 12-1 | 11 | 17 | 28 | | | | 1 | | | - | | |
| 99 | Juwan Moye | 12-5 | 7 | 11 | 18 | 1.5-5 | 0.5-5 | | | 2 | | | | |
| 91 | Mandy Alonso | 10-3 | 5 | 7 | 12 | 0.5-1 | 0.5-1 | | | | | | | |
| 38 | Charles Snowden | 9-0 | 6 | 5 | 11 | 2.0-13 | 1.5-11 | | | 1 | | 1 | 1 | |
| 90 | Steven Wright | 11-3 | 5 | 2 | 7 | 2.0-13 | 1.0-12 | - | | | | | | |
| 25 | Lamont Atkins | 12-1 | 3 | 3 | 6 | | | | | | | | | |
| 22 | Daniel Hamm | 12-5 | 2 | 3 | 5 | | | | | | | | | |
| 40 | C.J. Stalker | 8-1 | 4 | 1 | 5 | | | | | | | | | |
| 31 | Chris Sharp | 12-0 | 3 | | 3 | | | | | | | 1 | _ | |
| 33 | Zane Zandier | 11-0 | 1 | 2 | 3 | | | | | | | | | |
| 15 | De'Vante Cross | 12-0 | 2 | 1 | 3 | | | | | | | | | |
| 2 | Joe Reed | 11-8 | 1 | 2 | 3 | | | | | | | | | |
| 82 | Braedon Urie | 5-0 | | 2 | 2 | | | | | | | | | |
| 20 | Nick Grant | 11-0 | 1 | 1 | 2 | | | | | | | | | |
| 44 | Tanner Cowley | 12-8 | 2 | | 2 | | | | | | | | | |
| 43 | Elliott Brown | 9-0 | _ | 2 | 2 | 1.0-1 | 0.5-0 | | | | | | 1 | |
| 56 | Matt Gahm | 6-0 | 1 | 1 | 2 | | | - | | | | | - | |
| 57 | James Trucilla | 6-0 | 2 | | 2 | | | | | | | | | |
| 41 | Germane Crowell | 3-0 | | 1 | 1 | - | | - | 1 | | | | | |
| 4 | Olamide Zaccheaus | 12-1 | 1 | | 1 | | | | | | | | | |
| 18 | Ben Hogg | 4-2 | 1 | | 1 | | | | | | | | | |
| 5X | 00 | 1-1 | 1 | • | 1 | - | | • | • | | • | - | • | • |
| 11 | Joe Spaziani | 12-0 | 1 | | 1 | | | | | | 1-0 | | | |
| 5 | Doni Dowling | 12-2 | 1 | • | 1 | | | • | • | | | - | • | • |
| 47 | Lester Coleman | 12-0 | | 1 | 1 | • | | • | | | • | | | |
| 98 | John Kirven | 10-0 | | 1 | 1 | • | | • | • | | • | - | • | • |
| 32 | Darrius Bratton | 9-0 | • | 1 | 1 | | | • | | · | • | - | • | · |
| | TEAM | 6-0 | • | | | - | • | - | • | • | • | - | • | 1 |
| | C. Baumgardner | 2-0 | | | • | - | • | • | 1 | • | • | • | • | 1 |
| 33 | Total | 12 | . 395 | 476 | . 871 | . 64-268 | 27-191 | 15-154 | 39 | 13 | 3-3 | 8 | . 2 | <u> </u> |
| | Opponents | 12 | 418 | 434 | 852 | 73-294 | 30-188 | 10-234 | 44 | 18 | 6-13 | 17 | 2 | 1 |
| | Opponents | 12 | 410 | 434 | 052 | 75-294 | 30-100 | 10-234 | 44 | 10 | 0-13 | 17 | 5 | |

GAME-BY-GAME STARTERS OFFENSE

| | - | | | | | | | | | | |
|----------------|-----------|---------------|----------|---------------|---------|---------|----------------|---------|-------|--------------|------------|
| Game | WR | LT | LG | с | RG | RT | FB/RB/WR | QB | ТВ | FB/TE/WR | WR/TE |
| William & Mary | Levrone | Reinkensmeyer | Montelus | Fieler | Proctor | Pertile | Ellis (RB) | Benkert | Hamm | Hogg (WR) | Reed |
| Indiana | Cowley | English | Montelus | Fieler | Proctor | Pertile | Dowling (WR) | Benkert | Ellis | Burney (TE) | Reed |
| UConn | Levrone | English | Montelus | Reinkensmeyer | Fieler | Pertile | Ellis (RB) | Benkert | Hamm | Cowley (TE) | Dubois |
| at Boise State | Hogg | English | Montelus | Reinkensmeyer | Fieler | Pertile | Ellis (RB) | Benkert | Hamm | Cowley (TE) | Dubois |
| Duke | Levrone | English | Montelus | Reinkensmeyer | Fieler | Pertile | Cowley (WR) | Benkert | Ellis | Burney (TE) | Dubois |
| at UNC | Levrone | English | Montelus | Reinkensmeyer | Fieler | Pertile | Peacock (FB) | Benkert | Ellis | Burney (TE) | Jana |
| Boston College | e Levrone | English | Montelus | Reinkensmeyer | Fieler | Pertile | Peacock (FB) | Benkert | Ellis | Cowley (TE) | Reed |
| at Pitt | Levrone | English | Proctor | Reinkensmeyer | Fieler | Pertile | Ellis (RB) | Benkert | Hamm | Cowley (TE) | Reed |
| Georgia Tech | Reed | Reinkensmeyer | Proctor | Fieler | Knutson | Pertile | Kier (RB) | Benkert | Ellis | Cowley (TE) | Butts (TE) |
| at Louisville | Reed | English | Knutson | Fieler | Proctor | Pertile | Atkins (RB) | Benkert | Ellis | Dowling (WR) | Dubois |
| at Miami | Levrone | English | Montelus | Reinkensmeyer | Fieler | Glaser | Zaccheaus (WR) | Benkert | Ellis | Butts (TE) | Levrone |
| Virginia Tech | Dubois | English | Montelus | Reinkensmeyer | Fieler | Glaser | Hamm (RB) | Benkert | Ellis | Cowley (TE) | Reed |
| | | | | | | | | | | | |

DEFENSE

| Game | DE | NT | DE/CB | WLB | BLB | MLB | SLB/CB | СВ | FS | SABRE | CB |
|----------------|-------------|---------|------------|-------|------|-------|------------|-----------|----------|-------------|----------|
| William & Mar | y Brown, A. | Hanback | Nelson, B. | Peace | Mack | Kiser | Cook | Harris | Blanding | Thornhill | Hall, B. |
| Indiana | Brown, A. | Hanback | Moye | Peace | Mack | Kiser | Moore (CB) | Thornhill | Blanding | Nelson, B. | Hall, B. |
| UConn | Brown, A. | Hanback | Moye | Peace | Mack | Kiser | Cook | Thornhill | Blanding | Nelson, B. | Hall, B. |
| at Boise State | Brown, A. | Hanback | Wright | Peace | Mack | Kiser | Moore (CB) | Thornhill | Blanding | Nelson, B. | Hall, B. |
| Duke | Bown, A. | Hanback | Wright | Peace | Mack | Kiser | Moore (CB) | Thornhill | Blanding | Nelson, B. | Hall, B. |
| at UNC | Brown, A. | Hanback | Wright | Peace | Mack | Kiser | Moore (CB) | Thornhill | Blanding | Nelson, B. | Hall, B. |
| Boston College | e Brown, A. | Hanback | Moye | Peace | Mack | Kiser | Stalker | Thornhill | Blanding | Nelson, B. | Hall, B. |
| at Pitt | Brown, A. | Hanback | Moye | Peace | Mack | Kiser | Cook | Blount | Blanding | Nelson, B. | Hall, B. |
| Georgia Tech | Brown, A. | Hanback | Alonso | Peace | Mack | Kiser | Cook | Thornhill | Blanding | Nelson, B. | Hall, B. |
| at Louisville | Brown, A. | Hanback | Moye | Peace | Mack | Kiser | Cook | Thornhill | Blanding | Nelson, B. | Hall, B. |
| at Miami | Brown, A. | Hanback | Alonso | Peace | Mack | Kiser | Moore (CB) | Thornhill | Blanding | Nelson, B. | Hall, B. |
| Virginia Tech | Brown, A. | Hanback | Alonso | Peace | Mack | Kiser | Moore (CB) | Thornhill | Blanding | Nelson, Ba. | |

STATISTICAL LEADERS

| Game | Rushing (AttYds-TD) | Passing (C-A-I-Y-TD) | Receiving (RecYdsTD) | Tackles Total (S-A-T) |
|-------------------|---------------------|-------------------------|----------------------|-----------------------|
| William & Mary | Ellis (20-80-1) | Benkert (27-39-0-262-3) | Dowling (6-76-0) | Cook (5-8-13) |
| Indiana | Ellis (14-44-1) | Benkert (39-66-0-259-1) | Zaccheaus (12-72-0) | Mack (7-9-16) |
| UConn | Ellis (20-95-1) | Benkert (30-40-1-455-3) | Dowling (6-136-1) | Kiser (7-8-15) |
| at Boise State | Ellis (24-93-2) | Benkert (19-29-0-273-3) | Levrone (5-141-2) | Blanding (8-2-10) |
| Duke | Ellis (25-96-0) | Benkert (24-43-2-182-3) | Zaccheaus (8-69-1) | Kiser (3-7-10) |
| | | | | Mack (3-7-10) |
| at North Carolina | Ellis (27-136-0) | Benkert (19-31-0-249-2) | Zaccheaus (5-100-1) | Blanding (5-5-10) |
| Boston College | Ellis (12-58-0) | Benkert (17-33-1-126-0) | Zaccheaus (6-57-0) | Blanding (6-7-13) |
| at Pitt | Ellis (15-58-0) | Benkert (22-42-1-212-2) | Zaccheaus (8-80-0) | Blanding (5-4-9) |
| Georgia Tech | Ellis (13-48-0) | Benkert (21-43-1-260-3) | Zaccheaus (9-98-0) | Kiser (5-13-18) |
| at Louisville | Ellis (13-58-1) | Benkert (19-36-1-214-1) | Levrone (6-92-0) | Blanding (5-4-9) |
| | | | | Kiser (4-5-9) |
| | | | | Mack (4-5-9) |
| at Miami | Zaccheaus (5-29-0) | Benkert (28-37-1-384) | Dowling (7-70-0) | Kiser (3-6-9) |
| Virginia Tech | Ellis (10-9-0) | Benkert (17-34-0-186) | Zaccheaus (4-39-0) | Kiser (5-14-19) |
| | | | | |

DRIVE ANALYSIS

| UVA | Opp. | |
|--------|---------------------------|--|
| 161 | 158 | |
| 31 | 42 | |
| 17 | 21 | |
| own 31 | own 26 | |
| 50 | 53 | |
| | 161 31 17 own 31 | 161 158 31 42 17 21 own 31 own 26 |

TURNOVER SUMMARY

| | UVA | Opp. |
|-----------------------------------|-----|------|
| Turnovers Gained | 18 | 16 |
| led to touchdown | 4 | 9 |
| led to field goal | 2 | 1 |
| led to punt | 7 | 3 |
| other (end of game/half, | 5 | 3 |
| downs, turnover, missed FG, etc.) | | |

| | WHAT HAPPENS ON 1ST DOWN | | | | | | | | | | | | | | | | |
|-------------------------------|-----------------------------------|----------------------------------|--------------------|----------------------------------|--------------|----------------------------------|--------------------------|---------------------|----------------------------------|---------------------------------|-------------------|--------------------|-----------|-----------------------|--------------------|----------------------------------|------------------------------------|
| Team VIRGINIA Opponents | Plays 355 345 | Yar 1,8 2,04 | 96 | Avg. 5.3 5.9 | 1 | ush 1 56 233 | Yar 61 1,20 | 7 | Avg. 4.0 5.2 | Pct 43. 67. | 9 | Pass 199 112 | | Yards 1,279 836 | | Avg. 6.4 7.5 | Pct. 56.1 32.5 |
| | | - | | | | | | | | | | | | | | | |
| | 3RD DOWN CONVERSIONS | | | | | | | | | | | | | | | | |
| 3rd down a VIRGINIA | | 2 511-19 | 3 | 4 10-18 | 5 7-13 | 6 5-15 | 7 3-14 | <u>8</u> 4-14 | 9 3-9 | <u>10</u> 7-14 | <u>11</u> 0-8 | 12 1-2 | 13 0-5 | <u>14</u> 1-4 | <u>15+</u> 1-17 | Total 78-196 | Pct. .398 |
| Opponent | | 11-22 | 7-10 5-6 | 6-16 | 8 -15 | 2-11 | 5-14 7-21 | 4-14 2-14 | 3-9 7-17 | 2-16 | 0-0 1-3 | 0-2 | 0-2 | 0-1 | 1-17 | 60-172 | .349 |
| opponent | 014 | 11 22 | 50 | 0 10 | 015 | 2 1 1 | / 21 | 2 17 | , , , | 2 10 | 15 | 02 | 02 | 01 | | 00 172 | .545 |
| 3rd down a | nd1 | 2 | 3 | 4 | 5 | 6 | 7 | 8 | 9 | 10 | 11 | 12 | 13 | 14 | 15+ | | |
| VIRGINIA | 76.0 | 57.9 | 38.9 | | 53.8 | 33.3 | 21.4 | 28.6 | 33.3 | 50.0 | 0.0 | 50 | 0.0 | 25.0 | 5.9 | _ | |
| Opponent% | 57.1 | 50.0 | 83.3 | 37.5 | 53.3 | 18.2 | 33.3 | 14.3 | 41.2 | 12.5 | 33.3 | 0.0 | 0.0 | 0.0 | 9.1 | | |
| | | | | | | | | | | | | | | | | | |
| Virginia Game-by-Game | | | | | | | | | | | | | | | | | |
| 3rd down a | | 2 | 3 | 4 | 5 | 6 | 7 | 8 | 9 | 10 | 11 | 12 | 13 | 14 | 15+ | Total | Pct. |
| W&M | 2-2 | 1-2 | 0-2 | 1-1 | 1-1 | 2-3 | 0-1 | 1-1 | 0-1 | 0-0 | 0-1 | 0-0 | 0-0 | 1-1 | 0-2 | 9-18 | .500 |
| Indiana | 3-3 | 1-2 | 2-4 | 2-5 | 0-0 | 1-3 | 0-1 | 0-1 | 1-2 | 0-1 | 0-1 | 0-0 | 0-0 | 0-0 | 0-1 | 10-24 | .417 |
| UConn | 1-1 | 0-0 | 0-0 | 2-2 | 1-1 | 1-1 | 1-2 | 0-1 | 0-0 | 0-0 | 0-1 | 0-0 | 0-0 | 0-1 | 1-2 | 7-12 | .583 |
| Boise State | 2-2 | 4-4 | 0-1 | 0-0 | 1-1 | 0-2 | 0-0 | 2-2 | 0-2 | 0-0 | 0-0 | 0-0 | 0-1 | 0-0 | 0-0 | 9-15 | .600 |
| Duke | 2-3 | 1-1 | 1-3 | 0-1 | 0-1 | 0-2 | 1-2 | 0-1 | 1-1 | 1-1 | 0-0 | 1-1 | 0-0 | 0-1 | 0-0 | 8-18 | .444 |
| UNC | 2-3 | 0-2 | 0-0 | 1-2 | 0-1 | 0-0 | 0-2 | 0-0 | 0-0 | 1-2 | 0-1 | 0-0 | 0-1 | 0-0 | 0-2 | 4-16 | .250 |
| BC | 4-4 | 0-0 | 0-1 | 0-0 | 1-1 | 0-2 | 0-1 | 0-1 | 0-0 | 2-3 | 0-1 | 0-0 | 0-0 | 0-1 | 0-1 | 7-16 | .438 |
| Pitt | 0-3 | 3-3 | 1-1 | 1-2 | 1-3 | 0-0 | 0-2 | 0-1 | 0-0 | 0-1 | 0-0 | 0-0 | 0-0 | 0-0 | 0-1 | 6-17 | .353 |
| GT | 1-1 | 0-2 | 2-3 | 0-1 | 0-2 | 0-0 | 0-0 | 0-3 | 0-1 | 1-2 | 0-0 | 0-0 | 0-0 | 0-0 | 0-2 | 4-17 | .235 |
| Louisville | 1-1 | 0-1 | 0-0 | 1-1 | 1-1 | 0-1 | 0-2 | 0-1 | 1-1 | 2-3 | 0-0 | 0-1 | 0-0 | 0-0 | 0-2 | 6-15 | .400 |
| Miami | 0-1 | 0-1 | 1-3 | 1-1 | 1-1 | 0-1 | 1-1 | 0-0 | 0-0 | 0-0 | 0-0 | 0-0 | 0-1 | 0-0 | 0-3 | 4-13 | .308 |
| Virginia Tech | 1-1 ו | 1-1 | 0-0 | 1-2 | 0-0 | 0-0 | 0-1 | 1-2 | 0-1 | 0-2 | 0-2 | 0-0 | 0-2 | 0-0 | 0-1 | 4-15 | .267 |
| Opponent (| Game-b | v-Game | e | | | | | | | | | | | | | | |
| 3rd down a | | 2 | 3 | 4 | 5 | 6 | 7 | 8 | 9 | 10 | 11 | 12 | 13 | 14 | 15+ | Total | Pct. |
| W&M | 0-1 | 0-2 | 1-1 | 0-0 | 0-1 | 0-2 | 0-1 | 0-0 | 0-1 | 0-1 | 0-0 | 0-1 | 0-0 | 0-0 | 0-0 | 1-11 | .091 |
| Indiana | 0-0 | 2-2 | 0-0 | 1-2 | 0-0 | 0-1 | 0-3 | 0-1 | 0-1 | 1-4 | 0-0 | 0-0 | 0-1 | 0-0 | 0-0 | 4-15 | .267 |
| UConn | 0-0 | 2-4 | 0-0 | 1-1 | 0-0 | 0-1 | 1-3 | 0-0 | 0-1 | 1-1 | 0-0 | 0-0 | 0-0 | 0-0 | 0-0 | 5-11 | .455 |
| Boise State | 0-2 | 1-1 | 0-0 | 0-1 | 0-1 | 0-1 | 1-2 | 0-1 | 1-1 | 0-3 | 0-1 | 0-0 | 0-0 | 0-0 | 1-2 | 4-16 | .250 |
| Duke | 1-1 | 1-2 | 0-0 | 1-2 | 1-1 | 0-1 | 0-1 | 0-2 | 1-1 | 0-4 | 0-0 | 0-0 | 0-1 | 0-0 | 0-1 | 5-17 | .294 |
| UNC | 1-2 | 0-1 | 0-0 | 0-1 | 1-1 | 0-1 | 1-2 | 0-0 | 0-2 | 0-0 | 0-1 | 0-0 | 0-0 | 0-0 | 0-0 | 3-11 | .273 |
| BC | 1-1 | 1-2 | 0-0 | 1-1 | 3-4 | 2-3 | 0-1 | 0-2 | 2-4 | 0-0 | 0-0 | 0-0 | 0-0 | 0-0 | 0-1 | 10-19 | .526 |
| Pitt | 1-1 | 1-2 | 1-1 | 0-1 | 0-0 | 0-0 | 1-2 | 0-2 | 0-0 | 0-1 | 1-2 | 0-0 | 0-0 | 0-0 | 0-0 | 5-12 | .417 |
| GT | 1-1 | 1-1 | 1-1 | 0-1 | 1-3 | 0-0 | 2-3 | 0-2 | 0-1 | 0-2 | 0-0 | 0-0 | 0-0 | 0-0 | 0-2 | 6-17 | .353 |
| Louisville | 1-1 | 1-2 | 1-1 | 0-2 | 0-0 | 0-0 | 0-2 | 0-0 | 1-1 | 0-0 | 0-0 | 0-0 | 0-0 | 0-0 | 0-2 | 4-11 | .364 |
| Miami | 0-1 | 0-1 | 0-0 | 0-1 | 2-2 | 0-0 | 0-0 | 2-3 | 2-3 | 0-0 | 0-0 | 0-0 | 0-0 | 0-0 | 0-2 | 6-13 | .462 |
| Virginia Tech | n 2-3 | 1-2 | 1-2 | 2-3 | 0-2 | 0-1 | 1-1 | 0-1 | 0-1 | 0-0 | 0-0 | 0-0 | 0-0 | 0-1 | 0-1 | 7-18 | .389 |
| | | | | | | NI | | | | | | | | LTIES | | | |
| | STARTING FIELD POSITION | | | | | | | | | | | | PENA | EHES | | | |

WILLAT LLA DDENIC ON 1CT DOWN

| UVA Avg | . Start | Opp. Avg. Start | UVA Advantage |
|----------------------|---------|-----------------|---------------|
| W&M | 37 | 21 | +16 |
| Indiana | 25 | 34 | -9 |
| UConn | 23 | 29 | -6 |
| BSU | 35 | 22 | +13 |
| Duke | 32 | 30 | +2 |
| UNC | 27 | 25 | +2 |
| BC | 28 | 25 | +3 |
| UP | 37 | 24 | +13 |
| Georgia Tech | 38 | 28 | +10 |
| Louisville | 30 | 32 | -2 |
| Miami | 28 | 38 | -10 |
| Virginia Tech | 21 | 34 | -13 |
| Totals (per gm avg.) | 30.1 | 26.4 | +(3.7) |

| PENALITES | | | | | | | | | |
|----------------------|-------|--------------|-------------|--|--|--|--|--|--|
| UVA Pe | nYds. | Opp. PenYds. | UVA Yd Diff | | | | | | |
| W&M | 3-15 | 2-10 | +5 | | | | | | |
| Indiana | 5-36 | 7-78 | -52 | | | | | | |
| UConn | 9-109 | 1-5 | +104 | | | | | | |
| BSU | 3-23 | 9-64 | -41 | | | | | | |
| Duke | 7-67 | 7-68 | -1 | | | | | | |
| UNC | 6-54 | 6-52 | +2 | | | | | | |
| BC | 1-15 | 5-52 | -37 | | | | | | |
| UP | 3-45 | 6-65 | -20 | | | | | | |
| Georgia Tech | 4-25 | 6-45 | -20 | | | | | | |
| Louisville | 8-73 | 6-65 | +8 | | | | | | |
| Miami | 6-40 | 4-40 | +0 | | | | | | |
| Virginia Tech | 5-50 | 4-20 | +30 | | | | | | |
| Totals (per gm avg.) | 45.2 | 47 | -1.8 | | | | | | |

- --

. .

Opponent W&M

<u>Indiana</u>

UConn

Duke UNC

Pitt GT

Louisville Miami

Virginia Tech

Boise State

Boston College

SEASON ANALYSIS

TAKEAWAYS & TURNOVERS

| | PLAYS | 5 PER | DRIVE |
|--|-------|-------|-------|
|--|-------|-------|-------|

| Virginia | | | |
|----------------|------------|--------|------|
| Opponent | Off. Plays | Drives | Avg. |
| W&M | 72 | 12 | 6.00 |
| Indiana | 91 | 15 | 6.07 |
| UConn | 71 | 10 | 7.10 |
| Boise State | 69 | 15 | 4.6 |
| Duke | 81 | 15 | 5.4 |
| UNC | 78 | 12 | 6.5 |
| Boston College | 68 | 13 | 5.23 |
| Pitt | 73 | 12 | 6.08 |
| GT | 68 | 18 | 3.78 |
| Louisville | 64 | 13 | 4.92 |
| Miami | 65 | 14 | 4.64 |
| Virginia Tech | 54 | 11 | 4.91 |

Off. Plays

54 71

67 77

74 53 71

58 74

69

60

74

| | | • | | | | |
|---|---|--|---|---|--|---|
| | Oppoñent W&M Indiana UConn UConn | ia Takeaway Interception by Interception by Interception by Fumble Recove Interception by Interception by | Peace Thornhill Nelson ry by Kiser Nelson Blanding Hall Moore Nelson Blanding Blanding Nelson ry by Kiser ry by Spaziar Blanding Thornhill | 1 3 2 | YdLine W28 I44 V1 V0 V43 V42 V40 V42 V40 V12 N42 P43 V42 V42 V26 L33 V37 V11 V41 points) | Result TD Punt FG Punt TD Interception FG TD FUNT Fumble Interception Fumble Punt Missed FG |
| - | Iotais | 10 lakeaways | , J I D, J | 10(57 | points) | |
| | Virgin Opponent UConn Duke Duke UNC BC BC Pitt GT GT UL UL UL Miami Miami Miami VT Totals | Takeaway Interception by Interception by Interception by Interception by Interception by Interception by Interception by Interception by Fumble by Benl Interception by Interception by Fumble by Zacc Interception by Fumble by Zacc Interception by Fumble by Zacc Interception by Fumble by Sact Interception by Fumble by Shar 17 Turnovers | Benkert Benkert Benkert Stone Stone Benkert heus Benkert kert Benkert heus Benkert heus Benkert | Qtr 3 1 4 4 1 2 3 1 2 3 3 D, 1 FG | YdLine C0 D49 V42 N27 B45 V40 B47 P33 V14 V40 V40 V40 V40 M45 V36 V30 V40 (66 points) | Result Downs Punt TD Downs TD TD TD TD FG TD FG TD TD TD TD |
| _ | Se | keaways st Quarter cond Quarter | 5 4 | | Turnovers First Quar Second Qi | uarter 3 |

| OFFENSIVE TD BREAKDOWN | | | | | | | | |
|------------------------|-----------|-------------------|--|--|--|--|--|--|
| YARDS | No. of TD | No. of TD Drives | | | | | | |
| 1-10 | 13 | 0 | | | | | | |
| 11-20 | 5 | 0 | | | | | | |
| 21-30 | 6 | 3 | | | | | | |
| 31-40 | 5 | 1 | | | | | | |
| 41-50 | 1 | 1 | | | | | | |
| 51-60 | 1 | 8 | | | | | | |
| 61-70 | 1 | 6 | | | | | | |
| 71-80 | 2 | 10 | | | | | | |
| 81-90 | 1 | 5 | | | | | | |
| 91-99 | 0 | 1 | | | | | | |
| POSS. TIME | TD Drives | Plays on TD Drive | | | | | | |
| 0:01-0:30 | 3 | 1:2 | | | | | | |
| 0:31-1:00 | 4 | 2:5 | | | | | | |
| 1:01-1:30 | 2 | 3:1 | | | | | | |
| 1:31-2:00 | 3 | 4:1 | | | | | | |
| 2:01-3:00 | 8 | 5:1 | | | | | | |
| 3:01-4:00 | 6 | 6:6 | | | | | | |
| 4:01-5:00 | 3 | 7:4 | | | | | | |
| | | | | | | | | |

3

1

2

0

| First Half Takeaways | 9 | First Half Turnovers | 8 |
|-----------------------|----|-----------------------|----|
| First Quarter | 5 | First Quarter | 5 |
| Second Quarter | 4 | Second Quarter | 3 |
| Second Half Takeaways | 9 | Second Half Turnovers | 8 |
| Third Quarter | 6 | Third Quarter | 5 |
| Fourth Quarter | 3 | Fourth Quarter | 3 |
| Total Takeaways | 18 | Total Turnovers | 16 |
| INT | 15 | INT | 10 |
| FR | 3 | FR | 6 |

TOP DRIVES

Avg. 4.91 5.07

6.70

4.63

4.42 5.92 5.27 4.35

5.30

4.29

6.17

8:3

9:4

10:2

11+:6

5.5

Drives

<u>1</u>1 14

10

14

16

12 12

11 17

13

14

12

| PLAYS | GAME | RESULT | YARDS | GAME | RESULT | TIME | GAME | RESULT |
|-------|-----------|--------|-------|-------------|--------|---------|-------|--------|
| 1. 18 | UConn | TD | 1. 92 | Miami | TD | 1. 9:46 | UConn | TD |
| 18 | UNC | FG | 2. 89 | UConn | TD | 2 8:36 | UNC | Fumble |
| 3. 15 | UNC | Fumble | 3. 88 | UConn | TD | 3. 8:08 | UNC | FG |
| 4. 14 | BC | TD | 88 | Boise State | TD | 4. 6:05 | Duke | TD |
| 5. 13 | Two Times | | 5. 87 | UConn | FG | 5. 6:34 | Pitt | Downs |

Total TD Drive Time: 1:47:30 / 6,450 seconds

Total Offensive TD: 35

AVG TD Time: 3:04.283

Shortest TD Drive, Yards: 25 (vs W&M, Ellis 1-yd pass, 7 plays, 3:33) Longest TD Drive, Yards: 92 (vs Miami, Reed 75-yd pass, 4 plays, 2:25)

Shortest TD Drive Time: 0:06 (vs Boise State, Zaccheus 56-yd run, 1 play, 56 yards) Longest TD Drive Time: 9:46 (vs UConn, Hamm 3-yd run, 18 plays, 88 yards) Most Plays on TD Drive: 18 (vs UConn, Hamm 3-yd run, 88 yards, 9:46) Fewest Plays on TD Drive: 1 (2 times- once vs Boise State, once vs UNC)

5:01-6:00

6:01-7:00

7:01+

0T

SCORING DRIVES

VIRGINIA SCORING CHARTS

Total Scoring Drives: 43

• Other Scores: 1 interception for a TD, 1 kick return for a TD, 1 safety

| Qtr. | Орр. | Scoring Play | Plays | Yards | ТОР |
|------|-------|--|-------|-------|------|
| 1 | W&M | 1-yard run Jordan Ellis | 13 | 80 | 5:40 |
| 2 | W&M | 34-yard Andre Levrone TD from Benkert | 7 | 70 | 2:28 |
| 3 | W&M | 17-yard Olamide Zaccheaus TD from Benkert | 6 | 56 | 3:09 |
| 4 | W&M | 1-yard Jordan Ellis TD from Benkert | 7 | 25 | 3:33 |
| 2 | IND | 22-yard field goal by A.J. Mejia | 7 | 20 | 2:44 |
| 3 | IND | 12-yard run Jordan Ellis | 8 | 55 | 2:38 |
| 4 | IND | 7-yard Joe Reed TD from Benkert | 10 | 75 | 3:08 |
| 1 | | 3-yard run Daniel Hamm | 18 | 88 | 9:46 |
| 2 | | 28- yard field goal by A.J. Mejia | 12 | 87 | 5:08 |
| 2 | UCONN | 42-yard Doni Dowling TD from Benkert | 2 | 67 | 0:26 |
| 2 | UCONN | 7-yard run Jordan Ellis | 6 | 53 | 1:48 |
| 3 | UCONN | 30- yard Olamide Zaccheaus TD from Benkert | : 9 | 89 | 4:46 |
| 4 | | 73-yard Andre Levrone TD from Benkert | 2 | 75 | 0:56 |
| 1 | BSU | 2-yard run Jordan Ellis | 9 | 53 | 4:24 |
| 2 | BSU | 30-yard Andre Levrone from Benkert | 7 | 88 | 2:59 |
| 2 | BSU | 27-yard Doni Dowling from Benkert | 2 | 35 | 0:31 |
| 3 | BSU | 64-yard Andre Levrone from Benkert | 3 | 75 | 1:29 |
| 3 | BSU | 56-yard run Olamide Zaccheaus | 1 | 56 | 0:06 |
| 4 | BSU | 1-yard run Jordan Ellis | 9 | 70 | 3:42 |
| 2 | DU | 11-yard Olamide Zaccheaus from Benkert | 6 | 69 | 2:19 |
| 3 | DU | 5-yard Doni Dowling from Benkert | 10 | 79 | 3:29 |
| 4 | DU | 17-yard Doni Dowling from Benkert | 13 | 80 | 6:05 |
| 2 | NC | 20-yard field goal by A.J. Mejia | 18 | 78 | 8:08 |
| 2 | NC | 10-yard Evan Butts from Benkert | 11 | 67 | 4:45 |
| 3 | NC | 81-yard Olamide Zaccheaus from Benkert | 1 | 81 | 0:13 |
| 4 | NC | 27-yard field goal by A.J. Mejia | 6 | 21 | 3:22 |
| 2 | BC | 1-yd run Joe Reed | 14 | 59 | 7:07 |
| 4 | BC | 38-yd field goal by A.J. Mejia | 9 | 55 | 2:18 |
| 2 | UP | 19-yard Hasise Dubois from Benkert | 6 | 71 | 3:05 |
| 4 | UP | 2-yard Richard Burney from Benkert | 8 | 42 | 2:07 |
| 1 | GT | 36-yard field goal by A.J. Mejia | 7 | 16 | 2:43 |
| 2 | GT | 23-yard field goal by A.J. Mejia | 5 | 38 | 1:05 |
| 3 | GT | 34-yard Andre Levrone from Benkert | | 78 | 2:46 |
| 3 | GT | 28-yard Doni Dowling from Benkert | 2 | 30 | 0:40 |
| 4 | GT | 33-yard field goal by A.J. Mejia | 7 | 28 | 2:18 |
| 4 | GT | 27-yard Andre Levrone from Benkert | | 64 | 1:48 |
| 1 | LOU | 7-yard run Chris Sharp | 7 | 54 | 3:47 |
| 2 | LOU | 25-yard Evan Butts from Benkert | 6 | 58 | 1:36 |
| 4 | LOU | 3-yard run Jordan Ellis | 12 | 80 | 5:55 |
| 1 | UM | 33-yard Olamide Zaccheaus from Benkert | 9 | 75 | 5:11 |
| 1 | UM | 75-yard Joe Reed from Benkert | 4 | 92 | 2:25 |
| 2 | UM | 33-yard Andre Levrone from Benkert | | 81 | 2:59 |
| 3 | UM | 26-yard Daniel Hamm from Benkert | 2 | 21 | 0:52 |

OPPONENT SCORING CHARTS

Total Scoring Drives: 45

• Other Scores: 2 punt return for a TD, 1 safety, 4 interceptions for a TD

| Qtr. | Opp. | | Plays | Yards | ТОР |
|-----------------------|-------|---|-------|-------|------|
| 3 | W&M | 41-yard field goal by Kris Hooper | 8 | 46 | 4:33 |
| 4 | W&M | 2-yard run Tommy McKee | 13 | 71 | 5:02 |
| 2 | IND | 29-yard Simmie Cobbs Jr. from Ramsey | 6 | 59 | 1:52 |
| 2 | IND | 26-yard run Peyton Ramsey | 4 | 30 | 1:12 |
| 2 | IND | 51-yard field goal by Griffin Oakes | 6 | 12 | 1:35 |
| 3 | IND | 48-yard field goal by Griffin Oakes | 8 | 45 | 2:58 |
| 3 | IND | 32-yard Donavan Hale from Ramsey | 1 | 32 | 0:07 |
| 3 | UCONN | 60-yard Hergy Mayala from Shirreffs | 2 | 73 | 0:34 |
| 4 | UCONN | 17-yard Hergy Mayala from Shireffs | 13 | 78 | 5:05 |
| 4 | UCONN | 30-yard run Kevin Mensah | 9 | 87 | 3:56 |
| 1 | BSU | 5-yard run Ryan Wolpin | 7 | 80 | 2:58 |
| 2 | BSU | 2-yard run Jake Roh | 7 | 65 | 0:46 |
| 4 | BSU | 40-yard Cedrick Wilson from Cozart | 4 | 55 | 1:04 |
| 2 | DU | 7-yard Davis Koppenhaver from Jones | 15 | 88 | 6:56 |
| 4 | DU | 4-yard run Quentin Harris | 3 | 12 | 0:54 |
| 2 | NC | 1-yard run Michael Carter | 4 | 75 | 1:14 |
| 3 | NC | 47-yard run Michael Carter | 1 | 47 | 0:08 |
| 1 | BC | 30-yd field goal by Colton Lichtenberg | 15 | 85 | 5:40 |
| 1 | BC | 76-yd run Thadd Smith | 4 | 90 | 1:07 |
| 1 | BC | 10-yd Kobay White from Anthony Brow | | 81 | 1:25 |
| 2 | BC | 10-yd Tom Sweeney from Anthony Brown | | 80 | 3:09 |
| 3 | BC | 36-yd field goal by Colton Lichtenberg | 10 | 50 | 4:18 |
| 3 | BC | 3-yd Tom Sweeney from Anthony Brown | 15 | 92 | 6:33 |
| 1 | UP | 14-yard run Darrin Hall | 6 | 51 | 3:05 |
| 2 3 | UP | 19-yard Jester Weah from DiNucci | 9 | 72 | 3:56 |
| 3 | UP | 25-yard run Qadree Ollison | 10 | 82 | 5:43 |
| 4 | UP | 30-yard field goal by Alex Kessman | 8 | 48 | 3:45 |
| 1 | GT | 1-yard run TaQuon Marshall | 4 | 53 | 1:45 |
| 2 | GT | 1-yard run KirVonte Benson | 4 | 14 | 1:39 |
| 3 | GT | 78-yard run TaQuon Marshall | 1 | 78 | 0:20 |
| 4 | GT | 33-yard Ricky Jeune from TaQuon Marshal | | 90 | 4:00 |
| 1 | LOU | 68-yard run Lamar Jackson | 3 | 75 | 1:04 |
| 2 2 3 3 4 | LOU | 40-yard field goal by Blanton Crequ | | 17 | 3:06 |
| 2 | LOU | 14-yard Seth Dawkins from Jackson | | 91 | 4:54 |
| 3 | LOU | 24-yard Jaylan Smith from Jackson | 10 | 80 | 4:55 |
| 3 | LOU | 21-yard Jaylan Smith from Jackson | 4 | 59 | 1:41 |
| | LOU | 3-yard run Dae Williams | 7 | 40 | 2:41 |
| 1 | UM | 10-yard Ahmmon Richards from Rosier | 5 | 40 | 1:58 |
| 2 | UM | 36-yard Dayall Harris from Rosier | 1 | 36 | 0:06 |
| 3 | UM | 9-yard Lawrence Cager from Rosier | 7 | 63 | 2:17 |
| 3 | UM | 44-yard field goal by Michael Badgley | 4 | 8 | 2:03 |
| 4 | UM | 8-yard run Malik Rosier | 5 | 47 | 2:42 |
| 4 | UM | 19-yard run Travis Homer | 3 | 29 | 1:34 |
| 2 3 | VT | 30-yard field goal by Brian Johnson | 11 | 58 | 4:58 |
| 3 | VT | 8-yard Chris Cunningham from Jackson | 4 | 40 | 1:40 |

VIRGINIA DRIVE CHARTS

VS. WILLIAM & MARY

| | | | Drive Started | | | Dri | Consumed | | |
|------|-----|-------|---------------|--------------|------|-------|-------------|----------|------|
| Team | Qtr | Spot | Time | Obtained | Spot | Time | How lost | PI - Yds | TOP |
| VA | 1st | V27 | 15:00 | Kickoff | V26 | 13:35 | Punt | 3 - (1) | 1:25 |
| VA | | V20 | 10:07 | Punt | W00 | 04:27 | *TOUCHDOWN | 13 - 80 | 5:40 |
| VA | | V32 | 01:03 | Punt | W46 | 12:14 | Punt | 9 - 22 | 3:49 |
| VA | 2nd | W43 | 09:56 | Punt | W25 | 07:08 | Missed FG | 7 - 18 | 2:48 |
| VA | | V30 | 04:29 | Punt | W00 | 01:31 | *TOUCHDOWN | 7 - 70 | 2:58 |
| VA | | V24 | 01:06 | Punt | V41 | 00:00 | Downs | 6 - 17 | 1:06 |
| VA | | V35 | 00:00 | Downs | V35 | 00:00 | End of half | 0 - 0 | 0:00 |
| VA | 3rd | V44 | 10:17 | Kickoff | W00 | 07:08 | *TOUCHDOWN | 6 - 56 | 3:09 |
| VA | | V50 | 04:43 | Punt | W34 | 01:59 | Punt | 6 - 16 | 2:44 |
| VA | 4th | V32 | 15:00 | Punt | W29 | 11:52 | Downs | 6 - 39 | 3:08 |
| VA | | V24 | 06:48 | Kickoff | V26 | 05:20 | Punt | 3 - 2 | 1:28 |
| VΔ | | 11/25 | 04.28 | Interception | 1000 | 00.55 | *TOUCHDOWN | 7 25 | 3.33 |

VS. INDIANA

| | | | Drive | Started | | Dri | ve Ended | Consum | ed |
|------|-----|------|-------|--------------|------|-------|-------------|----------|------|
| Team | Qtr | Spot | Time | Obtained | Spot | Time | How lost | PI - Yds | TOP |
| VA | 1st | V25 | 15:00 | Kickoff | V32 | 13:44 | Punt | 3 - 7 | 1:16 |
| VA | | V06 | 12:00 | Punt | V06 | 09:49 | Punt | 3 - 0 | 2:11 |
| VA | | V12 | 08:40 | Punt | V45 | 05:04 | Punt | 8 - 33 | 3:36 |
| VA | | V40 | 03:59 | Punt | 115 | 00:11 | Downs | 10 - 45 | 3:48 |
| VA | 2nd | 144 | 13:21 | Interception | 138 | 12:30 | Punt | 3 - 6 | 0:51 |
| VA | | 124 | 10:52 | Punt | 104 | 08:08 | *FIELD GOAL | 7 - 20 | 2:44 |
| VA | | V18 | 06:13 | Kickoff | V25 | 04:43 | Punt | 3 - 7 | 1:30 |
| VA | | V18 | 03:27 | Kickoff | V26 | 01:35 | Punt | 3 - 8 | 1:52 |
| VA | 3rd | V45 | 13:08 | Punt | 100 | 10:30 | *TOUCHDOWN | 8 - 55 | 2:38 |
| VA | | V20 | 07:32 | Kickoff | V47 | 03:39 | Punt | 8 - 27 | 3:53 |
| VA | | V03 | 02:26 | Punt | V07 | 01:00 | Punt | 3 - 4 | 1:26 |
| VA | | V25 | 00:53 | Kickoff | 100 | 12:45 | *TOUCHDOWN | 10 - 75 | 3:08 |
| VA | 4th | V03 | 07:03 | Downs | V04 | 05:56 | Punt | 3 - 1 | 1:07 |
| VA | | V26 | 05:56 | Kickoff | V49 | 04:11 | Downs | 9 - 23 | 1:45 |
| VA | | V10 | 03:01 | Punt | 145 | 00:00 | End of half | 11 - 45 | 3:01 |

VS. UCONN

| | | | Drive | Started | | Dri | ve Ended | Consum | ed |
|------|-----|------|-------|--------------|------|-------|--------------|----------|--------|
| Team | Qtr | Spot | Time | Obtained | Spot | Time | How lost | PI - Yds | TOP |
| VA | 1st | V12 | 11:52 | Punt | C00 | 02:06 | *TOUCHDOWN | 18 - 88 | 9:46 . |
| VA | | V19 | 01:21 | Interception | V21 | 14:51 | Punt | 3 - 2 | 1:30 |
| VA | 2nd | V03 | 13:21 | Fumble | C10 | 08:13 | *FIELD GOAL | 12 - 87 | 5:08 . |
| VA | | V33 | 04:55 | Downs | C00 | 04:29 | *TOUCHDOWN | 2 - 67 | 0:26 |
| VA | | V47 | 02:19 | Downs | C00 | 00:31 | *TOUCHDOWN | 6 - 53 | 1:48 . |
| VA | 3rd | V25 | 15:00 | Kickoff | C19 | 12:07 | Interception | 7 - 56 | 2:53 . |
| VA | | V11 | 06:10 | Downs | C00 | 01:24 | *TOUCHDOWN | 9 - 89 | 4:46 |
| VA | | V32 | 00:50 | Kickoff | C22 | 12:03 | Downs | 10 - 46 | 3:47 |
| VA | 4th | V25 | 06:58 | Kickoff | C00 | 06:02 | *TOUCHDOWN | 2 - 75 | 0:56 |
| VA | | V25 | 02:06 | Kickoff | V48 | 00:00 | End of half | 3 - 23 | 2:06 |

VS. BOISE STATE

| | | | Drive | Started | | Dri | Consumed | | |
|------|-----|------|-------|--------------|------|-------|-------------|----------|------|
| Team | Qtr | Spot | Time | Obtained | Spot | Time | How lost | PI - Yds | TOP |
| VA | 1st | V19 | 12:02 | Kickoff | V20 | 10:20 | Punt | 3 - 1 | 1:42 |
| VA | | V47 | 07:31 | Punt | B00 | 03:07 | *TOUCHDOWN | 9 - 53 | 4:24 |
| VA | 2nd | V23 | 15:00 | Punt | B44 | 09:45 | Punt | 10 - 33 | 5:15 |
| VA | | V12 | 07:10 | Punt | B00 | 04:11 | *TOUCHDOWN | 7 - 88 | 2:59 |
| VA | | B35 | 01:38 | Downs | B00 | 01:07 | *TOUCHDOWN | 2 - 35 | 0:31 |
| VA | | V25 | 00:21 | Kickoff | V23 | 00:00 | End of half | 1 - (2) | 0:21 |
| VA | 3rd | V25 | 15:00 | Kickoff | B00 | 13:31 | *TOUCHDOWN | 3 - 75 | 1:29 |
| VA | | V20 | 10:27 | Punt | V40 | 07:19 | Punt | 6 - 20 | 3:08 |
| VA | | V44 | 06:57 | Punt | B00 | 06:51 | *TOUCHDOWN | 1 - 56 | 0:06 |
| VA | | V29 | 05:42 | Punt | V33 | 04:08 | Punt | 3 - 4 | 1:34 |
| VA | | V30 | 02:56 | Punt | B00 | 14:14 | *TOUCHDOWN | 9 - 70 | 3:42 |
| VA | 4th | V41 | 12:29 | Interception | B43 | 09:02 | Punt | 6 - 16 | 3:27 |
| VA | | V45 | 07:53 | Punt | B40 | 04:20 | Punt | 6 - 15 | 3:33 |
| VA | | V20 | 02:16 | Downs | V00 | 02:07 | *SAFETY | 1 - (20) | 0:09 |
| VA | | B13 | 01:03 | Kickoff | B17 | 00:00 | End of half | 2 - (4) | 1:03 |

VS. DUKE

| | | | Drive | Started | | Dri | ve Ended | Consum | ed |
|------|-----|------|-------|--------------|------|-------|--------------|----------|--------|
| Team | Qtr | Spot | Time | Obtained | Spot | Time | How lost | PI - Yds | TOP |
| VA | 1st | V41 | 15:00 | Kickoff | V50 | 13:24 | Downs | 4 - 9 | 1:36 |
| VA | | D00 | 12:08 | Interception | D00 | 11:15 | *TOUCHDOWN | 0 - 0 | 0:53 |
| VA | | V23 | 11:15 | Punt | V28 | 09:17 | Punt | 3 - 5 | 1:58 |
| VA | | V41 | 07:53 | Punt | V41 | 07:40 | Interception | 2 - 0 | 0:13 |
| VA | | V13 | 06:49 | Punt | V30 | 02:54 | Punt | 8 - 17 | 3:55 |
| VA | | V44 | 01:25 | Interception | V44 | 01:15 | Interception | 1 - 0 | 0:10 |
| VA | | V30 | 01:15 | Kickoff | V30 | 14:17 | Punt | 3 - 0 | 1:58 |
| VA | 2nd | V29 | 13:18 | Punt | V36 | 12:17 | Punt | 3 - 7 | 1:01 |
| VA | | V25 | 05:15 | Kickoff | V28 | 03:51 | Punt | 3 - 3 | 1:24 |
| VA | | V31 | 03:04 | Punt | D00 | 00:45 | *TOUCHDOWN | 6 - 69 | 2:19 |
| VA | 3rd | V21 | 13:59 | Punt | D00 | 10:30 | *TOUCHDOWN | 10 - 79 | 3:29 . |
| VA | | V20 | 08:19 | Punt | V24 | 07:27 | Punt | 3 - 4 | 0:52 |
| VA | | V20 | 05:54 | Punt | D33 | 14:58 | Downs | 13 - 47 | 5:56 |
| VA | 4th | V20 | 13:13 | Punt | D00 | 07:08 | *TOUCHDOWN | 13 - 80 | 6:05 |
| VA | | V25 | 06:14 | Kickoff | V30 | 05:13 | Punt | 3 - 5 | 1:01 |
| VA | | V29 | 04:50 | Punt | V46 | 03:14 | Punt | 4 - 17 | 1:36 |
| VA | | V40 | 01:08 | Downs | V35 | 00:00 | End of half | 2 - (5) | 1:08 |

VS. NORTH CAROLINA

| | | | Drive | Started | | Dri | Consumed | | |
|------|-----|------|-------|--------------|------|-------|-------------|----------|--------|
| Team | Qtr | Spot | Time | Obtained | Spot | Time | How lost | PI - Yds | TOP |
| VA | 1st | V18 | 15:00 | Kickoff | V33 | 12:28 | Punt | 6 - 15 | 2:32 |
| VA | | V07 | 10:41 | Punt | V15 | 09:15 | Punt | 3 - 8 | 1:26 |
| VA | | V20 | 07:25 | Missed FG | N02 | 14:17 | *FIELD GOAL | 18 - 78 | 8:08 . |
| VA | 2nd | V40 | 09:25 | Interception | N40 | 06:58 | Punt | 4 - 20 | 2:27 |
| VA | | V33 | 05:42 | Punt | N00 | 00:57 | *TOUCHDOWN | 11 - 67 | 4:45 . |
| VA | 3rd | V16 | 13:41 | Kickoff | V13 | 12:08 | Punt | 3 - (3) | 1:33 |
| VA | | V20 | 10:56 | Interception | V26 | 10:00 | Punt | 3 - 6 | 0:56 |
| VA | | V25 | 09:52 | Kickoff | N33 | 05:04 | Punt | 8 - 42 | 4:48 |
| VA | | V19 | 03:38 | Punt | N00 | 03:25 | *TOUCHDOWN | 1 - 81 | 0:13 |
| VA | | N30 | 02:36 | Interception | N09 | 14:14 | *FIELD GOAL | 6 - 21 | 3:22 |
| VA | 4th | V13 | 11:32 | Punt | N27 | 02:56 | Fumble | 15 - 60 | 8:36 . |
| VA | | V49 | 01:07 | Downs | V45 | 00:00 | End of half | 2 - (4) | 1:07 |

OPPONENT DRIVE CHARTS

DRIVE CHARTS

WILLIAM & MARY

| | | | Drive | Started | | Dri | ive Ended | Consum | ed |
|------|-----|------|-------|-----------|------|-------|--------------|----------|--------|
| Team | Qtr | Spot | Time | Obtained | Spot | Time | How lost | PI - Yds | TOP |
| WM | 1st | W34 | 13:35 | Punt | W48 | 10:07 | Punt | 5 - 14 | 3:28 |
| WM | | W16 | 04:22 | Kickoff | W31 | 01:03 | Punt | 6 - 15 | 3:19 |
| WM | 2nd | W08 | 12:14 | Punt | W14 | 09:56 | Punt | 4 - 6 | 2:18 |
| WM | | W25 | 07:08 | Missed FG | W44 | 04:29 | Punt | 4 - 19 | 2:39 |
| WM | | W25 | 01:31 | Kickoff | W34 | 01:06 | Punt | 3 - 9 | 0:25 |
| WM | 3rd | W31 | 15:00 | Kickoff | V23 | 10:27 | *FIELD GOAL | 8 - 46 | 4:33 |
| WM | | W14 | 07:02 | Kickoff | W38 | 04:43 | Punt | 4 - 24 | 2:19 |
| WM | | W20 | 01:59 | Punt | W27 | 15:00 | Punt | 3 - 7 | 1:59 |
| WM | 4th | W29 | 11:52 | Downs | V00 | 06:50 | *TOUCHDOWN | 13 - 71 | 5:02 . |
| WM | | W04 | 05:20 | Punt | W25 | 04:28 | Interception | 3 - 21 | 0:52 |
| WM | | W25 | 00:55 | Kickoff | W28 | 00:00 | End of half | 2 - 3 | 0:55 |

INDIANA

| | | | Drive | Started | | Dri | Consumed | | |
|------|-----|------|-------|----------|------|-------|--------------|----------|------|
| Team | Qtr | Spot | Time | Obtained | Spot | Time | How lost | PI - Yds | TOP |
| IND | 1st | 118 | 13:44 | Punt | 145 | 12:00 | Punt | 8 - 27 | 1:44 |
| IND | | 150 | 09:49 | Punt | V47 | 08:40 | Punt | 3 - 3 | 1:09 |
| IND | | 112 | 05:04 | Punt | 112 | 03:59 | Punt | 3 - 0 | 1:05 |
| IND | | 115 | 00:11 | Downs | 133 | 13:21 | Interception | 6 - 18 | 1:50 |
| IND | 2nd | 102 | 12:30 | Punt | 105 | 10:52 | Punt | 3 - 3 | 1:38 |
| IND | | 141 | 08:08 | Kickoff | V00 | 06:16 | *TOUCHDOWN | 6 - 59 | 1:52 |
| IND | | V30 | 04:43 | Punt | V00 | 03:31 | *TOUCHDOWN | 4 - 30 | 1:12 |
| IND | | V45 | 01:35 | Punt | V33 | 15:00 | *FIELD GOAL | 6 - 12 | 1:35 |
| IND | 3rd | 123 | 15:00 | Kickoff | 114 | 13:08 | Punt | 3 - (9) | 1:52 |
| IND | | 125 | 10:30 | Kickoff | V30 | 07:32 | *FIELD GOAL | 8 - 45 | 2:58 |
| IND | | 123 | 03:39 | Punt | 141 | 02:26 | Punt | 4 - 18 | 1:13 |
| IND | | V32 | 01:00 | Punt | V00 | 00:53 | *TOUCHDOWN | 1 - 32 | 0:07 |
| IND | 4th | 125 | 12:45 | Kickoff | V03 | 07:03 | Downs | 15 - 72 | 5:42 |
| IND | | V00 | 05:56 | Punt | V00 | 05:56 | *TOUCHDOWN | 0 - 0 | 0:00 |
| IND | | V49 | 04:11 | Downs | V46 | 03:01 | Punt | 3 - 3 | 1:10 |

Drive Started Drive Ended Consumed PI - Yds 7 - 33 Qtr 1st Spot C25 Spot **TOP** 3:08 Team UCONN Time 15:00 Obtained Kickoff Time 11:52 How lost Punt V42 UCONN UCONN UCONN UCONN UCONN UCONN UCONN UCONN V25 V14 01:21 Interception 02:06 Kickoff 3 - 11 0:45 V14 V00 V33 V47 C24 V11 V00 V00 V00 V00 2nd C36 14:51 Punt Kickoff 13:21 04:55 Fumble 1:30 3:18 2:10 0:31 5:57 0:34 5:05 3:56 4 - 64 8 - 42 7 - 28 1 - (2) 13 - 69 2 - 73 13 - 78 9 - 87 14:51 08:13 04:29 00:31 12:07 01:24 C36 C25 C25 C26 C20 C27 Downs Downs End of half 04:55 02:19 00:00 06:10 00:50 06:58 Kickoff Kickoff 3rd TOUCHDOWN *TOUCHDOWN *TOUCHDOWN Interception Kickoff 4th C22 C13 12:03 Downs Kickoff UCONN 02:06 06:02

UCONN

BOISE STATE Consumed PI - Yds T 7 - 80 2 Drive Started Drive Ended med <u>TOP</u> 2:58 2:49 3:07 2:35 2:33 0:46 3:04 0:22 Spot Time V00 12:02 B20 07:31 Time 15:00 Obtained Kickoff How lost *TOUCHDOWN Team BSU Qtr 1st Spot B20 B10 10:20 Punt Punt 5 - 10 BSU BSU B17 03:07 Kickoff B34 15:00 Punt 6 17 07:10 01:38 00:21 10:27 BSU 2nd B15 09:45 Punt B46 Punt 6 - 31 BSU BSU BSU 04:11 01:07 Kickoff Kickoff B35 V00 Downs *TOUCHDOWN 322 335 6 7 65 3rd B25 13:31 07:19 Kickoff V42 B15 Punt Punt 6 33 BSU B15 Punt 06:57 3 - 0 0:22 06:51 04:08 14:14 09:02 Kickoff Punt Kickoff Punt 05:42 02:56 12:29 07:53 Punt Punt Interception Punt 5 - 22 3 - 4 1:09 1:12 1:45 1:09 BSU BSU B08 B24 B30 B28 BSU BSU V46 B13 7 - 33 3 - 2 B21 B11 4th BSU BSU B40 B45 04:20 02:07 Punt Kickoff V20 V00 02:16 01:03 Downs *TOUCHDOWN 9 - 40 4 - 55 2:04 1:04

| DUKE | | | | | | | | | | |
|------|-----|------|-------|--------------|------|-------|--------------|----------|------|--|
| | | | Drive | Started | | Dri | ve Ended | Consum | ed | |
| Team | Qtr | Spot | Time | Obtained | Spot | Time | How lost | PI - Yds | TOP | |
| DU | 1st | D50 | 13:24 | Downs | D50 | 12:08 | Interception | 3 - 0 | 1:16 | |
| DU | | D35 | 12:08 | Kickoff | D37 | 11:15 | Punt | 3 - 2 | 0:53 | |
| DU | | D10 | 09:17 | Punt | D26 | 07:53 | Punt | 4 - 16 | 1:24 | |
| DU | | D41 | 07:40 | Interception | D44 | 06:49 | Punt | 3 - 3 | 0:51 | |
| DU | | D34 | 02:54 | Punt | V47 | 01:25 | Interception | 5 - 19 | 1:29 | |
| DU | | V00 | 01:15 | Interception | V00 | 01:15 | *TOUCHDOWN | 0 - 0 | 0:00 | |
| DU | 2nd | D22 | 14:17 | Punt | D40 | 13:18 | Punt | 3 - 18 | 0:59 | |
| DU | | D12 | 12:17 | Punt | V00 | 05:21 | *TOUCHDOWN | 15 - 88 | 6:56 | |
| DU | | D25 | 03:51 | Punt | D22 | 03:04 | Punt | 3 - (3) | 0:47 | |
| DU | | D25 | 00:45 | Kickoff | D25 | 00:00 | End of half | 1 - 0 | 0:45 | |
| DU | 3rd | D25 | 15:00 | Kickoff | D41 | 13:59 | Punt | 5 - 16 | 1:01 | |
| DU | | D25 | 10:30 | Kickoff | V49 | 08:19 | Punt | 6 - 26 | 2:11 | |
| DU | | D35 | 07:27 | Punt | D41 | 05:54 | Punt | 3 - 6 | 1:33 | |
| DU | 4th | D33 | 14:58 | Downs | V40 | 13:13 | Punt | 5 - 27 | 1:45 | |
| DU | | V12 | 07:08 | Kickoff | V00 | 06:14 | *TOUCHDOWN | 3 - 12 | 0:54 | |
| DU | | D18 | 05:13 | Punt | D18 | 04:50 | Punt | 3 - 0 | 0:23 | |
| DU | | D20 | 03:14 | Punt | V40 | 01:08 | Downs | 9 - 40 | 2:06 | |

NORTH CAROLINA Drive Started Drive Ended Consumed Team NC NC NC NC NC NC Spot N36 V43 N10 N06 N07 N25 N37 PI - Yds TOP 3 - 7 1:47 6 - 24 1:50 Time 10:41 07:25 How lost Punt Missed FG Qtr Time 12:28 09:15 Obtained Spot N43 V19 V42 1st Punt Punt 2nd 14:10 Kickoff 09:25 Interception 12 48 4:45 06:58 00:49 15:00 Punt Kickoff Kickoff N09 N12 V00 N36 09.25 05:42 00:00 13:46 10:56 4:45 1:16 0:49 1:14 Punt 3 - 3 End of half *TOUCHDOWN 2 - 5 4 - 75 3rd 3 - (1) 1 - 47 4 - 1 N37 12:08 Punt Interception *TOUCHDOWN 1:12 NC NC NC NC V00 N28 N11 N50 Punt V47 10:00 09:52 0:08 Punt Interception Punt 1:26 0:43 2:42 NOR 05:04 Punt 03:38 N06 N25 03:19 14:14 Kickoff Kickoff 02:36 11:32 4 - 20 2 - 5 7 - 25 7 - 11 4th V49 01:07 NC N40 02:56 Fumble Downs 1:49

VIRGINIA DRIVE CHARTS

VS. BOSTON COLLEGE Consumed PI Yds TOP 6 19 2:29 3 11 1:28 3 4 0:54 6 33 2:13 5 15 1:36 14 59 7:07 6 20 1:58 9 55 2:18 3 5 1:28 Drive Started Drive Ended Spot V44 V36 V29 B42 V49 B00 V45 B20 V30 Time 12:31 05:23 03:22 14:44 Obtained Kickoff Kickoff Kickoff Kickoff Punt Punt Punt Punt Punt Punt Team VA Qtr 1st Spot V25 V25 V25 V25 V34 V41 V25 V25 V25 V34 V41 V25 V25 V25 V34 Time 15:00 06:51 04:16 01:57 11:35 07:49 10:42 02:11 Kickoff Punt Kickoff Kickoff 09:59 00:42 08:44 14:53 2nd Interception *TOUCHDOWN Punt *FIELD GOAL 3rd 4th 12:55 09:39 Punt Punt V30 V38 11:27 09:30 Punt Interception 3 - 5 1 - 0 1:28 0:09 V25 V12 V45 09:30 05:49 00:55 Kickoff Downs Punt V41 V42 B43 08:10 03:19 00:00 Interception Punt End of half 4 - 16 7 - 30 2 - 12 1:20 2:30 0:55

VS. PITT

| | | | Drive | Started | | Dri | ve Ended | Consum | ed |
|------|-----|------|-------|--------------|------|-------|--------------|----------|------|
| Team | Qtr | Spot | Time | Obtained | Spot | Time | How lost | PI - Yds | TOP |
| VA | 1st | V36 | 13:26 | Punt | P38 | 11:30 | Interception | 6 - 26 | 1:56 |
| VA | | P28 | 08:25 | Kickoff | P25 | 06:47 | Missed FG | 4 - 3 | 1:38 |
| VA | | P49 | 05:42 | Punt | P28 | 02:56 | Downs | 6 - 21 | 2:46 |
| VA | 2nd | V25 | 14:00 | Kickoff | V44 | 11:02 | Punt | 4 - 19 | 2:58 |
| VA | | V26 | 07:15 | Missed FG | V31 | 06:14 | Punt | 3 - 5 | 1:01 |
| VA | | V25 | 06:14 | Kickoff | P37 | 04:12 | Downs | 5 - 38 | 2:02 |
| VA | | V29 | 02:43 | Punt | P00 | 01:13 | *TOUCHDOWN | 6 - 71 | 1:30 |
| VA | 3rd | V27 | 15:00 | Kickoff | V36 | 12:58 | Punt | 3 - 9 | 2:02 |
| VA | | V24 | 07:15 | Kickoff | V37 | 03:32 | Punt | 6 - 13 | 3:43 |
| VA | | P42 | 02:01 | Interception | P00 | 14:54 | *TOUCHDOWN | 8 - 42 | 2:07 |
| VA | 4th | V20 | 11:09 | Kickoff | P01 | 04:35 | Downs | 14 - 79 | 6:34 |
| VA | | P38 | 02:54 | Punt | P10 | 00:35 | Downs | 9 - 28 | 2:19 |

VS. GEORGIA TECH

| | | | Drive | Started | | Dri | ve Ended | Consum | ied |
|------|-----------------|------|-------|--------------|-------|-------------|--------------|----------|------|
| Team | Qtr | Spot | Time | Obtained | Spot | Time | How lost | PI - Yds | TOP |
| VA | 1st | G34 | 15:00 | Kickoff | G18 | 12:17 | *FIELD GOAL | 7 - 16 | 2:43 |
| VA | | V32 | 10:45 | Punt | G36 | 08:15 | Punt | 4 - 32 | 2:30 |
| VA | | V15 | 04:08 | Punt | V15 | 02:43 | Punt | 3 - 0 | 1:25 |
| VA | | G43 | 00:58 | Kickoff | G05 | 14:53 | *FIELD GOAL | 5 - 38 | 1:05 |
| VA | 2nd | V36 | 13:13 | Punt | G35 | 12:11 | Punt | 4 - 29 | 1:02 |
| VA | | V13 | 10:45 | Punt | V15 | 09:57 | Punt | 3 - 2 | 0:48 |
| VA | | V17 | 06:35 | Punt | V14 | 04:10 | Fumble | 5 - (3) | 2:25 |
| VA | | G00 | 02:17 | Kickoff | G00 | 02:17 | *TOUCHDOWN | 0 - 0 | 0:00 |
| VA | | V20 | 01:01 | Punt | V29 | 00:00 | Punt | 3 - 9 | 1:01 |
| VA | 3rd | V25 | 14:40 | Kickoff | V25 | 14:25 | Interception | 1 - 0 | 0:15 |
| VA | | V22 | 14:25 | Kickoff | G00 | 11:39 | *TOUCHDOWN | 8 - 78 | 2:46 |
| VA | | G30 | 10:45 | Interception | G00 | 10:05 | *TOUCHDOWN | 2 - 30 | 0:40 |
| VA | | V42 | 08:06 | Punt | G42 | 06:57 | Punt | 4 - 16 | 1:09 |
| VA | | V17 | 01:08 | Punt | V23 | 14:49 | Punt | 3 - 6 | 1:19 |
| VA | 4th | G43 | 12:56 | Punt | G15 | 10:44 | *FIELD GOAL | 7 - 28 | 2:12 |
| VA | | V32 | 10:29 | Interception | V39 | 08:54 | Punt | 3 - 7 | 1:35 |
| VA | | V43 | 08:49 | Kickoff | V45 | 07:10 | Punt | 3 - 2 | 1:39 |
| VA | | V36 | 03:10 | Kickoff | G00 | 01:22 | *TOUCHDOWN | 5 - 64 | 1:48 |
| VA | V37 00:15 Downs | | Downs | V35 | 00:00 | End of half | 1 - (2) | 0:15 | |

VS. LOUISVILLE

| | | | Drive | Started | | Dri | ve Ended | Consumed | | | | |
|------|-----|------|-------|-----------|-----------|-------|--------------|----------|------|--|--|--|
| Team | Qtr | Spot | Time | Obtained | Spot | Time | How lost | PI - Yds | TOP | | | |
| VA | 1st | V46 | 14:07 | Punt | L00 | 10:20 | *TOUCHDOWN | 7 - 54 | 3:47 | | | |
| VA | | V28 | 09:16 | Kickoff | V32 | 07:17 | Punt | 3 - 4 | 1:59 | | | |
| VA | | V03 | 04:52 | Punt | V01 | 03:18 | Punt | 3 - (2) | 1:34 | | | |
| VA | | V26 | 03:14 | Fumble | V40 | 01:14 | Fumble | 4 - 14 | 2:00 | | | |
| VA | 2nd | V29 | 13:08 | Kickoff | L47 | 10:46 | Punt | 6 - 24 | 2:22 | | | |
| VA | | V25 | 05:52 | Kickoff | V25 | 04:03 | Punt | 6 - 0 | 1:49 | | | |
| VA | | V42 | 02:24 | Punt | L00 | 00:48 | *TOUCHDOWN | 6 - 58 | 1:36 | | | |
| VA | 3rd | V32 | 15:00 | Kickoff | L36 | 11:46 | Punt | 6 - 32 | 3:14 | | | |
| VA | | V23 | 06:51 | Kickoff | V25 | 05:39 | Punt | 3 - 2 | 1:12 | | | |
| VA | | V22 | 03:58 | Kickoff | V26 | 02:01 | Punt | 3 - 4 | 1:57 | | | |
| VA | | L33 | 02:01 | Fumble | L33 01:38 | 01:38 | Interception | 2 - 0 | 0:23 | | | |
| VA | 4th | V31 | 13:57 | Kickoff | V33 | 11:44 | Punt | 3 - 2 | 2:13 | | | |
| VA | | V20 | 07:43 | Missed FG | L00 | 01:48 | *TOUCHDOWN | 12 - 80 | 5:55 | | | |

VS. MIAMI

| | | | Drive | Started | | Dri | ve Ended | Consumed | | | |
|------|-----|------|-------|--------------|------|-------|--------------|----------|------|--|--|
| Team | Qtr | Spot | Time | Obtained | Spot | Time | How lost | PI - Yds | TOP | | |
| VA | 1st | V25 | 15:00 | Kickoff | H00 | 09:49 | *TOUCHDOWN | 9 - 75 | 5:11 | | |
| VA | | V37 | 07:22 | Interception | H45 | 06:01 | Fumble | 3 - 18 | 1:21 | | |
| VA | | V08 | 04:37 | Punt | H00 | 02:12 | *TOUCHDOWN | 4 - 92 | 2:25 | | |
| VA | | V35 | 00:14 | Kickoff | H49 | 12:53 | Punt | 6 - 16 | 2:21 | | |
| VA | 2nd | V34 | 00:00 | Punt | V36 | 09:20 | Fumble | 0 - 2 | 0:00 | | |
| VA | | V25 | 09:14 | Kickoff | H47 | 06:43 | Punt | 4 - 28 | 2:31 | | |
| VA | | V19 | 03:29 | Punt | H00 | 00:30 | *TOUCHDOWN | 6 - 81 | 2:59 | | |
| VA | 3rd | H21 | 13:13 | Punt | H00 | 12:21 | *TOUCHDOWN | 2 - 21 | 0:52 | | |
| VA | | V25 | 10:03 | Kickoff | V25 | 09:57 | Interception | 1 - 0 | 0:06 | | |
| VA | | V25 | 09:57 | Kickoff | H34 | 06:28 | Downs | 8 - 41 | 3:29 | | |
| VA | | V11 | 04:34 | Interception | V05 | 02:24 | Punt | 3 - (6) | 2:10 | | |
| VA | | V25 | 00:21 | Kickoff | V50 | 10:52 | Punt | 8 - 25 | 4:29 | | |
| VA | 4th | V41 | 08:48 | Punt | V47 | 06:45 | Downs | 5 - 6 | 2:03 | | |
| VA | | V25 | 04:03 | Kickoff | V29 | 02:50 | Downs | 4 - 4 | 1:13 | | |
| VA | | V20 | 01:16 | Kickoff | V43 | 00:00 | End of half | 2 - 23 | 1:16 | | |

VS. VIRGINIA TECH

| Team | Qtr | Spot | Time | Obtained | Spot | Time | How lost | PI - Yds | TOP |
|------|-----|------|-------|--------------|------|-------|-----------|----------|------|
| VA | 1st | V20 | 12:13 | Punt | V17 | 11:10 | Punt | 3 - (3) | 1:03 |
| VA | | V20 | 09:00 | Punt | V47 | 06:39 | Punt | 6 - 27 | 2:21 |
| VA | | V18 | 04:55 | Punt | V33 | 01:48 | Punt | 6 - 15 | 3:07 |
| VA | 2nd | V25 | 11:50 | Kickoff | V13 | 09:59 | Punt | 3 - (12) | 1:51 |
| VA | | V18 | 08:21 | Punt | V28 | 05:49 | Punt | 6 - 10 | 2:32 |
| VA | | V41 | 05:06 | Interception | T23 | 00:27 | Missed FG | 11 - 36 | 4:39 |
| VA | 3rd | V25 | 15:00 | Kickoff | V40 | 14:24 | Fumble | 2 - 15 | 0:36 |
| VA | | V25 | 12:44 | Kickoff | V34 | 11:09 | Punt | 3 - 9 | 1:35 |
| VA | | V09 | 05:05 | Punt | V45 | 02:32 | Punt | 5 - 36 | 2:33 |
| VA | 4th | V20 | 09:27 | Missed FG | T45 | 07:54 | Punt | 6 - 35 | 1:33 |
| VA | | V20 | 03:52 | Punt | V28 | 02:58 | Downs | 4 - 8 | 0:54 |

OPPONENT DRIVE CHARTS

| | | | | BC | озто | N COI | LLEGE | | |
|------|-----|--------|-------|--------------|------|-------|-------------|----------|--------|
| | | Consum | ed | | | | | | |
| Team | Qtr | Spot | Time | Obtained | Spot | Time | How lost | PI - Yds | TOP |
| BC | 1st | B02 | 12:31 | Punt | V13 | 06:51 | *FIELD GOAL | 15 - 85 | 5:40 . |
| BC | | B10 | 05:23 | Punt | V00 | 04:16 | *TOUCHDOWN | 4 - 90 | 1:07 |
| BC | | B19 | 03:22 | Punt | V00 | 01:57 | *TOUCHDOWN | 3 - 81 | 1:25 |
| BC | 2nd | B20 | 14:44 | Punt | V00 | 11:35 | *TOUCHDOWN | 9 - 80 | 3:09 |
| BC | | B45 | 09:59 | Interception | B32 | 07:49 | Punt | 3 - (13) | 2:10 |
| BC | | B25 | 00:42 | Kickoff | B23 | 00:00 | End of half | 1 - (2) | 0:42 |
| BC | 3rd | B32 | 15:00 | Kickoff | V18 | 10:42 | *FIELD GOAL | 10 - 50 | 4:18. |
| BC | | B08 | 08:44 | Punt | V00 | 02:11 | *TOUCHDOWN | 15 - 92 | 6:33 |
| BC | 4th | B28 | 14:47 | Kickoff | B35 | 12:55 | Punt | 3 - 7 | 1:52 |
| BC | | B17 | 11:27 | Punt | B24 | 09:39 | Punt | 3 - 7 | 1:48 |
| BC | | V00 | 09:30 | Interception | V00 | 09:30 | *TOUCHDOWN | 0 - 0 | 0:00 |
| BC | | V20 | 08:10 | Interception | V12 | 05:49 | Downs | 4 - 8 | 2:21 |
| BC | | B20 | 03:19 | Punt | B27 | 00:55 | Punt | 3 - 7 | 2:24 |
| | | | | ·· • • | - | | | | |

PITT

| | | | Drive | Started | | Dri | ve Ended | Consum | ed |
|------|-----|-----------------|-------|-----------------|-------|-------------|--------------|----------|--------|
| Team | Qtr | Spot | Time | Obtained | Spot | Time | How lost | PI - Yds | TOP |
| UP | 1st | P25 | 15:00 | Kickoff | P31 | 13:26 | Punt | 3 - 6 | 1:34 |
| UP | | P49 | 11:30 | 30 Interception | | 08:25 | *TOUCHDOWN | 6 - 51 | 3:05 . |
| UP | | P25 | 06:47 | 06:47 Missed FG | | 05:42 | Punt | 3 - (1) | 1:05 |
| UP | | P28 | 02:56 | Downs | V00 | 14:00 | *TOUCHDOWN | 9 - 72 | 3:56. |
| UP | 2nd | P14 | 11:02 | 11:02 Punt | | 07:15 | Missed FG | 8 - 61 | 3:47 |
| UP | | V00 | 06:14 | Punt | V00 | 06:14 | *TOUCHDOWN | 0 - 0 | 0:00 |
| UP | | P37 | 04:12 | Downs | P37 | 02:43 | Punt | 3 - 0 | 1:29 |
| UP | | P33 | 01:13 | Kickoff | P38 | 00:00 | End of half | 3 - 5 | 1:13 |
| UP | 3rd | P18 | 12:58 | Punt | V00 | 07:15 | *TOUCHDOWN | 10 - 82 | 5:43 |
| UP | | P13 | 03:32 | Punt | P15 | 02:01 | Interception | 3 - 2 | 1:31 |
| UP | 4th | P40 | 14:54 | Kickoff | V12 | 11:09 | *FIELD GOAL | 8 - 48 | 3:45 . |
| UP | | P01 | 04:35 | Downs | P08 | 02:54 | Punt | 3 - 7 | 1:41 |
| UP | | P10 00:35 Downs | | P07 | 00:00 | End of half | 1 - (3) | 0:35 | |

GEORGIA TECH

| | | | Drive | Started | | Dri | ve Ended | Consumed | | | | |
|------|-----|------|----------------|--------------|-------------------|-------|--------------|----------|------|--|--|--|
| Team | Qtr | Spot | Time | Obtained | Spot | Time | How lost | PI - Yds | TOP | | | |
| GT | 1st | G24 | 12:17 | Kickoff | G29 | 10:45 | Punt | 3 - 5 | 1:32 | | | |
| GT | | G20 | 08:15 | Punt | V47 | 04:08 | Punt | 7 - 33 | 4:07 | | | |
| GT | | G47 | 02:43 | Punt | V00 | 00:58 | *TOUCHDOWN | 4 - 53 | 1:45 | | | |
| GT | 2nd | G22 | 14:53 | :53 Kickoff | | 13:13 | Punt | 3 - 0 | 1:40 | | | |
| GT | | V45 | 12:11 Punt | | V44 | 10:45 | Punt | 3 - 1 | 1:26 | | | |
| GT | | G43 | 643 09:57 Punt | | V44 | 06:35 | Punt | 6 - 13 | 3:22 | | | |
| GT | | V14 | 04:10 | Fumble | V00 | 02:31 | *TOUCHDOWN | 4 - 14 | 1:39 | | | |
| GT | | G31 | 02:17 | Kickoff | V41 | 01:01 | Punt | 5 - 28 | 1:16 | | | |
| GT | | G25 | 00:00 | Punt | G25 | 00:00 | End of half | 0 - 0 | 0:00 | | | |
| GT | 3rd | G22 | 15:00 | Kickoff | V00 | 14:40 | *TOUCHDOWN | 1 - 78 | 0:20 | | | |
| GT | | V00 | 14:25 | Interception | V00 | 14:25 | *TOUCHDOWN | 0 - 0 | 0:00 | | | |
| GT | | G28 | 11:39 | Kickoff | G29 | 10:45 | Interception | 2 - 1 | 0:54 | | | |
| GT | | G22 | 10:05 | Kickoff | G25 | 08:06 | Punt | 3 - 3 | 1:59 | | | |
| GT | | G02 | 06:57 | Punt | G43 | 01:08 | Punt | 10 - 41 | 5:49 | | | |
| GT | 4th | G14 | 14:49 | Punt | G07 | 12:56 | Punt | 3 - (7) | 1:53 | | | |
| GT | | G31 | 10:44 | Kickoff | G31 | 10:29 | Interception | 1 - 0 | 0:15 | | | |
| GT | | G03 | 08:54 | Punt | G00 08:49 *SAFETY | | *SAFETY | 1 - (3) | 0:05 | | | |
| GT | | G10 | 07:10 | Punt | V00 | 03:10 | *TOUCHDOWN | 9 - 90 | 4:00 | | | |
| GT | | G24 | 01:22 | Kickoff | V37 | 00:15 | Downs | 9 - 39 | 1:07 | | | |

LOUISVILLE

| | | | Drive | Started | | Dri | ive Ended | Consum | ed |
|------|-----|------|-------|--------------|------|-------|-------------|----------|--------|
| Team | Qtr | Spot | Time | Obtained | Spot | Time | How lost | PI - Yds | TOP |
| LOU | 1st | L23 | 15:00 | Kickoff | L26 | 14:07 | Punt | 3 - 3 | 0:53 |
| LOU | | L25 | 10:20 | Kickoff | V00 | 09:16 | *TOUCHDOWN | 3 - 75 | 1:04 |
| LOU | | L21 | 07:17 | Punt | V41 | 04:52 | Punt | 4 - 38 | 2:25 |
| LOU | | V25 | 03:18 | Punt | V25 | 03:14 | Fumble | 1 - 0 | 0:04 |
| LOU | | V40 | 01:14 | Fumble | V23 | 13:08 | *FIELD GOAL | 9 - 17 | 3:06 . |
| LOU | 2nd | L09 | 10:46 | Punt | V00 | 05:52 | *TOUCHDOWN | 11 - 91 | 4:54 . |
| LOU | | L24 | 04:03 | Punt | L18 | 02:24 | Punt | 3 - (6) | 1:39 |
| LOU | | L25 | 00:48 | Kickoff | V28 | 00:00 | End of half | 5 - 47 | 0:48 |
| LOU | 3rd | L20 | 11:46 | Punt | V00 | 06:51 | *TOUCHDOWN | 10 - 80 | 4:55 |
| LOU | | L41 | 05:39 | Punt | V00 | 03:58 | *TOUCHDOWN | 4 - 59 | 1:41 |
| LOU | | L33 | 00:00 | Punt | L33 | 02:01 | Fumble | 0 - 0 | 0:00 |
| LOU | | V40 | 01:38 | Interception | V00 | 13:57 | *TOUCHDOWN | 7 - 40 | 2:41 |
| LOU | 4th | L33 | 11:44 | Punt | V16 | 07:43 | Missed FG | 8 - 51 | 4:01. |
| LOU | | L10 | 01:48 | Kickoff | L21 | 00:00 | End of half | 3 - 11 | 1:48 |

| MIAMI Drive Started Drive Ended Consumed | | | | | | | | | | | | | | | |
|---|-----|------|--------------|--------------|------------|--------|--------------|----------|------|--|--|--|--|--|--|
| | | | | | | | | | | | | | | | |
| Team | Qtr | Spot | Time | Obtained | Spot | Time | How lost | PI - Yds | TOP | | | | | | |
| UM | 1st | H25 | 09:49 | Kickoff | H43 | 07:22 | Interception | 6 - 18 | 2:27 | | | | | | |
| UM | | H45 | 06:01 | Fumble | V40 | 04:37 | Punt | 4 - 15 | 1:24 | | | | | | |
| UM | | V40 | 02:12 | Kickoff | V00 | 00:14 | *TOUCHDOWN | 5 - 40 | 1:58 | | | | | | |
| UM | 2nd | H12 | 12:53 | Punt | H30 | 09:20 | Punt | 5 - 18 | 3:33 | | | | | | |
| UM | | | V00 | 09:14 | *TOUCHDOWN | 1 - 36 | 0:06 | | | | | | | | |
| UM | | H11 | 1 06:43 Punt | | H45 | 03:29 | Punt | 8 - 34 | 3:14 | | | | | | |
| UM | | H25 | 00:30 | Kickoff | H24 | 00:00 | End of half | 1 - (1) | 0:30 | | | | | | |
| UM | 3rd | H25 | 15:00 | Kickoff | H16 | 13:13 | Punt | 3 - (9) | 1:47 | | | | | | |
| UM | | H37 | 12:21 | Kickoff | V00 | 10:04 | *TOUCHDOWN | 7 - 63 | 2:17 | | | | | | |
| UM | | V00 | 09:57 | Interception | V00 | 09:57 | *TOUCHDOWN | 0 - 0 | 0:00 | | | | | | |
| UM | | H34 | 06:28 | Downs | V35 | 04:34 | Interception | 6 - 31 | 1:54 | | | | | | |
| UM | | V35 | 02:24 | Punt | V27 | 00:21 | *FIELD GOAL | 4 - 8 | 2:03 | | | | | | |
| UM | 4th | H05 | 10:52 | Punt | H14 | 08:48 | Punt | 3 - 9 | 2:04 | | | | | | |
| UM | | V47 | 06:45 | Downs | V00 | 04:03 | *TOUCHDOWN | 5 - 47 | 2:42 | | | | | | |
| UM | | V29 | 02:50 | Downs | V00 | 01:16 | *TOUCHDOWN | 3 - 29 | 1:34 | | | | | | |

VIRGINIA TECH

| | | | Drive | Started | | Dri | ve Ended | Consumed | | | | |
|------|-----|------|-------|-----------|------|-------|--------------|----------|------|--|--|--|
| Team | Qtr | Spot | Time | Obtained | Spot | Time | How lost | PI - Yds | TOP | | | |
| VT | 1st | T25 | 15:00 | Kickoff | T43 | 12:13 | Punt | 6 - 18 | 2:47 | | | |
| VT | | T42 | 11:10 | Punt | V37 | 09:00 | Punt | 5 - 21 | 2:10 | | | |
| VT | | T20 | 06:39 | Punt | T37 | 04:55 | Punt | 4 - 17 | 1:44 | | | |
| VT | | T30 | 01:48 | Punt | V12 | 11:50 | *FIELD GOAL | 11 - 58 | 4:58 | | | |
| VT | 2nd | T36 | 09:59 | Punt | T45 | 08:21 | Punt | 3 - 9 | 1:38 | | | |
| VT | | V47 | 05:49 | Punt | V42 | 05:06 | Interception | 3 - 5 | 0:43 | | | |
| VT | | T23 | 00:27 | Missed FG | T28 | 00:00 | End of half | 1 - 5 | 0:27 | | | |
| VT | 3rd | V40 | 14:24 | Fumble | V00 | 12:44 | *TOUCHDOWN | 4 - 40 | 1:40 | | | |
| VT | | T24 | 11:09 | Punt | V35 | 05:05 | Punt | 11 - 41 | 6:04 | | | |
| VT | | T20 | 02:32 | Punt | V14 | 09:27 | Missed FG | 16 - 66 | 8:05 | | | |
| VT | 4th | T14 | 07:54 | Punt | V42 | 03:52 | Punt | 7 - 44 | 4:02 | | | |
| VT | | 1/28 | 02.28 | Downs | 1/07 | 00.00 | End of half | 5 - 21 | 2.58 | | | |

DRIVE CHARTS

VIRGINIA GAME-BY-GAME

| | | Rushing | | | I | Receivir | ۱g | | Pas | sing | | Kick Returns | | | | - 1 | Punt Returns | | | | tot | |
|----------|-------------------|-------------------|---|-----|------|----------|------|------------|------|-------------|------|--------------|-----|-----|-----|-----|--------------|-----|-----|------|-----|------|
| Date | Opponent | no. | | | | no. | yds | td | lg | cmp-att-int | yds | td | lg | no. | yds | td | lg | no. | yds | td | lg | off |
| Sep 02 | WILLIAM & MARY | 32 | 92 | 1 | 16 | 27 | 262 | 3 | 34 | 27-40-0 | 262 | 3 | 34 | 3 | 91 | 0 | 44 | 2 | 7 | 0 | 6 | 354 |
| Sep 09 | INDIANA | 25 | 55 | 1 | 12 | 39 | 259 | 1 | 20 | 39-66-0 | 259 | 1 | 20 | 3 | 37 | 0 | 18 | 2 | 20 | 0 | 18 | 314 |
| Sep 16 | UCONN | 31 | ••••••••••••••••••••••••••••••••••••••• | | | 30 | 455 | 3 | 73 | 30-40-1 | 455 | 3 | 73 | 2 | 56 | 0 | 31 | 0 | 0 | 0 | 0 | 626 |
| Sep 22 | at Boise State | 40 | | | | 19 | 273 | 3 | 64 | 19-29-0 | 273 | 3 | 64 | 2 | 51 | 0 | 32 | 1 | 17 | 0 | 17 | 440 |
| Oct 07 | DUKE | 38 | 128 | 0 | 17 | 24 | 182 | 3 | 25 | 24-43-2 | 182 | 3 | 25 | 3 | 81 | 0 | 40 | 4 | 11 | 0 | 10 | 310 |
| Oct 14 | at North Carolina | 47 | 156 | 0 | 25 | 19 | 249 | 2 | 81 | 19-31-0 | 249 | 2 | 81 | 2 | 34 | 0 | 18 | 1 | 0 | 0 | 0 | 405 |
| Oct 21 | BOSTON COLLEGE | 26 | 95 | 1 | 20 | 19 | 152 | 0 | 19 | 19-42-3 | 152 | 0 | 19 | 1 | 42 | 0 | 42 | 3 | 19 | 0 | 10 | 247 |
| Oct 28 | at Pitt | 31 | 102 | 0 | 11 | 22 | 212 | 2 | 41 | 22-42-1 | 212 | 2 | 41 | 4 | 130 | 0 | 69 | 3 | 18 | 0 | 14 | 314 |
| Nov 04 | GEORGIA TECH | 25 | 97 | 0 | 29 | 21 | 260 | 3 | 34 | 21-43-1 | 260 | 3 | 34 | 5 | 205 | 1 | 92 | 4 | 6 | 0 | 4 | 357 |
| Nov 11 | at Louisville | 28 | 63 | 2 | 9 | 19 | 214 | 1 | 30 | 19-36-1 | 214 | 1 | 30 | 7 | 152 | 0 | 28 | 0 | 0 | 0 | 0 | 277 |
| Nov 18 | at Miami (Fla.) | 28 | 55 | 0 | 23 | 28 | 384 | 4 | 75 | 28-37-1 | 384 | 4 | 75 | 1 | 20 | 0 | 20 | 1 | 2 | 0 | 0 | 439 |
| Nov 24 | VIRGINIA TECH | 20 | 5 | 0 | 11 | 17 | 186 | 0 | 51 | 17-34-0 | 186 | 0 | 51 | 0 | 0 | 0 | 0 | 0 | 0 | 0 | 0 | 191 |
| Virginia | | 371 | 1186 | 10 | 56 | 284 | 3088 | 25 | 81 | 284-483-10 | 3088 | 25 | 81 | 33 | 899 | 1 | 92 | 21 | 100 | 0 | 18 | 4274 |
| | | 481 2139 18 78 17 | | 172 | 2155 | 18 | 76 | 172-321-15 | 2155 | 18 | 76 | 33 | 820 | 0 | 76 | 24 | 314 | 2 | 75 | 4294 | | |

Games: 12 • Avg/rush: 3.2 • Avg/catch: 10.9 • Pass effic: 125.44 • KR avg: 27.2 • PR avg: 4.8 • All purpose avg/game: 452.2 • Total offense avg/gm: 356.2

| | | Tackles | | | | Sacks | Fun | nble | Pass I | Defens | e | blkd | PAT A | ttempt | s | | off | |
|----------|-------------------|---------|-----|-----|----------|----------|--------|---------|--------|--------|------|------|-------|--------|-----|-----|-----|-----|
| Date | Opponent | | | | no-yds | ff | fr-yds | int-yds | qbh | brup | kick | kick | rush | rcv | saf | t/o | pts | |
| Sep 02 | WILLIAM & MARY | 29 | 42 | 71 | 3.0-14 | 2.0-11 | 1 | 0-0 | 1-3 | 0 | 1 | 0 | 4-4 | 0 | 0 | 0 | 7 | 28 |
| Sep 09 | INDIANA | 37 | 48 | 85 | 8.0-36 | 4.0-32 | 1 | 0-0 | 1-0 | 0 | 3 | 0 | 2-2 | 0 | 0 | 0 | 0 | 17 |
| Sep 16 | UCONN | 40 | 32 | 72 | 8.0-21 | 2.0-12 | 1 | 1-3 | 1-18 | 0 | 2 | 0 | 5-5 | 0 | 0 | 0 | 3 | 38 |
| Sep 22 | at Boise State | 39 | 32 | 71 | 7.0-32 | 4.0-26 | 0 | 0-0 | 1-1 | 0 | 6 | 0 | 6-6 | 0 | 0 | 0 | 0 | 42 |
| Oct 07 | DUKE | 29 | 30 | 59 | 4.0-21 | 2.0-18 | 0 | 0-0 | 2-62 | 0 | 6 | 0 | 4-4 | 0 | 0 | 0 | 7 | 28 |
| Oct 14 | at North Carolina | 27 | 36 | 63 | 5.0-30 | 2.0-22 | 1 | 0-0 | 3-56 | 6 | 3 | 0 | 2-2 | 0 | 0 | 0 | 3 | 20 |
| Oct 21 | BOSTON COLLEGE | 36 | 56 | 92 | 4.0-8 | 0.0-0 | 1 | 0-0 | 0-0 | 0 | 0 | 0 | 1-1 | 0 | 0 | 0 | 0 | 10 |
| Oct 28 | at Pitt | 37 | 16 | 53 | 6.0-25 | 1.0-10 | 0 | 0-0 | 1-1 | 4 | 3 | 1 | 2-2 | 0 | 0 | 0 | 7 | 14 |
| Nov 04 | GEORGIA TECH | 30 | 62 | 92 | 8.0-41 | 5.0-35 | 1 | 0-0 | 2-13 | 0 | 4 | 0 | 3-3 | 0 | 1 | 1 | 8 | 40 |
| Nov 11 | at Louisville | 42 | 26 | 68 | 3.0-12 | 2.0-11 | 2 | 2-0 | 0-0 | 2 | 5 | 0 | 3-3 | 0 | 0 | 0 | 0 | 21 |
| Nov 18 | at Miami (Fla.) | 23 | 30 | 53 | 4.0-21 | 3.0-14 | 0 | 0-0 | 2-0 | 1 | 5 | 1 | 4-4 | 0 | 0 | 0 | 0 | 28 |
| Nov 24 | VIRGINIA TECH | 26 | 66 | 92 | 4.0-7 | 0.0-0 | 0 | 0-0 | 1-0 | 0 | 1 | 0 | 0-0 | 0 | 0 | 0 | 0 | 0 |
| Virginia | | 395 | 476 | 871 | 64.0-268 | 27.0-191 | 8 | 3-3 | 15-154 | 13 | 39 | 2 | 36-36 | 0 | 1 | 1 | 35 | 286 |
| | | 418 | 434 | 852 | 73.0-294 | 30.0-188 | 17 | 6-13 | 10-234 | 18 | 44 | 3 | 37-38 | 1 | 0 | 1 | 66 | 320 |

| | | Punting | | | | | | | | | | Goals | - 1 | Kickoffs | | | | | |
|----------|-------------------|---------|------|------|------|------|----|----|-----|-----|--------|-------|------|----------|------|------|----|----|--|
| Date | Opponent | no. | yds | avg | long | blkd | tb | fc | 50+ | i20 | md-att | long | blkd | no. | yds | avg | tb | ob | |
| Sep 02 | WILLIAM & MARY | 4 | 175 | 43.8 | 63 | 0 | 1 | 1 | 1 | 2 | 0-1 | 0 | 0 | 5 | 325 | 65.0 | 2 | 0 | |
| Sep 09 | INDIANA | 9 | 347 | 38.6 | 48 | 0 | 0 | 2 | 0 | 2 | 1-1 | 22 | 0 | 4 | 255 | 63.8 | 2 | 0 | |
| Sep 16 | UCONN | 1 | 51 | 51.0 | 51 | 0 | 0 | 0 | 1 | 0 | 1-1 | 28 | 0 | 7 | 425 | 60.7 | 3 | 0 | |
| Sep 22 | at Boise State | 6 | 199 | 33.2 | 60 | 1 | 0 | 2 | 1 | 2 | 0-0 | 0 | 0 | 8 | 497 | 62.1 | 1 | 1 | |
| Oct 07 | DUKE | 8 | 406 | 50.8 | 62 | 0 | 1 | 2 | 5 | 3 | 0-0 | 0 | 0 | 5 | 325 | 65.0 | 3 | 1 | |
| Oct 14 | at North Carolina | 6 | 220 | 36.7 | 62 | 0 | 0 | 0 | 2 | 2 | 2-2 | 27 | 0 | 5 | 325 | 65.0 | 2 | 0 | |
| Oct 21 | BOSTON COLLEGE | 7 | 366 | 52.3 | 60 | 0 | 2 | 0 | 5 | 5 | 1-1 | 38 | 0 | 3 | 190 | 63.3 | 1 | 0 | |
| Oct 28 | at Pitt | 4 | 182 | 45.5 | 50 | 0 | 0 | 0 | 1 | 3 | 0-1 | 0 | 0 | 2 | 100 | 50.0 | 1 | 0 | |
| Nov 04 | GEORGIA TECH | 9 | 368 | 40.9 | 63 | 1 | 1 | 0 | 2 | 4 | 3-3 | 36 | 0 | 8 | 494 | 61.8 | 0 | 0 | |
| Nov 11 | at Louisville | 8 | 354 | 44.2 | 52 | 0 | 1 | 1 | 2 | 1 | 0-0 | 0 | 0 | 4 | 247 | 61.8 | 1 | 0 | |
| Nov 18 | at Miami (Fla.) | 4 | 148 | 37.0 | 45 | 0 | 0 | 3 | 0 | 3 | 0-0 | 0 | 0 | 4 | 256 | 64.0 | 3 | 0 | |
| Nov 24 | VIRGINIA TECH | 8 | 344 | 43.0 | 55 | 1 | 2 | 3 | 3 | 1 | 0-1 | 0 | 0 | 1 | 65 | 65.0 | 1 | 0 | |
| Virginia | | 74 | 3160 | 42.7 | 63 | 3 | 8 | 14 | 23 | 28 | 8-11 | 38 | 0 | 56 | 3504 | 62.6 | 20 | 2 | |
| | | 68 | 2672 | 39.3 | 59 | 2 | 8 | 23 | 8 | 20 | 9-13 | 51 | 0 | 62 | 3775 | 60.9 | 26 | 1 | |

OPPONENT GAME-BY-GAME

| | | | Rushin | g | | 1 | Receivii | ng | | Pas | | Kic | k Retu | urns | | Pu | | tot | | | | |
|----------|-------------------|-----|--------|----|----|-----|----------|----|----|-------------|------|-----|--------|------|-----|----|----|-----|-----|----|----|------|
| Date | Opponent | no. | yds | td | lg | no. | yds | td | lg | cmp-att-int | yds | td | lg | no. | yds | td | lg | no. | yds | td | lg | off |
| Sep 02 | WILLIAM & MARY | 41 | 168 | 1 | 25 | 7 | 72 | 0 | 28 | 7-13-1 | 72 | 0 | 28 | 3 | 61 | 0 | 31 | 1 | -7 | 0 | 0 | 240 |
| Sep 09 | INDIANA | 41 | 111 | 1 | 26 | 19 | 197 | 2 | 32 | 19-30-1 | 197 | 2 | 32 | 2 | 54 | 0 | 31 | 5 | 109 | 1 | 44 | 308 |
| Sep 16 | UCONN | 41 | 207 | 1 | 39 | 18 | 227 | 2 | 60 | 18-26-1 | 227 | 2 | 60 | 4 | 126 | 0 | 60 | 1 | 8 | 0 | 8 | 434 |
| Sep 22 | at Boise State | 24 | 30 | 2 | 8 | 28 | 353 | 1 | 40 | 28-53-1 | 353 | 1 | 40 | 6 | 142 | 0 | 31 | 3 | 14 | 0 | 14 | 383 |
| Oct 07 | DUKE | 32 | 131 | 1 | 24 | 14 | 124 | 1 | 30 | 14-42-2 | 124 | 1 | 30 | 1 | 76 | 0 | 76 | 1 | 14 | 0 | 14 | 255 |
| Oct 14 | at North Carolina | 35 | 211 | 2 | 56 | 7 | 46 | 0 | 12 | 7-18-3 | 46 | 0 | 12 | 3 | 47 | 0 | 20 | 2 | 31 | 0 | 31 | 257 |
| Oct 21 | BOSTON COLLEGE | 47 | 237 | 1 | 76 | 19 | 275 | 3 | 76 | 19-24-0 | 275 | 3 | 76 | 2 | 55 | 0 | 28 | 2 | 6 | 0 | 7 | 512 |
| Oct 28 | at Pitt | 40 | 176 | 2 | 25 | 10 | 134 | 1 | 32 | 10-18-1 | 134 | 1 | 32 | 1 | 3 | 0 | 0 | 2 | 75 | 1 | 75 | 310 |
| Nov 04 | GEORGIA TECH | 52 | 220 | 3 | 78 | 6 | 179 | 1 | 49 | 6-22-2 | 179 | 1 | 49 | 8 | 178 | 0 | 28 | 1 | 20 | 0 | 0 | 399 |
| Nov 11 | at Louisville | 43 | 298 | 2 | 68 | 15 | 195 | 3 | 35 | 15-26-0 | 195 | 3 | 35 | 2 | 45 | 0 | 25 | 5 | 44 | 0 | 28 | 493 |
| Nov 18 | at Miami (Fla.) | 32 | 148 | 2 | 36 | 15 | 210 | 3 | 36 | 15-28-2 | 210 | 3 | 36 | 1 | 33 | 0 | 33 | 0 | 0 | 0 | 0 | 358 |
| Nov 24 | VIRGINIA TECH | 53 | 202 | 0 | 19 | 14 | 143 | 1 | 25 | 14-21-1 | 143 | 1 | 25 | 0 | 0 | 0 | 0 | 1 | 0 | 0 | 0 | 345 |
| Opponent | Opponents | | 2139 | 18 | 78 | 172 | 2155 | 18 | 76 | 172-321-15 | 2155 | 18 | 76 | 33 | 820 | 0 | 76 | 24 | 314 | 2 | 75 | 4294 |
| | | 371 | 1186 | 10 | 56 | 284 | 3088 | 25 | 81 | 284-483-10 | 3088 | 25 | 81 | 33 | 899 | 1 | 92 | 21 | 100 | 0 | 18 | 4274 |

Games: 12 • Avg/rush: 4.4 • Avg/catch: 12.5 • Pass effic: 119.13 • KR avg: 24.8 • PR avg: 13.1 • All purpose avg/game: 471.8 • Total offense avg/gm: 357.8

| | | | Та | ckles | | Sacks | Fun | nble | Pass | blkd | PAT A | ttempt | s | | off | | | |
|--------|-------------------|-----|-----|-------|----------|----------|-----|--------|---------|------|-------|--------|-------|------|-----|-----|-----|-----|
| Date | Opponent | ua | а | total | tfl-yds | no-yds | ff | fr-yds | int-yds | qbh | brup | kick | kick | rush | rcv | saf | t/o | pts |
| Sep 02 | WILLIAM & MARY | 38 | 44 | 82 | 9.0-41 | 3.0-17 | 2 | 0-0 | 0-0 | 0 | 3 | 0 | 1-1 | 0 | 0 | 0 | 0 | 10 |
| Sep 09 | INDIANA | 41 | 38 | 79 | 5.0-23 | 1.0-11 | 1 | 0-0 | 0-0 | 0 | 6 | 0 | 4-4 | 0 | 0 | 0 | 0 | 34 |
| Sep 16 | UCONN | 35 | 42 | 77 | 2.0-9 | 1.0-8 | 3 | 0-0 | 1-0 | 0 | 1 | 0 | 0-0 | 0 | 0 | 0 | 0 | 18 |
| Sep 22 | at Boise State | 35 | 32 | 67 | 4.0-9 | 1.0-2 | 1 | 0-0 | 0-0 | 0 | 2 | 1 | 3-3 | 0 | 0 | 1 | 0 | 23 |
| Oct 07 | DUKE | 35 | 48 | 83 | 8.0-22 | 1.0-7 | 1 | 0-0 | 2-49 | 0 | 5 | 0 | 3-3 | 0 | 0 | 0 | 7 | 21 |
| Oct 14 | at North Carolina | 40 | 50 | 90 | 7.0-25 | 4.0-22 | 3 | 1-13 | 0-0 | 1 | 2 | 0 | 2-2 | 0 | 0 | 0 | 0 | 14 |
| Oct 21 | BOSTON COLLEGE | 32 | 32 | 64 | 7.0-27 | 3.0-17 | 0 | 0-0 | 3-67 | 0 | 8 | 0 | 5-5 | 0 | 0 | 0 | 7 | 41 |
| Oct 28 | at Pitt | 47 | 20 | 67 | 4.0-23 | 3.0-22 | 0 | 0-0 | 1-16 | 8 | 3 | 0 | 4-4 | 0 | 0 | 0 | 7 | 31 |
| Nov 04 | GEORGIA TECH | 31 | 36 | 67 | 4.0-10 | 0.0-0 | 1 | 1-0 | 1-27 | 0 | 6 | 1 | 4-4 | 1 | 0 | 0 | 14 | 36 |
| Nov 11 | at Louisville | 34 | 30 | 64 | 5.0-34 | 4.0-33 | 3 | 1-0 | 1-45 | 6 | 4 | 0 | 5-5 | 0 | 0 | 0 | 10 | 38 |
| Nov 18 | at Miami (Fla.) | 27 | 46 | 73 | 11.0-47 | 5.0-34 | 1 | 2-0 | 1-30 | 3 | 2 | 0 | 5-6 | 0 | 0 | 0 | 14 | 44 |
| Nov 24 | VIRGINIA TECH | 23 | 16 | 39 | 7.0-24 | 4.0-15 | 1 | 1-0 | 0-0 | 0 | 2 | 1 | 1-1 | 0 | 0 | 0 | 7 | 10 |
| Oppone | nts | 418 | 434 | 852 | 73.0-294 | 30.0-188 | 17 | 6-13 | 10-234 | 18 | 44 | 3 | 37-38 | 1 | 0 | 1 | 66 | 320 |
| | | 395 | 476 | 871 | 64.0-268 | 27.0-191 | 8 | 3-3 | 15-154 | 13 | 39 | 2 | 36-36 | 0 | 1 | 1 | 35 | 286 |

| | | | | | | Field | Goals | | Kickoffs | | | | | | | | | |
|--------|-------------------|-----|------|------|------|-------|-------|----|----------|-----|--------|------|------|-----|------|------|----|----|
| Date | Opponent | no. | yds | avg | long | blkd | tb | fc | 50+ | i20 | md-att | long | blkd | no. | yds | avg | tb | ob |
| Sep 02 | WILLIAM & MARY | 7 | 226 | 32.3 | 42 | 0 | 0 | 2 | 0 | 0 | 1-1 | 41 | 0 | 3 | 191 | 63.7 | 0 | 0 |
| Sep 09 | INDIANA | 7 | 304 | 43.4 | 56 | 0 | 0 | 3 | 1 | 4 | 2-2 | 51 | 0 | 6 | 345 | 57.5 | 2 | 0 |
| Sep 16 | UCONN | 1 | 30 | 30.0 | 30 | 0 | 0 | 0 | 0 | 1 | 0-0 | 0 | 0 | 4 | 259 | 64.8 | 2 | 0 |
| Sep 22 | at Boise State | 8 | 343 | 42.9 | 50 | 0 | 1 | 4 | 1 | 1 | 0-0 | 0 | 0 | 4 | 205 | 51.2 | 2 | 0 |
| Oct 07 | DUKE | 10 | 433 | 43.3 | 59 | 0 | 3 | 1 | 2 | 1 | 0-0 | 0 | 0 | 4 | 245 | 61.2 | 1 | 0 |
| Oct 14 | at North Carolina | 4 | 198 | 49.5 | 58 | 0 | 0 | 2 | 3 | 3 | 0-1 | 0 | 0 | 3 | 195 | 65.0 | 1 | 0 |
| Oct 21 | BOSTON COLLEGE | 4 | 152 | 38.0 | 43 | 0 | 0 | 1 | 0 | 0 | 2-2 | 36 | 0 | 8 | 513 | 64.1 | 7 | 0 |
| Oct 28 | at Pitt | 4 | 140 | 35.0 | 39 | 1 | 0 | 0 | 0 | 0 | 1-2 | 30 | 0 | 6 | 377 | 62.8 | 2 | 0 |
| Nov 04 | GEORGIA TECH | 9 | 327 | 36.3 | 43 | 0 | 1 | 4 | 0 | 4 | 0-0 | 0 | 0 | 6 | 318 | 53.0 | 0 | 0 |
| Nov 11 | at Louisville | 3 | 121 | 40.3 | 43 | 0 | 0 | 1 | 0 | 1 | 1-2 | 40 | 0 | 7 | 417 | 59.6 | 0 | 0 |
| Nov 18 | at Miami (Fla.) | 5 | 154 | 30.8 | 45 | 1 | 0 | 2 | 0 | 2 | 1-1 | 44 | 0 | 8 | 515 | 64.4 | 6 | 1 |
| Nov 24 | VIRGINIA TECH | 6 | 244 | 40.7 | 57 | 0 | 3 | 3 | 1 | 3 | 1-2 | 30 | 0 | 3 | 195 | 65.0 | 3 | 0 |
| Oppone | nts | 68 | 2672 | 39.3 | 59 | 2 | 8 | 23 | 8 | 20 | 9-13 | 51 | 0 | 62 | 3775 | 60.9 | 26 | 1 |
| | | 74 | 3160 | 42.7 | 63 | 3 | 8 | 14 | 23 | 28 | 8-11 | 38 | 0 | 56 | 3504 | 62.6 | 20 | 2 |

GAME-BY-GAME COMPARISON

| | | I | | _ | | | _ | 1 | 1 | | 1 | | | _ |
|----------------|-----------|-----------|-----------|----------|------------|-------|-------------|-------|-----------|----------------|-------------|---------------------|--------------|---------|
| | | | First D | | | | Rushing | | | Passing | | Total Offense | Return | Turn- |
| Opponent | Score | Total | Rush | Pass | Pen | N | lumber-Yard | ls | Cor | np-Att-Int | Yards | Plays-Yards | Yards | Overs |
| WILLIAM & MARY | 28 - 10 | 19 / 12 | 6/9 | 13 / 3 | 0/0 | 3 | 2-92 / 41-1 | 168 | 27-40- |) / 7-13-1 | 262 / 72 | 72-354 / 54-240 | 101 / 54 | 0 / 1 |
| INDIANA | 17 - 34 | 22 / 19 | 7/6 | 11 / 11 | 1 4/2 | 2 | 5-55 / 41-1 | 111 | 39-66- |) / 19-30-1 | 259 / 197 | 91-314 / 71-308 | 57 / 163 | 0 / 1 |
| UCONN | 38 - 18 | 27 / 23 | 9/9 | 18 / 10 | 0 / 4 | 31 | -171 / 41-2 | 207 | 30-40- | 1 / 18-26-1 | 455 / 227 | 71-626 / 67-434 | 77 / 134 | 1 / 2 |
| Boise State | 42 - 23 | 21 / 22 | 8/3 | 13 / 16 | 5 0/3 | 40 | -167 / 24-3 | 30 | 19-29- |) / 28-53-1 | 273 / 353 | 69-440 / 77-383 | 69 / 156 | 0 / 1 |
| DUKE | 28 - 21 | 21 / 17 | 8 / 7 | 8/8 | 5/2 | 38 | -128 / 32-1 | 131 | 24-43- | 2 / 14-42-2 | 182 / 124 | 81-310 / 74-255 | 154 / 139 | 2 / 2 |
| North Carolina | 20 - 14 | 23 / 12 | 13 / 7 | 8/4 | 2 / 1 | 47 | -156 / 35-2 | 211 | 19-31- |) / 7-18-3 | 249 / 46 | 78-405 / 53-257 | 90 / 91 | 1/3 |
| BOSTON COLLEGE | 10 - 41 | 19 / 19 | 7 / 7 | 9 / 12 | 2 3/0 | 2 | 6-95 / 47-2 | 237 | 19-42- | 3 / 19-24-0 | 152 / 275 | 68-247 / 71-512 | 61 / 128 | 3/0 |
| Pitt | 14 - 31 | 20 / 19 | 4 / 11 | 12 / 6 | 4 / 2 | 31 | -102 / 40-1 | 176 | 22-42- | 1 / 10-18-1 | 212 / 134 | 73-314 / 58-310 | 149 / 94 | 1 / 1 |
| GEORGIA TECH | 40 - 36 | 15 / 16 | 3 / 11 | 11 / 5 | 1 / 0 | 2 | 5-97 / 52-2 | 220 | 21-43- | 1 / 6-22-2 | 260 / 179 | 68-357 / 74-399 | 224 / 225 | 2 / 2 |
| Louisville | 21 - 38 | 16 / 27 | 4 / 15 | 11 / 9 | 1/3 | 2 | 8-63 / 43-2 | 298 | 19-36- | 1 / 15-26-0 | 214 / 195 | 64-277 / 69-493 | 152 / 134 | 2 / 2 |
| Miami (Fla.) | 28 - 44 | 18 / 15 | 3 / 5 | 13 / 10 | 2/0 | 2 | 8-55 / 32-1 | 148 | 28-37- | 1 / 15-28-2 | 384 / 210 | 65-439 / 60-358 | 22 / 63 | 3 / 2 |
| VIRGINIA TECH | 0 - 10 | 9 / 20 | 2 / 12 | 7 / 7 | 0 / 1 | | 20-5 / 53-2 | 202 | 17-34- |) / 14-21-1 | 186 / 143 | 54-191 / 74-345 | 0 / 0 | 1 / 1 |
| Totals | 286 - 320 | 230 / 221 | 74 / 102 | 134 / 10 | 01 22 / 18 | 371-1 | 186 / 481 | -2139 | 284-483-1 |) / 172-321-15 | 3088 / 2155 | 854-4274 / 802-4294 | 1156 / 1381 | 16 / 18 |
| | 3rd [| Down | 4th Dow | /n | Time of | | тор | A | Avg | Avg | Avg | Punting | Penalties | |
| Opponent | Conve | rsions | Conversio | ons | Possessio | n | Margin | Yds | s/Rush | Yds/Pass | Yds/Play | Number-Avg | Number-Yards | Sacks |
| WILLIAM & MARY | 9-18 | / 1-11 | 2-4 / 2 | -2 | 32:00 / 28 | :00 | 4:00 | 2. | 9 / 4.1 | 6.6 / 5.5 | 4.9 / 4.4 | 4-43.8 / 7-32.3 | 3-15 / 2-10 | 2/3 |
| INDIANA | 10-24 | / 4-16 | 1-3 / 1- | -2 | 34:53 / 25 | :07 | 9:46 | 2. | 2 / 2.7 | 3.9 / 6.6 | 3.5 / 4.3 | 9-38.6 / 7-43.4 | 5-36 / 7-78 | 4 / 1 |
| UCONN | 7-12 | / 5-11 | 2-3 / 1 | -4 | 33:06 / 26 | :54 | 6:12 | 5. | 5 / 5.0 | 11.4 / 8.7 | 8.8 / 6.5 | 1-51.0 / 1-30.0 | 9-109 / 1-5 | 2/1 |
| D : 0/ / | - · · - | | | | | | | | | | | | | |

| UCONN | 7-12 / 5-11 | 2-3 / 1-4 | 33:06 / 26:54 | 6:12 | 5.5 / 5.0 | 11.4 / 8.7 | 8.8 / 6.5 | 1-51.0 / 1-30.0 | 9-109 / 1-5 | 2 / 1 |
|----------------|-----------------|---------------|-----------------|--------|-----------|------------|-----------|-------------------|-----------------|---------|
| Boise State | 9-15 / 4-16 | 0-0 / 1-4 | 33:23 / 26:37 | 6:46 | 4.2 / 1.2 | 9.4 / 6.7 | 6.4 / 5.0 | 6-33.2 / 8-42.9 | 3-23 / 9-64 | 4 / 1 |
| DUKE | 8-18 / 5-17 | 0-2 / 0-1 | 35:40 / 24:20 | 11:20 | 3.4 / 4.1 | 4.2 / 3.0 | 3.8 / 3.4 | 8-50.8 / 10-43.3 | 7-67 / 7-68 | 2 / 1 |
| North Carolina | 4-16 / 3-11 | 3-3 / 0-1 | 39:58 / 20:02 | 19:56 | 3.3 / 6.0 | 8.0 / 2.6 | 5.2 / 4.8 | 6-36.7 / 4-49.5 | 6-54 / 6-52 | 2/4 |
| BOSTON COLLEGE | 7-16 / 10-19 | 0-0 / 2-3 | 26:25 / 33:35 | -7:10 | 3.7 / 5.0 | 3.6 / 11.5 | 3.6 / 7.2 | 7-52.3 / 4-38.0 | 1-15 / 5-52 | 0/3 |
| Pitt | 6-17 / 5-12 | 1-5 / 0-0 | 30:36 / 29:24 | 1:12 | 3.3 / 4.4 | 5.0 / 7.4 | 4.3 / 5.3 | 4-45.5 / 4-35.0 | 3-45 / 6-65 | 1/3 |
| GEORGIA TECH | 4-17 / 6-17 | 0-0 / 1-2 | 26:51 / 33:09 | -6:18 | 3.9 / 4.2 | 6.0 / 8.1 | 5.2 / 5.4 | 9-40.9 / 9-36.3 | 4-25 / 6-45 | 5/0 |
| Louisville | 6-15 / 4-11 | 0-0 / 2-2 | 30:01 / 29:59 | 0:02 | 2.2 / 6.9 | 5.9 / 7.5 | 4.3 / 7.1 | 8-44.2 / 3-40.3 | 8-73 / 6-65 | 2/4 |
| Miami (Fla.) | 4-13 / 6-13 | 0-3 / 0-0 | 32:27 / 27:33 | 4:54 | 2.0 / 4.6 | 10.4 / 7.5 | 6.8 / 6.0 | 4-37.0 / 5-30.8 | 6-40 / 4-40 | 3 / 5 |
| VIRGINIA TECH | 4-15 / 7-18 | 1-2 / 2-2 | 22:44 / 37:16 | -14:32 | 0.2 / 3.8 | 5.5 / 6.8 | 3.5 / 4.7 | 8-43.0 / 6-40.7 | 4-50 / 4-20 | 0 / 4 |
| Totals | 78-196 / 60-172 | 10-25 / 12-23 | 378:04 / 341:56 | 36:08 | 3.2 / 4.4 | 6.4 / 6.7 | 5.0 / 5.4 | 74-42.7 / 68-39.3 | 59-552 / 63-564 | 27 / 30 |

Note: Game totals are displayed in the format TEAM/OPPONENT for each category

VIRGINIA PASSING GAME-BY-GAME

| #6 Benkert, K | Comp | Att | Int | Pct | Yards | TD | Long | Sacked | Effic |
|----------------|------|-----|-----|------|-------|----|------|--------|--------|
| William & Mary | 27 | 39 | 0 | 69.2 | 262 | 3 | 34 | 3-17 | 151.05 |
| Indiana | 39 | 66 | 0 | 59.1 | 259 | 1 | 20 | 1-11 | 97.05 |
| UConn | 30 | 40 | 1 | 75.0 | 455 | 3 | 73 | 1-8 | 190.30 |
| Boise State | 19 | 29 | 0 | 65.5 | 273 | 3 | 64 | 1-2 | 178.73 |
| Duke | 24 | 43 | 2 | 55.8 | 182 | 3 | 25 | 1-7 | 105.09 |
| North Carolina | 19 | 31 | 0 | 61.3 | 249 | 2 | 81 | 4-22 | 150.05 |
| Boston College | 17 | 33 | 1 | 51.5 | 126 | 0 | 19 | 3-17 | 77.53 |
| Pitt | 22 | 42 | 1 | 52.4 | 212 | 2 | 41 | 3-22 | 105.73 |
| Georgia Tech | 21 | 43 | 1 | 48.8 | 260 | 3 | 34 | 0-0 | 118.00 |
| Louisville | 19 | 36 | 1 | 52.8 | 214 | 1 | 30 | 4-33 | 106.32 |
| Miami (Fla.) | 28 | 37 | 1 | 75.7 | 384 | 4 | 75 | 5-34 | 193.12 |
| Virginia Tech | 17 | 34 | 0 | 50.0 | 186 | 0 | 51 | 4-15 | 95.95 |
| TOTALS | 282 | 473 | 8 | 59.6 | 3062 | 25 | 81 | 30-188 | 128.06 |
| #36 Stone, L | Comp | Att | Int | Pct | Yards | TD | Long | Sacked | Effic |
| Boston College | 2 | 9 | 2 | 22.2 | 26 | 0 | 15 | 0-0 | 2.04 |
| TOTALS | 2 | 9 | 2 | 22.2 | 26 | 0 | 15 | 0-0 | 2.04 |
| | | | | | | | | | |
| #TM TEAM | Comp | Att | Int | Pct | Yards | TD | Long | Sacked | Effic |
| William & Mary | 0 | 1 | 0 | 0.0 | 0 | 0 | 0 | 0-0 | 0.00 |
| TOTALS | 0 | 1 | 0 | 0.0 | 0 | 0 | 0 | 0-0 | 0.00 |

VIRGINIA RUSHING GAME-BY-GAME

| RUSHING | No-Yds/TD | WM | IND | UCONN | BSU | DU | NC | BC | UP | GT | LOU | UM | VT |
|-----------------|-----------|---------|---------|---------|---------|---------|----------|---------|---------|---------|---------|---------|--------|
| Ellis, J RB | 204-799/6 | 20-80/1 | 14-44/1 | 20-95/1 | 24-93/2 | 25-96/0 | 27-136/0 | 12-58/0 | 15-58/0 | 13-48/0 | 13-58/1 | 11-24/0 | 10-9/0 |
| Zaccheaus, O WR | 27-182/1 | - | - | 4-47/0 | 2-64/1 | 3-6/0 | 4-13/0 | 3-12/0 | 2-7/0 | 3-2/0 | 1-2/0 | 5-29/0 | - |
| Reed, J WR | 19-101/1 | - | 2-7/0 | - | DNP | 1-4/0 | 1-12/0 | 2-9/1 | 4-14/0 | 1-29/0 | 1-1/0 | 5-27/0 | 22/0 |
| Hamm, D RB | 26-99/1 | 7-35/0 | 4-0/0 | 4-19/1 | 3-15/0 | 1-5/0 | 3-8/0 | 2-4/0 | 2-13/0 | - | - | - | - |
| Sharp, C RB | 11-40/1 | 14/0 | 1-1/0 | - | - | 1-5/0 | 3-8/0 | - | 1-8/0 | 1-2/0 | 2-16/1 | - | 1-4/0 |
| Kier, PK TB | 6-32/0 | - | - | - | - | - | - | 2-16/0 | - | - | 4-16/0 | DNP | - |
| Cross, D WR | 5-27/0 | - | - | - | 3-14/0 | - | 1-0/0 | 1-13/0 | - | - | - | - | - |
| Griffin, N P | 1-3/0 | DNP | 1-3/0 | DNP | - | - | - | - | - | - | - | DNP | - |
| Atkins, L TB | 1-1/0 | - | - | - | 1-1/0 | - | - | - | - | - | - | - | - |
| TEAM | 1039/0 | 12/0 | DNP | DNP | 426/0 | 25/0 | 24/0 | DNP | DNP | 12/0 | DNP | DNP | - |
| Benkert, K QB | 6159/0 | 317/0 | 3-0/0 | 3-10/0 | 3-6/0 | 5-17/0 | 617/0 | 417/0 | 7-2/0 | 6-18/0 | 730/0 | 725/0 | 76/0 |

VIRGINIA RECEIVING GAME-BY-GAME

| RECEIVING | No-Yds/TD | WM | IND | UCONN | BSU | DU | NC | BC | UP | GT | LOU | UM | VT |
|-----------------|-----------|--------|---------|---------|---------|--------|---------|--------|--------|--------|--------|--------|--------|
| Zaccheaus, O WR | 80-833/5 | 5-56/1 | 12-72/0 | 9-122/1 | 4-29/0 | 8-69/1 | 5-100/1 | 6-57/0 | 8-80/0 | 9-98/0 | 4-44/0 | 6-67/1 | 4-39/0 |
| Levrone, A WR | 31-662/7 | 2-56/1 | 2-24/0 | 4-127/1 | 5-141/2 | 2-29/0 | - | 1-9/0 | 2-21/0 | 3-67/2 | 6-92/0 | 2-37/1 | 2-59/0 |
| Dowling, D WR | 48-632/5 | 6-76/0 | 5-24/0 | 6-136/1 | 2-39/1 | 5-52/2 | 5-62/0 | 1-4/0 | 2-46/0 | 4-67/1 | 3-38/0 | 7-70/0 | 2-18/0 |
| Butts, E TE | 30-256/2 | 2-9/0 | 6-54/0 | - | 4-43/0 | 1-5/0 | 3-33/1 | 3-22/0 | 4-31/0 | - | 2-29/1 | 2-21/0 | 3-9/0 |
| Reed, J WR | 21-232/2 | 4-31/0 | 3-23/1 | 2-16/0 | DNP | 2-2/0 | 3-26/0 | 1-17/0 | 1-4/0 | 2-9/0 | - | 2-81/1 | 1-23/0 |
| Dubois, H WR | 16-120/1 | - | 4-25/0 | - | 2-12/0 | 3-20/0 | DNP | 1-8/0 | 2-26/1 | 1-7/0 | 1-2/0 | 1-14/0 | 1-6/0 |
| Ellis, J RB | 20-118/1 | 2-11/1 | 2-5/0 | 1-9/0 | - | 1-5/0 | 1-14/0 | 2-8/0 | 1-0/0 | 1-5/0 | 2-0/0 | 6-57/0 | 1-4/0 |
| Hamm, D RB | 22-100/1 | 43/0 | 2-1/0 | 3-11/0 | 2-9/0 | 2-0/0 | 1-8/0 | 4-27/0 | 1-2/0 | - | 1-9/0 | 1-26/1 | 1-10/0 |
| Craft, W WR | 5-55/0 | 1-18/0 | 1-11/0 | 3-26/0 | - | - | DNP | DNP | DNP | DNP | DNP | DNP | DNP |
| Jana, T WR | 2-21/0 | - | 1-12/0 | - | - | - | - | - | - | - | - | - | 1-9/0 |
| Hogg, B WR | 2-16/0 | 1-8/0 | 1-8/0 | - | - | DNP | DNP | DNP | DNP | DNP | DNP | DNP | DNP |
| Cowley, T TE | 2-16/0 | - | - | - | - | - | - | - | - | 1-7/0 | - | - | 1-9/0 |
| Atkins, L TB | 1-11/0 | - | - | - | - | - | - | - | - | - | - | 1-11/0 | - |
| Burney, R TE | 2-8/1 | - | - | - | - | - | 1-6/0 | - | 1-2/1 | - | - | - | - |
| Cross, D WR | 1-8/0 | - | - | 1-8/0 | - | - | - | - | - | - | - | - | - |
| Sharp, C RB | 1-0/0 | - | - | 1-0/0 | - | - | - | - | - | - | - | - | - |

VIRGINIA RETURNS GAME-BY-GAME

| PUNT RETURNS | No-Yds | WM | IND | UCONN | BSU | DU | NC | BC | UP | GT | LOU | UM | VT |
|----------------|--------|------|------|-------|------|------|------|------|-------|-------|-------|------|-----|
| Hamm, D | 21-100 | 2-7 | 2-20 | - | 1-17 | 4-11 | 1-0 | 3-19 | 3-18 | 4-6 | - | 1-2 | - |
| | | | | | | | | | | | | | |
| KICK RETURNS | No-Yds | WM | IND | UCONN | BSU | DU | NC | BC | UP | GT | LOU | UM | VT |
| Reed, J | 26-743 | 3-91 | 2-23 | - | DNP | 3-81 | 2-34 | 1-42 | 4-130 | 3-170 | 7-152 | 1-20 | |
| Hamm, D | 4-68 | - | 1-14 | - | 1-19 | - | - | - | - | 2-35 | - | - | - |
| Zaccheaus, O | 2-56 | - | - | 2-56 | - | - | - | - | - | - | - | - | - |
| Dubois, H | 1-32 | - | - | - | 1-32 | - | DNP | - | - | - | - | - | - |
| | | | | | | | | | | | | | |
| INT. RETURNS | No-Yds | WM | IND | UCONN | BSU | DU | NC | BC | UP | GT | LOU | UM | VT |
| Nelson, B | 4-31 | - | - | 1-18 | 1-1 | - | 1-12 | - | - | 1-0 | - | - | - |
| Blanding, Q | 4-72 | - | - | - | - | 1-58 | - | - | 1-1 | 1-13 | - | 1-0 | - |
| Thornhill, J | 4-4 | - | 1-0 | - | - | 1-4 | - | - | DNP | - | - | 1-0 | 1-0 |
| Hall, B | 1-36 | - | - | - | - | - | 1-36 | - | - | - | - | - | - |
| Peace, C | 1-3 | 1-3 | - | - | - | - | - | - | - | - | - | - | - |
| Moore, C | 1-8 | - | - | - | - | - | 1-8 | - | - | DNP | - | - | - |
| | | | | | | | | | | | | | |
| FUMBLE RETURNS | No-Yds | WM | IND | UCONN | BSU | DU | NC | BC | UP | GT | LOU | UM | VT |
| Kiser, M | 1-3 | | - | 1-3 | | | | | | | | | |

RED-ZONE STATISTICS GAME-BY-GAME

Virginia Inside Opponent Red-Zone

| | | | | Times | Times | Total | | Rush | Pass | FGs | | Failed | to sco | re inside | RZ | |
|--------------|-------------------|---|-------|-------|--------|-------|-----|------|------|------|-----|--------|--------|-----------|------|------|
| Date | Opponent | | Score | In RZ | Scored | Pts | TDs | TDs | TDs | Made | FGA | Down | Int | Fumb | Half | Game |
| Sep 02, 2017 | WILLIAM & MARY | W | 28-10 | 4 | 3 | 21 | 3 | 1 | 2 | 0 | 1 | 0 | 0 | 0 | 0 | 0 |
| Sep 09, 2017 | INDIANA | L | 17-34 | 4 | 3 | 17 | 2 | 1 | 1 | 1 | 0 | 1 | 0 | 0 | 0 | 0 |
| Sep 16, 2017 | UCONN | W | 38-18 | 4 | 3 | 17 | 2 | 2 | 0 | 1 | 0 | 0 | 1 | 0 | 0 | 0 |
| Sep 22, 2017 | at Boise State | W | 42-23 | 3 | 2 | 14 | 2 | 2 | 0 | 0 | 0 | 0 | 0 | 0 | 1 | 0 |
| Oct 07, 2017 | DUKE | W | 28-21 | 3 | 3 | 21 | 3 | 0 | 3 | 0 | 0 | 0 | 0 | 0 | 0 | 0 |
| Oct 14, 2017 | at North Carolina | W | 20-14 | 4 | 3 | 13 | 1 | 0 | 1 | 2 | 0 | 0 | 0 | 1 | 0 | 0 |
| Oct 21, 2017 | BOSTON COLLEGE | L | 10-41 | 2 | 2 | 10 | 1 | 1 | 0 | 1 | 0 | 0 | 0 | 0 | 0 | 0 |
| Oct 28, 2017 | at Pitt | L | 14-31 | 4 | 2 | 14 | 2 | 0 | 2 | 0 | 0 | 2 | 0 | 0 | 0 | 0 |
| Nov 04, 2017 | GEORGIA TECH | W | 40-36 | 3 | 3 | 9 | 0 | 0 | 0 | 3 | 0 | 0 | 0 | 0 | 0 | 0 |
| Nov 11, 2017 | at Louisville | L | 21-38 | 2 | 2 | 14 | 2 | 2 | 0 | 0 | 0 | 0 | 0 | 0 | 0 | 0 |
| Nov 18, 2017 | at Miami (Fla.) | L | 28-44 | 0 | 0 | 0 | 0 | 0 | 0 | 0 | 0 | 0 | 0 | 0 | 0 | 0 |
| Nov 24, 2017 | VIRGINIA TECH | L | 0-10 | 0 | 0 | 0 | 0 | 0 | 0 | 0 | 0 | 0 | 0 | 0 | 0 | 0 |
| | Totals | | | 33 | 26 | 150 | 18 | 9 | 9 | 8 | 1 | 3 | 1 | 1 | 1 | 0 |
| | | | | | | | | | | | | | | | | |

26 of 33 (78.8%)

Opponents Inside Virginia Red-Zone

| | | | | Times | Times | Total | | Rush | Pass | FGs | | Failed | to sco | re inside | RZ | |
|--------------|-------------------|---|-------|-------|--------|-------|-----|------|------|------|-----|--------|--------|-----------|------|------|
| Date | Opponent | | Score | In RZ | Scored | Pts | TDs | TDs | TDs | Made | FGA | Down | Int | Fumb | Half | Game |
| Sep 02, 2017 | WILLIAM & MARY | W | 28-10 | 1 | 1 | 7 | 1 | 1 | 0 | 0 | 0 | 0 | 0 | 0 | 0 | 0 |
| Sep 09, 2017 | INDIANA | L | 17-34 | 2 | 1 | 7 | 1 | 1 | 0 | 0 | 0 | 1 | 0 | 0 | 0 | 0 |
| Sep 16, 2017 | UCONN | W | 38-18 | 4 | 1 | 6 | 1 | 0 | 1 | 0 | 0 | 1 | 1 | 1 | 0 | 0 |
| Sep 22, 2017 | at Boise State | W | 42-23 | 3 | 2 | 14 | 2 | 2 | 0 | 0 | 0 | 1 | 0 | 0 | 0 | 0 |
| Oct 07, 2017 | DUKE | W | 28-21 | 2 | 2 | 14 | 2 | 1 | 1 | 0 | 0 | 0 | 0 | 0 | 0 | 0 |
| Oct 14, 2017 | at North Carolina | W | 20-14 | 2 | 1 | 7 | 1 | 1 | 0 | 0 | 1 | 0 | 0 | 0 | 0 | 0 |
| Oct 21, 2017 | BOSTON COLLEGE | L | 10-41 | 5 | 4 | 20 | 2 | 0 | 2 | 2 | 0 | 1 | 0 | 0 | 0 | 0 |
| Oct 28, 2017 | at Pitt | L | 14-31 | 3 | 3 | 17 | 2 | 1 | 1 | 1 | 0 | 0 | 0 | 0 | 0 | 0 |
| Nov 04, 2017 | GEORGIA TECH | W | 40-36 | 2 | 2 | 14 | 2 | 2 | 0 | 0 | 0 | 0 | 0 | 0 | 0 | 0 |
| Nov 11, 2017 | at Louisville | L | 21-38 | 4 | 3 | 17 | 2 | 1 | 1 | 1 | 1 | 0 | 0 | 0 | 0 | 0 |
| Nov 18, 2017 | at Miami (Fla.) | L | 28-44 | 4 | 4 | 27 | 4 | 2 | 2 | 0 | 0 | 0 | 0 | 0 | 0 | 0 |
| Nov 24, 2017 | VIRGINIA TECH | L | 0-10 | 5 | 2 | 10 | 1 | 0 | 1 | 1 | 1 | 1 | 0 | 0 | 1 | 0 |
| | Totals | | | 37 | 26 | 160 | 21 | 12 | 9 | 5 | 3 | 5 | 1 | 1 | 1 | 0 |
| | 26 of 37 (70.3%) | | | | | | | | | | | | | | | |

VIRGINIA TACKLES GAME-BY-GAME

| Total Tackles | UA-A | Total | WM | IND | UCONN | BSU | DU | NC | BC | UP | GT | LOU | UM | VT |
|------------------|-------|-------|-----|------|-------|-----|-----|-----|-----|-----|------|-----|-----|------|
| Kiser, M LB | 49-85 | 134 | 2-5 | 4-10 | 7-8 | 3-6 | 3-7 | 3-5 | 5-4 | 5-2 | 5-13 | 4-5 | 3-6 | 5-14 |
| Blanding, Q FS | 54-67 | 121 | 4-8 | 6-6 | 4-5 | 8-2 | 3-5 | 5-5 | 6-7 | 5-4 | 1-3 | 5-4 | 2-6 | 5-12 |
| Mack, J LB | 37-68 | 105 | 0-3 | 7-9 | 2-3 | 0-3 | 3-7 | 2-7 | 6-6 | 4-4 | 5-8 | 4-5 | 2-2 | 2-11 |
| Peace, C LB | 29-31 | 60 | 0-4 | 1-1 | 3-3 | 3-4 | 4-2 | 3-3 | 4-3 | 5-0 | 3-4 | 1-1 | 2-0 | 0-6 |
| Nelson, B FS | 31-27 | 58 | - | 4-2 | 5-3 | 3-2 | 3-2 | 2-2 | 4-7 | 4-2 | 2-1 | 2-2 | 0-1 | 2-3 |
| Thornhill, J SS | 39-14 | 53 | 7-3 | 3-1 | 4-0 | 7-2 | 3-1 | 1-0 | 1-1 | DNP | 3-2 | 4-0 | 3-1 | 3-3 |
| Hanback, E DT | 17-36 | 53 | 2-4 | 1-5 | 1-3 | 1-1 | 1-1 | 1-2 | 1-2 | 2-1 | 2-8 | 1-1 | 3-4 | 1-4 |
| Hall, B CB | 25-18 | 43 | 1-4 | 2-2 | 4-2 | 3-0 | 1-2 | 1-1 | 1-3 | 2-0 | 1-0 | 6-1 | 3-1 | 0-2 |
| Brown, A DE | 16-26 | 42 | - | 2-4 | 0-1 | 1-1 | 1-1 | 1-3 | 1-2 | 5-0 | 2-6 | 1-2 | 0-3 | 2-3 |
| Cook, M LB | 18-21 | 39 | 5-8 | 3-2 | 2-3 | DNP | DNP | DNP | DNP | 2-0 | 1-5 | 3-2 | 1-0 | 1-1 |
| Moore, C FS | 19-19 | 38 | 4-1 | 0-3 | 2-0 | 3-2 | 2-2 | 3-3 | 1-2 | - | DNP | 2-1 | 0-1 | 2-4 |
| Blount, J FS | 11-17 | 28 | - | 1-0 | 1-0 | 1-1 | 1-0 | 1-0 | 2-8 | 0-2 | 0-3 | 2-0 | 2-3 | - |
| Moye, J DE | 7-11 | 18 | 1-1 | 1-2 | 0-1 | 1-0 | 1-0 | 1-1 | 0-3 | 0-1 | 1-0 | 1-1 | 0-1 | - |
| Alonso, M DL | 5-7 | 12 | - | DNP | DNP | - | - | - | 0-1 | - | 1-2 | - | 2-1 | 2-3 |
| Snowden, C LB | 6-5 | 11 | DNP | DNP | DNP | 0-2 | 1-0 | 0-1 | 1-1 | - | 2-0 | 2-1 | | |
| Wright, S DE | 5-2 | 7 | 0-1 | 1-0 | 2-0 | 1-0 | - | 1-0 | 0-1 | - | - | - | - | DNP |
| Atkins, L | 3-3 | 6 | - | - | | 0-1 | 1-0 | 0-1 | 1-0 | | 0-1 | 1-0 | | - |
| Stalker, C.J. LB | 4-1 | 5 | DNP | - | DNP | 2-0 | - | - | 1-1 | DNP | - | 1-0 | - | DNP |
| Hamm, D | 2-3 | 5 | - | | - | - | | 0-1 | 0-1 | 1-0 | 0-1 | 1-0 | - | - |
| Cross, D | 2-1 | 3 | - | - | - | 1-0 | - | - | 0-1 | 1-0 | - | - | - | - |
| Sharp, C | 3-0 | 3 | 1-0 | 1-0 | - | - | | - | - | - | 1-0 | - | - | - |
| Zandier, Z LB | 1-2 | 3 | DNP | - | - | 1-1 | - | - | 0-1 | - | - | - | - | - |
| Reed, J | 1-2 | 3 | - | - | - | DNP | - | 1-0 | - | - | 0-2 | - | - | - |
| Grant, N CB | 1-1 | 2 | - | - | DNP | - | - | - | - | - | 0-1 | 1-0 | - | - |
| Cowley, T | 2-0 | 2 | - | | - | - | | 1-0 | 1-0 | - | - | - | - | - |
| Urie, B | 0-2 | 2 | DNP | DNP | DNP | DNP | DNP | DNP | DNP | - | 0-2 | - | - | - |
| Gahm, M LB | 1-1 | 2 | - | - | 1-0 | 0-1 | - | DNP | DNP | DNP | DNP | DNP | DNP | - |
| Trucilla, J DT | 2-0 | 2 | 1-0 | - | 1-0 | - | DNP | DNP | - | - | DNP | DNP | DNP | DNP |
| Brown, ELB | 0-2 | 2 | DNP | DNP | - | 0-1 | DNP | 0-1 | - | - | - | - | - | - |
| Hogg, B | 1-0 | 1 | - | - | 1-0 | - | DNP | DNP | DNP | DNP | DNP | DNP | DNP | DNP |
| Crowell, G CB | 0-1 | 1 | - | | DNP | 0-1 | DNP | DNP | DNP | DNP | DNP | DNP | DNP | DNP |
| Harris, T CB | 1-0 | 1 | 1-0 | DNP | DNP | DNP | DNP | DNP | DNP | DNP | DNP | DNP | DNP | DNP |
| Bratton, D DB | 0-1 | 1 | DNP | DNP | DNP | - | | - | 0-1 | - | - | - | | - |
| Zaccheaus, O | 1-0 | 1 | - | - | - | - | - | - | - | 1-0 | - | - | - | - |
| Spaziani, J | 1-0 | 1 | - | - | - | - | - | - | - | - | - | - | - | 1-0 |
| Coleman, L | 0-1 | 1 | - | 0-1 | - | - | - | - | - | - | - | - | - | - |
| Kirven, J DL | 0-1 | 1 | DNP | DNP | | 0-1 | | - | - | - | - | - | | - |
| Dowling, D | 1-0 | 1 | - | - | - | - | 1-0 | - | - | - | - | - | - | - |

VIRGINIA TACKLES FOR LOSS GAME-BY-GAME

| TACKLES FOR LOSS | UA-A | Total | WM | IND | UCONN | BSU | DU | NC | BC | UP | GT | LOU | UM | VT |
|------------------|------|-------|-------|--------|--------|--------|--------|--------|-------|--------|--------|--------|-------|-------|
| Peace, C LB | 8-5 | 10.5 | - | 1.0-7 | 0.5-1 | 1.5-6 | 1.0-8 | 1.5-17 | 1.5-2 | - | 2.0-15 | - | 1.0-7 | 0.5-2 |
| Kiser, M LB | 9-1 | 9.5 | 1.0-4 | 2.0-20 | 2.0-12 | - | 1.0-2 | - | - | 1.0-1 | - | 1.0-1 | - | 1.5-2 |
| Brown, A DE | 7-4 | 9.0 | - | 2.0-3 | - | 1.0-7 | - | 1.0-2 | - | 3.0-15 | 1.5-4 | - | 0.5-1 | - |
| Mack, J LB | 5-4 | 7.0 | - | 0.5-3 | 1.5-2 | - | - | - | 1.0-5 | - | 2.0-11 | 1.5-11 | - | 0.5-1 |
| Hanback, E DT | 4-3 | 5.5 | - | 1.0-2 | 1.0-1 | 0.5-1 | - | - | - | - | 1.0-7 | - | 1.0-7 | 1.0-1 |
| Cook, M LB | 3-1 | 3.5 | 1.0-7 | 1.0-1 | 1.0-2 | DNP | DNP | DNP | DNP | - | - | 0.5-0 | - | - |
| Blanding, Q FS | 2-3 | 3.5 | - | - | - | 1.0-3 | - | - | 0.5-1 | 1.0-1 | 0.5-1 | - | - | 0.5-1 |
| Hall, B CB | 3-0 | 3.0 | - | - | 1.0-2 | - | - | - | - | 1.0-8 | - | - | 1.0-5 | - |
| Moore, C FS | 2-0 | 2.0 | - | - | - | - | 1.0-1 | 1.0-3 | - | - | DNP | - | - | - |
| Snowden, C LB | 1-2 | 2.0 | DNP | DNP | DNP | 0.5-1 | 1.0-10 | 0.5-2 | - | - | - | - | - | - |
| Nelson, B FS | 1-2 | 2.0 | - | - | - | 1.0-2 | - | - | 0.5-0 | - | 0.5-1 | - | - | - |
| Wright, S DE | 2-0 | 2.0 | - | - | 1.0-1 | 1.0-12 | - | - | - | - | - | - | - | DNP |
| Moye, J DE | 0-3 | 1.5 | - | 0.5-0 | - | - | - | 0.5-5 | 0.5-0 | - | - | - | - | - |
| Thornhill, J SS | 1-1 | 1.5 | 1.0-3 | - | - | - | - | - | - | DNP | 0.5-2 | - | - | - |
| Brown, E LB | 0-2 | 1.0 | DNP | DNP | - | 0.5-0 | DNP | 0.5-1 | - | - | - | - | - | - |
| Alonso, M DL | 0-1 | 0.5 | - | DNP | DNP | - | - | - | - | - | - | - | 0.5-1 | - |

VIRGINIA SACKS GAME-BY-GAME

| SACKS | UA-A | Total | WM | IND | UCONN | BSU | DU | NC | BC | UP | GT | LOU | UM | VT |
|-----------------|------|-------|-------|--------|--------|--------|--------|--------|-----|--------|--------|--------|-------|-----|
| Peace, C LB | 7-1 | 7.5 | - | 1.0-7 | - | 1.0-6 | 1.0-8 | 1.5-17 | - | - | 2.0-15 | - | 1.0-7 | - |
| Kiser, M LB | 5-0 | 5.0 | 1.0-4 | 2.0-20 | 2.0-12 | - | - | - | - | - | - | - | - | - |
| Mack, J LB | 2-2 | 3.0 | - | 0.5-3 | - | - | - | - | - | - | 1.0-8 | 1.5-11 | - | - |
| Brown, A DE | 2-2 | 3.0 | - | - | - | 1.0-7 | - | - | - | 1.0-10 | 0.5-3 | - | 0.5-1 | - |
| Cook, M LB | 1-1 | 1.5 | 1.0-7 | - | - | DNP | DNP | DNP | DNP | - | - | 0.5-0 | - | - |
| Snowden, C LB | 1-1 | 1.5 | DNP | DNP | DNP | 0.5-1 | 1.0-10 | - | - | - | - | - | - | - |
| Hanback, E DT | 1-1 | 1.5 | - | 0.5-2 | - | - | - | - | - | - | 1.0-7 | - | - | - |
| Hall, B CB | 1-0 | 1.0 | - | - | - | - | - | - | - | - | - | - | 1.0-5 | - |
| Wright, S DE | 1-0 | 1.0 | - | - | - | 1.0-12 | - | - | - | - | - | - | - | DNP |
| Moye, J DE | 0-1 | 0.5 | - | - | - | - | - | 0.5-5 | - | - | - | - | - | - |
| Alonso, M DL | 0-1 | 0.5 | - | DNP | DNP | - | - | - | - | - | - | - | 0.5-1 | - |
| Thornhill, J SS | 0-1 | 0.5 | - | - | - | - | - | - | - | DNP | 0.5-2 | - | - | - |
| Brown, E LB | 0-1 | 0.5 | DNP | DNP | - | 0.5-0 | DNP | - | - | - | - | - | - | - |

VIRGINIA MISCELLANEOUS TACKLES LEADERS

ALL TACKLES

SPECIAL TEAMS TACKLES

| | | | ALL I | ACKLES | | | | | | | |
|---------------------------------|----------|----------|---------|---------|--------|--------|--------|--------|--------|--------|--|
| Player | Total | Rush | Pass | Sack | ко | Punt | Int | Fumb | FF 0 | ther | |
| Micah Kiser | 134 | 108 | 19 | 5 | 0 | 2 | 0 | 0 | 0 | 0 | |
| Quin Blanding | 121 | 92 | 27 | 0 | 0 | 2 | 0 | 0 | 0 | 0 | |
| Jordan Mack | 105 | 84 | 12 | 4 | 0 | 4 | 0 | 0 | 1 | 0 | |
| Chris Peace | 60 | 40 | 9 | 8 | 1 | 0 | 0 | 0 | 2 | 0 | |
| Brenton Nelson Eli Hanback | 58 53 | 35 49 | 22 2 | 0 2 | 1 0 | 0 0 | 0 0 | 0 0 | 0 0 | 0 | |
| Juan Thornhill | 53 | 25 | 20 | 1 | 6 | 1 | 0 | 0 | 0 | ő | |
| Bryce Hall | 43 | 18 | 23 | 1 | ŏ | Ō | ŏ | ŏ | 1 | ŏ | |
| Andrew Brown | 42 | 37 | ō | 4 | ŏ | ŏ | ŏ | ŏ | ī | ŏ | |
| Malcolm Cook | 39 | 31 | 6 | 2 | 0 | 0 | 0 | 0 | 0 | 0 | |
| Chris Moore | 38 | 26 | 12 | 0 | 0 | 0 | 0 | 0 | 0 | 0 | |
| Joey Blount | 28 | 13 | 2 | 0 | 9 | 4 | 0 | 0 | 0 | 0 | |
| Juwan Moye | 18 | 15 | 1 | 1 | 0 | 1 | 0 | 0 | 0 | 0 | |
| Mandy Alonso | 12 | 11 | 0 | 1 | 0 | 0 | 0 | 0 | 0 | 0 | |
| Charles Snowden | 11 | 4 | 1 | 2 | 3 | 0 | 0 | 0 | 1 | 0 | |
| Steven Wright Lamont Atkins | 7 6 | 6 0 | 0 0 | 1 0 | 0 3 | 0 3 | 0 0 | 0 0 | 0 0 | 0 0 | |
| C.J. Stalker | 5 | 4 | 1 | ŏ | 0 | 0 | ŏ | ŏ | ŏ | ŏ | |
| Daniel Hamm | 5 | ò | ō | ŏ | 4 | ĭ | ŏ | ŏ | ŏ | ŏ | |
| De'Vante Cross | 3 | 0 | 2 | 0 | 0 | 1 | 0 | 0 | 0 | 0 | |
| Chris Sharp | 3 | 0 | 0 | 0 | 2 | 0 | 0 | 0 | 1 | 0 | |
| Joe Reed | 3 | 0 | 0 | 0 | 3 | 0 | 0 | 0 | 0 | 0 | |
| Zane Zandier | 3 | 1 | 1 | 0 | 1 | 0 | 0 | 0 | 0 | 0 | |
| Nick Grant | 2 | 0 | 0 | 0 | 2 | 0 | 0 | 0 | 0 | 0 | |
| Braedon Urie | 2 | 0 | 0 | 0 | 2 | 0 | 0 | 0 | 0 | 0 | |
| Elliott Brown James Trucilla | 2 | 1 | 0 0 | 1 0 | 0 0 | 0 0 | 0 0 | 0 0 | 0 0 | 0 0 | |
| Matt Gahm | 2 | 1 | 0 0 | 0 | 1 | 0 | 0 | 0 | 0 | Ő | |
| Tanner Cowley | 2 | ō | ŏ | ŏ | ō | ŏ | ĩ | ĩ | ŏ | ŏ | |
| Joe Spaziani | ī | ŏ | ŏ | ŏ | ŏ | ĭ | ō | ō | ŏ | ŏ | |
| Olamide Zaccheaus | 1 | Ō | Ō | Ō | Ō | ō | ĩ | Ō | Ō | Ō | |
| Darrius Bratton | 1 | 1 | 0 | 0 | 0 | 0 | 0 | 0 | 0 | 0 | |
| Doni Dowling | 1 | 0 | 0 | 0 | 0 | 0 | 1 | 0 | 0 | 0 | |
| John Kirven | 1 | 1 | 0 | 0 | 0 | 0 | 0 | 0 | 0 | 0 | |
| Germane Crowell | 1 | 0 | 0 | 0 | 1 | 0 | 0 | 0 | 0 | 0 | |
| Lester Coleman | 1 | 0 | 0 | 0 | 0 | 1 | 0 | 0 | 0 | 0 | |
| Tim Harris Ben Hogg | 1 1 | 1 | 0 0 | 0 0 | 0 1 | 0 0 | 0 | 0 0 | 0 0 | 0 0 | |
| TOTALS | 871 | 606 | 160 | 33 | 40 | 21 | 3 | 1 | 7 | ő | |
| Tomes | 0.1 | 000 | 100 | | 10 | | 2 | - | • | v | |
| | | | 1 - | | | | | | | | |
| RUSHING TACKLES | | | P | ASSING | TACK | LES | | | | | |
| | | | | - | | | | | | | |
| Player | No | | | layer | | | | No. | | | |
| Micah Kiser | 10 | | | uin Bl | | g | | 27 | | | |
| Quin Blanding | | 92 | | ryce H | | | | 23 | | | |
| Jordan Mack | | 34 | | renton | | | | 22 | | | |
| Eli Hanback | | 19 | | luan Th | | 11 | | 20 | | | |
| Chris Peace | | 10 | | licah K | | | | 19 | | | |
| Andrew Brown | | 87 | | hris M | | | | 12 | | | |
| Brenton Nelson | | 85 | - | ordan | | | | 12 | | | |
| Malcolm Cook | | 81 | | hris P | | | | 9 | | | |
| Chris_Moore | | 26 | | lalcolm | | | | 6 | | | |
| Juan Thornhill | | 25 | | oey Bl | | | | 2 | | | |
| Bryce Hall | | 18 | | li Han | | | | 2 | | | |
| Juwan Moye | | 15 | | e'Vant | | SS | | 2 | | | |
| Joey Blount | | 13 | | uwan_M | | | | 1 | | | |
| Mandy Alonso | 1 | 1 | | ane Za | ndier | | | 1 | | | |
| Steven Wright | | 6 | | J. St | | | | 1 | | | |
| C.J. Stalker | | 4 | | harles | Snow | den | | 1 | | | |
| Charles Snowden | | 4 | T | OTALS | | | | 160 | | | |
| James_Trucilla | | 2 | | | | | | | | | |
| Zane Zandier | | 1 | | | | | | | | | |
| Elliott Brown | | 1 | | | | | | | | | |
| Tim Harris | | 1 | | | | | | | | | |
| John Kirven | | 1 | | | | | | | | | |
| Matt Gahm | | 1 | | | | | | | | | |
| Darrius Bratton | | 1 | | | | | | | | | |
| TOTALS | 60 | 16 | | | | | | | | | |
| | | | | | | | | | | | |

| SPECIAL TEAM | IS TACKLES | 5 | |
|---|---|--|--|
| SPECIAL TEAM Player Joey Blount Juan Thornhill Lamont Atkins Daniel Hamm Jordan Mack Joe Reed Charles Snowden Nick Grant Braedon Urie Quin Blanding Chris Sharp Micah Kiser Ben Hogg Germane Crowell Joe Spaziani Zane Zandier Juwan Moye De'Vante Cross Chris Peace Brenton Nelson Lester Coleman Matt Gahm TOTALS KICKOFF RETURN TACK | Total 13 7 6 5 4 3 3 2 2 2 2 2 2 2 2 2 1 1 1 1 1 1 1 1 1 | 6 6 7 6 7 6 7 6 7 6 7 6 7 7 6 7 7 7 7 7 7 7 7 7 7 7 7 7 | Punt 4 1 3 4 0 0 0 2 0 0 1 1 0 1 1 0 2 1 |
| Player Joey Blount Juan Thornhill Daniel Hamm Joe Reed Charles Snowden Lamont Atkins Braedon Urie Nick Grant Chris Sharp Zane Zandier Germane Crowell Ben Hogg Chris Peace Matt Gahm Brenton Nelson TOTALS PUNT RETURN TACKLES Player Jordan Mack Joey Blount Lamont Atkins Micah Kiser Quin Blanding Daniel Hamm Joe Spaziani De'Vante Cross Juwan Moye Juan Thornhill Lester Coleman TOTALS | No. 9 6 4 3 3 2 2 2 1 1 1 1 1 40 8 No. 4 4 3 2 2 1 1 1 1 1 1 1 1 1 1 2 1 | | |

VIRGINIA INDIVIDUAL AND TEAM GAME HIGHS

| Rushes | 27 | |
|---------------------|------|--|
| Yards Rushing | 136 | |
| TD Rushes | 2 | |
| Long Rush | 56 | |
| Pass attempts | 66 | |
| Pass completions | 39 | |
| Yards Passing | 455 | |
| TD Passes | 4 | |
| Long Pass | 81 | |
| Receptions | 12 | |
| Yards Receiving | 141 | |
| TD Receptions | 2 | |
| | 2 | |
| | 2 | |
| Long Reception | 81 | |
| Field Goals | 3 | |
| Long Field Goal | 38 | |
| Punts | 9 | |
| Punting Avg | 52.3 | |
| Long Punt | 63 | |
| 5 | 63 | |
| Punts inside 20 | 5 | |
| Long Punt Return | 18 | |
| Long Kickoff Return | 92 | |
| Tackles | 19 | |
| Sacks | 2.0 | |
| | 2.0 | |
| | 2.0 | |
| Tackles For Loss | 3.0 | |
| Interceptions | 1 | |
| | 1 | |
| | 1 | |
| | 1 | |
| | 1 | |
| | 1 | |
| | 1 | |
| | 1 | |
| | 1 | |
| | 1 | |
| | 1 | |
| | 1 | |
| | 1 | |
| | 1 | |
| | | |

Jordan Ellis at North Carolina (Oct 14, 2017) Jordan Ellis at North Carolina (Oct 14, 2017) Jordan Ellis at Boise State (Sep 22, 2017) Olamide Zaccheaus at Boise State (Sep 22, 2017) Kurt Benkert vs Indiana (Sep 09, 2017) Kurt Benkert vs Indiana (Sep 09, 2017) Kurt Benkert vs UConn (Sep 16, 2017) Kurt Benkert at Miami (Fla.) (Nov 18, 2017) Kurt Benkert at North Carolina (Oct 14, 2017) Olamide Zaccheaus vs Indiana (Sep 09, 2017) Andre Levrone at Boise State (Sep 22, 2017) Andre Levrone at Boise State (Sep 22, 2017) Doni Dowling vs Duke (Oct 07, 2017) Andre Levrone vs Georgia Tech (Nov 04, 2017) Olamide Zaccheaus at North Carolina (Oct 14, 2017) A.J. Mejia vs Georgia Tech (Nov 04, 2017) A.J. Mejia vs Boston College (Oct 21, 2017) Lester Coleman vs Indiana (Sep 09, 2017) Lester Coleman vs Boston College (Oct 21, 2017) Lester Coleman vs William & Mary (Sep 02, 2017) Lester Coleman vs Georgia Tech (Nov 04, 2017) Lester Coleman vs Boston College (Oct 21, 2017) Daniel Hamm vs Indiana (Sep 09, 2017) Joe Reed vs Georgia Tech (Nov 04, 2017) Micah Kiser vs Virginia Tech (Nov 24, 2017) Micah Kiser vs Indiana (Sep 09, 2017) Micah Kiser vs UConn (Sep 16, 2017) Chris Peace vs Georgia Tech (Nov 04, 2017) Andrew Brown at Pitt (Oct 28, 2017) Chris Peace vs William & Mary (Sep 02, 2017) Juan Thornhill vs Indiana (Sep 09, 2017) Brenton Nelson vs UConn (Sep 16, 2017) Brenton Nelson at Boise State (Sep 22, 2017) Juan Thornhill vs Duke (Oct 07, 2017) Quin Blanding vs Duke (Oct 07, 2017) Brenton Nelson at North Carolina (Oct 14, 2017) Bryce Hall at North Carolina (Oct 14, 2017) Chris Moore at North Carolina (Oct 14, 2017) Quin Blanding at Pitt (Oct 28, 2017) Quin Blanding vs Georgia Tech (Nov 04, 2017) Brenton Nelson vs Georgia Tech (Nov 04, 2017) Juan Thornhill at Miami (Fla.) (Nov 18, 2017) Quin Blanding at Miami (Fla.) (Nov 18, 2017) Juan Thornhill vs Virginia Tech (Nov 24, 2017)

| Rushes | 47 | at North Carolina (Oct 14, 2017) |
|------------------|------|----------------------------------|
| Yards Rushing | 171 | vs UConn (Sep 16, 2017) |
| Yards Per Rush | 5.5 | vs UConn (Sep 16, 2017) |
| TD Rushes | 3 | at Boise State (Sep 22, 2017) |
| Pass attempts | 66 | vs Indiana (Sep 09, 2017) |
| Pass completions | 39 | vs Indiana (Sep 09, 2017) |
| Yards Passing | 455 | vs UConn (Sep 16, 2017) |
| Yards Per Pass | 11.4 | vs UConn (Sep 16, 2017) |
| TD Passes | 4 | at Miami (Fla.) (Nov 18, 2017) |
| Total Plays | 91 | vs Indiana (Sep 09, 2017) |
| Total Offense | 626 | vs UConn (Sep 16, 2017) |
| Yards Per Play | 8.8 | vs UConn (Sep 16, 2017) |
| Points | 42 | at Boise State (Sep 22, 2017) |
| Sacks By | 5 | vs Georgia Tech (Nov 04, 2017) |
| First Downs | 27 | vs UConn (Sep 16, 2017) |
| Penalties | 9 | vs UConn (Sep 16, 2017) |
| Penalty Yards | 109 | vs UConn (Sep 16, 2017) |
| Turnovers | 3 | vs Boston College (Oct 21, 2017) |
| | 3 | at Miami (Fla.) (Nov 18, 2017) |
| Interceptions By | 3 | at North Carolina (Oct 14, 2017) |
| Punts | 9 | vs Indiana (Sep 09, 2017) |
| | 9 | vs Georgia Tech (Nov 04, 2017) |
| Punting Avg | 52.3 | vs Boston College (Oct 21, 2017) |
| Long Punt | 63 | vs William & Mary (Sep 02, 2017) |
| | 63 | vs Georgia Tech (Nov 04, 2017) |
| Punts inside 20 | 5 | vs Boston College (Oct 21, 2017) |
| Long Punt Return | 18 | vs Indiana (Sep 09, 2017) |
| | | |
| | | |

OPPONENT INDIVIDUAL AND TEAM GAME HIGHS

| Rushes | 29 | Marshall, T., vs Georgia Tech (Nov 04, 2017) | Rushes | 53 | vs Virginia Tech (Nov 24, 2017) |
|---------------------|------|---|------------------|------|----------------------------------|
| Yards Rushing | 157 | Carter, M, at North Carolina (Oct 14, 2017) | Yards Rushing | 298 | at Louisville (Nov 11, 2017) |
| TD Rushes | 2 | Carter, M, at North Carolina (Oct 14, 2017) | Yards Per Rush | 6.9 | at Louisville (Nov 11, 2017) |
| | 2 | Marshall, T., vs Georgia Tech (Nov 04, 2017) | TD Rushes | 3 | vs Georgia Tech (Nov 04, 2017) |
| Long Rush | 78 | Marshall, T., vs Georgia Tech (Nov 04, 2017) | Pass attempts | 53 | at Boise State (Sep 22, 2017) |
| Pass attempts | 42 | RYPIEN, Brett, at Boise State (Sep 22, 2017) | Pass completions | 28 | at Boise State (Sep 22, 2017) |
| | 42 | Jones, D, vs Duke (Oct 07, 2017) | Yards Passing | 353 | at Boise State (Sep 22, 2017) |
| Pass completions | 24 | RYPIEN, Brett, at Boise State (Sep 22, 2017) | Yards Per Pass | 11.5 | vs Boston College (Oct 21, 2017) |
| Yards Passing | 285 | RYPIEN, Brett, at Boise State (Sep 22, 2017) | TD Passes | 3 | vs Boston College (Oct 21, 2017) |
| TD Passes | 3 | Brown,A, vs Boston College (Oct 21, 2017) | | 3 | at Louisville (Nov 11, 2017) |
| | 3 | Jackson, Lam., at Louisville (Nov 11, 2017) | | 3 | at Miami (Fla.) (Nov 18, 2017) |
| | 3 | Rosier, M, at Miami (Fla.) (Nov 18, 2017) | Total Plays | 77 | at Boise State (Sep 22, 2017) |
| Long Pass | 76 | Brown,A, vs Boston College (Oct 21, 2017) | Total Offense | 512 | vs Boston College (Oct 21, 2017) |
| Receptions | 13 | WILSON, Cedrick, at Boise State (Sep 22, 2017) | Yards Per Play | 7.2 | vs Boston College (Oct 21, 2017) |
| Yards Receiving | 209 | WILSON, Cedrick, at Boise State (Sep 22, 2017) | Points | 44 | at Miami (Fla.) (Nov 18, 2017) |
| TD Receptions | 2 | Hergy Mayala, vs UConn (Sep 16, 2017) | Sacks By | 5 | at Miami (Fla.) (Nov 18, 2017) |
| | 2 | Sweeney, T, vs Boston College (Oct 21, 2017) | First Downs | 27 | at Louisville (Nov 11, 2017) |
| | 2 | Smith, Jay., at Louisville (Nov 11, 2017) | Penalties | 9 | at Boise State (Sep 22, 2017) |
| Long Reception | 76 | White,K, vs Boston College (Oct 21, 2017) | Penalty Yards | 78 | vs Indiana (Sep 09, 2017) |
| Field Goals | 2 | Griffin Oakes, vs Indiana (Sep 09, 2017) | Turnovers | 3 | at North Carolina (Oct 14, 2017) |
| | 2 | Lichtenberg,C, vs Boston College (Oct 21, 2017) | Interceptions By | 3 | vs Boston College (Oct 21, 2017) |
| Long Field Goal | 51 | Griffin Oakes, vs Indiana (Sep 09, 2017) | Punts | 10 | vs Duke (Oct 07, 2017) |
| Punts | 10 | Parker, A, vs Duke (Oct 07, 2017) | Punting Avg | 49.5 | at North Carolina (Oct 14, 2017) |
| Punting Avg | 49.5 | Lent, H, at North Carolina (Oct 14, 2017) | Long Punt | 59 | vs Duke (Oct 07, 2017) |
| Long Punt | 59 | Parker, A, vs Duke (Oct 07, 2017) | Punts inside 20 | 4 | vs Indiana (Sep 09, 2017) |
| Punts inside 20 | 4 | H. Whitehead, vs Indiana (Sep 09, 2017) | | 4 | vs Georgia Tech (Nov 04, 2017) |
| | 4 | Harvin III, P., vs Georgia Tech (Nov 04, 2017) | Long Punt Return | 75 | at Pitt (Oct 28, 2017) |
| Long Punt Return | 75 | Henderson, Q., at Pitt (Oct 28, 2017) | | | |
| Long Kickoff Return | 76 | Wilson, S, vs Duke (Oct 07, 2017) | | | |
| Tackles | 15 | Giles-Harris, J, vs Duke (Oct 07, 2017) | | | |
| Sacks | 3.0 | Hearns, Jam., at Louisville (Nov 11, 2017) | | | |
| Tackles For Loss | 3.5 | Giles-Harris, J, vs Duke (Oct 07, 2017) | | | |
| Interceptions | 1 | Tyler Coyle, vs UConn (Sep 16, 2017) | | | |
| | 1 | McDuffie, J, vs Duke (Oct 07, 2017) | | | |
| | 1 | Gilbert, M, vs Duke (Oct 07, 2017) | | | |
| | 1 | Cheevers, H, vs Boston College (Oct 21, 2017) | | | |
| | 1 | Harris,W, vs Boston College (Oct 21, 2017) | | | |
| | 1 | Lamot, J, vs Boston College (Oct 21, 2017) | | | |
| | 1 | Brightwell, S., at Pitt (Oct 28, 2017) | | | |
| | 1 | Jordan-Swilling, vs Georgia Tech (Nov 04, 2017) | | | |
| | 1 | Smith, Dee, at Louisville (Nov 11, 2017) | | | |
| | | | | | |

1

Johnson, J, at Miami (Fla.) (Nov 18, 2017)

VIRGINIA MONEY PLAYS

Money plays are defined as plays resulting in first down or a touchdown

| MONEY RUSHERS | 1st | TD | No. | Att |
|-------------------|-----|----|-----|-----|
| Jordan Ellis | 44 | 6 | 48 | 204 |
| Kurt Benkert | 12 | 0 | 12 | 31 |
| Daniel Hamm | 5 | 1 | 5 | 26 |
| Joe Reed_ | 3 | 1 | 4 | 19 |
| Olamide Zaccheaus | 3 | 1 | 3 | 27 |
| PK Kier | 3 | Q | 3 | 6 |
| Chris Sharp | 2 | 1 | 3 | 11 |
| De'Vante Cross | 2 | 0 | 2 | 5 |
| TOTALS | 74 | 10 | 80 | 341 |

| MONEY RECEPTIONS | 1st | TD | No. | Rec |
|-------------------------|----------|----|-----|----------------------------|
| Olamide Zaccheaus | 42 | 5 | 42 | 80 |
| Doni Dowling | 25 22 | 5 | 26 | 47 |
| Andre Levrone | 22 | 7 | 22 | 31 30 21 22 20 |
| Evan Butts | 12 | 2 | 13 | 30 |
| Joe Reed | 9 | 2 | 10 | 21 |
| Daniel Hamm | 6 | 1 | 6 | 22 |
| Jordan Ellis | 5 | 1 | 6 | 20 |
| Hasise Dubois | 5 | 1 | 5 | 16 |
| Warren Craft | 3 | 0 | 3 | 5 |
| Tanner Cowley | 2 | 0 | 2 | 2 |
| Lamont Atkins | 1 | 0 | 1 | 1 |
| Doni Dowling+Evan Butts | 1 | 0 | 1 | 1 |
| Richard Burney | 1 | 1 | 1 | 2 |
| TOTALS | 134 | 25 | 138 | 284 |

| 1ST DOWN MONEY RUSHERS | 1st | TD | No. | Att |
|---------------------------|-----|----|-----|-----|
| Jordan Ellis | 10 | 1 | 11 | 97 |
| Olamide Zaccheaus | 2 | 1 | 2 | 15 |
| Daniel Hamm | 2 | 0 | 2 | 14 |
| Joe Reed | 1 | 0 | 1 | 8 |
| Kurt Benkert | 1 | 0 | 1 | 8 |
| TOTALS | 16 | 2 | 17 | 156 |

| 2ND DOWN MONEY RUSHERS | 1st | TD | No. | Att |
|---------------------------|-----|----|-----|-----|
| Jordan Ellis | 11 | 1 | 11 | 57 |
| Kurt Benkert | 5 | 0 | 5 | 11 |
| Chris Sharp | 2 | 1 | 3 | 6 |
| Daniel Hamm | 3 | 1 | 3 | 9 |
| Joe Reed | 2 | 0 | 2 | 7 |
| PK Kier | 2 | 0 | 2 | 4 |
| De'Vante Cross | 1 | 0 | 1 | 3 |
| Olamide Zaccheaus | 1 | 0 | 1 | 12 |
| TOTALS | 27 | 3 | 28 | 112 |

| 3RD DOWN MONEY RUSHERS | 1st | TD | No. | Att |
|---------------------------|-----|----|-----|-----|
| Jordan Ellis | 18 | 4 | 21 | 42 |
| Kurt Benkert | 5 | 0 | 5 | 11 |
| De'Vante Cross | 1 | 0 | 1 | 1 |
| PK Kier | 1 | 0 | 1 | 1 |
| Joe Reed | 0 | 1 | 1 | 4 |
| TOTALS | 25 | 5 | 29 | 62 |

| 4TH DOWN MONEY RUSHERS | 1st | TD | No. | Att |
|---------------------------|-----|----|-----|-----|
| Jordan Ellis | 5 | 0 | 5 | 8 |
| Kurt Benkert | 1 | 0 | 1 | 1 |
| TOTALS | 6 | 0 | 6 | 11 |

| 1ST DOWN MONEY RECEPTIONS | 1st | TD | No. | Rec |
|------------------------------|-----|----|-----|-----|
| Olamide Zaccheaus | 15 | 1 | 15 | 36 |
| Andre Levrone | 7 | 3 | 7 | 10 |
| Joe Reed | 6 | 1 | 6 | 14 |
| Doni Dowling | 5 | 1 | 5 | 12 |
| Evan Butts | 3 | 2 | 4 | 10 |
| Daniel Hamm | 2 | 0 | 2 | 9 |
| Jordan Ellis | 1 | 0 | 1 | 7 |
| Hasise Dubois | 1 | 1 | 1 | 8 |
| TOTALS | 40 | 9 | 41 | 112 |

2ND DOWN

| | 1101 | Rec |
|----|--------------------------------------|--|
| 3 | 11 | 22 |
| 3 | 10 | 18 |
| 0 | 6 | 15 |
| 3 | 6 | 8 |
| 1 | 3 | 9 |
| 0 | 3 | 9 |
| 1 | 2 | 4 |
| 0 | 2 | 2 |
| 0 | 1 | 1 |
| 11 | 44 | 92 |
| | 3 0 3 1 0 1 0 1 | No. 3 11 3 10 0 6 1 3 0 3 1 2 0 2 0 1 1 2 0 1 1 44 |

| 3RD DOWN MONEY RECEPTIONS | 1st | TD | No. | Rec |
|------------------------------|-----|----|-----|-----|
| Olamide Zaccheaus | 15 | 1 | 15 | 21 |
| Doni Dowling | 11 | 1 | 11 | 17 |
| Andre Levrone | 8 | 0 | 8 | 11 |
| Hasise Dubois | 4 | 0 | 4 | 5 |
| Evan Butts | 3 | 0 | 3 | 5 |
| Joe Reed | 2 | 0 | 2 | 3 |
| Lamont Atkins | 1 | 0 | 1 | 1 |
| Doni Dowling+Evan Butts | 1 | 0 | 1 | 1 |
| Daniel Hamm | 1 | 0 | 1 | 4 |
| Tanner Cowley | 1 | 0 | 1 | 1 |
| Warren Craft | 1 | 0 | 1 | 2 |
| Jordan Ellis | 1 | 0 | 1 | 3 |
| TOTALS | 49 | 2 | 49 | 74 |

| 4TH DOWN MONEY RECEPTIONS | 1st | TD | No. | Rec |
|------------------------------|-----|----|-----|-----|
| Jordan Ellis | 0 | 1 | 1 | 1 |
| Olamide Zaccheaus | 1 | 0 | 1 | 1 |
| Andre Levrone | 1 | 1 | 1 | 2 |
| Richard Burney | 1 | 1 | 1 | 1 |
| TOTALS | 3 | 3 | 4 | 6 |

LONG PLAYS OF 20+ YARDS

| | | S PLAYS Player(s) | Opponent | LONG PLAYS BY THE NUMBERS Long Plays By Yards No. TD |
|----------|--------------|--|-----------------------------|---|
| 2* | KR | Joe Reed | Georgia Tech | 100+ 0 0 |
| 1* | Pass | Olamide Zaccheaus from Kurt Benkert | North Carolina | 90-99 1 1 |
| 5* | Pass | Joe Reed from Kurt Benkert | Miami (Fla.) | 80-89 1 1 |
| 3* | Pass | Andre Levrone from Kurt Benkert | UConn | 70-79 2 2 |
| 9 1* | KR | Joe Reed | Pitt Baias State | 60-69 2 1 50-59 4 2 |
| 4* 8* | Pass | Andre Levrone from Kurt Benkert | Boise State | 50-59 4 2 40-49 5 1 |
| 7 | INT KR | Quin Blanding Joe Reed | Duke Georgia Tech | 30-39 17 6 |
| 6* | Rush | Olamide Zaccheaus | Boise State | 20-29 39 5 |
| 1 | Pass | Andre Levrone from Kurt Benkert | Virginia Tech | 20 23 03 0 |
| 4 | KR | Joe Reed | William & Mary | Long Plays By Type No. TD |
| 2 | KR | Joe Reed | Boston College | Rushing 8 1 |
| 2* | Pass | Doni Dowling from Kurt Benkert | UConn | Passing 39 16 |
| 1 | Pass | Doni Dowling from Kurt Benkert | Pitt | Punt returns 0 0 |
| 0 | KR | Joe Reed | Duke | Kick returns 22 1 |
| 9 | Pass | Andre Levrone from Kurt Benkert | UConn | Interceptions 2 1 |
| 6 | INT | Bryce Hall | North Carolina | Fumble returns 0 0 |
| 4* | Pass | Andre Levrone from Kurt Benkert | Georgia Tech | Other 0 0 |
| 4 4 | | Doni Dowling from Kurt Benkert | UConn Coorgin Tooh | TOTAL 71 19 |
| 4 4* | Pass Pass | Olamide Zaccheaus from Kurt Benkert Andre Levrone from Kurt Benkert | Georgia Tech | |
| 3 | Pass | Olamide Zaccheaus from Kurt Benkert | William & Mary Pitt | 20-YARD PLUS BY PLAYER |
| 3* | Pass | Olamide Zaccheaus from Kurt Benkert | Miami (Fla.) | <u>Player No. TD R P KR PR IR F</u> |
| 3 | Pass | Olamide Zaccheaus from Kurt Benkert | Georgia Tech | Joe Reed 21 2 1 2 18 0 0 |
| 3* | Pass | Andre Levrone from Kurt Benkert | Miami (Fla.) | Olamide Zaccheaus 14 4 2 10 2 0 0 |
| 2 | KR | Hasise Dubois | Boise State | Andre Levrone 13 7 0 13 0 0 0 |
| 1 | | Andre Levrone from Kurt Benkert | Boise State | Doni Dowling 10 3 0 10 0 0 |
| 1 | KR | Olamide Zaccheaus | UConn | Jordan Ellis 6 0 5 1 0 0 0 |
| 0 | Pass | Andre Levrone from Kurt Benkert | Louisville | Daniel Hamm 2 1 0 1 1 0 0 |
| 0* | Pass | Andre Levrone from Kurt Benkert | Boise State | Evan Butts 1 1 0 1 0 0 0 |
| 0* | Pass | Olamide Zaccheaus from Kurt Benkert | UConn | Quin Blanding 1 1 0 0 1 Doni Dowling+Evan Butts 1 0 0 1 0 0 0 |
| 0 | KR . | Joe Reed | Duke | Hasise Dubois $1 0 0 1 0 0$ |
| 9 | Rush | Joe Reed | Georgia Tech | Bryce Hall 1 0 0 0 0 1 |
| 8 | Pass | Olamide Zaccheaus from Kurt Benkert | Virginia Tech | TOTAL 71 19 8 39 22 0 2 |
| 8 | KR | Joe Reed | Louisville | 101/1E 11 13 0 03 22 0 2 |
| 8* 7* | Pass | Doni Dowling from Kurt Benkert | Georgia Tech Boise State | LONGEST PLAYS OF THE YEAR |
| 7* 7 | Pass Rush | Doni Dowling from Kurt Benkert Olamide Zaccheaus | UConn | |
| 7* | | Andre Levrone from Kurt Benkert | Georgia Tech | Rushing 56 Olamide Zaccheaus vs Boise State (9/22/2017) |
| 6 | Pass | Doni Dowling from Kurt Benkert | William & Mary | |
| ĕ | Pass | Jordan Ellis from Kurt Benkert | Miami (Fla.) | Rushing Touchdown |
| 6 | KR | Joe Reed | William & Mary | 56 Olamide Zaccheaus vs Boise State (9/22/2017) |
| 6* | Pass | Daniel Hamm from Kurt Benkert | Miami (Fla.) | Passing |
| 5 | Pass | Andre Levrone from Kurt Benkert | Duke | 81 Olamide Zaccheaus from Kurt Benkert |
| 5 | Rush | Jordan Ellis | North Carolina | vs North Carolina (10/14/2017) |
| 5* | Pass | Evan Butts from Kurt Benkert | Louisville | Passing Touchdown |
| 5 | Pass | Olamide Zaccheaus from Kurt Benkert | UConn | 81 Olamide Zaccheaus from Kurt Benkert |
| 5 | Rush | Jordan Ellis | Boise State | vs North Carolina (10/14/2017) |
| 5 | KR | Olamide Zaccheaus | UConn | Punt Return |
| 4 3 | Pass | Doni Dowling from Kurt Benkert | William & Mary | 18 Daniel Hamm vs Indiana (9/9/2017) |
| 3 | Pass KR | Joe Reed from Kurt Benkert Joe Reed | Virginia Tech Louisville | |
| 3 | Rush | Jordan Ellis | Miami (Fla.) | Kick Return 92 Joe Reed vs Georgia Tech (11/4/2017) |
| 2 | KR | Joe Reed | Louisville | |
| 2 | Pass | Doni Dowling from Kurt Benkert | UConn | Interception Return |
| 2 | Pass | Andre Levrone from Kurt Benkert | William & Mary | 58 Quin Blanding vs Duke (10/7/2017) |
| 2 | Pass | Doni Dowling+Evan Butts from Kurt Benkert | UConn | Fumble Return |
| 2 | KR | Joe Reed | Pitt | 3 Micah Kiser vs UConn (9/16/2017) |
| | KR | Joe Reed | Louisville | Punt |
| | Pass | Olamide Zaccheaus from Kurt Benkert | Louisville | 63 Lester Coleman vs Georgia Tech (11/4/2017) |
| 1 | Pass | Doni Dowling from Kurt Benkert | Miami (Fla.) | 63 Lester Coleman vs William & Mary (9/2/2017) |
| 1 | KR | Joe Reed | Louisville | |
| 1 | KR | Daniel Hamm | Georgia Tech | Field Goal |
| 1 | KR | Joe Reed | Georgia Tech | 38 A.J. Mejia vs Boston College (10/21/2017) |
| 1 | KR | Joe Reed | William & Mary | |
| 0 | Rush | Jordan Ellis | Boston College | |
| 0 | KR | Joe Reed | Miami (Fla.) | |
| 0 | KR | Joe Reed | Pitt Coorrig Tech | |
| 0 | Pass | Doni Dowling from Kurt Benkert Olamide Zaccheaus from Kurt Benkert | Georgia Tech Indiana | |
| 0 | Pass | | | |

* touchdown scored on play

200 yards rushing: 223, Alvin Pearman vs. Duke, 2004 150 yards rushing: 169, Kevin Parks vs. Pitt, 2014 100 yards rushing: 136, Jordan Ellis at North Carolina, 2017 30 carries: 30, Cedric Peerman vs. North Carolina, 2007 **25 carries:** 27, Jordan Ellis at North Carolina, 2017 **4 TDs rushing:** 4, Keith Payne vs. Richmond, 2010 3 TDs rushing: 3, Kevin Parks vs. William & Mary, 2011 2 TDs rushing: 2, Jordan Ellis at Boise State, 2017 3 TDs rushing by a QB: 3, Shawn Moore vs. Georgia Tech, 1990 2 TDs rushing by a QB: 2, Jameel Sewell at Southern Miss, 2009 QB rushed for 100 yards: 104, Jameel Sewell vs. Virginia Tech, 2009 2 rushers with 100+ yards: Daniel Hamm (136) and Kevin Parks (135) vs. VMI, 2013 2 rushers with 2 TDs: Daniel Hamm (2), Kevin Parks (2) vs. VMI, 2013 50+ yard run: 56 (TD) Olamide Zaccheaus at Boise State, 2017 10+ receptions: 12, Olamide Zaccheaus vs. Indiana, 2017 **200 yards receiving:** 239, Dontrelle Inman at Duke, 2010 150 yards receiving: 153, Canaan Severin vs. Notre Dame, 2015 100 yards receiving: 100, Olamide Zaccheaus at North Carolina, 2017 4 TDs receiving: 4, Ed Carrington at Maryland, 1965 3 TDs receiving: 3, Canaan Severin at Louisville, 2015 2 TDs receiving: 2, Andre Levrone vs. Georgia Tech, 2017 2 receivers with 100 yards receiving: 136, Doni Dowling vs. UConn, 2017 127, Andre Levrone vs. UConn, 2017 122, Olamide Zaccheaus vs. UConn, 2017 3 receivers with 100 yards receiving: 136, Doni Dowling vs. UConn, 2017 127, Andre Levrone vs. UConn, 2017 122, Olamide Zaccheaus vs. UConn, 2017 **2 receivers with 2 TDs:** Ryan Sawyer (2), Heath Miller (2) vs. Wake Forest, 2002 **70+ yard pass play:** 81 (TD), Olamide Zaccheaus from Kurt Benkert at North Carolina, 2017 50+ yard pass play: 81 (TD), Olamide Zaccheaus from Kurt Benkert at North Carolina, 2017 An OL caught a pass: Elton Brown vs. Florida State, 2004 Attempted 50 passes: 66, Kurt Benkert vs. Indiaa, 2017 Attempted 40 passes: 43, Kurt Benkert vs. Georgia Tech, 2017 Completed 40 passes: 43, David Watford vs. Georgia Tech, 2013 Completed 30 passes: 30, Kurt Benkert vs. UConn, 2017 Completed 25 passes: 28, Kurt Benkert at Miami, 2017 400 yards passing: 455, Kurt Benkert vs. UConn, 2017 300 yards passing: 384, Kurt Benkert at Miami, 2017 250 yards passing: 384, Kurt Benkert at Miami, 2017 Consecutive 300-yard passing games: Kurt Benkert vs. CMU (421); at Duke (336), 2016 6 TD passes: 6, Dan Ellis vs. Duke, 2000 **5 TD passes:** 5, Kurt Benkert vs. Central Michigan, 2016 **4 TD passes:** 4, Kurt Benkert at Miami, 2017 3 TD passes: 4, Kurt Benkert at Miami, 2017 A non-QB threw a TD pass: Olamide Zaccheaus (WR) 15 yards to Evan Butts vs. Duke, 2015 **Threw 3+ interceptions:** 3, Matt Johns at Georgia Tech, 2016 400 yards total offense: 465, Kurt Benkert vs. UConn, 2017 300 yards total offense: 359, Kurt Benkert at Miami, 2017 **200 All-purpose yards:** 208, Joe Reed vs. Georgia Tech, 2017 Intercepted 3 passes: 3, Rodney McLeod, at Maryland, 2011 Intercepted 2 passes: 2, Bryce Hall & Juan Thornhill at Duke, 2016 2 Players Intercepted 2 passes: 2, Bryce Hall & Juan Thornhill at Duke, 2016 INT by a lineman: David Dean at Virginia Tech, 2014 INT by a linebacker: Malcolm Cook vs. William & Mary, 2017 INT at or behind line of scrimmage: David Dean at Virginia Tech, 2014 INT Return for a TD: 58 yards, Quin Blanding vs. Duke, 2017 2 INTs for Touchdowns: 2, Randy Neal vs. Virginia Tech, 1992 2 players with INTs for TD: Muffin Curry and Tony Franklin vs. W. Mich., 2003 4 sacks: 4, Jamie Sharper vs. North Carolina, 1996 3 sacks: 3, Max Valles vs. Miami, 2014 4+ TFLs: 4, Brent Urban at Pitt, 2013 **15+ Tackles:** 19, Micah Kiser vs. Virginia Tech, 2017 17, Quin Blanding vs. Virginia Tech, 2017 4+ PBUs: 4, Juan Thornhill vs. Duke, 2017 Defensive Extra Point: Joe Crocker vs. NC State, 1994 Fumble recovery for TD: Eli Hanback at Duke, 2016 (0 yards) Five Field Goals: 5, Chris Gould vs. North Carolina, 2007 Four Field Goals: 4, lan Frye at Miami, 2015 Three Field Goals: 3, A.J. Mejia vs. Georgia Tech, 2017 **Missed a PAT:** Alex Furbank vs. Central Michigan, 2016 Blocked a Punt: Charles Snowden at Miami, 2017 Blocked Punt for a Touchdown: Trey Womack blocked punt and Bill Schautz returned it 20 yards for TD at Miami, 2009 Blocked a Field Goal: Daquan Romero vs. Miami, 2014 Blocked a PAT Attempt: Brent Urban vs. Oregon, 2013 Punt return for TD: Maurice Canady vs. William & Mary, 2015 (74 yards) Kickoff return for TD: Joe Reed vs. Georgia Tech, 2017 (92 yards)

Two-point conversion: Olamide Zaccheaus from Kurt Benkert (pass) vs. Georgia Tech, 2017

VIRGINIA...

Scored 60 points: 62-14 vs. NC State, 1997 Scored 50 points: 51-3 vs. Temple, 2005 Scored 40 points: 40-36 vs. Georgia Tech, 2017 Scored 30 points: 40-36 vs. Georgia Tech, 2017 Defeated a ranked team: 23-21 vs. No. 21 Louisville, 2014 Defeated a ranked team on the road: 14-13 at No. 23 Florida State, 2011 Recorded a Shutout: 49-0 vs. VMI, 2013 Recorded a Shutout vs. ACC: 31-0 vs. Maryland, 2008 Was Shut out: by Virginia Tech, 2017 (10-0) Scoreless first half: vs. Virginia Tech, 2017 Scoreless second half: vs. Virginia Tech, 2017 Did not score a TD: vs. Virginia Tech, 2017 Did not score an offensive TD: vs. Virginia Tech, 2017 Had 300 rushing yards: 357 vs. VMI, 2013 Had 200 rushing yards: 262 vs. Virginia Tech, 2015 Had fewer than 100 rushing yards: 5 vs. Virginia Tech, 2017 Had negative yards rushing: -3 vs. Wyoming, 2007 Had 200 yards passing: 84 at Miami, 2017 Had 300 yards passing: 384 at Miami, 2017 Had 400 yards passing: 55 rd minin, 2017 Attempted 50 passes: 66 vs. Indiana, 2017 Completed 40 passes: 43 vs. Georgia Tech, 2013 Passed for 5 touchdowns or more: 5, vs. Central Michigan, 2016 Had fewer than 100 yards passing: 75 at Miami, 2009 Had 600 yards of total offense: 626 vs. UConn, 2017 Had 500 yards of total offense: 626 vs. UConn, 2017 Had 400 yards of total offense: 439 at Miami, 2017 Had fewer than 100 yards of total offense: 90 vs. Maryland, 1980 Had consecutive games, 500 yards of total offense: 2014, BYU (519), Kent State (520) Had three consecutive games, 500 yards of total offense: 2004, Temple (504), North Carolina (549), Akron (522) Kicked 5 field goals: 5 vs. North Carolina, 2007 Had 6 or more sacks in a game: 7 at Pitt, 2013 Had 5 or more sacks in a game: 5 vs. Georgia Tech, 2017 Had 10 or more TFL in a game: 10 vs. Louisville, 2016 Missed extra point kick: vs. Central Michigan, 2016 Had a FG attempt blocked: vs. Maryland, 2012 Had successful two-point conversion: vs. Georgia Tech, 2017 Forced 7 or more turnovers: 7, vs. Richmond, 2014 Forced 5 or more turnovers: 6, at Duke, 2016 Had 5 or more turnovers: 5 at North Carolina, 2015 Blocked 2 punts in a game: 2 at Miami, 2009 Blocked 2 kicks in a game: 2 vs. Richmond, 2008 Did not punt: vs. Duke, 1989 Had no turnovers: at Boise State, 2017 Had no turnovers in back-to-back games: vs. W&M and Indiana, 2017 Overtime game: Syracuse, 2015 Recorded a Safety: vs. Georgia Tech, 2017 Was not penalized: Richmond, 2016 100+ penalty yards: 109 vs. UConn, 2017 10+ penalties: 10 vs. Miami, 2016 Trailed after three quarters, but rallied to win: vs. Syracuse, 2015 Trailed in the fourth quarter by 10+ points, but rallied to win: vs. Syracuse, 2015 (10 points) Did not lose a fumble: at Pitt, 2017 90+ offensive plays: 91 vs. Indiana, 2017 100+ offensive plays: 102 at BYU, 2014 **45 or fewer plays:** 44 vs. Georgia Tech, 2009 **Recovered an Onside Kick:** at Wake Forest, 2016

AN OPPONENT HAD...

200 yards rushing: 207, Royce Freeman, Oregon, 2016 150 yards rushing: 157, Michael Carter, North Carolina, 2017 100 yards rushing: 147, Lamar Jackson, Louisville, 2017 30 carries: 33, Jamaal Williams, BYU, 2013 25 carries: 29, TaQuon Marshall, Georgia Tech, 2017 4 TDs rushing: 4, Ryan Williams, Virginia Tech, 2009 3 TDs rushing: 4, Ayan Winnans, Wighna Tech, 2003
3 TDs rushing: 3, Jahwan Edwards, Ball State, 2013
2 TDs rushing by a QB: 3, Tevin Washington, Georgia Tech, 2017
3 TDs rushing by a QB: 3, Tevin Washington, Georgia Tech, 2012
2 TDs rushing by a QB: 3, Tevin Washington, Georgia Tech, 2012 QB rushed for 100 yards: 147, Lamar Jackson, Louisville, 2017 2 rushers with 100+ yards: Zach Laskey (133), Robert Godhigh (111) & David Sims (107), Georgia Tech, 2013 3 rushers with 100+ yards: Zach Laskey (133), Robert Godhigh (111) & David Sims (107), Georgia Tech, 2013 2 rushers with 2 TDs: Zach Laskey (2) & David Sims (2), Georgia Tech, 2013 50+ yard run: 68 (TD), Lamar Jackson, Louisville, 2017 **15+ receptions:** 16, Quinshad Davis, North Carolina, 2012 **10+ receptions:** 12, T.J. Rahming, Duke, 2015 200 yards receiving: 209, Cedrick Wilson, Boise State, 2017 **150 yards receiving:** 209, Cedrick Wilson, Boise State, 2017 **100 yards receiving:** 209, Cedrick Wilson, Boise State, 2017 3 TD's receiving: 3, Dez White, Georgia Tech, 1998 2 TDs receiving: 2, Jaylen Smith, Louisville, 2017 2 receivers with 100 yards receiving: T.J. Rahming (190) and Anthony Nash (104), Duke, 2015 2 receivers with 2 TDs: Fred Zeigler (3), Benny Galloway (2), South Carolina, 1968 90+ yard pass play: 96 (TD), Tajh Boyd to Sammy Watkins, Clemson, 2013 80+ yard pass play: 85 (TD), Cooper Rush to Corey Willis, Central Michigan, 2016 70+ yard pass play: 76 (TD), Anthony Brown to Kobay White, Boston College, 2017 **50+ yard pass play:** 76 (TD), Anthony Brown to Kobay White, Boston College, 2017 **Attempted 50 passes:** 54, Daniel Jones, Duke, 2016 Attempted 40 passes: 42, Daniel Jones, Duke, 2017 Completed 30 passes: 33, Daniel Jones, Duke, 2016 Completed 25 passes: 33, Daniel Jones, Duke, 2016 400 yards passing: 402, Cooper Rush, Central Michigan, 2016 300 yards passing: 361, Lamar Jackson, Louisville, 2016 250 yards passing: 275, Anthony Brown, Boston College, 2017 5 TD passes: 5, Paul Pinegar, Fresno State, 2004 4 TD passes: 4, Lamar Jackson, Louisville, 2016 3 TD passes: 3, Malik Rosier, Miami, 2017 Threw 5+ interceptions: 5, Daniel Jones, Duke, 2016 Threw 3+ interceptions: 3, Brandon Harris, North Carolina, 2017 300 yards total offense: 342, Lamar Jackson, Louisville, 2017 200 All-purpose yards: 207, Royce Freeman, Oregon, 2016 Intercepted 3 passes: 3, B.W. Webb, William & Mary, 2009 Intercepted 2 passes: 2, Malik Simmons, North Carolina, 2015 INT Return for a TD: 30 yds, Jaquan Johnson, Miami, 2017 2 players with INTs for TD: Justin Taimatuia and Mercy Maston, Boise State, 2015 3 sacks: 3, Robert Quinn, North Carolina, 2009 4+ TFLs: 4.0, Mario Edwards Jr., Florida State, 2014 15+ Tackles: 15, Joe Giles-Harris, Duke, 2017 Fumble recovery for TD: Andrew Motuapuaka 70 yard return, Virginia Tech, 2016 Five Field Goals: 5, Will Snyderwine, Duke, 2009 Four Field Goals: 4, Tyler Rausa, Boise State, 2015 Three Field Goals: 4, Tyler Rausa, Boise State, 2015 Missed a PAT: Michael Badgley, Miami, 2017 Missed 4 or more Field Goals: 4, Sam Ficken, Penn State, 2012 Missed 3 or more Field Goals: 4, Sam Ficken, Penn State, 2012 Missed 2 or more Field Goals: 2, Cole Murphy, Syracuse, 2015 Blocked a Punt: Antonio Simmons, Georgia Tech, 2017 Blocked Punt for a Touchdown: Garrett Kidd blocked punt and Hugo Delepenha returned it for TD, Miami, 2014 Blocked Punt for a Safety: DeAndre Houston-Carson, William & Mary, 2015 Blocked a Field Goal: A.J. Francis, Maryland, 2012 Punt return for TD: Quadree Henderson, Pitt, 2017 (75 yards) Kickoff return for TD: Quadree Henerson, Pitt, 2016 (93 yards) Two-point conversion: TaQuon Marshall, Georgia Tech, 2017

OPPONENT TEAM...

Scored 50 points: 52-10, Virginia Tech, 2016 Scored 40 points: 44-28, Miami, 2017 Scored 30 points: 44-28, Miami, 2017 Recorded a Shutout: 10-0, Virginia Tech, 2017 Was Shutout: VMI, 2013 (49-0) Scoreless first half: North Carolina, 2017 Scoreless second half: Virginia Tech, 2013 Did not score a TD: VMI, 2013 Fewer than 10 first downs: 8, Georgia Tech, 2016 Fewer than 5 first downs: 4, VMI, 1979 One first down: 1, Richmond, 1945 No first downs: 0, NC State, 1944 No third down conversions: 0, Notre Dame, 2015 Had 300 rushing yards: 301, Oregon, 2016 Had 200 rushing yards: 298, Louisville, 2017 Had fewer than 100 rushing yards: 30, Boise State, 2017 Had negative yards rushing: -2, Maryland, 2012 Had 200 yards passing: 210, Miami, 2017 Had 300 yards passing: 353, Boise State, 2017 Had 400 yards of passing: 402, Central Michigan, 2016 Had fewer than 100 yards passing: 46, North Carolina, 2017 Had 600 yards of total offense: 632, Oregon, 2016 Had 500 yards of total offense: 512, Boston College, 2017 Had 400 yards of total offense: 493, Louisville, 2017 Had fewer than 100 yards of total offense: 79, VMI, 2013 Kicked 5 field goals: 5, Duke, 2009 Had 6 or more sacks in a game: 6, Miami, 2016 Had 10 or more TFL in a game: 10, Miami, 2016 Had Zero TFL in a game: 0, Central Michigan, 2016 Missed Extra Point Kick: Oregon, 2013 Missed 4 or more Field Goals: 4, Penn State, 2012 Missed 3 or more Field Goals: 4, Penn State, 2012 Missed 2 or more Field Goals: 2, Syracuse, 2015 Had successful Two-Point Conversion: Louisville, 2016 Forced 5 or more turnovers: 5, North Carolina, 2015 Scored 3 or more Defensive Touchdowns: 3, UCLA, 2014 (2 INT, 1 Fumble) Scored 2 or more Defensive Touchdowns: 2, Boise State, 2015 (2 INT) Had 5 or more turnovers: 6, Duke, 2016 Had 4 or more passes intercepted: 5, Duke, 2016 (tied UVA school record) Had 3 or more passes intercepted: 3, North Carolina, 2017 Blocked 2 punts in a game: 2, Auburn, 2011 Did not punt: Georgia Tech, 2000 Had no turnovers: Boston College, 2017 Turned the ball over 7 or more times: 7, Richmond, 2014 Turned the ball over 5 or more times: 6, Duke, 2016 Overtime game: Syracuse, 2015 Recorded a Safety: Boise State, 2017 Was not penalized: Temple, 2004 100+ penalty yards: 117, Oregon, 2016 10+ penalties: 12, Oregon, 2016 Trailed after three quarters, but rallied to win: Wake Forest, 2016 Did not lose a fumble: Miami, 2017 **90+ offensive plays:** 93, BYU, 2013 45 or fewer plays: 44, William & Mary, 1961 Recovered an Onside Kick: Georgia Tech, 2015

PARTICIPATION

| ## | PLAYER | GP-GS | WM | IND | UCONN | BSU | DU | NC | BC | UP | GT | LOU | UM | VT |
|----------|-----------------------------|---------------|----------------|----------------|----------------|----------------|--------------|--------------|----------------|----------------|----------------|----------------|--------------|---|
| 91 | Alonso, M | 10/3 | XXX | | | XXX | XXX | XXX | XXX | XXX | START | XXX | START | START |
| 25 93 | Atkins, L Baumgardner, C | 12/1 2/- | XXX | XXX | XXX XXX | XXX XXX | XXX | XXX | XXX | XXX | XXX | START | XXX | XXX |
| 93 6 | Benkert, K | 12/12 | START | START | START | START | START | START | START | START | START | START | START | START |
| 3 | Blanding, Q | 12/12 | START | START | START | START | START | START | START | START | START | START | START | START |
| 29 | Blount, J | 12/1 | XXX | XXX | XXX | XXX | XXX | XXX | XXX | START | XXX | XXX | XXX | XXX |
| 32 | Bratton, D | 9/- | | | | XXX | XXX | XXX | XXX | XXX | XXX | XXX | XXX | XXX |
| 9 | Brown, A | 12/12 | START | START | START | START | START | START | START | START | START | START | START | START |
| 43 16 | Brown, E Burney, R | 9/- 12/3 | XXX | START | XXX XXX | XXX XXX | START | XXX START | XXX XXX | XXX XXX | XXX XXX | XXX XXX | XXX XXX | XXX XXX |
| 46 | Butts, E | 12/2 | XXX | XXX | XXX | XXX | XXX | XXX | XXX | XXX | START | XXX | START | XXX |
| 47 | Coleman, L | 12/- | XXX | XXX | XXX | XXX | XXX | XXX | XXX | XXX | XXX | XXX | XXX | XXX |
| 17 | Cook, M | 8/5 | START | XXX | START | | | | | START | START | START | XXX | XXX |
| 44 23 | Cowley, T | 12/8 5/- | XXX | START | START | START | START | XXX | START | START | START | XXX | XXX | START |
| 23 15 | Craft, W Cross, D | 5/- | XXX XXX | XXX XXX | XXX XXX | XXX XXX | XXX XXX | XXX | XXX | XXX | XXX | XXX | XXX | XXX |
| 41 | Crowell, G | 3/- | XXX | XXX | | XXX | | | | | | | | ,,,,,,,,,,,,,,,,,,,,,,,,,,,,,,,,,,,,,,, |
| 75 | Crutchfield, O | 2/- | | | | | | | | | | | XXX | XXX |
| 19 | Davis, C | 1/- | | | | XXX | | | | | | | | |
| 89 | Delaney, B | 12/- | XXX | XXX | XXX | XXX | XXX | XXX | XXX | XXX | XXX | XXX | XXX | XXX |
| 7 8 | Dowling, D Dubois, H | 12/2 11/5 | XXX XXX | START XXX | XXX START | XXX START | XXX START | XXX | XXX XXX | XXX XXX | XXX XXX | START START | XXX XXX | XXX START |
| 1 | Ellis, J | 12/12 | START | START | START | START | START | START | START | START | START | START | START | START |
| 67 | English, J | 10/10 | | START | START | START | START | START | START | START | | START | START | START |
| 77 | Fieler, J | 12/12 | START | START | START | START | START | START | START | START | START | START | START | START |
| 56 | Gahm, M | 6/- | XXX | XXX | XXX | XXX | XXX | | | | | | | XXX |
| 86 10 | Gardner, R Garner, K | 1/- 1/- | | | XXX | | | XXX | | | | | | |
| 69 | Glaser, C | 4/2 | | | | | | | | | XXX | XXX | START | START |
| 20 | Grant, N | 11/- | XXX | XXX | | XXX | XXX | XXX | XXX | XXX | XXX | XXX | XXX | XXX |
| 81 | Griffin, N | 9/- | | XXX | | XXX | XXX | XXX | XXX | XXX | XXX | XXX | | XXX |
| 34 22 | Hall, B | 12/12 12/5 | START START | START | START | START | START | START | START | START START | START | START | START | START |
| 58 | Hamm, D Hanback, E | 12/5 | START | XXX START | START START | START START | XXX START | XXX START | XXX START | START | XXX START | XXX START | XXX START | START START |
| 5 | Harris, T | 1/1 | START | | | 01/411 | | | | | | | | |
| 18 | Hogg, B | 4/2 | START | XXX | XXX | START | | | | | | | | |
| 84 | Jana, T | 12/1 | XXX | XXX | XXX | XXX | XXX | START | XXX | XXX | XXX | XXX | XXX | XXX |
| 45 | Kellam, R | 12/- 11/1 | XXX | XXX | XXX | XXX | XXX | XXX | XXX | XXX | XXX | XXX | XXX | XXX |
| 26 87 | Kier, PK King, A | 1/- | XXX | XXX | XXX | XXX XXX | XXX | XXX | XXX | XXX | START | XXX | | XXX |
| 98 | Kirven, J | 10/- | | | XXX | XXX | XXX | XXX | XXX | XXX | XXX | XXX | XXX | XXX |
| 53 | Kiser, M | 12/12 | START | START | START | START | START | START | START | START | START | START | START | START |
| 65 | Knutson, B | 9/2 | XXX | XXX | XXX | | | | XXX | XXX | START | START | XXX | XXX |
| 14 37 | Levrone, A | 12/7 12/12 | START | XXX | START | XXX | START | START | START | START | XXX | XXX START | START | XXX START |
| 71 | Mack, J McDonald, J | 8/- | START | START XXX | START XXX | START | START | START XXX | START XXX | START | START XXX | XXX | START XXX | XXX |
| 95 | Mejia, A.J. | 12/- | XXX | XXX | XXX | XXX | XXX | XXX | XXX | XXX | XXX | XXX | XXX | XXX |
| 74 | Montelus, J | 12/9 | START | START | START | START | START | START | START | XXX | XXX | XXX | START | START |
| 39 | Moore, C | 11/6 | XXX | START | XXX | START | START | START | XXX | XXX | | XXX | START | START |
| 70 | Moss, S | 1/- | | | | | | | XXX | | | | | |
| 99 28 | Moye, J Nelson, B | 12/5 12/12 | XXX START | START START | START START | XXX START | XXX START | XXX START | START START | START START | XXX START | START START | XXX START | XXX START |
| 13 | Peace, C | 12/12 | START | START | START | START | START | START | START | START | START | START | START | START |
| 27 | Peacock, J | 11/2 | XXX | XXX | XXX | XXX | XXX | START | START | XXX | XXX | XXX | | XXX |
| 55 | Pertile, B | 11/10 | START | START | START | START | START | START | START | START | START | START | XXX | |
| 78 2 | Proctor, R.J. | 12/5 | START START | START START | XXX XXX | XXX | XXX XXX | XXX XXX | XXX START | START START | START START | START START | XXX START | XXX START |
| 2 79 | Reed, J Reinkensmeyer,D | 11/8 12/10 | START | XXX | START | START | START | START | START | START | START | XXX | START | START |
| 31 | Sharp, C | 12/- | XXX | XXX | XXX | XXX | XXX | XXX | XXX | XXX | XXX | XXX | XXX | XXX |
| 30 | Sheppard, D | 3/- | | | | XXX | | XXX | XXX | | | | | |
| 49 | Shifflett, A | 1/- | | | | | | | | | | | | XXX |
| 42 38 | Simmons, J Snowden, C | 2/- 9/- | | | | XXX XXX | XXX | XXX | XXX | XXX | XXX | XXX | XXX | XXX XXX |
| 30 11 | Spaziani, J | 9/- 12/- | XXX | XXX | XXX | XXX | XXX | XXX | XXX | XXX | XXX | XXX | XXX | XXX |
| 40 | Stalker, C.J. | 8/1 | | XXX | | XXX | XXX | XXX | START | | XXX | XXX | XXX | |
| 36 | Stone, L | 1/- | | | | | | | XXX | | | | | |
| 21 | Thornhill, J | 11/11 | START | START | START | START | START | START | START | | START | START | START | START |
| 57 82 | Trucilla, J Urie, B | 6/- 5/- | XXX | XXX | XXX | XXX | | | XXX | XXX XXX | | XXX | XXX | XXX |
| 82 90 | Wright, S | 5/- 11/3 | XXX | XXX | XXX | START | START | START | XXX | XXX | XXX XXX | XXX | XXX | |
| 4 | Zaccheaus, O | 12/1 | XXX | XXX | XXX | XXX | XXX | XXX | XXX | XXX | XXX | XXX | START | XXX |
| 33 | Zandier, Z | 11/- | | XXX | XXX | XXX | XXX | XXX | XXX | XXX | XXX | XXX | XXX | XXX |

6 KURT BENKERT

Pass Completions: 39, vs. Indiana 2017 Pass Attempts: 66 vs. Indiana, 2017 Completion Pct: .764 (26-of-34) vs. Richmond, 2016 Passing Yards: 455 vs. UConn, 2017 Passing TD: 5 vs. Central Michigan, 2016 Rushes: 11 at Wake Forest, 2016 Rushing Yards: 18, 2x last vs. Georgia Tech, 2017 Long Rush: 15 vs. Duke, 2017

16 RICHARD BURNEY

Receptions: 1 3x, last at Pitt, 2017 Receiving Yards: 6 at UNC, 2017 Long Reception: 6 at UNC, 2017 Receiving Touchdown: 1 2x, last at Pitt, 2017 Long Receiving Touchdown: 3 at Duke, 2016

46 EVAN BUTTS

Receptions: 6 vs. Indiana, 2017 Receiving Yards: 54 vs. Indiana, 2017 Long Reception: 28 at UCLA, 2015 Receiving Touchdowns: 1, 6x last at Louisville, 2017 Long Receiving Touchdown: 25 at Louisville, 2017

23 WARREN CRAFT

Receptions: 3, 2x, last vs. UConn, 2017 Receiving Yards: 50, vs. Pittsburgh, 2016 Long Reception: 22, vs. Pittsburgh, 2016 Touchdowns: 1, at Oregon, 2016 Long Touchdown: 6, at Oregon, 2016

47 LESTER COLEMAN

Punts: 8 4X, last vs. Virginia Tech, 2017 Punt Yards: 406 vs. Duke, 2017 Punt Avg.: 52.3 vs. Boston College, 2017 Long Punt: 63 2X, vs. Georgia Tech, 2017 Punts Inside the 20: 5 vs. Boston College, 2017 Punts Inside the 10: 3 vs. Boston College, 2017

5 DONI DOWLING

Receptions: 9, at Georgia Tech, 2016 Receiving Yards: 136 vs. UConn, 2017 Long Reception: 44 vs. Miami, 2016 Receiving Touchdown: 2, 2x last vs. Duke, 2017 Rushes: 2 vs. Kent State, 2014 Rushing Yards: 1 vs. Kent State, 2014 Long Rush: 2 vs. Kent State, 2014

8 HASISE DUBOIS

Receptions: 4 vs. Indiana, 2017 Receiving Yards: 42 at UConn, 2016 Long Reception: 26 at UConn, 2016 Receiving Touchdown: 1 at Pitt, 2017 Long Receiving Touchdown: 19 at Pitt, 2017

1 JORDAN ELLIS

Rushes: 27, vs. North Carolina, 2017 Rushing Yards: 136, at North Carolina, 2017 Long Rush: 39, vs. William & Mary, 2015 Long Rushing TD: 39, vs. William & Mary, 2015 Rushing Touchdowns: 2, at Boise State, 2017 Receptions: 6 at Miami, 2017 Receiving Yards: 57 at Miami Receiving TDs: 1, vs. William & Mary, 2017 Long Receiving TD: 1, vs. William & Mary, 2017

22 DANIEL HAMM

Rushes: 21 vs. VMI, 2013 Rushing Yards: 136 vs. VMI, 2013 Long Rush: 53 at North Carolina, 2015 Long Rush TD: 12, vs. VMI, 2013 Rushing TDs: 2 vs. VMI, 2013 Receptions: 4 2X, last vs. Boston College, 2017 Receiving Yards: 48 vs. Duke, 2015 Receiving TDs: 1 at Miami, 2017 Long Receiving TD: 26 at Miami, 2017 Long Reception: 48 vs. Duke, 2015 All-Purpose Yards: 147 vs. VMI, 2013 Punt Returns: 5 at Wake Forest, 2016 Punt Return Yards: 71 vs. Louisville, 2016 Long Punt Return: 40 vs. Louisville, 2016 Tackles: 2, vs. Pittsburgh, 2016

18 BEN HOGG

Receptions: 1, 2x last vs. Indiana, 2017 Receiving Yards: 8 vs. Indiana, 2017 Long Reception: 8 vs. William & Mary, 2017

84 TERRELL JANA

Receptions: 1 two times, last vs. Virginia Tech, 2017 Receiving Yards: 12 vs. Indiana, 2017 Long Reception: 12 vs. Indiana, 2017

26 PK KIER

Rushes: 4 at Louisville, 2017 Rushing Yards: 16 2x, last at Louisville, 2017 Longest Rush: 12 vs. Boston College, 2017

14 ANDRE LEVRONE

Receptions: 6 at Louisville, 2017 Receiving Yards: 141 at Boise State, 2017 Long Reception: 73 vs. UConn, 2017 Receiving Touchdowns: 2, 2x last vs. GT, 2017 Long Receiving Touchdown: 73 vs. UConn, 2017 Tackles: 1, at Georgia Tech, 2016

OFFENSIVE - KICKER CAREER HIGHS

95 A.J. MEJIA

Made PATs: 6 at Boise State, 2017 PAT attempts: 6 at Boise State, 2017 Field Goals: 3, vs. Georgia Tech, 2017 Long Field Goal: 38, vs. Boston College, 2017

31 CHRIS SHARP

Rushes: 3, at North Carolina, 2017 Rushing Yards: 16, at Louisville, 2017 Rushing Touchdowns: 1, at Louisville, 2017 Long Rushing Touchdown: 7, at Louisville, 2017 Long Rush: 9 at Louisville, 2017 Receptions: 1 vs. UConn, 2017 Receiving Yards: 0 vs. UConn, 2017 Tackles: 2 vs. Pittsburgh, 2016 Kick Return Yards: 73 vs. Richmond, 2016 Kick Returns: 4 vs. Richmond, 2016 Long Kick Return: 31 vs. Richmond, 2016

36 LINDELL STONE

Pass Completions: 2 vs. Boston College, 2017 Pass Attempts: 9 vs. Boston College, 2017 Passing Yards: 26 vs. Boston College, 2017

2 JOE REED

Receptions: 4 vs. William & Mary, 2017 Receiving Yards: 81 at Miami, 2017 Receiving Touchdowns: 1 2x, last at Miami, 2017 Long Reception: 75 at Miami, 2017 Long Receiving TD: 75 at Miami, 2017 Most Kick Return Yards: 170 vs. Georgia Tech, 2017 Long Kick Return: 92 vs. Georgia Tech, 2017 Most All-Purpose Yards: 208 vs. Georgia Tech, 2017

4 OLAMIDE ZACCHEAUS

Receptions: 12 vs. Indiana, 2017 Receiving Yards: 141 vs. Central Michigan, 2016 Long Reception: 82 vs. Central Michigan, 2016 Receiving TDs: 2 vs. Central Michigan, 2016 Long Receiving TD: 82 vs. Central Michigan, 2016 Rushes: 10 vs. Virginia Tech, 2015 Rushing Yards: 68 vs. Georgia Tech, 2015 Long Rush: 56 at Boise State, 2017 Rushing Touchdowns: 1, 2x last at Boise State, 2017 Long TD rush: 3 at Miami, 2015 Kick Return Yards: 231 vs. Boise State, 2015 Kick Returns: 9 vs. Boise State, 2015 Long Kick Return: 54 vs. Boise State, 2015 Punt Return Yards: 30 vs. William & Mary, 2015 Punt Returns: 1 vs. William & Mary, 2015 Long Punt Return: 30 vs. William & Mary, 2015 All Purpose Yards: 231 vs. Boise State, 2015

91 MANDY ALONSO

Tackles: 3 vs. Georgia Tech and at Miami, 2017 Tackles for Loss: 0.5 at Miami, 2017 Sacks: 0.5 at Miami, 2017

3 QUIN BLANDING

Tackles: 17 vs. Virginia Tech, 2017 Tackles for Loss: 1.5 at Virginia Tech, 2014 Interceptions: 1, 10x last at Miami, 2017 Long INT return: 58 vs. Duke, 2017 Passes Broken Up: 2, 4x, last vs. Louisville, 2016 Fumble Recoveries: 1, twice, last at VT, 2016

29 JOEY BLOUNT

Tackles: 10 vs Boston College, 2017 Passes Broken Up: 1 at Pittsburgh, 2017

9 ANDREW BROWN

Tackles: 8 vs. Georgia Tech, 2017 Passes Broken Up: 2 at Louisville, 2015 Tackles for Loss: 3.5 at UConn, 2016 Sacks: 1.0, 9x last at Pitt, 2017 Forced Fumble: 1, vs. Indiana, 2017

17 MALCOLM COOK

Tackles: 13 vs. William & Mary, 2017 Tackles for Loss: 1.0, 3x last vs. UConn, 2017 Sacks: 1.0 vs. William & Mary, 2017

10 KIRK GARNER

Tackles: 6 vs. Richmond, 2016 Tackles for Loss: 1.0 vs. Richmond 2016

34 BRYCE HALL

Tackles: 9 vs. North Carolina, 2016 Tackles for Loss: 1.0, 2x last at Pitt, 2017 Interceptions: 2 at Duke, 2016 Long Interception Return: 32 at UNC, 2017 Passes Broken Up: 2, 2x last at UNC, 2017 Fumble Recoveries: 1 vs. North Carolina, 2016

58 ELI HANBACK

Tackles: 10 vs. Georgia Tech, 2017 Tackles for Loss: 2.5 at Wake Forest, 2016 Fumble Recoveries: 1 at Duke, 2016 Sacks: 1.0 2x, last vs. Georgia Tech, 2017

5 TIM HARRIS

Tackles: 7 vs. Clemson, 2013; vs. W&M, 2015 Tackles for Loss: 1.0 4x, last vs. Boise State, 2015 Pass Breakups: 2 vs. Boise State, 2015; Duke, 2015 Interceptions: 1 vs. Richmond, 2014 Fumble Recoveries: 1 vs. Miami, 2014

53 MICAH KISER

Tackles: 19 vs. Virginia Tech, 2017 Tackles for Loss: 3.0 vs. Louisville, 2016 Sacks: 2.0, 4x last vs. UConn, 2017 Forced Fumble: 1, 3x last vs. Pittsburgh, 2016 Passes Broken Up: 3, vs. Central Michigan, 2016 Fumble Recoveries: 1, 4x last vs. UConn, 2017 Fumble Recovery Return: 21 at UNC, 2015 Interceptions: 1 vs. Miami, 2016 Interception Return: 7 vs. Miami, 2016

DARIOUS LATIMORE

Tackles: 4 vs. Duke, 2015 Interceptions: 1 at Miami, 2015; vs. Duke, 2015 Long INT Return: 8 at Miami, 2015 Passes Broken Up: 2 vs. Duke, 2015 Forced Fumbles: 1 vs. Duke, 2015

37 JORDAN MACK

Tackles: 16 vs. Indiana, 2017 Tackles for Loss: 2.0, 2x vs. Georgia Tech, 2017 Forced Fumbles: 1, 4x last at Louisville, 2017 Sacks: 1.5, at Louisville, 2017

39 CHRIS MOORE

Tackles: 8 at Virginia Tech, 2016 Tackles for Loss: 1.0 vs. Louisville, 2016 Pass Breakups: 1, vs. Indiana, 2017 Interception: 1, vs North Carolina, 2017 Long Interception Return: 8 at UNC, 2017

28 BRENTON NELSON

Tackles: 11 vs. Boston College, 2017 Tackles for Loss: 1, 2x last vs. Duke, 2017 Pass Breakups: 2, vs. UConn, 2017 Interception: 1, 4x last vs. Georgia Tech, 2017 Interception Return: 18 vs. UConn, 2017

13 CHRIS PEACE

Tackles: 7, 7x last vs. Georgia Tech, 2017 Tackles for Loss: 2.0 vs. Georgia Tech, 2017 Pass Breakups: 1, at Oregon, 2016 Sacks: 2.0 vs. Georgia Tech, 2017 Interceptions: 1 vs. William & Mary, 2017 Interception Return: 3 vs. William & Mary, 2017 Forced Fumble: 1, 2x last vs Boston College, 2017

38 CHARLES SNOWDEN

Tackles: 3 at Louisville, 2017 Tackles for loss: 1 vs. Duke, 2017 Sacks: 1 vs. Duke, 2017 Forced Fumble: 1 at Louisville, 2017 Punt Blocked: 1 at Miami, 2017

DEFENSIVE CAREER HIGHS

40 C.J. STALKER

Tackles: 2, 2x last at Boise State, 2017

21 JUAN THORNHILL

Tackles: 10 vs. William & Mary, 2017 Tackles for Loss: 1.0, 4x last vs. W&M, 2017 Interceptions: 2 at Duke, 2016 Passes Broken Up: 4 vs. Duke, 2017 Forced Fumbles: 1 vs. North Carolina, 2016 Sacks: 1.0 vs. Louisville, 2016

57 JAMES TRUCILLA

Tackles: 1, 5X vs. UConn, 2017

| | | SEA | ASON | | | | | | | | | CA | REEF | र | | | | | |
|--|-----------------|-------|---------|-----------|-------|-------|-----|----|----------|----|-----|--------|-----------|-----------|-------|-------|-------|----|-------|
| Rushing | gp | att | gain | loss | net | avg | td | lg | avg/g | | gp | att | gain | loss | net | avg | td | lg | avg/g |
| Jordan Ellis | 12 | 204 | 845 | 46 | 799 | 3.9 | 6 | 25 | 66.6 | | 32 | 242 | 994 | 60 | 934 | 3.9 | 9 | 39 | 29.2 |
| Olamide Zaccheaus | 12 | 27 | 187 | 5 | 182 | 6.7 | 1 | 56 | 15.2 | | 36 | 63 | 486 | 18 | 468 | 7.4 | 2 | 56 | 13.0 |
| Joe Reed | 11 | 19 | 106 | 5 | 101 | 5.3 | 1 | 29 | 9.2 | | 23 | 21 | 109 | 5 | 104 | 5.0 | 1 | 29 | 4.5 |
| Daniel Hamm | 12 | 26 | 110 | 11 | 99 | 3.8 | 1 | 16 | 8.2 | | 49 | 126 | 590 | 29 | 561 | 4.5 | 6 | 53 | 11.4 |
| Chris Sharp | 12 | 11 | 49 | 9 | 40 | 3.6 | 1 | 9 | 3.3 | | 24 | 11 | 49 | 9 | 40 | 3.6 | 1 | 9 | 1.7 |
| PK Kier | 11 | 6 | 32 | Ő | 32 | 5.3 | 0 | 12 | 2.9 | | 11 | 6 | 32 | Ő | 32 | 5.3 | 0 | 12 | 2.9 |
| De'Vante Cross | 12 | 5 | 27 | 0 | 27 | 5.4 | 0 | 13 | 2.2 | | 12 | 5 | 27 | 0 | 27 | 5.4 | 0 | 13 | 2.2 |
| Nash Griffin | 9 | 1 | 3 | 0 | 3 | 3.0 | 0 | 3 | 0.3 | | 9 | 1 | 3 | 0 | 3 | 3.0 | 0 | 3 | 0.3 |
| Lamont Atkins | 12 | 1 | 1 | 0 | 1 | 1.0 | 0 | 1 | 0.1 | | 12 | 1 | 1 | 0 | 1 | 1.0 | 0 | 1 | 0.1 |
| TEAM | 6 | 10 | 0 | 39 | -39 | -3.9 | 0 | 0 | -6.5 | | 12 | ' | | Ŭ | | 1.0 | v | ' | 0.1 |
| Kurt Benkert | 12 | 61 | 130 | 189 | | -1.0 | 0 | 15 | -4.9 | | 23 | 121 | 266 | 419 | -153 | -1.3 | 0 | 15 | -6.7 |
| Total | 12 | 371 | 1490 | 304 | 1186 | | 10 | 56 | 98.8 | | 20 | 121 | 200 | 413 | -100 | -1.5 | 0 | 10 | -0.7 |
| Opponents | 12 | - | 2431 | | 2139 | 4.4 | | | 178.2 | | | | | | | | | | |
| Opponents | 12 | 401 | 2431 | 292 | 2139 | 4.4 | 10 | 10 | 170.2 | | | | | | | | | | |
| Passing | gp | ef | fic con | nn-att-ii | nt po | ct v | /ds | td | lg avg/g | | gp | effi | c com | p-att-int | pct | yds | td | lg | avg/g |
| Kurt Benkert | <u>90</u> 12 | 128. | | 2-473-8 | | | 62 | 25 | 81 255.2 | | 23 | 124.62 | | 879-19 | 58.0 | 5614 | 46 | 84 | 244.1 |
| Lindell Stone | 1 | 2. | | 2-9-2 | 22. | | 26 | 0 | 15 26.0 | | 1 | 2.04 | | -9-2 | 22.2 | 26 | | 15 | |
| TEAM | 6 | 0.0 | | 0-1-0 | 0. | | 0 | 0 | 0 0.0 | | | 2.0- | τ <u></u> | -5-2 | 22.2 | 20 | 0 | 10 | 20.0 |
| Total | 12 | 125.4 | | I-483-1 | | | 88 | 25 | 81 257.3 | | | | | | | | | | |
| Opponents | 12 | | 13 172 | | | | | 18 | 76 179.6 | | | | | | | | | | |
| oppononta | 12 | 110. | 10 112 | -021-1 | 0 00. | .0 21 | 00 | 10 | 10 115.0 | | | | | | | | | | |
| Receiving | gp | no. | yds | avg | td | lg | avg | /a | | | gp | no. | yds | avg | td | lg | avg/g | | |
| Olamide Zaccheaus | 12 | 80 | 833 | 10.4 | | 81 | 69 | | | | 36 | 152 | 1633 | 10.7 | 13 | 82 | 45.4 | | |
| Doni Dowling | 12 | 48 | 632 | 13.2 | 5 | 42 | 52 | .7 | | | 44 | 116 | 1398 | 12.1 | 9 | 44 | 31.8 | | |
| Andre Levrone | 12 | 31 | 662 | 21.4 | | 73 | 55 | | | | 34 | 56 | 1052 | 18.8 | 9 | 73 | 30.9 | | |
| Evan Butts | 12 | 30 | 256 | 8.5 | 2 | 25 | 21 | .3 | | | 32 | 53 | 484 | 9.1 | 6 | 28 | 15.1 | | |
| Daniel Hamm | 12 | 22 | 100 | 4.5 | | 26 | 8 | | | | 49 | 38 | 295 | 7.8 | 1 | 48 | 6.0 | | |
| Joe Reed | 11 | 21 | 232 | 11.0 | 2 | 75 | 21 | | | | 23 | 25 | 309 | 12.4 | 2 | 75 | 13.4 | | |
| Jordan Ellis | 12 | 20 | 118 | 5.9 | | 26 | 9 | | | | 32 | 20 | 118 | 5.9 | 1 | 26 | 3.7 | | |
| Hasise Dubois | 11 | 16 | 120 | 7.5 | | 19 | 10 | | | | 23 | 24 | 219 | 9.1 | 1 | 26 | 9.5 | | |
| Warren Craft | 5 | 5 | 55 | 11.0 | | 18 | 11 | | | | 9 | 13 | 152 | 11.7 | 1 | 22 | 16.9 | | |
| Terrell Jana | 12 | 2 | 21 | 10.5 | | 12 | | .8 | | | 12 | 2 | 21 | 10.5 | 0 | 12 | 1.8 | | |
| Tanner Cowley | 12 | 2 | 16 | 8.0 | | 9 | 1 | - | | | 20 | 2 | 16 | 8.0 | 0 | 9 | 0.8 | | |
| Ben Hogg | 4 | 2 | 16 | 8.0 | | 8 | 4 | | | | 13 | 2 | 16 | 8.0 | 0 | 8 | 1.2 | | |
| Richard Burney | 12 | 2 | | 4.0 | | 6 | 0 | | | | 23 | 3 | 11 | 3.7 | 2 | 6 | 0.5 | | |
| Lamont Atkins | 12 | 1 | 11 | 11.0 | | 11 | | .9 | | | 12 | 1 | 11 | 11.0 | 0 | 11 | 0.9 | | |
| De'Vante Cross | 12 | 1 | 8 | 8.0 | | 8 | 0 | | | | 12 | 1 | 8 | 8.0 | 0 | 8 | 0.7 | | |
| Chris Sharp | 12 | 1 | 0 | 0.0 | | Ő | 0 | | | | 24 | 1 | 0 | 0.0 | 0 | 0 | 0.0 | | |
| Total | 12 | 284 | 3088 | 10.9 | | | 257 | | | | | | - | | - | - | | | |
| Opponents | 12 | | 2155 | 12.5 | | 76 | | | | | | | | | | | | | |
| off of the second secon | | | | | - | - | | | | | | | | | | | | | |
| Total Offense | g | plays | rush | pass | total | avg | g | | | g | pla | ays r | ush | pass | total | avg/g | | | |
| Kurt Benkert | 12 | 534 | -59 | 3062 | 3003 | 250. | 2 | | | 23 | 1(| - 000 | 153 | 5614 | 5461 | 237.4 | | | |
| Jordan Ellis | 12 | 204 | 799 | 0 | 799 | 66. | 6 | | | 32 | 2 | 242 | 934 | 0 | 934 | 29.2 | | | |
| Olamide Zaccheaus | 12 | 27 | 182 | 0 | 182 | 15. | 2 | | | 36 | | 64 | 468 | 15 | 483 | 13.4 | | | |
| Joe Reed | 11 | 19 | 101 | 0 | 101 | 9. | 2 | | | 23 | | 21 | 104 | 0 | 104 | 4.5 | | | |
| Daniel Hamm | 12 | 26 | 99 | 0 | 99 | 8. | 2 | | | 49 | 1 | 126 | 561 | 0 | 561 | 11.4 | | | |
| Chris Sharp | 12 | 11 | 40 | 0 | 40 | 3. | 3 | | | 24 | | 11 | 40 | 0 | 40 | 1.7 | | | |
| PK Kier | 11 | 6 | 32 | 0 | 32 | | | | | 11 | | 6 | 32 | 0 | 32 | 2.9 | | | |
| De'Vante Cross | 12 | 5 | 27 | 0 | 27 | | | | | 12 | | 5 | 27 | 0 | 27 | 2.2 | | | |
| Lindell Stone | 1 | 9 | 0 | 26 | | | | | | 1 | | 9 | 0 | 26 | 26 | 26.0 | | | |
| Nash Griffin | Q | 1 | 3 | 0 | | | | | | Q | | 1 | 3 | 0 | 3 | 0.3 | | | |

9 12

1 1

3 1

0

3 1

0.3

0.1

Nash Griffin

Lamont Atkins

TEAM Total

Opponents

9 1 3 0 3 0.3

12 802 2139 2155 4294 357.8

1

0

<u>11 -39 0 -39 -6.5</u> 854 1186 3088 4274 356.2

0.1

1

12

6 12

1

INDIVIDUAL SEASON - CAREER

SEASON

CAREER

| | | | | PAT | | | | | | | | | Р | AT | | | | | |
|-------------------|-----|-------|------------|-------|-----|------|-----|-----|-----|-----|------------------|------------|-----|-----------------|----|------------|-----|-----|-----|
| Scoring | td | fg | kick | rush | rcv | pass | dxp | saf | pts | td | fg | kick | ru | sh r | cv | pass | dxp | saf | pts |
| A.J. Mejia | - | 8-11 | 36-36 | - | - | - | - | - | 60 | - | 8-11 | 36-36 | - | - | - | - | - | - | 60 |
| Andre Levrone | 7 | - | - | - | - | - | - | - | 42 | 9 | - | - | - | - | - | - | - | - | 54 |
| Jordan Ellis | 7 | - | - | - | - | - | - | - | 42 | 10 | - | - | - | - | - | - | - | - | 60 |
| Olamide Zaccheaus | 6 | - | - | - | 1 | - | - | - | 38 | 15 | - | - | 0- | -1 | 1 | - | - | - | 92 |
| Doni Dowling | 5 | - | - | - | - | - | - | - | 30 | 9 | - | - | - | - | - | - | - | - | 54 |
| Joe Reed | 4 | - | - | - | - | - | - | - | 24 | 4 | - | - | - | - | - | - | - | - | 24 |
| Evan Butts | 2 | - | - | - | - | - | - | - | 12 | 6 | - | - | - | - | - | - | - | - | 36 |
| Daniel Hamm | 2 | - | - | - | - | - | - | - | 12 | 7 | - | - | - | - | - | - | - | - | 42 |
| Richard Burney | 1 | - | - | - | - | - | - | - | 6 | 2 | - | - | 1- | -1 | - | - | - | - | 14 |
| Quin Blanding | 1 | - | - | - | - | - | - | - | 6 | 1 | - | - | | | - | - | - | - | 6 |
| Chris Sharp | 1 | - | - | - | - | - | - | - | 6 | 1 | - | - | | - | - | - | - | - | 6 |
| Hasise Dubois | 1 | - | - | - | - | - | - | - | 6 | 1 | - | - | - | _ | - | - | - | - | 6 |
| TEAM | - | - | - | - | - | - | - | 1 | 2 | • | | | | | | | | | Ŭ |
| Kurt Benkert | - | - | - | - | - | 1-1 | - | | 0 | - | - | - | | - | - | 2-4 | - | - | 0 |
| Total | 37 | 8-11 | 36-36 | - | 1 | 1-1 | - | | 286 | | | | | | | 2 7 | | | U |
| Opponents | | 9-13 | 37-38 | 1-2 | - | | - | | 320 | | | | | | | | | | |
| oppononto | 74 | 5-10 | 07-00 | 1-2 | | 0-2 | | | 020 | | | | | | | | | | |
| Punt Returns | no. | . yds | avg | td Ig | | | | | | no. | yds | avg | td | lg | | | | | |
| Daniel Hamm | 21 | | | 0 18 | | | | | | 43 | 316 | 7.3 | 0 | 40 | | | | | |
| Total | 21 | | | 0 18 | | | | | | 10 | 010 | 1.0 | Ŭ | | | | | | |
| Opponents | 24 | | | 2 75 | | | | | | | | | | | | | | | |
| oppononto | 21 | 014 | 10.1 | 2 /0 | | | | | | | | | | | | | | | |
| Kick Returns | no. | . yds | avg | td Ig | | | | | | no. | yds | avg | td | lg | | | | | |
| Joe Reed | 26 | | | 1 92 | | | | | | 53 | 1421 | 26.8 | 1 | 92 | | | | | |
| Daniel Hamm | 4 | | 17.0 | 0 21 | | | | | | 5 | 92 | 18.4 | 0 | 24 | | | | | |
| Olamide Zaccheaus | 2 | | 28.0 | 0 31 | | | | | | 30 | 597 | 19.9 | 0 | 54 | | | | | |
| Hasise Dubois | 1 | | 32.0 | 0 32 | | | | | | 1 | 32 | 32.0 | 0 | 32 | | | | | |
| Total | 33 | | | 1 92 | | | | | | - 1 | 52 | JZ.U | 0 | 52 | | | | | |
| Opponents | 33 | | 24.8 | 0 76 | | | | | | | | | | | | | | | |
| Opponents | 55 | 020 | 24.0 | 0 /0 | | | | | | | | | | | | | | | |
| Interceptions | no. | . yds | 21/0 | td Ig | | | | | | no. | yds | avg | td | la | | | | | |
| Brenton Nelson | 4 | | avg 7.8 | 0 18 | | | | | | 4 | <u>yus</u> 31 | 7.8 | 0 | <u>lg</u> 18 | | | | | |
| Juan Thornhill | 4 | | | 0 4 | | | | | | 7 | 36 | 5.1 | 0 | 17 | | | | | |
| Quin Blanding | 4 | | 18.0 | 1 58 | | | | | | 10 | 108 | 10.8 | 1 | 58 | | | | | |
| Chris Peace | 1 | | | 0 3 | | | | | | 10 | 3 | 3.0 | 0 | 3 | | | | | |
| Chris Moore | 1 | - | | 0 3 | | | | | | 1 | 3 8 | 3.0 8.0 | 0 | 3 8 | | | | | |
| | | - | | | | | | | | 3 | 32 | 0.0 | 0 | 0 36 | | | | | |
| Bryce Hall | 1 | | | 0 36 | 0 | | | | | 3 | 32 | 10.7 | 0 | 30 | | | | | |
| Total | 15 | | | | | | | | | | | | | | | | | | |
| Opponents | 10 |) 234 | 23.4 | 4 45 |) | | | | | | | | | | | | | | |
| Fundal Datuma | | | | | | | | | | | | | 4.1 | | | | | | |
| Fumble Returns | no. | | | td lg | | | | | | no. | yds | avg | td | lg | | | | | |
| Micah Kiser | 1 | | | 0 3 | | | | | | 2 | 24 | 12.0 | 0 | 21 | | | | | |
| Total | 1 | - | | 0 3 | | | | | | | | | | | | | | | |
| Opponents | 1 | 13 | 13.0 | 0 13 | i | | | | | | | | | | | | | | |

SEASON

CAREER

| All Purpose | g | rush | rcv | pr | kr | ir | total | avg/g | g | rush | rcv | pr | kr | ir | total | avg/g |
|----------------|----|------|---------|-----------|---------|--------|-------|-------|-----|------|---------|------|------|-----|-------|-------|
| Joe Reed | 11 | 101 | 232 | 0 | 743 | 0 | 1076 | 97.8 | 23 | 104 | 309 | 0 | 1421 | 0 | 1834 | 79.7 |
| Olamide Zacche | 12 | 182 | 833 | 0 | 56 | 0 | 1071 | 89.2 | 36 | 468 | 1633 | 34 | 597 | 0 | 2732 | 75.9 |
| Jordan Ellis | 12 | 799 | 118 | 0 | 0 | 0 | 917 | 76.4 | 32 | 934 | 118 | 0 | 0 | 0 | 1052 | 32.9 |
| Andre Levrone | 12 | 0 | 662 | 0 | 0 | 0 | 662 | 55.2 | 34 | 0 | 1052 | 0 | 0 | 0 | 1052 | 30.9 |
| Doni Dowling | 12 | 0 | 632 | 0 | 0 | 0 | 632 | 52.7 | 44 | 1 | 1398 | 0 | 0 | 0 | 1399 | 31.8 |
| Daniel Hamm | 12 | 99 | 100 | 100 | 68 | 0 | 367 | 30.6 | 49 | 561 | 295 | 316 | 92 | 0 | 1264 | 25.8 |
| Evan Butts | 12 | 0 | 256 | 0 | 0 | 0 | 256 | 21.3 | 32 | 0 | 484 | 0 | 0 | 0 | 484 | 15.1 |
| Hasise Dubois | 11 | 0 | 120 | 0 | 32 | 0 | 152 | 13.8 | 23 | 0 | 219 | 0 | 32 | 0 | 251 | 10.9 |
| Quin Blanding | 12 | 0 | 0 | 0 | 0 | 72 | 72 | 6.0 | 48 | 0 | 0 | 0 | 0 | 108 | 108 | 2.2 |
| Warren Craft | 5 | 0 | 55 | 0 | 0 | 0 | 55 | 11.0 | 9 | 0 | 152 | 0 | 0 | 0 | 152 | 16.9 |
| Chris Sharp | 12 | 40 | 0 | 0 | 0 | 0 | 40 | 3.3 | 24 | 40 | 0 | 0 | 73 | 0 | 113 | 4.7 |
| Bryce Hall | 12 | 0 | 0 | 0 | 0 | 36 | 36 | 3.0 | 24 | 0 | 0 | 0 | 0 | 32 | 32 | 1.3 |
| De'Vante Cross | 12 | 27 | 8 | 0 | 0 | 0 | 35 | 2.9 | 12 | 27 | 8 | 0 | 0 | 0 | 35 | 2.9 |
| PK Kier | 11 | 32 | 0 | 0 | 0 | 0 | 32 | 2.9 | 11 | 32 | 0 | 0 | 0 | 0 | 32 | 2.9 |
| Brenton Nelson | 12 | 0 | 0 | 0 | 0 | 31 | 31 | 2.6 | 12 | 0 | 0 | 0 | 0 | 31 | 31 | 2.6 |
| Terrell Jana | 12 | 0 | 21 | 0 | 0 | 0 | 21 | 1.8 | 12 | 0 | 21 | 0 | 0 | 0 | 21 | 1.8 |
| Tanner Cowley | 12 | 0 | 16 | 0 | 0 | 0 | 16 | 1.3 | 20 | 0 | 16 | 0 | 0 | 0 | 16 | 0.8 |
| Ben Hogg | 4 | 0 | 16 | 0 | 0 | 0 | 16 | 4.0 | 13 | 0 | 16 | 0 | 0 | 0 | 16 | 1.2 |
| Lamont Atkins | 12 | 1 | 11 | 0 | 0 | 0 | 12 | 1.0 | 12 | 1 | 11 | 0 | 0 | 0 | 12 | 1.0 |
| Chris Moore | 11 | 0 | 0 | 0 | 0 | 8 | 8 | 0.7 | 22 | 0 | 0 | 0 | 0 | 8 | 8 | 0.4 |
| Richard Burney | 12 | 0 | 8 | 0 | 0 | 0 | 8 | 0.7 | 23 | 0 | 11 | 0 | 0 | 0 | 11 | 0.5 |
| Juan Thornhill | 11 | 0 | 0 | 0 | 0 | 4 | 4 | 0.4 | 32 | 0 | 0 | 0 | 0 | 36 | 36 | 1.1 |
| Chris Peace | 12 | 0 | 0 | 0 | 0 | 3 | 3 | 0.2 | 36 | 0 | 0 | 0 | 5 | 3 | 8 | 0.2 |
| Nash Griffin | 9 | 3 | 0 | 0 | 0 | 0 | 3 | 0.3 | 9 | 3 | 0 | 0 | 0 | 0 | 3 | 0.3 |
| TEAM | 6 | -39 | 0 | 0 | 0 | 0 | -39 | -6.5 | | | | | | | | |
| Kurt Benkert | 12 | -59 | 0 | 0 | 0 | 0 | -59 | -4.9 | 23 | -153 | 0 | 0 | 0 | 0 | -153 | -6.7 |
| Total | 12 | 1186 | 3088 | 100 | 899 | 154 | 5427 | 452.2 | | | | | | | | |
| Opponents | 12 | 2139 | 2155 | 314 | 820 | 234 | 5662 | 471.8 | | | | | | | | |
| | | | | | | | | | | | | | | | | |
| Field Goals | | | itt goo | | | | | | att | good | long | blkd | | | | |
| A.J. Mejia | | | | <u>83</u> | 8 | 0 | | | 11 | 8 | 38 | 0 | | | | |
| Total | | | | 83 | | 0 | | | | | | | | | | |
| Opponents | | 1 | 3 | 95 | 1 | 0 | | | | | | | | | | |
| | | | | | | | | | | | | | | | | |
| Punting | | | | | | | j blk | | no. | yds | avg lg | | | | | |
| Lester Coleman | | | | | 3123 44 | | | | 71 | 3123 | 44.0 63 | 8 0 | | | | |
| TEAM | | | | 3 | | 2.3 37 | | | | | | | | | | |
| Total | | | | | | 2.7 63 | | | | | | | | | | |
| Opponents | | | | 68 2 | 2672 3 | 9.3 59 | 2 | | | | | | | | | |

| Kickoffs | no. | yds | avg | tb | ob | no. | yds | avg | tb | ob |
|---------------|-----|------|------|----|----|-----|------|------|----|----|
| Brian Delaney | 54 | 3384 | 62.7 | 20 | 2 | 54 | 3384 | 62.7 | 20 | 2 |
| Andrew King | 1 | 65 | 65.0 | 0 | 0 | 1 | 65 | 65.0 | 0 | 0 |
| A.J. Mejia | 1 | 55 | 55.0 | 0 | 0 | 1 | 55 | 55.0 | 0 | 0 |
| Total | 56 | 3504 | 62.6 | 20 | 2 | | | | | |
| Opponents | 62 | 3775 | 60.9 | 26 | 1 | | | | | |

SEASON

CAREER

| ## | Defensive Leaders | gp 12 | ua | | total | | sack | int p | bu | fr | ff | blk | gp | ua | а | total | tfl | sack | int | pbu | fr | ff b | lk |
|----|-------------------|-----------------|-----|-----|-------|------|------|-------|----------------|----|----|-----|----|-----|-----|-------|------|------|-----|-----|----|------|----|
| 53 | Micah Kiser | | 49 | 85 | 134 | 9.5 | 5.0 | | 4 | 2 | | | 48 | 187 | 213 | 400 | 32.5 | 19.0 | 1 | 13 | 6 | 8 | |
| 3 | Quin Blanding | 12 | 54 | 67 | 121 | 3.5 | | 4 | 2 | | | | 48 | 252 | 227 | 479 | 9.0 | 1.0 | 10 | 17 | 2 | 1 | |
| 37 | Jordan Mack | 12 | 37 | 68 | 105 | 7.0 | 3.0 | | | | 2 | | 24 | 56 | 89 | 145 | 11.0 | 4.5 | | | | 4 | |
| 13 | Chris Peace | 12 | 29 | 31 | 60 | 10.5 | 7.5 | 1 | 2 | | 2 | | 36 | 60 | 65 | 125 | 18.0 | 9.5 | 1 | 4 | | 2 | |
| 28 | Brenton Nelson | 12 | 31 | 27 | 58 | 2.0 | | 4 | 6 | | | | 12 | 31 | 27 | 58 | 2.0 | | 4 | 6 | | | |
| 21 | Juan Thornhill | 11 | 39 | 14 | 53 | 1.5 | 0.5 | 4 | 12 | | | | 32 | 70 | 30 | 100 | 4.5 | 1.5 | 7 | 19 | | 1 | |
| 58 | Eli Hanback | 12 | 17 | 36 | 53 | 5.5 | 1.5 | | | | | | 24 | 33 | 56 | 89 | 10.0 | 2.5 | | | 1 | | Ξ. |
| 34 | Bryce Hall | 12 | 25 | 18 | 43 | 3.0 | 1.0 | 1 | 8 | | 1 | | 24 | 42 | 26 | 68 | 3.0 | 1.0 | 3 | 12 | 1 | 1 | |
| 9 | Andrew Brown | 12 | 16 | 26 | 42 | 9.0 | 3.0 | | | | 1 | | 40 | 40 | 50 | 90 | 25.0 | 10.0 | | 4 | 1 | 1 | Ξ. |
| 17 | Malcolm Cook | 8 | 18 | 21 | 39 | 3.5 | 1.5 | | | | | | 14 | 20 | 23 | 43 | 3.5 | 1.5 | | | | | |
| 39 | Chris Moore | 11 | 19 | 19 | 38 | 2.0 | | 1 | 2 | | | | 22 | 24 | 28 | 52 | 3.0 | | 1 | 4 | | | Ξ. |
| 29 | Joey Blount | 12 | 11 | 17 | 28 | 0.0 | | | 1 | | | | 12 | 11 | 17 | 28 | 0.0 | | | 1 | | | |
| 99 | Juwan Moye | 12 | 7 | 11 | 18 | 1.5 | 0.5 | | | | | | 22 | 7 | 14 | 21 | 2.5 | 1.0 | | 1 | | | Ξ. |
| 91 | Mandy Alonso | 10 | 5 | 7 | 12 | 0.5 | 0.5 | | | | | | 10 | 5 | 7 | 12 | 0.5 | 0.5 | | | | | |
| 38 | Charles Snowden | 9 | 6 | 5 | 11 | 2.0 | 1.5 | | | | 1 | 1 | 9 | 6 | 5 | 11 | 2.0 | 1.5 | | | | 1 | 1 |
| 90 | Steven Wright | 11 | 5 | 2 | 7 | 2.0 | 1.0 | | | | | | 23 | 10 | 6 | 16 | 4.0 | 2.0 | | | | | |
| 25 | Lamont Atkins | 12 | 3 | 3 | 6 | 0.0 | | | | | | | 12 | 3 | 3 | 6 | 0.0 | | | | | | Ξ. |
| 22 | Daniel Hamm | 12 | 2 | 3 | 5 | 0.0 | | | | | | | 49 | 9 | 5 | 14 | 0.0 | | | | | | |
| 40 | C.J. Stalker | 8 | 4 | 1 | 5 | 0.0 | | | | | | | 19 | 6 | 4 | 10 | 0.0 | | | | | | Ξ. |
| 33 | Zane Zandier | 11 | 1 | 2 | 3 | 0.0 | | | | | | | 11 | 1 | 2 | 3 | 0.0 | | | | | | |
| 15 | De'Vante Cross | 12 | 2 | 1 | 3 | 0.0 | | | | | | | 12 | 2 | 1 | 3 | 0.0 | | | | | | Ξ. |
| 2 | Joe Reed | 11 | 1 | 2 | 3 | 0.0 | | | | | | | 23 | 4 | 5 | 9 | 0.0 | | | | | | |
| 31 | Chris Sharp | 12 | 3 | | 3 | 0.0 | | | | | 1 | | 24 | 4 | 2 | 6 | 0.0 | | | | | 1 | Ξ. |
| 44 | Tanner Cowley | 12 | 2 | | 2 | 0.0 | | | | | | | 20 | 2 | | 2 | 0.0 | | | | | | |
| 20 | Nick Grant | 11 | 1 | 1 | 2 | 0.0 | | | | | | | 11 | 1 | 1 | 2 | 0.0 | | | | | | Ξ. |
| 43 | Elliott Brown | 9 | | 2 | 2 | 1.0 | 0.5 | | | | | 1 | 9 | | 2 | 2 | 1.0 | 0.5 | | | | | 1 |
| 82 | Braedon Urie | 5 | | 2 | 2 | 0.0 | | | | | | | 5 | | 2 | 2 | 0.0 | | | | | | Ξ. |
| 56 | Matt Gahm | 6 | 1 | 1 | 2 | 0.0 | | | | | | | 6 | 1 | 1 | 2 | 0.0 | | | | | | |
| 57 | James Trucilla | 6 | 2 | | 2 | 0.0 | | | | | | | 12 | 4 | 2 | 6 | 0.0 | | | | | | Ξ. |
| 41 | Germane Crowell | 3 | | 1 | 1 | 0.0 | | | 1 | | | | 3 | | 1 | 1 | 0.0 | | | 1 | | | |
| 4 | Olamide Zaccheaus | 12 | 1 | | 1 | 0.0 | | | | | | | 36 | 3 | | 3 | 0.0 | | | | | | Ξ. |
| 47 | Lester Coleman | 12 | | 1 | 1 | 0.0 | | | | | | | 12 | | 1 | 1 | 0.0 | | | | | | |
| 5X | Tim Harris | 1 | 1 | | 1 | 0.0 | | | | | | | 34 | 62 | 21 | 83 | 5.0 | | 2 | 14 | 1 | - | |
| 18 | Ben Hogg | 4 | 1 | | 1 | 0.0 | | | | | | | 13 | 1 | | 1 | 0.0 | | | | | | ÷. |
| 11 | Joe Spaziani | 12 | 1 | | 1 | 0.0 | | | | 1 | | | 16 | 1 | 2 | 3 | 0.0 | | | | 1 | | |
| 32 | Darrius Bratton | 9 | | 1 | 1 | 0.0 | | | | | | | 9 | | 1 | 1 | 0.0 | | | | | | ÷. |
| 5 | Doni Dowling | 12 | 1 | | 1 | 0.0 | | | | | | | 44 | 6 | | 6 | 0.0 | | | | | | |
| 98 | John Kirven | 10 | | 1 | 1 | 0.0 | | | | | | | 10 | , | 1 | 1 | 0.0 | | | | | | İ. |
| | TEAM | 6 | | | | 0.0 | | | | | | | | • | | • | 0.0 | | | • | | | 1 |
| 93 | C. Baumgardner | 2 | | | | 0.0 | | | 1 | | • | | 2 | | | | 0.0 | | | 1 | | | |
| | Total | 12 | 395 | 476 | 871 | 64 | 27 | 15 | <u>.</u> 39 | 3 | 8 | 2 | - | • | | • | 0.0 | • | | | | • | |
| | Opponents | | 418 | 434 | 852 | 73 | 30 | | 44 | | 17 | 3 | | | | | | | | | | | |
| | | | | | | | | | | • | | • | | | | | | | | | | | |

GAME 1 • UVA 28, William & Mary 10 Sept. 2 • Charlottesville, Va.

Game Notes

• UVA won its first season-opening game since 2013 (19-16 vs. BYU)

• UVA has won nine of its last 10 meetings vs. William & Mary and improved to 29-6-1 all-time vs. the Tribe

• The Cavaliers improved to 75-21-7 all-time in home openers and 81-38-9 all-time in season openers

• UVA did not commit a turnover, breaking its 42-game streak of having at least one turnover (Oct. 12, 2013 at Maryland)

• UVA held an opponent to 10 or fewer points for the first time since shutting out VMI on Sept. 21, 2013

• QB Kurt Benkert went 27-of-39 for 262 yards and three TDs

· Benkert has thrown three or more TDs in five games at UVA

- HB Olamide Zaccheaus tallied his ninth career receiving TD with a 17-yarder in the third guarter
- · Zaccheaus (5 catches, 56 yards) extended his reception streak to 17 games
- RB Jordan Ellis set career highs in rushes (20) and rushing yards (80)
- Ellis added a pair of TDs (1 rushing, 1 receiving)

 Andre Levrone's 34-yard TD reception marked his third career receiving TD (first since freshman season in 2014)

• Ben Hogg had his first career reception, coming on UVA's first play from scrimmage

 Doni Dowling extended his reception streak to six games and finished with team highs in catches (6) and yards (76)

• S Juan Thornhill had a career-high 10 tackles

• OLB Malcolm Cook had his first career sack and a career-high 13 tackles

OLB Chris Peace recorded his first career interception

• FS Quin Blanding (14 tackles) moved past Randy Neal (367 tackles, 1991-94) into eighth on UVA's all-time tackle list with 372

• Lester Coleman had a 63-yard punt and averaged 43.8 yards on four punts in his collegiate punting debut

Score by Quarters:

| W&M | 0 | 0 | 3 | 7 | _ | 10 |
|----------|---|---|---|---|---|----|
| Virginia | 7 | 7 | 7 | 7 | | 28 |

Scoring Summary:

4:27 VA Jordan Ellis 1 vd run (A.J. Meja kick), 13-80 5:40, W&M 0 - VA 7 1st

2nd 1:31 VA Andre Levrone 34 yd pass from Benkert (A.J. Meja kick), 7-70 2:58, W&M 0 - VA 14

WM Kris Hooper 41 yd field goal, 8-46 4:33, W&M 3 - VA 7 10:27 3rd

- 7:08 VA Olamide Zaccheaus 17 yd pass from Benkert (A.J. Meja kick), 6-56 3:09, W&M 3 - VA 21 Tommy McKee 2 yd run (Hooper kick). 13-71 5:02, W&M 10 - VA 21 WM 4th
 - 6:50 VA Jordan Ellis 1 yd pass from Benkert (A.J. Meja kick), 7-25 3:33, W&M 10 -VA 28 :55

Attendance—38.828

| | W&M | UVA | | W&M | UVA |
|----------------------------|--------|---------|-------------------------|---------|---------|
| First Downs | 12 | 19 | Punts (Number-Avg) | 7-32.3 | 4-43.8 |
| Rushes-Yards (Net) | 41-168 | 32-92 | Fumbles-Lost | 2-0 | 2-0 |
| Passing Yards (Net) | 72 | 262 | Penalties-Yards | 2-10 | 3-15 |
| Passes Comp-Att-Int | 7-13-1 | 27-40-0 | Possession Time | 28:00 | 32:00 |
| Total Offense Plays-Yards | 54-240 | 72-354 | Third-Down Conversions | 1 of 11 | 9 of 18 |
| Fumble Returns-Yards | 0-0 | 0-0 | Fourth-Down Conversions | 2 of 2 | 2 of 4 |
| Punt Returns-Yards | 17 | 2-7 | Red-Zone Scores-Chances | 1-1 | 3-4 |
| Kickoff Returns-Yards | 3-61 | 3-91 | Sacks By: Number-Yards | 3-17 | 2-11 |
| Interception Returns-Yards | 0-0 | 1-3 | | | |

RUSHING: W&M Tommy McKee 15-89; Noah Giles 11-54; Jaret Anderson 7-18, Brehon Britt 6-11; Devonte Dedmon 1-0; Brandon Battle 1- -4. Virginia-Jordan Ellis 20-80; Daniel Hamm 7-35; TEAM 1-minus; Chris Sharp 1- -4; Kurt Benkert 3- -17.

PASSING: W&M - Tommy McKee 6-12-1-63; Brandon Battle 1-1-0-9. Virginia-Kurt Benkert 27-39-0-262; TEAM 0-1-0-0.

RECEIVING: W&M- Caskin 2-37; Daniel Kuzjak 2-21; Devonte Dedmon 2-11; Jack Armstrong 1-3. Virginia- Doni Dowling 6-76: Olamide Zaccheaus 5-56: Joe Reed 4-31: Daniel Hamm 4- -3, Andre Levrone 2-56; Jordan Ellis 2-11, Evan Butts 2-9; Warren Craft 1-18; Ben Hogg 1-8.

GAME 2 • Indiana 34, UVA 17 Sept. 9 • Charlottesville, Va.

Game Notes

 Virginia is 2-1 all-time vs. Indiana and 41-58-2 all-time vs. current Big Ten schools • The 34-17 loss ended UVA's four-game winning streak vs. Big Ten foes Zane Zandier (LB) made his collegiate debut • Tanner Cowley (WR), Richard Burney (TE) and Juwan Moye (DT) made their first career starts • QB Kurt Benkert went 39-for-66 for 259 yards and one touchdown Benkert 39 completions and 66 attempts marked career bests • Benkert's 39 completions were the most for a Cavalier quarterback since David Watford's 43 vs. Georgia Tech in 2013 Benkert's 66 attempts marked a Virginia school record, surpassing Watford's 61 vs. Georgia Tech in 2013 HB Olamide Zaccheaus had a career-best 12 receptions for 72 yards - Zaccheaus extended his reception streak to 18 games • Zaccheaus' 12 receptions are the sixth most in a single game in UVA history • With 12 receptions, Zaccheaus becomes the first UVA receiver with double-digit receptions in a game since Taquan Mizzell caught 10 against Syracuse in 2015 • RB Jordan Ellis tallied his third rushing touchdown (5th career) • WR Joe Reed tallied his first career touchdown (7-yard from Benkert) • TE Evan Butts had career highs in receptions (6) and vards (54) • Butts' six receptions were more than a Virginia TE had all last year in a game (2, three times) • WR Doni Dowling extended his reception streak to seven games and finished with five catches for 24 vards WR Terrell Jana had his first career reception • S Juan Thornhill had his first interception of the season (4th career) • LB Micah Kiser (14 tackles) matched a career high with two sacks Kiser has 17 career sacks, moving past Wali Rainer (16 sacks, 1995-98) for No. 12 all-time at UVA LB Jordan Mack had a career-high 16 tackles • Mack's 16 tackles are the most by a Cavalier since Quin Blanding had 16 against Pitt last season • FS Quin Blanding (12 tackles) moved past Russ Swan (373 tackles, 1982-85), Steve Greer (376 tackles, 2009-12) and James Farrior (381 tackles, 1993-96) into fifth on UVA's all-time tackle list with 382 A.J. Mejia's 22-yard field goal marked his first career field goal Scoring Summary: Indiana 0 17 10 7 — 34 Virginia 0 3 7 7 — 17 **Scoring Summary:** A.J. Mejia 22 yd field goal, 7-20 2:44, IND 0 - VA 3 2nd 8:08 VA IND Simmie Cobbs Jr. 29 yd pass from Ramsey (Griffin Oakes kick), 6-59 1:52, IND 7 - VA 3 6:16 Peyton Ramsey 26 yd run (Griffin Oakes kick), 4-30 1:12, IND 14 - VA 3 3:31 IND Griffen Oakes 51 yd field goal, 6-12 1:35, IND 17 - VA 3 00:00 IND 3rd

Jordan Ellis 12 yd run (A.J. Mejia kick), 8-55 2:38, IND 17- VA 10 10:30 VA

IND Griffin Oakes 48 vd field goal, 8-45 2:58, IND 20 - VA 10 7:32

Donavan Hale 32 yd pass from Ramsey (Griffin Oakes kick) 1-32 0:07, IND 27 - VA 10 00:53 IND

Joe Reed 7 yd pass from Kurt Benkert (A.J. Mejia kick) 10-75 3:08, IND 27 - VA 17 4th 12:45 VA

5:56 IND J-Shun Harris 44 yd punt return (Griffin Oakes kick), IND 34 -VA 17

| Attendance—38,993 | | | | | |
|----------------------------|---------|---------|-------------------------|---------|----------|
| | IND | UVA | | IND | UVA |
| First Downs | 19 | 22 | Punts (Number-Avg) | 7-43.4 | 9-38.6 |
| Rushes-Yards (Net) | 41-121 | 25-55 | Fumbles-Lost | 1-0 | 2-0 |
| Passing Yards (Net) | 197 | 259 | Penalties-Yards | 7-78 | 5-36 |
| Passes Comp-Att-Int | 30-19-1 | 66-39-0 | Possession Time | 25:07 | 34:53 |
| Total Offense Plays-Yards | 71-308 | 91-314 | Third-Down Conversions | 4 of 15 | 10 of 24 |
| Fumble Returns-Yards | 0-0 | 0-0 | Fourth-Down Conversions | 1 of 2 | 1 of 3 |
| Punt Returns-Yards | 5-109 | 2-20 | Red-Zone Scores-Chances | 1-2 | 3-4 |
| Kickoff Returns-Yards | 2-54 | 3-37 | Sacks By: Number-Yards | 1-11 | 4-32 |
| Interception Returns-Yards | 0-0 | 1-0 | | | |

RUSHING: INDIANA - Morgan Ellis 12-47; Peyton Ramsey 12-42; Mike Majette 12-15; Richard Lagow 3-9; Cole Gest 2-8. Virginia-Jordan Ellis 14-44; Joe Reed 2-7; Nash Griffin 1-3; Chris Sharp 1-1; Kurt Benkert 3-0; Daniel Hamm 4-0.

PASSING: INDIANA- Pevton Ramsev 16-20-0-173; Richard Lagow 3-10-1-24 Virginia-Kurt Benkert 39-66-0-259.

RECEIVING: INDIANA- Simmie Cobbs Jr. 5-62; Ian Thomas 4-31; Luke Timian 4-25; Donavan Hale 2-49; Mike Majette 2-18; Ricky Brookins 1-8; Morgan Ellison 1-4. Virginia-Olamide Zaccheaus 12-72; Evan Butts 6-54; Doni Dowling 5-24; Hasise Dubois 4-25; Joe Reed 3-23; Andre Levrone 2-24; Jordan Ellis 2-5; Daniel Hamm 2-1; Terrell Jana 1-12; Warren Craft 1-11, Ben Hogg 1-8.

GAME-BY-GAME SUMMERIES

GAME 3 • UVA 38, UConn 18 Sept. 16 • Charlottesville, Va.

Game Notes

- Virginia is 2-2 all-time vs. UConn in the series that dates back to 2007
- The Cavaliers' 38 points marked a series high vs. UConn (previous high was 17 in 2007)

• UVA's 24-point halftime lead was its largest at the break since a 30-point lead over Indiana in 2009

UVA's first scoring drive of 9:46 marked its longest scoring drive by time in school history, surpassing its 9:15 scoring drive vs. NC State in 1984

• UVA's 626 yards of total offense is the sixth-most in school history and most since 643 vs. Duke in 2010

QB Kurt Benkert passed for a school-record 455 yards, surpassing his own school record of 421 set last year vs. Central Michigan

• Only three times in UVA history has a quarterback passed for over 400 yards and Benkert has done it twice. Marc Verica was the first at Duke (417) in 2010

• UVA had three players – Doni Dowling (136 yards), Andre Levrone (127 yards) and Olamide Zaccheaus (122 yards) – with 100 or more receiving yards in a game for the first time in school history • It was the 10th time in program history multiple Cavaliers had at least 100 yards receiving in a game

• The last time UVA had multiple players with 100 or more receiving yards in a game was Tim Smith (151 yards) and Darius Jennings (119 yards) vs. Georgia Tech in 2013

• Dowling had a career-high 136 receiving yards and extended his reception streak to eight games

• Levrone totaled a career-high 127 receiving yards, including a career-long 73-yard TD reception

Zaccheaus extended his reception streak to 19 games and became the 37th Cavalier to reach
 1,000 career receiving yards

Zaccheaus totaled 225 all-purpose yards, second most in his career (231 vs. Boise State in 2015)
 Daniel Hamm tallied his first rushing touchdown of the season (sixth career) and became the first UVA player in school history to record at least one rushing TD in five straight seasons
 Jordan Ellis had a career-best 95 rushing yards and tallied his third rushing touchdown (sixth career)

• Micah Kiser (2 sacks) moved into 10th on UVA's all-time sack list with 19, passing Eli Harold (17.5 sacks, 2012-14) ad Ron Mattes (18 sacks, 1981-84)

• Kiser led UVA with 15 tackles and recovered his fourth career fumble

Quin Blanding (9 tackles) moved past Byron Thweatt (387 tackles, 1997-2000) into fourth on UVA's all-time tackle list with 391

Scoring Summary:

- 1st 2:06 VA Daniel Hamm 3 yd run (A.J. Mejia kick), 18-88 9:46, UCONN 0 VA 7
- 2nd 8:13 VA A.J. Mejia 28 yd field goal, 12-87 5:08, UCONN 0 VA 10
- 4:29 VA Doni Dowling 42 yd pass from Kurt Benkert (A.J. Mejia kick), 2-67 0:26, UCONN 0 VA 17
- 0:31 VA Jordan Ellis 7 yd run (A.J. Mejia kick), 6-53 1:48, UCONN 0 VA 24
- 3rd 1:24 VA Olamide Zaccheaus 30 yd pass from Kurt Benkert (A.J. Mejia kick) 9-89 4:46, UCONN 0 VA 31
- 0:50 UC Hergy Mayala 60 yd pass from Shirreffs (Quayon Skanes rush failed), 2-73 0:34, UCONN 6 VA 31
- 4th 6:58 UC Hergy Mayala 17 yd pass from Shirreffs (Shirreffs rush failed), 13-78 5:05, UCONN 12- VA 31
 - 6:02 VA Andre Levrone 73 yd pass from Kurt Benkert (A.J. Mejia kick), 2-75 0:56, UCONN 12 VA 38
 - 2:06 UC Kevin Mensah 30 yd run (Shirreffs pass failed), 9-87 3:56, UCONN 18 VA 38

Attendance—33,056

| | | 11374 | 1 | UCONN | UVA |
|----------------------------|---------|---------|-------------------------|---------|---------|
| | UCONN | UVA | | UCUNN | |
| First Downs | 23 | 27 | Punts (Number-Avg) | 1-30.0 | 1-51.0 |
| Rushes-Yards (Net) | 41-207 | 31-171 | Fumbles-Lost | 1-1 | 3-0 |
| Passing Yards (Net) | 227 | 455 | Penalties-Yards | 1-5 | 3-0 |
| Passes Comp-Att-Int | 26-18-1 | 40-30-1 | Possession Time | 26:54 | 33:06 |
| Total Offense Plays-Yards | 67-434 | 71-626 | Third-Down Conversions | 5 of 11 | 7 of 12 |
| Fumble Returns-Yards | 0-0 | 1-3 | Fourth-Down Conversions | 1 of 4 | 2 of 3 |
| Punt Returns-Yards | 1-8 | 0-0 | Red-Zone Scores-Chances | 1-4 | 3-4 |
| Kickoff Returns-Yards | 4-126 | 2-56 | Sacks By: Number-Yards | 1-8 | 2-12 |
| Interception Returns-Yards | 1-0 | 1-18 | | | |

RUSHING: UCONN -Bry. Shirreffs 14-90; Kevin Mensah 6-49; Nate Hopkins 10-34; Arkeel Newsome 6-16; Don. Williams 1-13; Keyion Dixon 1-4; Jason Thompson 1-2; Quayon Shakes 1-1; Team 1-minus 2 **Virginia**-Jordan Ellis 20-95; Olamide Zaccheaus 4-47; Daniel Hamm 4-19; Kurt Benkert 3-10

PASSING: UCONN- Bry. Shirreffs 18-26-1-227 Virginia-Kurt Benkert 30-40-1-455 RECEIVING: UCONN - Quayon Skanes 4-47; Tyraiq Beals 4-19; Arkeel Newsome 3-41; Hergy Mayala 2-77; Keyion Dixon 2-11; Tyler Davis 1-18; Tommy Myers 1-9; Nate Hopkins 1-5 Virginia-Olamide Zaccheaus 9-122; Doni Dowling 6-136; Andre Levrone 4-127; Warren Craft 3-26; Daniel Hamm 3-11; Joe Reed 2-16; Jordan Ellis 1-9; De'Vante Cross 1-8; Chris Sharp 1-0

GAME 4 • UVA 42, Boise State 23 Sept. 22 • Boise, Idaho

Game Notes

- UVA is 1-1 all-time against Boise State
- UVA wins its fifth game all-time west of the Mississippi River and first since 1999 at BYU
- UVA's 42 points are the most in a road non-conference game since a 44-14 win at Temple in 2004
- UVA won its first road non-conference game since 2011 (at Indiana)
- UVA becomes first non-conference team to win at Albertsons Stadium in 17 years
 By 10 points, UVA bands Points State its sight lass at Albertsons Stadium cinco 2002, will

• By 19 points, UVA hands Boise State its sixth loss at Albertsons Stadium since 2002, which the previous five were a combined 23 points

• For the second time this season UVA scored 21 points in the first half

 UVA scored a touchdown on its opening possession of the second half for the third time this season. The only game UVA did not score on its opening possession of the second half was against UConn, which was the only game UVA scored on its opening possession of the game

UVA's one-play 56-yard touchdown drive is the 10th longest one-play scoring drive in program history

The 56-yard rushing touchdown was UVA's longest rush since the 2015 Pitt game (Albert Reid – 71)

Jordan Ellis (TB) rushed for 30 yards on UVA's first touchdown of the game, a drive that went 53 yards

Olamide Zaccheaus (HB) finished the game with four receptions, becoming the 21st player in UVA history with 100 career receptions

• Zaccheaus extended his active reception streak to 20 games

• Zaccheaus had a career-long 56-yard rushing touchdown in the third quarter.

• Kurt Benkert (QB) finished with three passing touchdowns, giving him 31 for his career and passing Matt Johns for No. 5 all-time in the UVA record book

· Benkert has thrown for at least one touchdown in eight straight games

• Benkert has thrown for at least three touchdowns three times this season and seven times in his career

Score by Quarters:

| Virginia | 7 | 14 | 14 | 7 | — | 42 |
|-------------|---|----|----|---|---|----|
| Boise State | 7 | 7 | 0 | 9 | _ | 23 |

Scoring Summary:

- 1st 12:02 BSU Ryan Wolpin 5 yd run (Haden Hoggarth, kick), 7-80 2:58, VA 0 BSU 7
- 3:07 VA Jordan Ellis 2 yd run (A.J. Mejia kick), 9-53 4:24, VA 7 BSU 7
- 2nd 4:11 VA Andre Levrone 30 yd pass from Kurt Benkert (A.J. Mejia kick), 7-88 2:59, VA 14- BSU 7
 - 1:07 VA Doni Dowling 27 yd pass from Kurt Benkert (A.J. Mejia kick), 2-35 0:31, VA 21 BSU 7
 - 0:21 BSU Jake Roh 2 yd run (Haden Hoggarth kick), 7-65 0:46, VA 21 BSU 14
- 3rd 13:31 VA Andre Levrone 64 yd pass from Kurt Benkert (A.J. Mejia kick), 3-75 1:29, VA 28 BSU 14
 - 6:51 VA Olamide Zaccheaus 56 yd (A.J. Mejia kick), 1-56 0:06, VA 35 BSU 14
 - 14:14 VA Jordan Ellis 1 yd run (A.J. Mejia kick), 9-70 3:42, VA 42 BSU 14
- 4th 14:14 VA Jordan Ellis 1 yd run (A.J. Mejia kick 2:07 BSU Team Safety, VA 42 - BSU 16
 - 2:0/ BSU learn Safety, VA 42 BSU
 - 1:03 BSU Cedrick Wilson 40 yd pass from Montell Cozart (Haden Hoggarth kick), 4-55 1:04, VA 42 - BSU 23

Attendance—33,947

| | UVA | BSU | | UVA | BSU |
|----------------------------|---------|---------|-------------------------|---------|---------|
| First Downs | 21 | 22 | Punts (Number-Avg) | 6-33.2 | 8-42.9 |
| Rushes-Yards (Net) | 40-167 | 24-30 | Fumbles-Lost | 2-0 | 1-0 |
| Passing Yards (Net) | 273 | 353 | Penalties-Yards | 3-23 | 9-64 |
| Passes Comp-Att-Int | 29-19-0 | 53-28-1 | Possession Time | 33:23 | 26:37 |
| Total Offense Plays-Yards | 69-440 | 77-383 | Third-Down Conversions | 9 of 15 | 4 of 16 |
| Fumble Returns-Yards | 0-0 | 0-0 | Fourth-Down Conversions | 0 of 0 | 1 of 4 |
| Punt Returns-Yards | 1-17 | 3-14 | Red-Zone Scores-Chances | 2-3 | 2-3 |
| Kickoff Returns-Yards | 2-51 | 6-142 | Sacks By: Number-Yards | 4-26 | 1-2 |
| Interception Returns-Yards | 1-1 | 0-0 | | | |

RUSHING:Virginia- Jordan Ellis 24-93; Olamide Zaccheaus 2-64; Daniel Hamm 3-15; De'Vante Cross 3-14; Kurt Benkert 3-6; Lamont Atkins 1-1; Team 4 - -26. **BOISE STATE** - Robert Mahone 3-21; Montell Cozart 5-12; Alex Mattison 7-11; Ryan Wolpin 3-5; Jake Roh 1-2; CT Thomas 1-1; Cedrick Wilson 1-1; Alec Dhaenens 1- -5; Brett Rypien 2- -18.

PASSING: Virginia-Kurt Benkert 19-29-0-273. BOISE STATE- Brett Rypien 24-42-1-285; Montell Cozart 4-11-0-68.

RECEIVING: Virginia-Andre Levrone 5-141; Evan Butts 4-43; Olamide Zaccheaus 4-29; Doni Dowling 2-39; Hasise Dubois 2-12; Daniel Hamm 2-9. **BOISE STATE** - Cedrick Wilson 13-209; AJ Richardson 5-80; Jake Roh 5-42; Alex Mattison 2-16; Octavius Evans 2-2; Sean Modster 1-4.

GAME 5 • UVA 28, Duke 21 Oct. 7 • Charlottesville, Va.

Game Notes

• UVA is 36-33 all-time against Duke

UVA is 25-39 all-time in ACC openers

• UVA has won three straight against Duke

• UVA has won its ACC opener for the second straight season (Both vs. Duke)

• UVA is 4-1 for the first time since the 2007 season (started 7-1)

• UVA's 10-play, 79-yard touchdown drive on its first possession of the second half marks the fourth time in five games this season the Cavaliers have scored on their first possession of the second half

• UVA has forced Duke QB Daniel Jones to throw seven combined interceptions (two in 2017) during the 2016 and 2017 meetings

• HB Ólamide Zaccheaus finished with eight catches to extend his consecutive game streak with at least once reception to 21

• With eight receptions Zaccheaus moves to No. 10 all-time at UVA with 110 career catches, passing Canaan Severin (102), Tyrone Davis, Bruce McGonnigal, Kevin Parks (103), Terry Kirby (105) and Patrick Jeffers (108)

Zaccheaus' 69 receiving yards places him No. 26 all-time in program history with 1,148 career receiving yards

WR Doni Dowling recorded his third and fourth receiving touchdown of the season and now has eight for his career

• With three passing touchdowns QB Kurt Benkert moves passes Scott Gardner (1972-75) and Aaron Brooks (1995-98) for No. 3 all-time at UVA with 34 career passing touchdowns

Benkert has thrown for at least three touchdowns in 8 of his 16 career games at UVA

• Benkert has thrown for at least three touchdowns in four of UVA's five games this season

• TB Jordan Ellis rushed for a career-high 96 yards

Defensive Player Notes

• FS Quin Blanding secured his first interception of the season (seventh of his career) when he returned it 58 yards for a touchdown on Duke's first offensive possession.

• Blanding's interception return for a touchdown was the first pick-6 by a Cavalier since the 2014 game against Pitt (Max Valles, 35 yards)

• Blanding's return of 58 yards was a career long interception for an interception return

• The 58-yard return ties for the fifth longest in the ACC this season

• Blanding finished with eight tackles, pushing him to No. 33 all-time in ACC history

• ILB Micah Kiser finished the game with 10 tackles, marking the 18th double-tackle game in 29 career starts

Scoring Summary:

| scoring summary. | | | | | | |
|------------------|---|---|---|---|---|----|
| Duke | 7 | 7 | 0 | 7 | | 21 |
| Virginia | 7 | 7 | 7 | 7 | — | 28 |

Scoring Summary:

| ISL | 12:08 | VA | Quin Blanding 58 ya interception return (A.J. Mejia Kick), DO O - VA 7 |
|-----|-------|----|--|
| | 1:15 | DU | Jeremy McDuffie 42 yd interception return (Parker kick), DU 7 - VA 7 |
| 2nd | 5:21 | DU | Davis Koppenhaver 7 vd pass from Daniel Jones (Parker kick), 15-88 6:56, |

| 2nd | 5:21 | DU | Davis Koppenhaver 7 yd pass from Daniel Jones (Parker kick), 15-88 6:56, DU 14 - VA 7 |
|-----|------|----|---|
| | 0.42 | VA | Olamide Zaccheaus 11 vd pass from Kurt Benkert (Meija kick) 6-69 2.19 DU 14 - VA 14 |

3rd 10:30 VA Doni Dowling 5 yd pass from Kurt Benkert (A.J. Mejia kick) o 69 2:19, D0 14 - VA 14

- 4th 7:08 VA Doni Dowling 17 yd pass from Kurt Benkert (A.J. Mejia kick), 10-79.227, 00 14 VA 28
 - 6:14 DU Quentin Harris 4 yd run (Austin Parker kick), 3-12 0:54, DU 21 VA 28

Attendance—38,638

| | DU | UVA | | DU | UVA |
|----------------------------|---------|---------|-------------------------|---------|---------|
| First Downs | 17 | 21 | Punts (Number-Avg) | 10-43.3 | 8-50.8 |
| Rushes-Yards (Net) | 32-131 | 38-128 | Fumbles-Lost | 0-0 | 1-0 |
| Passing Yards (Net) | 124 | 182 | Penalties-Yards | 7-68 | 7-67 |
| Passes Comp-Att-Int | 42-14-2 | 43-24-2 | Possession Time | 24:20 | 35:40 |
| Total Offense Plays-Yards | 74-225 | 81-310 | Third-Down Conversions | 5 of 17 | 8 of 18 |
| Fumble Returns-Yards | 0-0 | 0-0 | Fourth-Down Conversions | 0 of 1 | 0 of 2 |
| Punt Returns-Yards | 1-14 | 4-11 | Red-Zone Scores-Chances | 2-2 | 3-3 |
| Kickoff Returns-Yards | 1-76 | 3-81 | Sacks By: Number-Yards | 1-7 | 2-18 |
| Interception Returns-Yards | 2-49 | 2-62 | · | | |

RUSHING: Duke- Brittain Brown 10-54; Daniel Jones 9-36; Shaun Wilson 7-28; Quentin Harris 3-8; Deon Jackson 3-5; **Virginia**- Jordan Ellis 25-96; Kurt Benkert 5-17; Olamide Zaccheaus 3-6; Chris Sharp 1-5; Daniel Hamm 1-5; Joe Reed 1-4; Team 2--5.

PASSING: Duke- Daniel Jones 14-42-2-124. Virginia - Kurt Benkert 24-43-2-182

RECEIVING: Duke- Quay Chambers 3-17; T.J. Rahming 2-39; Scott Bracey 2-26; Daniel Helm 2-15; Shaun Wilson 2- -4; Jonathan Lloyd 1-20. Davis Koppenhaver 1-7; Brittain Brown 1-4. Virginia- Olamide Zaccheaus 8-69; Doni Dowling 5-52; Hasise Dubois 3-20; Andre Levrone 2-29; Joe Reed 2-2; Daniel Hamm 2-0; Evanv Butts 1-5; Jordan Ellis 1-5.

GAME 6 • UVA 20, North Carolina 14 Oct. 14 • Chapel Hill, N.C.

Game Notes

• UVA is 55-63-4 all-time against North Carolina

• UVA's win snapped a seven-game losing streak in the series, dating back to 2009

• UVA is 5-1 for the first time since the 2007 season (started 7-1)

• UVA is 2-0 to start ACC play for the first time since the 2014 season and fourth time since the 2007 season (started 4-0)

 Olamide Zaccheaus' 81-yard touchdown reception in the third quarter is the fourth-longest oneplay scoring drive in program history

• Ross Gardner (WR) made his collegiate debut on the opening kick return of the game

• On offense, Terrell Jana (WR) and Jamari Peacock (FB) made their first career starts

With 136 rushing yards on 27 carries, Jordan Ellis (TB) recorded his first career 100-yard rushing game

• With five catches, Olamide Zaccehaus (HB) extended his active game streak with at least one catch to 22 games

Zaccheaus moves his career total for receptions to 115, passing Herman Moore (114) and Wali Lundy (114) for No. 12 all-time at UVA

• Zaccheaus finished with 100 yards receiving, which is his second 100-yard receiving game of the season and third of his career

• Evan Butts (TE) scored his first touchdown of the season (fifth of his career) in the second quarter on a 10-yard pass from Kurt Benkert

Bryce Hall (CB) collected his first interception of the season in the second quarter and third of his career

• Chris Moore (DB) secured his first career interception in the third quarter

Brenton Nelson (SS) secured his team-leading third interception of the season in the third quarter

• With 10 tackles Quin Blanding (FS) now has 22 double-digit tackle games in 42 career games

Blanding now has 419 career tackles, ranking No. 29 in ACC history, tied with Duke's Darrell Spells
 A.J. Mejia's 20-yard field goal in the second quarter was the first field goal attempt by UVA since he nailed a 28-yarder against UConn on Sept. 16

• Mejia added a 27-yard field goal for his first game with at least two field goals.

Score by Quarters:

| Virginia | 0 | 10 | 7 | 3 | — 20 |
|----------------|---|----|----|---|------|
| North Carolina | 0 | 0 | 14 | 0 | — 14 |

Scoring Summary:

2nd 14:17 VA A.J. MeJia 20 yd field goal, 18-78 8:08, VA 3 - NC 0

- 0:57 VA Evan Butts 10 yd oass from Kurt Benkert (A.J. Mejia kick), 11-67 4:45, VA 10 NC 0
- 3rd 13:46 NC Michael Carter 1 yd run (Freeman Jones kick), 4-75 1:14 VA 10 NC 7
 - 9:52 NC Michael Carter 47 yd run (Freeman Jones kick), 1-47, 0:08 VA 10 NC 14
- 3:25 VA Olamide Zaccheaus 81 yd pass from Benkert (A.J. Mejia kick), 1-81 0:13, VA 17 NC 14
- 4th 14:14 VA A.J. Mejia 27 yd field goal, 6-21, 3:22, VA 20 NC 14

Attendance—50,000

| Acconduct 50,000 | | | | | |
|----------------------------|---------|--------|-------------------------|---------|---------|
| | UVA | NC | | UVA | NC |
| First Downs | 23 | 12 | Punts (Number-Avg) | 6-36.7 | 4-49.5 |
| Rushes-Yards (Net) | 47-156 | 35-211 | Fumbles-Lost | 3-1 | 1-0 |
| Passing Yards (Net) | 249 | 46 | Penalties-Yards | 6-54 | 6-52 |
| Passes Comp-Att-Int | 31-19-0 | 18-7-3 | Possession Time | 39:58 | 20:02 |
| Total Offense Plays-Yards | 78-405 | 53-257 | Third-Down Conversions | 4 of 16 | 3 of 11 |
| Fumble Returns-Yards | 0-0 | 1-13 | Fourth-Down Conversions | 3 of 3 | 0 of 1 |
| Punt Returns-Yards | 1-0 | 2-31 | Red-Zone Scores-Chances | 3-4 | 1-2 |
| Kickoff Returns-Yards | 2-34 | 3-47 | Sacks By: Number-Yards | 2-22 | 4-22 |
| Interception Returns-Yards | 3-56 | 0-0 | | | |
| | | | | | |

RUSHING: Virginia - Jordan Ellis 27-136; Olamide Zaccheaus 4-13; Joe Reed 1-12; Daniel Hamm 3-8; Chris Sharp 3-8; De'Vante Cross 1-0; Team - -2; Kurt Benkert 6- -17. **North Carolina**- Michael Carter 13-157; Jordan Brown 10-30; Brandon Harris 10-25; Jonathin Sutton 2--1.

PASSING: Virginia- Kurt Benkert 19-31-0-249. **North Carolina**- Brandon Harris 7-18-3-46 **RECEIVING: Virginia**- Olamide Zaccheaus 5-100; Doni Dowling 5-62; Evan Butts 3-33; Joe Reed 3-26; Jordan Ellis 1-14; Daniel Hamm 1-8; Richard Burney 1-6. **North Carolina**- Brandon Fritts 2-15; Dazz Newsome 2-11; Anthony Ratkuff 1-12; Jake Bargas 1-4; Michael Carter 1-4.

GAME 7 • Boston College 41, UVA 10 Oct. 21 • Charlottesville, Va.

Game Notes

- UVA is 0-6 all-time vs. Boston College
- The 31-point victory was the largest in the series, which dates back to 1963
- The Cavaliers had a season-low 247 yards of total offense (310 vs. Duke)
- UVA's 109 total yards in the first half marked a season low (126 vs. Indiana)
- Kurt Benkert (126 yards) moved past Matt Johns (4,233 yards) into 10th on UVA's career passing yards list with 4,358
- Benkert's 126 yards passing marked a season low

QB Lindell Stone made his collegiate debut, completing 2-of-9 passes for 26 yards and two interceptions

- Joe Reed recorded his first career rushing touchdown
- Zaccheaus (6 receptions) moved into 10th on UVA's career receptions list with 121
- Olamide Zaccheaus (57 yards) moved into 20th on UVA's career receiving yards list with 1,305
 Zaccheaus increased his reception streak to 23 games
- Quin Blanding (13 tackles) is tied for second with Charles McDaniel (1982-85) on UVA's career
- tackles list with 432
- Brenton Nelson had a career-high 11 tackles
- Joey Blount had a career-high 10 tackles
- A.J. Mejia had a career-long 38-yard field goal
- De'Vante Cross played offense, defense and special teams for the second time this season (at Duke)

Punter Lester Coleman set the UVA single-game punting average, averaging 52.3 yards per punt over his seven punts.

Scoring Summary:

| | | _ | | _ | | |
|----------------|----|---|----|---|------|--|
| Boston College | 17 | 7 | 10 | 7 | - 41 | |
| Virginia | 0 | 7 | 0 | 3 | — 10 | |

Score by Quarters:

- Colton Lichtenberg 30 vd field goal, 15-85 5:40, BC 3 VA 0 6:51 BC 1st BC Thadd Smith 76 yd run (Colton Lichtenberg kick), 4-90 1:07, BC 10 - VA 0 4:16 Kobay White 76 yd pass from Brown (Colton Lichtenberg kick), 3-81 1:25, BC 17 - VA 0 BC 1:57 BC Tom Sweeney 10 yd pass from Brown (Colton Lichtenberg kick), 9-80 3:09, BC 24 - VA 0 2nd 11:35 Joe Reed 1 yd run (A.J. Mejia kick), 14-59 7:07, BC 24 - VA 7 0:42 VA Colton Lichtenberg 36 yd field goal, 10-50 4:18, BC 27 - VA 7 10:42 BC 3rd 2:11 BC Tom Sweeney 3 yd pass from Brown (Colton Lichtenberg kick), 15-92 6:33, BC 42 - VA 7 VA A.J. Mejia 38 yd field goal, 9-55 2:18, BC 34 - VA 10 4th 14:53
 - 9:30 BC John Lamot 40 yd interception return (Colton Lichtenberg kick), BC 41 VA 10

| Attendance—39,216 | | | | | |
|----------------------------|---------|---------|-------------------------|----------|---------|
| | BC | UVA | | BC | UVA |
| First Downs | 19 | 19 | Punts (Number-Avg) | 6-38.0 | 7-52.3 |
| Rushes-Yards (Net) | 47-237 | 26-95 | Fumbles-Lost | 2-0 | 0-0 |
| Passing Yards (Net) | 275 | 152 | Penalties-Yards | 5-52 | 1-15 |
| Passes Comp-Att-Int | 24-19-0 | 42-19-3 | Possession Time | 33:35 | 26:25 |
| Total Offense Plays-Yards | 71-512 | 68-247 | Third-Down Conversions | 10 of 19 | 7 of 16 |
| Fumble Returns-Yards | 0-0 | 0-0 | Fourth-Down Conversions | 2 of 3 | 0 of 0 |
| Punt Returns-Yards | 2-6 | 3-19 | Red-Zone Scores-Chances | 4-5 | 2-2 |
| Kickoff Returns-Yards | 2-55 | 1-42 | Sacks By: Number-Yards | 3-17 | 0-0 |
| Interception Returns-Yards | 3-67 | 0-0 | | | |

RUSHING:Boston College- AJ Dillon 24-89; Thadd SMith 2-79; Anthony Brown 5-32; Jon Hilliman 12-32; Richard Wilson 2-5; Travis Levy 1-2; Team 1- -2. **Virginia** - Jordan Ellis 12-58; PK Kier 2-16; De'Vante Cross 1-13; Olamide Zaccheaus 3-12; Joe Reed 2-9; Daniel Hamm 2-4; Kurt Benkurt 4- -17.

PASSING:Boston College-Anthony Brown 19-24-0-275. **Virginia**- Kurt Benkert 17-33-1-126; Lindell Stone 2-9-2-26.

RECEIVING: Boston College-Tom Sweeney 4-55; Kobay White 3-85; Jon Hilliman 3-33; Chris Garrison 3-24; Travis Levy 3-9; Michael Walker 2-59; Jeff Smith 1-10. **Virginia**- Olamide Zaccheaus 6-57; Daniel Hamm 4-27; Evan Butts 3-22; Jordan Ellis 2-8; Joe Reed 1-17; Andre Levrone 1-9; Hasise Dubois 1-8; Doni Dowling 1-4.

GAME 8 • Pitt 31, UVA 14 Oct. 28 • Pittsburgh, Pa.

Game Notes

- •UVA is 3-7 all-time against Pitt • UVA is 0-4 all-time at Heinz Field
- UVA is 0-4 all-time at Heinz Field
- DB Joey Blount made his first collegiate start at cornerback
- WR Braedon Urie made his collegiate debut on special teams
- WR Joe Reed returned his first kick of the game for a career-long 69 yards
- HB Olamide Zaccheaus finished eight receptions, extending his streak of games with a catch to 24 games
- Zaccheaus is now tied for No. 7 all-time with Perry Jones in career receptions with 129
- WR Hasise Dubois' 19-yard touchdown reception in the second quarter was his first career score
- TE Richard Burney's two-yard touchdown reception is his third career catch and his second career touchdown
- With 212 passing yards, Kurt Benkert recorded his 12th career game of 200 yards or more of passing, pushing him to No. 4 all-time at UVA. He is tied with Aaron Brooks
- Benkert now has 4,570 career passing yards, pushing up to No. 9 all-time at UVA
- With two receptions, Doni Dowling became the 22nd player in program history to reach 100 career receptions

• With nine tackles, Quin Blanding passed Jamie Sharper (435) for the all-time UVA career record. Blanding now has a UVA record 441 career tackles

- Blanding now ranks No. 21 all-time in ACC history with 441 tackles
- Blanding recorded his second interception of the season and 8th of his career in the third quarter • ILB Micah Kiser had seven tackles, pushing him past Anthony Poindexter (342) for No. 12 all-time
- at UVA. Kiser now has 345 career stops

Scoring Summary:

| Virginia | 0 | 7 | 0 | 7 | | 14 |
|------------|---|----|---|---|---|----|
| Pittsburgh | 7 | 14 | 7 | 3 | — | 31 |

Score by Quarters:

- 1st 8:25 UP Darrin Hall 14 yd run (Alex Kessman kick), 6-51 3:05, VA 0 UP 7
- 2nd 14:00 UP Jester Weah 19 yd pass from Dinucci (Alex Kessman kick), 9-72 3:56, VA 0 UP 14
- 6:14 UP Quadree Henderson 75 yd punt return (Alex Kessman kick), VA 0 UP 21
- 1:13 VA Hasise Dubois 19 yd pass from Benkert (A.J. Mejia kick), 6-71 1:30, VA 7 UP 21
- 3rd 7:15 UP Qadree Ollison 25 yd run (Alex Kessman kick), 10-82 5:43, VA 7 UP 28
 - 4th 14:54 VA Richard Burney 2 yd pass from Benkert (A.J. Mejia kick) 9-42 2:07, VA 14 UP 28
 - 11:09 UP Alex Kessman 30 yd field goal, 8-48 3:45, VA 14 UP 31

Attendance—30,889

| | UVA | UP | | UVA | UP |
|------------------------------|---------|---------|-------------------------|---------|---------|
| First Downs | 20 | 19 | Punts (Number-Avg) | 4-45.5 | 4-35.0 |
| Rushes-Yards (Net) | 31-102 | 40-176 | Fumbles-Lost | 0-0 | 1-0 |
| Passing Yards (Net) | 212 | 134 | Penalties-Yards | 3-45 | 6-65 |
| Passes Comp-Att-Int | 42-22-1 | 18-10-1 | Possession Time | 30:36 | 29:24 |
| Total Offense Plays-Yards | 73-314 | 58-310 | Third-Down Conversions | 6 of 17 | 5 of 12 |
| Fumble Returns-Yards | 0-0 | 0-0 | Fourth-Down Conversions | 1 of 5 | 0 of 0 |
| Punt Returns-Yards | 3-18 | 2-75 | Red-Zone Scores-Chances | 2-4 | 3-3 |
| Kickoff Returns-Yards | 4-130 | 1-3 | Sacks By: Number-Yards | 1-10 | 3-22 |
| Interception Returns-Yards | 1-1 | 1-16 | | | |
| interception netaring failed | | | | | |

RUSHING: Virginia- Jordan Ellis 15-58; Joe Reed 4-14; Daniel Hamm 2-13; Chris Sharp 1-8; Olamide Zaccheaus 2-7; Kurt Benkert 7-2. Pitt- Darrin Hall 25-111; Qadree Ollison 6-47; Quadree Henderson 1-25; Maurice Ffrench 1- -1; A.J. Davis 1- -1; Ben DiNucci 5- -2; Team 1- -3. PASSING: Virginia - Kurt Benkert 22-42-1-212, Pitt- Ben DiNucci 10-18-1-134

RECEIVING: Virginia - Olamide Zaccheaus 8-80; Evan Butts 4-31; Doni Dowling 2-46; Hasise Dubois 2-26; Andre Levrone 2-21; Joe Reed 1-4; Richard Burney 1-2; Daniel Hamm 1-2; Jordan Ellis 1-0; **Pitt** - Jester Weah 2-31; Matt Flanagan 2-22; Quadree Henderson 2-14; Maurice Ffrench 1-32; Rafael Araujo-Lopes 1-18; Qadree Ollison 1-16; Chris Clark 1-1.

GAME-BY-GAME SUMMERIES

GAME 9 • UVA 40, Georgia Tech 36 Nov. 4 • Charlottesville, Va.

Game Notes

• Virginia is 19-20-1 all-time against Georgia Tech

- Virginia has won 11 of last 13 meetings against Georgia Tech at Scott Stadium
- UVA head coach Bronco Mendenhall is 3-1 all-time against Georgia Tech
- UVA's five sacks of Georgia Tech are the most yielded this season by the Yellow Jackets
- UVA forced GT quarterback TaQuon Marshall to throw his first two interceptions of the season

Collegiate Debuts: Freshman Chris Glaser (right tackle, left tackle)

• First career starts: Ben Knutson (right guard), PK Kier (running back) and Mandy Alonso (defensive end)

• ILB Micah Kiser tied a career high with 18 tackles

• For the ninth time in 19 career starts, Kurt Benkert has thrown for three or more touchdowns in a game

• Benkert threw for 260 yards, his 13th career game of passing for 200 yards or more, which ranks No. 4 all-time at UVA

• Benkert now has 4,830 career passing yards, passing Michael Rocco (4,731) for No. 8 all-time at UVA

- Joe Reed had a 92-yard kickoff return for a touchdown, the first kickoff return for a touchdown in his career and career-long kickoff return. It was the eighth-longest kickoff return in Virginia history.

• It was the first time Virginia has returned a kickoff for a touchdown since 2010, when Terence Fells-Danzer returned one against Eastern Michigan.

- Joe Reed set a new career high with 170 kick return high yards. His previous career-high of 130 all-purpose yards came in the last game at Pitt

Score by Ouarters:

| Store by Quarters. | | | | | | | | | |
|--------------------|---|----|----|----|------|--|--|--|--|
| Georgia Tech | 7 | 7 | 14 | 8 | — 36 | | | | |
| Virginia | 3 | 10 | 15 | 12 | — 40 | | | | |

Scoring Summary:

| 1st | 12:17 | VA | A.J. Mejia 36 yd field goal, 7-16 2:43, GT 0 - VA 3 | |
|-----|-------|----|---|--|
|-----|-------|----|---|--|

- 0:58 TaQuon Marshall 1 yd run (Brenton King kick), 4-53 1:45, GT 7 - VA 3 GT
- A.J. Mejia 23 yd field goal, 5-38 1:05, GT 7 VA 6 VA 2nd 14:53
- KirVonte Benson 1 vd run (Brenton King kick), 4-14 1-39, GT 14 VA 6 2:31 GT
- Joe Reed 92 yd kickoff return (A.J. Mejia kick), GT 14 VA 13 2:17 VA
- 14:40 TaQuon Marshall 78 yd run (Brenton King kick), 1-78 0:20, GT 21 - VA 13 GT 3rd
- 14:25 B. Jordan-Swilling 27 yd interception return (Brenton King kick), GT 28 - VA 13 GT
- Andre Levrone 34 yd pass from Benkert (A.J. Mejia kick), 8-78 2:46, GT 28 VA 20 11:39 VA
- Doni Dowling 28 yd pass from Kurt Benkert (Zaccheaus pass from Benkert), 2-30 0:40, GT 28 VA 28 10:05 VA
- 4th 10:44 VA A.J. Mejia 33 yd field goal, 7-28 2:12, GT 28 - VA 31

8.49 VA Team Safety, GT 28 - VA 33

- 3:10 GT Ricky Jeune 33 yd pass from Marshall (TaQuon Marshall rush), 9-90 4:00, GT 36 - VA 33
- Andre Levrone 27 yd pass from Benkert (A.J. Mejia kick), 5-64 1:48, GT 36 VA 40 VA 1:22

Attendance—38,448

| | GT | UVA | | GT | UVA |
|----------------------------|--------|---------|-------------------------|---------|---------|
| First Downs | 16 | 15 | Punts (Number-Avg) | 9-36.3 | 9-40.9 |
| Rushes-Yards (Net) | 52-220 | 25-97 | Fumbles-Lost | 1-0 | 1-1 |
| Passing Yards (Net) | 179 | 260 | Penalties-Yards | 6-45 | 4-25 |
| Passes Comp-Att-Int | 22-6-2 | 43-21-1 | Possession Time | 33:09 | 26:51 |
| Total Offense Plays-Yards | 74-399 | 68-357 | Third-Down Conversions | 6 of 17 | 4 of 17 |
| Fumble Returns-Yards | 0-0 | 0-0 | Fourth-Down Conversions | 1 of 2 | 0 of 0 |
| Punt Returns-Yards | 1-20 | 4-6 | Red-Zone Scores-Chances | 2-2 | 3-3 |
| Kickoff Returns-Yards | 8-178 | 5-205 | Sacks By: Number-Yards | 0-0 | 5-35 |
| Interception Returns-Yards | 1-27 | 2-13 | | | |

RUSHING: Georgia Tech - TaQuon Marshall 29-143; KirVonte Benson 17-63; Jerry Howard 2-7; J.J. Green 2-5; Qua Searcy 1-2; Clinton Lynch 1-0. Virginia-Jordan Ellis 13-48; Joe Reed 1-29; Kurt Benkert 6-18; Chris Sharp 1-2; Olamide Zaccheaus 3-2; Team 1- -2.

PASSING: Georgia Tech- TaQoun Marshall 6-22-2-179. Virginia-Kurt Benkert 21-43-1-260. RECEIVING: Georgia Tech-Ricky Jeune 3-96; Jalen Camp 1-49; Qua Sercy 1-34; Clinton Lynch 1-0. Virginia-Olamide Zaccheaus 9-98; Doni Dowling 4-67; Andre Levrone 3-67; Joe Reed 2-9; Tanner Cowley 1-7; Hasise Dubois 1-7; Jordan Ellis 1-5.

GAME 10 • Louisville 38, UVA 21 Nov. 11 • Louisville, Ky.

Game Notes

• Virginia scored a touchdown on its opening drive of the game for the second time this season. UVA also scored a game-opening touchdown against Indiana.

- UVA has scored on its game-opening drive for the second week in a row. The Cavaliers opened the Georgia Tech game with a field goal.
- TB Lamont Atkins made his first collegiate start.
- With Olamide Zaccheaus extended his reception streak to 26 games.
- The four catches by Zaccheaus gives him 70 for the season, tying Heath Miller for No. 3 on the UVA single-season reception list.

• Zaccheaus now has 1,527 career receiving yards, which now ranks No. 14 all-time at UVA. • WR Andre Levrone tied a career high with six receptions

• QB Kurt Benkert became the sixth player in program history with 5,000 career passing yards.

• Benkert now has 5,044 career passing yards, placing him No. 6 all-time at UVA.

• With 214 yards passing, Benkert recorded his 14-career game of 200 or more passing yards, tying him for No. 3 all-time at UVA with Marc Verica.

- TB Chris Sharp's seven-yard touchdown run in the first quarter was his first career score.
- ILB Micah Kiser recovered his second fumble of the season in the first quarter.
- With nine tackles, Kiser moved passed Randy Neal (1991-94) for No. 9 all-time in career tackles. Kiser now has 372 career tackles.

• With nine tackles, Quin Blanding now has 454 career tackles, which ranks No. 1 all-time at UVA and No. 18 all-time in the ACC.

• LS Joe Spaziani recovered a fumble in the third quarter.

Score by Quarters:

| Virginia | 7 | 7 | 0 | 7 | _ | 21 |
|------------|---|----|----|---|---|----|
| Louisville | 7 | 10 | 14 | 7 | — | 38 |

Scoring Summary:

- 10:20 VA Chris Sharp 7 yd run (A.J. Mejia kick), 7-54 3:47, VA 7 - LOU 0 1st
- Lamar Jackson 68 yd run (Blanton Creque kick), 3-75 1:04, VA 7 LOU 7 100 9:16
- 2nd 13:08 LOU Blanton Creque 40 yd field goal, 9-17 3:06, VA 7 - LOU 10
- Seth Dawkins 14 yd pass from Jackson (Blanton Creque kick), 11-91 4:54, VA 7 LOU 17 LOU 5:52
- Evan Butts 25 vd pass from Kurt Benkert (A.J. Meija kick), 6-58 1:36, VA 14 LOU 17 0:48 VA
- Jaylen Smith 24 yd pass from Jackson (Blanton Creque kick), 10-80 4:55, VA 14 LOU 17 3rd 6:51 LOU
- LOU Jaylen Smith 21 yd pass from Jackson (Blanton Creque kick), 4-59 1:41, VA 14 - LOU 31 3:58
- 4th 13:57 LOU Dae Williams 3 yd run (Blanton Creque kick), 7-40 2:41, VA 14 - LOU 38
- 1:48 VA Jordan Ellis 3 yd run (A.J. Mejia kick), 12-80 5:55, VA 21 - LOU 38

Attendance—46,787

| | UVA | LOU | | UVA | LOU |
|----------------------------|---------|---------|-------------------------|---------|---------|
| First Downs | 16 | 27 | Punts (Number-Avg) | 8-44.2 | 3-40.3 |
| Rushes-Yards (Net) | 28-63 | 43-298 | Fumbles-Lost | 3-1 | 4-2 |
| Passing Yards (Net) | 214 | 195 | Penalties-Yards | 8-73 | 6-65 |
| Passes Comp-Att-Int | 36-19-1 | 26-15-0 | Possession Time | 30:01 | 29:59 |
| Total Offense Plays-Yards | 64-277 | 69-493 | Third-Down Conversions | 6 of 15 | 4 of 11 |
| Fumble Returns-Yards | 0-0 | 0-0 | Fourth-Down Conversions | 0 of 0 | 2 of 2 |
| Punt Returns-Yards | 0-0 | 5-44 | Red-Zone Scores-Chances | 2-2 | 3-4 |
| Kickoff Returns-Yards | 7-152 | 2-45 | Sacks By: Number-Yards | 2-11 | 4-33 |
| Interception Returns-Yards | 0-0 | 1-45 | | | |

RUSHING: Virginia-Jordan Ellis 13-58; Chris Sharp 2-16; PK Kier 4-16; Olamide Zaccheaus 1-2; Joe Reed 1-1; Kurt Benkert 7--30; Louisville - Lamar Jackson 15-147; Dae Williams 15-88; Malik Williams 10-55; Reggie Bonnafon 3-8.

PASSING: Virginia-Kurt Benkert 19-36-1-214. Louisville-Lamar Jackson 15-26-0-195. RECEIVING: Virginia-Andre Levrone 6-92; Olamide Zaccheaus 4-42; Doni Dowling 3-28; Evan Butts 2-29; Jordan Ellis 2-0; Daniel Hamm 1-9; Hasise Dubois 1-2. Louisville- Jaylen Smith 5-84; Seth Dawkins 5-55; Charles Standberry 2-10; Traveon Sameul 1-35; Kemari Averett 1-10; Dez Fitzpatrick 1-1.

GAME 11 • Miami 44, UVA 28 Nov. 18 • Miami Gardens, Fla.

Game Notes

- UVA is 6-9 all-time against Miami
- UVA is 2-5 all-time against the Hurricanes in Miami
- UVA is 1-5 all-time at Hard Rock Stadium
- UVA scored a touchdown on its opening drive of the game. It is the fourth time this season and
- third game in a row UVA scored on its opening possession
- UVA blocked a punt (Charles Snowden) for the second time this season (at Pitt)
- CB Bryce Hall recorded his first career sack in the first quarter
- WR Joe Reed's 75-yard touchdown reception was a career long
- Reed's 81 receiving yards were a career high

 QB Kurt Benkert notched his 8th career pass of 50 yards or more, placing him No. 4 all-time at UVA

• With four touchdowns against Miami, Benkert has 25 for the season which puts him No. 2 alltime at UVA on the single-season list

• With 384 passing yards, Benkert recorded his 15th 200-yard passing game of his career, tying him for No. 2 all-time at UVA with Shawn Moore.

Benkert has thrown for at least three touchdowns in 10 of his 21 career starts, including six times this season

Benkert surpassed 300 passing yards in a game for the fourth time in his career and third time this season

 Benkert has 2,876 passing yards this season, which ranks No. 3 all-time at UVA for a single season. Only Matt Schaub has thrown for more yards in a season at UVA. Schaub had 2,976 in 2002 and 2,952 in 2003

• TB Lamont Atkins caught his first collegiate pass for 11 yards and a first down in the first quarter

• With six receptions, WR Olamide Zaccheaus extended his active reception streak to 27 games

• Zaccheaus has 148 career receptions, which ranks No. 4 all-time at UVA

• TB Daniel Hamm's 26-yard touchdown reception was the first receiving touchdown of his career

Score by Quarters: Virginia

| Virginia | 14 | 7 | 7 | 0 | _ | 28 |
|----------|----|---|----|----|---|----|
| Miami | 7 | 7 | 17 | 13 | _ | 44 |

Scoring Summary:

1st 9:49 VA Olamide Zaccheaus 33 yd pass from Kurt Benkert (A.J. Mejia kick), 9-75 5:11, VA 7 - UM 0 Joe Reed 75 vd pass from Kurt Benkert (A.J. Meija kick), 94-92 2:25, VA 14 - UM 0 2:12 VA 0:14 UM Ahmmon Richards 10 yd pass from Malik Rosier (Michael Badgley kick), 5-40 1:58, VA 14 - UM 7 Dayall Harris 36 yd pass from Malik Rosier (Michael Badgley kick), 1-36 0:06, VA 14 - UM 14 UM 9:14 2nd 0:30 VA Andre Levrone 33 yd pass from Kurt Benkert (A.J. Mejia kick), 6-81 2:59, VA 21- UM 14 Daniel Hamm 26 yd pass from Kurt Benkert (A.J. Mejia kick), 2-21 0:52, VA 28- UM 14 VA 3rd 12:21 10:04 UM Lawrence Cager 9 yd pass from Malik Rosier (Michael Badgley kick), 7-63 2:17, VA 28 - UM 21 Jaquan Johnson 30 yd interception return (Michael Badgley kick), VA 28 - UM 28 9:57 UM Michael Badgley 44 yd field goal, 4-8 2:03, VA 28 - UM 31 0:21 UM UM Malik Rosier 8 yd run (Michael Badgley kick failed), 5-47 2:42, VA 28 - UM 37 4th 4:03 Travis Homer 19 yd run (Michael Badgley kick), 3-29 1:34, VA 28 - UM 44 1:16 UM Attendance 62 /15

| Attenuance-03,413 | | | | | |
|----------------------------|---------|---------|-------------------------|---------|---------|
| | UVA | UM | | UVA | UM |
| First Downs | 18 | 15 | Punts (Number-Avg) | 4-37.0 | 5-30.8 |
| Rushes-Yards (Net) | 28-55 | 32-148 | Fumbles-Lost | 2-2 | 0-0 |
| Passing Yards (Net) | 384 | 210 | Penalties-Yards | 6-40 | 4-40 |
| Passes Comp-Att-Int | 37-28-1 | 28-15-2 | Possession Time | 32:27 | 27:33 |
| Total Offense Plays-Yards | 65-439 | 60-358 | Third-Down Conversions | 4 of 13 | 6 of 13 |
| Fumble Returns-Yards | 0-0 | 0-0 | Fourth-Down Conversions | 0 of 3 | 0 of 0 |
| Punt Returns-Yards | 1-2 | 0-0 | Red-Zone Scores-Chances | 0-0 | 4-4 |
| Kickoff Returns-Yards | 1-20 | 1-33 | Sacks By: Number-Yards | 3-14 | 5-34 |
| Interception Returns-Yards | 2-0 | 1-30 | | | |

RUSHING: Virginia-Olamide Zaccheaus 5-29; Joe Reed 5-27; Jordan Ellis 11-24; Kurt Benkert 7--25. Miami - Travis Homer 17-96; Malik Rosier 9-38; Deejay Dallas 5-15; Team 1--1. PASSING: Virginia-Kurt Benkert 28-37-1-384. Miami-Malik Rosier 15-28-2-210. RECEIVING: Virginia- Doni Dowling 7-70; Olamide Zaccheaus 6-67; Jordan Ellis 7-57; Joe Reed 2-81; Andre Levrone 2-37; Evan Butts 2-21; Daniel Hamm 1-26; Hasise Dubois 1-14; Lamont Atkins 1-11. Miami- Ahmmon Richards 4-51; Braxton Berrios 3-38; Dayall Harris 2-43; Jeff Thomas 1-33; Christopher Herndon 1-14; Mike Harley 1-10; Michael Irvin II 1-10; Lawrence Cager 1-9; Darrell Langham 1-2.

GAME 12 • Virginia Tech 10, UVA 0 Nov. 24 • Charlottesville, Va.

Game Notes

• FB Alec Shifflett made his collegiate debut in the first quarter.

• TE Osiris Crutchfield made his collegiate debut in the second quarter on a fourth down conversion.

• UVA honored 22 fourth and fifth year players prior to the game as part of its "Senior Day" festivities. The following players were honored prior to tonight's game: QB Kurt Benkert, FS Quin Blanding, DE Andrew Brown, TE Evan Butts, P Lester Coleman, WR Warren Craft, WR Doni Dowling, OT Jack English, C/OG Jake Fieler, WR Ross Gardner, TB Daniel Hamm, WR Ben Hogg, PK Andrew King, ILB Micah Kiser, CB Darious Latimore, WR Andre Levrone, OG Jack McDonald, OG John Montelus, OG Steven Moss, OT Brandon Pertile, FB Alec Shifflett, LS/QB Joe Spaziani, WR Braedon Urie.

With 186 passing yards, QB Kurt Benkert passed Matt Schaub's (2,976) 2002 single-season program record for passing yards. Benkert now has 3,062 passing yards through 12 games.
 Benkert is the first player in UVA history with at least 3,000 passing yards in a season.

• WR Olamide Zaccheaus extended his reception streak to 28 games in the first quarter.

• With 39 receiving yards, Zaccheaus became the 11th Cavalier all-time to pass 800 receiving yards in a season. He currently has 833, which ranks No. 9 on UVAs single-season list.

• With 13 tackles, Jordan Mack (105) has reached 100 tackles for the year. He makes UVA the only school in the nation with three players with 100+ tackles, joining Micah Kiser (134) and Quin Blanding (121).

• CB Juan Thornhill collected his fourth interception of the season and seventh of his career in the second quarter.

 FS Quin Blanding had a career-high 17 tackles, giving him 479 for his career and making him the ACC's all-time leader among defensive backs. He passed Dexter Reid (UNC, 2000-34, 466). Blanding currently is No. 10 all-time in ACC history.

 With a career-high 19 tackles, ILB Micah Kiser recorded his 20th career double-digit tackle game in 36 career starts.

• With 19 tackles, Kiser has 400 for his career, which ranks No. 5 all-time at Virginia.

• With 1.5 TFL, Kiser moves into a three-way tie for No. 11 all-time at UVA with 32.5 career tackles for loss. Kiser shares the spot with Kai Parham and Cam Johnson.

Score by Quarters:

| Virginia Tech | 0 | 3 | 7 | 0 | — | 10 |
|---------------|---|---|---|---|---|----|
| Virginia | 0 | 0 | 0 | 0 | | 0 |

Scoring Summary:

40 000

2nd 11:50 VT Brian Johnson 30 yd field goal, 11-58 4:58, VT 3 - VA 0

3rd 12:44 VT Chris Cuningham 8 yd pass from Josh Jackson (Johnson kick), 4-40 1:40, VT 10 - VA 0

| Attendance—48,609 | | | | | |
|----------------------------|---------|---------|-------------------------|---------|---------|
| | VT | UVA | | VT | UVA |
| First Downs | 20 | 9 | Punts (Number-Avg) | 6-40.7 | 8-43.0 |
| Rushes-Yards (Net) | 53-202 | 20-5 | Fumbles-Lost | 1-0 | 2-1 |
| Passing Yards (Net) | 143 | 186 | Penalties-Yards | 4-20 | 4-50 |
| Passes Comp-Att-Int | 21-14-1 | 34-17-0 | Possession Time | 37:16 | 22:44 |
| Total Offense Plays-Yards | 74-345 | 54-191 | Third-Down Conversions | 7 of 18 | 4 of 15 |
| Fumble Returns-Yards | 0-0 | 0-0 | Fourth-Down Conversions | 2 of 2 | 1 of 2 |
| Punt Returns-Yards | 1-0 | 0-0 | Red-Zone Scores-Chances | 2-5 | 0-0 |
| Kickoff Returns-Yards | 0-0 | 0-0 | Sacks By: Number-Yards | 4-15 | 0-0 |
| Interception Returns-Yards | 0-0 | 1-0 | | | |

RUSHING:Virginia Tech -Steven Peoples 22-71; Deshawn McClease 13-71; Josh Jackson 8-38; Jalen Holston 3-17; Cam Phillips 1-10; Travon McMillian 2-5; James Clark 1-4; Hezekiah Grimsley 1-4; Team 2--18. Virginia- Jordan Ellis 10-9; Chris Sharp 1-4; Joe Reed 2--2; Kurt Benkert 7--6. PASSING: Miami-Josh Jackson 14-21-1-143. Virginia-Kurt Benkert 17-34-0-186.

RECEIVING: Virginia Tech- Hezekiah Grimsley 5–56; Cam Phillps 3–46; C.J. Carroll 2-12; Deshawn McClease 1-9; Eric Kumah 1-9; Chris Cunningham 1-8; Travon McMillian 1-3. **Virginia**- Olamide Zaccheaus 4-39; Evan Butts 3-8; Andre Levrone 2-59; Doni Dowling 2-18; Joe Reed 1-23; Daniel Hamm 1-10; Tanner Cowley 1-9; Terrell Jana 1-9; Hasise Dubois 1-6; Jordan Ellis 1-4.

RUNS FROM SCRIMMAGE

Mikell Simpson vs. Texas Tech, 2007

Tommy Vigorito vs. NC State, 1979

Tiki Barber vs. Virginia Tech, 1996

Barry Word vs. Georgia Tech, 1985

+Non-scoring play

Thomas Jones vs. San Jose State, 1998

Ray Brown vs. Hampden-Sydney, 1946

Cedric Peerman vs. East Carolina, 2008

PASS COMPLETIONS

Stan Fischer to Joe Kehoe, Navy, 1960

Harry Martin to Bus Male to John Leys, Navy, 1935

Wayne Schuchts to Nick Merrick, Wake Forest, 1982

Matt Blundin to Tyrone Davis, N.C. State, 1991

Emmanuel Byers to Deyon Williams, Miami, 2005

Wayne Schuchts to Barry Word, Wake Forest, 1983

Scott Gardner to Harrison Davis, UNC, 1973

Kevin Ferguson to John Ford, VMI, 1984

Todd Kirtley to Cole Egan, Rutgers, 1980

Bob Davis to Frank Quayle, VMI, 1966

Sam Maphis, 1923, Virginia Tech

Russ Henderson, 1977, Syracuse

Braxton Hill, 1965, West Virginia

Kevin Ferguson, 1984, Georgia Tech

Mike Abrams, 2000, Brigham Young

RUNS FROM SCRIMMAGE

Ray Quillen, 1954, Lehigh

Alec Vozenilek, 2013, Pitt

Hal Trentham, 1970, Duke

Hunter Richards, 1968, Navy

Will Brice, 1994, North Carolina

Joe Bellino, Navy, 1960 LaMont Jordan, Maryland, 1999

Eddie Hicks, East Carolina, 1975

Travis Minor, Florida State, 1997

Tremayne Stephens, N.C. State, 1994

PASS COMPLETIONS

Dondrial Pinkins to Troy Williamson, South Carolina, 2003

Mark Fellers to Craig Brantley, Clemson, 1974

Tajh Boyd to Sammy Watkins, Clemson, 2013

Andy Davis to Charlie Jones, George Washington, 1949 Charlie Ward to Tamarick Vanover, Florida State, 1993

Cooper Rush to Corey Willis, Central Michigan, 2016

Jon Roddy to Gary Clark, James Madison, 1982

Ray Fox to Richie Gaskell, George Washington, 1953 Chris Weinke to Peter Warrick, Florida State, 1998

Chris Rix to Craphonso Thorpe, Florida State, 2003

PUNTS

Carl Brazell, South Carolina, 1955

Ryan Switzer, North Carolina, 2013

Jonathan Smith, Georgia Tech, 2003

Napoleon McCallum, Navy, 1982

Gary Clark, JMU, 1983

Gary Clark, JMU, 1983

Fred Combs, NC State, 1967

Sterling Wingo, VPI, 1950

Johnny Watkins, VPI, 1960

Billy Hardee, VPI, 1974

Mike Glennon to Bryan Underwood, NC State, 2011

+Non-scoring play

T.J. Yates to Dwight Jones, UNC, 2010

Phil Rogers to Ricky Scales, VPI, 1973

Rovce Freeman, Oregon, 2016

Gerry Goodwin, Navy, 1974 Chuck McSwain, Clemson, 1982

Ray Robinson, N.C. State, 1998 John Mackovic, Wake Forest, 1964

Ed Garno, 1991, VMI

Will Brice, 1994, Georgia Tech

Symmion Willis to Larry Holmes, Ohio, 1993

PUNTS

Alvin Pearman vs. Virginia Tech, 2004

Bob Davis vs. N. C. State, 1964

Tiki Barber vs. Michigan, 1995

96

88

81

80 +

80

79

79

79

97

93

92

91

90

90

89

88

87

85

85

80

79

78

77 74

73

72

72

71

70

70

70

90

90

88

87

87

87

85

84

83

82

99

97

96

93

86

85

81

80

80

79

79

79

79

95

89

87 85

85+

84

80

77 +

72 +

60

70

78+

81 +

VIRGINIA 10 LONGEST PLAYS

ALL-TIME LONG PLAYS

- FIELD GOALS
- 56 Kenny Stadlin vs. Virginia Tech, 1984
- 56 Rafael Garcia vs. Texas, 1995
- 53 Connor Hughes vs. Wake Forest, 2003
- 53 lan Frye vs. BYU, 2013
- 52 Connor Hughes vs. NC State, 2003
- Chris Hinkebein vs. Maryland, 2010 52
- 51 Mark Inderlied vs. South Carolina, 1987
- 51 Jake McInerney vs. Georgia Tech, 1990
- 51 Chris Gould vs. North Carolina, 2007 50 Wayne Morrison vs. Navy, 1979
- Rafael Garcia vs. Virginia Tech, 1994 50
- Todd Braverman vs. No. Carolina, 1999 50
- 50 Connor Hughes vs. Georgia Tech, 2003
- 50 Connor Hughes vs. Clemson, 2004

Connor Hughes vs. Florida State, 2005 50

INTERCEPTIONS RETURNS

- 95 Ted Rzempoluch, Maryland, 1961
- 95 Antwan Harris, North Carolina, 1996
- Bill Sinclair, Tulane, 1950 79+
- 77 Randy Neal, Georgia Tech, 1994
- John Duda, Richmond, 1946 70+
- 69 Maurice Canady, Kent State, 2014
- Greg McClellan, Duke, 1991 69+
- Chase Minnifield, Richmond, 2010 65 +
- John Pincavage, William & Mary, 1963 64+
- 64 Bob McGrail, Army, 1971
 - +Non-scoring play

KICKOFF RETURNS

- 100 Tavon Mason, Georgia Tech, 2001
- Marguis Weeks, North Carolina, 2002 100
- 100 Marquis Weeks, North Carolina, 2004
- 99 Henry Massie, North Carolina, 1963
- Jerrod Washington, Georgia Tech, 1992 96
- 95 Jim Ashwell, Washington & Lee, 1951
- Alvin Pearman, North Carolina, 2004 93+
- Joe Reed, Georgia Tech, 2017 92
- 91+ Malcolm Pittman, Maryland, 1983
- 90 John Pincavage, South Carolina, 1965
- Frank Quayle, South Carolina, 1967 90 Jerrod Washington, Virginia Tech, 1991 90 +Non-scoring play

PUNT RETURNS

- 95 Harry Martin to Bus Male to Harry Martin, Maryland, 1935
- Bill Dudley, Lafavette, 1941 89
- Terry Sieg, Virginia Tech, 1962 79 79+
- Jason Wallace, Clemson, 1990 76
- Chris Warren, Navy, 1986
- 75+ Gene Schroeder, Pennsylvania, 1950 Steve Sroba, Marvland, 1972 75+
- 74 Tiki Barber, Navy, 1994
- 74 Tiki Barber, NC State, 1996
- 74 Maurice Canady, William & Mary, 2015
- 72 Eddie Knowles, Virginia Tech, 1952
 - +Non-scoring play

FUMBLE RETURNS (40+)

- 92 Art Thomas, 2001, Penn State
- 79 Dennis Borchers, 1967, North Carolina
- Byron Thweatt, 2000, Georgia 58
- 44 Chris Cook, 2007, Miami (Fla.)

BLOCKED FG RETURNS (50+)

KICKOFF RETURNS

Dick Pawlewicz, William & Mary, 1974 Freddie Parham, South. Miss., 2009

Matthew Thomas, South Carolina, 2002

PUNT RETURNS

65+ Maurice Canady, 2014, Miami (Fla.)

Stefon Diggs, Maryland, 2012

Doug Nettles, Vanderbilt, 1955

Jack Hudson, Vanderbilt, 1955

Quadree Henderson, Pitt, 2016

Carl Brazell, South Carolina, 1955

Duke Johnson, Miami, 2012

DeVon Edwards, Duke, 2015

Terry Strock, VPI, 1961

Adam Hine, Brigham Young, 2014

+Non-scoring play

OPPONENT 10 LONGEST PLAYS

FIELD GOALS

- Paul Engle, VPI, 1977 Wayne Latimer, VPI, 1973 Steve Christie, William & Mary, 1988 56 55 53
- 53 Dave Frakes, Georgia Tech, 1996
- 52 Obed Ariri, Clemson, 1980
- Klaus Wilmsmeyer, Louisville, 1989
- 51 Luke Manget, Georgia Tech, 2001 51
- 51 Travis Bell, Georgia Tech, 2007
- Phil Dawson, Texas, 1995 50
- Shayne Graham, VPI, 1998 50
- 50
- Robbie Gould, Penn State, 2002 50 Dan Orner, North Carolina, 2003

- INTERCEPTIONS RETURNS Tom Brown, Maryland, 1962 Dior Mathis, Oregon, 2013 100
- 97+ 89+
- Kevin Benson, Maryland, 1973 89 Antwon Black, North Carolina, 1999
- 88 Derrick Taylor, N.C. State, 1986
- Dennis O'Toole, William & Mary, 1961 87
- 80 Abdual Howard, FSU, 2001
- Clint Session, Pittsburgh, 2006 78
- Zach Brown, North Carolina, 2010 70 +
 - Shawn Forte, Maryland, 2000 69
 - +Non-scoring play
- 89 Gary Clark, JMU, 1983 Fred Combs, N.C. State, 1967 87 85 85

78

61

100

100

100

99

96

95

95

95

94

94

93

95

Ryan Switzer, North Carolina, 2013 84 Sterling Wingo, VPI, 1950

Gary Clark, JMU, 1983

- Jonathan Smith, Georgia Tech, 2003 80
- Ouadree Henderson, Pitt, 2017 75
- 77+ Billy Hardee, Virginia Tech, 1974
- Napoleon McCallum, Navy, 1982 72+ +Non-scoring play

FUMBLE RETURNS (40+)

BLOCKED FG RETURNS (50+)

- 93 Antwan Edwards, Clemson, 1998 Randall Goforth, UCLA 2014
- 75 72

Bill McCoy, Purdue, 1968

Rodney Ezzard, Duke, 2007

- David Gilbert, Miami (Fla.), 2013
- Andrew Motuapuaka, Virginia Tech, 2016 Antwan Cordy, Syracuse, 2015 70 44

BRONCO MENDENHALI

Mendenhall Is In His Second Season at the Helm of Cavaliers

Bronco Mendenhall is in his second season as Virginia's head football coach after being named the program's 40th head coach on Dec. 4, 2015.

In Mendenhall's first season on Grounds he oversaw a secondary that boasted first-team All-ACC honoree and All-American, Quin Blanding. Blanding finished the season No. 2 in the ACC in tackles for the third year in a row with 120 stops. Inside linebacker Micah Kiser, an All-American and first-team All-ACC honoree, thrived to lead the ACC in tackles for the second year in a row with 134, which is tied with former Cavalier great Wali Rainer for fourth-most in a single season in program history. Kiser was also a second-team CoSIDA Academic All-American, becoming the first Cavalier since Tiki Barber in 1996 to earn both academic and athletic All-America honors in the same season.

Offensively, in Mendenhall's first season, Taquan Mizzell became the first player in ACC history to record at least 1,500 career rushing and 1,500 career receiving yards. UVA quarterback Kurt Benkert set a couple of passing marks in UVA's new offense, including a program record for passing yards in a game with 421 against Central Michigan, which was only the second time in program history a UVA quarterback surpassed 400 passing yards in a game. Benkert reached 1,000 passing yards in four games and 2,000 passing yards in eight games, setting a program record for fastest to that standard in a season.

Mendenhall came to Charlottesville after 11 years as the head coach at Brigham Young University. In his 11 seasons,

from 2005-2015, Mendenhall compiled an overall record of 99-43 at BYU to rank 12th in total wins among all FBS teams during that time.

In the three seasons prior to Mendenhall becoming the head coach at BYU, the Cougars compiled an overall record of 14-21. Over Mendenhall's 11 years at BYU, the Cougars were one of only 11 programs to advance to a bowl game each season. BYU was joined by Alabama, Boise State, Clemson, Florida State, Georgia, LSU, Oklahoma, Oregon, Virginia Tech and Wisconsin during that time frame.

Among those 11 teams, only Florida State achieved more bowl wins (seven) than BYU's six bowl game victories.

"Professionally and personally I seek to embrace the highest standards in college sports, on and off the field, and I love the high standards both academically and athletically at Virginia," Mendenhall said at the time of his hiring. "I am excited to not only help provide the continual growth and development of the student athletes academically but also reestablish Virginia as a consistent winner with a fiercely competitive and winning product on the football field.

BYU football student-athletes earned freshman All-America recognition in nine of the Mendenhall's 11 seasons. More than 60 BYU players have signed with NFL teams since Mendenhall arrived in Provo, including defensive end Ezekiel Ansah, the No. 5 overall pick in the 2013 NFL Draft and Kyle Van Noy, the No. 40 overall pick in the 2014 NFL Draft.

FBS WINNING PERCENTAGE OF ACTIVE FBS HEAD COACHES (MIN. 100 WINS)

| Name, School | FBS Years | FBS Record | Win % |
|-----------------------------|------------------|------------|-------|
| Urban Meyer, Ohio State | 15 | 176-31 | .850 |
| Chris Petersen, Washington | 11 | 129-28 | .822 |
| Nick Saben, Alabama | 21 | 216-62-1 | .776 |
| Mark Richt, Miami | 16 | 164-54 | .745 |
| Gary Patterson, TCU | 17 | 159-56 | .740 |
| Bobby Petrino, Louisville | 12 | 117-47 | .713 |
| Mike Gundy, Oklahoma State | 12 | 115-52 | .689 |
| Paul Johnson, Georgia Tech | 20 | 137-63 | .685 |
| Brian Kelly, Notre Dame | 13 | 121-56 | .684 |
| Kyle Whittingham, Utah | 13 | 111-55 | .669 |
| Bill Snyder, Kansas State | 25 | 209-110-1 | .654 |
| Bronco Mendenhall, Virginia | 12 | 107-59 | .645 |

Under Mendenhall, the Cougars tied for seventh among all FBS programs for the most Academic All-America citations over the last decade and BYU tops all FBS programs with the most selections (39) to the National Football Foundation Hampshire Honor Society (recognizing starters and significant contributors finishing their eligibility with a 3.2 GPA or better over their college career) since the program began in 2007.

The success of Mendenhall's leadership approach in running

the BYU football program has been highlighted in a management book, Running Into the Wind: Bronco Mendenhall -- 5 Strategies for Building a Successful Team, written by Alyson Von Feldt and Paul Gustavson, a leading management consultant specializing in leadership development and organizational design.

Mendenhall was elected in 2013 to the American Football Coaches Association Board of Trustees as the District 8 Representative and also serves on the AFCA Ethics Committee. "We're not going to compromise anything. I like the idea of "and," not "or." We will have fantastic students, fantastic people, and a fantastic football team, and it's not "or." You're not going to just have academics or football, and it won't just be football or character, and it won't just be character or being woven into the fabric of our community. It'll be "and." I want all of that."

– Bronco Mendenhall

Mendenhall was the youngest defensive coordinator in Pac-10 history.

ranked defense in the Big Sky Conference. He was elevated to

In 1995, Mendenhall returned to Oregon State to become

coordinator at UCLA, Mendenhall was promoted to defensive

the defensive line coach under then defensive coordinator

Rocky Long. When Long left to become the defensive

coordinator for the 1996 season. At just 29 years of age,

co-defensive coordinator for the 1994 season.

In 1997, Mendenhall became the secondary coach at Louisiana Tech where he helped the Bulldogs to a remarkable 9-2 record as his defensive unit was credited with 17 interceptions, allowing just 15 touchdowns on the season.

In 1998, Mendenhall moved to Albuquerque, N.M., to become the defensive coordinator and secondary coach at the University of New Mexico. Over the next five seasons, the Lobos improved from just three wins in 1998 to seven wins and an invitation

Mendenhall played for two years at Snow College (Utah) before finishing his career as a starter at Oregon State during the 1986 and 1987 seasons. He played both linebacker and safety for the Beavers.

Mendenhall began his coaching career as a graduate assistant in 1989 at his alma mater, Oregon State. After earning his master's degree in 1990, he moved to Snow College in Ephraim, Utah, where he served as the secondary coach and defensive coordinator from 1991-92 under current BYU assistant coach Paul Tidwell. Following two seasons with the Badgers, Mendenhall became the secondary coach at Northern Arizona, where the Lumberjacks boasted the topto the Las Vegas Bowl in 2002. In the Lobos' 27-13 loss against UCLA in the Las Vegas Bowl, the Mendenhall-led defense held the Bruins to a season-low 167 yards.

Under Mendenhall, the Lobos led the Mountain West Conference in rushing defense for three straight seasons. In 2001, New Mexico gave up just 87.4 yards per game over the season. In his final season in Albuquerque, Mendenhall led the Lobos to a top ranking against league opponents in total defense, allowing just 316.4 yards per game. The Lobos also led the MWC in sacks in the 2000 and 2002 season, totaling 46 and 38, respectively. At New Mexico, Mendenhall played a valuable role in the development of the 1999 Mountain West Player of the Year, Consensus All-American and first-round NFL Draft pick Brian Urlacher. The ninth overall selection in the 2000 NFL Draft, Urlacher was voted the NFL's Defensive Rookie of the Year and was a Pro Bowl selection. Urlacher was one of two rookies to

play all 16 games, starting at middle linebacker the final 14 games to establish a team record for starts at the position by a rookie. He shattered Bears rookie records with 165 total tackles and eight sacks, making him the second Chicago first-year player to lead the team in tackles. Urlacher finished his collegiate career ranked third on New Mexico's all-time list with 442 tackles.

Mendenhall took over as BYU's defensive coordinator in 2003 before being named the Cougars head coach in 2005.

In his first year in 2005 after taking over a program coming

off three losing seasons, Mendenhall led BYU to a 6-5 regularseason record and earned an invitation to the Maaco Bowl Las Vegas -- the team's first postseason bowl appearance in three

"I celebrate effort. Very few people try as hard as they can at any one moment of their life, and when you do, you recognize it when it happens, and first and foremost, we will develop the will of our student-athletes. Skill will come along, the position mastery will come along, the execution will come along, but only after they learn to try hard."

> Bronco Mendenhall on player development

seasons. The Cougars finished tied for second in the MWC with a 5-3 league ledger.

Following the 2006 season, Mendenhall was named the American Football Coaches Association Region IV Coach of the Year. In addition, the Football Writers Association of America named Mendenhall one of nine finalists for the prestigious

Eddie Robinson Coach of the Year Award. On November 17, 2007, Mendenhall led the Cougars to a 35-10 victory over Wyoming to record his 25th career win. With the victory, Mendenhall became the only coach in BYU football history to win 25 games in his first 35 attempts.

In 2008, BYU finished 10-3 overall and 6-2 in the MWC to achieve three straight 10-win seasons and become the first teams in Cougar history to go unbeaten at home over three consecutive seasons. Mendenhall coached the Cougars to back-to-back 11-2 seasons in 2006 and

2007, while claiming consecutive outright MWC titles with a combined record of 16-0 against league opponents.

MENDENHALL'S BIOGRAPHY AT-A-GLANCE

PERSONAL

EDUCATION

High School: American Fork High School, American Fork, Utah, 1984 College: Oregon State (Phys. Ed.), 1988 Graduate School: Oregon State (Master's of Education, Exercise Physiology), 1990

PLAYING EXPERIENCE

- Snow College JC (1984-85) • Gridwire All-American
- Team captain
- NJCAA National Champions (1985,11-0)
- Oregon State (1986-87)
- Played safety and linebacker; team captain (1987)
- · Leo Gribkoff Memorial Award (1987) given to the most inspirational player

While recording an 11-2 record and 7-1 league mark in 2009, Mendenhall's team went 3-1 against ranked opponents, including a 14-13 season-opening win over No. 3 Oklahoma and a 44-20 season-finale Maaco Bowl Las Vegas victory over No. 16 Oregon State. BYU finished No. 12 in the final 2009 polls to earn the distinction of being one of only six programs nationally to be ranked in both final polls for four straight seasons.

In 2010, BYU's 52-24 New Mexico Bowl victory highlighted the progress and momentum the relatively young team gained over the course of the season as several freshmen played big roles in the season-ending victory. True freshman quarterback Jake Heaps became the first frosh signal caller in BYU history to start in a bowl, and he completed 25-of-34 passes for 264 yards and four touchdowns to be named New Mexico Bowl Offensive MVP. During the game, Heaps broke Heisman Trophy winner Ty Detmer's BYU record for freshman touchdown throws, finishing with 15 on the year to Detmer's 13. Redshirt freshman wide receiver Cody Hoffman caught three touchdowns on eight receptions for 137 yards in the bowl win, while true freshman running back Joshua Quezada ran for 101 yards on 15 carries and one touchdown.

In the first year of independence (2011), BYU posted yet another 10-win season, capped off by another comeback bowl victory over Tulsa in the Armed Forces Bowl. Riley Nelson took over the starting quarterback duties midway through the season and led BYU to a 6-1 record down the stretch. The Cougar defense also posted the No. 13 ranked defense. A dominant defense led BYU to its seventh winning season in as many years as the BYU football team finished the 2012 season with eight wins, a program-best fourth consecutive bowl victory and the No. 3 defense in the nation. With an 8-5 record, BYU claimed its sixth season with as least eight wins under Mendenhall's eight-year head coaching tenure. Incredibly consistent all year long, BYU finished the year ranked No. 3 in total defense, allowing just 266.1 yards per game. The Cougars ended the season ranked in the top four in five major defensive categories.

BYU posted back-to-back 8-5 records in 2013 and 2014. The Cougars appeared in the 2013 Fight Hunger Bowl and in the 2014 Miami Beach Bowl.

Mendenhall served as the BYU's defensive coordinator for much of his tenure as the head coach. He returned to a fulltime role with the defense again in 2015.

During his tenure in Provo, the Cougars consistently fielded one of the nation's strongest defenses. Mendenhall's defense exceled at keeping opponents out of the end zone. Entering the 2015 season, they averaged a No. 20 national ranking in scoring defense while he oversees the defense, including three top-10 ratings.

Mendenhall and his wife, Holly, have three sons, Raeder, Breaker and Cutter.

THE MENDENHALL RECORD



BYU (99-43)

| DIC (33-43 | <i>,</i> , | | | |
|------------------|------------|-------------|-------|---------------------|
| Year | Overall | Conference | Place | Postseason |
| 2005 | 6-6 | 5-3 MWC | 2nd | Las Vegas Bowl |
| 2006 | 11-2 | 8-0 MWC | 1st | Las Vegas Bowl |
| 2007 | 11-2 | 8-0 MWC | 1st | Las Vegas Bowl |
| 2008 | 10-3 | 6-2 MWC | 3rd | Las Vegas Bowl |
| 2009 | 11-2 | 7-1 MWC | 2nd | Las Vegas Bowl |
| 2010 | 7-6 | 5-3 MWC | 3rd | New Mexico Bowl |
| 2011 | 10-3 | Independent | N/A | Armed Forces Bowl |
| 2012 | 8-5 | Independent | N/A | Poinsettia Bowl |
| 2013 | 8-5 | Independent | N/A | Fight Hunger Bowl |
| 2014 | 8-5 | Independent | N/A | Miami Beach Bowl |
| 2015 | 9-4 | Independent | N/A | Las Vegas Bowl |
| BYU Total | 99-43 | 39-9 MWC | | 11 Bowl Appearances |
| | | | | |

VIRGINIA (8-16)

| 7 | Year | Overall | Conference | Place | Postseason | | |
|---|---------------------|---------|------------|--------------|---------------------|--|--|
| | 2016 | 2-10 | 1-7 ACC | T6th Coastal | N/A | | |
| 6 | 2017 | 6-6 | 3-5 | T4th Coastal | Military Bowl | | |
| • | UVA Total | 8-16 | 4-12 | | One Bowl Appearance | | |
| | Career Total | 107-59 | 43-21 | | 12 Bowl Appearances | | |

ROBERT ANA

Robert Anae enters his second season at Virginia on Bronco Mendenhall's staff and is the offensive coordinator and inside receivers coach.

Anae (Ah-NIGH) oversaw an offense in 2016 that boasted Taquan Mizzell, the first player in ACC history to record at least 1,500 career rushing and 1,500 career receiving yards. UVA quarterback Kurt Benkert set a couple passing marks in Anae's offense, including a program record for passing yards in a game with 421 against Central Michigan, which was only the sec-ond time a UVA quarterback surpassed 400 passing yards in a game. Benkert also became the fastest quarterback in a season to reach 1,000 and 2,000 yards of passing, doing so in four and eight agree repetitive.

eight games, respectively. Anae came to Charlottesville after serving as Mendenhall's offensive coordinator and inside receivers coach in nine of his 11 seasons at BYU. Anae helped BYU finish the 2015 reg-ular season ranked No. 21 in passing offense after directing the 2014 Cougar offense to a No. 14 ranking in scoring offense, putting up 37.1 points per game, the most points by a BYU team since the 2001 season.

In 2013, Anae led the BYU offense to a No. 14 national ranking, including a No. 10 finish in rushing offense, setting a school record with 3,475 rushing yards. He helped coach two 1,000-yard rushers in Taysom Hill and Jamaal Williams.

Anae was at BYU from 2005-10 and returned in 2013 after spending the 2010 and 2011 seasons at Arizona under Mike Stoops and Rich Rodriguez, serving as offensive line coach both seasons and run game coordinator under Stoops. Arizona's offense ranked in the top 16 both years and was in the top 25 in passing both seasons as well. Arizona produced the No. 3 passer nationally with Nick Foles, who averaged 360.8 passing yards per game in 2011 before being drafted in the third round of the NFL draft by the Philadelphia Eagles. The Wildcats' offensive line, under Anae's direction, blocked for the nation's leading rusher in 2012 as Ka'Deem Carey

ine, under Anae's direction, blocked for the nation's leading rusher in 2012 as Ka'Deem Carey totaled 1,929 yards and 23 touchdowns on 303 carries. Arizona ranked No. 7 in total offense in 2012 at 526.2 yards per game to help the Wildcats to an 8-5 record that included victories over nationally ranked Oklahoma State (59-38) and USC (39-36). The Wildcats scored 38.2 points per game to rank No. 16 nationally, including a 49-point output to defeat Nevada in the 2012 New Mexico Bowl. The point total was just three points off the New Mexico Bowl record of 52 points set by BYU in 2010 with Anae directing the Cougar offense.

Cougar offense. During Anae's first tenure as offensive coordinator at BYU, the Cougar offense was extreme-ly successful, earning top-25 NCAA statistical rankings in 10 different offensive categories a total of 35 times, including 15 top-10 ratings. BYU ranked in the top 25 in third-down efficien-cy each of Anae's six seasons (2005-10), including a No. 1 ranking in 2009 and No. 2 ratings in 2008 and 2006. The Cougars were in the top-6 in passing offense three times (2005, 2006, 2008) during his first tenure overseeing the BYU attack. BYU's offensive production under Anae helped produce the school's top two rushers of all time (Harvey Unga: 3,455 yards; and Curtis Brown: 3,221 yards), the program's top wide receiv-er in receiving yards, catches and touchdowns (Austin Collie: 3,255 yards and 30 touchdowns on 215 catches), BYU's highest achieving tight end in both receiving yards and catches (Dennis Pitta: 2,901 yards on 221 receptions) and the Cougars' winningest all-time quarterback (Max Hall: 32 victories as a starter). Hall and John Beck, who also played quarterback during Anae's tenure, both went on to the NFL with Beck earning All-America accolades at BYU. Dennis Pitta, meanwhile, not only set the BYU record for receiving yards by a tight end, but also is No. 1 in that category in NCAA history. As BYU's inside receivers coach from 2005-2010, Anae helped Pitta, Jonny Harline and

As BYU's inside receivers coach from 2005-2010, Anae helped Pitta, Jonny Harline and Andrew George earn a combined six All-Mountain West Conference tight end honors, including five first-team awards. BYU tight ends also achieved national accolades under Anae's tutelage as Harline received first-team All-America honors in 2006 and Pitta was named an NCAA Consensus All-American in 2009.

Anae has been part of many of BYU's most successful teams as both a player and a coach As BYU's offensive coordinator, the Cougars earned bowl invitations each season, while winning two outright MWC championships. He was an offensive lineman on BYU's National Championship team in 1984 and part of four bowl teams from 1981-84, while earning sec-ond-team All-Western Athletic Conference honors. BYU achieved a 43-7 record during Anae's

ond-team All-Western Athletic Conference honors. BYU achieved a 43-7 record during Anae's playing days under Hall of Fame coach LaVell Edwards. He played in the Hula bowl in 1985 and was drafted by the New Jersey Generals of the USFL. A three-time Frank Broyles Award nominee for Assistant Coach of the Year (nominated at Texas Tech, BYU and Arizona), Anae is a 27-year coaching veteran at eight different schools. Anae's first stint as offensive coordinator at BYU came following five seasons coaching with Mike Leach at Texas Tech from 2000-2004. As offensive line coach for the Red Raiders, Anae helped put together come of the meet renelife offensor in the NCAA. The Texas Tech effonso helped put together some of the most prolific offenses in the NCAA. The Texas Tech offense ranked No. 1 in the nation in passing three out of Anae's five years and in the top 11 the remaining two. The Red Raiders also ranked in the top six in total offense three times, includ-ing 582.8 yards per game to lead the nation in 2003—the fifth-best mark in NCAA history.

Anae began his coaching career as a graduate assistant working with the offensive line at Hawaii under Dick Tomey in 1986-87. He then was a graduate assistant for a pair of years at BYU in 1990 and 1991 before coaching the offensive line at Ricks College in Idaho from 1992-95. Anae coached the offensive front for a year at Boise State in 1996 before moving to UNLV

for a pair of seasons, the final as running game coordinator along with his line duties in 1998. Anae and his wife, Liane, have two sons and a daughter. His son Famika played on the offensive line at BYU before ending his career during the 2012 season due to injuries. He is now at graduate assistant coach at UVa. Anae's father, Famika Sr., and brothers Brad and Matt,

Also played football for BYU. He was born in California in 1958 and raised in Laie on Hawaii's north shore. He served as a missionary for The Church of Jesus Christ of Latter-day Saints in Tulsa, Okla., from 1978-80. He graduated from BYU in 1986, obtained a master's degree in sociology from BYU in 1990 and earned his doctorate in sociology from BYU in 1999 while serving as an assistant director in the Brigham Young student-athlete center and NCAA Life Skills director.



THE ANAE FILE

Second season at Virainia

Last name is pronounced: Ah-NIGH

 Has 28 years of collegiate coaching experience

 Was an offensive lineman on BYU's 1984 National Championship team and a member of four **BYU** bowl teams

@CoachAnae 🈏

PERSONAL Hometown: Laie, Hawaii

Family: Wife, Liane; two sons and a daughter

EDUCATION

High School: Kahuku HS, Kahuku, Hawaii, 1977 College: BYU, 1986

Graduate School: BYU, 1990, M.S.; 1999, Ph.D.

PLAYING EXPERIENCE

• BYU (1981-84)

 Drafted in the 3rd round of the 1985 USFL Draft by the New Jersey Generals

COACHING EXPERIENCE

- 1986-87 Hawaii (offensive graduate assistant)
- 1990-91 BYU (offensive graduate assistant)
- 1992-95 Ricks College (offensive line)
- 1996 Boise State (offensive line)
- 1997 UNLV (offensive line)
- 1998 UNLV (offensive line/running game coord.)
- 2000-04 Texas Tech (offensive line)
- 2005-10 BYU (offensive coordinator/inside receivers)
- 2011 Arizona (offensive line/run game coordinator)
- 2012 Arizona (offensive line)
- 2013-15 BYU (offensive coordinator/inside receivers)
- 2016-17 Virginia (offensive coordinator/inside receivers)

POSTSEASON EXPERIENCE

| Holiday Bowl (1981) - player |
|---|
| Holiday Bowl (1982) - player |
| Holiday Bowl (1983) - player |
| Holiday Bowl (1984) - player |
| Holiday Bowl (1990) |
| Holiday Bowl (1991) |
| Real Dairy Bowl (1992) |
| Real Dairy Bowl (1993) |
| Real Dairy Bowl (1994) |
| Real Dairy Bowl (1995) |
| Galleryfurniture.com Bowl (2000) |
| Alama Bowl (2001) |
| Tangerine Bowl (2002) |
| Houston Bowl (2003) |
| Holiday Bowl (2004) |
| Las Vegas Bowl (2005) |
| Las Vegas Bowl (2006) |
| Las Vegas Bowl (2007) |
| Las Vegas Bowl (2008) |
| Las Vegas Bowl (2009) |
| New Mexico Bowl (2010) |
| New Mexico Bowl (2012) |
| • Fight Hunger Bowl (2013) |
| Miami Beach Bowl (2014) |
| Las Vegas Bowl (2015) |
| Military Bowl (2017) |
| FORMER PROMINENT PLAYERS COACHED |
| Ka'Deem Carey (Arizona) |

- John Beck (BYU)
- Curtis Brown (BYU)
- Austin Collie (BYU)
- Max Hall (BYU)
- Jonny Harline (BYU)
- Dennis (BYU)
- Harvey Unga (BYU)
- Taguan Mizzell (Virginia)



NICK HOWELL

Nick Howell enters his second season at Virginia on Bronco Mendenhall's staff and is the defensive coordinator/secondary coach.

In Howell's first season in Charlottesville he oversaw a secondary that boasted first-team All-ACC honoree and All-American, Quin Blanding. Blanding finished the season No. 2 in the ACC in tackles for the third year in a row with 120 stops. In his duties overseeing the defense, inside linebacker Micah Kiser thrived to lead the ACC in tackles for the second year in a row with 134, which is tied with former Cavalier great Wali Rainer for fourth-most in a single season in program history.

Howell served on Mendenhall's BYU staff in several roles from 2007-15, most recently as the defensive coordinator and secondary coach. Howell first came to BYU in 2007 as a defensive intern. From 2008-09 Howell was a defensive graduate assistant. Howell's first full-time position on Mendenhall's staff came in 2010 as the outside linebacker coach and from 2011-12 he was the secondary coach and a special teams coach.

Howell helped the defensive unit at BYU finish the 2015 regular season ranked No. 6 nationally in sacks per game and No. 15 in tackles for loss after the Cougars ranked No. 20 in rushing defense in 2014.

Despite having to defend more plays than all but four teams nationally in 2013 due to BYU's up-tempo offensive system, the Cougar defense ranked No. 12 nationally in yards-per-play defense, No. 16 in pass efficiency defense and No. 22 in scoring defense. Howell helped the BYU defense rank No. 3 in total defense (266.1 yards allowed) and No. 10 in passing yards allowed (179.2 yards per game) in 2012.

In 2011, Howell helped the defense rank No. 15 in pass efficiency defense, allowing a rating of 112.58. In that same year, the Cougars ranked No. 13 in overall defense.

Howell first came to BYU in 2007 as a defensive intern and then served two years as a graduate assistant before being hired as an assistant coach in 2010. Since first being hired at BYU by Mendenhall in 2007, he has helped coach defensive backs and linebackers. Howell started as a full-time coach working as the team's outside linebackers coach before taking over the BYU secondary partway through the 2010 season.

Prior to coming to BYU, Howell was the head coach at Ben Lomond High School (Ogden, Utah) from 2004-2006 and served as defensive coordinator at Weber High School (North Ogden, Utah) in 2003 and defensive line coach at Sky View High School (Smithfield, Utah) in 2002.

A native of Ogden, Utah, Howell earned a M.A. in education with teaching certification from the University of Phoenix in 2007 after receiving his undergraduate degree in history from Weber State in 2005. Howell and his wife Brooke have four children.

Howell's contributions at BYU helped the Cougars put one of the nation's top defenses on the field each year he was in Provo. In 2013, Howell was a candidate for the Broyles Award, given annually to the nation's top assistant coach.



THE HOWELL FILE

NICK HOWELL

• Second season at Virginia

 Made the jump from defensive intern at BYU under Bronco Mendenhall in 2007 to defensive coordinator of the Cougars by 2013

• In 2013 helped BYU become the No. 3 ranked defense in the nation in fewest yards allowed

• Spent three years as the head coach at his alma mater, Ben Lomond High School

@Nick9Howell 😏

PERSONAL Hometown: Ogden, Utah Family: Wife, Brooke; four children, Dakota, Kayla, Autumn and Zion

EDUCATION

High School: Ben Lomond HS, Ogden, Utah, 1998 College: Weber State, 2005 Graduate School: University of Phoenix, 2007

COACHING EXPERIENCE

- 2002 Sky View High School (defensive line)
- 2003 Weber High School (defensive coordinator)
- 2004-06 Ben Lomond High School (head coach)
- 2007 BYU (defensive intern)
- 2008-09 BYU (defensive graduate assistant)
- 2010 BYU (outside linebackers)
- 2011-12 BYU (secondary and special teams)
- 2013-15 BYU (defensive coordinator/secondary)
- 2016-17 Virginia (defensive coordinator/secondary)

POSTSEASON EXPERIENCE

- Las Vegas Bowl (2007)
- Las Vegas Bowl (2008)
- Las Vegas Bowl (2009)
- New Mexico Bowl (2010)
- Armed Forces Bowl (2011)
- Poinsettia Bowl (2012)
- Fight Hunger Bowl (2013)
- Miami Beach Bowl (2014)
- Las Vegas Bowl (2015)
- Military Bowl (2017)

FORMER PROMINENT PLAYERS COACHED

- Preston Hadley (BYU)
- Skye PoVey (BYU)
- Daniel Sorensen (BYU)

SPECIAL TEAMS COORDINATOR/OUTSIDE LINEBACKERS

KELLY POPPINGA

Kelly Poppinga enters his second season at Virginia on Bronco Mendenhall's staff and is the special teams coordinator and outside linebackers coach.

Poppinga (PUH-ping-guh) oversaw one of the nation's most effective punters as Nicholas Conte was named a first-team All-ACC honoree and led the league with a 44.3 yards per punt average. The Ray Guy Award semifinalist led the nation through regular season with 34 punts inside the 20 and with 15 punts inside the 10, while six of his punts were downed at the one. Conte was No. 3 in the nation before bowl season with 23 punts of 50 yards or more. Between Conte's punts and the punt coverage team, 80 percent of UVA's punts were not returned. Conte concluded his UVA career No. 1 all-time at UVA and No. 3 all-time in the ACC with a 44.45 yards per punt average.

Poppinga started his collegiate coaching career at BYU, which began in 2009 as a defensive intern on Mendenhall's staff. In 2010 Poppinga was a defensive graduate assistant and interim outside linebacker coach. His first full-time position came in 2011 when Poppinga was elevated to linebacker coach.

From 2013-15 Poppinga was BYU's special teams coordinator and outside line-backers coach.

Poppinga helped outside linebackers Kyle Van Noy and Alani Fua advance to the NFL in recent years with Van Noy selected by the Detroit Lions in the second round of the 2014 NFL Draft and Fua earning a spot with the Arizona Cardinals in 2015.

In 2014 BYU ranked No. 20 in rushing defense and Poppinga helped a defensive unit finish the 2015 regular season ranked No. 6 nationaly in sacks per game and No. 15 in tackles for loss. Under Poppinga, BYU's special teams also ranked No. 7 in punting average and No. 19 in kick return coverage in 2014.

Poppinga assisted one of BYU's best-ever defenses in 2012 when the Cougars finished No. 3 in the nation in total defense and ranked in the top 10 in six different defensive categories.

Poppinga started his coaching career at BYU in 2009 as the defensive intern and contributed to the team's 11-2 record and 44-20 Maaco Bowl Las Vegas victory over No. 16 Oregon State. After the team's 1-4 start in 2010, Poppinga was asked as the defensive graduate assistant to assume the role as outside linebackers coach and helped the Cougars finish 6-2 over the remaining games, including a 52-24 win over UTEP at the New Mexico Bowl.

As a player, Poppinga was an All-Mountain West Conference linebacker and Academic All-MWC honoree at BYU under Mendenhall while helping the Cougars achieve back-to-back conference championships in 2006 and 2007. Poppinga redshirted Mendenhall's first season as head coach at BYU in 2005 after transferring from Utah State where he played two years (2003-04). Poppinga helped BYU achieve Las Vegas Bowl wins over Oregon and UCLA and led the team with 113 tackles his senior season. He spent the 2008 season with three NFL teams before going to Super Bowl XLIII with the Arizona Cardinals.

A native of Evanston, Wyo., Poppinga has completed bachelor's (2007) and master's (2010) degrees from BYU in exercise science. Poppinga and his wife, Rebekah, have four daughters.



THE POPPINGA FILE

Second season at Virginia

Last name is pronounced: PUH-ping-guh

 Made the rise from defensive intern at BYU under Bronco Mendenhall in 2009 to special teams coordinator of the Cougars by 2013

Played with three NFL teams

@pinga4445 😏

PERSONAL Hometown: Evanston, Wyo. Family: Wife, Rebekah; four daughters

EDUCATION

High School: Evanston HS, Evanston, Wyo, 2003 College: BYU, 2007 Graduate School: BYU, 2010, M.A.

PLAYING EXPERIENCE

- Utah State (2003-04)
- BYU (2006-07)
- Miami Dolphins (2008)
- St. Louis Rams (2008)
- Arizona Cardinals (2008)

COACHING EXPERIENCE

- 2009 BYU (defensive intern)
- 2010 BYU (graduate assistant/interim OLBs)
- 2011-12 BYU (outside linebackers)
- 2013-15 BYU (special teams coordinator/OLBs)
- 2016-17 Virginia (special teams coordinator/OLBs)

POSTSEASON EXPERIENCE

- Las Vegas Bowl (2006) player
- Las Vegas Bowl (2007) player
- Las Vegas Bowl (2009)
- New Mexico Bowl (2010)
- Armed Forces Bowl (2011)
- Poinsettia Bowl (2012)
- Fight Hunger Bowl (2013)
- Miami Beach Bowl (2014)
- Las Vegas Bowl (2015)
- Military Bowl (2017)

FORMER PROMINENT PLAYERS COACHED

• Alani Fua (BYU)

• Kyle Van Noy (BYU)

RUNNING BACKS

MARK ATUAIA

Mark Atuaia enters his second season at Virginia on Bronco Mendenhall's staff and is the running backs coach.

Atuaia (Ah-too-why-ah) helped All-ACC running back Taquan Mizzell take a big step as a senior in 2016 as the tailback became the first player in ACC history with at least 1,500 career rushing and 1,500 career receiving yards. Under Atuaia's watchful eye, Mizzell developed into one of the nation's most durable backs, and was one of four players in the nation in 2016 to led his team in rushing (940) and receptions (52).

Atuaia has been with Mendenhall since 2013 when he joined the BYU staff as the running backs coach. In 2013 BYU's run game ranked No. 10 in the nation averaging 267.3 yards per game, setting a school record with 3,475 rushing yards. He tutored Jamaal Williams as the Cougar rushed for 1,233 yards and seven touchdowns in 2013 as a sophomore. Atuaia assisted in BYU's offense ranking No. 14 in scoring offensive in 2014 as BYU put up 37.1 points per game, the most points by a BYU team since 2001. In 2015 the BYU offense ranked No. 4 in the nation in red zone offense, scoring at a 94.3 percent clip.

Most recently Atuaia mentored Paul Lasike, a former BYU rugby All-American from Auckland, New Zealand. Under Atuaia's tutelage, the big running back played football for the first time ever in his life and after three seasons at BYU Lasike signed with the Chicago Bears in 2015.

"Coach Atuaia does a great job recognizing NFL talent in young athletes," reflected Lasike. "Making the transition from a lifetime rugby player to a first-time football player, he saw the potential in me and cultivated it. The chances of making it to the NFL are small regardless of how long you have played the game, but Coach Atuaia recognized my potential and was persistent in my development. He had the utmost faith and belief in what I can be become, even when I didn't see it myself."

Atuaia has a history of working with big, strong and powerful running backs. As a student assistant at BYU from 2005-11, Atuaia was instrumental in the development of former NFL running backs Fahu Tahi, Fui Vakapuna, Harvey Unga and Manase Tonga during their time at BYU.

A former running back at BYU during the 1991 and 1994-96 seasons, Atuaia first joined the BYU athletic department in June 2012 as the assistant to the athletics director for student services. He previously worked as the assistant to the dean of Student Life at BYU. He accepted that position after graduating in 2011 with both a doctor of jurisprudence from BYU's J. Reuben Clark Law School and a master of public administration from the George W. Romney Institute of Public Management at BYU's Marriott School of Management.

During Atuaia's four-year playing career, BYU achieved a 39-11-2 record, won three conference titles and was ranked in the final top-25 national rankings three times. In addition, the offense was ranked in the top 10 nationally during three of his four seasons.

As a senior in 1996 he started 13 games on BYU's 14-1 Cotton Bowl team that finished the year ranked No. 5 in the country after defeating Kansas State 19-15 on New Year's Day 1997. Atuaia also helped BYU defeat Oklahoma 31-6 in the 1994 Cooper Bowl to finish ranked No. 10 by CNN and No. 18 by The Associated Press with a 10-3 record.

Atuaia totaled 1,247 yards on 301 carries (4.1 yards per attempt) with 11 touchdowns during his college career, while adding 68 catches for 668 yards (9.8 yards per catch) and four scoring receptions. His career-long rush was 51 yards while his long reception went for 61 yards. Atuaia also added 113 return yards as a member of the kick return team his freshman and sophomore seasons.

A native of Laie, Hawaii, Atuaia prepped at Kahuku High School before attending BYU. He served as a missionary for The Church of Jesus Christ of Latter-day Saints in Tucson, Ariz., from 1992-93. He received his bachelor's degree from BYU-Hawaii in 2003.

Atuaia and his wife Elizabeth, an accomplished recording artist and lead singer for the 1980s pop group The Jets, are the parents of seven children. His brothers Alema (1993, 1995-96) and Donny (1995-1999) also played football at BYU.



Second season at Virginia

 Last name is pronounced: Ah-too-why-ah

 In his first season as a full-time collegiate coach in 2013 he helped BYU's rushing game finish No. 10 in the nation in rushing yards per game

 At BYU had a history of working with big, strong and powerful running backs that later went on to the NFL

@UVACoachAtuaia 🈏

PERSONAL Hometown: Laie, Hawaii Family: Wife, Elizabeth; seven children

EDUCATION

High School: Kahuku HS, Kahuku, Hawaii, 1991 College: BYU-Hawaii, 2003 Graduate School: BYU, 2011, M.P.A.; J.D., 2011

PLAYING EXPERIENCE

• BYU (1991, 1994-96)

COACHING EXPERIENCE

• 2013-15 – BYU (running backs)

• 2016-17 – Virginia (running backs)

POSTSEASON EXPERIENCE

Holiday Bowl (1991) - player

- Copper Bowl (1994) player
- Cotton Bowl (1997) player
- Fight Hunger Bowl (2013)
- Miami Beach Bowl (2014)
- Las Vegas Bowl (2015)
 Military Bowl (2017)

FORMER PROMINENT PLAYERS COACHED

- Jamaal Williams (BYU)
- Paul Lasike (BYU)
- Fahu Tahi (BYU)
- Fui Vakapuna (BYU)
- Harvey Unga (BYU)
- Manase Tonga (BYU)

• Taquan Mizzell (Virginia)

68

THE ATUAIA FILE

QUARTERBACKS

JASON BECK

Jason Beck enters his second season at Virginia on Bronco Mendenhall's staff and is the quarterbacks coach.

Under Beck's watchful eye, UVA quarterback Kurt Benkert set a couple of passing marks, including a program record for passing yards in a game with 421 against Central Michigan, which was only the second time a UVA quarterback surpassed 400 passing yards in a game. Benkert also became the fastest quarterback in a season to reach 1,000 and 2,000 yards of passing, doing so in four and eight games, respectively. Benkert's 21 passing touchdowns rank in a three-way tie with Shawn Moore (1990) and Bobby Goodman (1992) for second-most in a season by a UVA quarterback.

Beck, a former Cougar quarterback and offensive intern on Mendenhall's BYU coaching staff, returned to Provo in 2013 with six years of coaching experience, including stints at LSU, Weber State and Simon Fraser.

Beck helped true freshman Tanner Mangum break all BYU freshman QB marks in 2015 after taking over for injured Heisman hopeful Taysom Hill in the season opener. Mangum earned 2015 Freshman of the Year honors from the Touchdown Club of Columbus (Ohio) after he was the only freshman to finish the regular season with more than 3,000 passing yards and a 60 percent completion percentage.

In 2014, Beck helped BYU successfully navigate a season-ending injury to Hill in the season's fifth game as Hill and Christian Stewart combined to total 3,623 yards and 32 touchdowns on the year, including 25 TDs by Stewart. As a sophomore quarterback in 2013, Hill passed for 2,938 yards and 19 TDs while also rushing for 1,344 yards and 10 TDs under Beck's tutelage.

In 2012, Beck was hired as the offensive coordinator at Simon Fraser located in Burnaby, British Columbia, Canada. SFU is the first and only member of the NCAA located outside of the United States. Beck turned an offense that ranked last in the Great Northwest Athletic Conference in total offense, passing offense and scoring offense in 2011 into the league's No. 1-rated attack in all three categories during the program's first year as a full NCAA Division II member in 2012. The team nearly doubled its total touchdowns scored, going from 28 to 52, and more than tripled its passing TDs, jumping from nine to 28.

Under Beck's direction, the Clan offensive attack improved from 24 points per game to 34.3 points per contest to rank No. 36 overall in Div. II compared to a ranking of 109th the prior season. SFU also averaged 440.4 yards in total offense (No. 31 in Div. II) compared to 335.4 yards the prior year (which ranked 111th) and 306.3 passing yards (No. 14 in Div. II) compared to 147.4 yards through the air (which ranked 131st) in 2011.

Players also thrived individually as SFU quarterback Trey Wheeler ranked No. 14 in Div. II in passing yards per game at 297.1 yards per game while receiver Lemar Durant ranked No. 4 in receiving yards per game (119.8), No. 7 in receptions per game (8.27) and No. 18 in scoring (9.27 ppg). Durant received first-team all-conference, conference newcomer of the year, and All-America Second Team recognition with 82 catches for 1,227 yards and 16 TDs.

Beck served as quarterbacks coach at Weber State in Ogden, Utah, for three years from 2009-2011 under head coach Ron McBride. Under his tutelage, Wildcat quarterback Cameron Higgins set school records for most career passing yards (12,274), most career touchdowns passes (98), most career total touchdowns (105), most career pass completions (935) and career passing efficiency rating (144.5). Higgins completed his career as one of the most prolific players in Big Sky Conference history, ranking No. 1 in passing touchdowns, No. 2 in total touchdowns and No. 3 in total offense.

Prior to Weber State, Beck served the 2008 season as an offensive intern at LSU working with the quarterbacks under offensive coordinator Gary Crowton on Les Miles' staff. He also assisted with quarterbacks as an offensive intern on Mendenhall's staff at BYU in 2007 with Robert Anae as the offensive coordinator.

As a player at BYU, Beck served as the backup to All-American quarterback John Beck from 2004-2006, including a redshirt year due to an injury suffered his junior season. He totaled 553 passing yards and 28 rushing yards, including 305 yards on 20-of-28 passing in his lone start in a 38-0 victory over Utah State his senior season.

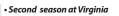
Beck transferred to BYU from College of the Canyons in Santa Clarita, Calif., where he led the COC Cougars to an 11-1 season and Western States Conference Northern Division title as a sophomore. A unanimous first-team All-Western States Conference pick, he led COC to a No. 1 ranking in California and No. 4 national JC ranking, throwing for 2,052 yards while completing 77.5 percent of his passes. He also added 430 rushing yards. Current UVA offensive line coach Garett Tujague was the COC offensive line coach during Beck's year in Santa Clarita.

A Junior College Academic All-American, Beck spent his freshman season at Ventura College after prepping at Hueneme High School in his hometown of Oxnard, Calif. Before starting college, he served a two-year mission for The Church of Jesus Christ of Latter-day Saints in Denver, Colo., from 1999-2001.

Beck earned bachelor's and master's degrees in communications from BYU in 2006 and 2011. He is married to former BYU soccer standout Jaime Rendich, and they have a daughter, Peyton, and twin sons, Cameron and Jackson. Jaime was a four-year starter and All-American midfielder/forward during her BYU career from 2002-05.



THE BECK FILE



 Played quarterback for Bronco Mendenhall at BYU

 Helped mentor two record-setting quarterbacks at BYU

 Has collegiate experience as an offensive coordinator

@Coach_Beck7 >>

PERSONAL Hometown: Oxnard, Calif. Family: Wife, Jaime; daughter, Peyton, twin sons, Cameron and Jackson

EDUCATION

High School: Huenme HS, Oxnard, Calif., 1999 College: BYU, 2006 Graduate School: BYU, 2011, M.A.

PLAYING EXPERIENCE

- Ventura College (2002)
- College of the Canyons (2003)
- BYU (2004-06)

COACHING EXPERIENCE

- 2007 BYU (offensive intern)
- 2008 LSU (offensive intern)
- 2009-11 Weber State (quarterbacks)
- 2012 Simon Fraser (offensive coordinator)
- 2013-15 BYU (quarterbacks)
- 2016-17 Virginia (quarterbacks)

POSTSEASON EXPERIENCE

- Las Vegas Bowl (2005) player
- · Las Vegas Bowl (2006) player
- Las Vegas Bowl (2007)
- Chick-fil-A Bowl (2008)
- FCS Playoffs First Round (2009)
- Fight Hunger Bowl (2013)
- Miami Beach Bowl (2014)
- Las Vegas Bowl (2015)
- Military Bowl (2017)
- Winterly Bown (2017)

FORMER PROMINENT PLAYERS COACHED

- Taysom Hill (BYU)
- Tanner Mangum (BYU)
- Cameron Higgins (Weber State)

WIDE RECEIVERS

MARQUES HAGANS

Margues Hagans enters his fifth season at Virginia as a full-time assistant coach and his second on Bronco Mendenhall staff as the wide receivers coach. Hagans spent the 2011 and 2012 seasons at UVA as a graduate assistant, working with the offense.

In 2016 three members of the wide-receiving corps combined for 150 catches for 1,686 receiving yards and 14 touchdowns. Olamide Zaccheaus led the wide-receiving group with 51 receptions and seven touchdowns. Doni Dowling led the team with 626 receiving yards on his 50 catches and four scores. Rounding out the group was senior Keeon Johnson, who made 49 catches for 476 yards and three touchdowns. Johnson became the fourth UVA wide receiver to reach the career 1,000-yard receiving plateau under Hagans' watch. Johnson became the 36th Cavalier all-time to reach the milestone in 2016.

Wide receiver Canaan Severin thrived under Hagans earning second-team All-ACC honors in 2015 after finishing the regular season ranked No. 3 in the ACC with 759 receiving yards. Severin's 759 receiving yards also ranks No. 15 all-time in the UVA record book for a season. Severin caught 54 passes and eight touchdowns. The 54 receptions tie him with Herman Moore (1990) for No. 11 all-time in the UVA annals for catches in a season. In 2015 Severin became the 20th player in program history with 100 receptions and finished his career No. 19 all-time with 102 catches, 96 of which came over the 2014 and 2015 seasons. Severin finished his career with 1,383 receiving yards, which ranks No. 15 all-time in the UVA record book.

Severin's rise began in 2014 under Hagans. As a junior Severin led UVA with 42 catches for 578 yards and five touchdowns after entering the season with six career receptions.

Hagans oversaw the emergence of freshman wide receiver Keeon Johnson in 2013. Despite not playing the first four games of a potential redshirt season, Johnson completed one of the best true freshman seasons in recent UVA history, catching 20 passes for 282 yards and a score in the final eight games of the season.

Hagans was a four-year letterwinner at UVA from 2002-05 and currently is No. 7 all-time in passing at UVA with 4,877 passing yards. He finished his career at No. 5, but has since been passed by Jameel Seweel and Marc Verica, the two starting guarterbacks to follow him in Charlottesville. Hagans in No. 5 all-time at UVA in total offense with 5,779 yards and his 2005 season ranks No. 3 all-time with 2,802 total yards. Only his predecessor, Matt Schaub (2002 & 2003), and current guarterback Matt Johns (2015) had better seasons in the UVA annals in regards to total offense.

The St. Louis Rams selected Hagans in the fifth round (144 overall) of the 2006 NFL Draft. He spent three seasons with the Rams before being picked up by the Kansas City Chiefs for the 2009 campaign. Hagans finished the 2009 season with the Washington Redskins and was released in the summer of 2010 after injuring himself in off-season workouts.

Hagans is a native of Hampton, Va., and graduated from Hampton High School after spending two years at neighboring Bethel High School. As a junior at Hampton, Hagans led the Crabbers to the state championship in Group AAA, Division 5 of the Virginia High School League in 1998. Hampton advanced to the state semifinals in Hagans' senior season in 1999.

Hagans graduated with a degree in anthropology from UVA in 2005 and is currently finishing a graduate degree in professional studies.

Hagans resides in Charlottesville with his wife, the former Lauren Swierczek, a former Cavalier women's basketball player. The couple has two sons, Christopher Dex and Jackson Watford.



THE HAGANS FILE

MARQUES HAGANS

Fifth season at Virginia

Fifth season as UVA's wide receivers coach after spending two seasons as a graduate assistant working with the offense

• Is No. 7 all-time at UVA with 4,877 career passing yards

His 358 passing yards against Minnesota in the 2005 Music City Bowl are the most by a UVA player in a bowl game

@coachmhagans 😏

Hometown: Hampton, Va. Family: Wife, Lauren; sons, Christopher Dex and Jackson Watford

EDUCATION

High School: Hampton HS, Hampton, Va., 2000 College: Virginia, 2005

PLAYING EXPERIENCE

- Virginia (2000-05)
- St. Louis Rams (2006-07)
- Kansas City Chiefs (2008)
- Indianapolis Colts (2008)
- Washington Redskins (2008-10)

COACHING EXPERIENCE

- 2011-12 Virginia (graduate assistant)
- 2013-17 Virginia (wide receivers)

POSTSEASON EXPERIENCE

- Continental Tire Bowl (2003)
- MPC Computers Bowl (2004)
- Gaylord Hotels Music City Bowl (2005)
- Chick-fil-A Bowl (2011)
- Military Bowl (2017)

FORMER PROMINENT PLAYERS COACHED

- Kris Burd (Virginia)
- Darius Jennings (Virginia)
- Keeon Johnson (Virginia)
- Canaan Severin (Virginia)



INSIDE LINEBACKERS

SHANE HUNTER

Shane Hunter enters his second season at Virginia on Bronco Mendenhall's staff and is the inside linebackers coach.

Hunter oversaw first-team All-ACC linebacker Micah Kiser who lead the ACC in tackles for the second year in a row with 134, which is tied with former Cavalier great Wali Rainer for fourth-most in a single season in program history. Kiser also earned All-American honors as he ranked No. 4 nationally in tackles. Kiser also was successful in the classroom, earning second-team CoSIDA Academic All-America honors.

Hunter was a graduate assistant coach on Mendenhall's staff at BYU the last three seasons, where he worked with the defensive front seven and special teams. The former Cougar linebacker was the defensive line coach at Snow College during the 2011 and 2012 seasons and was also the special teams coordinator in his second season with the Badgers.

Hunter is a 2011 graduate of BYU where he earned his degree in exercise science. As a player, Hunter was a middle linebacker for the Cougars during the 2008, 2009 and 2010 seasons and he started all 13 games as senior. During the 2010 season, Hunter recorded 85 tackles, 3.5 tackles for loss, two interceptions, one forced fumble and one fumble recovery and earned honorable mention All-Mountain West Conference honors.

He was also named to the Academic All-Mountain West Conference team and was a member of the National Football Foundation Hampshire Honor Society. The Idaho Falls, Idaho native spent his freshman season at Snow College.

Hunter is married to Carrie Draper and the couple has three children.



SHANE HUNTER

THE HUNTER FILE

Second season at Virginia

• Played three seasons at linebacker for Bronco Mendenhall at BYU

 Spent three seasons at BYU as a graduate assistant working with the defense

 Also has junior college coaching expierence

@hotohunt09 😏

PERSONAL

Hometown: Idaho Falls, Idaho Family: Wife, Carrie; three children, Halle, Hudson and Maizy

EDUCATION

High School: Idaho Falls HS, Idaho Falls, Idaho, 2003 College: BYU, 2011

PLAYING EXPERIENCE

- Snow College (2007)
- BYU (2008-10)

COACHING EXPERIENCE

• 2011 – Snow College (defensive line)

- 2012 Snow College (defensive line/spec. teams coord.)
- 2013-15 BYU (defensive graduate assistant)
- 2016-17 Virginia (inside linebackers)

POSTSEASON EXPERIENCE

- · Las Vegas Bowl (2008) player
- Las Vegas Bowl (2009) player
- New Mexico Bowl (2010) player
- Fight Hunger Bowl (2013)
- Miami Beach Bowl (2014)
- Las Vegas Bowl (2015)
- Military Bowl (2017)

DEFENSIVE LINE

VIC SO'OTO

In June of 2017, Vic So'oto was elevated to the position of assistant coach for the Cavaliers' defensive line after originally joining the Virginia football program in 2016 as a graduate assistant coach.

So'oto was a four-time letterwinner at BYU where he began his career as a tight end and played his final three seasons at linebacker and defensive end where he earned All-Mountain West Conference honors as a senior in 2010. He was the first player to commit to the Cougars' program when Bronco Mendenhall was named head coach.

During his career he suffered two season-ending injuries and was granted a sixth year of eligibility by the NCAA. He had 12 receptions for 124 yards on offense for the Cougars and tallied 55 tackles, 15.5 tackles for loss, six sacks and one interception on defense. He earned his undergraduate degree in geography in 2010.

So'oto made the Green Bay Packers roster in 2011 as a free agent and appeared in seven games. So'oto's NFL career spanned four seasons and he went on the play for the Oakland Raiders (2012), Washington Redskins (2012), Arizona Cardinals (2013), New Orleans Saints (2013) and Pittsburgh Steelers (2014).

So'oto started his post-playing career under Mendenhall at BYU as an intern in the football office in 2015 working with special projects and came to Charlottesville as a graduate assistant in 2016.

So'oto is a second cousin of NFL Hall of Fame linebacker Junior Seau. A native of Oceanside, Calif., he and his wife Ashley, who was Mendenhall's personal assistant in the football office at BYU, have four children -- Fia, Ave, Tre and Samson.



THE SO'OTO FILE

VIC SO'OTO



• First Season at Virginia

• Last name is pronounced: So-OH-Toe

• Four-year letterwinner for Bronco Mendenhall at BYU

• Spent 2016 as a graduate assistant at Virginia

Spent four seasons in the NFL

@sooto_vic 🈏

PERSONAL Hometown: Oceanside, Calif. Family: Wife, Ashley; four children

EDUCATION High School: Carlsbad HS, Carlsbad, Calif., 2005 College: BYU, 2010

PLAYING EXPERIENCE

- BYU (2005-10)
- Green Bay Packers (2011-12)
- Oakland Raiders (2012)
- Washington Redskins (2012)
- Arizona Cardinals (2013)
- New Orleans Saints (2013)
- Pittsburgh Steelers (2014)

COACHING EXPERIENCE

- 2015 BYU (project coordinator)
- 2016 Virginia (defensive graduate assistant)
- 2017 Virginia (defensive line)

POSTSEASON EXPERIENCE

- Las Vegas Bowl (2007) player
- Las Vegas Bowl (2008) player
- Las Vegas Bowl (2009) player
- New Mexico Bowl (2010) player
- Las Vegas Bowl (2015)
- Military Bowl (2017)

OFFENSIVE LINE

GARETT TUJAGUE

Garett Tujague enters his second season at Virginia on Bronco Mendenhall's staff and is the offensive line coach.

In 2016 Tujague (TOO-jay) oversaw a line headed by Rimington Trophy watch list member Jackson Matteo and four-year starter Eric Smith. Tujague's line helped make UVA running back Taquan Mizzell become the first player in ACC history with at least 1,500 career rushing and 1,500 career receiving yards. UVA quarterback Kurt Benkert set a couple passing marks in front of Tujague's line, including a program record for passing yards in a game with 421 against Central Michigan, which was only the second time a UVA guarterback surpassed 400 passing yards in a game. Benkert also became the fastest guarterback in a season to reach 1,000 and 2,000 yards of passing, doing so in four and eight games, respectively.

Tujaque was Mendenhall's offensive line coach at BYU from 2013-15 after serving 15 years at the College of the Canyons in Santa Clarita, Calif., from 1997-2012, the last six as head coach. Under his direction, the COC Cougars earned a 43-25 record and received five bowl invitations in his six seasons. Under Tujaque's quidance, BYU center Tejan Koroma earned freshman All-America honors in 2014 after helping BYU rank No. 14 in the nation in scoring.

While at College of the Canyons, Tujague coached and developed three conference players of the year, an all-state player of the year, eight all-state athletes and five JC All-Americans at COC. His teams earned three postseason wins and he was named the Southern California Football Association National Conference Coach of the Year in 2008 following a 12-1 season. He was also honored as the Western States Conference Co-Coach of the Year in 2007 after a 9-3 record.

Prior to his promotion to head coach in 2007, Tujague served nine years as assistant head coach and offensive line coach at COC under Chuck Lyon, helping build the program upon its reinstatement in 1998 after 17 years without football. Before College of the Canyons, he coached at Chabot College from 1993-95 and the University of Redlands from 1996-97. While at Redlands, the Bulldogs won two Southern California Intercollegiate Athletic Conference Championships.

As a player, Tujague was a left guard at BYU under LaVell Edwards from 1989-1991 after two years at Chabot College, where he earned All-America honors as an offensive lineman. After redshirting at BYU in 1989, he contributed to the Cougars' second-straight 10-3 season and top-25 final ranking in 1990. Statistically, the offense ranked No. 2 in the nation at 565.8 yards per game while also rating No. 2 in scoring, putting up 42.5 points per contest.

As a senior in 1991, Tujague earned starting duties protecting Heisman Trophy winner and consensus All-American quarterback Ty Detmer. The Cougar offensive front helped BYU rank No. 5 in total offense at 479.5 yards per outing and No. 11 nationally in scoring at 35 points per game. The Cougars won the conference championship all three seasons Tujague was in Provo.

Tujague received a bachelor's degree in recreation management from BYU in 1992 and a master's degree in educational counseling from the University of Redlands in 1997. A native of Pleasanton, Calif., Tujague and his wife, Cami, are the parents of three children, Savanah, Summer and Carson.

THE TUJAGUE FILE

GARETT TUJAGUE

Second season at Virainia

Last name is pronounced: TOO-iav

 Was a starting offensive lineman at BYU during Ty Detmer's Heisman Trophy season in 1990

 Owns six years of head coaching experience at the College of the Canyons

@Coach2J 🔰

PERSONAL

Hometown: Pleasanton, Calif. Family: Wife, Cami; three children, Savanah, Summer and Carson

EDUCATION

High School: Amador Valley HS, Pleasanton, Calif., 1987 **College:** BYU, 1992 Graduate School: University of Redlands, 1997, M.A.

PLAYING EXPERIENCE

Chabot College (1987-88)

BYU (1989-91)

COACHING EXPERIENCE

- 1993-95 Chabot College (assistant coach)
- 1996-97 University of Redlands (assistant coach)
- 1998-2006 College of the Canyons (offensive line)
- 2007-12 College of the Canyons (head coach)
- 2013-15 BYU (offensive line)
- 2016-17 Virginia (offensive line)

POSTSEASON EXPERIENCE

- · Holiday Bowl (1989) player
- · Holiday Bowl (1990) player
- Holiday Bowl (1991) player
- Graffiti Bowl (1995)
- McDonald's Community College Bowl (1998)
- Southern California Bowl (1999)
- Western State Conference Bowl (2000)
- Western State Conference Bowl (2001)
- Southern California Bowl (2002)
- Western State Conference Bowl (2003)
- Western State Conference Bowl (2004)
- Western State Conference Bowl (2005)
- Western State Conference Bowl (2007)
- Western State Conference Bowl (2008)
- Golden Empire Bowl (2010)
- Southern California Bowl (2012)
- Fight Hunger Bowl (2013)
- Miami Beach Bowl (2014)
- Las Vegas Bowl (2015) Military Bowl (2017)

FORMER PROMINENT PLAYERS COACHED

Tejan Koroma (BYU)

- De'Ondre Wesley (BYU)
- Karim Barton (College of the Canyons)
- Caylin Hauptmann (College of the Canyons)
- Mychal Rivera (College of the Canyons)
- Jason Pierre-Paul (College of the Canyons)
- Eric Smith (Virginia)



FRANK WINTRICH DIRECTOR OF FOOTBALL PERFORMANCE

Frank Wintrich joined the Virginia football program as its director of football performance in January of 2016. He came to UVA with 13 years of experience on the collegiate level, including the 2015 season at BYU as a member of Bronco Mendenhall's staff.

Wintrich provides the Cavaliers with integrated short and long term physical preparation training. A highlight of this training is the implementation of the multiyear system of training known as P.A.D.S.

This program incorporates a holistic approach to the development of athletes, ensuring the mastery of one skill before moving forward with the development of a more advanced skill.

Training begins with developing the minds of athletes through the utilization of the Self Aware Athlete program. This educational resource teaches athletes how to understand their bodies in order to better provide for their everyday physical and emotional needs. Performance Program Principles dictate athletes train safely, with a focus on strength development along with skills specific to their individual needs and most importantly developing the Warrior Mindset -- a program established in conjunction with former USMC Force Reconnaissance Marines and PhDs in sport psychology.

Prior to BYU, he spent four seasons at North Texas as the director of football performance where he helped the Mean Green advance to their first bowl appearance in 10 years. He arrived in Denton from South Florida, where he was the associate director of strength and conditioning for three seasons for the Bulls, helping USF advance to three bowl games from 2008 to 2010.

He spent two seasons (2006 and 2007) as the director of athletic development at The Citadel, directing the strength program that provided all aspects of athletic development for 15 varsity sports. Under his leadership, the program underwent a total makeover, including renovation of the strength training facility, expansion of the athletic development staff and the unification of training protocols for all athletes, while primarily working with football and baseball.

Wintrich served for two seasons (2004-05) as an assistant strength and conditioning coach at Utah State and one year (2003) as a conditioning assistant at Arizona State. He began his strength and conditioning career as the head strength coach at Hardin-Simmons in 2002.

Wintrich earned his bachelor's degree in sports and fitness management from Kentucky Wesleyan College in 2002. While at KWC, Wintrich was nominated team captain two consecutive years and was a two-time All-American at linebacker.

Wintrich is from Seminole, Fla.

FAMIKA ANAE GRADUATE ASSISTANT

Famika Anae is in his second season as a graduate assistant coach at Virginia. He is the son of Cavalier offensive coordinator Robert Anae.

Anae joins the UVA staff after graduating from BYU in 2015 He played three seasons for the Cougars before having his career cut short due to injuries. He stayed involved with the BYU program as an undergraduate assistant.

Anae enrolled at BYU in 2010 and suffered a ACL injury during spring camp. In

2011 he appeared in four games as a backup offensive lineman and eanred his first letter.

In 2012, his last season as a player at BYU, he played in four games and started at Hawaii. During that game, he helped BYU rush for a season-best 396 yards in the 47-0 victory against the Rainbow Warriors. He retired from football shortly after that game due to chronic knee issues.

Anae played high school football at Timpview in Provo, Utah. He helped the team to the 2006 4A state title.



JACKSON MATTEO GRADUATE ASSISTANT

Jackson Matteo is in his first season as a graduate assistant coach at Virginia. He will work with the defense.

Matteo, a four-year letter winner at Virginia, started 24 straight games for the Cavaliers at center from 2015-16. He was on the Remington Trophy Watch List in 2016 as one of the nation's top centers. Matteo helped block for Taquan Mizzell, the first player in ACC history with 1,500 career rushing and 1,500 career receiving yards. He earned VaSID second-team all-state honors after leading UVA with 36 cut blocks.

Matteo, a native of Ashburn, Va., is a 2016 graduate of Virginia with a degree in sociology. He played high school football at Broad Run High School.

DREW MEYER GRADUATE ASSISTANT

Drew Meyer is in his first season as a graduate assistant coach at Virginia. He will work with the special teams.

Meyer is a former All-Big Ten punter from Wisconsin, earning four letters for the Badgers. Punting for Wisconsin from 2012-15, Meyer left Madison with more punts (256) than anyone in program history. He left Wisconsin third on the team's career punting yardage list (10,125 yards) and eighth all-time in punt average (39.8 yards per punt). Meyer is also tied for the program record for games played with 54.



Meyer, a native of Hartland, Wis., is a 2016 graduate of Wisconsin with a degree in agricultural business management. He played high school football at Arrowhead High School. In 2016 Meyer started his coaching career at his alma mater, Arrowhead High School, working with special teams.

ALBERT REID GRADUATE ASSISTANT

Albert Reid is in his first season as a graduate assistant coach at Virginia. He will work with the defense.

Reid, a two-year letterwinner at UVA, appeared in 22 games for the Cavaliers after transferring from Maryland in 2015. He finished his college career with 1,287 combined rushing yards on 286 combined rushes between his two years at Virginia (2015-16) and his three seasons at Maryland (2012-14). Reid also rushed for 12 collegiate touchdowns between Maryland and UVA,

nine of which came with the Cavaliers. Reid had his best collegiate season on the ground in 2016 when he rushed for 480 yards on 98 carries. Reid led UVA with six rushing touchdowns in 2016.

Reid, a native of Washington, D.C., is a 2015 graduate of Maryland with a degree in criminology and criminal justice. He played high school football at Friendship Collegiate. He has one son, Ayden.



74



PLAYER BIOS

91 MANDY ALONSO



Defensive End • 6-2 • 290 • Freshman Miami, Fla. • Gulliver Prep

MANDY ALONSO'S CAREER HIGHS

Tackles: 3, two times, last at Miami, Nov. 18, 2017 **Tackles For Loss:** 0.5 at Miami, Nov. 18, 2017 **Sacks:** 0.5 at Miami, Nov. 18, 2017

AT VIRGINIA

2017 - Has appeared in 10 of UVA's 12 games with three starts ... one of 17 UVA true freshmen to play ... made collegiate debut against William & Mary on defense ... made first collegiate start against Georgia Tech and made three tackles ... made second collegiate start at Miami and made three tackles, including sharing a sack, his first of his career ... also started against Virginia Tech and made five stops.

HIGH SCHOOL AND PERSONAL

Played defensive tackle, offensive line and long snapper at Gulliver Prep for head coach Earl Sims ... first-team All-Dade County ... collected 52 tackles, nine sacks and caused eight fumbles as a senior in 2016 ... recorded 24 tackles for loss ... son of Armando and Yamily Alonso ... parents are from Cuba ... high school coach, Earl Sims, was a three-year letterwinner for Virginia (1998, 2000-01) at linebacker ... a three-star recruit by ESPN.com, 247Sports.com and Scout.com ... a two-star recruit by Rivals.com.

ALONSO DEFENSIVELY

| Year | G/GS | S | Α | Tot. | TFL | QBS | FR | FC | PBU | Int | BIK | |
|------|------|---|---|------|-------|-------|----|----|-----|-----|-----|--|
| 2017 | 10/2 | 5 | 7 | 12 | 0.5-1 | 0.5-1 | 0 | 0 | 0 | 0 | 0 | |
| | | | | | | | | | | | | |

25 LAMONT ATKINS



Tailback • 5-11 • 200 • Freshman Burke, Va. • Lake Braddock HS

LAMONT ATKINS'S CAREER HIGHS

Rushes: 1 at Boise State, Sept. 22, 2017 Rushing Yards: 1 at Boise State, Sept. 22, 2017 Long Rush: 1 at Boise State, Sept. 22, 2017 Receptions: 1 at Miami, Nov. 18, 2017 Receiving Yards: 11 at Miami, Nov. 18, 2017 Long Reception: 11 at Miami, Nov. 18, 2017 Tackles: 1 six times, last at Louisville, Nov. 11, 2017

AT VIRGINIA

2017 - Has appeared in all 12 of UVA's games with one start ... has seen most of his time on special teams ... made collegiate debut against William & Mary ... recorded his first career rush for one yard at Boise State ... made a special teams tackle against Duke ... made one tackle against Boston College ... made one tackle against Georgia Tech ... made first collegiate start at Louisville ... caught first career pass for 11 yards on a third down situation at No. 2 Miami.

HIGH SCHOOL AND PERSONAL

A January early enrollee who participated in spring practice ... played tailback and linebacker at Lake Braddock Secondary School for head coach James Poythress ... named the Virginia Gatorade Player of the Year ... VHSL first-team all-state running back and linebacker ... named to the *Washington Post* All-Met team ... made 61 tackles on defense with three interceptions ... rushed for 1,905 yards and 31 touchdowns, averaging 12 yards per carry, for the Bruins in 2016 as Lake Braddock went 11-2 and reached the Virginia 6A North region semifinal ... left Lake Braddock as the school's all-time leading rusher with 3,656 rushing yards ... named All-Conference 7 Offensive and Defensive Player of the Year ... selected as one of the Northern Virginia Football Hall of Fame Players of the Year ... a three-star recruit by ESPN.com, Rivals.com, 247Sports. com and Scout.com ... son of Lamont and Karonica Atkins ... has one brother, Kendall.

ATKINS RUSHING YPG Year G/GS No. Yds. Avg. LP TD 2017 12/0 1 1.0 0 0.1 1 1

| ATKIN | S RECEI | VING | | | | | |
|-------|---------|------|------|------|----|----|-----|
| Year | G/GS | No. | Yds. | Avg. | LP | TD | YPG |
| 2017 | 12/0 | 1 | 11 | 11.0 | 11 | 0 | 0.9 |



Defensive End • 6-6 • 290 • RS-Freshman Longport, N.J. • Ocean City HS

AT VIRGINIA

2017 - Has appeared in two of UVA's 12 games ... made collegiate debut against UConn ... broke up one pass at Boise State. **2016** - Did not appear in any games ... dressed for the Georgia Tech game.

HIGH SCHOOL AND PERSONAL

93 CHRISTIAN

BAUMGARDNER

A January early enrollee who participated in spring practice ... played tight end and defensive end at Ocean City High School for head coach Kevin Smith ... a three-star recruit by ESPN ... a two-star recruit by Rivals.com and Scout.com ... a first-team American Conference honoree after making 32 catches for 371 yards and three touchdowns ... also made 37 tackles on defense in 2015, including 2.0 sacks and 6.5 tackles for a loss ... made 18 catches for 140 yards and one touchdown as a junior in 2014 during a season cut short due to injury ... also made 11 tackles, including three for a loss and forced a fumble.

6 KURT BENKERT (BEN-KURT)

Quarterback • 6-4 • 215 • Senior Cape Coral, Fla. • Island Coast HS/ECU

KURT BENKERT'S PLACE IN THE CAVALIER RECORD BOOK

Single-Game Passing Yards (Sept. 16, 2017 vs. UConn, 455, 1st) Single-Game Passing Touchdowns (Sept. 24, 2016 vs. Central Mich., 5, T-2nd) Single-Season Passing Touchdowns (2017, 25, 2nd) Single-Season 200-yard Passing Games (2017, 9, T1st) Career Passing Yards (2016-pres., 5,614, 3rd) Career Passing Touchdowns (2016, pres., 46, 3rd) Career 400-yard Passing Games (2016-pres., 2, 1st) Career 50+-Yard Passes (2016-pres., 9, T3rd) Career 200-yard Passing Games (2016-pres., 15, T2nd) Quickest to 1,000 Passing Yards in a Season (2016 & 2017, four games, 1st) Quickest to 2,000 Passing Yards in a Season (2016 & 2017, eight games, T-1st)

KURT BENKERT'S CAREER HIGHS

Pass Completions: 39 vs. Indiana, Sept. 9, 2017 Pass Attempts: 66 vs. Indiana, Sept. 9, 2017 Completion Pct: .764 (26-of-34) vs. Richmond, Sept. 3, 2016 Passing Yards: 455 vs. UConn, Sept. 16, 2017 Passing Touchdowns: 5 vs. Central Michigan, Sept. 24, 2016 Rushes: 11 at Wake Forest, Nov. 5, 2016 Rushing Yards: 18 two times, last vs. Georgia Tech, Nov. 4, 2017 Long Rush: 15 vs. Duke, Oct. 7, 2017

HONORS

2017 - CoSida Academic All-Amerian second-team ... Johnny Unitas Golden Arm Watch List ... Senior Bowl Watch List.

NOTABLES

2017 - Is the first Cavalier in program history to reach 3,000 passing yards in the same season ... broke his own single-game passing record with 455 passing yards against UConn. **2016** - Tied Matt Schaub (2003) for being the quickest quarterback to 2,000 passing yards in a season, doing so in eight games ... set the UVA record for passing yards in a game with 421 against Central Michigan ... his five passing touchdowns against Central Michigan are tied with four other Cavaliers for second-most all-time for a game in program history ... holds UVA record for most passing yards through career starts 4-10 ... first Cavalier quarterback to amass at least 1,000 passing yards in his first four career starts.

AT VIRGINIA

2017 - Started all 12 of UVA's games ... is the first player in UVA history to throw for at least 3,000 yards in a season ... tied his 2016 season and Matt Schaub (2003) for being the quickest quarterback to 2,000 passing yards in a season, doing so in eight games ... completed 27-of-39 passes for 262 yards and three touchdowns in season-opening win against William & Mary ... broke the UVA record with 66 pass attempts against Indiana ... completed 39 passes against the Hoosiers, which is tied with Matt Schaub (FSU, 2003) four fourth-most completions in a single game in UVA history ... threw for 259 yards and one score against Indiana 421 against Central Michigan in 2016 ... completed 30-of-40 passing and three touchdowns against the Huskies ... his 465 yards of total offense was also a single-game school record ... for the second time he set the UVA single-game passing record with 455 passing yards against UConn, breaking his previous record of 421 ... was named ACC Offesnive Back of the Week on Sept. 25 after throwing for 273 yards and three touchdowns in a road win at Boise State ... was 24-of-43 for 182 yards and three touchdowns in UVA's home win against Duke ... also rushed five times for 17 yards ... was 19-of-31 for 249 yards and two touchdowns ...



found Olamide Zaccheaus for an 81-yard touchdown, which was the fourth-longest one-play scoring drive in program history ... was 22-of-42 for 212 yards and two touchdowns at Pitt ... was 21-of-41 passing for 260 yards and three touchdowns against Georgia Tech ... against the Yellow Jackets he tossed the 27-yard game-winning touchdown to Andre Levrone with 1:22 left to play in a steady rain ... was 19-of-36 for 214 yards and a touchdown at Louisville ... was 28-of-37 passing for 384 yards and four touchdowns at No. 2 Miami ... his 75-yard touchdown to Joe Reed, four overall touchdowns and 384 passing yards were all season hights against Miami ... threw for 186 yards against Virginia Tech, passing Matt Schaub's 2002 UVA single-season passing record of 2,976 yards. 2016 - Started 10 of UVA's 12 games ... did not play at Georgia Tech ... saw time against Virginia Tech off the bench ... led UVA with 2,552 passing yards, which ranks No. 6 all-time on UVA's single-season passing list ... his 21 passing touchdowns rank in a three-way tie with Shawn Moore (1990) and Bobby Goodman (1992) for third-most in a season by a UVA quarterback ... made UVA debut against Richmond ... was 26-of-34 for 264 yards and three touchdowns against Richmond ... his three touchdowns and 26 completions tied Mike Groh for most in UVA history by a quarterback making his first career start ... was 20of-39 for 193 yards and two interceptions at then-No. 24 Oregon ... was 23-of-42 with 241 passing yards at UConn ... set a UVA passing record for a game with 421 yards against Central Michigan ... also matched the second-best game output in program history with five touchdowns against Central Michigan ... completed 27-of-43 passes against CMU ... was 23-of-41 for 336 yards and three touchdowns against Duke ... was 20-of-44 passing for 278 yards and one touchdown against Pitt ... found Olamide Zaccheaus on a 74-yard scoring strike in the first quarter ... was 19-of-32 for 126 yards against then-No. 22 North Carolina ... finished 25-of-39 for 238 passing yards and three touchdowns in a near upset of then-No. 5 Louisville ... found Doni Dowling on a four-yard scoring strike with 1:57 left against the Cardinals and then connected with Albert Reid for the two-point conversion to give UVA a 25-24 lead ... was 20-of-39 for 190 passing yards and two touchdowns at Wake Forest ... was 16-of-27 for 143 yards and one touchdown against Miami.

PREVIOUS SCHOOL

Is a 2016 graduate of East Carolina where he played for head coach Ruffin McNeill ... was tabbed the starting quarterback at ECU heading into the 2015 season before suffering a knee injury during fall camp on Aug. 25, 2015 ... missed the entire 2015 season ... appeared in three games during the 2014 season ... saw time against North Carolina Central, North Carolina and Florida as a reserve ... completed 8-of-10 passes for 58 yards and rushed five times for 23 yeards ... scored two rushing touchdowns and led three scoring drives in five overall (complete) series for the Pirates ... redshirted the 2013 season.

HIGH SCHOOL AND PERSONAL

Topped all Southwest Florida quarterbacks in passing yards with 2,261 as a senior at Island Coast High School ... completed 147-of-236 passes (62.3 percent), which included 20 touchdown tosses and just four interceptions to help the Gators to an 8-3 overall record and 5-1 6A District 11 mark (co-champions with South Fort Myers) ... on the ground, rushed for 300 yards on 80 carries ... ICHS advanced to the Florida High School Athletic Association 6A playoffs, but fell to eventual final-four participant Naples in the first round ... earned third-team 6A All-State honors from the Associated Press while also picking up first-team All-Area recognition from the Fort Myers News-Press ... transferred into head coach Joe Bowen's program as a senior (from Cape Coral High School) after the Gators changed their offensive scheme from the veer to a pro-style attack, and followed by averaging 34.4 points per game in 2012 ... selected as the News-Press Player-of-the-Week (Oct. 12) after leading ICHS to a 55-0 victory over Bishop Verot ... was listed 33rd on the Orlando Sentinel's MidWest Florida Super 60 list heading into his senior campaign ... helped lead CCHS to a 7-5 record (5-0 in league play) as a junior, completing 189-of-367 passes for 2,771 yards, 25 TDs and seven interceptions ... additionally, rushed 55 times for 150 yards and three touchdowns for coach Brad Metheny ... also served as the Seahawks' punter, averaging 37.7 yards per boot with a long of 56 yards and 11 downed inside the 20-yard line ... named to

the *News-Press* All-Area first team unit as a punter in 2011 ... an Honor Roll performer in the classroom ... born in Baltimore, Md. ... moved to Florida before entering third grade and remained there until the start of eighth grade ... returned to Maryland and helped lead Perry Hall to the state recreational football title and subsequently earned a scholarship to Loyola Blakefield (Towson) before moving back to Florida after two junior varsity seasons ... quarterbacked the Fort Myers (Fla.) Firecats to a state championship and third-place finish in the national Pop Warner playoffs while in seventh grade ... working on a master's in higher education.

| BENKE | RT'S PA | ssing s | TATS | | | | | | |
|--------|---------|---------|------|------|-------|------|----|----|-------|
| Year | G/GS | Comp. | Att. | Int. | Pct. | Yds | TD | LG | YPG |
| 2014* | 3/0 | 8 | 10 | 1 | 0.800 | 58 | 0 | 22 | 19.3 |
| 2016 | 11/10 | 228 | 406 | 11 | 0.562 | 2552 | 21 | 84 | 232.0 |
| 2017 | 12/12 | 282 | 473 | 8 | 0.596 | 3062 | 25 | 81 | 255.2 |
| Career | 26/22 | 518 | 889 | 20 | 0.583 | 5672 | 46 | 84 | 218.2 |

* - at East Carolina

| BENKE | RT RUSH | HING | | | | | |
|--------|---------|------|------|------|----|----|------|
| Year | G/GS | No. | Yds. | Avg. | LP | TD | YPG |
| 2014* | 3/0 | 5 | 23 | 4.6 | 9 | 2 | 7.7 |
| 2016 | 11/10 | 60 | -94 | -1.6 | 13 | 0 | -8.5 |
| 2017 | 12/12 | 61 | -59 | -1.0 | 15 | 0 | -4.9 |
| Career | 26/22 | 126 | -130 | -1.0 | 13 | 2 | -5.0 |

* - at East Carolina

RYAN BISCHOFF (BISH-OFF)



Offensive Tackle • 6-6 • 330 • Sophomore

Plymouth, Pa. • Plymouth-Whitemarsh HS

AT VIRGINIA

2017 - Did not appear in any of UVA's games. 2016 - Appeared in one of UVA's 12 games ... made collegiate debut against Pitt on special teams.
2015 - Did not appear in any games ... redshirted season.

HIGH SCHOOL AND PERSONAL

Played offensive guard and defensive tackle at Plymouth-Whitemarsh High School for head coach Dan Chang ... rated a three-star recruit according to ESPN.com, Scout.com and 247sports.com ... a twostar recruit according to Rivals.com ... Class AAAA first-team allstate performer ... two-time first-team All-Suburban One American Conference at offensive tackle ... three-year starter on the offensive line ... also started at defensive tackle as a junior and senior ... firstteam All-Eastern Pennsylvania ... helped the Colonials to back-to-back Suburban One American Conference championships in 2012 and 2013

... is a pitcher on the baseball team ... son of Eric and Tabitha Bischoff ... has one brother, Evan ... on the honor roll at Plymouth-Whitemarsh ... is a certified life guard ... enjoys hunting, fishing and paintball ... volunteer work includes the Jingle Bell Jog, Alzheimers Walk, Greater Plymouth Community Center cleanup and working the Plymouth-Whitemarsh Diamond Baseball camps ... major is undeclared and is currently studying in UVA's College of Arts and Sciences ... name is pronounced Bish-Off.

COLE BLACKMAN



PLAYER BIOS

Wide Receiver • 6-1 • 210 • Sophomore Glen Allen, Va. • Atlee HS

AT VIRGINIA

2017 - Did not appear in any games ... suffered a season-ending injury in fall camp. **2016** - Appeared in four of UVA's 12 games ... made his collegiate debut against then-No. 5 Louisville ... also saw time against Wake Forest, Miami and Virginia Tech. Saw time on special teams and at wide receiver.

HIGH SCHOOL AND PERSONAL

A wide receiver at Atlee High School for head coach Roscoe Johnson ... spent first three years of high school at Glen Allen High School ... rated a three-star recruit according to ESPN.com, Rivals.com, Scout. com and 247sports.com ... played for the North team at the Blue-Grey All-American Bowl at Raymond James Stadium in Tampa ... was a 5A second-team all-state selection at wide receiver for Atlee in 2015 after making 25 receptions for 382 yards in seven games.



QUIN BLANDING'S PLACE IN THE CAVALIER RECORD BOOK Single-Season Tackles by a Freshman (2014, 123, 1st) Single-Season Tackles (2014, 123, T11th) Career Tackles (2014-pres., 479, 1st)

QUIN BLANDING'S PLACE IN THE ACC RECORD BOOK

Career Tackles (2014-pres., 479, 10th) Career Tackles by a Defensive Back (2014-pres., 479, 1st)

QUIN BLANDING'S CAREER HIGHS

Tackles: 17 vs. Virginia Tech, Nov. 24, 2017 Tackles For Loss: 1.5 vs. Virginia Tech, Nov. 28, 2014 Interceptions: 1, 10 times, last at Miami, Nov. 18, 2017 Long INT Return: 58 vs. Duke, Oct. 7, 2017 Passes Broken Up: 2, four times, last vs. Louisville, Oct. 29, 2016 Fumble Recoveries: 1, twice, last at Virginia Tech, Nov. 26, 2016

NOTABLE

On Oct. 28, 2017 at Pitt, Quin Blanding passed Jamie Sharper as UVA's all-time record holder in career tackles. Sharper (1993-96), a linebacker, held the previous record of 435 career tackles for 21 years.

HONORS

2017 - Walter Camp All-American second-team ... Football Writers Association of America All-America second-team ... Sporting News All-American second-team ... USA Today All-American second-team ... Associated Press All-American third-team ... Bleacher Report All-American first-team ... SB Nation All-American first-team Phil Steele All-America second-team ... Sports on Earth All-American third-team ... All-ACC first-team ... Touchdown Club of Richmond's Defensive Back of the Year ... Jim Thrope Award Semifinalist ... Lott IMPACT Trophy Quarterfinalist ... Preseason Associated Press All-American second-team ... preseason Phil Steele All-American second-team ... preseason Athlon

Sports All-American second-team ... Bednarik Watch List ... Nagurski Watch List ... Thorpe Watch List ... Senior Bowl Watch List ... Allstate Good Works team nominee ... Wuerffel Trophy Watch List ... Lott IMPACT Trophy Watch List ... preseason All-ACC ... Southern Pigskin preseason first-team All-ACC ... Phil Steele first-team preseason All-ACC ... Athlon Sports preseason first-team All-ACC. 2016 - Sporting News All-American second-team ... Sports Illustrated All-American second-team ... All-ACC first-team ... Coaches All-ACC first-team ... College Sports Madness All-American third-team ... Associated Press All-ACC first-team ... Phil Steele first-team All-ACC ... Touchdown Club of Richmond's defensive back of the year ... VaSID first-team all-state ... Bednarik preseason watch list ... Nagurski preaseason watch list ... Thorpe preseason watch list ... Lott IMPACT Trophy watch list ... preseason All-ACC ... Athlon Sports fourth-team preseason All-American ... Phil Steele fourth-team preseason All-American ... Phil Steele firstteam preseason All-ACC. Bednarik preseason watch list ... Nagurski preaseason watch list ... Thorpe preseason watch list ... Lott IMPACT Trophy watch list ... preseason All-ACC ... Athlon Sports fourth-team preseason All-American ... Phil Steele fourth-team preseason All-American ... Phil Steele first-team preseason All-ACC. 2015 - USA Today All-American second-team ... Sports Illustrated All-American honorable mention ... College Sports Madness All-American second-team ... All-ACC first-team ... All-ACC Coaches second-team ... Touchdown Club of Richmond's defensive back of the year ... Bednarik Award preseason watch list ... Bronko Nagurski Trophy preseason watch list ... Thorpe Award preseason watch list ... preseason All-ACC ... Phil Steele preseason fourth-team All-American ... Athlon Sports preseason third-team All-American ... first-team Phil Steele preseason All-ACC ... first-team Athlon Sports preseason All-ACC. 2014-Scout.com National Defensive Rookie of the Year ... FWAA Freshman All-American ... Scout. com Freshman All-American ... ESPN.com Freshman All-American ... Sporting News True Freshman All-American ... USA Today Freshman All-American ... Phil Steele Freshman All-American ... 247Sports True Freshman All-American ... ACC Defensive Rookie of the Year ... ACC Coaches Defensive Rookie of the Year ... All-ACC second-team ... All-ACC Coaches second-team ... VaSID Defensive Rookie of the Year ... ECAC National Co-Rookie of the Year ... ECAC All-Star ... Phil Steele second-team All-ACC ... VaSID second-team all-state ... USA Today midseason Top-5 freshman list ... Phil Steele midseason All-ACC second-team.

AT VIRGINIA

2017 - Has started all 12 of UVA's games ... recorded 12 tackles in a season-opening win against William & Mary ... notched 12 tackles against Indiana, six of which were solo stops ... made nine stops against UConn ... led UVA with 10 tackles, eight of which were solo, in road win at Boise State ... also collected one tackle for a loss of three yards ... was named ACC Defensive Back of the Week after making eight tackles and adding a 'pick-6' against Duke ... his 58-yard interception return for a touchdown marked his first collegiate score and the longest interception return of his career ... was named ACC Defensive Back of the Week for the second week in a row after collecting 10 tackles in a road win at North Carolina ... made 13 tackles and 0.5 tackles for loss against Boston College ... led UVA with nine tackles and one interception at Pitt ... made four stops and 0.5 tackles for loss against Georgia Tech ... intercepted his ninth career pass and returned it 13 yards against the Yellow Jackets ... made nine tackles and broke up a pass at Louisville ... made eight stops and one interception at No. 2 Miami ... notched a career-high 17 tackles against Virginia Tech. 2016 - Started all 12 of UVA's games ... finished season No. 2 in the ACC and No. 9 in the nation with 10.0 tackles per game ... finished the season No. 1 in the ACC and No. 11 in the nation with 5.8 solo tackles per game ... recorded seven tackles in the season opener against Richmond ... shared the team lead with nine tackles at then-No. 24 Oregon ... at UConn shared the team lead for the second game in a row with Micah Kiser with 11 tackles, eight of which were solo stops ... led UVA with 12 tackles against Central Michigan ... made seven stops and his first interception of the season at Duke in the ACC opener ... his interception against the Blue Devils was one of five by the Cavaliers on the day, tying a team record that has been reached 10 times ... set a new career high with 16 tackles against Pitt ... his 16

stops against the Panthers gave him 300 for his career, making him the third-fastest Cavalier to reach the milestone and the fastest defensive back ... led UVA with 13 tackles and one TFL against then-No. 22 North Carolina ... made eight tackles, broke up two passes and intercepted one against then-No. 5 Louisville ... returned his third guarter interception 30 yards ... made seven tackles at Wake Forest ... made six tackles at Georgia Tech ... was second on the team with 12 stops at Virginia Tech in the season finale. 2015 - Started all 12 of UVA's games ... finished the season No. 2 in the ACC and No. 22 in the nation with 9.6 tackles per game ... it's the second year in a row he finished No. 2 in the ACC in tackles ... registered double-digit tackles in seven of UVA's 12 games ... led UVA with 38 tackles on passing plays ... recorded 76 tackles on rushing plays ... along with teammate Micah Kiser, became the only teammates in all 10 FBS conferences to finish the regular season ranked No. 1 and No. 2 in tackles in their respective leagues ... along with Kiser, became the first UVA set of sophomores to be named first-team All-ACC since Terry Kirby and Chris Slade in 1990 ... tallied 10 tackles and one tackle for loss at No. 13 UCLA ... made eight stops against No. 9 Notre Dame ... made seven tackles against William & Mary ... made seven tackles and recovered a fumble at Pitt ... led UVA with 12 tackles in UVA's win over Syracuse that went three overtimes ... six of his tackles were solo against the Orange ... named the team's defensive player of the game against North Carolina when he led the Cavaliers with 12 tackles and one interception ... he forced a fumble also against the Tar Heels ... seven of his tackles at North Carolina were solo stops ... named ACC Defensive Back of the Week after posting a game-high 15 tackles against Georgia Tech ... eight of his stops against the Yellow Jackets were solo and he broke up two passes ... his second pass breakup came on a fourth down opportunity for Georgia Tech with 1:06 left and solidified the win ... seven of his 15 tackles against Georgia Tech came in the fourth quarter ... tallied five tackles at Miami ... led UVA with 14 tackles, nine of which were solo, at Louisville ... tallied 11 tackles in a win over Duke ... six of his stops against the Blue Devils were solo tackles ... tied for the team lead with 10 tackles in the season finale against Virginia Tech. 2014- One of four true freshmen to see playing time and one of two to start at least one game ... one of 10 cavaliers to start all 12 games ... was the first UVA true freshman to start a season opener at one of the two safety positions since Tony Blount did so at Washington on Sept. 11, 1976 ... finished the regular season No. 2 in the ACC and No. 12 nationally with 123 tackles ... broke UVA's freshman record for tackles that was previously held by Ahmad Brooks' 117 tackles in 2003 ... led the nation's freshmen with 123 tackles ... tied for the team lead with three interceptions (Richmond, UNC, Miami) ... led UVA with 79 tackles on rushing plays ... finished rookie campaign tied with Jamie Sharper (1996) for No. 10 in the UVA record book for tackles in a season ... one of two freshmen in the nation to led his team in tackles (NC State's Jerod Fernandez) ... recorded nine tackles in his collegiate debut against UCLA ... made seven combined tackles, broke up two passes, and made first collegiate pick against Richmond ... recorded nine total tackles and one broken up pass against No. 21 Louisville ... had a total of eight tackles at BYU ... led the team with 13 combined tackles in a victory over Kent State ... set a career high and set the team's season high with 15 tackles in a win over Pitt ... made nine tackles at Duke ... recorded six total tackles and the only interception against the Tar Heels ... led the team with 13 combined stops at Georgia Tech ... led the team again with 13 total tackles at No. 2 Florida State ... had seven tackles and had returned an interception for six yards in a win over Miami ... led the team with a total 14 stops including one sack in the season finale at Virginia Tech ... earned first letter.

HIGH SCHOOL AND PERSONAL

Played safety and wide receiver at Bayside High School for former head coach Darnell Moore and current head coach Jon White ... named Tom Lemming's Co-Defensive Player of the Year with fellow UVA recruit Andrew Brown ... *Parade* All-America honorable mention ... ESPN 300 recruit ... Rivals.com's No. 5 recruit ... 247Sports.com's No.

a ESPN 300 recruit ... Rivais.com's No. 5 recruit ... 24/Sports.com's No. 8 recruit ... ESPN.com's No. 10 recruit ... ESPN.com's No. 3 recruit in the Commonwealth of Virginia ... No. 1 safety recruit in the nation according to ESPN.com, Rivals.com, Scout.com and 247Sports.com ... rated a five-star recruit according to ESPN.com, Rivals.com, Scout.com and

2017 VIRGINIA FOOTBALL

247sports.com ... Under Armour first-team All-American ... MaxPreps. com second-team All-American ... second-team USA Today All-USA ... Beach District co-Defensive Player of the Year ... Virginian-Pilot All-Tidewater first-team at safety ... rarely thrown at on defense and had 118 tackles in 2013 ... played four positions on offensive (QB, RB, TE, WR) as a senior and piled up 1,116 all-purpose yards ... took part in Nike's The Opening in Beaverton, Ore. during the summer of 2013 and 2012 ... was one of three Class of 2014 recruits to take part in Nike's The Opening in 2012 ... appeared in the 2014 Under Armour All-America game at Tropicana Field in St. Petersburg, Fla. ... also played in the Chesapeake Bowl ... made 111 tackles and five interceptions as a junior ... son of Kevin Blanding and Cory Lee ... father Kevin played football at NCAA Division II Glenville State (W.V.) for current Arizona football head coach Rich Rodriguez ... has two older sisters, Jordan Lee and Myki Lee ... sister Jordan Lee currently serves in the Navy aboard the USS Oscar Austin, an Arleigh Burke-class destroyer ... mother, Cory Lee, named him after the 1989 film titled "The Mighty Quinn"... has an affinity for colorful socks ... majoring in sociology.

| BLAND | ING DE | FENS | SIVEL | Y | | | | | | | |
|--------|--------|------|-------|------|-------|-----|----|----|-----|--------|-----|
| Year | G/GS | S | A | Tot. | TFL | QBS | FR | FC | PBU | Int | BIK |
| 2014 | 12/12 | 60 | 63 | 123 | 2.5-7 | 1-1 | 0 | 0 | 6 | 3-6 | 0 |
| 2015 | 12/12 | 68 | 47 | 115 | 1.0-4 | 0-0 | 1 | 1 | 3 | 1-0 | 0 |
| 2016 | 12/12 | 70 | 50 | 120 | 2.0-7 | 0-0 | 1 | 0 | 6 | 2-30 | 0 |
| 2017 | 12/12 | 54 | 67 | 121 | 3.5-7 | 0-0 | 0 | 0 | 2 | 4-72 | 0 |
| Career | 48/48 | 252 | 227 | 479 | 9-25 | 1-1 | 2 | 1 | 17 | 10-108 | 0 |

29 JOEY BLOUNT



Free Safety • 6-2 • 180 • Freshman Fayetteville, Ga. • Landmark Christian

JOEY BLOUNT'S CAREER HIGHS

Tackles: 10 vs. Boston College, Oct. 21, 2017 Passes Broken Up: 1 at Pittsburgh, Oct. 28, 2017

AT VIRGINIA

2017 - Has appeared in all 12 of UVA's games with one start ... one of 17 UVA true freshmen to play ... has seen most of his time on special teams ... made collegiate debut against William & Mary on punt coverage ... recorded first career tackle against Indiana ... made another stop against UConn ... made two stops at Boise State ... made one stop at North Carolina ... notched a career-high 10 tackles against Boston College, seeing most of the second half on defense ... made his first collegiate start at Pitt, filling in at cornerback for the injured Juan Thornhill ... made two stops at Pitt and broke up a pass ... made three tackles on special teams against Georgia Tech ... made two special teams tackles at Louisville ... made five tackles at No. 2 Miami.

HIGH SCHOOL AND PERSONAL

Played safety and quarterback at Landmark Christian School for head coach Wayne Brantley ... GHSA first-team all-region on defense and first-team all-state Single A on defense ... Fulton County first-team all-county (all classifications) on defense ... Georgia Sports Writers Association second-team all-state Class A on defense ... first-team All-Metro ... was 77-of-138 passing for 972 yards and seven touchdowns in 2016 ... rushed 75 times for 438 yards and nine touchdowns as a senior ... made 70 tackles with five tackles for a loss and five interceptions ... scored two defensive touchdowns in 2016 ... in 2015, made 30 receptions for 509 yards and seven touchdowns ... returned 11 kick returns for 167 yards and one score ... also carried nine times as a junior for 55 yards ... snatched four interceptions in 2015 and returned one for a touchdown ... captain on the football and soccer teams ... also plays basketball and soccer at Landmark Christian ... High Honors student and a member of the National Honor Society and the Beta

Club ... dad, Tony, was a safety for Virginia from 1976-79 and owns the 11th-longest interception return (63) in program history ... rated a three-star recruit by 247Sports.com ... rated a two-star recruit by ESPN.com and Rivals.com.



AT VIRGINIA

2017 - Has appeared in eight of UVA's 12 games ... made his collegiate debut at Boise State ... made first career tackle against Boston College ... one of 17 UVA true freshmen to play.

HIGH SCHOOL AND PERSONAL

Played wide receiver and cornerback at William Fleming High School for head coach Bobby Martin ... spent 2016 as a prep year playing for John Shuman at Fork Union Military Academy ... helped Fork Union to an 8-2 postgraduate season in 2016 ... made three interceptions at Fork Union and returned one for an interception ... appeared in only three games as senior at William Fleming in 2015 after suffering a season-ending injury three games into the season ... caught eight passes for 118 yards and a touchdown, while also returning an interception for a touchdown in 2015 ... son of James and LaRhonda Bratton ... has one brother, Marcus and one sister, Jerika ... brother, Macrus, was a four-year letterwinner in football at Virginia-Wise and now plays professionally in Austria ... former high school teammate with current Cavalier wide receiver Warren Craft ... rated a three-star recruit by ESPN.com ... rated a two-star recruit by 247Sports.com.



AT VIRGINIA

2017 - Did not appear in any games. **2016** - Did not appear in any games ... missed entire season with an injury.

HIGH SCHOOL AND PERSONAL

Played defensive end, linebacker and tight end at Centreville High School for head coach Chris Haddock ... rated a three-star recruit according to ESPN.com and 247sports ... rated a two-star recruit by Rivals.com and Scout.com ... recorded 49 tackles and 4.5 sacks as a senior in 2015 ... named VHSL Group 6A second-team all-state at defensive end ... also played basketball at Centreville ... son of Nathan and Angela Brooks ... has two brothers, Caleb and Gabriel ... member of Northern Virginia Church of Christ and is involved with Camp Hope for Kids.

9 ANDREW BROWN

Defensive End • 6-4 • 285 • Senior Chesapeake, Va. • Oscar Smith HS

ANDREW BROWN'S CAREER HIGHS

Tackles: 8 vs. Georgia Tech, Nov. 4, 2017 Passes Broken Up: 2 at Louisville, Nov. 14, 2015 Tackles for Loss: 3.5 at UConn, Sept. 17, 2016 Sacks: 1.0, nine times, last at Pitt, Oct. 28, 2017 Forced Fumble: 1, vs. Indiana, Sept. 9, 2017

HONORS

2017 - Senior Bowl Watch List ... Athlon Sports preseason fourth-team All-ACC. **2016** - VaSID all-state second-team. **2015** - Phil Steele preseason third-team All-ACC. **2014** - Phil Steele preseason fourth-team All-ACC.

AT VIRGINIA

2017 - Has started all 12 of UVA's games ... made six tackles, 2.0 tackles for loss and caused a fumble against Indiana ... made one stop against UConn ... made two tackles at Boise State, including one sack for a loss of seven yards ... made two tackles in win over Duke ... recorded four tackles and 1.0 tackle for a loss at North Carolina ... made three stops against Boston College ... made five tackles, three of which were tackles for loss at Pitt ... had huge third-down sack for a 10-yard loss against the Panthers ... made eight stops and 1.5 tackles for a loss against Georgia Tech ... added a 0.5 sack against the Yellow Jackets, teaming up with Juan Thornhill to force a fourth and 15 on Georgia Tech's final drive ... made three stops at Louisville ... made three tackles and 0.5 sack at No. 2 Miami ... made five stops against Virginia Tech. 2016 - Appeared in all 12 of UVA's games with 10 starts ... led UVA with 13.0 tackles for a loss and was second on the team with 6.0 sacks ... recorded a career-high seven tackles against the Richmond in the season opener ... made one tackle at then-No. 24 Oregon ... led UVA with 3.5 TFLs at UConn ... also made seven tackles, had 1.0 sackes and broke up a pass against the Huskies ... made two tackles against Central Michigan, including one sack ... made three tackles in the first half against Duke before leaving with an injury ... made one stop and it was for a loss against Pitt ... also broke up a pass against the Panthers ... made three tackles and one sack against then-No. 22 North Carolina ... made five tackles with one sack against then-No. 5 Louisville ... made three tackles and collected one sack at Wake Forest ... made five tackles with 2.5 tackles for loss and a sack against Miami ... made two tackles at Georgia Tech, both of which were for a loss. 2015 - Appeared in 10 of UVA's 12 games ... saw time at defensive tackle at No. 13 UCLA ... made one stop against No. 9 Notre Dame ... made first career start against William & Mary ... made two tackles and 0.5 tackles for loss at North Carolina ... credited with a quarterback hurry at Miami ... credited with two pass breakups at the line of scrimmage at Louisville ... also credited with two quarterback hurries ... recorded his first career sack against Duke ... his sack of Duke quarterback Parker Boehme was for a loss of seven yards late in the fourth guarter of an eight-point UVA win. 2014 - One of four true freshman to see playing time ... played in six of Virginia's 12 games, including the final four games of the season ... made collegiate debut against Richmond and picked up his first career tackle ... also saw time against Kent State, at Georgia Tech, at Florida State, vs. Miami and at Virginia Tech ... made one tackle for loss against Kent State ... recorded one unassisted stop at Georgia Tech ... made a stop at Virginia Tech ... slowed at the start of season due to a shoulder injury in fall camp ... enrolled in January in time to participate in spring practice ... missed second half of spring due to foot injury.



HIGH SCHOOL AND PERSONAL

Defensive tackle at Oscar Smith High School in Chesapeake for head coach Richard Morgan ... 2013 Gatorade National Player of the Year ... presented the Gatorade National Player of the Year award by former UVA All-American Tiki Barber during a surprise assembly ... attended the 2014 ESPYS as the Gatorade National Player of the Year ... named Tom Lemming's Co-Defensive Player of the Year ... Parade All-America first-team ... ESPN 300 recruit ... ESPN.com's No. 5 recruit ... ESPN.com's No. 1 recruit in the Commonwealth of Virginia ... No. 1 defensive tackle recruit in the nation ... rated a five-star recruit according to ESPN. com, Rivals.com, Scout.com and 247sports.com ... Under Armour firstteam All-American ... took part in Nike's The Opening in Beaverton, Ore. during the summer of 2013 ... USA Today All-USA first-team ... all-state first-team ... Virginian-Pilot All-Tidewater Player of the Year ... MaxPreps.com first team All-American ... led Oscar Smith to the 2013 VHSL 6A state championship game with 93 tackles, 30 for a loss, 18 sacks and forced nine fumbles ... appeared in the 2014 Under Armour All-America game at Tropicana Field in St. Petersburg, Florida ... also played in the Chesapeake Bowl ... a 2012 USA Today All-USA first-team selection after making 83 tackles and 11 sacks as a junior at Oscar Smith ... spent freshman and sophomore seasons at Indian River High School in Chesapeake ... son of Andrew Brown and Sonia Carter ... has an older sister, Kayla ... devoted member of his church community and volunteered locally at youth football camps ... majoring in American studies.

| BROWN | I DEFEN | ISIVI | ELY | | | | | | | | |
|--------|---------|-------|-----|------|-------|-------|----|----|-----|-----|-----|
| Year | G/GS | S | Α | Tot. | TFL | QBS | FR | FC | PBU | Int | BIK |
| 2014 | 6/0 | 2 | 2 | 4 | 0.5-1 | 0 | 0 | 0 | 0 | 0 | 0 |
| 2015 | 10/1 | 3 | 3 | 6 | 2.5-8 | 1-7 | 0 | 0 | 2 | 0 | 0 |
| 2016 | 12/10 | 19 | 19 | 38 | 13-50 | 6-31 | 1 | 0 | 2 | 0 | 0 |
| 2017 | 12/12 | 16 | 26 | 42 | 9-32 | 3-21 | 0 | 1 | 0 | 0 | 0 |
| Career | 40/23 | 40 | 50 | 90 | 25-91 | 10-59 | 1 | 1 | 4 | 0 | 0 |

43 ELLIOTT BROWN



Outside Linebacker • 6-6 • 225 • Freshman Odenton, Md. • Flowers HS/Taft School

ELLIOTT BROWN'S CAREER HIGHS

Tackles: 1 two times, last at North Carolina, Oct. 14, 2017 Sacks: 0.5 at Boise State, Sept. 22, 2017 Tackles for Loss: 0.5 two times, last at North Carolina, Oct. 14, 2017 Blocked Punts: 1 at Pittsburgh, Oct. 28, 2017

AT VIRGINIA

2017 - Has appeared in nine of UVA's 12 games ... one of 17 UVA true freshmen to play ... made collegiate debut on defense against UConn ... shared a half sack with Charles Snowden at Boise State ... it was his first career sack tackle ... shared a tackle for loss at North Carolina with Charles Snowden ... partially blocked a punt at Pitt, which ended up only going 30 yards ... recovered Charles Snowden's blocked punt at No. 2 Miami, which set up a UVA touchdown.

HIGH SCHOOL AND PERSONAL

Played wide receiver at Flowers High School for head coach Kato June ... played wide receiver and linebacker at the Taft School during a postgraduate year in 2016 for head coach Tyler Whitley ... caught 53 passes for 504 yards and five touchdowns for Taft in 2016 ... collected two sacks on defense at Taft ... caught 12 passes for 87 yards and touchdown at Flowers in 2015 ... played basketball, football and ran track at Flowers and Taft ... made all-county in all three sports ... named All-Erickson and All-Founders league at Taft ... a three-star recruit by ESPN.com ... a two-star recruit by Scout.com and 247Sports. com.

PLAYER BIOS

| BROW | N DEFEN | ISIV | ELY | | | | | | | | |
|------|---------|------|-----|------|-----|-------|----|----|-----|-----|-----|
| Year | G/GS | S | Α | Tot. | TFL | QBS | FR | FC | PBU | Int | BIK |
| 2017 | 9/0 | 0 | 2 | 2 | 1-1 | 0.5-0 | 0 | 0 | 0 | 0 | 0 |

50 DRE BRYANT



Outside Linebacker • 6-3 • 225 • RS-Freshman Charlottesville, Va. • Charlottesville HS

AT VIRGINIA

2017 - Did not appear in any games. 2016 - Did not appear in any games.

HIGH SCHOOL AND PERSONAL

Played wide receiver and outside linebacker for head coach Eric Sherry at Charlottesville High School ... was a four-year letterwinner and a three-year starter ... named Charlottesville High School's Student-Athlete of the Year ... MVP of the football team and named second-team All-Jefferson District Defensive All-Purpose ... was a first-team all-conference selection at linebacker ... earned the United States Army Reserve Scholar Athlete Award and the United States Marine Corps Distinguished Athlete Award ... earned the 100 Black Men of Central Virginia Outstanding Academic Achievement Award ... also played basketball as a power forward and was a sprinter, thrower and jumper in track & field ... placed fifth in district in the long jump and third in the high jump ... has done volunteer work as a camp counselor for First Baptist Church and has volunteered at the Habitat for Humanity Store ... is the son of Donald and DeTeasa Gathers ... has an older sister, Samantha Moore, and an older brother Jamaal Williams ... cites former UVA men's basketball player Anthony Gill as one of his biggest role models ... enjoys vibing to J Cole songs, video games and photography.





Defensive Line • 6-4 • 265 • Freshman Knoxville, Tenn. • Knoxville Central HS

AT VIRGINIA 2017 - Did not appear in any games.

HIGH SCHOOL AND PERSONAL

Played defensive end and offensive line at Knoxville Central High School for head coach Bryson Rosser ... made 107 tackles and 16.5 sacks in 2016 ... named a 4A first-team all-state honoree on the defensive line by the Tennessee Sports Writers Association ... a three-star recruit by 247Sports.com ... a two-star recruit by Rivals.com.

16 RICHARD BURNEY

Defensive End • 6-4 • 265 • Sophomore Chesapeake, Va. • Hickory HS

RICHARD BURNEY'S CAREER HIGHS

Receptions: 1 three times, last at Pittsburgh, Oct. 28, 2017 Receiving Yards: 6 at North Carolina, Oct. 14, 2017 Long Reception: 6 at North Carolina, Oct. 14, 2017 Receiving TD: 1 two times, last at Pittsburgh, Oct. 28, 2017 Long Receiving TD: 3 at Duke, Oct. 1, 2016

AT VIRGINIA

2017 - Appeared in all 12 of UVA's games with three starts ... moved to defensive end for the Military Bowl ... made his first collegiate start against Indiana ... caught second career pass at North Carolina for six yards ... caught his second career touchdown pass on a two-yard pass at Pitt. 2016 - Appeared in eight of UVA's 10 games ... injury suffered against then-No. 5 Louisville knocked him out for the rest of the season ... also saw time as the long snapper on punts ... scored two points against Central Michigan on a two-point conversion rush ... tallied his first career touchdown and reception on the same play at Duke in the ACC opener on a three-yard catch. 2015 - Appeared in three of UVA's 12 games ... made collegiate debut at Pitt on special teams ... missed the Georgia Tech, Miami, Louisville, Duke and Virginia Tech games with an injury ... received a medical hardship.

HIGH SCHOOL AND PERSONAL

Played tight end and defensive end at Hickory High School for head coach Jupiter Wilson ... rated a three-star recruit according to ESPN. com, Rivals.com and 247Sports.com ... a two-star recruit by Scout. com ... All-Conference 10 first-team honoree at tight end in 2013 and 2014 ... played in the 757 All-Star football game on the East team ... also can long snap ... all-region honoree ... named team MVP ... also was a thrower in track and a forward on the basketball team ... son of Richard and Laureen Burney ... has two older sisters, Shauntee Parker and Richelle Dandridge ... father Richard was a tight end and linebacker at Wisconsin from 1977-80 ... played AAU basketball from 2011-14 ... volunteer at the Jim O'Sullivan Football Camp ... majoring in American studies.

| BURNE | Y RECEI | VING | | | | | |
|--------|---------|------|------|------|----|----|-----|
| Year | G/GS | No. | Yds. | Avg. | LP | TD | YPG |
| 2015 | 3/0 | 0 | 0 | 0 | 0 | 0 | 0 |
| 2016 | 8/0 | 1 | 3 | 3.0 | 3 | 1 | 0.4 |
| 2017 | 12/3 | 2 | 8 | 4.0 | 6 | 1 | 0.7 |
| Career | 23/3 | 3 | 11 | 3.7 | 6 | 2 | 0.5 |



94 RIAH (RYE-UH) BURTON



Cornerback • 6-1 • 180 • Freshman New Castle, Del. • William Penn HS

AT VIRGINIA

2017 - Did not appear in any games.

HIGH SCHOOL AND PERSONAL

A January early enrollee who participated in spring practice ... played wide receiver, quarterback and defensive back at William Penn High School for head coach Marvin Dooley ... DIFCA first-team all-state honoree in 2016 as a defensive back ... caught 12 passes for 188 yards and two touchdowns as a junior in 2015 made 20 tackles, defended nine passes and recorded two interceptions as a sophomore on William Penn's 12-0 state championship team in 2014 ... as a junior he made four interceptions and 36 tackles with 23 passes defended in 2015 ... member of William Penn's state champion 4x100 relay team in 2015... a three-star recruit by 247Sports.com... a two star recruit by ESPN.com, Rivals.com and Scout.com... Father, Frank, was a defensive back and wide receiver at Delaware State.

46 EVAN BUTTS



Tight End • 6-4 • 250 • Junior Springfield, Pa. • Episcopal Academy

EVAN BUTTS'S CAREER HIGHS

Receptions: 6 vs. Indiana, Sept. 9, 2017 Receiving Yards: 54 vs. Indiana, Sept. 9, 2017 Long Reception: 28 at UCLA, Sept. 5, 2015 Receiving TD: 1, six times, last at Louisville, Nov. 11, 2017 Long Receiving TD: 25 at Louisville, Nov. 11, 2017

AT VIRGINIA

2017 - Appeared in all 12 of UVA's games with two starts ... made two catches for nine yards in season-opening win against William & Mary ... caught a career-high six passes for 54 yards against Indiana ... recorded four catches for 43 yards in road win at Boise State ... made one catch for five yards in home win against Duke ... caught three passes for 33 yards and one score at North Carolina ... made three catches for 22 yards against Boston College ... caught four passes for 31 yards at Pitt ... caught two passes for 29 yards at Louisville, including a 25-yard touchdown pass ... made two catches for 21 yards at No. 2 Miami ... made three catches for nine yards against Virginia Tech. 2016 - Appeared in eight of UVA's 10 games ... missed the season's final four games after suffering a lower-extremity injury ... made one catch for eight yards against Richmond in the season opener ... made two catches for 13 yards at then-No. 24 Oregon ... made one catch for seven yards against Duke ... caught his first touchdown pass of the season on a trick play against then-No. 22 North Carolina ... on a 29-yard field goal setup, seven Cavaliers flushed left with Butts as the snapper who hiked the ball to Matt Johns on the left boundary and slipped into the end zone to record the 11-yard scoring strike ... caught one pass for four yards against then-No. 5 Louisville ... missed the Wake Forest and Miami games with an injury. 2015 - Appeared in all 12 of UVA's games with five starts ... made collegiate debut at No. 13 UCLA and recorded two catches for 42 yards ... caught first career touchdown on a two-yard pass from Matt Johns against No. 9 Notre Dame ... caught four passes for 48 yards against Georgia Tech ... recorded two receptions for 29 yards at Miami, both of which went for first downs ... caught one pass for a two-yard touchdown at Louisville, the first of four touchdown passes Matt Johns threw against the Cardinals ... caught one pass for 15 yards and a touchdown against Duke ... his touchdown reception against the Blue Devils came on a throw from Olamide Zaccheaus via an option on a wide receiver pass ... caught two passes for 25 yards against Virginia Tech ... named to the ACC Academic Honor Roll. **2014** - Redshirted season ... recognized on the ACC Academic Honor Roll

HIGH SCHOOL AND PERSONAL

Played tight end and defensive end at Episcopal Academy for head coach Todd Fairlie ... also was the team long snapper ... rated a three-star recruit according to ESPN.com, Rivals.com, Scout.com and 247Sports ... helped Episcopal to an 8-3 record and a third-place finish in the Inter-Academic League ... broke an Episcopal Academy season record with 813 receiving yards in 2013 ... averaged 19.36 yards per catch in 2013 ... scored eight touchdowns in 2013 ... was first-team All-Delco and All-Inter-Ac at tight end ... also was an All-Inter-Ac defensive end first team honoree with 15 tackles for loss and seven sacks, forcing five fumbles ... helped lead Episcopal Academy to its first outright Inter-Ac title since 1982 ... also played varsity basketball at Episcopal Academy ... early in high school career played baseball and grew up playing lacrosse ... older brother Jake played one season of football at Division III Williams College ... majoring in psychology.

| BUTT | S RECEI | /ING | | | | | |
|-------|---------|------|------|------|----|----|------|
| Year | G/GS | No. | Yds. | Avg. | LP | TD | YPG |
| 2015 | 12/5 | 16 | 182 | 11.4 | 28 | 3 | 15.2 |
| 2016 | 8/0 | 7 | 46 | 6.6 | 11 | 1 | 5.8 |
| 2017 | 12/2 | 30 | 256 | 8.5 | 25 | 2 | 21.3 |
| Caree | r 32/7 | 53 | 484 | 9.1 | 28 | 6 | 15.1 |

TOMMY CHRIST



Defensive Line • 6-5 • 280 • Freshman Sterling, Va. • Dominion HS

AT VIRGINIA

2017 - Did not appear in any games.

HIGH SCHOOL AND PERSONAL

Played defensive and offensive line at Dominion High School for head coach Karl Buckwalter ... earned first-team VHSL Group 4A all-state honors on the offensive and defensive line ... USA Today Virginia firstteam on the offensive line ... 2016 Conference 21-B Defensive Player of the Year ... first-team Washington, D.C., All-Met on the offensive line ... All-Loudon County Defensive Player of the Year ... on defense, made 79 tackles and posted 13 sacks in 2016 ... forced four fumbles, recovered three fumbles and broke up nine passes ... also collected one interception in 2016 ... son of Mike and Lori Christ ... father, Mike, played football at the Naval Academy ... has three brothers, Mike, Matt and Jimmy ... has two sisters, Jackie and Katie ... older brother, Mike, is a defensive lineman at Monmouth ... older brother, Matt, is an offensive lineman at Virginia Tech ... uncle, Tim Christ, was an offensive lineman at Rutgers and signed as an undrafted free agent with the Philadelphia Eagles ... rated a three-star recruit by ESPN.com, Rivals.com, 247Sports. com and Scout.com.

47 LESTER COLEMAN

Punter • 6-5 • 225 • Junior Martinsville, Va. • Woodberry Forest School

LESTER COLEMAN'S CAREER HIGHS

Punts: 8 four times, last vs. Virginia Tech, Nov. 24, 2017 Punt Yards: 406 vs. UConn, Sept. 16, 2017 Punt Avg: 52.3 vs. Boston College, Oct. 21, 2017 Long Punt: 63 two times, last vs. Georgia Tech, Nov. 4, 2017 Punts Inside the 20: 5 vs. Boston College, Oct. 21, 2017 Punts Inside the 10: 3 vs. Boston College, Oct. 21, 2017

HONORS

2017 - All-ACC second-team.

AT VIRGINIA

2017 - Has appeared in all 12 of UVA's games ... made collegiate debut against William & Mary where he punted four times with an average of 43.8 yards per punt ... dropped two inside the 20 against the Tribe and connected on a long of 63 yards ... punted nine times against Indiana, dropping two inside the 20 ... punted once for 51 yards against UConn ... punted five times at Boise State with two that landed inside the 20 ... booted a game long punt of 60 yards ... punted eight times for an average of 50.8 yards per punt against Duke ... three of his punts went inside the 20, while booted a long of 62 yards ... punted six times at UNC with a long of 62 yards and dropped two inside the 20 yard line against the Tar Heels ... his 52.3 yards per punt against Boston College set a UVA single-game record, breaking Ryan Weigand's (51.6) mark in 2007 at Wyoming ... over seven punts against the Eagles he booted five inside the 20 with a long of 60 ... booted four punts for an average of 45.5 yards per punt at Pitt ... connected on a long of 50 yards on one punt and put three inside the 20 against the Panthers ... booted eight balls for an averaged of 46 yards against Georgia Tech, including tying a career long with a 63 punt ... he also dropped four punts inside the 20 against the Yellow Jackets and three inside the 10, two of which were inside the five ... his 58-yard fourth guarter punt to the threeyard line set up a UVA defensive stand that resulted in a safety against Georgia Tech ... punted eight times with an average of 44.2 yards per punt at Louisville ... he booted a long of 52 and dropped one inside the 20 ... punted four times with three inside the 20 at No. 2 Miami ... punted seven times for an average of 43.9 per punt against Virginia Tech with a long of 55. 2016 - Did not appear in any games. 2015 - Did not appear in any games ... named to the ACC Academic Honor Roll. 2014 - Redshirted season.

HIGH SCHOOL AND PERSONAL

A punter and tight end at the Woodberry Forest School for head coach Clint Alexander ... did not punt until senior year in high school ... firstteam all-state and all-prep as a punter ... named first-team All-Scrimmage Play at punter ... averaged 36.0 yards per punt and pinned 12 of his 20 punts inside the 20 yard line ... four punts were downed inside the five yard line ... also played basketball and tennis at Woodberry Forest ... spent freshman and sophomore years at the Carlisle School where he played basketball and tennis ... was a first-team all-state (Division III) in tennis as a sophomore ... was on the Honor Council as a freshman at the Carlisle School ... honored with the 2012 Hugh O'Brian Youth Leadership Ambassador award ... involved in Martinsville's Teen Opposing Poverty initiative where they help feed and clothe those in poverty ... son of James and Beverley Coleman ... has an older brother, James, who was a punter on the UVA football team from 2012-15 and at Western Michigan in 2016 ... has a younger sister, Anne ... majoring in economics.

| COLEN | MAN PU | NTIN | G | | | | | | |
|-------|--------|------|------|------|----|-------------|-----|-----|--|
| Year | G/GS | No. | Yds. | Avg. | ΤВ | 50 + | 120 | l10 | |
| 2017 | 12/0 | 71 | 3123 | 44.0 | 8 | 23 | 28 | 15 | |



Outside Linebacker • 6-1 • 230 • Junior Richmond, Va. • Fork Union Military Academy

MALCOLM COOK'S CAREER HIGHS

17 MALCOLM

COOK

Tackles: 13 vs. William & Mary, Sept. 2, 2017 Tackles for Loss: 1.0 three times, last vs. UConn, Sept. 16, 2017 Sacks: 1.0 vs. William & Mary, Sept. 2, 2017

AT VIRGINIA

2017 - Appeared in eight of UVA's 12 games with five starts ... missed the Boise State, Duke, North Carolina and Boston College games with an injury ... made first collegiate start against William & Mary and led UVA with 13 tackles and his first career sack ... made five stops against Indiana ... made five tackles and one tackle for loss against UConn ... returned to action at Pitt after missing four games and made two tackles ... made six stops against Georgia Tech ... made five stops and shared a sack with Jordan Mack of Lamar Jackson at Louisville ... made one tackle at No. 2 Miami ... made two tackles against Virginia Tech. 2016 - Missed entire season with a medical condition ... signaled in defensive plays in all games from the sidelines ... granted a sixth year by the NCAA and ACC. 2015 - Appeared in three of Virginia's 12 games ... saw time in the first three games of the season (UCLA, Notre Dame, William & Mary) before suffering a season-ending injury ... saw most of his time on special teams ... made three tackles ... made one tackle on defense at No. 13 UCLA. 2014 - Appeared in three of Virginia's 12 games ... made collegiate debut at No. 2 Florida State and recorded one tackle ... also saw time on special teams against Miami and at Virginia Tech ... slowed by an injury from fall camp. 2013 - Did not appear in any games ... redshirted season ... named UVA's Defensive Scout Player of the Week for the Georgia Tech game.

HIGH SCHOOL AND PERSONAL

Played safety for head coach Captain Brian Hurlocker at Fork Union Military Academy, playing for the high school team ... was an All-Prep League and Virginia Prep/Rivals.com All-State honoree ... made 96 tackles and intercepted nine passes, four of which he returned for touchdowns ... amassed 369 interception yards ... had a 100-yard interception for a touchdown against St. Christopher's ... returned two interceptions for touchdowns against Georgetown Prep ... scored a receiving touchdown against Liberty Christian in the VIS Division 1 State Championship game ... caused three fumbles during the season ... caught four passes for 59 yards ... spent first three years of high school at Armstrong High School in Richmond where he also played quarterback ... made 67 tackles and had seven interceptions at Armstrong in 2011 ... returned five of his interceptions at Armstrong in 2011 for touchdowns ... a four-star player by 247Sports ... a three-star player by Rivals.com, Scout.com and ESPN.com ... ranked the No. 27 safety in the nation by 247Sports ... ranked the No. 13 prospect in Virginia by the Roanoke Times ... graduated with a degree in education.

| COOK | DEFEN. | SIVE | ZΥ | | | | | | | | |
|--------|--------|------|----|------|--------|-------|----|----|-----|-----|-----|
| Year | G/GS | S | Α | Tot. | TFL | QBS | FR | FC | PBU | Int | BIK |
| 2014 | 3/0 | 1 | 0 | 1 | 0 | 0 | 0 | 0 | 0 | 0 | 0 |
| 2015 | 3/0 | 1 | 2 | 3 | 0 | 0 | 0 | 0 | 0 | 0 | 0 |
| 2017 | 8/5 | 18 | 21 | 39 | 3.5-10 | 1.5-7 | 0 | 0 | 0 | 0 | 0 |
| Career | 14/5 | 20 | 23 | 43 | 3.5-10 | 1.5-7 | 0 | 0 | 0 | 0 | 0 |

44 TANNER COWLEY

Tight End • 6-4 • 235 • Sophomore Manasquan, N.J. • Manasquan HS

TANNER COWLEY'S CAREER HIGHS

Receptions: 1 two times, last vs. Virginia Tech, Nov. 24, 2017 **Receiving Yards:** 9 vs. Virginia Tech, Nov. 24, 2017 **Long Reception:** 9 vs. Virginia Tech, Nov. 24, 2017

AT VIRGINIA

2017 - Has appeared in all 12 of UVA's games with eight starts ... made first collegiate start against Indiana ... caught first collegiate pass for seven yards and a first down against Georgia Tech ... made one catch for nine yards and a first down against Virginia Tech. **2016** - Appeared in eight of UVA's 12 games ... made collegiate debut against Richmond in the season opener ... did not appear in the Central Michigan, Pitt, North Carolina and Louisville games **2015** - Redshirted season ... named to the ACC Academic Honor Roll.

HIGH SCHOOL AND PERSONAL

Played outside linebacker and tight end at Manasquan High School for head coach Jay Price ... rated a three-star recruit according to ESPN. com, Scout.com and 247Sports ... a two-star recruit by Rivals.com ... All-Class A Central first-team ... Coast Star Defensive Player of the Year ... second-team All-Shore ... first-team All-Zone ... accumulated 82 tackles and 10 tackles for a loss in 2013 ... broke up six passes and grabbed one interception ... made 20 catches and six touchdowns while playing tight end ... also plays baseball ... son of Drew and Sandy Cowley ... has two sisters, Shae and Jane ... father, Drew, played football at Southern Connecticut from 1982-83 and at Rowan in 1985 ... sister, Shae, currently plays women's lacrosse at Duquesne ... grandfather, Bill Cowley, Sr., played basketball and baseball at Georgetown in 1952 and at St. Johns from 1953-55 ... uncle, Bill Cowley, Jr., played football at William Patterson in 1983 and baseball at Saint Leo from 1984-86 and with the Pittsburgh Pirates minor league organization from 1987-88 ... on honor roll in 2012, 2013 and 2014 ... volunteered with Restore the Shore to help cleanup after Hurricane Sandy ... volunteered at the Manasquan Recreation Football Camp ... major is undeclared and is currently studying in UVA's College of Arts and Sciences.

| COWL | EY RECE | IVING | | | | | |
|-------|---------|-------|------|------|----|----|-----|
| Year | G/GS | No. | Yds. | Avg. | LP | TD | YPG |
| 2016 | 8/0 | 0 | 0 | 0.0 | 0 | 0 | 0.0 |
| 2017 | 12/8 | 2 | 16 | 8.0 | 9 | 0 | 1.3 |
| Caree | r 20/8 | 2 | 16 | 8.0 | 9 | 0 | 0.8 |



23 WARREN CRAFT

Wide Receiver • 6-2 • 210 • Sophomore Roanoke, Va. • William Fleming HS

WARREN CRAFT'S CAREER HIGHS

Receptions: 3 two times, last vs. UConn, Sept. 16, 2017 Receiving Yards: 50 vs. Pittsburgh, Oct. 15, 2016 Long Reception: 22 vs. Pittsburgh, Oct. 15, 2016 Receiving TD: 1 at Oregon, Sept. 10, 2016 Long Teceiving TD: 6 at Oregon, Sept. 10, 2016

AT VIRGINIA

2017 - Has appeared in five of UVA's 12 games ... missed the UNC, Boston College, Pitt, Georgia Tech, Louisville, Miami and Virginia Tech games with an injury ... caught one pass for 18 yards against William & Mary ... caught one pass for 11 yards against Indiana ... caught three passes for 26 yards against UConn. **2016** - Appeared in four of UVA's 12 games with three starts ... missed the UConn, Central Michigan, North Carolina, Louisville Wake Forest, Miami, Georgia Tech and Virginia Tech games with an injury ... made collegiate debut in the season opener against Richmond and caught two passes for 16 yards ... caught two passes for 23 yards and his first career touchdown at then-No. 24 Oregon ... caught one ball for eight yards at Duke ... made three catches for 50 yards against Pitt with a long of 22 yards **2015** - Did not appear in any games ... redshirted season.

HIGH SCHOOL AND PERSONAL

Played wide receiver and free safety at William Fleming High School for head coach Bobby Martin ... rated a four-star recruit according to ESPN. com ... a three-star recruit by 247Sports.com ... a two-star recruit by Rivals.com and Scout.com ... Roanoke Times All-Timesland Boys Athlete of the Year in 2014-15 ... played football for the first time in 2013 and caught eight passes for 240 yards and three touchdowns in Fleming's season opener at FIUVAnna County ... missed three games with injury in 2013 and still finished his first football season with 30 receptions for 617 yards and seven touchdowns on his way to making second-team All-Group 4A and second-team All-Timesland ... caught 42 passes for 833 yards and eight touchdowns in 2014 ... also rushed eight times for 118 yards and one touchdown ... accumulated 23 tackles and one interception at the free safety position ... also played basketball ... first-team Group 4A all-state and first-team All-Timesland in basketball ... averaged 15.8 points, 6.6 rebounds and shot 49.6 percent from the field as a senior ... was born premature and weighed just 1 pound, 10 ounces ... earned the prestigious B'nai B'rith Award, which is presented annually based on athletics, academics and citizenship ... first William Fleming winner of the B'nai B'rith Award since 1986 ... major is undeclared and is currently studying in UVA's College of Arts and Sciences.

| CRAFT | RECEIN | /ING | | | | | |
|--------|--------|------|------|------|----|----|------|
| Year | G/GS | No. | Yds. | Avg. | LP | TD | YPG |
| 2016 | 4/3 | 8 | 97 | 12.1 | 22 | 1 | 24.3 |
| 2017 | 5/0 | 5 | 55 | 11.0 | 18 | 0 | 11.0 |
| Career | · 9/3 | 13 | 152 | 11.7 | 22 | 1 | 16.9 |



CB/WR • 6-2 • 200 • RS-Freshman Allentown, Pa. • Parkland HS

15 DE'VANTE

CROSS

AT VIRGINIA

2017 - Has appeared in all 12 of UVA's games ... made collegiate debut against William & Mary ... has seen time at wide receiver and on special teams ... made first collegiate catch against UConn for eight yards ... saw time in the wildcat at Boise State and rushed three times for 14 yards, his first career rushing attempts ... rushed once at North Carolina ... rushed once for 13 yards and made one tackle on defense against Boston College ... made one tackle on defense at Pitt. 2016 - Did not appear in any games.

HIGH SCHOOL AND PERSONAL

Played quarterback at Parkland High School for head coach Jim Morgans ... rated a three-star recruit according to ESPN.com, 247sports. com and Scout.com ... rated a two-star recruit according to Rivals.com ... led Parkland to four straight district championships, three as the starting quarterback ... Pennsylvania 2015 Player of the Year ... named the 2015 lehighvalleylive Football Player of the Year ... finished the 2015 season throwing for 2,947 yards on 201-of-345 passing and 26 touchdowns ... the dual-threat guarterback also carried the ball 216 times for 1,385 rushing yards and 19 rushing touchdowns ... born in Raleigh, N.C.

| CROSS | S RUSHII | NG | | | | | | | | | | |
|-------|----------|------|---|------|-----|-----|----|----|-----|-----|-----|--|
| Year | G/GS | No | • | Yds. | Avg | j. | LP | TD | YPG | l | | |
| 2017 | 12/0 | 5 | 5 | 27 | 5. | 4 | 13 | 0 | 2.3 | | | |
| CROSS | S RECEIV | /ING | | | | | | | | | | |
| Year | G/GS | No | • | Yds. | Avg | j. | LP | TD | YPG | i | | |
| 2017 | 12/0 | 1 | | 8 | 8. | 0 | 8 | 0 | 0.7 | , | | |
| CROS | S DEFEN | | | | | | | | | | | |
| Year | G/GS | S | A | Tot. | TFL | QBS | FR | FC | PBU | Int | BIK | |
| 2017 | 12/0 | 2 | 1 | 3 | 0-0 | 0-0 | 0 | 0 | 0 | 0 | 0 | |





Cornerback • 6-3 • 190 • Freshman Winston-Salem, N.C. • Carver HS

AT VIRGINIA

2017 - Appeared three of UVA's first four games before suffering a season-ending injury ... one of 17 UVA true freshmen to play ... made collegiate debut on special teams against William & Mary ... also saw time at cornberback against the Tribe after Tim Harris went down with a season-ending injury in the second half ... made one tacke at Boise State.

HIGH SCHOOL AND PERSONAL

A January early enrollee who participated in spring practice ... played quarterback and defensive back at Carver High School for head coach Germane Crowell, Sr., his father ... four-year varsity letterwinner ... all-state and all-conference player after throwing for more than 2,000 yards and 23 touchdowns ... rushed for 10 scores and 775 yards ...

made 50 tackles and collected three interceptions ... in 2015 made 34 tackles and two interceptions as a junior ... a four-star recruit by ESPN. com ... a three-star recruit by Rivals.com, Scout.com and 247Sports. com ... father was a standout wide receiver at UVA who played for the Cavaliers from 1994-97 ... Crowell, Sr., is ranked No. 6 all-time in the UVA annals with 2,142 receiving yards ... his 969 receiving yards in 1997 still ranks No. 3 in the UVA record books for receiving yards in a season ... the Detroit Lions selected the elder Crowell in the second round, No. 50 overall, in the 1998 NFL Draft ... is also the nephew of former UVA linebacker, Angelo Crowell (1999-2002), a third round (94th overall) selection by the Buffalo Bills in the 2003 NFL Draft.

CROWELL DEFENSIVELY



Crozet, Va. • Western Albemarle HS

AT VIRGINIA

2017 - Moved to tight end during the season and appeared in one of UVA's 12 games ... made collegiate debut against Virginia Tech. 2016 - Did not appear in any games ... switched from defensive line to offensive line in the spring.

HIGH SCHOOL AND PERSONAL

Played defensive end at Western Albemarle High School for head coach Ed Redmond ... rated a three-star recruit according to ESPN. com and 247sports ... rated a two-star recruit by Rivals.com and Scout. com ... named Conference 29 Defensive Player of the Year in 2015 after posting 57 tackles, including 18.5 tackles for loss and 10 sacks ... a Group 3A first-team all-state selection in 2015 ... he helped Western Albermarle to 31 wins over three seasons (2013-15) ... the 2015 Central Virginia Defensive Player of the Year ... a Group 3A second-team allstate selection in 2014 after leading Western Albermarle to 11 wins and a 3A West regional championship.

| 19 CHUCK DAVIS | |
|--|--|
| | |
| Nide Receiver • 5-10 • 175 • RS-Freshman | |

Fairfax, Va. • Broad Run HS/Fork Union/Nebraska

AT VIRGINIA

2017 - Appeared in one of UVA's 12 games ... made collegiate debut at Boise State. 2016 - Did not appear in any games ... sat out season to serve a year of residence due to the NCAA transfer rule.

PREVIOUS SCHOOL

Participated in spring football at Nebraska in 2016.

HIGH SCHOOL AND PERSONAL

Played defensive back and wide receiver at Broad Run High School for head coach Matt Griffis ... prepped the 2015 season at Fork Union Military Academy for head coach John Shuman ... was a four-year starter at Broad Run ... rated a three-star recruit by ESPN.com, 247Sports.com and Scout.com ... rated a two-star recruit by Rivals.com ... first-team all-conference as a sophomore at defensive back ... as a senior was first-team all-conference as a wide receiver and defensive back ... first-

PLAYER BIOS

team all-state defensive back as a senior ... also was a second-team all-region wide receiver as a senior ... holds the Broad Run school record for most receptions in a season, most receiving yards in a season and most touchdowns as a wide receiver in a season ... son of Damon and Tiffany Davis ... has a younger brother, Damon ... enjoys watching movies and reading books in his down time.

89 BRIAN DELANEY



Placekicker • 5-11 • 220 • Freshman Chantilly, Va. • Westfield HS

AT VIRGINIA

2017 - Has appeared in all 12 of UVA's games on kickoffs ... made collegiate debut against William & Mary ... one of 17 UVA true freshmen to play.

HIGH SCHOOL AND PERSONAL

Was a punter and placekicker at Westfield High School for head coach Kyle Simmons ... first-team MaxPreps All-American as a punter ... Under Armour All-American and played in the 2017 Under Armour All-America game at Camping World Stadium ... rated the No. 5 kicker in America by 247Sports.com and helped the Bulldogs to a 13-2 record and a 6A state title in 2016 ... was the VHSL first-team all-state punter and kicker in 2016 ... made 11 field goals in 2015 and averaged 45 yards per punt as a junior ... won the 6A state title, a game played at Scott Stadium ... earned VHSL first-team all-state punter and kicker in 2015 ... 59 of his 81 kickoffs in 2015 went for touchbacks ... rated a three-star recruit by ESPN.com, 247Sports.com and Scout.com ... rated a two-star recruit by Rivals.com ... rated a five-star kicker and a five-star punter by Kohl's Kicking ... rated the No. 1 punter in the country per Kohl's Kicking ... rated the No. 2 kicker by ESPN.com.





Linebacker • 6-5 • 200 • Freshman Winston-Salem, N.C. • Episcopal HS

AT VIRGINIA 2017 - Did not appear in any games.

HIGH SCHOOL AND PERSONAL

Played defensive end at Episcopal for head coach Panos Voulgaris ... earned the Gold Award three years at Episcopal ... was a first-team all-conference and second-team all-state honoree ... earned the Hammer Award for player of the week ... given the Coaches Award ... also played lacrosse and ran the 400m in track ... member of the Dean's List ... enjoys snowboarding.

5 DONI DOWLING



Wide Receiver • 6-1 • 220 • Senior

Richmond, Va. • Varina HS

DONI DOWLING'S CAREER HIGHS

Receptions: 9 at Georgia Tech, Nov. 19, 2016 Receiving Yards: 136 vs. UConn, Sept. 16, 2017 Long Reception: 44 vs. Miami, Nov. 12, 2016 Receiving Touchdowns: 2 two times, last vs. Duke, Oct. 7, 2017 Long Receiving Touchdown: 28 vs. Georgia Tech, Nov. 4, 2017

HONORS

2015 - Named to the ACC Academic Honor Roll. **2014** - Recognized on the ACC Academic Honor Roll.

AT VIRGINIA

2017 - Has appeared in all 12 of UVA's games with two starts ... teamed up with Olamide Zaccheaus and Andre Levrone to become the first UVA receiving trio to each record at least 600 receiving yards in the same season ... caught six passes for 76 yards in a season-opening win against William & Mary, including his second career hurdle of a defender ... caught five passes for 24 yards against Indiana ... caught six passes for a career-high 136 yards against UConn ... against the Huskies he became the 38th player in school history to reach 1,000-career receiving yards ... teamed up with Olamide Zaccheaus (122) and Andre Levrone (127) as the only trio in UVA history to each have at least 100 yards receiving in the same game ... also had one touchdown against UConn ... caught two passes for 39 yards and one touchdown in road win at Boise State ... scored on a 27-yard strike in the second quarter ... caught five passes for 52 yards and two scores against Duke ... caught five passes for 62 yards in a road win at North Carolina ... caught one pass against Boston College ... caught two passes for 46 yards at Pitt, becoming the 22nd player in program history with at least 100 career receptions ... caught four passes for 67 yards and one touchdown against Georgia Tech ... his 28yard touchdown catch in the end zone in the third quarter helped tie the game with Georgia Tech, 28-28, elminating a 15-point deficit ... caught three passes for 38 yards at Louisville ... led UVA with seven catches for 70 yards at No. 2 Miami ... made two catches for 18 yards against Virginia Tech. 2016 - Appeared in all 12 of UVA's games with 10 starts ... did not start against North Carolina or at Virginia Tech, but appeared at wide receiver... led UVA with 626 receiving yards ... finished the year No. 3 on the team with 50 receptions ... finished the season No. 2 on the team with four receiving touchdowns ... caught four passes for 53 yards and his first collegiate touchdown against Richmond in the season opener... recoreded four receptions for 54 yards at then-No. 24 Oregon ... caught three passes for 51 yards at UConn, including a crucial 32-yard gain on the first play of UVAs final drive ... the catch brought the Cavaliers into UConn territory with 1:33 and counting left in the game... caught five passes 98 yards against Central Michigan ... caught two passes for 21 yards in ACC opener at Duke ... caught three passes for 32 yards against Pitt with a long of 22 yards ... did not make any catches against then-No. 22 North Carolina, but was targeted four times ... led UVA with five catches for 70 yards and two touchdowns against then-No. 5 Louisville ... had a long reception of 41 yards wherehe has a "highlight reel" hurdle of Louisville defensive back Zykiesis Cannon ... led UVA with eight catches for 76 yards and a one-handed touchdown catch at Wake Forest ... caught four passes for 77 yards against Miami ... set a career high with nine catches at Georgia Tech ... also had a team-high 68 receiving yards against the Yellow Jackets ... caught three passes for 26 yards at Virginia Tech. 2015 - Appeared in eight of UVA's 12 games with one start ... made his season debut in game No. 5 at Pitt after missing the first four games due to a torn ACL sustained in January ... caught one pass in eight-point win over Duke ... also saw time on special teams ... made

PLAYER BIOS

eight tackles on special teams ... named co-special teams player of the week by the UVA coaches for the Louisville game. **2014** - Appeared in all 12 games with one start ... made first collegiate start against Miami ... one of four true freshmen to appear for the Cavaliers ... one of two UVA true freshmen (Quin Blanding) to make collegiate debut vs. No. 7 UCLA ... finished his rookie campaign with 17 catches for 141 yards ... set a UVA true freshman debut record against the Bruins with five receptions ... caught two passes against Richmond ... made two receptions against No. 21 Louisville ... caught four passes for 36 yards at No. 21 BYU ... snatched one reception against Pitt ... caught one pass for 12 yards at Duke ... caught one pass for 15 yards against North Carolina ... caught one pass for 13 yards at No. 2 Florida State ... missed spring (2015) practice with injury.

HIGH SCHOOL AND PERSONAL

Played wide receiver and cornerback at Varina High School for head coach Stu Brown ... rated a three-star recruit according to ESPN.com and 247Sports.com ... a two-star recruit according to Rivals.com and Scout.com ... helped lead the Blue Devils to an 8-3 record and a second-round appearance in the VHSL Division VII playoffs ... caught 49 balls for 600 yards and nine touchdowns ... intercepted six passes as a cornerback ... five of his touchdowns were of 82 yards or more ... scored touchdowns five different ways: rushing, receiving, interception return, punt return and after a blocked punt ... Capital District Offensive Player of the Year ... earned all-district first team honors at wide receiver, defensive back and utility and punter ... all-district honors at wide receiver and defensive back were unanimous selections ... also played basketball, soccer and track & field ... participated in the long jump, 4x100m relay, 4x100m relay and 200 meters ... has an affinity for art ... regularly attends art museums ... played high school football with former UVA cornerback and current Baltimore Raven, Maurice Canady ... played high school with current UVA cornerback Tim Harris ... majoring in sociology.

| DOWLI | NG RECE | IVING | | | | | | |
|--------|---------|-------|------|------|----|----|------|--|
| Year | G/GS | No. | Yds. | Avg. | LP | TD | YPG | |
| 2014 | 12/1 | 17 | 141 | 8.3 | 16 | 0 | 11.8 | |
| 2015 | 8/1 | 1 | -1 | -1.0 | -1 | 0 | -0.1 | |
| 2016 | 12/10 | 50 | 626 | 12.5 | 44 | 4 | 52.2 | |
| 2017 | 12/2 | 48 | 632 | 13.2 | 42 | 5 | 52.7 | |
| Career | 44/14 | 116 | 1398 | 12.1 | 44 | 9 | 31.8 | |

8 HASISE (HA-CEASE) DUBOIS (DOOB-WAH)



Wide Receiver • 6-3 • 210 • Sophomore Irvington, N.J. • DePaul Catholic

HASISE DUBOIS' CAREER HIGHS

Receptions: 4 vs. Indiana, Sept. 9, 2017 Receiving Yards: 42 at UConn, Sept. 17, 2016 Long Reception: 26 at UConn, Sept. 17, 2016 Receiving Touchdowns: 1 at Pittsburgh, Oct. 28, 2017 Long Receiving Touchdown: 19 at Pittsburgh, Oct. 28, 2017

AT VIRGINIA

2017 - Has appeared in 11 of UVA's 12 games with five starts ... missed the North Carolina game with an injury ... made four catches for 25 yards against Indiana ... made two catches for 12 yards at Boise State ... caught three passes for 20 yards against Duke ... caught one pass for eight yards against Boston College ... caught two passes for 26 yards and his first collegiate touchdown at Pitt ... scored on a 19-yard strike from Kurt Benkert in the Panthers' end zone ... caught one pass for seven yards against Georgia Tech ... caught one pass at Louisville ... made one catch for 14 yards at No. 2 Miami ... made one catch for six yards

against Virginia Tech. - **2016** - Appeared in all 12 of UVA's games with two starts ... one of nine true freshman to play for UVA in 2016 and one of six to make at least one start .. finished year with eight catches for 99 yards ... made collegiate debut against Richmond and caught two passes for 16 yards ... caught one pass for five yards at then-No. 24 Oregon ... made first collegiate start at UConn where he made two receptions for 42 yards, including a long of 26 yards ... caught one pass for 19 in ACC opener at Duke ... caught one pass for 11 yards against then-No. 11 North Carolina ... caught one pass for six yards at Virginia Tech.

HIGH SCHOOL AND PERSONAL

Played wide receiver and defensive back at DePaul Catholic for head coach Bryan Murray ... rated a three-star recruit according to ESPN. com, Rivals.com, Scout.com and 247sports.com ... amassed 97 career receptions for 1,976 yards and 26 touchdowns ... recorded 45 receptions for 740 receiving yards and 12 touchdowns as a senior in 2015 ... first-team All-Metro and first-team all-state ... earned first-team All-Big North United team honors ... caught 30 passes for 694 yards and seven touchdowns as a junior in 2014 ... posted 2,470 career all-purpose yards ... added 79 career tackles as a defensive back, 29 coming in 2015 ... intercepted nine career passes ... name is pronounced Ha-Cease Doob-Wah.

| DUB | OIS REC | EIVING | | | | | |
|-------|---------|--------|------|------|----|----|------|
| Year | G/GS | No. | Yds. | Avg. | LP | TD | YPG |
| 2016 | 12/2 | 8 | 99 | 12.4 | 26 | 0 | 8.3 |
| 2017 | 11/5 | 16 | 120 | 7.5 | 19 | 1 | 10.9 |
| Caree | er 23/7 | 24 | 219 | 9.1 | 26 | 1 | 9.5 |
| | | | | | | | |

52 SHANE



Wide Receiver • 6-1 • 195 • Freshman Tampa, Fla. • Jesuit HS

AT VIRGINIA

2017 - Did not appear in any games.

HIGH SCHOOL AND PERSONAL

A quarterback, wide receiver and tight end at Jesuit High School for head coach Matt Thompson ... one of his high school coaches was former Tampa Bay Buccaneer Dave Moore, the current color analyst of the Buccaneers' radio broadcasts ... two-year letterwinner and part of two teams that made a semifinals appearance in the Florida State Tournament ... also ran track and competed in the 110m and 300m hurdles ... also ran the 200m and 4x100 relay ... was a district finalist in the 110m hurdles and the 4x100 relay ... was on the Principal's Honor Roll all four years and finished high school with straight A's ... member of the National Honor Society and elected as an executive council member ... AP Scholar with honor award ... earned first honors AP in Spanish and second honors AP physics ... earned the Saint Peter Claver Service Award for the highest number of service hours for one academic year ... earned the Fairfield University scholar Book Award ... summer camp counselor for the Muscular Dystrophy Association Summer Camp ... one of 33 students in the entire Tampa Bay area selected to represent the voice of Tampa's Teens to the Mayor's Office ... son of Mark and Lorrie Eilers ... has an older brother, Travis, and an older sister, Rachel ... mother Lorrie played tennis at Auburn ... great grandfather, Ralph Bureta, played basketball at Wisconsin and was inducted into the Wisconsin Basketball Coaches Association Hall of Fame ... enjoys snowboarding, travel, fishing and hiking.

1 JORDAN ELLIS

Tailback • 5-11 • 225 • Junior Suwanee, Ga. • Peachtree Ridge HS

JORDAN ELLIS'S CAREER HIGHS

Rushes: 27 vs. North Carolina, Oct. 14, 2017 Rushing Yards: 136 vs. North Carolina, Oct. 14, 2017 Long Rush: 39 vs. William & Mary, Sept. 19, 2015 Long Rush Touchdown: 39 vs. William & Mary, Sept. 19, 2015 Rushing Touchdowns: 2 at Boise State, Sept. 22, 2017 Receptions: 6 at Miami, Nov. 18, 2017 Receiving Yards: 57 at Miami, Nov. 18, 2017 Receiving Touchdowns: 1 vs. William & Mary, Sept. 2, 2017

AT VIRGINIA

2017 - Has started all 12 of UVA's games ... rushed 20 times for 80 yards and one score against William & Mary ... also caught two passes for 11 yards and another score against the Tribe ... rushed 14 times for 44 yards and one touchdown against Indiana ... rushed 20 times for 95 yards and a touchdown against UConn ... also caught one pass for nine yards against the Huskies ... rushed 24 times for 93 yards and two touchdowns in road win at Boise State ... rushed 25 times for 96 yards in home win against Duke ... notched first career 100-yard rushing game with a career-high 136 rushing yards on 27 attempts at North Carolina ... also caught one pass for 14 yards against the Tar Heels ... rushed 12 times for 58 yards against Boston College ... rushed 15 times for 58 yards at Pitt ... rushed 13 times for 48 yards against Georgia Tech ... rushed 13 times for 58 yards and a touchdown at Louisville ... made six catches for 57 yards at No. 2 Miami ... also rushed for 24 yards against the Hurricanes. 2016 -Appeared in all 12 of UVA's games ... rushed once for two yards against Richmond in the season opener ... rushed six times for 46 yards at then-No. 24 Oregon ... rushed once for two yards at UConn ... rushed once for five yards against Central Michigan ... rushed once for three yards at Duke ... rushed once for one yard against Pitt ... rushed once for a loss of two yards against then-No. 22 North Carolina ... rushed once for six yards and UVA's first touchdown at Wake Forest ... carried the ball twice at Virginia Tech. 2015 - Played in eight of UVA's 12 games ... made collegiate debut against No. 9 Notre Dame ... led UVA with 50 yards rushing against William & Mary ... on his first collegiate rush against the Tribe he broke a couple of tackles and bounced to the outside for a 39-yard touchdown ... rushed six times for 14 yards and one touchdown against Syracuse ... was the rusher on the last three plays of the third overtime win against Syracuse, including pounding his way through on a threeyard score to clinch the game ... rushed four times for 11 yards at North Carolina ... rushed once for one yard at Miami ... rushed once for one yard against Virginia Tech. 2014 - Redshirted season.

HIGH SCHOOL AND PERSONAL

Played running back at Peachtree Ridge High School for head coach Mark Fleetwood ... rated a three-star recruit according to ESPN.com, Rivals.com, Scout.com and 247Sports ... helped lead Peachtree Ridge to an 8-4 record in 2013 and an appearance in the "Sweet 16" of the GHSA Playoffs ... finished senior season 1,677 rushing yards and a county-best 30 touchdowns ... also tallied over 200 receiving yards and one touchdown in the air ... named the *Atlanta Journal-Constitution* Gwinnett County Offensive Player of the Year ... named to the first-team *AJC* all-state team ... the Touchdown Club of Gwinnett County 's running back of the year ... first-team Gwinnett County region 7-6A ... honor student ... son of Tony and Joeann Ellis ... majoring in American Studies.

| ELLLIS | RUSHIN | IG | | | | | |
|--------|--------|-----|------|------|----|----|------|
| Year | G/GS | No. | Yds. | Avg. | LP | TD | YPG |
| 2015 | 9/0 | 24 | 74 | 3.1 | 39 | 2 | 8.2 |
| 2016 | 11/0 | 14 | 61 | 3.6 | 12 | 1 | 5.5 |
| 2017 | 12/12 | 204 | 799 | 3.9 | 25 | 6 | 66.6 |
| Career | 32/12 | 242 | 934 | 3.9 | 39 | 9 | 29.2 |
| | | | | | | | |

| ELLLIS | RECEIVI | ING | | | | | |
|--------|---------|-----|------|------|----|----|-----|
| Year | G/GS | No. | Yds. | Avg. | LP | TD | YPG |
| 2015 | 9/0 | 0 | 0 | 0.0 | 0 | 0 | 0.0 |
| 2016 | 11/0 | 0 | 0 | 0.0 | 0 | 0 | 0.0 |
| 2017 | 12/12 | 20 | 118 | 5.9 | 26 | 1 | 9.8 |
| Career | 32/12 | 20 | 118 | 5.9 | 26 | 1 | 3.7 |

67 JACK ENGLISH



Offensive Tackle • 6-5 • 305 • Senior Richmond, Va. • St. Christopher's School

AT VIRGINIA

2017 - Started all 10 games in which he appeared at left tackle ... missed the William & Mary and Georgia Tech games ... posted 22 knockdown blocks, including four against UConn and four at Boise State ... helped block for Kurt Benkert, who became the first Cavalier in program history to throw for over 3,000 yards in a single season. 2016 - Started 11 of UVA's 12 games ... made all 11 starts at left tackle ... helped block for Taquan Mizzell, the first player in ACC history with 1,500 career rushing and 1,500 career receiving yards ... helped block for an offense that saw Kurt Benkert break UVA's passing record for a game and become the quickest UVA QB to throw for 2,000 yards in a season. 2015 - Appeared in all 12 of UVA's games with seven starts ... made first collegiate start against Syracuse at left tackle after Michael Mooney was lost for the year in the Pitt game ... took 492 snaps at left tackle ... saw time on 80 special teams plays too ... helped block for one of the ACC's most dynamic players, Taquan Mizzell, who broke the ACC record for receiving yards by a running back with 721 ... part of an offensive line that saw the UVA rushing game break the 200-yard plateau three times (UNC, GT, VT) ... named to the ACC Academic Honor Roll. 2014 - Appeared in 11 of UVA's 12 games ... made collegiate debut against Richmond ... saw time in 11 games on special teams ... saw time on the offensive line in five games (Richmond, Kent State, Pitt, Florida State, Virginia Tech) ... due to injuries on the offensive line saw his most significant time on offensive at Florida State when he took part in 60 plays at left tackle ... played 22 offensive plays at Virginia Tech ... saw time in 170 total plays during the season, including 59 special teams plays ... made the move in the spring from defensive end to tight end and then during camp made the move to offensive tackle. 2013 -Did not appear in any games ... redshirted season.

HIGH SCHOOL AND PERSONAL

Played tight end and defensive line at St. Christopher's School for head coach Michael Turner ... *Richmond Times-Dispatch* All-Metro second team in 2012 ... was a three-year letterwinner in football, earning all-state, all-prep and All-Metro honors twice ... as a tight end, made 11 catches for 204 yards and one touchdown in 2012 ... made 56 tackles and 17.0 tackles for loss ... also collected five sacks for a loss of 43 yards ... made 50 tackles, including 20 tackles for loss and seven sacks in 2011 ... also played baseball and basketball ... all-prep and all-state pitcher and outfielder on the baseball team ... is a three-star player by ESPN. com and Rivals.com ... ranked the No. 18 prospect in Virginia by the *Roanoke Times* ... son of Ben and Loretta English ... has an older brother, Patrick ... has an older sister, Kate ... graduated with a degree in foreign affairs ... doing master's work in higher education.



HS

Strong Safety • 5-11 • 200 • Sophomore Chesapeake, Va. • Bishop Sullivan Catholic HS

AT VIRGINIA

2017 - Did not appear in any games. **2016** - Did not appear in any games. **2015** - Did not appear in any games ... redshirted season.

HIGH SCHOOL AND PERSONAL

A running back, defensive back and wide receiver at Bishop Sullivan Catholic for head coach Patrick Cavallario ... earned All-TCIS honors at defensive back ... also an all-state defensive back ... spent sophomore and junior years at Norfolk Christian and also earned All-TCIS and all-state honors at defensive back in 2013 ... spent freshman year at Lafayette High School in Williamsburg ... honor student with an advanced studies diploma and an honor graduate from Bishop Sullivan Catholic High School ... member of the National Society of High School Scholars ... son of Calvin Epps and Tonye Epps ... has two sisters, ShaRonda Townsend and Blair Epps ... father, Calvin, played football at Howard from 1981-85 ... has volunteered tutoring services for peers in the areas of mathematics and chemistry ... has done volunteer work with young athletes for Great Game Athletics in Virginia Beach ... majoring in youth and social innovation.

72 TYLER FANNIN



Center • 6-3 • 285 • Freshman Hoschton, Ga. • Mill Creek HS

AT VIRGINIA

2017 - Did not appear in any games.

HIGH SCHOOL AND PERSONAL

Played offensive line at Mill Creek High School for head coach Shannon Jarvis ... helped Mill Creek to a 13-1 record and a semifinalist appearance in the 7A state playoffs two years in a row ... two-time Georgia Sports Writers Association first-team all-state ... Touchdown Club of Gwinnett's Offensive Line Man of the Year in 2015 and 2016 ... averaged over 45 "pancake" blocks over the 2015 and 2016 seasons ... named to the *USA Today* All-USA team ... voted onto the Mill Creek football team's "Leadership Council" as, junior and senior ... took part in the 2015 Elite Junior Classic ... two-time (2015-16) all-metro and all-region ... Nike Open Invite in 2016 ... earned MVP Award at the Sophomore National Underclassman All-American game in 2014 ... invited to the U.S. Army Bowl Combine ... dad, John, played football at Marshall ... older brother, Josh, is an offensive lineman at Middle Tennessee State ... rated a three-star recruit by ESPN.com, Rivals.com, 247Sports.com and Scout. com ... rated the No. 9 center in the nation by Rivals.com.

77 JAKE FIELER



Center • 6-5 • 315 • Junior Parkersburg, W.V. • Parkersburg South/Fork Union

AT VIRGINIA

2017 - Started all 12 of UVA's games ... started four games at center and eight at right guard ... also saw time at left guard ... posted 34 knockdown blocks, including six at Pitt and five at Boise State and at Miami ... helped block for Kurt Benkert, who became the first Cavalier in program history to throw for over 3,000 yards in a single season. **2016** - Appeared in all 12 of UVA's games with two starts ... started the opener against Richmond at left guard and the season finale at Virginia Tech at left guard ... made collegiate debut against Richmond ... helped block for Taquan Mizzell, the first player in ACC history with 1,500 career rushing and 1,500 career receiving yards ... helped block for an offense that saw Kurt Benkert break UVA's passing record for a game and become the quickest UVA QB to throw for 2,000 yards in a season. **2015** - Missed the entire season with a lower extremity injury suffered in preseason camp. **2014** - Redshirted season.

HIGH SCHOOL AND PERSONAL

Enrolled in January 2014 to be able to participate in spring practice ... offensive and defensive lineman at Fork Union Military Academy's postgraduate team under head coach John Shuman ... played in all eight games as Fork Union went 5-3 ... saw time at LT, LG, RG and RT during the 2013 season ... can play all five offensive line positions ... a 2013 graduate of Parkersburg South High School in Parkersburg West Virginia under head coach Jon Bolen ... was an All-TRAC honoree as a senior ... played in the 2013 OVAC All-Star football game after a stellar career at Parkersburg South ... as a junior helped Parkersburg to the WVSSAC "Final Eight" appearance ... played center as a sophomore ... also played basketball and participated in track and field ... son of Karl and Jenny Fieler ... father Karl played football and rugby in college at Ohio ... mother Jenny (Dula) played volleyball in college at Ohio ... has one brother, Chase ... brother Chase played basketball at Florida Gulf Coast ... brother Chase started all 37 games during Florida Gulf Coast's ride to the Sweet 16 during the 2013 NCAA Tournament ... has one sister, Ryan ... sister Ryan played volleyball for two seasons at Glenville State ... majoring in foreign affairs.

56 MATT GAHM



Linebacker • 6-3 • 225 • Freshman Dallas, Texas • Highland Park HS

AT VIRGINIA

2017 - Has appeared in six of UVA's 12 games ... one of 17 UVA true freshmen to play ... has seen all his time on special teams ... made collegiate debut against William & Mary ... made first career tackle against UConn ... also made a stop at Boise State.

HIGH SCHOOL AND PERSONAL

Played linebacker at Highland Park High School for head coach Randy Allen ... helped the Scots go 14-2 to win the 2016 5A D1 state championship ... first-team all-district and an honorable mention all-state honoree by the *Dallas Morning News* ... recorded 109 tackles, six sacks and two interceptions as a senior in 2016 ... also caused five fumbles in 2016 ... returned one interception for a touchdown ... blocked two

punts, one of which was recovered for a touchdown ... honorable mention 5A all-state by the Texas Associated Press Sports Editors ... named 2015 District 10-6A Defensive Newcomer of the Year ... father, Brad, played football at Oklahoma State ... rated a three-star recruit by ESPN.com, Rivals.com, 247Sports.com and Scout.com.

86 ROSS GARDNER



Wide Receiver • 6-3 • 215 • Junior Mechanicsville, Va. • Atlee HS

AT VIRGINIA

2017 - Appeared in one of UVA's 12 games ... made collegiate debut on special teams at North Carolina. 2016 - Did not appear in any games. 2015 - Did not appear in any games. 2014 - Redshirted season.

HIGH SCHOOL AND PERSONAL

Played wide receiver and tight end at Atlee High School for head coach Roscoe Johnson ... helped Atlee go 11-2 in 2013 as a senior ... helped Atlee reach the quarterfinals of the VHSL 5A state tournament ... played in five games in 2012 and caught 18 passes for 223 yards and one touchdown ... averaged 12.4 yards per catch ... son of Glenn and Kimberly Gardner ... majoring in engineering science.

10 KIRK GARNER



Cornerback • 5-11 • 185 • Senior Baltimore, Md. • Our Lady of Good Counsel

KIRK GARNER'S CAREER HIGHS

Tackles: 6 vs. Richmond, Sept. 3, 2016 Tackles for Loss: 1.0 vs. Richmond, Sept. 3, 2016

AT VIRGINIA

2017 - Missed 11 of UVA's 12 games with an injury ... appeared in the UConn game on special teams ... the last nine games of the regular season he helped signal in defensive plays. 2016 - Appeared in eight of UVA's 12 games with one start ... season was cut short with an injury against then-No. 5 Louisville ... missed the season's final four games ... made a career-high six tackles against Richmond in the opener ... added one tackle for loss against the Spiders ... made first career start at then-No. 24 Oregon and finished the game with five tackles against the Ducks ... made two tackles at Duke ... made two stops against then-No. 22 North Carolina. 2015 - Appeared in all 12 of Virginia's games ... mostly on special teams ... made two tackles, both on special teams. 2014 -Appeared in 11 of Virginia's 12 games ... did not play against No. 7 UCLA ... made collegiate debut against Richmond ... collected five tackles on special teams ... recorded first two collegiate tackles against No. 21 Louisville ... notched one tackle at No. 2 Florida State ... made two stops in home win over Miami. 2013 - Did not appear in any games ... redshirted season ... named UVA's Defensive Scout Player of the Week for the Oregon game.

HIGH SCHOOL AND PERSONAL

Played safety and receiver at Our Lady of Good Counsel High School for head coach Bob Milloy ... rushed 10 times for 70 yards and one touchdown ... caught 18 passes for 270 yards ... made 42 tackles on defense and two tackles for a loss ... snatched four interceptions and caused two fumbles ... returned a kickoff against Gonzaga for a 78-yard touchdown ... returned 14 punts for 128 yards ...

Maryland consensus all-state honoree ... All-State Big Schools first team at defensive back ... All-WCAC first team at wide receiver ... All-Gazette first team ... All-Met second team as a defensive back ... played in the 2012 Chesapeake Bowl ... made 33 tackles as a junior in 2011 ... a four-star player by Rivals.com ... a three-star player by 247sports, ESPN.com and Scout.com ... majoring in anthropology.

| GARNI | ER DEFE | NSIV | EL) | Y | | | | | | | |
|--------|---------|------|-----|------|-----|-----|----|----|-----|-----|-----|
| Year | G/GS | S | Α | Tot. | TFL | QBS | FR | FC | PBU | Int | BIK |
| 2014 | 11/0 | 4 | 1 | 5 | 0 | 0 | 0 | 0 | 0 | 0 | 0 |
| 2015 | 12/0 | 1 | 1 | 2 | 0 | 0 | 0 | 0 | 0 | 0 | 0 |
| 2016 | 8/1 | 9 | 6 | 15 | 1-1 | 0 | 0 | 0 | 0 | 0 | 0 |
| 2017 | 1/0 | 0 | 0 | 0 | 0-0 | 0 | 0 | 0 | 0 | 0 | 0 |
| Career | · 32/1 | 14 | 8 | 22 | 1-1 | 0 | 0 | 0 | 0 | 0 | 0 |

69 CHRIS ASER (GUH-LAY-ZER)



Offensive Tackle • 6-4 • 280 • Freshman

Solon, Ohio • Solon HS

AT VIRGINIA

2017 - Has appeared in four of UVA's 12 games with two starts ... one of 17 UVA true freshmen to play ... made collegiate debut against Georgia Tech ... made first collegiate start at No. 2 Miami ... also started against Virginia Tech ... posted 11 knockdown blocks over his four career games, which included four in his college debut against Georgia Tech and at No. 2 Miami ... helped block for Kurt Benkert, who became the first Cavalier in program history to throw for over 3,000 yards in a single season.

HIGH SCHOOL AND PERSONAL

Played offensive line at Solon High School for head coach Jim McQuaide ... earned first-team All-Greater Cleveland Conference ... helped Solon earn the No. 1 seed in Division I, Region 1 and accumulate 4,132 yards of total offense in 12 games as Solon broke in first-year starters at running back and guarterback ... named an all-star by Cleveland.com ... played in the Inaugural Polynesian Bowl on Jan. 21, 2017 at Aloha Stadium in Honolulu ... attends the same high school as former first-team All-ACC UVA linebacker Steve Greer ... born in Honolulu ... rated a three-star recruit by ESPN.com, Rivals.com, 247Sports.com and Scout.com.

20 NICK GRANT



Strong Safety • 6-3 • 190 • RS-Freshman Spotsylvania, Va. • Courtland HS

AT VIRGINIA

2017 - Has appeared in 11 of UVA's 12 games ... made collegiate debut against William & Mary ... sees most of time on special teams ... made one tackle against Georgia Tech ... made one stop at Louisville. 2016 -Did not appear in any games ... dressed for the Miami game.

HIGH SCHOOL AND PERSONAL

Played cornerback and wide receiver at Courtland High School for head coach J.C. Hall ... rated a three-star recruit according to Rivals.com and 247sports ... rated a two-star recruit by Scout.com ... earned first-team all-conference honors as a cornerback in 2015 ... earned first-team all-conference honors as a kick returner his junior season in 2014 ... hauled in eight touchdown receptions in 2014 in a run-heavy offense ... picked off seven passes on defense as a junior.

PLAYER BIOS

81 NASH GRIFFIN

Holder • 6-4 • 230 • RS-Freshman Indianapolis, Ind. • Lawrence Central HS

AT VIRGINIA

2017- Has appeared in all 12 of UVA's games as the holder ... made collegiate debut against William & Mary ... rushed for three yards on a fake field goal attempt against Indiana. **2016**- Did not appear in any games.

HIGH SCHOOL AND PERSONAL

Was a placekicker and punter at Lawrence Central High School for head coach Jed Richman ... was a four-year letterwinner ... an all-state kicker and punter in 2014 and 2015 ... first-team All-Marion County as a junior and senior ... first-team All-Metropolitan Interscholastic Conference as a junior and senior ... a 2014 Kohls All-American ... was a perfect 14-of-14 on field goals as a junior ... placed 26 of his 50 punts his senior season inside the 20-yard line ... also played basketball and soccer at Lawrence Central ... named to the Indiana Coaches Soccer all-academic team ... named honorable mention basketball academic all-state ... son of Bob and Darcy Griffin.

34 BRYCE HALL



Cornerback • 6-3 • 200 • Sophomore Harrisburg, Pa. • Bishop McDevitt HS

BRYCE HALL'S CAREER HIGHS

Tackles: 9, vs. North Carolina, Oct. 22, 2016 Interceptions: 2, at Duke, Oct. 1, 2016 Fumble Recoveries: 1, vs. North Carolina, Oct. 22, 2016 Passes Broken Up: 2 two times, at North Carolina, Oct. 14, 2017 Long INT Return: 32 at North Carolina, Oct. 14, 2017

HONORS

2016 - Athlon Sports first-team Freshman All-ACC ... VaSID Defensive Rookie of the Year.

AT VIRGINIA

2017 - Has started all 12 of UVA's games ... made five stops in the season-opening win against William & Mary ... recorded four stops against Indiana and broke up one pass ... made six tackles and one stop for a loss against UConn ... forced the Huskies to fumble at the UVA goal line, which Micah Kiser picked up to stall the UConn drive ... made three stops at Boise State ... made three tackles and broke up one pass against Duke ... made two tackles, broke up two passes and returned an interception 36 yards in a road win at North Carolina ... made four tackles against Boston College ... made two stops, one tackle for loss and broke up two passes at Pitt ... made one stop against Georgia Tech ... recorded seven tackles and broke up one pass at Louisville ... made four tackles and 1.0 sack at No. 2 Miami ... also broke up a pass against the Hurricanes ... made two stops against Virginia Tech. 2016 - Appeared in all 12 of UVA's games with seven starts ... one of nine UVA true freshman to play and one of six to start at least one game ... made collegiate debut against Richmond in the season opener ... made one tackle at then-No. 24 Oregon ... made a tackle against Central Michigan ... saw significant time on defense at Duke and collected his first two career intereptions, helping UVA match a team record with five picks against the Blue Devils ... added four tackles at Duke ... made first career start against Pitt and collected four tackles against the Panthers ... made nine tackles, eight solo, against then-No. 22 North Carolina ... also recovered a fumble against the Tar Heels ... made two tackles at Wake Forest ... made one pass breakup against Miami ... made two tackles at Georgia Tech ... made two stops at Virginia Tech ... broke one pass against Hokies.

HIGH SCHOOL AND PERSONAL

Played wide receiver and defensive back at Bishop McDevitt for head coach Jeff Weachter ... rated a three-star recruit according to ESPN. com ... rated a two-star recruit by Rivals.com, Scout.com and 247sports ... led Bishop McDevitt with 54 receptions and 1,108 receiving yards in 2015 ... scored 16 touchdowns, 15 of which were receiving scores ... earned first-team Class AAA all-state honors in 2015 from the Pennsylvania Football Writers ... made 56 catches for 989 yards and 13 scores in 2014 as a junior ... recorded 137 career catches for 2,386 yards and 35 touchdowns during his time at Bishop McDevitt ... averaged 17.4 yards per catch for his high school career ... majoring in youth and social innovation.

HALL DEFENSIVELY

| Year | G/GS | S | Α | Tot. | TFL | QBS | FR | FC | PBU | Int | BIK | |
|--------|-------|----|----|------|--------|-----|----|----|-----|------|-----|--|
| 2016 | 12/7 | 17 | 8 | 25 | 0-0 | 0-0 | 1 | 0 | 4 | 24 | 0 | |
| 2017 | 12/12 | 25 | 18 | 43 | 3.0-15 | 1-5 | 0 | 1 | 8 | 1-36 | 0 | |
| Career | 24/19 | 42 | 26 | 68 | 3.0-15 | 1-5 | 1 | 1 | 12 | 3-32 | 0 | |

22 DANIEL HAMM



Tailback • 5-10 • 200 • Senior Wytheville, Va. • Fort Chiswell HS

DANIEL HAMM'S CAREER HIGHS

Rushes: 21 vs. VMI, Sept. 21, 2013 Rushing Yards: 136 vs. VMI, Sept. 21, 2013 Long Rush: 53 at North Carolina, Oct. 24, 2015 Long Rush TD: 12, vs. VMI, Sept. 21, 2013 Rushing TDs: 2 vs. VMI, Sept. 21, 2013 Receptions: 4 two times, last vs. Boston College, Oct. 21, 2017 Receiving Yards: 48, twice, last vs. Duke, Nov. 21, 2015 Receiving TD: 1 at Miami, Nov. 18, 2017 Long Receiving TD: 26 at Miami, Nov. 18, 2017 Long Reception: 48 vs. Duke, Nov. 21, 2015 All-Purpose Yards: 147 vs. VMI, Sept. 21, 2013 Punt Returns: 5 at Wake Forest, Nov. 5, 2016 Punt Return Yards: 71 vs. Louisville, Oct. 29, 2016 Long Punt Return: 40 vs. Louisville, Oct. 29, 2016

AT VIRGINIA

2017 - Has appeared in all 12 of UVA's games with five starts ... rushed seven times for 35 yards against William & Mary ... also caught four receptions of his career against the Tribe ... caught two passes against Indiana and returned two punts for 20 yards, including one for 18 yards against the Hoosiers ... rushed four times for 19 yards and a touchdown against UConn ... became the first player in UVA history to rush for a touchdown in five straight seasons ... also caught three passes for 11 yards ... rushed three times for 15 yards at Boise State ... also caught two passes for nine yards in win over the Broncos ... rushed one time for five yards against Duke ... also caught two passes and returned four punts against the Blue Devils ... rushed three times for eight yards and caught one pass for eight yards in a road win at North Carolina ... rushed twice for four yards against Boston College ... also caught four passes for 27 yards against the Eagles ... returned three punts for 19 yards against BC ... rushed two times for 13 yards at Pitt ... also caught one pass and returned three punts for 18 yards ... returned four punts and two kicks against Georgia Tech ... returned two kicks against the Yellow Jackets for 35 yards with a long of 21 ... caught one

pass for nine yards at Louisville ... caught first career touchdown pass at No. 2 Miami on a 26-yard toss from Kurt Benkert ... caught one pass for 10 yards against Virginia Tech. 2016 - Appeared in all 12 of UVA's games ... spent most of his time returning punts and kicks ... his 216 punt return yards was the most in a season by a UVA punt returner since Vic Hall had 230 in 2007 ... only action he saw against Richmond in the opener was returning punts ... returned two punts for 11 yards against the Spiders ... returned two punts at then-No. 24 Oregon for 14 yards ... returned one punt for 14 yards against the Ducks ... returned two punts for 11 yards ... one punt he called for a fair catch and fumbled the catch, falling on it for a return of zero yards ... returned three punts for 18 yards against Pitt ... returned one kick for 24 yards against then-No. 22 North Carolina ... returned three punts for 71 yards against then-No. 5 Louisville ... his 40-yard return set up a UVA field goal early in the first guarter, helping UVA become the first team in 2016 to score first on the Cardinals ... returned five punts for 37 with a long of 26 yards at Wake Forest ... returned one punt for 26 yards at Georgia Tech ... rushed once from the wildcat at Georgia Tech for a four-yard touchdown ... rushed once for two yards at Virginia Tech from the wildcat for two yards. 2015 - Appeared in all 12 games with two starts ... a broken hand limited him to playing just special teams against No. 13 UCLA and No. 9 Notre Dame ... rushed eight times for 22 yards against Boise State ... caught three passes for 20 yards against the Broncos ... rushed 10 times for 36 yards at Pitt ... rushed seven times for 35 yards against Syracuse ... also had two catches for 31 yards against the Orange ... rushed seven times for 70 yards at North Carolina ... recorded a career-high 53 yard rush against the Tar Heels ... made first collegiate start against Georgia Tech and rushed 11 times for 42 yards and one touchdown ... caught one pass for 11 yards against the Yellow Jackets ... rushed once for six yards at Miami ... caught four passes for 46 yards against the Hurricanes ... caught two balls for 13 yards at Louisville ... rushed six times for 23 yards against Duke ... caught 1 pass for 48 yards against the Blue Devils ... rushed once for two yards against Virginia Tech in the season finale ... named to the ACC Academic Honor Roll. 2014 - Appeared in 10 of UVA's 12 games ... did not play against No. 7 UCLA or against Miami ... saw most of his time on special teams ... rushed eight times for 39 yards and a touchdown against Richmond ... rushed nine times for 36 yards against Kent State ... caught one pass for 10 yards against Kent State ... made one tackle against Richmond. 2013 - Appeared in two of UVA's 12 games ... received a medical hardship waiver after missing UVA's final eight games with an upper extremity injury ... one of 12 UVA true freshmen to see game action ... made collegiate debut against VMI and set a UVA record for most rushing yards in a collegiate debut with 136 ... the 136 yards broke the previous record held by Kevin Parks who had 114 rushing yards in his debut in 2011 ... Parks and Hamm became the first UVA rushing duo since 2005 to rush for at least 100 yards in the same game when Parks had 135 rushing yards against the Keydets ... Hamm also added two rushing touchdowns in the win over VMI ... appeared in the Pitt game before leaving with the injury that cost him the rest of his season.

HIGH SCHOOL AND PERSONAL

A 2013 graduate of Fort Chiswell High School where he was a running back and defensive back for head coach Stephan James ... four-year letterwinner ... as a senior amassed over 2,500 total yards, including 1,902 rushing yards in 2012 ... accumulated 20 rushing touchdowns and six receiving touchdowns as a senior ... first-team All-Mountain Empire District at running back and at defensive back ... 2012 Mountain Empire District Offensive Player of the Year ... first-team All-West Sectional Division II Running Back and honorable mention All-West Sectional Division II defensive back ... also a first-team All-Region C. Virginia High School Coaches Association All-State and All-Timesland honoree at running back ... also was a point guard in basketball and participated in track & field ... three-year letterwinner in basketball where he was second-team all-district and the team's offensive and defensive player of the year as the team captain helped Fort Chiswell to the Mountain Empire District Tournament championship ... was a four-year letterwinner in track & field where he was a two-time triple jump state champion ... three-time triple jump Region C champion ... multiple even district champion ... first-team All-Timesland

PLAYER BIOS

... president of the National Honor Society ... vice president of Mu Alpha Theta ... senior class treasurer ... student council association and member of Principals Advisory Committee ... son of Carl and Eleanor Hamm ... has two older brothers, Zayne and Andrew ... has an older sister, Carlyta ... mother Eleanor played one year of lacrosse at Roanoke College ... brother Zayne played basketball for one year at Rhema Bible College ... brother Andrew played basketball and Rhema Bible College for two years and for two years at Southwestern Christian University ... sister Carlyta played basketball at Emory and Henry College ... earned a degree in media studies ... working on a master's in higher education.

| HAMM | RUSHI | NG | | | | | |
|--------|-------|-----|------|------|----|----|------|
| Year | G/GS | No. | Yds. | Avg. | LP | TD | YPG |
| 2013 | 2/0 | 23 | 141 | 6.1 | 12 | 2 | 70.5 |
| 2014 | 11/0 | 17 | 75 | 4.4 | 12 | 1 | 6.8 |
| 2015 | 12/2 | 57 | 242 | 4.2 | 53 | 1 | 20.2 |
| 2016 | 12/0 | 3 | 4 | 1.3 | 4 | 1 | 0.3 |
| 2017 | 12/5 | 26 | 99 | 3.8 | 16 | 1 | 8.3 |
| Career | 49/7 | 126 | 561 | 4.5 | 53 | 6 | 11.4 |
| | | | | | | | |

| НАМИ | N RECEN | /ING | | | | | |
|-------|---------|------|------|------|----|----|------|
| Year | G/GS | No. | Yds. | Avg. | LP | TD | YPG |
| 2013 | 2/0 | 1 | 11 | 11.0 | 11 | 0 | 5.5 |
| 2014 | 11/0 | 1 | 10 | 10.0 | 10 | 0 | 0.9 |
| 2015 | 12/2 | 14 | 174 | 12.4 | 48 | 0 | 14.5 |
| 2016 | 12/0 | 0 | 0 | 0 | 0 | 0 | 0 |
| 2017 | 12/5 | 22 | 100 | 4.5 | 26 | 1 | 8.3 |
| Caree | r 49/7 | 38 | 295 | 7.8 | 48 | 1 | 6.0 |

| НАММ | PUNT | RETUR | NS | | | |
|--------|------|-------|------|------|----|----|
| Year | G | No. | Yds. | Avg. | LP | TD |
| 2013 | 2 | 0 | 0 | 0.0 | 0 | 0 |
| 2014 | 11 | 0 | 0 | 0.0 | 0 | 0 |
| 2015 | 12 | 0 | 0 | 0.0 | 0 | 0 |
| 2016 | 12 | 22 | 216 | 9.8 | 40 | 0 |
| 2017 | 12 | 21 | 100 | 4.8 | 18 | 0 |
| Career | 49 | 22 | 216 | 9.8 | 40 | 0 |

| HAMM KICK RETURNS | | | | | | | | | | |
|-------------------|----|-----|------|------|----|----|--|--|--|--|
| Year | G | No. | Yds. | Avg. | LP | TD | | | | |
| 2013 | 2 | 0 | 0 | 0.0 | 0 | 0 | | | | |
| 2014 | 11 | 0 | 0 | 0.0 | 0 | 0 | | | | |
| 2015 | 12 | 0 | 0 | 0.0 | 0 | 0 | | | | |
| 2016 | 12 | 1 | 24 | 24.0 | 24 | 0 | | | | |
| 2017 | 12 | 4 | 68 | 17.0 | 21 | 0 | | | | |
| Career | 49 | 5 | 92 | 18.4 | 24 | 0 | | | | |

58 ELI HANBACK

Defensive Tackle • 6-4 • 305 • Sophomore Ashland, Va. • Patrick Henry HS

ELI HANBACK'S CAREER HIGHS

Tackles: 10 vs. Georgia Tech, Nov. 4, 2017 Tackles for Loss: 2.5 at Wake Forest, Nov. 5, 2016 Fumble Recoveries: 1 at Duke, Oct. 1, 2016 Sacks: 1.0 two times, last vs. Georgia Tech, Nov. 4, 2017

HONORS

2016 - Athlon Sports second-team Freshman All-ACC.

AT VIRGINIA

2016 - Has started all 12 of UVA's games at nose tackle ... made six tackles in the season-opening win over William & Mary ... notched six stops against Indiana, including a 0.5 sack ... made four stops, including one for a loss against UConn ... made two stops and 0.5 for a loss of one yard in road win at Boise State ... made two stops against Duke ... made three tackles in road win at North Carolina ... made three stops against Boston College ... made three stops at Pitt ... played all 74 defensive snaps against Georgia Tech and made a career-high 10 tackles ... also collected one sack against the Yellow Jackets ... made two stops at Louisville ... made seven tackles and 1.0 tackle for loss at No. 2 Miami ... made five stops and 1.0 tackle for loss against Virginia Tech. 2016 - Appeared in all 12 of UVA's games with 11 starts ... finished season with 36 tackles, 4.5 tackles for loss and 1.0 sacks ... made collegiate debut against Richmond in the season opener ... recorded two tackles against the Spiders ... made first career start at then-No. 24 Oregon and recorded three tackles ... made five tackles and 0.5 TFL in loss at UConn ... made six stops against Central Michigan ... made three tackles and recovered a fumble in the end zone at Duke in the closing minutes, helping solidify the ACC win ... made one stop against Pitt ... made three tackles and one for a loss against then-No. 5 Louisville ... made seven tackles with 2.5 tackles for a loss and one sack at Wake Forest ... made two tackles with 0.5 tackles for a loss ... made one tackle at Georgia Tech and three stops at Virginia Tech. 2015 - Did not appear in any games ... redshirted season.

HIGH SCHOOL AND PERSONAL

Played offensive line and defensive line at Patrick Henry High School for head coach Bryan Davis ... four-year letterman for Patrick Henry ... rated a three-star recruit by ESPN.com, Scout.com and 247Sports ... a two-star recruit by Rivals.com ... team captain as a junior and senior ... first-team all-conference as a junior and senior ... Conference 16's Player of the Year ... first-team all-metro and all-region in 2014 ... second-team all-state ... defensive and offensive team MVP as a junior ... son of Don and Lisa Hanback ... father, Don, played football at Bridgewater College from 1976-78 ... involved in community outreach and took part in the Mission to Virginia through Beaverdam Baptist Church ... major is undeclared and is currently studying in UVA's College of Arts and Sciences.

| HANB | HANBACK DEFENSIVELY | | | | | | | | | | |
|-------|---------------------|----|----|------|--------|--------|----|----|-----|-----|-----|
| Year | G/GS | S | Α | Tot. | TFL | QBS | FR | FC | PBU | Int | Blk |
| 2016 | 12/11 | 16 | 20 | 36 | 4.5-8 | 1-2 | 1 | 0 | 0 | 0 | 0 |
| 2017 | 12/12 | 17 | 36 | 53 | 5.5-19 | 1.5-9 | 0 | 0 | 0 | 0 | 0 |
| Caree | r 24/23 | 33 | 56 | 89 | 10-27 | 2.5-11 | 1 | 0 | 0 | 0 | 0 |

TIM HARRIS



Cornerback • 6-2 • 205 • Senior Richmond, Va. • Varina HS

TIM HARRIS' CAREER HIGHS

Tackles: 7, twice, last vs. William & Mary, Sept. 19, 2015 Tackles for Loss: 1.0, five times, last vs. Boise State, Sept. 25, 2015 Pass Breakups: 2, twice, last vs. Duke, Nov. 21, 2015 Interceptions: 1, twice, last vs. Virginia Tech, Nov. 28, 2015 Fumble Recoveries: 1 vs. Miami, Nov. 22, 2014

AT VIRGINIA

2017 - Appeared in the season-opening win over William & Mary ... suffered a season-ending injury to his wrist in the second half ... plans to pursue a sixth year. 2016 - Appeared in two of UVA's 12 games before an injury sidelined him for the rest of the 2016 season ... received a medical hardship ... made three tackles and broke up two key passes against Richmond in the season opener. 2015 - Appeared in 10 of UVA's 12 games with nine starts ... made five tackles against No. 9 Notre Dame ... recorded seven stops against William & Mary ... collected five tackles at Pitt ... made four tackles at North Carolina before leaving with a shoulder injury ... missed the Georgia Tech and Miami games with the same injury ... returned to action at Louisville and made five tackles ... made one tackle and broke up two important passes in the fourth quarter of an eight-point win over Duke ... made two tackles and collected one interception in the season finale against Virginia Tech. 2014 - Appeared in 10 of UVA's 12 games with five starts ... did not play against Kent State or Pitt ... made starts against No. 7 UCLA, No. 21 Louisville, No. 21 BYU, Miami and Virginia Tech ... finished the season with 19 tackles and four pass breakups ... made four tackles and one pass break up in the season opener against No. 7 UCLA ... recorded three tackles, an interception and a broke up another pass against Richmond ... made three tackles in ACC win over Louisville ... recorded a season-high six stops and broke up one pass at No. 2 Florida State ... recovered one fumble against Miami ... made three stops and broke up one pass at Virginia Tech. 2013 - Appeared in 11 of UVA's 12 games ... one of UVA's 12 true freshmen to play ... started seven games at cornerback ...made collegiate debut against then-No. 2 Oregon ... made first career start at Maryland after a season-ending injury was suffered by All-ACC cornerback Demetrious Nicholson ... recorded first career tackle against VMI ... made one tackle against Ball State ... recorded five tackles at Maryland ... started alongside three other true freshmen (Zach Bradshaw and Donte Wilkins) on defense against Georgia Tech and made one tackle ... had a career best seven tackles and a pass break up against Clemson ... recorded five tackles against Virginia Tech.

HIGH SCHOOL AND PERSONAL

Defensive back and wide receiver at Varina High School for head coach Stu Brown ... *Richmond Times-Dispatch* All-Metro first team ... played in the Chesapeake Bowl ... ranked the No. 10 prospect in Virginia by the *Roanoke Times* ... All-Capital and All-Central Region first-team honoree ... ranked as the No. 11 recruit in Virginia according to the 2013 *Daily Press* Fab 15 ... a four-star performer by 247sports, ESPN.com, Scout.com and Rivals.com ... the No. 124-rated player in the nation by 247sports and the No. 16 rated cornerback ... the No. 179-rated player in the nation by Rivals.com and the No. 14-rated cornerback ... majoring in anthropology.

| HARRIS DEFENSIVELY | | | | | | | | | | | | |
|--------------------|-------|----|----|------|-------|-----|----|----|-----|-----|-----|--|
| Year | G/GS | S | Α | Tot. | TFL | QBS | FR | FC | PBU | Int | BIK | |
| 2013 | 11/7 | 16 | 10 | 26 | 1.0-1 | 0-0 | 0 | 0 | 2 | 0 | 0 | |
| 2014 | 10/5 | 17 | 2 | 19 | 1.0-1 | 0-0 | 1 | 0 | 4 | 1-1 | 0 | |
| 2015 | 10/9 | 26 | 8 | 34 | 3.0-5 | 0-0 | 0 | 0 | 6 | 1-0 | 0 | |
| 2016 | 2/0 | 2 | 1 | 3 | 0-0 | 0-0 | 0 | 0 | 2 | 0 | 0 | |
| 2017 | 1/1 | 1 | 0 | 1 | 0-0 | 0-0 | 0 | 0 | 0 | 0 | 0 | |
| Career | 34/22 | 62 | 21 | 83 | 5.0-7 | 0-0 | 1 | 0 | 14 | 2-1 | 0 | |

TRISTAN HILLERICH



Quarterback • 6-2 • 185 • Freshman Sarasota, Fla. • Cardinal Mooney HS

AT VIRGINIA

2017 - Did not appear in any games.

HIGH SCHOOL AND PERSONAL

A quarterback at Cardinal Mooney High School for head coach Andrew Lascari ... earned four letters ... passed for 2,801 career yards and 22 touchdowns ... rushed for 1,208 yards and 17 touchdowns ... also lettered twice in lacrosse ... earned second-team all-district honors ... member of the National Honor Society ... son of Brent and Colleen Hillerich ... has three brothers ... is a twin with Bart ... has a younger set of twin brothers, Quinn and Grady ... both his parents swam at Wittenberg University in Springfield, Ohio.

18 BEN HOGG



Wide Receiver • 6-0 • 175 • Junior Lynchburg, Va. • Brookville HS

AT VIRGINIA

2016 - Appeared in UVA's first four games with two starts ... suffered a season-ending injury in practice prior to the Duke game ... made first collegiate start in the opener against William & Mary ... caught his very first collegiate reception on UVA's first offensive play of the 2017 season ... it went for eight yards ... made one catch against Indiana for eight yards. **2016** - Appeared in nine of UVA's 12 games ... made collegiate debut against Richmond ... saw time on special teams and at wide receiver. **2015** - Did not appear in any games ... named the offensive scout team player of the week for the William & Mary game by the UVA coaches ... named the special teams scout player of the week for the North Carolina game by the UVA coaches ... named the defensive scout team player of the week for the Duke game by the UVA coaches ... named to the ACC Academic Honor Roll. **2014** - Redshirted season.

HIGH SCHOOL AND PERSONAL

A wide receiver at Brookville High School for head coach Jeff Woody ... first-team VHSL and VHSCA all-state honoree after recording 63 receptions for 1,078 yards and nine touchdowns in 2013 ... also earned first-team honors for all-district, all-conference and all-region ... earned the U.S. Army Athletic Achievement Award ... first receiver in Brookville history to surpass 1,000 yards in a season ... on Brookville's back-to-back 3A State Championship teams ... caught 57 balls for 941 yards and seven touchdowns as a junior in 2012 ... named first-team all-district, all-region and all-area ... also played basketball at Brookville ... was the Seminole District Player of the Year in basketball ... also earned first-team accolades for all-district, all-conference, all-region and all-state ... played baseball as a senior and was an all-conference and all-district

PLAYER BIOS

mention ... member of the National Honor Society ... son of Robert and Susan Hogg ... majoring in psychology.

| HOGGRECEIVING | | | | | | | | | | |
|---------------|------|-----|------|------|----|----|-----|--|--|--|
| Year | G/GS | No. | Yds. | Avg. | LP | TD | YPG | | | |
| 2016 | 9/0 | 0 | 0 | 0.0 | 0 | 0 | 0.0 | | | |
| 2017 | 4/2 | 2 | 16 | 8.0 | 8 | 0 | 4.0 | | | |
| Career | 13/2 | 2 | 16 | 8.0 | 8 | 0 | 1.2 | | | |

84 TERRELL (TUR-RELL) JANA (JAN-AH)



Wide Receiver • 6-1 • 185 • Freshman Vancouver, B.C. • Woodberry Forest (Va.)

AT VIRGINIA

2017 - Has appeared in all 12 of UVA's games with one start ... made collegiate debut in the season-opening win against William & Mary ... recorded first collegiate catch for 12 yards against Indiana ... made first collegiate start at North Carolina ... made a key block that helped spring Joe Reed free on a 92-yard kick return touchdown against Georgia Tech ... made one catch for nine yards against Virginia Tech.

HIGH SCHOOL AND PERSONAL

Played wide receiver and cornerback at Woodberry Forest for head coach Clint Alexander ... caught 64 passes for 1,308 yards and 19 touchdowns in 2016 ... also led Woodberry Forest with 1,545 all-purpose yards ... made 11 tackles on defense ... a two-time VISAA all-state selection ... second-team 2016 USA Today American Family Insurance All-USA Virginia ... rated a three-star recruit by ESPN.com, Rivals.com, 247Sports.com and Scout.com ... majoring in kinesiology.

| ······································ | JANA | RECEIVI | NG | | | | | | |
|--|------|-----------------------|-----|------|------|-------|----|-----|--|
| 45 REED | Year | G/GS | No. | Yds. | Avg. | LP | TD | YPG | |
| | 2017 | 12/1 | 2 | 21 | 10.5 | 12 | 0 | 1.8 | |
| | | | | | | | | 6 | |
| | | e Linebao ond, Va. | | | • | omore | | | |

AT VIRGINIA

2017 - Has appeared in all 12 of UVA's games on special teams ... made collegiate debut against William & Mary. **2016** - Did not appear in any games. **2015** - Did not appear in any games... redshirted season

HIGH SCHOOL AND PERSONAL

A linebacker and fullback at Collegiate High School for head coach Mark Palyo ... a four-year letterwinner and a three-year starter ... accumulated 135 tackles, 18.5 tackles for a loss and 2.5 sacks in 2014 on his way to first-team VISAA all-state honors at linebacker ... only player in Collegiate High School history to be selected all-state three consecutive seasons, earning first-team honors in 2012, 2013 and 2014 ... accumulated 441 career tackles for a Collegiate record ... Collegiate's defensive MVP in 2012, 2013 and 2014 ... notched 150 tackles and 13.0 tackles for loss in 2013 ... accumulated 141 tackles, 12.5 tackles for a loss and three sacks in 2012 ... was a three-year letterwinner in basketball ... fouryear class representative on the Collegiate High School Honor Council ... athletic council member in 2014 ... son of Tom and Sarah Kellam ... has a younger sister, Haley ... majoring in history.

PLAYER BIOS

ZAIN (ZANE) KHOKHAR (COH-CAR)

Cornerback • 6-2 • 200 • Junior Arlington, Va. • Wakefield HS

AT VIRGINIA

2017 - Joined the team as a walk-on in September ... did not appear in any games.

HIGH SCHOOL AND PERSONAL

A 2015 graduate of Wakefield High School where he played wide receiver and defensive back for head coach Wayne Hogwood ... also played for quarterback in 2012 ... four-year starter at Wakefield ... was a team captain ... four-time Principal Honor Rolle athlete (4.0 GPA+) ... earned All-Arlington, All-National District and All-Conference 13 honors ... was an honorable mention all-region wide receiver and quarterback ... passed for over 1,000 yards and 10 touchdowns as a sophomore on varsity ... had 500 receiving yards and seven touchdowns as a freshman and senior on varsity member of the National Honor Society ... son of Shakeel Ahmed and Rehana Kausar ... has two brothers, Zunair Khokhar and his twin, Omair Khokhar ... has one yonger sister, Umber Khokhar ... is a sneaker enthusiast and enjoys basketball ... community service includes being volunteering with DARTT (Doing Art Together), which is an art program created for children with special needs.

26 PK **KIER**



Running Back • 5-11 • 225 • Freshman Winchester, Va. • Millbrook HS

PK KIER'S CAREER HIGHS

Rushes: 4 at Louisville, Nov. 11, 2017 Rushing Yards: 16 two times, last at Louisville, Nov. 11, 2017 Long Rush: 12 vs. Boston College, Oct. 21, 2017

AT VIRGINIA

2017 - Has appeared in all 12 of UVA's games with one start ... one of 17 UVA true freshmen to play ... has seen most of his time on special teams ... made collegiate debut against William & Mary ... saw some time on offense against UConn and at Boise State ... made first career rushes against Boston College, carrying twice for 16 yards ... made first collegiate start against Georgia Tech ... rushed four times for 16 yards at Louisville.

HIGH SCHOOL AND PERSONAL

Played running back and safety at Millbrook High School for head coach Josh Haymore ... second-team 2016 4A all-state ... rushed 141 times for 1,194 yards and 15 touchdowns in 2016 ... 2015 VHSL 4A second-team all-state honoree after rushing for 1,352 yards and 19 touchdowns ... also caught seven passes for 143 yards in 2015 ... accumulated 3,582 career rushing yards on 501 career carries ... scored 50 career rushing touchdowns ... averaged 7.09 yards per rush for his career ... in 2015 was named all-region, all-district, all-area and was the Jim Stutzam Chevrolet Player of the Month ... in 2014 was named all-region, all-district and all-area ... dad, Pede Kier, played baseball at Shenandoah University ... uncle, Mark Cooke, played football at UVA from 1987-1990 for Hall of Fame coach George Welsh ... cousin, Cory Alexander, is a former UVA basketball star and NBA Draft first round

selction by the San Antonio Spurs, and current ESPN college basketball commentator ... rated a three-star recruit by ESPN.com, Rivals. com and 247Sports.com ... rated a two-star recruit by Scout.com ... majoring in kinesiology.

| Year G/GS No. Yds. Avg. LP TD YPG 2017 12/1 6 32 5.3 12 0 2.9 87 ANDREW KING Visit Visit <t< th=""><th>(IFR RI</th><th>USHING</th><th>7</th><th></th><th></th><th></th><th></th><th></th><th></th></t<> | (IFR RI | USHING | 7 | | | | | | |
|---|---------|-----------|------------------|----------|------|----|-----|-------|--|
| 87 ANDREW KING | | G/GS | | Yds. | Avg. | LP | TD | YPG | |
| KING | 017 | 12/1 | 6 | 32 | 5.3 | 12 | 0 | 2.9 | |
| KING | | | | | | | / | 1 des | |
| | | | REW | / | | | | B | |
| Placekicker • 5-10 • 185 • Junior | | | | | | | 120 | | |
| Placekicker • 5-10 • 185 • Junior | | | | | | | | | |
| | Placeki | icker • 5 | 5- 10 • 1 | 185 • Ju | | | | | |
| Raleigh, N.C. • Broughton HS | Raleigh | h, N.C. | • Brou | ighton | | | | | |

HONORS

2014 - Recognized on the ACC Academic Honor Roll

AT VIRGINIA

2017 - Appeared in one of UVA's 12 games ... made collegiate debut when he kicked off to open up the Boise State game. 2016 - Was not on the roster. 2015 - Did not appear in any games. 2014 - Redshirted season.

HIGH SCHOOL AND PERSONAL

A kicker at Broughton High School who played for head coach Billy Lane and head coach Chris Martin during his four years ... recipient of the Bill Dooley Chapter Scholar-Athlete award ... was the CAP 8 Special Teams Player of the Year ... knocked a 55-yard field goal and 70 percent of his kickoffs went for touchbacks ... all-conference honoree ... academic all-conference honoree ... involved with the Fellowship of Christian Athletes ... involved with Warmth for Wake where he helps cut and deliver wood to people who still use wood to heat their homes ... also takes part in the Green Chair Project ... played soccer entire life until high school ... did not make the high school soccer team and heard the football team needed a kicker ... tried out and made the varsity team as a freshman ... son of Mark and Daisy King ... has a younger sister, Daisy.





Defensive End • 6-6 • 265 • Freshman Raleigh, N.C. • Woodberry Forest (Va.)

AT VIRGINIA

2017 - Has appeared in 10 of UVA's 12 games ... one of 17 UVA true freshmen to play ... made collegiate debut against UConn on special teams ... made first career tackle at Boise State.

HIGH SCHOOL AND PERSONAL

Played defensive end and tight end at Woodberry Forest for head coach Clint Alexander ... didn't start playing football until sophomore season at Woodberry ... caught three passes for 30 yards in 2016 ... recorded 31 tackles and seven tackles for a loss on defense in 2016 ... collected seven sacks ... made 17 quarterback hurries ... scored one rushing touchdown in 2016 on a 10-yard carry, his only rush of his high school career ... caught nine passes for 74 yards and one score in 2015 as a junior ... brother, Caid, is a former UVA men's basketball student-athlete from 2012-16 ... rated a three-star recruit by ESPN. com, Rivals.com and 247Sports.com ... rated a two-star recruit by Scout.com.



Inside Linebacker • 6-2 • 240 • Senior Baltimore, Md. • Gilman School

• 2017 CAMPBELL TROPHY WINNER • 2017 DUDLEY AWARD WINNER

MICAH KISER'S PLACE IN THE CAVALIER RECORD BOOK

Single-Season Tackles (2016, 134, T4th) Single-Season Tackles (2017, 134, T4th) Career Tackles, (2014-pres., 400, 4th) Career Sacks (2014-pres., 19, 10th) Career Tackles for Loss (2014-pres., 32.5, T11th)

MICAH KISER'S PLACE IN THE ACC RECORD BOOK

Career Tackles, (2014-pres., 400, 35th)

MICAH KISER'S CAREER HIGHS

Tackles: 19 vs. Virginia Tech Nov. 24, 2017 Tackles for Loss: 3.0 vs. Louisville, Oct. 29, 2016 Sacks: 2.0, four times, last vs. UConn, Sept. 16, 2017 Pass Breakups: 3 vs. Central Michigan, Sept. 24, 2016 Forced Fumbles: 1, three times, last vs. Pitt, Oct. 15, 2016 Fumble Recoveries: 1, six times, last at Louisville, Nov. 11, 2017 Fumble Recovery Return: 21 at North Carolina, Oct. 24, 2015 Interceptions: 1 vs. Miami, Nov. 12, 2016 Interception Return: 7 vs. Miami, Nov. 12, 2016

HONORS

2017 - Sporting News All-American first-team ... Walter Camp All-American second-team ... Football Writers Association of America All-American second-team ... USA Today All-American second-team ... Associated Press All-American third-team ... CBS Sports All-American second-team ... SB Nation All-American second-team ... Phil Steele All-American second-team ... College Football News All-American second-team ... All-ACC first-team ... Campbell Trophy Winner (Academic Heisman) ... Dudley Award winner ... Touchdown Club of Richmond's Linebacker of the Year ... Butkus Award Semifinalist ... CoSIDA Academic All-District ... Jason Witten Collegiate Man of the Year Semifinalist ... Lott IMPACT Trophy Finalist ... Bobby Bowden Award Finalist ... Senior Class Award finalist ... Associated Press Midseason All-American second-team ... Walter Camp Defensive Player of the Week (Sept. 17) ... ACC Linebacker of the Week (Sept. 18) ... Lott IMPACT Trophy Player of the Week (Sept. 19) ... ACC Linebacker of the Week (Nov. 6) ... Lott IMPACT Trophy Player of the Week (Nov. 6) preseason Associated Press All-American second-team ... preseason Phil Steele All-American second-team ... preseason Ath-Ion Sports All-American second-team ... Bednarik Award Watch List ... Bronko Nagurski Trophy Watch List ... Butkus Award Watch List ... Lott IMPACT Trophy Watch List ... first-team All-ACC ... Phil Steele first-team preseason All-ACC ... Athlon Sports preseason first-team All-ACC ... Southern Pigskin preseason first-team All-ACC. 2016 - FWAA All-America second-team ... All-ACC first-team ... Coaches All-ACC first-team ... Co-SIDA Academic All-American second-team ... College Sports Madness All-America third-team ... ESPN.com All-ACC team ... Associated Press All-ACC first-team ... Touchdown Club of Richmond's linebacker of the year ... VaSID Defensive Player of the Year ... first-team VaSID All-State ... Semifinalist for the Butkus Award ... Semifinalist for the Lott IMPACT Trophy ... CoSIDA Academic District All-American ... Bednarik Award Watch List ... Bronko Nagurski Trophy Watch List ... Lombardi Watch List ... Butkus Award Watch List ... Lott IMPACT Trophy Watch List ... one of UVA's three captains. 2015 - College Sports Madness All-American third-team ... All-ACC first-team ... All-ACC Coaches second-team ... Touchdown Club of

Richmond's linebacker of the year ... one of two players that earned the Rock Weir Award for most improved during spring drills ... named to the ACC Academic Honor Roll. **2014** - Recognized on the ACC Academic Honor Roll.

AT VIRGINIA

2017 - Has started all 12 of UVA's games ... made seven tackles and one sack against William & Mary in the opener ... tallied 14 tackles and two sacks against Indiana ... led UVA with 15 tackles, 2.0 tackles for loss, 2.0 sacks and one fumble recovery of three yards at the UVA goal line against UConn ... for his efforts against the Huskies he was named the Walter Camp Defensive Player of the Week, the Lott IMPACT Trophy Player of the Week and the ACC Linebacker of the Week ... made nine stops and broke up two passes at Boise State ... collected 10 tackles and 1.0 tackle for a loss against Duke ... made eight stops in road win at North Carolina ... his quarterback hit against the Tar Heels forced a wounded-duck throw that Brenton Nelson ran up to intercept for the Cavaliers ... made nine stops against Boston College ... made seven tackles and had 1.0 tackles for loss at Pitt ... tied his career high with 18 tackles against Georgia Tech ... made nine tackles, broke up one pass and 1.0 tackle for loss at Louisville ... led UVA with nine tackles at No. 2 Miami ... notched a career-high 19 tackles on "Senior Day" against Virginia Tech. 2016 - Started all 12 of UVA's games ... No. 1 in the ACC and No. 4 in the nation with 11.2 tackles per game ... his 134 tackles are tied with Wali Rainer for fourth-most single-season tackles in program history ... 134 tackles lead all "Power 5" players ... led UVA with 14 tackles against Richmond in the season opener ... also notched one sack and forced two fumbles against the Spiders ... tied for the team lead with nine tackles at then-No. 24 Oregon ... shared the team lead for tackles with Quin Blanding at UConn, finishing with 11 stops, eight of which were solo tackles ... made six tackles against Central Michigan ... led UVA with 18 tackles, 2.0 TFLs, 1.0 sacks and broke up three passes at Duke in the ACC opener ... made nine tackles and forced one fumble against Pitt ... recorded 10 tackles against then-No. 22 North Carolina ... also forced and recovered a fumble against the Tar Heels ... named ACC Linebacker of the Week on Oct. 31 after leading all players with 14 tackles, 3.0 tackles for loss and 2.0 sacks against then-No. 5 Louisville ... also recovered a fumble against the Cardinals ... led UVA with 11 tackles, 1.5 tackles for a loss and one sack at Wake Forest ... led UVA with 13 tackles and one interception against Miami ... made five stops at Georgia Tech ... led UVA with 14 tackles at Virginia Tech ... broke up a pass and forced a fumble against the Hokies. 2015 - Started all 12 of UVA's games ... finished the season No. 1 in the ACC and No. 17 in the nation with 9.8 tackles per game ... registered double-digit tackles in seven of UVA's 12 games ... led UVA with 82 tackles on rushing plays ... along with teammate Quin Blanding, became the only teammates in all 10 FBS conferences to finish the regular season ranked No. 1 and No. 2 in tackles in their respective leagues ... along with Blanding, became the first UVA set of sophomores to be named first-team All-ACC since Terry Kirby and Chris Slade in 1990 ... made 12 stops at No. 13 UCLA ... notched 1.5 sacks against No. 9 Notre Dame ... led UVA with 15 stops against William & Mary ... also recorded 2.0 sacks against the Tribe ... collected 1.0 sack against Boise State ... led UVA with 11 tackles at Pitt ... collected 11 tackles and 2.0 tackles for loss against Syracuse ... also broke up one pass against the Orange ... teamed up with David Dean to sack Orange quarterback Eric Dungey for a six-yard loss that pushed Syracuse back on third down in the third overtime ... the following play Syracuse missed a 48-yard field goal and UVA went on to get the win on its next possession ... recorded 10 tackles and returned a fumble 21 yards at North Carolina ... posted eight tackles, forced a fumble and recorded 0.5 sack against Georgia Tech ... teamed up with Zach Bradshaw to sack Yellow Jacket quarterback Justin Thomas on a fourth down situation ... also broke up a Yellow Jacket pass in the end zone ... recorded six stops at Miami ... made five tackles and recovered a fumble at Louisville ... named ACC Linebacker of the Week after recording a career-high 17 tackles in an eight-point win against Duke ... helped keep the Blue Devils to 99 rushing yards ... also posted 1.0 tackles for loss and 1.0 sacks against Duke ... tied for the team lead with 10 tackles against Virginia Tech in the season finale ... added one sack and 1.5 tackles for a loss against the Hokies. 2014 - Appeared in all 12 of Virginia's games ... saw most of his time on spe-



cial teams ... finished season with 15 tackles ... tied Wilfred Wahee for the team lead with nine special teams tackles ... made collegiate debut against No. 7 UCLA in the season opener and made one tackle ... had another tackle against Richmond ... recorded two stops in victory over Kent State ... had two stops Duke ... had a season-high three stops at Georgia Tech ... recorded one tackle in a win over Miami ... notched two stops against the Virginia Tech offense. 2013 - Did not appear in any games ... redshirted season ... UVA's Defensive Scout Player of the Week for the Maryland game.

HIGH SCHOOL AND PERSONAL

A linebacker and tight end at the Gilman School for head coach Biff Poggi ... was a three-year letterwinner and a three-time All-Maryland Interscholastic Athletic Association Conference honoree ... two-time Maryland Consensus All-State first-team defense ... two-time All-Metro first-team ... was the 2012 All-Metro Defensive Player of the Year ... Baltimore Sun 's Defensive Co-Player of the Year ... helped Gilman to a MIAA A Conference title defense ... was a 2012 Semper Fidelis All-American ... accumulated 111 tackles, two forced fumble and intercepted three passes, while returning two for touchdowns ... was a team captain in senior and helped lead Gilman to a No. 19 ranking in the USA Today Super 25 high school team rankings ... was a 2011 MaxPreps Air Force Junior All-American second-team linebacker ... made 91 tackles and forced three fumbles as a junior in 2011 ... a four-star player by 247sports and ESPN.com ... a three-star player by Scout.com and Rivals.com also played lacrosse at Gilman in 2011 with current Cavalier Ryan Tucker ... played the 2010 season of football at Gilman with former Virginia wide receiver Darius Jennings ... volunteered with Ronald McDonald House Charities and the Agape House ... son of Michael and Donna Kiser ... has a younger brother, Jordan ... graduated with a degree in foreign affairs ... working on a master's in higher education.

| KISER | DEFEN | SIVE | ZΥ | | | | | | | | |
|--------|-------|------|-----|------|----------|--------|----|----|-----|-----|-----|
| Year | G/GS | S | Α | Tot. | TFL | QBS | FR | FC | PBU | Int | BIK |
| 2014 | 12/0 | 9 | 6 | 15 | 0-0 | 0-0 | 0 | 0 | 0 | 0 | 0 |
| 2015 | 12/12 | 64 | 53 | 117 | 13-58 | 7.5-48 | 2 | 3 | 2 | 0 | 0 |
| 2016 | 12/12 | 65 | 69 | 134 | 10/48 | 6.5/41 | 2 | 5 | 7 | 1 | 0 |
| 2017 | 12/12 | 49 | 85 | 134 | 9.5/42 | 5/36 | 2 | 0 | 4 | 0 | 0 |
| Career | 48/36 | 187 | 213 | 400 | 32.5/148 | 19/125 | 6 | 8 | 13 | 1 | 0 |

Quarterback • 6-0 • 210 • Freshman Tazewell, Va. • Tazewell HS

AT VIRGINIA

2017 - Did not appear in any games.

HIGH SCHOOL AND PERSONAL

A guarterback at Tazewell High School for head coach Shane Allen ... was a four-year letterwinner and a two-time Pocahontas Coal Association/Bluefield Daily Telegraph player of the week ... four-time recipient of the New People's Bank Player of the Week award ... twotime team captain ... rushed for over 2,000 yards and passed for over 1,000 yards in two years at quarterback ... All-Conference 39 honoree ... two-time team offensive player of the year ... four-year letterwinner in basketball ... three-year team captain and started every game for last three seasons ... All-Conference 39 in basketball and track in the 400 and 4x100 relay ... son of Tim and Sharon Kitts.

65 BEN KNUTSON (NEWT-SON)

Offensive Guard • 6-9 • 325 • RS-Freshman Granger, Ind. • Penn HS

AT VIRGINIA

2017 - Appeared in nine of UVA's 12 games with two starts ... made collegiate debut against William & Mary ... started at right guard against Georgia Tech ... started at left guard at Louisville ... posted a knockdown block against Boston College ... helped block for Kurt Benkert, who became the first Cavalier in program history to throw for over 3,000 yards in a single season. 2016 - Did not appear in any games dressed for the North Carolina game.

HIGH SCHOOL AND PERSONAL

Played offensive tackle at Penn High School for head coach Cory Yeoman ... rated a three-star recruit according to ESPN.com, Rivals.com, Scout.com and 247sports.com ... helped lead Penn High School to a 6A state-runner up finish and a 14-2 record ... named an Associated Press Indiana High School first-team 6A all-state honoree on the offensive line in 2015 ... first-team IFCA all-state selection in 2015 ... named the Indianapolis Star Mr. Offensive Line, given to the top lineman in the state of Indiana ... named is pronounced Newt-Son.

DARIOUS ATIMORE

Cornerback • 6-0 • 180 • Junior Lawrenceville, Ga. • Central Gwinnett HS

DARIOUS LATIMORE'S CAREER HIGHS

Tackles: 4 vs. Duke, Nov. 21, 2015 Pass Breakups: 2 vs. Duke, Nov. 21, 2015 Interceptions: 1, twice, last vs. Duke, Nov. 21, 2015

AT VIRGINIA

2017 - Missed all 12 of UVA's games with a lower extremity injury. 2016 - Missed entire season with a lower extremity injury suffered in September. 2015 - Appeared in 10 of UVA's 12 games with two starts ... made collegiate debut against William & Mary ... made first career tackle against Boise State ... made two tackles at Pitt ... made one stop at North Carolina ... named UVA's defensive player of the week by the coaches after making two tackles and recording his first career interception at Miami ... also broke up a pass against the Hurricanes ... his interception at Miami was an acrobatic one-handed snag after jumping a route ... the interception made multiple caroms between his two hands before he secured the ball and returned it eight yards ... made first collegiate start at Louisville and made two tackles ... made four tackles, forced a fumble, broke up a pass and intercepted a pass in the end zone during an eightpoint win over Duke ... made two tackles and broke up one pass in the season finale against Virginia Tech. 2014 - Redshirted season.

HIGH SCHOOL AND PERSONAL

Played cornerback, linebacker and defensive end at Central Gwinnett High School for head coach Todd Wofford ... played defensive end as freshman, linebacker as a sophomore and made the move to cornerback for junior and senior seasons ... a three-star recruit by ESPN.com, Rivals.com, Scout.com and 247Sports ... made 39 tackles and intercept-





PLAYER BIOS





ed two passes for the Black Knights as a senior ... recorded 14 tackles as a junior and made 21 stops as a sophomore ... son of LaDonna Latimore ... majoring in studio art.



Laurel, Md. • Our Lady of Good Counsel

ANDRE LEVRONE CAREER HIGHS

Receptions: 6 at Louisville, Nov. 11, 2017 Receiving Yards: 141 at Boise State, Sept. 22, 2017 Long Reception: 73 vs. UConn, Sept. 16, 2017 Receiving Touchdowns: 2 twice, last vs. Georgia Tech, Nov. 4, 2017 Long Receiving TD: 73 vs. UConn, Sept. 16, 2017

AT VIRGINIA

2017 - Has appeared in all 12 of UVA's games with seven starts ... teamed up with Olamide Zaccheaus and Doni Dowling to become the first UVA receiving trio to each record at least 600 receiving yards in the same season ... caught two passes for 56 yards and a touchdown against William & Mary ... his 34-yard score against the Tribe came on fourth down ... caught two passes for 24 yards against Indiana ... caught four passes for 127 yards and a touchdown against UConn ... teamed up with Olamide Zaccheaus (122) and Doni Dowling (136) as the only trio in UVA history to each have at least 100 yards receiving in the same game ... his touchdown against the Huskies went for 73 yards ... named ACC Receiver of the Week on Sept. 25 after leading UVA with five catches for 141 yards and two touchdowns in road win at Boise State ... caught two passes for 29 yards against Duke ... caught one pass against Boston College for nine yards ... made two catches for 21 yards at Pitt ... caught three passes for 67 yards and two touchdowns against Georgia Tech ... scored the game-winning touchdown with 1:22 left against the Yellow Jackets on a 27-yard heave to the end zone by Kurt Benkert ... caught six passes for 92 yards at Louisville ... caught two passes for 37 yards and one touchdown at No. 2 Miami ... became the 39th Cavalier in program history to reach 1,000 career receiving yards after catching two passes for 59 yards against Virginia Tech. 2016 - Appeared in 10 of UVA's 12 games with two starts ... caught two passes for 65 yards at Duke in the ACC opener ... made two catches for 22 yards against then-No. 22 North Carolina ... caught two passes for 19 yards against then-No. 5 Louisville ... missed the Wake Forest and Miami games with an injury ... caught two passes for 20 yards at Georgia Tech. 2015 - Started the season opener at No. 13 UCLA and caught two passes for 16 yards ... missed the final 11 games of the season with an injury. 2014 - Appeared in 11 of UVA's 12 games with two starts ... missed the Georgia Tech game with an injury ... made first collegiate start at No. 2 Florida State ... also started against Miami ... finished season with 15 catches for 248 yards and two touchdowns ... made collegiate debut against No. 7 UCLA and made three catches for 75 yards and a touchdown ... collected three receptions for 46 yards at No. 21 BYU ... made two catches for 53 yards against Kent State ... caught one pass for a 16-yard touchdown at No. 2 Florida State ... caught two passes for 24 yards in a home win over Miami. 2013 - Did not appear in any games ... redshirted season ... UVA's offensive scout player of the week for the Duke and Clemson games.

HIGH SCHOOL AND PERSONAL

Played wide receiver and safety at Our Lady of Good Counsel High School for head coach Bob Milloy ... suffered a lower extremity injury in the first game of 2012 and didn't return to play until the final three games of the year ... caught nine passes for 117 yards ... rushed twice for 63 yards ... ranked the No. 42 wide receiver in the nation and No. 2 wide receiver in Maryland by Rivals.com ... ranked the No. 11 recruit from Maryland by Rivals .com ... ranked the No. 1 wide receiver in Maryland by 247sports ... selected first-team all-combine of the US Army All-American Junior Combine ... named preseason all-state firstteam by MaxPreps.com ... named Top Performer out of the 30 participants from the state of Maryland at the Army All-American Combine by MDHigh.com ... named the No. 2 wide receiver at the Top Gun Showcase Camp by Rivals.com ... a three-star player by 247sports, ESPN.com, Rivals.com and Scout.com ... son of Andre and Angie Levrone ... has an older brother, Jonathan ... has an older sister, Raquel ... brother Jonathan served a tour in Iraq as a tanker in the U.S. Army ... mother Angie was a high school MVP for three years in track & field, gymnastics and cheerleading ... father Andre, Sr. played linebacker for his base team while serving in the Marine Corps ... cousin Kevin Levrone is a IFBB Hall of Fame body builder, four-time first-runner-up to Mr. Olympia ... majoring in media studies.

EVRONE RECEIVING

| LEVAC | LEVRONERECEIVING | | | | | | | | | | | |
|--------|------------------|-----|------|------|----|----|------|--|--|--|--|--|
| Year | G/GS | No. | Yds. | Avg. | LP | TD | YPG | | | | | |
| 2014 | 11/2 | 15 | 248 | 16.5 | 29 | 2 | 22.5 | | | | | |
| 2015 | 1/1 | 2 | 16 | 8.0 | 10 | 0 | 16.0 | | | | | |
| 2016 | 10/2 | 8 | 126 | 15.8 | 33 | 0 | 12.6 | | | | | |
| 2017 | 12/7 | 31 | 662 | 21.4 | 73 | 7 | 55.2 | | | | | |
| Career | 34/12 | 56 | 1052 | 18.8 | 73 | 9 | 30.9 | | | | | |

37 JORDAN MACK



Inside Linebacker • 6-4 • 225 • Sophomore Lithonia, Ga. • Wesleyan HS

JORDAN MACK'S CAREER HIGHS

Tackles: 16 vs. Indiana, Sept. 9, 2017 Tackles for Loss: 2.0 two times, last vs. Georgia Tech, Nov. 4, 2017 Forced Fumbles: 1 four times, last at Louisville, Nov. 11, 2017 Sacks: 1.5 at Louisville, Nov. 11, 2017

HONORS

2016 - Campus Insider's honorable mention freshman All-American ... Athlon Sports second-team Freshman All-ACC.

AT VIRGINIA

2017 - Has started all 12 of UVA's games ... posted three stops against William & Mary ... recorded a team-high 16 tackles against Indiana, his first career double-digit tackle game ... also shared a sack against the Hoosiers with Eli Hanback ... made five tackles and 1.5 tackles for loss in the UConn win ... made three stops at Boise State ... recorded 10 tackles in a home win over Duke ... made nine stops in UVA's road win at North Carolina ... made 12 tackles and 1.0 tackles for loss against Boston College ... made eight stops at Pitt ... made 13 tackles, 2.0 tackles for loss and 1.0 sacks against Georgia Tech ... forced a fumble that resulted in a safety against the Yellow Jackets ... made nine tackles and 1.5 sacks of Lamar Jackson at Louisville ... also forced a fumble against the Cardinals ... made four stops at No. 2 Miami ... notched 13 tackles against Virginia Tech. 2016 - Appeared in all 12 of UVA's games with nine starts ... one of nine UVA true freshmen to play ... one of six UVA true freshmen to start at least one game ... made collegiate debut against Richmond in the season opener ... became the first true freshman at UVA to start a season opener at linebacker since Ahmad Brooks in 2003 ... made three tackles against the Spiders ... made six tackles, 2.0 tackles for a loss and forced a fumble at then-No. 24 Oregon ... made one tackle at UConn ... made two tackles against Central Michigan ... made eight tackles with 1.0 sack at Duke in the ACC opener ... his strip sack against the Blue Devils came in the end zone and Eli Hanback recovered for the touch-

PLAYER BIOS

down, giving UVA a 14-point cushion in the closing minutes ... made two tackles, including picking up a 0.5 sack against Pitt ... made seven tackles and 0.5 TFLs against then-No. 22 North Carolina ... made one tackle against then-No. 5 Louisville ... made three tackles at Wake Forest ... made one tackle against Miami ... made five stops at Georgia Tech ... recorded one tackle at Virginia Tech.

HIGH SCHOOL AND PERSONAL

Played safety and wide receiver at the Wesleyan School for head coach Franklin Pridgen ... rated a three-star recruit according to ESPN.com, Rivals.com, Scout.com and 247sports.com ... named a 2015 first-team All-Region 6-AA honoree at defensive back ... a second-team Class AA all-state honoree at defensive back ... a second-team Class AA all-state honoree at defensive back ... recorded 36 tackles as a senior and picked off one pass ... caught 19 passes for 170 yards and two touchdowns in 2015 ... son of Charles and Audria Mack ... father, Charles, played football at Georgia Tech from 1983-87 ... has one brother, Charles, who played football at Richmond from 2013-16 ... cousin, Jimmy Coleman, played football at Tulane.

| MACK DEFENSIVELY | | | | | | | | | | | |
|------------------|-------|----|----|------|-------|--------|----|----|-----|-----|-----|
| Year | G/GS | S | Α | Tot. | TFL | QBS | FR | FC | PBU | Int | BIK |
| 2016 | 12/9 | 19 | 21 | 40 | 4-11 | 1.5-2 | 0 | 2 | 0 | 0 | 0 |
| 2017 | 12/12 | 37 | 68 | 105 | 7-33 | 3.0-22 | 0 | 4 | 0 | 0 | 0 |
| Career | 24/21 | 56 | 89 | 145 | 11-44 | 4.5-24 | 0 | 6 | 0 | 0 | 0 |

71 JACK MCDONALD



Offensive Guard • 6-5 • 305 • Senior Quincy, Mass. • Boston College HS

HONORS

2016 - ACC All-Academic team.

AT VIRGINIA

2017 - Has appeared in eight of UVA's 12 games ... injury has limited him to mostly special teams protection ... has seen some time at center ... recorded two knockdown blocks at North Carolina and another two against Boston College ... helped block for Kurt Benkert, who became the first Cavalier in program history to throw for over 3,000 yards in a single season. 2016 - Started 11 of UVA's 12 games ... made all 11 starts at right guard ... helped block for Taquan Mizzell, the first player in ACC history with 1,500 career rushing and 1,500 career receiving yards ... helped block for an offense that saw Kurt Benkert break UVA's passing record for a game and become the quickest UVA QB to throw for 2,000 yards in a season. . 2015 - Appeared in all 12 of UVA's games with two starts ... made first collegiate start at No. 13 UCLA ... saw time at left and right guard ... appeared in 119 offensive plays and 82 special teams plays ... helped block for one of the ACC's most dynamic players, Taguan Mizzell, who broke the ACC record for receiving yards by a running back with 721 ... part of an offensive line that saw the UVA rushing game break the 200-yard plateau three times (UNC, GT, VT). 2014 - Appeared in 11 of UVA's 12 games ... did not play at Georgia Tech ... made collegiate debut on special teams against No. 7 UCLA in the season opener ... saw time in 184 total plays ... took part in 168 offensive plays with a season-high 54 at No. 21 BYU ... was part of 32 offensive plays against Kent State ... helped UVA accumulate 500 yards of total offense in backto-back games (BYU and Kent State) for the first time since 2004 ... ran on 27 offensive plays at No. 2 Florida State. 2013 - Did not appear in any games ... redshirted season.

HIGH SCHOOL AND PERSONAL

Played the offensive and defensive line at Boston College High School for head coach Joe Gaff ... also played for two seasons for head coach Jon Bartlett ... three-year starter on the offensive line ... two-time Catholic Conference All-Star ... 2012 Catholic Conference Offensive Lineman

PLAYER BIOS

of the Year ... 2012 Massachusetts Super 26 all-state team ... three-time scholar athlete ... 2011 Massachusetts Division I state champion ... 2012 Patriot Ledger All-Scholastic ... 2012 Boston Globe All-Scholastic ... earned High Honors or Honors every term of high school ... volunteers at My Brothers Keeper, an organization that delivers presents and furniture to families in need ... son of John and Michelle McDonald ... has an older sister, Kiley ... has two younger brothers, Michael and Dylan ... uncle Cliff McDonald played offensive tackle at New Hampshire and held the New England Heavyweight boxing title ... cousin Cliff McDonald, Jr. played football at Dartmouth ... graduated with a degree in foreign affairs ... working on a master's in higher education.

MIKEY MCDONALD



Inside Linebacker • 6-1 • 225 • Junior Midlothian, Va. • Benedictine/Virginia Tech

AT VIRGINIA

2017 - Did not appear in any games.

PREVIOUS SCHOOL

Spent two years at Virginia Tech, but didn't appear in any games.

HIGH SCHOOL AND PERSONAL

Played linebacker at Benedictine College Prep for coach Greg Lilly ... Was a five-year letter winner for the Cadets while helping the team to back-to-back VISAA state titles (2014, 2015) ... senior year was named first-team all-state VISAA, first-team VA Prep private all-state, and firstteam All-Metro after collecting 13 sacks and 87 total tackles, including 20 for a loss ... also received second-team all-state as a junior and honorable mention all-state as a sophomore ... son of Geoff McDonald and Laura Booberg ... has two younger sisters, Anna and Sophie, and two younger brothers, Thomas and Collin ... father played defensive tackle at Hawaii from 1983-85 and transferred to Virginia, lettering in 1986-87.

95 A.J. MEJIA (MEH-HEE-UH)



Placekicker • 5-10 • 180 • Freshman Fairfax, Va. • Paul VI

AT VIRGINIA

2017 - Has appeared in all 12 of UVA's games ... one of 17 UVA true freshmen to play ... made collegiate debut against William & Mary and was a perfect 4-of-4 on PATs ... made first collegiate field goal against Indiana, connecting on a 22-yard attempt to put UVA up early, 3-0 ... connected on a 28-yard field goal against UConn ... was also a perfect 5-of-5 on PATs ... was 7-of-7 on PATs at Boise State ... went 4-of-4 on PATs against Duke ... made both of his field goal attempts at North Carolina ... connected from 20 and 27 yards against the Tar Heels ... also was a perfect 2-of-2 on PATs at UNC ... connected on a 38-yard field goal against Boston College ... was 2-of-2 on PATs at Pitt ... connected on all three field goal attempts (36, 23, 33) against Georgia Tech and was a perfect 5-of-5 on PATs ... was 3-of-3 on PATs at Louisville ... was 4-of-4 on PATs at No. 2 Miami.

HIGH SCHOOL AND PERSONAL

Was a kicker and punter at Paul VI High School for head coach Joe Sebastian ... earned two letters ... was 6-of-8 on field goals as a senior and earned second-team All-VISAA ... ranked a four-and-a-half-star kicker by Kohl's Kicking ... two-year letterwinner in baseball ... hit .363 in con-

PLAYER BIOS

ference with a .953 fielding percentage at third base ... an All-WCAC honorable mention honoree and NOVA Baseball Magazine Utility Nine ... student ambassador ... member of the Spanish Club and was a peer mentor ... son of Adam and Kathy Mejia ... has an older brother, Adam ... brother, Adam, played football at Texas Lutheran.



AT VIRGINIA

2017 - Did not appear in any games ... sat out season to serve a year of residence due to the NCAA transfer rule.

PREVIOUS SCHOOL

Walks on to UVA after spending two years at Texas ... redshirted the 2015 season and did not appear in any games in 2016 ... member of the Big 12 Commissioner's Honor Roll (fall 2015).

HIGH SCHOOL AND PERSONAL

Coached by Steve McCarthy at Cistercian Preparatory School ... a threeyear starter and two time all-conference honoree ... named All-Southwest Preparatory Conference (SPC) in 2014 ... ranked No. 30 pro style QB nationally and No. 95 overall in Texas by ESPN ... ranked No. 53 pro style QB nationally and No. 161 overall in Texas by 247Sports ... completed 166-of-295 attempts for 2,469 yards and 34 touchdowns with 15 interceptions in nine games as a senior ... also rushed for 214 yards and two touchdowns, in addition to punting nine times for 338 yards (37.6 ypa) with six inside the 20 ... threw for 290-plus yards five times ... passed for 339 yards and three touchdowns against St. Marks ... tallied 292 yards passing and six touchdowns against John Paul II ... completed 21-of-35 passes for 367 yards and five touchdowns, while rushing for 86 yards against Fort Worth Christian ... threw four touchdown passes on 14 completions against Village ... tossed eight TD passes while completing 21-of-36 attempts for 345 yards against St. John's ... totaled 19of-30 passing for 261 yards and four touchdowns against Oakridge ... helped Cistercian to a 5-5 record in 2014 ... selected All-SPC in 2013 ... completed 131-of-247 passes for 1,956 yards and 12 touchdowns with 14 interceptions as a junior ... also rushed for 106 yards and four touchdowns in addition to punting 29 times 1,038 yards ... recorded 20-of-32 completions for 334 yards and three touchdowns against Holland Hall ... connected on 12-of-17 passing for 264 yards and two touchdowns against Oakridge ... punted four times for 186 yards (46.5 ypa) with a long of 61 and two downed inside the 20 ... helped Cistercian to a 6-4 record in 2013 ... completed 120-of-234 attempts for 1,573 yards and 13 touchdowns with six interceptions as a sophomore in 2012 ... also rushed for 66 yards and two touchdowns, while punting 19 times for 747 yards (39.3 ypa) with a long of 75 ... logged 16-of-27 passing for 242 yards and two touchdowns against Holland Hall ... connected on 25-of-38 attempts for 327 yards and two touchdowns against St. John's ... helped Cistercian to a 6-4 record in 2012 ... also played varsity basketball ... born in Reston, Va., but has lived in Dallas, Texas, since the age of one ... parents are Nick and Leslie Merrick ... father was a four-year (1981-84) letterwinning wide receiver at Virginia ... has two sisters, Margaret and Catherine, and one brother, Andrew ... Margaret is a Virginia graduate ... Catherine also attends Virginia ... volunteered with Down Syndrome Guild all four years of high school, constructing sets and participating in dances for DFW teens with Down Syndrome ... also participated in weekly bible study in high school with Park Cities Presbyterian Church ... from 2006 to 2014, was a starting guard on a nationally-competitive youth basketball team, the Texas Titans who won four national championships in the AAU/Nike EYBL league.

83 HAYDEN MITCHELL



Wide Receiver • 6-0 • 180 • Freshman Rockville, Va. • St. Christopher's

AT VIRGINIA

2017 - Did not appear in any games.

HIGH SCHOOL AND PERSONAL

Played wide receiver at St. Christopher's for head coach Lance Clelland ... two-year letterwinner and captain as a senior ... made 49 catches as a senior and set a single-season school record with 1,345 receiving yards ... set a single-season school record with 14 receiving touchdowns ... set single-game school records of 226 receiving yards and 27 yards per catch in a game ... first-team All-Prep ... first-team VISAA all-state ... first-team All-Metro ... 1,345 receiving yards as a senior rank No. 2 all-time in Richmond Metro football history for a single season ... named Lexus Pursuit of Perfection athlete in Richmond in 2016-17 ... four-year letterwinner in baseball ... captain as a senior ... two-time first-team All-Prep in baseball ... second-team VISAA all-state as a senior ... attained High Honors all four years ... son of Dave and Meleah Mitchell ... has two sisters, Bronwyn and Carlyn.



Offensive Guard • 6-4 • 325 • Senior Everett, Mass. • Everett HS/Notre Dame

AT VIRGINIA

2017 - Has appeared in all 12 of UVA's games with nine starts ... made all nine starts at left guard ... made 15 knockdown blocks on the season, including a season-high three at North Carolina ... helped block for Kurt Benkert, who became the first Cavalier in program history to throw for over 3,000 yards in a single season.

PREVIOUS SCHOOL

Spent the 2013-16 seasons at Notre Dame ... redshirted the 2013 season ... appeared in six career games for the Irish on offense and defense ... moved to the defensive line during preparation for the BattleFrog Fiesta Bowl against Ohio State at the conclusion of the 2015 season ... played in two games, against Nevada and Army, in 2016 on defense ... saw time on the offensive line in 2015 against Texas, UMass and Pitt.

HIGH SCHOOL AND PERSONAL

Three-year offensive line starter at Everett High School in Everett, Mass., for head coach John DiBiaso ... named to 2012 Boston Globe All-Scholastic team ... first-team offensive lineman on Massachusetts High School Football Coaches Association All-State Super 26 team for 2012 ... first lineman ever to be a finalist for ESPN Boston Mr. Football Award ... ranked 82nd player nationally on MaxPreps/Tom Lemming Top100 list ... rated 74th on Rivals 250 list ... ranked first on Rivals.com list of offensive guards ... ranked 51st overall and second among offensive guards on Scout 300 by Scout.com ... helped Everett to three straight Massachusetts Division IA Super Bowl crowns his final three seasons, including a 20-19 win over unbeaten Barnstable in 2012 at Gillette Stadium ...

PLAYER BIOS

helped Everett defeat top-seeded Masconomet Regional 42-14 in 2012 IA East semifinals ... played in U.S. Army All-American Bowl in San Antonio ... born in Haiti, moved to Canada at age two, then to Massachusetts when he was nine ... son of Eldridge Fabre ... working on a master's in educational psychology.

39 CHRIS MOORE



Free Safety • 6-2 • 210 • Sophomore Ashburn, Va. • Broad Run HS

CHRIS MOORE'S CAREER HIGHS

Tackles: 8 at Virginia Tech, Nov. 26, 2016 Tackles for Loss: 1.0 vs. Louisville, Oct. 29, 2016 Pass Breakups: 1 vs. Indiana, Sept. 9, 2017 Interceptions: 1 at North Carolina, Oct. 14, 2017 Long Interception Return: 8 at North Carolina, Oct. 14, 2017

AT VIRGINIA

2017 - Has appeared in 11 of UVA's 12 games with five starts ... made five stops, four of wich were solo, against William & Mary in the opener ... tallied three tackles against Indiana ... made two stops against UConn ... made five stops in road win at Boise State ... made four tackles and 1.0 tackles for loss in home win over Duke ... made six stops and 1.0 tackle for loss at North Carolina ... intercepted his first career pass against the Tar Heels and returned it eight yards ... made three tackles against Boston College ... made three tackles at Louisville ... made one tackle at No. 2 Miami and broke up a pass ... made six stops against Virginia Tech. 2016 - Appeared in 11 of UVA's 12 games with one start ... one of nine UVA true freshmen to play and one of six UVA true freshmen to make at least one start ... made collegiate debut at then-No. 24 Oregon ... made first career tackle at UConn ... made one tackle against Pitt ... made three tackles, 1.0 for a loss and broke up a pass against then-No. 5 Louisville ... broke up one pass at Georgia Tech ... made first collegiate start at Virginia Tech and recorded a career-high eight tackles.

HIGH SCHOOL AND PERSONAL

Played defensive back and wide receiver at Broad Run High School for head coach Matt Griffis ... rated a three-star recruit according to ESPN. com and 247sports.com ... rated a two-star recruit according to Rivals. com and Scout.com ... a 2015 first-team VHSL 5A all-state honoree at defensive back ... first-team All-Loudoun ... earned second-team all-conference honors as a junior in 2014 after recording 51 tackles and picking off two passes.

| MOOR | MOORE DEFENSIVELY | | | | | | | | | | | |
|--------|-------------------|----|----|------|------|-----|----|----|-----|-----|-----|--|
| Year | G/GS | S | Α | Tot. | TFL | QBS | FR | FC | PBU | Int | BIK | |
| 2016 | 11/1 | 5 | 9 | 14 | 1-7 | 0-0 | 0 | 0 | 2 | 0 | 0 | |
| 2017 | 11/5 | 19 | 19 | 38 | 2-4 | 0-0 | 0 | 0 | 2 | 1-8 | 0 | |
| Career | 22/6 | 24 | 28 | 52 | 3-11 | 0-0 | 0 | 0 | 4 | 1-8 | 0 | |

70 STEVEN



Offensive Guard • 6-4 • 315 • Junior Fredericksburg, Va. • Chancellor HS

AT VIRGINIA

2017 - Appeared in one of UVA's 12 games ... saw some time against Boston College and made two knockdown blocks. **2016** - Appeared in one of UVA's 12 games ... made collegiate debut against Miami. **2015** -Did not appear in any games. **2014** - Redshirted season.

HIGH SCHOOL AND PERSONAL

Played offensive line and defensive line at Chancellor High School for head coach Bob Oliver ... ESPN 300 recruit ... rated a four-star recruit according to ESPN.com, Rivals.com, Scout.com and 247sports.com ... rated the No. 8 offensive guard in the nation by Scout.com ... rated the No. 12 offensive guard in the nation by 247Sports.com ... ranked the No. 7 recruit in the Commonwealth of Virginia by VirginiaPreps ... played both offensive guard and offensive tackle during his career with the Chargers ... made 38 tackles and 2.5 sacks while playing defensive line as a senior ... recovered one fumble on defense ... member of the 2014 U.S. Under-19 National Team, assembled by USA Football to play Team Canada in the International Bowl on Feb. 7 at Maverick Stadium at the University of Texas at Arlington ... two-time VHSL first-team allstate honoree ... member of the USA Today's American Family Insurance All-USA Virginia team ... helped Chancellor to an 8-4 record and district championship in 2012 ... was a member of the East team and started the 2014 Semper Fidelis All-American Bowl played at the Stub-Hub Center in Carson, Calif. ... enjoys bowling ... participated in a bowling league every Wednesday night in hometown of Fredericksburg ... majoring in media studies.





Free Safety • 5-11 • 180 • RS-Freshman Miami, Fla. • DeMatha Catholic (Md.)

BRENTON NELSON'S CAREER HIGHS

Tackles: 11 vs. Boston College, Oct. 21, 2017 Tackles for Loss: 1.0 two times, last vs. Duke, Oct. 7, 2017 Pass Breakups: 2 vs. UConn, Sept. 16, 2017 Interceptions: 1 four times, last vs. Georgia Tech, Nov. 4, 2017 Long Interception Return: 18 vs. UConn, Sept. 16, 2017

HONORS

2017 - ACC Defensive Rookie of the Year.

AT VRIGINIA

2017 - Has started all 12 of UVA's games ... made collegiate debut against William & Mary ... recorded his first collegiate tackles against Indiana, finishing with six ... made eight tackles and two pass breakups against UConn ... also intercepted one pass in the end zone against the Huskies and returned it 18 yards ... made five tackles, one for a loss of two yards, and intercepted a pass in road win at Boise State ... also broke up one pass against the Broncos ... made five tackles in home win over Duke ... made four stops, broke up one pass and intercepted his third pass of the season at North Carolina ... returned his pick eight 12 yards against the Tar Heels ... made 11 tackles against Boston College ... also recorded 0.5 tackles for loss against the Eagles ... made

six stops at Pitt ... made three tackles, 0.5 tackles for loss and intercepted one pass against Georgia Tech ... made four tackles at Louisville ... made one stop at No. 2 Miami and broke up one pass ... made five stops against Virginia Tech **2016** - Did not appear in any games.

HIGH SCHOOL AND PERSONAL

Played safety at DeMatha Catholic for head coach Elijah Brooks in 2015 ... previously played cornerback at Winter Springs High School in Florida for head coach Rodney Brewington ... earned All-Met honors in 2016 as DeMatha was WCAC and regional champions ... led Florida in interceptions in 2013 while at Winter Springs with 10 ... was a two-time all-conference selection ... also earned all-state and All-American honors while at Winter Springs ... broke the long jump (22.5) and triple jump (45.3) record at Winter Springs ... also broke the long jump (23.05) and triple jump (47.5) at DeMatha ... while at DeMatha was an All-American in track ... earned all-county, all-conference, all-region and all-state honors in track at Winter Springs ... volunteer work includes Martha's Table, a non-profit in Washington, D.C., that gives food to elementary schoolers and homeless ... son of Tashunda Edwards ... has four older brothers, Markell, Darwin, Antonio and Tavarous.

| NELSON DEFENSIVELY | | | | | | | | | | | |
|--------------------|-------|----|----|------|-----|-----|----|----|-----|------|-----|
| Year | G/GS | S | Α | Tot. | TFL | QBS | FR | FC | PBU | Int | BIK |
| 2017 | 12/12 | 31 | 27 | 58 | 2-3 | 0-0 | 0 | 0 | 6 | 4-31 | 0 |
| | | | | | | | | | | | |

RYAN NELSON



Offensive Line • 6-6 • 290 • Freshman Buena Park, Calif. • Buena Park HS

AT VIRGINIA

2017 - Did not appear in any games.

HIGH SCHOOL AND PERSONAL

Played offensive and defensive line at Buena Park High School for head coach Anthony White ... first-team all-county in 2016 ... 2016 MVP of the Freeway League ... first-team All-Freeway League in 2015 and 2016 ... third-team all-county in 2015 ... second-team All-Freeway League in 2014 ... made 51 tackles and recorded six sacks in 2016 on defense ... second-team All-Freeway League in basketball in 2016 and a league finalist in the shotput and discus in 2016 ... son of Charles and Pamela Nelson ... father, Charles, played football at Lambuth University in Jackson, Tenn. ... has an older brother, Troy ... brother, Troy, played three years of baseball (2014) at Northwestern-St. Paul ... rated a three-star recruit by ESPN.com, Rivals.com, 247Sports.com and Scout.com.

PLAYER BIOS

GLADIMIR PAUL

Outside Linebacker • 6-2 • 220 • Sophomore Philadelphia, Pa. • Northeast HS

AT VIRGINIA

2017 - Did not appear in any games ... missed year with an injury. **2016** - Appeared in three of UVA's 12 games ... made collegiate debut against Richmond in the season opener ... also saw time at then-No. 24 Oregon and against Central Michigan. **2015** - Did not appear in any games ... redshirted season.

HIGH SCHOOL AND PERSONAL

Played defensive end at Northeast High School for head coach Phil Gormley ... rated a three-star recruit by ESPN.com and 247Sports ... a two-star recruit by Rivals.com and Scout.com ... started all 30 games of his high school football career at defensive end for Northeast ... team defensive MVP and Maxwell Award nominee (Pennsylvania Mini Max winner) ... attended the US Army national combine ... named All-Public League two years in a row ... finished junior season with 21 sacks, the most in the Philadelphia Public League ... also made 68 tackles as junior ... son of Jules and Nerlande Paul ... volunteered mentoring youth football players at the Bustleton Bengals Football Camp and the Fox Rok Ravens Football Camp ... is currently the bass guitarist in the gospel music band "Divine Music" ... previously was part of the gospel music band "One Faith" ... was honored by the Philadelphia Eagles among talented high school city football players with a GPA of 3.0 or higher ... major is undeclared and is currently studying in UVA's College of Arts and Sciences.

13 CHRIS PEACE



Outside Linebacker • 6-1 • 245 • Junior Newport News, Va. • Denbigh HS

CHRIS PEACE'S CAREER HIGHS

Tackles: 7, seven times, last vs. Georgia Tech, Nov. 4, 2017 Tackles for Loss: 2.0 vs. Georgia Tech, Nov. 4, 2017 Pass Breakups: 1 at Oregon, Sept. 10, 2016 Sacks: 2.0 vs. Georgia Tech, Nov. 4, 2017 Interceptions: 1 vs. William & Mary, Sept. 2, 2017 Long Interception Return: 3 vs. William & Mary, Sept. 2, 2017 Forced Fumble: 1 two times, last vs. Boston College, Oct. 21, 2017

HONORS

2017 - All-ACC Honorable Mention.

AT VIRGINIA

2017 - Has started all 12 of UVA's games ... made four stops against William & Mary ... his lone tackle against Indiana was a sack ... made six tackles and 0.5 for a loss against UConn ... made seven tackles with one sack in road win at Boise State ... finished the game with 1.5 tackles for a loss of six yards ... made six tackles and notched one sack in a home win against Duke ... his sack against Duke came on the Blue Devils' final drive of the game in the fourth quarter ... recorded six tackles, forced a fumble and posted 1.5 sacks for a loss of 17 yards in road win at North Carolina ... his solo sack of UNC quarterback Brandon Harris on fourth down with 1:07 left sealed the victory ... made seven tackles, 1.5 tackles for loss and forced a fumble against Boston College ... made five stops at

PLAYER BIOS

Pitt ... made seven tackles, 2.0 sacks and broke up a pass against Georgia Tech ... made two stops and broke up one pass at Louisville ... made two stops at No. 2 Miami ... also recorded one sack against the Hurricanes ... made six tackles and 0.5 tackles for loss against Virginia Tech. 2016 - Started all 12 of UVA's games ... one of seven Cavaliers to start all 12 games ... fifth on the team with 53 tackles ... third on the team with 6.5 tackles for loss ... tied for No. 3 on the team with 2.0 sacks ... made five tackles and recorded his first career sack against Richmond in the season opener ... made four tackles and broke up one pass at then-No. 24 Oregon ... made seven tackles and 0.5 TFL at UConn ... made three tackles against Central Michigan ... made seven stops against Pitt ... made three stops against then-No. 22 North Carolina ... made five tackles against then-No. 5 Louisville with one sack ... made seven tackles at Wake Forest ... made seven tackles and one tackle for loss against Miami ... made two tackles at Georgia Tech ... had one tackles for loss against the Yellow Jackets ... made three tackles at Virginia Tech, two of which were for a loss. 2015 - Appeared in all 12 games with one start ... made 12 tackles on the season with 1.0 tackle for a loss ... made collegiate debut at No. 13 UCLA ... started first collegiate game against No. 9 Notre Dame ... made first collegiate tackle against the Bruins at the Rose Bowl ... made three stops against Boise State ... made a tackle at Miami ... recorded two stops, including one for a loss at Louisville ... made two tackles against Duke. 2014 - Redshirted season.

HIGH SCHOOL AND PERSONAL

Played linebacker, defensive end and tight end at Denbigh High School for head coach Marcellus Harris ... moved to defensive line in 2013 after transferring to Denbigh from Warwick High School where he was a wide receiver and safety ... a three-star recruit according to ESPN.com ... helped Denbigh go 8-4 and make its first ever playoff appearance in school history, advancing to the second round ... as a senior accumulated 20 sacks in first season on the defensive line ... registered four sacks and returned a fumble 55 yards for a touchdown in his first game at Denbigh ... spent first two years of high school at Indian River High School ... majoring in American studies.

| DEA | CED | FFFNS | | |
|-----|-----|-------|---|--|
| PFA | | | ,,,,,,,,,,,,,,,,,,,,,,,,,,,,,,,,,,,,,,, | |

| FLACE | DEFEN | 510 | | | | | | | | | | |
|--------|-------|-----|----|------|---------|--------|----|----|-----|-----|-----|--|
| Year | G/GS | S | Α | Tot. | TFL | QBS | FR | FC | PBU | Int | BIK | |
| 2015 | 12/1 | 7 | 5 | 12 | 1.0-2 | 0-0 | 0 | 0 | 0 | 0 | 0 | |
| 2016 | 12/12 | 24 | 29 | 53 | 6.5-18 | 2-9 | 0 | 0 | 2 | 0 | 0 | |
| 2017 | 12/12 | 29 | 31 | 60 | 10.5-65 | 7.5-60 | 0 | 2 | 2 | 1-3 | 0 | |
| Career | 36/25 | 60 | 65 | 125 | 18-85 | 9.5-69 | 0 | 2 | 4 | 1-3 | 0 | |

27 JAMARI PEACOCK



Fullback • 6-0 • 230 • Freshman Yulee, Fla. • Yulee HS

AT VIRGINIA

2017 - Has appeared in all 12 of UVA's games with two starts ... one of 17 UVA true freshmen to play ... made collegiate debut against William & Mary ... has seen time at fullback and on special teams ... made first collegiate start at North Carolina.

HIGH SCHOOL AND PERSONAL

A January early enrollee that participated in spring practice ... played running back and linebacker at Yulee High School for head coach Bobby Ramsay ... rushed for 1,876 yards and 33 touchdowns as a senior ... second-leading rusher in Northern Florida in 2016 ... his 33 touchdowns are the most rushing touchdowns in Northern Florida in 2016 ... County Player of the Year in 2016 ... averaged 7.5 yards per rush on 251 carries ... played for the North team in the FACA All-Star Football Classic ... first-team All-Coast honoree by the Times-Union ... made 167 carries for 1,243 yards and 16 touchdowns as junior in 2015 ... a three-star recruit by ESPN.com, Rivals.com, 247Sports.com and Scout.com ...

placed fifth in state in weight lifting in 2015 ... son of Anntaletta Sanders ... has one sister, Gabrielle Grant ... uncle, DeWayne Glover was a defensive back for Florida ... attended the same high school as former Alabama All-American and 2015 Heisman Trophy winner Derrick Henry.



Clearwater, Fla. • Countryside HS/Oklahoma State

AT VIRGINIA

2017 - Has appeared in 11 of UVA's 12 games with 10 starts ... started the first 10 games at right tackle ... missed time in the Miami and Virginia Tech games with an injury ... posted 30 knockdown blocks, including a season-high five against UConn ... averaged 4.25 knockdown blocks a game during UVA's four-game winning streak over UConn, Boise State, Duke and North Carolina ... helped block for Kurt Benkert, who became the first Cavalier in program history to throw for over 3,000 yards in a single season.

PREVIOUS SCHOOL

Played three career games at Oklahoma State over the 2015 and 2016 seasons ... spent the 2014 season at Mesa Community College in Arizona, but was sidelined much of the season due to injury and received a medical hardship ... spent the 2013 season at Georgia State where he appeared in six games with four starts.

HIGH SCHOOL AND PERSONAL

Played high school football for coach Jared Davis at Countryside HS in Clearwater, Fla. ... contributed to an offensive line that paved the way for almost 200 rushing yards per game ... selected to compete in the Pinellas County Senior All-Star Game and was honored as the game's most valuable offensive lineman ... named first team all-conference and offensive line MVP in his county ... also briefly competed in wrestling and baseball ... son of Rick and Debbie Pertile ... active community service volunteer in the Pertile Family Foundation ... cousin, Matt Marzahl, was a decathlete on the University of Illinois-Chicago track and field team.



Inside Linebacker • 6-2 • 230 • Freshman Berkeley Heights, N.J. • IMG Academy (Fla.)

AT VIRGINIA

2017 - Did not appear in any games.

HIGH SCHOOL AND PERSONAL

Played linebacker at the IMG Academy in Bradenton, Fla., for head coach Chris Weinke and later, head coach Kevin Wright ... first four-year player and starter in school history ... earned the scholar-athlete award and the Ascender Award ... member of the National Honor Society ... son of Gary and Diane Pluchino ... has an older sister, Alyssa ... born in Atlanta ... in involved with service to the Boys and Girls Club and cancer relays ... enjoys watching movies, reading books and archery.

DARNELL PRATT

Wide Receiver • 6-3 • 180 • Freshman Ellicott City, Md. • Our Lady of Good Counsel

AT VIRGINIA

2017 - Did not appear in any games.

HIGH SCHOOL AND PERSONAL

Played wide receiver at Our Lady of Good Counsel for head coach Bob Milloy ... was a four-year letterwinner ... three-time WCAC all-conference wide receiver selection ... caught 30 passes for 740 yards in 2014 and six touchdowns ... caught 28 catches for 540 yards and four touchdowns as a junior in 2015 ... caught 16 passes for 245 yards and two touchdowns in 2016 ... 2016 WCAC track & field MVP ... helped track & field team capture a conference title ... broke the State of Maryland record in the 200-meter dash with a time of 20.94 ... in 2015 was named Baltimore Sun's Track and Field Athlete of the Year for winning the title in the 100-,200- and 400-meter dash in the county, regional and state level ... a two-time New Balance National High School Outdoor All-American in the 200-meter dash in 2015 and 2016 ... won the 400-meter dash title in the WCAC Track and Field championship and broke the National Record at the New Balance High School National Championship in the freshmen 400-meter dash with a time of 48.47 in 2014 ... father, Darnell Pratt, Sr., played college football at North Carolina and Texas Tech ... rated a two-star recruit by ESPN.com, Rivals.com, 247Sports.com.

78 R.J. PROCTOR



Offensive Guard • 6-5 • 316 • Sophomore Bealeton, Va. • Liberty HS

AT VIRGINIA

2017 - Has appeared in all 12 of UVA's games with five starts ... started the William & Mary, Indiana and Louisville games at right guard ... started the Pitt and Georgia Tech games at left guard ... posted 22 knockdown blocks on the season ... had a season-high four knockdown blocks at Pitt ... helped block for Kurt Benkert, who became the first Cavalier in program history to throw for over 3,000 yards in a single season. **2016** - Appeared in eight of UVA's 12 games with one start ... made collegiate debut at Oregon ... made first collegiate start at right guard in season finale at Virginia Tech ... helped block for Taquan Mizzell, the first player in ACC history with 1,500 career rushing and 1,500 career receiving yards ... helped block for an offense that saw Kurt Benkert break UVA's passing record for a game and become the quickest UVA QB to throw for 2,000 yards in a season. **2015** - Did not appear in any games ... redshirted season.

HIGH SCHOOL AND PERSONAL

Played offensive tackle at Liberty High School for head coach Sean Finnerty ... rated a three-star recruit by ESPN.com and 247Sports ... a twostar recruit by Rivals.com ... three-year varsity letterwinner ... helped lead the Liberty High School rushing attack tally 4,788 rushing yards for a school record 342 rushing yards per game ... was a 2014 first-team all-state honoree by VirginiaPreps ... named a first-team All-Conference 22 offensive tackle in 2013 and 2014 ... second-team VHSL all-state 4A as a senior... first-team All-Regional 4A North in 2014 ... 2014 USA Today and American Family Insurance All-USA Team ... the 2014 and 2013 MVP offensive lineman at the College Prepworld/Nova Elite Football Combine ... 2013 second-team All-Regional 4A ... 2013 4A all-state underclass team ... set the Liberty High School squat record at 585 pounds ... also played defensive tackle in 2013 and 2014 and collected 40 tackles, 4.0 sacks, recovered three fumbles and forced another ... also deflected two passes ... son of Ronald and Rosalind Proctor ... has three older sisters, Ronita, Shadonna and Kiera ... from 2011-14 was a community service worker at the Annual Health Fair ... has been a voting poll worker in primary and general elections for county council in Prince George County ... service worker at Noah's Ark Community Church ... camp counselor at the Fauquier Wolfpack Football Camp and Combine ... offensive line camp coach at Liberty High School ... major is undeclared and is currently studying in UVA's College of Arts and Sciences.

2 JOE REED



Wide Receiver • 6-3 • 215 • Sophomore Charlotte Court House, Va. • Randolph-Henry HS

JOE REED'S PLACE IN THE CAVALIER RECORD BOOK Longest Kick Return (Nov. 4, 2017 vs. Georgia Tech, 92, 8th) Career Kick Return Yards (2016-pres, 1421, 5th)

JOE REED'S CAREER HIGHS

Receptions: 4 vs. William & Mary, Sept. 2, 2017 Receiving Yards: 81 at Miami, Nov. 18, 2017 Long Reception: 75 at Miami, Nov. 18, 2017 Receiving Touchdowns: 1 2X, last at Miami, Nov. 18, 2017 Long Receiving Touchdown: 75 at Miami, Nov. 18, 2017 Most Kick Return Yards: 170 vs. Georgia Tech, Nov. 4, 2017 Longest Kick Return: 92 vs. Georgia Tech, Nov. 4, 2017 Longest Kick Return for a TD: 92 vs. Georgia Tech, Nov. 4, 2017 Most All-Purpose Yards: 208 vs. Georgia Tech, Nov. 4, 2017

HONORS

2017 - All-ACC honorable mention at kick return ... ACC Specialist of the Week (Nov. 6). **2016** - Athlon Sports first-team Freshman All-ACC at kick returner.

AT VIRGINIA

2017 - Has appeared in 11 of UVA's 12 games with eight starts ... has scored a touchdown receiving, rushing and on special teams (kick return) ... missed the Boise State game with an injury ... caught four passes for 31 yards in the season-opening game against William & Mary ... returned three kicks for 91 yards against the Tribe ... made three catches and recorded his first collegiate touchdown against Indiana ... caught two passes for 16 yards against UConn ... caught two passes for two yards against Duke ... also returned three kicks for 81 yards against the Blue Devils ... caught three passes for 26 yards in road win at North Carolina ... rushed twice for nine yards and his first career rushing touchdown against Boston College ... also caught one pass for 17 yards and returned one kick for 42 yards against the Eagles ... made one catch at Pitt, while rushing four times for 14 yards ... also returned four kicks for 130 yards against the Panthers with a long of 69 yards ... accumulated 208 all-purpose yards against Georgia Tech, including 170 in kick return yardage ... returned the eighth-longest kick return in UVA history with his 92-yard kick return for a touchdown against the Yellow Jackets ... returned seven kicks for 152 yards at Louisville ... caught two passes for 81 yards and a touchdown at No. 2 Miami ... touchdown catch was 75 yards, the longest reception against the Hurricanes in 2017 ... also carried the ball five times for 27 yards at Miami ... had one catch for 23 yards against Virginia Tech. 2016 -Appeared in all 12 of UVA's games .. one of nine UVA true freshmen to see time ... one of six UVA true freshmen to start at least one game ... No. 25 in the nation and No. 3 in the ACC with a 25.1 kick return

PLAYER BIOS

average ... his 25.1 yards per kick return average was No. 5 among the nation's freshmen and No. 3 among the nation's true freshmen ... his 25.1 yards per kick return average is the second-highest by a Cavalier in 10 seasons (Darius Jennings, 2014, 27.1) ... made collegiate debut on kick return against Richmond in the season opener ... caught first career pass for 18 yards against Central Michigan ... returned three kickoffs for 88 yards against CMU ... returned four kicks at Duke for 94 yards ... caught one pass for 25 yards against Pitt ... also returned four kicks for 94 yards against the Panthers ... returned two kicks for 79 yards against then-No. 22 North Carolina ... had one return of 50 yards against the Tar Heels and was tripped up just as he was breaking one final tackle before taking the ball to the house ... caught one pass for six yards against then-No. 5 Louisville ... also returned five kicks for 100 yards against the Cardinals ... returned one kick for 20 yards at Wake Forest ... returned four kicks for 117 yards against Miami ... had a gamelong 44-yard return against the Hurricanes ... returned three kicks for 58 yards at Georgia Tech ... made first collegiate start at wide receiver at Virginia Tech ... caught one pass for 28 yards against the Hokies and returned one kick for 28 yards.

HIGH SCHOOL AND PERSONAL

Played wide receiver, running back and safety at Randolph-Henry High School for head coach Mark McPherson ... rated a three-star recruit according to ESPN.com, Rivals.com, Scout.com and 247sports.com ... played in the VHSCA All-Star game for the West team, returning kicks of 50 and 80 yards in a 30-18 win ... rushed for 2,100 yards and 38 touchdowns as a senior ... had 15 receiving touchdowns as a junior ... caught 33 passes for 900 yards and 21 scores as sophomore ... rushed for 900 yards and 18 touchdowns as a freshman ... also played baseball at Randolph-Henry ... son of Carlton and Tonya Reed.

| REED RECEIVING | | | | | | | | | | | | | |
|----------------|--------|-----|-----|------|----|----|------|--|--|--|--|--|--|
| Year | G/GS | No. | | | | TD | YPG | | | | | | |
| 2016 | 12/1 | 4 | 77 | 19.3 | 28 | 0 | 6.4 | | | | | | |
| 2017 | 11/8 | 21 | 232 | 11.0 | 75 | 1 | 21.1 | | | | | | |
| Caree | r 23/9 | 25 | 309 | 12.4 | 75 | 2 | 13.4 | | | | | | |

| REED RUSHING | | | | | | | | | | | | | |
|--------------|------|-----|------|------|----|----|-----|--|--|--|--|--|--|
| Year | G/GS | No. | Yds. | Avg. | LP | TD | YPG | | | | | | |
| 2016 | 12/1 | 2 | 3 | 1.5 | 3 | 0 | 0.3 | | | | | | |
| 2017 | 11/8 | 19 | 101 | 5.3 | 29 | 1 | 9.2 | | | | | | |
| Career | 23/9 | 21 | 104 | 5.0 | 29 | 1 | 4.5 | | | | | | |

| REED KI | REED KICK RETURNS | | | | | | | | | | | | | |
|---------|-------------------|-----|------|------|----|----|--|--|--|--|--|--|--|--|
| Year | G | No. | Yds. | Avg. | LP | TD | | | | | | | | |
| 2016 | 12 | 27 | 678 | 25.1 | 50 | 0 | | | | | | | | |
| 2017 | 11 | 26 | 743 | 28.6 | 92 | 1 | | | | | | | | |
| Career | 23 | 53 | 1421 | 26.8 | 92 | 1 | | | | | | | | |

79 DILLON REINKENSMEYER

Center/Offensive Tackle • 6-6 • 305 • RS-Freshman Highlands Ranch, Colo. • Valor Christian HS

AT VIRGINIA

2017 - Appeared in all 12 of UVA's games with 10 starts ... started two games at left tackle and eight at center ... made collegiate debut against William & Mary at left tackle ... was the first freshman, true or redshirt, to start a season-opening game on the offensive line for UVA since R-Fr. Will Barker started at RT in 2006 vs. Pitt. ... was the first freshman, redshirt or true, to start a season-opening game at LT since D'Brickashaw Ferguson (true freshman) in 2002 vs. Colorado State ... posted 25 knockdown blocks on the year, including a season-best five against William & Mary in the opener ... helped block for Kurt Benkert, who became the first Cavalier in program history to throw for over 3,000 yards in a single season. 2016 - Did not appear in any games ... dressed for the Miami, Georgia Tech and Virginia Tech games.

HIGH SCHOOL AND PERSONAL

Played offensive tackle and defensive line at Valor Christian High School for head coach Rod Sherman ... rated a three-star recruit according to ESPN.com, Scout.com and 247sports.com ... rated a twostar recruit according to Rivals.com ... a first-team all-state honoree ... a first-team All-Centennial League performer on the offensive line ... helped Valor Christian to a 12-2 record and the 2015 Class 5A state championship ... won three state titles during his four years with the Eagles.



Defensive Back • 6-0 • 190 • Freshman Washington, D.C. • St. Albans School

AT VIRGINIA

2017 - Did not appear in any games.

HIGH SCHOOL AND PERSONAL

Played linebacker and running back at St. Albans for head coach Gary Schnell ... made 106 tackles as a senior ... earned All-IAC and All-Washington DC honors ... team captain ... son of Stenise Rolle ... has one brother, Donte ... cousin Richard Gordon played football at Miami and has played for seven NFL teams as a tight end ... participated in the 2011 and 2013 Scripps National Spelling Bee ... enjoys watching movies and reading books ... high school teammates with Cavalier teammate Charles Snowden.

PLAYER BIOS

31 CHRIS SHARP

Tailback • 6-2 • 195 • Sophomore Princeton, N.J. • The Hun School

AT VIRGINIA

2017 - Has appeared in all 12 of UVA's games ... recorded first collegiate rush against William & Mary ... also rushed once against Indiana ... rushed once for five yards against Duke ... rushed three times for eight yards at North Carolina ... rushed once for eight yards at Pitt ... rushed once for two yards against Georgia Tech ... rushed twice for 16 yards and his first collegiate touchdown at Louisville. 2016 - Appeared in all 12 of UVA's games ... saw most of his time on special teams ... saw limited time at safety ... made collegiate debut against Richmond ... returned four kicks for 73 yards against the Spiders ... made two tackles against Pitt ... made one tackle against then-No. 22 North Carolina. 2015 - Did not appear in any games ... redshirted season ... named the offensive scout team player of the week by the UVA coaches for the Notre Dame game ... named the defensive scout team player of the week by the UVA coaches for the Georgia Tech game ... named the special teams scout player of the week by the UVA coaches for the William & Mary game.

HIGH SCHOOL AND PERSONAL

Played linebacker and running back at The Hun School for head coach Todd Smith ... rated a three-star recruit by ESPN.com, 247Sports and Scout.com ... a two-star recruit by Rivals ... a four-year varsity letterwinner and team MVP in 2013 and 2014 ... senior captain ... 2014 Maxwell Award winner ... 2014 MAPL Conference Offensive Player of the Year ... NJ Prep first-team all-state ... first-team all-area ... 2014 Scholar Athlete Award ... 2014 All-Mid-Atlantic Prep League ... led the conference with 1,085 rushing yards on 81 carries and 19 rushing touchdowns ... averaged 13.4 yards per carry ... recorded 281 yards receiving with four touchdowns ... as a junior was first-team All-MAPL, all-prep and All-Princeton Packet ... on honor roll in 2013 and 2014 ... a 2014 Red Shield Society Leader ... son of Garry and Terri Sharp ... has an older brother, Gary, and an older sister, Tyler ... brother, Gary, played football at Johns Hopkins from 2010-12 ... volunteers through the Sigma Beta Club for the Feed the Homeless program ... also helps provide supplies to the Teen Mothers program in Burlington County, N.J. ... enjoys reading Japanese Manga/Anime and playing the piano ... major is undeclared and is currently studying in UVA's College of Arts and Sciences.

| SHARP RUSHING | | | | | | | | | | | | | |
|---------------|------|-----|------|------|----|----|-----|--|--|--|--|--|--|
| Year | G/GS | No. | Yds. | Avg. | LP | TD | YPG | | | | | | |
| 2016 | 12/0 | 0 | 0 | 0.0 | 0 | 0 | 0.0 | | | | | | |
| 2017 | 12/0 | 11 | 40 | 3.6 | 9 | 1 | 3.3 | | | | | | |
| Career | 24/0 | 11 | 40 | 3.6 | 9 | 1 | 1.7 | | | | | | |

| SHARP DEFENSIVELY | | | | | | | | | | | | | | |
|-------------------|--------|---|---|------|-----|-----|----|----|-----|-----|-----|--|--|--|
| Year | G/GS | S | Α | Tot. | TFL | QBS | FR | FC | PBU | Int | BIK | | | |
| 2016 | 12/0 | 1 | 2 | 3 | 0-0 | 0-0 | 0 | 0 | 0 | 0 | 0 | | | |
| 2017 | 12/0 | 0 | 3 | 3 | 0-0 | 0-0 | 0 | 1 | 0 | 0 | 0 | | | |
| Caree | r 24/0 | 1 | 5 | 6 | 0-0 | 0-0 | 0 | 1 | 0 | 0 | 0 | | | |

30 DOMINIC HEPPARD

Inside Linebacker • 6-2 • 230 • Sophomore Miami, Fla. • Gulliver Prep

AT VIRGINIA

2017 - Appeared in three of UVA's 12 games ... made collegiate debut at Boise State ... also saw time at North Carolina and against Boston College. 2016 - Did not appear in any games. 2015 - Did not appear in any games ... redshirted season.

HIGH SCHOOL AND PERSONAL

Played outside linebacker and fullback at Gulliver Prep High School for head coach Earl Sims, a three-year letterwinner Virginia as a linebacker ... rated a three-star recruit by ESPN.com, Scout.com, Rivals. com and 247Sports.com ... Florida High School Athletic Association second-team all-state at linebacker ... Miami Herald AP Class 4A second-team all-state team at linebacker ... played for the East team in the 2015 Semper Fidelis All-American Bowl in Carson, Calif. ... tallied 90 tackles and one interception as a junior in 2013 ... posted 55 tackles and five sacks for loss mainly as a defensive end in 2012 ... also played basketball at Gulliver Prep.



Afton, Va. • Nelson County HS

AT VIRGINIA

2017 - Missed most of the season with an injury ... made collegiate debut in regular season finale against Virginia Tech. 2016 - Did not appear in any games... dressed for Louisville game.

HIGH SCHOOL AND PERSONAL

Joined team as a walk-on ... was a linebacker and fullback at Nelson County High School for head coach Mark Wells and Mark Poston ... was an all-district honoree as a junior and senior at linebacker ... made over 90 tackles and 6.0 tackles for loss as a senior linebacker ... was team captain as a senior ... was named Charlottesville Newsplex Player of the Week once ... earned three letters in football ... earned two letters in track and field, competing in the shot put ... also ran the 100m and 200m ... also played baseball for two seasons ... received the Golden Governor Award for Academic Achievement ... member of the Spanish National Honor Society ... member of the National Honor Society ... community service includes Lowe's Build-A-Workshop of youth, local food pantry and FFA Roadside Clean Up ... is the son of Betty Slough and the late Willie Shifflett ... has three sisters, Renee, Tammie and Harris, and one brother, John ... is contracted in UVA's Army ROTC program and will commission after graduation ... majoring in history.

42 JAHVONI SIMMONS

Inside Linebacker • 6-1 • 235 • Sophomore Virginia Beach, Va. • Ocean Lakes HS

AT VIRGINIA

2017 - Appeared in two of UVA's 12 games ... saw time at Boise State and against Virginia Tech. **2016** - Appeared in four of UVA's 12 games ... made collegiate debut against Richmond in the season opener ... also saw time against Miami, at Georgia Tech, and at Virginia Tech ... made first collegiate tackle against Miami. **2015** - Did not appear in any games ... redshirted season.

HIGH SCHOOL AND PERSONAL

Played inside linebacker at Ocean Lakes High School for head coach Chris Scott ... ESPN 300 recruit ... ESPN.com's No. 4 inside linebacker recruit ... rated a four-star recruit according to ESPN.com, Rivals.com and Scout.com ... a three-star recruit by 247Sports ... played in the Under Armour All-American game ... helped Ocean Lakes to a 51-2 record over his final three seasons, including the 2014 state title ... tallied 73 tackles and three interceptions as a senior in 2014 to help Ocean Lakes to a 15-0 record and the school's first state championship ... also collected 12 tackles for loss despite missing three games with an injury ... forced two fumbles, recovered two fumbles, and blocked two field goals and one punt ... owns the Ocean Lakes' career record for tackles with 423 ... first-team All-Tidewater ... defensive back of the year in the Coastal Conference ... All-757 Defensive Player of the Year ... made 157 tackles and 23 tackles for loss in 2012 as a sophomore ... made 125 tackles and four interceptions in 2013 ... major is undeclared and is currently studying in UVA's College of Arts and Sciences.

| SIMM | SIMMONS DEFENSIVELY | | | | | | | | | | | | | | |
|-------|---------------------|---|---|-----|-------|-----|----|----|-----|-----|-----|--|--|--|--|
| Year | G/GS | S | Α | Tot | . TFL | QBS | FR | FC | PBU | Int | BIK | | | | |
| 2016 | 4/0 | 0 | 1 | 1 | 0-0 | 0-0 | 0 | 0 | 0 | 0 | 0 | | | | |
| 2017 | 2/0 | 0 | 0 | 0 | 0-0 | 0-0 | 0 | 0 | 0 | 0 | 0 | | | | |
| Caree | r 6/0 | 0 | 1 | 1 | 0-0 | 0-0 | 0 | 0 | 0 | 0 | 0 | | | | |

80 SHAWN SMITH



Wide Receiver • 5-11 • 160 • Freshman Brunswick, Ga. • Brunswick HS

AT VIRGINIA

2017 - Did not appear in any games.

HIGH SCHOOL AND PERSONAL

Played wide receiver at Brunswick High School for head coach Larry Harold ... caught 44 passes for 399 yards and two touchdowns ... rushed 29 times for 149 yards and three touchdowns ... also returned one kick for a score ... played quarterback as a junior and earned first-team 3AAAAA all-region honors with 998 total yards and 10 touchdowns ... a four-star recruit by ESPN.com ... a three-star recruit by Rivals.com, 247Sports and Scout.com.

38 CHARLES SNOWDEN



Linebacker • 6-7 • 205 • Freshman Silver Springs, Md. • St. Alban's School

CHARLES SNOWDEN'S CAREER HIGHS

Tackles: 3 at Louisville, Nov. 11, 2017 **Tackles for Loss:** 1.0 vs. Duke, Oct. 7, 2017 **Sacks:** 1.0 vs. Duke, Oct. 7, 2017 **Forced Fumble:** 1 at Louisville, Nov. 11, 2017 **Punt Blocked:** 1 at Miami, Nov. 18, 2017

AT VIRGINIA

2017 - Has appeared in nine of UVA's 12 games ... one of 17 UVA true freshmen to play ... made collegiate debut on defense at Boise State ... shared a sack with Elliott Brown for his first career tackle ... recorded a clutch sack in the Duke game on the Blue Devils' second to last offensive play ... Duke was facing a 3rd and 6 in the closing minutes and he sacked Daniel Jones for a loss of 10, setting up a 4th and 16 ... appeared in four defensive plays during the Duke game, including the final two defensive plays of the game ... shared a tackle for loss with Elliott Brown in road win at North Carolina ... made two tackles against Boston College ... made two stops against Georgia Tech ... made three tackles and forced a fumble at Louisville ... blocked a punt at No. 2 Miami.

HIGH SCHOOL AND PERSONAL

Played linebacker and wide receiver at St. Alban's School for head coach Gary Schnell ... named first-team All-IAC ... first-team All-DCIAA ... first-team *USA Today* Washington, D.C. ... recorded 35 tackles and 5.5 sacks as a senior in 2016 ... also forced two fumbles and recovered two fumbles ... plays basketball at St. Alban's for head coach O.J. Johnson, a former UVA wide receiver and tight end ... started high school career at Blake High School ... rated a three-star recruit by ESPN.com, Rivals.com, 247Sports.com and Scout.com.



AT VIRGINIA

2017 - Missed entire season with an upper extremity injury. **2016** - Did not appear in any games.

HIGH SCHOOL AND PERSONAL

Played linebacker, tight end and punter at Collins Hill High School for head coach Kevin Reach ... rated a three-star recruit according to ESPN. com, Rivals.com, Scout.com and 247sports.com ... a three-year varsity starter ... a 2015 first-team all-state honoree after recording 154 tackles, 91 of which were solo stops ... the 154 tackles are a school record for a season ... recorded 14 tackles for loss ... first-team all-state academic team ... named the Gwinnett County Touchdown Club linebacker of the year ... Gwinnett County first-team all-state Georgia Athletics

2017 VIRGINIA FOOTBALL

PLAYER BIOS

Coaches Association ... second-team all-state Georgia Sports Writers ... selected to the North-South All-Star game ... selected to the Metro All-State Game ... punting average was 36.5 yards per punt as a senior ... as a junior named first-team all-region at linebacker ... first-team all-county as a punter ... second-team all-county as a tight end ... was a two-year starter on the lacrosse team as a freshman and sophomore ... honor graduate and scholar athlete ... son of Pete and Margaret Snyder ... has an older brother, Chris ... uncle Dan Snyder played football for the US Naval Academy (Class of 1986) ... enjoys fishing sports and video games.

11 JOE SPAZIANI



Long Snapper/Quarterback • 6-2 • 210 • Junior Hingham, Mass. • Hingham HS

AT VIRGINIA

2017 - Has appeared in all 12 of UVA's games as the long snapper ... during the season made one tackle and recovered one fumble during punt cover. **2016** - Appeared in four of UVA's 12 games ... made collegiate debut at Wake Forest as UVA's long snapper ... also saw time at long snapper against Miami, at Georgia Tech and at Virginia Tech. **2015** - Did not appear in any games ... named the scout team's special teams player of the week for the UCLA game ... named to the ACC Academic Honor Roll. **2014** - Redshirted season.

HIGH SCHOOL AND PERSONAL

A quarterback at Hingham High School for head coach Paul Killinger ... played safety in 2011 as well ... passed for over 2,200 yards with 15 touchdowns, while also rushing for 920 yards and 14 touchdowns during junior and senior seasons ... broke leg three games into senior season and missed all remaining games of the year ... also earned three letters in basketball ... member of the honor roll all four years at Hingham ... also earned high honors in 2013 and 2014 ... son of Frank and Laura Spaziani ... father Frank played football for Penn State from 1965-68 as a guarterback and linebacker ... father Frank also played baseball for the Nittany Lions and was drafted as a pitcher by the Cleveland Indians in the 1965 MLB Draft ... father Frank was an assistant football coach at Virginia under George Welsh from 1982-91, including being the defensive coordinator from 1985-91 ... father Frank was the head football coach at Boston College from 2009-12 ... father Frank is currently the defensive coordinator at New Mexico State ... has a younger brother, Andrew, and a younger sister, Avery ... majoring in foreign affairs.

40 C.J. STALKER

Inside Linebacker • 6-2 • 240 • Junior West Chester, Ohio • Lakota West HS

C.J. STALKER'S CAREER HIGHS Tackles: 2 two times, last at Boise State, Sept. 22, 2017

AT VIRGINIA

2017 - Has appeared in eight of UVA's 12 games with one start ... appeared on special teams against Indiana ... made two stops in the road win at Boise State ... started the Boston College game and made two tackles ... made a stop at Louisville. **2016** - Appeared in four of UVA's 12 games ... saw time in the Oregon, UConn, Central Michigan and Virginia Tech games ... made one tackle at then-No 24 Oregon ... made two stops at Virginia Tech. **2015** - Appeared in seven of UVA's 12 games with one start ... made collegiate debut at No. 13 UCLA and made one tackle ... also saw time at Pitt, at North Carolina, at Miami, at Louisville and against Duke ... made one tackle on special teams against the Hurricanes ... made first collegiate start against Virginia Tech in the season finale ... enrolled in January (2015) and participated in spring practice.

HIGH SCHOOL AND PERSONAL

Played middle linebacker at Lakota West High School for head coach Larry Cox ... three-year letterwinner ... rated a four-star recruit by Rivals.com ... a three-star recruit by ESPN.com, Scout.com and 247Sports.com ... finished high school career with 241 career tackles, 27 tackles for loss and 9.5 sacks ... owns school record for tackles in a season (139) and is second in career tackles ... tied school records for solo tackles (13) and total tackles (21) in a game ... Touchdown Club of Columbus Buckeye Blue Chip honoree ... named to the USA Football International Bowl team ... first-team Cincinnati Enquirer all-city ... Journal News SW Ohio Defensive Player of the Year ... AP SW Ohio firstteam all-district ... AP first-team all-state ... Tri-State football first-team at linebacker ... as a junior in 2013 was an AP SW Ohio honorable mention ... Journal News first team ... first-team All-Greater Miami Conference honoree ... Tri-State football second-team at linebacker also played basketball and ran track in high school ... Greater Miami Conference All-Academic in football (2012-2014), basketball (2012 and 2013) and track (2013 and 2014) ... son of Chris and Barb Stalker ... has one older brother, Cole ... his brother Cole played football at at Findlay ... earned Highest Academic Honors at Lakota West all four years in high school ... volunteers with Athletes in Action, Animal Friends Humane Society, and at Lakota West's youth basketball and youth football camps ... enjoys playing the guitar ... majoring in foreign affairs.

| STALKER DEFENSIVELY | | | | | | | | | | | |
|---------------------|--------|---|---|------|-----|-----|----|----|-----|-----|-----|
| Year | G/GS | S | Α | Tot. | TFL | QBS | FR | FC | PBU | Int | BIK |
| 2015 | 7/1 | 1 | 1 | 2 | 0-0 | 0-0 | 0 | 0 | 0 | 0 | 0 |
| 2016 | 4/0 | 1 | 2 | 3 | 0-0 | 0-0 | 0 | 0 | 0 | 0 | 0 |
| 2017 | 8/1 | 4 | 1 | 5 | 0-0 | 0-0 | 0 | 0 | 0 | 0 | 0 |
| Caree | r 19/2 | 6 | 4 | 10 | 0-0 | 0-0 | 0 | 0 | 0 | 0 | 0 |

PLAYER BIOS

36 LINDELL STONE

Quarterback • 6-2 • 200 • Freshman Dallas, Texas • Woodberry Forest (Va.)

AT VIRGINIA

2017 - Appeared in one of UVA's 12 games ... one of 17 UVA true freshmen to play ... made collegiate debut against Boston College ... was 2-of-9 passing for 26 yards against the Eagles.

HIGH SCHOOL AND PERSONAL

Played quarterback at Woodberry Forest for head coach Clint Alexander ... finished career breaking VISAA record for career passing yards and passing touchdowns ... broke every Prep League and Woodberry Forest passing record for a career and a season ... led the Commonwealth of Virginia in passing yards and passing touchdowns as a junior and senior ... played for Team USA's U19 team in the inaugural North American Championship against Canada on Jan. 28, 2017 in Orlando, Fla. ... completed 215-of-330 passes for 3,380 yards and 38 touchdowns as a senior in 2016 ... averaged 338 passing yards per game in 2016 ... completed over 65 percent of his passes ... helped the Tigers to a 9-1 record and a fourth-straight Prep League championship ... named VISAA Division I offensive player of the year ... first-team all-state and All-Prep League selection ... USA Today 2016 American Family Insurance All-USA Virginia Offensive Player of the Year ... threw for 3,494 passing yards and 39 touchdowns as a junior in 2015 ... also plays lacrosse at Woodberry Forest ... rated a three-star recruit by ESPN.com, Rivals.com, 247Sports.com and Scout.com.



Windermere, Fla. • Windermere Prep

AT VIRGINIA

2017 - Did not appear in any games.

HIGH SCHOOL AND PERSONAL

Played offensive line at Windermere Prep for head coach Jacob Doss ... helped Windermere to a 10-1 record in 2016 and a semifinal appearance in the FHSAA Sunshine State tournament ... first-team All-SSAC honoree from the Orlando Sentinel ... two-time Florida Athletic Coaches Association first-team All-District 11 1A-4A honoree ... member of Windermere's 2014 11-0 FHSAA Sunshine State championship ... helped block for a running back that rushed for 1,359 yards and 19 touchdowns in 2016 ... played in the 2016 Central Florida All-Star game ... plays basketball at Windermere and won a state championship ... born in Portland, Oregon ... rated a three-star recruit by ESPN.com, Rivals.com, 247Sports.com and Scout.com.

21 JUAN THORNHILL



Strong Safety • 6-1 • 200 • Junior Altavista, Va. • Altavista HS

JUAN THORNHILL'S CAREER HIGHS

Tackles: 10 vs. William & Mary, Sept. 2, 2017 Tackles For Loss: 1.0 four times, last vs. William & Mary, Sept. 2, 2017 Interceptions: 2 at Duke, Oct. 1, 2016 Passes Broken Up: 4 vs. Duke, Oct. 7, 2017 Forced Fumbles: 1 vs. North Carolina, Oct. 22, 2016 Sacks: 1.0 vs. Louisville, Oct. 29, 2016

HONORS

2017 - All-ACC third-team.

AT VIRGINIA

2017 - Has started 11 of UVA's 12 games ... missed the Pitt game with an injury ... made 10 tackles, one tackle for loss and broke up a pass in the season-opening win against William & Mary ... made four stops and picked his first interception of the year against Indiana ... made four tackles against UConn ... made nine stops at Boise State and broke up one pass ... made four stops, broke up four passes and intercepted another pass with a four-yard return in a home win against Duke ... made a touchdown-saving tackle at North Carolina ... made two stops against Boston College ... key in the Georgia Tech win with five tackles and three pass breakups ... added a 0.5 sack against the Yellow Jackets, teaming up with Andrew Brown to force a fourth and 15 on Georgia Tech's final drive ... made four stops and broke up a pass at Louisville ... made four stops, broke up two passes and grabbed an interception at No. 2 Miami ... made six tackles and intercepted one pass against Virginia Tech. 2016 - Appeared in all 12 of UVA's games with 11 starts ... led UVA with three interceptions ... made first collegiate start against Richmond in the season opener ... made four tackles against the Spiders ... made seven tackles, one tackle for a loss and broke up one pass at then-No. 24 Oregon ... made four tackles and secured his first career interception at UConn ... also broke up a pass against the Huskies ... missed the start against Central Michigan after being injured on the opening kick ... named ACC Defensive Back of the Week on Oct. 3 after making two interceptions and four tackles at Duke ... made three tackles and broke up one pass ... made three tackles and forced a fumble against then-No. 22 North Carolina ... made six tackles and first career sack against then-No. 5 Louisville ... also broke up one pass against the Cardinals ... made five stops against Miami ... made one stop at Georgia Tech ... recorded two tackles at Virginia Tech ... also broke up two passes against the Hokies. 2015 -Appeared in nine of UVA's 12 games ... made collegiate debut against Boise State ... also saw time at Pitt, against Syracuse and at North Carolina ... made first career tackle against the Tar Heels ... recorded one tackle against Georgia Tech ... recovered an on-side kick against Duke when the Blue Devils made a try on the opening kick of the second half.

HIGH SCHOOL AND PERSONAL

Played safety and quarterback at Altavista High School for head coach Mike Scharnus ... rated a three-star recruit by ESPN.com, Scout.com, Rivals.com and 247Sports.com ... Group 1A VHSL State Player of the Year and Group 1A VHSL Quarterback of the Year ... first-team VHSL all-state defense ... helped Altavista to back-to-back 1A state championships ... rushed for the game-winning score, a 40-yard touchdown midway through the fourth quarter of the state championship game win over Essex High School ... in the 2014 championship game he ran for two touchdowns and threw for another ... he finished with 99 rushing yards and 100 yards passing in the state title game ... News and Advance's defensive football player of the year ... intercepted five passes and averaged 35.5 yards per kick return ... also plays basketball and has

helped Altavista win two 1A state championships ... has tallied over 1,000 career points for the basketball team major is undeclared and is currently studying in UVA's College of Arts and Sciences.

| THORN | THORNHILL DEFENSIVELY | | | | | | | | | | |
|--------|-----------------------|----|----|------|--------|--------|----|----|-----|------|-----|
| Year | G/GS | S | Α | Tot. | TFL | QBS | FR | FC | PBU | Int | BIK |
| 2015 | 9/0 | 2 | 0 | 2 | 0-0 | 0-0 | 0 | 0 | 0 | 0 | 0 |
| 2016 | 12/11 | 29 | 16 | 45 | 3-16 | 1-10 | 0 | 1 | 7 | 3-32 | 0 |
| 2017 | 12/11 | 39 | 14 | 53 | 1.5-5 | 0.5-2 | 0 | 0 | 12 | 4-4 | 0 |
| Career | 32/22 | 70 | 30 | 100 | 4.5-21 | 1.5-12 | 0 | 1 | 19 | 7-36 | 0 |
| | | | | | | | | | | | |

64 BEN TRENT



Offensive Tackle • 6-7 • 320 • RS-Freshman Forest, Va. • Jefferson Forest HS

AT VIRGINIA

2017 - Did not appear in any games. **2016** - Did not appear in any games.

HIGH SCHOOL AND PERSONAL

An offensive and defensive lineman at Jefferson Forest High School for head coach Bob Christmas ... made 28 pancake blocks as a senior ... was named Lineman of the Week six times ... earned second-team all-district and second-team all-conference honors ... was a first-team all-area honoree as a offensive lineman and a defensive lineman ... also attended Rustburg High School ... played basketball at Jefferson Forest and Rustburg High School ... played soccer at Rustburg ... earned the 2015 Jefferson Forest High School Academic Achievement Award ... earned the 2016 AP Scholar Award ... son of Richard Trent ... father played football at Liberty ... has two brothers, Luke and Levi, and one sister, Summer.

57 JAMES



Defensive Tackle • 6-1 • 280 • Sophomore Erie, Pa. • Cathedral Prep

JAMES TRUCILLA'S CAREER HIGHS

Tackles: 1 five times, last vs. UConn, Sept. 16, 2017

AT VIRGINIA

2017 - Has appeared in six of UVA's 12 games ... made one stop against William & Mary ... made one solo tackle against UConn. **2016** - Appeared in six of UVA's 12 games ... made collegiate debut against Richmond in the season opener ... recorded one tackle against the Spiders ... made one tackle at then-No. 24 Oregon ... made one stop at Georgia Tech ... recorded one tackle at Virginia Tech. **2015** - Did not appear in any games ... redshirted season.

HIGH SCHOOL AND PERSONAL

Played defensive tackle at Cathedral Prep for head coach Michael Mischler ... rated a three-star recruit by ESPN.com, Scout.com, Rivals.com and 247Sports.com ... tallied 40 tackles, 18 tackles for loss and 6.0 sacks in 2014 ... two-time first-team all-state Class AAA ... twice named to the *Erie Times-News* District 10 All-Star team ... named to the Pennsylvania Football News first-team all-state squad ... helped Cathedral Prep to an 11-1 record and an appearance in the first round of the AAA state playoffs ... earned the 2015 Wilwohl Memorial Award which is Cathedral Prep's award for outstanding student character and athletics achievement ... awarded the 2014 Richard Arrington Award as Erie County's outstanding lineman ... son of John and Suzanne Trucilla ... has two older brothers, John and Luke ... has three sisters, Marielle, Grace and Anne ... maternal grandfather, Jerry Uht, played professional baseball in the Cleveland Indians' organization ... father, John, played baseball and Dayton and was a two-year captain ... brother, John, participated in the javelin at Texas ... brother, Luke, played one season of football at Minnesota ... sister, Grace, has signed an NLI to attend Penn State and participate in track & field ... is a triplet, along with sisters Anne and Grace ... at 12 years old went door-to-door and raised over \$1,000 to give to the family of a 9-year old boy who drowned in a nearby creek ... likes to hunt, fish, play golf, and also plays the drums and the piano.

| TRUCILLA DEFENSIVELY | | | | | | | | | | | | |
|----------------------|------|---|---|------|-----|-----|----|----|-----|-----|-----|--|
| Year | G/GS | S | Α | Tot. | TFL | QBS | FR | FC | PBU | Int | BIK | |
| 2016 | 6/0 | 2 | 2 | 4 | 0-0 | 0-0 | 0 | 0 | 0 | 0 | 0 | |
| 2017 | 6/0 | 2 | 0 | 2 | 0-0 | 0-0 | 0 | 0 | 0 | 0 | 0 | |
| Career | 12/0 | 4 | 2 | 6 | 0-0 | 0-0 | 0 | 0 | 0 | 0 | 0 | |

82 BRAEDON URIE



Wide Receiver • 5-10 • 180 • Junior Purcellville, Va. • Woodgrove HS

AT VIRGINIA

2017 - Has appeared in five of UVA's 12 games ... made collegiate debut at Pitt on special teams ... made first two collegiate tackles against Georgia Tech. **2016** - Did not appear in any games **2015** - Did not appear in any games ... named to the ACC Academic Honor Roll. **2014** - Redshirted season.

HIGH SCHOOL AND PERSONAL

A wide receiver and defensive back for head coach Mike Skinner at Woodgrove High School ... voted a team captain and most versatile player at Woodgrove ... an All-Dulles District defensive back honoree ... also ran track at Woodgrove ... ran the 100m and 200m ... named All-Dulles district in the 4x100 ... member of the National Honor Society ... member of the Science National Honor Society ... named to the honor roll all four years ... enjoys skiing and hunting ... involved with community service projects with the Boy Scouts of America Eagle Scouts ... son of Matt and MaryInne Urie ... has one sister, Brianna ... majoring in biology.

PLAYER BIOS

PLAYER BIOS

GERRIK VOLLMER

Offensive Line • 6-5 • 280 • Freshman Hamburg, Germany • Taft School (Conn.)

AT VIRGINIA

2017 - Did not appear in any games.

HIGH SCHOOL AND PERSONAL

Played offensive line and defensive line at the Taft School for head coach Tyler Whitley ... recorded 28 tackles and 4.0 tackles for a loss in 2016 ... added one sack ... named to the second-team of the 2016 *USA Today* All-USA Connecticut Football Team on offense ... named to the Class A All-New England team and All-Erickson squad ... Class A NEPSAC All-Star ... spent the 2015 season in West Virginia as an exchange student playing at Philip Barbour High School in Philippi, W. Va. ... was a 2A all-state performer in 2015 at Philip Barbour and first-team all-conference honoree ... member of the German national team ... played club football in Germany for the Hamburg Blue Devils ... a three-star recruit by ESPN.com.

85 ANDREW YAVINSKY



Fullback • 6-0 • 240 • Freshman West Palm Beach, Fla. • Oxbridge Academy

AT VIRGINIA 2017 - Did not appear in any games.

HIGH SCHOOL AND PERSONAL

Played fullback and tight end at Oxbridge Academy for head coach Brendan Kent ... from 2013-15 was a linebacker, defensive end and center for previous head coach Doug Socha ... three-year letterwinner and team captain in 2016 as a senior ... named second-team Sun Sentinel All-County as a senior ... rushed for one touchdown and scored another via the pass in 2016 ... starting fullback for Florida in the 2016 Florida vs. Georgia All-Star game ... member of a Oxbridge Academy team that was district champs and state quarterfinalists in 2015 and 2016 ... community service includes Habitat for Humanity, Schall Center, Jackson Day Care and St. Anne Catholic Church Christmas Decoration ... son of Marc and Liz Yavinsky ... has a younger brother, Tucker, and two younger sisters, Erin and Ava ... father, Marc, played defensive tackle at Virginia from 1988-1992. 4 OLAMIDE (OH-LLAMA-DAY) ZACCHEAUS (ZAH-KEY-US)



Wide Receiver • 5-8 • 190 • Junior

Plainfield, N.J. • St. Joseph's Prep

OLAMIDE ZACCHEAUS' PLACE IN THE CAVALIER RECORD BOOK Single-Game Kick Return Yardage (231, vs. Boise State, Sept. 25, 2015, 1st) Single-Game Receptions (12, vs. Indiana, Sept. 9, 2017, 6th) Single-Season Receptions (2017, 80, 2nd) Single-Season Receiving Yards (2017, 833, 9th) Career Receptions (2015-pres., 152, 4th) Career Receiving Yards (2015-pres., 1,633, 10th)

OLAMIDE ZACCHEAUS' PLACE IN THE ACC RECORD BOOK

Single-Game Kick Return Yardage (231, vs. Boise State, Sept. 25, 2015, T3rd)

OLAMIDE ZACCHEAUS' CAREER HIGHS

Receptions: 12 vs. Indiana, Sept. 9, 2017 Receiving Yards: 141 vs. Central Michigan, Sept. 24, 2016 Long Reception: 82 vs. Central Michigan, Sept. 24, 2016 Long Receiving Touchdown: 82 vs. Central Michigan, Sept. 24, 2016 Receiving Touchdown: 2 vs. Central Michigan, Sept. 24, 2016 Rushes: 10 vs. Virginia Tech, Nov. 28, 2015 Rushing Yards: 68 vs. Georgia Tech, Oct. 31, 2015 Long Rush: 56 at Boise State, Sept. 22, 2017 Rushing Touchdown: 1 two times, last at Boise State, Sept. 22, 2017 Long Rush Touchdown: 56 at Boise State, Sept. 22, 2017 Kick Return Yardage: 231 vs. Boise State, Sept. 25, 2015 Kick Returns: 9 vs. Boise State, Sept. 25, 2015 Punt Return Yards: 30 vs. William & Mary, Sept. 19, 2015 Long Punt Return: 30 vs. William & Mary, Sept. 19, 2015 All-Purpose Yards: 232 vs. Boise State, Sept. 25, 2015

HONORS

2017 - All-ACC second-team. **2016** - Paul Hornung preseason watch list.

AT VIRGINIA

2017 - Has appeared in all 12 of UVA's games with one start ... teamed up with Doni Dowling and Andre Levrone to become the first UVA receiving trio to each record at least 600 receiving yards in the same season ... recorded five receptions for 56 yards and a touchdown against William & Mary ... caught 12 passes for 72 yards against Indiana ... the 12 receptions against the Hoosiers are the sixth-most single-game catches in program history ... caught nine passes for 122 yards against UConn ... against the Huskies he became the 37th player in school history to reach 1,000-career receiving yards ... teamed up with Doni Dowling (136) and Andre Levrone (127) as the only trio in UVA history to each have at least 100 yards receiving in the same game ... also had one receiving touchdown against UConn ... rushed four times for 47 yards and returned two kicks for 56 yards against UConn, finishing with 225 all-purpose yards ... caught four passes for 29 yards to become the 21st Cavalier with at least 100 career receptions ... also rushed two times for 64 yards ... his 56-yard touchdown run was a career long rush ... caught eight passes for 69 yards and one touchdown against Duke ... also rushed three times for six vards against the Blue Devils ... caught five passes for 100 yards and one touchdown in road win at North Carolina ... scored on an 81-yard touchdown pass from Kurt Benkert ... became the first Cavalier in program history with at least two career receptions of 80 yards or greater ... also rushed four times for 13 yards against the Tar Heels ... caught six passes for 57 yards against Boston College ... also rushed three times for 12 yards against the Eagles ... caught eight passes for 80 yards at Pitt ... also rushed twice for seven yards against the Panthers ... caught nine passes for 98 yards against Georgia Tech ... scored on a two-point conversion pass against the Yellow Jackets in the third guarter to tie the game, 28-28, after overcoming a 15-point deficit in the second half ... caught four passes for 44 yards at Louisville ... caught six passes for 57 yards and one touchdown at No. 2 Miami ... scored a touchdown on a 33-yard pass from Kurt Benkert against the Hurricanes ... rushed five times for 29 yards at Miami ... made four catches for 39 yards against Virginia Tech. 2016 - Appeared in all 12 of UVA's games with seven starts ... recorded 51 receptions for 584 yards and a team-high seven receiving touchdowns ... made five catches for 75 yards and one touchdown in the season opener against Richmond ... made three receptions for 47 yards at then-No. 24 Oregon ... made six catches for 35 yards at UConn ... made eight catches for 141 yards and two touchdowns against Central Michigan ... also rushed once for 19 yards against CMU ... caught four balls for 42 yards and one touchdown at Duke ... caught three passes for 83 yards and one touchdown against Pitt ... his score against the Panthers was on a 74-yard strike from Kurt Benkert ... caught two passes for 16 yards against then-No. 22 North Carolina ... also rushed once for five yards against the Tar Heels ... caught four passes for 14 yards against then-No. 5 Louisville ... his nine-yard touchdown reception against the Cardinals put UVA up 17-7 in the third quarter ... caught four passes for 14 yards at Wake Forest ... caught six passes for 50 yards against Miami ... caught four balls at Georgia Tech for 18 yards ... made two receptions for 49 yards and a touchdown at Virginia Tech in the season finale. 2015 - Appeared in all 12 of UVA's games with four starts ... made collegiate debut against No. 13 UCLA in the Rose Bowl ... made first career start against No. 9 Notre Dame ... first collegiate recepton went for three yards against the Bruins on a play that went for 15 yards more due to a face mask penalty on the tackle ... caught two balls for 25 yards against No. 9 Notre Dame ... rushed twice for 39 yards against the Irish ... returned his first career punt for 30 yards against William & Mary ... set a UVA record with 231 kick return yards against Boise State ... the 231 return yards is tied for third-most in ACC history ... it was the second-most kick return yards in a game in all of FBS in 2015 and the most by a player from a Power-5 school ... his nine returns against the Broncos set an ACC and UVA record ... rushed four times for 37 yards against Syracuse ... collected three receptions for 13 yards against the Orange ... rushed twice for 17 yards at North Carolina ... also caught one pass against the Tar Heels ... rushed four times for 68 yards against Georgia Tech, including a run of 34 yards ... rushed four times for 20 yards and his first career touchdown at Miami ... also caught four passes for 48 yards against the Hurricanes ... rushed four times for 11 yards at Louisville ... also caught two passes for 12 yards against the Cardinals ... against Duke he became the first Cavalier since Perry Jones in 2011 (Miami) to throw for a touchdown and receive a touchdown pass in the same game ... found Evan Butts for a 15-yard scoring strike on a wide receiver option pass ... caught a 50-yard touchdown against the Blue Devils ... led UVA with 89 receiving yards on three receptions against Duke ... also rushed three times for 20 yards against the Blue Devils ... rushed 10 times for 50 yards against Virginia Tech in the season finale ... also caught two passes for 19 yards against the Hokies.

HIGH SCHOOL AND PERSONAL

Played running back and defensive back at St. Joseph's Prep for head coach Gabe Infante ... rated a three-star recruit by ESPN.com, Scout. com, Rivals.com and 247Sports.com ... averaged 7.0 yards per rush as he racked up 683 total rushing yards and nine rushing touchdowns in 2014 ... also caught 29 passes for 388 yards and four touchdowns ... named to the Philadelphia High School 2014 first-team Coaches' All-Catholic team ... *Daily News* first-team all-city ... helped lead the Hawks' offense to average 35.5 points per game en route to a Catholic League championship and an 11-3 record ... part of USA Football's 2015 International Bowl roster ... ran track in the AAU Junior Olympics and made it to nationals from 2007 to 2010 major is undeclared and is currently studying in UVA's College of Arts and Sciences ... named pronounced Oh-Ilama-day Zah-key-us.

PLAYER BIOS

TD

0

0

0

0

| ZACCH | EAUS RE | CEIVI | NG | | | | | |
|--------|---------|-------|-------|------|----|----|------|--|
| Year | G/GS | No. | Yds. | Avg. | LP | TD | YPG | |
| 2015 | 12/4 | 21 | 216 | 10.3 | 50 | 1 | 18.0 | |
| 2016 | 12/7 | 51 | 584 | 11.5 | 82 | 7 | 48.7 | |
| 2017 | 12/1 | 80 | 833 | 10.4 | 81 | 5 | 69.4 | |
| Career | 36/12 | 152 | 1,633 | 10.7 | 82 | 13 | 45.4 | |

| ZACCH | EAUS RU | USHIN | G | | | | |
|--------|---------|-------|------|------|----|----|------|
| Year | G/GS | No. | Yds. | Avg. | LP | TD | YPG |
| 2015 | 12/4 | 33 | 262 | 7.9 | 35 | 1 | 21.8 |
| 2016 | 12/7 | 3 | 24 | 8.0 | 13 | 0 | 2.0 |
| 2017 | 12/1 | 27 | 182 | 6.7 | 56 | 1 | 15.2 |
| Career | 36/12 | 63 | 468 | 7.4 | 56 | 2 | 13.0 |

| ZACCHE | EAUS P | KICKOF | F RETUI | RNS | | |
|--------|--------|--------|---------|------|----|--|
| Year | G | No. | Yds | Avg. | LP | |
| 2015 | 12 | 28 | 541 | 19.3 | 54 | |
| 2016 | 12 | 0 | 0 | 0 | 0 | |
| 2017 | 12 | 2 | 56 | 28.0 | 31 | |
| Career | 36 | 30 | 597 | 19.9 | 54 | |

33 ZANE ZANDIER (zann-deer)



Linebacker • 6-3 • 215 • Freshman Pittsburgh, Pa. • Thomas Jefferson HS

ZANE ZANDIER'S CAREER HIGHS

Tackles: 2 at Boise State, Sept. 22, 2017

AT VIRGINIA

2017 - Has appeared in 11 of UVA's 12 games ... one of 17 UVA true freshmen to play ... made collegiate debut against Indiana on defense ... played one play against the Hoosiers spelling Micah Kiser, who had to came off the field due to an injury timeout ... made first two career tackles in road win at Boise State.

HIGH SCHOOL AND PERSONAL

Played wide receiver and defensive back at Thomas Jefferson High School for head coach Bill Cherpak ... helped Thomas Jefferson to the WPIAL 4A championship ... a wide receiver first-team all-state honoree caught 44 passes for 900 yards and 19 touchdowns as a senior in 2016 ... averaged 20.5 yards per reception in 2016 ... made 46 tackles on defense with one interception ... also returned 23 punts for 203 yards ... also posted 209 kick return yards in 2016 ... caught 27 passes for 443 yards and nine touchdowns in 2015 as a junior ... made 41 tackles and recorded four interceptions in 2015 ... father, Rick, played football at Indiana University of Pennsylvania ... rated a four-star recruit by ESPN. com ... rated a three-star recruit by Rivals.com, 247Sports.com and Scout.com.

| ZANDIER DEFENSIVELY | | | | | | | | | | | |
|---------------------|------|---|---|------|-----|-----|----|----|-----|-----|-----|
| Year | G/GS | S | Α | Tot. | TFL | QBS | FR | FC | PBU | Int | BIK |
| 2017 | 11/0 | 1 | 2 | 3 | 0-0 | 0-0 | 0 | 0 | 0 | 0 | 0 |

PLAYER BIOS

92 DAVION ZENO

Wide Receiver • 6-3 • 185 • Freshman Houston, Texas • Heights HS

AT VIRGINIA

2017 - Did not appear in any games.

HIGH SCHOOL AND PERSONAL

Played wide receiver at Heights High School for head coach Stephen Dixon ... earned second-team all-district honors as a senior ... was the Houston Touchdown Football Club's Top Scholar Athlete ... made 26 catches for 314 yards and two touchdowns in 2016 ... also participated in the triple jump on the track and field team ... president of the BSU and the Woods Project ... vice president of the Deca Club ... social committee chairman ... member of Young Life and student council ... volunteer work includes Fresh Impact Church, Houston Chevron Marathon and leading weekend camping trips for middle schoolers ... spoke for the mayor of Houston as part of Michelle Obama's "Let's Move" campaign ... son of Rochelle Vital ... has three brothers, Devante, Denzel and Damarion ... has one sister, Shatara ... enjoys camping.



JUSTIN ZOLLAR



Running Back • 5-8 • 170 • Freshman Mechanicsville, Va. • Atlee HS

AT VIRGINIA 2017 - Did not appear in any games.

HIGH SCHOOL AND PERSONAL

Played running back at Atlee High School for head coach Roscoe Johnson ... earned second-team all-conference ... four-year letterwinner in soccer ... four-time all-academic honoree in soccer ... second-team all-conference in soccer, also earned honorable mention honors in 2014 ... was a sprinter for the track and field team ... member of the National Honor Society, Beta Club and Student Organization for Developing Attitudes ... member of student council as the vice president and secretary ... community service includes vice president and secretary of the Baptist General Convention of Virginia Youth Division ... NAACP Henrico Youth Branch member ... St. Peter Baptist Church Youth Ministry ... Breast Cancer Awareness Walk volunteer, Monument Avenue 10K volunteer and St. Joseph's Villa Thanksgiving Dinner helper ... son of James and Shawne Zollar ... has two brothers, James, Jr., and Jacob ... has one sister, Jasmine ... hobbies include watching movies and documentaries, Netflix, writing songs and making music, writing creative stories, making inspirational videos, designing t-shirts, yoga, reading comic books and telling jokes.

VIRGINIA BOWL GAME HISTORY

UVA All-Time Bowl Results

Virginia's All-Time Bowl Record: 7-11

| Date | Bowl | Result |
|---------------|----------------------|-----------------------------------|
| Dec. 31, 1984 | Peach | Virginia 27, Purdue 24 |
| Dec. 22, 1987 | All-American | Virginia 22, BYU 16 |
| Jan. 1, 1990 | Florida Citrus | Illinois 31, Virginia 21 |
| Jan. 1, 1991 | USF&G Sugar | Tennessee 23, Virginia 22 |
| Dec. 29, 1991 | Gator Bowl | Oklahoma 48, Virginia 14 |
| Jan. 1, 1994 | Carquest | Boston College 31, Virginia 13 |
| Dec. 28, 1994 | Independence | Virginia 20, TCU 10 |
| Dec. 30, 1995 | Peach | Virginia 34, Georgia 27 |
| Dec. 27, 1996 | Carquest | Miami 31, Virginia 21 |
| Dec. 31, 1998 | Chick-fil-A Peach | Georgia 35, Virginia 33 |
| Dec. 30, 1999 | Micronpc.com | Illinois 63, Virginia 21 |
| Dec. 24, 2000 | Jeep O'ahu | Georgia 37, Virginia 14 |
| Dec. 28, 2002 | Continental Tire | Virginia 48, West Virginia 22 |
| Dec. 27, 2003 | Continental Tire | Virginia 23, Pittsburgh 16 |
| Dec. 27, 2004 | MPC Computers | Fresno State 37, Virginia 34 (OT) |
| Dec. 30, 2005 | Music City | Virginia 34, Minnesota 31 |
| Jan. 1, 2008 | Konica Minolta Gator | Texas Tech 31, Virginia 28 |
| Dec. 31, 2011 | Chick-fil-A | Auburn 43, Virginia 24 |

Cavalier Bowl MVPs

| Date | Bowl | Player |
|---------------|------------------|------------------------------|
| Dec. 31, 1984 | Peach Bowl | Howard Petty, TB (Offense) |
| Dec. 31, 1984 | Peach Bowl | Ray Daly, CB (Defense) |
| Dec. 22, 1987 | All American | Scott Secules, QB |
| Dec. 29, 1991 | Gator Bowl | Tyrone Lewis, S (Defense) |
| Dec. 28, 1994 | Independence | Mike Groh, QB (Offense) |
| Dec. 28, 1994 | Independence | Mike Frederick, DE (Defense) |
| Dec. 30, 1995 | Peacĥ | Tiki Barber, TB (Offense) |
| Dec. 30, 1995 | Peach | Skeet Jones, LB (Defense) |
| Dec. 28, 2002 | Continental Tire | Wali Lundy, TB |
| Dec. 27, 2003 | Continental Tire | Matt Schaub, QB |
| Dec. 30, 2005 | Music City | Marques Hagans, QB |
| Jan. 1, 2008 | Gator Bowl | Chris Long, DE (Defense) |



Michael Rocco's 26 completions and 41 passing attempts against Auburn in the 2011 Chick-fil-A Bowl are both bowl records for a UVA quarterback. His 312 passing yards serve as only the second time a UVA player has passed for over 300 yards in a bowl game.

Peach Bowl Dec. 31, 1984—Atlanta, Ga. Virginia 27, Purdue 24

Using a potent rushing attack and an stifling second-half defense, Virginia stormed back from a 10-point halftime deficit to defeat Purdue 27-24 in the 1984 Peach Bowl. Playing in their first bowl ever, the Cavaliers completed the season at 8-2-2. Virginia was ranked 17th by The Associated Press and 20th by United Press International in the final polls.



The first half was all Purdue as quarterback Jim Everett threw for three touchdown passes to give the Big Ten opponent a 24-14 lead.

UVA's two touchdowns came on an 11-yard run by tailback Howard Petty and a three-yard pass from quarterback Don Majkowski to tight end Geno Zimmerlink. The Boilermakers contained Virginia's running game, holding running backs Petty and Barry Word to a combined 68 yards rushing in the first half.

In the second half Virginia managed to establish its running game and create a pass rush to disrupt Everett with a variety of blitzes. It worked and Purdue did not score in the final two quarters. On a crucial fourth quarter drive—with Purdue driving for a possible go-ahead touchdown—Ray Daly, the game's defensive MVP, preserved the Cavalier lead by intercepting an errant Everett pass.

Virginia's rushing attack was sparked by the blocking of linemen Jim Dombrowski and Bob Olderman, as the Cavalier backfield of Majkowski, Petty, and Word kept the Purdue defense off balance with a combination of sweeps, dives, and options. Churning out nearly 200 yards rushing in the second half, the Cavalier offense was virtually unstoppable, moving the ball consistently up the field. By the end of the game, Petty—the game's offensive MVP—had gained 114 yards on 21 carries while Word added 86 yards on 17 carries.

After a one-yard touchdown run by Majkowski and a 19-yard field goal by UVA kicker Kenny Stadlin, the Cavaliers and the Boilermakers were deadlocked at 24 midway through the fourth quarter. UVA then drove down to the Purdue one-yard line before Stadlin converted a 22-yard field goal with 7:17 remaining in the game to provide the winning margin.

SCORING SUMMARY

| Purdue | 10 | 14 | 0 | 0—24 |
|----------|----|----|---|------|
| Virginia | 7 | 7 | 7 | 6—27 |

First Quarter

UVA—Howard Petty 11 run (Kenny Stadlin kick), (8:29) Pur—Mike Rendina 24 FG, 3:09 Pur—Steve Griffin 23 pass from Jim Everett (Rendina kick), 1:51 Second Quarter UVA—Geno Zimmerlink 3 pass from Don Majkowski (Stadlin kick), 12:22 Pur—Jeff Price 17 pass from Everett (Rendina kick), 2:32 Pur—Marty Scott 12 pass from Everett (Rendina kick), 1:11 Third Quarter UVA—Majkowski 1 run (Stadlin kick), 9:29 Fourth Quarter UVA—FG, Stadlin, 19 FG, 12:59 UVA—FG, Stadlin, 22 FG, 7:17

Attendance—41,107 UVA Pur **First Downs** 20 24 **Rushes-Yards** 21-75 64-274 **Passing Yardage** 253 118 Comp-Att-Int 22-42-3 8-17-2 Punts-Yards 4-173 3-102 **Fumbles-Lost** 1-0 1-1 Penalties-Yards 5-45 3-20

INDIVIDUAL LEADERS

Rushing–Purdue, Rodney Carter 8-33, Bruce King 6-29, Ray Wallace 5-10, Jim Everett 2-3. Virginia, Howard Petty 21-114, Barry Word 17-86, Don Majkowski 14-45, Steve Morse 10-26, John Ford 1-2, Antonio Rice 1-1. Passing–Purdue, Jim Everett 22-42-3-253. Virginia, Don Majkowski 8-17-2-118. Receiving–Purdue, Rodney Carter 5-28, Steve Griffin 4-69, Marty Scott 4-50, Bruce King 4-47, Jeff Rice 3-42, Ray Wallace 2-17. Virginia, Geno Zimmerlink 3-35, Nick Merrick 2-32, John Ford 1-30, Jon Muha 1-15, Steve Morse 1-6.

All American Bowl Dec. 22, 1987—Birmingham, Ala. Virginia 22. Brigham Young 16

In what was billed as a high scoring, offensive shootout between Virginia quarterback Scott Secules—the ACC's top-rated passer—and BYU's Sean Covey, the Cavaliers relied instead on a conservative run-oriented attack and several big defensive stands to defeat pass-happy BYU, 22-16, in the 1987 All American Bowl at Legion Field in Birmingham, Ala.

Virginia captured its second bowl victory in as many tries to finish the 1987 season with an 8-4 overall record.

Hoping to keep Covey and a host of talented BYU receivers on the sidelines as long as possible, Virginia successfully controlled the tempo of the game, mixing hard-nosed rushing by running backs Kevin Morgan (82 yards), Marcus Wilson (77 yards) and Durwin Greggs (33 yards) with timely passing by Secules (10 completions for 162 yards and one TD)—the game's MVP.

Trailing 3-0 after BYU's initial drive in the first guarter, Virginia answered on its next possession with a two-yard TD run by Secules. The Cavaliers added another touchdown—this time on a 25-yard run by Morgan—to go up 14-3 at the half.

BYU opened the scoring in the third quarter with an eight-yard run by Fred Whittingham, but the Cougars' two-point conversion attempt failed. Virginia then widened its lead in the fourth quarter with a 22-yard touchdown pass from Secules to wide receiver John Ford. Secules' PAT fake allowed Marcus Wilson to get open in the end zone for a two-point conversion reception, giving the Cavaliers a 22-9 lead.

BYU's second touchdown—a one-yard pass from Covey to Whittingham– closed the gap to 22-16 before the UVA defense rose to the occasion to preserve the victory. In one of the game's biggest plays, Virginia held on downs with 3:50 left as defensive end Sean Scott tackled Covey just short of a first down on BYU's own 46-yard line. Earlier in the game-in the Cougars' first possession of the third guarter-Virginia halted BYU on fourth-and-goal at the Cavalier two-yard line

'Without those plays, we don't win," said head coach George Welsh afterwards

-16

-22

SCORING SUMMARY

| 000111100 | U 1111 | | |
|---------------|---------------|---|---|
| Brigham Young | 3 | 0 | 6 |
| Virginia | 7 | 7 | 0 |

First Quarter

BYU—Leonard Chitty 20 FG, 6:38 UVA—Scott Secules 2 run (Mark Inderlied kick), 1:34 Second Quarter UVA—Kevin Morgan 25 run (Inderlied kick), 11:28 **Third Quarter** BYU—Fred Whittingham 8 run (pass failed), 0:10 **Fourth Quarter** UVA—John Ford 22 pass from Secules (Marcus Wilson pass from Secules), 11:17 Attendance 37,000

| | BYU | UVA |
|-----------------|---------|---------|
| First Downs | 27 | 22 |
| Rushes-Yards | 26-95 | 43-187 |
| Passing Yardage | 394 | 162 |
| Comp-Att-Int | 37-61-1 | 10-19-2 |
| Punts-Yards | 1-36 | 3-128 |
| Fumbles-Lost | 2-0 | 2-1 |
| Penalties-Yards | 7-64 | 2-15 |

INDIVIDUAL LEADERS

Rushing-BYU, Fred Whittingham 10-53, Mike Salito 7-31, Matt Bellini 1-7, Sean Covey 7-5, Bob Jensen 1-(-1). Virginia, Kevin Morgan 10-82, Marcus Wilson 15-77, Durwin Greggs 10-33, Donald Bryant 1-4, Scott Secules 6-(-1), John Ford 1-(-8).

Passing–BYU,Sean Covey 37-61-1-394. Virginia, Scott Secules 10-19-2-162. Receiving–BYU, David Miles 10-188, Matt Bellini 9-59, Fred Whittingham 7-43, Travis McBeth 4-48, Darren Handley 3-35, Chuck Cutler 3-19, Richard Zayas 1-2. Virginia, John Ford 4-54, Keith Mattioli 2-43, Bruce McGonnigal 2-36, Tim Finkelston 1-21, Joel Dempsey 1-8.



Florida Citrus Bowl Jan. 1, 1990—Orlando, Fla. Illinois 31. Virginia 21

Virginia capped a season of giddy firsts with a New Year's Day showdown against Big Ten runner-up llinois in the 1990 Florida Citrus Bowl in Orlando, Fla.

Making their first-ever New Year's Day bowl

appearance, the Cavaliers suffered only their third loss of the season with a 31-21 defeat. The setback did little, however, to detract from a success-filled campaign that included the school's first 10-win season as

well as a share of Virginia's first-ever Atlantic Coast Conference Championship. Although the Illini had the advantage in total offense (497 yards to 322) and time of possession (34:30 to 25:30), the game remained close most of the way, as the two teams combined for seven turnovers and failed to capitalize on a number of scoring opportunities.

In the end, it was Illinois—behind a solid running game and the passing of quarterback Jeff George—that prevailed.

The NFL's number-one draft pick in 1990 by the Indianapolis Colts, George was named the game's Most Valuable Player after completing 26 of 38 passes for 321 yards and three touchdowns. He was intercepted once.

Virginia's attack was centered around guarterback Shawn Moore, who accounted for 225 yards in total offense for the Cavaliers. He completed 17 of 27 passes for 191 yards while throwing two touchdowns and two interceptions. Moore also rushed 15 times for 34 yards and was named the team's offensive MVP.

After a first-quarter score by Illinois, Virginia tied the game 7-7 in the second quarter with a 30-yard touchdown pass from Moore to wide receiver Tim Finkelston. Illinois then took the lead for good after scoring on a key fourth-andgoal situation. George faked a handoff to fullback Howard Griffith-who dove into the end zone—and then hit wide-open tight end Dan Donovan for the go-ahead touchdown. Illinois added a 34-yard field goal with no time remaining on the clock to lead 17-7 at intermission.

Illinois led 24-7 in the third quarter before Virginia answered with a twoyard touchdown run by tailback Marcus Wilson. Following another Illinois touchdown in the fourth quarter, Virginia closed out the scoring with a four-yard touchdown pass from Shawn Moore to Herman Moore.

Freshman defensive end Chris Slade was UVA's defensive MVP. He recorded a game-high 11 tackles, including a 19-yard sack of George.

SCODING SUMMARY

| 00011110 | 201111 | | | |
|----------|--------|----|---|------|
| Illinois | 7 | 10 | 7 | 7—31 |
| Virginia | 0 | 7 | 7 | 7—21 |

First Quarter

III—Steven Williams 15 pass from Jeff George (Doug Higgins kick), 13:06 Second Ouarter

UVA—Tim Finkelston 30 pass from Shawn Moore (Jake McInerney kick), 13:15 III—Dan Donovan 1 pass from George(Higgins kick), 8:55

III—Higgins, 34 FG, 0:00

Third Ouarter

III—Howard Griffith 3 run (Higgins kick), 11:15

UVA—Marcus Wilson 2 run (McInerney kick), 2:19

Fourth Quarter

III—Mike Bellamy 24 pass from George (Higgins kick), 12:58 UVA—Herman Moore 4 pass from S. Moore (McInerney kick), 5:00 **Attendance**—60,016

| | ILL | UVA |
|-----------------|---------|---------|
| First Downs | 29 | 18 |
| Rushes-Yards | 46-176 | 32-110 |
| Passing Yardage | 321 | 212 |
| Comp-Att-Int | 26-38-1 | 19-30-2 |
| Punts-Yards | 3-114 | 6-248 |
| Fumbles-Lost | 3-3 | 2-1 |
| Penalties-Yards | 4-35 | 6-40 |

INDIVIDUAL LEADERS

Rushing-Illinois, Howard Griffith 18-93, Steve Feagin 10-54, Wagner Lester 6-17, Ken Thomas 4-15, Victor Bowlay-Williams 2-10, Mike Bellamy 1-8, Errol Shavers 2-4, Kameno Bell 1-2, Jeff George 2-(-27). Virginia, Terry Kirby 8-64, Shawn Moore 15-34, Marcus Wilson 8-10, Durwin Greggs 1-2. Passing-Illinois, Jeff George 26-38-1-321. Virginia, Shawn Moore 17-27-2-191, Matt

Blundin 2-3-0-21.

Receiving-Illinois, Mike Bellamy 8-166, Howard Griffith 6-43, Steven Williams 4-45, Dan Donovan 2-18, Kameno Bell 2-12, Jeff Finke 1-23, Frank Hartley 1-9, Shawn Wax 1-8, Steve Feagin 1-(-3). Virginia, Herman Moore 5-56, Tim Finkelston 3-69, Terry Kirby 2-21, Bruce McGonnigal 2-17, Marcus Wilson 2-14, Mark Cooke 1-14, Derek Dooley 1-10, Gary Steele 1-7, Durwin Greggs 1-6, Trevor Ryals 1-(-2).

BOWL HISTORY

USF&G Sugar Bowl Jan. 1, 1991–New Orleans, La. Tennessee 23, Virginia 22

For 59 minutes and 29 seconds, Virginia didn't trail Tennessee in the 1991 USF&G Sugar Bowl. Unfortunately for the Cavaliers, the game lasts 60 minutes.

After leading the entire contest—including a 16-0 halftime cushion—Virginia allowed 20 points

in the final quarter, to fall to Tennessee 23-22 in the 1991 Sugar Bowl. The Volunteers scored the winning touchdown with 31 seconds left in the game. The Cavaliers closed their season 8-4 after a 7-0 start and a number-one national ranking for three consecutive weeks.

Everything seemed to go right for UVA in the first half. Virginia had possession of the ball for nearly 22 minutes. The defense held a strong UT offense to just 125 total yards, eight first downs and no points. Virginia's Nikki Fisher and Terry Kirby combined for over 100 rushing yards and quarterback Shawn Moore completed nine of 14 passes.

The second half was a different story.

Tennessee erupted for 339 total yards in the half and scored touchdowns on all three possessions in the fourth quarter. The Cavaliers rushed for 139 second-half yards but did not complete a pass the entire half.

Moore, suffering from a late-season thumb injury, did not complete a pass in eight attempts in the second half.

The lack of an effective passing game also took away from Virginia's other explosive offensive weapon—All-America wide receiver Herman Moore. He caught two passes for 13 yards in the first quarter.

Possibly the turning point of the game came late in the third quarter. UVA led 16-3 and had the ball first-and-10 on the Tennessee 17-yard line. Three plays later, Shawn Moore was intercepted at the Vols' six-yard line with 35 seconds left in the quarter.

Tennessee marched 94 yards for a touchdown, cutting the lead to 16-10. Virginia responded with a field goal to move ahead 19-10. The Vols came right back with an 80-yard scoring drive but UVA again responded with another field goal to make it 22-17 with 2:31 left in the game.

Tennessee then marched 79 yards in two minutes to go ahead 23-22. Virginia took over on its 38-yard line with 31 seconds left and Matt Blundin was inserted at quarterback. He threw an incomplete pass, was sacked and was intercepted to end the game and Virginia's season.

SCORING SUMMARY

| Virginia | 9 | 7 | 0 | 6—22 |
|-----------|---|---|---|-------|
| Tennessee | 0 | 0 | 3 | 20—23 |

First Quarter

UVA—Gary Steele 10 run (kick blocked), 9:19 UVA—Jake McInerney 22 FG, 0:35 Second Quarter UVA—Terry Kirby 1 run (McInerney kick), 4:06 Third Quarter UT—Greg Burke 27 FG, 9:05 Fourth Quarter UT—Tony Thompson 7 run (Burke kick), 12:51 UVA—McInerney 43 FG, 7:34 UT—Carl Pickens 15 pass from Andy Kelly (Burke kick), 4:24 UVA—McInerney 44 FG, 2:31 UT—Thompson 1 run (pass failed), 0:31 Attendance—75,132

| | UVA | UT |
|-----------------|--------|---------|
| First Downs | 25 | 28 |
| Rushes-Yards | 58-287 | 38-191 |
| Passing Yardage | 62 | 273 |
| Comp-Att-Int | 9-24-3 | 24-35-2 |
| Punts-Yards | 1-48 | 2-40 |
| Fumbles-Lost | 1-0 | 1-1 |
| Penalties-Yards | 5-30 | 5-65 |

INDIVIDUAL LEADERS

Rushing-Virginia, Nikki Fisher 15-90, Shawn Moore 11-76, Terry Kirby 21-73, Gary Steele 9-53, Dave Sweeney 1-2, Matt Blundin 1-(-7). Tennessee, Tony Thompson 25-151, Greg Amsler 6-28, Roland Poles 4-18, Andy Kelly 3-(-6). Passing-Virginia, Shawn Moore 9-22-2-62, Matt Blundin 0-2-1-0. Tennessee, Andy Kelly 24-35-2-273.

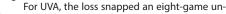
Recéiving-Virginia, Terry Kirby 4-27, Herman Moore 2-13, Mark Cooke 1-11, Aaron Mundy 1-8, Gary Steele 1-3. Tennessee, Vince Moore 7-97, Carl Pickens 6-87, Alvin Harper 4-34, Greg Amsler 4-33, Anthony Morgan 1-10, Mark Adams 1-6, Von Reeves 1-6.



Gator Bowl

Dec. 29, 1991—Jacksonville, Fla. Oklahoma 48, Virginia 14

Departing from its traditionally conservative run-oriented game plan in favor of a more wideopen offensive attack, Big Eight Conference power Oklahoma rolled to a decisive 48-14 victory over Virginia in the 1991 Gator Bowl in Jacksonville, Fla.



beaten streak and was a disappointing ending to an otherwise outstanding season. Making its third consecutive bowl appearance and fourth in five years, the Cavaliers finished the 1991 season with an 8-3-1 record.

After punting to end its first possession of the game, Oklahoma opened the scoring in the first quarter with a 10-yard touchdown pass from quarterback Cale Gundy to tight end Joey Mickey. The Sooners then scored touchdowns on each of their next four possessions to run up a 34-0 second-quarter lead.

Virginia managed to get on the scoreboard with 2:24 remaining in the first half when quarterback Matt Blundin completed a 22-yard touchdown pass to wide receiver Tyrone Davis. The Cavaliers had an opportunity to score again seconds later when UVA defensive end Mike Frederick recovered an Oklahoma fumble on the Sooners' own 22-yard line, but the OU defense held the Cavaliers on downs.

Oklahoma engineered two more touchdown drives in the third quarter to put the game out of reach. Virginia closed the scoring with a 23-yard fourth-quarter TD pass from Blundin to wide receiver Terrence Tomlin.

The Sooners' offensive strategy was executed to near-perfection by Gundy, who completed 25 of 31 passes for 329 yards and two touchdowns without an interception. He was named the game's Most Valuable Player.

Tailback Mike Gaddis led Oklahoma's rushing attack with 20 carries for 104 yards and three TDs.

Oklahoma controlled possession for nearly 38 minutes, piled up 618 yards in total offense and picked up 36 first downs. Virginia was held to a season-low 243 yards in total offense and managed just 13 first downs.

Blundin—the 1991 ACC Player of the Year—completed 12 of 26 passes for 142 yards and two touchdowns with one interception.

SCORING SUMMARY

| Oklahoma | 7 | 27 | 14 | 0—48 | |
|----------|---|----|----|------|--|
| Virginia | 0 | 7 | 0 | 7—14 | |

First Quarter

OU—Joey Mickey 10 pass from Cale Gundy (Scott Blanton kick), 5:52 Second Quarter

OU—Mike Gaddis 2 run (Blanton kick), 14:57

OU—Gaddis 8 run (Blanton kick), 11:20

OU—Russell Jones 4 blocked punt return (Blanton kick), 9:37

OU—Mickey 13 pass from Gundy (kick blocked), 3:17

UVA—Tyrone Davis 22 pass from Matt Blundin (Michael Husted kick), 2:24

Third Quarter

OU-Kenyon Rasheed 7 run (Blanton kick), 12:39

OU—Gaddis 7 run (Blanton kick), 5:09

Fourth Quarter

UVA—Terrence Tomlin 23 pass from Blundin (Husted kick), 6:30 Attendance—62,003

| First Damas | OU | UVA |
|-----------------|---------|---------|
| First Downs | 36 | 13 |
| Rushes-Yards | 51-261 | 26-101 |
| Passing Yardage | 357 | 142 |
| Comp-Att-Int | 27-36-0 | 12-29-1 |
| Punts-Yards | 3-121 | 8-278 |
| Fumbles-Lost | 1-1 | 4-1 |
| Penalties-Yards | 12-128 | 6-48 |

INDIVIDUAL LEADERS

Rushing–Oklahoma, Mike Gaddis 20-104, Dewell Brewer 12-58, Mike McKinley 6-41, Kenyon Rasheed 6-25, Albert Hall 1-18, Cale Gundy 4-13, Steve Collins 1-1, Billy McDade 1-1. Virginia, Terry Kirby 13-66, Nikki Fisher 6-39, Charles Way 2-12, Gary Steele 2-6, Matt Blundin 1-(-1), Bobby Goodman 1-(-9), Aaron Mundy 1-(-12).

Passing–Oklahoma, Cale Gundy 25-31-0-329, Steve Collins 2-5-0-28. Virginia, Matt Blundin 12-26-1-142, Terry Kirby 0-1-0-0, Bobby Goodman 0-2-0-0. **Receiving**–Oklahoma, Corey Warren 5-110, Joey Mickey 5-55, Albert Hall 5-44, Rickey Brady 3-47, Ted Long 3-36, Kenyon Rasheed 3-25, Tink Collins 1-17, Mike Gaddis 1-12, Pete Schmitt 1-11. Virginia, Aaron Mundy 3-44, Larry Holmes 3-31, Tyrone Davis 2-26, Terrence Tomlin 1-23, Dave Sweeney 1-8, Brian Satola 1-6, Terry Kirby 1-4.

Carquest Bowl Jan. 1, 1994—Miami/ Boston College 31, Virginia 13

Virginia fell to Boston College 31-13 in the 1994 Carquest Bowl, as a disappointing sec-ond-half performance enabled the Eagles to pull away after leading by four points at halftime. UVA, making its third New Year's Day bowl ap-pearance in five years, finished the season with a 7-5 record.

Boston College quarterback Glenn Foley-

named the game's Most Valuable Player—overcame a shaky first-half start, fin-ishing with 391 yards and three passing touchdowns to spark the Eagles' victory. The lead changed hands several times in the first 30 minutes before Boston

College gained a 17-13 halftime advantage. Despite committing two first-half turnovers, BC also held the edge in total offensive yards (309 to 238), time of possession (16:01 to 13:59) and first downs (17 to 12). Virginia missed two field goals (37 and 29 yards) and an extra-point attempt. UVA grabbed the early momentum on the third play of the game when

linebacker Jamie Sharper tipped a Foley pass into the hands of Randy Neal. Neal returned the interception 19 yards to the BC 19-yard line. Tailback Jerrod Washington ran 11 yards for a touchdown two plays later, giving Virginia a 7-0 lead just over a minute into the game.

Trailing 10-7 midway through the second quarter, Virginia drove 91 yards in 12 plays to briefly retake the lead on a seven-yard touchdown run by fullback Charles Way. The extra-point attempt failed as UVA was held scoreless the rest of the game.

Boston College took the ensuing kickoff and drove 80 yards in nine plays for a touchdown to complete the first-half scoring. The Eagles reached the end zone on a five-yard pass from Foley to split end Clarence Cannon. Foley and Cannon also teamed up for a 78-yard touchdown pass play earlier in the second quarter.

UVA's best scoring opportunity of the second half came after Boston College failed on fourth-and-one from its own 49-yard line fewer than four minutes into the third guarter. The Cavaliers failed to capitalize, unable to pick up a first down on fourth-and-three from the BC 30-yard line.

The game seemed to quickly unravel for Virginia from that point on as Boston College took over on downs and scored five plays later on Foley's third touchdown pass of the game. The Eagles added a rushing touchdown in the fourth quarter to provide the final margin of victory. UVA managed just 60 yards of total offense and four first downs in the second half.

SCODING SUMMADY

| SCORING SOMMARI | | | | | | |
|-----------------|---|----|---|------|--|--|
| Boston College | 3 | 14 | 7 | 7—31 | | |
| Virginia | 7 | 6 | 0 | 0—13 | | |

First Ouarter

UVA—Jerrod Washington 11 run (Kyle Kirkeide kick), 13:55 BC—David Gordon 19 FG, 7:39

Second Quarter

BC—Clarence Cannon 78 pass from Glenn Foley (Gordon kick), 14:43 UVA—Charles Way 7 run (kick failed), 7:48 BC—Cannon 5 pass from Foley (Gordon kick), 3:42

Third Quarter

BC-Keith Miller 46 pass from Foley (Gordon kick), 6:19 **Fourth Quarter**

 Darnell Campbell 12 run (Gordon kick), 14:56 Attendance—38,516

| | UVA | BC |
|-----------------|---------|---------|
| First Downs | 16 | 27 |
| Rushes-Yards | 28-85 | 44-166 |
| Passing Yardage | 213 | 391 |
| Comp-Att-Int | 21-36-0 | 25-36-2 |
| Punts-Yards | 6-245 | 2-79 |
| Fumbles-Lost | 1-0 | 2-1 |
| Penalties-Yards | 3-35 | 4-33 |

INDIVIDUAL LEADERS

Rushing-Virginia, Jerrod Washington 9-40, Kevin Brooks 4-22, Charles Way 8-17, Symmion Willis 7-6. Boston College, Darnell Campbell 22-99, David Green 10-73, Dwight Shirley 3-14, Anthony Comer 1-2, Justice Smith 2-(-1), Jeff Ryan 1-(-2), Glenn Foley 5-(-19).

Passing-Virginia, Symmion Willis 19-34-0-207, Mike Groh 2-2-0-6. Boston Col-lege, Glenn Foley 25-36-2-391.

Receiving-Virginia, Larry Holmes 8-93, Aaron Mundy 6-60, Tyrone Davis 2-43, Kevin Brooks 2-14, Patrick Jeffers 1-7, Charles Way 1-1, Jerrod Washington 1-(-5). Boston College, Pete Mitchell 7-82, Darnell Campbell 6-52, Greg Grice 4-38, Clarence Cannon 3-109, Keith Miller 2-59, Brent Gibbons 2-38, Tony Ransome 1-13.

Independence Bowl Dec. 28, 1994—Shreveport, La. Virginia 20, Texas Christian 10

Not even a cold, driving rain that drenched both teams and transformed a grass football field into a virtual mud bath by halftime could dampen Cavalier spirits following Virginia's convincing 20-10 win over Texas Christian at the Poulan/Weed Eater Independence Bowl.



With the victory, Virginia finished the 1994 campaign with a 9-3 record and ended a four-game bowl losing streak. The victory also helped Virginia gain its highest final season rankings (15th) since the AP began conducting its final poll after the outcome of bowl games in 1965. In addition, the 1994 Cavaliers distinguished themselves by becoming only the third team in UVA history to win nine or more games.

Virginia relied on a dominating defense and a balanced offensive attack to overwhelm the Horned Frogs. The Cavaliers outgained TCU 436 to 191 in total offensive vards and controlled the ball for over 32 minutes.

Leading the Cavaliers' aerial assault was quarterback Mike Groh-named Offensive Player of the Game—who completed 14 of 23 passes for 199 yards and a touchdown with two interceptions. Tailback Kevin Brooks led all rushers with 114 yards on 17 carries while fullback Charles Way rushed for 90 yards and a touchdówn.

Defensively, Virginia limited TCU's high-powered offense to just 65 yards passing and 126 yards rushing. Defensive end Mike Frederick was named Defensive Player of the Game after finishing with four tackles.

The Cavaliers scored twice in the second quarter to take a 10-3 halftime lead. Rafael Garcia opened the game's scoring with a 20-yard field goal with 10:20 remaining in the first half. Virginia later scored on a six-yard touchdown run by Way. UVA's touchdown drive was set up by a 52-yard run by Brooks. It was the longest non-scoring run in the bowl's history.

UVA opened up a commanding 20-3 lead in the third quarter on a 37-yard touchdown pass from Groh to wide receiver Tyrone Davis and a 32-yard field goal by Garcia.

Following a one-yard touchdown pass play by Texas Christian early in the fourth quarter, Virginia held TCU scoreless the rest of the way to seal the win.

SCORING SUMMARY

| Virginia | 0 | 10 | 10 | 0—20 |
|-----------------|---|----|----|------|
| Texas Christian | 0 | 3 | 0 | 7—10 |

Second Quarter

UVA—Rafael Garcia 20 FG, 10:20

UVA—Charles Way 6 run (Garcia kick), 2:46 TCU—Michael Reeder 43 FG, 0.00

Third Quarter

UVA—Tyrone Davis 37 pass from Mike Groh (Garcia kick), 9:08 UVA—Garcia 32 FG, 3:56

Fourth Quarter

TCU—Brian Collins 1 pass from Max Knake (Reeder kick), 13:28 Attendance—27.242

| | UVA | τςυ |
|-----------------|---------|--------|
| First Downs | 20 | 11 |
| Rushes-Yards | 52-237 | 32-126 |
| Passing Yardage | 199 | 65 |
| Comp-Att-Int | 14-23-2 | 8-24-1 |
| Punts-Yards | 4-154 | 8-298 |
| Fumbles-Lost | 1-0 | 2-1 |
| Penalties-yards | 9-66 | 6-39 |

INDIVIDUAL LEADERS

Rushing-Virginia, Kevin Brooks 17-114, Charles Way 24-90, Tiki Barber 3-18, Mike Groh 8-15. Texas Christian, Andre Davis 24-97, Max Knake 4-17, Koi Woods 3-9, Jimmy Oliver 1-3.

Passing-Virginia, Mike Groh 14-23-2-199. Texas Christian, Max Knake 8-24-1-65. Receiving-Virginia, Patrick Jeffers 3-60, Bobby Neely 3-55, Tiki Barber 3-2, Demetrius Allen 2-32, Tyrone Davis 1-37, Derick Byrd 1-9, Kevin Brooks 1-4. Texas Christian, Brian Collins 2-14, Chris Brasfield 2-11, Andre Davis 2-7, Jimmy Oliver 1-22, John Washington 1-11.

Peach Bowl Dec. 30, 1995-Atlanta, Ga. Virginia 34, Georgia 27

Over 20,000 deliriously happy Virgin-ia fans rocked Atlanta's Georgia Dome as Demetrius "Pete" Allen returned a kickoff 83 yards for the game-winning touchdown with 57 seconds remaining in UVA's 34-27 victory over Georgia in the 1995 Peach Bowl.

Over Georgia in the 1995 Peach Bowi. Virginia finished the season with a 9-4 record, clinching its second consecutive nine-win season. The Cavaliers were ranked 16th in the final AP poll and 17th in the final USA Today/CNN coaches' poll. The victory was a fitting finale to one of the most suspenseful sea-sons in UVA football history. Virginia played seven games during the 1995 recular season that were decided in the final moments including 1995 regular season that were decided in the final moments, including three which were decided on the last play. Only seconds before Allen's spectacular return, Georgia defensive

tackle Jason Ferguson picked up a Cavalier fumble behind the line of scrimmage and ran 10 yards for the game-tying score. Georgia was penalized 15 yards for unsportsmanlike conduct following the touchdown, forcing the Bulldogs to kick off from their own 20-yard line.

Although UVA never trailed in the game, the Bulldogs outgained the Cavaliers 525 yards to 256 yards in total offense. UVA managed to capitalize on big plays from its defense and special teams, however, to take a commanding 14-0 first quarter lead. Linebacker Skeet Jones— named the Defensive Player of the Game—set up UVA's first scoring drive by intercepting a pass and returning it 28 yards to the Bulldog

seven-yard line. Barber scored three plays later on a one-yard run. Virginia began its second scoring drive from the Georgia 14-yard line after James Farrior blocked a punt which was recovered by Josh Nowocin. Kevin Brooks rushed five yards for a score three plays later. Virginia led 24-14 at halftime following a Georgia touchdown

with 19 seconds remaining in the second quarter. In addition to his late-game heroics, Allen caught an 82-yard touchdown pass from quarterback Mike Groh to give Virginia its biggest lead, 24-6, late in the second quarter. Allen led the Cavaliers in receiving with five catches for 111 yards and a touchdown. Groh completed 10 of 20 passes for 156 yards and a touchdown.

SCORING SUMMARY

| Georgia | 3 | 11 | 3 | 10—27 |
|----------|----|----|---|-------|
| Virginia | 14 | 10 | 3 | 7—34 |

First Quarter

UVA—Tiki Barber 1 run (Rafael Garcia kick), 10:37 UVA—Kevin Brooks 5 run (Garcia kick), 4:09 UGa-Kanon Parkman 36 FG, 1:00 Second Quarter UGa—Parkman 37 FG, 14:52 UVA—Garcia 36 FG, 9:42 UVA—Demetrius Allen 82 pass from Mike Groh (Garcia kick), 2:34 UGa—Hines Ward 1 run (Brice Hunter pass from Ward), 0:19 **Third Quarter** UGa—Parkman 20 FG, 8:01 UVA—Garcia 36 FG, 1:58 **Fourth Quarter** UGa—Parkman 42 FG, 14:43 UGa—Jason Ferguson 10 fumble return (Parkman kick), 1:09 UVA—Allen 83 kickoff return (Garcia kick) 0:57 Attendance—70 284

| Attenuance—70,204 | | |
|-------------------|---------|---------|
| | UGa | UVA |
| First Downs | 20 | 10 |
| Rushes-Yards | 36-112 | 34-100 |
| Passing Yardage | 413 | 156 |
| Comp-Att-Int | 31-59-2 | 10-20-1 |
| Punts-Yards | 6-210 | 7-294 |
| Fumbles-Lost | 1-1 | 4-2 |
| Penalties-Yards | 6-40 | 3-30 |

INDIVIDUAL LEADERS

Rushing–Georgia, Hines Ward 9-56, Torin Kirtsey 16-43, Larry Bowie 11-13. Virginia, Tiki Barber 20-103, Kevin Brooks 7-23, Mike Groh 7-(-26). Passing–Georgia, Hines Ward 31-59-2-413. Virginia, Mike Groh 10-20-1-156. Receiving–Georgia, Larry Bowie 10-156, Brice Hunter 7-67, Corey Allen 4-48, Ward Davids 2.3 Mart Dickers 2.3 L Chris McCrapics 2.4 Kolters Durth 1.6 Juan Daniels 3-32, Matt Dickson 2-71, Chris McCranie 2-24, Kelton Dutch 1-6, Selma Calloway 1-5, Marisa Simpson 1-4. Virginia, Demetrius Allen 5-111, Pat-rick Jeffers 4-47, Walt Derey, 1-(-2).

Carquest Bowl Dec. 27, 1996-Miami, Fla. Miami 31, Virginia 21

Miami defensive back Tremain Mack stole the show in the Hurricanes' 31-21 victory over Virginia in the 1996 Carguest Bowl. Named the game's MVP, Mack returned a first-quarter Cavalier fumble 79 yards for a touchdown and scored again in



BOWL HISTORY

Virginia field goal attempt in the third quarter.

Virginia field goal attempt in the third quarter. Making its eighth bowl appearance in the last 10 years, Virginia fin-ished the 1996 season with a 7-5 overall record. The Hurricanes set the tone early, capping their first possession of the game with a 70-yard touchdown pass from quarterback Ryan Clem-ent to wide receiver Yatil Green. Miami bolted to a 14-0 lead on Mack's recovered fumble return before the Cavaliers answered with a 29-yard touchdown pass from quarterback Aaron Brooks to wide receiver Ger-mane Crowell.

Miami led 24-7 at halftime, following a second-quarter field goal

and Mack's second touchdown of the game. Early in the third quarter UVA safety Anthony Poindexter blocked a punt and Virginia recovered the ball on the Miami one-yard line. The Cavaliers scored one play later on a quarterback sneak by Brooks.

Virginia was in good position to score again midway through the third quarter after driving deep into Miami to the six-yard line, but the Cavaliers' 29-yard field goal attempt was blocked by Mack.

UVA got the ball back two plays later after cornerback Ronde Bar-ber intercepted his second pass of the day and returned it to the 50-yard line. Virginia then marched to the Miami 27-yard line only to have another field goal attempt—this time from 44 yards out—blocked. The Hurricanes went on to score to take a 31-14 lead with 10:14 remaining in the game.

Following the ensuing kickoff, Virginia put together a six-play, 51-yard scoring drive that culminated in a three-yard touchdown run by tailback Thomas Jones with 7:57 left to play.

Poindexter led the Cavalier defense with 11 tackles, including six solo stops. He also recovered a fumble in addition to blocking a punt.

SCORING SUMMARY

| Miami | 14 | 10 | 0 | 7—31 |
|----------|----|----|---|------|
| Virginia | 7 | 0 | 7 | 7—21 |

First Quarter

UM—Yatil Green 70 pass from Ryan Clement (Andy Crosland kick), 12:43 UM—Tremain Mack 79 fumble recovery (Crosland kick), 3:47

UVA—Germane Crowell 29 pass from Aaron Brooks (Rafael Garcia kick), 3:08 Second Quarter

UM—Crosland 20 FG, 4:36

UM—Mack 42 interception return (Crosland kick), 2:34

Third Quarter

UVA—Brooks 1 run (Garcia kick), 12:38

Fourth Quarter UM—Trent Jones 2 run (Crosland kick), 10:14 UVA—Thomas Jones 3 run (Garcia kick), 7:57

Attendance—46,418

| Miami |
|---------|
| 14 |
| 39-60 |
| 274 |
| 16-26-2 |
| 5-169 |
| 4-2 |
| 7-70 |
| |

INDIVIDUAL LEADERS

Rushing–Virginia, Thomas Jones 14-67, Aaron Brooks 11-60, Darrell Medley 4-15, Tiki Barber 7-14, Tim Sherman 3-6, Charles Kirby 1-1, Bryan Owen 1-(-8). Miami, Trent Jones 13-45, Edgerrin James 8-31, Dyral McMillan 8-5, Nick Williams 2-2, Carlo Joseph 2-2, Ryan Clement 6-(-25)

Passing-Virginia, Aaron Brooks 12-23-0-142, Tim Sherman 3-10-1-27. Miami, Ryan Clement 16-26-2-274.

Receiving-Virginia, Germane Crowell 6-98, Bryan Owen 4-27, Casey Crawford 1-13, Demetrius Dotson 1-12, Tiki Barber 1-9, Thomas Jones 1-7, Darrell Medley 1-3. Miami, Tony Gaiter 3-101, Trent Jones 3-13, Yatil Green 2-77, Magic Benton 2-33, Gerard Daphnis 2-17, Chris Jones 1-21, Carlo Joseph 1-11, Mondriel Fulcher 1-11, Dyral McMillan 1-(-10).



Chick-fil-A Peach Bowl Dec. 31, 1998-Atlanta, Ga. Georgia 35, Virginia 33

For the second time in four years, Virginia and Georgia clashed in the Peach Bowl in front of a sellout Georgia Dome crowd. The ending to the sequel was not nearly as

satisfying for Cavalier fans, however, as 19th-ranked Georgia overcame a 21-0 first-half deficit and withstood a late Virginia rally to defeat 13th-ranked UVA 35-33.

UVA trailed 35-27 in the fourth guarter before guarterback Aaron Brooks scored on a 30-yard run with 1:34 left in the game. Virginia's two-point conver-sion attempt failed, but the Cavaliers regained possession when defensive back Devon Simmons recovered the ensuing onside kick at UVA's own 47-yard line. Virginia then drove to the Georgia 31, setting up a potential game-winning 48-yard field goal attempt by Todd Braverman with 19 seconds remaining, but his kick drifted wide right.

Georgia quarterback Quincy Carter threw three second-quarter interceptions, all of which led to Virginia touchdowns. Running back Anthony Southern rushed two yards for UVA's first score with 10:30 left in the first half following a 26-yard interception return by linebacker Wali Rainer. On Georgia's next possession, Carter was intercepted by defensive back Adrian Burnim at the Cavaliers' 31. Virginia scored six plays later on a 43-yard pass from Brooks to wide receiver Terrence Wilkins. A 22-yard interception return by defensive back Tim Spruill set up UVA's third touchdown, a 24-yard scoring strike from Brooks to tailback Thomas Jones.

The Bulldogs capitalized on a blocked punt just before the half, taking over on downs at the UVA 49-yard line and scoring six plays later on an 11-yard pass. Georgia added two more touchdowns in the third quarter to tie the score at 21 before Virginia answered with a 67-yard touchdown pass play from Brooks to Wilkins, who broke free from several defenders on his way to the end zone. UVA missed the extra-point and led 27-21 late in the third quarter.

Georgia regained the lead 28-27 early in the fourth guarter on a two-yard scoring run by running back Olandis Gary and later added a one-yard touchdown run by Ćarter with 7:01 left to play.

Brooks completed 12 of 32 passes for 226 yards and three touchdowns with one interception. He also rushed 14 times for 88 yards and one touchdown. Jones led the Cavaliers with 96 yards rushing on 23 carries.

SCORING SUMMARY

| Georgia | 0 | 7 | 14 | 14—35 |
|----------|---|----|----|-------|
| Virginia | 0 | 21 | 6 | 6—33 |

Second Quarter

UVA—Anthony Southern 2 run (Todd Braverman kick), 10:30 UVA—Terrence Wilkins 43 pass from Aaron Brooks (Braverman kick), 7:57 UVA—Thomas Jones 24 pass from Brooks (Braverman kick), 5:36 UGa—Tony Small 11 pass from Quincy Carter (Hap Hines kick), 1:15 Third Quarter UGa—Champ Bailey 14 pass from Carter (Hines kick), 11:18 UGa—Olandis Gary 15 run (Hines kick), 5:50 UVA—Terrence Wilkins 67 pass from Brooks (kick failed), 3:29 **Fourth Quarter** UGa-Gary 2 run (Hines kick), 12:52 UGa-Carter 1 run (Hines kick), 7:01 UVA—Brooks 30 run (pass failed), 1:34 Attendance—72,876

| | UGa | UVA |
|--|--------------------------------|--------------------------------|
| First downs | 19 | 21 |
| Rushes-Yards | 38-159 | 44-198 |
| Passing Yardage | 222 | 236 |
| Comp-Att-Int | 18-33-3 | 13-35-1 |
| Punts-Yards | 8-284 | 8-316 |
| Fumbles-Lost | 0-0 | 3-1 |
| Penalties-Yards | 8-74 | 9-71 |
| Passing Yardage Comp-Att-Int Punts-Yards Fumbles-Lost | 222 18-33-3 8-284 0-0 | 236 13-35-1 8-316 3-1 |

INDIVIDUAL LEADERS

Rushing-Georgia, Olandis Gary 19-110, Quincy Carter 14-33, Champ Bailey 3-9, Ronnie Bradley 2-7. Virginia, Thomas Jones 23-96, Aaron Brooks 14-88, Antwoine Womack 4-10, Anthony Southern 3-4.

Passing-Georgia, Quincy Carter 18-33-3-222. Virginia, Aaron Brooks 12-32-1-226, Dan Ellis 0-2-0-0, Donnie Scott 1-1-0-10.

Receiving-Georgia, Tony Small 5-28, Champ Bailey 3-73, Larry Brown 3-26, Michael Greer 2-60, Thad Parker 2-24, Jermaine Wiggins 1-12, Olandis Gary 1-(-1). Virginia, Terrence Wilkins 6-161, Thomas Jones 4-46, Ahmad Hawkins 1-19, Wale Elegbe 1-10, Anthony Southern 1-0.



Micronpc.com Bowl Dec. 30, 1999 — Miami, Fla. Illinois 63, Virginia 21

Sparked by the versatile play of quarterback Kurt Kittner, Illinois handed Virginia its worst postseason loss in school history, defeating the Cavaliers 63-21 in the Micronpc.com Bowl at Pro Player Stadium.

Virginia finished the 1999 season with a 7-5 overall record.

Kittner, who completed 14 of 24 passes for 254 yards and one interception, was named the bowl's Most Valuable Player. He scored the game's first touchdown on a one-yard run with 9:42 remaining in the first quarter. Later, in the second guarter, he caught a 30-yard scoring pass from wide receiver Brandon Lloyd and threw for touchdowns of 61 yards and one yard to halfback Jameel Cook

Illinois scored 28 unanswered points in the second guarter, capitalizing on two blocked punts, to build a commanding 42-7 halftime lead. Adding to Virginia's woes, starting offensive linemen Noel LaMontagne and Josh Lawson were both injured in the first half and did not return.

Illinois scored touchdowns on nine of 14 possessions and amassed 611 yards in total offense, compared to 380 by the Cavaliers.

Virginia tailback Thomas Jones rushed 23 times for 110 yards and scored on a seven-yard run to tie the game at seven with 7:24 left in the first guarter. Jones also led UVA with five receptions for 31 yards.

Quarterback Dan Ellis completed 15 of 32 passes for 146 yards and one interception to lead the Virginia passing attack. He threw a five-yard touchdown pass to wide receiver Kevin Coffey in the third guarter. Ellis was replaced late in the fourth guarter by David Rivers, who completed two of three passes for 62 yards, including a 55-yard touchdown strike to backup quarterback/wide receiver Will Thompson with 1:43 left to play.

Shannon Taylor led UVA with eight tackles. Byron Thweatt recovered a fumble, while Dwayne Stukes intercepted a pass. Donnie Scott averaged 45 yards on four punts, including a long of 53 yards.

SCORING SUMMARY

| Illinois | 14 | 28 | 7 | 14—63 |
|----------|----|----|---|-------|
| Virginia | 7 | 0 | 7 | 7—21 |

First Quarter

III—Kurt Kittner 1 run (Neil Rackers kick), 9:42 UVA—Thomas Jones 7 run (Todd Braverman kick), 7:24

III—Rocky Harvey 47 run (Rackers kick), 4:04

Second Quarter III—Kittner 30 pass from Brandon Lloyd (Rackers kick), 10:36

111--Jameel Cook 61 pass from Kittner (Rackers kick), 7:20

III—Steve Havard 5 run (Rackers kick), 3:22

III—Cook 1 pass from Kittner (Rackers kick), 1:32

Third Quarter

UVA-Kevin Coffey 5 pass from Dan Ellis (Braverman kick), 10:51 III—Havard 2 run (Rackers kick), 3:51

Fourth Quarter

III—Harvey 9 run (Rackers kick), 13:02

III—Kirk Johnson 1 run (Rackers kick), 3:51 UVA—Will Thompson 55 pass from David Rivers (Braverman kick), 1:43 Attendance—31,089

| | | UVA |
|-----------------|---------|---------|
| First downs | 26 | 20 |
| Rushes-Yards | 48-325 | 36-172 |
| Passing Yardage | 286 | 208 |
| Comp-Att-Int | 16-26-1 | 17-35-1 |
| Punts-Yards | 0-0 | 6-220 |
| Fumbles-Lost | 2-1 | 1-1 |
| Penalties-Yards | 5-39 | 5-25 |

INDIVIDUAL LEADERS

Rushing–Illinois, Rocky Harvey, 10-122, Steve Havard 15-75, Antoineo Harris, 7-61, Elmer Hickman 4-21, Jameel Cook 4-18, Ivery Lewis 1-12, Kurt Kittner 4-11, Kirk Johnson 3-5. Virginia, Thomas Jones 23-110, Tyree Foreman 4-25, Arlen Harris 3-19, Tavon Mason 1-15, Dan Ellis 5-3.

Passing–Illinois, Kurt Kittner 14-24-1-254, Brandon Lloyd 1-1-0-30, Kirk Johnson 1-1-0-2. Virginia, Dan Ellis 15-32-1-146, David Rivers 2-3-0-62. Receiving–Illinois, Jameel Cook 4-88, Brandon Lloyd 3-57, Michael Dean 2-42, Walter Young 1-31, Kurt Kittner 1-30, Brian Hodges 1-18, Aaron Moorehead

1-10, Josh Whitman 1-7, Elmer Hickman 1-2, Rocky Harvey 1-1. Virginia, Thomas Jones 5-31, Billy McMullen 3-31, Demetrius Dotson 2-29, Will Thompson 1-55, Ahmad Hawkins 1-19, Billy Baber 1-19, Anthony Southern 1-9, Chris Luzar 1-7, Kevin Coffey 1-5, Casey Crawford 1-3.

Jeep O'ahu Bowl Dec. 24. 2000 – Honolulu Georgia 37, Virginia 14

In the final game of the "George Welsh era" Virginia fell to Georgia 37-14 in the Jeep O'ahu Bowl. UVA finished the season with a 6-6 record, snapping its ACC-record streak of 13 consecutive seven-win seasons.

Welsh, the winningest coach in Virginia and ACC football history, announced his re-

tirement at the end of the 2000 regular season. He compiled a 19-year record of 134-86-3 at UVA, including a conference-record 85 ACC wins. Welsh led the Cavaliers to 12 bowl games, including UVA's first bowl trip ever- the 1984 Peach Bowl.

Georgia scored on three of its first four possessions of the game to take a 17-0 first quarter lead. Splitting time at wide receiver and quarterback for the Bulldogs, Terrence Edwards was named the bowl's Most Valuable Player after gaining 176 all-purpose yards (79 receiving, 97 rushing). He scored on a 40-yard reverse in the first quarter, after the Bulldogs kept the drive alive with a fake punt play, and later ran 57 yards to set up a touchdown in the second quarter.

Making the most of its opportunities, Georgia recovered a Cavalier fumble in UVA's end zone for a first quarter touchdown and returned another Virginia fumble four yards for a score in the fourth quarter.

Virginia cut Georgia's lead to 17-7 early in the second quarter, scoring on a 14-yard lateral from backup guarterback Bryson Spinner to Demetrius Dotson. The Cavaliers drove 97 yards in just five plays, sparked by a 78-yard pass from Spinner to wide receiver Tavon Mason.

Trailing 24-7 at the half, UVA scored again late in the third quarter when linebacker Byron Thweatt picked up a Georgia fumble and raced 58 yards to paydirt. The Bulldogs held UVA scoreless after that, however, while tallying their final two touchdowns within a span of 16 seconds (on a pass play and the fumble recovery return) early in the fourth quarter.

Spinner, who went most of the way at guarterback after starter Dan Ellis injured his ankle during Virginia's opening series, completed 14 of 22 passes for 153 yards with two interceptions. Matt Schaub replaced Spinner late in the fourth quarter, completing six of 10 passes for 47 yards.

SCORING SUMMARY

| | | / | | | |
|----------|----|---|---|-------|--|
| Georgia | 17 | 7 | 0 | 13—37 | |
| Virginia | 0 | 7 | 7 | 0—14 | |

First Ouarter

UGa—Billy Bennett 35 FG, 4:30

UGa—Terrence Edwards 40 run (Bennett kick), 1:12

UGa-Kentrell Curry fumble recovery in end zone (Bennett kick), :51 **Second Quarter**

UVA—Demetrius Dotson 14 run (David Greene kick), 14:15

UGa-Verron Haynes 3 run (Bennett kick), 13:08

Third Quarter

UVA—Byron Thweatt 58 fumble recovery (Greene kick), 4:46 Fourth Quarter

UGa—Damien Gary 21 pass from Cory Phillips (Bennett kick), 13:13 UGa—Cap Burnett 4 fumble recovery (kick failed), 12:57 Attendance—24,187

| | Georgia | UVA |
|-----------------|---------|---------|
| First downs | 21 | 20 |
| Rushes-Yards | 34-157 | 38-144 |
| Passing Yardage | 241 | 226 |
| Comp-Att-Int | 25-39-1 | 22-36-2 |
| Punts-Yards | 5-213 | 5-224 |
| Fumbles-Lost | 1-1 | 4-2 |
| Penalties-Yards | 4-20 | 4-29 |

INDIVIDUAL LEADERS

Rushing-Georgia, Terrence Edwards 5-97, Musa Smith 8-34, Brett Millican 9-32, Verron Haynes 4-14, Reggie Brown 1-1, LaBrone Mitchell 1-(-1), Damien Gary 1-(-3), Cory Phillips, 2-(-6), Johnny Brown 2-(-9), Team 1-(-2). Virginia, Antwoine Womack 15-48, Bryson Spinner 9-27, Tyree Foreman 9-27, Matt Schaub 1-16, Demetrius Dotson 1-14, Tavon Mason 1-5, Dan Ellis 1-3, Mike Abrams 1-1. Passing-Georgia, Cory Phillips 23-36-1-222, Brett Millican 1-1-0-23, Terrence Edwards 1-2-0-(-4). Virginia, Bryson Spinner 14-22-2-153, Matt Schaub 6-10-0-47, Dan Ellis 2-3-0-26, Tyree Foreman 0-1-0-0.

Receiving-Georgia, Terrence Edwards 8-79, Damien Gary 4-51, Randy Mc-Michael 4-39, LaBrone Mitchell 3-35, Durell Robinson 3-6, Jermaine Phillips 1-23, Musa Smith 1-12, Reggie Brown 1-(-4). Virginia, Billy Baber 4-38, Michael McGrew 3-34, Demetrius Dotson 3-28, Antwoine Womack 3-3, Chris Luzar 2-9, Jonathan Ward 2-7, Tavon Mason 1-78, Billy McMullen 1-18, Kase Luzar 1-6, Patrick Washington 1-3, Tyree Foreman 1-2.

Continental Tire Bowl Dec. 28, 2002 — Charlotte, N.C. Virginia 48, West Virginia 22

Virginia made its first bowl appearance under head coach Al Groh a memorable one, dominating No. 15 West Virginia 48-22 in the inaugural Continental Tire Bowl. The game was played in front of a sell-out crowd of 73,535 fans. It marked the second-highest



attendance figure for a first-year bowl game in NCAA history.

Finishing with a 9-5 record (6-2 ACC), Virginia clinched its first nine-win season since 1998 and was ranked 22nd in the final Associated Press poll.

Trailing 10-7 at the end of the first quarter, the Cavaliers tallied 31 unanswered points to take a commanding 38-10 lead with 6:48 left in the third quarter.

Among the many Cavaliers who excelled was true freshman tailback Wali Lundy—the game's Most Valuable Player—who totaled 239 all-purpose yards. In addition to rushing for a game-high 127 yards and two scores, he caught five passes for 76 yards and two touchdowns. He also had a 36-yard kickoff return.

Lundy accounted for UVA's first score in the first quarter when he caught a 14-yard pass from backup quarterback Marques Hagans. Hagans took a lateral from quarterback Matt Schaub and then threw across the field to Lundy in the end zone.Lundy later capped the game's scoring with a 31-yard TD run in the fourth quarter. He also scored on a four-yard run and on a 48-yard pass play from Schaub.

In addition to his touchdown pass, Hagans scored on a 69-yard punt return to open up a 21-10 Cavalier lead midway through the second quarter.

Connecting on five of his first six passes of the game, Schaub finished 16 of 22 passing for 182 yards and a touchdown. The ACC Player of the Year also rushed for 39 yards, including a one-yard TD run.

Virginia played most of the game without star wide receivier Billy McMullen, who left the game in the first quarter with an injured elbow. He caught one pass for eight yards, giving him 210 career receptions—the second most in ACC history.

Freshman place-kicker Connor Hughes, who assumed UVA's kick scoring duties late in the season, connected on field goals of 27 and 30 yards.

Linebacker Angelo Crowell had a team-high 14 tackles, followed by safety Jerton Evans with eight.

SCORING SUMMARY

| West Virginia | 10 | 0 | 6 | 6—22 |
|---------------|----|----|----|-------|
| Virginia | 7 | 21 | 10 | 10—48 |

First Quarter

WVU—Todd James 27 FG, 6:11 UVA—Wali Lundy 14 pass from Marques Hagans (Connor Hughes kick), 4:06 WVU—Avon Cobourne 6 run (James kick), 0:19 Second Quarter UVA—Matt Schaub 1 run (Hughes kick), 10:12 UVA—Hagans 69 punt return (Hughes kick), 7:53

UVA—Lundy 4 run (Hughes kick), 0:19

Third Quarter

UVA—Lundy 48 pass from Schaub (Hughes kick), 9:10 UVA—Hughes 27 FG, 6:48

WVU—Rasheed Marshall 1 run (kick blocked), 0:56

Fourth Quarter

UVA—Hughes 30 FG, 12:12

WVU—Cobourne 1 run (run failed), 7:17

UVA—Lundy 31 run (Hughes kick), 3:48

Attendance 73,535

| First downs Rushes-Yards | WVU 21 52-244 | UVA 20 39-195 |
|-----------------------------|----------------------------|----------------------------|
| Passing Yardage | 215 | 196 |
| Comp-Att-Int | 12-20-2 | 17-23-0 |
| Punts-Avg. | 2-44.0 | 1-27.0 |
| Fumbles-Lost | 0-0 | 0-0 |
| Penalties-Yards | 6-39 | 2-9 |

INDIVIDUAL LEADERS

Rushing-West Virginia, Avon Cobourne 25-117, Rasheed Marshall 12-48, Quincy Wilson 10-38, Aaron Neal 1-22, Phil Braxton 2-12, Danny Embick 2-7. Virginia, Wali Lundy 22-127, Matt Schaub 7-39, Michael Johnson 2-23, Brandon Isaiah 3-13, Marquis Weeks 3-(-3), Team 2-(-4). **Passing**–West Virginia, Rasheed Marshall 12-18-1-215, Danny Embick 0-1-0-0,

Phil Braxton 0-1-1-0. Virginia, Matt Schaub 16-22-0-182, Marques Hagans 1-1-0-14.

Receiving-West Virgina, Phil Braxton 4-108, Miguelle Henderson 2-75, Derrick Smith 2-9, Darnell Glover 1-14, A.J. Nastasi 1-5, Tory Johnson 1-5, Quincy Wilson 1-(-1). Virginia, Wali Lundy 5-76, Ryan Sawyer 4-41, Heath Miller 3-54, Brandon Isaiah 3-10, Billy McMullen 1-8, Michael McGrew 1-7.

Continental Tire Bowl Dec. 27, 2003 – Charlotte, N.C. Virginia 23, Pittsburgh 16

Quarterback Matt Schaub threw for 244 yards and a touchdown to lead the Cavaliers to a 23-16 win over Pittsburgh in UVA's second straight trip to the Continental Tire Bowl. Playing in his final game, Schaub was named the game's MVP.

After stopping Pittsburg on four straight plays from the UVA one-yard line, the Cavaliers needed just four plays to drive the length of the field for the game's first score. Schaub capped the drive by finding tight end Heath Miller for a 52-yard touchdown, the 56th of his career, setting a new school record.

After Pittsburgh responded with a score, Virginia used a 51-yard run by Alvin Pearman on a drive that ended with Wali Lundy's one-yard plunged into the end zone.

Pittsburgh drove 85 yards in 10 plays, however the Panthers missed the extra point and Virginia maintained its lead at 14-13. Connor Hughes' 44-yard field goal as time expired at the end of the half extend the lead to 17-13.

On the opening series of the second half, Pitt was intercepted by Robbie Catterton, who returned the ball 24 yards to the Pitt 18-yard line. That play set up a 30-yard field goal by Hughes that pushed UVA's lead to six points. Pittsburgh responded with a field goal drive of its own to trail 20-16. The Panthers had a chance to further chip away at the lead with 7:51 remaining, but Pittsburgh's missed a 36-yard field goal attempt.

Virginia then mounted its final scoring drive of the day, as Lundy rushed 27 yards on six carries and Schaub connected on three of four pass attempts to set up Hughes' third field goal of the day, a 39-yard score with 2:28 remaining.

Pittsburgh looked for a late scoring drive to tie the game. William Ferguson gave the Panthers excellent field position with a 45-yard kickoff return to the Pitt 48-yard line. On the first play of the drive, the Cavalier defense forced their second turnover of the day to end the threat. A Brennan Schmidt sack caused Rutherford to fumble, and the ball was recovered by Kai Parham. It was the fifth sack of the day by the Virginia defense.

In addition to Schaub's 244 yards through the air, the Cavaliers compiled 196 yards rushing led by Pearman's 104 yards and Lundy's 90 yards. Pearman also made a team-high six catches, while Miller led UVA with 84 receiving yards on four catches.

The Cavalier defense held Panther wideout and Heisman Trophy runner-up Larry Fitzgerald to 77 yards on five catches, snapping his NCAA record 18-game touchdown reception streak. Linebackers Parham and Brooks led Virginia with 13 and 12 tackles, respectively.

SCORING SUMMARY

| Pittsburgh | 0 | 13 | 3 | 0—16 |
|------------|---|----|---|------|
| Virginia | 7 | 10 | 3 | 3—23 |

First Quarter

UVA—Heath Miller 52 pass from Matt Schaub (Connor Hughes kick), 3:31 Second Quarter

Pitt —Princell Brockenbrough 13 pass from Rod Rutherford (David Abdul kick), 14:24

UVA—Wali Lundy 1 run (Hughes kick), 11:37

Pitt —Brandon Miree 17 pass from Rutherford (Abdul kick failed), 6:05 UVA—Hughes 44 FG, 0:00

Third Quarter

UVA—Hughes 30 FG, 12:31 Pitt —J.B. Gibboney 28 FG, 9:28 Fourth Quarter UVA—Hughes 39 FG, 2:28 Attendance—51,236

| | Pitt | UVA |
|-----------------|---------|---------|
| First Downs | 27 | 21 |
| Rushes-Yards | 46-148 | 35-196 |
| Passing Yardage | 246 | 244 |
| Comp-Att-Int | 18-26-1 | 20-31-1 |
| Punts-Avg. | 2-49.5 | 3-36.3 |
| Fumbles-Lost | 2-1 | 0-0 |
| Penalties-Yards | 1-5 | 5-60 |

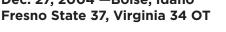
INDIVIDUAL LEADERS

Rushing–Pittsburgh, Brandon Miree 22-110, Lousaka Polite 7-15, Jawan Walker 2-12, Rod Rutherford 15-11. Virginia, Alvin Pearman 7-104, Wali Lundy 23-90, Marques Hagans 1-12, Team 1-(-3), Matt Schaub 3-(-7).

Passing–Pittsburgh, Rod Rutherförd 18-26-1-246. Virginia, Matt Schaub 20-31-1-244.

Receiving–Pittsburgh, Larry Fitzgerald 5-77, Princell Brockenbrough 4-53, Brandon Miree 4-43, Kris Wilson 2-54, Lousaka Polite 2-11, Greg Lee 1-8. Virginia, Alvin Pearman 6-32, Heath Miller 4-84, Ryan Sawyer 3-45, Marques Hagans 3-30, Ottowa Anderson 2-38, Fontel Mines 1-11, Wali Lundy 1-4.

MPC Computers Bowl Dec. 27, 2004 – Boise, Idaho





Fresno State rallied from a 14-point deficit to hand Virginia a 37-34 loss in overtime at the MPC Computers Bowl in Boise, Idaho. The Bulldogs tied the game in the final seconds of regulation before winning in overtime.

The Cavaliers scored touchdowns on their first three offensive series. Alvin Pearman capped UVA's first drive with a 13-yard touchdown run to give the Cav-

aliers the early 7-0 lead. Fresno State's Paul Pinegar connected with Adam Jennings for a 13-yard score to tied the game before Virginia regained the lead less than two minutes later. Michael Johnson's 47-yard kickoff return plus a 17-yard run by Pearman and a 21-yarder by Jason Snelling gave the Cavaliers first-and-goal. Two plays later, Michael McGrew scored on a 7-yard toss from Marques Hagans.

In the second quarter the Cavalier offense put together a 12-play, 66-yard drive to extend the lead to two touchdowns. The drive was capped by an 8-yard Hagans touchdown run. The Bulldogs closed the Cavalier advantage to 21-10 at the half as Brett Visintainer connected on a 49-yard field goal as time expired in the half.

A 22-yard touchdown pass from Pinegar to Jermaine Jamison cut the Cavalier lead to 21-17 in the third quarter. UVA benefited by a pass interference penalty to help set up a 33-yard field goal by Connor Hughes to go up 24-17.

Fresno State tied the game at 24-24 early in the fourth quarter as Pinegar threw a 22-yard touchdown pass to Mark Wood. Virginia then drove 80 yard, capped by a 20-yard touchdown run by Wali Lundy, to lead 31-24.

Fresno State drove the length of the field and on fourth down, Pinegar found Jaron Fairman for the tying score with 11 seconds remaining.

The Cavaliers had the first possession in overtime and took the lead on a field 26-yard field goal by Hughes. On the first play for Fresno State, Pinegar connected on a pass to tight end Stephen Spach who fought his way to the goal line for the winning touchdown.

Hagans led the Cavalier offense with a team high 85 yards rushing while completing 18 of 30 pass attempts for 162 yards. Pinegar led Fresno State by completing 23 of his 36 attempts for 235 yards and five touchdowns.

SCORING SUMMARY

| Virginia | 14 | 7 | 3 | 7 | 3—34 |
|--------------|----|---|---|----|------|
| Fresno State | 7 | 3 | 7 | 14 | 6—37 |

First Quarter

UVA—Alvin Pearman 13 run (Connor Hughes kick), 12:02 FS—Adam Jennings 13 pass from Paul Pinegar (Brett Visintainer kick), 6:37 UVA—Michael McGrew 7 pass from Marques Hagans (Hughes kick), 4:39 Second Quarter

UVA—Hagans 8 run (Hughes kick), 12:50

FS—Visintainer 49 FG, 0:00

Third Quarter

FS—Jermaine Jamison 22 pass from Pinegar (Visintainer kick), 8:42 UVA— Hughes 33 FG, 5:52

Fourth Quarter

FS—Mark Wood 22 pass from Pinegar (Visintainer kick), 13:12 UVA—Wali Lundy 20 run (Hughes kick) 6:20

FS—Jaron Fairman 3 pass from Pinegar (Visintainer kick), 0:11 **Overtime**

UVA—Hughes 26 FG

FS—Stephen Spach 25 pass from Pinegar (no attempt) Attendance—28,516

| | UVA | FS |
|-----------------|---------|---------|
| First Downs | 21 | 25 |
| Rushes-Yards | 36-260 | 38-222 |
| Passing Yardage | 162 | 235 |
| Comp-Att-Int | 18-31-0 | 23-38-0 |
| Punts-Avg. | 4-32.0 | 5-35.6 |
| Fumbles-Lost | 0-0 | 0-0 |
| Penalties-Yards | 10-82 | 7-64 |

INDIVIDUAL LEADERS

Rushing-Virginia, Marques Hagans 7-85, Wali Lundy 14-63, Alvin Pearman 9-52, Jason Snelling 5-46, Theirrien Davis 1-14. Fresno State, Wendell Mathis 15-126, Bryson Sumlin 21-94, Paul Pinegar 2-2.

Passing–Virginia, Marques Hagans 18-30-0-162, Wali Lundy 0-1-0-0. Fresno State, Paul Pinegar 23-36-0-235, Team 0-2-0-0.

Receiving–Virginia, Heath Miller 5-66, Michael McGrew 4-30, Alvin Pearman 3-21, Fontel Mines 2-16, Jason Snelling 2-10, Theirrien Davis 1-15, Wali Lundy 1-4. Fresno State, Joe Fernandez 5-72, Jermaine Jamison 4-6, Adam Jennings 4-43, Stephen Spach 2-29, Wendell Mathis 2-18, Matt Rivera 2-5, Mark Wood 1-22, Duncan Reid 1-7, Jaron Fairman 1-3, Paul Pinegar 1-(-10).

Gaylord Hotels Music City Bowl Dec. 30, 2005 - Nashville, Tenn. Virginia 34, Minnesota 31

Making its fourth consecutive bowl appearance, Virginia used a dramatic fourth-quarter effort to defeat Big Ten opponent Minnesota 34-31. Trailing 31-24 with 12:16 to play, UVA guarterback Marques Hagans connected on three passes for 71 yards to set up Wali Lundy's two-yard scoring

run to tie the game. Later in the fourth quarter Hagans threw an interception that gave Minnesota the ball back at Virginia's 38-yard line. A Gopher punt pinned Virginia at its own three-year line with just five minutes to play. Hagans redeemed himself and drove UVA down the field. With 1:08 to

play Virginia kicker Connor Hughes booted a 39-yard field goal that proved to be the game winner. UVA cornerback Marcus Hamilton came up with an inter-ception in the endzone to end Minnesota's comeback effort.

Hagans, who had fumbled a punt at the start of the fourth quarter to set up the Gophers final score, was named the game's offensive MVP. He completed 25 of 32 pass attempts for a career best 358 yards, the fifth best passing game by a UVA quarterback and a school bowl record. Tight end Tom Santi, playing in his hometown, had his best day as a Cavalier, piling up 128 yards on five catches.

Ranked as the nation's second-best rushing team (279.9 ypg.), Minnesota relied on it passing game to take a 14-0 lead midway through the first quarter.

UVA finally scored when Hagans directed a 67-yard drive capped by his six-yard touchdown pass to Deyon Williams with 2:46 remaining in the first quarter.

Minnesota responded when Cupito threw his third TD pass, a 57-yarder to Jared Ellerson, but put the Gophers back up by two touchdowns at 21-7. Hughes booted his first field goal at the end of the half to close the gap to 21-10.

Virginia drove 84 yards in 13 plays to open the third guarter with a seven-yard scoring run by Lundy to make the score 21-17. Minnesota went up 24-17 following a field goal but the Cavaliers tied the game with four minute's left in the quarter when Hagans connected with Fontel Mines for a two-yard score. Lundy's two scores gave him 53 touchdowns during his career, making

him the AĆC's career leader in touchdowns. The Virginia defense, led by Kai Parham's 14 tackles, managed to shutdown the

Minnesota offense in the second half. The Gophers rushing game was held to 198 yards, 82 below their average, including only 74 rushing yards in the second half.

SCORING SUMMARY

| Minnesota | 14 | 7 | 3 | 7—31 | |
|-----------|----|---|----|-------|--|
| Virginia | 7 | 3 | 14 | 10—34 | |

First Quarter

Minn—Justin Valentine 7 pass from Bryan Cupito (Joel Monroe kick), 9:34 Minn—Ernie Wheelwright 44 pass from Cupito (Monroe kick), 6:48 UVA—Deyon Williams 6 pass from Marques Hagans (Connor Hughes kick), 2:46 Second Quarter

Minn—Jared Ellerson 57 pass from Cupito (Monroe kick), 6:50 UVA—Hughes 32 FG, 0:00 **Third Quarter** UVA—Wali Lundy 7 run (Hughes kick), 10:26 Minn—Monroe 39 FG, 6:02

UVA—Fontel Mines 2 pass from Hagans (Hughes kick), 4:00 **Fourth Quarter**

Minn—Ellerson 23 pass from Cupito (Monroe kick), 12:16

UVA— Lundy 2 run (Hughes kick), 8:48

UVA— Hughes 39 FG, 1:08

| Attendan | ce—4 | 10,5 I | 9 |
|----------|------|--------|---|
| | | | |

| | Minn | UVA |
|-----------------|---------|---------|
| First Downs | 24 | 20 |
| Rushes-Yards | 51-198 | 30-103 |
| Passing-Yardage | 263 | 365 |
| Comp-Att-Int | 28-18-1 | 33-26-1 |
| Punts-Avg. | 4-37.3 | 3-42.3 |
| Fumbles-Lost | 1-0 | 2-1 |
| Penalties-Yards | 6-52 | 4-30 |

INDIVIDUAL LEADERS

Rushing-Minnesota, Lawrence Maroney 26-109, Gary Russell 22-85, Bryan Cupito 2-2, John Shevlin 1-2. Virginia, Wali Lundy 16-59, Marques Hagans 10-26, Codris Garmana 211, Torre 1 (1) Cedric Peerman 3-11, Team 1- (-1).

Passing-Minnesota, Bryan Cupito 18-28-1-263. Virginia, Marques Hagans 25-32-1-358, Christian Olsen 1-1-0-7.

Receiving-Minnesota, Ernie Wheelwright 7-120, Jared Ellerson 3-80, Matt Spaeth 2-25, Lawrence Maroney 2-12, Gary Russell 2-11, Jaron Posthumus 1-8, Jared Valentine 1-7. Virginia, Deyon Williams 6-88, Tom Santi 5-128, Emmanuel Byers 5-67, Fontel Mines 4-32, Jonathan Stupar 3-39, Wali Lundy 2-4, Marques Hagans 1-7. 122

Konica Minolta Gator Bowl HOTELS" Jan. 1, 2008 — Jacksonville, Fla. Texas Tech 31, Virginia 28

Alex Trlica kicked a 41-yard field goal with seven seconds left to give Texas Tech a 31-28 come-from-behind victory over No. 21 Virginia in the Gator Bowl.

Tech rallied from a 28-14 fourth guarter deficit behind its aggressive pass offense and

quarterback Graham Harrell, who set several Gator Bowl records. He completed 44 of 69 passes for 407 yards, all records, plus three TDs.

With eight minutes to play the Cavaliers seemed to have things sewn up when Texas Tech failed to convert on fourth down from the one-yard line. Getting the ball back with 5:38 to play, Harrell drove the Red Raiders 51 yards in just over two minutes to pull within 28-21 when he connected with All-American wideout Michael Crabree from the 20-yard line.

Tech tied the score just 21 seconds later after forcing a fumble at the UVA four-yard line. After holding UVA on downs, Tech got the ball back with 2:11 left on the clock and drove 30 yards for the winning field goal.

Virginia jumped out to a 21-7 lead thanks to stellar play on defense and tailback Mikell Simpson, who ran for 170 yards on 20 carries - including a NCAA bowl-record 96-yard TD run - and caught another touchdown.

However, Virginia's offense wasn't the same after losing guarterback Jameel Sewell at the start of the fourth quarter. While he completed just 14 of 23 passes for 78 yards and a TD, Sewell carried nine times for 32 yards as the

23 passes for 78 yards and a 1D, Sewell carried nine times for 32 yards as the Cavaliers finished with 249 yards on the ground. After UVA tight end Johnathan Stupar caught a 2-yard scoring pass in the first quarter, the Cavaliers sandwiched a pair of safeties around Simpson's long run to take an 18-7 lead. Chris Gould's 23-yard field goal at the end of the first half pushing UVA's advantage to 21-7. Texas Tech managed the only score during the third quarter to close the gap to 21-14 before Cavalier backup quar-terback. Data Lalier backup quarter terback Peter Lalich hooked up with Simpson for an 11-yard touchdown pass that proved to be the team's final points.

SCORING SUMMARY

| Texas Tech | 7 | 0 | 7 | 17—31 |
|------------|---|----|---|-------|
| Virginia | 9 | 12 | 0 | 7—28 |

First Quarter

TT—Detron Lewis 10 pass from Graham Harrell (Alex Trlica kick), 9:35 UVA—Jonathan Stupar 2 pass from Jameel Sewell (Chris Gould kick), 4:48 UVA—safety, 1:37

Second Quarter

UVA—Mikell Simpson 96 run (Gould kick), 7:12

UVA—safety, 2:32 UVA—Chris Gould 23 field goal, 0:00

Third Quarter

TT—Danny Amendola 6 pass from Harrell (Trlica kick), 10:01

Fourth Quarter

UVA—Simpson 11 pass from Peter Lalich (Gould kick), 11:26

TT—Michael Crabtree 20 pass from Harrell (Trlica kick), 3:31

-Aaron Crawford 4 run (Trlica kick), 3:10

TT—Trlica 41 field goal, 0:02 Attendance—60.243

| | тт | UVA |
|-----------------|---------|---------|
| First Downs | 24 | 21 |
| Rushes-Yards | 20-34 | 47-249 |
| Passing-Yardage | 407 | 96 |
| Comp-Att-Int | 44-69-0 | 17-28-0 |
| Punts-Avg. | 4-30.2 | 8-37.5 |
| Fumbles-Lost | 2-1 | 3-2 |
| Penalties-Yards | 11-81 | 3-25 |

INDIVIDUAL LEADERS

Rushing-Texas Tech, Kobey Lewis 8-33, Aaron Crawford 8-29, Graham Harrell 4-(-28). Virginia, Mikell Simpson 20-170, Rashawn Jackson 14-52, Jameel Sewell 11-38, Branden Albert 1-2, Peter Lalich (1-(-23).

Passing-Texas Tech, Graham Harrell 44-69-0-407. Virginia, Jameel Sewell 14-23-0-78, Peter Lalich 3-5-0-18.

Receiving-Texas Tech, Michael Crabtree 9-101, Eric Morris 9-77, Aaron Crawford 8-28, Danny Amendola 6-68, Edward Britton 5-48, Grant Walker 2-44, Detron Lewis 2-19, Kobey Lewis 2-11, Kyle Leong 1-11. Virginia, Mikell Simpson 5-36, Tom Santi 3-16, Jonathan Stupar 3-15, Dontrelle Inman 2-11, Staton Jobe 2-7, Maurice Covington 1-11, Rashawn Jackson 1-0.



NICA MINOLTA



Chick-fil-A Bowl Dec. 31, 2011 — Atlanta, Ga. Auburn 43, Virginia 24

Virginia couldn't put a postseason cap on its season of improvement. Hurt by special teams breakdowns, Virginia didn't keep pace with high-scoring Auburn, losing 43-24 in the Chick-fil-A Bowl.

Virginia, wearing orange helmets for the first time since 1978, led 14-7 in the first half be-

fore Auburn charged back behind a balanced running game and big plays on special teams.

The Tigers blocked two punts, including one for a safety, and recovered an onside kick.

Virginia receiver Kris Burd caught two touchdown passes before leaving with an injury in the fourth quarter. Burd had six catches for 103 yards. He said he hurt his collarbone.

Michael Rocco completed 26 of 41 passes for 312 yards with two touchdowns and an interception.

Onterio McCalebb scored for Auburn on a 3-yard run and 25-yard catch. McCalebb had 109 yards rushing. Tre Mason added 64 yards rushing, including a 22-yard scoring rún.

Barrett Trotter started the first seven games for Auburn before losing his job to Moseley. He made a triumphant return to prominence against Virginia, completing 11 of 18 passes for 175 yards and a touchdown.

Auburn's Garrett Harper blocked a punt by Virginia's Jimmy Howell to give the Tigers possession at the Cavaliers' 15. Following a 12-yard run by Mc-Calebb, Frazier scored from the 3.

Back-to-back unnecessary roughness penalties against Auburn's defense helped set up Burd's second touchdown catch from 35 yards for a 14-7 lead.

On the first play of Auburn's next possession, McCalebb broke free for a 60-yard run to the Virginia 25. He capped the drive with a 3-yard scoring run. Chizik then called for an onside try and Cody Parkey recovered his own

kick. After Trotter's 50-yard pass to Emory Blake, Frazier scored from the 1. Auburn's Angelo Blackson blocked Howell's punt through the end zone

for a safety in the third quarter. Virginia's only second-half points came on a 1-yard touchdown by Kevin Parks in the third quarter.

SCORING SUMMARY

| | | ••••• | | |
|----------|---|-------|----|------|
| Virginia | 7 | 10 | 7 | 0-24 |
| Auburn | 7 | 21 | 12 | 3-43 |

First Quarter

UVA-Kris Burd 27 pass from Michael Rocco (Robert Randolph kick), 8:05 AU-Kiehl Frazier 3 run (Cody Parkey kick), 4:02

Second Quarter

UVA-Kris Burd 6 pass from Michael Rocco (Robert Randolph kick), 12:59

AU-Onterio MaCalebb 3 run (Cody Parkey kick), 10:33

AU-Kiehl Frazier 1 run (Cody Parkéy kick), 8:44

AU-Onterio MaCalebb 25 pass from Barrett Trotter (Cody Parkey kick), 0:59 UVA-Robert Randolph 24 field goal, 0:00

Third Quarter

AU-Tre Mason 22 run (Cody Parkey kick), 11:09

VA-Kevin Parks 1 run (Robert Randolph kick), 6:20 AU-Safety, 1:57 AU-Cody Parkey 45 field goal, 0:47

Fourth Quarter

AU-Cody Parkey 37 field goal, 8:09 Attendance-72,919

| | UVA | AU |
|-----------------|---------|---------|
| First Downs | 25 | 22 |
| Rushes-Yards | 30-123 | 44-273 |
| Passing-Yardage | 312 | 181 |
| Comp-Att-Int | 26-41-1 | 12-23-0 |
| Punts-Avg. | 1-39.0 | 3-42.3 |
| Fumbles-Lost | 1-1 | 2-0 |
| Penalties-Yards | 3-25 | 6-65 |

INDIVIDUAL LEADERS

Rushing-Virginia, Kevin Parks 11-48, Clifton Richardson 6-33, Perry Jones 8-32, Darius Jennings 1-5, Max Milien 1-5, Jacob Hodges 1-3, Michael Rocco 2-(-3). Auburn, Onterio McCalebb 10-109, Tre Mason 9-64, Kiehl Frazier 16-55, Barrett Trotter 5-32, Quan Bray 1-16, Clint Moseley 1-(-1), Team 2-(-2).

Passing-Virginia, Michael Rocco 26-41-1-312. Auburn, Barrett Trotter 11-18-0-175, Clint Moseley 1-4-0-6, Quan Bray 0-1-0-0.

Receiving-Virginia, Perry Jones 7-90, Kris Burd 6-103, Darius Jennings 4-35, Ray Keys 2-24, Max Milien 2-23, Colter Phillips 2-7, Dominique Terrell 1-29, Matt Snyder 1-5, Kevin Parks 1-(-4). Auburn, Emory Blake 6-108, Quan Bray 3-12, Onterio McCalebb 2-53, Jay Wisner 1-8.



VIRGINIA BOWL GAME INDIVIDUAL RECORDS

RUSHING

Attempts: 24, Charles Way vs. TCU '94 Net Yards: 170, Mikell Simpson vs. Texas Tech '08 Touchdowns: 2, Wali Lundy vs. West Virginia '02, Wali Lundy vs. Minnesota '05

Longest Run: 96, Mikell Simpson vs. Texas Tech '08***

PASSING

Attempts: 41, Michael Rocco vs. Auburn '11 Completions: 26, Michael Rocco vs. Auburn '11 Completion Pct.: 78.1, Marques Hagans vs. Minnesota '05 (25 of 32) Yards: 358, Marques Hagans vs. Minnesota '05 Had Intercepted: 2, on six occasions Touchdowns: 3, Aaron Brooks vs. Georgia '98 Longest Pass: 82, Mike Groh to Demetrius "Pete" Allen vs. Georgia '95

TOTAL OFFENSE

Plays: 46, Aaron Brooks vs. Georgia '98 Net Yards: 384, Marques Hagans vs. Minnesota '05

RECEPTIONS

Receptions: 8, Larry Holmes vs. Boston College '94
 Yards: 161, Terrence Wilkins vs. Georgia '98
 Touchdowns: 2, Terrence Wilkins vs. Georgia '98, Wali Lundy vs. West Virginia '02, Kris Burd vs. Auburn '11
 Long Play: 82, Demetrius "Pete" Allen from Mike Groh vs. Georgia '95

PUNT RETURNS

Number: 4, Ray Daly vs. Purdue, Terrence Wilkins vs. Georgia '98 Yards: 69, Marques Hagans vs. West Virginia '02 Longest Return: 69, Marques Hagans vs. West Virginia '02

***- second-longest run in bowl history

KICKOFF RETURNS

Number: 5, Jerrod Washington vs. Oklahoma '91 Yards: 135, Demetrius "Pete" Allen vs. Georgia '95 Longest Return: 83 (TD), Demetrius "Pete" Allen vs. Georgia '95

INTERCEPTIONS

Number: 2, Ray Daly vs. Purdue '84, Ronde Barber vs. Miami '96 Yards: 31, Percy Ellsworth vs. Boston College '94 Longest Return: 31, Percy Ellsworth vs. Boston College '94

PUNTS

Number: 7, Ed Garno vs. Oklahoma '91, Will Brice vs. Georgia '95, Donnie Scott vs. Georgia '98

Average (Min. 3 Punts): 45.1, Donnie Scott vs. Georgia '98 (5 punts) Longest Punt: 63, Mike Abrams vs. Georgia '00

SCORING

Points: 24, Wali Lundy vs. West Virginia '02 Points by Kicking: 12, Connor Hughes vs. West Virginia '02 Touchdowns: 4, Wali Lundy vs. West Virginia '02 PAT Attempts: 6, Connor Hughes vs. West Virginia '02

- **PAT Conversions:** 6, Connor Hughes vs. West Virginia '02
- FG Attempts: 4, Jake McInerney vs. Tennessee '91, Rafael Garcia vs. TCU '94
- FG Made: 3, Jake McInerney vs. Tennessee '91, Connor Hughes vs. Pittsburgh '03
- Longest FG: 44, Jake McInerney vs. Tennessee '91, Connor Hughes vs. Pittsburgh '03

DEFENSE

Tackles: 17, Randy Neal vs. Boston College '94 Tackles for Loss: 3, Jerton Evans vs. Georgia '00 Sacks: 2, Jamie Sharper vs. Miami '96 Interceptions: 2, Ray Daly vs. Purdue '84, Ronde Barber vs. Miami '96 Passes Broken Up: 3, Marcus Hamilton vs. Minnesota '05 Fumbles Caused: 1, many times Fumbles Recovered: 1, many times



Mikell Simpson's 96-yard rush against Texas Tech in the 2008 Gator Bowl is the second-longest rush in the history of college football bowl games. It is also the longest rush from scrimmage in UVA history.

VIRGINIA BOWL SUPERLATIVES

| 25 vs. Tennessee, Auburn 17 vs. Purdue 16 vs. Auburn 3 vs. Tennessee | | 10 vs. Georgia '95 |
|---|--|--|
| | Passing | 5 vs. Oklahoma 4 vs. Georgia '95 0 vs. Boston College, Ga. '00, Pittsburgh |
| 64 vs. Purdue 287 vs. Tennessee 5.6 vs. Pittsburgh 2 vs. Purdue, BYU, Tenn., Boston Coll., Ga. '95, Miami (F), Ga. '98, Minnesota | Net Yards Yards per Carry Touchdowns | 26 vs. Oklahoma 85 vs. Boston College 3.0 vs. Boston College 0 vs. Oklahoma |
| 41 vs. Auburn 26 vs. Minnesota, Auburn 78.8 (26-33) vs. Minnesota 365 vs Minnesota 3 vs. Tennessee 3 vs. Georgia '98 | Completions Completion Pct. Yards Had Intercepted | 17 vs. Purdue 8 vs. Purdue 37.5 (9-24) vs. Tennessee 62 vs. Tennessee 0 vs. Boston College, West Virginia, Fresno St., Texas Tech 0 vs. Tennessee, Boston College |
| 82 vs. Tennessee 468 vs. Minnesota 7.4 vs. Minnesota | Net Yards | 54 vs. Georgia '95 243 vs. Oklahoma '91 4.3 vs. Tennessee '91 |
| 4 vs. Purdue, Georgia '95, Georgia '98 100 vs. Georgia '95 | | 0 vs. Tenn., Okla., BC, Illinois '99, Ga. '00, Fresno, Auburn 0 vs. Tenn., Okla., BC, Illinois '99, Ga. '00, Fresno, Auburn |
| 7 vs. Oklahoma 154 vs. Pittsburgh | | 1 vs. TCU 18 vs. TCU |
| 3 vs. Purdue, Georgia '98 56 vs. Georgia '95 | | 0 vs. Oklahoma, Fresno State, Texas Tech '08 0 vs. BYU, Illinois '90, Tenn, Okla., Illinois '99, Fresno Minnesota, Texas Tech '08 |
| 8 vs. Oklahoma '91, Georgia '98, Texas Tech '08 48.0 vs. Tennessee | | 1 vs. Tennessee , West Virginia 27.0 vs. West Virginia |
| 16 vs. Fresno State 82 vs. Fresno State | | 2 vs. Brigham Young , West Virginia 9 vs. West Virginia |
| 4 vs. Oklahoma '91, Ga. '95, Ga. '00 2 vs. Ga. '95, Ga. '00, TT '08 | | 0 vs. West Virginia, Pittsburgh, Fresno State '04 0 vs. Purdue, Tennessee, Boston College, TCU, West Va., Pittsburgh, Fresno State |
| 48 vs. West Virginia 6 vs. West Virginia 6 vs. West Virginia 4 vs. Tennessee '91, TCU 3 vs. Tennessee, Pittsburgh 6 vs. West Virginia | PAT Attempts PAT Conversions FG Attempts FG Made | 13 vs. Boston College 2 vs. BYU, Tenn., Okla., Boston College, TCU, Pitt 1 vs. Tennessee, Boston College 0 vs. Illinois '90, Oklahoma, Illinois '99 0 vs. BYU, Illinois '90, Okla., BC, Ga.'98, Illinois '99 2 vs. Tennessee, Oklahoma, Boston College, TCU |
| 36:34 vs. Purdue 63.6 vs. Brigham Young (7-11), Minnesota (7-11) 1.000 vs. Tenn.(1-1), TCU (1-1), West Va. (2-2), Fresno (1-1), TT (1-1 5 vs. Pittsburgh | 3rd Down Conv. Pct. 4th Down Conv. Pct. | 22:06 vs. Oklahoma '91 16.7 vs. Oklahoma (2-12) '91 0.0 vs. BC (0-2), Ill. '99 (0-1), Ga. '00 (0-2), AU (0-2) 0 vs. Oklahoma, West Virginia, Fresno, Minnesota |

VIRGINIA BOWL OPPONENT SUPERLATIVES

| HIGHS | | LOWS |
|--|--|---|
| 36 by Oklahoma 16 by Oklahoma 21 by Brigham Young 3 by TCU | First Downs: Total Rushing Passing Penalty | 11 by TCU 4 by Texas Tech, '08 3 by TCU '94 0 by Purdue, BYU, Tenn., Ga. '95, Ga. '98, West Va., Minnesota |
| 52 by West Virginia 325 by Illinois '99 6.8 by Illinois '99 6 by Illinois '99 | Rushing: Attempts Net Yards Yards per Carry Touchdowns | 20 by Texas Tech, '08 34 by Texas Tech, '08 1.7 by Texas Tech, '08 0 by Purdue, Pittsburgh, Fresno State, Minnesota |
| 69 by Texas Tech, '08 44 by Texas Tech, '08 75.0 (27-36) by Oklahoma 413 by Georgia '95 3 by Purdue, Georgia '98 5 Fresno State | Passing: Attempts Completions Completion Pct. Yards Had Intercepted Touchdowns | 20 by West Virginia 8 by TCU 33.3 (8 of 24) by TCU 65 by TCU 0 by Oklahoma, Fresno State '04, TT '08, Auburn '11 0 by West Virginia |
| 95 by Georgia '95 618 by Oklahoma 8.3 by Illinois '99 | Total Offense: Plays Net Yards Avg./Play | 56 by TCU 191 by TCU 3.4 by TCU |
| 6 by Georgia '98 62 by Georgia '98 | PUNT RETURNS: Number Yards | 0 by BC , Ga. '00, West Va., Fresno -2 by Georgia '95 |
| 8 by West Virginia 163 by West Virginia | KICKOFF RETURNS: Number Yards | 1 by Oklahoma, Boston College, Ga. '00 12 by Oklahoma |
| 3 by Tennessee 46 by Purdue | INTERCEPTIONS BY: Number Yards | 0 by Boston College, West Va., Fresno St., Texas Tech 0 by Illinois, Boston C., Ga. '95, Ga. '98, West Va., Pittsburgh, Fresno State, Texas Tech |
| 8 by TCU '94 , Georgia '98 49.5 by Pittsburgh | PUNTS: Number Average | 0 by Illinois '99 20.0 by Tennessee |
| 12 by Oklahoma 128 by Oklahoma | PENALTIES: Number Yards | 1 by Pittsburgh 5 by Pittsburgh |
| 3 by Illinois '90 3 by Illinois '90 | FUMBLES: Number Lost | 0 by Georgia '98, West Virginia, Fresno State 0 by BYU, Ga. '98, West Va., Fresno State |
| 63 by Illinois '99 9 by Illinois '99 9 by Illinois '99 4 by Georgia '95 4 by Georgia '95 9 by Illinois '99 | SCORING: Points PAT Attempts PAT Conversions FG Attempts FG Made Touchdowns | 10 by TCU 1 by Brigham Young '87, TCU '94 1 by Brigham Young '87, TCU '94, Pittsburgh '03 0 by Georgia '98 0 by Oklahoma '91, Georgia '98, Illinois '99 1 by TCU '94 |
| 37:54 by Oklahoma '91 75.0 by Illinois '99 (12-16) 1.000 by Illinois '99 (2-2), Ga. '00 (2-2), Auburn '11 (1-1) 4 by Georgia '98 | MISCELLANEOUS: Time of Possession 3rd Down Conv. Pct. 4th Down Conv. Pct. Sacks by | 23:26 by Purdue '84 15.4 by TCU '94 (2 of 13) 0.0 by BYU (0-3). Illinois (0-1) '90, WVa. (0-1), Pitt(0-2) 0 by Purdue, Brigham Young, TCU |
| Longest TD drive (Yds.)95 by Minnesota (9 p Longest drive (Yds) | | ys) |

INDIVIDUAL BOWL SUPERLATIVES

| VIRGINIA 24, Charles Way vs. TCU '94 170, Mikell Simpson vs. Texas Tech '08 2, Wali Lundy vs. West Virginia '02 Wali Lundy vs. Minnesota '05 96, Mikell Simpson vs. Texas Tech '08 ***(second-longest all-time run in bowl history) | RUSHING: Attempts Net Yards Touchdowns Long Run | OPPONENT 26, Laurence Maroney, Minnesota '05 151, Tony Thompson, Tennessee '91 3, Mike Gaddis, Oklahoma '91 60, Onterio McCalebb, Auburn '11 |
|--|--|--|
| 41, Michael Rocco vs. Auburn '11 26, Michael Rocco vs. Auburn '11 78.1, Marques Hagans vs. Minnesota '05 (25 of 32) 358, Marques Hagans vs. Minnesota '05 2, Don Majkowski vs. Purdue '84 Scott Secules vs. Brigham Young '87 Shawn Moore vs. Illinois '90 Shawn Moore vs. Tennessee '91 Mike Groh vs. TCU '94 Bryson Spinner vs. Ga. '00 | PASSING: Attempts Completions Completion Pct. Yards Had Intercepted | 69, Graham Harrell, Texas Tech '08 44, SGraham Harrell, Texas Tech '08 80.6, Cale Gundy, Oklahoma '91 (25 of 31) 413, Hines Ward, Georgia '95 3, Jim Everett, Purdue '84; 3, Quincy Carter, Georgia '98 |
| 3, Aaron Brooks vs. Georgia '98 82, Mike Groh to Demetrius "Pete" Allen vs. Georgia '95 | Touchdowns Longest Pass | 5, Paul Pinegar, Fresno State '04 78, Glenn Foley to Clarence Cannon, Boston College '94 |
| 46, Aaron Brooks vs. Georgia '98 384, Marques Hagans vs. Minnesota '05 | TOTAL OFFENSE: Plays Net Yards | 73, Graham Harrell, Texas Tech '08 469, Hines Ward, Georgia '95 |
| 8, Larry Holmes vs. Boston College '94 161, Terrence Wilkins vs. Georgia '98 2, Terrence Wilkins vs. Georgia '98 2, Wali Lundy vs. West Virginia '02 2, Kris Burd vs. Auburn '11 82, Demetrius "Pete" Allen from Mike Groh vs. Georgia '95 | RECEPTIONS: Receptions Yards Touchdowns Long Play | David Miles, Brigham Young '87 Larry Bowie, Georgia '95 B8, David Miles, Brigham Young '87 Joey Mickey, Oklahoma '91 Clarence Cannon, Boston College '94 Jameel Cook, Illinois '99 Jared Ellerson, Minnesota '05 Clarence Cannon from Glenn Foley, BC '94 |
| 4, Ray Daly vs. Purdue, Terrence Wilkins vs. Ga. '98 69, Marques Hagans vs. West Virginia '02 69, Marques Hagans vs. West Virginia '02 | PUNT RETURNS: Number Yards Longest Return | 4, Otis Taylor, Oklahoma, Michael Greer, Ga. '98 50, Steven Williams, Illinois '90 35, Steven Williams, Illinois '90 |
| 5, Jerrod Washington vs. Oklahoma '91 135, Demetrius "Pete" Allen vs. Georgia '95 83(TD), Demetrius "Pete" Allen vs. Georgia '95 | KICKOFF RETURNS: Number Yards Longest Return | 5, Champ Bailey, Georgia '98 104, Champ Bailey, Georgia '98 62, Quan Bray, Auburn '11 |
| 2, Ray Daly vs. Purdue '84 Ronde Barber vs. Miami (Fla.) '96 31, Percy Ellsworth vs. Boston College '94 31, Percy Ellsworth vs. Boston College '94 | INTERCEPTIONS BY: Number Yards Longest Return | 2, Kennedy Wilson, Purdue '84 Dale Carter, Tennessee '91 46, Kennedy Wilson, Purdue '84 44, Dale Carter, Tennessee '91 |
| 7, Ed Garno vs. Oklahoma '91 Will Brice vs. Georgia '95 Donnie Scott vs. Georgia '98 45.1, Donnie Scott vs. Georgia '98 (5 punts) 63, Mike Abrams vs. Georgia '00 | PUNTS: Number Average (Min. 3 Punts) Longest Punt | 8, Beau Stephens, TCU '94 Wynn Kopp, Georgia '98 49.5, Andy Lee, Pittsburgh '03 (2 punts) 64, Jonathan Kilgo, Georgia '00 |

BOWL SUPERLATIVES

| VIRGINIA | | OPPONENT |
|--|----------------------|--|
| | SCORING: | OT I OTTENT |
| 24, Wali Lundy vs. West Virginia '02 | Points | 18, Mike Gaddis, Oklahoma '91 |
| 12, Connor Hughes vs. West Va.'02 | Points by Kicking | 13, Kanon Parkman, Georgia '95 |
| 4, Wali Lundy vs. West Virginia '02 | Touchdowns | 3, Mike Gaddis, Oklahoma '91 |
| 6, Connor Hughes vs. West Va.'02 | PAT Attempts | 9, Neil Rackers, Illinois '99 |
| 6, Connor Hughes vs. West Va.'02 | PAT Conversions | 9, Neil Rackers, Illinois '99 |
| 1, Scott Secules vs. BYU '87 | Two-Point Conv. Att. | 1, Pat Thompson, BYU '87 Andy Kelly, Tennessee '91 Hines Ward, Georgia '95 Rasheed Marshall, WVa. '02 |
| 1, Marcus Wilson (pass fr. Scott Secules) vs. BYU '87 | Two-Point Conv. Made | 1, Brice Hunter (pass fr. Hines Ward), Georgia '95 |
| 4, Jake McInerney vs. Tennessee '91 Rafael Garcia vs. TCU '94 | FG Attempts | 4, Kanon Parkman, Georgia '95 |
| 3, Jake McInerney vs. Tennessee '91 Connor Hughes vs. Pittsburgh '03 | FG Made | 4, Kanon Parkman, Georgia '95 |
| 44, Jake McInerney vs. Tennessee '91 Connor Hughes vs. Pittsburgh '03 | Longest Made FG | 49, Brett Visintainer, Fresno St. '0 |

VIRGINIA INDIVIDUAL DEFENSIVE BOWL SUPERLATIVES