VIRGINIA

2012 SOFTBALL FACT BOOK

TABLE OF CONTENTS

Page	Content
2	2012 Roster & Pronunciation Guide
3	Head Coach Eileen Schmidt
4	Assistant Coaches
5-13	Player Bios
14	2011 Results
15-16	2011 Statistics
17-18	Single Season Records
19-20	Career Records
21	Single Game Records & No-Hitters
22	Honors & Awards
23	Series Records
24-30	Year-By-Year Results
31	Letterwinners
32	Administration
33	Senior Staff

MEDIA INFORMATION

Katharine Palmer Assistant Athletics Media Relations Director (Softball Contact)

Office:	(434) 982-5500
Direct:	(434) 982-5532
Cell:	(434) 906-0097
Email:	kpalmer@virginia.edu

www.virginiasports.com

www.facebook.com/uvasoftball www.twitter.com/uvasoftball experienceuvasoftball.com

2012 CAVALIER SCHEDULE

East Carolina Pirate Classic • Greenville, N.C.												
Feb. 10	vs. Drexel	10 a.m.										
Feb. 10	at East Carolina	2 p.m.										
Feb. 11	vs. Canisius	10 a.m.										
Feb. 11	vs. Drexel	12 p.m.										
Feb. 12	at East Carolina	12 p.m.										
Ea	st Carolina Pirate Clash • Greenv	ille, N.C.										
Feb. 17	vs. Fordham	9 a.m.										
Feb. 17	at East Carolina	11 a.m.										
Feb. 18	vs. Hofstra	1 p.m.										
Feb. 18	vs. Fordham	5 p.m.										
Feb. 19	vs. UNC Greensboro	11 a.m.										
	avalier Invitational • Charlottesv	-										
Feb. 24	Ohio	1 p.m./3 p.m.										
Feb. 25	Colgate	10 a.m.										
Feb. 26	Saint Joesph's	12:30 p.m.										
Feb. 26	Saint Joesph's	3 p.m.										
	Citrus Classic • Lake Buena Vista	, Fla.										
March 2	vs. Penn State	9 a.m.										
March 2	vs. St. John's	11:15 a.m.										
March 3	vs. Syracuse	10 a.m.										
March 3	vs. Michigan	2:30 a.m.										
March 4	vs. Oregon	9 a.m.										
March 10	at Georgia Tech*	1/3 p.m.										
March 11	at Georgia Tech*	1 p.m.										
	Judi Garmen Classic • Fullerton,	Calif.										
March 15	vs. UC Davis	9 a.m.										
March 15	vs. Fresno State	5:30 p.m.										
March 16	vs. Iowa	9 a.m.										
March 16	vs. Oklahoma	1 p.m.										
March 17	vs. Michigan	9 a.m.										
March 24	Florida State*	12/2 p.m.										
March 25	Florida State*	11 a.m.										
March 31	at Boston College*	1/3 p.m.										
April 1	at Boston College*	1 p.m.										
April 3	at Longwood	3:30/5:30 p.m.										
April 6	North Carolina*	6 p.m.										
April 7	North Carolina*	12/2 p.m.										
April 11	Radford	5/7 p.m.										
April 14	at Maryland*	1/3 p.m.										
April 15	at Maryland*	1 p.m.										
April 18	George Mason	5/7 p.m.										
April 21 April 22	at Virginia Tech*	12/2 p.m.										
	at Virginia Tech*	1 p.m.										
April 25 April 28	Liberty NC State*	5/7 p.m. 12/2 p.m.										
April 29	NC State*	12/2 p.m. 12 p.m.										
	ACC Championship Changlilli	N.C										
May 10-13	ACC Championship • Chapel Hill at ACC Championship	TBA										
•												



2012 VIRGINIA CAVALIERS

No.	Name	Pos.	B/T	Ht.	Yr.	Hometown/Previous School
1	Marcy Bowdren	C/2B/3B	R/R	5-1	So.	Fairfax Station, Va./Robinson
3	Alexandra Rodriguez	OF	L/R	5-4	So.	Fishkill, N.Y./John Jay
5	Alex Skinkis	SS/2B	R/R	5-6	Jr.	La Palma, Calif./Oxford Academy
7	Lauren Didlake	SS	L/R	5-5	Jr.	Bowling Green, Va./Caroline
9	Karli Johnson	3B	R/R	5-7	So.	Lovettsville, Va./Loudoun Valley
12	Alexa Martinez	1B	L/L	5-6	Sr.	Fort Lauderdale, Fla./Auburn University
13	Giannina Cipolloni	OF	L/R	5-3	Sr.	Philadelphia, Pa./Nazareth Academy
14	Rachel Gillen	P/OF	L/L	5-9	Fr.	Wilmington, Del./Archmere Academy
16	Kristen Hawkins	C	R/R	6-0	Jr.	Elizabeth, Pa./Elizabeth Forward
17	Peyton Larus	OF	L/R	5-9	Fr.	Midlothian, Va./Midlothian
18	Taylor Williams	OF	L/R	5-1	Jr.	Woodbridge, Va./Hylton
19	Heidi Velk	OF	L/R	5-5	Fr.	Murrieta, Calif./Vista Murrieta
20	Melanie Mitchell	P/1B	R/R	6-1	Jr.	White Plains, Md./McDonough
23	Megan Harris	3B	R/R	5-11	Fr.	Knoxville, Tenn./Farragut
24	Kennedy Byxbee	SS	L/R	5-10	Sr.	Paradise Valley, Ariz./Chaparral
26	Erica Cipolloni	2B/3B	R/R	5-1	So.	Philadelphia, Pa./Nazareth Academy
29	Stephanie Coates	P	R/R	5-9	Sr.	Gloucester, Va./Gloucester

Head Coach:Eileen Schmidt (Virginia, 1994/fifth season)Associate Head Coach:Heidi Freitager (Northern Iowa, 2001/fourth season)Assistant Coach:Yolanda McRae (Georgia, 2005/first season)Athletic Trainer:Meredith Hart (Tulsa, 2009/first season)Captains:Giannina Cipolloni and Alex Skinkis

1B/3B/OF

Stephanie Harris

24 Byxbee Sr. 26 E. Cipolloni So. G. Cipolloni Sr. 13 29 Coates Sr. Didlake Jr. Gillen Fr. 14 M. Harris 23 Fr. 32 S. Harris So. 16 Jr.

ALPHABETICALLY

Bowdren

So.

Hawkins Johnson So. 17 Fr. Larus Martinez Sr. 12 20 Mitchell Jr. 3 Rodriguez So. Skinkis 5 Jr. 19 Velk Fr. Williams Jr.

PRONUNCIATION GUIDE

1	Marcy Bowdren	(Bow-dren)
5	Alex Skinkis	(SKINK-is)
13	Giannina Cipolloni	(GIA-nina Sip-a-loney)
24	Kennedy Byxbee	(BIX-bee)
26	Erica Cipolloni	(Sip-a-loney)
AC	Heidi Freitager	(Fry-TOG-ger)
AC	Yolanda McRae	(Ma-cray)

Knoxville, Tenn./Farragut

So.

HEAD COACH EILEEN SCHMIDT



Virginia All-American Eileen Schmidt is in her fifth season at the helm of the Cavalier softball program.

In just four seasons, Schmidt has led her alma mater to the program's first NCAA Tournament appearance in addition to mentoring five all-conference and four all-region honorees.

In 2011, freshman Stephanie Harris was a second-team All-ACC selection while junior Giannina Cipolloni was honored on the second team all-region squad. Schmidt, entering

her 10th season as a head coach in the college ranks, also eclipsed the 200 win mark in 2011. At the ACC Championship, UVa became the first No. 8 seed to upset a No. 1 seed when the Cavaliers shut out host Georgia Tech 6-0 to earn a berth in the semifinals. Sophomores Marcy Bowdren and Melanie Mitchell were both selected to the ACC All-Tournament team, the first such honor for Virginia since 2005.

Prior to the 2011 campaign, the Amateur Softball Association (ASA) of America and USA Softball announced that Schmidt would be one of 24 coaches selected to the 2011-2012 Women's National Team Coaching pool, a prestigious appointment.

Schmidt guided Virginia to a year of firsts in 2010. The team recorded a second-place finish in the Atlantic Coast Conference standings with a school record 13 league victories and received its first-ever bid to the NCAA Tournament. The Cavaliers, playing in their first tournament game at the Knoxville Regional, tallied the program's first NCAA win in a 1-0 victory over Louisville.

In 2010, Schmidt coached freshman pitcher Melanie Mitchell to firstteam All-ACC honors, while seniors Nicole Koren and Sarah Tacke were each second-team all-conference selections. The trio of Mitchell, Koren and Tacke each garnered first-team all-region honors as well.


Upon arriving at UVa in the summer of 2007, Schmidt spearheaded an effort to renovate the team's facility, The Park, which received a facelift prior to the 2009 season. Upgrades at The Park included a new playing surface, drainage and irrigation system, dugouts, bullpens, a second batting cage, and a new scoreboard, fence and backstop.

In her first season as the head coach at Virginia, Schmidt and the Cavaliers increased their ACC wins from one to six in 2008. Schmidt also helped guide shortstop Carly Winger to the all-conference second team. In 2009, her second year, the Cavaliers finished with a winning record (25-22) for the first time since the 2006 campaign.

Schmidt returned to her alma mater after serving a three-year stint as head coach at Kentucky and a two-year stint Northwestern State.

Only the second head coach in Kentucky's history, Schmidt's quest to build the Wildcats into a contender in the highly competitive Southeast-

SCHM	IDT AS HEAD COA	ICH	
Year	Team	Record	ACC
2003	Northwestern State	27-33	
2004	Northwestern State	35-28	
2005	Kentucky	20-41	
2006	Kentucky	21-36	
2007	Kentucky	20-31	
2008	Virginia	15-39	6-15
2009	Virginia	25-22	2-15
2010	Virginia	34-23	13-7
2011	Virginia	24-31	5-14
Totals	9 seasons	221-274	
At UVa	4 seasons	98-115	26-51



ern Conference included several milestones for the UK program. In 2007, the Wildcats had three players earn All-SEC honors for the first time and senior shortstop Brooke Marnitz was named first team all-south region.

The 2007 Wildcats set a school record with 56 home runs, shattering the previous record of 37 set in 2004. They also tied the school mark with 66 doubles and broke the school record for RBI with 237. In 2006, her team earned votes in the national polls for the first time after knocking off 13th-ranked Washington in the season opener.

During Schmidt's two years at Northwestern State, the Demons compiled a 62-61 record including a 35-28 mark in 2004. Schmidt coached 12 All-Southland Conference selections while taking the Demons to the conference tournament both seasons. In 2004, NSU advanced to the tournament championship game.

Schmidt's coaching resume includes seven seasons in the SEC as an assistant. She began her coaching career at South Carolina in the fall of 1994 and helped guide the squad to a 50-win season and an NCAA Regional appearance in 1995.

Schmidt left Columbia and was named to the first-ever softball staff at Arkansas in the fall of 1995, where she helped build the Hogs' program from the ground up. Schmidt was on staff with the Lady Razorbacks for more than a year before they opened collegiate softball play in the spring of 1997. Schmidt assisted Arkansas to two NCAA Regional appearances and a 126-90 record in her final three seasons there.

Schmidt, a native of Barto, Pa., competed for Virginia from 1991-94. She was the first Cavalier softball player to earn all-ACC honors three times (1992, 1993 and 1994) and became Virginia's first All-American. Schmidt, a catcher, captured third-team All-America accolades in 1994. She was named the 1993 ACC Player of the Year and was chosen to the ACC all-tournament team in 1993 and 1994.

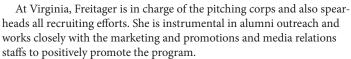
While working at Arkansas, Schmidt earned her master's degree in education in 2000. She earned her undergraduate degree in communications from Virginia in 1994.

ASSISTANT COACHES

Associate Head Coach

HEIDI FREITAGER

Heidi Freitager is in her fourth year at Virginia and her first as the associate head coach after being promoted following the 2011 season.



Freitager guided freshman hurler Melanie Mitchell to first-team allregion and first-team all-conference honors in 2010. Mitchell also tied the program record for wins in a season and was second among ACC pitchers in strikeouts.

In just two seasons, Mitchell already ranks among the top-10 in Virginia history in career strikeouts (fifth), complete games (fifth), shutouts (sixth), wins (seventh) and innings pitched (eighth), among others.

Freitager arrived in Charlottesville after a one-year stint at Temple. Before her time in Philadelphia, she spent two years as the head coach at Everglades High School in Miramar, Fla. She led Everglades to the 2007 6A state championship while claiming two district titles. She also guided the West Pines Diamond Dusters 18 Gold squad during her time in Florida.

Prior to coaching in the high school ranks, Freitager served as an assistant at Nova Southeastern (2005), Morehead State (2004) and New Mexico State (2003).

Freitager played at Northern Iowa (1997-2001) where she started at catcher for four seasons and led her team to the Missouri Valley Conference championship in 2000. She graduated with a bachelor's degree in science in 2001 and later went on to earn a master's degree in sports administration from Morehead State in 2002.

Freitager was inducated into the Irondale High School Athletics Hall of Fame in 2009.

Assistant Coach

YOLANDA McRAE

Yolanda McRae is in her first season as an assistant coach with the Cavalier softball program, having joined the staff in August

2011. At Virginia, McRae is responsible for coaching the hitters and assisting in recruiting efforts.
McRae comes to Charlottesville after spending the 2010 and 2011 sea-

sons as an assistant at Maryland. The Terrapins finished third in the ACC last season and hosted a NCAA regional for the second straight year.

Prior to her stint in College Park, McRae had three successful seasons

Prior to her stint in College Park, McRae had three successful seasons at Georgia Tech. In 2009, the Yellow Jackets won the ACC regular season and tournament titles, as well as a NCAA regional championship title. During her time in Atlanta, McRae helped recruit one of the strongest outfields in the ACC, as well as the nation.

Before her time at Georgia Tech, McRae spent the 2006 season as a volunteer at Georgia, her alma mater, where the squad earned a top-10 national ranking.

A native of Dublin, Ga., McRae is a 2005 graduate of the University of Georgia, where she earned her bachelor's degree in health and physical education. She played one season there, helping the Bulldogs to their first SEC title. She was a two-year letterwinner at Georgia State before transferring to Georgia.



SARAH TACKE

Former Cavalier Sarah Tacke is in her first season as the volunteer assistant coach with the Virginia softball program.

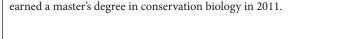
Tacke played at Virginia from 2006-10, redshirting her first year. She led the Cava-

liers at the plate her junior and senior seasons in both batting average and RBI. As a senior in 2010, she paced the offense with a .354 average and a team-best 43 RBI in helping Virginia to its first NCAA Tournament berth. That year she was also a first team all-region and second team all-conference honoree.

A native of Merced, Calif., Tacke ranks among Virginia's top-10 career record holders in home runs, doubles, extra base hits, RBI and walks. She holds the school mark with 37 career hit by pitches.

Tacke received her bachelor's degree in biology from UVa in 2009 and earned a master's degree in conservation biology in 2011.





STUDENT-ATHLETE BIOGRAPHIES



MARCY BOWDREN

Sophomore • 5-1 Fairfax Station, Va. Robinson C/2B/3B • R/R

2011 (FRESHMAN SEASON)

- Named to the ACC All-Tournament Team
- Started 54 games at second base
- Also made one start at catcher
- Third on the team with a .298 batting average
- Second behind classmate Stephanie Harris in RBI (28)
- Led Virginia with 13 doubles and five home runs
- Her 13 doubles also ranked third in the ACC
- Finished the year with 51 hits, which ranked third on the squad
- Led the team hitting .318 with runners in scoring position
- Was 4-for-4 with a RBI and two runs in Virginia's 6-0 upset of topseeded Georgia Tech in the ACC Championship (May 13)
- Went 2-for-4 with three RBI in 6-0 win vs. JMU (April 6)
- Was 3-for-4 with three RBI in 9-1 victory over Princeton (March 12)
- Named to ACC Honor Roll

ROBINSON HIGH SCHOOL

- 2010 Washington Post all-met selection
- Batted .600 with 10 home runs as a senior
- Led Robinson to the regional semifinals
- Two-time regional all-tournament team member
- 2009 AAA first team all-state as a catcher
- 2009 second team all-met
- 2009 first team Washington Post all-extra
- 2009 Northern Region Player of the Year
- 2009 Concord District Player of the Year
- Hit .568 as a junior
- 2008 AAA second team all-state
- National Honor Society member
- Participated in FACETS, the Fairfax County Area Christian Emergency and Transitional Services
- Also played field hockey

TRAVEL BALL

• Played for the Shamrocks under Tommy Orndorff

PERSONAL

- Daughter of Steve and Lynn Bowdren
- Has two sisters, Chrissy and Lauren
- Sister, Chrissy, plays field hockey at Mary Washington
- Intends to major in education

BOWDREN'S CAREER STATISTICS

Year	GP-GS	AVG	AB	Η	2B	3B	HR	R	RBI	BB	so	SB-ATT	PO	A	E
2011	55-55	.298	171	51	13	2	5	23	28	10	18	4-5	98	52	11
Career	55-55	.298	171	51	13	2	5	23	28	10	18	4-5	98	52	11



KENNEDY 24 Byxbee

Senior • 5-10 Paradise Valley, Ariz. Chaparral SS • L/R

2011 (JUNIOR SEASON)

- Made 21 starts as the designated player and had one start at second
- Batted .185 with 12 hits and five runs
- Was perfect on the basepaths (4-for-4)
- Went 2-for-3 with a double at Campbell (Feb. 11)
- Had pinch hit RBI vs. Georgetown (March 24)
- Was 2-for-3 in second game of a DH at Radford (April 27)
- Had a hit and a stolen base in Virginia's 6-0 upset over top-seeded Georgia Tech in the ACC Championship (May 13)

2010 (SOPHOMORE SEASON)

- Made appearances in 33 games, including three starts
- Started twice at shortstop and once at second base
- Came on to pinch hit on 18 occasions
- Batted .214 with six hits and six RBI
- Recorded a triple against Norfolk State (March 10)
- Also stole three bases

2009 (FRESHMAN SEASON)

• Attended the University of Colorado

CHAPARRAL HIGH SCHOOL

- All-state selection
- Member of the Arizona all-star team
- Served as team captain
- Played volleyball and helped team to a state championship
- Also competed in golf
- Named high school's female student-athlete of the year
- Selected to 2008 National Society of High School Scholars

TRAVEL BALL

• Played for the Scottsdale Storm

PERSONAL

- Daughter of Charles and Kelly Byxbee
- Has two older sisters, Kacy and Karlyn
- Father, Charles, played golf at Arizona
- Works with National Charity League
- Enjoys snowboarding
- Majoring in sociology

BYXBEE'S CAREER STATISTICS

Year	GP-GS	AVG	AB	Η	2B	3B	HR	R	RBI	BB	SO	SB-ATT	PO	A	E
2010	33-3	.214	28	6	0	1	0	3	6	3	5	3-4	4	3	1
2011	30-22	.185	65	12	1	0	0	5	2	2	13	4-4	3	2	0
Career	63-25	.194	93	18	1	1	0	8	8	5	18	7-8	7	5	1



ERICA CIPOLLONI

Sophomore • 5-1 Philadelphia, Pa. **Nazareth Academy** 2B/3B • R/R

2011 (FRESHMAN SEASON)

- Made 48 starts: 35 at third, 13 as the DP and 11 in the circle
- Hit .227 with 18 RBI
- Recorded three home runs
- Hit first collegiate home run in 3-1 win at North Carolina (April 3)
- Went 3-for-4 with two RBI vs. Delaware State (April 13)
- Was 2-for-3 in 6-0 upset of top-seeded Georgia Tech in the ACC Championship (May 13)
- Earned five wins as the No. 2 pitcher on the staff
- Collected first collegiate win vs. Utah (Feb 24)
- Threw a complete game against No. 11 Oregon in UVa's 3-2 upset
- Tallied season-best four strikeouts in win vs. Princeton (March 12)

NAZARETH ACADEMY

- Invited to USA Junior National Team tryouts
- 2010 Nazareth Academy Female Athlete of the Year
- Two-time first team all-state (2009 and 2010)
- 2008 second team all-state
- Four-time all-academy selection
- Four-time AACA all-star
- Named team's most valuable player
- Served as team captain

TRAVEL BALL

• Played for the New Jersey Breakers under Joe Salvatore

PERSONAL

- Daughter of Joe and Mercedes Cipolloni
- Has two sisters, Gianinna and Malia
- Sister, Giannina, is a senior captain on the Virginia softball team
- Intends to major in sociology

E CIPOLLONI'S CAREER STATISTICS

Year	GP-GS	AVG	AB	Η	2B	3B	HR	R	RBI	BB	SO	SB-ATT	PO	A	Е
2011	49-48	.227	119	27	2	1	3	12	18	23	38	6-8	28	64	9
Career	49-48	.227	119	27	2	1	3	12	18	23	38	6-8	28	64	9

E. CIPOLLONI'S PITCHING STATISTICS

Year	W-L	ERA	IP	APP	GS	CG	\mathbf{SV}	SHO	Н	R	ER	SO	BB	WP
2011	5-6	6.28	45.2	13	11	3	0	0	63	51	41	27	33	11
Career	5-6	6.28	45.2	13	11	3	0	0	63	51	41	27	33	11



GIANNINA 13 CIPOLLONI

Senior • 5-3 Philadelphia, Pa. **Nazareth Academy** OF • L/R

OF NOTE

- Owns the single season steals record with 32 set in 2011
- Ranks third on the career list with 58 steals entering the 2012 season
- Tied for the career record with eight sacrifice flies

2011 (JUNIOR SEASON)

- A second team all-region selection
- Set the single season steals record with 32
- Her 32 steals were second in the ACC
- Started all 55 games in center field
- Led off for Virginia in 52 games
- Led team with 18 multiple hit games and had the longest hitting streak of the season (eight games)
- Second on the squad with a .303 average
- Finished the year with a team-high 54 hits and 33 runs
- Hit a squad-best .382 (13-for-34) with runners in scoring position
- Went 2-for-3 with two runs in Virginia's 6-4 upset over No. 11 Hawaii (Feb. 26)
- Was 2-for-4 with three runs in 9-4 victory over Long Island (March 5)
- Went 3-for-4 with two runs and RBI in 6-0 shutout of James Madison (April 6)

2010 (SOPHOMORE SEASON)

- Started all 57 of the games she played in the outfield
- Hit .227 with 39 hits and 21 RBI
- Tied for second among ACC players with five triples
- Also tied for second in the conference with four sacrifice flies
- · Contributed four doubles
- Homered in the first game of a doubleheader with NC State (April 17)
- Tallied nine stolen bases

2009 (FRESHMAN SEASON)

- · Saw action as a starter in 47 games as a rookie
- Led the first-year class with a .244 batting average and 32 hits
- Also contributed 28 RBI and 24 runs
- Registered six triples and three home runs
- Her six triples led the ACC and ranked eighth nationally
- Led the team with 17 stolen bases
- Hit .566 (5-for-9) with the bases loaded
- Went 4-for-4 with six RBI vs. Saint Louis (Feb. 13), including first grand slam

NAZARETH ACADEMY

- Helped team to back-to-back league championships in 2007 and 2008
- Led Nazareth to first state tournament appearance in 2008
- Four-time Catholic Academy League All-Star
- Two-time all-state, including first team honors in 2008
- Team's most valuable player for three years
- Served as team captain as a junior and senior
- Also competed in basketball

- Daughter of Joe and Mercedes Cipolloni
- Has two younger sisters, Erica and Malia
- Sister, Erica, is a sophomore on the Virginia softball team
- · Majoring in psychology

G. CIPOLLONI'S CAREER STATISTICS

Year	GP-GS	AVG	AB	Η	2B	3B	HR	R	RBI	BB	SO	SB-ATT	PO	A	E
2009	47-47	.244	131	32	1	6	3	24	28	18	28	17-17	66	0	2
2010	57-57	.227	172	39	4	5	1	24	21	22	30	9-14	74	1	2
2011	55-55	.303	178	54	8	2	1	33	13	19	24	32-34	73	5	1
Career	159-159	.260	481	125	13	13	5	81	62	59	82	58-65	213	6	5



STEPHANIE COATES 29

Senior • 5-9 Gloucester, Va. Gloucester P • R/R

2011 (JUNIOR SEASON)

- Appeared in 19 games with four starts
- Was 2-5 on the year with a 5.12 ERA
- Finished the year with 27 strikeouts
- Tallied season-best four strikeouts iin 2-1 win against Fordham (March 13)
- Named to ACC Honor Roll

2010 (SOPHOMORE SEASON)

- Made 13 appearances in the circle with five starts
- Notched a 2-2 record and had two complete games
- Tallied 17 strikeouts
- Recorded a 5.84 ERA
- Scored first career run at Boston College (April 24)
- Named to ACC Honor Roll

2009 (FRESHMAN SEASON)

- Made 21 appearances, including eight starts, as a rookie
- Finished with a record of 6-3 on the season
- Led the team in ERA and was second in opponent strikeouts looking (13)
- Also paced the pitching staff with a .245 opponent average
- Boasted a 1.000 fielding percentage in the circle
- Tossed a complete game, allowing one earned run against George Washington (March 10)

GLOUCHESTER HIGH SCHOOL

- A 2006 second-team all-state pitcher
- A 2007 honorable mention all-state selection
- Two-time Peninsula district player of the year
- First-team all-region in 2006 and 2007
- Second-team all-region in 2005
- Two-time Daily Press player of the year
- Named the Eastern region pitcher of the year in 2006
- Three-time first-team all-district
- Second-team all-district pitcher in 2008
- Finished with an 81-11 record, 56 shutouts and an ERA of .059
- Threw 26 no hitters (tied for the Virginia state record) and 13 perfect games
- Recorded 1,056 strikeouts in career (2nd most in the state of Virginia)
- Served as team captain
- National Honor Society and Beta Club member
- Representative to the Fellowship of Christian Athletes

TRAVEL BALL

- \bullet Played for Williamsburg Starz in 2007 and 2008
- Also competed Jersey Intensity Gold in 2007
- \bullet Spent three seasons with the Virginia Bat Busters (2004-06)

PERSONAL

- Daughter of Ronald and Phyllis Coates
- Has an older sister, Pamela
- Boys and Girls Club volunteer
- Won the Southeast Region Major League Baseball STAR award which allowed her to be on the field at the 2008 MLB All-Star game at Yankee Stadium
- Majoring in archaeology

COATES' CAREER STATISTICS

Year	GP-GS	AVG	AB	Н	2B	3B	HR	R	RBI	BB	SO	SB-ATT	PO	A	E
2009	5-3	.000	1	0	0	0	0	0	0	1	1	0-0	1	22	0
2010	2-0	.000	0	0	0	0	0	1	0	0	0	0-0	1	9	0
2011	2-0	.000	0	0	0	0	0	0	0	0	0	0-0	7	12	3
Career	9-3	.000	1	0	0	0	0	1	0	1	1	0-0	9	43	3

COATES' PITCHING STATISTICS

Year	W-L	ERA	IP	APP	GS	CG	sv	SHO	Н	R	ER	SO	BB	WP
2009	6-3	2.77	73.1	21	8	2	0	0	70	42	29	39	35	12
2010	2-2	5.84	44.1	13	5	2	0	0	69	44	37	17	16	5
2011	2-5	5.12	67.0	19	4	2	0	0	93	59	49	27	28	7
Career	10-10	4.36	184.2	53	17	6	0	0	232	145	115	83	79	24



LAUREN DIDLAKE

Junior • 5-5 Bowling Green, Va. Caroline SS • L/R

2011 (SOPHOMORE SEASON)

- Played in 21 games
- Team's go-to pinch runner
- Scored 11 runs, tops for any non-starter
- Recorded first stolen base vs. Syracuse (March 13)
- Named to ACC Honor Roll

2010 (FRESHMAN SEASON)

- Saw action in five games
- Scored runs vs. George Washington (Feb. 27) and at BC (March 18)

HIGH SCHOOL

- 2009 second-team all-region
- First-team All-Battlefield district as a senior
- Two-time second team all-district
- Honorable mention all-district as a freshman
- Served as team captain
- Received Caroline High School MVP Award
- 2009 Wendy's High School Heisman honoree
- · Also played basketball and field hockey
- Vice President of National Honor Society

PERSONAL

- Daughter of Lance and Robin Didlake
- Has a younger sister, Courtney, and a younger brother, Buck
- Enjoys hunting and fishing
- Majoring in civil engineering

DIDLAKE'S CAREER STATISTICS

Year	GP-GS	AVG	AB	Η	2B	3B	HR	R	RBI	BB	SO	SB-ATT	PO	Α	E
2010	5-0	.000	2	0	0	0	0	2	0	0	1	0-0	0	0	0
2011	11-0	.000	1	0	0	0	0	11	0	1	1	1-1	0	0	0
Career	16-0	.000	3	0	0	0	0	13	0	1	2	1-1	0	0	0



RACHEL GILLEN

14

Freshman • 5-9 Wilmington, Del. Archmere Academy P/OF • L/L

ARCHMERE ACADEMY

- Four-time first team all-state
- Three-time Gatorade Player of the Year
- Three-time Under Armour All-American
- 2010 and 2011 Delaware Player of the Year
- 2011 Max Preps and EA Sports All-American
- Four-time All-Diamond State Conference
- Compiled a record of 69-10 with a 0.31 ERA
- Finished high school with 1,161 strikeouts and 25 no-hitters
- Hit .676 with 19 home runs
- Served as team captain

TRAVEL BALL

• Played for the Gold Coast Hurricanes

PERSONAL

- Daughter of Mark and Tina Gillen
- Father, Mark, played football at West Chester
- Enjoys Wiffle Ball and playing Brickbreaker
- Competitive figure skater for seven years
- Intends to major in media studies



MEGAN HARRIS

Freshman • 5-11 Knoxville, Tenn. Farragut 3B • R/R

FARRAGUT HIGH SCHOOL

- Two-time first team all-state
- Three-time PrepXtra first team all-region
- Four-time all-league an all-district
- \bullet 2008 Farragut Rookie of the Year
- Hit .619 with a 1.196 slugging percentage as a senior
- Honor Roll member
- Received the 2010-11 Peer Tutoring Award

TRAVEL BALL

• Played for the New Jersey Intensity

PERSONAL

- Daughter of Matthew and Linda Harris
- Has three older sisters: Jennifer, Katie and Stephanie
- Sister, Stephanie, is a sophomore on the Virginia softball team
- Danced for 10 years
- Enjoys tubing and country music
- Intends to major in special education



STEPHANIE 32 HARRIS

Sophomore • 6-0 Knoxville, Tenn. Farragut 1B/3B/OF • R/R

2011 (FRESHMAN SEASON)

- Second Team All-ACC
- Started all 55 games: 38 at first and 17 at third
- Led Virginia at the plate with a .329 average
- Also the team leader in RBI (30), walks (24) and triples (three)
- Tops in on base percentage (.418) and slugging percentage (.462)
- Tallied 12 multi-hit games and seven multi-RBI games
- Second on the squad with nine doubles
- Finished the year with 10 steals
- Hit .438 (7-for-16) vs. left-handed pitchers
- Batted .450 (18-for-40) when leading off an inning
- Recorded first collegiate home run vs. Longwood (March 8)
- Went 3-for-3 with two RBI in win over Kent State (Feb. 18)
- Hit .500 (3-for-6) with two RBI in two games of the ACC Championship (May 13-14)
- Selected to All-ACC Academic Team
- Named to ACC Honor Roll

FARRAGUT HIGH SCHOOL

- Two-time PrepXtra Softball Player of the Year (2009 and 2010)
- Two-time District 4AAA Player of the Year (2009 and 2010)
- Three-time first team all-state
- Three-time All-PrepXtra first team
- Three-time first team All-District 4AAA
- Twice named Farragut's most valuable player
- Set program records in runs (171), hits (232), RBI (164), doubles (53), triples (26), home runs (26) and batting average (.495)
- Organized team visits to local hospital and served as a peer tutor
- Also played basketball

TRAVEL BALL

• Played for the New Jersey Intensity under Kevin O'Donnell

PERSONAL

- Daughter of Matthew and Linda Harris
- Has three sisters: Jennifer, Katie and Megan
- Sister, Megan, is a freshman on the Virginia softball team
- Majoring in nursing

S. HARRIS' CAREER STATISTICS

Year	GP-GS	AVG	AB	Η	2B	3B	HR	R	RBI	BB	SO	SB-ATT	PO	A	E
2011	55-55	.329	158	52	9	3	2	25	30	24	24	10-13	243	45	16
Career	55-55	.329	158	52	9	3	2	25	30	24	24	10-13	243	45	16



KRISTEN **1**(HAWKINS

Junior • 6-0 Elizabeth, Pa. Elizabeth Forward C • R/R

2011 (SOPHOMORE SEASON)

- Made 28 starts behind the plate and additional 14 as the DP
- Also started two games in the circle
- Hit .186 with five doubles and 13 RBI
- Went 4-for-4 with a home run, five RBI and three runs in 15-8 win over St. John's (Feb. 19)
- Was 2-for-2 with two walks and three RBI in 9-3 victory over No. 25 BYU (Feb. 24)

2010 (FRESHMAN SEASON)

- Played in 22 games with 16 starts at catcher
- Hit .239 with 11 hits and 10 RBI
- Recorded a slugging percentage of .543
- Contributed four home runs
- Hit first career long ball vs. George Washington (Feb. 27)
- Went 2-for-3 with a homer and two RBI vs. Columbia (March 7)

ELIZABETH FORWARD HIGH SCHOOL

- Two-time Daily News Player of the Year
- 2009 Daily News Female Athlete of the Year
- 2009 Pittsburgh Post-Gazette Softball Player of the Year
- First-team all-state as a senior
- Four-time first-team all-section
- Three-time Post-Gazette all-south all-star
- Helped Elizabeth Forward to four sectional titles
- High school record holder in RBI and home runs
- Team was a WPIAL runner-up in 2006
- Three-year team captain
- Also competed in basketball

TRAVEL BALL

- Played for Harry Rutherford on Renegades club team
- Selected to play in the 2009 All-Star game at Colorado Sparkler

PERSONAL

- Daughter of Nancy Hawkins
- Has a younger sister, Michelle
- Intends to major in sociology

HAWKINS' CAREER STATISTICS

Year	GP-GS	AVG	AB	Н	2B	3B	HR	R	RBI	BB	SO	SB-ATT	PO	A	E
2010	22-16	.239	46	11	2	0	4	9	10	2	14	0-1	109	10	0
2011	44-42	.186	97	18	5	0	1	9	13	17	35	2-2	163	28	2
Career	66-58	.203	143	29	7	0	5	18	23	19	49	2-3	272	38	2

HAWKINS' PITCHING STATISTICS

							-								
Year	W-L	ERA	IP	APP	GS	CG	sv	SHO	Н	R	ER	SO	BB	WP	
2010	0-0	0.00	0.0	1	0	0	0	0	1	0	0	0	0	0	
2011	0-2	7.50	14.0	3	2	2	0	0	23	16	15	5	6	1	
Caree	r 0-2	7 50	14.0	4	2	2	0	0	24	16	15	5	6	1	



KARLI JOHNSON

Sophomore • 5-7 Lovettsville, Va. Loudoun Valley 3B • R/R

2011 (FRESHMAN SEASON)

- Played in seven games with three starts
- Made two starts as the designated player and one at third base
- Recorded first career hit and scored a run against BC (March 20)

HIGH SCHOOL

- 2010 first team all-district and first team all-region
- AAA second team all-state as a senior
- 2010 first team all-area selection
- 2010 team most valuable player
- 2009 first team all-district and second team all-region
- Started the most games in school history
- Served as team captain
- Four-time all-academic athlete
- Foreign Language Honor Society member

TRAVEL BALL

• Played for Virginia Fire & Ice, Baseliners and Shamrocks

PERSONAL

- Daughter of Deb Johnson
- Has two sisters, Jamie and Keri, and a brother, Riley
- Sister, Jamie, played softball at Mount St. Mary's
- Red Cross volunteer
- Intends to major in kinesiology

JOHNSON'S CAREER STATISTICS

Year	GP-GS	AVG	AB	Η	2B	3B	HR	R	RBI	BB	SO	SB-ATT	PO	A	E
2011	7-3	.091	11	1	0	0	0	1	0	1	4	0-0	1	3	0
Career	7-3	.091	11	1	0	0	0	1	0	1	4	0-0	1	3	0



PEYTON LARUS

17

Freshman • 5-9 Midlothian, Va. Midlothian OF • L/R

MIDLOTHIAN HIGH SCHOOL

- Three-time AAA all-district selection
- Twice named all-region and all-metro
- Four-time academic all-region
- Served as team captain
- National Honor Society member
- Also a member of the cheerleading team

TRAVEL BALL

• Played for the Richmond Dixie Chicks

PERSONAL

- Daughter of Steven and Corrine Larus
- Has two brothers, Callen and Grayson
- Brother, Callen, plays football at William & Mary
- Father, Steven, was a football All-American at Emory and Henry and signed with the New England Patriots
- A competitive cheerleader for 12 years
- Also enjoys skim boarding and four wheeling
- Intends to major in biology



ALEXA MARTINEZ

Senior • 5-6 Fort Lauderdale, Fla. Auburn University 1B • L/L

2011 (JUNIOR SEASON)

- Played in 30 games with 20 starts
- Made 16 starts at first base and another four as the designated player
- Recorded a career-best seven hits and seven runs
- Also finished the year with five RBI
- Hit .571 (4-for-7) against left handed pitchers
- \bullet Went 2-for-3 with a double and a run in 8-4 win over Georgetown (March 24)
- Scored two runs in 15-8 win vs. St. John's (Feb. 19)
- Named to ACC Honor Roll

2010 (SOPHOMORE SEASON)

- Played in 18 games with four starts
- Started three games at first base, also saw time as the DP
- Pinch hit on eight occasions
- Hit .227 with a double and a home run
- Also tallied five hits and five runs
- Went 3-for-4 with a double vs. Columbia (March 7)
- Hit first career home run at Boston College (April 24)

AUBURN UNIVERSITY (FRESHMAN SEASON)

- • Played in 15 games with 11 starts for an Auburn team that finished 30-29
- 2009 Top Tiger with a 3.8 grade-point average
- Selected to SEC Academic Honor Roll

ARCHBISHOP McCARTHY HIGH SCHOOL

- Selected as a second-team all-state selection as a senior
- Named first-team all-county
- Served as team captain as a junior and senior
- \bullet Also competed in basketball
- Member of Spanish Honor Society

PERSONAL

- Daughter of Luis and Sonia Martinez
- Has a younger brother, Ryne
- Majoring in kinesiology

MARTINEZ'S CAREER STATISTICS

Year	GP-GS	AVG	AB	Н	2B	3B	HR	R	RBI	BB	so	SB-ATT	PO	Α	E
2009*	15-11	.111	27	3	1	0	0	3	6	5	7	1-1	74	4	1
2010	18-4	.227	22	5	1	0	1	5	8	2	5	0-0	26	0	2
2011	30-20	.188	42	7	2	0	0	7	5	12	20	0-0	96	5	2
Career	63-35	.165	91	15	3	0	1	15	19	19	32	1-1	196	9	5

^{*} at Auburn



MELANIE 20 MITCHELL

Junior • 6-1 White Plains, Md. McDonough P/1B • R/R

OF NOTE

- Tied the single season record for wins in a season (27) as a freshman
- Also set the single season mark with 34 complete games as a rookie
- Owns the No. 2 (295 in 2010) and No. 5 (258 in 2011) spots on the
- Ranks fifth in strikeouts (553), fifth in complete games (62), sixth in shutouts (16), seventh in wins (44) and eighth in innings pitched (512.1) in the career record book entering the 2012 season

2011 (SOPHOMORE SEASON)

single season lists for strikeouts

- Named to ACC All-Tournament Team
- Battled injury for a majority of the season
- Ranked third in the ACC with 258 strikeouts
- Led the league with 80 strikeouts looking
- Went 17-17 on the year with a 3.29 ERA
- Threw 28 complete games
- Recorded eight shutouts
- Made 41 appearances, including 37 starts
- Had eight double figure strikeout games
- Tallied season-best 17 strikeouts in a 3-2 win in 10 innings over Liberty (May 3)
- Shut out top-seeded Georgia Tech in upset win in the ACC Championship (May 13), allowing four hits in the complete game outing

2010 (FRESHMAN SEASON)

- Tied the school record with 27 wins during her rookie season
- NFCA first team all-region
- First team All-ACC
- Selected as the state pitcher of the year by the Virginia Sports Information Directors (VaSID)
- Twice named ACC pitcher of the week (April 20 and March 16)
- Led the ACC with 286.2 innings pitched and 79 strikeouts looking
- Her 49 appearances and 44 games started also led the league
- Ranked third among conference pitchers with 295 strikeouts
- Threw eight complete game shutouts
- \bullet Finished the year with a 2.86 ERA
- Went 1-for-2 at the plate with a double vs. San Jose State (March 20)

McDONOUGH HIGH SCHOOL

- Helped McDonough to the 2009 state championship title
- Was 19-0 as a senior with a 0.00 ERA
- Recorded 315 strikeouts in 133 innings
- Her 19 strikeouts in the state championship game tied the state record
- 2009 Washington Post All-Met Player of the Year
- 2009 Maryland Gatorade Player of the Year
- Two-time Washington Post All-Met Pitcher
- Two-time conference player of the year
- Two-time first-team all-conference
- Four-time all-county player of the year
- Four-time first-team all-county
- 2009 McDonough High School Female Athlete of the Year

- Also competed in volleyball and swimming
- It's Academic Team member and captain
- National Society of High School Scholars member
- Graduated summa cum laude

TRAVEL BALL

- Member of the NJ Breakers Gold for two years
- Also played for the 18U and 16U Shamrocks

PERSONAL

- Daughter of Donnie and Carol Mitchell
- Majoring in systems engineering

MITCHELL'S CAREER STATISTICS

Year	GP-GS	AVG	AB	Η	2B	3B	HR	R	RBI	BB	so	SB-ATT	PO	A	E
2010	2-1	.500	2	1	1	0	0	0	0	0	1	0-0	8	55	4
2011	2-2	.000	2	0	0	0	0	0	0	0	2	0-0	6	52	4
Career	4-3	.250	4	1	1	0	0	0	0	0	3	0-0	14	107	8

MITCHELL'S PITCHING STATISTICS

Year	W-L	ERA	IP	APP	GS	CG	\mathbf{SV}	SHO	Н	R	ER	SO	BB	WP
2010	27-18	2.86	286.2	49	44	34	1	8	251	127	117	295	93	13
2011	17-17	3.29	225.2	41	37	28	2	8	224	125	106	258	65	15
Career	44-35	3.05	512.1	90	37	62	3	16	475	252	223	553	157	28



ALEXANDRA 3 RODRIGUEZ

Sophomore • 5-4 Fishkill, N.Y. John Jay OF • L/R

2011 (FRESHMAN SEASON)

- Played in 11 games with one start
- Made first career start at home against Boston College (March 20)
- Hit .200 with five at-bats
- Used primarily as a pinch runner, scoring four times
- Registered first career hit and stole a base vs. BC (March 20)
- Scored first career run in first college game vs. Kent State (Feb. 18)

RODRIGUEZ'S CAREER STATISTICS

теаг	GP-GS	AVG	AD	п	2D	ЭD	пк	K	KDI	DD	30	SD-AII	PU	A	E
2011	11-1	.200	5	1	0	0	0	4	0	0	1	1-1	0	0	0
Career	11-1	.200	5	1	0	0	0	4	0	0	1	1-1	0	0	0



ALEX SKINKIS

Oxford Academy

SS/2B • R/R

Junior • 5-6 La Palma, Calif.

HEIDI VELK

19

Freshman • 5-5 Murrieta, Calif. Vista Murrieta OF • L/R

2011 (SOPHOMORE SEASON)

- Moved over to shortstop where she started all 55 games
- Hit .252 with 37 hits, including five doubles
- Finished the year with 17 RBI and 11 runs scored
- Hit .500 with the bases loaded (3-for-6)
- Also batted .500 vs. left-handed pitchers (7-for-14)
- Went 14-for-33 (.424) when leading off an inning
- Was 2-for-2 with two doubles and three RBI in 8-2 win vs. Virginia Tech (April 15)
- Went 2-for-3 with two RBI in 3-2 upset over No. 13 Oregon (March 4)
- Selected to All-ACC Academic Team
- Named to ACC Honor Roll

2010 (FRESHMAN SEASON)

- Played in 56 games with 55 starts at second base
- Hit. 264 as a rookie, the third-highest batting average on the team
- Recorded 43 hits and scored 26 runs
- Tallied 12 multi-hit games
- Also contributed 20 RBI
- Finished with a .949 fielding percentage
- Hit first career home run at Elon (Feb. 14)
- Honored as the ACC player of the week (March 30)
- Selected to All-ACC Academic Team
- Named to ACC Honor Roll

OXFORD ACADEMY

- 2009 Academy League Most Valuable Player
- Helped team to four Academy League championships
- Oxford Academy RBI record holder
- Four-time first-team All-Academy League
- Two-time second-team All-CIF Division 6
- A first-team All-CIF Division 6 selection as a senior
- Selected to Orange County all-star team
- Named team MVP in 2009
- Twice named team's best defensive player
- Also received team's offensive player of the year award
- Served as team captain
- National Honor Society member

TRAVEL BALL

- Played two years with Worth Firecrackers
- Helped team to a third-place finish at ASA Nationals in 2009

PERSONAL

- Daughter of David and Cheryl Skinkis
- Has a younger brother, Eric
- Majoring in commerce

SKINKIS' CAREER STATISTICS

Year	GP-GS	AVG	AB	Η	2B	3B	HR	R	RBI	BB	SO	SB-ATT	PO	Α	E
2010	56-55	.264	163	43	4	0	1	26	20	11	26	6-10	106	81	10
2011	55-55	.252	147	37	5	1	0	11	17	12	29	5-12	72	93	9
Career	111-110	.258	310	80	9	1	1	37	37	23	55	11-22	178	174	19

VISTA MURRIETA HIGH SCHOOL

- Twice selected to the all-league first team
- First team all-valley selection in 2010
- Second team all-valley in 2011
- Second team All-CIF in 2011
- Received 2011 Vista Murrieta Hall of Fame Award
- Member of the National Honor Society

TRAVEL BALL

• Played for TNL, Batbusters and Desperados

PERSONAL

- Daughter of Dale and Lori Velk
- Has a younger brother, Trevor
- Dad, Dale, played baseball at Sonoma State
- Enjoys snowboarding, wake boarding, swimming, singing and going to the beach
- · Plans to major in psychology



TAYLOR 18 WILLIAMS

Junior • 5-1 Woodbridge, Va. Hylton OF • I /R

2011 (SOPHOMORE SEASON)

- Made all 55 starts in left field
- Hit .260 with 40 hits and 14 RBI
- Third on the team with 18 stolen bases
- Had a perfect 1.000 fielding percentage in the outfield
- Went 2-for-4 with three RBI in the season opener vs. SIU Edwardsville (Feb. 11)
- Was 3-for-3 with two runs scored in victory against Kent State (Feb. 18)
- Went 3-for-4 with two RBI in a win over St. John's (Feb. 19)
- Had the game-winning hit in the bottom of the seventh to lift Virginia to a 6-5 victory over rival Virginia Tech and win the series (April 16)
- Selected to All-ACC Academic Team
- Named to ACC Honor Roll

2010 (FRESHMAN SEASON)

- Started in the outfield in all 56 games she played in as a rookie
- Hit .246 with 34 hits and 17 runs
- Also contributed eight RBI
- Stole 12 bases out of 13 attempts on the year
- Went 3-for-3 at the plate with three RBI against Towson (April 7)
- Selected to All-ACC Academic Team
- Named to ACC Honor Roll

HYLTON HIGH SCHOOL

- 2008 Cardinal District Player of the Year
- Twice named first-team all-state and all-regional
- Four-time Cardinal District first team
- National Honor Society and Spanish National Honor Society member
- Potomac NCW Scholar Athlete

TRAVEL BALL

- Member of Wagner's Gold club team
- Finished 17th at the 2008 ASA Gold Nationals
- Also played for Team News Jersey Showcase and Virginia Fire & Ice

PERSONAL

- Daughter of Mark and Johnetta Williams
- Sister, Larissa, played softball at Radford
- Double major in media studies and studies in women and gender

WILLIAMS' CAREER STATISTICS

Year	GP-GS	AVG	AB	Η	2B	3B	HR	R	RBI	BB	SO	SB-ATT	PO	Α	Е
2010	56-56	.246	138	34	2	2	0	17	8	4	25	12-13	58	3	4
2011	55-55	.260	154	40	0	2	0	19	14	8	25	18-23	57	3	0
Career	111-111	.253	292	74	2	4	0	36	22	12	50	30-36	115	6	4

2011 RESULTS

Date	Opponent		Score		UVA r-h-e	OPP r-h-e	Inns	Overall	ACC	Pitcher	Attend	Time
Feb 11, 2011	vs. SIU Edwardsville	W	4-2		4-6-2	2-5-0	(8)	1-0-0	0-0-0	Mitchell (W 1-0)	222	1:50
Feb 11, 2011	at Campbell		2-7	L	2-5-0	7-9-4	7	1-1-0	0-0-0	Mitchell (L 1-1)	512	1:32
Feb 12, 2011	vs. Drexel	W	4-3		4-9-2	3-8-1	7	2-1-0	0-0-0	Coates (W 1-0)	134	1:37
Feb 12, 2011	vs. Drexel	W	6-0		6-10-0	0-3-1	7	3-1-0	0-0-0	Mitchell (W 2-1)	154	1:32
Feb 18, 2011	vs. Kent State	W	8-0		8-12-0	0-4-2	6	4-1-0	0-0-0	Mitchell (W 3-1)	123	1:50
Feb 18, 2011	at East Carolina		0-3	L	0-2-2	3-6-1	7	4-2-0	0-0-0	E. Cipolloni (L 0-1)	413	1:53
Feb 19, 2011	vs. St. John's	W	15-8		15-14-2	8-14-6	7	5-2-0	0-0-0	Coates (W 2-0)	92	2:36
Feb 19, 2011	vs. Hofstra	W	2-0		2-5-1	0-5-2	7	6-2-0	0-0-0	Mitchell (W 4-1)	137	1:59
Feb 20, 2011	vs. Hofstra		1-2	L	1-4-1	2-7-0	7	6-3-0	0-0-0	Mitchell (L 4-2)	108	2:02
Feb 24, 2011	vs. Brigham Young	W	9-3		9-8-4	3-5-2	7	7-3-0	0-0-0	Mitchell (W 5-2)	224	2:58
Feb 24, 2011	vs. Utah	W	4-2		4-2-1	2-8-2	7	8-3-0	0-0-0	E. Cipolloni (W 1-1)	218	1:50
Feb 25, 2011	vs. Fresno State		1-4	L	1-5-0	4-9-0	7	8-4-0	0-0-0	Mitchell (L 5-3)	296	1:31
Feb 26, 2011	vs. Hawaii	W	6-4		6-10-0	4-5-4	7	9-4-0	0-0-0	Mitchell (W 6-3)	167	1:37
Feb 26, 2011	vs. Arizona		3-9	L	3-6-1	9-13-0	7	9-5-0	0-0-0	Mitchell (L 6-4)	140	2:32
Mar 04, 2011	vs. Louisiana-Lafayette		1-9	L	1-4-2	9-10-0	5	9-6-0	0-0-0	Mitchell (L 6-5)	-	1:21
Mar 04, 2011	vs. Oregon	W	3-2		3-6-2	2-8-1	7	10-6-0	0-0-0	E. Cipolloni (W 2-1)	250	1:52
Mar 05, 2011	vs. Illinois State	W	3-0		3-4-0	0-4-2	(8)	11-6-0	0-0-0	Mitchell (W 7-5)	-	1:53
Mar 05, 2011	vs. Long Island	W	9-4		9-11-1	4-4-1	7	12-6-0	0-0-0	E. Cipolloni (W 3-1)	-	2:17
Mar 06, 2011	vs. Alabama		0-4	L	0-2-1	4-6-0	7	12-7-0	0-0-0	Mitchell (L 7-6)	-	1:54
Mar 08, 2011	LONGWOOD		1-2	L	1-3-0	2-4-3	7	12-8-0	0-0-0	Mitchell (L 7-7)	74	1:32
Mar 08, 2011	LONGWOOD		8-10	L	8-9-0	10-11-1	7	12-9-0	0-0-0	E. Cipolloni (L 3-2)	61	1:58
Mar 12, 2011	PRINCETON	W	9-1		9-10-0	1-4-2	5	13-9-0	0-0-0	E. Cipolloni (W 4-2)	87	1:55
Mar 12, 2011	SYRACUSE	W	2-1		2-4-1	1-3-0	7	14-9-0	0-0-0	Mitchell (W 8-7)	157	1:33
Mar 13, 2011	SYRACUSE		8-13	L	8-5-3	13-7-3	7	14-10-0	0-0-0	Coates (L 2-1)	142	2:34
Mar 13, 2011	FORDHAM		4-8	L	4-10-3	8-10-1	7	14-11-0	0-0-0	Fowler (L 0-1)	-	1:44
Mar 14, 2011	FORDHAM		1-9	L	1-2-0	9-9-1	5	14-12-0	0-0-0	E. Cipolloni (L 4-3)	59	1:27
*Mar 19, 2011	BOSTON COLLEGE		3-9	L	3-6-1	9-12-1	7	14-13-0	0-1-0	Mitchell (L 8-8)	202	2:00
*Mar 19, 2011	BOSTON COLLEGE		3-11	L	3-5-1	11-10-2	6	14-14-0	0-2-0	Coates (L 2-2)	177	1:55
*Mar 20, 2011	BOSTON COLLEGE		6-7	L	6-10-1	7-10-2	7	14-15-0	0-3-0	Hawkins (L 0-1)	205	2:05
Mar 24, 2011	GEORGETOWN	W	8-4		8-12-1	4-6-3	7	15-15-0	0-3-0	E. Cipolloni (W 5-3)	53	1:55
*Mar 26, 2011	MARYLAND		0-13	L	0-2-3	13-13-0	5	15-16-0	0-4-0	E. Cipolloni (L 5-4)	144	1:41
*Mar 26, 2011	MARYLAND		0-7	L	0-3-1	7-12-0	7	15-17-0	0-5-0	Hawkins (L 0-2)	149	2:05
*Apr 02, 2011	at North Carolina		3-5	L	3-5-2	5-7-1	7	15-18-0	0-6-0	Mitchell (L 8-9)	498	1:59
*Apr 02, 2011	at North Carolina		2-8	L	2-7-1	8-8-1	7	15-19-0	0-7-0	E. Cipolloni (L 5-5)	422	1:51
*Apr 03, 2011	at North Carolina	W	3-1		3-7-0	1-6-0	7	16-19-0	1-7-0	Mitchell (W 9-9)	348	1:54
	JAMES MADISON	W	6-0		6-9-0	0-3-1	7	17-19-0	1-7-0	Mitchell (W 10-9)	112	1:34
*Apr 09, 2011	at Florida State		0-8	L	0-0-1	8-10-0	5	17-20-0	1-8-0	Mitchell (L 10-10)	226	1:24
	at Florida State	W	2-1		2-8-0	1-5-1	7	18-20-0	2-8-0	Mitchell (W 11-10)	221	1:50
1	at Florida State		1-6	L	1-6-2	6-8-1	7	18-21-0	2-9-0	Mitchell (L 11-11)	374	2 ho
	DELAWARE STATE	W			2-8-0	0-1-0	7	19-21-0	2-9-0	Mitchell (W 12-11)	64	1:22
	DELAWARE STATE			L	3-7-2	5-7-0	7	19-22-0	2-9-0	Mitchell (L 12-12)	47	1:45
•	VIRGINIA TECH	W	8-2		8-12-1	2-6-2	7	20-22-0	3-9-0	Mitchell (W 13-12)	394	2:13
•	VIRGINIA TECH		4-14	L	4-6-2	14-14-2	5	20-23-0	3-10-0	Coates (L 2-3)	370	2:02
•	VIRGINIA TECH	W	6-5	_	6-10-0	5-10-1	7	21-23-0	4-10-0	Mitchell (W 14-12)	58	2:30
•	GEORGIA TECH		0-8	L	0-3-0	8-11-1	7	21-24-0	4-11-0	Mitchell (L 14-13)	303	2:14
•	GEORGIA TECH		2-9	L	2-4-1	9-11-1	7	21-25-0	4-12-0	Mitchell (L 14-14)	309	1:50
Apr 27, 2011			0-1	L	0-5-0	1-7-0	7	21-26-0	4-12-0	Mitchell (L 14-15)	107	1:33
Apr 27, 2011			1-5	L	1-8-1	5-12-0	7	21-27-0	4-12-0	Coates (L 2-4)	107	1:28
*Apr 30, 2011			0-1	L	0-2-1	1-5-0	7	21-28-0	4-13-0	Mitchell (L 14-16)	-	1:33
*Apr 30, 2011		***	2-3	L	2-6-1	3-8-0	7	21-29-0	4-14-0	Coates (L 2-5)	-	1:35
*May 01, 2011		W	1-0	т	1-6-2	0-3-1	7	22-29-0	5-14-0	Mitchell (W 15-16)	415	1:50
May 03, 2011	•	7.17	0-8	L	0-1-1	8-9-1	5	22-30-0	5-14-0	E. Cipolloni (L 5-6)	108	1:09
May 03, 2011	•	W	3-2		3-9-1	2-5-1	(10)	23-30-0	5-14-0	Mitchell (W 16-16)	247	2:13
•	at Georgia Tech	W	6-0	т	6-11-0	0-4-3	7	24-30-0	5-14-0	Mitchell (W 17-16)	-	2:10
May 14, 2011	vs. Florida State		5-12	L	5-9-3	12-12-2	7	24-31-0	5-14-0	Mitchell (L 17-17)	617	2:14

^{*} = Conference game

⁽⁾ extra inning game

2011 STATISTICS

OVERALL STATISTICS

Player	AVG	GP	GS	AB	R	Н	2B	3B	HR	RBI	ТВ	SLG%	BB	НВР	SO	GDP	OB%	SF	SH	SB	ATT	РО	A	E	FLD%
32 Stephanie Harris	.329	55	55	158	25	52	9	3	2	30	73	.462	24	0	24	2	.418	0	1	10	13	243	45	16	.947
ACC	.347	19	19	49	8	17	4	0	1	8	24	.490	11	0	8	2	.467	0	0	2	3	95	9	6	.945
13 Giannina Cipolloni	.303	55	55	178	33	54	8	2	1	13	69	.388	19	3	24	0	.378	1	2	32	34	73	5	1	.987
ACC	.309	19	19	55	6	17	2	0	1	3	22	.400	10	1	9	0	.424	0	1	10	11	27	0	1	.964
 Marcy Bowdren 	.298	55	55	171	23	51	13	2	5	28	83	.485	10	3	18	2	.346	1	2	4	5	98	52	11	.932
ACC	.263	19	19	<i>57</i>	4	15	5	0	1	6	23	.404	4	0	3	0	.311	0	1	0	0	40	22	3	.954
4 Alison Pittman	.276	55	55	156	32	43	3	0	0	7	46	.295	16	1	29	0	.345	1	10	19	23	186	18	0	1.000
ACC	.232	19	19	56	7	13	0	0	0	2	13	.232	6	0	7	0	.306	0	4	6	8	68	4	0	1.000
18 Taylor Williams	.260	55	55	154	19	40	0	2	0	14	44	.286	8	4	25	0	.313	0	5	18	23	57	3	0	1.000
ACC	.286	19	19	49	6	14	0	0	0	4	14	.286	3	1	9	0	.340	0	2	4	6	26	2	0	1.000
5 Alex Skinkis	.252	55	55	147	11	37	5	1	0	17	44	.299	12	3	29	0	.321	0	6	5	12	72	93	9	.948
ACC	.146	19	19	48	1	7	2	0	0	5	9	.188	6	0	10	0	.241	0	2	1	1	27	32	3	.952
26 Erica Cipolloni	.227	49	48	119	12	27	2	1	3	18	40	.336	23	2	38	0	.356	2	3	6	8	28	64	9	.911
ACC	.200	17	17	40	4	8	0	1	2	6	16	.400	5	2	18	0	.319	0	0	1	2	11	26	4	.902
16 Kristen Hawkins	.186	44	42	97	9	18	5	0	1	13	26	.268	17	2	35	0	.316	1	3	2	2	163	28	2	.990
ACC	.156	14	14	32	2	5	0	0	0	0	5	.156	7	0	17	0	.308	0	0	0	0	31	9	1	.976
24 Kennedy Byxbee	.185	30	22	65	5	12	1	0	0	2	13	.200	2	0	14	0	.209	0	0	4	4	2	1	0	1.000
ACC	.111	9	6	18	3	2	0	0	0	0	2	.111	1	0	5	0	.158	0	0	1	1	0	1	0	1.000
12 Alexa Martinez	.167	30	20	42	7	7	2	0	0	5	9	.214	12	8	20	0	.429	1	0	0	0	96	5	2	.981
ACC	.000	10	5	8	1	0	0	0	0	0	0	.000	3	2	5	0	.385	0	0	0	0	8	0	1	.889
23 Cynthia Javaras	.158	31	27	57	2	9	0	2	0	5	13	.228	4	0	28	0	.213	0	0	2	2	35	1	0	1.000
ACC	.219	15	13	32	1	7	0	2	0	4	11	.344	1	0	16	0	.242	0	0	1	1	18	0	0	1.000
28 Rachel Harvey	.107	14	7	28	0	3	0	1	0	3	5	.179	1	0	6	0	.133	1	1	0	0	5	6	1	.917
ACC	.077	6	2	13	0	1	0	1	0	0	3	.231	0	0	3	0	.077	0	0	0	0	4	5	1	.900
3 Alexandra Rodriguez	.200	11	1	5	4	1	0	0	0	0	1	.200	0	0	1	0	.200	0	0	1	1	0	0	0	.000
ACC	.250	3	1	4	1	1	0	0	0	0	1	.250	0	0	0	0	.250	0	0	1	1	0	0	0	.000
9 Karli Johnson	.091	7	3	11	1	1	0	0	0	0	1	.091	1	0	4	0	.167	0	0	0	0	1	3	0	1.000
ACC	.167	4	2	6	1	1	0	0	0	0	1	.167	1	0	3	0	.286	0	0	0	0	1	3	0	1.000
11 Lauren McCaskey	.000	2	2	5	0	0	0	0	0	0	0	.000	0	0	1	0	.000	0	0	0	0	5	0	1	.833
ACC	-																								
6 Kate Fowler	.000	1	0	2	0	0	0	0	0	0	0	.000	0	0	1	0	.000	0	0	0	0	0	1	0	1.000
ACC	-																								
20 Melanie Mitchell	.000	2	2	2	0	0	0	0	0	0	0	.000	0	0	2	0	.000	0	0	0	0	6	52	4	.935
ACC	-																								
7 Lauren Didlake	.000	21	0	1	11	0	0	0	0	0	0	.000	1	0	1	0	.500	0	0	1	1	0	0	0	.000
ACC	.000	7	0	0	1	0	0	0	0	0	0	.000	0	0	0	0	.000	0	0	0	0	0	0	0	.000
29 Stephanie Coates	.000	2	0	0	0	0	0	0	0	0	0	.000	0	0	0	0	.000	0	0	0	0	7	12	3	.864
ACC	.000	1	0	0	0	0	0	0	0	0	0	.000	0	0	0	0	.000	0	0	0	0	2	1	0	1.000
Totals	.254	55	55	1398	194	355	48	14	12	155	467	.334	150	26	300	4	.336	8	33	104	128	1077	389	59	.961
ACC	.231	19	19	467	46	108	13	4	5	38	144	.308	58	6	113	2	.324	0	10	27	34	360	133	21	.959
Opponents	.285	55	55	1461	265	416	69	7	57	238	670	.459	139	34	320	6	.358	10	37	56	68	1081	449	68	.957
ACC	.331	19	19	510	118	169	26	4	31	108	296	.580	63	12	93	2	.414	5	15	25	31		137		.968
			-				-		-											-					

Overall: LOB - Team (341), Opp (342). DPs turned - Team (16), Opp (15). Picked off - Bowdren 2, Harris 1.

ACC: LOB - Team (121), Opp (127). DPs turned - Team (8), Opp (7). Picked off - Harris 1.

PITCHING STATISTICS

rii Ullina Jih	поп	UU																							
Player	ERA	W	L	APP	GS	CG	SHO	CBO	SV	IP	Η	R	ER	BB	SO	2B	3B	HR	AB	B/Avg	WP	HBP	BK	SFA	SHA
20 Melanie Mitchell	3.29	17	17	41	37	28	8	0	2	225.2	224	125	106	65	258	36	5	18	888	.252	15	21	2	2	24
ACC	4.67	5	7	13	13	8	1	0	0	69.0	84	51	46	35	71	15	3	9	286	.294	9	7	0	1	7
29 Stephanie Coates	5.12	2	5	19	4	2	0	0	0	67.0	93	59	49	28	27	14	1	15	280	.332	7	12	1	6	8
ACC	4.97	0	3	9	2	1	0	0	0	25.1	34	22	18	14	10	4	0	6	97	.351	3	4	1	3	4
26 Erica Cipolloni	6.28	5	6	13	11	3	0	0	0	45.2	63	51	41	33	27	11	1	11	195	.323	11	0	0	2	2
ACC	13.44	0	2	3	2	0	0	0	0	8.1	20	20	16	4	7	0	1	6	45	.444	3	0	0	1	1
28 Rachel Harvey	7.00	0	0	1	0	0	0	0	0	1.0	2	2	1	1	0	1	0	1	6	.333	1	0	0	0	0
ACC	7.00	0	0	1	0	0	0	0	0	1.0	2	2	1	1	0	1	0	1	6	.333	1	0	0	0	0
16 Kristen Hawkins	7.50	0	2	3	2	2	0	0	0	14.0	23	16	15	6	5	4	0	7	64	.359	1	0	0	0	2
ACC	7.50	0	2	3	2	2	0	0	0	14.0	23	16	15	6	5	4	0	7	64	.359	1	0	0	0	2
6 Kate Fowler	7.88	0	1	3	1	0	0	0	0	5.1	7	7	6	4	3	2	0	4	23	.304	1	0	0	0	1
ACC	7.00	0	0	1	0	0	0	0	0	2.0	2	2	2	1	0	1	0	1	7	.286	0	0	0	0	1
24 Kennedy Byxbee	21.00	0	0	1	0	0	0	0	0	0.1	0	1	1	2	0	0	0	0	1	.000	1	1	0	0	0
ACC	21.00	0	0	1	0	0	0	0	0	0.1	0	1	1	2	0	0	0	0	1	.000	1	1	0	0	0
3 Alexandra Rodriguez		0	0	1	0	0	0	0	0	0.0	4	4	4	0	0	1	0	1	4	1.000	0	0	1	0	0
ACC	99.00	0	0	1	0	0	0	0	0	0.0	4	4	4	0	0	1	0	1	4	1.000	0	0	1	0	0
Totals	4.35	24	31	55	55	35	8	0	2	359.0	416	265	223	139	320	69	7	57	1461	.285	37	34	4	10	37
ACC	6.01	5	14	19	19	11	1	0	0	120.0	169	118	103	63	93	26	4	31	510	.331	18	12	2	5	15
Opponents	2.99	30	24	55	55	32	9	2	3	361.0	355	194	154	150	300	48	14	12	1398	.254	30	26	4	8	33
ACC	2.25	14	5	19	19	15	5	0	0	124.2	108	46	40	58	113	13	4	5	467	.231	4	6	0	0	10

Overall: PB - Team (9), Hawkins 8, Pittman 1, Opp (15). Pickoffs - Team (1), Pittman 1, Opp (3). SBA/ATT - Mitchell (36-44), Hawkins (33-41), Pittman (23-27), Coates (11-13), E. Cipolloni (7-9), Bowdren (1-1), Byxbee (1-1).

ACC: PB - Team (4), Hawkins 4. Pickoffs - Team (0), Opp (1). SBA/ATT - Mitchell (14-18), Pittman (14-17), Hawkins (12-15), Coates(5-7), E. Cipolloni (4-4), Byxbee (1-1).

2011 MISCELLANEOUS STATISTICS

Inning-By-Inning Summary 1 2 3 4 5 6 7 8Total Virginia 28 23 19 34 35 36 12 6 194 Opponents 46 48 45 38 41 33 13 1 265

Win-Loss Summary:	
Total	24-31
Conference	5-14
Non-Conf	19-17
Home	7-14
Away	5-11
Neutral	12-6
Day	24-31
Night	0-0
vs Left	2-4
vs Right	22-27
1-Run games	7-6
2-Run games	6-3
5+Run games	9-17
Extra inns	3-0
Shutouts	8-9
Scoring 0-2 runs	5-20
Scoring 3-5 runs	7-8
Scoring 6-9 runs	11-3
Scoring 10+ runs	1-0
Opponent 0-2 runs	17-4
Opponent 3-5 runs	7-17
Opponent 6-9 runs	1-14
Opponent 10+ runs	0-6
Scored in 1st inning	10-7
Scores first	7-17
Opp. scores first	9-23
After 4 leading	14-3
After 4 trailing	6-25
After 4 tied	4-3
After 5 leading	14-2
After 5 trailing	2-22
After 5 tied	7-1
After 6 leading	17-1
After 6 trailing After 6 tied	1-23 4-0
Hit 0 home runs	19-24
Hit I home run	5-7
Hit 2+ home runs	0-0
Opponent 0 home runs	19-11
Opponent 1 home run	3-5
Opponent 2+ HRs	2-15
Made 0 errors	11-7
Made 1 error	7-14
Made 2+ errors	6-10
Opp. made 0 errors	4-13
Opp. made 1 error	9-11
Opp. made 2+ errors	11-7
Out-hit opponent	18-0
Out-hit by opponent	2-28
Hits are tied	4-3
General Summary:	
Longest winning streak	3
Longest losing streak	6

Attendance: Home attendance

(20 dates avg = 138)Away attendance

(32 dates avg = 215)Total attendance

(52 dates avg = 185)

2773

6880

9653

Multiple Hit Games:

	2	3	4	5+	Tot
13 G. Cipolloni	16	2	-	-	18
32 Harris	10	2	-	-	12
1 Bowdren	7	2	1	-	10
5 Skinkis	9	-	-	-	9
18 Williams	6	2	-	-	8
4 Pittman	6	2	-	-	8
26 Cipolloni	4	1	-	-	5
24 Byxbee	2	-	-	-	2
16 Hawkins	1	-	1	-	2
23 Javaras	1	-	-	-	1
12 Martinez	1	-	-	-	1
TEAM	63	11	2	0	76

Multiple RBI Games:

	2	3	4	5+	Tot
32 Harris	5	2	-	-	7
5 Skinkis	4	1	-	-	5
1 Bowdren	2	3	-	-	5
18 Williams	2	1	-	-	3
26 E. Cipolloni	2	1	-	-	3
16 Hawkins	-	1	-	1	2
13 G. Cipolloni	1	-	-	-	1
23 Javaras	1	-	-	-	1
28 Harvey	1	-	-	-	1
TEAM	18	9	0	1	28

Hitting Streaks:

•	Longest	Current
13 G. Cipolloni	8	1
4 Pittman	7	1
1 Bowdren	6	3
5 Skinkis	5	2
32 Harris	5	3
23 Javaras	4	-
26 E. Cipolloni	3	-
18 Williams	3	3
24 Byxbee	2	1
12 Martinez	2	-
16 Hawkins	2	-
9 Johnson	1	-
3 Rodriguez	1	-
28 Harvey	1	-

SINGLE SEASON RECORDS

	FFENSE		Multiple Hit Games		Slu	ugging Percentage		Hitting Streaks	
Hi			1. Meg Young ('01)	27	1.	Kristen Dennis ('02)	.766	1. Kristen Dennis ('01)	14
	Meg Young ('01)	88	2. Ruby Rojas ('01)	24	2.	Sarah Tacke ('09)	.758	2. Elea Crockett ('04)	13
2.	Ruby Rojas ('01)	79	3. Sara Larquier ('05)	21	3.	Nicole Koren ('09)	.704	Heather Field ('02)	13
3.	Sara Larquier ('05)	73	Sara Larquier ('04)	21	4.	Kelly Haller ('07)	.685	4. Sara Larquier ('04)	12
٥.	Kristen Dennis ('02)	73	Lori Reese ('99)	21	5.	Kristen Dennis ('01)	.681	Jenn Wynn ('04)	12
5.	Sara Larquier ('04)	72	6. Elea Crockett ('05)	20	6.	Sarah Tacke ('10)	.667	Ruby Rojas ('01)	12
6.	Heather Field ('02)	71	Kristen Dennis ('02)	20	7.	Eileen Schmidt ('93)	.659	Lori Reese ('99)	12
7.	Meg Young ('99)	67	8. Heather Field ('02)	19	8.	Sara Larquier ('03)	.645	8. Elea Crockett ('05)	11
8.	Meg Young ('98)	66	Four Players Tied	18	9.	Jamie Hahn ('96)	.633	Ruby Rojas ('02)	11
9.	Hannah Owings ('04)	65	Runs		10.	Sara Larquier ('04)	.624	10. 11 Players Tied	10
	Five Players Tied	64	1. Heather Field ('04)	60	W:	alks		Stolen Bases	
	•		2. Meg Young ('01)	57	1.	Heather Field ('04)	64	1. Giannina Cipolloni ('11)	32
	tting Average		3. Elea Crockett ('05)	54	2.	Kristen Dennis ('02)	54	2. Elea Crockett ('05)	24
1.	Kristen Dennis ('02) 73-175		4. Ruby Rojas ('01)	50	3.	Kristen Dennis ('01)	47	Kelly McCabe ('00)	24
2.	Jamie Hahn ('96) 53-128		5. Ruby Rojas ('03)	45	4.	Martha Greer ('81)	39	3. Meaghan Young ('01)	23
3.	Mary Henry ('81) 47-114		Kelly McCabe ('02)	45	5.	Jenn Wynn ('05)	36	Lori Reese ('99)	23
4.	Kelly Haller ('07) 61-149		7. Heather Field ('03)	44	6.	Heather Field ('03)	35	5. Natalie Annis ('94)	21
5.	Ruby Rojas ('01) 79-197		8. Kristen Dennis ('01)	43	7.	Heather Field ('02)	33	Mayrose Sullivan ('80)	21
6.	Karen Turner ('85) 49-124		9. Hannah Owings ('04)	41	8.	Missy Mikolajczak ('88)	32	7. Alison Pittman ('11)	19
7.	Eileen Schmidt ('93) 53-138		Sara Larquier ('03)	41	0.	Kelly Haller ('08)	32	Heather Field ('04)	19
8.	Meg Young ('01) 88-23		•	- 11	10	Jill Bumler ('01)	31		1,
9.	Kristen Dennis ('01) 63-166		Runs Batted In					Games Played	
10.		90/.374	 Kristen Dennis ('02) 	58	Sa	crifice Hits		1. Meg Young ('01)	69
	Elea Crockett ('05) 70-18	37/.374	2. Sara Larquier ('05)	54	1.	Amy Peay ('00)	30	2. Jill Bumler ('01)	68
Ho	me Runs		3. Sara Larqier ('03)	51	2.	Paloma Vanderzanden ('96)	23	Heather Field ('01)	68
1.	Kristen Dennis ('02)	13	4. Sara Larquier ('04)	49	3.	Jim Bumler ('01)	19	Ruby Rojas ('01)	68
2.	Nicole Koren ('10)	12	Kristen Dennis ('01)	49	4.	Jessica Taylor ('04)	18	5. Kristen Dennis ('02)	67
	Nicole Koren ('09)	12	6. Kelly Haller ('07)	47		Karen Breshears ('00)	18	Heather Field ('02)	67
	Sara Larquier ('03)	12	Kathy Stevenson ('85)	47	6.	Lauren McCaskey ('10)	17	7. Four players tied	66
5.	Sarah Tacke ('09)	11	8. Sarah Tacke ('10)	43	7.	Heather Field ('01)	15		
	Kelly Haller ('07)	11	9. Jenn Wynn ('05)	42		Tanya Spishak ('94)	15		
	Ruby Rojas ('02)	11	Ruby Rojas ('02)	42		Cheryl Wilson ('92)	15		
	Kristen Dennis ('01)	11	Ruby Rojas ('01)	42	10.	Corrine Good ('99) Paloma Vanderzanden ('95)	14 14		
9.	Sarah Tacke	10	Multiple RBI Games			Falonia vanderzanden (93)	14		
	Heather Field ('04)	10	1. Sara Larquier ('03)	17	Sa	crifice Flies			
Tri	ples		2. Sara Larquier ('05)	14	1.	Kelly Ritch ('94)	5		
	Meg Young ('98)	9	Ruby Rojas ('02)	14	2.	Donna Thompson ('92)	5		
2.	Jamie Hahn ('95)	8	4. Heather Field ('01)	13	3.	Giannina Cipolloni ('10)	4		
3.	Sara Larquier ('05)	7	5. Sarah Tacke ('10)	12		Jenn Wynn ('04)	4		
٥.	Jessica Taylor ('04)	7	Kelly Haller ('07)	12		Kristen Dennis ('02)	4		
	Meg Young ('00)	7	Sara Larquier ('04)	12		Hannah Owings ('02)	4		
	Eileen Schmidt ('93)	7	Kristen Dennis ('02)	12	7.	Eight Players Tied	3		
	Missy Mikolajczak ('90)	7	9. Sarah Tacke ('09)	11	Hi	t By Pitch			
	Marybeth Daucher ('85)	7	Ruby Rojas ('03)	11	1.	Sarah Tacke ('10)	12		
	Marybeth Daucher ('83)	7	Kristen Dennis ('01)	11	2.	Sarah Tacke ('08)	11		
	Marybeth Daucher ('82)	7	Ruby Rojas ('01)	11	۷.	Eileen Schmidt ('94)	11		
_	•		At Bats		4.	Ruby Rojas ('03)	9		
	oubles		1. Meg Young ('01)	231	1.	Kim Furphey ('89)	9		
1.	Sara Larquier ('05)	19	2. Meg Young ('00)	227	6.	Brooke Sorber ('07)	8		
	Jenn Wynn ('04)	19	3. Kelly McCabe ('02)	218	0.	Sarah Tacke ('07)	8		
	Jamie Hahn ('96)	19	4. Meg Young ('98)	214		Sara Larquier ('06)	8		
4.	Sara Larquier ('04)	18	5. Stacy Holmes ('98)	211	9.	Sarah Tacke ('09)	6		
	Kristen Dennis ('02)	18	6. Sara Larquier ('05)	210		Ruby Rojas ('02)	6		
6.	Meg Young ('01)	17	7. Meg Young ('99)	209		Michelle Salmiery ('06)	6		
7.	Heather Field ('03)	16	8. Jessica Taylor ('05)	204		Eileen Schmidt ('92)	6		
	Ruby Rojas ('03)	16	9. Sara Larquier ('04)	197		. Daga Daysantawa			
	Meg Young ('00) Kristen Dennis ('99)	16 16	Ruby Rojas ('01)	197		n Base Percentage	- 4-		
	Kristen Dennis (33)	10	Total Dance		1.	Kristen Dennis ('02)	.547		
Ex	tra Base Hits		Total Bases	104	2.	Kristen Dennis ('01) Heather Field ('04)	.516		
1.	Sara Larquier ('05)	34	1. Kristen Dennis ('02)	134	3.	` /	.500 .497		
2.	Kristen Dennis ('02)	33	2. Sara Larquier ('05)	130	4. 5.	Kelly Haller ('07) Martha Greer ('81)	.497		
3.	Sara Larquier ('04)	31	3. Meg Young ('01)	129	6.	Sarah Tacke ('09)	.480		
4.	Sara Larquier ('03)	28	4. Sara Larquier ('04)5. Ruby Rojas ('01)	123 119	7.	Ruby Rojas ('00)	.466		
5.	Meg Young ('01)	27	6. Sara Larquier ('03)	119	8.	Nicole Koren ('10)	.464		
6.	Meg Young ('00)	26	7. Kristen Dennis ('01)	113	9.	Eileen Schmidt ('95)	.455		
7.	Heather Field ('04)	25	8. Heather Field ('04)	108	10.		.450		
	Heather Field ('03)	25	9. Hannah Owings ('04)	104		Eileen Schmidt ('93)	.450		
	Kristen Dennis ('01)	25	Heather Field ('03)	104					
10		1.4							
10.	Jenn Wynn ('05) Ruby Rojas ('02)	24 24	,						

SINGLE SEASON RECORDS

DEFENSE		PITCHING		Complete Games 1. Melanie Michell ('10)
Putouts		Wins		2. Lisa Palmer ('88)
l. Amy Peay ('98)	492	 Melanie Mitchell 	(10) 27	Michelle Collins ('94)
Hannah Owings ('04)	432	Lisa Palmer ('88)	27	
6. Kim Brower ('86)	375	3. Michelle Collins ((94) 25	4. Lisa Palmer ('89)
. Brit Gore ('01)	363	Lisa Palmer ('89)	25	5. Stacey Zagol ('98)
. Lauren McCaskey ('10)	355	5. Kristen Dennis ('0	24	Michelle Collins ('93)
. Margaret Lluy ('85)	354	6. Michelle Collins ((93) 23	7. Melanie Mitchell ('11)
'. Hannah Owings ('02)	353	7. Kristyn Abel ('92)	22	8. Kristyn Abel ('92)
s. Kelly Ritch ('95)	344	8. Stacey Zagol ('98)	19	9. Karla Wilburn ('09)
Lauren McCaskey ('08)	344	9. Kristen Dennis ('0	11)	Kristen Dennis ('02)
0. Kelly Haller ('07)	339	10. Six tied	17	Charteaute
\i_		Ctuileanuta		Shutouts
Assists	221	Strikeouts	(0.4)	1. Lisa Palmer ('89)
Lisa Palmer ('89)	221	Michelle Collins (′	2. Michelle Collins ('93)
2. Lisa Palmer ('86)	204	2. Melanie Mitchell		3. Kristyn Abel ('89)
Sara Larquier ('05)	163	3. Kristen Dennis ('0	. 1	Kristyn Abel ('92)
Heather Field ('04)	153	4. Michelle Collins (' .	Lisa Palmer ('88)
5. Jill Bumler ('01)	150	5. Melanie Mitchell	` '	6. Michelle Collins ('94)
6. Lori Reese ('98)	146	6. Stacey Zagol ('98)	201	7. Kristen Dennis ('02)
. Sara Larquier ('04)	145	7. Kristen Dennis ('0	. 1	8. Melanie Mitchell ('11)
8. Karen Breshears ('98)	143	Michelle Collins (′	Melanie Mitchell ('10)
. Stacy Holmes ('98)	141	9. Erin Horn ('05)	193	Stacey Zagol ('98)
0. Heather Field ('01)	137	10. Erin Horn ('06)	190	Saves
otal Fielding Chances		Earned Run Ave	rage	1. Coty Tolar ('06)
. Amy Peay ('98)	517	1. Lisa Palmer ('89)	250.0/0.70	2. Erin Horn ('06)
. Hannah Owings ('04)	477	Michelle Collins (*)		3. Joanna Barstad ('04)
. Kim Brower ('86)	412	3. Kristen Dennis ('0	′	Christina Grimm ('03)
. Britton Gore ('01)	399	Kristyn Abel ('90)	201.1/0.97	Whitney Holstun ('08)
5. Hannah Owings ('02)	388	5. Lisa Palmer ('87)	178.0/0.98	Nine Players Tied
5. Eileen Schmidt ('94)	387	6. Lisa Palmer ('88)	270.0/1.06	
'. Lisa Palmer ('89)	384	7. Lisa Palmer ('86)	163.2/1.07	Bold indicates current playe
8. Kelly Ritch ('95)	382	8. Kristyn Abel ('92)	194.1/1.15	
Margaret Lluy ('85)	382	9. Michelle Collins (
0. Lauren McCaskey ('08)	380	10. Kristen Dennis ('0	′	
		`	131.2/1.31	
		Appearances	((10)	
		1. Melanie Mitchell	· ·	
		2. Karla Wilburn ('0'		
		3. Melanie Mitchell		
		Kristen Dennis ('0	· /	
		Stacy Zagol ('98)	41	
		Michelle Collins (′	
		7. Lisa Palmer ('88)	40	

8. Johanna Barstad ('04)

Erin Horn ('06)

Innings Pitched

1. Melanie Mitchell ('10)

3. Lisa Palmer ('88)

4. Lisa Palmer ('89)

5. Stacey Zagol ('98)

2. Michelle Collins ('94)

6. Melanie Mitchell ('11)

8. Michelle Collins ('93)

9. Terri Troiano ('85)

10. Kristyn Abel ('90)

Kristen Dennis ('02)

Whitney Holstun ('08)

9. Erin Horn ('05)

10. Erin Horn ('04)

39

38

37

37

37

286.2

271.1

270.0

250.0

239.1

225.2

217.0

212.2

206.1

201.1

OFFENSIVE CAREER RECORDS

OFFEIN2							
Hits		Multiple Hit Games		Slugging Percentage		Stolen Bases	
1. Meg Young ('98-'01)	285	1. Meg Young ('98-'01)	86	1. Kristen Dennis ('99-'02)	.589	1. Heather Field ('01-'04)	65
2. Kristen Dennis ('99-'02)	255	2. Kristen Dennis ('99-'02)	70	2. Sara Larquier ('03-'06)	.585	2. Alison Pittman ('08-'11)	60
3. Heather Field ('01-'04)	254	3. Sara Larquier ('03-'06)	68	3. Kelly Haller ('07-'08)	.684	3. Giannina Cipolloni ('09-pres.)	58
4. Sara Larquier ('03-'06)	249	4. Heather Field ('01-'04)	63	4. Marybeth Daucher ('82-'85)	.553	4. Elea Crockett ('04-'07)	52
5. Ruby Rojas ('00-'03)	241	5. Ruby Rojas ('00-'03)	59	5. Heather Field ('01-'04)	.544	Jessica Taylor ('03-'06)	52
6. Elea Crockett ('04-'07)	204	6. Elea Crockett ('04-'07)	51	6. Ruby Rojas ('00-'03)	.521	Kelly McCabe ('98-'02)	52
7. Jessica Taylor ('03-'06)	199	7. Jessica Taylor ('03-'06)	48	7. Eileen Schmidt ('91-'94)	.468	7. Meg Young ('98-'01)	48
8. Hannah Owings ('01-'04)	192	8. Lori Reese ('96-'99)	47	8. Meg Young ('98-'01)	.463	8. Maryrose Sullivan ('80-'83)	43
9. Elysa Calderone ('93-'96)	186	9. Hannah Owings ('01-'04)	41	9. Jenn Wynn ('02-'05)	.462	9. Gigi Grover ('80-'83) 10. Natalie Annis ('91-'94)	39 38
10. Lori Reese ('96-'99)	181	10. Kelly McCabe ('98-'02)	37	10. Donna Thompson ('90-'93)	.442	` ′	38
Batting Average	2/27/	Runs	170	Walks	152	Games Played	262
1. Mary Henry ('80-'81) 68-182		1. Heather Field ('01-'04)	178	1. Heather Field ('01-'04) 2. Kristen Dennis ('99-'02)	153	1. Heather Field ('01-'04) 2. Meg Young ('98-'01)	262
 Kristen Dennis ('99-'02) 255-70 Kelly Haller ('07-'08) 101-281 		2. Meg Young ('98-'01) 3. Ruby Rojas ('00-'03)	149 147	3. Hannah Owings ('01-'04)	144 85	2. Weg foung (90-01) 3. Ruby Rojas ('00-'03)	261 256
4. Heather Field ('01-'04) 254-742		4. Elea Crockett ('04-'07)	136	4. Sarah Tacke ('07-'10)	78	4. Kristen Dennis ('99-'02)	251
5. Martha Greer ('80-'81) 159-174		5. Elysa Calderone ('93-'96)	135	5. Ruby Rojas ('00-'03)	78 79	5. Sara Larquier ('03-'06)	244
6. Ruby Rojas ('00-'03) 241-726		6. Sara Larquier ('03-'06)	126	6. Elysa Calderone ('93-'96)	69	6. Hannah Owings ('01-'04)	240
7. Sara Larquier ('03-'06) 249-751		7. Jessica Taylor ('03-'06)	119	Missy Mikolajczak ('88-'91)	69	7. Jessica Taylor ('03-'06)	234
8. Karen Sock ('91-'92) 71-217		8. Kristen Dennis ('99-'02)	114	8. Eileen Schmidt ('91-'94)	66	8. Katie Weinberg ('00-'03)	223
9. Meg Young ('98-'01) 285-881		9. Kelly McCabe ('98-'02)	112	9. Meg Young ('98-'01)	65	Corinne Good ('97-'00)	223
10. P. Vanderzanden ('94-'96) 117-36.		10. Eileen Schmidt ('91-'94)	106	Maryrose Sullivan ('80-'83)	65	10. Elea Crockett ('04-'07)	222
Home Runs		Runs Batted In		Sacrifice Hits			
 Sara Larquier ('03-'06) 	35	1. Sara Larquier ('03-'06)	181	1. Amy Peay ('97-'00)	54		
2. Sarah Tacke ('07-'10)	30	2. Kristen Dennis ('99-'02)	158	2. Jessica Taylor ('03-'06)	43		
3. Kristen Dennis ('99-'02)	29	3. Ruby Rojas ('00-'03)	141	3. Paloma Vanderzanden ('94-'96)	42		
4. Ruby Rojas ('00-'03)	25	4. Heather Field ('01-'04)	140	4. Heather Field ('01-'04)	39		
Nicole Koren ('07-'10)	24	5. Sarah Tacke ('07-'10)	125	Corrine Good ('97-'00)	39		
Heather Field ('01-'04)	24	6. Hannah Owings ('01-'04)	106	6. Lauren McCaskey ('08-'11)	34		
7. Carol O'Neal ('84-'87)	15	7. Eileen Schmidt ('91-'94)	102	Karen Breshears ('98-'00)	34		
8. Kelly Haller ('07-'08)	13	8. Jenn Wynn ('02-'05)	97	8. Joanna Kaiser ('00-'03)	33		
Amy McKean ('04-'07)	13	Kim Furphy ('86-'89)	97	9. Elea Crockett ('04-'07)	31		
Donna Thompson ('90-'93)	13	10. Meg Young ('98-'01)	93	10. Natalie Annis ('91-'94)	30		
Triales		BA It' I DDI C					
Triples		Multiple RBI Games		Sacrifice Flies			
1. Meg Young ('98-'01)	24	1. Sara Larquier ('03-'06)	40	1. Giannina Cipollini ('09-pres.)			
	24 23	1. Sara Larquier ('03-'06) 2. Ruby Rojas ('00-'03)	39	1. Giannina Cipollini ('09-pres.) Sara Larquier ('03-'06)	8		
1. Meg Young ('98-'01)		 Sara Larquier ('03-'06) Ruby Rojas ('00-'03) Heather Field ('01-'04) 	39 37	1. Giannina Cipollini ('09-pres.) Sara Larquier ('03-'06) 3. Hannah Owings ('01-'04)	8 7		
 Meg Young ('98-'01) Marybeth Daucher ('82-'85) 	23	 Sara Larquier ('03-'06) Ruby Rojas ('00-'03) Heather Field ('01-'04) Hannah Owings ('01-'04) 	39 37 29	1. Giannina Cipollini ('09-pres.) Sara Larquier ('03-'06) 3. Hannah Owings ('01-'04) Kristen Dennis ('99-'02)	8 7 7		
 Meg Young ('98-'01) Marybeth Daucher ('82-'85) Elea Crockett ('04-'07) 	23 16	 Sara Larquier ('03-'06) Ruby Rojas ('00-'03) Heather Field ('01-'04) Hannah Owings ('01-'04) Jenn Wynn ('02-'05) 	39 37 29 21	1. Giannina Cipollini ('09-pres.) Sara Larquier ('03-'06) 3. Hannah Owings ('01-'04) Kristen Dennis ('99-'02) 5. Elysa Calderone ('93-'96)	8 7 7 6		
 Meg Young ('98-'01) Marybeth Daucher ('82-'85) Elea Crockett ('04-'07) Missy Mikolajczak ('88-'91) 	23 16 16	1. Sara Larquier ('03-'06) 2. Ruby Rojas ('00-'03) 3. Heather Field ('01-'04) 4. Hannah Owings ('01-'04) 5. Jenn Wynn ('02-'05) 6. Meg Young ('98-'01)	39 37 29 21 19	1. Giannina Cipollini ('09-pres.) Sara Larquier ('03-'06) 3. Hannah Owings ('01-'04) Kristen Dennis ('99-'02) 5. Elysa Calderone ('93-'96) Eileen Schmidt ('91-'94)	8 7 7 6 6		
 Meg Young ('98-'01) Marybeth Daucher ('82-'85) Elea Crockett ('04-'07) Missy Mikolajczak ('88-'91) Carol O'Neal ('84-'87) 	23 16 16 16 16 16	1. Sara Larquier ('03-'06) 2. Ruby Rojas ('00-'03) 3. Heather Field ('01-'04) 4. Hannah Owings ('01-'04) 5. Jenn Wynn ('02-'05) 6. Meg Young ('98-'01) 7. Kelly Haller ('07-'08)	39 37 29 21 19 16	1. Giannina Cipollini ('09-pres.) Sara Larquier ('03-'06) 3. Hannah Owings ('01-'04) Kristen Dennis ('99-'02) 5. Elysa Calderone ('93-'96) Eileen Schmidt ('91-'94) Donna Thompson ('90-'93)	8 7 7 6 6 6		
 Meg Young ('98-'01) Marybeth Daucher ('82-'85) Elea Crockett ('04-'07) Missy Mikolajczak ('88-'91) Carol O'Neal ('84-'87) Jessica Taylor ('03-'06) Sara Larquier ('03-'06) Heather Field ('01-'04) 	23 16 16 16 16 15 15	 Sara Larquier ('03-'06) Ruby Rojas ('00-'03) Heather Field ('01-'04) Hannah Owings ('01-'04) Jenn Wynn ('02-'05) Meg Young ('98-'01) Kelly Haller ('07-'08) Amy McKean ('04-'07) 	39 37 29 21 19 16 16	1. Giannina Cipollini ('09-pres.) Sara Larquier ('03-'06) 3. Hannah Owings ('01-'04) Kristen Dennis ('99-'02) 5. Elysa Calderone ('93-'96) Eileen Schmidt ('91-'94) Donna Thompson ('90-'93) 8. Jenn Wynn ('02-'05)	8 7 7 6 6 6 5		
 Meg Young ('98-'01) Marybeth Daucher ('82-'85) Elea Crockett ('04-'07) Missy Mikolajczak ('88-'91) Carol O'Neal ('84-'87) Jessica Taylor ('03-'06) Sara Larquier ('03-'06) 	23 16 16 16 16 16	1. Sara Larquier ('03-'06) 2. Ruby Rojas ('00-'03) 3. Heather Field ('01-'04) 4. Hannah Owings ('01-'04) 5. Jenn Wynn ('02-'05) 6. Meg Young ('98-'01) 7. Kelly Haller ('07-'08) Amy McKean ('04-'07) 9. Karen Breshears ('98-'00)	39 37 29 21 19 16 16	1. Giannina Cipollini ('09-pres.) Sara Larquier ('03-'06) 3. Hannah Owings ('01-'04) Kristen Dennis ('99-'02) 5. Elysa Calderone ('99-'94) Eileen Schmidt ('91-'94) Donna Thompson ('90-'93) 8. Jenn Wynn ('02-'05) Ruby Rojas ('00-'03)	8 7 7 6 6 6 5 5		
 Meg Young ('98-'01) Marybeth Daucher ('82-'85) Elea Crockett ('04-'07) Missy Mikolajczak ('88-'91) Carol O'Neal ('84-'87) Jessica Taylor ('03-'06) Sara Larquier ('03-'06) Heather Field ('01-'04) 	23 16 16 16 16 15 15	 Sara Larquier ('03-'06) Ruby Rojas ('00-'03) Heather Field ('01-'04) Hannah Owings ('01-'04) Jenn Wynn ('02-'05) Meg Young ('98-'01) Kelly Haller ('07-'08) Amy McKean ('04-'07) Karen Breshears ('98-'00) Lori Reese ('96-'99) 	39 37 29 21 19 16 16	1. Giannina Cipollini ('09-pres.) Sara Larquier ('03-'06) 3. Hannah Owings ('01-'04) Kristen Dennis ('99-'02) 5. Elysa Calderone ('93-'96) Eileen Schmidt ('91-'94) Donna Thompson ('90-'93) 8. Jenn Wynn ('02-'05)	8 7 7 6 6 6 5		
 Meg Young ('98-'01) Marybeth Daucher ('82-'85) Elea Crockett ('04-'07) Missy Mikolajczak ('88-'91) Carol O'Neal ('84-'87) Jessica Taylor ('03-'06) Sara Larquier ('03-'06) Heather Field ('01-'04) Eileen Schmidt ('91-'94) Five Players Tied Doubles	23 16 16 16 16 15 15 15	1. Sara Larquier ('03-'06) 2. Ruby Rojas ('00-'03) 3. Heather Field ('01-'04) 4. Hannah Owings ('01-'04) 5. Jenn Wynn ('02-'05) 6. Meg Young ('98-'01) 7. Kelly Haller ('07-'08) Amy McKean ('04-'07) 9. Karen Breshears ('98-'00) 10. Lori Reese ('96-'99) At-Bats	39 37 29 21 19 16 16 14 13	1. Giannina Cipollini ('09-pres.) Sara Larquier ('03-'06) 3. Hannah Owings ('01-'04) Kristen Dennis ('99-'02) 5. Elysa Calderone ('99-'94) Eileen Schmidt ('91-'94) Donna Thompson ('90-'93) 8. Jenn Wynn ('02-'05) Ruby Rojas ('00-'03)	8 7 7 6 6 6 5 5		
 Meg Young ('98-'01) Marybeth Daucher ('82-'85) Elea Crockett ('04-'07) Missy Mikolajczak ('88-'91) Carol O'Neal ('84-'87) Jessica Taylor ('03-'06) Sara Larquier ('03-'06) Heather Field ('01-'04) Eileen Schmidt ('91-'94) Five Players Tied Doubles Kristen Dennis ('99-'02) 	23 16 16 16 16 15 15 15 13	1. Sara Larquier ('03-'06) 2. Ruby Rojas ('00-'03) 3. Heather Field ('01-'04) 4. Hannah Owings ('01-'04) 5. Jenn Wynn ('02-'05) 6. Meg Young ('98-'01) 7. Kelly Haller ('07-'08)	39 37 29 21 19 16 16 14 13	1. Giannina Cipollini ('09-pres.) Sara Larquier ('03-'06) 3. Hannah Owings ('01-'04) Kristen Dennis ('99-'02) 5. Elysa Calderone ('93-'96) Eileen Schmidt ('91-'94) Donna Thompson ('90-'93) 8. Jenn Wynn ('02-'05) Ruby Rojas ('00-'03) Kelly Ritch ('94-'95)	8 7 7 6 6 6 5 5		
 Meg Young ('98-'01) Marybeth Daucher ('82-'85) Elea Crockett ('04-'07) Missy Mikolajczak ('88-'91) Carol O'Neal ('84-'87) Jessica Taylor ('03-'06) Sara Larquier ('03-'06) Heather Field ('01-'04) Eileen Schmidt ('91-'94) Five Players Tied Doubles Kristen Dennis ('99-'02) Sara Larquier ('03-'06) 	23 16 16 16 16 15 15 15 13	1. Sara Larquier ('03-'06) 2. Ruby Rojas ('00-'03) 3. Heather Field ('01-'04) 4. Hannah Owings ('01-'04) 5. Jenn Wynn ('02-'05) 6. Meg Young ('98-'01) 7. Kelly Haller ('07-'08)	39 37 29 21 19 16 16 14 13	1. Giannina Cipollini ('09-pres.) Sara Larquier ('03-'06) 3. Hannah Owings ('01-'04) Kristen Dennis ('99-'02) 5. Elysa Calderone ('93-'96) Eileen Schmidt ('91-'94) Donna Thompson ('90-'93) 8. Jenn Wynn ('02-'05) Ruby Rojas ('00-'03) Kelly Ritch ('94-'95)	8 7 7 6 6 6 5 5 5		
 Meg Young ('98-'01) Marybeth Daucher ('82-'85) Elea Crockett ('04-'07) Missy Mikolajczak ('88-'91) Carol O'Neal ('84-'87) Jessica Taylor ('03-'06) Sara Larquier ('03-'06) Heather Field ('01-'04) Eileen Schmidt ('91-'94) Five Players Tied Doubles Kristen Dennis ('99-'02) Sara Larquier ('03-'06) Meg Young ('98-'01) 	23 16 16 16 16 15 15 15 13	1. Sara Larquier ('03-'06) 2. Ruby Rojas ('00-'03) 3. Heather Field ('01-'04) 4. Hannah Owings ('01-'04) 5. Jenn Wynn ('02-'05) 6. Meg Young ('98-'01) 7. Kelly Haller ('07-'08) Amy McKean ('04-'07) 9. Karen Breshears ('98-'00) 10. Lori Reese ('96-'99) At-Bats 1. Meg Young ('98-'01) 2. Sara Larquier ('03-'06) 3. Heather Field ('01-'04)	39 37 29 21 19 16 16 14 13 881 751 742	1. Giannina Cipollini ('09-pres.) Sara Larquier ('03-'06) 3. Hannah Owings ('01-'04) Kristen Dennis ('99-'02) 5. Elysa Calderone ('93-'96) Eileen Schmidt ('91-'94) Donna Thompson ('90-'93) 8. Jenn Wynn ('02-'05) Ruby Rojas ('00-'03) Kelly Ritch ('94-'95) Hit By Pitch 1. Sarah Tacke ('07-'10)	8 7 7 6 6 6 5 5 5 5		
 Meg Young ('98-'01) Marybeth Daucher ('82-'85) Elea Crockett ('04-'07) Missy Mikolajczak ('88-'91) Carol O'Neal ('84-'87) Jessica Taylor ('03-'06) Sara Larquier ('03-'06) Heather Field ('01-'04) Eileen Schmidt ('91-'94) Five Players Tied Doubles Kristen Dennis ('99-'02) Sara Larquier ('03-'06) Meg Young ('98-'01) Ruby Rojas ('00-'03) 	23 16 16 16 16 15 15 15 13 58 55 51 50	1. Sara Larquier ('03-'06) 2. Ruby Rojas ('00-'03) 3. Heather Field ('01-'04) 4. Hannah Owings ('01-'04) 5. Jenn Wynn ('02-'05) 6. Meg Young ('98-'01) 7. Kelly Haller ('07-'08)	39 37 29 21 19 16 16 14 13 881 751 742 726	1. Giannina Cipollini ('09-pres.) Sara Larquier ('03-'06) 3. Hannah Owings ('01-'04) Kristen Dennis ('99-'02) 5. Elysa Calderone ('93-'96) Eileen Schmidt ('91-'94) Donna Thompson ('90-'93) 8. Jenn Wynn ('02-'05) Ruby Rojas ('00-'03) Kelly Ritch ('94-'95) Hit By Pitch 1. Sarah Tacke ('07-'10) 2. Ruby Rojas ('00-'03)	8 7 7 6 6 6 5 5 5 5		
 Meg Young ('98-'01) Marybeth Daucher ('82-'85) Elea Crockett ('04-'07) Missy Mikolajczak ('88-'91) Carol O'Neal ('84-'87) Jessica Taylor ('03-'06) Sara Larquier ('03-'06) Heather Field ('01-'04) Eileen Schmidt ('91-'94) Five Players Tied Doubles Kristen Dennis ('99-'02) Sara Larquier ('03-'06) Meg Young ('98-'01) Ruby Rojas ('00-'03) Heather Field ('01-'04) 	23 16 16 16 16 15 15 15 13 58 55 51 50 48	1. Sara Larquier ('03-'06) 2. Ruby Rojas ('00-'03) 3. Heather Field ('01-'04) 4. Hannah Owings ('01-'04) 5. Jenn Wynn ('02-'05) 6. Meg Young ('98-'01) 7. Kelly Haller ('07-'08) Amy McKean ('04-'07) 9. Karen Breshears ('98-'00) 10. Lori Reese ('96-'99) At-Bats 1. Meg Young ('98-'01) 2. Sara Larquier ('03-'06) 3. Heather Field ('01-'04) 4. Ruby Rojas ('00-'03) 5. Kristen Dennis ('99-'02)	39 37 29 21 19 16 16 14 13 881 751 742 726 703	1. Giannina Cipollini ('09-pres.) Sara Larquier ('03-'06) 3. Hannah Owings ('01-'04) Kristen Dennis ('99-'02) 5. Elysa Calderone ('93-'96) Eileen Schmidt ('91-'94) Donna Thompson ('90-'93) 8. Jenn Wynn ('02-'05) Ruby Rojas ('00-'03) Kelly Ritch ('94-'95) Hit By Pitch 1. Sarah Tacke ('07-'10) 2. Ruby Rojas ('00-'03) 3. Brooke Sorber ('04-'07)	8 7 7 6 6 6 5 5 5 5 37 24 23		
 Meg Young ('98-'01) Marybeth Daucher ('82-'85) Elea Crockett ('04-'07) Missy Mikolajczak ('88-'91) Carol O'Neal ('84-'87) Jessica Taylor ('03-'06) Sara Larquier ('03-'06) Heather Field ('01-'04) Eileen Schmidt ('91-'94) Five Players Tied Kristen Dennis ('99-'02) Sara Larquier ('03-'06) Meg Young ('98-'01) Ruby Rojas ('00-'03) Heather Field ('01-'04) Jenn Wynn ('02-'05) 	23 16 16 16 15 15 15 13 58 55 51 50 48 45	1. Sara Larquier ('03-'06) 2. Ruby Rojas ('00-'03) 3. Heather Field ('01-'04) 4. Hannah Owings ('01-'04) 5. Jenn Wynn ('02-'05) 6. Meg Young ('98-'01) 7. Kelly Haller ('07-'08) Amy McKean ('04-'07) 9. Karen Breshears ('98-'00) 10. Lori Reese ('96-'99) At-Bats 1. Meg Young ('98-'01) 2. Sara Larquier ('03-'06) 3. Heather Field ('01-'04) 4. Ruby Rojas ('00-'03) 5. Kristen Dennis ('99-'02) 6. Jessica Taylor ('03-'06)	39 37 29 21 19 16 16 14 13 881 751 742 726 703 684	1. Giannina Cipollini ('09-pres.) Sara Larquier ('03-'06) 3. Hannah Owings ('01-'04) Kristen Dennis ('99-'02) 5. Elysa Calderone ('93-'96) Eileen Schmidt ('91-'94) Donna Thompson ('90-'93) 8. Jenn Wynn ('02-'05) Ruby Rojas ('00-'03) Kelly Ritch ('94-'95) Hit By Pitch 1. Sarah Tacke ('07-'10) 2. Ruby Rojas ('00-'03) 3. Brooke Sorber ('04-'07) Eileen Schmidt ('91-'94)	8 7 7 6 6 6 5 5 5 5 5 5 24 23 23		
 Meg Young ('98-'01) Marybeth Daucher ('82-'85) Elea Crockett ('04-'07) Missy Mikolajczak ('88-'91) Carol O'Neal ('84-'87) Jessica Taylor ('03-'06) Sara Larquier ('03-'06) Heather Field ('01-'04) Eileen Schmidt ('91-'94) Five Players Tied Kristen Dennis ('99-'02) Sara Larquier ('03-'06) Meg Young ('98-'01) Ruby Rojas ('00-'03) Heather Field ('01-'04) Jenn Wynn ('02-'05) Lori Reese ('96-'99) 	23 16 16 16 15 15 15 13 58 55 51 50 48 45 40	1. Sara Larquier ('03-'06) 2. Ruby Rojas ('00-'03) 3. Heather Field ('01-'04) 4. Hannah Owings ('01-'04) 5. Jenn Wynn ('02-'05) 6. Meg Young ('98-'01) 7. Kelly Haller ('07-'08) Amy McKean ('04-'07) 9. Karen Breshears ('98-'00) 10. Lori Reese ('96-'99) At-Bats 1. Meg Young ('98-'01) 2. Sara Larquier ('03-'06) 3. Heather Field ('01-'04) 4. Ruby Rojas ('00-'03) 5. Kristen Dennis ('99-'02) 6. Jessica Taylor ('03-'06) 7. Elea Crockett ('04-'07)	39 37 29 21 19 16 16 14 13 881 751 742 726 703 684 667	1. Giannina Cipollini ('09-pres.) Sara Larquier ('03-'06) 3. Hannah Owings ('01-'04) Kristen Dennis ('99-'02) 5. Elysa Calderone ('93-'96) Eileen Schmidt ('91-'94) Donna Thompson ('90-'93) 8. Jenn Wynn ('02-'05) Ruby Rojas ('00-'03) Kelly Ritch ('94-'95) Hit By Pitch 1. Sarah Tacke ('07-'10) 2. Ruby Rojas ('00-'03) 3. Brooke Sorber ('04-'07) Eileen Schmidt ('91-'94) 5. Jessica Taylor ('03-'06) 6. Sara Larquier ('03-'06) 7. Jenn Wynn ('02-'05)	8 7 7 6 6 6 5 5 5 5 5 37 24 23 23 16 15 12		
 Meg Young ('98-'01) Marybeth Daucher ('82-'85) Elea Crockett ('04-'07) Missy Mikolajczak ('88-'91) Carol O'Neal ('84-'87) Jessica Taylor ('03-'06) Sara Larquier ('03-'06) Heather Field ('01-'04) Eileen Schmidt ('91-'94) Five Players Tied Kristen Dennis ('99-'02) Sara Larquier ('03-'06) Meg Young ('98-'01) Ruby Rojas ('00-'03) Heather Field ('01-'04) Jenn Wynn ('02-'05) Lori Reese ('96-'99) Beth Crimi ('95-'98) 	23 16 16 16 15 15 15 13 58 55 51 50 48 45 40 39	1. Sara Larquier ('03-'06) 2. Ruby Rojas ('00-'03) 3. Heather Field ('01-'04) 4. Hannah Owings ('01-'04) 5. Jenn Wynn ('02-'05) 6. Meg Young ('98-'01) 7. Kelly Haller ('07-'08) Amy McKean ('04-'07) 9. Karen Breshears ('98-'00) 10. Lori Reese ('96-'99) At-Bats 1. Meg Young ('98-'01) 2. Sara Larquier ('03-'06) 3. Heather Field ('01-'04) 4. Ruby Rojas ('00-'03) 5. Kristen Dennis ('99-'02) 6. Jessica Taylor ('03-'06) 7. Elea Crockett ('04-'07) 8. Hannah Owings ('01-'04)	39 37 29 21 19 16 16 14 13 881 751 742 726 703 684 667 658	1. Giannina Cipollini ('09-pres.) Sara Larquier ('03-'06) 3. Hannah Owings ('01-'04) Kristen Dennis ('99-'02) 5. Elysa Calderone ('93-'96) Eileen Schmidt ('91-'94) Donna Thompson ('90-'93) 8. Jenn Wynn ('02-'05) Ruby Rojas ('00-'03) Kelly Ritch ('94-'95) Hit By Pitch 1. Sarah Tacke ('07-'10) 2. Ruby Rojas ('00-'03) 3. Brooke Sorber ('04-'07) Eileen Schmidt ('91-'94) 5. Jessica Taylor ('03-'06) 6. Sara Larquier ('03-'06) 7. Jenn Wynn ('02-'05) Heather Field ('01-'04)	8 7 7 6 6 6 5 5 5 5 5 37 24 23 23 16 15 12 12		
1. Meg Young ('98-'01) 2. Marybeth Daucher ('82-'85) 3. Elea Crockett ('04-'07) Missy Mikolajczak ('88-'91) Carol O'Neal ('84-'87) Jessica Taylor ('03-'06) 7. Sara Larquier ('03-'06) Heather Field ('01-'04) Eileen Schmidt ('91-'94) 10. Five Players Tied Doubles 1. Kristen Dennis ('99-'02) 2. Sara Larquier ('03-'06) 3. Meg Young ('98-'01) 4. Ruby Rojas ('00-'03) 5. Heather Field ('01-'04) 6. Jenn Wynn ('02-'05) 7. Lori Reese ('96-'99) 8. Beth Crimi ('95-'98) 9. Jamie Hahn ('93-'96)	23 16 16 16 15 15 15 13 58 55 51 50 48 45 40	1. Sara Larquier ('03-'06) 2. Ruby Rojas ('00-'03) 3. Heather Field ('01-'04) 4. Hannah Owings ('01-'04) 5. Jenn Wynn ('02-'05) 6. Meg Young ('98-'01) 7. Kelly Haller ('07-'08) Amy McKean ('04-'07) 9. Karen Breshears ('98-'00) 10. Lori Reese ('96-'99) At-Bats 1. Meg Young ('98-'01) 2. Sara Larquier ('03-'06) 3. Heather Field ('01-'04) 4. Ruby Rojas ('00-'03) 5. Kristen Dennis ('99-'02) 6. Jessica Taylor ('03-'06) 7. Elea Crockett ('04-'07)	39 37 29 21 19 16 16 14 13 881 751 742 726 703 684 667	1. Giannina Cipollini ('09-pres.) Sara Larquier ('03-'06) 3. Hannah Owings ('01-'04) Kristen Dennis ('99-'02) 5. Elysa Calderone ('99-'96) Eileen Schmidt ('91-'94) Donna Thompson ('90-'93) 8. Jenn Wynn ('02-'05) Ruby Rojas ('00-'03) Kelly Ritch ('94-'95) Hit By Pitch 1. Sarah Tacke ('07-'10) 2. Ruby Rojas ('00-'03) 3. Brooke Sorber ('04-'07) Eileen Schmidt ('91-'94) 5. Jessica Taylor ('03-'06) 6. Sara Larquier ('03-'06) 7. Jenn Wynn ('02-'05) Heather Field ('01-'04) Eylsa Calderone ('93-'96)	8 7 7 6 6 6 5 5 5 5 5 5 37 24 23 23 16 15 12 12		
1. Meg Young ('98-'01) 2. Marybeth Daucher ('82-'85) 3. Elea Crockett ('04-'07) Missy Mikolajczak ('88-'91) Carol O'Neal ('84-'87) Jessica Taylor ('03-'06) 7. Sara Larquier ('03-'06) Heather Field ('01-'04) Eileen Schmidt ('91-'94) 10. Five Players Tied Doubles 1. Kristen Dennis ('99-'02) 2. Sara Larquier ('03-'06) 3. Meg Young ('98-'01) 4. Ruby Rojas ('00-'03) 5. Heather Field ('01-'04) 6. Jenn Wynn ('02-'05) 7. Lori Reese ('96-'99) 8. Beth Crimi ('95-'98) 9. Jamie Hahn ('93-'96) 10. Hannah Owings ('01-'04)	23 16 16 16 15 15 15 13 58 55 51 50 48 45 40 39 38	1. Sara Larquier ('03-'06) 2. Ruby Rojas ('00-'03) 3. Heather Field ('01-'04) 4. Hannah Owings ('01-'04) 5. Jenn Wynn ('02-'05) 6. Meg Young ('98-'01) 7. Kelly Haller ('07-'08) Amy McKean ('04-'07) 9. Karen Breshears ('98-'00) 10. Lori Reese ('96-'99) At-Bats 1. Meg Young ('98-'01) 2. Sara Larquier ('03-'06) 3. Heather Field ('01-'04) 4. Ruby Rojas ('00-'03) 5. Kristen Dennis ('99-'02) 6. Jessica Taylor ('03-'06) 7. Elea Crockett ('04-'07) 8. Hannah Owings ('01-'04) 9. Lori Reese ('96-'99) 10. Corinne Good ('97-'00)	39 37 29 21 19 16 16 14 13 881 751 742 726 703 684 667 658 619	1. Giannina Cipollini ('09-pres.) Sara Larquier ('03-'06) 3. Hannah Owings ('01-'04) Kristen Dennis ('99-'02) 5. Elysa Calderone ('93-'96) Eileen Schmidt ('91-'94) Donna Thompson ('90-'93) 8. Jenn Wynn ('02-'05) Ruby Rojas ('00-'03) Kelly Ritch ('94-'95) Hit By Pitch 1. Sarah Tacke ('07-'10) 2. Ruby Rojas ('00-'03) 3. Brooke Sorber ('04-'07) Eileen Schmidt ('91-'94) 5. Jessica Taylor ('03-'06) 6. Sara Larquier ('03-'06) 7. Jenn Wynn ('02-'05) Heather Field ('01-'04) Eylsa Calderone ('93-'96) Lindsey Preuss ('05-'08)	8 7 7 6 6 6 5 5 5 5 5 37 24 23 23 16 15 12 12		
1. Meg Young ('98-'01) 2. Marybeth Daucher ('82-'85) 3. Elea Crockett ('04-'07) Missy Mikolajczak ('88-'91) Carol O'Neal ('84-'87) Jessica Taylor ('03-'06) 7. Sara Larquier ('03-'06) Heather Field ('01-'04) Eileen Schmidt ('91-'94) 10. Five Players Tied Doubles 1. Kristen Dennis ('99-'02) 2. Sara Larquier ('03-'06) 3. Meg Young ('98-'01) 4. Ruby Rojas ('00-'03) 5. Heather Field ('01-'04) 6. Jenn Wynn ('02-'05) 7. Lori Reese ('96-'99) 8. Beth Crimi ('95-'98) 9. Jamie Hahn ('93-'96) 10. Hannah Owings ('01-'04) Extra Base Hits	23 16 16 16 15 15 15 15 13 58 55 51 50 48 45 40 39 38 30	1. Sara Larquier ('03-'06) 2. Ruby Rojas ('00-'03) 3. Heather Field ('01-'04) 4. Hannah Owings ('01-'04) 5. Jenn Wynn ('02-'05) 6. Meg Young ('98-'01) 7. Kelly Haller ('07-'08) Amy McKean ('04-'07) 9. Karen Breshears ('98-'00) 10. Lori Reese ('96-'99) At-Bats 1. Meg Young ('98-'01) 2. Sara Larquier ('03-'06) 3. Heather Field ('01-'04) 4. Ruby Rojas ('00-'03) 5. Kristen Dennis ('99-'02) 6. Jessica Taylor ('03-'06) 7. Elea Crockett ('04-'07) 8. Hannah Owings ('01-'04) 9. Lori Reese ('96-'99) 10. Corinne Good ('97-'00) Total Bases 1. Sara Larquier ('03-'06)	39 37 29 21 19 16 16 14 13 881 751 742 726 703 684 667 658 619 596	1. Giannina Cipollini ('09-pres.) Sara Larquier ('03-'06) 3. Hannah Owings ('01-'04) Kristen Dennis ('99-'02) 5. Elysa Calderone ('93-'96) Eileen Schmidt ('91-'94) Donna Thompson ('90-'93) 8. Jenn Wynn ('02-'05) Ruby Rojas ('00-'03) Kelly Ritch ('94-'95) Hit By Pitch 1. Sarah Tacke ('07-'10) 2. Ruby Rojas ('00-'03) 3. Brooke Sorber ('04-'07) Eileen Schmidt ('91-'94) 5. Jessica Taylor ('03-'06) 6. Sara Larquier ('03-'06) 7. Jenn Wynn ('02-'05) Heather Field ('01-'04) Eylsa Calderone ('93-'96) Lindsey Preuss ('05-'08) On Base Percentage	8 7 7 6 6 6 5 5 5 5 5 37 24 23 23 16 15 12 12 12		
 Meg Young ('98-'01) Marybeth Daucher ('82-'85) Elea Crockett ('04-'07) Missy Mikolajczak ('88-'91) Carol O'Neal ('84-'87) Jessica Taylor ('03-'06) Sara Larquier ('03-'06) Heather Field ('01-'04) Eileen Schmidt ('91-'94) Five Players Tied Kristen Dennis ('99-'02) Sara Larquier ('03-'06) Meg Young ('98-'01) Ruby Rojas ('00-'03) Heather Field ('01-'04) Jenn Wynn ('02-'05) Lori Reese ('96-'99) Beth Crimi ('93-'96) Hannah Owings ('01-'04) Extra Base Hits Sara Larquier ('03-'06) 	23 16 16 16 15 15 15 15 15 15 15 48 45 40 39 38 30	1. Sara Larquier ('03-'06) 2. Ruby Rojas ('00-'03) 3. Heather Field ('01-'04) 4. Hannah Owings ('01-'04) 5. Jenn Wynn ('02-'05) 6. Meg Young ('98-'01) 7. Kelly Haller ('07-'08) Amy McKean ('04-'07) 9. Karen Breshears ('98-'00) 10. Lori Reese ('96-'99) At-Bats 1. Meg Young ('98-'01) 2. Sara Larquier ('03-'06) 3. Heather Field ('01-'04) 4. Ruby Rojas ('00-'03) 5. Kristen Dennis ('99-'02) 6. Jessica Taylor ('03-'06) 7. Elea Crockett ('04-'07) 8. Hannah Owings ('01-'04) 9. Lori Reese ('96-'99) 10. Corinne Good ('97-'00)	39 37 29 21 19 16 16 14 13 881 751 742 726 703 684 667 658 619 596	1. Giannina Cipollini ('09-pres.) Sara Larquier ('03-'06) 3. Hannah Owings ('01-'04) Kristen Dennis ('99-'02) 5. Elysa Calderone ('93-'96) Eileen Schmidt ('91-'94) Donna Thompson ('90-'93) 8. Jenn Wynn ('02-'05) Ruby Rojas ('00-'03) Kelly Ritch ('94-'95) Hit By Pitch 1. Sarah Tacke ('07-'10) 2. Ruby Rojas ('00-'03) 3. Brooke Sorber ('04-'07) Eileen Schmidt ('91-'94) 5. Jessica Taylor ('03-'06) 6. Sara Larquier ('03-'06) 7. Jenn Wynn ('02-'05) Heather Field ('01-'04) Eylsa Calderone ('93-'96) Lindsey Preuss ('05-'08) On Base Percentage 1. Kelly Haller ('07-'08)	8 7 7 6 6 6 5 5 5 5 5 37 24 23 23 16 15 12 12 12 11		
1. Meg Young ('98-'01) 2. Marybeth Daucher ('82-'85) 3. Elea Crockett ('04-'07) Missy Mikolajczak ('88-'91) Carol O'Neal ('84-'87) Jessica Taylor ('03-'06) 7. Sara Larquier ('03-'06) Heather Field ('01-'04) Eileen Schmidt ('91-'94) 10. Five Players Tied Doubles 1. Kristen Dennis ('99-'02) 2. Sara Larquier ('03-'06) 3. Meg Young ('98-'01) 4. Ruby Rojas ('00-'03) 5. Heather Field ('01-'04) 6. Jenn Wynn ('02-'05) 7. Lori Reese ('96-'99) 8. Beth Crimi ('95-'98) 9. Jamie Hahn ('93-'96) 10. Hannah Owings ('01-'04) Extra Base Hits 1. Sara Larquier ('03-'06) 2. Kristen Dennis ('99-'02)	23 16 16 16 15 15 15 15 15 15 15 58 55 51 50 48 45 40 39 38 30	1. Sara Larquier ('03-'06) 2. Ruby Rojas ('00-'03) 3. Heather Field ('01-'04) 4. Hannah Owings ('01-'04) 5. Jenn Wynn ('02-'05) 6. Meg Young ('98-'01) 7. Kelly Haller ('07-'08) Amy McKean ('04-'07) 9. Karen Breshears ('98-'00) 10. Lori Reese ('96-'99) At-Bats 1. Meg Young ('98-'01) 2. Sara Larquier ('03-'06) 3. Heather Field ('01-'04) 4. Ruby Rojas ('00-'03) 5. Kristen Dennis ('99-'02) 6. Jessica Taylor ('03-'06) 7. Elea Crockett ('04-'07) 8. Hannah Owings ('01-'04) 9. Lori Reese ('96-'99) 10. Corinne Good ('97-'00) Total Bases 1. Sara Larquier ('03-'06)	39 37 29 21 19 16 16 14 13 881 751 742 726 703 684 667 658 619 596	1. Giannina Cipollini ('09-pres.) Sara Larquier ('03-'06) 3. Hannah Owings ('01-'04) Kristen Dennis ('99-'02) 5. Elysa Calderone ('93-'96) Eileen Schmidt ('91-'94) Donna Thompson ('90-'93) 8. Jenn Wynn ('02-'05) Ruby Rojas ('00-'03) Kelly Ritch ('94-'95) Hit By Pitch 1. Sarah Tacke ('07-'10) 2. Ruby Rojas ('00-'03) 3. Brooke Sorber ('04-'07) Eileen Schmidt ('91-'94) 5. Jessica Taylor ('03-'06) 6. Sara Larquier ('03-'06) 7. Jenn Wynn ('02-'05) Heather Field ('01-'04) Eylsa Calderone ('93-'96) Lindsey Preuss ('05-'08) On Base Percentage 1. Kelly Haller ('07-'08) 2. Kristen Dennis ('99-'02)	8 7 7 6 6 6 6 5 5 5 5 5 5 37 24 23 23 16 15 12 12 12 11		
1. Meg Young ('98-'01) 2. Marybeth Daucher ('82-'85) 3. Elea Crockett ('04-'07) Missy Mikolajczak ('88-'91) Carol O'Neal ('84-'87) Jessica Taylor ('03-'06) 7. Sara Larquier ('03-'06) Heather Field ('01-'04) Eileen Schmidt ('91-'94) 10. Five Players Tied Doubles 1. Kristen Dennis ('99-'02) 2. Sara Larquier ('03-'06) 3. Meg Young ('98-'01) 4. Ruby Rojas ('00-'03) 5. Heather Field ('01-'04) 6. Jenn Wynn ('02-'05) 7. Lori Reese ('96-'99) 8. Beth Crimi ('95-'98) 9. Jamie Hahn ('93-'96) 10. Hannah Owings ('01-'04) Extra Base Hits 1. Sara Larquier ('03-'06) 2. Kristen Dennis ('99-'02) 3. Heather Field ('01-'04)	23 16 16 16 15 15 15 13 58 55 51 50 48 45 40 39 38 30	1. Sara Larquier ('03-'06) 2. Ruby Rojas ('00-'03) 3. Heather Field ('01-'04) 4. Hannah Owings ('01-'04) 5. Jenn Wynn ('02-'05) 6. Meg Young ('98-'01) 7. Kelly Haller ('07-'08) Amy McKean ('04-'07) 9. Karen Breshears ('98-'00) 10. Lori Reese ('96-'99) At-Bats 1. Meg Young ('98-'01) 2. Sara Larquier ('03-'06) 3. Heather Field ('01-'04) 4. Ruby Rojas ('00-'03) 5. Kristen Dennis ('99-'02) 6. Jessica Taylor ('03-'06) 7. Elea Crockett ('04-'07) 8. Hannah Owings ('01-'04) 9. Lori Reese ('96-'99) 10. Corinne Good ('97-'00) Total Bases 1. Sara Larquier ('03-'06) 2. Kristen Dennis ('99-'02)	39 37 29 21 19 16 16 14 13 881 751 742 726 703 684 667 658 619 596	1. Giannina Cipollini ('09-pres.) Sara Larquier ('03-'06) 3. Hannah Owings ('01-'04) Kristen Dennis ('99-'02) 5. Elysa Calderone ('99-'96) Eileen Schmidt ('91-'94) Donna Thompson ('90-'93) 8. Jenn Wynn ('02-'05) Ruby Rojas ('00-'03) Kelly Ritch ('94-'95) Hit By Pitch 1. Sarah Tacke ('07-'10) 2. Ruby Rojas ('00-'03) 3. Brooke Sorber ('04-'07) Eileen Schmidt ('91-'94) 5. Jessica Taylor ('03-'06) 6. Sara Larquier ('03-'06) 7. Jenn Wynn ('02-'05) Heather Field ('01-'04) Eylsa Calderone ('93-'96) Lindsey Preuss ('05-'08) On Base Percentage 1. Kelly Haller ('07-'08) 2. Kristen Dennis ('99-'02) 3. Heather Field ('01-'04)	8 7 7 6 6 6 5 5 5 5 5 5 5 5 16 15 12 12 12 11 473 469 .441		
1. Meg Young ('98-'01) 2. Marybeth Daucher ('82-'85) 3. Elea Crockett ('04-'07) Missy Mikolajczak ('88-'91) Carol O'Neal ('84-'87) Jessica Taylor ('03-'06) 7. Sara Larquier ('03-'06) Heather Field ('01-'04) Eileen Schmidt ('91-'94) 10. Five Players Tied Doubles 1. Kristen Dennis ('99-'02) 2. Sara Larquier ('03-'06) 3. Meg Young ('98-'01) 4. Ruby Rojas ('00-'03) 5. Heather Field ('01-'04) 6. Jenn Wynn ('02-'05) 7. Lori Reese ('96-'99) 8. Beth Crimi ('95-'98) 9. Jamie Hahn ('93-'96) 10. Hannah Owings ('01-'04) Extra Base Hits 1. Sara Larquier ('03-'06) 2. Kristen Dennis ('99-'02) 3. Heather Field ('01-'04) 4. Meg Young ('98-'01)	23 16 16 16 15 15 15 13 58 55 51 50 48 45 40 39 38 30	1. Sara Larquier ('03-'06) 2. Ruby Rojas ('00-'03) 3. Heather Field ('01-'04) 4. Hannah Owings ('01-'04) 5. Jenn Wynn ('02-'05) 6. Meg Young ('98-'01) 7. Kelly Haller ('07-'08) Amy McKean ('04-'07) 9. Karen Breshears ('98-'00) 10. Lori Reese ('96-'99) At-Bats 1. Meg Young ('98-'01) 2. Sara Larquier ('03-'06) 3. Heather Field ('01-'04) 4. Ruby Rojas ('00-'03) 5. Kristen Dennis ('99-'02) 6. Jessica Taylor ('03-'06) 7. Elea Crockett ('04-'07) 8. Hannah Owings ('01-'04) 9. Lori Reese ('96-'99) 10. Corinne Good ('97-'00) Total Bases 1. Sara Larquier ('03-'06) 2. Kristen Dennis ('99-'02) 3. Meg Young ('98-'01)	39 37 29 21 19 16 16 14 13 881 751 742 726 703 684 667 658 619 596	1. Giannina Cipollini ('09-pres.) Sara Larquier ('03-'06) 3. Hannah Owings ('01-'04) Kristen Dennis ('99-'02) 5. Elysa Calderone ('99-'96) Eileen Schmidt ('91-'94) Donna Thompson ('90-'93) 8. Jenn Wynn ('02-'05) Ruby Rojas ('00-'03) Kelly Ritch ('94-'95) Hit By Pitch 1. Sarah Tacke ('07-'10) 2. Ruby Rojas ('00-'03) 3. Brooke Sorber ('04-'07) Eileen Schmidt ('91-'94) 5. Jessica Taylor ('03-'06) 6. Sara Larquier ('03-'06) 6. Sara Larquier ('03-'06) 7. Jenn Wynn ('02-'05) Heather Field ('01-'04) Eylsa Calderone ('93-'96) Lindsey Preuss ('05-'08) On Base Percentage 1. Kelly Haller ('07-'08) 2. Kristen Dennis ('99-'02) 3. Heather Field ('01-'04) 4. Eileen Schmidt ('91-'94)	8 7 7 6 6 6 5 5 5 5 5 5 5 5 12 12 12 11 473 469 441 403		
1. Meg Young ('98-'01) 2. Marybeth Daucher ('82-'85) 3. Elea Crockett ('04-'07) Missy Mikolajczak ('88-'91) Carol O'Neal ('84-'87) Jessica Taylor ('03-'06) 7. Sara Larquier ('03-'06) Heather Field ('01-'04) Eileen Schmidt ('91-'94) 10. Five Players Tied Doubles 1. Kristen Dennis ('99-'02) 2. Sara Larquier ('03-'06) 3. Meg Young ('98-'01) 4. Ruby Rojas ('00-'03) 5. Heather Field ('01-'04) 6. Jenn Wynn ('02-'05) 7. Lori Reese ('96-'99) 8. Beth Crimi ('95-'98) 9. Jamie Hahn ('93-'96) 10. Hannah Owings ('01-'04) Extra Base Hits 1. Sara Larquier ('03-'06) 2. Kristen Dennis ('99-'02) 3. Heather Field ('01-'04) 4. Meg Young ('98-'01) 5. Ruby Rojas ('00-'03)	23 16 16 16 16 15 15 13 58 55 51 50 48 45 40 39 38 30	1. Sara Larquier ('03-'06) 2. Ruby Rojas ('00-'03) 3. Heather Field ('01-'04) 4. Hannah Owings ('01-'04) 5. Jenn Wynn ('02-'05) 6. Meg Young ('98-'01) 7. Kelly Haller ('07-'08) Amy McKean ('04-'07) 9. Karen Breshears ('98-'00) 10. Lori Reese ('96-'99) At-Bats 1. Meg Young ('98-'01) 2. Sara Larquier ('03-'06) 3. Heather Field ('01-'04) 4. Ruby Rojas ('00-'03) 5. Kristen Dennis ('99-'02) 6. Jessica Taylor ('03-'06) 7. Elea Crockett ('04-'07) 8. Hannah Owings ('01-'04) 9. Lori Reese ('96-'99) 10. Corinne Good ('97-'00) Total Bases 1. Sara Larquier ('03-'06) 2. Kristen Dennis ('99-'02) 3. Meg Young ('98-'01) 4. Heather Field ('01-'04) 5. Ruby Rojas ('00-'03) 6. Jessica Taylor ('03-'06)	39 37 29 21 19 16 16 14 13 881 751 742 726 703 684 667 658 619 596	1. Giannina Cipollini ('09-pres.) Sara Larquier ('03-'06) 3. Hannah Owings ('01-'04) Kristen Dennis ('99-'02) 5. Elysa Calderone ('93-'96) Eileen Schmidt ('91-'94) Donna Thompson ('90-'93) 8. Jenn Wynn ('02-'05) Ruby Rojas ('00-'03) Kelly Ritch ('94-'95) Hit By Pitch 1. Sarah Tacke ('07-'10) 2. Ruby Rojas ('00-'03) 3. Brooke Sorber ('04-'07) Eileen Schmidt ('91-'94) 5. Jessica Taylor ('03-'06) 6. Sara Larquier ('03-'06) 6. Sara Larquier ('03-'06) 7. Jenn Wynn ('02-'05) Heather Field ('01-'04) Eylsa Calderone ('93-'96) Lindsey Preuss ('05-'08) On Base Percentage 1. Kelly Haller ('07-'08) 2. Kristen Dennis ('99-'02) 3. Heather Field ('01-'04) 4. Eileen Schmidt ('91-'94) 5. Ruby Rojas ('00-'03)	8 7 7 6 6 6 5 5 5 5 5 5 37 24 23 23 16 15 12 12 11 .473 .469 .441 .403 .399		
1. Meg Young ('98-'01) 2. Marybeth Daucher ('82-'85) 3. Elea Crockett ('04-'07) Missy Mikolajczak ('88-'91) Carol O'Neal ('84-'87) Jessica Taylor ('03-'06) 7. Sara Larquier ('03-'06) Heather Field ('01-'04) Eileen Schmidt ('91-'94) 10. Five Players Tied Doubles 1. Kristen Dennis ('99-'02) 2. Sara Larquier ('03-'06) 3. Meg Young ('98-'01) 4. Ruby Rojas ('00-'03) 5. Heather Field ('01-'04) 6. Jenn Wynn ('02-'05) 7. Lori Reese ('96-'99) 8. Beth Crimi ('95-'98) 9. Jamie Hahn ('93-'96) 10. Hannah Owings ('01-'04) Extra Base Hits 1. Sara Larquier ('03-'06) 2. Kristen Dennis ('99-'02) 3. Heather Field ('01-'04) 4. Meg Young ('98-'01) 5. Ruby Rojas ('00-'03) 6. Sarah Tacke ('07-'10)	23 16 16 16 15 15 15 13 58 55 51 50 48 45 40 39 38 30	1. Sara Larquier ('03-'06) 2. Ruby Rojas ('00-'03) 3. Heather Field ('01-'04) 4. Hannah Owings ('01-'04) 5. Jenn Wynn ('02-'05) 6. Meg Young ('98-'01) 7. Kelly Haller ('07-'08) Amy McKean ('04-'07) 9. Karen Breshears ('98-'00) 10. Lori Reese ('96-'99) At-Bats 1. Meg Young ('98-'01) 2. Sara Larquier ('03-'06) 3. Heather Field ('01-'04) 4. Ruby Rojas ('00-'03) 5. Kristen Dennis ('99-'02) 6. Jessica Taylor ('03-'06) 7. Elea Crockett ('04-'07) 8. Hannah Owings ('01-'04) 9. Lori Reese ('96-'99) 10. Corinne Good ('97-'00) Total Bases 1. Sara Larquier ('03-'06) 2. Kristen Dennis ('99-'02) 3. Meg Young ('98-'01) 4. Heather Field ('01-'04) 5. Ruby Rojas ('00-'03)	39 37 29 21 19 16 16 14 13 881 751 742 726 703 684 667 658 619 596	1. Giannina Cipollini ('09-pres.) Sara Larquier ('03-'06) 3. Hannah Owings ('01-'04) Kristen Dennis ('99-'02) 5. Elysa Calderone ('93-'96) Eileen Schmidt ('91-'94) Donna Thompson ('90-'93) 8. Jenn Wynn ('02-'05) Ruby Rojas ('00-'03) Kelly Ritch ('94-'95) Hit By Pitch 1. Sarah Tacke ('07-'10) 2. Ruby Rojas ('00-'03) 3. Brooke Sorber ('04-'07) Eileen Schmidt ('91-'94) 5. Jessica Taylor ('03-'06) 6. Sara Larquier ('03-'06) 7. Jenn Wynn ('02-'05) Heather Field ('01-'04) Eylsa Calderone ('93-'96) Lindsey Preuss ('05-'08) On Base Percentage 1. Kelly Haller ('07-'08) 2. Kristen Dennis ('99-'02) 3. Heather Field ('01-'04) 4. Eileen Schmidt ('91-'94) 5. Ruby Rojas ('00-'03) Gigi Grover ('80-'83)	8 7 7 6 6 6 5 5 5 5 5 5 5 5 5 5 5 5 12 12 12 11 .473 .469 .441 .403 .399 .399 .399 .399 .399 .399 .399 .399 .409 .4		
1. Meg Young ('98-'01) 2. Marybeth Daucher ('82-'85) 3. Elea Crockett ('04-'07) Missy Mikolajczak ('88-'91) Carol O'Neal ('84-'87) Jessica Taylor ('03-'06) 7. Sara Larquier ('03-'06) Heather Field ('01-'04) Eileen Schmidt ('91-'94) 10. Five Players Tied Doubles 1. Kristen Dennis ('99-'02) 2. Sara Larquier ('03-'06) 3. Meg Young ('98-'01) 4. Ruby Rojas ('00-'03) 5. Heather Field ('01-'04) 6. Jenn Wynn ('02-'05) 7. Lori Reese ('96-'99) 8. Beth Crimi ('95-'98) 9. Jamie Hahn ('93-'96) 10. Hannah Owings ('01-'04) Extra Base Hits 1. Sara Larquier ('03-'06) 2. Kristen Dennis ('99-'02) 3. Heather Field ('01-'04) 4. Meg Young ('98-'01) 5. Ruby Rojas ('00-'03) 6. Sarah Tacke ('07-'10) 7. Jenn Wynn ('02-'05)	23 16 16 16 15 15 15 15 13 58 55 51 50 48 45 40 39 38 30	1. Sara Larquier ('03-'06) 2. Ruby Rojas ('00-'03) 3. Heather Field ('01-'04) 4. Hannah Owings ('01-'04) 5. Jenn Wynn ('02-'05) 6. Meg Young ('98-'01) 7. Kelly Haller ('07-'08)	39 37 29 21 19 16 16 16 14 13 881 751 742 726 703 684 667 658 619 596	1. Giannina Cipollini ('09-pres.) Sara Larquier ('03-'06) 3. Hannah Owings ('01-'04) Kristen Dennis ('99-'02) 5. Elysa Calderone ('93-'96) Eileen Schmidt ('91-'94) Donna Thompson ('90-'93) 8. Jenn Wynn ('02-'05) Ruby Rojas ('00-'03) Kelly Ritch ('94-'95) Hit By Pitch 1. Sarah Tacke ('07-'10) 2. Ruby Rojas ('00-'03) 3. Brooke Sorber ('04-'07) Eileen Schmidt ('91-'94) 5. Jessica Taylor ('03-'06) 6. Sara Larquier ('03-'06) 6. Sara Larquier ('03-'06) 7. Jenn Wynn ('02-'05) Heather Field ('01-'04) Eylsa Calderone ('93-'96) Lindsey Preuss ('05-'08) On Base Percentage 1. Kelly Haller ('07-'08) 2. Kristen Dennis ('99-'02) 3. Heather Field ('01-'04) 4. Eileen Schmidt ('91-'94) 5. Ruby Rojas ('00-'03) Gigi Grover ('80-'83) 7. Elysa Calderone ('93-'96)	8 7 7 6 6 6 6 5 5 5 5 5 5 5 37 24 23 23 16 15 12 12 11 473 469 441 403 399 399 384		
1. Meg Young ('98-'01) 2. Marybeth Daucher ('82-'85) 3. Elea Crockett ('04-'07) Missy Mikolajczak ('88-'91) Carol O'Neal ('84-'87) Jessica Taylor ('03-'06) 7. Sara Larquier ('03-'06) Heather Field ('01-'04) Eileen Schmidt ('91-'94) 10. Five Players Tied Doubles 1. Kristen Dennis ('99-'02) 2. Sara Larquier ('03-'06) 3. Meg Young ('98-'01) 4. Ruby Rojas ('00-'03) 5. Heather Field ('01-'04) 6. Jenn Wynn ('02-'05) 7. Lori Reese ('96-'99) 8. Beth Crimi ('95-'98) 9. Jamie Hahn ('93-'96) 10. Hannah Owings ('01-'04) Extra Base Hits 1. Sara Larquier ('03-'06) 2. Kristen Dennis ('99-'02) 3. Heather Field ('01-'04) 4. Meg Young ('98-'01) 5. Ruby Rojas ('00-'03) 6. Sarah Tacke ('07-'10) 7. Jenn Wynn ('02-'05) 8. Jamie Hahn ('93-'96)	23 16 16 16 15 15 15 15 15 15 15 15 50 48 45 40 39 38 30 105 94 87 83 81 73 59 52	1. Sara Larquier ('03-'06) 2. Ruby Rojas ('00-'03) 3. Heather Field ('01-'04) 4. Hannah Owings ('01-'04) 5. Jenn Wynn ('02-'05) 6. Meg Young ('98-'01) 7. Kelly Haller ('07-'08)	39 37 29 21 19 16 16 14 13 881 751 742 726 703 684 667 658 619 596 439 414 408 404 378 264 264 250 245	1. Giannina Cipollini ('09-pres.) Sara Larquier ('03-'06) 3. Hannah Owings ('01-'04) Kristen Dennis ('99-'02) 5. Elysa Calderone ('93-'96) Eileen Schmidt ('91-'94) Donna Thompson ('90-'93) 8. Jenn Wynn ('02-'05) Ruby Rojas ('00-'03) Kelly Ritch ('94-'95) Hit By Pitch 1. Sarah Tacke ('07-'10) 2. Ruby Rojas ('00-'03) 3. Brooke Sorber ('04-'07) Eileen Schmidt ('91-'94) 5. Jessica Taylor ('03-'06) 6. Sara Larquier ('03-'06) 7. Jenn Wynn ('02-'05) Heather Field ('01-'04) Eylsa Calderone ('93-'96) Lindsey Preuss ('05-'08) On Base Percentage 1. Kelly Haller ('07-'08) 2. Kristen Dennis ('99-'02) 3. Heather Field ('01-'04) 4. Eileen Schmidt ('91-'94) 5. Ruby Rojas ('00-'03) Gigi Grover ('80-'83) 7. Elysa Calderone ('93-'96) 8. Elea Crockett ('04-'07)	8 7 7 6 6 6 6 5 5 5 5 5 5 5 5 5 5 5 5 12 12 12 11 .473 .469 .441 .403 .399 .399 .384 .383 .384 .385 .386		
1. Meg Young ('98-'01) 2. Marybeth Daucher ('82-'85) 3. Elea Crockett ('04-'07) Missy Mikolajczak ('88-'91) Carol O'Neal ('84-'87) Jessica Taylor ('03-'06) 7. Sara Larquier ('03-'06) Heather Field ('01-'04) Eileen Schmidt ('91-'94) 10. Five Players Tied Doubles 1. Kristen Dennis ('99-'02) 2. Sara Larquier ('03-'06) 3. Meg Young ('98-'01) 4. Ruby Rojas ('00-'03) 5. Heather Field ('01-'04) 6. Jenn Wynn ('02-'05) 7. Lori Reese ('96-'99) 8. Beth Crimi ('95-'98) 9. Jamie Hahn ('93-'96) 10. Hannah Owings ('01-'04) Extra Base Hits 1. Sara Larquier ('03-'06) 2. Kristen Dennis ('99-'02) 3. Heather Field ('01-'04) 4. Meg Young ('98-'01) 5. Ruby Rojas ('00-'03) 6. Sarah Tacke ('07-'10) 7. Jenn Wynn ('02-'05) 8. Jamie Hahn ('93-'96) Marybeth Daucher ('82-'85)	23 16 16 16 15 15 15 15 13 58 55 51 50 48 45 40 39 38 30	1. Sara Larquier ('03-'06) 2. Ruby Rojas ('00-'03) 3. Heather Field ('01-'04) 4. Hannah Owings ('01-'04) 5. Jenn Wynn ('02-'05) 6. Meg Young ('98-'01) 7. Kelly Haller ('07-'08) Amy McKean ('04-'07) 9. Karen Breshears ('98-'00) 10. Lori Reese ('96-'99) At-Bats 1. Meg Young ('98-'01) 2. Sara Larquier ('03-'06) 3. Heather Field ('01-'04) 4. Ruby Rojas ('00-'03) 5. Kristen Dennis ('99-'02) 6. Jessica Taylor ('03-'06) 7. Elea Crockett ('04-'07) 8. Hannah Owings ('01-'04) 9. Lori Reese ('96-'99) 10. Corinne Good ('97-'00) Total Bases 1. Sara Larquier ('03-'06) 2. Kristen Dennis ('99-'02) 3. Meg Young ('98-'01) 4. Heather Field ('01-'04) 5. Ruby Rojas ('00-'03) 6. Jessica Taylor ('03-'06) Hannah Owings ('01-'04) 5. Ruby Rojas ('00-'03) 6. Jessica Taylor ('03-'06) Hannah Owings ('01-'04) Elea Crockett ('04-'07) 9. Jenn Wynn ('02-'05) 10. Lori Reese ('96-'99)	39 37 29 21 19 16 16 16 14 13 881 751 742 726 703 684 667 658 619 596 439 414 408 404 378 264 250 245 244	1. Giannina Cipollini ('09-pres.) Sara Larquier ('03-'06) 3. Hannah Owings ('01-'04) Kristen Dennis ('99-'02) 5. Elysa Calderone ('93-'96) Eileen Schmidt ('91-'94) Donna Thompson ('90-'93) 8. Jenn Wynn ('02-'05) Ruby Rojas ('00-'03) Kelly Ritch ('94-'95) Hit By Pitch 1. Sarah Tacke ('07-'10) 2. Ruby Rojas ('00-'03) 3. Brooke Sorber ('04-'07) Eileen Schmidt ('91-'94) 5. Jessica Taylor ('03-'06) 6. Sara Larquier ('03-'06) 7. Jenn Wynn ('02-'05) Heather Field ('01-'04) Eylsa Calderone ('93-'96) Lindsey Preuss ('05-'08) On Base Percentage 1. Kelly Haller ('07-'08) 2. Kristen Dennis ('99-'02) 3. Heather Field ('01-'04) 4. Eileen Schmidt ('91-'94) 5. Ruby Rojas ('00-'03) Gigi Grover ('80-'83) 7. Elysa Calderone ('93-'96) 8. Elea Crockett ('04-'07) 9. Karen Sock ('91-'92)	8 7 7 6 6 6 6 5 5 5 5 5 5 37 24 23 23 16 15 12 12 12 11 473 469 441 403 399 399 384 383 382		
1. Meg Young ('98-'01) 2. Marybeth Daucher ('82-'85) 3. Elea Crockett ('04-'07) Missy Mikolajczak ('88-'91) Carol O'Neal ('84-'87) Jessica Taylor ('03-'06) 7. Sara Larquier ('03-'06) Heather Field ('01-'04) Eileen Schmidt ('91-'94) 10. Five Players Tied Doubles 1. Kristen Dennis ('99-'02) 2. Sara Larquier ('03-'06) 3. Meg Young ('98-'01) 4. Ruby Rojas ('00-'03) 5. Heather Field ('01-'04) 6. Jenn Wynn ('02-'05) 7. Lori Reese ('96-'99) 8. Beth Crimi ('95-'98) 9. Jamie Hahn ('93-'96) 10. Hannah Owings ('01-'04) Extra Base Hits 1. Sara Larquier ('03-'06) 2. Kristen Dennis ('99-'02) 3. Heather Field ('01-'04) 4. Meg Young ('98-'01) 5. Ruby Rojas ('00-'03) 6. Sarah Tacke ('07-'10) 7. Jenn Wynn ('02-'05) 8. Jamie Hahn ('93-'96)	23 16 16 16 16 15 15 15 15 13 58 55 51 50 48 45 40 39 38 30 105 94 87 83 81 73 59 52 52	1. Sara Larquier ('03-'06) 2. Ruby Rojas ('00-'03) 3. Heather Field ('01-'04) 4. Hannah Owings ('01-'04) 5. Jenn Wynn ('02-'05) 6. Meg Young ('98-'01) 7. Kelly Haller ('07-'08)	39 37 29 21 19 16 16 14 13 881 751 742 726 703 684 667 658 619 596 439 414 408 404 378 264 264 250 245	1. Giannina Cipollini ('09-pres.) Sara Larquier ('03-'06) 3. Hannah Owings ('01-'04) Kristen Dennis ('99-'02) 5. Elysa Calderone ('93-'96) Eileen Schmidt ('91-'94) Donna Thompson ('90-'93) 8. Jenn Wynn ('02-'05) Ruby Rojas ('00-'03) Kelly Ritch ('94-'95) Hit By Pitch 1. Sarah Tacke ('07-'10) 2. Ruby Rojas ('00-'03) 3. Brooke Sorber ('04-'07) Eileen Schmidt ('91-'94) 5. Jessica Taylor ('03-'06) 6. Sara Larquier ('03-'06) 7. Jenn Wynn ('02-'05) Heather Field ('01-'04) Eylsa Calderone ('93-'96) Lindsey Preuss ('05-'08) On Base Percentage 1. Kelly Haller ('07-'08) 2. Kristen Dennis ('99-'02) 3. Heather Field ('01-'04) 4. Eileen Schmidt ('91-'94) 5. Ruby Rojas ('00-'03) Gigi Grover ('80-'83) 7. Elysa Calderone ('93-'96) 8. Elea Crockett ('04-'07)	8 7 7 6 6 6 6 5 5 5 5 5 5 5 5 5 5 5 5 12 12 12 11 .473 .469 .441 .403 .399 .399 .384 .383 .384 .385 .386		

PITCHING & DEFENSIVE CAREER RECORDS

		JAD	LILIADIAL	CAII	LLIVILCO	
,	Wins		Pitching Appearances		Putouts	
	1. Lisa Palmer ('86-'89)	74	1. Erin Horn ('03-'06)	145	1. Hannah Owings ('01-'04)	1,419
	2. Michelle Collins ('91, '93-'95)	72	2. Lisa Palmer ('86-'89)	135	2. Margaret Lluy ('82-'85)	1,179
	3. Kristyn Abel ('89-'92)	70	3. Coty Tolar ('04-'07)	128	3. Brit Gore ('00-'03)	920
	4. Erin Horn ('03-'06)	61	4. Stacy Zagol ('97-'00)	121	4. Amy Peay ('97-'00)	877
	5. Kristen Dennis ('99-'02)	57	5. Michelle Collins ('91, '93-'95)	118	5. Lauren McCaskey ('08-'11)	798
	6. Stacey Zagol ('97-'00)	48	6. Kristen Dennis ('99-'02)	111	6. Kristen Dennis ('99-'02)	796
	7. Melanie Mitchell ('10-pres.)	44	7. Karla Wilburn ('06-'09)	102	7. Eileen Schmidt ('91-'94)	771
	8. Chrissy Quinn ('97-'00)	41	8. Joanna Barstad ('01-'04)	95	8. Jenn Wynn ('02-'05)	649
	9. Marybeth Daucher ('82-'85)	38	Chrissy Quinn ('97-'00)	95	9. Kelly Ritch ('94-'95)	642
	10. Joanna Barstad ('01-'04)	37	10. Melanie Mitchell ('10-pres.)	90	10. Michelle Salmiery ('04-'07)	615
	Strikeouts		Cames Started		Assists	
	1. Michelle Collins ('91, '93-'95)	932	Games Started	112	1. Heather Field ('01-'04)	526
	2. Kristen Dennis ('99-'02)	702	 Lisa Palmer ('86-'89) Michelle Collins ('91, '93-'95) 	112 103	2. Sara Larquier ('03-'06)	485
	3. Erin Horn ('03-'06)	676	3. Erin Horn ('03-'06)	89	3. Lori Reese ('96-'99)	450
	4. Lisa Palmer ('86-'89)	628	4. Coty Tolar ('04-'07)	84	4. Lisa Palmer ('86-'89)	425
	5. Melanie Mitchell ('10-pres.)	553	5. Stacey Zagol ('97-'00)	83	5. Karen Breshears ('98-'00)	400
	6. Chrissy Quinn ('97-'00)	484	6. Kristyn Abel ('89-'92)	82	6. Abby Snyder ('07-'10)	388
	7. Stacey Zagol ('97-'00)	449	7. Melanie Mitchell ('10-pres.)	81	7. Elea Crockett ('04-'07)	381
	8. Kristyn Abel ('89-'92)	328	8. Kristen Dennis ('99-'02)	79	8. Marybeth Daucher ('82-'85)	371
	9. Coty Tolar ('04-'07)	293	9. Chrissy Quinn ('97-'00)	73	9. Ruby Rojas ('00-'03)	368
	10. Karla Wilburn ('06-'09)	215	10. Joanna Barstad ('01-'04)	71	10. Jody Smith ('92-'95)	323
	louit con Bitalia d				Kathy Stevenson ('83-'86)	323
	Innings Pitched				Total Fielding Chances	
	1. Lisa Palmer ('86-'89)	861.2			1. Hannah Owings ('01-'04)	1,560
	2. Michelle Collins ('91, '93-'95)	761.2			2. Margaret Lluy ('82-'85)	1,275
	3. Kristyn Abel ('89-'92)	650.1			3. Amy Peay ('97-'00)	1,177
	4. Erin Horn ('03-'06)	645.2			4. Heather Field ('01-'04)	1,075
	5. Stacey Zagol ('97-'00)	621.2			5. Brit Gore ('00-'03)	1,010
	6. Kristen Dennis ('99-'02)	612.0			6. Sara Larquier ('03-'06)	1,002
	7. Coty Tolar ('04-'07)	519.2			7. Eileen Schmidt ('91-'94)	984
	8. Melanie Mitchell ('10-pres.)	512.1 504.2			8. Lauren McCaskey ('08-'11)	948
	9. Marybeth Daucher ('82-'85) 10. Chrissy Quinn ('97-'00)	489.1			9. Kristen Dennis ('99-'02)	938
	10. Chrissy Quilli (97-00)	409.1			10. Elea Crockett ('04-'07)	898
(Complete Games					
	1. Lisa Palmer ('86-'89)	102				
	2. Michelle Collins ('91,'93-'95)	93				
	3. Kristyn Abel ('89-'92)	68				
	4. Stacey Zagol ('97-'00)	65				
	5. Melanie Mitchell ('10-pres.)	62				
	6. Kristen Dennis ('99-'02)	56				
	7. Erin Horn ('03-'06)	54				
	8. Chrissy Quinn ('97-'00)	50				
	9. Kerry Lewis ('90-'93)	39				
	10. Joanna Barstad ('01-'04)	36				
	Shutouts					
	1. Michelle Collins ('91, '93-95)	35				
	2. Lisa Palmer ('86-'89)	33				
	3. Kristyn Abel ('89-'92)	30				
	4. Kristen Dennis ('99-'02)	18				
	Stacey Zagol ('97-'00)	18				
	6. Melanie Mitchell ('10-present)	16				
	7. Erin Horn ('03-'06)	11				
	Chrissy Quinn ('97-'00)	11				
	9. Joanna Barstad ('01-'04)	9				
	Kerry Lewis ('90-'93)	8				
	Saves					
	1. Erin Horn ('03-'06)	9				
	2. Coty Tolar ('04-'07)	6				
	3. Joanna Barstad ('01-'04)	5				
	4. Stacey Zagol ('97-'00)	4				
	5. Melanie Mitchell ('10-pres.)	3				
	Christina Grimm ('03)	3				
	Kristen Dennis ('99-'02)	3				
	Kerry Lewis ('90-'93)	3				
	Lisa Palmer ('86-'89)	3				
	• /					

SINGLE GAME RECORDS

TEAM

Offense

At-Bats: 42 vs. Yale (3/14/94)

Runs: 27 (2 times)

vs. Coppin State (3/30/96)

vs. Lynchburg (1980)

Hits: 21 vs. UMBC (3/6/93)

Doubles: 6 (2 times)

vs. Pacific (3/10/04)

vs. Bowling Green (3/16/03)

Triples: 5 vs. UMBC (3/6/93)

Home Runs: 5

vs. Boston College (4/24/10)

Total Bases: 36 vs. UMBC (3/6/93)

Runs Batted In: 19 vs. UMBC (3/6/93)

Walks: 13 vs. Coppin State (3/30/96)

Hit By Pitches: 4 (twice)

vs. Jacksonville (3/4/07)

vs. Virginia Tech (5/11/06)

Stolen Bases: 8 (2 times)

vs. UNC Wilmington (2/14/03)

vs. UNC Charlotte (4/18/99)

Sacrifice Hits: 7 vs. Portland St. (3/16/00)

Sacrifice Flies: 2 (8 times - last 5 listed)

vs. Middle Tennessee (2/8/09)

vs. St. Joseph's (3/3/06)

vs. Virginia Tech (4/17/03)

vs. Stephen F. Austin (4/8/01)

vs. Stephen F. Austin (4/7/01)

Strikeouts: 18 (twice)

vs. North Carolina (4/11/09)

vs. Virginia Tech (3/18/06)

Defense

Putouts: 42

vs. North Carolina (4/1/87)

Assists: 21 vs. NC State (3/28/04)

Errors: 7 (3 times)

vs. Baylor (3/10/00)

vs. Florida State (3/14/92)

vs. Campbell (3/6/92)

Pitching

Innings Pitched: 14

vs. North Carolina (4/1/87)

Strikeouts: 19 (two times)

vs. George Mason (4/5/94)

vs. Davis & Elkins (4/12/89)

Walks: 12 vs. Boston University (2/15/03)

Hits Allowed: 19 vs. Florida State (4/18/92)

Earned Runs Allowed: 13 (3 times)

vs. Georgia Tech (game 1) (4/18/09)

vs. Georgia Tech (game 2) (4/18/09)

vs. Arizona (2/22/03)

Misc. Team

Longest Game - 14 innings

vs. North Carolina (4/1/87)

Most Runs Allowed - 15

vs. Sacred Heart (4/12-13/85)

Largest Margin of Victory - 27 (27-0)

vs. Lynchburg (1980)

Largest Losing Margin – 14 (15-1)

vs. Sacred Heart (4/12-13/85)

INDIVIDUAL

Offense

At-Bats: 6 (4 times)

Elea Crockett vs. George Washington (4/20/05) Jamie Hahn vs. UNC Greensboro (2/25/96)

Kelly Ritch vs. Yale (3/14/94)

Jamie Hahn vs. Yale (3/14/94)

Weezy Calderone vs. Coppin State (3/30/96)

Hits: 4 (many times – last 5 times listed)

Nicole Koren vs. Sacred Heart (2/22/09)

Giannini Cipolloni vs. Saint Louis (2/13/09)

Kelly Haller vs. Temple (2/17/07)

Elea Crockett vs. Mt. St. Mary's (4/27/05)

Elea Crockett vs. GWU (4/20/05)

Doubles: 3 (3 times)

Brooke Sorber vs. Boston College (3/31/07) Ruby Rojas vs. Bowling Green (3/16/03)

Kelly Ritch vs. UNC Greensboro (2/25/94)

Triples: 2 (4 times)

Elea Crockett vs. NC State (4/24/04)

Jamie Hahn vs. Coppin State (3/30/95)

Ivette Valez vs. Georgia Tech (4/25/93) Donna Thompson vs. UMBC (3/6/93)

Home Runs: 3 (11 times - last time listed)

Sarah Tacke vs. Boston College (4/24/10)

Total Bases: 12

Sarah Tacke vs. Boston College (4/24/10)

Runs Batted In: 7

Jamie Hahn vs. Coppin State (3/30/95)

Walks: 4 (2 times)

Weezy Calderone vs. Coppin State (3/30/96)

Julie Amaon vs. Coppin State (3/30/96)

Hit By Pitches: 2 (6 times - last 5 times listed)

Abby Snyder vs. NC State (3/21/09)

Sarah Tacke vs. Notre Dame (3/3/07)

Brooke Sorber vs. Maryland (3/24/07)

Sara Larquier vs. Virginia Tech (5/11/06) Lindsey Preuss vs. UAB (2/25/06)

Stolen Bases: 3 (9 times - last 5 times listed)

Alison Pittman vs. GW (2/28/09)

Elea Crockett vs. Towson (4/6/04)

Jessica Taylor vs. Towson (4/6/04) Ruby Rojas vs. UNC Greensboro (3/25/03)

Jessica Taylor vs. Rutgers (3/18/03)

Sacrifice Hits: 3

Jody Smith vs. North Carolina (4/18/92)

Sacrifice Flies: 2

Sara Larquier vs. St. Joseph's (3/3/06)

Defense

Putouts: 21

Cristy Chiappe vs. Penn State (3/14/97)

Assists: 9 (2 times)

Joanna Barstad vs. St. Mary's (3/13/02) Michelle Collins vs. Western Illinois (3/10/91)

Errors: 4

Karen Sock vs. Florida State (3/14/92)

Pitching

Innings Pitched: 12 (2 times)

Michelle Collins vs. North Carolina (4/22/94)

Michelle Collins vs. Yale (3/14/94)

Strikeouts: 19 (2 times)

Michelle Collins vs. George Mason (4/5/94) Lisa Palmer vs. Davis & Elkins (4/12/89)

Walks Allowed: 11

Iessica Edwards vs. Bowling Green (3/24/01)

Runs Allowed: 12 (2 times)

Chrissy Hensel vs. North Carolina (4/13/96) Cristy Chiappe vs. South Florida (4/7/96)

Hits Allowed: 16 (3 times)

Chrissy Hensel vs. Florida State (4/6/96) Chrissy Hensel vs. South Carolina (3/30/96) Kristvn Abel vs. Florida State (4/18/92)

Earned Runs Allowed: 11 (2 times)

Cristy Chiappe vs. South Florida (4/7/96) Chrissy Hensel vs. North Carolina (4/3/96)

VIRGINIA NO-HITTERS

Karla Wilburn vs. Saint Louis (2/13/09) Erin Horn vs. Maine (2/26/06)

Erin Horn vs. George Washington (4/20/05)

Kristen Dennis vs. Louisville (2/23/02)

Kristen Dennis vs. Tennessee Tech (2/22/02)

Valerie Sevilla vs. East Carolina (2/17/02)

Stacey Zagol vs. East Carolina (3/28/98)

Stacey Zagol vs. Wichita State (3/20/98)

Chrissy Quinn vs. Louisiana Tech (3/13/98)

Chrissy Quinn vs. Maryland (4/8/97)

Stacey Zagol vs. Florida (3/7/97)

Cory Bolkan vs. Coppin State (3/30/96)

Michelle Collins vs. Ball State (3/10/95)

Michelle Collins vs. UNC Charlotte (3/4/95)

Michelle Collins vs. Coastal Carolina (4/8/94)*

Michelle Collins vs. Florida A&M (3/18/94)* Michelle Collins vs. George Mason (4/22/93)

Michelle Collins vs. Radford (4/20/93)

Michelle Collins vs. Eastern Michigan (3/12/93)

Michelle Collins vs. UMBC (3/6/93)

Kristyn Abel vs. Adelphi (3/13/92)

Kristyn Abel vs. East Carolina (4/27/91) Michelle Collins vs. Longwood (3/17/91)

Kristen Abel vs. George Mason (3/1/90)

Lisa Palmer vs. Georgia Tech (2/25/89)

Lisa Palmer vs. Temple (4/1/89) Lisa Palmer vs. Davis & Elkins (4/12/89)*

Laura Heyer vs. Virginia Union (3/5/88)

Lisa Palmer vs. Penn State (4/10/88)

Katie Colmeneras vs. Norfolk St. (4/16/88) Laura Heyer vs. North Carolina (4/4/86)

Lisa Palmer vs. George Mason (4/5/86)

Lisa Palmer vs. Temple (4/5/86) Marybeth Daucher vs. James Madison (4/9/82) Paula Shorten vs. Liberty Baptist (4/2/80)

(Laurie Dodd and Lisa Palmer threw nohitters in 1981 and 1988, respectively, but the opponent and date are unkown)

* perfect game

HONORS & AWARDS

RETIRED NUMBERS



<u> ISA PALMER</u> 1986-89

Holds the school records with 74 wins, 861.2 innings pitched, 102 complete games, and 112 games started. Palmer is also the first UVa player to earn All-Region honors with her second-team selection in 1987. She also earned second-team All-Region accolades in 1988.



KRISTEN DENNI 1999-02

Graduated as the school record holder with 27 home runs, 58 doubles, 158 RBI, 414 total bases and a .589 slugging percentage. She still holds the school records for doubles and slugging percentage. Dennis, who was also an outstanding pitcher, is the first UVa player to earn All-America honors twice, as she was a second-team selection in both 2001 and 2002.

NATIONAL RANKINGS

19th 1993 1994 25th

NATIONAL HONORS

All-America

1994 Eileen Schmidt (3rd) 2001 Kristen Dennis (2nd) 2002 Kristen Dennis (2nd) 2004 Sara Larquier (3rd)

Lisa Palmer (2nd)

All-Region

1987

1988 Lisa Palmer (2nd) Michelle Collins (2nd) 1993 Eileen Schmidt (HM) Eileen Schmidt (1st) 1994 1996 Jamie Hahn (2nd) 1999 Kristen Dennis (2nd) 2001 Kristen Dennis (1st) Ruby Rojas (1st) Meg Young (2nd) 2002 Kristen Dennis (1st) Heather Field (2nd) 2004 Sara Larquier (1st) 2005 Jenn Wynn (1st) Elea Crockett (2nd) Sara Larquier (2nd) 2007 Kelly Haller (2nd) 2010 Nicole Koren (1st) Melanie Mitchell (1st)

Sarah Tacke (1st)

Giannina Cipolloni (2nd)

ACC HONORS

2011

1992 Eileen Schmidt 1993 Michelle Collins Michelle Dalv Eileen Schmidt 1994 Michelle Collins Eilleen Schmidt Tanya Spishak Paloma Vanderzanden 1995 Elysa Calderone Paloma Vanderzanden Elysa Calderone Iamie Hahn 1997 Stacey Holmes 1998 Beth Crimi

Tish Tablan Stacey Zagol 1999 Karen Breshears Kristen Dennis Lori Reese 2000 Kristen Dennis Kristen Dennis 2001 Ruby Rojas Meg Young 2002 Kristen Dennis Ruby Rojas Sara Larquier 2003 Ruby Rojas 2004 Heather Field Sara Larquier Hannah Owings 2005 Sara Larquier (1st) Jenn Wynn (1st) Elea Crockett (2nd) Jessica Taylor (2nd) Jessica Taylor (2nd) 2006 Kelly Haller (2nd) 2007 2008 Carly Winger (2nd) Melanie Mitchell (1st) 2010 Nicole Koren (2nd) Sarah Tacke (2nd) 2011 Stephanie Harris (2nd)

Lori Reese

ACC All-Tournament Team Kerry Lewis

1992

Karen Sock 1993 Michelle Collins Michelle Daly Kerry Lewis Eileen Schmidt 1994 Michelle Collins Eileen Schmidt Tanya Spishak 1995 Kelly Ritch Elysa Calderone 1996 Jamie Hahn 1997 Stacy Holmes 1998 Lori Reese Meg Young Stacey Zagol 1999 Karen Breshears Kristen Dennis Meg Young Meg Young 2000

Ruby Rojas

Amy Peay

Chrissy Quinn 2001 Meg Young 2002 Kristen Dennis 2003 Heather Field Erin Horn Johanna Kaiser Sara Larquier Jessica Taylor 2005 Elea Crockett Jenn Wynn Marcy Bowdren 2011 Melanie Mitchell

ACC Rookie of the Year

Kristen Dennis 2000 Ruby Rojas

ACC Player of the Year

1993 Eileen Schmidt Kristen Dennis 2002 2005 Sara Larquier

ACC Coach of the Year

Peggy Kellers

ACC Tournament MVP

Michelle Collins 1994

Top ACC Tournament Finishes

1992 Runner-up Runner-up 1993 1994 Champions 1998 Runner-up 1999 Runner-up 2000 Runner-up 2003 Runner-up

ACC 50th Anniversary Team

announced in 2002 Elysa "Weezy" Calderone 1993-96 Michelle Collins 1991, 93-95 Kristen Dennis 1999-02 Jamie Hahn 1993-96 Lisa Palmer 1986-89 Lori Reese 1996-99 Ruby Rojas 2000-03 Eileen Schmidt 1991-94 Meg Young 1998-01 Stacey Zagol 1997-00

ACADEMIC AWARDS **Academic All-Americans**

1985 Jill Browne (Second Team)

Margaret Lluy (HM)

Lisa Palmer (Second Team) 1989

1989 Robin Bergen (Second Team)

Jamie Hahn (Second Team)

Academic All-District III

(since 1995)

1995 Iamie Hahn

1995 **Jody Smith** 1996

Jamie Hahn 1997 Beth Crimi

1998 Beth Crimi

2000 Corinne Good

Amy Peay 2000

Katie Weinberg 2002

Kristen Dennis

2005 Jenn Wynn (2nd)

Jackie Greer (2nd)

All-ACC Academic Team

2006 Elea Crockett Jackie Greer Erin Horn Lindsey Pruess Brooke Sorber Jessica Taylor 2007 Brooke Sorber Kelly Haller 2008

Whitney Holstun Meghan O' Leary Lindsey Preuss

Karla Wilburn Alison Pittman 2009 Casev Steffan

Sarah Tacke Karla Wilburn Carly Winger 2010 Alison Pittman

Alex Skinkis Abby Snyder Taylor Williams

Stephanie Harris Alison Pittman Alex Skinkis Taylor Williams

ALL-TIME SERIES RECORDS

Adelphi Akron	2-6 4-3	George Mason Georgetown	52-24 1-1	Ohio University Oklahoma	11-2 1-2	Virginia Commonwealth Virginia Tech	18-2 18-2 4
Alabama	0-1	George Washington	8-0	Oklahoma State	1-5	Virginia Union	2-0
Alabama-Birmingham (UAB)	1-0	Georgia State	6-6	Onondaga	3-2	Wagner	2-0
Appalachian State	2-0	Georgia Tech	34-31	Oregon	1-0	West Liberty	1-0
Arizona	1-3	Georgian Court	1-0	Oregon State	0-3	Western Illinois	2-1
Arizona State	2-5	Gettysburg	0-1	Pacific	3-2	Western Kentucky	1-2
Arkansas Auburn	2-2 1-0	Grace Hampton	2-0 3-0	Penn State Pittsburgh	16-12 4-0	Western Michigan Wichita State	2-3 1-0
Austin Peay	1-0	Harvard	2-0	Portland State	0-2	Winthrop	6-5
Averett	12-5	Hawaii	3-1	Princeton	2-2	Wisconsin	0-2
Ball State	3-0	Hofstra	6-3	Providence	1-0	Wright State	5-0
Baptist	2-0	Houston	0-1	Purdue	0-1	Yale	7-0
Baylor	0-1	Illinois	3-1	Radford	19-14	Youngstown State	1-0
Binghamton	1-0	Illinois-Chicago	1-4	Rhode Island	4-4		
Bloomsburg Boston College	1-4 6-9	Illinois State Indiana	1-2 1-1	Rider Roanoke	4-3 2-0	2012 opponents in hold	
Boston University	1-0	Indiana State	1-1	Robert Morris	7-1	2012 opponents in bold	
Bowling Green	10-3	Iowa	0-4	Roberts Weslyan	1-0		
Bradley	2-1	Iowa State	4-5	Roger Williams	2-0		
Brigham Young	3-2	IUPUI	1-0	Rutgers	6-7		
Brown	2-0	Jacksonville	2-2	Sacramento State	3-6		
Cal Poly - SLO	1-2	James Madison	23-11	Sacred Heart	3-2		
Cal State Fullerton	0-5	Kansas	1-0	Saint Joseph's (Pa.)	1-0		
Cal State Northridge California	0-1 0-5	Kent State Kentucky	3-2 0-1	Saint Louis Salisbury State	1-0 5-1		
Campbell	13-4	Lafayette	2-0	Sam Houston	1-0		
Canisius	9-0	La Salle	1-0	Samford	3-0		
Catholic	1-0	Liberty	38-18	San Diego State	4-1		
Centenary	3-0	Lock Haven	1-0	San Jose State	1-3		
Central Michigan	2-3	Long Beach State	1-1	Santa Clara	2-3		
Charleston	2-6	Long Island	3-0	Seton Hall	1-2		
Charleston Southern	1-1	Longwood	10-13	Shippensburg	4-0 5-20		
Charlotte Cleveland State	20-3 2-0	Louisiana-Lafayette Louisiana-Monroe	1-1 1-0	South Carolina South Carolina-Spartanburg	5-29 1-0		
Coastal Carolina	6-3	Louisiana State	0-5	South Florida	6-16		
Colorado State	0-1	Louisiana Tech	2-2	Southern Illinois	4-2		
Columbia	2-0	Louisville	2-2	Southern Illinois-Edwardsville	1-0		
Concord	1-0	Loyola-Chicago	1-0	Southern Mississippi	1-0		
Connecticut	2-3	Loyola Marymount	0-3	Southern Utah	2-1		
Craighton	2-0 0-1	Lynchburg Maine	2-0 4-2	St. Bonaventure	1-0 1-0		
Creighton Davis & Elkins	4-0	Marshall	5-0	St. Francis (Pa.) St. John's	1-0 1-0		
Dayton	1-0	Mary Washington	9-1	St. Mary's	1-1		
Delaware	3-1	Maryland	31-19	Stanford	0-1		
Delaware State	3-1	Massachusetts	2-2	Stephen F. Austin	1-1		
Detroit	1-0	Mercer	2-0	Stetson	3-0		
Drake	0-1	Miami University (Ohio)	7-4	Stony Brook	2-1		
Drexel	6-0	Michigan	2-4 0-4	South Dakota State Southern Utah	2-0 1-1		
East Carolina East Tennessee State	34-24 1-1	Michigan State Middle Tennessee	5-3	Southwestern Louisiana	0-4		
Eastern Connecticut State	1-1	Minnesota	1-2	Southwest Missouri State	0-3		
Eastern Illinois	0-1	Mississippi	1-0	Syracuse	1-1		
Eastern Kentucky	1-0	Mississippi State	0-1	Temple	8-6		
Eastern Mennonite	6-2	Missouri	2-1	Tennessee	2-7		
Eastern Michigan	5-4	Morehead State	3-0	TennChattanooga	3-1		
Elon Erie College	9-1 5-3	Mount St. Mary's	3-0 2-0	Tennessee Tech Texas A&M	1-2 1-3		
Essex CC	1-0	Navy Nevada	0-1	Texas A&M Corpus-Christi	1-0		
Evansville	1-0	New Mexico	2-4	Texas Tech	0-3		
FDU-Teaneck	2-0	New York Tech	4-0	Toledo	2-1		
Ferrum	5-1	Niagra	4-0	Towson	13-6		
Florida	0-1	Nichols State	2-1	Troy	2-1		
Florida A&M	15-2	Norfolk State	4-0	Tulsa	0-1		
Florida Atlantic Florida International	0-1 0-1	North Carolina NC State	30-71-1 12-14	UCLA UC Santa Barbara	0-2 0-6		
Florida State	17-67	North Florida	12-14 1-1	UMBC	11-1		
Fordham	1-2	North Illinois	0-2	UNC Greensboro	19-3		
Frances Marion	0-1	Northeast Louisiana	2-0	UNC Wilmington	15-1		
Fresno State	2-4	Northern Illinois	1-0	UNLV	1-2		
Frostburg State	1-1	Notre Dame	0-8	Utah	1-2		
Furman	3-4	Northwestern Louisiana	0-1	Vermont	2-0		
Gardner-Webb	1-0	Ohio State	1-2	Villanova	2-3		

YEAR-BY-YEAR RECORDS

1980	19-14 Overall	4/20	Longwood L, 0-1		Averett		East Carolina	
	Coach: Mika Long	4/22	at AverettW, 14-0		Liberty Baptist L, 0-1		North Carolina	
Date	OpponentW/L	4/22	at Averett		Liberty Baptist L, 1-4		Liberty Baptist	
3/13	Mary Washington	4/23	Eastern Mennonite		Roger Williams W, 2-0		George Mason	
3/13	Mary WashingtonW, 8-2	4/23	Eastern MennoniteW, 12-3 at CatholicW, 10-9		Roger WilliamsW, 10-0		Liberty Baptist	
3/26 3/26	James MadisonL, 3-9 James MadisonL, 1-5	4/24 4/24	at AverettW, 12-2		Longwood		Charleston Morehead State	
	at Averett L, 3-8	4/25	at James MadisonW, 5-2		Niagra		Liberty Baptist	-
4/1 4/1	at Averett	4/25	at Essex CC		GettysburgL, 1-2		West Liberty	
4/2	Liberty Baptist	4/26	at Frostburg State L, 0-5		George MasonL, 0-7		Charleston	
4/2	Liberty Baptist	4/26	at Frostburg State		George Mason L, 1-3		Morehead State	
4/3	Erie CollegeL, 0-8	4/27	James MadisonL, 2-5		NiagraW, 6-1		Liberty Baptist	
4/3	Erie CollegeW, 3-2	4/27	James MadisonL, 0-6		NiagraW, 5-0		Liberty Baptist	
4/4	Erie CollegeL, 2-13	4/29	at Liberty Baptist		NiagraW, 3-0		George Mason	
4/4	Erie CollegeW, 12-8	4/29	at Liberty BaptistL, 3-4		Erie		8	,
4/8	CharlestonL, 1-4	5/1	at Rhode IslandL, 0-10		ErieW, 8-2	1985	33-23 Overall	
4/8	CharlestonW, 3-1	5/1	at South CarolinaL, 0-6		Canisius W, 18-0	Head (Coach: Sue Ross	
4/12	AverettW, 10-3	5/1	at Penn StateL, 3-6		James MadisonW, 5-1	Date	Opponent	W/L
4/12	Liberty Baptist W, 9-4	5/2	at TowsonL, 2-4		James MadisonW, 10-0	3/11	at Bowling Green	L, 0-3
4/12	James MadisonL, 4-9	5/2	at DelawareL, 0-7		George MasonL, 7-9	3/11	at Bowling Green	W, 2-0
4/13	George MasonW, 8-2				George MasonL, 0-4	3/12	at Connecticut	L, 0-1
4/13	James MadisonW, 8-1	1982	20-15 Overall		WinthropL, 0-4	3/12	at Connecticut	L, 2-8
4/13	James MadisonL, 6-11	Head	Coach: C.L. Ermini		Eastern MennoniteL, 2-4	3/13	at Rhode Island	W, 4-3
4/16	at Eastern MennoniteW, 7-2	Date	OpponentW/L		Eastern MennoniteW, 5-1	3/13	at Rhode Island	W, 2-1
4/16	at Eastern MennoniteW, 25-3	3/23	Eastern Connecticut State L, 3-8		Liberty BaptistW, 5-4	3/15	at Northern Illinois	L, 0-7
4/17	FerrumW, 10-8	3/24	AverettL, 3-4		Liberty BaptistW, 9-3	3/15	at Northern Illinois	L, 0-8
4/17	Ferrum L, 2-7	3/24	AverettL, 1-3		Averett L, 0-1	3/20	Yale	W, 2-1
4/21	at George MasonL, 0-12	3/27	vs. Lock HavenW, 7-5		RoanokeW, 12-1	3/20	Yale	
4/21	at George MasonL, 3-12	3/27	vs. Ferrum W, 7-3		Eastern MennoniteL, 2-5	3/24	Salisbury State	
4/22	Liberty BaptistW, 6-5	3/27	at Liberty BaptistL, 3-8		AverettW, 4-3	3/24	Salisbury State	
4/22	Liberty BaptistL, 4-7	3/27	vs. RadfordL, 8-9		Mary WashingtonW, 1-0	3/26	Liberty Baptist	
4/23	Eastern MennoniteW, 6-5	3/31	at Mary WashingtonW, 7-0			3/26	Liberty Baptist	
NA	LynchburgW, 10-0	3/31	at Mary Washington	1984	24-23 Overall	3/27	at George Mason	
NA	LynchburgW, 27-0	4/2	Liberty Baptist L, 3-8		Head Coach: Sue Ross	3/27	at George Mason	
5/10	at South Carolina# L, 0-6	4/3	Towson		OpponentW/L	3/30	vs. VCU	
5/10	at South Carolina# L, 0-9	4/6	Erie CC L, 0-3		Eastern Connecticut State W, 7-0 Indiana State L, 0-11	3/30	vs. Liberty Baptist	
#Kegio	onal Tournament	4/6	Erie CC		FDU-Teaneck	3/30	at North Carolina	
1001	28-19 Overall	4/7 4/7	CharlestonL, 0-5		Princeton L, 3-5	3/31 3/31	Penn State	
1981 Head (Coach: Mika Long	4/8	Onondaga L, 2-4 vs. Roanoke		Rhode Island L, 2-4	4/3	New York Tech	
Date	OpponentW/L	4/8	vs. James MadisonW, 5-1		FDU-TeaneckW, 10-4	4/3	New York Tech	
3/26	AverettW, 16-3	4/9	vs. Charleston		South Carolina L, 1-2	4/5	at East Carolina	
3/26	Averett	4/9	vs. Frances MarionL, 1-7		South Carolina L, 0-9	4/5	at East Carolina	
3/28	Towson W, 6-5	4/10	vs. Averett		Indiana StateL, 3-4	4/9	Canisius	
3/28	Charleston	4/14	Averett L, 5-6		WinthropL, 0-6	4/9	Canisius	
3/28	at FerrumW, 12-1	4/14	AverettW, 3-0		Liberty BaptistW, 7-4	4/10	at VCU	
3/29	at George MasonL, 1-2	4/16	vs. James MadisonW, 5-4		Concord	4/10	at VCU	
3/29	at George MasonW, 10-6	4/17	vs. George MasonW, 7-4		Rutgers W, 2-1	4/12-13	at VCU	L, 2-6
4/1	at FerrumW, 11-3	4/17	vs. Towson W, 10-2		RutgersL, 0-6	4/12-13	vs. Georgia State	L, 6-8
4/1	at FerrumW, 22-4	4/18	vs. George MasonW, 1-0		Salisbury StateW, 2-1	4/12-13	vs. Sacred Heart	L, 1-15
4/4	George MasonW, 1-0	4/21	at MarylandW, 8-5		Salisbury StateL, 5-6	4/12-13	at North Carolina	L, 1-5
4/4	George MasonL, 1-4	4/21	at MarylandW, 7-5		North CarolinaL, 0-9	4/12-13	3 vs. VCU	W, 3-1
4/7	Liberty BaptistW, 5-3	4/26	vs. James MadisonL, 8-9		VCUW, 7-5	4/12-13	at North Carolina	L, 6-8
4/7	Liberty BaptistL, 5-8	4/28	Mary WashingtonL, 4-11		Liberty BaptistW, 7-5	4/12-13	3 vs. VCU	L, 2-9
4/8	at James MadisonL, 3-5	4/28	Mary WashingtonW, 7-2		VCU W, 2-1	4/15	North Carolina	
4/8	at James MadisonW, 15-11	4/28	RadfordW, 6-0		VCU W, 5-0	4/15	North Carolina	
4/9	at Marshall W, 7-1	4/28	RadfordW, 9-5		Penn StateW, 4-2	4/16	James Madison	
4/9	at Roberts WeslyanW, 10-0	4/29	vs. George MasonL, 2-7		Penn StateW, 5-4	4/16	James Madison	
4/10	at Mary Washington	4/29	vs. Liberty Baptist L, 1-6		George MasonL, 1-4	4/17	at North Carolina	
4/10	at Liberty BaptistL, 3-5		-		George MasonW, 12-11	4/17	at North Carolina	
4/15	NavyW, 11-0	1983	21-15 Overall		North CarolinaW, 2-1	4/19	at UNC-Wilmington	
4/15	Navy	Head	Coach: C.L. Ermini		Penn StateL, 0-6	4/19	at UNC-Wilmington	
4/16	at LongwoodL, 2-5		OpponentW/L		Ohio State	4/20	at East Carolina	
4/16	at LongwoodL, 3-5		Texas TechL, 0-8		Charleston L, 6-13	4/20	at East Carolina	
4/17	OnondagaL, 1-8		Texas Tech L, 1-3		RadfordW, 4-1	4/23	George Mason	
4/17	Onondaga		Sacred Heart L, 0-3		East Carolina L, 2-4	4/23	George Mason	
4/17	OnondagaW, 2-1		Akron L, 1-5		East CarolinaW, 2-0	4/24	East Carolina	vv, 5-3

Averett......W, 6-0

Longwood W, 8-5

4/26-27	New York Tech	W, 9-0	3/14	vs. Arizona State	L, 0-1	4/16	Norfolk State	W, 11-1	3/3	at Georgia Tech	W, 5-0
4/26-27	Salisbury State	W, 2-1	3/14	vs. Maine	L, 0-2	4/17	at UNC-Wilmington	W, 5-3	3/4	vs. UNC-Wilmington	W, 1-0
4/26-27	Liberty Baptist	W, 10-1	3/19	Yale	W, 10-4	4/17	at UNC-Wilmington	W, 16-1	3/4	at Georgia State	L, 1-2
	VCU		3/19	Yale	W, 3-2	4/23	at Furman	L, 0-1	3/4	vs. Miami - Ohio	W, 2-0
	Salisbury State		3/12	at George Mason	W, 1-0	4/23	at Furman	L, 1-2	3/8	at South Florida	L, 4-9
	•		3/21	at George Mason	W, 5-1	4/24	at South Carolina	L, 1-6	3/9	vs. Eastern Michigan	L, 3-4
4/20-2/	VCU	vv , 13-1	3/25	at Temple	L, 0-2	4/24	at South Carolina	L, 0-10	3/9	vs. Oklahoma	W, 1-0
1006	24.24.0		3/25	at Temple		4/26	East Carolina	L, 3-5	3/9	vs. Michigan	L, 5-6
	24-34 Overall		3/28	Penn State		4/26	East Carolina		3/10	vs. Iowa State	
	Coach: Sue Ross		3/28	Penn State		4/29	vs. Adelphi		3/10	vs. Winthrop	
Date	Opponent	W/L	3/29	Bloomsburg		4/29	vs. George Mason		3/11	vs. Central Michigan	
3/9	at Florida State	L, 0-4	3/29			4/29	vs. Rhode Island		3/11	at Florida A&M	
3/9	at Florida State	W, 2-1		Bloomsburg							
3/10	vs. Iowa State	L, 1-6	4/1	North Carolina		4/30	vs. Adelphi		3/12	at Florida A&M	
3/10	vs. Maine	W, 1-0	4/1	North Carolina		4/30	vs. George Mason	L, U-1	3/13	at Florida State	
3/11	vs. SW Missouri State		4/8	VCU					3/13	at Florida State	
3/11	vs. SW Missouri State		4/8	VCU		1989	42-12 Overall		3/15	at Baptist	
3/12	vs. Iowa State		4/10	vs. Adelphi			Coach: Terry DeTuro		3/15	at Baptist	W, 10-0
3/12	vs. Maine		4/10	vs. Rhode Island	W, 4-1	Date	Opponent		3/17	vs. UNC-Wilmington	W, 3-0
			4/10	vs. Akron	L, 3-4	2/25	at Georgia Tech	W, 9-0	3/17	vs. Charlotte	L, 8-
3/15	vs. SW Louisiana		4/11	at Penn State	L, 1-2	2/25	at Georgia Tech		3/17	vs. Ohio University	W, 3-0
3/15	vs. Eastern Michigan		4/11	vs. Bloomsburg	L, 2-3	2/26	at Georgia State	W, 5-0	3/18	at George Mason	L, 0-
3/16	vs. Miami - Ohio		4/14	at North Carolina	W, 2-1	2/26	at Georgia State		3/21	Mercer	W, 3-0
3/16	vs. Massachusetts		4/14	at North Carolina		3/4	at Florida A&M		3/21	Mercer	
3/18	Vermont		4/17	vs. George Mason		3/4	at Florida A&M		3/23	vs. Iowa	
3/18	Vermont	W, 8-1	4/17	vs. Kent State		3/5	vs. Eastern Michigan		3/23	vs. Colorado State	
3/25	at North Carolina	L, 0-1	4/18	at North Carolina		3/5			3/23	at San Jose State	
3/25	at North Carolina	L, 1-4					vs. Eastern Michigan				
3/26	at VCU	W, 3-0	4/18	vs. Ohio		3/6	at Florida State		3/24	vs. Massachusetts	
3/26	at VCU	W, 6-0	4/19	at North Carolina		3/6	at Florida State		3/24	vs. New Mexico	
3/28	Bloomsburg State		4/23	at East Carolina		3/8	at Stetson		4/1	Maine	
3/28	Bloomsburg State		4/23	at East Carolina	L, 5-6		2 vs. Nicholls State		4/1	Maine	
3/29	Penn State		4/24	at Furman	L, 0-2	3/10-12	2 vs. Winthrop	L, 0-1	4/1	Onondaga%	
3/29			4/25	at Winthrop	W, 3-0	3/10-12	2 vs. Central Michigan	W, 5-2	4/4	at North Carolina	W, 3-2
	Penn State		4/25	at Winthrop	W, 5-0	3/10-12	vs. Iowa State	W, 3-2	4/4	at North Carolina	L, 1-3
4/2	Canisius					3/10-12	2 vs. Missouri	W, 2-0	4/11	South Carolina	L, 0-4
4/2	Canisius		1988	37-19 Overall		3/18-19	vs. South Carolina	L, 0-7	4/11	South Carolina	L, 0-
4/4	Temple		Head	Coach: Terry DeTuro			vs. Ohio University		4/12	at George Mason	
4/4	Furman		Date	Opponent	W/I.		vs. UNC-Wilmington		4/12	at George Mason	
4/4	North Carolina	L, 0-1	3/5	Virginia Union			vs. Coastal Carolina		4/18	UNC-Greensboro	
4/4	North Carolina	L, 0-1	3/5						4/18	UNC-Greensboro	
4/5	Temple	W, 2-0		Virginia Union			vs. Wagner				
4/5	George Mason	L, 0-7	3/6	Shippensburg			vs. Charlotte		4/21	vs. East Carolina	
4/5	Temple		3/6	Shippensburg			at East Carolina		4/21	vs. Southern Miss	
4/4-5	George Mason		3/10	vs. Winthrop		3/22	Yale		4/21	vs. North Carolina	
4/4-5	George Mason		3/11	vs. East Carolina		3/22	Yale		4/25	Davis & Elkins	
4/9	George Mason		3/11	vs. Temple		3/28	Canisius		4/25	Davis & Elkins	
4/9	George Mason		3/12	at South Florida		3/28	Canisius	W, 2-0	%- non	-Division I school, NCAA	1 does not
	vs. Connecticut		3/12	vs. North Carolina	L, 0-2	4/1-2	Georgia State	W, 7-0	recogni	ze win	
			3/13	vs. Louisiana Tech	L, 0-7	4/1-2	Temple	W, 4-0			
	vs. Ohio State		3/13	vs. Florida State	L, 0-4	4/1-2	Delaware	W, 6-2	1991	28-19 Overall	
	vs. Adelphi		3/15	vs. Southern Illinois		4/1-2	Charlotte	W, 4-0	Head C	Coach: Terry DeTuro	
	vs. Rhode Island		3/15	vs. Southern Illinois		4/1-2	East Carolina			Opponent	W/]
	vs. Ohio State		3/16	at Florida A&M		4/1-2	North Carolina		3/7	at South Florida	
4/15	at East Carolina		3/16	at Florida A&M		4/9	at Furman			at South Florida	
4/15	at East Carolina	W, 2-0	3/17	at Florida State		4/9	at Furman			vs. Stetson	
4/16	VCU	W, 1-0									
4/16	VCU	W, 4-0	3/17	at Florida State		4/12	Davis & Elkins			vs. Ball State	
4/18-20	VCU		3/18	vs. Massachusetts		4/12	Davis & Elkins			vs. UNC-Wilmington	
4/18-20	New York Tech	W, 9-1	3/18	vs. Southern Illinois		4/14	at North Carolina			vs. Illinois State	
	UNC-Wilmington		3/18	vs. Georgia State		4/14	at North Carolina			vs. Iowa	
	UNC-Wilmington		3/19	vs. Stetson		4/15	vs. George Mason			vs. Western Illinois	
	VCU		3/23	North Carolina		4/15	vs. George Mason			vs. South Carolina	
	VCU		3/23	North Carolina	W, 2-0	4/21-23	3 vs. Austin Peay	W, 3-0	3/11	at Florida A&M	
4/22	East Carolina		3/25	vs. Charlotte	W, 3-1	4/21-23	3 vs. South Florida	W, 2-0	3/11	at Florida A&M	W, 5-
4/22	East Carolina		3/25	vs. Penn State	W, 1-0	4/21-23	3 vs. Nicholls State	W, 5-0	3/13	at Florida State	L, 1-
			3/25	at George Mason	W, 4-3	4/21-23	3 vs. South Carolina	L, 0-2	3/13	at Florida State	L, 1-2
4/23	George Mason		3/26	at George Mason	W, 10-0	4/21-23	3 vs. Furman	W, 6-4	3/17	Longwood	W, 6-
4/23	George Mason		3/26	vs. Ohio			3 vs Florida State		3/17	Longwood	
	at South Carolina		3/26	at George Mason		4/26	East Carolina			vs. California	
	at Georgia State		3/29	George Mason		4/27	at Shippensburg			vs. Creighton	
4/25-26	at South Florida	L, 1-4	3/29	George Mason		4/27	at Shippensburgat			vs. Adelphi	
4/25-26	at North Carolina	L, 1-2	3/30							vs. Sacramento State	
				Canisius) vs. Detroit				
1987	18-20-1 Overall		4/6	at North Carolina			vs. Rhode Island			vs Adelphi	
	Coach: Terry DeTuro		4/6	at North Carolina		4/29	at Penn State		3/27	Charleston Southern	
	Opponent		4/8	Penn State		4/28-30	vs. George Mason	L, 0-1	3/27	Charleston Southern	
3/8	at Florida State		4/8	East Carolina					3/28	Hofstra	
3/8	at Florida State		4/8	SC-Spartanburg		1990	29-18 Overall		3/28	Hofstra	
			4/8	George Mason	W, 2-0	Head	Coach: Terry DeTuro		3/30	Delaware	W, 6-0
3/12	vs. Western Illinois		4/9	Ohio	W, 2-1	Date	Opponent	W/L	3/30	Canisius	W, 8-0
3/13									0.100		
	vs. Winthrop		4/9	George Mason	W, 4-2	3/1	George Mason	L, 0-3	3/30	Hofstra	W, 2-
3/13	vs. Villanova	L, 0-1	4/9 4/9	George Mason Penn State		3/1 3/1	-		3/30 4/3	at George Mason	
		L, 0-1			W, 6-0		George Mason at Georgia Tech	W, 2-0			L, 2

4/4	Grace W, 8-0	3/14	vs Iowa State W, 6-0	4/16	Florida State*	I. 0-8	3/8	vs. Temple	I. 3-4
							l .		
4/4	Grace W, 4-0	3/14	vs Oklahoma StateL, 0-4	4/16	Florida State*		3/8	vs. Iowa	
4/7	at UNC-GreensboroW, 10-1	3/15	vs. Miami-OhioW, 5-3	4/22	vs. North Carolina (ACC)	W, 2-1	3/8	vs. Western Illinois	L, 1-2
4/7	at UNC-GreensboroW, 5-0	3/15	vs. Miami-OhioW, 5-0	4/22	vs. Florida State (ACC)	W 2-0	3/9	vs. Robert Morris	W 6-0
			*				l .		-
4/9	at North CarolinaL, 0-2	3/18	at Florida A&ML, 0-3	4/23	vs. Florida State (ACC)	L, 0-1	3/9	vs. Western Michigan	L, 0-8
4/9	at North CarolinaW, 3-0	3/18	at Florida A&MW, 2-0	4/23	vs. Florida State (ACC)	W, 3-0	3/12	vs. Notre Dame	L, 2-5
4/10	at South CarolinaL, 1-2	3/19	vs. Illinois-ChicagoW, 2-1	4/27	at North Carolina *		3/12	vs. Marshall	W 6.5
			- C						
4/10	at South CarolinaW, 3-0	3/19	vs. South FloridaW, 4-3	4/27	at North Carolina*		3/15	vs. Michigan State	
4/11	Campbell W, 8-1	3/19	vs. Toledo W, 6-1	4/30	Rutgers	W, 8-0	3/15	vs. Michigan State	L, 1-8
4/11	Campbell W, 3-0	3/20	vs. Adelphi W, 3-2	4/30	East Carolina		3/16	at Georgia Tech*	
	-								
4/19-21	vs Florida StateW, 2-1	3/20	vs. Florida A&MW, 10-0	4/30	South Carolina	W, 2-1	3/16	at Georgia Tech*	L, 4-5
4/19-21	vs Nicholls StateL, 0-4	3/20	at Florida State*L, 0-7	5/1	South Carolina	W. 3-1	3/22	vs. Central Michigan	L. 0-2
	vs Florida StateW, 2-0	3/26	Towson W, 3-1	5/1	Rutgers	W, 8-0	3/22	vs. Southern Utah	
4/19-21	vs Northwestern LouisianaL, 2-4	3/26	RadfordL, 4-7				3/23	vs. New Mexico	L, 2-8
4/24	George MasonW, 10-0	4/3	at South CarolinaL, 1-4	1995	28-23 (2-4 ACC)		3/23	at Arizona State	
	_		*		, ,				
4/24	George MasonW, 3-0	4/3	at South CarolinaW, 3-1	Date	Opponent		3/24	vs. New Mexico	L, 0-4
4/27	at East CarolinaW, 3-0	4/7	Mary WashingtonW, 10-0	3/3	Ohio University	L. 1-3	3/30	Coppin State	W, 27-1
4/27		4/7		3/3			3/30	South Carolina	
	at East CarolinaW, 1-0		Mary WashingtonW, 6-0		Ohio University				
4/28	UMBC%W, 1-0	4/9	vs. Coastal CarolinaW, 6-0	3/4	Charlotte	W, 9-0	3/31	South Carolina	L, 1-9
4/28	UMBC%W, 1-0	4/9	vs. Florida State* L, 2-3	3/4	Connecticut	W. 4-1	3/31	Coppin State	W. 11-0
	feit wins, do not count towards record	4/10	vs. Hofstra W, 3-2	3/4	Massachusetts		4/3		
%0- FOI.	ien wins, do not count towards record							North Carolina*	
		4/11	vs. UNC-WilmingtonW, 4-1	3/5	Charlotte	W, 14-5	4/3	North Carolina*	L, 1-9
1992	29-14 (3-1 ACC)	4/11	vs. East Carolina L, 2-4	3/10	vs. Northern Illinois	W. 1-0	4/6	Florida State*	L, 0-8
	Coach: Terry DeTuro	4/12	at North Carolina* L, 0-1	3/10	vs. Ball State		4/6	Florida State*	
Date	OpponentW/L	4/12	at North Carolina* L, 3-5	3/10	vs. Temple	L, 4-5	4/7	South Florida	L, 0-4
3/5	at CampbellW, 9-5	4/16	vs. North Carolina (ACC)W, 1-0	3/11	vs. Indiana	W. 6-1	4/7	South Florida	L. 2-13
3/5	at CampbellW, 2-1	4/17	at Florida State (ACC)	3/11	vs. Louisiana Tech		4/10	at Maryland*	
3/6	Georgian CourtW, 8-2	4/17	at Florida State (ACC)L, 0-2	3/12	vs. Florida State	L, 1-2	4/10	at Maryland*	W, 5-3
3/7	vs George MasonW, 2-1	4/17	at Florida State (ACC)L, 2-4	3/14	at Florida State*	I. 2-3	4/18	vs. Maryland (ACC)	
	ē								
3/7	at East CarolinaL, 3-6	4/20	at RadfordW, 10-0	3/14	at Florida State*		4/19	vs. Georgia Tech (ACC)	w, 3-2
3/7-8	vs UNC-GreensboroW, 1-0	4/20	at RadfordW, 2-0	3/15	at South Florida	W, 2-0	4/20	vs. North Carolina (ACC)	L, 0-8
3/13	vs AdelphiW, 7-0	4/22	George MasonW, 2-0	3/15	at South Florida	W 3-2	4/27	George Mason	
								· ·	
3/13	vs Samford W, 5-0	4/22	George MasonW, 13-0	3/18	at South Carolina	L, 0-2	4/27	George Mason	W, 7-3
3/14	vs Penn State	4/24	at Georgia StateW, 8-1	3/18	at South Carolina	L, 0-1			
2/12 15	vs Florida StateL, 0-10	4/24	at Georgia StateL, 3-4	3/19	at South Carolina		1997	17-16 (6-2 ACC)	
							l		
3/13-15	vs Miami-OhioW, 8-6	4/25	at Georgia Tech*W, 6-0	3/19	at South Carolina	L, 0-4	Head	Coach: Peggy Kellers	
3/13-15	vs Illinois-ChicagoL, 2-5	4/25	at Georgia Tech*W, 10-1	3/22	Georgia Tech*	L. 2-9	Date	Opponent	W/L
3/17	at Florida A&MW, 8-0			3/22	-		3/7	vs. Central Michigan	
			/		Georgia Tech*				
3/17	at Florida A&MW, 4-1	1994	33-18 (4-6 ACC)	3/24	vs. San Diego State	W, 4-1	3/7	vs. Florida	L, 0-1
3/18	at Florida State*W, 1-0	Head	Coach: Peggy Kellers	3/24	vs. New Mexico	W. 7-6	3/7	vs. Iowa	L., 0-8
	ut 11011tu otate				101110111111111111111111111111111111111	, , .	0,,		2, 0 0
	(P1 - 1 C) () T O F				. A	TAT = 2	2/0		TAT 4 2
3/18	at Florida State*L, 2-5	Date	OpponentW/L	3/25	at Arizona State		3/8	vs. Western Michigan	
3/18		2/25	opponentW/L at UNC-GreensboroW, 2-1	3/25			3/8 3/8		
3/18 3/20-22	vs RutgersL, 1-3	2/25	at UNC-GreensboroW, 2-1	3/25	at Arizona State	L, 2-4	3/8	vs. Illinois-Chicago	L, 0-2
3/18 3/20-22 3/20-22	vs RutgersL, 1-3 vs Southern IllinoisL, 1-2	2/25 2/25	at UNC-GreensboroW, 2-1 at UNC-GreensboroW, 12-0	3/25 3/26	at Arizona Statevs. Western Michigan	L, 2-4 L, 3-8	3/8 3/9	vs. Illinois-Chicagovs. Hofstra	L, 0-2 L, 0-3
3/18 3/20-22 3/20-22	vs RutgersL, 1-3	2/25	at UNC-GreensboroW, 2-1	3/25	at Arizona State	L, 2-4 L, 3-8	3/8	vs. Illinois-Chicago	L, 0-2 L, 0-3
3/18 3/20-22 3/20-22 3/20-22	vs Rutgers L, 1-3 vs Southern Illinois L, 1-2 vs Florida A&M W, 6-0	2/25 2/25	at UNC-GreensboroW, 2-1 at UNC-GreensboroW, 12-0 at CharlotteW, 4-1	3/25 3/26	at Arizona Statevs. Western Michigan Campbell	L, 2-4 L, 3-8 W, 3-2	3/8 3/9	vs. Illinois-Chicagovs. Hofstra	L, 0-2 L, 0-3 L, 0-2
3/18 3/20-22 3/20-22 3/20-22 3/20-22	vs Rutgers L, 1-3 vs Southern Illinois L, 1-2 vs Florida A&MW, 6-0 vs Miami-OhioW, 1-0	2/25 2/25 2/26 2/26	at UNC-Greensboro	3/25 3/26 3/30 3/30	at Arizona Statevs. Western Michigan Campbell	L, 2-4 L, 3-8 W, 3-2 W, 5-4	3/8 3/9 3/11 3/11	vs. Illinois-Chicagovs. Hofstravs. Iowa Statevs. Iowa Statevs. Iowa Statevs. Iowa Statevs. Iowa Statevs. Iowa Statevs.	L, 0-2 L, 0-3 L, 0-2 W, 3-0
3/18 3/20-22 3/20-22 3/20-22 3/20-22 3/25	vs Rutgers L, 1-3 vs Southern Illinois L, 1-2 vs Florida A&M W, 6-0 vs Miami-Ohio W, 1-0 Rider L, 1-5	2/25 2/25 2/26 2/26 2/27	at UNC-Greensboro	3/25 3/26 3/30 3/30 4/1	at Arizona Statevs. Western Michigan Campbell Campbell	L, 2-4 L, 3-8 W, 3-2 W, 5-4 L, 3-8	3/8 3/9 3/11 3/11 3/12	vs. Illinois-Chicagovs. Hofstravs. Iowa Statevs. Iowa Statevs. Iowa Statevs. Indiana Statevs. Indiana Statevs.	L, 0-2 L, 0-3 L, 0-2 W, 3-0 W, 6-1
3/18 3/20-22 3/20-22 3/20-22 3/20-22 3/25 3/25	vs Rutgers L, 1-3 vs Southern Illinois L, 1-2 vs Florida A&M W, 6-0 vs Miami-Ohio W, 1-0 Rider L, 1-5 Rider W, 3-2	2/25 2/25 2/26 2/26	at UNC-Greensboro	3/25 3/26 3/30 3/30	at Arizona Statevs. Western Michigan Campbell	L, 2-4 L, 3-8 W, 3-2 W, 5-4 L, 3-8	3/8 3/9 3/11 3/11	vs. Illinois-Chicagovs. Hofstravs. Iowa Statevs. Iowa Statevs. Iowa Statevs. Iowa Statevs. Iowa Statevs. Iowa Statevs.	L, 0-2 L, 0-3 L, 0-2 W, 3-0 W, 6-1
3/18 3/20-22 3/20-22 3/20-22 3/20-22 3/25 3/25	vs Rutgers L, 1-3 vs Southern Illinois L, 1-2 vs Florida A&M W, 6-0 vs Miami-Ohio W, 1-0 Rider L, 1-5	2/25 2/25 2/26 2/26 2/27	at UNC-Greensboro	3/25 3/26 3/30 3/30 4/1	at Arizona Statevs. Western Michigan Campbell Campbell North Carolina* UNC-Greensboro	L, 2-4 L, 3-8 W, 3-2 W, 5-4 L, 3-8 L, 1-3	3/8 3/9 3/11 3/11 3/12	vs. Illinois-Chicagovs. Hofstravs. Iowa Statevs. Iowa Statevs. Indiana	L, 0-2 L, 0-3 L, 0-2 W, 3-0 W, 6-1 L, 4-6
3/18 3/20-22 3/20-22 3/20-22 3/20-22 3/25 3/25 3/27-29	vs Rutgers L, 1-3 vs Southern Illinois L, 1-2 vs Florida A&M W, 6-0 vs Miami-Ohio W, 1-0 Rider L, 1-5 Rider W, 3-2 Radford W, 9-0	2/25 2/25 2/26 2/26 2/27 2/27 3/11	at UNC-Greensboro	3/25 3/26 3/30 3/30 4/1 4/1 4/2	at Arizona Statevs. Western Michigan Campbell North Carolina* UNC-Greensboro North Carolina*	L, 2-4 L, 3-8 W, 3-2 W, 5-4 L, 3-8 L, 1-3 W, 3-1	3/8 3/9 3/11 3/11 3/12 3/12 3/14	vs. Illinois-Chicagovs. Hofstravs. Iowa Statevs. Iowa Statevs. Indiana Statevs. Indiana Statevs. Indiana Statevs. Penn Statevs. Penn Statevs.	L, 0-2 L, 0-3 L, 0-2 W, 3-0 W, 6-1 L, 4-6 W, 3-2
3/18 3/20-22 3/20-22 3/20-22 3/20-22 3/25 3/25 3/27-29 3/27-29	vs Rutgers L, 1-3 vs Southern Illinois L, 1-2 vs Florida A&M W, 6-0 vs Miami-Ohio W, 1-0 Rider L, 1-5 Rider W, 3-2 Radford W, 9-0 Charlotte W, 2-0	2/25 2/25 2/26 2/26 2/27 2/27 2/27 3/11 3/11	at UNC-Greensboro	3/25 3/26 3/30 3/30 4/1 4/1 4/2 4/2	at Arizona Statevs. Western Michigan Campbell North Carolina* UNC-Greensboro UNC-Greensboro	L, 2-4 L, 3-8 W, 3-2 W, 5-4 L, 3-8 L, 1-3 W, 3-1 W, 7-6	3/8 3/9 3/11 3/11 3/12 3/12 3/14 3/14	vs. Illinois-Chicago	L, 0-2 L, 0-3 L, 0-2 W, 3-0 W, 6-1 L, 4-6 W, 3-2 W, 2-1
3/18 3/20-22 3/20-22 3/20-22 3/20-22 3/25 3/25 3/27-29 3/27-29	vs Rutgers L, 1-3 vs Southern Illinois L, 1-2 vs Florida A&M W, 6-0 vs Miami-Ohio W, 1-0 Rider L, 1-5 Rider W, 3-2 Radford W, 9-0	2/25 2/25 2/26 2/26 2/27 2/27 2/27 3/11	at UNC-Greensboro	3/25 3/26 3/30 3/30 4/1 4/1 4/2	at Arizona Statevs. Western Michigan Campbell North Carolina* UNC-Greensboro North Carolina*	L, 2-4 L, 3-8 W, 3-2 W, 5-4 L, 3-8 L, 1-3 W, 3-1 W, 7-6	3/8 3/9 3/11 3/11 3/12 3/12 3/14	vs. Illinois-Chicago	L, 0-2 L, 0-3 W, 3-0 W, 6-1 L, 4-6 W, 3-2 W, 2-1
3/18 3/20-22 3/20-22 3/20-22 3/20-22 3/25 3/25 3/27-29 3/27-29 3/27-29	vs Rutgers L, 1-3 vs Southern Illinois L, 1-2 vs Florida A&M W, 6-0 vs Miami-Ohio W, 1-0 Rider L, 1-5 Rider W, 3-2 Radford W, 9-0 Charlotte W, 2-0	2/25 2/25 2/26 2/26 2/27 2/27 2/27 3/11 3/11	at UNC-Greensboro	3/25 3/26 3/30 3/30 4/1 4/1 4/2 4/2	at Arizona Statevs. Western Michigan Campbell North Carolina* UNC-Greensboro UNC-Greensboro	L, 2-4 L, 3-8 W, 3-2 W, 5-4 L, 1-3 W, 3-1 W, 7-6 W, 6-1	3/8 3/9 3/11 3/11 3/12 3/12 3/14 3/14	vs. Illinois-Chicago	L, 0-2 L, 0-3 W, 3-0 W, 6-1 L, 4-6 W, 3-2 W, 2-1
3/18 3/20-22 3/20-22 3/20-22 3/25 3/25 3/27-29 3/27-29 3/27-29 3/27-29	vs Rutgers L, 1-3 vs Southern Illinois L, 1-2 vs Florida A&M W, 6-0 vs Miami-Ohio W, 1-0 Rider L, 1-5 Rider W, 3-2 Radford W, 9-0 Charlotte W, 2-0 Rider L, 0-3 Temple L, 2-3	2/25 2/25 2/26 2/26 2/27 2/27 3/11 3/11 3/11 3/12	at UNC-Greensboro W, 2-1 at UNC-Greensboro W, 12-0 at Charlotte W, 4-1 at Charlotte W, 4-0 at Georgia Tech* W, 2-0 at Georgia Tech* W, 1-0 vs. Oklahoma L, 1-2 vs. Sam Houston W, 7-0 vs. Ball State W, 2-1 vs. East Carolina L, 3-5	3/25 3/26 3/30 3/30 4/1 4/1 4/2 4/2 4/8 4/8	at Arizona State	I, 2-4 I, 3-8 W, 3-2 W, 5-4 I, 3-8 I, 1-3 W, 3-1 W, 7-6 W, 6-1 I, 0-8	3/8 3/9 3/11 3/11 3/12 3/12 3/14 3/14 3/25 3/25	vs. Illinois-Chicago	L, 0-2 L, 0-3 L, 0-2 W, 3-0 W, 6-1 L, 4-6 W, 3-2 W, 2-1 L, 2-3
3/18 3/20-22 3/20-22 3/20-22 3/25 3/25 3/27-29 3/27-29 3/27-29 3/27-29 3/27-29	vs Rutgers L, 1-3 vs Southern Illinois L, 1-2 vs Florida A&M W, 6-0 vs Miami-Ohio W, 1-0 Rider L, 1-5 Rider W, 3-2 Radford W, 9-0 Charlotte W, 2-0 Rider L, 0-3 Temple L, 2-3 Charlotte W, 10-0	2/25 2/25 2/26 2/26 2/27 2/27 3/11 3/11 3/12 3/12	at UNC-Greensboro W, 2-1 at UNC-Greensboro W, 12-0 at Charlotte W, 4-1 at Charlotte W, 4-0 at Georgia Tech* W, 2-0 at Georgia Tech* W, 1-0 vs. Oklahoma I, 1-2 vs. Sam Houston W, 7-0 vs. Ball State W, 2-1 vs. East Carolina I, 3-5 vs. Michigan W, 4-0	3/25 3/26 3/30 3/30 4/1 4/1 4/2 4/2 4/8 4/8 4/9	at Arizona State	I, 2-4 I, 3-8 W, 3-2 W, 5-4 I, 3-8 I, 1-3 W, 3-1 W, 7-6 W, 6-1 I, 0-8 I, 1-4	3/8 3/9 3/11 3/11 3/12 3/12 3/14 3/14 3/25 3/25 3/28	vs. Illinois-Chicago vs. Hofstra vs. Iowa State vs. Iowa State vs. Indiana State vs. Indiana State vs. Penn State at Radford at Radford at North Carolina*	L, 0-2 L, 0-3 L, 0-2 W, 3-0 W, 6-1 L, 4-6 W, 3-2 W, 2-1 W, 2-1 L, 2-3 W, 3-1
3/18 3/20-22 3/20-22 3/20-22 3/25 3/25 3/27-29 3/27-29 3/27-29 3/27-29 3/27-29	vs Rutgers L, 1-3 vs Southern Illinois L, 1-2 vs Florida A&M W, 6-0 vs Miami-Ohio W, 1-0 Rider L, 1-5 Rider W, 3-2 Radford W, 9-0 Charlotte W, 2-0 Rider L, 0-3 Temple L, 2-3 Charlotte W, 10-0 Temple W, 7-3	2/25 2/26 2/26 2/27 2/27 3/11 3/11 3/12 3/12 3/12	at UNC-Greensboro W, 2-1 at UNC-Greensboro W, 12-0 at Charlotte W, 4-1 at Charlotte W, 4-0 at Georgia Tech* W, 2-0 at Georgia Tech* W, 1-0 vs. Oklahoma I, 1-2 vs. Sam Houston W, 7-0 vs. Ball State W, 2-1 vs. East Carolina I, 3-5 vs. Michigan W, 4-0 vs. Florida State* I, 0-7	3/25 3/26 3/30 3/30 4/1 4/1 4/2 4/2 4/8 4/8 4/9 4/9	at Arizona State	I, 2-4 I, 3-8 W, 3-2 W, 5-4 I, 3-8 W, 5-4 I, 1-3 W, 3-1 W, 7-6 W, 6-1 I, 0-8 I, 1-4 I, 0-6	3/8 3/9 3/11 3/11 3/12 3/12 3/14 3/25 3/25 3/28 3/29	vs. Illinois-Chicago vs. Hofstra vs. Iowa State vs. Iowa State vs. Indiana State vs. Indiana State vs. Penn State at Radford at Radford at North Carolina* at North Carolina*	L, 0-2 L, 0-3 L, 0-2 W, 3-0 W, 6-1 L, 4-6 W, 3-2 W, 2-1 W, 2-1 L, 2-3 W, 3-1
3/18 3/20-22 3/20-22 3/20-22 3/25 3/25 3/27-29 3/27-29 3/27-29 3/27-29 3/27-29	vs Rutgers L, 1-3 vs Southern Illinois L, 1-2 vs Florida A&M W, 6-0 vs Miami-Ohio W, 1-0 Rider L, 1-5 Rider W, 3-2 Radford W, 9-0 Charlotte W, 2-0 Rider L, 0-3 Temple L, 2-3 Charlotte W, 10-0	2/25 2/25 2/26 2/26 2/27 2/27 3/11 3/11 3/12 3/12	at UNC-Greensboro W, 2-1 at UNC-Greensboro W, 12-0 at Charlotte W, 4-1 at Charlotte W, 4-0 at Georgia Tech* W, 2-0 at Georgia Tech* W, 1-0 vs. Oklahoma I, 1-2 vs. Sam Houston W, 7-0 vs. Ball State W, 2-1 vs. East Carolina I, 3-5 vs. Michigan W, 4-0	3/25 3/26 3/30 3/30 4/1 4/1 4/2 4/2 4/8 4/8 4/9	at Arizona State	I, 2-4 I, 3-8 W, 3-2 W, 5-4 I, 3-8 W, 5-4 I, 1-3 W, 3-1 W, 7-6 W, 6-1 I, 0-8 I, 1-4 I, 0-6	3/8 3/9 3/11 3/11 3/12 3/12 3/14 3/14 3/25 3/25 3/28	vs. Illinois-Chicago vs. Hofstra vs. Iowa State vs. Iowa State vs. Indiana State vs. Indiana State vs. Penn State at Radford at Radford at North Carolina*	L, 0-2 L, 0-3 L, 0-2 W, 3-0 W, 6-1 L, 4-6 W, 3-2 W, 2-1 W, 2-1 L, 2-3 W, 3-1
3/18 3/20-22 3/20-22 3/20-22 3/25 3/25 3/27-29 3/27-29 3/27-29 3/27-29 3/27-29 3/27-29	vs Rutgers L, 1-3 vs Southern Illinois L, 1-2 vs Florida A&M W, 6-0 vs Miami-Ohio W, 1-0 Rider L, 1-5 Rider W, 3-2 Radford W, 9-0 Charlotte W, 2-0 Rider L, 0-3 Temple L, 2-3 Charlotte W, 10-0 Temple W, 7-3 Rider L, 2-5	2/25 2/25 2/26 2/26 2/27 2/27 3/11 3/11 3/12 3/12 3/12 3/14	at UNC-Greensboro W, 2-1 at UNC-Greensboro W, 12-0 at Charlotte W, 4-1 at Charlotte W, 4-0 at Georgia Tech* W, 2-0 at Georgia Tech* W, 1-0 vs. Oklahoma L, 1-2 vs. Sam Houston W, 7-0 vs. Ball State W, 2-1 vs. East Carolina L, 3-5 vs. Michigan W, 4-0 vs. Florida State* L, 0-7 vs. Southern Illinois W, 16-2	3/25 3/26 3/30 3/30 4/1 4/1 4/2 4/2 4/8 4/8 4/9 4/9 4/14	at Arizona State	I, 2-4 I, 3-8 W, 3-2 W, 5-4 I, 3-8 I, 1-3 W, 7-6 W, 6-1 I, 0-8 I, 1-4 I, 0-6 W, 9-1	3/8 3/9 3/11 3/11 3/12 3/12 3/14 3/25 3/25 3/28 3/29 3/29	vs. Illinois-Chicago vs. Hofstra vs. Iowa State vs. Iowa State vs. Indiana State vs. Indiana State vs. Penn State vs. Penn State at Radford at Radford at North Carolina* at North Carolina*	L, 0-2 L, 0-3 L, 0-2 W, 3-0 W, 6-1 L, 4-6 W, 3-2 W, 2-1 W, 2-1 L, 2-3 W, 3-1 L, 0-2 L, 0-3
3/18 3/20-22 3/20-22 3/20-22 3/25 3/25 3/27-29 3/27-29 3/27-29 3/27-29 3/27-29 4/3	vs Rutgers	2/25 2/25 2/26 2/26 2/27 2/27 3/11 3/11 3/12 3/12 3/12 3/14 3/14	at UNC-Greensboro W, 2-1 at UNC-Greensboro W, 12-0 at Charlotte W, 4-1 at Charlotte W, 4-0 at Georgia Tech* W, 2-0 at Georgia Tech* W, 1-0 vs. Oklahoma L, 1-2 vs. Sam Houston W, 7-0 vs. Ball State W, 2-1 vs. East Carolina L, 3-5 vs. Michigan W, 4-0 vs. Florida State* L, 0-7 vs. Southern Illinois W, 16-2 vs. Yale W, 5-4	3/25 3/26 3/30 3/30 4/1 4/1 4/2 4/2 4/8 4/8 4/9 4/9 4/14	at Arizona State	I, 2-4 I, 3-8 W, 3-2 W, 5-4 I, 3-8 I, 1-3 W, 7-6 W, 6-1 I, 0-8 I, 1-4 I, 0-6 W, 9-1 W, 5-4	3/8 3/9 3/11 3/11 3/12 3/12 3/14 3/14 3/25 3/25 3/28 3/29 3/29 4/4	vs. Illinois-Chicago vs. Hofstra vs. Iowa State vs. Iowa State vs. Indiana State vs. Indiana State vs. Penn State vs. Penn State at Radford at Radford at North Carolina* at North Carolina* at North Carolina at South Florida	L, 0-2 L, 0-3 L, 0-2 W, 3-0 W, 6-1 W, 3-2 W, 2-1 W, 2-1 L, 0-2 L, 0-2 L, 0-3 L, 1-4
3/18 3/20-22 3/20-22 3/20-22 3/25 3/25 3/27-29 3/27-29 3/27-29 3/27-29 3/27-29 3/27-29 4/3 4/3	vs Rutgers L, 1-3 vs Southern Illinois L, 1-2 vs Florida A&M W, 6-0 vs Miami-Ohio W, 1-0 Rider L, 1-5 Rider W, 3-2 Radford W, 9-0 Charlotte W, 2-0 Rider L, 0-3 Temple L, 2-3 Charlotte W, 10-0 Temple W, 7-3 Rider L, 2-5 Robert Morris W, 3-2 Robert Morris L, 2-11	2/25 2/26 2/26 2/27 2/27 3/11 3/11 3/12 3/12 3/12 3/14 3/14 3/16	at UNC-Greensboro W, 2-1 at UNC-Greensboro W, 12-0 at Charlotte W, 4-1 at Charlotte W, 4-0 at Georgia Tech* W, 2-0 at Georgia Tech* W, 1-0 vs. Oklahoma L, 1-2 vs. Sam Houston W, 7-0 vs. Ball State W, 2-1 vs. East Carolina L, 3-5 vs. Michigan W, 4-0 vs. Florida State* L, 0-7 vs. Southern Illinois W, 16-2 vs. Yale W, 5-4 at Florida State* L, 3-4	3/25 3/26 3/30 3/30 4/1 4/1 4/2 4/2 4/8 4/8 4/9 4/9 4/14 4/14	at Arizona State	I, 2-4 I, 3-8 W, 3-2 W, 5-4 I, 3-8 W, 5-1 W, 7-6 W, 7-6 L, 0-8 I, 1-4 I, 0-6 W, 9-1 W, 5-4 I, 2-5	3/8 3/9 3/11 3/11 3/12 3/12 3/14 3/14 3/25 3/25 3/28 3/29 3/29 4/4 4/4	vs. Illinois-Chicago vs. Hofstra vs. Iowa State vs. Iowa State vs. Indiana State vs. Indiana State vs. Penn State vs. Penn State at Radford at Radford at North Carolina* at North Carolina* at North Carolina at South Florida at South Florida	L, 0-2 L, 0-3 L, 0-2 W, 3-0 L, 4-6 W, 3-2 W, 2-1 W, 2-1 L, 2-2 L, 0-3 L, 1-4 L, 2-3
3/18 3/20-22 3/20-22 3/20-22 3/25 3/25 3/27-29 3/27-29 3/27-29 3/27-29 3/27-29 4/3	vs Rutgers	2/25 2/25 2/26 2/26 2/27 2/27 3/11 3/11 3/12 3/12 3/12 3/14 3/14	at UNC-Greensboro W, 2-1 at UNC-Greensboro W, 12-0 at Charlotte W, 4-1 at Charlotte W, 4-0 at Georgia Tech* W, 2-0 at Georgia Tech* W, 1-0 vs. Oklahoma L, 1-2 vs. Sam Houston W, 7-0 vs. Ball State W, 2-1 vs. East Carolina L, 3-5 vs. Michigan W, 4-0 vs. Florida State* L, 0-7 vs. Southern Illinois W, 16-2 vs. Yale W, 5-4	3/25 3/26 3/30 3/30 4/1 4/1 4/2 4/2 4/8 4/8 4/9 4/9 4/14	at Arizona State	I, 2-4 I, 3-8 W, 3-2 W, 5-4 I, 3-8 W, 5-1 W, 7-6 W, 7-6 L, 0-8 I, 1-4 I, 0-6 W, 9-1 W, 5-4 I, 2-5	3/8 3/9 3/11 3/11 3/12 3/12 3/14 3/14 3/25 3/25 3/28 3/29 3/29 4/4	vs. Illinois-Chicago	L, 0-2V, 3-0W, 3-0W, 3-1W, 3-2W, 2-1W, 2-1W, 3-1L, 1-6W, 3-2W, 3-1L, 0-2L, 0-3L, 0-3L, 0-8
3/18 3/20-22 3/20-22 3/20-22 3/25 3/25 3/27-29 3/27-29 3/27-29 3/27-29 3/27-29 3/27-29 4/3 4/3	vs Rutgers L, 1-3 vs Southern Illinois L, 1-2 vs Florida A&M W, 6-0 vs Miami-Ohio W, 1-0 Rider L, 1-5 Rider W, 3-2 Radford W, 9-0 Charlotte W, 2-0 Rider L, 0-3 Temple L, 2-3 Charlotte W, 10-0 Temple W, 7-3 Rider L, 2-5 Robert Morris W, 3-2 Robert Morris L, 2-11 George Mason W, 2-0	2/25 2/25 2/26 2/26 2/27 2/27 3/11 3/11 3/12 3/12 3/12 3/14 3/14 3/16 3/16	at UNC-Greensboro W, 2-1 at UNC-Greensboro W, 12-0 at Charlotte W, 4-1 at Charlotte W, 4-0 at Georgia Tech* W, 2-0 vs. Oklahoma L, 1-2 vs. Sam Houston W, 7-0 vs. Ball State W, 2-1 vs. Fast Carolina L, 3-5 vs. Michigan W, 4-0 vs. Florida State* L, 0-7 vs. Southern Illinois W, 16-2 vs. Yale W, 5-4 at Florida State* L, 3-4 vs. Texas A&M L, 0-2	3/25 3/26 3/30 3/30 4/1 4/1 4/2 4/2 4/8 4/9 4/9 4/14 4/14 4/14 4/15	at Arizona State	I, 2-4 I, 3-8 W, 3-2 W, 5-4 I, 3-8 I, 1-3 W, 7-6 W, 6-1 I, 0-8 I, 1-4 U, 9-1 W, 5-4 W, 8-5	3/8 3/9 3/11 3/11 3/12 3/12 3/14 3/14 3/25 3/25 3/25 3/29 3/29 4/4 4/4	vs. Illinois-Chicago	L, 0-2V, 3-0W, 3-0W, 3-1W, 3-2W, 2-1W, 2-1W, 3-1L, 1-6W, 3-2W, 3-1L, 0-2L, 0-3L, 0-3L, 0-8
3/18 3/20-22 3/20-22 3/20-22 3/25 3/25 3/27-29 3/27-29 3/27-29 3/27-29 3/27-29 3/27-29 3/27-29 3/27-29	vs Rutgers L, 1-3 vs Southern Illinois L, 1-2 vs Florida A&M W, 6-0 vs Miami-Ohio W, 1-0 Rider L, 1-5 Rider W, 3-2 Radford W, 9-0 Charlotte W, 2-0 Rider L, 0-3 Temple L, 2-3 Charlotte W, 10-0 Temple W, 7-3 Rider L, 2-5 Robert Morris W, 3-2 Robert Morris L, 2-11 George Mason W, 2-0 George Mason W, 8-0	2/25 2/25 2/26 2/26 2/27 2/27 3/11 3/11 3/12 3/12 3/12 3/14 3/16 3/16 3/17	at UNC-Greensboro W, 2-1 at UNC-Greensboro W, 12-0 at Charlotte W, 4-1 at Charlotte W, 4-0 at Georgia Tech* W, 2-0 at Georgia Tech* W, 1-0 vs. Oklahoma L, 1-2 vs. Sam Houston W, 7-0 vs. Ball State W, 2-1 vs. East Carolina L, 3-5 vs. Michigan W, 4-0 vs. Florida State* L, 0-7 vs. Southern Illinois W, 16-2 vs. Yale W, 5-4 at Florida State* L, 3-4 vs. Texas A&M L, 0-2 vs. Princeton L, 2-3	3/25 3/26 3/30 3/30 4/1 4/1 4/2 4/2 4/8 4/9 4/9 4/14 4/14 4/14 4/15 4/15	at Arizona State	I, 2-4 I, 3-8 W, 3-2 W, 5-4 I, 3-8 W, 5-4 I, 1-3 W, 3-1 W, 3-1 W, 6-1 I, 0-8 I, 1-4 I, 0-6 W, 9-1 W, 5-4 W, 5-4 W, 5-4 W, 8-5 W, 7-1	3/8 3/9 3/11 3/11 3/12 3/12 3/14 3/14 3/25 3/25 3/25 3/29 4/4 4/6 4/6	vs. Illinois-Chicago	L, 0-2 L, 0-3 L, 0-2 W, 3-0 W, 6-1 W, 2-1 W, 2-1 L, 2-3 L, 0-2 L, 0-3 L, 0-3 L, 0-8 L, 0-8 L, 0-8 L, 0-8
3/18 3/20-22 3/20-22 3/20-22 3/25 3/27-29 3/27-29 3/27-29 3/27-29 4/3 4/8 4/8 4/10	vs Rutgers L, 1-3 vs Southern Illinois L, 1-2 vs Florida A&M W, 6-0 vs Miami-Ohio W, 1-0 Rider L, 1-5 Rider W, 3-2 Radford W, 9-0 Charlotte W, 2-0 Rider L, 0-3 Temple L, 2-3 Charlotte W, 10-0 Temple W, 7-3 Rider L, 2-5 Robert Morris W, 3-2 Robert Morris L, 2-11 George Mason W, 8-0 South Carolina W, 6-5	2/25 2/26 2/26 2/27 3/11 3/11 3/12 3/12 3/12 3/14 3/16 3/16 3/17	at UNC-Greensboro W, 2-1 at UNC-Greensboro W, 12-0 at Charlotte W, 4-1 at Charlotte W, 4-0 at Georgia Tech* W, 2-0 at Georgia Tech* W, 1-0 vs. Oklahoma L, 1-2 vs. Sam Houston W, 7-0 vs. Ball State W, 2-1 vs. East Carolina L, 3-5 vs. Michigan W, 4-0 vs. Florida State* L, 0-7 vs. Southern Illinois W, 16-2 vs. Yale W, 5-4 at Florida State* L, 3-4 vs. Texas A&M L, 0-2 vs. Princeton L, 2-3 vs. Illinois-Chicago L, 4-5	3/25 3/26 3/30 3/30 4/1 4/1 4/2 4/2 4/8 4/9 4/9 4/14 4/14 4/15 4/15	at Arizona State	I, 2-4 I, 3-8 W, 3-2 W, 5-4 I, 1-3 W, 7-6 W, 6-1 I, 0-8 I, 1-4 I, 0-6 W, 5-4 I, 2-5 W, 8-5 W, 7-1 I, 1-9	3/8 3/9 3/11 3/11 3/12 3/12 3/14 3/25 3/25 3/28 3/29 3/29 4/4 4/6 4/6 4/6	vs. Illinois-Chicago vs. Hofstra vs. Iowa State vs. Iowa State vs. Indiana State vs. Indiana State vs. Penn State at Radford at Radford at North Carolina* at North Carolina* at North Carolina at South Florida at South Florida at Florida State* at Florida State* Maryland*	L, 0-2 L, 0-3 L, 0-2 W, 3-0 W, 6-1 W, 2-1 W, 2-1 L, 1-3 L, 0-3 L, 0-3 L, 1-4 L, 0-3 L, 1-4 L, 2-3 L, 0-3 L, 0-3 L, 0-8 W, 6-3 W, 3-0
3/18 3/20-22 3/20-22 3/20-22 3/25 3/25 3/27-29 3/27-29 3/27-29 3/27-29 3/27-29 3/27-29 3/27-29 3/27-29	vs Rutgers L, 1-3 vs Southern Illinois L, 1-2 vs Florida A&M W, 6-0 vs Miami-Ohio W, 1-0 Rider L, 1-5 Rider W, 3-2 Radford W, 9-0 Charlotte W, 2-0 Rider L, 0-3 Temple L, 2-3 Charlotte W, 10-0 Temple W, 7-3 Rider L, 2-5 Robert Morris W, 3-2 Robert Morris L, 2-11 George Mason W, 2-0 George Mason W, 8-0	2/25 2/25 2/26 2/26 2/27 2/27 3/11 3/11 3/12 3/12 3/12 3/14 3/16 3/16 3/17	at UNC-Greensboro W, 2-1 at UNC-Greensboro W, 12-0 at Charlotte W, 4-1 at Charlotte W, 4-0 at Georgia Tech* W, 2-0 at Georgia Tech* W, 1-0 vs. Oklahoma L, 1-2 vs. Sam Houston W, 7-0 vs. Ball State W, 2-1 vs. East Carolina L, 3-5 vs. Michigan W, 4-0 vs. Florida State* L, 0-7 vs. Southern Illinois W, 16-2 vs. Yale W, 5-4 at Florida State* L, 3-4 vs. Texas A&M L, 0-2 vs. Princeton L, 2-3	3/25 3/26 3/30 3/30 4/1 4/1 4/2 4/2 4/8 4/9 4/9 4/14 4/14 4/14 4/15 4/15	at Arizona State	I, 2-4 I, 3-8 W, 3-2 W, 5-4 I, 1-3 W, 7-6 W, 6-1 I, 0-8 I, 1-4 I, 0-6 W, 5-4 I, 2-5 W, 8-5 W, 7-1 I, 1-9	3/8 3/9 3/11 3/11 3/12 3/12 3/14 3/14 3/25 3/25 3/25 3/29 4/4 4/6 4/6	vs. Illinois-Chicago	L, 0-2 L, 0-3 L, 0-2 W, 3-0 W, 6-1 W, 2-1 W, 2-1 L, 1-3 L, 0-3 L, 0-3 L, 1-4 L, 0-3 L, 1-4 L, 2-3 L, 0-3 L, 0-3 L, 0-8 W, 6-3 W, 3-0
3/18 3/20-22 3/20-22 3/20-22 3/25 3/27-29 3/27-29 3/27-29 3/27-29 3/27-29 4/3 4/8 4/8 4/10 4/10	vs Rutgers L, 1-3 vs Southern Illinois L, 1-2 vs Florida A&M W, 6-0 vs Miami-Ohio W, 1-0 Rider L, 1-5 Rider W, 3-2 Radford W, 9-0 Charlotte W, 2-0 Rider L, 0-3 Temple L, 2-3 Charlotte W, 10-0 Temple W, 7-3 Rider L, 2-5 Robert Morris W, 3-2 Robert Morris L, 2-11 George Mason W, 2-0 George Mason W, 8-0 South Carolina W, 6-5 South Carolina L, 3-5	2/25 2/26 2/26 2/27 3/11 3/11 3/12 3/12 3/12 3/14 3/16 3/16 3/17 3/17	at UNC-Greensboro W, 2-1 at UNC-Greensboro W, 12-0 at Charlotte W, 4-1 at Charlotte W, 4-0 at Georgia Tech* W, 2-0 at Georgia Tech* W, 1-0 vs. Oklahoma L, 1-2 vs. Sam Houston. W, 7-0 vs. Ball State W, 2-1 vs. East Carolina L, 3-5 vs. Michigan W, 4-0 vs. Florida State* L, 0-7 vs. Southern Illinois W, 16-2 vs. Yale W, 5-4 at Florida State* L, 3-4 vs. Texas A&M L, 0-2 vs. Princeton L, 2-3 vs. Illinois-Chicago L, 4-5 vs. SW Missouri State L, 0-5	3/25 3/26 3/30 3/30 4/1 4/1 4/2 4/2 4/8 4/9 4/9 4/14 4/14 4/15 4/15 4/15 4/16	at Arizona State	I, 2-4 I, 3-8 W, 3-2 W, 5-4 I, 1-3 W, 3-1 W, 7-6 W, 6-1 I, 0-8 I, 1-4 I, 0-6 W, 9-1 W, 5-4 I, 2-5 W, 8-5 W, 7-1 I, 1-9 I, 0-9	3/8 3/9 3/11 3/11 3/12 3/12 3/14 3/25 3/25 3/28 3/29 3/29 4/4 4/6 4/6 4/8 4/8	vs. Illinois-Chicago vs. Hofstra vs. Iowa State vs. Iowa State vs. Indiana State vs. Indiana State vs. Penn State at Radford at Radford at North Carolina* at North Carolina* at North Carolina at South Florida at South Florida at Florida State* Maryland* Maryland*	L, 0-2W, 3-0W, 6-1W, 2-1W, 2-1W, 3-1L, 0-2W, 3-1L, 0-3L, 1-4L, 0-3L, 1-4L, 0-3L, 0-3L, 0-3W, 3-0W, 3-0W, 4-0
3/18 3/20-22 3/20-22 3/20-22 3/25 3/27-29 3/27-29 3/27-29 3/27-29 3/27-29 4/3 4/8 4/10 4/10	vs Rutgers L, 1-3 vs Southern Illinois L, 1-2 vs Florida A&M W, 6-0 vs Miami-Ohio W, 1-0 Rider L, 1-5 Rider W, 3-2 Radford W, 9-0 Charlotte W, 2-0 Rider L, 0-3 Temple L, 2-3 Charlotte W, 10-0 Temple W, 7-3 Rider L, 2-5 Robert Morris W, 3-2 Robert Morris L, 2-11 George Mason W, 2-0 George Mason W, 8-0 South Carolina W, 6-5 South Carolina L, 3-5 UNC-Greensboro W, 11-1	2/25 2/25 2/26 2/26 2/27 3/11 3/11 3/12 3/12 3/12 3/14 3/14 3/16 3/17 3/17 3/18	at UNC-Greensboro W, 2-1 at UNC-Greensboro W, 12-0 at Charlotte W, 4-1 at Charlotte W, 4-0 at Georgia Tech* W, 2-0 at Georgia Tech* W, 1-0 vs. Oklahoma I, 1-2 vs. Sam Houston W, 7-0 vs. Ball State W, 2-1 vs. East Carolina I, 3-5 vs. Michigan W, 4-0 vs. Florida State* I, 0-7 vs. Southern Illinois W, 16-2 vs. Yale W, 5-4 at Florida State* I, 3-4 vs. Texas A&M I, 0-2 vs. Princeton I, 2-3 vs. Illinois-Chicago I, 4-5 vs. SW Missouri State I, 0-5 vs. Illinois State I, 1-5	3/25 3/26 3/30 3/30 4/1 4/1 4/2 4/2 4/8 4/8 4/9 4/9 4/14 4/14 4/15 4/15 4/15 4/16 4/21	at Arizona State	I, 2-4 I, 3-8 W, 3-2 W, 5-4 I, 1-3 W, 3-1 W, 7-6 W, 6-1 I, 0-8 I, 1-4 I, 0-6 W, 9-1 W, 5-4 I, 2-5 W, 8-5 W, 7-1 I, 1-9 I, 1-9	3/8 3/9 3/11 3/11 3/12 3/14 3/25 3/25 3/25 3/29 3/29 4/4 4/6 4/6 4/8 4/8 4/11	vs. Illinois-Chicago vs. Hofstra vs. Iowa State vs. Iowa State vs. Indiana State vs. Indiana State vs. Penn State at Radford at Radford at North Carolina* at North Carolina* at North Carolina at South Florida at Florida State* at Florida State* Maryland* Maryland* Georgia Tech*	L, 0-2 L, 0-3 L, 0-2 W, 3-0 W, 6-1 W, 3-2 W, 2-1 L, 2-3 W, 3-1 L, 0-2 L, 0-3 L, 0-8 W, 3-0 W, 3-0 W, 4-0 W, 4-0 W, 4-0
3/18 3/20-22 3/20-22 3/20-22 3/25 3/27-29 3/27-29 3/27-29 3/27-29 3/27-29 4/3 4/8 4/10 4/10 4/15	vs Rutgers	2/25 2/25 2/26 2/26 2/27 3/11 3/11 3/12 3/12 3/12 3/14 3/16 3/16 3/17 3/18 3/18	at UNC-Greensboro W, 2-1 at UNC-Greensboro W, 12-0 at Charlotte W, 4-1 at Charlotte W, 4-0 at Georgia Tech* W, 2-0 at Georgia Tech* W, 1-0 vs. Oklahoma I, 1-2 vs. Sam Houston W, 7-0 vs. Ball State W, 2-1 vs. East Carolina I, 3-5 vs. Michigan W, 4-0 vs. Florida State* I, 0-7 vs. Southern Illinois W, 16-2 vs. Yale W, 5-4 at Florida State* I, 3-4 vs. Texas A&M I, 0-2 vs. Princeton I, 2-3 vs. Illinois-Chicago I, 4-5 vs. SW Missouri State I, 0-5 vs. Illinois State I, 1-5 vs. Florida A&M W, 7-0	3/25 3/26 3/30 3/30 4/1 4/1 4/2 4/2 4/8 4/9 4/9 4/14 4/14 4/14 4/15 4/15 4/15 4/16 4/21 4/21	at Arizona State	I, 2-4 I, 3-8 W, 3-2 W, 5-4 I, 1-3 W, 3-1 W, 7-6 W, 6-1 I, 0-8 I, 1-4 I, 0-6 W, 9-1 W, 5-4 I, 2-5 W, 7-1 I, 1-9 I, 1-9 I, 1-9 I, 1-9	3/8 3/9 3/11 3/11 3/12 3/14 3/14 3/25 3/25 3/29 3/29 4/4 4/4 4/6 4/6 4/8 4/11 4/11	vs. Illinois-Chicago vs. Hofstra vs. Iowa State vs. Iowa State vs. Indiana State vs. Indiana State vs. Penn State at Radford at Radford at North Carolina* at North Carolina* at North Carolina at South Florida at Florida State* at Florida State* Maryland* Maryland* Georgia Tech* Georgia Tech*	L, 0-2 L, 0-3 L, 0-2 W, 3-0 W, 6-1 W, 2-1 W, 2-1 L, 0-2 L, 0-3 W, 3-1 L, 0-2 L, 0-3 L, 1-4 L, 0-8 W, 3-1 W, 4-0 W, 4-0 W, 4-0 W, 4-0 W, 3-2
3/18 3/20-22 3/20-22 3/20-22 3/25 3/27-29 3/27-29 3/27-29 3/27-29 3/27-29 4/3 4/8 4/10 4/10	vs Rutgers L, 1-3 vs Southern Illinois L, 1-2 vs Florida A&M W, 6-0 vs Miami-Ohio W, 1-0 Rider L, 1-5 Rider W, 3-2 Radford W, 9-0 Charlotte W, 2-0 Rider L, 0-3 Temple L, 2-3 Charlotte W, 10-0 Temple W, 7-3 Rider L, 2-5 Robert Morris W, 3-2 Robert Morris L, 2-11 George Mason W, 2-0 George Mason W, 8-0 South Carolina W, 6-5 South Carolina L, 3-5 UNC-Greensboro W, 11-1	2/25 2/25 2/26 2/26 2/27 3/11 3/11 3/12 3/12 3/12 3/14 3/14 3/16 3/17 3/17 3/18	at UNC-Greensboro W, 2-1 at UNC-Greensboro W, 12-0 at Charlotte W, 4-1 at Charlotte W, 4-0 at Georgia Tech* W, 2-0 at Georgia Tech* W, 1-0 vs. Oklahoma I, 1-2 vs. Sam Houston W, 7-0 vs. Ball State W, 2-1 vs. East Carolina I, 3-5 vs. Michigan W, 4-0 vs. Florida State* I, 0-7 vs. Southern Illinois W, 16-2 vs. Yale W, 5-4 at Florida State* I, 3-4 vs. Texas A&M I, 0-2 vs. Princeton I, 2-3 vs. Illinois-Chicago I, 4-5 vs. SW Missouri State I, 0-5 vs. Illinois State I, 1-5	3/25 3/26 3/30 3/30 4/1 4/1 4/2 4/2 4/8 4/8 4/9 4/9 4/14 4/14 4/15 4/15 4/15 4/16 4/21	at Arizona State	I, 2-4 I, 3-8 W, 3-2 W, 5-4 I, 1-3 W, 3-1 W, 7-6 W, 6-1 I, 0-8 I, 1-4 I, 0-6 W, 9-1 W, 5-4 I, 2-5 W, 7-1 I, 1-9 I, 1-9 I, 1-9 I, 1-9	3/8 3/9 3/11 3/11 3/12 3/14 3/25 3/25 3/25 3/29 3/29 4/4 4/6 4/6 4/8 4/8 4/11	vs. Illinois-Chicago vs. Hofstra vs. Iowa State vs. Iowa State vs. Indiana State vs. Indiana State vs. Penn State at Radford at Radford at North Carolina* at North Carolina* at North Carolina at South Florida at Florida State* at Florida State* Maryland* Maryland* Georgia Tech*	L, 0-2 L, 0-3 L, 0-2 W, 3-0 W, 6-1 W, 2-1 W, 2-1 L, 0-2 L, 0-3 W, 3-1 L, 0-2 L, 0-3 L, 1-4 L, 0-8 W, 3-1 W, 4-0 W, 4-0 W, 4-0 W, 4-0 W, 3-2
3/18 3/20-22 3/20-22 3/20-22 3/25 3/25 3/27-29 3/27-29 3/27-29 3/27-29 3/27-29 4/3 4/3 4/10 4/10 4/15 4/17	vs Rutgers	2/25 2/25 2/26 2/26 2/27 3/11 3/11 3/12 3/12 3/12 3/14 3/16 3/16 3/17 3/18 3/18 3/18	at UNC-Greensboro	3/25 3/26 3/30 3/30 4/1 4/1 4/2 4/2 4/8 4/9 4/9 4/14 4/14 4/15 4/15 4/15 4/16 4/21 4/21 4/22	at Arizona State	I, 2-4 I, 3-8 W, 3-2 W, 5-4 I, 1-3 W, 7-6 W, 6-1 I, 0-8 I, 1-4 I, 0-6 W, 5-4 I, 2-5 W, 7-1 I, 1-9 I, 1-9 I, 1-9 I, 1-9 I, 1-9 I, 3-8	3/8 3/9 3/11 3/11 3/12 3/14 3/14 3/25 3/25 3/28 3/29 4/4 4/6 4/6 4/6 4/8 4/11 4/11 4/18	vs. Illinois-Chicago	L, 0-2 L, 0-3 L, 0-2 W, 3-0 W, 6-1 W, 2-1 W, 2-1 L, 2-3 L, 1-4 L, 2-3 L, 0-8 W, 3-0 W, 3-0 W, 3-0 L, 1-4 L, 2-3 W, 6-3 W, 3-0 W, 3-0 W, 3-0 W, 3-1
3/18 3/20-22 3/20-22 3/20-22 3/25 3/25 3/27-29 3/27-29 3/27-29 3/27-29 3/27-29 4/3 4/8 4/10 4/10 4/15 4/17	vs Rutgers	2/25 2/26 2/26 2/27 3/11 3/11 3/12 3/12 3/14 3/16 3/16 3/17 3/17 3/18 3/18 3/18 3/19	at UNC-Greensboro W, 2-1 at UNC-Greensboro W, 12-0 at Charlotte W, 4-1 at Charlotte W, 4-1 at Charlotte W, 4-0 at Georgia Tech* W, 2-0 at Georgia Tech* W, 1-0 vs. Oklahoma L, 1-2 vs. Sam Houston W, 7-0 vs. Ball State W, 2-1 vs. East Carolina L, 3-5 vs. Michigan W, 4-0 vs. Florida State* L, 0-7 vs. Southern Illinois W, 16-2 vs. Yale W, 5-4 at Florida State* L, 0-2 vs. Princeton L, 2-3 vs. Illinois-Chicago L, 4-5 vs. SW Missouri State L, 0-5 vs. SIllinois State L, 0-5 vs. SIllinois State L, 1-5 vs. SIllinois State U, 7-0 vs. Samford W, 1-0 vs. Southern Illinois W, 1-0	3/25 3/26 3/30 3/30 4/1 4/1 4/2 4/8 4/8 4/9 4/14 4/14 4/15 4/15 4/15 4/15 4/21 4/21 4/22 4/22	at Arizona State	I, 2-4 I, 3-8 W, 3-2 W, 5-4 I, 3-8 I, 1-3 W, 7-6 W, 6-1 I, 0-8 I, 1-4 I, 0-6 W, 9-1 W, 5-4 I, 2-5 W, 8-5 W, 7-1 I, 0-9 I, 1-3 W, 8-0 W, 5-4 I, 1-3	3/8 3/9 3/11 3/11 3/12 3/14 3/14 3/25 3/25 3/28 3/29 3/29 4/4 4/6 4/6 4/6 4/8 4/11 4/11 4/18	vs. Illinois-Chicago	L, 0-2 L, 0-3 L, 0-2 W, 3-0 W, 3-1 W, 2-1 W, 2-1 L, 2-3 L, 0-8 L, 0-8 W, 3-1 L, 0-2 L, 0-8 W, 3-0 W, 3-0 W, 3-0 W, 4-0 W, 4-0 W, 3-4 W, 3-4 W, 3-4 W, 3-6 W, 3-6 W, 3-7 W, 3-1 W, 3-1 W, 3-2 W, 3-2 W, 3-2 W, 3-2 W, 3-2 W, 3-3 W, 3-4 W, 3-2 W, 3-4 W, 3-2 .
3/18 3/20-22 3/20-22 3/20-22 3/25 3/27-29 3/27-29 3/27-29 3/27-29 3/27-29 3/27-29 3/27-29 4/3 4/8 4/10 4/10 4/15 4/17 4/17	vs Rutgers	2/25 2/26 2/26 2/27 3/11 3/11 3/12 3/12 3/12 3/14 3/16 3/16 3/17 3/18 3/18 3/18 3/19 3/19	at UNC-Greensboro W, 2-1 at UNC-Greensboro W, 12-0 at Charlotte W, 4-1 at Charlotte W, 4-1 at Charlotte W, 4-0 at Georgia Tech* W, 2-0 at Georgia Tech* W, 1-0 vs. Oklahoma L, 1-2 vs. Sam Houston W, 7-0 vs. Ball State W, 2-1 vs. East Carolina L, 3-5 vs. Michigan W, 4-0 vs. Florida State* L, 0-7 vs. Southern Illinois W, 16-2 vs. Yale W, 5-4 at Florida State* L, 3-4 vs. Texas A&M L, 0-2 vs. Princeton L, 2-3 vs. Illinois-Chicago L, 4-5 vs. SU Missouri State L, 0-5 vs. Illinois State L, 0-5 vs. Illinois State L, 0-5 vs. Illinois State U, 7-0 vs. Samford W, 1-0 vs. Southern Illinois W, 9-0	3/25 3/26 3/30 3/30 4/1 4/1 4/2 4/8 4/8 4/9 4/14 4/14 4/15 4/15 4/15 4/15 4/16 4/21 4/21 4/22 4/22	at Arizona State	I, 2-4 I, 3-8 W, 3-2 W, 5-4 I, 3-8 W, 5-4 W, 5-6 W, 6-1 U, 7-6 W, 6-1 I, 0-8 I, 1-4 U, 9-1 W, 5-4 I, 2-5 W, 8-5 W, 7-1 I, 1-9 I, 1-9 I, 1-3 W, 8-0 W, 5-4 I, 1-7 I, 1-9 I, 1-9 I, 1-9 I, 1-3 W, 8-0 W, 5-4 I, 4-7 W, 1-0	3/8 3/9 3/11 3/11 3/12 3/12 3/14 3/25 3/25 3/28 3/29 3/29 4/4 4/6 4/6 4/8 4/8 4/11 4/11 4/18 4/18 4/25	vs. Illinois-Chicago	L, 0-2W, 3-0W, 3-0W, 3-1W, 2-1W, 2-1W, 3-1W, 3-1W, 3-1W, 3-1W, 3-1W, 3-1W, 3-1W, 3-1W, 3-1W, 4-0W, 4-0
3/18 3/20-22 3/20-22 3/20-22 3/25 3/25 3/27-29 3/27-29 3/27-29 3/27-29 3/27-29 4/3 4/8 4/10 4/10 4/15 4/17	vs Rutgers	2/25 2/26 2/26 2/27 3/11 3/11 3/12 3/12 3/14 3/16 3/16 3/17 3/17 3/18 3/18 3/18 3/19	at UNC-Greensboro W, 2-1 at UNC-Greensboro W, 12-0 at Charlotte W, 4-1 at Charlotte W, 4-1 at Charlotte W, 4-0 at Georgia Tech* W, 2-0 at Georgia Tech* W, 1-0 vs. Oklahoma L, 1-2 vs. Sam Houston W, 7-0 vs. Ball State W, 2-1 vs. East Carolina L, 3-5 vs. Michigan W, 4-0 vs. Florida State* L, 0-7 vs. Southern Illinois W, 16-2 vs. Yale W, 5-4 at Florida State* L, 0-2 vs. Princeton L, 2-3 vs. Illinois-Chicago L, 4-5 vs. SW Missouri State L, 0-5 vs. SIllinois State L, 0-5 vs. SIllinois State L, 1-5 vs. SIllinois State U, 7-0 vs. Samford W, 1-0 vs. Southern Illinois W, 1-0	3/25 3/26 3/30 3/30 4/1 4/1 4/2 4/8 4/8 4/9 4/14 4/14 4/15 4/15 4/15 4/15 4/21 4/21 4/22 4/22	at Arizona State	I, 2-4 I, 3-8 W, 3-2 W, 5-4 I, 3-8 W, 5-4 W, 5-6 W, 6-1 U, 7-6 W, 6-1 I, 0-8 I, 1-4 U, 9-1 W, 5-4 I, 2-5 W, 8-5 W, 7-1 I, 1-9 I, 1-9 I, 1-3 W, 8-0 W, 5-4 I, 1-7 I, 1-9 I, 1-9 I, 1-9 I, 1-3 W, 8-0 W, 5-4 I, 4-7 W, 1-0	3/8 3/9 3/11 3/11 3/12 3/14 3/14 3/25 3/25 3/28 3/29 3/29 4/4 4/6 4/6 4/6 4/8 4/11 4/11 4/18	vs. Illinois-Chicago	L, 0-2W, 3-0W, 3-0W, 3-1W, 2-1W, 2-1W, 3-1W, 3-1W, 3-1W, 3-1W, 3-1W, 3-1W, 3-1W, 3-1W, 3-1W, 4-0W, 4-0
3/18 3/20-22 3/20-22 3/20-22 3/25 3/27-29 3/27-29 3/27-29 3/27-29 3/27-29 4/3 4/8 4/10 4/10 4/10 4/15 4/17 4/18 4/18	vs Rutgers	2/25 2/26 2/26 2/27 3/11 3/11 3/12 3/12 3/12 3/14 3/16 3/16 3/17 3/18 3/18 3/18 3/19 3/25 3/26	at UNC-Greensboro	3/25 3/26 3/30 3/30 4/1 4/1 4/2 4/8 4/8 4/9 4/9 4/14 4/14 4/15 4/15 4/15 4/15 4/16 4/21 4/21 4/22 4/29 4/29	at Arizona State	I, 2-4 I, 3-8 W, 3-2 W, 5-4 I, 1-3 W, 3-1 W, 3-1 W, 6-1 I, 0-8 I, 1-4 I, 0-6 W, 9-1 W, 5-4 I, 2-5 W, 8-5 W, 7-1 I, 1-9	3/8 3/9 3/11 3/11 3/12 3/14 3/25 3/25 3/28 3/29 3/29 4/4 4/6 4/6 4/6 4/8 4/11 4/11 4/18 4/18 4/25 4/25	vs. Illinois-Chicago	L, 0-2W, 3-0W, 3-0W, 3-1W, 2-1W, 2-1W, 3-1W, 3-1W, 3-1W, 3-1W, 3-1W, 3-1W, 3-1W, 3-1W, 3-1W, 4-3W, 4-0W, 4-0
3/18 3/20-22 3/20-22 3/20-22 3/25 3/27-29 3/27-29 3/27-29 3/27-29 3/27-29 4/3 4/8 4/10 4/10 4/15 4/17 4/17 4/18 4/18 4/23	vs Rutgers	2/25 2/26 2/26 2/27 3/11 3/11 3/12 3/12 3/12 3/14 3/16 3/16 3/17 3/18 3/18 3/19 3/19 3/25 3/26	at UNC-Greensboro	3/25 3/26 3/30 3/30 4/1 4/1 4/2 4/8 4/8 4/9 4/14 4/14 4/15 4/15 4/15 4/15 4/16 4/21 4/21 4/22 4/22	at Arizona State	I, 2-4 I, 3-8 W, 3-2 W, 5-4 I, 1-3 W, 3-1 W, 3-1 W, 6-1 I, 0-8 I, 1-4 I, 0-6 W, 9-1 W, 5-4 I, 2-5 W, 8-5 W, 7-1 I, 1-9	3/8 3/9 3/11 3/11 3/12 3/14 3/25 3/25 3/28 3/29 3/29 4/4 4/6 4/6 4/6 4/8 4/11 4/11 4/18 4/18 4/25 4/25 4/26	vs. Illinois-Chicago vs. Hofstra vs. Iowa State vs. Iowa State vs. Indiana State vs. Indiana State vs. Penn State vs. Penn State at Radford at Radford at North Carolina* at North Carolina* at North Carolina at South Florida at South Florida at Florida State* Maryland* Maryland* Georgia Tech* vs. Maryland (ACC) at Georgia Tech (ACC) charlotte Charlotte UNC-Greensboro	L, 0-2W, 3-0W, 3-0W, 3-1W, 2-1W, 2-1W, 3-1W, 3-1W, 3-1W, 3-1W, 3-1W, 3-1W, 3-1W, 3-1W, 4-0W, 4-0
3/18 3/20-22 3/20-22 3/20-22 3/25 3/27-29 3/27-29 3/27-29 3/27-29 3/27-29 4/3 4/8 4/10 4/10 4/10 4/15 4/17 4/18 4/18	vs Rutgers	2/25 2/26 2/26 2/27 3/11 3/11 3/12 3/12 3/12 3/14 3/16 3/16 3/17 3/18 3/18 3/18 3/19 3/25 3/26 3/26	at UNC-Greensboro	3/25 3/26 3/30 3/30 4/1 4/1 4/2 4/8 4/8 4/9 4/9 4/14 4/14 4/15 4/15 4/15 4/16 4/21 4/21 4/22 4/22 4/29 4/29	at Arizona State	I, 2-4 I, 3-8 W, 3-2 W, 5-4 I, 1-3 W, 3-1 W, 3-1 W, 6-1 I, 0-8 I, 1-4 I, 0-6 W, 9-1 W, 5-4 I, 2-5 W, 8-5 W, 7-1 I, 1-9	3/8 3/9 3/11 3/11 3/12 3/14 3/25 3/25 3/28 3/29 3/29 4/4 4/6 4/6 4/8 4/11 4/11 4/18 4/18 4/25 4/25 4/26	vs. Illinois-Chicago vs. Hofstra vs. Iowa State vs. Iowa State vs. Indiana State vs. Indiana State vs. Penn State at Radford at Radford at North Carolina* at North Carolina* at North Carolina at South Florida at South Florida at Florida State* Maryland* Georgia Tech* Georgia Tech* vs. Maryland (ACC) at Georgia Tech (ACC) Charlotte Charlotte UNC-Greensboro	L, 0-2W, 3-0W, 3-0W, 2-1W, 2-1W, 3-1W, 3-1W, 3-1W, 3-1W, 3-1W, 3-1W, 3-1W, 3-1W, 6-3W, 4-0W, 2-0W, 4-0W, 4-0W, 2-0
3/18 3/20-22 3/20-22 3/20-22 3/25 3/27-29 3/27-29 3/27-29 3/27-29 3/27-29 4/3 4/8 4/10 4/10 4/15 4/17 4/17 4/18 4/18 4/23	vs Rutgers	2/25 2/26 2/26 2/27 3/11 3/11 3/12 3/12 3/12 3/14 3/16 3/16 3/17 3/18 3/18 3/19 3/19 3/25 3/26	at UNC-Greensboro	3/25 3/26 3/30 3/30 4/1 4/1 4/2 4/8 4/8 4/9 4/9 4/14 4/14 4/15 4/15 4/15 4/15 4/16 4/21 4/21 4/22 4/29 4/29	at Arizona State	I, 2-4 I, 3-8 W, 3-2 W, 5-4 I, 1-3 W, 3-1 W, 3-1 W, 6-1 I, 0-8 I, 1-4 I, 0-6 W, 9-1 W, 5-4 I, 2-5 W, 8-5 W, 7-1 I, 1-9	3/8 3/9 3/11 3/11 3/12 3/14 3/25 3/25 3/28 3/29 3/29 4/4 4/6 4/6 4/6 4/8 4/11 4/11 4/18 4/18 4/25 4/25 4/26	vs. Illinois-Chicago vs. Hofstra vs. Iowa State vs. Iowa State vs. Indiana State vs. Indiana State vs. Penn State vs. Penn State at Radford at Radford at North Carolina* at North Carolina* at North Carolina at South Florida at South Florida at Florida State* Maryland* Maryland* Georgia Tech* vs. Maryland (ACC) at Georgia Tech (ACC) charlotte Charlotte UNC-Greensboro	L, 0-2W, 3-0W, 3-0W, 2-1W, 2-1W, 3-1W, 3-1W, 3-1W, 3-1W, 3-1W, 3-1W, 3-1W, 3-1W, 6-3W, 4-0W, 2-0W, 4-0W, 4-0W, 2-0
3/18 3/20-22 3/20-22 3/20-22 3/25 3/27-29 3/27-29 3/27-29 3/27-29 3/27-29 4/3 4/8 4/10 4/15 4/15 4/17 4/17 4/18 4/18 4/23 4/23	vs Rutgers	2/25 2/25 2/26 2/26 2/27 3/11 3/11 3/12 3/12 3/12 3/14 3/16 3/16 3/17 3/18 3/18 3/19 3/19 3/25 3/26 3/26 3/27	at UNC-Greensboro	3/25 3/26 3/30 3/30 4/1 4/1 4/2 4/2 4/8 4/8 4/9 4/9 4/14 4/14 4/15 4/15 4/15 4/16 4/21 4/21 4/22 4/22 4/29 4/29	at Arizona State	I, 2-4 I, 3-8 W, 3-2 W, 5-4 I, 1-3 W, 3-1 W, 3-1 W, 6-1 I, 0-8 I, 1-4 I, 0-6 W, 9-1 W, 5-4 I, 2-5 W, 8-5 W, 7-1 I, 1-9	3/8 3/9 3/11 3/11 3/12 3/14 3/14 3/25 3/25 3/28 3/29 3/29 4/4 4/6 4/6 4/8 4/8 4/11 4/11 4/18 4/18 4/25 4/25 4/26 4/26	vs. Illinois-Chicago vs. Hofstra vs. Iowa State vs. Iowa State vs. Indiana State vs. Indiana State vs. Penn State vs. Penn State at Radford at Radford at North Carolina* at North Carolina* at North Carolina at South Florida at Florida State* Maryland* Maryland* Georgia Tech* Georgia Tech* vs. Maryland (ACC) at Georgia Tech (ACC) Charlotte Charlotte UNC-Greensboro Liberty East Carolina	L, 0-2V, 3-0W, 3-0W, 3-0W, 2-1W, 2-1W, 3-1L, 0-2W, 3-1W, 3-1W, 3-1W, 3-1W, 3-1W, 3-1W, 4-0W, 4-0
3/18 3/20-22 3/20-22 3/20-22 3/25 3/25 3/27-29 3/27-29 3/27-29 3/27-29 3/27-29 4/3 4/8 4/10 4/10 4/15 4/17 4/17 4/18 4/23 4/23	vs Rutgers	2/25 2/25 2/26 2/26 2/27 3/11 3/11 3/12 3/12 3/12 3/14 3/14 3/16 3/17 3/18 3/18 3/19 3/19 3/25 3/26 3/26 3/27 3/27	at UNC-Greensboro	3/25 3/26 3/30 3/30 4/1 4/1 4/2 4/2 4/8 4/8 4/9 4/9 4/14 4/14 4/15 4/15 4/15 4/16 4/21 4/22 4/22 4/29 4/29 1996 Head	at Arizona State	I, 2-4 I, 3-8 W, 3-2 W, 5-4 I, 1-3 W, 5-1 W, 6-1 W, 6-1 I, 0-8 I, 1-4 I, 0-6 W, 9-1 W, 5-4 I, 2-5 W, 8-5 W, 7-1 I, 1-9 I, 1-9 I, 1-3 W, 8-0 W, 5-4 I, 4-7 W, 1-0 I, 2-10 W, 3-0	3/8 3/9 3/11 3/11 3/12 3/14 3/25 3/25 3/28 3/29 3/29 4/4 4/6 4/6 4/8 4/11 4/11 4/18 4/18 4/25 4/25 4/26	vs. Illinois-Chicago vs. Hofstra vs. Iowa State vs. Iowa State vs. Indiana State vs. Indiana State vs. Penn State at Radford at Radford at North Carolina* at North Carolina* at North Carolina at South Florida at South Florida at Florida State* Maryland* Georgia Tech* Georgia Tech* vs. Maryland (ACC) at Georgia Tech (ACC) Charlotte Charlotte UNC-Greensboro	L, 0-2V, 3-0W, 3-0W, 3-0W, 2-1W, 2-1W, 3-1L, 0-2W, 3-1W, 3-1W, 3-1W, 3-1W, 3-1W, 3-1W, 4-0W, 4-0
3/18 3/20-22 3/20-22 3/20-22 3/20-22 3/25 3/27-29 3/27-29 3/27-29 3/27-29 4/3 4/8 4/10 4/10 4/15 4/17 4/18 4/18 4/23 4/23 Head 6	vs Rutgers	2/25 2/26 2/26 2/27 3/11 3/11 3/12 3/12 3/14 3/16 3/16 3/17 3/17 3/18 3/18 3/18 3/19 3/25 3/26 3/26 3/27 3/27 4/3	at UNC-Greensboro W, 2-1 at UNC-Greensboro W, 12-0 at Charlotte W, 4-1 at Charlotte W, 4-1 at Charlotte W, 4-0 at Georgia Tech* W, 2-0 at Georgia Tech* W, 1-0 vs. Oklahoma L, 1-2 vs. Sam Houston W, 7-0 vs. Ball State W, 2-1 vs. East Carolina L, 3-5 vs. Michigan W, 4-0 vs. Florida State* L, 0-7 vs. Southern Illinois W, 16-2 vs. Yale W, 5-4 at Florida State* L, 3-4 vs. Texas A&M L, 0-2 vs. Princeton L, 2-3 vs. Illinois-Chicago L, 4-5 vs. SW Missouri State L, 0-5 vs. Sllinois State L, 0-5 vs. Sllinois State L, 0-5 vs. Sulhinois State L, 1-2 at Arizona State L, 1-2 at Arizona State L, 1-2 at Arizona State L, 2-6 vs. San Diego State W, 5-0 vs. Southern Utah W, 9-0 at Arizona State W, 4-1 South Florida L, 2-3	3/25 3/26 3/30 3/30 4/1 4/1 4/2 4/8 4/8 4/9 4/9 4/14 4/14 4/15 4/15 4/15 4/16 4/21 4/22 4/22 4/29 4/29 1996 Head Date	at Arizona State	I, 2-4 I, 3-8 W, 3-2 W, 5-4 I, 3-8 I, 1-3 W, 5-1 W, 7-6 W, 6-1 I, 0-8 I, 1-4 I, 0-6 W, 9-1 W, 5-4 I, 2-5 W, 8-5 W, 7-1 I, 0-9 I, 1-9 I, 1-9 I, 1-9 I, 1-9 W, 5-4 I, 4-7 W, 1-0 W, 3-0	3/8 3/9 3/11 3/11 3/12 3/14 3/14 3/14 3/25 3/25 3/28 3/29 3/29 4/4 4/6 4/6 4/8 4/8 4/11 4/11 4/18 4/18 4/25 4/25 4/26 4/26 4/27	vs. Illinois-Chicago	L, 0-2V, 3-0W, 3-0W, 3-0W, 2-1W, 2-1W, 3-1L, 0-2W, 3-1W, 3-1W, 3-1W, 3-1W, 3-1W, 3-1W, 4-0W, 4-0
3/18 3/20-22 3/20-22 3/20-22 3/25 3/25 3/27-29 3/27-29 3/27-29 3/27-29 3/27-29 4/3 4/8 4/10 4/10 4/15 4/17 4/17 4/18 4/23 4/23	vs Rutgers	2/25 2/25 2/26 2/26 2/27 3/11 3/11 3/12 3/12 3/12 3/14 3/14 3/16 3/17 3/18 3/18 3/19 3/19 3/25 3/26 3/26 3/27 3/27	at UNC-Greensboro	3/25 3/26 3/30 3/30 4/1 4/1 4/2 4/2 4/8 4/8 4/9 4/9 4/14 4/14 4/15 4/15 4/15 4/16 4/21 4/22 4/22 4/29 4/29 1996 Head	at Arizona State	I, 2-4 I, 3-8 W, 3-2 W, 5-4 I, 3-8 I, 1-3 W, 5-1 W, 7-6 W, 6-1 I, 0-8 I, 1-4 I, 0-6 W, 9-1 W, 5-4 I, 2-5 W, 8-5 W, 7-1 I, 0-9 I, 1-9 I, 1-9 I, 1-9 I, 1-9 W, 5-4 I, 4-7 W, 1-0 W, 3-0	3/8 3/9 3/11 3/11 3/12 3/14 3/14 3/25 3/25 3/28 3/29 3/29 4/4 4/6 4/6 4/8 4/8 4/11 4/11 4/18 4/18 4/25 4/25 4/26 4/26	vs. Illinois-Chicago vs. Hofstra vs. Iowa State vs. Iowa State vs. Indiana State vs. Indiana State vs. Penn State vs. Penn State at Radford at Radford at North Carolina* at North Carolina* at North Carolina at South Florida at Florida State* Maryland* Maryland* Georgia Tech* Georgia Tech* vs. Maryland (ACC) at Georgia Tech (ACC) Charlotte Charlotte UNC-Greensboro Liberty East Carolina	L, 0-2V, 3-0W, 3-0W, 3-0W, 2-1W, 2-1W, 3-1L, 0-2W, 3-1W, 3-1W, 3-1W, 3-1W, 3-1W, 3-1W, 4-0W, 4-0
3/18 3/20-22 3/20-22 3/20-22 3/20-22 3/25 3/27-29 3/27-29 3/27-29 3/27-29 3/27-29 4/3 4/8 4/10 4/10 4/15 4/17 4/18 4/18 4/23 4/23 1993 Head (Date	vs Rutgers	2/25 2/26 2/26 2/27 2/27 3/11 3/11 3/12 3/12 3/14 3/16 3/16 3/17 3/18 3/18 3/18 3/19 3/25 3/26 3/26 3/26 3/27 4/3 4/3	at UNC-Greensboro W, 2-1 at UNC-Greensboro W, 12-0 at Charlotte W, 4-1 at Charlotte W, 4-1 at Charlotte W, 4-0 at Georgia Tech* W, 2-0 at Georgia Tech* W, 1-0 vs. Oklahoma L, 1-2 vs. Sam Houston W, 7-0 vs. Ball State W, 2-1 vs. East Carolina L, 3-5 vs. Michigan W, 4-0 vs. Florida State* L, 0-7 vs. Southern Illinois W, 16-2 vs. Yale W, 5-4 at Florida State* L, 3-4 vs. Texas A&M L, 0-2 vs. Princeton L, 2-3 vs. Illinois-Chicago L, 4-5 vs. SW Missouri State L, 0-5 vs. Illinois State N, 7-0 vs. Southern Illinois W, 1-0 vs. Southern Illinois W, 1-0 vs. Southern Utah W, 9-0 vs. Southern Utah W, 9-0 vs. San Diego State L, 1-2 at Arizona State W, 5-0 vs. Southern Utah W, 2-0 at Arizona State W, 5-0 vs. Southern Utah W, 2-0 at Arizona State W, 4-1 South Florida L, 2-3 South Florida L, 2-7	3/25 3/26 3/30 3/30 4/1 4/1 4/2 4/8 4/8 4/9 4/14 4/14 4/15 4/15 4/15 4/16 4/21 4/22 4/29 4/29 4/29 1996 Head (Date 2/23	at Arizona State	I, 2-4 I, 3-8 W, 3-2 W, 5-4 I, 3-8 L, 1-3 W, 5-1 W, 6-1 I, 0-8 I, 1-4 I, 0-6 W, 9-1 W, 5-4 I, 2-5 W, 8-5 W, 7-1 I, 1-9	3/8 3/9 3/11 3/11 3/12 3/12 3/14 3/25 3/25 3/28 3/29 3/29 4/4 4/6 4/6 4/6 4/8 4/11 4/11 4/18 4/18 4/25 4/26 4/26 4/27	vs. Illinois-Chicago	L, 0-2V, 3-0W, 3-0W, 3-0W, 2-1W, 2-1W, 3-1L, 0-2W, 3-1W, 3-1W, 3-1W, 3-1W, 3-1W, 3-1W, 4-0W, 4-0
3/18 3/20-22 3/20-22 3/20-22 3/25 3/27-29 3/27	vs Rutgers	2/25 2/26 2/26 2/27 2/27 3/11 3/11 3/12 3/12 3/12 3/14 3/16 3/16 3/17 3/18 3/18 3/19 3/25 3/26 3/26 3/26 3/27 4/3 4/3	at UNC-Greensboro	3/25 3/26 3/30 3/30 4/1 4/1 4/2 4/8 4/8 4/9 4/9 4/14 4/14 4/15 4/15 4/15 4/16 4/21 4/22 4/29 4/29 4/29 1996 Head t Date 2/23 2/23	at Arizona State	I, 2-4 I, 3-8 W, 3-2 W, 5-4 I, 3-8 W, 5-4 I, 1-3 W, 7-6 W, 6-1 I, 0-8 I, 1-4 I, 0-6 W, 9-1 W, 5-4 I, 2-5 W, 8-5 W, 7-1 I, 1-9 I, 1-3 W, 8-0 W, 5-4 I, 1-9 I, 1-3 W, 8-0 W, 5-4 W, 5-4 I, 1-3 W, 8-0 W, 5-4 W, 5-4 I, 1-3 W, 8-0 W, 5-4 I, 1-3 W, 8-0 W, 5-4 I, 5-8	3/8 3/9 3/11 3/11 3/12 3/14 3/25 3/25 3/28 3/29 4/4 4/6 4/6 4/8 4/8 4/11 4/11 4/18 4/25 4/25 4/26 4/26 4/27 1998 Head	vs. Illinois-Chicago	L, 0-2L, 0-3L, 0-2W, 3-0W, 3-0W, 2-1W, 2-1W, 3-1L, 0-2W, 3-1L, 0-3L, 0-8W, 3-0W, 4-0W, 4-0 .
3/18 3/20-22 3/20-22 3/20-22 3/25 3/27-29 3/27-29 3/27-29 3/27-29 3/27-29 4/3 4/8 4/10 4/10 4/15 4/17 4/18 4/18 4/23 4/23 Head (Date 3/6 3/6	vs Rutgers	2/25 2/26 2/26 2/26 2/27 3/11 3/11 3/12 3/12 3/12 3/16 3/16 3/17 3/18 3/18 3/19 3/25 3/26 3/26 3/26 3/27 4/3 4/5 4/5	at UNC-Greensboro	3/25 3/26 3/30 3/30 4/1 4/1 4/2 4/8 4/8 4/9 4/9 4/14 4/14 4/15 4/15 4/15 4/16 4/21 4/22 4/29 4/29 4/29 1996 Head Date 2/23 2/23 2/24	at Arizona State	I, 2-4 I, 3-8 W, 3-2 W, 5-4 I, 1-3 W, 3-1 W, 3-1 W, 6-1 I, 0-8 I, 1-4 I, 0-6 W, 5-4 I, 2-5 W, 8-5 W, 7-1 I, 1-9	3/8 3/9 3/11 3/11 3/12 3/14 3/25 3/25 3/28 3/29 3/29 4/4 4/6 4/6 4/6 4/8 4/8 4/11 4/11 4/18 4/25 4/25 4/26 4/26 4/27 1998 Head Date	vs. Illinois-Chicago	L, 0-2L, 0-3W, 3-0W, 3-0W, 2-1W, 2-1L, 0-2L, 0-3L, 0-3
3/18 3/20-22 3/20-22 3/20-22 3/25 3/27-29 3/27	vs Rutgers	2/25 2/26 2/26 2/27 2/27 3/11 3/11 3/12 3/12 3/12 3/14 3/16 3/16 3/17 3/18 3/18 3/19 3/25 3/26 3/26 3/26 3/27 4/3 4/3	at UNC-Greensboro	3/25 3/26 3/30 3/30 4/1 4/1 4/2 4/8 4/8 4/9 4/9 4/14 4/14 4/15 4/15 4/15 4/16 4/21 4/22 4/29 4/29 4/29 1996 Head t Date 2/23 2/23	at Arizona State	I, 2-4 I, 3-8 W, 3-2 W, 5-4 I, 1-3 W, 3-1 W, 3-1 W, 6-1 I, 0-8 I, 1-4 I, 0-6 W, 5-4 I, 2-5 W, 8-5 W, 7-1 I, 1-9	3/8 3/9 3/11 3/11 3/12 3/14 3/25 3/25 3/28 3/29 4/4 4/6 4/6 4/8 4/8 4/11 4/11 4/18 4/25 4/25 4/26 4/26 4/27 1998 Head	vs. Illinois-Chicago	L, 0-2L, 0-3W, 3-0W, 3-0W, 2-1W, 2-1L, 0-2L, 0-3L, 0-3
3/18 3/20-22 3/20-22 3/20-22 3/25 3/27-29 3/27-29 3/27-29 3/27-29 3/27-29 4/3 4/8 4/10 4/10 4/15 4/17 4/18 4/18 4/23 4/23 Head 6 3/6 3/7	vs Rutgers	2/25 2/26 2/26 2/26 2/27 3/11 3/11 3/12 3/12 3/12 3/14 3/16 3/17 3/18 3/18 3/19 3/19 3/25 3/26 3/26 3/27 3/24 3/24 3/24 3/25 3/26 3/27 3/27 4/3 4/5 4/5 4/8	at UNC-Greensboro	3/25 3/26 3/30 3/30 4/1 4/1 4/2 4/8 4/8 4/9 4/9 4/14 4/14 4/15 4/15 4/15 4/15 4/16 4/21 4/22 4/22 4/29 4/29 1996 Head Date 2/23 2/24 2/24	at Arizona State	I, 2-4 I, 3-8 W, 3-2 W, 5-4 I, 1-3 W, 5-1 W, 6-1 I, 0-8 I, 1-4 I, 0-6 W, 5-4 I, 2-5 W, 8-5 W, 7-1 I, 1-9 I, 1-9 I, 1-3 W, 5-4 I, 2-5 W, 8-0 I, 1-9 .	3/8 3/9 3/11 3/11 3/12 3/14 3/25 3/25 3/28 3/29 3/29 4/4 4/6 4/6 4/6 4/8 4/8 4/11 4/11 4/18 4/18 4/25 4/26 4/26 4/27 1998 Head Date 2/14	vs. Illinois-Chicago	L, 0-2L, 0-3L, 0-2W, 3-0W, 3-1W, 2-1W, 2-1W, 3-1W, 3-1W, 3-1W, 3-1W, 3-1W, 3-1W, 3-1W, 4-0W,
3/18 3/20-22 3/20-22 3/20-22 3/25 3/27-29 3/27-29 3/27-29 3/27-29 4/3 4/3 4/10 4/10 4/15 4/17 4/17 4/17 4/17 4/18 4/23 4/23 Head (Date 3/6 3/6 3/7 3/7	vs Rutgers	2/25 2/26 2/26 2/27 3/11 3/11 3/12 3/12 3/12 3/14 3/16 3/16 3/17 3/18 3/18 3/18 3/19 3/25 3/26 3/26 3/27 4/3 4/5 4/5 4/8	at UNC-Greensboro	3/25 3/26 3/30 3/30 4/1 4/1 4/2 4/8 4/8 4/9 4/9 4/14 4/15 4/15 4/15 4/16 4/21 4/22 4/22 4/29 4/29 1996 Head Date 2/23 2/24 2/24 2/25	at Arizona State	I, 2-4 I, 3-8 W, 3-2 W, 5-4 I, 1-3 W, 3-1 W, 3-1 W, 6-1 I, 0-8 I, 1-4 I, 0-6 W, 5-4 I, 2-5 W, 8-5 W, 8-5 W, 8-7 I, 1-9 I, 1-5 W, 5-4 W, 5-4 W, 1-0 W, 5-4 W, 1-0 I, 5-8 I, 4-9 W, 1-0 W, 5-4	3/8 3/9 3/11 3/11 3/12 3/12 3/14 3/25 3/25 3/28 3/29 3/29 4/4 4/6 4/6 4/8 4/8 4/11 4/11 4/18 4/18 4/125 4/26 4/26 4/27 1998 Head Date 2/14 2/14	vs. Illinois-Chicago	L, 0-2W, 3-0W, 3-0W, 2-1W, 2-1L, 0-3W, 3-1W, 3-1W, 3-1W, 3-1W, 3-1W, 3-1W, 3-1W, 6-3W, 4-0W, 4-0W, 4-0W, 4-0W, 4-0W, 8-5W, 8-5W, 8-5
3/18 3/20-22 3/20-22 3/20-22 3/25 3/27-29 3/27-29 3/27-29 3/27-29 3/27-29 4/3 4/3 4/10 4/15 4/15 4/17 4/17 4/18 4/23 4/23 Head (Date 3/6 3/7 3/7 3/12	vs Rutgers	2/25 2/26 2/26 2/27 3/11 3/11 3/12 3/12 3/12 3/14 3/16 3/16 3/17 3/18 3/18 3/19 3/25 3/26 3/26 3/27 3/27 4/3 4/5 4/5 4/8 4/9	at UNC-Greensboro	3/25 3/26 3/30 3/30 4/1 4/1 4/2 4/2 4/8 4/8 4/9 4/9 4/14 4/15 4/15 4/15 4/16 4/21 4/22 4/22 4/29 4/29 1996 Head (Date 2/23 2/24 2/24 2/25 2/25	at Arizona State	I, 2-4 I, 3-8 W, 3-2 W, 5-4 I, 1-3 W, 5-1 W, 7-6 W, 6-1 I, 0-8 I, 1-4 I, 0-6 W, 5-1 W, 5-4 I, 2-5 W, 8-5 W, 8-5 W, 8-1 I, 1-9 I, 1-9 I, 1-9 I, 1-9 I, 1-9 I, 1-3 W, 5-4 W, 5-4 W, 5-4 W, 5-4 W, 5-4 W, 6-0 I, 5-8 I, 4-9 W, 5-4 W, 6-4	3/8 3/9 3/11 3/11 3/12 3/14 3/14 3/25 3/25 3/28 3/29 3/29 4/4 4/6 4/6 4/8 4/8 4/11 4/11 4/18 4/18 4/25 4/26 4/26 4/27 1998 Head Date 2/14 2/14 2/15	vs. Illinois-Chicago	L, 0-2W, 3-0W, 3-1W, 2-1W, 3-1W, 3-2W, 3-1W, 3-1W, 3-1W, 3-1W, 3-1W, 3-1W, 3-1W, 4-0W, 4-1W, 2-0W, 4-1W, 2-0W/LW/L
3/18 3/20-22 3/20-22 3/20-22 3/25 3/27-29 3/27-29 3/27-29 3/27-29 4/3 4/3 4/10 4/10 4/15 4/17 4/17 4/17 4/17 4/18 4/23 4/23 Head (Date 3/6 3/6 3/7 3/7	vs Rutgers	2/25 2/26 2/26 2/27 3/11 3/11 3/12 3/12 3/12 3/14 3/16 3/16 3/17 3/18 3/18 3/18 3/19 3/25 3/26 3/26 3/27 4/3 4/5 4/5 4/8	at UNC-Greensboro	3/25 3/26 3/30 3/30 4/1 4/1 4/2 4/8 4/8 4/9 4/9 4/14 4/15 4/15 4/15 4/16 4/21 4/22 4/22 4/29 4/29 1996 Head Date 2/23 2/24 2/24 2/25	at Arizona State	I, 2-4 I, 3-8 W, 3-2 W, 5-4 I, 1-3 W, 5-1 W, 7-6 W, 6-1 I, 0-8 I, 1-4 I, 0-6 W, 5-1 W, 5-4 I, 2-5 W, 8-5 W, 8-5 W, 8-1 I, 1-9 I, 1-9 I, 1-9 I, 1-9 I, 1-9 I, 1-3 W, 5-4 W, 5-4 W, 5-4 W, 5-4 W, 5-4 W, 6-0 I, 5-8 I, 4-9 W, 5-4 W, 6-4	3/8 3/9 3/11 3/11 3/12 3/12 3/14 3/25 3/25 3/28 3/29 3/29 4/4 4/6 4/6 4/8 4/8 4/11 4/11 4/18 4/18 4/125 4/26 4/26 4/27 1998 Head Date 2/14 2/14	vs. Illinois-Chicago	L, 0-2W, 3-0W, 3-1W, 2-1W, 3-1W, 3-2W, 3-1W, 3-1W, 3-1W, 3-1W, 3-1W, 3-1W, 3-1W, 4-0W, 4-1W, 2-0W, 4-1W, 2-0W/LW/L

2/2/								
2/26	vs. Eastern MichiganW, 4-1	2/28	vs. Texas A&MW, 1-0	3/10	vs. Baylor L, 3-5	3/13	vs. Bowling Green W	7, 5-1
2/27	vs. San Diego StateW, 2-1	3/3	Eastern MichiganW, 5-2	3/11	vs. UC-Santa Barbara L, 5-6	3/14	vs. IllinoisW	7, 4-0
2/27	vs. San Jose StateL, 0-6	3/4	Eastern MichiganW, 3-1	3/11	vs. UtahL, 2-10	3/14	vs. East Carolina I	., 0-4
2/28	vs. Long Beach StateL, 0-4	3/5	Eastern MichiganL, 3-6	3/14	at Sacramento StateL, 0-2	3/16	vs. Robert MorrisW,	10-2
2/28	vs. Stanford L, 1-2	3/5	North CarolinaL, 1-9	3/14	at Sacramento StateL, 2-6	3/17	vs. TowsonW	
3/1	at Cal State FullertonL, 0-2	3/12	vs. Miami-Ohio	3/15	at Pacific	3/17	vs. UNC-GreensboroW	
3/1	vs. San Diego StateW, 4-2	3/12	vs. Mississippi	3/15	at PacificL, 0-1	3/18	vs. East CarolinaW,	
3/4	UMBCW, 2-1		* *		· · · · · · · · · · · · · · · · · · ·			
3/4	UMBCW, 1-0	3/13	vs. Fresno StateL, 1-4	3/16	vs. CaliforniaL, 5-6	3/18	vs. IllinoisW	
3/6	East CarolinaW, 6-1	3/13	vs. Robert MorrisW, 3-0	3/16	vs. Portland StateL, 1-2	3/23	LibertyW	
3/7	East CarolinaL, 4-5	3/14	vs. Kansas W, 3-2	3/17	vs. WisconsinL, 1-2	3/23	LibertyW	7, 2-1
3/7	East CarolinaW, 7-3	3/14	vs. Florida AtlanticL, 2-8	3/17	vs. Texas A&M-C.CW, 3-2	3/24	Bowling GreenW,	12-2
3/9	at Louisiana StateL, 2-8	3/15	vs. Iowa State L, 4-6	3/18	vs. Middle Tennessee StateW, 4-1	3/24	Bowling GreenW	7, 5-1
3/9	at Louisiana StateL, 4-5	3/15	vs. Iowa State L, 1-2	3/18	vs. Wisconsin L, 3-8	3/25	Penn StateW	
3/10	at SW LouisianaL, 1-3	3/18	at Florida State*L, 2-8	3/24	PittsburghW, 9-0	3/25	Penn StateW	J. 8-7
3/10	at SW LouisianaL, 0-4	3/18	at Florida State*L, 1-2	3/24	Bowling GreenL, 0-3	3/27	at CampbellW	
3/12	at Northeast LouisianaW, 6-1	3/19	vs. New MexicoL, 0-2	3/26	Rutgers L, 4-5	3/27	at CampbellW	
3/12	at Northeast Louisiana W, 4-1	3/20	at South FloridaL, 0-7	3/26	-	3/31	at North Carolina*I	
3/13	at Louisiana TechL, 0-2				Penn StateL, 3-7			
3/13	at Louisiana TechW, 2-0	3/20	at South FloridaL, 0-1	3/28	HarvardW, 4-0	4/1	at East CarolinaW	
3/18	RadfordW, 8-0	3/23	at RadfordW, 5-3	3/28	HarvardW, 8-0	4/3	at George MasonW	
3/18	RadfordL, 2-4	3/23	at RadfordW, 7-0	3/29	UMBCW, 1-0	4/3	at George MasonW	7, 5-0
3/20	vs. Wichita StateW, 2-0	3/26	AkronW, 4-3	3/29	UMBCW, 4-3	4/6	vs. CentenaryW,	12-4
3/21	vs. UNC-Wilmington W, 13-1	3/26	Penn StateW, 4-2	4/1	at North Carolina* L, 1-3	4/6	at TennesseeW	7, 2-1
3/21	vs. DaytonW, 6-1	3/28	Rutgers L, 5-6	4/2	at North Carolina*L, 6-11	4/7	vs. CentenaryW	7, 8-2
3/22	vs. PrincetonW, 2-1	3/28	Marshall W, 6-2	4/7	at ElonW, 13-1	4/7	vs. Stephen F. Austin I	L, 2-3
3/22	vs. ProvidenceW, 4-2	4/3	at North Carolina*L, 2-4	4/7	at ElonW, 11-0	4/8	vs. Stephen F. AustinW	
3/22	vs. Kent State W, 1-0	4/4	at North Carolina* W, 4-3	4/8	at North CarolinaL, 1-3	4/8	at TennesseeI	
3/22	vs. Louisiana State L, 2-8	4/6	Hofstra	4/9	vs. Radford	4/12	at East Carolina I	
3/24	at LibertyL, 0-2	4/6	Hofstra W, 4-3	4/9	vs. Florida International L, 0-4	4/13	at North Carolina*I	
3/24	at Liberty				· · · · · · · · · · · · · · · · · · ·			
3/26	Cleveland State	4/8	Elon	4/9	at North CarolinaL, 2-6	4/14	Georgia Tech*W	
3/26	Cleveland State	4/8	ElonW, 9-1	4/11	at Virginia TechL, 3-5	4/14	Georgia Tech* W	
3/27	vs. Auburn	4/11	Georgia Tech* W, 2-0	4/11	at Virginia TechL, 3-5	4/17	at LibertyW	7, 8-4
3/27	vs. East Carolina	4/11	Georgia Tech*W, 6-4	4/12	Campbell L, 2-3	4/17	at LibertyW	7, 6-2
3/27	vs. Longwood	4/14	George MasonW, 6-0	4/12	Campbell W, 5-0	4/18	ElonW	7, 4-0
3/28	vs. Liberty	4/14	George MasonW, 9-0	4/15	at Georgia Tech*W, 4-2	4/18	ElonW,	, 11-4
3/28	vs. East Carolina	4/17	CharlotteW, 4-1	4/15	at Georgia Tech*W, 4-1	4/21	PittsburghW	
3/29	at George Mason	4/18	Charlotte	4/22	at Maryland*L, 3-5	4/21	PittsburghW	
3/29	at George Mason	4/20	at UMBCL, 3-4	4/22	at Maryland*	4/22	Maryland*W	
3/31	at Virginia Tech	4/20	at UMBC	4/26	East CarolinaW, 6-5	4/22	•	
3/31	at Virginia Tech						Maryland* W	
4/3	North Carolina*L, 0-2	4/24	Maryland* L, 2-5	4/26	East Carolina	4/24	vs. Virginia TechW	
4/3	North Carolina*L, 0-3	4/24	Maryland* W, 1-0	4/29	vs. Georgia Tech (ACC) W, 7-6	4/24	vs. Virginia TechW	
4/7	South CarolinaL, 2-4	4/27	Virginia TechL, 0-1	4/29	vs. North Carolina (ACC)W, 3-1	4/28	at Florida State* I	_, 0-8
4/7	South Carolina L, 6-8	4/27	Virginia TechL, 0-1	4/30	at Florida State (ACC)W, 4-2	4/28	at Florida State*L,	2-10
4/10	at Charlotte	4/28	LibertyW, 3-0	5/1	at Florida State (ACC)L, 1-3	4/29	at Florida A&MW	7, 3-0
4/10		4/28	LibertyW, 9-1	5/1	at Florida State (ACC)L, 0-2	4/29	at Florida A&MW	7, 7-1
	at Charlotte	5/14	vs. Georgia Tech (ACC) W, 4-0	5/3	Florida State* L, 2-3	5/11	vs. North Carolina (ACC)	L, 3-7
4/11 4/11	at Georgia Tech*L, 0-2	5/14	vs. Maryland (ACC)W, 1-0	5/3			vs. Georgia Tech (ACC) W	
4/11	at Maryland*L, 7-8	5/15			Florida State*L. 2-6	5/12		7, 3-2
4/14	at Mai yidiid		at Florida State (ACC) L. 0-1	313	Florida State* L, 2-6	5/12 5/12		
	at Maryland* W. 5.4		at Florida State (ACC)L, 0-1			5/12 5/12	vs. Maryland (ACC) I	
	at Maryland*W, 5-4	5/16	vs. Maryland (ACC)W, 3-1	2001	52-17 (4-4 ACC)	5/12	vs. Maryland (ACC)I	
4/18	Florida State*W, 4-1			2001 Head	52-17 (4-4 ACC) Coach: Cheryl Sprangel	5/12 2002	vs. Maryland (ACC) I 45-22 (1-6 ACC)	
4/18 4/18	Florida State* W, 4-1 Florida State* W, 3-0	5/16 5/16	vs. Maryland (ACC)	2001 Head Date	52-17 (4-4 ACC) Coach: Cheryl Sprangel Opponent	5/12 2002 Head	vs. Maryland (ACC) I 45-22 (1-6 ACC) Coach: Cheryl Sprangel	L, 1-3
4/18 4/18 4/20	Florida State*	5/16 5/16 2000	vs. Maryland (ACC)	2001 Head Date 2/16	52-17 (4-4 ACC) Coach: Cheryl Sprangel Opponent	5/12 2002 Head Date	vs. Maryland (ACC) I 45-22 (1-6 ACC) Coach: Cheryl Sprangel Opponent	L, 1-3 .W/L
4/18 4/18 4/20 4/20	Florida State*	5/16 5/16 2000 Head	vs. Maryland (ACC)	2001 Head Date 2/16 2/16	52-17 (4-4 ACC) Coach: Cheryl Sprangel Opponent	5/12 2002 Head Date 2/15	vs. Maryland (ACC)	L, 1-3 .W/L V, 6-0
4/18 4/18 4/20 4/20 4/23	Florida State*	5/16 5/16 2000 Head Date	vs. Maryland (ACC)	2001 Head Date 2/16 2/16 2/17	52-17 (4-4 ACC) Coach: Cheryl Sprangel Opponent	5/12 2002 Head Date 2/15 2/15	vs. Maryland (ACC)	L, 1-3 .W/L V, 6-0 V, 4-3
4/18 4/18 4/20 4/20 4/23 4/23	Florida State*	5/16 5/16 2000 Head Date 2/17	vs. Maryland (ACC)	2001 Head Date 2/16 2/16 2/17 2/17	52-17 (4-4 ACC) Coach: Cheryl Sprangel Opponent	5/12 2002 Head Date 2/15	vs. Maryland (ACC)	.W/L V, 6-0 V, 4-3 L, 1-4
4/18 4/18 4/20 4/20 4/23 4/23 4/24	Florida State*	5/16 5/16 2000 Head Date	vs. Maryland (ACC)	2001 Head Date 2/16 2/16 2/17	52-17 (4-4 ACC) Coach: Cheryl Sprangel Opponent	5/12 2002 Head Date 2/15 2/15	vs. Maryland (ACC)	.W/L V, 6-0 V, 4-3 L, 1-4
4/18 4/18 4/20 4/20 4/23 4/23 4/24 4/25	Florida State*	5/16 5/16 2000 Head Date 2/17	vs. Maryland (ACC)	2001 Head Date 2/16 2/16 2/17 2/17	52-17 (4-4 ACC) Coach: Cheryl Sprangel Opponent	5/12 2002 Head Date 2/15 2/15 2/16	vs. Maryland (ACC)	L, 1-3 .W/L V, 6-0 V, 4-3 L, 1-4 V, 6-2
4/18 4/18 4/20 4/20 4/23 4/23 4/24	Florida State*	5/16 5/16 2000 Head Date 2/17 2/17	vs. Maryland (ACC)	2001 Head Date 2/16 2/16 2/17 2/17 2/18	52-17 (4-4 ACC) Coach: Cheryl Sprangel Opponent	5/12 2002 Head Date 2/15 2/15 2/16 2/16	vs. Maryland (ACC)	L, 1-3 W/L V, 6-0 L, 1-4 V, 6-2 V, 1-0
4/18 4/18 4/20 4/20 4/23 4/23 4/24 4/25 4/25	Florida State*	5/16 5/16 2000 Head Date 2/17 2/17 2/18	vs. Maryland (ACC)	2001 Head Date 2/16 2/16 2/17 2/17 2/18 2/18	52-17 (4-4 ACC) Coach: Cheryl Sprangel Opponent W/L vs. Long Island W, 5-2 vs. Indiana L, 2-5 vs. Elon W, 4-1 vs. Wright State W, 3-0 vs. Minnesota W, 2-1 vs. Tennessee L, 1-4 at Loyola Marymount L, 0-4	5/12 2002 Head Date 2/15 2/15 2/16 2/16 2/17 2/17	vs. Maryland (ACC)	L, 1-3 .W/L V, 6-0 V, 4-3 L, 1-4 V, 6-2 V, 1-0 V, 1-0
4/18 4/18 4/20 4/20 4/23 4/23 4/24 4/25 4/25	Florida State*	5/16 5/16 2000 Head Date 2/17 2/17 2/18 2/18	vs. Maryland (ACC)	2001 Head Date 2/16 2/16 2/17 2/17 2/18 2/18 2/22	52-17 (4-4 ACC) Coach: Cheryl Sprangel Opponent W/L vs. Long Island W, 5-2 vs. Indiana L, 2-5 vs. Elon W, 4-1 vs. Wright State W, 3-0 vs. Minnesota W, 2-1 vs. Tennessee L, 1-4 at Loyola Marymount L, 0-4 at Loyola Marymount L, 3-4	5/12 2002 Head Date 2/15 2/16 2/16 2/17 2/17	vs. Maryland (ACC) I 45-22 (1-6 ACC) Coach: Cheryl Sprangel Opponent W vs. Ohio University W vs. UNC-Greensboro W vs. Minnesota I vs. Robert Morris W vs. East Carolina W vs. Illinois W vs. Tennessee I	.W/L .W/L .W, 6-0 .V, 4-3 .L, 1-4 .V, 6-2 .V, 1-0 .L, 1-3
4/18 4/18 4/20 4/20 4/23 4/23 4/24 4/25 4/25 Head (Florida State*	5/16 5/16 2000 Head Date 2/17 2/17 2/18 2/18 2/19 2/19	vs. Maryland (ACC)	2001 Head Date 2/16 2/17 2/17 2/18 2/18 2/22 2/22 2/23	52-17 (4-4 ACC) Coach: Cheryl Sprangel Opponent	5/12 2002 Head Date 2/15 2/16 2/16 2/17 2/17 2/17 2/22	vs. Maryland (ACC) I 45-22 (1-6 ACC) Coach: Cheryl Sprangel Opponent vs. Ohio University W vs. UNC-Greensboro W vs. Minnesota I vs. Robert Morris W vs. East Carolina W vs. Illinois W vs. Tennessee I at Tennessee Tech W	L, 1-3 W/L V, 6-0 V, 4-3 L, 1-4 V, 6-2 V, 1-0 L, 1-3 V, 7-0
4/18 4/18 4/20 4/20 4/23 4/23 4/24 4/25 4/25 Head (Florida State*	5/16 5/16 2000 Head Date 2/17 2/17 2/18 2/18 2/19 2/19 2/20	vs. Maryland (ACC)	2001 Head Date 2/16 2/17 2/17 2/18 2/18 2/22 2/22 2/23 2/23	52-17 (4-4 ACC) Coach: Cheryl Sprangel Opponent W/L vs. Long Island W, 5-2 vs. Indiana L, 2-5 vs. Elon W, 4-1 vs. Wright State W, 3-0 vs. Minnesota W, 2-1 vs. Tennessee L, 1-4 at Loyola Marymount L, 0-4 at Loyola Marymount L, 3-4 vs. Santa Clara L, 1-3 at UC-Santa Barbara L, 0-4	5/12 2002 Head Date 2/15 2/16 2/16 2/17 2/17 2/17 2/22 2/23	vs. Maryland (ACC) I 45-22 (1-6 ACC) Coach: Cheryl Sprangel Opponent W vs. Ohio University W vs. UNC-Greensboro W vs. Minnesota I vs. Robert Morris W vs. East Carolina W vs. Illinois W vs. Tennessee I at Tennessee Tech W vs. Middle Tennessee State I	L, 1-3 W/L V, 6-0 V, 4-3 L, 1-4 V, 6-2 V, 1-0 V, 1-0 L, 1-3 V, 7-0 L, 1-4
4/18 4/18 4/20 4/20 4/23 4/23 4/25 4/25 1999 Head (Date 2/19	Florida State*	5/16 5/16 2000 Head Date 2/17 2/17 2/18 2/18 2/19 2/19 2/20 2/25	vs. Maryland (ACC)	2001 Head Date 2/16 2/17 2/17 2/18 2/18 2/22 2/22 2/23 3/2	52-17 (4-4 ACC) Coach: Cheryl Sprangel Opponent W/L vs. Long Island W, 5-2 vs. Indiana L, 2-5 vs. Elon W, 4-1 vs. Wright State W, 3-0 vs. Minnesota W, 2-1 vs. Tennessee L, 1-4 at Loyola Marymount L, 0-4 at Loyola Marymount L, 3-4 vs. Santa Clara L, 1-3 at UC-Santa Barbara L, 0-4 Drexel W, 8-4	5/12 2002 Head Date 2/15 2/15 2/16 2/17 2/17 2/17 2/22 2/23 2/23	vs. Maryland (ACC) I 45-22 (1-6 ACC) Coach: Cheryl Sprangel Opponent vs. Ohio University W vs. UNC-Greensboro W vs. Minnesota I vs. Robert Morris W vs. East Carolina W vs. Illinois W vs. Tennessee I at Tennessee Tech W vs. Middle Tennessee State I vs. Louisville W	L, 1-3 .W/L V, 6-0 V, 4-3 L, 1-4 V, 6-2 V, 1-0 L, 1-3 V, 7-0 L, 1-4 V, 6-0
4/18 4/18 4/20 4/20 4/23 4/23 4/25 4/25 1999 Head (Date 2/19 2/20	Florida State*	5/16 5/16 2000 Head Date 2/17 2/18 2/18 2/19 2/19 2/20 2/25 2/25	vs. Maryland (ACC)	2001 Head Date 2/16 2/17 2/17 2/18 2/18 2/22 2/22 2/23 3/2 3/2	52-17 (4-4 ACC) Coach: Cheryl Sprangel Opponent W/L vs. Long Island W, 5-2 vs. Indiana L, 2-5 vs. Elon W, 4-1 vs. Wright State W, 3-0 vs. Minnesota W, 2-1 vs. Tennessee L, 1-4 at Loyola Marymount L, 0-4 at Loyola Marymount L, 3-4 vs. Santa Clara L, 1-3 at UC-Santa Barbara L, 0-4 Drexel W, 8-4 Drexel W, 1-0	5/12 2002 Head Date 2/15 2/16 2/16 2/17 2/17 2/17 2/22 2/23 2/23 2/24	vs. Maryland (ACC) I 45-22 (1-6 ACC) Coach: Cheryl Sprangel Opponent W vs. Ohio University W vs. UNC-Greensboro W vs. Minnesota I vs. Robert Morris W vs. East Carolina W vs. Illinois W vs. Tennessee I at Tennessee Tech W vs. Middle Tennessee State I vs. Louisville W vs. Bowling Green W	L, 1-3 .W/L .W/L .V, 6-0 .V, 4-3 L, 1-4 .V, 6-2 .V, 1-0 L, 1-3 .V, 7-0 L, 1-4 .V, 6-0 .V, 3-2
4/18 4/18 4/20 4/20 4/23 4/23 4/24 4/25 4/25 1999 Head (Date 2/19 2/20 2/20	Florida State*	5/16 5/16 2000 Head Date 2/17 2/18 2/18 2/19 2/19 2/20 2/25 2/25 2/26	vs. Maryland (ACC)	2001 Head Date 2/16 2/17 2/17 2/18 2/18 2/22 2/22 2/23 3/2 3/2 3/3	52-17 (4-4 ACC) Coach: Cheryl Sprangel Opponent W/L vs. Long Island W, 5-2 vs. Indiana L, 2-5 vs. Elon W, 4-1 vs. Wright State W, 3-0 vs. Minnesota W, 2-1 vs. Tennessee L, 1-4 at Loyola Marymount L, 0-4 at Loyola Marymount L, 3-4 vs. Santa Clara L, 1-3 at UC-Santa Barbara L, 0-4 Drexel W, 8-4 Drexel W, 1-0 Ohio W, 4-0	5/12 2002 Head Date 2/15 2/16 2/16 2/17 2/17 2/17 2/22 2/23 2/23 2/24 2/24	vs. Maryland (ACC) I 45-22 (1-6 ACC) Coach: Cheryl Sprangel Opponent vs. Ohio University W vs. UNC-Greensboro W vs. Minnesota I vs. Robert Morris W vs. East Carolina W vs. Illinois W vs. Tennessee I at Tennessee Tech W vs. Middle Tennessee State I vs. Louisville W vs. Bowling Green W vs. Bradley W	L, 1-3 .W/L V, 6-0 V, 4-3 L, 1-4 V, 6-2 V, 1-0 L, 1-3 V, 7-0 L, 1-4 V, 6-0 V, 3-2 V, 2-1
4/18 4/18 4/20 4/20 4/23 4/23 4/25 4/25 1999 Head (Date 2/19 2/20	Florida State*	5/16 5/16 2000 Head Date 2/17 2/18 2/18 2/19 2/19 2/20 2/25 2/25 2/26 2/26	vs. Maryland (ACC)	2001 Head Date 2/16 2/17 2/17 2/18 2/18 2/22 2/22 2/23 3/2 3/2 3/3 3/3	52-17 (4-4 ACC) Coach: Cheryl Sprangel Opponent	5/12 2002 Head Date 2/15 2/16 2/16 2/17 2/17 2/17 2/22 2/23 2/23 2/24	vs. Maryland (ACC) I 45-22 (1-6 ACC) Coach: Cheryl Sprangel Opponent vs. Ohio University W vs. UNC-Greensboro W vs. Minnesota I vs. Robert Morris W vs. East Carolina W vs. Illinois W vs. Tennessee I at Tennessee Tech W vs. Middle Tennessee State I vs. Louisville W vs. Bowling Green W vs. Bradley W Appalachian State W	L, 1-3 .W/L .W/L .V, 6-0 .V, 4-3 L, 1-4 .V, 6-2 .V, 1-0 L, 1-3 .V, 7-0 L, 1-4 .V, 6-0 .V, 3-2 .V, 2-1 .11-2
4/18 4/18 4/20 4/20 4/23 4/23 4/24 4/25 4/25 1999 Head (Date 2/19 2/20 2/20	Florida State*	5/16 5/16 2000 Head Date 2/17 2/18 2/18 2/19 2/20 2/25 2/25 2/26 2/26 2/27	vs. Maryland (ACC)	2001 Head Date 2/16 2/17 2/17 2/18 2/18 2/22 2/22 2/23 3/2 3/2 3/3 3/3 3/9	52-17 (4-4 ACC) Coach: Cheryl Sprangel Opponent W/L vs. Long Island W, 5-2 vs. Indiana L, 2-5 vs. Elon W, 4-1 vs. Wright State W, 3-0 vs. Minnesota W, 2-1 vs. Tennessee L, 1-4 at Loyola Marymount L, 0-4 at Loyola Marymount L, 3-4 vs. Santa Clara L, 1-3 at UC-Santa Barbara L, 0-4 Drexel W, 8-4 Drexel W, 1-0 Ohio W, 4-0 Ohio W, 7-4 at Charlotte W, 6-5	5/12 2002 Head Date 2/15 2/16 2/16 2/17 2/17 2/17 2/22 2/23 2/23 2/24 2/24	vs. Maryland (ACC) I 45-22 (1-6 ACC) Coach: Cheryl Sprangel Opponent vs. Ohio University W vs. UNC-Greensboro W vs. Minnesota I vs. Robert Morris W vs. East Carolina W vs. Illinois W vs. Tennessee I at Tennessee Tech W vs. Middle Tennessee State I vs. Louisville W vs. Bowling Green W vs. Bradley W	L, 1-3 .W/L .W/L .V, 6-0 .V, 4-3 L, 1-4 .V, 6-2 .V, 1-0 L, 1-3 .V, 7-0 L, 1-4 .V, 6-0 .V, 3-2 .V, 2-1 .11-2
4/18 4/18 4/20 4/20 4/23 4/23 4/24 4/25 1999 Head (Date 2/19 2/20 2/20 2/20	Florida State*	5/16 5/16 2000 Head Date 2/17 2/18 2/18 2/19 2/19 2/20 2/25 2/25 2/26 2/26 2/27 2/27	vs. Maryland (ACC)	2001 Head Date 2/16 2/17 2/17 2/18 2/18 2/22 2/22 2/23 3/2 3/2 3/3 3/3 3/9 3/10	52-17 (4-4 ACC) Coach: Cheryl Sprangel Opponent W/L vs. Long Island W, 5-2 vs. Indiana L, 2-5 vs. Elon W, 4-1 vs. Wright State W, 3-0 vs. Minnesota W, 2-1 vs. Tennessee L, 1-4 at Loyola Marymount L, 0-4 at Loyola Marymount L, 3-4 vs. Santa Clara L, 1-3 at UC-Santa Barbara L, 0-4 Drexel W, 8-4 Ohio W, 4-0 Ohio W, 7-4 at Charlotte W, 6-5 vs. Ohio W, 3-2	5/12 2002 Head Date 2/15 2/16 2/16 2/17 2/17 2/17 2/22 2/23 2/23 2/24 2/24 3/1	vs. Maryland (ACC) I 45-22 (1-6 ACC) Coach: Cheryl Sprangel Opponent vs. Ohio University W vs. UNC-Greensboro W vs. Minnesota I vs. Robert Morris W vs. East Carolina W vs. Illinois W vs. Tennessee I at Tennessee Tech W vs. Middle Tennessee State I vs. Louisville W vs. Bowling Green W vs. Bradley W Appalachian State W	L, 1-3 .W/L V, 6-0 V, 4-3 L, 1-4 V, 6-2 V, 1-0 L, 1-3 V, 7-0 L, 1-4 V, 6-0 V, 3-2 V, 2-1 , 11-2 , 16-4
4/18 4/18 4/20 4/20 4/23 4/23 4/24 4/25 1999 Head (Date 2/19 2/20 2/20 2/20 2/21	Florida State*	5/16 5/16 5/16 2000 Head Date 2/17 2/18 2/18 2/19 2/20 2/25 2/25 2/26 2/26 2/27 2/27 3/3	vs. Maryland (ACC)	2001 Head Date 2/16 2/17 2/17 2/18 2/18 2/22 2/22 2/23 3/2 3/2 3/3 3/3 3/9 3/10 3/10	52-17 (4-4 ACC) Coach: Cheryl Sprangel Opponent W/L vs. Long Island W, 5-2 vs. Indiana L, 2-5 vs. Elon W, 4-1 vs. Wright State W, 3-0 vs. Minnesota W, 2-1 vs. Tennessee L, 1-4 at Loyola Marymount L, 0-4 at Loyola Marymount L, 3-4 vs. Santa Clara L, 1-3 at UC-Santa Barbara L, 0-4 Drexel W, 8-4 Drexel W, 1-0 Ohio W, 7-4 at Charlotte W, 6-5 vs. Ohio W, 3-2 vs. Appalachian State W, 8-2	5/12 2002 Head Date 2/15 2/16 2/16 2/17 2/17 2/17 2/22 2/23 2/23 2/24 2/24 3/1 3/1 3/2	vs. Maryland (ACC) I 45-22 (1-6 ACC) Coach: Cheryl Sprangel Opponent vs. Ohio University W vs. UNC-Greensboro W vs. Minnesota I vs. Robert Morris W vs. East Carolina W vs. Illinois W vs. Tennessee I at Tennessee Tech W vs. Middle Tennessee State I vs. Louisville W vs. Bowling Green W vs. Bradley W Appalachian State W Morehead State W Tennessee W	L, 1-3 .W/L V, 6-0 V, 4-3 L, 1-4 V, 6-2 V, 1-0 L, 1-3 V, 7-0 L, 1-4 V, 6-0 V, 3-2 V, 2-1 , 11-2 , 16-4 V, 2-0
4/18 4/18 4/20 4/20 4/23 4/23 4/24 4/25 1999 Head (Date 2/19 2/20 2/20 2/20 2/21 2/21 2/25	Florida State*	5/16 5/16 2000 Head Date 2/17 2/18 2/18 2/19 2/19 2/20 2/25 2/25 2/26 2/26 2/27 2/27	vs. Maryland (ACC)	2001 Head Date 2/16 2/17 2/17 2/18 2/18 2/22 2/22 2/23 3/2 3/2 3/3 3/3 3/9 3/10	52-17 (4-4 ACC) Coach: Cheryl Sprangel Opponent W/L vs. Long Island W, 5-2 vs. Indiana L, 2-5 vs. Elon W, 4-1 vs. Wright State W, 3-0 vs. Minnesota W, 2-1 vs. Tennessee L, 1-4 at Loyola Marymount L, 0-4 at Loyola Marymount L, 3-4 vs. Santa Clara L, 1-3 at UC-Santa Barbara L, 0-4 Drexel W, 8-4 Ohio W, 4-0 Ohio W, 7-4 at Charlotte W, 6-5 vs. Ohio W, 3-2	5/12 2002 Head Date 2/15 2/16 2/16 2/17 2/17 2/17 2/22 2/23 2/23 2/24 2/24 3/1 3/1 3/2 3/2	vs. Maryland (ACC) I 45-22 (1-6 ACC) Coach: Cheryl Sprangel Opponent vs. Ohio University W vs. UNC-Greensboro W vs. Minnesota I vs. Robert Morris W vs. East Carolina W vs. Illinois W vs. Tennessee I at Tennessee Tech W vs. Middle Tennessee State I vs. Louisville W vs. Bowling Green W vs. Bradley W Appalachian State W Morehead State W Rider W	L, 1-3 .W/L V, 6-0 V, 4-3 L, 1-4 V, 6-2 V, 1-0 L, 1-3 V, 7-0 L, 1-4 V, 6-0 V, 3-2 V, 2-1 , 11-2 , 16-4 V, 2-0 V, 6-2
4/18 4/18 4/20 4/20 4/23 4/23 4/24 4/25 1999 Head (Date 2/19 2/20 2/20 2/20 2/21 2/21 2/25 2/26	Florida State*	5/16 5/16 5/16 2000 Head Date 2/17 2/18 2/18 2/19 2/20 2/25 2/25 2/26 2/26 2/27 2/27 3/3	vs. Maryland (ACC)	2001 Head Date 2/16 2/17 2/17 2/18 2/18 2/22 2/22 2/23 3/2 3/2 3/3 3/3 3/9 3/10 3/10	52-17 (4-4 ACC) Coach: Cheryl Sprangel Opponent W/L vs. Long Island W, 5-2 vs. Indiana L, 2-5 vs. Elon W, 4-1 vs. Wright State W, 2-1 vs. Tennessee L, 1-4 at Loyola Marymount L, 0-4 at Loyola Marymount L, 3-4 vs. Santa Clara L, 1-3 at UC-Santa Barbara L, 0-4 Drexel W, 8-4 Ohio W, 4-0 Ohio W, 7-4 at Charlotte W, 6-5 vs. Ohio W, 3-2 vs. Mount St. Mary's W, 8-0 at Charlotte W, 8-0	5/12 2002 Head Date 2/15 2/16 2/16 2/17 2/17 2/17 2/22 2/23 2/23 2/24 2/24 3/1 3/1 3/2 3/2 3/8	vs. Maryland (ACC) I 45-22 (1-6 ACC) Coach: Cheryl Sprangel Opponent vs. Ohio University W vs. UNC-Greensboro W vs. Minnesota I vs. Robert Morris W vs. Illinois W vs. Illinois W vs. Tennessee I at Tennessee Tech W vs. Middle Tennessee State I vs. Louisville W vs. Bowling Green W vs. Bradley W Appalachian State W Morehead State W Rider W vs. Santa Clara W	L, 1-3 .W/L V, 6-0 V, 4-3 L, 1-4 V, 6-2 V, 1-0 L, 1-3 V, 7-0 L, 1-4 V, 6-0 V, 3-2 V, 2-1 , 11-2 , 16-4 V, 2-0 V, 6-2 V, 5-0
4/18 4/18 4/20 4/20 4/23 4/23 4/24 4/25 1999 Head (Date 2/19 2/20 2/20 2/21 2/21 2/25 2/26 2/26	Florida State*	5/16 5/16 5/16 2000 Head Date 2/17 2/18 2/18 2/19 2/20 2/25 2/26 2/26 2/27 2/27 3/3 3/3	vs. Maryland (ACC)	2001 Head Date 2/16 2/17 2/17 2/18 2/18 2/22 2/22 2/23 3/2 3/2 3/3 3/3 3/9 3/10 3/10 3/11	52-17 (4-4 ACC) Coach: Cheryl Sprangel Opponent W/L vs. Long Island W, 5-2 vs. Indiana L, 2-5 vs. Elon W, 4-1 vs. Wright State W, 2-1 vs. Tennessee L, 1-4 at Loyola Marymount L, 0-4 at Loyola Marymount L, 3-4 vs. Santa Clara L, 1-3 at UC-Santa Barbara L, 0-4 Drexel W, 8-4 Ohio W, 4-0 Ohio W, 7-4 at Charlotte W, 6-5 vs. Ohio W, 3-2 vs. Mount St. Mary's W, 8-0 at Charlotte W, 8-0	5/12 2002 Head Date 2/15 2/16 2/16 2/17 2/17 2/17 2/22 2/23 2/23 2/24 2/24 3/1 3/1 3/2 3/2 3/8 3/8	vs. Maryland (ACC)	L, 1-3 .W/L V, 6-0 V, 4-3 L, 1-4 V, 6-2 V, 1-0 L, 1-3 V, 7-0 L, 1-4 V, 3-2 V, 2-1 , 11-2 , 16-4 V, 2-0 V, 6-2 V, 5-0 L, 0-1
4/18 4/18 4/20 4/20 4/23 4/23 4/25 4/25 1999 Head (Date 2/19 2/20 2/20 2/20 2/21 2/21 2/25 2/26 2/26 2/27	Florida State*	5/16 5/16 5/16 2000 Head Date 2/17 2/18 2/18 2/19 2/19 2/20 2/25 2/26 2/26 2/27 2/27 3/3 3/3 3/5	vs. Maryland (ACC)	2001 Head Date 2/16 2/17 2/17 2/18 2/18 2/22 2/22 2/23 3/2 3/3 3/3 3/9 3/10 3/10 3/11 3/11	52-17 (4-4 ACC) Coach: Cheryl Sprangel Opponent W/L vs. Long Island W, 5-2 vs. Indiana L, 2-5 vs. Elon W, 4-1 vs. Wright State W, 3-0 vs. Minnesota W, 2-1 vs. Tennessee L, 1-4 at Loyola Marymount L, 0-4 at Loyola Marymount L, 3-4 vs. Santa Clara L, 1-3 at UC-Santa Barbara L, 0-4 Drexel W, 8-4 Drexel W, 1-0 Ohio W, 7-4 at Charlotte W, 6-5 vs. Ohio W, 3-2 vs. Appalachian State W, 8-2 vs. Mount St. Mary's W, 8-0	2002 Head Date 2/15 2/16 2/16 2/17 2/17 2/17 2/22 2/23 2/23 2/24 2/24 3/1 3/1 3/2 3/8 3/8 3/8	vs. Maryland (ACC)	L, 1-3 .W/L V, 6-0 V, 4-3 L, 1-4 V, 6-2 V, 1-0 L, 1-3 V, 7-0 L, 1-4 V, 5-0 V, 3-2 V, 2-1 , 11-2 , 16-4 V, 2-0 V, 6-2 V, 5-0 L, 0-1 L, 1-7
4/18 4/18 4/20 4/20 4/23 4/23 4/25 4/25 1999 Head (Date 2/19 2/20 2/20 2/21 2/21 2/25 2/26 2/26 2/27	Florida State*	5/16 5/16 2000 Head Date 2/17 2/18 2/19 2/19 2/20 2/25 2/26 2/27 2/27 3/3 3/3 3/5 3/5 3/10	vs. Maryland (ACC)	2001 Head Date 2/16 2/17 2/17 2/18 2/18 2/22 2/22 2/23 3/2 3/2 3/3 3/9 3/10 3/10 3/11 3/11 3/12 3/12	52-17 (4-4 ACC) Coach: Cheryl Sprangel Opponent W/L vs. Long Island W, 5-2 vs. Indiana L, 2-5 vs. Elon W, 4-1 vs. Wright State W, 3-0 vs. Minnesota W, 2-1 vs. Tennessee L, 1-4 at Loyola Marymount L, 0-4 at Loyola Marymount L, 3-4 vs. Santa Clara L, 1-3 at UC-Santa Barbara L, 0-4 Drexel W, 8-4 Drexel W, 1-0 Ohio W, 4-0 Ohio W, 7-4 at Charlotte W, 6-5 vs. Ohio W, 3-2 vs. Mount St. Mary's W, 8-0 at Coastal Carolina W, 12-1 vs. East Carolina W, 14-6	5/12 2002 Head Date 2/15 2/16 2/16 2/17 2/17 2/17 2/22 2/23 2/24 3/1 3/1 3/2 3/2 3/8 3/8 3/8 3/8 3/9	vs. Maryland (ACC)	L, 1-3 .W/L V, 6-0 V, 4-3 L, 1-4 V, 6-2 V, 1-0 L, 1-3 V, 7-0 L, 1-3 V, 7-0 L, 1-4 V, 2-0 V, 3-2 V, 2-1 11-2 16-4 V, 2-0 L, 0-1 L, 1-7 L, 0-2
4/18 4/18 4/20 4/20 4/23 4/23 4/25 4/25 1999 Head (Date 2/19 2/20 2/20 2/20 2/21 2/21 2/25 2/26 2/26 2/27	Florida State*	5/16 5/16 5/16 2000 Head Date 2/17 2/18 2/18 2/19 2/20 2/25 2/25 2/26 2/27 2/27 3/3 3/3 3/5 3/5	vs. Maryland (ACC)	2001 Head Date 2/16 2/17 2/17 2/18 2/18 2/22 2/22 2/23 3/2 3/2 3/3 3/9 3/10 3/10 3/11 3/11 3/12	52-17 (4-4 ACC) Coach: Cheryl Sprangel Opponent W/L vs. Long Island W, 5-2 vs. Indiana L, 2-5 vs. Elon W, 4-1 vs. Wright State W, 3-0 vs. Minnesota W, 2-1 vs. Tennessee L, 1-4 at Loyola Marymount L, 0-4 at Loyola Marymount L, 3-4 vs. Santa Clara L, 1-3 at UC-Santa Barbara L, 0-4 Drexel W, 8-4 Drexel W, 1-0 Ohio W, 4-0 Ohio W, 7-4 at Charlotte W, 6-5 vs. Ohio W, 3-2 vs. Mount St. Mary's W, 8-0 at Coastal Carolina W, 12-1	2002 Head Date 2/15 2/16 2/16 2/17 2/17 2/17 2/22 2/23 2/23 2/24 2/24 3/1 3/1 3/2 3/8 3/8 3/8	vs. Maryland (ACC)	L, 1-3 .W/L V, 6-0 V, 4-3 L, 1-4 V, 6-2 V, 1-0 L, 1-3 V, 7-0 L, 1-3 V, 7-0 L, 1-4 V, 2-0 V, 3-2 V, 2-1 11-2 16-4 V, 2-0 L, 0-1 L, 1-7 L, 0-2

19 20 20 20 20 20 20 20 2	3/9	vs. #1 UCLA L, 0-3	3/14	Stony BrookW, 11-1	3/21	Rutgers	W, 7-4	4/13	Liberty	W, 4-
933 as Stark May College, W., 20 370 Solving Green. W., 22 370 Solving Hall. W., 9-3 401 at 3 sheet Corollar W., 24 320 Solving Green. W., 24 321 sheet College W., 24 4 v., INJV. W., 9-6 321 Solving Green. W., 24 321 V., V., W., 9-6 321 Solving Green. W., 24 321 V., V., W., 9-6 321 Solving Green. W., 24 322 Solving Green. W., 24 323 Solving Green. W., 24 323 Solving Green. W., 24 323 Solving Green. W., 24 324 Solving Green. W., 24	3/12	at Sacramento StateW, 2-0	3/15	Seton HallL, 0-2	3/24	Virginia Tech	W, 2-0	4/13	Liberty	W, 6-2
State Mary's College	3/12	at Sacramento StateW, 7-6	3/15	Seton HallL, 1-6	3/24	Virginia Tech	L, 2-5	4/16	at North Carolina*	L, 1-
19.1 State Mary's College	3/13		3/16	Bowling GreenW, 9-2	3/26	Seton Hall	W, 9-3	4/16	at North Carolina*	W, 2-0
1914		-	3/16	Bowling GreenW, 5-3	3/26	NC State	W, 5-4	4/17	at North Carolina*	W, 3-2
15		-	3/18	RutgersW, 5-2	3/27	Penn State	L, 2-3	4/20	at George Washington	W, 9-
Section Sect			3/18	RutgersL, 1-6	3/27	Binghamton	W, 8-2	4/20		
1975 W. 1974		· ·	3/21	Robert MorrisW, 10-1	3/28	Penn State	W, 5-0	4/21	at Radford	L, 2-
1916 w. Long ishaled w. W. H. w. W.			3/21	Tulsa L, 0-4	3/28	NC State	L, 2-3	4/21	at Radford	W, 6-
196 W. Jong Island			3/22	James MadisonW, 3-2	3/31	Brown	W, 7-5	4/23	at Florida State*	L, 3-
1917 V. Middle Temenser Sales L. 1-6 252 Direct W. 1-1 252 Direct W. 1-1 253 252 Direct W. 1-1 253 253 Direct W. 1-2 253 Direct Direct W. 1-2 253 Direct W. 1-2 253 Direct Direct Direct W. 1-2 253 Direct Direct W. 1-2 253 Direct Direct Direct Direct W. 1-2 253 Direct			3/22	Penn StateW, 4-1	3/31			4/23		
1922 Deced W, 1-12 295 Deced W, 1-12 295 Deced W, 2-12 295 Deced W, 2-12 295 295 Stenders W, 1-12 295		-	3/23	Penn State L, 3-4	4/3			4/24		
1972 Dereal W., 20 369 Stare H. and W., 57 400 479 Sacred Heart W., 9. 4	3/17	vs. Middle Tennessee State L, 4-5	3/25	UNC-GreensboroW, 9-0	4/3	North Carolina*	L, 2-7	4/27	Mt. St. Mary's	W, 16-0
19.23 Wright State	3/22	DrexelW, 11-2			4/6	at Towson	W, 7-3		,	
State	3/22	DrexelW, 2-0	3/29	vs. Hawaii W, 8-7	4/6			4/29		
Sample Part Sale W, 42 42 45 Seergia Tech W. 65 47 Salafrond W. 75 Salafrond	3/23	Wright StateW, 4-0	3/29		4/10			4/29	Sacred Heart	W, 9-
1982 Section 1985	3/23	Wright State W, 6-4	4/2	East CarolinaW, 6-1	4/10	at Georgia Tech*	L, 0-2	4/30	Virginia Tech*	W, 4-
Search S	3/24	Penn State	4/2		4/15			4/30		
Separate 1,9 94 94 94 94 94 94 94	3/24		4/5	Georgia Tech* W, 6-1						
1.5 1.5	3/29								•	
33-1		_							-	
331 af Georgia Tech						•				
Marshall W, 7-3 417 at Virginia Tech L, 1-5 421 Marshall W, 3-1 417 at Virginia Tech W, 10-5 423 w. Virginia Tech W, 10-5 424 w. Maryland W, 7-5 425 w. Maryland W, 7-5 425 w. Maryland W, 7-5 425 w. Maryland W, 7-5 426 at No. Taconia W, 4-3 427 w. Maryland W, 7-5 428 w. Maryland W, 7-5 429		_	1			•		5/14	vs. Virginia Tech (ACC)	L, 1-
424 Marshall W.3-1 417 at Vrgrjini Tech W.10-5 428 W.5-2		_		-						
43				_						
43									•	
46		C								
466 vs. Corgia Tech. —V., 10 470 vs. Ceorgia Tech. —V., 10 471 vs. Ceorgia Tech. —V., 10 472 vs. Ceorgia Tech. —V., 10 473 vs. Ceorgia Tech. —V., 10 474 vs. Ceorgia Tech. —V., 10 475 vs. Ceorgia Tech. —V., 10 476 vs. Ceorgia Tech. —V., 10 477 vs. Ceorgia Tech. —V., 10 478 vs. Ceorgia Tech. —V., 10 479 vs. Ceorgia Tech. —V., 10 470 vs. Ceorgia Tech. —V., 10 471 vs. Ceorgia Tech. —V., 10 472 vs. Vs. Ceorgia Tech. —V., 10 473 vs. Ceorgia Tech. —V., 10 474 vs. Ceorgia Tech. —V., 10 475 vs. Georgia Tech. (ACC). —I., 10 476 vs. Ceorgia Tech. —V., 10 477 vs. Ceorgia Tech. —V., 10 478 vs. Tech. —V., 10 479 vs. Ceorgia Tech. —V., 10 470 vs. Ceorgia Tech. —V., 10 470 vs. Ceorgia Tech. —V., 10 471 vs. Uncordina —V., 10 472 vs. Vs. Ceorgia Tech. —V., 10 473 vs. Ceorgia Tech. —V., 10 474 vs. Ceorgia Tech. —V., 10 475 vs. Georgia Tech. (ACC). —V., 10 476 vs. Ceorgia Tech. —V., 10 477 vs. Ceorgia Tech. —V., 10 478 vs. Ceorgia Tech. —V., 10 479 vs. Ceorgia Tech. —V., 10 470 vs. Ceorgia Tech. —V., 10 471 vs. Uncordina —V., 10 472 vs. Ceorgia Tech. —V., 10 473 vs. London State. —V., 10 474 vs. Vs. Maryland (ACC). —V., 43 475 vs. Ceorgia Tech. —V., 10 476 vs. Ceorgia Tech. —V., 10 477 vs. Ceorgia Tech. —V., 10 478 vs. Ceorgia Tech. —V., 10 478 vs. Ceorgia Tech. —V., 10 479 vs. Tech. —V., 10 479 vs. Tech. —V., 10 470 vs. T	4/3	_				•				
466 w. Georgia Tech W. 1.0 4/26 at 413 Florida State* — 1, 1-0.5 5/14 v. Maryland (ACC) — 1, 3-5 2/24 vs. Mismi (Ohio) — 1, 7-7 4/13 villanova — W. 7-3 4/13 villanova — W. 7-3 4/14 North Carolina* — 1, 0-1 5/9 4/14 North Carolina* — 1, 0-1 5/9 4/14 North Carolina* — 1, 5-6 5/9 4/14 North Carolina* — 1, 5-6 5/9 4/16 at UMBC — W. 9-0 5/10 vs. Maryland (ACC) — W, 4-0 4/16 at UMBC — W. 9-0 5/10 vs. Maryland (ACC) — W, 4-0 4/16 at UMBC — W. 9-0 5/10 vs. Maryland (ACC) — W, 4-0 4/16 at UMBC — W. 9-0 5/10 vs. Maryland (ACC) — W, 4-0 4/21 at Maryland* — W. 2-1 at 147 plorida State* — 1, 0-4 4/21 at Maryland* — W. 2-1 at 147 plorida State* — 1, 0-4 5/11 vs. Maryland (ACC) — 1, 1-10 4/20 vs. East Carolina* — 1, 2-3 4/20 annes Madison — 1, 2-3 4/20 annes Madison — 1, 2-3 4/20 are Maryland* — 1, 2-4 4/20 vs. Farryland* — 1, 2-4 4/20 vs. Farryland* — 1, 2-4 4/20 vs. Farryland* — 1, 2-4 4/20 are Maryland*	4/6	vs. Maryland W, 7-5				*				
477 V. Georgia Tech W. 10-5 4/26 at #15 Fordia State* L. 1-12 4/13 Villanova W. 7-3 4/27 at Troy State W. 4-2 4/27 at Troy State W. 4-2 4/27 at Troy State L. 2-3 4/24 North Carolina* L. 0-1 5/9 v. W. Airyland (ACC) W. 4-0 4/24 North Carolina* L. 0-1 5/9 v. W. Airyland (ACC) W. 4-0 4/24 at UMBC W. 6-1 5/10 v. Maryland (ACC) W. 6-1 4/26 at UMBC W. 6-1 5/10 v. Maryland (ACC) W. 6-1 4/26 at UMBC W. 6-1 5/10 v. Maryland (ACC) W. 6-1 4/26 at UMBC W. 6-1 5/10 v. Maryland (ACC) W. 6-1 4/26 at UMBC W. 6-1 5/10 v. Maryland (ACC) W. 6-1 4/26 at UMBC W. 6-1 5/10 v. Maryland (ACC) W. 6-1 4/26 at UMBC W. 6-1 5/10 v. Maryland (ACC) W. 6-1 4/26 at UMBC W. 6-1 5/10 v. Maryland (ACC) W. 6-1 4/26 at UMBC W. 6-1 5/10 v. Maryland (ACC) W. 6-1 4/26 at UMBC W. 6-1 5/10 v. Maryland (ACC) W. 7-1 4/27 at Maryland* W. 3-2 4/27 at Maryland* W. 3-2 4/28 at Maryland* W. 3-2 4/29 at Maryland* W. 3-2 4/20 at Maryland* W. 5-2 4/20 at Charlotton W. 5-2 4/20 at Charlotton* W. 5-2 4/20	4/6	at North CarolinaW, 4-3		*						
4/13 Villanova	4/6	vs. Georgia TechW, 1-0								
4/13 Villanova	4/7	vs. Georgia TechW, 10-5			5/15	vs. Georgia Tech (ACC).	L, 1-4			
	4/13	Villanova W, 7-3		-		(0 0 1 00)				
Morth Carolina*	4/13	Villanova L, 0-3		-						
Morth Carolina* 1.5						, , ,	* A 7 / 7			
416 at UMBC				· .						
416 at UMBC. W. 6-1 510 vs. Georgia Tech (ACC). W. 4-3 212 vs. Radford. W. 4-2 34 vs. South Dakots Sate. W. 5-4 18 at Elon. W. 8-2 511 at #10 Florida State (ACC). 1, 2-10 2113 at North Carolina (1, 2-3) 34 vs. Connecticut. W. 5-4 142 James Madison. U. 2-3 1424 James Madison. W. 9-1 19 10 10 10 10 10 10 10 10 10 10 10 10 10										
418 at Elon			1							
4.18 at Elon. W.7.1 d'. W.3.2 d'. W.5.2 d'. W.										
421 after Maryland* W, 3-2 2004 38-26 (6-4 ACC) 219 ws. Temple W, 5-4 3/5 ws. Oklahoma State W, 2-4 24/24 James Madison. L, 2-3 24/24 James Madison. W, 9-1 4/30 #21 Florida State* L, 0-4 21/3 vs. Liberty W, 5-0 27/3 vs. Kent State L, 3-8 3/7 vs. Loyloa-Chicago W, 9-4 4/30 #21 Florida State* L, 0-4 21/3 vs. East Carolina L, 2-6 27/5 vs. Kent State L, 3-8 3/7 vs. Loyloa-Chicago W, 9-4 21/5 vs. Kent State L, 3-8 3/7 vs. Loyloa-Chicago W, 9-4 21/5 vs. Kent State L, 3-8 3/7 vs. Loyloa-Chicago W, 9-4 21/5 vs. Maryland (ACC) W, 4-1 22/0 vs. Maryland (ACC) L, 1-2 22/0 vs. Margland (ACC) L, 1-2 22/0 vs. Margland MCC) L, 1-2 22/0 vs. Mestern Kentucky L, 2-5 22/6 vs. Tenn. Chattanooga L, 0-11 3/18 vs. Virginia Tech* L, 1-1 22/14 vs. Ulicety W, 10-4 22/2 vs. Mismi (Ohio) W, 4-3 3/8 vs. Campbell L, 2-1 4 4 4 4 4 4 4 4 4		1	5/11	at #10 Florida State (ACC)		•				
			2004	29 26 (6 4 ACC)						
Arrival Arri				, ,		*				
4730			1							
4/30 #21 Florida State*	4/24			**						
	4/30			*						
Value Valu	4/30	#21 Florida State* L, 3-6				,				
19.71 W. Maryland (ACC) W, 4-1 2.72 2.72 V. North Carolina (ACC) W, 4-1 2.72 V. North Carolina (ACC) U. 1. 1-2 2.72 V. North Carolina (D. 1. 1-2 2.72 V. No	5/10	vs. North Carolina (ACC) L, 0-6	1			-				
Sin	5/11	vs. Maryland (ACC) W, 4-1		vs. Western Kentucky I 2-5					77 1 1 H H 1 H	
2/21 vs. Samford wy. Vr. Vr. Vr. Vr. Vr. Vr. Vr. Vr. Vr. Vr	5/11	vs. North Carolina (ACC) L, 1-2	1			U			-	
2003 37-26 (3-5 ACC) 2/22 vs. Miami (Ohio) W, 4-3 3/8 at Hawaii L, 0-1 3/25 at Georgia Tech* L, 2-1									_	
Head Coach: Cherry Sprangel Date Opponent W/L 2/22 xt Tenn-Chattanooga W, 9-1 3/9 vs. Campbell L, 2-4 3/25 at Georgia Tech* L, 4-2 4/22 vs. Drake W, 13-4 2/28 vs. Pittsburgh W, 5-3 3/10 vs. Notre Dame L, 1-3 3/26 at Georgia Tech* W, 5-2 3/28 at George Mason W, 2-2 2/21 vs. Drake L, 4-9 2/29 vs. Mississippi State L, 0-5 3/18 Bowling Green W, 5-1 3/29 Radford W, 3-2 3/29 Radf	2003	37-26 (3-5 ACC)				,				
Date Opponent	Head (Coach: Cheryl Sprangel							-	
2/14 vs. UNC.Wilmington	Date					*				
2/14 vs. Campbell W, 13-4 vs. Boston University W, 10-9 vs. Disabet University W, 10-9 vs. Drake L, 4-9 vs. Drake L, 4-9 vs. Drake L, 4-9 vs. Villanova L, 2-11 vs. New Mexico L, 2-11 vs. New Mexico L, 2-11 vs. Oklahoma State L, 3-11 vs. State Staronia L, 3-11 vs. State Staronia L, 3-11 vs. State Staronia L, 3-1 vs. St. Francis (Pa.) vs. Yillanova L, 2-1 vs. Villanova L, 2-1 vs. Oklahoma State L, 3-11 vs. St. Francis (Pa.) vs. Yillanova L, 2-1 vs. Villanova L, 2-1 vs. Oklahoma State L, 3-11 vs. St. Francis (Pa.) vs. Yillanova L, 2-1 vs. Villanova L, 2-3 vs. Villanova L, 2-4 vs. Villanova L, 2-4 vs. Villanova L, 2-3 vs. Villanova L, 2-4 vs. Villanova L, 2-5 vs. Villanova L, 2-4 vs. Villanova L, 2-5 vs. Villanova L, 2-4 vs. Villanova L, 2-5 vs. Villanova L, 2-7 vs. Vill		ē		0						
Vis. Drake Li. 4-9 Vis. Drake Li.			2/28	ē	3/11	at Hawaii	W, 4-1	3/28	at George Mason	W, 7-
Vs. Drake			2/29	vs. Mississippi StateL, 0-5	3/18	Bowling Green	W, 5-1			
Variable			2/29		3/18	East Carolina	W, 3-2	3/29	Radford	L, 1-
Very Service of the s			3/6	at Sacramento StateL, 0-2	3/19	Rutgers	W, 12-3	4/1		
2/23 vs. Western Michigan			3/6		3/19	Toledo	W, 4-1	4/1	#23 North Carolina*	L, 2-1
2/28 vs. St. Bonaventure W, 7-3 3/9 at #15 Fresno State L, 6-7 3/24 at NC State* W, 7-6 4/4 at Liberty L, 2-3 1/9 at #15 Fresno State L, 1-3 3/26 at NC State* W, 7-6 4/4 at Liberty W, 13-4 3/1 vs. Michigan State L, 2-3 3/9 at #15 Fresno State L, 0-8 3/26 at NC State* W, 8-0 4/9 Florida State* W, 1-9 3/10 at #17 Pacific L, 0-8 3/27 at NC State* L, 3-5 4/9 Florida State* L, 5-9 4/9 All Total State* L, 5-9 4/9 Florida State* L, 5-9 4/9 All Total State* L, 5-9 4/9 All Total State* L, 5-9 4/9 All Total State* L,			3/7	at Santa ClaraW, 2-1	3/20	Toledo	L, 1-2	4/2	#23 North Carolina*	L, 4-
2/28 vs. Michigan State		ē	3/7	at Santa ClaraL, 6-7	3/24	#4 Tennessee	L, 0-10	4/4	at Liberty	L, 2-
3/1 vs. St. Francis (Pa.) W, 9-0 3/2 vs. Michigan State L, 0-11 3/3 at Coastal Carolina L, 0-2 3/3 at Coastal Carolina L, 0-8 3/5 at #15 South Carolina L, 1-4 3/5 at #15 South Carolina L, 0-2 3/6 at #15 South Carolina L, 0-2 3/7 at Charlotte W, 1-1 3/8 vs. Liberty W, 7-2 3/8 vs. Wright State W, 7-2 3/9 vs. Akron L, 0-7 3/9 vs. Akron W, 2-0 3/10 at #17 Pacific L, 0-8 3/10 at #17 Pacific W, 8-2 3/2 at NC State* L, 3-5 4 NC State* L, 3-4 4 NG State* L,			3/9	at #15 Fresno State L, 1-3	3/26	at NC State*	W, 7-6	4/4	at Liberty	W, 13-
3/2 vs. Michigan State		_	3/9	at #15 Fresno State W, 9-3	3/26	at NC State*	W, 8-0	4/9	Florida State*	W, 1-0
3/3 at Coastal Carolina L, 0-2 3/12 vs. Purdue L, 0-8 3/30 at James Madison W, 1-0 4/12 James Madison W, 4-1 3/3 at Coastal Carolina L, 0-8 3/12 vs. Purdue L, 0-8 3/30 at James Madison W, 1-0 4/12 James Madison W, 4-1 3/5 at #15 South Carolina L, 1-4 3/13 vs. Sacramento State L, 0-3 4/3 #19 Georgia Tech* L, 0-3 4/15 at Maryland* W, 4-1 3/5 at #15 South Carolina L, 0-2 3/13 vs. Sacramento State L, 0-3 4/3 #19 Georgia Tech* W, 6-4 4/15 at Maryland* W, 4-1 3/7 at Charlotte W, 1-1 3/14 vs. San Jose State W, 5-0 4/5 Towson L, 4-5 4/16 at Maryland* L, 0-1 3/8 vs. Liberty W, 7-2 3/19 Rutgers L, 0-4 4/9 Maryland* W, 2-1 4/18 at Longwood W, 5-1 3/9 vs. Akron			3/10	at #17 PacificL, 0-8	3/27	at NC State*	L, 3-5	4/9	Florida State*	L, 5-
3/3 at Coastal Carolina L, 0-8 3/12 vs. Future L, 0-8 4/3 #19 Georgia Tech* L, 0-3 4/15 at Maryland* W, 2-3 3/5 at #15 South Carolina L, 1-4 3/13 vs. Sacramento State L, 0-3 4/3 #19 Georgia Tech* W, 6-4 4/15 at Maryland* W, 2-3 3/7 at Charlotte W, 11-1 3/13 vs. San Jose State W, 5-0 4/5 Towson L, 4-5 4/16 at Maryland* L, 0-3 3/8 vs. Liberty W, 7-2 3/19 Rutgers L, 0-4 4/9 Maryland* W, 2-1 4/18 at Longwood L, 0-3 3/9 vs. Akron L, 0-7 3/20 Campbell W, 1-2 4/10 Maryland* W, 2-0 4/22 NC State* L, 5-3 3/13 Bowling Green W, 1-0 3/20 Towson L, 0-4 4/9 Maryland* W, 2-0 4/18 at Longwood L, 5-3 3/8 vs. Wright State W, 3-1 3/19 Youngstown State W, 3-1 4/9 Maryland* L, 0-1 4/12 <		_	3/10	at #17 PacificW, 8-2	3/30	at James Madison	L, 0-1	4/12		
3/5 at #15 South Carolina L, 1-4 3/12 vs. Sacramento State L, 0-5 4/3 #19 Georgia Tech* W, 6-4 4/15 at Maryland* W, 2-1 3/5 at #15 South Carolina L, 0-2 3/13 vs. Sacramento State L, 0-3 4/3 #19 Georgia Tech* W, 6-4 4/15 at Maryland* W, 4-1 3/7 at Charlotte W, 11-1 3/14 vs. San Jose State W, 5-0 4/5 Towson L, 4-5 4/16 at Maryland* L, 0-0 3/8 vs. Liberty W, 7-2 3/19 Rutgers L, 0-4 4/9 Maryland* W, 2-1 4/18 at Longwood L, 5-0 3/8 vs. Wright State W, 3-1 3/19 Youngstown State W, 3-1 4/9 Maryland* W, 2-1 4/18 at Longwood W, 5-0 3/9 vs. Akron L, 0-7 3/20 Campbell W, 1-2 4/10 Maryland* W, 2-0 4/22 NC State* L, 5-1 3/9 vs. Akron W, 2-0 3/20 Campbell W, 1-2 4/10 Maryland* W, 2-0 4/22 <td></td> <td></td> <td></td> <td>· · · · · · · · · · · · · · · · · · ·</td> <td>3/30</td> <td></td> <td></td> <td></td> <td></td> <td></td>				· · · · · · · · · · · · · · · · · · ·	3/30					
3/5 at #15 South Carolina L, 0-2 3/13 vs. Sactamento State L, 0-3 4/5 Towson L, 4-5 4/16 at Maryland* L, 0-3 3/7 at Charlotte W, 11-1 3/13 vs. San Jose State W, 5-0 4/5 Towson L, 4-5 4/16 at Maryland* L, 0-3 3/8 vs. Liberty W, 7-2 3/19 Rutgers L, 0-3 4/5 Towson L, 2-3 4/18 at Longwood L, 0-3 3/8 vs. Wright State W, 3-1 3/19 Youngstown State W, 3-1 4/9 Maryland* W, 2-1 4/18 at Longwood W, 5-4 3/9 vs. Akron L, 0-7 3/20 Campbell W, 1-2 4/10 Maryland* W, 2-0 4/22 NC State* NC State* L, 0-3 3/13 Bowling Green W, 1-0 3/20 Towson W, 10-2 4/12 Longwood L, 2-7 4/22 NC State* W, 5-1 3/13 Vs. Akron W, 2-0 3/20 Towson W, 10-2 4/12 Longwood L, 2-7 4/29 at Boston College* L, 0-7										
3/7 at Charlotte										
3/8 vs. Liberty W, 7-2 3/14 vs. Salta Clata L, 0-3 4/3 100001 L, 2-3 4/18 at Longwood L, 0-3 3/8 vs. Wright State W, 3-1 3/19 Rutgers L, 0-4 4/9 Maryland* W, 2-1 4/18 at Longwood W, 5-1 3/9 vs. Akron L, 0-7 3/20 Campbell W, 1-2 4/10 Maryland* W, 2-0 V, 2-0 NC State* L, 5- 3/9 vs. Akron W, 2-0 3/20 La Salle W, 7-2 4/12 Longwood L, 2-5 4/23 NC State* W, 5-1 3/13 Bowling Green W, 1-0 3/20 Towson W, 10-2 4/12 Longwood L, 2-7 4/29 at Boston College* L, 0-1				· · · · · · · · · · · · · · · · · · ·						
3/8 vs. Wright State W, 3-1 3/19 Voungstown State W, 3-1 4/9 Maryland* L, 0-1 4/22 NC State* L, 0-3/9 vs. Akron W, 2-0 3/20 Campbell W, 1-2 4/10 Maryland* W, 2-0 4/22 NC State* L, 0-3/13 Bowling Green W, 1-0 3/20 Towson W, 10-2 4/12 Longwood L, 2-5 4/23 NC State* W, 5-1 4/10 Maryland* W, 2-0 4/22 NC State* W, 5-1 4/10 Maryland* W, 2-0 4/22 NC State* W, 5-1 4/22 NC State* .			1	•						
3/9 vs. Akron L, 0-7 3/19 longstown state W, 3-1 4/9 waryland L, 0-1 4/22 NC state L, 0-3/9 vs. Akron W, 2-0 3/20 Campbell W, 1-2 4/10 Maryland* W, 2-0 4/22 NC State* L, 0-3/13 Bowling Green W, 1-0 3/20 Towson W, 10-2 4/12 Longwood L, 2-5 4/29 at Boston College* L, 0-3/14 Longwood L, 2-7 4/29 at Boston College* L, 0-3/15 Longwood		•		č						
3/9 vs. Akron		e e		_		•				
3/13 Bowling Green						,			NC State*	L, 5-
1 3/20 10WS011						· ·				
		Stony Brook	5/20	1 owson W, 10-2	4/12	Longwood	L, 2-7	4/29	at Boston College*	L, 0-

4/29	at Boston College*L, 2-5	2/17	vs. Western Michigan	L, 0-3	3/7	Rider	W, 15-3	4/7	Towson	W, 5-:
4/30	at Boston College*W, 1-0	2/22	vs. Louisinia-Monroe		3/7	Rider		4/7	Towson	
5/2	at TowsonL, 0-1	2/22								
5/2			at Tennessee		3/8	Lafayette		4/10	at #6 Georogia Tech*	
	at Towson	2/23	vs. Brigham Young	L, 1-5	3/8	Lafayette		4/10	at #6 Georgia Tech*	
5/11	vs. Virginia Tech (ACC) W, 3-0	2/23	vs. Wagner	W, 9-1	3/10	George Washington	W, 8-2	4/11	at #6 Georgia Tech*	L, 9-
5/12	vs. #22 N. Carolina (ACC) L, 0-1	2/24	at Tennessee	L, 1-5	3/10	George Washington	W, 6-3	4/14	at Hampton	W, 5-0
5/12	vs. Georgia Tech (ACC) L, 2-11	2/29	vs. North Florida		3/21	at NC State*		4/14	at Hampton	
2007	17-39 (1-20 ACC)	2/29	vs. Stony Brook		3/21	at NC State*		4/17	NC State*	
Head (Coach: Karen Johns	3/1	vs. Coastal Carolina	W, 9-5	3/22	at NC State*	W, 5-3	4/17	NC State*	L, 0-9
Date	OpponentW/L	3/1	at Jacksonville	W, 8-3	3/28	Virginia Tech*	W, 5-2	4/18	NC State*	W, 1-0
		3/2	at Jacksonville		3/28	Virginia Tech*		4/21	Radford	
2/9	vs. Western Kentucky W, 1-0									
2/9	vs. Arkansas W, 2-1	3/5	at Georgia Tech*		3/29	Virginia Tech*		4/21	Radford	
2/10	at #22 South FloridaL, 2-4	3/5	at Georgia Tech*	W, 2-1	3/31	at George Mason		4/24	at Boston College*	W, 13-
2/10	vs. Western Kentucky L, 2-5	3/6	at Georgia Tech*	L, 3-6	3/31	at George Mason	W, 3-1	4/24	at Boston College*	W, 6-4
2/11	vs. Arkansas W, 4-1	3/12	James Madison		4/1	Liberty		4/25	at Boston College*	
2/16	vs. Texas TechL, 7-8					•				
2/16	vs. Middle Tenn. StateW, 11-10	3/12	James Madison		4/1	Liberty		5/1	#22 Florida State*	
		3/14	Florida State*	L, 1-9	4/4	Maryland*	L, 2-5	5/1	#22 Florida State*	L, 6-9
2/17	vs. Temple	3/14	Florida State*	L, 3-8	4/4	Maryland*	L, 0-5	5/2	#22 Florida State*	L, 1-2
2/17	at #3 ArizonaL, 3-12	3/14	Florida State*	I., 1-5	4/5	Maryland*		5/14	at Virginia Tech (ACC)	I., 0-
2/18	vs. Middle Tenn. StateL, 2-11	3/20				•		5/21	-	
2/22	vs. UNLVL, 6-7		Georgetown		4/8	Longwood			vs Louisville (NCAA)	
2/22	vs. Brigham YoungW, 7-5	3/21	Radford	L, 2-5	4/8	Longwood	W, 5-1	5/22	at #15 Tennessee (NCAA)L, 2-1
2/23	vs. Cal State FullertonL, 0-10	3/22	Rutgers	L, 14-15	4/11	at North Carolina*	L, 3-8	5/22	vs. Louisville (NCAA)	L, 4-
2/23		3/22	Ohio		4/11	at North Carolina*	I., 0-6			
	vs. Cal Poly-SLOL, 3-15							2011	24.21 (F.14.ACC)	
2/24	vs. #22 Fresno State	3/24	Radford		4/15	Hampton		2011	24-31 (5-14 ACC)	
2/24	vs. #6 Oregon State L, 2-6	3/24	Radford	L, 4-16	4/18	Georgia Tech*	L, 1-14	Head	Coach: Eileen Schmidt	
3/2	vs. Notre Dame L, 1-4	3/26	George Mason	W, 5-3	4/18	Georgia Tech*	L, 4-13	Date	Opponent	W/]
3/3	vs. #13 Michigan L, 0-8	3/26	George Mason	W. 6-2	4/19	Georgia Tech*		2/11	vs. S. Illinois-Edwardsville	
3/3	vs. Notre DameL, 3-6		-			-				
		3/29	NC State*		4/25	at Florida State*		2/11	at Campbell	
3/4	vs. #13 Michigan L, 0-8	3/29	NC State*	L, 0-5	4/25	at Florida State*	L, 4-12	2/12	vs. Drexel	W, 4-:
3/4	at JacksonvilleL, 2-10	3/30	NC State*	W, 8-7	4/25	at Florida State*	L, 1-5	2/12	vs. Drexel	W, 6-0
3/4	at JacksonvilleW, 8-4	4/2	at Longwood		5/8	vs. Georgia Tech (ACC)		2/18	vs. Kent State	
3/6	at East CarolinaL, 3-4				3,0	vo. deorgia reen (1100)				
3/6	at East CarolinaL, 1-7	4/2	at Longwood					2/18	at East Carolina	
3/17	at North Carolina* L, 1-3	4/5	at Virginia Tech*	L, 0-4	2010	34-23 (13-7 ACC)		2/19	vs. St. John's	W, 15-8
3/18	at North Carolina*L, 2-10	4/6	at Virginia Tech*	L, 0-3	Head	Coach: Eileen Schmidt		2/19	vs. Hofstra	W, 2-0
		4/6	at Virginia Tech*		Date	Opponent	W/L	2/20	vs. Hofstra	L. 1-2
3/18	at North Carolina* L, 0-9							2/24	vs. #25 Brigham Young	
3/21	at RadfordW, 2-1	4/9	at Liberty		2/14	vs. UNC Wilmington				
3/21	at RadfordW, 9-1	4/9	at Liberty	L, 6-9	2/14	at Elon	L, 8-10	2/24	vs. Utah	
3/24	Maryland* L, 1-15	4/12	North Carolina*	L, 2-11	2/19	vs. #4 Michigan	L, 0-13	2/25	vs. Fresno State	L, 1-
3/24	Maryland* L, 3-8	4/12	North Carolina*	I., 1-6	2/19	vs. #19 LSU	I., 0-3	2/26	vs. #11 Hawaii	
3/25	Maryland*L, 1-11									
3/28	•	4/13	North Carolina		2/20	vs. Oklahoma State		2/26	vs. #1 Arizona	
	at James Madison	4/19	at Maryland*	W, 5-4	2/20	vs. #4 Michigan	W, 2-1	3/4	vs. #17 Louisiana-Lafayet	te L, 1-9
3/31	Boston College* L, 6-8	4/19	at Maryland*	L, 1-6	2/21	vs. #19 LSU	L, 0-8	3/4	vs. #13 Oregon	W, 3-2
3/31	Boston College*L, 7-8	4/20	at Maryland*		2/26	vs. George Washington.	W. 9-1	3/5	vs. Illinois State	
4/1	Boston College*W, 6-2	4/23	at Towson		2/26	vs. Notre Dame		3/5	vs. Long Island	
4/3	Towson W, 5-3									
4/3	Towson W, 4-2	4/26	at Towson	L, 2-5	2/27	vs. Notre Dame	L, 0-9	3/6	vs. #1 Alabama	L, 0-4
4/6	Virginia Tech* L, 0-4	4/26	at Boston College*	L, 2-6	2/27	vs. George Washington.	W, 6-0	3/8	Longwood	L, 1-2
	Virginia Tech*L, 1-2	4/27	at Boston College*	L., 4-6	3/6	Delaware State	W. 7-0	3/8	Longwood	I., 8-10
4/7	_	4/30	at Boston College*		3/6	Columbia		3/12	Princeton	
4/7	Virginia Tech*L, 0-10		-							
4/14	at NC State* L, 2-6	5/8	vs. North Carolina (ACC)	L, 0-6	3/7				#25 Syracuse	
4/14						Columbia		3/12		
4/14	at NC State* L, 2-7	5/9	vs. Georgia Tech (ACC)	L, 3-5	3/7	Delaware State		3/12	#25 Syracuse	L, 8-1.
4/10	at NC State* L, 2-7 at NC State* L, 0-12		vs. Georgia Tech (ACC)	L, 3-5	3/7 3/9	Delaware State	W, 9-0			
4/18	at NC State*L, 0-12	5/9	-	L, 3-5	3/9	Delaware Stateat Longwood		3/13 3/13	#25 Syracuse	L, 4-
	at NC State* L, 0-12 Longwood W, 5-2	5/9 2009	25-21 (2-15 ACC)	L, 3-5	3/9 3/9	Delaware Stateat Longwoodat Longwood		3/13 3/13 3/14	#25 Syracuse Fordham Fordham	L, 4-8 L, 1-9 (5
4/18	at NC State*	5/9 2009 Head	25-21 (2-15 ACC) Coach: Eileen Schmidt		3/9 3/9 3/10	Delaware Stateat Longwoodat Longwood	W, 9-0 L, 3-5 L, 0-1 W, 9-1	3/13 3/13 3/14 3/19	#25 Syracuse	L, 4-8 L, 1-9 (5 L, 3-9
4/18 4/21	at NC State*	5/9 2009	25-21 (2-15 ACC) Coach: Eileen Schmidt Opponent	W/L	3/9 3/9	Delaware Stateat Longwoodat Longwood	W, 9-0 L, 3-5 L, 0-1 W, 9-1	3/13 3/13 3/14	#25 Syracuse Fordham Fordham	L, 4-8 L, 1-9 (5 L, 3-9
4/18 4/21 4/21	at NC State*	5/9 2009 Head	25-21 (2-15 ACC) Coach: Eileen Schmidt	W/L	3/9 3/9 3/10	Delaware Stateat Longwoodat Longwood		3/13 3/13 3/14 3/19	#25 Syracuse	L, 4-6 L, 1-9 (5 L, 3-9
4/18 4/21 4/21 4/22	at NC State*	5/9 2009 Head Date 2/7	25-21 (2-15 ACC) Coach: Eileen Schmidt Opponent	W/L	3/9 3/9 3/10 3/10 3/14	Delaware State	W, 9-0L, 3-5W, 9-1W, 3-2W, 5-1	3/13 3/13 3/14 3/19 3/19 3/20	#25 Syracuse	L, 4-6 L, 1-9 (5 L, 3-9 L, 3-1 L, 6-7
4/18 4/21 4/21	at NC State*	5/9 2009 Head Date 2/7 2/7	25-21 (2-15 ACC) Coach: Eileen Schmidt Opponentvs. Middle Tennessee at East Carolina	W/L W, 6-3 L, 1-9	3/9 3/9 3/10 3/10 3/14 3/14	Delaware State	W, 9-0L, 3-5W, 9-1W, 3-2W, 5-1W, 3-1	3/13 3/13 3/14 3/19 3/19 3/20 3/24	#25 Syracuse	L, 4-6 L, 1-9 (5 L, 3-9 L, 3-1 L, 6-2
4/18 4/21 4/21 4/22	at NC State*	5/9 2009 Head Date 2/7 2/7 2/8	25-21 (2-15 ACC) Coach: Eileen Schmidt Opponent	W/LW, 6-3L, 1-9W, 7-2	3/9 3/9 3/10 3/10 3/14 3/14 3/18	Delaware State	W, 9-0L, 3-5W, 9-1W, 9-1W, 5-1W, 3-1 .tteW, 10-4	3/13 3/13 3/14 3/19 3/19 3/20 3/24 3/26	#25 Syracuse	L, 4-6 L, 1-9 (5 L, 3-9 L, 3-1 L, 6-6 W, 8-6 J, 0-13 (5
4/18 4/21 4/21 4/22 4/25	at NC State*	5/9 2009 Head Date 2/7 2/7	25-21 (2-15 ACC) Coach: Eileen Schmidt Opponent		3/9 3/9 3/10 3/10 3/14 3/14 3/18 3/19	Delaware State	W, 9-0L, 3-5W, 9-1W, 9-1W, 3-2W, 5-1W, 3-1W, 10-4L, 0-1	3/13 3/13 3/14 3/19 3/19 3/20 3/24 3/26 3/26	#25 Syracuse	L, 4-6 L, 1-9 (5 L, 3-1 L, 3-1 L, 6-7 W, 8-4 .L, 0-13 (5 L, 0-7
4/18 4/21 4/21 4/22 4/25 4/25 4/27	at NC State*	5/9 2009 Head Date 2/7 2/7 2/8	25-21 (2-15 ACC) Coach: Eileen Schmidt Opponent		3/9 3/9 3/10 3/10 3/14 3/14 3/18	Delaware State	W, 9-0L, 3-5W, 9-1W, 9-1W, 3-2W, 5-1W, 3-1W, 10-4L, 0-1	3/13 3/13 3/14 3/19 3/19 3/20 3/24 3/26	#25 Syracuse	L, 4-6 L, 1-9 (5 L, 3-1 L, 3-1 L, 6-7 W, 8-4 .L, 0-13 (5 L, 0-7
4/18 4/21 4/21 4/22 4/25 4/25 4/27 4/27	at NC State*	5/9 2009 Head Date 2/7 2/7 2/8 2/8 2/12	25-21 (2-15 ACC) Coach: Eileen Schmidt Opponent		3/9 3/9 3/10 3/10 3/14 3/14 3/18 3/19	Delaware State	W, 9-0L, 3-5W, 9-1W, 9-1W, 5-1W, 3-2W, 5-1W, 3-1 .tteW, 10-4L, 0-1L, 0-2	3/13 3/13 3/14 3/19 3/19 3/20 3/24 3/26 3/26 4/2	#25 Syracuse	L, 4-6 L, 3-9 (5 L, 3-1 L, 6-6 W, 8-6 L, 0-13 (5 L, 3-1
4/18 4/21 4/21 4/22 4/25 4/25 4/27 4/27 4/28	at NC State* L, 0-12 Longwood W, 5-2 Longwood L, 2-6 at Florida State* L, 2-8 at Florida State* L, 2-4 at Florida State* L, 0-8 George Mason W, 3-2 George Mason W, 9-1 #21 Georgia Tech* L, 3-12 #21 Georgia Tech* L, 0-15 #21 Georgia Tech* L, 0-15	5/9 2009 Head Date 2/7 2/7 2/8 2/8 2/12 2/12	25-21 (2-15 ACC) Coach: Eileen Schmidt Opponent		3/9 3/9 3/10 3/10 3/14 3/14 3/18 3/19 3/20 3/20	Delaware State	W, 9-0L, 3-5W, 9-1W, 9-1W, 5-1W, 3-1W, 3-1L, 0-1L, 0-2L, 4-8	3/13 3/13 3/14 3/19 3/19 3/20 3/24 3/26 3/26 4/2 4/2	#25 Syracuse	L, 4-3 L, 1-9 (5 L, 3-9 L, 3-1 L, 6-7 W, 8-4 .L, 0-13 (5 L, 0-7 L, 3-9 L, 2-6
4/18 4/21 4/21 4/22 4/25 4/25 4/27 4/27 4/28 5/10	at NC State* L, 0-12 Longwood W, 5-2 Longwood L, 2-6 at Florida State* L, 2-8 at Florida State* L, 2-4 at Florida State* L, 0-8 George Mason W, 3-2 George Mason W, 9-1 #21 Georgia Tech* L, 3-12 #21 Georgia Tech* L, 0-15 #21 Georgia Tech* L, 10-11 vs. Virginia Tech (ACC) L, 1-4	5/9 2009 Head Date 2/7 2/7 2/8 2/8 2/12 2/12 2/13	25-21 (2-15 ACC) Coach: Eileen Schmidt Opponent		3/9 3/9 3/10 3/10 3/14 3/14 3/18 3/19 3/20 3/20 3/21	Delaware State	W, 9-0L, 3-5W, 9-1W, 9-1W, 5-1W, 3-2W, 5-1W, 3-1L, 0-1L, 0-2L, 4-8W, 2-1	3/13 3/13 3/14 3/19 3/19 3/20 3/24 3/26 3/26 4/2 4/2 4/3	#25 Syracuse	L, 4-8 L, 1-9 (5 L, 3-9 L, 3-1 L, 6-7 W, 8-4 .L, 0-13 (5 L, 0-7 L, 3-1 L, 3-1 L, 3-1
4/18 4/21 4/21 4/22 4/25 4/25 4/27 4/27 4/28	at NC State* L, 0-12 Longwood W, 5-2 Longwood L, 2-6 at Florida State* L, 2-8 at Florida State* L, 2-4 at Florida State* L, 0-8 George Mason W, 3-2 George Mason W, 9-1 #21 Georgia Tech* L, 3-12 #21 Georgia Tech* L, 0-15 #21 Georgia Tech* L, 0-15	5/9 2009 Head Date 2/7 2/8 2/8 2/12 2/12 2/13 2/13	25-21 (2-15 ACC) Coach: Eileen Schmidt Opponent		3/9 3/9 3/10 3/10 3/14 3/14 3/18 3/19 3/20 3/20 3/21 3/24	Delaware State at Longwood Lon	W, 9-0L, 3-5L, 0-1W, 9-1W, 5-1W, 5-1W, 3-1L, 0-1L, 0-2L, 4-8W, 2-1W, 4-0	3/13 3/13 3/14 3/19 3/19 3/20 3/24 3/26 3/26 4/2 4/2 4/3 4/6	#25 Syracuse Fordham Fordham Boston College* Boston College* Georgetown Maryland* Maryland* At North Carolina* at North Carolina* at North Carolina* IN North Carolina* James Madison Marylands Marylands Marylands Marylands Marylands Morth Carolina* Morth Carolina* Marylands Madison Marylands Madison Marylands Madison Marylands Madison Marylands Madison Marylands Madison Marylands Mary	L, 4-1 L, 3-9 (5 L, 3-1 L, 3-1 W, 8 L, 0-13 (5 L, 0-2 L, 0-3 L, 0-3 L, 0-3 L, 0-3 L, 0-3 L, 0-4 L, 0-6 L, 0-7 L
4/18 4/21 4/21 4/22 4/25 4/25 4/27 4/27 4/28 5/10	at NC State* L, 0-12 Longwood W, 5-2 Longwood L, 2-6 at Florida State* L, 2-8 at Florida State* L, 2-4 at Florida State* L, 0-8 George Mason W, 3-2 George Mason W, 9-1 #21 Georgia Tech* L, 3-12 #21 Georgia Tech* L, 0-15 #21 Georgia Tech* L, 10-11 vs. Virginia Tech (ACC) L, 1-4	5/9 2009 Head Date 2/7 2/7 2/8 2/8 2/12 2/12 2/13	25-21 (2-15 ACC) Coach: Eileen Schmidt Opponent		3/9 3/9 3/10 3/10 3/14 3/14 3/18 3/19 3/20 3/20 3/21	Delaware State	W, 9-0L, 3-5L, 0-1W, 9-1W, 5-1W, 5-1W, 3-1L, 0-1L, 0-2L, 4-8W, 2-1W, 4-0	3/13 3/13 3/14 3/19 3/19 3/20 3/24 3/26 3/26 4/2 4/2 4/3	#25 Syracuse	L, 4-1 L, 3-9 (5 L, 3-1 L, 3-1 W, 8 L, 0-13 (5 L, 0-2 L, 0-3 L, 0-3 L, 0-3 L, 0-3 L, 0-3 L, 0-4 L, 0-6 L, 0-7 L
4/18 4/21 4/21 4/22 4/25 4/25 4/27 4/27 4/28 5/10	at NC State* L, 0-12 Longwood W, 5-2 Longwood L, 2-6 at Florida State* L, 2-8 at Florida State* L, 2-4 at Florida State* L, 0-8 George Mason W, 3-2 George Mason W, 9-1 #21 Georgia Tech* L, 3-12 #21 Georgia Tech* L, 0-15 #21 Georgia Tech* L, 10-11 vs. Virginia Tech (ACC) L, 1-4	5/9 2009 Head Date 2/7 2/8 2/8 2/12 2/12 2/13 2/13	25-21 (2-15 ACC) Coach: Eileen Schmidt Opponent		3/9 3/9 3/10 3/10 3/14 3/14 3/18 3/19 3/20 3/20 3/21 3/24	Delaware State at Longwood Lon	W, 9-0L, 3-5L, 0-1W, 9-1W, 5-1W, 5-1W, 3-1L, 0-1L, 0-2L, 4-8W, 2-1W, 4-0L, 4-6	3/13 3/13 3/14 3/19 3/19 3/20 3/24 3/26 3/26 4/2 4/2 4/3 4/6	#25 Syracuse Fordham Fordham Boston College* Boston College* Georgetown Maryland* Maryland* At North Carolina* at North Carolina* at North Carolina* IN North Carolina* James Madison Marylands Marylands Marylands Marylands Marylands Morth Carolina* Morth Carolina* Marylands Madison Marylands Madison Marylands Madison Marylands Madison Marylands Madison Marylands Madison Marylands Mary	L, 4-i L, 1-9 (5 L, 3-1 L, 6-i W, 8-i L, 0-13 (5 L, 0-2 L, 3-i L, 3-i L, 3-i L, 3-i L, 3-i L, 2-i W, 3-i W, 6-i L, 0-8 (5
4/18 4/21 4/21 4/22 4/25 4/25 4/27 4/27 4/28 5/10 5/11	at NC State* L, 0-12 Longwood W, 5-2 Longwood L, 2-6 at Florida State* L, 2-8 at Florida State* L, 2-4 at Florida State* L, 0-8 George Mason W, 3-2 George Mason W, 9-1 #21 Georgia Tech* L, 3-12 #21 Georgia Tech* L, 0-15 #21 Georgia Tech* L, 10-11 vs. Virginia Tech (ACC) L, 1-4 vs. North Carolina (ACC) L, 0-8	5/9 2009 Head Date 2/7 2/7 2/8 2/8 2/12 2/12 2/13 2/13 2/14 2/15	25-21 (2-15 ACC) Coach: Eileen Schmidt Opponent		3/9 3/9 3/10 3/10 3/14 3/14 3/18 3/19 3/20 3/20 3/21 3/24 3/24 3/27	Delaware State at Longwood Lon	W, 9-0L, 3-5W, 9-1W, 9-1W, 5-1W, 5-1W, 3-2W, 5-1L, 0-1L, 0-2L, 4-8W, 2-1W, 4-0L, 4-6W, 5-0	3/13 3/13 3/14 3/19 3/19 3/20 3/24 3/26 4/2 4/2 4/3 4/6 4/9	#25 Syracuse Fordham Fordham Boston College* Boston College* Boston College* Georgetown Maryland* at North Carolina* at North Carolina* at North Carolina* James Madison at Florida State* at Florida State*	L, 4-i L, 1-9 (5 L, 3-1 L, 6-i W, 8-i L, 0-13 (5 L, 0-i L, 3-i W, 3-i W, 3-i W, 3-i W, 3-i W, 6-i L, 0-8 (5 W, 2-i
4/18 4/21 4/21 4/22 4/25 4/25 4/27 4/27 4/28 5/10 5/11 2008 Head 6	at NC State*	2009 Head Date 2/7 2/7 2/8 2/8 2/12 2/13 2/13 2/14 2/15 2/20	25-21 (2-15 ACC) Coach: Eileen Schmidt Opponent		3/9 3/9 3/10 3/10 3/14 3/14 3/18 3/19 3/20 3/21 3/24 3/24 3/27 3/27	Delaware State at Longwood Lon		3/13 3/13 3/14 3/19 3/19 3/20 3/24 3/26 3/26 4/2 4/2 4/3 4/6 4/9 4/9	#25 Syracuse Fordham Fordham Boston College* Boston College* Boston College* Georgetown Maryland* at North Carolina* at North Carolina* at North Carolina* at North Carolina* at Florida State* at Florida State* at Florida State*	L, 4 L, 1-9 (5 L, 3-1 L, 6 W, 8 L, 0-13 (5 L, 0 L, 3 W, 3 W, 3 W, 3 W, 6 L, 0-8 (5 W, 2 L, 1-
4/18 4/21 4/21 4/22 4/25 4/25 4/27 4/27 4/28 5/10 5/11 2008 Head 0 Date	at NC State* L, 0-12 Longwood W, 5-2 Longwood L, 2-6 at Florida State* L, 2-8 at Florida State* L, 2-4 at Florida State* L, 0-8 George Mason W, 3-2 George Mason W, 9-1 #21 Georgia Tech* L, 3-12 #21 Georgia Tech* L, 0-15 #21 Georgia Tech* L, 10-11 vs. Virginia Tech (ACC) L, 1-4 vs. North Carolina (ACC) L, 0-8 15-39 (6-20 ACC) Coach: Eileen Schmidt Opponent W/L	2009 Head Date 2/7 2/8 2/8 2/12 2/13 2/13 2/14 2/15 2/20 2/20	25-21 (2-15 ACC) Coach: Eileen Schmidt Opponent		3/9 3/9 3/10 3/10 3/14 3/14 3/18 3/19 3/20 3/21 3/24 3/24 3/27 3/27 3/28	Delaware State at Longwood at Longwood		3/13 3/13 3/14 3/19 3/19 3/20 3/24 3/26 3/26 4/2 4/2 4/3 4/6 4/9 4/10 4/13	#25 Syracuse Fordham Fordham Boston College* Boston College* Boston College* Georgetown Maryland* at North Carolina* at North Carolina* at North Carolina* at North Carolina* at Florida State* at Florida State* at Florida State* Delaware State	L, 4 L, 1-9 (5 L, 3-1 L, 6 W, 8 L, 0-13 (5 L, 0 L, 3 W, 3 W, 3 W, 6 L, 0-8 (5 W, 2 W, 2-
4/18 4/21 4/21 4/22 4/25 4/25 4/27 4/27 4/28 5/10 5/11 2008 Head 6	at NC State*	2009 Head Date 2/7 2/8 2/8 2/12 2/13 2/13 2/14 2/15 2/20 2/20 2/21	25-21 (2-15 ACC) Coach: Eileen Schmidt Opponent		3/9 3/9 3/10 3/10 3/14 3/14 3/18 3/19 3/20 3/21 3/24 3/24 3/27 3/27	Delaware State at Longwood at Longwood		3/13 3/13 3/14 3/19 3/19 3/20 3/24 3/26 3/26 4/2 4/2 4/3 4/6 4/9 4/9	#25 Syracuse Fordham Fordham Boston College* Boston College* Boston College* Georgetown Maryland* at North Carolina* at North Carolina* at North Carolina* at Florida State* at Florida State* at Florida State* Delaware State	L, 4-: L, 1-9 (5 L, 3-1 L, 6-: W, 8 L, 0-13 (5 L, 0-: L, 3-: W, 3-: W, 3-: W, 6-: L, 0-8 (5 W, 2-: L, 1-: W, 2-: L, 1-: W, 2-: L, 3-:
4/18 4/21 4/21 4/22 4/25 4/25 4/27 4/27 4/28 5/10 5/11 2008 Head 0 Date	at NC State* L, 0-12 Longwood W, 5-2 Longwood L, 2-6 at Florida State* L, 2-8 at Florida State* L, 2-4 at Florida State* L, 0-8 George Mason W, 3-2 George Mason W, 9-1 #21 Georgia Tech* L, 3-12 #21 Georgia Tech* L, 0-15 #21 Georgia Tech* L, 10-11 vs. Virginia Tech (ACC) L, 1-4 vs. North Carolina (ACC) L, 0-8 15-39 (6-20 ACC) Coach: Eileen Schmidt Opponent W/L	2009 Head Date 2/7 2/8 2/8 2/12 2/13 2/13 2/14 2/15 2/20 2/20	25-21 (2-15 ACC) Coach: Eileen Schmidt Opponent		3/9 3/9 3/10 3/10 3/14 3/14 3/18 3/19 3/20 3/21 3/24 3/24 3/27 3/27 3/28	Delaware State at Longwood at Longwood		3/13 3/13 3/14 3/19 3/19 3/20 3/24 3/26 3/26 4/2 4/2 4/3 4/6 4/9 4/10 4/13	#25 Syracuse Fordham Fordham Boston College* Boston College* Boston College* Georgetown Maryland* at North Carolina* at North Carolina* at North Carolina* at North Carolina* at Florida State* at Florida State* at Florida State* Delaware State	L, 4-: L, 1-9 (5 L, 3-1 L, 6-: W, 8 L, 0-13 (5 L, 0-: L, 3-: W, 3-: W, 3-: W, 6-: L, 0-8 (5 W, 2-: L, 1-: W, 2-: L, 1-: W, 2-: L, 3-:
4/18 4/21 4/21 4/22 4/25 4/25 4/27 4/27 4/28 5/10 5/11 2008 Head 0 Date 2/15	at NC State*	2009 Head Date 2/7 2/8 2/8 2/12 2/13 2/13 2/14 2/15 2/20 2/20 2/21	25-21 (2-15 ACC) Coach: Eileen Schmidt Opponent		3/9 3/9 3/10 3/10 3/14 3/14 3/18 3/19 3/20 3/20 3/21 3/24 3/27 3/27 3/28 3/31	Delaware State at Longwood at Longwood		3/13 3/13 3/14 3/19 3/19 3/20 3/24 3/26 3/26 4/2 4/2 4/3 4/6 4/9 4/10 4/13 4/13	#25 Syracuse Fordham Fordham Boston College* Boston College* Boston College* Georgetown Maryland* at North Carolina* at North Carolina* at North Carolina* at Florida State* at Florida State* at Florida State* Delaware State Uriginia Tech*	L, 4-i L, 1-9 (5 L, 3-1 L, 6-i W, 8-i L, 0-13 (5 L, 0-i L, 3-i W, 3-i W, 3-i W, 6-i L, 0-8 (5 W, 2-i L, 1-i W, 2-i W, 2-i W, 8-i W, 8-i
4/18 4/21 4/22 4/25 4/25 4/27 4/27 4/28 5/10 5/11 2008 Head (Date 2/15 2/16	at NC State*	2009 Head Date 2/7 2/8 2/8 2/12 2/13 2/13 2/14 2/15 2/20 2/20 2/21 2/22	25-21 (2-15 ACC) Coach: Eileen Schmidt Opponent		3/9 3/9 3/10 3/10 3/14 3/14 3/18 3/19 3/20 3/20 3/21 3/24 3/27 3/27 3/28 3/31 4/2	Delaware State at Longwood at Longwood		3/13 3/13 3/14 3/19 3/19 3/20 3/24 3/26 3/26 4/2 4/2 4/3 4/6 4/9 4/10 4/13 4/13	#25 Syracuse Fordham Fordham Boston College* Boston College* Boston College* Georgetown Maryland* at North Carolina* at North Carolina* at North Carolina* at Florida State* at Florida State* at Florida State* Delaware State	L, 4-1 L, 1-9 (5 L, 3-1 L, 6 W, 8 L, 0-13 (5 L, 0 L, 3 W, 3 W, 6 L, 0-8 (5 W, 2 L, 1 W, 2 W, 2 L, 1 W, 8 L, 4-14 (5

4/23	#22 Georgia Tech*L, 0-8
4/23	#22 Georgia Tech*L, 2-9
4/27	at RadfordL, 0-1
4/27	at RadfordL, 1-5
4/30	at NC State*L, 0-1
4/30	at NC State*L, 2-3
5/1	at NC State*W, 1-0
5/3	at LibertyL, 0-8 (5)
5/3	at Liberty W, 3-2 (10)
5/13	at #16 Georgia Tech (ACC) W, 6-0
5/14	vs. Florida State (ACC)L, 5-12

* - ACC regular season game (ACC) - ACC Tournament Game (NCAA) - NCAA Tournament Game

LETTERWINNERS

•A•
Abel, Kristyn1989-90-91-92
Allinder, Erin1999-00-01-02
Amaon, Julie (C)1996-97-98-99
Anderson, Crystal1982-83-84
Annis, Natalie (C)1991-92-93-94
•B•
Barstad, Joanna2001-02-03-04
Beard, Dianne (C)1984-85-86-87
Begel, Andrea1991
Benecke, Michelle (C)1980-81-82-83
Bergen, Robin1988-89-90-91
Bolkan, Cory1997-98-99
Bowdren, Marcy2011
Bowles, Jennifer2008-09
Breshears, Karen (C)1998-99-00
Brower, Kim1985-86-87
Brown, Mary Beth 1985
Browne, Jill
Bumler, Jill2000-01-02
Byxbee, Kennedy2010-11
•••
Calderone, Elysa (C)1993-94-95-96
Calhoun, Stephanie2000-02
Cameron, Kierstie2005-07-08
Cavallero, Lisa (C)1985-87-88
Chapa, Judiann (C)1980
Chiappe, Cristy1996-97-98
Cipolloni, Erica2011
Cipolloni, Giannina (C)2009-10-11
Coates, Stephanie2009-10-11
Collins, Michelle1991-93-94-95
Colmenares, Katie1988-89-90
Crimi, Beth (Capt.)1995-96-97-98
Crockett, Elea (Capt.)2004-05-06-07
•D•
Daly, Michelle (C)1992-93
Daucher, Marybeth (C)1982-83-84-85
Dennis, Kristen (C)1999-00-01-02
Dennis, Lauren (C)2002-03-04-05
DeNoble, Donna1986-87
Didlake, Lauren2010-11
Dodd, Laurie1980-81-82-83
•E•
Edwards, Jessica2001
_
• F•
Field, Heather (C)2001-02-03-04
Fitzgerald, Teresa (M)
Fox, Kristi
ruipily, Kiiii1900-07-00-09
•G•
Geissenhainer, Molly2001
Genteman, Evelynn1980
Gleason, Cheryl1982
Goings, Rachel2003-04-05
Goldsmith, Townley (M)1994
Good, Corinne
Gore, Brit2000-01-02-03
Gore, Madi
Graf, Nancy (C)
Graham, Mariruth
Gray, Patricia
Greer, Jackie (C)2004-05-06 Greer, Martha1980-81
Grimm, Christina2003
Grover, Gigi (C)1980-81-82-83

WIND IN
•H•
Hahn, Jamie1993-94-95-96
Haller, Kelly2007-08
Harris, Stephanie2011 Harvey, Carol
Harvey, Rachel2009-10-11
Hawkins, Kristen2010-11
Henry, Mary
Heyer, Laura1986-87-88-89
Hickey, Claudia 1999
Hightower, Lauren
Holstun, Whitney (C)2005-06-07-08
Horn, Erin (C)2003-04-05-06
Hutter, Beth1995-96
•J•
Javaras, Cynthia (C)2008-09-10-11
Jennings, Susan
Johnson, Karli2011 Justice, Michele
Justice, Wileliere
• K •
Kaiser, Johanna2000-01-02-03 Karickhoff, Kendra1984
Kawarski, Tamara1991
Kendall, Clara2009-10
Killorin, Alison
Koren, Nicole2007-09-10 Krill, Jen1998-99-00
Krueger, Kris (M)1995
• L • Larquier, Sara (C)2003-04-05-06
Lemon, Kelli (M)1996
Lemons, Becky
Lewis, Kerry (C)1990-91-92-93 Lluy, Margaret (C)1982-83-84-85
• M • Mahach, Karen1984
Mackal, Soni
Maner, Julie1986
Marinelli, Marisa
Marks, Terry1982-83-84-85 Martinez, Alexa2010-11
McCabe, Gina
McCabe, Kelly (C)1998-99-00-01-02
McCaskey, Lauren (C)2008-09-10-11
McKean, Amy (C)2004-05-06-07 McKenney, Patricia1988
McMorrow, Erin1999
Mercado, Stella
Merkel, Yvonne1989-90-91 Michie, Karyn1985
Mikolajczak, Melissa1988-89-90
Mirras, Kat2005-06
Mitchell, Linda
Mitchell, Melanie2010-11 Mudd, Saunnie
•
• N •
Nicholas, Kim1985-86-87
•0•
Oakes, Kathy (C)
O'Brien, Beth1981-82-83 O'Leary, Meghan (C)2005-06-07-08
O'Neal, Carol1984-85-86-87
Owen, Deborah 1990
Owings, Hannah (C)2001-02-03-04

_	
• P • Palmer, Lisa (C)	1986-87-88-89
Peay, Amy	
Pettit, Courtney	2008
Pittman, Alison (C)	
Pointkowski, Kate Preuss, Lindsey	1993
Preuss, Linusey	2005-06-07-08
•Q•	
Quinn, Chrissy	1997-98-99-00
•R•	
Reese, Lori (C)	1996-97-98-99
Reeves, Sondra	1986-87-88
Rife, Allee	
Ritch, KellyRodriguez, Alexandra	1994-95
Rodriguez, Lara	2004-05-06
Roe, Jennifer	1994
Rojas, Ruby	2000-01-02-03
•\$•	
Salmiery, Michelle	2004-05-06-07
Schmidt, Eileen	1991-92-93-94
Sevilla, Valerie	2002
Sherman, Tracy	
Shorten, Paula Siuda, Stephanie	
Skinkis, Alex (C)	2010-11
Smith, Jody	1992-93-94-95
Smith, Kristine	1989-90
Smitherman, Karen (M)	1985
Snyder, Abby (C) Sock, Karen	199-10
Sorber, Brooke	2004-05-06-07
Spishak, Tanya	1994-95
Steffan, Casey (C)	
Stevenson, Kathy	1983-84-85-86
Sullivan, Maryrose (C) Sweet, Susan	1980-81-82-85
Tables Nation	1006 07 00
Tablan, Nathalie Tacke, Sarah (C)	1996-9/-98
Tate, Traci	
Taylor, Jessica (C)	2003-04-05-06
Theis, Ginger (C)	1993-94-96
Thompson, Donna Tolar, Coty	
Troiano, Terri (C)	1982-83-84-85
Turner, Karen	
• V • Vanderzanden, Paloma	1004 05 06
Velez, Ivette	
•W•	1000
Walsh, Janet Webster, Joanne	
Weinberg, Katie	
White, M.K	2002-03
Wilburn, Karla	
Wildes, Lisa	
Wilkinson, Emily Williams, Jennifer (M)	1999
Williams, Rashida	
Williams, Tami	1987
Williams, Taylor	2010-11
Willson, Cheryl (C) Wind, Megan	
Winger, Carly	
Witherspoon, Debra	1987-88-89
Wynn, Jenn (C)	2002-03-04-05

Young, Meg (C)	1998-99-00-01
• Z • Zagol, Stacey	1997-98-99-00
Zarin, Bonnie (M)	
Zunno, Kathryn	1999
(C) = captain	
(M) = manager	
, ,	

ADMINISTRATION



TERESA A. SULLIVAN **University President**

Teresa A. Sullivan is the eighth president of the University. Before coming to U.Va., she was the Provost and Executive Vice President for Academic

Affairs at the University of Michigan. She was also Professor of Sociology in the College of Literature, Science, and the Arts.

Prior to her work at the University of Michigan, Ms. Sullivan was Executive Vice Chancellor for Academic Affairs for the University of Texas System, a position she held from 2002 until May 2006. In that role, she was the chief academic officer for the nine academic campuses within the University of Texas System. Ms. Sullivan first joined the University of Texas at Austin in 1975 as an instructor and then assistant professor in the Department of Sociology. From 1977-81, she was a faculty member at the University of Chicago. Ms. Sullivan returned to Texas in 1981 as a faculty member in Sociology. In 1986 she was named to the Law School faculty as well. Ms. Sullivan also held several administrative positions at Texas including: Vice President and Graduate Dean (1995-2002), Vice Provost (1994-95), Chair of the Department of Sociology (1990-92), and Director of Women's Studies (1985-87).

Ms. Sullivan's research focuses on labor force demography, with emphasis on economic marginality and consumer debt. The author or co-author of six books and more than 50 scholarly articles, her most recent work explores the question of who files

for bankruptcy and why.

Ms. Sullivan is a fellow of the American Association for the Advancement of Science. She serves as chair of the National Research Council Panel on Measuring Higher Education Productivity. and as a member of the following committees and councils: National Research Council Committee on Research Universities; Council of Presidents for the Association of Governing Boards of Universities and Colleges; National Security Higher Education Council; and the Northern Virginia Technology Council, the trade association of the technology industry in Northern Virginia. She serves as the AAU representative on the ACE Board of Directors, and as a member of the Higher Education Advisory Committee that provides guidance for implementation of the Virginia Higher Education Opportunity Act of 2011.

A graduate of James Madison College at Michigan State University, Ms. Sullivan received her doctoral degree in sociology from the

University of Chicago.



CRAIG LITTLEPAGE **Director of Athletics**

Committed to preserving and building on UVa's longstanding tradition of academic and athletic excellence,

Craig Littlepage is in his 11th year as Virginia's Athletics Director. Littlepage's appointment as athletics director was announced in August of 2001.

Littlepage served as Virginia's interim athletics director from June 1, 2001, until his appointment to the position. He had also served as the University's interim athletics director from December of 1994 until July of 1995.

The first African-American athletics director in Atlantic Coast Conference history, Littlepage was named the Black Coaches Association's "Athletics Administrator of the Year" in 2003 and 2006. He was also listed on Sports Illustrated's list of the 101 most influential minorities in sports in 2003 and 2004. In March 2005, Littlepage was named one of Black Enterprise magazine's "Most Powerful African-Americans in Sports."

Littlepage has been a member of UVa's athletics administration since 1990 when he was appointed an assistant athletics director, a position he held from 1990-1991. He then spent four years as the associate director of athletics for programs and six years (1995-2001) as senior associate director of athletics, managing all aspects of the athletics

department's day-to-day operations.

Littlepage leads a comprehensive 25-sport athletics program that routinely competes for championships and national rankings in many sports. At the same time, Cavalier student-athletes who exhaust their eligibility at Virginia graduate at a rate comparable to the student body as a whole. Annually, UVa student-athletes rank among the top Division I-A public universities in the country in graduation rates.

Nine years ago, Littlepage outlined a number of ambitious 10-year goals for the department to achieve by 2012: graduate 100 percent of its student-athletes; win 12 national championships and 70 conference titles; fully endow all scholarships and provide the operational support required to meet all other stated goals; build and maintain highquality facilities; annually recruit the best studentathletes in the country (based on how coaches rate their top prospects); and fully comply with Title IX.

Such goals reflect Littlepage's vision of "uncompromised excellence in intercollegiate athletics" as well as the department's overall mission to "enhance and support the intellectual purpose of the University and its exemplary academic standards

and traditions."

The 2010-11 athletics year proved to be another very successful one as 21 of Virginia's 25 athletics programs advanced to postseason competition. UVa finished seventh in the Learfield Sports Directors' Cup standings, the second highest finish in school history and the third consecutive year the Cavaliers finished in the Top 10.

The men's lacrosse team won the NCAA Championship, the men's tennis team won its fourth consecutive ITA National Team Indoor Championship and UVa won two individual NCAA championships. Other top finishes in NCAA postseason competition by UVa athletics teams in 2010-11 included program-best finishes of second by the men's tennis team, a tie for third by the baseball team, fourth by the women's golf team and eighth by the men's swimming and diving team. The field hockey team reached the NCAA Tournament's semifinals for the second consecutive year and the women's rowing team finished sixth at the NCAA Championships. The baseball team earned the No. 1 national seed in the NCAA Baseball Championship and participated in the College World Series for the second time in three years.

Virginia has won six team NCAA Championships and 12 individual NCAA Championships in the last nine years. The Cavaliers have also won 47 ACC Championships in that time frame, more than any other conference school. UVa won five ACC championships in 2010-11, tying for the most of any league member. It's the fourthconsecutive athletics season UVa led the ACC in league titles.

Great progress has also been made in the area of athletics facility improvements during Littlepage's watch, including the addition of John Paul Jones Arena. The basketball arena/special events center opened in the summer of 2006 to rave

Littlepage has held many leadership roles within the NCAA, ACC, the University-at-large and professional organizations. He is currently a member of the John McLendon Foundation Steering Committee and served on the Executive Committee of the National Association of Collegiate Athletics Directors (NACDA) from 2006-10.

In February 2002, he was appointed to the 10-member Division I Men's Basketball Committee by the NCAA Championship/Competition Cabinet and served a five-year term which was completed Aug. 31, 2007. In 2005-06, Littlepage served as the chair of the Men's Division I Basketball Committee

and administered its selection process.

Littlepage previously was a member of the NCAA Division I Infractions Committee and the NCAA Academics, Eligibility and Compliance Cabinet, serving on the Recruiting and Student-Athlete Reinstatement Subcommittees. He chaired the Reinstatement Subcommittee in 1999-2000. He also served the NCAA on committees that studied sports wagering, postgame crowd control, basketball issues, and the College Basketball Partnership. He has participated as a presenter and mentor to the NCAA's Ethnic Minority Male Institute.

Littlepage is currently the chairman of the ACC Women's Basketball Committee and the ACC Committee on Awards. He previously chaired the ACC Student-Athlete Welfare Committee, the ACC Men's and Women's Swimming/ Diving Committees, and the ACC Men's Soccer

Committee.

He is a member of the Associate Faculty for the University's Center for Alcohol and Substance Education, and participates in various alcohol and drug prevention/education conferences. Littlepage also has been active in the local community, having served on the Board of Directors for the Charlottesville Ronald McDonald House and serving as a Trustee with the Mount Zion Baptist Church.

Before beginning his career in athletics administration, Littlepage served two stints as an assistant coach with the Cavalier men's basketball program, from 1976 to 1982 and from 1988 to 1990.

Littlepage held head coaching positions at Pennsylvania (1982-85) and at Rutgers (1985-88) before returning to Virginia. While he was at Penn, the Quakers won the Ivy League championship and participated in the 1985 NCAA Tournament. Littlepage was an assistant basketball coach at Villanova for two years and at Yale for one year before joining the UVa basketball program as an assistant coach in 1976.

The LaMott, Pa., native earned his bachelor's degree in economics from the Wharton School at the University of Pennsylvania in 1973. He was a member of three Ivy League basketball championship teams at Penn and was instrumental in the Quakers' drive to three consecutive NCAA Eastern Regional playoff appearances.

Littlepage and his wife Margaret have three children, two daughters and a son.

SENIOR STAFF

JON OLIVER Executive Associate Athletics Director



Jon Oliver is in his 11th year at Virginia. His primary responsibility is oversight of the day-to-day operations of the athletics department.

Oliver is the administrative liaison for football and men's basketball and he has senior

staff administrative oversight responsibilities for Academic Affairs, Equipment Room Operations, Human Resources, Facilities and Game Operations, Lifeskills, Marketing and Promotions.

Sports Medicine, Sports Nutrition, Sports Psychology, Strength and Conditioning and Video Services. Oliver also serves as the Department's representative on all major facility projects.

Before coming to UVa, Oliver spent the previous six years involved in various aspects of athletic administration at Washington State University. Oliver ended his tenure at WSU as the associate athletics director for external affairs and prior to that served as the associate athletics director for finance and facilities development, the assistant athletics director for business and compliance and the director of compliance.

Oliver earned a bachelor's degree in communications from Boise State in 1994 and his law degree from the Idaho School of Law in 1997.

Oliver is a former member of the University of Idaho Law School Advisory Board and served on the NCAA's Minority Opportunities and

Interests Committee. He is a member of the National Association of Collegiate Directors of Athletics (NACDA) and the Black Coaches & Administrators (BCA).

He and his wife, November, have a son, Dante, and two daughters, Ariana and Mia.

JANE MILLER Senior Associate Athletics Director for Programs



A 28-year veteran of the Virginia athletics department, Jane Miller has served as the senior associate director of athletics for programs since 2001. Previously, Miller was the associate athletics director for programs/senior women's administrator.

Miller serves on the University Calendar Committee, Admissions Committee and Judicial Review Board. She is a member and Vice Chair of the NCAA Division I Championships/Sports Management Cabinet, the Chair of the ACC Women's Lacrosse and is a member of the ACC Women's Basketball Committee and Men's Lacrosse Committee.

Head coach of the UVa women's lacrosse team for 12 seasons, Miller resigned her coaching duties in 1995 for a full-time administrative role. She retired as the winningest coach in UVa women's lacrosse history, compiling a record of 145-44, including two national championships and six Final Four appearances. She was elected to the Virginia chapter of the Lacrosse Hall of Fame in 1996, the New England chapter of the Lacrosse Hall of Fame in 2000 and the U.S. Lacrosse National Hall of Fame and Oliver Ames High School Hall of Fame in 2003.

A native of Easton, Mass., Miller graduated from Northeastern University in 1973 and was elected to her alma mater's Hall of Fame in 1983. She was a three-sport standout at Northeastern in basketball, field hockey and lacrosse.

Miller is a member and serves on the Board of Directors for the National Association of Collegiate Women Athletic Administrators and is a member of the National Association of Collegiate Directors of Athletics. In May 1999, she received the Woman of Achievement Award from the UVa Women's Faculty and Professional Association and in 2009 she received the President's Award for Exemplary Service to the ACC.

DIRK KATSTRA

Executive Director of the Virginia Athletics Foundation/Associate Athletics Director for External Affairs



Dirk Katstra is in his 17th year as executive director of the Virginia Athletics Foundation and his ninth year as associate athletics director for external affairs with the athletics department.

In June 2004, Katstra was named

Fundraiser of the Year by the National Association of Athletic Development Directors (NAADD) in recognition of his outstanding leadership and success in fundraising on behalf of Virginia athletics.

The annual campaign supports student athletes in all 25 sports programs in the form of scholarships, summer school, academic affairs and operational costs. The foundation is also responsible for all fund raising efforts for endowments for scholarships and operating costs. In addition, the foundation is responsible for supporting all fund raising efforts in the area of capital projects, including the new track and field facility, the recent \$4 million expansion to Davenport Field and the John Paul Jones Arena, UVa's \$129 million basketball arena and special events center, which opened in July 2006.

As associate director for external affairs, Katstra oversees the long-range planning and daily operations for media relations, sports publications, and the ticket office. From 1992 to 1996, Katstra served as director of annual giving for the Foundation.

A native of Stilwell, Kan., Katstra is a 1991 graduate of UVa with a degree in sport management. A member of the Cavalier basketball team from 1987 to 1991, Katstra played on three NCAA Tournament teams and was a senior captain on the 1990-91 squad.

Before joining the Virginia Athletics Foundation staff in 1992, Katstra served an internship with the athletics department's promotions and marketing office, and had administrative responsibilities with the men's basketball program.

Katstra is married to the former Michelle Massie of Charlottesville. The couple has two sons, Austin and Ryan, and daughter, Ryleigh. Katstra's father, the late Richard Katstra, lettered as a member of the UVa basketball team in 1963 and 1964.

KEITH VANDERBEEK Associate Athletics Director for Business Operations



Keith VanDerbeek is in his 27th year as an associate athletics director. The scope of his duties encompasses planning, organizing, directing and evaluating the business operations of all UVa athletics department activities.

His responsibilities include the supervision of the business operations staff and the manager of information systems, acting as financial adviser to the athletics director, and coordinating the implementation and management of the department's operating budget. He serves as the department's liaison to the University's audit, budget, financial administration, and procurement offices.

A native of Spring Valley, N.Y., VanDerbeek received a B.S. degree in economics and business from Lafayette College in Easton, Pa., in 1972 and an M.S. degree in accounting from UVa in 1977.

From 1972 to 1975, he served as credit analyst and auditor for the Chemical Bank of New York, investigating market and industry studies and compiling portfolio analyses. During his enrollment in graduate school at UVa, he taught introductory and cost accounting classes at the McIntire School of Commerce. In 1977, he was recruited as budget officer for the College of Arts and Sciences at UVa before becoming Virginia's athletics business man-

ager in the fall of 1978.

He is a member of the National Association of College and University Business Officers, the College Athletic Business Management Association, and the National Association of Accountants.

VanDerbeek has served on numerous University-wide committees, including: Air Travel Service Committee, Capital Project Planning Committee, Centralized Accounts Payable Project, Committee on Safety and Security, Committee on Women's Concerns, Computer Resource Allocation Committee, Outstanding Awards Committee, Integrated Systems Project Advisory Committee, Administration Technology Council, Human Resources Management Advisory Group and the University's Strategic Task Force for Athletics.

He and his wife, Pam, have two children: Kate and Peter.

VALERIE RICHARDSON Associate Athletics Director for Sports Programs



Valerie Richardson is in her fourth year as associate director of athletics for sports programs. Her primary area of responsibility is the supervision of multiple sports programs and their head coaches. She participates on various ACC, UVa and departmental committees and has responsibilities

in long-range planning and scheduling, policy and procedure development and implementation, and budgeting. Richardson has served as both chair of the NCAA Honors Committee and as a member of the NCAA Minority Opportunities and Interests Committee.

She came to UVa from St. John's University in New York, where she was the associate athletics director for external affairs directing all major fundraising events for the office of athletics development while assisting with annual giving efforts for several programs.

Prior to working at St. John's, Richardson was the associate athletics director/senior woman administrator at Columbia University where she served as a member of the athletics department's executive management team and supervised eight athletics programs. She worked in a similar capacity at the University of California, Santa Barbara, where she supervised 10 sports programs, in addition to the compliance staff, in her role as Associate A.D./SWA.

Richardson spent six years at the West Coast Conference prior to assuming the UCSB position, serving first as Director of Championships and Membership Services before being promoted to Assistant Commissioner/SWA.

A California native, she graduated from Stanford University in 1995 with a degree in psychology. She worked as a media relations assistant at Washington State, and spent one year each as a championships intem with the NCAA and Director of Marketing for MAAC Properties. She is a member of the National Association of Collegiate Directors of Athletics and the National Association of Collegiate Women Athletics Administrators.